

2016-17 @CANESWBB GAME NOTES

Miami Athletics Communications • 5821 San Amaro Drive • Coral Gables, FL 33146 • HurricaneSports.com Assistant Director of Communications: Alex Schwartz • Email: alexschwartz@miami.edu • Phone: 609-802-3674/305-284-3249 Twitter: @CanesWBB | Instagram: @CanesWBB | Facebook: /CanesWBB

MONEY MOT

Adrienne Motley was one of three (3) players to finish the 2015-16 season in the top 10 (or top 15) in the ACC in PPG (15.7, sixth), 3P% (36.5, ninth) and FT% (76.7, 10th).

Against Kentucky, making her first collegiate start, Laura Cornelius tied her career high with seven (7) assists, while her five rebounds matched the second-most in her career.

DOUBLE-DIGIT W's

Miami, Duke and Florida State are the only schools with **10**-plus ACC victories in at least four of the past six seasons. 10

The Hurricanes return 10 of 11 letter winners, with Michelle 10 Woods (graduation) being the one player who departed.

ROAD WARRIORS

Miami had 11 wins away from home in 2015-16, tied with 1990-91 and 1992-93 for its third-most in a season all-time.

The Hurricanes have tallied **20**-plus wins in six of the past 20 seven seasons after doing so once in the prior 17.

STELLAR SEASON

Miami went 24-9 in 2015-16 to tie 1980-81 and 1992-93 for 24 the fifth-most wins in a single season in program history.

Hor's House

Emese Hof had **42** blocks last year, No. 10 on Miami's single-season list, and her 1.3 BPG ranked No. 11 in the ACC.

ACC Success

The Hurricanes' 63 wins in ACC play since the start of 2010-63 11 rank second in the conference, behind only Duke (74).

2016-17 SCHEDULE

DATE	OPPONENT	TIME/SCORE (TV)
Nov. 11	[14/20] at 19/19 Kenti	ucky@ L, 82-66 (SECN +)
Nov. 13	[14/20] vs. Albany@	7 p.m.
NOV. 16	CHARLOTTE	7 p.m. (ACCN Extra)
Nov. 20	at St. John's	7 p.m. <i>(ESPN3)</i>
NOV. 25	GRAMBLING STATE [^]	4 p.m. (ACCN Extra)
NOV. 27	FORDHAM/TEXAS TE	CH^ TBA (ACCN Extra)
Dec. 1	at Ohio State!	7 p.m. <i>(BTN)</i>
DEC. 4	OLD DOMINION	2 p.m. <i>(ACCN Extra)</i>
DEC. 6	LOYOLA CHICAGO	11 a.m. <i>(ACCN Extra)</i>
Dec. 16	at FIU	7 p.m. <i>(CUSA.tv)</i>
DEC. 19	COPPIN STATE#	5 p.m. <i>(ACCN Extra)</i>
DEC. 20	ETSU/FORDHAM#	TBA (ACCN Extra)
DEC. 29	FLORIDA STATE*	7 p.m. (ACCN Extra)
Jan. 2	at Pittsburgh*	7 p.m.
Jan. 5	at NC State*	7 p.m. (ACCN Extra)
JAN. 8		.m. (ESPN2 or ACCN Extra)
JAN. 11	VIRGINIA TECH*	7 p.m. (ACCN Extra)
Jan. 15	at Louisville*	1:30 p.m. (ESPN2)
Jan. 22		2:30 p.m. (RSN/ACCN Extra)
JAN. 26	NORTH CAROLINA*	7 p.m. (RSN/ACCN Extra)
JAN. 29	BOSTON COLLEGE*	1 p.m. (ACCN Extra)
Feb. 2	at Wake Forest*	7 p.m. (ACCN Extra)
Feb. 6	at Florida State*	7 p.m. (RSN/ACCN Extra)
FEB. 9	VIRGINIA*	7 p.m. (ACCN Extra)
FEB. 12	CLEMSON*	2 p.m. (ACCN Extra)
Feb. 19	at Duke*	1 p.m. (RSN/ACCN Extra)
Feb. 23	at Virginia Tech*	7 p.m.
FEB. 26 March 1-5	GEORGIA TECH*	1 p.m. (RSN/ACCN Extra)
IMIDIDIFI	ACC Tournament (Cor	iway, s.c.)
ROLD CARS -	home game played at the Wa	atsco Center in Coral Gables Fla

BOLD CAPS - home game, played at the Watsco Center in Coral Gables, Fla. [#/#] - Miami's Associated Press Poll/USA TODAY Coaches Poll rankings

- Kentucky Classic (Lexington, Ky.)
 - Miami Thanksgiving Tournament (Coral Gables, Fla.)
 - Big Ten/ACC Challenge (Columbus, Ohio)

- Miami Holiday Tournament (Coral Gables, Fla.)

All times Eastern and subject to change

GAME 2 | NOV. 13, 2016 • 7 P.M. ET • LEXINGTON, KY.



14/20 MIAMI HURRICANES (0-1)

Head Coach: Katie Meier (Duke, 1989 [B.A], 1990 [M.A.]) Record at UM: 207-144 (12th season), Career Record: 283-189 (16th season)



ALBANY GREAT DANES (0-1)

Head Coach: Joanne Bernabei-McNamee (West Liberty State College, 1997) Record at UA: 0-1 (first season), Career Record: 81-46 (fifth season)

SERIES HISTORY

This will be the first meeting between Miami and Albany. The Great Danes are the only team on the Hurricanes' 2016-17 schedule they have not previously played.

Broadcast Information

WVUM 90.5 FM • Matt Walter | WVUM.org

NEWS & NOTES

KENTUCKY CLASSIC

The Hurricanes opened the Kentucky Classic by falling to No. 19/19 Kenutcky, 82-66, Friday night after the Wildcats closed the game on a 15-2 run. Kentucky topped Albany, 70-44, Saturday night in the event's second game. Miami's matchup against Albany is the event finale.

MIAMI DERLITS

Two Hurricanes saw their first action in Miami jerseys in the team's game against Kentucky. Shaneese Bailey, a junior guard/forward who transferred from Florida Atlantic, and Sarah Mortensen, a freshman guard/forward from Denmark, combined to play 12 minutes.

TOUGH TESTS

Of Miami's first seven games, five are against teams that reached the postseason last year. Of those, four are versus teams that played in the 2016 NCAA Tournament, with three coming on the road and the other on a neutral court. The Hurricanes' first four games are all against teams that made the postseason in 2015-16.

FANTASTIC FROM THE FIELD

Emese Hof's 54.2 field goal percentage last year ranked fifth in the ACC and placed fourth on Miami's single season list. Keyona Hayes posted a 53.5 field goal percentage in 2015-16 to rank eighth in the ACC, as well as check in eighth on the Hurricanes' single-season list. Laura Cornelius registered a 42.3 3-point percentage last season, good for the third-best clip in the ACC and the third-best mark in a single season at Miami.

MAYOR JAMES

Miami's all-time leading scorer, Tamara James, was recently elected the mayor of Dania Beach. A three-time conference scoring champion and four-time all-conference honoree, James scored 2,406 points from 2002-06. The only Hurricane to lead the team in scoring four straight seasons, James is in the UM Sports Hall of Fame.

Miami has made the postseason in seven straight seasons, more than doubling the previous program record (2002-04) and surpassing its total (six) from the prior 16 years. Additionally, the Hurricanes have reached the NCAA Tournament five times in the last six years after making three appearances in the previous 17 seasons.

Coming off five straight NCAA Tournament appearances, Albany was picked first in America East for the fifth year in a row. Finishing 28-5 (15-1 AE) last year, the Great Danes made the NCAA Tournament second round.

PROJECTED STARTERS

Laura Cornelius 5-8 | G | So. Groningen, Netherlands



CAREER HIGHS Points: 20

Steals: 3 Rebounds: 8 Blocks: 1 Assists: 7 Minutes: 34

Jessica Thomas 3 5-6 | G | Sr. Gainesville, Fla.



CAREER HIGHS

Points: 24 Steals: 5 Rebounds: 9 Blocks: 2 Assists: 7 Minutes: 39

Keyona Hayes 20 6-1 | F | RSr. Marietta, Ga.



CAREER HIGHS Points: 22

Steals: 3 Rebounds: 15 Blocks: 4 Minutes: 36 Assists: 5



6-2 | F/C | Jr.

Decatur, Ga.

Erykah Davenport

CAREER HIGHS Points: 32

Steals: 5 Rebounds: 8 Blocks: 1 Minutes: 43 Assists: 8

CAREER HIGHS

Points: 13 Rebounds: 15 Assists: 2

Steals: 5 Blocks: 5 Minutes: 30

ROSTER BREAKDOWN

NUMERIC	CAL ROSTER				
NO.	NAME	POS	HT	CL	HOMETOWN / LAST SCHOOL
0	Keyanna Harris	F	6-0	Jr.	Riviera Beach, Fla. / William T. Dwyer
1	Laura Cornelius	G	5-8	So.	Groningen, Netherlands / Caland Lyceum
3	Jessica Thomas	G	5-6	Sr.	Gainesville, Fla. / Buchholz
4	Shaneese Bailey	G/F	5-9	RJr.	Callahan, Fla. / Florida Atlantic / University Christian School
5	Nigia Greene	G	5-10	Sr.	Atlanta, Ga. / St. Francis
12	Sarah Mortensen	G/F	6-1	Fr.	Copenhagen, Denmark / Long Island Luthern (N.Y.)
15	Neydja Petithomme	G	5-8	Jr.	Boca Raton, Fla. / Auburn / Grandview Prep
20	Keyona Hayes	F	6-1	RSr.	Marietta, Ga. / St. Francis
21	Emese Hof	F/C	6-3	So.	Utrecht, Netherlands / Caland Lyceum
22	Zada Williams	F/C	6-2	So.	Babson Park, Fla. / Lake Wales
23	Adrienne Motley	G	5-9	Sr.	Newport News, Va. / Woodside
25	Khaila Prather	F	6-1	Jr.	Upper Marlboro, Md. / Riverdale Baptist
30	Erykah Davenport	F/C	6-2	Jr.	Decatur, Ga. / Tucker
51	Serena-Lynn Geldof	С	6-6	Fr.	Ostend, Belgium / KA Redingenhof Leuven
ΔΙ ΡΗΔΒΙ	ETICAL ROSTER				
NO.	NAME	POS	HT	CL	HOMETOWN / LAST SCHOOL
4	Shaneese Bailey	G/F			Callahan, Fla. / Florida Atlantic / University Christian School
<u>4</u> 1	Shaneese Bailey Laura Cornelius	G/F G	5-9	RJr.	Callahan, Fla. / Florida Atlantic / University Christian School Groningen, Netherlands / Caland Lycecum
4 1 30	Laura Cornelius				Callahan, Fla. / Florida Atlantic / University Christian School Groningen, Netherlands / Caland Lycecum Decatur. Ga. / Tucker
4 1 30 51	Laura Cornelius Erykah Davenport	G	5-9 5-8	RJr. So.	Groningen, Netherlands / Caland Lycecum Decatur, Ga. / Tucker
	Laura Cornelius	G	5-9 5-8 6-2	RJr. So. Jr.	Groningen, Netherlands / Caland Lycecum
	Laura Cornelius Erykah Davenport Serena-Lynn Geldof	G F/C C	5-9 5-8 6-2 6-6	RJr. So. Jr. Fr.	Groningen, Netherlands / Caland Lycecum Decatur, Ga. / Tucker Ostend, Belgium / KA Redingenhof Leuven
	Laura Cornelius Erykah Davenport Serena-Lynn Geldof Nigia Greene	G F/C C G	5-9 5-8 6-2 6-6 5-10	RJr. So. Jr. Fr. Sr.	Groningen, Netherlands / Caland Lycecum Decatur, Ga. / Tucker Ostend, Belgium / KA Redingenhof Leuven Atlanta, Ga. / St. Francis
51 5 0	Laura Cornelius Erykah Davenport Serena-Lynn Geldof Nigia Greene Keyanna Harris	G F/C C G F	5-9 5-8 6-2 6-6 5-10 6-0	RJr. So. Jr. Fr. Sr. Jr.	Groningen, Netherlands / Caland Lycecum Decatur, Ga. / Tucker Ostend, Belgium / KA Redingenhof Leuven Atlanta, Ga. / St. Francis Riviera Beach, Fla. / William T. Dwyer
51 5 0 20 21 12	Laura Cornelius Erykah Davenport Serena-Lynn Geldof Nigia Greene Keyanna Harris Keyona Hayes	G F/C C G F	5-9 5-8 6-2 6-6 5-10 6-0 6-1 6-3 6-1	RJr. So. Jr. Fr. Sr. Jr. RSr. So. Fr.	Groningen, Netherlands / Caland Lycecum Decatur, Ga. / Tucker Ostend, Belgium / KA Redingenhof Leuven Atlanta, Ga. / St. Francis Riviera Beach, Fla. / William T. Dwyer Marietta, Ga. / St. Francis
51 5 0 20 21	Laura Cornelius Erykah Davenport Serena-Lynn Geldof Nigia Greene Keyanna Harris Keyona Hayes Emese Hof	G F/C C G F F F/C	5-9 5-8 6-2 6-6 5-10 6-0 6-1 6-3	RIr. So. Jr. Fr. Sr. Jr. RSr.	Groningen, Netherlands / Caland Lycecum Decatur, Ga. / Tucker Ostend, Belgium / KA Redingenhof Leuven Atlanta, Ga. / St. Francis Riviera Beach, Fla. / William T. Dwyer Marietta, Ga. / St. Francis Utrecht, Netherlands / Caland Lyceum
51 5 0 20 21 12	Laura Cornelius Erykah Davenport Serena-Lynn Geldof Nigia Greene Keyanna Harris Keyona Hayes Emese Hof Sarah Mortensen	G F/C C G F F F/C G/F	5-9 5-8 6-2 6-6 5-10 6-0 6-1 6-3 6-1 5-9 5-8	RJr. So. Jr. Fr. Sr. Jr. RSr. So. Fr.	Groningen, Netherlands / Caland Lycecum Decatur, Ga. / Tucker Ostend, Belgium / KA Redingenhof Leuven Atlanta, Ga. / St. Francis Riviera Beach, Fla. / William T. Dwyer Marietta, Ga. / St. Francis Utrecht, Netherlands / Caland Lyceum Copenhagen, Denmark / Long Island Luthern (N.Y.) Newport News, Va. / Woodside Boca Raton, Fla. / Auburn / Grandview Prep
51 5 0 20 21 12 23 15 25	Laura Cornelius Erykah Davenport Serena-Lynn Geldof Nigia Greene Keyanna Harris Keyona Hayes Emese Hof Sarah Mortensen Adrienne Motley	G F/C C G F F F/C G/F	5-9 5-8 6-2 6-6 5-10 6-0 6-1 6-3 6-1 5-9 5-8 6-1	RJr. So. Jr. Fr. Sr. Jr. RSr. So. Fr.	Groningen, Netherlands / Caland Lycecum Decatur, Ga. / Tucker Ostend, Belgium / KA Redingenhof Leuven Atlanta, Ga. / St. Francis Riviera Beach, Fla. / William T. Dwyer Marietta, Ga. / St. Francis Utrecht, Netherlands / Caland Lyceum Copenhagen, Denmark / Long Island Luthern (N.Y.) Newport News, Va. / Woodside Boca Raton, Fla. / Auburn / Grandview Prep Upper Marlboro, Md. / Riverdale Baptist
51 5 0 20 21 12 23	Laura Cornelius Erykah Davenport Serena-Lynn Geldof Nigia Greene Keyanna Harris Keyona Hayes Emese Hof Sarah Mortensen Adrienne Motley Neydja Petithomme	G F/C C G F F F/C G/F G	5-9 5-8 6-2 6-6 5-10 6-0 6-1 6-3 6-1 5-9 5-8	RJr. So. Jr. Fr. Sr. Jr. RSr. So. Fr. Sr.	Groningen, Netherlands / Caland Lycecum Decatur, Ga. / Tucker Ostend, Belgium / KA Redingenhof Leuven Atlanta, Ga. / St. Francis Riviera Beach, Fla. / William T. Dwyer Marietta, Ga. / St. Francis Utrecht, Netherlands / Caland Lyceum Copenhagen, Denmark / Long Island Luthern (N.Y.) Newport News, Va. / Woodside Boca Raton, Fla. / Auburn / Grandview Prep

Head Coach: Katie Meier (Duke '89 [B.A] & '90 [M.A.], 12th season)

Assistant Coach: Octavia Blue (Miami '98, fifth season) Assistant Coach: Tia Jackson (Iowa '95, second season)

Assistant Coach: Fitzroy Anthony (Palm Beach Atlantic '08, second season)

Director of Basketball Operations & Special Projects: Margie Gill (Florida '03, third season)

Director of Basketball Operations / Coordinator of Recruiting: Lonnette Hall (Cal State Northridge '94, 10th season)

Special Assistant: Sarah Smoak (Lynchburg '06, second season)

Coordinator of Video Services: Michael Whalen (Ohio State '16, first season)

Coordinator of Program & Player Development: Michaela Mabrey (Notre Dame' 16, first season)

Athletic Trainer: Natalie Fontela (Miami '13, second season)

Strength & Conditioning Coach: Tyler Farwell (Illinois State '10, second season)

RETURNEES

No. 0	Keyanna Harris
No. 1	Laura Cornelius
No. 3	Jessica Thomas
No. 5	Nigia Greene
No. 20	Keyona Hayes
No. 21	Emese Hof
No. 22	Zada Williams
No. 23	Adrienne Motley
No. 25	Khaila Prather
No. 30	Erykah Davenport

NEWCOMERS

Shaneese Bailey (sat 2015-16 as a transfer) No. 4

No. 12 Sarah Mortensen

No. 15 Neydja Petithomme (sat 2015-16 as a transfer)

No. 51 Serena-Lynn Geldof

FRESHMEN

No. 12 Sarah Mortensen No. 51 Serena-Lynn Geldof

SOPHOMORES

Laura Cornelius No. 1 No. 21 Emese Hof Zada Williams

JUNIORS

No. 0 Keyanna Harris No. 4 Shaneese Bailey (redshirt) No. 15 Neydja Petithomme No. 25 Khaila Prather Erykah Davenport No. 30

SENIORS

Jessica Thomas No. 3 No. 5 Nigia Greene No. 20 Keyona Hayes (redshirt) Adrienne Motley

GEOGRAPHIC BREAKDOWN

FLORIDA

Keyanna Harris No. 0 No. 3 Jessica Thomas Shaneese Bailey No. 4 No. 15 Neydja Petithomme No. 22 Zada Williams

GEORGIA

No. 5 Nigia Greene No. 20 Keyona Hayes No. 30 Erykah Davenport

NETHERLANDS

No. 1 Laura Cornelius No. 21 Emese Hof

BELGIUM

No. 51 Serena-Lynn Geldof

DENMARK

Sarah Mortensen No. 12

MARYLAND

No. 25 Khaila Prather

VIRGINIA

No. 23 Adrienne Motley

PRONUNCIATION GUIDE

Katie Meier: MY-Urr Shaneese Bailey: Shuh-NEESE Erykah Davenport: Erica Nigia Greene: Nye-ZHEE-Uh **Keyona** Hayes: Key-AH-Nuh

Keyanna Harris: Key-AH-Nuh Emese Hof: Uh-MASE-Uh HOFF

Neydja Petithomme: NEE-Zhuh PET-Ee-Home

Khaila Prather: KAY-Luh PRAY-Thur

Zada Williams: ZAY-Duh

PLAYER SPOTLIGHTS



#O KEYANNA HARRIS
JR • F • 6-0 • Riviera Beach, Fla.

	GP-GS	PPG	RPG	APG	MPG
2015-16	32-0	2.9	1.9	0.6	11.3
CAREER	55-0	2.1	1.4	0.5	9.3



#1 LAURA CORNELIUS SO • G • 5-8 • Groningen, Netherlands

			3 , -		
	GP-GS	PPG	RPG	APG	MPG
2015-16	33-0	5.7	2.0	2.5	22.4
CAREER	33-0	5.7	2.0	2.5	22.4



#3 JESSICA THOMAS SR • G • 5-6 • Gainesville, Fla.

	GP-GS	PPG	RPG	APG	MPG
2015-16	33-33	11.7	3.7	3.6	31.6
CAREER	97-67	8.8	1.8	2.8	25.2



#4 SHANEESE BAILEY RJR • G/F • 5-9 • Callahan, Fla.

	GP-GS	PPG	RPG	APG	MPG
2015-16	n/a	n/a	n/a	n/a	n/a
CAREER	59-33	11.0	4.6	0.7	19.5



#5 NIGIA GREENE SR • G • 5-10 • Atlanta, Ga.

	GP-GS	PPG	RPG	APG	MPG
2015-16	16-0	2.9	0.6	0.4	10.3
CAREER	49-4	4.3	1.1	0.4	13.5



#12 SARAH MORTENSEN
FR • G/F • 6-1 • Copenhagen, Denmark

	GP-GS	PPG	RPG	APG	MPG
2015-16	n/a	n/a	n/a	n/a	n/a
CAREER	n/a	n/a	n/a	n/a	n/a



#15 NEYDJA PETITHOMME JR • G • 5-8 • Boca Raton, Fla.

	GP-GS	PPG	RPG	APG	MPG
2015-16	n/a	n/a	n/a	n/a	n/a
CAREER	31-16	5.5	1.4	3.2	22.0



#20 KEYONA HAYES RSR • F • 6-1 • Marietta, Ga.

	GP-GS	PPG	RPG	APG	MPG
2015-16	33-31	9.1	5.5	1.5	24.0
CAREER	96-54	8.4	5.8	1.0	20.7



#21 EMESE HOF SO • F/C • 6-3 • Utrecht, Netherlands

30 17		Olic	otreent, retilerands			
	GP-GS	PPG	RPG	APG	MPG	
2015-16	33-12	8.6	5.5	0.7	19.1	
CAREER	33-12	8.6	5.5	0.7	19.1	



#22 ZADA WILLIAMS SO • F/C • 6-2 • Babson Park, Fla.

	GP-GS	PPG	RPG	APG	MPG
2015-16	21-0	1.8	1.6	0.3	5.0
CAREER	21-0	1.8	1.6	0.3	5.0



#23 ADRIENNE MOTLEY SR • G • 5-9 • Newport News, Va.

	GP-GS	PPG	RPG	APG	MPG
2015-16	33-33	15.7	3.6	2.5	30.3
CAREER	97-94	14.6	3.9	2.4	30.4



#25 KHAILA PRATHER
JR • F • 6-1 • Upper Marlboro, Md.

	GP-GS	PPG	RPG	APG	MPG
2015-16	33-2	1.9	2.7	0.2	10.6
CAREER	66-2	1.9	2.9	0.2	11.3



#30 ERYKAH DAVENPORT JR • F/C • 6-2 • Decatur, Ga.

	GP-GS	PPG	RPG	APG	MPG
2015-16	33-21	6.2	5.2	0.4	17.9
CAREER	66-21	4.8	4.4	0.3	15.2



#51 SERENA-LYNN GELDOF FR • C • 6-6 • Ostend, Belgium

	GP-GS	PPG	RPG	APG	MPG
2015-16	n/a	n/a	n/a	n/a	n/a
CAREER	n/a	n/a	n/a	n/a	n/a



TV TIME

For the second consecutive year, every one of Miami's home games will be broadcast live. The Hurricanes will have 12 contests on ACC Network Extra, two on RSN and ACC Network Extra and one on ESPN2 and/or ACC Network Extra. In total, 25 of Miami's 28 games will be televised, including 14 of its 16 conference matchups.

MEIER'S PROCANES

Seventeen players who Katie Meier has coached at Miami have gone on to play professional basketball: Diane Barnes, Maria Brown, Charmaine Clark, LaToya Drake, Tamara James (WNBA), Shenise Johnson (WNBA), Suriya McGuire, Laura Quevedo, Maurita Reid, Necole Sterling, Morgan Stroman, Renee Taylor, Carla Williams, Jassany Williams, Riquna Williams (WNBA), Shawnice "Pepper" Wilson and Stefanie Yderstrom.

FROM OVERSEAS TO THE U

The Hurricanes have five players on the roster this season who were born outside the United States.

- ~ Belgium: Serena-Lynn Geldof
- ~ Denmark: Sarah Mortensen
- ~ The Netherlands: Laura Cornelius, Emese Hof and Adrienne Motley

A YEAR TO REMEMBER

The 2015-16 season was the top combined year ever between Miami's men's and women's basketball programs. Together, they went 51-17, setting a school record for combined victories and winning percentage (.750). Additionally, it was the third time, joining 1997-98 and 2012-13, both teams reached the NCAA Tournament in the same season. Miami was one of 10 schools in the nation to have its men's team and women's team conclude the 2015-16 season ranked in the USA TODAY Coaches Poll, as they checked in at No. 8 and No. 24, respectively.

1,000 POINTS CLUB

With her first basket in the seventh game of her junior season, Adrienne Motley became the 24th 1,000-point scorer at Miami and the 13th to reach the number in fewer than four seasons. Motley, with 1,435 points, currently ranks No. 11 all-time at Miami and is just 27 points behind Kym Hope for No. 10, as well as 289 behind assistant coach Octavia Blue for seventh.

APPROACHING 1K

Two other Hurricanes, redshirt senior forward Keyona Hayes and senior guard Jessica Thomas, are nearing 1,000 points. Hayes has 810 points in her career, while Thomas has 862 thus far.

EXTENSION, DONATION, CHALLENGE

On Oct. 13, 2014, Katie Meier received a contract extension from Miami that runs through 2020-21. Upon signing the deal, Meier announced plans to contribute \$75,000 back to the school towards women's athletics and she challenged the UM and South Florida communities to donate, too.

WELCOME TO THE WATSCO CENTER

After 13-plus years as the BankUnited Center, Miami's on-campus arena is now the Watsco Center. Watsco, Inc., based in Miami, is traded on the New York Stock Exchange and is the largest distributor of air conditioning, heating and refrigeration products with annual sales of more than \$4 billion, 5,000 employees and 563 locations throughout North America. Watsco has provided funding to the University since the 1990s through its "Watsco's Kids" program, providing children in the community free access to performance arts, sports and other events at the University.

RECORDS AGAINST 2016-17 OPPONENTS

OPPONENT	RECORD 1-5	STREAK	LAST MEETING 12/1/01, L, 60-57, away
Kentucky Albany	n/a	n/a	n/a
Charlotte	1-1	W1	11/23/15, W, 77-70, away
St. John's	18-6	W8	2/10/04, W, 85-74, home
Grambling State	2-2	W1	12/21/08, W, 83-65, home
Ohio State	0-2	L2	12/27/86, L, 79-75, away
Old Dominion	1-3	W1	11/17/15, W, 61-35, away
Loyola Chicago	1-0	W1	11/21/16, W, 77-50, away
FIU	34-22	W2	12/22/15, W, 83-55, home
Coppin State	3-0	W3	12/4/15, W, 78-59, home
Florida State	13-39	W1	3/4/16, W, 75-56, neutral (ACCT)
Pittsburgh	19-9	W2	3/3/16, W, 77-55, neutral (ACCT)
NC State	9-10	W1	12/30/15, W, 73-44, home
Notre Dame	4-17	L3	3/5/16, L, 78-67, neutral (ACCT)
Virginia Tech	16-6	W10	2/21/16, W, 67-56 (OT), home
Louisville	1-2	L2	2/25/16, L, 79-51, home
Syracuse	18-7	L1	2/1/16, L, 57-51, home
North Carolina	7-13	W1	1/17/16, W, 76-61, away
Boston College	25-17	W2	2/4/16, W, 67-62, away
Wake Forest	9-8	W1	1/14/16, W, 71-60, home
Virginia	7-9	L1	1/3/16, L, 76-56, away
Clemson	9-6	W2	1/10/16, W, 83-49, away
Duke	2-12	W1	2/7/16, W, 61-53, home
Georgia Tech	13-13	W2	2/11/16, W, 58-55, away
All information is as of	the start of the 20	016-17 season	

UPCOMING CAREER MILESTONES

Shaneese Bailey is two free throws made away from 150 and five field goals made from 250 ... **Erykah Davenport** is two rebounds away from 300 and six blocks from 50 ... **Laura Cornelius** is two 3-pointers made away from 50, eight points from 200 and nine assists from 100 ... **Keyona Hayes** is four blocks away from 50 and five free throws made from 150 ... **Emese Hof** is 14 points away from 300 ... **Adrienne Motley** is 21 minutes played away from 3,000 ... **Jessica Thomas** is five assists away from 250 and 23 minutes from 2,500.

200 WINS AT THE U

With a 76-61 victory at North Carolina on Jan. 17, Katie Meier became the second head coach to win 200 games at the helm of the Hurricanes. Meier has led Miami to a 157-74 (.680) record since 2009-10, including 135-60 (.692) since 2010-11.

HEADED TO THE HALL

Katie Meier has been named a part of the University of Miami Sports Hall of Fame's Class of 2017. Meier, who will be the third head coach in program history inducted, is joined by Ryan Braun, Jeremy Shockey and six others in the class.

MIAMI IN THE PRESEASON POLLS

At No. 14 in the AP Poll and No. 20 in the Coaches Poll, Miami received its highest preseason national rankings since checking in at No. 7 in both polls in 2011. The Hurricanes were voted as high as No. 11 in the AP Poll and were in the top 19 on 31 of the 33 ballots. The last time Miami was nationally ranked entering a season was in 2012, when it was No. 24 in the AP Poll and No. 23 in the Coaches Poll.

MOTLEY'S PRESEASON HONORS

Adrienne Motley earned a quartet of preseason accolades in advance of the 2016-17 season. The junior guard was tabbed as a Preseason First Team All-ACC pick by both the Blue Ribbon Panel and the ACC Coaches for the second year in a row. Motley was also chosen as a College Sports Madness Preseason Fourth Team All-American and named to the Nancy Lieberman Award Pre-Season Watch List.

2015-16 SEASON RESULTS (24-9, 10-6 ACC)

2015-	Ib SEASUN RESULTS (24-9,	10-6 ACC)
DATE	OPPONENT	RESULT
NOV. 13	WRIGHT STATE	W, 80-67
NOV. 15	BETHUNE-COOKMAN	W, 55-47
Nov. 17	at Old Dominion	W, 61-35
Nov. 21	at Loyola Chicago	W, 77-50
Nov. 23	at Charlotte	W, 77-70
NOV. 27	MILWAUKEE^	W, 77-38
NOV. 29	LA SALLE^	W, 86-58
DEC. 2	ILLINOIS!	W, 73-64
DEC. 4	COPPIN STATE	W, 78-59
DEC. 6	UMASS LOWELL	W, 84-53
Dec. 19	[23/21] vs. 4/4 Baylor@	L, 88-81
Dec. 20	[23/21] vs. Indiana@	W, 89-75
DEC. 22	[23/20] FIU	W, 83-55
DEC. 30	[22/20] NC STATE*	W, 73-44
Jan. 3	[22/20] at Virginia*	L, 76-56
JAN. 7	PITTSBURGH*	W, 79-55
Jan. 10	at Clemson	W, 83-49
JAN. 14	[21/20] WAKE FOREST*	W, 71-60
Jan. 17	[21/20] at/RV North Carolina	
JAN. 24	[16/16] 14/13 FLORIDA STATE*	L, 69-58
Jan. 28	[17/17] at Virginia Tech*	W, 57-45
FEB. 1	[16/17]/RV SYRACUSE*	L, 57-51
Feb. 4	[16/20] at Boston College*	W, 67-62
FEB. 7	[16/20] RV/RV DUKE*	W, 61-53
Feb. 11	[19/17] at Georgia Tech*	W, 58-55
Feb. 14	[19/17] at 3/3 Notre Dame*	L, 90-69
FEB. 21	[18/17] VIRGINIA TECH*	W, 67-56 (OT)
FEB. 25	[17/17] 10/10 LOUISVILLE*	L, 79-51
Feb. 28	[17/17] at 12/12 Florida State*	L, 70-67
Match 3	[21/21] vs. Pittsburgh%	W, 77-55
March 4	[21/21] vs. 14/10 Florida State%	W, 74-56
March 5	[21/21] vs. 2/3 Notre Dame%	L, 78-67
March 19	[19/19] vs. South Dakota State+	L, 74-71

AP PRESEASON POLL

The Hurricanes are scheduled to play seven games this season against teams ranked in the top 20 of the preseason Associated Press Poll, with five of them on the road. Below is the preseason AP Poll, with Miami's 2016-17 opponents listed in bold.

U		
8	1.	Notre Dame
	2.	Baylor
8	3.	Connecticut
4	4.	South Carolina
9	5.	Louisville
3	6.	Maryland
	7.	Ohio State
31	8.	Texas
' 5	9.	UCLA
5	10.	Mississippi State
4	11.	Stanford
	12.	Florida State (two meetings)
6	13.	Tennessee
5	T-14.	Miami
	<i>T-14.</i> T-14.	
9		
9	T-14.	Syracuse
9	T-14. 16.	Syracuse Oklahoma
9	T-14. 16. 17.	Syracuse Oklahoma Washington
9 0 51 8	T-14. 16. 17. 18.	Syracuse Oklahoma Washington Arizona State
.9 0 51 8	T-14. 16. 17. 18. 19.	Syracuse Oklahoma Washington Arizona State Kentucky
9 0 61 8 15	T-14. 16. 17. 18. 19. 20.	Syracuse Oklahoma Washington Arizona State Kentucky Florida DePaul
.9 0 51 8	T-14. 16. 17. 18. 19. 20. 21.	Syracuse Oklahoma Washington Arizona State Kentucky Florida
9 0 61 8 15	T-14. 16. 17. 18. 19. 20. 21. 22.	Syracuse Oklahoma Washington Arizona State Kentucky Florida DePaul West Virginia
9 0 61 8 15 51	T-14. 16. 17. 18. 19. 20. 21. 22. 23.	Syracuse Oklahoma Washington Arizona State Kentucky Florida DePaul West Virginia Indiana

In addition, the Hurricanes will play four games, including three on the road, against teams that received votes in the preseason USA TODAY Coaches Poll and/or preseason AP Poll: Duke, Georgia Tech, NC State and St. John's.

NEW AT THE U

After having six new staff members last year, including two assistant coaches, Miami has just two newcomers in 2016-17. Michael Whalen joins the Hurricanes as the coordinator of video services, while former Notre Dame standout Michaela Mabrey is now the coordinator of program & player development.

2015-16 STANDINGS

Miami finished in fifth place in the ACC last season, one spot above where it was picked in the preseason poll by both the Blue Ribbon Panel and the ACC Coaches. It marked the sixth straight year the Hurricanes went at least .500 in ACC play and ended the season top eight of the standings.

1.	Notre Dame	16-0
2.	Louisville	15-1
3.	Syracuse	13-3
4.	Florida State	13-3
5.	Miami	10-6
6.	NC State	10-6
7.	Georgia Tech	8-8
8.	Duke	8-8
9.	Virginia	6-10
10.	Wake Forest	6-10
11.	Virginia Tech	5-11
12.	Pittsburgh	4-12
13.	North Carolina	4-12
14.	Boston College	2-14
15.	Clemson	0-16

ACC PRESEASON POLL

Miami was picked to finish fifth in the ACC this year by the Blue Ribbon Panel and the ACC Coaches. It is the highest the team has been tabbed since 2011-12, when it was chosen in the top spot and went on to finish second. Below are the preseason polls from both outlets, with the number of points and first place votes received.

#	BRP	COACH
1.	ND (795, 44)	ND (221, 13)
2.	UL (758, 8)	UL (209, 1)
3.	FS (674, 2)	FS (194, 1)
4.	SU (646)	SU (178)
5.	UM (584)	UM (162)
6.	DU (516)	DU (144)
7.	ST (479)	ST (132)
8.	NC (415)	GT (110)
9.	GT (376)	NC (108)
10.	VA (296)	VA (85)
11.	WF (264)	WF (74)
12.	VT (224)	VT (72)
13.	UP (209)	BC (48)
14.	BC (176)	UP (47)
15.	CU (68)	CU (16)

WELCOME TO THE U

Miami's 2017 signing class is one of the best in program history and includes five highly-touted prospects. The group is ranked as a top-15 class by both ProspectsNation.com and espnW HoopGurlz. Three of Miami's signees are four-star, top-90 recruits according to both outlets, while all of them are four-star, top-125 players on at least one site.

- ~ Endia Banks, 5-9, Guard, Duluth, Ga. ProspectsNation: 4 stars, No. 53 . . . espnW: 3 stars, unranked
- ~ Mykea Gray, 5-6, Guard, Upper Marlboro, Md. ProspectsNation: 4 stars, No. 60 . . . espnW: 4 stars, No. 70
- ~ Kelsey Marshall, 5-9, Guard, Davie, Fla. ProspectsNation: 4 stars, No. 90 . . . espnW: 4 stars, No. 81
- ~ Taylor Mason, 5-9, Guard, Decatur, Ga. ProspectsNation: 4 stars, No. 82 . . . espnW: 4 stars, No. 66
- ~ Rebecca Ripley, 6-0, Wing/Forward, Stratham, N.H. ProspectsNation; 4 stars, No. 125 . . . espnW; 3 stars, unranked

FACILITY UPGRADES

Miami's facility is getting a \$1.7 million renovation for upgrades to the locker rooms, student-athlete lounges, office spaces, weight room and practice facility hallways. A second phase of work will begin after the season.

BOLD CAPS - home game, played in Coral Gables, Fla.

^ - Miami Thanksgiving Tournament (Coral Gables, Fla.)

@ - Florida Sunshine Classic (Winter Park, Fla.)

% - ACC Tournament (Greensboro, N.C.) + - NCAA Tournament (Stanford, Calif.)

[#/#] - Miami's Associated Press Poll/USA TODAY Coaches Poll rankings

- ACC game

1 - Rig Ten/ACC Challenge

QUICK FACTS

UNIVERSITY INFORMATION Coral Gables, Fla. Location **Enrollment** 16.818 Founded 1925 Nickname Hurricanes Colors Orange (PMS 1665), Green (PMS 3435) and White President Dr. Julio Frenk **Director of Athletics** Blake James Conference Atlantic Coast Conference Arena / Capacity Watsco Center / 7,972 **Ticket Office Phone** 1-800-GO-CANES

COACHING STAFF

Press Row

Katie Meier (Duke, 1989 [B.A.], 1990 [M.A.]) **Head Coach** Record at Miami 207-144 (12th season) Career Record 283-189 (16th season) **Assistant Coach** Octavia Blue (Miami '98, fifth season) **Assistant Coach** Tia Jackson (Iowa '95, second season) **Assistant Coach** Fitzroy Anthony (Palm Beach Atlantic '08, second season) **Director of Ops / Coordinator of Recruiting** Lonnette Hall (Cal State Northridge '94, 10th season) **Director of Ops & Special Projects** Margie Gill (Florida '03, third season) **Special Assistant** Sarah Smoak (Lynchburg '06, second season) **Coordinator of Video Services** Michael Whalen (Ohio State '16, first season) Coordinator of Program & Player Development Michaela Mabrey (Notre Dame '16, first season) **Athletic Trainer** Natalie Fontela (Miami '13, second season) **Strength & Conditioning Coach** Tyler Farwell (Illinois State '10, second season)

PROGRAM INFORMATION

First Year of Basketball				1972-73	
All-Time Record		713-518 (.579)			
All-Time ACC Record		83-97 (.461)			
NCAA Tournament Appeara	ances 1	11 (1989, '92, '93, '98, 2003, '04, '11, '12, '13, '15, '16)			
Last NCAA Tournament Op	ponent	South Dake	ota State, 2016	(L, 74-71, Firs	t Round)
WNIT Appearances			Six (1990,	'99, 2002, '06	5, '10, '14)
Last WNIT Opponent			Stetson, 2014	(L, 70-63, Firs	t Round)
2015-16 Overall Record					24-9
Home / Away / Neutral				13-3 /	8-3 / 3-3
ACC Record / Finish				1	0-6 / 5th
Letter Winners Returning /	Lost				10 / 1
Starters Returning / Lost					4 /1
Newcomers					4
RETURNING STARTERS	CL	POS	PPG	RPG	APG
Erykah Davenport	Jr.	F/C	6.2	5.2	0.4
Keyona Hayes	RSr.	F	9.1	5.5	1.5
Adrienne Motley	Sr.	G	15.7	3.6	2.5
Jessica Thomas	Sr.	G	11.7	3.7	3.6
KEY LOSSES		POS	PPG	RPG	APG
Michelle Woods (graduation)		G	6.5	3.6	3.1
RETURNING NUMBERS		AVG		PCT	
Points		64.2		.908	
Rebounds		36.1		.908	
Assists		12.5		.804	
Blocks		3.1		.904	
Steals		8.4		.866	
Starts		132 of 16	5	.800	
NEWCOMERS		POS	HT	CL	
Shaneese Bailey		G/F	5-9	RJr.	
Serena-Lynn Geldof		C	6-6	Fr.	
Sarah Mortensen		G/F	6-1	Fr.	
Neydja Petithomme (eligble a	after first semester) G	5-8	Jr.	

SEVEN STRAIGHT POSTSEASON BERTHS

Miami has now made the postseason in each of the last seven years, more than doubling the program's prior top streak of three. Below are the results from each of those tournaments, as well as the team's final record each season.

2009-10: WNIT Finals (22-14, 4-10 ACC)

2010-11: NCAA Tournament Second Round (28-5, 12-2 ACC) **2011-12:** NCAA Tournament Second Round (26-6, 14-2 ACC)

2012-13: NCAA Tournament First Round (21-11, 11-7 ACC)

2013-14: WNIT First Round (16-15, 8-8 ACC)

2014-15: NCAA Tournament Second Round (20-13, 8-8 ACC) **2015-16:** NCAA Tournament First Round (24-9, 10-6 ACC)

THE LAST TIME IT HAPPENED...

TEAM SCORING

 Miami scored 100+ points
 103 vs. Louisiana-Monroe (12/16/11)

 An opponent scored 100+ points
 111 by [1/1] Maryland (1/10/07)

 Miami scored 90-99 points
 95 vs. Illinois State (11/28/14)

 An opponent scored 90-99 points
 90 by [3/3] Notre Dame (2/14/16)

 Miami scored 80-89 points
 83 at Clemson (1/10/16)

 An opponent scored 80-89 points
 88 by [4/4] Baylor (12/19/15)

MARGIN OF VICTORY

 Miami won by 50+ points
 51 vs. Illinois State (11/28/14)

 An opponent won by 50+ points
 58 by [1/1] Maryland (1/10/07)

 Miami won by 40-49 points
 40 vs. North Florida (11/8/13)

 An opponent won by 40-49 points
 40 by [5/5] Maryland (1/31/08)

 Miami won by 30-39 points
 34 at Clemson (1/10/16)

 An opponent won by 30-39 points
 39 by [5/4] Duke (1/31/13)

OVERTIME

305-284-2111

Miami won in overtime 67-56 (OT) vs. Virginia Tech (2/21/16) Miami lost in overtime 72-67 (OT) vs. Florida State (3/6/14)

RANKINGS

Miami defeated a ranked opponent
Miami lost to a ranked opponent
Miami defeated a top 11-15 opponent
Miami lost to a top 11-15 opponent
Miami defeated a top 6-10 opponent
Miami lost to a top 6-10 opponent
Miami defeated a top 5 opponent
Miami lost to a top 5 opponent

74-56 vs. [14/10] Florida State (3/4/16) 82-66 at [19/19] Kentucky (11/11/16) 92-81 vs. [11/11] Rutgers (12/15/11) 70-67 at [12/12] Florida State (2/28/16) 74-56 vs. [14/10] Florida State (3/4/16) 79-51 vs. [10/10] Louisville (2/25/16) 78-63 vs. [4/4] Notre Dame (1/8/15) 78-67 vs. [2/3] Notre Dame (3/5/16)

POINTS

A UM player scored 40+ points
An opponent scored 40+ points
A UM player scored 30-39 points
A UM player scored 30-39 points
An opponent scored 30-39 points
An opponent scored 30-39 points
Ty Marshall of Georgia Tech (2/24/13)

REBOUNDS

A UM player had 20+ rebounds
An opponent had 20+ rebounds
A UM player had 15-19 rebounds
An opponent 15-19 rebounds

Assists

A UM player had 10+ assists 10 by Riquna Williams at Cornell (12/21/09) An opponent had 10+ assists 11 by Emily Pollock of Austin Peay (11/28/08)

STEAL

A UM player had 5+ steals 5 by Adrienne Motley vs. Florida State (3/4/16) An opponent had 5+ steals 5 by Kyley Simmons of Illinois (12/2/15)

BLOCKED SHOTS

A UM player had 5+ blocks An opponent had 5+ blocks 5 by Erykah Davenport at Loyola Chicago (11/21/15) 6 by Brianna Turner of Notre Dame (2/14/16)

ATHLETICS COMMUNICATIONS

Assistant Director of Communications (Women's Basketball) Alex Schwartz Cell 609-802-3674 Office 305-284-3249 **Email** alexschwartz@miami.edu **Twitter** @AlexJSchwartz **Athletics Website** HurricaneSports.com @CanesWBB | @MiamiHurricanes **Twitter Coach Meier Twitter** @CoachKatieMeier @CanesWBB | @Miami Hurricanes Instagram Facebook /CanesWBB | /MiamiHurricanes **Mailing Address** 5821 San Amaro Drive, Coral Gables, FL 3314



HEAD COACH KATIE MEIER

12TH SEASON | DUKE, 1989 (B.A.) | DUKE, 1990 (M.A.)

Hometown: Wheaton, III. | Head Coach: Charlotte, 2001-05 | Miami, 2005-present

MEIER'S CAREER

Assistant Coach

1993-94 UNC Asheville 1994-99 Tulane Associate Head Coach

1999-2001 Tulane

Head Coach

2001-05 Charlotte 2005-pres. Miami

EDUCATION

Wheaton Central High School, 1985 Duke University, 1989 B.A. English (Literature) Duke University, 1990 M.A. English (Teaching English)

NCAA APPEARANCES

2003 - Charlotte

2011 - Miami

2012 - Miami

2013 - Miami

2015 - Miami

2016 - Miami

WNIT APPEARANCES

2004 - Charlotte

2005 - Charlotte

2006 - Miami

2010 - Miami

2014 - Miami

PLAYING CAREER

Wheaton High School, 1981-85 Duke University, 1985-90 BBC Mini-Flat Waregem (Belgium), 1990-93

MISCELLANEOUS

ACC Rookie of the Year, 1986 GTE Academic All-American, 1988 First Team All-ACC, 1990 Kodak/WBCA District All-American, 1990 Duke Hall of Honor Inductee, 2002 ACC Tournament Legend, 2006 ACC Coach of the Year, 2011 AP National Coach of the Year, 2011 USA Basketball Coach of the Year, 2013

PERSONAL

Hometown: Wheaton, III.

Katie Meier completed her 11th season as the head coach of the Hurricanes' women's basketball program in 2015-16. A well-known and respected figure in women's basketball, Meier has worked tirelessly to put her mark on Miami's program and to build a winning tradition.

In 2015-16, Meier guided her team to a seventh consecutive postseason, a fifth trip to the NCAA Tournament in the last six years, and a sixth 20-plus win season in the last seven years, all extending program records. The Hurricanes finished with a 24-9 record to tie for the fifth-most wins in a single campaign in program history.

In January 2014, Meier was named a co-recipient of the 2013 USA Basketball National Coach of the Year award after leading the USA U19 team to a gold medal and perfect 9-0 record at the 2013 FIBA U19 World Championship.

All of her hard work was rewarded after the 2010-11 season when she was named the Associated Press National Coach of the Year - sharing the award with Connecticut's Geno Auriemma and Stanford's Tara VanDerveer.

That season, Meier led the Hurricanes into the NCAA tournament for the first time since 2004 and their win over Gardner-Webb in the first round was the first tournament win for Miami since 1993. The Canes entered the 2010-11 season with high internal expectations, but were picked eighth in the Preseason ACC Poll after a season in which they were the No. 12 seed in the ACC Tournament.

However, the Hurricanes exceeded all of the outside expectations and, at one point, won 17 straight games. They were a perfect 20-0 inside the BankUnited Center and finished 12-2 in ACC play - earning their first regular season conference title since joining the league in 2004. As a reward, Meier was named the ACC Coach of the Year and later would be selected as the WBCA/RUSSELL ATHLETIC Region 2 Coach of the Year, as voted on by her peers.

Meier continued that success into the 2011-12 season, a year in which the Canes accomplished many firsts for the program. Miami defeated Maryland - the eventual ACC Tournament champ - twice during the regular season, the first when the Terrapins were ranked fifth in the nation. It was the first time in program history that the Hurricanes had defeated a top-five team. Later in the year, UM ascended to its highest ranking ever, also at No. 5.

The Hurricanes have proved to be formidable on the court in the BankUnited Center, as the 2011-12 season saw Miami go undefeated at home for the second consecutive season. Their 16-0 mark on the year pushed the Canes record home win streak to 40 straight games. Only Stanford ended the season with a longer active streak.

For her dedication to the University of Miami and the athletic department, Meier was signed to a two-year contract extension, securing the Wheaton, Ill., native through the 2017-18 season. Prior to the 2014-15 season, Meier received another extension, through the 2020-21 campaign, and donated \$75,000 back to the school to go towards women's athletics as well as challenged to community to contribute too.

Five people who have been assistants for Meier during her head coaching career have gone on to earn Division I head coaching positions: Lynn Bria (Stetson), Amanda Butler (Florida), Darrick Gibbs (North Florida), Carolyn Kieger (Marquette) and Stephanie McCormick (Western Carolina). Additionally, 17 of Meier's players at Miami have signed professional contracts after their college careers.

Through the 2015-16 season, Meier has a career record of 283-188, including a 207-143 mark at Miami.

A New Era

Hired April 19, 2005, Meier was appointed by then-Miami AD Paul Dee in front of national and local media, fans, alumni and support staff, signifying the beginning of a new era.

Following an unprecedented career as one of the greatest athletes to ever play in the Atlantic Coast Conference, Meier quickly established herself in the coaching ranks. Following an impressive four-year tenure as the head coach at Charlotte where she helped bring the 49er program into national prominence, Meier made it clear

School	Years	Overall	Conference
Charlotte	2001-05	76-45	36-20
Miami	2005-pres.	207-144	79-87
Overall	16	283-189	115-107

that her goal was to make Miami one of the premier women's basketball programs in the country.

Creating a Winning Program

In her first season, Meier wasted little time in making the first steps towards those goals. After receiving little attention in the ACC preseason polls, the Hurricanes posted an impressive overall record of 17-13. They fought through a conference that would send nine teams to the postseason, including three to the NCAA Final Four. Miami finished with a sixth-place, 6-8 record in ACC play en route to earning a berth into the second round of the 2006 Women's National Invitation Tournament.

During the season, Miami posted wins over ranked teams such as No. 25 Mississippi, No. 21 Boston College and No. 25 Virginia Tech, and nearly knocked off then-No. 1 Duke in double overtime. The Hurricanes also recorded wins over two eventual conference champions in Hartford (America East) and Oakland (Mid-Continent). Under Meier's direction, in 2005-06, standout Tamara James produced one of the greatest seasons ever seen by a UM player, becoming the Miami's all-time leading scorer. James was selected with the eighth overall pick in the 2006 WNBA Draft by the Washington Mystics.

In Meier's second season in 2006-07, the Hurricanes got off to a strong start, winning seven of their first eight games-including a 79-70 win over Indiana to claim the UM Thanksgiving Tournament title. On Dec. 1, Meier picked up her 100th career

victory as the Hurricanes defeated Jackson State, 77-50. However, with only eight healthy players to call upon by the start of the ACC schedule, Miami faced challenge after challenge competing in a league that ranked among the top-three strongest women's basketball conferences nationally and produced two of the NCAA Tournament's four No. 1 seeds in 2006-07.

Renee Taylor emerged as the ACC's leading scorer-upholding Miami's streak of producing the league's leading scorer in all three years it had been a member. The All-ACC Secondary and lead to the score at least 1000 points, and just the sight to do so in how

Renee Taylor emerged as the ACC's leading scorer--upholding Miami's streak of producing the league's leading scorer in all three years it had been a member. The All-ACC Second Team selection set school records in single-game scoring with 42 points at Houston and becoming the 19th Hurricane to score at least 1,000 points--and just the sixth to do so in her first two seasons. In addition, transfer Maurita Reid emerged as a defensive threat, tying the school record with 10 steals versus Wake Forest and finishing among the ACC's leaders and NCAA's top 10 in steals per game.

The 2007-08 season, Meier's third with the Hurricanes, saw Maurita Reid continue her rise among the ACC elite. The senior was nothing short of impressive shooting beyond the arc and picking opponent's pockets. She hit four or more 3-pointers on 10 different occasions and finished the season with 110 steals, good for second in the conference and fifth in the NCAA. The Queens, N.Y. native led the team in points (15.3 ppg) and rebounding (5.6 rpg) and was named to the All-ACC Defensive Team.

With the No. 21-ranked incoming recruiting class, Meier and the Hurricanes saw significant improvement during the 2008-09 season. The freshman class was highlighted by McDonald's All-American Shenise Johnson - out of Henrietta, N.Y. - and Riquna Williams - from nearby Pahokee, Fla.

Johnson lived up to the hype, as she was the team leader on the season in points, rebounds, assists and steals. Under Meier's guidance, Johnson was named the ACC Rookie of the Week on three occasions and was named to the ACC All-Freshmen team as well as ACC Honorable Mention. The versatile guard/forward also led the U19 USA team to a gold medal finish in the 2009 World Championships in Bangkok, Thailand.

The 2009-10 season was one of the most successful in program history. Under Meier's vision, the Hurricanes advanced to the WNIT Championship game. Miami posted a 22-14 overall record - the first 20-win campaign since the 2002-03 season and just the eighth all-time in history.

In her sophomore season, Johnson was joined by a healthy Riquna Williams and the duo racked up accolades throughout the season. Johnson was named first team All-ACC, while Williams garnered second-team honors. The tandem led Miami to a 5-1 WNIT record - the deepest postseason run in team history - with both earning all-tournament honors along the way.

Following the 2009-10 campaign, then-Miami AD Kirby Hocutt announced that Meier signed a contract extension through 2015.

"We are excited about the tremendous progress our women's basketball team achieved this past season," said Hocutt. "Coach Meier continues to assemble a special group of talented young women at the University of Miami and we look forward to the future success of our program."

Miami's success proved to be immediate, as it earned a conference regular season title in 2010-11 and returned to the NCAA Tournament for the first time in seven seasons.

Johnson and Williams proved to be the All-America candidates that they were expect to come. In fact, Johnson was named to four different All-America squads, including the prestigious WBCA/ State Farm Coaches' All-America Team. She also earned AP, USBWA and Full Court Press honors and became the second player in program history to be named the conference player of the year (Frances Savage - BIG EAST - 1992). Johnson also garnered All-ACC Defensive Team honors for the second straight season and was named to the ACC Tournament Team. Williams, along with Johnson,

was named first team All-ACC and was the conference scoring champion, pouring in 21.7 points per game.

The duo combined for seven ACC Player of the Week accolades on the season as Williams took home the award on four occasions. No other team in the league was recognized more than twice for the weekly honor.

The season also saw the emergence of sophomore forward Morgan Stroman. The 6-foot-1, 2009 McDonald's All-American matched Johnson for the team lead with 11 double-doubles on the season, as she scored 13.6 points and grabbed 8.2 rebounds per game. For her efforts she was named third team All-ACC.

Miami's success continued into the 2011-12 season. The Canes finished second in the conference standings with a record of 14-2 and were 26-6 overall. UM also defeated the eventual conference tournament champion - Maryland - both times they played in the regular season.

Seniors Shenise Johnson and Riquna Williams continued to live up to the hype of being the nation's top backcourt duo as they were second and third in the league in scoring and each were again named first team All-ACC. The accolade was the third straight honor for Johnson and the second for Williams. Johnson was also named to the All-ACC Defensive Team for the third consecutive season. Johnson earned a place on five different All-America teams, including the WBCA squad for the second straight year. Williams eanred AP All-America third team recognition in her final collegiate campaign as well.

Unfortunately, Morgan Stroman suffered a season-ending injury midway through the conference schedule, leaving a seemingly insurmountable void in the lineup. However, junior guard Stefanie Yderstrom stepped up to the occasion. The native of Sweden ended the season with more 3-pointers than any other player in the league as was rewarded with a Third Team All-ACC selection.

Miami once again advanced to the NCAA Tournament as a No. 3 seed. The Canes traveled to Spokane, Wash., and defeated the No. 14 seed, Idaho State in the first round, but fell to host Gonzaga in the second.

The Hurricanes went to a school record third straight NCAA Tournament in 2012-13, earning a No. 8 seed. Miami dropped its first round contest to ninth-seeded lowa, the host school, but picked up two top-10 wins during the season. Meier's Hurricanes defeated No. 6/7 Penn State and knocked off No. 5/4 Duke on senior day, marking the first win over a team in the top four of either poll in program history and the school's first win over the Blue Devils, who went 20-1 against ACC opponents that season, including winning the ACC Tournament. Stroman averaged 12.9 points and 8.8 rebounds, while Yderstrom posted 11.7 points per game, and both received First Team All-ACC honors.

After reaching the WNIT in 2014, Meier guided the Hurricanes back to the NCAA Tournament in 2015 and the 11th-seeded Hurricanes defeated No. 6 seed Washington in the first round, before dropping their second round matchup against third-seeded lowa, the host school. The victory over the Huskies made Meier the first coach in program history to win an NCAA Tournament game in three different years.

Earlier in the 2014-15 season, Meier also led the Hurricanes to the program's first win over a team in the top four of the AP Poll. They defeated No. 4/4 Notre Dame, 78-63, the Fighting Irish's only loss in their first two years in the ACC. Sophomore guard Adrienne Motley scored 32 points in the game and went on to be named First Team All-ACC by both the Blue Ribbon Panel and the ACC Coaches after averaging 16.9 points on 49.2 percent shooting. Meier also earned her 250th career win during the season.

In 2015-16, Meier led Miami to a 24-9 record to tie for the fifth most wins in a season in program history. The Hurricanes defeated No. 14/10 Florida State, 74-56, to reach the ACC Tournament semifinals for the second time. Miami received a No. 5 seed the NCAA Tournament and made its fifth appearance in the field in the past six years.

The 2015-16 campaign also saw the Hurricanes beat both Duke and North Carolina in the same year for the first time. The victory at North Carolina was good for the 200th of Meier's tenure at Miami. Adrienne Motley was also tabbed as a consensus First Team All-ACC honoree for the second straight year, in addition to garnering WBCA All-America Team Honorable Mention recognition.

Establishing Her Legacy as a Player

Meier's success as a coach is a direct reflection of her playing career as a standout at Duke University. A four-year letter winner for the Blue Devils under head coach Debbie Leonard from 1986-90, Meier's name is scattered throughout the Duke record books.

She currently ranks among the school's all-time career leaders in scoring average (16.2 points per game), steals (232), free throws made (447) and free throws attempted (624). She is also listed among Duke's leaders in career points (1,761), field goals made (653), field goals attempted (1,283), assists (409) and rebounding average (6.1 rebounds per game). Meier wasted no time making her mark at Duke, earning ACC Rookie of the Year and Basketball Yearbook Freshman All-America honors in 1986. Meier injured her knee in 1988 during her junior season and ultimately missed the entire 1988-89 campaign while recovering.

Meier returned to Duke for her senior season in 1990 without missing a beat, earning Kodak/WBCA District 2 All-America and All-ACC first team accolades while being named the Blue Devils' most valuable player.

In 2002, Meier was honored by Duke for her efforts as a player when she was named to the inaugural induction class in the Blue Devils' Hall of Honor. That same year Meier was named to the Atlantic Coast Conference's 50th Anniversary Team. In 2006, she was once again honored by the conference when she was named one of 12 ACC Tournament Legends at the 2006 ACC Women's Basketball Tournament.

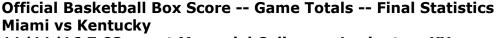
Meier's success on the court was only outdone by her accomplishments in the classroom. She was named to the Dean's List from 1986-88. In 1988 she also earned GTE Academic All-America Second Team honors.

After receiving a bachelor's degree in English literature with cum laude honors in 1989, Meier went on to earn a master's degree in teaching English from Duke in 1990.

Following her career at Duke, Meier moved overseas to play three seasons with BBC Mini-Flat Waregem in Belgium from 1990-93. There, she helped lead her team to three First Division regular season titles and one Belgian Cup Championship. While in Belgium, Meier also spent time teaching classes of conversational English while coaching teams of 15- to 17-year-olds.

A native of Wheaton, Ill., Meier graduated from Wheaton Central High School in 1985 and in October 2009 was inducted into her high school's athletic hall of fame.

MEIER Y	EAR-BY-YEAR				
		Overall	Confe	erence	Post-
Year	School	W-L	W-L	Finish	Season
2001-02	Charlotte	16-13	7-7	t-7	
2002-03	Charlotte	21-9	12-2	1	NCAA 0-1
2003-04	Charlotte	17-14	8-6	7	WNIT 1-1
2004-05	Charlotte	22-9	9-5	t-5	WNIT 0-1
2005-06	Miami	17-13	6-8	6	WNIT 1-1
2006-07	Miami	11-19	2-12	11	
2007-08	Miami	9-21	2-12	12	
2008-09	Miami	13-17	2-12	t-10	
2009-10	Miami	22-14	4-10	t-10	WNIT 5-1
2010-11	Miami	28-5	12-2	t-1	NCAA 1-1
2011-12	Miami	26-6	14-2	2	NCAA 1-1
2012-13	Miami	21-11	11-7	t-4	NCAA 0-1
2013-14	Miami	16-15	8-8	8	WNIT 0-1
2014-15	Miami	20-13	8-8	8	NCAA 1-1
2015-16	Miami	24-9	10-6	t-5	NCAA 0-1
2016-17	Miami	0-1	0-0		
	Overall	283-189	115-10	07	10-11



11/11/16 7:02 pm at Memorial Coliseum, Lexington, KY

Miami 66 • 0-1

		Total	3-Ptr		Rel	ooun	ıds							
##	Player	FG-FGA	FG-FGA	FT-FTA	Off	Def	Tot	PF	TP	Α	ТО	Blk	Stl	Min
20	Keyona Hayes	4-8	0-0	0-0	5	5	10	1	8	4	5	0	1	31
30	Erykah Davenport	4-7	0-0	2-4	0	5	5	4	10	0	3	1	2	20
01	Laura Cornelius	1-3	1-2	2-2	1	4	5	3	5	7	3	0	1	27
03	Jessica Thomas	4-10	2-7	0-0	0	0	0	3	10	1	1	0	1	32
23	Adrienne Motley	6-19	4-11	0-0	1	4	5	3	16	3	1	0	0	35
00	Keyanna Harris	2-4	0-1	0-0	2	1	3	2	4	0	3	0	0	17
04	Shaneese Bailey	0-1	0-1	0-0	0	2	2	2	0	0	1	0	0	7
05	Nigia Greene	4-8	3-7	0-0	0	0	0	0	11	0	0	0	0	17
12	Sarah Mortensen	0-1	0-1	0-0	0	0	0	0	0	1	0	0	0	5
21	Emese Hof	1-1	0-0	0-0	0	0	0	1	2	0	0	0	0	3
25	Khaila Prather	0-1	0-0	0-0	0	0	0	0	0	0	1	0	1	6
	Team				1	2	3							
	Totals	26-63	10-30	4-6	10	23	33	19	66	16	18	1	6	200

FG % 1st Half: 11-30 36.7% 2nd half: 15-33 45.5% Game: 26-63 41.3% 3FG % 1st Half: 5-16 31.3% 2nd half: 5-14 35.7% Game: 10-30 33.3% FT % 1st Half: 2-2 100.0 2nd half: 2-4 50.0% Game: 4-6 66.7%

Kentucky 82 ● 1-0

		Total	3-Ptr		Rel	ooun	ds							
##	Player	FG-FGA	FG-FGA	FT-FTA	Off	Def	Tot	PF	TP	Α	TO	Blk	Stl	Min
13	Evelyn Akhator f	8-14	0-0	2-2	4	6	10	3	18	1	3	2	2	24
45	Alyssa Rice	2-4	0-0	0-0	1	2	3	2	4	0	0	0	0	19
04	Maci Morris	4-13	3-6	0-0	0	2	2	2	11	2	3	1	0	36
24	Taylor Murray	3-6	1-2	1-2	1	3	4	3	8	3	1	0	3	26
25	Makayla Epps	10-19	1-4	8-15	0	3	3	0	29	5	3	0	3	37
15	Jessica Hardin	2-4	1-3	0-0	1	2	3	1	5	0	0	0	0	19
22	Makenzie Cann	2-4	2-3	1-2	3	4	7	1	7	2	0	1	3	35
32	Jaida Roper	0-0	0-0	0-0	0	0	0	0	0	1	1	0	0	4
	Team				2	5	7							
	Totals	31-64	8-18	12-21	12	27	39	12	82	14	11	4	11	200

FG % 1st Half: 15-35 42.9% 2nd half: 16-29 55.2% Game: 31-64 48.4% Deadball 3FG % 1st Half: 4-11 36.4% 2nd half: 4-7 57.1% Game: 8-18 44.4% Rebounds FT % 1st Half: 4-8 50.0% 2nd half: 8-13 61.5% Game: 12-21 57.1%

Officials: Lisa Mattingly, Ed Sidlasky, Luis Gonzalez Technical fouls: Miami-None. Kentucky-None.

Attendance: 4471

Score by periods	1st	2nd	3rd	4th	Total
Miami	13	16	22	15	66
Kentucky	12	26	19	25	82

Deadball Rebounds

2,2



SHANEESE BAILEY

REDSHIRT JUNIOR | GUARD/FORWARD | 5-9

Callahan, Fla. | Florida Atlantic | University Christian School

- One of four Floridians from the Orlando area and above to play for Katie Meier at Miami
- Had the highest single-game rebounding total at Florida Atlantic in of both her seasons there (15 as a freshman, 17 as a sophomore)
- Listed by Katie Meier as possibly the most athletic player she has ever coached
- Explosive, can make plays in the air and a versatile

As a Junior (2015-16): Transferred from Florida Atlantic University ... Sat out season due to NCAA transfer rules.

As a Sophomore at Florida Atlantic (2014-15): First Team All-C-USA ... C-USA Co-Player of the Week

Played in 29 of 30 games with 28 starts and scored in double figures 25 times, including 16 games in a row ... Posted 15-plus points on 16 occasions and had a stretch of three straight games with 27-plus points ... Led the team in points per game (16.2), steals (34), field goal percentage (51.3), field goals made (175), free throws made (107) and free throws attempted (138) ... Ranked second on Florida Atlantic in rebounds per game (5.3), 3-point field goal percentage (min. 1 3PA per game,

35.3) and free throw percentage (77.5), as well as third in offensive rebounds (42) ...

2016-17 at Kentucky vs. Albany Charlotte at St. John's Grambling State Fordham/Texas Tech at Ohio State Old Dominion Loyola Chicago at FIU Coppin State ETSU/Maine Florida State at Pittsburgh at NC State Notre Dame Virginia Tech at Louisville Boston College at Wake Forest at Florida State Virginia at Duke at Virginia Tech Georgia Tech

<u>Opposition</u>	Р	R	A	į
at UCF	10		1	ł
at Bethune-Cookman	16	7	0	ł
Cleveland State	9	4	1	I
Western Illinois	6	1	0	ł
NJIT	26	17	3	ł
Northeastern	21	6	3	ľ
Webber International	17	3	2	I
at Colorado State	11	5	1	ľ
at Long Beach State	16	1	1	1
vs. New Mexico State	12	12	0	ł
UNC-Wilmington	12	3	2	1
at FIU	29	4	1	ł
UAB	29			ľ
Middle Tennessee	27	7	0	ŀ
at Western Kentucky	14		1	Ľ
at Marshall	16			ľ
FIU	25		0	ŀ
Charlotte	10		1	ŀ
Old Dominion	15		1	ľ
at UTEP	12		0	ŀ
at UTSA	9		0	ľ
Louisiana Tech	24	3	2	ŀ
Southern Miss	11		0	ľ
at North Texas	17	5	1	Ľ
at Rice	-	-	-	ŀ
Western Kentucky	19			E
Marshall	19	7	1	ŀ
at UAB	13			1
at Middle Tennessee		2	0	ľ
vs. Louisiana Tech	19	3	1	1

2014-15 (at Florida Atlantic)

2013-14 (at Fiorit			
<u>Opposition</u>	Р	R	A
at Akron	2	1	0
at Ohio State	4	1	2
Florida Memorial	15		1
at Western Illinois	0	1	0
at Cleveland State	6	4	0
Georgia Southern	6	6	1
Rhode Island	4	0	0
UCF	9	9	2
vs. Abilene Christian		1	1
at Texas Tech	0	4	0
vs. Jacksonville	0	0	0
at UNC-Wilmington	3	3	0
Bethune-Cookman	8	4	0
at East Carolina	0	1	0
Rice	11	5	0
FIU	5	3	2
at Old Dominion	9	4	0
at Louisiana Tech	0	0	0
North Texas	11	4	0
at FIU	14	10	1
UAB	4	2	0
at Tulsa	9	4	1
Tulane	2	0	0
Middle Tennessee	0	0	0
at Charlotte	4	1	0
Southern Miss	18	4	0
at Marshall	13	15	0
at UTSA	7	8	1
UTEP	2	2	1
vs. Marshall	11	7	2

Bailey Season / Career Highs

(Recorded at Florida Atlantic University)

Points Season: N/A

Career: 29, vs. UAB, 1/8/15

Rebounds

Season: N/A Career: 17, vs. NJIT, 11/28/14

Assists

Season: N/A Career: 3*, vs. Western Kentucky, 2/26/15

Steals Season: N/A

Career: 5, at Long Beach State, 12/19/14

Blocked Shots

Season: N/A Career: 1*, at Middle Tennessee, 3/7/15

Field Goals Made

Season: N/A Career: 12, at FIU, 1/4/15

Field Goal Attempts

Season: 21*, vs. UAB, 1/8/15 Career: 21*, vs. UAB, 1/8/15

Free Throws Made Season: N/A

Career: 10, at Marshall, 1/17/15

Free Throw Attempts

Season: N/A Career: 13, at Marshall, 1/17/15 3-Point Field Goals Made

Season: N/A Career: 2, vs. UAB, 1/8/15

3-Point Field Goal Attempts

Season: N/A

Career: 4, vs. UAB, 1/8/15

Minutes

Season: N/A

Career: 37*, vs. UAB, 1/8/15

*Recorded more than once with most recent listed

Finished fifth in Conference USA in field goal percentage, seventh in scoring and seventh in free throw percentage, one of just two players in the top seven of all three categories ... Set a career high with 37 minutes played in the season opener at UCF (11/14) and scored 10 points ... Tallied 16 points and seven rebounds in a victory at Bethune-Cookman (11/16) ... Posted a double-double with 26 points on 11-of-21 shooting and a career-high 17 rebounds, the most by an Owl all season, against NJIT (11/28), while setting a career high with three assists ... Scored 21 points and tied her career high with three assists in a win over Northeastern (11/29) ... Logged 17 points on 7-of-11 shooting in only 15 minutes in a victory over Webber International (12/6) ... Netted 16 points on 7-of-9 shooting against Long Beach State (12/19) and set a career high with five steals ... Recorded a double-double against New Mexico State (12/20) with 12 points and 12 rebounds ... Poured in a career-high 29 points on a career-best 12 made field goals (12-of-18) in a victory at FIU (1/4) ... Matched her career highs in minutes (37) and points (29) on 11-of-21 shooting in a win against UAB (1/8) and also had 11 rebounds for a double-double ... Tallied 27 points and seven rebounds against Middle Tennessee State (1/10) ... Logged 14 points and nine rebounds at Western Kentucky (1/15) ... Scored 16 points and shot 10-of-13 at the free throw line at Marshall (1/17) ... Had 25 points on 11-of-16 shooting to go along with four steals in only 18 minutes in a win over FIU (1/24) ... Netted 15 points on 7-of-11 shooting and had seven rebounds in just 18 minutes against Old Dominion (1/31) ... Recorded 24 points on 9-of-17 shooting against Louisiana Tech (2/12) ... Posted 17 points and shot 7-of-10 at the free throw line at North Texas (2/19) ... Tallied 19 points, seven rebounds and a career-high-tying three assists against Western Kentucky (2/26), while shooting 7-of-9 at the free throw line ... Had 19 points and seven rebounds in 34 minutes in a victory over Marshall (2/28) ... Scored 19 points in the C-USA Tournament opener against Louisiana Tech (3/11).

As a Freshman at Florida Atlantic (2013-14): C-USA Freshman of the Week (3/3/14)

Played in all 30 games with five starts and scored double digits seven times, including in three of the final five games of the season ... Finished second on the team in field goal percentage (48.6), third in offensive rebounds (50), fourth in rebounds per game (3.6), fourth in free throws attempted (64) and fifth in free throws made (41) ... Made her college debut at Akron (11/8), scoring two points in five minutes ... Poured in 15 points on 6-of-9 shooting in just 15 minutes in a win over Florida Memorial (11/16), also recording her first career blocked shot ... Logged nine points, nine rebounds and a season-high four steals in a double overtime victory against UCF (12/13) ... Scored eight points in her first career start, a win over Bethune-Cookman (1/2) ... Started and posted 11 points in a win against Rice (1/11) ... Tallied 11 points in only 13 minutes in a victory over North Texas (1/25) ... Recorded her first career double-double with 14 points on 7-of-13 shooting and 10 rebounds at FIU (2/1) ... Scored a season-high 18 points on 6-of-9 shooting in just 20 minutes against Southern Miss (2/22), while also tying her season high with four steals and making the first 3-pointer of her career ... Played a season-high 24 minutes and logged a double-double with 13 points and a season-best 15 rebounds, the highest total by an OWI all season, in a win at Marshall (2/26), while also shooting 7-of-10 at the free throw line, both season highs ... Netted 11 points and pulled down seven rebounds in the first round of the C-USA Tournament against Marshall (3/11).

High School: Graduated from University Christian School ... Ranked among the top 250 prospects in her class by Collegiate Girls Basketball Report ... Listed as a three-star recruit by espnW HoopGurlz ... Scored over 1,000 points in her career ... Selected to the FABC/Source Hoops 3A All-State Team as a senior ... Named to the Florida Times-Union All-First Coast First Team as a senior, the second team as a junior and the third team as a sophomore and freshman ... Helped team to a 44-8 record over her final two seasons and won the district title both years ... Attended West Nassau High School as a freshman and led the 3A state classification in scoring ... Lettered in track and field all four years of high school and finished fourth in the 2A state high jump finals as a sophomore ... Earned a letter in volleyball as a freshman ... Member of the National Honor Society.

Personal: Full name is Shaneese Renae Bailey ... First name is pronounced Shuh-NEESE ... Born Sept. 15, 1994 ... Parents are Ken and Alma Bailey ... Mother is a physical education teacher ... Has an older sister, Shayla, and an older brother, Shannon ... Cousin of former NFL players Champ Bailey, a 12-time Pro Bowl selection, and Boss Bailey ... Majoring in communication studies .. Favorite athlete is Kobe Bryant because he will do whatever it takes to win ... Best sports memory is signing with Miami ... Chose Miami because of its atmosphere of both family and competition on the court and in the classroom ... Committed to Miami over Auburn, St. John's, USF and Temple.

CAREE	R ST	ATIS	TICS		Tota	I		3-P	oint		Free	Throw	s		Rebo	ounds								Scor	ing
Year	GP	GS	Min	Avg	FG	FGA	Pct	FG	FGA	Pct	FT	FTA	Pct	Off	Def	Tot	Avg	PF	FO	Ast	TO	Blk	Stl	Pts	Avg
2013-14*	30	5	421	14.0	70	144	.486	1	12	.083	41	64	.640	50	59	109	3.6	72	2	15	27	2	37	182	6.1
2014-15*	29	28	730	25.2	175	341	.513	12	34	.353	107	138	.775	42	112	154	5.3	80	2	29	59	1	34	469	16.2
2015-16	DNI)																							
TOTAL	59	33	1151	19.5	245	485	.505	13	46	.283	148	202	.733	92	171	263	4.6	152	4	44	86	3	71	651	11.0
* - at Flor	rida A	tlant	ic Univ	ersity																					



Laura Cornelius

SOPHOMORE | GUARD | 5-8

Groningen, Netherlands | Caland Lyceum

- Shot 6-of-6 from 3-point range in her first-career ACC game (vs. NC State, 12/30/15), making her the first-ever Hurricane to connect on six long range shots in a game without a miss and the eighth (16th occurrence) with at least six threes in a game
- Verbally committed to Gonzaga as a class of 2014 prospect, but reopened her recruitment after a right knee injury
- True court leader who excels in the pick and roll game and possesses both elite court vision and basketball IQ

As a Freshman (2015-16): Played in all 33 games, logging doubledigit points in six of them ... Led the team in 3-point percentage (42.3) and finished third in 3-pointers made (47) ... Also tied for third on the team in assists (2.5) and ranked fifth in minutes (22.4) ... Posted the third-best 3-point percentage in a single season in program history ... Tied the school record with four 3-pointers made in an NCAA Tournament game ... Became the first Hurricane to make six 3-pointers in a game without a miss and was the eighth (16th occurrence) with at least a half-dozen 3-pointers in a contest ... Finished third in the ACC in 3-point percentage and also ranked third in conference-only games with a 43.6 percent clip ... Ranked

fourth among ACC freshmen in assists ... One of two ACC players to make six 3-pointers in game without a miss and the only one to do so in an ACC contest ... Made her Hurricane debut against Wright State (11/13), finishing with six points and four assists in 24 minutes

... Scored eight points and dished out a game-high five assists at Old Dominion (11/17) ... Logged her first doubledigit scoring game with 10 points against Milwaukee (11/27), shooting 4-of-4 from the floor and 2-of-2 at the stripe ... Tallied a co-game-high five assists to go along with two assists, her first-career multi-steal game, versus UMass Lowell (12/6) ... Scored 12 points in win over Indiana (12/20) ... In the first ACC game of her career, shot 6-of-6 from 3-point range and 2-of-2 at the line to tally a season-high 20 points in the victory against NC State (12/30) ... Posted five assists and a season-high three steals versus Pittsburgh (1/7) ... Poured in 17 points and shot 5-of-8 from 3-point range at Clemson (1/10) ... Filled the stat sheet in Miami's win at North Carolina (1/17), tallying 13 points, a team-best eight rebounds and a season- and game-high seven assists in a season-high 34 minutes ... Registered co-game-high five assists versus No. 10/10 Louisville (2/25) ... Scored 18 points on 7-of-11 shooting from the floor, including 4-of-6 from beyond the arc, in the NCAA Tournament against South Dakota State (3/19).

High School/Prior to Miami: Graduated from Caland Lyceum ... Played for CTO Amsterdam in Women's First Division in the Netherlands ... Averaged 15.8 points, 6.1 rebounds, 3.3 assists and 2.7 steals per game in 2013-14 ... Listed by ProspectsNation.com as a five-star prospect and the third-best international prospect in her class, including the top point guard ... Named to the Women's First Division All-Star Team in 2014 and helped her team reach the playoff semifinals ... Set the CTO Amsterdam career records for points, assists and steals, as well as ranked third in rebounds ... Named the Rookie of the Year in the Dutch Eredivisie in 2012-13 after posting 12.0 points, 4.3 rebounds, 4.0 assists and 1.6 steals per game ... Helped her team advance to the playoff semifinals that season ... Recorded 6.7 points, 3.3 rebounds, 2.8 assists and 1.0 steal per game in 2011-12 ... In July 2015, led the FIBA U19 World Championship in assists (6.7) and ranked fifth in average efficiency rating (18.1) ... Part of the first Dutch team regardless of age or gender to win a top-flight medal at a European Championship, earning bronze at

the FIBA U20 European Championship in July 2015 ... Ranked eighth in the tournament in 3-point percentage (42.9) and ninth in assists (2.9) ... Averaged 11.4 points per game at the FIBA U19 World Championship in July 2013 ... Selected to the All-Star Five at the FIBA U18 European Championship Division A in July 2013 after finishing first in free throw percentage (85.2), seventh in 3-point percentage (40.0), eighth in field goal percentage (42.7) and ninth in assists (3.0) ... Also played in four other FIBA competitions from 2010-15, for a total of eight.

Personal: Full name is Laura Cornelius ... Born Feb. 8, 1996 ... Parents are Ernst-Jan Cornelius and Marie-Louise Cornelius-DeJonge ... Father is an agriculture official and mother works at a law firm ... Has a younger brother, Stefan ... Intends to major in public health ... Favorite athletes are Stephen Curry because of his shooting ability and great skills, and LeBron James because of his strong mentality and athleticism ... Best sports memory is winning the bronze medal at the 2015 U20 FIBA European Championship Division A ... Chose Miami because of its basketball program and high-level academics ... Committed to Miami over Duke, Gonzaga, Iowa State and Kansas State.

2016-17				201
<u>Opposition</u>	Р	R	<u>A</u>	<u>Opposition</u>
at Kentucky	-	-	-	Wright State
vs. Albany	-	-	-	Bethune-Cookman
Charlotte	-	-	-	at Old Dominion
at St. John's	-	-	-	at Loyola Chicago
Grambling State	-	-	-	at Charlotte
Fordham/Texas Tech	-	-	-	Milwaukee
at Ohio State	-	-	-	La Salle
Old Dominion	-	-	-	Illinois
Loyola Chicago	-	-	-	Coppin State
at FIU	-	-	-	UMass Lowell
Coppin State	-	-	-	vs. Baylor
ETSU/Maine	-	-	-	vs. Indiana
Florida State	-	-	-	FIU
at Pittsburgh	-	-	-	NC State
at NC State	-	-	-	at Virginia
Notre Dame	-	-		Pittsburgh
Virginia Tech	-	-		at Clemson
at Louisville	-	-		Wake Forest
at Syracuse	-	-		at North Carolina
North Carolina	-	-	-	Florida State
Boston College	-	-	-	at Virginia Tech
at Wake Forest		-		Syracuse
at Florida State		-	-	at Boston College
Virginia		-	-	Duke
Clemson				at Georgia Tech
at Duke		-		at Notre Dame
at Virginia Tech				Virginia Tech
C . T .				Laufauilla

2015-16	0		
Opposition	P 6	<i>R</i> 4	_ <u>A</u>
Wright State Bethune-Cookman	6	1	2
at Old Dominion	8	4	5
			5
at Loyola Chicago	5	0	4
at Charlotte	2	1	4 2 2 3 2 3 5
Milwaukee	10	3	2
La Salle	2	1	3
Illinois	0	2	2
Coppin State	3	2	3
UMass Lowell	3	4	5
vs. Baylor	7	1	2
vs. Indiana	12	1	3
FIU	6	1	1
NC State	20	1	0
at Virginia	7	4	2 5 2
Pittsburgh	4	2	5
at Clemson	17	1	2
Wake Forest	0	3	5 7
at North Carolina	13	8	
Florida State	0	2	1
at Virginia Tech	3	2	2
Syracuse	8	2	2
at Boston College	6	0	1
Duke	3	5	3
at Georgia Tech	3	1	2
at Notre Dame	0	2	0
Virginia Tech	3	2	1
Louisville	3	1	5
at Florida State	3	1	2
vs. Pittsburgh	4	2	3
vs. Florida State	0	2	1
vs. Notre Dame	2	1	1

vs. South Dakota State 18 0 1

Season: 20, vs. NC State, 12/30/15 Career: 20, vs. NC State, 12/30/15 20, vs. NC State, 12/30/15 Rebounds Season: 8, at North Carolina, 1/17/16 Career: 8, at North Carolina, 1/17/16 8, at North Carolina, 1/17/16 Assists Season: 7, at North Carolina, 1/17/16 Career: 7, at North Carolina, 1/17/16 7, at North Carolina, 1/17/16 Steals Season: 3, vs. Pittsburgh, 1/7/16 Career: 3, vs. Pittsburgh, 1/7/16 vs. Pittsburgh, 1/7/16 Blocked Shots Season: 1, at Georgia Tech, 2/11/16 Career: 1, at Georgia Tech, 2/11/16 ACC: 1, at Georgia Tech, 2/11/16 Field Goals Made Season: 7, vs. South Dakota State, 3/19/16

Points

Career: 7, vs. South Dakota State, 3/19/16 6, vs. NC State, 12/30/15 Field Goal Attempts

Cornelius Season / Career Highs

Season: 11, vs. South Dakota State, 3/19/16 Career: 11, vs. South Dakota State, 3/19/16 10, at North Carolina, 1/17/16 Free Throws Made

Season: 2*, vs. Syracuse, 2/1/16 Career: 2*, vs. Syracuse, 2/1/16 ACC: 2*, vs. Syracuse, 2/1/16

Free Throw Attempts Season: 2!*, vs. Pittsburgh, 3/3/16 Career: 2!*, vs. Pittsburgh, 3/3/16 2*, at Florida State, 2/28/16

3-Point Field Goals Made Season: 6, vs. NC State, 12/30/15 Career: 6, vs. NC State, 12/30/15 6, vs. NC State, 12/30/15

3-Point Field Goal Attempts Season: 8*, at North Carolina, 1/17/16 Career: 8*, at North Carolina, 1/17/16 8*, at North Carolina, 1/17/16

Minutes

Season: 34, at North Carolina, 1/17/16 Career: 34, at North Carolina, 1/17/16 34, at North Carolina, 1/17/16

CAREE	R ST	ATIS	STICS		Tota	1		3-Pc	oint		Free	Throw	S		Rebo	ounds								Scoring
Year	GP	GS	Min	Avg	FG	FGA	Pct	FG	FGA	Pct	FT	FTA	Pct	Off	Def	Tot	Avg	PF	FO	Ast	TO	Blk	Stl	Pts Avg
2015-16	33	0	738	22.4	66	167	.395	47	111	.423	8	10	.800	14	53	67	2.0	55	1	84	56	1	23	187 5.7
TOTAL	33	0	738	22.4	66	167	.395	47	111	.423	8	10	.800	14	53	67	2.0	55	1	84	56	1	23	187 5.7

^{*} Recorded more than once with most recent listed ! ACC Tournament game



ERYKAH DAVENPORT

JUNIOR | FORWARD/CENTER | 6-2

Decatur, Ga. | Tucker

- First Hurricane freshman in the Meier era to record 13 rebounds in a game away from home, with Shenise Johnson (12 at FIU, 11/25/08) the only prior one with
- One of three Hurricanes from the Atlanta area, along with Nigia Greene (Atlanta) and Keyona Hayes
- Possesses tremendous athleticism, as well as quality composure and leadership
- Runs the floor well and has great speed

As a Sophomore (2015-16): Played in all 33 games, starting the first 11 contests and the final 10 for a total of 21 ... Scored in double figures seven times ... Lone Hurricane to tally five blocked shots in a game and tied for the most rebounds (15) and steals (five) on the team in a game all season ... Led Miami in defensive rebounds (3.6) and finished second in blocked shots (25) ... Ranked third on the team in field goal percentage (51.2) and rebounding (5.2) ... Fourth among Hurricanes in offensive rebounding (1.6) and free throws attempted (72), as well as fifth in steals

(31) ... Averaged 6.2 points, scoring a total of 203 points on the season ... Made her first-career start in the season opener against Wright State (11/13) ... Nearly recorded a double-double with 10 points on 5-of-6 shooting and a co-game-high nine rebounds at Old Dominion (11/17) ... Led

the Hurricanes in rebounding for the second game in a row with nine at Loyola Chicago (11/21) ... Scored 12 points, recorded four steals and blocked two shots versus La Salle (11/29) ... Recorded double-digit points in back-to-back games for the first time in her career with 10 against both Coppin State (12/4) and UMass Lowell (12/6) ... Posted 11 points in Miami's victory over FIU (12/22) ... Tallied 12 points at Clemson (1/10) ... Finished with nine points and a co-team-high seven boards at Virginia Tech (1/28) ... Led all players with eight rebounds against eventual NCAA runner-up Syracuse (2/1) ... Scored eight points and grabbed a game-high nine rebounds versus Boston College (2/4) ... Set a career best with a game-high 15 rebounds in the Hurricanes' victory over Duke (2/7), marking her fourth straight game with at least seven boards ... Logged 12 points on 5-of-7

team lead with seven rebounds against Virginia Tech (2/21) ... Registered nine points, seven rebounds, a game- and career-high five steals and two blocks at No. 12/12 Florida State (2/28).

As a Freshman (2014-15): Played in all 33 games, twice scored double figures and finished second on Miami with 18 blocks . Ranked fifth on the team with 121 rebounds on the season and had the most boards of any Hurricane in a single game with 13 in the first round of the NCAA Tournament ... Had six points, two rebounds and one block in her Hurricane debut against Oakland (11/14) ... Recorded a block in each of the first five games of her career ... Set then-career bests in points (nine), rebounds (five), field goals (four) and field goal attempts (six) in the win over Jacksonville (12/6), with her five boards tying for the team lead ... Recorded multiple blocks for the first time in her career in Miami's win over Boston College (1/4) ... Set a season high with three steals at Virginia Tech (1/11) and also had five rebounds ... Set a then-career best with a team-high seven rebounds and also played a season-high 24 minutes at No. 16/14 Duke (1/18) ... Set a new career high in rebounds for the second consecutive game, this time grabbing nine to tie for the game's top mark in the win over Virginia (1/21) ... Recorded a season-high 13 points and pulled down eight rebounds, including a career-high six on the offensive end, at Pittsburgh (2/1), while also equaling her career best with two blocks ... Had seven rebounds in the win over Virginia Tech (2/5), the fourth time in a five-game stretch she had seven-plus boards ... Posted eight points and a season-high-tying three steals in the victory at No. 23/22 Syracuse (2/12) ... Scored in double figures for

shooting blocked a pair of shots in her first-career game in her home state when Miami won at Georgia Tech (2/11) ... Tied for the

the second time in her career with 10 points against No. 17/14 North Carolina (2/22), giving her 100 points as a Hurricane ... Led all players with a season-high 13 rebounds in the win over No. 6 seed Washington (3/20) in the first round of the NCAA Tournament, with the 13 boards placing her tied for seventh in program history in NCAA Tournament action, her five offensive rebounds tied for eighth and eight defensive boards tied for sixth ... Became the eighth player in program history with a block in multiple NCAA Tournament games when she recorded one in the second round against third-seeded lowa (3/22).

High School: Graduated from Tucker High School ... Averaged 15.0 points, 10.0 rebounds, 6.0 assists and 4.0 steals per game as a senior, leading her team in scoring, rebounding and steals ... Ranked as a three-star prospect and top-25 forward recruit by ESPN HoopGurlz ... Selected as the 5A Georgia Player of the Year as a senior ... Team captain and team MVP as both a junior and senior ... Won the first state title in school history as a senior, finishing the season with a 27-4 record ... Averaged 16 points and nine rebounds as a junior ... Named all-state as a sophomore and junior ... Received a varsity letter in basketball all four years of high school ... Played on the volleyball team as a junior and senior ... Junior class president ... Graduated with honors distinction ... Member of the Beta Club ... Part of the Cupcake Kids, a volunteer organization ... High school prom queen ... Notable Tucker

diulilili ili d	uneu	CS III	liude D	wayne	HdIIIS	or the r	new yor	K Gldfii	is and it	ormer ivi	ва ріа	yer Mar.	211011 B10	ooks, w	110 1101	v plays	s III CIIII	ld.						
Personal: If brother, Er																					vadis [Daven	port	Has an olde
CAREE					Tota		Det	3-Pc		Dat		Throw		0#		unds		DE	F0	Ank	TO	DIL	CH	Scoring
Year	GP	65	Min	Avg	FG	FGA	PCU	FG	FGA	Pct	FT	FTA	PCU	Off	Det	IOU	AVG	PF	FU	ASt	10	BIK	วน	Pts Avg
2014-15	33	0	409	12.4	50	114	.439	0	0	.000	16	37	.432	47	74	121	3.7	76	2	4	48	18	21	116 3.5
2015-16	33	21	591	17.9	83	162	.512	0	1	.000	37	72	.514	53	119	172	5.2	80	3	14	53	25	31	203 6.2
TOTAL	66	21	1000	15.2	177	276	482	0	1	000	53	109	486	100	197	297	44	156	5	18	101	43	52	719 <i>I</i> I 8

2016-17 Opposition at Kentucky Wright State vs. Albany Charlotte Bethune-Cookman at Old Dominion at Middle Tenn 0 2 0 0 1 0 0 0 North Florida at Lovola Chicago at St. John's Arizona State Grambling State
Fordham/Texas Tech
at Ohio State at Charlotte Milwaukee La Salle Illinois State Tulsa Wisconsin Old Dominion Illinois Jacksonville Coppin State UMass Lowell Coppin State vs. UCLA Loyola Chicago Coppin State vs. Baylor at Tulane ETSU/Maine vs. Indiana Florida A&M Florida State LSII NC State at Virginia Boston College at NC State Notre Dame Pittsburgh at Clemson Wake Forest at Virginia Tech Virginia Tech Clemson at Duke at Louisville at Syracuse at North Carolina Virginia at Louisville at Pittsburgh Virginia Tech North Carolina Boston College Florida State at Virginia Tech at Wake Forest at Florida State at Boston College 9 15 4 2 7 2 7 at Florida State at Syracuse Georgia Tech at NC State at Georgia Tech at Duke at Notre Dame Virginia Tech Louisville at Florida State at Virginia Tech Georgia Tech North Carolina at Wake Forest Florida State vs. Pittsburgh vs. Virginia vs. Florida State vs. Notre Dame vs. Notre Dame vs. South Dakota State vs. Washington 6 0 at Iowa

Season: 15. vs. Duke. 2/7/16 Career: 15, vs. Duke, 2/7/16 15, vs. Duke, 2/7/16 Assists Season: 2*, vs. Virginia Tech, 2/21/16 Career: 2*, vs. Virginia Tech, 2/21/16

Rebounds

2*, vs. Virginia Tech, 2/21/16 Steals Season: 5, at Florida State, 2/28/16

Davenport Season / Career Highs

Season: 12*, at Georgia Tech, 2/11/16

13, at Pittsburgh, 2/1/15

Career: 13, at Pittsburgh, 2/1/15

Career: 5, at Florida State, 2/28/16 ACC: 5, at Florida State, 2/28/16 at Florida State, 2/28/16 Blocked Shots

Season: 5, at Loyola Chicago, 11/21/15 Career: 5, at Loyola Chicago, 11/21/15 ACC: 2*, at Florida State, 2/28/16

Field Goals Made Season: 5*, at Georgia Tech, 2/11/16 Career: 6, at Pittsburgh, 2/1/15 6, at Pittsburgh, 2/1/15

Field Goal Attempts Season: 10, vs. UMass Lowell, 12/6/15 Career: 10*, vs. UMass Lowell, 12/6/15 10, at Pittsburgh, 2/1/15

Free Throws Made

Season: 6, vs. Pittsburgh, 1/7/16 Career: 6, vs. Pittsburgh, 1/7/16 6, vs. Pittsburgh, 1/7/16

Free Throw Attempts Season: 8, vs. Pittsburgh, 1/7/16 Career: 8, vs. Pittsburgh, 1/7/16 8, vs. Pittsburgh, 1/7/16

3-Point Field Goals Made Season: N/A Career: N/A

3-Point Field Goal Attempts Season: 1, vs. Virginia Tech, 2/21/16

Career: 1, vs. Virginia Tech, 2/21/16 1, vs. Virginia Tech, 2/21/16

Minutes

Season: 30, at Florida State, 2/28/16 Career: 30, at Florida State, 2/28/16 30, at Florida State, 2/28/16

* Recorded more than once with most recent listed





SERENA-LYNN GELDOF



Freshman | Center | 6-6

Ostend, Belgium | KA Redingenhof Leuven

- Tallest player Miami has signed out of high school under Katie Meier
- Joins fellow 6-foot-6 center Shawnice "Pepper" Wilson as the two tallest Hurricanes to play for Meier
- Highly-skilled post player with great fluidity and dexterity for her size, allowing her to play in Miami's system
- A player whose potential and development the staff is excited about

High School/Prior to Miami: Graduated from KA Redingenhof Leuven ... Ranked by ProspectsNation.com as a four-star recruit and the No. 18 international player in her class, including fifth among post players ... Averaged 8.1 points and 8.3 rebounds per game at the U20 FIBA European Championship Division A in July 2016 ... Tallied 10.2 points, 8.1 rebounds and 2.1 blocks per contest at the FIBA U18 European Championship Division A in August 2015 ... Led all players in the event in blocks per game and single-game blocks (five), plus ranked ninth in defensive rebounds per contest (5.9) ... Notched 8.7 points and 6.1 rebounds a game at the FIBA U19 World Championship in July 2015 ... Averaged 10.8 points, 6.8 rebounds and 3.8 blocks an outing at the FIBA U16 European Championship Division A in July 2013 ... Logged two double-doubles in the tournament, led all players in blocks per game and single-game blocks (10), as well as finished fourth in field goal percentage (45.7) ... Also played in three other FIBA tournaments with Belgium from 2012-16 for a total of seven ... Participated in the EuroCup with the Lotto Young Cats in both 2014 and 2015 ... Soccer player Dries Mertens of the Belgian Men's National Team and former Alabama men's basketball player Retin Obasohan also attended KA Redingenhof Leuven.

Personal: Full name is Serena-Lynn Petra G Geldof ... The "G" in her middle name is for her godfather, whose name is Guy ... Goes by Serena ... Born March 2, 1997 ... Parents are Paul Covemaecker and Sandra Geldof ... Father is a mechanist and mother is a physiotherapist ... Has an older stepbrother, Vic ... Intends to major in forensic science ... Career goal is to be a forensic scientist for the police ... Enjoys swimming, lifeguarding and reading ... Favorite athletes are Ann Wauters and Emma Meesseman because they are Belgian centers who played in the WNBA ... Best sports memory is winning a tournament in Vienna ... Chose Miami because of the coaching staff, the vibe of the team and Katie Meier's familiarity with playing overseas ... Committed to Miami over Illinois.



NIGIA GREENE

SENIOR | GUARD | 5-10

Opposition

at Kentucky

vs. Albany Charlotte at St. John's

Grambling State
Fordham/Texas Tech
at Ohio State
Old Dominion

Loyola Chicago at FIU

Coppin State

ETSU/Maine

Florida State at Pittsburgh

at NC State

Notre Dame

Virginia Tech at Louisville

at Syracuse North Carolina Boston College

at Wake Forest at Florida State

at Virginia Tech Georgia Tech

Clemson at Duke



Atlanta, Ga. | St. Francis

- Spent one year, 2011-12, as a high school teammate of fellow Hurricane Keyona Haves
- As a freshman, one of her two ACC contests with double-digit points and three of her season highs came in her first-career game against her hometown school, Georgia Tech
- Taken on the role as a tough on-ball defender
- Combo guard with a good 3-point shot

As a Junior (2015-16): Played in 16 games, missing 14 contests due to a right knee injury ... Averaged 10.3 minutes and 2.9 points per game ... Turned the ball over only seven times ... Made both of her free throw attempts in the B1G/ACC Challenge

win over Illinois (12/2) ... Scored a season-

high 10 points in a co-season-high 17 minutes against UMass Lowell (12/6), connecting on two 3-pointers and tallying two

steals in the victory ... Tallied eight points, including connecting on a pair of 3-pointers, and two steals in her return from injury at third-ranked Notre Dame (2/14) ... Made two 3-pointers versus Virginia Tech (2/21) ... Tied her season best with 17 minutes of court time against No. 10/10 Louisville (2/25) ... Dished out a career-high-tying two assists in Miami's ACC Tournament win over Pittsburgh (3/3).

As a Sophomore (2014-15): Played in all 33 games with four starts and scored in double digits seven times ... Shot 81.8 percent (18-of-22) from the free throw line, the best mark of any Hurricane, and also finished third on the team in total steals (35) ... Scored eight points and shot 2-of-3 from 3-point range in her Miami debut against Oakland (11/14) ... Scored 10 points in her first-career road game at Middle Tennessee (11/17) ... Posted seven points in the first start of her career in Miami's win over North Florida (11/21) ... Tied for the team lead with a career-high 16 points against Illinois State (11/28) and also posted multiple steals for third straight game, leading or sharing the team lead each time ... Had 12 points in the Hurricanes' win over Jacksonville (12/6) ... Scored a game-high 11 points against Coppin State (12/13), giving her double digits for the fourth time in her first nine career games ... Had eight points and hit two 3-pointers in Miami's win over UCLA (12/18) ... Posted 14 points and set career highs in made 3-pointers (three) and minutes played (27) against Florida A&M (12/28) ... Recorded 12 points, the second-most on the team, in a victory at Virginia Tech (1/11) ... Scored 11 points, tied a career best with a team-high three steals and set career highs in free throws made (three) and attempted (four) against Georgia Tech (2/15).

2015-16				2014-15			
position	P	R	_A	Opposition	Р	R	
ight State	-	-	-	Oakland	8	1	(
thune-Cookman	-	-	-	at Middle Tennessee	10	3	(
Old Dominion	-	-	-	North Florida	7	2	2
Loyola Chicago	3	1	0	Arizona State	0	1	(
Charlotte	3	0	1	Illinois State	16	2	(
waukee	3	1	0	Tulsa	3	2	(
Salle	5	1	0	Wisconsin	3	0	(
nois	2	1	1	Jacksonville	12	1	1
ppin State	3	2	0	Coppin State	11	3	(
lass Lowell	10	1	1	vs. UCLA	8	1	
Baylor	0	2	0	at Tulane	0	0	(
Indiana	-	-	-	Florida A&M	14	3	
J	-	-	-	LSU	7	1	(
State	-	-	-	Boston College	2	3	(
Virginia	-	-	-	Notre Dame	2	0	(
tsburgh	-	-	-	at Virginia Tech	12	2	(
Clemson	-	-	-	Clemson	4	3	
ake Forest	-	-	-	at Duke	6	0	(
North Carolina	-	-	-	Virginia	7	0	
rida State	-	-	-	at Louisville	0	1	
Virginia Tech	-	-	-	at Pittsburgh	0	0	(
racuse	-	-	-	Virginia Tech	0	1	(
Boston College	-	-	-	at Florida State	2	0	(
ke	-	-	-	at Syracuse	5	4	
Georgia Tech	-	-	-	Georgia Tech	11	2	
Notre Dame	8	0	1	at NC State	0	0	(
ginia Tech	6	1	0	North Carolina	0	0	
uisville	0	0	0	at Wake Forest	4	1	(
Florida State	3	0	0	Florida State	4	2	(
Pittsburgh	0	0	2	vs. Virginia	4	3	(
Florida State	0	0	0	vs. Notre Dame	2	2	
Notre Dame	0	0	0	vs. Washington	0	0	

at Iowa

Op.
Wr
Bet
at (
at I
at (
Millir
Cop
UM
vs.
vs.
FIU
NC
at (
Va
at (
Va
at (
Vir
Lou
at (
Vir
Lou
at (
Vir
Vs.
vs.

Greene Season / Career Highs **Points** Season: 10, vs. UMass Lowell, 12/6/15

Career: 16, vs. Illinois State, 11/28/14 12, at Virginia Tech, 1/11/15

Rebounds

Season: 2. vs. Coppin State, 12/4/15 Career: 4, at Syracuse, 2/12/15 4, at Syracuse, 2/12/15

Assists

Season: 2!, vs. Pittsburgh, 3/3/16 Career: 2!*, vs. Pittsburgh, 3/3/16 1*, at Notre Dame, 2/14/16 ACC:

Steals

Season: 2*, at Notre Dame, 2/14/16 Career: 3*, vs. Georgia Tech, 2/15/15 vs. Georgia Tech, 2/15/15

ACC: 3, vs. G Blocked Shots Season: N/A Career: N/A

ACC: N/A
Field Goals Made

Season: 4, vs. UMass Lowell, 12/6/15 Career: 6, vs. Illinois State, 11/28/14 ACC: 4, at Virginia Tech, 1/11/15

Field Goal Attempts

Season: 10, vs. UMass Lowell, 12/6/15 Career: 15, vs. Illinois State, 11/28/14 8, vs. Boston College, 1/4/15

Free Throws Made

Season: 2, vs. Illinois, 12/2/15 Career: 3, vs. Georgia Tech, 2/15/15 ACC: 3, vs. Georgia Tech, 2/15/15

Free Throw Attempts

Season: 4, vs. Milwaukee, 11/27/15 Career: 4*, vs. Milwaukee, 11/27/15 4, vs. Georgia Tech, 2/15/15

3-Point Field Goals Made

Season: 2*, vs. Virginia Tech, 2/21/16 Career: 3. vs. Florida A&M. 12/28/14 vs. Virginia Tech, 2/21/16

3-Point Field Goal Attempts

Season: 7, vs. Coppin State, 12/4/15 Career: 8, vs. Coppin State, 12/13/14 6, at Duke, 1/18/15

Minutes

Season: 18, vs. Coppin State, 12/4/15 Career: 27, vs. Florida A&M, 12/28/14 23. at Virginia Tech. 1/11/15

* Recorded more than once with most recent listed ! ACC Tournament game

As a Freshman (2013-14): Missed season due to right knee injury.

High School: Graduated from St. Francis High School ... Ranked No. 41 overall in the nation and eighth at position according to ESPN HoopGurlz ... Averaged 18.0 points per game while leading St. Francis to a 25-6 record ... Played for Peak Performance National ... Named to North Fulton All-Metro Honorable Mention ... As a sophomore was named Georgia All-State Class A Second Team.

Personal: Full name is Nigia Greene ... First name is pronounced Nye-ZHEE-Uh ... Goes by Gia ... Born on Oct. 5, 1994, in Chesapeake, Va. ... Majoring in electronic media ... Hobbies include shopping and listening to music ... Daughter of Shikena Greene.

CA	REE	R ST	ATI:	STICS		Tota			3-P			Free	Throw	S			ounds								Scor	
Yea	r	GP	GS	Min	Avg	FG	FGA	Pct	FG	FGA	Pct	FT	FTA	Pct	Off	Def	Tot	Avg	PF	FO	Ast	TO	Blk	Stl	Pts	Avg
201	3-14	DNI)																							
201	4-15	33	4	497	15.1	60	155	.387	29	103	.282	18	22	.818	12	34	46	1.4	24	0	14	27	0	35	167	5.1
201	5-16	16	0	164	10.3	16	56	.286	11	38	.289	3	6	.500	1	9	10	0.6	3	0	6	7	0	9	46	2.9
TOT	AL	49	4	661	13.5	76	211	.360	40	141	.284	21	28	.750	13	43	56	1.1	27	0	20	34	0	44	213	4.3



KEYANNA HARRIS

JUNIOR | FORWARD | 6-0

Riviera Beach, Fla. | William T. Dwyer

- Went to high school with Gage Batten, a fullback on the Miami football team
- High energy player who excels in pressing situations
- Really active and makes hustle plays

As a Sophomore (2015-16): Played in 32 of 33 games ... Averaged 2.9 points and 1.9 rebounds ... Tallied 22 steals ... Shot 26-of-39 at the free throw line ... Ranked fourth on the team in free throw percentage (min. 1 FTA per game, 66.7) ... Recorded her first double-digit scoring game with 10 points on a career-high five made field goals at Charlotte (11/23) ... Set a career best with five rebounds against Milwaukee (11/27) ... Posted 10 points for the second time in her career

Opposition at Kentucky vs. Albany Charlotte at St. John's Grambling State Fordham/Texas Tech at Ohio State Old Dominion Loyola Chicago at FIU Coppin State ETSU/Maine Florida State at Pittsburgh at NC State Notre Dame Virginia Tech at Louisville at Syracuse North Carolina Boston College at Wake Forest at Florida State Virginia at Virginia Tech Georgia Tech

<u>Opposition</u> Wright State Bethune-Cookmar at Old Dominion at Loyola Chicago at Charlotte Milwaukee La Salle Coppin State UMass Lowell vs. Baylor vs. Indiana FIU NC State at Virginia Pittsburgh at Clemsor Wake Forest at North Carolina Florida State at Virginia Tech Syracuse at Boston College at Georgia Tech at Notre Dame Virginia Tech at Florida State vs. Pittsburgh vs. Florida State vs. Notre Dame vs. South Dakota State

<u>Opposition</u> at Middle Tennesse 0 North Florida Arizona State Illinois State Tulsa Wisconsin Jacksonville 0 2 1 Coppin State vs. UCLA at Tulane Florida A&M 0 LSU Boston College 0 0 at Virginia Tech at Duke Virginia at Louisville at Pittsburgh Virginia Tech at Florida State at Syracuse 0 0 1 Georgia Tech at NC State North Carolina 0 at Wake Forest Florida State vs. Virginia vs. Notre Dame vs. Washington

a win against Coppin State (12/4), while

also matching her career best with five rebounds and shooting 4-of-5 at the stripe... Scored eight points against UMass Lowell (12/6) ... Logged a career-high and co-game-high four assists

in a career-best 21 minutes the Hurricanes' victory over FIU (12/22) and also shot 4-of-4 at the line ... Posted three steals in a game for the first time against No. 10/10 Louisville (2/25), while also setting a career high with six free throws attempted ... Scored six points in Miami's NCAA Tournament game versus South Dakota State (3/19).

As a Freshman (2014-15): Played in 23 games and finished the season with 25 points, 15 rebounds, 14 steals and eight assists ... Connected on 8-of-11 free throws in her first season at Miami ... Made her Hurricane debut against Oakland (11/14), recording two steals ... Posted the first points, rebound and assist of her career in the win over North Florida (11/21) ... Set several season highs against Illinois State (11/28), including minutes (17), points (nine), assists (three), field goals made (four) and field goal attempts (five), as well recorded her first block and made 3-pointer ... Scored her first career points in ACC play at No. 9/8 Florida State (2/8) ... Scored five points, the second-most of her season, to help Miami to a win at No. 23/22 Syracuse (2/12) ... Had three assists at Wake Forest (2/26), tying for the team lead and matching her season high, while also setting season bests in free throws made (three) and attempted (three).

High School: Graduated from William T. Dwyer High School ... Averaged 20.4 points, 9.3 rebounds, 4.1 assists and 5.3 steals as a senior ... Ranked as a three-star prospect and a top-25 forward recruit by ESPN HoopGurlz ... McDonald's All-American Game nominee ... Named the Palm Beach Post Large Schools Player of the Year as a junior, as well as the Sun Sentinel 8A Player of the Year ... Palm Beach County

Season: 10*, vs. Coppin State, 12/4/15 Career: 10*, vs. Coppin State, 12/4/15 5*, vs. Louisville, 2/25/16 Rebounds Season: 5*, vs. Coppin State, 12/4/15 Career: 5*, vs. Coppin State, 12/4/15 4*, vs. Louisville, 2/25/16 Assists Season: 4, vs. FIU, 12/22/15 Career: 4, vs. FIU, 12/22/15 3*, at Wake Forest, 2/26/15 Steals Season: 3, vs. Louisville, 2/25/16 Career: 3, vs. Louisville, 2/25/16 , vs. Louisville, 2/25/16 Blocked Shots Season: 2!, vs. Notre Dame, 3/5/16 Career: 2!, vs. Notre Dame, 3/5/16 ACC: 1*, at Boston College, 2/4/16 Field Goals Made Season: 5, at Charlotte, 11/23/15 Career: 5, at Charlotte, 11/23/15 ACC: 2*, at North Carolina, 1/17/16 Field Goal Attempts Season: 6*, vs. UMass Lowell, 12/6/15 Career: 6*, vs. UMass Lowell, 12/6/15 ACC: 5*, at Boston College, 2/4/16 Free Throws Made Season: 4*, vs. FIU, 12/22/15 Career: 4*, vs. FIU, 12/22/15 ACC: 3*, vs. Louisville, 2/25/16 Free Throw Attempts Season: 6, vs. Louisville, 2/25/16 Career: 6, vs. Louisville, 2/25/16

Harris Season / Career Highs

Career: 3, at Old Dominion, 11/17/15 ACC: 2*, at Boston College, 2/4/16 Minutes Season: 21, vs. FIU, 12/22/15

Career: 1*, at North Carolina, 1/17/16

6, vs. Louisville, 2/25/16

1, at North Carolina, 1/17/16

3-Point Field Goals Made Season: 1, at North Carolina, 1/17/16

3-Point Field Goal Attempts Season: 3, at Old Dominion, 11/17/15

Career: 21, vs. FIU, 12/22/15 16*. vs. Louisville. 2/25/16

* Recorded more than once with most recent listed I ACC Tournament game

Athletic Association First Team selection as a junior ... Won a district title and finished as the state runner-up her junior year ... First team allconference as a sophomore ... Second team all-county and Outstanding Rookie of the Year as a freshman ... Member of the track and field team ... Set the school record in the high jump and made regionals ... Named to the honor roll ... Notable Dwyer alumni in athletics include Alonzo Gee of the New Orleans Pelicans and Matt Elam of the Baltimore Ravens.

Personal: Full name is Keyanna Renika Harris ... Nickname is Keke ... Born Feb. 14, 1995 ... Parents are Lamar and Beverly Harris ... Has an older sister, Shamar, and an older brother, Chris ... Sister played basketball at Lynn University ... Cousin of former NBA player Jumaine Jones ... Majoring in criminology ... Loves to dance ... Lists former Miami All-American Shenise Johnson, a current standout with the Indiana Fever, as her role model and favorite athlete.

CAREE	R ST	ATIS	STICS		Tota	ı		3-P	oint		Free	Throw	S		Rebo	ounds								Sco	ring
Year	GP	GS	Min	Avg	FG	FGA	Pct	FG	FGA	Pct	FT	FTA	Pct	Off	Def	Tot	Avg	PF	FO	Ast	TO	Blk	Stl	Pts	Avg
2014-15	23	0	148	6.4	8	23	.348	1	5	.200	8	11	.727	6	9	15	0.7	24	0	8	14	2	14	25	1.1
2015-16	32	0	361	11.3	33	87	.379	1	18	.056	26	39	.667	25	37	62	1.9	45	0	19	27	7	22	93	2.9
TOTAL	55	0	509	9.3	41	110	.373	2	23	.087	34	50	.680	31	46	77	1.4	69	0	27	41	9	36	118	2.1



KEYONA HAYES

REDSHIRT SENIOR | FORWARD | 6-1

Marietta, Ga. | St. Francis

- Led all players at the 2016 ACC Tournament in field goal percentage (76.2)
- double-Recorded nine doubles in her career. including eight in her first two seasons
- One of five Miami players to ever be named ACC Rookie of
- Possesses the best hands on the team and loves to finish with contact
- the toughest One of matchups on the Miami roster

As a Redshirt Junior (2015-16): Played in all 33 games, earning 31 starting nods Logged double-digit points 13 times, including three games in a row on two occasions, and had one double-double ... Led Miami in rebounding (5.5) and ranked second in field goal

percentage (53.5), offensive

on the team in scoring (9.1), field goals made (131) and free throw percentage (min. 1 FTA per game, 67.3) ... Was fourth among Hurricanes in minutes (24.0), steals (42) and blocks (10), as well as fifth in assists (1.5), free throws made (35) and free throws attempted (52) ... Registered the eighth-best field goal percentage in a

ACC Tournament quarterfinal win versus No. 14/10 Florida State (3/4).

As a Junior (2014-15): Redshirted due to right ankle injury.

vs. Wake Forest, 02/23/14.

rebounding (2.0) and defensive rebounding (3.6) ... Third

vs. Albany Charlotte at St. John's Grambling State Fordham/Texas Tech at Ohio State Old Dominion Loyola Chicago Coppin State Florida State at Pittsburgh at NC State Notre Dame Virginia Tech at Louisville North Carolina Boston College at Florida State Virginia Clemson at Duke at Virginia Tech Georgia Tech

2016-17

at Kentucky

2015-16			
<u>Opposition</u>	P 14	R	A
Wright State	14	9	
Bethune-Cookman	12	11	2
at Old Dominion	6	4	0
at Loyola Chicago	10	8	3
at Charlotte	8	9 7	0
Milwaukee La Salle	6	4	1
	6		
Illinois		5	3
Coppin State	8	9	1
UMass Lowell	8 7	5	5
vs. Baylor			2
vs. Indiana	10	9	2
FIU	4	4	4
NC State	8	7	1
at Virginia	9	5	2
Pittsburgh	15	5	C
at Clemson	8	3	2
Wake Forest	22	6	1
at North Carolina	7	7	1
Florida State	18	7	2
at Virginia Tech	7	7	1
Syracuse	4	2	2
at Boston College	11	2 7	1
Duke	13		2
at Georgia Tech	16	5	1
at Notre Dame	2	2	
Virginia Tech	6	2	2
Louisville		2	C
at Florida State	10	9	3
vs. Pittsburgh	18	7	2
vs. Florida State	13	5	2
vs. Notre Dame	5	5	0
vs. South Dakota State	2	3	0

over Pittsburgh (3/3), shooting 9-of-9 from the floor, her second perfect mark of the season against the Panthers ... Notched 13 points in Miami's

As a Sophomore (2013-14): Started 28 of 31 games ... Averaged 10.5 points, 6.5 rebounds, 1.1 assists in 23.7 minutes per game ... Totaled 327 points, 203 rebounds, 34 assists and 734 minutes ... Hit 50.6 percent (127-251) shots from field, 27.3 (38-115) shots from three and 67.3 (70-104) of shots

at free throw line ... Started 11 of 16 ACC games ... In ACC play averaged 9.7 points and 6.1 rebounds in 22.1 minutes ... Totaled 155 points, 12 assists

and 97 rebounds ... Connected on 51.7 percent (60-116) from field, 33.3 percent (33-46) from three and 71.7 percent (33-46) at free throw line ... Scored in double-figures in 19 games ... Led Canes in scoring in seven games ... Averaged team-high 14 ppg over last three games while shooting

team-best 58 percent ... Finished season with team-high three double-doubles (12/28/13 vs Morgan State, 1/16/14 at Boston College, 3/20/14 vs.

Stetson) ... Season highs: 22 points at Virginia, 02/27/14; 13 rebounds at Boston College, 01/16/14; 4 assists vs. Morgan State, 12/28/13; 32 minutes

2013-14				2012-13	
Opposition	Р	R	<u>A</u>	Opposition P R	Α
North Florida	13	9	2	North Florida 4 2	0
Richmond	2	6	0	at Richmond 10 11	2
Middle Tennessee	12	1	0	Tennessee 7 6	1
at Oakland	15	5	2	Florida Atlantic 14 11	0
Yale	17	7	0	Radford 0 5	0
St. Francis Brooklyn	15	5	0	Penn State 4 6	0
Missouri	0	8	2	Alcorn State 3 0	0
at Minnesota	20	6	2	Davidson 12 4	0
Coppin State	8	12	0	at Rutgers 0 3	-1
at Arizona State	15	6	2	NC State 10 4	0
Morgan State	17	10	4	Central Conn. State 11 15	0
New Mexico	12	8	2	Wisconsin 6 9	0
Penn	3	1	1	Clemson 5 1	0
at Wake Forest	8	4	0	Virginia 4 1	0
Florida State	2	3	1	at Maryland 2 3	0
at Virginia Tech	6	12	0	at Florida State 7 3	2
nt Boston College	11	13	1	Georgia Tech 2 1	0
NC State	4	3	1	at Virginia 8 5	0
at Notre Dame	0	7	0	at Wake Forest 3 2	0
at Clemson	11	7	0	North Carolina 0 1	0
Duke	2	2	0	at Duke 2 8	0
at North Carolina	14	3	0	Virginia Tech 8 11	0
Georgia Tech	14	7	2	at Clemson 12 10	0
Maryland	2	1	0	Florida State 8 10	-1
at Florida State	22	8	3	Boston College 7 9	-1
Syracuse	6	7	1	at NC State 4 6	1
Wake Forest	12	4	0	at Georgia Tech 14 11	1
at Virginia	22	9	2	Duke 2 2	1
Pittsburgh	19	7	1	at Virginia Tech 2 3	0
vs. Florida State	10	7	4	vs. Virginia Tech 2 1	0
Stetson	13	15	1	vs. Florida State 1 1	1
				at Iowa 0 1	0

		2012-13				
R	A	<u>Opposition</u>	Р	R	Α	
9	2 0	North Florida	4	2	0	
6	0	at Richmond	10	11	2	
1	0	Tennessee	7	6	1	
5	2	Florida Atlantic	14	11	0	
7		Radford	0	5	0	
5	0	Penn State	4	6	0	
8	2 2 0	Alcorn State	3	0	0	
6	2	Davidson	12	4	0	
2		at Rutgers	0	3	1	
6	2 4	NC State	10	4	0	
0	4	Central Conn. State	11	15	0	
8	2	Wisconsin	6	9	0	
1	1	Clemson	5	1	0	
4	0	Virginia	4	1	0	
3	1	at Maryland	2	3	0	
2	0	at Florida State	7	3	2	
3	1	Georgia Tech	2	1	0	
3 7	1	at Virginia	8	5	0	
	0	at Wake Forest	3	2	0	
7	0	North Carolina	0	1	0	
2	0	at Duke	2	8	0	
3	0	Virginia Tech	8	11	0	
7 1	2	at Clemson	12	10	0	
	0	Florida State	8	10	1	
8	3	Boston College	7	9	1	
7	1	at NC State	4	6	1	
4	0	at Georgia Tech	14	11	1	
9	2	Duke	2	2	1	
7	1	at Virginia Tech	2	3	0	
7	4	vs. Virginia Tech	2	1	0	
5	1	vs. Florida State	1	1	1	
		at Iowa	0	1	0	

single season in Miami history ... Ranked eighth in the ACC in field goal percentage and had the second-best clip (56.3) in conference-only games ... Free Throws Made One of two players in the ACC to make nine field goals in a game without a miss ... Had the best field goal percentage at the 2016 ACC Tournament Season: 6, vs. Wake Forest, 1/14/16 (76.2, 16-of-21) ... Opened the season with 14 points and a team-high nine rebounds against Wright State (11/3) ... Tallied a double-double with 12 Career: 10, vs. Georgia Tech, 2/9/14 points and a game-high 11 points versus Bethune-Cookman (11/15) ... Had eight points, eight rebounds and a season-high three blocks at Loyola Chicago (11/21) ... Posted 10 points and nine rebounds at Charlotte (11/23) ... Tallied eight points, a team-high nine rebounds and a game-high three steals versus Coppin State (12/4) ... Recorded a career-high and co-game-high five assists in the win over UMass Lowell (12/6) ... Scored 10 points and grabbed nine rebounds against Indiana (12/20) ... Shot 7-of-7 and totaled 15 points versus Pittsburgh (1/7) ... Scored a season-high 22 points against Wake Forest, shooting 8-of-10 from the field and 6-of-7 at the stripe, in the win over Wake Forest (1/14), while blocking a co-game-high two shots and tallying season-high-tying three steals ... Had 18 points and a co-season-high three steals against No. 14/13 Florida State, shooting 3-Point Field Goals Made 7-of-11 from the floor and 4-of-5 from the line ... Totaled 11 points at Boston College (2/4) ... Scored 13 points in the win over Duke (2/7) ... Registered 16 points in her home state when Miami won at Georgia Tech (2/11) ... Fell just shy of a double-double win 10 points and a game-high nine boards in a season-best 34 minutes at No. 12/12 Florida State (2/28) ... Recorded 18 points and a team-high seven rebounds in the ACC Tournament victory

Season: 1!*, vs. Notre Dame, 3/5/16 Career: 1!*, vs. Notre Dame, 3/5/16 ACC: 1*, at Georgia Tech, 2/11/16 3-Point Field Goal Attempts

Career: 2*, at North Carolina, 1/17/16 ACC: 2*, at North Carolina, 1/17/16

Career: 36!, vs. Florida State, 3/6/14 35, at Florida State, 2/28/16

* Recorded more than once with most recent listed ! ACC Tournament game # WNIT game

As a Freshman (2012-13): ACC Rookie of the Week (1/11/13) ... Miami Holiday Tournament All-Tournament Team

Scored four points and grabbed two rebounds in collegiate debut vs. North Florida (11/9) ... Recorded first double-double of collegiate career with 10 points and 11 rebounds at Richmond (11/12) Second double-double came vs. Florida Atlantic, scored new career-high 14 points and grabbed 14 boards (11/23) ... Pulled down six rebounds in win over No. 6 Penn State (11/29) ... Scored 12 points to go with four rebounds and a season-best four block vs. Davidson (12/8) ... Poured in 10 points in ACC opener against NC State (12/20) ... Third double-double came with 11 points and 15 rebounds vs. Central Connecticut State (12/28) ... Scored seven points at Florida State (1/13) ... Led Miami with 11 rebounds vs. Virginia Tech (2/3), also scored eight points ... Netted fourth double-double of season with 12 points and 10 rebounds at Clemson (2/7) ... Pulled down nine rebounds and scored seven points vs. Boston College (2/17) ... Recorded her fifth double-double of the season with 14 points and 11 rebounds at Georgia Tech (2/24).

High School: Graduated from St. Francis High School ... Ranked as high as No. 31 overall prospect by Blue Star Basketball ... ESPN HoopGurlz ranked her as the No. 11 forward in nation ... Named to 2012 GSWA Class A All-State First Team and 2012 Atlanta Journal-Constitution Class A All-State First Team averaging 16.0 points and 6.0 rebounds per game as a senior ... Averaged 18.0 points. 12.0 rebounds, 6.0 assists and 5.0 blocks a game as junior ... Posted 19.0 points and 13.0 rebounds per game as sophomore.

CAREE	R ST	ATIS	TICS		Tota			3-Pc	oint		Free	Throw	S		Rebo	ounds								Scor	ing
Year	GP	GS	Min	Avg	FG	FGA	Pct	FG	FGA	Pct	FT	FTA	Pct	Off	Def	Tot	Avg	PF	FO	Ast	TO	Blk	Stl	Pts	Avg
2012-13	32	0	458	14.3	67	154	.435	0	1	.000	40	59	.678	65	101	166	5.2	45	0	12	41	18	25	174	5.4
2013-14	31	23	734	23.7	127	251	.506	3	11	.273	70	104	.673	72	131	203	6.5	86	3	34	68	18	39	327	10.5
2014-15	DNF)																							
2015-16	33	31	792	24.0	130	243	.535	6	18	.333	35	52	.673	65	118	183	5.5	67	0	51	57	10	42	301	9.1
TOTAL	96	54	1984	20.7	324	648	.500	9	30	.300	145	215	.674	202	350	552	5.8	198	3	97	166	46	106	802	8.4

Hayes	Season	/ Career	HIGHS
Points			

Season: 22, vs. Wake Forest, 1/14/16 Career: 22*, vs. Wake Forest, 1/14/16 22*, vs. Wake Forest, 1/14/16

Rebounds

Season: 11. vs. Bethune-Cookman, 11/15/15 Career: 15#*, vs. Stetson, 3/20/14 13, at Boston College, 1/16/14

Assists

Season: 5, vs. UMass Lowell, 12/6/15 Career: 5, vs. UMass Lowell, 12/6/15 3*, at Florida State, 2/28/16

Steals

Season: 3*, vs. Florida State, 1/24/16 Career: 3*, vs. Florida State, 1/24/16 ACC: 3*, vs. Florida State, 1/24/16

Blocked Shots

Season: 3, at Loyola Chicago, 11/21/15 Career: 4, vs. Davidson, 12/8/12 ACC: 2*, vs. Wake Forest, 1/14/16

Field Goals Made

Season: 9!, vs. Pittsburgh, 3/3/16 Career: 10, at Virginia, 2/27/14 10, at Virginia, 2/27/14

Field Goal Attempts

Season: 12, vs. Wright State, 11/13/15 Career: 16*, at Florida State, 2/16/14 16, at Florida State, 2/16/14

10, vs. Georgia Tech, 2/9/14 Free Throw Attempts

Season: 7, vs. Wake Forest, 1/14/16 Career: 10, vs. Georgia Tech, 2/9/14 10, vs. Georgia Tech, 2/9/14

Season: 2*, at North Carolina, 1/17/16

Minutes

Season: 35, at Florida State, 2/28/16



EMESE HOF

SOPHOMORE | FORWARD/CENTER | 6-3

2016-17

Charlotte

at Ohio State

Old Dominion Loyola Chicago

Coppin State ETSU/Maine Florida State

at NC State

Notre Dame Virginia Tech

at Louisville

at Syracuse North Carolina

Boston College

Clemson at Duke at Virginia Tech Georgia Tech

at St. John's Grambling State Fordham/Texas Tech



Utrecht, Netherlands | Caland Lyceum

- Tied for the third-best field goal percentage at the 2016 ACC Tournament (71.4 percent, 15-of-21)
- Logged 15 rebounds in the fifth game of her career, the most by a Miami freshman in a game away from home during the Meier era
- Played with fellow Hurricane freshman Laura Cornelius in the Netherlands, but the two made independent decisions to attend Miami
- Has tremendous touch for a post player, shares the ball as well as anyone on the team and plays with great flow to her game

As a Freshman (2015-16): All-ACC Academic Team

Played in 33 games, starting 12 of them ... Scored in double figures 12 times and tallied a pair of double-doubles ... Led the Hurricanes in field goal percentage (54.2), offensive rebounding (2.2) blocked shots (42) ... Ranked second on the team in rebounding (5.5), free throws made (50) and free throws attempted (81) ... Fourth on Miami in scoring (8.6) and field goals made (117) ... Scored the most points (26) and tied for the most rebounds (15) by a Hurricane all season ... Recorded the fourth-best single-season field goal percentage in program history, as well as the No. 10 single-season blocks total ... Tied the program record with four blocked shots in an NCAA Tournament game ... Became the first Hurricane in the Katie Meier era to log 15 rebounds in a game away from home ... Ranked fifth in the ACC in field goal percentage ... Also finished

No. 11 in the ACC in blocked shots (1.3) and tied for No. 12 in conference-only games (1.1) ... Ranked second among ACC freshmen in both field goal percentage and blocked shots ... Also finished sixth among ACC freshmen in rebounding and No. 12 (min. 10 games played) in scoring ... Tied for

the third-best field goal percentage at the 2016 ACC Tournament (71.4, 15-of-21) ... Made her Miami debut with six points and eight rebounds versus Wright State (11/13) ... Recorded eight points, the first three steals of her career and her first multi-block game at Old Dominion (11/17) ... Tallied her first double-digit scoring game with 14 points at Loyola Chicago (11/21), shooting 6-of-6 from the floor and 2-of-2 at the line, to go along with seven rebounds ... Registered her first double-double with 11 points and a season- and game-high 15 rebounds at Charlotte (11/23) ... Against La Salle (11/29), scored 12 points, shot 4-of-4 at the stripe and set season highs in assists (four) and steals (four) ... Logged 13 points on 6-of-10 shooting in the win over Illinois (12/2) ... Posted 11 points versus UMass Lowell (12/6) ... In the first start of her career, against Indiana (12/20), poured in a team-high 26 points and a game-high 14 rebounds for her second-career double-double, while shooting 10-of-13 from the floor and 6-of-7 from the line ... Recorded eight points, eight rebounds and a game-high four steals against Pittsburgh (1/7) ... Shot 5-of-5 in the victory at North Carolina (1/17) to finish with 10 points ... Tallied 12 points at third-ranked Notre Dame (2/14) ... Scored 15 points, pulled down a co-team-high seven boards and set season bests in free throws made (nine) and attempted (11) ... Registered 11 points in the ACC Tournament against Pittsburgh (3/3) ... Scored 15 points on 7-of-10 shooting in a season-best 32 minutes played in the ACC Tournament against Pittsburgh (3/3) ... Scored 15 points and tied her season high with four blocks in the NCAA Tournament against South Dakota State (3/19).

High School/Prior to Miami: Graduated from Caland Lyceum ... Played for CTO Amsterdam in the Women's First Division in the Netherlands ... Listed by ProspectsNation.com as a four-star recruit and the No. 14 international prospect in her class, including fifth among post players ... Named to the Women's First Division All-Star Team in 2015 and helped lead the team to the playoff semifinals ... Set the CTO Amsterdam career records for rebound and blocks, while ranking second in points and steals, as well as fourth in assists ... At the FIBA U19 World Championship in July 2015, ranked in the top five of the tournament in six different categories, finishing second in average efficiency rating (24.4) and free throw percentage (83.3), third in field goal percentage (51.8), fourth in both scoring (16.9) and rebounding (10.0) and fifth in blocks (2.1) ... Selected

Opposition Bethune-Cookma at Old Dominion at Loyola Chicago at Charlotte Milwaukee La Salle Coppin State UMass Lowell vs. Baylor vs. Indiana FIU 14 2 NC State at Virginia Pittsburgh at Clemsor Wake Forest at North Carolina Florida State at Virginia Tech Duke at Georgia Tech at Notre Dame Virginia Tech Louisville at Florida State

vs. South Dakota State 17

Hof Season / Career Highs
Points
Season: 26, vs. Indiana, 12/20/15
Career: 26, vs. Indiana, 12/20/15
ACC: 15, vs. Virginia Tech, 2/21/16

Rebounds Season: 15, at Charlotte, 11/23/15 Career: 15, at Charlotte, 11/23/15 ACC: 8, vs. Pittsburgh, 1/7/16

Acc: 8, vs. Pittsburgh, 1///16
Assists
Season: 4, vs. La Salle, 11/29/15

Career: 4, vs. La Salle, 11/29/15 ACC: 2*, vs. Duke, 2/7/16 Steals

Season: 4, vs. La Salle, 11/29/15 Career: 4, vs. La Salle, 11/29/15 ACC: 2, at Boston College, 2/4/16 Blocked Shots

Season: 4*, vs. South Dakota State, 3/19/16 Career: 4*, vs. South Dakota State, 3/19/16 ACC: 4, vs. Pittsburgh, 1/7/16

Field Goals Made
Season: 10, vs. Indiana, 12/20/15
Career: 10, vs. Indiana, 12/20/15
ACC: 5*, at Notre Dame, 2/14/16

ACC: 5°, at Notre Dame, 2/14/16
Field Goal Attempts
Season: 14+, vs. South Dakota State, 3/19/16
Career: 14+, vs. South Dakota State, 3/19/16

ACC: 10, vs. Pittsburgh, 1/7/16
Free Throws Made

Free Throws Made
Season: 9, vs. Virginia Tech, 2/21/16
Career: 9, vs. Virginia Tech, 2/21/16

ACC: 9, vs. Virginia Tech, 2/21/16
Free Throw Attempts
Season: 11, vs. Virginia Tech, 2/21/16
Caroor: 11, vs. Virginia Tech, 2/21/16

Career: 11, vs. Virginia Tech, 2/21/16 ACC: 11, vs. Virginia Tech, 2/21/16 **3-Point Field Goals Made**

Season: N/A Career: N/A

3-Point Field Goal Attempts

Season: 1+, vs. South Dakota State, 3/19/16 Career: 1+, vs. South Dakota State, 3/19/16 ACC: N/A

Minutes

Season: 32!, vs. Florida State, 3/4/16 Career: 32!, vs. Florida State, 3/4/16 ACC: 32!, vs. Florida State, 3/4/16

* Recorded more than once with most recent listed! ACC Tournament game

+ NCAA Tournament game

to the All-Star Five at the FIBA U20 European Championship Division A in July 2015 after helping the Netherlands win the bronze medal, the nation's first top-flight medal at the European Championship, regardless of age or gender ... Led all players in the tournament in field goal percentage (55.0), tied for third in double-doubles (three), ranked fourth in scoring (14.8) and finished fifth in both rebounding (7.9) and blocks (1.4) ... Finished fifth in blocks (1.1) and sixth in rebounding (7.9) at the FIBA U18 European Championship Division A in July 2014 ... Ranked fourth in field goal percentage (43.2), sixth in blocks (1.2) and seventh in offensive rebounds (3.0) at the FIBA U18 European Championship Division A in July 2013 ... Averaged a double-double with 13.7 points and 11.7 rebounds in the FIBA U16 European Championship in July 2012 ... Also participated in four other FIBA competitions from 2011-15, for a total of nine.

Personal: Full name is Emese Eva Hof ... Name is pronounced Uh-MASE-Uh HOFF ... Nickname is Mese ... Born May 29, 1996 ... Parents are Ed Hof and Lia Mourits ... Father is an ICT system analyst and mother runs a physiotherapy practice ... Has an older sister, Roos, and a younger brother, Rik ... Parents both played basketball and sister plays professionally in the Netherlands ... Major is undecided ... Favorite athlete is Elena Delle Donne of the Chicago Sky ... Best sports memory is winning the bronze medal at the 2015 U20 FIBA European Championship Division A ... Chose Miami because she felt it would help her grow on and off the court, as well as its academic quality and scenic campus ... Committed to Miami over Syracuse and Vanderbilt.

CA	REE	R ST	ATIS	STICS		Tota	ıl		3-Pc	oint		Free	Throw	S		Rebo	ounds								Scori	ing
											Pct															
201	5-16	33	12	631	19.1	117	216	.542	0	0	.000	50	81	.617	73	107	180	5.5	88	1	24	57	42	25	284	8.6
TOT	AL	33	12	631	19.1	117	216	.542	0	0	.000	50	81	.617	73	107	180	5.5	88	1	24	57	42	25	284	8.6





SARAH MORTENSEN

#12

Freshman | Guard/Forward | 6-1

Copenhagen, Denmark | Long Island Lutheran (N.Y.)

- The Denmark native and Belgian freshman Serena-Lynn Geldof represent the eighth and ninth different nations Katie Meier has had a player from at Miami (Belgium, Canada, Denmark, England, Jamaica, Lithuania, the Netherlands, Sweden and the USA)
- Swing player with deep 3-point range and a great nose for the ball
- Highly coachable, has great fundamentals and does things the right way on the court

High School/Prior to Miami: Attended Long Island Lutheran (N.Y.) High School as a senior ... Went to Falkonergården in Denmark prior to coming to the United States ... Ranked by ProspectsNation.com as a four-star recruit and the No. 15 international player in her class, including third among wings ... Led Long Island Lutheran to the AA state title game as a senior in 2015-16, as the team finished 19-5 and ranked third in the MSG Varsity tri-state (CT/NJ/NY) rankings ... Named by MSG Varsity as the Long Island Player of the Year and an All-Metro First Team pick as a senior ... Also selected as the team MVP after averaging 22.5 points, 9.5 rebounds and 3.0 assists, while shooting 57.0 percent from the field ... Averaged 14.0 points, 8.4 rebounds and 2.6 assists at the U18 European Championship Division B in July 2015 ... Recorded two double-doubles in the tournament, including posting 26 points and 13 rebounds against the host nation of Romania ... Led all players in the tournament in free throw percentage (85.7), while ranking fourth in free throws made per game (3.6), eighth in scoring and ninth in rebounding ... Tallied 14.3 points and 8.9 rebounds per game at the U16 European Championship Division B in July 2013 ... Averaged 13.7 points and 11.1 rebounds at the U16 European Championship Division B in July 2012 ... Led Denmark to the U-18 Nordic Championship title in May 2015 and was selected as the tournament MVP ... Played club basketball with BMS at both the senior and U-19 level in 2014-15 ... Named tournament MVP after the U-19 team won the Nordic Championship ... In the senior age group, averaged 18.1 points, 9.3 rebounds, 2.3 assists and shot 45.8 percent from the field, en route to earning the Talent of the Year award, given to the top young player ... Played in the Eastern European Basketball League with BMS at the U-18 level in 2013-14 and the U-17 level in 2012-13 ... Selected as an all-star both years after leading the league in scoring ... Named to the honor roll her senior year ... Three-time NBA champion Bill Wennington also attended Long Island Lutheran.

Personal: Full name is Sarah Sofie Mortensen ... Nickname is Sosa ... Born May 5, 1997 ... Parents are René and Pia Mortensen ... Father is an appraiser and mother is a secretary ... Both parents played basketball growing up ... Has an older brother, Daniel, and a younger sister, Josefine ... Brother plays basketball at Barry ... Intends to major within the arts and sciences department ... Enjoys cooking and baking ... Favorite athlete is Maya Moore because of how she plays the game and how humble and likeable she is ... Best sports memories are winning Nordic Championships with both her club team and national team ... Chose Miami because of the coaching staff, family atmosphere and the hard competition in the ACC ... Committed to Miami over Boston College, George Washington and Virginia Tech.



ADRIENNE MOTLEY

SENIOR | GUARD | 5-9

Newport News, Va. | Woodside

- Second-year team cocaptain
- In the seventh game of 2015-16, became the 24th Hurricane to reach 1,000 points and the 13th to do so in fewer than four years - One of three Hurricanes born in the Netherlands, as her parents were both stationed there with the U.S. Military (father with Air the Force, mother with the Army)
- Katie Meier's first recruit at Miami from the state of Virginia
- Consistently hits the difficult midrange jump shot and has improved her 3-point shooting, passing and defensive effort

All-Tournament Team

- Steadying force on the team who shines in bigtime moments

As a Senior (2016-17): College Sports Madness

Team ... Nancy Lieberman Award Pre-Season Watch List

2016-17 Opposition	Р	R	Α
at Kentucky	<i>P</i>	ĸ	<u></u>
vs. Albany			-
Charlotte			-
at St. John's			-
Grambling State			
Fordham/Texas Tech			
at Ohio State			
Old Dominion			
Lovola Chicago			
at FIU			_
Coppin State			_
ETSU/Maine			
Florida State			
at Pittsburgh			-
at NC State			-
Notre Dame			-
Virginia Tech	-		-
at Louisville	-		-
at Syracuse			-
North Carolina	-	-	-
Boston College	-	-	-
at Wake Forest	-		-
at Florida State	-		-
Virginia	-		-
Clemson	-		-
at Duke	-	-	-
at Virginia Tech	-	-	-
Georgia Tech	-	-	-

2015-16			
Opposition 2013-16	Р	R	Α
Wright State	13	3	3
Bethune-Cookman	7	3	4
at Old Dominion	22	4	2
at Lovola Chicago	17	3	4
at Charlotte	22	5	4
Milwaukee	17	5	3
La Salle	14	7	5
Illinois	24	6	4
Coppin State	7	2	3
UMass Lowell	18	5	2
vs. Baylor	24	1	2
vs. Indiana	18	5	4
FIU	19	3	1
NC State	5	4	2
at Virginia	5	3	1
Pittsburgh	20	2	1
at Clemson	18	4	4
Wake Forest	18	5	2
at North Carolina	20	2	3
Florida State	20	3	- 1
at Virginia Tech	17	6	- 1
Syracuse	16	4	4
at Boston College	13	0	- 1
Duke	21	1	- 1
at Georgia Tech	13	4	- 1
at Notre Dame	8	0	3
Virginia Tech	12	5	3
Louisville	12	3	- 1
at Florida State	18	7	2
vs. Pittsburgh	19	2	3
vs. Florida State	13	5	2
vs. Notre Dame	10	2	3
vs. South Dakota State	19	5	4

2014-15				2013-1	4		
Opposition	Р	R	Α	Opposition	P	R	_A
Oakland	21	6	3	North Florida	9	8	2
at Middle Tennessee	0	3	0	Richmond	0	3	3
North Florida	21	4	1	Middle Tennessee	2	3	4
Arizona State	21	3	0	at Oakland	8	3	3
Illinois State	16	4	2	Yale	4	4	2
Tulsa	17	5	0	St. Francis Brooklyn	9	4	2
Wisconsin	21	7	6	Missouri	12	4	3
Jacksonville	17	1	3	at Minnesota	2	0	1
Coppin State	10	3	5	Coppin State	8	1	5
vs. UCLA	23	3	3	at Arizona State	6	1	2
at Tulane	17	3	1	Morgan State	10	4	2
Florida A&M	12	4	5	New Mexico	18	3	2
LSU	16	5	1	Penn	17	6	2
Boston College	16	4	3	at Wake Forest	10	6	1
Notre Dame	32	7	4	Florida State	8	4	5
at Virginia Tech	22	8	0	at Virginia Tech	11	3	3
Clemson	15	4	0	at Boston College	11	5	0
at Duke	8	3	1	NC State	14	2	3
Virginia	8	3	2	at Notre Dame	10	5	1
at Louisville	18	4	2	at Clemson	14	3	1
at Pittsburgh	17	7	2	Duke	15	7	6
Virginia Tech	16	5	1	at North Carolina	27	8	2
at Florida State	14	3	4	Georgia Tech	26	3	8
at Syracuse	14	3	3	Maryland	12	2	0
Georgia Tech	18	6	1	at Florida State	10	3	0
at NC State	27	8	2	Syracuse	5	1	3
North Carolina	13	2	1	Wake Forest	15	3	4
at Wake Forest	19	3	3	at Virginia	21	7	4
Florida State	20	5	2	Pittsburgh	2	6	2
vs. Virginia	15	5	3	vs. Florida State	11	5	3
vs. Notre Dame	5	2	2	Stetson	16	5	3
vs. Washington	30	4	1				
at Iowa	18	2	1				

						- 1
		2013-1				
4		Opposition	Р	R	_A	
3		North Florida	9	8		
)		Richmond	0	3		
1		Middle Tennessee	2	3		
)		at Oakland	8	3	3	
2		Yale	4	4	2	
)		St. Francis Brooklyn	9	4		
ŝ		Missouri	12	4		
3		at Minnesota	2	0	1	
5		Coppin State	8	1	5	
3		at Arizona State	6	1	2	
4 3 0 1 0 2 0 3 3 1 1 5 1 1 5 1 1 5 1 1 5 1 1 5 1 1 5 1 1 5 1 1 5 1 1 5 1 1 5 1 1 5 1 1 5 1 1 5 1 1 5 1		Morgan State	10	4		
5		New Mexico	18	3	2	
1		Penn	17	6	2	
3		at Wake Forest	10	6	1	
4		Florida State	8	4		
)		at Virginia Tech	11	3		
)		at Boston College	11	5		
1		NC State	14	2	3	
2		at Notre Dame	10	5	1	
2		at Clemson	14	3	1	
2		Duke	15	7	6	
1		at North Carolina	27	8	2	
4		Georgia Tech	26	3	8	
3		Maryland	12	2	0	
1		at Florida State	10	3	0	
2		Syracuse	5	1	3	
D D D D D D D D D D D D D D D D D D D		Wake Forest	15	3	4	
3		at Virginia	21	7	4	
2		Pittsburgh	2	6	2	
3		vs. Florida State	11	5	3	
2		Stetson	16	5	3	
	1					1

Motley Season / Career Highs

Points

Season: 24*, vs. Baylor, 12/19/15 Career: 32, vs. Notre Dame, 1/8/15 ACC: 32, vs. Notre Dame, 1/8/15

Rebounds

Season: 7*, at Florida State, 2/28/16 Career: 8*, at NC State, 2/19/15 8*, at NC State, 2/19/15

Assists

Season: 5, vs. La Salle, 11/29/15 Career: 8, vs. Georgia Tech, 2/9/14 8, vs. Georgia Tech, 2/9/14

Steals

Season: 5!, vs. Florida State, 3/4/16 Career: 5!*, vs. Florida State, 3/4/16 ACC: 5, vs. Boston College, 1/4/15

Blocked Shots

Season: 1*, vs. Louisville, 2/25/16 Career: 1*, vs. Louisville, 2/25/16 ACC: 1*, vs. Louisville, 2/25/16

Field Goals Made

Season: 11, vs. Illinois, 12/2/15 Career: 13, vs. Notre Dame, 1/8/15 13, vs. Notre Dame, 1/8/15

Field Goal Attempts

Season: 18*, vs. Duke, 2/7/16 Career: 19, vs. Notre Dame, 1/8/15 19. vs. Notre Dame, 1/8/15

Free Throws Made

Season: 7, at North Carolina, 1/17/16 Career: 8+*, vs. Washington, 3/20/15 ACC: 8, at Virginia Tech, 1/11/15

Free Throw Attempts

Season: 9, vs. Duke, 2/7/16 Career: 10+*, vs. Washington, 3/20/15 10, vs. Notre Dame, 1/8/15

3-Point Field Goals Made

Season: 5, vs. Baylor, 12/19/15 Career: 5, vs. Baylor, 12/19/15 ACC: 4*, at Clemson, 1/10/16

3-Point Field Goal Attempts Season: 9, vs. Duke, 2/7/16

Career: 9, vs. Duke, 2/7/16 9, vs. Duke, 2/7/16

Minutes

Season: 38, at Georgia Tech, 2/11/16 Career: 43!, vs. Florida State, 3/6/14 38, at Georgia Tech, 2/11/16

* Recorded more than once with most recent listed

! ACC Tournament game

+ NCAA Tournament game

Preseason Fourth Team All-American ... Blue Ribbon Panel Preseason All-ACC Team & ACC Coaches Preseason All-ACC

As a Junior (2015-16): WBCA Coaches' All-America Team Honorable Mention & Regional Finalist ... Blue Ribbon Panel

First Team All-ACC & ACC Coaches First Team All-ACC ... Wade Watch List ... Naismith Trophy Player of the Year Early

Season Watch List ... The Dawn Staley Award Mid-Season Watch List ... Blue Ribbon Panel Preseason All-ACC Team & ACC

(11/13) ... Scored a game-high 22 points on 10-of-17 shooting at Old Dominion (11/17) ... Tallied a co-game-high 17 points, a

Coaches Preseason All-ACC Team ... College Sports Madness Preseason First Team All-ACC ... Florida Sunshine Classic Team co-captain was one of three Hurricanes to start all 33 contests ... Scored in double digits on 28 occasions, including 17 of the final 18 games, with 10 in a row to start the stretch ... Tallied 15-plus points 20 times and 20-plus eight times, the latter mark tied for fifth-most in the ACC ... Led Miami in scoring (15.7), field goals made (191), free throws made (79), free throws attempted (103), free throw percentage (min 1.5 FTA per game, 76.7) and steals (1.6) ... Ranked second among Hurricanes in 3-point percentage (36.5), 3-pointers made (58) and minutes (30.2) ... Tied for third on the team in assists (2.5) and finished fourth in field goal percentage (min. 1 FGM per game, 43.4) ... Tied for the most steals in a game (five) by a Hurricane all year ... Led or co-led Miami in scoring 19 times ... Became the 24th Hurricane to reach 1,000 career points and the 13th to do so in fewer than four years ... Finished sixth in the ACC in scoring and No. 13 in conference-only games (14.8) ... Ranked ninth in the ACC in 3-point percentage and No. 11 in conference-only action (37.0) ... Ended the season No. 10 in the ACC in free throw percentage and No. 12 in conference-only contests (78.3) ... Was No. 15 in the ACC in 3-pointers made per game (1.8) and tied for No. 11 in conference-only matchups (1.9) ... Finished No. 15 in the ACC in steals ... One of three players in the ACC to rank top 10 (or top 15) in the conference in scoring, 3-point percentage and free throw percentage and one of just two players in the top 15 of all three categories in conference-only games ... Had 13 points in the first game of the season versus Wright State

co-game-high four assists and a game-high three steals at Loyola Chicago (11/21) ... Registered a team-high 22 points and co-game-highs in assists (four) and steals (three) in the win at Charlotte (11/23) ... Recorded a game-high 17 points versus Milwaukee (11/27) ... Finished with 14 points and a team-high five assists against La Salle (11/29), as well as a co-team-high and co-season-high seven rebounds, while eclipsing 1,000 career points in the victory ... Scored a game- and season-high 24 points and grabbed six rebounds while shooting 11-of-18 against Illinois (12/2) ... Posted a game-high 18 points on 7-of-10 shooting versus UMass Lowell (12/6) ... Facing fourth-ranked Baylor, scored 18 points on 9-of-16 shooting from the floor, connecting on a career-high five 3-pointers on only seven attempts ... Had 18 points, shot 8-of-14 from the field and tied for the game lead with four assists in the win over Indiana (12/20) ... Shot 9-of-14 from the floor against FIU (12/22) and scored a team-high 19 points ... Poured in 20 points versus Pittsburgh (1/7), shooting 8-of-11 from the field and 4-of-4 at the line, becoming the fifth Hurricane to make at least four 3-pointers in a game without a miss ... Went 4-of-6 from 3-point range at Clemson to finish with a game-high 18 points ... Totaled 18 point against Wake Forest (1/14) ... Recorded a game-high 20 points and shot 7-of-8 at the stripe in the victory at North Carolina (1/17) ... Logged a game-best 20 points versus No. 14/13 Florida Staté (1/24) ... Registered a game-high 17 points and pulled down six boards at Virginia Tech (1/28) ... Posted a co-game-high 16 points and a game-high four assists against eventual NCAA runner-up Syracuse (2/1) ... Had 13 points at Boston College (2/4) ... Tallied a game-high 21 points in the victory over Duke (2/7) ... Scored 13 points in a season-high 38 minutes at Georgia Tech (2/11), her 10th game in a row with over a dozen points ... Logged 12 points against Virginia Tech (2/21) ... Registered a team-best 12 points versus No. 10/10 Louisville (12/25) ... Scored 18 points at No. 12/12 Florida State (2/28) ... Shot 8-of-14 in the Hurricanes' ACC Tournament against Pittsburgh (3/3) to finish with a game-high 19 points ... Scored 13 points and came away with a game-high five steals to tie her career best in the ACC Tournament quarterfinal win over No. 14/10 Florida State (3/4) ... Notched 10 points versus Notre Dame (3/5) in the ACC Tournament semifinals ... Recorded a co-game-high 19 points in the NCAA Tournament against South Dakota State (3/19).

Continued on page 20

ADRIENNE MOTLEY



As a Sophomore (2014-15): Blue Ribbon Panel First Team All-ACC & ACC Coaches First Team All-ACC ... College Sports Madness First Team All-ACC ... espnW National Player of the Week (1/12/15) ... ACC Player of the Week (1/12/15) ... Miami Thanksgiving Tournament MVP ... Tulane/DoubleTree Classic MVP ... Miami Holiday Tournament MVP

One of two Hurricanes to start all 33 games and posted double figures 29 times, with 15-plus on 24 occasions ... Led the team in field goals made (214), field goal percentage (49.2), free throws made (94), free throw percentage (min. 1 FTA per game, 76.4) and steals (47) ... Ranked first on Miami in points (16.9) and minutes (31.4) per game, as well as third in rebounds (4.2) and assists (2.1) ... Finished fifth in the ACC in scoring, No. 11 in free throw percentage, No. 11 in field goal percentage and 15th in 3-point percentage, as the only player in the conference top 12 in the first three categories or top 15 in all four ... Ranked eighth in the NCAA among guards in field goal percentage and No. 11 among players under six-foot ... Scored a team-high 21 points, grabbed six rebounds and tied for a game-best three steals in the season-opening win over Oakland (11/14) ... Led all players with 21 points in just 22 minutes on 8-of-10 shooting against North Florida (11/21) ... Scored a game-high 21 points against Arizona State (11/25) ... Tied for the game lead with 16 points in only 18 minutes on 7-of-9 shooting in Miami's victory over Illinois State (11/28) ... Tied for a game-high 17 points in the Miami Thanksgiving Tournament championship game win against Tulsa (11/29) ... Led all players in points (21), rebounds (seven) and assists (six) in the win over Wisconsin (12/4) ... Posted game highs in points (17) and assists (three) against Jacksonville (12/6) ... In the victory over Coppin State (12/13), tied for game highs with five assists and three steals ... Scored 23 points and shot 7-of-7 at the free throw line in Miami's victory against UCLA (12/18) ... Posted 17 points at Tulane (12/19), scoring in double digits for the 10th straight game ... Recorded five assists in the win over Florida A&M (12/28) ... Posted a team-high 16 points in the Miami Holiday Tournament championship game win over LSU (12/29) ... Recorded 16 points and a career-high five steals against Boston College (1/4) ... Set career highs in points (32), field goals made (13), field goals attempted (19) and free throws attempted (10) in Miami's win over fourth-ranked Notre Dame (1/8), and also matched her then-career high in minutes (36) and then-season high in rebounds (seven) as well as led the team with four assists ... Scored a game-high 22 points and equaled a career high with eight rebounds at Virginia Tech (1/11) ... Scored 15 points in Miami's win over Clemson (1/15), her fifth consecutive game with 15-plus points ... Led the team with 18 points on 8-of-12 shooting at fourth-ranked Louisville (1/25) ... Netted 17 points and grabbed seven rebounds at Pittsburgh (2/1) ... Scored a game-high 16 points in the win over Virginia Tech (2/5) ... Had a team-high four assists and a game-high three steals at No. 9/8 Florida State (2/8) ... Posted 14 points in the victory at No. 23/22 Syracuse (2/12) ... Led all players with 18 points against Georgia Tech (2/15) and tied for the team high with six rebounds ... Scored a game-high 27 points, including 17 in the first half, on 11-of-16 shooting at NC State (2/19) and equaled her career bests with three made 3-pointers, 37 minutes played and a team-high-tying eight rebounds ... Scored 13 points against No. 17/14 North Carolina (2/22) and also played a career-high-tying 37 minutes for the third game in a row ... Poured in a game-high 19 points at Wake Forest (2/26), plus set a career high with four made 3-pointers and tied for the team lead with three assists ... Led all scorers with 20 points against No. 9/8 Florida State (3/1), her 10th game with 20-plus points on the season ... Scored a game-high 15 points, her 28th straight outing with eight-plus points, and tied for the game lead with three assists in the victory over Virginia (3/5) in the ACC Tournament ... Garnered "Performance of the Day" honors from espnW on the first day of the NCAA Tournament after scoring a school NCAA Tournament record 30 points in Miami's first round victory against sixth-seeded Washington (3/20) to lead all scorers across all games on the day, and also shot 8-of-10 at the free throw line, both marks tying season highs ... Made her mark in Miami's NCAA Tournament record books against Washington, finishing tied for second in field goals made with 10 and free throws made, tied for fifth in free throws attempted, seventh in field goal percentage (min. 10 FGA) at 55.6 percent (10-of-18), ninth in free throw percentage (min. 6 FTA), and becoming one of three players to make multiple 3-pointers without a miss ... Scored 18 points, including 14 in a stretch of six-and-a-half minutes in the second half, in the second round of the NCAA Tournament at No. 3 seed lowa (3/22) and her eight made field goals tied for the ninth-most in NCAA Tournament play in program history.

As a Freshman (2013-14): Blue Ribbon Panel ACC All-Freshman Team & ACC Coaches ACC All-Freshman Team ... All-ACC Academic Team ... ACC Rookie of the Week (2/3/14)

Started 28 of 31 games played ... Averaged team-leading 11.1 points, 3.9 rebounds, 2.6 assists in 29.3 minutes per game ... Totaled 343 points, 122 rebounds, 82 assists and 908 minutes ... Hit 44.4 percent of shots (128-288) from field, 30.0 percent (21-70) of shots from three and 72.5 percent (66-91) of shots at free throw line ... Started all 16 ACC games ... In ACC play averaged team-best 13.2 points and 4.3 rebounds in 31.1 minutes ... Totaled 211 points, team-high 43 assists and 68 rebounds ... Connected on 48.5 percent (79-of-163) from field, 38.9 percent (14-of-36) from three and 70.9 percent (39-of-55) at free throw line ... Reached double-figures in 10 straight ACC games from 1/9/14 to 1/16/14 ... Reached double-figures scoring in all but three ACC games ... Led the team in scoring in nine games ... Finished fifth among freshman in ACC play with 13.2 ppg ... Averaged impressive 15.8 ppg against top-10 opponents (Notre Dame, Duke, North Carolina, Maryland) ... Season highs: 26 points at No. 6 North Carolina, 2/2/14; 8 rebounds at No. 6 North Carolina, 2/2/14; 4 steals vs. Wake Forest 2/23/14; 36 minutes vs. Georgia Tech, 2/9/14.

High School: Graduated from Woodside High School ... Ranked as the No. 27 overall player in the nation and seventh at her position by ESPN HoopGurlz ... TCIS Player of the Year ... Named TCIS First Team All-Conference ... Named 2011, 2012 and 2013 Peninsula District Player of the Year ... 2012 and 2013 Gatorade Player of the Year Finalist ... 2012 and 2013 first team all-state ... Nominee for 2013 McDonald's All-American Game ... Rated No. 27 overall and No. 7 guard in 2013 ESPN HoopGurlz rankings ... Recipient of 2013 Peninsula Sports Club Award, Outstanding High School Female Athlete of the Year ... 2012 Virginia Co-Player of the Year ... 2011-12 Eastern Region Player of the Year.

Personal: Born Sept. 27, 1995, in Amsterdam, Netherlands ... Moved to the United States at age two ... Hobbies include listening to music ... Majoring in electronic media ... Held summer jobs at Hampton University communications program and as youth league coach ... Names Rajon Rondo as athletic role model ... Her uncle, Kenny Harris, played basketball at VCU ... Daughter of Adrian and Norma Motley ... Has two sisters, Nikesha Williams and Dominique Mason.

CAREE Year	GP	GS	Min	Avg		FGA			FGA	Pct	FT		Pct		Def		Avg								Avg
2013-14	31	28	908	29.3	128	288	.444	21	70	.300	66	91	.725	49	73	122	3.9	69	1	82	64	5	39	343	11.1
2014-15	33	33	1035	31.4	214	435	.492	35	99	.354	94	123	.764	43	96	139	4.2	56	0	68	55	3	47	557	16.9
2015-16	33	33	1001	30.3	191	440	.434	58	159	.365	79	103	.767	56	63	119	3.6	53	0	84	51	2	53	519	15.7
TOTAL	97	94	2944	30.4	533	1163	.458	114	328	.346	239	317	.754	148	232	380	3.9	178	1	234	170	10	139	1419	14.6



NEYDJA **P**ETITHOMME

JUNIOR | GUARD | 5-8

Boca Raton, Fla. | Auburn | Grandview Prep

- Joined Miami for the 2016 spring semester and, in accordance with NCAA transfer rules, will be eligible to begin playing after final exams in December of 2016
- Most local player on the Miami roster, hailing from Palm Beach County
- Speedy guard who plays the game at a great pace
- Defends with toughness and effort

As a Sophomore (2015-16): Transferred from Auburn University after the fall semester ... Sat out season due to NCAA transfer rules.

As a Freshman at Auburn (2014-15): Played in all 31 games. starting the final 16 ... Scored in double digits five times ... Led the Tigers in assists per game (3.2) and finished third in steals (38) ... Also ranked fifth on the team in points per game (5.5) ... Made her college debut against Troy (11/14), tallying six points, five assists and four rebounds in 21 minutes ... Recorded 11 points and connected on a season-high three

3-pointers against Southeastern Louisiana (12/4) ... Scored 10 points and tallied

a season-best eight assists at FIU (12/29) ... Posted 10 points her first-career conference game at topranked South Carolina (1/2) ... Logged five assists in the first start of her career at No. 10/11 Kentucky (1/8) ... Scored 11 points against No. 18/20 Mississippi State (1/26) ... Posted eight points and pulled down a season-high nine rebounds at Missouri (2/8) ... Tallied nine points in a season-high-tying 30 minutes of action at Vanderbilt (2/26) ... Notched a season-high 12 points at Alabama (3/1).

High School: Graduated from Grandview Preparatory School ... Played varsity basketball at American Heritage (Delray Beach) School in eighth and ninth grade ... Rated as a three-star prospect and a top-20 quard recruit by ESPN HoopGurlz ... McDonald's All-American Game nominee ... Grandview Prep's all-time leader in points, assists and steals ... Scored over 1,800 points in her career ... Four-time team captain and four-time district champion ... As a senior year, helped team to the class 2A state title, the first in school history ... Named MVP of the state final ... Tabbed as an FABC First Team All-State selection

as a senior ... Chosen as the Palm Beach Post Small Schools Player of the Year as a junior ... Selected as the Sun Sentinel 5A-2A Player of the Year as a sophomore after leading the team to the first of three consecutive 2A state semifinal trips ... Four-time Sun Sentinel All-County selection, including as an eighth grader ... Participated in the 2011 USA U16 National Team Trials in Colorado Springs, Colo. ... Member of the Spanish National Honor Society, chess club and debate club.

Personal: Full name is Neydja D'Jenay Petithomme ... Name is pronounced NEE-Zhuh PET-Ee-Home ... Parents are Dr. Yveny Petithomme II and Junette Petithomme ... Father is a doctor and mother is a nurse ... Has a younger brother, Yveny III ... Majoring in broadcast journalism ... Career goal is to be a television anchor or broadcaster ... Enjoys playing the piano and volunteering at her church ... Favorite athlete is Chris Paul because of his finesse, smooth style of play ... Best sports memory is winning the state championship as a high school senior ... Chose Miami because of its great academics, quality of its conference and the coaching staff.

2016-17			
Opposition	Ρ	R	<u>A</u>
at Kentucky	-	-	-
vs. Albany	-	-	-
Charlotte	-	-	-
at St. John's	-	-	-
Grambling State	-	-	-
Fordham/Texas Tech	-	-	-
at Ohio State	-	-	-
Old Dominion	-	-	-
Loyola Chicago	-	-	-
at FIU	-	-	-
Coppin State	-	-	-
ETSU/Maine	-	-	-
Florida State	-	-	-
at Pittsburgh	-	-	-
at NC State	-	-	-
Notre Dame	-	-	-
Virginia Tech	-	-	-
at Louisville	-	-	-
at Syracuse	-	-	-
North Carolina	-	-	-
Boston College	-	-	-
at Wake Forest	-	-	-
at Florida State	-	-	-
Virginia	-	-	-
Clemson	-	-	-
at Duke	-	-	-
at Virginia Tech	-	-	-
Georgia Tech	-	-	-

2014-15 (at Aul			
Opposition	Р	R	_A
Troy	6	4	5
Grambling State	4	3	5
FGCU	7	0	5 1 2
at Virginia	5	1	
at Winthrop	0	2	4
Marquette	8	1	3
Southeastern Louisiana		3	6
Samford	9	1	1
Savannah State	4	1	1
at St. John's	0	0	0
at SMU	0	0	4
at FIU	10	4	8
vs. Hampton	0	1	1
at South Carolina	10	4	3
Florida	7	1	3
at Kentucky	4	3	5
Georgia	9	2	4
Tennessee	0	1	3
at Alabama	5	3	3
Mississippi State	11	0	3
at Arkansas	1	0	3 2
at Texas A&M	6	1	2
LSU	0	2	0
at Missouri	8	9	5
Arkansas	7	2	1
Ole Miss	2	4	2
at Georgia	4	5	6
at Vanderbilt	9	3	3
Alabama	12	3	5
vs. Florida	8	1	4
vs. Texas A&M	4	1	2

Petitnomme Season / Career Highs
(Recorded at Auburn University)
Points
Season: N/A
Career: 12, vs. Alabama, 3/1/15
Rebounds

Career: 9, at Missouri, 2/8/15 Assists Season: N/A

Career: 8, at FIU, 12/29/14 Steals Season: N/A

Season: N/A

Career: 4, vs. Grambling State, 11/17/14 **Blocked Shots**

Season: N/A Career: 1*, at Missouri, 2/8/15

Field Goals Made Season: N/A

Career: 5, vs. Mississippi State, 1/26/15 Field Goal Attempts

Season: N/A Career: 13, vs. Mississippi State, 1/26/15

Free Throws Made Season: N/A

Career: 4=, vs. Florida, 3/4/15 Free Throw Attempts

Season: N/A Career: 7, vs. Alabama, 3/1/15

3-Point Field Goals Made

Season: N/A

Career: 3, vs. SE Lousiana, 12/4/14
3-Point Field Goal Attempts Season: N/A

Career: 5*, vs. Arkansas, 2/15/15 Minutes

Season: N/A Career: 30*, at Vanderbilt, 2/26/15

* Recorded more than once with most recent listed = SEC Tournament game

CAREE	R ST	ATIS	TICS		Tota	ıl		3-Pc	oint		Free	Throw	S		Rebo	ounds								Scoi	ring
Year	GP	GS	Min	Avg	FG	FGA	Pct	FG	FGA	Pct	FT	FTA	Pct	Off	Def	Tot	Avg	PF	FO	Ast	TO	Blk	Stl	Pts	Avg
2014-15*	31	16	683	22.0	67	206	.325	19	66	.288	18	39	.462	13	53	66	2.1	40	0	98	87	3	38	171	5.5
2015-16	DNI)																							
TOTAL	31	16	683	22.0	67	206	.325	19	66	.288	18	39	.462	13	53	66	2.1	40	0	98	87	3	38	171	5.5
* - at Aul	burn l	Jnive	rsity																						



KHAILA PRATHER

JUNIOR | FORWARD | 6-1



Upper Marlboro, Md. | Riverdale Baptist

Opposition

at Kentucky

vs. Albany Charlotte at St. John's

- Member of the UM Student-Athlete Advisory Committee (SAAC) Executive Board
- Possesses the length and energy typically seen on successful Miami teams
- A tremendous leader who is incredibly intelligent, plays with high mental energy and can defend anywhere on the floor

As a Sophomore (2015-16): Played in all 33 games and earned a pair of starts ... Averaged 1.9 points and 2.7 rebounds ... Finished fifth on the team in both blocked shots (nine) and offensive rebounds (38) ... Scored four points and grabbed six rebounds in 20 minutes against Bethune-Cookman (11/15) ... Tallied six points and made both of her free throw attempts versus Milwaukee (11/27) ... Led all players with eight rebounds in Miami's win over UMass Lowell (12/6) ... Recorded six boards and attempted a career-high six free

ly Gambling State Fordham/Texas Tech at Ohio State old Dominion Loyola Chicago at FIU Coppin State ETSU/Maine Florida State at Pitrisburgh at NC State Notre Dame Virginia Tech at Louisville at Louisville at Syracuse North Carolina Boston College at Wake Forest at Florida State at Pitrisburgh at NC State North Carolina Boston College at Wake Forest at Florida State virginia Clemson at Duke Corgista Common College at Wake Forest at Florida State virginia Clemson at Duke Georgia Tech College at Wake Forest at Duke Corgista Clemson at Corgista Clemson at Clems

Wright State Bethune-Cookman at Old Dominion at Loyola Chicago at Charlotte Coppin State UMass Lowell vs. Baylor vs. Indiana NC State at Virginia Pittsburgh at Clemson Wake Forest at North Carolina Florida State at Virginia Tech at Boston College at Georgia Tech at Notre Dame Virginia Tech at Florida State vs. Florida State vs. Notre Dame vs. South Dakota State

Oakland at Middle Teni North Florida Arizona State Illinois State Tulsa Wisconsin Jacksonville Coppin State vs. UCLA at Tulane Florida A&M Boston College at Virginia Tech Clemson at Duke Virginia at Louisville at Pittsburg Virginia Tech 2 10 at Florida State at Syracuse Georgia Tech at NC State North Carolina at Wake Forest Florida State vs. Virginia vs. Notre Dame vs. Washington at Iowa

Oppositio.

players with eight rebounds in Miami's win over UMass Lowell (12/6) ... Recorded six boards and attempted a career-high six free throws against FIU (12/22) ... Pulled down seven rebounds in a coseason-high 21 minutes in the Hurricanes' victory at North Carolina (1/17) ... Blocked two shots at Boston College (2/4) ... Logged six

points on 3-of-4 shooting to go along with a team-best six rebounds, a game- and career-high three blocked shots and a co-game-high, career-high-tying three steals at third-ranked Notre Dame (3/5) ... Made the first start of her career in an overtime win versus Virginia Tech (2/21) and scored Miami's first basket of the game ... Also received the starting nod against No. 10/10 Louisville (2/25).

As a Freshman (2014-15): Played in all 33 games and ranked third on the team with 15 blocked shots ... Grabbed 105 rebounds on the season ... Made her Miami debut against Oakland (11/14), scoring four points in the game ... Had a then-career-best six rebounds in 13 minutes in the win over North Florida (11/21) to tie for the game high ... Grabbed five rebounds against Illinois State (11/28) ... Her five rebounds in 11 minutes against Jacksonville (12/6) tied for the game high ... Set career highs with six points and three made field goals against Florida A&M (12/28), also grabbing five rebounds in the game ... Matched career highs with six points, a team-high six rebounds, three made field goals and two steals in the Miami Holiday Tournament championship game against LSU (12/29) ... Blocked multiple shots for the first time in her career in the win over Boston College (1/4) ... Matched a then-career high with six rebounds in 20 minutes of action at Virginia Tech (1/11) ... Set a then-career high with 23 minutes played against Virginia (1/21) and also equaled her then-career best with six rebounds ... Blocked two shots at fourth-ranked Louisville (1/25), tying her season best ... Recorded multiple assists for the first time in her career against Virginia Tech (2/5) and also equaled her season high with two blocks ... Grabbed a team-leading, career-high 10 rebounds at No. 9/8 Florida State (2/8) and also played a career-high 27 minutes in the game.

Career: 6*, at Notre Dame, 2/14/16 6, at Notre Dame, 2/14/16 Rebounds Season: 8, vs. UMass Lowell, 12/6/15 Career: 10, at Florida State, 2/8/15 10. at Florida State, 2/8/15 Season: 1*, at Notre Dame, 2/14/16 Career: 2, vs. Virginia Tech, 2/5/15 2, vs. Virginia Tech, 2/5/15 Steals Season: 3. at Notre Dame. 2/14/16 Career: 3, at Notre Dame, 2/14/16 at Notre Dame, 2/14/16 Blocked Shots Season: 3, at Notre Dame, 2/14/16 Career: 3, at Notre Dame, 2/14/16 ACC: 3, at Notre Dame, 2/14/16 Field Goals Made Season: 3*, at Notre Dame, 2/14/16 Career: 3*, at Notre Dame, 2/14/16 ACC: 3, at Notre Dame, 2/14/16 **Field Goal Attempts** Season: 7, at Old Dominion, 11/17/15 Career: 7, at Old Dominion, 11/17/15 5, at North Carolina, 1/17/16 Free Throws Made Season: 3*, vs. NC State, 12/30/15 Career: 3*, vs. NC State, 12/30/15 ACC: 3, vs. NC State, 12/30/15 Free Throw Attempts Season: 6, vs. FIU, 12/22/15 Career: 6, vs. FIU, 12/22/15 4*, vs. Pittsburgh, 1/7/16 3-Point Field Goals Made Season: N/A Career: N/A 3-Point Field Goal Attempts Season: N/A Career: N/A N/A Minutes Season: 21*, at Notre Dame, 2/14/16 Career: 27, at Florida State, 2/8/15

27. at Florida State, 2/8/15

* Recorded more than once with most recent listed

Prather Season / Career Highs

Season: 6*, at Notre Dame, 2/14/16

High School: Graduated from Riverdale Baptist School ... Averaged 12 points, 12 rebounds and 2.5 blocks as a senior, and her team was ranked No. 10 by ESPN ... Won the Dick's Sporting Goods High School National Tournament at Madison Square Garden as a senior and the National Association of Christian Athletes championship ... McDonald's All-American Game nominee and MVP of the 2014 Roundball Classic ... Selected to the All-*Gazette* Second Team as a senior ... As a junior at North Point High School, helped the team to a 4A state title and the first undefeated season in school history at 27-0, finishing No. 25 in the ESPN rankings ... Started every game of her high school basketball career ... Received two varsity letters in cross country and two in track and field ... Won the Minds in Motion Scholar Award and the Scholar Athlete Award at North Point ... Riverdale Baptist Distinguished Honor Roll as a senior, North Point Highest Honors and Honor Roll the prior three years ... Member of the National Honor Society ... Three-year WNBA veteran Tianna Hawkins also attended Riverdale Baptist.

Personal: Full name is Khaila Alese Prather ... Name is pronounced KAY-Luh PRAY-Thur ... Nicknames are "KP" and "KK" ... Born June 21, 1996 ... Parents are Craig and Susan Prather ... Has an older brother, Craig, Jr. ... Father is a captain in the U.S. Navy and played basketball at the U.S. Naval Academy, where he was a teammate of eventual NBA Hall of Famer David Robinson on the 1986-87 team that went 30-5 ... Career goal is to be a pediatrician ... Enjoys writing poetry and reading ... Athletic role models are Elena Delle Donne of the Chicago Sky and Candace Parker of the Los Angeles Sparks.

CAREE	R ST	ATIS	STICS		Tota	1		3-P	oint		Free	: Throw	S		Rebo	ounds								Scor	ring
																									Avg
2014-15	33	0	393	11.9	22	69	.319	0	0	.000	17	36	.472	41	64	105	3.2	61	0	7	30	15	11	61	1.8
2015-16	33	2	351	10.6	24	67	.358	0	0	.000	14	35	.400	38	50	88	2.7	48	0	5	40	9	16	62	1.9
TOTAL	66	2	744	11.3	46	136	.338	0	0	.000	31	71	.437	79	114	193	2.9	109	0	12	70	24	27	123	1.9



Jessica Thomas

SENIOR | GUARD | 5-6



Gainesville, Fla. | Buchholz

- Second-year eam co-captain
- Tied for second in assists per game (5.0), tied for second in 3-pointers made (11) and tied for fourth in 3-point percentage (61.1 11-of-18) percent. at the 2016 ACC Tournament
- Motor of the team who provides the fuel and the spark, and challenges her teammates vocally
- Has developed into a triple-threat point quard

2016-17			
Opposition	Р	R	_
at Kentucky	-	-	
vs. Albany	-	-	
Charlotte	-	-	
at St. John's	-	-	
Grambling State	-	-	
Fordham/Texas Tech	-	-	
at Ohio State	-	-	
Old Dominion	-	-	
Loyola Chicago	-	-	
at FIU	-	-	
Coppin State	-	-	
ETSU/Maine	-	-	
Florida State	-	-	
at Pittsburgh	-	-	
at NC State	-	-	
Notre Dame	-	-	
Virginia Tech	-	-	
at Louisville	-	-	
at Syracuse	-	-	
North Carolina	-	-	
Boston College	-	-	
at Wake Forest	-	-	
at Florida State	-	-	
Virginia	-	-	
Clemson	-	-	
at Duke	-	-	
at Virginia Tech	-	-	
Georgia Tech	-	-	

Opposition	2015-16			
Bethune-Cookman 3		Ρ		
at Old Dominion				
at Loyola Chicago 17 5 at Charlotte 11 3 5 at Charlotte 11 3 5 at Charlotte 12 0 1	Bethune-Cookman			
at Charlotte	at Old Dominion			
Milwaukee 9 3 La Salle 12 0 12 0 1 12 0 1 12 0 1 12 0 1 12 1 12 1 12 1 12 1 1				
La Salle 12 0 Illinois 55 4 Coppin State 16 0 UMass Lowell 8 1 Vs. Baylor 18 4 Vs. Indiana 14 2 FIU 15 6 NC State 14 5 at Virginia 12 2 Hittsburgh 9 4 at Clemson 13 4 Wake Forest 12 2 at North Carolina 13 5 Florida State 9 3 at Virginia Tech 14 7 Syracuse 5 5 at Boston College 14 6 Duke 13 5 at Georgia Tech 10 4 at Notre Dame 12 4 Virginia Tech 7 5 Louisville 3 4 Virginia Tech 7 5 Louisville 9 4 at Florida State 14 2 Vs. Pittsburgh 6 4 vs. Florida State 14 2 Vs. Florida State 14 5 Vs. Florida State 17 3				
Illinois 15 4 Coppin State 16 0 16 0 17 18 18 19 19 19 19 19 19				
Coppin State				
UMass Lowell				
vs. Baylor 18 4 vs. Indiana 14 2 rs. Indiana 14 2 FIU 15 6 NC State 14 5 at Virginia 12 2 Pittsburgh 9 4 td Clemson 13 4 Wake Forest 12 2 at North Carolina 13 5 Florida State 9 3 at Virginia Tech 14 7 Syracuse 5 5 at Boston College 14 6 Duke 13 5 at Georgia Tech 10 4 at Notre Dame 12 4 vs. Pittsburgh 6 4 vs. Florida State 14 2 vs. Pittsburgh 6 4 vs. Florida State 14 2 vs. Pittsburgh 6 4 vs. Florida State 14 2 vs. Florida State 17 3				
vs. Indiana 14 2 FIU 15 6 NC State 14 5 at Virginia 12 2 At Clemson 13 4 Wake Forest 12 2 at North Carolina 13 5 Florida State 9 3 at Virginia Tech 14 7 Syracuse 5 5 at Boston College 14 6 Duke 13 5 at Georgia Tech 10 4 at Notre Dame 12 4 Virginia Tech 7 5 Louisville 12 4 vs. Florida State 14 2 vs. Florida State 14 2 vs. Florida State 14 2 vs. Florida State 14 5 vs. Florida State 15 vs. Notre Dame 17 3	UMass Lowell			
FIU 15 6 NC State 14 5 PIT STATE 15 6 NC State 14 5 PIT STATE 15 6 NC State 15 6 NC State 15 6 NC State 16 7 NC State 16 7 NC State 17 7 NC STATE 16 7 NC STATE 16 7 NC STATE 16 7 NC STATE 17 8 NC STATE 15 7 NC STATE 16 7 NC ST				
NC State				
at Virginia 12 2 Pittsburgh 9 4 4 4 4 4 4 4 4 4 4 4 5 4 5 4 4 5 4 5		15		
Pittsburgh	NC State			
at Clemson 13 4 Wake Forest 12 2 at North Carolina 13 5 Florida State 9 3 at Virginia Tech 14 7 Syracuse 5 5 at Boston College 14 6 Duke 13 5 at Georgia Tech 10 4 at Notre Dame 12 4 Virginia Tech 7 5 Louisville 9 4 us. Florida State 14 2 vs. Fltsburgh 6 4 vs. Florida State 21 5 vs. Notre Dame 17 3	at Virginia	12		
Wake Forest 12 2 at North Carolina 13 5 Florida State 9 3 at Virginia Tech 14 7 Syracuse 5 5 at Boston College 14 6 Duke 13 5 at Georgia Tech 10 4 at Notre Dame 12 4 Virginia Tech 7 5 Louisville 9 4 at Florida State 14 2 vs. Pittsburgh 6 4 vs. Rotro Dame 17 3	Pittsburgh	9		
at North Carolina 13 5 Florida State 9 3 Art Virginia Tech 14 7 Syracuse 5 5 At Boston College 14 6 Duke 13 5 At Occopia Tech 10 4 Virginia Tech 7 5 Louisville 9 9 Aus Florida State 14 2 vs. Pittsburgh 6 4 vs. Florida State 21 5 vs. Notre Dame 17 3		13	4	
Florida State	Wake Forest	12		
at Virginia Tech 14 7 Syracuse 5 5 at Boston College 14 6 Duke 13 5 at Georgia Tech 10 4 Virginia Tech 7 5 Louisville 9 4 tar Florida State 14 2 vs. Pittsburgh 6 4 vs. Florida State 21 5 vs. Notre Dame 17 3				
Syracuse				
at Boston College 14 6 Duke 13 5 at Georgia Tech 10 4 at Notre Dame 12 4 Virginia Tech 7 5 Louisville 9 4 ta Florida State 14 2 vs. Pittsburgh 6 4 vs. Florida State 21 5 vs. Notre Dame 17 3	at Virginia Tech			
Duke 13 5 at Georgia Tech 10 4 at Notro Dame 12 4 Virginia Tech 7 5 Louisville 9 4 4 2 vs. Pittsburgh 6 4 4 2 vs. Florida State 21 5 vs. Notro Dame 17 3				
at Georgia Tech 10 4 at Notre Dame 12 4 Virginia Tech 7 5 Louisville 9 4 at Florida State 14 2 vs. Pittsburgh 6 4 vs. Florida State 21 5 vs. Notre Dame 17 3				
at Notre Dame 12 4 Virginia Tech 7 5 Louisville 9 4 at Florida State 14 2 vs. Pittsburgh 6 4 vs. Florida State 21 5 vs. Notre Dame 17 3	Duke			
Virginia Tech 7 5 Louisville 9 4 at Florida State 14 2 vs. Pittsburgh 6 4 vs. Florida State 21 5 vs. Notre Dame 17 3				
Louisville 9 4 at Florida State 14 2 vs. Pittsburgh 6 4 vs. Florida State 21 5 vs. Notre Dame 17 3	at Notre Dame			
at Florida State 14 2 vs. Pittsburgh 6 4 vs. Florida State 21 5 vs. Notre Dame 17 3				
vs. Pittsburgh 6 4 vs. Florida State 21 5 vs. Notre Dame 17 3				
vs. Florida State 21 5 vs. Notre Dame 17 3				
vs. Notre Dame 17 3				
vs. South Dakota State 7 5		17		
	vs. South Dakota State	7	5	

Opposition Opposition	Р		
		R	_/
Oakland	7	2	4
at Middle Tennessee	17	2	(
North Florida	11	3	
Arizona State	5	0	- 1
Illinois State	14	1	-
Tulsa	10	4	
Wisconsin	5	1	
Jacksonville	13	5	
Coppin State	8	2	
vs. UCLA	0	2	
at Tulane	5	3	
Florida A&M	11	0	
LSU	9	1	
Boston College	12	4	3
Notre Dame	2	2	
at Virginia Tech	9	1	
Clemson	9	2	(
at Duke	8	2	3
Virginia	18	0	- 2
at Louisville	8	4	3
at Pittsburgh	7	3	(
Virginia Tech	2	3	(
at Florida State	14	3	
at Syracuse	8	4	-
Georgia Tech	5	3	- 2
at NC State	0	2	
North Carolina	12	9	
at Wake Forest	4	5	
Florida State	3	0	
vs. Virginia	8	5	-
vs. Notre Dame	24	3	
vs. Washington	19	6	
vs. lowa	20	1	

Opposition	Р	R	Α
North Florida	13	2	2
Richmond	10	4	1
Middle Tennessee	11	4	2
at Oakland	15	5	6
Yale	10	2	3
St. Francis Brooklyn	7	2	2
Missouri	3	1	0
at Minnesota	0	1	0
Coppin State	4	2	0
at Arizona State	10	2	-1
Morgan State	2	4	3
New Mexico	2	1	-1
Penn	3	1	2
at Wake Forest	4	4	0
Florida State	0	1	- 1
at Virginia Tech	9	3	2
at Boston College	4	0	-1
NC State	5	0	- 1
at Notre Dame	7	2	3 2 2
at Clemson	11	3	2
Duke	0	2	2
at North Carolina	4	3	5
Georgia Tech	11	3	4
Maryland	0	0	0
at Florida State	0	1	0
Syracuse	2	0	0
Wake Forest	0	0	0
at Virginia	3	2	0
Pittsburgh	0	0	-1
	6	1	2
vs. Florida State	O		3

Thomas Season / Career Highs

Points Season: 21!, vs. Florida State, 3/4/16

Career: 24!, vs. Notre Dame, 3/6/15 ACC: 18, vs. Virginia, 1/21/15

Rebounds

Season: 7. at Virginia Tech. 1/28/16 Career: 9, vs. North Carolina, 2/22/15 9, vs. North Carolina, 2/22/15

Assists

Season: 7, at Clemson, 1/10/16 Career: 7*, at Clemson, 1/10/16 ACC: 7*, at Clemson, 1/10/16

Steals

Season: 5, vs. Illinois, 12/2/15 Career: 5*, vs. Illinois, 12/2/15 4, vs. Virginia, 1/21/15

Blocked Shots

Season: 2*, vs. Florida State, 3/4/16 Career: 2*, vs. Florida State, 3/4/16 ACC: 1*, vs. Louisville, 2/25/16

Field Goals Made

Season: 8!, vs. Florida State, 3/4/16 Career: 9!, vs. Notre Dame, 3/6/15 6, vs. Virginia, 1/21/15

Field Goal Attempts

Season: 17, at North Carolina, 1/17/16 Career: 22+, at Iowa, 3/22/15 17, at North Carolina, 1/17/16

Free Throws Made

Season: 8, at Boston College, 2/4/16 Career: 8, at Boston College, 2/4/16 8, at Boston College, 2/4/16

Free Throw Attempts

Season: 9, at Boston College, 2/4/16 Career: 10+, vs. Washington, 3/20/15 9, at Boston College, 2/4/16

3-Point Field Goals Made

Season: 5!*, vs. Notre Dame, 3/5/16 Career: 5!*, vs. Notre Dame, 3/5/16 4. vs. Duke, 2/7/16

3-Point Field Goal Attempts

Season: 10, at North Carolina, 1/17/16 Career: 11+~, at Iowa, 3/22/15 10, at North Carolina, 1/17/16

Minutes

Season: 39!, vs. Notre Dame, 3/5/16 Career: 39!, vs. Notre Dame, 3/5/16 38. vs. Duke. 2/7/16

* Recorded more than once with most recent listed

! ACC Tournament game

+ NCAA Tournament game

~ Program NCAA Tournament record

As a Junior (2015-16): ACC All-Tournament Second Team ... All-ACC Academic Team ... Florida Sunshine Classic All-Tournament Team

Team co-captain was one of three Miami players to start all 33 games ... Scored in double figures 22 times, with 15-plus points on eight occasions, and had five-plus assists 11 times ... Led the Hurricanes in assists (3.6), 3-pointers made (64) and minutes (31.6) ... Ranked second on the team in scoring (11.7), steals (1.5) and field goals made (139) ... Finished third on Miami in 3-point percentage (35.4), free throws made (45) and defensive rebounding (3.3), plus fourth in rebounding (3.7) ... Tied for the most steals in a game (five) by a Hurricane all season ... Logged the ninth-most 3-point field goal attempts (181) in a single season in program history ... Finished second in the ACC and No. 56 in Division I in assist/ turnover ratio (1.94:1) and was also second in conference-only games (1.81:1) ... Ranked No. 11 in the ACC in assists, both overall and in conference-only contests (3.6) ... Ended the season tied for No. 11 in the ACC in 3-pointers made per game (1.9) both overall and in conference-only action ... Was No. 12 in the ACC in 3-point percentage ... Finished No. 24 in the ACC in scoring and tied for No. 27 in conference-only games (11.3) ... At the 2016 ACC Tournament, ranked second in assists (5.0), tied for second in 3-pointers made (11) and tied for fourth in 3-point percentage (61.1, 11-of-18) ... Scored 17 points in the first game of the season against Wright State (11/13) ... Shot 7-of-11 and posted a game-high 17 points at Loyola Chicago (11/21) ... Tallied 11 points and a co-team-high four assists at Charlotte (11/23) ... Recorded nine points, a game-high six assists and a game-high four steals versus Milwaukee (11/27) ... Had 12 points against La Salle (11/29) ... In the win over Illinois (12/2), logged 15 points, a co-game high five assists and a seasonhigh and co-game-high five steals, plus had a her first-career multi-block game with a game-high two ... Posted a game-high 16 points and a co-game-high five assists versus Coppin State (12/4) ... Registered 18

points, a co-game-high six assists and zero turnovers against fourth-ranked Baylor (12/19) ... Scored 14 points versus Indiana (12/20) ... Logged 15 points and six rebounds against FIU (12/22) ... Recorded 14 points and five boards versus NC State (12/30) ... Had a team-high 12 points at Virginia (1/3), her fifth straight outing with at least a dozen points ... Totaled 13 points to go along with a game- and career-high seven assists at Clemson (1/10) ... Finished with 12 points and a co-game-high five assists against Wake Forest (1/14) ... Posted 13 points in the win at North Carolina (1/17) ... Notched 14 points and a co-team-high seven boards at Virginia Tech (1/28) ... Scored 14 points, shooting 8-of-9 from the line, and grabbed six rebounds at Boston College (2/4) ... Had 13 points and shot 4-of-7 from 3-point range in 38 minutes in the victory over Duke (2/7) ... Posted 10 points at Georgia Tech (2/11) ... Registered 12 points and a game-high five assists at third-ranked Notre Dame (2/14) ... Scored 14 points at No. 12/12 Florida State (2/28) ... Poured in a season-high 21 points in 38 minutes and made a career-best five 3-pointers on just six attempts in the ACC Tournament quarterfinal win over No. 14/10 Florida State (3/4), also tallying five assists and tying for the game lead with a career-high-tying two blocked shots ... In a career-high 39 minutes against No. 2/3 Notre Dame (3/5) in the ACC Tournament semifinals, finished with 17 points, a team-high five assists and made five 3-pointers for the second game in a row after having never previously done so.

Continued on page 24

Jessica Thomas



As a Sophomore (2014-15): Started 32 of 33 games and led Miami in total assists (74) and made 3-pointers (45) ... Finished second on the team in points (9.3), steals (1.2) and minutes (26.3) per game ... Posted double figures 13 times, ending the season with the three highest points totals of her career in the final three games ... Pulled down five-plus rebounds four times in the final seven games of the year after doing so just twice in the first 57 games of her career ... Recorded a game-high four assists in the season opener against Oakland (11/14) ... Led the team with a then-career-high 17 points and three made 3-pointers at Middle Tennessee (11/17) ... Scored 11 points and had a game-high five assists in the win over North Florida (11/21) ... Had 14 points and a game-high five assists against Illinois State (11/28) ... Posted 10 points and tied for a gamehigh three assists in the Miami Thanksgiving Tournament championship win over Tulsa (11/29) ... Scored 13 points, hit three shots from 3-point range and tied for a game-high five rebounds against Jacksonville (12/6) ... Tied game highs with five assists, matching her season best, and three steals, equaling her then-career high, in the win over Coppin State (12/13) ... Scored 11 points in the victory against Florida A&M (12/28) and set a new career high in steals with five ... Finished with 12 points, four rebounds and three assists against Boston College (1/4) ... Netted a then-career-high 18 points and matched her then-career best with six made field goals in the victory over Virginia (1/21), while also committing just one turnover in 25 minutes and making all four of her free throw attempts ... Had zero turnovers in a then-career-high 35 minutes at fourthranked Louisville (1/25), while tying for the team lead in assists and steals with three each ... Posted 14 points at No. 9/8 Florida State (2/8) to tie for the team lead ... Had a career-high seven assists and just two turnovers in a then-career-high-tying 35 minutes of play in the win at No. 23/22 Syracuse (2/12) ... Dished out a game-high-tying five assists at NC State (2/19), her fifth game of the season with five-plus assists ... Scored 12 points and tied for the team lead with a career-high nine rebounds against No. 17/14 North Carolina (2/22) ... Scored a career-high 24 points on 9-of-14 shooting to lead all players in scoring against second-ranked Notre Dame (3/6) in the ACC Tournament quarterfinals, while also setting career bests in field goals made (nine) and minutes played (36) ... Posted 19 points and six rebounds in Miami's win over No. 6 seed Washington (3/20) in the first round of the NCAA Tournament and also set season highs in free throws made (six) and attempted (10), with the six makes tied for ninth in an NCAA Tournament game in program history and the 10 attempts tied for fifth ... Scored a team-high 20 points to become the 16th Hurricane to reach 20 in an NCAA Tournament game, tied for the team lead with three assists and played a career-high 37 minutes in the second round against third-seeded lowa (3/22), with her 11 3-point attempts the most in an NCAA Tournament contest in program history, her 22 field goal attempts tied for fourth and her three made 3-pointers tied for third.

As a Freshman (2013-14): Played in all 31 games, starting two ... Averaged 5.1 points, 1.9 rebounds and 1.6 assists in 17.2 minutes per game ... Totaled 158 points, 58 rebounds and 50 assists in 533 minutes ... Hit 34.2 percent (52-of-152) of shots from field, 26.1 percent (24-of-92) from 3-point range and 73.2 percent (30-of-41) at free throw line ... Appeared in every ACC game where she averaged 3.8 points and 1.5 rebounds in 14.7 minutes ... Totaled 60 points, 22 assists and 24 rebounds... Hit 29.9 percent (20-67) shots from field, 17.5 percent (7-of-40) from three and 92.9 percent (13-of-14) at free throw line ... Scored in double figures in first five games of career ... Finished the year with eight double-digit scoring games ... Season highs: 15 points at Oakland, 11/19/13; 5 rebounds at Oakland, 11/19/13; 6 assists at Oakland, 11/19/13; 3 steals vs. Yale, 11/25/13; 29 minutes played vs. North Florida, 11/8/13.

High School: Graduated from Buchholz High School ... Named 2013 Florida Miss Basketball ... Named all-state, first team all-area, 7A MVP and Father Lopez Christmas Tournament MVP ... Named team captain and Queen of the Court ... Averaged 32.0 points, 6.0 assists and 3.0 steals in senior season ... Team won class 7A State Championship ... Also member of the golf team ... Member of National Honor Society and was named Scholar-Athlete of the Year.

Personal: Full name is Jessica Lauren Thomas ... Goes by "JT" ... Born Oct. 27, 1994, in Gainesville, Fla. ... Majoring in sport administration ... Daughter of Tara and Larone Thomas ... Has three older brothers, Eric, Daren and Lamar, who played football at Miami and in the NFL.

CAREE Year			STICS Min		Tota FG		Pct	3-Po FG	oint FGA	Pct		Throw FTA	\sim	Off		ounds Tot	Avg	PF	FO	Ast	TO	Blk	Stl	Scoring Pts Avg
2013-14	31	2	533	17.2	52	152	.342	24	92	.261	30	41	.732	11	47	58	1.9	50	1	50	57	3	27	158 5.1
2014-15	33	32	868	26.3	106	309	.343	45	155	.290	50	68	.735	9	79	88	2.7	64	0	74	67	2	41	307 9.3
2015-16	33	33	1044	31.6	139	363	.383	64	181	.354	45	73	.616	12	110	122	3.7	54	1	120	62	6	50	387 11.7
TOTAL	97	67	2445	25.2	297	824	.360	133	428	.311	125	182	.687	32	236	268	2.8	168	2	244	186	11	118	852 8.8





ZADA WILLIAMS

SOPHOMORE | FORWARD/CENTER | 6-2



Babson Park, Fla. | Lake Wales

- Lone first-year player to go with the Hurricanes on their European tour in the summer of 2015
- Great defensive rebounder who will put a body on someone
- Solid high post player

As a Freshman (2015-16): Played in 21 games and finished the year with 38 points and 34 rebounds ... Shot 48.5 percent from the floor, good for the eighth-best mark among ACC freshmen with at least 30 field goal attempts and the fourth-best clip on the team ... Committed just five turnovers ... Made her Miami debut at Old Dominion (11/17), grabbing one rebound ... Posted three boards and scored the first points of her career against Milwaukee (11/27) ... Pulled down five rebounds versus UMass Lowell (12/6) ... Set season highs in points (seven) and rebounds (six) in Miami's victory over FIU (12/22) ... Played a season-high 12 minutes at Clemson (1/10) and attempted a season-best eight free throws ... Scored five points in just eight minutes on the road at third-ranked Notre Dame (2/14) ... Posted six points in eight minutes of play against No. 10/10 Louisville (2/25).

one in track and field ... Named to the honor roll.

2016-17		
<u>Opposition</u>	Р	R
at Kentucky	-	-
vs. Albany	-	-
Charlotte	-	-
at St. John's	-	-
Grambling State	-	-
Fordham/Texas Tech	-	-
at Ohio State	-	-
Old Dominion	-	-
Loyola Chicago	-	-
at FIU	-	-
Coppin State	-	-
ETSU/Maine	-	-
Florida State	-	-
at Pittsburgh	-	-
at NC State	-	-
Notre Dame	-	-
Virginia Tech	-	-
at Louisville	-	-
at Syracuse	-	-
North Carolina	-	-
Boston College	-	-
at Wake Forest	-	-
at Florida State	-	-
Virginia	-	-
Clemson	-	-
at Duke	-	-
at Virginia Tech	-	-
Georgia Tech		

2015-16 Opposition	Р	R	
Wright State	Р_	K	_A
Rethune-Cookman	-	-	-
at Old Dominion	0	1	0
	0	0	0
at Loyola Chicago at Charlotte	U	U	-
at Charlotte Milwaukee	2	-	1
	2	3	0
La Salle	2	U	U
Illinois	4	-	-
Coppin State		2	0
UMass Lowell	3	5	1
vs. Baylor	0	0	0
vs. Indiana	-	-	-
FIU	7	6	2
NC State	2	3	0
at Virginia		1	0
Pittsburgh	0	0	0
at Clemson	3	2	0
Wake Forest	2	3	0
at North Carolina	0	1	0
Florida State	-	-	- 1
at Virginia Tech	0	0	0
Syracuse	-	-	-
at Boston College	0	2	0
Duke	-	-	-
at Georgia Tech	-	- 1	2
at Notre Dame	5	1	
Virginia Tech	0	1	0
Louisville	6	1	0
at Florida State	-	-	-
vs. Pittsburgh	0	2	0
vs. Florida State	-	-	-
vs. Notre Dame	0	0	0
vs. South Dakota State	-	-	-

High School: Graduated from Lake Wales High School ... Ranked as a three-star recruit by espnW HoopGurlz ... FABC/Source Hoops 6A Second Team All-State and PolkPreps.com First Team All-County as a senior ... McDonald's All-American Game nominee ... As a team captain, led her team to a 19-4 record as a senior, including 9-3 in conference play ... Named First Team All-County by PolkPreps.com as a junior after averaging 16.2 points, 10.0 rebounds and 4.0 assists per game and was selected to the second team as a sophomore ... Helped her team to a regional championship game appearance as a sophomore ... Tabbed as the Region 13 5A Player of the Year as a freshman ... Earned one varsity letter in volleyball and

Personal: Full name is Zada Keandre Williams ... First name is pronounced ZAY-Duh ... Born Dec. 12, 1996 ... Parents are Kindreek and Andrea Williams ... Father is a teacher and mother is a guidance counselor ... Has a younger sister, Zaria ... Intends to major in chemistry on a pre-med track ... Career goal is to work in forensic science ... Favorite athlete is LeBron James ... Best sports memory is making the regional finals as a sophomore ... Chose Miami because of its blend of great academics and a great basketball experience ... Committed to Miami over Auburn, LIU, Southern Miss and Virginia Tech.

Williams Season / Career High	IS
Points	
Season: 7, vs. FIU, 12/22/15	
Career: 7, vs. FIU, 12/22/15	
ACC: 6, vs. Louisville, 2/26/16	

Rebounds
Season: 6, vs. FIU, 12/22/15
Career: 6, vs. FIU, 12/22/15
ΔCC: 3* vs. Wake Forest 1/14/16

ACC: 3*, vs. Wake Forest, 1/14/16 **Assists**

Season: 2*, at Notre Dame, 2/14/16 Career: 2*, at Notre Dame, 2/14/16 ACC: 2, at Notre Dame, 2/14/16 Steals Season: 2*, at Notre Dame, 2/14/16

Season: 2*, at Notre Dame, 2/14/16 Career: 2*, at Notre Dame, 2/14/16 ACC: 2, at Notre Dame, 2/14/16 Blocked Shots

Season: 1, vs. NC State, 12/30/15 Career: 1, vs. NC State, 12/30/15 ACC: 1, vs. NC State, 12/30/15

Field Goals Made Season: 3*, vs. Louisville, 2/26/16 Career: 3*, vs. Louisville, 2/26/16 ACC: 3, vs. Louisville, 2/26/16

Field Goal Attempts
Season: 6, vs. FIU, 12/22/15
Career: 6, vs. FIU, 12/22/15
ACC: _5, vs. Louisville, 2/26/16

Free Throws Made
Season: 3, at Clemson, 1/10/16
Career: 3, at Clemson, 1/10/16
ACC: 3, at Clemson, 1/10/16

Free Throw Attempts
Season: 8, at Clemson, 1/10/16
Career: 8, at Clemson, 1/10/16
ACC: 8, at Clemson, 1/10/16

3-Point Field Goals Made Season: N/A Career: N/A

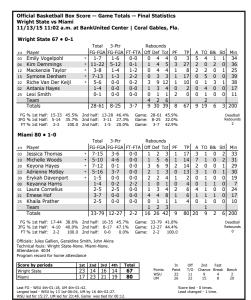
3-Point Field Goal Attempts

Season: N/A Career: N/A ACC: N/A Minutes

Season: 12, at Clemson, 1/10/16 Career: 12, at Clemson, 1/10/16 ACC: 12, at Clemson, 1/10/16

* Recorded more than once with most recent listed

CAREE	R ST.	ATIS	STICS		Tota	ıl		3-P	oint		Free	Throw	s		Rebo	ounds								Scor	ring
Year	GP	GS	Min	Avg	FG	FGA	Pct	FG	FGA	Pct	FT	FTA	Pct	Off	Def	Tot	Avg	PF	F0	Ast	TO	Blk	Stl	Pts	Avg
2015-16	21	0	105	5.0	16	33	.485	0	0	.000	6	16	.375	16	18	34	1.6	14	0	6	5	1	7	38	1.8
TOTAL	21	0	105	5.0	16	33	.485	0	0	.000	6	16	.375	16	18	34	1.6	14	0	6	5	1	7	38	1.8



Ве	thune-Cookman 47 •	0-2													
			Total	3-Ptr		Reb	oun	ds							
::	Player		FG-FGA	FG-FGA	FT-FTA	Off	Def	Tot	PF	TP	Α	TO	Blk	Stl	Min
11	Ashanti Hunt	*	0-1	0-0	0-2	0	2	2	3	0	3	0	0	2	28
21	Jasmine Knowles	+	4-12	3-5	0-2	0	1	1	4	11	4	6	0	1	36
22	Lyndsey Edwards	+	1-4	1-2	0-0	1	3	4	2	3	1	2	0	0	27
30	Kailvn Williams	+	2-5	0-0	1-1	2	6	8	1	5	1	1	0	3	39
35	Taylor Houston	*	6-9	1-2	2-2	1	3	4	2	15	0	2	0	0	38
03	Juvannah Jackson		0-1	0-0	0-0	0	0	0	0	0	2	1	0	0	4
12	Chasimmie Brown		0-0	0-0	0-2	0	0	0	0	0	0	0	0	0	1
24	Angel Golden		4-9	4-6	1-2	1	3	4	0	13	1	0	0	1	27
_	Team					1	2	3				5			
	Totals		17-41	9-15	4-11	6	20	26	12	47	12	17	0	7	200
Mi	ami 55 • 2-0		Total	3-Ptr		Reh	nun	ds							
Mi		1		3-Ptr FG-FGA	FT-FTA				PF	трІ	A	то	Blk	Stl	Min
	Player Jessica Thomas				FT-FTA 3-4				PF 1	TP 3	A 1	TO 1	Blk 0	Stl 0	Min 26
	Player	•	FG-FGA	FG-FGA		Off	Def	Tot							
## 03	Player Jessica Thomas		FG-FGA 0-7	FG-FGA 0-6	3-4	Off 2	Def 2	Tot 4	1	3	1 3 2	1	0	0 3 1	26
## 03 10	Player Jessica Thomas Michelle Woods	*	0-7 6-14	FG-FGA 0-6 4-10	3-4 1-2	Off 2 0	2 3 4 2	Tot 4 3	1 1 1	3 17 12 7	1	1 2	0	0 3 1	26 27
## 03 10 20	Player Jessica Thomas Michelle Woods Keyona Hayes		0-7 6-14 5-8	FG-FGA 0-6 4-10 0-0	3-4 1-2 2-4	Off 2 0 7	Def 2 3 4 2 2	Tot 4 3 11	1 1 1 1 2	3 17 12 7 6	1 3 2 4 1	1 2 1	0 0 0 0	0 3 1 1 0	26 27 28
03 10 20 23	Player Jessica Thomas Michelle Woods Keyona Hayes Adrienne Motley	•	0-7 6-14 5-8 3-10	FG-FGA 0-6 4-10 0-0 1-4	3-4 1-2 2-4 0-0	Off 2 0 7	2 3 4 2	Tot 4 3 11 3	1 1 1 2 2	3 17 12 7 6 0	1 3 2 4 1 2	1 2 1 2	0 0 0	0 3 1 1 0	26 27 28 34
03 10 20 23 30	Player Jessica Thomas Michelle Woods Keyona Hayes Adrienne Motley Erykah Davenport	•	FG-FGA 0-7 6-14 5-8 3-10 3-7	FG-FGA 0-6 4-10 0-0 1-4 0-0	3-4 1-2 2-4 0-0 0-0	Off 2 0 7 1 4	Def 2 3 4 2 2	Tot 4 3 11 3 6 1	1 1 1 1 2	3 17 12 7 6 0 6	1 3 2 4 1 2 2	1 2 1 2 3	0 0 0 0	0 3 1 1 0 1 0	26 27 28 34 16
## 03 10 20 23 30	Player Jessica Thomas Michelle Woods Keyona Hayes Adrienne Motley Erykah Davenport Keyanna Harris Laura Cornelius Emese Hof	•	FG-FGA 0-7 6-14 5-8 3-10 3-7 0-0 2-7 0-2	FG-FGA 0-6 4-10 0-0 1-4 0-0 0-0 2-6 0-0	3-4 1-2 2-4 0-0 0-0 0-0 0-0 0-0	Off 2 0 7 1 4 1 0	Def 2 3 4 2 2 0 1	Tot 4 3 11 3 6 1 1	1 1 1 1 2 2 2 4	3 17 12 7 6 0 6	1 3 2 4 1 2 2 0	1 2 1 2 3 1 1	0 0 0 0 1 0 0	0 3 1 1 0 1 0 0	26 27 28 34 16 20 19
## 03 10 20 23 30 00	Player Jessica Thomas Michelle Woods Keyona Hayes Adrienne Motley Erykah Davenport Keyanna Harris Laura Cornelius Emese Hof Khalia Prather	•	FG-FGA 0-7 6-14 5-8 3-10 3-7 0-0 2-7	FG-FGA 0-6 4-10 0-0 1-4 0-0 0-0 2-6	3-4 1-2 2-4 0-0 0-0 0-0 0-0	Off 2 0 7 1 4 1 0 0 2	Def 2 3 4 2 2 0 1 1	Tot 4 3 11 3 6 1 1 1 6	1 1 1 2 2 2	3 17 12 7 6 0 6	1 3 2 4 1 2 2	1 2 1 2 3 1 1 1	0 0 0 0 1 0	0 3 1 1 0 1 0	26 27 28 34 16 20 19
## 03 10 20 23 30 00 01 21	Player Jessica Thomas Michelle Woods Keyona Hayes Adrienne Motley Erykah Davenport Keyanna Harris Laura Cornellus Emese Hof Khaila Prather Team	•	FG-FGA 0-7 6-14 5-8 3-10 3-7 0-0 2-7 0-2 2-3	FG-FGA 0-6 4-10 0-0 1-4 0-0 0-0 2-6 0-0 0-0	3-4 1-2 2-4 0-0 0-0 0-0 0-0 0-0 0-2	Off 2 0 7 1 4 1 0 0 2 4	Def 2 3 4 2 2 0 1 1 4 3	Tot 4 3 11 3 6 1 1 1 6 7	1 1 1 2 2 2 4 2	3 17 12 7 6 0 6 0 4	1 3 2 4 1 2 2 0 0	1 2 1 2 3 1 1 1 1	0 0 0 0 1 0 0 0	0 3 1 1 0 1 0 0 1	26 27 28 34 16 20 19 10 20
03 10 20 23 30 00 01 21 25	Player Jessica Thomas Michelle Woods Keyona Hayes Adrienne Motley Erykah Davenport Keyanna Harris Laura Cornelius Emese Hof Khalia Prather	2nd 2nd 2nd	FG-FGA 0-7 6-14 5-8 3-10 3-7 0-0 2-7 0-2 2-3 21-58 half: 12 half: 6	FG-FGA 0-6 4-10 0-0 1-4 0-0 0-0 2-6 0-0	3-4 1-2 2-4 0-0 0-0 0-0 0-0 0-2 6-12	Off 2 0 7 1 4 1 0 0 2	Def 2 3 4 2 2 0 1 1 4 3 22 1-58 7-26	Tot 4 3 11 3 6 1 1 1 1 6 7 43	1 1 1 2 2 2 2 4 2 16	3 17 12 7 6 0 6	1 3 2 4 1 2 2 0 0	1 2 1 2 3 1 1 1	0 0 0 0 1 0 0	0 3 1 1 0 1 0 0 0 1	26 27 28 34 16 20 19
03 10 20 23 30 00 01 21 25 FC 3FC F	Player Jessica Thomas Michelle Woods Keyona Hayes Adrienne Mottey Erykah Davenport Keyanna Harris Laura Comelius Emese Hof Khaila Prather Team 70 totals % 1st Haff: 9-29 31.0% % 1st Haff: 1-13 7.7%	+ + + 2nd 2nd 2nd 2nd a Hai	FG-FGA 0-7 6-14 5-8 3-10 3-7 0-0 2-7 0-2 2-3 21-58 half: 12 half: 6 half: 6	FG-FGA 0-6 4-10 0-0 1-4 0-0 2-6 0-0 0-0 7-26 1-29 41.4 13 46.2 10 60.0 a Miles	3-4 1-2 2-4 0-0 0-0 0-0 0-0 0-2 6-12	Off 2 0 7 1 4 1 0 0 2 4 21 ne: 2 ne: 2	Def 2 3 4 2 2 0 1 1 4 3 22 1-58 7-26	Tot 4 3 11 3 6 1 1 1 1 6 7 43	1 1 1 2 2 2 2 4 2 16	3 17 12 7 6 0 6 0 4	1 3 2 4 1 2 2 0 0	1 2 1 2 3 1 1 1 1	0 0 0 0 1 0 0 0	0 3 1 1 0 1 0 0 0 1	26 27 28 34 16 20 19 10 20 200 200 200
## 03 10 20 23 30 00 01 21 25 FO Offin Tecl Atte	Player Jessica Thomas Michelle Woods Keyona Hayes Adrienne Motley Erykah Davenport Keyona Hayes Adrienne Motley Erykah Davenport Keyana Parris Laura Cornelius Ernese Hof Khalia Prather Team Totals Totals Wis Ist Haft: 9-29 31.0% % Ist Haft: 1-13 7.7% % Ist Haft: 1-13 7.7% wis List Hart 1-13 7.7% All List List Hayes Hayes List List L	2nd 2nd 2nd 2nd 2nd a Ha	FG-FGA 0-7 6-14 5-8 3-10 3-7 0-0 2-7 0-2 2-3 21-58 half: 12 half: 6 half: 6	FG-FGA 0-6 4-10 0-0 1-4 0-0 0-0 2-6 0-0 0-0 7-26 2-29 41.4 46.2 10 60.0 a Miles ii-None.	3-4 1-2 2-4 0-0 0-0 0-0 0-0 0-2 6-12	Off 2 0 7 1 4 1 0 0 2 4 21 ne: 2 ne: 2	Def 2 3 4 2 2 0 1 1 4 3 22 1-58 7-26	Tot 4 3 11 3 6 1 1 1 1 6 7 43 36 50	1 1 1 2 2 2 2 4 2 16	3 17 12 7 6 0 6 0 4 55	1 3 2 4 1 2 2 0 0	1 2 1 2 3 1 1 1 1	0 0 0 0 1 0 0 0 0	0 3 1 1 0 1 0 0 1 7	26 27 28 34 16 20 19 10 20 20 200 200 200 200

11/17/15 7:00 PM at No	orfo	lk, Va.												
Miami 61 • 3-0														
		Total	3-Ptr			oun			- 1					
** Player			FG-FGA			Def		PF	TP	_A	TO		Sti	Min
20 Keyona Hayes	f	2-6	0-0	2-2	2	2	4	2	6	0	0	0	2	23
30 Erykah Davenport	f	5-6	0-0	0-2	2	7	9	3	10	0	1	0	1	25
3 Jessica Thomas	9	0-9	0-6	1-4	0	6	7	3	1	2	3	0	2	31
10 Michelle Woods	9	0-5	0-3	2-2 0-0	1	1	4	1	22	4	1	0	1	30
23 Adrienne Motley	9	1-4	0-3	0-0	0	1	1	4	22	1	0	0	0	34
Keyanna Harris Laura Cornelius		3-7	2-4	0-0	0	4	4	2	8	5	4	0	1	14
1 Laura Cornelius 21 Emese Hof		4-7	0-0	0-0	3	5	8	2	8	1	1	2	3	16
21 Emese Hor 22 Zada Williams		0-0	0-0	0-0	1	0	1	0	0	0	0	0	0	16
22 Zaud Williams 25 Khaila Prather		1-7	0-0	0-0	3	2	5	1	2	0	0	0	0	15
Zo Kildila Prauler Team		1-/	0-0	0-0	4	2	6	1	- 4	U	2	U	- 0	15
Totals		26-68	4-21	5-10	19	33	52	21	61	15	12	2	11	200
Old Dominion 35 • 1-2		Total	3-Ptr			oun								
* Player		FG-FGA	FG-FGA	FT-FTA	Off	Def	Tot	PF	TP	Α	TO	Blk	Sti	Min
23 Ije Ajemba	f	2-4	0-0	4-6	3	4	7	1	8	0	2	0	1	32
o Destinee Young	f	2-6	0-0	0-0	0	4	4	0	4	0	1	1	0	35
2 Makayla Timmons	9	0-1	0-1	0-0	0	1	1	1	0	1	1	0	0	19
24 Laquanda Younger	9	1-4	1-2	2-2	0	2	2	1	5	0	2	0	0	28
25 Jennie Simms	q	5-19	2-7	4-11	1	8	9	2	16	2	7	1	1	37
00 Rhaven Kemp		1-5	0-3	0-0	0	0	0	3	2	3	2	0	1	11
3 Carolina Bernardeco		0-0	0-0	0-0	0	0	0	1	0	0	2	0	0	3
os Gianna Smith		0-1	0-1	0-0	0	1	1	0	0	0	2	0	0	5
14 Annika Holopainen		0-3	0-1	0-0	0	2	2	2	0	0	0	0	0	12
20 Keyana Brown		0-3	0-2	0-0	0	1	2	1	0	0	0	0	0	13
30 Ashley Jackson		0-1	0-0	0-0	3	2	5	1	U	U	0	U	U	13
Team Totals	_	11-47	3-17	10-19	8	25	33	12	35	6	19	2	3	200
FG % 1st Half: 5-22 22.7% 3FG % 1st Half: 2-8 25.0% FT % 1st Half: 8-16 50.0% Officials: Sue Blauch, Angelica Si	2nd 2nd	i half: 6 i half: 1 i half: 1	-25 24.0 1-9 11.1 2-3 66.1	1% Gar .% Gar	ne: 1 ne: 1 ne: 1	1-47	23	.4% .6%	551			-		Deadba eboun 4
echnical fouls: Miami-None. Old httendance: 2576 ::47	Don	ninion-No	ne.											
	1st 18	2nd 3n 14 18		Total 61		Point		In Paint	Ot T/1		2nd hance	Fa Pro		Bench
Miami Old Dominion	6	14 18	1 1 1	35		UM	-	32	20	0	12	1	4	20
Uta Dominion	0	14 8	1/1	35		ODU		6	14	4	3	0)	2

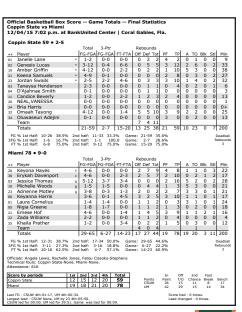
м	ami 77 • 4-0														
MI	ami // • 4-0		Total	3-Ptr		Reh	ound	16							
	Player		FG-FGA	FG-FGA	FT-FTA	Off I	Def 1	Tot	PF	TP	Α	то	Blk	Stl	Min
03	lessica Thomas	×	7-11	2-4	1-2	0	5	5	1	17	2	0	0	2	27
10	Michelle Woods	×	2-9	1-6	0-0	0	1	1	2	5	2	1	0	0	25
20	Kevona Haves		3-8	0-0	2-3	2	6	8	3	8	3	4	3	2	21
23	Adrienne Motley	×	8-17	1-7	0-0	2	1	3	3	17	4	0	0	3	27
30	Erykah Davenport		3-7	0-0	0-3	1	8	9	2	6	2	0	5	2	21
00	Keyanna Harris		0-2	0-0	2-2	1	1	2	2	2	0	3	0	1	13
01	Laura Cornelius		2-5	1-3	0-0	0	0	0	1	5	4	1	0	0	26
05	Nigia Greene		1-5	1-4	0-0	0	1	1	0	3	0	1	0	0	15
21	Emese Hof		6-6	0-0	2-2	3	4	7	3	14	2	2	0	0	13
22	Zada Williams		0-1	0-0	0-0	0	0	0	0	0	0	0	0	0	3
25	Khaila Prather		0-2	0-0	0-0	1	2	3	2	0	0	0	0	0	9
	Team					5	2	7							
	Totals		32-73	6-24	7-12	15	31 -	46	19	77	19	12	8	10	200
Lo	yola Chicago 50 • 1	-2	Total	3-Ptr		ne: 7	ound	is	3%						
	Player		FG-FGA	FG-FGA	FT-FTA	Reb Off I	Def 1	Tot	PF	TP		то		Stl	
04	Player Dakota Vann		FG-FGA 1-7	FG-FGA 0-4	2-3	Reb Off I	Def 1	Tot 5	PF 2	4	1	1	1	0	24
04	Player Dakota Vann Ryaen Johnson	×	FG-FGA 1-7 2-3	FG-FGA 0-4 0-0	2-3 0-0	Reb Off I	Def 1	Fot 5 6	PF 2 1	4	1	1	1 2	0	24 22
04 21 25	Player Dakota Vann Ryaen Johnson Taylor Johnson	*	FG-FGA 1-7 2-3 5-11	0-4 0-0 0-1	2-3 0-0 0-0	Reb Off I	Def 1	5 6 3	PF 2 1 3	4 4 10	1 0 2	0	1 2 2	2 2	24 22 25
04 21 25 44	Player Dakota Vann Ryaen Johnson Taylor Johnson Nieka Wheeler	* * *	1-7 2-3 5-11 2-7	0-4 0-0 0-1 0-2	2-3 0-0 0-0 4-6	Reb Off I 1 1 1	Def 1 4 5 2 5	5 6 3	PF 2 1 3 3 3	4 4 10 8	1 0 2 0	1 0 6 3	1 2 2 0	0 2 2	24 22 25 28
04 21 25 44 50	Player Dakota Vann Ryaen Johnson Taylor Johnson Nieka Wheeler Taylor Manuel	*	1-7 2-3 5-11 2-7 4-11	0-4 0-0 0-1 0-2 0-0	2-3 0-0 0-0 4-6 3-3	Reb Off 1 1 1 5	Def 1 4 5 2 5 3	5 6 3 10	PF 2 1 3 3 2	4 4 10 8 11	1 0 2 0 2	1 0 6 3 4	1 2 2 0 1	0 2 2 1	24 22 25 28 26
04 21 25 44 50	Player Dakota Vann Ryaen Johnson Taylor Johnson Nieka Wheeler Taylor Manuel Whisper Fisher	* * *	1-7 2-3 5-11 2-7 4-11 0-0	FG-FGA 0-4 0-0 0-1 0-2 0-0 0-0	2-3 0-0 0-0 4-6 3-3 0-0	Reb Off 1 1 1 5 0	Def 1 4 5 2 5 3	5 6 3 10 3	PF 2 1 3 3 2 0	4 4 10 8 11 0	1 0 2 0 2	1 0 6 3 4 0	1 2 2 0 1	0 2 2 1 1 0	24 22 25 28 26 8
04 21 25 44 50 01	Player Dakota Vann Ryaen Johnson Taylor Johnson Nieka Wheeler Taylor Manuel Whisper Fisher Brandi Segars	* * *	FG-FGA 1-7 2-3 5-11 2-7 4-11 0-0 3-5	FG-FGA 0-4 0-0 0-1 0-2 0-0 0-0 0-0	2-3 0-0 0-0 4-6 3-3 0-0 2-4	Reb Off I 1 1 1 5 0 1	Def 1 4 5 2 5 3 1	5 6 3 10 3 2	PF 2 1 3 3 2 0 0	4 4 10 8 11 0 8	1 0 2 0 2 0 2	1 0 6 3 4 0	1 2 2 0 1 0	0 2 2 1 1 0 0	24 22 25 28 26 8 11
04 21 25 44 50 01	Player Dakota Vann Ryaen Johnson Taylor Johnson Nieka Wheeler Taylor Manuel Whisper Fisher	* * *	FG-FGA 1-7 2-3 5-11 2-7 4-11 0-0 3-5 0-2	FG-FGA 0-4 0-0 0-1 0-2 0-0 0-0	2-3 0-0 0-0 4-6 3-3 0-0	Reb Off 1 1 1 5 0	Def 1 4 5 2 5 3	5 6 3 10 3 2 1	PF 2 1 3 3 2 0	4 4 10 8 11 0	1 0 2 0 2	1 0 6 3 4 0	1 2 2 0 1	0 2 2 1 1 0	24 22 25 28 26 8
04 21 25 44 50 01 11 12	Player Dakota Vann Ryaen Johnson Taylor Johnson Nieka Wheeler Taylor Manuel Whisper Fisher Brandi Segars Citiana Negatu Katie Salmon	* * *	FG-FGA 1-7 2-3 5-11 2-7 4-11 0-0 3-5	FG-FGA 0-4 0-0 0-1 0-2 0-0 0-0 0-0	2-3 0-0 0-0 4-6 3-3 0-0 2-4 0-0	Reb Off 1 1 1 5 0 1 0	Def 7 4 5 2 5 3 1 1	5 6 3 10 3 2	PF 2 1 3 3 2 0 0 1	4 4 10 8 11 0 8	1 0 2 0 2 0 0 0	1 0 6 3 4 0 1	1 2 2 0 1 0 0	0 2 2 1 1 0 0	24 22 25 28 26 8 11
04 21 25 44 50 01 11 12 13	Player Dakota Vann Ryaen Johnson Taylor Johnson Nieka Wheeler Taylor Manuel Whisper Fisher Brandi Segars Citiana Negatu katie Salmon	* * *	FG-FGA 1-7 2-3 5-11 2-7 4-11 0-0 3-5 0-2 0-3	FG-FGA 0-4 0-0 0-1 0-2 0-0 0-0 0-0 0-1 0-0	2-3 0-0 0-0 4-6 3-3 0-0 2-4 0-0 0-0	Reb Off 1 1 1 5 0 1 0 0	Def 1 4 5 2 5 3 1 1 1	5 6 3 10 3 2 1	PF 2 1 3 3 2 0 0 1 1 1	4 4 10 8 11 0 8 0 0	1 0 2 0 2 0 0 1 1	1 0 6 3 4 0 1 0	1 2 2 0 1 0 0 0	0 2 2 1 1 0 0 0	24 22 25 28 26 8 11 9
04 21 25 44 50 01 11 12 13	Player Dakota Vann Ryaen Johnson Taylor Johnson Nieka Wheeler Taylor Manuel Whisper Fisher Brandi Segars Citiana Negatu Katie Salmon Grace Goodhart	* * *	FG-FGA 1-7 2-3 5-11 2-7 4-11 0-0 3-5 0-2 0-3 0-8	FG-FGA 0-4 0-0 0-1 0-2 0-0 0-0 0-0 0-1 0-0 0-4 1-1	2-3 0-0 0-0 4-6 3-3 0-0 2-4 0-0 0-0 0-0	Reb Off I 1 1 5 0 1 0 0 1 0 0 3	Def 1 4 5 2 5 3 1 1 1 2	5 6 3 10 3 2 1 1 1 2	PF 2 1 3 3 2 0 0 1 1 1 0	4 4 10 8 11 0 8 0 0 0 0	1 0 2 0 2 0 0 1 1	1 0 6 3 4 0 1 0 0 2	1 2 2 0 1 0 0 0 0	0 2 2 1 1 0 0 0 0	24 22 25 28 26 8 11 9 7
04 21 25 44 50 01 11	Player Dakota Vann Ryaen Johnson Taylor Johnson Nieka Wheeler Taylor Manuel Whisper Fisher Brandi Segars Citiana Negatu Katie Salmon Grace Goodhart Becca Smith	* * *	FG-FGA 1-7 2-3 5-11 2-7 4-11 0-0 3-5 0-2 0-3 0-8	FG-FGA 0-4 0-0 0-1 0-2 0-0 0-0 0-0 0-1 0-0 0-4 1-1	2-3 0-0 0-0 4-6 3-3 0-0 2-4 0-0 0-0	Reb Off I 1 1 5 0 1 0 0 1 0 0 3	Def 1 4 5 2 5 3 1 1 1 2 2 3	Fot 5 6 3 10 3 2 1 1 2 2 2 6	PF 2 1 3 3 2 0 0 1 1 1 0	4 4 10 8 11 0 8 0 0 0	1 0 2 0 2 0 0 1 1 1	1 0 6 3 4 0 1 0 0 2	1 2 2 0 1 0 0 0 0	0 2 2 1 1 0 0 0 0	24 22 25 28 26 8 11 9 7 17 23
04 21 25 44 50 01 11 12 13 15 23	Player Dakota Vann Ryaen Johnson Taylor Johnson Nieka Wheeler Taylor Manuel Whisper Fisher Brandi Segars Citiana Negatu Katie Salmon Grace Goodhart Becca Smith Team	* * * * * * * * * * * * * * * * * * *	FG-FGA 1-7 2-3 5-11 2-7 4-11 0-0 3-5 0-2 0-3 0-8 2-4 19-61 half: 12 half: 12	FG-FGA 0-4 0-0 0-1 0-2 0-0 0-0 0-0 0-1 0-0 0-4 1-1	2-3 0-0 0-0 4-6 3-3 0-0 2-4 0-0 0-0 0-0 0-0 11-16	Reb Off I 1 1 5 0 1 0 0 1 0 0 3	Def 1 4 5 2 5 3 1 1 1 2 2 3 30	Fot 5 6 3 110 3 2 1 1 2 2 2 6 43 31. 7.	PF 2 1 3 3 2 0 0 1 1 1 0 1 1 1 1 1 1 1 1 1 1 1 1 1	4 4 10 8 11 0 8 0 0 0 0	1 0 2 0 2 0 0 1 1 1	1 0 6 3 4 0 1 0 0 2 2	1 2 2 0 1 0 0 0 0 0	0 2 2 1 1 0 0 0 0 0 0	24 22 25 28 26 8 11 9 7 17 23
04 21 25 44 50 01 11 12 13 15 23 FC Office Tecl	Player Dakota Vann Ryaen Johnson Taylor Johnson Nieka Wheeler Taylor Manuel Whisper Fisher Brandl Segars Citiana Negatu Katie Salmon Grace Goodhart Becca Smith Team Totals % 1st Helf: 7-29 24.1. % 1st Helf: 7-9 24.1.	* * * * * * * * * * * * * * * * * * *	FG-FGA 1-7 2-3 5-11 2-7 4-11 0-0 3-5 0-2 0-3 0-8 2-4 19-61 shalf: 12 shalf: 4 er, David	FG-FGA 0-4 0-0 0-1 0-2 0-0 0-0 0-0 0-1 0-0 0-4 1-1 1-13 -32 37.5 -4 0.6 -6 66.3 Stewart	2-3 0-0 0-0 4-6 3-3 0-0 2-4 0-0 0-0 0-0 0-0 11-16	Reb 0ff 1 1 1 1 5 0 1 0 0 0 1 0 0 3 13	Def 1 4 5 2 5 3 1 1 1 2 2 3 30	Fot 5 6 3 110 3 2 1 1 2 2 2 6 43 31. 7.	PF 2 1 3 3 2 0 0 1 1 1 0 1 1 1 1 1 1 1 1 1 1 1 1 1	4 4 10 8 11 0 8 0 0 0 0	1 0 2 0 2 0 0 1 1 1	1 0 6 3 4 0 1 0 0 2 2	1 2 2 0 1 0 0 0 0 0	0 2 2 1 1 0 0 0 0 0 0	24 22 25 28 26 8 11 9 7 17 23
98 04 21 25 44 50 01 11 12 13 15 23 FC 3FC FT Offict Atte	Player Dakota Vann Ryaen Johnson Taylor Johnson Nieka Wheeler Taylor Manuel Taylor Manuel Brandi Segars Citiana Negatu Katie Salmon Grace Goodhart Becca Smith Team Totals % 1st Helf: 7-29 24.1. 7 18 1st Helf: 7-10 11.0. class: Cameron Incuye, Ma	* * * * * * * * * * * * * * * * * * *	FG-FGA 1-7 2-3 5-11 2-7 4-11 0-0 3-5 0-2 0-3 0-8 2-4 19-61 19-61 19-61 19-61 19-61 19-61 19-61 19-61 19-61 19-61	FG-FGA 0-4 0-0 0-1 0-2 0-0 0-0 0-0 0-1 0-0 0-4 1-1 1-13 1-13 1-13 Stewart one.	2-3 0-0 0-0 4-6 3-3 0-0 2-4 0-0 0-0 0-0 0-0 11-16	Reb Off 1 1 1 1 5 0 0 1 0 0 0 3 13 13 ne: 1 ne: 1	Def 1 4 5 2 5 3 1 1 1 2 2 3 3 3 0 9-61 1-13 1-16	Fot 5 6 3 10 3 2 1 1 2 2 2 6 43 31. 7. 68.	PF 2 1 3 3 2 0 0 1 1 1 0 1 1 1 1 1 1 1 1 1 1 1 1 1	4 4 4 10 8 11 0 8 0 0 0 5	1 0 2 0 0 2 0 0 1 1 1 1	1 0 6 3 4 0 1 0 0 2 2 2	1 2 2 0 0 1 0 0 0 0 0 0	0 2 2 1 1 0 0 0 0 0 0	24 22 25 28 26 8 11 9 7 17 23 200 Deadba
98 04 21 25 44 50 01 11 12 13 15 23 FC 3FC FT Offict Atte	Player Dakota Vann Ryaen Johnson Taylor Johnson Taylor Johnson Taylor Johnson Taylor Johnson Whispa Wheeler Whispar Fisher Brandi Segars Citiana Negatu Katle Salmon Grace Goodhart Becca Smith Totals Whispar Half 1-9 11.1	* * * * * * * * * * * * * * * * * * *	FG-FGA 1-7 2-3 5-11 2-7 4-11 0-0 3-5 0-2 0-3 0-8 2-4 19-61 8 half: 12 8 half: 12 8 half: 4 9 half: 4 9 half: 4 9 half: 10 9 half: 10	FG-FGA 0-4 0-0 0-1 0-2 0-0 0-0 0-0 0-1 0-0 0-4 1-1 1-13 1-13 1-13 Stewart one.	2-3 0-0 0-0 4-6 3-3 0-0 2-4 0-0 0-0 0-0 0-0 11-16	Reb Off 1 1 1 1 5 0 0 0 0 0 0 0 3 13 ne: 1 ne: 1	Def 1 4 5 2 5 3 1 1 1 2 2 3 30	Fot 5 6 3 10 3 2 1 1 2 2 2 6 43 31. 7. 68.	PF 2 1 3 3 2 0 0 0 1 1 1 0 1 1 1 1 1 1 1 1 1 1 1 1	4 4 4 10 8 11 0 8 0 0 0 0 5	1 0 2 0 0 0 0 1 1 1 1	1 0 6 3 4 0 1 1 0 0 2 2	1 2 2 0 0 1 0 0 0 0 0 0	0 2 2 1 1 0 0 0 0 0 0 0	24 22 25 28 26 8 11 9 7 17 23

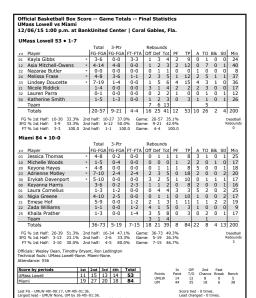
11/23/15 7:00 PM at H	alto	n Arena	1											
Miami 77 • 5-0														
		Total	3-Ptr			oun								
## Player		FG-FGA	FG-FGA	FT-FTA	Off I	Def	Tot	PF	TP	A	TO	Blk	Stl	Min
20 Keyona Hayes	f	5-8	0-0	0-0	4	5	9	2	10	0	1	0	1	26
30 Erykah Davenport	f	1-5	0-0	1-2	2	2	4	1	3	0	1	0	1	13
3 Jessica Thomas	g	3-10	2-6	3-5	0	3	3	1	11	4	2	0	1	31
10 Michelle Woods	9	2-5	1-2	0-0	0	4	4	4	5	3	2	0	1	20
23 Adrienne Motley	g	8-16	1-4	5-6	2	3	5	0	22	4	2	0	3	35
o Keyanna Harris		5-6	0-0	0-1	1	2	3	2	10	0	0	0	1	12
1 Laura Cornelius		1-6	0-4	0-0	1	0	1	1	2	2	1	0	0	24
s Nigia Greene		1-4	1-3	0-0	0	0	0	0	3	1	1	0	1	10
1 Emese Hof		5-9	0-0	1-3	9	6	15	2	11	2	2	0	0	24
s Khaila Prather		0-0	0-0	0-0	0	3	3	3	0	0	1	0	- 0	- 5
Team Totals		31-69	5-19	10-17		28	0 47	16	77	16	13	1	9	200
Totals		31-09	3-19	10-17	13	20	4/	10	//	10	13	1	9	200
FG % 1st Half: 15-38 39.59		half: 16			ne: 3			.9%						Deadba
FG % 1st Half: 3-10 30.09 FT % 1st Half: 2-5 40.09		1 half: 2 1 half: 8-	-9 22.2		ne: 5			.3%					R	eboun 1
FT % 15t Hair: 2-5 40.09	o Zno	nair: 6-	-12 00.7	% Gan	ne: 1	0-1/	26	.8%						•
Charlotte 70 • 2-2		Total	3-Ptr FG-FGA	le es		oun		PF	TP			Blk	cul	Min
		7-0												
n Kira Gordon	f	7-9 7-14	3-4	7-9	2	8	10	1	24	0	1	0	0	36
Kira Gordon Alexis Alexander	f	7-9 7-14 2-5			2									
Kira Gordon Alexis Alexander Ciara Gregory		7-14	3-4 0-0	7-9 3-4	2	8	10 10	1 2	24 17	0	1	0	0	36 29 25
Kira Gordon Riva Alexis Alexander Ciara Gregory Laia Raventos	f g	7-14 2-5	3-4 0-0 2-4	7-9 3-4 0-0	2 4 0	8 6 0	10 10 0	1 2 3	24 17 6	0 1 1	1 5	0 1 0	0 1 1	36 29 25
Kira Gordon Riz Alexis Alexander Ciara Gregory Laia Raventos Lefty Webster	f 9	7-14 2-5 3-8	3-4 0-0 2-4 0-1	7-9 3-4 0-0 0-0	2 4 0 0	8 6 0	10 10 0	1 2 3 2	24 17 6 6	0 1 1 6	1 1 5	0 1 0 0	0 1 1 3	36 29 25 36
Kira Gordon Alexis Alexander Ciara Gregory Laia Raventos Lefty Webster Amaya Ransom	f 9	7-14 2-5 3-8 4-15	3-4 0-0 2-4 0-1 0-3	7-9 3-4 0-0 0-0 2-2	2 4 0 0	8 6 0 0 3	10 10 0 0 4	1 2 3 2 2	24 17 6 6	0 1 1 6 2	1 1 5 1 2	0 1 0 0	0 1 1 3	36 29 25 36 34
Kira Gordon Alexis Alexander Ciara Gregory Laira Raventos Lefty Webster Amaya Ransom Kenya Olley	f 9	7-14 2-5 3-8 4-15 0-0	3-4 0-0 2-4 0-1 0-3 0-0	7-9 3-4 0-0 0-0 2-2 0-0	2 4 0 0 1	8 6 0 0 3 1	10 10 0 0 4 1	1 2 3 2 2 0	24 17 6 6 10	0 1 1 6 2	1 1 5 1 2	0 1 0 0 0	0 1 1 3 1 0	36 29 25 36 34 10
Kira Gordon Alexis Alexander Ciara Gregory Laia Raventos Lefty Webster Amaya Ransom Kenya Olley	f 9	7-14 2-5 3-8 4-15 0-0 2-4	3-4 0-0 2-4 0-1 0-3 0-0 0-0	7-9 3-4 0-0 0-0 2-2 0-0 0-0	2 4 0 0 1 0	8 6 0 0 3 1	10 10 0 0 4 1	1 2 3 2 2 0 4	24 17 6 6 10 0 4	0 1 1 6 2 0	1 1 5 1 2 1 0	0 1 0 0 0 0 0	0 1 1 3 1 0	36 29 25 36 34 10
kira Gordon kira Gordon kira Glexis Alexander cira Gregory kira Laia Raventos kira Lefty Webster kira Kenya Olley kira Grace Hunter	f 9	7-14 2-5 3-8 4-15 0-0 2-4	3-4 0-0 2-4 0-1 0-3 0-0 0-0	7-9 3-4 0-0 0-0 2-2 0-0 0-0	2 4 0 0 1 0 0 1 1	8 6 0 0 3 1 3 3	10 0 0 4 1 3 4 2	1 2 3 2 2 0 4	24 17 6 6 10 0 4	0 1 1 6 2 0 0	1 1 5 1 2 1 0	0 1 0 0 0 0 0	0 1 1 3 1 0	36 29 25 36 34 10
10 Kira Gordon	f g g g	7-14 2-5 3-8 4-15 0-0 2-4 1-5 26-60 half: 12 half: 12	3-4 0-0 2-4 0-1 0-3 0-0 0-0 0-1 5-13	7-9 3-4 0-0 0-0 2-2 0-0 0-0 1-2 13-17	2 4 0 0 1 0 0 1 1 1 9	8 6 0 0 3 1 3 3 1 25 6-60 5-13	10 0 0 4 1 3 4 2 34 4 3 8	1 2 3 2 2 0 4 0	24 17 6 6 10 0 4 3	0 1 1 6 2 0 0	1 1 5 1 2 1 0	0 1 0 0 0 0 4 0	0 1 1 3 1 0 1 0	36 29 25 36 34 10 18 12 200 Deadba
Aira Gordon Ausis Alexander Clara Gregory Laia Raventos Lefty Webster Amaya Ransom Korya Olley Grace Hunter Team Totals F6 % 1st Half: 14-35 40.09	f g g g	7-14 2-5 3-8 4-15 0-0 2-4 1-5 26-60 half: 12 half: 12	3-4 0-0 2-4 0-1 0-3 0-0 0-0 0-1 5-13	7-9 3-4 0-0 0-0 2-2 0-0 0-0 1-2 13-17	2 4 0 0 1 0 0 1 1 1 9	8 6 0 0 3 1 3 3 1 25 6-60 5-13	10 0 0 4 1 3 4 2 34 4 3 8	1 2 3 2 2 0 4 0	24 17 6 6 10 0 4 3	0 1 1 6 2 0 0	1 1 5 1 2 1 0	0 1 0 0 0 0 4 0	0 1 1 3 1 0 1 0	36 29 25 36 34 10 18 12
10	f g g g g 9	7-14 2-5 3-8 4-15 0-0 2-4 1-5 26-60 4 half: 12 4 half: 2 4 half: 5	3-4 0-0 2-4 0-1 0-3 0-0 0-0 0-1 5-13	7-9 3-4 0-0 0-0 2-2 0-0 0-0 1-2 13-17	2 4 0 0 1 0 0 1 1 1 9	8 6 0 0 3 1 3 3 1 25 6-60 5-13	10 0 0 4 1 3 4 2 34 4 3 8	1 2 3 2 2 0 4 0	24 17 6 6 10 0 4 3	0 1 1 6 2 0 0	1 1 5 1 2 1 0	0 1 0 0 0 0 4 0	0 1 1 3 1 0 1 0	36 29 25 36 34 10 18 12 200 Deadba
io Kira Gordon Z Alexis Alexander Clara Gregory Laia Raventos Laia Raventos Lair Keyno Amaya Ransom Amaya Ransom Kenya Olley Grace Hunter Team Totals Fo % Ist Half: 14-35 40.09 Fo % Ist Half: 3-7 42.99 Hiffdáh: Sue Blauch, Dawn Mar Hiffdáh: Sue Blauch, Dawn Mar Kentinaci floxis: Maim-None, Cl.	f g g g g	7-14 2-5 3-8 4-15 0-0 2-4 1-5 26-60 3 half: 12 4 half: 2 5 half: 5	3-4 0-0 2-4 0-1 0-3 0-0 0-0 0-1 5-13	7-9 3-4 0-0 0-0 2-2 0-0 0-0 1-2 13-17	2 4 0 0 1 0 0 1 1 1 9	8 6 0 0 3 1 3 3 1 25 6-60 5-13	10 0 0 4 1 3 4 2 34 4 3 8	1 2 3 2 2 0 4 0	24 17 6 6 10 0 4 3	0 1 1 6 2 0 0	1 1 5 1 2 1 0	0 1 0 0 0 0 4 0	0 1 1 3 1 0 1 0	36 29 25 36 34 10 18 12 200 Deadba
100 Kira Gordon	f g g g g g g	7-14 2-5 3-8 4-15 0-0 2-4 1-5 26-60 3 half: 12 4 half: 2 5 half: 5	3-4 0-0 2-4 0-1 0-3 0-0 0-0 0-1 5-13 1-25 48.0 1-8 62.5	7-9 3-4 0-0 0-0 2-2 0-0 0-0 1-2 13-17	2 4 0 0 1 1 0 0 1 1 1 9	8 6 0 0 3 1 3 3 1 25 6-60 6-13 3-17	10 0 0 4 1 3 4 2 34 2 34 4 76	1 2 3 2 2 0 4 0 14 .5%	24 17 6 6 10 0 4 3	0 1 1 6 2 0 0 2 12	1 1 5 1 2 1 0 1	0 1 0 0 0 0 4 0	0 1 1 3 1 0 1 0 7	36 29 25 36 34 10 18 12 200 Deadba ebount
20 Kira Gordon 21 Alexis Alexander 21 Claira Gregory 22 Lalex Alexander 22 Lalex Alexander 23 Lalex Alexander 24 Lalex Alexander 25 Kenya Olley 26 Grace Hunter Team Totals 76 % 1st Half: 1-7 42.99 77 % 1st Half: 2-7 42.99 77 % 1st Half: 3-7 68.99 78 Methods Coulomb Coul	f g g g g g g	7-14 2-5 3-8 4-15 0-0 2-4 1-5 26-60 4 half: 12 4 half: 2 5 half: 5	3-4 0-0 2-4 0-1 0-3 0-0 0-0 0-1 5-13 -25 48.0 -6 33.3 -8 62.5	7-9 3-4 0-0 0-0 2-2 0-0 0-0 1-2 13-17 13-1	2 4 0 0 1 1 0 0 1 1 1 9 ne: 2 ne: 1	8 6 0 0 3 1 3 3 1 25 6-60 5-13 3-17	10 0 0 4 1 3 4 2 34 2 34 4 76	1 2 3 2 2 0 4 0 14 .5% .5%	24 17 6 6 10 0 4 3	0 1 1 6 2 0 0 2 2	1 1 5 1 2 1 0 1	0 1 0 0 0 0 4 0	0 1 1 3 1 0 1 0 7	36 29 25 36 34 10 18 12 200 Deadbar eboun 1
20 Kira Gordon 21 Clara Gregory 31 Clara Gregory 42 Lalia Raventos 51 Lefty Webster 53 Amaya Ransom 54 Grace Hunter 54 Grace Hunter 55 Totals 56 % 1st Half: 14-35 40.09 57 % 1st Half: 15-7 42.99 57 % 1st Half: 15-8 88.99 58 % 15-8 % 15-8 88.99 58 % 15-8 % 15-8 88.99 58 % 15-8 % 15-8 88.99 58 % 15-8 % 15-8 88.99 58 % 15-8 % 15-8 88.99 58 % 15-8 % 15-8 88.99 58 % 15-8 % 15-8 % 15-8 88.99 58 % 15-8 %	g g g g g g g g g g g g g g g g g g g	7-14 2-5 3-8 4-15 0-0 2-4 1-5 26-60 1 half: 12 1 half: 2 1 half: 2 1 half: 2 1 half: 2	3-4 0-0 2-4 0-1 0-3 0-0 0-0 0-1 5-13 -25 48.0 -6 33.3 -8 62.5	7-9 3-4 0-0 0-0 2-2 0-0 0-0 1-2 13-17 13-17 9% Gar 5% Gar	2 4 0 0 1 0 0 1 1 1 9	8 6 0 0 3 1 3 3 1 25 6-60 6-13 3-17	10 0 0 4 1 3 4 2 34 2 34 4 76	1 2 3 2 2 0 4 0 14 .5%	24 17 6 6 10 0 4 3	0 1 1 6 2 0 0 2 12	1 1 5 1 2 1 0 1	0 1 0 0 0 0 4 0	0 1 1 3 1 0 1 0 7	36 29 25 36 34 10 18 12 200 Deadbar eboun 1
io Kira Gordon Z Alexis Alexander Laira Gregory Laira Gregory Laira Rayentos Laira Rayentos Laira Kayentos Laira Kayentos Laira Kayentos Manaya Ransom Maraya Olley Grace Hunter Team Totals FF % Lair Half: 14-15- 40.0 FF % List Half: 18-9- 88.99 FF % List Half: 18-9- 88.99 FF % List Half: 18-9- 18.99 Editorial Foults Manin-None. CI terediance: 720 Score by periods	f g g g g g g g g g g g g g g g g g g g	7-14 2-5 3-8 4-15 0-0 2-4 1-5 26-60 d half: 12 half: 5 half: 5 diss Greer e-None. 2nd 3rd 13 22 23 22	3-4 0-0 2-4 0-1 0-3 0-0 0-0 0-1 5-13 -25 48.0 -6 33.1 -8 62.5	7-9 3-4 0-0 0-0 2-2 0-0 0-0 1-2 13-17 9% Gard 9% Gard 77	2 4 0 0 1 0 0 1 1 1 9	8 6 0 0 3 1 3 3 1 25 6-60 5-13 3-17	10 0 0 4 1 3 4 2 34 2 34 4 76	1 2 3 2 2 0 4 0 14 .3% .5% .5%	24 17 6 6 6 10 0 4 3 70	0 1 1 6 2 0 0 2 12	1 1 5 1 2 1 0 1 1 12 1 12 1 1 1 1 1 1 1 1 1 1	0 1 0 0 0 0 0 4 0 5	0 1 1 3 1 0 1 0 7 7 R	36 29 25 36 34 10 18 12 200 Deadbz eboun 1

Official Basketball Box Score Game Totals Final Statistics Millivaukee vs Miami 11/27/15 1:00 p.m. at BankUnited Center Coral Gables, Fia. Millivaukee 38 * 1-2 Total 3-Ptr Rebounds Reboun														
Milwaukee 38 - 1-2	Milwaukee vs Miami													
Player				June	, 0016	0001	, ,,							
Feffix F	riiiwaanee 50 - 1 2		Total	3.Dtr		Pahou	nde							
os Alexis Lindstrom 3-6	Diamer				ET ETA			DE	тоІ		то	DIL	CH	Min
15 Sydney Howard 2-5 2-3 0-0 1 2 3 6 2 1 0 0 28		_												
20 Senny Lindiner														
Sept Nord-Washington 1.46 0.11 2.2 1.1 2 0.4 1.3 0.1 1.8														
22 Steph Kostowicz														
22														
12 Kelsey Cunningham 1-5 0-1 0-0 0 2 2 0 2 0 2 0 1 1 1 1 1 1 1 1 1														
14 Alba Izquierdo														
22 Alyses Fischer 23 Taylor Baker 24 O-10 O-10 O-10 O-10 O-10 O-10 O-10 O-10														
23 Taylor Baker														
Secretary Color														
Secretary Secr														
Total														
Totals			0.2		0 2			•		-		-	-	13
Control Contr			13-58	4-17	8-12			11	38	6		3	2	200
FeFCA FeFCA FeFTA Off Det PeF PF To To Bk. S0 Mn	3FG % 1st Half: 3-6 50.0% FT % 1st Half: 4-8 50.0%	2nd	i half: 1- i half: 4	-11 9.1 -4 100	% Gar	ne: 4-1 ne: 8-1	7 23. 2 66.	.5%						ebounds
Display					ı				1					
15 Michelle Woods 2-10 0-4 0-1 1 3 4 1 4 2 1 5 28														
20. Keyona Hayes														
223 Addresne Motley														
30 Erykah Davenport * 4-6 0-0 0-0 0-0 4-2 6 3 8 0 1 0 1 0 1 1 14 0 0 14 0 0 0 0 0 0 0 0														
Example 1 2.5 0.1 0.2 0.5 5 2 4 0.2 0.0 1.7 0.0 0.1 0.2 0.5 5 5 2 4 0.2 0.0 1.7 0.0 0.0 1.2 1.2 0.0 0.0 1.2 1.2 0.0 0.0 1.2 1.2 0.0 0.0 1.2 1.2 0.0 0.0 1.2 1.2 1.0 0.0 0.1 1.5 0.0 0.0 1.2 1.2 1.0 0.0 0.1 1.1 1.2 1.0 0.0 0.1 1.2 1.0 0.0 0.1 1.2 1.0 0.0 0.1 1.2 1.0 0.0 0.1 1.2 1.0 0.0 0.0 1.2 2.0 0.0 0.0 2.2 2.0 0.0 0.0 1.2 2.0 0.0 1.2 2.0 0.0 1.2 2.0 1.0 1.1 1.3 1.0 1.0 1.0 1.1														
01. Laura Cornellius 4-4 2-2 0-0 1 2 3 2 10 2 1 0 1 1 0 0 1 1 0 0 1 0 0 1 0<		•												
Second														
21 Emese Hof														
22 Zada Williams 1-2 0-0 0-0 2-1 3 1 2 1 0 0 0 4														
25 Khalia Prather 2-4 0-0 2-2 2 0 2 2 6 1 0 1 1 13 Totals														
Totals														
32-75 5-18 6-13 21 30 51 16 77 17 10 4 15 200			2-4	0-0	2-2				٩	1		1	-	13
FG % Lat Half : 16-38 4.2 1/8 . Zed - Infr: 17-27 45.9 % Game: 3.18 2.75 4.6 0 % Destination of % Lat Half : 39 3.3 % And Park 12-29 2.2 1/8 % Game: 5.18 2.72 8 % Sept. 27-8			22.75	F 10	C 12			1.0	77	17		- 4	15	200
Technical folia: Minissideri-None, Manni-None. Attendance: 611 Score by periods 10 10 15 14 38	FG % 1st Half: 16-38 42.1% 3FG % 1st Half: 3-9 33.3% FT % 1st Half: 0-3 0.0%	2nd 2nd	i half: 17 i half: 2 i half: 6	-37 45.9 -9 22.2 10 60.0	1% Gar 1% Gar	ne: 33-7 ne: 5-1	75 44. 8 27.	.0%	′′′	17	10	7		Deadball ebounds
Milmorukee	Technical fouls: Milwaukee-None. Attendance: 631	. Mia	mi-None.							_		_		
Mismi						Poi	ints							Bench
Lars FG - UWM 4th-03:52, UM 4th-01:34. Score tied - 0 times. Laroest lead - UWM by 1 ist-08:36, UM by 39 4th-00:41. Lead changed - 2 times.						UW	/M	8	8		15)	2
Largest lead - UWM by 1 ist-08:36, UM by 39 4th-00:41. Lead changed - 2 times.	Miami	19	10 16	126	//	UM		44	35	5	21	1	4	31
	Largest lead - UWM by 1 1st-08:36.	UM b	y 39 4th-00 ne was tie	l:41. d for 00:31										

a Salle vs Miami	Scor													
1/29/15 1:00 p.m. at	Ban	kUnited	Center	r Cora	ıl Ga	bles	, F	ıa.						
a Salle 58 • 0-6														
		Total	3-Ptr			ound								
# Player				FT-FTA					TP		TO	Blk		
Jasmine Alston	*	1-7	1-3	0-0	2	3	5	3	3	9	6	1	3	37
5 Adreana Miller	*	3-9	2-5	0-0	0	3	3	4	8	0	4	0	0	39
2 Deja Bullock	*	1-5	0-0	0-0	0	0	0	3	2	1	7	2	0	28
4 Micahya Owens	*	9-17	3-8	2-3	1	4	5	0	23	3	3	0	4	37
4 Ashanti Freeland	*	7-12	0-0	0-0	3	1	4	4	14	0	0	2	0	31
4 Jordan Williams		0-0	0-0	0-0	0	0	0	0	0	1	0	0	0	3
2 Iyonna Crenshaw		1-2	0-0	0-1	2	2	4	0	2	0	0	1	1	12
1 Ebony Wells		3-6	0-0	0-0	1	3	4	3	6	1	5	1	0	13
Team					1	3	4				1		_	
Totals		25-58	6-16	2-4	10	19	29	17	58	15	26	7	8	200
Miami 86 • 7-0														
niaiiii 00 ♥ 7=0		Total	3.Dtr		Dah	ound	ic.							
		Total	3-Ptr	let-eta		ound		DE	тр	Δ	TO	RIL	сы	Min
# Player		FG-FGA	FG-FGA	FT-FTA	Off	Def 1	Tot		TP 12		TO		Sti	Min
Player Jessica Thomas		FG-FGA 5-7	FG-FGA 2-2	0-2	Off	Def 1	Tot 0	1	12	2	3	0	2	25
Player Jessica Thomas Michelle Woods		FG-FGA	FG-FGA		Off	Def 1 0 4	Tot		12 17	2			2	25 25
Player Jessica Thomas Michelle Woods Keyona Hayes		FG-FGA 5-7 6-10 3-6	FG-FGA 2-2 3-4 0-0	0-2 2-2 0-0	Off 0 3	0 4 2	0 7 4	1 0 1	12 17 6	2 3 1	3 1 1	0 1 0	2 0 1	25 25 21
Player Plassica Thomas Michelle Woods Keyona Hayes Adrienne Motley		FG-FGA 5-7 6-10	FG-FGA 2-2 3-4	0-2 2-2	Off 0 3 2	Def 1 0 4	Tot 0 7 4 7	1	12 17	2	3	0	2	25 25
Player Jessica Thomas Michelle Woods Keyona Hayes Adrienne Motley Erykah Davenport		5-7 6-10 3-6 5-9 5-8	FG-FGA 2-2 3-4 0-0 1-2	0-2 2-2 0-0 3-3	Off 0 3 2 4	0 4 2 3	7 4 7 3	1 0 1 2	12 17 6 14 12	2 3 1 5	3 1 1 3	0 1 0	2 0 1 2 4	25 25 21 25
Player Jessica Thomas Michelle Woods Keyona Hayes Arrienne Motley Erykah Davenport Keyanna Harris		5-7 6-10 3-6 5-9	2-2 3-4 0-0 1-2 0-0	0-2 2-2 0-0 3-3 2-5	Off 0 3 2 4 0	0 4 2 3	Tot 0 7 4 7	1 0 1 2 0	12 17 6 14	2 3 1 5	3 1 1 3 2	0 1 0 0 2	2 0 1 2	25 25 21 25 16
Player Jessica Thomas Michelle Woods Keyona Hayes Adrienne Motley Frykah Davenport Keyanna Harris Laura Cornelius		5-7 6-10 3-6 5-9 5-8 1-5	FG-FGA 2-2 3-4 0-0 1-2 0-0 0-0	0-2 2-2 0-0 3-3 2-5 1-2	Off 0 3 2 4 0	Def 1 0 4 2 3 3	7 4 7 3	1 0 1 2 0 1	12 17 6 14 12 3	2 3 1 5 1 0	3 1 1 3 2 2	0 1 0 0 2 1	2 0 1 2 4 1	25 25 21 25 16 14
Player Jessica Thomas Michelle Woods Keyona Hayes Adrienne Motley Frykah Davenport Keyanna Harris Laura Cornelius Nigia Greene		FG-FGA 5-7 6-10 3-6 5-9 5-8 1-5 1-3	FG-FGA 2-2 3-4 0-0 1-2 0-0 0-0 0-2	0-2 2-2 0-0 3-3 2-5 1-2 0-0	Off 0 3 2 4 0 1	Def 1 0 4 2 3 3 1	Tot 0 7 4 7 3 2	1 0 1 2 0 1	12 17 6 14 12 3	2 3 1 5 1 0 3	3 1 1 3 2 2	0 1 0 0 2 1	2 0 1 2 4 1	25 25 21 25 16 14 19
Player Jessica Thomas Michelle Woods Keyona Hayes Adrienne Motley Erykah Davenport Keyanna Harris Laura Cornelius Nigia Greene Emese Hof		FG-FGA 5-7 6-10 3-6 5-9 5-8 1-5 1-3 2-4	FG-FGA 2-2 3-4 0-0 1-2 0-0 0-0 0-2 1-2	0-2 2-2 0-0 3-3 2-5 1-2 0-0 0-0	0 3 2 4 0 1 0	Def 1 0 4 2 3 3 1 1	7 4 7 3 2 1	1 0 1 2 0 1 1	12 17 6 14 12 3 2	2 3 1 5 1 0 3	3 1 1 3 2 2 1	0 1 0 0 2 1 0	2 0 1 2 4 1 1	25 25 21 25 16 14 19 13
Player Jessica Thomas Michelle Woods Keyona Hayes Adrienne Motley Erykah Davenport Keyanna Harris Laura Comellus Nigia Greene Emese Hof Zada Williams		FG-FGA 5-7 6-10 3-6 5-9 5-8 1-5 1-3 2-4 4-6	FG-FGA 2-2 3-4 0-0 1-2 0-0 0-0 0-2 1-2 0-0	0-2 2-2 0-0 3-3 2-5 1-2 0-0 0-0 4-4	Off 0 3 2 4 0 1 0 0 2	Def 1 0 4 2 3 3 1 1 1	7 4 7 3 2 1 1 6	1 0 1 2 0 1 1 0	12 17 6 14 12 3 2 5	2 3 1 5 1 0 3 0 4	3 1 1 3 2 2 1 1 2	0 1 0 0 2 1 0 0	2 0 1 2 4 1 1 1	25 25 21 25 16 14 19 13 23
Player Jessica Thomas Michelle Woods Keyona Hayes Adrienne Motley Frykah Davenport Keyanna Harris Lura Cornellius Nigia Greene Emese Hof Zada Williams		FG-FGA 5-7 6-10 3-6 5-9 5-8 1-5 1-3 2-4 4-6 1-4	FG-FGA 2-2 3-4 0-0 1-2 0-0 0-0 0-2 1-2 0-0 0-0	0-2 2-2 0-0 3-3 2-5 1-2 0-0 0-0 4-4 0-0	Off 0 3 2 4 0 1 0 0 2	Def 7 0 4 2 3 3 1 1 1 4	7 4 7 3 2 1 1 6	1 0 1 2 0 1 1 0 1 0	12 17 6 14 12 3 2 5 12	2 3 1 5 1 0 3 0 4 0	3 1 1 3 2 2 1 1 2 2	0 1 0 0 2 1 0 0 0	2 0 1 2 4 1 1 1 4 2	25 25 21 25 16 14 19 13 23 4
Player Jessica Thomas Michelle Woods Keyona Hayes Adrienne Motley Erykah Davenport Keyanna Harris Laura Cornelius S Nigia Greene Emese Hof Z Zada Williams S Khaila Prather		FG-FGA 5-7 6-10 3-6 5-9 5-8 1-5 1-3 2-4 4-6 1-4	FG-FGA 2-2 3-4 0-0 1-2 0-0 0-0 0-2 1-2 0-0 0-0	0-2 2-2 0-0 3-3 2-5 1-2 0-0 0-0 4-4 0-0	Off 0 3 2 4 0 1 0 0 2 0	Def 7 0 4 2 3 3 1 1 1 4 0 2	7 4 7 3 2 1 1 6 0 3	1 0 1 2 0 1 1 0 1 0	12 17 6 14 12 3 2 5 12	2 3 1 5 1 0 3 0 4 0	3 1 1 3 2 2 1 1 2 2	0 1 0 0 2 1 0 0 0 0	2 0 1 2 4 1 1 1 4 2	25 25 21 25 16 14 19 13 23 4
Ja Player Ja Jessica Thomas Jessica Thomas Michelle Woods Keyona Hayes Adrienne Motley Erykah Davenport Keyanna Harris Laura Cornelius S Nigia Greene Team Totals Konda Pather Team Totals	* *	FG-FGA 5-7 6-10 3-6 5-9 5-8 1-5 1-3 2-4 4-6 1-4 0-2 33-64 5 half: 14 6 half: 14	FG-FGA 2-2 3-4 0-0 1-2 0-0 0-2 1-2 0-0 0-0 7-12 -31 45.2 -3 33.3 -14 78.6	0-2 2-2 0-0 3-3 2-5 1-2 0-0 0-0 4-4 0-0 1-2	Off 0 3 2 4 0 1 0 0 2 0 1 4	Def 1 0 4 2 3 3 1 1 1 4 0 2 3 3 24	Tot 0 7 4 7 3 2 1 1 6 0 3 7 41 51 58	1 0 1 2 0 1 1 0 1 0 2	12 17 6 14 12 3 2 5 12 2	2 3 1 5 1 0 3 0 4 0	3 1 1 3 2 2 1 1 2 2	0 1 0 0 2 1 0 0 0 0	2 0 1 2 4 1 1 1 4 2 0	25 25 21 25 16 14 19 13 23 4 15
Jayer Jayer Jayer Jayer Jayer Jayer Jayer Jadfeine Modey O Erykah Devenport O Erykah O	* * * * * * * * * * * * *	FG-FGA 5-7 6-10 3-6 5-9 5-8 1-5 1-3 2-4 4-6 1-4 0-2 33-64 d half: 14 d half: 11 ock, Jeffn-None.	FG-FGA 2-2 3-4 0-0 1-2 0-0 0-2 1-2 0-0 0-0 7-12 -3 33.3 -14 78.6 ey Smith	0-2 2-2 0-0 3-3 2-5 1-2 0-0 0-0 4-4 0-0 1-2 13-20 2% Gar 3% Gar 5% Gar	Off 0 3 2 4 0 1 0 0 2 0 1 4 1 7 ne: 3	Def 1 0 4 2 3 3 1 1 1 4 0 2 3 3 24	Tot 0 7 4 7 3 2 1 1 6 0 3 7 41 51 58	1 0 1 2 0 1 1 0 1 0 2 9	12 17 6 14 12 3 2 5 12 2 1	2 3 1 5 1 0 3 0 4 0 0	3 1 1 3 2 2 1 1 2 2 1 1 1 2 1 1 1 9	0 1 0 0 2 1 0 0 0 0 0 0	2 0 1 2 4 1 1 1 4 2 0	25 25 21 25 16 14 19 13 23 4 15
Jay Player Jay Seisca Thomas Jessica Thomas Michelle Woods O Keyona Hayes Adrienne Montport Britan Davenport Laura Cornelius Nigla Greene Lemes Hof Zada Williams Khalia Prather Team Totals Team 19-3 57-6 Team 4-6 63.33 Ter % 1st Half 19-3 65-6 Team 5-7 % 1st Half 19-3 65-6 Team 6-7 % 1st Half 19-3 65-6 Team 6-7 % 1st Half 19-3 57-6 Team 6-7 % 1st Hal	* * * * * * * * * * * * *	FG-FGA 5-7 6-10 3-6 5-9 5-8 1-5 1-3 2-4 4-6 1-4 0-2 33-64 3 half: 14 1 half: 11	FG-FGA 2-2 3-4 0-0 1-2 0-0 0-2 1-2 0-0 0-0 7-12 -31 45.2 -3 33.3 -14 78.6 ey Smith	0-2 2-2 0-0 3-3 2-5 1-2 0-0 0-0 4-4 0-0 1-2	Off 0 3 2 4 0 1 0 0 2 0 1 4 1 7 ne: 3	Def 1 0 4 2 3 3 1 1 1 4 0 2 3 3 24	0 7 4 7 3 2 1 1 6 0 3 7 41 51 58 65	1 0 1 2 0 1 1 0 1 0 2	12 17 6 14 12 3 2 5 12 2 1	2 3 1 5 1 0 3 0 4 0 0 0	3 1 1 3 2 2 1 1 2 2 1 1 19	0 1 0 0 2 1 0 0 0 0	2 0 1 2 4 1 1 1 4 2 0	25 25 21 25 16 14 19 13 23 4 15

12/02/15 7:04 p.m. at Ba	anl	United	Cente	r Cora	l Ga	bles	, F	la.						
Illinois 64 • 4-1														
		Total	3-Ptr			ooun								
## Player			FG-FGA					PF	TP		TO			Min
32 Chatrice White	с	2-9	1-4	1-2	3	4	7	3	6	1	3	1	3	35
oo Sarah Hartwell	g	3-6	2-2	0-0	2	3	5	2	8	1	4	0	3	34
os Cierra Rice	g	8-14	1-2	5-6	3	4	7	2	22	1	3	0	1	35
15 Kyley Simmons	g	4-11	2-9	0-0	0	1	1	5	10	5	3	0	5	34
25 Kennedy Cattenhead	g	3-8	0-0	3-6	2	4	6	4	9	0	2	0	0	24
21 Brooke Kissinger		2-5	2-5	0-0	0	2	2	0	6	3	2	0	0	17
23 Jaelyne Kirkpatrick		1-3	1-2	0-0	0	1	1	1	3	0	3	0	0	8
35 Alex Wittinger		0-1	0-0	0-0	1	2	3	1	0	0	2	0	0	13
Team					2	3	5				4			
Totals		23-57	9-24	9-14	13	24	37	18	64	11	26	1	12	200
FT % 1st Half: 4-6 66.7% Miami 73 • 8-0	2nd	I half: 5	i-8 62.5	o% Gar	ne: !	9-14	-	.3%						2
## Player			FG-FGA	LET.ETA				PF	TP		то	DII	Sti	Min
20 Kevona Haves	,	3-8	0-1	0-0	2	3	5	2	6	3	0	1	1	31
30 Ervkah Davenport	c	2-6	0-0	2-3	0	1	1	3	6	0	0	0	0	14
		6-14												
nz Teccica Thomac					0	4	4	1	15	5	- 1	2	5	
	9		1-6	2-2	0	4	4	1	15	5	7	2	5	37
10 Michelle Woods	9	2-6	1-6	2-2 2-2 0-0	0	8	4 8 6	3	15 7 24	5 4	7	0	2	37 29 36
10 Michelle Woods 23 Adrienne Motley		2-6 11-18	1-4 2-4	2-2 0-0	0	8	8	3	7 24	5	7	0	2	29 36
10 Michelle Woods 23 Adrienne Motley 00 Keyanna Harris	9	2-6	1-4	2-2	0	8	8	3	7	5	7	0	2	29
10 Michelle Woods 23 Adrienne Motley 00 Keyanna Harris 01 Laura Cornelius	9	2-6 11-18 0-1	1-4 2-4 0-1 0-2	2-2 0-0 0-0	0 5 0	8	8 6 0 2	3 1 0	7 24 0 0	5 4 0	7	0	1 1 0	29 36 2 15
10 Michelle Woods 23 Adrienne Motley 00 Keyanna Harris 01 Laura Cornelius 05 Nigia Greene	9	2-6 11-18 0-1 0-3	1-4 2-4 0-1	2-2 0-0 0-0 0-0	0 5 0 0	8 1 0 2	8 6	3 1 0	7 24 0	5 4 0 2	7 1 1 2	0 0 0	1	29 36 2
10 Michelle Woods 23 Adrienne Motley 00 Keyanna Harris Leura Cornelius 05 Nigia Greene 21 Emese Hof	9	2-6 11-18 0-1 0-3 0-1	1-4 2-4 0-1 0-2 0-1	2-2 0-0 0-0 0-0 2-2	0 5 0 0	8 1 0 2	8 6 0 2	3 1 0 1 0	7 24 0 0 2	5 4 0 2	7 1 1 2 0	0 0 0	1 1 0	29 36 2 15 5
10 Michelle Woods 23 Adrienne Motley 00 Keyanna Harris 10 Laura Cornelius 10 Nigia Greene 21 Emese Hof	9	2-6 11-18 0-1 0-3 0-1 6-10	1-4 2-4 0-1 0-2 0-1 0-0	2-2 0-0 0-0 0-0 2-2 1-2	0 5 0 0 0 4	8 1 0 2 1 2	8 6 0 2 1 6	3 1 0 1 0 5	7 24 0 0 2 13	5 4 0 2 1	7 1 1 2 0 4	0 0 0 0 0 1	1 0 1 0 1	29 36 2 15 5 26 5
in Michelle Woods Adrienne Motley Keyanna Harris Laura Cornellius Nigia Greene Emese Hof Khaila Prather Team Totals FG % 1st Half: 13-35 37.1%	9 9	2-6 11-18 0-1 0-3 0-1 6-10 0-0 30-67	1-4 2-4 0-1 0-2 0-1 0-0 0-0 4-19	2-2 0-0 0-0 0-0 2-2 1-2 0-0 9-11	0 5 0 0 0 4 1 3	8 1 0 2 1 2 1 1 24	8 6 0 2 1 6 2 4 39	3 1 0 1 0 5 0	7 24 0 0 2 13	5 4 0 2 1	7 1 1 2 0 4 2	0 0 0 0 0 1	1 0 1 0 1	29 36 2 15 5 26 5
10 Michelle Woods 22 Adrienne Motley 10	9 9 9 2nd 2nd 2nd	2-6 11-18 0-1 0-3 0-1 6-10 0-0 30-67 half: 17 half: 3 half: 8-	1-4 2-4 0-1 0-2 0-1 0-0 0-0 4-19 4-19 33.3 1-0 80.0	2-2 0-0 0-0 0-0 2-2 1-2 0-0 9-11	0 5 0 0 0 4 1 3	8 1 0 2 1 2 1 1 24 80-67 4-19	8 6 0 2 1 6 2 4 39	3 1 0 1 0 5 0	7 24 0 0 2 13	5 4 0 2 1 0	7 1 1 2 0 4 2	0 0 0 0 0 1	1 0 1 0 1	29 36 2 15 5 26 5
10. Michelle Woods	g g g 2nd 2nd 2nd th, L	2-6 11-18 0-1 0-3 0-1 6-10 0-0 30-67 1 half: 17 half: 8- uuis Gonzalone.	1-4 2-4 0-1 0-2 0-1 0-0 0-0 4-19 4-19 33.3 1-0 80.0	2-2 0-0 0-0 0-0 2-2 1-2 0-0 9-11	0 5 0 0 4 1 3 15	8 1 0 2 1 2 1 1 24 80-67 4-19	8 6 0 2 1 6 2 4 39	3 1 0 1 0 5 0	7 24 0 0 2 13	5 4 0 2 1 0	7 1 1 2 0 4 2	0 0 0 0 0 1	1 0 1 0 1	29 36 2 15 5 26 5
100 Michelle Woods 22 Adrienne Motley 08 Keyanna Harris 05 Laura Comelius 08 Nigla Greene 125 Emise Hof 156 Khalia Prather 167 % 1st Half: 13-35 37.1% 1376 % 1st Half: 1-10 10.0% 1776 % 1st Half: 1-	g g g 2nd 2nd 2nd 2nd 2nd ano	2-6 11-18 0-1 0-3 0-1 6-10 0-0 30-67 1 half: 17 half: 8- uuis Gonzalone.	1-4 2-4 0-1 0-2 0-1 0-0 0-0 4-19 1-32 53.1 1-9 33.3 1-10 80.0	2-2 0-0 0-0 0-0 2-2 1-2 0-0 9-11	0 5 0 0 4 1 3 15	8 1 0 2 1 2 1 1 24 80-67 4-19 9-11	8 6 0 2 1 6 2 4 39 44 21 81	3 1 0 1 1 0 5 0 1 16 .8%	7 24 0 0 2 13 0	5 4 0 2 1 0 0	7 1 1 2 0 4 2	0 0 0 0 0 0 1 1	2 1 1 0 1 0 1 1 1 1 1 1 1 1 1 1 1 1 1 1	29 36 2 15 5 26 5 200 Deadball ebounds
100 Michelle Woods 22 Adrienne Motley 08 Keyanna Harris 05 Laura Comelius 08 Nigla Greene 125 Emise Hof 156 Khalia Prather 167 % 1st Half: 13-35 37.1% 1376 % 1st Half: 1-10 10.0% 1776 % 1st Half: 1-	g g 2nd 2nd 2nd 2nd 2nd ano	2-6 11-18 0-1 0-3 0-1 6-10 0-0 30-67 I half: 17 half: 8- half: 8- laus Gonza ione.	1-4 2-4 0-1 0-2 0-1 0-0 0-0 4-19 1-32 53.1 1-9 33.3 1-10 80.0	2-2 0-0 0-0 0-0 2-2 1-2 0-0 9-11 9% Gar 9% Gar	0 5 0 0 4 1 3 15	8 1 0 2 1 2 1 1 24 80-67 4-19	8 6 0 2 1 6 2 4 39 44 21 81	3 1 0 1 0 5 0 5 0 16 8% .1% .8%	7 24 0 0 2 13 0	5 4 0 2 1 0 0	7 1 1 2 0 4 2	0 0 0 0 0 0 0 1 1	2 1 1 0 1 0 1 1 1 1 1 1 1 1 1 1 1 1 1 1	29 36 2 15 5 26 5 200 Deadbal





	_													
Official Basketball Box S #4/4 Baylor vs #23/21			me Tota	als Fi	nal	Stat	isti	cs						
12/19/15 7:00 p.m. at V			k, Fla -	Warder	n Ar	ena								
#4/4 Baylor 88 • 12-0														
#4/4 DayIUI 00 - 11 0		Total	3-Ptr		Dat	nound	Ac.							
Player			J-Ptr FG-FGA	Ter era				PF	трІ		то	nik e	stil	Min
## Player 13 Nina Davis		FG-FGA 10-17	FG-FGA	FT-FTA	Off 4	Def 3	Tot 7	PF 2	7P 25	A 3	TO 0	Blk S	3	Min 40
13 Nina Davis 32 Beatrice Mompremier	_	2-4	0-0	1-2	2	5	7	1	25	0	3	0	0	12
32 Beatrice Mompremier 44 Kristina Higgins	f	5-8	0-0	1-2	4		13	1	11	1	2	0	0	28
02 Niva Johnson	f q	4-6	0-0	3-3	1	3	4	3	11	4	5	1	0	33
02 Niya Jonnson 30 Alexis Jones		8-20	2-7	6-8	1	0	1	3	24	6	3	0	1	33
01 Dekeiva Cohen	9	0-0	0-0	0-0	0	0	0	0	0	0	0	0	0	2
01 Dekelya Conen 04 Kristy Wallace		0-0	0-0	0-0	0	2	2	1	0	4	2	1	2	28
		1-2	0-2	0-2	1	1	2	2	2	0	1	0	0	5
21 Kalani Brown 55 Khadiiiah Cave		5-9	0-0	0-0	5	3	8	1	10	2	1	0	0	21
55 Knadijian Cave Team		5-9	0-0	0-0	2	1	3	1	10		1	U	U.	21
Totals	_	35-71	2-9	16-22			47	14	88	20	17	3	6	200
									801	20	1/	3	ы	200
FG % 1st Half: 20-43 46.5%		d half: 15			ne: 3									eadball
3FG % 1st Half: 0-4 0.0%			2-5 40.0			2-9		.2%					Re	bounds 3
FT % 1st Half: 5-8 62.5%	2nd	d half: 11	14 78.6	% Gan	ne: 1	6-22	72	.7%						3
#23/21 Miami 81 • 10-1	ı													
20,22 ******************************		Total	3-Ptr		Ret	oound	ds							
** Player			FG-FGA	ET-ETA				PF	TP		то	RIV 9	stil	Min
20 Kevona Haves	,	3-9	1-2	0-2	2	3	5	3	7	2	2	0	1	24
30 Erykah Davenport	c	1-1	0-0	0-2	1	1	2	3	2	0	1	0	0	10
ns lessica Thomas	c a	7-14	3-7	1-1	1	3	4	3	18	6	1	0	1	33
10 Michelle Woods		3-9	1-5	3-6	0	4	4	2	10	3	2	0	0	34
23 Adrienne Motlev	9	9-16	5-7	1-1	0	1	1	2	24	2	4	0	2	31
	9	0-0	0-0	0-0	0	0	0	0	0	0	0	0	0	6
		3-5	1-1	0-0	0	1	1	1	7	2	0	0	2	18
		0-1	0-0	0-0	0	2	2	0	0	0	0	0	1	
os Nigia Greene					3	1	4	4	9		2	2	1	23
21 Emese Hof		3-5	0-0	3-4						0				
22 Zada Williams		0-0	0-0	0-0	0	0	0	0	0	0	0	0	0	2
25 Khaila Prather		2-5	0-0	0-0	2	0	2	3	4	0	2	0	0	11
Team	_	24.65	44.22	0.44	0	3		24	04			-	1	200
Totals		31-65	11-22	8-14	9	19	28	21	811	15	14	2	8	200
FG % 1st Half: 16-30 53.3%	2nd	d half: 15	-35 42.9	9% Gar	ne: 3	1-65	47	.7%					D	eadball
3FG % 1st Half: 7-12 58.3%	2nd	half: 4-	-10 40.0	9% Gan	ne: 1	1-22	50	.0%					Re	bounds
FT % 1st Half: 5-8 62.5%	2nd	d half: 3	3-6 50.0	/% Gan	ne: I	8-14	57.	.1%						4
Officials: Pualani Spurlock, Eric Kr	orh	Kelly John	neon											
Technical fouls: #4/4 Baylor-None	e. #1	23/21 Mia	mi-None.											
Attendance: 1789														
2015 Florida Sunshine Classic Gar	me C)ne												
Score by periods				W								_		
	16 16	2nd 3rd 29 22		Total 88		Point	·c	In Paint	Of T/I		2nd hance	Fast Brea		Bench
	23			81		BU	-	46	20)	23	8		12
#23/21 Miami	23	21 18	19	81		UM		28	11	1	12	5		20
Last FG - BU 4th-02:10. UM 4th-00:0	17							-	ore ti	nd	7 time			
Largest lead - BU by 10 4th-01:55, U	M by	7 1st-03:0	14.						ad ch					

#2	icial Basketball Box 3/21 Miami vs India /20/15 7:15 p.m. at	ana							cs						
#2	3/21 Miami 89 • 11	-1													
			Total	3-Ptr			oun								
**	Player		FG-FGA	FG-FGA	FT-FTA					TP		TO			Min
20	Keyona Hayes	f	5-9	0-2	0-0	3	6	9	1	10	2	1	1	1	30
21	Emese Hof	c	10-13	0-0	6-7	5	9	14	1	26	1	1	1	2	28
03	Jessica Thomas	g	6-12	2-5	0-0	0	2	2	3	14	4	3	0	3	31
	Michelle Woods	9	2-12	1-6	0-0	0	3	3	3	5	3	1	0	2	34
23	Adrienne Motley	g	8-14	1-4	1-2	3	2	5	1	18	4	1	0	2	29
00	Keyanna Harris		1-3	0-1	0-1	0	0	0	4	2	0	2	0	0	8
01	Laura Cornelius		4-7	4-5	0-0	0	1	1	1	12	3	2	0	0	21
25	Khaila Prather		0-1	0-0	0-0	0	2	2	1	0	0	1	0	0	4
30	Erykah Davenport		1-2	0-0	0-0	1	4	5	1	2	0	0	1	0	15
	Team					3	0	3							
	Totals		37-73	8-23	7-10	15	29	44	16	89	17	12	3	10	200
3FG FT	i % 1st Half: 16-35 45.7 i % 1st Half: 4-14 28.6 i % 1st Half: 3-5 60.0 diana 75 • 7-3	% 2nd		1-38 55.3 1-9 44.4 1-5 80.0	4% Gar	ne: 3 ne: i	8-23	34	.7% .8% .0%						Deadball ebounds 0
			Total	3-Ptr		Rel	noun	ds							
	Player		FG-FGA	FG-FGA	FT-FTA	Off	Def	Tot	PF	TP	А	TO	Blk	Sti	Min
33	Amanda Cahill	f	6-13	3-5	0-2	3	3	6	2	15	0	6	0	2	31
43	Jenn Anderson	·	3-6	0-0	2-2	1	1	2	2	8	2	0	0	0	24
13	Tyra Buss	9	10-18	3-4	5-7	1	6	7	2	28	4	2	0	2	36
23	Alexis Gassion	9	8-17	2-3	1-2	0	3	3	1	19	0	1	1	3	36
24	Tyshee Towner	9	0-2	0-2	0-0	0	0	0	1	0	1	0	0	0	16
12	Jess Walter		0-5	0-3	0-0	0	1	1	1	0	0	0	0	0	23
11	Kym Royster		0-1	0-0	0-0	1	0	1	0	ō	0	2	0	0	- 5
21	Karlee McBride		0-0	0-0	2-2	0	0	0	1	2	0	1	0	0	8
40	Lvndsav Leikem		1-1	1-1	0-0	1	6	7	0	3	3	0	1	1	21
	Team					2	2	4	1						
	Totals		28-63	9-18	10-15	9	22	31	11	75	10	12	2	8	200
FT officient	i % 1st Half: 15-35 42.9 i % 1st Half: 6-11 54.5 i % 1st Half: 4-7 57.1 ials: Ed Sidlasky, Pualani 3 indance: 1367 5 Florida Sunshine Classic	% 2nd % 2nd Spurloc None.	d half: 6 k, Luis Go Indiana-T	i-7 42.9 i-8 75.0 inzalez	9% Gar	ne: 2 ne: 1	9-18	50	.0%						Deadball ebounds 2,2
Sco	re by periods	1st	2nd 3rd	1 4th	Total				In	0	rr	2nd	F	ıst	
	/21 Miami	18	21 30		89		Point	s	Paint	T/		hance	Bri	eak	Bench
	ana	24	16 15		75		UM		44 32	21		14	1	3	16
argi	FG - UM 4th-00:44, IND 4th-0 est lead - UM by 18 4th-00:44 ed for 21:36. IND led for 17:2	, IND b					_			core ti	ed - :			5.	

Official Basketball Box FIU vs #23/20 Miami 12/22/15 2:02 p.m. at													
FIU 55 • 2-7													
		Total	3-Ptr		Reb	ounds							
## Plaver		FG-FGA	FG-FGA	FT-FTA	Off	Def To	t PF	TP	Α	то	Blk :	Stil	Min
02 Jade Cheek		0-0	0-0	0-0	0		0 0	0	0	0	0	0	10
os Taylor Shade		5-12	3-6	2-2	0		3 2	15	3	2	0	4	37
13 Janka Hegedus		3-9	0-1	1-2	2		5	7	1	4	1	ó	32
15 Kristian Hudson		7-14	2-6	4-4	1	6	7 3	20	3	8	0	1	38
21 Destini Feagin		4-10	2-3	0-0	2		7 3	10	2	1	0	0	36
23 Nikolina Todorovic		1-2	1-1	0-0	0	1 1	3	3	2	0	0	0	35
32 Soraya Page		0-5	0-1	0-0	0	1 1	1	0	0	0	0	0	12
Team					3	2 1	5	_					
Totals		20-52	8-18	7-8	8	20 28	17	55	11	15	1	5	200
FG % 1st Half: 12-29 41.49 3FG % 1st Half: 5-11 45.59 FT % 1st Half: 2-2 100.0 #23/20 Miami 83 • 12-	2nd	I half: 3 I half: 5	-23 34.8 -7 42.9 i-6 83.3	1% Gar	ne: I	3-18 4 7-8 8	88.5% 14.4% 87.5%						eadball bounds 0
		Total	3-Ptr			ounds							
## Player		FG-FGA	FG-FGA	FT-FTA	Off	Def To	t PF	TP	Α	TO I	Blk :	Stl	Min
03 Jessica Thomas		6-16	3-8	0-0	1	5 6		15	3	0	0	2	29
10 Michelle Woods		3-8	2-5	2-2	3	7 10	1	10	3	1	2	1	30
20 Keyona Hayes		2-7	0-0	0-0	1		1 0	4	4	2	0	1	23
21 Emese Hof		2-3	0-0	0-0	2	0 2		4	0	0	0	0	7
23 Adrienne Motley		9-14	0-1	1-1	3		0	19	1	2	0	0	22
oo Keyanna Harris		0-3	0-1	4-4	3		4	4	4	1	0	0	21
01 Laura Cornelius		2-7	2-6	0-0	0		1 2	6	1	1	0	1	21
22 Zada Williams		3-6	0-0	1-3	4	2 (7	2	0	0	0	11
25 Khaila Prather		0-2	0-0	3-6	5		5 0	3	1	0	0	0	11
30 Erykah Davenport		5-8	0-0	1-2	2		1 3	11	1	2	0	1	25
Team					2	3 !						4	
Totals		32-74	7-21	12-18	26	25 5	1 11	83	20	9	2	6	200
FG % 1st Half: 18-39 46.29 3FG % 1st Half: 4-12 33.39 FT % 1st Half: 4-6 66.79 Officials: Joseph Vaszily, Carla F Technical fouls: FIU-None. #23, Attendance: 650	b 2nd b 2nd counta	I half: 8	-9 33.3 -12 66.7 4cClenney	1% Gar 1% Gar	ne:	2-74 4 7-21 3 2-18 6	3.3%						eadball bounds 2
Garage by a sector de			I au I	T-4-1				0					
Score by periods	1st 16	2nd 3rd		Total 55		Points	In Paint			2nd hance	Fas		lench
#23/20 Miami	23	21 24		83		FIU	12	8	3	0	2		3
# 23/20 Pilalili	43	21 24	123	0.5		UM	36	2	4	20	8		31
Last FG - FIU 4th-01:24, UM 4th-01 Largest lead - FIU None, UM by 29 FIU led for 00:00. UM led for 38:14	4th-03		for 01:02.					core t ead ch					

12/30/15 7:02 p.m. at	ami Ban	kUnited	l Cente	r Cora	al Ga	bles	s, Fl	a.						
NC State 44 • 9-5, 0-1	ACC													
Di		Total	3-Ptr FG-FGA	l		Def 1		PF	трІ	Δ	то	ъ	Stl	Mir
** Player		1-10	0-5		3		9		2	1 1			0	24
11 Jennifer Mathurin 25 Carlee Schuhmacher	r	0-4	0-5	0-0	2	6	2	4	0	0	0	0	0	10
3 Miah Spencer	c	4-11	1-1	2-3	ő	2	2	4	11	4	5	0	0	37
M Ashley Williams	9	2-5	2-5	1-2	1	1	2	2	7	1	3	0	1	26
2 Dominique Wilson	9	3-9	2-6	3-4	î	5	6	1	11	Ô	2	0	ô	2
o Camille Anderson		1-3	1-3	0-0	0	0	0	0	3	0	0	0	0	15
s Chelsea Nelson		2-4	0-0	3-11	2	5	7	2	7	1	1	0	1	18
o Ashley Eli		0-0	0-0	0-0	0	1	1	0	0	0	1	0	0	
s Sara Boric		0-1	0-0	0-0	0	0	0	0	0	0	0	0	0	- 2
n DD Rogers		0-2	0-0	0-0	2	0	2	0	0	0	1	1	1	14
3 Amber Richardson		1-6	1-3	0-2	3	0	3	2	3	1	1	0	0	1:
4 Lena Niang		0-1	0-0	0-0	0	0	0	0	0	0	0	0	1	
2 Akela Maize		0-0	0-0	0-0	0	0	0	0	0	0	0	0	0	
4 Nae Nae Cole		0-1	0-0	0-0	0	0	0	0	0	0	1	0	0	-
Team Totals		14-57	7-24	9-22	17			16	44	8	17	1	4	20
‡22/20 Miami 73 • 13	-1, 1		3-Ptr		Reh	ooune	16							
Player	-1, 1	Total FG-FGA	FG-FGA		Off	ound Def	Tot	PF	ТР			Blk	Stl	
Player Keyona Hayes	ŕ	Total FG-FGA 3-7	FG-FGA 0-1	2-2	Off 1	Def 6	Tot 7	3	8	1	2	0	2	2
Player Keyona Hayes Emese Hof	r	Total FG-FGA 3-7 4-8	FG-FGA 0-1 0-0	2-2 0-0	Off 1 3	Def 6 3	Tot 7 6	3	8	1	2	0	2	2:
Keyona Hayes Emese Hof Jessica Thomas	r r	Total FG-FGA 3-7 4-8 4-10	FG-FGA 0-1 0-0 1-5	2-2 0-0 5-8	Off 1 3 1	6 3 4	7 6 5	3 3 0	8 8 14	1 4	2 2	0	1 2	2:
Player Keyona Hayes Emese Hof Jessica Thomas Michelle Woods	f f g	Total FG-FGA 3-7 4-8 4-10 4-7	0-1 0-0 1-5 2-3	2-2 0-0 5-8 1-1	0ff 1 3 1 0	6 3 4 2	7 6 5 2	3 0 3	8 8 14 11	1 4 3	2 2 2 2	0 0 0	2 1 2	2: 2: 2: 2:
Player Keyona Hayes Emese Hof Sessica Thomas Michelle Woods Adrienne Motley	r r	Total FG-FGA 3-7 4-8 4-10 4-7 2-10	FG-FGA 0-1 0-0 1-5 2-3 0-2	2-2 0-0 5-8 1-1 1-2	0ff 3 1 0 1	6 3 4 2	7 6 5 2	3 0 3 0	8 8 14 11 5	1 4 3 2	2 2 2 2 2	0 0 0	2 1 2 1	2: 2: 2: 2: 2:
Player Keyona Hayes Emese Hof Jessica Thomas Michelle Woods Adrienne Motley Keyanna Harris	f f g	Total FG-FGA 3-7 4-8 4-10 4-7	0-1 0-0 1-5 2-3	2-2 0-0 5-8 1-1	0ff 1 3 1 0	6 3 4 2	7 6 5 2	3 0 3	8 8 14 11 5 2	1 1 4 3	2 2 2 2	0 0 0	2 1 2	2: 2: 2: 2: 2:
Player No Keyona Hayes Emese Hof Michelle Woods Adrienne Motley Keyanna Harris Laura Cornellus	f f g	Total FG-FGA 3-7 4-8 4-10 4-7 2-10 1-3	FG-FGA 0-1 0-0 1-5 2-3 0-2 0-0	2-2 0-0 5-8 1-1 1-2 0-0	Off 1 3 1 0 1	Def 6 3 4 2 3 2	7 6 5 2 4 2	3 0 3 0 0	8 8 14 11 5	1 4 3 2	2 2 2 2 2 2	0 0 0 0	2 1 2 1 1	2: 2: 2: 2: 2: 1:
Player Keyona Hayes Emese Hof S Jessica Thomas Michelle Woods Adrienne Motley Keyanna Harris Laura Cornellus Z Zada Williams	f f g	Total FG-FGA 3-7 4-8 4-10 4-7 2-10 1-3 6-7 1-1 0-1	FG-FGA 0-1 0-0 1-5 2-3 0-2 0-0 6-6	2-2 0-0 5-8 1-1 1-2 0-0 2-2	Off 1 3 1 0 1 0 0 0 0 0 0 3	Def 3 4 2 3 2 1 3	Tot 7 6 5 2 4 2 1 3	3 0 3 0 0 0 2 2	8 8 14 11 5 2 20 2 3	1 4 3 2 1 0 0	2 2 2 2 2 1	0 0 0 0 0 0 0	2 1 2 1 1 0 0 0	2: 2: 2: 2: 1: 2:
Player Keyona Hayes Emese Hof Jesses Hof Jesses Thomas Michelle Woods Adrienne Motley Keyanna Harris Laura Comellus Zada Williams Khalla Prather Erykah Davenport	f f g	Total FG-FGA 3-7 4-8 4-10 4-7 2-10 1-3 6-7 1-1	FG-FGA 0-1 0-0 1-5 2-3 0-2 0-0 6-6 0-0	2-2 0-0 5-8 1-1 1-2 0-0 2-2 0-0	Off 1 3 1 0 1 0 0 0 0 3 2	Def 3 4 2 3 2 1 3 2 1 3	Tot 7 6 5 2 4 2 1 3 5	3 0 3 0 0 0 2 2	8 8 14 11 5 2 20 2	1 4 3 2 1 0	2 2 2 2 2 1 2 0	0 0 0 0 0 0 0	2 1 2 1 1 0 0	2: 2: 2: 2: 1: 2:
player Keyona Hayes Emese Hof Jessica Thomas Michelle Woods Adrienne Motley Keyanna Harris Laura Cornellus Zada Williams Khalla Prather Erykah Davenport Team	f f g	Total FG-FGA 3-7 4-8 4-10 4-7 2-10 1-3 6-7 1-1 0-1	FG-FGA 0-1 0-0 1-5 2-3 0-2 0-0 6-6 0-0 0-0	2-2 0-0 5-8 1-1 1-2 0-0 2-2 0-0 3-4 0-2	Off 1 3 1 0 1 0 0 0 0 3 2 2	Def '6 3 4 2 3 2 1 3 2 3 3 3	Tot 7 6 5 2 4 2 1 3 5	3 0 3 0 0 2 2 2 2	8 8 14 11 5 2 20 2 3 0	1 4 3 2 1 0 0 0	2 2 2 2 2 1 2 0 0	0 0 0 0 0 0 0 0	2 1 2 1 1 0 0 0 0	2: 2: 2: 2: 2: 1: 2:
y Player Keyona Hayes Emese Hof Jesses Hof Jesses Homas Michelle Woods Adrienne Motley Keyanna Harris Laura Cornellus Zada Williams Khaila Prather Erykah Davenport Team Totals	f f g g	Total FG-FGA 3-7 4-8 4-10 4-7 2-10 1-3 6-7 1-1 0-1 0-3	FG-FGA 0-1 0-0 1-5 2-3 0-2 0-0 6-6 0-0 0-0 0-0 9-17	2-2 0-0 5-8 1-1 1-2 0-0 2-2 0-0 3-4 0-2	Off 1 3 1 0 1 0 0 0 0 3 2 2 1	Def 6 3 4 2 3 2 1 3 2 3 2 3 3 2	Tot 7 6 5 2 4 2 1 3 5 5	3 0 3 0 0 2 2 2 2 3	8 8 14 11 5 2 20 2 3 0	1 4 3 2 1 0 0	2 2 2 2 2 1 2 0 0	0 0 0 0 0 0 0	2 1 2 1 1 0 0 0 0 0	2: 2: 2: 2: 1: 2: 1: 1:
Ja Player Ja Player New York New York Jenses Hof Jessica Thomas Michelle Woods Adrienne Motley Keyanna Harris Laura Cornelius Zada Williams Khalla Prather Erykah Davenport Team Totals	f f g g q q	Total FG-FGA 3-7 4-8 4-10 4-7 2-10 1-3 6-7 1-1 0-3 25-57	FG-FGA 0-1 0-0 1-5 2-3 0-2 0-0 6-6 0-0 0-0 0-0 9-17	2-2 0-0 5-8 1-1 1-2 0-0 2-2 0-0 3-4 0-2 14-21	Off 1 3 1 0 1 0 0 0 0 3 2 2	Def 6 3 4 2 3 2 1 3 2 3 3 2 3 3 2 3 3 2 5 5 5 5 7	7 6 5 2 4 2 1 3 5 5 5 45 43	3 0 3 0 0 2 2 2 2	8 8 14 11 5 2 20 2 3 0	1 4 3 2 1 0 0 0	2 2 2 2 2 1 2 0 0	0 0 0 0 0 0 0 0	2 1 2 1 0 0 0 0 0	2: 2: 2: 2: 2: 1: 1: 1: 2: 2: 2: 2: 2: 2: 2: 2: 2: 2: 2: 2: 2:
Player Keyona Hayes Emese Hof Jessica Thomas Michelle Woods Adrienne Motley Keyanna Harris Laura Comellus Zada Williams Khalla Prather Erykah Davenport Team Totals Totals Totals Totals 11.931 41.99	f f g g q q	Total FG-FGA 3-7 4-8 4-10 4-7 2-10 1-3 6-7 1-1 0-1 0-3	FG-FGA 0-1 0-0 1-5 2-3 0-2 0-0 6-6 0-0 0-0 9-17	2-2 0-0 5-8 1-1 1-2 0-0 2-2 0-0 3-4 0-2 14-21	Off 1 3 1 0 1 0 0 0 0 3 2 2 13 me: 2	Def 6 3 4 2 3 2 1 3 2 3 2 3 3 2 3 3 2 3 3 2 3 3 2 3 3 2 3 3 2 3	Tot 7 6 5 2 4 2 1 3 5 5 5 5 45 43 52	3 0 3 0 0 2 2 2 2 3 18	8 8 14 11 5 2 20 2 3 0	1 4 3 2 1 0 0 0	2 2 2 2 2 1 2 0 0	0 0 0 0 0 0 0 0	2 1 2 1 0 0 0 0 0	2: 2: 2: 2: 1: 2: 1: 1: 2: 2: 2: 2: 2: 2: 2: 2: 2: 2: 2: 2: 2:
» Player » Reyon Hayes • Emese Hof » Jessica Thomas Michelle Woods » Michelle Woods » Michelle Woods » Keyanna Harris • Laura Cornellus • Zada Williams • Khalla Partanert • Totals • Fin Half • 13-11 41-9 • Fin Half • 18-16 - 8 75.09 • Fin Half • 18-16 - 8 75.09 • Thindias: Hark Cara, Billy Smith	f f g g g q q q 6 2ni 6	Total FG-FGA 3-7 4-8 4-10 4-7 2-10 1-3 6-7 1-1 0-1 0-3 25-57 d half: 12 d half: 3 d half: 8 ma Jones	FG-FGA 0-1 0-0 1-5 2-3 0-2 0-0 6-6 0-0 0-0 0-0 9-17 2-26 46.3 3-9 33.3 -13 61.5	2-2 0-0 5-8 1-1 1-2 0-0 2-2 0-0 3-4 0-2 14-21	Off 1 3 1 0 1 0 0 0 3 2 2 13 me: 2	Def 6 3 4 2 3 2 1 3 2 3 2 3 3 2 3 3 2 3 3 2 3 3 2 3 3 2 3 3 2 3	Tot 7 6 5 2 4 2 1 3 5 5 5 5 45 43 52	3 0 3 0 0 2 2 2 2 3 18	8 8 14 11 5 2 20 2 3 0	1 4 3 2 1 0 0 0	2 2 2 2 2 1 2 0 0	0 0 0 0 0 0 0 0	2 1 2 1 0 0 0 0 0	2: 2: 2: 2: 2: 1: 1: 1: 2: 2: 2: 2: 2: 2: 2: 2: 2: 2: 2: 2: 2:
pia Player 10 Keyona Hayes 11 Emese Hof 13 Jessica Thomas 13 Jessica Thomas 14 Michelle Woods 15 Adrienne Motley 16 Keyanna Harris 11 Laura Cornellus 12 Zada Williams 16 Khalia Prather 17 Otals 17 Otals 18 Michelle 13-31 41.99 18 Mi	f f g g g q q q 6 2ni 6	Total FG-FGA 3-7 4-8 4-10 4-7 2-10 1-3 6-7 1-1 0-1 0-3 25-57 d half: 12 d half: 3 d half: 8 ma Jones	FG-FGA 0-1 0-0 1-5 2-3 0-2 0-0 6-6 0-0 0-0 0-0 9-17 2-26 46.3 3-9 33.3 -13 61.5	2-2 0-0 5-8 1-1 1-2 0-0 2-2 0-0 3-4 0-2 14-21	Off 1 3 1 0 1 0 0 0 3 2 2 13 me: 2	Def 6 3 4 2 3 2 1 3 2 3 2 3 3 2 3 3 2 3 3 2 3 3 2 3 3 2 3 3 2 3	Tot 7 6 5 2 4 2 1 3 5 5 5 5 45 43 52	3 0 3 0 0 2 2 2 2 3 18	8 8 14 11 5 2 20 2 3 0	1 4 3 2 1 0 0 0	2 2 2 2 2 1 2 0 0	0 0 0 0 0 0 0 0	2 1 2 1 0 0 0 0 0	Min 2! 22 29 29 10 24 11 11 12 200 Deadthebour 2
player New York New York	f f g g g q q q 6 2ni 6	Total FG-FGA 3-7 4-8 4-10 4-7 2-10 1-3 6-7 1-1 0-1 0-3 25-57 d half: 12 d half: 3 d half: 8 ma Jones	FG-FGA 0-1 0-0 1-5 2-3 0-2 0-0 6-6 0-0 0-0 0-0 9-17 2-26 46.2 3-9 33.3 -13 61.5	2-2 0-0 5-8 1-1 1-2 0-0 2-2 0-0 3-4 0-2 14-21	Off 1 3 1 0 1 0 0 0 3 2 2 13 me: 2	Def 6 6 3 4 2 3 2 1 3 2 3 3 3 3 3 3 3 3 3 3 4 4 4 7 7 7 8 7 8 7 8 7 8 7 8 7 8 7 8 7	Tot 7 6 5 2 4 2 1 3 5 5 5 4 4 2 1 4 4 4 4 4 5 5 5 4 4 4 4 5 5 5 4 4 4 5 5 5 5 6 6 6 6	3 3 0 3 0 0 2 2 2 2 3 18 9% 7%	8 8 14 11 5 2 20 2 3 0	1 1 4 3 2 1 0 0 0 0	2 2 2 2 2 1 2 0 0 0	0 0 0 0 0 0 0 0 0 1 0 0	2 1 2 1 1 0 0 0 0 0 7	29 29 29 29 10 20 11 11 11 200 20 20 20 20 20 20 20 20 20 20 20 20
pilyer Neyona Hayes Emese Hof Emese Hof Emese Hof Emese Hof Emese Hof Arriene Hornas Michelle Woods Adrienne Motley Keyanna Harris Cada Williams Khalia Prather Enykah Davenport Totals	f f f g g g g g g g g g g g g g g g g g	Total FG-FGA 3-7 4-8 4-10 4-7 2-10 1-3 6-7 1-1 0-1 0-3 25-57 d half: 12 d half: 3 d half: 8 ma Jones 20 Miami- 215 13	FG-FGA 0-1 0-0 1-5 2-3 0-2 0-0 6-6 0-0 0-0 0-0 9-17 2-26 46.2 3-9 33.3 -13 61.5 None.	2-2 0-0 5-8 1-1 1-2 0-0 2-2 0-0 3-4 0-2 14-21 19% Gar 5% Gar	Off 1 3 1 0 1 0 0 0 3 2 2 13 me: 2	Def 6 3 4 2 3 2 1 3 2 2 3 3 3 3 2 5-577 4-21	Tot 7 6 5 2 4 2 1 3 5 5 5 4 4 2 1 4 4 4 4 4 5 5 5 4 4 4 4 5 5 5 4 4 4 5 5 5 5 6 6 6 6	3 3 0 3 0 0 2 2 2 2 3 18 9% 9%	8 8 14 11 5 2 20 2 2 3 0 0 73	1 1 4 3 2 1 0 0 0 0	2 2 2 2 2 2 1 2 0 0 0 0	0 0 0 0 0 0 0 0 0 0 0 1	2 1 2 1 1 0 0 0 0 0 7	2: 2: 2: 2: 2: 1: 1: 1: 1: 1: 1: 1: 1: 1: 1: 1: 1: 1:
pilyer Neyona Hayes Emese Hof Emese Hof Emese Hof Emese Hof Emese Hof Arriene Hornas Michelle Woods Adrienne Motley Keyanna Harris Cada Williams Khalia Prather Enykah Davenport Totals	f f g g g g q q q q q q q q q q q q q q	Total FG-FGA 3-7 4-8 4-10 4-7 2-10 1-3 6-7 1-1 0-1 0-3 25-57 d half: 12 d half: 2 d half: 8 ma Jones 20 Mlami-	FG-FGA 0-1 0-0 1-5 2-3 0-2 0-0 6-6 0-0 0-0 0-0 9-17 2-26 46.2 3-9 33.3 -13 61.5 None.	2-2 0-0 5-8 1-1 1-2 0-0 2-2 0-0 3-4 0-2 14-21 196 Gard 5% Gard	0ff 1 3 1 0 1 0 0 0 0 0 3 2 2 2 13 ne: 2 13 ne: 1	Def 6 6 3 4 2 3 2 1 3 2 3 3 3 3 3 3 3 3 3 3 4 4 4 7 7 7 7 8 7 8 7 8 7 8 7 8 7 8 7 8	Tot 7 6 5 2 4 2 1 3 5 5 5 4 4 2 1 4 4 4 4 4 5 5 5 4 4 4 4 5 5 5 4 4 4 5 5 5 5 6 6 6 6	3 3 0 3 0 0 2 2 2 2 3 18 9% 9%	8 8 14 11 5 2 20 2 3 0	1 1 4 3 2 1 0 0 0 0	2 2 2 2 2 1 2 0 0 0	0 0 0 0 0 0 0 0 0 1 0 0	2 1 2 1 1 0 0 0 0 0 7	2: 2: 2: 2: 1: 1: 2: 2: 2: 2: 2: 2: 2: 2: 2: 2: 2: 2: 2:
18 Player 19 Keyona Hayes 10 Keyona Hayes 10 Keyona Hayes 10 Emese Hof 10 Jesses Hof 10 Jesses Hof 10 Jesses Hof 10 Jesses Hof 11 Jesses Hof 11 Jesses Hof 12 Laura Cornelius 12 Zada Williams 15 Khalia Prather 16 Erykah Deenport 17 Team 17 Totals 17 FG % 12 Half: 13-21 41.99	f f g g g g q q q q q q q q q q q q q q	Total FG-FGA 3-7 4-8 4-10 4-7 2-10 1-3 6-7 1-1 0-1 0-3 25-57 d half: 23 d half: 8 ma Jones 20 Mlami- 15 13 21 23	FG-FGA 0-1 0-0 1-5 2-3 0-2 0-0 6-6 0-0 0-0 0-0 0-1 9-17 -26 -46.2 -None. None.	2-2 0-0 5-8 1-1 1-2 0-0 2-2 0-0 3-4 0-2 14-21 19% Gar 5% Gar	0ff 1 3 1 0 1 0 0 0 0 0 3 2 2 2 13 ne: 2 13 ne: 1	Def 6 6 3 4 2 3 2 1 3 2 1 3 2 3 3 2 5 5-57 9-17 4-21	Tot 7 6 5 2 4 2 1 3 5 5 5 4 4 2 1 4 4 4 4 4 5 5 5 4 4 4 4 5 5 5 4 4 4 5 5 5 5 6 6 6 6	3 3 0 3 0 0 2 2 2 2 3 18 9% 9% 7% In Paint 10 26	8 8 14 11 5 2 20 2 2 3 0 0 73	1 1 4 3 2 1 0 0 0 0 0 12	2 2 2 2 2 2 1 2 0 0 0 0 13	0 0 0 0 0 0 0 0 1 0 0	2 1 2 1 1 0 0 0 0 0 7	2: 2: 2: 2: 2: 1: 1: 1: 1: 1: 1: 1: 1: 1: 1: 1: 1: 1:

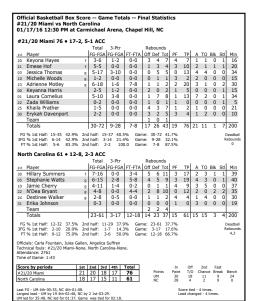
#22/20 Miami vs Virgin 01/03/16 1 p.m. at JPJ	ia			als Fi ville, V		Stat	isti	cs						
#22/20 Miami 56 • 13-	2, 1	-1 ACC												
		Total	3-Ptr			boun								
## Player		FG-FGA	FG-FGA	FT-FTA	Off	Def	Tot	PF	TP	Α	TO	Blk	Stl	Min
20 Keyona Hayes	f	3-4	0-0	3-5	1	4	5	1	9	2	3	0	0	21
21 Emese Hof	с	4-6	0-0	0-0	1	2	3	1	8	1	4	0	1	20
3 Jessica Thomas	9	4-11	2-6	2-2	1	1	2	1	12	3	5	0	3	35
10 Michelle Woods	9	0-5	0-2	0-0	1	2	3	3	0	1	4	0	2	26
23 Adrienne Motley	9	0-9	0-3	5-6	2	1	3	3	5	1	3	0	0	23
oo Keyanna Harris		0-1	0-0	0-0	0	2	2	1	0	1	1	1	2	11
1 Laura Cornelius		3-6	1-3	0-0	0	4	4	4	7	2	3	0	0	28
22 Zada Williams		1-1	0-0	0-0	1	0	1	1	2	0	0	0	0	3
25 Khaila Prather		2-4	0-0	0-0	2	2	4	0	4	0	3	0	0	12
30 Erykah Davenport		4-7	0-0	1-4	2	3	7	5	9	0	1	0	1	21
Team Totals		21-54	3-14	11-17	14	25		20	56	11	28	1	9	200
Virginia 76 • 11-4, 1-0	ACC	Total	3-Ptr											
					Ret	boun	ds .							
		FG-FGA	FG-FGA	FT-FTA	Off	Def	Tot		TP		то		Stl	Min
21 Lauren Moses	f	FG-FGA 7-11	FG-FGA 0-0	2-4	Off 2	Def 4	Tot 6	4	16	0	3	2	3	32
Lauren Moses Sydney Umeri	f	FG-FGA 7-11 1-4	FG-FGA 0-0 0-0	2-4 0-0	Off 2 0	Def 4	Tot 6	4	16 2	0	3	2	3	32 18
Lauren Moses Sydney Umeri Mikayla Venson	f g	FG-FGA 7-11 1-4 4-12	FG-FGA 0-0 0-0 1-2	2-4 0-0 3-4	Off 2 0 0	Def 4 1 0	Tot 6 1	4 3 2	16 2 12	0 1 5	3 1 5	2 1 0	3 1 1	32 18 36
Lauren Moses Sydney Umeri Mikayla Venson Breyana Mason	f 9	7-11 1-4 4-12 7-11	FG-FGA 0-0 0-0 1-2 0-0	2-4 0-0 3-4 0-0	Off 2 0 0	Def 4 1 0 6	Tot 6 1 0	4 3 2 0	16 2 12 14	0 1 5 3	3 1 5 2	2 1 0	3 1 1	32 18 36 33
Lauren Moses Sydney Umeri Mikayla Venson Breyana Mason Faith Randolph	f g	7-11 1-4 4-12 7-11 5-11	FG-FGA 0-0 0-0 1-2 0-0 1-3	2-4 0-0 3-4 0-0 5-6	Off 2 0 0 1	Def 4 1 0 6 3	Tot 6 1 0 7 4	4 3 2 0 2	16 2 12 14 16	0 1 5 3 8	3 1 5 2	2 1 0 0	3 1 1 1 4	32 18 36 33 32
Lauren Moses Sydney Umeri Mikayla Venson Breyana Mason Faith Randolph J'Kyra Brown	f 9	FG-FGA 7-11 1-4 4-12 7-11 5-11 1-2	FG-FGA 0-0 0-0 1-2 0-0 1-3 1-1	2-4 0-0 3-4 0-0 5-6 0-0	Off 2 0 0 1 1 1 0	Def 4 1 0 6 3	Tot 6 1 0 7 4	4 3 2 0 2	16 2 12 14 16 3	0 1 5 3 8	3 1 5 2 1	2 1 0 0 0	3 1 1 1 4 0	32 18 36 33 32 11
Lauren Moses Sydney Umeri Mikayla Venson Breyana Mason Faith Randolph J'Kyra Brown Aliyah Huland El	f 9	FG-FGA 7-11 1-4 4-12 7-11 5-11 1-2 3-6	FG-FGA 0-0 0-0 1-2 0-0 1-3 1-1 3-3	2-4 0-0 3-4 0-0 5-6 0-0 2-2	Off 2 0 0 1 1 1 0 0	Def 4 1 0 6 3 1 2	Tot 6 1 0 7 4 1 2	4 3 2 0 2 1 3	16 2 12 14 16 3	0 1 5 3 8 1	3 1 5 2 1 1	2 1 0 0 0 0 0	3 1 1 1 4 0	32 18 36 33 32 11 27
Lauren Moses Sydney Umeri Mikayla Venson E Breyana Mason Faith Randolph J'Kyra Brown Aliyah Huland El Mone Jones	f 9	FG-FGA 7-11 1-4 4-12 7-11 5-11 1-2	FG-FGA 0-0 0-0 1-2 0-0 1-3 1-1	2-4 0-0 3-4 0-0 5-6 0-0	Off 2 0 0 1 1 0 0	Def 4 1 0 6 3 1 2	Tot 6 1 0 7 4 1 2	4 3 2 0 2	16 2 12 14 16 3	0 1 5 3 8	3 1 5 2 1 1 1 2	2 1 0 0 0	3 1 1 1 4 0	32 18 36 33 32 11 27
Lauren Moses Sydney Umeri Mikayla Venson Breyana Mason Faith Randolph J'Kyra Brown Aliyah Huland El	f 9	7-11 1-4 4-12 7-11 5-11 1-2 3-6 1-3	FG-FGA 0-0 0-0 1-2 0-0 1-3 1-1 3-3 0-0	2-4 0-0 3-4 0-0 5-6 0-0 2-2 0-0	Off 2 0 0 1 1 0 0 0 4	Def 4 1 0 6 3 1 2 1 5	Tot 6 1 0 7 4 1 2	4 3 2 0 2 1 3 1	16 2 12 14 16 3 11 2	0 1 5 3 8 1 1	3 1 5 2 1 1 1 2 1	2 1 0 0 0 0 0	3 1 1 1 4 0 0	32 18 36 33 32 11 27
21 Lauren Moses 45 Sydney Umeri 21 Mikayla Venson 22 Breyana Mason 22 Fraith Randolph 23 Aliyah Huland El 23 Mone Jones Team Totals F6 % 1st Half: 17-33 51.5% F76 % 1st Half: 4-4 100.0	9 9 9 2nc	FG-FGA 7-11 1-4 4-12 7-11 5-11 1-2 3-6 1-3 29-60 Half: 12 Half: 12	FG-FGA 0-0 0-0 1-2 0-0 1-3 1-1 3-3 0-0 6-9 -27 44.4 -5 40.6 -14 71.4	2-4 0-0 3-4 0-0 5-6 0-0 2-2 0-0 12-16	Off 2 0 0 1 1 0 0 0 4	Def 4 1 0 6 3 1 2 1 5 23	Tot 6 1 0 7 4 1 1 2 1 9 31 48 666	4 3 2 0 2 1 3 1	16 2 12 14 16 3 11 2	0 1 5 3 8 1	3 1 5 2 1 1 1 2	2 1 0 0 0 0 3 1	3 1 1 4 0 0 0	32 18 36 33 32 11 27 11
22 Lauren Moses 45 Sydney Umeri 50 Mikayla Venson 50 Mikayla Venson 50 Fath Randolph 50 Fath Randolph 50 Fath Randolph 51 Aliyah Huland El 52 Aliyah Huland El 53 Aliyah Huland El 54 Aliyah Huland El 54 Fath Fath Fath Fath	f g g g g g	FG-FGA 7-11 1-4 4-12 7-11 5-11 1-2 3-6 1-3 29-60 I half: 12 I half: 2 I half: 10 I half:	FG-FGA 0-0 0-0 1-2 0-0 1-3 1-1 3-3 0-0 6-9 -27 44.4 -5 40.6 -14 71.4	2-4 0-0 3-4 0-0 5-6 0-0 2-2 0-0 12-16 4% Gan	Off 2 0 0 1 1 0 0 4 8	Def 4 1 0 6 3 1 2 1 5 23	Tot 6 1 0 7 4 1 1 2 1 9 31 48 666	4 3 2 0 2 1 3 1 1 16 .3% .7% .0%	16 2 12 14 16 3 11 2	0 1 5 3 8 1 1 0	3 1 5 2 1 1 1 2 1 17	2 1 0 0 0 0 3 1	3 1 1 1 4 0 0 0	32 18 36 33 32 11 27 11 200 Deadba
21 Lauren Moses 45 Sydney Umeri 51 Mikayla Venson 52 Breyana Mason 52 Breyana Mason 52 Fath Randolph 50 Tykya Brown 51 Mikayla Huland El 52 Mone Jones 52 Mone Jones 52 Mone Jones 54 Mone Jones 54 Mone Jones 55 Mikayla Huland El 56 % 1st Half: 17-33 51.5% 67 % 1st Half: 2-2 100.0 67 % 1st Half: 4-4 100.0 67 Mikayla Half: 52-2 100.0 67 Mikayla Half: 52-2 100.0 68 Mikayla Mikayla Mikayla Mikayla Mikayla Mikayla 68 Mikayla Mikayla Mikayla Mikayla 69 Mikayla Mikayla 69 Mika	f g g g g g g	FG-FGA 7-11 1-4 4-12 7-11 5-11 5-11 1-2 3-6 1-3 29-60 I half: 12 I half: 12 I half: 10 I half: 12 I half: 10 I	FG-FGA 0-0 0-0 1-2 0-0 1-3 1-1 3-3 0-0 6-9 -27 44.4 -5 40.6 -14 71.4 fer Rezacione.	2-4 0-0 3-4 0-0 5-6 0-0 2-2 0-0 12-16 4% Gan	Off 2 0 0 1 1 0 0 4 8	Def 4 1 0 6 3 1 2 1 5 23 29-60 6-9 12-16	Tot 6 1 0 7 4 1 2 1 9 31 488666 75	4 3 2 0 2 1 3 1 16 .3% .7% .0%	16 2 12 14 16 3 11 2	0 1 5 3 8 1 1 0	3 1 5 2 1 1 1 2 1 17	2 1 0 0 0 0 3 1	3 1 1 1 4 0 0 0 10	322 188 366 333 322 111 277 111 2000 Deadbs:
21 Lauren Moses 22 Lauren Moses 25 Ydney Umeri 21 Mikayla Venson 22 Breyana Mason 20 Faith Randolph 20 Faith Randolph 21 Miye Brown 23 Aliyah Huland El 23 Mone Jones 24 Mone Jones 25 Mone Jones 26 Wast Half. 44 100. 27 Chula 17-23 51.5% 27 Chula 18-75 % 15 Half. 4-2 100. 27 Officials: Denies Brooke, Dennis 28 Cercinolal 50xis 25/270 Mamin-W 4 Ittendance: 3556 4 Mamin: Erykah Deverport fould 5 Score by periods 22/270 Mamin	g g g g g g g g g g g g g g g g g g g	FG-FGA 7-11 1-4 4-12 7-11 5-11 1-2 3-6 1-3 29-60 8 half: 12 8 half: 2 8 half: 2 8 half: 2 9 half: 9 12 144 (IV) 2nd 3re 9 12	FG-FGA 0-0 0-0 1-2 0-0 1-3 1-1 3-3 0-0 6-9 -27 44.6 -5 40.6 -14 71.6 fer Rezactone.	2-4 0-0 3-4 0-0 5-6 0-0 2-2 0-0 12-16 4% Gan 70tal	Off 2 0 0 1 1 0 0 4 8	Def 4 1 0 6 3 1 2 1 5 23 29-60 96-69 12-16	Tot 6 1 0 7 4 1 2 1 9 31 488666 75	4 3 2 0 2 1 3 1 16 33% .7% .0%	16 2 12 14 16 3 11 2 76	0 1 5 3 8 1 1 0	3 1 5 2 1 1 1 2 1 17	2 1 0 0 0 0 3 1	3 1 1 1 4 0 0 0 0	322 188 366 333 322 111 277 111
22 Lauren Moses 45 Sydney Umeri 50 Mikayla Venson 50 Mikayla Venson 50 Faith Randolph 50 Faith Randolph 50 Faith Randolph 51 Kyra Brown 52 Aliyah Huland El 52 Mone Dones 57 Was Lauren	f g g g g g g	FG-FGA 7-11 1-4 4-12 7-11 5-11 5-11 1-2 3-6 1-3 29-60 I half: 12 I half: 12 I half: 10 I half: 12 I half: 10 I	FG-FGA 0-0 0-0 1-2 0-0 1-3 1-1 3-3 0-0 6-9 -27 44.6 -5 40.6 -14 71.6 fer Rezactone.	2-4 0-0 3-4 0-0 5-6 0-0 2-2 0-0 12-16 4% Gan	Off 2 0 0 1 1 0 0 4 8	Def 4 1 0 6 3 1 2 1 5 23 29-60 6-9 12-16	Tot 6 1 0 7 4 1 2 1 9 31 488666 75	4 3 2 0 2 1 3 1 16 .3% .7% .0%	16 2 12 14 16 3 11 2 76	0 1 5 3 8 1 1 0	3 1 5 2 1 1 1 2 1 17	2 1 0 0 0 0 0 3 1	3 1 1 1 4 0 0 0 0	322 188 366 333 322 111 277 111 2000 eadbar eboun 2

	ficial Basketball Box	Scor	e Gar	ne Tota	als Fi	nal :	Stati	sti	cs						
	tsburgh vs Miami /07/16 7:02 p.m. at	. n		C				-	_						
01	/07/16 7:02 p.m. at	L Dani	tonitea	Center	Cora	ii Ga	bies	, гі	d.						
Pit	tsburgh 55 • 8-7, 0	-2 AC	c												
			Total	3-Ptr			ound								
••	Player				FT-FTA					TP			Blk		
12	Yacine Diop	f	4-13	0-2	0-0	2	3	5	2	8	3	3	0	0	24
	Kalista Walters	f		0-0	1-1	1	0	1	2	11	0	1	1	2	19
35		f	1-10	0-3	1-2	3	6	9	1	3	1	5	0	4	35
02		9	1-3	0-1	0-0	0	1	1	1	2	3	6	0	0	27
50		g	7-13	0-1	1-2	2	4	6	4	15	2	2	1	0	34
34	Tania Lamb		4-5	3-4	1-3	0	0	0	1	12	0	0	0	0	9
)5	Kauai Bradley		1-2	0-1	0-2	0	1	1	0	2	1	1	0	0	12
10	Cassidy Walsh		0-4	0-2	0-0	2	0	2	1	0	2	0	0	2	15
14			0-1	0-1	0-0	0	0	0	0	0	0	0	0	0	4
22	Destinie Gibbs		0-2	0-0	0-0	1	1	2	2	0	0	0	0	0	7
	SERIO, MADISON		0-0	0-0	0-0	0	0	0	0	0	0	0	0	0	2
25	Brittany Gordon		1-2	0-0	0-0	1	0	1	1	2	3	1	1	2	12
	Team					1	4	5				- 1			
	Totals														
3F0	3 % 1st Half: 10-30 33.3 3 % 1st Half: 0-5 0.0	% 2nd % 2nd % 2nd	24-66 half: 14 half: 3- half: 2	-36 38.9	196 Gan 196 Gan	ne: 2	4-66	20.	4%	55	15		3		Deadb
3F0	3 % 1st Half: 10-30 33.3 3 % 1st Half: 0-5 0.0	% 2nd % 2nd	half: 14 half: 3- half: 2	-36 38.9 10 30.0 -5 40.0	196 Gan 196 Gan	ne: 2 ne: :	4-66 3-15 4-10	36. 20. 40.	4%	55	15		3		Deadba
3F0 F Mi	6 % 1st Half: 10-30 33.3 6 % 1st Half: 0-5 0.0 7 % 1st Half: 2-5 40.0 ami 79 ◆ 14-2, 2-1	% 2nd % 2nd	half: 14 half: 3- half: 2	-36 38.9 10 30.0 -5 40.0	1% Gan 1% Gan 1% Gan	ne: 2 ne: :	4-66 3-15 4-10	36. 20. 40.	.4% .0% .0%			20		F	Deadba seboun 3
SFO F Mi	G % 1st Half: 10-30 33.3 G % 1st Half: 0-5 0.0 T % 1st Half: 2-5 40.0 ami 79 ● 14-2, 2-1 / Player	% 2nd % 2nd	half: 14 half: 3- half: 2 Total FG-FGA	-36 38.9 10 30.0 -5 40.0 3-Ptr FG-FGA	1% Gan 1% Gan 1% Gan	ne: 2 ne: : ne: :	4-66 3-15 4-10 sound	36. 20. 40. s	4% 0% 0%	ТР	A	20 TO	Blk	Sti	Deadbour 3
Mi	6 % 1st Half: 10-30 33.3 6 % 1st Half: 0-5 0.0 7 % 1st Half: 2-5 40.0 ami 79 • 14-2, 2-1 / Player Keyona Hayes	% 2nd % 2nd ACC	half: 14 half: 3- half: 2 Total FG-FGA 7-7	-36 38.9 10 30.0 -5 40.0 3-Ptr FG-FGA 0-0	9% Gan 1% Gan 1% Gan 15T-FTA	Ret	4-66 3-15 4-10 sound Def T	36. 20. 40. s	.4% .0% .0% .0%	TP 15	A 0	20 TO 2	Blk 0	Sti 1	Min 23
3F0 F Mi 20 21	3 % 1st Half: 10-30 33.3 3 % 1st Half: 0-5 0.0 T % 1st Half: 2-5 40.0 ami 79 • 14-2, 2-1 / Player Keyona Hayes Emese Hof	% 2nd % 2nd ACC	half: 14 half: 3- half: 2 Total FG-FGA 7-7 4-10	-36 38.9 10 30.0 -5 40.0 3-Ptr FG-FGA 0-0 0-0	9% Gan 19% Gan 19% Gan 19% TT-FTA 1-3 0-0	Ret Off 3	4-66 3-15 4-10 sound Def T 2	36. 20. 40. s ot 5	.4% .0% .0% .0%	TP 15	A 0 0	20 TO 2 4	Blk 0 4	Sti 1	Mir 23
3F0 F Mi 20 21	3 % 1st Half: 10-30 33.3 3 % 1st Half: 0-5 0.0 T % 1st Half: 2-5 40.0 ami 79 • 14-2, 2-1 / Player Keyona Hayes Emese Hof Jessica Thomas	% 2nd % 2nd ACC	half: 14 half: 3- half: 2 Total FG-FGA 7-7 4-10 3-8	36 38.9 10 30.0 -5 40.0 3-Ptr FG-FGA 0-0 0-0 3-4	P% Gan 1% Gan 1% Gan 1% T-FTA 1-3 0-0 0-0	Reti Off 3	4-66 3-15 4-10 sound Def T 2 6 4	36. 20. 40. s ot 5	4% 0% 0% 0%	TP 15 8	A 0 0 2	TO 2 4 0	Blk 0 4 0	Sti 1 0 3	Mir 23 21
3F0 F Mi 20 21 03	3 % 1st Half: 10-30 33.3 3 % 1st Half: 0-5 0.0 7 % 1st Half: 0-5 40.0 ami 79 ● 14-2, 2-1 / Player Keyona Hayes Emese Hof Jessica Thomas Michelle Woods	% 2nd % 2nd ACC	half: 14 half: 3- half: 2 Total FG-FGA 7-7 4-10 3-8 5-9	36 38.5 10 30.0 -5 40.0 3-Ptr FG-FGA 0-0 0-0 3-4 1-4	FT-FTA 1-3 0-0 0-0	Ret Off 3 2 0	4-66 3-15 4-10 sound Def T 2 6 4 7	36. 20. 40. s ot 5 8 4	4% 0% 0% 0% PF 2 1 0 3	TP 15 8 9	A 0 0 2 9	TO 2 4 0 5	Blk 0 4 0	Sti 1 0 3 1	Mir 23 21 26
Mi 80 20 21 23	5 % 1st Half: 10-30 33.3° 96 1st Half: 0-5 0.0° 976 1st Half: 2-5 40.0° ami 79 • 14-2, 2-1 ¼ Player Keyona Hayes Emese Hof Jessica Thomas Michelle Woods Adrienne Motley	% 2nd % 2nd ACC	half: 14 half: 3- half: 2 Total FG-FGA 7-7 4-10 3-8 5-9 8-11	3-Ptr FG-FGA 0-0 3-4 1-4 4-4	FT-FTA 1-3 0-0 0-0 0-0	Ret Off 3 2 0 2 0	4-66 3-15 4-10 sound Def T 2 6 4 7	36. 20. 40. s ot 5 8 4 9	.4% .0% .0% .0% .0% .0%	TP 15 8 9 11 20	A 0 0 2 9	TO 2 4 0 5 0	Blk 0 4 0 1	Sti 1 0 3 1 3	Mir 23 21 26 30 28
Mi F Mi 20 21 33 30 23	3 % 1st Half: 10-30 33.3° % 1st Half: 0-5 0.0° 7 % 1st Half: 0-5 0.0° 7 % 1st Half: 2-5 40.0° ami 79 • 14-2, 2-1 // Player Keyona Hayes Emese Hof Jessica Thomas Michelle Woods Adrienne Motley Keyanna Harris	% 2nd % 2nd ACC	half: 14 half: 3- half: 2 Total FG-FGA 7-7 4-10 3-8 5-9 8-11 2-4	3-Ptr FG-FGA 0-0 3-4 1-4 4-4 0-0	FT-FTA 1-3 0-0 0-0 0-0 1-2	Ret 0ff 3 2 0 2 0 2	4-66 3-15 4-10 sound Def T 2 6 4 7 2	36. 20. 40. s ot 5 8 4 9 2 4	.4% .0% .0% .0% .0% .0%	TP 15 8 9 11 20 5	A 0 0 2 9 1	TO 2 4 0 5 0 3	Blk 0 4 0 1 0 0	Stl 1 0 3 1 3 1	Mir 23 21 26 30 28
Mi 80 81 93 10 23	5 % 1st Half: 10-30 33.3% s1st Half: 0-50 33.3% s1st Half: 0-50 40.00 ami 79 • 14-2, 2-1 // Player Keyona Hayes Emese Hof Jessica Thomas Michelle Woods Adrienne Mottey Keyanna Harris Laura Comelius	% 2nd % 2nd ACC	Total FG-FGA 7-7 4-10 3-8 5-9 8-11 2-4 2-5	3-Ptr FG-FGA 0-0 3-40.0 3-Ptr FG-FGA 0-0 0-0 3-4 1-4 4-4 0-0 0-1	FT-FTA 1-3 0-0 0-0 0-0 1-2 0-0	Ret 0ff 3 2 0 2 0 2 0 0	4-66 3-15 4-10 sound Def T 2 6 4 7 2 2 2	36. 20. 40. 5 8 4 9 2 4	PF 2 1 0 3 1 3 1	TP 15 8 9 11 20 5	A 0 0 2 9 1 0 5	TO 2 4 0 0 5 0 3 1	Blk 0 4 0 1 0 0	Stl 1 0 3 1 3 1 3	Mir 23 21 26 30 28
Mi F Mi 20 21 33 40 23 50 51 22	5 % 1st Half: 10-30 33.3 % 1st Half: 0-5 0.0 33.3 % 1st Half: 0-5 0.0 ami 79 • 14-2, 2-1 / Player Keyona Hayes Emese Hof Jessica Thomas Michelle Woods Adrienne Motley Keyanna Harris Laura Cornelius Zada Williams	% 2nd % 2nd ACC	Total FG-FGA 7-7 4-10 3-8 5-9 8-11 2-4 2-5 0-1	-36 38.5 10 30.0 -5 40.0 3-Ptr FG-FGA 0-0 0-0 3-4 1-4 4-4 0-0 0-1 0-0	FT-FTA 1-3 0-0 0-0 0-0 1-2 0-0 0-0	Ret Off 3 2 0 2 0 0 0 0	4-66 3-15 4-10 sound Def T 2 6 4 7 2 2 2	36. 20. 40. 5 8 4 9 2 4 2 0	2 1 0 3 1 3 1 2	TP 15 8 9 11 20 5 4	A 0 0 2 9 1 0 5 0	TO 2 4 0 0 5 0 3 1 0 0	Blk 0 4 0 1 0 0	Stil 1 0 3 1 1 3 1 3 0	Mir 23 21 26 30 28
3F0 F Mi 20 21 03 10 23 00 01 22	5 % 14 Helf: 10-30 31-3 0.0 % 14 Helf: 2-5 0.0 7 % 14 Helf: 2-5 40.0 ami 79 • 14-2, 2-1 / Player Keyona Hayes Emese Hof Jessica Thomas Michelle Woods Adrienne Motley Keyanna Harris Laura Cornelius Zada Williams Zada Williams Khaila Prather	% 2nd % 2nd ACC	Total FG-FGA 7-7 4-10 3-8 5-9 8-11 2-4 2-5 0-1 0-3	3-Ptr FG-FGA 0-0 3-4 1-4 4-4 0-0 0-1 0-0 0-0	FT-FTA 1-3 0-0 0-0 1-2 0-0 0-0 1-2 0-0 1-4	Ret Off 3 2 0 2 0 2 0 0	4-66 3-15 4-10 bound Def T 2 6 4 7 2 2 2 2	36. 20. 40. 5 8 4 9 2 4 2 0	PF 2 1 0 3 1 3 1 2 2	TP 15 8 9 11 20 5 4 0	A 0 0 2 9 1 0 5 0 0	TO 2 4 0 0 5 0 3 1 0 2	Blk 0 4 0 1 0 0 0 0 0 0 0 0	Stil 1 0 3 1 1 3 0 0 0	Mir 23 21 26 30 28 13
3F0 F Mi 20 21 03 10 23 00 01 22 25	5 % 1st Half: 10-30 33.3 % 1st Half: 0-5 0.3 % 1st Half: 0-5 0.0 40.0 ami 79 • 14-2, 2-1 // Player Keyona Hayes Emese Hof Jessica Thomas Michelle Woods Adrienne Motley Keyana Harris Laura Cornelius Zada Williams Khaila Prather Erykah Davenport	% 2nd % 2nd ACC	Total FG-FGA 7-7 4-10 3-8 5-9 8-11 2-4 2-5 0-1	-36 38.5 10 30.0 -5 40.0 3-Ptr FG-FGA 0-0 0-0 3-4 1-4 4-4 0-0 0-1 0-0	FT-FTA 1-3 0-0 0-0 0-0 1-2 0-0 0-0	Ret Off 3 2 0 2 0 0 0 1	4-66 3-15 4-10 bound Def T 2 6 4 7 2 2 2 2 0 2	36. 20. 40. 5 8 4 9 2 4 2 0 2	2 1 0 3 1 3 1 2	TP 15 8 9 11 20 5 4	A 0 0 2 9 1 0 5 0	TO 2 4 0 5 0 3 1 0 0 2 3	Blk 0 4 0 1 0 0	Stil 1 0 3 1 1 3 1 3 0	Mir 23 21 26 30 28 13
Mi Mi 20 21 33 40 23 22 25	5 % 1st Helf: 10-30 31-3 % 1st Helf: 2-5 0.0 7 % 1st Helf: 2-5 40.0 ami 79 • 14-2, 2-1 / Player Keyona Hayes Emese Hof Jessica Thomas Michelle Woods Adrienne Motley Keyanna Harris Laura Cornelius Zada Williams Khalia Prather Erykah Davenport Team	% 2nd % 2nd ACC	Total FG-FGA 7-7 4-10 3-8 5-9 8-11 2-4 2-5 0-1 0-3 0-1	3-Ptr FG-FGA 0-0 3-4 1-4 0-0 0-1 0-0 0-0 0-0	FT-FTA 1-3 0-0 0-0 0-0 1-2 0-0 1-4 6-8	Reb Off 3 2 0 2 0 0 1 4	4-66 3-15 4-10 sound Def T 2 6 4 7 2 2 2 2 0 2	36. 20. 40. 5 8 4 9 2 4 2 0 2 4 6	PF 2 1 0 3 1 3 1 2 2 3	TP 15 8 9 11 20 5 4 0 1 1 6	A 0 0 2 9 1 0 5 0 0	TO 2 4 0 5 0 0 3 1 0 0 2 3 3 3	Blk 0 4 0 1 0 0 0 0 0 0 0 0	Stil 1 0 3 1 3 1 3 0 0 0 0	Mirr 23 21 26 30 28 13 23 18
3F0 F Mi 20 21 03 10 23 00 01 22 25	5 % 1st Half: 10-30 33.3 % 1st Half: 0-5 0.3 % 1st Half: 0-5 0.0 40.0 ami 79 • 14-2, 2-1 // Player Keyona Hayes Emese Hof Jessica Thomas Michelle Woods Adrienne Motley Keyana Harris Laura Cornelius Zada Williams Khaila Prather Erykah Davenport	% 2nd % 2nd ACC	Total FG-FGA 7-7 4-10 3-8 5-9 8-11 2-4 2-5 0-1 0-3	3-Ptr FG-FGA 0-0 3-4 1-4 0-0 0-1 0-0 0-0 0-0	FT-FTA 1-3 0-0 0-0 1-2 0-0 0-0 1-2 0-0 1-4	Ret Off 3 2 0 2 0 0 0 1	4-66 3-15 4-10 sound Def T 2 6 4 7 2 2 2 2 0 2	36. 20. 40. 5 8 4 9 2 4 2 0 2 4 6	PF 2 1 0 3 1 3 1 2 2	TP 15 8 9 11 20 5 4 0 1 1 6	A 0 0 2 9 1 0 5 0 0	TO 2 4 0 5 0 3 1 0 0 2 3	Blk 0 4 0 1 0 0 0 0 0 0 0 0	Stil 1 0 3 1 3 1 3 0 0 0 0	Min 23 21 26 30 28 13 23 18
3F0 F Mi 20 21 03 10 23 00 01 22 25 30	5 % 1st Helf: 10-30 31-3 % 1st Helf: 2-5 0.0 7 % 1st Helf: 2-5 40.0 ami 79 • 14-2, 2-1 / Player Keyona Hayes Emese Hof Jessica Thomas Michelle Woods Adrienne Motley Keyanna Harris Laura Cornelius Zada Williams Khalia Prather Erykah Davenport Team	% 2nc % 2nc ACC	Total FG-FGA 7-7 4-10 3-8 5-9 8-11 2-4 2-5 0-1 0-3 0-1	-36 38.5 10 30.6 -5 40.0 3-Ptr FG-FGA 0-0 0-0 3-4 1-4 4-4 0-0 0-1 0-0 0-0 8-13	FT-FTA 1-3 0-0 0-0 0-0 1-2 0-0 1-4 6-8	Reb Off 3 2 0 2 0 0 2 0 0 1 4	4-66 3-15 4-10 sound Def T 2 6 4 7 2 2 2 2 0 2	36. 20. 40. 5 8 4 9 2 4 2 0 2 4 6	PF 2 1 0 3 1 1 3 1 2 2 3 3	TP 15 8 9 11 20 5 4 0 1 1 6	A 0 0 2 9 1 0 5 0 0	TO 2 4 0 5 0 0 3 1 0 0 2 3 3 3	Blk 0 4 0 1 0 0 0 0 0 0 0 0	Stil 1 0 3 1 1 3 3 0 0 0 0 12	Min 23 21 26 30 28 13 23 5 13 18
## 20 20 21 03 10 23 00 01 22 25 30	s te te Heff: 10-30 33-5 55 45 te Heff: 0-50 0.0 55	% 2nc ACC r r g g g g	Total FG-FGA 7-7 4-10 3-8 5-9 8-11 2-4 2-5 0-1 31-59 half: 16 half: 3 half: 16 half: 3 ha	-36 38.5 10 30.6 -5 40.0 3-Ptr FG-FGA 0-0 0-0 3-4 1-4 4-4 0-0 0-1 0-0 0-0 8-13	FT-FTA 1-3 0-0 0-0 1-2 0-0 1-4 6-8 9-17 1% Gam	Reb Off 3 2 0 2 0 0 2 0 0 1 4	4-66 3-15 4-10 around Def T 2 6 4 7 2 2 2 2 2 3 2 3 2 3 3 3 3 3 3 3 3 3 3	36. 20. 40. 5 8 4 9 2 4 2 0 2 4 6 5 5 6 5	PF 2 1 0 3 1 1 3 1 2 2 3 3	TP 15 8 9 11 20 5 4 0 1 1 6	A 0 0 2 9 1 0 5 0 0	TO 2 4 0 5 0 0 3 1 0 0 2 3 3 3	Blk 0 4 0 1 0 0 0 0 0 0 0 0	Stil 1 0 3 1 3 1 3 0 0 0 0 12	Mir 23 21 26 30 28 13 28 20 00 00 00 00 00 00 00 00 00 00 00 00
96 F 20 21 03 10 22 25 30 FC 3FC F	1% 12 Heff. 10-30 3.3 3.0 1 Heff. 10-30 3.3 3.0 1 Heff. 10-30 1 Heff. 2-5 40.0 amil 79 • 14-2, 2-1 / Player Keyona Hayes Emese Hof Jessica Thomas Michaelle Woods Adrienne Motley Keyona Haris Laura Cornellus Expran Cornellus Expran Davenport Team Totals 9 18 Heff. 15-34 44.1 54 54.1 54 55 55 55 55 55 55 55 55 55 55 55 55	% 2nc ACC r r g g g 9 2nc % 2nc 2nc ACC	Total FG-FGA 7-7 4-10 3-8 5-9 8-11 2-4 2-5 0-1 31-59 thalf: 16 thalf: 16 thalf: 3 thalf: 7-7 4-10 3-8 5-9 8-11 3-1 3-1 3-1 3-1 3-1 3-1 3-1 3-1 3-1	3-Ptr FG-FGA 0-0 0-0 3-4 1-4 4-4 0-0 0-1 0-0 0-0 8-13 -25 64.C. 13 53.8	FT-FTA 1-3 0-0 0-0 1-2 0-0 1-4 6-8 9-17 1% Gam	Reb Off 3 2 0 0 2 0 0 1 1 4	4-66 3-15 4-10 around Def T 2 6 4 7 2 2 2 2 2 3 2 3 2 3 3 3 3 3 3 3 3 3 3	36. 20. 40. 5 8 4 9 2 4 2 0 2 4 6 5 5 6 5	PF 2 1 0 3 1 1 2 2 3 18 5 % 5 %	TP 15 8 9 11 20 5 4 0 1 1 6	A 0 0 2 9 1 0 5 0 0	TO 2 4 0 5 0 0 3 1 0 0 2 3 3 3	Blk 0 4 0 1 0 0 0 0 0 0 0 0	Stil 1 0 3 1 3 1 3 0 0 0 0 12	Min 23 21 26 30 28 13 23 5 13 18 200 Ocadbo
3FC F Mi 20 21 03 10 23 00 01 22 25 3FC F Office F Office	9 s 1st Helf: 10-30 332 5 5 1st Helf: 0-30 0.00 7 % 1st Helf: 0-5 0.00 min 79 s 1st Helf: 0-5 0.00 min 79 m	% 2nc ACC r r g g g g y 2nc x acc r r g g g g g y acc x a	Total FG-FGA 7-7 4-10 3-8 5-9 8-11 2-4 2-5 0-1 31-59 8 half: 3 6 half: 3 7-7 9 8 8-11 9-3 9-3 9-1 9-3 9-1 9-3 9-1 9-3 9-1 9-3 9-1 9-3 9-1 9-3 9-1 9-3 9-1 9-3 9-1 9-3 9-1 9-3 9-1 9-3 9-3 9-3 9-3 9-3 9-3 9-3 9-3 9-3 9-3	3-Ptr FG-FGA 0-0 0-0 3-4 1-4 4-4 0-0 0-1 0-0 0-0 8-13 -25 64.C. 13 53.8	FT-FTA 1-3 0-0 0-0 1-2 0-0 1-4 6-8 9-17 1% Gam	Reb Off 3 2 0 0 2 0 0 1 1 4	4-66 3-15 4-10 around Def T 2 6 4 7 2 2 2 2 2 3 2 3 2 3 3 3 3 3 3 3 3 3 3	36. 20. 40. 5 8 4 9 2 4 2 0 2 4 6 5 5 6 5	PF 2 1 0 3 1 1 2 2 3 18 5 % 5 %	TP 15 8 9 11 20 5 4 0 1 1 6	A 0 0 2 9 1 0 5 0 0	TO 2 4 0 5 0 3 1 0 0 2 3 3 3	Blk 0 4 0 1 0 0 0 0 0 0 0 0	Stil 1 0 3 1 3 1 3 0 0 0 0 12	Min 23 21 26 30 28 13 23 5 13 18 200 Ocadbo
20 21 03 10 23 00 01 22 25 30 FO Office Atte	1% 1s Helf 10-30 3 2 3 3 3 5 % 1s Helf 10-30 3 2 3 3 5 % 1s Helf 20-5 4 3 2 3 5 5 % 1s Helf 20-5 4 3 2 5 4 3 2 5 5 5 5 5 5 5 5 5 5 5 5 5 5 5 5 5 5	% 2ncc f f g g g g g g g g g g g g g g g g g	Total FG-FGA 7-7 4-10 3-8 5-9 8-11 2-4 2-5 0-1 0-3 0-1 31-59 l half: 16 half: 16 half: 7-Pualani Sni-None.	3-Ptr FG-FGA 0-0 0-0 3-4 1-4 4-4 0-0 0-1 0-0 0-0 0-0 8-13 25 64.6 5-purlock	FT-FTA 1-3 0-0 0-0 0-0 1-2 0-0 1-4 6-8 9-17 % Gan	Reb Off 3 2 0 0 2 0 0 1 1 4	4-66 3-15 4-10 around Def T 2 6 4 7 2 2 2 2 2 3 2 3 2 3 3 3 3 3 3 3 3 3 3	36. 20. 40. 5 8 4 9 2 4 2 0 2 4 6 5 5 6 5	4% 00% 00% 00% 1 0 3 1 1 2 2 3 1 1 8 5% 9%	TP 155 8 9 11 20 5 4 0 1 1 6	A 0 0 2 9 1 0 5 0 0 1 1 1 8	TO 2 4 0 0 5 0 0 3 1 0 2 3 3 3 2 3	Blk 0 4 0 1 0 0 0 0 0 0 0 0 5	Stil 1 0 3 1 1 3 3 0 0 0 0 12	Minn 23 21 26 30 28 13 23 5 13 18 200 Deadbix
3FC F Mi 20 21 03 10 23 00 01 22 25 3FC F Offii TeccAtte	1% is tell 10-30 23 30 16 16 16 16 16 16 16 16 16 16 16 16 16	% 2ncc r r g g g g 9% 2ncc Macc	Total FG-FGA 7-7 4-10 3-8 5-9 8-11 2-4 2-5 0-1 31-59 i half: 3 i h	3-Ptr FG-FGA 0-0 3-4 1-4 4-4 0-0 0-1 0-0 0-0 8-13 2-5 64.6.6 13 53.6 purlock	FT-FTA 1-3 0-0 0-0 0-0 1-2 0-0 1-4 6-8 9-17 96 Gan	Reb Off 3 2 0 0 2 0 0 1 1 4	4-66 3-15 4-10 cound Def T 2 6 4 7 2 2 2 0 2 3 2 32 32 33 3-17	36. 20. 40. 5 8 4 9 2 4 2 0 2 4 6 6 15 5 6 15 15 15 15 15 15 15 15 15 15 15 15 15	4% 00% 00% 00% PF 2 1 0 3 1 1 2 2 3 1 1 8 5% 5% 9%	TP 155 8 9 11 20 5 4 4 0 1 1 6	A 0 0 2 9 1 0 5 0 0 1 1 18	TO 2 4 4 0 5 5 0 0 3 3 1 0 2 2 3 3 3 2 3	Blk 0 4 4 0 1 0 0 0 0 0 0 0 5 5	Stil 1 0 3 1 1 3 3 0 0 0 12 isst	Min 23 21 26 30 28 13 23 51 31 18 200 Deadba
3FC F Mi 20 21 03 10 23 00 01 22 25 3FC F Offii TeccAtte	1% is tell 10-30 3.00 % is tell 10-30 3.00 % is tell 10-35 3.00 % is tell 20-36 3.00 % is tel	% 2ncc r r g g g g % 2nc % 2nc in the second of the seco	Total FG-FGA 7-7 4-10 3-8 5-9 8-11 2-4 2-5 0-1 0-3 1-59 Pusiani S nisitro 7 2nd 3rd 10 15 2nd 3rd 10 15 10 10 10 10 10 10 10 10 10 10 10 10 10	3-Ptr FG-FGA 0-0 3-4 1-4 0-0 0-1 0-0 0-0 0-0 0-0 0-0 0-0 0-0 0-0	FT-FTA 1-3 0-0 0-0 0-0 1-2 0-0 1-4 6-8 9-17 % Gan	Reb Off 3 2 0 0 2 0 0 1 1 4	4-66 3-15 4-10 bound Def T 2 6 4 7 2 2 2 0 2 3 2 3 2 1-59 3-13 3-17	36. 20. 40. 5 8 4 9 2 4 2 0 2 4 6 6 15 5 6 15 15 15 15 15 15 15 15 15 15 15 15 15	4% 00% 00% 00% PF 2 1 0 3 1 1 2 2 3 1 1 8 5 5 9%	TP 15 8 9 11 20 5 4 0 1 6	A 0 0 2 9 1 0 5 0 0 1 1 18	TO 2 4 0 0 5 0 3 1 1 0 2 2 3 3 3 2 3	Blk 0 4 0 0 1 0 0 0 0 0 0 5 5	Stil 1 0 3 1 3 1 3 0 0 0 0 12	Mir 23 21 26 30 28 13 25 13 18 200 Coeadlb

Official Basketball Box Miami vs Clemson	Scor	e Ga	me Tot	als Fi	inal S	tatis	tics						
01/10/16 4:00 PM at	Clem	on SC	l len	ev Gvn									
		JOII, J.C	. , 50	, .,									
Miami 83 • 15-2, 3-1	ACC												
		Total	3-Ptr			ounds							
** Player				FT-FTA				TP		TO			Min
03 Jessica Thomas	*	5-11	3-7	0-0	0	4 4		13	7	2	0	1	32
10 Michelle Woods	*	2-5	0-2	1-1	0	0 0		5	0	2	1	2	24
20 Keyona Hayes	*	3-7	0-0	2-3	1	2 3		8	2	2	0	1	23
21 Emese Hof	*	3-3	0-0	1-3	2	3 5		7	1	0	0	0	19
23 Adrienne Motley		5-8 0-1	4-6	4-4	1	2 3		18	4	1	0	2	23
00 Keyanna Harris 01 Laura Cornelius		5-9	0-0 5-8	2-2	0	2 3		17	2	0	0	2	16 25
01 Laura Cornelius 22 Zada Williams		0-2	0-0	3-8	1	1 2		3	0	0	0	1	12
22 Zada Williams 25 Khaila Prather		0-2	0-0	0-0	0	1 1		0	0	1	0	0	7
30 Ervkah Davenport		4-8	0-0	4-6	2	2 4		12	0	0	1	1	19
Team Team		4-0	0-0	4-0	1	1 2		12	0	1	1	-	19
Totals		27-55	12-23	17-27		20 29		83	18	12	2	12	200
FG % 1st Half: 15-28 53.6 3FG % 1st Half: 10-15 66.7		i half: 12 i half: 2				7-55 4 2-23 5							Deadball ebounds
FT % 1st Half: 7-13 53.8		i half: 10				7-27 6							6
Clemson 49 • 4-11, 0-	2 AC												
		Total	3-Ptr										
						ounds	1						
## Player			FG-FGA	FT-FTA	Off E	ef To		TP		то			Min
oo Nelly Perry	*	4-9	FG-FGA 1-4	5-5	Off D	ef To	1	14	4	2	0	1	33
oo Nelly Perry os Danielle Edwards	*	4-9 2-4	FG-FGA 1-4 0-1	5-5 0-0	Off 0	1 3 2 2	1 3	14 4	4	2	0	1	33 21
oo Nelly Perry os Danielle Edwards 14 Paige Mosley		4-9 2-4 2-4	FG-FGA 1-4 0-1 0-0	5-5 0-0 0-0	0ff 0 0 0	1 3 2 2 5 5	3 3	14 4 4	1 0	1 3	0	1 0	33 21 24
oo Nelly Perry os Danielle Edwards 14 Paige Mosley 33 Alexis Carter		4-9 2-4 2-4 4-6	FG-FGA 1-4 0-1 0-0 0-0	5-5 0-0 0-0 1-2	0 0 0 0	1 3 2 2 5 5 1 1	3 3 3	14 4 4 9	4 1 0 1	2 1 3 4	0 0 0	1 0 0	33 21 24 31
00 Nelly Perry 05 Danielle Edwards 14 Paige Mosley 33 Alexis Carter 34 Justice Wright		4-9 2-4 2-4 4-6 1-4	1-4 0-1 0-0 0-0 0-0	5-5 0-0 0-0 1-2 0-4	Off 0 0 0 0	1 3 2 2 5 5 1 1	3 3 1 1 1 1	14 4 4 9	4 1 0 1 0	2 1 3 4 0	0 0 0	1 0 0	33 21 24 31 7
oo Nelly Perry os Danielle Edwards 14 Paige Mosley 33 Alexis Carter 34 Justice Wright oo Victoria Cardaci		4-9 2-4 2-4 4-6 1-4 0-1	FG-FGA 1-4 0-1 0-0 0-0 0-0 0-1	5-5 0-0 0-0 1-2 0-4 0-0	Off E	1 2 2 2 5 5 5 1 1 0 0 0	3 1 3 3 3 1 1 1 1 3	14 4 4 9 2	4 1 0 1 0 2	2 1 3 4 0	0 0 0 0 0	1 0 0 0 3	33 21 24 31 7
oo Nelly Perry Danielle Edwards 1 Paige Mosley 3 Alexis Carter Justice Wright Victoria Cardaci 1 Aliyah Collier		4-9 2-4 2-4 4-6 1-4 0-1 4-8	FG-FGA 1-4 0-1 0-0 0-0 0-0 0-1 0-0	5-5 0-0 0-0 1-2 0-4 0-0 0-2	Off D 2 0 0 0 0 0	1 3 2 2 2 5 5 5 1 1 0 0 0 6 8	3 1 3 3 1 1 1 1 3 3 3 3	14 4 4 9 2 0 8	4 1 0 1 0 2 3	2 1 3 4 0 1	0 0 0 0 0 0	1 0 0 0 3 0	33 21 24 31 7 19 32
oo Nelly Perry Danielle Edwards Paige Mosley Alexis Carter Justice Wright Victoria Cardaci Aliyah Collier Sirah Diarra		4-9 2-4 2-4 4-6 1-4 0-1 4-8 3-4	FG-FGA 1-4 0-1 0-0 0-0 0-0 0-1 0-0 0-0	5-5 0-0 0-0 1-2 0-4 0-0 0-2 0-0	0 0 0 0 0 0 2 2 2	1 3 2 2 2 5 5 5 1 1 1 0 0 0 6 8 8 3 5 5	3 1 3 3 1 1 1 1 3 3 3 3 5 1	14 4 4 9 2 0 8 6	4 1 0 1 0 2 3	2 1 3 4 0 1 9	0 0 0 0 0 0	1 0 0 0 3 0	33 21 24 31 7 19 32 22
oo Nelly Perry os Danielle Edwards 1 Paige Mosley 33 Alexis Carter 34 Justice Wright os Victoria Cardaci 12 Aliyah Collier 20 Sirah Diarra 11 Makayla Johnson		4-9 2-4 2-4 4-6 1-4 0-1 4-8 3-4 0-0	FG-FGA 1-4 0-1 0-0 0-0 0-0 0-1 0-0 0-0 0-0	5-5 0-0 0-0 1-2 0-4 0-0 0-2 0-0 1-2	Off E 2 0 0 0 0 0 0 2 2 2 0 0	Def To 1 2 2 2 5 5 5 1 1 0 0 0 0 6 8 3 5 3 3 3 3	1 1 1 1 1 1 1 3 3 3 3 3 5 1 3 3 3	14 4 9 2 0 8 6	4 1 0 1 0 2 3 0 0	2 1 3 4 0 1 9 4	0 0 0 0 0 0 1	1 0 0 0 3 0 1	33 21 24 31 7 19 32 22 7
oo Nelly Perry Danielle Edwards Paice Mosley Alexis Carter Jalexis Carter Victoria Cardaci Aliyah Collier Sirah Diarra Makayla Dohnson Makayla Dohs		4-9 2-4 2-4 4-6 1-4 0-1 4-8 3-4	FG-FGA 1-4 0-1 0-0 0-0 0-0 0-1 0-0 0-0	5-5 0-0 0-0 1-2 0-4 0-0 0-2 0-0	Off E 2 0 0 0 0 0 0 2 2 0 0 0 0	Def To 1 3 2 2 5 5 1 1 0 0 6 8 3 3 0 0	8 1 2 3 3 3 1 1 1 1 3 3 3 3 5 1 1 3	14 4 4 9 2 0 8 6	4 1 0 1 0 2 3	2 1 3 4 0 1 9 4 1	0 0 0 0 0 0	1 0 0 0 3 0	33 21 24 31 7 19 32 22
00 Nelly Perry 10 Panielle Edwards 11 Paige Mosley 12 Alexis Carter 13 Alexis Carter 14 Justice Wright 16 Victoria Cardaci 12 Aliyah Collier 17 Makayla Johnson 18 Morgan Roos Team		4-9 2-4 2-4 4-6 1-4 0-1 4-8 3-4 0-0	FG-FGA 1-4 0-1 0-0 0-0 0-0 0-1 0-0 0-0 0-0	5-5 0-0 0-0 1-2 0-4 0-0 0-2 0-0 1-2	Off E 2 0 0 0 0 0 2 2 2 0 0 0 0 0	1 3 2 2 5 5 5 1 1 0 0 0 0 6 8 3 3 3 3 0 0 1 1 1	8 1 3 3 1 1 1 1 3 3 3 3 1 1 1 1 1 3 3 3 1 1	14 4 9 2 0 8 6	4 1 0 1 0 2 3 0 0	2 1 3 4 0 1 9 4 1 0	0 0 0 0 0 0 1	1 0 0 0 3 0 1	33 21 24 31 7 19 32 22 7 4
00 Nelly Perry 50 Danielle Edwards 14 Paige Mosley 13 Alexis Carter 13 Justice Wright 10 Victoria Cardaci 12 Aliyah Collier 12 Aliyah Collier 12 Makayla Johnson 12 Morgan Roos Team Totals	*	4-9 2-4 2-4 4-6 1-4 0-1 4-8 3-4 0-0 0-0	FG-FGA 1-4 0-1 0-0 0-0 0-0 0-1 0-0 0-0 0-0 0-0	5-5 0-0 0-0 1-2 0-4 0-0 0-2 0-0 1-2 1-2	Off E	Def To 1 3 2 2 5 5 1 1 0 0 6 8 3 5 3 3 0 0 1 1 22 28	8 1 3 3 5 3 1 1 0 1 0 3 8 3 5 1 8 3 1 1 8 3	14 4 9 2 0 8 6 1	4 1 0 1 0 2 3 0 0	2 1 3 4 0 1 9 4 1	0 0 0 0 0 0 1 0 0	1 0 0 0 3 0 1 1 1	33 21 24 31 7 19 32 22 7 4
00 Nelly Perry 10 Danielle Edwards 14 Paige Mosley 14 Paige Mosley 13 Alexis Carter 15 Justice Wright 10 Victoria Cardaci 12 Aliyah Collier 12 Aliyah Collier 12 Makayla Johnson 12 Morgan Roos Team 15 % 1st Helf: 6-16 37.5	* * * * * * *	4-9 2-4 2-4 4-6 1-4 0-1 4-8 3-4 0-0 0-0	FG-FGA 1-4 0-1 0-0 0-0 0-0 0-1 0-0 0-0 0-0 0-0 1-6	5-5 0-0 0-0 1-2 0-4 0-0 0-2 0-0 1-2 1-2 8-17	Off E 2 0 0 0 0 0 2 2 2 0 0 0 6 : ne: 20	0 0 0 0 0 0 0 0 0 0 0 0 0 0 0 0 0 0 0	8 1 3 3 5 3 1 1 0 1 3 3 3 3 5 1 1 1 0 1 1 3 8 3 5 1 1 1 1 1 1 1 1 1 1 1 1 1 1 1 1 1 1 1	14 4 9 2 0 8 6 1	4 1 0 1 0 2 3 0 0	2 1 3 4 0 1 9 4 1 0	0 0 0 0 0 0 1 0 0	1 0 0 0 3 0 1 1 1	33 21 24 31 7 19 32 22 7 4
00 Nelly Perry 50 Danielle Edwards 14 Paige Mosley 13 Alexis Carter 13 Justice Wright 10 Victoria Cardaci 12 Aliyah Collier 12 Aliyah Collier 12 Makayla Johnson 12 Morgan Roos Team Totals	* * * * * * * * * * * * * * * * * * *	4-9 2-4 2-4 4-6 1-4 0-1 4-8 3-4 0-0 0-0	FG-FGA 1-4 0-1 0-0 0-0 0-0 0-1 0-0 0-0 0-0	5-5 0-0 0-0 1-2 0-4 0-0 0-2 0-0 1-2 1-2 8-17	Off E 2 0 0 0 0 0 2 2 2 0 0 0 6 : ne: 20	Def To 1 2 2 2 5 5 5 1 1 1 0 0 0 0 6 8 8 3 5 3 3 3 3 3 3 3 3 3 3 3 3 3 3 3 3	8 1 3 3 5 3 1 1 0 1 0 3 8 3 5 1 8 3 1 1 8 3	14 4 9 2 0 8 6 1	4 1 0 1 0 2 3 0 0	2 1 3 4 0 1 9 4 1 0	0 0 0 0 0 0 1 0 0	1 0 0 0 3 0 1 1 1	33 21 24 31 7 19 32 22 7 4
00 Nelly Perry 50 Danielle Edwards 14 Paige Mosley 13 Alexis Carter 14 Justice Wright 10 Victoria Cardaci 12 Allyah Collier 20 Sirah Diarra 21 Makayla Johnson 22 Morgan Roos 12 Team 17 Totals 16 % 1st Helf: 6-16 37.5 36 % 1st Helf: 6-2 03.5	* * * * * * * * * * * * * * * * * * *	4-9 2-4 2-4 4-6 1-4 0-1 4-8 3-4 0-0 0-0	FG-FGA 1-4 0-1 0-0 0-0 0-0 0-1 0-0 0-0 0-0	5-5 0-0 0-0 1-2 0-4 0-0 0-2 0-0 1-2 1-2 8-17	Off E 2 0 0 0 0 0 2 2 0 0 0 0 6 : me: 20 me: 1	Def To 1 2 2 2 5 5 5 1 1 1 0 0 0 0 6 8 8 3 5 3 3 3 3 3 3 3 3 3 3 3 3 3 3 3 3	8 1 2 3 5 3 1 1 0 1 0 3 8 3 6 1 8 3 0 1	14 4 9 2 0 8 6 1	4 1 0 1 0 2 3 0 0	2 1 3 4 0 1 9 4 1 0	0 0 0 0 0 0 1 0 0	1 0 0 0 3 0 1 1 1	33 21 24 31 7 19 32 22 7 4
100 Nelly Perry 100 Nelly Perry 100 Nelly Perry 101 Nelly	* * * * * * * * * * * * * * * * * * *	4-9 2-4 2-4 4-6 1-4 0-1 4-8 3-4 0-0 0-0 20-40 d half: 14 d half: 5	FG-FGA 1-4 0-1 0-0 0-0 0-0 0-1 0-0 0-0 0-0	5-5 0-0 0-0 1-2 0-4 0-0 0-2 0-0 1-2 1-2 8-17	Off E 2 0 0 0 0 0 2 2 0 0 0 0 6 : me: 20 me: 1	Def To 1 2 2 2 5 5 5 1 1 1 0 0 0 0 6 8 8 3 5 3 3 3 3 3 3 3 3 3 3 3 3 3 3 3 3	8 1 2 3 5 3 1 1 0 1 0 3 8 3 6 1 8 3 0 1	14 4 9 2 0 8 6 1	4 1 0 1 0 2 3 0 0	2 1 3 4 0 1 9 4 1 0	0 0 0 0 0 0 1 0 0	1 0 0 0 3 0 1 1 1	33 21 24 31 7 19 32 22 7 4
00 Nelly Perry 50 Danielle Edwards 14 Paige Mosley 13 Alexis Carter 14 Justice Wright 10 Victoria Cardaci 12 Allyah Collier 20 Sirah Diarra 21 Makayla Johnson 22 Morgan Roos 12 Team 17 Totals 16 % 1st Helf: 6-16 37.5 36 % 1st Helf: 6-2 03.5	* * * * * * * * * * * * * * * * * * *	4-9 2-4 2-4 4-6 1-4 0-1 4-8 3-4 0-0 0-0 20-40 d half: 14 d half: 5	FG-FGA 1-4 0-1 0-0 0-0 0-0 0-1 0-0 0-0 0-0	5-5 0-0 0-0 1-2 0-4 0-0 0-2 0-0 1-2 1-2 8-17	Off E 2 0 0 0 0 0 2 2 0 0 0 0 6 : me: 20 me: 1	Def To 1 2 2 2 5 5 5 1 1 1 0 0 0 0 6 8 8 3 5 3 3 3 3 3 3 3 3 3 3 3 3 3 3 3 3	8 1 2 3 5 3 1 1 0 1 0 3 8 3 6 1 8 3 0 1	14 4 9 2 0 8 6 1	4 1 0 1 0 2 3 0 0	2 1 3 4 0 1 9 4 1 0	0 0 0 0 0 0 1 0 0	1 0 0 0 3 0 1 1 1	33 21 24 31 7 19 32 22 7 4
00 Nelly Perry 50 Danielle Edwards 14 Paige Mosley 13 Alexis Carter 150 Victoria Carter 150 Victoria Carter 150 Victoria Carter 151 Victoria Carter 152 Victoria Carter 153 Victoria Carter 153 Victoria Carter 154 Nelly Johnson 155 Moscan 155 M	* * * * * * * * * * * * * * * * * * *	4-9 2-4 2-4 4-6 1-4 0-1 4-8 3-4 0-0 0-0 d half: 14 d half: 5-	FG-FGA 1-4 0-1 0-0 0-0 0-0 0-1 0-0 0-0 0-0	5-5 0-0 0-0 1-2 0-4 0-0 0-2 0-0 1-2 1-2 1-2 8-17 88-17 Gar 196 Gar	Off E 2 0 0 0 0 0 2 2 0 0 0 0 6 : me: 20 me: 1	Def To 1 2 2 2 5 5 5 1 1 1 0 0 0 0 6 8 8 3 5 3 3 3 3 3 3 3 3 3 3 3 3 3 3 3 3	8 1 3 3 5 3 1 1 0 1 0 3 3 3 5 1 8 3 0 1 1 8 20 0.0% 6.7% 7.1%	14 4 4 9 2 0 8 6 1 1	4 1 0 1 0 2 3 0 0 0 0	2 1 3 4 0 1 9 4 1 0 1 26	0 0 0 0 0 0 0 0 0 0	1 0 0 0 0 3 0 1 1 1 1	33 21 24 31 7 19 32 22 7 4
00 Nelly Perry 50 Danielle Edwards 14 Paige Mosley 13 Alexis Carter 14 Justice Wright 15 Victoria Cardad 15 Siral Cardad 16 Siral Cardad 17 Ordal 18 Kayla Johnson 18 Morgan Roos 18 Makayla Johnson 19 Morgan Roos 18 Mark 16 16 37.5 16 % 14 Half: 6-1 0.7 17 % 14 Half: 6-2 0.7 17 % 14 Half: 3-7 4.5 18 % 18 Half: 6-1 0.7 18 % 14 Half: 6-1 0.7 18 % 14 Half: 6-1 0.7 18 % 15 Mark 16 % 16 % 16 % 16 % 16 % 16 % 16 % 16	* * * * * * * * * * * * * * * * * * *	4-9 2-4 4-6 1-4 0-1 4-8 3-4 0-0 0-0 20-40 d half: 14 d half: 5- a-None.	FG-FGA 1-4 0-1 0-0 0-0 0-0 0-0 0-0 0-0 0-0 0-0 1-6 -24 58.3 -4 25.6	5-5 0-0 0-0 1-2 0-4 0-0 0-2 1-2 1-2 1-2 8-17 3% Gar 70% Gar	Off E 2 0 0 0 0 0 0 2 2 2 0 0 0 6 : me: 20 me: 8	Per To	3 1 3 3 5 3 1 1 0 1 3 3 3 3 5 1 8 3 7 1 8 20 0.0% 6.7% 7.1%	14 4 4 9 2 0 8 6 1 1	4 1 0 1 0 2 3 0 0 0 0	2 1 3 4 0 1 9 4 1 0 1 26	0 0 0 0 0 0 1 0 0 0	1 1 0 0 0 3 0 1 1 1 1	33 21 24 31 7 19 32 22 7 4 200 Deadball ebounds
oo Nelly Perry So Danielle Edwards 14 Paige Mosley 13 Alexis Caright 15 June 16 Alexic Wingle 16 June 17 Alexis Caright 17 Alexis Caright 18 Alexis Caright 19 Alexis Caright 19 Alexis Caright 10 Alexis Caright 1	* * * * * * * * * * * * * * * * * * *	4-9 2-4 4-6 1-4 0-1 4-8 3-4 0-0 0-0 20-40 d half: 14 d half: 5	FG-FGA 1-4 0-1 0-0 0-0 0-0 0-1 0-0 0-0 0-0 0-0 1-6 -24 58.: -4 25.6 10 50.6	5-5 0-0 0-0 1-2 0-4 0-0 0-2 0-0 1-2 1-2 1-2 8-17 3% Gar 3% Gar	Off E 2 0 0 0 0 0 0 2 2 2 0 0 0 0 6 : 1 ne: 8	ef To 1 3 2 2 5 5 5 1 1 0 0 0 6 6 8 3 5 3 3 0 0 1 1 1 222 28 0 1-6 1 0 1 0 1 0 1 0 1 0 1 0 1 0 1 0 1 0 1 0	B 1 2 3 3 5 3 1 1 1 1 1 3 3 3 3 3 5 1 1 1 3 3 3 3	14 4 4 9 2 0 8 6 1 1 1	4 1 0 1 0 2 3 0 0 0 0	2 1 3 4 0 1 9 4 1 0 1 26	0 0 0 0 0 0 0 0 0	1 1 0 0 0 3 0 1 1 1 1 1 1 8	33 21 24 31 7 19 32 22 7 4 200 Deadball ebounds 4
00 Nelly Perry 50 Danielle Edwards 14 Paige Mosley 13 Alexis Carter 14 Justice Wright 15 Victoria Cardad 15 Siral Cardad 16 Siral Cardad 17 Ordal 18 Kayla Johnson 18 Morgan Roos 18 Makayla Johnson 19 Morgan Roos 18 Mark 16 16 37.5 16 % 14 Half: 6-1 0.7 17 % 14 Half: 6-2 0.7 17 % 14 Half: 3-7 4.5 18 % 18 Half: 6-1 0.7 18 % 14 Half: 6-1 0.7 18 % 14 Half: 6-1 0.7 18 % 15 Mark 16 % 16 % 16 % 16 % 16 % 16 % 16 % 16	* * * * * * * * * * * * * * * * * * *	4-9 2-4 4-6 1-4 0-1 4-8 3-4 0-0 0-0 20-40 d half: 14 d half: 5- a-None.	FG-FGA 1-4 0-1 0-0 0-0 0-0 0-1 0-0 0-0 0-0 0-0 1-6 -24 58.: -4 25.6 10 50.6	5-5 0-0 0-0 1-2 0-4 0-0 0-2 1-2 1-2 1-2 8-17 3% Gar 70% Gar	Off E 2 0 0 0 0 0 0 2 2 2 0 0 0 0 6 : 1 ne: 8	ef To 1 3 2 2 2 5 5 5 5 1 1 1 0 0 0 0 0 0 0 0 0 0 0 0 0	3 1 3 3 1 1 1 3 3 3 3 1 1 3 3 3 1 1 3 3 3 1 1 3 3 3 1 1 3 3 3 1 1 3 3 3 1 1 3 3 3 1 1 3 3 3 1 1 3 3 3 1 1 3 3 3 3 1 1 3 3 3 3 1 1 3	14 4 4 9 2 0 8 6 1 1 1	4 1 0 1 0 2 3 0 0 0 0	2 1 3 4 0 1 9 4 1 0 0 1 2 6	0 0 0 0 0 0 1 0 0 0	1 1 0 0 0 3 0 1 1 1 1 1 1 8	33 21 24 31 7 19 32 22 7 4 200 Deadball ebounds
oo Nelly Perry So Danielle Edwards 14 Paige Mosley 13 Alexis Caright 15 June 16 Alexic Wingle 16 June 17 Alexis Caright 17 Alexis Caright 18 Alexis Caright 19 Alexis Caright 19 Alexis Caright 10 Alexis Caright 1	* * * * * * * * * * * * * * * * * * *	4-9 2-4 2-4 4-6 1-4 0-1 4-8 3-4 0-0 0-0 20-40 d half: 14 d half: 5 a-None.	FG-FGA 1-4 0-1 0-0 0-0 0-0 0-1 0-0 0-0 0-0 0-0 1-6 -24 58.: -4 25.6 10 50.6	5-5 0-0 0-0 1-2 0-4 0-0 0-2 0-0 1-2 1-2 1-2 8-17 3% Gar 3% Gar	Off E 2 0 0 0 0 0 0 2 2 2 0 0 0 0 6 : 1 ne: 8	ef To 1 3 2 2 5 5 5 1 1 0 0 0 6 6 8 3 5 3 3 0 0 1 1 1 222 28 0 1-6 1 0 1 0 1 0 1 0 1 0 1 0 1 0 1 0 1 0 1 0	1 3 3 3 1 1 1 3 3 3 1 1 1 3 3 3 1 1 1 1	14 4 4 9 2 0 8 6 1 1 1	4 1 0 1 0 2 3 0 0 0 0 1 1 1	2 1 3 4 0 1 9 4 1 0 1 1 26	0 0 0 0 0 0 0 0 0 0 0	1 1 0 0 0 0 3 0 1 1 1 1 R R	33 21 24 31 7 19 32 22 7 4 200 Deadball ebounds 4

Vake Forest vs #21/20														
1/14/16 7:02 p.m. at			Cente	r Cora	ii Ga	ibies	5, F	ıa.						
Wake Forest 60 • 9-8,	0-4													
		Total	3-Ptr			boun								
# Player				FT-FTA		Def '			TP		TO			
2 Amber Campbell		5-11	0-2	3-4	3	2	5	2	13	3	2	1	3	37
3 Ataijah Taylor		1-7	0-1	3-4	0	1	1	0	5	2	4	0	0	26
1 Jill Brunori		2-4	0-0	1-4	5	5	8	4	5	3	5	0	2	29
2 Milan Quinn 1 Flisa Penna	:	6-11	0-0	3-7 0-0	5	3	10	4	15	0	1	3	3	25 36
		3-3	0-0	2-2	1	0	1	1	8	0	1	0	2	36
1 Keyonna Allen 25 Ariel Stephenson		1-8	1-7	2-2	0	2	2	1	5	2	4	0	1	30
2 Kandice Ball		0-3	0-1	0-0	1	1	2	2	0	0	2	0	1	13
Team		0-3	0-1	0-0	7	1	8	2	U	U	3	U	1	13
Totals		22-57	2-14	14-23	22		40	10	60	11	24	4	12	200
Totals		22-37	2-14	14-23	22	10	40	19	00	11	24	*	12	200
FT % 1st Half: 7-8 87.59 #21/20 Miami 71 • 16				7% Gar		14-23		.9%						4
		Total	3-Ptr			boun								
# Plaver			FG-FGA	FT-FTA	Off	Def '	Tot	PF	TP	A	TO	Blk	Stl	Min
3 Jessica Thomas		4-13	2-7	2-2	0	2	2	3	12	5	2	0	1	37
Jessica Thomas Michelle Woods		2-8	1-5	2-2	0	2	5	2	7	3	5	0	1	26
Jessica Thomas Michelle Woods Keyona Hayes		2-8 8-10	1-5 0-1	2-2 6-7	0 1 5	2 4 1	5	2	7 22	3	5	0	1 3 3	26 33
Jessica Thomas Michelle Woods Keyona Hayes Emese Hof		2-8 8-10 2-5	1-5 0-1 0-0	2-2 6-7 0-0	0 1 5 4	2 4 1	5 6 5	0 4	7 22 4	3 1 0	5 1 2	0 2 2	1 3 3 0	26 33 19
Jessica Thomas Michelle Woods Keyona Hayes Emese Hof Adrienne Motley		2-8 8-10 2-5 6-17	1-5 0-1 0-0 1-6	2-2 6-7 0-0 5-7	0 1 5 4 2	2 4 1 1 3	5 5 5	2 0 4 3	7 22 4 18	3 1 0 2	5 1 2	2 2 0	1 3 3 0	26 33 19 35
Jessica Thomas Michelle Woods Keyona Hayes Emese Hof Adrienne Motley Keyanna Harris		2-8 8-10 2-5 6-17 0-0	1-5 0-1 0-0 1-6 0-0	2-2 6-7 0-0 5-7 0-0	0 1 5 4 2	2 4 1 1 3 0	5 5 5 1	2 0 4 3	7 22 4 18 0	3 1 0 2 0	5 1 2 1	0 2 2 0 0	1 3 3 0 1 1	26 33 19 35 4
Jessica Thomas Michelle Woods Keyona Hayes Emese Hof Adrienne Motley Keyanna Harris Laura Cornelius		2-8 8-10 2-5 6-17 0-0 0-3	1-5 0-1 0-0 1-6 0-0 0-1	2-2 6-7 0-0 5-7 0-0 0-0	0 1 5 4 2 1 2	2 4 1 1 3 0	5 5 5 1 3	2 0 4 3 3	7 22 4 18 0	3 1 0 2 0 5	5 1 2 1 1	0 2 2 0 0	1 3 3 0 1 1	26 33 19 35 4 19
Jessica Thomas Michelle Woods Keyona Hayes Emese Hof Adrienne Motley Keyanna Harris Laura Cornelius Zada Williams		2-8 8-10 2-5 6-17 0-0 0-3 1-1	1-5 0-1 0-0 1-6 0-0 0-1 0-0	2-2 6-7 0-0 5-7 0-0 0-0	0 1 5 4 2 1 2	2 4 1 1 3 0 1 2	5 5 5 1 3 3	2 0 4 3 3 1	7 22 4 18 0 0 2	3 1 0 2 0 5	5 1 2 1 1 2	0 2 2 0 0 0	1 3 3 0 1 1 0 0	26 33 19 35 4 19 5
3 Jessica Thomas 0 Michelle Woods 0 Keyona Hayes 1 Emese Hof 3 Adrienne Motley 0 Keyanna Harris 1 Laura Cornelius 2 Zada Williams 5 Khaila Prather		2-8 8-10 2-5 6-17 0-0 0-3 1-1 2-4	1-5 0-1 0-0 1-6 0-0 0-1 0-0 0-0	2-2 6-7 0-0 5-7 0-0 0-0 0-0	0 1 5 4 2 1 2 1	2 4 1 1 3 0 1 2	5 5 5 1 3 2	2 0 4 3 3 1 0 4	7 22 4 18 0 0 2 4	3 1 0 2 0 5 0	5 1 2 1 1 2 1 2	0 2 2 0 0 0 0	1 3 3 0 1 1 0 0 2	26 33 19 35 4 19 5
3 Jessica Thomas 6 Michelle Woods 6 Keyona Hayes 1 Emese Hof 3 Adrienne Motley 6 Keyanna Harris 1 Laura Cornelius 2 Zada Williams 5 Khaila Prather 6 Erykah Davenport		2-8 8-10 2-5 6-17 0-0 0-3 1-1	1-5 0-1 0-0 1-6 0-0 0-1 0-0	2-2 6-7 0-0 5-7 0-0 0-0	0 1 5 4 2 1 2 1 1 2	2 4 1 1 3 0 1 2 1	5 5 5 1 3 2 2	2 0 4 3 3 1	7 22 4 18 0 0 2	3 1 0 2 0 5	5 1 2 1 1 2 1 2 0	0 2 2 0 0 0	1 3 3 0 1 1 0 0	26 33 19 35 4 19 5
3 Jessica Thomas 0 Michelle Woods 0 Keyona Hayes 1 Emese Hof 3 Adrienne Motley 0 Keyanna Harris 1 Laura Cornelius 2 Zada Williams 5 Khaila Prather		2-8 8-10 2-5 6-17 0-0 0-3 1-1 2-4 1-3	1-5 0-1 0-0 1-6 0-0 0-1 0-0 0-0 0-0	2-2 6-7 0-0 5-7 0-0 0-0 0-0 0-0	0 1 5 4 2 1 2 1 1 2 2	2 4 1 1 3 0 1 2 1 0 3	5 5 5 1 3 2 2 5	2 0 4 3 3 1 0 4 4	7 22 4 18 0 0 2 4 2	3 1 0 2 0 5 0 0	5 1 2 1 1 2 1 2	0 2 2 0 0 0 0	1 3 0 1 1 0 0 2 2	26 33 19 35 4 19 5 13
a Jessica Thomas a Michelle Woods be Woods con Keyona Haves iz Emese Hof a Adrienne Motley a Keyama Harris in Laura Cornelius 2 Zada Williams is Khalla Prather Erykah Davenport Team For & Ist Half: 15-35 42-94 For & Ist Half: 15-35 42-94 For & Ist Half: 45 80.00	6 2n 6 2n 6 2n	2-8 8-10 2-5 6-17 0-0 0-3 1-1 2-4 1-3 26-64 1 half: 11	1-5 0-1 0-0 1-6 0-0 0-1 0-0 0-0 0-0 4-20 4-20	2-2 6-7 0-0 5-7 0-0 0-0 0-0 0-0 15-18	0 1 5 4 2 1 2 1 1 2 2 2 2 2 2 2 1 2 2 2 1 2 2 1 2 2 1 2 2 2 1	2 4 1 1 3 0 1 2 1 0 3	5 6 5 5 1 3 3 2 2 2 5 3 9	2 0 4 3 3 1 0 4 4 4	7 22 4 18 0 0 2 4	3 1 0 2 0 5 0 0	5 1 2 1 1 2 1 2 0	0 2 2 0 0 0 0	1 3 3 0 1 1 0 0 2 2	26 33 19 35 4 19 5 13
as Jessica Thomas o Michelle Woods to Keyona Hayes Emese Hof A Adrienne Motley Keyanna Harris Laura Cornelius Zada Williams Khalia Prather Totals FG % 1st Half. 15-35 42-99 FG % 1st Half. 3-12 25.09 FF % 1st Half. 3-12 25.09 F	6 2n 6 2n 6 2n 6 2n naher,	2-8 8-10 2-5 6-17 0-0 0-3 1-1 2-4 1-3 26-64 1 half: 11 1 half: 11 1 half: 11 Angel Sta 21/20 Mia	1-5 0-1 0-0 1-6 0-0 0-1 0-0 0-0 0-0 4-20 4-20 1-29 37.9 1-3 84.6 anton	2-2 6-7 0-0 5-7 0-0 0-0 0-0 0-0 0-0 15-18 3% Gar 3% Gar	0 1 5 4 2 1 2 1 1 2 2 2 2 2 2 2 1 2 2 2 1 2 2 1 2 2 1 2 2 2 1	2 4 1 1 3 0 1 2 1 0 3 18 26-64 4-20	5 6 5 5 1 3 3 2 2 2 5 3 9	2 0 4 3 3 1 0 4 4 4 4 24 .6% .0%	7 22 4 18 0 0 2 4 2	3 1 0 2 0 5 0 0 0 0	5 1 2 1 1 2 1 2 1 2 0 1 1 1 8	0 2 2 0 0 0 0 0 0 0 4	1 3 3 0 1 1 0 0 2 2 2	26 33 19 35 4 19 5 13 9
a Jessica Thomas a Michelle Woods 6 Keyona Hayes 1 Emese Hol 3 Adrienne Motley 3 Adrienne Motley 3 Adrienne Motley 1 Laura Cornelius 1 Laura Cornelius 5 Khalla Prather 6 Erykah Davenport Team Totals 76 % 1st Half: 3-12 25/9 176 % 1st Half: 3-12 25/9 177 % 1st Half: 3-12 25/9	6 2n 6 2n 6 2n 6 2n naher,	2-8 8-10 2-5 6-17 0-0 0-3 1-1 2-4 1-3 26-64 1 half: 11 half: 11 half: 11 half: 11 half: 11	1-5 0-1 0-0 1-6 0-0 0-1 0-0 0-0 0-0 4-20 4-20 37.9 8 12.9 13 84.6 9 anton	2-2 6-7 0-0 5-7 0-0 0-0 0-0 0-0 0-0 15-18 9% Gars 5% Gars	0 1 5 4 2 1 2 1 1 2 2 2 2 2 2 2 1 2 2 2 1 2 2 1 2 2 1 2 2 2 1	2 4 1 1 3 0 1 2 1 0 3 18 26-64 4-20 15-18	5 6 5 5 1 3 2 2 5 3 9 40 83	2 0 4 3 3 1 0 4 4 4 24 .6% .3%	7 22 4 18 0 0 2 4 2 71	3 1 0 2 0 5 0 0 0 0	5 1 2 1 1 2 1 2 0 1 18	0 2 2 0 0 0 0 0 0 0	1 3 3 0 0 1 1 0 0 0 2 2 2 13	26 33 19 35 4 19 5 13 9 200 Deadball ebounds 2
33 Jessica Thomas Michelle Woods No Keyona Hayes 15 Emese Hof 15 Adrienne Motley No Keyanna Harris 15 Laura Cornelius 12 Zada Williams 15 Khaila Pather 16 Erykah Davenport Team 17 Totals 16 % 1st Half: 15-35 42-98 17 % 1st Half: 3-12 25.09	6 2n 6 2n 6 2n 6 2n naher,	2-8 8-10 2-5 6-17 0-0 0-3 1-1 2-4 1-3 26-64 1 half: 11 1 half: 11 1 half: 11 Angel Sta 21/20 Mia	1-5 0-1 0-0 1-6 0-0 0-1 0-0 0-0 4-20 4-20 4-20 37.9 8 12.9 12.9 13.9 14.0 14.0 14.0 14.0 14.0 14.0 14.0 14.0	2-2 6-7 0-0 5-7 0-0 0-0 0-0 0-0 0-0 15-18 3% Gar 3% Gar	0 1 5 4 2 1 2 1 1 2 2 2 2 2 2 2 1 2 2 2 1 2 2 1 2 2 1 2 2 2 1	2 4 1 1 3 0 1 2 1 0 3 18 26-64 4-20	5 6 5 5 1 3 2 2 5 3 9 40 83	2 0 4 3 3 1 0 4 4 4 4 24 .6% .0%	7 22 4 18 0 0 2 4 2 71	3 1 0 2 0 5 0 0 0 0 0 0	5 1 2 1 1 2 1 2 1 2 0 1 1 1 8	0 2 2 0 0 0 0 0 0 0	1 3 3 0 0 1 1 0 0 0 2 2 2 13	26 33 19 35 4 19 5 13 9

28



#14/13 Florida State 6	9 • 1	16-4, 6-	-1 ACC											
		Total	3-Ptr		Reb	oun	ds							
## Plaver		FG-FGA	FG-FGA	FT-FTA	Off	Def	Tot	PF	TP	Α	то	Blk	Stil	Min
02 Adut Bulgak		3-5	1-2	3-4	2	3	5	4	10	2	2	0	1	19
03 Emiah Bingley		0-3	0-0	1-2	0	0	0	5	1	1	1	0	2	28
10 Leticia Romero		6-10	1-1	6-6	2	3	5	3	19	6	6	0	3	36
12 Brittany Brown		3-7	2-3	0-2	1	3	4	2	8	4	2	0	2	38
23 Ivey Slaughter		3-7	0-1	4-4	1	4	5	2	10	1	3	1	4	35
11 Maria Conde		0-0	0-0	0-0	0	0	0	0	0	0	1	0	0	1
20 Shakavla Thomas		6-14	0-0	3-4	2	6	8	3	15	0	î	0	1	31
42 Kai James		3-5	0-0	0-0	1	0	1	4	6	0	1	0	0	12
Team		55		0.0	0	4	4		- 3		-	-	-	
Totals		24-51	4-7	17-22	9	23	32	23	69	14	17	1	13	200
ss Player		Total FG-FGA	3-Ptr FG-FGA	FT-FTA		oun Def		PF	TP	A	TO	Blk	SH	Min
			3-Ptr FG-FGA 1-4	FT-FTA 2-4				PF 1	TP	A 1	TO 1	Blk 0	Stl 0	
03 Jessica Thomas		FG-FGA	FG-FGA		Off	Def	Tot							35
03 Jessica Thomas 10 Michelle Woods	_	FG-FGA 3-9	FG-FGA 1-4	2-4	Off 0	Def 3	Tot 3	1	9	1	1	0	0	35 25
03 Jessica Thomas 10 Michelle Woods 20 Keyona Hayes		FG-FGA 3-9 1-3	FG-FGA 1-4 0-2	2-4 0-0	Off 0 2	Def 3	Tot 3	1	9	1	1	0	0	35 25 33
03 Jessica Thomas 10 Michelle Woods 20 Keyona Hayes 21 Emese Hof		FG-FGA 3-9 1-3 7-11	FG-FGA 1-4 0-2 0-0	2-4 0-0 4-5	Off 0 2 0	Def 3 3 7	Tot 3 5 7	1 1 3	9 2 18	1 2	1 3 2	0	0 0 3 1	35 25 33 20
03 Jessica Thomas 10 Michelle Woods 20 Keyona Hayes 21 Emese Hof 23 Adrienne Motley		7-11 1-6	1-4 0-2 0-0 0-0	2-4 0-0 4-5 4-8	Off 0 2 0 2	Def 3 3 7 2	Tot 3 5 7	1 1 3 4	9 2 18 6	1 2 0	1 3 2 2	0 0 0	0 0 3	35 25 33 20 35
o3 Jessica Thomas 10 Michelle Woods 20 Keyona Hayes 21 Emese Hof 23 Adrienne Motley 05 Keyanna Harris 01 Laura Cornelius		FG-FGA 3-9 1-3 7-11 1-6 7-15 0-0 0-4	FG-FGA 1-4 0-2 0-0 0-0 3-5 0-0 0-3	2-4 0-0 4-5 4-8 3-4 1-2 0-0	Off 0 2 0 2 3 0	Def 3 3 7 2 0 0	Tot 3 5 7 4 3 0 2	1 1 3 4 3 1	9 2 18 6 20 1 0	1 2 0 1 2	1 3 2 2 2 3 1 4	0 0 0 1 0 0	0 0 3 1 1 0	35 25 33 20 35 5 25
os Jessica Thomas in Michelle Woods keyona Hayes Emese Hof Adrienne Motley Keyanna Harris Laura Cornelius Khaila Prather		FG-FGA 3-9 1-3 7-11 1-6 7-15 0-0 0-4 0-1	FG-FGA 1-4 0-2 0-0 0-0 3-5 0-0 0-3 0-0	2-4 0-0 4-5 4-8 3-4 1-2 0-0 0-0	0 2 0 2 3 0 1	Def 3 3 7 2 0 0	Tot 3 5 7 4 3 0 2	1 1 3 4 3 1 3 2	9 2 18 6 20 1 0	1 2 0 1 2 1	1 3 2 2 3 1 4 2	0 0 0 1 0 0 0	0 0 3 1 1 0 1	35 25 33 20 35 5 25
O3 Jessica Thomas O4 Michelle Woods O5 Keyona Hayes O5 Emese Hof O5 Adrienne Motley O5 Keyana Harris O6 Laura Cornelius O5 Khaila Prather O6 Erykah Davenport		FG-FGA 3-9 1-3 7-11 1-6 7-15 0-0 0-4	FG-FGA 1-4 0-2 0-0 0-0 3-5 0-0 0-3	2-4 0-0 4-5 4-8 3-4 1-2 0-0	0 2 0 2 3 0 1 0	Def 3 3 7 2 0 0 1 0	Tot 3 5 7 4 3 0 2 0 2	1 1 3 4 3 1	9 2 18 6 20 1 0	1 2 0 1 2	1 3 2 2 3 1 4 2 2	0 0 0 1 0 0	0 0 3 1 1 0	35 25 33 20 35 5 25
os Jessica Thomas in Michelle Woods Keyona Hayes Emese Hof Sa Adrienne Motley Keyanna Harris Laura Cornelius Khaila Prather Team		FG-FGA 3-9 1-3 7-11 1-6 7-15 0-0 0-4 0-1 1-2	FG-FGA 1-4 0-2 0-0 0-0 3-5 0-0 0-3 0-0 0-0	2-4 0-0 4-5 4-8 3-4 1-2 0-0 0-0	0 2 0 2 3 0 1 0 2 3	Def 3 3 7 2 0 0	Tot 3 5 7 4 3 0 2 0 2	1 1 3 4 3 1 3 2 2	9 2 18 6 20 1 0 0	1 2 0 1 2 1 1 2	1 3 2 2 3 1 4 2 2	0 0 0 1 0 0 0	0 0 3 1 1 0 1 0	35 25 33 20 35 5 25 14 8
O3 Jessica Thomas O4 Michelle Woods O5 Keyona Hayes O5 Emese Hof O5 Adrienne Motley O5 Keyanna Harris O6 Laura Cornelius O5 Khaila Prather O6 Erykah Davenport		FG-FGA 3-9 1-3 7-11 1-6 7-15 0-0 0-4 0-1	FG-FGA 1-4 0-2 0-0 0-0 3-5 0-0 0-3 0-0	2-4 0-0 4-5 4-8 3-4 1-2 0-0 0-0	0 2 0 2 3 0 1 0	Def 3 3 7 2 0 0 1 0	Tot 3 5 7 4 3 0 2 0 2	1 1 3 4 3 1 3 2 2	9 2 18 6 20 1 0	1 2 0 1 2 1 1 2	1 3 2 2 3 1 4 2 2	0 0 0 1 0 0 0	0 0 3 1 1 0 1	35 25 33 20 35 5 25 14 8
os Jessica Thomas in Michelle Woods to Keyona Hayes in Emese Hof a Adrienne Motley to Laura Cornelius Khaila Prather Erykah Davenport Team	•	FG-FGA 3-9 1-3 7-11 1-6 7-15 0-0 0-4 0-1 1-2	FG-FGA 1-4 0-2 0-0 0-0 3-5 0-0 0-3 0-0 0-0	2-4 0-0 4-5 4-8 3-4 1-2 0-0 0-0 0-0	0 2 0 2 3 0 1 0 2 3	Def 3 7 2 0 0 1 0 6	Tot 3 5 7 4 3 0 2 0 2 9 35	1 1 3 4 3 1 3 2 2	9 2 18 6 20 1 0 0	1 2 0 1 2 1 1 2	1 3 2 2 3 1 4 2 2	0 0 0 1 0 0 0	0 0 3 1 1 0 1 0 1	35 25 33 20 35 5 25 14 8
03 Jessica Thomas 10 Michelle Woods 10 Michelle Woods 10 Michelle Woods 10 Michelle Woods 11 Emese Hof 12 Adrienne Motley 12 Adrienne Motley 13 Michelle Wegnana Harris 13 Laura Comelius 14 Kaila Prather 15 Erykah Davenport 16 Team 17 Totals 15 Ki st Half: 11-25 44.0% 13 % 1st Half: 3-7 42.9%	2nd	FG-FGA 3-9 1-3 7-11 1-6 7-15 0-0 0-4 0-1 1-2 20-51 half: 9- half: 1	FG-FGA 1-4 0-2 0-0 0-0 3-5 0-0 0-3 0-0 0-0 4-14	2-4 0-0 4-5 4-8 3-4 1-2 0-0 0-0 0-0 14-23	Off 0 2 0 2 3 0 1 0 2 3 13	Def 3 3 7 2 0 0 1 0 6 22 0-51 4-14	Tot 3 5 7 4 3 0 2 0 2 9 35	1 1 3 4 3 1 3 2 2 2	9 2 18 6 20 1 0 0	1 2 0 1 2 1 1 2	1 3 2 2 3 1 4 2 2	0 0 0 1 0 0 0	0 0 3 1 1 0 1 0 1	35 25 33 20 35 5 25 14 8 200 200 200 200
03 Jessica Thomas 10 Michelle Woods 10 Michelle Woods 10 Keyona Hayes 11 Emese Hof 12 Adrienne Motley 10 Keyanna Harris 10 Laura Cornelius 15 Khalla Prather 10 Erykah Davenport 1 Team 1 Totals 1 FG % 1st Half: 11-25 44.0%	2nd	FG-FGA 3-9 1-3 7-11 1-6 7-15 0-0 0-4 0-1 1-2 20-51 half: 9-	FG-FGA 1-4 0-2 0-0 0-0 3-5 0-0 0-3 0-0 0-0 4-14	2-4 0-0 4-5 4-8 3-4 1-2 0-0 0-0 0-0 14-23	Off 0 2 0 2 3 0 1 0 2 3 13	Def 3 3 7 2 0 0 1 0 6 22 0-51 4-14	Tot 3 5 7 4 3 0 2 0 2 9 35	1 1 3 4 3 1 3 2 2 2	9 2 18 6 20 1 0 0	1 2 0 1 2 1 1 2	1 3 2 2 3 1 4 2 2	0 0 0 1 0 0 0	0 0 3 1 1 0 1 0 1	35 25 33 20 35 5 25 14 8
03 Jessica Thomas Jo Michelle Woods 20 Keyona Hayes 21 Emese Hof 22 Adrienne Motley 22 Adrienne Motley 23 Adrienne Motley 26 Keyanna Harris 26 Laura Cornelius 25 Khalla Prather 26 Erykah Davenport Team Totals 27 % 1s t Half: 11-25 44.0% 27 % 1s t Half: 3-7 42.5% 27 FT % 1st Half: 6-9 65.7%	2nd 2nd 2nd terline	FG-FGA 3-9 1-3 7-11 1-6 7-15 0-0 0-4 0-1 1-2 20-51 half: 9- half: 1 half: 8- c, Norma	FG-FGA 1-4 0-2 0-0 0-0 3-5 0-0 0-3 0-0 0-0 4-14 4-14 57.1 30nes	2-4 0-0 4-5 4-8 3-4 1-2 0-0 0-0 0-0 14-23	Off 0 2 0 2 3 0 1 0 2 3 13	Def 3 3 7 2 0 0 1 0 6 22 0-51 4-14	Tot 3 5 7 4 3 0 2 0 2 9 35	1 1 3 4 3 1 3 2 2 2	9 2 18 6 20 1 0 0	1 2 0 1 2 1 1 2	1 3 2 2 3 1 4 2 2	0 0 0 1 0 0 0 0	0 0 3 1 1 0 1 0 1	35 25 33 20 35 5 25 14 8 200 200 200 200
ou Jessica Thomas Jo Michelle Woods No Keyona Hayes Emese Hof La Hardene Motley Keyana Harris La Laura Cornelius Khaila Prather Team Totals FG % 1st Haif: 3-7 42.9% Terchical Tours 19-6 66.7% Officials: Denise Brooks, Bob En	2nd 2nd 2nd terline	FG-FGA 3-9 1-3 7-11 1-6 7-15 0-0 0-4 0-1 1-2 20-51 half: 9- half: 1 half: 8- c, Norma	FG-FGA 1-4 0-2 0-0 0-0 3-5 0-0 0-3 0-0 0-0 4-14 4-14 57.1 30nes	2-4 0-0 4-5 4-8 3-4 1-2 0-0 0-0 0-0 14-23	Off 0 2 0 2 3 0 1 0 2 3 13	Def 3 3 7 2 0 0 1 0 6 22 0-51 4-14	Tot 3 5 7 4 3 0 2 0 2 9 35	1 1 3 4 3 1 3 2 2 2	9 2 18 6 20 1 0 0	1 2 0 1 2 1 1 2	1 3 2 2 3 1 4 2 2	0 0 0 1 0 0 0 0	0 0 3 1 1 0 1 0 1	Deadba
ou Jessica Thomas io Michelle Woods 20 Keyona Hayes 22 Emese Hof 23 Adrienne Motley 23 Adrienne Motley 26 Keyanna Harris 26 Laura Cornelius 25 Khalia Pration 26 First Half: 11.25 44.09 27 To Laura Cornelius 27 To March Half: 11.25 44.09 27 To Laura Cornelius 28 Half State Half: 11.25 44.09 28 To March Half: 11.25 44.09 29 To March Half: 11.25 44.09 20 To March Half: 11.25 46.09 20 To March Half: 12.55 45.09 20 To March Hal	2nd 2nd 2nd 2nd terline	FG-FGA 3-9 1-3 7-11 1-6 7-15 0-0 0-4 0-1 1-2 20-51 half: 9- half: 8- k, Norma: None. #1	FG-FGA 1-4 0-2 0-0 0-0 3-5 0-0 0-3 0-0 0-0 4-14 4-14 57.1 30nes	2-4 0-0 4-5 4-8 3-4 1-2 0-0 0-0 0-0 14-23	Off 0 2 0 2 3 0 1 0 2 3 13	Def 3 3 7 2 0 0 1 0 6 22 0-51 4-14	Tot 3 5 7 4 3 0 2 0 2 9 35	1 1 3 4 3 1 3 2 2 2	9 2 18 6 20 1 0 0	1 2 0 1 2 1 1 2	1 3 2 2 3 1 4 2 2	0 0 0 1 0 0 0 0	0 0 3 1 1 0 1 0 1	35 25 33 20 35 5 25 14 8 200 200 200 200
03 Jessica Thomas 104 Michelle Woods 105 Michelle Woods 105 Meyona Hayes 116 Emes Hof 117 Additional Moley 117 Michelle Woods 118 Michelle Woods 1	2nd 2nd 2nd 2nd terline	FG-FGA 3-9 1-3 7-11 1-6 7-15 0-0 0-4 0-1 1-2 20-51 half: 9- half: 8- k, Norma: None. #1	FG-FGA 1-4 0-2 0-0 0-0 3-5 0-0 0-3 0-0 0-0 4-14 4-14 57.1 30nes	2-4 0-0 4-5 4-8 3-4 1-2 0-0 0-0 0-0 14-23	Off 0 2 0 2 3 0 1 0 2 3 13	Def 3 3 7 2 0 0 1 0 6 22 0-51 4-14	Tot 3 5 7 4 3 0 2 0 2 9 35	1 1 3 4 3 1 3 2 2 2	9 2 18 6 20 1 0 0	1 2 0 1 2 1 1 2	1 3 2 2 3 1 4 2 2	0 0 0 1 0 0 0 0	0 0 3 1 1 0 1 0 1	35 25 33 20 35 5 25 14 8 200 200 200 200
au Jessica Thomas Jo Michelle Woods Neyona Hayes Emese Hof 22 Adrienne Motley Adrenne Motley Totals	2nd	FG-FGA 3-9 1-3 7-11 1-6 7-15 0-0 0-4 0-1 1-2 20-51 half: 9-1 half: 8-2 None. #1 e (334) 2nd 3rd	FG-FGA 1-4 0-2 0-0 0-0 3-5 0-0 0-3 0-0 0-0 4-14 4-14 57.1 3ones 6/16 Miat	2-4 0-0 4-5 4-8 3-4 1-2 0-0 0-0 0-0 14-23 % Gan mi-None.	Off 0 2 0 2 3 0 1 0 2 3 13	Def 3 3 7 2 0 0 1 0 6 22 0-51 4-14 4-23	Tot 3 5 7 4 3 0 2 0 2 9 35 35 7 4 3 6 6 6 6 6	1 1 3 4 3 1 3 2 2 2 2 20 .5% .5%	9 2 18 6 20 1 0 0 2	1 1 2 0 1 2 1 1 2 2	1 3 2 2 3 1 4 2 2 1 21	0 0 0 1 0 0 0 0 0	0 0 3 1 1 0 1 0 1 7	35 25 33 200 35 5 5 25 144 8 200 0eadba
ou Jessica Thomas Jo Michelle Woods Ne Keyona Hayes E Emese Hof 22 Adrienne Motley A Keyanna Harris Laura Cornelius S Khalia Prather Team Totals Tey Half: 11-25 44.0% 31% half half: 13-7 42.9% 71% is thalf: 3-7 42.9% 71% i	2nd 2nd 2nd 2nd 2nd 2nd	FG-FGA 3-9 1-3 7-11 1-6 7-15 0-0 0-4 0-1 1-2 20-51 half: 9-half: 8- None. #1	FG-FGA 1-4 0-2 0-0 0-0 3-5 0-0 0-0 4-14 4-14 57.1 30nes 6/16 Miai	2-4 0-0 4-5 4-8 3-4 1-2 0-0 0-0 0-0 14-23 % Gan % Gan mi-None.	Off 0 2 0 2 3 0 1 0 2 2 3 13 ne: 2 2 ne: 1	Def 3 3 7 2 0 0 1 0 6 22 0-51 4-14	Tot 3 5 7 4 3 0 2 0 2 9 35 35 7 4 3 6 6 6 6 6	1 1 3 4 3 1 3 2 2 2 2 20 2.2%	9 2 18 6 20 1 0 0 2	1 1 2 0 1 2 1 1 2 1 1	1 3 2 2 3 1 4 2 2 1 21	0 0 0 1 0 0 0 0 0	0 0 3 1 1 0 1 0 1 7	35 25 33 20 35 5 25 14 8 200 200 200 200

	7/47 14'' 57 - 40 7					-"									
#1	7/17 Miami 57 • 18-3	, 6													
			Total	3-Ptr			ooun								
0.0	Player				FT-FTA		Def			TP			Blk		
20	Keyona Hayes	f	3-10	1-2	0-0	3	4	7	0	7	1	3	1	1	25
21	Emese Hof	С	0-2	0-0	0-0	0	2	2	1	0	1	2	0	0	15
03	Jessica Thomas	9	4-13	2-7	4-4	0	7	7	2	14	4	4	0	0	36
10	Michelle Woods	9	0-2	0-1	0-0	1	6	7	4	0	2	1	0	0	18
23	Adrienne Motley	9	6-14	1-5	4-4	2	4	6	1	17	1	1	0	2	37
00	Keyanna Harris		1-1	0-0	1-1	0	0	0	2	3	0	0	1	0	6
01	Laura Cornelius		1-7	1-3	0-0	1	1	2	2	3	2	2	0	1	24
22	Zada Williams Khaila Prather		0-0 2-2	0-0	0-0	0	0	2	1	0	0	0	0	0	14
25						1	6	7		4	0	3		1	
30	Erykah Davenport Team		4-7	0-0	1-3	2	2	4	1		_		1		23
	Totals		21-58	5-18	10-12	10	34	44	14	57	11	17	3	5	200
	rginia Tech 45 • 14-6,		Total	3-Ptr	FT-FTA		oun		PF	тр		то	DII	Sti	Min
04	Hannah Young	f	1-9	1-6	1-2		8	9	1	4	1	0		0	30
			4-8			1							0		
11	Regan Magarity	f	4-8	2-3	1-2	4	1	5	2	11	0	5	0	1	28
		f	4-8 2-7 2-12												
11 40	Regan Magarity Dominique Powell		2-7	2-3 0-0	1-2 1-2	4	1 5	7	2	11	0	5	0	1	28 28
11 40 05	Regan Magarity Dominique Powell Vanessa Panousis	f g	2-7 2-12	2-3 0-0 1-6	1-2 1-2 3-3	4 2 0	1 5 4	5 7 4	2 2 5	11 5 8	3	5 2 3	0 1 0	1 1 0	28 28 31
11 40 05 12	Regan Magarity Dominique Powell Vanessa Panousis Chanette Hicks Sidney Cook Alana Gilmer	f g	2-7 2-12 2-3 4-10 0-1	2-3 0-0 1-6 0-0 0-3 0-0	1-2 1-2 3-3 1-2 0-0 0-0	4 2 0 0 1	1 5 4 2 3 0	5 7 4 2 4 0	2 2 5 4 1	11 5 8 5 8 0	0 3 0 3 0	5 2 3 2 0 0	0 1 0 2 1 0	1 0 3 1 0	28 28 31 32 22 1
11 40 05 12 02	Regan Magarity Dominique Powell Vanessa Panousis Chanette Hicks Sidney Cook Alana Gilmer Rachel Camp	f g	2-7 2-12 2-3 4-10 0-1 1-3	2-3 0-0 1-6 0-0 0-3 0-0 0-1	1-2 1-2 3-3 1-2 0-0 0-0 2-4	4 2 0 0 1 0	1 5 4 2 3 0 1	5 7 4 2 4 0 1	2 2 5 4 1 0 2	11 5 8 5 8 0 4	0 3 0 3 0 0 0	5 2 3 2 0 0	0 1 0 2 1 0 0	1 1 0 3 1 0	28 28 31 32 22 1
11 40 05 12 02 22	Regan Magarity Dominique Powell Vanessa Panousis Chanette Hicks Sidney Cook Alana Gilmer Rachel Camp Samantha Hill	f g	2-7 2-12 2-3 4-10 0-1	2-3 0-0 1-6 0-0 0-3 0-0	1-2 1-2 3-3 1-2 0-0 0-0	4 2 0 0 1 0 0	1 5 4 2 3 0 1	5 7 4 2 4 0 1	2 2 5 4 1	11 5 8 5 8 0	0 3 0 3 0	5 2 3 2 0 0 1	0 1 0 2 1 0	1 0 3 1 0	28 28 31 32 22 1
11 40 05 12 02 22 23	Regan Magarity Dominique Powell Vanessa Panousis Chanette Hicks Sidney Cook Alana Gilmer Rachel Camp Samantha Hill Team	f g	2-7 2-12 2-3 4-10 0-1 1-3 0-4	2-3 0-0 1-6 0-0 0-3 0-0 0-1 0-2	1-2 1-2 3-3 1-2 0-0 0-0 2-4 0-2	4 2 0 0 1 0 0 0	1 5 4 2 3 0 1 0 3	5 7 4 2 4 0 1 0 3	2 2 5 4 1 0 2 3	11 5 8 5 8 0 4 0	0 3 0 3 0 0 0	5 2 3 2 0 0 1 0	0 1 0 2 1 0 0 0 2	1 0 3 1 0 0	28 28 31 32 22 1 13 15
11 40 05 12 02 22 23	Regan Magarity Dominique Powell Vanessa Panousis Chanette Hicks Sidney Cook Alana Gilmer Rachel Camp Samantha Hill	f g	2-7 2-12 2-3 4-10 0-1 1-3	2-3 0-0 1-6 0-0 0-3 0-0 0-1	1-2 1-2 3-3 1-2 0-0 0-0 2-4	4 2 0 0 1 0 0	1 5 4 2 3 0 1	5 7 4 2 4 0 1	2 2 5 4 1 0 2 3	11 5 8 5 8 0 4	0 3 0 3 0 0 0	5 2 3 2 0 0 1	0 1 0 2 1 0 0	1 1 0 3 1 0	28 28 31 32 22 1 13 15
11 40 05 12 02 22 23 25 FO Offi	Regan Magarity Dominique Powell Vanessa Panousis Chanette Hicks Sidney Cook Alana Gilmer Rachel Camp Samantha Hill Team Totals % 1st Half: 9-29 31.0% % 1st Half: 2-10 20.0%	f g g 2nd 2nd 2nd	2-7 2-12 2-3 4-10 0-1 1-3 0-4 16-57 1 half: 7-1 half: 2-1 half: 6	2-3 0-0 1-6 0-0 0-3 0-0 0-1 0-2 4-21 28 25.0 11 18.2 -9 66.3	1-2 1-2 3-3 1-2 0-0 0-0 2-4 0-2 9-17 9-17 9-18 Gan	4 2 0 0 1 0 0 0	1 5 4 2 3 0 1 0 3 27 6-57 4-21	5 7 4 2 4 0 1 0 3 35	2 2 5 4 1 0 2 3	11 5 8 5 8 0 4 0	0 3 0 3 0 0 0	5 2 3 2 0 0 1 0	0 1 0 2 1 0 0 2	1 0 3 1 0 0 1	28 28 31 32 22 1 13 15
11 40 05 12 02 22 23 25 FO 3FO FO Offii Ted Atte	Regan Magarity Dominique Powell Vanessa Panousis Chanette Hicks Sidney Cook Alana Gilmer Rachel Camp Samantha Hill Team Totals % 1st Haff: 9-29 31.0% % 1st Haff: 9-39 31.0% hick Haff: 3-8 37.5% hinks Haff: 3-8 37.5% hinks Haff: 3-8 37.5%	f g g 2nd 2nd 2nd 2nd ne.	2-7 2-12 2-3 4-10 0-1 1-3 0-4 16-57 I half: 7- I half: 2- I half: 6 I half: 6 I half: 6 I half: 6	2-3 0-0 1-6 0-0 0-3 0-0 0-1 0-2 4-21 28 25.0 11 18.2 -9 66.3 clones ech-None	1-2 1-2 3-3 1-2 0-0 0-0 2-4 0-2 9-17 9-17 9-6 Gam	4 2 0 0 1 0 0 0 0 8 ne: 1	1 5 4 2 3 0 1 0 3 27 6-57 4-21	5 7 4 2 4 0 1 0 3 35	2 2 5 4 1 0 2 3 20 1.1% .0%	11 5 8 5 8 0 4 0	0 3 0 3 0 0 0 0	5 2 3 2 0 0 1 1 0 1 14	0 1 0 2 1 0 0 2 2 6	1 1 0 3 1 0 0 0 1	28 28 31 32 22 1 13 15 200 Deadba
11 40 05 12 02 22 23 25 FO Official	Regan Magarity Dominique Powell Vanessa Panousis Chanette Hicks Sidney Cook Alana Gilmer Rachel Camp Samantha Hill Team Totals 9% 1st Haif: 9-29 31.0%, % 1st Haif: 3-10 20.0%, % 1st Haif: 3-8 37.5%, sidels Joseph Vaszily, Wesley D Innical Fouls 177,7 Mami-Ho Indiance: 1447	g g g 2nd 2nd 2nd 2nd earn ne.	2-7 2-12 2-3 4-10 0-1 1-3 0-4 16-57 I half: 2-1 I half: 3-1 I half	2-3 0-0 1-6 0-0 0-3 0-0 0-1 0-2 4-21 4-21 11 18.2 1-9 66.2 1-9 66.3	1-2 1-2 3-3 1-2 0-0 0-0 2-4 0-2 9-17 99-17 99-6 Gan	4 2 0 0 1 0 0 0 0 8 ne: 1	1 5 4 2 3 0 1 0 3 27 6-57 4-21 9-17	5 7 4 2 4 0 1 0 3 3 35, 28 19 52	2 2 5 4 1 0 2 3 20 1.1% .0%	11 5 8 5 8 0 4 0	0 3 0 3 0 0 0 0	5 2 3 2 0 0 1 1 0 1 14	0 1 0 2 1 0 0 2 2 6	1 1 0 3 1 0 0 1	28 28 31 32 22 1 13 15 200 Deadbal sebound 7
11 40 05 12 02 22 23 25 FO 3FO Ted Atte	Regan Magarity Dominique Powell Vanessa Panousis Chanette Hicks Sidney Cook Alana Gilmer Rachel Camp Samantha Hill Team Totals % 1st Haff: 9-29 31.0% % 1st Haff: 3-3 37.5% % 1st Haff: 3-3 37.5% hintsi floss: \$21717 Mlami-No ndiance: 1447 ree by periods 1	g g g 2nd 2nd 2nd 2nd earn ne.	2-7 2-12 2-3 4-10 0-1 1-3 0-4 16-57 1 half: 7-1 1 half: 2-1 1 half: 6 1, Rachelle Virginia T	2-3 0-0 1-6 0-0 0-3 0-0 0-1 0-2 4-21 28 25.0 11 18.2 -9 66.2 2 Jones ech-None	1-2 1-2 3-3 1-2 0-0 0-0 2-4 0-2 9-17 9-17 9-18 Gan	4 2 0 0 1 0 0 0 0 8 ne: 1	1 5 4 2 3 0 1 0 3 27 6-57 4-21 9-17	5 7 4 2 4 0 1 0 3 3 35, 28 19 52	2 2 5 4 1 0 2 3 20 1.1% .0% .9%	11 5 8 5 8 0 4 0 4 0 7/1/1:	0 3 0 3 0 0 0 0 0	5 2 3 2 0 0 1 0 1 14	0 1 0 2 1 0 0 2 2	1 0 3 1 0 0 0 1 7	28 28 31 32 22 1 1 33 15 200 Deadba ebound 7
11 40 05 12 02 22 23 25 FO 3FO Ted Atte	Regan Magarity Dominique Powell Vanessa Panousis Chanette Hicks Sidney Cook Alana Gilmer Rachel Camp Samantha Hill Team Totals % 1st Haft: 9-29 31.0% % 1st Haft: 3-3 37.5% % 1st Haft: 3-3 37.5% initial Folia: \$217,17 Miami-No indicae: 14747 res by periods 11	g g g 2nd 2nd 2nd 2nd earn ne.	2-7 2-12 2-3 4-10 0-1 1-3 0-4 16-57 I half: 2-1 I half: 3-1 I half	2-3 0-0 1-6 0-0 0-3 0-0 0-1 0-2 4-21 4-21 11 18.2 1-9 66.2 1-9 66.3	1-2 1-2 3-3 1-2 0-0 0-0 2-4 0-2 9-17 99-17 99-6 Gan	4 2 0 0 1 0 0 0 0 8 ne: 1	1 5 4 2 3 0 1 0 3 27 6-57 4-21 9-17	5 7 4 2 4 0 1 0 3 3 35, 28 19 52	2 2 5 4 1 0 2 3 20 1.1% .0% 1.9%	11 5 8 5 8 5 8 0 4 0 45	0 3 0 3 0 0 0 0 0	5 2 3 2 0 0 1 0 1 14	0 1 0 2 1 0 0 2 2	1 0 3 1 0 0 0 1 7	28 28 31 32 22 1 13 15 200 Deadbasebound 7

Svr	acuse 57 • 16-6, 6-	з ас	С											
•			Total	3-Ptr		Rebo	unds							
	Player		FG-FGA	FG-FGA	FT-FTA	Off D	ef Tot	PF	TP	Α	то	Blk	Sti	Min
10	Isahella Slim	f	1-2	1-2	0-0	0	4 4	0	3	0	0	0	1	17
50	Briana Day	c	3-6	0-0	0-0	3	4 7	5	6	0	1	1	2	22
	Alexis Peterson	9	5-15	0-2	6-8	0	3 3	3	16	3	5	0	4	32
13	Brianna Butler	9	3-19	3-14	0-0	0	4 4	2	9	2	3	0	1	33
20	Brittney Sykes		3-9	0-4	2-4	2	3 5	1	8	0	2	0	3	32
	Julia Chandler		0-2	0-1	0-0	0	0 0	0	0	0	0	0	0	5
04	Maggie Morrison		0-2	0-1	0-0	0	0 0	0	0	0	0	0	0	6
11	Cornelia Fondren		3-10	0-0	4-4	4	3 7	1	10	3	2	0	1	26
	Taylor Ford		0-3	0-3	0-0	0	2 2	1	0	0	1	0	1	14
55	Bria Day		2-2	0-0	1-2	3	2 5	0	5	0	0	0	0	13
	Team					6	1 7				1			
	Totals		20-70	4-27	13-18	18 2	26 44	13	57	8	15	1	13	200
3FG FT	% 1st Half: 11-35 31.49 % 1st Half: 3-15 20.09 % 1st Half: 5-6 83.39	6 2nd	half: 8	12 8.3	3% Gam	e: 4-	-70 2 27 1 -18 7	1.8%						Deadball ebounds 2
3FG FT #16	% 1st Half: 3-15 20.09 % 1st Half: 5-6 83.39 6/17 Miami 51 • 18	6 2nd	half: 1- half: 8- -3 ACC Total	12 8.3 12 66.7 3-Ptr	3% Gam 7% Gam	e: 4- ie: 13	27 1 -18 7 ounds	1.8% 2.2%	то		TO	DII.	R	ebounds 2
3FG FT #16	% 1st Half: 3-15 20.0% % 1st Half: 5-6 83.3% 6/17 Miami 51 • 18	6 2nd 6 2nd -4, 6	half: 1- half: 8- -3 ACC Total FG-FGA	12 8.3 -12 66.7 3-Ptr FG-FGA	3% Gam 7% Gam	Rebo	27 1 -18 7 ounds ef Tot	1.8% 2.2%	TP		TO		Sti	ebounds 2
3FG FT #16	% 1st Half: 3-15 20.0% % 1st Half: 5-6 83.3% 6/17 Miami 51 • 18 Player Keyona Hayes	6 2nd 6 2nd -4, 6	half: 1- half: 8- -3 ACC Total FG-FGA 2-8	12 8.3 12 66.7 3-Ptr FG-FGA 0-1	FT-FTA	Rebo	27 1- -18 7: ounds ef Tot 2 2	1.8% 2.2%	4	2	5	0	Sti 0	Min 24
3FG FT #16	% 1st Half: 3-15 20.0° % 1st Half: 5-6 83.3° 6/17 Miami 51 • 18 Player Keyona Hayes Emese Hof	6 2nd 6 2nd -4, 6	half: 1- half: 8- -3 ACC Total FG-FGA 2-8 2-7	3-Ptr FG-FGA 0-1	FT-FTA 0-0 2-4	Rebo	27 1 -18 7 ounds ef Tot 2 2 5 7	PF 2 4	4	2	5	0	Sti 0	Min 24
3FG FT #16 ## 20 21 03	% 1st Half: 3-15 20.09 % 1st Half: 5-6 83.39 6/17 Miami 51 • 18 Player Keyona Hayes Emese Hof Jessica Thomas	6 2nd 6 2nd -4, 6	Half: 1- Half: 8- Total FG-FGA 2-8 2-7 2-8	3-Ptr FG-FGA 0-1 0-0 1-5	FT-FTA 0-0 2-4 0-0	Rebo Off D 0 2	27 10 -18 7 ounds ef Tot 2 2 5 7 5 5	PF 2 4 2	4 6 5	2 0 2	5 2 4	0 1 0	Sti 0 0 2	Min 24 18 34
#16 #16 20 21 03	% 1st Half: 3-15 20.0° % 1st Half: 5-6 83.3° 6/17 Miami 51 • 18 Player Keyona Hayes Emese Hof Jessica Thomas Michelle Woods	6 2nd 6 2nd -4, 6	half: 1- half: 8- -3 ACC Total FG-FGA 2-8 2-7	3-Ptr FG-FGA 0-1	FT-FTA 0-0 2-4	Rebo	27 1 -18 7 ounds ef Tot 2 2 5 7	PF 2 4	4 6 5 8	2	5	0	Sti 0	Min 24
#16 #16 20 21 03 10 23	% 1st Half: 3-15 20.0% % 1st Half: 5-6 83.3% 6/17 Miami 51 • 18 Player Keyona Hayes Emese Hof Jessica Thomas Michelle Woods Adrienne Motley	6 2nd 6 2nd -4, 6	Half: 1- Half: 8- Total FG-FGA 2-8 2-7 2-8 3-7	3-Ptr FG-FGA 0-1 0-0 1-5 0-4	FT-FTA 0-0 2-4 0-0 2-2	Rebo Off D 0 2 0	27 1-18 7: ounds ef Tot 2 2 5 7 5 5 5 6	PF 2 4 2 1	4 6 5	2 0 2	5 2 4 5	0 1 0	Sti 0 0 2 0	Min 24 18 34 33
#16 #16 20 21 03 10 23 00	% 1st Half: 3-15 20.0° % 1st Half: 5-6 83.3° 6/17 Miami 51 • 18 Player Keyona Hayes Emese Hof Jessica Thomas Michelle Woods	6 2nd 6 2nd -4, 6	Half: 1- Half: 8- Total FG-FGA 2-8 2-7 2-8 3-7 6-15	3-Ptr FG-FGA 0-1 0-0 1-5 0-4 2-7	FT-FTA 0-0 2-4 0-0 2-2 2-2	Rebo Off D 0 2 0	27 1-18 7: ounds ef Tot 2 2 5 7 5 5 5 6 3 4	PF 2 4 2 1 4	4 6 5 8 16	2 0 2 1 4	5 2 4 5 3	0 1 0 0	Stl 0 0 2 0 0 0	Min 24 18 34 33 36
#16 #16 20 21 03 10 23 00 01	% 1st Half: 3-15 20.0% 1st Half: 5-6 83.3% 6/17 Miami 51 • 18 Player Keyona Hayes Emese Hof Jessica Thomas Michelle Woods Adrienne Motley Keyanna Harris	6 2nd 6 2nd -4, 6	Half: 1-1 Half: 8-3 ACC Total FG-FGA 2-8 2-7 2-8 3-7 6-15 1-3	3-Ptr FG-FGA 0-1 0-0 1-5 0-4 2-7 0-0	FT-FTA 0-0 2-4 0-0 2-2 2-2 0-0	Rebo Off D 0 2 0 1 1	27 1-18 7. ounds ef Tot 2 2 2 5 7 5 5 6 3 4 1 3	PF 2 4 2 1 4 0	4 6 5 8 16 2	2 0 2 1 4	5 2 4 5 3	0 1 0 0 0	Stl 0 0 2 0 0 1	Min 24 18 34 33 36 12
#16 #16 20 21 03 10 23 00 01 25	% 1st Half: 3-15 20.01% 1st Half: 5-6 83.31% 6/17 Miami 51 • 18 Player Keyona Hayes Emese Hof Jessica Thomas Michelle Woods Adrienne Motley Keyanna Harris Laura Cornelius	6 2nd 6 2nd -4, 6	Total FG-FGA 2-8 2-7 2-8 3-7 6-15 1-3 2-3	3-Ptr FG-FGA 0-1 0-0 1-5 0-4 2-7 0-0 2-3	FT-FTA 0-0 2-4 0-0 2-2 2-2 0-0 2-2	Rebo Off D 0 2 0 1 1 2	27 10-18 7. ounds ef Tot 2 2 2 5 7 5 5 6 3 4 1 3 1 2 1 1 8 8	PF 2 4 2 1 4 0 2	4 6 5 8 16 2 8	2 0 2 1 4 0 2	5 2 4 5 3 0 3	0 1 0 0 0 0	Stl 0 0 2 0 0 1 0	Min 24 18 34 33 36 12 18
#16 #16 20 21 03 10 23 00 01 25 30	% ist Half: 3-15 20,0 % ist Half: 5-6 83,3 % ist Ha	6 2nd 6 2nd -4, 6	FG-FGA 2-8 2-7 2-8 3-7 6-15 1-3 2-3 0-0	3-Ptr FG-FGA 0-1 0-0 1-5 0-4 2-7 0-0 2-3 0-0	FT-FTA 0-0 2-4 0-0 2-2 2-2 0-0 2-2 0-0	Rebo Off D 0 2 0 1 1 2 1 0 0	27 10-18 7. ounds ef Tot 2 2 2 5 7 5 5 6 3 4 1 3 1 2 1 1	PF 2 4 2 1 4 0 2 1	4 6 5 8 16 2 8	2 0 2 1 4 0 2	5 2 4 5 3 0 3	0 1 0 0 0 0	Stl 0 0 2 0 0 1 0 0 0	Min 24 18 34 33 36 12 18 3
#16 #16 20 21 03 10 23 00 01 25 30	% 1st Half: 3-15 20,00 % 1st Half: 5-6 83,30	6 2nd 6 2nd -4, 6	FG-FGA 2-8 2-7 2-8 3-7 6-15 1-3 2-3 0-0	3-Ptr FG-FGA 0-1 0-0 1-5 0-4 2-7 0-0 2-3 0-0	FT-FTA 0-0 2-4 0-0 2-2 2-2 0-0 2-2 0-0	Rebo Off D 0 2 0 1 1 2 1 0 0	27 10-18 7. ounds ef Tot 2 2 2 5 7 5 5 6 3 4 1 3 1 2 1 1 8 8	PF 2 4 2 1 4 0 2 1	4 6 5 8 16 2 8 0 2	2 0 2 1 4 0 2	5 2 4 5 3 0 3 0 3	0 1 0 0 0 0	Stl 0 0 2 0 0 1 0 0 0	Min 24 18 34 33 36 12 18 3 22
3FG FT #16	% 1st Half: 3-15 20,01 % 1st Half: 5-6 83,34	6 2nc	half: 1-1 half: 83 ACC Total FG-FGA	12 8.3 -12 66.7 3-Ptr FG-FGA 0-1 0-0 1-5 0-4 2-7 0-0 2-3 0-0 0-0 5-20 5-20	9% Gam FT-FTA 0-0 2-4 0-0 2-2 2-2 0-0 0-0 8-10 8-10	Rebo Off D 0 2 0 1 1 2 1 0 0	27 1-18 7. ounds ef Tot 2 2 2 5 7 5 6 3 4 1 3 1 2 1 1 8 8 4 5 8 4 5 8 5 43	PF 2 4 2 1 4 0 2 1 1 1	4 6 5 8 16 2 8 0 2	2 0 2 1 4 0 2 0	5 2 4 5 3 0 3 0 3	0 1 0 0 0 0 0 0	Stl 0 0 0 2 0 0 0 0 0 0 0 3	Min 24 18 34 33 36 12 18 3 22
3FG FT #16 ## 10 20 21 10 23 30 00 12 25 37 G FT Offici Technot Attention FT Attention FT Attention FT Attention FT Attention FT Attention FT FT Attention FT FT Attention FT FT FT FT Attention FT	% 1st Hair 3-15 20.07 % 1st Hair 1-15 4.2.7	6 2nc	half: 1- half: 8- Total FG-FGA 2-8 2-7 2-8 3-7 6-15 1-3 2-3 0-0 1-1 19-52 half: 8- half: 8- Kevin Peti 17 Miami-	3-Ptr FG-FGA 0-1 0-0 1-5 0-4 2-7 0-0 2-3 0-0 0-0 5-20 5-20 None.	9% Gam Gam FT-FTA 0-0 2-4 0-0 2-2 2-2 0-0 0-0 2-2 0-0 0-0	Rebo Off D 0 2 0 1 1 2 1 0 0 0 1 8 3	27 1-18 7. ounds ef Tot 2 2 2 5 7 5 6 3 4 1 3 1 2 1 1 8 8 4 5 8 4 5 8 5 43	PF 2 4 2 1 1 17 5.5% 5.0% 0.0%	4 6 5 8 16 2 8 0 2	2 0 2 1 4 0 2 0 0	5 2 4 5 3 0 3 0 3 1 26	0 1 0 0 0 0 0 0 0 1	Stil 0 0 2 0 0 0 1 0 0 0 0 1 R	Min 24 18 34 33 36 12 18 3 22 200 Deadball ebounds
3FG FT #16 ## 10 20 21 10 23 30 00 12 25 37 G FT Offici Technot Attention FT Attention FT Attention FT Attention FT Attention FT Attention FT FT Attention FT FT Attention FT FT FT FT Attention FT	% 1st Hair: 3-15 20.01 % 1st Hair: 3-16 20.01 % 1st Hair: 3-16 20.01 % 1st Hair: 3-16 20.01 Ensea Hayes Emess Hof Jessica Thomas Michaelle Woods Adnienne Motley Keyanna Harris Keyanan Harris Keyanan Harris Keyanan Harris Keyanan Harris Totals Totals Wist Haif: 1-10 20.01 % 1st Hair: 3-10 20.01 wist Hair: 3-10 20.01 wist Hair: 3-10 20.01 slat: Bruce Morris, Kæren P nichaelle flosts: Syrause-Noiee Indiance: 7-16	6 2nc	half: 1-1 half: 83 ACC Total FG-FGA	3-Ptr FG-FGA 0-1 0-0 1-5 0-4 2-7 0-0 2-3 0-0 0-0 5-20 5-20 None.	9% Gam FT-FTA 0-0 2-4 0-0 2-2 2-2 0-0 0-0 8-10 8-10	Rebo Off D 0 2 0 1 1 2 1 0 0 1 8 3 3 3 8 3	27 1-18 7. ounds ef Tot 2 2 2 5 7 5 6 3 4 1 3 1 2 1 1 8 8 4 5 8 4 5 8 5 43	PF 2 4 2 1 1 1 17 5.5% 5.0%	4 6 5 8 16 2 8 0 2 51	2 0 2 1 4 0 2 0 0	5 2 4 5 3 0 3 0 3	0 1 0 0 0 0 0 0 1	Stl 0 0 0 0 1 0 0 0 0 3 1 R	Min 24 18 34 33 36 12 18 3 22 200 Deadball ebounds

	6/20 Miami vs Boston Co /04/16 7:05 p.m. at Silv		onte For	um, Ch	estn	nut H	till.	. MA						
	6/20 Miami 67 • 19-4, 7													
	.,	Total	3-Ptr		Reh	nound	İs							
	Player	FG-FGA	FG-FGA	FT-FTA	Off	Def 1	Tot	PF	TP	A	TO	Blk	Stl	Min
20	Kevona Haves r	5-9	0-0	1-1	0	2	2	2	11	1	3	0	2	24
21	Emese Hof	2-6	0-0	2-4	1	1	2	4	6	0	1	1	2	
13	Jessica Thomas g	3-9	0-4	8-9	0	6	6	0	14	3	- 1	0	1	33
10	Michelle Woods	1-4	1-2	2-2	0	0	0	3	5	1	1	0	4	
23	Adrienne Motlev	4-12	2-5	3-4	ō	0	ol	1	13	1	2	0	1	34
00	Kevanna Harris	1-5	0-2	0-0	0	2	2	1	2	1	0	1	2	11
01	Laura Cornelius	2-7	2-4	0-0	0	0	0	2	6	1	0	0	2	31
22	Zada Williams	0-1	0-0	0-0	0	2	2	0	0	0	1	0	0	
25	Khaila Prather	1-1	0-0	0-0	1	1	2	1	2	0	2	2	0	7
30	Erykah Davenport	3-4	0-0	2-2	1	8	9	3	8	1	2	1	2	23
	Team				7	0	7				1			
	Totals	22-58	5-17	18-22	10	22 :	32	17	67	9	14	- 5	16	200
F	6 % 1st Half: 2-8 25.0% 2n 7 % 1st Half: 9-9 100.0 2n ston College 62 • 13-9.	half: 9			ne: 1	8-22		.4% .8%					,	Rebound 1
		Total	3-Ptr		Dah	nound	le							
	Player	FG-FGA	FG-FGA	FT-FTA	Off	Dof 1	Tot	DF	TD	Ι Δ	TO	RIV	SH	Min
12	Player Alexa Coulombe #		FG-FGA			Def 1		PF 1	TP 8		TO		Stl	
13	Alexa Coulombe f	7-15	0-0 0-0	FT-FTA 2-2 5-5	Off 1	Def 1 4 4	ot 5	PF 1	TP 8	2 2	TO 3	Blk 1	Stl 0	22
13	Alexa Coulombe f Mariella Fasoula c	3-4	0-0	2-2	1	4	5	1	8	2	3	1	0	22 32
13	Alexa Coulombe f Mariella Fasoula c Nicole Boudreau g	3-4 7-15	0-0	2-2 5-5	1 2	4	5	1 3	8 19	2	3	1	0	22 32 31
13 34 11	Alexa Coulombe f Mariella Fasoula c Nicole Boudreau g	3-4 7-15 3-5	0-0 0-0 2-2	2-2 5-5 0-0	1 2 0	4 4 4	5 6 4	1 3 1	8 19 8	2 2 3	3 0 0	1 1 3	0 0 2	22 32 31 24
13 34 11 21	Alexa Coulombe f Mariella Fasoula c Nicole Boudreau g Martina Mosetti g	3-4 7-15 3-5 1-4	0-0 0-0 2-2 0-0	2-2 5-5 0-0 0-0	1 2 0 0	4 4 4 1	5 6 4 1	1 3 1 4	8 19 8 2	2 2 3 2	3 0 0 6	1 1 3	0 0 2 2	22 32 31 24 34
13 34 11 21 23	Alexa Coulombe f Mariella Fasoula c Nicole Boudreau g Martina Mosetti g Kelly Hughes g	3-4 7-15 3-5 1-4 4-14	0-0 0-0 2-2 0-0 1-5	2-2 5-5 0-0 0-0 3-3	1 2 0 0	4 4 4 1 6	5 6 4 1 6	1 3 1 4	8 19 8 2 12	2 2 3 2 0	3 0 0 6	1 1 3 1	0 0 2 2	22 32 31 24 34
13 34 11 21 23	Alexa Coulombe f Mariella Fasoula c Nicole Boudreau g Martina Mosetti Kelly Hughes g Stephanie Jones Ella Awobajo Kailey Edwards	3-4 7-15 3-5 1-4 4-14 0-2 3-4 1-1	0-0 0-0 2-2 0-0 1-5 0-2 0-0 0-0	2-2 5-5 0-0 0-0 3-3 2-4 0-0 0-0	1 2 0 0 0 0 0	4 4 4 1 6 1 3	5 6 4 1 6 1 5 0	1 3 1 4 1 3 3 2	8 19 8 2 12 2 6 2	2 3 2 0 1 1	3 0 0 6 1 4 1 2	1 1 3 1 1 1 0 0	0 0 2 2 0 0 1	22 32 31 24 34 16 15
13 34 11 21 23 31	Alexa Coulombe f Mariella Fasoula c Nicole Boudreau 9 Martina Mosetti 9 Kelly Hughes 9 Stephanie Jones Ella Awobajo Kailey Edwards Emilee Daley	3-4 7-15 3-5 1-4 4-14 0-2 3-4 1-1 0-1	0-0 0-0 2-2 0-0 1-5 0-2 0-0 0-0	2-2 5-5 0-0 0-0 3-3 2-4 0-0 0-0 2-2	1 2 0 0 0 0 0 2 0	4 4 4 1 6 1 3 0	5 6 4 1 6 1 5 0	1 3 1 4 1 3 3 2 0	8 19 8 2 12 2 6 2	2 3 2 0 1	3 0 0 6 1 4 1 2	1 3 1 1 1 0 0	0 0 2 2 0 0 1 1	22 32 31 24 34 16 15 16
13 84 11 121 13 10 14 12	Alexa Coulombe r Mariella Fasoula c Nicole Boudreau 9 Martina Mosetti 9 Kelly Hughes 9 Stephanie Jones Ella Awobajo Kailey Edwards Emilee Daley Katie Quandt	3-4 7-15 3-5 1-4 4-14 0-2 3-4 1-1	0-0 0-0 2-2 0-0 1-5 0-2 0-0 0-0	2-2 5-5 0-0 0-0 3-3 2-4 0-0 0-0	1 2 0 0 0 0 0 2 0 0	4 4 4 1 6 1 3 0 1	5 6 4 1 6 1 5 0 1	1 3 1 4 1 3 3 2	8 19 8 2 12 2 6 2	2 3 2 0 1 1	3 0 0 6 1 4 1 2	1 1 3 1 1 1 0 0	0 0 2 2 0 0 1	22 32 31 24 34 16 15
13 84 11 121 13 10 14 12	Alexa Coulombe Mariella Fasoula Nicole Boudreau Nicole Boudreau Martina Mosetti Martina Mosetti Stelly Hughes Stephanie Jones Stephanie Jones Stephanie Jones Ella Awobajo Kailey Edwards Emilee Daley Katie Quandt Team	3-4 7-15 3-5 1-4 4-14 0-2 3-4 1-1 0-1 0-2	0-0 0-0 2-2 0-0 1-5 0-2 0-0 0-0 0-0	2-2 5-5 0-0 0-0 3-3 2-4 0-0 0-0 2-2 1-2	1 2 0 0 0 0 2 0 0 0 4	4 4 4 1 6 1 3 0 1 1 4	5 6 4 1 6 1 5 0 1 1 8	1 3 1 4 1 3 3 2 0 2	8 19 8 2 12 2 6 2 2 1	2 2 3 2 0 1 1 0 0	3 0 0 6 1 4 1 2 2	1 1 3 1 1 1 0 0 0	0 0 2 2 0 0 1 1 1	22 32 31 24 34 16 15 16 2 8
13 34 11 21 23 01 10 14	Alexa Coulombe r Mariella Fasoula c Nicole Boudreau 9 Martina Mosetti 9 Kelly Hughes 9 Stephanie Jones Ella Awobajo Kailey Edwards Emilee Daley Katie Quandt	3-4 7-15 3-5 1-4 4-14 0-2 3-4 1-1 0-1	0-0 0-0 2-2 0-0 1-5 0-2 0-0 0-0	2-2 5-5 0-0 0-0 3-3 2-4 0-0 0-0 2-2	1 2 0 0 0 0 2 0 0 0 4	4 4 4 1 6 1 3 0 1 1 4	5 6 4 1 6 1 5 0 1	1 3 1 4 1 3 3 2 0 2	8 19 8 2 12 2 6 2 2 1	2 3 2 0 1 1 0 0	3 0 0 6 1 4 1 2 2	1 3 1 1 1 0 0	0 0 2 2 0 0 1 1 1	22 32 31 24 34 16 15 16
13 34 11 22 23 30 10 14 22 42 FG	Alexa Coulombe r Mariella Fasoula c Nicole Boudreau Martina Mosetti 8 Kelly Hughes Stephanie Jones Ella Awobaio Kailey Edwards Emilee Daley Kate Quandt Team Totals 9 Ist Half: 12-25 48.0% 2n 9 Ist Half: 12-25 48.0% 2n	3-4 7-15 3-5 1-4 4-14 0-2 3-4 1-1 0-1 0-2	0-0 0-0 2-2 0-0 1-5 0-2 0-0 0-0 0-0 0-0	2-2 5-5 0-0 0-0 3-3 2-4 0-0 0-0 2-2 1-2 15-18	1 2 0 0 0 0 2 0 0 0 4 9	4 4 4 1 6 1 3 0 1 1 4 29	5 6 4 1 6 1 5 0 1 1 8 38	1 3 1 4 1 3 3 2 0 2	8 19 8 2 12 2 6 2 2 1	2 2 3 2 0 1 1 0 0	3 0 0 6 1 4 1 2 2	1 1 3 1 1 1 0 0 0	0 0 2 2 0 0 1 1 1 1	22 32 31 24 34 16 15 16 2 8
13 34 11 22 23 30 10 14 22 42 FG 3FG echitte	Alexa Coulombe Mariella Fasoula c Mariella Fasoula c Micole Boudreau Micole	3-4 7-15 3-5 1-4 4-14 0-2 3-4 1-1 0-1 0-2 22-52 d half: 11 d half: 11 d half: 15 tle, Mark Boston C	0-0 0-0 2-2 0-0 1-5 0-2 0-0 0-0 0-0 0-0 3-9 1-4 25.0 2-14 85.7 Resch	2-2 5-5 0-0 0-0 3-3 2-4 0-0 0-0 2-2 1-2 15-18 9% Gar 9% Gar	1 2 0 0 0 0 2 0 0 0 4 9	4 4 4 1 6 1 3 0 1 1 4 29	5 6 4 1 6 1 5 0 1 1 8 38	1 3 1 4 4 1 3 3 2 0 2 2 20 .3% .3% .3%	8 19 8 2 12 2 6 2 2 1	2 2 3 2 0 1 1 0 0 0	3 0 0 6 1 4 1 2 2 0	1 1 3 1 1 1 0 0 0 0	0 0 2 2 0 0 1 1 1 1 1	22 32 31 24 34 16 15 16 2 8
13 34 11 21 23 30 10 14 22 42 FG SFG ech the	Alexa Coulombe Mariella Fasoula co Marcella Fasoula co Nicole Boudreau Martina Mosetti se Kelly Hughes Stephanie Jones Ella Awobalo Ella Awobalo Grande Gran	3-4 7-15 3-5 1-4 4-14 0-2 3-4 1-1 0-1 0-2 22-52 d half: 1 d half: 1 d half: 1 d half: 1 d half: 1	0-0 0-0 2-2 0-0 1-5 0-2 0-0 0-0 0-0 0-0 3-9 0-27 37.0 1-4 25.0 2-14 85.7 Resch	2-2 5-5 0-0 0-0 3-3 2-4 0-0 0-0 2-2 1-2 15-18 19% Gar 9% Gar ne.	1 2 0 0 0 0 2 0 0 0 4 9	4 4 4 1 6 1 3 0 1 1 4 29	5 6 4 1 6 1 5 0 1 1 8 8 38 42 33 83	1 3 1 4 1 3 3 2 0 2	8 19 8 2 12 2 6 2 2 1	2 2 3 2 0 1 1 0 0 0	3 0 0 6 1 4 1 2 2 0	1 1 3 1 1 1 0 0 0 0	0 0 2 2 0 0 1 1 1 1 1 8	22 32 31 24 34 16 15 16 2 8
13 34 11 21 23 30 10 14 22 42 FG 3FG ethette	Alexa Coulombe Mariella Fasoula c Mariella Fasoula c Micole Boudreau Martina Mosetti Martina Mar	3-4 7-15 3-5 1-4 4-14 0-2 3-4 1-1 0-1 0-2 22-52 2 d half: 1: d half: 1: d half: 1: d half: 1: d half: 1: d half: 1:	0-0 0-0 2-2 0-0 1-5 0-2 0-0 0-0 0-0 0-0 3-9 3-9 3-9 1-4 25.6 2-14 85.7 Reschollege-Nor	2-2 5-5 0-0 0-0 3-3 2-4 0-0 0-0 2-2 1-2 15-18	1 2 0 0 0 0 2 0 0 0 0 4 9	4 4 4 1 6 1 3 0 1 1 4 29 29 2-52 3-9 5-18	5 6 4 1 6 1 5 0 1 1 8 8 38 42 33 83	1 3 1 4 1 3 3 2 0 2 2 20 2 20 1 1 1 1 1 1 1 1 1 1 1 1	8 19 8 2 12 2 6 6 2 1 1 62	2 2 3 2 0 1 1 0 0 0 0	3 0 0 6 1 4 1 2 2 0	1 1 3 1 1 1 0 0 0 0 0	0 0 2 2 0 0 1 1 1 1 1 1 8 8 sest nak 0 0	22 32 31 24 34 16 15 16 2 8 200 Deadbal Rebound 2
13 34 11 21 23 30 10 14 22 42 FG 3FG ethette	Alexa Coulombe Mariella Fasoula co Marcella Fasoula co Nicole Boudreau Martina Mosetti se Kelly Hughes Stephanie Jones Ella Awobalo Ella Awobalo Grande Gran	3-4 7-15 3-5 1-4 4-14 0-2 3-4 1-1 0-1 0-2 22-52 d half: 1 d half: 1 d half: 1 d half: 1 d half: 1	0-0 0-0 2-2 0-0 1-5 0-2 0-0 0-0 0-0 0-0 3-9 3-9 3-9 1-4 25.6 2-14 85.7 Reschollege-Nor	2-2 5-5 0-0 0-0 3-3 2-4 0-0 0-0 2-2 1-2 15-18 19% Gar 9% Gar ne.	1 2 0 0 0 0 2 0 0 0 0 4 9	4 4 4 1 6 1 3 0 1 1 4 29 2-52 3-9 5-18	5 6 4 1 6 1 5 0 1 1 8 8 38 42 33 83	1 3 1 4 1 3 3 2 0 2 2 20 3% 3% 3%	8 19 8 2 12 2 6 6 2 2 1 1 62	2 2 3 2 0 1 1 0 0 0 0	3 0 0 6 1 4 1 2 2 0	1 1 3 1 1 1 0 0 0 0 0	0 0 2 2 0 0 1 1 1 1 1 8	22 32 31 24 34 16 15 16 2 8 200 Deadbal Rebound 2

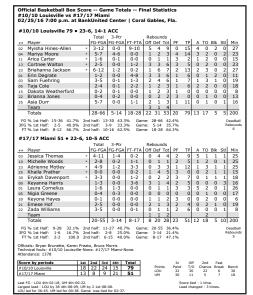
Official Basketball Box Duke vs #16/20 Miami 02/07/16 1:00 p.m. at								-						
Duke 53 • 17-8, 6-5 AC	СС													
		Total	3-Ptr		Ret	oun	ds .							
# Player		FG-FGA	FG-FGA	FT-FTA	Off	Def '	Tot	PF	TP	Α	TO	Blk	Stl	Min
2 Oderah Chidom	f	6-12	0-0	6-9	1	4	5	5	18	0	1	2	1	34
Amber Henson	с	3-10	1-2	2-2	2	3	5	3	9	2	2	3	2	31
3 Angela Salvadores	g	1-8	0-3	1-2	1	4	5	2	3	3	1	0	1	28
s Kyra Lambert	9	0-5	0-2	0-0	0	1	1	3	0	2	2	0	0	28
Rebecca Greenwell	g	4-14	2-6	6-7	2	5	7	4	16	1	3	0	2	37
2 Mercedes Riggs		0-0	0-0	0-0	0	0	0	1	0	0	0	0	0	1
Crystal Primm		3-9	0-0	1-2	2	3	5	3	7	0	0	0	2	26
Faith Suggs		0-2	0-2	0-2	1	4	5	1	0	0	2	0	0	5
Lynee Belton		0-0	0-0	0-0	1	1	2	1	0	0	1	0	0	5
s Erin Mathias		0-1	0-0	0-0				U	U	U	1	1	U	5
Team Totals		17-61	3-15	16-24	5 15	26	41	23	53	8	13	6	_	200
16/20 Miami 61 • 20	-4, 8	-3 ACC Total	3-Ptr		Ret	oun	ds .							
# Player		FG-FGA	FG-FGA				1	PF					0.1	Min
				FI-FIA	Off	Def '	IOU		TP			Blk	50	
Keyona Hayes	f	5-6	0-0	3-6	Off 4	3	7	2	13	2	2	Blk 0	2	31
	f c	1-5	0-0 0-0			3	7 15	2	13 6	2	2	0	2	31 22
Erykah Davenport Jessica Thomas		1-5 4-10	0-0 0-0 4-7	3-6 4-4 1-2	4 3 1	3 12 4	7 15 5	2 4 2	13 6 13	2 1 4	2 3 0	0 1 0	2 0 0	31 22 38
Erykah Davenport Jessica Thomas Michelle Woods	c	1-5 4-10 0-3	0-0 0-0 4-7 0-2	3-6 4-4 1-2 0-0	4 3 1 0	3 12 4 2	7 15 5 2	2 4 2 4	13 6 13 0	2 1 4	2 3 0 1	0 1 0	0 0 0	31 22 38 15
Erykah Davenport Jessica Thomas Michelle Woods Adrienne Motley	c g	1-5 4-10 0-3 6-18	0-0 0-0 4-7 0-2 3-9	3-6 4-4 1-2 0-0 6-9	4 3 1 0	3 12 4 2 0	7 15 5 2	2 4 2 4 1	13 6 13 0 21	2 1 4 1	2 3 0 1 2	0 1 0 0	0 0 0 2	31 22 38 15 34
Erykah Davenport Jessica Thomas Michelle Woods Adrienne Motley Keyanna Harris	g 9	1-5 4-10 0-3 6-18 0-1	0-0 0-0 4-7 0-2 3-9 0-0	3-6 4-4 1-2 0-0 6-9 0-0	4 3 1 0 1	3 12 4 2 0 3	7 15 5 2 1 3	2 4 2 4 1	13 6 13 0 21 0	2 1 4 1 1	2 3 0 1 2	0 1 0 0 1	2 0 0 0 2	31 22 38 15 34 10
Erykah Davenport Jessica Thomas Michelle Woods Adrienne Motley Keyanna Harris Laura Cornelius	g 9	1-5 4-10 0-3 6-18 0-1 1-3	0-0 0-0 4-7 0-2 3-9 0-0 1-3	3-6 4-4 1-2 0-0 6-9 0-0 0-0	4 3 1 0 1 0	3 12 4 2 0 3 4	7 15 5 2 1 3 5	2 4 2 4 1 1	13 6 13 0 21 0	2 1 4 1 1 0 3	2 3 0 1 2 0 4	0 1 0 0 1 0	2 0 0 0 2 0	31 22 38 15 34 10 23
Erykah Davenport Jessica Thomas Michelle Woods Adrienne Motley Keyanna Harris Laura Cornelius Emese Hof	g 9	1-5 4-10 0-3 6-18 0-1 1-3 1-5	0-0 0-0 4-7 0-2 3-9 0-0 1-3 0-0	3-6 4-4 1-2 0-0 6-9 0-0 0-0 1-6	4 3 1 0 1 0 1	3 12 4 2 0 3 4 5	7 15 5 2 1 3 5 6	2 4 2 4 1 1 0 4	13 6 13 0 21 0 3 3	2 1 4 1 1 0 3 2	2 3 0 1 2 0 4 2	0 1 0 0 1 0 0	2 0 0 0 2 0 0	31 22 38 15 34 10 23 18
Erykah Davenport Selessica Thomas Michelle Woods Adrienne Motley Keyanna Harris Laura Cornelius Emese Hof Khaila Prather	g 9	1-5 4-10 0-3 6-18 0-1 1-3	0-0 0-0 4-7 0-2 3-9 0-0 1-3	3-6 4-4 1-2 0-0 6-9 0-0 0-0	4 3 1 0 1 0 1 1 0	3 12 4 2 0 3 4 5	7 15 5 2 1 3 5 6	2 4 2 4 1 1	13 6 13 0 21 0	2 1 4 1 1 0 3	2 3 0 1 2 0 4 2	0 1 0 0 1 0	2 0 0 0 2 0	31 22 38 15 34 10 23
Erykah Davenport Jessica Thomas Michelle Woods Adrienne Motley Keyanna Harris Laura Cornelius Emese Hof	g 9	1-5 4-10 0-3 6-18 0-1 1-3 1-5	0-0 0-0 4-7 0-2 3-9 0-0 1-3 0-0	3-6 4-4 1-2 0-0 6-9 0-0 0-0 1-6	4 3 1 0 1 0 1	3 12 4 2 0 3 4 5 0	7 15 5 2 1 3 5 6 0 4	2 4 2 4 1 1 0 4	13 6 13 0 21 0 3 3 2	2 1 4 1 1 0 3 2	2 3 0 1 2 0 4 2	0 1 0 0 1 0 0	2 0 0 0 2 0 0	31 22 38 15 34 10 23 18 9
o Erykah Davenport 3 Jessica Thomas 0 Michelle Woods 3 Adrienne Motley Keyanna Harris 1 Laura Cornelius 1 Emese Hof 5 Khaila Prather Team	6 2nd 6 2nd 6 2nd 6 2nd	1-5 4-10 0-3 6-18 0-1 1-3 1-5 1-2 19-53 d half: 11 d half: 3-1 d half: 9-e, Daryl H	0-0 0-0 4-7 0-2 3-9 0-0 1-3 0-0 0-0 8-21 -30 36.: 11 27.: 15 60.0	3-6 4-4 1-2 0-0 6-9 0-0 1-6 0-0 15-27	4 3 1 0 1 0 1 1 0 3	3 12 4 2 0 3 4 5 0 1 34 .9-53 8-21	7 15 5 2 1 3 5 6 0 4 48	2 4 2 4 1 1 0 4 2 20 8%	13 6 13 0 21 0 3 3 2	2 1 4 1 1 0 3 2 0	2 3 0 1 2 0 4 2 1 2	0 1 0 0 1 0 0 1 1	2 0 0 2 0 0 0 1	31 22 38 15 34 10 23 18 9
o Erykah Davenport Jessica Thomas Je	6 2nd 6 2nd 6 2nd 6 2nd	1-5 4-10 0-3 6-18 0-1 1-3 1-5 1-2 19-53 d half: 11 d half: 3-1 d half: 9-e, Daryl H	0-0 0-0 4-7 0-2 3-9 0-0 1-3 0-0 0-0 8-21 -30 36.7 11 27.3 15 60.0 umphrey	3-6 4-4 1-2 0-0 6-9 0-0 1-6 0-0 15-27	4 3 1 0 1 0 1 1 0 3 14	3 12 4 2 0 3 4 5 0 1 34 .9-53 8-21	7 15 5 2 1 3 5 6 0 4 48	2 4 2 4 1 1 0 4 2 20 8%	13 6 13 0 21 0 3 3 2	2 1 4 1 1 0 3 2 0	2 3 0 1 2 0 4 2 1 2	0 1 0 0 1 0 0 1 1	2 0 0 0 2 0 0 0 0 1	31 22 38 15 34 10 23 18 9 200 Deadball ebounds
o Erykah Davenport Jessica Thomas Jessica Thomas Michelle Woods Adrienne Motley Keyanna Harris Laura Cornelius Emerate Hoff Schalle Pather Team Totals FG % 1st Haif: 6-23 348,95 FG % 1st Haif: 6-12 50,09 FF % 1st Haif: 6-12 50,09 FF % 1st Haif: 6-12 50,09 FF % 1st Haif: 6-12 but-More. #1 terridence: 1293	6 2nd 6 2nd 6 2nd 6 2nd 6 2nd	1-5 4-10 0-3 6-18 0-1 1-3 1-5 1-2 19-53 1 half: 11 1 half: 3-3 1 half: 9- e, Daryl H	0-0 0-0 4-7 0-2 3-9 0-0 1-3 0-0 0-0 8-21 -30 36.: -11 27.: 15 60.0 umphrey	3-6 4-4 1-2 0-0 6-9 0-0 0-0 1-6 0-0 15-27	4 3 1 0 1 0 1 1 0 3 14	3 12 4 2 0 3 4 5 0 1 34 9-53 8-21 5-27	7 15 5 2 1 3 5 6 0 4 48 35.38.55.	2 4 2 4 1 1 0 4 2 20 8% 1% 6%	13 6 13 0 21 0 3 3 2 61	2 1 4 1 1 0 3 2 0	2 3 0 1 2 0 4 2 1 2 17	0 1 0 0 1 0 0 1 1 1	2 0 0 0 2 0 0 0 1 5	31 22 38 15 34 10 23 18 9 200 Deadball ebounds 6
o Erykah Davenport Jessica Thomas Je	6 2nd 6 2nd 6 2nd 6 2nd 7 2nd 1st	1-5 4-10 0-3 6-18 0-1 1-3 1-5 1-2 19-53 d half: 11 d half: 3-d half: 3-d half: 3-d half: 9-e, Daryl H	0-0 0-0 4-7 0-2 3-9 0-0 1-3 0-0 0-0 8-21 -30 36.: -11 27.: 15 60.0 umphrey	3-6 4-4 1-2 0-0 6-9 0-0 1-6 0-0 15-27 7% Gar 3% Gar 70% Gar	4 3 1 0 1 0 1 1 0 3 14	3 12 4 2 0 3 4 5 0 1 34 9-53 8-21 5-27	7 15 5 2 1 3 5 6 0 4 48 35.38.55.	2 4 2 4 1 1 0 4 2 2 20 8% 1% 6%	13 6 13 0 21 0 3 3 2 61	2 1 4 1 1 0 3 2 0	2 3 0 1 2 0 4 2 1 2 17	0 1 0 0 1 0 0 1 1 1	2 0 0 0 2 0 0 0 1 1 5	31 22 38 15 34 10 23 18 9 200 Deadball ebounds

	/11/16 7:00 pm ET a			1 Pavili	on (Atia	nta,	, Ga.	.)							
#1	.9/17 Miami 58 • 21-	-4, 9													
			Total	3-Ptr			ound								
00	Player				FT-FTA				PF	TP		TO			
20	Keyona Hayes	f	6-9	1-1	3-4	1	4	5	2	16	1	2	0	2	32
30	Erykah Davenport	f	5-7	0-0	2-4	0	4	4	3	12	0	1	2	0	23
03	Jessica Thomas	9	4-9	1-5	1-4	0	4	4	2	10	3	1	0	0	34
10	Michelle Woods	9	0-2 4-11	0-0 2-5	0-0 3-4	0	1	1 4	4	13	2	2	0	2	18 38
23	Adrienne Motley	9						1	2					0	
00			1-1	0-0	0-0	0	1			2	1	0	0		9
01	Laura Cornelius		1-5	0-0	0-0	1	0	3	0	2	2	0	2	0	22
21	Emese Hof Khaila Prather		0-0		0-0	0	2	2	2	0	0	2	0	0	18
25	Team		0-0	0-0	0-0	3	2	5	2	U	U	2	U	U	ь
	Totals		22-49	5-15	9-16	6			19	58	11	12	5	-	200
3F0	5 % 1st Half: 13-27 48.1% 6 % 1st Half: 3-9 33.3% T % 1st Half: 2-4 50.0% corgia Tech 55 • 14-1	b 2nd	half: 7	-22 40.9 2-6 33.1 -12 58.1	3% Gan	ne: S	9-16	56.	3%						Deadball lebound: 1,1
3F0 F	5 % 1st Half: 3-9 33.3% T % 1st Half: 2-4 50.0%	b 2nd	half: 7 half: 7 -8 ACC Total	2-6 33.1 -12 58.1 3-Ptr	3% Gan	ne: 5	5-15 9-16	33. 56.	3%	TP	A	то	Blk	R	ebound
Ge	3 % 1st Half: 3-9 33.3% T % 1st Half: 2-4 50.0% corgia Tech 55 ● 14-1	b 2nd	half: 7 half: 7 -8 ACC Total	2-6 33.1 -12 58.1 3-Ptr	3% Gan 3% Gan	ne: 5	5-15 9-16	33. 56.	3% 3%	TP 2	A 1	TO 3	Blk 0	R	lebound: 1,1
3F0 F Ge	5 % 1st Half: 3-9 33.3% 7 % 1st Half: 2-4 50.0% torgia Tech 55 • 14-1 Player Katarina Vuckovic	2nd 2nd	half: 7 half: 7 -8 ACC Total FG-FGA	2-6 33. -12 58. 3-Ptr FG-FGA	3% Gan 3% Gan	Reb	5-15 9-16 ound Def 1	33. 56. Is	3% 3% PF					Sti	ebound 1,1 Min
3F0 F Ge	3% 1st Half: 3-9 33.3% 1% 1st Half: 2-4 50.0% **corgia Tech 55 • 14-1 **Player** Katarina Vuckovic Roddreka Rogers Imani Tilford	2nd 2nd 1, 4	half: 7 -8 ACC Total FG-FGA 1-10 7-13 1-5	3-Ptr FG-FGA 0-4 0-0 0-0	FT-FTA 0-0 1-2 2-6	Reb Off I	5-15 9-16 nound Def 1 9	33. 56. is Fot 5 14 3	3% 3% PF 0 4 3	2 15 4	1 2	3 1 4	0 0 2	Sti 0	Min 33 37 27
3F0 F Ge ## 10 54	5 % 1st Half: 3-9 33.3% 17 % 1st Half: 2-4 50.0% sorgia Tech 55 • 14-1 Player Katarina Vuckovic Roddreka Rogers Imani Tilford Aaliyah Whiteside	2nd 2nd 11,4	Half: 7 -8 ACC Total FG-FGA 1-10 7-13 1-5 5-13	3-Ptr FG-FGA 0-4 0-0 1-1	FT-FTA 0-0 1-2 2-6 9-9	Reb Off I 4 5 1	5-15 9-16 nound Def 1 9	33. 56. fot 5 14 3	9F 0 4 3 1	2 15 4 20	1 1 2 1	3 1 4 2	0 0 2 0	Stl 0 1 1 2	Min 33 37 27 38
3F0 F Ge 10 54 00 02 55	3 % 1st Half: 3-9 33.3% T % 1st Half: 2-4 50.0% torgia Tech 55 • 14-1 Player Katarina Vuckovic Roddreka Rogers Imani Tilford Aaliyah Whiteside Antonia Peresson	f f	real half: 7 -8 ACC Total FG-FGA 1-10 7-13 1-5 5-13 2-8	3-Ptr FG-FGA 0-4 0-0 0-0 1-1 1-7	FT-FTA 0-0 1-2 2-6 9-9 0-0	Reb Off I 4 5 1 3	5-15 9-16 nound Def 1 9 2 7	33. 56. s fot 5 14 3 10	9F 0 4 3 1	2 15 4 20 5	1 2 1 0	3 1 4 2	0 0 2 0	Sti 0 1 1 2 0	Min 33 37 27 38 22
3F0 F Ge 10 54 00 02 55 05	5 % 1st Half: 3-9 33.3% T % 1st Half: 2-4 50.0% torgia Tech 55 • 14-1 Player Katarina Vuckovic Roddreka Rogers Imani Tilford Aaliyah Whiteside Antonia Peresson Ciani Cryor	f f g	FG-FGA 1-10 7-13 1-5 5-13 2-8 2-8	3-Ptr FG-FGA 0-4 0-0 0-0 1-1 1-7 2-3	FT-FTA 0-0 1-2 2-6 9-9 0-0 0-0	Reb Off I 4 5 1 3 0 3	5-15 9-16 nound Def 1 9 2 7 1	33. 56. s Fot 5 14 3 10 1	PF 0 4 3 1 2 4	2 15 4 20 5 6	1 1 2 1 0 4	3 1 4 2 1 2	0 0 2 0 0	Stl 0 1 1 2 0 1	Min 33 37 27 38 22 21
## 10 54 00 02 55 05 14	5 % 1st Half: 3-9 33.3% T % 1st Half: 2-4 50.0% torgia Tech 55 • 14-1 Player Katarina Vuckovic Roddreka Rogers Imani Tilford Aaliyah Whiteside Antonia Peresson Ciani Cryor Simina Avram	f f g	Total FG-FGA 1-10 7-13 1-5 5-13 2-8 2-8 0-1	3-Ptr FG-FGA 0-4 0-0 0-0 1-1 1-7 2-3 0-0	FT-FTA 0-0 1-2 2-6 9-9 0-0 0-0 1-2	Reb Off I 4 5 1 3 0 3	Def 1 9 2 7 1 0	33. 56. 1s Tot 5 14 3 10 1 4 3	PF 0 4 3 1 2 4 2	2 15 4 20 5 6	1 2 1 0 4	3 1 4 2 1 2	0 0 2 0 0 0	Sti 0 1 1 2 0 1 0 0	Min 33 37 27 38 22 21
3F0 F Ge 10 54 00 02 55 05 14 15	i % ist Half: 3-9 33.3% '% ist Half: 2-4 50.0% orgia Tech 55 ● 14-1 Player Katarina Vuckovic Roddreka Rogers Imani Tilford Aaliyah Whiteside Antonia Peresson Clani Cryor Simina Avram	f f g	Total FG-FGA 1-10 7-13 1-5 5-13 2-8 2-8 0-1 0-0	3-Ptr FG-FGA 0-4 0-0 0-0 1-1 1-7 2-3 0-0 0-0	FT-FTA 0-0 1-2 2-6 9-9 0-0 0-0 1-2 0-0	Reb Off I 4 5 1 3 0 3 0	5-15 9-16 nound Def 1 9 2 7 1 1 0	33. 56. 55. 14. 3. 10. 1. 4. 3. 1.	PF 0 4 3 1 2 4 2 0	2 15 4 20 5 6 1	1 1 2 1 0 4 0	3 1 4 2 1 2 1 0	0 0 2 0 0 0 0	Sti 0 1 1 2 0 1 0 0 0	Min 33 37 27 38 22 21 9
3F0 F Ge 10 54 00 02 55 05 14 15	5% ist Half: 3-9 33.3% ry ist Half: 2-9 33.0% corgia Tech 55 • 14-1 Player Katarina Vuckovic Roddreka Rogers Imani Tilford Aaliyah Whiteside Antonia Peresson Ciani Cryor Simina Avram Chelsea Guimaraes Zaire O'Neil	f f g	Total FG-FGA 1-10 7-13 1-5 5-13 2-8 2-8 0-1	3-Ptr FG-FGA 0-4 0-0 0-0 1-1 1-7 2-3 0-0	FT-FTA 0-0 1-2 2-6 9-9 0-0 0-0 1-2	Reb Off I 4 5 1 3 0 3 0 0	5-15 5-16 sound Def 1 9 2 7 1 0 1	33. 56. sis Fot 5 14 3 10 1 4 3 1	PF 0 4 3 1 2 4 2	2 15 4 20 5 6	1 2 1 0 4	3 1 4 2 1 2	0 0 2 0 0 0	Sti 0 1 1 2 0 1 0 0	Min 33 37 27 38 22 21
## 10 54 00 02 55 05 14	5% ist Half: 3-9 31.3% Fy ist Half: 2-9 31.3% torgia Tech 55 • 14-1 Player Katarina Vuckovic Roddreka Rogers Imani Tilford Aaliyah Whiteside Antonia Peresson Clani Cryor Simina Avram Chelsea Guimaraes Zaire O'Neil Team	f f g	FG-FGA 1-10 7-13 1-5 5-13 2-8 2-8 0-1 1-5	3-Ptr FG-FGA 0-4 0-0 1-1 1-7 2-3 0-0 0-0	FT-FTA 0-0 1-2 2-6 9-9 0-0 0-0 1-2 0-0 0-2	Reb Off I 4 5 1 3 0 3 3 0 0	5-15 3-16 Bound Def 1 9 2 7 1 0 1 1	33. 56. 5 Tot 5 14 3 10 1 4 3 1 1 4 4	PF 0 4 3 1 2 4 2 0 1	2 15 4 20 5 6 1 0 2	1 1 2 1 0 4 0 0	3 1 4 2 1 2 1 0 0	0 0 2 0 0 0 0	Stil 0 1 1 2 0 0 1 0 0 0 0	Min 33 37 27 38 22 21 9 2
3F0 F Ge 10 54 00 02 55 05 14 15 21	5% ist Half: 3-9 33.3% ry ist Half: 2-9 33.0% corgia Tech 55 • 14-1 Player Katarina Vuckovic Roddreka Rogers Imani Tilford Aaliyah Whiteside Antonia Peresson Ciani Cryor Simina Avram Chelsea Guimaraes Zaire O'Neil	6 2nc	FG-FGA 1-10 7-13 1-5 5-13 2-8 2-8 0-1 0-0 1-5	3-Ptr FG-FGA 0-4 0-0 1-1 1-7 2-3 0-0 0-0	FT-FTA 0-0 1-2 2-6 9-9 0-0 0-2 13-21 13-21 5% Garn	Reb Off I 4 5 1 3 0 3 0 0	5-15 3-16 Hound Def 1 1 9 2 7 1 1 0 1 1 2 2 5 9 9 9 9 9 9 1 1 1 1 1 1 1 1 1 1 1 1 1	33. 56. 55. 14. 3. 10. 1. 4. 3. 1. 1. 4. 4. 4. 4. 4. 4. 6. 1. 1. 1. 1. 1. 1. 1. 1. 1. 1. 1. 1. 1.	9FF 0 4 3 1 2 4 4 2 0 1 1 17 2% 7%	2 15 4 20 5 6 1 0 2	1 1 2 1 0 4 0	3 1 4 2 1 2 1 0	0 0 2 0 0 0 0	Stil 0 1 1 2 0 0 0 0 0 5	Min 33 37 27 38 22 21 9
## 10 54 00 02 55 05 14 15 21 FC 3FC F	"% is it wis "3-9 333", "is it wis "4-5 350", "is it wis "4-5 55", "is "4-5 55"	f f g g g g lib 2ncc b	FG-FGA 1-10 7-13 1-5 5-13 2-8 0-1 0-0 1-5 19-63 1 half: 1: half: 1: half: 9 Georgia 1	3-Ptr FG-FGA 0-4 0-0 0-0 1-1 1-7 2-3 0-0 0-0 0-0 0-0 1-1 1-7 2-3 0-0 0-0 0-0	FT-FTA 0-0 1-2 2-6 9-9 0-0 0-1 1-2 0-0 0-2 13-21 13-21 5% Gan	Reb Off I 4 5 1 3 0 0 2 21 ne: 1	5-15 3-16 Hound Def 1 1 9 2 7 1 1 0 1 1 2 2 5 9 9 9 9 9 9 1 1 1 1 1 1 1 1 1 1 1 1 1	33. 56. 55. 14. 3. 10. 1. 4. 3. 1. 1. 4. 4. 4. 4. 4. 4. 6. 1. 1. 1. 1. 1. 1. 1. 1. 1. 1. 1. 1. 1.	PF 0 4 3 1 2 4 2 0 1 1 17 2 % 7 % 9 %	2 15 4 20 5 6 1 0 2	1 1 2 1 0 4 0 0 1	3 1 4 2 1 2 1 0 0	0 0 2 0 0 0 0 0 0	Sti 0 1 1 2 0 1 0 0 0 0 5 F	Min 33 37 27 38 22 21 9 2 11
## 10 54 00 02 55 05 14 15 21 FC 3FC F CAtte	"% is that": 3-9 33.9" is is that is	f f g g g g shib 2ncc	FG-FGA 1-10 7-13 1-5 5-13 2-8 0-1 0-0 1-5 19-63 1 half: 1: half: 1: half: 9 Georgia 1	3-Ptr FG-FGA 0-4 0-0 1-1 1-7 2-3 0-0 0-0 0-0 0-0 1-1 1-7 2-3 0-0 0-0 0-0 0-0 0-0 0-0 0-0 0-0 0-0 0	FT-FTA 0-0 1-2 2-6 9-9 0-0 1-2 0-0 1-2 0-0 1-3 Gan 3% Gan Gan Gan Gan Gan Gan	Reb Off I 4 5 1 3 0 0 2 21 ne: 1	5-15 3-16 Hound Def 1 1 9 2 7 1 1 0 1 1 2 2 5 9 9 9 9 9 9 1 1 1 1 1 1 1 1 1 1 1 1 1	33. 56. 56. 15 14 3 10 1 4 3 1 1 4 4 4 6 6 6 1.	9FF 0 4 3 1 2 4 4 2 0 1 1 17 2% 7%	2 15 4 20 5 6 1 0 2	1 1 2 1 0 4 0 0 1	3 1 4 2 1 2 1 0 0	0 0 2 0 0 0 0 0 0	Stil 0 1 1 2 0 0 0 0 5 F	Min 33 37 27 38 22 21 9 2 11

Official Basketball Box Sci #19/17 Miami vs #3/3 No	otr	e Dam	е				isti	ics						
02/14/16 1 p.m. at Notre			nd. (Pu	rcell Pa	vilie	on)								
#19/17 Miami 69 • 21-5,	9-													
		Total	3-Ptr			ooun								
** Player		FG-FGA	FG-FGA	FT-FTA	Off	Def			TP	Α	TO			Min
20 Keyona Hayes	f	1-4	0-1	0-0	1	1	2	1	2	1	2	0	2	18
30 Erykah Davenport	f	1-5	0-0	2-2	1	1	2	1	4	0	3	1	0	14
03 Jessica Thomas	g	5-12	2-7	0-0	1	3	4	3	12	5	1	1	0	31
10 Michelle Woods	9	3-7	1-4	2-2	0	2	2	2	9	1	4	0	2	21
23 Adrienne Motley	g	3-13	2-6	0-0	0	0	0	3	8	3	0	0	1	25
00 Keyanna Harris		0-2	0-0	3-4	0	1	1	2	3	0	2	0	2	9
01 Laura Cornelius		0-4	0-2	0-0	0	0	2	0	0	0	0	0	2	13
os Nigia Greene		3-6 5-9		2-2	3	2	5		12	1	1	2	0	
21 Emese Hof 22 Zada Williams		2-2	0-0	1-2	0	1	1	4	5	0	0	0	2	18
22 Zada Williams 25 Khaila Prather		3-4	0-0	0-2	4	2	6	1	6	1	2	3	3	21
Team		3-4	0-0	0-2	1	1	2	1	0	1		2	٥	21
Totals	_	26-68	7-23	10-14		16	27	21	60	14	17	7	14	200
	- 1	half: 15			ne: 2			2%	05	1-4	1,	,		200 leadhall
	2nd		-14 71.4		ne: ne: 1			.4% .4%						ebounds 2
		Total	3-Ptr		Rel	ooun	ds							
** Player	- 1	FG-FGA	FG-FGA	FT-FTA	Off	Def	Tot	PF	TP	l a	TO	Blk	Sti	Min
11 Brianna Turner	f	7-10	0-0	1-3	4	2	6	1	15	3	1	6	0	24
33 Kathryn Westbeld	f	3-5	0-0	0-0	4	4	8	1	6	1	1	0	0	14
15 Lindsay Allen	a	4-6	0-0	4-6	0	3	3	2	12	2	3	0	0	16
22 Madison Cable	g	3-6	1-2	2-2	0	8	8	0	9	3	0	0	3	23
23 Michaela Mabrey	g	2-4	2-4	2-2	0	0	0	1	8	0	4	0	2	28
02 Arike Ogunbowale		5-8	0-2	8-9	2	4	6	0	18	3	7	0	2	25
03 Marina Mabrey		5-10	2-3	2-2	1	5	6	1	14	4	1	0	3	24
14 Mychal Johnson		1-5	0-1	2-2	0	1	1	4	4	1	1	2	0	18
21 Kristina Nelson		0-3	0-0	0-0	2	2	4	0	0	1	1	0	0	9
24 Hannah Huffman		1-1	0-0	0-0	0	2	2	0	2	0	1	0	0	14
35 Diamond Thompson		1-1	0-0	0-0	0	0	0	3	2	0	3	0	0	5
Team Totals		32-59	5-12	24.26	1	1	2	4.0	-00	40	23	8		200
Iotais		32-59	5-12	21-26	14	32	46	13	90	18	23	8	10	200
3FG % 1st Half: 3-5 60.0% 2	2nd		-33 48.5 -7 28.6 -16 75.0	% Gan	ne: 3 ne: ne: 2	5-12	41	.2% .7% .8%						Deadbal ebound 2,1
Officials: Billy Smith, Dennis DeMay Technical fouls: #19/17 Miami-Non Attendance: 9149	yo, ie. i	Kevin Sp #3/3 Noti	arrock e Dame-	None.										
Score by periods 1s		2nd 3rd		Total		Delet		In	0		2nd		st	D
	4	2nd 3rd 11 15	29	Total 69		Point	s	In Paint 30	0 T/ 2	0 C	2nd hano	e Bre		Bench 34

Score tied - 0 times. Lead changed - 0 times.

	icial Basketball Box ginia Tech vs #18/1			me Tota	als Fi	nal	Stati	stics						
	21/16 4:03 p.m. at			l Cente	r Cora	ıl Ga	bles	, Fla.						
Vir	ginia Tech 56 • 15-1	12, 3	-11 AC	С										
			Total	3-Ptr		Ret	ound	S.						
	Player		FG-FGA	FG-FGA	FT-FTA	Off	Def T	ot PF	TP	Α	TO	Blk	Stl	Min
)4	Hannah Young	*	6-17	2-8	1-2	1	3	4 3	15	2	4	0	1	43
05	Vanessa Panousis	*	3-11	1-4	0-0	1	4	5 5	7	0	4	0	0	31
24	Taijah Campbell	*	2-5	0-0	2-2	2		12 5	6	1	3	4	1	38
25	Samantha Hill	*	0-1	0-0	0-0	0	1	1 4	0	1	4	0	1	28
40	Dominique Powell	*	1-1	0-0	0-0	1	2	3 5	2	1	0	1	1	12
02	Sidney Cook		1-11	1-5	14-15	1	8	9 3	17	1	2	1	3	35
12	Chanette Hicks		4-8	0-0	1-2	1	1	2 4	9	4	6	0	3	33
35	Tara Nahodil		0-1	0-0	0-0	0	0	0 0	0	0	0	1	0	5
	Team					1	5	6						
	Totals		17-55	4-17	18-21	8	34 4	12 29	56	10	23	7	10	225
FG	% 1st Half: 9-23 39.19	6 2n	d half: 7	-24 29.2	2% OT:	1-8	12	.5%	Game:	17-	55 3	30.99	6 0	eadball
3FG	% 1st Half: 2-7 28.69			-7 14.3		1-3			Game:					ebounds
FT	% 1st Half: 4-4 100.	0 2n	d half: 11	-13 84.6	5% OT:	3-4	75	.0%	Game:	18-	21 8	85.7%	6	2
+1	8/17 Miami 67 • 22	.E 1	0-4 60	_										
	0/1/ Maili 0/ • 22	-5, 1	Total	3-Ptr		0-1	nound	_						
	Plaver			FG-FGA			Def T		TP	١.	то	DII.	stil	Min
13		_	1-6	1-4	4-8	011	5		7	4	1	OIK O		31
	Jessica Thomas Michelle Woods		2-10	2-4	3-4	0	3	5 2	9	4	3	0	1 2	33
10	Adrienne Motlev	*	3-9	2-4	3-4 4-6	2	3	5 3	12	3	2	0	1	30
25	Khaila Prather		1-2	0-0	0-3	1	0	1 2	2	0	2	0	1	14
			2-6	0-0	1-4	3	4	7 3	5	2	2	1	1	24
30	Erykah Davenport Kevanna Harris		1-3		0-0	0	1	1 1		0	0	0	0	9
00			1-3	0-1	0-0	0	2	2 1	3	1	2	0	0	23
01	Laura Cornelius		2-3	2-3	0-0	0	1	1 1	6	0	1	0	0	23
)5	Nigia Greene											0		
20	Keyona Hayes		2-5	0-0	2-2	1	1		6	2	1		2	17
21	Emese Hof Zada Williams		3-7	0-0	9-11	1	6	7 4	15	0	3	1	0	31
22			0-1	0-0	0-0	5	4	9 0	0	0	1	0	0	4
	Team		18-54	8-18	23-38	13		9 14 23	67	16	18	2	9	225
	Totals				25-38							_	- 1	225
	% 1st Half: 10-24 41.79			-25 20.0		3-5			Game:					leadball
	% 1st Half: 4-8 50.09 % 1st Half: 3-5 60.09		d half: 3 d half: 10	1-9 33.3		1-1	6 62		Game: Game:					ebounds 4
11	70 ISL Hall. 3-3 00.09	o Zn	u nair: 10	-1/ 38.0	170 UI:	10-1	.0 02	.370	daine:	23-	30 0	00.5%	0	
	ials: Tom Danaher, Kevin D													
	nical fouls: Virginia Tech-N	one.	‡18/17 Mi	ami-None	-									
Atte	ndance: 2180													
_	re by periods	1st	2nd 3rd	d 4th	OT Tot	al		In			2nd	Fa		
Sco	inia Tech	18	6 11	15	6 50	5	Points VT	Pair 16			hano 4	e Bre		Bench 26
Virg	/17 Miami	11	16 11	12	17 67		UM	20			12	4		32



	/28/16 3:00 pm at t .7/17 Miami 67 • 22			2										
		•	Total	3-Ptr		Reb	ounds							
	Player		FG-FGA	FG-FGA	FT-FTA	off I	Def To	t PF	TP	Α	то	Blk	StI	Min
20	Keyona Hayes	f	5-8	0-0	0-0	1	8	3	10	3	4	1	1	35
30	Erykah Davenport	f	3-5	0-0	3-4	2	5	7 5	9	0	5	2	5	30
03	Jessica Thomas	q	5-9	3-4	1-2	2		5	14	2	3	0	0	27
10	Michelle Woods	9	2-6	0-4	1-1	1	2	3 3	5	3	2	1	2	23
23	Adrienne Motlev		6-16	2-6	4-6	3	4	1	18	2	4	0	2	36
01	Laura Cornelius		1-3	0-2	1-2	0	1	1	3	2	2	0	0	28
05	Nigia Greene		1-2	1-1	0-0	0	0	0	3	0	0	0	0	6
21	Emese Hof		2-5	0-0	1-2	2	1	3 4	5	0	2	0	0	14
25	Khaila Prather		0-0	0-0	0-0	0	0	0	0	0	0	0	0	- 1
	Team					0	2	2	- 1	Ť	-	-	Ť	_
							5-17						R	
	F % 1st Half: 2-4 50.09 .2/12 Florida State 7			3-3 AC	% Gan		1-17							7
	2/12 Florida State 7		23-6, 1 Total	3-3 ACC 3-Ptr	% Gan	ne: 1	1-17 i	4.7%						
#1	2/12 Florida State 7	70 • 3	Total FG-FGA	3-3 ACC 3-Ptr FG-FGA	% Gan	Reb	1-17 ounds	4.7% t PF	TP			Blk	StI	Min
#1 #2	2/12 Florida State 7 Player Ivey Slaughter	70 • :	23-6, 1 Total FG-FGA 3-7	3-3 ACC 3-Ptr FG-FGA 0-0	% Gan	Reb Off I	1-17 iounds	4.7% t PF	6	2	2	1	Stl 2	Min 29
#1 #2 23 02	2/12 Florida State 7 Player Ivey Slaughter Adut Bulgak	70 • :	70tal FG-FGA 3-7 1-5	3-3 ACC 3-Ptr FG-FGA 0-0 0-2	% Gan	Reb Off I	1-17 iounds Def To 5	4.7% PF 5 5	6	2	2	1	Stl 2 0	Min 29 24
#1 23 02 03	2/12 Florida State 7 Player Ivey Slaughter Adut Bulgak Emiah Bingley	f c	23-6, 1 Total FG-FGA 3-7 1-5 1-6	3-3 ACC 3-Ptr FG-FGA 0-0 0-2 0-3	FT-FTA 0-1 0-0 0-0	Reb Off I	1-17 iounds Def To	4.7% PF 5 5 4 2 2	6 2 2	2 1 1	2 2 5	1 0 0	Stl 2 0 3	Min 29 24 30
#1 23 02 03 10	2/12 Florida State 7 Player Ivey Slaughter Adut Bulgak Emiah Bingley Leticia Romero	70 • : f c g	Total FG-FGA 3-7 1-5 1-6 8-14	3-3 ACC 3-Ptr FG-FGA 0-0 0-2 0-3 2-4	FT-FTA 0-1 0-0 0-0 6-8	Reb Off I 1 2 1	ounds Def To 5 3 1	4.7% PF 5 5 4 2 2 2 3 3	6 2 2 24	2 1 1	2 2 5 3	1 0 0	Stl 2 0 3 0	Min 29 24 30 38
#1 23 02 03 10 12	2/12 Florida State 7 Player Ivey Slaughter Adut Bulgak Emiah Bingley Leticia Romero Brittany Brown	f c	23-6, 1 Total FG-FGA 3-7 1-5 1-6 8-14 0-5	3-3 ACC 3-Ptr FG-FGA 0-0 0-2 0-3 2-4 0-2	FT-FTA 0-1 0-0 0-0 6-8 0-2	Reb Off I 1 2 1 0 2	1-17 ounds Def To 5 3 1 5 0	4.7% b PF 5 5 4 2 2 5 3 2 1	6 2 2 24 0	2 1 1 4	2 2 5 3 2	1 0 0 1	Stl 2 0 3 0 0 0	Min 29 24 30 38 21
#1 23 02 03 10 12	2/12 Florida State 7 Player Ivey Slaughter Adut Bulgak Emiah Bingley Leticia Romero Brittany Brown Maria Conde	70 • : f c g	23-6, 1 Total FG-FGA 3-7 1-5 1-6 8-14 0-5 5-6	3-3 ACC 3-Ptr FG-FGA 0-0 0-2 0-3 2-4 0-2 2-2	FT-FTA 0-1 0-0 0-0 6-8 0-2 2-3	Reb Off I 2 1 0 2	1-17 iounds Def To 5 3 1 5 0	t PF 5 5 4 2 2 3 3 1 2 2 2	6 2 2 24 0 14	2 1 1 4 1 2	2 2 5 3 2 2	1 0 0 1 0	Stl 2 0 3 0 0 0 0	Min 29 24 30 38 21 27
#1 23 02 03 10 12 11 20	2/12 Florida State 7 Player Ivey Slaughter Adut Bulgak Emiah Bingley Lettica Romero Brittany Brown Maria Conde Shakayla Thomas	70 • : f c g	23-6, 1 Total FG-FGA 3-7 1-5 1-6 8-14 0-5 5-6 9-14	3-3 ACC 3-Ptr FG-FGA 0-0 0-2 0-3 2-4 0-2 2-2 0-0	FT-FTA 0-1 0-0 0-0 6-8 0-2 2-3 4-5	Reb Off I 2 1 0 2 2	1-17 iounds Def To 5 3 1 5 0 0 1	t PF 5 5 4 2 2 3 3 1 2 2 2	6 2 2 24 0 14 22	2 1 1 4 1 2 3	2 2 5 3 2 2 2	1 0 0 1 0 0	Stl 2 0 3 0 0 0 0 2	Min 29 24 30 38 21 27 28
#1 23 02 03 10 12 11 20	2/12 Florida State 7 Player Ivey Slaughter Adut Bulgak Emiah Bingley Leticia Romero Brittany Brown Maria Conde Shakayla Thomas Kai James	70 • : f c g	23-6, 1 Total FG-FGA 3-7 1-5 1-6 8-14 0-5 5-6	3-3 ACC 3-Ptr FG-FGA 0-0 0-2 0-3 2-4 0-2 2-2	FT-FTA 0-1 0-0 0-0 6-8 0-2 2-3	Reb Off I 1 2 1 0 2 2 0	1-17 iounds Def To 5 3 1 5 0 0 1	PF 5 5 4 2 2 3 3 1 2 2 1 3 0 0	6 2 2 24 0 14	2 1 1 4 1 2	2 2 5 3 2 2	1 0 0 1 0	Stl 2 0 3 0 0 0 0	Min 29 24 30 38 21 27 28
#1 23 02 03 10 12 11 20	2/12 Florida State 7 Player Ivey Slaughter Adut Bulgak Emiah Bingley Lettica Romero Brittany Brown Maria Conde Shakayla Thomas	70 • : f c g	23-6, 1 Total FG-FGA 3-7 1-5 1-6 8-14 0-5 5-6 9-14	3-3 ACC 3-Ptr FG-FGA 0-0 0-2 0-3 2-4 0-2 2-2 0-0	FT-FTA 0-1 0-0 0-0 6-8 0-2 2-3 4-5	Reb Off I 1 2 1 0 2 2 0 0 3	1-17 iounds Def To 5 3 1 5 0 0 1	PF 5 5 4 2 2 3 3 1 2 2 2 1 3 0 0 5	6 2 2 24 0 14 22 0	2 1 1 4 1 2 3	2 2 5 3 2 2 2	1 0 0 1 0 0	Stl 2 0 3 0 0 0 0 2	Min 29 24 30 38 21 27 28
#1 23 02 03 10 12 11 20 42 FG 3FG Tech	2/12 Florida State 7 Player Ivey Slaughter Adut Bulgak Emiah Bingley Leticia Romero Brittany Brown Maria Conde Shakayla Thomas Kai James Team Totals % 1st Half: 12-33 36-49 % 1st Half: 2-7 28-69	f c g g g g g W6 2nco 6	23-6, 1: Total FG-FGA 3-7 1-5 1-6 8-14 0-5 5-6 9-14 0-2 27-59 half: 15 half: 2 half: 9	3-3 ACC 3-Ptr FG-FGA 0-0 0-2 0-3 2-4 0-2 2-2 0-0 0-0 4-13 15 60.0 Spurlock	FT-FTA 0-1 0-0 0-0 0-8 0-2 2-3 4-5 0-0 12-19	Reb Off I 1 2 1 0 2 2 2 0 0 3 11 ne: 2	1-17 in incommod sounds Def To 5 in 3 in 5 in 0 in 0 in 2 in 17 in 2 in 17 in	PF 5 5 4 2 2 5 3 2 1 2 2 1 3 0 0 0 5 8% 60.8%	6 2 2 24 0 14 22 0	2 1 4 1 2 3 0	2 2 5 3 2 2 2 0	1 0 0 1 0 0 0	Stl 2 0 3 0 0 0 0 2 0 7	Min 29 24 30 38 21 27 28 3
#1 23 02 03 10 12 11 20 42 FG 3FG Tech Atte	2/12 Florida State 2 Player Ivey Slaughter Ivey Slaughter Adut Bulgak Emiah Bingley Leckisa Romero Adut Bulgak Emiah Bingley Leckisa Romero Maria Conde Shakayla Thomas Kai James Totals Washakayla Thomas Kai James Washakayla Thomas Kai James Washakayla Thomas Kai James Washakayla Thomas Kai James Joseph Washakayla Carlo Joseph Washakayla Car	f c g g g g g W & 2nc	23-6, 1. Total FG-FGA 3-7 1-5 1-6 8-14 0-5 5-6 9-14 0-2 27-59 half: 15 half: 2 half: 9 , Pualani #12/12 F	3-3 ACC 3-Ptr FG-FGA 0-0 0-2 0-3 2-4 0-2 2-2 2-2 0-0 0-0 4-13 i-26 57.7 i-6 33.3 15 60.0 Spurlock lorida Stal	FT-FTA 0-1 0-0 0-0 6-8 0-2 2-3 4-5 0-0 12-19 % Gan te-Shakay	Reb Off I 1 2 1 0 2 2 0 0 3 111 ne: 2 v/a Tho	Def To 5 3 1 5 0 0 1 0 2 17 2 1-13 1-22-19 1 0 0 0 0 0 0 0 0 0 0 0 0 0 0 0 0 0 0	4.7% t PF 5 5 4 2 2 2 3 1 2 2 2 3 3 0 0 5 8 0 0.8% 0.8% 0.8%	6 2 2 24 0 14 22 0	2 1 1 4 1 2 3 0	2 2 5 3 2 2 2 2 0	1 0 0 1 0 0 0 0 1	Stl 2 0 3 0 0 0 2 0 7 1 R	Min 29 24 30 38 21 27 28 3 200 Desdb: eboun 5
#1 23 02 03 10 12 11 20 42 FG 3FG Tech Atte	2/12 Florida State 7 Player Ivey Slaughter Adut Bulgak Emiah Bingley Lettica Bingley Lettica Bomero Brittany Brown Maria Conde Shakayla Thomas Kai James Team Totalis "% 1st Haif: 12-33 36-49 % 1st Haif: 12-33 36-49 % 1st Haif: 34 75.00 honcal flosis: e17/17 Mamindiance: 3945	f c g g g g g g S No 2nn None.	23-6, 1. Total FG-FGA 3-7 1-5 1-6 8-14 0-5 5-6 9-14 0-2 27-59 half: 15 half: 9 , Pualani #12/12 F	3-3 ACC 3-Ptr FG-FGA 0-0 0-2 0-3 2-4 0-2 2-2 0-0 0-0 4-13 1-26 57.7 1-6 33.3 15 60.0 Spurlock lorida Stal	FT-FTA 0-1 0-0 6-8 0-2 2-3 4-5 0-0 12-19 % Gan % Gan	Reb Off I 1 2 1 0 2 2 0 0 3 11 1 ne: 2 ne: 4 ne: 1	1-17 in incommod sounds Def To 5 in 3 in 5 in 0 in 0 in 2 in 17 in 2 in 17 in	4.7% t PF 5 5 4 2 2 2 3 1 2 2 2 3 3 0 0 5.8% 6.00.8%	6 2 2 24 0 14 22 0	2 1 1 4 1 2 3 0	2 2 5 3 2 2 2 2 0	1 0 0 1 0 0 0 0 1	Stl 2 0 3 0 0 0 0 2 0 7 R	Min 29 24 30 38 21 27 28 3

	4-12	2 ACC												
_		Total	3-Ptr FG-FGA	ı		oun			1					
** Player						Def '			TP		TO		Sti	Mi
12 Yacine Diop	f	8-12	0-0	1-2 0-1	2	8	3	3	17	3	4	0	2	3
35 Stasha Carey 02 Avsia Bugg	f	3-8	2-4	0-1	1	8	2	1	8	3	5	0	2	3
14 Fred Potvin	9	1-7	0-3	0-0	0	0	0	0	2	0	1	0	1	2
50 Brenna Wise	9	5-11	2-3	5-6	3	3	6	3	17	0	2	0	0	3
04 Tania Lamb	q	0-0	0-0	0-0	0	0	0	0	0	0	0	0	0	3
os Kauai Bradlev		0-0	0-0	0-0	0	0	0	0	0	0	0	0	0	
10 Cassidy Walsh		1-2	0-1	0-0	0	2	2	3	2	3	0	0	0	1.
22 Destinie Gibbs		0-1	0-0	0-0	0	0	0	1	0	1	0	0	0	1
24 Serio, Madison		0-0	0-0	0-0	0	0	0	0	0	0	0	0	0	
25 Brittany Gordon		0-0	0-0	0-0	0	0	0	0	0	0	2	0	0	
32 Kalista Walters		0-3	0-0	0-0	0	1	1	0	0	0	0	0	0	1
Team			- 0		0	î	1	-					_	_
Totals		22-56	5-15	6-9	6	17	23	13	55	10	17	0	5	20
#21/21 Miami 77 • 23-7	,, 1	Total	3-Ptr IFG-FGA	ET-ETA		ouni Def		PF	теІ	Δ	то	Blk	Stil	Mi
20 Kevona Haves	f	9-9	0-0	0-0	011	7	7	3	18	2	1	0	0	2
30 Erykah Davenport	f	3-4	0-0	0-4	1	4	5	2	6	1	1	0	0	1
03 Jessica Thomas	9	2-8	1-3	1-2	0	4	4	1	6	5	3	0	0	3
10 Michelle Woods	9	5-10	1-3	0-0	0	0	0	1	11	4	3	0	1	2
23 Adrienne Motley	q	8-14	3-6	0-0	1	1	2	3	19	3	1	0	3	3
oo Keyanna Harris		1-1	0-0	0-0	0	1	1	0	2	0	0	0	1	
01 Laura Cornelius		1-3	1-3	1-2	1	1	2	0	4	3	0	0	0	2
os Nigia Greene		0-0	0-0	0-0	0	0	0	0	0	2	0	0	0	1
21 Emese Hof		4-6	0-0	3-4	1	4	5	2	11	1	1	3	0	1
22 Zada Williams		0-0	0-0	0-0	0	2	2	0	0	0	1	0	0	
25 Khaila Prather		0-0	0-0	0-0	0	1	1	1	0	0	2	0	1	
Team Totals		33-55	6-15	5-12	5	28	33	13	77	21	13	3	-	20
		half: 16 half: 5	-28 57.1 -11 45.5 !-6 33.3	.% Gan	ne: 3	3-55 5-15	60		**1	-1		,		Dead sebou 5
FG % 1st Half: 17-27 63.0% 3FG % 1st Half: 1-4 25.0% FT % 1st Half: 3-6 50.0% Officials: Bryan Brunette, Ed Sidli	2nd asky,													
FG % 1st Half: 17-27 63.0% 3FG % 1st Half: 1-4 25.0% FT % 1st Half: 3-6 50.0% Officials: Bryan Brunette, Ed Sidli Technical fouls: Pittsburgh-None. Attendance: 8790 Game 4 of the 2016 ACC Women #5-seed Miami advances to face	2nd asky, #21 's To #4-s	/21 Miam urnament seed Florid	il-None. : da State, F	,	11:00	am								
FG % 1st Half: 17-27 63.0% 3FG % 1st Half: 1-4 25.0% FT % 1st Half: 3-6 50.0% Officials: Bryan Brunette, Ed Sidl Technical fouls: Pitsburgh-None. Attendance: 8790 Game 4 of the 2016 ACC Women #5-seed Miami advances to face	2nd asky, #21 's To #4-s	/21 Miam urnament eed Florid	il-None. ia State, F	Total	11:00			In	01		2nd	Fa		
FG % 1st Half: 17-27 63.0% 3FG % 1st Half: 1-4 25.0% FT % 1st Half: 3-6 50.0% Officials: Bryan Brunette, Ed Sidl: Technical fouls: PRESburgh-None. Attendance: 8790 Same 4 of the 2016 ACC Women #5-seed Miami advances to face Score by periods Pittsburgh	2nd asky, #21 's To #4-s 1st	/21 Miam umament eed Florid 2nd 3re 9 19	i-None.	Total 55	11:00	am Point UP	s	In Paint 18	Ot T//	0 0	2nd hance 8		ak	Benc 2
FG % 1st Half: 17-27 63.0% 3FG % 1st Half: 14-25.0% FT % 1st Half: 3-6 50.0% Officials: Bryan Brunette, Ed Sidl Technical fouls: Petrsburgh-None. Attendance: 8790 Game 4 of the 2016 ACC Women #5-seed Miami advances to face Score by periods PHITSDURGH PHITSDURGH FF 18-10-10-10-10-10-10-10-10-10-10-10-10-10-	2nd asky, #21 's To #4-s	/21 Miam urnament eed Florid	i-None.	Total	11:00	Point	s	Paint	TA	0 0	hance	Bre	ak	

#2	1/21 Miami 74 • 24-	7, 1													
			Total	3-Ptr			ound								
* *	Player				FT-FTA				PF	TP		TO		Stl	Min
20	Keyona Hayes	f	5-8	1-1	2-2	2	3	5	4	13	2	1	1	1	22
30		f	2-5	0-0	0-0	2	6	8	5	4	0	4	1	2	15
03	Jessica Thomas	9	8-13	5-6	0-0	0	5	5	2	21	5	2	2	2	38
10		9	2-6	1-1	3-4	0	1	1	2	8	6	2	1	4	33
	Adrienne Motley	9	4-14	1-5	4-4	1	4	5	1	13	2	1	0	5	37
00	Keyanna Harris		0-0	0-0	0-0	0	2	2	1	0	0	1	0	0	5
01			0-1	0-1	0-0	1	1	2	2	0	1	3	0	0	12
05			0-1	0-1	0-0	0	0	0	0	0	0	0	0	0	2
21	Emese Hof		7-10	0-0	1-2	0	4	4	3	15	0	4	2	2	32
25			0-1	0-0	0-0	1	0	1	1	0	0	2	0	0	4
	Team Totals		28-59	8-15	10-12	3	27	4	21		16	20			200
3FC	6 % 1st Half: 15-32 46.9% 6 % 1st Half: 4-7 57.1% 7 % 1st Half: 3-4 75.0% 4/10 Florida State 5	2nd 2nd		-8 50.0 -8 87.5	1% Gan 1% Gan	ne: 2 ne: 1 ne: 1	3-15	53	.3%					F	Deadball sebounds 2
-			Total	3-Ptr			ound								
			FG-FGA	FG-FGA	FT-FTA	Off	Def 1	Tot	PF	TP		то		Stl	
## 23	Ivey Slaughter	f	FG-FGA 3-10	FG-FGA 0-0	FT-FTA	Off 2	Def 1	Tot 12	2	7	3	2	0	3	32
## 23	Ivey Slaughter Adut Bulgak	f c	FG-FGA 3-10 3-8	FG-FGA 0-0 0-2	FT-FTA 1-4 2-2	Off 2 2	Def 1	Tot 12 6	2	7	3	2	0	3	32 30
23	Ivey Slaughter Adut Bulgak Emiah Bingley		FG-FGA 3-10 3-8 4-7	0-0 0-2 3-5	1-4 2-2 0-0	Off 2 2 0	Def 1 10 4 1	12 6 1	2 1 3	7 8 11	3 1 1	2 5 2	0	3 1 0	32 30 35
## 23 02 03	Ivey Slaughter Adut Bulgak Emiah Bingley Leticia Romero	c	3-10 3-8 4-7 5-9	0-0 0-2 3-5 1-1	1-4 2-2 0-0 3-4	Off 2 2 0 0	Def 1 10 4 1 0	12 6 1	2 1 3 2	7 8 11 14	3 1 1 3	2 5 2 6	0 0 0	3 1 0 2	32 30 35 33
23 02 03	Ivey Slaughter Adut Bulgak Emiah Bingley	c 9	3-10 3-8 4-7 5-9 1-10	FG-FGA 0-0 0-2 3-5 1-1 0-3	1-4 2-2 0-0	Off 2 2 0 0 3	Def 1 10 4 1 0	12 6 1 0 4	2 1 3 2 2	7 8 11 14 2	3 1 1 3 5	2 5 2	0 0 0	3 1 0 2	32 30 35 33 29
23 02 03 10	Ivey Slaughter Adut Bulgak Emiah Bingley Leticia Romero Brittany Brown Rachel Antoniadou	g 9	3-10 3-8 4-7 5-9	FG-FGA 0-0 0-2 3-5 1-1 0-3 0-0	1-4 2-2 0-0 3-4	Off 2 2 0 0 3	Def 1 10 4 1 0 1	Fot 12 6 1 0 4 0	2 1 3 2 2 0	7 8 11 14 2 0	3 1 1 3 5	2 5 2 6	0 0 0 0 0	3 1 0 2 0	32 30 35 33 29
23 02 03 10 12 04	Ivey Slaughter Adut Bulgak Emiah Bingley Leticia Romero Brittany Brown Rachel Antoniadou Maria Conde	g 9	FG-FGA 3-10 3-8 4-7 5-9 1-10 0-0 0-3	FG-FGA 0-0 0-2 3-5 1-1 0-3 0-0 0-2	FT-FTA 1-4 2-2 0-0 3-4 0-0 0-0 0-0	0ff 2 2 0 0 3 0	Def 1 10 4 1 0 1 0	Tot 12 6 1 0 4 0	2 1 3 2 2 0 2	7 8 11 14 2 0 0	3 1 1 3 5 0	2 5 2 6 6 0	0 0 0 0 0 0	3 1 0 2 0 0 0	32 30 35 33 29 1
23 02 03 10 12 04 11 20	Ivey Slaughter Adut Bulgak Emiah Bingley Leticia Romero Brittany Brown Rachel Antoniadou Maria Conde Shakayla Thomas	g 9	FG-FGA 3-10 3-8 4-7 5-9 1-10 0-0 0-3 5-15	FG-FGA 0-0 0-2 3-5 1-1 0-3 0-0 0-2 0-0	FT-FTA 1-4 2-2 0-0 3-4 0-0 0-0 0-0 4-9	Off 2 2 0 0 3 0 1 3	Def 7 10 4 1 0 1 0 0 2	Tot 12 6 1 0 4 0 1 5	2 1 3 2 2 0 2	7 8 11 14 2 0 0	3 1 1 3 5 0 0	2 5 2 6 6 0 0	0 0 0 0 0	3 1 0 2 0 0 0 2	32 30 35 33 29 1 13 21
23 02 03 10 12 04 11 20 25	Ivey Slaughter Adut Bulgak Emiah Bingley Leticia Romero Brittany Brown Rachel Antoniadou Maria Conde Shakayla Thomas Ama Degbeon	g 9	FG-FGA 3-10 3-8 4-7 5-9 1-10 0-0 0-3 5-15 0-0	FG-FGA 0-0 0-2 3-5 1-1 0-3 0-0 0-2 0-0 0-0	FT-FTA 1-4 2-2 0-0 3-4 0-0 0-0 0-0 4-9 0-0	Off 2 2 0 0 3 0 1 3 0 0	Def 1 10 4 1 0 1 0 0 2	Tot 12 6 1 0 4 0 1 5	2 1 3 2 2 0 2 2 0	7 8 11 14 2 0 0 14 0	3 1 1 3 5 0 0 0	2 5 2 6 6 0 0 2	0 0 0 0 0 0	3 1 0 2 0 0 2 1	32 30 35 33 29 1 13 21
23 02 03 10 12 04 11 20	Ivey Slaughter Adut Bulgak Emiah Bingley Leticia Romero Brittany Brown Rachel Antoniadou Maria Conde Shakayla Thomas Ama Degbeon Kai James	g 9	FG-FGA 3-10 3-8 4-7 5-9 1-10 0-0 0-3 5-15	FG-FGA 0-0 0-2 3-5 1-1 0-3 0-0 0-2 0-0	FT-FTA 1-4 2-2 0-0 3-4 0-0 0-0 0-0 4-9	Off 2 2 0 0 3 0 1 3 0	Def 1 10 4 1 0 1 0 0 2 0	Tot 12 6 1 0 4 0 1 5 0	2 1 3 2 2 0 2	7 8 11 14 2 0 0	3 1 1 3 5 0 0	2 5 2 6 6 0 0	0 0 0 0 0	3 1 0 2 0 0 0 2	32 30 35 33 29 1 13 21
23 02 03 10 12 04 11 20 25	Ivey Slaughter Adut Bulgak Emiah Bingley Leticia Romero Brittany Brown Rachel Antoniadou Maria Conde Shakayla Thomas Ama Degbeon Kai James Team	g 9	FG-FGA 3-10 3-8 4-7 5-9 1-10 0-0 0-3 5-15 0-0 0-1	FG-FGA 0-0 0-2 3-5 1-1 0-3 0-0 0-2 0-0 0-0 0-0	FT-FTA 1-4 2-2 0-0 3-4 0-0 0-0 4-9 0-0 0-0	Off 2 2 0 0 3 0 1 3 0 0 9	Def 1 10 4 1 0 1 0 0 2 0 2	Tot 12 6 1 0 4 0 1 5 0 2 10	2 1 3 2 2 0 2 2 2 0 0	7 8 11 14 2 0 0 14 0	3 1 1 3 5 0 0 0	2 5 2 6 6 0 0 2 0 2	0 0 0 0 0 0 0 0	3 1 0 2 0 0 2 1 0	32 30 35 33 29 1 13 21 1 5
23 02 03 10 12 04 11 20 25 42 FG 3FG	Ivey Slaughter Adut Bulgak Emiah Bingley Letticia Romero Brittany Brown Rachel Antoniadou Maria Conde Shakayla Thomas Ama Degbeon Kai James Team Totals % 1st Half: 14-33 42-4% % 1st Half: 37 42-5% % 1st Half: 36 66.7%	2nc 2nc 2nc	FG-FGA 3-10 3-8 4-7 5-9 1-10 0-0 0-3 5-15 0-0 0-1 21-63 half: 7	FG-FGA 0-0 0-2 3-5 1-1 0-3 0-0 0-2 0-0 0-0 0-0 4-13 30 23.2 6 16.7 10 40.0	1-4 2-2 0-0 3-4 0-0 0-0 0-0 4-9 0-0 0-0 10-19	Off 2 2 0 0 3 0 1 3 0 0 9	Def 1 10 4 1 0 1 0 0 2 0 2 1 21 1-63 4-13	Tot 12 6 1 0 4 0 1 5 0 2 10 41	2 1 3 2 2 0 2 2 2 0 0 14 .3%	7 8 11 14 2 0 0 14 0	3 1 1 3 5 0 0 0	2 5 2 6 6 0 0 2 0 2	0 0 0 0 0 0	3 1 0 2 0 0 2 1 0 0	32 30 35 33 29 1 13 21
23 02 03 10 12 04 11 20 25 42 FC Offici Atte	Ivey Slaughter Adut Bulgak Emiah Bingley Letticia Romero Brittany Brown Brachel Antoniadou Rachel Antoniadou Rachel Antoniadou Rachel Antoniadou Shakayla Thomas Ama Degbeon Kai James Team Totals We 1st Half: 3-7 42.9% We 1st Half: 3-7 42.9% We 1st Half: 3-7 42.9% We 1st Half: 3-1 42.9% We 1st Half	2nc 2nc 2nc 2nc 2nc 2nc Notre	FG-FGA 3-10 3-8 4-7 5-9 1-10 0-0 0-3 5-15 0-0 0-1 21-63 Half: 7- Half: 7- Half: 1 Half: 4- Huuce Morri#14/10 F	FG-FGA 0-0 0-2 3-5 1-1 0-3 0-0 0-2 0-0 0-0 0-0 4-13 -30 23.5 -6 16.7 -10 40.0 s lorida Sta	1-4 2-2 0-0 3-4 0-0 0-0 0-0 0-0 10-19 10-19 1% Gan 10-19 1% Gan te-None.	Off 2 2 0 0 3 0 1 3 0 0 9 20 ne: 2 2 ne: 4 ne: 1	Def 1 10 4 1 0 0 0 2 0 2 1 21 	Tot 12 6 1 0 4 0 1 5 0 2 10 41 33 30 52	2 1 3 2 2 0 2 2 2 0 0 0 14 .3%.8%.6%	7 8 11 14 2 0 0 14 0 0	3 1 1 3 5 0 0 0 0 0 0	2 5 2 6 6 0 0 2 0 2 2 2 25	0 0 0 0 0 0 0 1 1	3 1 0 2 0 0 2 1 0 0	32 30 35 33 29 1 13 21 1 5
23 02 03 10 12 04 11 20 25 42 FG 3FG FT Offici Teccl Atten & Second	Ivey Slaughter Adut Bulgak Emlah Bingley Letticia Romero Brittany Brown Brachel Antoniadou Maria Conde Shakayia Thomas Ama Degbeon Kai James Team Wa 1st Half: 14-33 42.4% Wa 1st Half: 3-7 42.5% Wa 1st Half: 6-6 66.18 Leise Billy Smith, Karen Pres enical folia: #21/21 Miam-M	2nc 2nc 2nc 2nc 2nc 2nc Notre	FG-FGA 3-10 3-8 4-7 5-9 1-10 0-0 0-3 5-15 0-0 0-1 21-63 8 half: 7-6 half: 7-6 half: 4-4-4-4-4-4-4-4-4-4-4-4-4-4-4-4-4-4-4-	FG-FGA 0-0 0-2 3-5 1-1 0-3 0-0 0-2 0-0 0-0 4-13 -30 23.3 -6 16.3 -6 16.3 -7 -10 40.0 s lorida Sta	FT-FTA 1-4 2-2 0-0 3-4 0-0 0-0 4-9 0-0 10-19 10-19 Gan we Gan	Off 2 2 0 0 3 0 1 3 0 0 9 20 ne: 2 2 ne: 4 ne: 1	Def 1 10 4 1 0 0 0 2 0 2 1 21 	Tot 12 6 1 0 4 0 1 5 0 2 10 41 33 30 52	2 1 3 2 2 0 2 2 2 0 0 14 .3%	7 8 11 14 2 0 0 14 0	3 1 1 3 5 0 0 0 0 0	2 5 2 6 6 0 0 2 0 2	0 0 0 0 0 0 0 0 0 1	3 1 0 2 0 0 2 1 0 0 0 9	32 30 35 33 29 1 13 21 1 5

#2	1/21 Miami 67 • 24-														
			Total	3-Ptr		Reb	ounc	is							
	Player		FG-FGA	FG-FGA	FT-FTA	Off	Def '	Tot	PF	TP	Α	то	Blk	StI	Min
20	Keyona Hayes	f	2-4	1-2	0-0	1	4	5	3	5	0	3	0	0	24
30	Erykah Davenport	f	3-4	0-0	2-3	0	4	4	2	8	0	2	0	0	19
03	Jessica Thomas	g	6-16	5-9	0-0	1	2	3	1	17	5	5	0	3	39
10	Michelle Woods	9	4-13	1-5	4-4	1	2	3	3	13	4	2	1	0	31
23	Adrienne Motley	q	3-13	2-6	2-2	1	1	2	3	10	3	1	0	0	31
00	Keyanna Harris		2-4	0-1	0-0	0	1	1	0	4	0	0	2	0	18
01	Laura Cornelius		1-2	0-0	0-0	0	1	1	1	2	1	0	0	0	17
05	Nigia Greene		0-0	0-0	0-0	0	0	0	0	0	0	0	0	0	1
21	Emese Hof		4-5	0-0	0-0	1	2	3	4	8	0	1	2	0	12
22	Zada Williams		0-0	0-0	0-0	0	0	0	2	0	0	0	0	0	2
25	Khaila Prather Team		υ-0	0-0	0-0	0	1 2	1	2	0	0	0	0	1	6
	Totals		25-61	9-23	8-9	8		28	21	67	13	14	5	4	200
#2	/3 Notre Dame 78 •	30-1		ACC 3-Ptr		Reh	nounc	14							
	,	30-1	Total	3-Ptr	let-etal		ound		PF	трІ		то	Rik	SH	Min
#2	/3 Notre Dame 78 • Player Brianna Turner	30-1	Total	3-Ptr	FT-FTA		oound Def		PF 2	TP	Α 0	TO 1	Blk 2	Sti	Min 32
##	Player		Total FG-FGA	3-Ptr FG-FGA		Off	Def :	Tot							
##	Player Brianna Turner	f	Total FG-FGA 5-10	3-Ptr FG-FGA 0-0	7-12	Off 2	Def 7	Tot 9	2	17	0	1	2	0	32
11 33	Player Brianna Turner Kathryn Westbeld Lindsay Allen Madison Cable	f	Total FG-FGA 5-10 5-9 5-10 4-10	3-Ptr FG-FGA 0-0 0-0 0-0 2-4	7-12 0-0 4-4 4-4	Off 2 1 1	7 2 5 3	9 3 6 3	2 2 4 2	17 10 14 14	0 8 3	1 0 4 0	0 0	0 0 3	32 19 32 34
## 11 33 15	Player Brianna Turner Kathryn Westbeld Lindsay Allen Madison Cable Michaela Mabrey	f f	Total FG-FGA 5-10 5-9 5-10 4-10 2-3	3-Ptr FG-FGA 0-0 0-0 0-0 2-4 1-2	7-12 0-0 4-4 4-4 4-6	Off 2 1 1 0	7 2 5 3	9 3 6 3 4	2 4 2 0	17 10 14 14 9	0 8 3 0	1 0 4 0 1	0 0 0 0	0 0 0 3	32 19 32 34 20
11 33 15 22 23 02	Player Brianna Turner Kathryn Westbeld Lindsay Allen Madison Cable Michaela Mabrey Arike Ogunbowale	f f g	Total FG-FGA 5-10 5-9 5-10 4-10 2-3 1-5	3-Ptr FG-FGA 0-0 0-0 0-0 2-4 1-2 0-0	7-12 0-0 4-4 4-4 4-6 0-0	Off 2 1 1 0 1	7 2 5 3 3	9 3 6 3 4 1	2 4 2 0 2	17 10 14 14 9	0 0 8 3 0	1 0 4 0 1	0 0 0 0	0 0 3 1	32 19 32 34 20 14
11 33 15 22 23 02	Player Brianna Turner Kathryn Westbeld Lindsay Allen Madison Cable Michaela Mabrey Arike Ogunbowale Marina Mabrey	f f g	Total FG-FGA 5-10 5-9 5-10 4-10 2-3 1-5 2-2	3-Ptr FG-FGA 0-0 0-0 0-0 2-4 1-2 0-0 1-1	7-12 0-0 4-4 4-4 4-6 0-0 2-2	2 1 1 0 1 0	7 2 5 3 3	9 3 6 3 4 1	2 4 2 0 2	17 10 14 14 9 2	0 8 3 0 1	1 0 4 0 1 1 2	0 0 0 0 0	0 0 0 3 1 0	32 19 32 34 20 14 7
## 111 33 15 22 23 02 03 14	Player Brianna Turner Kathryn Westbeld Lindsay Allen Madison Cable Michaela Mabrey Arike Ogunbowale Marina Mabrey Mychal Johnson	f f g	Total FG-FGA 5-10 5-9 5-10 4-10 2-3 1-5 2-2 1-3	3-Ptr FG-FGA 0-0 0-0 0-0 2-4 1-2 0-0 1-1 1-2	7-12 0-0 4-4 4-4 4-6 0-0 2-2 0-0	Off 2 1 1 0 1 0 0 0	7 2 5 3 3 1 1	Fot 9 3 6 3 4 1 1	2 2 4 2 0 2 2 2 2	17 10 14 14 9 2 7	0 0 8 3 0 1 0	1 0 4 0 1 1 2 3	0 0 0 0 0 0	0 0 0 3 1 0	32 19 32 34 20 14 7
11 33 15 22 23 02 03 14 21	Player Brianna Turner Kathryn Westbeld Lindsay Allen Madison Cable Michaela Mabrey Arike Ogunbowale Marina Mabrey Mychal Johnson Kristina Nelson	f f g	Total FG-FGA 5-10 5-9 5-10 4-10 2-3 1-5 2-2 1-3 0-0	3-Ptr FG-FGA 0-0 0-0 0-0 2-4 1-2 0-0 1-1 1-2 0-0	7-12 0-0 4-4 4-4 4-6 0-0 2-2 0-0 0-0	Off 2 1 1 0 1 0 0 0 0	7 2 5 3 3 1 1 0 2	70t 9 3 6 3 4 1 1 0 2	2 4 2 0 2 2 2 2	17 10 14 14 9 2 7 3 0	0 0 8 3 0 1 0 0	1 0 4 0 1 1 2 3	0 0 0 0 0 0	0 0 0 3 1 0 1 0	32 19 32 34 20 14 7 16 4
11 33 15 22 23 02 03 14 21 24	Player Brianna Turner Kathryn Westbeld Lindsay Allen Madison Cable Michaela Mabrey Arike Ogunbowale Marina Mabrey Mychal Johnson Kristina Nelson Hannah Huffman	f f g	Total FG-FGA 5-10 5-9 5-10 4-10 2-3 1-5 2-2 1-3 0-0 1-2	3-Ptr FG-FGA 0-0 0-0 0-0 2-4 1-2 0-0 1-1 1-2 0-0 0-0	7-12 0-0 4-4 4-4 4-6 0-0 2-2 0-0 0-0	Off 2 1 1 0 1 0 0 0 0 0 4	7 2 5 3 3 1 1 0 2 2 2	9 3 6 3 4 1 1 0 2	2 4 2 0 2 2 2 2 0 0	17 10 14 14 9 2 7 3 0 2	0 8 3 0 1 0 0 0	1 0 4 0 1 1 2 3 0 2	2 0 0 0 0 0 0 0	0 0 0 3 1 0 1 0 0	32 19 32 34 20 14 7 16 4 22
11 33 15 22 23 02 03 14 21	Player Brianna Turner Kathryn Westbeld Lindsay Allen Madison Cable Michaela Mabrey Arike Ogunbowale Marina Mabrey Mychal Johnson Kristina Nelson Hannah Huffman Diamond Thompson	f f g	Total FG-FGA 5-10 5-9 5-10 4-10 2-3 1-5 2-2 1-3 0-0	3-Ptr FG-FGA 0-0 0-0 0-0 2-4 1-2 0-0 1-1 1-2 0-0	7-12 0-0 4-4 4-4 4-6 0-0 2-2 0-0 0-0	Off 2 1 1 0 0 1 0 0 0 0 4 0 0	7 2 5 3 3 1 1 0 2 2	9 3 6 3 4 1 1 0 2 6	2 4 2 0 2 2 2 2	17 10 14 14 9 2 7 3 0	0 0 8 3 0 1 0 0	1 0 4 0 1 1 2 3	0 0 0 0 0 0	0 0 0 3 1 0 1 0	32 19 32 34 20 14 7 16 4
11 33 15 22 23 02 03 14 21 24	Player Brianna Turner Kathryn Westbeld Lindsay Allen Madison Cable Michaela Mabrey Arike Ogunbowale Marina Mabrey Mychal Johnson Kristina Nelson Hannah Huffman	f f g	Total FG-FGA 5-10 5-9 5-10 4-10 2-3 1-5 2-2 1-3 0-0 1-2	3-Ptr FG-FGA 0-0 0-0 0-0 2-4 1-2 0-0 1-1 1-2 0-0 0-0	7-12 0-0 4-4 4-4 4-6 0-0 2-2 0-0 0-0	Off 2 1 1 0 1 0 0 0 0 0 4	7 2 5 3 3 1 1 0 2 2 0 2	9 3 6 3 4 1 1 0 2	2 4 2 0 2 2 2 2 0 0	17 10 14 14 9 2 7 3 0 2	0 8 3 0 1 0 0 0	1 0 4 0 1 1 2 3 0 2	2 0 0 0 0 0 0 0	0 0 0 3 1 0 1 0 0	32 19 32 34 20 14 7 16 4 22
## 11 33 15 22 23 02 03 14 21 24 35 FG FT	Player Brianna Turner Kathryn Westbeld Lindsay Allen Madison Cable Michaela Mabrey Arike Ögunbowale Marina Mabrey Totals % 1st Half: 12-30 40.0% % 1st Half: 12-31 57.2% % 1st Half: 13-18 72.2%	f f g g g g g g g g g g g g g g g g g g	Total FG-FGA 5-10 5-9 5-10 4-10 2-3 1-5 2-2 1-3 0-0 1-2 0-0 26-54 half: 14 half: 3 half: 8, Ed Sidla, Fd S	3-Ptr FG-FGA 0-0 0-0 0-0 2-4 1-2 0-0 1-1 1-2 0-0 0-0 5-9 5-9	7-12 0-0 4-4 4-4 4-6 0-0 2-2 0-0 0-0 0-0 0-0 21-28 3% Gan	Off 2 1 1 0 1 0 0 0 0 4 0 1 1 1 0 ne: 2	7 2 5 3 3 1 1 0 2 2 2 2 2 8 6-54 5-9	70t 9 3 6 3 4 1 1 0 2 6 0 3 3 8 8 8 8 8 8 8 8 8 8 8 8 8 8 8 8 8	2 4 2 0 2 2 2 2 0 0	17 10 14 14 9 2 7 3 0 2 0	0 8 3 0 1 0 0 0	1 0 4 0 1 1 2 3 0 2	2 0 0 0 0 0 0 0 0	0 0 0 3 1 0 1 0 0 1 0	32 19 32 34 20 14 7 16 4 22 0+
11 33 15 22 23 02 03 14 21 24 35 FT Offic Tech Atte Gam	Player Brianna Turmer Kathryn Westbeld Lindsay Allen Michael Mahry Michael Mahry Arike Quunbowale Michael Mahry Arike Quunbowale Mychael Johnson Kristina Nebon Diamond Thompson Team Totals Wis 1st Half: 12-30 40,0% % Ist Half: 12-31 572,2% % Ist Half: 12-31 72,2% List Diamond Thompson Team Totals List Totals List Totals List Totals List Totals List	f f g g g g g g g g g g g g g g g g g g	Total FG-FGA 5-10 5-9 5-10 4-10 2-3 1-5 2-2 1-3 0-0 1-2 0-0 1-	3-Ptr FG-FGA 0-0 0-0 0-0 2-4 1-2 0-0 1-1 1-2 0-0 0-0 0-0 5-9 1-5 60.0 1-1 80.0 1-5 80.0 1-5 FO.0 1-7 Tourna 1-5 Tourna 1-	7-12 0-0 4-4 4-4 4-6 0-0 2-2 0-0 0-0 0-0 0-0 21-28 3% Gan None.	0ff 2 1 1 0 0 0 0 0 0 4 0 1 10 10 10 10 10 10 10 10 10 10 10 10	7 2 5 3 3 1 1 0 2 2 2 0 2 28 6-54 5-9 11-28	9 3 6 3 4 1 1 0 2 6 0 3 3 8 4 8 55 75	2 2 4 2 0 2 2 2 2 0 0 0 0 16 .1% .6% .0%	17 10 14 14 19 2 7 3 0 2 0	0 0 8 3 0 1 0 0 0 0 1 0	1 0 4 0 1 1 1 2 3 0 2 0	2 0 0 0 0 0 0 0 0 0 0 2	0 0 0 0 3 1 1 0 0 0 1 0 0	32 19 32 34 20 14 7 16 4 22 0+ 200
## 11 33 15 22 23 02 03 14 21 24 35 FG FT Offic Tech Atte Game	Player Brianna Turner Kathryn Westbeld Kathryn Westbeld Madison Cable Michaela Mabrey Arike Ogunbowale Marina Mabrey Arike Ogunbowale Marina Mabrey Kristina Nelson Hannah Huffman Diamond Thompson Totals Totals William Harita 12-28 40.0% William Harita 12-28 40.0% William Harita 13-18 72.2%	f f g g g g g g g g g g g g g g g g g g	Total FG-FGA 5-10 5-9 5-10 4-10 2-3 1-5 2-2 1-3 0-0 1-2 0-0 1-2 1-3 half: 14 half: 3 half: 8 , Ed Sidla#2/3 Not	3-Ptr FG-FGA 0-0 0-0 0-0 2-4 1-2 0-0 1-1 1-2 0-0 0-0 0-0 5-9 5-24 58.3 1-5 60.0 1-10 80.0 1-15 8	7-12 0-0 4-4 4-6 0-0 2-2 0-0 0-0 0-0 0-0 21-28 3% Gan 0% Gan	0ff 2 1 1 0 0 0 0 0 0 4 0 1 10 10 10 10 10 10 10 10 10 10 10 10	7 2 5 3 3 1 1 0 2 2 2 0 2 28 6-54 5-9 11-28	9 3 6 3 4 1 1 0 2 6 0 3 3 8 8 55 75	2 2 4 2 0 2 2 2 2 0 0 0 0	17 10 14 14 19 2 7 3 0 0 2 0	0 0 8 3 0 1 0 0 0 1 0 0	1 0 4 0 1 1 1 2 3 0 2 0	2 0 0 0 0 0 0 0 0	0 0 0 3 1 0 1 0 0 1 0 8	32 19 32 34 20 14 7 16 4 22 0+ 200

So	uth Dakota State 74 •	27	-6, 13-	3 SL											
			Total	3-Ptr		Reb	ound	1s							
	Player		FG-FGA	FG-FGA	FT-FTA	Off	Def 1	Fot	PF	TP	Α	то	Blk	SH	Min
10	Kerri Young	f	2-7	1-3	0-0	1	6	7	1	5	1	2	0	0	32
45	Ellie Thompson	f	4-8	1-1	5-6	1	4	5	3	14	0	2	0	- 1	23
21	Clarissa Oher	-	4-12	0-2	1-2	1	8	9	4	9	1	2	3	0	28
11	Madison Guebert	a	6-11	5-7	2-4	0	1	1	2	19	0	2	0	2	34
12	Macy Miller	9	6-11	0-2	6-7	2	5	7	1	18	4	11	0	1	31
01	Alexis Alexander	-	2-4	1-2	0-0	1	0	1	2	5	1	1	0	2	15
04	Gabrielle Boever		0-3	0-1	2-8	3	5	8	3	2	5	1	0	1	22
22	Chloe Cornemann		1-1	0-0	0-0	0	1	1	1	2	0	1	0	0	9
35	Tiffaney Flaata		0-1	0-0	0-0	0	1	1	0	0	0	0	0	0	6
	Team					5	5	10							
	Totals		25-58	8-18	16-27	14	36	50	17	74	12	22	3	7	200
			Total	3-Ptr		Dah	nunn	1c							
		_	FG-FGA	FG-FGA	FT-FTA	Off	Def 1	Tot		TP		то			
20	Keyona Hayes	r	FG-FGA 1-4	FG-FGA 0-0	0-1	Off 2	Def 1	Tot 3	2	2	0	0	0	1	14
20	Keyona Hayes Erykah Davenport	f	FG-FGA 1-4 0-3	0-0 0-0	0-1 0-0	Off 2	Def 1	7ot 3 2	2	2	0	0	0	1	14 17
20 30 03	Keyona Hayes Erykah Davenport Jessica Thomas	f g	FG-FGA 1-4 0-3 3-15	0-0 0-0 1-6	0-1 0-0 0-0	Off 2 1 0	Def 1 1 1 5	7ot 3 2 5	2 1 4	2 0 7	0 0 1	0 0 2	0 1 0	1 1 3	14 17 37
20 30 03 10	Keyona Hayes Erykah Davenport Jessica Thomas Michelle Woods	9	1-4 0-3 3-15 1-8	0-0 0-0 1-6 0-3	0-1 0-0 0-0 0-2	Off 2 1 0 3	Def 1 1 1 5	3 2 5	2 1 4 5	2 0 7 2	0 0 1 5	0 0 2 3	0 1 0	1 1 3	14 17 37 26
20 30 03 10 23	Keyona Hayes Erykah Davenport Jessica Thomas Michelle Woods Adrienne Motley	f g	FG-FGA 1-4 0-3 3-15	0-0 0-0 1-6	0-1 0-0 0-0	Off 2 1 0	Def 1 1 1 5	7ot 3 2 5	2 1 4	2 0 7 2 19	0 0 1	0 0 2	0 1 0	1 1 3	14 17 37
20 30	Keyona Hayes Erykah Davenport Jessica Thomas Michelle Woods Adrienne Motley Keyanna Harris	9	FG-FGA 1-4 0-3 3-15 1-8 7-17	FG-FGA 0-0 0-0 1-6 0-3 1-5	0-1 0-0 0-0 0-2 4-6	Off 2 1 0 3 3	Def 1 1 5 2 2	7 3 2 5 5	2 1 4 5	2 0 7 2	0 0 1 5 4	0 0 2 3	0 1 0 1	1 1 3 1 2	14 17 37 26 36
20 30 03 10 23 00	Keyona Hayes Erykah Davenport Jessica Thomas Michelle Woods Adrienne Motley	9	FG-FGA 1-4 0-3 3-15 1-8 7-17 2-4	FG-FGA 0-0 0-0 1-6 0-3 1-5 0-0	0-1 0-0 0-0 0-2 4-6 2-2	Off 2 1 0 3 3 2	Def 1 1 5 2 2	Fot 3 2 5 5 5 3	2 1 4 5 1	2 7 2 19 6	0 0 1 5 4	0 0 2 3 1	0 1 0 1 0 0	1 3 1 2	14 17 37 26 36 15
20 30 03 10 23 00 01	Keyona Hayes Erykah Davenport Jessica Thomas Michelle Woods Adrienne Motley Keyanna Harris Laura Cornelius	9	FG-FGA 1-4 0-3 3-15 1-8 7-17 2-4 7-11	FG-FGA 0-0 0-0 1-6 0-3 1-5 0-0 4-6	0-1 0-0 0-0 0-2 4-6 2-2 0-0	Off 2 1 0 3 3 3 2 0	Def 1 1 5 2 2 1 0	5 5 5 7	2 1 4 5 1 0 5	2 7 2 19 6 18	0 0 1 5 4 1	0 0 2 3 1 0	0 1 0 1 0 0	1 3 1 2 1	14 17 37 26 36 15 24
20 30 03 10 23 00 01 05 21	Keyona Hayes Erykah Davenport Jessica Thomas Michelle Woods Adrienne Motley Keyanna Harris Laura Cornelius Nigia Greene	9	FG-FGA 1-4 0-3 3-15 1-8 7-17 2-4 7-11 0-0	FG-FGA 0-0 0-0 1-6 0-3 1-5 0-0 4-6 0-0	0-1 0-0 0-0 0-2 4-6 2-2 0-0	Off 2 1 0 3 3 2 0	Def 1 1 5 2 2 1 0	5 5 5 0 0	2 1 4 5 1 0 5	2 0 7 2 19 6 18	0 0 1 5 4 1 1	0 0 2 3 1 0 2	0 1 0 1 0 0 0	1 3 1 2 1 1 0	14 17 37 26 36 15 24 2
20 30 03 10 23 00 01 05 21	Keyona Hayes Erykah Davenport Jessica Thomas Michelle Woods Adrienne Motley Keyanna Harris Laura Cornelius Nigia Greene Emese Hof Khaila Prather Team	9	FG-FGA 1-4 0-3 3-15 1-8 7-17 2-4 7-11 0-0 7-14 0-0	FG-FGA 0-0 0-0 1-6 0-3 1-5 0-0 4-6 0-0 0-1 0-0	0-1 0-0 0-0 0-2 4-6 2-2 0-0 0-0 3-5 0-0	Off 2 1 0 3 3 2 0 0 2 0 4	Def 1 1 5 2 2 1 0 0 7 0 3	5 5 5 5 0 0 7	2 1 4 5 1 0 5 0 3 1	2 0 7 2 19 6 18 0 17 0	0 0 1 5 4 1 1 0 1	0 0 2 3 1 0 2 0 2	0 1 0 1 0 0 0 0 4	1 3 1 2 1 1 0 2	14 17 37 26 36 15 24 2 26 3
20 30 03 10 23 00 01 05 21	Keyona Hayes Erykah Davenport Jessica Thomas Michelle Woods Adrienne Motley Keyanna Harris Laura Cornelius Nigia Greene Ernese Hof Khaila Prather	9	FG-FGA 1-4 0-3 3-15 1-8 7-17 2-4 7-11 0-0 7-14	FG-FGA 0-0 0-0 1-6 0-3 1-5 0-0 4-6 0-0 0-1 0-0	0-1 0-0 0-0 0-2 4-6 2-2 0-0 0-0 3-5	Off 2 1 0 3 3 2 0 0 0 2	Def 1 1 5 2 2 1 0 0 7 0 3	5 5 5 7 0 0 9	2 1 4 5 1 0 5 0 3 1	2 0 7 2 19 6 18 0 17 0	0 0 1 5 4 1 1 0	0 0 2 3 1 0 2 0 2	0 1 0 1 0 0 0 0 4	1 3 1 2 1 1 0 2	14 17 37 26 36 15 24 2 26 3
20 30 03 10 23 00 01 05 21 25	Keyona Hayes Erykah Davenport Jessica Thomas Michelle Woods Adrienne Motley Keyanna Harris Laura Cornelius Nigia Greene Emese Hof Khaila Prather Team	f 9 9	FG-FGA 1-4 0-3 3-15 1-8 7-17 2-4 7-11 0-0 7-14 0-0	FG-FGA 0-0 0-0 1-6 0-3 1-5 0-0 4-6 0-0 0-1 0-0	0-1 0-0 0-0 0-2 4-6 2-2 0-0 0-0 3-5 0-0	Off 2 1 0 3 3 2 0 0 2 0 4	Def 1 1 5 2 2 1 0 0 7 0 3	5 5 5 5 7 9 0 7	2 1 4 5 1 0 5 0 3 1	2 0 7 2 19 6 18 0 17 0	0 0 1 5 4 1 1 0 1	0 0 2 3 1 0 2 0 2	0 1 0 1 0 0 0 0 4	1 3 1 2 1 1 0 2 2	14 17 37 26 36 15 24 2 26 3
20 30 03 10 23 00 01 05 21 25	Keyona Hayes Erykah Davenport Jessica Thomas Michelle Woods Adrienne Motley Keyanna Harris Laura Cornelius Nigia Greene Ernese Hof Khaila Prather Team Totals % 1st Half: 17-38 44.7% % 1st Half: 3-13 23.1%	9 9 9 2nc 2nc 2nc	FG-FGA 1-4 0-3 3-15 1-8 7-17 2-4 7-11 0-0 7-14 0-0 28-76 half: 11 half: 11	FG-FGA 0-0 0-0 1-6 0-3 1-5 0-0 4-6 0-0 0-1 0-0 6-21 -38 28.9 -8 37.5	0-1 0-0 0-0 0-2 4-6 2-2 0-0 0-0 3-5 0-0 9-16	Off 2 1 0 3 3 2 0 0 2 0 4 17 ne: 2 ne: 6	Def 1 1 5 2 2 1 0 0 7 0 3 22 8-76 5-21	7 3 3 3 3 3 3 3 3 3 3 3 3 3 3 3 3 3 3 3	2 1 4 5 1 0 5 0 3 1	2 0 7 2 19 6 18 0 17 0	0 0 1 5 4 1 1 0 1	0 0 2 3 1 0 2 0 2	0 1 0 1 0 0 0 0 4	1 3 1 2 1 1 0 2 2	14 17 37 26 36 15 24 2 26 3
20 30 03 10 23 00 01 05 21 25	Keyona Hayes Erykah Davenport Jessica Thomas Michelle Woods Adrienne Motley Keyanna Harris Laura Cornelius Nigia Greene Emese Hof Khaila Prather Team Totals % tst Half: 17-38 44.7%	9 9 9 2nc 2nc 2nc	FG-FGA 1-4 0-3 3-15 1-8 7-17 2-4 7-11 0-0 7-14 0-0 28-76	FG-FGA 0-0 0-0 1-6 0-3 1-5 0-0 4-6 0-0 0-1 0-0 6-21 -38 28.9 -8 37.5	0-1 0-0 0-0 0-2 4-6 2-2 0-0 0-0 3-5 0-0 9-16	Off 2 1 0 3 3 2 0 0 2 0 4 17 ne: 2	Def 1 1 5 2 2 1 0 0 7 0 3 22 8-76 5-21	5 5 5 3 0 0 9 0 7 39 36	2 1 4 5 1 0 5 0 3 1	2 0 7 2 19 6 18 0 17 0	0 0 1 5 4 1 1 0 1	0 0 2 3 1 0 2 0 2	0 1 0 1 0 0 0 0 4	1 3 1 2 1 1 0 2 2	14 17 37 26 36 15 24 2 26 3
20 30 03 10 23 00 01 05 21 25 FC 3FC F	Keyona Hayes Erykah Davenport Jessica Thomas Michelle Woods Adrienne Mottey Keyanna Harris Laura Cornelius Nigia Greene Emese Hof Khalla Prather Team % 1st Haff: 17-38 44.7% % 1st Haff: 3-13 23.1% % 1st Haff: 2-6 33.3%	f g g g g	FG-FGA 1-4 0-3 3-15 1-8 7-17 2-4 7-11 0-0 28-76 6 half: 11 6 half: 3 6 half: 3	FG-FGA 0-0 0-0 1-6 0-3 1-5 0-0 4-6 0-0 0-1 0-0 6-21 -38 28.9 8 37.5 10 70.0	0-1 0-0 0-0 0-2 4-6 2-2 0-0 0-0 3-5 0-0 9-16 Gan	Off 2 1 0 3 3 3 2 0 0 2 0 4 17 ne: 2 ne: 6 19 19 19 19 19 19 19 19 19 19 19 19 19	Def 1 1 1 5 2 2 1 0 0 7 0 7 0 3 22 8-76 5-21 9-16	7 3 3 3 3 3 3 3 3 3 3 3 3 3 3 3 3 3 3 3	2 1 4 5 1 0 5 0 3 1	2 0 7 2 19 6 18 0 17 0	0 0 1 5 4 1 1 0 1	0 0 2 3 1 0 2 0 2	0 1 0 1 0 0 0 0 4	1 3 1 2 1 1 0 2 2	14 17 37 26 36 15 24 2 26 3
20 30 03 10 23 00 01 05 21 25 FC 3FC F	Keyona Hayes Erykah Davenport Jessica Thomas Michelle Woods Adrienne Mottey Keyanna Harris Laura Cornelius Nigia Greene Emese Hof Khalla Prather Totals % siz their: 3-13 221.% % siz their: 3-13 221.% % siz their: 3-13 221.% Lids: Eric Breaton, 8bb Enterlinical Fosis: South Backet Ste	f g g g g	FG-FGA 1-4 0-3 3-15 1-8 7-17 2-4 7-11 0-0 28-76 6 half: 11 6 half: 3 6 half: 3	FG-FGA 0-0 0-0 1-6 0-3 1-5 0-0 4-6 0-0 0-1 0-0 6-21 -38 28.9 8 37.5 10 70.0	0-1 0-0 0-0 0-2 4-6 2-2 0-0 0-0 3-5 0-0 9-16 Gan	Off 2 1 0 3 3 3 2 0 0 2 0 4 17 ne: 2 ne: 6 19 19 19 19 19 19 19 19 19 19 19 19 19	Def 1 1 1 5 2 2 1 0 0 7 0 7 0 3 22 8-76 5-21 9-16	7 3 3 3 3 3 3 3 3 3 3 3 3 3 3 3 3 3 3 3	2 1 4 5 1 0 5 0 3 1	2 0 7 2 19 6 18 0 17 0	0 0 1 5 4 1 1 0 1	0 0 2 3 1 0 2 0 2	0 1 0 1 0 0 0 0 4	1 3 1 2 1 1 0 2 2	14 17 37 26 36 15 24 2 26 3 200 Deadbal
20 30 03 10 23 00 01 05 21 25 FC 3FC FC Offi Ted	Keyona Hayes Erykah Davenport Jessica Thomas Michelle Woods Adrienne Mottey Keyanna Harris Keyanna Harris Nigia Greene Ermese Hof Khaila Prather Team Totals % 1st Haff: 13-38 44.7% % 1st Haff: 24-3 23.1% % 1st Haff: 5-3 33.3% Lisk: Eric Brewton, Bob Ermer Lisk: Eric Brewton, Bre	f g g g g g	FG-FGA 1-4 0-3 3-15 1-8 7-17 2-4 7-11 0-0 7-14 0-0 28-76 half: 1 half: 3 half: 7- Katie Luk lone. #19	FG-FGA 0-0 0-0 1-6 0-3 1-5 0-0 4-6 0-0 0-1 0-0 6-21 -38 28.9 8 37.5 10 70.0	0-1 0-0 0-0 0-2 4-6 2-2 0-0 0-0 3-5 0-0 9-16 Gan	Off 2 1 0 3 3 3 2 0 0 2 0 4 17 ne: 2 ne: 6 19 19 19 19 19 19 19 19 19 19 19 19 19	Def 1 1 1 5 2 2 1 0 0 7 0 7 0 3 22 8-76 5-21 9-16	7 3 3 3 3 3 3 3 3 3 3 3 3 3 3 3 3 3 3 3	2 1 4 5 1 0 5 0 3 1	2 0 7 2 19 6 18 0 17 0	0 0 1 5 4 1 1 0 1	0 0 2 3 1 0 2 0 2	0 1 0 1 0 0 0 0 4	1 3 1 2 1 1 0 2 2	14 17 37 26 36 15 24 2 26 3 200 Deadbal
20 30 03 10 23 00 01 05 21 25 FO FO Offi Ted Atte	Keyona Hayes Erykah Davenport Jessica Thomas Michelle Woods Adrienne Mottey Keyanna Harris Laura Cornelius Nigia Greene Emese Hof Khalla Prather Totals % siz their: 3-13 23.1% % siz their: 3-13 23.1% % siz their: 3-13 23.1% clais: Eric Brewton, 8bb Enterl Lick Brewton, 8bb Enterl Lick Brewton, 8bb Enterl Lick Brewton, 8bb Enterl Lick Brewton, 8bb Enterl	g g g g g g g g g g g g g g g g g g g	FG-FGA 1-4 0-3 3-15 1-8 7-17 2-4 7-11 0-0 7-14 0-0 28-76 8 half: 11 8 half: 3 1 half: 7- Katie Luk lone. #19,	FG-FGA 0-0 0-0 1-6 0-3 1-5 0-0 4-6 0-0 0-1 0-0 6-21 -38 28.9 -8 37.5 10 70.0 anich	0-1 0-0 0-0 0-2 4-6 2-2 0-0 0-0 3-5 0-0 9-16 9-16 Gan i-Laura Co	Off 2 1 0 3 3 2 0 0 0 2 0 4 17 ne: 2 ne: (one: (o	Def 1 1 1 5 2 2 1 0 0 7 0 7 0 3 22 8-76 5-21 9-16	7 3 3 3 3 3 3 3 3 3 3 3 3 3 3 3 3 3 3 3	2 1 4 5 1 0 5 0 3 1	2 0 7 2 19 6 18 0 17 0	0 0 1 5 4 1 1 0 1	0 0 2 3 1 0 2 0 2	0 1 0 1 0 0 0 0 4	1 3 1 2 1 1 0 2 2	14 17 37 26 36 15 24 2 26 3 200 Deadbal
20 30 03 10 23 00 01 05 21 25 FC 3FC FC Office Atte NCA Miar	Keyona Hayes Erykah Davenport Jessica Thomas Michelle Woods Michelle Woods Michelle Woods Keyanna Harris Laura Cornelius Nigia Greene Emese Hof Khalia Prather Totals % 1st Haff: 17-38 44.7% % 1st Haff: 13-3 23.1% % 1st Haff: 24-3 33.3% in 1st Haff: 24-3 33.3% in 1st Haff: 24-6 33.3% in 1st Haf	g g g g g g g 2nc 2nc 2nc 2nc tine, ste-N	FG-FGA 1-4 0-3 3-15 1-8 7-17 2-4 7-11 0-0 7-14 0-0 28-76 is half: 13 is half: 3 is half: 7 Katie Luk lone. #19, 1 Dakota St. 2nd 3rd	FG-FGA 0-0 0-0 1-6 0-3 1-5 0-0 4-6 0-0 0-1 0-0 6-21 -38 28.9 -8 37.5 10 70.0 anich (19 Miam	0-1 0-0 0-0 0-2 4-6 2-2 0-0 0-0 3-5 0-0 9-16 % Gan % Gan i-Laura Co	Off 2 1 0 3 3 2 0 0 0 2 0 4 17 ne: 2 ne: (one: (o	Def 1 1 5 2 2 1 0 7 0 3 22 8-76 5-21 3-16	3 2 5 5 5 5 3 0 0 9 0 7 3 3 6 8 8 8 8 8 8 8	2 1 4 5 1 0 5 0 3 1 22 22	2 0 7 2 19 6 18 0 17 0	0 0 1 5 4 1 1 0 1 0 1 3 1 3	0 0 2 3 1 0 2 0 2 0	0 1 0 0 0 0 0 4 0	1 1 3 1 2 1 1 0 2 2 2	14 17 37 26 36 15 24 2 26 3 200 Deadbal ebound 2
20 30 03 10 23 00 01 05 21 25 FC 3FC F Offi Ted Atte NCA Mia	Keyona Hayes Erykah Davenport Jessica Thomas Michelle Woods Michelle Woods Michelle Woods Keyanna Harris Laura Cornelius Nigia Greene Nigia Greene Team Totals 9% 1st Haif: 17-38 44.7% 9% 1st Haif: 17-32 1.3% 9% 1st Haif: 17-33 1.3% 105 (Stafford) - 6, 10	g g g g g g 2nc 2nc 2nc 2nc uth I	FG-FGA 1-4 0-3 3-15 1-8 7-17 2-4 7-11 0-0 7-14 0-0 28-76 I half: 11 I half: 3 I half:	FG-FGA 0-0 0-0 1-6 0-3 1-5 0-0 4-6 0-0 0-1 0-0 6-21 -38 28.9 -8 37.5 10 70.0 anich 19 Miam	0-1 0-0 0-0 0-2 4-6 2-2 0-0 0-0 3-5 0-0 9-16 9-16 Gan i-Laura Cone No. 12	Off 2 1 0 3 3 2 0 0 0 2 0 4 17 ne: 2 ne: (one: (o	Def 1 1 1 5 2 2 1 0 0 7 0 7 0 3 22 8-76 5-21 9-16	3 2 5 5 5 3 0 0 9 0 7 39 36 28 56	2 1 4 5 1 0 5 0 3 1 22 .8% .6% .3%	2 0 7 2 19 6 18 0 17 0	0 0 1 5 4 1 1 1 0 1 1 0 1 1 3	0 0 2 3 1 0 2 0 2 0	0 1 0 0 0 0 0 4 0	1 1 3 1 2 1 1 0 2 2 2 14	14 17 37 26 36 15 24 2 26 3



Miami - INDIVIDUAL GAME HIGHS

	2.0		- U.S. T. II. (40/00/45)
Points	26		Emese Hof vs Indiana (12/20/15)
	24		Adrienne Motley vs #4/4 Baylor (12/19/15)
	24		Adrienne Motley vs Illinois (12/02/15)
	22		Keyona Hayes vs Wake Forest (01/14/16)
	22		Adrienne Motley at Charlotte (11/23/15)
	22		Adrienne Motley at Old Dominion (11/17/15)
Field Goals Made	11		Adrienne Motley vs Illinois (12/02/15)
	10		Emese Hof vs Indiana (12/20/15)
	10		Adrienne Motley at Old Dominion (11/17/15)
Field Goal Att.	18		Adrienne Motley vs Duke (02/07/16)
	18		Adrienne Motley at North Carolina (01/17/16)
	18		Adrienne Motley vs Illinois (12/02/15)
FG Pct (min 5 made)	1.000	(7-7)	Keyona Hayes vs Pittsburgh (01/07/16)
	1.000	(6-6)	Emese Hof at Loyola Chicago (11/21/15)
	1.000	(5-5)	Emese Hof at North Carolina (01/17/16)
3-Point FG Made	6		Laura Cornelius vs NC State (12/30/15)
	5		Laura Cornelius at Clemson (01/10/16)
	5		Adrienne Motley vs #4/4 Baylor (12/19/15)
3-Point FG Att.	10		Jessica Thomas at North Carolina (01/17/16)
	10		Michelle Woods vs Bethune-Cookman (11/15/15)
3-Pt FG Pct (min 2 made)	1.000	(6-6)	Laura Cornelius vs NC State (12/30/15)
	1.000	(4-4)	Adrienne Motley vs Pittsburgh (01/07/16)
	1.000	(2-2)	Jessica Thomas vs La Salle (11/29/15)
	1.000	(2-2)	Laura Cornelius vs Milwaukee (11/27/15)
Free Throws Made	9		Emese Hof vs Virginia Tech (02/21/16)
	8		Jessica Thomas at Boston College (02/04/16)
Free Throw Att.	11		Emese Hof vs Virginia Tech (02/21/16)
	9		Adrienne Motley vs Duke (02/07/16)
	9		Jessica Thomas at Boston College (02/04/16)
FT Pct (min 3 made)	1.000	(4-4)	Erykah Davenport vs Duke (02/07/16)
	1.000	(4-4)	Adrienne Motley at Virginia Tech (01/28/16)
	1.000	(4-4)	Jessica Thomas at Virginia Tech (01/28/16)
	1.000	(4-4)	Adrienne Motley at Clemson (01/10/16)
	1.000	(4-4)	Keyanna Harris vs FIU (12/22/15)
	1.000	(4-4)	Emese Hof vs La Salle (11/29/15)
	1.000	(3-3)	Adrienne Motley vs #10/10 Louisville (02/25/16)
	1.000	(3-3)	Adrienne Motley vs La Salle (11/29/15)
Rebounds	15		Erykah Davenport vs Duke (02/07/16)
	15		Emese Hof at Charlotte (11/23/15)
Assists	9		Michelle Woods vs Pittsburgh (01/07/16)
	7		Laura Cornelius at North Carolina (01/17/16)
	7		Jessica Thomas at Clemson (01/10/16)
	7		Michelle Woods vs Wright State (11/13/15)
Steals	5		Erykah Davenport at #12/12 Florida State (02/28/16)
	5		Jessica Thomas vs Illinois (12/02/15)
Blocked Shots	5		Erykah Davenport at Loyola Chicago (11/21/15)
	4		Emese Hof vs Pittsburgh (01/07/16)
Turnovers	7		Michelle Woods vs Illinois (12/02/15)
	5		Erykah Davenport at #12/12 Florida State (02/28/16)
	5		Michelle Woods vs Syracuse (02/01/16)
	5		Keyona Hayes vs Syracuse (02/01/16)
	5		Michelle Woods vs Wake Forest (01/14/16)
	5		Michelle Woods vs Pittsburgh (01/07/16)

	5	Jessica Thomas at Virginia (01/03/16)
Fouls	5	Jessica Thomas at #12/12 Florida State (02/28/16)
	5	Erykah Davenport at #12/12 Florida State (02/28/16)
	5	Erykah Davenport at Virginia (01/03/16)
	5	Emese Hof vs Illinois (12/02/15)
Minutes	38	Adrienne Motley at Georgia Tech (02/11/16)
	38	Jessica Thomas vs Duke (02/07/16)
	37	Adrienne Motley at Virginia Tech (01/28/16)
	37	Jessica Thomas vs Wake Forest (01/14/16)
	37	Jessica Thomas vs Illinois (12/02/15)

Miami Team High/Low Analysis (as of Feb 28, 2016) All games

Miami - TEAM GAME HIGHS

POINTS	89		vs Indiana (12/20/15)
	86		LA SALLE (11/29/15)
	84		UMASS LOWELL (12/06/15)
	83		at Clemson (01/10/16)
	83		FIU (12/22/15)
FIELD GOALS MADE	37		vs Indiana (12/20/15)
. 1212 667 (26) (2 2	36		UMASS LOWELL (12/06/15)
FIELD GOAL ATTEMPTS	79		WRIGHT STATE (11/13/15)
	75		MILWAUKEE (11/27/15)
FIELD GOAL PERCENTAGE	.525	(31-59)	PITTSBURGH (01/07/16)
. 122	.516	(33-64)	LA SALLE (11/29/15)
3 PT FIELD GOALS MADE	12	(33 0 .)	at Clemson (01/10/16)
51111225 CONCESTINE	12		WRIGHT STATE (11/13/15)
3 PT FG ATTEMPTS	28		at North Carolina (01/17/16)
511167111211119	27		COPPIN STATE (12/04/15)
	27		WRIGHT STATE (11/13/15)
3 PT FG PERCENTAGE	.615	(8-13)	PITTSBURGH (01/07/16)
5 1 1 1 5 1 ERGENT/RGE	.583	(7-12)	LA SALLE (11/29/15)
FREE THROWS MADE	23	(,,	VIRGINIA TECH (02/21/16)
THEE THRONG THEE	18		at Boston College (02/04/16)
FREE THROW ATTEMPTS	38		VIRGINIA TECH (02/21/16)
11(2) 1111(3) 111(2) 11 13	27		DUKE (02/07/16)
	27		at Clemson (01/10/16)
FREE THROW PERCENTAGE	1.000	(2-2)	WRIGHT STATE (11/13/15)
TREE TIMOW TEROEMTROE	.875	(7-8)	at North Carolina (01/17/16)
REBOUNDS	52	(, 0)	at Old Dominion (11/17/15)
INEE O O INDO	51		FIU (12/22/15)
	51		MILWAUKEE (11/27/15)
ASSISTS	22		UMASS LOWELL (12/06/15)
, 18818 18	21		at North Carolina (01/17/16)
STEALS	18		LA SALLE (11/29/15)
312,123	16		at Boston College (02/04/16)
BLOCKED SHOTS	8		at Loyola Chicago (11/21/15)
BEOCKED SHOTS	7		at #3/3 Notre Dame (02/14/16)
TURNOVERS	28		at Virginia (01/03/16)
ICINIOVENO	26		SYRACUSE (02/01/16)
FOULS	24		WAKE FOREST (01/14/16)
. 5525	23		#10/10 LOUISVILLE (02/25/16)
	23		VIRGINIA TECH (02/21/16)
	23		VII.OIIVIA I LOII (02/21/10)



Miami Season Schedule/Results & Leaders (as of Feb 28, 2016) All games

RECORD:	OVERALL	HOME	AWAY	NEUTRAL
ALL GAMES	22-7	13-3	8-3	1-1
CONFERENCE	10-6	5-3	5-3	0-0
NON-CONFERENCE	12-1	8-0	3-0	1-1

Date	Opponent		Score		Att.	High Points	High Rebounds
11/13/15	WRIGHT STATE	W	80-67		4034	(17)Jessica Thomas	(9)Keyona Hayes
11/15/15	BETHUNE-COOKMAN	W	55-47		718	(17)Michelle Woods	(11)Keyona Hayes
11/17/15	at Old Dominion	W	61-35		2576	(22)Adrienne Motley	(9)Erykah Davenport
11/21/15	at Loyola Chicago	W	77-50		221	(17)Jessica Thomas	(9)Erykah Davenport
	,					(17)Adrienne Motley	
11/23/15	at Charlotte	W	77-70		720	(22)Adrienne Motley	(15)Emese Hof
11/27/15	%MILWAUKEE	W	77-38		631	(17)Adrienne Motley	(7)Emese Hof
							(7)Keyona Hayes
11/29/15	%LA SALLE	W	86-58		570	(17)Michelle Woods	(7)Adrienne Motley
							(7)Michelle Woods
12/02/15	^ILLINOIS	W	73-64		910	(24)Adrienne Motley	(8)Michelle Woods
12/04/15	COPPIN STATE	W	78-59		616	(16)Jessica Thomas	(9)Keyona Hayes
12/06/15	UMASS LOWELL	W	84-53			(18)Adrienne Motley	(8)Khaila Prather
12/19/15	@vs #4/4 Baylor		81-88	L	1789	(24)Adrienne Motley	(5)Keyona Hayes
12/20/15	@vs Indiana	W	89-75		1367	(26)Emese Hof	(14)Emese Hof
12/22/15	FIU	W	83-55			(19)Adrienne Motley	(10)Michelle Woods
12/30/15	*NC STATE	W	73-44			(20)Laura Cornelius	(7)Keyona Hayes
01/03/16	*at Virginia		56-76	L	3656	(12)Jessica Thomas	(5)Erykah Davenport
							(5)Keyona Hayes
01/07/16	*PITTSBURGH	W	79-55		629	(20)Adrienne Motley	(9)Michelle Woods
01/10/16	*at Clemson	W	83-49		733	(18)Adrienne Motley	(5)Emese Hof
01/14/16	*WAKE FOREST	W	71-60		606	(22)Keyona Hayes	(6)Keyona Hayes
01/17/16	*at North Carolina	W	76-61			(20)Adrienne Motley	(8)Laura Cornelius
01/24/16	*#14/13 FLORIDA STATE		58-69	L	2313	(20)Adrienne Motley	(7)Keyona Hayes
01/28/16	*at Virginia Tech	W	57-45		1447	(17)Adrienne Motley	(7)Keyona Hayes
							(7)Jessica Thomas
							(7)Michelle Woods
02/01/16	*SYRACUSE		51-57	L		(16)Adrienne Motley	(8)Erykah Davenport
02/04/16	*at Boston College	W	67-62		406	(14)Jessica Thomas	(9)Erykah Davenport
02/07/16	*DUKE	W	61-53			(21)Adrienne Motley	(15)Erykah Davenport
02/11/16	*at Georgia Tech	W	58-55			(16)Keyona Hayes	(5)Keyona Hayes
02/14/16	*at #3/3 Notre Dame		69-90	L	9149	(12)Emese Hof	(6)Khaila Prather
						(12)Jessica Thomas	
02/21/16	*VIRGINIA TECH	Wot	67-56		2180	(15)Emese Hof	(7)Erykah Davenport
							(7)Emese Hof
02/25/16	*#10/10 LOUISVILLE		51-79	L		(12)Adrienne Motley	(5)Khaila Prather
02/28/16	*at #12/12 Florida State		67-70	L	3945	(18)Adrienne Motley	(9)Keyona Hayes

Attendance Summary	Games	Attend	Avg/Game
Home	16	18686	1168
Away	11	26589	2417
Neutral	2	3156	1578
Total	29	48431	1670

^{* =} Conference game % = Miami Thanksgiving Classic (Coral Gables, Fla.) ^ = Big Ten/ACC Challenge @ = Florida Sunshine Classic (Winter Park, Fla.)



Miami Team Game-by-Game (as of Feb 28, 2016) All games

TEAM STATISTICS

				Total		3-Point	ers	Free thr	rows		Rebou	ınds								
Opponent	Date	Score		fg-fga	pct	3fg-fga	pct	ft-fta	pct	off	def	tot	avg	pf	а	t/o	blk	stl	pts	avg
WRIGHT STATE	11/13/15	80-67	W	33-79	.418	12-27	.444	2-2	1.000	16	26	42	42.0	9	20	9	2	6	80	80.0
BETHUNE-COOKMAN	11/15/15	55-47	W	21-58	.362	7-26	.269	6-12	.500	21	22	43	42.5	16	15	14	1	7	55	67.5
at Old Dominion	11/17/15	61-35	W	26-68	.382	4-21	.190	5-10	.500	19	33	52	45.7	21	15	12	2	11	61	65.3
at Loyola Chicago	11/21/15	77-50	W	32-73	.438	6-24	.250	7-12	.583	15	31	46	45.8	19	19	12	8	10	77	68.2
at Charlotte	11/23/15	77-70	W	31-69	.449	5-19	.263	10-17	.588	19	28	47	46.0	16	16	13	1	9	77	70.0
MILWAUKEE	11/27/15	77-38	W	33-75	.440	5-18	.278	6-13	.462	21	30	51	46.8	16	17	10	4	15	77	71.2
LA SALLE	11/29/15	86-58	W	33-64	.516	7-12	.583	13-20	.650	17	24	41	46.0	9	19	19	4	18	86	73.3
ILLINOIS	12/02/15	73-64	W	30-67	.448	4-19	.211	9-11	.818	15	24	39	45.1	16	20	18	5	12	73	73.2
COPPIN STATE	12/04/15	78-59	W	29-65	.446	6-27	.222	14-23	.609	17	27	44	45.0	19	19	20	3	11	78	73.8
UMASS LOWELL	12/06/15	84-53	W	36-73	.493	5-19	.263	7-15	.467	18	21	39	44.4	8	22	8	4	13	84	74.8
vs #4/4 Baylor	12/19/15	81-88	L	31-65	.477	11-22	.500	8-14	.571	9	19	28	42.9	21	15	14	2	8	81	75.4
vs Indiana	12/20/15	89-75	W	37-73	.507	8-23	.348	7-10	.700	15	29	44	43.0	16	17	12	3	10	89	76.5
FIU	12/22/15	83-55	W	32-74	.432	7-21	.333	12-18	.667	26	25	51	43.6	11	20	9	2	6	83	77.0
NC STATE	12/30/15	73-44	W	25-57	.439	9-17	.529	14-21	.667	13	32	45	43.7	18	12	13	1	7	73	76.7
at Virginia	01/03/16	56-76	L	21-54	.389	3-14	.214	11-17	.647	14	25	39	43.4	20	11	28	1	9	56	75.3
PITTSBURGH	01/07/16	79-55	W	31-59	.525	8-13	.615	9-17	.529	14	32	46	43.6	18	18	23	5	12	79	75.6
at Clemson	01/10/16	83-49	W	27-55	.491	12-23	.522	17-27	.630	9	20	29	42.7	16	18	12	2	12	83	76.0
WAKE FOREST	01/14/16	71-60	W	26-64	.406	4-20	.200	15-18	.833	21	18	39	42.5	24	16	18	4	13	71	75.7
at North Carolina	01/17/16	76-61	W	30-72	.417	9-28	.321	7-8	.875	17	26	43	42.5	19	21	11	1	7	76	75.7
#14/13 FLORIDA STATE	01/24/16	58-69	L	20-51	.392	4-14	.286	14-23	.609	13	22	35	42.2	20	11	21	1	7	58	74.8
at Virginia Tech	01/28/16	57-45	W	21-58	.362	5-18	.278	10-12	.833	10	34	44	42.2	14	11	17	3	5	57	74.0
SYRACUSE	02/01/16	51-57	L	19-52	.365	5-20	.250	8-10	.800	8	35	43	42.3	17	11	26	2	3	51	73.0
at Boston College	02/04/16	67-62	W	22-58	.379	5-17	.294	18-22	.818	10	22	32	41.8	17	9	14	5	16	67	72.7
DUKE	02/07/16	61-53	W	19-53	.358	8-21	.381	15-27	.556	14	34	48	42.1	20	14	17	4	5	61	72.2
at Georgia Tech	02/11/16	58-55	W	22-49	.449	5-15	.333	9-16	.563	6	24	30	41.6	19	11	12	5	6	58	71.6
at #3/3 Notre Dame	02/14/16	69-90	L	26-68	.382	7-23	.304	10-14	.714	11	16	27	41.0	21	14	17	7	14	69	71.5
VIRGINIA TECH	02/21/16	67-56	Wot	18-54	.333	8-18	.444	23-38	.605	13	31	44	41.1	23	16	18	2	9	67	71.4
#10/10 LOUISVILLE	02/25/16	51-79	L	20-55	.364	3-14	.214	8-17	.471	8	20	28	40.7	23	12	18	5	10	51	70.6
at #12/12 Florida State	02/28/16	67-70	L	25-54	.463	6-17	.353	11-17	.647	11	23	34	40.4	22	12	22	4	10	67	70.5
Miami		2045		776-1816	.427	188-570	.330	305-481	.634	420	753	1173	40.4	508	451	457	93	281	2045	70.5
Opponents		1740		640-1679	.381	137-448	.306	323-489	.661	366	717	1083	37.3	480	333	546	104	212	1740	60.0

Games played: 29 Points/game: 70.5 FG Pct: 42.7 3FG Pct: 33.0 FT Pct: 63.4 Rebounds/game: 40.4 Assists/game: 15.6 Turnovers/game: 15.8 Assist/turnover ratio: 1.0 Steals/game: 9.7 Blocks/game: 3.2



Miami Combined Team Statistics (as of Feb 28, 2016) Conference games

RECORD:	OVERALL	HOME	AWAY	NEUTRAL
ALL GAMES	10-6	5-3	5-3	0-0
CONFERENCE	10-6	5-3	5-3	0-0
NON-CONFERENCE	0-0	0-0	0-0	0-0

					Total		3-Poir	nt	F-Thro	W		Rebou	ınds									
##	Player	gp-gs	min	avg	fg-fga	fg%	3fg-fga	3fg%	ft-fta	ft%	off	def	tot	avg	pf	dq	а	to	blk	stl	pts	avg
23	Adrienne Motley	16-16	498	31.1	76-205	.371	30-81	.370	54-69	.783	19	34	53	3.3	32	0	31	28	2	22	236	14.8
03	Jessica Thomas	16-16	517	32.3	60-166	.361	30-90	.333	30-47	.638	6	61	67	4.2	26	1	58	32	2	15	180	11.3
20	Keyona Hayes	16-14	386	24.1	63-112	.563	3-9	.333	27-38	.711	26	52	78	4.9	33	0	22	37	4	23	156	9.8
21	Emese Hof	16-10	307	19.2	41-94	.436	0-0	.000	22-40	.550	28	45	73	4.6	46	0	9	30	17	7	104	6.5
30	Erykah Davenport	16-6	299	18.7	35-69	.507	0-1	.000	27-45	.600	25	63	88	5.5	45	2	8	31	12	15	97	6.1
01	Laura Cornelius	16-0	395	24.7	31-84	.369	24-55	.436	7-8	.875	8	29	37	2.3	28	0	40	33	1	13	93	5.8
10	Michelle Woods	16-16	379	23.7	28-88	.318	8-41	.195	15-16	.938	9	41	50	3.1	44	0	35	42	3	22	79	4.9
05	Nigia Greene	4-0	45	11.3	6-15	.400	5-10	.500	0-0	.000	0	1	1	0.3	1	0	1	2	0	2	17	4.3
00	Keyanna Harris	15-0	156	10.4	11-33	.333	1-5	.200	9-15	.600	11	18	29	1.9	20	0	8	12	3	13	32	2.1
25	Khaila Prather	16-2	182	11.4	13-30	.433	0-0	.000	4-15	.267	17	23	40	2.5	25	0	3	22	7	8	30	1.9
22	Zada Williams	11-0	61	5.5	8-17	.471	0-0	.000	4-11	.364	4	11	15	1.4	11	0	2	2	1	5	20	1.8
	Team										39	36	75					16				
	Total	16	3225		372-913	.407	101-292	.346	199-304	.655	192	414	606	37.9	311	3	217	287	52	145	1044	65.2
	Opponents	16	3225		354-934	.379	62-235	.264	211-320	.659	215	400	615	38.4	299	-	192	292	66	134	981	61.3

TEAM STATISTICS	UM	OPP
SCORING	1044	981
Points per game	65.2	61.3
Scoring margin	+3.9	-
FIELD GOALS-ATT	372-913	354-934
Field goal pct	.407	.379
3 POINT FG-ATT	101-292	62-235
3-point FG pct	.346	.264
3-pt FG made per game	6.3	3.9
FREE THROWS-ATT	199-304	211-320
Free throw pct	.655	.659
F-Throws made per game	12.4	13.2
REBOUNDS	606	615
Rebounds per game	37.9	38.4
Rebounding margin	-0.6	-
ASSISTS	217	192
Assists per game	13.6	12.0
TURNOVERS	287	292
Turnovers per game	17.9	18.3
Turnover margin	+0.3	-
Assist/turnover ratio	8.0	0.7
STEALS	145	134
Steals per game	9.1	8.4
BLOCKS	52	66
Blocks per game	3.3	4.1
ATTENDANCE	10001	23072
Home games-Avg/Game	8-1250	8-2884
Neutral site-Avg/Game	-	0-0

Score by Periods	ISt	2nd	3rd	4th	ΟI	lotals
Miami	240	259	255	273	17	1044
Opponents	230	218	269	258	6	981

	Date	Opponent		Score	Att.
_				30016	
*	12/30/15	NC STATE	W	73-44	857
*	01/03/16	at Virginia	L	56-76	3656
*	01/07/16	PITTSBURGH	W	79-55	629
*	01/10/16	at Clemson	W	83-49	733
*	01/14/16	WAKE FOREST	W	71-60	606
*	01/17/16	at North Carolina	W	76-61	2761
*	01/24/16	#14/13 FLORIDA STATE	L	58-69	2313
*	01/28/16	at Virginia Tech	W	57-45	1447
*	02/01/16	SYRACUSE	L	51-57	745
*	02/04/16	at Boston College	W	67-62	406
*	02/07/16	DUKE	W	61-53	1293
*	02/11/16	at Georgia Tech	W	58-55	975
*	02/14/16	at #3/3 Notre Dame	L	69-90	9149
*	02/21/16	VIRGINIA TECH	Wot	67-56	2180
*	02/25/16	#10/10 LOUISVILLE	L	51-79	1378
*	02/28/16	at #12/12 Florida State	L	67-70	3945

^{* =} Conference game



Miami Combined Team Statistics (as of Mar 19, 2016) All games

RECORD:	OVERALL	HOME	AWAY	NEUTRAL
ALL GAMES	24-9	13-3	8-3	3-3
CONFERENCE	10-6	5-3	5-3	0-0
NON-CONFERENCE	14-3	8-0	3-0	3-3

					Lotal		3-Poir	nt	F-Ihro	W		Rebou	ınds									
##	Player	gp-gs	min	avg	fg-fga	fg%	3fg-fga	3fg%	ft-fta	ft%	off	def	tot	avg	pf	dq	а	to	blk	stl	pts	avg
23	Adrienne Motley	33-33	1001	30.3	191-440	.434	58-159	.365	79-103	.767	56	63	119	3.6	53	0	84	51	2	53	519	15.7
03	Jessica Thomas	33-33	1044	31.6	139-363	.383	64-181	.354	45-73	.616	12	110	122	3.7	54	1	120	62	6	50	387	11.7
20	Keyona Hayes	33-31	792	24.0	130-243	.535	6-18	.333	35-52	.673	65	118	183	5.5	67	0	51	57	10	42	301	9.1
21	Emese Hof	33-12	631	19.1	117-216	.542	0-1	.000	50-81	.617	73	107	180	5.5	88	1	24	57	42	25	284	8.6
10	Michelle Woods	33-33	847	25.7	75-233	.322	30-117	.256	34-43	.791	22	98	120	3.6	78	1	101	76	11	43	214	6.5
30	Erykah Davenport	33-21	591	17.9	83-162	.512	0-1	.000	37-72	.514	53	119	172	5.2	80	3	14	53	25	31	203	6.2
01	Laura Cornelius	33-0	738	22.4	66-167	.395	47-111	.423	8-10	.800	14	53	67	2.0	55	1	84	56	1	23	187	5.7
00	Keyanna Harris	32-0	361	11.3	33-87	.379	1-18	.056	26-39	.667	25	37	62	1.9	45	0	19	27	7	22	93	2.9
05	Nigia Greene	16-0	164	10.3	16-56	.286	11-38	.289	3-6	.500	1	9	10	0.6	3	0	6	7	0	9	46	2.9
25	Khaila Prather	33-2	351	10.6	24-67	.358	0-0	.000	14-35	.400	38	50	88	2.7	48	0	5	40	9	16	62	1.9
22	Zada Williams	21-0	105	5.0	16-33	.485	0-0	.000	6-16	.375	16	18	34	1.6	14	0	6	5	1	7	38	1.8
	Team										85	68	153					23				
	Total	33	6625		890-2067	.431	217-644	.337	337-530	.636	460	850	1310	39.7	585	7	514	514	114	321	2334	70.7
	Opponents	33	6625		734-1910	.384	159-503	.316	376-572	.657	416	819	1235	37.4	540	-	381	624	110	239	2003	60.7

TEAM STATISTICS	UM	OPP_	Date	Opponent		Score	Att.
SCORING	2334	2003	11/13/15	WRIGHT STATE	W	80-67	4034
Points per game	70.7	60.7	11/15/15	BETHUNE-COOKMAN	W	55-47	718
Scoring margin	+10.0	-	11/17/15	at Old Dominion	W	61-35	2576
FIELD GOALS-ATT	890-2067	734-1910	11/21/15	at Loyola Chicago	W	77-50	221
Field goal pct	.431	.384	11/23/15	at Charlotte	W	77-70	720
3 POINT FG-ATT	217-644	159-503	% 11/27/15	MILWAUKEE	W	77-38	631
3-point FG pct	.337	.316	% 11/29/15	LA SALLE	W	86-58	570
3-pt FG made per game	6.6	4.8	^ 12/02/15	ILLINOIS	W	73-64	910
FREE THROWS-ATT	337-530	376-572	12/04/15	COPPIN STATE	W	78-59	616
Free throw pct	.636	.657	12/06/15	UMASS LOWELL	W	84-53	556
F-Throws made per game	10.2	11.4	@ 12/19/15	vs #4/4 Baylor	L	81-88	1789
REBOUNDS	1310	1235	@ 12/20/15	vs Indiana	W	89-75	1367
Rebounds per game	39.7	37.4	12/22/15	i FIU	W	83-55	650
Rebounding margin	+2.3	-	* 12/30/15	NC STATE	W	73-44	857
ASSISTS	514	381	* 01/03/16	at Virginia	L	56-76	3656
Assists per game	15.6	11.5	* 01/07/16	PITTSBURGH	W	79-55	629
TURNOVERS	514	624	* 01/10/16	at Clemson	W	83-49	733
Turnovers per game	15.6	18.9	* 01/14/16	WAKE FOREST	W	71-60	606
Turnover margin	+3.3	-	* 01/17/16	at North Carolina	W	76-61	2761
Assist/turnover ratio	1.0	0.6	* 01/24/16	#14/13 FLORIDA STATE	L	58-69	2313
STEALS	321	239	* 01/28/16	at Virginia Tech	W	57-45	1447
Steals per game	9.7	7.2	* 02/01/16	SYRACUSE	L	51-57	745
BLOCKS	114	110	* 02/04/16	at Boston College	W	67-62	406
Blocks per game	3.5	3.3	* 02/07/16	DUKE	W	61-53	1293
ATTENDANCE	18686	56550	* 02/11/16	at Georgia Tech	W	58-55	975
Home games-Avg/Game	16-1168	11-2417	* 02/14/16	at #3/3 Notre Dame	L	69-90	9149
Neutral site-Avg/Game	-	6-4994	* 02/21/16	VIRGINIA TECH	Wot	67-56	2180
			* 02/25/16	#10/10 LOUISVILLE	L	51-79	1378
Score by Periods 1st	2nd 3rd 4t		* 02/28/16	at #12/12 Florida State	L	67-70	3945
Miami 552	582 587 59		+ 03/03/16		W	77-55	8790
Opponents 496	473 527 50	1 6 2003	+ 03/04/16		W	74-56	8548
			+ 03/05/16	vs #2/3 Notre Dame	L	67-78	6361
			00110110				0 4 0 0

^{* =} Conference game

! 03/19/16

vs South Dakota State

71-74

3106

^{% =} Miami Thanksgiving Classic (Coral Gables, Fla.)
^ = Big Ten/ACC Challenge
@ = Florida Sunshine Classic (Winter Park, Fla.)

^{+ =} ACC Tournament (Greensboro, N.C.)

^{! =} NCAA Tournament (Stanford, Calif.)