GAME 22 | at GEORGIA TECH

CONTACT: Amy (Woodruff) LaBrie, Associate Communications Director 0: (305) 284-3241 | C: (813) 410-1194 LaBrie@miami.edu | @CanesHoops

2015-16 SCHEDULE

DATE	OPPONENT RADI	0	TV	TIME	
Nov. 13	UT Rio Grande Valley	\$	ESPN3	W, 86-59	
Nov. 16	Louisiana	Λ	RSN	W, 93-77	
Puerto F	Rico Tip-Off				
Nov. 19	vs. Mississippi State	Λ	ESPN2	W, 105-79	
Nov. 20	vs. No. 16 Utah	\$	ESPNU	W, 90-66	
Nov. 22	vs. No. 22/20 Butler	\$	ESPN2	W, 85-75	
Nov. 27	[15/19] Northeastern	Λ	ESPN3	L, 77-78	
Dec. 1	[21] at Nebraska	Λ	espnuW	l, 77-720T	
Dec. 5	[21] Charlotte	\$	ESPN3	W, 88-60	
Dec. 8	[17/20] RV Florida	Λ	ESPN2	W, 66-55	
Dec. 19	[15/19] Co. of Charleston	Λ	FS South	W, 85-63	
Dec. 22	[13/16] at La Salle	Λ	CBS SN	W, 95-49	
Dec. 29	[13/15] Princeton	Λ	ESPN3	W, 76-64	
Jan. 2	[13/15] Syracuse	\$	ACCN	W, 64-51	
Jan. 9	[12/11] Florida State	\$	ESPN2	W, 72-59	
Jan. 12	[8/9] at#13/11 Virginia	a\$	ESPNU	L, 58-66	
Jan. 16	[8/9] at Clemson	\$	ACCN	L, 65-76	
Jan. 20	[15/14] at Boston College	\$	RSN	W, 67-53	
Jan. 23	[15/14] Wake Forest	\$	ACCN	W, 77-63	
Jan. 25	[15/13] No. 24/20 Duke	\$	ESPN	W, 80-69	
Jan. 30	[15/13] at RV NC State	\$	ACCN	L, 69-85	
Feb. 3	[17/15] RV Notre Dam	e\$	ESPN2	W, 79-70	
Feb. 7	at Georgia Tech	\$	ESPNU	1 p.m.	
Feb. 9	Pittsburgh	Λ	ESPNU	7 p.m.	
Feb. 14	at Florida State	\$	ESPNU	6:30 p.m.	
Feb. 17	Virginia Tech	\$	RSN	9 p.m.	
Feb. 20	at No. 2/1 North Carolina	•	CBS	1 p.m.	
Feb. 22	No. 9 Virginia	\$	ESPN	7 p.m.	
Feb. 27	No. 19/18 Louisville	Λ	ACCN	2 p.m.	
March 2	at Notre Dame	\$	ESPN2	7 p.m.	
March 5	at Virginia Tech	\$	ACCN	4 p.m.	
ACC Tournament, Washington, D.C.					
March 8-	12		ESPN/E	2/EU	

Game times listed in ET and subject to change. Home games played in the BankUnited Center [] Miami's AP / USA TODAY ranking RSN - Regional Sports Network ACCN - ACC Network ^ WHIM 1080 Radio \$ 560 WOAM Radio All ACC games on ESPN will also be available on WatchESPN All ACC games on ACCN or RSN will also be available on ESPN3

MIAMI HISTORY & RECORDS

The Canes' stats, notes and almanac are online at: http://gocan.es/mbbnotes.



17/15 MIAMI HURRICANES 17-4 (6-3) 12-10 (2-7) LEADERS LEADERS Points per Game

Sheldon McClellan, 16.1 Ja'Quan Newton, 11.9

Rebounds per Game Tonye Jekiri, 9.9

Assists per Game Angel Rodriguez, 4.1

GEORGIA TECH YELLOW JACKETS Points per Game Marcus Georges-Hunt, 15.6 Adam Smith, 14.5

Charles Mitchell, 10.5

Assists per Game Josh Heath, 3.6

SETTING THE SCENE

Feb. 7, 2016 | 1 p.m. Hank McCamish Pavilion | Atlanta, Ga.

TV: ESPNU Radio: 560 WQAM | Sirius 83 | XM 193 Web: ESPN3

Coach Jim Larrañaga ranks in the top 60 on the list of winningest coaches all-time, and top 15 amongst active coaches vs. major schools. After leading Miami to the 2013 NCAA Sweet 16 Rebounds per Game and winning the school's first ACC regular season and tournament championships, Larrañaga was honored as the AP, Naismith, USBWA Henry Iba, Adolph Rupp Cup and ACC Coach of the Year.

THE GAME

No. 17/15 Miami hits the road to face Georgia Tech in Atlanta on Feb. 7 at 1 p.m. at McCamish Pavilion.

THE BROADCASTS

Catch the game on ESPNU with Anish Shroff and Cory Alexander on the call. Also check out the game on 560 WQAM radio with Joe Zagacki, the Voice of the Hurricanes.

THE COACH

Head coach Jim Larrañaga has a 578-387 overall record in his 32nd season as a head coach. He is 108-53 in his fifth season at the University of Miami, with a 47-32 mark in ACC play.

THE **POLLS** (as of Feb. 1) AP: Miami -17, Georgia Tech - NR

KenPom.com: Miami - 17, Georgia Tech - 57

THE WEATHER

Game day temperatures: Coral Gables - 66/46; Atlanta - 56/36.

THE SERIES

Miami is 11-8 in the all-time series against Georgia Tech, which dates back to the 1952-53 season. The Canes are 5-4 at home against the Yellow Jackets, 6-4 on the road and 0-0 at neutral sites. Miami is 4-2 under Coach L against GT. Miami lost the last matchup with Georgia Tech, losing to the Yellow Jackets, 70-50, on Jan. 28, 2015 at the BankUnited Center in Coral Gables.

THE NOTE

Senior guard Sheldon McClellan has posted the eighth-best shooting percentage (52.7%) in the country among guards, and has the top shooting percentage among guards in the ACC, according to stats on NCAA.org on Feb. 5. McClellan's 2-point shooting percentage is 61.4 percent this season.

McClellan is currently on three national player of the year watch lists: Naismith Trophy Men's College Player of the Year, Oscar Robertson Trophy for Men's National Player of the Year and Jerry West Shooting Guard of the Year Award.

USA TODAY: Miami - 15, Georgia Tech - NR NCAA RPI: Miami -16, Georgia Tech - 77

	AP	USA TODA	/ NCAA RPI
Preseason	RV (48)	RV (11)	
11/16	RV (37)	RV (2)	
11/23	15	19	
11/30	21	21	
12/7	17	20	36
12/14	15	19	33
12/21	13	16	16
12/28	13	15	16
1/4	12	11	15
1/11	8	9	15
1/18	15	14	17
1/25	15	13	14
2/1	17	15	16

MIAMI IN THE AP POLL

Current streak	All-Time Top 15	Top 25		
11 weeks	33	64		
*school record is 12-straight weeks in 2001-02				

GAME 22 | at GEORGIA TECH - Page 2

Players

Freshmen

PRESEASON

00

1.1

2.1

3.

4.

5.

6.

7.

8.

9.

10

11

12

13

14

15

PRONUNCIATIONS

15 Ebuka Izundu

2015-16 ROSTER

NAME	YR.	POS.	HT.	WT.	HOMETOWN PREVIOUS SCHOOL (S)
0 Ja'Quan Newton	So.	G	6-2	180	Philadelphia, Pa. / Neumann-Goretti HS
Knack for getting into the lan	e off the dr	ibble I	mproved de	efensively	over the summer Reserve point guard.
3 Anthony Lawrence, Jr	. Fr.	G	6-7	210	St. Petersburg, Fla. / Lakewood Senior
Athletic and can attack the ba	asket with a	authority	Son of a	high scho	ol coach PG in high school, small forward at Miami.
5 Davon Reed	Jr.	G	6-6	210	Ewing, N.J. / Princeton Day School (N.J.)
2015 NIT All-Tournament Tea	m Can kr	ock dow	n a three or	take it to	the rim with authority Guards multiple positions.
10 Sheldon McClellan	RSr.	G	6-5	200	Houston, Texas / Texas / Bellaire
Jerry West Award, Naismith Tro	ophy and Ro	bertson [•]	Trophy wate	h lists 20	015 NIT All-Tournament Team 2015 ACSMA All-ACC H.M.
12 James Palmer	So.	G	6-5	202	Washington, D.C. / St. John's College HS
Can play positions 1-4 Goo	d pull-up jı	imper an	d can make	3-pointer	s Knocked down 5-of-5 3-point attempts at Virginia Tech in 2015.
13 Angel Rodriguez	RSr.	G	5-11	185	Cupey, P.R. / Kansas State / Dr. Krop HS
Puerto Rico Tip-Off MVP 20	15 ACSMA	All-ACC F	I.M Floo	r general .	Vocal and physical leader.
15 Ebuka Izundu	Fr.	C	6-10	210	Charlotte, N.C. / Victory Christian Center / Nigeria
6-foot-10-inches tall, with 7-	3 wingspar	n Great	touch arou	nd the ba	sket Moved to U.S. in 2013 to pursue basketball career.
20 Mike Robinson	Fr.	G	5-10	170	New Britain, Conn. / New Britain HS
Team's student manager turn	ed walk on	Playe	d basketbal	, football	and was on track team in high school Good quickness.
21 Kamari Murphy	RJr.	F	6-8	220	Brooklyn, N.Y. / Oklahoma State / IMG / Lincoln HS
Explosive athlete with pogo-	stick type h	ops Tal	kes pride in	defense	. Can guard positions 1-5 Great straight-line driver.
23 Tonye Jekiri	Sr.	C	7-0	248	Hialeah, Fla. / Champagnat Catholic School / Nigeria
ACC Player of the Week, Nov.	23 Led le	ague wit	h 10.9 rebo	unds in AC	C games and 9.9 rpg in all games, 2015 ACC All-Defensive Team.
33 Ivan Cruz Uceda	Sr.	F	6-10	217	Madrid, Spain / Harcum College (Pa.)
Transformed body losing 20 pounds and dropping body fat from 24% to 9% in summer of 2015 Inside-outside player Great shooter.					
35 Chris Stowell	So.	F	6-6	190	Exeter, N.H. / Tilton School (N.H.) / Exeter HS
Walk on with good athleticism	n Continu	ously imp	proving his s	trength	Speaks English, Spanish, some Italian, Russian, Chinese & Hebrew.

REDSHIRT (Will sit 2015-16 season after transferring from San Jose State)

Las Vegas, Nev. / San Jose State / Bishop Gorman HS 1 Rashad Muhammad* Ir. G 6-6 160 Big-time scorer with deep range ... Led SJSU in scoring two-straight seasons, 13.9 ppg as a sophomore and 13.2 ppg as a rookie.

LARRAÑAGA BY THE NUMBERS

5 - Coach Jim Larrañaga is one of five ACC coaches with a Final Four appearance to his credit. In 2006, Larrañaga became the first coach at a mid-major school to take his team to the NCAA Final Four in 27 years.

6 - In 31 years of coaching, Jim Larrañaga has a winning record in the NCAA Tournament, a 7-5 mark in six appearances.

7 - Larrañaga is no stranger to the ACC. In his seven seasons as an assistant coach at Virginia, the Cavaliers participated in the NCAA Final Four in 1981 and 1984, won three ACC Championships and finished in the Top 5 of the rankings.

10 - The 2015-16 marks the 10th anniversary of Larrañaga's Cinderella run to the 2006 NCAA Final Four with George Mason. Both associate head coach Chris Caputo and director of operations James Johnson were on that GMU staff.

15 - Larrañaga has made 15 postseason appearances in the past 26 years, including six NCAA tournaments.

32 - Larrañaga is in his 32nd year as a head coach and has successfully transitioned three institutions into successful programs: Miami, Bowling Green and George Mason.

500 - Coach L is one of five ACC coaches with 500 or more wins.

LARRAÑAGA - WHY MIAMI?

Along with returning to the best basketball conference in the country, Coach L had a few personal reasons for accepting the head coaching job at Miami. Coach's grandfather was from Cuba, where he produced the Larrañaga [lare-en-YAH-ga] cigar. Coach's father was raised in Key West before moving to The Bronx, N.Y., getting married and raising six children. Coach L was raised in The Bronx, but vacationed to Florida as a boy. He also has owned a house in Sarasota - which he bought from Dick Vitale's daughter and three of his siblings have retired to Florida.

LAST TIME OUT - #17/15 MIAMI 79, NOTRE DAME 70

Anthony Lawrence Jr.'s breakout game for Miami caught Notre Dame off guard. It probably caught the Hurricanes a bit by surprise as well. The freshman - who had a total of six points in the last six weeks and was a bit of an afterthought in the Hurricanes' rotation - needed only six shot attempts to score a season-high 18 off the bench, and No. 17 Miami beat Notre Dame 79-70 on Wednesday night for its ninth consecutive home win. Angel Rodriguez, Ja'Quan Newton and Sheldon McClellan had 12 points apiece for the Hurricanes (17-4, 6-3 Atlantic Coast Conference). Miami shot 63 percent in the first half and finished at 56 percent for the game. Bonzie Colson scored 17 points for Notre Dame (15-7, 6-4). V.J. Beachem had 14 points and Zach Auguste had all 12 of his in the second half for the Fighting Irish. True, the Hurricanes are loaded with experience. And that made Lawrence's breakout night all the more surprising. His previous best was 13 points at Nebraska on Dec. 1 and to say he was a non-factor in ACC games this season would be an understatement. In seven league-game appearances before Wednesday, Lawrence was 1 for 8 from the field for a total of four points in 39 minutes. But in this one, he was 5 for 6 from the field, including 4 for 4 from 3-point range. Meanwhile, Notre Dame simply never got going. Foul trouble limited Auguste, the Irish's leading rebounder, to 6 first-half minutes and the Hurricanes took full advantage. Auguste - who came in averaging 14 points and 10 rebounds, but was limited to no points and one board in the first 20 minutes on Wednesday - picked up his second and went to the bench for the rest of the half. When he left, Miami's lead was 18-17. When he came back to start the second half, Miami's lead was 45-33. The Hurricanes went on a 13-4 run to close the half, and the Irish never got within single digits again until the final seconds. Miami eventually pushed the lead out to 20 points, after McClellan's 3-pointer with 8:06 left put the Hurricanes up 65-45.

NEWTON'S CHOICE Newton was booed by the home fans midway through the second half, with the Hurricanes leading 60-43, during a timeout no less. The reason? In an appearance on the video screens over the court, Newton revealed that his favorite athlete is LeBron James - a predictably unpopular choice in Miami. Shortly after play resumed, Newton scored and cheers went his way again.

BIG FAN Ordinarily, fans aren't allowed to go over to the ESPN personalities during a timeout and greet them. Ordinarily, those fans aren't 7-foot, 450-pound men either. "The Big Show" - real name Paul Wight - of WWE fame, wearing a Hurricanes polo shirt, was escorted onto the court late in the game to greet ESPN broadcasters Dan Shulman, Dick Vitale and Jeff Van Gundy

21 0 5	Tonye Jekiri Kamari Murpl Ja'Quan Newt Davon Reed Chris Stowell	·
Coa	aches	
Jim	ı Larrañaga	LARE-uh-NAY-guh
Chr	ris Caputo	Ca-poo-toe
Lo	cations	
Cup	oey, P.R.	kew-pay
Cha	ampagnat Scho	ool schomp-un-yaht
CL	ASS BREAKD	OWN
Sei	niors Iv	an Cruz Uceda, Tonye Jekiri,
	Sheldon	McClellan, Angel Rodriguez
Jui	niors K	amari Murphy, Davon Reed,
		Rashad Muhammad (RS)
So	phomores	Ja'Quan Newton,
		James Palmer, Chris Stowell

33 Ivan Cruz Uceda E-von Cruise Ew-say-duh

E-boo-kuh E-zoon-do

Ebuka Izundu,

Anthony Lawrence, Mike Robinson

GEOGRAPHIC BREAKDOWN

Nigeria	Tonye Jekiri
	Ebuka Izundu
Puerto Rico	Angel Rodriguez
Spain	Ivan Cruz Uceda
United States	
Connecticut	Mike Robinson
Florida	Anthony Lawrence, Jr.
Nevada	Rashad Muhammad
New Hampshire	Chris Stowell
New Jersey	Davon Reed
New York	Kamari Murphy
Pennsylvania	Ja'Quan Newton
Texas	Sheldon McClellan
Washington, D.C.	James Palmer

ACC RANKINGS

tober 2015	Feb. 4, 2016		
North Carolina	North Carolina	8-1	19-3
Virginia	Louisville	7-2	18-4
Duke	Virginia	7-3	18-4
Notre Dame	Clemson	7-3	14-8
Miami	Miami	6-3	17-4
Florida State	Pitt	6-3	17-4
Louisville	Notre Dame	6-4	15-7
NC State	Duke	5-4	16-6
Syracuse	Syracuse	6-5	16-8
. Pitt	Florida State	5-5	15-7
. Wake Forest	Virginia Tech	4-6	12-11
. Clemson	Georgia Tech	2-7	12-10
. Georgia Tech	NC State	2-8	12-11
. Virginia Tech	Wake Forest	1-9	10-12
. Boston College	Boston College	0-9	7-15

SERIES VS. GEORGIA TECH

SERVES 151 GEORGINI		
Overall	Miami leads 11-8	
Games at Miami	5-4	
Games at Georgia Tech	6-4	
Games on neutral courts	0-0	
Current streak	Georgia Tech won 1	
Last meeting	Jan. 28, 2015. L, 50-70	
Last Miami win	Jan. 18, 2014. 56-42	
Last Georgia Tech win	Jan. 28, 2015. 70-50	
Larrañaga at UM vs. Georgia Tech 4-2		
Larrañaga all-time vs. Ge	eorgia Tech 4-3	

MIAMI AS A RANKED TEAM VS. OPPONENTS

Ranked by either or both polls

WHILE RANKED IN TOP 25 ALL-TIME

Overall	91-39
Overtime + 20T	5-1
Single Overtime	4-1
Double Overtime	1-0

WHILE RANKED SINCE REBIRTH (1985-86)

Overall	73-33
Overtime + 20T	3-1
Single Overtime	2-1
Double Overtime	1-0

WHILE RANKED SINCE JOINING ACC ('04-05)

Overall	43-19
Overtime + 20T	1-1
Single Overtime	1-1
Double Overtime	0-0
In top 5	12-4
In top 15 (in at least one poll)	24-9

WHILE RANKED UNDER COACH L

Overall	32-12
Overtime + 20T	1-0
Single Overtime	1-0
Double Overtime	0-0
In top 5	12-4
In top 15 (in at least one poll)	24-9

EYEING MILESTONES - UM RECORD BOOK

Career Blocks	
1. Contantin Popa, 1991-95	263
7. Dennis Burns, 1985-89	123
8. Tonye Jekiri, 2012-p	118

Career Rebounds

8. Anthony King, 2003-08	824
9. Tonye Jekiri, 2012-p	808
10. Edwin Morris, 1955-58	787

20-POINT GAMES IN 2015-16

- 27 Sheldon McClellan vs. #16 Utah, 11-20-15
- 24 Sheldon McClellan vs. Florida, 12-8-15
- 22 Sheldon McClellan vs. Syracuse, 1-2-16
- 21 Sheldon McClellan vs. #24/20 Duke, 1-25-16
- 21 Sheldon McClellan vs. Florida State, 1-9-16
- 20 Tonye Jekiri vs. #16 Utah, 11-20-15 20 - Ja'Quan Newton vs. Charleston, 12-19-15
- 20 Ivan Cruz Uceda at La Salle, 12-22-15

DOUBLE-DOUBLES IN 2015-16

 Tonye Jekiri

 20p, 12r - vs #16 Utah, 11-20-15

 12p, 12r - vs. #22/20 Butler, 11-22-15

 10p, 14r - at La Salle, 12-22-15

 Angel Rodriguez

 13p, 11a - vs. Duke, 1-25-16

AMP LAWRENCE TURNS IT UP AGAINST NOTRE DAME

Freshman Anthony "Amp" Lawrence, Jr. knocked down 4-of-4 shots from long range on his way to 18 points in 21 minutes against Notre Dame on Feb. 3. In his previous seven ACC games, the rookie tallied four total points, going 0-3 from long range and 1-8 from the field, in 39 total minutes. For the season Lawrence is 12-of-26 from three, also having a perfect night against Charleston, where he hit all three of his attempts.

CANES SEVENTH IN NATION IN FT PERCENTAGE

Miami has connected on 370-of-485 (76.3%) shots at the free throw line, while opponents have just 361 attempts at the charity stripe. UM averages 17.6 points per game at the line, and has posted a +12.6 scoring margin this season. Miami ranks seventh in the nation in free throw percentage and No. 71 in free throws made. The Canes have drawn 413 fouls, while committing only 360, which ranks UM No. 27 in the country in fewest fouls.

NEWTON BEST SIXTH MAN IN THE COUNTRY

Dick Vitale has lauded Miami sophomore Ja'Quan Newton as the "best sixth man in the country." Newton has immensely improved his stats from last year, and has scored in double digits 17 times this season.

	GP	PPG	FG%	3FG	FT%	10+Pts	Reb	Ast	MPG	Stl
2015-16	21	11.9	49.0	8/22	74.5	17	55	56	22.3	20
2014-15	34	4.0	40.5	4/10	64.1	4	43	47	13.5	8

In Miami's six ACC victories Newton has averaged 14.0 points and 2.7 assists per game, hitting 56.6 percent from the field. In the Canes' three losses he has put up 8.0 points and 1.3 assists per outing, knocking down only 30.8 percent of his shots.

JEKIRI ON THE BOARDS

In 125 games at Miami senior Tonye Jekiri has grabbed 808 rebounds, ninth-most in Miami history. He has improved his rebounds per game from 1.6 as a rookie to 9.9 as a senior. He also has grabbed double-digit rebounds in 35 games over the past two seasons (58 games played), after doing so just three times in his first 67 outings.

Year	GP	RPG	High	10+	12+	15+	Year	GP	RPG	High	10+	12+
2015-16	21	9.9	17	14x	8x	1x	2013-14	33	5.5	13	3x	2x
2014-15	37	9.9	17	21x	12x	7x	2012-13	34	1.6	5		

McCLELLAN IN THE SECOND HALF

In both his junior and senior campaigns at Miami, Sheldon McClellan has picked up his scoring in the second half of games.

		j						
<u>2015-16</u>	PPG	FG%	3FG%	FT%	ACC: PPG	FG%	3FG%	FT%
1st	6.7	49.0	31.7	86.2	6.1	47.7	27.8	80.0
2nd	9.5	56.3	46.2	87.8	11.0	51.9	31.8	87.8
<u>2014-15</u>					2014-15 AC	C		
1st	5.7	43.1	27.6	78.0	5.6	40.5	31.0	86.4
2nd	8.6	53.7	44.3	83.9	8.1	52.1	38.2	81.4

LAST WEEK WITH ANGEL RODRIGUEZ

In last week's games against Duke and NC State, Angel Rodriguez handed out 17 assists with just two turnovers, while hitting 47.4 percent (9-19) from the field, 40.0 percent (6-15) from three and 1.000 percent (4-4) at the line for 14.0 points per game. He also grabbed 4.0 rpg.

THE BUC IS SOLD OUT

In just his fifth season in Coral Gables, Jim Larrañaga and Miami have SOLD OUT the season ticket allotment for all home games this year at the BankUnited Center. This is the first time in Miami athletics history a team has sold out their season. Due to the season ticket sales, seats are not available on a single-game basis. In Coach Larrañaga's fifth season at The U, fans have bought 5,500 season tickets, more than doubling the total number of season tickets sold in his first season in Coral Gables. When Coach L began his reign in Miami, fans bought 2,251 season tickets for the 2011-12 campaign. After a record-breaking season on the court in 2012-13, season tickets peaked at 3,674 for 2013-14.

Season Tickets per Year

2015-16: 5,500 2014-15: 3,427 2013-14: 3,674 2012-13: 2,372 2011-12: 2,251

CANES HAVE STINGY 3-POINT DEFENSE

In 12 of the last 14 games, Miami has held each of its opponents to less than 33.3 percent shooting per game from long range, holding those 12 teams to a combined 24.7 percent mark - with Clemson's 43.8 percent and NC State's 45.5 percent the exceptions. In the first seven games, Miami averaged 41.4 percent 3-point defense. Opponents shot better than 32 percent from three in six of the first seven games.

GAME 22 | at GEORGIA TECH - Page 3

UM SINC	FIOININ	G THF	ACCINZ	004-	05
0111 0111 0		ACC	ACC	ACC	
Season	Overall	W-L	Rank/S	eed	Season
2004-05	16-13	7-9	t6/6	0-1	NIT 0-1
2005-06	18-16	7-9	t7/8	1-1	NIT 2-1
2006-07	12-20	4-12	12/12	1-1	
2007-08	23-11	8-8	t5/5	1-1	NCAA 1-1
2008-09	19-13	7-9	t7/9	0-1	NIT 1-1
2009-10	20-13	4-12	12/12	2-1	
2010-11	21-15	6-10	9/9	1-1	NIT 2-1
2011-12	20-13	9-7	t4/6	1-1	NIT 1-1
2012-13	29-7	15-3	1/1	3-0	NCAA 2-1
2013-14	17-16	7-11	10/10	1-1	
2014-15	25-13	10-8	6/6	1-1	NIT 4-1
2015-16	17-4	6-3			

SINCE THE ARRIVAL OF COACH L IN 2011-12 ...

(only includes teams while in the ACC, not with previous conference affiliations) (AS OF 2014-15 STATS)

• Miami won ACC regular season and ACC tournament championships in 2013.

 Miami has 29 overall road wins, the most in the conference, leading 28 from North Carolina and Virginia and 26 from Duke.

• Miami has posted a 7-5 combined record against Duke (3-2) and North Carolina (4-3).

• Miami has the fourth-most ACC wins (41) in league play, behind Duke (55), Virginia (52) and North Carolina (50).

• Miami has the fourth-most ACC road wins (19) in league play, behind Duke (24), North Carolina (23) and Virginia (21).

• Miami is tied for the fourth-most ACC home wins (22), behind Duke and Virginia (31), North Carolina (27) and tied with Florida State and NC State (22).

• Miami is one of four schools with six or more wins in the ACC Tournament: North Carolina 7, NC State 7, Miami 6, Florida State 6.

• Miami is one of six ACC schools with a winning record in the NCAA tournament: Duke, Louisville, Miami, North Carolina, NC State, Notre Dame.

• Miami's seeds in the ACC Tournament have been No. 1, No. 6 (2x) and No. 10.

• Miami is one of 10 ACC teams to make an NCAA tournament appearance.

• Miami played in the championship game of the NIT in 2015.

 One ACC Coach of the Year, one ACC Player of the Year, ACC Defensive Player of the Year, one ACC Tournament MVP, four ACC All-Tournament, one first-team All-ACC, one second-team All-ACC, three third-team All-ACC, five honorable mention All-ACC, one ACC All-Rookie Team and four ACC All-Defensive Team selections.

• Miami has the most lopsided win over Duke (27 points) and second-most lopsided wins over Boston College (27 points), North Carolina (26 points) and Florida State (24 points) of any ACC team.

• Miami has won eight ACC games by 20 or more points: Boston College (27, 22, 22 and 21), Duke (27), North Carolina (26), Florida State (24) and Virginia Tech (24).

IN THE FOUR YEARS PRIOR TO THE ARRIVAL OF COACH L (2007-11) ...

• Miami posted the ninth-most ACC wins (25) in the league, ahead of NC State (20), Virginia (21) and Georgia Tech (21).

• Miami recorded 83 overall wins, tied for sixthmost in the ACC.

• Miami's seeds in the ACC Tournament were No. 5, No. 9 (2x) and No. 12.

• Miami was 1-12 combined against Duke and UNC.

 Miami had one first-team All-ACC, one third-team All-ACC, one honorable mention All-ACC, one ACC All-Rookie Team and one ACC Tournament Team selection.

UM COMMUNICATIONS

ct Amy (Wo	odruff) LaBrie		
Associate Director of	Communications		
(305) 284-3241 /	(305) 284-3241 / (813) 410-1194		
La	LaBrie@miami.edu		
r Communications Tom Symonds			
www.Hurr	www.HurricaneSports.com		
	Associate Director of (305) 284-3241 / La Communications		

2015-16 UM QUICK FACTS

Location	Coral Gables, Fla.
Stadium	BankUnited Center
Press Row	305-284-2111
Capacity	7,972
Enrollment	16,188
Founded	1925
Colors	Orange, Green, White
Nickname	Hurricanes
Mascot	Sebastian the Ibis
Conference	Atlantic Coast
President	Dr. Julio Frenk
Director of Athletics	Blake James
Address	5821 San Amaro Drive
	Coral Gables, FL 33146

2014-15 Overall Record	25-13
Home/Away/Neutral	12-6/8-4/5-3
2014-15 ACC Record / Finish	10-8 / t-6th
Scholarship Players Returning	/Lost 7/3
Newcomers	3

Providence, 1971
108-53 / 5th season
578-387 / 32nd season

Cillis Caputo	Westheiu (Wass.) State, 02
Jamal Brunt	Randolph-Macon, '03
Adam Fisher	Penn State, '06, '09
James Johnson	Director of Operations
Jaime Vathielil	Assoc. Director of Operations
Jason Robey	Athletic Trainer
Steve Felde	Strength & Conditioning Coach

HISTORY

First Season of Basketball	1926
Overall All-Time Record	980-723
Year UM Joined ACC	2004-05
NCAA Appearances	Seven (6-7)
1960, 1998, 1999, 2000, 200	2, 2008, 2013
Last NCAA Appearance	L, 71-61
Sweet 16 vs. Ma	arquette, 2013
NIT Appearances	12 (11-12)
1961, 1963, 196	4, 1995, 1997 <u>,</u>
2001, 2005, 2006, 200	9, 2011, 2015
Last NIT Appearance (2011)	L, 66-64 (ot)
Championship vs. S	

COMMUNICATIONS POLICIES

All interview requests for assistant coaches or athletics department staff members must be approved and cleared by Amy (Woodruff) LaBrie in the UM Communications office. Credential requests are taken via e-mail to LaBrie (LaBrie@miami.edu). Any misuse of credentials will result in removal from the BankUnited Center and the permanent voiding of the credential. The UM locker room is closed at all times. For home games, Coach L and at least one Hurricane player will report to the media room for interviews following the opposing team's press conference.

OUICK HITS

- Miami is 15-2 this season in games decided by 10-or-more points, and Coach L is 65-19 all-time at Miami in games decided by more than 10 points.

- Miami's bench has scored 25.2 points per game, including 50 against Mississippi

State, 47 at La Salle, 39 vs. Charleston and 35 vs. Charlotte. - The Canes have scored 32.6 points per game in the paint, including 50 paint points

against Northeastern and La Salle, and 46 against Mississippi State.

- Five Hurricanes are averaging at least 8.0 points per game.
- Five Canes pull down at least 3.0 rebounds per game.
- Six players are averaging at least 21.0 minutes per game.
- Nine of 10 scholarship players are shooting better than 40 percent from the field. - Every scholarship Cane has scored 10+ points in at least one game.

WHAT'S TRENDING - INDIVIDUALLY

- Ja'Quan Newton has scored double-digit points in 17 games after only scoring 10+ in four games as a rookie. He has already scored 250 points as a sophomore, after tallying 135 points in 34 games a season ago. Newton has at least two assists in 15 games and five-or-more assists in four times.

After scoring four points in seven ACC appearances (39 total minutes), Anthony Lawrence, Jr. notched 18 points vs. Notre Dame in 21 minutes.

- Davon Reed has a steal in eight of the last 10 outings. He has grabbed at least three rebounds in every game but three. Reed has knocked down a 3-pointer in 11 games and hit multiple threes in seven outings.

- Sheldon McClellan has scored 20+ points in five outings and 14+ points in 16 games. He has scored 12+ in every ACC game, and 20+ in three outings.

- Angel Rodriguez has knocked down a 3-pointer in every game but six and has hit multiple shots from long range 10 times. He has scored in double digits in 15 games, and notched four-or-more assists in 13 outings. He has made a free throw in every game but one.

- Kamari Murphy has at least one block in 11 of the last 16 games. He has grabbed at least five rebounds in 12 of the past 16 outings.

- Tonye Jekiri has pulled down at least 10 rebounds in 14 games, including eight games with 12-or-more. He has 10+ rebounds in six of the last eight outings. Jekiri has four-or-more offensive rebounds in four of the last six games.

- Ivan Cruz Uceda has knocked down at least one 3-pointer in every game except six outings. He has hit multiple 3-pointers in nine games. He has a rebound in every game but three.

IN ACC GAMES

- Ja'Quan Newton has scored in double digits in seven of nine games. He has an assist in every game, and multiple assists in six games. He has grabbed four-plus rebounds in five games. He has shot better than 40 percent in all but two games - at Clemson and NC State.

- Anthony Lawrence, Jr. has recorded at least one block in two-straight games.

- Davon Reed has grabbed four-or-more rebounds in seven outings. He has a steal in seven of the last eight games and a block in three of the last four outings.

- Sheldon McClellan has scored 12+ in all eight ACC outings. He has an assist in eight-straight games and multiple handouts in six outings. He has a steal in six games, with three in three outings. McClellan has hit four-or-more free throws in six games.

- Angel Rodriguez has 22 assists combined in the past three games. After starting ACC play 2-of-25 from long range through the first five games, he is 8-of-24 in the last four league contests. He has three-or-more assists in seven outings. Rodriguez has five-plus steals twice.

- Kamari Murphy has grabbed five-or-more rebounds in six games.

- Tonye Jekiri grabbed double-digit rebounds six times and blocked a shot in four of the last six games. Jekiri has played at least 27 minutes in all nine league games.

GAME 22 | at GEORGIA TECH - Page 4

FIRSTS UNDER JIM LARRAÑAGA AT MIAMI

First game: Nov. 11, 2011 vs. Tennessee Tech. W, 69-58. First starting lineup: Malcolm Grant, Durand Scott, Garrius Adams, Erik Swoope, Kenny Kadji. First opening tip: Miami – Kenny Kadji. First UM FG: 18:38, Durand Scott, 3-pointer. First lead: 18:38, 3-0.

First halftime score: Tennessee Tech 32, Miami 27. First win: Nov. 11, 2011. Miami 69, Tennessee Tech 58. Attendance at first game: 3,600. First loss: Nov. 25, 2011 at Ole Miss, 64-61 (OT). First road win: Dec. 22, 2011 at Charlotte, 76-61. First ACC game: Jan. 7, 2012 at Virginia, L, 52-51. First ACC win: Jan. 18, 2012 vs. Clemson, 76-73. First ACC regular season title: 2012-13.

First NIT championship game appearance: April 2, 2015.

JIM LARRAÑAGA = PROGRAM CHANGER In Coach L's Four Seasons at Miami ...

- ACC Regular Season and Tournament Championships
- .650 winning percentage
- Three 20-win seasons in four years
- Three postseason appearances with seven victories
- 15 ACC wins in 2013
- One All-American

Seven Seasons before Coach L at UM ...

- .561 winning percentage
- Best conference finish was fifth place
- One NCAA Tournament appearance
- Most ACC wins in a season was eight

In Coach L's 14 Seasons at George Mason ...

- .626 winning percentage
- 13-straight winning seasons
- A Final Four appearance
- Five trips to the NCAA Tournament
- Nine postseason appearances
- First national ranking
- · First appearance in top 10
- First wins over top 10 teams
- · Winningest coach in league history

Seven Seasons before Coach L at GMU...

- .340 winning percentage
- Seven-straight losing seasons
- Zero postseason appearances
- Worst team in the CAA

PRO CANES

James Jones	Cleveland Cavaliers (NBA)
Shane Larkin	Brooklyn Nets (NBA)
Jimmy Graham	Seattle Seahawks (NFL)
Erik Swoope	Indianapolis Colts (NFL)
Adrian Thomas	Bakersfield Jam (D-League)

STB Le Havre (France)
JL Bourg (France)
Basic-Fit Brussels (Belgium)
Capitanes de Arecibo (Puerto Rico)
Basic-Fit Brussels (Belgium)
CSU Atlassib Sibiu (Romania)
Island Storm (Canada)
Bohemios Montevideo (Uruguay)
Chiba Jets (Japan)
New Basket Enel Brindisi (Italy)
Royal Hali Gaziantep (Turkey)
Fukuoka Rising (Japan)
Kormend (Hungary)
Al Ahli (Qatar)
Enel Brindisi (Italy)

HIGHEST RANKED OPPONENT DEF. AT HOME #1/1 Duke, 90-63, Jan. 23, 2013

HIGHEST RANKED OPPONENT DEF. ON ROAD #2/2 Connecticut, 73-71, Feb. 20, 1999

VS. RANKED TEAMS ALL-TIME

Overall	52-142
Home	33-55
at BankUnited Center	14-23
Away	15-66
Neutral	4-21
Overtime + 20T	1-6
Single Overtime	1-2
Double Overtime	0-4

VS. RANKED TEAMS SINCE REBIRTH (1985-86)

Overall	49-128
Home	30-48
Away	15-59
Neutral	4-21

VS. RANKED TEAMS SINCE JOINING ACC ('04-05)		
Overall	24-53	
Home	13-21	
Away	8-22	
Neutral	3-10	
Conference Games	17-38	
ACC Tournament	1-5	
NCAA Tournament	0-2	
Reg. Season, Non-Conf.	6-6	

OVERALL NON-CONFERENCE GAMES

(includes conference tournament & postseason games)		
Overall	14-57	
Home	8-18	
Away	2-20	
Neutral	4-19	

UNDER COACH JIM LARRAÑAGA

Overall	10-21
Home	4-8
Away	4-9
Neutral	2-4
Conference Games	5-16
Reg. Season, Non-Conference	5-1
ACC Tournament	0-2
NCAA Tournament	0-1

DEWAN HUELL NAMED 2016 MCDONALD'S ALL-AMERICAN

Miami signee Dewan Huell has been named a 2016 McDonald's All-American, as announced on ESPNU Jan. 17. Huell will become the fourth McDonald's All-American to play at Miami, joining Darius Rice (2000 McDonald's All-American), Steve Edwards (1992) and Tito Horford (1985). Since the inception of the McDonald's All American Game in 1977, only 38 players have hailed from the state of Florida, 11 of which were from 'The State of Miami' - Broward, Dade and Palm Beach counties. Just six of those players have been from Dade County, the most recent before Huell being Corey Louis in 1994.

MIAMI WINNING BY DOUBLE DIGITS

In 15 of Miami's 17 victories, the Canes have outscored their opponents by double digits. Notre Dame and Nebraska are the only exceptions. UM is outscoring all opponents by 12.6 points per outing, and averaging 78.8 points per contest.

MIAMI AND ACC TEAMS IN KENPOM RANKINGS

As of Feb. 5, Miami is one of four ACC teams that rank in the KenPom top 16. Eight ACC teams are in the KenPom top 40.

Six ACC teams are in the top 20 of KenPom.com's offensive efficiency ratings: 1 Notre Dame, 2 Duke, 4 North Carolina, 8 Virginia, 17 Pittsburgh and 18 Miami.

Six ACC teams are in the top 20 of KenPom.com's defensive efficiency ratings: 4 Louisville, 19 Virginia, 29 Syracuse, 35 Miami, 38 North Carolina, 39 Florida State.

The Canes are one of 10 teams in the country to rank in the top 35 in both offensive and defensive efficiency.

MIAMI HOLDS THE LEAD

In Miami's 17 victories, the Canes have led for all but 54 minutes and three seconds combined. The Canes trailed 19:49 to Syracuse, 12:00 vs. Princeton, 4:59 vs. UTRGV 4:14 at Boston College and 3:59 at Nebraska, 3:37 to Duke, added to 2:09 vs. Wake Forest, 1:21 vs. Louisiana, 0:41 to Notre Dame, 0:39 vs. Charleston, 0:22 vs. Mississippi State and 0:13 vs. Florida. Miami hasn't trailed in five games - against Utah, Butler, Charlotte, La Salle and Florida State.

In Miami's 17 wins, the Canes have only trailed after the first half against Syracuse, Nebraska and Princeton. The Cornhuskers held a lead with 3:39 left in overtime, the Orange led by one with 7:07 left in regulation and the Tigers led with 6:02 left in regulation.

ACC LEGEND - JOHN SALMONS

The ACC and University of Miami Director of Athletics Blake James are proud to announce Miami's John Salmons as a member of the 2016 ACC Men's Basketball Legends Class. Salmons was a two-time All-BIG EAST player, and was a 2002 NABC All-District 6 player for the Canes. He also won the 2002 BIG EAST Sportsmanship Award. From 1998 to 2002, Salmons played in fourstraight postseason tournaments, including three NCAA Tournament appearances. Salmons is listed No. 19 on the all-time scoring list at Miami, and is third in career assists, third in steals and tied for fifth in games started.

THE LAST MEETING: JAN. 28, 2015 -- GEORGIA TECH 70, MIAMI 50

Marcus Georges-Hunt scored 24 points and Georgia Tech earned its first Atlantic Coast Conference victory of the season by upsetting No. 23 Miami 70-50 on Wednesday night. The Yellow Jackets shot a season-high 57 percent, well above their season average of 41 percent, in part because they repeatedly drove inside for easy baskets. They scored 34 points in the paint. Georgia Tech (10-10, 1-7 ACC) was off to its worst start in the league since 2002, and won for the first time since Dec. 30. Miami (14-6, 4-3) lost at home while ranked for the third time this season, with each defeat coming against an unranked team. Six of the Yellow Jackets' losses in the league have been by less than eight points, so they won with a blowout. Tech was in control from the start, making seven consecutive shots to lead 15-4, and Miami was never closer than six points after that. The Hurricanes returned this week to the Top 25 after a five-week absence, but their latest stay likely won't last long. Their top two scorers this season - Sheldon McClellan and Angel Rodriguez combined for only six points. Georges-Hunt had shot only 12 for 37 in the previous four games, but he went 10 for 12 while adding six rebounds and three assists. Chris Bolden, making only his sixth start this season, added 13 points. Demarco Cox totaled 10 points and seven rebounds. Tonye Jekiri had 13 points and nine rebounds for the Hurricanes, but their guards struggled. With the offense out of sorts, Miami resorted to a flurry of outside shots and went 6 for 26 from 3-point range. Six Yellow Jackets scored in the first eight minutes to help them build a 20-6 advantage. They were up 34-26 at halftime. Georgia Tech scored on four consecutive possessions early in the second half to increase its lead to 41-28.

MIAMI VS. GEORGIA TECH (11-8) Home: 5-4 Away: 6-4 Neutral: 0-0 Under Coach L: 4-2

GAME 22 | at GEORGIA TECH - Page 5

MIAMI VS. RANKED TEAMS UNDER COACH L

[] Miami rank () Opponent rank AP/USA TODAY

2011-13

2011-12				
12/06/11	Memphis (21/20)		L	71-54
1/07/12	at Virginia * (21/23)		L	52-51
1/10/12	at North Carolina * (3/3)		L	73-56
2/05/12	[RV/-] at Duke * (7/5)	0T	W	78-74
2/11/12	at Florida State * (15/17)		L	64-59
2/15/12	North Carolina * (8/7)		L	73-64
2/26/12	Florida State * (15/16)		W	78-62
3/09/12	vs. Florida State (17/17)		L	82-71

2012-13

11/28/12	Michigan State (13/14)	W	67-59
12/23/12	vs. Arizona (4/5)	L	69-50
1/23/13	[25/RV] Duke * (1/1)	W	90-63
2/2/13	[14/15] at NC State * (19/19)	W	79-78
3/2/13	[5/7] at Duke * (3/3)	L	79-76
3/28/13	[5/4] vs. Marquette (15/16)	L	71-61

2013-14

1/04/14	at Syracuse * (2/2)		L	49-44
1/22/14	Duke * (18/18)		L	67-46
1/25/14	Syracuse * (2/2)		L	49-44
2/05/14	Pittsburgh * (25/22)	0T	L	59-55
2/26/14	at Virginia * (12/11)		L	65-40

2014-15 DV1 at Florida (0/7)

11/1//14	[RV] at Fiorida (8/7)		VV	69-67	
12/2/14	[15] Illinois ! (24/25)		W	70-61	
1/3/15	Virginia * (3/3)	20T	L	80-89	
1/13/15	at Duke * (4/4)		W	90-74	
1/17/15	at Notre Dame * (12/12)		L	70-75	
2/3/15	Louisville * (9/8)		L	55-63	
2/21/15	at Louisville (12/12)		L	53-55	
2/28/15	North Carolina (15/18)		L	64-73	
3/12/15	Notre Dame (11/9)		L	63-70	

2015-16

11/20/15	[RV/RV] vs. Utah (16)	W	90-66
11/22/15	[RV/RV] vs. Butler (22/20)	W	85-75
01/12/16	[8/9] at Virginia (11/13)	L	58-66
01/25/16	[15/13] vs. Duke (24/20)	W	80-69

SEBASTIAN THE IBIS



In 1926, the University of Miami adopted the Ibis as the official mascot for the University's athletic teams. Representing the

leadership, courage, knowledge, strength and speed characteristics that our student-athletes portray. As the clouds become dark and a hurricane approaches, folklore maintains that other birds look to the Ibis for leadership. The Ibis uses its instinct to detect danger. It is the last sign of wildlife to take shelter before a hurricane hits, giving warning that danger is imminent. As the storm passes the lbis is the first to reappear, a sign that clear skies are approaching.

MIAMI'S LARGEST IN 2015-16

Lead	46, at La Salle, 12/22
Deficit	18, at NC State, 1/30/16
Margin of Victory	46, at La Salle, 12/22
Margin of Defeat	16, at NC State, 1/30/16
Halftime Lead	25, vs. Charlotte, 12/5
Halftime Deficit	8, vs. Syracuse, 1/2
Deficit in Win	12, vs. Syracuse, 1/2
Halftime Deficit in Win	8, vs. Syracuse, 1/2
Lead in Loss	7, vs. Northeastern, 11/27
Halftime Lead in Loss	2, at Clemson, 1/16

Neutral: U	-0	Unaer	Loach L: 4-2	
Since rebir	th in 198	85:10-7		
	UM ran	k GT		
1/3/53			W, 82-60	Н
2/27/67			L, 90-84	Α
12/27/97		-/23	L, 9-61	Н
1/06/05		9/10	L, 80-69	Α
2/26/05			L, 76-72	Η
2/4/06			W, 70-53	Α
12/3/06		21/25	W, 90-82	Η
1/12/08	25		W, 78-68	Н
2/17/08			W, 64-63	Α
3/4/09			L, 78-68	Α
2/10/10		20/20	W, 64-62	Η
2/3/11			W, 59-57	Н
3/6/11			L, 66-57	A
1/24/12			W, 64-49	Α
3/8/12			W, 54-36	Α
1/5/13			W, 62-49	A
3/6/13	6/7		L, 71-69	Н
1/18/14			W, 56-42	Α
1/28/15	23/23		L, 50-70	Н

GAME 22 | at GEORGIA TECH - Page 6

CANES	VS. (_{GP}	GEOF	RGIA 1 Min.	-	FG	FGA	Pct.	3-Po FG	int FGA	Pct.	Free FT	Throws FTA	Pct.	Off.	Rebo Def.	ounds Tot.	Ava	PF	FO	Ast.	TO	Blk	Stl	Sco	ring Avg.
Cruz Uceda		CD.	WIII.	Avg.	ru	FUA	ru.	ru	FUA	ru.	r i	FIA	ru.	011.	Del.	101.	Avg.	rr	FU	ASL.	10	DIK	30	r (S,	Avy.
	1		16	16.0	2		222			250				4	2					-				-	
2014-15	1	0	16	16.0	2	6	.333	1	4	.250	0	0	.000	1	3	4	4.0	0	0	1	0	0	0	5	5.0
Jekiri																									
2012-13	2	0	14	7.0	0	1	.000	0	0	.000	2	2	1.000	2	0	2	1.0	1	0	0	1	1	1	2	1.0
2013-14	1	1	16	16.0	0	1	.000	0	0	.000	0	0	.000	0	3	3	3.0	5	1	0	2	1	0	0	0.0
2014-15	1	1	28	28.0	5	6	.833	0	0	.000	3	4	.750	4	5	9	9.0	3	0	0	1	0	1	13	13.0
TOTAL	4	2	58	14.5	5	8	.625	0	0	.000	5	6	.833	6	8	14	3.5	9	1	0	4	2	2	15	3.8
McClellan																									
2014-15	1	1	30	30.0	2	7	.286	0	2	.000	2	2	1.000	0	0	0	0.0	1	0	0	1	0	0	6	6.0
Newton																									
2014-15	1	0	7	7.0	1	1	1.000	0	0	.000	1	2	.500	0	0	0	0.0	3	0	0	1	0	0	3	3.0
Palmer																									
2014-15	1	0	19	19.0	3	6	.500	0	2	.000	0	0	.000	0	2	2	2.0	1	0	0	0	0	0	6	6.0
Reed																									
2013-14	1	0	7	7.0	1	2	.500	0	0	.000	1	2	.500	0	0	0	0.0	1	0	0	1	0	0	3	3.0
2014-15	1	1	30	30.0	2	3	.667	2	2	1.000	0	0	.000	0	4	4	4.0	3	0	0	1	1	1	6	6.0
TOTAL	2	1	37	18.5	3	5	.600	2	2	1.000	1	2	.500	0	4	4	2.0	4	0	0	2	1	1	9	4.5
Rodriguez	-				-	-		-	-			-		-	-			·	2	-	-			-	
2014-15	1	1	15	15.0	0	8	.000	0	5	.000	0	0	.000	0	1	1	1.0	2	0	5	4	0	2	0	0.0

LARRAÑAGA AMONG THE BEST IN COLLEGE BASKETBALL

Entering the 2015-16 season, Coach Larrañaga was tied for 12th on the list of Winningest Active Coaches at Major Schools and is tied for 57th on the NCAA's list of All-Time Winningest Coaches. See page 10 of the notes for a complete listing.

McCLELLAN POSTING CAREER SHOOTING PERCENTAGES

Senior guard Sheldon McClellan drastically improved his shooting percentages since arriving at Miami for the 2014-15 season, after spending two years at Texas.

	FG%	3FG%	FT%	PPG
McClellan 2015-16	52.7	38.8	87.4	16.1
McClellan 2014-15	48.4	35.8	82.4	14.5
McClellan 2012-13	38.2	27.3	83.3	13.5
McClellan 2011-12	44.8	31.0	75.6	11.3

CRUZ UCEDA FOR THREEEE

Senior Ivan Cruz Uceda is knocking down 45.5 percent of his shots from long range, hitting 30-66 in 21 games. Due to his limited made shots, he does not hit the minimum of 2.5 made per game for NCAA

Category	Rank	Actual	Nat'l Leader	Actual
Free-Throw Percentage	7	76.3	Norfolk St.	79.0
Fewest Turnovers	21	227.0	Princeton/Temple	186.0
Scoring Margin	23	12.6	Louisville	18.5
Turnovers Per Game	24	10.8	Temple	9.3
Field-Goal Percentage	27	47.9	St. Mary's (CA)	53.2
Fewest Fouls	27	360.0	Princeton	294.0
Won-Lost Percentage	28	81.0	Xavier	90.9
Personal Fouls Per Game	34	17.1	lowa St.	15.1
Scoring Defense	53	66.1	Little Rock	58.3
Scoring Offense	62	78.8	The Citadel	89.4
Assist Turnover Ratio	67	1.24	St. Mary's (CA)	1.94
Free Throws Made	71	370.0	Omaha	473.0
Rebound Margin	81	3.7	Michigan St.	12.7
Defensive Rebounds /Game	81	26.95	Gonzaga	30.73
Three Pt FG Defense	85	32.4	Vanderbilt	27.5
Turnover Margin	96	1.4	Stephen F. Austin	6.4
FG Percentage Defense	102	41.6	San Diego St.	36.4

UM RECORDS GAME ACC GAME POINTS SCORED 59 - Rick Barry vs. Rollins, 1965 35 - Jack McClinton vs. North Carolina 02/15/09 1.000 (7-7) - Raymond Hicks vs. NC A&T, 2008 FIELD GOAL % .900 (9-10) - Reggie Johnson at Duke 01/02/11 3-POINT FG 9 - Johnny Hemsley vs. Lafayette, 1999 7 (3x) last - Jack McClinton vs. North Carolina 02/15/09 1.000 (5-5) (5x) last - Malcolm Grant vs. NC State, 2011 3-POINT FG% 1.000 (5-5) - James Palmer at Virginia Tech 03/07/15 1.000 (5-5) - Malcolm Grant at NC State 01/23/11 16 - Jack McClinton vs. NC State 03/07/09 **FT MADE** 22 (2x) last - Rick Barry vs. Florida Southern, 1965 FT % 1.000 (16-16) - Jack McClinton vs. NC State, 2009 1.000 (16-16) - Jack McClinton vs. NC State 03/07/09 REBOUNDS 29 - Rick Barry vs. Oklahoma City, 1965 17 - Tonye Jekiri vs. Clemson 02/08/15 ASSISTS 14 - Michael Gardner vs. Pittsburgh, 1993 9 (3x) last - Shane Larkin vs. North Carolina 02/09/13 STEALS 9 - Jerome Scott vs. FIU, 1991 6 - Shane Larkin at North Carolina 01/10/12 **BLOCKED SHOTS** 13 - Anthony King vs. Florida Atlantic, 2004 6 - Anthony King vs. Florida State 01/15/05

rankings, but his 45.5 percent would place him 16th in the nation. He is also knocking down 50.0 percent of his shots from the field. Cruz Uceda hit just 37.4 percent from the field and 33.9 percent from three as a junior.

BODY CHANGES FOR CRUZ UCEDA AND JEKIRI

Seniors Ivan Cruz Uceda and Tonye Jekiri have spent the summer in the weight room. Cruz Uceda has dropped 20 pounds from 237 to 217, and his body fat has slimmed down from 24 percent to nine percent in just a year in Miami. Jekiri has added 20 pounds to his 7-foot frame, now weighing 250 pounds.

LARRAÑAGA WINS 100TH AT MIAMI

The Canes' victory over Charleston marked win No. 100 for Head Coach Jim Larrañaga at the University of Miami. Needing only 150 games, Coach Larrañaga is the fastest to accomplish the feat in program history. Bruce Hale was previously the Miami coach who won 100 games the quickest, earning 100 victories in just 159 games. Hart Morris took 163 games, Frank Haith 174 and Leonard Hamilton took 230 games.

COACHING COORDINATORS FOR MIAMI

Miami's assistant coaching staff is set up in a coordinator system, with Jamal Brunt as the offensive coordinator, Chris Caputo manning the defense and Adam Fisher handling the scout for every opponent. James Johnson is the Dean of Discipline.

CANES TOP 100 NATIONALLY (as of Feb. 4)

Tonye Jekiri	Rank	Actual
Rebounds Per Game	27	9.9
Defensive Reb per Game	33	6.9
Total Rebounds	36	207
Offensive Reb per Game	69	3.0
Sheldon McClellan	Rank	Actual
Free Throw Percentage	23	87.4
Field-Goal Percentage	72	52.7

COACH L TIES TO THE ACC

Coach Jim Larrañaga was an assistant coach at Virginia from 1979-1986, under the leadership of Terry Holland. In those seven seasons, Larrañaga helped the Cavaliers to five NCAA appearances: Final Four twice, Elite Eight once, Sweet 16 once and Round of 64 once, as well as two NIT appearances, including the Championship and Quarterfinal round.

MIAMI'S STARTERS SHOW EXPERIENCE

Miami starts two redshirt seniors, one true senior, a redshirt junior and a true junior. Those players combine for 339 starts and 527 games played. Sheldon McClellan has started 80 games playing in 125, Tonye Jekiri has 72 starts in 123 games, Angel Rodriguez is at 88/116, Davon Reed 50/82 and Kamari Murphy 49/82.

Those five players have been on a Division I team a combined 21 seasons, as McClellan and Rodriguez are both in their fifth year on the court, Jekiri and Murphy are each in their fourth season, and Reed is a true junior. The average age of that starting five is 21.8 years old: Rodriguez - 23; McClellan - 23; Murphy - 22; Jekiri - 21; Reed - 20.

HOMECOMING FOR RODRIGUEZ, EARNS MVP

Senior guard Angel Rodriguez was named the Puerto Rico Tip-Off Most Valuable Player. He averaged 13.7 points and 4.0 assists, including 19 points in the championship game. The native of Cupey, P.R., just 20 minutes from San Juan, was greeted by friends and family at each game.

MIAMI LANDS HUELL, BROWN AND MILLER

The Miami men's basketball team landed a pair of top-30 players in Dewan Huell and Bruce Brown, and top 100 player Rodney Miller.

With the addition of these three players, Miami would have six top 100 players next season: Huell (25), Brown (44), Ja'Quan Newton (52), Miller (90), James Palmer (98).

Huell, at 6-10 and 218 pounds, is a five-star, top-25 power forward from Miami Norland High School. Nationally, he is ranked the No. 21 player by ESPN, No. 23 by Rivals and No. 25 by Scout. ESPN and Scout rank him fifth at his position, and Scout says he's the top player in the state of Florida, while ESPN and Rivals have him second in the state. Brown, from Wakefield, Mass., is a four-star shooting guard at Vermont Academy in Saxton's River, Vt. At 6-4 and 205 pounds, Brown is ranked No. 30 by ESPN, No. 44 per Scout and No. 49 by Rivals. Miller is a 6-foot-11-inch, 245-pound center playing prep ball at Oak Hill Academy in Virginia. A native of Laurelton, N.Y., Miller is a consensus four-star recruit, ranked No. 90 overall by Scout.com and No. 114 by Rivals.com. As a center, he is ranked No. 17 by Scout. com and No. 15 by ESPN.

RECORD BY STARTING LINEUP

Rodriguez, McClellan, Reed, Murphy, Jekiri	11-3
Rodriguez, McClellan, Reed, Cruz Uceda, Jekiri	5-1
Rodriguez, Newton, Reed, Murphy, Jekiri	1-0

AMONG UNIVERSITY OF MIAMI COACHES, LARRAÑAGA ...

- has the highest winning percentage of a Miami coach in the NCAA Tournament, a .667 mark with a 2-1 record.

- is one of two Miami coaches to post three 20-win seasons. Larrañaga has recorded three 20-win seasons in four years at Miami.

- .647 winning percentage is the best mark since Bruce Hale posted a .663 mark from 1955-67, including three seasons led by Rick Barry.

- has led the Canes to 41 ACC wins in just four seasons. Miami won 43 ACC games the previous seven seasons.

- Under Coach L, Miami has posted three of the Canes' top five finishes in ACC play, including the 2013 championship, tied for fourth in 2012 and tied for sixth in 2015. In 2008, Miami tied for fifth in league play, and in 2005, tied for sixth.

- In four seasons under Coach L, Miami has tallied six wins in the ACC Tournament. In the previous seven seasons, Miami went 6-7.

- In two NIT appearances under Coach L, Miami is 5-2 for a .714 winning percentage. In Miami's other 10 NIT appearances combined, the Canes went 6-10 for a .375 winning percentage.

DID YOU KNOW ...

Coach L became the first Miami coach to win 20+ games in his first two seasons at UM and only the third of 12 UM coaches to post three 20-win seasons.

Former Cane Rick Barry was named one of the Greatest Players in NBA History.

Miami native and former Cane James Jones won the 2010-2011 NBA All-Star Weekend 3-Point Contest and the NBA Championship in the 2011-2012 and 2012-13 seasons.

Six-time NBA All Star Amar'e Stoudemire enrolled at UM in 2013 and took classes to earn his bachelor's degree.

UM is in its 12th season in the ACC.

Coach L led the George Mason Patriots to the 2006 Final Four with big wins over some of basketball's elite teams such as Michigan State, UNC and UConn. He was the first coach to take a mid-major to a Final Four in 27 years (Penn '79) when his team advanced in 2006.

In 14 years at George Mason, Larrañaga led the Patriots to five NCAA Tournament appearances (2011, 2008, 2006, 2001, 1999), including the 2006 Final Four.

Miami basketball received APR (Academic Progress Rate) Public Recognition Awards for being among the top 10 percent in APR in its sport. Miami ranks in the top 10 percent NCAA men's basketball with a 990 APR.

The Miami Department of Athletics recorded a Graduation Success Rate (GSR) of 89 percent. Miami's department-wide GSR is 16th overall among FBS programs. UM has exceeded the NCAA average GSR in each of the last 10 years.

The Canes have averaged 20.0 wins over the last 11 seasons.

The Hurricanes have made at least one trey in 924 of 930 games since the NCAA adopted the 3-point shot in 1986. The last time Miami was held without a 3-pointer was Feb. 26, 2014 at Virginia.

Miami has held 783 of its last 784 opponents to less than 100 points. North Carolina was the last team to score 100+, defeating UM 105-64 on Jan. 31, 2007.

MIAMI BASKETBALL – THE EARLY YEARS

The University of Miami basketball program was dormant for 14 years from 1971-1985. In 1983 Director of Athletics Sam Jankovich announced the resurrection of men's basketball at Miami, with the reinstatement vote by the UM Board of Trustees on Oct. 12, 1983. Head coach Bill Foster was hired March 21, 1984, adding assistants Clint Bryant, Seth Greenberg and Cesar Odio by July 1. Tim Harvey was the staff's first recruit, a 6-10, 240-pound center from Plainfield, N.J., who transferred from Gergia Tech. On Oct. 15, 1984 the first men's basketball practice in 12 years was held on the patio in the center of campus, viewed by more than 200 students. Miami defeated The Citadel, 85-77, on Nov. 22, 1985, in the first game of the new era of UM basketball.

CANES SIGN TOP 10 RECRUITING CLASS

The 2016 recruiting class of Dewan Huell, Bruce Brown and Rodney Miller is being named a top-10 recruiting class in the country, with 247Sports ranking the class No. 7, Scout at No. 8, ESPN at No. 9 and Rivals at No. 10. The 2016 class rankings top Miami's best mark from 2005, when the Canes signed four four-star recruits - Jimmy Graham, Brian Asbury, Adrian Thomas and Denis Clemente - in a class that was ranked No. 12 in the nation by Scout. In 2009, Miami's signing class was nationally ranked No. 19 by Scout and No. 24 by ESPN. That Hurricanes' heralded 2009 class was comprised of ESPNU 100 picks Durand Scott, Garrius Adams and Donnavan Kirk, in addition to May signee Antoine Allen. Since 2002, Miami has signed 16 Scout.com top 100 players, including three five-star, top-25 players in DeQuan Jones (22, 2008), Huell (25) and Durand Scott (25, 2009). Since Larrañaga's arrival, his staff has signed five top-100 players in Huell (25), Brown (44), Ja'Quan Newton (52, 2014), Rodnev Miller (90) and James Palmer (98, 2014). Huell is the most lauded signee for Miami since Scott in 2009, Jones in 2008, No. 32 Guillermo Diaz in 2003 and McDonald's All-American Darius Rice in 2000

FOUR PLAYERS BOAST NCAA TOURNAMENT EXPERIENCE

Senior Tonye Jekiri returns from Miami's 2012-13 ACC Championship and NCAA Sweet 16 team. Sheldon McClellan (Texas), Kamari Murphy (Oklahoma State) and Angel Rodriguez (Kansas State) also have played in the NCAA Tournament, each with their previous schools.

COACH L REUNITED WITH JAMES JOHNSON

James Johnson is the team's director of basketball operations. Johnson, who was on Larrañaga's staff for two seasons at George Mason University, including the historic NCAA Final Four run in 2006, came to Miami after seven seasons on staff at fellow ACC school Virginia Tech, where he was the head coach for two seasons after five years as an assistant coach.

LARRAÑAGA CONTRACT EXTENDED THROUGH 2022

The University of Miami extended Coach Jim Larrañaga's contract through May 31, 2022, Director of Athletics Blake James announced in September 2014. Larrañaga first signed a five-year contract in April 2011, then was granted a three-year extension in 2012.

PROCANES REPORT

Former Hurricanes James Jones and Shane Larkin have taken their talents onto NBA rosters this season, as Jones is in Cleveland with the Cavaliers and Larkin joins a new team, the Brooklyn Nets, after playing across town with the Knicks last season. Miami has 17 former players in professional basketball at this time. A complete list is on page four of the notes.

COACHING CHANGES FOR THE HURRICANES

After having the same assistant coaching staff his first four years in Miami, Larrañaga has two new assistant coaches in 2015-16 in Jamal Brunt and Adam Fisher, following the departure of Eric Konkol (Louisiana Tech) and Michael Huger (Bowling Green). Konkol had been an assistant with Coach L 11 seasons and Huger was an assistant coach for eight years and player for four seasons.

Due to the lack of turnover, Coach L has only had nine assistant coaches in the last 14 seasons. Five of his assistants left for a D-l head coaching job, and two others who have worked their way into head coaching jobs. In those 14 seasons, only twice two assistants left at the same time, 1996 (Stan Heath and Steve Merfeld) and 1989 (Jeff Snyder and Ricky Stokes).

Chris Caputo, in his 14th season on Larrañaga's staff and fifth in Coral Gables, was promoted to associate head coach in the summer of 2015.

GAME 22 | at GEORGIA TECH - Page 7

MIAMI PREDICTED TO FINISH FIFTH IN ACC

Miami was predicted to finish fifth out of 15 teams in the Atlantic Coast Conference this season, as announced by the league during Operation ACC Basketball in Charlotte, N.C., Oct. 28. North Carolina was picked to win the league, followed by Virginia, Duke and Notre Dame.

In 2012-13, the Canes were picked to finish fifth, then won the league's regular season and tournament championship. In all four of Larrañaga's seasons at Miami, the Canes have finished the season better than predicted at ACC media day.

Miami's ACC preseason poll br	eakdowns (votes) and finishes:
2014-15 - 10th (442) - t-6th	2008-09 - 4th (344) - t-7th
2013-14 - 12th (224) - 10th	2007-08 - 12th (153) - t-5th
2012-13 - 5th (436) - 1st	2006-07 - 11th (173) - 12th
2011-12 - 5th (455) - t-4th	2005-06 - 7th (540) - t-7th
2010-11 - 8th (305) - 9th	2004-05 - 11th (146) - t-6th
2009-10 - 10th (135) - 12th	

LARRAÑAGA MEMBER OF UM FACULTY

Coach Jim Larrañaga is an Adjunct Assistant Professor of Kinesiology and Sport Sciences at the University of Miami. Due to his head coaching responsibilities, Larrañaga is a guest lecturer at several different classes in the School of Education and Human Development throughout the semester.

ATTITUDE, COMMITMENT AND CLASS

Attitude, commitment and class are the cornerstone values of the Miami basketball program. Attitude: Be positive. Life is 10% what happens to you and 90% how you react to it. Commitment: Make a total and unconditional commitment to our program. Be passionate about what you do. Class: Show pride and respect in yourself and our program. Be the best you can be in thought, word and deed.

AP	TOP 25			US	A TODAY COACH	ES PO	LL
Feb.	. 1, 2016			Feb	. 1, 2016		
1	Oklahoma (45)	18-2	1,605	1	North Carolina (18)	19-2	786
2	North Carolina (20)	19-2	1,578	2	Oklahoma (14)	18-2	780
3	Villanova	18-3	1,384	3	Maryland	19-3	667
4	Maryland	19-3	1,366	4	Villanova	18-3	657
5	lowa	17-4	1,362	5	Xavier	19-2	650
6	Xavier	19-2	1,344	6	Kansas	17-4	627
7	Kansas	17-4	1,233	7	lowa	17-4	618
8	Texas A&M	18-3	1,169	8	Texas A&M	18-3	594
9	Virginia	17-4	1,086	9	Virginia	17-4	564
10	Michigan State	19-4	1,018	10	Michigan State	19-4	517
11	Providence	18-4	900	11	Providence	18-4	464
12	SMU	19-1	853	12	West Virginia	17-4	374
13	lowa State	16-5	851	13	Baylor	17-4	366
14	West Virginia	17-4	814	14	lowa State	16-5	321
15	Baylor	17-4	728	15	Miami (FL)	16-4	313
16	Oregon	18-4	551	16	Purdue	19-4	278
17	Miami (FL)	16-4	537	17	Oregon	18-4	239
18	Purdue	19-4	511	18	Louisville	17-4	237
19	Louisville	17-4	478	19	Kentucky	16-5	223
20	Kentucky	16-5	429	20	Arizona	17-5	206
21	Wichita St	16-5	323	21	Indiana	18-4	200
22	Indiana	18-4	270	22	Wichita St	16-5	163
23	Arizona	17-5	245	23	South Carolina	19-2	156
24	Dayton	18-3	168	24	Dayton	18-3	120
25	South Carolina	19-2	87	25	Saint Mary's	18-2	61

MIAMI'S RECORD WHEN	2015-			COACH L			
RECORD	ALL	ACC	AT UM	ACC			
All games	17-4	6-3	108-53	47-32			
Home	11-1	4-0	59-20	27-13			
Away	3-3	1-3	33-24	20-19			
Neutral	3-0		16-9				
November	5-1		24-7	0.1			
December	6-0	5.2	21-9	0-1			
January Falance	5-3	5-3	23-14	21-14			
February March	1-0	1-0	21-14	20-14			
March April			<u>19-8</u> 0-1	6-3 0-2			
Vs. Top 10 opponents			4-8	3-7			
Vs. Top 25 opponents (includes Top 10)	3-1	1-1	11-21	6-16			
Vs. RV opponents (either or both polls)	1-0		9-2	3-0			
Vs. teams over .500 on game day	12-4	5-3	66-46	31-27			
Vs. teams under .500 on game day	2-0	1-0	27-6	12-5			
Vs. teams at .500 on game day	3-0		14-1	4-0			
While UM is in the Top 25	12-4	6-3	32-12	18-8			
While UM is RV (only)	5-0		19-4	4-1			
Leading at halftime	15-1	5-1	80-13	32-10			
Trailing at halftime	2-3	1-2	23-38	11-21			
Tied at halftime			5-2	3-1			
Single overtime	1-0		3-6	1-2			
Double overtime In overtime games (single+double)	1-0		3-1	2-1			
		6.0	6-7	3-3			
Leading with 2:00 left in regulation	16-1	6-0	98-7	43-3			
Trailing with 2:00 left in regulation	1-3	0-3	8-43	<u>3-28</u> 0-1			
Tied with 2:00 left in regulation			2-1	0-1			
UM shoots 50% or better from field	10-1	2-0	38-3	12-2			
UM shoots 40-49% from field	4-2	2-2	56-15	30-12			
UM shoots under 40% from field	3-1	2-1	14-35	5-18			
Opp. shoots 50% or better from field	1-2	0-2	6-15	2-9			
Opp. shoots 40-49% from field	7-2	2-1	47-25	23-15			
Opp. shoots under 40% from field	9-0	4-0	56-13	22-8			
UM shoots 70% or better from the line	15-3	5-2	69-27	27-17			
UM shoots less than 70% from the line	2-1	1-1	39-26	20-14			
UM makes more 3-point FGs	12-2	4-2	56-23	26-18			
UM makes fewer 3-point FGs	4-1	2-0	34-20	16-11			
3-point FGs are even	1-1	0-1	9-3	5-3			
Four or more Canes in double figures	10-2	2-1	51-11	20-8			
Three Canes score in double figures	5-1	3-1	41-22	21-9			
Two or less Canes score in double figures	2-1	1-1	16-20	6-15			
UM outrebounds opponent	12-1	2-1	73-18	27-12			
Opp. outrebounds UM	4-3	3-2	30-35	18-20			
Tied in rebounds	1-0	1-0	5-0	2-0			
UM records 10 or more steals	4-0	3-0	17-4	7-1			
UM records 15 or more assists	5-1	1-0	33-2	15-1			
UM commits less than 15 turnovers	16-4	6-3	96-46	42-28			
UM commits 15 or more turnovers	1-0		10-2	3-4			
UM commits less turnovers than opp.	11-3	6-2	63-23	29-12			
UM commits more turnovers than opp.	4-1	0-1	36-19	15-14			
Tied in turnovers	2-0		9-10	3-6			
UM scores 59 points or less	0-1	0-1	9-26	5-17			
UM scores between 60-69 points	3-2	2-2	30-17	15-7			
UM scores between 70-79 points	5-1	3-0	42-9	17-7			
UM scores between 80-89 points	5-0	1-0	18-1	6-1			
UM scores between 90-99 points	3-0		8-0	3-0			
UM scores 100 or more points	1-0		1-0	0-0			
Playing during the morning (11 a.m.)			1-0				
Playing during the afternoon	4-3	2-2	33-18	18-13			
Playing in the evening (5 p.m. or later)	13-1	4-1	73-34	29-19			
Games decided by three points or less	0-1		12-13	5-9			
Compared acided by four to 10 paints	2-1	1-1	31-21	16-15			
	2 1						
Games decided by four to 10 points Games decided by 11-19 points Games decided by more than 20 points	9-2	5-2	40-15	17-5			

UM SINCE THE ARRIVAL OF JIM LARRAÑAGA IN 2011

- 2013 ACC Regular Season Champions
- 2013 ACC Tournament Champions
- Ranked No. 2/2 Miami's program high Feb. 18, 2013
- No. 1 seed at 2013 ACC Tournament
- No. 2 seed in 2013 NCAA Tournament
- Won school record 29 games in 2013
- Won 15 ACC games in 2013
- 14-game win streak (tied 1946-47 and 2001-02) from Jan. 2 Feb. 19, 2013
- 13-0 start in 2013 conference play, topping school-best nine ACC victories, which was set in 2011-12
- Sophomore Shane Larkin selected No. 18 in the 2013 NBA Draft by Atlanta Hawks, then traded to Dallas Mavericks
- All six seniors from 2012-13 championship season earned academic degree from UM: Garrius Adams, Julian Gamble, Reggie Johnson, Kenny Kadji, Trey McKinney Jones, Durand Scott
- Defeated No. 1 Duke, 90-63, on Jan. 23, 2013 in Coral Gables
- Defeated Duke twice within 12 months, at both Cameron Indoor Stadium and the BankUnited Center
- First team to beat Duke and UNC by 20+ points in the same season since Maryland in '74-75 season
- First team to beat Duke and UNC by 25+ points since the start of ACC play in 1953
- Defeated three teams in The Triangle in the same season: UNC, Duke & NC State
- In 2012-13 defeated three teams in the Top 20 for the first time since joining the ACC the last time was in 1999-00
- Five home sellouts of 7,972 fans vs. Duke, Florida State, North Carolina, Virginia and Clemson
- Played in championship game of the NIT, against Stanford, in Madison Square Garden
- Only team to defeat 2015 National Champion Duke on their home court
- Snapped Duke's 19-game ACC home game winning streak at Cameron Indoor Stadium
- Ended Duke's 41-game home winning streak, the longest active streak in Division I

• Snapped Florida's 33-game home winning streak at the Stephen C. O'Connell Center, which was the third-longest in the country, behind 34 from both Duke and Stephen F. Austin

• Ended Florida's 25-game home non-conference winning streak at the Stephen C. O'Connell Center

• Miami's 90 points scored against Duke in 2015 were the most points scored by an unranked opponent in a regulation win in Cameron Indoor Stadium since NC State's 96 points on Feb. 23, 1983.

• Dealt Duke its last two regular-season losses by 16-or-more points: 27 (90-63) on Jan. 23, 2013 at Miami and 16 (90-74) on Jan. 13, 2015 at Duke

Handed Duke the most lopsided loss (16 points) an unranked visitor has handed to a ranked Blue Devil team in the ACC era
 Dealt Duke two of its five overall, and three ACC, losses by 16-plus points

- Scored 90 points against Duke twice
- In 2014-15, defeated 500-win coaches Mike Krzyzewski, Jim Boeheim and Billy Donovan
- Won at Cameron Indoor Stadium twice
- Defeated a pair of top-8 teams in the same season, both on the road: No. 6/7 Florida and No. 4 Duke
- Won two true road games against ranked opponents for the first time since 1998-99: No. 6/7 Florida and No. 4 Duke • First team to defeated Duke and Syracuse on the road in the same season since the 1983-84 season (UNC).

AWARDS

- 2013 Coach of the Year Jim Larrañaga
- 2013 Naismith Coach of the Year Jim Larrañaga
- 2013 ACC Coach of the Year Jim Larrañaga
- 2013 Henry Iba National Coach of the Year Jim Larrañaga
- 2013 Adolph Rupp Cup Coach of the Year Jim Larrañaga
- 2013 ACC Player of the Year (Coaches) Shane Larkin
- 2013 ACC Defensive Player of the Year Durand Scott

Nine All-ACC selections: Shane Larkin 1st team, Kenny Kadji 2nd team & 3rd team, Scott H.M. (twice), Rion Brown 3rd team, Tonye Jekiri H.M., Sheldon McClellan H.M., Angel Rodriguez H.M.

- Four All-ACC Defensive Team players: Shane Larkin, Durand Scott, Julian Gamble, Tonye Jekiri
- 2012 ACC All-Rookie Team Shane Larkin
- ACC All-Academic Team Raphael Akpejiori (2013), Davon Reed (2014, 2015)
- 2013 ACC Tournament MVP Shane Larkin
- Four ACC All-Tournament team nods:
- Shane Larkin (1st), Durand Scott (1st), Julian

Gamble (2nd), Trey McKinney Jones (2nd) • Seven ACC Player of the Week awards: Reggie Johnson (2012), Durand Scott (2012 & 2013), Shane Larkin (2013), Angel Rodriguez (2014) and Sheldon

- McClellan (2014).
- One ACC Rookie of the Week: Shane Larkin (2012)

 Two NIT All-Tournament Team selections: Sheldon McClellan, Davon Reed

- NABC Honors Court: Raphael Akpejiori
- ACC Academic Honor Roll: Raphael
- Akpejiori, Justin Heller, Donnavan Kirk

Victory	Date	Opponent	Score	School
50	02/10/88	Miami (Ohio)	65-59	Bowling Green
100	02/23/91	Kent State	84-57	Bowling Green
150	12/22/94	at Ohio State	59-50	Bowling Green
200	12/27/97	Northeastern	66-60	George Mason
250	12/20/00	Coastal Carolina	81-65	George Mason
300	12/02/03	East Carolina	76-65	George Mason
350	01/26/06	William & Mary	81-58	George Mason
400	02/27/08	William & Mary	68-59	George Mason
450	12/08/10	Loyola (Md.)	66-52	George Mason
500	01/05/12	at Georgia Tech	62-49	Miami
550	01/24/15	at Syracuse	66-62	Miami
100th wi	n at Miami	Co. of Charleston, 1	12/19/15	85-63

COACH JIM LARRAÑAGA

COACHING HONORS

2013 AP Coach of the Year
2013 Naismith Coach of the Year
2013 Henry Iba Coach of the Year
2006 Clair Bee Coach of the Year
2013 Adolph Rupp Cup Coach of the Year
2013 NABC All-District II Coach
2013 USBWA District IV Coach of the Year
2013 ACC Coach of the Year
2001 & 1999 CAA Coach of the Year
1997 MAC Coach of the Year
Six NCAA tournament appearances: 2013, 2011, 2008, 2006, 2001, 1999
Eight postseason NIT appearances: 2015, 2012, 2009, 2004, 2002, 1997,
1991, 1990
Nine 20-win seasons

NOTABLE COLLEGE PLAYERS COACHED

- Shane Larkin (Miami) ACC Player of the Year, ACC Tournament MVP, USBWA All-District, Sporting News All-American, finalist for Cousy, Naismith & Wooden awards, All-ACC First Team and All-ACC Defensive Team
- Durand Scott (Miami) ACC Defensive Player of the Year, ACC Tournament First Team, All-ACC Third Team
- George Evans (George Mason) Three-time CAA Player of the Year, CAA Rookie of the Year, three-time CAA Defensive Player of the Year, three-time CAA All-Defensive Team
- Antonio Daniels (Bowling Green) MAC Player of the Year, MAC Freshman of the Year

STUDENT-ATHLETE HONORS

Three All-America players

- Nine All-Atlantic Coast Conference selections
- Four ACC All-Tournament team selections
- Four coaches and three media ACC All-Defensive Team selections
- 28 All-Colonial Athletic Association conference selections Nine CAA All-Defensive Team selections
- Eight CAA All-Rookie Team selections
- Eight CAA All-Rookie leam selection
- Three Dean Ehlers Award winners given to the CAA player who best meets the criteria of academic achievement, leadership and community service.
- 12 All-MAC Conference selections

Two MAC Freshman of the Year selections

- Four MAC All-Freshman Team selections
- Two NIT All-Tournament Team selections

One NABC Honors Court selection Three ACC Academic Honor Roll student-athletes

NBA PLAYERS COACHED

Lance Blanks	Frank Booker	Rick Carlisle
Antonio Daniels	Jeff Jones	Andrew Kennedy
Jeff Lamp	Shane Larkin	Lewis Latimore
Jason Miskiri	Olden Polynice	Lee Raker
Ralph Sampson	Tom Sheehey	Clinton Venable
Othell Wilson	Ricky Wilson	

WINNINGEST ACTIVE COACHES VS. MAJOR SCHOOLS

-as of	-as of Nov. 2015				
Rank		vs. Major Schools			
1	Mike Krzyzewski, Duke	1,018			
2	Jim Boeheim, Syracuse	966			
3	Roy Williams, North Carolina	750			
4	Rick Pitino, Louisville	720			
5	Cliff Ellis, Coastal Carolina	694			
6	Bob Huggins, West Virginia	693			
7	John Calipari, Kentucky	635			
8	Rick Barnes, Tennessee	604			
9	Lon Kruger, Oklahoma	561			
10	Bill Self, Kansas	559			
11	Tubby Smith, Texas Tech	538			
<u>12 Tie</u>	Jim Larrañaga, Miami	533			
12 Tie	Dana Altman, Oregon	533			
14	John Beilein, Michigan	459			
15	Kelvin Sampson, Houston	438			

LARRAÑAGA YEAR-BY-YEAR

.....

		Overall	Confei	rence	Post
Year	School	W-L	W-L	Finis	sh Season
1977-78	American International	14-13			
1978-79	American International	13-13			
1986-87	Bowling Green	15-14	10-6	3	
1987-88	Bowling Green	12-16	7-9	t-5	
1988-89	Bowling Green	13-15	6-10	t-6	
1989-90	Bowling Green	18-11	9-7	t-3	NIT 0-1
1990-91	Bowling Green	17-13	9-7	t-4	NIT 0-1
1991-92	Bowling Green	14-15	8-8	5	
1992-93	Bowling Green	11-16	8-10	t-6	
1993-94	Bowling Green	18-10	12-6	t-2	
1994-95	Bowling Green	16-11	10-8	t-5	
1995-96	Bowling Green	14-13	9-9	t-6	
1996-97	Bowling Green	22-10	13-5	t-1	NIT 0-1
1997-98	George Mason	9-18	6-10	6	
1998-99	George Mason	19-11	13-3	1	NCAA 0-1
1999-00	George Mason	19-11	12-4	t-1	
2000-01	George Mason	18-12	11-5	3	NCAA 0-1
2001-02	George Mason	19-10	13-5	2	NIT 0-1
2002-03	George Mason	16-12	11-7	4	
2003-04	George Mason	23-10	12-6	3	NIT 2-1
2004-05	George Mason	16-13	10-8	6	
2005-06	George Mason	27-8	15-3	t-1	NCAA 4-1
2006-07	George Mason	18-15	9-9	5	
2007-08	George Mason	23-11	12-6	2	NCAA 0-1
2008-09	George Mason	22-11	13-5	2	NIT 0-1
2009-10	George Mason	17-15	12-6	4	CIT 0-1
2010-11	George Mason	27-7	16-2	1	NCAA 1-1
2011-12	Miami	20-13	9-7	t-4	NIT 1-1
2012-13	Miami	29-7	15-3	1	NCAA 2-1
2013-14	Miami	17-16	7-11	10	
2014-15	Miami	25-13	10-8	6	NIT 4-1
2015-16	Miami	17-4	6-3		
	Overall	578-387	313-19	96	14-15

WINNINGEST COACHES

All-Time - as of Nov. 2015

All-	Time -as of Nov. 20	
		Wins
1	Mike Krzyzewski	1018
2	Jim Boeheim	966
3 4	Bob Knight	902
4 5	Dean Smith	879 876
5 6	Adolph Rupp Jim Calhoun	873
o 7	Jim Phelan	875 830
8	Eddie Sutton	806
9	Lefty Driesell	786
10	Lute Olson	780
11	Lou Henson	779
12	Cliff Ellis	770
13	Bob Huggins	765
14	Ed Diddle	759
15	Henry Iba	755
16	Roy Williams	750
17	Phog Allen	746
18	Rollie Massimino	745
19	John Chaney	741
20	Bo Ryan	740
21	Jerry Tarkanian	729
22	Norm Stewart	729
23	Ray Meyer	724
24	Rick Pitino	722
25	Don Haskins	719
26	Rick Byrd	711
27	Jerry Slocum	699
28	Mike Montgomery	677
29 30	Denny Crum Gary Williams	675
30 31	John Wooden	668 664
32	Larry Hunter	664
33	Ralph Miller	657
34	Tom Penders	649
35	Gene Bartow	647
36	John Beilein	642
37	Billy Tubbs	641
38	Homer Drew	640
39	Marv Harshman	637
40	Hugh Durham	633
41	Norm Sloan	624
42	Stew Morrill	620
43	Ben Braun	615
44	Rick Barnes	604
45	Slats Gill	599
46	Tom Davis	598
47	Abe Lemons	597
48	John Thompson	596
49 50	John Calipari	593 592
50 51	Guy Lewis Bobby Cremins	592 579
52	Pat Douglass	573
53	Eldon Miller	568
55 54	Davey Whitney	566
55	Gale Catlett	565
56	Gary Colson	563
<u>T57</u>	Jim Larrañaga	561
T57	Lon Kruger	561
59	John Kresse	560
60	Bill Self	559
61	Tony Hinkle	558
62	Glenn Wilkes	551

GAME 22 | at GEORGIA TECH - Page 10

Points

OPPONENT LOWS

49, at La Salle, 12/22

47, at Virginia, 1/12 29.8, at La Salle, 12/22 1, vs. Florida, 12/8 7, at Virginia, 1/12 4, vs. Notre Dame, 2/3 8, vs. Notre Dame, 2/3 24, at La Salle, 12/22 5, vs. Princeton, 12/29 1 (2x) last at Virginia, 1/12 0 (2x) last vs. Duke, 1/25 5, vs. Charlotte, 12/5 7 (2x) last vs. Duke, 1/25 1, vs. Northeastern, 11/27

21 (1st), vs. Charlotte, 12/5 17, at La Salle, 12/22

MIAMI HIGHS		OPPONENT HIGHS	
Points	105, vs. Mississippi State 11/19	Points	85, at NC State, 1/30
Points/Half	59 (1st), vs. Mississippi State 11/19	Points/Half	50, vs. Louisiana 11/16
Field Goals Made	34 (2x) last at La Salle, 12/22	Field Goals Made	31, vs. Notre Dame, 2/3
Field Goal Att.	64 (2x) last vs. Wake Forest, 1/23	Field Goal Att.	67 (2x) last vs. Notre Dame, 2/3
Field Goal Pct.	56.7, vs. Mississippi State 11/19	Field Goal Pct.	50.9, at NC State, 1/30
3-Point FG Made	12, vs. Louisiana 11/16	3-Point FG Made	12, vs. Northeastern, 11/27
3-Point FG Att.	31, vs. UTRGV 11/13	3-Point FG Att.	24, at La Salle, 12/22
Free Throws Made	28, vs. Mississippi State 11/19	Free Throws Made	26, at NC State, 1/30
Free Throw Att.	38, vs. Mississippi State 11/19	Free Throw Att.	31, at NC State, 1/30
Rebounds	51, at La Salle, 12/22	Rebounds	41 (2x) last at NC State, 1/30
Assists	24, vs. Duke, 1/25	Assists	15, at Clemson, 1/16
Steals	12 (2x) last vs. Wake Forest, 1/23	Steals	13, vs. College of Charleston, 12/19
Blocks	7 (4x) last vs. Duke, 1/25	Blocks	5 (3x) last vs. Notre Dame, 2/3
Turnovers	17, vs. College of Charleston, 12/19	Turnovers	19, vs. Syracuse, 1/2
Bench Points	50, vs. Mississippi State 11/19	Bench Points	25 (3x) last vs. Charlotte, 12/5
Victory Margin	46, at La Salle, 12/22	Victory Margin	16, at NC State, 1/30

2/3	Field Goal Att.	50, at Virginia, 1/12	Field Goal Att.
1/30	Field Goal Pct.	34.6, vs. Syracuse, 1/2	Field Goal Pct.
1/27	3-Point FG Made	2, at Boston College, 1/20	3-Point FG Made
2/22	3-Point FG Att.	10, at Boston College, 1/20	3-Point FG Att.
1/30	Free Throws Made	7, vs. Northeastern, 11/27	Free Throws Made
1/30	Free Throw Att.	9, vs. Northeastern, 11/27	Free Throw Att.
1/30	Rebounds	23, at NC State, 1/30	Rebounds
1/16	Assists	8 (2x) last at Virginia, 1/12	Assists
2/19	Steals	2, vs. Princeton, 12/29	Steals
2/3	Blocks	0, vs UTRGV 11/13	Blocks
1/2	Turnovers	7 (2x) last vs. Duke, 1/25	Turnovers
12/5	Bench Points	3, vs. Florida, 12/8	Bench Points
1/30	Victory Margin	5, at Nebraska, 12/1	Victory Margin
	-		

58, at Virginia, 1/12

17 (1st), vs. Syracuse, 1/2 18, vs. Syracuse, 1/2 Field Goals Made

MIAMI INDIVIDUAL HIGHS

MIAMI INDIVIDUAL IIIMID		1.
Points	27, Sheldon McClellan, vs. Utah 11/20	I
Field Goals Made	10, Sheldon McClellan, vs. Utah 11/20	Ī
Field Goal Attempts	14, Sheldon McClellan, at NC State, 1/30	I
3-Point FG Made	4 (3x), last Ivan Cruz Uceda, at La Salle, 12/22	
3-Point FG Attempts	9, Sheldon McClellan, at NC State, 1/30	
Free Throws Made	12, Sheldon McClellan, vs. Syracuse, 1/2	I
Free Throw Attempts	14, Sheldon McClellan, vs. Syracuse, 1/2	I
Rebounds	17, Tonye Jekiri, at Boston College, 1/20	I
Assists	11, Angel Rodriguez, vs. Duke, 1/25	1
Blocks	5, Tonye Jekiri, vs. Northeastern, 11/27	Ī

OPPONENT INDIVIDUAL HIGHS

MIAMI LOWS

Points

Points/Half Field Goals Made

	OPPONENT INDIVIDUAL HIGHS	
0	Points	30, Cat Barber, at NC State, 1/30
0	Field Goals Made	11, Shavon Shields, at Nebraska, 12/1
0	Field Goal Attempts	25, Shavon Shields, at Nebraska, 12/1
2	3-Point FG Made	5 (3x) last Malachi Richardson, Syracuse, 1/2
D	3-Point FG Attempts	10 Quincy Ford, vs. Northeastern, 11/27
	Free Throws Made	11, David Walker, vs. Northeastern, 11/27
2	Free Throw Attempts	12, David Walker, vs. Northeastern, 11/27
D	Rebounds	13, Shawn Long, vs. Louisiana, 11/16
5	Assists	8 (2x) last Eli Carter, at Boston College, 1/20
7	Blocks	4, Jake Hammond, at Nebraska, 12/1

THE LAST TIME ...

Player Had a Double-Double

Angel Rodriguez (13 pts, 11 ast) vs. Duke, 1/25/16 Miami Opponent Brandon Ingram (19 pts, 10 reb) vs. Duke, 1/25/16

Player Had a Triple-Double

Miami Anthony King (11 pts, 10 reb, 13 blks) vs. Florida Atlantic, 11/29/04 Opponent Brendan Haywood (18 pts, 14 reb, 10 blks), North Carolina, 12/4/00

Two Players Had Double-Doubles

Reggie Johnson (22 pts, 11 rebs) & Kenny Kadji (12 pts, 12 rebs), vs. Stetson, 11/9/12 Miami Brice Johnson (22 pts, 11 rebs) & J.P. Tokoto (10 pts, 10 rebs), North Carolina, 2/28/15 Opponent

Team Scored 100 Points

105 vs. Mississippi State, 11/19/15 Miami 105, North Carolina, 1/31/07 Opponent

Team Scored 50 Points in a Half

55 (2nd half) at La Salle, 12/22/15 Miami Opponent 50 (2nd half) vs. Louisiana, 11/16/15

Team Shot 50 Percent in Both Halves

.630 (17-27) / .500 (31-55) vs. Notre Dame, 2/3/16 Miami .563 (9-16) / .520 (13-25) at Florida State, 2/1/15 Opponent

Team Shot 60 Percent in a Half

Miami .630 (17-27), first half, vs. Notre Dame, 2/3/16 .611 (11-18), second half, at Virginia, 1/12/16 Opponent

Team Shot 70 Percent in a Half

Miami .739 (17-23), first half, at Florida State, 2/13/13

Team Shot 60 Percent in a Game .638 (30-47), at Florida State, 2/13/13 Miami Opponent .622 (23-37), Clemson, 12/21/08

Team Shot Less Than 30 Percent in a Game

Miami .293 (12-41), vs. Eastern Kentucky, 12/19/14 Opponent .298 (9-19), at La Salle, 12/22/15

THE LAST TIME A MIAMI FRESHMAN ...

	REJIIMAN
Scored 26+ Points:	Durand Scott, 29, vs. North Carolina, 3/02/10
Scored 20-25 Points:	Deandre Burnett, 21, vs. Green Bay, 12/6/14
Perfect from Field (5+ att):	Reggie Johnson (RS), 8-of-8, vs. Wake Forest, 3/11/10
Perfect from 3-Point (3+ att)	: Anthony Lawrence, 4-of-4, vs. Notre Dame, 2/3/16
10+ Rebounds:	Reggie Johnson (RS), 12, vs. Virginia Tech, 03/12/10
10+ Assists:	Durand Scott, 10, vs. North Carolina Central, 11/14/09
5-9 Assists:	Ja'Quan Newton, 5, at Notre Dame, 1/17/15
5+ Steals:	Shane Larkin, 6, vs. North Carolina, 01/10/12
4+ Blocks:	Raphael Akpejiori, 4, McNeese State, 11/24/10
Double-Double:	Julian Gamble (RS), 13 points, 13 rebounds, North Florida, 12/31/08

Player Scored 30 Points

Sheldon McClellan (31), at Charlotte, 11/25/14 Miami Opponent Cat Barber (30), at NC State, 1/30/16

Player Scored 35 Points

Miami	Jack McClinton (35) vs. North Carolina, 3/15/09
Opponent	Xavier Rathan-Mayes (35) Florida State, 2/25/15

Player Scored 40 Points

Miami	Darius Rice (43) vs. Connecticut, 1/20/03
Opponent	Sean Singletary (41), Virginia, 3/1/08

Two Players Scored 20 Points

Miami	Sheldon McClellan (27), Ionye Jekiri (20), Utah, 11/20/15
Opponent	David Walker (21), Quincy Ford (24), Northeastern, 11/27/15

Three Players Scored 20 Points

Miami	Dwayne Colins (23), Brian Asbury (21), Jack McClinton (20) vs. Virginia Tech, 1/25/09
Opponent	Travis Mays (40), Alvin Heggs (22), Lance Blanks (21), Texas, 2/22/89

Five (not 5+) Players Scored in Double Figures

Miami	Anthony Lawrence, Jr. (18), Sheldon McClellan (12), Angel Rodriguez (12),
	Ja'Quan Newton (12), Kamari Murphy (11) vs. Notre Dame, 2/3/16
Opponent	Shawn Long (21), Jay Wright (13), Kasey Shepherd (12),
••	Bryce Washington (11), Devonta Walker (11) vs. Louisiana 11/16/15

Six (not 6+) Players Scored in Double Figures Miami Davon Reed (19), Angel Rodriguez (18), Sheldon McClellan (16), Ivan Cruz Uceda (13), Anthony Lawrence (12), Ja'Quan Newton (11) vs. Louisiana 11/16/15

Seven+ Players Scored in Double Figures

Sheldon McClellan (18), Ja'Quan Newton (15), James Palmer (14), Ebuka Izundu (11) Miami Angel Rodriguez (11), Ivan Cruz Uceda (10), Anthony Lawrence Jr. (10) vs. Mississippi State 11/19/15

Player Grabbed 15 Rebounds

Miami	Tonye Jekiri (15) at Louisville, 2/21/15
Opponent	Jahlil Okafor (15), at Duke, 1/13/15

Two Players Grabbed 10 Rebounds

Miami	Tonye Jekiri (14), Kamari Murphy (10), at La Salle, 12/22/15	
Opponent	Tyler Roberson (11), Tyler Lydon (10), Syracuse, 1/2/16	

Three Players Grabbed 10 Rebounds

Miami Mark Richardson (11), Eric Brown (10), Joe Wylie (10) vs. FIU, 3/6/89 Opponent Matt Harpring (12), Dion Glover (10), Michael Maddox (10), Georgia Tech, 12/2/7/97

Player Had 10 Assists

Miami	Angel Rodriguez (11), vs. Duke, 1/25/16
Opponent	Kris Dunn (13), Providence, 12/22/14

Player Had 10 Blocks

Miami	Anthony King (10) vs. Florida Atlantic, 11/29/04
Opponent	Jarvis Varnado (10), Mississippi State, 12/13/07

GAME 22 | at GEORGIA TECH - Page 11

Official Basketball Box Score -- Game Totals -- Final Statistics UTRGV vs Miami 11-13-15 7:02 p.m. at BankUnited Center | Coral Gables, Fla. UTRGV 59 • 0-1 3-Ptr Rebounds Total TP FG-FGA FG-FGA FT-FTA Off Def Tot PF A TO Blk Stl Min Player 0 Thompson,JJ 30 1-5 03 1-3 2-2 0 1 1 3 5 1 5 4 0 1 1 0 1 20 Dixon Nick 0-7 0-2 1-2 1 3 4 1 19 Kimasa,Dan 0-0 0-0 5 25 23 5-11 0 5 3 4 4 1 0 0 0 1 0 3-4 1-5 1-2 7-14 24 Hines Shaquille 1-1 3 3 6 18 1 24 Slaughter,Dakota Osborne,Everett 2-7 2-3 0-0 2-2 2 1 5 7 0 0 28 17 35 01 3 1 0 0 0-0 0-0 2 0 Jones Walter 1-1 0-2 0 0 0 3 3 0 0 0 0 0 8 05 32 Rwabigwi,Adonis 0-1 0-0 0 3 3 2 0 15 44 Ikuenobe, Chistopher 0-0 0-0 2-3 0 1 1 2 9 0 1 0 0 4 55 Green,Antonio 4-6 1-3 0-0 0 4 4 3 0 0 30 Team Totals 1 6 6 28 34 26 15 22-55 7-19 8-12 59 9 4 200 1 FG % 1st Half: 8-27 3FG % 1st Half: 3-10 FT % 1st Half: 1-2 2nd half: 14-28 2nd half: 4-9 2nd half: 7-10 50.0% 44.4% 70.0% Game: Game: Game: 29.6% 22-55 Deadbai Rebound 30.0% 50.0% 7-19 8-12 36.8% 66.7% Miami 86 • 1-0 Total 3-Ptr Rebounds FG-FGA FG-FGA FT-FTA Off Def Tot PF TP A TO Blk Stl Min Player ## Davon Reed Sheldon McClellan 14 18 0-4 2-4 6-9 4-4 0 1 0 1 24 4-11 3 3 0 0 6-10 3 29 10 1 Angel Rodriguez Tonye Jekiri 2-10 1-7 0-1 3-4 2 5 7 0 1 0 32 13 23 1 2 2-5 0-1 2 10 12 3 1 0 28 33 Ivan CruzUceda 5-9 4-7 2-2 6 7 2 16 0 26 õ Ja'Quan Newton 3-6 0-1 5-7 0 2 2 2 6 0 0 11 1 3 23 0-0 2-4 0-0 1-2 03 Anthony Lawrence James Palmer 0-1 3-7 1-2 0 5 1 1 0 6 23 2 0 3 0 0 0 2 1 0 12 3-4 11 0 Ebuka Izundu 0-0 0-0 0 0 0 0 0 0 0 0 0 15 20 Mike Robinson 1-2 0-0 3 0 3 35 Chris Stowell 0-1 0-1 0-0 0 0 0 0 0 0 0 0 0 2 Team 6 0 6 10-31 24-33 16 14 6 200 Totals 26-62 15 30 45 86 8 0
 FG % 1st Half:
 8-29
 27.6%

 3FG % 1st Half:
 1-12
 8.3%

 FT % 1st Half:
 11-12
 91.7%
 2nd half: 18-33 2nd half: 9-19 2nd half: 13-21 54.5% 47.4% 61.9% Game: Game: Game: 41.9% 32.3% 72.7% 26-62 Rebounds 10-31 24-33 Officials: Clarence Armstrong, Tim Eberole, Bob Testa Technical fouls: UTRGV-None. Miami-None. Attendance: 6607 Score by periods
 1st
 2nd
 Total

 20
 39
 59

 28
 58
 86
 2nd Chance 4 17 Off T/O 3 14 Break 5 11 Paint 14 28 Bench 20 26 Points UTRGV Miami Last FG - UTRGV 2nd-01:25, UM 2nd-02:58. Largest lead - UTRGV by 3 1st-18:22, UM by 32 2nd-02:02. UTRGV led for 04:59. UM led for 33:25. Game was tied for 01:36 Score tied - 3 times. Lead changed - 3 times. Official Basketball Box Score -- Game Totals -- Final Statistics Miami vs Mississippi State 11/19/15 6:00 PM AT at Coliseo Roberto Clemente (San Juan, PR) Miami 105 • 3-0 Total 3-Ptr Rebounds FG-FGA FG-FGA FT-FTA Off Def Tot PF TP Player A TO Blk Stl Min 2-3 0-0 4-6 3-5 0 Ivan CruzUceda 10 0-0 0 3 0 33 6 6 7 10 6 1 22 3 23 Tonve Jekiri с 2-2 3 8 3 1 0 18 Davon Reed Sheldon McClellan 5-5 6-6 2 0 18 32 1-1 2-3 0 3 0 3 0 4 1 0 0 0 2 05 g a 5-10 4 10 18 Angel Rodriguez Ja'Quan Newton 4-6 2-3 0-2 1-2 3 2 3 2 11 5 5 2 0 0 24 13 00 2 5-10 5-8 0 2 24 0 0-2 2-3 0-0 0-0 03 Anthony Lawrence 3-7 4-6 2 4 2 7 0 3 10 2 1 0 0 2 22 6-9 James Palmer 0-2 0 2 14 0 0 0 21 0 0 1 0 0 0 0 Ebuka Izundu 3-5 0-0 5-7 0-0 5 0 2 0 11 0 0 0 0 0 15 2 15 20 Mike Robinson Chris Stowell 0-0 0-0 0-0 0 0 0 2 0 1 35 Team 13 34-60 9-17 28-38 28 20 105 20 200 41 2nd half: 14-28 50.0% FG % 1st Half: 20-32 62.5% Game: 34-60 56.7% Deadball 3FG % 1st Half: 7-13 53.8% FT % 1st Half: 12-17 70.6% 2nd half: 2-4 2nd half: 16-21 50.0% 76.2% Game: Game: 9-17 52.9% Rebounds 28-38 73.7% Utah 66 • 3-1 Mississippi State 79 • 1-2 Total 3-Ptr Rebounds
 FG-FGA
 FG-FGA
 FT-FTA
 Off
 Def
 Tot
 PF

 10-15
 0-0
 0-0
 2
 3
 5
 4
 тр Player A TO Blk Stl Min Plave LOVERIDGE, Jordan KUZMA, Kyle Gavin Ware 4 4 3 20 21 35 0 29 20 1 1 0 29 0 27 01 Fred Thomas 0-5 0-4 0-0 0 4 4 0 0 1 0 g I.J. Ready Travis Daniels 3-8 1-3 2-4 0-0 9 5 4 5 0 2 2 2 42 POELTL, Jakob 0 1 3 26 g TAYLOR, Brandon BONAM, Lorenzo CHAPMAN, Brekkott 11 1-2 1-2 2-2 3 3 3 2-6 2 0 23 a 1 25 Craig Sword Johnny Zuppardo 6-12 7-9 3 1 20 4 1 28 15 32 04 1 0 2-3 0-0 0 0 9 00 6 0 1 WRIGHT, Isaiah 0-1 4-8 0-0 1-2 0 1 3 0 11 Q. Weatherspoon 2-6 2 4 4 2 1 16 3 3 2 1 1 0 TUCKER, Dakarai Malik Newman 5-10 0 3 3 15 27 REYES, Chris 20 0 0 0 0 22 Fallou Ndoye 0-1 0-0 0-0 1 1 0 0 11 25 OGBE Kenneth 0 24 Jett Jobe 0-0 0-0 0-0 0 1 0 0 0 2 BEALER, Gabe
 MONTGOMERY, Austin Team <u>1</u> 9 30-66 9-22 10-15 27 29 79 14 13 5 3 200 Totals 18 Team Totals FG % 1st Half: 13-31 3FG % 1st Half: 4-10 FT % 1st Half: 5-6
 41.9%
 2nd half:
 17-35
 48.6%

 40.0%
 2nd half:
 5-12
 41.7%

 83.3%
 2nd half:
 5-9
 55.6%
 Game: 30-66 Game: 9-22 Game: 10-15 Deadball Rebounds 4 9-22 10-15 40.9% 66.7% FG % 1st Half: 11-20 3FG % 1st Half: 5-11 FT % 1st Half: 5-7 55.0% 45.5% 71.4% Officials: Joe DeRosa, Kipp Kissinger, Antinio Petty Technical fouls: Miami-Ivan CruzUceda; Ja'Quan Newton. Mississippi State-J.J. Ready. Altendance: 1947 Game 3 of the Ninth Annual Puerto Rico Tip-Off Tournament Officials: Pat Adams, Rob Groover, Olandis Poole Technical fouls: Miami-None. Utah-TEAM. Attendance: 2001 Game 8 of the Ninth Annual Puerto Rico Tip-Off Score by periods 1st 2nd Total Off T/O 26 10 1st 2nd Total 2nd Score by periods Paint 46 32 Chance 17 5
 59
 46
 105

 35
 44
 79
 Points UM MS Break 8 Bench 50 25 Miami Miami Mississippi State Utah Score tied - 2 times. Lead changed - 1 time.

Last FG - UM 2nd-00:38, MS 2nd-00:53. Largest lead - UM by 31 2nd-02:39, MS by 2 1st-19:43. UM led for 37:52. MS led for 00:22. Game was tied for 01:46.

Official Basketball Box Score -- Game Totals -- Final Statistics Louisiana vs Miami 11-16-15 7 p.m. at BankUnited Center | Coral Gables, Fla.

Lo	uisiana 77 • 1-1													
			Total	3-Ptr		Reb	ounds							
##	Player		FG-FGA	FG-FGA		Off [TP	Α	TO	Blk	Stl	Min
21	Long, Shawn	f	9-17	0-2	3-8	6	7 1		21	1	4	2	1	33
32	Washington, Bryce	f	5-10	1-5	0-0	2		2 2	11	2	2	0	0	25
01	Wright, Jay	g	4-9	1-2	4-7	0		2	13	8	1	0	2	30
13	Register, Hayward	g	1-2	1-2	2-3	0		1 1	5	0	1	0	0	11
22	Stove, Johnathan	g	0-1	0-0	2-2	0		3 3	2	1	2	0	1	22
00	Walker, Devonta		5-7 0-3	0-0	1-2	3		5 4	11	0	1	1	0	15 7
03	Wooten, Tyrone Wronkoski, Steven		1-3	0-1	0-0	1		2 2	2	0	1	0	0	17
05	Shepherd, Kasey		4-9	2-5	2-2	1		3 2	12	2	1	0	3	22
15	Edgman, Jay		0-2	0-1	0-0	0		1 1	0	0	0	0	0	14
23	Williams, Tiremone		0-0	0-0	0-0	0	0 1	0 1	0	0	0	0	0	4
	Team					4	1	5						
	Totals		29-63	5-20	14-24	18	20 3	3 23	77	14	13	3	7	200
	FG % 1st Half: 10-24 41.79	6 2n	d half: 19	-39 48.	7% Ga	me: 2	9-63	46.0%					1	Deadball
	FG % 1st Half: 2-9 22.2%	6 2n	d half: 3	-11 27.	3% Ga	me: 5	5-20	25.0%						ebounds
	FT % 1st Half: 5-9 55.6%	6 2n	d half: 9	-15 60.	0% Ga	me: 14	4-24	58.3%						5
м	ami 93 • 2-0													
IVII	ann 55 - 2-0		Total	3-Ptr		Reh	ounds							
##	Player	1		FG-FGA	FT-FTA			t PF	TP	A	то	Blk	Stl	Min
33	Ivan CruzUceda	f	5-7	3-5	0-0	0		3 3	13	0	0	0	0	29
23	Tonye Jekiri	c	2-6	0-1	0-0	1		4 4	4	1	2	0	0	23
05	Davon Reed	g	6-8	4-5	3-4	0		4 3	. 19	1	2	1	1	32
10	Sheldon McClellan	g	6-9	2-4	2-3	2	3	5 2	16	2	1	1	3	34
13	Angel Rodriguez	g	4-11	2-6	8-11	3	2	5 3	18	4	2	1	0	31
00	Ja'Quan Newton		5-6	0-0	1-2	0	0	1 1	11	5	2	0	0	15
03	Anthony Lawrence		3-6	1-2	5-6	2		3 3	12	4	1	1	2	25
12	James Palmer		0-2	0-0	0-0	1		2 1	0	0	0	0	0	11
15	Ebuka Izundu		0-0	0-0	0-0	0		0 0	0	0	0	0	0	0+
_	Team		04.55	40.00	40.07	1		2			4.0			
	Totals		31-55	12-23	19-27	10	21 3	1 20	93	17	10	4	6	200
	FG % 1st Half: 16-30 53.3%			5-25 60.			1-55	56.4%						Deadball
3	FG % 1st Half: 6-14 42.9% FT % 1st Half: 5-6 83.3%			-9 66. -21 66.			2-23 9-27	52.2% 70.4%					F	ebounds 2
	F1 /6 ISLHall. 5=0 03.37	0 211	u naii. 14	-21 00.	770 Ga	ine. is	5=21	/0.4/0						-
	cials: Tim Nestor, Raymond Styc													
	hnical fouls: Louisiana-None. Mi ndance: 5965	ami-No	ne.											
Alle	108106. 3303													
	ore by periods	1st		otal			Delate	In			2nd	Fa		Derek
	lisiana	27		77			Points UL-L	Pair 42	t T/		Chanc 21	e Bre		Bench 25
Mia	imi	43	50	93			UM	22	1	8	6	4	1	23
Last	FG - UL-L 2nd-01:17, UM 2nd-02:1	5.							Score ti	ed - 2	times.			
	est lead - UL-L by 3 1st-19:35, UM b								Lead ch	anged	- 1 tin	ne.		
UL-L	. led for 01:21. UM led for 37:33. Ga	me was	tied for 01:0	JG.										
	(Official	Basketbal	Box Scor			Final	Statisti	CS					
	11	120/15	7.00 DM A		ni vs Utal		nto (Com	luon						
	11	/20/15	/:00 PM A	T at Colise	o Roberto	Ciemer	nte (Sar	Juan,	PR)					
	/iami 90 • 4-0													
-			Total	3-Ptr		Rebo	ounds							
#	# Player		FG-FGA	FG-FGA	FT-FTA	Off D	Def To	PF	TP	А	то і	Blk \$	Stl	Min
3		f	1-4	1-3	0-0	1	1 2	-	3	0	1	0	0	18
2		с	8-10	0-0	4-5	5	7 12		20	1	1	1	1	32
0		g	2-6	0-1	2-4	0	4 4		6	1	1	0	1	23
1		g	10-12	3-5	4-4	0	4 4		27	0	1	0	1	29
1	3 Angel Rodriguez	g	3-8	1-3	4-4	0	2 2	2	11	4	1	0	3	25
0		a	1-8	0-0	3-4	0	1 1		5	1	1	0	1	22

00	ou quai nomon		1 10	00	0 -					~			0		~~
03	Anthony Lawrence	9	0-1	0-1	0-0	0	0	0	2	0	2	0	0	0	14
12	James Palmer		2-2	2-2	0-0	0	1	1	1	6	2	1	0	0	15
15	Ebuka Izundu		1-1	0-0	2-4	1	2	3	0	4	1	0	0	0	3
20	Mike Robinson		2-2	2-2	0-0	0	0	0	1	6	0	0	0	0	1
21	Kamari Murphy		1-4	0-0	0-0	1	0	1	2	2	1	0	0	1	17
35	Chris Stowell		0-0	0-0	0-0	0	0	0	0	0	0	0	0	0	1
	Team					2	2	4							
	Totals		31-58	9-17	19-25	10	24	34	17	90	13	7	1	8	200
3	FG % 1st Half: 16-27 FG % 1st Half: 4-7 FT % 1st Half: 10-13	57.1%	2nd half: 5	5-31 48.4 -10 50.4 -12 75.4	0% Ga		31-58 9-17 19-25	5	3.4% 2.9% 6.0%						Deadball Rebounds 2

Total 3-Ptr Rebounds FG-FGA FG-FGA FT-FTA Off Def Tot PF TP A TO BIK Stl Min 6-8 4-6 18 0 1 3 0 0 32 15 3 1 3 0 0 0-3 0-3 0-0 0 0-0 1-5 1-1 4 6 4 4 3 3 0 0 0 1 0 0 7-11 2-4 2 16 1 1 25 2 2-8 4-6 0-3 1 4 0 1 3 0 4 0 0 0-0 0 2 0 5 9 4 35 29 0-1 0-2 4-4 0 3 19 16 9 12 3-3 0-2 2-2 0-1 0-0 0 2 2 2 8 0 0 1 0 0 0-0 0 0 0 0 2-3 0-1 0-0 0-0 0-0 0-1 0-0 0-0 3 4 2 0 0 1 0 0 0 0 0 2-2 6 0 3 0 0 0 3 3 2 0-0 0 2 0 0 0 0 0 0 1 0 0 0-0 0-0 0 0 1 200 24-48 8-21 10-15 4 21 25 21 66 11 16 2nd half: 13-28 2nd half: 3-10 2nd half: 5-8 46.4% 30.0% 62.5% Game: Game: Game: 24-48 8-21 10-15 50.0% 38.1% 66.7% Deadball Rebounds

 46
 44
 90

 32
 34
 66
 Last FG - UM 2nd-00:29, UTAH 2nd-00:17. Largest lead - UM by 27 2nd-00:29, UTAH None. UM led for 39:23. UTAH led for 00:00. Game was tied for 00:37

2nd Chance 10 5 Off T/O 23 Fast Break 6 Bench 23 18 Paint 32 26 UM Score tied - 0 times. Lead changed - 0 times

GAME 22 | at GEORGIA TECH - Page 12

Total 3-Ptr Rebounds FG-FGA FG-FGA FT-FTA Off Def Tot PF TP A TO Blk Stl Min

Official Basketball Box Score -- Game Totals -- Final Statistics Butler vs Miami 11-22-15 7:30 PM AT at Coliseo Roberto Clemente (San Juan, PR)

Butler 75 • 3-1				11-27-1	154
Buller ro o-r	Total	3-Ptr	Rebounds	Northeastern 78 • 4-1	
## Player	FG-FGA	FG-FGA FT-FTA	Off Def Tot PF TP A TO Blk Stl Min		
04 WIDEMAN, Tyler	f 3-6	0-0 2-2	4 6 10 4 8 0 0 0 2 31	## Player	F
45 CHRABASCZ, Andrew					*
				10 Williams, T.J.	*
				12 Ford, Quincy	*
					*
					*
		0-0 0-0			
30 MARTIN, Kelan	3-5	0-1 2-2	0 5 5 3 8 0 3 0 0 28		
Team			4 3 7		
Totals	26-59	8-18 15-21	13 17 30 19 75 11 13 1 5 200	Totals	-
3FG % 1st Half: 3-9 33.3	% 2nd half:	5-9 55.6% Ga	me: 8-18 44.4% Rebounds	FG % 1st Half: 11-26 42.3% 3FG % 1st Half: 7-12 58.3% FT % 1st Half: 6-8 75.0%	2nd
Miami 85 • 5-0	-	0.01		Miami 77 • 5-0	
## Plaver		1	1		1-
					F
					*
05 Davon Reed	g 1-3	1-1 4-4	1 4 5 3 7 3 2 0 0 30	10 Sheldon McClellan	*
10 Sheldon McClellan	g 2-6	2-5 2-2	0 2 2 2 8 2 1 0 1 29		*
13 Angel Rodriguez	g 6-10	3-6 4-4	0 1 1 3 19 3 4 0 3 29		
00 Ja'Quan Newton			0 1 1 1 17 3 1 1 2 23	00 Ja'Quan Newton	
				03 Anthony Lawrence	
				12 James Palmer	
	2-3	0-0 1-2			
	27-52	9-20 22-24	2 0 2		_
FG % 1st Half: 18-34 52.9 3EG % 1st Half: 4-11 36.4				FG % 1st Half: 13-29 44.8%	
FT % 1st Half: 2-2 100.0					
Score by periods Butler	1st 2nd 1 29 46	Total 75	In Off 2nd Fast Points Paint T/O Chance Break Bench	Northeastern 3	35 4
Miami	42 43	85	BUTLER 28 16 15 2 16 UM 28 19 13 13 31	Last FG - NU 2nd-00:00, UM 2nd-00:18.	
$ \begin{array}{c c c c c c c c c c c c c c c c c c c $					
(Official Basketba				
12/0	Tuper Tuper Tuper Reboards Paper FOSCAL FOSTA Tuper Tuper <t< th=""></t<>				
Miami 77 • 6-1					
	Total	3-Ptr	Rebounds		F
## Player					
	g 1-10	1-6 5-6	1 3 4 2 8 0 1 0 0 32		
	g 3-8				
13 Angel Rodriguez		2-5 3-4			
	0-2	0-2 0-0			
	04.50	6.21 22.00		Totals	
FG % 1st Half: 13-30 43.3 3FG % 1st Half: 3-8 37.5	% 2nd half: 9 % 2nd half:	9-21 42.9% OT: 2-9 22.2% OT:	2-7 28.6% Game: 24-58 41.4% Deadball 1-4 25.0% Game: 6-21 28.6% Rebounds	3FG % 1st Half: 1-10 10.0%	2nd
rin∞ist⊓an⊺: ŏ⊶ŏ 100.0	∠nd nait: 1	1-14 /0.0% OI:	4-6 66.7% Game: 23-28 82.1% 2	Minut 00 7 4	
Nebraska 72 • 5-3				Miami 88 • 7-1	
Nebraska 72 • 5-3	Total	3-Ptr	Rebounds		10
	FG-FGA	FG-FGA FT-FTA	Off Def Tot PF TP A TO Blk Stl Min	## Player	F
## Player 24 Hammond, Jake	FG-FGA	FG-FGA FT-FTA	Off Def Tot PF TP A TO Blk Stl Min 1 2 3 4 0 1 1 4 0 22	## Player 00 Ja'Quan Newton	
	FG-FGA	FG-FGA FT-FTA	Off Def Tot PF TP A TO Blk Stl Min	## Player	

Official Basketball Box Score -- Game Totals -- Final Statistics Northeastern vs Miami 11-27-15 4 p.m. at BankUnited Center | Coral Gables, Fla.

##	Player		FG-FGA	FG-FGA	FT-FTA	Off	Def	Tot	PF	TP	А	то	Blk	Stl	Min
04	Walker, David	*	4-10	2-4	11-12	0	2	2	1	21	3	2	0	1	38
10	Williams, T.J.	*	1-4	0-2	1-3	0	0	0	0	3	3	0	0	0	28
12	Ford, Quincy	*	9-17	5-10	1-3	1	5	6	3	24	2	4	0	4	29
33	Stahl, Zach	*	3-6	0-0	0-0	1	4	5	4	6	0	4	1	0	32
34	Abakah, Kwesi	*	1-4	0-0	0-0	2	3	5	3	2	1	0	0	0	24
11	Miller, Jeremy		3-5	2-2 1-1	1-1	2	3	5	1	9	0	0	0	0	17
15 20	Donnelly, Caleb		2-2 2-6	2-3	0-1 2-2	0	0	0	0	5 8	2	2	0	0	8 24
20	Begley, Devon Team		2-0	2-3	2-2	4	2	7	2	0	2	2	0	0	24
	Totals		25-54	12-22	16-22	11	22	33	14	78	11	12	1	5	200
														. 1	
	G % 1st Half: 11-26 42.3% G % 1st Half: 7-12 58.3%			-28 50.0 -10 50.0			25-54 12-22		6.3% 4.5%						Deadball ebounds
	FT % 1st Half: 6-8 75.0%			-14 71.4			16-22		2.7%						0
Mia	mi 77 • 5-0		_			_									
			Total	3-Ptr			boun								
##	Player			FG-FGA			Def	Tot	PF	TP	A	TO	Blk	Stl	Min
05	Davon Reed	*	7-10	2-5	3-3	1	6	7	3	19	4	2	1	1	34
10	Sheldon McClellan	*	8-12	1-3	1-1	0	1	1	3	18	1	0	0	1	32
13	Angel Rodriguez	*	5-11	1-4	1-1	0	0	0	4	12	6 2	3	0	1	32
23 33	Tonye Jekiri Ivan CruzUceda		4-8 1-3	0-0 1-3	0-1 0-0	2	10 0	12 0	2	8	2	2	5 0	0	37 14
33 00	Ja'Quan Newton		5-7	1-3	2-3	1	1	2	4	13	1	2	0	1	20
03	Anthony Lawrence		0-1	0-0	0-0	1	0	1	1	0	0	0	Ő	0	5
12	James Palmer		1-5	0-1	0-0	0	0	0	0	2	1	0	0	0	9
21	Kamari Murphy		1-2	0-0	0-0	1	5	6	3	2	0	2	1	0	17
	Team					0	1	1							
	Totals		32-59	6-17	7-9	6	24	30	21	77	16	11	7	4	200
1	G % 1st Half: 13-29 44.8%	2r	nd half: 19	-30 63.3	3% Gai	me:	32-59	5	4.2%					E	Deadball
	G % 1st Half: 1-8 12.5%			-9 55.0			6-17		5.3%					R	ebounds
	FT % 1st Half: 3-4 75.0%	2r	nd half: 4	-5 80.0	0% Gai	me:	7-9	7	7.8%						1
	als: Brian Dorsey, Les Jones, Bil	I McC	Carthy												
Offic Tech	nical fouls: Northeastern-None. N														
Offic Tech															
Offic Tech Atter	nical fouls: Northeastern-None. M dance: 6635 re by periods	/liami 1st	-None.	otal					In	0		2nd	Fa		
Offic Tech Atter Sco	nical fouls: Northeastern-None. M dance: 6635 re by periods heastern	/liami 1st 35	-None. 2nd T 43	78			Point	s	In Paint 18	O T/ 15) C	2nd hance 9		ak	Bench 22
Offic Tech Atter	nical fouls: Northeastern-None. M dance: 6635 re by periods heastern	/liami 1st	-None. 2nd T 43					s	Paint	T/	5 C	hance	Bre	ak	
Offic Tech Atter Sco Nort Miar	nical fouls: Northeastern-None. N dance: 6635 re by periods heastern ni	/liami 1st 35	-None. 2nd T 43	78			NU	s	Paint 18 50	T/ 15 10	5 C	9 7	Bre	ak	22
Offic Tech Atter Sco Nort Miar	nical fouls: Northeastern-None. N dance: 6635 re by periods heastern ni G - NU 2nd-00:00, UM 2nd-00:18. st lead - NU by 13 1st-07:09, UM by	Aiami 1st 35 30 7 2nd	-None. 2nd Tr 43 47 -04:23.	78 77			NU	s	Paint 18 50 So	T/ 15	0 0 5 0	hance 9 7 imes.	Bre (ak	22
Offic Tech Atter Sco Nort Miar	nical fouls: Northeastern-None. N dance: 6635 re by periods heastern ni -G - NU 2nd-00:00, UM 2nd-00:18.	Aiami 1st 35 30 7 2nd	-None. 2nd Tr 43 47 -04:23.	78 77			NU	s	Paint 18 50 So	T/ 1! 10 ore tie	0 0 5 0	hance 9 7 imes.	Bre (ak	22
Offic Tech Atter Sco Nort Miar	nical fouls: Northeastern-None. N dance: 6635 re by periods heastern ni G - NU 2nd-00:00, UM 2nd-00:18. st lead - NU by 13 1st-07:09, UM by	Aiami 1st 35 30 7 2nd	-None. 2nd Tr 43 47 -04:23.	78 77			NU	s	Paint 18 50 So	T/ 1! 10 ore tie	0 0 5 0	hance 9 7 imes.	Bre (ak	22
Offic Tech Atter Sco Nort Miar	nical fouls: Northeastern-None. N dance: 6635 re by periods heastern ni G - NU 2nd-00:00, UM 2nd-00:18. st lead - NU by 13 1st-07:09, UM by	Aiami 1st 35 30 7 2nd	-None. 2nd Tr 43 47 -04:23.	78 77			NU	s	Paint 18 50 So	T/ 1! 10 ore tie	0 0 5 0	hance 9 7 imes.	Bre (ak	22
Offic Tech Atter Sco Nort Miar	nical fouls: Northeastern-None. N dance: 6635 re by periods heastern ni G - NU 2nd-00:00, UM 2nd-00:18. st lead - NU by 13 1st-07:09, UM by	Aiami 1st 35 30 7 2nd	-None. 2nd Tr 43 47 -04:23.	78 77			NU	s	Paint 18 50 So	T/ 1! 10 ore tie	0 0 5 0	hance 9 7 imes.	Bre (ak	22
Offic Tech Atter Sco Nort Miar	nicial fouls: Northeastern-None. N dance: 6635 re by periods heastern in	1iami 35 30 7 2nd was 1	-None. 2nd Tr 43 47 -04:23. ied for 02:06	78 77			NU UM		Paint 18 50 So Le	T/ 1! 10 ore tie ad cha	0 0 5 0	hance 9 7 imes.	Bre (ak	22
Offic Tech Atter Sco Nort Miar	nicial fouls: Northeastern-None. N dance: 6635 re by periods heastern in	1iami 35 30 7 2nd was 1	-None. 2nd Tr 43 47 -04:23.	78 77 Box Score			NU UM		Paint 18 50 So Le	T/ 1! 10 ore tie ad cha	0 0 5 0	hance 9 7 imes.	Bre (ak	22
Offic Tech Atter Sco Nort Miar	nical fouls: Northeastern-None. N dance: 6635 ne by periods heastern ni G - NU 2nd-00.00, UM 2nd-00:18. st lead - NU by 1547-00, UM by d for 31:54. UM led for 06:00. Game Offi	Aliami 1st 35 30 7 2nd was 1 icial	-None. 2nd Tr 43 47 -04:23. iied for 02:06 Basketball	Box Score Charlot	te vs Mia	ami	NU UM	nal S	Paint 18 50 Sc Le	T/ 1! 10 ore tie ad cha	0 0 5 0	hance 9 7 imes.	Bre (ak	22
Offic Tech Atter Sco Nort Miar	nical fouls: Northeastern-None. N dance: 6635 ne by periods heastern ni G - NU 2nd-00.00, UM 2nd-00:18. st lead - NU by 1547-00, UM by d for 31:54. UM led for 06:00. Game Offi	Aliami 1st 35 30 7 2nd was 1 icial	-None. 2nd Tr 43 47 -04:23. ied for 02:06	Box Score Charlot	te vs Mia	ami	NU UM	nal S	Paint 18 50 Sc Le	T/ 1! 10 ore tie ad cha	0 0 5 0	hance 9 7 imes.	Bre (ak	22
Offic Tech Atter Nort Last NU le	nical fouls: Northeastern-None. N dance: 6635 ne by periods heastern ni G - NU 2nd-00.00, UM 2nd-00:18. st lead - NU by 1547-00, UM by d for 31:54. UM led for 06:00. Game Offi	Aliami 1st 35 30 7 2nd was 1 icial	-None. 2nd Tr 43 47 -04:23. iied for 02:06 Basketball	Box Score Charlot	te vs Mia	ami	NU UM	nal S	Paint 18 50 Sc Le	T/ 1! 10 ore tie ad cha	0 0 5 0	hance 9 7 imes.	Bre (ak	22
Offic Tech Atter Nort Last NU le	nical fouls: Northeastern-None. N dance: 6635 re by periods heastern ni rG - NU 2nd-00.00, UM 2nd-00.18. stead - NU by 13 154-07-09. UM by d for 31:54. UM led for 06:00. Game Offi 12-05-	Aliami 1st 35 30 7 2nd was 1 icial	-None. 2nd Tr 43 2 -04:23. ied for 02:06 Basketball 4 p.m. at	78 77 Box Score Charlot BankUn	te vs Mia	ami ter	s Fi Cora	nal S al Ga	Paint 18 50 Sc Le	T/ 1! 10 ore tie ad cha	0 0 5 0	hance 9 7 imes.	Bre (ak	22
Offic Tech Atter Nort Miar Last I Large NU le	nical fouls: Northeastern-None. N dance: 6635 To by periods heastern ni S - NU 2nd-00.00, UM 2nd-00.18. S - Hu 2nd-00.18. S - Hu 2nd-00.00, UM 2nd-00.18. S -	Aliami 1st 35 30 7 2nd was 1 icial	-None. 2nd T. 43 47 -04:23. ied for 02:06 Basketball 4 p.m. at Total	78 77 Box Scorr Charlot BankUn 3-Ptr	te vs Mia ited Cen	ami ter Re	NU UM S Fi Cora	nal S al Ga	Paint 18 50 Sc Le	T// 1! 10 ore tie ad cha	0 0 5 0	9 7 imes. - 4 tin	e Bre (1	ak 1 0	22 17
Offic Tech Atter Nort Last NU le	nical fouls: Northeastern-None. N dance: 6635 re by periods heastern ni rG - NU 2nd-00.00, UM 2nd-00.18. stead - NU by 13 154-07-09. UM by d for 31:54. UM led for 06:00. Game Offi 12-05-	Aliami 1st 35 30 7 2nd was 1 icial	-None. 2nd T. 43 47 -04:23. ied for 02:06 Basketball 4 p.m. at Total	78 77 Box Score Charlot BankUn	te vs Mia ited Cen	ami ter Re	s Fi Cora	nal S al Ga	Paint 18 50 Sc Le	T/ 1! 10 ore tie ad cha	2 C 5 0 dd - 2 t anged	hance 9 7 imes.	Bre (ak	22
Offic Tech Atter Nort Mian Last I Large NU le	nical fouls: Northeastern-None. N drace: 6635 heastern ni 'G - NU 2nd-00.00, UM 2nd-00:18. stead - NU by 13 1st-07-09, UM by d for 31:54. UM led for 06:00. Game Offi 12-05- arlotte 60 • 1-7 Player	111 111 111 111 111 111 111 111	-None. 2nd Tr 43 43 47 47 -04:23. iied for 02:06 Basketball \$ p.m. at Total FG-FGA	78 77 Box Scorr Charlot BankUn 3-Ptr FG-FGA	te vs Mia ited Cen	ami ter Re Off	NU UM S Fi Cora boun Def	nal S al Ga ds Tot	Paint 18 50 Sc Le tatistic ables,	T// 1! 10 ore tie ad cha s Fla.	d - 2 t anged	Chance 9 7 imes. - 4 tim	Bre (1 nes.	stt	22 17 <u>Min</u>
Offic Tech Atter Miar Last I Large NU le Cha ## 02	inicial fouls: Northeastern-None. N re by periods heastern ni co. NU 2nd 60 60. UM 2nd 50:16. et lead - NU by 13 14:07 260. UM by d for 31:54. UM led for 06:00. Game Offf 12-05- arlotte 60 • 1-7 Player WHITE, Andrien	11st 35 30 7 2nd was 1 icial	-None. 2nd T. 43 47 -04:23. ied for 02:06 Basketball p.m. at FG-FGA 2-9	78 77 Box Scorr Charlot BankUn 3-Ptr FG-FGA 1-4	te vs Mia ited Cen FT-FTA 1-2	ami ter Re Off 0	NU UM S Fi Cora boun Def 3	nal S hi Ga ds <u>Tot</u> 3	Paint 18 50 Sc Le tatistic ables,	T// 1! 10 ore tie ad cha s Fla.	A 1	Chance 9 7 imes. - 4 tim	Bilk 0	Stt 0	22 17 <u>Min</u> 19
Offic Tech Atter Miar Last I Large NU le Cha ## 02 03	inicial fouls: Northeastern-None. N re by periods heastern ni rG - NU 2nd-00.00, UM 2nd-0018; istead - NU by 13 1st-07-08; UM by d for 31:54. UM led for 06:00. Game Offi 12-05- arlotte 60 • 1-7 Player WH/ITE, Andrien DAVIS, Jon	Aliami 1st 35 30 7 2nd- was 1 icial -15 4	-None. 2nd T. 43 43 43 -04:23. ied for 02:06 Basketball 4 p.m. at FG-FGA 2-9 1-4	Box Scorr Charlot BankUn 3-Ptr FG-FGA 1-4 0-2	FT-FTA 1-2 0-0	Re Off 0	NU UM S Fi Cora boun Def 3 1	nal S al Ga ds <u>Tot</u> 3 2	Paint 18 50 Sc Le tatistic ables,	T// 18 10 ore tie ad cha s Fla. TP 6 2	A 1 5	TO 1 0	Blk 0 0 0	Stl 0	Min 19 22
Offic Tech Atter Nort Miar Large NU le Cha ## 02 03 15	nical fouls: Northeastern-None. N drace: 6635 heastern ii iG - NU 2nd-00.00, UM 2nd-00:18. stead - NU by 13 1st-07-09. UM by d for 31:54. UM led for 06:00. Game Offi 12-05- arlotte 60 • 1-7 Player WHITE, Andrien DAVIS, Jon VANHOOK, Anthony	Aliami 1st 35 30 7 2nd was 1 icial -15 4 * *	-None. 2nd T; 43 2 -04:23. ieid for 02:06 Basketball 4 p.m. at Total FG-FGA 2-9 1-4 5-10	78 77 Box Scorr Charlot BankUn 3-Ptr FG-FGA 1-4 0-2 0-1	FT-FTA 1-2 0-0 0-0	Re Off 0 1	NU UM S Fi Cora boun Def 3 1	nal S al Ga ds Tot 3 2 2 2	Paint 18 50 Sc Le tatistic ables, PF 4 1 4	T// 18 10 orre tie ad cha s Fla. TP 6 2 10	A A 1 5 0	Shance 9 7 7 imes. - 4 tim - 4 tim - 1 0 0 0	Blk 0 0 0 0 0	stl 0 1 1	Min 19 22 27
Offic Tech Atter Nort Last 1 Large NU le Cha 15 22 50 00	inicial fouls: Northeastern-None. N re by periods heastern ni c2-NU 2nd 60:00 UM 2nd 50:16. et lead - NU by 13 1:407:00 UM 59: of for 31:54. UM led for 06:00. Game of for 31:54. UM led for 06:00. Game Offf 12-05- arlotte 60 • 1-7 Player WHITE, Andrien DAVIS, Jon VANHOCK, Anthony SULLIVAN, Bernard UCHEBO, Joseph CAMIDGE, Ridell	Aliami 1st 35 30 7 2nd was 1 icial -15 4 * *	-None. 2nd T 43 47 -04:23. ied for 02:06 Basketball 4 p.m. at FG-FGA 2-9 1-4 5-10 1-8 6-13 0-3	Box Score Charlot 3-Ptr FG-FGA 1-4 0-2 0-1 0-0 0-2	te vs Mia ited Cen FT-FTA 1-2 0-0 0-0 3-4 0-1 0-0	Re Off 0 1 1 5 2 0	NU UM S Fi Cora 5 1 1 7 7 0	nal S al Ga ds <u>Tot</u> 3 2 2 2 12 9 0	Paint 18 50 Sc Le PF 4 1 4 3 3 1	T/ 1! 10 ore tie ad cha s Fla. TP 6 2 10 5 12 0	A A 1 5 0 2 1 2	TO 1 0 0 1 2	Blk 0 0 0 0 0 1 0 0 0 0 0 0 0 0 0 0 0	Stt 0 1 1 0 3 0	Min 19 22 27 24 25 18
Chi minimum Chi Chi Chi Chi Chi Chi Chi Chi	inicial fouls: Northeastern-None. N ne by periods heastern ni r3 - NU 2nd-00.00, UM 2nd-00.10M by idead- NU by 13 1st/27 05, UM by d tead- NU by 13 1st/27 05, UM by d tead- NU by 13 1st/27 05, UM by d to 31 154, UM led for 06:00. Game Offi 12-05- arlotte 60 • 1-7 Player WHITE, Andrien DAVIS, Jon VANHOCK, Anthony SULLIVAN, Bernard CAMIDGE, Ridell OGBUEZE, Braxton	Aliami 1st 35 30 7 2nd was 1 icial -15 4 * *	-None. 2nd T 43 47 -04:23. ied for 02:00 Basketball 4 p.m. at FG-FGA 2-9 1-4 5-10 1-8 6-13 0-3 2-9	78 77 Box Scorr Charlot BankUn 3-Ptr FG-FGA 1-4 0-2 0-1 0-1 0-0 0-2 1-6	te vs Mia ited Cen 1-2 0-0 0-0 3-4 0-1 0-0 0-0 0-0	Re 0ff 0 1 1 5 2 0 0	NU UM S Fi Cora 3 1 1 7 7 0 1	nal S al Ga ds <u>Tot</u> 3 2 2 2 2 12 9 0 1	Paint 18 50 Sc Le Attristic Ables, PF 4 1 4 3 3 1 1	T/ 1! 10 ore tie ad cha s Fla. TP 6 2 10 5 12 0 5	A 1 5 0 2 1 2 0	TO 1 0 0 1 0 0 1 2 0	Blk 0 0 0 0 0 0 0 0 0 0 0 0 0 0 0 0 0 0 0	stt 0 1 1 0 3 0 0	Min 19 22 27 24 25 18 24
Chi sco Nort Miar Last I Last I Large NU le Chi ## 02 03 15 22 50 00 01 10	inicial fouls: Northeastern-None. N are by periods heastern ni rG - NU 2nd-00.00, UM 2nd-00.18. stead - NU by 13 154/27-030, UM by d for 31:54. UM led for 06:00. Game Offi 12-05- arlotte 60 • 1-7 Player WHITE, Andrien DAVIS, Jon VANHOOK, Anthony SULHVAN, Bernard UCHEBO, Joseph CAMIDGE, Ridell OGBUEZE, Braxton SCOTT, Curran	Aliami 1st 35 30 7 2nd was 1 icial -15 4 * *	-None. 2nd T 43 47 -04-23. lied for 02:06 Basketball 4 p.m. at FG-FGA 2-9 1-4 5-10 1-8 6-13 0-3 2-5	Box Scorr Charlot BankUn 3-Ptr FG-FGA 1-4 0-2 0-1 0-0 0-0 0-2 1-6 0-2	te vs Mia ited Cen 1-2 0-0 0-0 3-4 0-1 0-0 0-0 5-8	Re Off 0 1 1 5 2 0 0 0 0	NU UM S Fi Cora 3 1 1 7 7 0 1	nal S al Ga ds Tot 3 2 2 12 9 0 1 1	Paint 18 50 Sc Le Ables, PF 4 1 4 3 3 1 1 1	T// 18 10 ore tie ad cha s Fla. TP 6 2 10 5 12 0 5 9	A 1 5 0 2 1 2 0 2	TO 1 0 0 1 2 0 1	Blk 0 0 0 0 0 0 0 0 0 0 0 0 0 0 0 0 0 0 0	Stl 0 1 1 0 0 0 0 0 0 0	Min 19 22 17 19 22 27 24 25 18 24 27
Chi Atter Sco Nort Last Last Last Last NU le Chi 02 03 15 22 50 00 01 10 20	inicial fouls: Northeastern-None. N ne by periods heastern ni 'G - NU 2nd-00:00. UM 2nd-00:18 ist lead: NU by 13 151/27:09. UM by dior 31:54. UM led for 00:00. Game Offi 12-05- arlotte 60 • 1-7 Player WHITE, Andrien DAVIS, Jon VANHOOK, Anthony SULLIVAN, Bernard UCHEBO, Joseph CAMIDGE, Ridell OGBUZEE, Braxton BLAKLEY, Cameron	Aliami 1st 35 30 7 2nd was 1 icial -15 4 * *	-None.	Box Score Charlot BankUn 3-Ptr FG-FGA 1-4 0-2 0-1 0-0 0-2 1-6 0-2 0-0 0-2 1-6 0-2 0-0	te vs Mia ited Cen 1-2 0-0 0-0 3-4 0-1 0-0 0-0 0-0 5-8 0-0	Re Off 0 1 1 5 2 0 0 0 0 0 0	NU UM boun Def 3 1 1 7 7 0 1 1 0	nal S al Ga ds Tot 3 2 2 2 12 9 0 1 1 0	Paint 18 50 Sc Le tatistic ables, PF 4 1 4 3 3 1 1 1 1 0	T// 18 10 ore tie d cha s Fla. TP 6 2 10 5 12 0 5 9 0	A 1 5 0 2 1 2 0 2 0	TO 1 0 0 1 2 0 1 0 0 1 2 0 1 0	Blk 0 0 0 0 0 0 0 0 0 0 0 0 0 0 0 0 0 0 0	Stt 0 1 1 0 3 0 0 0 0 0 0	Min 19 22 27 24 25 18 24 27 2 2
Chi sco Nort Miar Last I Last I Large NU le Chi ## 02 03 15 22 50 00 01 10	inicial fouls: Northeastern-None. N re by periods heastern idance: 6635 re by periods heastern id rG - NU 2nd-00.00, UM 2nd-00.18. idead - NU by 13 154/07.08. UM by d for 31 154/07.08. UM by d for 31:54. UM led for 06:00. Game Offi 12-05- arlotte 60 • 1-7 Player WHITE, Andrien DAVIS, Jon VANHOOK, Anthony SULLIVAN, Bernard UCHEBO, Joseph CAMIDGE, Ridell OGBUEZE, Braton SCOTT, Curran BLAKLEY, Cameron GRICUUNAS, Benas	Aliami 1st 35 30 7 2nd was 1 icial -15 4 * *	-None. 2nd T 43 47 -04-23. lied for 02:06 Basketball 4 p.m. at FG-FGA 2-9 1-4 5-10 1-8 6-13 0-3 2-5	Box Scorr Charlot BankUn 3-Ptr FG-FGA 1-4 0-2 0-1 0-0 0-0 0-2 1-6 0-2	te vs Mia ited Cen 1-2 0-0 0-0 3-4 0-1 0-0 0-0 5-8	Re Off 0 1 1 5 2 0 0 0 0 0 0 0 0	NU UM S Fi Cora 3 1 1 7 7 0 1 1 1 0 0	nal S bl Ga ds Tot 3 2 2 2 2 2 2 2 2 9 0 1 1 0 0 1 0 0	Paint 18 50 Sc Le Ables, PF 4 1 4 3 3 1 1 1	T// 18 10 ore tie ad cha s Fla. TP 6 2 10 5 12 0 5 9	A 1 5 0 2 1 2 0 2	TO 1 0 0 1 2 0 1	Blk 0 0 0 0 0 0 0 0 0 0 0 0 0 0 0 0 0 0 0	Stl 0 1 1 0 0 0 0 0 0 0	Min 19 22 17 19 22 27 24 25 18 24 27
Chi Atter Sco Nort Last Last Last Last NU le Chi 02 03 15 22 50 00 01 10 20	inicial fouls: Northeastern-None. N ne by periods heastern ni 'G - NU 2nd-00:00. UM 2nd-00:18 ist lead: NU by 13 151/27:09. UM by dior 31:54. UM led for 00:00. Game Offi 12-05- arlotte 60 • 1-7 Player WHITE, Andrien DAVIS, Jon VANHOOK, Anthony SULLIVAN, Bernard UCHEBO, Joseph CAMIDGE, Ridell OGBUZEE, Braxton BLAKLEY, Cameron	Aliami 1st 35 30 7 2nd was 1 icial -15 4 * *	-None.	Box Score Charlot BankUn 3-Ptr FG-FGA 1-4 0-2 0-1 0-0 0-2 1-6 0-2 0-0 0-2 1-6 0-2 0-0	te vs Mia ited Cen 1-2 0-0 0-0 3-4 0-1 0-0 0-0 0-0 5-8 0-0	Re Off 0 1 1 5 2 0 0 0 0 0 0	NU UM boun Def 3 1 1 7 7 0 1 1 0	nal S al Ga ds Tot 3 2 2 2 12 9 0 1 1 0	Paint 18 50 SS Le tatistic ables, 1 4 3 3 1 1 1 1 0 1	T// 18 10 ore tie d cha s Fla. TP 6 2 10 5 12 0 5 9 0	A 1 5 0 2 1 2 0 2 0	TO 1 0 0 1 2 0 1 0 0 1 2 0 1 0	Blk 0 0 0 0 0 0 0 0 0 0 0 0 0 0 0 0 0 0 0	Stt 0 1 1 0 3 0 0 0 0 0 0	Min 19 22 27 24 25 18 24 27 2 2

1401	Jusku / L														
			Total	3-Ptr		Rel	ooun	ds .							
##	Player		FG-FGA	FG-FGA	FT-FTA	Off	Def	Tot	PF	TP	Α	то	Blk	Stl	Min
24	Hammond, Jake	f	0-3	0-0	0-0	1	2	3	4	0	1	1	4	0	22
31	Shields, Shavon	f	11-25	2-5	4-6	2	3	5	4	28	2	4	0	2	40-
00	Webster, Tai	g	4-11	1-2	0-0	0	5	5	5	9	4	2	0	1	30
03	White III, Andrew	g	4-8	1-4	4-4	2	4	6	2	13	0	2	0	2	39
32	Parker, Benny	g	2-5	2-3	0-0	0	4	4	1	6	1	1	0	1	34
05	Watson Jr., Glynn		4-9	2-3	1-2	1	3	4	2	11	1	0	0	0	20
10	McVeigh, Jack		1-1	1-1	0-0	0	2	2	1	3	1	1	0	1	17
12	Jacobson, Michael		0-1	0-0	0-0	0	0	0	0	0	0	0	0	0	3
30	Morrow Jr., Ed		1-1	0-0	0-0	2	2	4	3	2	0	0	0	0	20
	Team					1	0	1				1			
	Totals		27-64	9-18	9-12	9	25	34	22	72	10	12	4	7	225
1	-G % 1st Half: 14-28 5	50.0% 2	nd half: 13	3-30 43.3	3% OT:	0-6		0.0%	6	Game:	27-	64	42.2%		Deadball
				3-6 50.0		0-3		0.0%		Game:			50.0%		Rebounds
	FT % 1st Half: 2-2 10	0.0% 2	nd half: 3	8-4 75.0	0% OT:	4-6		66.7%	6	Game:	9-1	2	75.0%		2
	ials: Bo Boroski, John Higg														

Oriciais: Bo Boroski, Jonn Higgins, Terry Ogle Technical fouls: Miami-None. Nebraska-None. Attendance: 15646 ACC / Big Ten Challenge

riods	1st	2nd	OT	Total		In	Off	2nd	Fast
	37	31	9	77	Points	Paint	T/O	Chance	Break
	36	32	4	72	UM	26 28	11 19	10	4

Largest lead - UM by 9 1st-14:45, NEB by 3 1st-10:35. UM led for 34:22. NEB led for 03:59. Game was tied for 06:39.

2nd half: 16-32 50.0% 2nd half: 2-8 25.0% 2nd half: 5-8 62.5% Game: 23-67 34.3% Game: 3-18 16.7% Game: 11-17 64.7% 3-Ptr Rebounds Total TP A TO Blk Stl Min FG-FGA FG-FGA FT-FTA Off Def Tot PF 2-5 4-5 2-6 4-8 1-2 0-0 1-4 0-0 * Angel Rodriguez 21 Kamari Murphy 23 Tonye Jekiri * 4-6 4-5 0-0 0-0 1-2 23 Tonye Jekiri 03 Anthony Lawrence

D	Sheldon McClellan		2-4	1-1	3-4	1	1	2	2	8	5	3	0	0	21
2	James Palmer		3-8	0-1	1-1	0	3	3	0	7	1	2	1	1	26
5	Ebuka Izundu		0-1	0-0	0-0	0	0	0	3	0	1	1	0	0	6
D	Mike Robinson		0-1	0-0	0-0	0	0	0	0	0	0	0	0	0	2
3	Ivan CruzUceda		4-5	3-4	0-0	0	6	6	3	11	1	1	0	0	24
5	Chris Stowell		0-0	0-0	0-0	0	1	1	1	0	0	0	0	0	2
	Team					1	0	1							
	Totals		29-54	7-14	23-27	4	37	41	17	88	19	12	3	3	200
ЗF	G % 1st Half: 15-29 51.7% G % 1st Half: 5-10 50.0% FT % 1st Half: 11-12 91.7%	21	d half: 2	1-25 56.0 2-4 50.0 2-15 80.0	0% Ga	me:	29-54 7-14 23-27	5	3.7% 0.0% 5.2%						Deadball Rebounds 2

Officials: Bryan Kersey, Tim Nestor, Keith Kimble

10 12

Technical	fouls: Charlotte-None. Miami-None.	
Attendanc	e: 6735	

Score by periods	1st	2nd	Total
Charlotte	21	39	60
Miami	46	42	88

Points CHA UM	In Paint 34 24	Off T/O 10 8	2nd Chance 5 7	Fast Break 6 8	Bench 25 35
			0 times. ed - 0 time	s.	

Deadball Rebounds 4

GAME 22 | at GEORGIA TECH - Page 13

Official Basketball Box Score -- Game Totals -- Final Statistics Co. of Charleston vs Miami 12-19-15 2 p.m. at BankUnited Center | Coral Gables, Fla.

Official Basketball Box Score -- Game Totals -- Final Statistics Florida vs Miami 12-08-15 7:02 p.m. at BankUnited Center | Coral Gables, Fla.

Flo	rida 55 • 6-2														
		Тс	otal	3-Ptr		Re	boun	ds							
##	Player	FG-	FGA	FG-FGA	FT-FTA	Off	Def	Tot	PF	TP	А	то	Blk	Stl	Min
00		• 1	-7	0-3	2-3	0	0	0	5	4	1	3	0	1	21
03		• 5-	10	0-1	1-1	1	5	6	3	11	2	0	0	0	30
04		• 2	-7	0-1	0-0	0	2	2	1	4	0	0	0	0	21
10		• 4	-7	1-2	3-8	1	5	6	2	12	0	2	0	0	34
15		• 5-	10	0-0	4-4	2	3	5	4	14	0	2	0	1	30
01	Walker, DeVon	0	-0	0-0	0-0	1	0	1	0	0	0	1	0	1	8
02	Francis-Ramirez, B.	2	-7	0-2	0-0	0	1	1	2	4	1	0	0	0	18
11	Chiozza, Chris	1	-4	0-2	0-0	0	2	2	5	2	3	2	0	1	20
13	Hayes, Kevarrius	1	-2	0-0	0-0	1	1	2	0	2	0	0	1	0	10
24	Leon, Justin	1	-3	0-1	0-0	2	1	3	1	2	0	0	0	1	7
32	Rimmer, Schuyler	0	-0	0-0	0-0	0	1	1	0	0	0	0	0	0	1
	Team					1	1	2							
	Totals	22	-57	1-12	10-16	9	22	31	23	55	7	10	1	5	200
3	FG % 1st Half: 1-6 16.7%	2nd hal 2nd hal 2nd hal	f: 0	8-32 40.0 9-6 0.0 5-9 55.0	0% Ga	me: me: me:	1-12		8.6% 8.3% 2.5%						Deadball Rebounds 1
		Тс	otal	3-Ptr		Ro	boun	de							
##	Player			FG-FGA	FT-FTA		Def		PF	TP	А	то	Blk	Stl	Min
05		-	-8	1-4	0-0	0	4	4	2	5	0	2	2	3	27
10			12	3-4	7-8	1	4	5	0	24	1	1	0	1	37
13			-8	3-5	4-4	0	3	3	3	17	2	2	0	3	29
21	7 angoi i toangaor	- ·	-7	0-1	2-4	2	4	6	4	8	1	1	1	0	34
23	raman marphy	0	-4	0-0	3-4	5	4	9	3	9	1	3	3	0	27
00	Ja'Quan Newton	0	-2	0-0	3-4	0	1	1	1	3	3	3	0	0	19
12	James Palmer		-2	0-0	0-0	1	0	1	0	0	1	0	0	0	10
12	Ebuka Izundu		-3	0-0	0-0	1	0	1	1	0	0	0	0	0	4
33	Ivan CruzUceda		-4	0-2	0-0	0	3	3	3	ő	0	1	0	0	13
55	Team		-	02	00	1	8	9	0		0	1	0	Ŭ	10
_	Totals	20	-51	7-17	19-24	11	31	42	17	66	9	14	6	7	200
3	FG % 1st Half: 13-34 38.2% FG % 1st Half: 4-11 36.4%	2nd hal 2nd hal 2nd hal	f: 7 f: 3 f: 16	-17 41.: 8-6 50.0 8-20 80.0	2% Ga 0% Ga	me: :	20-51 7-17	3 4	9.2% 1.2% 9.2%	0.01	Ū		Ū		Deadball Rebounds 3
Tech Atter	nical fouls: Florida-None. Miami-Non ndance: 7972	ne.													
	re by periods 1st			otal			Poin	e	In Paint	Off T/O		2nd Chance		ist Pak	Bench
Flor		31		55			UF	~	32	11		9		2	10
Mia	mi 33	33	1 (66			ŪМ		22	10		11	ē		3
Large	FG - UF 2nd-00:16, UM 2nd-06:37. est lead - UF by 1 1st-16:45, UM by 15 2r ed for 00:13. UM led for 39:29. Game wa									core tied ad char			nes.		

Official Basketball Box Score -- Game Totals -- Final Statistics Miami vs La Salle 12-22-15 5:06 pm at Philadelphia, Pa. (The Palestra)

Miami 95 • 10-1

Miami 95 • 10-1																
				Total	3-Ptr		Re	boun	ds							
##	Player			FG-FGA	FG-FGA	FT-FTA	Off	Def	Tot	PF	TP	Α	то	Blk	Stl	Min
21	Kamari Murphy		f	3-6	0-0	0-0	2	8	10	2	6	1	0	1	0	25
23	Tonye Jekiri		с	4-4	0-0	2-3	3	11	14	3	10	0	2	1	0	21
05	Davon Reed		g	2-5	0-2	3-4	0	6	6	2	7	2	0	1	0	21
10	Sheldon McClellan		g	5-8	2-3	2-2	1	1	2	1	14	6	0	0	1	26
13	Angel Rodriguez		g	2-8	0-3	7-8	1	0	1	2	11	1	1	0	0	19
00	Ja'Quan Newton			5-10	0-0	0-1	0	2	2	0	10	3	1	0	1	21
03	Anthony Lawrence			1-4	0-2	0-0	1	1	2	1	2	3	0	0	0	14
12	James Palmer			1-6	1-3	3-4	1	1	2	3	6	1	2	0	1	22
15	Ebuka Izundu			3-3	0-0	0-0	2	2	4	1	6	0	1	0	0	9
20	Mike Robinson			1-2	1-2	0-0	0	0	0	0	3	0	0	0	0	2
33	Ivan CruzUceda			7-8	4-5	2-2	1	5	6	3	20	0	1	0	0	18
35	Chris Stowell			0-0	0-0	0-0	0	1	1	0	0	0	0	0	0	2
	Team						0	1	1							
	Totals			34-64	8-20	19-24	12	39	51	18	95	17	8	3	3	200
31	FG % 1st Half: 4-11 36	.4%	2nd	d half: 4	-34 55.9 -9 44.4 -15 86.7	1% Gar	me:	34-64 8-20 19-24	4	3.1% 0.0% 9.2%						Deadball Rebound: 3

La Salle 49 • 4-5

La	Salle 49 • 4-5														
			Total	3-Ptr		Re	boun	ds							
##	Player		FG-FGA	FG-FGA	FT-FTA	Off	Def	Tot	PF	TP	Α	то	Blk	Stl	Min
05	WASHINGTON, Tony	f	4-6	0-0	0-0	1	9	10	4	8	0	0	1	0	37
01	SHULER, Johnnie	g	2-15	1-8	4-5	0	5	5	3	9	5	1	0	1	40
02	STUKES, Amar	g	2-5	0-0	0-2	0	0	0	4	4	2	1	0	0	18
03	ROBERTS, Cleon	g	1-7	1-4	3-5	1	0	1	4	6	1	2	0	1	36
21	PRICE, Jordan	g	2-11	1-4	1-4	0	4	4	1	6	2	2	0	0	30
12	SAKHNIUK, Yevgen		3-5	1-2	1-3	0	0	0	1	8	1	1	0	0	15
14	HARRIS, Karl		0-1	0-1	0-0	0	0	0	0	0	0	0	0	0	4
23	MAJSTOROVIC, Dusan		0-1	0-1	0-0	0	1	1	0	0	0	0	0	0	4
35	BROWN, Rohan		3-6	2-4	0-0	0	0	0	3	8	0	0	1	0	16
	Team					2	1	3				1			
	Totals		17-57	6-24	9-19	4	20	24	20	49	11	8	2	2	200
	FG % 1st Half: 7-23 30.4%			-34 29.4			17-57		9.8%						Deadball
	FG % 1st Half: 2-10 20.0%			14 28.6			6-24		5.0%					F	ebounds
	FT % 1st Half: 6-11 54.5%	2r	id half: 3	-8 37.5	5% Gar	me:	9-19	4	7.4%						/
Offic	ials: Tim Kelly, Ray Perone, Ron T	ybu	rski												
	nnical fouls: Miami-None. La Salle- ndance: 3582	Non	e.												

re by periods	1st	2nd	Total		In	Off	2nd	Fast	
ami	40	55	95	Points	Paint	T/O	Chance 13	Break	
a Salle	22	27	49	UM LAS	50 20	10 8	2	4	
ast FG - UM 2nd-01:05, LAS 2nd-01:27 argest lead - UM by 46 2nd-01:05, LAS JM led for 38:27. LAS led for 00:00. Gai	None.		r 01:33.				- 0 times. ged - 0 time	IS.	

Kamari Mur Tonye Jekit Davon Ree Sheldon Mc Angel Rodr Ja'Quan Ne Anthony La James Pali James Pali James Pali James Pali James Pali Stower Totals 3 % tst Half. 3 % tst Half. 3 % tst Half. 1 % tst Half.	ri d cClellan iguez ewton wwrence mer du son ceda ell 14-28 3-11 10-14 r, Tim Eb		5 2r 5 2r Jerry F	nd half: 5 nd half: 9 Heater Iiami-None 2nd 1 31	0-1 0-0 2-4 0-3 1-4 1-2 3-3 0-2 0-0 0-0 1-2 0-0 8-21 5-24 62. -10 50. -14 64. 	0% Gar	0 3 0 0 0 1 0 0 0 0 0 1 0 0 0 5 5 me: me:	8-21	31 67	2 3 2 1 2 1 4 0 1 0 4 0 20 5.8% 3.1% 7.9%	4 10 9 14 9 20 11 4 1 0 3 0 0 85	0 0	2 1 0 1 5 3 1 2 0 0 2 0 0 2 0 0 17		F ust bak	22 22 22 23 24 25 25 25 26 21 16 19 200 Deadb tebour 5 Benccl 21 39
Tonye Jekii Davon Ree Sheldon Mk Angel Rodr Ja'Quan Ne Anthony La James Paln Ebuka Izun Wilke Robin Ivan CruzU Chris Stowe Team Totals 3 % tst Half: 1 % 1st Half: 1 % 1 % 1 % 1 % 1 % 1 % 1 % 1 % 1 % 1 %	ri d cClellan iguez ewton wwrence mer du son ceda ell 14-28 3-11 10-14 r, Tim Eb	27.3% 71.4% ersole,	6 2r 9 9 9 9 9 9 9 9 9 9 9 9 9 9 9 9 9 9 9	5-6 2-5 4-9 3-8 6-8 4-4 2-4 0-0 1-2 0-0 1-2 0-0 29-52 ad half: 1 4 2-4 0-0 29-52 ad half: 1 deater liami-Nonce 2nd 2nd	0-0 2-4 0-3 1-4 1-2 3-3 0-2 0-0 1-2 0-0 1-2 0-0 8-21 5-24 62. 10 5.24 64.	0-0 3-4 6-7 2-4 7-9 0-0 0-2 1-2 0-0 0-0 0-0 19-28 5% Gar % Gar	3 0 0 1 0 0 0 0 1 0 0 1 0 0 5 me:	5 0 3 2 6 2 2 0 0 2 2 3 2 2 9-52 2 8-21 19-28	8 0 3 2 7 2 2 0 0 3 1 3 7 3 7 5 5 3 4 6	3 2 1 2 1 4 0 1 0 4 0 20 20 5.8% 3.1% 7.9%	10 9 14 9 20 11 4 1 1 0 3 0 85	2 1 1 5 2 1 1 0 0 1 0 1 0 1 4	1 0 1 5 3 1 2 0 0 2 0 0 2 0 17	0 0 0 0 0 0 0 0 0 0 0 0 0 0 0 0 0 0 0	1 0 1 0 4 2 1 0 0 2 0 0 11	28 28 28 28 28 28 28 28 28 28 28 28 28 2
Tonye Jekii Davon Ree Sheldon Mc Angel Rodr Ja'Quan Ne Anthony La James Pali Ebuka Izun Mike Robin Yuan CruzU Chris Stowe Team Totals 3 % 1st Half. 1 % 1st Half. 1 % 1st Half. Is: Tim Come caal fouls: Co. ance: 6956	ri d cClellan iguez ewton wwrence mer du son ceda ell 14-28 3-11 10-14 r, Tim Eb	27.3% 71.4% ersole,	6 2r g g g g g g s s s s s s s s s s s s s	5-6 2-5 4-9 3-8 6-8 4-4 2-4 0-0 0-0 1-2 0-0 29-52 dd half: 5 dd half: 5 deater liami-None	0-0 2-4 0-3 1-4 1-2 3-3 0-2 0-0 0-0 1-2 0-0 8-21 5-24 62. +10 50. +14 64.	0-0 3-4 6-7 2-4 7-9 0-0 0-2 1-2 0-0 0-0 0-0 19-28 5% Gar % Gar	3 0 0 1 0 0 0 0 1 0 0 1 0 0 5 me:	5 0 3 2 6 2 2 0 0 2 2 1 3 2 2 9-52 8-21	8 0 3 2 7 2 2 0 0 0 3 1 3 3 7 5 5 3	3 2 1 2 1 4 0 1 0 4 0 0 20 5.8% 3.1% 7.9%	10 9 14 9 20 11 4 1 0 3 0 85	2 1 1 5 2 1 1 0 0 1 0 1 1 0	1 0 1 5 3 1 2 0 0 2 0 0 17	0 0 0 0 0 0 0 0 0 0 0 0 0 0 3	1 0 1 0 4 2 1 0 0 2 0 1 1	20 22 22 22 22 22 22 22 22 22 22 22 22 2
Tonye Jekii Davon Ree Sheldon Mc Angel Rodr Ja'Quan Ne Anthony La James Pali James Pali James Pali James Pali James Pali James Pali James Pali Van CruzU Chris Stowe Team Totals 3 % 1st Half: 1 % 1 % 1st Half: 1 %	ri d cClellan iguez ewton wwrence mer du son ceda ell 14-28 3-11 10-14 r, Tim Eb	27.3% 71.4% ersole,	6 2r 9 g 9 g 9 g	5-6 2-5 4-9 3-8 6-8 4-4 2-4 0-0 0-0 1-2 0-0 29-52 29-52 d half: 1 d half: 5 d half: 5 d half: 5	0-0 2-4 0-3 1-4 1-2 3-3 0-2 0-0 0-0 0-0 1-2 0-0 8-21 8-21 8-21 62. +10 5.24 62. +10 5.24 64.	0-0 3-4 6-7 2-4 7-9 0-0 0-2 1-2 0-0 0-0 0-0 19-28 5% Gar % Gar	3 0 0 1 0 0 0 0 1 0 0 1 0 0 5 me:	5 0 3 2 6 2 2 0 0 2 2 1 3 2 2 9-52 8-21	8 0 3 2 7 2 2 0 0 0 3 1 3 3 7 5 5 3	3 2 1 2 1 4 0 1 0 4 0 20 5.8% 3.1%	10 9 14 9 20 11 4 1 0 3 0	2 1 5 2 1 1 0 0 1 0	1 0 1 5 3 1 2 0 0 2 0		1 0 1 0 4 2 1 0 0 2 0 1 1	2: 2: 2: 2: 2: 2: 2: 2: 2: 2: 2: 2: 2: 2
Tonye Jekii Davon Ree Sheldon Mc Angel Rodr Ja'Quan Ne Anthony La James Paln Ebuka Izun Jiames Paln Ebuka Izun Vike Robin Ivan CruzU Chris Stowe Team Totals 3 % tst Half. 3 % tst Half. 5 % tst Half. Is: Tim Come	ri d cClellan iguez ewton wwrence mer du son ceda ell 14-28 3-11 10-14 r, Tim Eb	27.3% 71.4% ersole,	6 2r 9 g 9 g 9 g	5-6 2-5 4-9 3-8 6-8 4-4 2-4 0-0 0-0 1-2 0-0 29-52 29-52 d half: 1 d half: 5 d half: 5 d half: 5	0-0 2-4 0-3 1-4 1-2 3-3 0-2 0-0 0-0 0-0 1-2 0-0 8-21 8-21 8-21 62. +10 5.24 62. +10 5.24 64.	0-0 3-4 6-7 2-4 7-9 0-0 0-2 1-2 0-0 0-0 0-0 19-28 5% Gar % Gar	3 0 0 1 0 0 0 0 1 0 0 1 0 0 5 me:	5 0 3 2 6 2 2 0 0 2 2 1 3 2 2 9-52 8-21	8 0 3 2 7 2 2 0 0 0 3 1 3 3 7 5 5 3	3 2 1 2 1 4 0 1 0 4 0 20 5.8% 3.1%	10 9 14 9 20 11 4 1 0 3 0	2 1 5 2 1 1 0 0 1 0	1 0 1 5 3 1 2 0 0 2 0		1 0 1 0 4 2 1 0 0 2 0 1 1	2 2 2 2 2 2 2 1 1 1 1 1 1 20 20 20 20
Tonye Jekir Davon Ree Sheldon Mc Angel Rodr Ja'Quan Ne Anthony La James Palr Ebuka Izun Wike Robin Van CruzU Chris Stowe Team Totals G % 1st Half: 3 % 1st Half:	d cClellan iguez ewton wrence mer du son cceda ell 14-28 3-11	27.3%	c g g g g 2r 5 2r	5-6 2-5 4-9 3-8 6-8 4-4 2-4 0-0 0-0 1-2 0-0 1-2 0-0 29-52 dhalf: 1 dhalf: 5	0-0 2-4 0-3 1-4 1-2 3-3 0-2 0-0 0-0 1-2 0-0 8-21 5-24 62. +10 50.	0-0 3-4 6-7 2-4 7-9 0-0 0-2 1-2 0-0 0-0 0-0 19-28 5% Gar % Gar	3 0 0 1 0 0 0 0 1 0 0 1 0 0 5 me:	5 0 3 2 6 2 2 0 0 2 2 1 3 2 2 9-52 8-21	8 0 3 2 7 2 2 0 0 0 3 1 3 3 7 5 5 3	3 2 1 2 1 4 0 1 0 4 0 20 5.8% 3.1%	10 9 14 9 20 11 4 1 0 3 0	2 1 5 2 1 1 0 0 1 0	1 0 1 5 3 1 2 0 0 2 0		1 0 1 0 4 2 1 0 0 2 0 1 1	2 2 2 2 2 2 2 1 1 1 1 1 1 20 20 20 20
Tonye Jekir Davon Ree Sheldon Mc Angel Rodr Ja'Quan Ne Anthony La James Palr Ebuka Izun Wike Robin Van CruzU Chris Stowe Team Totals G % 1st Half: 3 % 1st Half:	d cClellan iguez ewton wrence mer du son cceda ell 14-28 3-11	27.3%	c g g g g 2r 5 2r	5-6 2-5 4-9 3-8 6-8 4-4 2-4 0-0 0-0 1-2 0-0 1-2 0-0 29-52 dhalf: 1 dhalf: 5	0-0 2-4 0-3 1-4 1-2 3-3 0-2 0-0 0-0 1-2 0-0 8-21 5-24 62. +10 50.	0-0 3-4 6-7 2-4 7-9 0-0 0-2 1-2 0-0 0-0 0-0 19-28 5% Gar % Gar	3 0 0 1 0 0 0 0 1 0 0 1 0 0 5 me:	5 0 3 2 6 2 2 0 0 2 2 1 3 2 2 9-52 8-21	8 0 3 2 7 2 2 0 0 0 3 1 3 3 7 5 5 3	3 2 1 2 1 4 0 1 0 4 0 20 5.8% 3.1%	10 9 14 9 20 11 4 1 0 3 0	2 1 5 2 1 1 0 0 1 0	1 0 1 5 3 1 2 0 0 2 0		1 0 1 0 4 2 1 0 0 2 0 1 1	2 2 2 2 2 2 2 1 1 1 1 1 1 20 20 20 20
Tonye Jekir Davon Ree Sheldon Mc Angel Rodr Ja'Quan Ne Anthony La James Paln Ebuka Izun Mike Robin. Ivan CruzU Chris Stowe Team Totals	d cClellan iguez ewton wrence mer du son ceda ell		c g g g	5-6 2-5 4-9 3-8 6-8 4-4 2-4 0-0 0-0 1-2 0-0 1-2 0-0 29-52 ad half: 1	0-0 2-4 0-3 1-4 1-2 3-3 0-2 0-0 0-0 1-2 0-0 8-21 5-24 62.	0-0 3-4 6-7 2-4 7-9 0-0 0-2 1-2 0-0 0-0 0-0 19-28 5% Gar	3 0 0 1 0 0 0 0 0 1 0 0 0 5 me: 2	5 0 3 2 6 2 2 0 0 2 1 3 32 29-52	8 0 3 2 7 2 2 2 0 0 3 1 3 37 55	3 2 1 2 1 4 0 1 0 4 0 20 5.8%	10 9 14 9 20 11 4 1 0 3 0	2 1 5 2 1 1 0 0 1 0	1 0 1 5 3 1 2 0 0 2 0		1 0 1 0 4 2 1 0 0 2 0 1 1	2 2 2 2 2 2 1 1 1 1 1 20 20
Tonye Jekir Davon Ree Sheldon Mc Angel Rodr Ja'Quan Ne Anthony La James Paln Ebuka Izun Wike Robin Wike Robin Van CruzU Chris Stowe Team Totals	d cClellan iguez ewton wrence mer du son ceda ell		с 9 9	5-6 2-5 4-9 3-8 6-8 4-4 2-4 0-0 0-0 1-2 0-0 29-52	0-0 2-4 0-3 1-4 1-2 3-3 0-2 0-0 0-0 1-2 0-0 8-21	0-0 3-4 6-7 2-4 7-9 0-0 0-2 1-2 0-0 0-0 0-0 0-0 19-28	3 0 0 1 0 0 0 0 0 0 1 0 0 5	5 0 3 2 6 2 2 0 0 2 1 3 32	8 0 3 2 7 2 2 0 0 3 1 3 37	3 2 1 2 1 4 0 1 0 4 0 20	10 9 14 9 20 11 4 1 0 3 0	2 1 5 2 1 1 0 0 1 0	1 0 1 5 3 1 2 0 0 2 0		1 0 1 0 4 2 1 0 0 2 0 1 1	2 2 2 2 2 2 1 1 1 1 20
Tonye Jekir Davon Ree Sheldon Mc Angel Rodr Ja'Quan Ne Anthony La James Paln Ebuka Izun Mike Robin Ivan CruzU Chris Stowe Team	ri cClellan iguez ewton wrence mer idu son ceda		c g g	5-6 2-5 4-9 3-8 6-8 4-4 2-4 0-0 0-0 1-2 0-0	0-0 2-4 0-3 1-4 1-2 3-3 0-2 0-0 0-0 1-2 0-0	0-0 3-4 6-7 2-4 7-9 0-0 0-2 1-2 0-0 0-0 0-0	3 0 0 1 0 0 0 0 0 1 0 0 0	5 0 3 2 6 2 2 0 0 2 1 3	8 0 3 2 7 2 2 0 0 3 1 3	3 2 1 2 1 4 0 1 0 4 0	10 9 14 9 20 11 4 1 0 3 0	2 1 5 2 1 1 0 0 1 0	1 0 1 5 3 1 2 0 0 2 0		1 0 1 0 4 2 1 0 0 2 0	2 2 2 2 1 1
Tonye Jekir Davon Ree Sheldon Mc Angel Rodr Ja'Quan Ne Anthony La James Paln Ebuka Izun Mike Robin Ivan CruzU Chris Stowe	ri cClellan iguez ewton wrence mer idu son ceda		c g g	5-6 2-5 4-9 3-8 6-8 4-4 2-4 0-0 0-0 1-2	0-0 2-4 0-3 1-4 1-2 3-3 0-2 0-0 0-0 0-0 1-2	0-0 3-4 6-7 2-4 7-9 0-0 0-2 1-2 0-0 0-0 0-0	3 0 0 1 0 0 0 0 0 0 1 0	5 0 3 2 6 2 2 0 0 2 1	8 0 3 2 7 2 2 0 0 3 1	3 2 1 2 1 4 0 1 0 4	10 9 14 9 20 11 4 1 0 3	2 1 5 2 1 1 0 0 1	1 0 1 5 3 1 2 0 0 2		1 0 1 0 4 2 1 0 0 2	2 2 2 2 2 1 1
Tonye Jekir Davon Ree Sheldon Mc Angel Rodr Ja'Quan Ne Anthony La James Palr Ebuka Izun Mike Robin Ivan CruzU	ri cClellan iguez ewton wrence mer idu son ceda		c g g	5-6 2-5 4-9 3-8 6-8 4-4 2-4 0-0 0-0 1-2	0-0 2-4 0-3 1-4 1-2 3-3 0-2 0-0 0-0 0-0 1-2	0-0 3-4 6-7 2-4 7-9 0-0 0-2 1-2 0-0 0-0 0-0	3 0 0 1 0 0 0 0 0 1	5 0 3 2 6 2 2 0 0 0 2	8 0 3 2 7 2 2 0 0 3	3 2 1 2 1 4 0 1 0 4	10 9 14 9 20 11 4 1 0 3	2 1 5 2 1 1 0 0 1	1 0 1 5 3 1 2 0 0 2		1 0 1 0 4 2 1 0 0 2	2 2 2 2 2 1 1
Tonye Jekir Davon Ree Sheldon Mo Angel Rodr Ja'Quan Ne Anthony La James Palr Ebuka Izun Mike Robin	ri cClellan iguez ewton wrence mer du son		c g g	5-6 2-5 4-9 3-8 6-8 4-4 2-4 0-0 0-0	0-0 2-4 0-3 1-4 1-2 3-3 0-2 0-0 0-0	0-0 3-4 6-7 2-4 7-9 0-0 0-2 1-2 0-0	3 0 0 1 0 0 0 0 0	5 0 3 2 6 2 2 0 0	8 0 3 2 7 2 2 0 0	3 2 1 2 1 4 0 1 0	10 9 14 9 20 11 4 1 0	2 1 5 2 1 1 0 0	1 0 1 5 3 1 2 0 0		1 0 1 0 4 2 1 0 0	2 2 2 2 2 1 1
Tonye Jekir Davon Ree Sheldon Mo Angel Rodr Ja'Quan Ne Anthony La James Palr Ebuka Izun	ri d cClellan iguez ewton wrence mer du		c g g	5-6 2-5 4-9 3-8 6-8 4-4 2-4 0-0	0-0 2-4 0-3 1-4 1-2 3-3 0-2 0-0	0-0 3-4 6-7 2-4 7-9 0-0 0-2 1-2	3 0 0 1 0 0 0	5 0 3 2 6 2 2 0	8 0 3 2 7 2 2 0	3 2 1 2 1 4 0 1	10 9 14 9 20 11 4 1	2 1 1 5 2 1 1 0	1 0 1 5 3 1 2 0	0 0 0 0 0 0 0 0 0	1 0 1 0 4 2 1 0	2 2 2 2 2 2 1 1
Tonye Jekir Davon Ree Sheldon Mo Angel Rodr Ja'Quan Ne Anthony La James Palr	ri d cClellan iguez ewton wrence mer		c g g	5-6 2-5 4-9 3-8 6-8 4-4 2-4	0-0 2-4 0-3 1-4 1-2 3-3 0-2	0-0 3-4 6-7 2-4 7-9 0-0 0-2	3 0 0 1 0	5 0 3 2 6 2 2	8 0 3 2 7 2 2	3 2 1 2 1 4 0	10 9 14 9 20 11 4	2 1 1 5 2 1 1	1 0 1 5 3 1 2	0 0 0 0 0 0 0	1 0 1 0 4 2 1	2 2 2 2 2 2 1 1
Tonye Jekir Davon Ree Sheldon Mo Angel Rodr Ja'Quan Ne Anthony La	ri cClellan riguez ewton wrence		c g g	5-6 2-5 4-9 3-8 6-8 4-4	0-0 2-4 0-3 1-4 1-2 3-3	0-0 3-4 6-7 2-4 7-9 0-0	3 0 0 0 1	5 0 3 2 6 2	8 0 3 2 7 2	3 2 1 2 1 2 1 4	10 9 14 9 20 11	2 1 1 5 2 1	1 0 1 5 3 1	0 0 0 0 0 0	1 0 1 0 4 2	2 2 2 2 2 2 1
Tonye Jekir Davon Ree Sheldon Mo Angel Rodr Ja'Quan Ne	ri d cClellan iguez ewton		c g g	5-6 2-5 4-9 3-8 6-8	0-0 2-4 0-3 1-4 1-2	0-0 3-4 6-7 2-4 7-9	3 0 0 0	5 0 3 2 6	8 0 3 2 7	3 2 1 2 1	10 9 14 9 20	2 1 1 5 2	1 0 1 5 3	0 0 0 0	1 0 1 0 4	2 2 2 2 2
Tonye Jekir Davon Ree Sheldon Mo Angel Rodr	ri d cClellan iguez		c g g	5-6 2-5 4-9 3-8	0-0 2-4 0-3 1-4	0-0 3-4 6-7 2-4	3 0 0 0	5 0 3 2	8 0 3 2	3 2 1 2	10 9 14 9	2 1 1 5	1 0 1 5	0 0 0 0 0	1 0 1 0	2 2 2 2 2 2 2
Tonye Jekir Davon Ree Sheldon Mo	ri d cClellan		c	5-6 2-5 4-9	0-0 2-4 0-3	0-0 3-4 6-7	3 0 0	5 0 3	8 0 3	3 2 1	10 9 14	2 1 1	1 0 1	0 0 0	1 0 1	2
Tonye Jekir Davon Ree	ri d		c	5-6 2-5	0-0 2-4	0-0 3-4	3 0	5 0	8 0	3 2	10 9	2	1 0	0	1 0	2
Tonye Jekir	ri		c	5-6	0-0	0-0	3	5	8	3	10	2	1	0	1	2
			f													
Player				FG-FGA	FG-FGA	FT-FTA	Off	Def	Tot	PF	TP	A	ΤO	Blk	Stl	M
				Total	3-Ptr			boun								
ni 85 • 9-1				_			_									
T % 1st Half:		70.0%			4-7 57.		me:			4.7%						1
G % 1st Half: G % 1st Half:	11-27 3-7	40.7%			3-34 38. 1-6 16.		me: 1 me:	24-61 4-13		9.3% 0.8%						Dead
											001			0		
Totals				24-61	4-13	11-17	10	22	32	25	63	12	17	0	13	20
Team	1103			0-4	0-0	2.0	0	4	4	-4	0	0		0		
Bourne, Jai				3-4	0-0	2-3	1	0	1	4	8	0	1	0	5	1
Pointer, Ma		ice		4-10	2-4	1-1	0	1	1	0	11	6	3	0	5	2
Bailey, Eva O'Donohue		000		0-2	0-0	0-0	0	1	1	2	0	0	1	0	0	1
Gilmore, Do				1-3	0-0	0-0	1	2	3	1	2	0	0	0	0	
Barry, Cany			g									~		-		3
			g					_						-		2
Hulsey, Pay			g	2-2	0-0	0-0	3	2	5	4	4		2	0	0	2
Harris, Nick	<		f	2-4	0-0	1-2	0	2	2	5	5	1	1	0	1	1
Brantley, Ja	arrell		f	4-10	0-2	5-7	4	7	11	4	13	1	2	0	1	3
Player				FG-FGA	FG-FGA	FT-FTA	Off	Def	Tot	PF	TP	Α	TO	Blk	Stl	Μ
Brantley Harris, I Hulsey, Johnso Barry, C	Nick Pa n, C Can	Nick Payton n, Cameron Canyon	Nick Payton n, Cameron Canyon	Nick f Payton g n, Cameron g Canyon g	y, Jarrell f 4-10 Nick f 2-4 Payton g 2-2 n, Cameron g 0-4 Canyon g 8-20	FG-FGA FG-FGA FG-FGA Nick f 4-10 0-2 Nick f 2-4 0-0 Payton g 2-2 0-0 n, Cameron g 0-4 0-1 Janyon g 8-20 2-6	FG-FGA FG-FGA FT-FTA y,Jarrell r 4-10 0-2 5-7 Nick r 2-4 0-0 1-2 Payton g 2-2 0-0 0-0 n, Cameron g 0-4 0-1 0-0 Janyon g 8-20 2-6 2-4	FG-FGA FG-FGA FG-FGA FT-FA Off y, Jarrell f 4-10 0-2 5-7 4 Nick f 2-4 0-0 1-2 0 Payton g 2-2 0-0 0-0 3 n, Cameron g 0-4 0-1 0-0 1	FG-FGA FG-FGA FT-FTA Off Def y, Jarrell r 4-10 0-2 5-7 4 7 Nick r 2-4 0-0 1-2 0 2 Payton g 2-2 0-0 0-0 3 2 n, Cameron g 0-4 0-1 0-0 1 2 anyon g 8-20 2-6 2-4 0 1	y, Jarrell f 4-10 0-2 5-7 4 7 11 Nick f 2-4 0-0 1-2 0 2 2 Payton g 2-2 0-0 0-0 3 2 5 n, Cameron g 0-4 0-1 0-0 1 2 3 Janyon g 8-20 2-6 2-4 0 1 1	y, Jarrell t 4-10 0-2 5-7 4 7 11 4 Nick t 2-4 0-0 1-2 0 2 2 5 Payton g 2-2 0-0 0-0 3 2 5 4 n, Cameron g 0-4 0-1 0-0 1 2 3 3 Janyon g 8-20 2-6 2-4 0 1 1 1	y, Jarrell t 4-10 0-2 5-7 4 7 11 4 13 Nick t 2-4 0-0 1-2 0 2 2 5 5 Payton g 2-2 0-0 0-0 3 2 5 4 4 n, Cameron g 0-4 0-1 0-0 1 2 3 3 0 Sanyon g 8-20 2-6 2-4 0 1 1 1 20	FG-FGA FG-FGA FT-FTA Off Def Tot PF TP A Nick t 4-10 0-2 5-7 4 7 11 4 13 1 Nick t 24 0-0 1-2 0 2 2 5 5 1 Payton g 2-2 0-0 0-0 3 2 5 4 4 3 n, Cameron g 0-4 0-1 0-0 3 2 5 4 4 3 anyon g 8-20 2-6 2-4 0 1 1 20 0	FG-FGA FG-FGA FT-FTA Off Def Tot PF TP A TO y,Jarrell 1 4-10 0-2 5-7 4 7 11 4 13 1 2 Nick f 2-4 0-0 1-2 0 2 2 5 5 1 1 Payton g 2-2 0-0 0-0 3 2 5 4 4 3 2 n, Cameron g 0-4 0-1 0-0 1 2 3 0 1 4 3 2 anyon g 8-20 2-6 2-4 0 1 1 1 20 0	FG-FGA FG-FGA FT-FTA Off Def Tot PF TP A TO Bik y,Jarrell 1 4.10 0-2 5-7 4 7 11 4 13 1 2 0 Nick f 2-4 0-0 1-2 0 2 2 5 5 1 1 0 Payton g 2-2 0-0 0-0 3 2 5 4 4 3 2 0 n, Cameron g 0-4 0-1 0-0 1 2 3 0 1 4 0 anyon g 8-20 2-6 2-4 0 1 1 20 0 2 0	y, Jarrell r 4-10 0-2 5-7 4 7 11 4 13 1 2 0 1 Nick r 2.4 0-0 1-2 0 2 2 5 5 1 1 0 1 Payton g 2-2 0-0 0-0 3 2 5 5 1 1 0 1 Payton g 2-2 0-0 0-0 3 2 5 4 4 3 2 0 0 1 4 0.1 1 0 1 4 0.1 1 0 1 1 0 0 1 4 0 1 1 0 0 1 4 0 1 1 0 1 4 0 1 1 0 1 4 0 1 1 0 1 4 0 1 <th1< th=""> 1 0</th1<>

Largest lead - COFC by 1 1st-19:18, UM by 28 2nd-03:55. COFC led for 00:39. UM led for 38:54. Game was tied for 00:27.

Co. of Charleston 63 • 7-3

Official Basketball Box Score -- Game Totals -- Final Statistics Princeton vs Miami 12-29-15 7:02 p.m. at BankUnited Center | Coral Gables, Fla.

Pri	nceton 64 • 7-4		Total	3-Ptr		Re	boun	de							
##	Plaver		FG-FGA		FT-FTA		Def		PF	TP	А	то	Blk	Stl	Min
10	Weisz, Spencer	1	4-9	1-6	1-1	1	5	6	4	10	2	0	0	0	37
21	Caruso, Henry	1	4-8	0-3	6-8	2	2	4	0	14	1	1	0	3	37
25	Cook, Steven	1	2-7	0-2	2-2	1	1	2	2	6	1	1	1	2	30
31	Miller, Pete	1	1-8	0-0	0-2	2	2	4	0	2	0	0	2	0	20
05	Bell, Amir	ç	7-14	3-5	0-0	2	3	5	3	17	0	1	0	0	33
03	Cannady, Devin		4-6	2-3	3-4	0	0	0	3	13	1	2	0	2	20
12	Stephens, Myles		0-2	0-0	0-0	0	1	1	0	0	0	0	0	0	5
20	Forbes, Jackson		0-1	0-1	0-0	0	0	0	1	0	0	1	0	0	2
35	Brennan, Alec		1-4	0-0	0-0	0	2	2	2	2	0	1	0	1	16
	Team					2	1	3				1			
	Totals		23-59	6-20	12-17	10	17	27	15	64	5	8	3	8	200
3	FG % 1st Half: 11-28 FG % 1st Half: 2-6 FT % 1st Half: 6-8	33.3% 2	nd half: 4	2-31 38. -14 28.0 3-9 66.7	6% Gai	me:	23-59 6-20 12-17	3	9.0% 0.0% 0.6%						Deadball tebounds 3

			Total	3-Ptr		Re	boun	ds							
##	Player		FG-FGA	FG-FGA	FT-FTA	Off	Def	Tot	PF	TP	Α	то	Blk	Stl	Min
21	Kamari Murphy	f	5-7	0-1	0-0	1	4	5	0	10	1	1	2	0	30
23	Tonye Jekiri	с	3-5	0-0	1-2	4	4	8	2	7	0	0	2	0	30
05	Davon Reed	g	5-11	0-2	3-5	1	8	9	0	13	0	2	0	1	30
10	Sheldon McClellan	g	2-9	0-3	2-2	0	2	2	1	6	0	2	1	0	29
13	Angel Rodriguez	g	5-7	2-3	2-2	0	2	2	3	14	5	3	0	1	28
00	Ja'Quan Newton		5-8	0-0	3-3	1	3	4	1	13	4	1	1	0	22
03	Anthony Lawrence		0-1	0-1	0-0	0	1	1	1	0	0	0	0	0	10
12	James Palmer		2-4	1-3	0-0	1	3	4	1	5	1	1	0	0	9
33	Ivan CruzUceda		3-3	2-2	0-0	0	1	1	4	8	0	1	1	0	12
	Team					1	0	1							
	Totals		30-55	5-15	11-14	9	28	37	13	76	11	11	7	2	200
3	FG % 1st Half: 12-26 46.2% FG % 1st Half: 2-9 22.2% FT % 1st Half: 1-2 50.0%	2r	id half: 3	-29 62. -6 50.0 -12 83.3	0% Gar	ne:	30-55 5-15 11-14	33	4.5% 3.3% 8.6%						Deadball Rebounds 2

Officials: James Luckie, Clarence Armstrong, Trey Styons Technical fouls: Princeton-None. Miami-None. Attendance: 6927

Score by periods	1st	2nd	Total
Princeton	30	34	64
Miami	27	49	76
ast FG - PRIN 2nd-01:07, UM 2 argest lead - PRIN by 7 2nd-10:-		2nd-00:3	7.

Last FG - PRIN 2nd-01:07, UM 2nd-01:18. Largest lead - PRIN by 7 2nd-10:44, UM by 12 2nd-00:37. PRIN led for 12:00. UM led for 22:27. Game was tied for 05:33.

GAME 22 | at GEORGIA TECH - Page 14

Official Basketball Box Score -- Game Totals -- Final Statistics Syracuse vs Miami 01-02-16 2:30 p.m. at BankUnited Center | Coral Gables, Fia.

Syracuso 51 + 10-5 (0-2)

Sy	racuse 51 • 10-5 (0-2)														
			Total	3-Ptr		Re	boun	ds							
##	Player		FG-FGA	FG-FGA	FT-FTA	Off	Def	Tot	PF	TP	А	то	Blk	Stl	Min
21	Tyler Roberson	f	2-9	0-0	1-1	5	6	11	3	5	1	2	0	0	32
00	Michael Gbinije	g	3-14	0-7	4-9	2	4	6	4	10	4	8	0	3	38
10	Trevor Cooney	g	2-7	1-5	0-0	0	0	0	3	5	0	1	0	1	35
23	Malachi Richardson	g	7-15	5-6	1-2	0	6	6	2	20	1	2	0	1	34
32	DaJuan Coleman	*	2-4	0-0	0-0	1	3	4	5	4	0	2	0	0	15
14	Kaleb Joseph		0-3	0-1	0-0	1	1	2	2	0	0	1	0	0	6
20	Tyler Lydon		2-4	1-3	2-2	1	9	10	4	7	1	0	1	2	30
35	Chinonso Obokoh		0-0	0-0	0-0	2	0	2	2	0	0	0	0	0	10
	Team					0	0	0				3			
	Totals		18-56	7-22	8-14	12	29	41	25	51	7	19	1	7	200
	FG % 1st Half: 5-12 41.7% FT % 1st Half: 2-5 40.0% ami 64 • 12-1 (1-0)			-10 20.0 6-9 66.0			7-22 8-14		1.8% 7.1%					F	3 aboun
			Total	3-Ptr		Re	boun	ds							
##	Player		FG-FGA	FG-FGA	FT-FTA	Off	Def	Tot	PF	TP	Α	TO	Blk	Stl	Min
21	Kamari Murphy	f	4-5	0-0	0-0	2	6	8	2	8	1	1	2	1	25
23	Tonye Jekiri	с	2-5	0-0	0-1	1	2	3	3	4	0	1	1	0	33
05	Davon Reed	g	1-7	0-4	2-3	1	4	5	1	4	1	2	0	0	21
10	Sheldon McClellan	g	5-11	0-6	12-14	1	4	5	1	22	0	1	2	3	38
13	Angel Rodriguez	g	1-9	0-7	1-1	1	2	3	4	3	4	5	2	6	28
00	Ja'Quan Newton		3-5	2-2	6-10	1	3	4	3	14	2	2		2	24
03	Anthony Lawrence		0-1	0-0	1-2	1	1	2	0	1	0	0	0	0	5
12	James Palmer		1-3	0-1	1-1	1	1	2	0	3	1	0	0	0	8
33	Ivan CruzUceda		1-6	1-5	2-2	2	4	6	0	5	0	0	0	0	18
	Team					1	2	3							
	Totals		18-52	3-25	25-34	12	29	41	14	64	9	12	7	12	200
3 Offic	FG % 1st Half: 5-26 19.2% FG % 1st Half: 0-11 0.0% FT % 1st Half: 7-13 53.8% cials: Louie Andrakakos, Bill Coving	2r 2r ton	id half: 3 id half: 18 Jr., Tim K		4% Ga		18-52 3-25 25-34	1:	4.6% 2.0% 3.5%						Deadba Reboun 2
Atte	nnical fouls: Syracuse-None. Miami ndance: 7041			atal								0-1	5		

Score by periods	1st	2nd	Total		In	Off	2nd	Fast	
Syracuse	25	26	51	Points	Paint	T/O	Chance	Break	Be
Miami	17	47	64	SU UM	16 30	10 20	11 5	3	
Last FG - SU 2nd-02:14, UM 2nd-0 Largest lead - SU by 12 1st-02:55.				0.11	Sco	ore tied	- 3 times. aed - 7 time		

Largest lead - SU by 12 1st-02:55, UM by 14 2nd-00:37. SU led for 19:49. UM led for 14:13. Game was tied for 05:30.

Official Basketball Box Score -- Game Totals -- Final Statistics Miami vs Virginia 01-12-16 7:00 p.m. at Charlottesville, Va. (JPJ)

			Total	3-Ptr		Re	boun	ds							
##	Player		FG-FGA	FG-FGA	FT-FTA	Off	Def	Tot	PF	TP	Α	то	Blk	Stl	Min
21	Kamari Murphy	1	0-2	0-1	0-0	1	2	3	4	0	0	2	1	1	17
23	Tonye Jekiri		2-4	0-0	1-2	2	4	6	2	5	0	1	0	1	31
05	Davon Reed	ç	5-8	1-4	0-0	0	5	5	1	11	0	1	0	1	30
10	Sheldon McClellan	ç	4-12	1-5	4-5	1	0	1	3	13	1	1	0	1	32
13	Angel Rodriguez	ç	6-13	2-6	3-5	1	0	1	3	17	3	0	0	1	33
00	Ja'Quan Newton		2-5	0-1	2-3	1	4	5	0	6	1	2	0	0	19
03	Anthony Lawrence		0-0	0-0	0-2	1	0	1	2	0	0	1	0	0	8
12	James Palmer		0-1	0-0	0-0	0	0	0	0	0	3	0	0	0	8
33	Ivan CruzUceda		2-5	2-5	0-0	0	2	2	2	6	0	0	0	0	22
	Team					3	0	3				1			
	Totals		21-50	6-22	10-17	10	17	27	17	58	8	9	1	5	200
3	FG % 1st Half: 8-21 38. FG % 1st Half: 2-7 28. FT % 1st Half: 5-9 55.	6% 2	nd half: 4	3-29 44.: -15 26. 5-8 62.	7% Ga	me:	21-50 6-22 10-17	2	2.0% 7.3% 8.8%						Deadball Rebounds 1

Virginia 66 • 13-3 (2-2 ACC)

Miami 58 • 13-2 (2-1 ACC)

	5	,														
				Total	3-Ptr		Re	boun	ds							
##	Player			FG-FGA	FG-FGA	FT-FTA	Off	Def	Tot	PF	TP	Α	то	Blk	Stl	Min
13	Anthony Gill		f	6-10	0-0	3-8	3	5	8	4	15	3	1	1	1	36
33	Jack Salt		с	0-1	0-0	0-0	1	2	3	1	0	0	1	1	0	8
04	Marial Shayok		g	0-1	0-1	0-0	0	1	1	2	0	0	1	0	0	9
15	Malcolm Brogdon		g	7-15	1-3	5-5	0	2	2	4	20	2	2	0	0	34
32	London Perrantes		g	3-5	1-2	6-6	0	4	4	2	13	2	3	0	0	33
00	Devon Hall			1-2	0-0	0-0	0	1	1	3	2	1	0	0	0	16
10	Mike Tobey			6-10	0-0	0-0	3	4	7	1	12	0	0	1	0	18
11	Evan Nolte			0-1	0-1	0-0	0	0	0	1	0	0	0	0	0	8
21	Isaiah Wilkins			0-1	0-0	0-0	0	1	1	0	0	1	1	0	0	19
51	Darius Thompson			1-1	0-0	2-2	1	1	2	1	4	3	0	0	0	19
	Team						2	4	6				2			
	Totals			24-47	2-7	16-21	10	25	35	19	66	12	11	3	1	200
	EG % 1st Half 13-29	44.8%	21	d half 11	-18 61	1% Gar	ne:	24-47	5	1.1%						Deadball
3	FG % 1st Half: 0-4	0.0%	2r	id half: 2	-3 66.	7% Gar	me:	2-7		8.6%					F	Rebounds
	FT % 1st Half: 1-4	25.0%	2r	id half: 15	5-17 88.3	2% Gar	ne:	16-21	7	6.2%						1

Officials: Tim Nestor, Jeffrey Anderson, Tim Clougherty Technical fouls: Miami-None. Virginia-None. Attendance: 13495

ore by periods	1st	2nd	Total		In	Off	2nd	Fast	
Miami	23	35	58	Points	Paint	T/O	Chance	Break	E
Virginia	27	39	66	UM VA	22 34	9	13	2	

Largest lead - UM by 3 2nd-16:46, VA by 8 2nd-00:43. UM led for 06:17. VA led for 28:38. Game was tied for 05:00.

Official Basketball Box Score -- Game Totals -- Final Statistics Florida State vs Miami 01-09-16 5 p.m. at BankUnited Center | Coral Gables, Fla.

Florida State 59 • 10-5 (0-3)														
		Total	3-Ptr		Re	boun	ds							
## Player		EG-EGA	FG-FGA	FT-FTA	Off	Def	Tot	PF	TP	А	то	Blk	Stl	Mi
04 Bacon, Dwavne	*	4-12	1-4	1-1	1	4	5	4	10	2	1	0	0	2
05 Beasley, Malik	*	5-16	0-4	3-3	2	7	9	3	13	0	3	ŏ	1	3
15 Bojanovsky, Boris		4-7	0-1	0-0	3	1	4	2	8	0	3	2	0	1
22 Rathan-Mayes, Xavier	*	3-8	0-3	4-4	0	2	2	2	10	4	2	0	1	3
32 Brandon, Montav		0-1	0-3	0-4	1	3	4	0	0	1	3	0	0	2
1 Bookert. Devon		2-7	1-3	2-2	1	2	3	2	7	2	1	0	1	2
03 Bell. Benii		1-1	0-0	0-0	0	0	0	1	2	2	1	0	1	2
14 Mann, Terance		0-3	0-0	1-2	1	3	4	1	2	0	0	0	0	1
21 Koumadje, Chris		0-3	0-0	0-0	0	0	0	0	0	0	0	1	0	
23 Smith, Jarquez		4-9	0-0	0-0	2	2	4	2	8	0	0	1	1	1
Team		4-9	0-2	0-0	2	2	4	2	0	0	0		- 1	
Totals		23-65	2-19	11-16	14	25	39	17	59	11	14	4	5	20
Miami 72 • 13-1 (2-0)								/-						
		Total	3-Ptr			boun								
# Player			FG-FGA	FT-FTA		boun Def		PF	TP		то	Blk	Stl	
				FT-FTA 3-4	Off 0	Def 4	Tot 4	1	12	2	5	Blk 0	1	
Davon Reed	*	FG-FGA	FG-FGA		Off	Def 4 5	Tot 4 5	1 2	12 21	2 2	5 1	0	1	2
Davon Reed Sheldon McClellan Angel Rodriguez		FG-FGA 3-6 7-11 2-8	FG-FGA 3-5 2-5 0-6	3-4 5-6 2-3	Off 0 0	Def 4 5 0	Tot 4 5 0	1 2 5	12 21 6	2 2 2	5 1 2	0 0 0	1 1 0	2 3 3
Davon Reed Sheldon McClellan Angel Rodriguez Kamari Murphy	*	FG-FGA 3-6 7-11	FG-FGA 3-5 2-5	3-4 5-6	Off 0 0 0	Def 4 5 0 5	Tot 4 5 0 6	1 2 5 2	12 21 6 5	2 2 2 1	5 1 2 1	0	1 1 0 0	2 3 3 2
Davon Reed Sheldon McClellan Angel Rodriguez Kamari Murphy Tonye Jekiri	•	FG-FGA 3-6 7-11 2-8 2-6 4-7	FG-FGA 3-5 2-5 0-6 0-1 0-1	3-4 5-6 2-3 1-2 0-0	Off 0 0 1 2	Def 4 5 0 5 8	Tot 4 5 0 6 10	1 2 5 2 2	12 21 6 5 8	2 2 2 1 0	5 1 2 1 0	0 0 0 0	1 1 0 0	2 3 3 2 3
Davon Reed Davon Reed Sheldon McClellan Angel Rodriguez Kamari Murphy Tonye Jekiri Dav Ja'Quan Newton	•	FG-FGA 3-6 7-11 2-8 2-6 4-7 6-10	FG-FGA 3-5 2-5 0-6 0-1 0-1 0-1	3-4 5-6 2-3 1-2 0-0 1-1	Off 0 0 1 2 0	Def 4 5 0 5 8 1	Tot 4 5 0 6 10	1 2 5 2 2 2	12 21 6 5 8 13	2 2 2 1 0 4	5 1 2 1 0 2	0 0 0 0 0	1 1 0 0 0	2 3 3 2 3 2
Davon Reed Davon Reced Sheldon McClellan Angel Rodriguez Ramari Murphy Tonye Jekiri Ja'Quan Newton Anthony Lawrence	•	FG-FGA 3-6 7-11 2-8 2-6 4-7 6-10 0-2	FG-FGA 3-5 2-5 0-6 0-1 0-1 0-1 0-1	3-4 5-6 2-3 1-2 0-0 1-1 0-0	Off 0 0 1 2 0 0	Def 4 5 0 5 8 1 0	Tot 4 5 0 6 10 1 0	1 2 5 2 2 2 2 0	12 21 6 5 8 13 0	2 2 2 1 0 4 0	5 1 2 1 0 2 0	0 0 0 0 0 0 0	1 1 0 0 0 1	2 3 3 2 3 2
Davon Reed Davon Reed Sheldon McClellan Angel Rodriguez I Kamari Murphy Tonye Jekiri JarQuan Newton And Arduan Newton Anthony Lawrence Jarse Palmer	•	FG-FGA 3-6 7-11 2-8 2-6 4-7 6-10 0-2 0-1	FG-FGA 3-5 2-5 0-6 0-1 0-1 0-1 0-1 0-1 0-0	3-4 5-6 2-3 1-2 0-0 1-1 0-0 0-0	Off 0 0 1 2 0 0 0 0	Def 4 5 0 5 8 1 0 1	Tot 4 5 0 6 10 1 1 0	1 2 2 2 2 2 0 0	12 21 6 5 8 13 0 0	2 2 1 0 4 0	5 1 2 1 0 2 0 1	0 0 0 0 0 0 0	1 1 0 0 1 0 1	2 3 3 2 3 2
Davon Reed Davon Reed Sheldon McClellan Angel Rodriguez I Kamari Murphy Tonye Jekiri JarQuan Newton Arthony Lawrence James Palmer	•	FG-FGA 3-6 7-11 2-8 2-6 4-7 6-10 0-2	FG-FGA 3-5 2-5 0-6 0-1 0-1 0-1 0-1	3-4 5-6 2-3 1-2 0-0 1-1 0-0	Off 0 0 1 2 0 0 0 0 0 0	Def 4 5 0 5 8 1 0 1 3	Tot 4 5 0 6 10 1 0 1 3	1 2 5 2 2 2 2 0	12 21 6 5 8 13 0	2 2 2 1 0 4 0	5 1 2 1 0 2 0	0 0 0 0 0 0 0	1 1 0 0 0 1	2 3 3 2 3 2
Davon Reed Davon McClellan Angel Rodriguez Kamari Murphy Jonye Jekiri Ja'Quan Newton Anthony Lawrence James Palmer Ivan CruzUceda Team	•	FG-FGA 3-6 7-11 2-8 2-6 4-7 6-10 0-2 0-1 3-6	FG-FGA 3-5 2-5 0-6 0-1 0-1 0-1 0-1 0-1 0-0 1-4	3-4 5-6 2-3 1-2 0-0 1-1 0-0 0-0 0-0	Off 0 0 1 2 0 0 0 0 0 0 0 4	Def 4 5 0 5 8 1 0 1 3 4	Tot 4 5 0 6 10 1 0 1 3 8	1 2 2 2 2 0 0 2	12 21 6 5 8 13 0 0 7	2 2 1 0 4 0 0	5 1 2 1 0 2 0 1 1	0 0 0 0 0 0 0 0 1	1 1 0 0 1 0 1 0	2 3 2 3 2 1
Davon Reed Davon McClellan Angel Rodriguez Kamari Murphy Jaroye Jekiri Jaroye Jakiri James Palmer Jaroze Jakiri	•	FG-FGA 3-6 7-11 2-8 2-6 4-7 6-10 0-2 0-1	FG-FGA 3-5 2-5 0-6 0-1 0-1 0-1 0-1 0-1 0-0	3-4 5-6 2-3 1-2 0-0 1-1 0-0 0-0	Off 0 0 1 2 0 0 0 0 0 0	Def 4 5 0 5 8 1 0 1 3	Tot 4 5 0 6 10 1 0 1 3	1 2 2 2 2 2 0 0	12 21 6 5 8 13 0 0	2 2 1 0 4 0 0	5 1 2 1 0 2 0 1	0 0 0 0 0 0 0 0	1 1 0 0 1 0 1	2 3 2 3 2 1
Davon Reed Davon McClellan Sheldon McClellan 13 Angel Rodriguez 21 Kamari Murphy 23 Tonye Jekkiri 00 Ja'Quan Newton 03 Anthony Lawrence 12 James Palmer 33 Ivan CruzUceda Team	* * * 2n 2n	FG-FGA 3-6 7-11 2-8 2-6 4-7 6-10 0-2 0-1 3-6 27-57 d half: 14	FG-FGA 3-5 2-5 0-6 0-1 0-1 0-1 0-1 0-0 1-4 6-24 -29 48.: 12 16.:	3-4 5-6 2-3 1-2 0-0 1-1 0-0 0-0 0-0 12-16 3% Gai	Off 0 0 1 2 0 0 0 0 0 4 7 7	Def 4 5 0 5 8 1 0 1 3 4 31 27-57 6-24	Tot 4 5 0 6 10 1 0 1 3 8 38 38 4 2	1 2 2 2 2 0 0 2	12 21 6 5 8 13 0 0 7	2 2 1 0 4 0 0	5 1 2 1 0 2 0 1 1	0 0 0 0 0 0 0 0 1	1 1 0 0 1 0 1 0 4	2 3 2 3 2 1 20 Dead
05 Davon Reed 10 Sheldon McClellan 13 Angel Rodriguez 21 Kamari Murphy 23 Tonye Jekiri 03 Javica Newton 03 Anthony Lawrence 12 James Palmer 33 Ivan CruzUceda Team Totals FG % tst Haff. 13.28 46.4%	* * * * 2r 2r 2r 2r 2r 2r	FG-FGA 3-6 7-11 2-8 2-6 4-7 6-10 0-2 0-1 3-6 27-57 d half: 14 d half: 2 d half: 10 uckie	FG-FGA 3-5 2-5 0-6 0-1 0-1 0-1 0-1 0-0 1-4 6-24 -29 48.: 12 16.:	3-4 5-6 2-3 1-2 0-0 1-1 0-0 0-0 0-0 12-16 3% Gai	Off 0 0 1 2 0 0 0 0 0 0 0 4 7 7 me: 2	Def 4 5 0 5 8 1 0 1 3 4 31 27-57 6-24	Tot 4 5 0 6 10 1 0 1 3 8 38 38 4 2	1 2 5 2 2 2 0 0 2 2 16 7.4%	12 21 6 5 8 13 0 0 7	2 2 1 0 4 0 0	5 1 2 1 0 2 0 1 1	0 0 0 0 0 0 0 0 1	1 1 0 0 1 0 1 0 4	2 3 2 3 2 1 20 Deadt
05 Davon Reed 10 Sheldon McClellan 13 Angel Rodriguez 21 Kamari Murphy 23 Tonye Jekiri 00 Ja'Quan Newton 03 Anthony Lawrence 12 James Palmer 31 Ivan CruzUceda Team Totals FG % 1st Half. 13.3% FT % tst Half. 4.4 50.0% Officials: Florida State-None. I Officials: Florida State-None. Nattendance: 7972 1000000000000000000000000000000000000	* * * * 2r 2r 2r 2r 2r 2r	FG-FGA 3-6 7-11 2-8 2-6 4-7 6-10 0-2 0-1 3-6 27-57 d half: 14 d half: 2 d half: 10 uckie None.	FG-FGA 3-5 2-5 0-6 0-1 0-1 0-1 0-1 0-0 1-4 6-24 -29 48.: 12 16.:	3-4 5-6 2-3 1-2 0-0 1-1 0-0 0-0 0-0 12-16 3% Gai	Off 0 0 1 2 0 0 0 0 0 0 0 4 7 7 me: 2	Def 4 5 0 5 8 1 0 1 3 4 31 27-57 6-24 12-16	Tot 4 5 0 6 10 1 1 3 8 38 4 2 7	1 2 2 2 2 2 0 0 0 2 2 16 7.4% 5.0%	12 21 6 5 8 13 0 7 72	2 2 1 0 4 0 0 1 12	5 1 2 1 0 2 0 1 1 1 3	0 0 0 0 0 0 1 1	1 1 0 0 1 0 1 0 4 F	Deadt Rebou 2
05 Davon Reed 10 Sheldon McClellan 13 Angel Rodriguez 21 Kamari Murphy 23 Tonye Jekiri 03 Ja'Quan Newton 03 Andthony Lawrence 12 James Palmer 33 Ivan CruzUceda Team Totals FG % 1st Half: 1-22 SFG % 1st Half: 1-24 Softials: Florida State-None. N Ittendance: 7972 Score by periods Forda State	* * * 2n 2n 2n 2n 2n 2n Miami-	FG-FGA 3-6 7-11 2-8 2-6 4-7 6-10 0-2 0-1 3-6 27-57 d half: 14 d half: 12 d half: 12 d half: 12 d half: 10 Luckie None. 2nd Th 35	FG-FGA 3-5 2-5 0-6 0-1 0-1 0-1 0-1 0-1 0-1 0-1 1-4 6-24 -29 48. -12 83.	3-4 5-6 2-3 1-2 0-0 1-1 0-0 0-0 0-0 12-16 3% Gai	Off 0 0 1 2 0 0 0 0 0 0 0 4 7 7 me: 2	Def 4 5 0 5 8 1 0 1 3 4 31 27-57 6-24	Tot 4 5 0 6 10 1 1 3 8 38 4 2 7	1 2 2 2 2 0 0 2 2 16 7.4% 5.0%	12 21 6 5 8 13 0 0 7 72	2 2 2 1 0 4 0 0 1 12	5 1 2 1 0 2 0 1 1 1 3	0 0 0 0 0 0 1 1	1 1 0 0 0 1 0 1 0 4 F	2 3 2 3 2 1 20 Deadt

Miami Last FG - FS 2nd-00:28, UM 2nd-01:13. Largest lead - FS None, UM by 17 2nd-10:26. FS led for 00:00. UM led for 39:05. Game was tied for 00:55.

Official Basketball Box Score -- Game Totals -- Final Statistics Miami vs Clemson 01-16-16 2:00 PM at Greenville, S.C.

Score tied - 0 times. Lead changed - 0 times.

Mia	ami 65 • 13-3, 2-2 ACC														
			Total	3-Ptr		Rel	ooun	ds							
##	Player		FG-FGA	FG-FGA	FT-FTA	Off	Def	Tot	PF	TP	Α	то	Blk	Stl	Min
05	Davon Reed	*	6-12	3-5	2-2	0	2	2	1	17	2	3	0	1	36
10	Sheldon McClellan	*	5-8	2-4	2-2	1	4	5	3	14	2	4	0	1	39
13	Angel Rodriguez	*	1-7	0-3	1-2	1	0	1	2	3	3	1	0	0	24
21	Kamari Murphy	*	3-7	0-0	1-2	3	3	6	2	7	1	0	0	0	23
23	Tonye Jekiri	*	4-10	0-0	0-0	6	5	11	4	8	0	2	3	1	31
00	Ja'Quan Newton		2-8	1-1	3-4	2	2	4	0	8	1	3	0	0	24
03	Anthony Lawrence		1-1	0-0	1-2	0	1	1	0	3	0	0	0	1	12
12	James Palmer		0-0	0-0	0-0	0	0	0	0	0	0	0	0	0	0+
15	Ebuka Izundu		0-0	0-0	0-0	0	0	0	0	0	0	0	0	0	1
33	Ivan CruzUceda		2-2	1-1	0-0	0	0	0	0	5	0	0	0	0	10
_	Team					0	2	2							
	Totals		24-55	7-14	10-14	13	19	32	12	65	9	13	3	4	200
	FG % 1st Half: 13-31 41.9% FG % 1st Half: 5-6 83.3%			1-24 45.8 2-8 25.0			24-55 7-14		3.6% 0.0%						Deadball Rebounds
	FT % 1st Half: 3-4 75.0%			-10 70.			0-14		1.4%						2

Clemson 76 • 12-6, 5-1 ACC

Cle	mson 76 • 12-6, 5-1 ACC														
			Total	3-Ptr		Re	boun	ds							
##	Player		FG-FGA	FG-FGA	FT-FTA	Off	Def	Tot	PF	TP	Α	то	Blk	Stl	Min
05	Blossomgame, Jaron	*	9-15	2-3	5-5	3	4	7	1	25	2	1	2	0	39
12	Holmes, Avry	*	1-7	0-4	2-2	0	1	1	0	4	3	0	0	1	28
15	Grantham,Donte	*	5-9	2-4	2-2	1	2	3	1	14	2	1	0	1	37
20	Roper, Jordan	*	6-11	2-3	4-4	0	1	1	0	18	6	1	0	5	39
35	Nnoko,Landry	*	2-6	0-0	2-2	1	5	6	4	6	0	1	1	0	19
10	DeVOE,Gabe		2-4	1-2	0-0	0	0	0	1	5	1	0	0	0	17
50	Djitte,Sidy		2-4	0-0	0-0	5	5	10	4	4	1	2	0	1	21
	Team					0	2	2	1			2			
	Totals		27-56	7-16	15-15	10	20	30	12	76	15	8	3	8	200
3	FG % 1st Half: 12-26 46.2% FG % 1st Half: 4-8 50.0% FT % 1st Half: 4-4 100.0%	21	d half: 3	5-30 50.0 8-8 37.8 1-11 100.0	5% Gar	me:	27-56 7-16 15-15	4	8.2% 3.8% 0.0%						Deadball tebounds 0

Officials: Roger Ayers, Bill Covington Jr., Tim Kelly Technical fouls: Miami-None, Clemson-TEAM.

Attendance: 12575

1st	2nd	Total
34	31	65
32	44	76
	4.00.45	
	34 32 nd-01:41.	34 31 32 44

UM led for 21:39. CU led for 09:29. Game was tied for 08:52.

GAME 22 | at GEORGIA TECH - Page 15

	Offi	icial E	Basketball					al Statis	tics									(
	01-20-16			ami vs E				ootnut										01-2
	01-20-16	5 9.0	o Fivi al	31110 0	Conter	orun	i, che	estitut	пш, м	A								01-2
Mia	mi 67 • 14-3; 3-2 ACC														Wa	ke Forest 63 •	10-9,	1-6
			Total	3-Ptr			bounds											
8.0	Player		FG-FGA	FG-FGA	FT-FTA	Off	Def T	Fot PF	TP		TO	Blk	Stl	Min	##	Player		
21	Kamari Murphy	f	3-4	0-0	0-3	1	5	6 1	6	0	0	1	1	20	00	Codi Miller-Mo	Intyre	3
	Tonye Jekiri	с	2-8	0-0	2-4	4		17 3		0	3	3	1	34	02	Devin Thomas		
	Davon Reed	g	2-5	0-0	3-4	1	3	4 1	7	1	1	0	1	28	10	Mitchell Wilbe		
	Sheldon McClellan	g	7-14	2-3	3-4	1	4	5 2		1	2	0	3	37	13	Bryant Crawfo		
	Angel Rodriguez	g	4-9	0-3	4-5	0	1	1 3		4	3	0	2	34	44	Dinos Mitoglo	L	
	Ja'Quan Newton		4-7	0-2	4-4	0	4	4 3		2	3	0	0	21	04	Doral Moore		
	Anthony Lawrence		0-3	0-1	0-2	0	0	0 0		1	0	0	1	4	20	John Collins		
	James Palmer		1-3	0-1	1-2	0	0	0 1	3	1	0	0	2	10	23	Rondale Wats		
33	Ivan CruzUceda		1-2	0-0	0-0	2	2	4 1	2	0	1	0	0	12	25	Cornelius Hud		
	Team					1	1	2							43	Trent VanHor	۱	
	Totals		24-55	2-10	17-28	10	33 4	43 15	67	10	13	4	11	200	I —	Team Totals		
3F F	G % 1st Half: 12-30 40.0% G % 1st Half: 0-4 0.0% T % 1st Half: 5-10 50.0% ton College 53 • 7-11; 0-5	2n 2n	d half: 12	-6 33.	3% Ga	me: 2 me: 1 me: 1	2-10	43.6% 20.0% 60.7%						eadball ebounds 2	3	FG % 1st Half: 13 FG % 1st Half: 2	-27 -5 -7	48.1 40.0 71.4
			Total	3-Ptr		Reb	bounds	s							Mia	ami 77 • 15-3, 4	-2	
	Plaver			FG-FGA	FT-FTA	1	Def T		TP	A	то	Blk	Stl	Min		- ,		
	Garland Owens	f	1-6	0-1	0-0	1	4	5 4	2	0	0	0	0	29	##	Player		
	A.J. Turner	f	2-4	1-2	0-0	0	4	4 3		1	1	1	2	33	05	Davon Reed		
	Dennis Clifford	c	1-4	0-0	2-4	3	5	8 2		1	1	2	0	26	10	Sheldon McCl	ellan	
	Jerome Robinson	g	9-14	0-1	2-3	0	3	3 2		1	5	1	1	34	13	Angel Rodrigu		
	Eli Carter	g	4-18	1-7	3-4	Ō	5	5 2		8	4	0	1	35	21	Kamari Murph		
02	Darryl Hicks	9	1-2	1-1	1-2	0	2	2 1	4	0	3	0	1	11	23	Tonye Jekiri	,	
	ldv Diallo		3-4	0-0	0-0	1	2	3 2	6	0	0	1	Ó	14	00	Ja'Quan Newt	on	
	Ervins Meznieks		0-2	0-1	0-1	0	3	3 1	0	0	0	0	0	11	03	Anthony Lawr		
	Matt Milon		0-1	0-0	0-0	1	1	2 2	0	1	1	0	0	6	12	James Palmer		
55	S. Barnes-Thompkins		0-1	0-1	0-0	0	0	0 0	0	0	0	0	o	1	33	Ivan CruzUce	la	
	Team					1	1	2								Team		
	Totals		21-56	3-14	8-14	7	30 3	37 19	53	12	15	5	5	200		Totals		-
3F F Officia	G % 1st Half: 13-25 52.0% G % 1st Half: 2-4 50.0% T % 1st Half: 0-0 0.0% als: Mike Eades, Sean Hull, Rayn nical fouls: Miami-None. Boston (Jance: 3286	2n 2n mond	d half: 1 d half: 8 Styons, Jr		0% Ga		21-56 3-14 8-14	37.5% 21.4% 57.1%						0eadball ebounds 1	3 Offic Tech	FG % 1st Half: 11 FG % 1st Half: 5 FT % 1st Half: 8 itals: Les Jones, Br nnical fouls: Wake ndance: 6928	13 11 ian Do	
Sec	e by periods	1st	2nd T	otal				In	0	"	2nd	Fas	*		800	re by periods		
Miam		29		57			Points	Pai	nt T/	ö c	hance	Brea		Bench		ke Forest		
		28		53			UM BC	42 26			6	8		17 10	Mia			
Bosto									Score tie	ed - 21	imee				Last	FG - WF 2nd-00:28,	JM 2nd	i-01:09 , UM b

Official Basketball Box Score -- Game Totals -- Final Statistics Wake Forest vs Miami 01-23-16 12 p.m. at BankUnited Center | Coral Gables, Fla.

				Total	3-Ptr		Re	boun	ds							
##	Player			FG-FGA	FG-FGA	FT-FTA	Off	Def	Tot	PF	TP	Α	то	Blk	Stl	Min
00	Codi Miller-McIntyre		*	0-4	0-1	0-0	2	2	4	4	0	1	1	0	1	23
02	Devin Thomas		*	5-13	0-0	2-4	2	7	9	2	12	1	4	2	1	36
10	Mitchell Wilbekin		*	3-9	2-6	2-2	0	2	2	3	10	1	0	0	1	25
13	Bryant Crawford		*	4-15	3-6	1-4	1	4	5	2	12	6	6	0	2	38
44	Dinos Mitoglou		*	3-6	1-4	0-0	2	2	4	5	7	1	1	0	1	24
04	Doral Moore			2-2	0-0	0-0	3	0	3	2	4	0	1	2	0	5
20	John Collins			3-5	0-0	4-4	3	1	4	3	10	0	1	0	0	15
23	Rondale Watson			2-3	0-0	2-4	1	2	3	0	6	0	0	0	0	16
25	Cornelius Hudson			1-2	0-1	0-0	0	2	2	1	2	3	2	0	0	17
43	Trent VanHorn			0-0	0-0	0-0	0	0	0	0	0	0	0	0	0	1
	Team						0	1	1							
	Totals	1%	2n	23-59	6-18 -32 31	11-18 3% Gai	14 me: :	23 23-59	37	22 9.0%	63	13	16	4	6	200 Deadball
3		0%	2n	id half: 10 id half: 4- id half: 6-)-32 31.: -13 30.: -11 54.:	3% Gai 8% Gai	me: 2 me: me:	23-59 6-18 11-18	3 3 6	22 9.0% 3.3% 1.1%	63	13	16	4		
3 Mia	FG % 1st Half: 13-27 48. FG % 1st Half: 2-5 40. FT % 1st Half: 5-7 71. ami 77 • 15-3, 4-2	0%	2n	id half: 10 id half: 4- id half: 6- Total)-32 31.3 -13 30.4 -11 54.9 3-Ptr	3% Gai 3% Gai 5% Gai	me: 2 me: me: Re	23-59 6-18 11-18 boun	3 3 6 ds	9.0% 3.3% 1.1%					F	Deadball tebounds 2
3 Mia ##	FG % 1st Half: 13-27 48. FG % 1st Half: 2-5 40. FT % 1st Half: 5-7 71. ami 77 • 15-3, 4-2 Player	0% 4%	2n	id half: 10 id half: 4- id half: 6- Total FG-FGA	-32 31.: -13 30.: -11 54.: 3-Ptr FG-FGA	3% Gai 3% Gai 5% Gai	me: : me: me: Re Off	23-59 6-18 11-18 boun Def	3 6 ds Tot	9.0% 3.3% 1.1% PF	TP	A	то	Bik	F	Deadball tebounds 2 Min
3 Mia ## 05	FG % 1st Half: 13-27 48. FG % 1st Half: 2-5 40. FT % 1st Half: 5-7 71. ami 77 • 15-3, 4-2 Player Davon Reed	0% 4%	2n 2n	d half: 10 d half: 4- d half: 6- Total FG-FGA 1-10	-32 31.: -13 30.: -11 54.: 3-Ptr FG-FGA 0-4	3% Gai 8% Gai 5% Gai FT-FTA 2-2	me: 2 me: me: Re Off 3	23-59 6-18 11-18 boun <u>Def</u> 2	3 6 ds Tot 5	9.0% 3.3% 1.1% PF 1	TP 4	<u>A</u>	<u>TO</u>	Blk 1	F Stl	Deadball 2 Min 27
3 Mia ## 05 10	FG % 1st Half: 13-27 48. FG % 1st Half: 2-5 40.1 FT % 1st Half: 5-7 71. ami 77 • 15-3, 4-2 Player Davon Reed Sheldon McClellan	0% 4%	2n 2n	d half: 10 d half: 4- d half: 6- Total FG-FGA 1-10 3-10	-32 31.3 -13 30.3 -11 54.3 3-Ptr FG-FGA 0-4 0-3	3% Gai 8% Gai 5% Gai FT-FTA 2-2 8-8	me: 2 me: me: Off 3 1	23-59 6-18 11-18 boun Def 2 5	3 3 6 ds Tot 5 6	9.0% 3.3% 1.1% PF 1 2	TP 4 14	A 1 5	то 0 3	Blk 1	F Stl 1 3	Deadball tebounds 2 Min 27 33
3 Mia ## 05 10 13	For Sin Ist Half: 13-27 48. For Sin Ist Half: 2-5 40. FT % 1st Half: 5-7 71. ami 77 • 15-3, 4-2 Player Davon Reed Sheldon McClellan Angel Rodriguez	4%	2n 2n *	d half: 10 d half: 4- d half: 6- Total FG-FGA 1-10 3-10 4-9	-32 31.: -13 30.i -11 54.i 3-Ptr FG-FGA 0-4 0-3 2-5	3% Gai 3% Gai 5% Gai FT-FTA 2-2 8-8 4-4	me: 2 me: me: 0ff 3 1	23-59 6-18 11-18 boun <u>Def</u> 2 5 3	3 3 6 ds Tot 5 6 4	9.0% 3.3% 1.1% PF 1 2 2	TP 4 14	A 1 5 2	TO 0 3 4	Blk 1 0	F Stl 1 3 5	Deadball tebounds 2 Min 27 33 31
3 Mia 10 13 21	66 % 1st Haif: 13-27 48. F6 % 1st Haif: 2-5 40. F7 % 1st Haif: 2-5 771. ami 77 • 15-3, 4-2 Player Davon Reed Sheldon McClellan Angel Rodríguez Kamari Murphy	0% 4%	2n 2n * *	d half: 10 d half: 4 d half: 6 Total FG-FGA 1-10 3-10 4-9 2-9	-32 31.: -13 30.i -11 54.i 3-Ptr FG-FGA 0-4 0-3 2-5 0-0	5% Gai FT-FTA 2-2 8-8 4-4 0-0	me: me: 0ff 3 1 4	23-59 6-18 11-18 boun <u>Def</u> 2 5 3 3	33 6 ds Tot 5 6 4 7	9.0% 3.3% 1.1% PF 1 2 2 3	TP 4 14 14 4	A 1 5	TO 0 3 4 0	Blk 1 0 0	Stl 1 3 5	Min 27 33 31 24
3 Mia ## 05 10 13 21 23	F6 % 1st Haif: 13-27 48. F6 % 1st Haif: 2-5 40. F7 % 1st Haif: 5-7 71. ami 77 • 15-3, 4-2 Player Davon Reed Sheldon McClellan Angel Rodríguez Kamari Murphy Tonye Jekiri 4.	0% 4%	2n 2n * *	d half: 10 d half: 4- d half: 6- Total FG-FGA 1-10 3-10 4-9	-32 31.: -13 30.i -11 54.i 3-Ptr FG-FGA 0-4 0-3 2-5	3% Gai 3% Gai 5% Gai FT-FTA 2-2 8-8 4-4	me: me: Off 3 1 4 4	23-59 6-18 11-18 boun <u>Def</u> 2 5 3	3 3 6 ds Tot 5 6 4	9.0% 3.3% 1.1% PF 1 2 2	TP 4 14	A 1 5 2 2	TO 0 3 4	Blk 1 0 0 1	F Stl 1 3 5	Min 27 33 31 24 34
3 Mia ## 05	66 % 1st Haif: 13-27 48. F6 % 1st Haif: 2-5 40. F7 % 1st Haif: 2-5 771. ami 77 • 15-3, 4-2 Player Davon Reed Sheldon McClellan Angel Rodríguez Kamari Murphy	0% 4%	2n 2n * *	d half: 10 d half: 4- d half: 6- Total FG-FGA 1-10 3-10 4-9 2-9 4-6	3-92 31.: -13 30.: -11 54.: 3-Ptr FG-FGA 0-4 0-3 2-5 0-0 0-0	FT-FTA FT-FTA 2-2 8-8 4-4 0-0 0-1	me: me: 0ff 3 1 4	23-59 6-18 11-18 boun <u>Def</u> 2 5 3 3 8	3 6 ds Tot 5 6 4 7 12	9.0% 3.3% 1.1% PF 1 2 2 3 2	TP 4 14 14 4 8	A 1 5 2 2 1	TO 0 3 4 0	Blk 1 0 0	Stl 1 3 5 1 0	Min 27 33 31 24

12	James Pain	iei			2-3		2-2	1-2	0	U	U	0		U		U	2	10
33	Ivan CruzUo	ceda			2-6		2-4	2-2	2	4	6	3	8	0	0	2	0	15
	Team								4	2	6							
	Totals				23-64		7-20	24-28	20	27	47	16	77	12	10	4	12	200
3	FG % 1st Half: FG % 1st Half: FT % 1st Half:	5-13	34.4% 38.5% 72.7%	2n	d half: d half: d half:	12-3 2-7 16-1	28.6	5% Gai	me: 2 me: me: 2	7-20	3	5.9% 5.0% 5.7%						Deadball Rebounds 2

s: Les Jones, Brian Dorsey, William Humes al fouls: Wake Forest-None. Miami-Kamari Murphy. Ince: 6928

	1st	2nd	Total		In	Off	2nd	Fast	
	33	30	63	Points	Paint	T/O	Chance	Break	Bench
	35	42	77	WF	30 24	13 12	17 13	8	22 33
:28, UM 2nd-01:09. 3 1st-19:45, UM by	17 2nd						5 times. jed - 3 time	s.	

WF 2nd-00: ad - WF by 3 or 02:09. UM led for 33:23. Game was tied for 04:28

Statistics	Official Basketball Box Score Game Totals Final	
Statistics	Official Basketball Box Score Game Totals Final	

01-30-16 3 p.m. at PNC Arena - Raleigh, N.C.

Miami 69 • 16-4, 5-3 Total 3-Ptr Rebounds ## Player FG-FGA FG-FGA FT-FTA Off Def Tot PF TP A TO Blk Stl Min
 Off Def Tot
 PF

 1
 3
 4
 3

 0
 4
 4
 4

 1
 2
 3
 4

 0
 4
 4
 1

 1
 4
 5
 4

 1
 1
 2
 4

 0
 0
 0
 2

 0
 0
 0
 2

 0
 0
 0
 3

 0
 0
 0
 3

 0
 1
 1
 2

 A
 IO
 Bit
 Sti
 Min

 1
 0
 1
 0
 30

 2
 1
 1
 0
 31

 6
 2
 0
 1
 27

 0
 1
 0
 0
 24

 2
 1
 0
 0
 35
 05 Davon Reed 10 Sheldon McClellan 3-7 5-14 2-3 2-9 4-4 6-6 12 18 15 4 6 10 13 Angel Rodriguez 21 Kamari Murphy 5-10 3-8 2-2 2-6 0-1 0-0 23 Tonye Jekiri Ja'Quan Newton 3-4 0-0 0-0 1-2 0-0 1-2 0-0 00 4-13 0 4 0 03 Anthony Lawrence 0-0 12 James Palmer 33 Ivan CruzUceda 1-1 0-3 2-2 0-0 0-0 0-3 Team 0 1 1 23-58 Totals 8-26 15-16 4 19 23 25 69 14 8 3 5 200
 FG % 1st Half:
 13-31
 41.9%

 3FG % 1st Half:
 6-14
 42.9%

 FT % 1st Half:
 0-0
 0.0%
 Game: 23-58 Game: 8-26 Game: 15-16 2nd half: 10-27 37.0% 39.7% Deadball Rebounds 2nd half: 2-12 16.7% 2nd half: 15-16 93.8% 30.8% 93.8%

NC State 85 • 12-10, 2-7

			Total	3-Ptr		Re	boun	ds							
##	Player		FG-FGA	FG-FGA	FT-FTA	Off	Def	Tot	PF	TP	Α	то	Blk	Stl	Min
00	Abu, Abdul-Malik	*	7-12	0-0	5-5	1	6	7	1	19	0	1	0	0	36
01	Freeman, Lennard	*	2-3	0-0	0-0	1	3	4	1	4	2	0	1	1	21
12	Barber, Anthony	*	10-18	0-2	10-10	0	3	3	1	30	4	4	0	0	40
15	Martin, Cody	*	3-4	0-0	2-2	1	0	1	4	8	4	1	0	1	21
24	Rowan, Maverick	*	1-6	1-3	6-8	2	5	7	3	9	2	3	0	1	35
14	Martin, Caleb		4-6	4-6	1-2	0	7	7	0	13	1	1	0	0	24
21	Anya, BeeJay		0-4	0-0	2-4	3	4	7	4	2	0	1	1	0	23
	Team					2	3	5							
	Totals		27-53	5-11	26-31	10	31	41	14	85	13	11	2	3	200
3	FG % 1st Half: 2-7	28.6% 2	nd half: 3	I-24 58.: 3-4 75.i 7-18 94.4	0% Gar	me:	27-53 5-11 26-31	4	0.9% 5.5% 3.9%						Deadball tebounds 2

Officials: Jamie Luckie, Tim Comer, Jeff Anderson Technical fouls: Miami-None. NC State-None. Attendance: 18103

Alteridance. 10100									
Score by periods	1st	2nd	Total		In	Off	2nd	Fast	
Miami	32	37	69	Points	Paint	T/O	Chance	Break	Bench
NC State	37	48	85	UM	20 34	6 14	2	17	14 15

Last FG - UM 2nd-00:20, ST 2nd-00:27. Largest lead - UM by 2 1st-12:46, ST by 18 2nd-00:27. UM led for 02:55. ST led for 31:31. Game was tied for 05:34.

Points UM ST	In Paint 20 34	Off T/O 6 14	2nd Chance 2 6	Fast Break 17 11	Bench 14 15
			4 times. ed - 10 tim	es.	

Duke 69 • 15-6, 4-4 ACC

			Total	3-Ptr		Re	boun	ds							
##	Player		FG-FGA	FG-FGA	FT-FTA	Off	Def	Tot	PF	TP	Α	то	Blk	Stl	Min
03	Grayson Allen		6-17	1-5	4-6	3	1	4	3	17	2	3	0	1	39
05	Luke Kennard		3-8	1-3	2-3	0	5	5	1	9	2	0	0	1	32
13	Matt Jones		4-11	2-5	0-0	3	1	4	5	10	0	2	0	0	33
14	Brandon Ingram		8-13	1-3	2-2	3	7	10	2	19	2	4	0	1	39
40	Marshall Plumlee		1-4	0-0	5-6	4	5	9	1	7	1	1	0	0	36
02	Chase Jeter		0-1	0-0	0-0	0	0	0	1	0	0	0	0	0	2
12	Derryck Thornton		3-6	1-4	0-0	0	0	0	0	7	1	0	0	0	19
	Team					3	2	5				1			
	Totals		25-60	6-20	13-17	16	21	37	13	69	8	11	0	3	200
3	FG % 1st Half: 12-28 FG % 1st Half: 3-11 FT % 1st Half: 4-5	27.3% 2	nd half: 3	3-32 40.0 3-9 33.0 -12 75.0	3% Ga	me:	25-60 6-20 13-17	3	1.7% 0.0% 6.5%						Deadball Rebounds 1

Rebounds

Total 3-Ptr

Official Basketball Box Score -- Game Totals -- Final Statistics

Duke vs Miami

01-25-16 7 p.m. at BankUnited Center | Coral Gables, Fla.

Miami 80 • 16-3, 5-2 ACC

##	Player		FG-FGA	FG-FGA	FT-FTA	Off	Def	Tot	PF	TP	Α	то	Blk	Stl	Min
21	Kamari Murphy	f	2-4	0-0	0-0	1	4	5	3	4	0	1	2	0	29
23	Tonye Jekiri	с	3-7	0-0	1-1	6	4	10	3	7	3	0	2	0	34
05	Davon Reed	g	6-10	2-5	0-0	1	3	4	3	14	1	0	1	1	27
10	Sheldon McClellan	g	8-12	1-3	4-6	0	2	2	2	21	3	1	1	0	33
13	Angel Rodriguez	g	4-9	3-7	2-2	0	5	5	2	13	11	1	0	1	32
00	Ja'Quan Newton		6-11	0-0	3-4	2	3	5	1	15	5	2	0	0	23
12	James Palmer		1-5	1-4	3-4	0	0	0	0	6	0	0	1	1	11
33	Ivan CruzUceda		0-1	0-1	0-0	1	1	2	2	0	1	1	0	0	11
	Team					0	0	0				1			
	Totals		30-59	7-20	13-17	11	22	33	16	80	24	7	7	3	200
	FG % 1st Half: 13-29 44.8%	2r	nd half: 1	7-30 56.	7% Gar	ne: 3	30-59		0.8%						Deadball
	FG % 1st Half: 6-12 50.0% FT % 1st Half: 3-4 75.0%	2r	nd half:	1-8 12. 0-13 76.			7-20 13-17		5.0% 6.5%					F	tebounds 1
3 Offic Tecl	FG % 1st Half: 6-12 50.0%	2r 2r affney,	nd half: nd half: 1	0-13 76.										F	tebounds 1
3 Offic Tecl Atte	FG % 1st Half: 6-12 50.0% FT % 1st Half: 3-4 75.0% cials: Michael Stephens, John Ga hnical fouls: Duke-None. Miami-f	2r 2r affney,	nd half: nd half: 1 Pat Drisco	0-13 76.			13-17	7	6.5% In	0		2nd	Fa	st	1
3 Offic Tecl Atte	FG % 1st Half: 6-12 50.0% FT % 1st Half: 3-4 75.0% cials: Michael Stephens, John Ga hnical fouls: Duke-None. Miami- ndance: 7972	affney,	nd half: nd half: 1 Pat Drisco 2nd T	0-13 76. MI			13-17 Point	7	6.5% In Paint	Τ/	ö	Chance	e Bre	ist eak	1 Bench
3 Offic Tecl Atte	FG % 1st Half: 6-12 50.0% FT % 1st Half: 3-4 75.0% cials: Michael Stephens, John Grannical fouls: Duke-None. Miami-Indiance: 7972 ore by periods Ke Ke	affney, None.	nd half: nd half: 1 Pat Drisco 2nd T 38	0-13 76.9			13-17	7	6.5% In		ö (ist iak	1

Largest lead - DU by 5 1st-14:46, UM by 14 2nd-09:03. DU led for 03:37. UM led for 32:53. Game was tied for 03:30.

Lead changed - 6 times.

Official Basketball Box Score -- Game Totals -- Final Statistics Notre Dame vs Miami 02-03-16 7:10 P.M. at BankUnited Center | Coral Gables, Fla.

Notre Dame 70 • 15-7, 6-4

1401	ue Dame /0 - 15-/, 0-4		Total	3-Ptr		Do	bour	de							
##	Player			FG-FGA			Def		PF	TP	٨	то	DIL	Stl	Min
03	Beachem,VJ	*	6-13	2-7	0-0	1	2	3	1	14	0	10	2	0	35
	Jackson.Demetrius	*	3-11	0-4	0-0	2	2	5	1	6	7	1	0	2	36
11			2-3	1-2	0-0	2	3	2	2		1		0	2	14
20	Burgett,AJ							2		5		0			
30	Auguste,Zach	:	6-13	0-0	0-2	6	3		3	12	0	4	2	1	24
32	Vasturia, Steve		4-8	1-1	0-0	1		3	1	9	2	2	0		33
00	Pflueger,Rex		0-0	0-0	1-2	0	2	2	1	1	2	0	0	1	11
01	Torres,Austin		0-1	0-0	0-0	2	0	2	1	0	0	1	0	0	4
04	Ryan,Matt		2-3	0-1	0-0	0	2	2	2	4	0	0	0	0	10
05	Farrell,Matt		0-1	0-1	0-0	0	0	0	0	0	2	0	0	0	5
23	Geben,Martinas		1-1	0-0	0-0	0	0	0	1	2	0	0	0	1	2
35	Colson,Bonzie		7-13	0-0	3-4	2	3	5	3	17	0	0	1	0	26
	Team					2	0	2				1			
	Totals		31-67	4-16	4-8	17	18	35	16	70	14	10	5	5	200
	FG % 1st Half: 14-28 50.0	o/	nd half: 17	7-39 43.	8% Ca	me:	31-67		5.3%						Deadball
	FG % 1st Half: 2-8 25.0			-39 43.		me:	4-16		5.0%						Rebounds
	FT % 1st Half: 3-4 75.0			-4 25.			4-8		0.0%						1
Mia	ami 79 • 17-4, 6-3														
			Total	3-Ptr		Re	boun	ds							
##	Player		FG-FGA	FG-FGA	FT-FTA	Off	Def	Tot	PF	TP	А	то	Blk	Stl	Min
23	Tonve Jekiri	с	3-6	0-0	0-0	3	9	12	4	6	1	0	0	0	27
05	Davon Reed	*	4-8	0-1	0-0	0	2	2	2	8	1	Ő	0	2	27
10	Sheldon McClellan		5-6	2-2	0-0	Ő	5	5	0	12	3	1	Ő	0	33
13	Angel Rodriguez	*	5-10	0-4	2-3	2	1	3	2	12	5	1	0	1	30
21	Kamari Murphy		3-4	0-4	5-5	1	1	2	0	11	0	2	0	1	17
00	Ja'Quan Newton		6-10	0-0	0-1	0	1	1	0	12	2	2	0	1	26
00	Anthony Lawrence		5-6	4-4	4-5	1	1	2	3	18	2	2	2	1	20
12	James Palmer		0-3	0-2	0-0	0	0	2	0	0	0	0	1	0	10
	Ivan CruzUceda		0-3	0-2	0-0	0	2	2	2	0	0	2	0	0	9
33			0-2	0-2	0-0	-	-		2	0	0	2	0	0	9
	Team		04.55	0.40		1	0	1	4.0	-	10		-		
	Totals		31-55	6-16	11-14	8	22	30	13	79	12	8	3	6	200
	FG % 1st Half: 17-27 63.0	% 2	nd half: 14	-28 50.	0% Gai	me:	31-55	56	6.4%						Deadball
	FG % 1st Half: 4-11 36.4			2-5 40.			6-16		7.5%					F	Rebounds
	FT % 1st Half: 7-8 87.5	% 2	nd half: 4	-6 66.	7% Gai	me:	11-14	- 78	8.6%						1
045.0	ials: Mike Eades, Lamar Simp		Caulantan	1-											
	inical fouls: Notre Dame-Colso														
	ndance: 6819		0. 1110/111 11	shije eelan											
	re by periods	1st		otal			Poin		In Paint	Of T/		2nd Chance	Fa e Bre		Bench
	e Dame	33		70			Poin ND	IS	Paint 46	13		Snanci 8	e Bre		Bench 24
Miar	mi	45	34	79			UM		30	11		10	4		30
	FG - ND 2nd-00:02, UM 2nd-01:48 est lead - ND by 2 1st-12:01. UM b		08-06							ore tie		times. - 4 tin	0.00		
	ed for 00:41. UM led for 35:20. Gar			Э.					Le	au cha	angeo	- + tin	162.		



IVAN CRUZ UCEDA Senior | Forward | 6-10 | 217

2015-16 UNIVERSITY OF MIAMI BASKETBALI @CANESHOOPS



2014-15

0

000

4 0

Ó

6 4 0

Opposition at Notre Dam NC State

at Syracuse Georgia Tech at Florida State

at Wake Forest Virginia Tech

at Louisville Florida State North Carolina

at Pittsburgh

at Virginia Tech vs Virginia Tech vs Notre Dame NC Central

Alabama at Richmond

vs Temple

vs Stanford

Louisville

Madrid, Spain | Harcum College (Pa.)

• First name Ivan is pronounced E-von. Last name is Cruise Ew-say-duh. Born in Madrid, Spain. First language is Spanish.

- European style game; Vlade Divac type of player.
- Inside-outside threat. Great shooter for his size.
- Clever player. Will beat guys with his intelligence and skill.
- Very good passer. Good instincts for offensive situations.
- Transformed his body losing 20 pounds and gaining muscle in summer 2015. Now is much guicker and more athletic. Never consistently lifted weights before coming to Miami.
- Did not speak English before attending Harcum College.
- All-American (H.M.) and All-National Tournament Team at Harcum.
- Set school record for rebounds in game (29) and career (635) at Harcum.
- Averaged 14.6 points, 9.6 rebounds, 2.0 assists, 1.1 steals and 1.1 blocks per game at Harcum.
- Helped lead Harcum to the junior college national semifinals.
- Holds season record for 3-point percentage (45.5%).

Favorites: Food: Cocido (chickpea-based stew from Madrid, Spain). Athlete: Drazen Petrovic. Pro Sports Team: Real

Madrid. Music: 80s Music, Otis Redding, Marvin Gaye. Movie: Scarface. TV Show: Spartacus. Book: Drazen Petrovic books. Pro athlete: Larry Bird. Cuban dish: Rice and beans with fried plantains. Ice cream: Mint chip. Favorite place on campus: Weight room.

Biggest fear: Insects. Best advice received: Believe in yourself. Why UM: Coaches and location. Started playing basketball: 12 years old.

As a Junior (2014-15): Started 6 of 21 games played after missing first 16 due to NCAA transfer rules ... Scored in double digits four times ... Hit multiple 3-pointers six times ... Notched 3-pointer in 12 outings ... In two ACC Tournament games, averaged 7.0 points and 3.5 rebounds in 19.0 minutes ... In five NIT games averaged 5.2 points and 4.8 rebounds in 25.6 minutes per game ...

Harcum College: Ranked No. 55 overall by ESPN ... All-American (H.M.) ... All-National Tournament Team ... Averaged 14.6 points, 9.6 rebounds, 2.0 assists, 1.1 steals and 1.1 blocks in 23.3 minutes per game in second season ... Hit 62.5 percent from field, 45.5 percent from long range and 72.4 percent at line ... Advanced to NJCAA Division I National Semifinals in Hutchinson, Kan., marking first final four appearance in school history ... In NJCAA Region XV Championship, hit 15 of team-best 21 points from behind 3-point line, making five of 10 tries, and grabbed 12 rebounds ... Set school record for rebounds in game (29) and career (635) ... Fourth-highest scorer in Harcum history with 957 points, sixth in blocked shots (76) ... Holds season record for 3-point percentage (45.5%) ... Honors Society.

Personal: First name Ivan is pronounced E-von ... Last name is Cruise Ew-say-duh ... Born Oct. 24, 1991 in Madrid, Spain ... Son of Jose Gabriel Cruz and Pilar Uceda ... Brother to Maria ... Father played pro basketball for Club Deportivo Cajamadrid in Spain ... Will graduate in May 2016 with B.S. Ed.

in sports administration ... Attended Giner de los Rios High School ... Played basketball for Estudiantes in Spain where he averaged 12 points and seven rebounds per game ... Also played for Club Baloncesto Alcobendas, Colegio Brains, Club Baloncesto Las Rozas ... Also recruited by Marquette, Ohio State, Penn State and Villanova.

CRUZ U	CED/	A CA	REER	STATI	STICS	;		3-Po	int		Free	Throws	;		Rebo	unds								Scoring
Season	GP	GS	Min.	Avg.	FG	FGA	Pct.	FG	FGA	Pct.	FT	FTA	Pct.	Off.	Def.	Tot.	Avg.	PF	FO	Ast.	T0	Blk	Stl	Pts. Avg.
2014-15	21	6	360	17.1	37	99	.374	21	62	.339	14	17	.824	18	56	74	3.5	19	0	4	13	5	8	109 5.2
2015-16	20	6	337	16.9	45	88	.511	30	64	.469	8	8	1.000	13	53	66	3.3	43	0	6	14	6	4	128 6.4
TOTAL	41	12	697	17.0	82	187	.439	51	126	.405	22	25	.880	31	109	140	3.4	62	0	10	27	11	12	237 5.8

CRUZ UCEDA 201	5-16			TOTA			3-PTS			FRF	E THRO	ws	RFR	OUNDS	5									
Opponent	Date	GS	Min	FG	FGA	Pct	3FG	FGA	Pct	FT	FTA	Pct	Off	Def	Tot	Avg	PF	FO	Α	T0	Blk	Stl	Pts	Avg
UŤŘGV	11-13-15	*	26	5	9	.556	4	7	.571	2	2	1.000	1	6	7	7.0	2	0	1	1	0	1	16	16.0
LOUISIANA	11-16-15	*	29	5	7	.714	3	5	.600	0	0	.000	0	3	3	5.0	3	0	0	0	0	0	13	14.5
vs Mississippi State	11-19-15	*	22	4	6	.667	2	3	.667	0	0	.000	0	6	6	5.3	3	0	0	1	0	1	10	13.0
vs Utah	11-20-15	*	18	1	4	.250	1	3	.333	0	0	.000	1	1	2	4.5	2	0	0	1	0	0	3	10.5
vs Butler	11-22-15	*	20	3	4	.750	2	3	.667	0	0	.000	1	3	4	4.4	1	0	0	0	2	0	8	10.0
NORTHEASTERN	11-27-15	*	14	1	3	.333	1	3	.333	0	0	.000	0	0	0	3.7	1	0	1	0	0	0	3	8.8
at Nebraska	12-01-15		9	0	2	.000	0	2	.000	0	0	.000	1	1	2	3.4	1	0	0	1	0	0	0	7.6
CHARLOTTE	12-05-15		24	4	5	.800	3	4	.750	0	0	.000	0	6	6	3.8	3	0	1	1	0	0	11	8.0
FLORIDA	12-08-15		13	0	4	.000	0	2	.000	0	0	.000	0	3	3	3.7	3	0	0	1	0	0	0	7.1
CO. OF CHARLESTO	N 12-19-15		16	1	2	.500	1	2	.500	0	0	.000	1	2	3	3.6	4	0	1	2	0	2	3	6.7
at La Salle	12-22-15		18	7	8	.875	4	5	.800	2	2	1.000	1	5	6	3.8	3	0	0	1	0	0	20	7.9
PRINCETON	12-29-15		12	3	3	1.000	2	2	1.000	0	0	.000	0	1	1	3.6	4	0	0	1	1	0	8	7.9
SYRACUSE	01-02-16		18	1	6	.167	1	5	.200	2	2	1.000	2	4	6	3.8	0	0	0	0	0	0	5	7.7
FLORIDA STATE	01-09-16		18	3	6	.500	1	4	.250	0	0	.000	0	3	3	3.7	2	0	1	1	1	0	7	7.6
at Virginia	01-12-16		22	2	5	.400	2	5	.400	0	0	.000	0	2	2	3.6	2	0	0	0	0	0	6	7.5
at Clemson	01-16-16		10	2	2	1.000	1	1	1.000	0	0	.000	0	0	0	3.4	0	0	0	0	0	0	5	7.4
at Boston College	01-20-16		12	1	2	.500	0	0	.000	0	0	.000	2	2	4	3.4	1	0	0	1	0	0	2	7.1
WAKE FOREST	01-23-16		15	2	6	.333	2	4	.500	2	2	1.000	2	4	6	3.6	3	0	0	0	2	0	8	7.1
DUKE	01-25-16		11	0	1	.000	0	1	.000	0	0	.000	1	1	2	3.5	2	0	1	1	0	0	0	6.7
at NC State	01-30-16		10	0	3	.000	0	3	.000	0	0	.000	0	0	0	3.3	3	0	0	1	0	0	0	6.4

Season:	7, vs. UTRGV, 11/13/15
Career:	7 (2x) last vs. UTRGV, 11/13/15
ACC:	6 (2x) last vs. Wake Forest, 1/23/16
Assists	
Season:	1 (6x) last vs. Duke, 1/25/16
Career:	1 (10x) last vs. Duke, 1/25/16
ACC:	1 (5x) last vs. Duke, 1/25/16
Steals	
Season:	2, vs. Charleston, 12/19/15
Career:	2 (2x) last vs. Charleston, 12/19/15
ACC:	2, vs. Louisville, 2/3/15
Blocked	Shots
Season:	2 (2x) last vs. Wake Forest, 1/23/16
Career:	2 (4x) last vs. Wake Forest, 1/23/16
	2, vs. Wake Forest, 1/23/16
Field Go	pals
Season:	7, at La Salle, 12/22/15
Career:	7 (2x) last at La Salle, 12/22/15

Cruz Uceda Season/Career/ACC Highs

18, at Virginia Tech, 3/7/15


Season: 20, at La Salle, 12/22/15 Career: 20, at La Salle, 12/22/15

Points

ACC:

Rebounds

ACC:	7, at Virginia Tech, 3/7/15
	oal Attempts
	9, vs. UTRGV, 11/13/15
	11, at Virginia Tech, 3/7/15
ACC:	11, at Virginia Tech, 3/7/15
Free Th	rows
Season:	2 (4x) last vs. Wake Forest, 1/23/16
Career:	5, vs. Florida State, 2/25/15
ACC:	5, vs. Florida State, 2/25/15
Free Th	row Attempts
Season:	2 (4x) last vs. Wake Forest, 1/23/16
Career:	6, vs. Florida State, 2/25/15
	6, vs. Florida State, 2/25/15
3-Point	Field Goals
Season:	4 (2x) last at La Salle, 12/22/15
Career:	4 (2x) last at La Salle, 12/22/15
ACC:	3 (3x) last at Virginia Tech, 3/7/15
3-Point	Field Goal Attempts
Season:	7, vs. UTRGV, 11/13/15
Career:	7 (2x) last vs. UTRGV, 11/13/15
ACC:	7, vs. North Carolina, 2/28/15
Minute	
Season:	29, vs. Louisiana, 11/16/15
Career:	32, vs. Alabama, 3/21/15
ACC:	25, vs. North Carolina, 2/28/15



EBUKA ZUNDU Freshman | Center | 6-10 | 210



Charlotte, N.C. | Victory Christian Center | Lagos, Nigeria

- First name Ebuka is pronounced E-boo-kuh. Last name is E-zoon-du.
- Born in Lagos, Nigeria. Speaks African language of Igbo.
- Moved to the United States in 2013.
- Long and athletic body.
- Great touch around the basket.
- Potential to develop into a great ACC post scorer.

• Favorites: Food: Rice and Chicken. Athlete: Kevin Durant. Pro Sports Team: Oklahoma City Thunder. Midnight Snack: Doritos. Ice Cream: Vanilla. Cereal: Cocoa Puffs. Movie: 2 Fast 2 Furious. Musical Artist: Meek Mill. Place on Campus: Locker Room.

Prep

Averaged 21 points, 15 rebounds and six blocks for Victory Christian Center School as a senior ... Averaged 18 points, 12 rebounds and six blocks in junior season ... First-team All Charlotte Observer ... No. 134 player and No. 19 center in 2015 class by Rivals.com ... No. 70 player, No. 20 power forward and No. 5 North Carolina player in 2015 class by 247Sports.

Personal

Born June 28, 1996 in Lagos, Nigeria ... First name Ebuka is pronounced E-boo-kuh. Last name is E-zoon-du ... Moved to the United States in 2013 ... Son of Emma and Ifeoma Izundu ... One brother: Okwy; Four sisters: Chioma Ojo, Vivian, Chingo and Ifunaya ... Speaks African language of Igbo ... Majoring in business management ... Chose Miami over Arkansas, Cincinnati and Charlotte ... Played AAU for Charlotte ACES ... Originally signed with Charlotte, then was released from commitment after 49ers coach was let go.

Izundu Se	eason Highs
Points	j
Season: 1	5, vs. Mississippi State, 11/19
ACC:	·
Rebound	S
Season: 7,	, vs. Mississippi State, 11/19
ACC:	
Assists	
	(2x) last vs. Charlotte, 12/5/15
ACC:	-
Steals	
Season:	
ACC:	
Blocked S	
Season:	
ACC:	
Field Goa	
	(2x), last at La Salle, 12/22/15
ACC:	
	l Attempts
	, vs. Mississippi State, 11/19
ACC:	
Free Thro	
Season: 5,	, vs. Mississippi State, 11/19
ACC:	
	w Attempts
	, vs. Mississippi State, 11/19
ACC:	-
	ield Goals
Season:	
ACC:	
	ield Goal Attempts
Season:	
ACC:	-
Minutes	
Season: 1	F was Mississiani Ctata 11/10
	5, vs. Mississippi State, 11/19
	, at Clemson, 1/16/16

IZUNDU CA					_	3-Po		-		ee Thr		_			Rebo					_					ring
Season GP	GS Min	. Avg.	FG	FGA	Pct.	FG	FGA	Pct.	FT	i i	TA	Pct.	0)ff.	Def.	Tot.	Avg.	PF	FO	Ast.	TO	Blk	Stl	Pts.	Avg.
2015-16 9	0 45	5.0	7	13	.538	0	0	.000	8	13	3	.615	9	1	6	15	1.7	8	0	2	2	0	0	22	2.4
IZUNDU 2015-	16		тот	AL		3-PT	s		FRE	E THR	ows		REB	OUND	S										
Opponent	Date	GS Min		FGA	Pct	3FG	FGA	Pct	FT	FTA	Pct		Off	Def	Tot	Ava	PF	FO	Α	TO	Blk	St		Pts	Avg
UTRGV	11-13-15	4	0	0	.000	0	0	.000	0	0	.000		0	0	0	0.0	2	0	0	0	0	0	-	0	0.0
LOUISIANA	11-16-15	0	0	0	.000	0	0	.000	0	0	.000		0	0	0	0.0	0	0	0	0	0	0		0	0.0
vs Mississippi St	ate 11-19-15	15	3	5	.600	0	0	.000	5	7	.714		5	2	7	2.3	0	0	0	0	0	0		11	3.7
vs Utah	11-20-15	3	1	1	1.000	0	0	.000	2	4	.500		1	2	3	2.5	0	0	1	0	0	0		4	3.8
vs. Butler	11-22-15	DNP																							
NORTHEASTERN	11-27-15	DNP																							
at Nebraska	12-01-15	DNP																							
CHARLOTTE	12-05-15	6	0	1	.000	0	0	.000	0	0	.000		0	0	0	2.0	3	0	1	1	0	0		0	3.0
FLORIDA	12-08-15	4	0	3	.000	0	0	.000	0	0	.000		1	0	1	1.8	1	0	0	0	0	0		0	2.5
CO. OF CHARLES	TON 12-19-15	3	0	0	.000	0	0	.000	1	2	.500		0	0	0	1.6	1	0	0	0	0	0		1	2.3
at La Salle	12-22-15	9	3	3	1.000	0	0	.000	0	0	.000		2	2	4	1.9	1	0	0	1	0	0		6	2.8
PRINCETON	12-29-15	DNP																							
SYRACUSE	01-02-16	DNP																							
FLORIDA STATE	01-09-16	DNP																							
at Virginia	01-12-16	DNP																							
at Clemson	01-16-16	1	0	0	.000	0	0	.000	0	0	.000		0	0	0	1.7	0	0	0	0	0	0		0	2.4
at Boston Colleg		DNP																							
WAKE FOREST	01-23-16	DNP																							
DUKE	01-25-16	DNP																							
at NC State	01-30-16	DNP																							

Puerto Rico Tip-Off All-Tournament Team, 2015

TONYE JEKIRI Senior | Center | 7-0 | 248



Jekiri Season / Career Highs

Points

Season: 20, vs. Utah, 11/21/15 Career: 20, vs. Utah, 11/21/15 15 (2x) last vs. Virginia Tech, 2/18/15 ACC: Rebounds Season: 17, at Boston College, 1/20/16 17 (2x) last at Boston College, 1/20/16 Career: ACC: 17(2x) last at Boston College, 1/20/16 Assists Season: 3, vs. Duke, 1/25/16 Career: 8, vs. South Alabama, 11/28/14 ACC: 4, vs. Syracuse, 1/25/14 Steals Season: 1 (4x) last at Clemson, 1/16/16 Career: 4, at Duke, 1/13/15 ACC: 4, at Duke, 1/13/15 Blocked Shots Season: 5, vs. Northeastern, 11/28/15 Career: 5 (3x) last vs. Northeastern, 11/28/15 5, vs. Clemson, 2/8/15 ACC **Field Goals** Season: 8, vs. Utah, 11/21/15 Career: 8, vs. Utah, 11/21/15 6, (2x) last at Louisville, 2/21/15 ACC: **Field Goal Attempts** Season: 10 (2x) last at Clemson, 1/16/16 Career: 14, vs. Louisville, 2/3/15 ACC: 14, vs. Louisville, 2/3/15 **Free Throws** Season: 4 (2x) last vs. Butler, 11/22/15 Career: 8, at Boston College, 2/16/15 8, at Boston College, 2/16/15 ACC: **Free Throw Attempts** Season: 5, vs. Utah, 11/21/15 Career: 10, at Boston College, 2/16/15 10, at Boston College, 2/16/15 ACC: **3-Point Field Goals** Season: Career: 1, vs. Alabama, 3/21/15 ACC: **3-Point Field Goal Attempts** Season: 1 (3x) last at Nebraska, 12/1/15 Career: 1 (2x) vs. UTRGV, 11/13/15 ACC: 1, vs. Florida State ,1/9/16 Minutes Season: 39, at Nebraska, 12/1/15 Career: 47, at Boston College, 2/16/15 ACC: 47, at Boston College, 2/16/15

Hialeah, Fla. | Champagnat Catholic School (Fla.) | Port Harcourt, Nigeria

2013-14

2014-15 Opposition Howard at Florida Opposition St. Francis (NY) ACSMA & Coaches 2015 All-ACC Defensive Team **Opposi** at FGCU **R** 11 2014-15 Led ACC in rebounds - 9.9 rpg all games, 10.9 ACC games Jacksonville 0 0200202012141221242200320031 0 Ga. Southern Texas Southern 0 8 13 16 7 13 8 9 3 9 3 9 Michigan State at Massachusetts Charlotte ŏ ŏ vs Drexel vs Akron 2014-15 All-ACC Basketball Team, H.M. 0 0 1 0 0 8 11 4 13 6 2 at C of Charleston UCF 0 Gildan Charleston Classic All-Tournament Team 3 vs Charlotte 0 UCF vs Geo. Wash. at CS Fullerton vs Arizona State at Nebraska Virginia Tech at Savannah St. La Salle Loyola at Syracuse at North Carolina Florida State at Geornia Feh · Lone remaining player from the 2013 ACC Championship and NCAA at UCF 0 at Charlotte 1 at Hawai`i vs. Arizona South Alabama Illinois 8 2 Sweet 16 team Only played basketball for five years after moving from Nigeria to South vs. Indiana State 0 Green Bay 0 Savannah State La Salle 0 0 0 3 8 2 12 Florida in September 2010 to begin hoops career. Previously played at Georgia Tech at North Carolina Maryland at Boston College Eastern Kentucky vs Providence Charleston 02 $\begin{array}{c} 6 \\ 10 \\ 8 \\ 12 \\ 15 \\ 10 \\ 13 \\ 10 \\ 15 \\ 9 \\ 5 \\ 10 \\ 17 \\ 3 \\ 15 \\ 15 \\ 15 \\ 11 \\ 7 \\ 11 \end{array}$ 4 9 10 5 2 2 0 Ó soccer in Africa, but height led him to hoops. õ 0 431073956244 2 2 1 8 13 10 · Terrific learner who picks up concepts quickly. Virginia Boston College at Duke õ ż At Boston Colleg Duke Florida State at Virginia Tech at NC State Boston College North Carolina At Elorida State • Good passer for his size. 0 0 0 1 0 2 2 · Very good position defender on and off ball. at Notre Dame at Georgia Tech 0 0 8 6 13 13 4 10 6 6 12 15 13 12 6 10 4 9 11 11 • Rebounder and shot blocker, developing his offensive game. Duke Syracuse at Maryland Norfolk State 0 4 NC State 02 at Syracuse Can play with back to basket or step out for a 15-17-foot jumper. 04 0 2 2 0 2 2 0 Georgia Tech at Florida State · Runs the floor like a guard and has unstoppable motor. Exceptionally at Florida State 0 at Clemson Virginia at Wake Forest Pittsburgh NC State Louisville Clemson 0 0 fast and athletically gifted for a big man. 0 15 0 2 5 4 · Second Florida recruit in Larrañaga era, following Shane Larkin. 0 at Florida State at Wake Forest 0 6 3 6 7 002 at Virginia Tech Notre Dame Boston College at Boston College Virginia Tech at Louisville Virginia Tech at Duke • First time he saw snow was on a road trip to UMass on Dec. 1, 2012, 0 2 1 20 during freshman season. Georgia Tech at Virginia at NC State at Clemson Wake Forest Clemson ò ò · Acclimated himself well from Nigeria to U.S. culture. 0 Florida State vs. Boston College vs. NC State North Carolina at Pittsburgh at Virginia Tech 14 2 õ 13 2 9 12 9 0 0 0 1 Chose jersey number 23 because July 23 is birthday. · Favorites: Food: Rice & chicken. Basketball movie: Love & Basketball. vs. North Carolina 65 1 1 5 2 3 0 3 8 11 6 12 10 2 1 vs. Pacific vs. Illinois vs. Marquette vs Virginia Tech vs Notre Dame NC Central 6 4 0 0 vs Virginia Tech Sport besides basketball: Soccer. vs NC State 6 0 2 0 1 • Why UM: The coaching staff. Ó 9 8 4 Alabama at Richmond vs Temple As a Junior (2014-15): Final 2015 NCAA rankings: No. 5 total ò rebounds; No. 20 defensive rebounds per game; No. 21 rebounds per game; No. 43 double doubles; No. 44 offensive rebounds per game; No. 91 total blocks. Among ACC players in all games: No. 1 rebounds (9.9); No. 1 defensive rebounds (6.7); No. 4 offensive

2012-13

rebounds (3.2); No. 5 blocked shots (1.4) ... Among ACC players in league games only: No. 1 rebounds (10.9) ... No. 1 defensive rebounds (7.3); No. 2 offensive rebounds (3.6); No. 6 blocked shots (1.3). Season: Started all 27 games played, missing NIT championship game due to injury ... Eleven double-doubles overall, led ACC with nine in league play ... Four straight double-doubles from Feb. 16 to Feb. 25 ... Hit first career 3-point attempt vs. Alabama, 3/21 ... First Miami player to average 10+ rebounds per game in ACC play ... Led ACC with 21 10+-rebound games. Second-most was 14 ... Received second-most votes for ACC most improved player of the year and third-most votes for ACC defensive player of the year ... In ACC games from 2014-15, improved his free throw percentage 18.1 percent, field goal percentage 9.0 percent, points 5.6 per game, rebounds 5.3 per game and blocks 0.5 per game. Also improved double-doubles from one to nine ... Double-digit rebounds in 21 games, 13 times in ACC play ... Scored double digits 15 times ... In two ACC Tournament games, averaged 10.0 points and 9.5 rebounds in 29.0 minutes.

High School: Rated the 17th-best center in the country by ESPN.com and No. 13 by Scout.com ... Averaged 20 points, 12 rebounds and 5 blocks per game as a senior ... Notched 45 points and 20 rebounds in regional semifinals and 18 points, 14 rebounds and six blocks in regional finals ... Led his team to the 2A state title game ... First team 2011-12 Boys Class 2A All-State Team ... First Team All-FHSAA Tournament at state championships ... Orlando Sentinel's 2011-12 All-Florida boys basketball team ... Averaged 14 points and 10 rebounds per game as a junior with Champagnat, his first year of organized hoops ... Team MVP ... Team captain ... On the AAU circuit, played for Team Breakdown ... Dominated at the Source Hoops Elite Camp and led Team Breakdown to championships in the Breakdown Hoops Festival and the Big Shots Myrtle Beach I ... Can play with his back to the basket or step out for a 10-12-foot shot ... Runs the floor like a guard and has an unstoppable motor

Personal: Born July 23, 1994 in Nigeria ... Given name is Tonye Frank Jekiri (TAHN-yay Ja-KEER-EE) ... Son of Emilinia and Frank ... Brother to Tammie, Omiebi and Boma ... Expecting to graduate in May 2016 with B.S. Ed. in sports administration ... Chose his jersey number 23 because July 23 is his birthday ... Originally from Nigeria, Jekiri moved to South Florida in September 2010 to begin his basketball career ... Previously played soccer ... Chose Miami over considerations from Virginia Tech, Clemson, Florida State, Áuburn, Vanderbilt and Alabama ... Jekiri was Larrañaga's second recruit from the state of Florida, joining former Canes PG Shane Larkin from Orlando, Fla.

JEKIRI Season				STICS Ava.		FGA	Pct.	3-Po FG	oint FGA	Pct.	Free FT	Throw: FTA	s Pct.	Off.		ounds Tot.	Avg.	PF	FO	Ast.	TO	Blk	Stl	Scor Pts.	ring Ava.
2012-13	34	0	235	6.9	18	35	.514	0	0	.000	11	20	.550	28	27	55	1.6	35	0	4	11	11	7	47	1.4
2013-14	33	16	705	21.4	57	125	.456	0	0	.000	25	43	.581	67	113	180	5.5	87	5	22	31	29	21	139	4.2
2014-15	37	37	1120	30.3	123	246	.500	1	1	1.000	70	96	.729	118	248	366	9.9	114	5	42	51	51	21	317	8.6
2015-16	20	20	597	29.9	68	124	.548	0	4	.000	26	39	.667	60	135	195	9.8	57	0	19	28	27	5	162	8.1
TOTAL	124	73	2657	21.4	266	530	.502	1	5	.200	132	198	.667	273	523	796	64	293	10	87	121	118	54	665	54

JEKIRI 2015-16			TOTA	L		3-PTS			FREE T	HROW	S REB	OUNDS												
Opponent	Date	GS	Min	FG	FGA	Pct	3FG	FGA	Pct	FT	FTA	Pct	0ff	Def	Tot	Avg	PF	FO	Α	TO	Blk	Stl	Pts	Avg
UŤŘGV	11-13-15	*	28	2	5	.400	0	1	.000	3	4	.750	2	10	12	12.0	3	0	1	1	0	0	7	7.0
LOUISIANA	11-16-15	*	23	2	6	.333	0	1	.000	0	1	.000	1	3	4	8.0	4	0	1	2	0	0	4	5.5
vs Mississippi Stat	e 11-19-15	*	18	3	5	.600	0	0	.000	2	2	1.000	3	7	10	8.7	3	0	2	3	1	0	8	6.3
vs Utah	11-20-15	*	32	8	10	.800	0	0	.000	4	5	.800	5	7	12	9.5	2	0	1	1	1	1	20	9.8
vs Butler	11-22-15	*	34	4	6	.667	0	0	.000	4	4	1.000	4	8	12	10.0	4	0	1	3	2	0	12	10.2
NORTHEASTERN	11-27-15	*	37	4	8	.500	0	0	.000	0	1	.000	2	10	12	10.3	2	0	2	2	5	0	8	9.8
at Nebraska	12-01-15	*	39	2	8	.250	0	1	.000	3	3	1.000	2	8	10	10.3	3	0	2	2	2	0	7	9.4
CHARLOTTE	12-05-15	*	18	4	6	.667	0	0	.000	0	1	.000	0	10	10	10.3	2	0	0	0	0	0	8	9.3
FLORIDA	12-08-15	*	27	3	4	.750	0	0	.000	3	4	.750	5	4	9	10.1	3	0	1	3	3	0	9	9.2
CO. OF CHARLESTO		*	25	5	6	.833	0	0	.000	0	0	.000	3	5	8	9.9	3	0	2	1	0	1	10	9.3
at La Salle	12-22-15	*	21	4	4	1.000	0	0	.000	2	3	.667	3	11	14	10.3	3	0	0	2	1	0	10	9.4
PRINCETON	12-29-15	*	30	3	5	.600	0	0	.000	1	2	.500	4	4	8	10.1	2	0	0	0	2	0	7	9.2
SYRACUSE	01-02-16	*	33	2	5	.400	0	0	.000	0	1	.000	1	2	3	9.5	3	0	0	1	1	0	4	8.8
FLORIDA STATE	01-09-16	*	33	4	7	.571	0	1	.000	0	0	.000	2	8	10	9.6	2	0	0	0	0	0	8	8.7
at Virginia	01-12-16	*	31	2	4	.500	0	0	.000	1	2	.500	2	4	6	9.3	2	0	0	1	0	1	5	8.5
at Clemson	01-16-16	*	31	4	10	.400	0	0	.000	0	0	.000	6	5	11	9.4	4	0	0	2	3	1	8	8.4
at Boston College	01-20-16	*	34	2	8	.250	0	0	.000	2	4	.500	4	13	17	9.9	3	0	0	3	3	1	6	8.3
WAKE FOREST	01-23-16	*	34	4	6	.667	0	0	.000	0	1	.000	4	8	12	10.0	2	0	1	0	1	0	8	8.3
DUKE	01-25-16	*	34	3	7	.429	0	0	.000	1	1	1.000	6	4	10	10.0	3	0	3	0	2	0	7	8.2
at NC State	01-30-16	*	35	3	4	.750	0	0	.000	0	0	.000	1	4	5	9.8	4	0	2	1	0	0	6	8.1



2015-16 UNIVERSITY OF MIAMI BASKETBALL www.HURRICANESPORTS.com

ANTHONY LAWRENCE, JR.

Freshman | Guard | 6-7 | 210

St. Petersburg, Fla. | Lakewood Senior HS

• Can play multiple positions. Was point guard in high school and will play small forward at Miami.

• Athletic and can attack the basket with authority.

• Son of a high school coach.

 Favorites: Athlete: LeBron James. Sports Team: Cleveland Cavaliers. Video Game: 2K. Class at UM: Acting. Movie: Friday. TV Show: Martin. Musical Artist: Future. Place on campus: BUC.

Prep

Led Lakewood Senior High School team to the Class 5A state championship game as a junior ... Scored 18 points in the championship game and totaled 25 rebounds in two state tournament games ... Averaged 20 points and 13 rebounds as a junior at Lakewood, and in sophomore campaign, averaged 21 points, eight rebounds and four steals ... Listed as a three-star recruit by ESPN.

Personal

Born Sept. 6, 1996 in St. Petersburg, Fla. ... Son of Anthony Sr. and Zelia ... One sister, Taylor ... Majoring in sports administration ... Played AAU ball for Each 1 Teach 1 Elite ... Chose Miami over offers from USC, Clemson and Texas, among others ... Anthony's father, Anthony Lawrence Sr., was a two-year letterman at Miami from 1991-93. After college, he played overseas in Portugal, Mexico and the Dominican Republic ... Lawrence Jr.'s uncle, Patrick, also played at Miami from 1991-94.

	ce, Jr. Season Highs
Points	12 at Nahracka 12/1/15
ACC:	13, at Nebraska, 12/1/15 3, at Clemson, 1/16/16
ACC: Reboun	
	7, at Nebraska, 12/1/15
ACC:	
ACC: Assists	2, vs. Syracuse, 1/2/16
	4, vs. Louisiana, 11/16/15
ACC:	1, at Boston College, 1/20/16
Steals	1, at boston conege, 1/20/16
	2 (4x) last vs. Charleston, 12/19/15
ACC:	1 (2x) last at Boston College, 1/20/16
ACC: Blocked	
	1 (2x) last at NC State, 1/30/16
ACC:	1, at NC State, 1/30/16
Field Go	
	5, at Nebraska, 12/1/15
ACC:	1, at Clemson, 1/16/16
	al Attempts
	7 (2x) last at Nebraska, 12/1/15
	3, at Boston College, 1/20/16
Free Th	
	5, vs. Louisiana, 11/16/15
	1, vs. Syracuse, 1/2/16
	row Attempts
	6, vs. Louisiana, 11/16/15
ACC:	2 (4x) last at Boston College, 1/20/16
	Field Goals
	,3 vs. Charleston, 12/19/15
ACC:	
	Field Goal Attempts
	3 (3x) last vs. Charleston, 12/19/15
	1 (2x) last at Boston College, 1/20/16
Minute	
	25, vs. Louisiana, 11/16/15
Season:	

LAWRENCE	CAREER	STATIST	ICS			3-Po	int		Fr	ee Th	rows			Re	bou	nds								Sco	oring
Season GP	GS Min.	. Avg.	FG	FGA	Pct.	FG	FGA	Pct.	FT	' F	TA	Pct.	0ff	. De	f. 1	Tot.	Avg.	PF	FO	Ast.	TO	Blk	Stl	Pts.	Avg.
2015-16 18	0 192	10.7	24	51	.471	8	22	.364	13	2	3	.565	13	18		31	1.7	23	0	15	4	2	10	69	3.8
LAWRENCE 201			T01		-	3-PT		_		ETHR			REBOU			-								_	
Opponent	Date	GS Min	<u> </u>	FGA	Pct	<u>3FG</u>	FGA	Pct	FT	FTA	Pct		<u>Off</u>	<u>ef</u>	ot	Avg	PF	<u>F0</u>	<u>A</u>	TO	Blk	St		Pts	Avg
UŤŘGV	11-13-15	6	0	1	.000	0	0	.000	1	2	.500		20	2		2.0	1	0	0	1	0	0		1	1.0
LOUISIANA	11-16-15	25	3	6	.500	1	2	.500	5	6	.833		2 4	6		4.0	3	0	4	1	1	2		12	6.5
<u>vs Mississippi Sta</u>		22	3		.429	0	2	.000	4	6	.667		2 2	4		4.0	3	0		0	0			10	7.7
<u>vs Utah</u>	11-20-15	14	0	1	.000	0	1	.000	0	0	.000		00	0		3.0		0		0	0	0		0	5.8
vs Butler	11-22-15	12	3	6	.500	1	3	.333	0	0	.000		0 1	1		2.6	1	0	1	0	0	2		/	6.0
NORTHEASTERN	11-27-15	5	0	1	.000	0	0	.000	0	0	.000		1 0	1		2.3	1	0	0	0	0	0		0	5.0
<u>at Nebraska</u>	12-01-15	14	5	7	.714	2	3	.667	1	1	1.000)	<u>25</u>	7		3.0	1	0	0	0	0	0		13	6.1
CHARLOTTE	12-05-15	15	4	5	.800	1	2	.500	0	0	.000		10	1		2.8	1	0	1	0	0	0		9	6.5
FLORIDA	12-08-15	DNP	? - illne	SS																					
CO. OF CHARLEST		16	4	4	1.000	3	3	1.000	0	0	.000		<u>0 2</u>	2		2.7	4	0	1	1	0	2		11	7.0
at La Salle	12-22-15	14	1	4	.250	0	2	.000	0	0	.000		<u>1 1</u>	2		2.6	1	0	3	0	0	0		2	6.5
PRINCETON	12-29-15	10	0	1	.000	0	1	.000	0	0	.000		<u>0 1</u>	1		2.5	1	0	0	0	0	0		0	5.9
SYRACUSE	01-02-16	5	0	1	.000	0	0	.000	1	2	.500		<u>1 1</u>	2		2.4	0	0	0	0	0	0		1	5.5
FLORIDA STATE	01-09-16	6	0	2	.000	0	1	.000	0	0	.000		00	0		2.2	0	0	0	0	0	0		0	5.1
at Virginia	01-12-16	8	0	0	.000	0	0	.000	0	2	.000		10	1		2.1	2	0	0	1	0	0		0	4.7
at Clemson	01-16-16	12	1	1	1.000	0	0	.000	1	2	.500		0 1	1		2.1	0	0	0	0	0	1		3	4.6
at Boston College		4	0	3	.000	0	1	.000	0	2	.000		00	0		1.9	0	0	1	0	0	1		0	4.3
WAKE FOREST	01-23-16	1	0	1	.000	0	1	.000	0	0	.000		00	0		1.8	0	0	0	0	0	0		0	4.1
DUKE	01-25-16	DNP)																						
at NC State	01-30-16	3	0	0	.000	0	0	.000	0	0	.000		0 0	0		1.7	2	0	0	0	1	0		0	3.8

SHELDON MCCLELLAN Graduate | Guard | 6-5 | 200



16 11 17 4

ACC:

McClellan Season / Career Highs Points

Season: 27, vs. Utah, 11/21/15 Career: 31, at Charlotte, 11/25/14 24, at Boston College, 2/16/15 ACC: Rebounds Season: 6, vs. Wake Forest, 1/23/16 11 (2x) last vs. Temple, 3/31/15 Career: ACC: 10, vs. NC State, 1/22/15 Assists son: 6, at La Salle, 12/22/15 eer: 6, at La Salle, 12/22/15 5 (3x) last vs. Wake Forest, 1/23/16 als son: 3 (4x) last vs. Wake Forest, 1/23/16 4 (2x) last vs. Notre Dame, 3/12/15 eer: 3 (4x) last vs. Wake Forest, 1/23/16 cked Shots son: 2, vs. Syracuse, 1/2/16 eer: 2, vs. Syracuse, 1/2/16 2, vs. Syracuse, 1/2/16 ld Goals son: 10, vs. Utah, 11/21/15 11, at Charlotte, 11/25/14 eer: 8 (2x) last vs. Duke, 1/25/16 ld Goal Attempts son: 14 (2x) last at NC State, 1/30/16 20, at Oklahoma, 1/21/13 eer: 16, at Pittsburgh, 3/4/15 e Throws son: 12, vs. Syracuse, 1/2/16 14, vs. Fresno State, 11/9/12 eer: 12, vs. Syracuse, 1/2/16 e Throw Attempts son: 14, vs. Syracuse, 1/2/16 14 (2x) last vs. Syracuse, 1/2/16 eer: 14, vs. Syracuse, 1/2/16 oint Field Goals son: 3 (2x), last vs. Florida, 12/8/15 Career: 5, at Charlotte, 11/25/14 ACC: 4, at Boston College, 2/16/15 **3-Point Field Goal Attempts** Season: 9, at NC State, 1/30/16 Career: 9 (2x) last at NC State, 1/30/16 9, at NC State, 1/30/16 ACC: Minutes Season: 43, at Nebraska, 12/1/15 Career: 50, vs. Virginia, 01/03/15

50, vs. Virginia, 01/03/15

Houston, Texas | Texas | Bellaire HS

Oscar Robertson Trophy MidSeason Watch List, 2015-16	2012-	12		2011-1	12	2014-	15
Inverse Wast Shooting Guard of the Year Award Einslist, 2015-10							
Jerry West Shooting Guard of the Year Award Finalist, 2015-16	Opposition	P R 20 2	0	Opposition Boston Univ.	P R A 6 1 2	Opposition Howard	PRA 1942
Naismith Trophy Early-Season Watch List, 2015-16	Fresno State	20 2	0	Rhode Island			
	Coppin State vs Chaminade	25 2 14 1	1	vs Oregon State	10 2 0 12 5 1	vs Drexel	9 7 5 5 5 3
Puerto Rico Tip-Off All-Tournament Team, 2015	vs USC	14 1	1	vs NC State	16 3 0	vs Akron	5 5 3 17 6 3
NIT All-Tournament Team, 2015	vs Mississippi St.	19 5	Ó	Sam Houston St.	12 6 0	vs Charlotte	19 8 3
Riley Wallace Award Finalist, 2015	Sam Houston St.	16 8	0	North Texas	8 1 0	at Charlotte	31 11 3
Jerry West Award Midseason Watch List, 2015	UT Arlington	14 5		at UCLA	8 2 0		17 2 2
ACSMA All-ACC Team, H.M., 2015	vs Georaetown		ò	UT Arlington	23 6 0	Illinois	14 9 2
	vs UCLA		3	Texas State	13 6 1		14 9 2 16 8 1
adidas Nations: Top NCAA Prospects Camp, Summer 2015	Texas State	10 8	2	Nichols State	12 3 1	Savannah State	15 4 3
ACC Player of the Week - Dec. 1, 2014	North Carolina	18 6		Temple	6 8 0	Eastern Kentucky	
TicketCity Legends Classic All-Tournament Team, 2011	at Michigan St.		õ	at North Carolina	16 2 0	vs Providence	17 4 1
	Rice	14 9		Rice	19 2 0		11 2 0
Nickname is Mac.	at Baylor		ž	at Iowa State	14 4 0		16 8 0
Explosive scorer that can get on a roll. High-level athlete.	West Virginia	9 5		Oklahoma State	6 4 1	Boston College	11 6 2 14 3 2 17 2 1
• Good in transition, making a wide assortment of layups, both left and right	at Iowa State	0 0	0	Texas A&M	7 0 1	at Duke	14 3 2
handed. A slasher.	Kansas		1	at Missouri	6 3 2	at Notre Dame	17 2 1
	at Oklahoma	25 4	2	at Kansas State	19 3 2	NC State	16 10 3
 Great lateral quickness and ability to defend perimeter. 	Texas Tech		0	Kansas	11 5 1 5 2 1	at Syracuse	7 5 1
 Proficient 3-point shooter, and worked on perimeter jump shot. 	at Kansas State		1	Iowa State	521	Georgia Tech	6 0 0
 Strength numbers are at highest levels of his career. 	TCU	15 3		at Baylor	2 0 1	at Florida State	13 2 3
 Ability to get fouled a lot due to his attack mentality. 	at West Virginia	14 8	1	Missouri	2 3 0	Louisville	6 2 0 19 3 1
Entertaining personality with a guick wit.	Oklahoma State	4 2	0	Texas Tech	17 3 1	Clemson	19 3 1
 Coaches want him to be the Carmelo Anthony of the team. 	lowa State		0	at Texas A&M	15 3 0		11 8 5
Grew up working on his game with John Lucas.	at Kansas		0	Kansas State	11 7 0	at Boston College	24 4 3
• Tremendous redshirt year in 2013-14, making himself more of an offensive	at TCU		0	at Oklahoma	13 5 0	Virginia Tech	21 3 3
* Includus reusini i year in 2013-14, Indking Innisen more of an onensive	Kansas State	15 5	1	at Oklahoma St.	15 2 0	at Couisville	17 4 2
threat. A volume scorer.	Oklahoma		3	Baylor	13 5 0	Florida State	19 2 2
• Transferred from University of Texas in fall of 2013, sitting out 2013-14 due	at Oklahoma St.		0	at Texas Tech	7 3 1		11 1 0
to NCAA transfer rules.	Baylor at Taylor	23 1		Oklahoma	24 3 0	at Pittsburgh	20 4 4
	at Texas Tech vs TCU	27 4		at Kansas	6 2 2	at Virginia Tech	6 4 5
· Favorites: Food: Sloppy Joe. Sports Team: Lakers. Movie: Straight out of	vs Kansas State	12 1 5 1	1	vs Iowa State vs Missouri	9 2 0 10 4 0	vs Virginia Tech vs Notre Dame	16 6 0 10 5 1
Compton. Pro athlete: Kyrie Irving. Quote: Elite. Ice cream flavor: Vanilla. Class	at Houston	6 2		vs Missouri vs Cincinnati	10 4 0	NC Central	10 5 1
at UM: Communications. Cereal: Frosted Flakes. TV Show: Fresh Prince of Bel Air.	at Houstoll	0 2	2	vs circiillati	10 2 3	Alabama	2 3 4
Why IIM: Coach I Started playing basketball: Age 3						at Richmond	16 6 0
NNV UM: COACH L. Started plaving basketball: Age 3.						at Kichmond	10 0 0

Why UM: Coach L. Started playing basketball: Age 3. McClellan after watching Miami play in the 2013 NCAA Tournament games in Austin, Texas: "I liked the plays they ran, the open-court stuff, and the way they all seemed to be playing for each other. They seemed to be having fun, and the coaches seemed positive on the bench. I wish vs Temple vs Stanford I had come here as a freshman.

I had come here as a freshman." "At UM, everything is positive, never any negative energy. Coach L is like a father on the court. I love him to death. I like how positive he is, whether after a bad shot or reminding us to move on to the next play. That's how I liked to be pushed, not by negative reinforcement." — Sheldon McClellan As a Redshirt Senior (2015-16): Participated in adidas Nations Top NCAA Prospects camp. As a Redshirt Junior (2015-16): Participated in adidas Nations Top NCAA Prospects camp. As a Redshirt Junior (2014-15): *Final 2015 NCAA rankings*: No. 21 total minutes, No. 82 total field goals made, No. 86 total points, No. 90 field goal percentage, No. 90 free throw percentage. Second-best shooting percentage in the nation by a guard in the Big 5 conferences, 18th-best shooting percentage by a guard in the nation, 90 th-best shooting percentage in the nation (all positions), top shooting percentage by a guard in the ACC. *Among ACC players in all games:* No. 12 in scoring (14.5), No. 6 in field goal percentage (.484), No. 6 free throw percentage (.824) ... Among ACC players in league games only: No. 16 in scoring (14.1), No. 4 free throw percentage (.836). *Season:* Only player to start all 38 games... Only Cane to score 30+ points – 31 at Charlotter, 11/25 ... Trio of double-doubles. **High School:** No. 47 prospect nationally in the ESPNU 100 and No. 60 prospect by Rivals.com following senior season ... Averaged a team-best 25.6 points, 7.2 rebounds, 5.0 assists and 2.0 steals per game while helping Bellaire to a 20-9 mark and the first round of the Class 5A state playoffs ... Career-high 56 points in the season-opening win against Booker I Washington ... Averaged 2 no puints per name while helping Bellaire to a 35-2 rerord and a trin to the Class 5A state playoffs ... Career-high 56 points in the season-opening win against

Booker I. Washington ... Averaged 20 points per game while leading Bellaire to a 35-2 record and a trip to the Class A regional finals in his junior season ... Coached by Bruce Glover. **Personal:** Born Dec. 21, 1992 in Houston ... Full name is Sheldon Reeves McClellan ... Son of Angel Johnson (mother) ... Brother to Justin Jones ... Graduated in May 2015 with B.L.A. (bachelor's in liberal arts). Now pursuing second degree ... Played AAU for Houston Select ... Cousin Jawaan McClellan played basketball for Arizona and professionally overseas ... Favorite food is a homemade sloppy joe.

McCLEL				TATIS				3-Po			Free	Throw				ounds									ring
Texas	GP	GS	Min.	Avg.	FG	FGA	Pct.	FG	FGA	Pct.	FT	FTA	Pct.	Off.	Def.	Tot.	Avg.	PF	FO	Ast.	TO	Blk	Stl	Pts.	Avg.
2011-12	34	9	879	25.9	129	288	.448	35	113	.310	90	119	.756	39	73	112	3.3	34	0	21	30	3	35	383	11.3
2012-13	34	15	929	27.3	136	356	.382	33	121	.273	155	186	.833	36	96	132	3.9	28	0	29	57	3	28	460	13.5
TOTAL	68	24	1808	26.6	265	644	.411	68	234	.291	245	305	.803	75	169	244	3.6	62	0	50	87	6	63	843	12.4
Miami	GP	GS	Min.	Avg.	FG	FGA	Pct.	FG	FGA	Pct.	FT	FTA	Pct.	Off.	Def.	Tot.	Avg.	PF	F0	Ast.	TO	Blk	Stl	Pts.	Avg.
2014-15	38	38	1278	33.6	192	397	.484	54	151	.358	112	136	.824	32	146	178	4.7	59	0	74	49	7	34	550	14.5
2015-16	20	19	646	32.3	104	201	.517	29	78	.372	90	103	.874	13	54	67	3.4	39	0	39	27	6	25	327	16.4
TOTAL	58	57	1924	33.2	296	598	.495	83	229	.362	202	239	.845	45	200	245	4.2	98	0	113	76	13	59	877	15.1

McCLELLAN 2015	5-16			TOTA	L		3-PTS	5		FRE	E THRO	ows	REB	BOUND	5									
Opponent	Date	GS	Min	FG	FGA	Pct	3FG	FGA	Pct	FT	FTA	Pct	0ff	Def	Tot	Avg	PF	FO	Α	TO	Blk	Stl	Pts	Avg
UTRGV	11-13-15	*	29	6	10	.600	2	4	.500	4	4	1.000	1	3	4	4.0	3	0	1	1	0	1	18	18.0
LOUISIANA	11-16-15	*	34	6	9	.667	2	4	.500	2	3	.667	2	3	5	4.5	2	0	2	1	1	3	16	17.0
vs Mississippi Stat	e 11-19-15	*	32	5	10	.500	2	3	.667	6	6	1.000	0	0	0	3.0	1	0	4	0	0	2	18	17.3
vs Utah	11-20-15	*	29	10	12	.833	3	5	.600	4	4	1.000	0	4	4	3.3	2	0	0	1	0	1	27	19.8
vs Butler	11-22-15	*	29	2	6	.333	2	5	.400	2	2	1.000	0	2	2	3.0	2	0	2	1	0	1	8	17.4
NORTHEASTERN	11-27-15	*	32	8	12	.667	1	3	.333	1	1	1.000	0	1	1	2.7	3	0	1	0	0	1	18	17.5
at Nebraska	12-01-15	*	43	3	8	.375	1	2	.500	7	9	.778	2	2	4	2.9	2	0	0	2	0	1	14	17.0
CHARLOTTE	12-05-15		21	2	4	.500	1	1	1.000	3	4	.750	1	1	2	2.8	2	0	5	3	0	0	8	15.9
FLORIDA	12-08-15	*	37	7	12	.583	3	4	.750	7	8	.875	1	4	5	3.0	0	0	1	1	0	1	24	16.8
CO. OF CHARLESTO		*	28	4	9	.444	0	3	.000	6	7	.857	0	3	3	3.0	1	0	1	1	0	1	14	16.5
at La Salle	12-22-15	*	26	5	8	.625	2	3	.667	2	2	1.000	1	1	2	2.9	1	0	6	0	0	1	14	16.3
PRINCETON	12-29-15	*	29	2	9	.222	0	3	.000	2	2	1.000	0	2	2	2.8	1	0	0	2	1	0	6	15.4
SYRACUSE	01-02-16	*	38	5	11	.455	0	6	.000	12	14	.857	1	4	5	3.0	1	0	0	1	2	3	22	15.9
FLORIDA STATE	01-09-16	*	34	7	11	.636	2	5	.400	5	6	.833	0	5	5	3.1	2	0	2	1	0	1	21	16.3
at Virginia	01-12-16	*	32	4	12	.333	1	5	.200	4	5	.800	1	0	1	3.0	3	0	1	1	0	1	13	16.1
at Clemson	01-16-16	*	39	5	8	.625	2	4	.500	2	2	1.000	1	4	5	3.1	3	0	2	4	0	1	14	15.9
at Boston College	01-20-16	*	37	7	14	.500	2	3	.667	3	4	.750	1	4	5	3.2	2	0	1	2	0	3	19	16.1
WAKE FOREST	01-23-16	*	33	3	10	.300	0	3	.000	8	8	1.000	1	5	6	3.4	2	0	5	3	0	3	14	16.0
DUKE	01-25-16	*	33	8	12	.667	1	3	.333	4	6	.667	0	2	2	3.3	2	0	3	1	1	0	21	16.3
at NC State	01-30-16	*	31	5	14	.357	2	9	.222	6	6	1.000	0	4	4	3.4	4	0	2	1	1	0	18	16.4



2015-16 UNIVERSITY OF MIAMI BASKETBALL www.HURRICANESPORTS.com

RASHAD MUHAMMAD



Las Vegas, Nev. | San Jose State | Bishop Gorman HS

• Big time scorer with deep range.

• Using redshirt season at Miami to gain strength.

• From an athletic family: Brother is Minnesota Timberwolves player Shabazz Muhammad; Mother was PG and track star at Long Beach State; Father was PG for USC; Sister is professional tennis player; Uncle played in NFL; Aunt played basketball for Cal State Fullerton.

• Favorites: Food: Surf and turf. Athlete: Kobe Bryant. Professional teams: Lakers, Timberwolves, Raiders. Midnight snack: Cereal. Ice Cream: Chocolate. Cereal: Cinnamon Toast Crunch. Movie: More than a Game. TV Show: Fresh Prince of Bel Air. Musical Artist: Lil Wayne. Place on Campus: The gym.

As a Junior at Miami (2015-16)

Will sit out the 2015-16 season after transferring from San Jose State in August, 2015.

As a Sophomore at San Jose State (2014-15)

Led Spartans in scoring for second-straight season at 13.9 points per game ... Averaged 3.3 rebounds, 1.1 assists and 32.3 minutes over 27 games ... Scored in double-figures 21 times ... Led team in scoring in 15 games ... Five 20-point performances ... Season-high 27 points versus San Diego State (1/21) ... Season-high 10 rebounds to go along with 23 points at Wyoming (2/14) ... Splashed in 59 three-point baskets moving him into third all-time at San

2012.1				2014.1	-		
2013-14 Opposition	4 P	R	A	2014-1	P	R	Δ
Opposition at Santa Clara vs. Milwaukee vs. Milwaukee vs. Milwaukee vs. James Madison at Pepperdine Cal State Fullerton at Portland at Weber State at Houston UC Davis Westminster Pacifica Nevada at Utah State Colorado State New Mexico at Air Force at Wyoming at New Mexico at Fresno State Air Force at New Mexico at New Mexico at Air Force at New Mexico at Air Force at New Mexico at Air Force at New Mexico at Air Force at Nevada at San Diego State UNLV at New Mexico at State at Colorado State Fresno State vs. Boise State	\mathbf{P} 15 17 11 18 14 17 23 17 12 28 8 19 5 20 28 16 12 2 5 0 13 15 13 5 0 11 14 5 6 17 13	K 2633143113271253263033620521155	A 1011220100001101120013100102011	Opposition Bethesda Portland Repperdine at Cal State Fullerton vs. Washington vs. Western Michigan vs. Princeton at UC Davis Santa Clara Saint Katherine Wyoming at Air Force at Air Force at Air Force at New Mexico at Fresno State Colorado State Air Force at New Mexico at Fresno State Nevada at Frono State San Diego State at Colorado State at Colorado State at Colorado State at Colorado State at Colorado State at Colorado State boise State UNLV	17 5 9 11 15	K 32222220116542331132310643368	A 2222000001022000011204105011222

Muhammad Career Highs
Points
Career: 28 (2x) last vs. Colorado State, 1/8/14
Rebounds
Career: 10, at Wyoming, 2/14/15
Assists
Career: 5, San Diego State, 2/21/15
Steals
Career: 2 (7x) last at Wyoming, 2/14/15
Blocked Shots
Career: 1 (4x) last at Wyoming, 2/14/15
Field Goals
Career: 10, at Air Force, 1/7/15
Field Goal Attempts
Career: 21, Fresno State, 3/8/14
Free Throws
Career: 9, Colorado State, 1/8/14
Free Throw Attempts
Career: 12, Colorado State, 1/8/14
3-Point Field Goals
Career: 6 (3x), last at Air Force, 1/7/15
3-Point Field Goal Attempts
Career: 13, UC Davis, 12/18/13
Foul Disqualifications
Career: 0
Minutes
Career: 42, UC Davis, 12/18/13

José State with 134 ... Multiple threes in 19 games ... Scored 26 points and matched a career-high for made threes in a game with six at Air Force (1/7) ... Third in the conference during Mountain West play at 2.5 made threes per game ... Career-high five assists versus Utah State (2/14) ... Shot free throws at 79.6 percent ... 20 points at UC Davis (12/3) ... 22 points versus Saint Katherine (12/9) ... Recorded two steals in three different games.

As a Freshman at San Jose State (2013-14)

Played in all 31 games and started three - at Weber State and against Fresno State and Boise State ... One of first players off bench ... Averaged team-best 13.2 points per game and 2.9 rebounds per game ... Set Mountain West freshman record for three pointers made in season at 75 ... Second-highest single-season three-pointers made and fourth-high three-pointers attempted at San José State ... Scored in double figures in 22 games ... 408 points on the season ... 20+ points in five games ... Scored a season-high 28 points in three-overtime win against UC Davis and 28 points against Colorado State ... Hit season-best six three-pointers against UC Davis and at Utah State ... Added 23 points at Portland, 21 points at Houston and 20 at Utah State ... Led team in scoring in 16 games ... Attempted at least 10 shots in 20 games ... Made at least one three-pointer in 12 straight games and 28 of 31 games ... Made 75 of 190 three-point attempts ... Shot 81.3 percent from free throw line ... Grabbed seven rebounds against Pacific and six rebounds against Milwaukee and at Wyoming and Fresno State ... Dished out at least one assist in 17 games ... Three assists at New Mexico ... Two steals at Northern Illinois, against James Madison and at Utah State and Air Force.

High School

Played at Bishop Gorman High School in Las Vegas ... Averaged 19 points senior year and led team to 29-3 record ... Team finished No. 15 in USA Today and ESPN polls ... Team won back-to-back Division I state championships ... Averaged 4.2 rebounds and 2.3 assists senior year.

Personal

Born January 6, 1994, in Las Vegas ... Son of Faye Muhammad, former point guard and track star at Long Beach State, and Ronald Muhammad, former point guard for USC ... Younger brother of Shabazz Muhammad, former UCLA player who is currently with Minnesota Timberwolves ... Sister, Asia, is a professional tennis player ... Uncle, Stephone Paige, played nine seasons in the NFL ... Aunt, Robin Paige, was four-year starter for Cal State Fullerton ... Majoring in sociology.

MUHAN	лма	D SA	N JOS	SE STA	TE ST	ATIST	ICS	3-Po	int		Free	Throw	s	Reb	ounds									Scoring
Season	GP	GS	Min.	Avg.	FG	FGA	Pct.	FG	FGA	Pct.	FT	FTA	Pct.	Off.	Def.	Tot.	Avg.	PF	FO	Ast.	T0	Blk	Stl	Pts. Avg.
2013-14	31	3	873	28.2	121	332	.364	75	190	.395	91	112	.813	20	71	91	2.9	53	0	24	52	1	14	408 13.2
2014-15	27	22	871	32.3	119	312	.381	59	164	.360	78	98	.796	17	71	88	3.3	48	0	31	38	3	18	375 13.9
Totals	58	25	1744	30.1	240	644	.373	134	354	.379	169	210	.805	37	142	179	3.1	101	0	55	90	4	32	783 13.5



KAMARI MURPHY R-Junior | Forward | 6-8 | 220



2013-14

012020011 675

03 5 8

2 0 0

68

6

68 6

29566101396114691

Opposition

vs Purdue vs Butler vs Memphis South Carolina

vs Louisiana Tech Delaware State vs Colorado Robert Morris

at Kansas State Texas at West Virginia TCU

at Kansas West Virginia at Oklahoma

Baylor lowa State at Texas Tech

at Texas oklahoma at Baylor Texas Tech at TCU Kansas

Kansas State

at Iowa State vs Texas Tech vs Kansas

vs. Gonzaga

Arkansas-Pine-Bluff 7 Memphis 5 at USF 0

<u>А</u> 0

671055797

63500154644021

0 0 0

0

000 0000

0224 0

066

õ

Murphy Season / Career Highs Points

Season: 11, vs. Charlotte, 12/5/15 Career: 13 at Virginia Tech, 12/1/12 ACC 8, vs. Svracuse, 1/2/16 Rebounds

Season: 10, at La Salle, 12/22/15 Career: 13 vs. 0klahoma, 2/15/14 ACC: 8, vs. Syracuse, 1/2/16

Assists

Season: 2, vs. Wake Forest, 1/23/16 3 (2x) last vs. Robert Morris, 12/30/13 Career: ACC: 2, vs. Wake Forest, 1/23/16 Steals Season: 1 (6x) last vs. Wake Forest, 1/23/16 Career: 3 vs. Texas, 1/8/14 ACC 1 (4x) last vs. Wake Forest, 1/23/16 **Blocked Shots** Season: 3, vs. Charleston, 12/19/15 Career: 4 (3x) last vs. Texas, 1/8/14 2 (2x) last vs. Duke, 1/25/16 ACC: **Field Goals** Season: 5 (2x) last vs. Princeton, 12/29/15 Career: 6 at Virginia Tech, 12/1/12 ACC: 4, vs. Syracuse, 1/2/16 **Field Goal Attempts** Season: 9, vs. Wake Forest, 1/23/16 Career: 11 vs. Gonzaga, 3/21/14 ACC: 9, vs. Wake Forest, 1/23/16 **Free Throws** Season: 3, vs. Charlotte, 12/5/15 Career: 4 (2x) last vs. Kansas State, 3/3/14 1 (2x) last at Clemson, 1/16/16 ACC:

Free Throw Attempts

Season: 4, vs. Charlotte, 12/5/15 Career: 6 vs. Texas Tech, 1/19/13

ACC: 3, at Boston College, 1/20/16 3-Point Field Goals

Season: Career: 1 (2x) last vs. Central Ark., 12/16/12

ACC:

3-Point Field Goal Attempts Season: 1 (6x) last at NC State, 1/30/16 Career: 1 (10x) last at NC State, 1/30/16 ACC 1 (3x) last at NC State, 1/30/16 Minutes Season: 34, vs. Florida, 12/8/15 Career: 41, at Iowa State, 3/8/14 29, vs. Duke, 1/25/16 ACC:

Brooklyn, N.Y. | Oklahoma State | IMG | Lincoln HS

• First name pronounced Kuh-mar-EE.

- Explosive athlete with pogo-stick type hops.
- Versatile defender who can guard positions 1-5.
- Excellent rebounder at both ends of the court. Great straight-line driver.
- Treats practice like games, competing hard and wanting to win drills.

• Focused on increasing skill level to become a consistent perimeter shooter and gain a proficient inside-outside game.

• Transferred from Oklahoma State in fall of 2014. Sat out 2014-15 season due to NCAA transfer rules.

- · Led Cowboys in total rebounds and total blocks as a sophomore.
- Spent post-graduate year at IMG Academy in Bradenton, Fla.

 Graduated from Lincoln High School in Brooklyn, N.Y., same school that produced Stephon Marbury, Sebastian Telfair and Lance Stephenson.

• Also played football for two seasons in high school.

• Favorites: Food: Soul food and baked mac & cheese. Movies: Gone in 60 Seconds. TV Show: Family Feud. Pro athlete: LeBron James. Pro Teams: Patriots, Jets, Rockets. Advice received: Life is not a sprint, it is a marathon. Ice cream flavor: Butter pecan. Midnight snack: Peanut butter sandwich. Class at UM: Sign language.

• Biggest fear: Bugs. Why UM: Coach L. Started playing basketball: Age 10.

As a Junior at Miami (2014-15): Sat out due to NCAA transfer rules.

As a Sophomore at Oklahoma State (2013-14): Led Cowboys in total rebounds

pulling down 199 for the season, as well as blocks with total of 40, despite missing the season opener vs MVSU ... Eighth in blocks per game (1.3 bpg) and 15th in rebounding in Big 12.

High School: Ranked No. 10 on HoopScoop.com's list of top fifth-year players in 2012 ... Spent post-graduate year at IMG Academy in Bradenton, Fla., and was starting forward for IMG ... Averaged 20 points, 10 rebounds and three assists for team that finished 28-2 against prep schools and was ranked among the top-five nationally ... Graduated from Lincoln High School in Brooklyn, N.Y. -- same school that produced Stephon Marbury, Sebastian Telfair and Lance Stephenson ... Team captain junior and senior seasons under head coach Dwayne Morton ... Averaged 17 points and more than 10 rebounds per game as senior ... Helped lead Railsplitters to PSAL Class-AA title game as senior and Brooklyn regular-season crown and borough title ... Ranked as No. 6 player in state of New York in 2011 according to HoopScoop ... Listed as one of four "standout players" at Super 16 Showcase in Hartford, Conn., in July of 2011 ... Also played football for two seasons in high school ... Recruited by UConn, Miami, Missouri, Louisville, Virginia, Virginia Tech, St. Johns, Rutgers, Florida and Florida State.

Personal: Born Kamari Michael Murphy on Dec. 14, 1993 ... First name pronounced Kuh-mar-EE ... Son of Michael Murphy and Kemel and Kaheem Draper ... Second oldest of six boys: Jacori, Kusamae, Maalik, Mikwan and Kieron ... Will graduate in May with B.A. in sociology ... Enjoys swimming, playing volleyball and football, and playing video games in his spare time.

MURPH	Y CA	REE	R STA	TISTIC	:S			3-Po	int		Free	Throw	s	Reb	ounds									Scoring	
OSU	GP	GS	Min.	Avg.	FG	FGA	Pct.	FG	FGA	Pct.	FT	FTA	Pct.	Off.	Def.	Tot.	Avg.	PF	FO	Ast.	T0	Blk	Stl	Pts. Av	g.
2012-13	33	15	596	18.1	53	115	.461	2	4	.500	18	35	.514	52	78	130	3.9	73	2	21	35	20	8	126 3.8	8
2013-14	33	21	855	25.9	82	153	.536	0	0	.000	36	63	.571	63	144	207	6.3	113	10	23	38	41	17	200 6.1	
Totals	66	36	1451	22.0	135	268	.504	2	4	.500	54	98	.551	115	222	337	5.1	186	12	44	73	61	25	326 4.9)
Miami	GP	GS	Min.	Avg.	FG	FGA	Pct.	FG	FGA	Pct.	FT	FTA	Pct.	Off.	Def.	Tot.	Avg.	PF	FO	Ast.	TO	Blk	Stl	Pts. Av	g.
2015-16	17	14	397	23.4	44	92	.478	0	6	.000	8	17	.471	23	72	95	5.6	40	0	10	14	17	6	96 5.6	5

MURPHY 2015-1	6			TOTA	L		3-PTS			FRE	E THR	ows	REE	BOUND	s									
Opponent	Date	GS	Min	FG	FGA	Pct	3FG	FGA	Pct	FT	FTA	Pct	Off	Def	Tot	Avg	PF	FO	Α	TO	Blk	Stl	Pts	Avg
vs Utah	11-20-15		17	1	4	.250	0	0	.000	0	0	.000	1	0	1	1.0	2	0	1	0	0	1	2	2.0
vs Butler	11-22-15		12	2	3	.667	0	0	.000	1	2	.500	1	3	4	2.5	4	0	0	0	0	0	5	3.5
NORTHEASTERN	11-27-15		17	1	2	.500	0	0	.000	0	0	.000	1	5	6	3.7	3	0	0	2	1	0	2	3.0
at Nebraska	12-01-15	*	29	5	6	.833	0	0	.000	0	0	.000	1	4	5	4.0	4	0	0	2	1	0	10	4.8
CHARLOTTE	12-05-15	*	22	4	8	.500	0	0	.000	3	4	.750	1	6	7	4.6	1	0	1	0	2	1	11	6.0
FLORIDA	12-08-15	*	34	3	7	.429	0	1	.000	2	4	.500	2	4	6	4.8	4	0	1	1	1	0	8	6.3
CO. OF CHARLESTO	N12-19-15	*	22	2	6	.333	0	1	.000	0	0	.000	0	6	6	5.0	2	0	0	2	3	0	4	6.0
at La Salle	12-22-15	*	25	3	6	.500	0	0	.000	0	0	.000	2	8	10	5.6	2	0	1	0	1	0	6	6.0
PRINCETON	12-29-15	*	30	5	7	.714	0	1	.000	0	0	.000	1	4	5	5.6	0	0	1	1	2	0	10	6.4
SYRACUSE	01-02-16	*	25	4	5	.800	0	0	.000	0	0	.000	2	6	8	5.8	2	0	1	1	2	1	8	6.6
FLORIDA STATE	01-09-16	*	27	2	6	.333	0	1	.000	1	2	.500	1	5	6	5.8	2	0	1	1	0	0	5	6.5
at Virginia	01-12-16	*	17	0	2	.000	0	1	.000	0	0	.000	1	2	3	5.6	4	0	0	2	1	1	0	5.9
at Clemson	01-16-16	*	23	3	7	.429	0	0	.000	1	2	.500	3	3	6	5.6	2	0	1	0	0	0	7	6.0
at Boston College	01-20-16	*	20	3	4	.750	0	0	.000	0	3	.000	1	5	6	5.6	1	0	0	0	1	1	6	6.0
WAKE FOREST	01-23-16	*	24	2	9	.222	0	0	.000	0	0	.000	4	3	7	5.7	3	0	2	0	0	1	4	5.9
DUKE	01-25-16	*	29	2	4	.500	0	0	.000	0	0	.000	1	4	5	5.7	3	0	0	1	2	0	4	5.8
at NC State	01-30-16	*	24	2	6	.333	0	1	.000	0	0	.000	0	4	4	5.6	1	0	0	1	0	0	4	5.6

2015-16 UNIVERSITY OF MIAMI BASKETBALL @CANESHOOPS


2012-13

Opposition UC Davis vs Akron vs Tennessee

vs Tennessee vs NC State Portland State at Virginia Tech USF Missouri State Central Arkansas UT Arlington Tennessee Tech Conzara

ar Kansas State TCU at Oklahoma Texas Tech at Baylor at Baylor at Kansas Baylor at Texas Texas Tech Oklahoma Kansas at Texas at T

vs Baylor vs Kansas State Oregon



2015-16 UNIVERSITY OF MIAMI BASKETBALL www.HURRICANESPORTS.con

JA'QUAN NEWTON Sophomore | Guard | 6-2 | 180

Philadelphia, Pa. | Neumann-Goretti HS

- First name pronounced Juh-Quan.
- Competitor with a real feel for the game. Fearless and relentless. Passionate and energetic.
- Knack for getting in the lane off the dribble, then makes good decisions in the lane: floater, pass, dribble.
- Improved defensively and can play multiple positions, on and off of the ball.
- Getting stronger daily.
- Tremendous ability to finish 8-feet and in. Working to become a better 3-point shooter.
- Ranked No. 58 in ESPN's Top 100.
- Ranked No. 1 in the state and is the 12th-best PG in the country by ESPN.
- Scored 1,972 career points in high school.

 Leading scorer in both the history of the Catholic School League in Philadelphia and in Neumann-Goretti history. Owns three PIAA state titles.

• Mother passed away March 2014 after three-year battle with breast cancer, one day prior to state championship game in which Newton scored 33 points.

• Played on Cherashore Playground basketball court at 10th and Olney in Philadelphia. Played in the Chosen League.

Father, Joe Newton, was NABC Division II national player of the year out of the University of Central Oklahoma.

• Favorites: Food: Fried chicken. Movie: Friday. Pro athlete: LeBron James. Subject in school: Math. Ice cream flavor: Vanilla. Cartoon: Tom and Jerry. Player when I was a kid: Allen Iverson.

• Why UM: Style of play and city of Miami. Ideal job after hoops: Coach.

As a Freshman (2014-15): Started three games, playing in 34, as a true freshman ... Scored in double digits four times ... Dished at least three assists eight times ... Grabbed 14 rebounds in last three games after just 29 boards the

first 31 outings ... In ACC play averaged 3.9 points, 1.6 assists, 1.0 rebounds in 13.5 minutes per game ... In four NIT games, averaged 7.8 points, 3.8 rebounds, 2.0 assists in 22.3 minutes ... Missed game vs. NC Central due to injury ... Against Stanford in NIT championship game, knocked down two of four total 3-pointers for season.

High School: Ranked No. 58 in ESPN's Top 100 ... Ranked No. 1 in the state and is the 12th-best PG in the country by ESPN ... Catholic League MVP ... All-Catholic League First Team ... Led team with 21.7 points per game ... Scored 1,972 career points in high school ... Guided the Saints to 22-4 record and sixth-straight Catholic League Championship ... Scored 15 of his 23 points in second half to seal the victory ... Started four-straight years in Catholic League Championship game ... Leading scorer in both the history of the Catholic School League in Philadelphia and in Neumann-Goretti history ... Secured a double-double with 14 points and 10 rebounds in first round of the Pennsylvania Interscholastic Athletic Association playoffs ... Scored 33 points and go-ahead bucket in overtime to win PIAA Class AAA Championship ... Consensus Top 60 player ... Averaged 18.0 points as a junior.

Personal: Born Ja'Quan Naasir Newton on August 23, 1995 in Philadelphia ... First name pronounced Juh-Quan ... Son of the late Lisa Brown, and Joe Newton, the NABC Division II national player of the year out of the University of Central Oklahoma ... Brother to Cary Rudd and Miing Newton ... Mother passed away March 2014 after three-year battle with breast cancer, one day prior to state championship game in which Newton scored 33 points ... NBPA Top 100 Camp ... LeBron James Skills Academy ... Played AAU ball for Team Final, the same squad as Miami teammate Davon Reed ... Also recruited by UCLA, Texas A&M and Minnesota ... Undeclared arts and sciences major.

NEWTO	N CA	REE	R STA	TISTIC	CS .			3-Po	int		Free	Throw	s		Rebo	unds								Scoring
Season	GP	GS	Min.	Avg.	FG	FGA	Pct.	FG	FGA	Pct.	FT	FTA	Pct.	Off.	Def.	Tot.	Avg.	PF	FO	Ast.	T0	Blk	Stl	Pts. Avg.
2014-15	34	3	459	13.5	45	111	.405	4	10	.400	41	64	.641	8	35	43	1.3	34	0	47	39	4	8	135 4.0
2015-16	20	1	442	22.1	77	157	.490	8	21	.381	76	101	.752	11	43	54	2.7	30	0	54	40	2	19	238 11.9
TOTAL	54	4	901	16.7	122	268	.455	12	31	.387	117	165	.709	19	78	97	1.8	64	0	101	79	6	27	373 6.9

NEWTON 2015-1	6			тота	L		3-PTS			FRE	E THRO	ws	REB	OUNDS	s									
Opponent	Date	GS	Min	FG	FGA	Pct	3FG	FGA	Pct	FT	FTA	Pct	Off	Def	Tot	Avg	PF	FO	Α	TO	Blk	Stl	Pts	Avg
UŤŔĠV	11-13-15		23	3	6	.500	0	1	.000	5	7	.714	0	2	2	2.0	0	0	1	3	0	1	11	11.0
LOUISIANA	11-16-15		15	5	6	.833	0	0	.000	1	2	.500	0	0	0	1.0	1	0	5	2	0	0	11	11.0
vs Mississippi State			24	5	10	.500	0	2	.000	5	8	.625	0	2	2	1.3	2	0	5	2	0	2	15	12.3
vs Utah	11-20-15		22	1	8	.125	0	0	.000	3	4	.750	0	1	1	1.3	1	0	1	1	0	1	5	10.5
vs Butler	11-22-15		23	5	12	.417	0	1	.000	7	8	.875	0	1	1	1.2	1	0	3	1	1	2	17	11.8
NORTHEASTERN	11-27-15		20	5	7	.714	1	1	1.000	2	3	.667	1	1	2	1.3	4	0	1	2	0	1	13	12.0
at Nebraska	12-01-15		20	3	6	.500	0	2	.000	4	5	.800	0	2	2	1.4	1	0	2	2	0	0	10	11.7
CHARLOTTE	12-05-15	*	26	2	5	.400	1	2	.500	9	10	.900	0	4	4	1.8	1	0	6	1	0	0	14	12.0
FLORIDA	12-08-15		19	0	2	.000	0	0	.000	3	4	.750	0	1	1	1.7	1	0	3	3	0	0	3	11.0
	N 12-19-15		23	6	8	.750	1	2	.500	7	9	.778	1	6	7	2.2	1	0	2	3	0	4	20	11.9
at La Salle	12-22-15		21	5	10	.500	0	0	.000	0	1	.000	0	2	2	2.2	0	0	3	1	0	1	10	11.7
PRINCETON	12-29-15		22	5	8	.625	0	0	.000	3	3	1.000	1	3	4	2.3	1	0	4	1	1	0	13	11.8
SYRACUSE	01-02-16		24	3	5	.600	2	2	1.000	6	10	.600	1	3	4	2.5	3	0	2	2	0	2	14	12.0
FLORIDA STATE	01-09-16		21	6	10	.600	0	1	.000	1	1	1.000	0	1	1	2.4	2	0	4	2	0	1	13	12.1
at Virginia	01-12-16		19	2	5	.400	0	1	.000	2	3	.667	1	4	5	2.5	0	0	1	2	0	0	6	11.7
at Clemson	01-16-16		24	2	8	.250	1	1	1.000	3	4	.750	2	2	4	2.6	0	0	1	3	0	0	8	11.4
at Boston College	01-20-16		21	4	7	.571	0	2	.000	4	4	1.000	0	4	4	2.7	3	0	2	3	0	0	12	11.5
WAKE FOREST	01-23-16		25	5	10	.500	1	1	1.000	7	9	.778	1	0	1	2.6	3	0	1	2	0	0	18	11.8
DUKE	01-25-16		23	6	11	.545	0	0	.000	3	4	.750	2	3	5	2.7	1	0	5	2	0	0	15	12.0
at NC State	01-30-16		27	4	13	.308	1	2	.500	1	2	.500	1	1	2	2.7	4	0	2	2	0	4	10	11.9

0 0

0 0

2

0 0 0

0

4 8 3 0 0 0 0 3 0

0

0 10 4

0 0

2014-15

Opposi Howard

at Florida

vs Drexel vs Akron vs Charlotte

at Charlotte South Alabama Illinois Green Bay Savannah State

Eastern Kentucky vs Providence Charleston

at Notre Dame

at Syracuse Georgia Tech at Florida State

at Boston College

Virginia Tech North Carolina

at Pittsburgh

at Virginia Tech vs Virginia Tech vs Notre Dame Alabama

at Richmond vs Temple vs Stanford

Louisville Clemson at Wake Forest

Virginia at Duke

Points

Season:	20, vs. Charleston, 12/19/15
Career:	20, vs. Charleston, 12/19/15
ACC:	18, vs. Wake Forest, 1/23/16
Rebour	
Season:	
Career:	7, vs. Charleston, 12/19/15
ACC:	5 (2x) last vs. Duke, 1/25/16
	J (2X) IdSL VS. DUKE, 1/23/10
Assists	Cue Charlette 12/5/15
Season:	
Career:	6, vs. Charlotte, 12/5/15
ACC:	5 (2x) last vs. Duke, 1/25/16
Steals	
Season:	
Career:	4 (2x) last at NC State, 1/30/16
ACC:	4, at NC State, 1/30/16
Blocked	
Season:	
Career:	1 (2x) last vs. Princeton, 12/29/15 1 (6x) last vs. Princeton, 12/29/15
ACC:	1, at Notre Dame, 1/17/15
Field Go	
	6 (3x) last vs. Duke, 1/25/16
Career:	6 (4x) last vs. Duke, 1/25/16
ACC:	6 (3x) last vs. Duke, 1/25/16
	oal Attempts
Season:	
Career:	13, at NC State, 1/30/16
ACC:	13, at NC State, 1/30/16
Free Th	rows
Season:	9, vs. Charlotte, 12/5/15
Career:	9, vs. Charlotte, 12/5/15
ACC:	7, vs. Wake Forest, 1/23/16
	row Attempts
	10 (2x) last vs. Syracuse, 1/2/16
Career:	10, vs. Syracuse, 1/2/16
ACC:	10, vs. Syracuse, 1/2/16
	Field Goals
Season:	
Career:	2 (2x) last vs. Syracuse, 1/2/16
ACC:	2, vs. Syracuse, 1/2/16
3-Point	Field Goal Attempts
Season:	
Career:	2 (9x) last at NC State, 1/30/16
ACC:	2 (5x) last at NC State, 1/30/16
Minute	
Season:	27, at NC State, 1/30/16
Career:	33, at Pittsburgh, 3/4/15
ACC:	33, at Pittsburgh, 3/4/15
1.000	55, at

Newton Season / Career Highs

Season: 20, vs. Charleston, 12/19/15



• Can play positions 1-4.

to 11.5 ppg.

• Makes tough left- and right-handed layups. • Good pull-up jumper and can make 3-pointers.

• Enjoys life and has a good sense of humor.

JAMES PALMER Sophomore | Guard | 6-5 | 202

2015-16 UNIVERSITY OF MIAMI BASKETBALI @CANESHOOPS





0

3 0

0231

0

0 1 0

001

0

0 200

0

2

2 0

3

2 0

0 0 4 1

000 00

2014-15

6 10

Opposition

vs Drexel vs Akron vs Charlotte

at Charlotte

South Alabama

Illinois Green Bay Savannah State Eastern Kentucky vs Providence Charleston

Virginia Boston College at Duke

at Notre Dame

NC State at Syracuse Georgia Tech at Florida State

Clemson at Wake Forest

at Wake Forest at Boston College Virginia Techege at Louisville Florida State North Carolina at Pittsburgh at Virginia Tech vs Notre Dame NC Central Alabama at Bichmond

at Richmond vs Temple vs Stanford

Louisville

at Florida

Palmer Season / Career Highs

Points	
Season:	
Career:	17, at Virginia Tech, 3/7/15
ACC:	17, at Virginia Tech, 3/7/15
Reboui	
Season:	
Career:	6, vs. UTRGV, 11/13/15
ACC:	4, at Virginia Tech, 3/7/15
Assists	
Season:	
Career:	3 (5x) last at Virginia, 1/12/16
ACC:	3 (2x) last at Virginia, 1/12/16
Steals	
Season:	
Career:	2 (2x) last vs. Wake Forest, 1/23/16
ACC:	2 (2x) last vs. Wake Forest, 1/23/16
Blocke	
Season:	1 (2x) last vs. Duke, 1/25/16
Career:	1 (11x) last vs. Duke, 1/25/16
ACC:	1 (3x) last vs. Duke, 1/25/16
Field G	
Season:	
Career:	5 (2x) last at Virginia Tech, 3/7/15
ACC:	5, at Virginia Tech, 3/7/15
	oal Attempts
Season:	
Career:	10, at Virginia Tech, 3/7/15
ACC:	10, at Virginia Tech, 3/7/15
Free Th	
-	3 (3x) last vs. Duke, 1/25/16
Career:	3 (4x) last vs. Duke, 1/25/16
ACC:	3 (2x) last vs. Duke, 1/25/16
	row Attempts
	4 (3x) last vs. Duke, 1/25/16
Career:	
ACC:	4 (2x) last vs. Duke, 1/25/16
	Field Goals
Season:	
Career:	5, at Virginia Tech, 3/7/15
ACC:	5, at Virginia Tech, 3/7/15
	Field Goal Attempts
	4 (2x) last vs. Duke, 1/25/16
Career:	5 (3x) last at Virginia Tech, 3/7/15
ACC:	5 (2x) last at Virginia Tech, 3/7/15
Minute	S
Minute Season:	s 26, vs. Charlotte, 12/5/15
Minute	S

• Ranked No. 1 player in the D.C. region, by ESPN. • Played AAU ball for Team Takeover.

• In Spain in August 2014, shot team best 68 percent from the floor and hit 57 percent (8-15) from distance en route

• Intelligent with a high basketball IQ after playing at a high level in high school and AAU due to good coaching.

• Good body size and is maturing physically and growing into his long limbs.

• Favorites: Food: Shrimp. Movie: Next Friday. TV Show: Martin. Pro athlete: Jamal Crawford. Pro Sports Team: Cowboys. Midnight snack: Honey Bun, fruit snacks. Class at UM: Acting. Ice cream: Cookies and cream.

• Best advice received: Stay humble, stay hungry. Why UM: Great coaches, playing style and weather. Started playing basketball: Age 7.

As a Freshman (2014-15): Season: Started five of 38 games played ... One of only three Canes to play all 38 games ... Knocked down 5-of-5 from 3-point range at Virginia Tech on his way to season-high 17 points ... Scored in double digits four times ... Hit multiple 3-pointers nine times, including the first five games ... Notched 3-pointer in 11 outings.

High School: Ranked No. 1 player in the D.C. region, by ESPN ... Senior year averaged team-high 15.7 points per game ... Played in D.C. State Athletic Association semifinal ... Led Cadets to 27-4 record ... Helped squad to a 20-win season by averaging 12 points, five rebounds and two assists as a junior ... First team all-conference ... Team captain ... Coached by Sean McAloon at St. John's College HS.

Personal: Born James Alfred Palmer, Jr., on July 31, 1996 in Washington, D.C. ... Son of Diane McFadden and the late James Palmer, Sr. ... Brother to Tijree and Tijisha ... Played AAU ball for Team Takeover ... Also recruited by Memphis, Wake Forest, Rutgers, Cincinnati and Maryland ... Undeclared arts and sciences major.

PALME	R CA	REEI	R STAT	ISTIC	S			3-P	oint		Free	Throw	s		Rebo	unds								Scoring
Season	GP	GS	Min.	Avg.	FG	FGA	Pct.	FG	FGA	Pct.	FT	FTA	Pct.	Off.	Def.	Tot.	Avg.	PF	FO	Ast.	T0	Blk	Stl	Pts. Avg.
2014-15	38	5	504	13.3	52	126	.413	23	63	.365	15	23	.652	14	40	54	1.4	28	0	25	28	9	5	142 3.7
2015-16	20	0	243	12.2	27	69	.391	11	29	.379	15	24	.625	6	21	27	1.4	10	0	19	10	2	9	80 4.0
TOTAL	58	5	747	12.9	79	195	.405	34	92	.370	30	47	.638	20	61	81	1.4	38	0	44	38	11	14	222 3.8

PALMER 2015-16	5			TOTA	L		3-PTS			FRE	E THRO)WS	REB	OUND	5									
Opponent	Date	GS	Min	FG	FGA	Pct	3FG	FGA	Pct	FT	FTA	Pct	Off	Def	Tot	Ava	PF	FO	Α	TO	Blk	Stl	Pts	Avg
UTRGV	11-13-15		23	3	7	.429	2	4	.500	3	4	.750	1	5	6	6.0	0	0	3	0	0	0	11	11.0
LOUISIANA	11-16-15		11	0	2	.000	0	0	.000	0	0	.000	1	1	2	4.0	1	0	0	0	0	0	0	5.5
vs Mississippi Stat			21	6	9	.667	2	3	.667	0	2	.000	0	2	2	3.3	0	0	1	0	0	0	14	8.3
vs Utah	11-20-15		15	2	2	1.000	2	2	1.000	0	0	.000	0	1	1	2.8	1	0	2	1	0	0	6	7.8
vs Butler	11-22-15		11	1	2	.500	0	1	.000	0	0	.000	0	1	1	2.4	2	0	1	0	0	0	2	6.6
NORTHEASTERN	11-27-15		9	1	5	.200	0	1	.000	0	0	.000	0	0	0	2.0	0	0	1	0	0	0	2	5.8
at Nebraska	12-01-15		3	0	0	.000	0	0	.000	0	0	.000	0	0	0	1.7	1	0	0	0	0	0	0	5.0
CHARLOTTE	12-05-15		26	3	8	.375	0	1	.000	1	1	1.000	0	3	3	1.9	0	0	1	2	1	1	7	5.3
FLORIDA	12-08-15		10	0	3	.000	0	1	.000	0	0	.000	1	0	1	1.8	0	0	1	0	0	0	0	4.7
CO. OF CHARLESTO			19	2	4	.500	0	2	.000	0	2	.000	0	2	2	1.8	0	0	1	2	0	1	4	4.6
<u>at La Salle</u>	12-22-15		22	1	6	.167	1	3	.333	3	4	.750	1	1	2	1.8	3	0	1	2	0	1	6	4.7
PRINCETON	12-29-15		9	2	4	.500	1	3	.333	0	0	.000	1	3	4	2.0	1	0	1	1	0	0	5	4.8
SYRACUSE	01-02-16		8	1	3	.333	0	1	.000	1	1	1.000	1	1	2	2.0	0	0	1	0	0	0	3	4.6
FLORIDA STATE	01-09-16		4	0	1	.000	0	0	.000	0	0	.000	0	1	1	1.9	0	0	0	1	0	1	0	4.3
<u>at Virginia</u>	01-12-16		8	0	1	.000	0	0	.000	0	0	.000	0	0	0	1.8	0	0	3	0	0	0	0	4.0
at Clemson	01-16-16		0	0	0	.000	0	0	.000	0	0	.000	0	0	0	1.7	0	0	0	0	0	0	0	3.8
<u>at Boston College</u>	01-20-16		10	1	3	.333	0	1	.000	1	2	.500	0	0	0	1.6	1	0	1	0	0	2	3	3.7
WAKE FOREST	01-23-16		10	2	3	.667	2	2	1.000	1	2	.500	0	0	0	1.5	0	0	0	1	0	2	7	3.9
DUKE	01-25-16		11	1	5	.200	1	4	.250	3	4	.750	0	0	0	1.4	0	0	0	0	1	1	6	4.0
at NC State	01-30-16		13	1	1	1.000	0	0	.000	2	2	1.000	0	0	0	1.4	0	0	1	0	0	0	4	4.0

2013-14

2

43

0

ō

0

0 0

2

õ

8

0 0

Opposition St. Francis (NY)

Ga. Southern Texas Southern at C of Charleston UCF

vs Geo. Wash. at CS Fullerton vs Arizona State

Virginia Tech at Savannah State La Salle

La Salle Loyola at Syracuse at North Carolina Florida State at Georgia Tech Duke Suracuso

Syracuse at Maryland Norfolk State Pittsburgh

Boston College

at Clemson Wake Forest vs Virginia Tech vs NC State

at Virginia at NC State

NC State at Florida State at Virginia Tech Notre Dame

at Nebraska



DAVON REED

Junior | Guard | 6-6 | 210

Ewing, N.J. | Princeton Day School

NIT All-Tournament Team, 2015 All-ACC Academic Men's Basketball Team, 2015

• Focused. Structured. Determined. Competitive. Student of the game. Will do whatever it takes to win.

- A 3 guard who played out of position at the point his freshman season for Miami.
- Can guard multiple positions, has long arms and a fierce tenacity.
- Mostly a catch-and-shoot guy. Working on game off the bounce.
- · Improved both his ability to attack the basket and his layup-making skills.
- · Good student. Professional approach to life and everything he does. Mature for his age.
- Missed only eight games as a sophomore after quickly rehabbing knee injury that could have sidelined him for season.
- Improved bench 175 to 250 pounds in four months as a freshman.
- Four-star swingman listed as a Top 100 player (No. 97) by Rivals.com and No. 78 in Class of 2013 by ESPN.
- Third-best talent in New Jersey and 18th best nationally at shooting guard, according to ESPN.com.
- Kevin Durant Skills Academy. McDonald's All-American candidate.
- 2,000 point scorer. Averaged 24 points and 10 rebounds as a senior.

• Youth Role Model Award from Join-Effort Princeton for both dedication to his community and excellence in his personal life.

• Favorites: Food: Chicken marsala. Movie: 1 am Legend. Book: Great Gatsby. Pro athlete: LeBron James. Quote: Dreams don't work unless you do. Subject in school: Science. Class at UM: Marketing & professional selling. Ice cream flavor: Chocolate chip cookie dough. Cereal: Captain Crunch with crunch berries. TV Show: Game of Thrones. Musical Artist: J. Cole. Best advice received: Do what makes you happy. Why UM: ACC basketball, Coach L and sunny south Florida. Started playing basketball: Age 5.

As a Sophomore (2014-15): Started 21-straight games after missing the first eight with injury then coming off the bench his first eight outings ... Improved from 2.4 ppg and 2.4 rpg in five non-conference games to 9.2 ppg and 3.6 rpg in ACC play ... Improved shooting from 27.3 FG percent and

16.7 3FG percent in non-conference games to 54.8 FG percent and 52.7 3FG percent in ACC action ... Scored in double digits 12 times ... Hit multiple 3-pointers in 11 games ... Notched 3-pointer in 19 games, including nine-straight outings Jan. 17-Feb. 16 ... In two ACC Tournament games, averaged 8.0 points, 5.0 rebounds, 1.0 assists, 1.0 steals in 33.0 minutes ... In five NIT games averaged 10.8 points, 7.0 rebounds, 3.8 assists, 1.0 blocks in 34.6 minutes.

As a Freshman (2013-14): Started 10 of 33 games ... Started four of 18 ACC games ... In ACC play averaged 4.8 points and 1.5 rebounds in 15.9 minutes ... Notched 3-pointer in 13-straight games from 11/11 to 1/4.

High School: Four-star swingman listed as a Top 100 player (No. 97) by Rivals.com and No. 78 in the Class of 2013 by ESPN ... Third-best talent in New Jersey and 18th best nationally at the shooting guard position, according to ESPN.com ... Rivals ranked him as 24th among shooting guards ... Kevin Durant Skills Academy .. 2,000 point scorer ... Averaged 24 points and 10 rebounds as a senior ... McDonald's All-American candidate ... Prep B Player of the Year in New Jersey ... All-area player of the year twice ... Averaged 27 points and nine rebounds per game for Princeton Day School junior season ... Coached by Paris McClean ... Youth Role Model Award from Join-Effort Princeton for both dedication to his community and excellence in personal life.

Personal: Name is pronounced Day-von ... Born Davon Malcolm Reed on June 11, 1995 ... Son of David and Rose Reed ... Brother to Miles ... Majoring in sports administration ... Played AAU ball with Team Final ... Chose Miami over offers from Wake Forest, Cincinnati, Xavier and Memphis ... Student-Athlete Advisory Committee representative at UM ... Book Buster (3.0 semester GPA) ... Athletic Director's Honor Roll (3.2 semester GPA) ... Dean's List (3.5 semester GPA) ... ACC Honor Roll.

REED C	AREI	ER S'	TATIS	rics				3-Po	int		Free	Throws	;		Rebo	unds								Scoring
Season	GP	GS	Min.	Avg.	FG	FGA	Pct.	FG	FGA	Pct.	FT	FTA	Pct.	Off.	Def.	Tot.	Avg.	PF	FO	Ast.	T0	Blk	Stl	Pts. Avg.
2013-14	33	10	683	20.7	71	207	.343	40	112	.357	35	53	.660	12	43	55	1.7	55	0	38	44	4	16	217 6.6
2014-15	30	21	824	27.5	77	164	.470	37	81	.457	56	77	.727	25	96	121	4.0	68	1	57	32	13	27	247 8.2
2015-16	20	20	534	26.7	64	149	.430	23	65	.354	57	71	.803	12	75	87	4.4	41	0	24	28	8	14	208 10.4
TOTAL	83	51	2041	24.6	212	520	.408	100	258	.388	148	201	.736	49	214	263	3.2	164	1	119	104	25	57	672 8.1

REED 2015-16				TOTA	1		3-PTS			FRF	E THRO	ows	RFR	OUND	s									
Opponent	Date	GS	Min	FG	FGA	Pct	3FG	FGA	Pct	FT	FTA	Pct	Off	Def	Tot	Ava	PF	FO	Α	TO	Blk	Stl	Pts	Avg
UŤŘGV	11-13-15	*	24	4	11	.364	0	4	.000	6	9	.667	1	2	3	3.0	3	0	0	0	0	1	14	14.0
LOUISIANA	11-16-15	*	32	6	8	.750	4	5	.800	3	4	.750	0	4	4	3.5	3	0	1	2	1	1	19	16.5
vs Mississippi State	e 11-19-15	*	18	1	2	.500	1	1	1.000	5	5	1.000	0	3	3	3.3	4	0	1	2	0	0	8	13.7
vs Utah	11-20-15	*	23	2	6	.333	0	1	.000	2	4	.500	0	4	4	3.5	2	0	1	1	0	1	6	11.8
vs Butler	11-22-15	*	30	1	3	.333	1	1	1.000	4	4	1.000	1	4	5	3.8	3	0	3	2	0	0	7	10.8
NORTHEASTERN	11-27-15	*	34	7	10	.700	2	5	.400	3	3	1.000	1	6	7	4.3	3	0	4	2	1	1	19	12.2
at Nebraska	12-01-15	*	32	1	10	.100	1	6	.167	5	6	.833	1	3	4	4.3	2	0	0	1	0	0	8	11.6
CHARLOTTE	12-05-15	*	17	4	5	.800	0	0	.000	4	4	1.000	0	5	5	4.4	3	0	2	2	0	0	12	11.6
FLORIDA	12-08-15	*	27	2	8	.250	1	4	.250	0	0	.000	0	4	4	4.3	2	0	0	2	2	3	5	10.9
CO. OF CHARLESTO	N 12-19-15	*	21	2	5	.400	2	4	.500	3	4	.750	0	0	0	3.9	2	0	1	0	0	0	9	10.7
at La Salle	12-22-15	*	21	2	5	.400	0	2	.000	3	4	.750	0	6	6	4.1	2	0	2	0	1	0	7	10.4
PRINCETON	12-29-15	*	30	5	11	.455	0	2	.000	3	5	.600	1	8	9	4.5	0	0	0	2	0	1	13	10.6
SYRACUSE	01-02-16	*	21	1	7	.143	0	4	.000	2	3	.667	1	4	5	4.5	1	0	1	2	0	0	4	10.1
FLORIDA STATE	01-09-16	*	26	3	6	.500	3	5	.600	3	4	.750	0	4	4	4.5	1	0	2	5	0	1	12	10.2
at Virginia	01-12-16	*	30	5	8	.625	1	4	.250	0	0	.000	0	5	5	4.5	1	0	0	1	0	1	11	10.3
at Clemson	01-16-16	*	36	6	12	.500	3	5	.600	2	2	1.000	0	2	2	4.4	1	0	2	3	0	1	17	10.7
at Boston College	01-20-16	*	28	2	5	.400	0	0	.000	3	4	.750	1	3	4	4.4	1	0	1	1	0	1	7	10.5
WAKE FOREST	01-23-16	*	27	1	10	.100	0	4	.000	2	2	1.000	3	2	5	4.4	1	0	1	0	1	1	4	10.1
DUKE	01-25-16	*	27	6	10	.600	2	5	.400	0	0	.000	1	3	4	4.4	3	0	1	0	1	1	14	10.3
at NC State	01-30-16	*	30	3	7	.429	2	3	.667	4	4	1.000	1	3	4	4.4	3	0	1	0	1	0	12	10.4



2014-15

A 0

6

24

63283354

Opposition Green Bay Savannah State

Eastern Kentucky

vs Providence Charleston

Virginia Boston College

at Notre Dame NC State

Georgia Tech at Florida State Louisville Clemson

at Wake Forest

Florida State

Horida State North Carolina at Pittsburgh at Virginia Tech vs Notre Dame NC Central

Alabama

at Richmond vs Temple vs Stanford

at Boston College Virginia Tech at Louisville

at Syracuse

at Duke

Reed Season / Career Highs Points

POINTS	
Season:	19 (2x) last vs. Northeastern, 11/28/15
Career:	19 (6x) last vs. Northeastern, 11/28/15
ACC:	19 (4x) last vs. Louisiana, 11/16/15
Rebour	nds
Season:	9, vs. Princeton, 12/29/15
Career:	12, at Richmond, 3/24/15
ACC:	8, vs. Florida State, 2/25/15
Assists	
Season:	4, vs. Northeastern, 11/28/15
Career:	7, vs. Loyola, 12/30/13
ACC:	5, vs. Virginia Tech, 2/18/15
Steals	5, V5. Virginia recit, 2, 10, 15
Season:	3, vs. Florida, 12/8/15
Career:	5, at Wake Forest, 2/11/15
ACC:	5, at Wake Forest, 2/11/15
Blocked	
	2, vs. Florida, 12/8/15
Career:	
	3, vs. Temple, 3/31/15
ACC:	2, at Virginia Tech, 3/7/15
Field G	
Season:	
Career:	7 (4x) last vs. Northeastern, 11/28/15
ACC:	7 (2x) last at Pittsburgh, 3/4/15
	oal Attempts
Season:	12, at Clemson, 1/16/16
Career:	13, at Wake Forest, 2/11/15
ACC:	13, at Wake Forest, 2/11/15
Free Th	
	6, vs. UTRGV, 11/13/15
Career:	9, vs. Alabama, 3/21/15
ACC:	6, vs. Florida State, 2/25/15
	row Attempts
Season:	9, vs. UTRGV, 11/13/15
Career:	14, vs. Alabama, 3/21/15
ACC:	6 (2x) last vs. Florida State, 2/25/15
3-Point	Field Goals
Season:	4, vs. Louisiana, 11/16/15
Career:	5 (2x) last vs. Louisville, 2/3/15
ACC:	5, vs. Louisville, 2/3/15
	Field Goal Attempts
Season:	
Career:	8, vs. Arizona State, 12/1/13
ACC:	8, at Wake Forest, 2/11/15
Minute	
Season:	
Career:	45, at Boston College, 2/16/15
ACC:	45, at Boston College, 2/16/15
ncc.	-13, at 503ton concyc, 2/10/13



Angel Rodriguez Redshirt Senior | Guard | 5-11 | 185

2015-16 UNIVERSITY OF MIAMI BASKETBALL @CANESHOOPS



A 5349561

4

4

Rodriguez Season / Career Highs Points

Season: 19, vs. Butler, 11/22/15 Career: 25 (2x) last vs. Florida State, 2/25/15 25 (2x) last vs. Florida State, 2/25/15 ACC: Rebounds Season: 5, vs. Louisiana, 11/16/15 Career: 8, vs. Akron, 11/21/14 ACC: 5, vs. Duke, 1/25/16 Assists Season: 11, vs. Duke, 1/25/16 Career: 11, vs. Duke, 1/25/16 ACC: 11, vs. Duke, 1/25/16 Steals Season: 6, vs. Syracuse, 1/2/16 Career: 6, vs. Syracuse, 1/2/16 ACC: 6, vs. Syracuse, 1/2/16 **Blocked Shots** Season: 2, vs. Syracuse, 1/2/16 Career: 2 (3x) last vs. Syracuse, 1/2/16 2, vs. Syracuse, 1/2/16 ACC **Field Goals** Season: 6 (2x) last at Virginia, 1/12/16 Career: 8 (3x) last vs. Florida State, 2/25/15 ACC: 8 (2x) last vs. Florida State, 2/25/15 **Field Goal Attempts** Season: 13, at Virginia, 1/12/16 Career: 22, vs. Virginia, 01/03/15 ACC: 22, vs. Virginia, 01/03/15 **Free Throws** Season: 8, vs. Louisiana, 11/16/15 Career: 10, vs. Virginia, 01/03/15 10, vs. Virginia, 01/03/15 ACC: **Free Throw Attempts** Season: 11, vs. Louisiana, 11/16/15 Career: 12 (2x) last vs. Florida State, 2/25/15 12 (2x) last vs. Florida State, 2/25/15 ACC: **3-Point Field Goals** Season: 3 (4x) last at NC State, 1/30/16 Career: 5, (3x) last at Florida, 11/17/14 ACC: 4, at Duke, 1/13/15 3-Point Field Goal Attempts Season: 8, at NC State, 1/30/16 Career: 10, vs. TCU, 3/5/13 ACC: 9, at Syracuse, 1/24/15 Minutes Season: 36, at Nebraska, 12/1/15 Career: 44, vs. Virginia, 01/03/15 44, vs. Virginia, 01/03/15 ACC:

Cupey, P.R. | Kansas State | Dr. Krop HS (Miami, Fla.)

Puerto Rico Tip-Off Most Valuable Player, 2015 ACSMA All-ACC Team, H.M., 2015 Bob Cousy Collegiate PG of the Year Award Preseason Watch List, 2015 Oscar Robertson Trophy Preseason Watch List, 2015 ACC Player of the Week - Nov. 24, 2014 Gildan Charleston Classic Most Valuable Player, 2014 NABC District 8 Second Team Big 12 All-Defensive Team Phillips 66 All-Championship Team Big 12 Co-Champions Phillips 66 Co-Big 12 Player of the Week (Feb. 18) • Floor general. Vocal & physical leader. High energy. Quick side-to-side. • Ultra competitive. A bulldog. Very physical. Will use his strength on defense and to go to the rim. • Wants ball in hands at end of game. Big shot maker. • Defensive mindset. Takes pride in his D. • Makes an array of layups, floaters and pull-up jumpers. • Gets the best out of others. Creates for teammates, scores off dribble. • Transferred from Kansas State in fall of 2013, sitting out 2013-14 due to NCAA transfer rules.	2011-12 Opposition P R Charleston 5.0. 5 2 Loyola Chicago 7 2 UMES 5 2 George Washington 0 1 at Virginia Tech 1 2 vs West Virginia 7 4 North Florida 6 4 Alabama 13 7 vs UEIP 16 2 vs UUTEP 16 2 vs UUTEP 16 2 dat Annas 1 0 Howard 11 3 at Kansas 1 0 Missouri 2 4 Baylor 7 1 texas Tech 8 3 Oklahoma State 8 3 at Itwa State 8 3 texas 2 3 texas 2 3 at Kansas 2 3 at Kass	2012-13 Opposition P R A North Dakota 3 2 2 Lamar 19 2 4 Huntsville 10 5 6 North Florida 2 2 5 vs Delaware 12 4 5 vs Michigan 0 3 6 USC Upstate 1 0 2 atGeorge Washington 17 0 5 rexas Southern 9 1 5 FLORIDA 4 1 3 8 at West Virginia 0 2 3 Klahoma At Lowa State 9 1 6 1 2 oKlahoma 12 2 1 0 2 1 1 1 at Lowa State 9 1 6 1 2 1 0 2 1 0 2 1 0 3 4 1 3 </th <th>2014-15OppositionPRHoward163at Florida242vs Drexel153vs Atkon158vs Charlotte132at Charlotte142South Alabama73Jillinois96Green Bay121Eavannah State171Eastern Kentucky11Verovidence192Charleston155Virginia254Boston College174At Notre Dame41NC State120at Syracuse120Georgia Tech11at Boston College61at Boston College61Virginia Tech153at Boston College61Virginia Tech153at Boston College61Virginia Tech133at Louisville54</th>	2014-15OppositionPRHoward163at Florida242vs Drexel153vs Atkon158vs Charlotte132at Charlotte142South Alabama73Jillinois96Green Bay121Eavannah State171Eastern Kentucky11Verovidence192Charleston155Virginia254Boston College174At Notre Dame41NC State120at Syracuse120Georgia Tech11at Boston College61at Boston College61Virginia Tech153at Boston College61Virginia Tech153at Boston College61Virginia Tech133at Louisville54
Gets the best out of others. Creates for teammates, scores off dribble. Transferred from Kansas State in fall of 2013, sitting out 2013-14 due	at lexas 15 2 3 3 Kansas 0 2 5 at Baylor 15 3 6 at Missouri 7 3 6 Iowa State 11 2 8 at lexas A&M 13 2 5 Oklahoma State 5 5 5 Oklahoma State 12 1 2 vs Southern Miss 13 3 4 vs Syracuse 2 4 1	at Texas 16 2 6	at Wake Forest 15 3 at Boston College 6 1 Virginia Tech 11 3

• Ranked third in Big 12 in assists, fourth in steals and fifth in assist-toturnover ratio during his sophomore season in 2012-13. Born in San Juan, Puerto Rico. First language is Spanish. Left Puerto

Rico at age 15 to come to U.S. to play basketball. Transferred to Miami to be closer to home so his mother can watch his games. Despite baseball being a pastime in Puerto Rico, never played because action was too slow.

at Virginia

at NC State

at Clemson at Boston College WAKE FOREST

01-20-

"Coming to Miami was the best decision I ever made in my life. There are just so many positive things ever since I came here. I got healthy. I met the great staff that we have, from top to bottom. I'm close to my family. I see my friends. I have a life other than basketball. So my mind is not just stuck in basketball. I kind of get my time to relax. I'm from Puerto Rico, I get to go to the beach and kind of feel like I'm at home, too. And at the same time it motivates me to get to be close to my family because it's something I don't want to take for granted any more. I'm enjoying every single moment that I spend with them. It motivates me to do good, and make them proud, because finally they're going get to see me at the games."

High School: No. 4 prospect in state of Florida by FloridaHoops.com... A three-year letterman at Dr. Michael Krop High School in Miami, Fla. ... Averaged 23 points and six assists as a senior ... Named first team All-Class 6A by Florida Association of Basketball Coaches (FABC) ... All-Dade County team by Miami Herald ... Had steal and game-winning basket in a 57-55 win over Hialeah-Miami Lakes and future Kansas State teammate Adrian Diaz to capture District 13-6A title ... Posted 32 points

462

against Carol City (2/10/11) in District 13-6A semifinals ... Helped Lightning to a 26-6 record and its first trip to Class 6A state final four as a junior in 2009-10 ... Averaged 20.9 points, seven assists and 3.9 rebounds as a junior... Miami Herald's 2009-10 Class 6A Player of the Year ... First team all-state... Second team All-Florida (all classifications) ... First team All-Class 6A by Florida Hoops.com as a junior ... Collected a team-high 23 points and eight rebounds in loss to Orlando Dr. Phillips in state semifinals ... Posted 39 points in Regional Final win over Columbus ... Scored 38 points in a win over Arlington Country Day ... Led team in scoring and assists as a sophomore en route to guiding Lightning to district title ... First team All-Dade County by Miami Herald ... Injured knee during summer after senior year of high school ... Coached by Marcos "Shakey" Rodriguez.

Personal: Angel Daniel Rodriguez Tricoche was born Dec. 5, 1992, in San Juan, Puerto Rico ... Left Puerto Rico at age 15 to come to U.S. to play basketball ... Mother is Jacqueline Tricoche ... Has two younger brothers, Luis Rivera and Yaniel Rivera... Cousin, Javi Gonzalez, played four seasons (2007-11) at NC State ... Received scholarship offers from Louisville, Florida and N.C. State ... Will graduate in DEcember 2015 with B.S. Ed. in sports administration ... Enjoys singing and watching reality TV.

RODRIGUEZ CAREER STATISTICS 3-Point Free Throws Rebounds Scoring																							
RODRIGUEZ K-State GP	Pct.	3-Poi FG	FGA	Pct.	FT	Throws FTA	Pct.	Rebo Off.	Def.	Tot.	Avg.												
2011-12 32		594	21.7	80	222	.360	32	101	.317	73	106	.689	18	61	79	2.5	89	4	101	85		41 26	
2012-13 33 Totals 65		930	28.2 25.0	<u>115</u> 195	319 541	.361 .360	<u>55</u> 87	160 261	<u>.344</u> .333	<u>90</u> 163	<u>109</u> 215	.826 .758	<u>18</u> 36	51 112	<u>69</u> 148	2.1		<u> </u>	<u>173</u> 274	78 163		50 <u>37</u> : 91 <u>64</u>	
Totals 65	40 1	1,624	25.0	195	J41	.500	0/	201		105	215	./30	20	112	140	2.5	128	С	2/4	105	1 3	91 64	9.0
Miami GP	GS N	Min.	Avg.	FG	FGA	Pct.	FG	FGA	Pct.	FT	FTA	Pct.	Off.	Def.	Tot.	Avg.	PF	FO	Ast.	T0	Blk S	Stl Pt	. Avg.
2014-15 32	29 9	906	28.3	110	326	.337	48	158	.304	114	153	.745	14	61	75	2.3	89	6	126	74	9 5	59 38	11.9
2015-16 20	20 5	571	28.6	73	178	.410	29	98	.296	58	72	.806	11	33	44	2.2	52	1	82	47	4 3	33 23	11.7
TOTAL 52	49 1	1477	28.4	183	504	.363	77	256	.301	172	225	.764	25	94	119	2.3	141	7	208	121	13	92 61	11.8
RODRIGUEZ 201	5-16			T0	TAL		3-PT	s		FREE	THROWS		REBOUN	DS									
Opponent	Date		GS M	in FG	FGA	Pct	3FG	FGA	Pct	FT	FTA Pc	t	Off Def	f Tot	Ava	PF	F0	Α	TO	Blk	Stl	Pts	Avg
UTRGV	11-13		* 32		10	.200	1	7	.143	0	1.00		1 1	2	2.0	1	0	- 7	0	0	2	5	5.0
UTRGV LOUISIANA		3-15					1 2	7 6		0		00	1 1 3 2	2		1	0	7			2	5	<u>5.0</u> 11.5
UTRGV LOUISIANA	11-13 11-16	3-15 5-15	* 32	2 4	10	.200	1 2 2	7	.143	0 8 1	1.00	00 27	1 1 3 2 1 2	2 5 3	2.0	1 3 3	0 0 0 0	7 4 5			2	5	5.0
UTRGV	11-13 11-16	3-15 5-15 9-15	* 32 * 31	2 4 4	10 11	.200 .364	1 2 2 1	7	.143 .333	0 8 1 4	1 .00 11 .72 2 .50	00 27	1 1 3 2 1 2 0 2	2 5 3 2	2.0 3.5	1 3 3 2	0 0 0 0	7 4 5 4			2	5 18	5.0 11.5
UTRGV LOUISIANA vs Mississippi Sta	11-13 11-16 te 11-19	8-15 5-15 9-15)-15	* 32 * 31 * 24	2 4 4 3	10 11 6	.200 .364 .667	1 2 2 1 3	7	.143 .333 .667	0 8 1 4 4	1 .00 11 .72 2 .50 4 1.0	00 27 00	1 1 3 2 1 2	2 5 3 2 1	2.0 3.5 3.3	1 3 3 2 3	0 0 0 0 0	7 4 5 4 3			2	5 18 11	5.0 11.5 11.3
UTRGV LOUISIANA vs Mississippi Sta vs Utah	<u>11-13</u> <u>11-16</u> te <u>11-19</u> 11-20	8-15 5-15 9-15 9-15 2-15	* 32 * 31 * 24 * 25	2 4 4 3 6	10 11 6 8	.200 .364 .667 .375	1 2 2 1 3 1	7 6 3 3	.143 .333 .667 .333	0 8 1 4 4 4 1	<u>1 .00</u> <u>11 .72</u> <u>2 .50</u> 4 1.0 4 1.0	20 27 20 20 200	1 1 3 2 1 2	2 5 3 2 1 0	2.0 3.5 3.3 3.0	1 3 3 2 3 4	0 0 0 0 0 0	7 4 5 4 3 6			2	5 18 11 11	5.0 11.5 11.3 11.3
UTRGV LOUISIANA vs Mississippi Sta vs Utah vs Butler	11-13 11-16 te 11-19 11-20 11-22	8-15 5-15 9-15 9-15 2-15 7-15	* 32 * 31 * 24 * 25 * 29	2 4 4 3 6 5	10 11 6 8 10	.200 .364 .667 .375 .600	1 2 2 1 3 1 2	7 6 3 3	.143 .333 .667 .333 .500	0 8 1 4 4 1 3	<u>1 .00</u> <u>11 .72</u> <u>2 .50</u> 4 1.0 4 1.0	20 27 20 200 200 200 200	$ \begin{array}{cccccccccccccccccccccccccccccccccccc$	2 5 3 2 1 0 4	2.0 3.5 3.3 3.0 2.6	1 3 3 2 3 4 1	0 0 0 0 0 0 0	7 4 5 4 3 6 4		0 1 0 0 0	2	5 18 11 11 19	5.0 11.5 11.3 11.3 12.8
UTRGV LOUISIANA vs Mississippi Sta vs Utah vs Butler NORTHEASTERN	11-13 11-16 te 11-19 11-20 11-22 11-27	8-15 5-15 9-15 9-15 2-15 2-15 1-15	* 32 * 31 * 24 * 25 * 29 * 32	2 4 4 3 6 5	10 11 6 8 10 11	.200 .364 .667 .375 .600 .455	1 2 2 1 3 1 2 1 2 1	7 6 3 3	.143 .333 .667 .333 .500 .250	0 8 1 4 4 1 3 3	$\begin{array}{cccc} 1 & .00 \\ 11 & .72 \\ 2 & .50 \\ 4 & 1.0 \\ 4 & 1.0 \\ 1 & 1.0 \\ 4 & .75 \\ \end{array}$	20 27 20 200 200 200 200	$ \begin{array}{cccccccccccccccccccccccccccccccccccc$	2 5 3 2 1 0 4 1	2.0 3.5 3.3 3.0 2.6 2.2	1 3 3 2 3 4 1 0	0 0 0 0 0 0 0 0 0	7 4 5 4 3 6 4 1		0 1 0 0 0	2	5 18 11 11 19 12	5.0 11.5 11.3 11.3 12.8 12.7
UTRGV LOUISIANA vs Mississippi Sta vs Utah vs Butler NORTHEASTERN at Nebraska	11-13 11-16 te 11-19 11-20 11-22 11-27 12-01	8-15 5-15 9-15 9-15 2-15 7-15 1-15 5-15	* 32 * 31 * 24 * 25 * 29 * 32 * 36	2 2 4 4 5 3 0 6 2 5 5 5 2	10 11 6 8 10 11	.200 .364 .667 .375 .600 .455 .455	1 2 2 1 3 1 2 1 2 1 3	7 6 3 3	.143 .333 .667 .333 .500 .250 .400	0 8 1 4 4 1 3 3 4	1 .00 11 .72 2 .50 4 1.0 4 1.0 1 .0 4 .75 3 1.0	27 27 20 200 200 200 200 50	$ \begin{array}{cccccccccccccccccccccccccccccccccccc$	2 5 3 2 1 0 4 1 3	2.0 3.5 3.3 2.6 2.2 2.4 2.3	1 3 2 3 4 1	0 0 0 0 0 0 0 0 0 0 0	7 4 5 4 3 6 4 1 2		0 1 0 0 0 0 0 1	2	5 18 11 11 19 12 15	5.0 11.5 11.3 11.3 12.8 12.7 13.0 12.4
UTŘGV LOUISIANA vs Mississippi Sta vs Utah vs Butler NORTHEASTERN at Nebraska CHARLOTTE	11-13 11-16 te 11-19 11-20 11-22 11-27 12-01 12-05 12-08	B-15 5-15 9-15 9-15 2-15 7-15 1-15 5-15 3-15	* 32 * 31 * 24 * 25 * 29 * 32 * 36 * 21	2 2 4 4 4 5 3 0 6 5 5 5 5 2 0 5 5 5 5 5 5 5 5 5 5 5 5 5 5	10 11 6 8 10 11 11 6	.200 .364 .667 .375 .600 .455 .455 .333	1 2 2 1 3 1 2 1 2 1 3 1 3 1	7 6 3 3	.143 .333 .667 .333 .500 .250 .400 .250	0 8 1 4 4 4 3 3 4 2	1 .00 11 .72 2 .50 4 1.0 4 1.0 1 .0 4 .75 3 1.0	20 27 20 200 200 200 200 200 200 200 200	$ \begin{array}{cccccccccccccccccccccccccccccccccccc$	2 5 3 2 1 0 4 1 3 2	2.0 3.5 3.3 3.0 2.6 2.2 2.4	1 3 2 3 4 1	0 0 0 0 0 0 0 0 0 0 0	7 4 5 4 3 6 4 1 2 5		0 1 0 0 0 0 1 0	2	5 18 11 11 19 12 15 8	5.0 11.5 11.3 11.3 12.8 12.7 13.0
UTRGV LOUISIANA vs Mississippi Sta vs Utah vs Butler NORTHEASTERN at Nebraska CHARLOTTE FLORIDA	11-13 11-16 te 11-19 11-20 11-22 11-27 12-01 12-05 12-08	3-15 -15 -15 -15 -15 -15 -15 -15	* 32 * 31 * 24 * 25 * 29 * 32 * 36 * 21 * 29	$ \begin{array}{cccccccccccccccccccccccccccccccccccc$	10 11 6 8 10 11 11 6 8	.200 .364 .667 .375 .600 .455 .455 .333 .625	1 2 2 1 3 1 2 1 3 1 3 1 0	7 6 3 3	.143 .333 .667 .333 .500 .250 .400 .250 .600	0 8 1 4 4 4 4 3 3 4 2 7	$\begin{array}{cccc} 1 & .00 \\ 11 & .72 \\ 2 & .50 \\ 4 & 1.0 \\ 4 & 1.0 \\ 1 & 1.0 \\ 4 & .75 \\ 3 & 1.0 \\ 4 & 1.0 \\ \end{array}$	20 27 00 000 000 000 000 000 000 000 000 000 000 000 000 000 000 000 000 000 000	$ \begin{array}{cccccccccccccccccccccccccccccccccccc$	2 5 3 2 1 0 4 1 3 2 1	2.0 3.5 3.3 3.0 2.6 2.2 2.4 2.3 2.3	1 3 2 3 4 1	0 0 0 0 0 0 0 0 0 0 0 0 0 0 0	7 4 5 4 3 6 4 1 2 5 1		0 1 0 0 0 0 1 0	2	5 18 11 19 12 15 8 17	5.0 11.5 11.3 11.3 12.8 12.7 13.0 12.4 12.9 12.5 12.4
UTRGV LOUISIANA vs Mississippi Sta vs Utah vs Butler NORTHEASTERN at Nebraska CHARLOTTE FLORIDA CO. OF CHARLEST	11-13 11-16 te 11-19 11-20 11-22 11-27 12-01 12-05 12-08 0N 12-19	3-15 -15 -15 -15 -15 -15 -15 -15	* 32 * 31 * 24 * 25 * 29 * 32 * 36 * 21 * 29 * 25	$ \begin{array}{c} 2 \\ 4 \\ 4 \\ 3 \\ 6 \\ 5 \\ 5 \\ 5 \\ 2 \\ 0 \\ 5 \\ 5 \\ 2 \\ 0 \\ 5 \\ 3 \\ 0 \\ 2 \\ \end{array} $	10 11 6 8 10 11 11 6 8 8 8	.200 .364 .667 .375 .600 .455 .455 .333 .625 .375	1 2 1 3 1 2 1 3 1	7 6 3 3	.143 .333 .667 .333 .500 .250 .400 .250 .600 .250	0 8 1 4 4 4 4 4 2 7 2	$\begin{array}{c ccccccccccccccccccccccccccccccccccc$	20 27 00 000 000 000 000 000 000 000 000 000 000 000 000 000 000 000 000 000 000	$ \begin{array}{cccccccccccccccccccccccccccccccccccc$	2 5 3 2 1 0 4 1 3 2 1 3 2 1 2	2.0 3.5 3.3 3.0 2.6 2.2 2.4 2.3 2.3 2.3	1 3 2 3 4 1	0 0 0 0 0 0 0 0 0 0 0 0 0 0 0 0 0	7 4 5 4 3 6 4 1 2 5 1 5		0 1 0 0 0 0 1 0	2 0 3 3 1 3 1 3 0	5 18 11 19 12 15 8 17 9	5.0 11.5 11.3 11.3 12.8 12.7 13.0 12.4 12.9 12.5 12.4
UTRGV LOUISIANA vs Utississippi Sta vs Utah vs Butler NORTHEASTERN at Nebraska CHARLOTTE FLORIDA CO. OF CHARLEST at La Salle	11-13 11-16 te 11-19 11-20 11-22 11-27 12-01 12-05 12-08 0N 12-19 12-22	3-15 -15 -15 -15 -15 -15 -15 -15	* 32 * 31 * 24 * 25 * 29 * 32 * 36 * 21 * 29 * 25 * 19	2 4 4 5 5 5 5 5 5 5 5 5 5 5 5 5 5 5 5 5	10 11 6 8 10 11 11 6 8 8 8	.200 .364 .667 .375 .600 .455 .455 .333 .625 .375 .250	1 2 1 3 1 2 1 3 1	7 6 3 3	.143 .333 .667 .333 .500 .250 .400 .250 .600 .250 .000	0 8 1 4 4 1 3 3 4 2 7 2 1	$\begin{array}{c ccccccccccccccccccccccccccccccccccc$	27 27 200 200 200 200 200 200 200 200 20	$ \begin{array}{cccccccccccccccccccccccccccccccccccc$	2 5 3 2 1 0 4 1 3 2 1 3 2 1 2 1 2 3	2.0 3.5 3.3 2.6 2.2 2.4 2.3 2.3 2.3 2.3 2.2	1 3 2 3 4 1	0 0 0 0 0 0 0 0 0 0 0 0 0 0 0 0 0 0	7 4 5 4 3 6 4 1 2 5 1 5 4		0 1 0 0 0 0 1 0 0 0 0 0 0 0 0	2 0 3 3 1 3 1 3 0	5 18 11 19 12 15 8 17 9 11	5.0 11.5 11.3 12.8 12.7 13.0 12.4 12.9 12.5
UTRGV LOUISIANA vs Mississippi Sta vs Utah vs Butler NORTHEASTERN at Nebraska CHARLOTTE FLORIDA CO. OF CHARLEST at La Salle PRINCETON	11-13 11-16 te 11-19 11-20 11-22 11-27 12-01 12-05 12-08 0N 12-19 12-22 12-29	B-15 -15 -15 -15 -15 -15 -15 -15	* 32 * 31 * 24 * 25 * 29 * 32 * 36 * 21 * 29 * 29 * 25 * 29 * 32 * 36 * 21 * 29 * 32 * 36 * 24 * 31 * 24 * 25 * 29 * 32 * 32	2 4 4 5 5 5 5 5 5 5 5 5 5 5 5 5 5 5 5 5	10 11 6 8 10 11 11 6 8 8 8 8 7	.200 .364 .667 .375 .600 .455 .455 .333 .625 .375 .250 .714	1 2 1 3 1 2 1 3 1 3 1 0 2	7 6 3 3	.143 .333 .667 .333 .500 .250 .400 .250 .600 .250 .000 .667	0 8 1 4 4 4 7 7 2 1 2	$\begin{array}{c ccccccccccccccccccccccccccccccccccc$	27 27 200	$ \begin{array}{cccccccccccccccccccccccccccccccccccc$		2.0 3.5 3.3 2.6 2.2 2.4 2.3 2.3 2.3 2.3 2.2 2.2	1 3 2 3 4 1	$\begin{array}{c} 0 \\ 0 \\ 0 \\ 0 \\ 0 \\ 0 \\ 0 \\ 0 \\ 0 \\ 0 $	7 4 5 4 3 6 4 1 2 5 1 1 5 4 2		0 1 0 0 0 0 1 0 0 0 0 0 0 0 0	2 0 3 3 1 3 1 3 0 0 0 0 1	5 18 11 19 12 15 8 17 9 11	5.0 11.5 11.3 12.8 12.7 13.0 12.4 12.9 12.5 12.4 12.5

.600 .500 .800

<u>.53</u> 000 V

000 400

MIKE ROBINSON Freshman | Guard | 5-10 | 170

New Britain, Conn. | New Britain HS

Manager turned walk on.

Good athlete who played basketball, football and was on track team in high school.

Nicknames are Mike Rob and Springs.

	2015- ⁻ Opposition	16 P	R
ce Cream: Strawberry.	UT RGV Mississippi State Utah Charlotte Co. of Charleston La Salle	3 0 6 0 3	1 0 0 0 0

 Favorites: Meal: Chicken, candied yams, mashed potatoes. Athlete: Kobe Bryant. Pro Team: Lakers. Midnight snack: Cinnamon Toast Crunch. I Move: Love & Basketball. TV Show: Martin. Musical Artist: Styles P. Place on Campus: The BUC.

High School

Also played wide receiver on the football team and in track participated in the high jump, long jump, triple jump and 4x100 relay team ... Mascot was the Golden Hurricanes ... William F. Burns Memorial Award and Scholarship ... Harry L. Stromquist Memorial Scholarship ... 2014 Connecticut Association of Schools Scholar-Athlete ... Academic allconference in basketball four seasons ... Two-year varsity basketball captain ... One-year football and track captain.

Personal

Born May 2, 1996 in New Britain, Conn. ... Son of Eugene and Veronica Robinson ... Brother to Eugene ... Majoring in finance ... Good quickness and a high motor ... Competes hard on both ends, pressures basketball, attacks defense with his dribble.





Exeter, N.H. | Tilton School (N.H.) | Exeter HS

• Last name is pronounced stole.

- Walk on from New Hampshire who played postgraduate year at Tilton School.
- Foote Fellow at UM a program that is offered to a select number of incoming freshmen who have a record of curricular and co-
- curricular distinction in high school and exhibit an interest in and capacity for independent and self-motivated learning.
- · Good athleticism and is improving his strength.
- Looking to expand his offensive game to shoot 3-pointers.
- Brother, Bill, played basketball at Plymouth State University.
- Speaks English, Spanish, some Italian, a little Russian, and is learning Chinese and Hebrew.

 Favorites: Food: Tacos. Movie: Oceans 11. Book: Mind Gym by Gary Mack. Pro athlete: Alex Rodriguez. Quote: Winners never guit and guitters never win. Actor: Mark Harmon. Class at UM: Chinese 101. Ice cream: Peanut butter. Cuban dish: Dulce de leche and Cuban coffee. Pro Team: New York Yankees. Midnight Snack: Orange creamsicles. TV Show: Game of Thrones. • Biggest fear: Clowns. Ideal profession: Entrepreneur. Why UM: Best combination of academics and athletics. Started playing basketball: Age 4.

As a Freshman (2014-15)

Played in four games as a true freshman ... One assist vs. Howard, in first collegiate game ... One shot attempt, vs. College of Charleston ... Totaled six minutes ... Spring 2015 - President's Honor Roll (4.0 GPA), Provost's Honor Roll (3.75+ GPA), Dean's List (3.5+ GPA), Athletic Director's Honor Roll (3.2+ GPA) and Book Buster (3.0+ GPA) ... Fall 2014 - Provost's Honor Roll (3.75+ GPA), Dean's List (3.5+ GPA), Athletic Director's Honor Roll (3.2+ GPA) and Book Buster (3.0+ GPA).

Tilton School

During post graduate year in 2013-14, won postseason coaches award ... Coached by Marcus O'Neil ... Honor roll.

Eexter High School

Helped Blue Hawks to state playoffs in both the 2011-12 and 2012-13 seasons ... Reached guarterfinals senior year ... In 2012-13 assisted team to championship game of the 50th Annual Queen City Invitational by scoring 10 points and going 6-for-6 from line in semi-final game ... Coached by Jeff Holmes at Exeter ... Twice earned scholar-athlete award ... Honor roll.

Personal

Born Christopher Michael Stowell on Dec. 29, 1994 in Exeter, N.H. ... Last name is pronounced stole ... Son of Bill and Maria ... Brother to Bill, Jr., who played basketball at Plymouth State University ... One of 560 students (out of 10,000 undergrads) to be named a Foote Fellow at UM - a program that is offered to select incoming freshmen who have a record of curricular and co-curricular distinction in high school and exhibit an interest in and capacity for independent and self-motivated learning ... Student-Athlete Advisory Committee representative at UM ... Majoring in entrepreneurship.





2014-	15	_		2015-	16	_	
Opposition	P	R	Α	Opposition	P	R	Α
Howard	0	0	1	UTRGV	0	0	0
Charleston	0	0	0	Mississippi State	0	0	0
Virginia Tech	0	0	0	Utah ''	0	0	0
at Virginia Tech	0	0	0	Charlotte	0	1	0
, j				Co. of Charleston	0	1	0
				La Salle	Ō	1	Ó




2015-16 UNIVERSITY OF MIAMI BASKETBALL @CANESHOOPS



33

IVAN CRUZ UCEDA Sr. | F | 6-10 | 217 Madrid, Spain Harcum College (Pa.)




EBUKA IZUNDU Fr. | C | 6-10 | 210 Charlotte, N.C. | Nigeria Victory Christian




TONYE JEKIRI Sr. | C | 7-0 | 248 Hialeah, Fla. | Nigeria Champagnat Catholic



ANTHONY LAWRENCE, JR. Fr. | G | 6-7 | 210 St. Petersburg, Fla. Lakewood Senior



SHELDON McCLELLAN Gr. |G|6-5|200 Houston, Texas Texas | Bellaire



JA'QUAN NEWTON So. | G | 6-2 | 180 Philadelphia, Pa. Neumann-Goretti



MIKE ROBINSON Fr. | G | 5-10 | 170 New Britain, Conn. New Britain



20


JIM LARRAÑAGA Head Coach



CHRIS CAPUTO Assistant Coach



RASHAD MUHAMMAD Jr. | G | 6-6 | 160 Las Vegas, Nev. San Jose State | Bishop Gorman







ANGEL RODRIGUEZ RSr. | G | 5-11 | 185 San Juan, P.R. Kansas State | Dr. Krop



JAMAL BRUNT Assistant Coach



KAMARI MURPHY RJr. | F | 6-8 | 220 Brooklyn, N.Y. Oklahoma State | IMG | Lincoln



DAVON REED Jr. | G | 6-6 | 210 Ewing, N.J. Princeton Day School



CHRIS STOWELL So. | F | 6-6 | 190 Exeter, N.H. Tilton School | Exeter



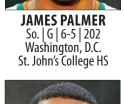
ADAM FISHER Assistant Coach



JAMES JOHNSON Director of Operations











2015-16 Miami Men's Basketball Miami Team Game-by-Game Comparison (as of Feb 05, 2016) All games

Opponent	1st	2nd	Score	Mar	Total FG	FG Pct	3-Pointers	3FG Pct	Free Throws	FT Pct	Rebo	unds	Assist	T/Over	Block	Steal	Fouls
UTRGV	28/20	58/39	86-59	+27	26-62/22-55	.419/.400	10-31/7-19	.323/.368	24-33/8-12	.727/.667	45/34	+11	14/9	8/15	0/1	6/4	16/26
LOUISIANA	43/27	50/50	93-77	+16	31-55/29-63	.564/.460	12-23/5-20	.522/.250	19-27/14-24	.704/.583	31/38	(7)	17/14	10/13	4/3	6/7	20/23
Mississippi State	59/35	46/44	105-79	+26	34-60/30-66	.567/.455	9-17/9-22	.529/.409	28-38/10-15	.737/.667	41/27	+14	20/14	11/13	1/5	7/3	20/29
Utah	46/32	44/34	90-66	+24	31-58/24-48	.534/.500	9-17/8-21	.529/.381	19-25/10-15	.760/.667	34/25	+9	13/11	7/16	1/1	8/1	17/21
Butler	42/29	43/46	85-75	+10	27-52/26-59	.519/.441	9-20/8-18	.450/.444	22-24/15-21	.917/.714	33/30	+3	14/11	11/13	5/1	8/5	21/19
NORTHEASTERN	30/35	47/43	77-78	(1)	32-59/25-54	.542/.463	6-17/12-22	.353/.545	7-9/16-22	.778/.727	30/33	(3)	16/11	11/12	7/1	4/5	21/14
Nebraska	37/36	31/32	77-72	+5	24-58/27-64	.414/.422	6-21/9-18	.286/.500	23-28/9-12	.821/.750	41/34	+7	8/10	14/12	4/4	4/7	16/22
CHARLOTTE	46/21	42/39	88-60	+28	29-54/23-67	.537/.343	7-14/3-18	.500/.167	23-27/11-17	.852/.647	41/32	+9	19/13	12/5	3/1	3/5	17/19
FLORIDA	33/24	33/31	66-55	+11	20-51/22-57	.392/.386	7-17/1-12	.412/.083	19-24/10-16	.792/.625	42/31	+11	9/7	14/10	6/1	7/5	17/23
CO. OF CHARLESTON	41/32	44/31	85-63	+22	29-52/24-61	.558/.393	8-21/4-13	.381/.308	19-28/11-17	.679/.647	37/32	+5	14/12	17/17	3/0	11/13	20/25
La Salle	40/22	55/27	95-49	+46	34-64/17-57	.531/.298	8-20/6-24	.400/.250	19-24/9-19	.792/.474	51/24	+27	17/11	8/8	3/2	3/2	18/20
PRINCETON	27/30	49/34	76-64	+12	30-55/23-59	.545/.390	5-15/6-20	.333/.300	11-14/12-17	.786/.706	37/27	+10	11/5	11/8	7/3	2/8	13/15
SYRACUSE	17/25	47/26	64-51	+13	18-52/18-56	.346/.321	3-25/7-22	.120/.318	25-34/8-14	.735/.571	41/41	-	9/7	12/19	7/1	12/7	14/25
FLORIDA STATE	32/24	40/35	72-59	+13	27-57/23-65	.474/.354	6-24/2-19	.250/.105	12-16/11-16	.750/.688	38/39	(1)	12/11	13/14	1/4	4/5	16/17
Virginia	23/27	35/39	58-66	(8)	21-50/24-47	.420/.511	6-22/2-7	.273/.286	10-17/16-21	.588/.762	27/35	(8)	8/12	9/11	1/3	5/1	17/19
Clemson	34/32	31/44	65-76	(11)	24-55/27-56	.436/.482	7-14/7-16	.500/.438	10-14/15-15	.714/1000	32/30	+2	9/15	13/8	3/3	4/8	12/12
Boston College	29/28	38/25	67-53	+14	24-55/21-56	.436/.375	2-10/3-14	.200/.214	17-28/8-14	.607/.571	43/37	+6	10/12	13/15	4/5	11/5	15/19
WAKE FOREST	35/33	42/30	77-63	+14	23-64/23-59	.359/.390	7-20/6-18	.350/.333	24-28/11-18	.857/.611	47/37	+10	12/13	10/16	4/4	12/6	16/22
DUKE	35/31	45/38	80-69	+11	30-59/25-60	.508/.417	7-20/6-20	.350/.300	13-17/13-17	.765/.765	33/37	(4)	24/8	7/11	7/0	3/3	16/13
NC State	32/37	37/48	69-85	(16)	23-58/27-53	.397/.509	8-26/5-11	.308/.455	15-16/26-31	.938/.839	23/41	(18)	14/13	8/11	3/2	5/3	25/14
NOTRE DAME	45/33	34/37	79-70	+9	31-55/31-67	.564/.463	6-16/4-16	.375/.250	11-14/4-8	.786/.500	30/35	(5)	12/14	8/10	3/5	6/5	13/16

Note: Game totals are displayed in the format TEAM/OPPONENT for each category

2015-16 Miami Men's Basketball Miami Combined Team Statistics (as of Feb 03, 2016) Conference games

RECORD:					٥v	/ERAL	L	н	НОМЕ				AWAY				L	_					
	ALL GA					6-3			5-0			1-3				-0							
	CONFE	-		_		6-3			5-0			1-3			0-								
	NON-CC	ONFER	RENC	E		0-0			0-0			0-0			0-	-0							
					Total		3-Poi	nt	F-Thro	W		Rebou	nds										
## Player		gp-gs	min	avg	fg-fga	fg%	3fg-fga	3fg%	ft-fta	ft%	off	def	tot	avg	pf	dq	а	to	blk	stl	pts	avg	
10 Sheldon Mc	Clellan	9-9	310	34.4	49-98	.500	12-40	.300	44-51	.863	5	33	38	4.2	19	0	19	15	4	12	154	17.1	
00 Ja'Quan Ne	wton	9-0	210	23.3	38-79	.481	5-11	.455	27-38	.711	8	19	27	3.0	16	0	20	20	0	8	108	12.0	
13 Angel Rodri	guez	9-9	270	30.0	32-84	.381	10-49	.204	21-27	.778	7	14	21	2.3	27	1	40	19	2	17	95	10.6	
05 Davon Reed	-	9-9	252	28.0	31-73	.425	11-31	.355	16-19	.842	7	28	35	3.9	14	0	10	12	3	8	89	9.9	
23 Tonye Jekiri	i	9-9	292	32.4	27-57	.474	0-1	.000	4-9	.444	29	57	86	9.6	27	0	7	8	10	3	58	6.4	
21 Kamari Mur		9-9		22.9	21-47	.447	0-3	.000	7-12	.583	14	33	47	5.2	18	0	5	8	6	5	49	5.4	
33 Ivan CruzUc		9-0	125	13.9	11-33	.333	7-25	.280	4-4	1.000	7	18	25	2.8	15	0	2	6	3	0	33	3.7	
03 Anthony Lav		8-0	60		6-14	.429	4-7	.571	6-13	.462	3	3	6	0.8	7	0	1	1	3	3	22	2.8	
12 James Palm		9-0	74		6-20	.300	3-10	.300	8-11	.727	1	2	3	0.3	1	0	6	2	2	6	23	2.6	
15 Ebuka Izuno		1-0	1		0-0	.000	0-0	.000	0-0	.000	0	0	0	0.0	0	0	0	0	0	0	0	0.0	
Team											14	12	26		-	-	-	2		-	-		
Total		9	1800		221-505	.438	52-177	.294	137-184	.745	95	219		34.9	144	1	110		33	62	631	70.1	
Opponents.		9	1800		219-519		42-143		112-154	.727	110	222		36.9	157	3	105	115			592	65.8	
opponents.		,	1000		217 017	. 122	12 110	.271	112 101	., 2,	110	~~~	002	50.7	107	0	100	110	21	10	072	00.0	
TEAM STATIST	TICS			UM	OF				Date	O	opone	ent						0	Scor	е		Att.	
SCORING				631		92		*	01-02-16	S١	/RAC	USE					W		64-5	1	7	041	
Points per gam				70.1	65	.8		*	01-09-16			A STA	ΑTE				W		72-5			972	
Scoring margin				4.3	-			* 01-12-16 at Virginia								L		58-6			495		
FIELD GOALS-/ Field goal pct	ATT		221-	505 438	219-51 42				 01-16-16 at Clemson 01-20-16 at Boston College 								L		65-7			575	
3 POINT FG-AT	т		 52-		42-14				* 01-20-16 at Boston College * 01-23-16 WAKE FOREST								W		67-5 77-6		3286 6928		
3-point FG pct				294	.29				01-25-16			UKL.	51				W	80-69			0928 7972		
3-pt FG made	per game			5.8	4			01-30-16		DUKE at NC State					L				18103				
FREE THROWS	S-ATT		137-	184	112-15				02-03-16	NOTRE DAME			Ξ			W		79-7			819		
Free throw pct				745	.72																		
F-Throws made	e per game			15.2	12				Puerto R														
REBOUNDS Rebounds por	aamo			314 34.9	36	32			Big Ten /			nge											
Rebounds per Rebounding m				-2.0	30	.9		^ =	Conferen	ce gam	ne												
ASSISTS	argin			110	10)5																	
Assists per gar	me			2.2	11																		
TURNOVERŠ				93	11	15																	
Turnovers per	game		1	0.3	12	.8																	
Turnover marg				-2.4		-																	
Assist/turnover	ratio			1.2		.9																	
STEALS Steals per gam	0			62 6.9		43 .8																	
BLOCKS				33		27																	
Blocks per gan	ne			3.7		.0																	
ATTENDANČE				732	4745																		
Home games-A			5-73	346	4-1186																		
Neutral site-Av	g/Game			-	0	-0																	
Score by Period	ds 1s	t 2nd	I To	tals																			
Miami	282	2 349)	631																			
Opponents	270	0 322		592																			

2015-16 Miami Men's Basketball Miami Combined Team Statistics (as of Feb 03, 2016) All games

RECO		0\	/ERAI	L		IOME		А	WAY			NEU		L	_						
	GAMES				17-4			11-1			3-3				-0						
	FERENC		_		6-3			5-0			1-3				-0						
NON-	-CONFE	RENC	E		11-1			6-1			2-0			3	-0						
				Tota		3-Poir	nt	F-Thro	W		Rebou	inds									
## Player	gp-gs	min	avg	fg-fga	fg%	3fg-fga	3fg%	ft-fta	ft%	off	def	tot	avg	pf	dq	а	to	blk	stl	pts	avg
10 Sheldon McClellan	21-20	679	32.3	109-207	.527	31-80	.388	90-103	.874	13	59	72	3.4	39	0	42	28	6	25	339	16.1
00 Ja'Quan Newton	21-1	468	22.3	83-167	.497	8-22	.364	76-102	.745	11	44	55	2.6	30	0	56	42	2	20	250	11.9
13 Angel Rodriguez	21-21	601	28.6	78-188	.415	29-102	.284	60-75	.800	13	34	47	2.2	54	1	87	48	4	34	245	11.7
05 Davon Reed	21-21	561	26.7	68-157	.433	23-66	.348	57-71	.803	12	77	89	4.2	43	0	25	28	8	16	216	10.3
23 Tonye Jekiri	21-21	624	29.7	71-130	.546	0-4	.000	26-39	.667	63	144	207	9.9	61	0	20	28	27	5	168	8.0
33 Ivan CruzUceda	21-6 346 16.5		16.5	45-90	.500	30-66	.455	8-8	1.000	13	55	68	3.2	45	0	6	16	6	4	128	6.1
21 Kamari Murphy	18-15 414 23.0		47-96	.490	0-6	.000	13-22	.591	24	73	97	5.4	40	0	10	16	17	7	107	5.9	
03 Anthony Lawrence	19-0			29-57	.509	12-26	.462	17-28	.607	14	19	33	1.7	26	0	15	4	4	11	87	4.6
12 James Palmer	21-0			27-72	.375	11-31	.355	15-24	.625	6	21	27	1.3	10	0	19	10	3	9	80	3.8
15 Ebuka Izundu	9-0			7-13	.538	0-0	.000	8-13	.615	9	6	15	1.7	8	0	2	2	0	0	22	2.4
20 Mike Robinson	6-0	11	1.8	4-7	.571	4-6	.667	0-0	.000	0	1	1	0.2	3	0	0	0	0	0	12	2.0
35 Chris Stowell	6-0	10		0-1	.000	0-1	.000	0-0	.000	0	3	3	0.5	1	0	0	1	0	0	0	0.0
Team	00			• •		• •				33	30	63	0.0	•	•	Ū	4	Ū	Ū	Ū	0.0
Total	21	4225		568-1185	479	148-410	361	370-485	.763	211	566	777	37.0	360	1	282	227	77	131	1654	78.8
Opponents	21	4225		511-1229		120-370		247-361		222			33.3							1389	66.1
орропениз	21	7223		511-1227	.+10	120 370	.524	247 301	.004	LLL	111	077	55.5	113	'	200	257	50	100	1507	00.1
TEAM STATISTICS			UM	OF	рР			Date	0	ppone	ent							Scor	re		Att.
SCORING			654	13	89			11-13-15	TRGV						W		86-5	9	6	607	
Points per game			78.8	66.1			11-16-15 LOUISIANA							W		93-7	7	5	965		
Scoring margin			12.6	-			& 11-19-15 vs Mississippi Stat					State				W		105-7			947
FIELD GOALS-ATT		568-1		511-12			&	11-20-15		vs Utah						W		90-6			001
Field goal pct 3 POINT FG-ATT		148-	479 410	.4 120-3	16 70		&	11-22-15		vs Butler						W		85-7			309
3-point FG pct			361		24			11-27-15 12-01-15		NORTHEASTERN at Nebraska						L Wot		77-78 77-72			635 646
3-pt FG made per game			7.0		.7		!	12-01-15								W		88-6			735
FREE THROWS-ATT		370-		247-3				12-08-15	CHARLOTTE FLORIDA							Ŵ		66-5			972
Free throw pct			763	.6	84			12-19-15		CO. OF CHARLESTC						W		85-6			956
F-Throws made per gam	ne		17.6	11				at La Salle							W		95-4	9	3	582	
REBOUNDS			777		99			12-29-15		RINCE						W		76-6			927
Rebounds per game			37.0	33	.3		*	01-02-16		YRAC						W		64-5			041
Rebounding margin ASSISTS			-3.7 282	2	33		*	01-09-16			DA ST/	AIE				W		72-5			972
Assists per game			13.4	11			*	01-12-16 01-16-16		Virgir Clem						L		58-6 65-7			495 575
TURNOVERS			227		57			01-20-16			on Coll	ene				W		67-5			286
Turnovers per game			0.8	12				01-23-16			FORE					Ŵ		77-6			928
Turnover margin			-1.4		-			01-25-16		UKE						W		80-6			972
Assist/turnover ratio			1.2		.9		*	01-30-16	at	NC S	tate					L		69-8			103
STEALS			131		08		*	02-03-16	N	OTRE	DAM	E				W		79-7	0	6	819
Steals per game BLOCKS			6.2 77		5.1 50					011											
Blocks per game			3.7		50 4			= Puerto R													
ATTENDANCE		84	529	759				Big Ten / Conferen			ige										
Home games-Avg/Game	9	12-7		6-111			_	CUIICICI	ce yan	IC											
Neutral site-Avg/Game			-	3-30																	
Score by Periods	1st 2n	d O	τ τ	otals																	
Miami	754 89			1654																	
	613 77			1389																	