

2014 MIAMI BASEBALL GAME NOTES Miami Athletic Communications • 5821 San Amaro Drive • Coral Gables, FL 33146

HurricaneSports.com • Facebook: Facebook.com/TheUBaseball • Twitter: @CanesBaseball • Instauram: @TheUBaseball Home to Four National Championships (1982, 1985, 1999, 2001) and 41 Consecutive NCAA Postseason Appearances

SERIES INFORMATION

Dates: Friday, April 11 - Sunday, April 13 Game Times: 7 p.m. | 7 p.m. | 12 p.m. Site: Coral Gables, Fla. / Alex Rodriguez Park (4,999)

Video: Canes All-Access (HurricaneSports.com) (\$) (all three)

Radio: 560 WQAM (Friday, Sunday) Talent: Joe Zagacki (play-by-play), Mike Levine (color)

Student Radio: WVUM 90.5 FM | WVUM.org (all three)

Live Stats: HurricaneSports.com Twitter Updates: @CanesBaseball / @HurricaneSports Postgame Recap: HurricaneSports.com

Series: Miami leads, 6-0 Coral Gables: Miami leads, 6-0 Pittsburgh: N/A Neutral Site: N/A First Meeting: 1969 - Miami won, 8-2 Last Meeting: 2014 - Miami lost, 2-9 Streak: Miami, six wins

#20 MIAMI

2013:

37-25, 14-16 ACC (fifth, Coastal) Last Game: April 9, 2014 (Orlando, Fla.) 6-5 win, UCF Head Coach: Jim Morris (Elon, 1973) **DI Career:** 1,413-624-4 (33rd season) at UM: 909-357-3 (21st season) vs Pitt: 3-0-0 JR LHP Chris Diaz (5-0, 2.45 ERA)

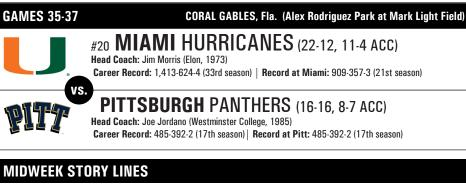
22-12, 11-4 ACC

Friday: R-SO LHP Andrew Suarez (4-1, 3.09 ERA) Saturday: Sunday : R-JR LHP Bryan Radziewski (2-2, 4.02 ERA)


1		
PITTSB	URGH	16-16, 8-7 ACC
2013: Last Game:	42-17, 18-6 April 8, 201 5-7 loss, Ak	4 (Pittsburgh, Pa.)
Head Coach: Career: at Pitt:	485-392-2 ((Westminster College, 1985 17th season) 17th season)
Twitter:	@PittBaseba	DIACC
Friday: Saturday: Sunday :	R JR RHP Joseph	enhoven (2-2, 3.52 ERA) Harvey (2-1, 2.41 ERA) therspoon (3-4, 5.96 ERA)

ATHLETICS COMMUNICATIONS

Camron Ghorl	Di Assistant	Assistant Communications Director			
0 : 305-284-3230	C : 786-877-7329	E: c.ghorbi@miami.edu			




- No. 20 Miami carries a nine-game winning streak into a weekend series with ACC newcomer Pittsburgh at Alex Rodriguez Park at Mark Light Field beginning Friday, April 11. The Hurricanes have not played the Panthers since the 2009 season.
- Miami leads the all-time series over the Panthers by a perfect 6-0 mark, with all six wins coming inside Mark Light Field. Miami is ranked in the top 25 in every major college baseball poll. The Hurricanes check in at No. 20 in Collegiate
- Baseball Newspaper's rankings, No. 23 by NCBWA, No. 24 in Baseball America, and No. 24 in the USA Today Coaches Poll. For the first time since joining the conference in 2004, the Hurricanes swept back-to-back three-game ACC road series.
- Miami captured all three against then-No. 25 NC State (March 28-30), and did the same against Virginia Tech (April 4-6). Head coach Jim Morris won his 900th game as Hurricanes skipper in the team's series-opening victory over No. 3 Virginia
- (March 22). He also won his 1,400th game as Division I coach during Miami's sweep of Boston College (March 8). After struggling to hit for power in 2013, Miami is tied for fourth in the ACC with 17 home runs. Zack Collins ranks
- second in the ACC with six homers, Dale Carey has five (seventh), and Tyler Palmer & Garrett Kennedy have two. The Hurricanes have not lost a game started by junior lefthander Chris Diaz dating back to May 24, 2013 - a stretch of nine consecutive starts, including his first eight of the 2014 season. Diaz is 5-0 with a 2.45 ERA this spring.



Game 1: Chris Diaz 5-0, 2.45 ERA



Game 2: Andrew Suarez 4-1, 3.09 ERA



Game 3: Bryan Radziewski 2-2, 4.02 ERA

POTENTIAL STARTING LINEUP

Pos.	#	Player	AVG	AB	R	H	2B	3B	HR	RBI	SB-SBA
C	40	Garrett Kennedy	.205	88	12	18	3	0	2	12	1-1
1B	27	Brad Fieger	.233	120	12	28	7	0	1	22	0-1
2B	7	Alex Hernandez	.232	112	14	26	6	0	0	15	2-4
3B	4	Johnny Ruiz	.200	60	14	12	2	0	0	6	2-4
SS	51	Brandon Lopez	.241	87	10	21	2	1	0	17	1-3
LF	9	Tyler Palmer	.268	123	24	33	5	1	2	19	11-14
CF	36	Dale Carey	.280	132	32	37	11	1	5	12	10-14
RF	13	Willie Abreu	.319	116	23	37	4	1	1	16	3-4
DH	0	Zack Collins	.257	105	15	27	7	1	6	29	0-0







2014 SCHEDULE (22-12, 11-4 ACC)

2014	JUIILDUL	L (22°12, 11°4 AGG)	
DATE	DAY	OPPONENT	TIME (ET)
Feb. 14	Friday	MAINE (W, 6-1)	7:00 p.m.
Feb. 15	Saturday	MAINE (L, 1-3)	7:00 p.m.
Feb. 16	Sunday	MAINE (W, 11-2)	12:00 p.m.
Feb. 19	Wednesday	FLORIDA ATLANTIC (L. 2-5)	6:00 p.m.
Feb. 21	Friday	FLORIDA (W, 6-4)	7:00 p.m.
Feb. 22	Saturday	FLORIDA (W, 5-2)	7:00 p.m.
Feb. 23	Sunday	FLORIDA (L, 4-6)	1:00 p.m.
Feb. 26	Wednesday	at Miami Marlins (<i>exhibition</i>) (L, 2-5)	1:05 p.m.
Feb. 28	Friday	at Florida State (W, 3-1)	4:00 p.m.
March 1	Saturday	at Florida State (L, 2-10)	2:00 p.m.
March 2	Sunday	at Florida State (L, 6-13)	1:00 p.m.
March 4	Tuesday	VILLANOVA (W, 17-0)	6:00 p.m.
March 5	Wednesday	VILLANOVA (W, 7-2)	6:00 p.m.
March 7	, Friday	BOSTON COLLEGE* (W, 6-2)	7:00 p.m.
March 8	Saturday	BOSTON COLLEGE* (W, 5-2)	7:00 p.m.
March 9	Sunday	BOSTON COLLEGE* (W, 4-3)	1:00 p.m.
March 11	Tuesday	BETHUNE-COOKMAN (L, 3-7)	6:00 p.m.
March 12	Wednesday	at Stetson (L, 3-7)	6:00 p.m.
March 14	Friday	at Georgia Tech* (W, 10-8)	7:00 p.m.
March 15*	Saturday	at Georgia Tech* (L, 7-13)	3:00 p.m.
March 15*	Saturday	at Georgia Tech* (L, 2-3) (<i>10 inn.</i>)	7:30 p.m.
March 18	Tuesday	UCF (L, 2-9)	6:00 p.m.
March 19	Wednesday	at Florida Gulf Coast (W, 5-2) (<i>10 inn.</i>)	6:30 p.m.
March 22	Saturday	VIRGINIA* (W, 7-1)	7:00 p.m.
March 23	Sunday	VIRGINIA* (L, 3-8) (<i>11 inn.</i>)	7:00 p.m.
March 24	Monday	VIRGINIA* (L, 5-3)	7:00 p.m.
March 26	Wednesday	FLORIDA GULF COAST (W, 4-0)	6:00 p.m.
March 28	Friday	at North Carolina State* (W, 2-1)	6:00 p.m.
March 29	Saturday	at North Carolina State* (W, 2-1)	1:00 p.m.
March 30	Sunday	at North Carolina State* (W, 12-5)	1:00 p.m.
April 2	Wednesday	BETHUNE-COOKMAN (W, 10-1)	6:00 p.m.
April 4	Friday	at Virginia Tech* (W, 8-7)	5:30 p.m.
April 5	Saturday	at Virginia Tech* (W, 4-3)	2:00 p.m.
April 6	Sunday	at Virginia Tech* (W, 9-2)	1:00 p.m.
April 9	Wednesday	at UCF (W, 6-5)	6:30 p.m.
April 11	Friday	PITTSBURGH*	7:00 p.m.
April 12	Saturday	PITTSBURGH*	7:00 p.m.
April 13	Sunday	PITTSBURGH*	1:00 p.m.
April 16	Wednesday	FLORIDA ATLANTIC	6:00 p.m.
April 19	Saturday	NOTRE DAME*	7:00 p.m.
April 20	Sunday	NOTRE DAME*	7:00 p.m.
April 21	Monday	NOTRE DAME*	7:00 p.m.
April 23	Wednesday	at Florida Atlantic	6:00 p.m.
April 25	Friday	at Clemson*	6:30 p.m.
April 26	Saturday	at Clemson*	7:00 p.m.
April 27	Sunday	at Clemson*	1:00 p.m.
May 2	Friday	ALABAMA STATE	7:00 p.m.
May 3	Saturday	ALABAMA STATE	7:00 p.m.
May 4	Sunday	ALABAMA STATE	1:00 p.m.
May 7	Wednesday	FLORIDA GULF COAST	7:00 p.m.
May 9	Friday	at Duke*	6:00 p.m.
May 10	Saturday	at Duke*	1:00 p.m.
May 11	Sunday	at Duke*	12:00 p.m.
May 15	Thursday	NORTH CAROLINA*	7:30 p.m.
May 16	Friday	NORTH CAROLINA*	7:30 p.m.
May 17	Saturday	NORTH CAROLINA*	12:00 p.m.
1			

May 20-25 May 30 - June 25

2014 ACC Championship (Greensboro, N.C) 2014 NCAA Baseball Championship

* indicates Atlantic Coast Conference game

Home games in **BOLD CAPS**, played at Mark Light Field in Coral Gables, Fla.





UNIVERSITY INFORMATION

Location	Coral Gables, Fla.
Enrollment	15,629
Founded	1925
Nickname	Hurricanes
Colors	Orange (PMS 1665), Green (PMS 3435) and White
President	Donna E. Shalala
Athletics Director	Blake James
Conference	Atlantic Coast Conference
Stadium / Capacity	Alex Rodriguez Park at Mark Light Field / 4,999
Ticket Office Phone	305-284-2263

BASEBALL COACHING / SUPPORT STAFF

Head Coach	Jim Morris
Record at Miami / Seasons	909-357-3 (.717) / 20+
Career Division I Record / Seasons	1,413-624-4 (.693) / 32+
Career Coaching Record / Seasons	1,544-664-4 (.698) / 36+
Assistant Coach / Recruiting Coordinator / H	itting Gino DiMare (Miami, 1998)
Assistant Coach / Pitching	J.D. Arteaga (Miami, 2002)
Assistant Coach / Catchers	Rich Witten (Coastal Carolina, 2011)
Strength & Conditioning Coach Athletic Trainer	Brian Gabriel (Incarnate Word, 1996) Kenny Johnson (FIU, 2009)
Director of Baseball Operations / Camps	Robert "G.M." McDaniel (FIU, 2003)

PROGRAM HISTORY

First Year of Baseball	1940
All-Time Program Record	2,383-965-18 (.708)
College World Series Appearances / Last	23 / 2008
College World Series Record	47-38 (.553)
NCAA Regional Appearances/ Last	42 / 2013
NCAA Regional Record	116-41 (.739)
NCAA Super Regional Appearances / Last	10 / 2010
NCAA Super Regional Record	14-10 (.583)
Last Postseason Opponent	Oklahoma State / 2013
	Louisville (Ky.) Regional
Result	Lost, 1-7

POSTSEASON HISTORY

National Championships: 4 (1982, 1985, 1999, 2001)

College World Series Appearances: 23 (1974, 1978, 1979, 1980, 1981, 1982, 1984, 1985, 1986, 1988, 1989, 1992, 1994, 1995, 1996, 1997, 1998, 1999, 2001, 2003, 2004, 2006, 2008)

Super Regional Appearances: 10 (1999, 2000, 2001, 2002, 2003, 2004, 2005, 2006, 2008, 2010)

Super Regional Titles: 6 (1999, 2001, 2003, 2004, 2006, 2008)

NCAA Regional Appearances: 42 (1971, 1973, 1974, 1975, 1976, 1977, 1978, 1979, 1980, 1981, 1982, 1983, 1984, 1985, 1986, 1987, 1988, 1989, 1990, 1991, 1992, 1993, 1994, 1995, 1996, 1997, 1998, 1999, 2000, 2001, 2002, 2003, 2004, 2005, 2006, 2007, 2008, 2009, 2010, 2011, 2012, 2013)

NCAA Regional Titles: 27 (1974, 1978, 1979, 1980, 1981, 1982, 1984, 1985, 1986, 1988, 1989, 1992, 1994, 1995, 1996, 1997, 1998, 1999, 2001, 2002, 2003, 2004, 2005, 2006, 2008, 2010)



BASEBAI

2014 UNIVERSITY OF MIAMI BASEBALL ROSTER

No.	Name	Pos.	B/T	HT.	WT.	Year	Hometown / High School / Previous School
0	Zack Collins	C	L/R	6-3	220	Fr.	Pembroke Pines, Fla. / American Heritage
2	Laz Rivera	INF	R/R	6-0	180	Fr.	Miami, Fla. / Christopher Columbus
4	Johnny Ruiz	INF	L/R	5-11	195	Fr.	Coral Gables, Fla. / Westminster Christian
7	Alexander Hernandez	2B	R/R	5-8	170	Sr.	West Palm Beach, Fla. / Palm Beach Central / PBSC
8	David Thompson	3B	R/R	6-2	207	Soph.	Miami, Fla. / Westminster Christian
9	Tyler Palmer	OF	R/R	5-11	189	Sr.	Pembroke Pines, Fla. / University /Florida
10	John Lawroski	OF	R/R	5-10	180	Sr.	Ocala, Fla. / Trinity Catholic / Birmingham Southern
13	Willie Abreu	OF	L/L	6-3	225	Fr.	Hialeah, Fla. / Mater Academy
14	Danny Garcia	LHP	L/L	6-1	195	Fr.	Miami, Fla. / Westwood Christian
16	AJ Salcines	LHP	L/L	6-0	202	Sr.	Miami, Fla. / Florida Christian School
18	Chris Diaz	LHP	L/L	6-0	195	Jr.	Florida City, Fla. / Gulliver Prep
19	Bryan Garcia	RHP	R/R	6-1	195	Fr.	Miami, Fla. / Christopher Columbus
22	Javi Salas	RHP	R/R	6-4	227	Sr.	Coral Gables, Fla. / Christopher Columbus
24	Brad Zunica	1B/RHP	L/R	6-6	254	Fr.	Bradenton, Fla. / Lakewood Ranch
27	Brad Fieger	1B	R/R	6-1	193	Sr.	Naples, Fla. / Naples
28	Jacob Heyward	OF	R/R	6-1	201	Fr.	McDonough, Ga. / Eagle's Landing Christian
30	Andrew Suarez	LHP	L/L	6-0	205	R-Soph.	Miami, Fla. / Christopher Columbus
31	Sam Abrams	RHP	R/R	5-9	175	R-Jr.	Miami, Fla. / Killian
32	Adam Sargent	RHP	R/R	5-11	195	Sr.	Miami, Fla. / Miami Palmetto Senior
34	Derik Beauprez	RHP	L/R	6-5	233	Fr.	Cherry Hills Village, Colo. / Cherry Creek
36	Dale Carey	OF	R/R	6-2	207	Sr.	Marietta, Ga. / Wheeler
38	Ryan Otero	RHP	R/R	6-3	195	R-Soph.	Coral Gables, Fla. / Ransom Everglades School
39	Cooper Hammond	RHP	R/R	6-2	195	Fr.	Venice, Fla. / Venice Senior
40	Garrett Kennedy	С	L/R	6-1	205	Jr.	Davie, Fla. / Archbishop McCarthy
41	Ricky Eusebio	OF	R/R	5-10	175	Soph.	Homestead, Fla. / Gulliver Prep
42	Edgar Michelangeli	INF	R/R	6-0	205	R-Fr.	Miami, Fla. / Florida Christian
43	Thomas Woodrey	LHP	L/L	6-3	205	Soph.	Lighthouse Point, Fla. / Cardinal Gibbons
44	Sebastian Diaz	INF	R/R	6-1	170	Fr.	Southwest Ranches, Fla. / University
45	Chase Hodson	RHP	R/R	6-1	200	Jr.	Richmond, Texas / Travis / Alvin Community College
47	Enrique Sosa	RHP	R/R	5-8	180	Soph.	Panama City, Panama / Acad. Interamericana de Panama
48	Dylan White	LHP	L/L	6-5	230	Fr.	Sarasota, Fla. / Sarasota
49	Carlos Diaz	C	R/R	5-10	185	Fr.	Bayamon, Puerto Rico / Grandview Preparatory
51	Brandon Lopez	SS	R/R	6-1	170	Soph.	Miramar, Fla. / American Heritage
52	Daniel Sayles	LHP	L/L	6-4	212	Jr.	Wauwatosa, Wisc / Wauwatosa E / Sac. City College
77	Bryan Radziewski	LHP	L/L	5-9	195	R-Jr.	Miami, Fla. / Florida Christian School

Head Coach: Jim Morris, Elon (1973), 21st season

Assistant Coaches: Gino DiMare, Miami (1998), 15th season

J.D. Arteaga, Miami (2002), 12th season

Rich Witten, Coastal Carolina (2011), first season

Strength & Conditioning Coach: Brian Gabriel, Incarnate Word (1996), first season Director of Baseball Operations & Camps: Robert McDaniel, FIU (2003), 14th season Athletic Trainer: Kenny Johnson, FIU (2009), second season Communications: Camron Ghorbi, Miami (2011), third season

PKL	JNUNCIATION GUIDE
n Lawroski	Luh-RAW-skee
ie Abreu	uh-BRAY-oo
Salcines	sal-SEE-ness
d Zunica	Z00-nick-uh
d Fieger	FEE-ger
k Beauprez	boh-PRAY
y Eusebio	you-SAY-bee-oh
ar Michelangeli	my-cuh-LANG-uh-lee
an Radziewski	rad-ZOO-skee
Arteaga	are-tee-AH-gah

DRONUMELATION CUIDE









Johr Willi

AJ S

Brad

Brad

Deri

Rick Edga

Brya

J.D.



3 JIM MORRIS

HEAD COACH

THE HURRICANES SKIPPER

1999 & 2001 National Coach of the Year (*Collegiate Baseball*) 1999 & 2001 National Coach of the year (*ABCA*) 1994 Coach of the Year (*Baseball America*) 2008 ACC Coach of the Year

In his 21st season at Miami, few programs have qualified for the College World Series as much as Jim Morris and his Hurricanes. Miami, which has qualified for the NCAA Tournament an NCAA-record 41 consecutive years, has made it to Omaha in 11 of Morris' 20 seasons in Coral Gables. Morris set an NCAA record for guiding a program to the CWS in each of his first six years at UM. In addition, Morris won a record 13 consecutive NCAA Regionals from 1994-2006.

Morris has directed the Hurricanes to a 909-357-3 (.717) mark since arriving in 1994. Including his 12 seasons at Georgia Tech (1982-93), Morris has forged a 1,413-624-4 (.693) Division I record in 32 years as a head coach. Overall, Morris has been the head coach at the collegiate level for 36 seasons, spending the first four at DeKalb (Ga.) C.C. (now Georgia Perimeter College) from 1976-79, and has recorded a 1,544-664-4 (.698) mark.

In addition to carrying on Miami's great baseball reputation in the last 20 years, Morris personally led the charge in the construction of Alex Rodriguez Park, and logged hundreds of hours raising funds for the stadium project.

MORRIS IS A REGIONAL REGULAR

Jim Morris earned his 29th consecutive NCAA regional bid in 2013 when he guided the Canes to a No. 2 seed in the Louisville [Ky.] Regional. He has led Miami to a regional in each of his 20 seasons (1994-2013), winning 15 of those appearances. The 13 consecutive regional championships (94-06) was an NCAA record. He also went to nine straight regionals from 1985-93 with Georgia Tech. Additionally, Miami has advanced to nine Super Regionals under Morris.

Affectionately known as "3" by those surrounding the UM program, Morris led the 2013 Hurricanes to their 41st-straight NCAA Tournament. Despite six signees being drafted in the 2013 MLB Draft, the Hurricanes reeled in a top 5 recruiting class by national publications.

MORRIS IN 36th SEASON AS HEAD COACH

Morris entered 2014 as the fifth-winningest active coach in Division I baseball with 1,391 wins. His impressive win total ranks him No. 12 all-time for any coach, regardless of division. Including his time at DeKalb C.C., Morris won his 1,500th game as a head coach in Miami's 4-1 upset of No. 1 North Carolina on March 15, 2013 in Chapel Hill, N.C.

Morris reached two coaching milestones in the first half of the 2014 season. He became just the eighth Division I coach to reach 1,400 wins in a 5-2 win over Boston College on March 8, and won his 900th game at Miami in a 7-1 upset of No. 3 Virginia on March 22.

Morris notched his milestone 1,000th win against his former school, Georgia Tech, with a 16-13 win on April 4, 2004. Thirteen days later, he notched win No. 500 at Miami with a 7-3 win against Florida State on April 17. Morris' 1,000th win as a head coach, including four years at DeKalb Junior College, came in a 5-3 win over Northeastern in March 2001



MAJOR LEAGUE GUIDANCE

Over 150 professional baseball players have played under Morris during their college careers at Miami, Georgia Tech and DeKalb.

Among the players Morris coached at Miami that went on to play in the Major Leagues were Yonder Alonso (San Diego), Ryan Braun (Milwaukee), Pat Burrell (Tampa Bay), Alex Cora (New York Mets), Yasmani Grandal (San Diego), Bobby Hill (San Diego), Aubrey Huff (Detroit), Ryan Jackson (St. Louis), Chris Perez (Cleveland), Cesar Carrillo (San Diego), Brian Barton (St. Louis), Eddy Rodriguez (San Diego), Gaby Sanchez (Florida), Blake Tekotte (Chicago White Sox), Charlton Jimerson (Houston), Jay Tessmer (New York Yankees), Danny Valencia (Minnesota Twins), Jon Jay (St. Louis), Danny Graves (Cincinnati) and Jason Michaels (Houston).

Standout players under Morris from his days at Georgia Tech were Nomar Garciaparra (Los Angeles Dodgers), Jay Payton (Oakland A's) and Jason Varitek (Boston Red Sox).

Morris has also enjoyed success on the International scene. From 1989-90, Morris served as head coach of the USA Baseball team that won a Silver Medal in the 1989 Presidential Cup (Taiwan), Bronze Medal at the Goodwill Games and the 1990 International Baseball Association (IBA) World All-Star Game in Atlanta. At the Goodwill Games, his USA squad won two of three games against Cuba, marking the first time in history a senior-level team won a series with Cuba. In 1987, Morris served as pitching coach under Ron Fraser at the Pan American Games (Silver Medal).

FAMILY MAN

Coach Morris and his wife Nhan live in Miami with their two-year old son, Will.











GAMEWINNING HITS / RBI

2/14

2/16

2/21

2122

2/28

WEEKEND NEWS & NOTES

UNFAMILIAR FOE...

 After capturing its midweek game at UCF to extend its winning streak to nine straight games, #20 Miami returns home for a weekend series against ACC newcomer Pittsburgh at Alex Rodriguez Park at Mark Light Field.

• Miami has not played the Panthers since the 2009 season, when the Hurricanes came up with an 11-6 victory. Miami has a perfect 6-0 record against the Panthers in the all-time series history.

• Miami enters the weekend with a firm hold on second place in the **Coastal Division**, just one game behind No. 3 Virginia. The Hurricanes are one of just four ACC teams with double-digit ACC wins through the first five conference weekends (11-4).

HEATING UP...

• After struggling through the first month of the season, freshman slugger Zack Collins has turned it up a notch. Collins is hitting at a .400 clip over his past five games with two doubles, one triple, and 10 RBI.

• Also picking up the pace is senior captain Tyler Palmer - who is hitting .316 over the last five games with team-high totals of six runs and three steals.

• Over his last five starts, redshirt sophomore **Andrew Suarez** has allowed just **seven earned runs** in 38.1 innings (**1.88 ERA**). He is 3-0 over that stretch with 19 strikeouts compared to just six walks.

 Freshman Willie Abreu is hitting an impressive .346 in ACC play, and leads all freshmen with 31 starts. He ranks fifth on the Hurricanes with 16 RBI, and is hitting .364 over his last 10 games.

MILESTONES FOR MORRIS...

• Head coach Jim Morris became just the eighth coach in the history of Division I baseball to accumulate 1,400 wins when Miami beat Boston College 5.2 on March 8.

• Two weeks later, **Morris won his 900th game** with the Hurricanes in a 7-1 upset of No. 3 Virginia on March 22. Morris ranks second in wins in Miami history **behind the late Ron Fraser (1,267)**.

• Morris ranks fourth among active Division I coaches in career victories (1,413) and eighth all-time in the category. He is also the second-winningest coach in ACC history.

DIAZ DOMINATING...

• Junior LHP Chris Diaz picked up his third win over a ranked opponent this season in a 7-1 victory over No. 3 Virginia (March 22). Diaz has earned a win in five of his eight starts and is tied for fourth in the ACC with five wins. He ranks 14th in the ACC with a 2.45 ERA.

• Diaz, who ranked second in the ACC in ERA in 2013 (1.64), did not pick up his fifth win of the 2013 season until May 10 against Wake Forest. He finished 2013 with a 7-5 record.

• The Hurricanes have won every single one of Diaz' starts in 2014, including victories over then-No. 23 Florida (2/14), No. 1 FSU (2/28), No. 3 Virginia (3/22) and No. 25 NC State (3/28). Miami has not lost a game started by Diaz since the 2013 ACC Tournament in a 7.1 loss to NC State (May 24).

ACTIVE WINS LEADERS - Division I

1) Augie Garrido (Texas) - 1,899 2) Mike Martin (Florida State) - 1,795 3) Mark Marquess (Stanford) - 1,505 4) **Jim Morris (Miami) - 1,413** 5) Jim Gilligan (Lamar) - 1,284

NCAA PERFECT GAMES Division I (since 1957)

2014 Javi Salas (Miami) 2011 Will Roberts (Virginia) 2003 Greg Prenger (Ohio State) 2002 Eric Brandon (Auburn) 2000 Chad Blackwell (lowa) 1997 John Stewart (West, Mich.) 1996 Chris McConnell (St. Francis) 1991 Jason Johnson (Auburn) 1987 Mark Bowlan (Memphis) 1987 Kevin Sheary (Miami) 1980 Cliff Faust (Nebraska) 1980 Joe Housey (New Orleans) 1973 Joe McIntosh (Wash. State) 1972 Jim Jacobsen (Okla, State) 1971 Bill Balfoort (Buffalo) 1971 Larry Angell (Wash. State) 1968 Rick Austin (Wash. State) 1967 Bruce Baudier (LSU) 1967 Larry Gonsalves (Fresno St) 1965 Bob Schauenberg (lowa) 1965 George Dugan (Murray St.) 1963 Don Woeltjen (Georgia) 1959 Dick Reitz (Maryland)

HOME RUN TRACKER

Game 1	Tyler Palmer (solo, Maine)
Game 5	Dale Carey (solo, Florida)
Game 5	Willie Abreu (solo, Florida)
Game 5	Garrett Kennedy (solo, Florida)
Game 6	Garrett Kennedy (solo, Florida)
Game 6	Zack Collins (3-R, Florida)
Game 7	Dale Carey (solo, Florida)
Game 10	Zack Collins (2-R, FSU)
Game 11	Brad Fieger (2-R, Villanova)
Game 12	Dale Carey (solo, Villanova)
Game 18	Dale Carey (solo, GTech)
Game 18	Tyler Palmer (2-R, GTech)
Game 21	Zack Collins (solo, UCF)
Game 23	Zack Collins (2-R, Virginia)
Game 28	Dale Carey (solo, NC State)
Game 29	Zack Collins (solo, NC State)
Game 29	Zack Collins (3-R, NC State)

David Thompson (BB)
N/A (error by pitcher)
Willie Abreu (HR)
Zack Collins (HR)
N/A (error by shortstop)
Devid Themason (1D)

- 3/4 **David Thompson** (1B)
- 3/5 Brad Fieger (1B)
- 3/7 Brandon Lopez (3B)
- 3/8 Brandon Lopez (*f-choice*) 3/9 Alex Hernandez (*E-4*)
- 3/9 Alex Hernandez (*E-4*) 3/14 Tyler Palmer (1B)
- 3/19 Willie Abreu (1B)
- 3/22 Zack Collins (HR)
- 3/26 **Zack Collins** (11)
- 3/28 Zack Collins (sac. fly)
- 3/29 **Dale Carey** (HR)
- 3/30 **Tyler Palmer** (2B)
- 4/2 Willie Abreu (1B)
- 4/4 Zack Collins (1B)
- 4/5 Zack Collins (1B)
- 4/6 Brad Fieger (groundout)
- 4/9 Alex Hernandez (sac. fly)

ON THE AIRWAVES

WQAM	560
	000

4/11	Pittsburgh*	7 p.m.
4/13	Pittsburgh*	1 p.m.
4/19	Notre Dame*	7 p.m.
4/20	Notre Dame*	7 p.m.
4/21	Notre Dame*	7 p.m.
5/15	UNC*	7:30 p.m.
5/16	UNC*	7:30 p.m.
5/17	UNC*	Noon

WVUM 90.5 FM | WVUM.org

WHERE TO WATCH

4/19	Notre Dame*	ESPN3
4/20	Notre Dame*	ESPN3
4/21	Notre Dame*	ESPNU
4/25	@Clemson*	CSS/ESPN3
4/26	@Clemson*	CSS/ESPN3
4/27	@Clemson*	CSS/ESPN3
5/11	@Duke*	RSN
5/15	North Carolina*	ESPN3
5/16	North Carolina*	ESPN3
5/17	North Carolina*	ESPNU





WEEKEND NEWS & NOTES

POWER SURGE...

• Miami is tied for fourth in the ACC with 17 home runs. Zack **Collins** ranks second in the ACC with six homers, while **Dale Carey** is tied for seventh in the conference with five.

• The offense already has four multi-homerun games this season (after recording just two in all of 2013): games one and two against Florida (Feb. 21 & 22), game one against Georgia Tech (March 14) and game three against NC State (March 30). Miami is 4-0 when hitting more than one home run.

• Zack Collins recorded the first multi-home run game for the Hurricanes since Peter O'Brien accomplished the feat in 2012 in Miami's 12-5 win over NC State (March 30). He drove in six runs in the win.

• The Hurricane offense exploded for six home runs in its series with Florida (Feb. 21-23), the most for a Miami team in a single series since an April 2010 weekend set at Virginia Tech.

BUILDING A RESUME...

 Miami has used its nine-game winning streak, including back-to back ACC road sweeps, to vault to No. 23 in the latest Warren Nolan Top 25 RPI (April 10).

• Miami has eight wins against teams in the Warren Nolan Top 50 RPI, including a road win over No. 3 Florida State, a series victory over No. 4 Florida, a win over No. 10 Virginia, a road sweep of No. 40 NC State and a road win against No. 44 Georgia Tech.

• With a challenging ACC slate remaining, Miami's strength of schedule is rated No. 25 by Warren Nolan.

FRESHMEN PHENOMS...

• Nine freshmen saw the field in Miami's dramatic 8-7 comefrom-behind victory against Virginia Tech on April 4: Zack Collins (first base), Willie Abreu (right field), Johnny Ruiz (third base), Sebastian Diaz (second base), Brad Zunica (designated hitter), Carlos Diaz (catcher) and pitchers Bryan Garcia, Danny Garcia and Cooper Hammond.

• The six field players combined for six hits, two walks and five RBI. An RBI single from Collins in the ninth proved to be the game-winner.

• Willie Abreu, Zack Collins and Johnny Ruiz have been regulars in the starting lineup, while Brad Zunica, Sebastian Diaz, Jacob Heyward and Laz Rivera have also earned starts.

CALLED UP CANES...

 Miami's current nine Major League players are tied for the most of any school in the ACC (North Carolina) and the third-most of any program nationwide. The Hurricanes trail only Arizona State (11) and Long Beach State (10) in Major League players.

 Seven former Miami Hurricanes found themselves on 2014 MLB Opening Day rosters: Yonder Alonso (San Diego), Ryan Braun (Milwaukee), Yasmani Grandal (San Diego), Jon Jay (St. Louis), Chris Perez (Los Angeles Dodgers), Gaby Sanchez (Pittsburgh) and Danny Valencia (Kansas City).

• Jemile Weeks (Baltimore) and Chris Herrmann (Minnesota) opened the season on their respective team's 40-man rosters, and were called up from AAA within the first two weeks of the season.





2013 TEAM LEADERS: RETURNERS

OFFENSE

Average: David Thompson (.286) Games Played: Alex Hernandez (62) Games Started: Alex Hernandez (62) At Bats: Alex Hernandez (225) **Runs:** Alex Hernandez (42) Hits: Alex Hernandez (60) **Doubles:** Alex Hernandez (16) Triples: Dale Carey (2) Home Runs: David Thompson (6) Runs Batted In: David Thompson (46) Total Bases: David Thompson (84) **SLG Percent**.: David Thompson (.462) Walks: Garrett Kennedy (27) **OB Percent.:** Garrett Kennedv (.417) Stolen Bases: Dale Carey (12)

PITCHING

ERA: Chris Diaz (1.64) Wins: Bryan Radziewski (9) Losses: Andrew Suarez (6) Appearances: AJ Salcines (28) Games Started: Chris Diaz (16) Complete Games: Bryan Radziewski (2) Saves: AJ Salcines (2) Innings Pitched: Chris Diaz (109.2) Hits Allowed: Chris Diaz (101) Runs Allowed: Andrew Suarez (47) Earned Runs Allowed: Andrew Suarez (38) Walks: Bryan Radziewski (30) Strikeouts: Bryan Radziewski (109) Wild Pitches: C. Diaz/T. Woodrev (4) B/AVG Against: Bryan Radziewski (.175)

THE LAST TIME A HURRICANE...

Led Off Game with HR.... Had Six Hits in a Game... Five Hits... Two Hits in One Inning... Hit Three HR's in a Game... Two HR's... Hit Two HR's in One Inning... Hit Pinch Hit HR... Hit Inside the Park HR... Hit Grand Slam... Hit for the Cycle... Record 10 RBI in One Game... Nine RBI... Eight RBI... Seven RBI...

Recorded Back-to-Back CG's... Recorded CG 1-Hit S/O... Recorded a Perfect Game... Recorded a No-Hitter (non-PG)... Struck Out 10 Batters... Recorded Three-Pitch Inning... Threw Four Wild Pitches... Hit Four Batters... Balked Twice...

Zeke DeVoss (4/3/2011 vs. Boston College) Back-to-Back Games with Leadoff HR ... Charlton Jimerson (6/09/2001, 6/11/2001) Mark Sobolewski (3/18/2008 vs. Cornell) Nathan Melendres (4/23/2011 vs. North Carolina) Jason Hagerty (3/7/2008 vs. Boston College) Scott Lawson (6/5/2010 vs. Texas A&M) Zack Collins (3/30/2014 vs. NC State) Kevin Brown (3/16/1999 vs. Ohio State) Cade Kreuter (4/3/2011 vs. Boston College) Paco Figueroa (5/8/2005 vs. Jacksonville) Michael Broad (4/22/2012 vs. Florida) Gaby Sanchez (5/2/2003 vs. Pace) Kevin Brown (5/27/2001 vs. Stetson) Chad Rupp (4/25/1998 vs. FSU) Danny Valencia (4/9/2005 vs. Virginia) Blake Tekotte (4/12/2008 vs. Georgia Tech)

Threw Complete Game Shutout... Bryan Radziewski (4/27/2013 vs. Virginia Tech) David Gil (5/12/2000, 5/27/2000) J.D. Cockroft (5/31/2003 vs. FAU) Javi Salas (3/4/2014 vs. Villanova) Alex Fernandez (3/18/1989 vs. Maine) Andrew Suarez (2/16/2014 vs. Maine) Chris Hernandez (6/2/2010 vs. Florida) Recorded Three Pickoffs in a Game... Brian Walker (3/16/2001 vs. East Carolina) Chris Sheffield (5/5/2011 vs. Jacksonville) Iden Nazario (3/15/2009 vs. Duke) Enrique Garcia (6/8/2008 vs. Arizona)



WEEKEND NEWS & NOTES

#CardiacCanes...

• Miami is 6-1 in one-run games in 2014, including two such wins in a road sweep of Virginia Tech (April 4+5) and a 6-5 victory decided in the ninth inning at **UCF** (April 9). The Hurricanes also took the first two games of its series with then-No. 25 NC State by final scores of 2.1.

• Through their first 34 games (22-12), the Hurricanes have scored 84 of their 187 runs (44.9%) in the sixth inning or later. Miami is 7-6 when its opponent scores first and have played three extra inning games (1-2).

• Freshman slugger Zack Collins has had the game-winning hit in three of Miami's six one-run games, including both of Miami's first two wins over Virginia Tech (April 4+5).

BE A GOOD SPORT...

• The ACC will once again sponsor, "ACC Sportsmanship Week," April 7-13. In honor of sportsmanship, the Hurricanes and Panthers will shake hands prior to the first game of the series.

SIMPLY PERFECT ...

• Senior RHP Javi Salas hurled just the second perfect game in program history and the 23rd in modern NCAA Division I history (since 1957) in a 17-0 shutout of Villanova on March 4.

• Salas needed just 113 pitches to get through his outing, scattering six strikeouts across his night of perfection. His perfect game was the first for a Miami pitcher since Kevin Sheary accomplished the feat on March 4, 1987.

• Miami's two perfect games are tied with Auburn and Iowa for the second- most of any program all-time behind Washington State.

SALCINES SENIOR AWARD CANDIDATE...

• Senior relief pitcher AJ Salcines was among the thirty NCAA baseball student-athletes selected as candidates for the 2014 Senior **CLASS Award** in collegiate baseball

 To be eligible for the award, a student-athlete must be classified as an NCAA Division I senior and have notable achievements in four areas - community, classroom, character and competition.

• With 93 career appearances across his four years as a Hurricane,

Salcines recently cracked the top 10 all-time mark in program history.

CANES LEGENDS RECOGNIZED...

• Alex Fernandez and Mike Fiore will be among the seven-member Class of 2014 to be inducted into the College Baseball Hall of Fame, the College Baseball Foundation announced.

• They will join Ron Fraser (2006), Skip Bertman (2006) and Neal Heaton (2009) as College Baseball Hall of Fame inductees from the University of Miami in a special celebration that takes place in Lubbock, Texas in June 2014.

• Fernandez was named Freshman of the Year and a first-team All-American in 1989, where he won 15 games with a 2.01 ERA and 177 strikeouts in 147 innings. A four-year UM starter, Fiore set 12 UM career batting marks, including hits (341) and runs (258).







Warren Nolan Top 25 RPI

1) South Carolina (SEC) 2) Houston (American) 3) *Florida State* (ACC)* 4) *Florida* (SEC)* 5) Kentucky (SEC) 6) Vanderbilt (SEC) 7) Indiana (Big Ten) 8) Ole Miss (SEC) 9) Texas (Big 12) 10) *Virginia* (ACC)* 11) Lousiana-Lafayette (Sun Belt) 12) UNLV (Mountain West) 13) Rice (Conference-USA) 14) Washington (Pac 12) 15) Maryland (ACC) 16) Texas Tech (Big 12) 17) Tennessee (SEC) 18) Cal Poly (Big West) 19) Liberty (Big South) 20) LSU (SEC) 21) Alabama (SEC) 22) Indiana State (Missouri Valley) 23) Miami (ACC) 24) West Virginia (Big 12) 25) Pepperdine (WCC)

bold italics indicates 2014 opponent

MAJOR LEAGUE PLAYERS

- 1) Arizona State 11
- 2) Long Beach St. 10
- T-3) Miami (FL) 9
- T-3) 9 North Carolina 8
- T-5) California
- T-5) Nebraska
- T-5) Stanford

IN THE POLLS

@CanesBaseball: National Rankings

8

8

Collegiate Baseball Newspaper: #20 NCBWA: #23 Baseball America: #24 USA Today Coaches Poll: #24 Perfect Game: **#25**



OFFENSIVE

Batting Average

1) DJ Stewart (FSU) - .384 2) Andrew Knizner (NCSU) - .363 3) Brett Austin (NCSU) - .351 16) Willie Abreu (Miami) · .319

Home Runs

1)Chris Marconcini (Duke) - 7 T-2) Will Craig (Wake) - 6 T-2) DJ Stewart (FSU) - 6 T-2) Mike Papi (UVa) - 6 T-2) Brendon Hayden (VT) - 6 T·2) Zack Collins (Miami) · 6

Runs Batted In

T-1) Brendon Hayden (VT) - 35 T-1) John Nogowski (FSU) - 35 T-3) Mike Papi (UVa) - 30 T-3) Chris Okey (CU) - 30 T-3) Chris Marconcini (Duke) - 30 T-3) Boo Vazquez (Pitt) - 30 7) Zack Collins (Miami) · 29

PITCHING

Earned Run Average

1) Nathan Kirby (UVa) - 1.03 2) Connor Jones (UVa) - 1.06 3) Trent Thornton (UNC) - 1.71 4) Brandon Leibrandt (FSU) - 1.83 14) Chris Diaz (Miami) · 2.45

Wins

T-1) Nathan Kirby (UVa) - 6 T-1) Trent Thornton (UNC) - 6 T-1) Matthew Crownover (CU) - 6 T-4) Chris Diaz (Miami) - 5

Strikeouts

1) Jake Stinnett (MD) - 66 2) Carlos Rodon (NCSU) - 60 3) Nathan Kirby (UVa) - 55 4) Bryan Radziewski (Miami) · 53

- 5) Trent Thornton (UNC) 52
 - TheUBaseball Miami Hurricanes

2014 MIAMI HURRICANES BASEBALL

RHP

RHP

RHP

PITCHER PROFILES

31 • SAM ABRAMS

- 5-9 185 JR Miami, FL Killian
- Made season debut against UCF (March 18)
- · Provides different look out of bullpen with sidearm delivery
- Saw action in three games in 2013, totaling 1.2 innings
- Local product, who carried a perfect 4.0 GPA in high school

CAREER STATISTICS

YEAR	ERA	W·L	APP	IP	Н	R	ER	BB	SO	B/AVG
2014	10.80	0-0	3	1.2	2	2	2	0	1	.333
2013	10.80	0-0	3	1.2	1	2	2	2	2	.200
2011	3.72	0-0	7	9.2	9	5	4	4	5	B/AVG .333 .200 .243
CAREER										

CARFER HIGHS

Innings: 3.2, vs. Florida, 3/26/2011 Hits: 2. four times

Runs: 4, vs. Georgia Tech, 3/26/2011 Earned Runs: 4, vs. Georgia Tech, 3/26/2011 Strikeouts: 2, twice

Walks: 2, twice

34 • DERIK BEAUPREZ

6-5 • 233 • FR • Cherry Hills Vill., CO • Cherry Creek

- Made career-first start against FGCU (March 19), throwing 3.0 IP
- Made career debut against Bethune-Cookman (March 11)
- Drafted in 25th round of 2013 MLB Draft by Boston Red Sox
- · Ranked No. 128 high school senior nationwide by Perfect Game
- Hit .468 with five home runs and 26 RBI senior season
- Back-to-back first-team All-Colorado from Denver Post (2012-13)

CAREER STATISTICS

YEAR	ERA	W·L	APP	IP	H	R	ER	BB	SO	B/AVG
YEAR 2014	1.26	1.0	4	14.1	11	2	2	5	9	.208
CAREE	R HIGH	IS								

nnings: 5.0. vs. FGCU, 3/26/2014

Hits: 5, vs. Bethune-Cookman, 4/2/2014
Runs: 1, twice
Earned Runs: 1, twice
Strikeouts: 4, vs. FGCU, 3/26/2014
Walks: 4, vs. Bethune-Cookman, 4/2/2014

19 • BRYAN GARCIA

- 6-1 195 FR Miami, FL Christopher Columbus
- Tied for first in ACC with nine saves, including six of 1+ IP
- · Recorded back-to-back saves vs. Florida, Boston College & VT
- Threw 3.0 clean innings of relief in win over FGCU (March 19)
- Notched two-inning save in upset of No. 2 FSU (Feb. 28)
- Named 2013 Class 6A-8A Pitcher of the Year by Miami Herald
- Finished senior season with 8-1 record, 82 strikeouts, 1.23 ERA .

CADEED	STATISTICS
GANEEN	3141131103

TheUBaseball

MiamiHurricanes

YEAR	ERA	W·L	APP	IP	Н	R	ER	BB	SO	B/AVG
2014	1.63	3-2	17	27.2	24	6	5	12	28	.245
CAREER Innings: 3 Hits: 3, fo Runs: 2, v Earned Ru Strikeout Walks: 2,	8.0, vs. ur time s. Virgi ins: 2, s: 3, si	FGCU, s nia, 3/2 vs. Vir x times	24/2014 ginia, 3/	1	4					

14 • DANNY GARCIA

- 6-1 195 FR Miami, FL Westwood Christian
- Made career first start versus Villanova (3/5), striking out eight
- Shifted from team's midweek starter into bullpen lefthander Earned first-team All-Dade from *Miami Herald* last two seasons

CAREE	CAREER STATISTICS												
YEAR	ERA	W·L	APP	IP	Н	R	ER	BB	SO	B/AVG			
2014	5 60	0.1	q	172	18	12	11	10	16	265			

CAREER HIGHS

Innings: 4.2. vs. Stetson, 3/12/2014 Hits: 9, vs. UCF, 3/18/2014 Runs: 3, twice Farned Buns: 3 vs. LICE 3/18/2014 Strikeouts: 8, vs. Villanova, 3/5/2014 Walks: 2, twice

39 • COOPER HAMMOND

6-2 • 196 • FR • Venice, FL • Venice

- · Has allowed one run in last 10 appearances (7.2 innings)
- Ranks first on team with 18 appearances this season
- Named 2013 Sarasota-Herald Tribune 7A Player of the Year
- Registered 9-0 record with 0.13 ERA in 56 innings as HS senior

CAREER STATISTICS

YEAR	ERA	W-L	APP	IP	Н	R	ER	BB	SO	B/AVG
2014	2.81	4-0	18	16.0	14	8	5	4	20	.233

CAREER HIGHS

Innings: 2.0, vs. Bethune-Cookman, 3/11/2014 Hits: 3, vs. Stetson, 3/12/2014 Runs: 2, twice Earned Runs: 1, four times Strikeouts: 3, vs. Georgia Tech, 3/14/2014 Walks: 1, four times

38 • RYAN OTERO

- 6-3• 195 SO Coral Gables, FL Ransom Everglades • Made season debut against UCF (March 18)
- · Redshirt freshman season (2012) and made career debut in 2013

CAREER STATISTICS

YEAR	ERA	W·L	APP	IP	H	R	ER	BB	SO	B/AVG
2014	0.00	0-0	1	0.1	1	0	0	0	1	.333
2013	13.50	0-0	4	3.1	4	7	5	5	2	.267
CAREER	12.27	0-0	5	3.2	5	7	5	5	2	

CAREER HIGHS

Innings: 1.0, three times Hits: 3. vs. Virginia, 3/29/2013 Runs: 4, vs. Virginia, 3/29/2013 Earned Runs: 3, twice Strikeouts: 1, three times Walks: 2, vs. Illinois State, 3/12/2013

16 • AJ SALCINES LHP

- 6-0 202 SR Miami, FL Christopher Columbus • Named one of 30 Senior CLASS Award Candidates in March
- · Finished 2013 first in appearances (28), second in wins (three), first in strikeouts (30) and first in innings (29.2) among relievers Named 2012 Team MVP after dominant sophomore season

CARFER STATISTICS

YEAR	ERA	W-L	APP	IP	Н	R	ER	BB	SO	B/AVG
2014	11.37	0-1	9	6.1	12	9	8	6	10	.414
2013	7.28	3-3	28	29.2	35	27	24	14	30	.292
2012	1.40	3-0	39	38.2	26	10	6	11	44	.193
2011	5.27	1-0	18	27.1	33	18	16	13	27	.306
CAREER	4.81	7.4	93	102.0	106	64	54	44	111	

CAREER HIGHS

@CanesBaseball

@Coach3Morris

Innings: 4.0, vs. FGCU, 3/23/2011 Hits: 5, vs. Virginia, 3/30/2013 Runs: 7, vs. Florida State, 3/2/2014 Earned Runs: 6, vs. Florida State, 3/2/2014 Strikeouts: 4, twice Walks: 2, four times

32 • ADAM SARGENT

- 5-11 195 SR Miami, Fla. Palmetto Senior
- Tied for fourth on team with nine appearances out of bullpen
- Missed first half of 2013 with arm tightness
- Served as one of team's most reliable relievers in 2012 .
- Allowed just eight runs in 25.2 innings as sophomore, striking out 24 batters and allowing just 13 walks

RHP

LHP

LHP

B/AVG

.230

18 224

30

7

14

21 48

18 14

TheUBaseball

Miami Hurricanes

CAREER STATISTICS

LHP

RHP

RHP

YEAR	ERA	W·L	APP	IP	Н	R	ER	BB	SO	B/AVG
2014	5.68	0-0	9	6.1	11	4	4	5	7	.379
2013	4.50	0-0	4	2.0	2	4	1	4	2	.250
2012	2.81	0-2	27	25.2	28	11	8	13	24	.267
2011	4.40	2-2	29	30.2	25	16	15	15	25	.227
CAREER	3.90	2-4	68	64.2	66	35	28	37	58	

CAREER HIGHS

Innings: 3.0, vs. Appalachian State, 2/24/2011

Hits: 5, vs. Virginia, 4/30/2012

Runs: 4, twice Earned Runs: 4, twice

Strikeouts: 3, four times

Walks: 2. twice

52 • DANIEL SAYLES

- 6-4 212 Jr. Wauwatosa, Wisc. Sacra. City Coll.
- Made career debut with scoreless inning in win over Villanova (3/5)
- Spent two seasons at Sacramento City College
- Named 2012-13 Male Scholar-Athlete of the Year in final season
- Threw 76.1 innings with 49 strikeouts and 3.77 ERA in 2013

CAREER STATISTICS

YEAR	ERA	W·L	APP	IP	Н	R	ER	BB	SO	B/AVG
2014	7.36	0-1	5	3.2	5	4	3	2	3	.385

47 • ENRIQUE SOSA RHP

5-10 • 180 • SO • Panama City, Panama

- Made five appearances freshman year in 2013, all out of bullpen
- Allowed five earned runs in 7.0 innings (6.40 ERA)
- Went career-high 2.2 innings against Illinois State (March 12)

CAREER STATISTICS

CAREER HIGHS

Innings: 2.2. twice

Walks: 2, four times

CAREER STATISTICS

3 86 1.0 16 23.1 19 10 10

CAREER HIGHS

3.12 4-0

Innings: 8.0. vs. Maine. 3/5/2013

Runs: 4, vs. Florida State, 3/1/2014

Strikeouts: 5, vs. FAU, 2/20/2013

Walks: 5, vs. FAU, 2/20/2013

Earned Runs: 4, vs. Florida State, 3/1/2014

Hits: 7, vs. FAU, 2/20/2013

ERA W-L APP

٠

YEAR

2014

2013

TheUBaseball.com

Hits: 3, vs. Duke, 3/9/2013

Runs: 4, vs. Virginia, 3/23/2014

Earned Runs: 23, vs. Virginia, 3/23/2014

Strikeouts: 4, vs. Bethune-Cookman, 3/11/2014

43 • THOMAS WOODREY

6-3 • 205 • SO. • Lighthouse Point, FL • Card. Gibbons

Has six appearances of two or more innings - most of any pitcher

· Ranks third on team with 16 appearances out of bullpen

Totaled 40.1 innings, fifth-most of any pitcher on staff

IP Н R ER BB SO

19 40.1 35

CAREER 3.19 5.0 35 63.2 54 28 24

Ended season with 4-0 record and 3.12 ERA Finished with 30 strikeouts compared to just 14 walks

YEAR	ERA	W·L	APP	IP	Н	R	ER	BB	SO	B/AVG
2014	7.45	0-1	7	9.2	8	10	8	6	8	.216
2013	6.43	0-0	5	7.0	8	5	5	6	3	.296
CAREER	7.02	0-1	12	16.2	16	15	13	12	11	

AREER	7.02	0-1	12 16.2	16	15	13	12

INF

OF

С

PLAYER PROFILES

HITTER PROFILES

13 • WILLIE ABREU

6-4 • 225 • FR • Hialeah, FL • Mater Academy

- Hitting .364 over his last 10 games with a .523 on-base percent.
- Drove in career-high three runs in series finale vs. Virginia (3/24)
- Registered career-first homer solo shot against Florida (2/21)
- Drafted in 14th round of 2013 MLB Draft by Cincinnati Reds
- Earned *Miami Herald* first-team All-Dade recognition in 2013
- Ranked No. 175 Draft-eligible prosect in 2013 by *Perfect Game*

CAREER STATISTICS

YEAR	AVG	GP-GS	AB	R	Н	2B	3B	HR	RBI	SB-A
2014	319	34-32	116	23	37	4	1	1	16	3-4
CAREI		ue								

CAREER HIGHS

At Bats: 5, two times Runs: 3, twice Hits: 3, vs. Florida State, 3/2/2014 RBI: 3, vs. Virginia, 3/24/2014 Walks: 2, three times Steals: 1, three times Hitting Streak: Seven cames

0 • ZACK COLLINS

- 6-3 220 FR Pembroke Pines, Fla. Amer Heritage
- Carries a six-game hitting streak into series opener vs. Pitt
- Hit two home runs against NC State (3/30), ranks 2nd in ACC w/6
 Became first Hurricane since Yonder Alonso (2006) to record home run as career-first hit three-run blast against UF (2/22)
- Drafted by Cincinnati Reds in 27th round of 2013 MLB Draft
- Selected to All-Broward first team by *Sun-Sentinel* final two years
- Named to All-Broward first team by *Miami Herald* in 2012 & 2013

CAREER STATISTICS

YEAR	AVG	GP-GS	AB	R	Н	2B	3B	HR	RBI	SB-A
2014	.257	32-29	105	15	27	7	1	6	29	0-0
CAREE	RHIG	HS								
At Bats	: 6, vs.	NC State	, 3/30/	2014						
Runs: 2	, three t	imes								
Hits: 3,	four tin	ies								
RBI: 6,	vs. NC S	State, 3/3	0/2014	1						
Walks:	2, twice	9								
Steals:	N/A									
11:44	C	: Six gam	/							

36 • DALE CAREY

6-2 • 207 • SR • Marietta, Ga. • Wheeler

- Tied for seventh in ACC with five home runs this season
- Tied for fifth in ACC with 11 doubles and sixth with 10 steals
- Hit two home runs in team's series with Florida (Feb. 21, Feb. 23)
- Rated No. 8 senior in nation by *Baseball America* prior to 2014
 Serves as one of team's most veteran players, having made 173
- appearances and 151 starts in three seasons (2011-13)

CAREER STATISTICS

YEAR	AVG	GP-GS	AB	R	Н	2B	3B	HR	RBI	SB-A
2014	.280	34-34	132	32	37	11	1	5	12	10-14
2013	.192	57-49	146	22	28	5	2	1	12	12-17
2012	.271	58-58	214	42	58	11	2	2	20	9-14
2011	.271	58-44	155	30	42	8	0	1	24	5.7
CAREER	.255	207-185	647	126	165	35	5	9	68	35-51
CADEEI		-ue								

CAREER HIGHS

At Bats: 6, twice Runs: 3, four times Hits: 3, five times RBI: 3, three times Walks: 3, vs. Maryland, 3/23/2012 Steals: 2, three times Hitting Streak: 10 games

TheUBaseball

MiamiHurricanes

49 • CARLOS DIAZ

- 5-10 185 FR Bayamon, Puerto Rico
- Played at Grandview Preparatory School
 Selected to *Rawlings* Preseason All-America (Canada/Puerto Rico)
- Region Team in 2013 • Earned 2012 *Perfect Game* Underclass All-America honorable
- mention honors after junior season

CAREER STATISTICS

OF

DH/C

OF

YEAR	AVG	GP-GS	AB	R	Н	2B	3B	HR	RBI	SB-A
2014	.000	7-0	5	1	0	0	0	0	0	0-0

44 • SEBASTIAN DIAZ

- 6-1 170 FR Southwest Ranches, FL University
- Made diving catch in 8th to preserve Javi Salas' perfect game
- Earned 2012 second-team All-Broward honors from Miami Herald
- Named All-Broward honorable mention by *Miami Herald* in 2011
- All-Broward honorable mention from *Sun-Sentinel* in 2011-12

CAREER STATISTICS

YEAR	AVG	GP-GS	AB	R	H	2B	3B	HR	RBI	SB-A
2014	.143	8-3	14	6	2	2	0	0	1	0-0

41 • RICKY EUSEBIO

5-10 • 175 • SO • Homestead, FL • Gulliver Prep

- Considered among team's best defensive outfielders
- Saw action in 47 games in his first season, including 23 starts
- Finished 2013 with 21 hits in 95 AB's (.221 average) and 14 runs
- Drove in career-high three runs in win over Va Tech on March 22
- Named to first team All-Dade senior season by *Miami Herald*

CAREER STATISTICS

YEAR	AVG	GP-GS	AB	R	Н	2B	3B	HR	RBI	SB-A
2014	.167	28-5	24	4	4	0	0	0	2	2-2
2013	.221	47-23	95	14	21	3	0	0	8	8-9

CAREER .210 75-28 119 18 25 3 0 0 10 10-11

CAREER HIGHS

At Bats: 5, twice Runs: 2, twice Hits: 2, twice RBI: 3, vs. Virginia Tech, 3/22/2013 Walks: 2, vs. Virginia Tech, 3/22/2013

Steals: 2, vs. North Carolina, 3/17/2013 Hitting Streak: 5 games

27 • BRAD FIEGER

- 6-1 193 SR Naples, FL Naples
- Ranks fourth among ACC's active all-time leaders in hits with 208
 Also ranks among ACC all-time active leaders in games started (203, second), doubles (48, fourth) and RBI (124, fourth)
- Led team with five hits and five RBI in sweep of Nova (3/4-3/5)
- Ranked among team's offensive leaders in 2013, including hits (50, fifth), batting average (.279, fourth), doubles (13, third) and RBI (34, second).

CAREER STATISTICS

YEAR	AVG	GP-GS	AB	R	Н	2B	3B	HR	RBI	SB-A	
2014	.233	33-32	120	12	28	7	0	1	22	0-1	
2013	.279	56-55	179	14	50	13	0	0	34	2-4	
2012	.295	59-59	224	29	66	14	0	4	39	3-4	
2011	.280	61-60	225	28	63	14	0	2	29	1.1	
CAREER	.278	209-206	748	83	208	48	0	7	124	6-10	

CAREER HIGHS

@CanesBaseball

@Coach3Morris

AT Bats: 7, twice Runs: 4, vs. FGCU, 4/29/2011 Hits: 4, twice RBI: 5, vs. Illinois State, 3/13/2013 Steals: 1, six times Hitting Streak: 14 games

7 • ALEX HERNANDEZ

- 5-8 170 SR West Palm Beach, FL PB Central
- Ranks fourth among all Hurricanes with six doubles this season
- Has played in all 96 games during his two-year career
- Moved from shortstop back to second base ahead of FSU series
- Led team with .455 average in series against UF (5-for-11)
- Ranked as the leader in multiple offensive categories in 2013, including at bats (225), hits (60) & runs (42)

CAREER STATISTICS

С

OF

OF

YEAR	AVG	GP-GS	AB	R	Н	2B	3B	HR	RBI	SB-A	
2014	.232	34-32	112	14	26	6	0	0	15	2-4	
2013	.267	62-62	225	42	60	16	0	1	31	4.11	
CAREEF	R .257	96-94	337	56	86	22	0	1	46	6-15	

CAREER HIGHS

At Bats: 5, seven times Runs: 3, twice

Hits: 3, three times

RBI: 3, vs. St. John's, 5/3/2013

Walks: 3, twice Steals: 1, six times

Hitting Streak: 9 games

28 • JACOB HEYWARD

- 6-3 201 FR McDonough, GA Eagle's Landing
- Recorded career-first hit in team's win over Villanova (3/4)
- Drafted in the 38th round of the 2013 MLB Draft by Atlanta
- Ranked No. 196 senior overall (No. 11 in Georgia) by Perfect Game
- Batted .331 with nine homers and 42 RBI senior year, guiding Eagle's Landing Christian Academy to Class A championship

CAREER STATISTICS

.

•

YEAR AVG GP-GS AB R H 2B 3B HR RBI SB-A

2014 .205 30-28 88 12 18 3 0

2013 .282 45-39 124

2012 .165 40-31 85

1B

CAREER STATISTICS

CAREER HIGHS

Runs: 3, twice

Steals: N/A

CAREER .226 115-98 297 35 67

At Bats: 5, vs. St. Thomas, 3/28/2012

Hits: 3, vs. Oklahoma State, 5/31/2013

RBI: 3, vs. Oklahoma State, 5/31/2013

10 • JOHN LAWROSKI

5-10 • 180 • SR • Ocala, FL • Trinity Catholic • Scored gamewinning run against UCF in ninth inning (April 9)

3

Dual-sport athlete (baseball/football) at Birmingham Southern

0 0 0

TheUBaseball

Miami Hurricanes

Serves as one of team's primary pinch-runners
Made career-first start at Virginia (March 30, 2013)

AB R H 2B 3B HR RBI

2

12 2 0 0 0 0 0

Walks: 3, vs. St. John's, 3/5/2013

Hitting Streak: 4 games

CAREER STATISTICS

AVG GP-GS

28-2 14 5 0 0 0 0 0 4-4

YEAR

2014 .000 13.0

2013 .000 16-2

TheUBaseball.com

CARFER 000

YEAR	AVG	GP-GS	AB	R	Н	2B	3B	HR	RBI	SB-A
2014	.100	8-2	10	1	1	1	0	0	0	0-0

40 • GARRETT KENNEDY

6-1 • 205 • JR • Davie, Fla. • Archbishop McCarthy

• Connected for two home runs in series against Florida (2/21-2/23)

Named to 2013 Louisville Regional All-Tournament Team

17

35

6 14

Serves as team's primary catcher, where he impresses defensively
 Finished with .282 average in 2013 - third-best among starters
 417 on-base percentage and 27 walks ranked second on team

Led team with seven hits in 20 postseason at bats (.350 AVG)

4

0

7 0 5 32

0

0

2 3

0 4 0-1

12

16

1.1

0.2

1.3

INF/OF

SB-A

0-0

4-4

0

0

SS

INF

OF

PLAYER PROFILES

51 • BRANDON LOPEZ

6-1 • 170 • SO • Miramar, FL • American Heritage

- Made spring debut in exhibition against Miami Marlins (2/26)
- · Has started past 27 games at shortstop since injury to knee • Tied career high with four RBI in team's series opener with BC
- Registered 10 multi-hit games in 2013 fifth-most on team
- Hit career-first home run at Wake Forest (May 10, 2013)
- Drafted in 34th round of 2012 MLB Draft by Toronto

CAREER STATISTICS

YEAR	AVG	GP-GS	AB	R	Н	2B	3B	HR	RBI	SB-A
2014	.241	27-27	87	10	21	2	1	0	17	1-3
2013	.243	GP-GS 27-27 59-58	181	17	44	1	0	1	15	5-7
CAREER	.242	86-85								
CAREE	R HIG	HS								

At Bats: 5, vs. St. John's, 5/5/2013 Runs: 2. twice Hits: 3, four times RBI: 4, twice Walks: 2, vs. Duke, 3/10/2013 Steals: 1, five times Hitting Streak: 7 games

42 • EDGAR MICHELANGELI

- 6-2 205 SO Miami, FL Florida Christian
- Earned career-first start against Stetson (3/12)
- Recorded career-first hit in 11.1 win over Maine (2/16)
- · Sat out 2013 season due to NCAA transfer regulations
- Named second-team All-Dade by Miami Herald after junior season (2011) and senior season (2012)
- Hit .413 with six homeruns and 32 RBI as junior

CAREER STATISTICS

YEAR	AVG	GP-GS	AB	R	Η	2B	3B	HR	RBI	SB-A
2014	.250	GP-GS 7-4	20	2	5	3	0	0	4	0-0

9 • TYLER PALMER

5-11 • 189 • SR • Pembroke Pines, FL • University

- · RBI double in seventh inning was gamewinner vs. NCSU (3/30)
- Knocked in two-RBI single in ninth to clinch win over GT (3/14)
- Named team captain prior to 2014 season
- Six-game hitting streak snapped in series finale vs. FSU (3/2)
- Saw action in 48 games in 2013, including starts in 36 games • Named to 2013 Louisville Regional All-Tournament Team

CAREER STATISTICS

YEAR	AVG	GP-GS	AB	R	Н	2B	3B	HR	RBI	SB-A	
2014	.268	33-33	123	24	33	5	1	2	19	11-14	
2013	.268	48-36	142	24	38	4	0	0	6	11-15	
2012	.250	GP-GS 33-33 48-36 46-44	152	30	38	8	0	4	20	10-13	
		127-113									

CAREER HIGHS

At Bats: 6, vs North Carolina, 4/17/2012

Runs: 3, twice
Hits: 3, four times
RBI: 4, vs. Georgia Tech, 3/14/2014
Walks: 3, vs. Boston College, 3/10/2012
Staple: 2 four times

Hitting Streak: 7 games

2 • LAZ RIVERA

- 6-0 180 FR Miami, FL Christopher Columbus
- · Named to 2013 All-Dade second team by Miami Herald
- Hit .373 with one home run, 13 RBI and 10 steals senior year
- Selected to compete for 6A-8A at 2013 All-Dade All-Star Game
- Earned 2012 All-Dade honorable mention from Miami Herald

CAREER STATISTICS

YEAR	AVG	GP-GS	AB	R	Н	2B	3B	HR	RBI	SB-A
2014	.200	4-2	5	1	1	0	0	0	1	1.1

4 • JOHNNY RUIZ

5-11 • 195 • FR • Coral Gables, FL • Westminster Chr.

3B

INF

1B

- Has started past 14 games at third base
- · Registered career-first three-hit game last game vs. FGCU (3/26)
- Named 2013 4A-2A Player of the Year by Miami Herald
- Hit .564 with five home runs and 40 RBI during senior season Selected first-team All-Dade as junior by Miami Herald, hitting .505 with five home runs and 21 RBI

CAREER STATISTICS

YEAR	AVG	GP-GS	AB	R	Н	2B	3B	HR	RBI	SB-A
2014	.200	25-19	60	14	12	2	0	0	6	2.4
CAREI	ER HIG	HS								
At Bats	: 4, five	times								
Dune: 7	tunion									

Runs: 2, twice Hits: 3, vs. FGCU, 3/26/2014 RBI: 2, vs. Virginia, 3/23/2014 Walks: 2, four times Steals: 1, vs. Florida, 2/21/2014 Hitting Streak: 2 games

8 • DAVID THOMPSON

6-2 • 207 • SO • Miami, FL • Westminster Christian · Underwent surgery for arm swelling on March 24 - timetable for

- return is uncertain, missed past six games due to swelling
- Hitting an impressive .579 in conference play this season
- Earned Freshman All-America honors from Perfect Game in 2013 · Led team in several offensive categories, including home runs (six),
- RBI (46), total bases (84) and multi-RBI games (14)
- Was the first three-time Miami Herald Athlete of the Year winner
- State home run leader for single season (19) and career (55)

CAREER STATISTICS

YEAR	AVG	GP-GS	AB	R	Н	2B	3B	HR	RBI	SB-A
2014	.328	19-19	64	10	21	5	1	0	10	0-1
2013	.286	52-51	182	22	52	14	0	6	46	3-5
CAREER	.298	71-70	246	32	73	19	1	6	56	3-6

CAREER HIGHS

At Bats: 5, five times Runs: 3, vs. Georgia Tech, 5/17/2013 Hits: 3, vs. Georgia Tech, 3/14/2014 RBI: 5, vs. Georgia Tech, 5/17/2013 Walks: 2 three times Steals: 1, three times

Hitting Streak: 9 games

24 • BRAD ZUNICA

6-6 • 254 • FR • Brandeneton, FL • Lakewood Ranch

- Career-first start against FSU (3/2): went 2-for-4, 2B and 2 RBI
- Skipped senior year of high school to enroll full year early .
- Named 2013 Bradenton Herald All-Area Player of the Year
- Batted .468 with eight home runs, 29 RBI and 27 runs in 2013 · Finished year 4-4 as pitcher with 2.60 ERA and 44 strikeouts

CAREER STATISTICS

YEAR	AVG	GP-GS	AB	R	H	2B	3B	HR	RBI	SB-A
2014	.200	12-5	25	3	5	1	0	0	4	0-0

CAREER HIGHS

At Bats: 4, three times Runs: 1 three times Hits: 2, vs. Florida State, 3/2/2014 RBI: 2, vs. Florida State, 3/2/2014 Walks: 1, vs. Villanova, 3/4/2014 Steals: N/A Hitting Streak: N/A

PITCHER PROFILES START-BY-START

18 • CHRIS DIAZ											
DATE	OPP.	W·L	IP	H	R	ER	BB	SO	NP		
2/14	Maine	W	5.0	6	1	1	3	7	94		
2/21	Florida	W	7.0	8	3	3	0	3	99		
2/28	FSU	W	7.0	4	1	0	2	6	99		
3/7	BC	W	7.1	5	2	2	1	7	100		
3/14	GT	ND	4.2	9	5	4	4	4	99		
3/22	UVa	W	7.1	5	1	1	3	3	103		
3/28	NCSU	ND	5.1	1	1	0	2	4	71		
4/4	VT	ND	4.0	5	4	2	4	5	100		

77 • BRYAN RADZIEWSKI										
DATE	OPP.	W·L	IP	H	R	ER	BB	SO	NP	
2/15	Maine	L	5.0	4	2	1	2	10	86	
2/22	Florida	ND	5.2	6	2	2	2	6	92	
3/1	FSU	L	4.1	3	5	5	5	5	103	
3/8	BC	W	7.0	3	2	0	3	8	114	
3/15	GT	ND	5.0	7	6	4	4	3	95	
3/24	UVa	ND	7.0	4	3	3	6	7	123	
3/30	NCSU	ND	6.0	7	5	5	5	7	108	
4/6	VT	W	7.0	8	2	2	1	7		

LHP

30 • ANDREW SUAREZ

DATE	OPP.	W·L	IP	H	R	ER	BB	SO	NP	
2/16	Maine	W	5.0	4	2	1	0	10	87	
2/23	Florida	L	7.0	11	6	4	1	5	100	
3/2	FSU	ND	5.0	7	6	6	3	5	103	
3/9	BC	W	7.0	4	1	0	2	3	107	
3/15	GT	ND	9.0	4	2	2	2	7	109	
3/23	UVa	ND	6.2	9	2	2	0	3	95	
3/29	NCSU	W	8.0	5	1	1	0	3	105	
4/5	VT	W	7.2	8	3	3	2	3	98	

22 •	22 • JAVI SALAS												
DATE	OPP.	W·L	IP	Η	R	ER	BB	SO	NP				
2/19	FAU	L	6.0	6	3	3	0	7	81				
3/4	NOVA	W	9.0	0	0	0	0	6	113				
3/11	B-CU	L	1.0	6	6	5	1	0	35				
4/9	UCF	ND	5.0	5	0	0	0	3	67				

14 •	DAI	NNY	GA	RC	;IA				LHF)
DATE	OPP.	W·L	IP	H	R	ER	BB	SO	NP	
3/5	NOVA	ND	4.0	2	2	2	2	8	66	
3/12	STET	ND	4.2	4	3	2	2	1	67	
3/18	UCF	L	4.0	9	3	3	1	2	90	

34•	DEF	RIK I	BEA	UP	RE	Z			RH	IP
DATE	OPP.	W·L	IP	H	R	ER	BB	SO	NP	
3/19	FGCU	ND	3.0	4	1	1	0	1	51	
3/26	FGCU	W	5.0	1	0	0	1	4	65	
4/2	B-CU	ND	4.0	5	1	1	4	3	83	
	DATE 3/19 3/26	DATE OPP. 3/19 FGCU 3/26 FGCU	DATE OPP. W-L 3/19 FGCU ND 3/26 FGCU W	DATE OPP. W-L IP 3/19 FGCU ND 3.0 3/26 FGCU W 5.0	DATE OPP. W-L IP H 3/19 FGCU ND 3.0 4 3/26 FGCU W 5.0 1	DATE OPP. W-L IP H R 3/19 FGCU ND 3.0 4 1 3/26 FGCU W 5.0 1 0	3/19 FGCU ND 3.0 4 1 1 3/26 FGCU W 5.0 1 0 0	DATE OPP. W-L IP H R ER BB 3/19 FGCU ND 3.0 4 1 1 0 3/26 FGCU W 5.0 1 0 0 1	DATE OPP. W-L IP H R ER BB SO 3/19 FGCU ND 3.0 4 1 1 0 1 3/26 FGCU W 5.0 1 0 0 1 4	DATE OPP. W-L IP H R ER BB SO NP 3/19 FGCU ND 3.0 4 1 1 0 1 51 3/26 FGCU W 5.0 1 0 0 1 4 65





INF





STARTING PITCHER PROFILES



Sophomore (2013)...

Ranked among ACC leaders in several statistical categories after dominant campaign...Selected semifinalist for inaugural Gregg Olson Award honoring college baseball's breakout player... Earned 2013 All-ABCA second team recognition...Named Opening Day starter prior to team's series with Rutgers... Ended regular season ranked second in conference in ERA and innings pitched... Finished year with lowest ERA (1.64) and most innings (109.2) of any pitcher on staff... Delivered 14 quality starts (at least six innings, three earned runs or less) in 16 chances, including nine straight to end season...Held hitters to .250 average with 78 strikeouts, allowing just 20 earned runs... Allowed just two earned runs over six starts (44.1 innings) from April 5 through May 10, combining for 0.41 ERA...Recorded career-first double-digit strikeout game (10) in 7-0 win over Oklahoma State (May 31) at Louisville Regional.


Freshman (2012)...

Served as one of team's key arms out of bullpen in first year as a Hurricane, registering 23 appearances...Made two starts on year, finishing with 4.18 ERA and 2-1 record...Struck out 20 batters in 32.1 innings of work while walking 13 batters...Allowed only four extra-base hits (all doubles) all season... Registered then-career best six-inning scoreless streak stretching across six appearances from March 30 to April 18...Went three innings in first career start against Florida Atlantic, striking out two bat- ters in three scoreless frames...

CAREER HIGHS

Innings: 8.0, four times Hits Allowed: 11, vs. Duke, 3/8/2013 Runs Allowed: 6, vs. Virginia, 3/29/2013 Earned Runs Allowed: 5, vs. Virginia, 3/29/2013 Strikeouts: 10, vs. Oklahoma State, 5/31/2013 Walks: 5, vs. Oklahoma State, 5/31/2013

CAREER	STATIS	TICS								
YEAR	ERA	W-L	APP	IP	Η	R	ER	BB	SO	B/AVG
2014	2.45	5-0	8	47.2	43	18	13	19	39	.246
2013	1.64	7-5	16	109.2	101	29	20	27	78	.250
2012	4.18	2-1	23	32.1	35	17	15	13	20	.287
CAREER	2.28	14-6	47	189.2	179	64	48	59	137	



Redshirt Sophomore (2013)...

Recovered from 2012 season-ending shoulder surgery to deliver one of most dominant campaigns nationwide...Became program's first All-American since 2010, earning second-team Louisville Slugger honors (Collegiate Baseball)... Recognized as All-ACC first-team selection...Named to 2013 Golden Spikes Award Midseason Watch List by USA Baseball...Captured one of four nods on ABCA All-Atlantic Region first team...Earned third-team Rawlings All-America honors...Finished with a 9-3 record and 1.78 ERA in 14 starts...Struck out career-high 109 batters in 91.0 innings... Marked return to weekend rotation with complete game shutout of Virginia Tech (March 23), striking out careerbest 16 batters - three shy of conference single-game record...

Sophomore (2012)...

Recorded five starts before missing rest of year to season-ending surgery... Finished with 2-0 record and 3.08 ERA in limited action...Struck out 21 batters in 26.1 innings of work...

Freshman (2011)...

Named to the 2011 *Baseball America* Freshman All-America Second Team... Finished the 2011 campaign with a team-leading nine wins, amassing a 9-2 record with a team third-lowest 3.35 earned run average... The Florida Christian School product started a team-high matching 16 games for the Hurricanes, and was the first freshman in over 20 years to start a season-opener on the hill.

CAREER HIGHS

Innings: 9.0, twice Hits Allowed: 9, twice Runs Allowed: 8, vs. Florida, 3/4/2011 Earned Runs Allowed: 5, twice Strikeouts: 16, vs. Virginia Tech, 3/23/2013

Walks: 6, twice

CAREER S	STATIS	TICS								
YEAR	ERA	W-L	APP	IP	Н	R	ER	BB	SO	B/AVG
2014	4.02	2-2	8	47.0	42	25	19	27	46	.247
2013	1.78	9-3	15	91.0	53	24	18	30	109	.175
2012	3.08	2-0	5	26.1	24	10	9	14	21	.250
2011	3.35	9-2	16	91.1	87	48	34	37	92	.252
CAREER	2.82	22-7	49	255.2	198	107	80	108	268	









STARTING PITCHER PROFILES



Sophomore (2013)...

Recovered from shoulder surgery and made 15 starts as member of weekend rotation...Finished with 3-5 record and 3.95 ERA...Threw 86.2 innings, thirdmost of any pitcher on staff...Struck out 57 batters and issued 19 walks... Went 5.0 shutout innings in first career start against Rutgers (Feb. 17)... Allowed one earned run in 7.0 innings in 5-3 win over Duke (March 10)... Struck out career-high seven in 6.2 innings at North Carolina (March 17)... Named ACC Pitcher of the Week for complete-game shutout of Clemson (April 22)...Matched career high with seven strikeouts in 8.0 innings against Boston College (April 28)...Yielded one earned in 6.2 innings in 6-4 win over St. John's (May 5)...Totaled 12.0 innings in two postseason starts against North Carolina (May 23) and Oklahoma State (June 2) with eight strikeouts and one walk.

Freshman (2012)...

Missed nearly entire season rehabbing from surgery...Started and pitched thre impressive innings against the Miami Marlins in the team's stadium-opening exhibition at Marlins Park...

High School/Prep...

Played at Christopher Columbus High School under head coach Joe Weber... Played club league for the Florida Legends and coaches Angel Herrera and Carlos Marts... As a senior, helped Columbus to an 18-7 record... Tossed 34 complete innings, striking out 58 and collecting an ERA of 1.65 and a record of 5-3 on the campaign...

CAREER HIGHS

Innings: 9.0, twice Hits Allowed: 11, twice Runs Allowed: 7, vs. North Carolina, 5/23/2013 Earned Runs Allowed: 7, vs. North Carolina, 5/23/2013 Strikeouts: 10, vs. Maine, 2/16/2014 Walks: 5, vs. Wake Forest, 5/12/2013

YEAR	ERA	W-L	APP	IP	H	R	ER	BB	SO	B/AVG
2014	3.09	4-1	8	55.1	52	23	19	10	39	.241
2013	3.95	3-6	15	86.2	94	47	38	19	57	.282
2012	19.29	0-0	3	2.1	6	5	5	1	1	.462
CAREER	3.87	7-7	26	144.1	152	75	62	30	97	



Junior (2013)...

Drafted by Minnesota Twins in 38th round of 2013 Major League Baseball First-Year Player Draft (No. 1130 overall)...Named team captain...Opened season in weekend rotation before shifting to bullpen late in year...Made 11 starts in 17 total appearances, finishing season with 5-5 record and 3.18 ERA... Delivered three straight quality starts (six innings or more, three earned runs) or less) to open season...Threw six shutout innings in season debut against Rutgers (Feb. 16)...Yielded just one earned run in six innings at Florida (March 2)...Twirled career-first complete game against Stetson (April 10), scattering seven hits...

Sophomore (2012)...

Served as the team's fourth starter for the final four midweek match-ups of the regular season...Made 19 appearances on the year, including five starts...Tied for second on the team with six wins, finishing with a 6-3 record...Recorded a 3.21 ERA in 47.2 innings pitched, allowing 17 earned runs...Ranked fourth on the team with 48 strikeouts..Registered the only double-digit strikeout performance of the year for Miami

Freshman (2011)...

Saw action in 21 games out of the bullpen as a freshman for the Hurricanes... Picked up a 0-2 record on the year with an ERA of 5.59... Combined for one shutout... Tossed 29 complete innings, allowing 22 runs (18 earned)...

CAREER HIGHS

Innings: 9.0, vs. Stetson, 4/10/2013 Hits Allowed: 8, twice Runs Allowed: 7, vs. North Carolina, 3/16/2013 Earned Runs Allowed: 7, vs. North Carolina, 3/16/2013 Strikeouts: 10, vs. FAU, 4/24/2012 Walks: 3, twice

CAREER S	STATIS	STICS								
YEAR	ERA	W-L	APP	IP	Н	R	ER	BB	SO	B/AVG
2014	3.18	2-3	7	28.1	24	11	10	4	22	.229
2013	3.18	5-5	17	70.2	68	36	25	19	44	.256
2012	3.21	6-3	19	47.2	48	26	17	16	48	.261
2011	5.59	0-2	21	29.0	31	22	18	8	13	.279
CAREER	3.58	13-13	65	175.2	171	95	70	47	127	









2014 Miami Hurricanes Baseball Overall Statistics for Miami Hurricanes (as of Apr 09, 2014) (All games Sorted by Batting avg)



Record: 22-12 Home: 12-7 Away: 9-5 Neutral: 1-0 ACC: 11-4

Player	avg	gp-gs	ab	r	h	2b	3b	hr	rbi	tb	slg%	bb	hp	SO	gdp	ob%	sf	sh	sb-att	ро	а	е	fld%
David Thompson	.328	19-19	64	10	21	5	1	0	10	28	.438	8	1	9	1	.405	1	3	0-1	125	21	5	.967
Willie Abreu	.319	34-32	116	23	37	4	1	1	16	46	.397	22	0	29	0	.424	1	0	3-4	35	3	1	.974
Dale Carey	.280	34-34	132	32	37	11	1	5	12	65	.492	16	6	24	0	.383	0	4	10-14	64	0	0	1.000
Tyler Palmer	.268	33-33	123	24	33	5	1	2	19	46	.374	10	4	16	0	.343	0	10	11-14	57	5	1	.984
Zack Collins	.257	32-29	105	15	27	7	1	6	29	54	.514	14	3	28	1	.358	1	0	0-0	73	10	1	.988
Brandon Lopez	.241	27-27	87	10	21	2	1	0	17	25	.287	10	1	14	5	.320	2	4	1-3	42	84	8	.940
Brad Fieger	.233	33-32	120	12	28	7	0	1	22	38	.317	6	1	7	2	.271	2	2	0-1	171	37	3	.986
Alex Hernandez	.232	34-32	112	14	26	6	0	0	15	32	.286	10	2	20	1	.302	2	4	2-4	60	101	2	.988
Garrett Kennedy	.205	30-28	88	12	18	3	0	2	12	27	.307	11	3	16	0	.311	1	0	1-1	212	19	4	.983
Johnny Ruiz	.200	25-19	60	14	12	2	0	0	6	14	.233	17	1	11	1	.380	1	5	2-4	10	48	7	.892
Ricky Eusebio	.167	28-5	24	4	4	0	0	0	2	4	.167	1	0	7	0	.200	0	1	2-2	9	0	0	1.000
Edgar Michelangeli	.250	7-4	20	2	5	3	0	0	4	8	.400	1	0	3	1	.286	0	0	0-0	1	10	3	.786
Brad Zunica	.200	13-5	25	3	5	1	0	0	4	6	.240	3	0	6	2	.286	0	0	0-0	7	0	0	1.000
Laz Rivera	.200	5-2	5	1	1	0	0	0	1	1	.200	1	1	2	0	.429	0	0	1-1	2	5	2	.778
Sebastian Diaz	.143	8-3	14	6	2	2	0	0	1	4	.286	7	0	4	0	.429	0	0	0-0	4	10	0	1.000
Jacob Heyward	.100	8-2	10	1	1	1	0	0	0	2	.200	2	0	5	0	.250	0	0	0-0	1	0	0	1.000
Carlos Diaz	.000	7-0	5	1	0	0	0	0	0	0	.000	0	1	1	0	.167	0	0	0-0	18	1	0	1.000
John Lawroski	.000	13-0	2	3	0	0	0	0	0	0	.000	0	1	2	0	.333	0	0	0-1	0	0	1	.000
Totals	.250	34	1112	187	278	59	6	17	170	400	.360	139	25	204	14	.343	11	33	33-50	916	415	47	.966
Opponents	.249	34	1147	146	286	53	5	8	133	373	.325	118	26	274	22	.331	8	31	23-33	894	354	48	.963

LOB - Team (239), Opp (268). DPs turned - Team (27), Opp (16). IBB - Team (5), Abreu, W. 3, Thompson, D. 1, Collins, Z. 1, Opp (6). Picked off - Carey, D. 4, Palmer, T. 2, Fieger, B. 2, Hernandez, A 1, Ruiz, J. 1, Thompson, D. 1.

(All games Sorted by Earned run avg)

Player	era	w-l	app g	5 C	g sh	o sv	ip	h	r	er	bb	so	2b	Зb	hr	b/avg	wp	hp	bk s	fa :	sha
Chris Diaz	2.45	5-0	88	3) O	0 0	47.2	43	18	13	19	39	6	0	1	.246	3	6	0	1	6
Andrew Suarez	3.09	4-1	88	3) O	0 0	55.1	52	23	19	10	39	6	3	3	.241	7	1	0	2	5
Bryan Radziewski	4.02	2-2	88	3	0,0	0 0	47.0	42	27	21	28	53	7	0	2	.247	2	3	0	3	5
Ryan Otero	0.00	0-0	1 ()	D 0,	0 0	0.1	1	0	0	0	1	0	0	0	.333	0	0	0	0	0
Derik Beauprez	1.26	1-0	4 3	3) O	1 C	14.1	11	2	2	5	9	2	0	0	.208	1	0	0	0	0
Bryan Garcia	1.63	3-2	17 ()) O	0 9	27.2	24	6	5	12	28	7	0	0	.245	3	1	0	1	5
Cooper Hammond	2.81	4-0	18 ()) O	1 1	16.0	14	8	5	4	20	2	1	0	.233	0	4	0	0	1
Javi Salas	3.18	2-3	7 4	1	1 1,	0 0	28.1	24	11	10	4	22	5	0	1	.229	2	2	0	0	2
Thomas Woodrey	3.86	1-0	16 ()) O	1 C	23.1	19	10	10	7	18	3	0	0	.224	1	2	1	0	2
Danny Garcia	5.60	0-1	9 3	3) O	0 0	17.2	18	12	11	10	16	2	0	1	.265	1	3	0	1	1
Adam Sargent	5.68	0-0	9 ()) O	0 0	6.1	11	4	4	5	7	5	0	0	.379	0	1	0	0	0
Daniel Sayles	7.36	0-1	5 ()) O	0 0	3.2	5	4	3	2	3	2	0	0	.385	2	0	0	0	0
Enrique Sosa	7.45	0-1	7 ()) O	0 0	9.2	8	10	8	6	8	2	0	0	.216	1	1	0	0	1
Sam Abrams	10.80	0-0	3 ()) O	0 0	1.2	2	2	2	0	1	1	1	0	.333	0	1	0	0	1
AJ Salcines	11.37	0-1	9 ()) O	0 1	6.1	12	9	8	6	10	3	0	0	.414	0	1	0	0	2
Totals	3.57	22-12	34 34	1	1 2	1 11	305.1	286	146	121	118	274	53	5	8	.249	23	26	1	8	31
Opponents	4.80	12-22	34 34	1	0 0	΄Ο 6	298.0	278	187	159	139	204	59	6	17	.250	23	25	4	11	33

PB - Team (4), Kennedy, G. 4, Opp (12). Pickoffs - Team (9), Radziewski 4, Woodrey, T. 2, Diaz, C. 1, Hammond, C. 1, Beauprez, D. 1, Opp (11). SBA/ATT - Kennedy, G. (14-18), Collins, Z. (5-6), Suarez, A. (5-5), Radziewski (4-5), Salas, J. (1-4), Hammond, C. (4-4), Garcia, B. (3-4), Woodrey, T. (1-3), Diaz, C. (1-3), Diaz, Ca. (2-2), Sosa, E. (1-2), Otero, R. (1-1), Sargent, A. (1-1).









Record: 11-4 Home: 4-2 Away: 7-2 ACC: 11-4

	I		I																	I			
Player	avg	gp-gs	ab	r	h	2b	3b	hr	rbi	tb	slg%	bb	hp	SO (gdp	ob%	sf	sh	sb-att	po	а	е	fld%
Willie Abreu	.346	15-15	52	9	18	2	1	0	9	22	.423	13	0	15	0	.470	1	0	2-2	20	2	1	.957
Zack Collins	.271	13-13	48	10	13	1	1	3	14	25	.521	5	1	13	0	.345	1	0	0-0	9	2	0	1.000
Dale Carey	.262	15-15	61	15	16	6	1	2	5	30	.492	6	2	14	0	.348	0	2	4-5	23	0	0	1.000
Ricky Eusebio	.250	14-0	4	2	1	0	0	0	0	1	.250	0	0	2	0	.250	0	0	0-0	2	0	0	1.000
Brandon Lopez	.235	15-15	51	4	12	1	1	0	14	15	.294	5	0	8	3	.298	1	3	1-1	26	58	2	.977
Tyler Palmer	.214	15-15	56	11	12	2	0	1	6	17	.304	5	3	9	0	.313	0	4	4-5	22	3	0	1.000
Brad Fieger	.204	15-15	54	6	11	1	0	0	8	12	.222	5	1	2	1	.279	1	1	0-1	98	17	0	1.000
Garrett Kennedy	.167	14-13	42	6	7	2	0	0	5	9	.214	6	1	7	0	.280	1	0	0-0	92	11	1	.990
Johnny Ruiz	.161	9-9	31	4	5	1	0	0	6	6	.194	5	1	5	1	.289	1	1	1-2	3	23	4	.867
Alex Hernandez	.143	15-13	49	7	7	1	0	0	3	8	.163	5	0	10	1	.222	0	0	0-1	22	48	1	.986
David Thompson	.579	6-6	19	5	11	0	1	0	3	13	.684	4	1	2	1	.667	0	2	0-1	68	4	0	1.000
Edgar Michelangeli	.250	3-3	12	1	3	1	0	0	3	4	.333	1	0	1	1	.308	0	0	0-0	1	4	3	.625
Sebastian Diaz	.200	3-2	10	3	2	2	0	0	0	4	.400	1	0	1	0	.273	0	0	0-0	3	10	0	1.000
Brad Zunica	.200	2-1	5	0	1	0	0	0	2	1	.200	1	0	0	0	.333	0	0	0-0	1	0	0	1.000
Carlos Diaz	.000	1-0	2	0	0	0	0	0	0	0	.000	0	0	0	0	.000	0	0	0-0	6	0	0	1.000
John Lawroski	.000	5-0	0	1	0	0	0	0	0	0	.000	0	0	0	0	.000	0	0	0-1	0	0	0	.000
Jacob Heyward	.000	1-0	0	0	0	0	0	0	0	0	.000	1	0	0	0	1.000	0	0	0-0	0	0	0	.000
Totals	.240	15	496	84	119	20	5	6	78	167	.337	63	10	89	8	.334	6	13	12-19	409	205	17	.973
Opponents	.252	15	504	64	127	25	2	6	59	174	.345	57	14	113	13	.341	6	17	9-10	402	184	25	.959

LOB - Team (102), Opp (125). DPs turned - Team (16), Opp (9). IBB - Team (4), Abreu, W. 3, Collins, Z. 1, Opp (3). Picked off - Carey, D. 2, Palmer, T. 1, Thompson, D. 1, Ruiz, J. 1.

(ACC games only Sorted by Earned run avg)

Player	era	w-l	app gs	cg	sho	sv	ip	h	r	er	bb	so	2b	3b	hr l	b/avg	wp	hp	bk s	fa s	sha
Andrew Suarez	1.88	3-0	55	0	0/0	0	38.1	30	9	8	6	19	4	1	3	.211	1	0	0	2	3
Chris Diaz	2.83	2-0	55	0	0/0	0	28.2	25	13	9	14	23	3	0	1	.243	3	5	0	1	4
Bryan Radziewski	3.94	2-0	55	0	0/0	0	32.0	29	18	14	19	32	5	0	2	.252	1	2	0	2	3
Cooper Hammond	0.00	2-0	70	0	0/0	1	5.2	2	0	0	1	7	0	0	0	.111	0	2	0	0	0
Daniel Sayles	0.00	0-0	1 0	0	0/0	0	0.2	1	0	0	1	0	0	0	0	.500	0	0	0	0	0
Bryan Garcia	1.84	1-2	10 0	0	0/0	6	14.2	14	4	3	7	17	4	0	0	.264	0	1	0	1	3
AJ Salcines	5.40	0-0	4 0	0	0/0	0	3.1	5	2	2	1	6	2	0	0	.385	0	1	0	0	2
Thomas Woodrey	5.79	1-0	5 0	0	0/0	0	4.2	7	3	3	3	1	1	0	0	.350	0	0	0	0	0
Javi Salas	7.71	0-1	1 0	0	0/0	0	2.1	2	2	2	2	1	1	0	0	.222	1	1	0	0	0
Enrique Sosa	10.12	0-1	2 0	0	0/0	0	2.2	2	4	3	0	2	0	0	0	.200	0	1	0	0	1
Sam Abrams	13.50	0-0	2 0	0	0/0	0	0.2	2	1	1	0	0	1	1	0	.667	0	0	0	0	1
Adam Sargent	21.60	0-0	4 0	0	0/0	0	1.2	6	4	4	1	3	4	0	0	.545	0	1	0	0	0
Danny Garcia	36.00	0-0	2 0	0	0/0	0	1.0	2	4	4	2	2	0	0	0	.400	0	0	0	0	0
Totals	3.50	11-4	15 15	0	0/0	7	136.1	127	64	53	57	113	25	2	6	.252	6	14	0	6	17
Opponents	4.84	4-11	15 15	0	0/0	2	134.0	119	84	72	63	89	20	5	6	.240	11	10	1	6	13

PB - Team (2), Kennedy, G. 2, Opp (4). Pickoffs - Team (2), Radziewski 2, Opp (5). SBA/ATT - Kennedy, G. (6-7), Suarez, A. (4-4), Collins, Z. (3-3), Radziewski (2-2), Garcia, B. (1-1), Hammond, C. (1-1), Diaz, C. (0-1), Woodrey, T. (1-1).









2014 Miami Hurricanes Baseball Games Summary for Miami Hurricanes (as of Apr 10, 2014) (All games)



Score I Miami H Oppone	Hurricar		1 15 26	2 16 7	3 37 18	4 18 9	5 17 15	6 33 16	7 14 25	8 20 17	9 13 6	EX 4 7		otal 187 146
	F	Cc Non-Cc Hon Awa Ne Da Nig vs Le	when . Overa onference onference ay game utral sit ay game ht game	all ce ce ce ce ce ce ce ce ce ce ce ce ce	22-12 11-4 11-8 12-7 9-5 1-0 7-4 15-8	4 3 7 5 0 4 3 5				After	t t t t t	railin tie	gd ggd g g g g g	19-2 2-8 1-2 17-2 1-8 4-2 18-0 1-9 3-3
		1-R้เ 2-Rเ 5+Rเ Extr	ht starte in game in game a inning Shutou	es es es Js	13-6 6-1 3-3 7-5 1-2 2-0	1 3 5 2		Ор		Hit 0 1 2+ ent 0	hon hom	ne ru e run	n IS	13-9 5-3 4-0 17-10
		Scoring	0-2 rur 3-5 rur 6-9 rur 10+ rur	าร าร าร	2-5 7-5 8-2 5-0			- 6		1 Mac	hon 2 de 0		n Is rs	4-2 1-0 8-1 8-4
	Op	ponent	0-2 rur 3-5 rur 6-9 rur 10+ rur	าร าร าร	14-(6-4 2-5 0-3) 4 5				 o. mac	2+ de 0 1	error error . erro	rs or	6-7 5-4 9-6 8-2
	0	red in 1 pp. scoi Sc	st innir red in 1 cores fir cores fir	ig st st	6-4 4-6 15-6 7-6	4 5 5			С)ut-hit •hit by	: орр ′ орр	oner	nt nt	13-1 6-10 3-1
Record Runs W-L	l when 0 0-0	team s 1 0-1	scores: 2 2-4	3 1-4	4 3-		5 3-0	6 4-		7 2-1		3 -0	9 1-0	10+ 5-0
Record Runs W-L	0	1	ent sco 2 7-0	3	4 1-		5 2-2	6 0-		7 1-2	8 1-	3 -1	9 0-1	10+ 0-3
Record Inn. W-L	l when 1 6-1	2	g after 3 16-3	4		-2	6 19-2		, -2	8 18-0				
Record Inn. W-L	1	2	3	4 2-8	5 1-	8	6 2-8	7 1-	, .8	8 1-9				
Record Inn. W-L	1	tied af 2 7-4	3	4 3-1	5 5-	2	6 1-2		, ·2	8 3-3				









2014 Miami Hurricanes Baseball

Miscellaneous Stats for Miami Hurricanes (as of Apr 10, 2014) (All games)



Multiple Hit Games	2	3	4	5+	Total
Willie Abreu	11	1	-	-	12
Tyler Palmer	9	1	-	-	10
Dale Carey	10	-	-	-	10
Alex Hernandez	7	1	-	-	8
Zack Collins	3	4	-	-	7
David Thompson	4	2	-	-	6
Brandon Lopez	6	-	-	-	6
Brad Fieger	3	2	-	-	5
Johnny Ruiz	2	1	-	-	3
Garrett Kennedy	2	-	-	-	2
Brad Zunica	1	-	-	-	1
TEAM	58	12	0	0	70

Hitting Streaks	Longest	Current
Dale Carey	10	1
Willie Abreu	7	-
Zack Collins	6	6
Tyler Palmer	6	2
Brad Fieger	5	1
David Thompson	5	3
Alex Hernandez	4	-
Brandon Lopez	3	2
Edgar Michelangeli	3	3
Garrett Kennedy	3	-
Sebastian Diaz	2	2
Johnny Ruiz	2	-
Laz Rivera	1	-
Brad Zunica	1	-
Ricky Eusebio	1	-
Jacob Heyward	1	-

Multiple RBI Games	2	3	4	5+	Total
Zack Collins	5	3	-	1	9
Brandon Lopez	5	-	1	-	6
Tyler Palmer	4	-	1	-	5
Alex Hernandez	5	-	-	-	5
Brad Fieger	4	1	-	-	5
Dale Carey	3	-	-	-	3
Willie Abreu	1	1	-	-	2
Brad Zunica	2	-	-	-	2
Garrett Kennedy	1	-	-	-	1
Johnny Ruiz	1	-	-	-	1
Edgar Michelangeli	1	-	-	-	1
David Thompson	-	1	-	-	1
TEAM	32	6	2	1	41

Reached Base Streaks	Longest	Current
Willie Abreu	10	2
Dale Carey	10	9
Brad Fieger	8	4
David Thompson	7	3
Tyler Palmer	7	6
Zack Collins	7	6
Brandon Lopez	6	6
Sebastian Diaz	5	5
Garrett Kennedy	5	2
Brad Zunica	4	4
Alex Hernandez	4	-
Johnny Ruiz	4	2
Jacob Heyward	3	-
Edgar Michelangeli	3	3
Laz Rivera	2	1
John Lawroski	1	1
Carlos Diaz	1	-
Ricky Eusebio	1	-





