

2014 MIAMI BASEBALL GAME NOTES

Miami Athletic Communications • 5821 San Amaro Drive • Coral Gables, FL 33146

HurricaneSports.com • Facebook: Facebook.com/TheUBaseball • Twitter: @CanesBaseball • Instagram: @TheUBaseball Home to Four National Championships (1982, 1985, 1999, 2001) and 41 Consecutive NCAA Postseason Appearances

SERIES INFORMATION

Dates: Sat., March 22 | Sun., March 23 | Mon., March 24 Game Times: 7:00 p.m. | 7:00 p.m. | 7:00 p.m. Site: Coral Gables, Fla. / Alex Rodriguez Park (4,999)

TV - Saturday: ESPN3 | Sunday: ESPN3 | Monday: ESPNU

ESPN3 (Sat. & Sun.): Mike Levine (pbp) & Charles Johnson ESPNU (Monday): Dari Nowkhah, Danny Kanell, Kyle Peterson

Home Radio: 560 WQAM (Saturday, Monday) Student Radio: WVUM 90.5 FM (all three games)

Live Stats: HurricaneSports.com

Twitter Updates: @CanesBaseball / @HurricaneSports

Postgame Recap: HurricaneSports.com

Series: Tied, 20-20

Coral Gables: Miami leads, 10-9 Charlottesville: Tied, 9-9 Neutral Site: Virginia leads, 2-1 First Meeting: 1985 · W, 11-6 Last Meeting: 2013 · W, 4-3 Streak: Miami, one win

#25 MIAMI

12-10, 4-2 ACC

2013: 37-25, 14-16 ACC (fifth, Coastal)

Last Game: March 19, 2014 (Fort Myers, Fla.)

5-2 win (10 innings), Florida Gulf Coast

Head Coach: Jim Morris (Elon, 1973)
DI Career: 1,403-622-4 (33rd season)
at UM: 899-355-3 (21st season)

vs UVa: 19-20

Saturday: JR LHP Chris Diaz (4-0, 2.90 ERA) Sunday: R-SO LHP Andrew Suarez (2-1, 3.55 ERA) Monday: R-JR LHP Bryan Radziewski (1-2, 3.67 ERA)

#3 VIRGINIA

17-3, 5-1 ACC

2013: 50-12, 22-8 ACC (second, Coastal)
Last Game: March 20, 2014 (Charlottesville, Va)

14-4 win, Princeton

Head Coach: Brian O'Connor (Creighton, 1993)
Career: 478-164-2 (11th season)
at UVa: 478-164-2 (11th season)

Twitter: @UVABaseball

Friday: SO LHP Nathan Kirby (5-0, 0.59 ERA) Saturday: SO RHP Josh Sborz (3-1, 2.55 ERA) Sunday: SO LHP Brandon Waddell (3-1, 3.49 ERA)

ATHLETICS COMMUNICATIONS

Camron Ghorbi Assistant Communications Director

0: 305-284-3230 **C**: 786-877-7329 **E**: c.ghorbi@miami.edu

GAMES 23-25

CORAL GABLES, FLA. (Alex Rodriguez Park at Mark Light Field)



#25 **MIAMI HURRICANES** (12-10, 4-2 ACC)

Head Coach: Jim Morris (Elon, 1973)

Career Record: 1,403-622-4 (33rd season) | Record at Miami: 899-355-3 (21st season)



#3 **VIRGINIA** CAVALIERS (17-3, 5-1 ACC)


Head Coach: Brian O'Connor (Creighton, 1993)

Career Record: 478-164-2 (11th season) | Record at UVa: 478-164-2 (11th season)

WEEKEND STORY LINES

- After splitting its midweek pair with UCF and FGCU, No. 25 Miami opens a weekend series with No. 3 Virginia beginning Saturday at Alex Rodriguez Park. The series finale will be played on ESPNU as part of the channel's ACC Monday package.
- Miami dropped two of three games in the 2013 series between the two teams on the road at Davenport Field. Virginia
 captured the first two games of the weekend set, but the Hurricanes won the series finale by a final score of 4-3.
- The all-time series between Miami and Virginia is tied at 20-20; the first meeting between the two teams occurred in 1985.
- Head coach Jim Morris won his 1,400th game at the Division I level during Miami's sweep of Boston College (March 8).
 Morris enters the team's weekend series against the Cavaliers just one win away from No. 900 as Hurricanes skipper.
- After struggling to hit for power in 2013, Miami is tied for the ACC lead with 13 home runs. Dale Carey ranks fourth in
 the ACC with four homers, Zack Collins has three, and Tyler Palmer & Garrett Kennedy have two home runs each.
- Miami's set against No. 3 Virginia continues a challenging start to open the spring slate. Miami has played weekend series with then-No. 23 Florida, No. 2 Florida State, and travels to No. 10 NC State next weekend (March 28-30).
- Miami wraps up its short homestand with a matchup against FGCU on Wed., March 26 at Alex Rodriguez Park. The
 Hurricanes won a March 19 game against the Eagles at Hammond Stadium in extra innings by a final margin of 5-2.

PROJECTED STARTERS



Game 1: **Chris Diaz** 4-0, 2.90 ERA



Game 2: Andrew Suarez 2-1, 3.55 ERA



Game 3: Bryan Radziewski 1-2, 3.67 ERA

POTENTIAL STARTING LINEUP # **Player** AVG AB R Н **2B** 3B HR **RBI** SB-SBA Pos. 40 **Garrett Kennedy** .200 55 8 11 2 0 2 0-0 8 1B 8 **David Thompson** .328 64 10 21 5 1 0 10 0-1 2B 7 **Alex Hernandez** .266 79 9 21 6 O 1-3 3B 27 .238 80 8 19 7 0 16 0-0 **Brad Fieger** 1 SS 51 8 0 .245 49 12 1 9 0-1 **Brandon Lopez** LF 9 **Tyler Palmer** .289 76 13 22 3 2 14 7-9 CF 36 7 **Dale Carey** .291 86 21 25 4 10 6 - 10RF 75 2 13 Willie Abreu .307 17 23 0 1 9 1-1 DH 0 **Zack Collins** .155 68 7 9 3 0 3 9 0-0









March 28

March 29

March 30

April 2

April 4

April 5

Friday

Saturday

Sunday

Friday

Saturday

Wednesday

2014 SCHEDULE (12-10, 4-2 ACC) DATE DAY **OPPONENT** TIME (ET) MAINE (W, 6-1) Feb. 14 Friday 7:00 p.m. Feb. 15 MAINE (L, 1-3) 7:00 p.m. Saturday Feb. 16 MAINE (W, 11-2) Sunday 12:00 p.m. Feb. 19 Wednesday FLORIDA ATLANTIC (L, 2-5) 6:00 p.m. Feb. 21 FLORIDA (W, 6-4) 7:00 p.m. Friday Feb. 22 Saturday FLORIDA (W, 5-2) 7:00 p.m. Feb. 23 Sunday FLORIDA (L, 4-6) 1:00 p.m. Feb. 26 Wednesday at Miami Marlins (exhibition) (L, 2-5) 1:05 p.m. Feh. 28 Friday at Florida State (W. 3-1) 4:00 p.m. March 1 Saturday at Florida State (L, 2-10) 2:00 p.m. March 2 Sunday at Florida State (L. 6-13) 1:00 p.m. March 4 VILLANOVA (W. 17-0) 6:00 p.m. Tuesday VILLANOVA (W, 7-2) March 5 Wednesday 6:00 p.m. March 7 **BOSTON COLLEGE* (W, 6-2)** 7:00 p.m. Friday March 8 Saturday **BOSTON COLLEGE* (W, 5-2)** 7:00 p.m. March 9 **BOSTON COLLEGE* (W. 4-3)** 1:00 p.m. Sunday March 11 Tuesday BETHUNE-COOKMAN (L, 3-7) 6:00 p.m. March 12 Wednesday at Stetson (L, 3-7) 6:00 p.m. March 14 at Georgia Tech* (W, 10-8) 7:00 p.m. Friday at Georgia Tech* (L, 7-13) 3:00 p.m. March 15* Saturday March 15* Saturday at Georgia Tech* (L, 2-3) (10 inn.) 7:30 p.m. March 18 6:00 p.m. Tuesday UCF (L. 2-9) March 19 Wednesday at Florida Gulf Coast (W, 5-2) (10 inn.) 6:30 p.m. **VIRGINIA*** March 22 Saturday 7:00 p.m. March 23 Sunday **VIRGINIA*** 7:00 p.m. March 24 Monday **VIRGINIA*** 7:00 p.m. March 26 Wednesday FLORIDA GULF COAST 6:00 p.m.

at North Carolina State³

at North Carolina State*

at North Carolina State*

BETHUNE-COOKMAN

at Virginia Tech*

at Virginia Tech*

6:30 p.m.

1:00 p.m.

1:00 p.m.

6:00 p.m.

5:30 p.m.

2:00 p.m.

May 2	Friday	ALABAMA STATE	7:00 p.m.
April 27	Sunday	at Clemson*	1:00 p.m.
April 26	Saturday	at Clemson*	7:00 p.m.
April 25	Friday	at Clemson*	6:30 p.m.
April 23	Wednesday	at Florida Atlantic	6:00 p.m.
April 21	Monday	NOTRE DAME*	7:00 p.m.
April 20	Sunday	NOTRE DAME*	7:00 p.m.
April 19	Saturday	NOTRE DAME*	7:00 p.m.
April 16	Wednesday	FLORIDA ATLANTIC	6:00 p.m.
April 13	Sunday	PITTSBURGH*	1:00 p.m.
April 12	Saturday	PITTSBURGH*	7:00 p.m.
April 11	Friday	PITTSBURGH*	7:00 p.m.
April 9	Wednesday	at UCF	6:30 p.m.
April 6	Sunday	at Virginia Tech*	1:00 p.m.
71piii 0	outuruuy	at virginia room	2.00 p

May 3	Saturday	ALABAMA STATE	7:00 p.m.
May 4	Sunday	ALABAMA STATE	1:00 p.m.
May 7	Wednesday	FLORIDA GULF COAST	7:00 p.m.
May 9	Friday	at Duke*	6:00 p.m.
May 10	Saturday	at Duke*	1:00 p.m.
May 11	Sunday	at Duke*	12:00 p.m.
May 15	Thursday	NORTH CAROLINA*	7:30 p.m.
May 16	Friday	NORTH CAROLINA*	7:30 p.m.
May 17	Saturday	NORTH CAROLINA*	12:00 p.m.

May 20-25 2014 ACC Championship (Greensboro, N.C)
May 30 - June 25 2014 NCAA Baseball Championship

Home games in BOLD CAPS, played at Mark Light Field in Coral Gables, Fla.





UNIVERSITY INFORMATION

Location	Coral Gables, Fla.
Enrollment	15,629
Founded	1925
Nickname	Hurricanes
Colors	Orange (PMS 1665), Green (PMS 3435) and White
President	Donna E. Shalala
Athletics Director	Blake James
Conference	Atlantic Coast Conference
Stadium / Capacity	Alex Rodriguez Park at Mark Light Field / 4,999
Ticket Office Phone	305-284-2263

BASEBALL COACHING / SUPPORT STAFF

Head Coach	Jim Morris
Record at Miami / Seasons	899-355-3 (.717) / 20
Career Division I Record / Seasons	1,403-622-4 (.693) / 32
Career Coaching Record / Seasons	1,534-662-4 (.698) / 36

Assistant Coach / Recruiting Coordina	tor / Hitting Gino DiMare (Miami, 1998)
Assistant Coach / Pitching	J.D. Arteaga (Miami, 2002)
Assistant Coach / Catchers	Rich Witten (Coastal Carolina, 2011)

Strength & Conditioning Coach	Brian Gabriel (Incarnate Word, 1996)
Athletic Trainer	Kenny Johnson (FIU, 2009)

Director of Baseball Operations / Camps Robert "G.M." McDaniel (FIU, 2003)

PROGRAM HISTORY

First Year of Baseball	1940
All-Time Program Record	2,373-963-18 (.708)
College World Series Appearances / Last	23 / 2008
College World Series Record	47-38 (.553)
NCAA Regional Appearances/ Last	42 / 2013
NCAA Regional Record	116-41 (.739)
NCAA Super Regional Appearances / Last	10 / 2010
NCAA Super Regional Record	14-10 (.583)
Last Postseason Opponent	Oklahoma State / 2013
	Louisville (Ky.) Regional
Result	Lost, 1-7

POSTSEASON HISTORY

National Championships: 4 (1982, 1985, 1999, 2001)


College World Series Appearances: 23 (1974, 1978, 1979, 1980, 1981, 1982, 1984, 1985, 1986, 1988, 1989, 1992, 1994, 1995, 1996, 1997, 1998, 1999, 2001, 2003, 2004, 2006, 2008)


Super Regional Appearances: 10 (1999, 2000, 2001, 2002, 2003, 2004, 2005, 2006, 2008, 2010)

Super Regional Titles: 6 (1999, 2001, 2003, 2004, 2006, 2008)

NCAA Regional Appearances: 42 (1971, 1973, 1974, 1975, 1976, 1977, 1978, 1979, 1980, 1981, 1982, 1983, 1984, 1985, 1986, 1987, 1988, 1989, 1990, 1991, 1992, 1993, 1994, 1995, 1996, 1997, 1998, 1999, 2000, 2001, 2002, 2003, 2004, 2005, 2006, 2007, 2008, 2009, 2010, 2011, 2012, 2013)

NCAA Regional Titles: 27 (1974, 1978, 1979, 1980, 1981, 1982, 1984, 1985, 1986, 1988, 1989, 1992, 1994, 1995, 1996, 1997, 1998, 1999, 2001, 2002, 2003, 2004, 2005, 2006, 2008, 2010)





^{*} indicates Atlantic Coast Conference game



2014 UNIVERSITY OF MIAMI BASEBALL ROSTER

No.	Name	Pos.	B/T	HT.	WT.	Year	Hometown / High School / Previous School
0	Zack Collins	C	L/R	6-3	220	Fr.	Pembroke Pines, Fla. / American Heritage
2	Laz Rivera	INF	R/R	6-0	180	Fr.	Miami, Fla. / Christopher Columbus
4	Johnny Ruiz	INF	L/R	5-11	195	Fr.	Coral Gables, Fla. / Westminster Christian
7	Alexander Hernandez	2B	R/R	5-8	170	Sr.	West Palm Beach, Fla. / Palm Beach Central / PBSC
8	David Thompson	3B	R/R	6-2	207	Soph.	Miami, Fla. / Westminster Christian
9	Tyler Palmer	OF	R/R	5-11	189	Sr.	Pembroke Pines, Fla. / University /Florida
10	John Lawroski	OF	R/R	5-10	180	Sr.	Ocala, Fla. / Trinity Catholic / Birmingham Southern
13	Willie Abreu	OF	L/L	6-3	225	Fr.	Hialeah, Fla. / Mater Academy
14	Danny Garcia	LHP	L/L	6-1	195	Fr.	Miami, Fla. / Westwood Christian
16	AJ Salcines	LHP	L/L	6-0	202	Sr.	Miami, Fla. / Florida Christian School
18	Chris Diaz	LHP	L/L	6-0	195	Jr.	Florida City, Fla. / Gulliver Prep
19	Bryan Garcia	RHP	R/R	6-1	195	Fr.	Miami, Fla. / Christopher Columbus
22	Javi Salas	RHP	R/R	6-4	227	Sr.	Coral Gables, Fla. / Christopher Columbus
24	Brad Zunica	1B/RHP	L/R	6-6	254	Fr.	Bradenton, Fla. / Lakewood Ranch
27	Brad Fieger	1B	R/R	6-1	193	Sr.	Naples, Fla. / Naples
28	Jacob Heyward	OF	R/R	6-1	201	Fr.	McDonough, Ga. / Eagle's Landing Christian
30	Andrew Suarez	LHP	L/L	6-0	205	R-Soph.	Miami, Fla. / Christopher Columbus
31	Sam Abrams	RHP	R/R	5-9	175	R-Jr.	Miami, Fla. / Killian
32	Adam Sargent	RHP	R/R	5-11	195	Sr.	Miami, Fla. / Miami Palmetto Senior
34	Derik Beauprez	RHP	L/R	6-5	233	Fr.	Cherry Hills Village, Colo. / Cherry Creek
36	Dale Carey	OF	R/R	6-2	207	Sr.	Marietta, Ga. / Wheeler
38	Ryan Otero	RHP	R/R	6-3	195	R-Soph.	Coral Gables, Fla. / Ransom Everglades School
39	Cooper Hammond	RHP	R/R	6-2	195	Fr.	Venice, Fla. / Venice Senior
40	Garrett Kennedy	C	L/R	6-1	205	Jr.	Davie, Fla. / Archbishop McCarthy
41	Ricky Eusebio	OF	R/R	5-10	175	Soph.	Homestead, Fla. / Gulliver Prep
42	Edgar Michelangeli	INF	R/R	6-0	205	R-Fr.	Miami, Fla. / Florida Christian
43	Thomas Woodrey	LHP	L/L	6-3	205	Soph.	Lighthouse Point, Fla. / Cardinal Gibbons
44	Sebastian Diaz	INF	R/R	6-1	170	Fr.	Southwest Ranches, Fla. / University
45	Chase Hodson	RHP	R/R	6-1	200	Jr.	Richmond, Texas / Travis / Alvin Community College
47	Enrique Sosa	RHP	R/R	5-8	180	Soph.	Panama City, Panama / Acad. Interamericana de Panama
48	Dylan White	LHP	L/L	6-5	230	Fr.	Sarasota, Fla. / Sarasota
49	Carlos Diaz	C	R/R	5-10	185	Fr.	Bayamon, Puerto Rico / Grandview Preparatory
51	Brandon Lopez	SS	R/R	6-1	170	Soph.	Miramar, Fla. / American Heritage
52	Daniel Sayles	LHP	L/L	6-4	212	Jr.	Wauwatosa, Wisc / Wauwatosa E / Sac. City College
77	Bryan Radziewski	LHP	L/L	5-9	195	R-Jr.	Miami, Fla. / Florida Christian School

Head Coach: Jim Morris, Elon (1973), 21st season

Assistant Coaches: Gino DiMare, Miami (1998), 15th season

J.D. Arteaga, Miami (2002), 12th season

Rich Witten, Coastal Carolina (2011), first season

Strength & Conditioning Coach: Brian Gabriel, Incarnate Word (1996), first season **Director of Baseball Operations & Camps:** Robert McDaniel, FIU (2003), 14th season

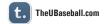
Athletic Trainer: Kenny Johnson, FIU (2009), second season Communications: Camron Ghorbi, Miami (2011), third season

PRONUNCIATION GUIDE

John Lawroski Luh-RAW-skee uh-BRAY-oo Willie Abreu **AJ Salcines** sal-SEE-ness Brad Zunica Z00-nick-uh FEE-ger Brad Fieger boh-PRAY Derik **Beauprez** you-SAY-bee-oh Ricky Eusebio Edgar Michelangeli my-cuh-LANG-uh-lee Bryan Radziewski rad-Z00-skee J.D. Arteaga are-tee-AH-gah











JIM MORRIS

HEAD COACH

THE HURRICANES SKIPPER

1999 & 2001 National Coach of the Year (*Collegiate Baseball*)
1999 & 2001 National Coach of the year (*ABCA*)
1994 Coach of the Year (*Baseball America*)
2008 ACC Coach of the Year

In his 21st season at Miami, few programs have qualified for the College World Series as much as Jim Morris and his Hurricanes. Miami, which has qualified for the NCAA Tournament an NCAA-record 41 consecutive years, has made it to Omaha in 11 of Morris' 20 seasons in Coral Gables. Morris set an NCAA record for guiding a program to the CWS in each of his first six years at UM. In addition, Morris won a record 13 consecutive NCAA Regionals from 1994-2006.

Morris has directed the Hurricanes to a 899-355-3 (.717) mark since arriving in 1994. Including his 12 seasons at Georgia Tech (1982-93), Morris has forged a 1,403-622-4 (.693) Division I record in 32 years as a head coach. Overall, Morris has been the head coach at the collegiate level for 36 seasons, spending the first four at DeKalb (Ga.) C.C. (now Georgia Perimeter College) from 1976-79, and has recorded a 1,534-662-4 (.698) mark.

In addition to carrying on Miami's great baseball reputation in the last 20 years, Morris personally led the charge in the construction of Alex Rodriguez Park, and logged hundreds of hours raising funds for the stadium project.

MORRIS IS A REGIONAL REGULAR

Jim Morris earned his 29th consecutive NCAA regional bid in 2013 when he guided the Canes to a No. 2 seed in the Louisville [Ky.] Regional. He has led Miami to a regional in each of his 20 seasons (1994-2013), winning 15 of those appearances. The 13 consecutive regional championships (94-06) was an NCAA record. He also went to nine straight regionals from 1985-93 with Georgia Tech. Additionally, Miami has advanced to nine Super Regionals under Morris.

Affectionately known as "3" by those surrounding the UM program, Morris led the 2013 Hurricanes to their 41st-straight NCAA Tournament. Despite six signees being drafted in the 2013 MLB Draft, the Hurricanes reeled in a top 5 recruiting class by national publications.

MORRIS IN 36th SEASON AS HEAD COACH

Morris entered 2014 as the fifth-winningest active coach in Division I baseball with 1,391 wins. His impressive win total ranks him No. 12 all-time for any coach, regardless of division. Including his time at DeKalb C.C., Morris won his 1,500th game as a head coach in Miami's 4-1 upset of No. 1 North Carolina on March 15, 2013 in Chapel Hill, N.C.

Morris currently has a 1,403-622-4 (.693) record at the Division I level. As a head coach overall, he has compiled a 1,534-662-4 (.698) record over 30-plus years.

Morris notched his milestone 1,000th win against his former school, Georgia Tech, with a 16-13 win on April 4, 2004. Thirteen days later, he notched win No. 500 at Miami with a 7-3 win against Florida State on April 17. Morris' 1,000th win as a head coach, including four years at DeKalb Junior College, came in a 5-3 win over Northeastern in March 2001



MAJOR LEAGUE GUIDANCE

Over 150 professional baseball players have played under Morris during their college careers at Miami, Georgia Tech and DeKalb.

Among the players Morris coached at Miami that went on to play in the Major Leagues were Yonder Alonso (San Diego), Ryan Braun (Milwaukee), Pat Burrell (Tampa Bay), Alex Cora (New York Mets), Yasmani Grandal (San Diego), Bobby Hill (San Diego), Aubrey Huff (Detroit), Ryan Jackson (St. Louis), Chris Perez (Cleveland), Cesar Carrillo (San Diego), Brian Barton (St. Louis), Eddy Rodriguez (San Diego), Gaby Sanchez (Florida), Blake Tekotte (Chicago White Sox), Charlton Jimerson (Houston), Jay Tessmer (New York Yankees), Danny Valencia (Minnesota Twins), Jon Jay (St. Louis), Danny Graves (Cincinnati) and Jason Michaels (Houston).

Standout players under Morris from his days at Georgia Tech were Nomar Garciaparra (Los Angeles Dodgers), Jay Payton (Oakland A's) and Jason Varitek (Boston Red Sox).

Morris has also enjoyed success on the International scene. From 1989-90, Morris served as head coach of the USA Baseball team that won a Silver Medal in the 1989 Presidential Cup (Taiwan), Bronze Medal at the Goodwill Games and the 1990 International Baseball Association (IBA) World All-Star Game in Atlanta. At the Goodwill Games, his USA squad won two of three games against Cuba, marking the first time in history a senior-level team won a series with Cuba. In 1987, Morris served as pitching coach under Ron Fraser at the Pan American Games (Silver Medal).


FAMILY MAN

Coach Morris and his wife Nhan live in Miami with their two-year old son, Will.









L U

WEEKEND NEWS & NOTES

CONFERENCE COMPETITION...

- After capturing a 5-2 win over FGCU on the road at Hammond Stadium Wednesday, No. 25 Miami continue its challenging ACC slate with a visit from No. 3 Virginia for a series beginning Sat., March 22.
- Miami's three-game series will be fully carried on the ESPN family of networks. Saturday and Sunday's games will be broadcast on ESPN3, while the finale will serve as the ESPNU "ACC Monday" series opener at 7 p.m.
- The all-time series between the Hurricanes and Cavaliers is tied 20-20, with Miami holding a slight 10-9 advantage inside Mark Light Field. The Hurricanes dropped two of three on the road at Davenport Field in the annual matchup between the two teams in 2013.

POWER SURGE...

- Miami is tied for the lead ACC with 13 home runs through its first 22 games of the regular season. Dale Carey leads the team with four homers, Zack Collins has three, and Garrett Kennedy and Tyler Palmer have two each.
- The offense already has **three multi-homerun games** this season after recording **just two in all of 2013**: games one and two against **Florida** (Feb. 21 & 22) and game one against **Georgia Tech** (March 14). **Miami is 3.0** in 2014 when hitting **more than one home run**.
- Miami did not record its 13th home run in 2013 until an 11-7 win over Georgia Tech on May 17 - the team's 55th game of the season.
 The Hurricanes hit just 14 home runs collectively last season.
- The Hurricane offense exploded for six home runs in its series with Florida (Feb. 21-23), the most for a Miami team in a single series since an April 2010 weekend set at Virginia Tech.

THE 1.400 CLUB...

- Head coach Jim Morris became just the eighth coach in the history of Division I baseball to accumulate 1,400 wins when Miami beat Boston College 5-2 on March 8.
- Morris is just one win away from 900 with the Hurricanes entering the team's series with Virginia after Miami beat FGCU Wed., March 19 for his 899th win.
- Morris ranks fourth among active Division I coaches in career victories (1,402) and eighth all-time in the category.

HEATING UP...

- After struggling through the first month of the season, sophomore slugger David Thompson has turned it up a notch. Thompson is hitting at a .424 clip over his past 10 games with two doubles, one triple and six RBI. He has recorded a .525 on-base percentage over that span.
- Over his last two starts, redshirt sophomore Andrew Suarez has allowed two earned runs in 16.0 innings of work (1.12 ERA). He went 9.0 innings against Georgia Tech but earned a no-decision.
- Senior Dale Carey is 12 for his last 40 (.300) over the last 10 games entering the series with Virginia. He has team-high totals of 12 hits, 12 runs and four doubles over that stretch.
- Freshman Willie Abreu has settled into a groove entering the middle of March. The Hialeah, Fla., native, hitting third in the lineup, is batting .340 with 18 hits and 12 runs scored in the last 15 games.

MIAMI IN THE POLLS

National Rankings

- Baseball America: #25
- Collegiate Baseball Newspaper: NR
- Perfect Game: NR

2014

1959

Game 1

Game 5

Game 5

Game 5

USA Today Coaches Poll: NR

NCAA PERFECT GAMES

Division I (since 1957)

Javi Salas (Miami)

2017	Juvi Julus (ivilalili)
2011	Will Roberts (Virginia)
2003	Greg Prenger (Ohio State)
2002	Eric Brandon (Auburn)
2000	Chad Blackwell (lowa)
1997	John Stewart (West. Mich.)
1996	Chris McConnell (St. Francis)
1991	Jason Johnson (Auburn)
1987	Mark Bowlan (Memphis)
1987	Kevin Sheary (Miami)
1980	Cliff Faust (Nebraska)
1980	Joe Housey (New Orleans)
1973	Joe McIntosh (Wash. State)
1972	Jim Jacobsen (Okla. State)
1971	Bill Balfoort (Buffalo)
1971	Larry Angell (Wash. State)
1968	Rick Austin (Wash. State)
1967	Bruce Baudier (LSU)
1967	Larry Gonsalves (Fresno St)
1965	Bob Schauenberg (lowa)
1965	George Dugan (Murray St.)
1963	Don Woeltjen (Georgia)

HOME RUN TRACKER

Tyler Palmer (solo, Maine)

Dale Carey (solo, Florida)

Willie Abreu (solo, Florida)

Garrett Kennedy (solo, Florida)

Dick Reitz (Maryland)

Game 6	Garrett Kennedy (solo, Florida)
Game 6	Zack Collins (3-R, Florida)
Game 7	Dale Carey (solo, Florida)
Game 10	Zack Collins (2-R, FSU)
Game 11	Brad Fieger (2-R, Villanova)
Game 12	Dale Carey (solo, Villanova)
Game 18	Dale Carey (solo, GTech)
Game 18	Tyler Palmer (2-R, GTech)
Game 21	Zack Collins (solo, UCF)

GAMEWINNING HITS / RBI

2/14	David Thompson (BB)
2/16	N/A (error by pitcher)
2/21	Willie Abreu (HR)
2 22	Zack Collins (HR)
2/28	N/A (error by shortstop)
3/4	David Thompson (1B)
3/5	Brad Fieger (1B)
3/7	Brandon Lopez (3B)
3/8	Brandon Lopez (f-choice
3/9	Alex Hernandez (<i>E-4</i>)
3/14	Tyler Palmer (1B)
3/19	Willie Abreu (1B)

ON THE AIRWAVES

WQAM 560				
3/22	Virginia*	7 p.m.		
3/24	Virginia*	7 p.m.		
4/11	Pittsburgh*	7 p.m.		
4/13	Pittsburgh*	1 p.m.		
4/19	Notre Dame*	7 p.m.		
4/20	Notre Dame*	7 p.m.		
4/21	Notre Dame*	7 p.m.		
5/15	UNC*	7:30 p.m.		
5/16	UNC*	7:30 p.m.		
5/17	UNC*	Noon		

WVUM 90.5 FM | WVUM.org

Carries every Miami baseball game (H&A)

WHERE TO WATCH

3/22 3/23 3/24 3/28 3/29	Virginia* Virginia* Virginia* @NC State* @NC State*	ESPN3 ESPN3 ESPNU ESPN3 RSN
3/30	@NC State*	ESPN3
4/4 4/6 4/19	@Va Tech* @Va Tech* Notre Dame*	ESPN3 ESPN3 ESPN3
4/20	Notre Dame*	ESPN3
4/21 4/25 4/26	Notre Dame* @Clemson* @Clemson*	ESPNU CSS/ESPN3 CSS/ESPN3
4/27	@Clemson*	CSS/ESPN3
5/11 5/15 5/16 5/17		RSN ESPN3 ESPN3 ESPNU







WEEKEND NEWS & NOTES

FOUR UP, FOUR DOWN...

- Junior LHP Chris Diaz picked up his fourth straight win to open the 2014 season in a 6-2 victory over Boston College (March 7).
- Diaz, who ranked second in the ACC in ERA in 2013 (1.64), did not pick up his fourth win of the 2013 season until May 3 against St. John's. He finished 2013 with a 7-5 record.
- The Hurricanes have won every single one of Diaz' starts in 2014, including a 10-8 win against Georgia Tech last time out. Miami has not lost a game started by Diaz since the 2013 ACC Tournament in a matchup with NC State (May 24).

FRESHMEN PHENOMS...

- Five freshmen were in head coach Jim Morris' lineup against FGCU on Wednesday: Zack Collins (catcher), Willie Abreu (right field), Brad Zunica (designated hitter), Johnny Ruiz (second base) and Derik Beauprez (starting pitcher).
- The four field players combined for six of Miami's 10 hits in the 5-2 win over FGCU, while Beauprez allowed just one run in his career-first start. Abreu drove in the gamewinning run in the 10th.
- Freshman reliever Bryan Garcia recorded the win with three scoreless innings of relief. He is tied for second in the ACC with five saves this season.

SIMPLY PERFECT...

- Senior RHP Javi Salas twirled just the second perfect game in program history and the 23rd in modern NCAA Division I history (since 1957) in a 17-0 shutout of Villanova on March 4.
- Salas needed just 113 pitches to get through his outing, scattering six strikeouts across his night of perfection. His perfect game was the first for a Miami pitcher since Kevin Sheary accomplished the feat on March 4, 1987.
- Miami's two perfect games are tied with Auburn and lowa for the second-most of any program all-time behind Washington State's three. Salas' perfect game was the first for any Division I pitcher since Will Roberts (Virginia) in 2011.
- Salas, a Coral Gables native and graduate of nearby Christopher Columbus High School, was selected in the 38th round of the 2013 MLB Draft but elected to return for his senior season.

CANES LEGENDS RECOGNIZED...

- Alex Fernandez and Mike Fiore will be among the seven-member Class of 2014 to be inducted into the College Baseball Hall of Fame, the College Baseball Foundation announced.
- They will join Ron Fraser (2006), Skip Bertman (2006) and Neal Heaton (2009) as College Baseball Hall of Fame inductees from the University of Miami in a special celebration that takes place in Lubbock, Texas in June 2014.
- Fernandez was named Freshman of the Year and a first-team All-American in 1989, where he won 15 games with a 2.01 ERA and 177 strikeouts in 147 innings. A four-year UM starter, Fiore set 12 UM career batting marks, including hits (341) and runs (258).

2013 TEAM LEADERS: RETURNERS

OFFENSE

PITCHING

Average: David Thompson (.286) Games Played: Alex Hernandez (62) Games Started: Alex Hernandez (62) At Bats: Alex Hernandez (225) Runs: Alex Hernandez (42) Hits: Alex Hernandez (60) **Doubles:** Alex Hernandez (16) Triples: Dale Carey (2) Home Runs: David Thompson (6)

Runs Batted In: David Thompson (46) Total Bases: David Thompson (84) **SLG Percent.**: David Thompson (.462)

Walks: Garrett Kennedy (27) **OB Percent.:** Garrett Kennedy (.417) Stolen Bases: Dale Carey (12)

ERA: Chris Diaz (1.64) Wins: Bryan Radziewski (9) Losses: Andrew Suarez (6) Appearances: AJ Salcines (28) Games Started: Chris Diaz (16) Complete Games: Bryan Radziewski (2)

Saves: AJ Salcines (2)

Innings Pitched: Chris Diaz (109.2) Hits Allowed: Chris Diaz (101) Runs Allowed: Andrew Suarez (47) Earned Runs Allowed: Andrew Suarez (38)

Walks: Bryan Radziewski (30) Strikeouts: Bryan Radziewski (109) Wild Pitches: C. Diaz/T. Woodrev (4) B/AVG Against: Bryan Radziewski (.175)

THE LAST TIME A HURRICANE...

Led Off Game with HR.... Had Six Hits in a Game... Five Hits... Two Hits in One Inning... Hit Three HR's in a Game... Two HR's... Hit Two HR's in One Inning... Hit Pinch Hit HR... Hit Inside the Park HR... Hit Grand Slam... Hit for the Cycle... Record 10 RBI in One Game... Nine RBI... Eight RBI... Seven RBI...

Zeke DeVoss (4/3/2011 vs. Boston College) Back-to-Back Games with Leadoff HR ... Charlton Jimerson (6/09/2001, 6/11/2001) Mark Sobolewski (3/18/2008 vs. Cornell) Nathan Melendres (4/23/2011 vs. North Carolina) Jason Hagerty (3/7/2008 vs. Boston College) Scott Lawson (6/5/2010 vs. Texas A&M) Peter O'Brien (3/13/12 vs. Illinois State) Kevin Brown (3/16/1999 vs. Ohio State) Cade Kreuter (4/3/2011 vs. Boston College) Paco Figueroa (5/8/2005 vs. Jacksonville) Michael Broad (4/22/2012 vs. Florida) Gaby Sanchez (5/2/2003 vs. Pace) Kevin Brown (5/27/2001 vs. Stetson) Chad Rupp (4/25/1998 vs. FSU) Danny Valencia (4/9/2005 vs. Virginia) Blake Tekotte (4/12/2008 vs. Georgia Tech)

Recorded Back-to-Back CG's... Recorded CG 1-Hit S/O... Recorded a Perfect Game... Recorded a No-Hitter... Struck Out 10 Batters... Recorded Three-Pitch Inning... Recorded Three Pickoffs in a Game... Threw Four Wild Pitches... Hit Four Batters... Balked Twice...

Threw Complete Game Shutout... Bryan Radziewski (4/27/2013 vs. Virginia Tech) David Gil (5/12/2000, 5/27/2000) J.D. Cockroft (5/31/2003 vs. FAU) Kevin Sheary (3/14/1987 vs. Southern Illinois) Alex Fernandez (3/18/1989 vs. Maine) Chris Diaz (5/31/2013 vs. Oklahoma State) Chris Hernandez (6/2/2010 vs. Florida) Brian Walker (3/16/2001 vs. East Carolina) Chris Sheffield (5/5/2011 vs. Jacksonville) Iden Nazario (3/15/2009 vs. Duke) Enrique Garcia (6/8/2008 vs. Arizona)







l 🚺

RHP

2014 MIAMI HURRICANES BASEBALL

PITCHER PROFILES

31 • SAM ABRAMS

RHP

5-9 • 185 • JR • Miami, FL • Killian

- Made season debut against UCF (March 18)
- Provides different look out of bullpen with sidearm delivery
- Saw action in three games in 2013, totaling 1.2 innings
- · Local product, who carried a perfect 4.0 GPA in high school

CAREER STATISTICS

YEAR	ERA	W-L	APP	IP	Н	R	ER	BB	SO	B/AVG
2014	9.00	0-0	1	1.0	0	1	1	0	1	.000
2013					1					.200
2014 2013 2011	3.72	0-0	7	9.2	9	5	4	4	5	.243
CARFFE	8 5 10	0.0	11	12 1	10	8	7	6	8	

CAREER HIGHS

Innings: 3.2, vs. Florida, 3/26/2011

Hits: 2, four times

Runs: 4, vs. Georgia Tech, 3/26/2011

Earned Runs: 4, vs. Georgia Tech, 3/26/2011

Strikeouts: 2, twice Walks: 2, twice

34 • DERIK BEAUPREZ

RHP

6-5 • 233 • FR • Cherry Hills Vill., CO • Cherry Creek

- Made career-first start against FGCU (March 19), throwing 3.0 IP
- Made career debut against Bethune-Cookman (March 11)
- Drafted in 25th round of 2013 MLB Draft by Boston Red Sox
- Ranked No. 128 high school senior nationwide by Perfect Game
- Hit .468 with five home runs and 26 RBI senior season
- Back-to-back first-team All-Colorado from Denver Post (2012-13)

CAREER STATISTICS

YEAR	ERA	W-L	APP	IP	Н	R	ER	BB	SO	B/AVG
2014	1.69	0-0	2	5.1	4	1	1	0	2	.211

CAREER HIGHS

Innings: 3.0, vs. FGCU, 3/19/2014 Hits: 4, vs. FGCU, 3/19/2014 Runs: 1, vs. FGCU, 3/19/2014 Earned Runs: 1, vs. FGCU, 3/19/2014 Strikeouts: 1, twice

Walks: N/A

19 • BRYAN GARCIA

RHP

- 6-1 195 FR Miami, FL Christopher Columbus
- Tied for 2nd in ACC with five saves, including four of 1 + IP
- Threw 3.0 clean innings of relief in win over FGCU (March 19)
 Recorded back-to-back saves against Florida and Boston College
- Notched two-inning save in upset of No. 2 FSU (Feb. 28)
- Named 2013 Class 6A-8A Pitcher of the Year by Miami Herald
- Finished senior season with 8-1 record, 82 strikeouts, 1.23 ERA

CAREER STATISTICS

										B/AVG
2014	1.56	2-1	10	17.1	14	4	3	6	18	.230

CAREER HIGHS

Innings: 3.0, vs. FGCU, 3/19/2014

Runs: 1, four times
Earned Runs: 1, three times
Strikeouts: 3, three times
Walks: 2, vs. Maine, 2/15/2014

14 • DANNY GARCIA

LHP

6-1 • 195 • FR • Miami, FL • Westwood Christian

- Made career-first start versus Villanova (3/5), striking out eight
- · Has served as team's midweek starter through first two months
- Earned first-team All-Dade from *Miami Herald* last two seasons

CARFER STATISTICS

YEAR	ERA	W-L	APP	IP	Н	R	ER	BB	SO	B/AVG
2014	4.01	0-1	6	15.2	16	8	7	7	14	.262

CAREER HIGHS

Innings: 4.2, vs. Stetson, 3/12/2014 Hits: 9, vs. UCF, 3/18/2014 Runs: 3, twice Earned Runs: 3, vs. UCF, 3/18/2014 Strikeouts: 8, vs. Villanova, 3/5/2014

Walks: 2, twice

39 • COOPER HAMMOND RHP

6-2 • 196 • FR • Venice, FL • Venice

- Earned second win of his career in 7-2 victory over Villanova (3/5)
- Tied for second on team with 10 appearances out of bullpen
- Named 2013 Sarasota-Herald Tribune 7A Player of the Year
- Registered 9-0 record with 0.13 ERA in 56 innings as HS senior

CAREER STATISTICS

YEAR	ERA	W-L	APP	IP	Н	R	ER	BB	SO	B/AVG
2014	3.72	2-0	9	9.2	11	7	4	4	11	.282

CAREER HIGHS

Innings: 2.0, vs. Bethune-Cookman, 3/11/2014

Hits: 3, vs. Stetson, 3/12/2014

Runs: 2, twice

Earned Runs: 1, four times

Strikeouts: 3, vs. Georgia Tech, 3/14/2014

Walks: 1, four times

38 • RYAN OTERO

RHP

6-3 • 195 • SO • Coral Gables, FL • Ransom Everglades

- Made season debut against UCF (March 18)
- Redshirt freshman season (2012) and made career debut in 2013

CAREER STATISTICS

YEAR	ERA	W-L	APP	IΡ	Н	R	ER	BB	SO	B/AVG	
2014	0.00	0-0	1	0.1	1	0	0	0	1	.333	
2013	13.50	0-0	4	3.1	4	7	5	5	2	.267	
CAREER	12.27	0-0	5	3.2	5	7	5	5	2		

CAREER HIGHS

Innings: 1.0, three times
Hits: 3, vs. Virginia, 3/29/2013
Runs: 4, vs. Virginia, 3/29/2013
Earned Runs: 3, twice
Strikeouts: 1, three times

Walks: 2, vs. Illinois State, 3/12/2013

16 • AJ SALCINES

LHP

6-0 • 202 • SR • Miami, FL • Christopher Columbus

- Finished among bullpen leaders in several categories in 2013
- Among bullpen arms, finished first in appearances (28), second in wins (three), first in strikeouts (30) and first in innings (29.2)
- Named 2012 Team MVP after dominant sophomore season

CAREER STATISTICS

YEAR	ERA	W-L	APP	IP	Н	R	ER	BB	SO	B/AVG
2014	18.00	0-1	7	4.0	9	9	8	5	7	.429
2013	7.28	3-3	28	29.2	35	27	24	14	30	.292
2012	1.40	3-0	39	38.2	26	10	6	11	44	.193
2011	5.27	1-0	18	27.1	33	18	16	13	27	.306
CARE	ER 4.87	7-4	92	99.2	103	64	54	43	108	

CAREER HIGHS

Innings: 4.0, vs. FGCU, 3/23/2011 Hits: 5, vs. Virginia, 3/30/2013 Runs: 7, vs. Florida State, 3/2/2014 Earned Runs: 6, vs. Florida State, 3/2/2014 Strikeouts: 4, twice Walks: 2, four times

32 • ADAM SARGENT

5-11 • 195 • SR • Miami, Fla. • Palmetto Senior

- Tied for second on team with nine appearances out of bullpen
- Missed first half of 2013 with arm tightness
- Served as one of team's most reliable relievers in 2012
- Allowed just eight runs in 25.2 innings as sophomore, striking out 24 batters and allowing just 13 walks

CAREER STATISTICS

YEAR	ERA	W-L	APP	IP	Н	R	ER	BB	SO	B/AVG
2014	5.68	0-0	9	6.1	11	4	4	5	7	.379
2013	4.50	0-0	4	2.0	2	4	1	4	2	.250
2012	2.81	0-2	27	25.2	28	11	8	13	24	.267
2011	4.40	2-2	29	30.2	25	16	15	15	25	.227

CAREER 3.90 2-4 68 64.2 66 35 28 37

CARFER HIGHS

Innings: 3.0, vs. Appalachian State, 2/24/2011

Hits: 5, vs. Virginia, 4/30/2012 Runs: 4, twice Earned Runs: 4, twice Strikeouts: 3, four times

Walks: 2, twice

52 • DANIEL SAYLES

LHP

6-4 • 212 • Jr. • Wauwatosa, Wisc. • Sacra. City Coll.

- Made career debut with scoreless inning in win over Villanova (3/5)
- Spent two seasons at Sacramento City College
- Named 2012-13 Male Scholar-Athlete of the Year in final season
- Threw 76.1 innings with 49 strikeouts and 3.77 ERA in 2013

CAREER STATISTICS

YEAR	ERA	W-L	APP	IP	Н	R	ER	BB	SO	B/AVG
2014	7.36	0-1	5	3.2	5	4	3	2	3	.385

47 • ENRIQUE SOSA

RHP

LHP

5-10 • 180 • SO • Panama City, Panama

- Made five appearances freshman year in 2013, all out of bullpen
- Allowed five earned runs in 7.0 innings (6.40 ERA)
- Went career-high 2.2 innings against Illinois State (March 12)

CAREER STATISTICS

YEAR	ERA	W-L	APP	ΙP	Н	R	ER	BB	SO	B/AVG
2014	4.76	0-0	3	5.2	4	4	3	6	6	.190
2013	6.43	0-0	5	7.0	8	5	5	6	3	.296
CAREER	5.68	0-0	8	12.2	12	9	8	12	9	

CAREER HIGHS

Innings: 2.2, twice
Hits: 3, vs. Duke, 3/9/2013
Runs: 2, twice
Farned Runs: 2, twice

Strikeouts: 4, vs. Bethune-Cookman, 3/11/2014

Walke: 2 four times

43 • THOMAS WOODREY

6-3 • 205 • SO. • Lighthouse Point, FL • Card. Gibbons

- Leads team with 10 appearances out of bullpen
- Saw action in 19 games with three starts in 2013
- Totaled 40.1 innings, fifth-most of any pitcher on staff
- Ended season with 4-0 record and 3.12 ERA
 Finished with 30 strikeouts compared to just 14 walks

CAREER STATISTICS

CAREER STATISTICS										
YEAR	ERA	W-L	APP	IP	Н	R	ER	BB	SO	B/AVG
2014	5.02	0-0	11	14.1	12	8	8	4	14	.231
2013	3.12	4-0	19	40.1	35	18	14	14	30	.230

CAREER 3.62 4-0 30 54.2 47 26 22 18 44

CAREER HIGHS

CAREER HIGHS
Innings: 8.0, vs. Maine, 3/5/2013
Hits: 7, vs. FAU, 2/20/2013
Hits: 7, vs. FAU, 2/20/2014
Earned Runs: 4, vs. Florida State, 3/1/2014
Strikeouts: 5, vs. FAU, 2/20/2013

Walks: 5, vs. FAU, 2/20/2013









PLAYER PROFILES

HITTER PROFILES

13 • WILLIE ABREU

0F

6-4 • 225 • FR • Hialeah, FL • Mater Academy

- Ranks second on team with 17 runs scored
- Connected on career-first home run, solo blast, against UF (2/21)
- Drafted by Cincinnati Reds in 14th round of 2013 MLB Draft
- Ranked No. 66 high school senior nationwide by Perfect Game
- Earned Miami Herald first-team All-Dade recognition in 2013
- Ranked No. 175 Draft-eligible prosect in 2013 by Perfect Game

CAREER STATISTICS

YEAR	AVG	GP-GS	AB	R	Н	2B	3B	HR	RBI	SB-A
2014	.307	75	17	23	2	0	0	1	9	1-1

CAREER HIGHS

At Bats: 5, vs. Maine, 2/16/2014

Runs: 3, twice

Hits: 3. vs. Florida State, 3/2/2014 **RBI:** 2, vs. Villanova, 3/4/2014 **Walks**: 2, vs. Florida, 2/22/2014 Steals: 1, vs. Villanova, 3/4/2014

Hitting Streak: 5 games

0 • ZACK COLLINS

1B/C

6-3 • 220 • FR • Pembroke Pines, Fla. • Amer Heritage

- Matched career high with three RBI in 17-0 win over Nova (3/4) • Went 2-for-4 with one double and homer in finale with FSU (3/2)
- Became first Hurricane since Yonder Alonso (2006) to record home run as career-first hit - three-run blast against UF (2/22)
- Drafted by Cincinnati Reds in 27th round of 2013 MLB Draft
- Selected to All-Broward first team by Sun-Sentinel final two years
- Named to All-Broward first team by Miami Herald in 2012 & 2013

CAREER STATISTICS

YEAR	AVG	GP-GS	AB	R	Н	2B	3B	HR	RBI	SB-A
2014	.155	GP-GS 20-17	58	7	9	3	0	3	9	0.0

CAREER HIGHS

At Bats: 4, eight Runs: 1, six times Hits: 2, twice RBI: 3, twice

Walks: 2, twice Steals: N/A litting Streak: 2 games

36 • DALE CAREY

0F

6-2 • 207 • SR • Marietta, Ga. • Wheeler

- · Leads the team and ranks fourth in ACC with four home runs Career-best 10-game hitting streak snapped vs. FGCU (March 19)
- Hit two home runs in team's series with Florida (Feb. 21 Feb. 23)
- Rated No. 8 senior in nation by Baseball America prior to 2014
- · Serves as one of team's most veteran players, having made 173
- appearances and 151 starts in three seasons (2011-13)

CAREER STATISTICS

YEAR	AVG	GP-GS	AB	R	Н	2B	3B	HR	RBI	SB-A
2014	.291	22-22	86	21	25	7	1	4	10	6-10
2013	.192	57-49	146	22	28	5	2	1	12	12-17
2012	.271	58-58	214	42	58	11	2	2	20	9-14
2011	.271	22-22 57-49 58-58 58-44	155	30	42	8	0	1	24	5-7
CAREER	.254	195-173	601	115	153	31	5	8	67	32-48

CAREER HIGHS

At Bats: 6, twice Runs: 3, four times

Hits: 3, five times RBI: 3, three times

Walks: 3, vs. Maryland, 3/23/2012 Steals: 2 three times Hitting Streak: 10 games

49 • CARLOS DIAZ

5-10 • 185 • FR • Bayamon, Puerto Rico

- Played at Grandview Preparatory School
- Selected to Rawlings Preseason All-America (Canada/Puerto Rico) Region Team in 2013
- Earned 2012 Perfect Game Underclass All-America honorable mention honors after junior season

CAREER STATISTICS

YEAR	AVG	GP-GS	AB	R	Н	2B	3B	HR	RBI	SB-A
2014	.000	5-0	2	1	0	0	0	0	0	0-0

44 • SEBASTIAN DIAZ

0F

C

6-1 • 170 • FR • Southwest Ranches, FL • University

- · Made diving catch in 8th to preserve Javi Salas' perfect game
- Earned 2012 second-team All-Broward honors from Miami Herald
- Named All-Broward honorable mention by Miami Herald in 2011
- All-Broward honorable mention from Sun-Sentinel in 2011-12

CAREER STATISTICS

YEAR	AVG	GP-GS	AB	R	Н	2B	3B	HR	RBI	SB-A
2014	.000	4-0	4	1	0	0	0	0	0	0-0

41 • RICKY EUSEBIO

0F

5-10 • 175 • SO • Homestead, FL • Gulliver Prep

- Considered among team's best defensive outfielders
- Saw action in 47 games in his first season, including 23 starts
- Finished 2013 with 21 hits in 95 AB's (.221 average) and 14 runs
- Drove in career-high three runs in win over Va Tech on March 22
- Named to first team All-Dade senior season by Miami Herald

CAREER STATISTICS

YEAR	AVG	GP-GS	AB	R	Н	2B	3B	HR	RBI	SB-A
2014	.158	17-5	19	2	3	0	0	0	2	2-2
2013	.221	47-23	95	14	21	3	0	0	8	8-9
CAREE	R .213	64-28	114	16	24	3	0	0	10	10-11

CAREER HIGHS

At Bats: 5, twice Runs: 2, twice Hits: 2, twice

RBI: 3, vs. Virginia Tech, 3/22/2013 Walks: 2, vs. Virginia Tech, 3/22/2013 Steals: 2, vs. North Carolina, 3/17/2013

Hitting Streak: 5 games

27 • BRAD FIEGER

- 6-1 193 SR Naples, FL Naples
- . Serves among ACC's active all-time leaders in hits with 198
- · Also ranks among ACC all-time active leaders in games played (197) and doubles (48)
- Led team with five hits and five RBI in sweep of Nova (3/4-3/5)
- Ranked among team's offensive leaders in 2013, including hits (50, fifth), batting average (.279, fourth), doubles (13, third) and RBI (34, second).

CAREER STATISTICS

UNITER		1110110	u							
YEAR	AVG	GP-GS	AB	R	Н	2B	3B	HR	RBI	SB-A
2014	.238	21-20	80	8	19	7	0	1	16	0-0
2013	.279	56-55	179	14	50	13	0	0	34	2-4
2012	.295	59-59	224	29	66	14	0	4	39	3-4
2011	.280	61-60	225	28	63	14	0	2	29	1-1
CARFFR	280	197-194	708	79	198	48	n	7	118	6-9

CAREER HIGHS

At Bats: 7. twice Runs: 4, vs. FGCU, 4/29/2011 Hits: 4. twice RBI: 5, vs. Illinois State, 3/13/2013 Steals: 1, six times

Hitting Streak: 14 games

7 • ALEX HERNANDEZ

INF

5-8 • 170 • SR • West Palm Beach, FL • PB Central

- · Ranks second with six doubles this season
- Moved back to second base ahead of Florida State series
- Led team with .455 average in series against UF (5-for-11)
- One of two Hurricanes to start all 62 games in 2013
- Ranked as the leader in multiple offensive categories in 2013, including at bats (225), hits (60) & runs (42)

CAREER STATISTICS

YEAR	AVG	GP-GS	AB	R	Н	2B	3B	HR	RBI	SB-A	
2014	.266	22-22	79	9	21	6	0	0	9	1-3	
2013	.267	62-62	225	42	60	16	0	1	31	4-11	

CAREER .266 84-84 304 51 81 22 0 1 40 5-14

CAREER HIGHS

At Bats: 5, seven times Runs: 3, twice

Hits: 3. three times RBI: 3, vs. St. John's, 5/3/2013

Steals: 1. four times Hitting Streak: 9 games

28 • JACOB HEYWARD

OF

6-3 • 201 • FR • McDonough, GA • Eagle's Landing

- Recorded career-first hit in team's win over Villanova (3/4)
- Drafted in the 38th round of the 2013 MLB Draft by Atlanta Ranked No. 196 senior overall (No. 11 in Georgia) by Perfect Game
- . Batted .331 with nine homers and 42 RBI senior year, guiding Eagle's Landing Christian Academy to Class A championship

CAREER STATISTICS

YEAR	AVG	GP-GS	AB	R	Н	2B	3B	HR	RBI	SB-A
2014	111	7.0		4	4	4	0	0		0.0

40 • GARRETT KENNEDY

C

6-1 • 205 • JR • Davie, Fla. • Archbishop McCarthy

- Connected for two home runs in series against Florida (2/21-2/23)
- Will serve as primary catcher, where he impresses defensively
- · Finished with .282 average in 2013 third-best among starters
- 417 on-base percentage and 27 walks ranked second on team. Named to 2013 Louisville Regional All-Tournament Team
- Led team with seven hits in 20 postseason at bats (.350 AVG)

D U 2D 2D UD DDI

CAREER STATISTICS

ILAII	AVU	ui ·uo	AD			20	JD		шы	OD-W
2014	.200	20-18	55	8	11	2	0	2	8	0-0
2013	.282	45-39	124	17	35	4	0	3	16	0-2
2012	.165	40-31	85	6	14	0	0	0	4	0-1
CAREE	R .222	105-88	264	31	60	6	0	5	28	0-3

CAREER HIGHS

1B

At Bats: 5, vs. St. Thomas, 3/28/2012 Runs: 3, twice Hits: 3, vs. Oklahoma State, 5/31/2013 RBI: 3, vs. Oklahoma State, 5/31/2013 Walks: 3, vs. St. John's, 3/5/2013

Hitting Streak: 4 games

10 • JOHN LAWROSKI

INF/OF

5-10 • 180 • SR • Ocala, FL • Trinity Catholic

- · Saw action in 16 games, including two starts, in 2013
- . Serves as one of team's primary pinch-runners
- Made career-first start at Virginia (March 30, 2013)

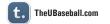
Dual-sport athlete (baseball/football) at Birmingham Southern

CAREER STATISTICS

YEAR	AVG	GP-GS	AB	R	Н	2B	3B	HR	RBI	SB-A
2014	.000	6-0	2	0	0	0	0	0	0	0-0
2013	.000	16-2	12	2	0	0	0	0	0	4-4
CAREER	R .000	22-2	14	2	0	0	0	0	0	4-4









@CANESBASEBALL

LHP

LHP

PLAYER PROFILES

51 • BRANDON LOPEZ

SS

INF

0F

6-1 • 170 • SO • Miramar, FL • American Heritage

- Made spring debut in exhibition against Miami Marlins (2/26)
- Has started past 13 games at shortstop since return
- Tied career high with four RBI in team's series opener with BC
- Registered 10 multi-hit games in 2013 fifth-most on team
- Hit career-first home run at Wake Forest (May 10, 2013)
- Drafted in 34th round of 2012 MLB Draft by Toronto
- · Selected to All-Broward first team by Miami Herald in 2012

CAREER STATISTICS

YEAR	AVG	GP-GS	AB	R	Н	2B	3B	HR	RBI	SB-A
2014	.245	15-15	49	8	12	1	1	0	9	0-1
2013	.243	59-58	181	17	44	1	0	1	15	SB-A 0-1 5-7
CAREER	.243	74-73	230	25	56	2	1	1	24	5-8

CAREER HIGHS

At Bats: 5, vs. St. John's, 5/5/2013

Runs: 2. twice Hits: 3. four times RBI: 4, twice

Walks: 2, vs. Duke, 3/10/2013

Steals: 1. five times litting Streak: 7 games

42 • EDGAR MICHELANGELI

6-2 • 205 • SO • Miami, FL • Florida Christian

- Earned career-first start against Stetson (March 12)
- · Recorded career-first hit in 11-1 win over Maine (2/16) Sat out 2013 season due to NCAA transfer regulations
- Named second-team All-Dade by Miami Herald after junior season
- (2011) and senior season (2012)
- . Hit .413 with six homeruns and 32 RBI as junior

CAREER STATISTICS

YEAR	AVG	GP-GS	AB	R	Н	2B	3B	HR	RBI	SB-A
2014	.250	7-4	20	2	5	3	0	0	4	SB-A 0-0

9 • TYLER PALMER

- 5-11 189 SR Pembroke Pines, FL University
- Knocked in two-RBI single in ninth to clinch win over GT (3/14)
- Connected on career-first triple in win over Villanova (3/5)
- Named team captain prior to 2014 season
- Six-game hitting streak snapped in series finale vs. FSU (3/2)
- Saw action in 48 games in 2013, including starts in 36 games
- Named to 2013 Louisville Regional All-Tournament Team

CAREER STATISTICS

YEAK	AVG	GP-GS	AB	К	н	2B	3B	HK	KBI	SR-A	
2014	.294	21-21	76	13	22	3	1	2	14	7-9	
2013	.268	48-36	142	24	38	4	0	0	6	11-15	
2012	.250	21-21 48-36 46-44	152	30	38	8	0	4	20	10-13	
CAREER	.265	115-101	370	67	98	15	1	6	40	28-37	

CAREER HIGHS

At Bats: 6, vs North Carolina, 4/17/2012

Hits: 3, four times

RBI: 4, vs. Georgia Tech, 3/14/2014 Walks: 3, vs. Boston College, 3/10/2012

Steals: 2, three times litting Streak: 7 games

2 • LAZ RIVERA

6-0 • 180 • FR • Miami, FL • Christopher Columbus

- Named to 2013 All-Dade second team by Miami Herald . Hit .373 with one home run, 13 RBI and 10 steals senior year
- Selected to compete for 6A-8A at 2013 All-Dade All-Star Game

• Earned 2012 All-Dade honorable mention from Miami Herald

ARFER STATISTICS

OMILL			•							
YEAR	AVG	GP-GS	AB	R	Н	2B	3B	HR	RBI	SB-A
2014	.200	4-2	5	1	1	0	0	0	1	1-1

4 • JOHNNY RUIZ

INF

5-11 • 195 • FR • Coral Gables, FL • Westminster Chr.

- Scored two runs in team's 17-0 win over Villanova (3/4)
- Named 2013 4A-2A Player of the Year by Miami Herald
- Earned 2013 first-team All-Dade recognition from Miami Herald
- Hit .564 with five home runs and 40 RBI during senior season
- Selected first-team All-Dade as junior by Miami Herald, hitting .505 with five home runs and 21 RBI

CAREER STATISTICS

YEAR	AVG	GP-GS	AB	R	Н	2B	3B	HR	RBI	SB-A
2014	.222	13-7	18	5	4	0	0	0	4	1-2

CARFER HIGHS

At Bats: 3, vs. UCF, 3/18/2014 Runs: 2, vs. Villanova, 3/4/2014 Hits: 2, vs. FGCU, 3/19/2014 RBI: N/A

Walks: 2, vs. Maine, 2/14/2014 Steals: 1, vs. Florida, 2/21/2014 Hitting Streak: 2 games

8 • DAVID THOMPSON

3B

1B

3/14

GT ND 4.2 9 5 4 4 4 99

6-2 • 207 • SO • Miami, FL • Westminster Christian

- Tied for team lead with .328 batting average
- Hitting an impressive .579 in conference play this season
- Earned Freshman All-America honors from Perfect Game in 2013
- Led team in several offensive categories, including home runs (six), RBI (46), total bases (84) and multi-RBI games (14)
- Was the first three-time Miami Herald Athlete of the Year winner
- State home run leader for single season (19) and career (55)

CAREER STATISTICS

YEAR	AVG	GP-GS	AB	R	Н	2B	3B	HR	RBI	SB-A
2014	.328	19-19	64	10	21	5	1	0	10	0-1
2013	.286	52-51	182	22	52	14	0	6	46	3-5
CAREE	R .298	71-70	246	32	73	19	1	6	56	3-6

CAREER HIGHS

At Bats: 5. five times Runs: 3, vs. Georgia Tech, 5/17/2013

Hits: 3, vs. Georgia Tech, 3/14/2014 RBI: 5, vs. Georgia Tech, 5/17/2013 Walks: 2, three times

Steals: 1, three times Hitting Streak: 9 games

24 • BRAD ZUNICA

6-6 • 254 • FR • Brandeneton, FL • Lakewood Ranch

- Career-first start against FSU (3/2): went 2-for-4, 2B and 2 RBI
- Skipped senior year of high school to enroll full year early
- Named 2013 Bradenton Herald All-Area Player of the Year
- Batted .468 with eight home runs, 29 RBI and 27 runs in 2013
- · Finished year 4-4 as pitcher with 2.60 ERA and 44 strikeouts

CAREER STATISTICS

YEAR	AVG	GP-GS	AB	R	Н	2B	3B	HR	RBI	SB-A
2014	.211	9-4	19	3	4	1	0	0	2	0.0

CAREER HIGHS

At Bats: 4, three times Runs: 1, three times Hits: 2, vs. Florida State, 3/2/2014 RBI: 2, vs. Florida State, 3/2/2014 Walks: 1, vs. Villanova, 3/4/2014 Steals: N/A

Hitting Streak: N/A

PITCHER PROFILES START-BY-START

18 • CHRIS DIAZ

OPP. W-L н R ER BB SO NP W 2/14 Maine 5.0 6 7 94 1 1 3 W 7.0 8 3 0 3 99 2/21 Florida 3 FSII W 2 6 qq 2128 7.0 **4** 1 N 317 BC W 7.1 5 2 2 1 7 100

BRYAN RADZIEWSKI LHP

DATE	OPP.	W-L	ΙP	Н	R	ER	BB	SO	NP	
2/15	Maine	L	5.0	4	2	1	2	10	86	
2/22	Florida	ND	5.2	6	2	2	2	6	92	
3/1	FSU	L	4.1	3	5	5	5	5	103	
3/8	BC	W	7.0	3	2	0	3	8	114	
3/15	GT	ND	5.0	7	6	4	4	3	95	

30 • ANDREW SUAREZ

OPP. W-L ΙP H R BB SO NP 2/16 Maine W 5.0 4 2 1 0 10 87 2/23 Florida L 7.0 11 6 4 5 100 1 3/2 FSU ND 5.0 7 6 6 3 5 103 3/9 BC W 7.0 4 1 Λ 2 3 107 3/15 GT ND 9.0 4 2 2 2 7 109

22 • JAVI SALAS RHP

DATE	OPP.	W-L	ΙP	Н	R	ER	ВВ	SO	NP
2/19	FAU	L	6.0	6	3	3	0	7	81
3/4	NOVA	W	9.0	0	0	0	0	6	113
3/11	B-CU	L	1.0	6	6	5	1	0	35

14 • DANNY GARCIA

LHP

DATE	OPP.	W-L	IP	Н	R	ER	BB	SO	NP
3/5	NOVA	ND	4.0	2	2	2	2	8	66
3/12	STET	ND	4.2	4	3	2	2	1	67
2/10	HCE	- 1	4.0	ο	2	2	1	2	nn







IJ

STARTING PITCHER PROFILES



Sophomore (2013)...

Ranked among ACC leaders in several statistical categories after dominant campaign...Selected semifinalist for inaugural Gregg Olson Award honoring college baseball's breakout player... Earned 2013 All-ABCA second team recognition...Named Opening Day starter prior to team's series with Rutgers... Ended regular season ranked second in conference in ERA and innings pitched... Finished year with lowest ERA (1.64) and most innings (109.2) of any pitcher on staff... Delivered 14 quality starts (at least six innings, three earned runs or less) in 16 chances, including nine straight to end season...Held hitters to .250 average with 78 strikeouts, allowing just 20 earned runs... Allowed just two earned runs over six starts (44.1 innings) from April 5 through May 10, combining for 0.41 ERA...Recorded career-first double-digit strikeout game (10) in 7-0 win over Oklahoma State (May 31) at Louisville Regional.

Freshman (2012)...

Served as one of team's key arms out of bullpen in first year as a Hurricane, registering 23 appearances...Made two starts on year, finishing with 4.18 ERA and 2-1 record...Struck out 20 batters in 32.1 innings of work while walking 13 batters...Allowed only four extra-base hits (all doubles) all season... Registered then-career best six-inning scoreless streak stretching across six appearances from March 30 to April 18...Went three innings in first career start against Florida Atlantic, striking out two bat- ters in three scoreless frames...


CAREER HIGHS

Innings: 8.0, four times
Hits Allowed: 11, vs. Duke, 3/8/2013
Runs Allowed: 6, vs. Virginia, 3/29/2013
Earned Runs Allowed: 5, vs. Virginia, 3/29/2013
Strikeouts: 10, vs. Oklahoma State, 5/31/2013

Walks: 5, vs. Oklahoma State, 5/31/2013

CAREER STATISTICS

YEAR	ERA	W-L	APP	IP	Н	R	ER	BB	SO	B/AVG
2014	2.90	4-0	5	31.0	32	12	10	10	27	.271
2013	1.64	7-5	16	109.2	101	29	20	27	78	.250
2012	4.18	2-1	23	32.1	35	17	15	13	20	.287
CAREER	2.19	13-6	44	173.0	168	58	45	50	125	



Redshirt Sophomore (2013)...

Recovered from 2012 season-ending shoulder surgery to deliver one of most dominant campaigns nationwide...Became program's first All-American since 2010, earning second-team Louisville Slugger honors (Collegiate Baseball)... Recognized as All-ACC first-team selection...Named to 2013 Golden Spikes Award Midseason Watch List by USA Baseball...Captured one of four nods on ABCA All-Atlantic Region first team...Earned third-team Rawlings All-America honors...Finished with a 9-3 record and 1.78 ERA in 14 starts...Struck out career-high 109 batters in 91.0 innings... Marked return to weekend rotation with complete game shutout of Virginia Tech (March 23), striking out career-best 16 batters - three shy of conference single-game record...

Sophomore (2012)...

Recorded five starts before missing rest of year to season-ending surgery... Finished with 2-0 record and 3.08 ERA in limited action...Struck out 21 batters in 26.1 innings of work...

Freshman (2011)...

Named to the 2011 Baseball America Freshman All-America Second Team... Finished the 2011 campaign with a team-leading nine wins, amassing a 9-2 record with a team third-lowest 3.35 earned run average... The Florida Christian School product started a team-high matching 16 games for the Hurricanes, and was the first freshman in over 20 years to start a season-opener on the hill.

CAREER HIGHS

Innings: 9.0, twice
Hits Allowed: 9, twice
Runs Allowed: 8, vs. Florida, 3/4/2011
Earned Runs Allowed: 5, twice
Strikeouts: 16, vs. Virginia Tech, 3/23/2013
Walks: 6, vs. North Carolina, 5/26/2011

CAREER STATISTICS

OVIILLII	<u> </u>	1100								
YEAR										B/AVG
2014	3.67	1-2	5	27.0	23	17	11	16	32	.235
2013	1.78	9-3	15	91.0	53	24	18	30	109	.175
2012	3.08	2-0	5	26.1	24	10	9	14	21	.250
2012 2011	3.35	9-2	16	91.1	87	48	34	37	92	.252
CAREER	2.65	21-7	41	235.2	187	99	72	97	254	









STARTING PITCHER PROFILES



Sophomore (2013)...

Recovered from shoulder surgery and made 15 starts as member of weekend rotation...Finished with 3-5 record and 3.95 ERA...Threw 86.2 innings, third-most of any pitcher on staff...Struck out 57 batters and issued 19 walks... Went 5.0 shutout innings in first career start against Rutgers (Feb. 17)... Allowed one earned run in 7.0 innings in 5-3 win over Duke (March 10)... Struck out career-high seven in 6.2 innings at North Carolina (March 17)... Named ACC Pitcher of the Week for complete-game shutout of Clemson (April 22)...Matched career high with seven strikeouts in 8.0 innings against Boston College (April 28)...Yielded one earned in 6.2 innings in 6-4 win over St. John's (May 5)...Totaled 12.0 innings in two postseason starts against North Carolina (May 23) and Oklahoma State (June 2) with eight strikeouts and one walk.

Freshman (2012)...

Missed nearly entire season rehabbing from surgery...Started and pitched thre impressive innings against the Miami Marlins in the team's stadium-opening exhibition at Marlins Park...

High School/Prep...

Played at Christopher Columbus High School under head coach Joe Weber...
Played club league for the Florida Legends and coaches Angel Herrera and
Carlos Marts... As a senior, helped Columbus to an 18-7 record... Tossed 34
complete innings, striking out 58 and collecting an ERA of 1.65 and a record of
5-3 on the campaign...

CAREER HIGHS

Innings: 9.0, twice
Hits Allowed: 11, twice

Runs Allowed: 7, vs. North Carolina, 5/23/2013

Earned Runs Allowed: 7, vs. North Carolina, 5/23/2013

Strikeouts: 10, vs. Maine, 2/16/2014 **Walks:** 5, vs. Wake Forest, 5/12/2013

•	A 4	п	FF	n	S.	ГΛ	TI	CT	ГΙ	CC

OWILLE										
YEAR	ERA	W-L	APP	IP	Н	R	ER	BB	SO	B/AVG
2014	3.55	2-1	5	33.0	30	17	13	8	30	.233
2013	3.95	3-6	15	86.2	94	47	38	19	57	.282
2012	19.29	0-0	3	2.1	6	5	5	1	1	.462
CAREER	4 E0	4.7	າາ	122.0	120	co	EC	20	00	
CAREER	4.08	4-7	23	122.0	130	09	96	28	ŏδ	



Junior (2013)...

Drafted by Minnesota Twins in 38th round of 2013 Major League Baseball First-Year Player Draft (No. 1130 overall)...Named team captain...Opened season in weekend rotation before shifting to bullpen late in year...Made 11 starts in 17 total appearances, finishing season with 5-5 record and 3.18 ERA... Delivered three straight quality starts (six innings or more, three earned runs or less) to open season...Threw six shutout innings in season debut against Rutgers (Feb. 16)...Yielded just one earned run in six innings at Florida (March 2)...Twirled career-first complete game against Stetson (April 10), scattering seven hits...

Sophomore (2012)...

Served as the team's fourth starter for the final four midweek match-ups of the regular season...Made 19 appearances on the year, including five starts...Tied for second on the team with six wins, finishing with a 6-3 record...Recorded a 3.21 ERA in 47.2 innings pitched, allowing 17 earned runs...Ranked fourth on the team with 48 strikeouts..Registered the only double-digit strikeout performance of the year for Miami

Freshman (2011)...

Saw action in 21 games out of the bullpen as a freshman for the Hurricanes... Picked up a 0.2 record on the year with an ERA of 5.59... Combined for one shutout... Tossed 29 complete innings, allowing 22 runs (18 earned)...

CAREER HIGHS

Innings: 9.0, vs. Stetson, 4/10/2013 Hits Allowed: 8, twice

Runs Allowed: 7, vs. North Carolina, 3/16/2013

Earned Runs Allowed: 7, vs. North Carolina, 3/16/2013

Strikeouts: 10, vs. FAU, 4/24/2012 **Walks:** 3, twice

CAREER STATISTICS

YEAR	ERA	W-L	APP	IP	Н	R	ER	BB	SO	B/AVG
2014	4.43	1-3	5	20.1	17	11	10	4	17	.227
2013	3.18	5-5	17	70.2	68	36	25	19	44	.256
2012	3.21	6-3	19	47.2	48	26	17	16	48	.261
2011	5.59	0-2	21	29.0	31	22	18	8	13	.279
CAREER	3.78	12-13	63	167.2	164	95	70	47	122	
OMILEEII	0.70	12 10	00	107.2	101	00	, 0	.,	122	









2014 Miami Hurricanes BaseballOverall Statistics for Miami Hurricanes (as of Mar 19, 2014)

(All games Sorted by Batting avg)



Record: 12-10 Home: 9-5 Away: 2-5 Neutral: 1-0 ACC: 4-2

Player	avg	gp-gs	ab	r	h	2b	3b	hr	rbi	tb	slg%	bb	hp	so 9	gdp	ob%	sf	sh	sb-att	ро	а	е	fld%
David Thompson	.328	19-19	64	10	21	5	1	0	10	28	.438	8	1	9	1	.405	1	3	0-1	125	21	5	.967
Willie Abreu	.307	22-20	75	17	23	2	0	1	9	28	.373	10	0	16	0	.384	1	0	1-1	21	1	1	.957
Dale Carey	.291	22-22	86	21	25	7	1	4	10	46	.535	9	3	14	0	.378	0	3	6-10	37	0	0	1.000
Tyler Palmer	.289	21-21	76	13	22	3	1	2	14	33	.434	8	2	7	0	.372	0	7	7-9	34	2	1	.973
Alex Hernandez	.266	22-22	79	9	21	6	0	0	9	27	.342	6	2	11	0	.330	1	0	1-3	42	73	1	.991
Brandon Lopez	.245	15-15	49	8	12	1	1	0	9	15	.306	4	0	8	2	.302	0	2	0-1	16	44	6	.909
Brad Fieger	.238	21-20	80	8	19	7	0	1	16	29	.363	2	0	3	2	.256	0	0	0-0	56	22	3	.963
Johnny Ruiz	.222	13-7	18	5	4	0	0	0	0	4	.222	9	0	5	0	.481	0	4	1-2	2	19	3	.875
Garrett Kennedy	.200	20-18	55	8	11	2	0	2	8	19	.345	7	3	10	0	.323	0	0	0-0	151	13	3	.982
Ricky Eusebio	.158	17-5	19	2	3	0	0	0	2	3	.158	1	0	5	0	.200	0	1	2-2	8	0	0	1.000
Zack Collins	.155	20-17	58	7	9	3	0	3	9	21	.362	10	2	20	1	.300	0	0	0-0	64	7	1	.986
	1																						
Edgar Michelangeli	.250	7-4	20	2	5	3	0	0	4	8	.400	1	0	3	1	.286	0	0	0-0	1	10	3	.786
Brad Zunica	.211	9-4	19	3	4	1	0	0	2	5	.263	1	0	6	2	.250	0	0	0-0	0	0	0	.000
Laz Rivera	.200	5-2	5	1	1	0	0	0	1	1	.200	1	1	2	0	.429	0	0	1-1	2	5	2	.778
Jacob Heyward	.111	7-2	9	1	1	1	0	0	0	2	.222	2	0	4	0	.273	0	0	0-0	1	0	0	1.000
Sebastian Diaz	.000	4-0	4	1	0	0	0	0	0	0	.000	1	0	3	0	.200	0	0	0-0	1	0	0	1.000
Carlos Diaz	.000	5-0	2	1	0	0	0	0	0	0	.000	0	1	0	0	.333	0	0	0-0	12	1	0	1.000
John Lawroski	.000	6-0	2	0	0	0	0	0	0	0	.000	0	0	2	0	.000	0	0	0-0	0	0	1	.000
Totals	.251	22	720	117	181	41	4	13	103	269	.374	80	15	128	9	.337	3	20	19-30	586	259	36	.959
Opponents	.255	22	745	107	190	39	4	3	99	246	.330	77	17	192	14	.335	8	17	17-26	573	221	30	.964

LOB - Team (148), Opp (171). DPs turned - Team (16), Opp (10). IBB - Team (4), Abreu, W. 2, Thompson, D. 1, Collins, Z. 1, Opp (4). Picked off - Palmer, T. 2, Fieger, B. 2, Carey, D. 2, Hernandez, A 1, Thompson, D. 1.

(All games Sorted by Earned run avg)

Player	era	w-l	арр д	s	сg	sho	sv	ip	h	r	er	bb	so	2b	3b	hr l	b/avg	wp	hp	bk s	sfa s	sha
Ryan Otero	0.00	0-0	1	0	0	0/0	0	0.1	1	0	0	0	1	0	0	0	.333	0	0	0	0	0
Bryan Garcia	1.56	2-1	10	0	0	0/0	5	17.1	14	4	3	6	18	2	0	0	.230	2	1	0	1	2
Derik Beauprez	1.69	0-0	2	1	0	0/0	0	5.1	4	1	1	0	2	2	0	0	.211	0	0	0	0	0
Chris Diaz	2.90	4-0	5	5	0	0/0	0	31.0	32	12	10	10	27	5	0	1	.271	1	2	0	1	3
Cooper Hammond	3.48	2-0	10	0	0	0/0	0	10.1	12	7	4	4	13	2	1	0	.286	0	3	0	0	1
Andrew Suarez	3.55	2-1	5	5	0	0/0	0	33.0	30	17	13	8	30	3	3	0	.233	7	1	0	2	3
Bryan Radziewski	3.67	1-2	5	5	0	0/0	0	27.0	23	17	11	16	32	5	0	0	.235	1	1	0	3	3
Danny Garcia	4.02	0-1	6	3	0	0/0	0	15.2	16	8	7	7	14	2	0	1	.262	1	3	0	1	1
Javi Salas	4.43	1-3	5	3	1	1/0	0	20.1	17	11	10	4	17	4	0	1	.227	1	2	0	0	2
Enrique Sosa	4.76	0-0	3	0	0	0/0	0	5.2	4	4	3	6	6	2	0	0	.190	1	0	0	0	0
Thomas Woodrey	5.02	0-0	11	0	0	0/0	0	14.1	12	8	8	4	14	3	0	0	.231	1	2	0	0	2
Adam Sargent	5.68	0-0	9	0	0	0/0	0	6.1	11	4	4	5	7	5	0	0	.379	0	1	0	0	0
Daniel Sayles	7.36	0-1	5	0	0	0/0	0	3.2	5	4	3	2	3	2	0	0	.385	2	0	0	0	0
Sam Abrams	9.00	0-0	1	0	0	0/0	0	1.0	0	1	1	0	1	0	0	0	.000	0	1	0	0	0
AJ Salcines	18.00	0-1	7	0	0	0/0	1	4.0	9	9	8	5	7	2	0	0	.429	0	0	0	0	0
Totals	3.96	12-10	22 2	22	1	1/0	6	195.1	190	107	86	77	192	39	4	3	.255	17	17	0	8	17
Opponents	4.57	10-12	22 2	22	0	0/0	4	191.0	181	117	97	80	128	41	4	13	.251	14	15	3	3	20

PB - Team (1), Kennedy, G. 1, Opp (10). Pickoffs - Team (6), Radziewski 3, Hammond, C. 1, Woodrey, T. 1, Diaz, C. 1, Opp (8). SBA/ATT - Kennedy, G. (10-14), Collins, Z. (4-5), Hammond, C. (4-4), Garcia, B. (3-4), Salas, J. (0-3), Diaz, C. (1-3), Suarez, A. (3-3), Radziewski (2-3), Woodrey, T. (1-2), Diaz, Ca. (2-2), Sosa, E. (1-2), Sargent, A. (1-1), Otero, R. (1-1).









2014 Miami Hurricanes Baseball

Conference statistics for Miami Hurricanes (as of Mar 15, 2014)



(ACC games only Sorted by Batting avg)

Record: 4-2 Home: 3-0 Away: 1-2 ACC: 4-2

Player	avg	gp-gs	ab	r	h	2b	3b	hr	rbi	tb	slg%	bb	hp	so g	jdp	ob%	sf	sh	sb-att	ро	а	e	fld%
David Thompson	.579	6-6	19	5	11	0	1	0	3	13	.684	4	1	2	1	.667	0	2	0-1	68	4	0	1.000
Willie Abreu	.350	6-6	20	4	7	1	0	0	3	8	.400	5	0	5	0	.462	1	0	0-0	9	0	1	.900
Dale Carey	.333	6-6	24	8	8	3	1	1	4	16	.667	1	1	5	0	.385	0	1	2-3	10	0	0	1.000
Edgar Michelangeli	.250	3-3	12	1	3	1	0	0	3	4	.333	1	0	1	1	.308	0	0	0-0	1	4	3	.625
Brandon Lopez	.238	6-6	21	3	5	0	1	0	7	7	.333	2	0	4	1	.304	0	1	0-0	5	25	2	.938
Alex Hernandez	.208	6-6	24	4	5	1	0	0	1	6	.250	2	0	3	0	.269	0	0	0-1	10	25	0	1.000
Tyler Palmer	.190	6-6	21	2	4	0	0	1	4	7	.333	3	1	3	0	.320	0	2	2-2	5	1	0	1.000
Garrett Kennedy	.133	6-5	15	3	2	1	0	0	2	3	.200	4	1	2	0	.350	0	0	0-0	43	6	0	1.000
Brad Fieger	.125	6-6	24	2	3	1	0	0	3	4	.167	1	0	0	1	.160	0	0	0-0	0	6	0	1.000
Zack Collins	.083	4-4	12	2	1	0	0	0	0	1	.083	3	0	8	0	.267	0	0	0-0	4	1	0	1.000
Ricky Eusebio	.000	6-0	1	0	0	0	0	0	0	0	.000	0	0	1	0	.000	0	0	0-0	1	0	0	1.000
Jacob Heyward	.000	1-0	0	0	0	0	0	0	0	0	.000	1	0	0	0	1.000	0	0	0-0	0	0	0	.000
John Lawroski	.000	1-0	0	0	0	0	0	0	0	0	.000	0	0	0	0	.000	0	0	0-0	0	0	0	.000
Totals	.254	6	193	34	49	8	3	2	30	69	.358	27	4	34	4	.356	1	6	4-7	160	81	8	.968
Opponents	.259	6	201	31	52	13	1	1	30	70	.348	25	5	50	5	.346	6	4	5-6	156	76	10	.959

LOB - Team (41), Opp (50). DPs turned - Team (5), Opp (4). IBB - Team (3), Abreu, W. 2, Collins, Z. 1, Opp (1). Picked off - Carey, D. 1, Thompson, D. 1, Palmer, T. 1.

(ACC games only Sorted by Earned run avg)

Player	era	w-l	app gs	cg	sho	sv	ip	h	r	er	bb	so	2b	3b	hr	b/avg	wp	hp	bk s	sfa s	sha
Cooper Hammond	0.00	0-0	1 0	0	0/0	0	1.1	1	0	0	1	3	0	0	0	.200	0	1	0	0	0
Daniel Sayles	0.00	0-0	1 0	0	0/0	0	0.2	1	0	0	1	0	0	0	0	.500	0	0	0	0	0
Andrew Suarez	1.12	1-0	2 2	0	0/0	0	16.0	8	3	2	4	10	1	1	0	.145	1	0	0	2	1
Bryan Garcia	1.50	1-1	4 0	0	0/0	2	6.0	6	2	1	2	8	0	0	0	.273	0	1	0	1	1
Bryan Radziewski	3.00	1-0	2 2	0	0/0	0	12.0	10	8	4	7	11	3	0	0	.233	0	0	0	2	1
Chris Diaz	4.50	1-0	2 2	0	0/0	0	12.0	14	7	6	5	11	2	0	1	.304	1	1	0	1	1
Javi Salas	7.71	0-1	1 0	0	0/0	0	2.1	2	2	2	2	1	1	0	0	.222	1	1	0	0	0
AJ Salcines	18.00	0-0	2 0	0	0/0	0	1.0	2	2	2	0	3	1	0	0	.400	0	0	0	0	0
Adam Sargent	21.60	0-0	4 0	0	0/0	0	1.2	6	4	4	1	3	4	0	0	.545	0	1	0	0	0
Thomas Woodrey	81.00	0-0	2 0	0	0/0	0	0.1	2	3	3	2	0	1	0	0	.667	0	0	0	0	0
Totals	4.05	4-2	6 6	0	0/0	2	53.1	52	31	24	25	50	13	1	1	.259	3	5	0	6	4
Opponents	5.02	2-4	6 6	0	0/0	0	52.0	49	34	29	27	34	8	3	2	.254	5	4	0	1	6

PB - Team (0), Opp (2). Pickoffs - Team (1), Radziewski 1, Opp (3). SBA/ATT - Kennedy, G. (3-4), Collins, Z. (2-2), Suarez, A. (2-2), Diaz, C. (0-1), Woodrey, T. (1-1), Hammond, C. (1-1), Garcia, B. (1-1).













2014 Miami Hurricanes Baseball

Miscellaneous Stats for Miami Hurricanes (as of Mar 21, 2014)





Multiple Hit Games	2	3	4	5+	Total
Dale Carey	7	-	-	-	7
Willie Abreu	6	1	-	-	7
Alex Hernandez	6	1	-	-	7
Tyler Palmer	6	1	-	-	7
David Thompson	4	2	-	-	6
Brad Fieger	3	1	-	-	4
Brandon Lopez	4	-	-	-	4
Zack Collins	2	-	-	-	2
Brad Zunica	1	-	-	-	1
Johnny Ruiz	1	-	-	-	1
TEAM	40	6	0	0	46

Multiple RBI Games	2	3	4	5+	Total
Brad Fieger	4	1	-	-	5
Tyler Palmer	3	-	1	-	4
Brandon Lopez	2	-	1	-	3
Zack Collins	1	2	-	-	3
Alex Hernandez	3	-	-	-	3
Dale Carey	3	-	-	-	3
Brad Zunica	1	-	-	-	1
Willie Abreu	1	-	-	-	1
Edgar Michelangeli	1	-	-	-	1
Garrett Kennedy	1	-	-	-	1
David Thompson	-	1	-	-	1
TEAM	20	4	2	0	26

Hitting Streaks	Longest	Current
Dale Carey	10	-
Tyler Palmer	6	1
Brad Fieger	5	-
Willie Abreu	5	1
David Thompson	5	3
Alex Hernandez	4	1
Edgar Michelangeli	3	3
Brandon Lopez	3	-
Garrett Kennedy	2	2
Johnny Ruiz	2	2
Zack Collins	2	2
Jacob Heyward	1	1
Ricky Eusebio	1	-
Laz Rivera	1	-
Brad Zunica	1	1

Reached Base Streaks	Longest	Current
Willie Abreu	10	1
Dale Carey	10	-
Brad Fieger	8	-
David Thompson	7	3
Zack Collins	7	2
Tyler Palmer	7	1
Brandon Lopez	5	1
Garrett Kennedy	5	2
Alex Hernandez	4	1
Edgar Michelangeli	3	3
Jacob Heyward	3	3
Johnny Ruiz	3	2
Laz Rivera	2	1
Brad Zunica	2	1
Sebastian Diaz	1	1
Ricky Eusebio	1	-
Carlos Diaz	1	1







2013 Virginia Baseball Miami at #5 Virginia Mar 29, 2013 at Charlottesville, Va. (Davenport Field)

Miami 4 (19-10,4-6 ACC)

Virginia 15 (24-2,8-2 ACC)

Player	ab	r	h	rbi	bb	so	ро	а	lob	avg	Pla
Ricky Eusebio If	5	0	0	0	0	2	0	0	0	.238	Bra
Alex Hernandez 2b	4	1	1	1	0	0	2	6	2	.290	Ja
John Lawroski ss	1	0	0	0	0	0	0	0	0	.000	Jo
Chantz Mack rf	4	0	1	0	0	1	2	0	1	.283	Bra
Grant Heyman ph	1	0	0	0	0	0	0	0	0	.185	Ke
Alex San Juan c	4	0	1	0	0	0	5	2	0	.311	Mi
Roger Gonzalez ph	1	0	1	0	0	0	0	0	0	.556	Nic
Brad Fieger 3b	5	0	2	1	0	0	1	4	2	.320	Re
Michael Broad dh	2	1	1	0	1	0	0	0	0	.286	Na
Chris Barr 1b	3	1	1	0	1	1	12	0	5	.292	Bra
Dale Carey cf	2	1	0	0	1	0	1	0	0	.174	Α
Brandon Lopez ss	1	0	0	0	0	0	0	1	0	.235	Ν
Tyler Palmer ph	1	0	0	1	1	1	1	1	0	.179	K
Chris Diaz p	0	0	0	0	0	0	0	1	0	-	
Eric Whaley p	0	0	0	0	0	0	0	0	0	-	То
Frank Grandinette p	0	0	0	0	0	0	0	0	0	-	
Ryan Otero p	0	0	0	0	0	0	0	0	0		
Totals	34	4	8	3	4	5	24	15	10		

Player	ab	r	h	rbi	bb	so	ро	a	lob	avg
Branden Cogswell ss	5	2	2	1	0	1	1	5	1	.392
Jared King 1b	5	1	2	2	0	1	13	0	0	.289
Joe McCarthy rf	4	2	3	2	1	1	2	0	0	.326
Brandon Downes cf	4	2	2	5	0	0	2	0	0	.327
Kenny Towns dh	5	1	0	0	0	1	0	0	2	.239
Mike Papi If	4	3	4	1	1	0	1	0	0	.489
Nick Howard 3b	4	1	1	0	0	1	1	4	1	.342
Reed Gragnani 2b	5	2	2	4	0	0	2	1	0	.262
Nate Irving c	2	1	0	0	1	0	5	0	2	.297
Brandon Waddell p	0	0	0	0	0	0	0	0	0	-
Austin Young p	0	0	0	0	0	0	0	1	0	-
Nathan Kirby p	0	0	0	0	0	0	0	0	0	-
Kyle Crockett p	0	0	0	0	0	0	0	0	0	-
David Rosenberger p	0	0	0	0	0	0	0	0	0	_
Totals	38	15	16	15	3	5	27	11	6	

Ε Miami 3 0 3 0 0 0 0 8 Virginia 0 3 0 1 0 9 0 15 16 2

E - A Hernandez(3); B Fieger(5); C Barr(3); Gragnani, R.(4); Young, A.(1). DP - Miami 2. LOB - Miami 10; Virginia 6. 2B - C Mack(7); B Fieger(9); McCarthy, J.(4); Downes, B.(7); Papi, M. 3(8). 3B - Cogswell, B.(4). HR - Downes, B.(5). HBP - M Broad; Downes, B.; Irving, N.. SH - D Carey(6); T Palmer(6); Howard, N.(2); Irving, N.(7). CS - King, J.(2); Gragnani, R.(3).

Miami	ip	h	r	er	bb	so	ab	bf	era
Chris Diaz	5.1	10	6	5	0	2	23	26	2.38
Eric Whaley	1.2	2	3	3	1	2	7	9	9.77
Frank Grandinette	0.0	1	2	2	1	0	1	2	6.00
Ryan Otero	1.0	3	4	2	1	1	7	8	13.50

Virginia	ip	h	r	er	bb	so	ab	bf	era
Brandon Waddell	3.0	5	4	3	3	1	14	18	3.11
Austin Young	3.2	2	0	0	1	2	12	15	1.06
Nathan Kirby	0.1	0	0	0	0	0	1	1	7.43
Kyle Crockett	1.0	0	0	0	0	2	3	3	1.10
David Rosenberger	1.0	1	0	0	0	0	4	4	1.64

Win - Young, A. (3-0). Loss - C Diaz (3-2). Save - None.

WP - R Otero(1). HBP - by C Diaz (Downes, B.); by Waddell, B. (M Broad); by E Whaley (Irving, N.).

Umpires - HP: Tony Walsh 1B: Darren Spagnardi 3B: Tom Baldinelli

Start: 6 pm Time: 3:44 Attendance: 3299 Weather: 54*, mostly cloudy, N6mph









2013 Virginia Baseball Miami at #5 Virginia Mar 30, 2013 at Charlottesville, Va. (Davenport Field)

Miami 1 (19-11,4-7 ACC)

Virginia 8 (25-2,9-2 ACC)

E

4 1

11

1

Player	ab	r	h	rbi	bb	so	ро	а	lob	avg	Player	ab	r	h	rbi	bb	so	ро	а
Chris Barr 1b	3	0	0	0	0	1	8	0	0	.275	Branden Cogswell ss	5	0	1	1	0	0	2	3
David Thompson ph	1	0	0	0	0	0	1	0	0	.286	Jared King 1b	5	0	1	0	0	1	7	0
Alex Hernandez ss	4	0	0	0	0	2	0	3	0	.279	Joe McCarthy rf	5	0	1	1	0	1	2	0
Chantz Mack rf	3	0	0	0	0	1	2	0	0	.275	Brandon Downes cf	3	0	0	0	1	2	3	0
Alex San Juan dh	3	0	1	0	0	1	0	0	0	.312	Kenny Towns dh	4	2	2	0	0	2	0	0
Roger Gonzalez ph	0	0	0	0	0	0	0	0	0	.556	Mike Papi If	3	2	1	0	1	0	0	0
Brad Fieger 3b	4	0	0	0	0	4	0	1	2	.308	Nick Howard 3b	4	2	1	1	0	0	0	2
Michael Broad If	3	1	1	0	1	1	3	0	0	.288	Reed Gragnani 2b	3	2	2	3	0	0	2	3
Ricky Eusebio cf	3	0	1	0	0	0	2	0	2	.242	Nate Irving c	4	0	2	1	0	1	11	1
Garrett Kennedy c	2	0	1	1	1	1	7	0	0	.263	Scott Silverstein p	0	0	0	0	0	0	0	1
John Lawroski 2b	2	0	0	0	0	1	1	3	0	.000	Whit Mayberry p	0	0	0	0	0	0	0	0
Grant Heyman ph	1	0	0	0	0	0	0	0	2	.179	Kyle Crockett p	0	0	0	0	0	0	0	0
Tyler Palmer 2b	0	0	0	0	0	0	0	1	0	.179	Totals	36	8	11	7	2	7	27	10
Bryan Radziewski p	0	0	0	0	0	0	0	0	0	-									
Eric Nedeljkovic p	0	0	0	0	0	0	0	0	0	-									
AJ Salcines p	0	0	0	0	0	0	0	0	0	-									
Alexander Fernandez p	0	0	0	0	0	0	0	0	0										
Totals	29	1	4	1	2	12	24	8	6										

0 0

0 4 X

0

E - A Hernandez(4); Irving, N.(1). DP - Virginia 1. LOB - Miami 6; Virginia 7. 2B - King, J.(4); Gragnani, R.(5); Irving, N.(5). HBP - C Mack; Gragnani, R.. SH - R Eusebio(6). CS - G Kennedy(1). Reached on CI - R Gonzalez.

0 0 0

0 0 1

0

3 0

Miami	ip	h	r	er	bb	so	ab	bf	era
Bryan Radziewski	6.0	6	4	2	2	5	25	28	0.98
Eric Nedeljkovic	1.0	0	0	0	0	1	3	3	0.00
AJ Salcines	0.1	5	4	4	0	0	6	6	9.98
Alexander Fernandez	0.2	0	0	0	0	1	2	2	9.31

0 1

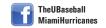
Virginia	ip	h	r	er	bb	so	ab	bf	era
Scott Silverstein	6.2	3	1	1	2	9	22	26	3.20
Whit Mayberry	0.1	0	0	0	0	0	1	1	0.52
Kyle Crockett	2.0	1	0	0	0	3	6	7	0.98

Win - Silverstein (5-0). Loss - Radziewski (3-1). Save - Crockett, K. (2).

WP - A Fernandez(1); Silverstein(2). HBP - by Silverstein (C Mack); by Radziewski (Gragnani, R.). PB - G Kennedy(3). CI - Irving, N..

Umpires - HP: Darren Spagnardi 1B: Tom Baldinelli 3B: Tony Walsh

Start: 1 pm Time: 2:52 Attendance: 4258 Weather: 62*, mostly sunny, WSW 5mph



Miami

Virginia







lob

1 .382

0 .284

.319
 .317

1 .250

0 .480

0 .337

0 .276

0 .308

0 0

avg

2013 Virginia Baseball Miami at #5 Virginia Mar 31, 2013 at Charlottesville, Va. (Davenport Field)

Miami 4 (20-11,5-7 ACC)

Virginia 3 (25-3,9-3 ACC)

Player	ab	r	h	rbi	bb	so	ро	а	lob	avg	Player	ab	r	h	rbi	bb	so	ро	а	lob	avg
Chris Barr 1b	4	1	2	0	0	0	3	0	0	.291	Branden Cogswell ss	4	0	1	0	0	1	1	4	0	.377
Ricky Eusebio cf	3	1	1	0	0	1	3	0	1	.246	Jared King 1b	4	0	0	0	1	2	8	0	0	.273
Chantz Mack rf	2	1	0	0	2	0	7	0	0	.269	Joe McCarthy rf	5	0	1	0	0	0	3	0	4	.313
Brad Fieger 3b	4	0	1	1	0	1	1	0	1	.306	Brandon Downes cf	5	1	2	0	0	1	3	0	2	.321
Michael Broad If	4	1	0	1	0	1	4	0	0	.271	Kenny Towns 3b	4	0	1	0	0	0	1	1	0	.250
Dale Carey cf	0	0	0	0	0	0	0	0	0	.174	Mike Papi If	3	1	1	0	0	1	1	0	3	.472
Grant Heyman dh	3	0	1	1	0	1	0	0	0	.194	Nick Howard p	5	0	0	0	0	1	0	0	2	.318
Roger Gonzalez dh	1	0	0	0	0	0	0	0	0	.500	Reed Gragnani 2b	4	0	2	2	0	0	3	2	1	.286
Alex Hernandez ss	2	0	0	1	1	0	0	0	0	.274	Nate Irving c	2	1	1	0	2	0	7	1	1	.312
Garrett Kennedy c	3	0	0	0	1	1	6	0	1	.244	Austin Young p	0	0	0	0	0	0	0	0	0	-
John Lawroski 2b	2	0	0	0	0	2	2	1	1	.000	Nathan Kirby p	0	0	0	0	0	0	0	1	0	-
Andrew Suarez p	0	0	0	0	0	0	1	0	0	-	Josh Sborz p	0	0	0	0	0	0	0	0	0	-
Thomas Woodrey p	0	0	0	0	0	0	0	1	0	-	Kyle Crockett p	0	0	0	0	0	0	0	0	0	
Eric Nedeljkovic p	0	0	0	0	0	0	0	0	0		Totals	36	3	9	2	3	6	27	9	13	
Totals	28	4	5	4	4	7	27	2	4												

Score by Innings	1	2	3	4	5	6	7	8	9	R	Н	<u>E</u>
Miami	4	0	0	0	0	0	0	0	0	4	5	1
Virginia	0	2	0	0	0	1	0	0	0	3	9	1

E - A Hernandez(5); Towns, K.(3). DP - Virginia 2. LOB - Miami 4; Virginia 13. 2B - G Heyman(1); Gragnani, R.(6). HBP - Towns, K.; Papi, M. 2. SH - R Eusebio(7); J Lawroski(1); Cogswell, B.(4). SF - A Hernandez(1). SB - Papi, M.(1).

Miami	ip	h	r	er	bb	so	ab	bf	era	<u>Virginia</u>	ip	h	r	er	bb	so	ab	bf	era
Andrew Suarez	4.0	5	2	2	2	2	17	21	2.92	Nick Howard	4.1	5	4	4	3	4	16	21	2.43
Thomas Woodrey	3.1	4	1	0	1	1	14	16	2.00	Austin Young	1.2	0	0	0	0	1	4	4	0.96
Eric Nedeljkovic	1.2	0	0	0	0	3	5	6	0.00	Nathan Kirby	1.1	0	0	0	1	0	3	5	6.75
										Josh Sborz	0.2	0	0	0	0	1	2	2	0.93
										Kyle Crockett	1.0	0	0	0	0	1	3	3	0.93

Win - T Woodrey (4-0). Loss - Howard, N. (3-2). Save - Nedeljkovic (6). HBP - by A Suarez (Papi, M.); by A Suarez (Towns, K.); by Nedeljkovic (Papi, M.).

Umpires - HP: Tom Baldinelli 1B: Tony Walsh 3B: Darren Spagnardi

Start: 12 pm Time: 3:17 Attendance: 2760 Weather: Low 50s, cloudy, calm winds







