

# 2016 MIAMI BASEBALL GAME NOTES

Miami Athletic Communications • 5821 San Amaro Drive • Coral Gables, FL 33146 HurricaneSports.com • Twitter & Instagram: @CanesBaseball • Facebook: Facebook.com/TheUBaseball

Home to Four National Championships (1982, 1985, 1999, 2001) and 43 Consecutive NCAA Postseason Appearances

### SERIES INFORMATION

Dates: Saturday, April 9, 2016 - Sunday, April 10, 2016 Game Times: Saturday DH - 1 p.m. & TBD | Sunday - 1 p.m. Site: South Bend, Ind. | Frank Eck Stadium (2,500)

TV: ESPN3 (all three games)

vs ND:

Student Radio: WVUM 90.5 FM | WVUM.org (all games)

In-Game Updates: @CanesBaseball / @MiamiHurricanes Postgame Recap: HurricaneSports.com

Series History: Miami leads, 17-6 Coral Gables: Miami leads, 12-5 South Bend: Miami leads, 4-1 Neutral: Miami leads, 1-0 First Meeting: March 30, 1970 - Miami won, 7-3 Last Meeting: May 23, 2015 - Miami won, 6-5 Streak: Miami, two wins

#2 MIAMI	24-4, 10-2 ACC
2015: Last Game:	50·17, 22·8 ACC (first place, Coastal) April 5, 2016 4·0 win, FGCU
Head Coach: DI Career: at UM:	Jim Morris (Elon, 1973) 1,509-653-4 (35th season) 1,005-409-3 (23rd season)

Friday: SR LHP Thomas Woodrey (3-2, 4.89 ERA) Saturday: SOPH LHP Michael Mediavilla (5-0, 2.75 ERA) Sunday: JR LHP Danny Garcia (4-2, 2.63 ERA)

12-3-0

NOTRE D	AME	16-11, 6-6 ACC
2015: Last Game:	37-23, 17-13 Al April 5, 2016 9-5 win, Michiga	CC (second place, Atlantic) an
Head Coach: DI Career: at ND:	Mik Aoki (David: 373-408-2 (16t) 163-145-1 (sixt)	h season)
Twitter:	@NDBaseball	
Friday: JR F	HP Ryan Smover	(2-3, 3.25 ERA)

Saturday: SOPH LHP Sean Guenther (2-3, 3.68 ERA) Sunday: TBD

### MIAMI ATHLETICS COMMUNICATIONS

Camron Ghorbi (Miami, 2011) c.ghorbi@miami.edu | @CamronGhorbi (305) 284-3230 (office) (786-877-7329 (cell)






- UM is ranked in the top three of every major college baseball poll. The Canes check in at No. 2 in *Baseball America*, USA Today Coaches Poll, *Collegiate Baseball Newspaper*, NCBWA & Perfect Game, and #3 in the D1Baseball top-25 rankings.
- Head coach Jim Morris won his 1,000th game at the University of Miami in a 5-4 walk-off win over Clemson on March 26. With a 4-0 victory over FGCU on April 5, Morris moved past Larry Hays (1,508) into fifth place in all-time wins (1,509).
- Miami's .982 fielding percentage is the fourth-best mark in the country and the best fielding percentage in the ACC.
- Junior closer Bryan Garcia is in a tie for third place in all-time saves (34) at Miami; he leads the ACC with nine saves.
- In a preseason poll of ACC head coaches, the Hurricanes were picked to win the ACC Coastal Division in 2016.
- The Hurricanes made their 24th trip to the College World Series in 2015, finishing 50-17 overall and 22-8 in ACC play.

## **PROJECTED STARTERS**



Game 1: Thomas Woodrey 3-2, 4.89 ERA



Game 2: Michael Mediavilla 5-0, 2.75 ERA



Game 3: Danny Garcia 4-2, 2.63 ERA

					_						
	POTENTIAL STARTING LINEUP										
Pos.	#	Player	AVG	AB	R	H	2B	3B	HR	RBI	SB-SBA
С	0	Zack Collins	.413	80	22	33	3	0	6	31	0-1
1B	17	Christopher Barr	.266	109	18	29	1	2	0	11	7-7
2B	4	Johnny Ruiz	.337	104	17	35	6	0	1	25	2-5
SS	51	Brandon Lopez	.366	82	15	30	8	0	0	13	0-1
3B	16	Edgar Michelangeli	.309	97	16	30	3	1	0	13	1-3
LF	24	Jacob Heyward	.237	93	19	22	5	0	2	14	5-7
CF	9	Carl Chester	.377	106	25	40	8	0	0	13	6-10
RF	13	Willie Abreu	.253	99	21	25	6	0	5	23	2-4
DH	2	Randy Batista	.190	42	7	8	0	0	0	3	1-2
5	-	nunuy Dutiota				Ũ	Ŭ	Ũ	Ŭ	0	• =

### 2016 SCHEDULE (24-4, 10-2 ACC)

DATE	DAY	OPPONENT	TIME / RESULT
eb. 13	Saturday	FanFest & Alumni Game**	W, 17-4
eb. 19	Friday	RUTGERS	W, 4-1
eb. 20	Saturday	RUTGERS	W, 2-0
eb. 21	Sunday	RUTGERS	W, 8-1
eb. 24	Wednesday	ST. THOMAS (FL)	W, 7-6 (10
eb. 26	Friday	#1 FLORIDA	L, O-!
eb. 27	Saturday	#1 FLORIDA	W, 5-3
eb. 28	Sunday	#1 FLORIDA	L, 3-7
Aarch 1	Tuesday	at Miami Marlins (exhibition	_,
Aarch 2	Wednesday	FGCU	W, 6-2
March 4	Friday	MANHATTAN	W, 10-0
March 5	Saturday	MANHATTAN	W, 14-4
March 6	Sunday	MANHATTAN	W, 7-4
March 8	Tuesday	MAINE	W, 6-2
March 9	Wednesday	STETSON	W, 4-2
March 11 March 12	Friday Saturday	at Virginia Tech* at Virginia Tech*	L, 3-14 W, 8-6
March 12 March 13	Saturuay Sunday	at Virginia Tech*	W, 8-0 W, 7-2
March 13 March 16	Sunday Wednesday	at UCF	W, 7-2 W, 5-2
March 18	Friday	LOUISVILLE*	W, 5-2 W, 8-4
March 19	Saturday	LOUISVILLE*	W, 6-3
March 20	Sunday	LOUISVILLE*	L, 3-4
March 23	Wednesday	BETHUNE-COOKMAN	W, 5-4
March 25	Friday	CLEMSON*	W, 9-8
March 26	Saturday	CLEMSON*	W, 5-4
March 27	Sunday	CLEMSON*	W, 10-
Aarch 30	Wednesday	at FAU	postponed
April 1	Friday	NORTH CAROLINA*	W, 10-4
April 2	Saturday	NORTH CAROLINA*	W, 7-3
April 3	Sunday	NORTH CAROLINA*	W, 7-4
April 5	Tuesday	at FGCU	W, 4-0
April 8	Saturday	at Notre Dame* (1)	1:00 p.m
April 9	Saturday	at Notre Dame* (2)	TBI
April 10	Sunday	at Notre Dame*	1:05 p.m
April 13	Wednesday	UCF	6:00 p.m
April 15	Friday	at Duke*	6:00 p.m
April 16	Saturday	at Duke*	1:00 p.m
April 17	Sunday	at Duke*	1:00 p.m
April 20	Wednesday	FAU	6:00 p.m
April 22	Friday	VIRGINIA*	7:00 p.m
April 23	Saturday	VIRGINIA*	7:00 p.m
April 24 April 29	Sunday Friday	VIRGINIA* Florida A&M	1:00 p.m
April 30	Saturday	FLORIDA A&M	7:00 p.m 7:00 p.m
May 1	Sunday	FLORIDA A&M	1:00 p.m
May 4	Wednesday	FAU	7:00 p.m
May 7	Saturday	at Georgia Tech*	7:00 p.m
Aay 8	Sunday	at Georgia Tech*	4:00 p.m
Aay 9	Monday	at Georgia Tech*	7:00 p.m
May 10	Tuesday	BETHUNE-COOKMAN	7:00 p.m
May 13	Friday	PITTSBURGH*	7:00 p.m
May 14	Saturday	PITTSBURGH*	7:00 p.m
May 15	Sunday	PITTSBURGH*	1:00 p.m
May 17	Tuesday	FGCU	7:00 p.m
May 19	Thursday	at Florida State*	6:00 p.m
May 20	Friday	at Florida State*	6:00 p.m
	Saturday	at Florida State*	1:00 p.m

May 24-29 Tues.-Sun. 2016 ACC Championship (Durham, N.C)

Home games in CAPS, played at Mark Light Field in Coral Gables, Fla. \* indicates Atlantic Coast Conference game

\* indicates Atlantic Coast Conference game

## UNIVERSITY INFORMATION

Location	Coral Gables, Fla.
Enrollment	15,629
Founded	1925
Nickname	Hurricanes
Colors	Orange (PMS 1665), Green (PMS 3435) and White
President	Dr. Julio Frenk
Athletics Director	Blake James
Conference	Atlantic Coast Conference
Stadium / Capacity	Alex Rodriguez Park at Mark Light Field / 4,999
Ticket Office Phone	305-284-2263

### **BASEBALL COACHING / SUPPORT STAFF**

Head Coach	Jim Morris
Record at Miami / Seasons	1,005-409-3 (.719) / 22+
Career Division I Record / Seasons	1,509-653-4 (.695) / 34+
Career Coaching Record / Seasons	1,639-692-4 (.700) / 38+
Associate Head Coach / Hitting / Recrui	ting Coor. Gino DiMare (Miami, 1998)
Assistant Coach / Pitching	J.D. Arteaga (Miami, 2002)
Assistant Coach / Catchers	Norberto Lopez (Nova Southeastern, 1999)
Strength & Conditioning Coach	Brian Gabriel (Incarnate Word, 1996)
Athletic Trainer	H.R. Powell (Montclair State, 2013)
Director of Baseball Operations / Camps	s Robert "G.M." McDaniel (FIU, 2003)

## **PROGRAM HISTORY**

First Year of Baseball	1940
All-Time Program Record	2,476-994-18 (.708)
College World Series Appearances / Last	24 / 2015
College World Series Record	48-40 (.545)
NCAA Regional Appearances/ Last	44 / 2015
NCAA Regional Record	122-44 (.735)
NCAA Super Regional Appearances / Last	11 / 2015
NCAA Super Regional Record	16-10 (.615)
Last Postseason Opponent	Florida / 2015
	College World Series (Omaha, Neb.)
Result	Lost, 2-10

### **POSTSEASON HISTORY**

National Championships: 4 (1982, 1985, 1999, 2001)

**College World Series Appearances: 24** (1974, 1978, 1979, 1980, 1981, 1982, 1984, 1985, 1986, 1988, 1989, 1992, 1994, 1995, 1996, 1997, 1998, 1999, 2001, 2003, 2004, 2006, 2008, 2015)

Super Regional Appearances: 11 (1999, 2000, 2001, 2002, 2003, 2004, 2005, 2006, 2008, 2010, 2015)

Super Regional Titles: 7 (1999, 2001, 2003, 2004, 2006, 2008, 2015)

NCAA Regional Appearances: 44 (1971, 1973, 1974, 1975, 1976, 1977, 1978, 1979, 1980, 1981, 1982, 1983, 1984, 1985, 1986, 1987, 1988, 1989, 1990, 1991, 1992, 1993, 1994, 1995, 1996, 1997, 1998, 1999, 2000, 2001, 2002, 2003, 2004, 2005, 2006, 2007, 2008, 2009, 2010, 2011, 2012, 2013, 2014, 2015)

NCAA Regional Titles: 28 (1974, 1978, 1979, 1980, 1981, 1982, 1984, 1985, 1986, 1988, 1989, 1992, 1994, 1995, 1996, 1997, 1998, 1999, 2001, 2002, 2003, 2004, 2005, 2006, 2008, 2010, 2015)



### @CANESBASEBALL

# **325EB3**

## **2016 UNIVERSITY OF MIAMI BASEBALL ROSTER**

No.	Name	Pos.	B/T	HT.	WT.	Year	Hometown / High School / Previous School
0	Zack Collins	С	L/R	6-3	220	Jr.	Pembroke Pines, Fla. / American Heritage
2	Randy Batista	INF	S/R	6-0	185	Jr.	Kissimmee, Fla. / Gateway / Indian River St.
4	Johnny Ruiz	INF	L/R	5-11	195	Jr.	Coral Gables, Fla. / Westminster Christian
9	Carl Chester	OF	R/R	6-0	200	Soph.	Longwood, Fla. / Lake Brantley
10	Romy Gonzalez	INF	R/R	6-2	200	Fr.	Miami, Fla. / American Senior
13	Willie Abreu	OF	L/L	6-4	225	Jr.	Hialeah, Fla. / Mater Academy
14	Danny Garcia	LHP	L/L	6-1	195	Jr.	Miami, Fla. / Westwood Christian
16	Edgar Michelangeli	INF	R/R	6-1	210	R-Jr.	Miami, Fla. / Florida Christian
17	Christopher Barr	1B	L/L	6-1	200	R-Jr.	Royal Palm Beach, Fla. / Royal Palm Beach
18	Michael Mediavilla	LHP	L/L	6-5	225	Soph.	Hialeah, Fla. / Mater Academy
19	Bryan Garcia	RHP	R/R	6-1	205	Jr.	Miami, Fla. / Christopher Columbus
21	Isaiah Musa	RHP	R/R	6-0	170	Fr.	Miami, Fla. / Westminster Christian
24	Jacob Heyward	OF	R/R	6-3	210	Jr.	McDonough, Ga. / Eagle's Landing Christian
27	Daniel Epstein	LHP	L/L	6-0	160	R-Fr.	Weston, Fla. / University School
31	Barry Buchowski	OF	R/R	6-3	215	Jr.	Moorestown, N.J. / St. Augustine / Indian River St.
35	Devin Meyer	RHP	L/R	6-3	190	R-Fr.	Coral Springs, Fla. / Coral Springs Christian
36	Ryan Alvarez	OF	L/R	6-1	185	Fr.	Miami, Fla. / Christopher Columbus
37	Keven Pimentel	RHP	R/R	6-3	225	R-Fr.	Huntington Station, N.Y. / Montverde Academy
39	Cooper Hammond	RHP	R/R	6-3	205	Jr.	Venice, Fla. / Venice Senior
40	Joe Gomez	С	S/R	6-0	190	Jr.	Wellington, Fla. / King / Indian River St.
41	Alex MacDonagh	С	R/R	6-0	177	Fr.	Milton, Mass. / Milton Academy
43	Thomas Woodrey	LHP	L/L	6-3	205	Sr.	Lighthouse Point, Fla. / Cardinal Gibbons
44	Peter Crocitto	C/1B	R/R	6-0	205	Soph.	Palm City, Fla. / South Fork
45	Ryan Guerra	RHP	R/R	6-1	220	R-Jr.	Miami, Fla. / Christopher Columbus
47	Enrique Sosa	RHP	R/R	5-10	180	Sr.	Panama City, Panama / Academia Interamericana
51	Brandon Lopez	SS	R/R	6-1	190	Sr.	Miramar, Fla. / American Heritage
52	Frankie Bartow	RHP	R/R	6-3	180	Fr.	Miami, Fla / TERRA
53	Andrew Cabezas	RHP	R/R	6-0	180	Fr.	Miami, Fla. / Coral Gables Senior
55	Jesse Lepore	RHP	R/R	6-4	210	Soph.	Beverly Hills, Fla. / Trinity Catholic

Head Coach: Jim Morris, Elon (1973), 23rd season Assistant Coaches: Gino DiMare, Miami (1998), 17th season J.D. Arteaga, Miami (2002), 14th season Norberto Lopez, Nova Southeastern (1999), first season Strength & Conditioning Coach: Brian Gabriel, Incarnate Word (1996), third season Director of Baseball Operations & Camps: Robert McDaniel, FIU (2003), 14th season

Athletic Trainer: H.R. Powell, Montclair State (2013), first season

Communications: Camron Ghorbi, Miami (2011), fifth season

### **PRONUNCIATION GUIDE**

Willie Abreu	uh-BRAY-oo
Barry <b>Buchowski</b>	buh-KOW-skee
Frankie Bartow	bar-TOE
Andrew Cabezas	kuh-BAY-suss
Peter Crocitto	cruh-SHEE-toe
Jesse Lepore	leh-POR-ee
Michael Mediavilla	med-EE-uh-VEE-uh
Edgar <b>Michelangeli</b>	my-cuh-LANJ-uh-lee
Isaiah <b>Musa</b>	M00SE-uh
Keven Pimentel	PIM-in-tell
J.D. Arteaga	are-tee-AH-gah





#### **JIM MORRIS** 3

### HEAD COACH

### THE HURRICANES SKIPPER

1999 & 2001 National Coach of the Year (Collegiate Baseball Newspaper) 1999 & 2001 National Coach of the Year (ABCA) 1994 Coach of the Year (Baseball America) 2008 ACC Coach of the Year

It doesn't matter if his roster is full of rookies or veterans, University of Miami head coach Jim Morris continues to produce some of college baseball's most consistent and dominant teams in his 23rd season in Coral Gables. With a talented staff around him, Morris' Hurricanes are continually the class of collegiate baseball, having won national titles in 1999 and 2001 and the ACC Baseball Regular Season Championship in both 2008 and 2014.

In his 22-plus season tenure at Miami, no program has qualified for the College World Series as much as Morris and his Hurricanes. Miami, which has qualified for the NCAA Tournament a college baseball-record 43 consecutive years, has made it to Omaha in 12 of Morris' 22 seasons in Coral Gables - including most recently in 2015, when Miami was awarded the No. 5 national seed heading into the NCAA postseason.

Morris set an NCAA record for guiding a program to the CWS in each of his first six years at UM. In addition, Morris has won 16 of 22 NCAA Regional appearances at UM, including a record 13-straight to start his tenure in Coral Gables. His teams have qualified for NCAA Regionals for the last 31 years - 22 at Miami and nine at Georgia Tech.

A three-time national coach of the year and 2008 Atlantic Coast Conference Coach of the Year, Morris has directed the Hurricanes to a 1,005-409-3 (.709) mark since arriving in 1994. Including his 12 seasons at Georgia Tech (1982-93), Morris has forged a 1,509-653-4 (.697) Division I record in 33 years as a head coach. Overall, Morris has been the head coach at the collegiate level for 37 seasons, spending the first four at DeKalb (Ga.) C.C. from 1976-79, and has recorded a 1,635-694-4 (.700) mark.


In addition to carrying on Miami's great baseball reputation in the last 22 years, Morris personally led the charge in the construction of Alex Rodriguez Park, and logged hundreds of hours raising funds for the stadium's renovation prior to its reopening in 2009.

Morris became just the sixth coach in the history of Division I baseball to reach the 1,500win plateau when Miami topped Louisville 8-4 in dramatic fashion on March 18, 2016. A walk-off grand slam from junior Willie Abreu gave Morris his 1,500th.

In 2015, Morris led the Hurricanes to their second straight ACC Coastal Division title, the 24th College World Series appearance in program history, and reached the 50-win mark for the 12th time in his 22 seasons.

Miami captured the 2014 ACC Regular Season Championship under his watch, recording 24 wins in conference play for the first time in program history. The conference win total set a new record for the program and tied the ACC's all-time single-season win total.

Morris reached two coaching milestones in the first half of the 2014 season. He became just the eighth Division I coach to reach 1,400 wins in a 5-2 win over Boston College on March 8, and won his 900th game at Miami in a 7-1 upset of No. 3 Virginia on March 22. The Hurricanes, who have never missed the Atlantic Coast Conference Championship since joining the ACC in 2004, qualified for their 10th straight conference tournament under Morris and earned a Regional host spot for their 42nd consecutive postseason trip.



Morris has reached a number of other coaching milestones in his time in Coral Gables. His 1,000th Division-I game on April 4, 2004, at his old stomping grounds at Georgia Tech. He also achieved another milestone during the 2004 season, winning his 500th game at the helm of the Miami program. Morris' 500th win came just a few weeks following his 1,000th overall win as a Division-I head coach by beating Florida State 7-3 on April 17.

Over 150 professional baseball players have played under Morris during their college careers at Miami, Georgia Tech and DeKalb.

Among the players Morris coached at Miami that went on to play in the Major Leagues were Ryan Braun (Milwaukee), Pat Burrell (Tampa Bay), Alex Cora (New York Mets), Bobby Hill (San Diego), Aubrey Huff (Detroit), Chris Perez (Cleveland), Cesar Carrillo (San Diego), Brian Barton (St. Louis), Gaby Sanchez (Florida), Charlton Jimerson (Houston), Jay Tessmer (New York Yankees), and Danny Graves (Cincinnati) and Jason Michaels (Houston). Several more Hurricanes during the Morris tenure are right on the cusp of making the show, including Mike Rodriguez (Houston), David Gil (Cincinnati) and Jon Jay (St. Louis). Standout players under Morris from his days at Georgia Tech were Nomar Garciaparra (Los Angeles Dodgers), Jay Payton (Oakland A's) and Jason Varitek (Boston Red Sox).

Morris has also enjoyed success on the International scene. From 1989-90, Morris served as head coach of the USA Baseball team that won a Silver Medal in the 1989 Presidential Cup (Taiwan), Bronze Medal at the Goodwill Games and the 1990 International Baseball Association (IBA) World All-Star Game in Atlanta.

### FAMILY MAN

Coach Morris and his wife Nhan live in Miami with their four-year old son, James W. Morris IV (Will).







### @CANESBASEBALL

### **WEEKEND NEWS & NOTES**

## **CANES TRAVEL TO SOUTH BEND**

• After capturing a 4-0 win over FGCU on April 5 in Fort Myers, No. 2 Miami continues a four-game road swing with its first trip to South Bend, Ind., for a series against Notre Dame since 1999.

• The Hurricanes carry a 17-6 lead in the all-time head-to-head series against the Fighting Irish, including a 4-1 mark in road games. UM walked off against Notre Dame 6-5 in a 2015 ACC Championship game in Durham, N.C, and won two of three in the **2014** regular season.

 Miami (24-4) has won 19 of its past 21 games and sits in first place in the ACC's Coastal Division with a **10-2 conference record.** 

## **MORRIS EARNS MILESTONE WINS IN STYLE**

• With a walk-off grand slam by junior Willie Abreu vs. Louisville on March 18, Miami head coach Jim Morris became just the sixth coach in history of Division I baseball to reach the 1,500-win milestone.

• A little over a week later, Morris became the second coach in the history of Miami baseball to win 1,000 games when the Hurricanes walked off against Clemson 5-4 on March 26 (Ron Fraser - 1,267).

• With a 4-0 win over FGCU on April 5, Morris moved Larry Hays (1,508) as the **fifth-winningest coach** in Division I history by wins.

• Since his arrival in 1994, UM's 1,005 wins are sixth-most in D1.

## MIAMI SWEEPS TAR HEELS AT THE LIGHT

• The Hurricanes captured their fourth straight series over No. 9 North Carolina and fifth straight series of 2016 from April 1-3.

- The series win was Miami's third straight over North Carolina
- and sixth in the last seven years dating back to 2010.
  - With a sweep, UM boosted its Coastal Division lead to four games.

## **USA TODAY TABS MIAMI #3 PROGRAM**

• In a ranking of Division I baseball programs by athletic competitiveness, academic quality, return on investment and leadership, Miami was ranked the No. 3 program in America by USA Today.

Miami trailed only Vanderbilt & LSU in the list released on March 4.

## CLIMBING UP THE RECORD BOOKS

• Closer Bryan Garcia entered the year with the fifth-most saves in Miami history (25), and has gotten off to a hot start in 2016. His ACC-leading ninth save of 2016 against North Carolina (April 3).

• Garcia is chasing the all-time record for saves in a career, which is 39 - held by George Huguet (2001-2004). Garcia's 15 saves as a freshman in 2014 tied for the seventh-most in a single season.

• Garcia moved past Danny Graves (1992-94, 29) and into a tie with Robbie Morrison (1996-98) for third (34) in the history of Miami baseball with a save on April 3. He needs three more to tie Rick Raether (1984-86) for second (37) and is five behind Huquet for first (39).

## **BUILDING A RESUME**

• In early Preseason 'Field of 64 projections' by both Baseball America and D1Baseball.com this week. Miami was projected to be the No. 2 national seed for the NCAA postseason.

• In the first NCAA RPI release of the 2016 season on April 5. Miami was No. 2, trailing only Florida. The Hurricanes have nine wins against the RPI top 25 (9-3) and are 12-3 against the RPI top 100.

## **SERIES RESULTS: LAST 10**

M	iami	ND (UM leads	7- <u>3)</u>
2015 §	5/23%	Durham, N.C.	W 6-5
2014	4/21	Coral Gables, Fla.	W 6-3
2014	4/20	Coral Gables, Fla.	L 4-7
2014	4/19	Coral Gables, Fla.	W 3-2
1999	5/12	South Bend, Ind.	L 0-1
1999	5/11	South Bend, Ind.	W 5-3
1998	2/22	Coral Gables, Fla.	W 17-3
1998	2/21	Coral Gables, Fla.	W 27-2
1998	2/20	Coral Gables, Fla.	W 18-3
1995	3/26	Coral Gables, Fla.	L 2-5

% 2015 ACC Championship Pool game

### **TEAM COMPARISON**

HURRICANES	FIGHTING IRISI	
.297	<u>AVG</u>	.282
14	HR	16
172	RUNS	163
.402	<u>obp</u>	.377
3.49	ERA	4.01
197	<u>so</u>	184
.240	B/AV(	.262

### **IN THE POLLS: APRIL 4**

- NCBWA: #2
- USA Today Coaches Poll: #2
- Baseball America: #2
- Perfect Game: #2
- Collegiate Baseball Newspaper: #2
- D1Baseball.com: #3

### WINNINGEST ACTIVE COACHES

1) Augie Garrido (Texas) - 1,962 2) Mike Martin (Florida State) - 1,877 3) Mark Marguess (Stanford) - 1,567 4) JIM MORRIS (Miami) - 1,509 5) Jim Gilligan (Lamar) - 1,339 6) Mike Fox (North Carolina) - 1,314 7) Pete Dunn (Stetson) - 1,302 8) Paul Mainieri (LSU) - 1,293 9) John Anderson (Minnesota) - 1,186 10) Keith Guttin (Missouri State) - 1,163



- 1) Florida\*
- 2) MIAMI
- 3) Texas A&M
- 4) Louisville\*
- 5) Mississippi State
- 6) Vanderbilt
- 7) **Texas Christian**
- 8) South Carolina
- 9) California
- 10) **Oregon State**
- Florida State\* 11)
- 12) UC Santa Barbara
- 13) North Carolina\*
- 14) Mississippi
- 15) Louisiana State
- 16) Oklahoma State
- 17) Michigan
- 18) Florida Atlantic\*
- 19) Kentucky
- 20) Long Beach State
- 21) Clemson\*
- 22) East Carolina
- 23) Texas Tech
- 24) Houston
- 25) Rice

### indicates 2016 opponent

### **ACC PRESEASON POLL**

Atlantic Division 1) Louisville (14) - 98 2) Florida State - 74 3) NC State - 72 4) Notre Dame - 50 5) Clemson - 46 6) Wake Forest - 35 7) Boston College - 17

### **Coastal Division**

1) MIAMI (13) - 97 2) Virginia (1) - 80 3) North Carolina - 71 4) Georgia Tech - 58 5) Duke - 38 6) Virginia Tech - 30 7) Pittsburgh - 18

**Overall Champion:** Louisville (14)





@CanesBasebal

@Coach3Morris

### **WEEKEND NEWS & NOTES**

### HEATING UP

• Miami has won 19 of its last 21 games, including a 13-2 stretch over its last 15. Over that 15-game stretch, key contributors have been Zack Collins (.442, 18 RBI, 21 BB, .594 OBP), Carl Chester (.407, 4 2Bs .507 OBP) and Brandon Lopez (.350, 5 2Bs, 10 RBI).

• Top players on the mound have been Andrew Cabezas (7 APP, 2-0, 1.65 ERA, 20 Ks in 16.1 IP), Bryan Garcia (2-0, 2.84 ERA, 5 saves, 20 K in 12.2 IP) and Jesse Lepore (2-0, 2.55 ERA, .196 B/AVG).

## MIDWEEK WARRIORS

• Miami is a perfect 7-0 in midweek games this season, including a 5-0 home mark. Miami last beat FGCU 4-0 on April 5 in Fort Myers.

## **CANES HAND CARDS 1ST ACC SERIES LOSS**

• By capturing the first two games of a weekend series against #4 Louisville (8-4 in Game 1, 6-3 in Game 2) from March 18-20, Miami handed UofL its first ACC series loss since joining the conference.

• UM is now 10-2 in ACC play through its first four weekends, having won all four ACC series (Va Tech, Louisville, Clemson & UNC).

## LOOKING FOR A THREE-PEAT

• Miami won its second straight ACC Coastal Division title in 2015, posting a **22-8 record in ACC play** to earn the division crown.

• The Hurricanes, who were picked to win the ACC Coastal Division once again in 2016, won 46 ACC games over the 2014-2015 seasons - the second-best two-year stretch by any program since ACC expanded to a 30-game conference schedule prior to 2005.

 Miami has won the ACC Regular Season Championship twice, most recently in 2014 when the Canes finished 24-6; the Hurricanes won the ACC regular season crown & ACC Tournament in 2008.

## **COMEBACK CANES TOP HOKIES**

• After dropping its ACC opener 14-3 on March 11 in Blacksburg, Miami came back to win the final two games of the series (11-6, 7-2).

• The road series win marked Miami's fourth in its last five ACC road trips dating to 2015. UM is 28-8 all-time against Virginia Tech.

## MIAMI HANDS #1 FLORIDA FIRST LOSS

• Miami dropped two of three in its weekend series with No. 1 Florida at Mark Light Field from Feb. 26-28; the Hurricanes won Game 2 by a final score of 5-3, but dropped Games 1 and 3.

• The Hurricanes got five strong innings from lefthander Michael Mediavilla (2-0) in Game 2 and four RBI from sluger Zack Collins.

• Saturday's 5-3 win was played in front of a sellout crowd of 4,999; over 13,000 fans made their way through the gates to see the annual rivalry between the Hurricanes and Gators.

## HIGH EXPECTATIONS

• Miami was ranked in the top 10 in preseason polls from nearly every major college baseball outlet, including a No. 4 ranking from Collegiate Baseball Newspaper and a No. 6 ranking from several outlets

• Miami's preseason ranking of No. 4 from *Collegiate Baseball* Newspaper was its highest from the publication since 2005; its No. 6 ranking from *Baseball America* was its highest from BA since 2007.

## **2015 TEAM LEADERS: RETURNERS**

## **OFFENSE**

Average: Jacob Heyward (.327) Games Played: Z. Collins / W. Abreu (66) Games Started: Z. Collins / W. Abreu (66) At Bats: Zack Collins (242) Runs: Zack Collins (61) Hits: Zack Collins (73) Doubles: Zack Collins (14) Triples: Z. Collins/C. Barr (5) Home Runs: Zack Collins (15) Runs Batted In: Zack Collins (70) Total Bases: Zack Collins (142) SLG Percent.: Zack Collins (.587) Walks: Zack Collins (57) **OB Percent.:** Zack Collins (.445) Stolen Bases: Christopher Barr (14)

## PITCHING

ERA: Thomas Woodrey (2.88) Wins: T Woodrey / D Garcia / E Sosa (7) Losses: Enrique Sosa (5) APP: C. Hammond / M. Mediavilla (37) Starts: T. Woodrey / E. Sosa (17) **Complete Games:** Thomas Woodrey (1) Saves: Bryan Garcia (10) Innings: Thomas Woodrev (103.0) Hits Allowed: Thomas Woodrey (90) Runs Allowed: Thomas Woodrev (50) E. Runs Allowed: Enrique Sosa (39) Walks: Enrique Sosa (31) Strikeouts: Danny Garcia (80) Wild Pitches: Enrique Sosa (8) B/AVG: Thomas Woodrey (.234)

## THE LAST TIME A HURRICANE...

Led Off Game with HR.... Back-to-Back Games with Leadoff HR ... Had Six Hits in a Game... Five Hits... Two Hits in One Inning... Hit Three HR's in a Game... Two HR's... Hit Two HR's in One Inning... Hit Pinch Hit HR.... Hit Inside the Park HR... Hit Grand Slam... Hit for the Cycle...

Recorded 10 RBI in One Game... Nine RBI... Eight RBI... Seven RBI... Six RBI...

Threw Complete Game Shutout... Recorded Back-to-Back CG's... Recorded CG 1-Hit S/O... Recorded a Perfect Game... Recorded a No-Hitter (non-PG)...

Struck Out 10 Batters... Recorded Three-Pitch Inning...

Carl Chester (3/21/2015 vs. Wake Forest) Charlton Jimerson (6/09/2001, 6/11/2001) Mark Sobolewski (3/18/2008 vs. Cornell) George Iskenderian (6/12/2015 vs. FAU) Zack Collins (3/6/2016 vs. Manhattan) David Thompson (5/15/2015 vs. Georgia Tech) Zack Collins (3/2/2016 vs. FGCU) Kevin Brown (3/16/1999 vs. Ohio State) Sebastian Diaz (5/2/2014 vs. Alabama St.) Paco Figueroa (5/8/2005 vs. Jacksonville) David Thompson (5/15/2015 vs. Georgia Tech) Gaby Sanchez (5/2/2003 vs. Pace)

Kevin Brown (5/27/2001 vs. Stetson) David Thompson (5/15/2015 vs. Georgia Tech) Danny Valencia (4/9/2005 vs. Virginia) David Thompson (3/20/2015 vs. Wake Forest) Jacob Heyward (5/16/2015 vs. Georgia Tech)

Thomas Woodrey (5/14/2015 vs. Georgia Tech) David Gil (5/12/2000, 5/27/2000) Thomas Woodrey (5/14/2015 vs. Georgia Tech) Javi Salas (3/4/2014 vs. Villanova) Alex Fernandez (3/18/1989 vs. Maine)

Andrew Suarez (4/4/2015 vs. Duke) Chris Hernandez (6/2/2010 vs. Florida) Recorded Three Pickoffs in a Game... Brian Walker (3/16/2001 vs. East Carolina)



### @CANESBASEBALL

### **WEEKEND NEWS & NOTES**

### **DESTINATION: OMAHA**

 Miami made its return to the College World Series in 2015, marking the program's first trip to Omaha, Neb., since 2008. Miami's 24 College World Series trips are the second-most of any program.

• The Hurricanes have won 48 games in the College World Series, the fourth-most of any program nationwide; Miami's four national championships (1982, 1985, 1999, 2001) rank fifth-most.

## **CANES SWEEP JASPERS**

• Miami cruised to a weekend sweep of Manhattan at Mark Light Field from March 4-6; the Hurricanes outscored the Jaspers 31-8 in the three-game series, while the staff recorded a collective 2.33 ERA.

• Among Miami's top performers at the plate against the Jaspers were Edgar Michelangeli (.750, 9-for-12, 3 RBI), junior Zack Collins (.625, 5-for-8, 1 HR, 5 RBI) & sophomore Carl Chester (.400, 4-for 10, 5 runs, 3 RBI); UM hit .371 as a team and recorded 39 hits vs. MC.

• Senior lefthander Thomas Woodrey delivered a brilliant start against the Jaspers in the series opener, tossing eight shutout innings, allowing two hits, one walk and striking out a career-best 10 batters.

 In 20 combined innings against Manhattan, Miami's starting pitchers went 3-0, allowed 11 hits, surrendered one earned run and totaled 18 strikeouts and just five walks (0.45 combined ERA).

## **ONES TO WATCH**

• Two Hurricanes picked up 2016 Preseason All-America honors: junior catcher Zack Collins and junior closer Bryan Garcia.

· Collins, a unanimous Preseason All-America candidate, was among the 50 players named to the initial watch list for the Golden Spikes Award by USA Baseball. He was also named to last year's list.

 Garcia, who was recognized by Louisville Slugger and Perfect Game, was named to the watch list for the Stopper of the Year Award by NCBWA for the second straight year.

 Both players have earned All-America recognition in their two-year Hurricane careers; Collins was a third-team ABCA/Rawlings All America choice last season, while Garcia was a NCBWA third-team All American after his freshman year in 2014.

 UM had three All-Americans in 2015: David Thompson (unanimous), George Iskenderian (NCBWA) & Collins (ABCA).

### MIAMI ADDS ANOTHER MAJOR LEAGUER

• Arizona Diamondbacks slugger Peter O'Brien became the 53rd former University of Miami player to play in Major League Baseball when he was called up late in 2015.

 O'Brien joined a 2015 group that included now Oakland A's teammates Yonder Alonso and Danny Valencia, San Diego Padres outfielder Jon Jay, Dodgers All-Star catcher Yasmani Grandal, new D-Back Chris Herrmann, and Milwaukee All-Star Ryan Braun.

 Miami had five players selected in the 2015 MLB Draft: lefthander Andrew Suarez, third baseman David Thompson, infielder George Iskenderian, catcher Garrett Kennedy and outfielder Ricky Eusebio.

## **ESPN NETWORK TO CARRY HOME SCHEDULE**

• All 37 of UM's home games will be carried on the ESPN Networks in 2016 - Miami is the only ACC school to have its entire home schedule carried.

2016		24-4	
2015	College World Series	50-17	
2014	NCAA Regional	44-19	
2013	NCAA Regional	37-25	
2012	NCAA Regional	36-23	
2011	NCAA Regional	38-23	
2010	NCAA Super Regional	43-20	
2009	NCAA Regional	38-22	
2008	College World Series	53-11	
2007	NCAA Regional	37-24	
2006	College World Series	42-24	
2005	NCAA Super Regional	41-19-1	
2004	College World Series	50-13	
2003	College World Series	45-17-1	
2002	NCAA Super Regional	34-29	
2001	National Champions	53-12	
2000	NCAA Super Regional	41-19-1	
1999	National Champions	50-13	
1998	College World Series	51-12	
1997	College World Series	51-18	
1996	College World Series	40-14	
1995	College World Series	48-17	
1994	College World Series	49-14	

MORRIS ERA: YEAR-BY-YEAR

### ACC YEAR-BY-YEAR RECORDS

2016	10-2	Coastal Division
2015	22-8	First Place, Coastal
2014	24-6	First Place, Coastal
2013	14-16	Fifth Place, Coastal
2012	16-14	Third Place, Coastal
2011	19-10	Fourth Place, Coastal
2010	20-10	Third Place, Coastal
2009	18-12	Third Place, Coastal
2008	23-5	First Place, Coastal
2007	17-13	Third Place, Coastal
2006	17-13	Fourth Place, Coastal
2005	19-10-1	Third Place, ACC

	D1B/	ASEI	BALL	ΤO	Р2	5
--	------	------	------	----	----	---

1)	Florida*	
2)	Vanderbilt	
2) <b>3)</b>	MIAMI	
4)	Louisville*	
5)	Mississippi State	9
6)	Texas A&M	
4) 5) 6) 7)	Oregon State	
8)	South Carolina	
9)	Florida State*	
10)	Texas Christian	
11)	California	
12)	Clemson*	
13)	North Carolina*	
14)	North Carolina S	tate
15)	Louisiana State	
16)	East Carolina	
17)	Florida Atlantic*	
18)	Mississippi	
19)	UC Santa Barbar	a
20)	Long Beach Stat	е
21)	Kentucky	
22)	Texas Tech	
23)	Oklahoma State	
24)	College of Charle	eston
25)	Michigan	
G.	AMEWINNING	HITS / RI
		, iir i 3 / hi
2/19	Rutgers	Abreu HR (4th)

2/19	Rutgers	Abreu HR (4th)
2/20	Rutgers	Chester 1B (5th)
2/21	Rutgers	Ruiz 1B (1st)
2/24	St. Thomas	Heyward E-1 (10th)
2 27	Florida	Collins 1B (3rd)
3/2	FGCU	Collins HR (5th)
3/4	Manhattan	Ruiz 1B (1st)
3/5	Manhattan	N/A (E-1, 3rd)
8/6	Manhattan	Ruiz 1B (3rd)
8/8	Maine	Batista 1B (6th)
3/9	Stetson	Abreu 1B (2nd)
8/12	at Virginia Tech	Chester 2B (7th)
8/13	at Virginia Tech	Heyward HR (1st)
8/16	at UCF	Ruiz 1B (5th)
8/18	Louisville	Abreu HR (9th)
8/19	Louisville	Heyward HR (4th)
3/23	Bethune-Cookman	Gonzalez 1B (6th)
8/25	Clemson	Abreu HR (9th)
3/26	Clemson	Michelangeli 1B (11th)
3 27	Clemson	Crocitto 1B (4th)
l/1	North Carolina	Collins 2B (5th)
1/2	North Carolina	Lopez 2B (3rd)
4/3	North Carolina	N/A (wild pitch, 5th)
1/4	at FGCU	Ruiz 1B (6th)

### **HOME RUN TRACKER (14)**

Date	Game	Player	RBI	INN.
2/19	Rutgers	Abreu	solo	4th
3/2	FGCU	Collins	solo	1st
3/2	FGCU	Collins	2-R	5th
3/5	Manhattan	Collins	2-R	3rd
3/9	Stetson	Abreu	3-R	4th
3/11	Va. Tech	Collins	solo	5th
3/12	Va. Tech	Ruiz	solo	2nd
3/13	Va. Tech	Heyward	2-R	1st
3/13	Va. Tech	Collins	3-R	8th
3/18	Louisville	Abreu	3-R	2nd
3/18	Louisville	Abreu	slam	9th
3/19	Louisville	Heyward	2-R	4th
3/20	Louisville	Collins	solo	6th
3/25	Clemson	Abreu	2-R	11 th





@CanesBasebal @Coach3Morris

## **2016 MIAMI HURRICANES BASEBALL**

RHP

RHP

LHP

RHP

## **PITCHER PROFILES**

### 52 • FRANKIE BARTOW

#### 6-3 • 180 • FR • Miami, FL • TERRA

- · Has impressed as one of team's primary relievers in first season
- Team leader in appearances (18), been mostly used in 8th inning
- Earned W vs Clemson (3/26): 2 shutout innings. Morris' 1.000th W
- Heavy sink on fastball leads to groundball outs just 7 K's on year
- Pitching coach JD Arteaga says freshman has "no fear on mound"
- Was second-team All-Dade honoree by Miami Herald in final year
- · Sisters Ashley & Brittany are UM grads; sis Chelsey is UM student

#### CAREER STATISTICS

YEAR	ERA	W·L	APP	IP	H	R	ER	BB	SO	SV
2016	2.95	2-0	18	21.1	22	7	7	3	7	0
CAREE	R HIGH	IS								
h .	0.1	ei	0.07	10010						

Innings: 2.1, vs. Florida, 2/27/2016 Hits: 4, vs. Manhattan, 3/6/2016 Runs: 3, vs. Manhattan, 3/6/2016 Earned Runs: 3, vs. Manhattan, 3/6/2016 Strikeouts: 1, three times (last vs. Maine, 3/8/2016)

Walks: 1, vs. Rutgers, 2/19/2016

### 53 • ANDREW CABEZAS

- 6-0 180 FR Miami Gardens, FL Coral Gables Sr.
- Earned win last time out vs. UNC (4/3) 2.1 scoreless IP, 4 Ks
- · 25.0 innings are tops amongst relievers; 28 strikeouts are second
- Earned first career win with 3.0 scoreless innings vs. VT (3/11)
- Struck out career-high five batters, dominated vs. Hokies in win
- Drafted in 34th round of 2015 MLB Draft by Cleveland Indians
- · Earned All-Dade recognition from Miami Herald in final three years Finished senior season at Gables with 84 strikeouts and 0.39 ERA

#### CARFER STATISTICS

UNILL										
YEAR	ERA	W-L	APP	IP	Н	R	ER	BB	SO	SV
2016	5.04	2-0	12	25.0	21	14	14	10	28	0

### CAREER HIGHS

Innings: 3.2, vs. St. Thomas, 2/24/2016
Hits: 4, vs. St. Thomas, 2/24/2016
Runs: 4, vs. St. Thomas, 2/24/2016
Earned Runs: 4, vs. St. Thomas, 2/24/2016
Strikeouts: 5, vs. Virginia Tech, 3/11/2016
Walks: 2, vs. Manhattan, 3/5/2016

### 27 • DANIEL EPSTEIN

#### 6-0 • 175 • R-FR • Weston, FL • University School

- Made career debut vs. Manhattan (3/4) and allowed just one 1B
- Four-year letterwinner at University School in Weston
- Finished senior season with 1.40 ERA and .321 batting average

#### CARFER STATISTICS

YEAR	ERA	W-L	APP	IP	Н	R	ER	BB	SO	SV
2016	6.75	0-0	2	1.1	3	1	1	1	0	0

### 19 • BRYAN GARCIA

### 6-1 • 205 • JR • Miami, FL • Christopher Columbus

- Picked up ACC-leading ninth save of season vs. UNC (April 3)
- 3rd in UM history 34 saves for career, nation's active leader
- · Leads ACC with nine saves (31 Ks, 6 BBs); had just 10 in 2015 Preseason All-America pick by Perfect Game & Louisville Slugger
- Preseason Watch List for Stopper of the Year Award (top closer)
- · Refined his changeup in offseason, coaches call it "out" pitch
- 3rd-team All-ACC relief pitcher in back-to-back years (2014/2015)
- Two-year team captain, two-time ACC All-Academic Team pick
- Named 2013 Class 6A-8A Pitcher of the Year by Miami Herald

TheUBaseball

MiamiHurricanes

CAREER	STA	TISTI	CS							
YEAR	ERA	W·L	APP	IP	H	R	ER	BB	SO	SV
2016	2.37	2-0	16	19.0	10	5	5	6	31	9
2015	2.50	6-2	35	39.2	29	12	11	20	38	10
2014	1.75	7-4	31	51.1	40	12	10	19	56	15
CAREER	2.13	15-6	82	110.0	79	29	26	45	125	34

#### BRYAN GARCIA CAREER HIGHS

Innings: 3.0, three times (last vs. Texas Tech, 6/1/2014) Hits: 3, 10 times (last vs. Virginia, 4/18/2015) Runs: 4, vs. Virginia, 4/18/2015 Earned Runs: 4, vs. Virginia, 4/18/2015 Strikeouts: 4, five times (last vs. Virginia Tech, 3/12/2016) Walks: 3, four times (last vs. NC State, 5/22/2015)

### 45 • RYAN GUERRA

- 6-1 220 JR Miami, FL Christopher Columbus
- Made career debut vs. VT (3/1): 3.2 IP, 1 H, 1 ER, 2 BB, 3 Ks
- Made Miami debut in exhibition vs. Marlins, allowed 1R in 9th
- Played at Broward College in 2014-15, led team to state tourney
- Older brother Rene played at Miami in 2008-2009
- Described by coaches as having "great makeup" locker room guy

#### CAREER STATISTICS

 
 ERA
 W·L
 APP
 IP

 2.45
 0·0
 1
 3.2
VFAR **R** 1 ER BB SO SV Н 1 0

### 39 • COOPER HAMMOND

#### 6-3 • 205 • JR • Venice, FL • Venice

- Was pulled from game last time out vs. Maine with arm injury (3/8)
- Has served as Miami's top righthanded reliever for both years
  - At Bats: 7, vs. North Carolina, 5/16/2014 Tied for team lead with 37 total appearances in 2015 Runs: 3, three times (last vs. Columbia, 6/1/2015)

RHP

RHP

RHP

RHP

.

٠

YFAR

2016 .253

2015 .288

2014 .277

**CAREER STATISTICS** 

**CAREER HIGHS** 

AVG GP-GS AB

28-28 99

66-66 229

61-59 220

CAREER .277 155-153 548 94 152 24

Hits: 4, twice (last at Virginia, 4/19/2015) RBI: 7, vs. Louisville, 3/19/2016

Hitting Streak: 13 games (2015)

**CAREER STATISTICS** 

CAREER STATISTICS

.306

**BARR CAREER HIGHS** 

AVG GP-GS AB

28-28 109

61-58 206

CAREER .272 144-115 430 89 117 9

At Bats: 6, vs. Florida State, 4/24/2015 Runs: 3, twice (last vs. NYIT, 5/10/2015)

Hits: 3, three times (last vs. Maine, 3/8/2016)

Walks: 2, three times (last vs. UCF, 4/1/2015)

Steals: 2, twice (last vs. Maine, 3/8/2016)

Hitting Streak: 11 (2015-2016)

**CAREER STATISTICS** 

.190 21-12 42

AVG GP-GS

YEAR

2016

RBI: 3, three times (last vs. Columbia, 6/1/2015)

2 • RANDY BATISTA

AB R

55-29 115 27 25

YEAR

2016

.

•

YEAR

2016 .266

2015

2013 .217

AVG GP-GS .000 5-0

Walks: 2, 10 times (last vs. FGCU, 3/2/2016)

Steals: 1, nine times (last vs. Louisville, 3/19/2016)

36 • RYAN ALVAREZ

AB **R H** 0 0

5

17 • CHRISTOPHER BARR

Named 2013 Sarasota-Herald Tribune 7A Player of the Year

#### CAREER STATISTICS

YEAR	ERA	W·L	APP	IP	Н	R	ER	BB	SO	SV
2016	3.18	0-0	7	5.2	2	2	2	0	6	0
2015	2.25	5-1	37	40.0	40	12	10	9	30	2
2014	2.29	5-2	35	35.1	32	14	9	11	37	2

CAREER 2.33 10.3 79 81.0 74 28 21 20 73 4

#### CAREER HIGHS

Innings: 2.1, vs. Texas Tech, 6/2/2014 Hits: 4, twice (last at Wake Forest, 3/21/2015) Runs: 3, vs. Florida, 6/13/2015 Earned Runs: 2, four times (last vs. Florida, 6/13/2015) Strikeouts: 4, at Pittsburgh, 5/3/2015 Walks: 2, vs. Florida State, 4/24/2015

### 35 • DEVIN MEYER

- 6-3 190 R-FR Coral Springs, FL Cor. Sp. Christian
- One scoreless inning vs. Manhattan (3/5), allowed one hit, one BB
- Made career debut in opener vs. Florida, tossed scoreless inning
- Was progressing well in spring 2015 before suffering nerve injury
- Coaching staff has worked on regaining arm strength & velo
- All-County first-team recognition by Miami Herald junior season

#### CAREER STATISTICS

R ER SO SV YEAR ERA W-L APP IP н BB 0.00 0.0 2 2.0 1 0 0 1 0

#### 21 • ISAIAH MUSA RHP

- 6-0 170 FR Miami, FL Westminster Christian
- · Retired CU's Seth Beer for final out of sweep vs. Tigers (3/27)
- Ranked No. 255 nationally in Perfect Game's senior rankings
- Four-year letterwinner at nearby Westminster Christian
- Sister Kaitlyn plays softball at FIU, also has sister Katrina

#### CAREER STATISTICS

YEAR	ERA	W-L	APP	IP	н	R	ER	BB	SO	SV
2016	4.76	0-0	5	5.2	4	3	3	7	4	0

37 • KEVEN PIMENTEL

- 6-3 225 R-FR Huntington Station, N.Y. Montverde
- Made 2 relief appearances in series with Clemson, totaled 3.2 IP
- Delivered impressive first career start vs. Stetson: 5.2 IP. 2 H. O R
- Started vs. Marlins in exhibition, held his own: 4 IP, 6 H, 3 ER .
- Ranked No. 105 national high school prospect by Perfect Game

@CanesBasebal @Coach3Morris

Broke arm in high school that caused loss of velocity; missed 2015

### CAREER CTATICTICS

CAREER STATISTICS											
YEAR	ERA	W·L	APP	IP	Н	R	ER	BB	SO	SV	
2016	4.32	2-0	8	16.2	21	8	8	5	12	0	

## **HITTER PROFILES**

OF

SB-A

2-4

4-4

4.5

10.13

OF

SB-A

N-N

1B

### 13 • WILLIE ABREU

6-4 • 225 • JR • Hialeah, FL • Mater Academy

- "Walk-Off Willie" 2nd walk-off Friday night homer vs. Clem (3/25)
- Walk-off grand slam vs. Louisville (3/18) capped 2 HR, 7 RBI game . Ranks second on team with 13 RBI in ACC play, 1st with 12 runs Two-year team captain, described as "heart & soul" of Hurricanes

Toolset stacks up among nation's best; rocket arm & big LH power

Ranked No. 70 Draft-eligible college prospect by D1Baseball.com

8

1

2 12 98

3B HB BBI

6 47

1

28

Drafted in 14th round of 2013 MLB Draft by Cincinnati Reds

R H 2B

44 66 10

29

21 25 6 0 5 23

61

6-1 • 185 • FR • Miami, FL • Christopher Columbus

· Four-year letterman and two-time Miami Herald All-Dade honoree

• Known for bat in HS, hit .392 with four HR and 46 RBI senior year

6-1 • 200 • R-JR • Royal Palm Beach, FL • R. Palm Beach

• One of six players to start all 28 games in 2016 - 115 career starts

Stepped up with five hits in team's sweep of Carolina (4/1-4/3)

Perfect 21-for-21 dating to beginning of 2015 in steal attempts

Single in ninth inning in finale broke up no-hitter by Florida (2/28) Father Jim won college championship w/Florida Southern in 1985

Rated No. 37 first baseman in country by D1Baseball.com

One of best defensive first baseman in recent Miami history

Returned in 2015 after one-year hiatus due to shoulder injury

R Н 2B 3B

18 29

44 63 7 5

5-11 • 170 • JR • Kissimmee, FL • Indian River State

Had two walks, one hit and two runs in finale vs. UNC (4/3)

 Had game-tying and game-winning hits in win over Maine (3/8) Coaches say he is a "spray" hitter; battled light elbow inj. in spring

> 8 Λ Λ Λ

H 2B 3B HR RBI

CanesBaseball

MiamiHurricanes

· Has started 12 games, mostly at designated hitter in 9-hole

2B

0

3B HR RBI

0 Λ 0

HR RBI

0 11

1 32

2

8 1 49 28-31

1

1 1 0 6 7.10

SB-A

14.14

7.7

INF

SB-A

1.2

С

INF

SR-A

6 1.1

0 28

1.3

2.5

INF

LOPEZ CAREER HIGHS At Bats: 7, vs. North Carolina, 5/16/2014

Runs: 3, vs. Louisville, 3/18/2016

Steals: 2, at Clemson, 4/27/2014 Hitting Streak: 7 games (2013)

C

3B

OF

.

.

•

•

•

•

•

•

•

YEAR

2016 .309 27.27 97 16 30 3 1 0 13

2015 .231 36-10

2014 .196 18-10 46 4 9 3 0 0 9 0-1

•

•

•

•

•

•

•

•

YEAR

2016

2015

2014 .229

SS

0-1

1-2

12.20

23

0 29 6-11

3 1 80

**CAREER STATISTICS** 

.315 47-21 108 16 34 3 1 0 19

CARFER HIGHS

AVG GP-GS

Hits: 4, vs. Rutgers, 2/21/2016

Hitting Streak: 6 games (2014)

RBI: 4, at Virginia Tech, 3/12/2016

**CAREER STATISTICS** AVG GP-GS

CAREER HIGHS

AR

65 10 15 4 0 0

CAREER .260 81.47 208 30 54 10

RBI: 2, five times (last at Virginia Tech, 3/12/2016)

At Bats: 6, vs. Clemson, 3/26/2016

Walks: 2, vs. Wright State, 2/26/2015

Hitting Streak: 4 games, twice (last 2016)

4 • JOHNNY RUIZ

Runs: 3, vs. Manhattan, 3/5/2016

Hits: 4, vs. Clemson, 3/26/2016

R Н

Hits: 3, six times (last vs. Clemson, 3/27/2016)

RBI: 4, twice (last vs. Boston College, 3/7/2014) Walks: 3, twice (last at Clemson, 4/27/2014)

Intends to major in biochemistry

41 • ALEX MACDONAGH

6-0 • 177 • FR • Milton, MA • Milton Academy

Joined team in spring as walk-on - will add to catcher depth

Two-year letterwinner in baseball at Milton Academy

**16 • EDGAR MICHELANGELI** 

6-1 • 210 • R-JR • Miami, FL • Florida Christian

• Went 2-for-4 with RBI single in team's win over FGCU last time

Saw action in 36 games in 2015 - can play both 3B and 2B

Hit .231 with four doubles and six RBI in 65 at bats in 2015

5-11 • 195 • JR • Coral Gables, FL • Westminster Chr.

• Had game-winning single (1-for-3) vs. FGCU last time out (4/5)

One of team's top producers offensively - .337 average, 25 RBI

Batted .400 (4-for-10) with .538 OBP in series W over Louisville

Batted .400 (4-for-10) with first career HR in series at Va. Tech

Posted team-high .400 average vs. Gators (4-for-10) with four RBI

Bases-clearing double in finale in ninth cut UF lead from 7-0 to 7-3

Led UM with .667 AVG vs. Rutgers, including 4 hits in Sunday G3

Started at SS on Opening Day, has seen most time at second

Named 2013 4A-2A Player of the Year by Miami Herald

R Н

22 30 7 0 0 11 2.4

AB

.337 28-28 104 17 35

45-38 131

CAREER 289 120-87 343 55 99 16

At Bats: 5. five times (last vs.Clemson, 3/27/2016)

Runs: 2, six times (last vs. Clemson, 3/26/2016)

Walks: 2, eight times (last vs. Duke, 4/5/2015)

Steals: 1 twice (last at Virginia Tech, 4/6/2014)

Hit .315 sophomore year in 21 starts - had 19 RBI and 16 runs

Hit .564 with five home runs and 40 RBI during senior season

2B 3B

6

CanesBaseball

MiamiHurricanes

0

1

HR RBI

1 55

1 25 SB-A

2.5

0.0

4.9

Turning it up of late, batted .500 vs. Clemson - fifth with .309 AVG

Walk-off 1B vs. Clemson (3/26) in 11th was 4th hit: Morris 1K win

Has already surpassed 2015 hitting totals in nearly every category

Saw action in two postseason games, including CWS debut vs. UF

Sat out 2013 season due to NCAA transfer rules (Miami-Dade Coll)

2R 3B HR RRI

1

## PLAYER PROFILES

### 31 • BARRY BUCHOWSKI

#### 6-3 • 215 • JR • Moorestown, NJ • Indian River State

- Had first career RBI sacrifice fly in team's series vs. Manhattan
- Made Miami debut in finale vs. Rutgers as replacement leftfielder
- Four-year high school letterman started college career at Tulane

#### CAREER STATISTICS

#### YEAR AVG GP-GS AB R H 2B 3B HR RBI SB-A 2 0 0 0 2016 .000 4-0 0 0 1

### **9 • CARL CHESTER**

#### 6-0 • 200 • SO • Longwood, FL • Lake Brantley

- · Ranks 2nd on UM with .377 average; 25 runs, 8 2Bs leads team
- Hit .538 in team's sweep of UNC (7-for-13) with .571 on-base %
- Reaching base at a .525 clip in ACC play with a .426 batting avg
- Reached base 13x in team's series with Clemson 5x in G2 & G3
- Showed power with five HRs in '15; also is fastest player on team
- Ranked No. 59 college prospect for 2017 Draft by D1Baseball.com .
- Scored game-winning run as pinch runner vs. Arkansas at CWS
- Selected in 38th round of 2014 MLB Draft by Milwaukee Brewers
- Ranked No. 69 high school prospect by Baseball America in 2014

#### CAREER STATISTICS

YEAR	AVG	GP-GS	AB	R	Н	2B	3B	HR	RBI	SB-A
2016	.377	28-28	106	25	40	8	0	0	13	6-10
YEAR 2016 2015	.267	64-47	191	37	51	10	1	5	25	11-14
CAREER										
CAREER	.306	92-75	297	62	91	18	1	5	38	17-24

#### CAREER HIGHS

At Bats: 6, vs. Wake Forest, 3/21/2015 Runs: 2, 12 times (last vs. Clemson, 3/27/2016) Hits: 3. five times (last vs. Clemson, 3/25/2016) RBI: 2, four times (last at Virginia Tech, 3/12/2016) Walks: 3, vs. Clemson, 3/26/2016

Hitting Streak: 7 (2015)

### 0 • ZACK COLLINS

6-3 • 220 • JR • Pembroke Pines, Fla. • Amer Heritage

- · Reached base in 23 straight; .582 OBP is 3rd in nation begin/wk
- The nation's active leader in career on-base percentage (.463)
- 34 walks is t-most in nation; 135 career walks nation's active lead
- 5 of 6 home runs have none opposite field: last HR G3 vs. UofL
- Had fourth career multi-HR game vs. FGCU (3/2) 6 HRs team-high
- Returning leader in H, 2B, 3B, HR, RBI, OBP, SLG, BB, TB, runs .
- 1 of just 50 on Golden Spikes Award Watch List by USA Baseball
- Rawlings 3T All-America in 2015; tied for sixth in nation w/70 RBI
- Rated No. 2 catcher in country entering 2016 by D1Baseball.com
- Ranked No. 17 Draft-eligible college prospect by D1Baseball.com
- Drafted by Cincinnati Reds in 27th round of 2013 MLB Draft

#### CAREER STATISTICS

YEAR	AVG	GP-GS	AB	R	Н	2B	3B	HR	RBI	SB-A
2016	.413	28-28	80	22	33	3	0	6	31	0-1
2015	.302	66-66	242	61	73	14	5	15	70	7-8
2014	.298	61-58	205	32	61	14	3	11	54	<b>SB-A</b> 0-1 7-8 0-0
CAREER	.317	155-152	527	115	167	31	8	32	155	7-9

### CAREER HIGHS

At Bats: 8, vs. Florida State, 4/24/2015 Runs: 4, vs. NYIT, 5/8/2015 Hits: 4. twice (last vs. NYIT, 5/8/2015) RBI: 6, at NC State, 3/30/2014

Walks: 4, vs. Clemson, 3/26/2016 Hitting Streak: 15 games (2015)

#### 44 • PETER CROCITTO 1B/3B

- 6-0 205 SO Palm City, FL South Fork
- RBI single in finale vs. Clemson (3/27) was game-winning hit
- Will see increased role in 2016 after hitting .389 in 2015
- Swung bat well in fall and spring, impressed in practices
- Four-year letterman at South Fork; named team MVP in final year

TheUBaseball

MiamiHurricanes

CAREE	CARLENE STATISTICS      YEAR    AVG    GP-GS    AB    R    H    2B    3B    HR    RBI    SB-A      2016    .219    14-9    32    5    7    1    0    0    1    0-0      2015    .389    14-0    18    4    7    4    0    0    4    0-0										
YEAR	AVG	GP-GS	AB	R	Н	2B	3B	HR	RBI	SB-A	
2016	.219	14-9	32	5	7	1	0	0	1	0-0	
2015	.389	14-0	18	4	7	4	0	0	4	0-0	
		28-9							5	0-0	

#### **CROCITTO CAREER HIGHS**

OF

CF

С

At Bats: 4, vs. Rutgers, 2/19/2016 Runs: 1, three times (last vs. Florida State, 4/25/2015) Hits: 2, vs. Rutgers, 2/19/2016 RBI: 1, four times (last at Pittsburgh, 5/2/2015) Hitting Streak: 3 games

### 40 • JOE GOMEZ

#### 6-0 • 190 • JR • Wellington, FL • Indian River State

- Saw action in all three games vs. Manahttan went went 3-for-4
- Played two seasons at Indian River State before moving to Miami
- Will serve as primary backup catcher to Zack Collins in 2016
- Helped lead team to back-to-back district title at King's Academy

#### CAREER STATISTICS

YEAR	AVG	GP-GS	AB	R	Н	2B	3B	HR	RBI	SB-A
2016	.571	5-0	7	4	4	1	0	0	2	0-0

### 10 • ROMY GONZALEZ

#### 6-2 • 200 • FR • Miami, FL • American Senior

- Making first start since 3/9, had GWH · 2·RBI single · vs. Bethune
- Only freshman in Opening Day lineup starter at third base
- Heralded recruit w/RH power · Miami Herald All-Dade (2013-15) •
- Checked in at No. 44 in D1Baseball's college freshman rankings
- Batted .420 with four HRs and 36 RBI senior season at American

#### CAREER STATISTICS

YEAR	AVG	GP-GS	AB	R	Н	2B	3B	HR	RBI	SB-A	
2016	.140	16-14	50	7	7	4	0	0	5	0-0	

### 24 • JACOB HEYWARD

6-3 • 210 • JR • McDonough, GA • Eagle's Landing Christian

- Went 2-for-4 with two runs last time out in 4-0 W over FGCU (4/5)
- Big hit in finale vs. UNC (4/3), two-run double to dead centerfield
- Ranks second on team with 24 walks: 415 OBP desnite 237 BA
- 2-run HR vs. LOU (3/19) proved to be GWH; hit .400 vs. Cardinals •
- Belted first home run of season (2R) in series finale vs. VT (3/13) . •
  - Highlight reel catch was #2 on SportsCenter Top 10 on March 5
- Coaches think his toolset stacks up against nation's best
- 2015 CWS All-Tourney pick: hero w/walkoff hit & HR vs. Arkansas
- Older brother is new Chicago Cubs outfielder Jason Heyward

#### **CAREER STATISTICS**

YEAR	AVG	GP-GS	AB	R	Н	2B	3B	HR	RBI	SB-A
2016	.237	28-28	93	19	22	5	0	2	14	5-7
2015	.327	56-22	110	37	36	4	0	4	24	7-9
2014	.205	24-11	44	8	9	2	0	0	4	0-1

CAREER .273	108-61	245	64	67	11	0	6	42	12-17
-------------	--------	-----	----	----	----	---	---	----	-------

#### CAREER HIGHS

At Bats: 5, three times (last vs. Columbia, 6/1/2015) Runs: 3, four times (last vs. Maine, 3/8/2016) Hits: 3 four times (last vs Maine 3/8/2016) RBI: 6, vs. Georgia Tech, 5/16/2015

Walks: 3, at UCF, 3/16/2016

Steals: 2, twice (last vs. Maine, 3/8/2016)

Hitting Streak: 8 games (2015)

LOPEZ CAREER STATISTICS

AVG GP-GS

243 59-58

22.22 82 15

49-47 165 29 50 9 2 0

56.56 189

CARFER 268 186-183 627 84 168 24

YEAR

2016 .366

2015 .303

2014 .233

2013

### 51 • BRANDON LOPEZ

6-1 • 190 • SR • Miramar, FL • American Heritage

- Went 3-for-5 with two RBI in team's win over FGCU last time out .
- Five hits during team's sweep of Carolina (4/1-4/3)- .366 is 3rd •
- Batted .538 (7-for-13) in sweep of Clemson off. production is up
- Tied for team lead with 8 doubles despite missing first 6 games
- One of just 3 seniors on team (Woodrey, Sosa) - four-year starter •
- Has started 183 games at SS since freshman season in 2013 Had big season for Miami in CWS run in 2015, hitting .303
- Ranked No. 37 shortstop nationwide by D1Baseball.com

R

23 44 17 44

@CanesBaseball

@Coach3Morris

AB

181

Known for highlight-reel plays in infield and powerful arm at SS

н 2B 3B HR RRI SB-A

30


0 0 13

8

6 1

1 Π 1 15 5.7

## **STARTING PITCHER PROFILES**



### Senior (2016)...

Made first career start on Opening Day and struck out four batters over five innings to earn a victory over Rutgers (Feb. 19)..Struck out career high 10 batters over eight shutout innings last time out vs. Manhattan (March 4)...One of 30 candidates for Senior CLASS Award, recognizing excellence on & off diamond... Allowed four runs in 5.2 innings, exited with no-decision vs. Louisville (3/18)... Allowed five hits and one earned run vs. Clemson (3/25), no decision...Picked up win with 7.0 innings, allowing four hits and two earned vs. UNC (4/1).

### Junior (2015)...

Stepped up in first season as starting pitcher, tossed at least 6.0 innings in every regular season start but one and earned second-team All-ACC recognition... Second among all pitchers with seven wins and first with 103.0 innings...2.88 ERA was lowest among weekend starters...Tossed first completegame, one-hit shutout by Miami pitcher since J.D. Cockroft in 2003...Moved up to Friday night role after Florida series, beginning vs Wright State (Feb. 20).

### Sophomore (2014)...

Served as one of team's most reliable relievers, finishing with 31 appearances totaling 49.2 innings...Recorded 2.54 ERA – third-lowest among bullpen regulars...Made six postseason appearances.

### Freshman (2013)...

Saw action in 19 games including three starts...Totaled 40.1 innings, fifth-most of any pitcher on staff...Ended season with 4-0 record and 3.12 ERA...

### **CAREER HIGHS**

Innings: 9.0, vs. Georgia Tech, 5/14/2015 Hits Allowed: 11, vs. Louisville, 3/7/2015 Runs Allowed: 9, at Virginia Tech, 3/11/2016 Earned Runs Allowed: 8, at Virginia Tech, 3/11/2016 Strikeouts: 10, vs. Manhattan (3/4/2016) Walks: 5, vs. FAU, 2/20/2013

	CARE	ER STA	TISTICS
--	------	--------	---------

YEAR	ERA	W-L	APP	IP	Н	R	ER	BB	SO	B/AVG
2016	4.89	3-2	7	38.2	40	24	21	14	24	.268
2015	2.88	7-2	17	103.0	90	50	33	24	62	.234
2014	2.54	4-0	31	49.2	38	14	14	11	36	.221
2016 2015 2014 2013	3.12	4-0	19	40.1	35	18	14	14	30	.230
CAREER	3.19	18-4	74	231.2	203	106	82	63	152	

## 18 MICHAEL MEDIAVILLA SOPH LHP



### Sophomore (2016)...

Dazzled in first career start, striking out seven batters over six shutout innings to earn a win over Rutgers (Feb. 20)...Earned second straight victory with five solid innings vs. No. 1 Florida (Feb. 27), allowing just one earned run...Struck out five batters in 106-pitch outing, allowing four hits, one earned run and four walks to earn third win of season over Manhattan (March 5)...Struck out nine batters but got no-decision at Virginia Tech (3/12)...Tossed seven innings, earned win vs. No. 4 Louisville (3/19)...Struggled with command last vs. Clemson (3/26), walking four in no decision...Allowed three runs in career-long 7.1 innings with five strikeouts in win over UNC (4/2).

### True Freshman (2015)...

Served as team's top lefthanded reliever in first season and turned in dominant campaign...Recognized with Louisville Slugger Freshman All-America honors from *Collegiate Baseball Newspaper*...Recorded 1.94 ERA in team-leading 37 appearances (lowest among qualifying relievers), totaling 53 strikeouts in 41.2 innings...Held opponents to paltry .182 batting average and finished with 3-2 record...53 strikeouts were most among all relievers and fifth-most on staff... Tossed 2.0 innings in back-to-back NCAA Coral Gables Super Regional games vs. VCU (June 5-6) and combined to strike out five batters...Saw action in all three games of team's run at College World Series...

### High School/Prep...

Selected by Cincinnati Reds in 40th Round of 2014 MLB First-Year Player Draft...Ranked No. 240 national high school prospect by Perfect Game...Helped lead Mater to 2014 state championship...Finished pitching career with 25-4 record and 237 strikeouts...Hit seven home runs with 143 RBI over four seasons, including three home runs and 41 RBI in final year...

### **CAREER HIGHS**

Innings: 7.1, vs. North Carolina, 4/1/2016 Hits Allowed: 7, at Virginia Tech, 3/12/2016 Runs Allowed: 5 at Virginia Tech, 3/12/2016 Earned Runs Allowed: 4, at Virginia Tech, 3/12/2016 Strikeouts: 9, at Virginia Tech, 3/12/2016 Walks: 4, three times (last vs. Clemson, 3/26/2016)

CAREER S	STATIS <sup>.</sup>	TICS								
YEAR	ERA	W-L	APP	IP	Η	R	ER	BB	SO	B/AVG
YEAR 2016 2015	2.75	5-0	7	39.1	28	14	12	16	40	.203
2015	1.94	3-2	37	41.2	26	13	9	19	53	.182
CAREER	2.15	8-2	44	81.0	54	27	21	35	93	







## **STARTING PITCHER PROFILES**



### Junior (2016)...

Made first start as member of rotation against Rutgers (Feb. 21) and tossed seven shutout innings...Had strong start in win over Manhattan - 6.0 IP, 5 H, 0 R, 0 BB, 3 Ks (March 6)...Allowed two unearned runs and five hits in start at Virginia Tech (3/13) - 7 SO in 7.0 IP...Tied season-long seven innings vs. Clemson (3/27) - earned win, threw 98 pitches...Struggled with command against UNC (4/3), departed after 3.1 innings - no-decision.

### Sophomore (2015)...

Served as one of team's top pitchers in second season, ending year as No. 4 starter and primary left-handed long reliever...Recorded 3.69 ERA and led all pitchers with 80 strikeouts...83.0 innings were third-most among all pitchers... Tied for second on team with seven wins (7-1)...Tossed 7.2 innings with one earned run and nine strikeouts vs. Barry to pick up first win of his season (Feb. 25)...Helped clinch NCAA Coral Gables Regional with 6.0 innings in finale vs. Columbia (June 1)... Made three relief appearances in College World Series (June 13-17), including 2.0 innings in CWS finale vs. Florida (June 17).

### Freshman (2014)...

Saw action in 11 games, including three starts...Finished with 18 strikeouts... Recorded career-first start against Villanova (March 5), allowing two runs while striking out career-high eight...Struck out 11 batters in three starts.

### High School/Prep...

Earned first-team All-Dade recognition from *Miami Herald* for final two seasons at Westwood Christian...Recorded 5-2 record with 1.85 ERA as senior, guiding WC to first state championship history...Program's all-time record in strikeouts.

### CAREER HIGHS

Innings: 7.2, vs. Barry, 2/25/2015 Hits Allowed: 11, vs. FGCU, 3/25/2015 Runs Allowed: 7, vs. FGCU, 3/25/2015 Earned Runs Allowed: 5, vs. FGCU, 3/25/2015 Strikeouts: 11, vs. Stetson, 3/11/2015 Walks: 4, twice (last vs. North Carolina, 4/3/2016)

### CAREER STATISTICS

	ERA	W·L	APP	IP	H	R	ER	BB	SO	B/AVG
2016 2015 2014	2.63	4-2	7	41.0	37	16	12	15	22	.247
2015	3.69	7-1	23	83.0	88	37	34	17	80	.275
2014	6.30	0-1	11	20.0	22	16	14	10	18	.282
CAREER	3.75	11-4	41	144.0	147	69	60	42	120	



### Sophomore (2016)...

Made first career start vs. St. Thomas (Feb. 24) and allowed six hits over four innings, exited with no-decision...Tossed 5.2 innings and had career-high seven strikeouts in second start vs. FGCU (March 2), picking up first win of career... Earnd win with line of 6.0 innings, 6 H, 1 R, 1 BB, 6 Ks vs. Maine (March 8)... Won for third straight decision with 5.0 + at UCF (March 16)...Struggled with command last time out vs. Bethune-Cookman (March 23)...Delivered one of best starts of career in win over FGCU (April 5): 7.0 IP, 2 H, 0 R, 1 BB, 7 Ks.

### Freshman (2015)...

Saw action in 10 games in first season and recorded 1.93 ERA...Struck out 10 batters in 14.0 innings...Made career debut vs. Rutgers (Feb. 14)...Tossed 2.0 innings at Florida (Feb. 20)...Made final appearance of season vs. NYIT (May 8), striking out career-high four batters and surrendering just one hit.

### High School/Prep

Ranked No. 210 national high school prospect by Perfect Game...Four-year letterwinner at Trinity Catholic...Led team to state championship in final season... Named 2014 FACA 4A Player of the Year and 2014 Florida Dairy Farmers 4A Player of the Year..Earned Pitcher of the Year recognition from Ocala Star-Banner in 2014...Finished final season with 8-1 record...Struck out 97 batters in 55.1 innings, allowing just five earned runs with 0.63 ERA...Struck out 111 batters junior season, finishing with 1.2 ERA.

### High School/Prep...

Son of John and Linda...Has two brothers, Jon (25) and Joe (23)...Won English Award and Student-Athlete Award in final year at Trinity Catholic...Boasted 4.4 cumulative GPA...Member of Spanish Honor Society...

### **CAREER HIGHS**

Innings: 7.0, at FGCU, 4/5/2016 Hits Allowed: 6, four times (last at UCF, 3/16/2016) Runs Allowed: 3, vs. Rutgers, 2/14/2015 (G2) Earned Runs Allowed: 2, four times (last at UCF, 3/16/2016) Strikeouts: 7, twice (last at FGCU, 4/5/2016) Walks: 4, at UCF, 3/16/2016

CAREER	STATIS <sup>.</sup>	TICS								
YEAR	ERA	W·L	APP	IP	H	R	ER	BB	SO	B/AVG
2016	2.34	4-0	7	34.2	30	9	9	13	28	.240
2015	1.93	0-0	10	14.0	13	5	3	7	10	.236
CAREER	2.22	4-0	17	48.2	43	14	12	20	38	









### 2016 Miami Hurricanes Baseball Overall Statistics for Miami (FL) (as of Apr 05, 2016) (All games Sorted by Batting avg)



Record: 24-4 Home: 20-3 Away: 4-1 ACC: 10-2

			ι.													• • •				I			
Player	avg	gp-gs	ab	r	h	2b	<u>3b</u>	hr	rbi	tb	slg%	bb	hp	so	gdp	ob%	sf	sh	sb-att	po	а	e flo	<u>d%</u>
Zack Collins	.413	28-28	80	22	33	3	0	6	31	54	.675	36	2	18	2	.582	4	0	0-1	191	10	3.9	985
Carl Chester	.377	28-28	106	25	40	8	0	0	13	48	.453	10	11	17	1	.473	2	7	6-10	74	0	0 1.	.000
Brandon Lopez	.366	22-22	82	15	30	8	0	0	13	38	.463	6	3	12	2	.429	0	5	0-1	32	61	4.9	959
Johnny Ruiz	.337	28-28	104	17	35	6	0	1	25	44	.423	14	1	20	3	.410	3	1	2-5	66	74	3.9	979
Edgar Michelangeli	.309	27-27	97	16	30	3	1	0	13	35	.361	9	0	21	2	.361	2	3	1-3	21	42	1.9	984
Christopher Barr	.266	28-28	109	18	29	1	2	0	11	34	.312	10	6	21	2	.354	2	6	7-7	235	19	2.9	992
Willie Abreu	.253	28-28	99	21	25	6	0	5	23	46	.465	9	4	34	1	.339	0	5	2-4	62	2	01.	.000
Jacob Heyward	.237	28-28	93	19	22	5	0	2	14	33	.355	24	5	24	0	.415	1	2	5-7	40	1	1.9	976
Randy Batista	.190	21-12	42	7	8	0	0	0	3	8	.190	8	2	11	2	.340	1	3	1-2	6	15	01.	.000
Joe Gomez	.571	5-0	7	4	4	1	0	0	2	5	.714	0	1	1	0	.625	0	0	0-0	12	1	01.	.000
Peter Crocitto	.219	14-9	32	5	7	1	0	0	1	8	.250	2	2	6	1	.306	0	1	0-0	4	0	01.	.000
Romy Gonzalez	.140	16-14	50	7	7	4	0	0	5	11	.220	2	1	16	1	.189	0	4	0-0	6	17	3.8	885
Ryan Alvarez	.000	5-0	5	0	0	0	0	0	0	0	.000	0	0	2	0	.000	0	0	0-0	1	0	01.	.000
Barry Buchowski	.000	4-0	2	0	0	0	0	0	1	0	.000	0	0	2	0	.000	1	0	0-0	2	0	01.	.000
Totals	.297	28	908	176	270	46	3	14	155	364	.401	130	38	205	17	.401	16	37	24-40	762	294	19 .9	982
Opponents	.235	28	935	104	220	34	3	24	99	332	.355	93	17	205	18	.313	10	14	15-26	710	282	48 .9	954

LOB - Team (243), Opp (203). DPs turned - Team (19), Opp (24).

### (All games Sorted by Earned run avg)

Player	era	w-l	app gs	cg	sho	sv	ip	h	r	er	bb	so	2b	3b	hr	b/avg	wp	hp	bk s	fas	sha
Jesse Lepore	2.34	4-0	76	0	0/1	0	34.2	30	9	9	13	28	3	0	3	.240	1	2	0	1	2
Danny Garcia	2.63	4-2	77	0	0/0	0	41.0	37	16	12	15	22	4	0	4	.247	1	2	0	2	4
Michael Mediavilla	2.75	5-0	77	0	0/1	0	39.1	28	14	12	16	40	8	0	4	.203	1	5	0	3	1
Thomas Woodrey	4.89	3-2	77	0	0/1	0	38.2	40	24	21	14	24	4	0	7	.268	1	3	0	1	4
,																					
Devin Meyer	0.00	0-0	2 0	0	0/0	0	2.0	1	0	0	1	0	0	0	0	.167	0	0	0	0	0
Bryan Garcia	2.37	2-0	16 C	0	0/2	9	19.0	10	5	5	6	31	3	0	2	.149	2	0	0	0	1
Ryan Guerra	2.45	0-0	1 C	0	0/0	0	3.2	1	1	1	2	3	0	0	0	.083	0	1	0	0	0
Frankie Bartow	2.95	2-0	18 C	0	0/2	0	21.1	22	7	7	3	7	7	1	0	.275	0	0	1	2	1
Cooper Hammond	3.18	0-0	7 C	0	0/1	0	5.2	2	2	2	0	6	1	0	0	.100	0	0	0	0	0
Keven Pimentel	4.32	2-0	8 1	0	0/0	0	16.2	21	8	8	5	12	3	1	3	.300	1	1	0	0	1
Isaiah Musa	4.76	0-0	5 C	0	0/0	0	5.2	4	3	3	7	4	0	0	0	.200	0	0	0	0	0
Andrew Cabezas	5.04	2-0	12 0	0	0/0	0	25.0	21	14	14	10	28	1	1	1	.231	2	3	0	1	0
Daniel Epstein	6.75	0-0	2 0	0	0/1	0	1.1	3	1	1	1	0	0	0	0	.429	0	0	0	0	0
Totals	3.37	24-4	28 28	0	3/3	9	254.0	220	104	95	93	205	34	3	24	.235	9	17	1	10	14
Opponents	5.02	4-24	28 28	1	1/0	1	236.2	270	176	132	130	205	46	3	14	.297	23	38	2	16	37

PB - Team (1), Collins, Z. 1, Opp (4). Pickoffs - Team (11), Mediavilla 4, Lepore, J. 3, Garcia, D. 2, Woodrey, T. 1, Cabezas, A. 1, Opp (7).









### 2016 Miami Hurricanes Baseball Conference statistics for Miami (FL) (as of Apr 03, 2016) (ACC games only Sorted by Batting avg)



Record: 10-2 Home: 8-1 Away: 2-1 ACC: 10-2

	I				_	_	_	_			. 1		_			. 1			_	I		
Player	avg	gp-gs	ab	r	h	2b	<u>3b</u>	hr	rbi	tb	slg%	bb	hp	SO	gdp	ob%	sf	sh	sb-att	ро	а	e fld%
Zack Collins	.441	12-12	34	11	15	3	0	3	16	27	.794	17	0	7	0	.582	4	0	0-0	93	3	0 1.000
Carl Chester	.426	12-12	47	10	20	3	0	0	8	23	.489	7	4	8	0	.525	1	3	3-3	36	0	0 1.000
Johnny Ruiz	.348	12-12	46	10	16	2	0	1	8	21	.457	8	0	12	3	.436	1	0	1-3	28	30	3 .951
Brandon Lopez	.333	12-12	48	9	16	4	0	0	8	20	.417	3	1	4	2	.385	0	4	0-0	13	30	2 .956
Willie Abreu	.267	12-12	45	12	12	5	0	3	13	26	.578	3	3	15	0	.353	0	2	1-1	26	2	0 1.000
Edgar Michelangeli	.261	12-12	46	7	12	1	1	0	6	15	.326	3	0	11	0	.300	1	2	0-1	12	25	1 .974
Christopher Barr	.240	12-12	50	9	12	0	1	0	4	14	.280	6	1	9	2	.333	0	4	3-3	93	8	2 .981
Jacob Heyward	.238	12-12	42	8	10	3	0	2	10	19	.452	10	3	11	0	.411	1	0	1-2	16	0	0 1.000
Randy Batista	.167	10-6	18	5	3	0	0	0	1	3	.167	4	1	5	0	.333	1	2	1-1	0	1	0 1.000
Joe Gomez	.333	2-0	3	1	1	0	0	0	0	1	.333	0	0	0	0	.333	0	0	0-0	5	0	0 1.000
Peter Crocitto	.235	7-5	17	4	4	0	0	0	1	4	.235	1	1	3	1	.316	0	0	0-0	0	0	0 .000
Romy Gonzalez	.000	3-1	5	0	0	0	0	0	1	0	.000	0	0	2	0	.000	0	1	0-0	0	1	0 1.000
Ryan Alvarez	.000	2-0	2	0	0	0	0	0	0	0	.000	0	0	1	0	.000	0	0	0-0	0	0	0 .000
Barry Buchowski	.000	1-0	1	0	0	0	0	0	0	0	.000	0	0	1	0	.000	0	0	0-0	1	0	0 1.000
Totals	.300	12	404	86	121	21	2	9	76	173	.428	62	14	89	8	.403	9	18	10-14	327	112	9.980
Opponents	.263	12	418	61	110	22	2	15	58	181	.433	47	10	97	8	.346	8	5	7-11	309	133	26 .944

LOB - Team (112), Opp (100). DPs turned - Team (9), Opp (9).

### (ACC games only Sorted by Earned run avg)

Player	era	w-l	app gs	cg	sho	sv	ip	h	r	er	bb	so	2b	3b	hr	b/avg	wp	hp	bk s	fa s	sha
Andrew Cabezas	1.88	2-0	60	0	0/0	0	14.1	9	3	3	3	18	0	0	0	.184	1	1	0	1	0
Danny Garcia	3.57	2-1	44	0	0/0	0	22.2	23	12	9	12	14	4	0	4	.258	1	1	0	2	2
Michael Mediavilla	4.03	2-0	44	0	0/0	0	22.1	19	11	10	8	24	7	0	4	.238	0	4	0	2	1
Thomas Woodrey	6.53	1-1	44	0	0/0	0	20.2	27	18	15	10	10	3	0	4	.314	1	2	0	1	2
Ryan Guerra	2.45	0-0	1 0	0	0/0	0	3.2	1	1	1	2	3	0	0	0	.083	0	1	0	0	0
Frankie Bartow	3.52	1-0	8 0	0	0/0	0	7.2	10	3	3	2	4	3	1	0	.333	0	0	1	2	0
Bryan Garcia	3.72	2-0	70	0	0/0	3	9.2	6	4	4	2	18	3	0	1	.171	1	0	0	0	0
Keven Pimentel	7.50	0-0	4 0	0	0/0	0	6.0	11	5	5	3	5	2	1	2	.393	0	1	0	0	0
Isaiah Musa	16.20	0-0	20	0	0/0	0	1.2	2	3	3	4	1	0	0	0	.333	0	0	0	0	0
Daniel Epstein	27.00	0-0	1 0	0	0/0	0	0.1	2	1	1	1	0	0	0	0	.667	0	0	0	0	0
Totals	4.46	10-2	12 12	C	0/0	3	109.0	110	61	54	47	97	22	2	15	.263	4	10	1	8	5
Opponents	5.77	2-10	12 12	C	0/0	1	103.0	121	86	66	62	89	21	2	9	.300	11	14	0	9	18

PB - Team (1), Collins, Z. 1, Opp (3). Pickoffs - Team (4), Mediavilla 3, Cabezas, A. 1, Opp (3).









# 2016 Miami Hurricanes Baseball Games Summary for Miami (FL) (as of Apr 06, 2016) (All games)



<b>Score</b> Miami Oppon		ngs	<b>1</b> 17 18	<b>2</b> 16 12	<b>3</b> 17 11	<b>4</b> 27 7	<b>5</b> 24 7	<b>6</b> 19 12	<b>7</b> 16 12	<b>8</b> 21 17	<b>9</b> 17 8	<b>EX</b> 2 0	Т	<b>otal</b> 176 104
	F	Co Non-Co Hon Awa Ne Da Nig vs Le vs Rig	when Overa onferen onferen ay game ay game ht game eft start ht start	all ce ce es es te es es er er	24- 10- 14- 20- 4- 0- 7- 17- 10- 14-	2 2 3 1 0 3 1 2 2				After  After 	· 7 le · 7 le · t	railir tie eadir railir tie eadir railir tie		21-0 2-4 1-0 22-0 1-4 1-0 21-0 1-4 2-0
		2-Rเ 5+Rเ	un gam un gam un gam a innin Shutou	es es gs	4- 3- 7- 2- 3-	0 2 0		Ор	pon	2+ ł ent 0 ł	hon าom าom	ne ru e rui e rui	มท าร าร	15-2 6-2 3-0 12-1
	:		0-2 ru 3-5 ru 6-9 ru 10+ ru	าร าร	1- 7- 11- 5-	3 0				Мас	2 le 0	+ HF erro L erro	Rs rs or	6-2 6-1 14-1 6-2
	Op		0-2 ru 3-5 ru 6-9 ru 10+ ru	าร าร	10- 11- 3- 0-	2 1				p. mac	le 0	l err	rs or	4-1 1-2 10-0 13-2
	0	red in 1 pp. scol Sc Opp. sc	st st	9- 6- 15- 9-	4 0				Dut-hit -hit by Hi	opp		nț	19-0 4-4 1-0	
<b>Recor</b> e Runs W-L	<b>d when</b> 0 0-1	<b>team</b> : 1 0-0	scores 2 1-0	3 0-3		4 -0	5 4-0		5 -0	7 5-0		8 -0	9 1-0	10+ 5-0
<b>Recor</b> Runs W-L	<b>d when</b> 0 3-0	<b>oppon</b> 1 2-0	2 5-0	ores: 3 3-0		4 -1	5 1-1	( 2-	5 -0	7 0-1		8 -0	9 0-0	10+ 0-1
<b>Recor</b> o Inn. W-L	<b>d when</b> 1 8-1	2		4		5 )-0	6 21-0		7 0	8 21-0				
<b>Recor</b> o Inn. W-L	<b>d when</b> 1 6-3	<b>trailin</b> 2 5-3	3	4		5 -4	6 2-4		7 -4	8 1-4				
<b>Recor</b> e Inn. W-L	<b>d when</b> 1 10-0	<b>tied a</b> t 2 8-0	3	4 6-1		5 -0	6 1-0		7 -0	8 2-0				
Longes	t winnin st winnir st losing	ng strea	ık: 8											
Home a Away a Total a	attenda attendar ttendan	nce: 7 ice: 7 ce: 77	0228( '555( 783( 2	23 da 5 dat 28 dat	ates es av es av	avg /g = /g =	= 30 151 277	53) 1) 7)						







## 2016 Miami Hurricanes Baseball Game Results for Miami (FL) (as of Apr 06, 2016) (All games)



Date	Opponent		Score	Inns	Overall	ACC	Pitcher of record	Attend	Time
Feb 19, 2016	RUTGERS	W	4-1	9	1-0-0	0-0-0	Woodrey, T. (W 1-0)	3299	2:28
Feb 20, 2016	RUTGERS	W	2-0	9	2-0-0	0-0-0	Mediavilla (W 1-0)	3047	2:23
Feb 21, 2016	RUTGERS	W	8-1	9	3-0-0	0-0-0	Garcia, D. (W 1-0)	2888	2:52
Feb 24, 2016	ST. THOMAS	W	7-6	(10)	4-0-0	0-0-0	Bartow, F. (W 1-0)	2470	10:1
Feb 26, 2016	#1 FLORIDA	L	0-5	9	4-1-0	0-0-0	Woodrey, T. (L 1-1)	4147	2:25
Feb 27, 2016	#1 FLORIDA	W	5-3	9	5-1-0	0-0-0	Mediavilla (W 2-0)	4999	3:24
Feb 28, 2016	#1 FLORIDA	L	3-7	9	5-2-0	0-0-0	Garcia, D. (L 1-1)	4784	3:03
Mar 02, 2016	FLORIDA GULF COAST	W	6-2	9	6-2-0	0-0-0	Lepore, J. (W 1-0)	2289	2:50
Mar 04, 2016	MANHATTAN	W	10-0	9	7-2-0	0-0-0	Woodrey, T. (W 2-1)	2608	2:32
Mar 05, 2016	MANHATTAN	W	14-4	9	8-2-0	0-0-0	Mediavilla (W 3-0)	2734	3:03
Mar 06, 2016	MANHATTAN	W	7-4	9	9-2-0	0-0-0	Garcia, D. (W 2-1)	2659	2:29
Mar 08, 2016	MAINE	W	6-2	9	10-2-0	0-0-0	Lepore, J. (W 2-0)	2411	2:38
Mar 09, 2016	STETSON	W	4-2	9	11-2-0	0-0-0	Pimentel, K. (W 1-0)	2393	2:37
* Mar 11, 2016	at Virginia Tech	L	3-14	9	11-3-0	0-1-0	Woodrey, T. (L 2-2)	1053	3:03
* Mar 12, 2016	at Virginia Tech	W	11-6	9	12-3-0	1-1-0	Cabezas, A. (W 1-0)	1457	3:21
* Mar 13, 2016	at Virginia Tech	W	7-2	9	13-3-0	2-1-0	Garcia, D. (W 3-1)	357	2:36
Mar 16, 2016	at UCF	W	5-2	9	14-3-0	2-1-0	Lepore, J. (W 3-0)	2434	3:35
* Mar 18, 2016	#4 LOUISVILLE	W	8-4	9	15-3-0	3-1-0	Garcia, B. (W 1-0)	2905	3:19
* Mar 19, 2016	#4 LOUISVILLE	W	6-3	9	16-3-0	4-1-0	Mediavilla (W 4-0)	3316	3:07
* Mar 20, 2016	#4 LOUISVILLE	L	3-4	9	16-4-0	4-2-0	Garcia, D. (L 3-2)	2503	2:47
Mar 23, 2016	BETHUNE-COOKMAN	W	5-4	9	17-4-0	4-2-0	Pimentel, K. (W 2-0)	2430	2:33
* Mar 25, 2016	#17 CLEMSON	W	9-8	9	18-4-0	5-2-0	Garcia, B. (W 2-0)	2811	3:58
* Mar 26, 2016	#17 CLEMSON	W	5-4	(11)	19-4-0	6-2-0	Bartow, F. (W 2-0)	3246	4:28
* Mar 27, 2016	#17 CLEMSON	W	10-5	9	20-4-0	7-2-0	Garcia, D. (W 4-2)	2480	3:05
* Apr 01, 2016	#9 NORTH CAROLINA	W	10-4	9	21-4-0	8-2-0	Woodrey, T. (W 3-2)	3243	3:28
* Apr 02, 2016	#9 NORTH CAROLINA	W	7-3	9	22-4-0	9-2-0	Mediavilla (W 5-0)	3441	2:47
* Apr 03, 2016	#9 NORTH CAROLINA	W	7-4	9	23-4-0	10-2-0	Cabezas, A. (W 2-0)	3125	3:30
Apr 05, 2016	at Florida Gulf Coast	W	4-0	9	24-4-0	10-2-0	Lepore, J. (W 4-0)	2254	2:46

\* = Conference game

() extra inning game







### 2016 Miami Hurricanes Baseball Miscellaneous Stats for Miami (FL) (as of Apr 06, 2016) (All games)



Multiple Hit Games	2	3	4	5+	Total
Carl Chester	8	5	-	-	13
Zack Collins	13	-	-	-	13
Johnny Ruiz	6	3	1	-	10
Brandon Lopez	5	4	-	-	9
Willie Abreu	9	-	-	-	9
Edgar Michelangeli	3	4	1	-	8
Christopher Barr	7	1	-	-	8
Jacob Heyward	3	1	-	-	4
Joe Gomez	1	-	-	-	1
Randy Batista	1	-	-	-	1
Peter Crocitto	1	-	-	-	1
TEAM	57	18	2	0	77

Multiple RBI Games	2	3	4	5+	Total
Zack Collins	2	3	2	-	7
Willie Abreu	4	-	1	1	6
Johnny Ruiz	1	2	1	-	4
Brandon Lopez	3	1	-	-	4
Edgar Michelangeli	3	-	-	-	3
Jacob Heyward	3	-	-	-	3
Carl Chester	2	-	-	-	2
Romy Gonzalez	2	-	-	-	2
Christopher Barr	2	-	-	-	2
Randy Batista	1	-	-	-	1
TEAM	23	6	4	1	34

Hitting Streaks	Longest	Current
Brandon Lopez	7	1
Carl Chester	7	-
Jacob Heyward	6	2
Edgar Michelangeli	5	1
Christopher Barr	5	5
Romy Gonzalez	4	-
Zack Collins	4	1
Johnny Ruiz	4	1
Joe Gomez	3	-
Willie Abreu	2	-
Peter Crocitto	2	-
Randy Batista	2	-

Reached Base Streaks	Longest	Current
Zack Collins	23	23
Brandon Lopez	12	12
Willie Abreu	11	-
Johnny Ruiz	10	1
Christopher Barr	9	9
Carl Chester	8	8
Jacob Heyward	7	7
Edgar Michelangeli	7	1
Romy Gonzalez	4	-
Randy Batista	3	2
Joe Gomez	3	-
Peter Crocitto	3	3







### 2015 Miami Hurricanes Baseball #20 Notre Dame vs #6 Miami (FL)

May 23, 2015 at Durham, N.C. (Durham Bulls Ath Pk)

н Е

8 1

10 2



### Notre Dame 5 (36-20)

### Miami (FL) 6 (44-14)

Player		ab	r	h	rbi	b	b	so	ро	а	lob	<u> </u>
Cavan Biggio 2b		4	0	1	0		1	1	3	2	1	I
Kyle Fiala 3b		1	1	0	0		3	0	0	2	0	(
Conor Biggio pr		0	1	0	0	(	0	0	0	0	0	(
Phil Mosey 3b		0	0	0	0	(	0	0	0	0	0	2
Ryan Bull If		5	0	1	1	(	0	1	3	0	0	I
Torii Hunter Jr. pr/lf		0	1	0	0	(	0	0	0	0	0	(
Ryan Lidge c		4	0	0	0		1	2	5	0	2	I
Robert Youngdahl rf		4	1	2	2		1	1	2	0	0	,
Lane Richards ss		5	1	3	0	(	0	0	2	3	4	
Zak Kutsulis 1b		2	0	0	0		1	1	6	0	0	-
Jake Shepski dh		3	0	1	1	(	0	1	0	0	1	I
Mac Hudgins cf		2	0	0	0		1	2	4	0	2	
James Nevant ph		1	0	0	0	(	0	0	0	0	0	
Kyle Richardson cf		0	0	0	0	(	0	0	0	0	0	
Sean Guenther p		0	0	0	0	(	0	0	0	1	0	
Evy Ruibal p		0	0	0	0	(	0	0	0	0	0	_
Connor Hale p		0	0	0	0	(	0	0	0	1	0	-
Brad Bass p		0	0	0	0	(	0	0	0	0	0	
Scott Tully p		0	0	0	0		0	0	0	0	0	
Totals		31	5	8	4		8	9	25	9	10	
Score by Innings	1	2	3		4	5	6		7	8	9	R
Notre Dame	0	2	0		0	1	0		0	0	2	5
Miami (FL)	0	0	2		0	1	0		1	0	2	6

Player	ab	r	h	rbi	bb	so	ро	а	lob
Ricky Eusebio cf	3	1	1	0	2	0	4	0	2
Christopher Barr 1b	4	2	2	2	0	1	6	1	2
George Iskenderian 2b	3	0	0	0	1	0	3	1	0
Zack Collins dh	2	2	2	3	2	0	0	0	0
David Thompson 3b	3	0	1	0	1	0	3	4	0
Garrett Kennedy c	4	0	1	0	0	1	8	3	3
Brandon Lopez ss	5	0	1	1	0	0	0	2	0
Willie Abreu rf	4	0	1	0	0	1	1	0	2
Carl Chester If	0	0	0	0	0	0	0	0	0
Jacob Heyward lf/rf	2	1	1	0	1	1	1	0	0
Enrique Sosa p	0	0	0	0	0	0	0	0	0
Danny Garcia p	0	0	0	0	0	0	0	0	0
Derik Beauprez p	0	0	0	0	0	0	0	1	0
Michael Mediavilla p	0	0	0	0	0	0	1	1	0
Bryan Garcia p	0	0	0	0	0	0	0	0	0
Cooper Hammond p	0	0	0	0	0	0	0	0	0
Totals	30	6	10	6	7	4	27	13	12

Note: 1 out, 3 runners LOB when the game ended.

E - Ca Biggio(5); Thompson, D.(12); Chester, C.(5). DP - ND 1. LOB - ND 10; UM 12. 2B - Ca Biggio(12); R Bull(6). HR - Barr, C.(1); Collins, Z.(15). HBP - Thompson, D.; Heyward, J.. SH - K Fiala(5); Z Kutsulis(6); Iskenderian(3); Kennedy, G.(3). SF - J Shepski(2); Barr, C.(2); Collins, Z.(3). SB - R Youngdahl(7); J Shepski(1); Eusebio, R.(18). CS - L Richards(2); Z Kutsulis(4).

Notre Dame	ip	h	r	er	bb	so	ab	bf	np
Sean Guenther	3.0	2	2	1	5	1	7	15	59
Evy Ruibal	2.0	1	1	1	1	1	7	9	35
Connor Hale	1.2	3	1	1	0	1	7	8	33
Brad Bass	1.2	2	2	2	1	1	7	9	41
Scott Tully	0.0	2	0	0	0	0	2	2	8

Miami (FL)	ip	h	r	er	bb	so	ab	bf	np
Enrique Sosa	1.2	1	2	1	3	1	4	9	33
Danny Garcia	3.0	3	1	1	2	3	12	14	52
Derik Beauprez	1.2	1	0	0	0	1	5	6	21
Michael Mediavilla	2.1	1	1	1	2	4	7	9	37
Bryan Garcia	0.0	2	1	1	1	0	2	3	12
Cooper Hammond	0.1	0	0	0	0	0	1	1	5

Win - Hammond, C. (5-1). Loss - B Bass (3-1). Save - None.

WP - C Hale 2(2). HBP - by E Ruibal (Heyward, J.); by B Bass (Thompson, D.). PB - R Lidge(7). Pitches/strikes: S Guenther 59/27; E Ruibal 35/19; C Hale 33/21; B Bass 41/24; S Tully 8/4; Sosa, E. 33/14; Garcia, D. 52/34; Beauprez, D. 21/12; Mediavilla 37/23; Garcia, B. 12/5; Hammond, C. 5/4.

Umpires - HP: Danny Everett 1B: Frank Sylvester 2B: A.J. Lostaglio 3B: Scott Kennedy Start: 3:09 PM Time: 3:35 Attendance: 4249 Weather: Sunny, 74 degrees Garcia, B. faced 3 batters in the 9th. S Tully faced 2 batters in the 9th.





