

# 2018 MIAMI BASEBALL GAME NOTES

Contact: Camron Ghorbi • Miami Athletic Communications • 5821 San Amaro Drive • Coral Gables, FL 33146
Website: HurricaneSports.com • Facebook • Twitter • Instagram: @CanesBaseball
Home to Four National Championships (1982, 1985, 1999, 2001) and 45 NCAA Postseason Appearances

### **SERIES INFORMATION**

Dates: Friday, March 16, 2018 - Sunday, March 18, 2018 Game Times (ET): 6 p.m. | 1 p.m. | 12:30 p.m. Site: Durham, N.C. | Durham Bulls Athletic Park (10,000)

TV: ACC Network Extra (all three games)

Student Radio: WVUM 90.5 FM | WVUM.org (all games)

Twitter Updates: @CanesBaseball / @MiamiHurricanes

Live Stats: GoDuke.com

Postgame Recap: HurricaneSports.com

Series History: Miami leads, 37-9 Coral Gables: Miami leads, 21-7 Durham: Miami leads, 15-2 Neutral Site: Miami leads, 1-0

**First Meeting:** March 28, 1966 - Miami lost, 1-3 (10 inn.) **Last Meeting:** April 10, 2017 - Miami lost, 2-5 (10 inn.)

Streak: Duke, one win

### MIAMI 8-8, 2-1 ACC

**2017:** 31-27, 16-13 ACC (third place, Coastal) **Last Game:** March 14, 2018 (Orlando, Fla.) 4-3 win, at #21 UCF

Head Coach: Jim Morris (Elon, 1973)
DI Career: 1,574-698-4 (37th season)
at Miami: 1,070-454-3 (25th season)

**vs. Duke:** 35-7-0

Friday: SR LHP Jeb Bargfeldt (2-1, 2.42 ERA)
Saturday: SO RHP Evan McKendry (3-1, 2.11 ERA)
Sunday: JR RHP Andrew Cabezas (0-2, 5.54 ERA)

### #23 DUKE 14-3, 2-1 ACC

**2017:** 30-28, 12-18 ACC (fourth place, Coastal) **Last Game:** March 14, 2018 (Durham, N.C.)

10-2 win, Yale

Head Coach: Chris Pollard (Davidson, 1996)
DI Career: 411-341-2 (14th season)
167-131 (sixth season)

Twitter: @DukeBASE

Friday: SO LHP Adam Laskey (3-1, 3.18 ERA)
Saturday: SR LHP Mitch Stallings (1-1, 3.66 ERA)
Sunday: SR RHP Ryan Day (1-1, 3.66 ERA)



#### **GAMES 17-19**

#### **DURHAM, N.C. (Durham Bulls Athletic Park)**

Head Coa Career Div

at

### **MIAMI** HURRICANES (8-8, 2-1 ACC)

**Head Coach:** Jim Morris (Elon, 1973)

**Career Division I Record:** 1,574-698-4 (37th season) | **Record at Miami:** 1,070-454-3 (25th season)



#23 **DUKE** BLUE DEVILS (14-3, 2-1 ACC)


**Head Coach:** Chris Pollard (Davidson, 1996)

Career Division | Record: 411-341-2 (14th season) | Record at Duke: 167-131 (sixth season)


#### **WEEKEND STORYLINES & NEWS**

- Miami's 25th and final season under the direction of Jim Morris continues with a weekend series at Duke (March 16-18).
- The Canes have a 37-9 all-time series lead over the Blue Devils, and took two of three games vs. Duke at home in 2017.
- · Morris, the fifth-winningest coach in the history of college baseball, has compiled 1,574 wins as a Division I head coach.
- Last time out, UM snapped the nation's longest winning streak (13 games) with a 4-3 win vs. UCF in Orlando on March 14.
- Sophomore righthander Evan McKendry was named ACC Pitcher of the Week after tossing six shutout innings against
  Notre Dame in Game 1 of a doubleheader. McKendry struck out a career-high 12 batters; it was his second honor this year.
- Senior **Hunter Tackett** batted .545 against the Irish and made his SportsCenter debut with a diving catch in right field.
- Senior lefthander Jeb Bargfeldt (2-1, 2.42 ERA) will oppose Duke's LHP Adam Laskey in Friday's series opener in Durham.
- The Canes were ranked No. 24 in the preseason USA TODAY coaches' poll released in late January. Miami also picked up a No. 9 preseason ranking from Perfect Game and a No. 20 preseason ranking from Collegiate Baseball Newspaper.
- UM added a recruiting class ranked as the eighth-best nationwide by Baseball America to a group of 15 returning players.
- Miami has qualified for the College World Series 25 times the second-most of any program nationwide, trailing only Texas (35). The Hurricanes' four national championships (1982, 1985, 1999, 2001) are tied for fifth-most all-time.

#### PROJECTED STARTING PITCHERS



Game 1: LHP **Jeb Bargfeldt** 2-1, 2.42 ERA



Game 2: RHP **Evan McKendry** 3-1, 2.11 ERA



Game 3: RHP **Andrew Cabezas** 0-2, 5.54 ERA

	PROJECTED STARTING LINEUP										
Pos.	#	Player	AVG	AB	R	Н	2B	3B	HR	RBI	SB-SBA
С	31	<b>Isaac Quinones</b>	.333	24	6	8	3	0	0	6	0-0
1B	30	Alex Toral	.143	49	3	7	2	0	1	8	3-4
2B	9	Willy Escala	.264	53	7	14	3	0	1	5	3-4
SS	16	Freddy Zamora	.263	57	7	15	3	1	0	5	7-7
3B	28	Raymond Gil	.152	33	4	5	2	0	0	1	0-0
LF	4	Michael Burns	.200	65	10	13	4	0	0	6	3-5
CF	51	Tony Jenkins	.220	50	7	11	2	1	0	6	2-7
RF	21	<b>Hunter Tackett</b>	.316	19	2	6	1	0	0	4	1-1
DH	10	Romy Gonzalez	.194	62	8	12	0	0	1	8	5-6



#### 2018 SCHEDULE (8-8, 2-1 ACC) FEBRUARY (3-5) DATE **OPPONENT** TIME / RESULT Feb. 13 Saturday FanFest & Alumni Game\*\* W. 2-0 Feb. 16 Friday **RUTGERS %** W. 7-1 Feb. 17 Feb. 18 Saturday **RUTGERS** W, 8-5 **RUTGERS %** L, 5-7 Sunday Wednesday MISSOURI L. 0-9 Feb. 21 Feb. 23 Friday FLORIDA L, 3-7 Feb. 24 Saturday **FLORIDA** L, 2-8 Feb. 25 Sunday FLORIDA % W. 2-0 Feb. 28 Wednesday at FAU % L. 4-5 MARCH (5-3) DATE DAY **OPPONENT** TIME / RESULT March 2 Friday MAINE % L. 1-6 March 3 Saturday MAINE W, 7-6 (16) March 4 Sunday MAINE % W, 7-1 March 7 at FIU % Wednesday 1.3-5 March 9 Friday **NOTRE DAME\*** % W, 3-0 March 10 Saturday NOTRE DAME\* (Game 1) W. 9-0 March 10 Saturday NOTRE DAME\* (Game 2) L, 5-9 (10) March 14 Wednesday at UCF W, 4-3 March 16 at Duke\* Friday 6 n.m. March 17 at Duke\* Saturday 1 p.m. March 18 at Duke\* Sunday 1 n.m. March 21 Wednesday FAU 6 p.m. March 23 **Friday VIRGINIA\*** 7 p.m. March 24 **VIRGINIA\*** % Saturday 7 p.m. March 25 **VIRGINIA\*** Sunday 1 p.m. 3:05 p.m. March 27 Tuesday at Miami Marlins (exhibition) March 28 Wednesday at FGCU 6:30 p.m. March 30 Friday at Georgia Tech\* 6 p.m. March 31 Saturday at Georgia Tech\* 4 p.m. APRIL (0-0) DATE DAY **OPPONENT** TIME / RESULT Sunday at Georgia Tech\* April 1 1 n.m. Wednesday April 4 FΔII 6 p.m. April 6 **Friday NORTH CAROLINA\*** 7 p.m. April 7 Saturday **NORTH CAROLINA\* %** 7 p.m. April 8 Sunday **NORTH CAROLINA\* %** 1 p.m. April 11 Wednesday UCF 6 p.m. April 13 Friday at Clemson\* 6:30 p.m. April 14 Saturday at Clemson\* 5 p.m. April 15 Sunday at Clemson\* 1 p.m. April 18 Wednesday **FGCU** 6 p.m. April 20 PITTSBURGH\* Friday 7 p.m. April 21 Saturday PITTSBURGH\* 7 p.m. PITTSBURGH\* April 22 Sunday 1 p.m. April 25 Wednesday FIU 6 p.m. at Florida State\* April 27 Friday 6 p.m. April 28 at Florida State\* Saturday 6 n.m. April 29 Sunday at Florida State\* 1 p.m. MAY (0-0) DATE DAY OPPONENT TIME / RESULT May 4 BETHUNE-COOKMAN Friday 7 p.m. May 5 Saturday **BETHUNE-COOKMAN** 7 p.m. May 6 May 9 Sunday **BETHUNE-COOKMAN** 1 p.m. Wednesday **FGCU** 7 p.m. May 11 Friday at Virginia Tech\* 6 p.m. at Virginia Tech\* May 12 Saturday 3 p.m. May 13 Sunday at Virginia Tech\* 1 p.m. May 15 Wednesday STETSON 7 p.m. May 17 **BOSTON COLLEGE\*** Thursday 7 p.m. May 18 May 19 **Friday BOSTON COLLEGE\*** 7 p.m. **BOSTON COLLEGE\*** Saturday 1 p.m. Tuesday - Sunday 2018 ACC Baseball Championship (Durham, N.C.) Mav 22-27 Home games in CAPS, played at Mark Light Field in Coral Gables, Fla.

indicates Atlantic Coast Conference game

% indicates game will be carried on 790 The Ticket | all games carried on WVUM 90.5 FM All home games carried on ACC Network Extra





### **UNIVERSITY INFORMATION**

Location	Coral Gables, Fla.
Enrollment	15,629
Founded	1925
Nickname	Hurricanes
Colors	Orange (PMS 1665), Green (PMS 3435) and White
President	Dr. Julio Frenk
Athletics Director	Blake James
Conference	Atlantic Coast Conference
Stadium / Capacity	Alex Rodriguez Park at Mark Light Field / 4,999
Ticket Office Phone	305-284-2263

### **BASEBALL COACHING / SUPPORT STAFF**

Head Coach	Jim Morris
Record at Miami / Seasons	1,070-454-3 (.710) / 24+
Career Division I Record / Seasons	1,574-698-4 (.697) / 36+
Career Coaching Record / Seasons	1,705-737-4 (.702) / 40+

Associate Head Coach / Recruiting Coor. / Hitting Gino DiMare (Miami, 1998)
Assistant Coach / Pitching J.D. Arteaga (Miami, 2002)
Assistant Coach / Catchers Norberto Lopez (Nova Southeastern, 1999)

Strength & Conditioning CoachBrian Gabriel (Incarnate Word, 1996)Athletic TrainerH.R. Powell (Montclair State, 2013)

**Director of Baseball Operations / Camps** Robert "G.M." McDaniel (FIU, 2003)

### PROGRAM HISTORY

First Year of Baseball	1940
All-Time Program Record	2,544-1,038-18 (.707)
College World Series Appearances / Last	25 / 2016
College World Series Record	48-42 (.533)
NCAA Regional Appearances/ Last	45 / 2016
NCAA Regional Record	125-44 (.740)
NCAA Super Regional Appearances / Last	12 / 2016
NCAA Super Regional Record	18-11 (.621)
Last Postseason Opponent	UC Santa Barbara / 2016
	College World Series (Omaha, Neb.)
Posult	Lost 3-5

#### **POSTSEASON HISTORY**

National Championships: 4 (1982, 1985, 1999, 2001)

**College World Series Appearances: 25** (1974, 1978, 1979, 1980, 1981, 1982, 1984, 1985, 1986, 1988, 1989, 1992, 1994, 1995, 1996, 1997, 1998, 1999, 2001, 2003, 2004, 2006, 2008, 2015, 2016)

**Super Regional Appearances: 12** (1999, 2000, 2001, 2002, 2003, 2004, 2005, 2006, 2008, 2010, 2015, 2016)

**Super Regional Titles: 8** (1999, 2001, 2003, 2004, 2006, 2008, 2015, 2016)

**NCAA Regional Appearances: 45** (1971, 1973, 1974, 1975, 1976, 1977, 1978, 1979, 1980, 1981, 1982, 1983, 1984, 1985, 1986, 1987, 1988, 1989, 1990, 1991, 1992, 1993, 1994, 1995, 1996, 1997, 1998, 1999, 2000, 2001, 2002, 2003, 2004, 2005, 2006, 2007, 2008, 2009, 2010, 2011, 2012, 2013, 2014, 2015, 2016)

**NCAA Regional Titles: 29** (1974, 1978, 1979, 1980, 1981, 1982, 1984, 1985, 1986, 1988, 1989, 1992, 1994, 1995, 1996, 1997, 1998, 1999, 2001, 2002, 2003, 2004, 2005, 2006, 2008, 2010, 2015, 2016)

# JB35EB3U

20	)18 U	ИIV	/FRSI	TY OF	ΕΜΙΔ	MI RAS	FRAII	. ROSTER
4	// ( • A •	TV I W.			<b></b> M   / - \	IMIE PIE P	1 = • / = 1 = •	

No.	Name	B/T	POS.	HT.	WT.	Year	Hometown / High School / Previous School
0	Gregory Veliz	L/R	RHP	6-2	205	So.	Key West, Fla. (North Broward Prep)
2	Danny Reyes	R/R	OF	6-2	215	Jr.	Miami Springs, Fla. (Broward) (Florida) (Mater Academy)
4	Michael Burns	R/R	OF	5-9	180	RSr.	Littleton, Colo. (Cisco College) (Wichita St.) (Columbine)
7	Chris McMahon	R/R	RHP	6-2	190	Fr.	West Chester, Pa. (West Chester Bayard Rustin)
9	Willy Escala	R/R	INF	5-10	180	Fr.	Miami, Fla. (South Dade)
10	Romy Gonzalez	R/R	INF	6-2	200	Jr.	Miami, Fla. (American Senior)
13	Tyler Paige	R/R	INF	5-10	185	Fr.	Miami, Fla. (Westminster Christian)
14	Evan McKendry	R/R	RHP	6-3	210	So.	Pembroke Pines, Fla. (North Broward Prep)
16	Freddy Zamora	R/R	INF	6-1	180	Fr.	Miami, Fla. (Miami Killian Senior)
18	Michael Mediavilla	R/L	LHP	6-5	225	Sr.	Hialeah, Fla. (Mater Academy)
19	Jeb Bargfeldt	L/L	LHP	6-0	175	Sr.	Owasso, Okla. (Cisco College) (Wichita St.) (Owasso)
21	<b>Hunter Tackett</b>	R/R	OF	6-3	186	Sr.	Knoxville, Tenn. (NW Fla. St.) (Auburn) (Anderson County)
22	Albert Maury, Jr.	R/R	RHP	6-2	205	Sp.	Miami, Fla. (Belen Jesuit)
24	Michael Amditis	R/R	C	5-11	190	RFr	Boca Raton, Fla. (Boca Raton Community)
27	Daniel Epstein	L/L	LHP	6-0	175	RJr.	Weston, Fla. (University School)
28	Raymond Gil	R/R	3B	6-0	215	Fr.	Miami, Fla. (Gulliver Prep)
30	Alex Toral	L/L	1B	6-1	225	Fr.	Davie, Fla. (Archbishop McCarthy)
31	Isaac Quinones	R/R	C	5-9	189	Fr.	Pembroke Pines, Fla. (West Broward)
32	Alex Ruiz	R/R	RHP	6-1	195	Fr.	Miami, Fla. (Westminster Christian)
34	Daniel Rivero	R/R	RHP	6-3	200	So.	Davie, Fla. (Pembroke Pines Charter)
35	<b>Andrew Cabezas</b>	R/R	RHP	6-0	180	Jr.	Miami Gardens, Fla. (Coral Gables Senior)
36	Jeremy Cook	L/L	LHP	6-1	205	Fr.	Weston, Fla. (Flanagan)
37	Kam Lane	R/R	OF	6-2	195	Jr.	Eagle, Idaho (Salt Lake Community College) (Eagle)
38	Connor Allen	L/L	1B	6-4	210	Fr.	Merritt Island, Fla. (Merritt Island)
39	Cooper Hammond	R/R	RHP	6-3	205	RSr.	Venice, Fla. (Venice Senior)
43	Gabe Rivera	R/R	OF	5-11	210	Fr.	Miami, Fla. (Miami Killian Senior)
44	Dylan Cloonan	L/L	LHP/OF	6-2	194	Fr.	Cutler Bay, Fla. (Westminster Christian)
45	Joe Sparber	R/R	C	6-1	205	Fr.	Lincroft, N.J. (Christian Brothers Academy)
47	Michael Perez	R/R	RHP	6-1	210	RSr.	Miami, Fla. (Miami Dade College) (FIU) (Killian)
51	Tony Jenkins	R/R	OF	6-0	190	Fr.	Rockledge, Fla. (Holy Trinity Episcopal)
52	Frankie Bartow	R/R	RHP	6-3	200	Jr.	Miami, Fla. (TERRA)
99	<b>Daniel Federman</b>	L/R	RHP	6-0	195	Fr.	Pembroke Pines, Fla. (Archbishop McCarthy)

**Head Coach:** Jim Morris, Elon (1973), 25th season

**Assistant Coaches:** Gino DiMare, Miami (1998), 19th season

J.D. Arteaga, Miami (2002), 16th season

Norberto Lopez, Nova Southeastern (1999), third season

**Student Coach**: Chris Diaz, Miami (first season)

**Strength & Conditioning Coach:** Brian Gabriel, Incarnate Word (1996), fifth season **Director of Baseball Operations & Camps:** Robert McDaniel, FIU (2003), 16th season

**Athletic Trainer:** H.R. Powell, Montclair State (2013), third season **Communications**: Camron Ghorbi, Miami (2011), seventh season

### **PRONUNCIATION GUIDE**

Michael Amditis am-DEE-tiss J.D. Arteaga ar-tee-AH-gah Jeb Bargfeldt BARG-feld bar-TOE Frankie **Bartow** Andrew Cabezas kuh-BAY-suss duh-MAWR-ee Gino **DiMare** Michael Mediavilla med-EE-uh-VEE-uh Isaac Quinones keh-NYO-nez Danny **Reyes** RAY-iss Gregory Veliz vuh-LEEZ







### **L**J

### **JIM MORRIS**

#### **HEAD COACH**

#### THE HURRICANES' SKIPPER

1999 & 2001 National Coach of the Year (*CBN*) 1999 & 2001 National Coach of the year (*ABCA*) 1994 Coach of the Year (*Baseball America*) 2008 ACC Coach of the Year



It doesn't matter if his roster is full of rookies or veterans, University of Miami head coach Jim Morris continues to produce some of college baseball's most consistent and dominant teams entering his 25th and final season in Coral Gables. With a talented staff around him, Morris' Hurricanes are continually the class of collegiate baseball, having won national titles in 1999 and 2001 and the ACC Baseball Regular Season Championship in 2008, 2014 and 2016.

In his 24-season tenure at Miami, no program has qualified for the College World Series as much as Morris and his Hurricanes. Miami, which has qualified for the NCAA Tournament on 45 occasions, has made it to Omaha in 13 of Morris' 24 seasons in Coral Gables - including most recently in 2016, when Miami was awarded the No. 3 national seed for the NCAA postseason.

Morris set an NCAA record for guiding a program to the CWS in each of his first six years at UM. In addition, Morris has won 17 of 23 NCAA Regional appearances at UM, including a record 13 straight to start his tenure in Coral Gables. His teams qualified for NCAA Regionals for a streak of 32 straight years, beginning with his final nine seasons (1985-1993) at Georgia Tech and his first 23 seasons at Miami (1994-2016).

A three-time national coach of the year and 2008 Atlantic Coast Conference Coach of the Year, Morris has directed the Hurricanes to a 1,070-454-3 (.703) mark since arriving in 1994. Including his 12 seasons at Georgia Tech (1982-93), Morris has forged a 1,574-698-4 (.693) Division I record in 36 years as a head coach. Overall, Morris has been the head coach at the collegiate level for 40 seasons, spending the first four at DeKalb (Ga.) C.C. from 1976-79, and has recorded a 1,705-737-4 (.698) mark.

In addition to carrying on Miami's great baseball reputation in the last 24 years, Morris personally led the charge in the construction of Alex Rodriguez Park, and logged hundreds of hours raising funds for the stadium's renovation prior to its reopening in 2009.

Two Hurricanes were selected in the 2017 Major League Baseball First-Year Player Draft; junior outfielder Carl Chester was selected in the 12th round by Tampa Bay and junior righhander Jesse Lepore was drafted in the 24th round by Colorado. The Hurricanes finished sixth in the overall ACC standings in 2017 and advanced to the semifinals of the ACC Championship in Louisville, Ky.

Morris reached two coaching milestones in 2016, as he led the program to its 25th College World Series appearance in history, its third straight ACC Coastal Division title and the program's second ACC Regular Season Championship in a three-year span.

Morris became just the sixth coach in the history of Division I baseball to reach the 1,500-win plateau when Miami topped Louisville 8-4 in dramatic fashion on March 18, 2016. Eight days later, Miami topped Clemson 5-4 in 11 innings - also in walk-off fashion - to send Morris to his 1,000th win at the helm of the Hurricanes.

Under his direction, the Hurricanes set the program record for fielding percentage with a sparkling .983 mark in 2016, a figure that ranked best nationwide. Seven Hurricanes were selected in the 2016 Major League Baseball First-Year Player Draft, including the program's first first-round selection since 2010 in catcher Zack Collins (No. 10, Chicago



White Sox). Morris also helped guide two Hurricanes to a pair of major awards: Collins became the first Hurricane to win the Johnny Bench Award as the nation's top collegiate catcher in 2016, while Bryan Garcia set the program saves record and became the first Hurricane to win the NCBWA Stopper of the Year Award.

Morris entered 2015 as among the winningest active coaches in Division I baseball with 1,435 wins. He wasted little time in moving up the record books, moving into sole possession of eighth place in all-time wins (1,439) on Feb. 15 with a 25-4 win over Rutgers and then seventh place with a 9-5 win over Louisville on March 7 (1,445).

Miami captured the 2014 ACC Regular Season Championship under his watch, recording 24 wins in conference play for the first time in program history. Morris reached two coaching milestones in the first half of the 2014 season. He became just the eighth Division I coach to reach 1,400 wins in a 5-2 win over Boston College on March 8, and won his 900th game at Miami in a 7-1 upset of No. 3 Virginia on March 22.

Among the players Morris coached at Miami that have gone on to play in the Major Leagues are Peter O'Brien (Kansas City), Chris Hermann (Arizona), Yasmani Grandal (Los Angeles Dodgers), Jemile Weeks (Boston), Danny Valencia (Oakland), Jon Jay (Chicago), Yonder Alonso (Oakland), Ryan Braun (Milwaukee), Ryan Jackson (St. Louis), Pat Burrell (Philadelphia), Alex Cora (New York Mets), Bobby Hill (San Diego), Aubrey Huff (Detroit), Chris Perez (Cleveland), Cesar Carrillo (San Diego), Brian Barton (St. Louis), Gaby Sanchez (Florida), Charlton Jimerson (Houston), Jay Tessmer (New York Yankees), Danny Graves (Cincinnati) and Jason Michaels (Houston), among many others. From his days at Georgia Tech include Nomar Garciaparra (Los Angeles), Jay Payton (Oakland) and Jason Varitek (Boston).

#### **FAMILY MAN**

Coach Morris and his wife Nhan live in Miami with their six-year old son, James W. Morris IV (Will).





# և 🕕

#### **WEEKEND NEWS & NOTES**

#### HURRICANES TO FACE BLUE DEVILS IN DURHAM

- The University of Miami will continue its 25th and final season under the direction of head coach **Jim Morris** with a weekend ACC series vs. Duke at Durham Bulls Athletic Park from March 16-18.
- The Hurricanes have a 37-9 all-time series lead in the head-to head series, including a 15-2 lead in games played in Durham. Miami took two of three games vs. the Blue Devils at Mark Light Field in 2016, and has won four straight series against Duke.
- Winners of five of their last seven games, the Hurricanes are looking for their fourth series win of the spring. Duke is off to a 14-3 start and is ranked No. 23 in the latest USA TODAY Coaches Poll.
- Senior lefthander and staff ace **Jeb Bargfeldt** (2-1, 2.11 ERA) will oppose Duke's LHP **Adam Laskey** (3-1, 3.18 ERA) in the series opener. First pitch is set for 6 p.m. on ACC Network Extra and WVUM 90.5 FM.

#### MIDWEEK REWIND: UM SNAPS UCF'S STREAK

- Thanks to five strong innings from **Daniel Federman** in his first collegiate start and a sparkling effort from its bullpen, Miami ended UCF's nation-leading 13-game winning streak Wednesday with a 4-3 win over the No. 21 Knights at John Euliano Park in Orlando.
- Federman allowed three runs (just one earned) in five innings. He struck out a career-best five batters and picked up his first win.
- Freshman **Willy Escala**'s two-run single in the fourth erased an early deficit, and freshman **Isaac Quinones** recorded an RBI groundout that proved to be the difference in the sixth inning.
- Senior **Cooper Hammond** picked up his second save of the year with a scoreless ninth, capping three scoreless frames from the pen.

### McKENDRY PICKS UP SECOND WEEKLY HONOR

- Sophomore RHP **Evan McKendry** was named ACC Pitcher of the Week on March 12, earning the second honor of his career and second in the past three weeks. He tossed six shutout innings, striking out a career-high 12 batters in a 9-0 victory over Notre Dame on March 10.
- McKendry was also named ACC Pitcher of the Week Feb. 26 after helping Miami hand No. 1 Florida its first loss of the season on Feb. 25.
- The honor was the second of McKendry's career and third week a Hurricane was selected; junior outfielder **Danny Reyes** was named ACC Co-Player of the Week Feb. 19, batting .727 on opening weekend.

### **MORRIS TO CAP LEGENDARY 25-YEAR CAREER**

- Head coach **Jim Morris** the fifth-winningest coach in the history of Division I baseball and second-winningest active coach begins his 25th and final season at the helm in Coral Gables in 2018.
- Morris has led the Hurricanes to 13 appearances in the College World Series more than any other program since his arrival in 1994.
- The "Jim Morris Final Season" logo will be painted behind home plate for all home games at The Light, and a jersey patch with the logo will adorn every one of the Hurricanes' uniform combos.

#### MIAMI BATTLING EARLY-SEASON INJURY BUG

- Freshman **Chris McMahon** (meniscus), junior **Danny Reyes** (torn ligament in thumb) and redshirt freshman catcher **Michael Amditis** (bone bruise) are among the Canes battling early injuries.
- Reyes was expected to miss 5-to-6 weeks, Amditis was expected to miss 2-3 weeks and McMahon was expected to return in late March.

### **MORRIS ERA: YEAR BY YEAR**

MO	KKIS EKA: YEAK BY	YEAK
2018		8-8
2017		31-27
2016	College World Series	50-14
2015	College World Series	50-17
2014	NCAA Regional	44-19
2013	NCAA Regional	37-25
2012	NCAA Regional	36-23
2011	NCAA Regional	38-23
2010	NCAA Super Regional	43-20
2009	NCAA Regional	38-22
2008	College World Series	53-11
2007	NCAA Regional	37-24
2006	College World Series	42-24
2005	NCAA Super Regional	41-19-
2004	College World Series	50-13
2003	College World Series	45-17-
2002	NCAA Super Regional	34-29
2001	<b>National Champions</b>	53-12
2000	NCAA Super Regional	41-19-
1999	<b>National Champions</b>	50-13
1998	College World Series	51-12
1997	College World Series	51-18
1996	College World Series	40-14
1995	College World Series	48-17
1994	College World Series	49-14

#### **LAST 5 OPENING DAY STARTERS**

2018	Jeb Bargfeldt vs. Rutgers (W)
2017	Jesse Lepore vs. Rutgers (W)
	Thomas Woodrey vs. Rutgers (W)
2015	Andrew Suarez vs. Rutgers (ND)
	Chris Diaz vs. Maine (W)

#### **WINNINGEST ACTIVE COACHES (3/15)**

- 1) Mike Martin (Florida State) 1,958
- 2) JIM MORRIS (Miami) 1,574
- 3) Mike Fox (North Carolina) 1,394
- 4) Paul Mainieri (LSU) 1,387
- 5) John Anderson (Minnesota) 1,255

### USA TODAY POLL (3/12)

- 1) Oregon State
- 2) Florida\*
- 3) Stanford
- 4) Kentucky
- 5) Texas Tech
- 6) Texas A&M
- 7) Florida State\*
- 8) Mississippi
- 9) Clemson\*
- 10) Arkansas
- 11) Louisville
- 12) Texas Christian
- 13) Vanderbilt
- 14) Auburn
- 15) UCLA
- 16) Southern Mississippi
- 17) East Carolina
- l18) Indiana
- 19) Louisiana State
- 20) North Carolina State
- T-21) UCF\*
- T-21) Virginia\*
- 23) Duke\*
- 24) UNLV
- 25) Mississippi State

#### **2018 ACC PRESEASON POLL**

#### **Atlantic Division**

- 1) Florida State (13) 95
  - 2) Louisville 78
  - 3) Clemson 70
  - 4) NC State 53
- 5) Wake Forest (1) 52
- 6) Boston College 25
- 7) Notre Dame 19

### **Coastal Division**

- 1) North Carolina (12) 96
  - 2) Virginia (2) 83
    - 3) Duke 62
    - 4) MIAMI 60
  - 5) Georgia Tech 46
  - 6) Virginia Tech 27
  - 7) Pittsburgh 18
  - 7)1100001911 10

#### **Overall Champion:**

Florida State (10)

North Carolina - 3

Wake Forest - 1







<sup>\*</sup> indicates 2018 opponent

#### **WEEKEND NEWS & NOTES**

#### **HEATING UP: QUINONES IMPRESSING AS FROSH**

- Freshman catcher **Isaac Quinones** has stepped up admirably in the absence of starting catcher Michael Amditis, recording a .333 batting average in eight starts behind the plate.
- Quinones is riding a seven-game hitting streak into Friday's series opener against Duke. He batted .500 in Miami's series against Notre Dame, including his first career multi-hit game in Game 3 (2-for-4).

#### TACKETT HAS BIG WEEKEND VS. NOTRE DAME

- Senior outfielder **Hunter Tackett** started all three games in right field vs. Notre Dame and delivered in a big way, leading Miami to a series win with a .545 average at the plate.
- Tackett, who had started just one game this season prior to the series with the Fighting Irish, led Miami with six hits (6-for-11), scored two runs and led the Hurricanes with four RBI at the plate.
- Tackett's diving catch in right field in the seventh inning of Game 1 helped preserve a 3-0 shutout win and was the No. 3 play on ESPN SportsCenter's "Top-10 Plays" on Friday, March 9.

#### 'FAB-5' FRESHMEN A BIG PART OF UM INFIELD

- Four true freshmen and one redshirt freshman comprised the University of Miami's starting infield during the opening weekend against Rutgers, marking the first time in Jim Morris' 25 years that such a young group started in the field.
  - An all-true freshman infield started against UCF last time out.
- 1B Alex Toral, 2B Willy Escala, SS Freddy Zamora, 3B Raymond **Gil** and C **Michael Amditis** all started in each of the three games against Rutgers. C Isaac Quinones has started the last eight games.
- Toral crushed a three-run home run for his first collegiate hit on Feb. 17, while Escala, Zamora and Gil each recorded the first hits of their careers vs. Rutgers. Amditis batted .417 vs. the Scarlet Knights.

#### TORAL JOINS ELITE COMPANY WITH HOME RUN

- Freshman 1B Alex Toral joined elite company when he swatted his first hit as a Hurricane over the fence for a three-run home run in a 7-5 win over Rutgers on Sat., Feb. 17.
- Toral became the first Hurricane to connect on a home run for his first collegiate hit since Chicago White Sox' first-round draft pick Zack Collins did so in 2014. Before Collins, the last Hurricane to homer for their first hit was Cleveland Indians All-Star Yonder Alonso.

#### **JEB! SOUTHPAW PITCHING ON FRIDAYS**

- Senior lefthander **Jeb Bargfeldt**, an All-ACC Second Team selection a season ago, picked up where he left off in his first start of the season, tossing five strong innings to pick up a win against Rutgers on Opening Day.
- In 19 career starts at The U, Bargfeldt has allowed two or fewer total runs in 15. including vs. Rutgers. Maine & Notre Dame this year.
- The Owasso, Okla., native struggles in his start against Florida on Feb. 23, but rebounded with 7.1 dominant innings against Maine on March 2. He tossed 7.2 shutout innings last time out vs. Notre Dame.
- Bargfeldt was one of the best pitchers in the conference in 2017, earning second-team All-ACC recognition and finishing with a 6-2 record and 1.63 ERA in conference play across 10 starts.

#### **2017 RETURNING TEAM LEADERS**

#### **OFFENSE**

Average: Amditis (.357) Games Plaved: Gonzalez (58) Games Started: Gonzalez (58)

At Bats: Gonzalez (223) Runs: Gonzalez (37)

Hits: Gonzalez (59)

**Doubles**: Gonzalez (9) **Triples**: Burns (3)

Home Runs: Gonzalez (11) Runs Batted In: Gonzalez (38)

Total Bases: Gonzalez (103) **Slugging:** Gonzalez (.462)

Walks: Gonzalez (27) On-Base: Amditis (.438)

**Steals**: Gonzalez (13)

#### **PITCHING**

**ERA**: Cabezas (2.15) Wins: Bargfeldt (7) Losses: Mediavilla (5) **Appearances**: Cabezas (35) **Starts:** Bargfeldt (15) Complete Games: Bargfeldt (1) Saves: Bartow (12) **Innings**: Barqfeldt (87.0) Hits Allowed: Bargfeldt/Mediavilla (62) Runs Allowed: Mediavilla (45) Earned Runs Allowed: Mediavilla (37)

> Walks: Mediavilla (40) Strikeouts: Cabezas (80) Wild Pitches: Mediavilla (9) **B/AVG**: Veliz (.166)

Carl Chester (3/21/2015 vs. Wake Forest)

### THE LAST TIME A HURRICANE...

Led Off Game with HR.... **Back-to-Back Games with Leadoff HR...** Charlton Jimerson (6/09/2001, 6/11/2001) Had Six Hits in a Game... Five Hits...

Two Hits in One Inning...

Hit Three HR's in a Game... Two HR's...

Hit Two HR's in One Inning...

Hit Pinch Hit HR...

Hit Inside the Park HR...

Hit Grand Slam... Hit for the Cycle...

Recorded 10 RBI in One Game...

Nine RBI... Eight RBI... Seven RBI... Six RBI...

Mark Sobolewski (3/18/2008 vs. Cornell) George Iskenderian (6/12/2015 vs. FAU) Zack Collins (3/6/2016 vs. Manhattan) David Thompson (5/15/2015 vs. Georgia Tech) Romy Gonzalez (5/5/2017 vs. Bethune-Cookman) Kevin Brown (3/16/1999 vs. Ohio State) Johnny Ruiz (4/8/2017 vs. Duke) Paco Figueroa (5/8/2005 vs. Jacksonville) Michael Burns (4/22/2017 vs. Florida State) Gaby Sanchez (5/2/2003 vs. Pace)

Kevin Brown (5/27/2001 vs. Stetson) David Thompson (5/15/2015 vs. Georgia Tech) Danny Valencia (4/9/2005 vs. Virginia) Michael Burns (3/12/2017 vs. Georgia Tech) Jacob Heyward (5/16/2015 vs. Georgia Tech)

**Threw Complete Game Shutout...** Thomas Woodrey (5/14/2015 vs. Georgia Tech) Recorded Back-to-Back CG's... David Gil (5/12/2000, 5/27/2000) Recorded CG 1-Hit S/O... Thomas Woodrey (5/14/2015 vs. Georgia Tech) Recorded a Perfect Game... Javi Salas (3/4/2014 vs. Villanova) Recorded a No-Hitter (non-PG)... Alex Fernandez (3/18/1989 vs. Maine)

Struck Out 10 Batters... Evan McKendry (5/16/2017 vs. FGCU) Recorded Three-Pitch Inning... Chris Hernandez (6/2/2010 vs. Florida) Recorded Three Pickoffs in a Game... Brian Walker (3/16/2001 vs. East Carolina)







#### **WEEKEND NEWS & NOTES**

#### YOUNG LINEUP PRODUCES IN EARLY SEASON

- Miami has started eight differnt true freshman and one redshirt freshman early this year and the results have been impressive. The Hurricanes have also battled early injuries.
- Freshman Isaac Quinones ranks second on the Hurricanes with a .333 average. Freshman **Willy Escala** hit the first home run of his career in a win over Notre Dame, while freshman Dylan Cloonan made SportsCenter with a highlight-reel diving catch vs. Maine.
- Freshman 1B Alex Toral and freshman OF Tony Jenkins are tied for the team lead with 12 walks apiece this year for Miami.

### FEDERMAN IMPRESSING IN FIRST YEAR

- Freshman righthander **Daniel Federman** has delivered an impressive start to his Miami career, allowing just four earned runs in 21.2 innings spanning 10 appearances for a 1.66 ERA.
  - Federman picked up the first win of his career in a start vs. UCF.
- Federman, a righthander from Pembroke Pines, Fla., was in the mix for Miami's fourth and final rotation spot during the spring. He has struck out 20 batters and has a .169 batting average against.

#### MIAMI RETURNS ACC'S TOP TWO ERA LEADERS

- The Miami Hurricanes return the top two ACC ERA leaders from the 2017 season: junior reliever **Andrew Cabezas** (2.15 ERA in 2017) and senior ace lefthander **Jeb Bargfeldt** (2.28 ERA in 2017).
- Cabezas, who opens the season as the team's closer, recorded three saves in 2017 and struck out 80 batters compared to 23 walks. Sophomore rightander **Greg Veliz**, who has started on Saturdays, ranked 14th in the ACC in ERA (3.38) in 2017. Those three pitchers also ranked among the top 10 in the ACC in batting average; Veliz was No. 1 (.188), Bargfeldt No. 6 (.198) and Cabezas No. 9 (.221).

#### RETURNING ARMS APLENTY

- Head coach Jim Morris and pitching coach J.D. Arteaga will enjoy the return of Miami's top nine pitchers from 2017 ranked by ERA.
- Redshirt senior **Cooper Hammond** (0.00), redshirt junior **Daniel Epstein** (2.08), junior **Andrew Cabezas** (2.15), senior **Jeb Bargfeldt** (2.28), sophomore **Greg Veliz** (3.38), junior **Frankie Bartow** (3.60), sophomore Albert Maury, Jr. (3.62), sophomore Evan McKendry (4.10) and senior **Michael Mediavilla** (4.45) all returned for 2018.

#### **GONZALEZ LOOKING FOR BIG JUNIOR YEAR**

- After powering the Miami offense as a sophomore, **Romy Gonzalez** returns for a junior year where he will lead the UM offense.
- A Cape Cod League All-Star Game selection this past summer, Gonzalez leads all returning hitters in nearly every offensive category, including home runs (11) and RBI (38).

#### CABEZAS PICKS UP SECOND SAVE OF YEAR

- Junior righthander **Andrew Cabezas** was named Miami's closer entering the year and earned his first save of 2018 in an 8-5 win over Rutgers on Feb. 17. He earned his second save with three innings against Florida in the series finale on Feb. 25.
  - The junior struck out five batters and threw 64 pitches vs. UF.
  - Cabezas has five career saves and 149 career strikeouts.

#### **MORRIS ERA: OPENING DAY**

### Jim Morris Era (22-3)

2018	Rutgers	W, 7-1
2017	Rutgers	W, 3-0
2016	Rutgers	W, 4-1
2015	Rutgers	W, 5-2
2014	Maine	W, 6-3
2013	Rutgers	W, 5-4
2012	Rutgers	W, 6-2
2011	Rutgers	W, 2-1 (11)
2010	Rutgers	W, 12-1
2009	Rutgers	W, 6-1
2008	Cincinnati	W, 3-1
2007	Mercer	L, 5-6
2006	FIU	W, 17-3
2005	FIU	W, 7-0
2004	Florida	L, 0-3
2003	FIU	W, 12-7
2002	Tennessee	W, 5-4
2001	FAU	W, 9-3
2000	Lynn	W, 5-4
1999	Barry	W, 8-3
1998	Barry	W, 9-0
1997	Hawai'i	L, 2-3
1996	Barry	W, 25-0
1995	FAU	W, 5-2
1994	Barry	W, 8-0
	2017 2016 2015 2014 2013 2012 2011 2010 2009 2008 2007 2006 2005 2004 2003 2002 2001 2000 1999 1998 1997 1996 1995	2017 Rutgers 2016 Rutgers 2015 Rutgers 2014 Maine 2013 Rutgers 2012 Rutgers 2010 Rutgers 2010 Rutgers 2009 Rutgers 2009 Rutgers 2008 Cincinnati 2007 Mercer 2006 FIU 2004 Florida 2003 FIU 2004 Florida 2003 FIU 2000 Lynn 1999 Barry 1998 Barry 1998 Barry 1997 Hawai'i 1996 Barry 1995 FAU

### **ACC YEAR-BY-YEAR RECORDS**

2018	2-1	T-First Place, Coastal
2017	16-13	Third Place, Coastal
2016	21-7	First Place, Coastal
2015	22-8	First Place, Coastal
2014	24-6	First Place, Coastal
2013	14-16	Fifth Place, Coastal
2012	16-14	Third Place, Coastal
2011	19-10	Fourth Place, Coastal
2010	20-10	Third Place, Coastal
2009	18-12	Third Place, Coastal
2008	23-5	First Place, Coastal
2007	17-13	Third Place, Coastal
2006	17-13	Fourth Place, Coastal
2005	19-10-1	Third Place, ACC*
* nc	Atlantic /	Coastal division split

### PERFECT GAME POLL (3/12)

- 1) Florida\*
  - Oregon State
- 2) 3) Kentucky
- 4) Stanford
- 5) Texas Tech
- 6) Mississippi
- Texas Christian
- Florida State\*
- Arkansas
- 10) North Carolina State
- 11) Louisville
- 12) Texas A&M
- 13) Clemson\*
- 14) Auburn
- 15) Vanderbilt
- 16) Louisiana State
- 17) Southern Mississippi
- 18) Indiana
- 19) UCLA
- 20) Duke\*
- 21) Sam Houston State
- 22) UCF\*
- 23) UNLV
- 24) Oklahoma 25) East Carolina
  - \* indicates 2018 opponent

### **COLLEGIATE BASEBALL POLL (3/12)**

- Oregon State
- 2) Clemson\*
- 3) Stanford
- 4) Louisville
- 5) Auburn
- Florida\*
- Florida State\*
- 8) Kentucky
- 9) Texas Tech
- 10) Texas A&M
- Vanderbilt 11)
- 12) Stetson\*
- 13) Mississippi
- 14) UCLA
- 15) Indiana
- 16) Louisiana State
- 17) Texas Christian
- 18) Arkansas
- 19) North Carolina State
- 20) Wichita State
- 21) UNI V
- 22) UCF\*
- 23) Southern Mississippi
- 24) Illinois
- 25) Duke\*
  - \* indicates 2018 opponent



#### **WEEKEND NEWS & NOTES**

#### **HIGH EXPECTATIONS**

• The Hurricanes were ranked in the top 25 in three preseason polls: #9 by Perfect Game, #20 by Collegiate Baseball Newspaper and #24 in the USA TODAY preseason coaches poll.

#### REYES ANOTHER IMPACT NEWCOMER

- Junior outfielder **Danny Reyes** was another key addition to the Hurricanes this past offseason after transferring in from Broward College; Reves spent his freshman season at Florida.
- A power bat from nearby Mater Academy and a native of Miami Springs., Reyes was selected by the Boston Red Sox in the 2015 Draft.

#### THE DESTINATION IS THE SAME: OMAHA

- Miami made its second straight trip to the College World Series in 2016, marking the program's 25th all-time trip to Omaha, Neb.
- Miami's 25 College World Series trips are the second-most of any program in the country. The Hurricanes have won 48 games in the College World Series, the **fourth-most** of any program; Miami's four national championships rank fifth-most.
- Since the NCAA began award national seeds prior to 1999, Miami has been among the top eight seven seasons: 1999 (#1), 2001 (#2), 2003 (#8), 2004 (#3), 2008 (#1), 2015 (#5) and 2016 (#3).

#### RECRUITING CLASS AMONG NATION'S ELITE

 Miami's class was ranked as the eighth-best group nationwide by both Baseball America and D1Baseball in their yearly rankings.

#### GIL. McMAHON PICK 'THE U' OVER 'THE SHOW'

- Freshmen Raymond Gil (37th round, Oakland) and Chris McMahon (33rd round, Atlanta) both spurned professional overtures for a career at Miami after being selected in the 2017 MLB Draft.
- McMahon was ranked No. 76 overall in Baseball America's list of the top 500 MLB Draft-eligible prospects. Fellow freshmen **Alex** Toral (No. 199), Gabe Rivera (No. 329) and Connor Allen (No. 440) also cracked Baseball America rankings.

#### **MIAMI IS #MLBU**

 No school in the ACC has had more players drafted than Miami, which has seen 282 players picked into the professional ranks including seven in 2016. Since 1990, UM has produced 181 draft picks - 18 more than the next-highest ACC total (163, Clemson).

#### "FROM THE CORNER OF PONCE & SAN AMARO"

- For the third consecutive season, every single one of the Miami Hurricanes' home baseball games at Mark Light Field will be broadcast and carried live on ACC Network Extra.
- 790 The Ticket (WAXY-AM) will be carrying 15 regular season games as well as all postseason baseball, including the ACC Championship and NCAA tournament. Joe Zagacki, the Voice of the Hurricanes, will be carrying those games on 790 The Ticket.
- WVUM 90.5 FM, the student radio station at Miami, carries every Hurricanes Baseball game, home and away. They are live on local airwaves and also at WVUM.org.

#### D1 Baseball Poll (3/12)

- Oregon State
  - Florida\*
- 2) 3) Stanford
- 4) Kentucky
- 5) **Arkansas**
- 6) Texas Tech
- Florida State\*
- 8) Mississippi
- 9) Texas A&M
- 10) Clemson\*
- 11) **Texas Christian**
- 12) Louisville
- 13) Vanderbilt
- 14) Indiana
- 15) Auburn
- 16) Southern Mississippi
- 17) **UCLA**
- 18) East Carolina
- 19) Mississippi State
- Louisiana State
- 21) Duke\*
- 22) Virginia\*
- 23) UCF\*
- 24) North Carolina State
- 25) UNLV
  - \* indicates 2018 opponent

### BASEBALL AMERICA POLL (3/12)

- 1) Oregon State
- Florida\*
- 2) 3) Stanford
- 4) Kentucky
- 5) Clemson\*
- 6) Florida State\*
- 7) Arkansas
- 8) Texas Tech 9) **Texas Christian**
- 10) Texas A&M
- 11) Mississippi
- 12) Louisville
- 13) Auburn
- 14) Vanderbilt
- 15) Southern Mississippi
- 16) UCLA
- 17) Louisiana State
- 18) Indiana
- 19) UCF\*
- 20) Duke\*
- 21) East Carolina
- 22) Sam Houston State
- 23) North Carolina State
- 24) Illinois
- 25) San Diego State

	741	Wildidike	<b>.</b> /	
DATE	OPP.	PLAYER	HIT/RBI	INNING
2/16	Rutgers	Amditis	FC RBI	B-2
2/17	Rutgers	Burns	2-RBI 1B	B-3
2/25	Florida	Burns	RBI 2B	B-5
3/3	Maine	Toral	RBI 1B	B-15
3/4	Maine	Jenkins	2-RBI 3B	B-4

Tackett

Escala

Quinones

2-RBI 2B B-2

B-3

solo HR

6-3 g/o

3/9 ND

3/10 ND (1)

3/14 at UCF

**GAME-WINNING HITS / RRI** 

### **HOME RUN TRACKER (6)**

DATE	OPP.	PLAYER	RUNS	INNING
2/16	Rutgers	Reyes	2-R	B-3
2/17	Rutgers	Toral	3-R	B-3
2/23	Florida	Perez	2-R	B-1
2/28	at FAU	Perez	2-R	T-3
3/2	Maine	Gonzalez	solo	B-6
3/10	ND (1)	Escala	solo	B-3





<sup>\*</sup> indicates 2018 opponent

### **2018 MIAMI HURRICANES BASEBALL**

# PITCHER PROFILES

#### 52 • FRANKIE BARTOW

6-3 • 200 • JR • Miami, Fla. • TERRA

- Among Miami's most reliable relievers on back end of bullpen
- Oblique injury caused him to miss 2nd week; returned vs. Maine
- 4th in ACC with 12 saves in '17: has transitioned back to set-up
- One of UM's most experienced arms; has 75 career appearances
- NCBWA Stopper of the Year watch list for top reliever in 2017
- Earned Louisville Slugger Freshman All-America honors in 2016
- Led nation in appearances as a freshman with 43, all in relief
- Sisters Ashley & Brittany are UM grads; sis Chelsey is UM student

BA	RT	ow	CAR	EER	STAT	ISTICS

YEAR	ERA	W-L	APP	IΡ	Н	R	ER	BB	SO.	SV	B/AVG
2018	0.00	0-0	4	7.1	7	0	0	2	7	1	.250
2017	3.60	1-3	28	30.0	38	18	12	10	19	12	.306
2018 2017 2016											
CAREER	2.79	7-3	75	93.2	101	39	29	22	55	13	.280

#### BARTOW CAREER HIGHS

Innings: 3.1, vs. Boston College, 6/12/2016 Hits: 5, vs. Duke, 4/10/2017

Runs: 4, vs. North Carolina, 5/27/2017

Earned Runs: 3, three times (last vs. Virginia Tech, 4/20/2017)

Strikeouts: 4, vs. Duke, 4/10/2017

Walks: 2, twice (last vs. Georgia Tech, 3/10/2017)

#### BARTOW GAME-BY-GAME

#### JUNIOR (2018)

DAIL	OPPO.	W-L	G2	IP	н	ĸ	EK	RR	30	21	NP	
2/17	Rutgers			1.2	2	0	0	0	2		28	
3/3	Maine			0.2	1	0	0	1	1		16	
3/10	ND			3.0	4	0	0	1	2	1	45	
3/14	@UCF			2.0	0	0	0	0	2		27	

#### SOPHOMORE (2017)

	OPPO.	W-L	GS	_ IP_	<u>H</u>	R	ER	BB	SO	SV	N
2/17	Rutgers			1.0	0	0	0	0	0	1	13
2/26	@Florida			1.0	1	0	0	2	1		16
3/1	@FAU			1.0	1	0	0	0	0	2	28
3/4 C	artmouth	W		1.0	0	0	0	0	0		7
3/8	@FIU	L		0.2	1	1	1	1	0		12
3/10	Ga Tech			1.0	2	1	1	2	1	3	25
	Maine			1.1		0	0	0	1	4	14
	@NC ST			1.0		0	0	0	0	5	11
							1				11
							0			6	16
							0				19
											11
		L									41
							-				15
										-	16
											20
							-			9	13
		L									25
											19
							-			11	19
											22
							-				8
											11
										12	24
											15
5/23											25
5/27	UNC%			1.0	3	4	0	1	1		27
	3/4 C 3/8	2/17 Rutgers 2/26 @Florida 3/1 @FAU 3/8 @FIU 3/8 @FIU 3/15 Maine 3/19 @NC ST 3/22 FAU 3/26 @UNC 3/29 @FGCU 4/1 Wake 4/12 FGCU 4/14 @Pitt (2) 4/16 FIU 4/25 FIU 4/26 FIU 4/26 FIU 4/28 @BC 5/19 UT (2) 5/14 @UVA 5/16 FGCU 5/19 UT (2) 5/20 VT (2) 5/20 VT (2) 5/20 FIV @FGCU 4/14 @UVA 6/15 FGCU 5/19 VT (2) 5/20 VT (2) 5/20 FIV @FGCU 5/19 FGCU 5/19 FGC	2/17 Rutgers 2/26 @Florida 3/1 @FAU 3/4 Dartmouth W 3/8 @FIU 3/10 Ga Tech 3/15 Maine 3/19 @NC ST 3/22 FAU 3/26 @UNC 3/29 @FGCU 4/1 Wake 4/12 FGCU 4/14 Welt (2) 4/16 @Pitt (2) 4/15 @Pitt 4/25 FIU 4/26 FIU 4/26 FIU 4/28 @BC 5/10 UCF 5/14 @UVA 5/16 FGCU 5/19 VT (2) 5/20 VT 5/20 CFR 5/27 GFR 5/17 GFR 5/	2/17 Rutgers 2/26 @Florida 3/1 @FAU 3/4 Dartmouth W 3/8 @FIU 3/10 Ga Tech 3/15 Maine 3/10 @NC ST 3/19 @NC ST 3/22 FAU 3/26 @UNC 3/29 @FGCU 4/1 Wake 4/12 FGCU 4/14 Welt (2) 4/16 @Pitt (2) 4/15 @Pitt 4/25 FIU 4/26 FIU 4/26 FIU 4/27 EGCU 4/14 @UVA 5/5 Bethune 5/10 UCF 5/14 @UVA 5/16 FGCU 5/19 VT (2) 5/20 VT 5/27 GT%	2/17 Rutgers 1.0 2/26 @Florida 1.0 3/4 Dartmouth W 1.0 3/8 @FlU L 0.2 3/10 Ga Tech 1.0 3/19 @NC ST 1.0 3/22 FAU 0.1 3/22 FAU 0.1 3/29 @FGCU 1.1 3/29 @FGCU 1.1 3/29 @FGCU 1.1 4/1 Wake 1.0 4/10 Duke L 1.2 4/12 FGCU 1.2 4/14 @Pitt (2) 1.0 4/15 @Pitt 2.0 4/25 FIU 1.0 4/26 FIU L 0.2 4/28 @BC 1.0 5/10 UCF 1.0 5/14 @UVA 0.1 5/16 FGCU 1.0 5/19 VT (2) 1.0 5/19 VT (2) 1.0 5/10 UCF 1.0 5/14 @UVA 0.1 5/16 FGCU 1.0 5/19 VT (2) 1.0 5/19 VT (2) 1.0 5/10 UCF 1.0	2/17         Rutgers         1.0         0           2/26         @Florida         1.0         1           3/1         @FAU         1.0         1           3/4         Dartmouth         W         1.0         0           3/8         @FIU         L         0.2         1           3/10         Ga Tech         1.0         0         2           3/15         Maine         1.1         2           3/19         @NC ST         1.0         0           3/22         FAU         0.1         1           3/26         @UNC         1.1         1         0           4/1         Wake         1.0         2           4/10         Duke         L         1.2         5           4/12         FGCU         1.2         0           4/12         FGCU         1.2         0           4/12         FGU         1.0         0           4/12         FGU         1.0         0           4/12         FIU         1.0         0           4/25         FIU         L         0.2         3           4/28         @BC         1.0	2/17         Rutgers         1.0         0         0           2/26         @Florida         1.0         1         0           3/1         @FAU         1.0         1         0         0           3/4         Dartmouth         W         1.0         0         0         0           3/8         @FIU         L         0.2         1         1         1         3/8         0         1         1         1         1         1         3/1         0         0         0         0         3/15         Maine         1.1         2         0         0         0         3/19         0         0         0         0         0         0         3/19         0 <t< td=""><td>2/17 Rutgers 1.0 0 0 0 0 2/26 (Glorida 1.0 1 0 0 0 3/4 Dartmouth W 1.0 0 0 0 0 3/8 (Glorida 1.0 1 0 0 0 3/8 (Glorida 1.0 1 0 0 0 0 0 3/8 (Glorida 1.0 1 0 0 0 0 0 0 0 0 0 0 0 0 0 0 0 0 0</td><td>2/17         Rutgers         1.0         0         0         0         0           2/26         @Florida         1.0         1         0         0         2           3/1         @FAU         1.0         1         0         0         0         0           3/4         Dartmouth         W         1.0         0         0         0         0           3/8         @FIU         L         0.2         1         2         0         <t< td=""><td>2/17         Rutgers         1.0         0         0         0         0         0         0         2         1         1         0         <t< td=""><td>2/17 Rutgers       1.0       0       0       0       0       0       1         2/26 @Florida       1.0       1       0       0       2       1         3/1 @FAU       1.0       1       0       0       0       0       0       2         3/4 Dartmouth       W       1.0       0       0       0       0       0       0       0         3/8 @FIU       L       0.2       1       1       1       1       0        0       0       0       0       0       0       0       0       0       0       0       0       0       0       0        0       0       0       0       0       0       0       0       0       0       0       0       0       0       0       0       0       0       0</td></t<></td></t<></td></t<>	2/17 Rutgers 1.0 0 0 0 0 2/26 (Glorida 1.0 1 0 0 0 3/4 Dartmouth W 1.0 0 0 0 0 3/8 (Glorida 1.0 1 0 0 0 3/8 (Glorida 1.0 1 0 0 0 0 0 3/8 (Glorida 1.0 1 0 0 0 0 0 0 0 0 0 0 0 0 0 0 0 0 0	2/17         Rutgers         1.0         0         0         0         0           2/26         @Florida         1.0         1         0         0         2           3/1         @FAU         1.0         1         0         0         0         0           3/4         Dartmouth         W         1.0         0         0         0         0           3/8         @FIU         L         0.2         1         2         0 <t< td=""><td>2/17         Rutgers         1.0         0         0         0         0         0         0         2         1         1         0         <t< td=""><td>2/17 Rutgers       1.0       0       0       0       0       0       1         2/26 @Florida       1.0       1       0       0       2       1         3/1 @FAU       1.0       1       0       0       0       0       0       2         3/4 Dartmouth       W       1.0       0       0       0       0       0       0       0         3/8 @FIU       L       0.2       1       1       1       1       0        0       0       0       0       0       0       0       0       0       0       0       0       0       0       0        0       0       0       0       0       0       0       0       0       0       0       0       0       0       0       0       0       0       0</td></t<></td></t<>	2/17         Rutgers         1.0         0         0         0         0         0         0         2         1         1         0 <t< td=""><td>2/17 Rutgers       1.0       0       0       0       0       0       1         2/26 @Florida       1.0       1       0       0       2       1         3/1 @FAU       1.0       1       0       0       0       0       0       2         3/4 Dartmouth       W       1.0       0       0       0       0       0       0       0         3/8 @FIU       L       0.2       1       1       1       1       0        0       0       0       0       0       0       0       0       0       0       0       0       0       0       0        0       0       0       0       0       0       0       0       0       0       0       0       0       0       0       0       0       0       0</td></t<>	2/17 Rutgers       1.0       0       0       0       0       0       1         2/26 @Florida       1.0       1       0       0       2       1         3/1 @FAU       1.0       1       0       0       0       0       0       2         3/4 Dartmouth       W       1.0       0       0       0       0       0       0       0         3/8 @FIU       L       0.2       1       1       1       1       0        0       0       0       0       0       0       0       0       0       0       0       0       0       0       0        0       0       0       0       0       0       0       0       0       0       0       0       0       0       0       0       0       0       0

#### TRUE FRESHMAN (2016)

DALE	: 0220.	W-L	65	112	_н_	K	EK	RR	30	- 21	NP
2/19	Rutgers			2.0	1	0	0	1	0		16
2/20	Rutgers			1.0	1	0	0	0	1		14
2/24	STU	W		2.0	0	0	0	0	0		18
2/27	Florida			2.1	3	1	1	0	1		36
3/2	FGCU			1.1	0	0	0	0	0		11
3/6	Manhattan			1.0	4	3	3	0	0		20
3/8	Maine			1.0	1	0	0	0	1		15
3/12	@Va Tech			0.0	3	1	1	0	0		10
3/13	@Va Tech			1.0	0	0	0	0	0		6
3/16	@UCF			1.0	1	0	0	0	0		10
3/19	Louisville			0.2	2	1	1	0	1		17
3/20	Louisville			1.0	0	0	0	1	0		11
3/23	Bethune			1.0	0	0	0	0	0		9
3/25	Clemson			1.0	0	0	0	1	0		21

#### 3/26 Clemson 2.0 30 0 4/2 Carolina 0.2 0 0 0 6 4/3 1.1 20 Carolina 4/5 @FGCU 1.0 0 0 4/10 0 0 23 @ND 1.2 4/13 0.1 18 UCF @Duke 4/20 FALL 1.2 0 0 0 22 Virginia 1.0 19 4/22 0 22 Virginia 2.0 FAMU 1.1 0

ID н P FR RR SO

#### TRUE FRESHMAN (2016) Ğ\$

DAIL	UPPU.	WY-L	U3 I	<u>г п</u>	ĸ	EK	DD	30	31	MP
5/5	FAU		1.	0 1	0	0	0	1		12
5/8	@GTech		1.	0 0	0	0	0	1		9
5/9	@GTech		2.	0 1	0	0	1	2		23
5/13	Pitt	W	1.	0 1	0	0	0	1		7
5/14	Pitt		1	.1 3	0	0	0	0		17
5/15	Pitt		1.	0 0	0	0	0	1		10
5/19	@FSU		2.	0 2	0	0	0	0		19
5/21	@FSU (1)		2.	0 3	2	0	0	3		36
5/25	GT%		2.	0 0	0	0	1	0		19
5/26	NCST%	W	1.	0 2	2	2	0	0		10
5/28	FSU%		1.	0 1	2	2	1	0		23
6/3	Stetson +	W	0	.1 1	0	0	0	0		9
6/4	LBSU +		1.	0 0	0	0	0	1		12
6/5	LBSU +		2.	0 2	1	0	0	2		29
6/10	BC \$		0	.1 0	0	0	0	0		3
6/12	BC \$	W	3	.1 4	1	1	1	1		51
6/18	Arizona#		1.	0 1	0	0	0	1		16
6/20	UCSB#		2.	2 2	2	1	1	0		31

#### 35 • ANDREW CABEZAS

6-0 • 180 • JR • Miami Gardens, Fla. • Coral Gables Sr.

- Has served as UM's closer and led the ACC in ERA in 2017 (2.15)
- Tossed one scoreless inning (8th) last time out vs. UCF (3/14)
- Struggled in weekend series vs. Maine, blowing saves Gs 1 & 2
- Tossed 3.0 scoreless innings (64 pitches) for save vs. UF (2/25)
- Had multiple K's in 19 of 35 relief appearances last season
- Electric fastball and wipeout slider make him a key asset in pen
- Impressed in ACC play in 2017: 2.48 ERA,38 K's, 9 BB in 32.2 IP
- Started G3 of Sup. Reg. vs. BC to help send UM to Omaha in '16
- Coaches considered him best pitcher in Dade County senior year
- Drafted in 34th round of 2015 MLB Draft by Cleveland Indians

#### CABEZAS CAREER STATISTICS

YEAR	ERA	W-L	APP	IΡ	Н	R	ER	BB	SO	SV	B/AVG	
2018	5.54	0-2	9	13.0	7	9	8	13	15	2	.156	
2017	2.15	5-3	35	62.2	52	24	15	23	80	3	.221	
2016	5.07	3-1	28	55.0	45	31	31	24	54	0	.227	
CAREER	3.72	8-6	72	130.2	104	64	54	60	149	5	.218	

#### **CABEZAS CAREER HIGHS**

Innings: 6.1, vs. Georgia Tech, 5/23/2017 Hits: 4, six times (last at Virginia, 5/14/2017) Runs: 4, three times (last vs. Notre Dame, 3/10/2017) Earned Runs: 4, twice (last vs. Pittsburgh, 5/13/2016) **Strikeouts**: 10, vs. Georgia Tech, 5/23/2017 **Walks**: 3, four times (last vs. Florida, 2/25/2018)

#### CABEZAS GAME-BY-GAME

#### JUNIOR (2018)

DATE	OPPO.	W-L	GS	IP	Н	R	ER	BB	SO	SV	NP
2/17	Rutgers			1.2	1	0	0	1	1	1	28
2/19	Rutgers			1.1	0	0	0	1	1		26
2/23	Florida			1.0	0	0	0	1	0		13
2/25	Florida			3.0	1	0	0	3	5	2	64
2/28	at FAU			0.1	0	0	0	0	1		6
3/2	Maine	L		0.0	2	3	3	2	0		24
3/3	Maine			1.0	1	2	2	2	2		28
3/10	ND			3.2	1	4	3	2	4		57
3/14	@UCF			1.0	1	0	0	1	1		16

#### SOPHOMORE (2017)

DATE	OPPO.	W-L	GS	IP	Н	R	ER	BB	SO	SV	N
2/17	Rutgers			2.0	1	0	0	1	2		33
2/19	Rutgers			1.1	4	3	3	1	1		26
2/25	@Florida			2.0	0	0	0	1	3		33
3/1	@FAU			2.0	0	0	0	0	1		22
3/3 D	artmouth			1.0	1	0	0	1	1		24
3/8	@FIU			2.0	2	1	1	0	3		23
3/10	Ga Tech			1.0	1	0	0	0	3		14
3/11	Ga Tech	L		3.0	1	2	0	1	5		38
3/14	Maine			2.0	1	0	0	0	3	1	22
3/17	@NC ST	L		1.0	2	2	2	2	1		26
3/19	@NC ST			3.0	2	1	1	0	3		34

3/ 23	work		1.0	U	U	U	U	U	/
3/26	@UNC		1.1	4	0	0	0	1	35
3/29	@FGCU		0.1	3	2	2	1	0	22
3/31	Wake		2.0	0	0	0	0	5	28
4/1	Wake		0.1	0	0	0	0	0	4
4/9	Duke		1.0	1	0	0	0	1	11
4/10	Duke		2.1	1	0	0	1	5	43
4/12	FGCU		1.0	2	3	0	2	2	35
4/15	@Pitt		1.1	4	1	1	0	1	23
4/22	FSU	W	3.1	2	1	1	0	4	43
4/25	@FIU	W	2.0	1	0	0	0	2	21
4/26	FIU		2.0	0	0	0	1	4	25
4/29	@BC	W	2.0	3	0	0	0	2	30
5/5	Bethune	W	1.0	0	0	0	0	2	14
5/7	Bethune		2.0	2	0	0	1	4	47
5/10	UCF		1.0	1	0	0	1	2	25
5/13	@UVA (2)		0.2	1	3	3	3	1	26
5/14	@UVA	L	2.1	4	3	1	1	1	45
5/16	FGCU		1.0	1	1	0	0	1	16

2.0

3.0 3 0 0 0

6.1

0 0 2 25

10

41

90

LHP

#### Wake% TRUE FRESHMAN (2016)

VT (1)

VT

GT%

5/19

5/20

5/23

5/26

DATE OPPO.	W-L	GS	IP	Н	R	ER	BB	SO	SV	NP
2/21 Rutgers			1.0	0	0	0	1	0		16
2/24 STU			3.2	4	4	4	1	2		47
2/28 Florida			1.2	3	3	1	1	1		36
3/5 Manhattan			1.0	2	2	2	2	2		34
3/9 Stetson			1.1	3	2	2	1	3		35
3/12 @Va Tech	W		3.0	1	0	0	1	5		42
3/16 @UCF			2.0	0	0	0	1	2		36
3/18 Louisville			2.1	1	0	0	1	3		34
3/20 Louisville			3.0	1	0	0	0	2		31
3/25 Clemson			0.2	2	3	3	1	1		22
3/26 Clemson			3.0	2	0	0	0	3		42
4/3 Carolina	W		2.1	2	0	0	0	4		38
4/10 @ND			0.1	2	1	1	1	0		16
4/13 UCF			1.0	1	0	0	1	2		18
4/15 @Duke			2.0	0	0	0	0	3		23
4/20 FAU	L		1.0	0	2	2	1	1		25
4/22 Virginia			3.1	1	0	0	0	3		43
4/24 Virginia			1.1	3	1	1	1	1		25
5/1 FAMU			0.1	2	0	0	0	0		9
5/9 @Ga Tech			1.0	1	1	1	0	2		14
5/13 Pitt		Χ	4.2	4	4	4	3	5		68
5/19 @FSU		Χ	4.2	3	2	2	3	3		99
5/26 NCST %			1.2	1	0	0	0	0		28
6/4 LBSU +	W		1.2	0	0	0	0	1		23
5/5 LBSU +			0.0	1	3	3	2	0		11
6/11 BC \$			2.1	2	1	1	0	2		37
6/12 BC \$		Χ	2.2	2	2	2	2	1		47
6/18 Arizona#			2.0	0	0	0	0	2		31

#### 36 • JEREMY COOK

6-1• 205 • FR • Weston, Fla. • Flanagan

- Been among Miami's go-to relievers; fourth on Miami w/8 app.
- Tossed 3.0 crucial scoreless innings in extras vs. Maine in Game 2
- Has struggled with command; 10 walks in 7.2 combined innings
- Will play role of lefthanded specialist out of the pen in first year
- Second-team all-county by Miami Herald in junior & senior year Finished high school career with 13-3 record and 134 strikeouts

#### COOK CAREER STATISTICS

YEAR 2018											,	
CAREER	2.35	0-0	8	7.2	4	2	2	10	6	0	.167	

#### **COOK CAREER HIGHS**

Innings: 3.0. vs. Maine, 3/3/2018 Hits: 2, vs. Maine, 3/3/2018 Runs: 2, vs. Rutgers, 2/17/2018 Earned Runs: 2, vs. Rutgers, 2/17/2018 Strikeouts: 2, twice (last vs. Maine, 3/3/2018) Walks: 3, vs. Rutgers, 2/17/2018

#### COOK GAME-BY-GAME

#### TRUE FRESHMAN (2018)

DATE	OPPO.	W-L	GS	IP	Н	R	ER	BB	SO	SV	NP
2/17	Rutgers			1.0	1	2	2	3	1		31
2/19	Rutgers			0.2	0	0	0	2	1		15
2/21	Mizzou			0.2	0	0	0	2	0		21
2/24	Florida			0.2	0	0	0	2	0		23
2/28	at FAU			0.2	0	0	0	0	2		12
3/2	Maine			0.2	1	0	0	0	0		12
3/3	Maine			3.0	2	0	0	1	2		40
3/7	at FIU			0.1	0	0	0	0	0		





### PLAYER PROFILES

#### 27 • DANIEL EPSTEIN

#### LHP 39 · COOPER HAMMOND

#### **34 • DANIEL RIVERO**

6-3 • 200 • FR • Davie, Fla. • Pembroke Pines Charter

- Sophomore righthander could be a go-to bullpen arm for UM
- 1st UM immaculate inn. since Cesar Carrillo in '05 vs. Oral Roberts

#### Four-year letterwinner at University School in Weston EPSTEIN CAREER STATISTICS

LI SILI	1 CAIL	LLIV JI	711211								
YEAR	ERA	W-L	APP	IP	Н	R	ER	BB	SO	SV	B/AVG
2018	13.50	1-0	3	2.0	3	3	3	1	0	0	.333
2017	2.08	0-0	4	4.1	3	1	1	2	2	0	.176
2018 2017 2016	5.40	0-0	5	3.1	6	2	2	1	1	0	.400
CAREER	5.59	1-0	12	9.2	12	6	6	4	3	0	.293

6-0 • 175 • R-JR • Weston, Fla. • University School

Earned first W of career last time out vs. Maine with 0.2 IP (3/3)

Allowed career-high three runs in appearance vs. Mizzou (2/21)

Made season debut with scoreless ninth inning on Opening Day

Lefthanded reliever saw limited action in 2017; four appearances

Compiled career 3.52 ERA in 9 appearances in two-year career

#### EPSTEIN CAREER HIGHS

nnings: 2.0. at North Carolina, 3/24/2017 Hits: 3, vs. Missouri, Feb. 21, 2018 Runs: 3, vs. Missouri, Feb. 21, 2018 Earned Runs: 3, vs. Missouri, Feb. 21, 2018 Strikeouts: 1, three times (last at Pittsburgh, 4/14/2017 [1]) Walks: 1, four times (last vs. Rutgers, 2/16/2018)

#### EPSTEIN GAME-BY-GAME

#### REDSHIRT JUNIOR (2018)

DATE	OPPO.	W-L	GS	IP	H	R	ER	BB	SO	SV	NP
2/16	Rutgers Mizzou Maine			1.0	0	0	0	- 1	0		13
2/21	Mizzou			0.1	3	3	3	0	0		11
3/3	Maine	W		0.2	0	0	0	0	0		5

#### REDSHIRT SOPHOMORE (2017)

DATE	OPPO.	W-L	GS	IP	Н	R	ER	BB	SO	SV	NP
3/7	FIU			1.0		0	0	0	1		17
3/24	@UNC			2.0	0	0	0	1	0		36
4/2	Wake			0.1	1	1	1	0	0		7
3/7 3/24 4/2 4/14	@Pitt			1.0	1	0	0	1	1		24

#### REDSHIRT FRESHMAN (2016)

DAIL	UPPU.	AA-L	<u> </u>	IP_		ĸ	EK	DD	30	٥٧_	MP
3/4 N	Manhattan			1.0	1	0	0	0	0		12
3/11	@Va Tech			0.1	2	1	1	1	0		17
4/16	@Duke			0.2	1	0	0	0	0		10
4/23	Virginia			0.1	0	0	0	0	0		4
4/30	Manhattan @Va Tech @Duke Virginia FAMU			1.0	2	1	1	0	1		21
ı											

#### 99 • DANIEL FEDERMAN

6-1• 205 • FR • Pembroke Pines, Fla. • Archbishop McCarthy

- · Made first start of collegiate career last time out Wed. vs. UCF Picked up first career win, struck out five batters in 5.0 innings
- · Ranks 2nd on UM w/eight appearances and has impressed
- Has 1.50 ERA, having allowed just two earned runs in 12.0 IP
- · Four-year varsity letterwinner at Archbishop McCarthy
- #348 by Perfect Game in its top-400 freshmen rankings
- Battled out for No. 4 starter spot, will play key role in first year
- Helped lead team to three state championships & national title

#### FEDERMAN CAREER STATISTICS

YEAR 2018											
CAREER	1.66	1-1	10	21.2	13	9	4	9	20	0	.169

#### FEDERMAN CAREER HIGHS

Innings: 5.0, at UCF, 3/14/2018 Hits: 3 at LICE 3/14/2018 Runs: 3. at UCF. 3/14/2018

Earned: 1, four times (last at UCF, 3/14/2018) Strikeouts: 5. at UCF. 3/14/2018 Walks: 2. twice (last at UCF, 3/14/2018)

#### FEDERMAN GAME-BY-GAME

#### TRUE ERESHMAN (2018)

OPPO.	W-L	GS	IP	Н	R	ER	BB	SO	SV	NP
Rutgers			2.0	0	0	0	2	2		34
Rutgers			2.2	2	0	0	0	1		48
Mizzou			1.0	1	0	0	1	1		25
Florida			2.0	2	2	1	1	1		40
at FAU			1.2	0	0	0	0	2		14
Maine			0.2	0	2	0	1	1		14
Maine			2.0	2	1	1	1	2		41
at FIU			2.2	1	1	1	0	2		
ND (2)			2.0	2	0	0	1	3		34
@UCF	W	*	5.0	3	3	1	2	5		76
	Rutgers Rutgers Mizzou Florida at FAU Maine Maine at FIU ND (2)	Rutgers Rutgers Mizzou Florida at FAU Maine Maine at FIU ND (2)	Rutgers Rutgers Mizzou Florida at FAU Maine Maine at FIU ND (2)	Rutgers         2.0           Rutgers         2.2           Mizzou         1.0           Florida         2.0           at FAU         1.2           Maine         0.2           Maine         2.0           at FIU         2.2           ND (2)         2.0	Rutgers         2.0         0           Rutgers         2.2         2           Mizzou         1.0         1           Florida         2.0         2           at FAU         1.2         0           Maine         0.2         0           Maine         2.0         2           at FIU         2.2         1           ND (2)         2.0         2	Rutgers         2.0         0         0           Rutgers         2.2         2         0           Mizzou         1.0         1         0           Florida         2.0         2         2         at FAU         1.2         0         0           Maine         0.2         0         2         Maine         2.0         2         1         at FIU         2.2         1         1         ND (2)         2         0         0	Rutgers         2.0         0         0         0           Rutgers         2.2         2         0         0           Mizzou         1.0         1         0         0           Florida         2.0         2         2         1         1           at FAU         1.2         0         0         0         0           Maine         0.2         0         2         0         0           Maine         2.0         2         1         1         1           ND (2)         2.0         2         0         0	Rutgers         2.0         0         0         0         2           Rutgers         2.2         2         0         0         0           Mizzou         1.0         1         0         0         1           Florida         2.0         2         2         1         1         1           at FAU         1.2         0         0         0         0         0           Maine         0.2         0         2         0         1         1           Maine         2.0         2         1         1         1         0           ND (2)         2.0         2         0         0         1         1	Rutgers         2.0         0         0         2         2           Rutgers         2.2         2         0         0         0         1           Mizzou         1.0         1         0         0         1         1           Florida         2.0         2         2         1         1         1         1           at FAU         1.2         0         0         0         0         2         2           Maine         0.2         0         2         0         1         1         1           Maine         2.0         2         1         1         1         2         2           ND (2)         2.0         2         0         0         1         3         3	Rutgers         2.0         0         0         2         2           Rutgers         2.2         2         0         0         0         1           Mizzou         1.0         1         0         0         1         1           Florida         2.0         2         2         1         1         1         1           at FAU         1.2         0         0         0         0         2         2           Maine         0.2         0         2         0         1         1         1           Maine         2.0         2         1         1         1         2         1         1         1         2           ND (2)         2.0         2         0         0         1         3         3

6-3 • 205 • R-SR • Venice, Fla. • Venice

- Has been UM's best reliever this year: 2 ER in team-high 12 app.
- Has two saves on year earned save last time out vs. UCF (3/14)
- Will be key member of back end of bullpen rotation this season
- Picked up 1st W since 5/23/2015 with W over Rutgers in Game 2
- Had Tommy John surgery in May 2016, returned late May of 2017
- Deceptive delivery, true submariner makes it tough on hitters
- Had served as Miami's top righthanded reliever for 1st two years
- Fanned 76 batters compared to 20 walks across 84 appearances
- Named 2013 Sarasota-Herald Tribune 7A Player of the Year
- Registered 9-0 record with 0.13 ERA in 56 innings as HS senior

#### HAMMOND CAREER STATISTICS

YEAR	ERA	W-L	APP	IP	Н	R	ER	BB	SO	SV	B/AVG
2018	1.50	1-0	12	12.0	15	5	2	0	9	2	.300
2017	0.00	0-0	5	4.1	5	0	0	0	3	0	.278
2016	3.18	0-0	7	5.2	2	2	2	0	6	0	.100
2015	2.25	5-1	37	40.0	40	12	10	9	30	2	.260
2014	2.29	5-2	35	35.1	32	14	9	11	37	2	.252
CADEED	2 17	11_7	96	971	9.4	77	27	20	85	6	255

#### HAMMOND CAREER HIGHS

Innings: 2.1. vs. Texas Tech. 6/2/2014 Hits: 4, twice (last at Wake Forest, 3/21/2015)

Runs: 3. vs. Florida. 6/13/2015

Earned Runs: 2, four times (last vs. Florida, 6/13/2015)

Strikeouts: 4. at Pittsburgh, 5/3/2015 Walks: 2, vs. Florida State, 4/24/2015

#### HAMMOND GAME-BY-GAME

#### REDSHIRT SENIOR (2018)

DATE	OPPO.	W-L	GS	IP	Н	R	ER	BB	SO	SV	NP
2/17	Rutgers	W		1.2	2	1	1	0	2		28
2/18	Rutgers			1.0	0	0	0	0	0		5
2/21	Mizzou			1.1	1	0	0	0	2		21
2/24	Florida			1.2	1	2	0	0	2		24
2/28	at FAU			0.2	2	0	0	0	0		4
3/2	Maine			0.1	0	0	0	0	0		2
3/3	Maine			1.1	1	0	0	0	0		25
3/4	Maine			1.0	2	0	0	0	0		15
3/7	at FIU			0.2	3	1	1	0	0		
3/9	ND			1.1	0	0	0	0	1	1	19
3/10	ND (2)			0.0	2	1	0	0	0		11
3/14	@UCF			1.0	1	0	0	0	2	2	13
3/7 3/9 3/10	at FIU ND ND (2)			0.2 1.1 0.0	3	1 0 1	1 0 0	0 0	0 1 0	1	19 11

#### REDSHIRT JUNIOR (2017)

DAIL	OPPO.	W-L	GS	IP.	Н_	R	ER	BB	50	SV	<u>NP</u>	
4/29	@BC			1.0	1	0	0	0	1		16	
5/7	Bethune			1.0	2	0	0	0	0		16	
5/20	VT			1.0	1	0	0	0	1		19	
5/23	GT%			0.2	1	0	0	0	0		22	
5/26	Wake%			0.2	0	0	0	0	1		10	

#### 22 • ALBERT MAURY, JR.

6-2 • 205 • SO • Miami, Fla. • Belen Jesuit

- Will miss 2018 season after Tommy John surgery in March
- Ranked third on team in appearances with 25 last season
- Last year's 7th inning go-to pitcher, joined Miami in January '17
- Earned All-Dade recognition from Miami Herald in final season

#### MAURY, JR. CAREER STATISTICS

YEAR	ERA	W-L	APP	IP	Н	R	ER	BB	SO	SV	B/AVG
2017	3.62	3-1	25	27.1	26	12	11	15	16	0	.274
CAREER	3.62	3-1	25	27.1	26	12	11	15	16	0	.274

#### 7 • CHRIS McMAHON

6-2 • 190 • FR • West Chester, Penn. • Bayard Rustin

- Has missed first few weeks of season due to meniscus injury
- Expected to return to Miami lineup by end of March / early April
- UM's top-ranked recruit, drafted in 33rd round of '17 MLB Draft
- Big velocity and talent, will likely join rotation upon return
- Ranked #76 overall draft-eligible prospect by Baseball America
- Expected to provide instant boost to rotation & pitching staff

RHP

- Immaculate inning vs. St. Thomas in '17; K'd the side / 9 pitches
- All-Broward by Herald and Sun Sentinel final year: 7-3, 2.00 ERA
- Father David Rivero is Chief of Police at University of Miami

#### RIVERO CAREER STATISTICS

YEAR	ERA	W-L	APP	IΡ	Н	R	ER	BB	SO	SV	B/AVG
2018	27.00	0-0	1	0.1	0	1	1	2	1	0	.000
2017	8.38	0-0	7	9.2	10	9	9	6	13	0	.263
Career	9.00	0-0	8	10.0	10	10	10	8	14	٥	256

#### **RIVERO CAREER HIGHS**

Innings: 2.0, three times (last at Virginia, 5/13/2017 [2]) Hits: 3, at Pittsburgh, 4/14/2017 [1]

Runs: 3. twice (last vs. FAU. 3/22/2017) Earned Runs: 3, twice (last vs. FAU, 3/22/2017) Strikeouts: 2, vs. FIU, 3/7/2017

Walks: 2, three times (last vs. Mizzou, 2/21/2018)

#### RIVERO GAME-BY-GAME

#### SOPHOMORE (2018)

		,									
DATE	OPPO.	W-L	GS	IP	Н	R	ER	BB	SO	SV	NP
2/21	Mizzou			0.1	0	1	1	2	1		17

#### TRUE FRESHMAN (2017)

DATE	OPPO.	W-L	GS	IP	Н	R	ER	BB	SO	SV	NP
2/19	Rutgers			1.0	2	3	3	2	1		28
3/7	FIU			1.0	1	0	0	0	2		14
3/22	FAU			0.2	1	3	3	2	1		19
4/5 St	. Thomas			2.0	0	0	0	0	5		19
4/10	Duke			1.0	2	1	1	0	1		17
4/14	@Pitt (1)			2.0	3	2	2	1	2		37
5/13 @	@UVA (2)			2.0	1	0	0	1	1		33

#### 32 • ALEX RUIZ

RHP

LHP

- 6-1• 195 FR Miami, Fla. Westminster Christian
- Will miss first season at Miami due to Tommy John surgery
- Older brother Johnny was four-year player at Miami (2014-17)

# **HITTER PROFILES**

#### 38 • CONNOR ALLEN

1B

6-4 • 210 • FR • Merritt Island, Fla. • Merritt Island

- Four-year varsity letterwinner at Merritt Island High School
- Ranked No. 312 by Perfect Game in top-400 freshmen rankings
- Batted .458 with three HRs, 30 RBI and 14 steals in senior year

#### **ALLEN CAREER STATISTICS**

**RHP** 

RHP

YE	AR A	NG GP	-GS A	В	R	H 2	2B :	3B	HR R	BI :	SB-A
20	<b>18</b> .0	00	2-0	1	0	0	0	0	0	0	0-0

#### 24 • MICHAEL AMDITIS

5-11 • 190 • R-FR • Boca Raton, Fla. • Boca Raton

- · Hurt hand last time at FAU status for Duke series is in question
- Bone bruise has caused him to miss last eight games since 2/28
- Ranked second on UM with .417 average in opening weekend
- Broke bone in left leg in 7th game and missed rest of fresh, year
- Ranked 1st on UM with .357 AVG, 2nd w/5 hits at time of injury
- Selected in 37th round of 2016 MLB Draft by Cleveland Indians
- Ranked No. 295 Draft-eligible player by Perfect Game
- Led Palm Beach County with 8 HR and 33 RBI junior year in 2015

U 2D ZD UD DDI

CD\_A

#### **AMDITIS CAREER STATISTICS** AVG GD-GS AR

1 = 7111	710	0. 00	no.		• • • • • • • • • • • • • • • • • • • •		20		ILD!	3D A
2018	.310	8-8	29	4	9	1	0	0	4	0-0
2017	.357	6-5	14	1	5	1	0	0	3	0-0
Career	.326	14-13	43	5	14	2	0	0	7	0-0

#### AMDITIS CARFFR HIGHS

At Bats: 4, several times (last vs. Florida, 2/25/2018) Runs: 1, four times (last vs. Rutgers, 2/18/2018)

Hits: 3, vs. Rutgers, 2/19/2017 RBI: 3. vs. Rutgers, 2/19/2017







### **2018 MIAMI HURRICANES BASEBALL**

#### 4 · MICHAEL BURNS

i-9 • 180 • SR • Littleton, Colo. • Cisco JC • Wichita State • Columbine

- One of two Miami team captains one of team's vocal leaders
- Scored four runs and had four walks in wild Game 2 vs. Maine
- Other team co-capatain is longtime friend & ace Jeb Bargfeldt
- Saw action in 54 games with 48 starts in first season in 2017
- Batted .293 with 23 RBI in ACC play; veteran leader in clubhouse
- Spent frosh year at Wichita St. then went to Cisco w/Bargfeldt
- Diagnosed w/sarcoma in 2016 at Cisco College, now cancer-free
- Missed Junior College World Series while undergoing treatment
- Played in 41 games freshman year at Wichita St. with 21 starts

#### BURNS CAREER STATISTICS

YEAR	AVG	GP-GS	AB	R	Н	2B	3B	HR	RBI	SB-A
2018	.200	16-16	65	10	13	4	0	0	6	3-5
2017	.247	54-48	182	24	45	8	2	4	32	<b>SB-A</b> 3-5 3-7
Career	.235	70-64	247	34	58	12	2	4	38	6-12

#### BURNS CAREER HIGHS

At Bats: 5. twice (last vs. Florida State, 4/22/2017) Hits: 3, vs. Georgia Tech, 3/11/2017

Runs: 4, vs. Maine, 3/3/2018 RBI: 7, vs. Georgia Tech, 3/12/2017 Walks: 4. vs. Maine, 3/3/2018

eals: 1, three times (last vs. Florida, 2/24/2017)

#### 44 • DYLAN CLOONAN

OF/LHP

6-2 • 195 • FR • Cutler Bay, Fla. • Westminster Christian

- · Has seen time in both outfield and on the mound in first year
- Diving catch vs. Maine in 15th of Game 2 was #5 on SportsCenter
- 4-year letterwinner at Westminster Christian: team captain SR. Recognized with first-team All-Dade honors senior year
- Batted .406 with .771 slugging percentage, was two-way player
- Recorded 2.59 ERA with 24 strikeouts in 24.1 innings as pitcher

#### CLOONAN CAREER STATISTICS

H 2B 3B HR RBI AVG GP-GS AB **R** 1 9-4 20 0

#### 9 • WILLY ESCALA

INF

5-10 • 180 • FR • Miami, Fla. • South Dade

- · Has started all 16 games at second base in first season at The U
- Riding career-long 7-game hitting streak into Friday's opener Has multi-RBI performances in two of the past three games
- · Four-year varsity letterwinner at South Dade Senior HS
- Batted .354 in senior year at South Dade: batted .377 as junior
- Intends to major in business management; has three sisters

#### ESCALA CAREER STATISTICS

YEAR	AVG	GP-GS	AB	R	Н	2B	3B	HR	RBI	SB-A
2018	.264	16-16	53	7	14	3	0	1	5	3-4

#### ESCALA CAREER HIGHS

At Bats: 5, twice (last vs. Maine, 3/3/2018)

uns: 1, several times (last vs. Notre Dame, 3/10/2018 [2]) Hits: 2, three times (last vs. Notre Dame, 3/10/2018 [1])

RBI: 2. twice (last at UCF, 3/14/2018). **Walks**: 2, vs. Maine, 3/3/2018 teals: 2, vs. Maine, 3/4/2018

#### 28 • RAYMOND GIL

3B

6-0• 215 • FR • Miami, Fla. • Gulliver Prep

- Opened season as starter at 3B has started 7 of UM's 16 games Selected in 37th round of 2017 MLB Draft by Oakland Athletics
- Ranked #60 by Perfect Game in its top-400 freshmen rankings
- 4-year letterwinner at Gulliver Prep; led team to 2 district titles
- Played w/Team USA 14U, 15U & 17U teams and won silver medal
- Recognized with Miami Herald All-Dade honors senior year
- Finished high school career with .350 average, 13 HRs & 80 RBI
- Batted .432 in final year at Gulliver with seven homers & 28 RBI

#### GIL CAREER STATISTICS

YEAR	AVG	<b>GP-GS</b> 14-7	AB	R	Н	2B	3B	HR	RBI	SB-A
2018	.152	14-7	33	4	5	2	0	0	1	0-0

#### GIL CAREER HIGHS

At Bats: 4, three times (last vs. Maine, 3/2/2018) uns: 1 (3x), last vs. Rutgers, 2/18/2018

### Hits: 2, vs. Rutgers, 2/18/2018 **Walks**: 2, at FAU, 2/28/2018

CanesBaseball

MiamiHurricanes

#### 10 • ROMY GONZALEZ

OF/INF

6-2 • 200 • JR • Miami, Fla. • American Senior

- Has started every single game this season off to slow off, start
- Hit 1st homer of season in Game 1 vs. Maine (3/2) 13 career HRs
- Started opening weekend in right field after spending '17 as INF
- UM's leading returning hitter in almost every offensive category
- One of just two Hurricanes to start all 58 games last season
- Summer ball at Orleans in Cape Cod League, named CC All-Star
- Reserve infielder on 2016 team as freshman that made it to CWS
- Full name is Roman, goes by "Romy"; played 2 seasons of HS FB
- All-Dade selection by Miami Herald final three years of HS
- Batted. 420 w/ four home runs, 36 RBI senior year at American

#### **GONZALEZ CAREER STATISTICS**

YEAR	AVG	GP-GS	AB	R	Н	2B	3B	HR	RBI	SB-A
2018	.194	16-16	62	8	12	0	0	1	8	5-6
2017	.265	58-58	223	37	59	9	1	11	38	13-16
2016	.173	27-18	75	11	13	5	0	1	10	0-0
CAREER	.233	101-92	360	56	84	14	1	13	56	18-22

#### GONZALEZ CAREER HIGHS

At Bats: 6, vs. Georgia Tech. 5/23/2017 Runs: 3. vs. Manhattan. 3/5/2016

Hits: 3, twice (last vs. Wake Forest, 3/31/2017) **RBI:** 3. twice (last at Virginia, 5/13/2017 [11) Walks: 3, vs. Georgia Tech, 3/12/2017

#### 51 • TONY JENKINS

6-0 • 190 • FR • Rockledge, Fla. • Holy Trinity Episcopal

- · Has started past six games in center and made 13 starts this year
- Tied with Alex Toral for team lead in walks (12); has .381 on-base
- Stole 44 bases to break county record as a junior in 2016
- Batted .440 with four home runs during junior season
- Played club baseall during high school with Evoshield Canes
- Full name is Matey Antonio Jenkins, Jr. but goes by 'Tony' Intends to major in School of Business - has one brother, Yari
- IENKINS CARFER STATISTICS

YEAR	AVG	GP-GS	AB	R	Н	2B	3B	HR	RBI	SB-A	
2018	.220	15-13	50	7	11	2	1	0	6	2-7	

#### JENKINS CAREER HIGHS

At Bats: 5, vs. Maine, 3/4/2018 Runs: 2, vs. Notre Dame, 3/10/2018 [2]

Hits: 2, twice (last vs. Notre Dame, 3/10/2018 [1]) RRI: 2 twice (last vs. Notre Dame 3/10/2018 [11)

Walks: 3, vs. Notre Dame, 3/9/2018

### 37 • **KAM LANE**

- 6-2 195 JR Eagle, Idaho Salt Lake C.C. Eagle
- Played first two collegiate seasons at Salt Lake Community .304 with nine HRs, 18 2Bs and 72 RBI in two seasons w/Bruins
- Scenic West Athletic Conference all-conference pick both years Has one brother. Kole, who plays baseball at College of Idaho

### 13 • TYLER PAIGE

INF

5-10 • 185 • FR • Miami, Fla. • Westminster Christian

- · Four-year varsity letterwinner at Westminster Christian
- Batted .330 with four home runs and 25 RBI junior year
- Joined Hurricanes in January of 2018; was not member in fall

#### 47 • MICHAEL PEREZ

INF

- 6-1 210 R-SR Miami, Fla. Miami Killian Senior Has emerged as one of Miami's top bats in final season at The U
- Leads Miami in triples (2), homers (2) and tied for 2nd in RBI (6)
- 1st career HR, 2-R, off proj. 1st rounder UF's Brady Singer in B-1st
- Made first start of season vs. Mizzou (2/21) at DH, had 13B, HBP
- Made switch from pitcher to infield during middle of season Spent 2016 season at Miami-Dade College and 2014 at FIU
- 3-year letterwinner at Killian named All-Dade senior year

#### PEREZ CAREER STATISTICS

YEAR	AVG	GP-GS	AB	R	Н	2B	3B	HR	RBI	SB-A
2018	.263	13-12	38	4	10	0	2	2	6	1-1
2017	.077	10-2	13	0	1	0	0	0	1	0-0
Career	.216	23-14	51	4	11	0	2	2	7	1-1-

### 31 • ISAAC QUINONES

5-9 • 189 • FR • Pembroke Pines, Fla. • West Broward

- Has started past eight games at catcher w/Amditis hand injury
- Stepped up impressively; .333 average is second-best on UM
- Riding career-long 7-game hitting streak into Friday's opener
- Honorable Mention all-county Sun Sentinel & Miami Herald in '17

#### QUINONES CAREER STATISTICS

AVG GP-GS AB **R** 6 H 2B 3B HR RBI SR-A 8-8 24 8 3 0 0 6 0-0

#### 2 • DANNY REYES

OF

- 6-2 215 JR Miami Springs, Fla. Broward Mater Academy
  - Tore ligament in thumb vs. UF (2/25); expected to miss 5-6 wks
  - Named ACC Co-Player of the Week on Feb. 19 after big weekend
  - Led Miami and ranked fifth nationwide with .727 batting average

#### REYES CAREER STATISTICS

н 2B 3B HR RBI AVG GP-GS AB R

#### 47 • JOE SPARBER

C

- 6-1 205 FR Lincroft, N.J. Christian Brothers Acad
- · Two-year varsity letterwinner at Christian Brothers Academy
- Helped lead team to state championship and 22-3 record in 2017

### 21 • HUNTER TACKETT

OF

- 6-3 186 SR Knoxville, Tenn. NW Fla. St. Auburn
- Batted .565 against Notre Dame with breakout weekend at plate
- Standout catch in right made SportsCenter's top-10 plays on 3/9
- Named 2016 Florida Junior College Player of the Year at NWFSC Spent 2015 at Auburn; drafted in 36th round by MIL out of HS

IACKE	II CA	KEEK 31	AIISI	ICS						
YEAR	AVG	GP-GS	AB	R	Н	2B	3B	HR	RBI	SB-A
2018	.316	7-5	19	2	6	1	0	0	4	1-1
2017	.212	35-30	104	15	22	3	0	3	17	1-3

Career .228 42-35 123 17 28 4 0 3 21

### 30 • ALEX TORAL

1B

2-4

- 6-1 225 FR Davie, Fla. Archbishop McCarthy
- Tied for team lead with 12 walks despite batting just 143 so far
- First hit of UM career was HR; 1st player since Zack Collins in '14
- Two-time Under Armour and Perfect Game All-American pick Ranked No. 199 MLB Draft-eligible prospect by Baseball America

#### TODAL CAREER STATISTICS

IOKAL	CARE	EKJIAI	13110							
YEAR	AVG	GP-GS	AB	R	Н	2B	3B	HR	RBI	SB-A
2018	.143	15-15	49	3	7	2	0	1	8	3-4

#### TORAL CAREER HIGHS

**At Bats:** 7, vs. Maine, 3/3/2018 **Runs:** 2, vs. Rutgers, 2/17/2018 Hits: 3, vs. Maine, 3/3/2018 RBI: 3, vs. Rutgers, 2/17/2018 **Walks**: 2, vs. Notre Dame, 3/10/2018 [1]

# 16 • FREDDY ZAMORA

INF

- 6-1 180 FR Miami, Fla. Miami Killian Senior
- Had first three-hit game of career last time out vs. UCF (3/14) Leads Miami and is perfect 7-for-7 steals; known for flashy glove
- Seven-game hitting streak was snapped in Notre Dame opener
- Ranked #53 by Perfect Game in its top-400 freshmen rankings Father Freddy was a professional baseball player in Nicaragua

### ZAMORA CAREER STATISTICS

YEAR	AVG	GP-GS	AB	R	Н	2B	3B	HR	RBI	SB-A
2018	.263	16-16	57	7	15	3	1	0	5	7-7

### **ZAMORA CAREER HIGHS**

At Bats: 5, twice (last vs. Notre Dame, 3/9/2018)

Runs: 2. vs. UCF. 3/14/2018 Hits: 3, vs. UCF, 3/14/20182018) RBI: 1, five times (last vs. Notre Dame, 3/10/2018 [2])

Walks: 2, vs. Rutgers (2/17/2018) Steals: 2, twice (last vs. Notre Dame, 3/10/2018 [21)






Career Record: 9-4



### 19 JEB BARGFELDT SR LHP OWASSO, OKLA. 6-0, 175 LB.



The Bargfeldt Profile Favorite Pitch: Changeup

B/T: L/L Favorite Sport (non-baseball): Football

High School: Owasso Favorite Movie: Lone Survior

 Junior College: Cisco (TX)
 Favorite Actor: Matt Damon

 Other College: Wichita State
 Favorite Music Type: Country

Career ERA: 2.31 Favorite Baseball Player: Madison Bumgarner

Major: Criminology / Minors: Communications, History

#### Senior (2018)...

Picked up where he left off in 2017 with another impressive performance on Opening Day, tossing five innings of one-run ball and picking up the win vs. Rutgers (Feb. 16)...Struggled vs. Florida (Feb. 23), allowing career-high nine hits and career high-tying five earned...Rebounded with 7.1 innings against Maine (March 2), allowing just one run with three strikeouts...Dominated in first ACC start, tossing 7.2 shutout innings in win over Notre Dame (March 9)...Has allowed two or fewer runs in 15 of 19 starts since arriving at The U in 2017.

Favorite Athlete (non-baseball): Russell Wilson

#### Junior (2017)...

Served as ace of pitching staff in first season, earning second-team All-ACC honors after dominant first campaign...Finished 7-3 with 2.28 ERA...Topped rotation in almost every statistical category, including wins (seven), starts (15), ERA (2.28), innings pitched (87.0) and fewest earned runs allowed (22)...Did not miss start in ACC play, finishing with 6-2 record and eye-popping 1.63 ERA across 10 ACC starts...Totaled 60.2 innings and allowed just 11 earned runs against conference competition... Held ACC opponents to .172 batting average...At conclusion of regular season, had second-lowest ERA of any pitcher in conference (2.20) and second-lowest in ACC play (1.63)...Allowed two earned runs or fewer in 13 of 15 starts...Went at least 5.0 innings in 14 of 16 starts...Picked up win in Miami debut, tossing 5.2 innings with five strike-outs in victory over Rutgers (Feb. 18)...Charged with loss despite allowing just two runs in 6.0 innings at Florida (Feb. 25)...Struck out six batters in 6.0 innings against Georgia Tech (March 11)...Struck out career-best 10 batters in 7.0 shutout innings in win over Wake Forest (April 1)...Did not allow any runs in stretch of three starts from April 1-14...Tossed 5.0 shutout innings in win over Duke (April 9) and 5.0 shutout in back end of doubleheader at Pittsburgh (April 14)...Went 8.0 shutout innings with six strikeouts to earn win over Boston College...Tossed first complete game by Hurricane hurler since 2015 with nine innings in Game 1 of doubleheader at Virginia (May 13)...Struck out six Cavaliers and allowed just three hits...Went 7.0 innings and allowed just one run in win over Virginia Tech (May 19)...Tossed 5.0 innings and allowed two earned runs but exited with no-decision in eventual win over Wake Forest at 2017 ACC Championship in Louisville, Ky.

#### Before Miami...

Helped lead Cisco College to Junior College World Series in 2016...Finished only season with Wranglers with 12-1 record...Pitched at Wichita State in 2015 and finished 3-4 in 12 starts...Recorded 4.45 ERA in 58.2 innings with Shockers.

#### High School/Prep...

Four-year letterwinner at Owasso...Helped lead team to 2013 state championship and perfect 36-0 record...Earned 2014 Rawlings Gold Glove...Named 2013 Louisville Slugger All-American.

#### Personal...

Parents are John and Barbara...Has one brother and one sister...Father played professional baseball in Chicago Cubs organization and is current head softball coach at Tulsa...Mother works for Oklahoma Heart Institute

#### **BARGFELDT CAREER STATISTICS**

YEAR	ERA	W-L	APP	ΙP	Н	R	ER	BB	SO	SV	B/AVG
2018	2.42	2-1	4	26.0	26	7	7	5	16	0	.268
2017	2.28	7-3	15	87.0	62	24	22	29	61	0	.268 .198
CAREE	<b>R</b> 2.31	9-4	19	113.0	88	31	29	34	77	0	.215

#### BARGFELDT CAREER HIGHS

**Innings**: 9.0, at Virginia, 5/13/2017 [1] **Hits**: 9. vs. Florida. 2/23/2018

**Runs**: 5, twice (last vs. Florida, 2/23/2018) **Earned Runs**: 5, vs. Florida State, 4/21/2017 **Strikeouts**: 10, vs. Wake Forest, 4/1/2017 **Walks**: 5, at North Carolina, 3/25/2017


		Ba	rgfe	idt l	n 20	<u>)17</u>			
DATE	OPPON.	W/L	IP	н	R	ER	ВВ	K	NP
2/18	Rutgers	W	5.2	5	2	1	2	5	86
2/25	@Florida	L	6.0	3	2	2	3	3	89
3/4	Dartmouth	ND	6.0	6	2	2	2	8	95
3/11	Ga Tech	MD	6.0	6	1	1	3	6	106
3/18	@NC State	ND	2.1	3	0	0	1	0	28
3/25	@UNC	L	5.0	2	4	3	5	2	75
4/1	Wake	W	7.0	3	0	0	1	10	101
4/9	Duke	W	5.0	6	0	0	2	3	101
4/14	@Pitt (2)	W	5.0	1	0	0	2	6	83
4/21	FSU	L	6.1	7	5	5	1	3	95
4/28	@BC	W	8.0	2	0	0	2	6	109
5/5	Bethune	ND	3.2	5	4	4	2	0	68
5/12	@Virginia (1)	W	9.0	3	1	1	1	6	107
5/19	VT (1)	W	7.0	4	1	1	1	1	90
5/26	Wake %	ND	5.0	6	2	2	1	2	98







# O GREG VELIZ SO RHP KEY WEST, FLA. 6-2, 205 LB.



The Veliz Profile Favorite Pitch: Fastball

B/T: L/R Favorite Sport (non-baseball): Basketball

High School: Key West / North Broward

Career Record: 6-5

Favorite Actor: Will Ferrell

Career ERA: 3.30

Favorite Music: Rap

\*2015 UNDER ARMOUR ALL-AMERICA Favorite Athlete (non-baseball): Johnny Manziel

Favorite Baseball Player: Yordano Ventura

Major: Pre-Medicine Track / Minors: Sports Admin

#### Sophomore (2018)...

Tossed three innings and allowed three runs in first start of season vs. Rutgers (Feb. 17)...Struggled with command, issuing five walks, but also struck out five batters...Tossed 5.1 innings and allowed four runs (one earned) with five strikeouts against Florida (Feb. 24)...Struck out season-high eight batters but issued five walks in 4.0 innings against Maine (March 3)...Lasted just four innings but allowed four runs (two earned) with eight strikeouts vs. Notre Dame (March 10).

#### True Freshman (2017)...

Saw action in 12 games and made 11 starts on mound in first season...Started 11 games in field – six at first base and five at designated hitter before switching to pitching only for second half of season...Finished season with 6-4 record and 3.38 ERA in 61.1 innings...Struck out 66 batters and walked 33...Held opponents to .166 average, lowest mark of any pitcher on staff...Also was lowest mark in the ACC...Ranked 14th in the ACC in ERA in first season...Allowed just 23 earned runs... Batted .108 with four hits, one triple and one RBI...Had first-career hit at Florida (Feb. 26)...Went 1-for-2 with one triple and one RBI at North Carolina (March 26)...Made mound debut at FAU (March 1), striking out five batters over 4.0 innings and allowing just two runs...Struck out seven batters in 5.1 innings, but picked up loss against FIU (March 7)...Earned first win of career with 5.0 shutout innings against Maine (March 15), posting six strikeouts and four walks...Picked up second win against FAU (March 22), striking out seven batters and allowing just one run... Went 6.1 innings at FGCU (March 29)...Struck out six batters across 5.1 innings in win over St. Thomas (April 15)...Made first start of weekend at Boston College (April 30), allowing four runs in 6.0 innings...Struck out six batters over 6.0 innings against Bethune-Cookman (May 7), allowing just one run to clinch series...Delivered best outing of career in final regular season start, striking out career-high 13 batters over career-long 8.0 innings to sweep doubleheader of Virginia Tech (May 19)...13 strikeouts were most by any Miami pitcher in any game in 2017...Tossed 2.1 scoreless innings of relief in ACC Championship game against Wake Forest (May 26).

#### High School/Prep...

Four-year baseball letterwinner...Ranked No. 304 Draft-eligible prospect by Baseball America...Ranked No. 127 player in high school class and No. 19 player in state of Florida by Perfect Game...2015 Under Armour All-America Game selection.

#### Personal...

Parents are Greg and Teri...Has two brothers, Eddie and Matthew, and two sisters, Ashley and Jordan...Undecided on intended major.

#### VELIZ CAREER STATISTICS

YEAR	<b>ERA</b>	W-L	APP	IP	Н	R	ER	BB	SO	SV	B/AVG
2018	3.31	0-1	4	16.1	12	11	6	14	26	0	.197
YEAR 2018 2017	3.38	6-4	12	61.1	36	23	23	33	66	0	.166
CAREER	3.36	6-5	16	77.2	48	34	29	47	92	0	.173

#### **VELIZ CAREER HIGHS**

Innings: 8.0, vs. Virginia Tech, 5/19/2017 [2]

Hits: 6, at Virginia, 5/13/2017 [2] Runs: 7, at Virginia, 5/13/2017 [2] Earned Runs: 7, at Virginia, 5/13/2017 [2] Strikeouts: 13, vs. Virginia Tech, 5/19/2017 [2]

**Walks**: 7, vs. Wake Forest, 5/26/2017

DATE	OPPON.	W/L	IP	Н	R	ER	BB	K	NP
3/1	@FAU*	ND	4.0	5	2	2	2	5	79
3/7	FIU*	L	5.1	2	3	3	3	7	83
3/15	Maine*	W	5.0	1	0	0	4	6	99
3/22	FAU*	W	5.2	3	1	1	2	7	91
3/29	@FGCU*	L	6.1	3	1	1	3	4	101
4/5	St. Thomas*	W	5.1	5	2	2	1	6	93
4/12	FGCU*	ND	5.2	1	1	1	3	4	87
4/30	@BC*	L	6.0	4	4	4	3	3	107
5/7	Bethune*	W	6.0	2	1	1	2	6	96
5/13	@Virginia (2)*	L	1.2	6	7	7	3	1	52
5/19	VT (2)*	W	8.0	4	1	1	0	13	105
5/26	Wake %	W	2.1	0	0	0	7	4	64







### 14 EVAN McKENDRY

#### SO RHP

#### PEMBROKE PINES. FLA.

6-4. 220 LB



**The McKendry Profile** 

**B/T:** R/R

High School: North Broward Prep

Career Record: 6-3
Career ERA: 3.87

Favorite Pitch: Slider

Favorite Sport (non-baseball): Football

Favorite Movie: 22 Jump Street

Favorite Actor: Kevin Hart

Favorite Band / Aritst: Drake

Favorite Athlete (non-baseball): Mike White
Favorite Baseball Player: Jose Fernandez
Maior: Business / Minor: Sports Administration

#### Sophomore (2018)...

Made first weekend start of career vs. Rutgers (Feb. 18) and allowed four earned runs in 3.1 innings...Struck out eight batters against Scarlet Knights...Twirled six shutout innings against No. 1 Florida to hand Gators their first loss of season (Feb. 25)...Struck out eight and did not allow first hit vs. Florida until fifth inning...Earned ACC Pitcher of the Week hnors for dominant performance...Tossed six innings and allowed just one run with career high-tying 10 strikeouts vs. Maine (March 4)...Named ACC Pitcher of the Week for second time in three weeks with six shutout innings vs. Notre Dame in Game 1 of a doubleheader (March 10)...Struck out career-high 12 batters to pick up third straight win on weekend.

#### True Freshman (2017)...

Made 18 appearances with seven starts in first season...Posted 4-2 record and 4.10 ERA in 63.2 innings...Compiled 64 strikeouts and held opponents to .236 average in impressive rookie campaign...63.2 innings and 64 strikeouts were third-most on team...Made career debut with 1.2 innings of relief against Rutgers (Feb. 19)...Picked up first win of career with scoreless inning of relief at FAU (March 1)...Totaled 5.0 shutout innings with six strikeouts and no walks in first start of career at FIU (March 8)...Went 7.0 innings, struck out six batters, surrendered two runs and earned second win of career in start against Maine (March 14)...Fanned six batters in 4.1 innings of relief against Wake Forest (April 2)...Threw 6.0 innings and allowed two earned runs with six strikeouts in win over FAU (April 19)...Delivered efficient outing vs. UCF (May 10), striking out seven batters in 6.0 innings, but picked up loss...Compiled career-high 10 strikeouts over career-long-tying 7.0 shutout innings vs. FGCU (May 16) in final midweek start of season...Allowed just two hits and two walks against Eagles...Started ACC Championship opener vs. Georgia Tech (May 23) in Louisville, Ky., and surrendered five runs with four strikeouts in first start against ACC competition.

#### High School/Prep...

Four-year varsity letterwinner...Ranked No. 236 player in high school class by Perfect Game...Finished senior season at North Broward Prep with 1.50 ERA and 74 strikeouts in 56.0 innings...Named to 2016 All-Broward First Team by Miami Herald...Recognized with first-team All-Broward 6A-2A honors by South Florida Sun Sentinel... Recorded 1.85 ERA with 66 strikeouts in 56.2 innings during junior year...2015 All-Broward second-team selection by Herald after junior season...2015 Honorable Mention All-Broward pick by Sentinel...Earned all-district recognition for final three years of high school.

#### Personal...

Parents are Dan and Veronica McKendry...Has one brother, Brendan, who plays baseball at Flagler College...Intends to major in School of Business...Father Dan played collegiate soccer, mother Veronica member of college swimming & diving team.

		STATIST	

YEAR	ERA	W-L	APP	ΙP	Н	R	ER	BB	SO	SV	B/AVG
2018	2.11	3-1	4	21.1	13	8	5	9	38	0	.160
2017	4.10	4-2	18	63.2	57	37	29	27	64	0	.236
Career	3.60	7-3	22	85.0	70	45	34	36	102	0	.217

#### McKENDRY CAREER HIGHS

Innings: 7.0, twice (last vs. FGCU, 5/16/2017)

**Hits**: 7, at FIU, 4/25/2017 **Runs**: 7, vs. Rutgers, 2/18/2018

**Earned Runs**: 5, vs. Georgia Tech, 5/23/2017 **Strikeouts**: 12, vs. Notre Dame, 3/10/2018 [1] **Walks**: 4, vs. Georgia Tech, 5/23/2017

DATE	OPPON.	W/L	IP	Н	R	ER	BB	K	NP
2/19	Rutgers	ND	1.2	3	3	3	3	0	39
2/26	@Florida	ND	2.0	2	2	0	1	0	34
3/1	@FAU	W	1.0	1	0	0	1	0	17
3/8	@FIU*	ND	5.0	3	0	0	1	6	82
3/14	Maine*	W	7.0	5	3	2	2	6	99
3/18	@NCST	L	4.0	4	4	4	1	3	60
3/25	@UNC	ND	1.0	2	2	1	1	0	25
4/2	Wake	ND	4.1	3	3	3	0	6	63
4/8	Duke	ND	2.1	2	0	0	0	3	29
4/14	@Pitt (2)	ND	1.0	1	0	0	2	1	22
4/19	FAU*	W	6.0	4	2	2	1	6	78
4/25	@FIU*	ND	4.1	7	5	2	3	3	91
4/29	@BC	ND	2.1	1	1	0	1	3	42
5/5	Bethune	ND	3.1	2	1	1	2	3	56
5/10	UCF*	L	6.0	5	3	3	1	7	108
5/16	FGCU*	W	7.0	2	0	0	2	10	102
5/23	GT %*	ND	4.0	6	5	5	4	4	94
5/27	UNC%	ND	1.1	3	3	3	1	3	24







### 2018 Miami Hurricanes Baseball Game Results for Miami (FL) (as of Mar 16, 2018) (All games)



Date	Opponent		Score	Inns	Overall	ACC	Pitcher of record	Attend	Time
Feb 16, 2018	RUTGERS	W	7-1	9	1-0-0	0-0-0	Bargfeldt, J (W 1-0)	3001	3:14
Feb 17, 2018	RUTGERS	W	8-5	9	2-0-0	0-0-0	Hammond, C. (W 1-0)	2750	3:56
Feb 18, 2018	RUTGERS	L	5-7	9	2-1-0	0-0-0	McKendry, E. (L 0-1)	2257	3:22
Feb 21, 2018	MIZZOU	L	0-9	9	2-2-0	0-0-0	Mediavilla (L 0-1)	2202	3:20
Feb 23, 2018	#1 FLORIDA	L	3-7	9	2-3-0	0-0-0	Bargfeldt, J (L 1-1)	3596	2:43
Feb 24, 2018	#1 FLORIDA	L	2-8	9	2-4-0	0-0-0	Veliz, G. (L 0-1)	4156	2:56
Feb 25, 2018	#1 FLORIDA	W	2-0	9	3-4-0	0-0-0	McKendry, E. (W 1-1)	3388	2:48
Feb 28, 2018	at FAU	L	4-5	9	3-5-0	0-0-0	Mediavilla (L 0-2)	1844	3:23
Mar 02, 2018	MAINE	L	1-6	9	3-6-0	0-0-0	Cabezas, A. (L 0-1)	2290	3:05
Mar 03, 2018	MAINE	W	7-6	(15)	4-6-0	0-0-0	Epstein, D. (W 1-0)	2593	6:00
Mar 04, 2018	MAINE	W	7-1	9	5-6-0	0-0-0	McKendry, E. (W 2-1)	2368	3:03
Mar 07, 2018	at FIU	L	3-5	9	5-7-0	0-0-0	Federman, D. (L 0-1)	1715	3:05
* Mar 09, 2018	NOTRE DAME	W	3-0	9	6-7-0	1-0-0	Bargfeldt, J (W 2-1)	2650	2:58
* Mar 10, 2018	NOTRE DAME-1	W	9-0	9	7-7-0	2-0-0	McKendry, E. (W 3-1)	-	2:53
* Mar 10, 2018	NOTRE DAME-2	L	5-9	(10)	7-8-0	2-1-0	Cabezas, A. (L 0-2)	2573	3:31
Mar 14, 2018	at #19 UCF	W	4-3	9	8-8-0	2-1-0	Federman, D. (W 2-0)	2188	2:51

() extra inning game



### 2018 Miami Hurricanes Baseball Overall Statistics for Miami (FL) (as of Mar 14, 2018) (All games Sorted by Batting avg)



Record: 8-8 Home: 7-6 Away: 1-2 ACC: 2-1

Player	avg gp-gs	ab	r	h	2b	3b	hr	rbi	tb	slg%	bb	hp	so c	gdp	ob%	sf	sh	sb-att	ро	а	e fld%
Danny Reyes	.400 7-7	25	5	10	5	0	1	4	18	.720	1	1	5	0	.429	1	0	0-0	2	0	0 1.000
Isaac Quinones	.333 8-8	24	6	8	3	0	0	6	11	.458	7	4	7	0	.543	0	0	0-0	82	6	0 1.000
Hunter Tackett	.316 7-5	19	2	6	1	0	0	4	7	.368	3	1	6	0	.435	0	0	1-1	6	1	1 .875
Michael Amditis	.310 8-8	29	4	9	1	0	0	4	10	.345	1	1	7	0	.344	1	0	0-0	73	3	1 .987
Willy Escala	.264 16-16	53	7	14	3	0	1	5	20	.377	7	1	22	1	.361	0	1	3-4	37	42	2 .975
Freddy Zamora	.263 16-16	57	7	15	3	1	0	5	20	.351	5	4	4	2	.358	1	2	7-7	26	37	4 .940
Michael Perez	.263 13-12	38	4	10	0	2	2	6	20	.526	8	2	12	1	.408	1	0	1-1	1	10	3 .786
Dylan Cloonan	.227 9-4	22	2	5	2	0	0	1	7	.318	3	1	7	0	.346	0	1	0-1	11	1	1 .923
Tony Jenkins	.220 15-13	50	7	11	2	1	0	6	15	.300	12	1	17	0	.381	0	0	2-7	20	0	0 1.000
Michael Burns	.200 16-16	65	10	13	4	0	0	6	17	.262	8	2	14	1	.307	0	0	3-5	27	1	1 .966
Romy Gonzalez	.194 16-16	62	8	12	0	0	1	8	15	.242	7	1	23	1	.286	0	2	5-6	20	0	0 1.000
Raymond Gil	.152 14-7	33	4	5	2	0	0	1	7	.212	4	1	19	0	.263	0	0	0-0	9	12	4 .840
Alex Toral	.143 15-15	49	3	7	2	0	1	8	12	.245	12	2	23	0	.323	2	0	3-4	120	8	3 .977
	•	i								1					ı						
Connor Allen	.000 3-1	5	0	0	0	0	0	0	0	.000	0	1	5	0	.167	0	0	0-0	8	0	0 1.000
Gabe Rivera	.000 1-0	1	0	0	0	0	0	0	0	.000	0	0	1	0	.000	0	0	0-0	0	0	0 .000
Kam Lane	.000 5-0	0	1	0	0	0	0	0	0	.000	0	0	0	0	.000	0	0	0-0	1	0	0 1.000
Joe Sparber	.000 2-0	0	0	0	0	0	0	0	0	.000	0	0	0	0	.000	0	0	0-0	1	0	0 1.000
Tyler Paige	.000 4-0	0	0	0	0	0	0	0	0	.000	1	0	0	0	1.000	0	0	0-0	1	0	0 1.000
Totals	.235 16	532	70	125	28	4	6	64	179	.336	79	23	172	6	.355	6	6	25-36	447	161	24 .962
Opponents	.216 16	555	72	120	21	3	6	59	165	.297	78	11	160	7	.322	6	7	12-16	432	126	14 .976

LOB - Team (144), Opp (138). DPs turned - Team (9), Opp (9).

### (All games Sorted by Earned run avg)

Dlaver		1	000 00		oho		i n	h	_	٥.	bb		2 h	3b	امط	. /	1440	<b>b</b> 10	blee	efo c	a la c
Player	era	w-l	app gs	cg	sho	SV	ip	<u>h</u>		er	<u>bb</u>	SO	2b	30	nı ı	o/avg				<u>JIA S</u>	<u>sna</u>
Daniel Federman	1.66	1-1	10 1	0	0/0	0	21.2	13	9	4	9	20	2	1	1	.169	0	0	0	1	2
Evan McKendry	2.11	3-1	4 4	0	0/2	0	21.1	13	8	5	9	38	3	1	0	.160	2	2	0	0	0
Jeb Bargfeldt	2.42	2-1	4 4	0	0/1	0	26.0	26	7	7	5	16	4	0	2	.268	0	1	0	0	0
Greg Veliz	3.31	0-1	4 4	0	0/0	0	16.1	12	11	6	14	26	0	1	1	.197	4	3	1	1	1
Michael Mediavilla	5.19	0-2	6 3	0	0/0	0	17.1	15	13	10	10	21	2	0	2	.231	2	1	0	1	1
Frankie Bartow	0.00	0-0	4 0	0	0/1	1	7.1	7	0	0	2	7	0	0	0	.250	0	0	0	0	0
Cooper Hammond	1.50	1-0	12 0	0	0/1	2	12.0	15	5	2	0	9	5	0	0	.300	0	0	0	0	1
Jeremy Cook	2.35	0-0	8 0	0	0/0	0	7.2	4	2	2	10	6	0	0	0	.167	2	1	0	3	0
Andrew Cabezas	5.54	0-2	9 0	0	0/1	2	13.0	7	9	8	13	15	2	0	0	.156	2	2	0	0	2
Dylan Cloonan	6.75	0-0	3 0	0	0/0	0	4.0	5	4	3	3	1	1	0	0	.294	0	0	0	0	0
Daniel Epstein	13.50	1-0	3 0	0	0/0	0	2.0	3	3	3	1	0	2	0	0	.333	1	0	0	0	0
Daniel Rivero	27.00	0-0	1 0	0	0/0	0	0.1	0	1	1	2	1	0	0	0	.000	0	1	0	0	0
Totals	3.08	8-8	16 16	0	3/3	5	149.0	120	72	51	78	160	21	3	6	.216	13	11	1	6	7
Opponents	3.88	8-8	16 16	0	1/1	4	144.0	125	70	62	79	172	28	4	6	.235	14	23	1	6	6

PB - Team (5), Amditis, M. 3, Quinones, I. 2, Opp (5). Pickoffs - Team (2), Veliz, G. 1, Bargfeldt, J 1, Opp (3).



### 2018 Miami Hurricanes Baseball Overall Statistics for Miami (FL) (as of Mar 14, 2018) (All games Sorted by Fielding pct)



Player	С	ро	а	е	fld%	dp	sba	csb	sba%	pb	ci
Isaac Quinones	88	82	6	0	1.000	0	5	1	.833	2	0
Romy Gonzalez	20	20	0	0	1.000	0	0	0		0	0
Tony Jenkins	20	20	0	0	1.000	0	0	0		0	0
Jeb Bargfeldt	9	0	9	0	1.000	1	1	1	.500	0	0
Connor Allen	8	8	0	0	1.000	2	0	0		0	0
Cooper Hammond	8	0	8	0	1.000	0	1	1	.500	0	0
Andrew Cabezas	4	0	4	0	1.000	0	0	0		0	0
Frankie Bartow	3	1	2	0	1.000	0	0	0		0	0
Evan McKendry	3	0	3	0	1.000	0	1	0	1.000	0	0
Danny Reyes	2	2	0	0	1.000	0	0	0		0	0
Kam Lane	1	1	0	0	1.000	0	0	0		0	0
Joe Sparber	1	1	0	0	1.000	0	0	0		0	0
Tyler Paige	1	1	0	0	1.000	0	0	0		0	0
Michael Amditis	77	73	3	1	.987	0	5	1	.833	3	0
Alex Toral	131	120	8	3	.977	7	0	0		0	0
Willy Escala	81	37	42	2	.975	7	0	0		0	0
Michael Burns	29	27	1	1	.966	0	0	0		0	0
Freddy Zamora	67	26	37	4	.940	6	0	0		0	0
Dylan Cloonan	13	11	1	1	.923	0	0	0		0	0
Hunter Tackett	8	6	1	1	.875	1	0	0		0	0
Daniel Federman	7	0	6	1	.857	0	1	1	.500	0	0
Raymond Gil	25	9	12	4	.840	0	0	0		0	0
Michael Perez	14	1	10	3	.786	0	0	0		0	0
Jeremy Cook	4	1	2	1	.750	0	1	1	.500	0	0
Michael Mediavilla	4	0	3	1	.750	0	0	0		0	0
Greg Veliz	4	0	3	1	.750	0	4	0	1.000	0	0
Daniel Epstein	0	0	0	0	.000	0	1	0	1.000	0	0
Gabe Rivera	0	0	0	0	.000	0	0	0		0	0
Daniel Rivero	0	0	0	0	.000	0	0	0		0	0
Totals	632	447	161	24	.962	9	12	4	.750	5	0
Opponents	572	432	126	14	.976	9	25	11	.694	5	0

Hitting minimums - 7 Games 1 AB
Pitching minimums - 1 Games 1.0 IP/Game



### 2018 Miami Hurricanes Baseball Conference statistics for Miami (FL) (as of Mar 10, 2018) (ACC games only Sorted by Batting avg)



Record: 2-1 Home: 2-1 Away: 0-0 ACC: 2-1

Player	avg	gp-gs	ab	r	h	2b	3b	hr	rbi	tb	slg%	bb	hp	so g	gdp	ob%	sf	sh	sb-att	ро	а	e fld%
Hunter Tackett	.545	3-3	11	2	6	1	0	0	4	7	.636	2	0	3	0	.615	0	0	1-1	4	1	0 1.000
Willy Escala	.500	3-3	10	3	5	1	0	1	2	9	.900	2	0	1	1	.583	0	1	0-0	5	10	1 .938
Isaac Quinones	.500	3-3	8	3	4	0	0	0	0	4	.500	2	2	2	0	.667	0	0	0-0	31	3	0 1.000
Tony Jenkins	.300	3-3	10	2	3	1	0	0	3	4	.400	5	0	3	0	.533	0	0	1-2	3	0	0 1.000
Raymond Gil	.250	3-0	4	1	1	1	0	0	1	2	.500	0	0	2	0	.250	0	0	0-0	1	2	1 .750
Michael Burns	.133	3-3	15	2	2	1	0	0	1	3	.200	0	0	0	1	.133	0	0	2-2	5	0	1 .833
Romy Gonzalez	.111	3-3	9	3	1	0	0	0	1	1	.111	1	1	3	0	.273	0	1	0-0	0	0	0 .000
Freddy Zamora	.000	3-3	12	0	0	0	0	0	1	0	.000	1	1	2	1	.143	0	0	2-2	7	9	0 1.000
Michael Perez	.000	3-3	7	0	0	0	0	0	0	0	.000	3	0	4	0	.300	0	0	0-0	0	2	2 .500
	ı		i								ı									ı		
Dylan Cloonan	.500	2-0	2	1	1	1	0	0	1	2	1.000	0	0	0	0	.500	0	0	0-0	0	0	0 .000
Connor Allen	.000	1-1	4	0	0	0	0	0	0	0	.000	0	0	4	0	.000	0	0	0-0	8	0	0 1.000
Alex Toral	.000	2-2	4	0	0	0	0	0	1	0	.000	3	0	3	0	.375	1	0	0-0	18	0	0 1.000
Joe Sparber	.000	1-0	0	0	0	0	0	0	0	0	.000	0	0	0	0	.000	0	0	0-0	1	0	0 1.000
Kam Lane	.000	1-0	0	0	0	0	0	0	0	0	.000	0	0	0	0	.000	0	0	0-0	0	0	0 .000
Tyler Paige	.000	1-0	0	0	0	0	0	0	0	0	.000	0	0	0	0	.000	0	0	0-0	1	0	0 1.000
Totals	.240	3	96	17	23	6	0	1	15	32	.333	19	4	27	3	.383	1	2	6-7	84	37	5 .960
Opponents	.188	3	101	9	19	6	0	1	7	28	.277	9	3	35	2	.272	1	1	3-3	78	22	4 .962

LOB - Team (27), Opp (22). DPs turned - Team (3), Opp (3).

### (ACC games only Sorted by Earned run avg)

Player	era	w-I	app gs	cg	sho	sv	ip	h	r	er	bb	so	2b	3b	hr l	o/avg	wp	hp	bk s	sfa s	sha
Jeb Bargfeldt	0.00	1-0	1 1	0	0/1	0	7.2	5	0	0	2	5	2	0	0	.192	0	1	0	0	0
Evan McKendry	0.00	1-0	1 1	0	0/1	0	6.0	2	0	0	2	12	1	0	0	.095	1	0	0	0	0
Frankie Bartow	0.00	0-0	1 0	0	0/1	1	3.0	4	0	0	1	2	0	0	0	.333	0	0	0	0	0
Greg Veliz	4.50	0-0	1 1	0	0/0	0	4.0	3	4	2	1	8	0	0	1	.200	0	1	0	1	0
Andrew Cabezas	7.36	0-1	1 0	0	0/0	0	3.2	1	4	3	2	4	1	0	0	.091	1	1	0	0	1
	•						ı														
Daniel Federman	0.00	0-0	1 0	0	0/0	0	2.0	2	0	0	1	3	1	0	0	.250	0	0	0	0	0
Cooper Hammond	0.00	0-0	2 0	0	0/1	1	1.1	2	1	0	0	1	1	0	0	.286	0	0	0	0	0
Michael Mediavilla	0.00	0-0	1 0	0	0/0	0	0.1	0	0	0	0	0	0	0	0	.000	0	0	0	0	0
Totals	1.61	2-1	3 3	0	2/2	2	28.0	19	9	5	9	35	6	0	1	.188	2	3	0	1	1
Opponents	4.50	1-2	3 3	0	0/0	0	26.0	23	17	13	19	27	6	0	1	.240	3	4	0	1	2

PB - Team (0), Opp (1).



### 2018 Miami Hurricanes Baseball Conference statistics for Miami (FL) (as of Mar 10, 2018) (ACC games only Sorted by Fielding pct)



Player	С	ро	а	е	fld%	dp	sba	csb	sba%	pb	ci
Isaac Quinones	34	31	3	0	1.000	0	3	0	1.000	0	0
Alex Toral	18	18	0	0	1.000	1	0	0		0	0
Freddy Zamora	16	7	9	0	1.000	2	0	0		0	0
Connor Allen	8	8	0	0	1.000	2	0	0		0	0
Hunter Tackett	5	4	1	0	1.000	1	0	0		0	0
Andrew Cabezas	4	0	4	0	1.000	0	0	0		0	0
Jeb Bargfeldt	3	0	3	0	1.000	0	1	0	1.000	0	0
Tony Jenkins	3	3	0	0	1.000	0	0	0		0	0
Evan McKendry	1	0	1	0	1.000	0	0	0		0	0
Joe Sparber	1	1	0	0	1.000	0	0	0		0	0
Cooper Hammond	1	0	1	0	1.000	0	0	0		0	0
Frankie Bartow	1	0	1	0	1.000	0	0	0		0	0
Tyler Paige	1	1	0	0	1.000	0	0	0		0	0
Willy Escala	16	5	10	1	.938	2	0	0		0	0
Michael Burns	6	5	0	1	.833	0	0	0		0	0
Raymond Gil	4	1	2	1	.750	0	0	0		0	0
Michael Perez	4	0	2	2	.500	0	0	0		0	0
Greg Veliz	0	0	0	0	.000	0	2	0	1.000	0	0
Romy Gonzalez	0	0	0	0	.000	0	0	0		0	0
Dylan Cloonan	0	0	0	0	.000	0	0	0		0	0
Kam Lane	0	0	0	0	.000	0	0	0		0	0
Michael Mediavilla	0	0	0	0	.000	0	0	0		0	0
Daniel Federman	0	0	0	0	.000	0	0	0		0	0
Totals	126	84	37	5	.960	3	3	0	1.000	0	0
Opponents	104	78	22	4	.962	3	6	1	.857	1	0

Hitting minimums - 3 Games 1 AB
Pitching minimums - 1 Games 1.0 IP/Game



# 2018 Miami Hurricanes Baseball Games Summary for Miami (FL) (as of Mar 16, 2018) (All games)



Score by innings Miami (FL) Opponents	1 6 11	2 9 9	3 15 2	4 11 16	5 8 2	6 5 6	7 6 1	8 7 9	9 0 10	EX 3 6	Т	otal 70 72
C Non-C Hoi Aw N D Nig Vs L	d when . Overa conference me game vay game eutral sit bay game ght game	all ce ce ce ce ce ce ce ce ce ce ce ce ce	8- 2- 6- 7- 1- 0- 3- 5-	1 7 6 2 0 1 7			,	Aftei  Aftei	t t t t	eadir railir tie eadir railir eadir railir	ng ed ng ng ed ng	8-2 0-6 0-0 8-1 0-6 0-1 8-0 0-7 0-1
1-R 2-R 5+R	ght starte lun game lun game lun game ra inning	es es es	4- 2- 1- 3- 1-	1 2 3				1	hon	e rur ne ru e rur	ın	5-5 3-3 0-0
Scoring	Shutou <sup>r</sup> g 0-2 rur	ts is	3- 1-			Oppo		1	hor	e rur ne ru + HF	ın	7-5 1-1 0-2
	. 3-5 rur . 6-9 rur 10+ rur	าร	2- 5- 0-	0					1	erro I erro erro	or	1-1 5-3 2-4
	t 0-2 rur . 3-5 rur . 6-9 rur 10+ rur	is Is	5- 2- 1- 0-	2 6		C			1	erro I erro erro	or	4-4 3-0 1-4
S	1st innir ored in 1s cores firs cores firs	st st	1- 3- 4- 4-	3 4		O		it by	opp	oone oone re tie	nt	7-1 0-7 1-0
Record when team Runs 0 1 W-L 0-1 0-1	scores: 2 1-1	3 1-2		4 - 1	5 0-2	6 0-0	l .	7 3-0		8 -0	9 1-0	10+ 0-0
Record when oppor Runs 0 1 W-L 3-0 2-0	nent sco 2 0-0	ores: 3 1-0		4 -0	5 1-2	6 1-1	1	7 0-2		8 -1	9 0-2	10+ 2 0-0
Record when leading Inn. 1 2 W-L 0-3 2-2	ng after 3 4-2	: 4 5-1		5 -1	6 8-2	7 8-1		8 8-0				
Record when trailir Inn. 1 2 W-L 2-3 4-3	ng after 3 2-4	: 4 0-5		5 -5	6 0-6	7 0-6	, (	8 0-7				
Record when tied a Inn. 1 2 W-L 6-2 2-3	after: 3 2-2	4 3-2		5 -2	6 0-0	7 0-1		8 0-1				
Current winning streat Longest winning streak Longest losing streak	ak: 2											

Home attendance : 33824 ( 12 dates avg = 2818 ) Away attendance : 5747 ( 3 dates avg = 1915 ) Total attendance: 39571 ( 15 dates avg = 2638 )



### 2018 Miami Hurricanes Baseball Miscellaneous Stats for Miami (FL) (as of Mar 16, 2018) (All games)



Multiple Hit Games	2	3	4	5+	Total
Freddy Zamora	4	1	-	-	5
Danny Reyes	2	2	-	-	4
Willy Escala	3	-	-	-	3
Hunter Tackett	3	-	-	-	3
Michael Amditis	2	-	-	-	2
Tony Jenkins	2	-	-	-	2
Alex Toral	1	1	-	-	2
Michael Burns	2	-	-	-	2
Michael Perez	1	1	-	-	2
Raymond Gil	1	-	-	-	1
Dylan Cloonan	1	-	-	-	1
Romy Gonzalez	1	-	-	-	1
Isaac Quinones	1	-	-	-	1
TEAM	24	5	0	0	29

Multiple RBI Games	2	3	4	5+	Total
Michael Perez	3	-	-	-	3
Michael Burns	2	-	-	-	2
Willy Escala	2	-	-	-	2
Tony Jenkins	2	-	-	-	2
Hunter Tackett	1	-	-	-	1
Romy Gonzalez	1	-	-	-	1
Isaac Quinones	-	-	1	-	1
Alex Toral	-	1	-	-	1
Danny Reyes	-	1	-	-	1
TEAM	11	2	1	0	14

Hitting Streaks	Longest	Current
Freddy Zamora	7	1
Willy Escala	7	7
Isaac Quinones	7	7
Michael Amditis	6	1
Romy Gonzalez	6	1
Michael Burns	5	-
Tony Jenkins	5	1
Danny Reyes	3	-
Hunter Tackett	3	-
Michael Perez	3	-
Alex Toral	2	-
Dylan Cloonan	2	-
Raymond Gil	2	_

Reached Base Streaks	Longest	Current
Michael Perez	13	13
Michael Burns	12	3
Isaac Quinones	8	8
Willy Escala	7	7
Tony Jenkins	7	7
Freddy Zamora	7	2
Alex Toral	7	-
Michael Amditis	6	1
Romy Gonzalez	6	4
Danny Reyes	5	-
Hunter Tackett	5	5
Raymond Gil	4	1
Dylan Cloonan	4	-
Connor Allen	1	-
Tyler Paige	1	1



### 2018 Miami Hurricanes Baseball Miscellaneous Stats for Miami (FL) (as of Mar 16, 2018) (All games)



# Starting Lineup By Position (Team W-L record when starter)

PITCHER: Jeb Bargfeldt Greg Veliz Evan McKendry Michael Mediavilla Daniel Federman CATCHER:	4 4 4 3 1	(2-2) (2-2) (3-1) (0-3) (1-0)
Isaac Quinones Michael Amditis FIRST BASE:	8 8	(5-3) (3-5)
Alex Toral Connor Allen SECOND BASE:	15 1	(7-8) (1-0)
Willy Escala THIRD BASE:	16	(8-8)
Michael Perez Raymond Gil SHORTSTOP:	9 7	(5-4) (3-4)
Freddy Zamora LEFT FIELD:	16	(8-8)
Michael Burns Dylan Cloonan Danny Reyes CENTER FIELD:	12 2 2	(6-6) (1-1) (1-1)
Tony Jenkins Michael Burns RIGHT FIELD:	12 4	(6-6) (2-2)
Romy Gonzalez Hunter Tackett Dylan Cloonan	9 5 2	(3-6) (4-1) (1-1)
DESIGNATED HITTER: Romy Gonzalez Danny Reyes Michael Perez Tony Jenkins	7 5 3 1	(5-2) (2-3) (0-3) (1-0)

# Starting Lineup By Lineup Spot (Team W-L record when starter)

LEADOFF:		
Tony Jenkins	8	(5-3)
Michael Burns	8 7	(3-4)
Freddy Zamora	1	(0-1)
2ND SPOT:		( - )
Michael Burns	6	(3-3)
Dylan Cloonan	4	(2-2)
Willy Escala	4 3 3	(2.1)
Michael Perez	3	(2-1) (1-2)
3RD SPOT:	3	(1-2)
	11	(E 4)
Romy Gonzalez	11	(5-6)
Freddy Zamora Hunter Tackett	3 1	(2-1) (1-0)
Hunter Tackett	1	(1-0)
Danny Reyes	ı	(0-1)
CLEANUP:	_	(4.4)
Michael Perez	8	(4-4)
Danny Reyes	6 2	(3-3) (1-1)
Romy Gonzalez	2	(1-1)
5TH SPOT:		
Alex Toral	3 3 3 2 1	(0-3)
Freddy Zamora	3	(2-1)
Hunter Tackett	3	(2-1) (2-1)
Michael Burns	3	(2-1)
Michael Amditis	2	(1-1)
Romy Gonzalez	1	(1-0)
Raymond Gil	1	(0-1)
6TH SPOT:	'	(0-1)
Alex Toral	7	(3-4)
	7 3 2 2 1	
Michael Amditis	3	(0-3)
Isaac Quinones	2	(2-0)
Romy Gonzalez	2	(1-1)
Raymond Gil	1	(1-0)
Freddy Zamora	1	(1-0)
7TH SPOT:		
Willy Escala	4	(3-1)
Tony Jenkins	4 3 2 2 1	(1-3)
Raymond Gil	3	(1-2)
Alex Toral	2	(2-0)
Isaac Quinones	2	(1-1)
Michael Amditis	1	(0-1)
8TH SPOT:		` ,
Freddy Zamora	4	(1-3)
Willy Escala	4 3 2 2 2 1	(1-2)
Michael Amditis	2	(2-0)
Isaac Quinones	2	(1-1)
Raymond Gil	2	(1-1)
Alex Toral	1	(1-1)
Michael Perez	1	(0-1)
Hunter Tackett	1 1	
	ı	(1-0)
9TH SPOT:	,	(0.4)
Willy Escala	6	(2-4)
Freddy Zamora	4	(2-2)
Isaac Quinones	2	(1-1)
Alex Toral	2	(1-1)
Tony Jenkins	4 2 2 1 1	(1-0)
Connor Allen	1	(1-0)



### 2018 Miami Hurricanes Baseball Miscellaneous Stats for Miami (FL) (as of Mar 16, 2018) (All games)



### STARTERS SUMMARY

	ĺ					Ро	sitio	n						Batti	ng O	rder					
Player	GS	р	С	1b	2b	3b	SS	lf	cf	rf	of	dh	1st	2nd	3rd	4th	5th	6th	7th	8th	9th
Michael Burns	16							12	4				7	6			3				
Romy Gonzalez	16									9		7			11	2	1	2			
Freddy Zamora	16						16						1		3		3	1		4	4
Willy Escala	16				16									3					4	3	6
Alex Toral	15			15													3	7	2	1	2
Tony Jenkins	13								12			1	8						4		1
Michael Perez	12					9						3		3		8				1	
Michael Amditis	8		8														2	3	1	2	
Isaac Quinones	8		8															2	2	2	2
Danny Reyes	7							2				5			1	6					
Raymond Gil	7					7											1	1	3	2	
Hunter Tackett	5									5					1		3			1	
Dylan Cloonan	4							2		2				4							
Greg Veliz	4	4																			
Evan McKendry	4	4																			
Jeb Bargfeldt	4	4																			
Michael Mediavilla	3	3																			
Daniel Federman	1	1																			
Connor Allen	1		•	1						•		•						•			1

### 2018 Miami Hurricanes Baseball Team Game-by-Game for Miami (FL) (as of Mar 16, 2018) Batting (All games)

Date	Opponent	ab	r	h	rbi	2b	3b	hr	tb	bb	ibb	sb	CS	hbp	sac	sf	gdp	k	ро	а	е	lob	avg
Feb 16	RUTGERS	27	7	6	7	1	0	1	10	6	0	1	1	1	0	2	0	9	27	9	1	5	.222
Feb 17	RUTGERS	33	8	10	8	4	0	1	17	5	0	2	1	2	0	0	0	8	27	10	0	8	.267
Feb 18	RUTGERS	36	5	11	3	2	0	0	13	2	0	2	2	0	0	1	0	11	27	10	3	7	.281
Feb 21	MIZZOU	32	0	6	0	0	1	0	8	1	0	0	0	1	0	0	0	15	27	12	1	7	.258
Feb 23	FLORIDA	38	3	9	3	2	0	1	14	1	0	0	0	0	0	0	0	7	27	6	1	9	.253
Feb 24	FLORIDA	31	2	5	2	0	0	0	5	3	0	0	0	2	0	0	1	9	27	6	3	7	.239
Feb 25	FLORIDA	30	2	7	2	2	0	0	9	1	0	2	1	1	0	0	0	11	27	7	1	6	.238
Feb 28	at FAU	33	4	7	4	1	0	1	11	6	0	2	0	4	0	1	0	10	24	8	1	13	.235
Mar 02	MAINE	32	1	4	1	1	0	1	8	5	0	0	0	0	0	0	0	14	27	10	3	9	.223
Mar 03	MAINE	49	7	15	6	4	1	0	21	13	1	2	2	4	3	1	1	19	45	18	2	21	.235
Mar 04	MAINE	32	7	10	7	1	1	0	13	8	0	5	1	4	1	0	0	8	27	9	1	14	.241
Mar 07	at FIU	31	3	5	2	3	0	0	8	5	0	2	1	0	0	0	0	14	24	8	0	6	.235
*Mar 09	NOTRE DAME	30	3	6	2	3	0	0	9	7	0	1	0	3	0	0	0	11	27	12	1	13	.233
*Mar 10	NOTRE DAME	32	9	11	8	2	0	1	16	5	0	1	1	0	1	0	2	4	27	14	1	5	.240
*Mar 10	NOTRE DAME	34	5	6	5	1	0	0	7	7	0	4	0	1	1	1	1	12	30	11	3	9	.236
Mar 14	at UCF	32	4	7	4	1	1	0	10	4	0	1	1	0	0	0	1	10	27	11	2	5	.235
Totals		532	70	125	64	28	4	6	179	79	1	25	11	23	6	6	6	172	447	161	24	144	.235

### 2018 Miami Hurricanes Baseball Team Game-by-Game for Miami (FL) (as of Mar 16, 2018) Pitching (All games)

Date	Opponent	ip	h	r	er	bb	S0	2b	3b	hr	wp	bk	hbp	dp	ibb	score	w-l	SV	era
Feb 16	RUTGERS	9.0	6	1	1	4	9	0	0	0	0	0	0	1	0	7-1	1-0	0	1.00
Feb 17	RUTGERS	9.0	8	5	5	9	11	2	0	0	3	0	1	0	0	8-5	2-0	1	3.00
Feb 18	RUTGERS	9.0	6	7	4	5	11	1	1	0	1	0	0	0	0	5-7	2-1	1	3.33
Feb 21	MIZZOU	9.0	9	9	6	9	9	2	0	0	1	0	1	1	0	0-9	2-2	1	4.00
Feb 23	FLORIDA	9.0	11	7	6	3	4	2	0	2	0	0	0	1	0	3-7	2-3	1	4.40
Feb 24	FLORIDA	9.0	7	8	3	6	7	1	1	0	1	0	2	0	0	2-8	2-4	1	4.17
Feb 25	FLORIDA	9.0	3	0	0	5	13	1	0	0	1	0	0	0	0	2-0	3-4	2	3.57
Feb 28	at FAU	8.0	8	5	5	4	9	2	0	0	1	0	1	1	0	4-5	3-5	2	3.80
Mar 02	MAINE	9.0	9	6	4	4	4	0	0	0	0	0	1	1	0	1-6	3-6	2	3.83
Mar 03	MAINE	15.0	13	6	5	11	16	1	0	0	3	1	0	1	0	7-6	4-6	2	3.69
Mar 04	MAINE	9.0	8	1	1	4	12	1	1	0	0	0	2	0	0	7-1	5-6	2	3.46
Mar 07	at FIU	8.0	8	5	5	2	10	2	0	2	0	0	0	0	0	3-5	5-7	2	3.62
*Mar 09	NOTRE DAME	9.0	5	0	0	2	6	2	0	0	0	0	1	2	0	3-0	6-7	3	3.35
*Mar 10	NOTRE DAME	9.0	6	0	0	3	14	1	0	0	1	0	0	1	0	9-0	7-7	4	3.12
*Mar 10	NOTRE DAME	10.0	8	9	5	4	15	3	0	1	1	0	2	0	0	5-9	7-8	4	3.21
Mar 14	at UCF	9.0	5	3	1	3	10	0	0	1	0	0	0	0	1	4-3	8-8	5	3.08
Totals		149.0	120	72	51	78	160	21	3	6	13	1	11	9	1	70-72	8-8	5	3.08



### 2018 Miami Hurricanes Baseball Overall Statistics for Miami (FL) (as of Mar 16, 2018) (Miami vs. Duke - 2017 Series Sorted by Batting avg)



Record: 2-1 Home: 2-1 Away: 0-0 ACC: 2-1

Player	avg	gp-gs	ab	r	h	2b	3b	hr	rbi	tb	slg%	bb	hp	so g	gdp	ob%	sf	sh	sb-att	ро	а	e fld%
Joe Gomez	.400	3-3	5	0	2	1	0	0	0	3	.600	0	0	1	0	.400	0	1	0-0	17	2	0 1.000
Johnny Ruiz	.375	3-2	8	2	3	0	0	1	3	6	.750	1	0	2	1	.444	0	0	0-0	3	7	0 1.000
Carl Chester	.308	3-3	13	2	4	1	0	1	4	8	.615	0	0	1	0	.308	0	0	0-0	7	0	0 1.000
Randy Batista	.300	3-3	10	3	3	1	0	0	4	4	.400	3	0	1	0	.462	0	0	0-0	0	0	0 .000
James Davison	.286	3-2	7	2	2	0	0	0	1	2	.286	0	0	2	0	.286	0	2	0-0	5	0	0 1.000
Christopher Barr	.250	3-3	8	3	2	2	0	0	4	4	.500	2	2	2	0	.500	0	0	0-0	28	3	0 1.000
Hunter Tackett	.222	3-3	9	3	2	0	0	0	1	2	.222	1	0	2	0	.300	0	1	0-0	2	0	0 1.000
Edgar Michelangeli	.182	3-3	11	2	2	0	0	0	0	2	.182	2	0	2	0	.308	0	0	0-0	4	3	0 1.000
Romy Gonzalez	.154	3-3	13	1	2	0	0	0	0	2	.154	0	0	1	0	.154	0	0	0-0	3	8	2 .846
Barry Buchowski	.000	3-0	3	0	0	0	0	0	0	0	.000	0	0	2	0	.000	0	0	0-0	0	0	0 .000
Alex Sanchez	.000	3-0	2	0	0	Ο	0	0	0	0	.000	1	0	1	0	.333	0	0	0-0	10	0	0 1.000
	ı		i								ı								1			
Nico Baldor	.500	2-0	2	0	1	0	0	0	0	1	.500	0	0	0	0	.500	0	0	0-0	0	0	0 .000
Michael Burns	.000	1-1	4	0	0	0	0	0	0	0	.000	0	0	1	0	.000	0	0	0-0	2	0	0 1.000
Brandon Gali	.000	2-1	4	0	0	0	0	0	0	0	.000	0	0	4	0	.000	0	0	0-0	2	4	0 1.000
Michael Perez	.000	1-0	1	0	0	0	0	0	0	0	.000	0	0	0	0	.000	0	0	0-0	0	0	0 .000
Totals	.230	3	100	18	23	5	0	2	17	34	.340	10	2	22	1	.313	0	4	0-0	84	31	2 .983
Opponents	.245	3	110	12	27	6	0	1	11	36	.327	12	3	27	1	.333	1	1	4-4	80	31	3 .974

LOB - Team (18), Opp (31). DPs turned - Team (1), Opp (1).

### (Miami vs. Duke - 2017 Series Sorted by Earned run avg)

Player	era	w-I	app gs	cg	sho	sv	ip	h	r	er	bb	so	2b	3b	hr I	o/avg	wp	hp	bk s	sfa s	sha
Jeb Bargfeldt	0.00	1-0	1 1	0	0/1	0	5.0	6	0	0	2	3	0	0	0	.286	0	0	0	0	0
Andrew Cabezas	0.00	0-0	2 0	0	0/1	0	3.1	2	0	0	1	6	0	0	0	.167	0	0	0	0	O
Michael Mediavilla	3.18	0-0	1 1	0	0/0	0	5.2	4	2	2	5	3	2	0	0	.190	0	0	0	0	1
Jesse Lepore	14.73	0-0	1 1	0	0/0	0	3.2	4	6	6	2	2	2	0	1	.286	2	1	0	1	0
Albert Maury Jr.	0.00	1-0	2 0	0	0/0	0	2.1	1	0	0	0	2	0	0	0	.125	0	0	0	0	0
Evan McKendry	0.00	0-0	1 0	0	0/0	0	2.1	2	0	0	0	3	1	0	0	.200	0	1	0	0	0
Keven Pimentel	0.00	0-0	1 0	0	0/1	0	2.0	1	0	0	2	1	0	0	0	.167	0	0	0	0	0
Daniel Rivero	9.00	0-0	1 0	0	0/0	0	1.0	2	1	1	0	1	1	0	0	.400	2	0	0	0	0
Frankie Bartow	10.12	0-1	2 0	0	0/1	0	2.2	5	3	3	0	6	0	0	0	.385	0	1	0	0	0
Totals	3.86	2-1	3 3	0	1/1	0	28.0	27	12	12	12	27	6	0	1	.245	4	3	0	1	1
Opponents	5.40	1-2	3 3	0	0/0	0	26.2	23	18	16	10	22	5	0	2	.230	1	2	0	0	4

PB - Team (1), Sanchez, A. 1, Opp (1).



### 2018 Miami Hurricanes Baseball Overall Statistics for Miami (FL) (as of Mar 16, 2018) (Miami vs. Duke - 2017 Series Sorted by Fielding pct)



Player	С	ро	а	е	fld%	dp	sba	csb	sba%	pb	ci
Christopher Barr	31	28	3	0	1.000	1	0	0		0	0
Joe Gomez	19	17	2	0	1.000	0	3	0	1.000	0	0
Johnny Ruiz	10	3	7	0	1.000	1	0	0		0	0
Alex Sanchez	10	10	0	0	1.000	0	0	0		1	0
Carl Chester	7	7	0	0	1.000	0	0	0		0	0
Edgar Michelangeli	7	4	3	0	1.000	0	0	0		0	0
Brandon Gali	6	2	4	0	1.000	0	0	0		0	0
James Davison	5	5	0	0	1.000	0	0	0		0	0
Hunter Tackett	2	2	0	0	1.000	0	0	0		0	0
Michael Mediavilla	2	1	1	0	1.000	0	1	0	1.000	0	0
Michael Burns	2	2	0	0	1.000	0	0	0		0	0
Andrew Cabezas	1	0	1	0	1.000	0	1	0	1.000	0	0
Jeb Bargfeldt	1	0	1	0	1.000	0	1	0	1.000	0	0
Albert Maury Jr.	1	0	1	0	1.000	0	0	0		0	0
Romy Gonzalez	13	3	8	2	.846	1	0	0		0	0
Evan McKendry	0	0	0	0	.000	0	0	0		0	0
Jesse Lepore	0	0	0	0	.000	0	0	0		0	0
Barry Buchowski	0	0	0	0	.000	0	0	0		0	0
Michael Perez	0	0	0	0	.000	0	0	0		0	0
Keven Pimentel	0	0	0	0	.000	0	0	0		0	0
Daniel Rivero	0	0	0	0	.000	0	0	0		0	0
Randy Batista	0	0	0	0	.000	0	0	0		0	0
Frankie Bartow	0	0	0	0	.000	0	0	0		0	0
Nico Baldor	0	0	0	0	.000	0	0	0		0	0
Totals	117	84	31	2	.983	1	4	0	1.000	1	0
Opponents	114	80	31	3	.974	1	0	0		1	0

Hitting minimums - 3 Games 2 AB
Pitching minimums - 1 Games 1.0 IP/Game