

MIAMI BASEBALL GAME NOTES

Miami Athletic Communications • 5821 San Amaro Drive • Coral Gables, FL 33146 Web: TheUBaseball.com • Facebook: Facebook.com/TheUBaseball • Twitter: @CanesBaseball Home to four National Championships in the last 30 years (1982, 1985, 1991, 2001)

SERIES INFORMATION

Date: April 26-28, 2013

Game Times: 2:30 p.m. | 1:30 p.m. | Noon Site: Chestnut Hill, Mass. | Shea Field (1,000)

Radio: WVUM 90.5 FM (all three games)

Live Stats: HurricaneSports.com Twitter Updates: @CanesBaseball Postgame Recap: HurricaneSports.com

All-Time Series:

Miami leads Boston College, 14-4 Last Meeting: Miami won, 4-1 (Coral Gables, Fla.)

*March 11, 2012

Streak: Miami, 5 wins Last Ten: Miami leads, 7-3

MIAMI 28-16, 10-11 ACC

Last Game: April 24, 2013 (Coral Gables, Fla.)

•6-4 win, Florida Atlantic

Jim Morris (Elon, 1973) Head Coach: D1 Career: 1,382-604-4 (32nd season) 878-337-3 (20th season) at UM:

Twitter: @CanesBaseball / @Coach3Morris

/TheHRasehall Facebook: Blog: The UBaseball.com

Boston College 6-33, 0-20 ACC

Last Game: April 24, 2013 (Hartford, Conn.)

• 5-9 loss, St. John's

Head Coach: Mike Gambino (Boston College, 1999)

D1 Career: 45-99 (third season) at BC: 45-99 (third season)

Twitter: @BCBirdBall

MIAMI COMMUNICATIONS

Camron Ghorbi **Assistant Comm. Director**

0: 305-284-3230 C: 786-877-7329

e: c.ghorbi@miami.edu

t: @CamronGhorbi



GAMES 45-47

CHESTNUT HILL, MASS.

MIAMI HURRICANES (28-16, 10-11 ACC)

Head Coach: Jim Morris (Elon, 1973)

Career Division I Record: 1,382-604-4 (32nd season) | at Miami: 878-337-3 (20th season)

BOSTON COLLEGE EAGLES (6-34, 0-20 ACC)

Head Coach: Mike Gambino (Boston College, 1999)

Career Division I Record: 45-99-0 (third season) | at BC: 45-99-0 (third season)

STORY LINES

VS.

- After wrapping up their five-game homestand with a 6-4 win over FAU, the Hurricanes travel to Chestnut Hill, Mass., looking to win their third straight Atlantic Coast Conference weekend series. First pitch for Friday's series opener is set for 2:30 p.m.
- . Boosted by their impressive series win over then No. 12 Clemson, the Hurricanes are ranked No. 11 in the newest WarrenNolancom Rating Percentage Index (RPI), while the team's 2013 schedule is currently ranked the second-toughest overall.
- In addition to its own impressive RPI rank, the Hurricanes have eight wins against teams rated in the top 20 RPI and 12 wins against teams ranked in the top 50 RPI - both important factors in postseason projections and consideration.
- The Hurricanes will look to their weekend rotation of southpaws Chris Diaz, Bryan Radziewski, and Andrew Suarez to continue their winning ways against the Eagles. Miami has captured five straight over Boston College, including a sweep in 2012. With their win over FAU, Miami is currently riding a three-game winning streak into Friday's series opener against the Eagles.
- The Hurricanes own a 14-4 all-time series advantage over the Eagles, and have won seven of the last ten head-to-head contests
- . Javi Salas continued an impressive streak for Miami pitchers by tossing eight strong innings in a comeback win over FAU. The quality start marked the fifth straight by a Hurricane pitcher dating back to an April 17 home win over Bethune-Cookman.

STARTING PITCHERS





3-3 1.70 FRA



SAT: Bryan Radziewski 6-1 1.13 FRA



SUN: LHP Andrew Suarez 3-3 3 23 FRA

Boston College Projected Rotation:

FRI: RHP Hunter Gordon (0-4, 4,15 ERA) SAT: RHP Eric Stevens (0-9, 6.23 ERA) SUN: LHP Andrew Chin (1-7, 4.96 ERA)

Pos.	#	Player	AVG.	AB	R	Н	2B	3B	HR	RBI	SB
1B	27	Brad Fieger	.282	124	11	35	9	1	0	21	2-4
2B	7	Alex Hernandez	.286	154	32	44	11	0	1	23	3-10
SS	51	Brandon Lopez	.242	120	13	29	1	0	0	7	3-5
3B	19	David Thompson	.261	119	8	31	9	0	3	28	1-2
LF	9	Tyler Palmer	.257	74	12	19	2	0	0	5	6-8
CF	36	Dale Carey	.194	103	19	20	4	2	1	8	10-12
RF	2	Chantz Mack	.298	151	28	45	10	1	0	24	6-7
C	40	Garrett Kennedy	.247	77	9	19	1	0	1	8	0-1
DH	10	Alex San Juan	.301	143	12	43	5	1	1	17	3-4

MI	MIAMI RESERVES										
Pos.	#	Player	AVG.	AB	R	Н	2B	3B	HR	RBI	SB
0F	41	Ricky Eusebio	.215	79	10	17	3	0	0	6	6-7
0F	8	Michael Broad	.250	96	12	24	4	0	1	15	2-4
0F	24	Grant Heyman	.184	38	1	7	1	1	0	4	2-2
1B	17	Christopher Barr	.239	88	23	21	1	1	0	5	6-9
3B	14	Esteban Tresgallo	.000	6	1	0	0	0	0	1	0-0









2013 SCHEDULE (28-16, 10-11 ACC)

2013	SCHEDULE (28-10	, IO II AOO
DATE	OPPONENT	TIME/RESULT
2/15	Rutgers	W, 5-4
2/16	Rutgers	W, 4-1 (7 inn.)
2/17	Rutgers	W, 7-0
2/20	at Florida Atlantic	W, 5-4 (11 inn.)
2/22	Milwaukee	W, 6-1
2/23	Milwaukee	W, 6-1
2/24	Milwaukee	W, 7-6
2/26	Saint Thomas	W, 5-4
2/27	Barry	W, 5-1
3/1	at Florida	W, 3-2
3/2	at Florida	L, 4-6
3/3	at Florida	L, 3-6
3/5	Maine	W, 6-2
3/6	Central Florida	W, 5-0
3/8	Duke*	L, 2-4
3/9	Duke*	L, 2-9
3/10	Duke*	W, 5-3
3/12	Illinois State	L, 17-6
3/13	Illinois State	W, 9-2
3/15	at North Carolina*	W, 4-1
3/16	at North Carolina*	L, 2-14
3/17	at North Carolina*	L, 1-4
3/19	Columbia	W, 9-6
3/20	Columbia	W, 6-4
3/22	Virginia Tech*	W, 11-9
3/23	Virginia Tech*	W, 2-0
3/24	Virginia Tech*	L, 5-8 (10 inn.)
3/27	Florida Atlantic	L, 1-6
3/29	at Virginia*	L, 4-15
3/30	at Virginia*	L, 1-8
3/31	at Virginia*	W, 4-3
4/3	Bethune-Cookman	L, 3-5
4/5	Florida State*	L, 2-4
4/6	Florida State*	W, 6-0
4/7	Florida State*	L, 1-5
4/10	Stetson	W, 8-2
4/12	at Maryland*	W, 1-0 (13 inn.)
4/13	at Maryland*	W, 5-3
4/14	at Maryland*	L, 2-7
4/17	Bethune-Cookman	W, 6-1
4/19	Clemson*	L, 0-1
4/20	Clemson*	W, 2-1
4/21	Clemson*	W, 7-0
4/24	Florida Atlantic	W, 6-4
4/26	at Boston College*	2:30 p.m.
4/27	at Boston College*	1:30 p.m.
4/28	at Boston College*	Noon
5/3	St. John's	<u>7 p.m.</u>
5/4	St. John's	7 p.m.
5/5	St. John's	1 p.m.
5/10	at Wake Forest*	6 p.m.
5/11	at Wake Forest*	4 p.m.
5/12	at Wake Forest*	1 p.m.
5/16	Georgia Tech*	7 p.m.
5/17	Georgia Tech*	7 p.m.
5/18	Georgia Tech*	1 p.m.

All home games (**in bold**) played at Alex Rodriguez Park at Mark Light Field

2013 ROSTER

0	Name	Yr.	Pos.	B/T.
•	Roger Gonzalez	Fr.	C	S/R
	Miami, Fla. Florida Christian			
2	Chantz Mack	Sr.	0F	L/L
	Homestead, Fla. Archbishop Carroll			
1	Alexander Fernandez	Jr.	SS	R/R
	Southwest Ranches, Fla. Archbishop	McCarthy		
7	Alexander Hernandez	Jr.	SS	R/R
	West Palm Beach, Fla. Palm Beach C	entral		
3	Michael Broad	Sr.	0F	R/R
	Fort Lauderdale, Fla. Nova			
9	Tyler Palmer	Jr.	INF	R/R
	Pembroke Pines, Fla. University			
10	Alex San Juan	Sr.	C	R/R
	Miami, Fla. Christopher Columbus			
14	Esteban Tresgallo	Soph.	INF	R/R
	Guaynabo, Puerto Rico Colegio Mari:	sta		
16	AJ Salcines	Jr.	LHP	L/L
	Miami, Fla. Florida Christian			
17	Christopher Barr	Fr.	1B/0F	L/L
	Royal Palm Beach, Fla. Royal Palm B			
18	Chris Diaz	Soph.	LHP	L/L
_	Florida City, Fla. Gulliver Prep			_,_
19	David Thompson	Fr.	1B/0F	R/R
	Miami, Fla. Westminster Christian		15,01	
22	Javi Salas	Jr.	RHP	R/R
	Coral Gables, Fla. Christopher Colum		IIIII	II/ II
24	Grant Heyman	Fr.	OF	L/R
-	Pittsford, N.Y. Pittsford-Sutherland	11.	OI .	L/ IX
27	Brad Fieger	Jr.	INF	R/R
		л.	IINF	n/n
28	Naples, Fla. Naples Jace Herrera	R-Fr.	RHP	R/R
20		N-FI.	NIIF	n/n
	Apopka, Fla. Wekiva	D F.,	LUD	1./1
30	Andrew Suarez	R-Fr.	LHP	L/L
	Miami, Fla. Christopher Columbus	D. C l-	DIID	D/D
31	Sam Abrams	R-Soph.	RHP	R/R
	Miami, Fla. Killian	I.	DIID	D/D
32	Adam Sargent	Jr.	RHP	R/R
_	Miami, Fla. Palmetto Senior	D. F.	DUD	D /D
34	Ryan Otero	R-Fr.	RHP	R/R
	Coral Gables, Fla. Ransom Everglade		0.5	
	Dale Carey	Jr.	0F	0 10
36	•			R/R
	Marietta, Ga. Wheeler			
	Marietta, Ga. Wheeler Eric Nedeljkovic	Sr.	RHP	R/R R/R
37	Marietta, Ga. Wheeler Eric Nedeljkovic Folsom, Calif. Sierra College			R/R
37	Marietta, Ga. Wheeler Eric Nedeljkovic Folsom, Calif. Sierra College Garrett Kennedy	Sr.	RHP C	
37 40	Marietta, Ga. Wheeler Eric Nedeljkovic Folsom, Calif. Sierra College Garrett Kennedy Davie, Fla. Archbishop McCarthy	Soph.	C	R/R L/R
37 10	Marietta, Ga. Wheeler Eric Nedeljkovic Folsom, Calif. Sierra College Garrett Kennedy Davie, Fla. Archbishop McCarthy Ricky Eusebio			R/R
37 40 41	Marietta, Ga. Wheeler Eric Nedeljkovic Folsom, Calif. Sierra College Garrett Kennedy Davie, Fla. Archbishop McCarthy Ricky Eusebio Homestead, Fla. Gulliver Prep	Soph. Fr.	C OF	R/R L/R
37 10 11	Marietta, Ga. Wheeler Eric Nedeljkovic Folsom, Calif. Sierra College Garrett Kennedy Davie, Fla. Archbishop McCarthy Ricky Eusebio	Soph.	C	R/R L/R
37 10 11	Marietta, Ga. Wheeler Eric Nedeljkovic Folsom, Calif. Sierra College Garrett Kennedy Davie, Fla. Archbishop McCarthy Ricky Eusebio Homestead, Fla. Gulliver Prep	Soph. Fr.	C OF	R/R L/R R/R
37 10 11	Marietta, Ga. Wheeler Eric Nedeljkovic Folsom, Calif. Sierra College Garrett Kennedy Davie, Fla. Archbishop McCarthy Ricky Eusebio Homestead, Fla. Gulliver Prep Edgard Michelangeli	Soph. Fr.	C OF	R/R L/R R/R
37 10 11	Marietta, Ga. Wheeler Eric Nedeljkovic Folsom, Calif. Sierra College Garrett Kennedy Davie, Fla. Archbishop McCarthy Ricky Eusebio Homestead, Fla. Gulliver Prep Edgard Michelangeli Miami, Fla. Florida Christian	Soph. Fr. Fr. Fr.	C OF INF	R/R L/R R/R
37 10 11 12	Marietta, Ga. Wheeler Eric Nedeljkovic Folsom, Calif. Sierra College Garrett Kennedy Davie, Fla. Archbishop McCarthy Ricky Eusebio Homestead, Fla. Gulliver Prep Edgard Michelangeli Miami, Fla. Florida Christian Thomas Woodrey	Soph. Fr. Fr. Fr.	C OF INF	R/R L/R R/R
37 10 11 12	Marietta, Ga. Wheeler Eric Nedeljkovic Folsom, Calif. Sierra College Garrett Kennedy Davie, Fla. Archbishop McCarthy Ricky Eusebio Homestead, Fla. Gulliver Prep Edgard Michelangeli Miami, Fla. Florida Christian Thomas Woodrey Lighthouse Point, Fla. Cardinal Gibbo	Fr. Fr. Fr. pns	C OF INF LHP	R/R L/R R/R R/R
10 11 12 13	Marietta, Ga. Wheeler Eric Nedeljkovic Folsom, Calif. Sierra College Garrett Kennedy Davie, Fla. Archbishop McCarthy Ricky Eusebio Homestead, Fla. Gulliver Prep Edgard Michelangeli Miami, Fla. Florida Christian Thomas Woodrey Lighthouse Point, Fla. Cardinal Gibbo Vince Kossak Lake Worth, Fla. Trinity Christian	Fr. Fr. Fr. pns	C OF INF LHP	R/R L/R R/R R/R
10 11 12 13	Marietta, Ga. Wheeler Eric Nedeljkovic Folsom, Calif. Sierra College Garrett Kennedy Davie, Fla. Archbishop McCarthy Ricky Eusebio Homestead, Fla. Gulliver Prep Edgard Michelangeli Miami, Fla. Florida Christian Thomas Woodrey Lighthouse Point, Fla. Cardinal Gibbo Vince Kossak Lake Worth, Fla. Trinity Christian John Lawroski	Fr. Fr. Fr. Sr.	C OF INF LHP	R/R L/R R/R R/R L/L
37 10 11 12 13	Marietta, Ga. Wheeler Eric Nedeljkovic Folsom, Calif. Sierra College Garrett Kennedy Davie, Fla. Archbishop McCarthy Ricky Eusebio Homestead, Fla. Gulliver Prep Edgard Michelangeli Miami, Fla. Florida Christian Thomas Woodrey Lighthouse Point, Fla. Cardinal Gibbo Vince Kossak Lake Worth, Fla. Trinity Christian	Fr. Fr. Fr. Sr.	C OF INF LHP	R/R L/R R/R R/R L/L
37 10 11 12 13	Marietta, Ga. Wheeler Eric Nedeljkovic Folsom, Calif. Sierra College Garrett Kennedy Davie, Fla. Archbishop McCarthy Ricky Eusebio Homestead, Fla. Gulliver Prep Edgard Michelangeli Miami, Fla. Florida Christian Thomas Woodrey Lighthouse Point, Fla. Cardinal Gibbo Vince Kossak Lake Worth, Fla. Trinity Christian John Lawroski Ocala, Fla. Birmingham Southern Enrique Sosa	Fr. Fr. Fr. Sr. R-Soph. Fr.	C OF INF LHP RHP INF	R/R L/R R/R R/R R/R R/R R/R R/R
37 40 41 42 43 45 46	Marietta, Ga. Wheeler Eric Nedeljkovic Folsom, Calif. Sierra College Garrett Kennedy Davie, Fla. Archbishop McCarthy Ricky Eusebio Homestead, Fla. Gulliver Prep Edgard Michelangeli Miami, Fla. Florida Christian Thomas Woodrey Lighthouse Point, Fla. Cardinal Gibbo Vince Kossak Lake Worth, Fla. Trinity Christian John Lawroski Ocala, Fla. Birmingham Southern Enrique Sosa Panama City, Panama Academia Inter	Fr. Fr. Fr. ons Sr. R-Soph. Fr. eramerican	C OF INF LHP RHP INF RHP a de Panan	R/R L/R R/R R/R R/R R/R R/R R/R R/R
37 40 41 42 43 45 46	Marietta, Ga. Wheeler Eric Nedeljkovic Folsom, Calif. Sierra College Garrett Kennedy Davie, Fla. Archbishop McCarthy Ricky Eusebio Homestead, Fla. Gulliver Prep Edgard Michelangeli Miami, Fla. Florida Christian Thomas Woodrey Lindhouse Point, Fla. Cardinal Gibbo Vince Kossak Lake Worth, Fla. Trinity Christian John Lawroski Ocala, Fla. Birmingham Southern Enrique Sosa Panama City, Panama Academia Inte	Fr. Fr. Fr. Sr. R-Soph. Fr.	C OF INF LHP RHP INF	R/R L/R R/R R/R R/R R/R R/R R/R
37 40 41 42 43 45 46	Marietta, Ga. Wheeler Eric Nedeljkovic Folsom, Calif. Sierra College Garrett Kennedy Davie, Fla. Archbishop McCarthy Ricky Eusebio Homestead, Fla. Gulliver Prep Edgard Michelangeli Miami, Fla. Florida Christian Thomas Woodrey Lighthouse Point, Fla. Cardinal Gibbo Vince Kossak Lake Worth, Fla. Trinity Christian John Lawroski Ocala, Fla. Birmingham Southern Enrique Sosa Panama City, Panama Academia Intel Brandon Lopez Miramar, Fla. American Heritage	Soph. Fr. Fr. Fr. ons Sr. R-Soph. Fr. eramerican. Fr.	C OF INF LHP RHP INF RHP a de Panan	R/R L/R R/R R/R L/L R/R R/R R/R R/R R/R
37 40 41 42 43 45 46	Marietta, Ga. Wheeler Eric Nedeljkovic Folsom, Calif. Sierra College Garrett Kennedy Davie, Fla. Archbishop McCarthy Ricky Eusebio Homestead, Fla. Gulliver Prep Edgard Michelangeli Miami, Fla. Florida Christian Thomas Woodrey Lighthouse Point, Fla. Cardinal Gibbo Vince Kossak Lake Worth, Fla. Trinity Christian John Lawroski Ocala, Fla. Birmingham Southern Enrique Sosa Panama City, Panama Academia Intel Brandon Lopez Miramar, Fla. American Heritage Eric Whaley	Soph. Fr. Fr. Fr. ons Sr. R-Soph. Fr. eramerican. Fr. Sr.	C OF INF LHP RHP INF RHP a de Panan	R/R L/R R/R R/R R/R R/R R/R R/R R/R
37 40 41 42 43 45 46 47 51	Marietta, Ga. Wheeler Eric Nedeljkovic Folsom, Calif. Sierra College Garrett Kennedy Davie, Fla. Archbishop McCarthy Ricky Eusebio Homestead, Fla. Gulliver Prep Edgard Michelangeli Miami, Fla. Florida Christian Thomas Woodrey Lighthouse Point, Fla. Cardinal Gibbo Vince Kossak Lake Worth, Fla. Trinity Christian John Lawroski Ocala, Fla. Birmingham Southern Enrique Sosa Panama City, Panama Academia Intel Brandon Lopez Miramar, Fla. American Heritage Eric Whaley Pompano Beach, Fla. Cardinal Gibbo	Soph. Fr. Fr. Fr. ons Sr. R-Soph. Fr. eramerican. Fr. Sr. ns	C OF INF LHP RHP INF RHP a de Panan SS RHP	R/R L/R R/R R/R L/L R/R R/R R/R R/R R/R
37 40 41 42 43 45 46 47 51	Marietta, Ga. Wheeler Eric Nedeljkovic Folsom, Calif. Sierra College Garrett Kennedy Davie, Fla. Archbishop McCarthy Ricky Eusebio Homestead, Fla. Gulliver Prep Edgard Michelangeli Miami, Fla. Florida Christian Thomas Woodrey Lighthouse Point, Fla. Cardinal Gibbo Vince Kossak Lake Worth, Fla. Trinity Christian John Lawroski Ocala, Fla. Birmingham Southern Enrique Sosa Panama City, Panama Academia Intel Brandon Lopez Miramar, Fla. American Heritage Eric Whaley Pompano Beach, Fla. Cardinal Gibbo Frank Grandinette	Soph. Fr. Fr. Fr. ons Sr. R-Soph. Fr. eramerican. Fr. Sr.	C OF INF LHP RHP INF RHP a de Panan	R/R L/R R/R R/R L/L R/R R/R R/R R/R R/R
36 37 40 41 42 43 45 46 47 51 52	Marietta, Ga. Wheeler Eric Nedeljkovic Folsom, Calif. Sierra College Garrett Kennedy Davie, Fla. Archbishop McCarthy Ricky Eusebio Homestead, Fla. Gulliver Prep Edgard Michelangeli Miami, Fla. Florida Christian Thomas Woodrey Lighthouse Point, Fla. Cardinal Gibbo Vince Kossak Lake Worth, Fla. Trinity Christian John Lawroski Ocala, Fla. Birmingham Southern Enrique Sosa Panama City, Panama Academia Intel Brandon Lopez Miramar, Fla. American Heritage Eric Whaley Pompano Beach, Fla. Cardinal Gibbo	Soph. Fr. Fr. Fr. ons Sr. R-Soph. Fr. eramerican. Fr. Sr. ns	C OF INF LHP RHP INF RHP a de Panan SS RHP	R/R L/R R/R R/R L/L R/R R/R R/R R/R R/R

QUICK FACTS

THE UNIVERSITY
Name of School

City, State, Zip	Coral Gables, FL, 33146
Founded	1925
Enrollment	15,629
Nickname	Hurricanes
School Colors	Orange (1665), Green (3435) & White
Mascot	Sebastian the Ibis
Ballpark A	lex Rodriguez Park at Mark Light Field
Capacity	4,999
Affiliation	NCAA Division I
Conference	Atlantic Coast
President	Dr. Donna E. Shalala
Director of Athle	
Ticket Office	(305) 284-2263
Athletics Websit	e HurricaneSports.com

PROGRAM HISTORY

First Year of Baseball	1940
All-Time Record	2,389-970-18 (.709)
Years in College World Series/Last	23/2008
College World Series Record	47-38 (.553)
National Championships	4
*1982, 1985, 1999, 2001	
Vears in NCAA Regional/Last	41/2012

Years in NCAA Regional/Last
NCAA Regional Record
Years in NCAA Super Regional/Last
NCAA Super Regional Record
Last Postseason Opponent
Missouri State/2012
Coral Gables Regional

Coral Gables Regional Lost, 12-2

Broward College, '03

University of Miami

TEAM INFORMATION

Result

2012 Overall Record	36-23
2012 Home Record	25-10
ACC Home Record	10-5
2012 Away Record	9-9
ACC Away Record	6-9
2012 Neutral Site Record	2-4
ACC Record/Finish	16-14/3rd (Coastal)
2012 Postseason Record	2-4
ACC Tournament	2-2
NCAA Coral Gables Regional	0-2

COACHING STAFF


Alma Mater

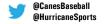
Head Coach	Jim Morris
Alma Mater	Elon, '73
Overall Record (Yrs.)	1,382-604-4 (32)
Record at UM (Yrs.)	878-337-3 (20)
Assistant Coach/Hitting	Gino DiMare
Alma Mater	Miami, '98
Assistant Coach/Pitching	J.D. Arteaga
Alma Mater	Miami, '02
Volunteer Coach	Lou Palmisano

Director of Operations Associate Athletic TrainerRobert "G.M." McDaniel
Kenny Johnson

ATHLETIC COMMUNICATIONS

Assistant Director of Communications / Baseball
Camron Ghorbi c.ghorbi@miami.edu
Office (305) 284-3230
Cell 786) 877-7329









^{*} indicates Atlantic Coast Conference game

3 JIM MORRIS 2001, 1999 & 1994 COACH OF THE YEAR • 2008 ACC COACH OF THE YEAR



In his 20th season at Miami, no other program nor head coach, has qualified for the College World Series as much as Morris and his Hurricanes. which has qualified for Miami, NCAA Tournament an NCAA-record consecutive years, has made it to Omaha in 11 of Morris' 19 seasons in Coral Gables. Morris set an NCAA record for guiding a program to the CWS in each of his first six years at UM. In addition, Morris won a record 13 consecutive NCAA Regionals from 1994-2006.

- Morris has directed the Hurricanes to a 878-337-3 (.724) mark since arriving in 1994. Including his 12 seasons at Georgia Tech (1982-93), Morris has forged a 1,382-604-4 (.696) Division I record in 31+ years as a head coach. Overall, Morris has been the head coach at the collegiate level for 34 seasons, spending the first four at DeKalb (Ga.) C.C. (now Georgia Perimeter College) from 1976-79, and has recorded a 1,513-645-4 (.701) mark
- In addition to carrying on Miami's great baseball reputation in the last 19 years, Morris personally led the charge in the construction of Alex Rodriguez Park, and logged hundreds of hours raising funds for the stadium project.

MORRIS IS A REGIONAL REGULAR

- Jim Morris earned his 28th consecutive NCAA regional bid in 2012 when he guided the Canes to one of 16 host sites for the first round of the postseason. He has led Miami to a regional in each of his 19 seasons (1994-2012), winning 15 of his last 19 appearances. The 13 consecutive regional championships (94-06) was an NCAA record. He also went to nine straight regionals from 1985-93 with Georgia Tech. Additionally, Miami has advanced to nine Super Regionals under Morris.
- Affectionately known as "3" by those surrounding the UM program, Morris led the 2012 Hurricanes to their 40th-straight NCAA Tournament. Five players from the 2012 team were selected in last year's Major League Baseball Draft: E.J. Encinosa, Eric Erickson, Steven Ewing, Peter O'Brien and Stephen Perez.

MORRIS IN 35th SEASON AS A COLLEGE COACH

- Morris currently has a 1.382-604-4 (.696) record at the Division I level. As a head coach overall, he has compiled a 1,513-645-4 (.701) record over 30-plus years.
- Jim Morris notched his milestone 1,000th win against his former school, Georgia Tech, with a 16-13 win on April 4, 2004. Thirteen days later, he notched win No. 500 at Miami with a 7-3 win against Florida State on April 17. Morris' 1,000th win as a head coach, including four years at DeKalb Junior 2004 Golden Key Honor Society College, came in a 5-3 win over Northeastern on March 23, 2001.
- Morris entered 2013 as the fifth-winningest active coach in Division I baseball history with 1.354 wins. His impressive win total ranks him No. 12 all-time for any coach, regardless of division.
- Including his time at DeKalb C.C., Morris won his 1,500th game as a head coach in Miami's 4-1 upset of No. 1 North Carolina on March 15, 2013 in Chapel Hill, N.C.



JIM MORRIS MAKING HISTORY

- · The only coach in NCAA history to take a school to the College World Series in each of his first six years at a program. Morris has gone Omaha with Miami in 11 of 19 seasons and led the Canes to straight NCAA Regional Championships, an NCAA record.
- Named National Coach of the Year five times while at Miami by Baseball America in 1994 and by the ABCA and Collegiate Baseball in 1999 and 2001.

HONORS AND AWARDS

8 Atlantic Coast Conference Coach of the Year

2006 Federal Bureau of Investigation (FBI) Citizens Academy

2005 Recipient of the Iron Arrow - The highest honor bestowed upon a

person by the University of Miami

2005 Elected to Orange Bowl Committee Board

2003 Inducted into the University of Miami Athletics Hall of Fame

2001 College World Series Champion 2001 Collegiate Baseball National Coach of the Year

2001 ABCA National and Regional Coach of the Year

1999 College World Series Champion

1999 Collegiate Baseball National Coach of the Year 1999 ABCA National and Regional Coach of the Year

1999 Inducted into Georgia Tech Athletics Hall of Fame

1998 ABCA Atlantic Region Coach of the Year
1997 ABCA Atlantic Region Coach of the Year

1996-2001 NCAA Rules Committee Member



HIT THE ROAD...

- After wrapping up their homestand with a 6-4 win in their season rubber match with FAU, the Miami Hurricanes travel to Chestnut Hill, Mass., for a weekend series with Boston College.
- The Hurricanes will be trying to capture their third consecutive ACC series victory. Miami has won seven of its last 10 games and three straight entering Friday's series opener.
- Among last season's top performers against Boston College:
 Brad Fieger (four hits), Dale Carey (three hits) and Bryan Radziewski (seven shutout innings, six strikeouts).

BUILDING MOMENTUM...

- In the latest Ratings Percentage Index (RPI) calculations from WarrenNolan.com (April 25), Miami is ranked No. 11 in the nation.
 Additionally, the projection site ranks Miami with the second-toughest schedule of any team in Division I.
- The Hurricanes have eight wins against teams ranked in Warren-Wolan's Top 20 RPI, and have 12 wins against Top 50 RPI teams.
- Miami's weekend set with No. 12 Clemson marked the team's fourth series against a ranked foe in the past five weeks of the regular season.

YOU'RE THE BEST AROUND...

- For his complete game shutout of No. 12 Clemson (April 21), sophomore Andrew Suarez was named ACC Pitcher of the Week.
- The southpaw went the distance for the first time in his career, scattering six hits across 9.0 innings while striking out five batters in the series-clinching victory.
- The complete game was the third this season for a Miami pitcher, while the Pitcher of the Week Award was the second in 2013 (Bryan Radziewski - March 25).

STARTING OFF STRONG...

- Sophomore Chris Diaz has impressed as Friday night starter, delivering a team-best eight quality starts in 10 chances this season. The Florida City, Fla., native ranks fourth in the ACC with an ERA of 1.70, and third in the conference with 68.2 innings pitched.
- Having surrendered just six earned runs all season, junior Bryan Radziewski boasts a team-best ERA of 1.13, good for second-best in the ACC. He has also recorded an eye-popping 65:14 strikeoutto-walk ratio through eight starts, while his 65 punchouts are the fourth-most in the conference. He has held opponents to a measley .148 batting average, the best mark of any pitcher in the ACC.
- Radziewski (1.29, second), Diaz (2.17, sixth) and Suarez (2.93, No. 11) all rank in the top 15 in ERA among ACC starters in conference competition this season.

CLOSING IT OUT...

- Senior Eric Nedeljkovic has been Miami's most reliable reliever out of the bullpen, and has allowed just two runs in 21.2 innings of work this season.
- Nedeljkovic recorded back-to-back saves in Miami's two wins against Maryland, setting the Terrapins offensive down in order to close out both games. He also recorded a save in Saturday's win over Clemson, and another in the team's midweek win over FAU.
- The Folsom, Calif., native, who is tied for the most saves of any reliever in the conference (10), has allowed only 14 hits in 20 appearances, and has a dominant 25:2 strikeout-to-walk ratio.

WarrenNolan.com RPI Rankings April 23, 2013

	Strength of Schedule
1) North Carolina	35
2) Louisiana State	49
3) Virginia	26
4) Vanderbilt	40
5) Cal State Fullerton	48
6) Oregon State	33
7) Florida State	22
8) Oregon	27
9) North Carolina State	36
10) Mississippi State	18
11) Miami	2
12) Clemson	10
13) South Alabama	32
14) Indiana	92
15) Virginia Tech	3
16) South Carolina	38
17) Florida	1
18) Ole Miss	30
19) UCLA	12

The Hurricanes in 2013

13

28-16

20) Arizona State

Overall

uverali	28-16
ACC Record	10-11
Home	22-9
Away	6-7
Neutral	0-0
Day	7-5
Night	20-11
vs. Left-hander	10-6
vs. Right-hander	18-10
In February	9-0
In March	11-11
In April	8-5
In May	0-0
In June	0-0
On Monday	0-0
On Tuesday	3-1
On Wednesday	8-2
On Thursday	0-0
On Friday	5-4
On Saturday	7-4
On Sunday	5-5
1-Run games	8-1
2-Run games	6-4
3-Run games	3-3
4-Run games	2-1
5 + Run games	9-7
In Extra Innings	2-1
Shutouts	6-0
Game 1 of a series	6-4
Game 2 of a series	6-4
Game 3 of a series	5-6
Scoring 0-2 runs	3-9
Scoring 3-5 runs	11-5
Scoring 6-9 runs	13-1
Scoring 10+ runs	1-0
Scores first	21-6
Opp. scores first	7-10
Out-hit opponent	
Out-hit by opponent	8-13

ATLANTIC	Record	Conf	Winning %
NC State	33-10-0	14-7	.767
Florida State	32-9-0	13-8	.780
Clemson	28-13-0	13-8	.683
Wake Forest	24-20-0	7-14	.545
Maryland	23-20-0	6-15	.535
Boston College	6-34-0	0-20	.150
COASTAL	Record	Conf	Winning %
North Carolina	40-3-0	18-2	.930
Virginia	37-6-0	16-5	.860
viigiiia		11-10	.659
Georgia Tech	27-14-0	11-10	.000
•	27-14-0 28-16-0	10-10	.636
Georgia Tech			

NAME	APP.	W-L	ERA	IP	R	ER	K
Salcines	21	3-3	6.85	22.1	20	17	24
Nedeljkovic	20	2-1	0.83	21.2	2	2	25
Gradinette	14	1-0	6.00	15.0	11	10	9
Woodrey	13	4-0	2.76	32.2	12	10	20
Whaley	13	1-1	6.20	24.2	18	17	23

MULII-HII GAMES										
Player	Number	Season Hits	Last							
Mack	14	45	4/20 (CU)							
Hernandez	11	44	4/21 (CU)							
Thompson	11	31	4/19 (CU)							
San Juan	9	43	4/24 (FAU)							
Fieger	8	35	3/15 (UNC)							

LAST TEN QUALITY STARTS..

Name	Opponent	Date	Decision
Chris Diaz	Florida State	4/5	ND
Bryan Radziewski	Florida State	4/6	W
Javi Salas	Stetson	4/10	W
Chris Diaz	Maryland	4/12	ND
Bryan Radziewski	Maryland	4/13	W
Javi Salas	Bethune-Cookman	4/17	W
Chris Diaz	Clemson	4/19	L
Bryan Radziewski	Clemson	4/20	W
Andrew Suarez	Clemson	4/21	W
Javi Salas	Fla. Atlantic	4/24	W

GAMEWINNING HITS/RBI..

Date	Opponent	Player	Hit	Inn.	Final
2/16	Rutgers	Kennedy	1B	B-9	5-4
2/16	Rutgers	Carey	3B	B-1	4-1
2/17	Rutgers	Mack	G/0	B-3	7-0
2/20	FAU	Fieger	1B	T-11	5-4
2/22	Milwaukee	Thompson	2B	B-1	6-1
2/23	Milwaukee	Thompson	2B	B-1	6-1
2/24	Milwaukee	Carey	HR	B-6	7-6
2/26	St. Thomas	Hernandez	1B	B-9	5-4
2/27	Barry	Kennedy	1B	B-2	5-1
3/1	Florida	Thompson	1B	T-9	3-2
3/5	Maine	Lopez	1B	B-2	6-2
3/6	UCF	Thompson	HR	B-1	5-0
3/10	Duke	Mack	1B	B-3	5-3
3/13	Illinois State	San Juan	1B	B-1	9-2
3/15	North Carolina	Hernandez	1B	T-5	4-1
3/19	Columbia	Mack	1B	B-1	9-6
3/20	Columbia	Lopez	G/0	B-8	6-4
3/22	Virginia Tech	Mack	3B	B-3	11-9
3/23	Virginia Tech	Barr	3B	B-5	2-0
3/30	Virginia	Fieger	1B	T-1	4-3
4/6	Florida State	Mack	1B	B-1	6-0
4/10	Stetson	Mack	1B	B-3	8-2
4/12	Maryland	Lopez	1B	T-13	1-0
4/13	Maryland	Thompson	HR	T-2	5-3
4/18	B-CU	Palmer	SF	B-4	6-1
4/20	Clemson	Hernandez	1B	B-5	2-1
4/21	Clemson	Mack	2B	B-1	7-0
1121	EAII	Longz	1R	R.7	6.4

PITCHER PROFILES

31 • SAM ABRAMS

RHP

R/R • 5-9 • 160 • So. • Miami, Fla.

- Returned to the team in 2013 after a one-year hiatus
- · Provides a different look out of the pen with sidearm delivery
- · Local product, who carried a perfect 4.0 GPA at nearby Killian

CAREER STATISTICS

YEAR	ERA	W-L	APP	ΙP	Н	R	ER	BB	SO	B/AVG
2013	10.80	0-0	3	1.2	1	2	2	2	2	.200
2011	3.72	0.0	7	9.2	9	5	4	4	5	.200 .243
CAREER	4.76	0.0	10	11.1	10	7	6	6	7	

CAREER HIGHS

nings: 3.2 (March 4, 2011 vs. Florida)

Hits: 2. four times

Earned Runs: 4 (March 26, 2011 vs. Georgia Tech)

Strikeouts: 2. twice

4 • ALEX FERNANDEZ

R/R • 5-9 • 180 • So. • Southwest Ranches, Fla.

- · Makes the permanent move to the mound after serving as both a pitcher and infielder as a freshman in 2012
- Registered nine appearances on the hill in 2012, finishing with a 2-O record and a 2.84 FRA
- · Struck out four batters across 6.1 combined innings of relief, allowing two earned runs in 2012

CAREER STATISTICS

YEAR	ERA	W-L	APP	IP	Н	R	ER	BB	SO	B/AVG
2013	9.00	0.0	8	10.0	8	10	10	6	8	.222
2012	2.84	2-0	9	6.1	7	2	2	5	4	B/AVG .222 .318
l										

17 16.1 15 12 12 11

CAREER 6.71 2-0

CAREER HIGHS Inninas: 3.0. twice

Hits: 3 (March 12, 2013 vs. Illinois State) Earned Runs: 5 (March 16, 2013 vs. North Carolina) Strikeouts: 3 (Feb. 27, 2013 vs. Barry)

55● FRANK GRANDINETTE

RHP

- R/R 5-9 160 So. Miami, Fla.
- Three year letter winner at Boone High School (2010-12)
- His senior season he was 10-1 with 53 strikeouts, to go along with a 0.74 ERA

CAREER STATISTICS

YEAR	ERA	W-L	APP	IP	Н	R	ER	BB	SO	B/AVG
2013	6.00	1-0	14	15.0	18	11	10	7	9	B/AVG .321

CAREER HIGHS

Innings: 2.0, twice

Hits: 3 (March 20, 2013 vs. Columbia)

Earned Runs: 3 (March 22, 2013 vs. Virginia Tech) Strikeouts: 2. three times

28 • JACE HERRERA

RHP

- R/R 6-4 210 R-Fr. Apopka, Fla.
- Five-year letterman at Wekiva High (2007-2011)
- Selected by the Red Sox in the 36th round of the 2011 Draft
- . Missed 2012 while recovering from Tommy John surgery

CAREER STATISTICS

	YEAR ERA W-L APP IP H R ER BB SO 2013 0.00 0-0 3 3.2 5 0 0 2 1											
YEAR	ERA	W-L	APP	IP	Н	R	ER	BB	SO	B/AVG		
2013	0.00	0.0	3	3.2	5	0	0	2	1	.333		

CAREER HIGHS

Innings: 2.0 (March 16, 2013 vs. North Carolina) Hits: 3 (March 16, 2013 vs. North Carolina)

Farned Runs: N/A

Strikeouts: 1 (March 12, 2013 vs. Illinois State)

45 • VINCE KOSSAK

• R/R • 6-0 • 186 • Sr. • Lake Worth, Fla.

- Transferred to Miami in 2012 from Palm Beach State College
- Served as a primary long relievers in his first season at Miami
- · Factors as one of the team's key right-handed relievers in 2013

VEAR-RY-VEAR STATISTICS

YEAR	ERA	W-L	APP	IP	Н	R	ER	BB	SO	B/AVG
2013	6.28	0-0	8	14.1	18	10	10	7	13	.310
2012	7.71	0-0	8	11.2	12	10	10	5	7	.255
CAREER	6.92	0-0	16	26.0	30	20	20	12	20	

CAREER HIGHS

Innings: 3.0. twice

Earned Runs: 5 (March 12, 2013 vs. Illinois State)

Strikeouts: 3. three times

37 • ERIC NEDELJKOVIC

RHP

RHP

- R/R 6-0 175 Sr. Folsom, Calif.
- Has allowed just two runs in 19 appearances this season
- Allowed only five runs in 2012, the fewest among bullpen regulars
- Registered the second-lowest ERA among relievers at 1.78 in '12
- Ranked second on the team with 29 appearances in 2012

VEAR.RV.VEAR STATISTICS

YEAR	ERA	W-L	APP	IP	Н	R	ER	BB	SO	B/AVG
2013	0.83	2-1	20	21.2	14	2	2	2	25	.187
2012	1.78	0-1	29	25.1	27	10	5	6	18	.284
CAREER	1.35	2-1	49	47.0	41	12	7	8	43	

CAREER HIGHS

Innings: 2.1 (Feb. 20, 2013 vs. FAU)

Hits: 3 twice

Earned Runs: 2 (April 5, 2013 vs. Florida State) Strikeouts: 4 (Feb. 24, 2013 vs. Milwaukee)

34 • RYAN OTERO

RHP

- R/R 6-3 185 R-Fr. Coral Gables, Fla.
- Attended Ransom Everglades School in nearby Coconut Grove
- . During his senior season, batted .426 with four HR's & 31 RBI

YEAR-BY-YEAR STATISTICS

YEAR	ERA	W-L	APP	IP	Н	R	ER	BB	SO	B/AVG
2013	13.50	0.0	4	3.1	4	7	5	5	2	.267

CAREER HIGHS

Innings: 1.0, three times

Hits: 3 (March 29, 2013 vs. Virginia)

Earned Runs: 3 (March 12, 2013 vs. Illinois State) Strikeouts: 1. twice

16 • AJ SALCINES

LHP

• L/L • 6-0 • 202 • Jr. • Miami, Fla

2013 Preseason All-America Third Team (NCBWA) 2013 NCBWA Stopper of the Year Watch List

- Named 2012 Team MVP after a dominant sophomore season
- Ranked second on the team with seven saves in 2012
- Tied for the Atlantic Coast Conference lead in appearances (39)
- Registered the lowest ERA on the entire pitching staff (1.40)

.....

CAREER	SIA	11511	٠٥							
YEAR	ERA	W-L	APP	IP	Н	R	ER	BB	SO	B/AVG
2013	6.85	3-3	21	22.1	27	20	17	9	24	.297
2012	1.40	3-0	39	38.2	26	10	6	11	44	.193
2011	5.27	1-0	18	27.1	33	18	16	13	27	.306
CARFFR	3 97	7.3	77	88 1	86	48	રવ	33	95	

CARFER HIGHS

Innings: 4.0 (March 23, 2011 vs. Florida Gulf Coast) Hits: 5 (March 30, 2013 vs. Virginia) Earned Runs: 4 (March 30, 2013 vs. Virginia)

47 • ENRIQUE SOSA

5-9 • 180 • Fr. • Panama City, Panama

- Enrolled as a freshman before the start of the spring semester
- Attended Academia Interamericana de Panama in his native Panama City

CAREER STATISTICS

YEAR	ERA	W-L	APP	IP	Н	R	ER	BB	SO	B/AVG
2013	6.43	0-0	5	7.0	8	5	5	6	3	.296

CAREER HIGHS

Innings: 2.2 (March 12, 2013 vs. Illinois State)

Hits: 3 (March 9, 2013 vs. Duke) Earned Runs: 2, twice

Strikeouts: 2 (March 12, 2013 vs. Illinois State)

52• ERIC WHALEY

RHP

RHP

6-3 • 190 • Sr. • Pompano Beach, Fla.

2012 All-ACC Championship Team

- 2012 Preseason All-America Third Team (Louisville Slugger) • Served as a starter in the weekend rotation for the second
- consecutive season in 2012
- · Led all starters with a 2.68 ERA, the third-lowest figure of any member of the pitching staff
- · Delivered 12 quality starts on the year in 14 chances

CAREER STATISTICS

YEAR	ERA	W-L	GS	IP	Н	R	ER	BB	SO	B/AVG
2013	6.20	1-1	2	24.2	31	18	17	7	23	.301
2012	2.68	4-4	14	90.2	95	37	27	20	63	.270
2011	2.70	7-5	16	93.1	81	36	28	22	82	.233
2010	4.28	5-1	4	48.1	46	27	23	17	51	.258

CAREER 3.33 17-11 36 257.0 253 118 95 66 219

43 • THOMAS WOODREY LHP

6-3 • 190 • Fr. • Lighthouse Point, Fla.

- Will factor into the team's rotation in 2013 after an impressive fall campaign
- Four-year letterman at nearby Cardinal Gibbons
- Earned First-Team All-Broward recognition as a senior in 2012
- Totaled 22 wins over his four seasons of high school

CAREER STATISTICS

YEAR	ERA	W-L	APP	IP	Н	R	ER	BB	SO	B/AVG
2013	2.76	4-0	13	32.2	26	12	10	13	20	.220

CAREER HIGHS

Innings: 8.0 (March 5, 2013 vs Maine) Hits: 7 (Feb. 20, 2013 vs. FAU) Earned Runs: 3 (Feb. 20, 2013 vs. FAU) Strikeouts: 5 (Feb. 20, 2013 vs. FAU)



HITTER PROFILES

17 • CHRISTOPHER BARR 1B/0F

- L/L 6-1 180 Fr. Royal Palm Beach, Fla.
- · Earned his first career start in the series finale against Duke (March 10) and has been a key factor ever since
- Hit .405 with 30 stolen bases his senior year of high school
- Well-known for his glove and defensive prowess, he earned First Team All-Area distinction from the Palm Beach Post in 2012

CAREER STATISTICS

YEAR	AVG	GP-GS	AB	Н	R	2B	3B	HR	RBI	
2013	.239	38-23	88	21	23	1	1	0	5	

INDIVIDUAL GAME HIGHS

At-bats: 5, three times Runs: 2. three times

Hits: 3 (March 13, 2013 vs. Illinois State) RBI: 2 (April 10, 2013 vs. Stetson)

8 • MICHAEL BROAD

0F

- R/R 5-10 196 Sr. Fort Lauderdale, Fla.
- · Moved from the infield to the outfield for his senior season, where he figures to start in left field
- Belted four homeruns in 2012, including two grand slams, while adding 30 RBI's, good for fourth-most on the team

CAREER STATISTICS

YEAR						2B	3B	HR	RBI	
2013	.250	31-28 54-48	96	24	12	4	0	1	15	
2012	.243	54-48	173	42	28	10	1	4	30	
2011	.248	39-32	125	31	20	8	2	3	21	
2010	.343	51-39	143	49	33	7	3	7	28	
CAREER	.272	175-147	537	146	93	29	6	15	94	

INDIVIDUAL GAME HIGHS

At-bats: 7 (April 3, 2011 vs. Boston College) Runs: 3, two times

Hits: 3. five times RBI: 5, two times

36 • DALE CAREY

0F

0F

- R/R 6-2 184 Jr. Marietta, Ga.
- Saw action in every game but one in 2012, recording 58 starts during his sophomore season
- Recorded 214 at-bats and 58 hits as a sophomore, good for second-most on the team in both categories

CAREER STATISTICS

YEAR	AVG	GP-GS	AB	Н	R	2B	3B	HR	RBI	
2013	.194	40-34	103	20	19	4	2	1	8	
2012	.271	58-58	214	58	42	11	2	2	20	
YEAR 2013 2012 2011	.271	58-44	155	42	30	8	0	1	24	
CAREER	.252	156-136	472	119	91	23	4	4	52	

INDIVIDUAL GAME HIGHS

At-bats: 6, twice luns: 3, four times Hits: 3, five times RBI: 3. twice

41 • RICKY EUSEBIO

- R/R 5-10 175 Fr. Homestead, Fla.
- · Recorded his first career hit in the series finale against Rutgers
- Earned Rawlings All-American Honorable Mention recognition as a senior in 2012
- . Hit .430 with 4 homeruns, 20 RBI, and 20 stolen bases his senior season

CAREER STATISTICS

YEAR		GP-GS	AB	Н	R	2B	3B	HR	RBI	
2013	.215	34-20	79	17	10	3	0	0	6	

INDIVIDUAL HIGHS

At-bats: 5, twice

Runs: 2 (March 5, 2013 vs. Maine)

Hits: 2. twice

RBI: 3 (March 22, 2013 vs. Virginia Tech)

27 • BRAD FIEGER

- R/R 6-1 193 Jr. Naples, Fla.
- Finished as the only player to start every game of the season in 2012, ranking first on the team with 59 starts
 - Hit .295 as a sonh., recording the second-highest average in 2012
- Led or tied for lead w/66 H, 224 ABs, 14 2B's and 92 total bases

CAREER STATISTICS

YEAR	AVG	GP-GS	AB	Н	R	2B	3B	HR	RBI	
2013	.282	38-37	124	35	11	9	0	0	21	
2012	.295	59-59	224	66	29	14	0	4	39	
2011	.280	61-60	225	63	28	14	0	2	29	
CADEED	206	150 150	572	16/	co	27	0	c	00	

INDIVIDUAL GAME HIGHS

At-bats: 7, twice

Runs: 3 (April 29, 2011 vs. Florida Gulf Coast)

Hits: 4. twice

RBI: 5 (March 13, 2013 vs. Illinois State)

0 • ROGER GONZALEZ

- S/R 5-9 195 Fr. Miami, Fla.
- Three year letterman at Florida Christian, where he helped lead the team to three district titles
- First Team All-Dade selection as a senior, batting .457 with 5 homers and 31 RBI
- Batted .456 with 5 homeruns and 35 RBI as a junior

CARFER STATISTICS

YEAR	AVG	GP-GS	AB	Н	R	2B	3B	HR	RBI	
2013	.412	17-0	17	7	2	2	0	0	2	

INDIVIDUAL GAME HIGHS

At-bats: 3 (March 12, 2013 vs. Illinois State) Runs: 1 (March 12, 2013 vs. Illinois State) Hits: 2 (March 12, 2013 vs. Illinois State)

RBI: 1, twice

7 • ALEXANDER HERNANDEZ 2B

- R/R 5-8 170 Jr. West Palm Beach, Fla.
- . One of two Hurricanes to play in all 44 games (Chantz Mack)
- Transferred to Miami after two seasons at Palm Beach State
- Will factor as a potential starter at both shortstop and second base, having impressed both defensively and offensively this fal
- Four year letterman at Palm Beach Central, where the team was district champions in three of his four years there

CARFER STATISTICS

OMILLE	UIAII	101100								
YEAR	AVG	GP-GS	AB	Н	R	2B	3B	HR	RBI	
2013	.286	44-44	154	44	32	11	0	1	23	

INDIVIDUAL GAME HIGHS

At-bats: 5, twice

Runs: 3 (March 13, 2013 vs. Illinois State)

RBI: 2, twice

24 • GRANT HEYMAN

- L/R 6-4 200 Fr. Pittsford, N.Y. · Recorded his first career hit and RBI in the team's 7-0 shutout over Rutgers in the series finale
- Selected in the 11th round of the 2012 Draft by Toronto
- · Four-year letterman in baseball, basketball and football
- · Rawlings National High School Gold Glove Award recipient

CAREER STATISTICS

YEAR	AVG	GP-GS	AB	Н	R	2B	3B	HR	RBI	
2013	.184	22-8	38	7	1	1	1	0	4	

INDIVIDUAL GAME HIGHS

At-bats: 4, three times Runs: 1 (Feb. 27, 2013 vs. Barry) Hits: 2 (March 9, 2013 vs. Duke)

40 • GARRETT KENNEDY

- L/R 6-1 200 So. Davie, Fla.
- Recorded a two-run walk-off single on Opening Day in the bottom of the ninth inning, his first career walk-off hit
- · Saw increased action late in 2012 due to a midseason hand injury suffered by fellow backstop Peter O'Brien

CAREER STATISTICS

3B

YEAR	AVG	GP-GS	AB	Н	R	2B	3B	HR	RBI
2013	.247	30-24	77	19	9	1	0	1	8
2012	.165	40-31	85	14	6	0	0	0	4
CARFER	204	70.55	162	33	15	1	n	1	12

INDIVIDUAL GAME HIGHS

At-bats: 5 (March 28, 2012 vs. St. Thomas) Runs: 2 (April 21, 2013 vs. Clemson)

Hits: 2, five times

51 • BRANDON LOPEZ

SS

C

- R/R 6-1 170 Fr. Miramar, Fla.
- Drafted in the 34th round by Toronto in the 2012 MLB Draft after a standout career at nearby American Heritage
- Has started 39 of 43 games this season at shortstop, missing just four due to an injury suffered in pregame practice at Virginia
- · Was rated the nation's 12th-best freshman by Baseball America

CARFER STATISTICS

•	•									
YEAR	AVG	GP-GS	AB	Н	R	2B	3B	HR	RBI	
2013	.242	41-40	120	29	13	1	0	0	7	

INDIVIDUAL GAME HIGHS

At-bats: 4, eight times Runs: 2 (March 10, 2013 vs. Duke) Hits: 3, twice

RBI: 3 (April 24, 2012 vs. FAU)

2 • CHANTZ MACK

0F

• L/L • 6-0 • 205 • Sr. • Homestead, Fla.

2012 All-ACC Championship Team

- Saw his role dramatically increase as a junior in 2012
- Finished the year 3rd with a .289 AVG and 2nd with .399 OBP
- · Named ACC All-Championship after hitting .400 with five RBI's

CAREER STATISTICS

YEAR	AVG	GP-GS	AB	Н	R	2B	3B	HR	RBI
2013	.298	44-44	151	45	28	10	1	0	24
2012	.289	55-45	166	48	24	5	2	1	33
2011	.232	58-36	138	32	21	6	0	3	16
2010	.192	19-3	26	5	5	1	0	0	0
CAREER	.270	173-125	481	130	78	22	3	4	73

INDIVIDUAL GAME HIGHS

At-bats: 5, 11 times Runs: 3, three times Hits: 3, three times RBI: 3. six times

OF

9 • TYLER PALMER

INF/OF

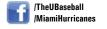
- R/R 5-11 189 Jr. Pembroke Pines, Fla.
- · Started at four different positions in his first season at Miami, including first base, third base, right field and designated hitter
- · Transferred to Miami after spending his freshmen season at the University of Florida

CAREER STATISTICS

YEAR	AVG	GP-GS	AB	Н	R	2B	3B	HR	RBI
2013	.257	30-18	74	19	12	2	0	0	5
2012	.250	46-44	152	38	30	8	0	4	20
CADEED	252	72 50	226	E7	42	10	n	4	25

INDIVIDUAL GAME HIGHS

At-bats: 6 (April 7, 2012 vs. North Carolina) Runs: 3 (Feb. 26, 2012 vs. Albany) Hits: 3 (April 7, 2012 vs. North Carolina) RBI: 3 (Feb. 26, 2012 vs. Albany)









HITTER PROFILES

10 • ALEX SAN JUAN

C

- R/R 5-11 200 Sr. Miami, Fla.
- Has served as one of the team's most important hitters in 2013
- Notched his first career RBI and multihit game vs. Rutgers (2/17)
- · Cranked his first career homerun, a two-run no doubter, in Miami's 3-2 win over in-state rival Florida March 1
- Transferred to Miami after two seasons at Miami-Dade College

CAREER STATISTICS

YEAR	AVG	GP-GS	AB	Н	R	2B	3B	HR	RBI
2013	.301	41-41	143	43	12	5	1	1	17
2012	.167	9-6	24	4	1	1	0	0	0
CAREER	.281	50-47	167	47	13	6	1	1	17

INDIVIDUAL GAME HIGHS

At-bats: 5 (Feb. 20, 2013 vs. FAU)

Runs: 2 twice

Hits: 4 (April 17, 2013 vs. Bethune-Cookman)

19 • DAVID THOMPSON

1B

- R/R 6-2• 207 Fr. Miami, Fla.
- · Has made the switch to third base, where he played in high school • Entering Friday, leads the team in HR's (three) and RBI's (28)
- Four year letterman in baseball and football at nearby Westminster
- Christian also a quarterback on the Hurricanes' football team

DAILL		131103							
	AVG	GP-GS	AB	Н	R	2B	3B	HR	RBI
2013	261	3/1.33	110	31	Ω	a	n	3	28

INDIVIDUAL GAME HIGHS

ADEED STATISTICS

At-bats: 5 (March 1, 2013 vs. Florida)

Runs: 1, eight times RBI: 3, three times

14 • ESTEBAN TRESGALLO INF

- R/R 6-1• 200 So. Guavnabo, Puerto Rico · Opened his career with a 15-game hitting streak, a season-best stretch lasting from Feb. 17 - March 13, 2012
- Hit a walkoff homerun in the bottom of the 14th inning against North Carolina, a solo shot that cleared the leftfield fence
- . Drafted by the Seattle Mariners in the 50th round of the 2011 MI B Draft

CAREER STATISTICS

YEAR	AVG	GP-GS	AB	Н	R	2B	3B	HR	RBI
2013	.000	6-0	6	0	1	0	0	0	1
YEAR 2013 2012	.243	49-42	140	34	22	8	1	3	8
CAREER	.234	54-42	145	34	23	8	1	3	9

INDIVIDUAL GAME HIGHS

RBI: 2. three times

At-bats: 5. three times Runs: 4 (Feb. 24, 2012 vs. Albany) Hits: 2, seven times



ALEX RODRIGUEZ PARK at MARK LIGHT FIELD

Renovations to Alex Rodriguez Park were thanks in large part to a \$3.9 million contribution by the New York Yankees' third baseman.The official announcement of his gift was made on Oct.

Alex Rodriguez Park took form in a three-phase process:

- Phase I called for seating modifications, new dugouts, new stadium lighting and utility infrastructure and new rest rooms.
- Phase II entailed renovating below the grand stand area in addition to adding new concession areas.
- The final phase included adding a new clubhouse, weight room, training room, meeting room, video room and academic area. In addition, a new press box – along with four VIP suites – have been built atop the grandstand. This past offseason, addition seating was added down both lines while a new scoreboard was constructed in left field.

MAJOR DONOR LIST

Alex Rodriguez

Paul & Swanee DiMare and Family

Huizenga Family Foundation

Nelson and Tillie Lancione

Judi and Robert Newman

Thomas Adams

James Klotz

Frank Russo

ois Kerr

Henry Burnett

Mr. & Mrs. Gino DiMare


The Herald Family

Jeronimo Esteve

ROOM NAMING RIGHTS

The Huizenga Family Ticket Tower and Box Office Tillie and Nelson Lancione Press Box Judi and Robert Newman Computer/Academic Room Tommy Adams Baseball Coaches Locker Room FMS Bonds, Inc. UM Players Locker Room

Frank M. Russo Weight Room Lois Kerr Home Team Dugout













2013 University of Miami Baseball Game Results for Miami Hurricanes (as of Apr 26, 2013) (All games)



Date	Opponent		Score	Inns	Overall	ACC	Pitcher of record	Attend	Time
Feb 16, 2013	RUTGERS UNIVERSITY-1	W	5-4	9	1-0-0	0-0-0	A Salcines (W 1-0)	2787	2:52
Feb 16, 2013	RUTGERS UNIVERSITY-2	W	4-1	7	2-0-0	0-0-0	J Salas (W 1-0)	2981	2:07
Feb 17, 2013	RUTGERS UNIVERSITY	W	7-0	9	3-0-0	0-0-0	A Suarez (W 1-0)	2795	2:28
Feb 20, 2013	at Florida Atlantic	W	5-4	(11)	4-0-0	0-0-0	Nedeljkovic (W 1-0)	1074	3:53
Feb 22, 2013	MILWAUKEE PANTHERS	W	6-1	9	5-0-0	0-0-0	C Diaz (W 1-0)	2777	2:26
Feb 23, 2013	MILWAUKEE PANTHERS	W	6-1	9	6-0-0	0-0-0	J Salas (W 2-0)	2980	2:51
Feb 24, 2013	MILWAUKEE PANTHERS	W	7-6	9	7-0-0	0-0-0	Gradinette (W 1-0)	2507	2:49
Feb 26, 2013	ST. THOMAS BOBCATS	W	5-4	9	8-0-0	0-0-0	A Salcines (W 2-0)	2391	9:18
Feb 27, 2013	BARRY UNIVERSITY	W	5-1	9	9-0-0	0-0-0	T Woodrey (W 1-0)	2422	2:35
Mar 01, 2013	at Florida Gators	W	3-2	9	10-0-0	0-0-0	Nedeljkovic (W 2-0)	3412	3:08
Mar 02, 2013	at Florida Gators	L	4-6	9	10-1-0	0-0-0	A Salcines (L 2-1)	3899	3:16
Mar 03, 2013	at Florida Gators	L	3-6	9	10-2-0	0-0-0	A Suarez (L 1-1)	3786	3:01
Mar 05, 2013	MAINE BLACK BEARS	W	6-2	9	11-2-0	0-0-0	T Woodrey (W 2-0)	2294	2:45
Mar 06, 2013	UCF KNIGHTS	W	5-0	9	12-2-0	0-0-0	Radziewski (W 1-0)	2232	2:39
* Mar 08, 2013	DUKE BLUE DEVILS	L	2-4	9	12-3-0	0-1-0	C Diaz (L 1-1)	3026	3:05
* Mar 09, 2013	DUKE BLUE DEVILS	L	2-9	9	12-4-0	0-2-0	J Salas (L 2-1)	3030	3:23
* Mar 10, 2013	DUKE BLUE DEVILS	W	5-3	9	13-4-0	1-2-0	A Suarez (W 2-1)	3019	2:55
Mar 12, 2013	ILLINOIS STATE	L	6-17	9	13-5-0	1-2-0	E Whaley (L 0-1)	2242	3:48
Mar 13, 2013	ILLINOIS STATE	W	9-2	9	14-5-0	1-2-0	Radziewski (W 2-0)	2326	2:57
* Mar 15, 2013	at #1 North Carolina	W	4-1	9	15-5-0	2-2-0	C Diaz (W 2-1)	1435	2:46
* Mar 16, 2013	at #1 North Carolina	L	2-14	9	15-6-0	2-3-0	J Salas (L 2-2)	2405	3:17
* Mar 17, 2013	at #1 North Carolina	L	1-4	9	15-7-0	2-4-0	A Salcines (L 2-2)	1225	2:37
Mar 19, 2013	COLUMBIA LIONS	W	9-6	9	16-7-0	2-4-0	E Whaley (W 1-1)	2350	2:52
Mar 20, 2013	COLUMBIA LIONS	W	6-4	9	17-7-0	2-4-0	T Woodrey (W 3-0)	2300	3:05
* Mar 22, 2013	#24 VIRGINIA TECH HOKIES	W	11-9	9	18-7-0	3-4-0	C Diaz (W 3-1)	2428	2:59
* Mar 23, 2013	#24 VIRGINIA TECH HOKIES	W	2-0	9	19-7-0	4-4-0	Radziewski (W 3-0)	3315	2:24
* Mar 24, 2013	#24 VIRGINIA TECH HOKIES	L	5-8	(10)	19-8-0	4-5-0	A Salcines (L 2-3)	2576	3:26
Mar 27, 2013	FLORIDA ATLANTIC	L	1-6	9	19-9-0	4-5-0	J Salas (L 2-3)	2603	2:50
* Mar 29, 2013	at #5 Virginia Cavaliers	L	4-15	9	19-10-0	4-6-0	C Diaz (L 3-2)	3299	3:44
* Mar 30, 2013	at #5 Virginia Cavaliers	L	1-8	9	19-11-0	4-7-0	Radziewski (L 3-1)	4258	2:52
* Mar 31, 2013	at #5 Virginia Cavaliers	W	4-3	9	20-11-0	5-7-0	T Woodrey (W 4-0)	2760	3:17
Apr 03, 2013	BETHUNE-COOKMAN	L	3-5	9	20-12-0	5-7-0	J Salas (L 2-4)	2419	2:30
* Apr 05, 2013	#5 FLORIDA STATE	L	2-4	9	20-13-0	5-8-0	Nedeljkovic (L 2-1)	2739	3:08
* Apr 06, 2013	#5 FLORIDA STATE	W	6-0	9	21-13-0	6-8-0	Radziewski (W 4-1)	3642	2:55
* Apr 07, 2013	#5 FLORIDA STATE	L	1-5	9	21-14-0	6-9-0	A Suarez (L 2-2)	2567	2:32
Apr 10, 2013	STETSON HATTERS	W	8-2	9	22-14-0	6-9-0	J Salas (W 3-4)	2367	2:45
* Apr 12, 2013	at Maryland Terrapins	W	1-0	(13)	23-14-0	7-9-0	A Salcines (W 3-3)	2015	3:47
* Apr 13, 2013	at Maryland Terrapins	W	5-3	9	24-14-0	8-9-0	Radziewski (W 5-1)	705	3:16
* Apr 14, 2013	at Maryland Terrapins	L	2-7	9	24-15-0	8-10-0	A Suarez (L 2-3)	459	2:45
Apr 17, 2013	BETHUNE-COOKMAN	W	6-1	9	25-15-0	8-10-0	J Salas (W 4-4)	2266	2:47
* Apr 19, 2013	#12 CLEMSON TIGERS	L	0-1	9	25-16-0	8-11-0	C Diaz (L 3-3)	2871	2:21
* Apr 20, 2013	#12 CLEMSON TIGERS	W	2-1	9	26-16-0	9-11-0	Radziewski (W 6-1)	2588	2:38
* Apr 21, 2013	#12 CLEMSON TIGERS	W	7-0	9	27-16-0	10-11-0	A Suarez (W 3-3)	2793	2:22
Apr 24, 2013	FLORIDA ATLANTIC	W	6-4	9	28-16-0	10-11-0	J Salas (W 5-4)	2380	2:45

^{* =} Conference game

⁽⁾ extra inning game



2013 University of Miami Baseball Overall Statistics for Miami Hurricanes (as of Apr 24, 2013) (All games Sorted by Batting avg)



Record: 28-16 Home: 22-9 Away: 6-7 ACC: 10-11

Player	avg	gp-gs	ab	r	h	2b	3b	hr	rbi	tb	slg%	bb	hp	so :	gdp	ob%	sf	sh	sb-att	ро	а	е	fld%
10 Alex San Juan	.301	41-41	143	12	43	5	1	1	17	53	.371	14	2	28	3	.369	1	2	3-4	130	15	2	.986
2 Chantz Mack	.298	44-44	151	28	45	10	1	0	24	57	.377	21	9	26	0	.410	2	3	6-7	83	0	2	.976
7 Alex Hernandez	.286	44-44	154	32	44	11	0	1	23	58	.377	23	6	24	1	.397	1	5	3-10	75	134	6	.972
27 Brad Fieger	.282	38-37	124	11	35	9	0	0	21	44	.355	8	2	21	2	.328	3	1	2-4	49	53	6	.944
19 David Thompson	.261	34-33	119	8	31	9	0	3	28	49	.412	13	3	22	4	.346	1	2	1-2	160	30	6	.969
51 Brandon Lopez	.242	41-40	120	13	29	1	0	0	7	30	.250	14	1	27	4	.326	0	6	3-5	54	111	8	.954
0 Roger Gonzalez	.412	17-0	17	2	7	2	0	0	2	9	.529	2	0	4	0	.450	1	0	0-0	4	0	0	1.000
9 Tyler Palmer	.257	30-18	74	12	19	2	0	0	5	21	.284	5	2	14	2	.317	1	8	6-8	37	12	3	.942
8 Michael Broad	.250	31-28	96	12	24	4	0	1	15	31	.323	10	5	18	1	.351	0	1	2-4	19	0	0	1.000
40 Garrett Kennedy	.247	30-24	77	9	19	1	0	1	8	23	.299	18	2	15	0	.402	0	0	0-1	176	23	0	1.000
17 Chris Barr	.239	39-23	88	23	21	1	1	0	5	24	.273	20	2	17	1	.391	0	2	6-9	223	20	3	.988
41 Ricky Eusebio	.215	35-20	79	10	17	3	0	0	6	20	.253	11	1	19	2	.312	2	8	6-7	45	2	3	.940
36 Dale Carey	.194	40-34	103	19	20	4	2	1	8	31	.301	14	3	21	1	.306	1	7	10-12	86	3	2	.978
24 Grant Heyman	.184	22-8	38	1	7	1	1	0	4	10	.263	4	4	11	1	.326	0	0	2-2	9	0	0	1.000
46 John Lawroski	.000	11-2	9	1	0	0	0	0	0	0	.000	0	0	6	0	.000	0	1	0-0	6	9	0	1.000
14 Esteban Tresgallo	.000	8-0	6	1	0	0	0	0	2	0	.000	1	2	3	0	.300	1	1	0-0	0	3	1_	.750
Totals	.258	44	1398	194	361	63	6	8	175	460	.329	178	44	276	22	.357	14	47	50-75	1182	498	52	.970
Opponents	.255	44	1488	184	380	67	9	13	164	504	.339	121	31	314	31	.321	16	18	22-46	1136	481	55	.967

LOB - Team (352), Opp (308). DPs turned - Team (37), Opp (33). CI - Team (0), Opp (3). IBB - Team (3), D Thompson 1, B Fieger 1, A San Juan 1, Opp (4). Picked off - B Lopez 2, T Palmer 1, A Hernandez 1, C Barr 1, J Lawroski 1, C Mack 1, D Carey 1, A San Juan 1.

(All games Sorted by Earned run avg)

Player	era	w-I	app gs	сg	sho	sv	ip	h	r	er	bb	so	2b	3b	hr I	b/avg	wp	hp	bk s	sfa s	sha_
77 Bryan Radziewski	1.13	6-1	9 8	1	1/2	0	47.2	24	10	6	14	65	4	0	0	.148	2	6	0	1	0
18 Chris Diaz	1.70	3-3	10 10	0	0/1	0	68.2	70	18	13	12	44	8	1	0	.268	3	2	0	0	2
43 Thomas Woodrey	2.76	4-0	13 3	0	0/0	1	32.2	26	12	10	13	20	5	1	1	.220	4	1	0	0	3
30 Andrew Suarez	3.23	3-3	10 10	1	1/1	0	55.2	62	27	20	12	38	12	3	2	.287	3	3	0	6	3
22 Javi Salas	3.31	5-4	11 11	1	0/0	o	65.1	64	32	24	16	37	12	1	2	.259	0	6	0	4	3
28 Jace Herrera	0.00	0-0	3 0	0	0/0	0	3.2	5	0	0	2	1	3	0	0	.333	0	0	0	0	0
32 Adam Sargent	0.00	0-0	1 0	0	0/0	0	0.1	0	0	0	1	0	0	0	0		2	0	0	0	1
37 Eric Nedeljkovic	0.83	2-1	20 0	0	0/2	10	21.2	14	2	2	2	25	3	0	0	.179	0	1	0	0	0
55 Frank Grandinette	6.00	1-0	14 0	0	0/1	0	15.0	18	11	10	7	9	2	0	0	.321	0	1	0	1	2
52 Eric Whaley	6.20	1-1	13 2	0	0/3	0	24.2	31	18	17	7	23	6	2	3	.301	1	2	0	0	2
45 Vince Kossak	6.28	0-0	8 0	0	0/1	0	14.1	18	10	10	7	13	2	1	1	.310	1	1	0	2	0
47 Enrique Sosa	6.43	0-0	5 0	0	0/0	0	7.0	8	5	5	6	3	0	0	0	.296	3	0	0	0	0
16 Aj Salcines	6.85	3-3	21 0	0	0/2	2	22.1	27	20	17	9	24	7	0	2	.297	0	4	0	1	0
4 Alexander Fernandez	9.00	0-0	8 0	0	0/1	0	10.0	8	10	10	6	8	1	0	1	.222	1	3	0	0	2
31 Sam Abrams	10.80	0-0	3 0	0	0/0	0	1.2	1	2	2	2	2	0	0	0	.200	1	1	0	1	0
34 Ryan Otero	13.50	0-0	4 0	0	0/0	0	3.1	4	7	5	5	2	2	0	1	.267	1	0	0	0	0
Totals	3.45	28-16	44 44	3	6/4	13	394.0	380	184	151	121	314	67	9	13	.255	22	31	0	16	18
Opponents	3.96	16-28	44 44	0	1/1	4	379.1	361	194	167	178	276	63	6	8	.258	37	44	4	14	47

PB - Team (8), G Kennedy 5, A San Juan 3, Opp (6). Pickoffs - Team (14), C Diaz 4, Radziewski 3, T Woodrey 2, A Fernandez 1, Nedeljkovic 1, J Salas 1, A Salcines 1, G Kennedy 1, Opp (9). SBA/ATT - G Kennedy (12-20), A San Juan (8-16), J Salas (7-10), A Suarez (3-8), C Diaz (0-7), Radziewski (1-4), A Fernandez (3-3), E Whaley (1-3), A Salcines (2-3), T Woodrey (1-3), V Kossak (2-2), Gradinette (0-1), Nedeljkovic (1-1).



2013 University of Miami Baseball Conference statistics for Miami Hurricanes (as of Apr 21, 2013) (ACC games only Sorted by Batting avg)



Record: 10-11 Home: 6-6 Away: 4-5 ACC: 10-11

Player	avg	gp-gs	ab	r	h	2b	3b	hr	rbi	tb	slg%	bb	hp	so	gdp	ob%	sf	sh	sb-att	ро	а	е	fld%
7 Alex Hernandez	.267	21-21	75	10	20	4	0	1	11	27	.360	6	1	18	0	.325	1	4	2-2	41	65	4	.964
10 Alex San Juan	.254	20-20	67	3	17	0	0	0	3	17	.254	8	1	16	1	.342	0	0	2-2	58	6	2	.970
2 Chantz Mack	.232	21-21	69	8	16	4	1	0	12	22	.319	12	3	13	0	.365	1	3	4-5	44	0	2	.957
17 Chris Barr	.231	20-17	65	11	15	0	1	0	3	17	.262	10	1	12	0	.342	0	1	3-6	148	14	2	.988
51 Brandon Lopez	.167	19-19	54	5	9	0	0	0	1	9	.167	6	0	12	2	.250	0	5	2-3	22	45	3	.957
			•																				
0 Roger Gonzalez	.300	11-0	10	1	3	1	0	0	2	4	.400	1	0	3	0	.333	1	0	0-0	0	0	0	.000
9 Tyler Palmer	.267	13-7	30	3	8	0	0	0	3	8	.267	2	1	5	1	.333	0	2	3-3	10	4	2	.875
24 Grant Heyman	.263	9-4	19	0	5	1	1	0	2	8	.421	0	2	5	0	.333	0	0	2-2	3	0	0	1.000
19 David Thompson	.245	14-13	49	2	12	2	0	1	8	17	.347	3	2	10	2	.315	0	1	1-1	28	14	5	.894
40 Garrett Kennedy	.209	15-13	43	5	9	1	0	0	2	10	.233	8	0	9	0	.333	0	0	0-1	109	15	0	1.000
27 Brad Fieger	.184	16-15	49	3	9	2	0	0	4	11	.224	2	0	8	1	.212	1	0	1-1	17	17	4	.895
36 Dale Carey	.182	19-14	44	7	8	1	0	0	3	9	.205	6	1	8	1	.294	0	3	6-8	38	1	0	1.000
8 Michael Broad	.179	13-12	39	5	7	0	0	0	4	7	.179	4	3	9	0	.304	0	0	0-0	12	0	0	1.000
41 Ricky Eusebio	.175	17-11	40	5	7	2	0	0	4	9	.225	5	1	12	2	.277	1	4	3-3	18	0	0	1.000
46 John Lawroski	.000	7-2	5	0	0	0	0	0	0	0	.000	0	0	3	0	.000	0	1	0-0	3	4	0	1.000
14 Esteban Tresgallo	.000	3-0	3	1	0	0	0	0	1	0	.000	1	0	3	0	.200	1	1	0-0	0	2	1	.667
Totals	.219	21	661	69	145	18	3	2	63	175	.265	74	16	146	10	.310	6	25	29-37	567	221	25	.969
Opponents	.263	21	729	99	192	41	4	7	91	262	.359	66	17	167	9	.336	6	9	12-26	564	229	23	.972

LOB - Team (152), Opp (161). DPs turned - Team (11), Opp (15). CI - Team (0), Opp (3). IBB - Team (2), D Thompson 1, A San Juan 1, Opp (4). Picked off - J Lawroski 1, B Lopez 1, A San Juan 1, C Barr 1, C Mack 1.

(ACC games only Sorted by Earned run avg)

Player	era	w-I	app g	s	cg	sho	sv	ip	h	r	er	bb	so	2b	3b	hr	b/avg	wp	hp	bk s	sfa s	sha_
77 Bryan Radziewski	1.29	4-1	5	5	1	1/1	0	35.0	19	7	5	12	45	4	0	0	.158	2	6	0	1	0
18 Chris Diaz	2.17	2-3	7	7	0	0/1	0	49.2	51	16	12	7	36	7	1	0	.267	3	2	0	0	2
30 Andrew Suarez	2.93	2-2	7	7	1	1/0	0	43.0	47	19	14	8	29	8	2	2	.280	3	2	0	3	2
28 Jace Herrera	0.00	0-0	2	0	0	0/0	0	2.2	4	0	0	2	0	2	0	0	.364	0	0	0	0	0
37 Eric Nedeljkovic	1.80	0-1	10	0	0	0/1	7	10.0	6	2	2	1	13	2	0	0	.162	0	1	0	0	0
52 Eric Whaley	3.38	0-0	5	0	0	0/2	0	8.0	5	3	3	4	6	1	0	0	.167	0	2	0	0	0
43 Thomas Woodrey	4.82	1-0	5	0	0	0/0	0	9.1	11	7	5	6	6	5	0	0	.314	2	0	0	0	2
45 Vince Kossak	4.91	0-0	2	0	0	0/0	0	3.2	4	2	2	4	5	1	0	1	.267	0	1	0	0	0
34 Ryan Otero	6.00	0-0	3	0	0	0/0	0	3.0	3	4	2	3	2	1	0	1	.231	1	0	0	0	0
16 Aj Salcines	7.71	1-2	10	0	0	0/1	0	11.2	16	11	10	3	13	4	0	2	.320	0	0	0	0	0
47 Enrique Sosa	16.20	0-0	2	0	0	0/0	0	1.2	4	3	3	3	1	0	0	0	.500	1	0	0	0	0
22 Javi Salas	18.00	0-2	2	2	0	0/0	0	6.0	16	12	12	4	6	5	1	1	.500	0	0	0	1	0
55 Frank Grandinette	19.29	0-0	3	0	0	0/0	0	2.1	4	5	5	5	3	0	0	0	.444	0	0	0	0	2
4 Alexander Fernandez	23.14	0-0	4	0	0	0/0	0	2.1	2	6	6	3	2	1	0	0	.222	1	2	0	0	1
31 Sam Abrams	27.00	0-0	1 (0	0	0/0	0	0.2	0	2	2	1	0	0	0	0	.000	1	1	0	1_	0
Totals	3.95	10-11	21 2	1	2	4/2	7	189.0	192	99	83	66	167	41	4	7	.263	14	17	0	6	9
Opponents	2.78	11-10	21 2	1	0	1/1	3	188.0	145	69	58	74	146	18	3	2	.219	8	16	1	6	25

PB - Team (5), G Kennedy 3, A San Juan 2, Opp (2). Pickoffs - Team (7), C Diaz 2, Radziewski 2, A Salcines 1, G Kennedy 1, T Woodrey 1, Opp (5). SBA/ATT - G Kennedy (7-14), A San Juan (4-9), A Suarez (3-7), C Diaz (0-5), Radziewski (1-3), J Salas (1-2), A Fernandez (2-2), T Woodrey (1-2), V Kossak (2-2), E Whaley (0-1), Nedeljkovic (1-1).



2013 University of Miami Baseball Miscellaneous Stats for Miami Hurricanes (as of Apr 26, 2013) (All games)



Multiple Hit Games	2	3	4	5+	Total
2 Chantz Mack	14	1	-	-	15
7 Alex Hernandez	9	2	-	-	11
19 David Thompson	11	-	-	-	11
10 Alex San Juan	8	-	1	-	9
27 Brad Fieger	6	2	-	-	8
51 Brandon Lopez	5	2	-	-	7
17 Chris Barr	4	1	-	-	5
8 Michael Broad	3	1	-	-	4
36 Dale Carey	2	-	-	-	2
41 Ricky Eusebio	2	-	-	-	2
40 Garrett Kennedy	2	-	-	-	2
9 Tyler Palmer	2	-	-	-	2
0 Roger Gonzalez	1	-	-	-	1
24 Grant Heyman	1	-	-	-	1
TEAM	70	9	1	0	80

Multiple RBI Games	2	3	4	5+	Total
19 David Thompson	6	3	-	-	9
2 Chantz Mack	4	2	-	-	6
8 Michael Broad	5	-	-	-	5
27 Brad Fieger	3	-	-	1	4
10 Alex San Juan	3	-	-	-	3
51 Brandon Lopez	1	1	-	-	2
36 Dale Carey	1	1	-	-	2
7 Alex Hernandez	2	-	-	-	2
41 Ricky Eusebio	-	1	-	-	1
17 Chris Barr	1	-	-	-	1
TEAM	26	8	0	1	35

Hitting Streaks	Longest	Current
27 Brad Fieger	14	1
10 Alex San Juan	9	2
7 Alex Hernandez	9	3
8 Michael Broad	7	-
51 Brandon Lopez	7	2
9 Tyler Palmer	5	5
41 Ricky Eusebio	5	-
2 Chantz Mack	5	3
40 Garrett Kennedy	4	-
17 Chris Barr	4	1
19 David Thompson	4	-
36 Dale Carey	3	3
24 Grant Heyman	2	-
0 Roger Gonzalez	2	-

Reached Base Streaks	Longest	Current
27 Brad Fieger	15	4
10 Alex San Juan	14	2
17 Chris Barr	13	2
2 Chantz Mack	13	3
7 Alex Hernandez	13	3
40 Garrett Kennedy	11	5
19 David Thompson	10	10
36 Dale Carey	10	3
51 Brandon Lopez	10	2
9 Tyler Palmer	10	10
41 Ricky Eusebio	10	-
8 Michael Broad	8	1
24 Grant Heyman	3	-
0 Roger Gonzalez	2	-



2013 University of Miami Baseball Individual Season/Career Summary for Miami Hurricanes (as of Apr 26, 2013) (All games Sorted by Batting avg)



Record: 28-16 Home: 22-9 Away: 6-7 ACC: 10-11

						SEASO	SON												CARE	E						
Player	Avg	G-GS		~	I	78		쏲		BBH		S S	Sb-Att		6-65	AB	~		2B 3B		H. R	图图				Sb-Att
10 Alex San Juan	.301	41-41		12	43	2	-	_		14		28 3	3-4		50-47	167	13		9						ı	9-
2 Chantz Mack	.298	44-44		28	45	10		0		21		26 6	2-7	`	176-128	481	78		22							1-27
7 Alex Hernandez	.286	44-44		32	44	7	0	<u></u>		23		24 3	-10		44-44	154	32		=							-10
27 Brad Fieger	.282	38-37	124	7	32	6	0	0	21	∞	7	21 2	5-4	.286	158-156	573	89	164	37		9	86	43 4		81 6	6-9
19 David Thompson	.261	34-33		∞	31	6	0	c,		13		22	-5		34-33	119	∞		6							-5
51 Brandon Lopez	.242	41-40		13	29	<u> </u>	0	0		14		27 3	3-5		41-40	120	13		_							-5
0 Roger Gonzalez	.412	17-0		7	7	7	0	0					<u> </u>	.412	17-0	17		7	7	0						0-0
9 Tyler Palmer	.257	30-18		12	19	7	0	0					φ <u>.</u>	.252	76-62	226		27	10							-21
8 Michael Broad	.250	31-28	%	12	24	4	0	—					2-4	.272	175-147	537	93	146	59	. 9	15	94	66 1	19 125		-31
40 Garrett Kennedy	.247	30-24		6	19		0	—					-1	.204	70-55	162		33	-							-2
17 Chris Barr	.239	39-23		23	21	<u> </u>	<u> </u>	0					6-9	.239	39-23	88		21	-							6-1
41 Ricky Eusebio	.215	35-20		10	17	3	0	0					2-7	.215	35-20	79		17	m							7-1
36 Dale Carey	.194	40-34		19	70	4	7)-12	.254	156-136	472		120	23					·		-33
24 Grant Heyman	.184	22-8		-	7		<u></u>	0					2-2	.184	22-8	38		7	-	.						2
46 John Lawroski	000:	11-2		_	0	0	0	0					<u> </u>	000	11-2	6		0	0	0						으
14 Esteban Tresgallo	000	8-0		_	0	0	0	0					0-0	.233	57-42	146		34	∞	—						-4
Totals	.258	44-44	1398	194	361	63	9	∞	175	178 ,	44 2	276 50	50-75													
Opponents	.255	44-44	,	184	380	<i>L</i> 9	6	13					2-46													
								5		Ç	4	7	(Sing of the property of the p	(

	_						İ	;	(All ga	nes Sc	rted by	/ Earne	ed run	avg)					Ì	į						
							SEASO	Š											ਹ	KEEF	~					
Player	ERA	- -	App	SS	App GS CG	Sho	S	₽		~	ER	BB	20	ERA	∀ -K	App	SS	ა. ც	Sho	S	₾	I	~			SO
77 Bryan Radziewski	1.13	6-1	6	∞	<u></u>	—	0	47.2		10	9	14	99	2.67	17-3	30	59	<u> </u>	ı	0	165.1	135	89			178
18 Chris Diaz	1.70	3-3	10	10	0	0	0	68.2		18	13	12	44	2.50	2-4	33	12	0	0		101.0	105	35			64
43 Thomas Woodrey	2.76	4-0	13	c	0	0	_	32.2		12	10	13	20	2.76	4-0	13	c	0	0	-	32.2	56	12			20
30 Andrew Suarez	3.23	3-3	10	10	<u></u>	_	0	55.2	62	27	70	12	38	3.88	3-3	13	7	<u> </u>	_	0	58.0	89	32	25	13	39
22 Javi Salas	3.31	2-4	=======================================	7	<u></u>	0	0	65.1		32	24	16	37	3.74	11-9	21	16	-	0		142.0	143	80			86
28 Jace Herrera	0.00	0-0	3	0	0	0	0	3.2		0	0			0.00	0-0	3	0	0	0		3.2			0		_
32 Adam Sargent	0.00	0-0	_	0	0	0	0	0.1		0	0			3.65	2-4	22	0	0	0		56.2			23		49
37 Eric Nedeljkovic	0.83	2-1	20	0	0	0	10	21.2		7	7			1.34	2-5	46	0	0	0		47.0			7		43
55 Frank Grandinette	9.00	1-0	14	0	0	0	0	15.0		7	10			9.00	1-0	14	0	0	0		15.0			10		6
52 Eric Whaley	6.20	<u>-</u>	13	7	0	0	0	24.2		18	11			3.33	17-11	73	36	0	0		257.0			95		219
45 Vince Kossak	6.28	0-0	∞	0	0	0	0	14.1		10	10			6.23	0-0	16	0	0	0		26.0			18		20
47 Enrique Sosa	6.43	0-0	2	0	0	0	0	7.0		2	2			6.43	0-0	2	0	0	0		7.0			2		m
16 Aj Salcines	6.85	3-3	21	0	0	0	7	22.1		70	17			3.39	6-3	09	0	0	0		61.0			23		89
4 Alexander Fernandez	9.00	0-0	∞	0	0	0	0	10.0		10	10			6.61	5-0	17	0	0	0		16.1			12		12
31 Sam Abrams	10.80	0-0	3	0	0	0	0	1.2	_	7	7	7	7	4.76	0-0	10	0	0	0	0	1.1	10	7	9	9	7
34 Ryan Otero	13.50	0-0	4	0	0	0	0	3.1		7	2			13.50	0-0	4	0	0	0		3.1			2		7
Totals	3.45		44	44	3	9	13	394.0	380	184	151															
Opponents	3.96	16-28	44	44	0	_	4	379.1		194	167															