# 2015-16 Virginia Tech Basketball

Virginia Tech - (17-13, 9-8 ACC) vs. # **7/7 Miami** - (24-5, 13-4 ACC)

# **7/7 Miami** - (24-5, 13-4 ACC March 5, 2016 - 4 p.m. Cassell Coliseum (9,567) Blacksburg, Va.



## **Top Topics**

- Tonight is the regular season finale for the Hokies
- The Hurricanes lead the all-time series, 18-12, and won the first meeting this season between the two schools
- The Hokies defeated Pittsburgh, 65-61, in Cassell Coliseum on Wednesday
- Zach LeDay had a double-double with 20 points and 10 rebounds in the win over Pittsburgh
- The Hokies have won four consecutive games
- Howard Pardue has been named Virginia Tech's ACC Legend for 2016



### Radio

Virginia Tech IMG Sports Network Jon Laaser & Mike Burnop

> Also available on: Satellite: Sirius: 136 XM: 194 Digital: Hokies Xtra & TuneIn (free on downloaded apps)

### Television/Internet

The ACC Network
Tim Brant & Dave Odom



**IMG** 

Follow us on Twitter

@VT\_MBall



Twitter: @hokiesports & @VT\_MBBall Instagram: vthokiembb Snapchat: VTMBBall #Hokies #UMvsVT



## **Media Notes**

### **About Today's Game**

The Hokies enter today's game 17-13 overall and 9-8 in ACC action ... Miami is 24-5 on the season and 13-4 in league play ... Miami defeated the Hokies, 65-49, in Coral Gables on Feb. 15 ... Miami is ranked seventh in both polls this week.

### Last Time Out: VT 65, Pitt 61

The Hokies pushed their ACC winning streak to four games with a 65-61 win over Pittsburgh on Wednesday night in Cassell Coliseum ... The Hokies kept the game close in the first half and used hot shooting and ball-possession to take the lead and hold on for the win ... Zach LeDay recorded his ninth double-double with 20 points and 10 rebounds and Seth Allen and Justin Robinson added 10 points each in the win.

## SENIOR DAY

Today is Senior Day in Cassell Coliseum ... The Hokies will recognize two young men who have played vital roles in this program ... Senior post player **Shane Henry** and senior student manager Paul

Large will be honored in a pre-game ceremony

... The Virginia Tech basketball team and athletics department would like to thank both of these fine young men and wish them great successes in the future endeavors.



Shane Henry

## Schedule

Date	Opponent Emerald Coast Classic (Blac	Time	TV
11/14	ALABAMA STATE# (ESPN3)	L	82-85
11/18	JACKSONVILLE STATE# (ESPN3)	W	71-62
,	371010011112223771277 (231113)	••	7.02
11/21	VMI (ESPN3)	W	76-52
11/24	NORTH CAROLINA A&T (ESPN3)	W	90-60
	Emerald Coast Classic (De		
11/27	vs. #4 Iowa State# (CBSSN)	L	77-99
11/28	vs. UAB#	W	82-77 OT
	Dia Tan (ACC Challen no (Dia	Jaalaanaa V	- \
13/1	Big Ten/ACC Challenge (Blac	3.	-
12/ 1	NORTHWESTERN (ESPNU)	L	79-81 OT
12/ 5	ARKANSAS-PINE BLUFF (ESPN3)	W	80-45
12/ 9	at Radford	W	74-65
12/13	LAMAR (ESPN3)	W	88-53
12/19	GRAMBLING STATE (ESPN3)	W	87-52
12/22	vs. St. Joe's (ESPN3)	L	62-79
12/30	#19 WEST VIRGINIA (ESPNU)	Ĺ	63-88
1/ 2	NC STATE* (RSN)	W	73-68 OT
1/ 4	#4 VIRGINIA* (ESPN2)	W	70-68
1/ 9	at #14 Duke* (ACCN)	L	58-82
1/13	WAKE FOREST* (RSN)	W	93-91
1/16	at Georgia Tech* (RSN)	W	78-77
1/20	at Notre Dame* (RSN)	L	81-83
1/24	#2 UNC* (ESPNnews/ESPNU)	L	70-75
1/27	#16 LOUISVILLE* (ACCN)	L	83-91
1/31	at arv/#23 Pittsburgh* (ESPNU)	L	71-90
2/ 2	at Syracuse* (ACCN)	L	60-68 OT
2/6	CLEMSON* (RSN)	W	60-57
2/ 9	at #7/7 Virginia*	L	49-67
2/17	at #11/10 Miami* (RSN)	L	49-65
2/20	FLORIDA STATE* (ACCN)	W	83-73
2/23	at Boston College* (ESPNU)	W	71-56
2/28	at Wake Forest* (ESPNU)	W	81-74
3/ 2	PITTSBURGH* (ESPN3)	W	65-61
3/5	#7/7 MIAMI*	4 P.M.	ACCN
3/ 8-	ACC Tournament	ACCN/ESF	N/ESPN2

12 (Verizon Center, Washington D.C.)

CAPS denote home games

\* - Atlantic Coast Conference Games

# - Emerald Coast Classic

All times are EST and are subject to change

Note - All conference games carried on an ESPN network will also be available on WatchESPN. All conference games carried on the ACC Network or a regional sports network will also be available on ESPN3.

### **Virginia Tech Strategic Communications**

Primary Contact

Bill Dyer - Associate Director wdyer@vt.edu

(o) - 540-231-8853

(c) - 540-998-5906

Secondary Contact

Kelsey Appleton - Assistant Director kelsey89@vt.edu

(o) - 540-231-2228

(c) - 540-739-0002

### **Series Against the Hurricanes**

The Hurricanes lead the all-time series, 18-12 ... Miami won the last meeting, 65-49, in Coral Gables in February and has won the last five meetings in the series ... Tech is 6-6 in home games in the series, all being played in Cassell Coliseum ... All games played in this series have been either Big East or ACC games.

### Closing In On...

With **Zach LeDay's** 454 points and **Seth Allen's** 417 points, the Hokies have two 400-plus point scorers on the same team since Malcolm Delaney (637 pts.) and Jeff Allen (454 pts.) accomplished the feat in the 2010-11 season.



Seth Allen

### LeDay's Doubles

Zach LeDay scored 20 points and grabbed 10 rebounds in the win over Pittsburgh on March 2 ... That marked his ninth double-double of the season and second in ACC play ... That is the most



Zach LeDay

double-doubles for a Hokie since Jeff Allen had 15 double-doubles in the 2010-11 season ... Led by LeDay's nine double-doubles, the Hokies have 16 double-doubles this season, the most since that same 2010-11 season, when Tech played combined for 18 double-doubles ... LeDay now has three 20-point/10-rebound games this season, third-best in the ACC.

### Saturday in the Cassell

The Hokies enter today's final regular season home game against Miami with an impressive 8-2 mark in Saturday games ... Tech is 6-1 in home Saturday games this season and 3-0 in home Saturday ACC games ... Both Virginia Tech home games in February were Saturday ACC victories.

### **Some Numbers on Zach**

**Zach LeDay** has 454 points this season ... That is the most points in a season for a Hokie since Erick Green scored his school-record 801 points in the 2012-13 season and LeDay's 15.1 points per game is the best since Green's 25.0 ppg that same season ... LeDay's 7.7 rebounds per game average is the best for Tech since Jeff Allen averaged 9.7 rpg in the 2010-11 season ... LeDay is two blocked shots from entering Tech's top 10 blocked shots in a single-season list.

### Hi! Bye

With the win at Wake Forest on Feb. 28, the Hokies clinched a first round bye in the upcoming ACC Tournament ... Entering today's game, the Hokies are assured of being seeded no lower than ninth in the tournament ... This is the fifth time since joining the ACC in the 2004-05 season that Tech has earned an off-day during the first round of the tournament.

### Winning in the ACC

The Hokies have now won four consecutive ACC games, the first time since the 2009-10 season that has occurred ... With the win over Pittsburgh, the Hokies have assured themselves of a winning season and a non-losing ACC season.

### **Getting It Done In The Classroom**

**Devin Wilson** and **Jalen Hudson** have been named to the 2016 All-ACC Academic team ... This is Wilson's second year on the team and Hudson makes it for the first time.



Devin Wilson

### **Keeping It to Ourselves**

In the win over
Pittsburgh, the Hokies
committed just eight
turnovers ... With the
win, Hokies are now
8-0 when they commit
10-or-fewer turnovers this
season ... In the win over
NC State on Jan. 2, the
Hokies committed just
four turnovers ... The four
turnovers was the fewest-



Jalen Hudson

ever for the Hokies in a regular season ACC game ... It is the fewest turnovers for the Hokies since turned the ball over three times against Miami in the first round of the 2014 ACC Tournament ... Tech committed just eight turnovers in the win over No. 4 Virginia on Jan 4 and six in the win over Wake Forest.

### Differentially Speaking

The Hokies lost at Pittsburgh by 19 points on Jan. 31 and defeated the Panthers by four points on March 2 ... The 23-point differential is the largest for the Hokies between a win and a loss in a single season since Tech avenged a 15-point loss at Georgia Tech with a 25-point victory in Cassell Coliseum during the 2010-11 season.

### Close Encounters

So far this season, the Hokies are 7-4 in games decided by four points or less, or in overtime ... The 11 total games are the most by any ACC team this season.

### **Getting Them Both**

Virginia Tech swept the season series with Wake Forest, winning 93-91, in Blacksburg on Jan. 13 and 81-74, in Winston-Salem on Feb. 28 ... That marks Tech's first regular season sweep of an ACC opponent since Tech swept then defending ACC champion Miami in the 2013-14 season.

### **Bibbs Likes the Deacs**

In Virginia Tech's regular season sweep of the Demon Deacons, **Justin Bibbs** had two standout performances ... Bibbs averaged 27 points per game in the two games, highlighted by a 32-point



Justin Bibl

performance in the home win over Wake Forest ... The "other" Justin also stood out ... **Justin Robinson** averaged 15.5 points per game in the two games.

#### **Road Ws**

The Hokies' 81-74 victory at Wake Forest on Sunday night was Tech's third ACC road win of the season, the first time that Tech has won three conference games on the road since wining three ACC road games in the 2010-11 season ... Tech finished the ACC road slate at 3-6.

### **Not Marginal**

Since Virginia Tech joined the Atlantic Coast Conference in the 2004-05 season, the Hokies have won four conference road games by a double-digit margin ... Tuesday night's 71-56 victory at Boston College is third on that list ... Here is the list:

at NCSU	72-52	20 pts.	Feb. 10, 2010
at Maryland			Jan. 20, 2011
AT BOSTON COLLEGE	71-56	15 PTS.	FEB. 23, 2016
at Wake Forest	76-62	14 nts	Feb 22 2011

### Analytics and Such

According to Kenpom.com, the Hokies are first nationally in free throw rate ... The Hokies are 72nd out of 351 Division I teams in defensive efficiency, up from 245th last season ... Last season, the Hokies were 342nd in the nation in percentage of scoring from free throws; this season, the Hokies are fifth nationally in this metric ... **Seth Allen** is ranked 90th in Division I and fourth among ACC players in offensive rating.

### Wrapping Up the Pittsburgh Game

With the win, the Hokies avenged a 90-71 loss at Pittsburg in January ... In that game, the Panthers had 33 points off of turnovers; in Wednesday's game, that number was cut to 17 ... The Hokies wore their black uniforms trimmed in pink again for the game.

#### To The Point

Virginia Tech allowed Boston College 56 points in their 71-56 victory in Chestnut Hill on Feb. 23 ... The 56 points is the fewest points Tech has allowed in an ACC road victory since defeating No. 15 Virginia, 47-45, in John Paul Jones Arena on Jan. 22, 2012 ... The Hokies allowed Pittsburgh 61 points in the 65-61 Tech home in on March 2 ... That is the second-lowest ACC opponent point total of the season for the Hokies.

### **Gimme That!**

Virginia Tech had 11 steals in the win over Boston College ... That is the most steals in an ACC game this season and the most since Tech had 11 steals against UAPB in December ... It is the most steals for the Hokies in an ACC game since recording 13 steals at North Carolina on Jan. 18, 2015 ... Tech followed that with 10 steals in the win at Wake Forest.

### The News on 5

In the win over Florida State, Justin Robinson scored 13 points, his third consecutive double-figure game ... All 13 points came in the second half and 10 points came in the final 3:44 of action ... He had a lay-up and back-to-back three-



Justin Robinson

pointers to give Tech a six-point lead and in the final minute, grabbed a big defensive rebound and made both free throws to secure the win ... In the loss at No. 7/7 Virginia, Robinson scored 16 points and made 6-of-7 free throws ... In the loss at No. 11/10 Miami, he scored 12 points, to go along with three assists and a career-high four steals.

### A Double Fact

With Justin Bibbs recording two doubledoubles in conference play, most recently a 12-point, 10-rebound performance at Boston College on Tuesday night, the Hokies now have four players to record double-doubles this season ... That is the highest number of Tech players with at least one double-double in a season since the 2012-13 season, when five Hokies hit the mark.

### **Buzz Williams Info**

**Buzz Williams** begins his second season as the head coach of the Hokies ... Now in his ninth season as a collegiate head coach, Williams has an overall record of 181-121 ... A complete bio is available on page 6 of these notes.



**Buzz Williams** 

#### From 3!

The Hokies made 11-of-19 three-point field goal attempts in the win over Florida State ... That ties a season-high for Tech (Tech was 11-of-21 from beyond the arc at Pittsburgh) ... The 57.9 percent from threepoint range is also a season high ... Tech made 12 three-pointers against Duke last season and last shot better than 57.9 percent from three-point range in a game against VMI two seasons ago, making 11-of-17, for 64.7 percent ... The last time the Hokies shot better than 57.9 percent from three-point range in an ACC games was on Feb. 22, 2011, when Tech made 8-of-12 three-point attempts in a win at Wake Forest.

### Cassell Heated Up in February

The Hokies enjoyed their fourth sellout of the season in the win over Florida State on Saturday ... This is the first time the Hokies have had four sellouts in a season since the 2011-12 season ... The Clemson game on Feb. 6 was the first February sellout against a team other than Virginia, Duke or North Carolina since Feb. 18, 2012, a sellout against Georgia Tech ... Tech sold out Cassell Coliseum later that season on March 4 against NC State ... So far this season, the Hokies are averaging 7,356 per game in Cassell Coliseum during ACC play ... That is the highest average for conference play since the 2011-12 season.

### Career Double-Doubles

### 2014-15 Season

### Devin Wilson (2)

vs. Morgan State (10 pts./11 asts.\*) vs. Duke (10 pts./11 asts.\*)

### Justin Bibbs (1)

vs. Syracuse (22 pts\*./11 rebs.\*)

### 2015-16 Season

### Zach LeDay (9)

vs. Morgan State (26 pts.\*/15 rebs.\*)

vs. VMI (13 pts./10 rebs.)

vs. NC A&T (26 pts.\*/12 rebs.)

vs. UAB (15 pts./10 rebs.)

vs. UAPB (13 pts./10 rebs.)

vs. Lamar (19 pts./10 rebs.)

vs. St. Joseph's (10 pts./11 rebs.)

vs. Clemson (19 pts./12 rebs.)

vs. Pittsburgh (20 pts./10 rebs.)

### Chris Clarke (3)

vs. Jacksonville State (12 pts\*./11 rebs.\*)

vs. UAB (10 pts./16 rebs.\*)

vs. Northwestern (11 pts./13 rebs.)

### Kerry Blackshear Jr. (2)

vs. Lamar (11 pts./10 rebs.\*)

vs. Grambling State (11 pts./12 rebs\*)

at Syracuse (16 pts./11 rebs.\*)

at Boston College (12 pts./10 rebs.)

\* - career highs at the time all current players' double-doubles

### Buzz's Bunch

Buzz's Bunch is a non-profit organization that Coach Buzz Williams created six years ago when he was first named head coach at Marquette University.

Buzz's Bunch is a way to bring together children with disabilities and help them to fall in love with the game of basketball. Since it's creation, the group has evolved into so much more. Buzz's Bunch members create some unforgettable relationships and memories. Most of all, every player, coach, or staff member feels lucky to learn from these members and be touched by them.

Being a Buzz's Bunch member includes an invitation to a camp over the summer, which includes spending time with the team and staff, lunch and a free t-shirt. Additionally, there is a Buzz's Bunch calendar at the beginning of the year and another event over the winter. The team tries to keep in touch with members throughout the year and the organization changes with time as new opportunities exist.

For more information, contact info@ buzzsbunch.com or log-on to http:// coachbuzzwilliams.com/buzzsbunch/

### **New Name, Same Place**

Cassell Coliseum's floor has a new name ... The floor is now known as Virginia Tech Carilion Court at Cassell Coliseum ... This is in recognition of a generous sponsorship of Virginia Tech athletics by Carilion that will be used to fund scholarships and strategic initiatives, as well as to support public-health awareness ... Carilion was awarded naming privileges to the court for 10 years in recognition of a sponsorship that will provide \$500,000 a year over that time.

### **Compare & Contrast**

VT	••••••	UM
73.5	Points	75.9
71.5	Points Allowed	65.7
44.2%	FG%	47.4%
43.0%	FG% Defense	42.2%
35.0%	3FG%	37.0%
31.4%	3FG% Defense	33.1%
68.5%	FT%	75.3%
35.1	Rebounds	35.6
-1.2	Rebound Margin	+2.4
11.9	Assists	12.9
13.0	Turnovers	10.4
5.6	Steals	5.9
3.4	Blocks	3.6

### **Coming Next Year**

Virginia Tech signed Khadim Sy to a National Letter of Intent to play basketball for the Hokies beginning in the fall of 2016 ... Khadim Sy (pronounced hah-DEEM SEE), a 6-10, 245 lbs. post player from Dakar, Senegal, is currently a senior at Oak Hill Academy in Mouth of Wilson, Virginia.

### **Points for Pondering**

**Led VT in Scoring:** LeDay (12), Allen (9), Bibbs (4), Hudson (3), Robinson (2), Henry (1)

**Double Figure Scoring Games:** LeDay (24), Allen (24), Bibbs (19), Clarke (9), Blackshear (9), Hudson (8), Robinson (8), Henry (2)

40-point Games: none

**30-39-point Games:** Bibbs (2)

**20-29-point Games:** LeDay (8), Allen (7), Hudson (2), Bibbs (1)

Led VT in Rebounding: LeDay (17), Allen (5), Clarke (4), Blackshear (4), Bibbs (3), Hudson (2), Hamilton (1), Pierce (1), Robinson (1)

**Double Figure Rebounding Games:** LeDay (10), Clarke (3), Blackshear (2), Bibbs (2), Hamilton (1)

**Led VT in Assists:** Robinson (16), Allen (13), Wilson (7), LeDay (3), Bibbs (3), Clarke (1), Blackshear (1)

**Double Figure Assist Games:** none

**Double-Doubles:** LeDay (9), Clarke (3), Blackshear (2), Bibbs (2)

Most Points in a Half: 52 (2nd vs. GSU)
Fewest Points in a Half: 20 (1st at Virginia)
Most Points Allowed in a Half: 53 (2nd vs. WFU & 2nd vs. Louisville)

Fewest Points Allowed in a Half: 16 (1st vs. UAPB)

Largest Lead: 40 pts. (79-39 vs. Lamar)

Largest Deficit: 30 pts. (65-35 at Duke)

**Largest Margin of Victory:** 35 pts. (80-45 vs. UAPB, 88-53 vs. Lamar & 87-52 vs. GSU)

Largest Margin of Defeat: 25 pts. (88-63 vs. WVU)
Largest Deficit Overcome in a Victory: 16 pts. (32-16 vs. NC State)

Largest Lead Lost in a Loss: 11 pts. (31-20 vs. ASU) Largest Halftime Lead: 28 pts. (51-23 vs. Lamar) Largest Halftime Deficit: 27 pts. (50-23 at Duke)

**Largest Halftime Deficit Overcome in a Victory:** 10 pts. (34-24 vs. NC State & 43-33 at Georgia Tech)

Largest Halftime Lead Lost in a Loss: 8 pts. (45-37 at ND)

Average Margin of Victory: 13.5 ppv Average Margin of Defeat: 13.1 ppl

Average Margin: +2.1

\* - Includes ties

### **VT vs. The Conferences**

ACC REGULAR SEASON	9-8
Atlantic 10 (St. Joseph's)	0-1
Big 12 (Iowa State, West Virginia)	0-2
Big South (Radford)	1-0
Big Ten (Northwestern)	0-1
Conference USA (UAB)	1-0
MEAC (NC A&T)	1-0
Ohio Valley (Jacksonville State)	1-0
SWAC (Alabama State, Grambling, UAPB)	2-1
Southern (VMI)	1-0
Southland (Lamar)	1-0
Total	17-13

### **On This Date**

Virginia Tech is 5-4 all-time in games played on March 5 ... Tech has lost its last two games on this date, most recently an 85-57 at No. 3 Duke in in 2013 ... Tech is 1-1 in home games on this date ... Tech is 0-1 against Miami on this date ... Tech is 1-2 in ACC games and 0-3 on this date against schools currently in the ACC ... Tech is 454-426 all-time on Saturdays and 8-2 in Saturday games this season.

### **TOP INDIVIDUAL PERFORMANCES**

IRGIN POINTS	IA TECH	OPPON Points	IENTS
32	Justin Bibbs vs. Wake Forest	36	Isaiah Miles, St. Joseph's
31	Justin Bibbs vs. Grambling State	29	Damion Lee, Louisville
28	Seth Allen at Pittsburgh	27	Marcus Georges-Hunt, Georgia Tech
27	Jalen Hudson, Louisville	26	QJ Peterson, VMI
26	Zach LeDay vs. Alabama State	23	Jameel McKay, Iowa State
26	Zach LeDay vs. NC A&T	23	Sheldon Jeter, Pittsburgh (A)
26	Seth Allen, Louisville	22	DeAndre Bembry, St. Joseph's
25	Seth Allen vs. Northwestern	22	London Perrantes, Virginia (H)
23	Seth Allen vs. UAB	22	Codi Miller-McIntyre, Wake Forest (H)
23	Seth Allen vs. NC State	22	Zach Auguste, Notre Dame
23	Jalen Hudson vs. NC State	22	Trey Lewis, Louisville
23	Seth Allen vs. Florida State	22	Dwayne Bacon, Florida State
22	Zach LeDay, Virginia (H)	21	Jamel Waters, Alabama State
22	Zach LeDay at Notre Dame	21	Erik Durham, Jacksonville State
22	Justin Bibbs at Wake Forest	21	Cat Barber, NC State
21	Zach Leday at Georgia Tech	21	Marshall Plumlee, Duke
20	Zach LeDay vs. Wake Forest	REBOUND	
20	Seth Allen at Notre Dame	17	Brice Johnson, UNC
20	Zach LeDay vs. Louisville	15	Isaiah Miles, St. Joseph's
20	Zach LeDay vs. Pittsburgh	15	Zach Auguste, Notre Dame
EBOUND		15	Tyler Roberson, Syracuse
16	Chris Clarke vs. UAB	13	Jonathan Holton, WVU
15	Zach LeDay vs. Alabama State	12	BeeJay Anya, NC State
13	Chris Clarke vs. Northwestern	12	Landry Nnoko, Clemson
12	Zach LeDay vs. NC A&T	12	Dennis Clifford, Boston College
12	Kerry Blackshear Jr. vs. Grambling State	11	Abdel Nader, Iowa State
12	Zach LeDay vs. NC State	11	Brandon Holcomb, Radford
12	Zach Leday vs. Clemson	11	Devin Thomas, Wake Forest
11	Chris Clarke vs. Jacksonville State	11	Garland Owens, Boston College
11	Johnny Hamilton vs. VMI	10	Marshall Plumlee, Duke
11	Zach LeDay vs. St. Joseph's	10	Kamari Murphy, Miami (A)
11	Justin Bibbs at Syracuse	Assists	raman marphy, mann (1)
10	Zach LeDay vs. VMI	11	James Robinson, Pittsburgh (A)
10	Zach Leday vs. UAB	7	Jamel Waters, Alabama State
10	Zach LeDay vs. UAPB	7	Monte Morris, Iowa State
10	Kerry Blackshear Jr. vs. Lamar	7	Derryck Thornton, Duke
10	Zach LeDay vs. Lamar	7	Marcus Paige, UNC
10	Justin Bibbs at Boston College	7	Codi Miller-McIntyre, Wake Forest (A)
10	Zach LeDay vs. Pittsburgh	6	Damion Lee, Louisville
SSISTS	Zacii Lebay vs. i ittsburgii	5	five times
8	Seth Allen at Notre Dame	STEALS	iive times
7	Seth Allen vs. Lamar	3	nine times
7	Justin Robinson vs. Grambling State	BLOCKS	Time diffes
6	Justin Robinson vs. Virginia (H)	8	Landry Nnoko, Clemson
5	five times	6	Brandon Ingram, Duke
TEALS	iive times	5	BeeJay Anya, NC State
5	Jalen Hudson vs. UAPB	4	Isaiah Miles, St. Joseph's
4	Justin Robinson at Miami	4	Isaiah Wilkins, Virginia (H)
4	Seth Allen at Boston College	4	Devin Thomas, Wake Forest (H)
3	four times	4	Ben Lammers, Georgia Tech
LOCKS	lour times	4	Boris Bojanovsky, Florida State
4	Zach LeDay vs. St. Joseph's	4	Dennis Clifford, Boston College
4	Zach LeDay vs. 3t. Josephs Zach LeDay at Georgia Tech	3	10 times
4	Zach LeDay vs. Clemson	,	TO UITIES
3	five times		
3			

### **2015-16 Starters**

Robinson, Bibbs, Clarke, LeDay, Henry	4-2
Allen, Hudson, Bibbs, LeDay, Henry	
Robinson, Bibbs, LeDay, Hudson, Hamilton	
Wilson, Bibbs, Clarke, LeDay, Hudson	2-0
Robinson, Allen, Galloway, Blackshear, Henry	
Robinson, Bibbs, Clarke, LeDay, Hudson	
Robinson, Allen, Wilson, Bibbs, Blackshear	1-1
Wilson, Allen, Bibbs, Clark, LeDay	0-1
Wilson, Bibbs, Blackshear, LeDay, Hudson	0-1
Wilson, Bibbs, Allen, LeDay, Hudson	
Wilson, Bibbs, Allen, LeDay, Blackshear	
•	

### All the Way Back

In the win over NC State on Jan. 2, the Hokies rallied from a 16-point deficit ... That is the largest comeback of the season and the first time the Hokies had rallied from a double-digit deficit since coming back from a 10-point deficit to defeat Georgia Tech last season ... The last time the Hokies overcame more than a 16-point deficit was a 17-point comeback over West Virginia on Nov. 12, 2013 ... On Jan. 16 in Atlanta, the Hokies rallied from a 15-point first half deficit to defeat Georgia Tech, 78-77 and Tech recovered from a 12-point first half deficit in the win over Florida State on Feb. 20 ... Tech has thrice come back from 10-point halftime deficits, the most by any ACC team.

### 559 in the Cassell

The Hokies have a 559-188 overall record in Cassell Coliseum, good for a .748 winning percentage ... The win over Florida State in 2011, was the 500th victory in the building ... Tech has had just one break-even home season and two losing seasons in Cassell Coliseum ... Tech is 6-2 in ACC games in Cassell Coliseum this season and 12-5 overall, assuring themselves of another home winning season both overall and in ACC play.

### **The New Guys**

Thirty games into the season, Tech has had 20 instances of a player scoring 20 points or higher ... Of those 20 times, 15 have been by either **Zach LeDay** or **Seth Allen**, each who began their Hokie playing careers this season ... **Justin Bibbs** and **Jalen Hudson** have collected the other five games ... LeDay has scored in double-figures in 24 of the 30 games and Allen in 24 of the 30 games.

### 200 and Rising

**Zach LeDay** now has 222 rebounds on the year ... The last time a Hokie had more than 232 rebounds in a season was 2011-12, when Dorian Finney-Smith had 232 boards.

### **Getting There**

Seventeen games into the ACC season, the Hokies are averaging 25.4 free throws attempted per game ... Last season, Tech averaged 15.3 attempts per game ... Tech has already shot 431 free throws in ACC play this season, after attempting just 275 free throws in 18 ACC games a year ago ... A year ago, Tech shot 66.9 percent from the free throw line in conference play; this season, the Hokies are taking advantage of the increased number of free throw attempts, shooting 71.2 percent from the line in league play.

#### **Nine Facts**

The Hokies are 9-8 in the ACC ... Tech won just two league games each of the last two seasons ... Tech's 17 overall wins surpasses the team's win total of last season and is the most since the Hokies went 22-12 overall in the 2010-11 season ... The nine ACC wins is most since going 9-7 in the 2010-11 season ... Tech is 6-2 at home in ACC play and has won six home conference games for the first time since the 2010-11 season, when the Hokies won six ACC home games.

### **Hokies vs. Ranked Teams**

Tech is 31-171 all-time against teams ranked in the AP poll ... The Hokies are 14-63 against nationally-ranked teams since joining the ACC for the 2004-05 season ... Tech is 1-7 against ranked teams this season ... The last time the Hokies defeated a nationally-ranked team was Jan. 4, 2016, when Tech defeated No. 4 Virginia, 70-68, in Cassell Coliseum ... Tech is 2-9 all-time against teams ranked seventh in the AP poll ... These numbers are for teams ranked in the AP poll.

### It Is Better to Give, A Lot

Against Northwestern, **Devin Wilson** recorded five assists, cracking the 300 career assists total ... He now has 351 career assists, good for 3.9 assists per game ... Wilson entered the top 10 in assists in school history at 10th place in the win over Grambling State, when he dished out four assists ... In front of his home-town fans in Pittsburgh, he moved into eighth place in career assists, passing Brendan Dunlap ... His 351 career assists is sixth among active ACC players.

### Really Young Again This Season

The Hokies once again this season field one of the youngest teams in the nation ... According to kenpom.com, Tech is 307 out of 351 NCAA Division I teams in experience, at just 1.23 years per player ... Tech is 14th out of 15 ACC teams in experience ... Players new to the Virginia Tech program this season account for 58.2 percent of minutes played for the Hokies, second-highest among ACC teams.

### 429 and Counting

Tech has now hit a three-point field goal in 429 consecutive games, the most in school history ... The Hokies have hit a three-pointer in every game since joining the ACC in the 2004-05 season ... Since the three-point arc was added for the 1986-87 season, the Hokies have hit at least one three in all but three games ... The last time Tech did not record a three-point field goal in a game was at Providence on Feb. 1, 2003.

### **He's Legendary**

One of Virginia Tech's all-time greats, Howard Pardue, will be the Hokies' "ACC Legend" this season at the ACC Tournament ... The Legends will be honored at this year's ACC Men's Basketball Tournament in Washington D.C. at the annual ACC Legends Luncheon, which will be held Friday, March 11, beginning at noon at the Washington Marriott Marquis hotel ... The 2016 class will then be introduced that evening to the Verizon Center crowd during halftime of the first semifinal game.

### **VT Legends**

Here is a list of Virginia Tech players honored each year as an ACC Legend.

### **ACC Legends**

2005	Allan Bristow
2006	Dell Curry
2007	Bimbo Coles
2008	Glen Combs
2009	John Wetzel
2010	Chris Smith
2011	Wayne Robinson
2012	Dale Solomon
2013	Ace Custis
2014	Bobby Stevens
2015	Charlie Moir
2016	Howard Pardue

### **Hokies in Overtime**

With the overtime loss at Syracuse on Feb. 2, the Hokies are now 63-49 all-time in overtime games ... Tech is 2-2 this season and was 1-1 in overtime games last season ... Tech is 27-25 in road overtime games, 28-11 in home overtime games, and 8-13 on neutral courts ... Tech is 15-8 in ACC overtime games ... Tech is 3-8 all-time in overtime games against ranked teams ... Tech is 5-9 in double-overtime games and 1-2 in triple overtime games.

### **Injury Report**

Junior wing **Tyrone Outlaw** will miss the 2015-16 season due to a medical issue ... Outlaw transferred to Virginia Tech this spring after one season at Lee College, a junior college in Texas ... Sophomore wing **Ahmed Hill** is on the mend from surgery, performed on August 11 ... Hill had a partial tear of the left patellar tendon and had successful surgery at LewisGale Montgomery Hospital by Dr. Tony McPherron.

## Head Coach Buzz Williams



Buzz Williams is in his second season as the head men's basketball coach at Virginia Tech. Williams led the Hokies to an 11-22 overall record in his first season in Blacksburg. His second team at Virginia Tech has improved to a current 17-13 overall and 9-8 in the ACC and have assured themselves of a winning season.

In his inaugural season at Virginia Tech, Williams began building the culture that will allow the Hokies future success. The team went a long ways towards establishing an identity of hard work, accountability both on and off the court and a tough, competitive nature.

Williams came to Virginia Tech following six seasons as the head coach of the Marquette Golden Eagles. At Marquette, Williams had a record of 139-69 and led the team to five NCAA appearances, including a trip to the regional finals in the 2012-13 season, the same season the team won the Big East Conference regular season title. Williams led the Golden Eagles to a 69-39 Big East Conference record during his time in Milwaukee. Six Marquette players have made it to the NBA during Williams' tenure. In his eight seasons as a collegiate head coach, Williams has an overall record of 181-121.

"Buzz Williams' first season at Virginia Tech set a tone for the future," Virginia Tech Director of Athletics Whit Babcock said. "This program achieved on the court, in the classroom and in the community. His focus and tireless work ethic is indelible throughout the program. His expectations and standards are high and we will continue to improve in all areas because of this environment."

Williams was an assistant at Marquette in the 2007-08 season. MU concluded the year 25-10 and advanced to the second round of the NCAA Tournament for the first time since 2003.

His coaching career has included stints as an assistant, associate head and head coach. He has been at the NCAA Division I level for 19 seasons, and 2013-14 was his seventh campaign as a head coach. Williams has recruited and coached over 20 players who have earned all-conference accolades, including two league players of the year, two conference freshmen of the year and four Associated Press All-Americans.

Williams arrived in Milwaukee after serving for one season as the head coach at the University of New Orleans. He guided the Privateers to a 14-win campaign in 2006-07 and his roster featured Bo McCalebb, the Sun Belt Conference Player of the Year. UNO claimed fourth place in the Sun Belt's Western Division and advanced to the league tournament quarterfinals. The squad claimed as many victories on the road that season as it had in the previous three seasons combined. His recruiting class for the 2007-08 season was ranked in the top-50 nationally by HoopScoopOnline.com.

Prior to UNO, Williams served as an assistant coach and recruiting coordinator at Texas A&M for two seasons (2004-05 and 2005-06) under head coach Billy Gillispie. Both of his recruiting classes with the Aggies were ranked among the best in the nation and featured some of the top-ranked talent at the prep level. The squad made its first NCAA Tournament appearance in 25 years in 2005-06 and the previous team posted the top turnaround in the nation, improving its win total in 2004-05 by 14 games compared to 2003-04.

Williams spent four seasons (2000-01 through 2003-04) at Colorado State, serving as an assistant the first three seasons before being promoted to associate head coach in 2003-04. Two of his recruiting classes were ranked among the 40-best in the nation, including the 2003 group, which was tabbed No. 1 in the Mountain West Conference. Colorado State made its first NCAA Tournament appearance in 13 years during his tenure and he was named one of the top assistants in the country by HoopScoopOnline.com.

The Van Alstyne, Texas, native was previously an assistant at Northwestern State (1999-2000), Texas A&M- Kingsville (1998-99) and Texas-Arlington (1994-98). He earned a bachelor's degree in kinesiology from Oklahoma City University in 1994 before completing his master's work in the same field at Texas A&M-Kingsville in 1999.

Williams is married to the former Corey Norman and the couple has two daughters, Zera and Addyson, and two sons, Calvin and Mason.



# Virginia Tech Basketball **OR Codes**

Scan the following QR code for links to bios for the 2015-16 Virginia Tech Hokies



Scan the following QR code for link to home page for 2015-16 Virginia Tech Hokies



Scan the following QR code for a link to the media resources page 2015-16 Virginia Tech Hokies



## Virginia Tech Strategic Communications ONTHEINTERNET WHO TO CONTACT

### www.hokiesports.com

The official Web site of Virginia Tech athletics provides media and fans with schedules, results, rosters, bios, statistics, general releases and game notes on the Hokies.

The Gameday section has live stats, radio and television coverage information and other pertinent information. This section is for home games only.

The improved HokieVision page offers a wide range of fun, insightful and useful videos on and about the Hokies.

### hokiesports.com/media

A media-only Web site is designed to make the media's job easier. Here you will find highresolution, color mug shots of every Hokie basketball player and coach available to download. Please contact the Athletics Communications Office for access to this media-only site.

#### **Twitter**

Follow the Hokies on Twitter @VT\_MBBall.

### Instagram

Follow the Hokies on Instagram @vthokiembb.

### #HokieHuddle

The newest feature on hokiesports.com, #HokieHuddle gives fans and other interested individuals a behind-the-scenes look at all Virginia Tech sports. The men's basketball Huddle, available from a link off of the men's basketball page, offers videos, photo galleries, tweets, instagams and blogs about the Hokies.

http://www.hokiesports.com/mbasketball/huddle/

### www.theacc.com

Updated standings, results, schedules, statistics and notes are posted each week during the season.

### Associate Athletic Director Strategic Communications

Pete Moris (540) 231-9965 - office morisvt@vt.edu

#### **Request for Interviews**

Men's Basketball SID Bill Dyer

(540) 231-8852 - office (540) 998-5906 - cell wdyer@vt.edu

### **Social Media Inquiries**

**Assistant Director** 

Kelsey Appleton (540) 231-2228 - office (540) 739-0002 - cell kelsey89@vt.edu

### **Requests for Photos**

**Director of Photography** 

Dave Knachel (540) 231-1838 dknachel@vt.edu



## Associate Director of Strategic Communications

# Kelsey Appleton Assistant Director of Strategic Communications



### **Virginia Tech Media Policies**

Virginia Tech will observe these post-game policies on the road ... Immediately following the game, head coach **Buzz Williams** will address the team in the locker room ... After a "cooling-off" period, he will leave the locker room to do his radio interview ... Following Coach Williams' radio obligations, he will proceed directly to the post-game interview room and make his post-game remarks to the media there ... When Coach Williams completes his post-game remarks in the interview room, 2-3 Virginia Tech players will be available in the hall outside the team locker room ... This area will NOT be the post-game interview room ... This will be the only availability for Virginia Tech players post-game.

### What is a Hokie?

That's the most frequently asked question regarding Virginia Tech athletics ... The answer leads all the way back to 1896 when Virginia Agricultural and Mechanical College changed its name to Virginia Polytechnic Institute ... With the change came the necessity for writing a new cheer and a contest for such a purpose was held by the student body ... Senior O.M. Stull won first prize for his "Old Hokie" yell which still is used today ... Later, when asked if "Hokie" had any special meaning, Stull explained the words he used had no hidden or symbolic meaning, but had been thought up in an effort to get attention ... Hokie soon became a nickname for all Tech teams and for those people loyal to Tech athletics.

## The Last Time That....

Tech scored 100 points and won: 105-92, vs. VMI, 11-18-13

Tech scored 100 points and lost: 100-104 2OT vs. Maryland, 2-27-10

Tech played in overtime: 60-68, OT, at Syracuse, 2-2-16

Tech played in consecutive overtime games: 82-77 vs. UAB, 11-28-15 & 79-81 vs. Northwestern, 12-1-15

Tech played 2 OT: 57-62, 2OT at Pittsburgh, 2-8-14

Tech played 3 OT: 86-90 at WVU, 2-2-83

Tech scored 100+ points: 105-92, vs. VMI, 11-18-13
Tech scored 90-99 points: 93-91, vs. Wake Forest, 1-13-16
Tech scored 80-89 points: 81-74, at Wake Forest, 2-28-16
Tech scored 70-79 points: 71-56, at Boston College, 2-23-16
Tech scored 60-69 points: 65-61, vs. Pittsburgh, 3-2-16
Tech scored 50-59 points: 58-82 at Duke 1-9-16

Tech scored 50-59 points: 58-82, at Duke, 1-9-16 Tech scored 40-49 points: 49-65 at Miami, 2-17-16

Tech scored 30-39 points: 33-43 at East Carolina, 1966-67 season Tech scored 20-29 points: 27-40 at McGuire Gen., 1945-46 season Tech scored 10-19 points: 16-45 at Virginia, 1938-1939 season Tech scored less than 10 points: 7-31 at W&L, 1922-1923 season Tech allowed 100+ points: 100-104, 2OT vs. Maryland, 2-27-10 Tech allowed 90-99 points: 71-90, at Pittsburgh, 1-31-16 Tech allowed 80-89 points: 81-83, at Notre Dame, 1-20-16 Tech allowed 70-79 points: 81-74, at Wake Forest, 2-28-16 Tech allowed 60-69 points: 65-61 vs. Pittsburgh, 3-2-16

Tech allowed 60-69 points: 65-61, vs. Pittsburgh, 3-2-16

Tech allowed 50-59 points: 71-56, at Boston College, 2-23-16

Tech allowed 40-49 points: 80-45, vs. UAPB, 12-5-15

Tech allowed 30-39 points: 99-34, vs. Mount St. Mary's, 1-2-11

Tech allowed 20-29 points: 31-25 vs. Richmond, 2-1-46

Tech allowed 10-19 points: 60-19 vs. Lynchburg College, 1-9-46

Tech allowed less than 10 points: 28-9 vs. Hampden-Sydney, 1-17-23

Largest margin of victory: 83 points vs. Randolph Macon Academy, 87-4, 1-10-1911 Largest margin of victory in an ACC game: 29 points vs. Wake Forest, 94-65, 1-15-11

Two Tech players recorded double-doubles in a game: Zach LeDay (19 pts./10 rebs.) & Kerry Blackshear Jr. (11 pts./10 rebs.) vs. Lamar, 12-13-15 Two Tech players recorded double-doubles in consecutive games: vs. UNC, ACC Tournament, 3-13-09 and vs. Duquesne, NIT, 3-18-09 Tech player had five or more steals: Manny Atkins (5) vs. Mount St. Mary's, 1-2-11

### The Hot Hands of the Hokies

The Hokies shot 60.9 percent from the floor in the second half and 52.8 percent for the game in the win over Florida State ...
That is the highest game percentage for the Hokies this season ... It is the highest field goal percentage for the Hokies in an ACC game since Tech shot 53.4 percent last season against Duke on Feb. 25, 2015.

### **Good Months**

The Hokies finished the month of February 4-3 in ACC play ... That marks the fourth time that Tech had won at least four ACC games in February ... The most games Tech has ever won in February is five ... The Hokies were 5-2 in February in the 2010-11 season and 5-3 in February in the 2009-10 ... The Hokies were 4-5 in January this season.

### **ACC Features Tough Competition**

Earlier this season, the Hokies have played consecutive games against a nationally-ranked team four times (either AP or coaches poll, or both) ... Overall, today is the 10th game against a ranked team, with eight of those games coming against ACC competition ... Last season, Tech played a total of seven games against ranked teams and six games the year before ... The 10 games against AP-ranked teams is a high for a season for the Hokies since joining the ACC in the 2004-05 season.

### **Hokies in NCAA Stats**

In the most current release of NCAA stats (March 4, 2016), the Hokies are sixth in the nation in free throw attempts and 14th in free throws made ... Tech is 35th nationally in three-point field goal defense ... **Zach LeDay** is 61st in free throws made and 69th in free throws attempted.

### **Our Name, Please**

When referring to Virginia Tech, we ask that you please leave it at that - Virginia Tech ... Virginia Tech University is not now and never has been a name for the school ... The official name of the university is Virginia Polytechnic Institute and State University ... "Vah Tech", VPI, VPI&SU, VPI and SU and Va. Tech are also not recognized names and should not be used ... VT is acceptable as a shortened, agate form ... When referring to the school by its nickname, please use "Hokies" ... Your help in these matters is appreciated.

### **VT Career Assists**

Here is where **Devin Wilson** stands on the all-time assists list at Virginia Tech.

### **Career Assists**

Al Young (1981-85)	468
Dell Curry (1982-86)	407
	Al Young (1981-85)

### The Last Time That....

Tech player had 10 or more assists in a game: Devin Wilson (11) vs. Duke, 2-25-15

Tech player had 20 or more rebounds in a game: Jeff Allen (21) vs. Longwood, 12-14-08

Two Tech players had double figures in rebounds: Kerry Blackshear Jr. (10 rebs.) & Zach LeDay (10 rebs.) vs. Lamar, 12-13-15

Two Tech players had five or more assists: Devin Wilson (5) & Adam Smith (5) vs. Michigan State, 11-22-13

Two Tech players scored 20 or more points: Jalen Hudson (27 points), Seth Allen (26 points) and Zach LeDay (20 points) vs. Louisville, 1-27-16

Three Tech players scored 20 or more points: Jalen Hudson (27 points), Seth Allen (26 points) and Zach LeDay (20 points) vs. Louisville, 1-27-16

Same two Tech players scored 20 or more points in consecutive games: Erick Green & Jarell Eddie 11-19-12 & 11-23-12

Tech freshman scored 20 or more points in a game: 32, Jalen Hudson, vs. Wake Forest, 3-10-15

Two Tech freshmen scored in double figures in a game: Chris Clarke (11 pts.) & Justin Robinson (16 pts.) at Virginia, 2-9-16

Three Tech freshmen scored in double figures in a game: Ahmed Hill (11 pts.), Jalen Hudson (23 pts.) & Justin Bibbs (10 pts.) vs. Duke, 2-25-15

Tech player scored 30-39 points in a game: 32, Justin Bibbs vs. Wake Forest, 1-13-16

Tech player scored 40-49 points in a game: 41, Dorenzo Hudson vs. Seton Hall, 1-2-10

Tech player scored 50+ points in a game: 51, Bimbo Coles vs. Southern Miss., 2-6-88

Tech defeated a ranked opponent on the road: 80-77 at No. 12/13 Clemson, 2-25-09

Tech defeated a ranked opponent at home: 70-68, vs. No. 4/4 Virginia, 1-4-16

Tech defeated a ranked opponent on a neutral court: 72-64, vs. No. 21 Virginia, 12-28-95, Roanoke Civic Center

Tech player had consecutive double-doubles: Kerry Blackshear Jr., 12-13-15 & 12-19-15

Tech freshman had consecutive double-doubles: Kerry Blackshear Jr., 12-13-15 & 12-19-15

Tech player had seven consecutive double-doubles: Jeff Allen, 1-25-11, 1-30-11, 2-2-11, 2-5-11, 2-13-11, 2-15-11 & 2-19-11

Tech held opponent without a double-figure scorer: 65-47 vs. Miami, ACC Tournament, 3-12-09

No Tech player scored in double figures: 41-57 vs. Temple, 2-25-96

Tech had six players score in double figures: vs. Lamar, 12-13-15

Tech did not make a three-point field goal: at Providence, 2-1-03

Tech's opponent did not make a three-point field goal: at NC State, 2-10-10

Tech did not shoot a free throw in the first half: at Miami, 12-8-13

Tech did not shoot a free throw in the second half: vs. Virginia, 12-5-10

Tech allowed a triple-double: Iman Shumpert (22 pts., 12 rebs., 11 assists), at Georgia Tech, 1-25-11

Tech held an opponent under 10 points in a half: 9 points, vs. Eastern Michigan, 12-22-11

Tech held an opponent under 20 points in a half: 16 pts., vs. UAPB, 12-5-15

Tech had double-figures in blocked shots: 13, 87-82, vs. West Virginia, 11-12-13

Tech came back from a double-figure deficit to win: 12 pts. (29-17), vs. Florida State, 2-20-16

Tech led by 20-or-more points at half time of a game: 28 pts., 51-23, vs. Lamar, 12-13-15

Tech had a walk-on score in double figures: Christian Beyer, 13 pts., vs. Alabama A&M, 12-14-14

### **A Golden Opportunity**

Virginia Tech's **Justin Bibbs** won a gold medal as a member of the championship USA team at the FIBA U19 World Championship, held in late June and early July in Heraklion, Crete, Greece ... Bibbs becomes the first Hokie to win a gold medal in a sanctioned USA Basketball FIBA world championship ... USA Basketball named the 2015 USA Basketball Men's and Women's U19 World Championship Teams as co-recipients of the 2015 USA Basketball Team of the Year Award.

### A Freshman Double Feat

Chris Clarke recorded his second consecutive double-double with 11 points and 13 rebounds in the Northwestern game ... It's the first time a Virginia Tech freshman recorded consecutive double-doubles since Jeff Allen in the 2007-08 season ... Kerry Blackshear Jr., also equaled that mark with double-doubles against Lamar and Grambling State.

### **Making the Grade**

During the Fall 2016 semester, more than 270 Virginia Tech student-athletes earned a 3.0 or greater, with 167 making the Dean's List, and 19 student-athletes earning a 4.0 during the fall semester ... In total, 15 teams achieved a 3.0 or greater fall semester GPA.

### What's Next?

Its on to Washington, D.C. and the 2016
New York Life ACC
Tournament ... The
Hokies have a first round
bye and will begin play
on Wednesday ... Stayed
tuned to hokiesports.
com for the seedings
and more tournament
information.



### **Lots of Free Throws**

The Hokies have shot 821 free throws this season, up from 558 all of last season ... The 821 is the most for Tech since attempting 856 free throws in the 2009-10 season ... The school record for free throws attempted in a season is 906, set in 27 games in the 1953-54 season ... Tech has attempted 30-or-more free throws in 13 games so far this season, including six ACC games.

### 3-D

The Hokies are currently second in the ACC in three-point field goal defense, both overall and in conference games ... Tech is 35th nationally in three-point field goal defense ... Last season, the Hokies allowed opponents to shoot 35.1 percent from behind the arc overall and 37.4 percent in ACC action ... This season, Tech is allowing 31.4 percent overall and 30.9 percent from three-point range in conference games.

## 2015-16 Roster



No.	Name	POS	HT	WT	CL	HOMETOWN	HS/OTHER
0	Shane Henry	F	6-8	210	Sr.	Decatur, Ga.	Newton/Georgia Perimeter College
4	Seth Allen	G	6-1	190	r-Jr.	Woodbridge, Va.	Fredericksburg Christian/Maryland
5	Justin Robinson	G	6-1	180	Fr.	Manassas, Va.	St. James School (Md.)
10	Justin Bibbs	G	6-5	200	So.	Dayton, Ohio	Montverde Academy (Fla.)
11	Devin Wilson	G	6-4	190	Jr.	McKees Rocks, Pa.	Montour
13	Ahmed Hill	G	6-5	205	So.	Augusta, Ga.	Aquinas
14	Greg Donlon	F	6-8	225	r-Jr.	Midlothian, Va.	Cosby
15	Chris Clarke	G/F	6-6	205	Fr.	Virginia Beach, Va.	Cape Henry Collegiate School
21	Satchel Pierce	F	7-0	245	So.	Barberton, Ohio	The Kiski School (Pa.)
22	Johnny Hamilton	C	7-0	230	Jr.	Trinidad & Tobago	Jacksonville College
23	Jalen Hudson	G	6-5	195	So.	Richmond, Va.	St. Vincent-St. Mary
24	Kerry Blackshear Jr.	F	6-10	240	Fr.	Orlando, Fla.	Maynard Evans
32	Zach LeDay	F	6-7	235	r-Jr.	Dallas, Texas	The Colony/South Florida
33	Matt Galloway	G	6-3	195	r-Jr.	Sterling, Va.	Potomac Falls/Hood College
42	Ty Outlaw	G/F	6-6	215	Jr.	Roxboro, N.C.	Person County/Lee College

### **Coaching Staff**

Head Coach: Buzz Williams (Oklahoma City, 1994)

Assistant Coaches: Isaac Chew (Avila, 1998), Steve Roccaforte (Lamar, 1989), Jamie McNeilly (New Orleans, 2007)

**Director of Men's Basketball Operations:** Jeff Reynolds (UNCG, 1978)

**Director of Player Personnel:** Devin Johnson

**Director of Student-Athlete Development:** Lyle Wolf

**Assistant to the Head Coach:** Cara Jacobson

Director of Strength & Conditioning, Basketball Programs: David Jackson

**Assistant Athletic Director for Sports Medicine:** Ernest Eugene



Cassell Coliseum	Castle
Carilion Court	cuh-RILL-yun
Ahmed Hill	-
Steve Roccaforte	ROCK- ah-fort

## **SHANE HENRY**

SENIOR • FORWARD • 6-8 • 190
DECATUR, GA. • GA. PERIMETER COLLEGE

#0



Opponent	Min	FG-A-%	3FG-A-%	FT-A-%	O-D-T	Α	TO	Blk	Stl	Pts
ALABAMA STATE#	9*	0-2000	0-0000	1-2500	0-2-2	0	0	1	0	1
JACKSONVILLE STATE#	14*	3-4750	0-0000	0-2000	3-2-5	0	1	0	1	6
VMI	14*	1-2500	0-0000	0-0000	0-3-3	0	1	2	2	2
NORTH CAROLINA A&T	6*	0-0000	0-0000	1-4250	0-0-0	0	0	0	0	1
Iowa State^	8*	0-2000	0-0000	0-2000	0-2-2	0	1	0	0	0
UAB^	7*	0-2000	0-0000	0-0000	2-1-3	0	0	0	0	0
NORTHWESTERN%	4*	0-0000	0-0000	0-0000	0-2-2	0	0	0	0	0
ARKANSAS-PINE BLUFF	7	0-2000	0-0000	1-2500	3-1-4	0	2	0	0	1
at Radford			DNP							
LAMAR	3	0-0000	0-0000	0-0000	0-2-2	0	1	0	0	0
GRAMBLING STATE	11*	0-0000	0-0000	0-0000	1-1-2	1	1	0	2	0
St. Joseph's	0+	0-1000	0-0000	0-0000	0-0-0	0	0	0	0	0
WEST VIRGINIA	16	4-4-1.000	0-0000	4-7571	1-3-4	0	1	0	0	12
NC STATE	17*	0-3000	0-0000	0-4000	0-4-4	0	0	2	0	0
VIRGINIA	9*	0-0000	0-0000	0-2000	0-4-4	2	1	0	0	0
at Duke	11*	3-5600	0-0000	0-0000	0-4-4	0	0	0	0	6
WAKE FOREST	11*	2-2-1.000	0-0000	0-0000	0-3-3	0	0	0	0	4
at Georgia Tech	9*	1-1-1.000	0-0000	0-0000	0-2-2	0	1	0	0	2
at Notre Dame	20*	4-4-1.000	0-0000	3-7429	1-2-3	0	1	1	0	11
NORTH CAROLINA	6*	1-1-1.000	0-0000	0-0000	0-0-0	0	0	1	0	2
LOUISVILLE	18*	0-2000	0-0000	0-0000	0-3-3	0	0	0	1	4
at Pittsburgh	9*	1-1-1.000	0-0000	0-0000	0-1-1	0	0	0	0	2
at Syracuse			DNP							
CLEMSON	2	0-0000	0-0000	0-0000	0-1-1	0	1	0	0	0
at Virginia	1	0-0000	0-0000	0-0000	0-0-0	0	0	0	0	0
at Miami	4	0-0000	0-0000	0-0000	0-1-1	0	0	2	0	0
FLORIDA STATE	12	1-1-1.000	0-0000	0-2000	0-2-2	0	0	1	1	2
at Boston College	17	2-3667	0-0000	0-0000	2-3-5	0	0	0	1	4
at Wake Forest	5	0-0000	0-0000	0-0000	2-0-2	0	0	0	0	0
PITTSBURGH	1	0-2000	0-0000	0-0000	0-1-1	0	0	1	0	0
MIAMI										

<sup>\*-</sup> ACC games; # - Emerald Coast Classic (Blacksburg, Va.).; ^- Emerald Coast Classic (Destin, Fla.); % - Big 10/ACC Challenge;

2015-16: Started in all six contests through UAB ... Grabbed four boards and picked up one point from the free throw line in the opener against Alabama State ... Scored a season high six points shooting 3-4 from the field with five rebounds in 14 minutes against Jacksonville State ... Blocked two shots, grabbed two steals and snagged three defensive boards against VMI, adding two points ... Picked up a point from the charity stripe in win over North Carolina A8T. ... Grabbed two defensive rebounds against Northwestern ... Scored a point from the free throw line and grabbed three rebounds against Arkansas-Pine Bluff ... Grabbed two boards against Armansa-Pine Bluff ... Grabbed two boards against Arman ... Recorded two steals, an assist and two rebounds against Grambling State ... Drained a career-high 12 points on 4-for-4 from the field and picked up four points at the charity stripe against West Virginia ... Grabbed four rebounds and recorded two blocks against NC State ... Snagged four rebounds and dished out a career-high two assists against Virginia ... Scored six points, shooting 3-for-5 from the floor, and grabbed four rebounds against Duke ... Shot a perfect 2-for-2 from the floor for four points and three rebounds against Wake Forest ... Scored two points and grabbed two rebounds against Store Dame ... Scored two points and grabbed three rebounds, recorded one steal and scored four points against Louisville ... Scored two points and recorded one rebound against Pitt. In Grabbed one rebound against Virginia ... Grabbed one rebound and recorded one steal and scored four points, snooting against Louisville ... Scored two points and recorded one rebound against Pitt. In Grabbed one rebounds against Virginia ... Grabbed one rebound and recorded one steal and grabbed five rebounds against Boston College ... Grabbed two rebounds against Wake Forest ... Swo one minute of action against Pitt.

2014-15: Has played in 31 games and logged 16 starts ... Brought down eight rebounds and blocked three shorts in the opener against Maryland-Eastern Shore ... Made the first start of his career against Northern lowa ... Blocked three shots and grabbed four rebounds against Morgan State ... Scored four points and grabbed three rebounds at Penn State ... Blocked a shot and grabbed two rebounds in nine minutes against Radford ... Had six boards and six points against Alabama A&M ... Scored six points and set a new career high with 13 boards against VMI ... Blocked two shots and grabbed five rebounds in 12 minutes against Presbyterian ... Missed just one shot en-route to a 10-point, nine-rebound performance at No. 15 North Carolina ... Scored nine points and grabbed eight rebounds in just seven minutes of action at Syracuse ... Played an efficient nine minutes against Florida State, not missing a shot en-route to a six-point, three-steal performance ... Didn't miss a field goal, putting up 10 points in 12 minutes against Georgia Tech ... Added four points, four rebounds and two blocks in the ACC Tournament win over Wake Forest.

**Before Tech:** Transferred to Tech after spending year playing at Georgia Perimeter College ... Earned Defensive Player of the Year honors, as well as First Team All-Conference and All-Freshman Team accolades ... Averaged 13.2 points, 12.5 rebounds and 4.7 blocks per game at Georgia Perimeter ... Lettered at Newton High School where he earned All-Region honors.

**Personal:** Shane Linden Henry ... Son of Henry Wynter and Kimberly Gethers-Wynter ... Has five siblings: Sandra, Shana, Trina, Tashauna and Makai ... Plans to major in psychology.

### **CAREER HIGHS**

**Points** 

Career 12 vs West Virginia (12/30/15) ACC 11 at Notre Dame (1/20/16)

**Minutes Played** 

Career 24 VMI (12/22/14)

ACC 20, 2x, last at Notre Dame (1/20/16)

**Field Goals Made** 

Career 4, 5x, last at Notre Dame (1/20/16) ACC 4, 4x, last at Notre Dame (1/20/16)

**Field Goal Attempts** 

Career 8 VMI (12/22/14) ACC 6 at Syracuse (2/3/15)

3-PT Field Goals Made

Career N/A ACC N/A

3-PT Field Goal Attempts

Career N/A ACC N/A

Free Throws Made

Career 4 vs West Virginia (12/30/15) ACC 3 at Notre Dame (1/20/16)

**Free Throw Attempts** 

Career 7, 2x, last at Notre Dame (1/20/16) ACC 7 at Notre Dame (1/20/16)

Pehounds

Career 13 VMI (12/22/14)

ACC 9 at North Carolina (1/18/15)

Assists

Career 2 vs Virginia (1/4/16) ACC 2 vs Virginia (1/4/16)

Blocks

Career 3, 3x, last VMI (12/22/14) ACC 2, 3x, last vs Miami (2/17/16)

Steals

Career 3 vs Florida State (2/7/15) ACC 3 vs Florida State (2/7/15)

Year	GP -GS	Min -Avg.	FGM -FGA -Pct.	3FG -FGA -Pct.	FTM -FTA -Pct.	Off. Def. Reb-Avg.	А ТО	Blk	Stl TP Avg.
2014-15	31 16	318 10.3	31 73 .425	0 0 .000	10 22 .455	26 58 84 2.7	3 21	28	8 72 2.3
2015-16	28 17	251 9.0	23 44 .523	0 0 .000	10 34 .294	15 50 65 2.3	2 11	12	6 56 2.0
ΤΩΤΔΙ	59 33	569 96	54 117 462	0 0 000	20 56 357	41 108 149 25	5 32	40	14 128 22

## **DEVIN WILSON**

**JUNIOR • GUARD • 6-4 • 190** MCKEES ROCKS, PA. • MONTOUR





Opponent ALABAMA STATE#	Min	FG-A-%	<b>3FG-A-%</b> DNP	FT-A-%	O-D-T	Α	то	Blk	Stl	Pts
JACKSONVILLE STATE#			DNP							
VMI			DNP							
NORTH CAROLINA A&T	23	0-0000	0-0000	2-4500	0-1-1	3	1	0	0	2
Iowa State^	20	1-1-1.000	0-0000	0-0000	0-2-2	2	0	0	0	2
UAB^	24	1-1-1.000	0-0000	5-6833	0-3-3	5	2	0	0	7
NORTHWESTERN%	31	1-3333	0-1000	2-2-1.000	0-1-1	5	1	0	1	4
ARKANSAS-PINE BLUFF	21	0-1000	0-0000	2-2-1.000	0-4-4	2	0	0	2	2
at Radford	27*	3-3-1.000	1-1-1.000	0-0000	0-3-3	5	2	0	1	7
LAMAR	26*	0-3000	0-1000	1-2500	0-1-1	3	0	0	1	1
GRAMBLING STATE	24	1-4250	0-0000	0-0000	0-0-0	4	1	0	2	2
St. Joseph's	26*	0-4000	0-3000	1-2500	1-3-4	3	2	0	0	1
WEST VIRGINIA	34*	2-2-1.000	0-0000	0-2000	0-0-0	1	4	0	1	4
NC STATE	19	0-2000	0-1000	1-2500	0-2-2	0	0	0	0	1
VIRGINIA	16	1-2500	0-1000	0-0000	0-2-2	2	0	0	1	2
at Duke	17	0-2000	0-0000	0-0000	0-2-2	1	0	0	0	0
WAKE FOREST	14	0-1000	0-0000	0-0000	0-0-0	0	0	0	3	0
at Georgia Tech	24	1-1-1.000	0-0000	2-2-1.000	0-0-0	1	1	0	1	4
at Notre Dame	11	0-0000	0-0000	0-0000	0-0-0	0	2	0	0	0
NORTH CAROLINA	22	2-3667	1-1-1.000	0-1000	0-3-3	3	1	0	2	3
LOUISVILLE	14	0-0000	0-0000	0-0000	1-0-1	0	0	0	0	0
at Pittsburgh	27	0-4000	0-2000	0-0000	0-3-3	4	3	0	0	0
at Syracuse	27*	1-1-1.000	1-1-1.000	0-0000	0-0-0	2	3	0	1	3
CLEMSON	28*	0-3000	0-1000	0-0000	0-2-2	4	1	0	1	0
at Virginia	34*	0-3000	0-1000	0-0000	0-3-3	2	1	0	0	0
at Miami	25*	0-3000	0-1000	0-1000	1-4-5	2	1	0	2	0
FLORIDA STATE	27	1-2500	0-1000	0-0000	0-2-2	2	1	0	1	2
at Boston College	16	0-2000	0-1000	0-0000	0-1-1	3	1	0	1	0
at Wake Forest	14	0-0000	0-0000	0-0000	0-0-0	2	2	0	0	0
PITTSBURGH	24	3-4750	1-1-1.000	0-3000	1-4-5	2	0	0	0	7
MIAMI										

<sup>\*-</sup> ACC games; # - Emerald Coast Classic (Blacksburg, Va.).; ^- Emerald Coast Classic (Destin, Fla.); % - Big 10/ACC Challenge;

2015-16: Made his first appearance of the season against North Carolina A&T, recording two points and one rebound, with three assists ... Scored two points in 20 minutes of action against lowa State, adding two defensive rebounds ... Scored five points from the free throw line against UAB en route to seven total points, with a season-high five assists and three rebounds ... Scored four points and dished out five assists in a season-high 31 minutes against Northwestern ... Added two points to four rebounds and two assists and steals against Radford ... Scored a single point from the free throw line to go along with three assists and a rebound against Lamar ... Moved into the program's top 10 all-time assists list after dishing out four dimes against St. Joseph's ... Scored one point from the free throw line and grabbed four boards to go alone with three assists against St. Joseph's ... Scored four points on a perfect 2-for-2 from the floor against West Virginia ... Grabbed two rebounds and scored one point from the free throw line against North Carolina State ... Scored two points, grabbed two boards and distributed two assists against Virginia ... Snagged two defensive rebounds and dished out one dime against Duke ... Dished out three dimes against Wake Forest ... Scored four points in addition to distributing one assist and one steal against Georgia Tech ... Saw 11 minutes of action against Northe Dame ... Dished out three assists and scored three points, recording two steals, against North Carolina ... Snagged one rebound against Louisville ... Grabbed three boards and dished out four assists against Plorith Carolina ... Snagged one steal against Syracuse ... Dished out four dimes, grabbed two rebounds and distributed two assists and snagged one steal against Syracuse ... Dished out four dimes, grabbed two rebounds and distributed two assists against Florida State ... Dished out three dimes and snagged one steal and one rebounds and distributed two assists against Florida State ... Dished out three dimes and two assists against Pitt.

2014-15: Played in all 33 games, starting 28 ... Had six assists and five points in the opener against Maryland-Eastern Shore ... Scored 13 points and added nine assists against Liberty ... Scored 10 points and added three assists and two steals against Appalachian State ... Had four assists against Northern lowa ... Scored seven points against Miami (OH) ... Recorded the first double-double of his career with 10 points and 1 assists, also adding seven rebounds against Morgan State ... Had three steals at Penn State ... Scored 11 points and grabbed six rebounds against Radford ... Had 10 points and five rebounds against The Citadel ... Put up 16 points and added six assists against VMI ... Had eight points and five assists against Styracuse ... Never turned the ball over, finishing with seven assists and six points ... Had five assists against Styracuse ... Never turned the ball over, finishing with seven assists and six points ... Had five assists ad afour rebounds at No. 6 Louisville ... Scored 11 points against No. 8 Notre Dame ... Grabbed five rebounds and scored seven points against No. 2 Virginia ... Had seven assists, five rebounds and five points in the win over Pitt. Didn't miss a shot at Wake Forest, finishing the game with 11 points and six assists ... Had five assists and three rebounds at Clemson ... Scored 11 points and grabbed four rebounds at No. 2 Virginia ... Had five points and 11 assists against No. 4 Duke ... Scored eight points and grabbed four rebounds at No. 2 Virginia ... Had five points and five assists against Boston College ... Had five assists against Miami in the ACC Tournament win over Wake Forest ... Scored seven points and added four assists against Miami in the ACC Tournament.

**High School:** Won four letters under Coach Adam Kaufman at Montour High School ... Helped his team to the state championship twice, also bringing home a pair of district titles ... Earned First Team All-State honors ... Named Player of the Year by the Pittsburgh Post-Gazette and Tribune Review.

**Personal:** Devin Alexander Wilson ... Born October 17, 1994 in McKees Rocks, Pa. ... Son of Pie one brother, Christian, who played football at North Carolina ... Plans to study political science .. Son of Pierre and Romi Wilson ... Has

### **CAREER HIGHS**

**Points** 

Career 26 vs Wake Forest (1/22/13) ACC 26 vs Wake Forest (1/22/13)

Minutes Played

46 at Pittsburgh (2/8/14) Career ACC 46 at Pittsburgh (2/8/14)

**Field Goals Made** 

7 at Notre Dame (1/19/14) Career 7 at Notre Dame (1/19/14) ACC

Field Goal Attempts

13 vs North Carolina (3/1/14) ACC 13 vs North Carolina (3/1/14)

3-PT Field Goals Made

3 vs Wake Forest (1/22/14) Career ACC 3 vs Wake Forest (1/22/14)

**3-PT Field Goal Attempts** 

6 vs North Carolina (3/1/14) ACC 6 vs North Carolina (3/1/14)

Free Throws Made

Career 11 vs Wake Forest (1/22/14) ACC 11 vs Wake Forest (1/22/14)

Free Throw Attempts

Career 14 vs Wake Forest (1/22/14) ACC 14 vs Wake Forest (1/22/14)

Career 7 vs UNCG (12/28/13), vs MSU (11/30/14) ACC

5, 2x, last at Miami (2/17/16)

Assists

Career 11, 3x, last vs Duke (2/25/15)

ACC 11 vs Duke (2/25/15)

**Blocks** 

Career 1, 6x, last vs Morgan State (11/30/14)) ACC 1, 3x, last vs North Carolina (3/1/14)

Steals

Career 3, 4x, last vs Wake Forest (1/13/16) ACC 3, 4x, last vs Wake Forest (1/13/16)

Year	GP -GS	Min -Avg.	FGM -FGA	-Pct.	3FG -	FGA -Pct.	FTM -FTA	-Pct.	Off.	Def. Re	eb -Avg.	A TO	Blk	Stl	TP .	Avg.
2013-14	31 31	1081 34.9	75 201	.373	14	45 .311	122 185	.659	15	85 10	00 3.2	148 90	5	25	286	9.2
2014-15	33 28	990 30.0	63 140	.450	8	27 .296	79 112	.705	13	84 9	97 2.9	140 63	2	29	213	6.5
2015-16	27 8	615 22.8	18 55	.327	4	18 .222	16 29	.552	4	46 5	50 1.9	63 30	0	21	56	2.1
TOTAL	91 67	2686 29.5	156 396	.394	26	90 .289	217 326	.666	32	215 24	17 2.7	351 183	7	75	555	6.1

## **SETH ALLEN**

### R-JUNIOR • GUARD • 6-1 • 195 Woodbridge, Va. • Fredericksburg Christian / MARYLAND





Opponent	Min	FG-A-%	3FG-A-%	FT-A-%	O-D-T	Α	TO	Blk	Stl	Pts
ALABAMA STATE#	27*	2-9222	2-7286	7-8875	0-4-4	4	4	0	0	13
JACKSONVILLE STATE#	21	2-9222	0-4000	3-6500	0-3-3	1	5	0	0	7
VMI	25	5-11455	3-5600	4-7571	0-6-6	3	4	1	0	17
NORTH CAROLINA A&T	13	2-54000	0-2000	3-56000	0-2-2	2	1	0	0	7
Iowa State^	27	4-13308	0-5000	2-3667	0-1-1	2	1	0	1	10
UAB^	36	7-19368	2-9222	7-8875	0-4-4	1	3	0	0	23
NORTHWESTERN%	35	7-15467	4-8500	7-8875	0-4-4	2	3	0	2	25
ARKANSAS-PINE BLUFF	20	3-8375	0-3000	5-6833	0-1-1	1	4	1	1	11
at Radford	23	5-12417	1-5200	6-9667	0-2-2	2	1	0	0	17
LAMAR	25	4-10400	1-4250	1-1-1.000	1-3-4	7	1	1	0	10
GRAMBLING STATE	28*	5-14357	1-7143	2-4500	1-6-7	1	1	0	2	13
St. Joseph's	32*	7-16438	3-7429	1-2500	0-4-4	1	5	0	1	18
WEST VIRGINIA	18	2-3667	0-2000	4-4-1.000	0-2-2	1	4	0	1	10
NC STATE	39*	9-19474	3-5600	2-2-1.000	1-3-4	1	2	1	1	23
VIRGINIA	34*	4-11364	2-5400	3-6500	0-2-2	3	3	0	1	13
at Duke	30*	1-9111	0-2000	1-2500	0-3-3	2	5	1	0	3
WAKE FOREST	32*	2-7286	0-3000	2-3667	0-1-1	4	1	0	0	6
at Georgia Tech	26*	1-4250	0-1000	11-13846	0-2-2	4	5	1	2	13
at Notre Dame	30*	5-14357	1-5200	9-11818	0-2-2	8	3	0	1	20
NORTH CAROLINA	34*	2-11182	1-5200	6-8750	1-4-5	4	4	0	2	11
LOUISVILLE	30*	6-13462	1-7143	13-14929	0-4-4	2	4	0	1	26
at Pittsburgh	33*	7-10700	5-5-1.000	9-12750	1-5-6	3	5	1	0	28
at Syracuse	39*	4-12333	2-6333	1-2500	0-4-4	4	4	0	1	11
CLEMSON	32*	4-11364	1-5200	1-1.000	1-2-3	1	3	0	0	10
at Virginia	30*	3-9333	0-2000	0-0000	0-1-1	2	0	1	0	6
at Miami	19*	1-6167	1-2500	2-2-1.000	0-0-0	1	5	0	0	5
FLORIDA STATE	25	7-11636	4-5800	5-7714	0-5-5	2	0	0	1	23
at Boston College	27	4-9444	0-2000	6-8750	0-2-2	4	5	1	4	14
at Wake Forest	21	5-10500	1-3333	3-4750	0-2-2	1	3	0	2	14
PITTSBURGH	32	4-12333	2-7286	0-2000	0-4-4	2	1	0	1	10
MIAMI										

<sup>\*-</sup> ACC games; # - Emerald Coast Classic (Blacksburg, Va.).; ^- Emerald Coast Classic (Destin, Fla.); % - Big 10/ACC Challenge;

2015-16: Made his first start as a Hokie in the season opener against Alabama State, scoring 13 points with four boards and four assists ... Scored seven points, including three from the charity stripe, with three rebounds against Jacksonville State ... Dropped a career high 17 points shooting 5-for-11 from the floor, 3-for-5 from downtown and 4-for-7 from the line with a season high six rebounds and three dishes against VMI ... Drained seven points with two assists and two rebounds against North Carolina A&T ... Scored in double-digits for the third time, draining 10 points to go along with one board, two assists and his first steal as a Hokie ... Went off for 23 points, his career's high, on 7-for-19 from the floor and a near-perfect 7-for-8 from the charity stripe with three rebounds ... Had a career night against Northwestern, scoring 25 points on 7-for-15, three from downtown, and grabbed four defensive boards to go along with two steals ... Drained 11 points, including 5-for-6 from the free throw line, to go along with one board, an assist, a block and a steal against Arkansas-Pine Bluff ... Scored 17 points in 23 minutes, including 6-for-9 from the charity stripe, and added two rebound and assists against Radford ... Dished out a career-high seven assists to go with 10 points and four boards against Lamar ... Grabbed a career-high seven boards, six on the defensive end, and scored 13 points and four boards against Lamar ... Grabbed a career-high seven boards, six on the defensive end, and scored 13 points and four boards against Lamar ... Grabbed a career-high seven boards, six on the defensive end, and scored 13 points and four boards against Virginia ... Scored 23 points in 39 minutes with four rebounds, one assist and one steal ... Drained 10 points for his 11th double-digit outing of the season against West Virginia ... Scored 23 points in 39 minutes with four rebounds, one assist, and one steal and one block against North Carolina State ... Scored 13 points and dished out three assists against Virgi

### 2014-15: Sat out per NCAA transfer rules

**At Maryland:** Played in 20 games as a sophomore for the Terps, making 15 starts ... Averaged 13.4 points and 3.0 assists in his second season after missing the first 12 games due to injury ... Tallied 36 steals as a freshman, also averaging 7.8 ppg ... Earned ACC Rookie of the Week honors (2/18/13) after scoring 16 points and sealing the upset of then-No. 2 Duke.

**High School:** Won a letter in each of his two years at Fredericksburg Christian ... Graded at 89 and a three-star prospect by ESPN.com ... Rated the 42nd best shooting guard by ESPN and the 7th best player in Virginia ... Averaged 20 points, five assists and four rebounds as a senior ... Led Fredericksburg Christian to a 31-2 record and a conference title as a junior ... Took just 42 high school games to score his 1,000th career point.

**Personal:** Born Oct. 20, 1994 in Fairfax, Virginia ... Son of Joe and Deborah Allen ... Is the youngest of four children: Starr (sister) and (brothers) Cameron and Brandon, who played basketball at Mount Olive College in North Carolina ... Father played running back at Arizona State University ... Plans to major in international studies.

### **CAREER HIGHS**

**Points** 

Career 28 at Pittsburgh (1/31/16) ACC 28 at Pittsburgh (1/31/16)

**Minutes Played** 

Career 39, 2x, last at Syracuse (2/2/16) ACC 39, 2x, last at Syracuse (2/2/16)

**Field Goals Made** 

9 vs NC State (1/2/16) Career 9 vs NC State (1/2/16) ACC

**Field Goal Attempts** 

19 vs NC State (1/2/16) ACC 19 vs NC State (1/2/16)

3-PT Field Goals Made

5 vs Pittsburgh (1/31/16) Career ACC 5 vs Pittsburgh (1/31/16)

**3-PT Field Goal Attempts** 

9 vs UAB (11/28/15) ACC 7 vs Louisville (1/27/16)

**Free Throws Made** 

Career 13 vs Louisville (1/27/16) ACC 13 vs Louisville (1/27/16)

Free Throw Attempts

Career 14 vs Louisville (1/27/16) ACC 14 vs Louisville (1/27/16)

Rebounds

Career 7 vs Grambling State (12/19/15) ACC 6 at Pittsburgh (1/31/16)

**Assists** 

Career 8 at Notre Dame (1/20/16) ACC 8 at Notre Dame (1/20/16)

**Blocks** 

1, 8x, last at Virginia (2/9/16) Career ACC 1, 6x, last at Boston College (2/23/16)

Steals

4 at Boston College (2/23/16) Career ACC 4 at Boston College (2/23/16)

Year	GP -GS	Min -Avg.	FGM -FG	A -Pct.	3FG -	FGA -Pct.	FTM -FTA	-Pct.	Off.	Def.	Reb -	Avg.	Α	TO	Blk	Stl	TP Avg.
2015-16	30 16	843 28.1	125 32	5 .385	41	138 .297	126 168	.750	6	88	94	3.1	76	91	8	28	417 13.9
TOTAL	30 16	843 28.1	125 32	5 .385	41	138 .297	126 168	.750	6	88	94	3.1	76	91	8	28	417 13.9

## **ZACH LEDAY**

### R-JUNIOR • FORWARD • 6-7 • 235 DALLAS, TEXAS • THE COLONY/SOUTH FLORIDA



Opponent	Min	FG-A-%	3FG-A-%	FT-A-%	O-D-T	Α	то	Blk	Stl	Pts
ALABAMA STATE#	35*	10-16625	0-0000	6-9667	7-8-15	2	0	1	0	26
JACKSONVILLE STATE#	33*	6-11545	1-1-1.000	2-4500	5-4-9	2	2	2	1	15
VMI	34*	3-11273	0-0000	7-7-1.000	3-7-10	0	2	1	0	13
NORTH CAROLINA A&T	26*	8-14571	0-3000	10-12833	4-8-12	2	0	2	2	26
Iowa State^	23*	8-14571	1-3333	2-4500	6-2-8	1	1	0	0	19
UAB^	29*	4-11364	0-1000	7-10700	5-5-10	2	2	1	0	15
NORTHWESTERN%	17*	0-4000	0-1000	2-2-1.000	0-1-1	0	1	1	0	2
ARKANSAS-PINE BLUFF	26*	2-8250	0-0000	9-10900	4-6-10	0	4	0	1	13
at Radford	27*	3-7429	0-0000	1-2500	3-6-9	3	1	1	1	7
LAMAR	29*	8-13615	0-2000	3-4750	4-6-10	0	3	2	1	19
GRAMBLING STATE	19	6-14429	0-0000	2-3667	6-3-9	2	1	2	1	14
St. Joseph's	35*	4-9444	0-0000	2-3667	4-7-11	1	4	4	2	10
WEST VIRGINIA	33*	2-7286	0-000	7-10700	2-7-9	2	1	1	1	11
NC STATE	41*	2-6333	0-1000	5-6833	5-7-12	1	0	3	1	9
VIRGINIA	37*	8-15533	3-4750	3-4750	3-4-7	1	1	1	2	22
at Duke	36*	6-11545	0-1000	6-61000	3-6-9	2	1	1	0	18
WAKE FOREST	27*	6-10600	4-4-1.000	4-5800	0-3-3	4	2	0	0	20
at Georgia Tech	33*	7-15467	1-4250	6-8750	1-6-7	0	2	4	0	21
at Notre Dame	32*	7-11636	2-2-1.000	6-7857	0-2-2	1	1	0	0	22
NORTH CAROLINA	34*	3-8375	2-3667	9-11818	1-3-4	2	4	3	0	17
LOUISVILLE	38*	6-11545	0-1000	8-8-1.000	1-2-3	1	1	2	1	20
at Pittsburgh	32*	5-13384	1-4250	1-2500	3-6-9	1	3	1	1	12
at Syracuse	35*	6-11545	0-1000	1-2500	3-5-8	2	3	0	2	13
CLEMSON	34	5-13384	0-0000	9-10900	4-8-12	2	0	4	1	19
at Virginia	17	1-7143	1-4250	4-4-1.000	0-4-4	1	4	0	1	7
at Miami	22*	2-9222	0-3000	2-21000	2-1-3	0	0	0	0	6
FLORIDA STATE	30*	6-9667	0-0000	0-2000	0-3-3	0	2	1	3	12
at Boston College	26*	4-10400	0-0000	1-4250	1-4-5	1	0	2	0	9
at Wake Forest	36*	4-10400	1-4250	8-12667	2-6-8	2	2	0	2	17
PITTSBURGH	36*	6-11545	0-1000	8-10800	3-7-10	2	2	2	0	20
MIAMI										

<sup>\*-</sup> ACC games; # - Emerald Coast Classic (Blacksburg, Va.).; ^- Emerald Coast Classic (Destin, Fla.); % - Big 10/ACC Challenge;

2015-16: Opened his Virginia Tech career with a double-double, 26 points/15 rebounds and two assists, in the season opener against Alabama State ... Scored 15 points with two assists, two blocks and nine boards against Jacksonville State ... Made is three straight games in double figure, scoring 13 points with 10 rebounds, including a perfect 7-for-7 from the line against VMI ... Recorded his third double-double in four games with 26 points and 12 rebounds, adding four dishes, two blocks and two steals against North Carolina A&T ... Scored 19 points on 8-for-14 from the floor while cleaning up six offensive boards, eight total against lowa State ... Notched his fourth double-double as a Hokie with 15 points and 10 rebounds as well as two assists ... Went a perfect 2-for-2 from the free throw line and grabbed a defensive rebound against Northwestern ... Picked up his fifth double-double in eight games with 13 points and 10 rebounds, including 9-for-10 from the charity stripe ... Grabbed nine rebounds and scored seven points with a season-high three assists against Radford ... Scored 19 points to go along with 10 boards for his sixth double-double of the season against Lamar ... Narrowly missed another double-double against Grambling State, finishing with 19 points, 9 rebounds and two each of assists, blocks and steals ... Notched another double-double with 10 points and 11 assists, which recording a career-high four blocks against St. Joseph's ... Picked up 10 points, with seven coming at the charity stripe, and nine boards against West Virginia ... Scored nine points and grabbed 12 boards in an outing higlighted by three massive blocks against NC State ... Drained 22 points behind 3-of-4 from downtown with seven rebounds, one assist, one steal and two blocks against Yirginia ... Scored a team-high 18 points and grabbed nine rebounds, against Duke ... Drained 20 points, including 4-of-4 from three point range, and recorded four blocks against North Carolina ... Scored 12 points and grabbed three rebounds adainst 2015-16: Opened his Virginia Tech career with a double-double, 26 points/15 rebounds and two assists, in the season

### 2014-15: Sat out per NCAA transfer rules

**At South Florida:** Played in 63 games through two seasons at South Florida ... Saw action in 32 games as a sophomore, making 16 starts ... Averaged 4.1 points and 2.5 rebounds per game at USF.

High School: Averaged 20.6 points, 8.4 rebounds and 1.5 blocks per game for The Colony High School as a senior.

**Personal:** Zachary Vincent LeDay ... Born May 30, 1994 in Dallas, Texas ... Son of Christy LeDay ... Has two siblings, Seth and Chris ... Plans to major in psychology.

### **CAREER HIGHS**

**Points** 

Career 26, 2x, last vs North Carolina A&T (11/24/15) ACC 22, 2x, last at Notre Dame (1/20/16)

Minutes Played

41 vs NC State (1/2/16) Career ACC 41 vs NC State (1/2/16)

**Field Goals Made** 

10 vs Alabama State (11/14/15) Career 8 vs Virginia (1/4/16) ACC

**Field Goal Attempts** 

16 vs Alabama State (11/14/15) ACC 15, 2x, last at Georiga Tech (1/16/16)

3-PT Field Goals Made

4 vs Wake Forest (1/13/16) Career ACC 4 vs Wake Forest (1/13/16)

**3-PT Field Goal Attempts** 

4, 4x, last at Pittsburgh (1/31/16) 4, 4x, last at Pittsburgh (1/31/16) ACC

**Free Throws Made** 

Career 10 vs North Carolina A&T (11/24/15) 9, 2x, last vs Clemson (2/6/16) ACC

**Free Throw Attempts** 

Career 12, 2x, last at Wake Forest (2/28/16) ACC 12 at Wake Forest (2/28/16)

Rebounds

Career 15 vs Alabama State (11/14/15) ACC 12, 2x, last vs Clemson (2/6/16)

Assists

Career 4 vs Wake Forest (1/13/16) ACC 4 vs Wake Forest (1/13/16)

**Blocks** 

4, 3x, last last vs Clemson (2/6/16) Career ACC 4, 2x, last vs Clemson (2/6/16)

Steals

Career 3 vs Florida State (2/20/16) ACC 3 vs Florida State (2/20/16)

## **JUSTIN BIBBS**

## Sophomore • Guard • 6-5 • 220 Dayton, Ohio • Montverde Academy (Fla.)

#10



Opponent	Min	FG-A-%	3FG-A-%	FT-A-%	O-D-T	Α	то	Blk	Stl	Pts
ALABAMA STATE#	32*	4-11364	1-3333	0-0000	0-2-2	1	1	0	1	9
JACKSONVILLE STATE#	33*	4-6667	3-4750	0-3000	0-7-7	1	1	0	0	11
VMI	31*	4-6667	2-3667	1-2500	0-1-1	3	0	0	0	11
NORTH CAROLINA A&T	25*	4-10400	2-2-1.000	2-3667	1-2-3	0	1	0	0	12
Iowa State^	22*	4-7571	2-5400	1-2500	0-0-0	0	2	0	1	11
UAB^	31*	3-5600	2-3667	0-0000	0-0-0	0	1	0	0	8
NORTHWESTERN%	41*	7-11636	3-5600	0-0000	1-1-2	1	1	0	0	17
ARKANSAS-PINE BLUFF	23*	4-4-1.000	4-4-1.000	1-2500	1-3-4	1	1	0	0	13
at Radford	34*	4-9444	1-2500	2-5400	0-2-2	1	0	0	0	11
LAMAR	25*	6-12500	5-9555	0-0000	0-4-4	1	0	0	0	17
GRAMBLING STATE	29*	10-14714	7-10700	4-4-1.000	1-1-2	0	0	0	1	31
St. Joseph's	35*	4-9444	0-2000	0-0000	0-0-0	1	0	0	0	8
WEST VIRGINIA	30*	1-4250	1-3333	2-2-1.000	0-3-3	2	4	0	0	5
NC STATE	30*	0-5000	0-3000	2-2-1.000	0-2-2	0	0	0	0	2
VIRGINIA	33*	6-10600	4-5800	0-0000	0-0-0	2	1	0	0	16
at Duke	31*	1-4250	0-2000	1-2500	0-4-4	1	0	0	0	3
WAKE FOREST	38*	12-18667	3-7429	5-5-1.000	1-1-2	2	1	0	3	32
at Georgia Tech	33*	2-8250	2-5400	2-2-1.000	0-5-5	1	0	0	0	8
at Notre Dame	39*	5-10500	2-6333	0-0000	0-3-3	1	0	0	0	12
NORTH CAROLINA	20*	2-5400	1-4250	1-1-1.000	0-3-3	0	1	0	0	6
LOUISVILLE	24*	4-7571	2-4500	0-0000	0-2-2	1	2	0	0	10
at Pittsburgh	34*	4-9444	2-6333	2-2-1.000	2-4-6	1	1	0	0	12
at Syracuse	43*	6-16375	3-10300	1-2500	1-10-11	3	3	0	1	16
CLEMSON	36*	5-13385	2-6333	0-0000	0-3-3	0	1	0	0	12
at Virginia	27*	2-6333	0-2000	0-0000	0-2-2	0	1	0	0	4
at Miami	36*	2-9222	2-6333	2-2-1.000	0-2-2	1	2	0	0	8
FLORIDA STATE	37*	3-10300	2-5400	4-4-1.000	2-4-6	3	1	0	1	12
at Boston College	31*	5-9555	1-3333	1-2500	2-8-10	1	3	0	1	12
at Wake Forest	36*	7-13538	3-6500	5-6833	0-5-5	1	1	0	2	22
PITTSBURGH MIAMI	38*	3-7429	2-6333	1-2500	0-4-4	1	1	0	0	9

<sup>\*-</sup> ACC games; # - Emerald Coast Classic (Blacksburg, Va.).; ^- Emerald Coast Classic (Destin, Fla.); % - Big 10/ACC Challenge;

2015-16: Played in six games, making six starts thus far ... Scored 9 points in the season debut, adding two rebounds against Alabama State ... Had 11 points shooting 4-for-6 from the floor and 3-for-4 from three-point land while grabbing a season-high seven boards against Jacksonville State ... Scored 11 points and dished out a season high three assists against VMI ... Made it three straight games in double-figure scoring with 12 points on 4-for-10 from the floor ... Scored eight points, including two three-pointers, in the OT win over UAB ... Played a career-high 41 minutes against Northwestern, scoring a season high 17 points on 7-for-11 from the floor ... Scored eight points, including two three-pointers, in the OT win over UAB ... Played a career-high 41 minutes against Northwestern, scoring a season high 17 points on 7-for-11 from the field ... Was a perfect 4-for-4 from the field for 13 points and four boards against Arkansas-Pine Bluff ... Scored 11 points for three consecutive games in double digits while grabbing two rebounds against Radford ... Scored 17 points and tied a career high with five from three point range against Lamar ... Had a career night against Grambling State, scoring 31 points including seven three-point field goals and a perfect 4-of-4 from the free throw line, five total, and snagged three rebounds against West Virginia ... Scored two points from the free throw line, five total, and snagged three rebounds against West Virginia ... Scored two points from the free throw line in the final seconds against North Carolina State ... Shot 4-of-5 from three point range en route to 16 points against Wist Virginia ... Scored three points and cleaned up four defensive rebounds against Duke ... Had a career night against Wake Forest, scoring 32 points shooting 67 percent from the floor with two rebounds, two assists and three steals ... Scored eight points and snagged three rebounds against Store had a career night against Wake Forest, scoring 12 points and grabbed three rebounds against Store

2014-15: Played in 29 games, making 20 starts ... Scored 15 points in his collegiate debut against Maryland-Eastern Shore ... Had 10 points and two rebounds against Liberty ... Made it three straight games scoring in double figures with 10 points against Appalachian State ... Had eight points against Northern lowa ... Went 5-for-6 from three en route to a 22-point outing against Miami (OH) ... Grabbed five rebounds and added eight points against Morgan State ... Had 16 points, five rebounds and two steals at Penn State ... Had 10 points and four rebounds against Radford ... Scored 11 points and added four assists against Alabama A&M ... Blocked the final shot of the game to seal the win and scored nine points against The Citadel ... Put up 20 points and grabbed four rebounds against two scored nine points against The Citadel ... Put up 20 points and grabbed four rebounds against VMI ... Had 13 points, six rebounds and four assists against Presbyterian ... Was named ACC Rookie of the Week (12/29) ... Notched the first double-double of his career with 22 points and 11 rebounds against Syracuse ... Continued to roll in ACC play, scoring 25 points at Florida State ... Came off the bench for the first time, scoring 15 points and grabbing four rebounds at No. 6 Louisville ... Missed the game at No. 15 North Carolina and against No. 8 Notre Dame, No. 2 Virginia and Pitt due to a concusion ... Returned to action at Wake Forest, scoring 10 points ... Led the Hokies with 19 points, adding six rebounds and four assists at Syracuse ... Returned to the starting lineup and scored eight points against Georgia Tech ... Scored 11 points added five rebounds against No. 4 Duke ... Scored 11 points against Miami ... Ecored nine points in the Hokies' ACC Tournament win over Wake Forest.

**High School:** Won two letters at Chaminade Julienne before spending the final two years of his high school career at national powerhouse Montverde Academy ... Claimed back-to-back national championships at Montverde, helping his team to a 28-0 record as a senior ... Ranked as a top 40 shooting guard nationally by 247sports.com, Rivals.com and ESPN.

**Personal:** Justin Michael Bibbs ... Born Jan. 14, 1996 in Dayton, Ohio ... Son of Vincent and Gayle Bibbs ... Has a brother, Jonathan ... Uncle is NFL Hall of Famer Michael Haynes ... Plans to study art and graphic design.

### **CAREER HIGHS**

**Points** 

Career 32 vs Wake Forest (1/13/16) ACC 32 vs Wake Forest (1/13/16)

**Minutes Played** 

Career 43 at Syracuse (2/2/16) ACC 43 at Syracuse (2/2/16)

**Field Goals Made** 

Career 12 vs Wake Forest (1/13/16) ACC 12 vs Wake Forest (1/13/16)

**Field Goal Attempts** 

Career 18, 2x, last vs Wake Forest (1/13/16) ACC 18, 2x, last vs Wake Forest (1/13/16)

3-PT Field Goals Made

Career 7 vs Grambling State (12/19/15) ACC 4, 2x, last at FSU (1/6/15)

**3-PT Field Goal Attempts** 

Career 10, 2x, last at Syracuse (2/2/16) ACC 10 at Syracuse (2/2/16)

Free Throws Made

Career 8 vs VMI (12/22/14)

ACC 5, 2x, last vs Wake Forest (1/13/16)

**Free Throw Attempts** 

Career 10 vs VMI (12/22/14) ACC 7 at Florida State (1/6/15)

Rebounds

Career 11, 2x, last at Syracuse (2/2/16) ACC 11, 2x, last at Syracuse (2/2/16)

Assists

Career 4, 4x, last at Syracuse (2/3/15) ACC 4 at Syracuse (2/3/15)

Blocks

Career 1 vs The Citadel (12/20/14)

ACC N/A

Steals

Career 3 vs Wake Forest (1/13/16) ACC 3 vs Wake Forest (1/13/16)

Year	GP -GS	Min -Avg.	FGM -FGA -Pct.	3FG -FGA -Pct.	FTM -FTA -Pct.	Off. Def. Reb-Avg.	A TO	Blk St	I TP Avg.
2014-15	29 20	863 29.8	119 279 .427	45 109 .413	49 75 .653	10 77 87 3.0	52 56	1 1	1 332 11.4
2015-16	30 29	957 31.9	128 267 .479	64 141 .454	40 55 .727	12 88 100 3.3	31 31	0 1	1 360 12.0
TOTAL	59 49	1820 30.8	247 546 452	109 250 436	89 130 .685	22 165 187 3.2	83 87	1 2	692 11.7

## **AHMED HILL**

SOPHOMORE • GUARD • 6-5 • 195 AUGUSTA, GA. • AQUINAS





Opponent ALABAMA STATE# JACKSONVILLE STATE# VMI NORTH CAROLINA A&T lowa State^ UAB^ NORTHWESTERN% ARKANSAS-PINE BLUFF at Radford LAMAR GRAMBLING STATE St. Joseph's WEST VIRGINIA NC STATE VIRGINIA at Duke WAKE FOREST at Georgia Tech at Notre Dame NORTH (APPOLINIA)	Min	FG-A-%	DNP
WAKE FOREST			DNP
at Georgia Tech			DNP
NORTH CAROLINA			DNP
LOUISVILLE			DNP
at Pittsburgh			DNP
at Syracuse			DNP
CLEMSON			DNP
at Virginia at Miami			DNP
FLORIDA STATE			DNP
at Boston College			DNP
at Wake Forest			DNP
PITTSBURGH			DNP
MIAMI			

*- ACC games; # - Emerald Coast Classic (Blacksburg	Va) · A- Emerald Coast Classic (Destin	Fla 1. % - Ria 10/ACC Challenge
- ACC garries, # - Errierala Coust Clussic (blacksburg	va.,, ··· Linerala Coust Clussic (Destin,	Tiu.), 10 - big To/Acc Challenge,

2014-15: Played in all 33 games, making 30 starts ... Scored 11 points and grabbed five rebounds in the opener against Maryland-Eastern Shore ... Scored nine points and added three rebounds against Appalachian State ... Had nine points in his first career start against Northern Iowa ... Had five points and four rebounds against Miami (OH) ... Scored 12 points and grabbed five rebounds against Morgan State ... Had nine boards and six points at Penn State ... Had four assists and four points against Radford ... Scored eight points and added three assists against Alabama A&M ... Had nine points and seven rebounds against The Citadel ... Had 10 points and six rebounds against VMI ... Scored 18 points and added six boards against Presbyterian ... Had eight points and three rebounds against Syracuse ... Scored 14 points and brought down seven rebounds at No. 6 Louisville ... Had seven points and three steals at No. 15 North Carolina ... Had 13 points, four assists and five rebounds against No. 8 Notre Dame ... Scored seven points against No. 2 Virginia ... Had 10 points and eight rebounds in the win over Pitt ... Scored 11 points, adding five rebounds and three assists at Wake Forest ... Helped lead Tech with 19 points, including four threes, against Florida State ... Scored seven points at Clemson and at NC State ... Had 11 points and three assists against No. 4 Duke ... Scored 10 points andf grabbed four rebounds at No. 2 Virginia ... Had seven points, three assists and three rebounds against Boston College ... Was perfect fromt he free throw line en route to a 17-point performance against Miami ... Put up 12 points for the Hokies in their ACC Tournament win over Wake Forest ... Scored 10 points and added six rebounds against Miami in the ACC Tournament.

**High School:** Played three years at Aquinas High School after transferring following his freshman year ... Is the third-leading scorer in the state of Georgia, scoring 3,024 points through his high school career ... Helped his team to a 22-7 record and state semifinal appearance as a senior ... Was a three-time All-Area and two-time All-State honoree ... Helped his team claim conference and regional championships as a junior, averaging 30.0 ppg and 12.0 rpg ... Was a four-star recruit according to ESPN, 24-7 Sports and Rivals.com ... Played AAU for Southern Stampede.

**Personal:** Ahmed Hill ... Born March 21, 1995 in Fort Valley, Georgia ... Son of Donna Hill ... Has two siblings, Braxton and Ducey ... Majoring in communications.

### **CAREER HIGHS**

**Points** 

FT-A-% O-D-T A TO Blk Stl Pts

Career 19 vs Florida State (2/7/15) ACC 19 vs Florida State (2/7/15)

**Minutes Played** 

Career 43 vs Pitt (1/27/15) ACC 43 vs Pitt (1/27/15)

Field Goals Made

Career 6 vs FSU (2/7/15), vs Miami (3/7/15) ACC 6 vs FSU (2/7/15), vs Miami (3/7/15)

**Field Goal Attempts** 

Career 14 vs Notre Dame (1/22/15) ACC 14 vs Notre Dame (1/22/15)

3-PT Field Goals Made

Career 4 vs Florida State (2/7/15) ACC 4 vs Florida State (2/7/15)

**3-PT Field Goal Attempts** 

Career 7 vs Florida State (2/7/15) ACC 7 vs Florida State (2/7/15)

**Free Throws Made** 

Career 8 vs PC (12/27/14)

ACC 5 vs Pitt (1/27/15), vs Miami (3/7/15)

Free Throw Attempts

Career 11 vs PC (12/27/14) ACC 7 vs Pitt (1/27/15)

Rebounds

Career 9 at Penn State (12/3/14) ACC 8 vs Pitt (1/27/15)

Assists

Career 4 vs RU (12/7/14), vs ND (1/22/15) ACC 4 vs Notre Dame (1/22/15)

Blocks

Career 1, 3x, last at Miami (2/18/15) ACC 1 at UL (1/13/15), at Miami (2/18/15)

Steals

Career 3 at North Carolina (1/18/15) ACC 3 at North Carolina (1/18/15)

Year	GP -GS	Min -Avg.	FGM -FGA -Pct.	3FG -FGA -Pct.	FTM -FTA -Pct.	Off. Def. Reb-Avg.	A TO	Blk	Stl	TP Avg.
2014-15	33 30	978 29.6	99 248 .399	32 83 .386	58 84 .690	35 87 122 3.7	51 51	4	15	288 8.7
TOTAL	33 30	978 29.6	99 248 .399	32 83 .386	58 84 .690	35 87 122 3.7	51 51	4	15	288 8.7

## JALEN HUDSON

SOPHOMORE • GUARD • 6-5 • 195 RICHMOND, VA. • ST. VINCENT-ST. MARY (OHIO)



0	Min	FG-A-%	3FG-A-%	FT-A-%	O-D-T		то	Blk	Stl	Pts
Opponent ALABAMA STATE#	1 <b>VIII</b> 15*	1-2500	0-0000	1-1-1.000	1-0-1	<b>A</b>	2	DIK 0	<b>5ti</b> 0	
JACKSONVILLE STATE#	12	0-3000	0-0000	0-0000	0-0-0	1	1	0	0	3 0
VMI	5		0-0000		0-0-0	0	0	0	0	-
		0-0000		0-0000		-	1	0	_	0
NORTH CAROLINA A&T	16	0-2000	0-2000	2-3667	0-0-0	1		•	0	2 7
Iowa State^	18	2-5400	0-1000	3-4750	0-3-3	1	0	0	1	
UAB^	17	1-2500	1-1-1.000	0-0000	1-1-2	1	2	0	2	7
NORTHWESTERN%	25	3-6500	0-1000	2-4500	2-4-6	0	1	0	0	8
ARKANSAS-PINE BLUFF	25*	3-4750	2-2-1.000	7-11636	1-3-4	2	4	0	5	15
at Radford	23*	5-9555	0-0000	2-5400	0-2-2	2	1	1	3	12
LAMAR	24*	5-10500	2-5400	2-5400	1-0-1	0	2	0	0	14
GRAMBLING STATE	9	1-5200	1-2500	1-2500	0-0-0	0	3	0	0	4
St. Joseph's	22	3-9333	0-4000	1-1-1.000	1-2-3	0	1	1	1	7
WEST VIRGINIA	21*	2-5400	1-2500	4-6667	1-0-1	0	0	1	0	9
NC STATE	28*	10-21476	1-5200	2-3667	2-1-3	0	1	1	0	23
VIRGINIA	15*	0-2000	0-1000	2-2-1.000	0-0-0	0	1	0	1	2
at Duke	23*	2-9222	0-4000	4-7571	0-0-0	1	3	0	0	8
WAKE FOREST	16*	0-3000	0-1000	2-2-1.000	0-1-1	1	1	0	0	2
at Georgia Tech	21*	3-6500	1-1-1.000	0-2000	0-1-1	2	0	0	0	7
at Notre Dame	32*	4-11364	1-2500	0-0000	1-6-7	1	1	0	1	9
NORTH CAROLINA	32*	6-16375	2-5400	0-0000	0-4-4	0	3	0	0	14
LOUISVILLE	37*	7-14500	1-2500	12-14857	2-5-7	1	2	0	0	27
at Pittsburgh	15*	4-6667	3-4750	2-2-1.000	0-0-0	0	2	0	1	13
at Syracuse	18*	0-7000	0-4000	2-2-1.000	0-0-0	0	1	0	0	2
CLEMSON	24	5-12417	1-4250	2-2-1.000	0-2-2	0	1	1	0	13
at Virginia	21	2-8250	1-3333	0-2000	1-2-3	0	1	0	1	5
at Miami	18	2-5400	2-2-1.000	0-0000	1-0-1	0	2	0	0	6
FLORIDA STATE	26*	4-11364	2-5400	3-4750	2-1-3	2	3	0	0	13
at Boston College	16*	2-4500	2-3667	1-1-1.000	0-2-2	2	2	0	2	7
at Wake Forest	15*	1-2500	1-2500	0-0000	0-0-0	0	0	0	1	3
PITTSBURGH	6*	0-3000	0-2000	0-0000	0-0-0	0	0	0	0	0
MIAMI										

<sup>\*-</sup> ACC games; # - Emerald Coast Classic (Blacksburg, Va.).; ^- Emerald Coast Classic (Destin, Fla.); % - Big 10/ACC Challenge;

2015-16: Scored three points in 15 minutes in the season opener against Alabama State ... picked up two points from the charity stripe with one assist against North Carolina A&T ... Scored seven points with three rebounds against lowa State ... Added seven points with an assist and two steals against UAB ... Scored a season-high eight points and grabbed a best six boards against Northwestern ... Notched 15 points, including seven from the field, to go along with a career-high 5 steals, four boards and two dimes against Arkansas-Pine Bluff ... Drained 12 points to go along with three steals and two boards against Radford ... Scored in double digits for the third consecutive game with 14 points on 5-of-10 from the field against Lamar ... Picked up four points against Grambling State ... Drained seven points from the floor and snagged three rebounds against Lamar ... Picked up four points from the line en route to nine points and a block against West Virginia ... Had a career night against NC State, scoring 23 points on 10-for-21 with three rebounds in the overtime win ... Recorded one stal and scored two points from the free throw line against Virginia ... Scored eight poionts with one assist against Duke ... Drained two points from the free throw line against Virginia ... Scored seven points, including a three point field goal, with two assists against Georgia Tech ... Equaled a career-high with seven rebounds and scored nine points against Notre Dame ... Scored two points on 6-of-16 from the floor and snagged four boards against North Carolina ... Scored a season-high 27 points and equaled a career-high seven boards against Lowisille ... Nabbed one steal and scored 13 points against Pitt ... Scored two points from the free-throw line against Syracuse ... Recorded one block, two rebounds and scored 13 points against Pitt ... Scored two points from the free-throw line against Syracuse ... Recorded one block, two rebounds and scored 13 points against Potro against Uate ... Scored five points and grabbed three rebo

2014-15: Played in 32 games, making three starts ... Had four points and three rebounds in the opener against Maryland-Eastern Shore ... Scored seven points and blocked two shots against Liberty ... Had five points, four rebounds and three assists in 14 minutes against Appalachian State Had three points and three assists against Northern lowa ... Scored three points and added three rebounds against Miami (OH) ... Scored six points at Penn State ... Had three steals and nine points against Radford ... Scored eight points and grabbed four rebounds against The Citadel ... Scored 12 points and blocked two shots in the win over VMI ... Put up 15 points against Presbyterian ... Did not play against Syracuse due to back pains ... Returned at Florida State and scored four points in limited action ... Had five points, two rebounds and two assists at No. 6 Louisville ... Had eight points and four assists at No. 15 North Carolina ... Scored 12 points in his first career start against No. 8 Notre Dame ... Scored four points and grabbed two rebounds in limited action at Wake Forest ... Impressed at Syracuse with 18 points, seven rebounds and three assists ... Added seven points and three rebounds for the Hokies against Florida State ... Scored six points in the win over Georgia Tech ... Scored six points at Clemson ... Scored nine straight first-half points en-route to a 23-point performance, adding six rebounds against No. 4 Duke ... Had four assists and nine points against Miami ... Went off for 32 points, going 10-for-10 from the free throw line, to help the Hokies pick up a first-round ACC Tournament win over Wake Forest. 2014-15: Played in 32 games, making three starts ... Had four points and three rebounds in the opener against

**High School:** Won two letters at St. Vincent-St. Mary after transferring from Benedictine High School in Richmond prior to his junior year ... Averaged 18.0 ppg and 5.5 rpg in his senior season... Named to the Division II All-Ohio and Northeast Inland District first teams as a senior ... Helped lead his team to the D-II state finals as a junior, and semifinals as a senior ... Played AAU with Team Loaded (NC).

**Personal:** Born May 21, 1996 in Akron, Ohio ... Son of Jerry and Teresa Hudson ... Has two sisters, Chanel and Briana ... Sister Briana ran track at North Carolina ... Plans to study business.

### **CAREER HIGHS**

**Points** 

Career 32 vs Wake Forest (3/10/15) ACC 32 vs Wake Forest (3/10/15)

**Minutes Played** 

32 at Notre Dame (1/20/16) Career ACC 32 at Notre Dame (1/20/16)

**Field Goals Made** 

10 vs Wake Forest (3/10/15) Career ACC 10, 2x, last vs NC State (1/2/16)

**Field Goal Attempts** 

21 vs NC State (1/2/16) 21 vs NC State (1/2/16) ACC

3-PT Field Goals Made

3, 2x, last at Pittsburgh (1/31/16) Career ACC 3, 2x, last at Pittsburgh (1/31/16)

**3-PT Field Goal Attempts** 

5, 5x, last vs Florida State (2/20/16) 5, 4x, last vs Florida State (2/20/16) ACC

**Free Throws Made** 

Career 12 vs Louisville (1/27/16) 12 vs Louisville (1/27/16)

**Free Throw Attempts** 

Career 14 vs Louisville (1/27/16) ACC 14 vs Louisville (1/27/16)

Career 7, 3x, last vs Louisville (1/27/16) ACC 7, 3x, last vs Louisville (1/27/16)

Assists

Career 4 at UNC (1/18/15), vs Miami (3/7/15) ACC 4 at UNC (1/18/15), vs Miami (3/7/15)

**Blocks** 

2, 3x, last vs VMI (12/22/14) Career ACC 1, 5x, last vs Clemson (2/6/16)

Steals

Career 5 vs Arkansas-Pine Bluff (12/5/15) ACC 2, 2x, last at Boston College (2/23/16)

Year	GP -GS	Min -Avg.	FGM -FGA -Pct.	3FG -FGA -Pct.	FTM -FTA -Pct.	Off. Def. Reb-Avg.	A TO	Blk	Stl	TP Avg.
2014-15	32 3	535 16.7	80 167 .479	15 53 .283	47 73 .644	23 40 63 2.0	37 51	10	17 2	22 6.9
2015-16	30 19	595 19.8	78 202 .386	25 71 .352	57 85 .671	17 40 57 1.9	18 42	5	19 2	38 7.9
TOTAL	62 22	1130 18 2	158 369 //28	AU 15A 353	10/ 158 658	<i>1</i> 0 80 120 19	55 93	15	36 /	60 7/

## SATCHEL PIERCE

SOPHOMORE • FORWARD • 7-0 • 255
BARBERTON, OHIO • KISKI SCHOOL (PA.)

#21



		EG 8 0/	256 4 6/	FT 8 0/				<b>5</b> 11	6.1	
Opponent	Min	FG-A-%	3FG-A-%	FT-A-%	O-D-T	A	то	Blk	Stl	Pts
ALABAMA STATE#	5	2-3667	0-0000	1-1-1.000	1-2-3	0	1	2	0	5
JACKSONVILLE STATE#	2	0.0.000	DNP	0.0.000	0.00	_	2	•	0	•
VMI	2	0-0000	0-0000	0-0000	0-0-0	0	2	0	0	0
NORTH CAROLINA A&T	5	0-0000	0-0000	0-0000	0-1-1	1	0	0	0	0
Iowa State^	3	0-1000	0-0000	0-0000	0-0-0	0	0	0	0	0
UAB^	10	2 2 1 000	DNP	2 2 1 000	2 5 7	_	_	•	0	_
NORTHWESTERN%	19	2-2-1.000	0-0000	2-2-1.000	2-5-7	0	0	0	0	6
ARKANSAS-PINE BLUFF	11	1-1-1.000	0-0000	0-0000	1-1-2	0	0	1	0	2
at Radford			DNP							
LAMAR	2	1-1-1.000	0-0000	0-1000	1-0-1	0	1	0	0	2
GRAMBLING STATE			DNP							
St. Joseph's	4.0		DNP							
WEST VIRGINIA	13	2-3667	0-0000	0-0000	0-0-0	0	2	0	0	4
NC STATE	2	0-0000	0-0000	0-0000	0-0-0	0	0	0	0	0
VIRGINIA			DNP			_	_			
at Duke	3	0-0000	0-0000	0-0000	0-1-1	0	0	0	1	0
WAKE FOREST	15	2-4500	0-0000	2-2-1.000	4-0-4	1	0	0	1	6
at Georgia Tech	6	2-3667	0-0000	0-0000	0-3-3	0	1	0	0	6
at Notre Dame	1	0-0000	0-0000	0-0000	0-1-1	0	0	0	0	0
NORTH CAROLINA	12	0-0000	0-0000	2-2-1.000	0-1-1	0	0	0	0	2
LOUISVILLE			DNP							
at Pittsburgh	3	0-0000	0-0000	0-0000	0-0-0	0	2	0	0	0
at Syracuse	9	0-1000	0-0000	0-0000	0-0-0	2	0	0	1	0
CLEMSON	4	0-0000	0-0000	0-0000	0-1-1	1	0	0	0	0
at Virginia			DNP							
at Miami			DNP							
FLORIDA STATE	2	0-0000	0-0000	1-2500	0-0-0	0	0	0	0	1
at Boston College	2	0-0000	0-0.000	0-0000	0-0-0	0	0	0	0	0
at Wake Forest			DNP							
PITTSBURGH			DNP							
MIAMI										

<sup>\*-</sup> ACC games; # - Emerald Coast Classic (Blacksburg, Va.).; ^- Emerald Coast Classic (Destin, Fla.); % - Big 10/ACC Challenge;

**2015-16:** Scored five points in as many minutes while grabbing three boards against Alabama State in the season opener ... Dished out one assist against North Carolina A&T ... Grabbed a career-high seven boards, including five off the defensive glass, to go along with six points on a perfect record from the field against Northwestern ... Scored two points with two boards in 11 minutes against Arkansas-Pine Bluff ... Scored two points in as many minutes against Lamar ... Contributed four points against West Virginia ... Saw two minutes of action against NC State ... Grabbed one rebound and recorded one steal against Duke ... Scored six straight points for the Hokies and grabbed four boards, with one steal, against Wake Forest ... Shot 67% from the floor for six points and snagged three rebounds against Georgia Tech ... Grabbed one rebound in one minute of action against Notre Dame ... Scored two points and grabbed a defensive rebound in 12 minutes against North Carolina ... Saw three minutes of action against Pitt ... Recorded one steal and distributed a season-high two assists in nine minutes against Syracuse ... Dished out one dime and grabbed one board against Clemson ... Scored one point from the free throw line in two minutes of action against Florida State ... Saw two minutes of game-action against Boston College.

**2014-15:** Played in 31 games, making seven starts ... Had four points and two blocks against Maryland-Eastern Shore ... Scored five points and grabbed three rebounds against Appalachian State ... Had four points against Northern lowa ... Scored six points and added four rebounds against Miami (OH) ... Had four points against Alabama A&M ... Grabbed three rebounds and blocked a shot against The Citadel ... Scored six points and grabbed four rebounds against Presbyterian ... Put up 10 points and grabbed five rebounds at No. 17 West Virginia ... Had four points and four rebounds against Syracuse ... Scored five points and added three rebounds at Florida State ... Made his first career start at No. 6 Louisville, scoring six points and grabbing four rebounds ... Brought down six rebounds and scored four points against No. 8 Notre Dame ... Scored eight point and gave the Hokies great play on defense against No. 4 Duke ... Had five points and two rebounds against Boston College. ... Had a career day against Miami, scoring 13 points and grabbing seven rebounds.

**High School:** Won a letter in each of his two years at The Kiski School, where he helped lead Kiski to two state championship runner-up finishes ... Ranked as a three-star center ... Invited to NBAPA Top 100 Camp ... Played one year of AUU ball for Team Adidas PA ... Was selected to play basketball with World Vision Sports in China for 3 weeks in March 2014 ... Was a McDonald's All-American nominee.

**Personal:** Satchel Paige Pierce ... Born Nov. 16, 1994 in Barberton, Ohio ... Son of Eddie and Tina Pierce ... Has an older brother, Eddie ... Plans to study business.

### **CAREER HIGHS**

**Points** 

Career 13 vs Miami (3/7/15) ACC 13 vs Miami (3/7/15)

**Minutes Played** 

Career 31 vs Duke (2/25/15) ACC 31 vs Duke (2/25/15)

Field Goals Made

Career 5 at WVU (12/30/14), vs Miami (3/7/15)

ACC 5 vs Miami (3/7/15)

**Field Goal Attempts** 

Career 8 vs Miami (3/7/15) ACC 8 vs Miami (3/7/15)

3-PT Field Goals Made

Career N/A ACC N/A

**3-PT Field Goal Attempts** 

Career N/A ACC N/A

Free Throws Made

Career 4 vs Miami (OH) (11/26/14) ACC 3 vs Miami (3/7/15)

Free Throw Attempts

Career 4, 4x, last vs Miami (3/7/15) ACC 4 vs Miami (3/7/15)

Rebounds

Career 7, 2x, last vs Northwestern (12/1/15)

ACC 7 vs Miami (3/7/15)

Assists

Career 3 at Louisville (1/13/15) ACC 3 at Louisville (1/13/15)

Blocks

Career 2, 7x, last vs Alabama State (11/14/15)

ACC 2, 5x, last vs Miami (3/7/15)

Steals

Career 1, 7x, last vs Wake Forest (1/13/16) ACC 1, 3x, last vs Wake Forest (1/13/16)

Year	GP -	GS	Min	-Avg.	FGM	-FGA	-Pct.	3FG -F	GA	-Pct.	FTM ·	-FTA	-Pct.	Off.	Def.	Reb -	Avg.	Α	то	Blk	Stl	TP	Avg.
2014-15	31	7	428	13.8	39	81	.481	0	0	.000	21	33	.636	35	39	74	2.4	14	39	23	6	99	3.2
2015-16	19	0	119	6.3	12	19	.632	0	0	.000	8	10	.800	8	16	24	1.3	5	9	3	3	32	1.7
TOTAL	50	7	547	10.9	51	100	.510	0	0	.000	29	43	.674	43	55	98	2.0	19	48	26	9	131	2.6

## **JOHNNY HAMILTON**

JUNIOR • CENTER • 7-0 • 230
RIO CLARO, TRINIDAD & TOBAGO • ST. AUGUSTINE/
JACKSONVILLE COLLEGE

#22



Min	FG-A-%	3FG-A-%	FT-A-%	O-D-T	Α	TO	Blk	Stl	Pts
2	0-1000	0-0000	0-0000	1-0-1	0	0	1	0	0
12	4-4-1.000	0-0000	0-1000	3-1-4	1	2	0	0	8
16	3-4750	0-0000	2-3667	6-5-11	1	1	3	0	8
14	2-4500	0-0000	2-5400	2-5-7	0	2	3	0	7
15	2-2-1.000	0-0000	0-0000	2-2-4	0	0	3	0	4
14	1-3333	0-0000	1-2500	1-1-2	0	0	2	0	3
2	0-0000	0-0000	0-0000	0-0-0	0	0	0	0	0
		DNP							
		DNP							
		DNP							
		DNP							
9	0-2000	0-0000	0-0000	0-0-0	1	0	2	0	0
	0-1000	0-0000	0-0000	0-0-0	0	0	0	0	0
5	0-0000	0-0000	0-0000	0-1-1	0	0	0	0	0
		DNP							
1	0-0000	0-0000	0-0000	0-0-0	0	0	0	0	0
		DNP							
					-		0		0
4	0-0000		0-0000	0-0-0	0	0	0	0	0
-					-				0
					•	-		_	0
					-				2
3*	0-0000	0-0000	0-0000	0-0-0	0	0	0	0	0
	2 12 16 14 15 14 2 2	2	2 0-1000 0-0000 12 4-4-1.000 0-0000 16 3-4750 0-0000 14 2-4500 0-0000 15 2-2-1.000 0-0000 2 0-0000 0-0000 2 0-0000 0-0000 DNP DNP DNP DNP DNP DNP 1 0-0000 0-0000 5 0-1000 0-0000 5 0-1000 0-0000 DNP	2 0-1-000 0-0-000 0-0-000 12 4-4-1.000 0-0-000 0-1-000 16 3-4750 0-0-000 2-3667 14 2-4500 0-0-000 2-5400 15 2-2-1.000 0-0-000 0-0-000 14 1-3333 0-0-000 1-2500 2 0-0-000 0-0-000 0-0-000	2 0-1000 0-0000 0-0000 1-0-1 12 4-4-1.000 0-0000 0-1000 3-1-4 16 3-4750 0-0000 2-3667 6-5-11 14 2-4500 0-0000 2-5400 2-5-7 15 2-2-1.000 0-0000 0-0000 2-2-4 14 1-3333 0-0000 1-2500 1-1-2 2 0-0000 0-0000 0-0000 0-0-0	2 0-1000 0-0000 0-0000 1-0-1 0 12 4-4-1.000 0-0000 0-1000 3-1-4 1 16 3-4750 0-0000 2-3667 6-5-11 1 14 2-4500 0-0000 2-5400 2-57 0 15 2-2-1.000 0-0000 0-0000 2-2-4 0 14 1-3333 0-0000 1-2500 1-1-2 0 2 0-0000 0-0000 0-0000 0-0-0 0 DNP DNP DNP DNP 9 0-2000 0-0000 0-0000 0-0-0 1 5 0-1000 0-0000 0-0000 0-0-1 0 5 0-0000 0-0000 0-0000 0-1-1 0 DNP	2  0-1000  0-0000  0-0000  1-0-1  0  0 12  4-4-1.000  0-0000  0-1000  3-1-4  1  2 16  3-4750  0-0000  2-3667  6-5-11  1  1 14  2-4500  0-0000  2-5400  2-57  0  2 15  2-2-1.000  0-0000  0-0000  2-2-4  0  0 14  1-3333  0-0.000  1-2500  1-1-2  0  0 2  0-0000  0-0000  0-0000  0-0-0  0  0 DNP DNP DNP DNP 9  0-2000  0-0000  0-0000  0-0-0  1  0 5  0-1000  0-0000  0-0000  0-1-1  0  0 DNP	2  0-1000  0-0000  0-0000  1-0-1  0  0  1 12  4-4-1.000  0-0000  0-1000  3-1-4  1  2  0 16  3-4750  0-0000  2-3667  6-5-11  1  1  3 14  2-4500  0-0000  2-5400  2-5-7  0  2  3 15  2-2-1.000  0-0000  0-0000  2-2-4  0  0  3 14  1-3333  0-0.000  1-2500  1-1-2  0  0  2 2  0-0000  0-0000  0-0000  0-0-0  0  0  DNP DNP DNP 9  0-2000  0-0000  0-0000  0-0-0  1  0  2 5  0-1000  0-0000  0-0000  0-0-1  1  0  2 5  0-1000  0-0000  0-0000  0-1-1  0  0  0 DNP	2 0-1000 0-0000 0-0000 1-0-1 0 0 1 0 12 4-4-1.000 0-0000 0-1000 3-1-4 1 2 0 0 16 3-4750 0-0000 2-3667 6-5-11 1 1 3 0 14 2-4500 0-0000 2-5400 2-57 0 2 3 0 15 2-2-1.000 0-0000 0-0000 2-2-4 0 0 3 0 14 1-3333 0-0.000 1-2500 1-1-2 0 0 2 0 2 0-0000 0-0000 0-0000 0-0-0 0 0 0

<sup>\*-</sup> ACC games; # - Emerald Coast Classic (Blacksburg, Va.).; ^- Emerald Coast Classic (Destin, Fla.); % - Big 10/ACC Challenge;

2015-16: Grabbed one board in his Hokie debut in the season opener against Alabama State ... Scored a season-high eight points on a perfect 4-for-4 from the field with four rebounds and a dish against Jacksonville State ... Matched his season high in the next game, grabbing a career high 11 rebounds ... Scored seven points and snagged seven rebounds against North Carolina A&T ... Scored four points to go along with four boards against lowa State ... Grabbed two rebounds and scored three points against UAB ... Distributed one assist and recorded two blocks in his return to the court against St. Joseph's ... Snagged one rebound in five minutes of action against NC State ... Saw one minute of action against Duke ... Grabbed four rebounds against Louisville ... Saw four minutes of action against Syracuse ... Recorded one rebound in his first start as a Hokie against Florida State ... Saw four minutes of action against Boston College ... Scored two points and grabbed two rebounds against Wake Forest ... Saw three minutes of action against Pitt.

**At Jacksonville College:** Played at Jacksonville College, a junior college in Jacksonville, Texas ... Last season, as a sophomore at Jacksonville, he averaged 9.0 points and 8.9 rebounds per game and shot 61.7 percent from the field ... He also had 112 blocked shots for the Jaguars and was among the leaders nationally in blocked shots, averaging 4.3 blocked shots per game ... Had a career-best 18 points and 19 rebounds to go along with five blocked shots in a victory over Angelina College ... Jacksonville, which finished the season 19-12 overall, competes in the Texas Eastern Conference, one of the top junior college conferences in the nation.

**Personal:** Son of Princess and Tony Hamilton ... Has six siblings, Joshua, Jesse, Jason, Anthony, Liz and Tia ... Majoring in sociology.

### **CAREER HIGHS**

**Points** 

Career 8, 2x, last vs VMI (11/21/15) ACC 2 at Wake Forest (2/28/16)

**Minutes Played** 

Career 16 vs VMI (11/21/15) ACC 6 vs Florida State (2/20/16)

**Field Goals Made** 

Career 4 vs Jacksonville State (11/18/15) ACC 1 at Wake Forest (2/28/16)

**Field Goal Attempts** 

Career 4, 3x, last vs North Carolina A&T (11/24/15) ACC 1, 2x, last at Wake Forest (2/28/16)

3-PT Field Goals Made

Career N/A ACC N/A

**3-PT Field Goal Attempts** 

Career N/A ACC N/A

Free Throws Made

Career 2, 2x, last vs North Carolina A&T (11/24/15)

ACC N/A

Free Throw Attempts

Career 5 vs North Carolina A&T (11/24/15)

ACC N/A

Rebounds

Career 11 vs VMI (11/21/15) ACC 2 at Wake Forest (2/28/16)

Assists

Career 1, 4x, last at Florida State (2/20/26)

ACC 1 at Florida State (2/20/26)

Blocks

Career 3, 3x, last vs Iowa State (11/27/15)

ACC 1 at Wake Forest (2/28/16)

**Steals** 

Career N/A ACC N/A

Year	GP -	-GS	Min -	Avg.	FGM -	-FGA	-Pct.	3FG -F	GA	-Pct.	FTM	-FTA	-Pct.	Off.	Def.	Reb -	Avg.	Α	TO	Blk	Stl	TP	Avg.
2015-16	17	4	124	7.3	13	25	.520	0	0	.000	5	13	.385	19	18	37	2.2	4	6	16	0	31	1.8
TOTAL	17	4	124	7.3	13	25	.520	0	0	.000	5	13	.385	19	18	37	2.2	4	6	16	0	31	1.8

## **TY OUTLAW**

JUNIOR • GUARD/FORWARD • 6-6 • 215
ROXBORO, N.C. • PERSON COUNTY/LEE COLLEGE

#42



Opponent ALABAMA STATE# JACKSONVILLE STATE# VMI NORTH CAROLINA A&T lowa State^ UAB^ NORTHWESTERN% ARKANSAS-PINE BLUFF at Radford LAMAR GRAMBLING STATE St. Joseph's WEST VIRGINIA NC STATE VIRGINIA at Duke WAKE FOREST at Georgia Tech at Notre Dame NORTH CAROLINA LOUISVILLE at Pittsburgh at Syracuse CLEMSON at Virginia at Miami FLORIDA STATE at Boston College at Wake Forest PITTSBURGH MIAMI	Min	FG-A-%	3FG-A-%	FT-A-%	O-D-T	A	ТО	Blk	Stil	Pts
--	-----	--------	---------	--------	-------	---	----	-----	------	-----

<sup>\*-</sup> ACC games; # - Emerald Coast Classic (Blacksburg, Va.).; ^- Emerald Coast Classic (Destin, Fla.); % - Big 10/ACC Challenge;

**Junior College/UNCG:** Played at Lee College, a junior college in Baytown, Texas ... Averaged 21.8 points and 5.0 rebounds per game ... Was 12th in NJCAA in scoring ... All-conference selection ... Played his freshman year at UNC Greensboro ... Played in 30 games ... He averaged 5.4 points and 2.1 rebounds per game.

**High School:** Four-year letterwinner at Person County HS for coach Charles Dacus ... AP All-State as a senior and earned one of five spots on the All-USA North Carolina Boys All-State team ... MVP of the East-West All-Star Game ... AP All-State as a junior ... Two-time PAC-6 4A Player of the Year honoree ... Averaged 24.0 points, 12, 0 rebounds and 4.5 assists per game as a senior.

**Personal:** Son of Patricia Bumphus ... Has an older sister, Akira and a younger brother, Jamare ... Majoring in sociology.

Year

### **CAREER HIGHS**

#### **Points**

Career N/A ACC N/A

### Minutes Played

Career N/A ACC N/A

#### **Field Goals Made**

Career N/A ACC N/A

### **Field Goal Attempts**

Career N/A ACC N/A

#### 3-PT Field Goals Made

Career N/A ACC N/A

#### **3-PT Field Goal Attempts**

Career N/A ACC N/A

### **Free Throws Made**

Career N/A ACC N/A

### Free Throw Attempts

Career N/A ACC N/A

### Rebounds

Career N/A ACC N/A

### Assists

Career N/A ACC N/A

### Blocks

Career N/A ACC N/A

### Steals

Career N/A ACC N/A

## KERRY BLACKSHEAR JR.

FRESHMAN • FORWARD • 6-10 • 240 ORLANDO, FLA. • MAYNARD EVANS



Opponent	Min	FG-A-%	3FG-A-%	FT-A-%	O-D-T	Α	то	Blk	Stl	Pts
ALABAMA STATE#	25	3-6500	0-1000	1-5200	3-5-8	0	1	1	1	7
JACKSONVILLE STATE#	20	3-7429	0-3000	0-0000	2-6-8	1	0	0	0	6
VMI	15	0-2000	0-1000	0-0000	2-4-6	1	1	0	0	0
NORTH CAROLINA A&T	18	4-6667	0-0000	4-5800	0-2-2	1	2	1	1	12
Iowa State^	15	2-4500	0-1000	0-4000	1-1-2	0	2	0	0	4
UAB^	7	2-2-1.000	0-0000	0-0000	1-0-1	0	0	0	1	4
NORTHWESTERN%	18	3-7429	0-0000	0-0000	1-2-3	0	2	1	0	6
ARKANSAS-PINE BLUFF	8	0-1000	0-0000	0-0000	0-0-0	0	0	1	0	0
at Radford	32	6-9667	0-0000	1-3333	3-5-8	0	1	1	1	13
LAMAR	23	5-8625	0-0000	1-2500	4-6-10	1	0	1	1	11
GRAMBLING STATE	36*	5-10500	1-3333	0-0000	4-8-12	0	3	0	1	11
St. Joseph's	14	2-4500	0-0000	2-2-1.000	1-2-3	0	1	0	0	6
WEST VIRGINIA	3*	1-1-1.000	0-0000	0-0000	0-1-1	0	1	0	0	2
NC STATE	24	3-8375	1-2500	2-3667	5-3-8	0	1	0	0	9
VIRGINIA	32	4-6667	0-0000	2-3667	1-5-6	1	1	0	2	10
at Duke	24	6-12500	0-2000	0-0000	2-3-5	1	3	0	1	12
WAKE FOREST	31	1-2500	0-1000	4-6667	1-2-3	0	0	0	1	6
at Georgia Tech	25	2-6333	0-0000	6-7857	4-2-6	0	2	0	1	10
at Notre Dame	19	1-11000	0-0000	2-2-1.000	2-1-3	1	1	1	1	4
NORTH CAROLINA	27	4-4-1.000	1-1-1.000	3-7429	0-4-4	0	0	1	0	12
LOUISVILLE	14	0-0000	0-0000	0-0000	0-0-0	0	0	0	0	0
at Pittsburgh	22	2-6333	0-0000	0-2000	3-0-3	0	2	1	1	4
at Syracuse	21	4-5800	0-0000	0-1000	1-3-4	2	0	2	0	8
CLEMSON	18*	2-4500	0-0000	2-3667	3-3-6	0	1	0	0	6
at Virginia	31*	0-0000	0-0000	0-0000	1-3-4	1	1	0	1	0
at Miami	23*	2-6333	0-1000	1-2500	1-7-8	0	0	0	1	5
FLORIDA STATE	9	0-0000	0-0000	0-0000	0-1-1	0	1	0	0	0
at Boston College	14	3-4750	0-0000	4-5800	2-3-5	0	1	0	1	10
at Wake Forest	12	0-1000	0-0000	2-4500	1-2-3	3	1	1	0	2
PITTSBURGH	19	1-1-1.000	0-0000	0-2000	1-0-1	1	1	0	0	2
MIAMI										

<sup>\*-</sup> ACC games; # - Emerald Coast Classic (Blacksburg, Va.).; ^- Emerald Coast Classic (Destin, Fla.); % - Big 10/ACC Challenge;

2015-16: Scored seven points in his Virginia Tech debut against Alabama State, adding eight rebounds ... Tied his career high with eight boards, scoring 6 points against Alabama state, adding eight rebounds in Ties high with eight boards, scoring 6 points against Jacksonville State ... Grabbed six boards and dished out one assist against VMI ... Scored in double figures for the first time against North Carolina A&T, dropping 12 points on 4-for-6 from the floor with two rebounds ... Scored four points in 15 minutes with two rebounds against lowa State ... Went a perfect 2-for-2 from the floor en route to four points against LIMB. Crabbed three rebounds to go along with six points and a block against North points against UAB ... Grabbed three rebounds to go along with six points and a block against North-western ... Recorded a block against Arkansas-Pine Bluff ... Had a career night against Radford, scoring 13 points on 6-for-9 from the field to go along with eight rebounds and a block and steal ... Drained 13 points on 6-for-9 from the fleid to go along with eight rebounds and a block and steal ... Drained 11 points on 5-of-8 from the floor and grabbed 10 boards for his first career double-double as a Hokie against Lamar ... Racked up back-to-back double-doubles with 11 points and 12 rebounds against Grambling State ... Scored six points and cleaned up three rebounds against St. Joseph's ... Scored two points as a starter against West Virginia ... Scored nine points and snagged eight rebounds in his ACC debut against NC State ... Racked up 10 points and six rebounds against Virginia ... Drained 12 points on 6-of-12 from the floor with five rebounds, an assist and a steal against Duke ... Scored six points, grabbed three rebounds and notched one steal against Wake Forest ... Snagged six rebounds and scored 10 points, six from the FT line, against Georgia Tech ... Recorded one block, one steal and one assist to compliment three rebounds and four points against Notre Dame ... Equaled his ACC career-high with 12 points, four rebounds and a block against North Carolina. Saw 14 minutes of action against Louisville ... Scored four points and grabbed three rebounds against Pitt ... Recorded a career-high two assists and blocks, grabbed four rebounds and scored eight points against Syracuse ... Scored six points and recorded six blocks against Clemson ... Recorded one assist, one steal and grabbed four rebounds against Virginia ... Grabbed eight rebounds and scored five points against Miami ... Snagged one rebound against Florida State ... Scored 14 points and grabbed five rebounds against Boston College ... Grabbed three rebounds, scored two points and recorded three assists and a block against Wake Forest ... Scored two points and recorded one rebound and assist against Pitt.

High School: Four-year letter winner at Evans High School in Orlando, Florida for coaches Chucky Atkins and Matt Turner ... Two-time all-state performer ... Class 8A Player of the Year as a senior ... AAU team won national championship ... Winner of several academic awards at Evans.

Personal: Son of Kerry and Lamila Blackshear ... Has two younger siblings, Kenan and Kayla ... Father played basketball at Stetson, where he was the Atlantic Sun Player of the Year as a junior and graduated as the school's all-time leading scorer ... His father played professionally overseas for 10 years ... His mother also played basketball at Stetson, where she was one of the Hatters' top players ... Plans to major in business.

### **CAREER HIGHS**

**Points** 

Career 13 vs Radford (12/9/15)

ACC 12, 2x, last vs North Carolina (/24/16)

**Minutes Played** 

36 vs Grambling State (12/19/15) Career

ACC 32 vs Virginia (1/4/16)

**Field Goals Made** 

6 vs Radford (12/9/15) Career ACC 6 at Duke (1/9/16)

**Field Goal Attempts** 

12 at Duke (1/9/16) ACC 12 at Duke (1/9/16)

3-PT Field Goals Made

1, 2s, last vs NC State (1/2/16) Career ACC 1 vs NC State (1/2/16)

**3-PT Field Goal Attempts** 

3, 2x, last vs Grambling State (12/19/15)

2, 2x, last at Duke (1/9/16)

**Free Throws Made** 

Career 6 at Georgia Tech (1/16/16) ACC 6 at Georgia Tech (1/16/16)

**Free Throw Attempts** 

Career 7, 2x, last vs North Carolina (1/24/16) ACC

7, 2x, last vs North Carolina (1/24/16)

Rebounds

12 vs Grambling State (12/19/15) Career ACC

8, 2x, last at Miami (2/17/16)

**Assists** 

Career 3 at Wake Forest (2/28/16)

ACC 3 at Wake Forest (2/28/16)

**Blocks** 

2 at Syracuse (2/2/16) Career ACC

2 at Syracuse (2/2/16)

Steals

Career 2 vs Virginia (1/4/16)

ACC 2 vs Virginia (1/4/16)

Year	GP -	·GS	Min -Avg.	FGM	-FGA	-Pct.	3FG -	FGA	-Pct.	FTM	-FTA	-Pct.	Off.	Def. Reb	Avg.	Α	TO	Blk	Stl	TP	Avg.
2015-16	30	5	581 19.4	71	133	.534	3	16	.188	37	68	.544	50	84 134	4.5	14	30	12	16	182	6.1
TOTAL	30	5	581 19.4	71	133	.534	3	16	.188	37	68	.544	50	84 134	4.5	14	30	12	16	182	6.1

## **CHRIS CLARKE**

## FRESHMAN • GUARD/FORWARD • 6-6 • 205 VIRGINIA BEACH, VA. • CAPE HENRY COLLEGIATE





Opponent ALABAMA STATE# JACKSONVILLE STATE# VMI NORTH CAROLINA A&T	Min 22 28* 28* 26*	<b>FG-A-%</b> 3-4750 4-11364 3-5600 5-7714	<b>3FG-A-%</b> 0-0000 0-1000 0-0000 0-1000	<b>FT-A-%</b> 4-7571 4-5800 8-12667 4-5800	<b>O-D-T</b> 1-2-3 4-7-11 1-4-5 3-5-8	<b>A</b> 2 2 2 2 2	1 4 0 3	<b>Blk</b> 0 0 0 0	<b>Stl</b> 1 0 1 2	Pts 10 12 14 14
Iowa State^ UAB^ NORTHWESTERN% ARKANSAS-PINE BLUFF at Radford LAMAR GRAMBLING STATE	31* 31* 25* 22* 22* 24*	4-12333 3-7429 4-14286 5-14357 2-4500 3-5600	0-0000 0-0000 0-0000 0-0000 0-0000 0-1000	1-2500 4-6667 3-5600 4-5800 0-0000 5-8625	2-4-6 5-11-16 7-6-13 3-3-6 0-3-3 3-3-6	2 2 0 2 1 4	2 4 2 0 1 2	0 0 0 0 0	0 2 1 1 3 1	9 10 11 14 4 11
St. Joseph's WEST VIRGINIA NC STATE VIRGINIA at Duke WAKE FOREST at Georgia Tech at Notre Dame NORTH CAROLINA LOUISVILLE at Pittsburgh at Syracuse CLEMSON	16*	3-5600	0-0-000 DNP	1-1-1.000	0-4-4	1	1	1	0	7
at Virginia at Miami FLORIDA STATE at Boston College at Wake Forest PITTSBURGH MIAMI	13 24 6 18 25 21	4-7571 2-7286 2-3667 2-3667 2-6333 1-2500	0-0000 0-1000 0-0000 1-1-1.000 0-1000 0-0000	3-4750 3-4750 1-1-1.000 0-0000 2-3667 5-10500	1-3-4 5-2-7 1-1-2 0-3-3 2-4-6 1-2-3	0 1 0 1 1	2 2 0 2 2 1	0 0 0 0 0	2 1 0 1 3 0	11 7 5 5 6 7

<sup>\*-</sup> ACC games; # - Emerald Coast Classic (Blacksburg, Va.).; ^- Emerald Coast Classic (Destin, Fla.); % - Big 10/ACC Challenge;

2015-16: Made his Hokie debut by scoring in double figures, 10 points with three rebounds and two assists, against Alabama State ... Picked up his first double-double against Jacksonville State, racking up 12 points with a career-high 11 boards and two assists ... Scored 14 points with five rebounds and two more assists against VMI ... Made is four straight games with double-digit scoring, dropping 14 points on a season-high five buckets from the field, and eight boards against North Carolina A&T ... Scored nine points and picked up six rebounds against lowa State ... Notched another double-double behind 10 points and 16 boards, including 11 on the defensive glass, against UAB ... 11 points and 13 boards gave Clarke his third consecutive double-double against Northwestern ... Put up a career high 14 points with six rebounds and two assists against Arkansas-Pine Bluff ... Scored four points and grabbed three rebounds with a career high three steals against Radford ... Distributed a career-high four assists and scored 11 points with six rebounds against Lamar ... Cleaned four rebounds off the defensive glass and scored seven points against St. Joseph's ... Returned to action against Virginia, scoring 11 points and grabbing four rebounds in 13 minutes of action ... Scored seven points and grabbed a team-high seven boards against Miami ... Scored five points and snagged two rebounds against Florida State ... Grabbed three rebounds and scored five points against Boston College ... Scored six points and grabbed six rebounds with three steals against Wake Forest ... Scored seven points, including five from the free throw line, and snagged three boards against Pitt.

**High School:** Played five years at Cape Henry Collegiate School in Virginia Beach, where he was an honor roll student ... 2015 VISAA Division I Player of the Year ... Led Cape Henry to two state championships ... 2015 All-Tidewater Player of the Year by the Virginian-Pilot ... Averaged 15.8 points, nine rebounds and four steals as a senior ... Rated the No. 1 player in the state by ESPN and 247Sports ... Four-star recruit by most recruiting services and ranked 54th on the ESPN 100 list ... Ranked 68th nationally by Yahoo Sports.

**Personal:** Son of Curt and Angel Clarke ... Has an older brother, Brandon and two older sisters, Yvonne and Alicia ... Brother played arena football and at Upper Iowa and Bowie State ... Plans to major in communications.

### **CAREER HIGHS**

**Points** 

Career 14, 3x, last vs Arkansas-Pine Bluff (12/5/15)

ACC 11 at Virginia (2/9/16)

**Minutes Played** 

Career 31, 2x, last vs UAB (11/28/15)

ACC 24 at Miami (2/17/16)

**Field Goals Made** 

Career 5, 2x, last vs Arkansas-Pine Bluff (12/5/15)

ACC 4 at Virginia (2/9/16)

**Field Goal Attempts** 

Career 14, 2x, last vs Arkansas-Pine Bluff (12/5/15)

ACC 7 at Virginia (2/9/16)

3-PT Field Goals Made

Career N/A ACC N/A

**3-PT Field Goal Attempts** 

Career 1, 4x, last at Miami (2/9/16)

ACC 1 at Miami (2/9/16)

Free Throws Made

Career 8 vs VMI (11/21/15)

ACC 3, 2x, last at Miami (2/9/16)

Free Throw Attempts

Career 12 vs VMI (11/21/15)

ACC 4, 2x, last at Miami (2/9/16)

Rebounds

Career 16 vs UAB (11/28/15)

ACC 7 at Miami (2/9/16)

Assists

Career 4 vs Lamar (12/13/15)

ACC 1 at Miami (2/9/16)

Blocks

Career 1 at St. Joseph's (12/22/15)

ACC N/A

Steals

Career 3, 2x, last at Wake Forest (2/28/16)

ACC 3 at Wake Forest (2/28/16)

Year	GP -GS	Min -Avg.	FGM -FGA -P	ct.	3FG -FGA ·	-Pct.	FTM -FTA	-Pct.	Off. Def. Reb-Avg.	Α	TO	Blk	Stl	TP /	Avg.
2015-16	17 10	390 22.9	52 116 .4	48	1 6	.167	52 78	.667	39 67 106 6.2	23	29	1	19	157	9.2
TOTAL	17 10	390 22.9	52 116 .4	48	1 6	.167	52 78	.667	39 67 106 6.2	23	29	1	19	157	9.2

## **JUSTIN ROBINSON**

FRESHMAN • GUARD • 6-1 • 180
MANASSAS, VA. • ST. JAMES SCHOOL (Md.)

#5



_						_				_
Opponent	Min	FG-A-%	3FG-A-%	FT-A-%	O-D-T	Α	TO	Blk	Stl	Pts
ALABAMA STATE#	28	2-3667	0-1000	4-7571	1-1-2	4	1	0	1	8
JACKSONVILLE STATE#	27*	0-4000	0-2000	6-9667	1-3-4	3	1	0	1	6
VMI	30*	4-8500	1-3333	2-2-1.000	0-4-4	3	5	0	0	11
NORTH CAROLINA A&T	22*	0-3000	0-2000	4-4-1.000	0-1-1	5	3	0	1	4
Iowa State^	18*	4-6667	0-0000	3-4750	2-3-5	2	2	0	0	11
UAB^	21*	4-7571	1-2500	0-0000	0-0-0	1	3	0	0	9
NORTHWESTERN%	8*	0-4000	0-1000	0-0000	0-1-1	2	1	0	0	0
ARKANSAS-PINE BLUFF	24*	1-3333	0-0000	2-2-1.000	1-0-1	5	0	0	0	4
at Radford	12	0-3000	0-0000	3-4750	0-0-0	3	1	0	0	3
LAMAR	16	1-4250	1-2500	0-0000	0-3-3	2	3	0	1	3
GRAMBLING STATE	28*	4-8500	0-2000	0-1000	0-0-0	7	1	0	1	8
St. Joseph's	11	2-3667	1-1-1.000	0-0000	0-1-1	0	1	0	1	5
WEST VIRGINIA	27	1-5200	0-0000	4-8500	0-2-2	2	4	0	2	6
NC STATE	20	3-5600	0-1000	0-0000	1-2-3	1	0	0	0	6
VIRGINIA	24	1-5200	0-1000	3-5600	0-0-0	6	0	1	2	5
at Duke	24	2-4500	1-1-1.000	3-5600	0-2-2	3	2	0	0	8
WAKE FOREST	34	3-9333	1-2500	10-12833	0-4-4	2	1	1	0	17
at Georgia Tech	23	4-7571	0-1000	1-2500	0-2-2	4	1	0	1	9
at Notre Dame	16	1-3333	1-3333	0-0000	0-2-2	2	1	0	1	3
NORTH CAROLINA	13	0-2000	0-1000	1-2500	0-0-0	2	1	0	0	1
LOUISVILLE	16	0-2000	0-1000	0-0000	0-0-0	2	1	0	0	0
at Pittsburgh	21	0-2000	0-0000	0-0000	0-1-1	4	1	0	2	0
at Syracuse	32	2-5400	1-2500	2-4500	2-2-4	1	0	0	1	7
CLEMSON	22*	0-0000	0-0000	0-0000	0-2-2	2	0	1	0	0
at Virginia	26*	4-5800	2-2-1.000	6-7857	0-1-1	1	3	0	0	16
at Miami	29	5-9555	1-4250	1-1-1.000	1-0-1	3	3	0	4	12
FLORIDA STATE	20*	4-5800	3-3-1.000	2-5400	1-1-2	1	2	0	0	13
at Boston College	27*	3-7429	0-2000	2-2-1.000	0-3-3	3	1	1	0	8
at Wake Forest	33*	5-9555	1-3333	4-4-1.000	0-1-1	1	2	0	0	15
PITTSBURGH	20*	2-3667	1-2500	5-6833	0-1-1	3	2	0	0	10
MIAMI										

<sup>\*-</sup> ACC games; # - Emerald Coast Classic (Blacksburg, Va.).; ^- Emerald Coast Classic (Destin, Fla.); % - Big 10/ACC Challenge;

2015-16: Scored eight points in season opener with two rebounds and four assists against Alabama State ... Made first start against Jacksonville State, scoring six points from the charity stripe and grabbing four boards, three assists ... Scored in double-digits for the first time as a Hokie, draining 11 points, including four from the floor, and three assists against VMI ... Dished out a season-high five assists to go with one rebound and four points against North Carolina A&T ... Scored in double figures for the second time against lowa State, draining 11 points on 4-for-6 from the field and 3-for-4 from the charity stripe, as well as a career high five rebounds ... Added nine points from four made field goals against UAB ... Snagged one rebound and dished out two assists against Northwestern ... Dished out five assists and scored four points against Arkansas-Pine Bluff ... Scored three points from the free throw line and distributed three assists against Radford ... Scored three points and recorded one steal and three rebounds against Lamar ... Distributed a career-high seven assists to go with eight points against Grambling State ... Scored five points and recorded one steal against St. Joseph's ... Scored six points with two rebounds in 27 minutes of action against West Virginia ... Dished out one assist and scored five points, grabbing three rebounds, against NC State ... Distributed a team-high six assists and scored five points, recording his first block against Virginia ... Dished out three assists and scored eight points, with two rebounds against Duke ... Had a career night against Wake Forest, scoring 17 points, including 10 from the free throw line, to go along with four rebounds, two assists and alock ... Scored nine points and distributed four assists against North Carolina ... Dished out two dimes against Georgia Tech ... Grabbed two boards and dished out two dimes, scoring three points, against North Carolina ... Dished out two dimes against Pitt ... Scored seven points and grabbed four rebound

**High School:** Three-year letter winner at Saint James School in Hagerstown, Maryland for coach Dan Prete ... Gatorade Player of the Year for Maryland as a senior ... Parade All-American ... First team all-conference and county Player of the Year ... Also lettered two years in baseball at Saint James, playing centerfield.

**Personal:** Son of Alyse and Verdell Robinson ... Has three older brothers, Denard, Leonard and Brandon.

### **CAREER HIGHS**

**Points** 

Career 17 vs Wake Forest (1/13/16) ACC 17 vs Wake Forest (1/13/16)

**Minutes Played** 

Career 34 vs Wake Forest (1/13/16) ACC 34 vs Wake Forest (1/13/16)

**Field Goals Made** 

Career 5, 2x, last at Wake Forest (2/28/16) ACC 5, 2x, last at Wake Forest (2/28/16)

**Field Goal Attempts** 

Career 9, 3x, last at Wake Forest (2/28/16) ACC 9, 3x, last at Wake Forest (2/28/16)

3-PT Field Goals Made

Career 3 vs Florida State (2/20/16) ACC 3 vs Florida State (2/20/16)

**3-PT Field Goal Attempts** 

Career 4 at Miami (2/17/16) ACC 4 at Miami (2/17/16)

**Free Throws Made** 

Career 10 vs Wake Forest (1/13/16) ACC 10 vs Wake Forest (1/13/16)

**Free Throw Attempts** 

Career 12 vs Wake Forest (1/13/16) ACC 12 vs Wake Forest (1/13/16)

Rehounds

Career 4, 3x, last vs Wake Forest (1/13/16) ACC 4 vs Wake Forest (1/13/16)

Assists

Career 7 vs Grambling State (12/19/15)

ACC 6 vs Virginia (1/4/16)

Blocks

Career 1, 4x, last at Boston College (2/23/16) ACC 1, 4x, last at Boston College (2/23/16)

Steals

Career 4 at Miami (2/17/16) ACC 4 at Miami (2/17/16)

Year	GP -GS	Min -Avg.	FGM -FGA	-Pct.	3FG -F	GA -Pct.	FTM	-FTA	-Pct.	Off. De	f. Reb	Avg.	Α	TO	Blk	Stl	TP	Avg.
2015-16	30 14	672 22.4	62 143	.434	16	45 .356	68	96	.708	10 4	3 53	1.8	80	47	4	19	208	6.9
TOTAL	30 14	672 22.4	62 143	.434	16	45 .356	68	96	.708	10 4	3 53	1.8	80	47	4	19	208	6.9

## **GREG DONLON**

R - Junior • Forward • 6-8 • 230 Midlothian, Va. • Cosby





Opponent ALABAMA STATE# JACKSONVILLE STATE# VMI	Min	FG-A-%	<b>3FG-A-%</b> DNP DNP	FT-A-%	O-D-T	Α	то	Blk	Stl	Pts	
NORTH CAROLINA A&T lowa State^ UAB^ NORTHWESTERN%	2	2-2-1.000	0-0000 DNP DNP	0-0000	0-0-0	0	1	0	0	4	
ARKANSAS-PINE BLUFF at Radford	2	0-0000	0-0000 DNP	0-0000	0-2-2	0	0	0	0	0	
LAMAR	1	0-1000	0-0000	0-0000	1-0-1	0	0	0	0	0	
GRAMBLING STATE St. Joseph's WEST VIRGINIA NC STATE VIRGINIA at Duke WAKE FOREST at Georgia Tech at Notre Dame NORTH CAROLINA LOUISVILLE at Pittsburgh at Syracuse CLEMSON at Virginia at Miami FLORIDA STATE	1	1-1-1.000	0-0000 DNP	2-2-1.000	0-1-1	0	0	0	0	4	
at Boston College at Wake Forest PITTSBURGH MIAMI	1	1-2500	0-0000 DNP	0-0000	0-0-0	0	0	0	0	2	

<sup>\*-</sup> ACC games; # - Emerald Coast Classic (Blacksburg, Va.).; ^- Emerald Coast Classic (Destin, Fla.); % - Big 10/ACC Challenge;

**2015-16:** Scored four points in two minutes of play, on a perfect 2-for-2 from the paint, against North Carolina A&T in his season debut ... Grabbed two boards off the defensive glass against Arkansas-Pine Bluff ... Snagged one rebound against Lamar ... Scored four points against Grambling State ... Scored two points against Boston College.

**2014-15:** Redshirted the 2014-15 season.

**2013-14:** Played in 11 games ... Took a shot against No. 1 Michigan State ... Scored his first career field goal and grabbed a rebound in the win over Radford ... Made a free throw against UMES ... Grabbed a rebound at Virginia ... Had one rebound against Maryland.

**High School:** Was a two-year letterwinner at Cosby High School ... Captained the team as a senior ... Helped his team to a district championship ... Was a member of the National Honor Society.

**Personal:** Gregory Thomas Donlon ... Son of Matt and Kim Donlon ... Born February 3, 1994 in Virginia ... Has a younger brother ... Is studying biology with the plan to become a sports medicine doctor..

### **CAREER HIGHS**

**Points** 

Career 13 vs Miami (3/7/15) ACC 13 vs Miami (3/7/15)

**Minutes Played** 

Career 31 vs Duke (2/25/15) ACC 31 vs Duke (2/25/15)

**Field Goals Made** 

Career 5 at WVU (12/30/14), vs Miami (3/7/15)

ACC 5 vs Miami (3/7/15)

**Field Goal Attempts** 

Career 8 vs Miami (3/7/15) ACC 8 vs Miami (3/7/15)

3-PT Field Goals Made

Career N/A ACC N/A

3-PT Field Goal Attempts

Career N/A ACC N/A

**Free Throws Made** 

Career 4 vs Miami (OH) (11/26/14) ACC 3 vs Miami (3/7/15)

**Free Throw Attempts** 

Career 4, 4x, last vs Miami (3/7/15) ACC 4 vs Miami (3/7/15)

Rebounds

Career 7 vs Miami (3/7/15) ACC 7 vs Miami (3/7/15)

Assists

Career 3 at Louisville (1/13/15) ACC 3 at Louisville (1/13/15)

Blocks

Career 2, 6x, last vs Miami (3/7/15) ACC 2, 5x, last vs Miami (3/7/15)

Steals

Career 1, 6x, last at North Carolina (1/18/15) ACC 1 at UL (1/13/15), at UNC (1/18/15)

Year	GP -	-GS	Min -	Avg.	FGM -F	GA	-Pct.	3FG -F	GΑ	-Pct.	FTM -	FT/	A -Pct.	Off.	Def.	Reb -	Avg.	Α	TO	Blk	Stl	TP	Avg.
2012-13	10	0	13	1.3	0	1	.000	0	0	.000	1	2	.500	0	1	1	0.1	0	0	0	0	1	0.1
2013-14	11	0	10	0.9	1	2	.500	0	0	.000	1	2	.500	0	3	3	0.3	0	0	1	0	3	0.3
2014-15			R	edshir	ted																		
2015-16	5	0	7	1.4	4	6	.667	0	0	.000	2	2	2 1.000	1	3	4	8.0	0	1	0	0	10	2.0
TOTAL	25	0	35	1.4	5	9	.556	0	0	.000	4	6	6 .667	1	7	8	0.3	0	1	1	0	14	0.6

## **MATT GALLOWAY**

R-Junior • Guard • 6-3 • 195 Sterling, Va. • Potomac Falls/Hood College #33



JACKSONVILLE STATE# DNP VMI DNP VMI DNP VMI DNP VMI DNP VMI DNP VM DNP VM DNP UAB^ DNP UAB^ DNP VNORTHWESTERN% DNP ARKANSAS-PINE BLUFF 11 2-6333 1-5200 0-0000 1-0-1 0 2 0 1 5 at Radford DNP LAMAR 2 0-1000 0-0000 0-0000 0-0-0 0 0 0 0 0 GRAMBLING STATE 15* 0-2000 0-2000 0-0000 1-0-1 1 0 0 0 0 St. Joseph's DNP WEST VIRGINIA DNP VIRGINIA DNP VIRGINIA DNP VIRGINIA DNP WAXE FOREST DNP WAXE FOREST DNP	
Iowa State^	
UAB^ DNP NORTHWESTERN% DNP ARKANSAS-PINE BLUFF 11 2-6333 1-5200 0-0000 1-0-1 0 2 0 1 5 at Radford DNP LAMAR 2 0-1000 0-0000 0-0000 0-0-0 0 0 0 0 0 GRAMBLING STATE 15* 0-2000 0-2000 0-0000 1-0-1 1 0 0 0 0 0 St. Joseph's DNP WEST VIRGINIA DNP WAKE FOREST DNP	
NORTHWESTERN%  ARKANSAS-PINE BLUFF 11 2-6333 1-5200 0-0000 1-0-1 0 2 0 1 5 at Radford DNP  LAMAR 2 0-1000 0-0000 0-0000 0-0-0 0 0 0 0 0	
ARKANSAS-PINE BLUFF 11 2-6333 1-5200 0-0000 1-0-1 0 2 0 1 5 at Radford DNP LAMAR 2 0-1000 0-0000 0-0000 0-000 0 0 0 0	
at Radford DNP LAMAR 2 0-1000 0-0000 0-0000 0-0-0 0 0 0 0 0 GRAMBLING STATE 15* 0-2000 0-2000 0-0000 1-0-1 1 0 0 0 0 St. Joseph's DNP WEST VIRGINIA DNP VIRGINIA DNP VIRGINIA DNP VIRGINIA DNP WAKE FOREST DNP	
LAMAR 2 0-1000 0-0000 0-0000 0-0-0 0 0 0 0 0	
GRAMBLING STATE 15* 0-2000 0-2000 0-0000 1-0-1 1 0 0 0 0 0 St. Joseph's DNP WEST VIRGINIA DNP VIRGINIA DNP VIRGINIA DNP VIRGINIA DNP WAKE FOREST DNP VIRGINIA V	
St. Joseph's       DNP         WEST VIRGINIA       DNP         NC STATE       DNP         VIRGINIA       DNP         at Duke       DNP         WAKE FOREST       DNP	
WEST VIRGINIA DNP NC STATE DNP VIRGINIA DNP at Duke DNP WAKE FOREST DNP	
NC STATE       DNP         VIRGINIA       DNP         at Duke       DNP         WAKE FOREST       DNP	
VIRGINIA         DNP           at Duke         DNP           WAKE FOREST         DNP	
at Duke DNP WAKE FOREST DNP	
WAKE FOREST DNP	
77.11.2.1 01.201	
at Georgia Tech DNP	
at Notre Dame DNP	
NORTH CAROLINA DNP	
LOUISVILLE DNP	
at Pittsburgh DNP	
at Syracuse 1 0-0000 0-0000 0-0-0 0 0 0 0	
CLEMSON DNP at Virginia 0+ 0-0000 0-0000 0-0000 0-00 0 0 0	
at Virginia 0+ 0-0000 0-0000 0-0000 0-0-0 0 0 0	
FLORIDA STATE DNP	
at Boston College 1 0-0000 0-0000 0-0000 0-0-0 0 0 0	
PITTSBURGH DNP	
MIAMI	

<sup>\*-</sup> ACC games; # - Emerald Coast Classic (Blacksburg, Va.).; ^- Emerald Coast Classic (Destin, Fla.); % - Big 10/ACC Challenge;

**2015-16:** Made his first appearance of the season against North Carolina A&T ... Scored five points in 11 minutes against Arkansas-Pine Bluff, with one rebound and a steal ... Saw two minutes of action against Lamar ... Grabbed a rebound in his first start against Grambling State ... Saw one minute of action against Syracuse ... Saw game action against Virginia ... Saw one minute of action against Boston College.

**At Hood:** Transferred to Virginia Tech from Hood College in Frederick, Maryland, where he played for two seasons ... Named to the MAC Honor Roll in 2014.

**High School:** Two-year letterwinner at Potomac falls High School ... All-district performer as a senior ... Team won VHSL AA championship in 2011 and was runner-up in 2012 ... Also ran track at Potomac Falls ... All-state in track in 2010 and 2011 and all-state in cross country in 2010 ... Member of the National Honor Society.

**Personal:** Son of Carolyn and Steve Galloway ... Has a younger brother, Christopher ... Father played football at Virginia Tech, lettering three years and leading the team in receptions in 1975 ... Brother runs track and field/cross country at George Mason ... Mother has competed in 13 marathons ... Majoring in history.

### **CAREER HIGHS**

**Points** 

Career 5 vs Arkansas-Pine Bluff (12/5/15)

ACC N/A

**Minutes Played** 

Career 11 vs Arkansas-Pine Bluff (12/5/15)

ACC 1 at Syracuse (2/2/16)

Field Goals Made

Career 2 vs Arkansas-Pine Bluff (12/5/15)

ACC N/A

**Field Goal Attempts** 

Career 6 vs Arkansas-Pine Bluff (12/5/15)

ACC N/A

3-PT Field Goals Made

Career 1 vs Arkansas-Pine Bluff (12/5/15)

ACC N/A

**3-PT Field Goal Attempts** 

Career 5 vs Arkansas-Pine Bluff (12/5/15)

ACC N/A

Free Throws Made

Career N/A ACC N/A

Free Throw Attempts

Career N/A ACC N/A

Rebounds

Career 1, 2x, last vs Grambling State (12/19/15)

ACC N/

**Assists** 

Career 1 vs Grambling State (12/19/15)

ACC N/A

Blocks

Career N/A ACC N/A

Steals

Career 1 vs Arkansas-Pine Bluff (12/5/15)

ACC N/A

Year	GP -	-GS	Min -	Avg.	FGM -	FGA	-Pct.	3FG -F	GA	-Pct.	FTM -F	ŦΑ	-Pct.	Off. D	ef. F	leb -	Avg.	Α	TO	Blk	Stl	TP	Avg.
2015-16	7	1	34	4.9	2	10	.200	1	8	.125	0	0	.000	2	0	2	0.3	1	2	0	1	5	0.7
TOTAL	7	1	34	4.9	2	10	.200	1	8	.125	0	0	.000	2	0	2	0.3	1	2	0	1	5	0.7

### THE STAT CREW SYSTEM Virginia Tech Combined Team Statistics (as of Mar 02, 2016) All games

RECORD:	OVERALL	HOME	AWAY	NEUTRAL
ALL GAMES	17-13	12-5	4-6	1-2
CONFERENCE	9-8	6-2	3-6	0-0
NON-CONFERENCE	8-5	6-3	1-0	1-2

					Total		3-Poir	nt	F-Thro	w		Rebou	nds									
##	Player	gp-gs	min	avg	fg-fga	fg%	3fg-fga	3fg%	ft-fta	ft%	off	def	tot	avg	pf	dq	а	to	blk	stl	pts	avg
32	Zach LeDay	30-27	912	30.4	148-319	.464	17-48	.354	141-183	.770	85	147	232	7.7	88	1	40	50	42	24	454	15.1
04	Seth Allen	30-16	843	28.1	125-325	.385	41-138	.297	126-168	.750	6	88	94	3.1	68	1	76	91	8	28	417	13.9
10	Justin Bibbs	30-29	957	31.9	128-267	.479	64-141	.454	40-55	.727	12	88	100	3.3	45	0	31	31	0	11	360	12.0
15	Chris Clarke	17-10	390	22.9	52-116	.448	1-6	.167	52-78	.667	39	67	106	6.2	33	0	23	29	1	19	157	9.2
23	Jalen Hudson	30-19	595	19.8	78-202	.386	25-71	.352	57-85	.671	17	40	57	1.9	54	1	18	42	5	19	238	7.9
05	Justin Robinson	30-14	672	22.4	62-143	.434	16-45	.356	68-96	.708	10	43	53	1.8	56	0	80	47	4	19	208	6.9
24	Kerry Blackshear Jr.	30-5	581	19.4	71-133	.534	3-16	.188	37-68	.544	50	84	134	4.5	87	4	14	30	12	16	182	6.1
11	Devin Wilson	27-8	615	22.8	18-55	.327	4-18	.222	16-29	.552	4	46	50	1.9	56	0	63	30	0	21	56	2.1
14	Greg Donlon	5-0	7	1.4	4-6	.667	0-0	.000	2-2	1.000	1	3	4	8.0	0	0	0	1	0	0	10	2.0
00	Shane Henry	28-17	251	9.0	23-44	.523	0-0	.000	10-34	.294	15	50	65	2.3	43	1	2	11	12	6	56	2.0
22	Johnny Hamilton	17-4	124	7.3	13-25	.520	0-0	.000	5-13	.385	19	18	37	2.2	16	0	4	6	16	0	31	1.8
21	Satchel Pierce	19-0	119	6.3	12-19	.632	0-0	.000	8-10	.800	8	16	24	1.3	27	0	5	9	3	3	32	1.7
33	Matt Galloway	7-1	34	4.9	2-10	.200	1-8	.125	0-0	.000	2	0	2	0.3	1	0	1	2	0	1	5	0.7
	Team										53	42	95					10				
	Total	30	6100		736-1664	.442	172-491	.350	562-821	.685	321	732	1053	35.1	574	8	357	389	103	167	2206	73.5
	Opponents	30	6100		770-1791	.430	205-652	.314	399-582	.686	349	740	1089	36.3	665	-	393	398	161	162	2144	71.5

TEAM STATISTICS	VT	OPP		Date	Opponent		Score	Att.
SCORING	2206	2144	_	11/14/15	ALABAMA STATE	L	82-85	6519
Points per game	73.5	71.5		11/18/15	JACKSONVILLE STATE	W	71-62	4984
Scoring margin	+2.1	-		11/21/15	VMI	W	76-52	5644
FIELD GOALS-ATT	736-1664	770-1791		11/24/15	NORTH CAROLINA A&T	W	90-60	4464
Field goal pct	.442	.430		11/27/15	vs Iowa State	L	77-99	2222
3 POINT FG-ATT	172-491	205-652		11/28/15	vs UAB	Wot	82-77	2222
3-point FG pct	.350	.314		12/01/15	NORTHWESTERN	Lot	79-81	4879
3-pt FG made per game	5.7	6.8		12/05/15	ARKANSAS-PINE BLUFF	W	80-45	4931
FREE THROWS-ATT	562-821	399-582		12-09-15	at Radford	W	74-65	4013
Free throw pct	.685	.686		12/13/15	LAMAR	W	88-53	4870
F-Throws made per game	18.7	13.3		12/19/15	GRAMBLING STATE	W	87-52	4649
REBOUNDS	1053	1089		12/22/15	vs Saint Joseph's	L	62-79	0
Rebounds per game	35.1	36.3		12/30/15	WEST VIRGINIA	L	63-88	9567
Rebounding margin	-1.2	-	*	01/02/16	NC STATE	Wot	73-68	4971
ASSISTS	357	393	*	01/04/16	VIRGINIA	W	70-68	6157
Assists per game	11.9	13.1	*	1/9/16	at Duke	L	58-82	9314
TURNOVERS	389	398	*	01/13/16	WAKE FOREST	W	93-91	4985
Turnovers per game	13.0	13.3	*	1/16/16	at Georgia Tech	W	78-77	6470
Turnover margin	+0.3	-	*	1/20/16	at Notre Dame	L	81-83	7888
Assist/turnover ratio	0.9	1.0	*	01/24/16	NORTH CAROLINA	L	70-75	9567
STEALS	167	162	*	01/27/16	LOUISVILLE	L	83-91	7084
Steals per game	5.6	5.4	*	1/31/16	at Pitt	L	71-90	10049
BLOCKS	103	161	*	2/2/16	at Syracuse	Lot	60-68	21409
Blocks per game	3.4	5.4	*	02/06/16	CLEMSON	W	60-57	9567
ATTENDANCE	109354	95018	*	02/09/16	at Virginia	L	49-67	14395
Home games-Avg/Game	17-6433	10-9057	*	02-17-16	at Miami	L	49-65	6614
Neutral site-Avg/Game	-	3-1481	*	02/20/16	FLORIDA STATE	W	83-73	9567
			*	2/23/16	at Boston College	W	71-56	1018
		<u>otals</u>	*	02/28/16	at Wake Forest	W	81-74	9404
Virginia Tech 1013	1160 33 2	2206	*	03/02/16	PITT	W	65-61	6949

Score by Periods	1st	2nd	OT	Totals
Virginia Tech	1013	1160	33	2206
Opponents	1021	1090	33	2144

<sup>\* -</sup> Conference game

# THE STAT CREW SYSTEM Virginia Tech Combined Team Statistics (as of Mar 02, 2016) Conference games

RECORD:	OVERALL	HOME	AWAY	NEUTRAL
ALL GAMES	9-8	6-2	3-6	0-0
CONFERENCE	9-8	6-2	3-6	0-0
NON-CONFERENCE	0-0	0-0	0-0	0-0

					Total		3-Poir	nt	F-Thro	w	1	Rebou	nds									
##	Player	gp-gs	min	avg	fg-fga	fg%	3fg-fga	3fg%	ft-fta	ft%	off	def	tot	avg	pf	dq	а	to	blk	stl	pts	avg
32	Zach LeDay	17-15	546	32.1	84-180	.467	15-37	.405	81-103	.786	32	77	109	6.4	52	1	23	28	24	14	264	15.5
04	Seth Allen	17-13	513	30.2	69-178	.388	24-70	.343	74-97	.763	4	46	50	2.9	43	1	48	54	5	19	236	13.9
10	Justin Bibbs	17-17	566	33.3	69-159	.434	31-86	.360	27-32	.844	8	62	70	4.1	28	0	19	19	0	8	196	11.5
23	Jalen Hudson	17-14	363	21.4	52-140	.371	18-50	.360	32-43	.744	9	25	34	2.0	36	1	10	24	2	7	154	9.1
05	Justin Robinson	17-6	400	23.5	39-82	.476	12-29	.414	40-55	.727	5	24	29	1.7	34	0	41	21	4	11	130	7.6
15	Chris Clarke	6-0	107	17.8	13-28	.464	1-3	.333	14-22	.636	10	15	25	4.2	10	0	3	9	0	7	41	6.8
24	Kerry Blackshear Jr.	17-3	347	20.4	35-66	.530	2-7	.286	28-47	.596	28	42	70	4.1	52	3	10	16	6	10	100	5.9
00	Shane Henry	16-9	152	9.5	15-25	.600	0-0	.000	3-15	.200	5	31	36	2.3	28	0	2	4	8	3	33	2.1
14	Greg Donlon	1-0	1	1.0	1-2	.500	0-0	.000	0-0	.000	0	0	0	0.0	0	0	0	0	0	0	2	2.0
11	Devin Wilson	17-4	359	21.1	9-33	.273	3-12	.250	3-9	.333	3	28	31	1.8	38	0	30	17	0	13	24	1.4
21	Satchel Pierce	11-0	59	5.4	4-8	.500	0-0	.000	5-6	.833	4	7	11	1.0	17	0	4	3	0	3	13	1.2
22	Johnny Hamilton	8-4	35	4.4	1-4	.250	0-0	.000	0-2	.000	4	4	8	1.0	4	0	1	1	2	0	2	0.3
33	Matt Galloway	3-0	2	0.7	0-0	.000	0-0	.000	0-0	.000	0	0	0	0.0	0	0	0	0	0	0	0	0.0
	Team										31	21	52					8				
	Total	17	3450		391-905	.432	106-294	.361	307-431	.712	143	382	525	30.9	342	6	191	204	51	95	1195	70.3
	Opponents	17	3450		439-976	.450	109-353	.309	259-375	.691	195	437	632	37.2	346	-	230	210	103	83	1246	73.3

TEAM STATISTICS	VT	OPP
SCORING	1195	1246
Points per game	70.3	73.3
Scoring margin	-3.0	-
FIELD GOALS-ATT	391-905	439-976
Field goal pct	.432	.450
3 POINT FG-ATT	106-294	109-353
3-point FG pct	.361	.309
3-pt FG made per game	6.2	6.4
FREE THROWS-ATT	307-431	259-375
Free throw pct	.712	.691
F-Throws made per game	18.1	15.2
REBOUNDS	525	632
Rebounds per game	30.9	37.2
Rebounding margin	-6.3	-
ASSISTS	191	230
Assists per game	11.2	13.5
TURNOVERS	204	210
Turnovers per game	12.0	12.4
Turnover margin	+0.4	-
Assist/turnover ratio	0.9	1.1
STEALS	95	83
Steals per game	5.6	4.9
BLOCKS	51	103
Blocks per game	3.0	6.1
ATTENDANCE	58847	86561
Home games-Avg/Game	8-7356	9-9618
Neutral site-Avg/Game	-	0-0

Score by Periods	1st	2nd	OT	Totals
Virginia Tech	531	648	16	1195
Opponents	576	651	19	1246

	Date	Opponent		Score	Att.
*	01/02/16	NC STATE	Wot	73-68	4971
*	01/04/16	VIRGINIA	W	70-68	6157
*	1/9/16	at Duke	L	58-82	9314
*	01/13/16	WAKE FOREST	W	93-91	4985
*	1/16/16	at Georgia Tech	W	78-77	6470
*	1/20/16	at Notre Dame	L	81-83	7888
*	01/24/16	NORTH CAROLINA	L	70-75	9567
*	01/27/16	LOUISVILLE	L	83-91	7084
*	1/31/16	at Pitt	L	71-90	10049
*	2/2/16	at Syracuse	Lot	60-68	21409
*	02/06/16	CLEMSON	W	60-57	9567
*	02/09/16	at Virginia	L	49-67	14395
*	02-17-16	at Miami	L	49-65	6614
*	02/20/16	FLORIDA STATE	W	83-73	9567
*	2/23/16	at Boston College	W	71-56	1018
*	02/28/16	at Wake Forest	W	81-74	9404
*	03/02/16	PITT	W	65-61	6949

<sup>\* -</sup> Conference game

THE STAT CREW SYSTEM
Virginia Tech Team Game-by-Game Comparison (as of Mar 02, 2016)
All games

Opponent	1st	2nd	Score	Mar	Total FG	FG Pct	3-Pointers	3FG Pct	Free Throws	FT Pct	Rebo	unds	Assist	T/Over	Block	Steal	Fouls
ALABAMA STATE	42/37	40/48	82-85	(3)	27-57/30-71	.474/.423	3-12/9-28	.250/.321	25-40/16-21	.625/.762	41/36	+5	13/12	11/8	6/4	4/4	19/29
JACKSONVILLE STATE	38/33	33/29	71-62	+9	26-59/24-64	.441/.375	4-16/8-29	.250/.276	15-30/6-8	.500/.750	54/29	+25	12/10	17/9	2/2	3/8	15/23
VMI	29/29	47/23	76-52	+24	23-49/19-74	.469/.257	6-12/9-33	.500/.273	24-33/5-6	.727/.833	49/37	+12	13/7	17/8	7/5	3/7	12/21
NORTH CAROLINA A&T	46/32	44/28	90-60	+30	27-54/24-66	.500/.364	2-13/6-21	.154/.286	34-50/6-10	.680/.600	41/33	+8	17/12	15/20	6/3	6/7	17/34
Iowa State	30/52	47/47	77-99	(22)	31-67/37-64	.463/.578	3-15/13-21	.200/.619	12-25/12-17	.480/.706	38/36	+2	10/20	11/10	3/9	3/6	18/22
UAB	35/38	36/33	82-77	+5	26-59/29-65	.441/.446	6-16/9-26	.375/.346	24-32/10-18	.750/.556	46/30	+16	12/16	17/12	3/7	5/5	21/22
NORTHWESTERN	36/45	37/28	79-81	(2)	27-66/32-67	.409/.478	7-17/10-26	.412/.385	18-23/7-11	.783/.636	42/36	+6	10/15	12/12	2/5	4/5	15/21
ARKANSAS-PINE BLUFF	37/16	43/29	80-45	+35	21-52/15-52	.404/.288	7-14/4-19	.500/.211	31-40/11-17	.775/.647	44/26	+18	13/10	17/21	3/3	11/9	17/30
Radford	41/27	33/38	74-65	+9	28-56/25-60	.500/.417	3-8/3-20	.375/.150	15-28/12-17	.536/.706	33/39	(6)	17/10	8/14	3/2	9/4	16/20
LAMAR	51/23	37/30	88-53	+35	33-68/18-54	.485/.333	9-24/7-20	.375/.350	13-23/10-15	.565/.667	46/36	+10	18/12	13/20	4/5	5/3	17/27
GRAMBLING STATE	35/32	52/20	87-52	+35	33-72/21-51	.458/.412	10-26/6-19	.385/.316	11-16/4-7	.688/.571	38/29	+9	15/8	10/24	3/5	8/2	11/23
Saint Joseph's	26/35	36/44	62-79	(17)	25-62/26-66	.403/.394	4-17/8-21	.235/.381	8-11/19-25	.727/.760	32/48	(16)	8/15	15/13	8/4	6/9	24/17
WEST VIRGINIA	36/46	27/42	63-88	(25)	18-38/31-61	.474/.508	2-7/4-16	.286/.250	25-39/22-35	.641/.629	24/42	(18)	8/16	22/17	2/4	5/10	30/30
NC STATE	24/34	37/27	73-68	+5	27-69/21-65	.391/.323	5-18/5-23	.278/.217	14-22/21-33	.636/.636	41/50	(9)	3/7	4/10	7/8	2/1	24/19
VIRGINIA	26/21	44/47	70-68	+2	24-51/24-49	.471/.490	9-17/9-20	.529/.450	13-22/11-14	.591/.786	22/34	(12)	17/15	8/16	2/6	9/5	18/22
Duke	23/50	35/32	58-82	(24)	21-56/27-57	.375/.474	1-12/9-24	.083/.375	15-22/19-27	.682/.704	33/42	(9)	11/16	15/13	2/8	2/4	24/18
WAKE FOREST	45/38	48/53	93-91	+2	28-56/33-56	.500/.589	8-18/13-24	.444/.542	29-35/12-18	.829/.667	22/31	(9)	14/17	6/16	1/4	8/4	18/25
Georgia Tech	33/43	45/34	78-77	+1	23-51/32-66	.451/.485	4-12/4-15	.333/.267	28-36/9-16	.778/.563	31/38	(7)	12/16	14/13	5/10	5/3	19/25
Notre Dame	45/37	36/46	81-83	(2)	27-54/29-57	.500/.509	7-18/5-17	.389/.294	20-27/20-28	.741/.714	27/35	(8)	14/10	11/9	2/3	4/5	24/20
NORTH CAROLINA	34/39	36/36	70-75	(5)	20-50/28-74	.400/.378	8-20/3-23	.400/.130	22-32/16-25	.688/.640	33/48	(15)	11/13	14/7	5/6	4/11	20/24
LOUISVILLE	34/38	49/53	83-91	(8)	23-51/27-52	.451/.519	4-15/12-18	.267/.667	33-38/25-34	.868/.735	28/31	(3)	7/19	12/15	2/7	3/2	28/26
Pitt	32/41	39/49	71-90	(19)	23-51/36-68	.451/.529	11-21/8-25	.524/.320	14-20/10-15	.700/.667	32/34	(2)	13/30	20/9	3/4	5/8	20/17
Syracuse	30/24	26/32	60-68	(8)	23-58/20-52	.397/.385	7-24/8-24	.292/.333	7-13/20-32	.538/.625	37/44	(7)	16/11	14/14	2/5	7/4	24/16
CLEMSON	22/24	38/33	60-57	+3	21-56/20-57	.375/.351	4-16/7-25	.250/.280	14-16/10-16	.875/.625	35/39	(4)	10/10	8/10	6/10	2/3	16/17
Virginia	20/32	29/35	49-67	(18)	16-45/24-49	.356/.490	4-14/2-10	.286/.200	13-17/17-20	.765/.850	26/30	(4)	7/18	15/10	0/8	6/4	18/15
Miami	22/21	27/44	49-65	(16)	16-54/24-48	.296/.500	6-20/5-14	.300/.357	11-14/12-15	.786/.800	33/32	+1	8/8	16/13	2/7	8/9	15/16
FLORIDA STATE	37/45	46/28	83-73	+10	28-53/25-57	.528/.439	11-19/7-23	.579/.304	16-27/16-21	.593/.762	29/35	(6)	11/9	10/12	2/4	7/4	20/21
Boston College	40/27	31/29	71-56	+15	26-53/22-62	.491/.355	4-12/5-28	.333/.179	15-22/7-13	.682/.538	36/39	(3)	15/9	15/15	5/7	11/8	15/18
Wake Forest	37/36	44/38	81-74	+7	25-52/26-53	.481/.491	7-19/4-19	.368/.211	24-33/18-25	.727/.720	30/35	(5)	11/10	14/19	2/4	10/7	22/25
PITT	27/26	38/35	65-61	+4	20-45/21-54	.444/.389	6-19/3-21	.316/.143	19-35/16-23	.543/.696	30/35	(5)	11/12	8/9	3/2	2/1	17/22

Note: Game totals are displayed in the format TEAM/OPPONENT for each category

### THE STAT CREW SYSTEM Virginia Tech Points-Rebounds-Assists (as of Mar 02, 2016) All games

				00	04	05	10	11	14	15
Opponent	Date	Score		HENRY,SHAN	ALLEN,SETH	ROBINSON,J	BIBBS,JUST	WILSON, DEV	DONLON,GRE	CLARKE,CHR
ALABAMA STATE	11/14/15	82-85	L	1-2-0	13-4-4	8-2-4	9-2-1	DNP	DNP	10-3-2
JACKSONVILLE STATE	11/18/15	71-62	W	6-5-0	7-3-1	6-4-3	11-7-1	DNP	DNP	12-11-2
VMI	11/21/15	76-52	W	2-3-0	17-6-3	11-4-3	11-1-3	DNP	DNP	14-5-2
NORTH CAROLINA A&T	11/24/15	90-60	W	1-0-0	7-2-2	4-1-5	12-3-0	2-1-3	4-0-0	14-8-2
vs Iowa State	11/27/15	77-99	L	0-2-0	10-1-2	11-5-2	11-0-0	2-2-2	DNP	9-6-2
vs UAB	11/28/15	82-77	W	0-3-0	23-4-1	9-0-1	8-0-0	7-3-5	DNP	10-16-2
NORTHWESTERN	12/01/15	79-81	L	0-2-0	25-4-2	0-1-2	17-2-1	4-1-5	DNP	11-13-0
ARKANSAS-PINE BLUFF	12/05/15	80-45	W	1-4-0	11-1-1	4-1-5	13-4-1	2-4-2	0-2-0	14-6-2
at Radford	12-09-15	74-65	W	DNP	17-2-2	3-0-3	11-2-1	7-3-5	DNP	4-3-1
LAMAR	12/13/15	88-53	W	0-2-0	10-4-7	3-3-2	17-4-1	1-1-3	0-1-0	11-6-4
GRAMBLING STATE	12/19/15	87-52	W	0-2-0	13-7-1	8-0-7	31-2-0	2-0-4	4-1-0	DNP
vs Saint Joseph's	12/22/15	62-79	L	0-0-0	18-4-1	5-1-0	8-0-1	1-4-3	DNP	7-4-1
WEST VIRGINIA	12/30/15	63-88	L	12-4-0	10-2-1	6-2-2	5-3-2	4-0-1	DNP	DNP
NC STATE	01/02/16	73-68	W	0-4-0	23-4-1	6-3-1	2-2-0	1-2-0	DNP	DNP
VIRGINIA	01/04/16	70-68	W	0-4-2	13-2-3	5-0-6	16-0-2	2-2-2	DNP	DNP
at Duke	1/9/16	58-82	L	6-4-0	3-3-2	8-2-3	3-4-1	0-2-1	DNP	DNP
WAKE FOREST	01/13/16	93-91	W	4-3-0	6-1-4	17-4-2	32-2-2	0-0-0	DNP	DNP
at Georgia Tech	1/16/16	78-77	W	2-2-0	13-2-4	9-2-4	8-5-1	4-0-1	DNP	DNP
at Notre Dame	1/20/16	81-83	L	11-3-0	20-2-8	3-2-2	12-3-1	0-0-0	DNP	DNP
NORTH CAROLINA	01/24/16	70-75	L	2-0-0	11-5-4	1-0-2	6-3-0	5-3-3	DNP	DNP
LOUISVILLE	01/27/16	83-91	L	0-3-0	26-4-2	0-0-2	10-2-1	0-1-0	DNP	DNP
at Pitt	1/31/16	71-90	L	2-1-0	28-6-3	0-1-4	12-6-1	0-3-4	DNP	DNP
at Syracuse	2/2/16	60-68	L	DNP	11-4-4	7-4-1	16-11-3	3-0-2	DNP	DNP
CLÉMSON	02/06/16	60-57	W	0-1-0	10-3-1	0-2-2	12-3-0	0-2-4	DNP	DNP
at Virginia	02/09/16	49-67	L	0-0-0	6-1-2	16-1-1	4-2-0	0-3-2	DNP	11-4-0
at Miami	02-17-16	49-65	L	0-1-0	5-0-1	12-1-3	8-2-1	0-5-2	DNP	7-7-1
FLORIDA STATE	02/20/16	83-73	W	2-2-0	23-5-2	13-2-1	12-6-3	2-2-2	DNP	5-2-0
at Boston College	2/23/16	71-56	W	4-5-0	14-2-4	8-3-3	12-10-1	0-1-3	2-0-0	5-3-1
at Wake Forest	02/28/16	81-74	W	0-2-0	14-2-1	15-1-1	22-5-1	0-0-2	DNP	6-6-1
PITT	03/02/16	65-61	W	0-1-0	10-4-2	10-1-3	9-4-1	7-5-2	DNP	7-3-0
				21	22	23	24	32	33	
Opponent	Date	Score		PIERCE,SAT	HAMILTON,J	HUDSON,JAL	KERRY BLA	LEDAY,ZACH	GALLOWAY,M	
ALABAMA STATE	11/14/15	82-85	L	5-2-0	0-1-0	3-1-0	7-8-0	26-15-2	DNP	-
JACKSONVILLE STATE	11/18/15	71-62	W	DNP	8-4-1	0-0-1	6-8-1	15-9-2	DNP	
VMI	11/21/15	76-52	W	0-0-0	8-11-1	0-0-0	0-6-1	13-10-0	DNP	
NORTH CAROLINA A&T	11/24/15	90-60	W	0-1-1	6-7-0	2-0-1	12-2-1	26-12-2	0-0-0	
vs Iowa State	11/27/15	77-99	L	0-0-0	4-4-0	7-3-1	4-2-0	19-8-1	DNP	
vs UAB	11/28/15	82-77	W	DNP	3-2-0	3-2-1	4-1-0	15-10-2	DNP	
NORTHWESTERN	12/01/15	79-81	L	6-7-0	0-0-0	8-6-0	6-3-0	2-1-0	DNP	
ARKANSAS-PINE BLUFF	12/05/15	80-45	W	2-2-0	DNP	15-4-2	0-0-0	13-10-0	5-1-0	
at Radford	12-09-15	74-65	W	DNP	DNP	12-2-2	13-8-0	7-9-3	DNP	
LAMAR	12/13/15	88-53	W	2-1-0	DNP	14-1-0	11-10-1	19-10-0	0-0-0	
GRAMBLING STATE	12/19/15	87-52	W	DNP	DNP	4-0-0	11-12-0	14-9-2	0-1-1	
vs Saint Joseph's	12/22/15	62-79	L	DNP	0-0-1	7-3-0	6-3-0	10-11-1	DNP	
WEST VIRGINIA	12/30/15	63-88	L	4-0-0	0-0-0	9-1-0	2-1-0	11-9-2	DNP	
NC STATE	01/02/16	73-68	W	0-0-0	0-1-0	23-3-0	9-8-0	9-12-1	DNP	
VIRGINIA	01/04/16	70-68	W	DNP	DNP	2-0-0	10-6-1	22-7-1	DNP	
at Duke	1/9/16	58-82	L	0-1-0	0-0-0	8-0-1	12-5-1	18-9-2	DNP	
WAKE FOREST	01/13/16	93-91	W	6-4-1	DNP	2-1-1	6-3-0	20-3-4	DNP	
at Georgia Tech	1/16/16	78-77	W	4-3-0	DNP	7-1-2	10-6-0	21-7-0	DNP	
at Notre Dame	1/20/16	81-83	L	0-1-0	DNP	9-7-1	4-3-1	22-2-1	DNP	
NORTH CAROLINA	01/24/16	70-75	L	2-1-0	DNP	14-4-0	12-4-0	17-4-2	DNP	
LOUISVILLE	01/27/16	83-91	L	DNP	0-4-0	27-7-1	0-0-0	20-3-1	DNP	
at Pitt	1/31/16	71-90	L	0-0-0	0-0-0	13-0-0	4-3-0	12-9-1	DNP	
at Syracuse	2/2/16	60-68	Ī	0-0-0	DNP	2-0-0	8-4-2	13-8-2	0-0-0	

at Pitt at Syracuse CLEMSON

at Virginia

FLORIDA STATE

at Boston College

at Wake Forest

at Miami

PITT

60-68

60-57

49-67

49-65

83-73

71-56

81-74

65-61

2/2/16

02/06/16

02/09/16

02-17-16 02/20/16

2/23/16

02/28/16

03/02/16

W

L

L

W

W

W

W

0-0-2

0-1-1

DNP

DNP

1-0-0

0-0-0

DNP

DNP

DNP

DNP

DNP

DNP

0-1-1

0-0-0 2-2-0

0-0-0

2-0-0

13-2-0

5-3-0

6-1-0 13-3-2 7-2-2 3-0-0

0-0-0

8-4-2 6-6-0

0-4-1

5-8-0 0-1-0

10-5-0 2-3-3 2-1-1

13-8-2

19-12-2

7-4-1

6-3-0 12-3-0 9-5-1 17-8-2

20-10-2

0-0-0

DNP

0-0-0

DNP

DNP

0-0-0

DNP

DNP



Official Baskelball Box Score — Game Totals — Final Statistics Alabama State vs Virginia Tech Nevamber 14, 2015 7:00 PM Cassall Collegum, Blacksburg, Vs.





Official Baskelball Box Score — Game Totals — Final Statistics Jacksonville State vs Virginia Tech Nevember 18, 2015 7:00 PM Cooxall Colinours, Blacksburg, Vs.



Alabama :	<b>State 85</b>	- 1-0
-----------	-----------------	-------

		, laneu	, 3I-P6		, Hoe	70 470								
##	Player	FG-FGA	FG-FGA	FT-FTA	Off	Def	Tat	PF	TP	A	TO	⊞k,	Sti	Min
01	Chidozie Omile f	3-7	1-2	0-0	2	1	3	4	7	0	0	0	0	17
52	Steve Rogers g	4-11	1-4	0-0	4	- 1	5	3	9	0	0	0	- 1	28
45	Robert Ojeah c	1-1	0-0	0-0	0	0	0	2	2	0	0	0	0	5
12	Jamel Waters q	6-16	4-8	5-5	0	6	6	2	21	7	3	0	2	35
03	Torloft Thomas g	2-8	1-6	8-10	0	3	3	4	13	2	3	0	0	34
02	Corvon Butler	5-7	0-1	0-0	2	3	5	4	10	0	0	0	0	17
05	Bobby Brown	6-14	2-6	0-0	2	3	5	- 1	14	0	2	1	0	28
20	Glenn Hollaway	2-2	0-0	2-2	2	3	5	5	6	1	0	3	0	20
25	Mikel Tyson	0-0	0-0	0-0	0	0	0	0	0	0	0	0	0	1
30	Terrance LeFlore	1-5	0-1	1-4	0	0	0	4	3	2	0	0	1	15
	Team				3	- 1	4							
	Totals	30-71	9-28	16-21	15	21	36	29	85	12	8	4	4	200
		Halt 17-3		Game:			3%							medbell
		Halt 4-10 Halt 10-1		Game:			176						-	ebounds 4.8

711	Smitte icru es . n-i	Tatal	. 3-Ptr		Be	boun	de							
44	Player			FT-FTA		Def		PF	TP	A	TO	⊞k.	Sti	Min
23	Jalen Hudson q	1-2	0-0	1-1	- 1	0	- 1	0	3	0	2	0	0	15
10	Justin Bibbs g	4-11	1-3	0-0	0	2	2	2	9	1	1	0	1	32
00	Shane Henry f	0-2	0-0	1-2	0	2	2	3	1	0	0	1	0	9
04	Seth Allen g	2-9	2-7	7-8	0	4	4	4	13	4	4	0	0	27
32	Zach LeDay f	10-16	0-0	6-9	7	8	15	2	26	2	0	1	0	35
05	Justin Robinson	2-3	0-1	4-7	1	- 1	2	- 1	8	- 4	1	0	- 1	28
15	Chris Clarke	3-4	0-0	4-7	1	2	3	3	10	2	1	0	1	22
21	Satchel Pierce	2-3	0-0	1-1	0	2	2	3	5	0	- 1	2	0	5
22	Johnny Hamilton	0-1	0-0	0-0	1	0	1	0	0	0	0	1	0	2
24	Kerry Blackshear Jr.	3-6	0-1	1-5	3	5	8	- 1	7	0	- 1	- 1	- 1	25
	Team				0	1	1							
	Totals	27-57	3-12	25-40	14	27	41	19	82	13	11	6	4	200
31	G % 1st Half: 14-33 42.4% 2nd G % 1st Half: 2-7 25.8% 2nd FT % 1st Half: 12-18 65.7% 2nd	Halt 1-5	20.0%	Game: Game: Game:	3-1	2 2	7.4% i.0% 1.5%							Hedbell ebounds 7

Officials: Sean Hull, Matt Potter, Troy Styons Technical fouls: Alabama State-None, Virginia Tech-None, Attendance: 8,518

Score by pariods	1et	24	Total
Alabarra State	37	48	85
Viminia Tech	42	40	82

Leat FG - ALST \$nd-01:00, VT \$nd-00:17 Legged lead - ALST by 6 \$nd-04:20, VT by 11 1el-00:14 ALB Tind for 11:10. VT ind for 20107. Carne was lied for 2:26.

		Total	3-Ptr		, Rei	bound	da .							
44	Player	FG-FGA	FG-FGA	FT-FTA	Off	Def	Tat	PF	TP	A	TO	Βĸ	Sti	Min
21	Malcolm Drumwright g	6-20	1-6	0-0	0	0	0	4	13	4	0	0	2	31
31	Christian Cunningham f	0-2	0-0	0-0	1	- 1	2	2	0	0	0	1	0	8
15	Erik Durham g	8-14	3-8	2-2	0	8	8	2	21	- 1	- 1	0	1	36
13	Jared Hamilton f	4-9	0-2	0-0	2	- 1	3	2	8	3	- 1	0	2	34
02	Jaquail Townser g	0-4	0-2	0-0	0	1	1	3	0	2	3	0	2	27
00	Delfincko Bogan	0-0	0-0	0-0	0	0	0	0	0	0	- 1	0	0	
01	Greg Tucker	3-8	2-6	2-3	0	4	4	4	10	0	0	0	0	25
24	Ousmane Ba	0-0	0-0	0-0	0	0	0	0	0	0	0	0	0	2
32	Jeremy Watson	3-5	2-3	2-3	2	3	5	4	10	0	3	1	1	31
33	Andre Statam	0-2	0-2	0-0	0	2	2	2	0	0	0	0	0	5
	Team				2	2	4							
	Totals	24-64	8-29	6-B	7	22	29	23	62	1D	9	2	В	200

FG % 1st Half: 14-35 40.0% 2nd Half: 10-29 34.5% Game: 24-84 37.5% 3FG % 1st Half: 5-17 28.4% 2nd Half: 3-12 25.1% Game: 8-29 27.5% FT % 1st Half: 5-00 0% 2nd Half: 8-75 75.0% Game: 8-75 75.0% 3FG % 3FG %

/irginia	Tech	71	- 1-1
----------	------	----	-------

			, lane	, 3I-PT		, Hos	2012	200							
44	Player		FG-FGA	FG-FGA	FT-FTA	Off	Def	Tat	PF	TP	Α	TO	⊞k	Sti	Min
00	Shane Henry	f	3-4	0-0	0-2	3	2	5	- 1	0	0	- 1	0	1	14
32	Zach LeDay	f	6-11	1-1	2-4	5	4	9	3	15	2	2	2	1	33
10	Justin Bibbs	g	4-6	3-4	0-3	0	7	7	0	11	1	1	0	0	33
15	Chris Clarke	f	4-11	0-1	4-5	4	7	11	4	12	2	4	0	0	28
05	Justin Robinson	g	0-4	0-2	6-9	- 1	3	4	2	6	3	- 1	0	1	27
04	Soth Allon		2-9	0-4	3-6	0	3	3	1	7	1	5	0	0	21
22	Johnny Hamilton		4-4	0-0	0-1	3	1	4	1	8	1	2	0	0	12
23	Jalen Hudson		0-3	0-1	0-0	0	0	0	- 1	0	1	- 1	0	0	12
24	Kerry Blackshear Jr.		3-7	0-3	0-0	2	6	8	2	6	1	0	0	0	20
	Team					2	- 1	3							
	Totals		26 59	4-16	15-30	20	34	54	15	71	12	17	2	-3	200

FG % 1st Haif: 14-34 41.2% 2nd Haif: 12-25 48.0% Game: 28-58 44.1% 34-66 % 1st Haif: 3-10 30.0% 2nd Haif: 18-7% Game: 4-18 25.0% FT % 1st Haif: 7-13 53.8% 2nd Haif: 8-7 47.1% Game: 15-30 50.0%

Score by periods	1et	24	Total
Judozowille State	33	79	62
Virginia Tech	35	33	71

Last FG - JBU 2nd-02:40, VT 2nd-00:38 Lasged lead - JBU by 4 1st-16:26, VT by 12 2nd-15:59 JBU led by 14:11, VT led for 24:56, Carne was lied by 4:18.



Official Basketball Box Score — Game Totals — Final Statistics VMI vs Virginia Tech Nevamber 21, 2015 7:00 PM Cascall Colicours, Blacksburg, Vs.



Official Basketball Box Score — Game Totals — Final Statistics Morth Carolina A&T vs Virginia Tech Nevember 24, 2015 7:00 PM Cascall Colinsons, Blacksburg, Vs.



			Tatal	3-Ptr		, Rea	boun	de .							
44	Player		FG-FGA	FG-FGA	FT-FTA	Off	Def	Tat	PF	TP	Α	TO	⊞k.	Sti	Min
23	Tim Marshall	g	0-3	0-3	0-0	1	0	- 1	1	0	0	1	0	1	8
32	Phillip Anglade	f	2-7	0-0	0-0	5	4	9	4	4	0	1	- 1	1	22
35	Julian Eleby	g	4-13	4-9	3-4	2	2	4	4	15	2	1	0	1	38
22	QJ Peterson	g	10-29	4-15	2-2	2	4	6	2	26	2	2	0	2	39
15	Tray Chapman	f	0-7	0-0	0-0	1	2	3	3	0	- 1	0	- 1	0	28
00	Austin Vereen		0-2	0-1	0-0	0	0	0	0	0	0	0	0	0	14
03	Adrian Rich		1-6	0-1	0-0	1	- 1	2	2	2	0	2	0	- 1	21
05	Fred Iruafemi		1-3	0-0	0-0	1	5	6	2	2	1	1	3	1	16
12	D'Andre Mahaffey		0-1	0-1	0-0	0	- 1	- 1	0	0	0	0	0	0	2
40	Jordan Weethee		1-3	1-3	0-0	0	0	0	3	3	1	0	0	0	12
	Team					4	- 1	5							
	Totals		19-74	9-33	5-6	17	20	37	21	52	7	8	5	7	200

FG % lis Helf: 11-35 31.4% 2nd Helf: 5-38 20.5% Gene: 18-74 25.7% 3FG % lis Helf: 7-18 38.9% 2nd Helf: 2-15 13.3% Gene: 9-33 27.3% FT % lis Helf: 0-0 0.0% 2nd Helf: 5-8 83.3% Gene: 5-8 83.9%

	Seem Iccario E-I		Total	3-Ptr		. Ref	boun	da .							
44	Player		FG-FGA	FG-FGA	FT-FTA	Off	Def	Tat	PF	TP	Α	TO	⊞k.	Sti	Min
00	Shane Henry	f	1-2	0-0	0-0	0	3	3	- 1	2	0	- 1	2	2	14
32	Zach LeDay	f	3-11	0-0	7-7	3	7	10	3	13	0	2	1	0	34
10	Justin Bibbs	g	4-6	2-3	1-2	0	- 1	- 1	0	11	3	0	0	0	31
15	Chris Clarke	f	3-5	0-0	8-12	1	4	5	2	14	2	0	0	1	28
05	Justin Robinson	q	4-8	1-3	2-2	0	4	4	2	11	3	5	0	0	30
04	Soth Allon	_	5-11	3-5	4-7	0	6	6	3	17	3	4	1	0	25
21	Satchel Pierce		0-0	0-0	0-0	0	0	0	0	0	0	2	0	0	2
22	Johnny Hamilton		3-4	0-0	2-3	6	5	11	- 1	8	1	1	3	0	16
23	Jalen Hudson		0-0	0-0	0-0	0	0	0	0	0	0	0	0	0	5
24	Kerry Blackshear Jr.		0-2	0-1	0-0	2	4	6	0	0	1	1	0	0	15
	Team					0	3	3				1			
	Tritale		23.49	6-12	24,33	12	37	AD	12	76	13	17	7	- 3	200

FG % 1st Half: 7-17 41.2% 2nd Half: 18-32 50.0% Game: 23-48 48.9% 3FG % 1st Half: 0-3 0.0% 2nd Half: 8-8 65.7% Game: 8-12 50.0% FT % 1st Half: 15-18 53.3% 2nd Half: 8-15 60.0% Game: 24-33 72.7%

Officials: Roger Ayers, Tim Corner, Tony Chiazza Technical fouls: WH-Julian Eleby (1). Virginia Tech-Chris Clarke (1). Attendance: 5,644 Notes: Geog Donlon (14 VT) ejected for leaving the banch - 3:42 (2nd Helf)

Score by periods

Last PG - VM 2m3-04:74, VT 2m3-00:30 Lasged lead - VM by 2 M-11:36, VT by 24 2m3-00:30 VM lad for 2x45, VT led for 34:00, Game was lied for 1:50.




		Tatel	, 3⊩Ptr		, Pod	استعط	de .							
44	Player	FG-FGA	FG-FGA	FT-FTA	Off	Def	Tat	PF	TP	A	TO	Βk	Sti	Min
32	BECKFORD,Bruce 1	5-10	2-3	2-2	2	2	4	4	14	1	3	1	0	25
44	BURROUGH,Steven of	2-2	0-0	0-0	0	0	0	5	4	0	- 1	0	1	8
12	ABDULLAH, Ahmad f	3-5	2-3	0-0	1	- 1	2	2	8	3	2	0	- 1	26
03	EGHAREVBA,Ede f	3-7	0-1	1-2	0	0	0	4	7	0	0	1	0	13
01	SINGLETON, Joshea f	0-6	0-2	0-0	0	5	5	3	0	1	2	0	0	16
02	HUNT,Sam	1-6	0-3	0-0	0	2	2	2	2	- 1	2	0	0	13
04	REESE,Nick	1-1	1-1	0-0	0	0	0	2	3	1	- 1	0	1	10
05	LACKEY, Jamin	3-6	0-0	0-0	2	2	4	2	6	1	2	1	0	15
10	BREMERS, Artura	0-3	0-3	0-0	0	0	0	0	0	0	- 1	0	0	7
11	WHITAKER, James	3-7	1-3	1-1	2	0	2	1	8	0	- 1	0	0	14
13	WILLIAMS, Austin	0-3	0-1	1-2	0	- 1	- 1	- 1	- 1	2	2	0	2	15
20	JAMES, Deion	1-5	0-1	0-2	1	4	5	2	2	2	0	0	2	14
24	OWONA,Mike	1-2	0-0	1-1	3	2	5	1	3	0	2	0	0	10
34	DOBY,Khary	1-3	0-0	0-0	- 1	- 1	2	5	2	0	- 1	0	0	14
	Team				0	- 1	- 1							
	Totals	24-66	6-21	G-10	12	21	33	34	60	12	20	3	7	200

Virginia Tech 90 - 3-1

		Total	, 3⊩Ptr			اساعط								
44	Player	FG-FGA	FG-FGA	FT-FTA	Off	Def	Tat	PF	TP	Α	TO	ER.	Sti	Min
00	Shane Henry f	0-0	0-0	1-4	0	0	0	- 1	- 1	0	0	0	0	6
32	Zach LeDay f	8-14	0-3	10-12	4	8	12	3	26	2	0	2	2	26
10	Justin Bibbs g	4-10	2-2	2-3	1	2	3	0	12	0	1	0	0	25
15	Chris Clarke f	5-7	0-1	4-5	3	5	8	3	14	2	3	0	2	26
05	Justin Robinson g	0-3	0-2	4-4	0	- 1	- 1	0	4	5	3	0	1	22
04	Seth Allen	2-5	0-2	3-5	0	2	2	3	7	2	- 1	0	0	13
11	Devin Wilson	0-0	0-0	2-4	0	1	1	1	2	3	1	0	0	23
14	Greg Donlon	2-2	0-0	0-0	0	0	0	0	4	0	- 1	0	0	2
21	Satchel Pierce	0-0	0-0	0-0	0	1	1	0	0	1	0	0	0	5
22	Johnny Hamilton	2-4	0-0	2-5	2	5	7	3	6	0	2	3	0	14
23	Jalen Hudson	0-2	0-2	2-3	0	0	0	0	2	1	- 1	0	0	16
24	Kerry Blackshear Jr.	4-6	0-0	4-5	0	2	2	3	12	1	2	- 1	1	18
33	Matt Galloway	0-1	0-1	0-0	0	0	0	0	0	0	0	0	0	4
	Team				2	2	4							
	Totals	27-54	2-13	34-50	12	29	41	17	90	17	15	6	6	200

FG % 1st Hulf: 15-31 48.4% 2nd Hult: 12-23 52.2% Genes: 27-54 50.0% Genes: 13-1 15-9 11.1% 2nd Hult: 14-25.0% Genes: 21-3 15-9% FT % 1st Hult: 15-26 57-7% 2nd Hult: 19-24 79-20 Genes: 34-50 80.0%





### Official Basketball Box Score -- Game Totals -- Final Statistics Virginia Tech vs Iowa State November 27, 2015 6:00 PM Emerald Coast Classic



#### Virginia Tech 77 · 3-2

Vir	ginia Tech 77 · 3-2					_									
##	Player		Total FG-FGA	3-Ptr FG-FGA	FT-FTA		boun Def	as Tot	PF	TP	Α	то	Blk	Stl	Min
32	Zach LeDay	*	8-14	1-3	2-4	- 6	2	8	4	19	1	1	0	0	23
15	Chris Clarke	*	4-12	0-0	1-2	2	4	6	- 1	9	2	2	0	0	31
0	Shane Henry	*	0-2	0-0	0-2	0	2	2	2	0	0	- 1	0	0	8
10	Justin Bibbs	*	4-7	2-5	1-2	0	0	0	0	11	0	2	0	- 1	22
5	Justin Robinson	*	4-6	0-0	3-4	2	3	5	- 1	11	2	2	0	0	18
4	Seth Allen		4-13	0-5	2-3	0	- 1	1	2	10	2	- 1	0	- 1	27
11	Devin Wilson		1-1	0-0	0-0	0	2	2	- 1	2	2	0	0	0	20
21	Satchel Pierce		0-1	0-0	0-0	0	0	0	0	0	0	0	0	0	3
22	Johnny Hamilton		2-2	0-0	0-0	2	2	4	2	4	0	0	3	0	15
23	Jalen Hudson		2-5	0-1	3-4	0	3	3	2	7	- 1	0	0	- 1	18
24	Kerry Blackshear Jr.		2-4	0-1	0-4	- 1	- 1	2	3	4	0	2	0	0	15
	Totals		31-67	3-15	12-25	15	23	38	18	77	10	11	3	3	200
3F	FG % 1st Half: 14-37 37.8 FG % 1st Half: 0-6 0.0 FT % 1st Half: 2-7 28.6	6 2nd	Half: 17-3 Half: 3-9 Half: 10-1	33.3%	Game: Game:	31-6 3-15 12-2	5 20	3.3% 0.0% 3.0%							eadball ebounds 5

#### Iowa State 99 · 4-0

		Total	3-Ptr		Re	boun	ds .							
## Player		FG-FGA	FG-FGA	FT-FTA	Off	Def	Tot	PF	TP	Α	TO	Blk	Stl	Min
31 Niang, Georges	*	4-11	2-3	4-4	0	7	7	4	14	6	3	3	- 1	31
11 Morris, Monte	*	6-11	1-3	1-2	0	2	2	2	14	7	0	0	- 1	33
15 Mitrou-Long,Naz	*	4-6	2-4	2-2	0	- 1	- 1	3	12	3	- 1	0	0	27
01 McKay,Jameel	*	10-16	0-0	3-7	4	4	8	3	23	0	0	3	- 1	34
02 Nader, Abdel	*	6-11	2-3	2-2	2	9	11	4	16	- 1	3	1	2	26
00 Carter,Simeon		0-0	0-0	0-0	0	- 1	- 1	- 1	0	0	0	0	0	2
03 Cooke, Hallice		4-5	3-4	0-0	0	- 1	- 1	- 1	11	1	- 1	1	0	16
21 Thomas,Matt		2-3	2-3	0-0	0	2	2	4	6	2	2	1	- 1	27
23 Ashton, Jordan		1-1	1-1	0-0	0	0	0	0	3	0	0	0	0	2
33 Ernst, Brady		0-0	0-0	0-0	0	0	0	0	0	0	0	0	0	2
Team					1	2	3							
Totals		37-64	13-21	12-17	7	29	36	22	99	20	10	9	6	200
FG % 1st Half: 20-29	69.0% 2nd	Half: 17-3	5 48.6%	Game:	37-6	4 57	.8%							eadball
3FG % 1st Half: 7-11	63.6% 2nd			Game:	13-2		.9%						Re	ebounds
FT % 1st Half: 5-8	62.5% 2nd	Half: 7-9	77.8%	Game:	12-1	7 70	0.6%							2

Officials: John Higgins, Doug Shows, Steve Olson Technical fouls: Virginia Tech-None. Iowa State-None. Attendance: 2,222

Score by periods	1st	2nd	Total
Virginia Tech	30	47	77
Iowa State	52	47	99

Last FG - VT 2nd-01:43, ISU 2nd-00:15 Largest lead - VT by 2 1st-19:27, ISU by 32 2nd-12:24 VT led for :09. ISU led for 39:18. Game was tied for :33.

Points VT ISU	In Paint	Off T/O 11 15	2nd Chance 21 5	Fast Break	Bench 17 20
---------------------	-------------	------------------------	--------------------------	---------------	-------------------

Score tied - 3 times. Lead changed - 4 times.



### Official Basketball Box Score -- Game Totals -- Final Statistics Virginia Tech vs UAB November 28, 2015 3:30 PM Emerald Coast Classic



#### Virginia Tech 82 · 4-2

	•				Total	3-Ptr		Re	boun	ds .							
##	Player				FG-FGA	FG-FGA	FT-FTA	Off	Def	Tot	PF	TP	Α	TO	Blk	Stl	Min
32	Zach LeDay			*	4-11	0-1	7-10	5	5	10	4	15	2	2	1	0	29
15	Chris Clarke			*	3-7	0-0	4-6	5	11	16	2	10	2	4	0	2	39
0	Shane Henry	y		*	0-2	0-0	0-0	2	- 1	3	1	0	0	0	0	0	7
10	Justin Bibbs			*	3-5	2-3	0-0	0	0	0	2	8	0	- 1	0	0	31
5	Justin Robin	son		*	4-7	1-2	0-0	0	0	0	1	9	- 1	3	0	0	21
4	Seth Allen				7-19	2-9	7-8	0	4	4	2	23	- 1	3	0	0	36
11	Devin Wilson	n			1-1	0-0	5-6	0	3	3	2	7	5	2	0	0	24
22	Johnny Ham	ilton			1-3	0-0	1-2	- 1	- 1	2	3	3	0	0	2	0	14
23	Jalen Hudso	n			1-2	1-1	0-0	1	- 1	2	1	3	- 1	2	0	2	17
24	Kerry Blacks	hear Jr			2-2	0-0	0-0	- 1	0	- 1	3	4	0	0	0	- 1	7
	Totals				26-59	6-16	24-32	17	29	46	21	82	12	17	3	5	225
F	FG % 1st Half:	13-29	44.8%	2nd H	lalf: 9-24	37.5%	OT:	4-6	66	6.7%	G	ame:	26-5	9 44	1.1%	D	eadball
38	FG % 1st Half:	3-8	37.5%	2nd F	lalf: 2-6	33.3%	OT:	1-2	50	0.0%	G	ame:	6-16	3 37	.5%	Re	ebounds
1	FT % 1st Half:	6-8	75.0%	2nd F	lalf: 16-20	80.0%	OT:	2-4	- 50	0.0%	G	ame:	24-3	2 75	5.0%		3,1

#### UAB 77 · 3-3

		- 1	lotai	, 3-Ptr ,		, re	Doung	1S							
##	Player		FG-FGA	FG-FGA	FT-FTA	Off	Def	Tot	PF	TP	Α	TO	Blk	Stl	Min
04	Brown,Robert	*	5-15	2-5	4-7	- 1	2	3	2	16	5	2	0	- 1	39
21	Mehinti, Tosin	*	2-3	0-0	0-2	2	2	4	- 1	4	0	2	- 1	0	15
34	Lee,William	*	4-10	0-4	0-0	3	2	5	4	8	4	- 1	3	0	32
02	Norton, Nick	*	6-12	5-11	0-0	0	4	4	2	17	4	0	0	0	35
00	Baxter, Hakeem	*	6-13	2-4	2-2	1	0	- 1	5	16	1	1	0	0	35
01	Watts, Denzell		0-1	0-1	0-0	0	0	0	3	0	1	3	0	1	9
03	Cokley,Chris		5-7	0-0	2-2	1	7	8	1	12	1	1	2	2	28
11	Williams, Dirk		0-2	0-1	0-0	0	- 1	- 1	0	0	0	0	0	- 1	8
22	Madison, Tyler		0-0	0-0	0-3	- 1	0	- 1	3	0	0	- 1	- 1	0	12
35	Sullivan, Lewis		1-2	0-0	2-2	0	- 1	- 1	- 1	4	0	- 1	0	0	12
	Team					1	1	2							ĺ
	Totals	Т	29-65	9-26	10-18	10	20	30	22	77	16	12	7	5	225
	C 9/ 1 of Holf: 14 27 E1 09/ 200	4 14	lolf: 14.9	4 4E 00/	OT:	17	- 4.4	20/	0	mo:	20.6	E 4/	00/	г	leadhall

Officials: John Higgins, Mark Whitehead, Steve Olson Technical fouls: Virginia Tech-None. UAB-None. Attendance: 2,222

Score by periods	1st	2nd	ОТ	Total
Virginia Tech	35	36	11	82
IIΔR	38	33	6	77

Last FG - VT OT-00:59, UAB OT-01:31 Largest lead - VT by 5 2nd-09:14, UAB by 8 1st-08:16 VT led for 13:45. UAB led for 26:10. Game was tied for 5:05.

Off 2nd Fast T/O Chance Break Bench 16 14 17 18 11 16

Score tied - 10 times. Lead changed - 12 times.



### Official Basketball Box Score -- Game Totals -- Final Statistics Northwestern vs Virginia Tech December 1, 2015 7:00 PM Cassell Coliseum, Blacksburg, Va.



### Northwestern 81 · 6-1

								ds							
Player			FG-FGA	FG-FGA	FT-FTA	Off	Def	Tot	PF	TP	Α	TO	Blk	Stl	Min
Scottie Lindsey		g	1-3	1-2	0-0	0	0	0	3	3	0	3	0	- 1	12
Bryant McIntosh		g	8-15	2-3	1-2	1	4	5	2	19	4	4	0	3	40
Sanjay Lumpkin		f	5-7	1-2	1-3	2	5	7	3	12	3	0	0	- 1	35
Tre Demps		g	8-21	1-9	0-0	- 1	5	6	- 1	17	4	- 1	0	0	45
Alex Olah		C	2-6	1-1	0-1	- 1	2	3	- 1	5	1	0	3	0	30
Joey van Zegeren			2-3	0-0	0-0	1	- 1	2	4	4	0	2	- 1	0	14
Jordan Ash			0-1	0-1	0-0	0	0	0	0	0	1	0	0	0	3
Nathan Taphorn			4-7	3-5	0-0	- 1	2	3	2	11	1	0	- 1	0	21
Aaron Falzon			1-3	1-3	3-3	0	5	5	2	6	0	- 1	0	0	15
Gavin Skelly			1-1	0-0	2-2	- 1	0	- 1	3	4	1	- 1	0	0	10
Team						0	4	4							
Totals			32-67	10-26	7-11	8	28	36	21	81	15	12	5	5	225
G % 1st Half: 17-30	56.7%	2nd I	Half: 12-2	9 41.4%	OT:	3-8			G	ame:	32-67	7 47	7.8%		eadball
FG % 1st Half: 6-14	42.9%	2nd I	Half: 2-9	22.2%	OT:	2-3	66	3.7%	G	ame:	10-26	38	3.5%	R	ebounds
FT % 1st Half: 5-7	71.4%	2nd I	Half: 2-4	50.0%	OT:	0-0	0	.0%	G	ame:	7-11	63	3.6%		2
	Bryant McIntosh Sanjay Lumpkin Tre Demps Alex Olah Joey van Zegeren Jordan Ash Nathan Taphorn Aaron Falzon Gavin Skelly Team Totals FG % 1st Half: 17-30	Scottle Lindsey Bryant McIntosh Sanjay Lumpkin Tre Demps Alex Olah Joey van Zegeren Jordan Ash Nathan Taphorn Aaron Falzon Gavin Skelly Team Totals FG % 1st Half: 17-30 56.7% FG % 1st Half: 6-14 42.9%	Scottle Lindsey   9	Player   FG-FGA	Player   FG-FGA   FG-FGA   FG-FGA   Scottle Lindsey   g   1-3   1-2   1-2   1-3   1-2   1-3   1-2   1-3   1-2   1-3   1-2   1-3   1-2   1-3   1-2   1-3	Player   FG-FGA   FG-FGA   FT-FTA	Player								

### Virginia Tech 79 · 4-3

			, Total	, 3-Ptr			boun	ds ,							
##	Player		FG-FGA	FG-FGA	FT-FTA	Off	Def	Tot	PF	TP	Α	TO	Blk	Stl	Min
00	Shane Henry	f	0-0	0-0	0-0	0	2	2	0	0	0	0	0	0	4
32	Zach LeDay	f	0-4	0-1	2-2	0	- 1	- 1	2	2	0	- 1	- 1	0	17
10	Justin Bibbs	g	7-11	3-5	0-0	- 1	- 1	2	1	17	- 1	- 1	0	0	41
15	Chris Clarke	f	4-14	0-0	3-5	7	6	13	1	11	0	2	0	- 1	25
05	Justin Robinson	g	0-4	0-1	0-0	0	- 1	- 1	1	0	2	- 1	0	0	8
04	Seth Allen		7-15	4-8	7-8	0	4	4	1	25	2	3	0	2	35
11	Devin Wilson		1-3	0-1	2-2	0	- 1	- 1	4	4	5	- 1	0	- 1	31
21	Satchel Pierce		2-2	0-0	2-2	2	5	7	1	6	0	0	0	0	19
22	Johnny Hamilton		0-0	0-0	0-0	0	0	0	0	0	0	0	0	0	2
23	Jalen Hudson		3-6	0-1	2-4	2	4	6	2	8	0	- 1	0	0	25
24	Kerry Blackshear Jr.		3-7	0-0	0-0	- 1	2	3	2	6	0	2	- 1	0	18
	Team					- 1	- 1	2							
	Totals		27-66	7-17	18-23	14	28	42	15	79	10	12	2	4	225
					·	٠		'	_		·				eadball
	FG % 1st Half: 12-33 36.4%	2nd			OT:	3-8		.5%		ame:	27-6		).9%		
	FG % 1st Half: 4-9 44.4%	2nd		50.0%	OT:	0-2		.0%		ame:	7-17		.2%	He	ebounds
	FT % 1st Half: 8-10 80.0%	2nd	Half: 10-13	3 76.9%	OT:	0-0	0	.0%	G	ame:	18-2	3 78	3.3%		2,1

Officials: Tim Nestor, Roger Ayers, Tim Clougherty Technical fouls: Northwestern-None. Virginia Tech-None. Attendance: 4,879

Score by periods	1st	2nd	OT	Total	B. Cata
Northwestern	45	28	8	81	Points NU
Virginia Tech	36	37	6	79	VT

Last FG - NU OT-00:27, VT OT-02:23 Largest lead - NU by 10 1st-03:23, VT by 4 OT-03:47 NU led for 38:39. VT led for 2:27. Game was tied for 3:54.



### Official Basketball Box Score -- Game Totals -- Final Statistics Arkansas-Pine Bluff vs Virginia Tech December 5, 2015 3:00 PM Cassell Coliseum, Blacksburg, Va.



### Arkansas-Pine Bluff 45 · 2-7

			Total ,	3-Ptr			ound	ds ,							
##	Player		FG-FGA	FG-FGA	FT-FTA	Off	Def	Tot	PF	TP	Α	TO	Blk	Stl	Min
14	Marcus Wallace	g	0-3	0-1	2-2	3	0	3	2	2	1	0	0	- 1	23
15	Trent Whiting	f	2-5	0-2	1-2	0	1	1	- 1	5	- 1	2	2	0	25
22	Jovaughn Love	f	1-5	0-1	0-0	0	1	1	4	2	0	2	0	- 1	15
23	Ghiavonni Robinson	g	1-12	0-7	2-5	0	0	0	3	4	2	5	0	2	34
25	Chauncy Parker	C	0-0	0-0	0-0	0	2	2	3	0	0	3	0	0	8
01	Charles Jackson		1-2	1-2	0-0	0	0	0	4	3	- 1	1	1	- 1	8
03	Thaddeus Handley		4-7	1-1	0-0	5	3	8	3	9	0	1	0	0	16
10	Jaquan Lynch		4-8	2-4	0-0	1	1	2	0	10	3	2	0	2	20
12	Marquis Cunningham		0-0	0-0	0-0	0	2	2	3	0	0	0	0	0	3
13	Austin Cox		0-1	0-0	0-0	1	0	1	0	0	0	0	0	0	5
21	Larry Johnson		0-0	0-0	0-0	0	0	0	0	0	0	0	0	0	4
30	Deshon Bayless		1-7	0-1	4-6	0	2	2	4	6	0	2	0	2	23
34	Devin Berry		1-2	0-0	2-2	1	1	2	1	4	2	2	0	0	12
52	David Tillman		0-0	0-0	0-0	0	0	0	1	0	0	1	0	0	4
	Team					1	1	2	1						
	Totals		15-52	4-19	11-17	12	14	26	30	45	10	21	3	9	200
	FG % 1st Half: 3-26 11.5%	2nd I			Game:	15-52		3.8%							eadball
	FG % 1st Half: 1-12 8.3%	2nd I		42.9%	Game:	4-19		1.1%						Re	bounds
	FT % 1st Half: 9-15 60.0%	2nd I	Half: 2-2	100.0%	Game:	11-17	7 64	1.7%							5,2

### Virginia Tech 80 · 5-3

			Total	, 3-Ptr ,			bound								
##	Player		FG-FGA	FG-FGA	FT-FTA	Off	Def	Tot	PF	TP	Α	TO	Blk	Stl	Min
23	Jalen Hudson	g	3-4	2-2	7-11	- 1	3	4	3	15	2	4	0	5	25
32	Zach LeDay	f	2-8	0-0	9-10	4	6	10	- 1	13	0	4	0	- 1	26
10	Justin Bibbs	g	4-4	4-4	1-2	- 1	3	4	1	13	- 1	- 1	0	0	23
15	Chris Clarke	f	5-14	0-0	4-5	3	3	6	1	14	2	0	0	- 1	22
05	Justin Robinson	g	1-3	0-0	2-2	- 1	0	- 1	2	4	5	0	0	0	24
00	Shane Henry	1	0-2	0-0	1-2	3	1	4	0	- 1	0	2	0	0	7
04	Seth Allen		3-8	0-3	5-6	0	1	- 1	- 1	11	- 1	4	- 1	- 1	20
11	Devin Wilson		0-1	0-0	2-2	0	4	4	- 1	2	2	0	0	2	21
14	Greg Donlon		0-0	0-0	0-0	0	2	2	0	0	0	0	0	0	2
21	Satchel Pierce		1-1	0-0	0-0	- 1	1	2	3	2	0	0	- 1	0	11
24	Kerry Blackshear Jr.		0-1	0-0	0-0	0	0	0	3	0	0	0	- 1	0	8
33	Matt Galloway		2-6	1-5	0-0	- 1	0	1	1	5	0	2	0	1	11
	Team					3	2	5							
	Totals	7	21-52	7-14	31-40	18	26	44	17	80	13	17	3	11	200

FG % 1st Half: 6-23 26.1% 2nd Half: 15-29 51.7% Game: 21-52 40.4% 3FG % 1st Half: 3-7 42.9% 2nd Half: 4-7 57.1% Game: 7-14 50.9% FT % 1st Half: 22-30 73.3% 2nd Half: 9-10 90.0% Game: 31-40 75.5%

Officials: James Luckie, Sean Hull, William Humes Technical fouls: Arkansas-Pine Bluft-Jovaughn Love (1) Team (1). Virginia Tech-None. Attendance: 4,931

Score by periods	1st	2nd	Total
Arkansas-Pine Bluff	16	29	45
Virginia Tech	37	43	80

Last FG - UAPBM 2nd-02:37, VT 2nd-00:43 Largest lead - UAPBM None, VT by 35 2nd-00:43 UAPBM led for :00 VT led for 39:47 Game was field for :11





### Official Basketball Box Score -- Game Totals -- Final Statistics Virginia Tech vs Radford December 9, 2015 7:00 PM Radford, VA (Dedmon Center)



#### Virginia Tech 74 · 6-3

			, I otal	, 3-Ptr		, не	boun	as .							
##	Player		FG-FGA	FG-FGA	FT-FTA	Off	Def	Tot	PF	TP	Α	TO	Blk	Stl	Min
23	Jalen Hudson	g	5-9	0-0	2-5	0	2	2	2	12	2	1	1	3	23
32	Zach LeDay	f	3-7	0-0	1-2	3	6	9	3	7	3	- 1	1	1	27
11	Devin Wilson	g	3-3	1-1	0-0	0	3	3	2	7	5	2	0	- 1	27
15	Chris Clarke	f	2-4	0-0	0-0	0	3	3	2	4	- 1	- 1	0	3	22
10	Justin Bibbs	g	4-9	1-2	2-5	0	2	2	- 1	11	- 1	0	0	0	34
04	Seth Allen		5-12	1-5	6-9	0	2	2	2	17	2	- 1	0	0	23
05	Justin Robinson		0-3	0-0	3-4	0	0	0	0	3	3	- 1	0	0	12
24	Kerry Blackshear Jr.		6-9	0-0	1-3	3	5	8	4	13	0	- 1	1	1	32
	Team					2	2	4							
	Totals		28-56	3-8	15-28	8	25	33	16	74	17	8	3	9	200
31		0% 2nd	Half: 11-2: Half: 0-2 Half: 11-2:	0.0%	Game: Game: Game:	3-8	37	0.0% 7.5% 8.6%							eadball ebounds 8

#### Radford 65 · 5-5

			Total	. 3-Ptr .		Re	boun	ds							
##	Player		FG-FGA	FG-FGA	FT-FTA	Off	Def	Tot	PF	TP	Α	TO	Blk	Stl	Min
00	BROWN, Kion	f	5-8	0-0	2-2	3	0	3	2	12	0	0	0	0	22
55	HOLCOMB, Brandon	f	5-6	0-0	3-4	- 1	10	11	3	13	0	- 1	- 1	0	28
05	DAVIS, Rashun	g	2-11	0-3	0-0	0	0	0	4	4	4	5	0	- 1	31
14	COUSIN, Justin	g	0-4	0-4	0-0	0	0	0	0	0	- 1	- 1	0	0	12
03	JONES, Cameron	g	6-13	3-6	1-2	2	1	3	4	16	- 1	4	0	0	27
01	OWENS, Taj		2-5	0-1	6-6	2	0	2	- 1	10	3	- 1	0	1	14
10	TANNER, Caleb		0-0	0-0	0-0	0	0	0	0	0	0	0	0	0	0+
11	ANDERSON, YaYa		3-9	0-4	0-0	1	3	4	2	6	0	0	0	1	27
24	POLITE JR, Ed		1-1	0-0	0-3	3	2	5	- 1	2	0	0	- 1	- 1	23
25	LUTETE, Christian		0-2	0-2	0-0	0	5	5	2	0	- 1	- 1	0	0	9
45	BOLSTAD, Darius		1-1	0-0	0-0	- 1	- 1	2	- 1	2	0	- 1	0	0	7
	Team					1	3	4							
	Totals		25-60	3-20	12-17	14	25	39	20	65	10	14	2	4	200

Officials: Matthew Potter, Sean Casady, Tim Comer Technical fouls: Virginia Tech-None. Radford-None. Attendance: 4,013

Score by periods	1st	2nd	Total
Virginia Tech	41	33	74
Radford	27	38	65

Last FG - VT 2nd-00:09, RAD 2nd-00:06 Largest lead - VT by 20 1st-10:28, RAD None VT led for 39:22. RAD led for :00. Game was tied for :38.

Points VT RAD	In Paint	Off T/O 13 10	2nd Chance 4 17	Fast Break	Bench 33 20
---------------------	-------------	------------------------	--------------------------	---------------	-------------------

Score tied - 0 times. Lead changed - 0 times.



### Official Basketball Box Score – Game Totals – Final Statistics Grambling State vs Virginia Tech December 19, 2015 6:00 PM Cassell Coliseum, Blacksburg, Va.



### Grambling State 52 · 2-9

Gra	mbling State 52 •	2-9														
				Total	3-Ptr		Rel	boun	ds ,							
##	Player			FG-FGA	FG-FGA	FT-FTA	Off	Def	Tot	PF	TP	Α	TO	Blk	Stl	Min
04	Remond Brown		g	5-8	0-0	2-2	2	5	7	3	12	3	3	0	0	33
10	Chase Cormier		g	1-2	1-2	2-2	0	1	1	2	5	1	4	0	0	18
33	Ugur Hortum		Č	0-3	0-0	0-0	- 1	- 1	2	3	0	- 1	2	0	0	23
03	Deonte Hearns		f	4-10	0-0	0-1	0	5	5	4	8	0	3	2	0	25
01	Michael Bethea, Jr.		f	1-8	0-6	0-0	0	1	- 1	0	2	1	2	1	- 1	22
00	Ervin Mitchell			1-4	0-2	0-0	0	0	0	2	2	- 1	2	0	0	12
02	Nigel Ribeiro			6-10	3-6	0-1	- 1	5	6	3	15	- 1	2	0	- 1	27
11	Arnold Richmond			0-3	0-1	0-0	0	0	0	0	0	0	1	0	0	4
12	Kyle Williams			0-0	0-0	0-0	0	0	0	- 1	0	0	0	0	0	10
22	Carlton Lowe			1-1	1-1	0-0	0	0	0	- 1	3	0	0	0	0	4
24	Mark Gray			2-2	1-1	0-1	2	4	6	3	5	0	4	2	0	20
32	Velario Altheimer			0-0	0-0	0-0	0	0	0	- 1	0	0	0	0	0	2
	Team						0	1	- 1				1			
	Totals			21-51	6-19	4-7	6	23	29	23	52	8	24	5	2	200
F	G % 1st Half: 14-28	50.0%	2nd I	Half: 7-23	30.4%	Game:	21-5	1 4	1.2%						D	eadball
3F	G % 1st Half: 4-9	44.4%	2nd I	Half: 2-10	20.0%	Game:	6-19		1.6%						Re	ebounds
	T % 1st Half: 0-1	0.0%	2nd I	Half: 4-6	66.7%	Game:	4-7	57	7.1%							1,2

### Virginia Tech 87 · 8-3

	-		Total	. 3-Ptr		. Re	bound	ds ,							
##	Player		FG-FGA	FG-FGA	FT-FTA	Off	Def	Tot	PF	TP	Α	TO	Blk	Stl	Min
33	Matt Galloway		0-2	0-2	0-0	- 1	0	- 1	0	0	- 1	0	0	0	15
24	Kerry Blackshear J	r.	5-10	1-3	0-0	4	8	12	3	11	0	3	0	- 1	36
05	Justin Robinson		4-8	0-2	0-1	0	0	0	3	8	7	- 1	0	- 1	28
04	Seth Allen		5-14	1-7	2-4	- 1	6	7	0	13	- 1	- 1	0	2	28
00	Shane Henry		f 0-0	0-0	0-0	- 1	1	2	- 1	0	0	0	1	0	11
10	Justin Bibbs		10-14	7-10	4-4	- 1	1	2	- 1	31	0	0	0	- 1	29
11	Devin Wilson		1-4	0-0	0-0	0	0	0	0	2	4	- 1	0	2	24
14	Greg Donlon		1-1	0-0	2-2	0	1	1	0	4	0	0	0	0	1
23	Jalen Hudson		1-5	1-2	1-2	0	0	0	1	4	0	3	0	0	9
32	Zach LeDay		6-14	0-0	2-3	6	3	9	2	14	2	1	2	- 1	19
	Team					3	- 1	4							
	Totals		33-72	10-26	11-16	17	21	38	11	87	15	10	3	8	200
3	FG % 1st Half: 15-35 FG % 1st Half: 4-16 FT % 1st Half: 1-2	25.0% 2nd	i Half: 18-3 i Half: 6-10 i Half: 10-1	60.0%	Game: Game:	10-2	6 38	5.8% 8.5% 8.8%							eadball ebounds 2,5

Officials: Dwayne Gladden, Anthony Franklin, Alfred Smith Technical fouls: Grambling State-None. Virginia Tech-None Attendance: 4,649

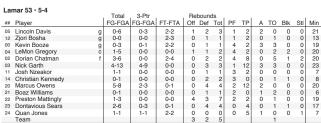
Score by periods	1st	2nd	Total
Grambling State	32	20	52
Virginia Tech	35	52	87

Last FG - GSU 2nd-00:20, VT 2nd-00:32 Largest lead - GSU by 2 1st-19:34, VT by 37 2nd-00:32 GSU led for :18, VT led for 38:02 Game was field for 1:40

Score tied - 2 times. Lead changed - 1 times.



### Official Basketball Box Score — Game Totals — Final Statistics Lamar vs Virginia Tech December 13, 2015 3:00 PM Cassell Coliseum, Blacksburg, Va.



10-15 FG % 1st Half: 8-26 30.8% 2nd Half: 10-28 3FG % 1st Half: 2-7 28.6% 2nd Half: 5-13 FT % 1st Half: 5-7 71.4% 2nd Half: 5-8 35.7% 38.5% 62.5%

18-54 7-20

#### Virginia Tech 88 · 7-3

24 Quan Jones

		, I otal	, 3-Ptr		. не	boun	os,							
##	Player	FG-FGA	FG-FGA	FT-FTA	Off	Def	Tot	PF	TP	Α	TO	Blk	Stl	Min
23	Jalen Hudson	5-10	2-5	2-5	- 1	0	- 1	2	14	0	2	0	0	24
32	Zach LeDay	8-13	0-2	3-4	4	6	10	1	19	0	3	2	- 1	29
11	Devin Wilson	0-3	0-1	1-2	0	1	- 1	3	- 1	3	0	0	- 1	26
15	Chris Clarke	3-5	0-1	5-8	3	3	6	1	11	4	2	0	- 1	24
10	Justin Bibbs	6-12	5-9	0-0	0	4	4	3	17	- 1	0	0	0	25
00	Shane Henry	0-0	0-0	0-0	0	2	2	0	0	0	- 1	0	0	3
04	Seth Allen	4-10	1-4	1-1	- 1	3	4	- 1	10	7	- 1	- 1	0	25
05	Justin Robinson	1-4	1-2	0-0	0	3	3	- 1	3	2	3	0	- 1	16
14	Greg Donlon	0-1	0-0	0-0	- 1	0	- 1	0	0	0	0	0	0	- 1
21	Satchel Pierce	1-1	0-0	0-1	- 1	0	- 1	0	2	0	- 1	0	0	2
24	Kerry Blackshear Jr.	5-8	0-0	1-2	4	6	10	5	11	- 1	0	- 1	- 1	23
33	Matt Galloway	0-1	0-0	0-0	0	0	0	0	0	0	0	0	0	2
	Team				1	2	3							
	Totals	33-68	9-24	13-23	16	30	46	17	88	18	13	4	5	200

FG % 1st Half: 19-35 54.3% 2nd Half: 14-33 42.4% Game: 33-68 48.5% 3FG % 1st Half: 6-12 50.0% 2nd Half: 3-12 25.0% Game: 9-24 37.5% FT % 1st Half: 7-11 63.6% 2nd Half: 6-12 50.0% Game: 13-23 56.5%

Officials: Bryan Kersey, Jerry Heater, Louie Andrakakos Technical fouls: Lamar-None. Virginia Tech-None. Attendance: 4,870

Last FG - LU 2nd-00:10, VT 2nd-00:19 Largest lead - LU None, VT by 40 2nd-07:06 LU led for :00. VT led for 39:26. Game was tied for :16.

Score by periods	1st	2nd	Total	ı
Lamar	23	30	53	
Virginia Tech	51	37	88	

Score tied - 0 times. Lead changed - 0 times

36 27 53 12 20

3 200



### Official Basketball Box Score -- Game Totals -- Final Statistics Saint Joseph's vs Virginia Tech December 22, 2015 1:00 PM Brooklyn, N.Y. (Barclays Center)

AWAS	Doooningoi	,	-
Saint Joseph's 79 · 9-2		Τ.	

		Total	. 3-Ptr		Rel	boun	ds							
##	Player	FG-FGA	FG-FGA	FT-FTA	Off	Def	Tot	PF	TP	Α	TO	Blk	Stl	Min
24	Oliva, Pierfrancesco f	0-3	0-1	0-0	1	2	3	- 1	0	5	0	0	0	15
43	Bembry, DeAndre' f	9-19	2-6	2-4	- 1	6	7	- 1	22	2	4	0	- 1	39
15	Miles, Isaiah f	11-18	3-5	11-12	8	7	15	2	36	0	0	4	0	39
02	Brown, Aaron g	1-1	1-1	0-0	0	0	0	3	3	2	- 1	0	- 1	10
)1	Newkirk, Shavar g	3-9	2-5	0-0	0	1	- 1	0	8	2	3	0	- 1	26
00	Kimble, Lamarr	0-4	0-0	1-2	0	1	- 1	3	- 1	3	0	0	0	14
)3	Booth, Michael	0-0	0-0	2-2	0	0	0	1	2	0	0	0	0	- 1
11	Clover, Chris	0-2	0-0	1-2	0	1	- 1	- 1	- 1	0	- 1	0	0	4
12	Ndao, Papa	0-2	0-2	0-0	0	1	- 1	2	0	0	2	0	3	15
20	Casper, Brendan	0-0	0-0	0-0	0	0	0	0	0	0	- 1	0	0	1
21	Thompson, Kyle	0-0	0-0	0-0	0	1	- 1	0	0	0	0	0	0	- 1
25	Demery, James	2-6	0-1	1-1	- 1	6	7	2	5	0	0	0	2	26
32	Williams, Jai	0-0	0-0	0-0	0	1	- 1	0	0	0	0	0	0	- 1
34	Baumann, Javon	0-2	0-0	1-2	2	0	2	- 1	- 1	1	0	0	- 1	8
	Team				6	2	8				1			
	Totals	26-66	8-21	19-25	19	29	48	17	79	15	13	4	9	200
	-0.07 4-411-15 40.07 05.407 0-4		. 44.00/	·	00.0		40/						-	loadball

### Virginia Tech 62 · 8-4

		Total	, 3-Ptr ,		Re	boun	ds ,							
##	Player	FG-FGA	FG-FGA	FT-FTA	Off	Def	Tot	PF	TP	Α	TO	Blk	Stl	Min
11	Devin Wilson g	0-4	0-3	1-2	- 1	3	4	2	- 1	3	2	0	0	26
32	Zach LeDay f	4-9	0-0	2-3	4	7	11	4	10	1	4	4	2	35
10	Justin Bibbs g	4-9	0-2	0-0	0	0	0	4	8	1	0	0	0	35
15	Chris Clarke f	3-5	0-0	1-1	0	4	4	3	7	1	- 1	1	0	16
04	Seth Allen g	7-16	3-7	1-2	0	4	4	2	18	1	5	0	2	32
00	Shane Henry	0-1	0-0	0-0	0	0	0	0	0	0	0	0	0	0+
05	Justin Robinson	2-3	1-1	0-0	0	1	- 1	4	5	0	- 1	0	- 1	11
22	Johnny Hamilton	0-2	0-0	0-0	0	0	0	0	0	1	0	2	0	9
23	Jalen Hudson	3-9	0-4	1-1	- 1	2	3	- 1	7	0	- 1	- 1	- 1	22
24	Kerry Blackshear Jr.	2-4	0-0	2-2	- 1	2	3	4	6	0	- 1	0	0	14
	Team				2	0	2							
	Totals	25-62	4-17	8-11	9	23	32	24	62	8	15	8	6	200

FG % 1st Half: 11-29 37.9% 2nd Half: 14-33 42.4% Game: 25-62 40.3% 3FG % 1st Half: 1-7 14.3% 2nd Half: 3-10 30.0% Game: 4-17 23.5% FT % 1st Half: 3-4 75.0% 2nd Half: 5-7 71.4% Game: 8-11 72.7%

Officials: Tim Nestor, Gary Prager, Louie Andrakakos Technical fouls: Saint Joseph's-None. Virginia Tech-None. Attendance: 0 Notes: ACC/A10 Doubleheader Game #1

Score by periods	1st	2nd	Total
Saint Joseph's	35	44	79
Virginio Took	26	26	60

Last FG - SJU 2nd-01:26, VT 2nd-00:24 Largest lead - SJU by 20 2nd-06:04, VT by 2 1st-19:46 S III led for 35:24 VT led for 3:08. Game was tied for 1:28



### Official Basketball Box Score -- Game Totals -- Final Statistics West Virginia vs Virginia Tech 12/30/15 12:00 PM at Cassell Coliseum, Blacksburg, Va.



#### West Virginia 88 • 11-1

			lotai	. 3-Ptr		. Kei	oour	ıas į							
##	Player		FG-FGA	FG-FGA	FT-FTA	Off	Def	Tot	PF	TP	Α	TO	Blk	Stl	Min
01	Jonathan Holton	f	5-8	0-0	2-6	5	8	13	3	12	2	3	1	0	22
23	Esa Ahmad	f	2-3	0-0	2-3	0	2	2	3	6	2	3	0	2	20
41	Devin Williams	f	3-7	0-0	3-4	4	2	6	3	9	1	1	0	0	19
02	Jevon Carter	g	8-10	1-1	1-1	1	1	2	2	18	3	1	0	1	22
04	Daxter Miles Jr.	g	2-8	0-3	1-2	0	2	2	4	5	2	1	0	2	22
00	Teyvon Myers		0-1	0-1	0-0	0	1	1	2	0	0	1	0	0	6
05	Jaysean Paige		5-11	2-7	5-8	4	1	5	3	17	1	1	0	0	27
11	Nathan Adrian		0-4	0-2	0-0	1	1	2	3	0	1	0	0	2	13
12	Tarik Phillip		3-6	1-2	5-7	2	2	4	4	12	2	3	0	2	25
20	Brandon Watkins		0-0	0-0	0-0	0	0	0	0	0	0	1	0	0	2
45	Elijah Macon		3-3	0-0	3-4	1	3	4	3	9	2	1	3	1	22
	Team					0	1	1				1			
	Totals		31-61	4-16	22-35	18	24	42	30	88	16	17	4	10	200

FG % 1st Half: 15-28 53.6% 2nd half: 16-33 48.5% Game: 31-61 50.8% 3FG % 1st Half: 2-8 25.0% 2nd half: 2-8 25.0% Game: 4-16 25.0% FT % 1st Half: 14-20 70.0% 2nd half: 8-15 53.3% Game: 22-35 62.9%

#### Virginia Tech 63 • 8-5

		Total	3-Ptr		Rel	bour	ıds							
##	Player	FG-FGA	FG-FGA	FT-FTA	Off	Def	Tot	PF	TP	Α	TO	Blk	Stl	Min
24	Kerry Blackshear Jr.	1-1	0-0	0-0	0	1	1	2	2	0	1	0	0	3
32	Zach LeDay	2-7	0-0	7-10	2	7	9	4	11	2	1	1	1	33
10	Justin Bibbs	1-4	1-3	2-2	0	3	3	2	5	2	4	0	0	30
11	Devin Wilson	2-2	0-0	0-2	0	0	0	2	4	1	4	0	1	34
23	Jalen Hudson	2-5	1-2	4-6	1	0	1	3	9	0	0	1	0	21
00	Shane Henry	4-4	0-0	4-7	1	3	4	5	12	0	1	0	0	16
04	Seth Allen	3-6	0-2	4-4	0	2	2	3	10	1	4	0	1	18
05	Justin Robinson	1-5	0-0	4-8	0	2	2	4	6	2	4	0	2	27
21	Satchel Pierce	2-3	0-0	0-0	0	0	0	3	4	0	2	0	0	13
22	Johnny Hamilton	0-1	0-0	0-0	0	0	0	2	0	0	0	0	0	5
	Team				2	0	2				1			
	Totals	18-38	2-7	25-39	6	18	24	30	63	8	22	2	5	200

FG % 1st Half: 12-20 60.0% 2nd half: 6-18 33.3% Game: 18-38 47.4% 3FG % 1st Half: 2-2 100.0 2nd half: 0-5 0.0% Game: 2-7 28.6% FT% 1st Half: 10-18 55.5% 2nd half: 15-21 71.4% Game: 25-39 64.1%

Deadball Rebounds 4,1

Officials: Roger Ayers, Tim Comer, Brian O'Connell Technical fouls: West Virginia-None. Virginia Tech-None. Attendance: 9567

Score by periods	1st	2nd	Total
West Virginia	46	42	88
Virginia Tech	36	27	63

Last FG - WVU 2nd-00:26, VT 2nd-04:08. Largest lead - WVU by 26 2nd-04:46, VT None. WVU led for 38:57. VT led for 00:00. Game was tied for 01:02.

Points	In Paint	Off T/O	2nd Chance	Fast Break	Bench
WVU	46	26	16	16	38
VT	32	17	7	2	32

Score tied - 1 time. Lead changed - 0 times.



### Official Basketball Box Score -- Game Totals -- Final Statistics Virginia vs Virginia Tech 01/04/16 9:00 PM at Cassell Coliseum, Blacksburg, Va.



### Virginia 68 • 12-2, 1-1

		lotal	3-Ptr		Rel	oour	ıds							
##	Player	FG-FGA	FG-FGA	FT-FTA	Off	Def	Tot	PF	TP	Α	TO	Blk	Stl	Min
13	Anthony Gill f	7-9	1-1	2-3	5	3	8	3	17	3	3	1	0	35
21	Isaiah Wilkins f	2-6	0-0	2-3	2	6	8	3	6	3	1	4	1	28
15	Malcolm Brogdon g	4-11	1-5	6-6	1	6	7	5	15	4	4	0	1	38
32	London Perrantes g	7-12	7-9	1-2	0	3	3	3	22	2	2	0	1	37
51	Darius Thompson g	0-3	0-2	0-0	0	1	1	0	0	1	2	0	2	23
00	Devon Hall	1-2	0-1	0-0	0	2	2	0	2	0	2	0	0	16
04	Marial Shayok	0-1	0-1	0-0	0	0	0	1	0	2	0	0	0	6
10	Mike Tobey	2-2	0-0	0-0	1	1	2	4	4	0	1	1	0	9
11	Evan Nolte	0-1	0-1	0-0	0	0	0	1	0	0	0	0	0	4
31	Jarred Reuter	1-2	0-0	0-0	1	1	2	2	2	0	1	0	0	4
	Team				0	1	1							
	Totals	24-49	9-20	11-14	10	24	34	22	68	15	16	6	5	200

FG % 1st Half: 8-22 36.4% 2nd half: 16-27 59.3% Game: 24-49 49.0% 3FG % 1st Half: 4-6 16.7% 2nd half: 8-14 57.1% Game: 9-20 45.0% FT % 1st Half: 4-4 10.00. 2nd half: 7-10 70.0% Game: 11-14 78.6%

T-1-1 2 Dt-

### Virginia Tech 70 • 10-5, 2-0


			Total	3-Ptr		Rel	oour	ıds							
##	Player		FG-FGA	FG-FGA	FT-FTA	Off	Def	Tot	PF	TP	Α	TO	Blk	Stl	Min
00	Shane Henry	f	0-0	0-0	0-2	0	4	4	3	0	2	1	0	0	9
32	Zach LeDay	f	8-15	3-4	3-4	3	4	7	3	22	1	1	1	2	37
04	Seth Allen	g	4-11	2-5	3-6	0	2	2	1	13	3	3	0	1	34
10	Justin Bibbs	g	6-10	4-5	0-0	0	0	0	1	16	2	1	0	0	33
23	Jalen Hudson	g	0-2	0-1	2-2	0	0	0	2	2	0	1	0	1	15
05	Justin Robinson		1-5	0-1	3-5	0	0	0	1	5	6	0	1	2	24
11	Devin Wilson		1-2	0-1	0-0	0	2	2	4	2	2	0	0	1	16
24	Kerry Blackshear Jr.		4-6	0-0	2-3	1	5	6	3	10	1	1	0	2	32
	Team					1	0	1							
	Totals		24-51	9-17	13-22	5	17	22	18	70	17	8	2	9	200

FG % 1st Half: 9-25 36.0% 2nd half: 15-26 57.7% Game: 24-51 47.1% 3FG % 1st Half: 3-9 33.3% 2nd half: 6-8 75.0% Game: 9-7 52.9% FT% 1st Half: 5-8 62.5% 2nd half: 8-14 57.1% Game: 13-22 59.1%

Officials: Bryan Kersey, Brian Dorsey, Pat Driscoll Technical fouls: Virginia-None. Virginia Tech-None Attendance: 6157 Virginia is ranked #4 in the AP Poll.

Score by periods	1st	2nd	Total
Virginia	21	47	68
Virginia Tech	26	44	70

Last FG - VA 2nd-00:18, VT 2nd-02:10. Largest lead - VA by 4 1st-11:16, VT by 11 2nd-02:10. VA led for 11:24. VT led for 22:54. Game was tied for 05:42.



Score tied - 9 times. Lead changed - 8 times.



### Official Basketball Box Score -- Game Totals -- Final Statistics NC State vs Virginia Tech 01/02/16 2:00 PM at Cassell Coliseum, Blacksburg, Va.



#### NC State 68 • 10-4, 0-1

	•		Total	3-Ptr		Rebounds									
##	Player		FG-FGA	FG-FGA	FT-FTA	Off	Def	Tot	PF	TP	Α	то	Blk	Stl	Min
00	Abdul-Malik Abu	f	3-7	0-0	2-4	1	7	8	3	8	2	0	0	0	25
14	Caleb Martin	f	4-17	3-13	3-3	1	3	4	2	14	0	2	1	0	40-
21	BeeJay Anya	f	1-4	0-0	4-10	7	5	12	4	6	1	0	5	0	33
12	Anthony Barber	g	7-21	2-6	5-6	0	7	7	2	21	2	3	0	0	45
24	Maverick Rowan	g	1-8	0-4	4-5	0	1	1	1	6	0	1	0	0	24
01	Lennard Freeman		2-4	0-0	2-3	3	3	6	5	6	2	1	1	0	31
15	Cody Martin		3-4	0-0	1-2	3	1	4	2	7	0	1	1	1	27
	Team					6	2	8				2			
	Totals		21-65	5-23	21-33	21	29	50	19	68	7	10	8	1	225

### Virginia Tech 73 ● 9-5, 1-0 Total 3-Ptr

			Total	3-Ptr		Rel	ooun	ids .							
##	Player		FG-FGA	FG-FGA	FT-FTA	Off	Def	Tot	PF	TP	Α	TO	Blk	Stl	Min
00	Shane Henry	f	0-3	0-0	0-4	0	4	4	2	0	0	0	2	0	17
32	Zach LeDay	f	2-6	0-1	5-6	5	7	12	4	9	1	0	3	1	41
04	Seth Allen	g	9-19	3-5	2-2	1	3	4	3	23	1	2	1	1	39
10	Justin Bibbs	g	0-5	0-3	2-2	0	2	2	2	2	0	0	0	0	30
23	Jalen Hudson	g	10-21	1-5	2-3	2	1	3	5	23	0	1	1	0	28
05	Justin Robinson		3-5	0-1	0-0	1	2	3	2	6	1	0	0	0	20
11	Devin Wilson		0-2	0-1	1-2	0	2	2	2	1	0	0	0	0	19
21	Satchel Pierce		0-0	0-0	0-0	0	0	0	1	0	0	0	0	0	2
22	Johnny Hamilton		0-0	0-0	0-0	0	1	1	0	0	0	0	0	0	5
24	Kerry Blackshear Jr.		3-8	1-2	2-3	5	3	8	3	9	0	1	0	0	24
	Team					2	0	2							
	Totals		27-69	5-18	14-22	16	25	41	24	73	3	4	7	2	225

FG % 1st Half: 10-32 31.3% 2nd half: 14-29 48.3% OT: 3-8 37.5% Game: 27-69 39.1% Deadball 3FG % 1st Half: 1-10 10.0% 2nd half: 4-7 57.1% OT: 0-1 0.0% Game: 5-18 27.8% Rebounds FT % 1st Half: 3-6 50.0% 2nd half: 5-7 71.4% OT: 6-9 66.7% Game: 14-22 63.6% 5.2

Officials: Mike Eades, Lamar Simpson, Bill McCarthy Technical fouls: NC State-None. Virginia Tech-None. Attendance: 4971

Score by periods	1st	2nd	ОТ	Total
NC State	34	27	7	68
Virginia Tech	24	37	12	73

Last FG - ST OT-03:06, VT OT-01:23. Largest lead - ST by 16 1st-02:34, VT by 5 OT-00:13. ST led for 32:27. VT led for 07:23. Game was tied for 05:05.

| In Off 2nd Fast | Points | Paint | T/O | Chance Break | Bench | ST | 24 | 2 | 18 | 4 | 13 | VT | 36 | 15 | 20 | 10 | 16 |

Score tied - 8 times. Lead changed - 6 times.



### Official Basketball Box Score -- Game Totals -- Final Statistics Virginia Tech vs Duke January 9, 2016 12:06 PM Cameron Indoor Stadium (Durham, N.C.)



Virginia Tech 58 · 10-6 (2-1)

				, lotai	, 3-Ptr ,		, не	DOUN!	as,								
##	Player				FG-FGA	FG-FGA	FT-FTA	Off	Def	Tot	PF	TP	Α	TO	Blk	Stl	Min
23	Jalen Hudso	n		g	2-9	0-4	4-7	0	0	0	4	8	- 1	3	0	0	23
10	Justin Bibbs			g	1-4	0-2	1-2	0	4	4	2	3	- 1	0	0	0	31
00	Shane Henry	1		f	3-5	0-0	0-0	0	4	4	4	6	0	0	0	0	11
04	Seth Allen			g	1-9	0-2	1-2	0	3	3	2	3	2	5	- 1	0	30
32	Zach LeDay			f	6-11	0-1	6-6	3	6	9	4	18	2	- 1	- 1	0	36
05	Justin Robins	son			2-4	1-1	3-5	0	2	2	2	8	3	2	0	0	24
11	Devin Wilson	1			0-2	0-0	0-0	0	2	2	- 1	0	- 1	0	0	0	17
21	Satchel Piero	e			0-0	0-0	0-0	0	- 1	- 1	0	0	0	0	0	- 1	3
22	Johnny Ham	ilton			0-0	0-0	0-0	0	0	0	0	0	0	0	0	0	1
24	Kerry Blacks	hear J	r.		6-12	0-2	0-0	2	3	5	5	12	- 1	3	0	- 1	24
	Team							3	0	3				- 1			
	Totals				21-56	1-12	15-22	8	25	33	24	58	11	15	2	2	200
	FG % 1st Half:	8-29	27.6%	2nd l	Half: 13-2	7 48.1%	Game:	21-5	6 37	7.5%						D	eadball
3	FG % 1st Half:	0-8	0.0%	2nd l	Half: 1-4	25.0%	Game:	1-12	2 8	.3%						Re	ebounds
	FT % 1st Half:	7-9	77.8%	2nd l	Half: 8-13	61.5%	Game:	15-2	2 68	3.2%							2

Duke 82 · 14-2 (3-0)

			Total	. 3-Ptr		. Re	bound	ds							
##	Player		FG-FGA	FG-FGA	FT-FTA	Off	Def	Tot	PF	TP	Α	TO	Blk	Stl	Min
13	Matt Jones	g	5-10	3-5	0-0	0	2	2	2	13	2	2	0	3	34
14	Brandon Ingram	f	4-7	3-6	5-9	- 1	8	9	- 1	16	2	2	6	- 1	37
40	Marshall Plumlee	С	6-7	0-0	9-10	3	7	10	- 1	21	0	0	2	0	32
12	Derryck Thornton	g	2-10	0-3	1-2	- 1	4	5	3	5	7	5	0	0	30
03	Grayson Allen	g	6-14	2-7	2-4	- 1	6	7	4	16	4	3	0	0	32
02	Chase Jeter		0-0	0-0	0-0	1	0	- 1	4	0	0	0	0	0	8
05	Luke Kennard		4-8	1-2	2-2	1	2	3	3	11	- 1	- 1	0	0	26
45	Nick Pagliuca		0-1	0-1	0-0	0	0	0	0	0	0	0	0	0	1
	Team					2	3	5							
	Totals		27-57	9-24	19-27	10	32	42	18	82	16	13	8	4	200
31	FG % 1st Half: 16-32 50.0% FG % 1st Half: 8-17 47.1% FT % 1st Half: 10-13 76.9%	2nd		14.3%	Game:	27-5 9-2	4 37	.4% .5%							eadball ebounds
	FT % 1st Half: 10-13 76.9%	2nd	Half: 9-14	64.3%	Game:	19-2	/ /(	1.4%							3

Officials: Tim Clougherty, Jeffrey Anderson, Wally Rutecki Technical fouls: Virginia Tech-None. Duke-None. Attendance: 9,314 Notes: VT - Blackshear fouled out at 2:56 in 2nd

Score by periods	1st	2nd	Total
Virginia Tech	23	35	58
Duke	50	32	82

Last FG - VT 2nd-00:39, DU 2nd-00:10 Largest lead - VT None, DU by 30 2nd-12:54 VT led for :00. DU led for 39:45. Game was tied for :15.

Score tied - 0 times. Lead changed - 0 times.



### Official Basketball Box Score -- Game Totals -- Final Statistics Wake Forest vs Virginia Tech 01/13/16 9:00 PM at Cassell Coliseum, Blacksburg, Va.



#### Wake Forest 91 • 10-6, 1-3

		Total	3-Ptr											
##	Player	FG-FGA	FG-FGA	FT-FTA	Off	Def	Tot	PF	TP	Α	TO	Blk	Stl	Min
02	Devin Thomas f	6-10	0-0	4-6	4	7	11	4	16	4	1	4	0	34
44	Dinos Mitoglou f	5-11	3-9	1-2	1	4	5	4	14	0	2	0	2	32
00	Codi Miller-McIntyre g	8-11	3-3	3-5	2	2	4	4	22	5	2	0	0	32
10	Mitchell Wilbekin g	5-10	3-5	0-0	0	1	1	3	13	4	1	0	0	36
13	Bryant Crawford g	4-7	1-3	4-5	0	4	4	3	13	3	5	0	1	30
04	Doral Moore	0-0	0-0	0-0	0	0	0	1	0	0	0	0	0	1
11	Greg McClinton	0-0	0-0	0-0	0	1	1	0	0	0	0	0	0	5
20	John Collins	1-1	0-0	0-0	0	0	0	0	2	0	0	0	0	5
23	Rondale Watson	4-4	3-3	0-0	0	1	1	4	11	1	1	0	1	16
25	Cornelius Hudson	0-2	0-1	0-0	1	3	4	2	0	0	3	0	0	9
	Team				0	0	0				1			
	Totals	33-56	13-24	12-18	R	23	31	25	91	17	16	4	4	200

FG % 1st Half: 15-29 51.7% 2nd half: 18-27 66.7% Game: 33-56 58.9% 3FG % 1st Half: 3-10 30.0% 2nd half: 10-14 71.4% Game: 13-24 54.2% FT% 1st Half: 5-6 3.3% 2nd half: 7-12 58.3% Game: 12-18 66.7%

### Virginia Tech 93 • 11-6, 3-1

			Total	3-Ptr		Rebounds									
##	Player		FG-FGA	FG-FGA	FT-FTA	Off	Def	Tot	PF	TP	Α	TO	Blk	Stl	Min
00	Shane Henry	f	2-2	0-0	0-0	0	3	3	0	4	0	0	0	0	11
32	Zach LeDay	f	6-10	4-4	4-5	0	3	3	3	20	4	2	0	0	27
04	Seth Allen	g	2-7	0-3	2-3	0	1	1	2	6	4	1	0	0	32
10	Justin Bibbs	g	12-18	3-7	5-5	1	1	2	1	32	2	1	0	3	38
23	Jalen Hudson	g	0-3	0-1	2-2	0	1	1	2	2	1	1	0	0	16
05	Justin Robinson		3-9	1-2	10-12	0	4	4	2	17	2	1	1	0	34
11	Devin Wilson		0-1	0-0	0-0	0	0	0	1	0	0	0	0	3	14
21	Satchel Pierce		2-4	0-0	2-2	4	0	4	3	6	1	0	0	1	15
24	Kerry Blackshear Jr.		1-2	0-1	4-6	1	2	3	4	6	0	0	0	1	13
	Team					1	0	1							
	Totals		28-56	8-18	29-35	7	15	22	18	93	14	6	1	8	200

FG % 1st Half: 15-29 51.7% 2nd half: 13-27 48.1% Game: 28-56 50.0% 3F6 % 1st Half: 4-10 40.0% 2nd half: 4-8 50.0% Game: 8-18 44.4% FT% 1st Half: 11-12 91.7% 2nd half: 18-23 78.3% Game: 29-38 8.2%

Officials: Joe Lindsay, Brian O'Connell, Louie Andrakakos Technical fouls: Wake Forest-Bryant Crawford. Virginia Tech-Justin Robinson. Attendance: 4985

Flagrant 1 foul on WF #44 - 12:45 2nd Half

Score by periods	1st	2nd	Total
Wake Forest	38	53	91
Virginia Tech	45	48	93

Last FG - WF 2nd-00:07, VT 2nd-01:06. Largest lead - WF by 3 1st-19:38, VT by 10 1st-04:28. WF led for 03:15. VT led for 34:54. Game was tied for 01:51.

Points WF VT	In Paint 34 34	Off T/O 7 24	2nd Chance 9 11	Fast Break 7 6	Bench 13 29
VI	34	24	11	6	29

Score tied - 5 times. Lead changed - 7 times.

### Official Basketball Box Score -- Game Totals -- Final Statistics Virginia Tech vs Notre Dame 1/20/16 7 PM at Notre Dame, Ind. - Purcell Pavilion

### Virginia Tech 81 • 12-7, 4-2

			Total	3-Ptr		Rebounds									
##	Player		FG-FGA	FG-FGA	FT-FTA	Off	Def	Tot	PF	TP	Α	TO	Blk	Stl	Min
00	Shane Henry	f	4-4	0-0	3-7	1	2	3	4	11	0	1	1	0	20
32	Zach LeDay	f	7-11	2-2	6-7	0	2	2	4	22	1	1	0	0	32
04	Seth Allen	g	5-14	1-5	9-11	0	2	2	2	20	8	3	0	1	30
10	Justin Bibbs	g	5-10	2-6	0-0	0	3	3	1	12	1	0	0	0	39
23	Jalen Hudson	g	4-11	1-2	0-0	1	6	7	2	9	1	1	0	1	32
05	Justin Robinson		1-3	1-3	0-0	0	2	2	3	3	2	1	0	1	16
11	Devin Wilson		0-0	0-0	0-0	0	0	0	2	0	0	2	0	0	11
21	Satchel Pierce		0-0	0-0	0-0	0	1	1	1	0	0	0	0	0	1
24	Kerry Blackshear Jr.		1-1	0-0	2-2	2	1	3	5	4	1	1	1	1	19
	Team					2	2	4				1			
	Totals		27-54	7-18	20-27	6	21	27	24	81	14	11	2	4	200

FG % 1st Half: 16-29 55.2% 2nd half: 11-25 44.0% Game: 27-54 50.0% 3FG % 1st Half: 4-11 36.4% 2nd half: 3-7 42.9% Game: 7-18 38.9% FT % 1st Half: 9-13 69.2% 2nd half: 11-14 78.6% Game: 20-27 74.1%

### Notre Dame 83 ● 13-5, 4-2 Total 3-Ptr

		lotai	3-Ptr		Rebounds									
##	Player	FG-FGA	FG-FGA	FT-FTA	Off	Def	Tot	PF	TP	Α	TO	Blk	Stl	Min
03	V.J. Beachem f	3-9	2-5	0-2	1	2	3	3	8	0	0	0	1	29
04	Matt Ryan f	1-4	1-4	1-2	0	2	2	2	4	0	0	0	0	12
30	Zach Auguste f	8-11	0-0	6-10	6	9	15	4	22	1	2	1	0	34
11	Demetrius Jackson g	7-11	1-2	3-3	1	1	2	3	18	4	2	0	2	37
32	Steve Vasturia g	4-11	1-4	5-5	0	2	2	2	14	5	2	1	0	40-
00	Rex Pflueger	1-3	0-2	0-0	2	1	3	2	2	0	0	0	2	18
01	Austin Torres	0-0	0-0	0-0	0	0	0	0	0	0	0	0	0	1
05	Matt Farrell	0-0	0-0	0-0	0	0	0	0	0	0	0	0	0	2
35	Bonzie Colson	5-8	0-0	5-6	0	5	5	4	15	0	3	1	0	27
	Team				0	3	3							
	Totals	29-57	5-17	20-28	10	25	35	20	83	10	9	3	5	200

FG % 1st Half: 12-26 46.2% 2nd half: 17-31 54.8% Game: 29-57 50.9% 976 3l st Half: 41 36.4% 2nd half: 1-6 16.7% Game: 5-17 29.4% FT % 1st Half: 9-12 75.0% 2nd half: 11-16 68.8% Game: 20-28 71.4%

Officials: Roger Ayers, Jeffery Anderson, James Breeding Technical fouls: Virginia Tech-None. Notre Dame-None. Attendance: 7888

Score by periods	1st	2nd	Total
Virginia Tech	45	36	81
Notre Dame	37	46	83

Last FG - VT 2nd-00:41, ND 2nd-00:57. Largest lead - VT by 9 1st-00:40, ND by 4 2nd-01:38. VT led for 25:36. ND led for 08:42. Game was tied for 05:42.

Score tied - 10 times. Lead changed - 14 times.

Official Basketball Box Score -- Game Totals -- Final Statistics Virginia Tech vs Georgia Tech 1/16/16 12 p.m. at McCamish Pavilion, Atlanta, Ga.

#### Virginia Tech 78 • 12-6, 4-1 ACC

			lotal	3-Ptr		Rel	oour	ıds į							
##	Player		FG-FGA	FG-FGA	FT-FTA	Off	Def	Tot	PF	TP	Α	TO	Blk	Stl	Min
00	Henry,Shane	f	1-1	0-0	0-0	0	2	2	3	2	0	1	0	0	9
32	LeDay,Zach	f	7-15	1-4	6-8	1	6	7	1	21	0	2	4	0	33
04	Allen,Seth	g	1-4	0-1	11-13	0	2	2	3	13	4	5	1	2	26
10	Bibbs, Justin	g	2-8	2-5	2-2	0	5	5	2	8	1	0	0	0	33
23	Hudson, Jalen	g	3-6	1-1	0-2	0	1	1	0	7	2	0	0	0	21
05	Robinson, Justin		4-7	0-1	1-2	0	2	2	2	9	4	1	0	1	23
11	Wilson, Devin		1-1	0-0	2-2	0	0	0	1	4	1	1	0	1	24
21	Pierce, Satchel		2-3	0-0	0-0	0	3	3	4	4	0	1	0	0	6
24	Blackshear Jr, Kerry		2-6	0-0	6-7	4	2	6	3	10	0	2	0	1	25
	Team					0	3	3				1			
	Totals		23-51	4-12	28-36	5	26	31	19	78	12	14	- 5	5	200

FG % 1st Half: 13-27 48.1% 2nd half: 10-24 41.7% Game: 23-51 45.1% 3FG % 1st Half: 2-5 40.0% 2nd half: 2-7 28.6% Game: 4-12 33.3% FT % 1st Half: 5-9 55.6% 2nd half: 23-27 85.2% Game: 28-36 77.8%

### Georgia Tech 77 • 11-7, 1-4 ACC

			Total	3-Ptr		Reb	oun	ıds							
##	Player		FG-FGA	FG-FGA	FT-FTA	Off	Def	Tot	PF	TP	Α	TO	Blk	Stl	Min
00	Mitchell, Charles	f	3-8	0-0	0-2	3	2	5	5	6	3	2	1	1	23
12	Stephens, Quinton	f	1-3	0-2	2-2	1	2	3	2	4	1	0	1	0	13
33	White, James	f	1-3	0-0	0-2	0	5	5	3	2	0	0	3	0	19
02	Smith, Adam	g	2-13	1-7	0-0	0	1	1	3	5	3	0	0	0	31
03	Georges-Hunt, Marcus	g	11-18	2-4	3-4	1	3	4	2	27	2	4	0	0	34
01	Jackson, Tadric		3-5	1-2	0-0	0	2	2	1	7	1	2	0	0	14
10	Jorgenson, Travis		1-1	0-0	0-0	0	3	3	2	2	4	0	0	1	13
11	Heath, Josh		1-2	0-0	1-2	0	0	0	2	3	2	3	0	0	15
32	Jacobs, Nick		7-11	0-0	1-2	2	5	7	2	15	0	2	1	1	21
44	Lammers, Ben		2-2	0-0	2-2	2	4	6	3	6	0	0	4	0	17
	Team					1	1	2							
	Totals		32-66	4-15	9-16	10	28	38	25	77	16	13	10	3	200

FG % 1st Half: 17-34 50.0% 2nd half: 15-32 46.9% Game: 32-66 48.5% 3FG % 1st Half: 3-7 42.9% 2nd half: 1-8 12.5% Game: 4-15 26.7% FT % 1st Half: 6-7 85.7% 2nd half: 3-9 33.3% Game: 9-16 56.3%

Officials: Bryan Kersey, Jamie Luckie, William Humes Technical fouls: Virginia Tech-None. Georgia Tech-None. Attendance: 6470

Score by periods	1st	2nd	Total
Virginia Tech	33	45	78
Georgia Tech	43	34	77

Last FG - VT 2nd-00:58, GT 2nd-00:30. Largest lead - VT by 2 2nd-00:58, GT by 15 1st-08:40. VT led for 00:08. GT led for 37:37. Game was tied for 02:15.



Official Basketball Box Score -- Game Totals -- Final Statistics North Carolina vs Virginia Tech 01/24/16 3:00 PM at Cassell Coliseum, Blacksburg, Va.



### North Carolina 75 • 18-2, 7-0

			Total	3-Ptr		Rel	bour	ıds į							
##	Player		FG-FGA	FG-FGA	FT-FTA	Off	Def	Tot	PF	TP	Α	TO	Blk	Stl	Min
03	Kennedy Meeks	f	2-5	0-0	3-4	3	2	5	4	7	0	0	3	1	20
11	Brice Johnson	f	8-15	0-0	3-5	6	11	17	2	19	0	2	3	3	28
44	Justin Jackson	f	4-11	0-3	1-3	1	2	3	5	9	3	1	0	0	24
02	Joel Berry II	9	5-17	3-11	0-0	0	2	2	1	13	3	0	0	3	33
05	Marcus Paige	g	2-10	0-5	3-4	1	1	2	1	7	7	2	0	3	34
00	Nate Britt		3-6	0-2	2-3	2	1	3	3	8	0	1	0	0	12
01	Theo Pinson		1-5	0-2	2-2	2	2	4	2	4	0	0	0	0	19
04	Isaiah Hicks		3-4	0-0	0-0	2	3	5	4	6	0	0	0	0	17
24	Kenny Williams		0-0	0-0	0-0	0	0	0	0	0	0	0	0	0	2
32	Luke Maye		0-1	0-0	2-4	2	3	5	2	2	0	1	0	1	11
	Team					1	1	2							
	Totals		28-74	3-23	16-25	20	28	48	24	75	13	7	6	11	200

FG % 1st Half: 15-41 36.6% 2nd half: 13-33 39.4% Game: 28-74 37.8% 3FG % 1st Half: 1-12 8.3% 2nd half: 2-11 18.2% Game: 3-23 13.0% FT% 1st Half: 8-13 61.5% 2nd half: 8-12 66.7% Game: 16-25 64.0%

### Virginia Tech 70 • 12-8, 4-3

			Total	3-Ptr		Rel	ooun	ıds į							
##	Player		FG-FGA	FG-FGA	FT-FTA	Off	Def	Tot	PF	TP	Α	TO	Blk	Stl	Min
00	Shane Henry	f	1-1	0-0	0-0	0	0	0	0	2	0	0	1	0	6
32	Zach LeDay	f	3-8	2-3	9-11	1	3	4	4	17	2	4	3	0	34
04	Seth Allen	g	2-11	1-5	6-8	1	4	5	2	11	4	4	0	2	34
10	Justin Bibbs	g	2-5	1-4	1-1	0	3	3	4	6	0	1	0	0	20
23	Jalen Hudson	g	6-16	2-5	0-0	0	4	4	3	14	0	3	0	0	32
05	Justin Robinson		0-2	0-1	1-2	0	0	0	2	1	2	1	0	0	13
11	Devin Wilson		2-3	1-1	0-1	0	3	3	2	5	3	1	0	2	22
21	Satchel Pierce		0-0	0-0	2-2	0	1	1	1	2	0	0	0	0	12
24	Kerry Blackshear Jr.		4-4	1-1	3-7	0	4	4	2	12	0	0	1	0	27
	Team					4	5	9							
	Totals		20-50	8-20	22-32	6	27	33	20	70	11	14	5	4	200

FG % 1st Half: 8-25 32.0% 2nd half: 12-25 48.0% Game: 20-50 40.0% 3FG % 1st Half: 5-10 50.0% 2nd half: 3-10 30.0% Game: 8-20 40.0% FT % 1st Half: 13-20 65.0% 2nd half: 9-12 75.0% Game: 2-32 68.8%

Officials: Tim Nestor, Sean Hull, Brian O'Connell Technical fouls: North Carolina-None. Virginia Tech-None. Attendance: 9567

Score by periods	1st	2nd	Total
North Carolina	39	36	75
Virginia Tech	34	36	70

| In Off 2nd Fast Points | Points | Points | Points | T/O | Chance Break Bench | NC | 42 | 19 | 18 | 11 | 20 | VT | 24 | 8 | 11 | 6 | 20 |

Last FG - NC 2nd-01:11, VT 2nd-04:05. Largest lead - NC by 20 1st-05:48, VT by 2 2nd-08:05. NC led for 37:13. VT led for 00:23. Game was tied for 02:24. Score tied - 3 times. Lead changed - 2 times.



### Official Basketball Box Score -- Game Totals -- Final Statistics Louisville vs Virginia Tech 01/27/16 8:00 PM at Cassell Coliseum, Blacksburg, Va.



#### Louisville 91 • 17-3, 6-1

			Total	. 3-Ptr		Rei	Dour	ias .							
##	Player		FG-FGA	FG-FGA	FT-FTA	Off	Def	Tot	PF	TP	Α	TO	Blk	Stl	Min
10	Jaylen Johnson	f	5-9	1-1	0-1	2	7	9	2	11	3	1	1	0	29
32	Chinanu Onuaku	f	4-4	0-0	1-1	1	4	5	5	9	0	3	2	0	14
00	Damion Lee	g	6-8	6-7	11-12	0	5	5	2	29	6	5	0	1	40
02	Quentin Snider	g	1-8	1-3	2-2	0	1	1	2	5	5	2	0	0	34
03	Trey Lewis	g	6-14	4-7	6-6	2	3	5	2	22	1	1	0	0	32
05	Matz Stockman		2-2	0-0	0-2	1	0	1	1	4	0	0	1	0	9
13	Ray Spalding		0-0	0-0	4-6	0	2	2	4	4	1	0	0	0	11
14	Anas Mahmoud		2-5	0-0	0-0	0	0	0	5	4	0	0	3	0	15
23	David Levitch		0-0	0-0	0-0	0	0	0	0	0	1	0	0	0	2
45	Donovan Mitchell		1-2	0-0	1-4	1	0	1	3	3	2	3	0	1	14
	Team					1	1	2							
	Totals		27-52	12-18	25-34	8	23	31	26	91	19	15	7	2	200

FG % 1st Half: 14-30 46.7% 2nd half: 13-22 59.1% Game: 27-52 51.9% 3FG % 1st Half: 5-8 62.5% 2nd half: 7-10 70.0% Game: 12-18 66.7% FT% 1st Half: 5-8 62.5% 2nd half: 20-26 76.9% Game: 25-34 73.6%

#### Virginia Tech 83 • 12-9, 4-4

			Total	3-Ptr		Reb	ooun	ds							
##	Player		FG-FGA	FG-FGA	FT-FTA	Off	Def	Tot	PF	TP	Α	то	Blk	Stl	Min
00	Shane Henry	f	0-2	0-0	0-0	0	3	3	4	0	0	0	0	1	18
32	Zach LeDay	f	6-11	0-1	8-8	1	2	3	4	20	1	1	2	1	38
04	Seth Allen	g	6-13	1-7	13-14	0	4	4	3	26	2	4	0	1	30
10	Justin Bibbs	g	4-7	2-4	0-0	0	2	2	4	10	1	2	0	0	24
23	Jalen Hudson	g	7-14	1-2	12-14	2	5	7	3	27	1	2	0	0	37
05	Justin Robinson		0-2	0-1	0-0	0	0	0	1	0	2	1	0	0	16
11	Devin Wilson		0-0	0-0	0-0	1	0	1	3	0	0	0	0	0	14
22	Johnny Hamilton		0-2	0-0	0-2	2	2	4	1	0	0	0	0	0	9
24	Kerry Blackshear Jr.		0-0	0-0	0-0	0	0	0	5	0	0	0	0	0	14
	Team					2	2	4				2			
	Totals		23-51	4-15	33-38	8	20	28	28	83	7	12	2	3	200

FG % 1st Half: 8-22 36.4% 2nd half: 15-29 51.7% Game: 23-51 45.1% 3FG % 1st Half: 1-6 16.7% 2nd half: 3-9 33.3% Game: 4-15 26.7% FT % 1st Half: 17-18 94.4% 2nd half: 16-20 80.0% Game: 33-38 86.8%

Officials: Brian Dorsey, Jerry Heater, Michael Roberts Technical fouls: Louisville-None. Virginia Tech-None. Attendance: 7084

Score by periods	1st	2nd	Total
Louisville	38	53	91
Virginia Tech	34	49	83

Last FG - LOU 2nd-01:29, VT 2nd-00:19. Largest lead - LOU by 11 2nd-02:57, VT by 8 1st-10:44. LOU led for 28:43. VT led for 09:20. Game was tied for 01:56.

	In	Off	2nd	Fast	
Points	Paint	T/O	Chance	Break	Bench
LOU	28	8	9	4	15
VT	30	11	6	6	0

### Official Basketball Box Score -- Game Totals -- Final Statistics Virginia Tech vs Syracuse 2/2/16 8:06 p.m. at Carrier Dome, Syracuse, N.Y.

### Virginia Tech 60 • (12-11) (4-6)

		Total	3-Ptr		Re	bour	ıds							
##	Player	FG-FGA	FG-FGA	FT-FTA	Off	Def	Tot	PF	TP	Α	TO	Blk	Stl	Min
32	Zach LeDay f	6-11	0-1	1-2	3	5	8	3	13	2	3	0	2	35
04	Seth Allen g	4-12	2-6	1-2	0	4	4	2	11	4	4	0	1	39
10	Justin Bibbs g	6-16	3-10	1-2	1	10	11	3	16	3	3	0	1	43
11	Devin Wilson g	1-1	1-1	0-0	0	0	0	4	3	2	3	0	1	27
23	Jalen Hudson g	0-7	0-4	2-2	0	0	0	3	2	0	1	0	0	18
05	Justin Robinson	2-5	1-2	2-4	2	2	4	3	7	1	0	0	1	32
21	Satchel Pierce	0-1	0-0	0-0	0	0	0	2	0	2	0	0	1	9
24	Kerry Blackshear Jr.	4-5	0-0	0-1	1	3	4	4	8	2	0	2	0	21
33	Matt Galloway	0-0	0-0	0-0	0	0	0	0	0	0	0	0	0	1
	Team				4	2	6							
	Totals	23-58	7-24	7-13	11	26	37	24	60	16	14	2	7	225

FG % 1st Half: 11-22 50.0% 2nd half: 10-29 34.5% 0T: 2-7 28.6% Game: 23-58 39.7% Deadball 3FG % 1st Half: 5-11 45.5% 2nd half: 2-10 20.0% 0T: 0-3 0.0% Game: 7-24 29.2% Rebound FT % 1st Half: 3-6 50.0% 2nd half: 4-6 65.7% 0T: 0-1 0.0% Game: 7-13 53.8% 1

Rebounds

## Syracuse 68 • (16-8) (6-5) Total 3-Ptr

##	Player	FG-FGA	FG-FGA	FT-FTA	Off	Def	Tot	PF	TP	Α	TO	Blk	Stl	Min
21	Tyler Roberson f	4-6	0-0	4-8	6	9	15	2	12	1	3	1	0	41
23	Malachi Richardson f	4-13	3-8	2-3	0	3	3	2	13	4	2	0	0	42
32	DaJuan Coleman c	0-2	0-0	3-4	2	4	6	1	3	0	0	1	0	16
00	Michael Gbinije g	6-13	2-6	3-4	1	2	3	4	17	3	3	2	0	43
10	Trevor Cooney g	2-10	2-8	3-7	1	2	3	1	9	3	1	0	3	45
01	Franklin Howard	0-1	0-0	1-2	0	1	1	1	1	0	2	1	1	9
20	Tyler Lydon	4-7	1-2	4-4	3	3	6	5	13	0	2	0	0	29
	Team				2	5	7				1			
	Totals	20-52	8-24	20-32	15	29	44	16	68	11	14	5	4	225

FG % 1st Half: 8-27 29.6% 2nd half: 8-19 42.1% OT: 4-6 66.7% Game: 20-52 38.5% Deadball 3FG % 1st Half: 2-14 44.3% 2nd half: 4-8 50.0% OT: 2-2 100.0 Game: 8-24 33.3% Rebound FT % 1st Half: 6-11 54.5% 2nd half: 12-17 70.6% OT: 2-4 50.0% Game: 20-32 62.5% 3

Officials: Bryan Kersey, Lamar Simpson, John Gaffney Technical fouls: Virginia Tech-None. Syracuse-None. Attendance: 21409

Score by periods	1	1st	2nd	ОТ	Total
Virginia Tech		30	26	4	60
Syracuse		24	32	12	68

### Official Basketball Box Score -- Game Totals -- Final Statistics Virginia Tech vs Pitt 1/31/16 6:30 PM at Petersen Events Center (Pittsburgh, PA)

### Virginia Tech 71 ● (12-10,4-5 ACC)

			Total	3-Ptr		Rei	ooun	ıds							
##	Player		FG-FGA	FG-FGA	FT-FTA	Off	Def	Tot	PF	TP	Α	TO	Blk	Stl	Min
00	Shane Henry	f	1-1	0-0	0-0	0	1	1	1	2	0	0	0	0	9
32	Zach LeDay	f	5-13	1-4	1-2	3	6	9	5	12	1	3	1	1	32
04	Seth Allen	g	7-10	5-5	9-12	1	5	6	3	28	3	5	1	0	33
10	Justin Bibbs	g	4-9	2-6	2-2	2	4	6	1	12	1	1	0	0	34
23	Jalen Hudson	g	4-6	3-4	2-2	0	0	0	3	13	0	2	0	1	15
05	Justin Robinson		0-2	0-0	0-0	0	1	1	0	0	4	1	0	2	21
11	Devin Wilson		0-4	0-2	0-0	0	3	3	2	0	4	3	0	0	27
21	Satchel Pierce		0-0	0-0	0-0	0	0	0	3	0	0	2	0	0	3
22	Johnny Hamilton		0-0	0-0	0-0	0	0	0	0	0	0	0	0	0	4
24	Kerry Blackshear, Jr		2-6	0-0	0-2	3	0	3	2	4	0	2	1	1	22
	Team					2	1	3				1			
	Totals		23-51	11-21	14-20	11	21	32	20	71	13	20	3	5	200
FG	% 1st Half: 11-25 44.0% 2	'n	half: 12	-26 46.2	% Gan	ne: 2	3-51	45	.1%						Deadhall

#### Pitt 90 • (17-4, 6-3 ACC)

			Total	3-Ptr		Rel	ooun	ıds							
##	Player		FG-FGA	FG-FGA	FT-FTA	Off	Def	Tot	PF	TP	Α	TO	Blk	Stl	Min
01	Jamel Artis	f	5-11	1-4	0-1	2	4	6	3	11	4	2	0	1	24
02	Michael Young	f	6-9	0-0	1-3	3	4	7	0	13	5	3	0	0	28
21	Sheldon Jeter	f	9-13	0-2	5-6	4	3	7	3	23	1	1	1	1	23
00	James Robinson	g	3-8	0-3	2-2	0	1	1	3	8	11	0	1	0	34
15	Sterling Smith	g	2-8	2-6	0-0	0	2	2	2	6	5	0	0	1	21
03	Damon Wilson		3-4	1-1	1-1	0	1	1	1	8	2	0	0	0	11
04	Ryan Luther		4-5	1-1	0-0	1	1	2	1	9	0	2	0	2	18
05	Rafael Maia		0-0	0-0	0-0	0	0	0	0	0	0	0	0	0	2
12	Chris Jones		0-1	0-1	0-0	0	1	1	3	0	2	1	0	1	13
23	Cameron Johnson		3-8	3-7	0-0	1	1	2	0	9	0	0	0	1	16
24	Mike Lecak		0-0	0-0	0-0	0	0	0	0	0	0	0	0	0	1
33	Alonzo Nelson-Ododa		0-0	0-0	1-2	0	1	1	1	1	0	0	2	1	8
50	Ryan Seelye		1-1	0-0	0-0	0	0	0	0	2	0	0	0	0	1
	Team					3	1	4							
	Totals		36-68	8-25	10-15	14	20	34	17	90	30	9	4	8	200

FG % 1st Half: 16-27 59.3% 2nd half: 20-41 48.8% Game: 36-68 52.9% 3FG % 1st Half: 5-14 35.7% 2nd half: 3-11 27.3% Game: 8-25 32.0% FT % 1st Half: 4-5 80.0% 2nd half: 6-10 60.0% Game: 10-15 66.7%

Officials: Ed Corbett (R), Tim Kelly, Brian O'Connell Technical fouls: Virginia Tech-None. Pitt-None. Attendance: 10049

Score by periods	1st	2nd	Total
Virginia Tech	32	39	71
Pitt	41	49	90

Last FG - VT 2nd-00:24, UP 2nd-00:17. Largest lead - VT by 3 1st-18:29, UP by 22 2nd-08:20. VT led for 00:37. UP led for 35:54. Game was tied for 03:24.

Score tied - 6 times. Lead changed - 2 times.



## Official Basketball Box Score – Game Totals – Final Statistics Clemson vs Virginia Tech 02/06/16 4:00 PM at Cassell Coliseum, Blacksburg, Va.

### Clemson 57 • 14-9, 7-4

			Total	3-Ptr		Rel	oun	ds							
##	Player		FG-FGA	FG-FGA	FT-FTA	Off	Def	Tot	PF	TP	Α	TO	Blk	Stl	Min
05	Jaron Blossomgame	f	3-10	2-5	0-1	0	5	5	3	8	0	5	1	1	35
15	Donte Granthem	f	2-5	1-3	6-6	0	5	5	3	11	1	1	0	0	33
35	Landry Nnoko	С	7-11	0-0	3-5	6	6	12	2	17	2	1	8	0	34
12	Avry Holmes	g	2-8	0-5	1-2	1	3	4	3	5	3	2	0	1	30
20	Jordan Roper	g	6-18	4-9	0-2	2	6	8	2	16	2	1	0	1	40
10	Gabe DeVoe		0-2	0-2	0-0	0	0	0	1	0	2	0	0	0	15
11	Ty Hudson		0-1	0-1	0-0	0	0	0	0	0	0	0	0	0	3
33	Josh Smith		0-0	0-0	0-0	0	0	0	0	0	0	0	0	0	4
50	Sidy Djitte		0-2	0-0	0-0	1	1	2	3	0	0	0	1	0	6
	Team					2	1	3							
	Totals		20-57	7-25	10-16	12	27	39	17	57	10	10	10	3	200

FG % 1st Half: 9-27 33.3% 2nd half: 11-30 36.7% Game: 20-57 35.1% 3FG % 1st Half: 4-15 26.7% 2nd half: 3-10 30.0% Game: 7-25 28.0% FT % 1st Half: 2-4 50.0% 2nd half: 8-12 66.7% Game: 10-16 62.5%

### Virginia Tech 60 • 13-11, 5-6 Total 3-Ptr

		· IOLAI	. 3-PU		. Rei	Jour	ius .							
##	Player	FG-FGA	FG-FGA	FT-FTA	Off	Def	Tot	PF	TP	Α	TO	Blk	Stl	Min
24	Kerry Blackshear Jr.	2-4	0-0	2-3	3	3	6	1	6	0	1	0	0	18
04	Seth Allen	4-11	1-5	1-1	1	2	3	3	10	1	3	0	0	32
05	Justin Robinson	0-0	0-0	0-0	0	2	2	2	0	2	0	1	0	22
10	Justin Bibbs	5-13	2-6	0-0	0	3	3	2	12	0	1	0	0	36
11	Devin Wilson	0-3	0-1	0-0	0	2	2	2	0	4	1	0	1	28
00	Shane Henry	0-0	0-0	0-0	0	1	1	1	0	0	1	0	0	2
21	Satchel Pierce	0-0	0-0	0-0	0	1	1	0	0	1	0	0	0	4
23	Jalen Hudson	5-12	1-4	2-2	0	2	2	2	13	0	1	1	0	24
32	Zach LeDay	5-13	0-0	9-10	4	8	12	3	19	2	0	4	1	34
	Team				2	1	3							
	Totals	21-56	4-16	14-16	10	25	35	16	60	10	8	6	2	200

FG % 1st Half: 8-29 27.6% 2nd half: 13-27 48.1% Game: 21-56 37.5% 3FG % 1st Half: 1-8 12.5% 2nd half: 3-8 37.5% Game: 4-16 25.0% FT % 1st Half: 5-5 100.0 2nd half: 9-11 81.8% Game: 14-16 87.5% Deadball Rebounds 0.2

Officials: Bill Covington, Jr., Chuck Jones, William Humes Technical fouls: Clemson-None. Virginia Tech-None. Attendance: 9567

Score by periods	1st	2nd	Total
Clemson	24	33	57
Virginia Tech	22	38	60

Last FG - CU 2nd-00:23, VT 2nd-01:23. Largest lead - CU by 8 1st-04:52, VT by 12 2nd-07:33. CU led for 19:37. VT led for 16:51. Game was tied for 03:32.

In Off 2nd Fast
Paint T/O Chance Break Bench
24 11 20 0 0
34 12 8 0 32

Score tied - 2 times. Lead changed - 5 times



### Official Basketball Box Score — Game Totals — Final Statistics Virginia Tech vs Virginia February 9, 2016 8:00 PM Charlottesville, Va. (JPJ)



Virginia Tech 49 · 13-12, 5-7 ACC

				, Total	, 3-Ptr		, Rel	boun	ds ,							
##	Player			FG-FGA	FG-FGA	FT-FTA	Off	Def	Tot	PF	TP	Α	TO	Blk	Stl	Min
11	Devin Wilson		g	0-3	0-1	0-0	0	3	3	4	0	2	- 1	0	0	34
24	Kerry Blackshear	Jr.	f	0-0	0-0	0-0	1	3	4	2	0	- 1	- 1	0	- 1	31
10	Justin Bibbs		g	2-6	0-2	0-0	0	2	2	2	4	0	- 1	0	0	27
05	Justin Robinson		g	4-5	2-2	6-7	0	- 1	- 1	- 1	16	- 1	3	0	0	26
04	Seth Allen		g	3-9	0-2	0-0	0	- 1	- 1	2	6	2	- 1	0	- 1	30
00	Shane Henry			0-0	0-0	0-0	0	0	0	0	0	0	0	0	0	1
15	Chris Clarke			4-7	0-0	3-4	- 1	3	4	2	11	0	2	0	2	13
23	Jalen Hudson			2-8	1-3	0-2	- 1	2	3	- 1	5	0	- 1	0	- 1	21
32	Zach LeDay			1-7	1-4	4-4	0	4	4	4	7	- 1	4	0	- 1	17
33	Matt Galloway			0-0	0-0	0-0	0	0	0	0	0	0	0	0	0	0+
	Team						4	0	4				- 1			
	Totals			16-45	4-14	13-17	7	19	26	18	49	7	15	0	6	200
	G % 1st Half: 7-20	35.0%	2nd	Half: 9-25	36.0%	Game:	16-4	5 35	5.6%						D	eadball
31	G % 1st Half: 2-8	25.0%	2nd	Half: 2-6	33.3%	Game:	4-14	28	8.6%						Re	ebounds
	FT % 1st Half: 4-6	66.7%	2nd	Half: 9-11	81.8%	Game:	13-1	7 76	6.5%							2,1

Virginia 67 · 20-4, 9-3 ACC

Total 3-Ptr Rebounds  $\left| \ \mathsf{FG}\text{-}\mathsf{FGA} \right| \mathsf{FG}\text{-}\mathsf{FGA} \left| \ \mathsf{FT}\text{-}\mathsf{FTA} \ \right| \ \mathsf{Off} \ \ \mathsf{Def} \ \ \mathsf{Tot} \ \left| \ \mathsf{PF} \ \ \mathsf{TP} \ \right| \ \ \mathsf{A} \ \ \mathsf{TO} \ \ \mathsf{Blk} \ \ \mathsf{Stl} \ \left| \ \mathsf{Min} \ \right|$ ## Player 4-12 1-6 1-4 6-11 5-7 0-0 4-5 2-3 0-0 1-1 Off Def Tot PF TP

1 2 3 2 2 3 2 12

0 5 5 1 6

1 1 2 1 16

3 1 4 4 14

0 0 2 2 1 0

0 1 1 1 2 10

0 1 1 1 2 10

0 2 2 1 0 0

0 1 1 1 2 10

0 2 2 1 0 4

0 0 0 0 0 0 0

2 2 2 1 3

1 3 4 Malcolm Brogdon Devon Hall 1-4 0-3 1-1 0-0 0-1 0-0 0-1 0-0 0-1 0-0 3-3 0-0 3-3 4-5 4-4 0-0 2-3 0-0 0-0 1-2 London Perrantes Anthony Gill Isaiah Wilkins Marial Shayok Mike Tobey Evan Nolte Jarred Reuter Darius Thompson 1 1 1 0 2 0 0 1 0 0 0 3 0 29 23 11 11 15 2 17 3 4 23 30 24-49 2-10 17-20 18 4 200 Totals Game: 24-49 49.0% Game: 2-10 20.0% Game: 17-20 85.0%

FG % 1st Half: 13-27 48.1% 2nd Half: 11-22 50.0% 3FG % 1st Half: 2-8 25.0% 2nd Half: 0-2 0.0% FT % 1st Half: 4-4 100.0% 2nd Half: 13-16 81.3%

Officials: Mike Eades, Joe Lindsay, Michael Roberts Technical fouls: Virginia Tech-Jalen Hudson (1). Virginia-None. Attendance: 14,395

Score by periods	1st	2nd	Total
Virginia Tech	20	29	49
Virginia	32	35	67

Last FG - VT 2nd-00:12, VA 2nd-03:07 Largest lead - VT None, VA by 22 2nd-03:51 VT led for :00. VA led for 38:41. Game was tied for 1:19.





### Florida State vs Virginia Tech 02/20/16 3:00 PM at Cassell Coliseum, Blacksburg, Va.

## Official Basketball Box Score -- Game Totals -- Final Statistics

## Florida State 73 • 16-11, 6-9 Total 3-Ptr

			Total	3-Ptr		Rel	oun	ds							
##	Player		FG-FGA	FG-FGA	FT-FTA	Off	Def	Tot	PF	TP	Α	TO	Blk	Stl	Min
15	Bojanovsky, Boris	С	5-6	0-0	1-1	1	5	6	2	11	0	1	4	0	20
04	Bacon, Dwayne	g	8-16	5-10	1-2	1	2	3	3	22	1	3	0	0	30
05	Beasley, Malik	g	3-12	2-6	3-4	4	4	8	4	11	2	3	0	1	33
22	Rathan-Mayes, Xavier	g	4-9	0-3	6-8	0	2	2	4	14	1	1	0	2	30
32	Brandon, Montay	g	0-2	0-0	1-2	2	5	7	0	1	2	0	0	0	27
01	Bookert, Devon		1-7	0-4	2-2	1	1	2	3	4	1	1	0	0	24
03	Bell, Benji		0-0	0-0	0-0	0	0	0	0	0	2	1	0	0	7
14	Mann, Terance		0-0	0-0	2-2	0	1	1	1	2	0	0	0	0	12
21	Koumadje, Chris		0-0	0-0	0-0	0	0	0	1	0	0	0	0	0	2
23	Smith, Jarquez		4-5	0-0	0-0	2	2	4	3	8	0	1	0	1	15
	Team					1	1	2				1			
	Totals		25-57	7-23	16-21	12	23	35	21	73	9	12	4	4	200
3FG	6 % 1st Half: 5-12 41.7%	2nd		-29 37.9 -11 18.2 -6 66.7	% Gan	ne: 2 ne: ne: 1	7-23	30	.9% .4% .2%						Deadball ebound 4,1

Virginia Tech 83 • 14-13, 6-8

			Total	3-Ptr		Rel	our	ıds							
##	Player		FG-FGA	FG-FGA	FT-FTA	Off	Def	Tot	PF	TP	Α	TO	Blk	Stl	Min
32	Zach LeDay	f	6-9	0-0	0-2	0	3	3	3	12	0	2	1	3	30
22	Johnny Hamilton	С	0-1	0-0	0-0	1	0	1	1	0	1	0	0	0	6
05	Justin Robinson	g	4-5	3-3	2-5	1	1	2	3	13	1	2	0	0	20
10	Justin Bibbs	g	3-10	2-5	4-4	2	4	6	1	12	3	1	0	1	37
23	Jalen Hudson	g	4-11	2-5	3-4	2	1	3	3	13	2	3	0	0	26
00	Shane Henry		1-1	0-0	0-2	0	2	2	1	2	0	0	1	1	12
04	Seth Allen		7-11	4-5	5-7	0	5	5	3	23	2	0	0	1	25
11	Devin Wilson		1-2	0-1	0-0	0	2	2	2	2	2	1	0	1	27
15	Chris Clarke		2-3	0-0	1-1	1	1	2	0	5	0	0	0	0	6
21	Satchel Pierce		0-0	0-0	1-2	0	0	0	1	1	0	0	0	0	2
24	Kerry Blackshear Jr.		0-0	0-0	0-0	0	1	1	2	0	0	1	0	0	9
	Team					1	1	2							
	Totals		28-53	11-19	16-27	8	21	29	20	83	11	10	2	7	200

FG % 1st Half: 14-30 46.7% 2nd half: 14-23 60.9% Game: 28-53 52.8% 3FG % 1st Half: 5-10 50.0% 2nd half: 6-9 66.7% Game: 11-19 57.9% FT % 1st Half: 4-12 33.3% 2nd half: 12-15 80.0% Game: 16-27 59.3%

Officials: Jerry Heater, Tim Comer, Lamar Simpson Technical fouls: Florida State-None. Virginia Tech-None. Attendance: 9567

Score by periods	1st	2nd	Total
Florida State	45	28	73
Virginia Tech	37	46	83

### Official Basketball Box Score -- Game Totals -- Final Statistics Virginia Tech vs Miami 02-17-16 9 p.m. at BankUnited Center | Coral Gables, Fla.

#### Virginia Tech 49 • 13-13 (5-8)

			Total	3-Ptr		Reb	oun	ds							
##	Player		FG-FGA	FG-FGA	FT-FTA	Off	Def	Tot	PF	TP	Α	TO	Blk	Stl	Min
24	Kerry Blackshear Jr.	f	2-6	0-1	1-2	1	7	8	4	5	0	0	0	1	23
32	Zach LeDay	f	2-9	0-3	2-2	2	1	3	3	6	0	0	0	0	22
04	Seth Allen	g	1-6	1-2	2-2	0	0	0	3	5	1	5	0	0	19
10	Justin Bibbs	g	2-9	2-6	2-2	0	2	2	0	8	1	2	0	0	36
11	Devin Wilson	g	0-3	0-1	0-1	1	4	5	0	0	2	1	0	2	25
00	Shane Henry		0-0	0-0	0-0	0	1	1	1	0	0	0	2	0	4
05	Justin Robinson		5-9	1-4	1-1	1	0	1	2	12	3	3	0	4	29
15	Chris Clarke		2-7	0-1	3-4	5	2	7	0	7	1	2	0	1	24
23	Jalen Hudson		2-5	2-2	0-0	1	0	1	2	6	0	2	0	0	18
	Team					3	2	5				1			
	Totals		16-54	6-20	11-14	14	19	33	15	49	8	16	2	8	200

FG % 1st Half: 8-28 28.6% 2nd half: 8-26 30.8% Game: 16-54 29.6% 3FG % 1st Half: 3-10 30.0% 2nd half: 3-10 30.0% Game: 6-20 30.0% FT % 1st Half: 3-5 60.0% 2nd half: 8-9 88.9% Game: 1:1-14 78.6%

Miami 65 • 21-4 (10-3)

		Total	3-Ptr		Rel	bour	ıds							
##	Player	FG-FGA	FG-FGA	FT-FTA	Off	Def	Tot	PF	TP	Α	TO	Blk	Stl	Min
21	Murphy,Kamari f	2-3	0-0	2-4	2	8	10	2	6	0	1	1	1	29
23	Jekiri,Tonye	5-10	0-0	1-1	3	2	5	4	11	1	1	2	1	31
05	Reed,Davon	3-6	1-3	5-6	0	5	5	1	12	2	1	2	1	31
10	McClellan,Sheldon	3-5	1-2	4-4	0	2	2	4	11	0	1	0	1	24
13	Rodriguez, Angel	6-10	2-5	0-0	0	2	2	2	14	4	5	0	3	39
03	Lawrence, Anthony	2-3	1-1	0-0	1	1	2	0	5	0	0	2	1	15
12	Palmer,James	3-9	0-1	0-0	1	2	3	3	6	1	3	0	1	25
15	Izundu,Ebuka	0-0	0-0	0-0	0	0	0	0	0	0	0	0	0	1
33	CruzUceda, Ivan	0-2	0-2	0-0	0	1	1	0	0	0	0	0	0	5
	Team				0	2	2				1			
	Totals	24-48	5-14	12-15	7	25	32	16	65	8	13	7	9	200

FG % 1st Half: 7-23 30.4% 2nd half: 17-25 68.0% Game: 24-48 50.0% 3FG % 1st Half: 2-9 22.2% 2nd half: 3-5 60.0% Game: 5-14 35.7% FT % 1st Half: 5-6 83.3% 2nd half: 7-9 77.8% Game: 12-15 80.0%

Officials: Michael Roberts, Tim Kelly, Jeffrey Anderson Technical fouls: Virginia Tech-None. Miami-None. Attendance: 6614

Score by periods	1st	2nd	Total
Virginia Tech	22	27	49
Miami	21	44	65

Last FG - VT 2nd-00:06, UM 2nd-01:20. Largest lead - VT by 7 1st-03:30, UM by 21 2nd-04:18. VT led for 13:59. UM led for 21:18. Game was tied for 04:43.

Deadball Rebounds

### Official Basketball Box Score -- Game Totals -- Final Statistics Virginia Tech vs Boston College 2/23/16 9:05 PM at Silvio O. Conte Forum, Chestnut Hill, MA

### Virginia Tech 71 • 15-13; 7-8 ACC

			Total	3-Ptr		Rel	oour	ıds							
##	Player		FG-FGA	FG-FGA	FT-FTA	Off	Def	Tot	PF	TP	Α	TO	Blk	Stl	Min
32	Zach LeDay	f	4-10	0-0	1-4	1	4	5	0	9	1	0	2	0	26
22	Johnny Hamilton	2	0-0	0-0	0-0	0	0	0	1	0	0	0	1	0	4
05	Justin Robinson	)	3-7	0-2	2-2	0	3	3	3	8	3	1	1	0	27
10	Justin Bibbs	)	5-9	1-3	1-2	2	8	10	0	12	1	3	0	1	31
23	Jalen Hudson	)	2-4	2-3	1-1	0	2	2	0	7	2	2	0	2	16
00	Shane Henry		2-3	0-0	0-0	2	3	5	1	4	0	0	0	1	17
04	Seth Allen		4-9	0-2	6-8	0	2	2	1	14	4	5	1	4	27
11	Devin Wilson		0-2	0-1	0-0	0	1	1	2	0	3	1	0	1	16
14	Greg Donlon		1-2	0-0	0-0	0	0	0	0	2	0	0	0	0	1
15	Chris Clarke		2-3	1-1	0-0	0	3	3	4	5	1	2	0	1	18
21	Satchel Pierce		0-0	0-0	0-0	0	0	0	1	0	0	0	0	0	2
24	Kerry Blackshear Jr.		3-4	0-0	4-5	2	3	5	2	10	0	1	0	1	14
33	Matt Galloway		0-0	0-0	0-0	0	0	0	0	0	0	0	0	0	1
	Team					0	0	0							
	Totals	Ī	26-53	4-12	15-22	7	29	36	15	71	15	15	- 5	11	200

FG % 1st Half: 13-24 54.2% 2nd half: 13-29 44.8% Game: 26-53 49.1% 3FG % 1st Half: 3-4 75.0% 2nd half: 1-8 12.5% Game: 4-12 33.3% FT % 1st Half: 11-17 64.7% 2nd half: 4-5 80.0% Game: 15-22 68.2%

### Boston College 56 • 7-21; 0-15 ACC

			lotai	3-Ptr		. Ket	ooun	ıas į							
##	Player		FG-FGA	FG-FGA	FT-FTA	Off	Def	Tot	PF	TP	Α	TO	Blk	Stl	Min
05	Garland Owens	f	4-7	0-1	1-2	5	6	11	1	9	0	0	1	3	36
10	Ervins Meznieks	f	2-4	1-2	0-2	1	2	3	4	5	0	0	0	0	15
24	Dennis Clifford	с	6-8	0-0	1-2	3	9	12	3	13	2	2	4	1	30
03	Eli Carter	g	6-19	2-10	5-5	1	1	2	2	19	3	6	1	2	36
55	S. Barnes-Thompkins	g	3-10	1-6	0-0	0	2	2	3	7	2	5	0	2	32
02	Darryl Hicks		0-5	0-3	0-0	0	1	1	2	0	2	2	0	0	13
04	Idy Diallo		0-0	0-0	0-2	2	1	3	2	0	0	0	1	0	9
20	Steve Perpiglia		0-0	0-0	0-0	0	0	0	0	0	0	0	0	0	1
22	Matt Milon		1-9	1-6	0-0	2	1	3	1	3	0	0	0	0	27
25	Gordon Gehan		0-0	0-0	0-0	0	0	0	0	0	0	0	0	0	1
	Team					0	2	2							
	Totals		22-62	5-28	7-13	1/	25	30	1Ω	56	٥	15	7	Ω	200

FG % 1st Half: 12-36 33.3% 2nd half: 10-26 38.5% Game: 22-62 35.5% 3FG % 1st Half: 1-15 6.7% 2nd half: 4-13 30.8% Game: 5-28 17.9% FT % 1st Half: 2-7 26.8% 2nd half: 5-6 83.3% Game: 7-13 53.8%

Officials: Roger Ayers, Bryan Kersey, Brian O'Connell Technical fouls: Virginia Tech-None. Boston College-None. Attendance: 1018

Score by periods	1st	2nd	Total
Virginia Tech	40	31	71
Boston College	27	29	56

Last FG - VT 2nd-00:03, BC 1st-00:01. Largest lead - VT by 15 1st-02:38, BC by 2 1st-17:49. VT led for 35:41. BC led for 01:28. Game was tied for 02:51.

Off 2nd Fast T/O Chance Break Bench 14 4 6 24 8 5 4 0

Official Baskethall Box Score -- Game Totals -- Final Statistics Virginia Tech vs Wake Forest 02/28/16 6:30 p.m. at Winston-Salem, N.C. (LIVH Coliseum)

Virginia Tech 61 • 16-13 (6-8)

		Total	3-Ptr		Rel	ocun	ds,							
**	Player	FG-FGA	FG-FGA	FT-FTA	Off	Def	Tot	PF	TP		ΤO	Bik	Sti	Min
32	Zach LeDay f	4-10	1-4	8-12	2	6	8	3	17	2	2	G	2	36
22	Johnny Hamilton c	1-1	0-0	0-0	1	1	2	0	2	0	1	1	0	3
05	Justin Robinson g	5-9	1-3	4-4	0	1	1	1	15	1	2	Œ	Ð	33
10	Justin Bibbs g	7-13	3-6	5-6	0	5	5	1	22	1	1	0	2	36
23	Jalen Hudson g	1-2	1-2	0-O	0	0	Ð	1	3	Ð	0	0	1	15
00	Shane Henry	0-0	0-0	0-0	2	0	2	3	0	0	0	0	0	5
04	Seth Allen	5-10	1-3	3-4	Ð	2	Z	5	14	1	3	Q	2	21
11	Devin Wilson	0-0	0-0	0-0	0	0	0	3	0	2	2	0	0	14
15	Chris Clarke	2-6	0-1	2-3	2	4	6	2	6	1	2	Q	3	25
24	Kerry Blackshear Jr.	0-1	0-0	2-4	1	2	3	3	2	3	1	1	0	12
	Team				O	1	1							
	Totals	25-52	7-19	24-33	8	22	30	22	81	11	14	2	10	200

FG % 1st Half: 15-30 S0.0% 2nd half: 10-22 45.5% Game: 25-52 48.1% 3FG % 1st Half: 6-14 42.9% 2nd half: 1-5 20.0% Game: 7-19 36.8% FF % 1st Half: 1-3 33.3% 2nd half: 23-30 76.7% Game: 24-33 72.7%

Dendball Rebounds

#### Wake Forest 74 • 11-18 (2-15)

		Total	3-Ptr		Rel	ocun	ds.							
**	Player	FG-FGA	FG-FGA	FT-FTA	Off	Def	Tot	PF	TP		TO	Bik	Sti	Min
02	Devin Thomas (	5-6	0-0	3-5	3	3	6	4	13	1	3	1	2	23
51	Grant O'Brien	0-0	0-0	0-0	0	0	0	0	0	0	0	0	0	3
00	Codi Miller-McIntyre	7-10	0-2	5-5	1	1	2	4	19	2	2	G	2	34
13	Bryant Crawford g	6-17	1-8	3-4	1	5	6	2	16	7	3	1	2	36
35	Stephen Prendergast	0-1	0-0	0-O	0	0	Ð	O	O	Ð	0	0	Ð	3
04	Doral Moore	0-1	0-0	2-3	1	4	5	3	2	0	4	1	0	8
10	Mitchell Wilbekin	3-6	3-6	2-2	Ð	2	2	2	11	G	2	Q	1	31
11	Greg McClinton	0-0	0-0	0-0	0	1	1	0	0	0	0	0	0	5
20	John Callins	1-3	0-0	3-5	2	4	6	4	5	O	2	Q	0	15
23	Rondale Watson	2-4	0-0	0-1	0	1	1	4	4	0	0	0	0	17
40	Anthony Bilas	0-0	0-0	0-0	Ð	œ	0	Ð	Q	œ	Ð	Q	0	0+
44	Dinos Mitoglou	2-5	0-3	0-0	0	4	4	2	4	0	3	1	0	25
52	Britton Anderson	0-0	0-0	0-0	Ð	O	0	Ð	O	G	Ð	Q	0	0+
	Team				1	1	2							
	Totals	26-53	4-19	18-25	9	26	35	25	74	10	19	4	7	200

FG % 1st Half: 14-29 48.3% 2nd half: 12-24 50.0% Game: 26-53 49.1% 3FG % 1st Half: 3-11 27.3% 2nd half: 1-8 12.5% Game: 4-19 21.1% FT % 1st Half: 5-7 71.4% 2nd half: 13-18 72.2% Game: 18-25 72.9%

Dendball Rebounds

Officials: Joe Lindsay, Tim Clougherty, Tim Nestor Technical fouls: Virginia Tech-None, Wake Forest-None, Attendance: 9414

Score by periods	iet	200	Total
Virginia Tech	37	44	81
Wake Forest	36	38	74

Lost FG ~ VT 2nd-00:57, WF 2nd-00:48, Lorpest lead ~ VT by 9 2nd-12:42, WF by 6 1st-18:18, VT led for 27:43. WF led for 09:43. Game was tied for 02:34.

In Cff 2rd Fee Points Paint T/O Chence Brea VT 32 20 10 10 WF 36 16 12 13	k Beach
--	---------

Score tied - 6 times.



### Official Basketball Box Score – Game Totals – Final Statistics Pitt vs Virginia Tech 03/02/16 7:00 PM at Cassell Coliseum, Blacksburg, Va.



Pitt 61 • 20-9, 9-8

			Total	3-Ptr		Rel	ooun	ıds							
##	Player		FG-FGA	FG-FGA	FT-FTA	Off	Def	Tot	PF	TP	Α	TO	Blk	Stl	Min
01	Jamel Artis	f	1-8	0-5	3-4	0	4	4	1	5	4	2	0	0	37
02	Michael Young	f	7-11	1-1	1-1	1	8	9	2	16	1	0	1	0	33
05	Rafael Maia	f	0-0	0-0	1-2	2	0	2	1	1	0	0	0	0	8
00	James Robinson	g	2-10	1-6	6-8	0	3	3	4	11	3	2	0	1	33
12	Chris Jones	g	2-4	0-2	0-0	0	0	0	1	4	1	0	0	0	18
03	Damon Wilson		0-1	0-1	1-4	0	0	0	3	1	0	0	0	0	7
04	Ryan Luther		3-8	0-1	2-2	3	0	3	1	8	0	2	0	0	17
15	Sterling Smith		0-1	0-1	0-0	0	2	2	0	0	0	0	0	0	6
21	Sheldon Jeter		3-6	0-1	0-0	0	5	5	4	6	0	1	0	0	15
23	Cameron Johnson		3-5	1-3	2-2	2	5	7	5	9	2	1	1	0	23
33	Alonzo Nelson-Ododa		0-0	0-0	0-0	0	0	0	0	0	1	0	0	0	3
	Team					0	0	0				1			
	Totals		21-54	3-21	16-23	8	27	35	22	61	12	9	2	1	200

FG % 1st Half: 10-26 38.5% 2nd half: 11-28 39.3% Game: 21-54 38.9% 3FG % 1st Half: 2-13 15.4% 2nd half: 1-8 12.5% Game: 3-21 14.3% FT% 1st Half: 4-5 80.0% 2nd half: 12-18 66.7% Game: 16-23 69.6%

Rebounds

Virginia Tech 65 • 17-13, 9-8

			Total	3-Ptr		Rel	ooun	ıds							
##	Player		FG-FGA	FG-FGA	FT-FTA	Off	Def	Tot	PF	TP	Α	TO	Blk	Stl	Min
32	Zach LeDay	f	6-11	0-1	8-10	3	7	10	1	20	2	2	2	0	36
22	Johnny Hamilton	С	0-0	0-0	0-0	0	0	0	1	0	0	0	0	0	3
05	Justin Robinson	g	2-3	1-2	5-6	0	1	1	4	10	3	2	0	0	20
10	Justin Bibbs	g	3-7	2-6	1-2	0	4	4	1	9	1	1	0	0	38
23	Jalen Hudson	g	0-3	0-2	0-0	0	0	0	0	0	0	0	0	0	6
00	Shane Henry		0-2	0-0	0-0	0	1	1	0	0	0	0	1	0	1
04	Seth Allen		4-12	2-7	0-2	0	4	4	3	10	2	1	0	2	32
11	Devin Wilson		3-4	1-1	0-3	1	4	5	3	7	2	0	0	0	24
15	Chris Clarke		1-2	0-0	5-10	1	2	3	2	7	0	1	0	0	21
24	Kerry Blackshear Jr.		1-1	0-0	0-2	1	0	1	2	2	1	1	0	0	19
	Team					0	1	1							
	Totals		20-45	6-19	19-35	6	24	30	17	65	11	8	3	2	200

FG % 1st Half: 7-20 35.0% 2nd half: 13-25 52.0% Game: 20-45 44.4% 3FG % 1st Half: 2-8 25.0% 2nd half: 4-11 36.4% Game: 6-19 31.6% FT % 1st Half: 11-16 68.8% 2nd half: 8-19 42.1% Game: 19-35 54.3%

Deadball Rebounds

Officials: Roger Ayers, Sean Hull, Raymund Styons Technical fouls: Pitt-None. Virginia Tech-None.

Attendance: 6949 Flagrant I - #5 VT (15:29 2nd)

Score by periods	1st	2nd	Total			
Pitt	26	35	61			
Virginia Tech	27	38	65			

Last FG - UP 2nd-01:10, VT 2nd-04:55. Largest lead - UP by 9 1st-07:59, VT by 13 2nd-07:16. UP led for 18:20. VT led for 20:39. Game was tied for 01:01. Points Paint T/O Chance Break Ben UP 22 17 8 2 24 VT 26 13 4 7 26

> Score tied - 3 times. Lead changed - 8 times.