

2014-15 @MIAMIWBB GAME NOTES

Miami Athletic Communications • 5821 San Amaro Drive • Coral Gables, FL 33146 • HurricaneSports.com Assistant Director of Communications: Alex Schwartz • Email: alexschwartz@miami.edu • Phone: 609-802-3674/305-284-3249 Twitter: @MiamiWBB | Instagram: @MiamiWBB | Facebook: /MiamiWBB | Tumblr: uwomenshoops.tumblr.com

#WHYNOTUs

Miami is one of just two (2) teams to defeat the No. 1 team in the RPI, Notre Dame, and is one of just 11 schools with a win over a team in the top six of the RPI (through 3/2).

TURNOVER MARGIN

+4.6 The Hurricanes have a turnover margin of +4.6, which ranks fourth in the ACC and No. 33 in the NCAA (through 3/2).

FINAL TWO-THIRDS

In the last 19 games of the year, Necole Sterling was third on the team in scoring (8.0) after being eighth (4.1) the first 10.

WOODS CLOSING STRONG

Over the last six games, Michelle Woods is averaging **14.5** points, 4.3 rebounds and 2.3 assists while shooting 38.7 percent from three-point range and 80.6 percent at the line.

LEADING THE WAY

Jassany Williams led the ACC with 47 blocks in conference play. Hér 66 total blocks this year is second on Miami's single season list and her 123 career blocks at UM put her in fourth.

MONEY MOT

Adrienne Motley's **49.7** field goal percentage ranks top three in the ACC among both guards and players under 6-foot.

SCORING DEFENSE

Only twice has Miami allowed over 71 points and the Hurricanes are holding opponents to 59.1 points per game.

ACC SUCCESS

.663 Since the start of the 2010-11 season, Miami is 53-27 (.663) in ACC play. Of the 11 current ACC schools in the conference since then, that is the second best record over that stretch.

2014-15 SCHEDULE

DATE	OPPONENT	TIME/SCORE (TV)				
Nov. 6	NOVA SOUTHEASTERN (exh.)	W, 69-42				
Nov. 14	OAKLAND	W, 66-53				
Nov. 17	at Middle Tennessee	L, 53-48 (ASN)				
Nov. 21	UNF	W, 81-53				
Nov. 25	ARIZONA STATE (RV/RV)	L, 65-61				
Nov. 28	ILLINOIS STATE #	W, 95-44				
Nov. 29	TULSA #	W, 69-57				
Dec. 4	WISCONSIN!	W, 66-54				
Dec. 6	JACKSONVILLE	W, 65-36				
Dec. 13	COPPIN STATE	W, 70-54				
Dec. 18	vs. UCLA ^	W, 74-67				
Dec. 19	at Tulane ^ (/RV)	L, 70-65				
Dec. 28	FLORIDA A&M ~	W, 83-47				
Dec. 29	LSU ~	W, 76-71				
Jan. 4	BOSTON COLLEGE *	W, 74-53				
Jan. 8	NOTRE DAME * (4/4)	W, 78-63 <i>(ESPN3)</i>				
Jan. 11	at Virginia Tech *	W, 62-45				
Jan. 15	CLEMSON *	W, 79-42 (ESPN3)				
Jan. 18	at Duke * (16/14)	L, 68-53 <i>(RSN)</i>				
Jan. 21	VIRGINIA *	W, 67-58 (ESPN3)				
Jan. 25	at Louisville * (4/4)	L, 68-55 <i>(RSN)</i>				
Feb. 1	at Pittsburgh *	L, 81-66 <i>(ESPN3)</i>				
Feb. 5	VIRGINIA TECH *	W, 42-39				
Feb. 8	at Florida State * (9/8)	L, 80-60 <i>(ESPN3)</i>				
Feb. 12	at Syracuse * (23/22)	W, 85-71				
Feb. 15	GEORGIA TECH *	W, 64-59 (RSN)				
Feb. 19	at NC State *	L, 68-65				
Feb. 22	NORTH CAROLINA * (17/14)	L, 66-65 <i>(RSN)</i>				
Feb. 26	at Wake Forest *	L, 60-59				
March 1	FLORIDA STATE * (9/8)	L, 69-55 <i>(RSN)</i>				
March 5	vs. Virginia %	2:00 p.m. (RSN)				
BOLD CAPS denotes home game, played at the BankUnited Center in Coral Gables, Fla.						
# denotes Miami Th	nanksgiving Tournament (Coral Gables, Fla.)					

! denotes ACC/Big Ten Challenge ^ denotes Tulane/DoubleTree Classic (New Orleans, La.)

% denotes ACC Tournament (Greensboro, N.C.

All Times Eastern and Subject to Change

denotes ACC game

~ denotes Miami Holiday Tournament (Coral Gables, Fla.)

GAME 30 MARCH 5, 2015 • 2 PM ET • GREENSBORO, N.C. (ACCT 2nd Rd.)



8-SEED MIAMI HURRICANES (18-11, 8-8 ACC)

Head Coach: Katie Meier (Duke, 1990)

Record at UM: 181-132 (10th season), Career Record: 257-177 (14th season)



9-SEED VIRGINIA CAVALIERS (17-12, 7-9 ACC

Head Coach: Joanne Boyle (Duke, 1985)

Record at UVA: 72-54 (fifth season). Career Record: 276-147 (13th season)



SERIES HISTORY

Virginia leads 8-6 in the all-time series, but the Hurricanes have won five of the past six meetings, including the one earlier this season. Miami defeated the Cavaliers 67-58 on Jan. 21 at the BankUnited Center.

BROADCAST INFORMATION

RSN, ESPN3 • PxP: Mike Hogewood • Color: LaChina Robinson | SUN Sports locally | http://es.pn/1APbn1d WVUM 90.5 FM • AJ Ricketts | WVUM.org

#7THINGS

VIRGINIA

The Cavaliers are 17-12 (7-9 ACC) and won a three-way tiebreaker for the ninth seed in Greensboro. Virginia is led by Blue Ribbon Panel 2nd Team All-ACC pick Faith Randolph, who is fifth in the ACC in scoring (17.1 ppg).

Miami head coach Katie Meier and Virginia head coach Joanne Boyle are both graduates of Duke University and their time as Blue Devils spanned nine consecutive years. Boyle played at Duke from 1981-1985 and then Meier was on the team 1985-1990, starting her career the season after Boyle finished hers.

RPI NOTES (numbers through 3/2)

Only one of Miami's losses is to a team outside the RPI top 70, with over half in the top 20 and all but three in the top 50. The average RPI of the teams to beat Miami is 44.5 and UM has played 13 games against the RPI top 75. Miami has six RPI top 100 wins, including victories over No. 1 Notre Dame and at No. 29 Syracuse.

In 26 of 29 games, Adrienne Motley has scored double digits, with 13-plus points in 24 and 16-plus in 20. Only once has she scored fewer than eight points and she has shot below 42 percent just six times. Motley's 16.9 points per game is sixth in the ACC and she is the only player top 15 in the conference in PPG, FG% and FT%.

After missing last season due to injury, Michelle Woods averaged 4.6 points and 1.4 assists in the first nine games this year. Over the last 20, she is posting 10.3 points, second on the team, plus a team-high 2.7 assists. In the last 13 games, Woods has scored double digits nine times after doing so three times the first 16 games.

FRESHMAN FOCUS

Forward Erykah Davenport has stepped up her play down the stretch. Over the last 12 games she is posting 4.8 points and 4.6 rebounds, second on the team, after averaging 3.0 points and 2.6 boards per game the first 17.

MIAMI 78 #414 NOTRE DAME 63

On Jan. 8, Miami beat fourth-ranked Notre Dame 78-63 for the program's first victory over a team in the top four of the AP Poll. The Hurricanes ended Notre Dame's 61 game winning streak over unranked opponents and its NCAA record-tying 30-game road winning streak. Miami is the only team to defeat Notre Dame in ACC play. Adrienne Motley had a career-high 32 points in the win and Jassany Williams set a UM record with nine blocks.

PROJECTED STARTERS

3	Jessica Thomas 5-6 G So. Gainesville, Fla.
10	Michelle Woods 5-8 G RJr. Naples, Fla.
21	Jassany Williams 6-2 F RSr.



CAREER HIGHS Points: 18 Rebounds: 9 Assists: 7

CAREER HIGHS

Steals: 5 Blocks: 1 Minutes: 35



Steals: 6 Blocks: 2 Minutes: 36

CAREER HIGHS Points: 13 Rebounds: 16 Assists: 3

Steals: 4 Blocks: 9 Minutes: 33

Adrienne Motley 23 5-9 | G | So. Newport News, Va.

CAREER HIGHS Points: 32 Rebounds: 8 Assists: 8

Steals: 5 Blocks: 1 Minutes: 37

Suriya McGuire 5-11 | G | Sr. Minneapolis, Minn.

Davie, Fla.



CAREER HIGHS Points: 23 Rebounds: 13 Assists: 6

Steals: 5 Blocks: 3 Minutes: 35

ROSTER BREAKDOWN

Numeri	CAL ROSTER				
NO.	NAME	POS	HT	CL	HOMETOWN / LAST SCHOOL
0	Keyanna Harris	F	6-0	Fr.	Riviera Beach, Fla. / William T. Dwyer
3	Jessica Thomas	G	5-6	So.	Gainesville, Fla. / Buchholz
5	Nigia Greene	G	5-10	RFr.	Atlanta, Ga. / St. Francis
10	Michelle Woods	G	5-8	RJr.	Naples, Fla. / Community
14	Aisha Edwards	G	5-8	Fr.	Boca Raton, Fla. / West Boca Raton
15	Necole Sterling	F	5-10	Sr.	Los Angeles, Calif. / Gulf Coast State College (Fla.) / Stonewall Jackson (Va.)
20	Keyona Hayes	F	6-1	Jr.	Marietta, Ga. / St. Francis
21	Jassany Williams	F	6-2	RSr.	Davie, Fla. / Auburn / Nova
23	Adrienne Motley	G	5-9	So.	Newport News, Va. / Woodside
25	Khaila Prather	F	6-1	Fr.	Upper Marlboro, Md. / Riverdale Baptist
30	Erykah Davenport	F	6-2	Fr.	Tucker, Ga. / Tucker
33	Suriya McGuire	G	5-11	Sr.	Minneapolis, Minn. / Roosevelt
ALPHAB	ETICAL ROSTER				
NO.	NAME	POS	HT	CL	HOMETOWN / LAST SCHOOL
30	Erykah Davenport	F	6-2	Fr.	Tucker, Ga. / Tucker
14	Aisha Edwards	G	5-8	Fr.	Boca Raton, Fla. / West Boca Raton
5	Nigia Greene	G	5-10	RFr.	Atlanta, Ga. / St. Francis
0	Keyanna Harris	F	6-0	Fr.	Riviera Beach, Fla. / William T. Dwyer
20	Keyona Hayes	F	6-1	Jr.	Marietta, Ga. / St. Francis
33	Suriya McGuire	G	5-11	Sr.	Minneapolis, Minn. / Roosevelt
23	Adrienne Motley	G	5-9	So.	Newport News, Va. / Woodside
25	Khaila Prather	F	6-1	Fr.	Upper Marlboro, Md. / Riverdale Baptist
15	Necole Sterling	F	5-10	Sr.	Los Angeles, Calif. / Gulf Coast State College (Fla.) / Stonewall Jackson (Va.)
3	Jessica Thomas	G	5-6	So.	Gainesville, Fla. / Buchholz
21	Jassany Williams	F	6-2	RSr.	Davie, Fla. / Auburn / Nova
10	Michelle Woods	G	5-8	RJr.	Naples, Fla. / Community

RETURNING PLAYERS

No. 3 Jessica Thomas

No. 5 Nigia Greene

No. 10 Michelle Woods

No. 15 Necole Sterling

No. 20 Keyona Hayes

No. 21 Jassany Williams

No. 23 Adrienne Motley

No. 33 Suriya McGuire

FRESHMEN

No. O Keyanna Harris

No. 5 Nigia Greene (redshirt)

No. 14 Aisha Edwards

No. 25 Khaila Prather

No. 30 Erykah Davenport

JUNIORS

No. 10 Michelle Woods (redshirt)

No. 20 Keyona Hayes

NEWCOMERS

No. O Keyanna Harris

No. 14 Aisha Edwards

No. 25 Khaila Prather

No. 30 Erykah Davenport

SOPHOMORES

No. 3 Jessica Thomas

No. 23 Adrienne Motley

SENIORS

No. 15 Necole Sterling

No. 21 Jassany Williams (redshirt)

No. 33 Suriya McGuire

GEOGRAPHIC BREAKDOWN

FLORIDA

No. O Keyanna Harris

No. 3 Jessica Thomas

No. 10 Michelle Woods

No. 14 Aisha Edwards

No. 21 Jassany Williams

GEORGIA

No. 5 Nigia Greene

No. 20 Keyona Hayes

No. 30 Erykah Davenport

CALIFORNIA

No. 15 Necole Sterling

MARYLAND

No. 25 Khaila Prather

MINNESOTA

No. 33 Suriya McGuire

VIRGINIA

No. 23 Adrienne Motley

PRONUNCIATION GUIDE

Coach Katie **Meier**: Meyer No. 0 **Keyanna** Harris: Key-AH-nuh No. 5 **Nigia** Greene: Nye-ZHEE-uh No. 14 **Aisha** Edwards: Eye-EE-shuh No. 20 **Keyona** Hayes: Key-AH-nuh No. 21 **Jassany** Williams: JASS-uh-nee No. 25 **Khaila Prather**: KAY-luh PRAY-thur No. 33 **Suriya** McGuire: Sir-RAY-uh

PLAYER SPOTLIGHTS



0 • KEYANNA HARRIS• FR • F

YEAR	GP-GS	PPG	RPG	MIN
2014-15	23-0	1.1	0.7	6.4



3 • JESSICA THOMAS • SO • G

YEAR	GP-GS	PPG	RPG	MIN
2014-15	29-28	8.1	2.5	25.2



5 • NIGIA GREENE • RFR • G

YEAR	GP-GS	PPG	RPG	MIN
2014-15	29-4	5.4	1.3	15.4



10 • MICHELLE WOODS • RJR • G

YEAR	GP-GS	PPG	RPG	MIN
2014-15	29-11	8.5	3.9	25.1



14 • AISHA EDWARDS • FR • G

YEAR	GP-GS	PPG	RPG	MIN
2014-15	0-0	0.0	0.0	0.0



15 • NECOLE STERLING • SR • F

YEAR	GP-GS	PPG	RPG	MIN
2014-15	28-8	6.6	2.4	19.8



20 • KEYONA HAYES • JR • F

YEAR	GP-GS	PPG	RPG	MIN
2014-15	0-0	0.0	0.0	0.0



21 • JASSANY WILLIAMS • RSR • F

YEAR	GP-GS	PPG	RPG	MIN
2014-15	29-29	5.2	6.0	20.9



23 • ADRIENNE MOTLEY • SO • G

YEAR	GP-GS	PPG	RPG	MIN
2014-15	29-29	16.9	4.3	30.9



25 • KHAILA PRATHER • FR • F

YEAR	GP-GS	PPG	RPG	MIN
2014-15	29-0	1.9	3.4	12.7



30 • ERYKAH DAVENPORT • FR • F

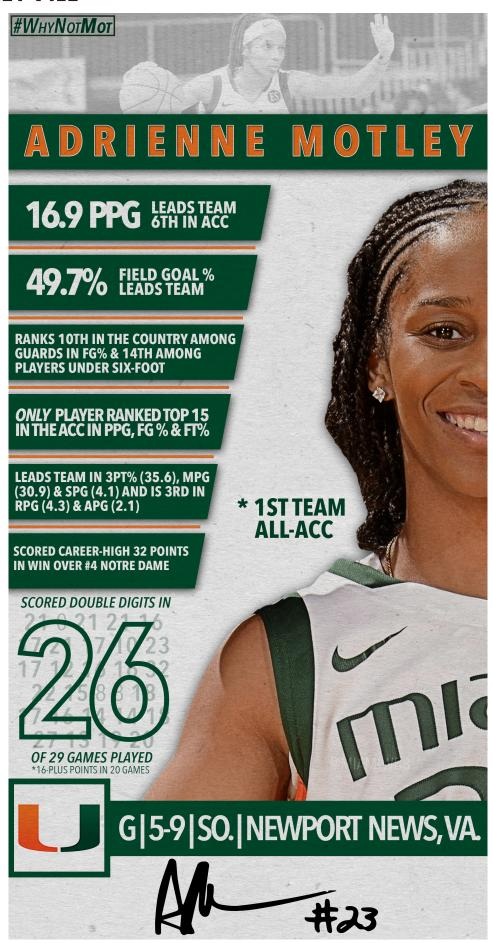
YEAR	GP-GS	PPG	RPG	MIN		
2014-15	29-0	3.8	3.4	12.2		



33 • SURIYA McGUIRE • SR • G

YEAR	GP-GS	PPG	RPG	MIN
2014-15	29-23	7.0	4.4	22.1

THE MOTLEY FILE



QUICK FACTS

 UNIVERSITY INFORMATION

 Location
 Coral Gables, Fla.

 Enrollment
 15,629

 Founded
 1925

 Nickname
 Hurricanes

 Colors
 Orange (PMS 1665), Green (PMS 3435) and White

 President
 Donna E. Shalala

Athletics Director

Conference
Arena / Capacity
BankUnited Center/ 7,900
Ticket Office Phone
Blake James
Atlantic Coast Conference
BankUnited Center/ 7,900
305-284-2263

Press Row 305-284-2111

COACHING STAFF

Katie Meier (Duke, 1990) **Head Coach Record at Miami** 181-132 (10th season) **Career Record** 257-177 (14th season) Darrick Gibbs (Wofford, 2000) **Assistant Coach Assistant Coach** Octavia Blue (Miami, 1998) **Assistant Coach** Zach Kancher (George Washington, 2003) Director of Operations / Assistant to HC Margie Gill **Director of Operations / Recruiting** Lonnette Hall Strength Coach Jasman Marks **Athletic Trainer** Alana Brown **Associate Director of Basketball Operations** Yoni Dagan

PROGRAM INFORMATION

Coordinator of Player Development

 2013-14 Overall Record
 16-15

 Home | Away | Neutral
 10-9 / 6-5/ 0-1

 ACC Record | Finish
 8-8 / 8th

Letterwinners Returning / Lost: 7/3

RETURNING STARTERS	YEAR	POS	PPG	RPG
Adrienne Motley	So.	G	11.1	3.9
Keyona Hayes	Jr.	F	10.5	6.5
Suriya McGuire	Sr.	G	9.2	4.5

 KEY LOSSES
 POS
 PPG
 RPG

 Krystal Saunders
 G
 9.0
 2.9

 Maria Brown
 F
 5.8
 5.0

PROGRAM HISTORY

 First Year of Basketball
 1972

 All-Time Record
 687-506

 All-Time ACC Record
 73-91

 NCAA Tourn. Appearances
 Nine (1989, '92, '93, '98, 2003, '04, '11, '12, '13)

Last NCAA Tourn. Opponent lowa (2013)
Result: L, 69-53 (First Round)

 NIT Appearances
 Six (1990, '99, 2002, '06, '10, '14)

 Last NIT Opponent
 Stetson (2014)

Result: L, 70-63 (First Round)

ATHLETIC COMMUNICATIONS

Assistant Director of Communications (Women's Basketball) Alex Schwartz Cell 609-802-3674 **Email** alexschwartz@miami.edu @AlexJSchwartz Twitter Website www.HurricaneSports.com www.MiamiWBB.com Bloa Twitter @MiamiWBB **Coach Meier Twitter** @CoachKatieMeier Facebook Facebook.com/MiamiWBB Instagram Instagram.com/MiamiWBB **Mailing Address** 5821 San Amaro Drive, Coral Gables, FL 3314

THE LAST TIME IT HAPPENED

TEAM SCORING

Miami scored 100 + points 103 vs. Louisiana-Monroe (12/16/11)

An opponent scored 100 + points 111 by (1/1) Maryland (1/10/07)

Miami scored 90-99 points 95 vs. Illinois State (11/28/14)

An opponent scored 90-99 points 93 by (19/20) Florida State (2/10/13)

Miami scored 80-89 points 85 at (23/22) Syracuse (2/12/15)

An opponent scored 80-89 points 80 by (9/8) Florida State (2/8/15)

MARGIN OF VICTORY

Miami won by 50 + points
An opponent won by 50 + points
An opponent won by 40-49 points
An opponent won by 40-49 points
An opponent won by 40-49 points
An opponent won by 30-39 points
An opponent won by 30-39 points
An opponent won by 30-39 points
37 vs. Clemson (1/25/15)
39 by (5/4) Duke (1/31/13)

OVERTIME

Miami won in overtime 91-82 (20T) vs. (11/11) Rutgers (12/5/11)
Miami lost in overtime 72-67 (0T) vs. Florida State (3/6/14)

RANKINGS

Krystal Saunders

Miami defeated a ranked opponent
Miami lost to a ranked opponent
Miami lost to a ranked opponent
Miami defeated a top 11-15 opponent
Miami lost to a top 11-15 opponent
Miami defeated a top 6-10 opponent
Miami lost to a top 6-10 opponent
Miami lost to a top 5 opponent
Miami lost to a top 6-10 opponent
Miami lost to a t

POINTS

A UM player scored 40 + points 42 by Renee Taylor at Houston (12/19/05)

An opponent scored 40 + points 43 by Monique Currie of Duke (2/19/06)

A UM player scored 30-39 points 32 by Adrienne Motley vs. (4/4) Notre Dame (1/8/15)

An opponent scored 30-39 points 37 by Ty Marshall of Georgia Tech (2/24/13)

REBOUNDS

A UM player had 20+ rebounds 21 by Tamara James vs. USF (11/22/02)
An opponent had 20+ rebounds 22 by Crystal Langhorne of Maryland (2/17/05)
A UM player had 15-19 rebounds 15 by Keyona Hayes vs. Stetson (3/20/14)
An opponent 15-19 rebounds 17 by Adut Bulgak of Florida State (2/8/15)

ASSISTS

A UM player had 10+ assists 10 by Riquna Williams at Cornell (12/21/09)

An opponent had 10+ assists 11 by Emily Pollock of Austin Peay (11/28/08)

STEALS

A UM player had 5+ steals 5 by Adrienne Motley vs. Boston College (1/4/15) An opponent had 5+ steals 5 by Brianna Kiesel of Pitt (2/2/15)

BLOCKED SHOTS

A UM player had 5+ blocks 5 by Jassany Williams vs. (9/8) Florida State (3/1/15)

An opponent had 5+ blocks 5 by Monica Wignot & Stasha Carey of Pitt (2/1/15)

FIVE STRAIGHT YEARS OF POSTSEASON PLAY

Miami has been selected for a postseason tournament each of the last five seasons. Below are the results from each of those tournaments and the team's season records.

2009-10: WNIT Finals (22-14)

2010-11: NCAA Tournament Second Round (28-5) 2011-12: NCAA Tournament Second Round (26-6) 2012-13: NCAA Tournament First Round (21-11)

2013-14: WNIT First Round (16-15)

RECORD AGAINST 2014-15 OPPONENTS

Prior to the start of the season, the Hurricanes were 152-171 all-time against their 2014-15 opponents. Below are Miami's all-time records against those teams, as well as the result of their last meetings. Games this season are not included in records.

Oakland: 2-0 (1/9/13, W 86-68, away) Middle Tennessee: 1-1 (11/15/13, L 61-55, home) North Florida: 3-0 (11/8/13, W 79-39, home) Arizona State: 0-2 (12/21/13, L 75-73, away)

Illinois State: 1-0 (3/22/90, W 85-83, neutral site)

Tulsa: no prior meetings

Wisconsin: 1-0 (12/29/12, W 67-44, home) Jacksonville: 0-1 (11/13/07, L 72-64, home) Coppin State: 1-0 (12/15/13, W 63-58, home)

UCLA: no prior meetings

Tulane: 1-2 (11/28/99, L 75-66, home) Florda A&M: 11-9 (12/1/09, W 83-69, home) LSU: 0-3 (12/19/07, L 63-52, neutral) Boston College: 23-17 (1/16/14, L 63-62, away)

Notre Dame: 3-14 (1/23/14, L 79-52, away) Virginia Tech: 12-6 (1/12/14, W 64-62, away) Clemson: 7-6 (1/26/14, L 60-52, away) Duke: 1-11 (1/30/14, L 76-75, home)

Virginia: 5-8 (2/27/14, W 83-63, away) Louisville: 1-0 (1/11/89, W 59-58, away) Pittsburgh: 17-8 (3/2/14, W 67-54, away)

Florida State: 12-35 (3/6/14, L 72-67 (OT), neutral site)

Syracuse: 17-7 (2/20/14, L 69-48, home) Georgia Tech: 11-13 (2/9/14, L 89-87, home) NC State: 8-9 (1/9/14, W 80-71, home) North Carolina: 6-12 (2/2/14, W 83-80, away) Wake Forest: 8-7 (1/24/13, W 79-78, away)

MIAMI 2013-2014 SEASON RESULTS

DATE	OPPONENT	RESULT
Nov. 8	NORTH FLORIDA	W, 79-39
Nov. 10	RICHMOND	L, 57-50
Nov. 15	MIDDLE TENNESSEE	L, 61-55
Nov. 19	at Oakland	W, 86-68
Nov. 25	YALE	W, 91-67
Nov. 29	ST. FRANCIS BROOKLYN	W, 78-56
Nov. 30	MISSOURI	W, 74-68
Dec. 5	at Minnesota (ACC/Big Ten Challenge)	L, 74-67
Dec. 15	COPPIN STATE	W, 63-58
Dec. 21	at Arizona State	L, 75-73
Dec. 28	MORGAN STATE	W, 80-42
Dec. 29	NEW MEXICO	W, 67-50
Jan. 1	PENN	L, 67-66
Jan. 4	at Wake Forest*	W, 84-53
Jan. 9	18/17 FLORIDA STATE*	L, 68-63
Jan. 12	at Virginia Tech*	W, 64-62
Jan. 16	at Boston College*	L, 63-62
Jan. 19	20/21 NC STATE*	W, 80-71
Jan. 23	at 2/2 Notre Dame*	L, 79-52
Jan. 26	at Clemson*	L, 60-52
Jan. 30	3/3 DUKE*	L, 76-75
Feb. 2	at 6/6 North Carolina*	W, 83-80
Feb. 9	GEORGIA TECH*	L, 89-87
Feb. 13	9/9 MARYLAND*	L, 67-52
Feb. 16	at RV/RV Florida State*	W, 76-73
Feb. 20	SYRACUSE*	L, 69-48
Feb. 23	WAKE FOREST*	W, 72-64
Feb. 27	at Virginia*	W, 83-63
Mar. 2	PITTSBURGH*	W, 67-54
Mar. 6	Florida State (ACC Tournament Second Round)	
Mar. 20	STETSON (WNIT First Round)	L, 70-63

^{*} denotes ACC game

CAREER MILESTONES

Adrienne Motley needs two made free throws to reach 150 and two rebounds to get to 250. Khaila Prather is two rebounds away from reaching 100 in her first year of college. Michelle Woods needs five rebounds for 250 as a collegian and seven steals for 100. Jessica Thomas is six points away from getting to 400 in two years as a Miami Hurricane. Jassany Williams needs seven more points to reach 550 in her college career.

PRESEASON AP TOP 25

Six of Miami's 2014-15 opponents were in the AP's preseason Top 25 poll. The Hurricanes' appear opponents are in bold.

- 1. Connecticut 2. South Carolina
- 3. **Notre Dame**
- 4. Tennessee
- 5. Texas A&M 6. Stanford
- 7. Duke 8. Baylor
- 9. Texas
- 10. Maryland Kentucky 11
- 12. Louisville
- 13. **North Carolina**
- 14. Michigan State
- 15. California 16. Nebraska
- 17. West Virginia
- 18. DePaul
- 19. Inwa
- 20. Oregon State 21. Oklahoma State
- 22. Dayton 23. UCLA
- 24. Rutgers
- 25. Syracuse

Additionally, the Hurricanes played five other teams that received votes in the preseason AP Poll: Middle Tennessee, Arizona State, LSU, Florida State, and NC State.

EXTENSION, DONATION, CHALLENGE

On Oct. 13, 2014. Katie Meier received a contract extention from the University of Miami that runs through the 2021 season.

Upon signing the deal, Meier announced plans to contribute \$75,000 back to the school, to go towards women's athletics. Meier also issued a challenge to the UM and South Florida communities to donate as well.

#WELCOMETOTHEU

On Nov. 12, the first day of the early signing period, Miami inked 6-2 forward Zada Williams of Lake Wales (Fla.) High School to a National Letter of Intent. A Babson Park, Fla. native, Williams was a PolkPreps.com First Team All-County pick as a junior, averaging 16.2 points, 10 rebounds and four assists per game.

PRESEASON ACC POLL

Miami was picked eighth in the ACC preseason poll by both the conference's 15 head coaches and the Blue Ribbon Panel.

COACHES

- 1. Notre Dame (223 points, 14 first place votes)
- 2. Duke (196, 1 first place vote)
- 3. Louisville (194)
- 4. North Carolina (193)
- 5. Florida State (152)
- 6. Syracuse (149)
- 7. Georgia Tech (136)
- 8. Miami (117)
- 9. Virginia (98)
- 10. NC State (87)
- 11. Wake Forest (82)
- 12. Virginia Tech (54)
- 13. Clemson (44)
- 14. Pittsburgh (43)
- 15. Boston College (32)

BLUE RIBBON PANEL

- 1. Notre Dame (835 points, 38 first place votes)
- 2. Duke (733, 1 first place vote)
- 3. Louisville (724, 2 first place votes)
- 4. North Carolina (707)
- 5. Florida State (545)
- 6. Syracuse (536)
- 7. Georgia Tech (508)
- 8. Miami (421)
- 9. NC State (407)
- 10. Virginia (334)
- 11. Wake Forest (295)
- 12. Virginia Tech (184)
- 13. Boston College (178)
- 14. Clemson (169)
- 15. Pittsburgh (144)

2014-2015 FINAL **ACC STANDINGS**

- 1. Notre Dame (15-1)
- 2. Florida State (14-2)
- 3. Louisville (12-4)
- 4. Duke (11-5)
- 5. Syracuse (11-5)
- 6. North Carolina (10-6)
- 7. Pittsburgh (9-7)
- 8. Miami (8-8)
- 9. Virginia (7-9)
- 10. NC State (7-9)
- 11. Georgia Tech (7-9)
- 12. Boston College (5-11)
- 13. Wake Forest (2-14)
- 14. Clemson (1-15)
- 15. Virginia Tech (1-15)

MIAMI HURRICANES IN THE ACC TOURNAMENT

2004-05 (#9 seed)

W, 60-58 vs. #8 Georgia Tech L, 76-59 vs. #7 Boston College L, 64-57 vs. #1 North Carolina

L, 79-62 vs. #11 Georgia Tech

2008-09 (#10 seed)

2010-11 (#2 seed)

2012-13 (#5 seed) W, 45-39 vs. #12 Virginia Tech L, 70-58 vs. #4 Florida State

2009-10 (#12 seed) 2005-06 (#6 seed)

L, 66-65 (OT) vs. #5 Wake Forest 2013-14 (#8 seed)

L, 72-67 (OT) vs. #9 Florida State

2006-07 (#11 seed) L, 66-52 vs. #6 Georgia Tech

2007-08 (#12 seed)

2011-12 (#2 seed)

W, 93-85 vs. #10 NC State

L. 83-57 vs. #6 North Carolina

L, 76-49 vs. #5 Georgia Tech L, 81-74 vs. #7 Wake Forest



HEAD COACH KATIE MEIER

10th Season | Duke, 1990

Hometown: Wheaton, III. | Head Coach: Charlotte, 2001-05 | Miami, 2005-present

MEIER'S CAREER

Assistant

1994-99 Tulane

1993-94 **UNC** Asheville

Associate Head Coach

1999-2001 Tulane

Head Coach

2005-pres. Miami

Charlotte 2001-05

EDUCATION

Wheaton High School, 1985

Duke University, 1990

M.A. English (Teaching English)

Duke University, 1989

B.A. English (Literature)

NCAA APPEARANCES

2003 - Charlotte

2011 - Miami

2012 - Miami

2013 - Miami

WNIT APPEARANCES

2004 - Charlotte

2005 - Charlotte

2006 - Miami

2010 - Miami

2014 - Miami

PLAYING CAREER

Wheaton High School, 1981-85 Duke University, 1985-90 BBC Mini-Flat Waregem (Belgium), 1990-93

MISCELLANEOUS

ACC Rookie of the Year, 1986 GTE Academic All-American, 1988 First Team All-ACC, 1990 Kodak/WBCA District All-American, 1990 Duke Hall of Honor Inductee, 2002 ACC Tournament Legend, 2006 ACC Coach of the Year, 2011 AP National Coach of the Year, 2011

PERSONAL

Hometown: Wheaton, III.

Katie Meier completed her ninth season as the head coach of the Hurricanes' women's basketball program in 2013-14. A well known and respected figure in women's basketball, Meier has worked tirelessly to put her mark on Miami's program and to build a winning tradition.

In 2013-14, Meier guided her team to a fifth-consecutive postseason, earning an automatic bid to the WNIT.

In January 2014, Meier was named a co-recipient of the 2013 USA Basketball National Coach of the Year award after leading the USA U19 team to a gold medal and perfect 9-0 record at the 2013 FIBA U19 World Championships.

All of her hard work was rewarded after the 2010-11 season when she was named the Associated Press National Coach of the Year - sharing the award with Connecticut's Geno Auriemma and Stanford's Tara VanDerveer.

Meier led the Hurricanes into the NCAA tournament for the first time since 2004 and its win over Gardner-Webb in the first round was the first tournament win for the 'Canes since 1993. Miami entered the 2010-11 season with high internal expectations, but was picked eighth in the Preseason ACC Poll and coming off a season in which it was the No. 12 seed in the ACC Tournament.

However, the Hurricanes exceeded all of the outside expectations and, at one point, won 17 straight games. They were a perfect 20-0 inside the BankUnited Center and finished 12-2 in ACC play - earning their first regular season conference title since joining the league in 2004. As a reward, Meier was named the ACC Coach of the Year and later would be selected as the WBCA/RUSSELL ATHLETIC Region 2 Coach of the Year, as voted on by her peers.

Meier continued that success into the 2011-12 season, a year in which the Canes accomplished many firsts for the program.

Miami defeated Maryland - the eventual ACC Tournament champ - twice during the regular season, the first when they were ranked No. 5 in the nation. It was the first time in program history that the Hurricanes had defeated a Top 5 team. Later in the year, UM ascended to its highest ranking ever, also at No. 5.

The Hurricanes have proved to be formidable on the court inside the BankUnited Center, as the 2011-12 season saw Miami go undefeated at home for the second consecutive season. Their 16-0 mark on the year pushed the Canes record home win streak to 40 consecutive games. Only Stanford ended the season with a longer active streak.

For her dedication to the University of Miami and the athletic department, Meier was signed to a two-year contract extension, securing the Wheaton, III., native through the 2017-18 season.

A New Era

Hired April 19, 2005, Meier was appointed by then Miami AD Paul Dee in front of national and local media, fans, alumni and support staff, signifying the beginning of a new era.

Following an unprecedented career as one of the greatest athletes to ever play in the Atlantic Coast Conference, Meier quickly established herself in the coaching ranks. Following an impressive four-year tenure as the head coach at Charlotte where she helped bring the 49er program into national prominence, Meier made it clear that her goal was to make Miami one of the premier women's basketball programs in the country.

MEIER'S CAREER RECORDS												
School Years Overall Conference												
Charlotte	2001-05	76-45	36-20									
Miami	2005-pres.	181-132	69-81									
Overall	14	257-177	105-101									

Creating a Winning Program

In her first season, Meier wasted little time in making the first steps towards those goals. After receiving little attention in the ACC preseason polls, the Hurricanes posted an impressive overall record of 17-13. Fighting through a conference that would send nine teams to the postseason, including three to the NCAA Final Four. Miami finished with a sixth-place, 6-8 record in ACC play en route to earning a berth into the second round of the 2006 Women's National Invitation Tournament.

Throughout the season Miami posted wins over ranked teams such as Mississippi (No. 25), Boston College (No. 21) and Virginia Tech (No. 25) and nearly knocked off then No. 1 Duke in double-overtime. The Hurricanes also recorded wins over two eventual conference champions in Hartford (America East) and Oakland (Mid-Continent). Under her direction, standout Tamara James produced one of the greatest seasons ever seen by a UM player in 2005-06 becoming the Miami's all-time leading scorer and selected as the No. 8 overall pick in the 2006 WNBA Draft by the Washington Mystics.

In Meier's second season in 2006-07, the Hurricanes got off to a strong start, winning seven of their first eight games-including a 79-70 win over Indiana to claim the UM Thanksgiving Tournament title. On Dec. 1, Meier picked up her 100th career victory as the Hurricanes defeated Jackson State, 77-50. However, with only eight healthy players to call upon by the start of the ACC schedule, Miami faced challenge after challenge competing in a league that ranked among the top-three strongest women's basketball conferences nationally and produced two of the NCAA Tournament's four No. 1 seeds in 2006-07.

Renee Taylor emerged as the ACC's leading scorer-upholding Miami's streak of producing the league's leading scorer in all three years it had been a member. The All-ACC Second Team selection set school records in single-game scoring with 42 points at Houston and becoming the 19th Hurricane to score at least 1,000 points-and just the sixth to do so in her first two seasons. In addition,

transfer Maurita Reid emerged as a defensive threat, tying the school record with 10 steals versus Wake Forest and finishing among the ACC's leaders and NCAA's top 10 in steals per game.

The 2007-08 season, Meier's third with the Hurricanes, saw Maurita Reid continue her rise among the ACC elite. The senior was nothing short of impressive shooting beyond the arc and picking opponent's pockets. She hit four or more three-pointers on 10 different occasions and finished the season with 110 steals, good for second in the conference and fifth in the NCAA.

The Queens, N.Y. native led the team in points (15.3 ppg) and rebounding (5.6 rpg) and was also named to the ACC All-Defensive Team.

With a No. 21 incoming recruiting class, Meier and the Hurricanes saw significant improvement during the 2008-09 season. The freshman class was highlighted by McDonald's All-American Shenise Johnson - out of Henrietta, N.Y. - and Riquna Williams - from nearby Pahokee, Fla.

Johnson lived up to the hype as she was the team leader on the season in points, rebounds, assists and steals. Under Meier's guidance, Johnson was named the ACC Rookie of the Week on three occasions and was named to the ACC All-Freshmen team as well as ACC Honorable Mention. The versatile guard/forward also led the U19 USA team to a gold medal finish in the 2009 World Championships in Bangkok, Thailand.

The 2009-10 season was one of the most successful in program history. Under Meier's vision, the Hurricanes advanced to the WNIT Championship game. Miami posted a 22-14 overall record - the first 20-win campaign since the 2002-03 season and just the eighth all-time in history.

In her sophomore season, Johnson was joined by a healthy Riquna Williams and the duo racked up accolades throughout the season. Johnson was named first team All-ACC, while Williams garnered second-

team honors. The tandem led Miami to a 5-1 WNIT record - the deepest postseason run in team history - with both earning all-tournament honors along the way.

Following the 2009-10 campaign, then University of Miami Director of Athletics Kirby Hocutt announced that Meier signed a contract extension through 2015.

"We are excited about the tremendous progress our women's basketball team achieved this past season," said Hocutt. "Coach Meier continues to assemble a special group of talented young women at the University of Miami and we look forward to the future success of our program."

Miami's success proved to be immediate, as it earned a conference regular season title in 2010-11 and returned to the NCAA Tournament for the first time in seven seasons.

Johnson and Williams proved to be the All-America candidates that they were expect to come. In fact, Johnson was named to four different All-America squads, including the prestigious WBCA/State Farm Coaches' All-America Team. She also earned AP, USBWA and Full Court Press honors and became the second player in program history to be named the conference player of the year (Frances Savage - BIG EAST - 1992). Johnson also garnered All-ACC Defensive Team honors for the second straight season and was named to the ACC Tournament Team. Williams, along with Johnson, was named first team All-ACC and was the conference scoring champion, pouring in 21.7 points per game.

The duo combined for seven ACC Player of the Week accolades on the season as Williams took home the award on four occasions. No other team in the league was recognized more than twice for the weekly honor.

The season also saw the emergence of sophomore forward Morgan Stroman. The 6-1, 2009 McDonald's All-American matched Johnson for the team lead with 11 double-doubles on the season, as she scored 13.6 points and grabbed 8.2 rebounds per game. For her efforts she was named third team All-ACC.

Miami's success continued into the 2011-12 season. The Canes finished second in the conference standings with a record of 14-2 and were 26-6 overall. UM also defeated the eventual conference tournament champion - Maryland - both times they battled in the regular season.

Seniors Shenise Johnson and Riquna Williams continued to live up to the hype of being the nation's top backcourt duo as they were second and third in the league in scoring and each were again named first team All-ACC. The accolade was the third straight honor for Johnson and the second for Williams. Johnson was also named to the All-ACC Defensive Team for the third consecutive season. Johnson earned a place on five different All-America teams, including the WBCA squad for the second straight year. Williams earned AP All-America third team recognition in her final collegiate campaign as well.

Unfortunately, Morgan Stroman suffered a season-ending injury midway through the conference schedule, leaving a seemingly insurmountable void in the lineup. However, junior guard Stefanie Yderstrom stepped up to the occasion. The native of Sweden ended the season with more three-pointers than any other player in the league as was rewarded with a Third Team All-ACC selection.

Miami once again advanced to the NCAA tournament as a No. 3 seed. The Canes traveled to Spokane, Wash., and defeated the No. 14 seed, Idaho State in the first round but fell to host Gonzaga in the second.

Establishing Her Legacy as a Player

Meier's success as a coach is a direct reflection of her playing career as a standout at Duke University. A four-year letterwinner for the Blue Devils under head coach Debbie Leonard from 1986-90, Meier's name is scattered throughout the Duke record books.

She currently ranks among the school's all-time career leaders in scoring average (16.2 points per game), steals (232), free throws made (447) and free throws attempted (624). She is also listed among Duke's leaders in career points (1,761), field goals made (653), field goals attempted (1,283), assists (409) and rebounding average (6.1 rebounds per game).

Meier wasted no time making her mark at Duke, earning ACC Rookie of the Year and Basketball Yearbook Freshman All-America honors 1986. Meier injured her knee in 1988 during her junior season and ultimately missed the entire 1989 campaign while recovering.

Meier returned to Duke for her senior season in 1990 without missing a beat, earning Kodak/WBCA District 2 All-America and All-ACC first team accolades while being named the Blue Devils' most valuable player.

In 2002, Meier was honored by Duke for her efforts as a player when she was named to the inaugural induction class in the Blue Devils' Hall of Honor. That same year Meier was named to the Atlantic Coast Conference's 50th Anniversary Team. In 2006, she was once again honored by the conference when she was named one of 12 ACC Tournament Legends at the 2006 ACC Women's Basketball Tournament.

Meier's success on the court was only outdone by her accomplishments in the classroom. She was named to the Dean's List from 1986-88. In 1988 she also earned GTE Academic All-America Second Team honors.

After earning a bachelor's degree in English literature with cum laude honors in 1989, Meier went on to earn a master's in Teaching English from Duke in 1990.

Following her playing career at Duke, Meier moved overseas to play three seasons with BBC Mini-Flat Waregem in Belgium from 1990-93. There, she helped lead her team to three First Division regular season titles and one Belgian Cup Championship.

While in Belgium, Meier also spent time teaching classes of conversational English while coaching teams of 15- to 17-year-olds.

A native of Wheaton, Ill., Meier graduated from Wheaton High School in 1985 and in October 2009 was inducted into her high school hall of fame.



KEYANNA HARRIS



Freshman | Forward | 6-0

Riviera Beach, Fla. | William T. Dwyer

2014-15 (Freshman): Made her Hurricane debut against Oakland (11/14), recording two steals . . . Posted the first points, rebound and assist of her career in the win over UNF (11/21) . . Set several career highs against Illinois State (11/28), including minutes (17), points (nine), assists (three), field goals (four), and field goal attempts (five), as well recorded her first block and made three-pointer . . . Scored her first career points in ACC play at No. 9/8 Florida State (2/8) . . . Scored five points, the second most of her career, to help Miami to a win at No. 23/22 Syracuse (2/12) . . . Had three assists at Wake Forest (2/26), tying for the team lead and matching her career high, while also setting career bests in free throws made (three) and attempted (three).

High School: Graduated from William T. Dwyer High School in 2014 . . . Averaged 20.4 points, 9.3 rebounds, 4.1 assists, and 5.3 steals as a senior . . . McDonald's All-American Game nominee . . . Named the Palm Beach Post Large Schools Player of the Year as a junior, as well as the *Sun Sentinel* 8A Player of the Year . . . Palm Beach County Athletic Association First Team selection as a junior . . . Won a district title and finished as the state runner-up her junior year . . . First team all-conference as a sophomore . . . Second team all-county and Outstanding Rookie of the Year as a freshman . . . Member of the track & field team . . . Set the school record in the high jump and made Regionals . . . Named to the Honor Roll . . . Notable Dwyer alumni in athletics include Alonzo Gee of the Denver Nuggets and Matt Elam of the Baltimore Ravens.

Personal: Full name is Keyanna Renika Harris... Nickname is Keke... Born Feb. 14, 1995... Parents are Lamar and Beverly Harris... Has an older sister, Shamar, and an older brother, Chris... Sister plays basketball at Lynn University... Intends to major in journalism and broadcasting... Loves to dance... Lists former Miami All-American Shenise Johnson as her role model and favorite athlete... Cousin, Jumaine Jones, played in the NBA.

204445			
2014-15 Opposition	Р	R	
Nakland	'n	'n	_
at Middle Tennessee	n	n	
UNF	2	1	
Arizona State			
Illinois State	9	2	
Tulsa	n	1	
Wisconsin	0	'n	
Jacksonville	2	2	
Coppin State	2	n	
vs. UCLA	-		
at Tulane	Π	n	
Florida A&M	0	2	
ISU		-	
Boston College	0	Ο	
Notre Dame		Ī.	
at Virginia Tech	Ο	Ω	
Clemson	0	1	
at Duke	0	1	
Virginia	0	0	
at Louisville			
at Pittsburgh	0	1	
Virginia Tech	0	1	
at Florida State	2	1	
at Syracuse	5	0	
Georgia Tech	0	0	
at NC State	0	1	
North Carolina			
at Wake Forest	3	0	
Florida State	0	0	
vs. Virginia			

Harris Season / Career Highs

Points

Season: 9, vs. Illinois State, 11/28/14 Career: 9, vs. Illinois State, 11/28/14

Rebounds

Season: 2*, vs. Florida A&M, 12/28/14 Career: 2*, vs. Florida A&M, 12/28/14

Assists

Season: 3*, at Wake Forest, 2/26/15 Career: 3*, at Wake Forest, 2/26/15

C4--I-

Season: 2*, vs. Wisconsin, 12/4/14 Career: 2*, vs. Wisconsin, 12/4/14

Blocked Shots

Season: 1*, vs. Florida A&M, 12/28/14 Career: 1*, vs. Florida A&M, 12/28/14

Field Goals

Season: 4, vs. Illinois State, 11/28/14 Career: 4, vs. Illinois State, 11/28/14

Field Goal Attempts

Season: 5*, at Syracuse, 2/12/15

Career: 5*, at Syracuse, 2/12/15

Free Throws

Season: 3, at Wake Forest, 2/26/15 Career: 3, at Wake Forest, 2/26/15

Free Throw Attempts

Season: 4, at Wake Forest, 2/26/15 Career: 4, at Wake Forest, 2/26/15

3-Point Field Goals

Season: 1, vs. Illinois State, 11/28/14 Career: 1, vs. Illinois State, 11/28/14

3-Point Field Goal Attempts

Season: 2, vs. Illinois State, 11/28/14 Career: 2, vs. Illinois State, 11/28/14

Minutes

Season: 17, vs. Illinois State, 11/28/14 Career: 17, vs. Illinois State, 11/28/14

CAREE					Total				3-Point Free Throws					Rebounds							Scoring
Season	GP	GS	Min.	Avg.	FG	FGA	Pct.	FG	FGA	Pct.	FT	FTA	Pct.	REB	Avg.	Ast.	TO	Blk	Stl	Pts.	Avg.
2014-15	23	0	148	6.4	8	23	.343	1	5	.200	8	11	.727	15	0.7	8	14	2	14	25	1.1
CAREER	23	0	148	6.4	8	23	.343	1	5	.200	8	11	.727	15	0.7	8	14	2	14	25	1.1

^{*}Recorded more than once with most recent



Jessica Thomas



Sophomore | Guard | 5-6

Gainesville, Fla. | Buchholz

As a Sophomore (2014-15): Recorded seven points and a game-high four assists in the season opener against Oakland (11/14) . . . Led the team with a career-high 17 points and three made three-pointers at Middle Tennessee (11/17) . . . Scored 11 points and had a game-high five assists in the win over UNF (11/21) . . . Had 14 points on 6-of-10 shooting and a game-high five assists against Illinois State (11/28) . . . Posted 10 points and and tied for a game-high three assists in the Miami Thanksgiving Tournament championship win over Tulsa (11/29) ... Scored 13 points. hit three shots from three-point range and tied for a game-high five rebounds against Jacksonville (12/6) . . . Had eight points in the win over Coppin State (12/13) and tied game highs with five assists, matching her season best, and three steals, equaling her career high . . . Set a career high with four steals at Tulane (12/19) . . . Scored 11 points in the win over Florida A&M (12/28) and set another new career high in steals with five . . . Scored nine points in a career-high 31 minutes in the Miami Holiday Tournament championship game win over LSU (12/29), tying for a game-high three steals . . . Finished with 12 points, four rebounds and three assists against Boston College (1/4) . . . Scored nine points in Miami's win at Virginia Tech (1/11) . . . Posted nine points against Clemson (1/15) . . . Netted a career-high 18 points and matched her career best with six made field goals in the victory over Virginia (1/21), while also committing just one turnover in 25 minutes and making all four of her free throw attempts . . . Scored eight points and had zero turnovers in a career-high 35 minutes at fourth-ranked Louisville (1/25), while tying for the team lead in assists and steals with three each . . . Posted 14 points at No. 9/8 Florida State (2/8) to tie for the team lead . . . Had eight points, a career-high seven assists, four rebounds, and just two tunrovers in a career-high-tying 35 minutes of play in the win at No. 23/22 Syracuse

Opposition P R A Opposition P R A UNF 13 2 2 Alchand 7 2 4 Alchand 15 5 6 Arizona State 11 3 5 4 2 UNF 11 3 5 4 1 5 5 0 2 0 1 1 5 1 1 5 1 1 1 5 1 1 1 5 1 1 5 1 1 5 3 1 0 1 0 2 2 1 3 1 0 4 1 0 2 2 1 2 2 1 2 2 1 2 2 1 1 3 1	2013-14	1			2014-15	
Richmond	Opposition	Р				
Middle Tennessee	UNF	13		2	Oakland 7 2	4
at Oakland	Richmond	10	4		at Middle Tennessee 17 2	
Yale 10 2 3 Illinois State 14 1 5 St. Francis Brooklyn 9 4 2 Tulsa 10 4 3 Missouri 3 1 0 Wisconsin 5 1 1 3 1 4 3 10 4 3 10 4 3 1 2 1 Mrsconsin 5 1 1 3 5 1 Coppin State 4 2 0 at Airzona State 10 2 1 vs. UCLA 0 2 1 Mrscons UCLA 0 2 1 Mrscons UCLA 0 2 1 Aux UCLA 0 2 1 1 Aux UCLA 0 2	Middle Tennessee	11	4	2	UNF 11 3	
St. Francis Brooklyn 9 4 2 Tulsa 10 4 3 Missouri 3 1 0 1 1 1 1 1 1 1 1	at Oakland					
Missouri	Yale	10			Illinois State 14 1	
at Minnesota 0 1 0 Jacksonville 13 5 1 Coppin State 4 2 0 Coppin State 8 2 5 at Arizona State 10 2 1 vs. UCLA 0 2 1 Morgan State 2 4 3 North State 10 2 1 vs. UCLA 0 2 1 Morgan State 2 4 3 North State 2 4 3 North State 2 4 3 Penn 3 1 2 Elorida ABM 11 0 3 3 Penn 3 1 2 Elorida ABM 11 0 3 3 1 LSU 9 1 2 at Wake Forest 4 4 0 1 State 10 1 Notre Dame 2 2 0 At Virginia Tech 9 3 2 2 At Virginia Tech 9 3 2 Discont College 4 0 1 Clemson 9 2 2 2 NC State 5 0 1 At North Carolina 8 2 3 At North Carolina 7 2 3 At North Carolina 4 3 5 Virginia Tech 9 1 2 At North Carolina 4 3 5 Virginia Tech 11 3 4 At North Carolina 4 3 5 Virginia Tech 11 3 4 At North Carolina 4 3 5 Virginia Tech 11 3 4 At North Carolina 4 3 5 Virginia Tech 12 3 0 Georgia Tech 11 3 4 At Florida State 1 4 3 1 Maryland 0 0 0 At Thorida State 1 4 3 1 At North Carolina 1 3 2 At Louisville 2 3 0 Clear Syracuse 2 0 0 Wake Forest 0 0 0 North Carolina 1 2 9 1 At Wake Forest 0 0 0 North Carolina 1 2 9 1 At Wirginia 3 2 0 At Wake Forest 4 5 3 Plritsburgh 7 3 0 0 Pittsburgh 7 3 0 0 1 At Wirginia 1 3 2 0 0 North Carolina 1 2 9 1 At Wirginia 3 2 0 Florida State 3 0 0 North Carolina 3 0 North Carolina 3 0 0 North Carolina 3 North Carolina 3 0 North Carolina 3 North Carolina 3 North Carolina	St. Francis Brooklyn					
Coppin State				•		
at Arizona State 10 2 1 1 vs. UCLA 0 2 1 Morgan State 2 4 3 at Tulane 5 3 1 New Mexico 2 1 2 Florida ABM 11 0 3 2 Florida ABM 11 0 3 3 1 Penn 3 1 2 2 Florida ABM 11 0 3 3 1 Penn 4 Wake Forest 4 4 0 Beston College 12 4 3 Florida State 0 1 1 Notre Dame 2 2 0 0 at Virginia Tech 9 3 2 at Virginia Tech 9 1 1 at Strate 5 0 1 1 AT Notre Dame 2 2 3 Notre Dame 3 2 AT Notre Dame 4 0 1 Clemson 9 2 2 2 Duke 5 2 AT Notre Dame 5 2 3 AT Notre Dame 7 2 3 AT Notre Dame 8 2 3 AT Notre Dame 7 2 3 AT Notre Dame 8 2 3 AT Notre Dame 9 2 2 Clember 1 1 3 2 AT Notre Dame 1 1 3 3 4 AT Notre Dame 1 1 1 1 1 1 1 1 1 1 1 1 1 1 1 1 1 1 1		0		•	000000000000000000000000000000000000000	
Morgan State		4	-			
New Mexico 2 1 2	at Arizona State					
Penn						
at Wake Forest 4 4 4 0 1	New Mexico				Florida A&M 11 0	
Florida State	Penn				LSU 9 1	
at Virginia Tech 9 3 2 at Virginia Tech 9 1 1 1 at Staton College 4 0 1 Clemson 9 2 2 NC State 5 0 1 at Duke 8 2 3 at Notre Dame 1 2 2 Nc State 5 0 1 at Duke 8 2 3 at Notre Dame 2 2 Nc State 5 0 1 at Duke 8 2 3 at Notre Dame 2 2 Nc State 5 0 2 1 at Duke 8 2 3 at Notre Dame 2 2 2 Nc State 5 0 2 2 at North Carolina 4 3 5 Virginia 18 0 2 at Louisville 4 3 4 At State 14 3 1 3 4 at Florida State 14 3 1 At State 14 A	at Wake Forest	4				
A		0				
NC State	at Virginia Tech					
at Notre Dame						
at Clemson 11 3 2 at Louisville 8 3 4 4 Duke 0 2 2 at North Carolina 4 3 5 Virginia Tech 2 3 0 Georgia Tech 11 3 4 At Syracuse 1 4 7 at Florida State 14 3 1 Maryland 0 0 0 0 at Florida State 14 3 1 Maryland 10 0 0 0 Georgia Tech 5 3 2 Syracuse 2 0 0 Georgia Tech 5 3 2 2 Syracuse 2 0 0 Tech 10 Georgia Tech 5 3 2 2 Tech 10 Carolina 12 9 1 at Wirginia 3 2 0 0 North Carolina 12 9 1 at Wirginia 12 9 1 at Wirginia 12 9 1 at Wirginia 12 9 1 Tech 10 1 1 Tech 10 1 1 1 1 1 1 1 1 1 1 1 1 1 1 1 1 1 1						
Duke	at Notre Dame	7				
at North Carolina	at Clemson	11				
Georgia Tech		0			at i ittobalgii	
Maryland		4	•			
at Florida State 0 1 0 Georgia Tech 5 3 2 Syracuse 2 0 0 North Carolina 12 9 1 at Wiake Forest 0 0 North Carolina 12 9 1 at Wirginia 3 2 0 North Carolina 14 Wiake Forest 4 5 3 Florida State 6 1 2 vs. Wirginia · · · · · · · · · · · · · · · · · · ·		11				
Syracuse 2 0 0 at No State 0 2 5 Wake Forest 0 0 0 North Carolina 12 9 1 at Virginia 3 2 0 at Wake Forest 4 5 3 Pittsburgh 0 0 1 Florida State 3 0 0 vs. Florida State 6 1 2 vs. Virginia - - -		0				
Wake Forest 0 0 0 North Carolina 12 9 1 at Wirginia 3 2 0 at Wake Forest 4 5 3 Pittsburgh 0 0 1 Florida State 3 0 0 vs. Florida State 6 1 2 vs. Virginia .	at Florida State					
At Virginia 3 2 0 at Wake Forest 4 5 3		2	0	0		
Pittsburgh 0 0 1 Florida State 3 0 0 vs. Florida State 6 1 2 vs. Virginia · · · ·	Wake Forest	•	•	0		
vs. Florida State 6 1 2 vs. Virginia · · ·		3			at water order	•
10.1.0		•	•		Florida State 3 0	0
Stetson 2 2 3					vs. Virginia	-
	Stetson	2	2	3		

(2/12)... Dished out a game-high-tying five assists at NC State (2/19), her fifth game of the season with five-plus assists... Scored 12 points and tied for the team lead with a career-high nine rebounds against No. 17/14 North Carolina (2/22).

As a Freshman (2013-14): Played in all 31 games, starting two ... Averaged 5.1 points, 1.9 rebounds and 1.6 assists in 17.2 minutes per game ... Totaled 158 points, 58 rebounds and 50 assists in 533 minutes ... Hit 34.2 percent (52-152) of shots from field, 26.1 percent (24-92) from free and 73.2 percent (30-41) at free throw line ... Appeared in every ACC game where she averaged 3.8 points and 1.5 rebounds in 14.7 minutes ... Totaled 60 points, 22 assists and 24 rebounds... Hit 29.9 percent (20-67) shots from field, 17.5 percent (7-40) from three and 92.9 percent (13-14) at free throw line ... Scored in double-figures in first five games of career ... Finished the year with eight double-figure scoring games ... Season highs: 15 points at Oakland, 11/19/13; 5 rebounds at Oakland, 11/19/13; 6 assists at Oakland, 11/19/13; 3 steals vs. Yale, 11/25/13; 29 minutes played vs. UNF, 11/8/13.

High School: Graduated from Buchholz High School in 2013 ... Named 2013 Florida Miss Basketball ... Was named all-state, first team all-area, 7A MVP, and Father Lopez Christmas Tournament MVP ... Was named team captain and Queen of the Court ... Averaged 32 points, six assists and three steals in senior season ... Team won class 7A State Championship ... Was also member of women's golf team ... Member of National Honor Society and was named Scholar Athlete of the Year.

Personal: Full name is Jessica Lauren Thomas ... Goes by JT ... Born on Oct. 27, 1994, in Gainesville, Fla... Majoring in communications ... Daughter of Tara and Larone Thomas.

Thomas Season / Career Highs Points

Season: 18, vs. Virginia, 1/21/15 Career: 18, vs. Virginia, 1/21/15

Rebounds

Season: 9, vs. North Carolina, 2/22/15 Career: 9, vs. North Carolina, 2/22/15

Assists

Season: 7, at Syracuse, 2/12/15 Career: 7, at Syracuse, 2/12/15

Steals

Season: 5, vs. Florida A&M, 12/28/14 Career: 5, vs. Florida A&M, 12/28/14

Blocked Shots

Season: 1*, vs. North Carolina, 2/22/15 Career: 1*, vs. North Carolina, 2/22/15

Field Goals

Season: 6*, vs. Virginia, 1/21/15 Career: 6*, vs. Virginia, 1/21/15

Field Goal Attempts

Season: 16, at Middle Tenn., 11/17/14 Career: 16, at Middle Tenn., 11/17/14

Free Throws

Season: 5, vs. LSU, 12/29/14 Career: 5, vs. LSU, 12/29/14

Free Throw Attempts
Season: 6 vs. LSII 12/29/14

Season: 6, vs. LSU, 12/29/14 Career: 7, at Oakland, 11/19/13

3-Point Field Goals

Season: 3*, vs. Florida A&M, 12/28/14 Career: 4, at Oakland, 11/19/13

3-Point Field Goal Attempts Season: 9, at Duke, 1/18/15 Career: 9, at Duke, 1/18/15

Minutes

Season: 35*, at Syracuse, 2/12/15 Career: 35*, at Syracuse, 2/12/15

*Recorded more than once with most recent

CAREER	CAREER STATISTICS					Total			3-Point			Free Throws			Rebounds						Scoring
Season	GP	GS	Min.	Avg.	FG	FGA	Pct.	FG	FGA	Pct.	FT	FTA	Pct.	REB	Avg.	Ast.	TO	Blk	Stl	Pts.	Avg.
2013-14	31	2	533	17.2	52	152	.342	24	92	.261	30	41	.732	58	1.9	50	57	3	27	158	5.1
2014-15	29	28	731	25.2	80	253	.316	37	131	.282	39	52	.750	73	2.5	66	58	2	38	236	8.1
TOTAL	60	30	1264	21.1	132	405	.326	61	223	.274	69	93	.742	131	2.2	116	115	5	65	394	6.6



NIGIA GREENE





Atlanta, Ga. | St. Francis

As a Redshirt Freshman (2014-15): Scored eight points and shot 2-of-3 from three-point range in her Miami debut against Oakland (11/14) . . . Scored 10 points in her first career road game at Middle Tennessee (11/17) . . . Posted seven points in the first start of her career in Miami's win over UNF (11/21) . . . Tied for the team lead with a career-high 16 points against Illinois State (11/28) and also posted multiple steals for third straight game, at least tying for the team lead each time . . . Had 12 points in the Hurricanes' win over Jacksonville (12/6) . . . Scored a game-high 11 points against Coppin State (12/13), giving her double digits for the fourth time in her first nine career games . . . Had eight points and hit two three-pointers in Miami's win over UCLA (12/18) . . . Posted 14 points and set career highs in made three-pointers (three) and minutes played (27) against Florida A&M (12/28) . . . Recorded 12 points, the second most on the team, in a victory at Virginia Tech (1/11) . . . Scored 11 points, tied a career best with a team-high three steals and set career highs in free throws made (three) and attempted (four) against Georgia Tech (2/15).

As a Freshman (2013-14): Redshirted due to knee injury.

High School: Graduated from St. Francis High School in 2013 ... Was ranked No. 41 overall in the nation and eighth at position according to ESPN HoopGurlz ... Averaged 18 points per game while leading St. Francis to a 25-6 record ... Played for Peak Performance National ... Named to North Fulton All-Metro Honorable Mention ... As a sophomore was named Georgia All-State Class A Second Team.

Personal: Full name is Nigia Greene ... Goes by Gia ... Born on Oct. 5, 1994, in Chesapeake, Va. ... Majoring in computer science ... Hobbies include shopping and listening to music ... Daughter of Shikena Greene.

2014-15			
Opposition	Р	R	
Oakland	8	1	
at Middle Tennessee	10	3	
UNF	7	2	
Arizona State	0	1	
Illinois State	16	2	
Tulsa	3	2	
Wisconsin	3	0	
Jacksonville	12	1	
Coppin State	11	3	
vs. UCLA	8	1	
at Tulane	0	0	
Florida A&M	14	3	
LSU	7	1	
Boston College	2	3	
Notre Dame	2	0	
at Virginia Tech	12	2	
Clemson	4	3	
at Duke	6	0	
Virginia	7	0	
at Louisville	0	1	
at Pittsburgh	0	0	
Virginia Tech	0	1	
at Florida State	2	0	
at Syracuse	5	4	
Georgia Tech	11	2	
at NC State	0	0	
North Carolina	0	0	
at Wake Forest	4	1	
Florida State	4	2	
vs. Virginia			

Greene Season / Career Highs

Points

Season: 16, vs. Illinois State, 11/28/14 Career: 16, vs. Illinois State, 11/28/14

Rebounds

Season: 4, at Syracuse, 2/12/15 Career: 4, at Syracuse, 2/12/15

Assists

Season: 2*, vs. Florida A&M, 12/28/14 Career: 2*, vs. Florida A&M, 12/28/14

Steals

Season: 3*, vs. Georgia Tech, 2/15/15 Career: 3*, vs. Georgia Tech, 2/15/15

Blocked Shots

Season: N/A Career: N/A

Field Goals

Season: 6, vs. Illinois State, 11/28/14 Career: 6, vs. Illinois State, 11/28/14

Field Goal Attempts

Season: 15, vs. Illinois State, 11/28/14 Career: 15, vs. Illinois State, 11/28/14

Free Throws

Season: 3, vs. Georgia Tech, 2/15/15 Career: 3, vs. Georgia Tech, 2/15/15

Free Throw Attempts

Season: 4, vs. Georgia Tech, 2/15/15 Career: 4, vs. Georgia Tech, 2/15/15

3-Point Field Goals

Season: 3, vs. Florida A&M, 12/28/14 Career: 3, vs. Florida A&M, 12/28/14

3-Point Field Goal Attempts

Season: 8, vs. Coppin State, 12/13/14 Career: 8, vs. Coppin State, 12/13/14

Minutes

Season: 27, vs. Florida A&M, 12/28/14 Career: 27, vs. Florida A&M, 12/28/14

*Recorded more than once with most recent listed

CAREE					Total				3-Point				Free Throws R					Scoring			
Season	GP	GS	Min.	Avg.	FG	FGA	Pct.	FG	FGA	Pct.	FT	FTA	Pct.	REB	Avg.	Ast.	TO	Blk	Stl	Pts.	Avg.
2014-15	29	4	447	15.4	56	143	.392	28	95	.295	18	22	.818	39	1.3	12	25	0	34	158	5.4
CAREER	29	4	447	15.4	56	143	.392	28	95	.295	18	22	.818	39	1.3	12	25	0	34	158	5.4



MICHELLE WOODS



RS Junior | Guard | 5-8

Naples, Fla. | Community

As a Redshirt Junior (2014-15): Started the season opener against Oakland (11/14) in her return to the court, posting five points, four rebounds and two assists . . . Scored 11 points in the road opener at Middle Tennessee (11/17), setting career highs in free throws made (seven) and attempted (13) . . . Had nine points against Arizona State (11/25) . . . Recorded eight points and six rebounds in the win over Illinois State (11/25) . . . Recorded eight points and six rebounds in the win over Illinois State (11/28) . . . Scored a season-high 17 points against UCLA (12/18), connecting on three shots from three-point range to also set a new season best and dishing out three assists to tie her then season high . . . Led all scorers by tying her season best with 17 points in Miami's victory over Florida A&M (12/28) and also set new season bests in assists (four) and made field goals six) . . . Matched her season high with a game-high four assists in the Miami Holiday Tournament championship game win over LSU (12/29) . . . Recorded a season high four assists for the third straight game and also set a season best with seven rebounds against Boston College (1/4) . . . Scored nine points in the victory over fourth-ranked Notre Dame (1/8) . . . Netted 12 points and grabbed four rebounds against Clemson (1/15) . .

			_
2011-12			
Opposition 2011-12	Р	R	
Texas Pan-American	7	1	
at Tennessee	'n	i	
Prairie View A&M	5	i	
at Alaska-Anchorage	4	'n	
vs. USF	7	2	
Longwood	2	3	
at Michigan State	5	2	
Rutgers	0	2	
Ole Miss	3	2	
Lousiana-Monroe	13	3	
at Georgetown	9	1	
Holy Cross	2	4	
VCIJ	0	0	
at North Carolina	0	0	
NC State	0	0	
at Georgia Tech	2	0	
Maryland	-		
at Florida State	0	0	
at Virginia	0	0	
Virginia Tech	1	2	
Wake Forest	9	3	
at Boston College	0	0	
Clemson	8	4	
North Carolina	1	5	
at Maryland	1	2	
at NC State	3	1	
Florida State	0	0	
at Duke	2	0	
Boston College	2	2	
vs. Wake Forest	2	1	
vs. Idaho State	7	1	
at Gonzaga	2	1	

2012-13				2014-15
Opposition 2012-13	Р	R	Α	Opposition P R
UNF	19	4	0	Oakland 5 4
at Richmond	20	2	1	at Middle Tennessee 11 4
Tennessee	17	4	2	UNF 2 3
Florida Atlantic	4	4	4	Arizona State 9 3
Radford	4	1	2	Illinois State 8 6
Penn State	11	5	1	Tulsa 3 5
Alcorn State	9	3	6	Wisconsin 0 4
Davidson	5	4	1	Jacksonville 3 4
at Rutgers	1	1	0	Coppin State 0 2
NC State	15	5	4	vs. UCLA 17 5
Central Conn. State	0	2	4	at Tulane 5 2
Wisconsin	6	3	4	Florida A&M 17 5
Clemson	8	2	4	LSU 5 4
Virginia	2	3	2	Boston College 3 7
at Maryland	1	2	2	Notre Dame 9 2
at Florida State	0	0	1	at Virginia Tech 3 3
Georgia Tech				Clemson 12 4
at Virginia	0	0	0	at Duke 2 3
at Wake Forest	7	1	1	Virginia 12 1
North Carolina	4	1	0	at Louisville 10 4
at Duke	6	3	4	at Pittsburgh 11 3
Virginia Tech	15	5	6	Virginia Tech 8 8
at Clemson	0	2	1	at Florida State 5 1
Florida State	9	2	2	at Syracuse 15 6
Boston College	3	4	4	Georgia Tech 13 6
at NC State	2	1	1	at NC State 20 5
at Georgia Tech	3	3	1	North Carolina 18 6
Duke	2	3	2	at Wake Forest 9 0
at Virginia Tech	3	1	4	Florida State 12 3
vs. Virginia Tech	4	8	1	vs. Virginia
vs.Florida State	2	2	0	
at Iowa	2	7	1	

. Scored 12 points and dished out a game-high five assists, good for a new season best, in Miami's win against Virginia (1/21) . . . Posted 10 points in a season-high 30 minutes at fourth-ranked Louisville (1/25) and also tied for the team lead in assists (three) and steals (three) . . . Scored double digits for the third straight game, recording 11 points at Pittsburgh (2/1) and also tied for the team lead with three assists . . . Had eight points and matched her career best with a team-high eight rebounds in the win over Virginia Tech (2/5)... Scored 15 points and grabbed a team-high six rebounds in the victory at No. 23/22 Syracuse (2/12), while setting career highs in free throws made (13) and attempted (15) . . . Had 13 points, with 10 in the final four minutes, including the go-ahead three-pointer with 33 seconds left, against Georgia Tech (2/15) and also tied for the team lead with six rebounds . . . Tied career highs in points (20), minutes (33) and field goals made (seven) at NC State (2/19), as well as matched her season high in three-pointers made (four) . . . Poured in a game-high 18 points and grabbed six rebounds against No. 17/14 North Carolina (2/22), her fourth straight game with 13-plus points and five plus rebounds . . . Played a career-high 36 minutes, scored 12 points and matched a career best with six assists to tie for the game high against No. 9/8 Florida State (3/1).

As a Junior (2013-14): Redshirted due to injury.

As a Sophomore (2012-13): Grabbed a career-best eight rebounds vs. Virginia Tech in the first round of the ACC Tournament (3/7)... Scored nine points vs. Florida State (2/10)... Poured in 15 points, grabbed five rebounds and dished out six assists vs. Virginia Tech (2/3)... Scored 15 points to go with five rebounds and four assists vs. NC State (12/20)... Dished out a career-best six assists to go with nine points vs. Alcorn State (12/3)... Scored 11 points and grabbed five rebounds in Miami's win over No. 6 Penn State (11/29)... For second straight game, scored a new career best, pouring in 20 at Richmond (11/12)... Scored career-best 19 points while hitting 5-of-7 3-pointers, also added four rebounds vs. UNF (11/9).

Woods Season / Career Highs

Points

Season: 20, at NC State, 2/19/15 Career: 20*, at NC State, 2/19/15

Rehounds

Season: 8, vs. Virginia Tech, 2/5/15 Career: 8*, vs. Virginia Tech, 2/5/15

Season: 6, vs. Florida State, 3/1/15 Career: 6*, vs. Florida State, 3/1/15

Season: 3. at Tulane. 12/19/14

Career: 6, vs. Prairie View A&M, 11/17/11

Blocked Shots

Season: 2, at Wake Forest, 2/26/15 Career: 2*, at Wake Forest, 2/26/15

Field Goals

Season: 7, at NC State, 2/19/15 Career: 7*, at NC State, 2/19/15

Field Goal Attempts

Season: 14, at NC State, 2/19/15 Career: 14, at NC State, 2/19/15

Free Throws

Season: 13, at Syracuse, 2/12/15 Career: 13, at Syracuse, 2/12/15

Free Throw Attempts

Season: 15, at Syracuse, 2/12/15 Career: 15, at Syracuse, 2/12/15

3-Point Field Goals

Season: 4*, at NC State, 2/19/15 Career: 5, vs. North Florida, 11/9/12

3-Point Field Goal Attempts Season: 9, at NC State, 2/19/15

Career: 9, at NC State, 2/19/15

Season: 36. vs. Florida State. 3/1/15 Career: 36, vs. Florida State, 3/1/15

*Recorded more than once with most recent

As a Freshman (2011-12): Grabbed season-best five rebounds vs. North Carolina (2/8)... Scored eight points to go with three assists vs. Clemson (2/5)... Dished out team-high four assists at Boston College (1/29)... Scored nine rebounds and grabbed three rebounds vs. Wake Forest (1/26)... Grabbed season-best four rebounds vs. Holy Cross (12/28)... In only 11 minutes at Georgetown (12/21), hit three 3-pointers in seven attempts, for all nine points... Scored freshman season-high 13 points vs. ULM (12/16) to go along with five assists and three steals... Scored seven points with pair of assists vs. USF (11/24).. Had hand in on six steals to go with five points and three assists against Prairie View A&M (11/17)... In collegiate debut against Texas Pan American (11/11), scored seven points and hit one of three UM 3-pointers, to go along with three steals.

High School: Ranked as high as No. 44 overall prospect by ESPN HoopGurlz.com and No. 10 best shooting guard by AllStarGirlsReport.com... Finished high school with 2,365 career points... Averaged 18 points, 5.5 rebounds, and 4.0 assists per game at Naples Community School... Named 2A State Player of the Year during sophomore and senior years... Led team to two state championships and five district championships.

CAREER Season	STAT GP	ISTI GS	CS Min.	Avg.	FG	Total FGA	Pct.	FG	3-Point FGA	Pct.	FT FI	ree Thr FTA	ows Pct.	Rebo REB	ounds Avg.	Ast.	T0	Blk	Stl	Pts.	Scoring Avg.
2011-12	31	0	350	11.3	29	92	.315	15	58	.259	24	33	.727	44	1.4	30	31	0	31	97	3.1
2012-13	31	15	698	22.5	62	183	.339	24	83	.289	36	62	.581	88	2.8	67	85	7	35	184	5.9
2013-14	0	0	0	0.0	0	0	.000	0	0	.000	0	0	.000	0	0.0	0	0	0	0	0	0.0
2014-15	29	11	727	25.1	73	206	.354	33	102	.324	68	99	.687	113	3.9	66	60	5	27	247	8.5
TOTAL	91	26	1776	19.5	164	481	.341	72	243	.296	128	194	.660	245	2.7	163	176	12	93	528	5.7



AISHA EDWARDS

#14

Freshman | Guard | 5-8

Boca Raton, Fla. | West Boca Raton

As a Freshman (2014-15): Redshirting due to knee injury.

High School: Graduated from West Boca Raton High School . . . Ranked as the No. 54 player in the class of 2014 by ESPN Hoop Gurlz . . . Also listed as the 10th best player at her position . . . McDonald's All-American Game nominee . . . Named to the 2012 Fab Five by the *Sun Sentinel* . . . As a sophmore at Coral Springs Charter, helped lead the school to its first ever state tournament appearance . . . Named First Team All-County by the *Sun Sentinel* as a sophomore.

Personal: Full name is Aisha Ivorna Edwards . . . Born June 4, 1996 . . . Mother is Juliette Anthony . . . Has two brothers, Fitzroy Anthony and IJ Edwards, as well as a sister, Ivorlyn Edwards . . . Intends to major in psychology and minor in business . . . Favorite athlete is LeBron James . . . Chose Miami in part because it has been her dream school since her freshman year of high school.

1	2014-15			
- 1	Opposition	Р	R	I
- 1	Oakland			-
- 1	at Middle Tennessee			
- 1	UNF			
- 1	Arizona State			
- 1	Illinois State			
- 1	Tulsa			
-	Wisconsin			
- 1	Jacksonville			
- 1	Coppin State			
- 1	vs. UCLA			
- 1	at Tulane			
- 1	Florida A&M			
- 1	LSU			
- 1	Boston College			
- 1	Notre Dame			
- 1	at Virginia Tech			
-	Clemson		-	
-	at Duke		-	
-	Virginia		-	
-	at Louisville		-	
-	at Pittsburgh		-	
- 1	Virginia Tech	٠		
- 1	at Florida State	٠		
- 1	at Syracuse	٠		
- 1	Georgia Tech	٠		
- 1	at NC State	٠		
- 1	North Carolina	٠		
-	at Wake Forest		-	
-	Florida State		-	
-	vs. Virginia		-	
- 1				

Points Season: N/A	
Career: N/A	
Rebounds	
Season: N/A	
Career: N/A	
Assists	
Season: N/A	
Career: N/A	l
Steals	
Season: N/A	l
Career: N/A	l
Blocked Sh	iots
Season: N/A	
Career: N/A	
Field Goals	
Season: N/A	
Career: N/A	
Field Goal	
Season: N/A	
Career: N/A	
Free Throv	•
Season: N/A	
Career: N/A	
Free Throv	
Season: N/A	•
Career: N/A	
3-Point Fie	
Season: N/A	
Career: N/A	
	ld Goal Attempts
Season: N/A	
Career: N/A	
Minutes	
Season: N/A	
Career: N/A	

	CAREER STATISTICS Total Season GP GS Min. Avg. FG FGA Pc								3-Point		F		unds						Scoring		
Season	GP	GS	Min.	Avg.	FG	FGA	Pct.	FG	FGA	Pct.	FT	FTA	Pct.	REB	Avg.	Ast.	TO	Blk	Stl	Pts.	Avg.
2014-15	0	0	0	0.0	0	0	.000	0	0	.000	0	0	.000	0	0.0	0	0	0	0	0	0.0
CAREER	0	0	0	0.0	0	0	.000	0	0	.000	0	0	.000	0	0.0	0	0	0	0	0	0.0



Necole Sterling

Senior | Forward | 5-10

Los Angeles, Calif. | Gulf Coast State College (Fla.) | Stonewall Jackson (Va.)

As a Senior (2014-15): Scored five points and grabbed five rebounds against UNF (11/21) . . . Recorded seven points, three rebounds and tied for a game-high with a career best three steals in the win over Illinois State (11/28) . . . Posted 10 points and tied for a team-high two steals in the Miami Thanksgiving Tournament championship game win against Tulsa (11/29) . . . Recorded eight points and made two three-pointers for the second time in her Miami career against Coppin State (12/13) ... Set career highs in points (20), field goals made (eight), field goal attempts (13), and three-point field goals made (four) in the game at Tulane (12/19) and also had season highs in rebounds (six) and minutes played 27) . . . Scored 15 points and shot 3-of-4 from three-point range in the Miami Holiday Tournament championship game against LSU (12/29) . . . Named to the Miami Holiday Tournament all-tournament team . . . Scored eight points and shot 2-of-2 from three-point range in the win over fourth-ranked Notre Dame (1/8) . . . Poured in a game-high 17 points and matched a career high with four made three-pointers against Clemson (1/15) . . . Scored a teamhigh 17 points and set a new career best with five made three-pointers at No. 16/14 Duke (1/18), also matching her season high with six rebounds . . . Had eight points and equaled her season high with six rebounds at fourth-ranked Louisville (1/25) . . . Scored eight points and set career bests in free throws made (six) and attempted (seven) in Miami's win over Georgia ech (2/15) . . . Recorded eight points against No. 17/14 North Carolina (2/22) . . . Posted nine points and five rebounds in her eighth start of the season on senior day against No. 9/8 Florida State (3/1).

As a Junior (2013-14): Appeared in 27 games ... Averaged 5.3 points, 3.0 rebounds and 1.1 assists in 14.6 minutes per game ... Totaled 142 points, 80 rebounds and 29 assists in 394 minutes ... Hit 36.9 percent (52-141) of shots from field, 35.6 percent

(16-45) from three and 68.8 percent (22-32) at free throw line ... Played in 13 ACC games ... In ACC play averaged 5.2 points and 2.6 rebounds in 11.5 minutes ... Totaled 67 points, 10 assists and 34 rebounds ... Hit 41.5 percent (22-53) of shots from field, 37.5 percent (6-16) from three and 77.3 percent (17-22) at free throw line ... Provided huge offensive spark down stretch, averaging 9.4 ppg over final seven games ... Reached double-figures in scoring in five games ... Season highs: 16 points vs. Pittsburgh, 3/2/14; 9 rebounds at Oakland, 11/19/13; 5 assists vs. Pittsburgh, 3/2/14; 28 minutes vs. Richmond, 11/10/13.

Junior College: Sterling comes to Miami by way of Gulf Coast State College ... Was named all-conference and to the All-National Tournament

High School: Graduated from Stonewall Jackson High School in 2011 ... Earned four varsity letters ... Played for AAU team Horizon Sandstorms.

Personal: Born on Aug. 21, 1993 in Los Angeles, Calif. ... Majoring in liberal arts ... Hobbies include watching movies and watching basketball ... Daughter of Zenetta Looper-Scott ... Has one brother, Nicholie Scott.

2013-14				2014-15
Opposition	Р	R	A	Opposition P R A
UNF	3	7	1	Oakland 0 1 1
Richmond	14	4	2	at Middle Tennessee 0 4 0
Middle Tennessee	9	2	2	UNF 5 5 1
at Oakland	6	9	4	Arizona State 5 2 1
Yale	5	2	1	Illinois State 7 3 3
St. Francis Brooklyn	0	1	1	Tulsa 10 3 1
Missouri				Wisconsin 3 0 0
at Minnesota	2	2	3	Jacksonville 3 0 0
Coppin State	2	2	0	Coppin State 8 2 0
at Arizona State	7	3	0	vs. UCLA 0 0 1
Morgan State	3	5	1	at Tulane 20 6 1
New Mexico	0	1	0	Florida A&M 3 0 1
Penn	10	3	0	LSU 15 3 1
at Wake Forest	15	2	4	Boston College 4 1 1
Florida State	2	0	0	Notre Dame 8 2 1
at Virginia Tech	0	0	0	at Virginia Tech 2 1 1
at Boston College	0	0	0	Clemson 17 4 1
NC State	0	1	0	at Duke 17 6 1
at Notre Dame	6	4	1	Virginia 2 1 0
at Clemson	4	6	1	at Louisville 8 6 1
Duke				at Pittsburgh 4 1 3
at North Carolina				Virginia Tech 5 4 0
Georgia Tech				at Florida State
Maryland	0	2	0	at Syracuse 2 2 0
at Florida State	14	7	0	Georgia Tech 8 2 2
Syracuse	8	1	0	at NC State 7 1 1
Wake Forest	9	2	0	North Carolina 8 0 0
at Virginia	5	3	2	at Wake Forest 5 2 1
Pittsburgh	16	5	5	Florida State 9 5 0
vs. Florida State	14	3	2	vs. Virginia
Stetson	0	2	2	

Sterling Season / Career Highs

Points

Season: 20, at Tulane, 12/19/14 Career: 20, at Tulane, 12/19/14

Rebounds

Season: 6*, at Louisville, 1/25/15 Career: 9, at Oakland, 11/19/13

Assists

Season: 3*, at Pittsburgh, 2/1/15 Career: 5, vs. Pittsburgh, 3/2/14

Season: 3, vs. Illinois State, 11/28/14 Career: 3, vs. Illinois State, 11/28/14

Blocked Shots

Season: 1*, at Wake Forest, 2/26/15 Career: 1*, at Wake Forest, 2/26/15

Field Goals

Season: 8, at Tulane, 12/19/14 Career: 8, at Tulane, 12/19/14

Field Goal Attempts

Season: 13*, vs. Florida State, 3/1/15 Career: 14, vs. Richmond, 11/10/13

Free Throws

Season: 6, vs. Georgia Tech, 2/15/15 Career: 6, vs. Georgia Tech, 2/15/15

Free Throw Attempts

Season: 7, vs. Georgia Tech, 2/15/15 Career: 7, vs. Georgia Tech, 2/15/15

3-Point Field Goals

Season: 5, at Duke, 1/18/15 Career: 5, at Duke, 1/18/15

3-Point Field Goal Attempts Season: 11, at Duke, 1/18/15

Career: 11, at Duke, 1/18/15 Minutes

Season: 31, at Duke, 1/18/15 Career: 31, at Duke, 1/18/15

*Recorded more than once with most recent

CAREER	R STA	TIST	TICS			Total			3-Point		F	ree Thr	ows	Rebo	ounds	s					Scoring
Season	GP	GS	Min.	Avg.	FG	FGA	Pct.	FG	FGA	Pct.	FT	FTA	Pct.	REB	Avg.	Ast.	TO	Blk	Stl	Pts.	Avg.
2013-14	27	2	394	14.6	52	141	.369	16	45	.356	22	32	.688	80	3.0	29	40	3	13	142	5.3
2014-15	28	8	553	19.8	66	196	.337	35	105	.333	18	32	.563	67	2.4	25	31	4	21	185	6.6
TOTAL	55	10	947	17.2	118	337	.350	51	150	.340	40	64	.625	147	2.7	54	71	7	34	327	5.9



Keyona Hayes

#20

Junior | Forward | 6-1

Marietta, Ga. | St. Francis

As a Sophomore (2013-14): Started 28 of 31 games ... Averaged 10.5 points, 6.5 rebounds, 1.1 assists in 23.7 minutes per game ... Totaled 327 points, 203 rebounds, 34 assists and 734 minutes ... Hit 50.6 percent (127-251) shots from field, 27.3 (38-115) shots from three and 67.3 (70-104) of shots at free throw line ... Started 11 of 16 ACC games ... In ACC play averaged 9.7 points and 6.1 rebounds in 22.1 minutes ... Totaled 155 points, 12 assists and 97 rebounds ... Connected on 51.7 percent (60-116) from field, 33.3 percent (33-46) from three and 71.7 percent (33-46) at free throw line ... Scored in double-figures in 19 games ... Led Canes in scoring in seven games ... Averaged team-high 14 ppg over last three games while shooting team-best 58 percent ... Finished season with team-high three double-doubles (12/28/13 vs Morgan State, 1/16/14 at Boston College, 3/20/14 vs. Stetson) ... Season highs: 22 points at Virginia, 02/27/14; 13 rebounds at Boston College, 01/16/14; 4 assists vs. Morgan State, 12/28/13; 32 minutes vs. Wake Forest, 02/23/14.

As a Freshman (2012-13): ACC Rookie of the Week, 1/11/13

2012-			
Opposition	P	R	ļ
UNF	4	2	(
at Richmond	10	11	1
Tennessee	7	6	
Florida Atlantic	14	11	(
Radford	10	5	(
Penn State	4	6	(
Alcorn State	3	0	(
Davidson	12	4	(
at Rutgers	0	3	
NC State	10	4	(
Central Conn. State	-11	15	(
Wisconsin	6	9	(
Clemson	5	-1	(
Virginia	4	-1	(
at Maryland	2	3	(
at Florida State	7	3	1
Georgia Tech	2	-1	(
at Virginia	8	5	(
at Wake Forest	3	2	(
North Carolina	0	-1	(
at Duke	2	8	(
Virginia Tech	8	11	(
at Clemson	12	10	(
Florida State	8	10	(
Boston College	7	9	
at NC State	4	6	
at Georgia Tech	14	11	
Duke	2	2	
at Virginia Tech	2	3	(
vs. Virginia Tech	2	1	(
at Iowa	0	1	(

2013-14			
Opposition	P	R	<u>A</u>
UNF	13	9	
Richmond	2	6	0
Middle Tennessee	12	1	0
at Oakland	15	-	2
Yale	17		0
St. Francis Brooklyn	15		0
Missouri	0	8	2
at Minnesota	20	6	2
Coppin State	8	12	0
at Arizona State	15	6	2
Morgan State	17	10	4
New Mexico	12	8	2
Penn	3	1	1
at Wake Forest	8	4	0
Florida State	2	3	1
at Virginia Tech	6	12	0
at Boston College	11	13	1
NC State	4	3	1
at Notre Dame	0	7	0
at Clemson	11	7	0
Duke	2	2	0
at North Carolina	14	3	0
Georgia Tech	14	7	2
Maryland	2	1	0
at Florida State	22	8	3
Syracuse	6	7	1
Wake Forest	12	4	0
at Virginia	22	9	2
Pittsburgh	19	7	1
vs. Florida State	10	7	4
Stetson	13	15	1
		. 0	

Upposition	 H	P
Oakland		
at Middle Tennessee		
UNF		
Arizona State		
Illinois State		
Tulsa		
Wisconsin		
Jacksonville		
Coppin State		
vs. UCLA		
at Tulane		
Florida A&M		
LSU		
Boston College		
Notre Dame		
at Virginia Tech		
Clemson		
at Duke		
Virginia		
at Louisville		
at Pittsburgh		
Virginia Tech		
at Florida State		
at Syracuse		
Georgia Tech		
at NC State		
North Carolina		
at Wake Forest		
Florida State		

2014-15

Hayes Season / Career Highs

Points Season: N/A

Career: 22*, at Virginia, 2/27/14

Rebounds Season: N/A

Career: 15, vs. Central Conn. St., 12/28/12

Assists

Season: N/A

Career: 4, vs. Morgan State, 12/28/13

Steals Season: N/A

Career: 3*, at Florida State, 2/16/14

Blocked Shots Season: N/A

Career: 4, vs. Davidson, 12/8/12

Field Goals Season: N/A

Career: 10, at Virginia, 2/27/14

Field Goal Attempts

Season: N/A Career: 16, at Florida State, 2/16/14

Free Throws Season: N/A

Career: 7, vs. Yale, 11/25/13

Free Throw Attempts

Season: N/A

Career: 13, vs. Yale, 11/25/13

3-Point Field Goals

Season: N/A

Career: 1, at Oakland, 11/19/13

3-Point Field Goal Attempts

Season: N/A

Career: 1*, vs. St. Francis BKN, 11/29/13
Minutes

Season: n/a

Career: 32*, vs. Wake Forest, 2/23/14

*Recorded more than once with most recent

seven points vs. Boston College (2/17)... Netted fourth double-double of season with 12 points and 10 rebounds at Clemson (2/7)... Led Miami with 11 rebounds vs. Virginia Tech (2/3), also scored eight points... Scored seven points at Florida State (1/13)... Named to the UM Holiday All-Tournament Team... Third double-double came with 11 points and 15 rebounds vs. Central Connecticut State (12/28)... Poured in 10 points in ACC opener against NC State (12/20)... Scored 12 points to go with four rebounds and a season-best four block vs. Davidson (12/8)... Pulled down six rebounds in win over No. 6 Penn State (11/29)... Second double-double came vs. FAU, scored new career-high 14 points and grabbed 14 boards (11/23)... Recorded first double-double of collegiate career with 10 points and 11 rebounds at Richmond (11/12)... Scored four points and grabbed two rebounds in collegiate debut vs. UNF (11/9).

Recorded her fifth double-double of the season with 14 points and 11 rebounds at Georgia Tech (2/24)... Pulled down nine rebounds and scored

High School: Ranked as high as No. 31 overall prospect by Blue Star Basketball... ESPN HoopGurlz ranked as No. 11 forward in nation... Named to 2012 GSWA Class A All-State First Team and 2012 *Atlanta Journal-Constitution* Class A All-State First Team averaging 16 points and 6 rebounds as a senior... Averaged 18 points, 12 rebounds, six assists and five blocks per game as junior and 19 points and 13 rebounds as sophomore.

CAREER	CAREER STATISTICS Total								3-Point		Fi	ree Thr	ows	Rebo	unds						Scoring
Season	GP	GS	Min.	Avg.	FG	FGA	Pct.	FG	FGA	Pct.	FT	FTA	Pct.	REB	Avg.	Ast.	TO	Blk	Stl	Pts.	Avg.
2012-13	32	0	458	14.3	67	154	.435	0	1	.000	40	59	.678	166	5.2	12	41	18	25	174	5.4
2013-14	31	23	734	23.7	127	251	.506	3	11	.273	70	104	.673	203	6.5	34	68	18	39	327	10.5
2014-15	0	0	0	0.0	0	0	.000	0	0	.000	0	0	.000	0	0.0	0	0	0	0	0	0.0
CAREER	63	23	1192	18.9	194	405	.479	3	12	.250	110	163	.675	369	5.9	46	109	36	64	501	8.0



JASSANY WILLIAMS

RS Senior | Forward | 6-2

Davie, Fla. | Auburn | Nova

As a Redshirt Senior (2014-15): Lone player on either team to block multiple shots in the season opener against Oakland (11/14) . . . Had a game-high three steals at Middle Tennessee (11/17) to match a then career high and also tied for a game best two blocks, while leading co-leading the team with six rebounds . . . Recorded eight rebounds against Arizona State (11/25) . . . Tied for a team-best seven rebounds in the win over Illinois State (11/28) . . . Posted the second double-double of her career with 12 points and a game-high 12 rebounds in the Miami Thanksgiving Tournament championship game victory over Tulsa (11/29) . . . Named to the Miami Thanksgiving Tournament all-tournament team . . . Led all players with two blocks and a career-high four steals against Jacksonville (12/6) . . . Tied for a game-high nine rebounds and set a season best with three blocks while also recording the 150th block of her career in the win over UCLA (12/18) . . . Recorded 10 points and a game-high nine rebounds at Tulane (12/19) . . . Named to the Tulane/DoubleTree Classic all-tournament . Recorded 10 points and tied for a team-high six rebounds against Florida A&M (12/28) . . . Had a season-high and four blocks as well as seven rebounds in the win over Boston College (1/4) . . . Set a school record and a career high with nine blocks, including six in the final six minutes, in Miami's victory against fourth-ranked Notre Dame (1/8) and also tied for the team high with eight rebounds . . . Led all players with eight blocks, including seven in the first half, and 12 rebounds, tying a season high, at Virginia Tech (1/11) . . . Recorded her second double-double of the season and her third as a Hurricane with 10 points and 10 rebounds in the w Clemson (1/15) . . . Grabbed nine rebounds against Virginia (1/21) . . . Block shots in Miami's defeat of Virginia Tech (2/5) to give her 109 as a Hurricano for fifth most in school history . . . Scored 10 points on the road at No. 9/8State (2/8) . . . Recorded nine points and five rebounds in Miami's win at No. Syracuse (2/12) . . . In the victory over Georgia Tech (2/15), she grabbed th fensive rebounds on one possession in the final minute and then hit Michelle

טו נווט	Maryland	9	4	- 1	at Syracuse	9	ь	U	
vin over	at Florida State	4	2	2	Georgia Tech	6	5	1	
ed four	Syracuse	2	5	0	at NC State	2	8	0	
	Wake Forest	6	2	0	North Carolina	3	9	0	
e, good	at Virginia	2	8	1	at Wake Forest	9	5	0	
Florida	Pittsburgh	8	1	1	Florida State	0	6	0	
. 23/22	vs. Florida State	0	2	1	vs. Virginia	-			
	Stetson	2	8	0					
hree of-									
Woods									
at NC Stat	e (2/19) Po	sted	a	gan	e-high four block	s and	tie	d fo	or
. Scored i	nine points and	tied	for	th	team high with	five r	ebo	und	ls

at Middle Ten UNF

Arizona State

Illinois State Tulsa

Wisconsin

Jacksonville

Coppin State vs. UCLA at Tulane

Florida A&M

Boston College

at Virginia Tech

Notre Dame

Virginia at Louisville at Pittsburgh

Virginia Tech at Florida State

Clemson at Duke

2013-14

11 3

Middle Tennesse

Yale St. Francis Brooklyn

at Oakland

Missouri

at Minnesota Coppin State

at Arizona State Morgan State

at Wake Forest

Florida State at Virginia Tech at Boston College

at Notre Dame at Clemson

at North Carolina

Georgia Tech

NC State

for a go-ahead three-pointer . . . Tied for the team lead with eight rebounds a the team lead with nine rebounds against No. 17/14 North Carolina (2/22) . . at Wake Forest (2/26) . . . Recorded a team-high six rebounds and a game-high five blocks on senior day against No. 9/8 Florida State (3/1), surpassing 200 blocks as a collegian as well as moving up to fourth on the career blocks list at Miami and into second on the single season list.

As a Redshirt Junior (2013-14): Started 11 of 31 games ... Averaged 5.5 points, 5.4 rebounds and 0.8 assists in 19.1 minutes per game ... Totaled 169 points, 167 rebounds, 26 assists in 592 minutes ... Finished fourth in ACC with 57 blocked shots (1.4 per game) ... Hit 45.5 percent (71-156) of shots from field and 55.1 percent (27-49) at free throw line ... Started 4 of 16 ACC games ... In ACC play averaged 4.7 points and 4.1 rebounds ... Totaled 75 points, 10 assists and 66 rebounds ... Hit 49.3 percent (35-71) of shots from field and 33.3 percent (5-15) at free throw line ... Recorded two double-doubles (12/28/13 vs. Morgan State, 1/9/14 vs. Florida State) ... Led team in rebounding in 10 games Season highs: 12 points vs. Florida State, 1/9/14; 16 rebounds vs. Middle Tennessee, 11/15/13; 6 blocked shots vs. New Mexico, 12/29/13; 33 minutes played vs. Florida State 1/9/14.

As a Junior (2012-13): Transferred from Auburn University . . . Sat out season due to NCAA transfer rules.

As a Sophomore at Auburn (2011-12): Played in all 30 games, starting nine... Scored 105 points, averaging 3.5 per game... Had season high of 12 points and neared double-double with eight rebounds against Troy... Started and logged nine points, five rebounds, and two blocks in season opener at Mercer... Tied season-high of eight rebounds at FIU... Pulled down 111 rebounds averaging 3.7... Blocked career-high seven shots at Duke, tying for 13th all-time at Auburn in single-game blocks... 57 blocks rank in tie for third all-time among Auburn sophomores in single-season blocks... Finished season ranked fourth in SEC, 47th in country, in blocks with 1.9 per game... Had five games with four or more blocks during 2011-12 season... Transferred from Auburn to Miami (Fla.) following season.

As a Freshman at Auburn (2010-11): Played in all 32 games, starting nine... All nine starts came in the final nine games of the season... Scored 118 points, averaging 3.7 per game; also pulled down 120 rebounds for 3.8 per game... Blocked 23 shots on season, ranking 10th all-time at

Auburn in single-season blocks by freshman... Made collegiate debut in season-opener against Mercer, scoring nine points with six rebounds, two blocks and two steals... Earned first collegiate start at LSU, scoring six points with two rebounds and two blocks in 19 minutes... Came off bench to score season-high 13 points against South Alabama... Pulled down season-high 12 rebounds against Alabama... Dished out season high two assists at Tennessee Tech in WNIT... Blocked two shots in eight different games and tallied three steals each against Florida State, Ole Miss and South Carolina... Named to SEC First-Year Academic Honor Roll and Auburn Academic Top Tiger.

High School: Ranked as No. 59 overall prospect in the country by ESPN.com's HoopGurlz and is seventh-best post prospect in nation... Also received top-100 ranking from All-Star Girls Report, coming in at 83rd... Recognized as ESPN Rise Magazine Player to Watch, led team to state runner-up finish as junior... The state championship appearance was first for any team, boys or girls, at high school... Named All-Sun-Sentinel First Team and Miami Herald First Team... Also been recognized as part of FAB 5 of Broward County... Averaged 18.9 points, 10.0 rebounds and 3.0 blocks per game as senior... Was runner-up for Florida Class 5A Player of the Year... All-State first team selection... Three-time All-Big 8 Tournament Team selection... Played for South Florida Lady Jaguars club team... Led team to a runner-up finish at the 2005 USSA Girls National Invitational Tournament and was MVP the next year at USSA Treasure Coast State Qualifier... Named MVP of South Florida Lady Jaguar Tournament and Big Orange Classic in 2009

CAREER	STA	TIST	rics		Tota			3-Pc	int		Free	Throws	5	Rebo	unds					Scori	na
Season	GP	GS	Min.	Avg.	FG	FGA	Pct.	FG	FGA	Pct.	FT	FTA	Pct.	REB	Avg.	Ast.	TO	Blk	Stl	Pts.	Ávg.
At Auburn																					
2010-11	32	9	481	15.0	45	113	.398	0	0	.000	28	52	.538	120	3.8	7	39	23	26	118	3.7
2011-12	30	9	451	15.0	42	106	.396	0	0	.000	21	34	.618	111	3.7	7	29	57	20	105	3.5
At Miami																					
2013-14	31	11	592	19.3	71	156	.455	0	0	.000	27	49	.551	167	5.4	26	26	57	13	169	5.5
2014-15	29	29	605	20.9	59	148	.399	0	0	.000	33	46	.717	175	6.0	4	27	66	30	151	5.2
CAREER	122	58	2129	17.5	217	523	.415	0	0	.000	109	181	.602	573	4.7	44	121	203	89	543	4.5

Williams Season / Career Highs (Career includes two years at Auburn University)

Season: 12*, at Virginia Tech, 1/11/15 Career: 13, vs. South Alabama, 12/2/10

Rebounds

Season: 12, vs. Tulsa, 11/29/14 Career: 16, vs. Middle Tenn., 11/15/13

Assists

Season: 1*, vs. Georgia Tech, 2/15/15 Career: 3, at Minnesota, 12/5/13

Season: 4, vs. Jacksonville, 12/6/14 Career: 4, vs. Jacksonville, 12/6/14

Blocked Shots

Season: 9[^], vs. Notre Dame, 1/8/15 Career: 9[^], vs. Notre Dame, 1/8/15

Season: 5*, at Florida State, 2/8/15

Career: 6, vs. Florida State, 1/9/14

Field Goal Attempts

Season: 11, at Florida State, 2/8/15 Career: 13, vs. Mercer, 11/12/10

Free Throws

Season: 4*, vs. Clemson, 1/15/15 Career: 4*, vs. Clemson, 1/15/15

Free Throw Attempts

Season: 6*, vs. Clemson, 1/15/15 Career: 9, vs. Florida State, 2/26/12

3-Point Field Goals Season: N/A

Career: N/A 3-Point Field Goal Attempts

Season: N/A Career: N/A

Minutes Season: 30, vs. Tulsa, 11/29/14 Career: 33, vs. Florida State, 1/9/14

*Recorded more than once with most recent

^School record



ADRIENNE MOTLEY

#23

Sophomore | Guard | 5-9

Newport News, Va. | Woodside

As a Sophomore (2014-15): 2014-15 Blue Ribbon Panel First Team All-ACC espnW National Player of the Week, 1/12/15 ACC Player of the Week, 1/12/15

Scored a team-high 21 points on 9-of-15 shooting, grabbed six rebounds, had three assists, and tied for a game-best three steals in the season-opening win over Oakland (11/14) . . . Led all players with 21 points in just 22 minutes on 8-of-10 shooting, including 2-of-2 from three-point range, against UNF (11/21) . . . Scored a game-high 21 points on 9-of-16 shooting against Arizona State (11/25) . . . Tied for the game lead with 16 points in only 18 minutes on 7-of-9 shooting in Miami's victory over IIlinois State (11/28) . . . Tied for a game-high 17 points and pulled down five rebounds in the Miami Thanksgiving Tournament championship game win against Tulsa (11/29) . . . Named the MVP of the Miami Thanksgiving Tournament . . . Shot 9-of-18 and led all players in points (21), rebounds (seven) and assists (six) in the ACC/Big Ten Challenge win over Wisconsin (12/4) . . . Posted game highs in points (17) and assists (three) against Jacksonville (12/6) . . . Scored in double digits for the eighth straight game with 10 points in the win over Coppin State (12/13) and also tied for game highs with five assists and three steals . . . Set season highs in points (23), made free throws (seven) and free throw attempts (seven), the last of which was also a career best, in Miami's victory against UCLA (12/18) . . . Posted 17 points at Tulane (12/19), scoring in double digits for the 10th straight game . . . Named MVP of the Tulane/ DoubleTree Classic . . . Had 12 points, five assists and four rebounds in the win over Florida A&M (12/28) . . . Posted a team-high 16 points and grabbed five rebounds in a season-high 34 minutes in the Miami Holiday Tournament championship game win

2013	14			ı	2014-15		
Opposition	P	R	Α	l	Opposition	Р	R
UNF	9	8	2	l	Oakland	21	6
Richmond	0	3	3	l	at Middle Tennessee	0	3
Middle Tennessee	2	3	4	l	UNF	21	4
at Oakland	8	3	3	l	Arizona State	21	3
Yale	4	4	2	l	Illinois State	16	4
St. Francis Brooklyn	9	4	2	l	Tulsa	17	5
Missouri	12	4	3	l	Wisconsin	21	7
at Minnesota	2	0	1	l	Jacksonville	17	1
Coppin State	8	1	5	l	Coppin State	10	3
at Arizona State	6	1	2	l	vs. UCLA	23	3
Morgan State	10	4	2	l	at Tulane	17	3
New Mexico	18	3	1	l	Florida A&M	12	4
Penn	17	6	2	l	LSU	16	5
at Wake Forest	10	6	1	l	Boston College	16	4
Florida State	8	4	5	l	Notre Dame	32	7
at Virginia Tech	11	3	3	l	at Virginia Tech	22	8
at Boston College	11	5	0	l	Clemson	15	4
NC State	14	2	3	l	at Duke	8	3
at Notre Dame	10	5	1	l	Virginia	8	3
at Clemson	14	3	1	l	at Louisville	18	4
Duke	15	7	6	l	at Pittsburgh	17	7
at North Carolina	27	8	2	l	Virginia Tech	16	5
Georgia Tech	26	3	8	l	at Florida State	14	3
Maryland	12	2	0	l	at Syracuse	14	3
at Florida State	10	3	0	l	Georgia Tech	18	6
Syracuse	5	1	3	l	at NC State	27	8
Wake Forest	15	3	4	l	North Carolina	13	2
at Virginia	21	7	4	l	at Wake Forest	19	3
Pittsburgh	2	6	2	l	Florida State	20	5
vs. Florida State	11	5	3	l	vs. Virginia		
Stetson	16	5	3	l			
				J			

Motley Season / Career Highs **Points** Season: 32, vs. Notre Dame, 1/8/15 Career: 32, vs. Notre Dame, 1/8/15 Rebounds Season: 8*, at NC State, 2/19/15 Career: 8*, at NC State, 2/19/15 Season: 6. vs. Wisconsin, 12/4/14 Career: 8, vs. Georgia Tech, 2/9/14 Steals Season: 5, vs. Boston College, 1/4/15 Career: 5, vs. Boston College, 1/4/15 Blocked Shots Season: 1*, at Wake Forest, 2/26/15 Career: 1*, at Wake Forest, 2/26/15 **Field Goals** Season: 13, vs. Notre Dame, 1/8/15 Career: 13, vs. Notre Dame, 1/8/15 Field Goal Attempts Season: 19. vs. Notre Dame. 1/8/15 Career: 19, vs. Notre Dame, 1/8/15 Free Throws

over LSU (12/29) . . . Named MVP of the Miami Holiday Tournament, her third tournament MVP honor of the season . . . Recorded 16 points on 6-of-9 shooting along with a career-high five steals against Boston College (1/4) . . . Set career highs in points (32), field goals made (13), field goals attempted (19), and free throws attempted (10) in Miami's win over fourth-ranked Notre Dame (1/8) and also matched her career high in minutes (36) and season high in rebounds (seven) as well as led the team with four assists . . . Scored a game-high 22 points and equaled a career high with eight rebounds at Virginia Tech (1/11)... Named espnW National Player of the Week and ACC Player of the Week after averaging 27 points, 7.5 rebounds, 35.5 minutes, and shooting 57.1 percent in the wins over Notre Dame and Virginia Tech . . . Scored 15 points in Miami's win over Clemson (1/15), her fifth straight game with 15-plus points . . . Led the team with 18 points on 8-of-12 shooting at fourth-ranked Louisville (1/25) and equaled her season high with 36 minutes played . . . Netted 17 points and grabbed seven rebounds at Pittsburgh (2/1) . . . Scored a game-high 16 points and pulled down five rebounds in the win over Virginia Tech (2/5) . . . Recorded double-digit points for the 20th time on the season when she had 14 points, plus a team-high four assists and a game-high three steals, at No. 9/8 Florida State (2/8) . . . Posted 14 points in the victory at No. 23/22 Syracuse (2/12) . . . Led all players with 18 points against Georgia Tech (2/15) and tied for the team high with six rebounds . . . Scored a game-high 27 points, including 17 in the first half, on 11-of-16 shooting at NC State (2/19) and equaled her career bests with three made three-pointers, 37 minutes played and a team-high-tying eight rebounds . . . Scored eight-plus points for the 25th straight game with 13 on 6-of-12 shooting against No. 17/14 North Carolina (2/22) and also tied her career high with 37 minutes played for the third game in a row . . . Poured in a game-high 19 points at Wake Forest (2/26), plus set a career high with four made three-pointers and tied for the team lead with three assists . . . Led all scorers with 20 points against No. 9/8 Florida State (3/1), her 10th game with 20 plus points on the season.

Season: 8, at Virginia Tech, 1/11/15
Career: 8, at Virginia Tech, 1/11/15
Free Throw Attempts
Season: 10, vs. Notre Dame, 1/8/15
Career: 10, vs. Notre Dame, 1/8/15
3-Point Field Goals
Season: 3*, at NC State, 2/19/15
Career: 3*, at NC State, 2/19/15
3-Point Field Goal Attempts
Season: 6, at Tulane, 12/19/14
Career: 6, at Tulane, 12/19/14
Minutes

Season: 37*, at NC State, 2/19/15 Career: 37*, at NC State, 2/19/15

*Recorded more than once with most recent listed

As a Freshman (2013-14): 2013-14 Blue Ribbon Panel ACC All-Freshman Team & Coaches ACC All-Freshman Team 2013-14 ACC All-Academic Team ACC Rookie of the Week, 2/3/14

Started 28 of 31 games played ... Averaged team-leading 11.1 points, 3.9 rebounds, 2.6 assists in 29.3 minutes per game ... Totaled 343 points, 122 rebounds, 82 assists and 908 minutes ... Hit 44.4 percent of shots from field, 30.0 percent (21·70) of shots from three and 72.5 percent (66·91) of shots at free throw line ... Started all 16 ACC games ... In ACC play averaged team-best 13.2 points and 4.3 rebounds in 31.1 minutes ... Totaled 211 points, team-high 43 assists and 68 rebounds ... Connected on 48.5 percent (79·163) from field, 38.9 percent (14·36) from three and 0.9 percent (39·55) at free throw line ... Reached double-figures in 10-straight ACC games from 1/9/14 to 1/16/14 ... Reached double-figures scoring in all but three ACC games ... Led the team in scoring in nine games ... Finished fifth among freshman in ACC play with 13.2 ppg ... Averaged impressive 15.8 ppg against Top-10 opponents (Notre Dame, Duke, UNC, Maryland) ... Season highs: 26 points at No. 6 North Carolina, 2/2/14; 8 rebounds at No. 6 North Carolina, 2/2/14; 4 steals vs. Wake Forest 2/23/14; 36 minutes vs. Georgia Tech, 2/9/14.

High School: Graduated from Woodside High School in 2013 ... Was ranked as the No. 27 overall player in the nation and seventh at her position by ESPN HoopGurlz ... TCIS Player of the Year ... Named TCIS first-team All-Conference ... Named 2011, 2012, and 2013 Peninsula District Player of the Year ... 2012 and 2013 Gatorade Player of the Year Finalist ... 2012 and 2013 first team all-state ... Nominee for 2013 McDonalds All-American Game ... Rated No. 27 overall and No. 7 guard in 2013 ESPN HoopGurlz Recruiting Rankings ... Recipient of 2013 Peninsula Sports Club Award, Outstanding High School Female Athlete of the Year ... 2012 Virginia Co-Player of the Year ... 2011-12 Eastern Region Player of the Year.

Personal: Born on Sept. 27, 1995, in Amsterdam, Netherlands ... Hobbies include listening to music ... Majoring in communications/broadcast journalism ... Held summer jobs at Hampton University communications program and as youth league coach ... Names Rajon Rondo as athletic role model ... Her uncle, Kenny Harris, played basketball at VCU ... Daughter of Adrian and Norma Motley ... Has two sisters, Nikesha Williams and Dominique Mason.

CAREER	STA	TIST	ICS			Total			3-Point		Fi	ree Thr	ows	Rebo	unds						Scoring
Season	GP	GS	Min.	Avg.	FG	FGA	Pct.	FG	FGA	Pct.	FT	FTA	Pct.	REB	Avg.	Ast.	TO	Blk	Stl	Pts.	Avg.
2013-14	31	28	908	29.3	128	288	.444	21	70	.300	66	91	.725	122	3.9	82	64	5	39	343	11.1
2014-15	29	29	897	30.9	188	378	.497	31	87	.356	82	106	.774	126	4.3	61	48	3	41	489	16.9
TOTAL	60	57	1805	30.1	316	666	.474	52	157	.331	148	197	.751	248	4.1	143	112	8	80	832	13.9



KHAILA PRATHER

#25

Freshman | Forward | 6-1

Upper Marlboro, Md. | Riverdale Baptist

As a Freshman (2014-15): Made her Miami debut against Oakland (11/14), scoring four points in the game . . . Had a career-best six rebounds in 13 minutes in the win over UNF (11/21) to tie for the game high . . . Grabbed five rebounds against Illinois State (11/28) . . . Her five rebounds in 11 minutes against Jacksonville (12/6) tied for the game high . . . Set a career high with five points in the win over Coppin State (12/13) in 12 minutes of action . . . Set new career highs with six points, three made field goals and 21 minutes played against Florida A&M (12/28), also grabbing five rebounds in the game . . . Matched career highs with six points, a team-high six rebounds, three made field goals, and two steals in the Miami Holiday Tournament championship game against LSU (12/29) . . . Blocked multiple shots for the first time in her career in the win over Boston College (1/4) . . . Matched a career high with six rebounds in 20 minutes of action at Virginia Tech (1/11) Set a new career high with 23 minutes played against Virginia (1/21) and also equaled her career best with six six rebounds . . . Blocked two shots at fourth-ranked Louisville (1/25), tying her career best . . . Recorded multiple assists for the first time in her career against Virginia Tech (2/5) and also equaled her career high with two blocks . . . Grabbed a team-leading, career-high 10 rebounds at No. 9/8 Florida State (2/8) and also played a career-high 27 minutes in the game.

High School: Graduated from Riverdale Baptist School . . . Won the Dick's Sporting Goods High School National Tournament at Madison Square Garden as a senior and the National Association of Christian Athletes championship . . . Averaged 12 points, 12 rebounds and 2.5 blocks as a senior and her team was ranked No. 10 by ESPN . . . McDonald's All-American Game nominee and MVP of the 2014 Roundball Classic . . . Selected to the All-Gazette Second Team as a senior . . . As a junior at North Point High School, helped the team to a 4A state title and the first undefeated season in school history at 27-0, finishing No. 25 in the ESPN rankings . . . Started every game of her high school basketball career . . . Received two varisty letters in cross country and two in track & field . . Won the Minds in Motion Scholar Award and the Scholar Athlete Award at North Point . . . Riverdale Baptist Distinguished Honor Roll as a senior, North Point Highest Honors and Honor Roll the prior three years . . . Member of the National Honor Society . . . Tianna Hawkins of the Washington Mystics also attended Riverdale Baptist.

Personal: Full name is Khaila Alese Prather . . . Nicknames are KP and KK . . . Born June 21, 1996 . . . Parents are Craig and Susan Prather . . . Has an older brother, Craig, Jr. . . . Father is a captain in the US Navy and played basketball at the US Naval Academy, where he was a teammate of eventual NBA Hall of Famer David Robinson on the 1986-87 team that went 30-5 . . . Intends to take a pre-med track academically . . . Career goal is to be a pediatrician . . . Enjoys writing poetry and reading . . . Athletic role models are Elena Delle Donne of the Chicago Sky and Candace Parker of the Los Angeles Sparks.

2014-15			
Opposition	P	R	F
Oakland	4	1	(
at Middle Tennessee	0	3	(
UNF	3	6	(
Arizona State	0	0	(
Illinois State	2	5	(
Tulsa	2	4	1
Wisconsin	0	2	(
Jacksonville	2	5	(
Coppin State	5	4	- 1
vs. UCLA	0	0	(
at Tulane	0	0	(
Florida A&M	6	5	
LSU	6	6	(
Boston College	4	2	(
Notre Dame	2	3	(
at Virginia Tech	4	6	
Clemson	2	5	(
at Duke	2	3	(
Virginia	2	6	
at Louisville	2	3	(
at Pittsburgh	0	6	(
Virginia Tech	0	2	1
at Florida State	2	10	(
at Syracuse	2	3	(
Georgia Tech	1	1	(
at NC State	0	1	(
North Carolina	- 1	2	(
at Wake Forest	0	2	(
Florida State	2	2	(
vs. Virginia			

Prather Season / Career Highs

Points

Season: 6*, vs. LSU, 12/29/14 Career: 6*, vs. LSU, 12/29/14

Rehounds

Season: 10, at Florida State, 2/8/15 Career: 10, at Florida State, 2/8/15

Assists

Season: 2, vs. Virginia Tech, 2/5/15 Career: 2, vs. Virginia Tech, 2/5/15

Steals

Season: 2*, vs. LSU, 12/29/14 Career: 2*, vs. LSU, 12/29/14

Blocked Shots

Season: 2*, vs. Virginia Tech, 2/5/15 Career: 2*, vs. Virginia Tech, 2/5/15

Field Goals

Season: 3*, vs. LSU, 12/29/14 Career: 3*, vs. LSU, 12/29/14

Field Goal Attempts

Season: 6, vs. Florida A&M, 12/28/14 Career: 6, vs. Florida A&M, 12/28/14

Free Throws

Season: 3, vs. UNF, 11/21/14 Career: 3, vs. UNF, 11/21/14

Free Throw Attempts

Season: 4*, vs. Florida State, 3/1/15 Career: 4*, vs. Florida State, 3/1/15

3-Point Field Goals

Season: N/A Career: N/A

3-Point Field Goal Attempts

Season: N/A Career: N/A

Minutes

Season: 27, at Florida State, 2/8/15 Career: 27, at Florida State, 2/8/15

*Recorded more than once with most recent

listed

CAREEF						Total			3-Point			ree Thr			unds						Scoring
Season	GP	GS	Min.	Avg.	FG	FGA	Pct.	FG	FGA	Pct.	FT	FTA	Pct.	REB	Avg.	Ast.	TO	Blk	Stl	Pts.	Avg.
2014-15	29	0	368	12.7	20	64	.313	0	0	.000	16	31	.516	98	3.4	7	28	14	11	56	1.9
CAREER	29	0	368	12.7	20	64	.313	0	0	.000	16	31	.516	98	3.4	7	28	14	11	56	1.9



ERYKAH DAVENPORT



Freshman | Forward | 6-2

Tucker, Ga. | Tucker

As a Freshman (2014-15): Had six points, two rebounds and one block in her Hurricane debut against Oakland (11/14) . . . Had five points, two rebounds, one block, and shot 3-of-4 at the line against Illinois State (11/28) . . . Recorded a block in each of the first five games of her career . . . Set career bests in points (nine), rebounds (five), field goals (four), and field goal attempts (six) in the win over Jacksonville (12/6), with her five boards tying for the team lead . . . Matched her career top mark with five rebounds against Coppin Sate (12/13) and also set a new career best with 16 minutes played . . . Scored seven points, pulled down four rebounds and recorded multiple blocks for the first time in her career in Miami's win over Boston College (1/4) . . . Set a career high with three steals at Virginia Tech (1/11) and also equaled her then career best with five rebounds . . . Set a new career best with a team-high seven rebounds and also played a career-high 24 minutes at fourth-ranked Duke (1/18) . . . Set a new career high in rebounds for the second straight game, this time grabbing nine to tie for the game's top mark in the win over Virginia (1/21) . . . Recorded a career-high 13 points and pulled down eight rebounds, including a career high six on the offensive end, at Pittsburgh (2/1), while also equaling her career best with two blocks . . . Had seven rebounds in the win over Virginia Tech (2/5), the fourth time in a five-game stretch she had seven-plus boards . . . Posted eight points, five rebounds and a career-high-tying three steals in the victory at No. 23/22 Syracuse (2/12) ... Scored in double figures for the second time in her career with 10 points against No. 17/14 North Carolina (2/22), giving her 100 points as a Hurricane.

High School: Graduated from Tucker High School . . . Selected as the 5A Georgia Player of the Year as a senior . . . Team captain and team MVP as both a junior and senior . . . Averaged 15 points, 10 rebounds, six assists and four steals as senior, leading her team in scoring, rebounding and steals . . . Won the first state title in school history as a senior, finishing the season with a 27-4 record . . . Averaged 16 points and nine rebounds as a junior . . . Named all-state as a sophomore and junior . . . Received a varsity letter in basketball all four years of high school . . . Played on the volleyball team as a junior and senior . . . Junior class president . . . Graduated with honors distinction ... Member of the beta club ... Part of the Cupcake Kids, a volunteer organization ... High school prom queen ...

Notable Tucker alumni in athletics include Dwayne Harris of the Dallas Cowboys and former NBA player MarShon Brooks, who now plays in Italy.

Personal: Full name is Erykah Joyn'e Davenport . . . Nickname is "E" . . . Born July 24, 1996 . . . Mother is Quovadis Davenport . . . Has an older brother, Erus . . . Intends to major in public health . . . Enjoys singing and taking pictures . . . Favorite athlete is Érika de Souza of the Atlanta

Opposition	P	R	
Oakland	6	2	-
at Middle Tennessee	0	2	-
UNF	2	4	-
Arizona State	4	2	-
Illinois State	5	2	-
Tulsa	0	0	-
Wisconsin	0	2	-
Jacksonville	9	5	
Coppin State	5	5	-
vs. UCLA	4	4	-
at Tulane	4	0	-
Florida A&M	- 1	5	-
LSU	0	1	-
Boston College	7	4	-
Notre Dame	0	0	-
at Virginia Tech	2	5	-
Clemson	2	2	-
at Duke	4	7	
Virginia	3	9	-
at Louisville	0	2	-
at Pittsburgh	13	8	-
Virginia Tech	5	7	-
at Florida State	2	3	-
at Syracuse	8	5	-
Georgia Tech	0	3	-
at NC State	4	3	
North Carolina	10	3	-
at Wake Forest	4	2	-
Florida State	5	3	-
vs. Virginia			

Davenport Season / Career Highs

Points

Season: 13, at Pittsburgh, 2/1/15 Career: 13, at Pittsburgh, 2/1/15

Rehounds

Season: 9, vs. Virginia, 1/21/15 Career: 9, vs. Virginia, 1/21/15

Assists

Season: 1*, at NC State, 2/19/15 Career: 1*, at NC State, 2/19/15

Season: 3*, at Syracuse, 2/12/15 Career: 3*, at Syracuse, 2/12/15

Blocked Shots

Season: 2*, at Pittsburgh, 2/1/15 Career: 2*, at Pittsburgh, 2/1/15

Field Goals

Season: 6, at Pittsburgh, 2/1/15 Career: 6, at Pittsburgh, 2/1/15

Field Goal Attempts

Season: 10, at Pittsburgh, 2/1/15 Career: 10, at Pittsburgh, 2/1/15

Free Throws

Season: 3, vs. Illinois State, 11/28/14 Career: 3, vs. Illinois State, 11/28/14

Free Throw Attempts

Season: 4*, vs. Coppin State, 12/13/14 Career: 4*, vs. Coppin State, 12/13/14

3-Point Field Goals Season: N/A

Career: N/A

3-Point Field Goal Attempts

Season: N/A Career: N/A Minutes

Season: 24, at Duke, 1/18/15 Career: 24, at Duke, 1/18/15

*Recorded more than once with most recent

CAREER						Total			3-Point			ree Thr		Rebo							Scoring
Season	GP	GS	Min.	Avg.	FG	FGA	Pct.	FG	FGA	Pct.	FT	FTA	Pct.	REB	Avg.	Ast.	TO	Blk	Stl	Pts.	Avg.
2014-15	29	0	353	12.2	48	103	.466	0	0	.000	13	32	.406	100	3.4	3	41	14	20	109	3.8
CAREER	29	0	353	12.2	48	103	.466	0	0	.000	13	32	.406	100	3.4	3	41	14	20	109	3.8



SURIYA McGuire

#33

Senior | Guard | 5-11

Minneapolis, Minn. | Roosevelt

As a Senior (2014-15): Recorded the second double-double of her career with 12 points a gamehigh 10 rebounds in the season-opening win over Oakland (11/14), also tying for a game-high three steals . . . Led the team in assists (three), tied for the team lead in rebounds (six) and tied for a game-high in blocks (two) at Middle Tennessee (11/17) . . . Had 10 points and five rebounds in the Miami Thanksgiving Tournament championship game win against Tulsa (11/29) . . . Scored 19 points and matched a career high with a game-high five steals in Miami's ACC/Big Ten Challenge victory over Wisconsin (12/4) . . . Had 10 points, five rebounds and tied a game high with

2011-12			
Onnocition	Р	R	Α
Texas Pan-American	4	5	2
at Tennessee	4	0	0
Prairie View A&M	9	0	0
at Alaska-Anchorage	0	0	2
vs. USF	7	5	0
Longwood	5	4	1
at Michigan State	2	2	2
Rutgers	0	0	0
Ole Miss	4	1	1
Louisiana-Monroe	1	4	6
at Georgetown	3	3	0
Holy Cross	6	2	0
VCU	10	3	0
at North Carolina	5	3	1
NC State	1	0	1
at Georgia Tech	0	1	1
Maryland	0	0	0
at Florida State	0	0	0
at Virginia	0	1	0
Virginia Tech	0	0	1
Wake Forest	0	0	1
at Boston College	9	2	1
Clemson	4	4	0
North Carolina	0	2	0
at Maryland			
at NC State	6	0	0
Florida State	2	2	1
at Duke	0	3	1
Boston College	3	1	1
vs. Wake Forest	0	2	0
vs. Idaho State	9	1	0
at Gonzaga	6	2	1

NC State (2/19) and tied for the game high with five assists, matching her season best.

2040.40			
2012-13 Opposition	Р	R	Α
UNF	4	<u>n</u>	_ <u>A</u>
at Richmond	6	1	1
Tennessee	2	5	i
Florida Atlantic	6	4	4
Radford	8	5	1
Penn State	8	1	2
Alcorn State	13	'n	1
Davidson	5	2	i
at Rutgers	2	3	1
NC State	5	4	3
Central Conn. State	5	4	2
Wisconsin	2	6	2
Clemson	5	4	3
	9	4	2
Virginia	13	5	1
at Maryland	4	1	
at Florida State	11	4	4
Georgia Tech			4
at Virginia	6	5	3
at Wake Forest	17	2	2
North Carolina	8	3	2
at Duke	3	1	-1
Virginia Tech	10	3	4
at Clemson	4	2	4
Florida State	10	5	4
Boston College	12	4	2
at NC State	8	6	1
at Georgia Tech	4	4	2
Duke	7	3	3
at Virginia Tech	12	4	2
vs. Virginia Tech	0	4	0
vs. Florida State	13	7	1
at lowa	8	6	3

] [
2013-14				Ш	2014-15			
Opposition	Р	R	Α	Ш	Opposition	Р	R	-
UNF	15	0	0	Ш	Oakland	12	10	(
Richmond	11	5	4	Ш	at Middle Tennessee	6	6	1
Middle Tennessee	10	3	0	Ш	UNF	7	3	1
at Oakland	3	3	3	Ш	Arizona State	8	2	(
Yale	12	4	1	Ш	Illinois State	7	4	
St. Francis Brooklyn	5	3	2	Ш	Tulsa	10	5	1
Missouri	16	8	3	Ш	Wisconsin	19	2	(
at Minnesota	11	9	5	Ш	Jacksonville	0	1	1
Coppin State	6	8	3	Ш	Coppin State	10	5	(
at Arizona State	17	5	1	Ш	vs. UCLA	13	4	1
Morgan State	8	2	3	Ш	at Tulane	4	8	
New Mexico	13	2	1	Ш	Florida A&M	0	1	
Penn	8	5	0	Ш	LSU	10	3	
at Wake Forest	22	4	0	Ш	Boston College	10	7	
Florida State	4	5	1	Ш	Notre Dame	11	8	1
at Virginia Tech	7	4	0	Ш	at Virginia Tech	5	3	(
at Boston College	0	2	1	Ш	Clemson	8	6	
NC State	12	10	5	Ш	at Duke	1	4	
at Notre Dame	6	2	1	Ш	Virginia	11	7	
at Clemson	8	5	0	Ш	at Louisville	3	8	
Duke	23	3	0	Ш	at Pittsburgh	10	9	
at North Carolina	5	4	3	Ш	Virginia Tech	3	3	1
Georgia Tech	2	2	1	Ш	at Florida State	9	5	(
Maryland	8	2	1	Ш	at Syracuse	17	0	
at Florida State	8	13	2	Ш	Georgia Tech	2	2	1
Syracuse	6	7	0	Ш	at NC State	5	7	
Wake Forest	11	4	0	Ш	North Carolina	0	2	
at Virginia	13	4	4	Ш	at Wake Forest	2	3	1
Pittsburgh	4	2	3	Ш	Florida State	0	1	(
vs. Florida State	10	3	1		vs. Virginia			
Stetson	2	4	3					
				П				

Steals In Milami's ACC/Big Wisconsin (12/4) . . . Had 10 points, five rebounds and tied a game high with three steals against Coppin State (12/13), while also matching a career best with eight made free throws . . . Scored 13 points in the win over UCLA (12/18) and also attempted 10 free throws for the second straight game, making seven . . . Had a team-high five assists at Tulane (12/19), setting a new season best, and also pulled down eight rebounds . . . Scored 10 points and seven rebounds against Coppin State (12/19). . . Posted 10 points and seven rebounds against Boston College (1/4) . . . Scored 11 points and tied for the team lead with eight rebounds in the win over fourth-ranked Louisville (1/25) to tie for the game lead Scored 10 points and seven rebounds against Boston College (1/4) . . . Scored 11 points and seven rebounds against Resordor College (1/4) . . . Scored 11 points and tied for the team lead with eight rebounds at fourth-ranked Louisville (1/25) to tie for the game lead . . . Scored 10 points, tied a career high with eight made free throws and grabbed a game-high nine rebounds at Pittsburgh 4 2 3 3 vs. Heroids State 10 3 1 s. Had 2 3 3 stetson 2 4 3

As a Junior (2013-14): Started 21 of 31 games ... Averaged 9.2 points, 4.5 rebounds, 1.6 assists in 24.8 minutes per game ... Totaled 286 points, 140 rebounds, 51 assists and 768 minutes ... Hit 42.8 percent (115-269) shots from field, 14.8 percent (4-27) from three and 56.5 percent (52-92) at free throw line ... Started 9 of 16 ACC games ... In ACC play averaged 8.7 points and 4.6 rebounds in 25.0 minutes ... Totaled 139 points, 22 assists and 73 rebounds ... Hit 39.9 percent (57-145) from field, 11.8 percent (2-17) from three and 54.8 percent (23-42) at free throw line ... Notched 14 double-figure scoring games ... Started season with three straight double-figure scoring games and four of first five ... Led the Canes in scoring in two games ... Season highs: 23 points vs. Duke, 01/30/14; 13 rebounds at Florida State, 2/16/14; 5 assists vs. NC State, 1/19/14; 4 steals vs. UNF, 11/8/13; 35 minutes vs. Richmond, 11/10/13.

. Scored a team-high 17 points on 7-of-11 shooting from the field in Miami's win at No. 23/22 Syracuse (2/12) . . . Grabbed seven rebounds at

McGuire Season / Career Highs

Points

Season: 19, vs. Wisconsin, 12/4/14 Career: 23, vs. Duke, 1/30/14

Rebounds

Season: 10, vs. Oakland, 11/14/14 Career: 13, at Florida State, 2/16/14

Assists

Season: 5*, at NC State, 2/19/15

Career: 6, vs. Louisiana-Monroe, 2/16/11

Stoole

Season: 5, vs. Wisconsin, 12/4/14 Career: 5*, vs. Wisconsin, 12/4/14

Blocked Shots

Season: 2, vs. Middle Tenn., 11/17/14 Career: 3*, vs. NC State, 1/19/14

Field Goals

Season: 7*, at Syracuse, 2/12/15

Career: 10, at Wake Forest, 1/4/14

Field Goal Attempts

Season: 16, vs. Wisconsin, 12/4/14

Career: 16*, vs. Wisconsin, 12/4/14

Free Throws

Season: 8*, at Pittsburgh, 2/1/15 Career: 8*, at Pittsburgh, 2/1/15

Free Throw Attempts

Season: 10*, at Pittsburgh, 2/1/15 Career: 13, vs. Missouri, 11/30/13

3-Point Field Goals

Season: 2*, at Syracuse, 2/12/15 Career: 2*, at Syracuse, 2/12/15

3-Point Field Goal Attempts

Season: 4*, at Syracuse, 2/12/15

Career: 4*, at Syracuse, 2/12/15

Minutes

Season: 34, at Middle Tenn., 11/17/14 Career: 35, vs. Richmond, 11/10/13

*Recorded more than once with most recent listed

As a Sophomore (2012-13): Scored 13 points and pulled down a career-best seven rebounds vs. Florida State (3/8)... Scored 12 points and grabbed four rebounds at Virginia Tech (3/3)... Tied a career-best with six rebounds at NC State (2/21), also added eight points... Scored 12 points and grabbed five rebounds vs. Boston College (2/17)... Scored 10 points vs. Florida State (2/10) to go with five rebounds and four assists... Scored 10 first-half points and had four assists vs. Virginia Tech (2/3)... Scored a career best of 17 points at Wake Forest (1/24), for the second time this season, made game-winning basket in final seconds... Scored 11 points, including reaching a career-best with five made free throws vs. Georgia Tech (1/17), added team-best four assists and four rebounds... Matched a career-high 13 points at No. 10 Maryland (1/10), also added five rebounds... Grabbed a career-best ix rebounds vs. Wisconsin (12/29)... Poured in a new career-best 13 points to go with five steals vs. Alcorn State (12/3)... Scored eight points, including the game-winner on a layup agaisnt No. 6 Penn State (11/29)... Matched a career-best with five rebounds vs. Radford, also scored eight points (11/24)... Dished out five assists and scored four points to go with three steals vs. UNF (11/9).

As a Freshman (2011-12): Scored nine points at Boston College (1/29)... In just 11 minutes, scored season-best 10 points, to go with three rebounds and three blocks (12/29)... Scored six points with two boards vs. Holy Cross (12/28)... Dished out six assists to go with four rebounds vs. ULM (12/16)... Had four steals in just 11 minutes vs. Ole Miss (12/10)... Recorded career-first block vs. Longwood (11/27), while scoring five points and pulling down four rebounds... Had seven points with five rebounds vs. USF (11/24)... Scored nine points to go with four steals in 13 minutes vs. Prairie View A&M... Was defensive catalyst for Canes at No. 3 Tennessee (11/15), recording pair of steals to go with four points... Scored four points, grabbed five boards and handed out pair of assists in collegiate debut, win over Texas-Pan American (11/11).

High School: Was ranked as No. 7 overall player in nation by Collegiate Girls Basketball Report and fifth-best point guard by Hoopgurlz.com... Scored 13 points per game season ago and was one of five players to be named to Nike Nationals All-Tournament Team while playing for North Tartan AAU squad.

CAREE	R STA	TIST	ICS			Total			3-Point		F	ree Thr	ows	Rebo	unds						Scoring
Season	GP	GS	Min.	Avg.	FG	FGA	Pct.	FG	FGA	Pct.	FT	FTA	Pct.	REB	Avg.	Ast.	TO	Blk	Stl	Pts.	Avg.
2011-12	31	0	321	10.4	39	92	.424	3	8	.375	19	32	.594	53	1.7	24	43	11	26	100	3.2
2012-13	32	21	772	24.1	92	250	.368	6	29	.207	40	72	.556	116	3.6	72	84	22	44	230	7.2
2013-14	31	21	768	24.8	115	269	.428	4	27	.148	52	92	.565	140	4.5	51	69	31	43	286	9.2
2014-15	29	23	641	22.1	67	186	.360	10	37	.270	59	101	.584	129	4.4	48	53	10	33	203	7.0
TOTAL	123	65	2502	20.3	313	797	.393	23	101	.228	170	297	.572	438	3.6	195	249	74	146	819	6.7

Min 16 34 30 35 32 15 16 13 9
16 34 30 35 32 15 16 13 9
16 34 30 35 32 15 16 13 9
34 30 35 32 15 16 13 9
30 35 32 15 16 13 9
35 32 15 16 13 9
32 15 16 13 9
15 16 13 9
16 13 9
13
9
200
Min
14
29
29
33 29
29
15
20
20 9
20
20 9 11

,, - · · · · · · · · · · · · · · ·	Banl	United		als Fi r Cora				-						
Arizona State 65 • 3-0														
		Total	3-Ptr		Ret	ound	s							
## Plaver		FG-FGA	FG-FGA	FT-FTA	Off	Def T	ot	PF	TP	Α	TO	Blk	Stl	Min
21 Brunner, Sophie	f	2-2	0-0	0-0	2	4	6	3	4	2	4	0	0	35
24 Moos, Kelsev	f	3-5	2-3	2-2	2	2	4	3	10	1	2	0	0	28
oo Hempen, Katie	q	6-13	3-8	2-2	1	1	2	4	17	2	2	0	1	24
10 Amukamara, Promise	q	4-9	1-1	4-8	2	1	3	4	13	2	1	0	0	22
23 Davis, Elisha	g	4-11	2-5	1-2	1	1	2	1	11	2	1	0	1	38
1 Hawkins, Arnecia		1-5	1-2	1-2	0	3	3	1	4	0	2	0	0	22
11 Amukamara, Peace		0-3	0-0	0-0	0	0	0	1	0	2	1	0	0	8
22 Dornstauder, Quinn		2-3	0-0	0-0	1	3	4	1	4	0	2	2	0	14
43 Normen, Eliza		0-1	0-0	2-4	0	2	2	0	2	0	0	0	0	9
Team					3	2	5				2			
Totals		22-52	9-19	12-20	12	19 3	31	18	65	11	17	2	2	200
3FG % 1st Half: 4-10 40.0% FT % 1st Half: 5-10 50.0% MIAMI 61 • 2-2		half: 5				9-19 .2-20								lebour 1
		Total	3-Ptr			oound	s.							
## Player		FG-FGA	FG-FGA	FT-FTA	Off	Def T	ot	PF	TP	Α	TO	Blk	Stl	Min
1 Jassany Williams	f	1-2	0-0	1-1	3	5	8	3	3	0	4	1	1	25
3 Jessica Thomas	g	2-4	0-1	1-2	0	0	0	3	5	2	5	0	1	18
5 Nigia Greene	g	0-3	0-1	0-0	0	1	1	0	0	0	0	0	2	16
12 Laura Quevedo	g	1-3	1-2	3-4	2	7	9	3	6	1	1	1	0	27
23 Adrienne Motley	g	9-16	1-3	2-2	1	2	3	4	21	0	1	1	0	3:
10 Michelle Woods		3-7 2-6	0-0 1-4	3-3 0-0	0	3	3	3	9	2	0	0	0	2:
15 Necole Sterling					0	0	0		0					2.
		0-2 2-2	0-0	0-0	1	1	2	2	4	0	1	0	1	-
30 Erykah Davenport			0.0	0.0	- 1	- 1		1	0					
Erykah Davenport Suriya McGuire		4-7	0-0	0-0	1	1	2	1	8	0	0	0	0	23
30 Erykah Davenport			0-0	0-0	2	3	2	1 21	61	6	0 1	0	7	
30 Erykah Davenport 33 Suriya McGuire Team Totals FG % 1st Half: 8-24 33.3% FG % 1st Half: 2-5 40.0% FT % 1st Half: 6-8 75.0% Officials: Mark McClenney, Roy G Fechnical fouls: Arizona State-Nc	2nd 2nd	4-7 24-52 half: 16 half: 4	3-11 -28 57.1 -6 16.7 -5 80.0	10-13 % Gan	10 ne: 2	3 25 3 4-52	2 5 35 46. 27.	21 2% 3%	-		1	_	7	20i
30 Erykah Davenport 33 Suriya McGuire Team Totals FG % 1st Half: 8-24 33.3% FG % 1st Half: 2-5 40.0% FT % 1st Half: 6-8 75.0% Officials: Mark McClenney, Roy G Fechnical fouls: Arizona State-Nc	2nd 2nd	4-7 24-52 half: 16 half: 4	3-11 -28 57.1 -6 16.7 -5 80.0	10-13 % Gan	10 ne: 2	3 25 3 4-52 3-11	2 5 35 46. 27.	21 2% 3%	-		1	_	7	200 Deadb
Serykah Davenport Suriya McGuire Team Totals FG % 1st Half: 8-24 33.3% SFG % 1st Half: 2-5 40.0% Ff % 1st Half: 6-8 75.0% Originals: Nark Clenney, Roy Crechnical Fouls: Arizona State-Nottendance: 584 Score by periods	2nd 2nd iulber one. I	4-7 24-52 half: 16 half: 1 half: 4 ran, Kevir	3-11 -28 57.1 -6 16.7 -5 80.0	10-13 % Gan	10 ne: 2	3 25 25 24-52 3-11 0-13	2 5 35 46. 27. 76.	21 2% 3% 9%	61 or	6	1 15	4	7	200 Deadb sebour 2
Service Service Service	2nd 2nd sulbey one. N	4-7 24-52 half: 16 half: 1 half: 4 ran, Kevir tIAMI-No	3-11 -28 57.1 -6 16.7 -5 80.0 n Dillard ne.	10-13 % Gan	10 ne: 2	3 25 3 4-52 3-11 0-13	2 5 35 46. 27. 76.	21 2% 3% 9% In Paint	61 of	6	1 15	4	7	200 Deadb sebour 2
30 Erykah Davenport 33 Suriya McGuire Team Totals FG % 1st Half: 8-24 33.3% FG % 1st Half: 2-5 40.0% FT % 1st Half: 6-8 75.0% Officials: Mark McClenney, Roy Crechnical Fouls: Arizona State-Nottendance: 584 Score by periods	2nd 2nd iulber one. I	4-7 24-52 half: 16 half: 1 half: 4 ran, Kevir tIAMI-No	3-11 -28 57.1 -6 16.7 -5 80.0 n Dillard ne.	10-13 % Gan	10 ne: 2	3 25 25 24-52 3-11 0-13	2 5 35 46. 27. 76.	21 2% 3% 9%	61 or	6	1 15	4	7	20l Deadb sebou 2

Last FG - ASU 2nd-02:39, UM 2nd-00:02. Largest lead - ASU by 6 2nd-14:04, UM by	10 1st-11	:24.					core ti					
Official Basketball Box Scor Wisconsin vs MIAMI	e Ga	me Tota	als Fi	nal	Statis	tics						
12/04/14 7:05 p.m. at Banl	c United	Cente	r Cora	l Ga	bles,	Fla.						
Wisconsin 54 • 1-5		3-Ptr										
## Plaver	Total	S-Ptr FG-FGA	l		ounds	PF	TP			Blk		Min
## Player 25 Johnson, Michala f	0-0	0-0	0-0	1	1 2		0	0	10	U BIK	Sti O	MIN
35 Gulczynski, Jacki f	6-7	2-2	4-4	0	2 2		18	1	3	0	1	31
01 Whyte, Dakota q	2-5	0-0	0-0	0	3 3		4	1	6	1	1	29
04 Bauman, Nicole q	6-13	2-6	4-4	0	2 2		18	4	4	0	3	40
22 Cichy, Tessa q	2-3	0-0	3-4	1	4 5		7	3	3	0	1	26
03 Brown, AnnMarie	0-0	0-0	0-0	1	3 4		0	1	1	0	0	14
23 McMorris, Cayla	0-2	0-1	0-0	Ô	4 4		ő	1	2	1	0	23
24 Johnson, Malayna	3-5	0-0	1-2	0	4 4	3	7	0	6	1	0	28
Team				0	4 4		-		2			
Totals	19-35	4-9	12-14	3	27 30	16	54	11	28	3	6	200
FG % 1st Half: 11-19 57.9% 2nd	I half: 8-	-16 50.0	10/ Can		9-35 5	4.3%						Deadball
		-3 33.3				4.4%						ebounds
FT % 1st Half: 2-2 100.0 2nd	half: 10	-12 83.3	% Gan	ne: 1	2-14 8	5.7%						2
MIAMI 66 • 5-2	Total	3-Ptr			nounds							
Dieves		3-Ptr FG-FGA				PF	wal					
## Player 21 Jassany Williams f	4-8	n-n	0-0	3			TP 8	0 0	10	Blk 1		Min 29
	1-11	1-6	2-2	1	0 1		5	1	2	0	2	26
03 Jessica Thomas g	2-5	1-6	2-2	4	0 4		7	2	1	0	2	25
12 Laura Quevedo g 23 Adrienne Motlev g	9-17	1-3	2-2	4	3 7		21	6	3	0	2	31
	7-16	2-4	3-6	1	1 7		19	0	0	0	5	27
33 Suriya McGuire q 00 Kevanna Harris	0-0	0-0	0-0	0	0 0		0	0	1	0	2	6
os Nigia Greene	1-3	1-3	0-0	0	0 0		3	0	0	0	0	11
10 Michelle Woods	0-5	0-3	0-0	2	2 4		0	0	2	1	2	16
15 Necole Sterling	1-6	1-5	0-0	0	0 0		3	0	1	0	0	16
25 Khaila Prather	0-1	0-0	0-0	1	1 2		0	0	0	0	0	8
30 Erykah Davenport	0-0	0-0	0-0	0	2 2		0	0	0	0	1	5
Team	0-0	0-0	0-0	5	3 8		۰					,
Totals	25-72	7-27	9-12	21	13 34		66	9	11	2	18	200
							001	_		-		
	half: 10 half: 2	-31 32.3 -12 16.7		ne: 2	5-72 3	4.7%						Deadball
	i haif: 2- I haif: 8-			ne: ne: '		5.9%					н	2
Officials: Kathleen Lynch, Denise Broo Technical fouls: Wisconsin-None, MIAI	ks, Josep	h Vaszily										
Attendance: 593	rii-ivone.											
Score by periods 1st		otal			Delete	In	01		2nd	Fa		Daniel .
Wisconsin 27 MIAMI 36		56			Points WIS	Paint 24	T/ 1		hanc 3	e Br	sak 5	Bench 7
								3	19			

		Total	3-Ptr		Reb	oun	ds							
## Player		FG-FGA	FG-FGA	FT-FTA	Off	Def	Tot	PF	TP	Α	то	Blk	StI	Min
21 Jassany Williams	f	1-4	0-0	2-2	2	4	6	2	4	0	1	2	3	25
03 Jessica Thomas	g	6-16	3-6	2-3	0	2	2	2	17	0	3	0	0	29
10 Michelle Woods	g	2-8	0-2	7-13	1	3	4	4	11	0	3	0	1	28
23 Adrienne Motley	g	0-5	0-0	0-0	2	1	3	2	0	0	1	0	1	20
33 Suriya McGuire	g	2-7	0-2	2-2	1	5	6	2	6	3	1	2	1	34
oo Keyanna Harris		0-0	0-0	0-0	0	0	0	1	0	0	1	0	0	2
os Nigia Greene		3-7	2-5	2-2	0	3	3	2	10	0	2	0	1	19
12 Laura Quevedo		0-3	0-2	0-0	2	1	3	3	0	2		0	0	16
15 Necole Sterling		0-3	0-2	0-0	1	3	4	4	0	0	0	0	2	15
25 Khaila Prather 30 Erykah Davenport		0-0	0-0	0-0	0	3	3	1	0	0	0	0	0	6
Team Team		0-0	0-0	0-0	0	1	1	-	٧	U	2	-	U	
Totals		14-53	5-19	15-22	9	28	37	24	48	5	20	5	9	200
FT % 1st Half: 6-11 54	.5% 2ni	d half: 9	-11 81.8	8% Gan	ne: 5			.2%					R	4
				8% Gan	ne: 1	5-22	68	.2%						4
Middle Tennessee 53		Total	3-Ptr		ne: 1	5-22 iouni	68 ds		тоІ		TO	DIL		
Middle Tennessee 53	• 1-1	Total FG-FGA	3-Ptr FG-FGA	FT-FTA	Reb	5-22 ouni Def	ds Tot	PF	TP		TO		Sti	Min
## Player 22 REUTER, Rebecca	• 1-1	Total	3-Ptr		ne: 1	5-22 iouni	68 ds		5	A 1 3	TO 3 2	Blk 0		
## Player 22 REUTER, Rebecca 05 CASON, Shanice	f g	Total FG-FGA 2-6	3-Ptr FG-FGA 1-3	FT-FTA	Reb Off	5-22 ouni Def	ds Tot	PF 4		1	3	0	Stl	Min 19
## Player REUTER, Rebecca ACASON, Shanice	• 1-1	Total FG-FGA 2-6 0-3	3-Ptr FG-FGA 1-3 0-2	FT-FTA 0-0 0-2	Reti	5-22 iouni Def 3	ds Tot 4	PF 4 4	5 0	1	3	0	Stl 1	Min 19
## Player 22 REUTER, Rebecca 05 CASON, Shanice 05 SELLS, MacKenzie 24 DOW, China	f • 1-1	Total FG-FGA 2-6 0-3 1-2	3-Ptr FG-FGA 1-3 0-2 1-2	0-0 0-2 0-0	Reb Off 1 0 1 2	5-22 sound Def 3 1 2 5	ds Tot 4 1	PF 4 4 2	5 0 3	1 3 0	2 2	0	Stl 1 0 0	Min 19 19 15
Middle Tennessee 53 ## Player 22 REUTER, Rebecca 05 CASON, Shanice 10 SELLS, MacKenzie 24 DOW, China 24 JONES, Olivia	f 9 9 9	Total FG-FGA 2-6 0-3 1-2 5-13 5-7 0-1	3-Ptr FG-FGA 1-3 0-2 1-2 1-6	FT-FTA 0-0 0-2 0-0 7-12 5-6 0-0	Reb Off 1 0 1 2	5-22 sound Def 3 1 2 5	ds Tot 4 1 3 7	PF 4 4 2 2 2 0	5 0 3 18	1 3 0 1	3 2 2 1 4 1	0 0 0	Stl 1 0 0 2 1 1 1	Min 19 19 15 24
Middle Tennessee 53 ## Player 22 REUTER, Rebecca 55 CASON, Shanice 10 SELLS, MacKenzie 24 DOW, China 34 JONES, Olivia 35 ISSOM, Abbby 12 EDWARDS, Brea	f 9 9 9	Total FG-FGA 2-6 0-3 1-2 5-13 5-7 0-1 2-6	3-Ptr FG-FGA 1-3 0-2 1-2 1-6 2-4 0-1 2-6	FT-FTA 0-0 0-2 0-0 7-12 5-6 0-0 0-0	Reb Off 1 0 1 2 1 0	5-22 nouni Def 3 1 2 5 10 0 4	ds Tot 4 1 3 7 11 0 4	PF 4 4 2 2 2 0 0 2	5 0 3 18 17 0 6	1 3 0 1 1 0 0	3 2 2 1 4 1 0	0 0 0 0 0	Stl 1 0 0 2 1 1 0 0	Min 19 19 15 24 40 8 20
Middle Tennessee 53 ### Player REUTER, Rebecca SCASON, Shanice SELLS, MacKenzie DOW, China JONES, Olivia SISSOM, Abbey EDWARDS, Brea PETTY, Ty	f 9 9 9	Total FG-FGA 2-6 0-3 1-2 5-13 5-7 0-1 2-6 0-3	3-Ptr FG-FGA 1-3 0-2 1-2 1-6 2-4 0-1 2-6 0-2	FT-FTA 0-0 0-2 0-0 7-12 5-6 0-0 0-0 0-0	Ret: 0 1 0 1 2 1 0 0 0 0	5-22 louni Def 3 1 2 5 10 0 4 1	ds Tot 4 1 3 7 11 0 4 1	PF 4 4 2 2 2 0 2 1	5 0 3 18 17 0 6	1 3 0 1 1 0 0 4	3 2 2 1 4 1 0 2	0 0 0 0 0 0	Stl 1 0 0 2 1 1 0 0 0	Min 19 19 15 24 40 8 20
### Pilayer Figure Figure Figure	f 9 9 9	Total FG-FGA 2-6 0-3 1-2 5-13 5-7 0-1 2-6 0-3 0-1	3-Ptr FG-FGA 1-3 0-2 1-2 1-6 2-4 0-1 2-6 0-2 0-0	FT-FTA 0-0 0-2 0-0 7-12 5-6 0-0 0-0 0-0 2-2	Ret: 1 0 1 2 1 0 0 0 1 1	5-22 louni Def 3 1 2 5 10 0 4 1	ds Tot 4 1 3 7 11 0 4 1	PF 4 4 2 2 2 0 2 1 1	5 0 3 18 17 0 6 0 2	1 3 0 1 1 0 0 4	3 2 2 1 4 1 0 2	0 0 0 0 0 0 0	Stl 1 0 0 2 1 1 0 0 1 1	Min 19 19 15 24 40 8 20 17
Middle Tennessee 53 ss Player REUTER, Rebecca CASON, Shanice SELLS, MacKenzle DOW, China JONES, Olivia SISSOM, Abbey EDWARDS, Brea PETIY, Ty VILLIAMS, Caya WILLIAMS, Caya	f 9 9 9	Total FG-FGA 2-6 0-3 1-2 5-13 5-7 0-1 2-6 0-3 0-1 0-1	3-Ptr FG-FGA 1-3 0-2 1-2 1-6 2-4 0-1 2-6 0-2 0-0 0-0	FT-FTA 0-0 0-2 0-0 7-12 5-6 0-0 0-0 0-0 2-2 0-0	Reb Off 1 0 1 2 1 0 0 0	5-22 louni Def 3 1 2 5 10 0 4 1 0	ds Tot 4 1 3 7 11 0 4 1 1	PF 4 4 2 2 2 2 0 2 1 1 3	5 0 3 18 17 0 6 0 2	1 3 0 1 1 0 0 4 0	3 2 2 1 4 1 0 2 1	0 0 0 0 0 0 0 0	Stl 1 0 0 2 1 1 0 0 1 1 0 0	Min 19 19 15 24 40 8 20 17 15 6
Middle Tennessee 53 zz Player 22 REJTER, Rebecca 65 CASON, Shanice 10 SELLS, MacKenzie 24 DOW, China 25 JONES, Olivia 10 SESSOM, Abbey 25 EDWARDS, Brea 26 PETTY, Ty 25 LYON, Gabby 30 WILLIAMS, Caya 27 PORTER, Tianna	f 9 9 9	Total FG-FGA 2-6 0-3 1-2 5-13 5-7 0-1 2-6 0-3 0-1 1-1	3-Ptr FG-FGA 1-3 0-2 1-2 1-6 2-4 0-1 2-6 0-2 0-0 0-0	FT-FTA 0-0 0-2 0-0 7-12 5-6 0-0 0-0 0-0 2-2 0-0 0-1	Ret: 1 0 1 2 1 0 0 0 1 0 1 0 1	5-22 sounn Def 3 1 2 5 10 0 4 1 0 1	ds Tot 4 1 3 7 11 0 4 1 1 1 1	PF 4 4 2 2 2 2 0 2 1 1 3 2	5 0 3 18 17 0 6 0 2 0 2	1 3 0 1 1 0 0 4 0 0	3 2 2 1 4 1 0 2 1 2	0 0 0 0 0 0 0 0	Stl 1 0 0 2 1 1 0 0 1 1 0 1	Min 19 19 15 24 40 8 20 17 15 6
Middle Tennessee 53 ### Player 22 REUTER, Rebecca 52 CASON, Shanice 10 SELLS, MacKenzie 10 JONES, Olivia 13 JONES, Olivia 13 JONES, Olivia 15 SISSOM, Abbey 12 EDWARDS, Brea 17 PETTY, TY 12 LYON, Gabby WILLIAMS, Caya 19 PORTER, Tianna 2 WARDEN, Caroline	f 9 9 9	Total FG-FGA 2-6 0-3 1-2 5-13 5-7 0-1 2-6 0-3 0-1 0-1	3-Ptr FG-FGA 1-3 0-2 1-2 1-6 2-4 0-1 2-6 0-2 0-0 0-0	FT-FTA 0-0 0-2 0-0 7-12 5-6 0-0 0-0 0-0 2-2 0-0	Ret: 0 0 1 2 1 0 0 0 1 0 1 0 0 1 0 0 1 0 0 0 1 0	5-22 nounn Def 3 1 2 5 10 0 4 1 0 1	ds Tot 4 1 3 7 11 0 4 1 1 1 1 2 1	PF 4 4 2 2 2 2 0 2 1 1 3 2 1	5 0 3 18 17 0 6 0 2	1 3 0 1 1 0 0 4 0	3 2 2 1 4 1 0 2 1 2 1 2	0 0 0 0 0 0 0 0	Stl 1 0 0 2 1 1 0 0 1 1 0 0	Min 19 19 15 24 40 8 20 17 15 6
Middle Tennessee 53 zz Player 22 REUTER, Rebecca CASON, Shanice 10 SELLS, MacKenzile 10 DOW, China 34 JONES, Olivia 35 JONES, Olivia 36 JONES, Olivia 37 JONES, Olivia 38 JONES, Olivia 39 JONES, Tinana 30 WARDEN, Caroline Team Team	f 9 9 9	Total FG-FGA 2-6 0-3 1-2 5-13 5-7 0-1 2-6 0-3 0-1 0-1 1-1	3-Ptr FG-FGA 1-3 0-2 1-2 1-6 2-4 0-1 2-6 0-2 0-0 0-0 0-0	FT-FTA 0-0 0-2 0-0 7-12 5-6 0-0 0-0 0-0 2-2 0-0 0-1 0-0	Reb Off 1 0 1 2 1 0 0 0 0 1 0 0 0 1 0 0 0 0 0 0	5-22 sound Def 3 1 2 5 10 0 4 1 0 1 1 1 4	ds Tot 4 1 3 7 11 0 4 1 1 1 1 2 1	PF 4 4 2 2 2 0 2 1 1 3 2 1 1	5 0 3 18 17 0 6 0 2 0 2	1 3 0 1 1 0 0 4 0 0 0	3 2 2 1 4 1 0 2 1 2 1 2 4	0 0 0 0 0 0 0 0 0	Stil 1 0 0 2 1 1 0 0 1 1 1	Min 19 19 15 24 40 8 20 17 15 6
Middle Tennessee 53 zz Player 22 REUTER, Rebecca 5 CASON, Shanice 5 CASON, Shanice 12 DOWN, China 12 CASON, Shanice 13 DONES, Olivia 13 JONES, Olivia 15 JONES, Olivia 15 JONES, Olivia 15 JONES, Olivia 16 JONES, Olivia 17 JONES, Olivia 18 JONES, Brea 18 JONES 18 JO	f g g g g g g	Total FG-FGA 2-6 0-3 1-2 5-13 5-7 0-1 2-6 0-3 0-1 0-1 1-1 0-1 16-45 d half: 8 d half: 8 d half: 7	3-Ptr FG-FGA 1-3 0-2 1-2 1-6 2-4 0-1 2-6 0-2 0-0 0-0 0-0 7-26	FT-FTA 0-0 0-2 0-0 7-12 5-6 0-0 0-0 2-2 0-0 0-1 14-23 8% Garages	Reb Off 1 0 1 2 1 0 0 0 0 1 0 0 0 1 0 0 0 0 0 0	5-22 sound Def 3 1 2 5 10 0 4 1 1 1 1 4 3 3 6-45 7-26	ds Tot 4 1 3 7 11 0 4 1 1 1 2 1 4 4 4 4 0 1 1 1 1 1 1 1 1 1 1 1 1 1 1	PF 4 4 2 2 2 2 0 2 1 1 3 2 1 1 25 6% 9%	5 0 3 18 17 0 6 0 2 0 2	1 3 0 1 1 0 0 4 0 0	3 2 2 1 4 1 0 2 1 2 1 2	0 0 0 0 0 0 0 0	Stl 1 0 0 2 1 1 1 0 0 1 1 1 8	Min 19 19 15 24 40 8 20 17 15 6
Middle Tennessee 53 ss. Player 22 REUTER, Rebecca 50 CASON, Shanice 50 ELLS, MacKenzie 50 DOW, China 50 JOHN, China 50 J	f g g g g g g g g g g g g g g g g g g g	Total FG-FGA 2-6 0-3 1-2 5-13 5-7 0-1 2-6 0-3 0-1 1-1 0-1 16-45 d half: 8 d half: 3 d half: 7 s, Kevin FTennessee	3-Ptr FG-FGA 1-3 0-2 1-2 1-6 2-4 0-1 2-6 0-0 0-0 0-0 0-0 7-26	FT-FTA 0-0 0-2 0-0 7-12 5-6 0-0 0-0 2-2 0-0 0-1 14-23 8% Garages	Reb Off 1 0 1 2 1 0 0 0 1 0 0 1 0 0 7	5-22 sound Def 3 1 2 5 10 0 4 1 1 1 1 4 3 3 6-45 7-26	ds Tot 4 1 3 7 11 0 4 1 1 1 2 1 4 4 4 4 0 1 1 1 1 1 1 1 1 1 1 1 1 1 1	PF 4 4 2 2 2 0 2 1 1 3 2 1 1 25 .6%,9%	5 0 3 18 17 0 6 0 2 2 0 2 0	1 3 0 1 1 1 0 0 4 0 0 0 0 0	3 2 2 1 4 1 0 2 1 2 1 2 4 2 2 4 2 5	0 0 0 0 0 0 0 0 0 0 0 0 0 0 0	5tl 1 0 0 2 1 1 1 0 0 1 1 1 1 8	Min 19 19 15 24 40 8 20 17 15 6 12 5
Middle Tennessee 53 29 Player 20 REUTER, Rehacca 36 CASON, Shanice 36 CASON, Shanice 36 CASON, Shanice 36 DOW, China 31 ONES, Olivia 30 STESSOM, Abbey 31 UNCS, Olivia 30 STESSOM, Abbey 32 LVON, Gabby 32 LVON, Gabby 32 LVON, Gabby 33 PORTER, Tianna 34 WRILLIAMS, Gaya 31 PORTER, Tianna 56 Waltia Hell: 6-22 36 57 % 15 Hell: 7-2 8 57 (16 table: 10 22 36 57 (16 table: 10 24 36 57 (16 table: 1	f g g g g g g g g g g s	Total FG-FGA 2-6 0-3 1-2 5-13 5-7 0-1 2-6 0-3 0-1 1-1 0-1 16-45 d half: 8 d half: 9 d half: 7 s, Kevin F Tennessee	3-Ptr FG-FGA 1-3 0-2 1-2 1-6 2-4 0-1 2-6 0-2 0-0 0-0 0-0 7-26	FT-FTA 0-0 0-2 0-0 7-12 5-6 0-0 0-0 2-2 0-0 0-1 14-23 8% Garages	Reb Off 1 0 1 2 1 0 0 0 0 1 1 0 0 0 1 0 0 1 0 0 0 0	5-22 sound Def 3 1 2 5 10 0 4 1 1 1 1 4 3 3 6-45 7-26	ds Tot 4 1 3 7 11 0 4 1 1 1 2 1 4 4 4 0 8 8 8 8 8 8 8 8 8 8 8 8 8 8 8 8	PF 4 4 2 2 2 2 0 2 1 1 3 2 1 1 25 6% 9%	5 0 3 18 17 0 6 0 2 0 2 0 5 3	1 3 0 1 1 1 0 0 4 0 0 0 0	3 2 2 1 4 1 0 2 1 2 1 2 4	0 0 0 0 0 0 0 0 0 0 0 0 0 0 1	Stl 1 0 0 2 1 1 1 0 0 1 1 1 1 8 8	Min 19 19 15 24 40 8 20 17 15 6 12 5

	_				-								
Official Basketball Box S Illinois State vs MIAMI	scor	e Ga	me Tota	als Fi	nal	Statis	tics						
11/28/14 1:00 p.m. at	Banl	United	Cente	r Cora	ıl Ga	bles,	Fla.						
Illinois State 44 • 0-5													
Illinois State 44 V 0-3		Total	3-Ptr		Re	oounds							
## Player		FG-FGA	FG-FGA	FT-FTA				TP	ΙA	то	Blk	StI	Min
03 CRUMP, Octavia	f	3-6	0-0	0-3	1	2	3 1	6	0	3	3	0	25
11 HALL, Stekara	q	2-12	0-3	6-8	2		5 1	10	1	7	0	1	24
24 WINGE, Katy	g	3-9	0-2	0-0	0		2 1	6	0	3	0	0	31
32 STEWART, Taylor	g	6-11	0-2	4-5	2		8 2	16	0	5	0	2	30
45 FREEMAN, Mackenzie	g	0-6	0-3	0-2	0		1 2	0	2	2	0	0	35
o1 SMITH, Colleene 21 BESS, Zenobia		0-4	0-0	2-4 0-0	1 2		4 2	2	1	2	0	2	23
21 BESS, Zenobia 31 TOLAR, Kelli		1-3	0-0	0-0	0		1 0	2	0	2	0	0	19
Team		1"3	0-1	0-0	2		8	- 4	U	1	U	U	19
Totals		16-52	0-11	12-22			4 13	44	5	27	4	5	200
	_		-30 267				30.8%						
FG % 1st Half: 8-22 36.4% 3FG % 1st Half: 0-4 0.0%			-30 26.7 I-7 0.0		ne: :		0.0%						Deadball lebounds
FT % 1st Half: 8-11 72.7%	2nd	half: 4	11 36.4	1% Gan	ne:	2-22	54.5%						6
MIAMI 95 • 3-2													
MIAMI 95 • 3-2		Total	3-Ptr			nounds							
## Player			S-Ptr FG-FGA	LET ETA				TP	١.	то.	Blk	cul	Min
21 Jassanv Williams	f	2-7	0-0	0-0	5		7 1	4	0	2	1 1	2	18
03 Jessica Thomas	a	6-10	2-6	0-0	0		1 2	14	5	3	0	1	23
os Nigia Greene	a	6-15	2-7	2-2	1		2 2	16	0	2	0	3	23
12 Laura Quevedo	q	2-5	1-4	2-2	1	6	7 1	7	1	1	0	2	21
23 Adrienne Motley	q	7-9	1-1	1-3	2		4 1	16	2	0	0	1	18
oo Keyanna Harris		4-5	1-2	0-1	0		2 2	9	3	2	1	2	17
10 Michelle Woods		4-11	0-3	0-0	2		6 3	8	1	2	0	1	20
15 Necole Sterling		3-4	1-2	0-0	2		3 0	7	3	1	0	3	19
25 Khaila Prather		1-5	0-0	0-1	0		5 2	2	0	2	1	0	15 15
30 Erykah Davenport 33 Suriva McGuire		3-6	1-2	0-0	2		4 2	7	1	0	0	2	11
33 Suriya McGuire Team		3-6	1-2	0-0	4		8 2	-/	1	U	U	- 2	11
Totals		39-80	9-27	8-13	21		1 21	95	16	16	4	17	200
								95	10	10	-		
FG % 1st Half: 19-43 44.2% 3FG % 1st Half: 4-12 33.3%		half: 20 half: 5			ne: :	9-80	48.8%						Deadball tehounds
FT % 1st Half: 2-5 40.0%			-8 75.0		ne:		61.5%						1
	`												
Officials: Mark Hardcastle, Mark Technical fouls: Illinois State-No													
Attendance: 600													
In to		<u>1 -</u>											
Score by periods Illinois State	1st 24		otal 14			Points	In Paint	. T/		2nd hano	Fa Bre	ist aak	Bench
MIAMI	44		95			ILS	22 50	- 3	5	5			6
race a	. 7					UM	50	3	/	13	2	1	38
Last FG - ILS 2nd-00:03, UM 2nd-01								core t					
Largest lead - ILS None, UM by 55 2	na-03	32.					L	ead ch	nange	3 - 0	omes		

.2/06/14 4:23 p.m. at	Ban	kUnited	Cente	r Cora	ıl Ga	bles	, FI	a.						
lacksonville 36 • 2-5														
# Plaver		Total FG-FGA	3-Ptr	FT-FTA		ound Def T		PF	трІ		то	DII.	SH	Min
	*	1-6	1-1	4-4	011	2	2	1	7	1 1	4	0	1	26
BRIGGS, Loliya BAWKINS, Kimberly	*	2-5	0-0	1-2	5		13	1	5	1	4	0	1	26
2 REDDICK, Sherranda	*	1-6	0-0	2-2	2	1	3	2	4	2	7	1	1	25
BROWN, Briona	*	3-9	2-3	6-7	1	5	6	4	14	1	5	0	1	34
2 VERNET, Jenny	*	0-2	0-0	0-0	2	1	3	2	0	ô	1	1	Ô	21
2 FORTE', LaDeyah		0-1	0-0	0-0	0	0	0	0	0	0	3	Ô	0	8
4 BUIE, Brandi		0-0	0-0	0-0	0	0	o	0	0	0	1	0	0	2
s KYSER, Imani		0-0	0-0	0-0	0	0	0	1	0	0	0	0	0	1
o ROLLINS, Jazlynd		0-3	0-0	0-0	0	0	0	2	0	0	2	0	0	16
2 WILLIAMS, Keanua		0-3	0-2	0-0	0	1	1	1	0	1	1	0	0	6
s GORDON, Kayla		2-5	0-0	0-0	2	2	4	1	4	0	0	0	0	17
4 SULTON, Shaleighya		0-2	0-0	2-2	0	0	0	0	2	0	2	0	0	15
Team					2	5	7		_		1		_	
Totals		9-42	3-9	15-17	14	25 3	39	15	36	6	31	2	4	200
FG % 1st Half: 2-21 9.5% FG % 1st Half: 0-3 0.0% FT % 1st Half: 8-8 100.0	2ni	half: 3	-21 33.3 1-6 50.0 1-9 77.8	9% Gan	ne: ! ne: 1	3-9	21. 33. 88.	3%						Deadba eboun 2
MIAMI 65 • 6-2		Total	3-Ptr		Ret	ound	s							
# Player		FG-FGA	FG-FGA	FT-FTA	Off	Def T	ot	PF	TP	A	то	Blk	StI	Min
		4-10												
			3-7	2-2	1	4	5	0	13	1	1	0	1	
2 Laura Quevedo	*	1-6	0-5	0-0	2	2	4	3	2	2	1	0	2	23
2 Laura Quevedo 1 Jassany Williams	*	1-6 1-3	0-5 0-0	0-0	2	2	4	3	2	2	1	0	2	23
2 Laura Quevedo 1 Jassany Williams 3 Adrienne Motley	*	1-6 1-3 6-14	0-5 0-0 1-3	0-0 0-0 4-4	3	0	4 3	2	2 2 17	0 3	0 2	0 2 0	4	23 18 24
2 Laura Quevedo 1 Jassany Williams 2 Adrienne Motley 2 Suriya McGuire	*	1-6 1-3 6-14 0-4	0-5 0-0 1-3 0-2	0-0 0-0 4-4 0-0	2 3 1 0	0 0 1	4 3 1	3 2 1 2	2 2 17 0	0 3 2	0 2 0	0 2 0 0	2 4 1 2	23 18 24 17
2 Laura Quevedo 1 Jassany Williams 3 Adrienne Motley 3 Suriya McGuire 6 Keyanna Harris	*	1-6 1-3 6-14 0-4 0-0	0-5 0-0 1-3 0-2 0-0	0-0 0-0 4-4 0-0 2-2	2 3 1 0 2	2 0 0 1	4 3 1 1 2	3 2 1 2	2 2 17 0 2	2 0 3 2 0	1 0 2 0 3	0 2 0 0 0	2 4 1 2	23 18 24 17 13
2 Laura Quevedo 2 Jassany Williams 3 Adrienne Motley 5 Suriya McGuire 6 Keyanna Harris 6 Nigia Greene	*	1-6 1-3 6-14 0-4 0-0 4-8	0-5 0-0 1-3 0-2 0-0 2-4	0-0 0-0 4-4 0-0 2-2 2-2	2 3 1 0 2 0	0 0 1 0	4 3 1 1 2 1	3 2 1 2 1	2 17 0 2 12	2 0 3 2 0 1	1 0 2 0 3 0	0 2 0 0 0	2 4 1 2 0 2	23 18 24 17 13
2 Laura Quevedo 1 Jassany Williams 3 Adrienne Motley 3 Suriya McGuire 6 Keyanna Harris 6 Nigia Greene 6 Michelle Woods	*	1-6 1-3 6-14 0-4 0-0 4-8 1-5	0-5 0-0 1-3 0-2 0-0 2-4 0-3	0-0 0-0 4-4 0-0 2-2 2-2 1-2	2 3 1 0 2 0	2 0 0 1 0 1 3	4 3 1 1 2 1 4	3 2 1 2 1 1 3	2 17 0 2 12 3	2 0 3 2 0 1 2	1 0 2 0 3 0	0 2 0 0 0 0 0 0	2 4 1 2 0 2	23 18 24 17 13 19 20
2 Laura Quevedo 1 Jassany Williams 3 Adrienne Motley 3 Suriya McGuire 6 Keyanna Harris 6 Nigla Greene 9 Michelle Woods 5 Necole Sterling	*	1-6 1-3 6-14 0-4 0-0 4-8 1-5 1-4	0-5 0-0 1-3 0-2 0-0 2-4 0-3 1-3	0-0 0-0 4-4 0-0 2-2 2-2 1-2 0-0	2 3 1 0 2 0 1	2 0 0 1 0 1 3 0	4 3 1 1 2 1 4 0	3 2 1 2 1 1 3 2	2 17 0 2 12 3 3	2 0 3 2 0 1 2	1 0 2 0 3 0 1	0 2 0 0 0 0 0	2 4 1 2 0 2 2	23 18 24 17 13 19 20
2 Laura Quevedo 1 Jassany Williams 3 Adrienne Motley 3 Suriya McGuire 4 Keyanna Harris 5 Nigia Greene 6 Michelle Woods 5 Khaila Prather	*	1-6 1-3 6-14 0-4 0-0 4-8 1-5 1-4 1-4	0-5 0-0 1-3 0-2 0-0 2-4 0-3 1-3 0-0	0-0 0-0 4-4 0-0 2-2 2-2 1-2 0-0 0-0	2 3 1 0 2 0 1 0 3	2 0 0 1 0 1 3 0 2	4 3 1 1 2 1 4 0 5	3 2 1 2 1 1 3 2	2 17 0 2 12 3 3	2 0 3 2 0 1 2 0	1 0 2 0 3 0 1 0 3	0 2 0 0 0 0 0 0 0 0	2 4 1 2 0 2 2 0 2	23 18 24 17 13 19 20 19
2 Laura Quevedo 1 Jassany Williams 3 Adrienne Motley 3 Suriya McGuire 6 Keyanna Harris 5 Nigla Greene 6 Michelle Woods 5 Necole Sterling 6 Khalla Prather 6 Erykah Davenport	*	1-6 1-3 6-14 0-4 0-0 4-8 1-5 1-4	0-5 0-0 1-3 0-2 0-0 2-4 0-3 1-3	0-0 0-0 4-4 0-0 2-2 2-2 1-2 0-0	2 3 1 0 2 0 1	2 0 0 1 0 1 3 0 2 4	4 3 1 1 2 1 4 0	3 2 1 2 1 1 3 2	2 17 0 2 12 3 3	2 0 3 2 0 1 2	1 0 2 0 3 0 1 0 3 2	0 2 0 0 0 0 0	2 4 1 2 0 2 2	23 18 24 17 13 19 20 19
2 Laura Quevedo 1 Jassany Williams 3 Adrienne Motley 3 Suriya McGuire 4 Keyanna Harris 5 Nigia Greene 6 Michelle Woods 5 Khaila Prather	*	1-6 1-3 6-14 0-4 0-0 4-8 1-5 1-4 1-4	0-5 0-0 1-3 0-2 0-0 2-4 0-3 1-3 0-0	0-0 0-0 4-4 0-0 2-2 2-2 1-2 0-0 0-0	2 3 1 0 2 0 1 0 3 1	2 0 0 1 0 1 3 0 2 4	4 3 1 1 2 1 4 0 5 5	3 2 1 2 1 1 3 2	2 17 0 2 12 3 3	2 0 3 2 0 1 2 0 0	1 0 2 0 3 0 1 0 3	0 2 0 0 0 0 0 0 0 0	2 4 1 2 0 2 2 0 2	23 18 24 17 13 19 20 19 11
2 Laura Quevedo 1 Jassany Williams 3 Adrienne Mottey 3 Suriya McGuire 6 Keyanna Harris 6 Nigia Greene 6 Michelle Woods 5 Necole Sterling 6 Erykah Davenport Team Totals 7 % 1st Half: 10-36 27.8%	* * * * * * *	1-6 1-3 6-14 0-4 0-0 4-8 1-5 1-4 4-6 23-64	0-5 0-0 1-3 0-2 0-0 2-4 0-3 1-3 0-0 0-0	0-0 0-0 4-4 0-0 2-2 2-2 1-2 0-0 1-2 12-14	2 3 1 0 2 0 1 0 3 1 3 17	2 0 0 1 0 1 3 0 2 4 2 19	4 3 1 1 2 1 4 0 5 5 5 5 5 5 36 35.	3 2 1 2 1 3 2 1 2 1 2 1 2 1 2 1 2 1 2 1	2 2 17 0 2 12 3 3 2 9	2 0 3 2 0 1 2 0 0	1 0 2 0 3 0 1 0 3 2	0 2 0 0 0 0 0 0	2 4 1 2 0 2 2 0 2 1	12 200 Seadba
2 Laura Quevedo 1 Jassany Williams 3 Adrienne Motley 3 Adrienne Motley 5 Surrya McGuire 6 Williams 6 Nigla Greene 6 Nigla Greene 6 Nigla Greene 6 Nigla Greene 7 Nigla Greene 7 Nigla Greene 6 Nigla Greene 7 Nigla Gree	* * * * * * Preal	1-6 1-3 6-14 0-4 0-0 4-8 1-5 1-4 1-4 4-6 23-64 d half: 13 d half: 4 d half: 7 to, Mark Z	0-5 0-0 1-3 0-2 0-0 2-4 0-3 1-3 0-0 0-0 7-27 7-27 1-28 46.4 1-3 87.5 entz	0-0 0-0 4-4 0-0 2-2 2-2 1-2 0-0 1-2 12-14	2 3 1 0 2 0 1 0 3 1 3 17	2 0 0 1 0 1 3 0 2 4 2 19 3	4 3 1 1 2 1 4 0 5 5 5 5 5 5 36 35.	3 2 1 2 1 1 3 2 1 1 2 1 2 1 1 2 1 1 2 1 1 2 1 1 2 1 1 2 1 1 2 1 2 1 1 2 1 1 2 1	2 2 17 0 2 12 3 3 3 2 9	2 0 3 2 0 1 2 0 0 1 1 2	1 0 2 0 3 0 1 0 3 2 1 14	0 2 0 0 0 0 0 0 0 0 0 2 2	2 4 1 2 0 2 2 2 0 2 1 1 7 1 8	23 18 24 17 13 19 20 19 11 12 200 eadba
22 Laura Quevedo 1 Jassany Williams 23 Adrienne Motley 24 Adrienne Motley 25 Surrya McGuire 26 Keyanna Harris 26 Michael Woods 27 Michael Woods 27 Michael Woods 28 Michael Woods 28 Michael Woods 28 Michael Woods 29 Michael Woods 29 Michael Woods 20 Michael 20 Michael 20 Michael 20 Michael 20 Michael 21 Michael 21 Michael 22 Michael 23 Michael 24 Michael 26 Michael 27 Michael 27 Michael 28 Michael 28 Michael 28 Michael 28 Michael 28 Michael 29 Michael 28 Michael 28 Michael 29 Michael 29 Michael 20 Mich	* * * * * * * * * * * * *	1-6 1-3 6-14 0-4 0-0 4-8 1-5 1-4 1-4 4-6 23-64 d half: 13 d half: 4-6 to, Mark Z (AMI-None	0-5 0-0 1-3 0-2 0-0 2-4 0-3 1-3 0-0 0-0 7-27 1-28 46.4 1-1 36.4 87.5 eentz	0-0 0-0 4-4 0-0 2-2 2-2 1-2 0-0 1-2 12-14	2 3 1 0 2 0 1 0 3 1 3 17	2 0 0 1 0 1 3 0 2 4 2 2 19 3 3-64 7-27 22-14	4 3 1 1 2 1 4 0 5 5 5 5 5 36 35. 25. 85.	3 2 1 2 1 1 3 2 1 2 1 2 1 1 2 1 1 2 1 1 1 2 1 1 1 1	2 2 17 0 2 12 3 3 2 9	2 0 3 2 0 1 1 2 0 0 1 1 1 2	1 0 2 0 3 0 1 0 3 2 1 14	0 2 0 0 0 0 0 0 0 0 0 0 0	2 4 1 2 0 2 2 2 0 2 1 17	23 18 24 17 13 19 20 19 11 12 200 Deadba eboun 1
22 Laura Quevedo 23 Adrienne Motley 23 Adrienne Motley 23 Adrienne Motley 24 Carlon Surrya McGure 25 Nigla Greene 26 Nigla Greene 27 Nigla Greene 27 Nigla Greene 28 Nigla Gre	* * * * * * Preal	1-6 1-3 6-14 0-4 0-0 4-8 1-5 1-4 1-4 4-6 23-64 d half: 13 d half: 4- d half:	0-5 0-0 1-3 0-2 0-0 2-4 0-3 1-3 0-0 0-0 7-27 7-27 1-28 46.4 1-3 87.5 entz	0-0 0-0 4-4 0-0 2-2 2-2 1-2 0-0 1-2 12-14	2 3 1 0 2 0 1 0 3 1 3 17	2 0 0 1 0 1 3 0 2 4 4 2 19 3 3-64 7-27 2-14	4 3 1 1 2 1 4 0 5 5 5 5 5 36 35. 25. 85.	3 2 1 2 1 1 3 2 1 2 1 2 1 1 3 2 1 2 1 1 2 1 1 2 1 1 1 1	2 2 17 0 2 12 3 3 2 9	2 0 3 2 0 1 2 0 0 1 1 1 1 1 1 1 1	1 0 2 0 3 0 1 0 3 2 1 14	0 2 0 0 0 0 0 0 0 0 0 0 0	2 4 1 2 0 2 2 2 0 2 1 1 17 R	23 18 24 17 13 19 20 19 11 12 200 Deadba eboun 1
22 Laura Quevedo 12 Jassany Williams 23 Adrienne Motley 23 Adrienne Motley 24 Adrienne Motley 25 Surlya McGuire 26 Keysana Harris 26 Keysana Harris 26 Michael Woods 25 Necole Sterling 25 Khalia Paraher 26 Terjah Davenport 26 Terjah Davenport 26 Terjah Davenport 27 Michael 19-18 27 88 27 Michael 19-18 27 88 27 Michael 19-18 27 88 27 Michael 19-18 28 28 28 28 28 28 28 28 28 28 28 28 28 28 2	* * * * * * * * * * * * * * * * * * *	1-6 1-3 6-14 0-4 0-0 4-8 1-5 1-4 1-4 4-6 23-64 d half: 13 d half: 4- d half:	0-5 0-0 1-3 0-2 0-0 2-4 0-3 1-3 0-0 0-0 7-27 1-28 46.4 1-3 36.4 1-3 87.5 1-11 36.4 1-3 87.5 1-11 36.4 1-12 87.5 1-13 1-14 1	0-0 0-0 4-4 0-0 2-2 2-2 1-2 0-0 1-2 12-14	2 3 1 0 2 0 1 0 3 1 3 17	2 0 0 1 0 1 3 0 2 4 2 2 19 3 3-64 7-27 22-14	4 3 1 1 2 1 4 0 5 5 5 5 5 36 35. 25. 85.	3 2 1 2 1 1 3 2 1 2 1 2 1 2 1 2 1 1 2 1 1 2 1 1 2 1	2 2 17 0 2 12 3 3 2 9	2 0 3 2 0 1 2 0 0 1 1 12 12	1 0 2 0 3 0 1 0 3 2 1 14	0 2 0 0 0 0 0 0 0 0 0 0 0 0	2 4 1 2 0 2 2 2 0 2 1 1 17 R	23 18 24 17 13 19 20 19 11 12 200 Deadba eboun 1

orth Florida vs MIAMI 1/21/14 8:00 p.m. at E		e Gai «United												
orth Florida 53 • 1-2														
		Total	3-Ptr			oun								
≠ Player				FT-FTA				PF	TP		TO			
ZAVECKAITE, Paulina	f	4-7	0-0	2-4	2	3	5	2	10	0	0	1	0	31
RUMPH, Maiya	f	0-0	0-0	0-0	0	1	1	1	0	0	3	1	0	11
ROBINSON, Amber	f	0-3	0-0	2-4	0	4	4	1	2	1	1	0	3	27
WRIGHT, Brittney	g	3-8	0-0	0-0 6-6	0	1	1	3	13	3	1 2	0	0	32 27
SMITH, Destinee SHEPHERD, Sierra	9	1-2	0-0	0-0	0	0	U	1	2	3	1	0	0	12
		3-7	2-5			3	3	2	9	2	3		0	27
FLORIN, Bailey WARD, Flo		0-0	0-0	1-3	0	1	1	1	0	1	1	0	0	3
		3-5	1-3	0-0	0	1	1	1	7	0	0	0	0	8
LEVINGS, Lindsey		1-3	0-0	0-0	0	2	2	1	2	0	1	1	0	9
WILLIAMS, Janea JOHNSON, Kadesia		0-0	0-0	2-2	0	1	1	2	2	0	2	0	0	6
SPANE, Caitlyn		0-0	0-0	0-0	0	1	1	0	0	0	1	0	0	7
Team		0-0	0-0	0-0	3	2	5	U	U	U	1	U	U	/
Totals		18-48	4-12	13-19	6	20	26	17	53	12	17	3	4	200
IAMI 81 • 2-1														
		Total	3-Ptr		Reb	oun	is .							
		FG-FGA	FG-FGA	FT-FTA	Off	Def	Tot	PF	TP	А	то		Sti	Min
Jassany Williams	f	FG-FGA 2-5	FG-FGA 0-0	2-2	Off 1	Def 0	Tot 1	2	6	0	3	0	2	19
Jassany Williams Jessica Thomas	f	FG-FGA 2-5 4-7	FG-FGA 0-0 2-3	2-2 1-1	Off 1 0	Def 0 3	Tot 1 3	2	6	0	3	0	2	19
Jassany Williams Jessica Thomas Nigia Greene	g g	FG-FGA 2-5 4-7 2-6	FG-FGA 0-0 2-3 1-5	2-2 1-1 2-2	0 0 0	0 3 2	Tot 1 3 2	1 0	6 11 7	0 5 2	3 3 0	0	2 1 2	19 20 22
Jassany Williams Jessica Thomas Nigia Greene Laura Quevedo	9	2-5 4-7 2-6 6-9	0-0 2-3 1-5 3-6	2-2 1-1 2-2 0-0	Off 1 0 0 2	0 3 2 4	1 3 2 6	2 1 0 3	6 11 7 15	0 5 2 1	3 0 2	0 0 0	2 1 2 0	19 20 22 25
Jassany Williams Jessica Thomas Nigia Greene Laura Quevedo Adrienne Motley	g g	FG-FGA 2-5 4-7 2-6 6-9 8-10	FG-FGA 0-0 2-3 1-5 3-6 2-2	2-2 1-1 2-2 0-0 3-3	Off 1 0 0 2 3	0 3 2 4	Tot 1 3 2 6 4	2 1 0 3 0	6 11 7 15 21	0 5 2 1	3 0 2 0	0 0 0	2 1 2 0	19 20 22 25 22
Jassany Williams Jessica Thomas Nigla Greene Laura Quevedo Adrienne Motley Keyanna Harris	9	FG-FGA 2-5 4-7 2-6 6-9 8-10 0-2	FG-FGA 0-0 2-3 1-5 3-6 2-2 0-0	2-2 1-1 2-2 0-0 3-3 2-2	Off 1 0 0 2 3 1	0 3 2 4 1	Tot 1 3 2 6 4	2 1 0 3 0 3	6 11 7 15 21 2	0 5 2 1 1	3 0 2 0	0 0 0 0	2 1 2 0 0	19 20 22 25 22 15
Jassany Williams Jessica Thomas Nigla Greene Laura Quevedo Adrienne Motley Keyanna Harris Michelle Woods	9	FG-FGA 2-5 4-7 2-6 6-9 8-10 0-2 1-2	FG-FGA 0-0 2-3 1-5 3-6 2-2 0-0 0-1	2-2 1-1 2-2 0-0 3-3 2-2 0-0	0 0 0 2 3 1 1	0 3 2 4 1 0 2	Tot 1 3 2 6 4 1	2 1 0 3 0 3 2	6 11 7 15 21 2	0 5 2 1 1 1 3	3 0 2 0 0	0 0 0 0 0	2 1 2 0 0 0	19 20 22 25 22 15 21
Jassany Williams Jessica Thomas Nigia Greene Laura Quevedo Adrienne Motley Keyanna Harris Michelle Woods Necole Sterling	9	FG-FGA 2-5 4-7 2-6 6-9 8-10 0-2 1-2 2-8	FG-FGA 0-0 2-3 1-5 3-6 2-2 0-0 0-1 1-3	2-2 1-1 2-2 0-0 3-3 2-2 0-0 0-0	Off 1 0 0 2 3 1 1	0 3 2 4 1 0 2	Tot 1 3 2 6 4 1 3	2 1 0 3 0 3 2	6 11 7 15 21 2 2 5	0 5 2 1 1 1 3	3 0 2 0 0 0 0	0 0 0 0 0 0	2 1 2 0 0 0 0	19 20 22 25 22 15 21 14
Jassany Williams Jassica Thomas Singia Greene Laura Quevedo Adrienne Motley Keyanna Harris Michelle Woods Necole Sterling Khalla Prather	9	FG-FGA 2-5 4-7 2-6 6-9 8-10 0-2 1-2 2-8 0-5	FG-FGA 0-0 2-3 1-5 3-6 2-2 0-0 0-1 1-3 0-0	2-2 1-1 2-2 0-0 3-3 2-2 0-0 0-0 3-4	Off 1 0 0 2 3 1 1 1 4	0 3 2 4 1 0 2 4	Tot 1 3 2 6 4 1 3 5	2 1 0 3 0 3 2 1 3	6 11 7 15 21 2 2 5	0 5 2 1 1 1 3 1 0	3 3 0 2 0 0 0 0 3 1	0 0 0 0 0 0 0	2 1 2 0 0 0 0 0	19 20 22 25 22 15 21 14 13
Jassany Williams Jassica Thomas Nigia Greene Laura Quevedo Adrienne Motley Keyanna Harris Michelle Woods Necole Sterling Khalla Prather Erykah Davenport	9	FG-FGA 2-5 4-7 2-6 6-9 8-10 0-2 1-2 2-8 0-5 1-5	FG-FGA 0-0 2-3 1-5 3-6 2-2 0-0 0-1 1-3 0-0 0-0	2-2 1-1 2-2 0-0 3-3 2-2 0-0 0-0 3-4 0-0	Off 1 0 0 2 3 1 1 1 4	0 3 2 4 1 0 2 4 2 3	Tot 1 3 2 6 4 1 3 5 6	2 1 0 3 0 3 2 1 3 3	6 11 7 15 21 2 2 2 5 3	0 5 2 1 1 1 3 1 0	3 3 0 2 0 0 0 3 1	0 0 0 0 0 0 0 0	2 1 2 0 0 0 0 0 0	19 20 22 25 22 15 21 14 13
Jassany Williams Jessica Thomas Silgia Greene Laura Quevedo Adrienne Motley Keyanna Harris Michelle Woods Silgia Prather Khalla Prather Silgia Prather Silgia McGuire Suriya McGuire	9	FG-FGA 2-5 4-7 2-6 6-9 8-10 0-2 1-2 2-8 0-5	FG-FGA 0-0 2-3 1-5 3-6 2-2 0-0 0-1 1-3 0-0	2-2 1-1 2-2 0-0 3-3 2-2 0-0 0-0 3-4	Off 1 0 0 2 3 1 1 1 4 1 0	0 3 2 4 1 0 2 4 2 3 3	Tot 1 3 2 6 4 1 3 5 6 4 3	2 1 0 3 0 3 2 1 3	6 11 7 15 21 2 2 5	0 5 2 1 1 1 3 1 0	3 3 0 2 0 0 0 0 3 1	0 0 0 0 0 0 0	2 1 2 0 0 0 0 0	19 20 22 25 22 15 21 14 13
Jassany Williams Jassica Thomas Nigia Greene Laura Quevedo Adrienne Motley Keyanna Harris Michelle Woods Necole Sterling Khalla Prather Erykah Davenport	9	FG-FGA 2-5 4-7 2-6 6-9 8-10 0-2 1-2 2-8 0-5 1-5 2-6	FG-FGA 0-0 2-3 1-5 3-6 2-2 0-0 0-1 1-3 0-0 0-0	2-2 1-1 2-2 0-0 3-3 2-2 0-0 0-0 3-4 0-0 2-4	Off 1 0 0 2 3 1 1 1 4	0 3 2 4 1 0 2 4 2 3 3 3	Tot 1 3 2 6 4 1 3 5 6	2 1 0 3 0 3 2 1 3 3	6 11 7 15 21 2 2 2 5 3	0 5 2 1 1 1 3 1 0	3 3 0 2 0 0 0 3 1	0 0 0 0 0 0 0 0	2 1 2 0 0 0 0 0 0	19 20 22 25 22 15 21 14 13 11 18
Jassany Williams Jessica Thomas Nigla Greene Laura Quewedo Adrienne Motley Keyanna Harris Keyanna Harris Nela Maris Nela Maris Necole Sterling Khalla Prather Erykah Davenport Totals Kös List Hall: 15-31 48.4% K	g g g g g g	FG-FGA 2-5 4-7 2-6 6-9 8-10 0-2 1-2 2-8 0-5 1-5 2-6 28-65 8 half: 13 8 half: 4 9 half: 9	FG-FGA 0-0 2-3 1-5 3-6 2-2 0-0 0-1 1-3 0-0 1-3 10-23 13-4 38.2 12-3 38.2 12-3 13-6 1	2-2 1-1 2-2 0-0 3-3 2-2 0-0 0-0 3-4 0-0 2-4	Off 1 0 0 2 3 1 1 1 4 1 0 5	0 3 2 4 1 0 2 4 2 3 3 3 2 7 8-65 0-23	Tot 1 3 2 6 4 1 3 5 6 4 3 8 4 6 4 3 4 3 4 3	2 1 0 3 0 3 2 1 3 3 3 3 3	6 11 7 15 21 2 2 5 3 2 7	0 5 2 1 1 1 3 1 0 0	3 0 2 0 0 0 3 1 2	0 0 0 0 0 0 0 0 1 1	2 1 2 0 0 0 0 0 0 0 0 1	19 20 22 25 22 15 21 14 13 11 18
Jassany Williams Jessica Thomas Nipja Greene Laura Quevedo Adrienne Motley Keyanna Harris Michelle Woods Hecole Szerlin Hichelle Woods Hecole Szerlin Surrya McGuire Team Totals Fi % 114 Half: 15-11 48.4% Fi % 114 Half: 15-11 48.6%	g g g g g g	FG-FGA 2-5 4-7 2-6 6-9 8-10 0-2 1-2 2-8 0-5 1-5 2-6 28-65 8 half: 13 8 half: 4 9 half: 9	FG-FGA 0-0 2-3 1-5 3-6 2-2 0-0 0-1 1-3 0-0 1-3 10-23 13-4 38.2 12-3 38.2 12-3 13-6 1	2-2 1-1 2-2 0-0 3-3 2-2 0-0 0-0 3-4 0-0 2-4	Off 1 0 0 2 3 1 1 1 4 1 0 5	0 3 2 4 1 0 2 4 2 3 3 3 2 7 8-65 0-23	Tot 1 3 2 6 4 1 3 5 6 4 3 8 4 6 4 3 4 3 4 3	2 1 0 3 0 3 2 1 3 3 3 3 3	6 11 7 15 21 2 2 5 3 2 7	0 5 2 1 1 1 3 1 0 0	3 0 2 0 0 0 3 1 2	0 0 0 0 0 0 0 0 1 1	2 1 2 0 0 0 0 0 0 0 0 1	19 20 22 25 22 15 21 14 13 11 18
Jassany Williams Jessica Thomas Nigla Greene Laura Quevedo Adrienne Motley Keyanna Harris Keyann	g g g g g g	FG-FGA 2-5 4-7 2-6 6-9 8-10 0-2 1-2 2-8 0-5 1-5 2-6 28-65 i half: 13 i half: 4 i half: 9 i half: 9	FG-FGA 0-0 2-3 1-5 3-6 2-2 0-0 0-1 1-3 0-0 1-3 10-23 13-4 38.2 12-3 38.2 12-3 13-6 1	2-2 1-1 2-2 0-0 3-3 2-2 0-0 0-0 3-4 0-0 2-4	Off 1 0 0 2 3 1 1 1 4 1 0 5	0 3 2 4 1 0 2 4 2 3 3 3 2 7 8-65 0-23	Tot 1 3 2 6 4 1 3 5 6 4 3 8 4 6 4 3 4 3 4 3	2 1 0 3 0 3 2 1 3 3 3 3 3	6 11 7 15 21 2 2 5 3 2 7	0 5 2 1 1 1 3 1 0 0 2	3 0 2 0 0 0 3 1 2	0 0 0 0 0 0 0 0 1 1	2 1 2 0 0 0 0 0 0 0 1	19 20 22 25 22 15 21 14 13 11 18 200
Jassany Williams Jessica Thomas Nigla Greene Laura Quevedo Adrienne Motley Adrienne Motley Adrienne Motley Michelle Woods Necole Sterling Sthalla Prather Erykah Davenport Totals Sturrya McGuire Team Totals Totals Totals Totals Sturrya McGuire Team Totals Sturrya McGuire Totals Totals Sturrya McGuire Totals Totals Sturrya McGuire Totals	g g g g g g	FG-FGA 2-5 4-7 2-6 6-9 8-10 0-2 1-2 2-8 0-5 1-5 2-6 28-65 half: 13 half: 9 half: 9	FG-FGA 0-0 2-3 1-5 3-6 2-2 0-0 0-1 1-3 0-0 0-0 1-3 10-23 1-34 38.2 1-2 33.3 1-34 38.2 1-2 33.3 1-34 38.2	2-2 1-1 2-2 0-0 3-3 2-2 0-0 0-0 3-4 0-0 2-4	Off 1 0 0 2 3 1 1 1 4 1 0 5	Def 0 3 2 4 1 0 2 4 2 3 3 3 27 8-65 0-23 5-18	Tot 1 3 2 6 4 1 3 5 6 4 1 3 8 4 4 4 4 8 3 8 3 8 3 8 4 8 8 8 8 8 8	2 1 0 3 0 3 2 1 3 3 3 3 3 2 1 1 1% 5% 5% 5% 5% 5% 5% 5% 5% 5% 5% 5% 5% 5%	6 11 7 15 21 2 2 2 5 3 2 7	0 5 2 1 1 1 3 1 0 0 2 1 16	3 3 0 2 0 0 0 3 1 2 1	0 0 0 0 0 0 0 0 0 0 0 1 1 0	2 1 2 0 0 0 0 0 0 0 0 1 1	19 20 22 25 22 15 21 14 13 11 18 200 Deadball sebounds
Jassany Williams Jessica Thomas Nipja Greene Laura Quevedo Laura Quevedo Laura Quevedo Laura Quevedo Michelle Woods Necole Sterling Nichelle Woods Necole Sterling Necole Sterling Necole Sterling Necole Sterling Totals Surrya McGuire Team Totals Gw 1st Half: 15-31 48.4% FG % 1st Half: 15-31 48.4% FG % 1st Half: 67-31 54.5% FG % 1st Half: 15-31 48.4% FG % 1st Half: 15-31	g g g g g g	FG-FGA 2-5 4-7 2-6 6-9 8-10 0-2 1-2 2-8 0-5 1-5 2-6 28-65 8 half: 13 8 half: 4 8 half: 9 8 half: 4 8 half: 9 8 half:	FG-FGA 0-0 2-3 1-5 3-6 2-2 0-0 0-1 1-3 0-0 0-0 1-3 10-23 38.2 12-34 38.2 10-90.0 ichreiber ne.	2-2 1-1 2-2 0-0 3-3 2-2 0-0 0-0 3-4 0-0 2-4	Off 1 0 0 2 3 1 1 1 4 1 0 5	Def 0 3 2 4 1 0 2 4 2 3 3 3 27 8-65 0-23 5-18	Tot 1 3 2 6 4 1 3 5 6 4 1 3 8 4 4 4 4 8 3 8 3 8 3 8 4 8 8 8 8 8 8	2 1 0 3 0 3 2 1 1 3 3 3 3 3 2 1 1 1 1 1 1 1 1 1 1	6 11 7 15 21 2 2 2 5 3 2 7	0 5 2 1 1 1 3 1 0 0 2 2	3 3 0 2 0 0 0 3 1 2 1	0 0 0 0 0 0 0 0 0 1 1 0	2 1 2 0 0 0 0 0 0 0 0 0 1 1 6	19 20 22 25 22 15 21 14 13 11 18 200 Deadball ebounds

fficial Basketball Box S ulsa vs MIAMI 1/29/14 1:04 p.m. at l														
ulsa 57 • 3-3														
		Total	3-Ptr		Rel	oun	is .							
# Player		FG-FGA	FG-FGA	FT-FTA	Off	Def	Tot	PF	TP	Α	TO	Blk	Sti	Min
3 WAKEFIELD, Erika	*	3-12	0-1	2-3	1	0	1	1	8	1	0	0	2	28
5 WEBSTER, Antoinet	*	0-2	0-2	0-0	0	1	1	0	0	1	0	0	0	9
3 CLARK, Ashley	*	6-9	0-1	5-5	2	6	8	4	17	2	7	0	0	28
TURNER, Mariah	*	2-5	0-0	6-6	0	1	1	3	10	0	3	0	0	26
s BRADY, Kadan	*	1-6	1-2	0-2	0	5	5	3	3	3	1	0	3	37
GROVEY, Kelsee		4-6	3-5	0-0	1	2	3	5	11	2	1	0	2	26
HOLMES, Jordyn		2-3	0-1	2-3	0	2	2	3	6	0	1	0	0	11
REID, Teanna		0-3	0-1	2-3	0	2	2	1	2	2	0	0	2	23
ı JINKS, Rickae		0-1	0-0	0-1	0	0	0	1	0	0	0	0	0	4
HUGHES, Ashley		0-0	0-0	0-0	0	0	0	0	0	0	0	0	0	1
4 CAMPBELL, Autura		0-0	0-0	0-2	0	1	1	3	0	0	1	0	0	7
Team					1	3	4		_					
Totals		18-47	4-13	17-25	5	23	28	24	57	11	14	0	9	200
FG % 1st Half: 3-11 27.3% FT % 1st Half: 11-15 73.3% IIAMI 69 • 4-2			-2 50.0 -10 60.0		ne: 1			.8%					P	ebounds 2
		Total	3-Ptr		Rel	noun	19							
# Plaver		FG-FGA	FG-FGA	FT-FTA	Off	Def	Tot	PF	TP	Α	то	Blk	StI	Min
Jessica Thomas	*	4-11	2-6	0-2	0	4	4	1	10	3	4	1	1	24
Nigia Greene	*	1-2	1-2	0-0	1	1	2	0	3	0	0	0	1	11
2 Laura Quevedo	*	1-2	0-0	0-0	0	2	2	2	2	1	1	0	0	16
Jassany Williams	*	5-9	0-0	2-2	6	6	12	2	12	0	0	1	0	30
3 Adrienne Motlev	*	6-13	0-3	5-6	0	5	5	3	17	0	2	0	0	30
Kevanna Harris		0-0	0-0	0-0	1	0	1	2	0	0	0	0	0	5
Michelle Woods		1-4	0-1	1-2	2	3	5	0	3	2	3	1	2	21
Necole Sterling		3-10	0-3	4-5	2	1	3	4	10	1	1	0	2	26
Khaila Prather		0-0	0-0	2-4	1	3	4	2	2	1	1	0	0	10
Erykah Davenport		0-0	0-0	0-1	0	0	0	1	0	0	0	0	0	3
Suriva McGuire		4-9	0-1	2-6	3	2	5	3	10	2	1	0	0	24
						3	7							200
Team		25,60	3-16	16.28	20			20	69				6	200
Team Totals FG % 1st Half: 14-31 45.2% FG % 1st Half: 2-9 22.2% FT % 1st Half: 11-18 61.1% Fficials: Maj Forsberg, Bob Executive Schnical Fouls: Tulsa-None, MJA	2nd 2nd rline,	half: 5 Mark Bel	-7 14.1 10 50.0	3% Gar	20 ne: 2 ne: 1	30 5-60 3-16	50 41 18	20 .7% .8% .1%	69	10	13	3		Deadball sebounds 4
Team Totals FG % 1st Half: 14-31 45.2% FG % 1st Half: 2-9 22.2% FT % 1st Half: 11-18 61.1% fficials: Maj Forsberg, Bob Ente schnical fouls: Tulsa-None. MJA tendance: S50	2nd 2nd rline,	i half: 11 i half: 1 i half: 5 Mark Bel	-29 37.9 -7 14.3 -10 50.0	9% Gar 8% Gar	20 ne: 2	30 5-60 3-16	50 41 18	.7%	69	10	13	3		ebounds
Team Totals FG % Ist Half: 14-31 45.2% FG % Ist Half: 2-9 22.2% FT % Ist Half: 11-18 61.1% ffficials: Maj Forsberg, Bob Entechnical fouls: Tulsa-None. MIA tendance: SSalas - Grovey (Fouled out)	2nd 2nd rline, MI-N	d half: 11 d half: 1 d half: 5 d half: 5 Mark Beh	-29 37.9 -7 14.3 -10 50.0	9% Gar 8% Gar	20 ne: 2	30 5-60 3-16	50 41 18	.7%	69		2nd	.5 Fa	R	ebounds
Team Totals FG % 1st Half: 14-31 45.2% FG % 1st Half: 2-9 22.2% FT % 1st Half: 11-18 61.1% Finials: Maj Forsberg, Bob Entechnical fouls: Tulsa-None. MIA tendance: 558 ista- Grovey (Fouled out) core by periods	2nd 2nd rline, MI-N	i half: 11 i half: 1 i half: 5 Mark Belone.	-29 37.5 -7 14.1 -10 50.0 erens	9% Gar 8% Gar	20 ne: 2	30 5-60 3-16 6-28	50 41 18 57	.7% .8% .1%	0 1/	m 0 0	2nd	Fa e Bre	st nak	ebounds 4
Team Totals FG % 1st Half: 14-31 45.2% FG % 1st Half: 2-9 22.2% FT % 1st Half: 11-18 61.1% fficials: Maj Forsberg, Bob Enteschnical fouls: Tulsa-None. MIA tendance: SSalas - Grovey (Fouled out)	2nd 2nd rline, MI-N	i half: 11 i half: 1 i half: 5 Mark Belone.	-29 37.9 -7 14.3 -10 50.0 arens	9% Gar 8% Gar	20 ne: 2	30 5-60 3-16 6-28 Point TLS	50 41 18 57	.7% .8% .1%	0 17/ 1	m 0 0	2nd hanc	Fa e Bre	st nak	ebounds 4 Bench 19
Team Totals FG % 1st Half: 14-31 45.2% FG % 1st Half: 2-9 22.2% FG % 1st Half: 2-9 22.2% Ff % 1st Half: 1-18 6.11% ficials: Maj Forsberg, Bob Ente chnical fouls: Tulsa-None. MIA tendance: SSB isa - Grovey (Fouled out) core by periods ulsa	2nd 2nd rline, MI-N	i half: 11 i half: 1 i half: 5 Mark Belone.	-29 37.9 -7 14.1 -10 50.0 arens	9% Gar 8% Gar	20 ne: 2	30 5-60 3-16 6-28	50 41 18 57	.7% .8% .1% In Paint 18 36	0 1/	m o o	2nd hanc 4 25	Fa e Bre 6	st nak	ebounds 4

	ast lead - TLS None, UM by 14		:09.							ead ch					
Off	icial Basketball Box	Scor	e Ga	me Tot	als Fi	nal	Stat	tisti	cs						
	pin State vs MIAMI														
12,	/13/14 1:00 p.m. at	Banl	kUnited	I Cente	r Cora	ıl Ga	ble	s, F	la.						
Со	ppin State 54 • 1-8														
	n.		Total	3-Ptr	1		oun							1	
::		. *			FT-FTA		Def		PF	TP		TO			
3	HENDERSON, Tanaysa	*	3-7	0-2	1-4	1	5	6	1	7	3	3	0	0	31
	GRIFFIN,Amber		3-10 4-9	1-3	2-2	0	3	3	2	9	5	6	0	1	37
1	SAMUELS, Keena	*	3-7	1-1	2-3	1	2	3	2	11	3	7	0	3	33 27
3	SWAILS, Jordan	-	5-9	0-0	2-2	0			4	12	1	3	0	0	
	HARRIS,Bria	-			0-0	1	1	2	3		0	1	0	0	20
	SMITH,D'Ajahnae BEVERLY,Candice		0-1 1-4	0-1	0-0	0	2	2	1	2	0			0	9 21
2	TAYONG,Omaah		3-4	0-0	0-0	0	3	3	4	6	0	1	0	0	19
	ADEJINI.Oluwaseun		0-0	0-0	0-0	0	0	0	0	0	0	0	0	0	3
4	Team		0.0	0-0	0-0	4		10	U	U	U	U	U	U	3
	Totals		22-51	3-10	7-12	8		35	20	54	15	26	0	5	200
										54	-3	-0	0		
	% 1st Half: 8-23 34.89		half: 14			ne: 2									Deadball
	6 % 1st Half: 1-3 33.39 6 % 1st Half: 1-4 25.09		d half: 2 d half: 6	!-7 28.i i-8 75.i		ne:								R	ebounds 0
	70 15t Hall. 1*4 23.07	0 2110	a nan. C	1-0 /3.1	J16 Gai	iie.	-12	Jo	.370						
11	AMI 70 • 7-2														
			Total	3-Ptr		Ret	oun	ds							
:	Player		FG-FGA	FG-FGA	FT-FTA	Off	Def	Tot	PF	TP	l A	TO	Blk	Stl	Min
3	Jessica Thomas	*	2-8	2-6	2-2	0	2	2	1	8	5	1	0	3	24
2	Laura Quevedo	*	2-8	1-5	2-2	3	4	7	1	7	0	1	0	0	25
1	Jassany Williams	*	2-3	0-0	0-1	3	2	5	3	4	0	1	2	2	16
3	Adrienne Motley	*	4-7	0-1	2-2	1	2	3	0	10	5	1	0	3	30
3	Suriya McGuire	*	1-3	0-0	8-10	2	3	5	0	10	0	2	0	3	22
0	Keyanna Harris		1-2	0-1	0-0	1	0	1	0	2	1	1	0	1	6
5	Nigia Greene		5-12	1-8	0-0	0	3	3	1	11	0	2	0	3	17
0	Michelle Woods		0-2	0-1	0-2	1	1	2	3	0	1	0	0	2	18
5	Necole Sterling		2-7	2-6	2-2	0	2	2	2	8	0	1	1	1	14
5	Khaila Prather		2-4	0-0	1-2	1	3	4	0	5	1	4	1	0	12
10	Erykah Davenport		2-4	0-0	1-4	1	4	5	3	5	0	2	1	1	16
	Team					2	0	2							
	Totals		23-60	6-28	18-27	15	26	41	14	70	13	16	5	19	200
FG	% 1st Half: 11-34 32.49	6 2nd	f half: 12	-26 46.	2% Gar	ne: 2	3-60	38	.3%						Deadball
BFC	% 1st Half: 3-16 18.89	6 2nd	f half: 3	-12 25.0	0% Gar	ne:	6-28	21	.4%					R	ebounds
FI	% 1st Half: 8-12 66.79	6 2nd	d half: 10	1-15 66.	7% Gar	ne: 1	8-27	66	.7%						4
ffie	ials: Luis Gonzalez, Camero	n Ino	ive John	Akins											
ed	inical fouls: Coppin State-N														
tte	ndance: 1546														
-	no bu mania da	1.4	2-4 7	otal								2-4			
	re by periods pin State	1st 18		54			Point	s	In Paint	O T/		2nd Chance	Fa Bri		Bench
MIA		33		70			CSUN	W	28	1	3	10)	8
144	P11	در	3/				UM		34	2	9	11	1	2	31
ast	FG - CSUW 2nd-01:16, UM 2nd	1-01:3	D.						S	core t	led - 2	2 time	s.		
	est lead - CSUW by 2 1st-17:3			06:46.				_		ead ch					
_		_				_	_	_	_	_	_	_	_	_	

12,	/18/14 5:00 pm at N	CVV V													
UC	LA 67 • 3-5														
			Total	3-Ptr			ound								
22	Player		FG-FGA	FG-FGA		Off I	Def '		PF	TP		TO	Blk		Min
10	Swain, Kacy	f	1-3	0-0	0-0	1	2	3	4	2	0	2	0	0	7
34	Costa, Corinne	С	3-6	0-0	1-4	0	3	3	4	7	1	2	0	0	30
02	Korver, Kari	g	3-9	2-6	2-2	3	3	6	2	10	2	2	0	0	30
05	Caldwell, Recee'	g	1-6	1-5	0-1	0	2	2	3	3	0	4	0	1	31
21	Fields, Nirra	g	6-19	0-6	3-4	4	4	8	1	15	0	3	1	1	35
03	Canada, Jordin		1-7	0-2	0-1	2	3	5	5	2	3	3	0	2	21
11	Drummer, Lajahna		6-11 2-2	0-0	0-0	5	4	9	2	12	0	2	0	1	21
13	Livulo, Luiana				2-2	5	4	9		6					
25	Billings, Monique Team		3-7	0-0	4-5	1	1	2	1	10	0	0	0	0	14
_	Totals		26-70	3-19	12-19			52	24	67	6	21	2	5	200
	「% 1st Half: 7-10 70.0% AMI 74 • 8-2	2nc	I half:	i-9 55.6	i% Gan	ne: 3	2-19		.2%					F	2
MI	AMI 74 • 8-2	2nc	Total	3-Ptr		ne: 1	2-19 ound	ds .		тр	А	то	Blk		
мі	AMI 74 • 8-2 Player	f	Total			ne: 1	2-19 ound	ds .	.2% PF 3	TP 4	A 1	TO 0	Blk 0	Stl 2	
MI	AMI 74 • 8-2		Total FG-FGA	3-Ptr FG-FGA	FT-FTA	Reb	ound	ds Tot	PF					Stl	Min
## 12	AMI 74 • 8-2 Player Laura Quevedo Jassany Williams Jessica Thomas	f	Total FG-FGA 1-6 2-4 0-6	3-Ptr FG-FGA 1-3 0-0 0-2	FT-FTA 1-2 1-2 0-0	Reb Off I	0unc Def ' 4 8	ds Tot 4 9	PF 3 4	4 5 0	1 0 1	2	3	Sti 2 3	Min 25 24 25
## 12 21 03 23	AMI 74 • 8-2 Player Laura Quevedo Jassany Williams Jessica Thomas Adrienne Motley	f f g	Total FG-FGA 1-6 2-4 0-6 7-12	3-Ptr FG-FGA 1-3 0-0 0-2 2-3	FT-FTA 1-2 1-2 0-0 7-7	Reb Off I 0 1 0	2-19 ound Def ' 4 8 2 3	ds Tot 4 9 2	PF 3 4 1 2	4 5 0 23	1 0 1 3	0 2 3 4	0 3 0 1	Sti 2 3 1 1	Min 25 24 25 29
## 12 21 03 23 33	AMI 74 • 8-2 Player Laura Quevedo Jassany Williams Jessica Thomas Adrienne Motley Suriya McGuire	f f g	Total FG-FGA 1-6 2-4 0-6 7-12 3-5	3-Ptr FG-FGA 1-3 0-0 0-2 2-3 0-1	FT-FTA 1-2 1-2 0-0 7-7 7-10	Reb Off I 0 1 0 1	0unc Def ' 4 8 2 3	ds Tot 4 9 2 3	PF 3 4 1 2 2 2	4 5 0 23 13	1 0 1 3 2	0 2 3 4	0 3 0 1	Stl 2 3 1 1 0	Min 25 24 25 29 23
## 12 21 03 23 33 05	AMI 74 • 8-2 Player Laura Quevedo Jassany Williams Jessica Thomas Adrienne Motley Suriya McGuire Nigia Greene	f f g	Total FG-FGA 1-6 2-4 0-6 7-12 3-5 3-7	3-Ptr FG-FGA 1-3 0-0 0-2 2-3 0-1 2-4	FT-FTA 1-2 1-2 0-0 7-7 7-10 0-0	Reb Off I 0 1 0 0	0unc Def 1 4 8 2 3 3	ds Tot 4 9 2 3 4	PF 3 4 1 2 2 1	4 5 0 23 13 8	1 0 1 3 2	0 2 3 4 1	0 3 0 1 0	Stl 2 3 1 1 0	Min 25 24 25 29 23 18
## 12 21 03 23 33 05 10	AMI 74 • 8-2 Player Laura Quevedo Jassany Williams Jessica Thomas Adrienne Motley Suriya McGuire Nigia Greene Michelle Woods	f f g	Total FG-FGA 1-6 2-4 0-6 7-12 3-5 3-7 4-9	3-Ptr FG-FGA 1-3 0-0 0-2 2-3 0-1 2-4 3-5	FT-FTA 1-2 1-2 0-0 7-7 7-10 0-0 6-6	Reb Off I 0 1 0 0 1 0 3	2-19 ound Def ' 4 8 2 3 3 1 2	ds Tot 4 9 2 3 4 1	PF 3 4 1 2 2 1 2	4 5 0 23 13 8 17	1 0 1 3 2 1 3	0 2 3 4 1 3 3	0 3 0 1 0 0	Stl 2 3 1 1 0 1 2	Min 25 24 25 29 23 18 27
## 12 21 03 23 33 05 10 15	AMI 74 • 8-2 Player Laura Quevedo Jassany Williams Jessica Thomas Adrienne Motley Suriya McGuire Nigia Greene Michelle Woods Necole Sterling	f f g	Total FG-FGA 1-6 2-4 0-6 7-12 3-5 3-7 4-9 0-3	3-Ptr FG-FGA 1-3 0-0 0-2 2-3 0-1 2-4 3-5 0-2	FT-FTA 1-2 1-2 0-0 7-7 7-10 0-0 6-6 0-0	Reb Off I 0 1 0 0 1 0 3	0 ounc Def ' 4 8 2 3 3 1 2	ds Tot 4 9 2 3 4 1 5	PF 3 4 1 2 2 1 2 2 2	4 5 0 23 13 8 17 0	1 0 1 3 2 1 3	0 2 3 4 1 3 3	0 3 0 1 0 0 0	Stl 2 3 1 1 0 1 2	Min 25 24 25 29 23 18 27 14
## 12 21 03 23 33 05 10 15 25	AMI 74 • 8-2 Player Laura Quevedo Jassany Williams Jessica Thomas Adrienne Motley Suriya McGuire Nigia Greene Michelle Woods Necole Sterling Khaila Prather	f f g	Total FG-FGA 1-6 2-4 0-6 7-12 3-5 3-7 4-9 0-3 0-0	3-Ptr FG-FGA 1-3 0-0 0-2 2-3 0-1 2-4 3-5 0-2 0-0	FT-FTA 1-2 1-2 0-0 7-7 7-10 0-0 6-6 0-0 0-0	Reb Off I 0 1 0 0 1 0 0	2-19 ound Def ' 4 8 2 3 3 1 2 0	ds Tot 4 9 2 3 4 1 5 0	PF 3 4 1 2 2 1 2 2 1	4 5 0 23 13 8 17 0	1 0 1 3 2 1 3 1 0	0 2 3 4 1 3 3 1	0 3 0 1 0 0 0 0	Stl 2 3 1 1 0 0 1 2 0 0 0	Min 25 24 25 29 23 18 27 14 3
## 12 21 03 23 33 05 10	AMI 74 • 8-2 Player Laura Quevedo Jassany Williams Jessica Thomas Adrienne Motley Suriya McGuire Nigia Greene Michelle Woods Necole Sterling Khaila Prather Erykah Davenport	f f g	Total FG-FGA 1-6 2-4 0-6 7-12 3-5 3-7 4-9 0-3	3-Ptr FG-FGA 1-3 0-0 0-2 2-3 0-1 2-4 3-5 0-2	FT-FTA 1-2 1-2 0-0 7-7 7-10 0-0 6-6 0-0	Reb Off I 0 1 0 0 1 0 0 2	ounc Def ' 4 8 2 3 3 1 2 0 0 2	ds Tot 4 9 2 3 4 1 5	PF 3 4 1 2 2 1 2 2 2	4 5 0 23 13 8 17 0	1 0 1 3 2 1 3	0 2 3 4 1 3 3	0 3 0 1 0 0 0	Stl 2 3 1 1 0 1 2	Min 25 24 25 29 23 18 27 14
## 12 21 03 23 33 05 10 15 25	AMI 74 • 8-2 Player Laura Quevedo Jassany Williams Jessica Thomas Adrienne Motley Suriya McGuire Nigia Greene Michelle Woods Necole Sterling Khaila Prather	f f g	Total FG-FGA 1-6 2-4 0-6 7-12 3-5 3-7 4-9 0-3 0-0	3-Ptr FG-FGA 1-3 0-0 0-2 2-3 0-1 2-4 3-5 0-2 0-0	FT-FTA 1-2 1-2 0-0 7-7 7-10 0-0 6-6 0-0 0-0	Reb Off I 0 1 0 0 1 0 3 0 0 2	ounco Oef ' 4 8 2 3 3 1 2 0 0 2 3	ds Tot 4 9 2 3 4 1 5 0 0 4	PF 3 4 1 2 2 1 2 2 1 0	4 5 0 23 13 8 17 0 0 4	1 0 1 3 2 1 3 1 0	0 2 3 4 1 3 3 1	0 3 0 1 0 0 0	Stl 2 3 1 1 0 0 1 2 0 0 0 0	Min 25 24 25 29 23 18 27 14 3
## 12 21 03 23 33 05 10 15 25 30 FG Tech	AMI 74 + 8-2 Player Laura Quevedo Jassany Williams Jessica Thomas Adrienne Motley Surrya McGuire Nigla Greene Michelle Woods Nigla Greene Michelle Woods Nigla Greene Totals Erykah Davenport Team Totals 4, 141 Mari 5-13 8, 148 M	f f g g g g s 2nc 2nc 2nc 2nc n Prea	Total FG-FGA 1-6 2-4 0-6 7-12 3-5 3-7 4-9 0-3 0-0 2-4 22-56 I half: 7 I half: 11 half: 11 tto, Michael 1 tto, Michael 1 half: 11 tto, Michael 1 half: 1 tto	3-Ptr FG-FGA 1-3 0-0 0-2 2-3 0-1 2-4 3-5 0-2 0-0 0-0 8-20 8-20 2-6.5 2-7 42.5 3-1	FT-FTA 1-2 1-2 0-0 7-7 7-10 0-0 6-6 0-0 0-1 22-28	Reb Off I 0 1 0 0 1 0 3 0 0 2	ounc Def ' 4 8 2 3 3 1 2 0 0 2 2 3 28 2-56 3-20	ds Tot 4 9 2 3 4 1 5 0 0 4 4 4 36	PF 3 4 1 2 2 1 2 2 1 0 18 3% 0%	4 5 0 23 13 8 17 0 0 4	1 0 1 3 2 1 3 1 0	0 2 3 4 1 3 3 1 0	0 3 0 1 0 0 0 0	Stil 2 3 1 1 1 0 0 1 2 0 0 0 0 10	Min 25 24 25 29 23 18 27 14 3
## 12 21 03 23 33 05 10 15 25 30 FG 3FG FT Office Character Atte	AMI 74 + 8-2 Player Laura Quevedo Jasseny Williams Jasseny Williams Jasseny Williams Adrienne Motley Suriya McGuire Nigia Greene Michelle Woods Necole Sterling Khalia Frathe Nacio Sterling Khalia Frathe Williams William	f f g g g g o 2ncc	Total FG-FGA 1-6 2-4 0-6 7-12 3-5 3-7 4-9 0-3 0-0 2-4 22-56 I half: 11 half: 11 to, Michaone.	3-Ptr FG-FGA 1-3 0-0 0-2 2-3 0-1 2-4 3-5 0-2 0-0 0-0 8-20 8-20 8-20 8-20 8-20 8-	FT-FTA 1-2 1-2 0-0 7-7 7-10 0-0 6-6 0-0 0-1 22-28	Reb Off I 0 1 0 0 1 0 0 2 1 8	ounc Def ' 4 8 2 3 3 1 2 0 0 2 2 3 28 2-56 3-20	ds Tot 4 9 2 3 4 1 5 0 0 4 4 4 36	PF 3 4 1 2 2 1 2 2 1 0 18 3% 6%	4 5 0 23 13 8 17 0 0 4	1 0 1 3 2 1 3 1 0 0	0 2 3 4 1 3 3 1 0 1	0 3 0 1 0 0 0 0 0 0	Stil 2 3 1 1 1 0 0 0 0 0 10 F	Min 25 24 25 29 23 18 27 14 3 12
## 12 21 03 23 33 05 10 15 25 30 FG 3FG FT Office Character Atte	AMI 74 + 8-2 Player Player Jessica Thomas Adrianne Motley Surrya McGuire Nujia Greene Nujia Gree	f f g g g g s 2nc 2nc 2nc 2nc n Prea	Total FG-FGA 1-6 2-4 0-6 7-12 3-5 3-7 4-9 0-3 0-0 2-4 22-56 I half: 11 half: 11 to, Michaone.	3-Ptr FG-FGA 1-3 0-0 0-2 2-3 0-1 2-4 3-5 0-2 0-0 0-0 8-20 8-20 2-6.5 2-7 42.5 3-1	FT-FTA 1-2 1-2 0-0 7-7 7-10 0-0 6-6 0-0 0-1 22-28	Reb Off 0 0 1 0 0 1 0 0 2 1 8 8 ne: 2	ounc Def ' 4 8 2 3 3 1 2 0 0 2 2 3 28 2-56 3-20	ds Tot 4 9 2 3 4 1 5 0 0 4 4 4 36 39 40 78	PF 3 4 1 2 2 1 2 2 1 0 18 3% 0%	4 5 0 23 13 8 17 0 0 4	1 0 1 3 2 1 3 1 0 0	0 2 3 4 1 3 3 1 0	0 3 0 1 0 0 0 0 0 0 0 4	Sti 2 3 1 1 0 0 1 2 0 0 0 0 10 F	Min 25 24 25 29 23 18 27 14 3 12

12/29/14 3:20 p.m. at I	Banl	conited												
LSU 71 • 6-6														
		Total	3-Ptr			ound								
## Player		FG-FGA	FG-FGA	FT-FTA	Off	Def '	Tot	PF	TP	Α	TO	Blk	Stl	Mi
03 BETHEL, Akilah	*	2-2	0-0	0-1	1	5	6	4	4	2	4	0	1	1
11 MONCRIEF, Raigyne	*	7-13	0-0	0-0	2	5	7	4	14	3	5	0	1	2
13 HILL, Rina	*	2-2	0-0	0-0	0	1	1	2	4	2	2	0	0	2
24 HARDEN, DaSHAWN	*	7-18	4-8	0-0	0	2	2	2	18	1	1	0	3	3
42 BOYKIN, Sheila	*	4-8	0-0	1-2	3	0	3	4	9	1	4	0	2	3
o1 DEEMER, Jenna		6-7	4-5	1-2	0	0	0	3	17	0	1	0	1	
04 PEDERSEN, Anne		0-0	0-0	0-0	0	0	0	1	0	0	0	0	0	
10 RHODES, Jasmine		1-2	0-0	0-0	0	0	0	1	2	0	0	0	1	
23 AMICHIA, Stephanie		0-0	0-0	1-2	0	1	1	0	1	0	1	0	0	1
31 JONES, Ann		1-4	0-0	0-0	0	2	2	0	2	0	2	1	0	1
Team					0	3	3				1			\perp
Totals		30-56	8-13	3-7	6	19	25	21	71	9	21	1	9	20
3FG % 1st Half: 4-6 66.7% FT % 1st Half: 2-4 50.0%			-7 57.1 -3 33.3		ne: 1	3-13 3-7		.5% .9%					н	Rebou 3
MIAMI 76 • 10-3														
		Total	3-Ptr	l = = 1		ound		DF.	70		то.	DII.	cul	1
## Player		FG-FGA	FG-FGA		Off	Def '	Tot		TP	A		Blk		
## Player 03 Jessica Thomas		FG-FGA 2-8	FG-FGA 0-4	5-6	Off 0	Def 1	Tot 1	1	9	2	1	0	3	3
## Player 03 Jessica Thomas 10 Michelle Woods		FG-FGA 2-8 1-6	FG-FGA 0-4 1-4	5-6 2-2	Off 0	Def 1	Tot 1 4	1 4	9	2	1 5	0	3	3
## Player 03 Jessica Thomas 10 Michelle Woods 12 Laura Quevedo	*	FG-FGA 2-8 1-6 3-7	FG-FGA 0-4 1-4 2-4	5-6 2-2 0-0	Off 0 0 2	Def 1 4 1	Tot 1 4 3	1 4 1	9 5 8	2 4 0	1 5 2	0	3 1 2	2 2
## Player	*	FG-FGA 2-8 1-6 3-7 0-3	FG-FGA 0-4 1-4 2-4 0-0	5-6 2-2 0-0 0-0	Off 0 0 2 2	Def '	1 4 3	1 4 1 3	9 5 8 0	2 4 0 0	1 5 2 0	0 0 0	3 1 2 0	2 2 1
## Player 03 Jessica Thomas 10 Michelle Woods 12 Laura Quevedo 21 Jassany Williams 23 Adrienne Motley	:	2-8 1-6 3-7 0-3 5-11	FG-FGA 0-4 1-4 2-4 0-0 0-0	5-6 2-2 0-0 0-0 6-6	Off 0 0 2 2	Def 1 4 1 1 2	1 4 3 3 5	1 4 1 3	9 5 8 0 16	2 4 0 0	1 5 2 0 3	0 0 0 1	3 1 2 0 2	2 2 1 3
Player Jessica Thomas Michelle Woods Laura Quevedo Jessany Williams Adrienne Motley Nigia Greene	:	FG-FGA 2-8 1-6 3-7 0-3	FG-FGA 0-4 1-4 2-4 0-0	5-6 2-2 0-0 0-0	Off 0 0 2 2	Def '	1 4 3	1 4 1 3	9 5 8 0	2 4 0 0	1 5 2 0	0 0 0	3 1 2 0	2 2 1 3
## Player 103 Jessica Thomas	:	FG-FGA 2-8 1-6 3-7 0-3 5-11 3-5	FG-FGA 0-4 1-4 2-4 0-0 0-0 1-2	5-6 2-2 0-0 0-0 6-6 0-0	Off 0 0 2 2 2 3 0	Def '	1 4 3 3 5	1 4 1 3 1 0	9 5 8 0 16 7	2 4 0 0 1	1 5 2 0 3 1	0 0 0 1 0	3 1 2 0 2	3 2 2 1 3
## Player 30 Jessica Thomas 10 Michelle Woods 11 Laura Quevedo 21 Jassany Williams 23 Adrienne Motley Nigia Greene 15 Necole Sterling Khaila Prather	:	FG-FGA 2-8 1-6 3-7 0-3 5-11 3-5 5-8	FG-FGA 0-4 1-4 2-4 0-0 0-0 1-2 3-4	5-6 2-2 0-0 0-0 6-6 0-0 2-2	Off 0 0 2 2 2 3 0 2	Def '	Tot 1 4 3 3 5 1	1 4 1 3 1 0 2	9 5 8 0 16 7 15	2 4 0 0 1 0	1 5 2 0 3 1	0 0 0 1 0 0	3 1 2 0 2 1	3 2 2 1 3
## Player 32 Jessica Thomas 33 Jessica Thomas 34 Michelle Woods 32 Laura Quevedo 32 Jassany Williams 32 Adrienne Motley 35 Nigia Greene 36 Necole Sterling 36 Erykah Davenport	:	FG-FGA 2-8 1-6 3-7 0-3 5-11 3-5 5-8 3-4	FG-FGA 0-4 1-4 2-4 0-0 0-0 1-2 3-4 0-0	5-6 2-2 0-0 0-0 6-6 0-0 2-2 0-0	Off 0 2 2 3 0 2 2	Def 1 4 1 1 2 1 1 4	Tot 1 4 3 5 1 3 6	1 4 1 3 1 0 2	9 5 8 0 16 7 15 6	2 4 0 0 1 0 1 0	1 5 2 0 3 1 1	0 0 0 1 0 0	3 1 2 0 2 1 1 2 0	3 2 2 1 3
## Player 30 Jessica Thomas 10 Michelle Woods 11 Laura Quevedo 21 Jassany Williams 23 Adrienne Motley Nigia Greene 15 Necole Sterling Khaila Prather	:	FG-FGA 2-8 1-6 3-7 0-3 5-11 3-5 5-8 3-4 0-0	FG-FGA 0-4 1-4 2-4 0-0 0-0 1-2 3-4 0-0 0-0	5-6 2-2 0-0 0-0 6-6 0-0 2-2 0-0	Off 0 2 2 3 0 2 2 0	Def 1 4 1 1 2 1 1 4	Tot 1 4 3 5 1 3 6	1 4 1 3 1 0 2 2 2	9 5 8 0 16 7 15 6	2 4 0 0 1 0 1 0 0	1 5 2 0 3 1 1 0	0 0 0 1 0 0 0	3 1 2 0 2 1 1 2	3 2 2 1 3
## Player Jessica Thomas Michelle Woods Jassany Williams Adrienne Motley Nigia Greene Necole Sterling Khaila Prather Fykah Davenport Surjya McGuire	:	FG-FGA 2-8 1-6 3-7 0-3 5-11 3-5 5-8 3-4 0-0	FG-FGA 0-4 1-4 2-4 0-0 0-0 1-2 3-4 0-0 0-0 0-2	5-6 2-2 0-0 0-0 6-6 0-0 2-2 0-0	Off 0 0 2 2 3 0 2 2 2 0 0 6	Def '1 4 1 1 2 1 1 4 1 3 2	Tot 1 4 3 5 1 3 6 1	1 4 1 3 1 0 2 2 2 2	9 5 8 0 16 7 15 6 0	2 4 0 0 1 0 1 0 0	1 5 2 0 3 1 1 0 1 4	0 0 0 1 0 0 0	3 1 2 0 2 1 1 2 0 1	3 2 2 1 3 1 1
## Player	* * * * * * * * * * * * * * * * * * *	FG-FGA 2-8 1-6 3-7 0-3 5-11 3-5 5-8 3-4 0-0 4-7 26-59 I half: 7-1 I half: 2-2 I half: 14	FG-FGA 0-4 1-4 2-4 0-0 1-2 3-4 0-0 0-2 7-20 24 29.2 -8 25.6 -18 77.8	5-6 2-2 0-0 0-0 6-6 0-0 2-2 0-0 0-0 2-6 17-22	Off 0 2 2 3 0 2 2 0 0 6	Def ' 1 4 1 1 2 1 1 4 1 3 2 21 6-59	Tot 1 4 3 3 5 1 3 6 1 3 8 3 8 3 8	1 4 1 3 1 0 2 2 2 2 2 2 2 2	9 5 8 0 16 7 15 6 0	2 4 0 0 1 0 1 0 0 3	1 5 2 0 3 1 1 0 1 4 2	0 0 0 1 0 0 0 0	3 1 2 0 2 1 1 2 0 1	3 2 2 1 3 1 1
25 Player 30 Jessica Thomas 30 Jessica Thomas 31 Laura Quevedo 31 Laura Quevedo 31 Laura Quevedo 32 Jassany Williams 40 Milliams 50 Nigila Greene 50 Nigila Prather 50 Surfame 50 Nigila Prather 50 Nigil	* * * * * * * * * * * * * * * * * * *	FG-FGA 2-8 1-6 3-7 0-3 5-11 3-5 5-8 3-4 0-0 4-7 26-59 1 half: 7-1 1 half: 14 uffren, Shne.	FG-FGA 0-4 1-4 2-4 0-0 0-0 1-2 3-4 0-0 0-0 0-2 7-20 24 29.2 -18 77.8 annon Fe	5-6 2-2 0-0 0-0 6-6 0-0 2-2 0-0 0-0 2-6 17-22	Off 0 2 2 3 0 2 2 0 0 6	Def 1 4 1 1 2 1 1 1 4 1 3 2 2 2 1 6-59 7-20	1 4 3 3 5 1 3 6 1 3 8 38 44 35 77	1 4 1 3 1 0 2 2 2 2 2 2 2 2 18	9 5 8 0 16 7 15 6 0 10	2 4 0 0 1 0 1 0 0 3	1 5 2 0 3 1 1 0 1 4 2 20	0 0 0 1 0 0 0 0 0 0 1 2	3 1 2 0 2 1 1 2 0 1 1 13	3 2 2 1 3 1 1 1 2 20 20 20 20 20 20 20 20 20 20 20 20 2
25 Player 30 Jessica Thomas 30 Jessica Thomas 31 Laura Quevedo 31 Laura Quevedo 31 Laura Quevedo 32 Jassany Williams 40 Milliams 50 Nigila Greene 50 Nigila Prather 50 Surfame 50 Nigila Prather 50 Nigil	* * * * * * * * * * * * * * * * * * *	FG-FGA 2-8 1-6 3-7 0-3 5-11 3-5 5-8 3-4 0-0 4-7 26-59 I half: 2-7 I half: 14 uffren, Shne.	FG-FGA 0-4 1-4 2-4 0-0 0-0 1-2 3-4 0-0 0-2 7-20 7-20 2-8 25.6 -18 77.8 annon Fe	5-6 2-2 0-0 0-0 6-6 0-0 2-2 0-0 0-0 2-6 17-22	Off 0 2 2 3 0 2 2 0 0 6	Def ' 1 4 1 1 2 1 1 4 1 3 2 21 6-59	1 4 3 3 5 1 3 6 1 3 8 38 44 35 77	1 4 1 3 1 0 2 2 2 2 2 2 2 18 1%	9 5 8 0 16 7 15 6 0 10	2 4 0 0 1 1 0 0 3	1 5 2 0 3 1 1 0 1 4 2	0 0 0 1 0 0 0 0 0 0 1 2	3 1 2 0 2 1 1 2 0 1 1 13	3 2 2 1 3 1 1 1 2 2 2 2 2 2 2 2 2 2 2 2

MI	AMI 65 • 8-3														
			Total	3-Ptr			ound								
22					FT-FTA					TP		TO			
03	Jessica Thomas	*	2-6	0-3	1-3	1	2	3	2	5	1	5	0	4	24
12	Laura Quevedo	*	0-1	0-0	0-0	0	0	0	3	0	0	1	0	1	13
21	Jassany Williams	*	3-6	0-0	4-6	5	4	9	3	10	1	2	2	2	29
	Adrienne Motley	*	6-13	3-6	2-2	1	2	3	1	17	1	0	0	2	33
33	Suriya McGuire	*	1-6	0-0	2-4	1	7	8	3	4	5	5	0	1	29
00	Keyanna Harris		0-0	0-0	0-0	0	0	0	1	0	0	1	0	0	2
05	Nigia Greene		0-5	0-4	0-0	0	0	0	2	0	0	1	0	0	10
10	Michelle Woods		1-3	0-1	3-6	0	2	2	5	5	1	2	0	3	21
15	Necole Sterling		8-13	4-5	0-2	4	2	6	4	20	1	2	1	2	27
25	Khaila Prather		0-0	0-0	0-0	0		0	1	0	0	1	0	0	1
30	Erykah Davenport		2-4	0-0	0-2	0	0	0	1	4	0	2	0	2	11
	Team Totals		23-57		12-25	2	19	33			10		_	17	200
Tu	3 % 1st Half: 11-26 42.3% 5 % 1st Half: 2-8 25.0% 7 % 1st Half: 4-12 33.3% lane 70 ● 9-1	6 2nd	Total	11 45.5 13 61.5 3-Ptr FG-FGA	5% Gan 5% Gan	Ret	7-19 2-25 oound Def	ds Tot	.8% .0% PF	TP 10		TO		Sti	Min 20
## 03 20 22	3 % 1st Half: 2-8 25.0% Γ % 1st Half: 4-12 33.3% Iane 70 ● 9-1 Player MORGAN, Kolby BLAGG, Danielle DALE, Tiffany	6 2nd	Total FG-FGA 5-7 2-9 3-4	3-Ptr FG-FGA 0-1 2-4 0-0	FT-FTA 8-8 1-2 3-4	Ret Off 3	7-19 2-25 oound Def 4 2 2	36 48 ds Tot 7 3	.8% .0% PF 1 1	18 7 9	4 1 0	1 3	0	Sti 4 1 2	Min 30 23 23
## 03 20 22 23	3 % 1st Half: 2-8 25.0% 5 % 1st Half: 4-12 33.3% lane 70 • 9-1 Player MORGAN, Kolby BLAGG, Danielle DALE, Tiffany KAPLAN, Jamie	* * *	Total FG-FGA 5-7 2-9 3-4 2-7	3-Ptr FG-FGA 0-1 2-4 0-0 2-4	FT-FTA 8-8 1-2 3-4 1-2	Ret Off 3 1 0	7-19 2-25 Dound Def 4 2 2 4	36. 48. ds Tot 7 3 2 5	PF 1 1 4 0	18 7 9 7	4 1 0 1	4 1 3 4	0 2 0	Stl 4 1 2 2	Min 30 23 23 26
## 03 20 22 23 30	3 % 1st Half: 2-8 25.0% 5 % 1st Half: 4-12 33.3% Iane 70 • 9-1 Player MORGAN, Kolby BLAGG, Danielle DALE, Tiffany KAPLAN, Jamie JONES, Tierra	6 2nd	Total FG-FGA 5-7 2-9 3-4 2-7 2-7	3-Ptr FG-FGA 0-1 2-4 0-0 2-4 0-0	FT-FTA 8-8 1-2 3-4 1-2 2-8	Ret Off 3 1 0 1 2	7-19 2-25 Dound Def 4 2 2 4 4	36 48 ds Tot 7 3 2 5	PF 1 1 4 0 4	18 7 9 7 6	4 1 0 1 2	4 1 3 4 2	0 2 0	Stl 4 1 2 2 3	Min 30 23 23 26 21
## 03 20 22 23 30	3 % 1st Half: 2-8 25.0% 7 % 1st Half: 4-12 33.3% lane 70 • 9-1 Player MORGAN, Kolby BLAGG, Danielle DALE, Tiffany KAPLAN, Jamie JONES, Tierra VORPAHL, Leslie	* * * * *	Total FG-FGA 5-7 2-9 3-4 2-7 2-7 1-1	3-Ptr FG-FGA 0-1 2-4 0-0 2-4 0-0 0-0	FT-FTA 8-8 1-2 3-4 1-2 2-8 2-4	Ret Off 3 1 0 1 2 0	7-19 2-25 nound Def ' 4 2 2 4 4 2	36 48 Tot 7 3 2 5 6 2	PF 1 1 4 0 4 3	18 7 9 7 6 4	4 1 0 1 2 2	4 1 3 4 2 4	0 0 2 0 0	Stl 4 1 2 2 3 0	Min 30 23 23 26 21 16
## 03 20 22 23 30 11 15	3 % 1st Half: 2-8 25.0% (% 1st Half: 4-12 33.3% lane 70 • 9-1 Player MORGAN, Kolby BLAGG, Danielle DALE, Tilfany KAPLAN, Jamie JONES, Tierra VORPAHL, Leslie BBOMWONYI, Adesuw.	* * * * *	Total FG-FGA 5-7 2-9 3-4 2-7 2-7 1-1 3-5	3-Ptr FG-FGA 0-1 2-4 0-0 2-4 0-0 0-0 2-2	FT-FTA 8-8 1-2 3-4 1-2 2-8 2-4 0-0	Ret Off 3 1 0 1 2 0	7-19 2-25 nound Def ' 4 2 2 4 4 4 2 3	36 48 Tot 7 3 2 5 6 2 3	PF 1 1 4 0 4 3 1	18 7 9 7 6 4 8	4 1 0 1 2 2	4 1 3 4 2 4	0 0 2 0 0 0	Stl 4 1 2 2 3 0 1	Min 30 23 23 26 21 16 15
## 03 20 22 23 30 11 15 33	3% 1st Half: 4-12 33.3% Iane 70 • 9-1 Player MORGAN, Kolby BLAGG, Danielle DALE, Tiffany KAPLAN, Jamie JONES, Tierra VORPAHL, Leslie EBOMWONYI, Adesuw LATHAM, Courtnie	* * * * *	Total FG-FGA 5-7 2-9 3-4 2-7 2-7 1-1	3-Ptr FG-FGA 0-1 2-4 0-0 2-4 0-0 0-0	FT-FTA 8-8 1-2 3-4 1-2 2-8 2-4	Ret Off 3 1 0 1 2 0	7-19 2-25 nound Def ' 4 2 2 4 4 2	36 48 Tot 7 3 2 5 6 2	PF 1 1 4 0 4 3	18 7 9 7 6 4	4 1 0 1 2 2	4 1 3 4 2 4	0 0 2 0 0	Stl 4 1 2 2 3 0	Min 30 23 23 26 21 16
## 03 20 22 23 30 11 15 33 42	3% 1st Half: 2-8 25.0% (% 1st Half: 4-12 33.3% Iane 70 • 9-1 Player MORGAN, Kolby BLAGG, Danielle DALE, Tiffany KAPLAN, Jamie JONES, Tiersie EBOMWONYI, Adesuw LATHAM, Courtnie ROGERS, Morgan	* * * * *	Total FG-FGA 5-7 2-9 3-4 2-7 2-7 1-1 3-5 2-4	3-Ptr FG-FGA 0-1 2-4 0-0 2-2 0-1 2-2 0-0	FT-FTA 8-8 1-2 3-4 1-2 2-8 2-4 0-0 2-3	Ret Off 3 1 0 1 2 0 0	7-19 2-25 bound Def 4 2 2 4 4 2 3 1	36 48 Tot 7 3 2 5 6 2 3 1	PF 1 1 4 0 4 3 1 2	18 7 9 7 6 4 8	4 1 0 1 2 2 0 6	4 1 3 4 2 4 1 4	0 0 2 0 0 0	Sti 4 1 2 2 3 0 1 0	Min 30 23 23 26 21 16 15 26
## 03 20 22 23 30 11 15 33 42	3% 1st Half: 4-12 33.3% Iane 70 • 9-1 Player MORGAN, Kolby BLAGG, Danielle DALE, Tiffany KAPLAN, Jamie JONES, Tierra VORPAHL, Leslie EBOMWONYI, Adesuw LATHAM, Courtnie	* * * * *	Total FG-FGA 5-7 2-9 3-4 2-7 2-7 1-1 3-5 2-4 1-1	3-Ptr FG-FGA 0-1 2-4 0-0 2-4 0-0 2-2 0-1 0-0	5% Gan 5% Gan 8-8 1-2 3-4 1-2 2-8 2-4 0-0 2-3 0-0	Ret Off 3 1 0 1 2 0 0	7-19 2-25 oound Def 4 2 2 4 4 2 3 1	36 48 Tot 7 3 2 5 6 2 3 1 1	PF 1 1 4 0 4 3 1 2 2	18 7 9 7 6 4 8 6 2	4 1 0 1 2 2 0 6	4 1 3 4 2 4 1 4 0	0 0 2 0 0 0 0	Sti 4 1 2 2 3 0 0 0 0	Min 30 23 26 21 16 15 26 7
## 03 20 22 23 30 11 15 33 42 45	3% 1st Half: 2-8 25.0% (% 1st Half: 4-12 33.3% lane 70 • 9-1 Player MORGAN, Kolby BLAGG, Danielle DALE, Tiffany KAPLAN, Jamie JONES, Tierra VORPAHL, Leslie EBDMWONYI, Adesuw LATHAM, Courtnie ROGERS, Morqan DURU, Chinwe Team	* * * * * * * * * * * * * * * * * * *	Total FG-FGA 5-7 2-9 3-4 2-7 2-7 1-1 3-5 2-4 1-1 0-2	3-Ptr FG-FGA 0-1 2-4 0-0 0-0 2-2 0-1 0-0 0-0 6-12	5% Gan 5% Gan 8-8 1-2 3-4 1-2 2-8 0-0 2-3 0-0 3-4	Ret Off 3 1 0 0 0 0 1 0 4 12	7-19 2-25 pound Def ' 4 2 2 4 4 2 3 1 0 1 2 2 5	36 48 7 3 2 5 6 2 3 1 1 1 6	PF 1 1 4 0 4 3 1 2 2 1 1 1 9	18 7 9 7 6 4 8 6 2 3	4 1 0 1 2 2 0 6	4 1 3 4 2 4 1 4 0 3	0 0 2 0 0 0 0 0	Stl 4 1 2 2 3 0 1 1 0 0 0 0 1 1 3	Min 30 23 23 26 21 16 15 26 7 13
## 03 20 22 23 30 11 15 33 42 45 FG 3FG FI Office Tech	; % is st wife 2-8 25,0% is late 70 * 9-1 Iane 70 * 9-1 Player BLAGG, Danielle BLAGG, BLAGG	* * * * * * * * * * * * *	Total FG-FGA 5-7 2-9 3-4 2-7 1-1 3-5 2-4 1-1 0-2 21-47 I half: 11 I half: 12 I half: 17 Idennifer R None.	3-Ptr FG-FGA 0-1 2-4 0-0 0-0 2-2 0-1 0-0 0-0 2-2 0-1 0-0 0-0 2-2 0-1 0-0 0-0	5% Gan 5% Gan 8-8 1-2 3-4 1-2 2-8 2-4 0-0 2-3 0-0 3-4 22-35	Ret Off 3 1 0 1 2 0 0 0 1 1 0 4	7-19 2-25 counced 4 2 2 4 4 2 3 1 0 1 2 25 :1-47 5-12 2-35	36 48 Tot 7 3 2 5 6 2 3 1 1 1 6 37 44 50 62	8% 0% PF 1 1 4 0 4 3 1 1 2 2 1 1 9%	18 7 9 7 6 4 8 6 2 3	4 1 0 1 2 2 0 6 0 0 0	4 1 3 4 2 4 1 1 4 0 3	0 0 2 0 0 0 0 0 0 0 0	Stl 4 1 2 2 3 0 0 0 0 0 1 1 3 R	Min 30 23 23 26 21 16 15 26 7 13 200 2000 2000 8
## 03 20 22 23 30 11 15 33 42 45 FG 3FG FI Office Tech	; % is st wife 2-8 25,0% is late 70 * 9-1 Iane 70 * 9-1 Player BLAGG, Danielle BLAGG, BLAGG	* * * * * * * * * * * * * * * * * * *	Total FG-FGA 5-7 2-9 3-4 2-7 1-1 3-5 2-4 1-1 0-2 21-47 3 half: 17	3-Ptr FG-FGA 0-1 2-4 0-0 2-2 0-1 0-0 2-2 0-1 0-0 0-0 0-0 0-0	5% Gan 5% Gan 8-8 1-2 3-4 1-2 2-8 2-4 0-0 2-3 0-0 3-4 22-35	Ret Off 3 1 0 1 2 0 0 0 1 1 0 4 1 1 2 ne: 2 ne: 4 1 2 ne: 4 1 1 2 ne	7-19 2-25 00und Def ' 4 2 2 4 4 2 3 1 0 1 2 25 1:1-47 5-12	36 48 Tot 7 3 2 5 6 2 3 1 1 1 6 37 44 50 62	8% 0% PF 1 1 4 0 4 3 1 2 2 1 1 9%	18 7 9 7 6 4 8 6 2 3	4 1 0 1 2 2 0 6 0 0 0	4 1 3 4 2 4 1 4 0 3	0 0 2 0 0 0 0 0 0 0 0 0	Stl 4 1 2 2 3 0 0 0 0 0 1 1 3 R	Min 30 23 23 26 21 16 15 26 7 13 200 Deadball ebounds

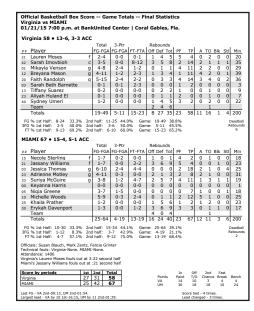
00 A	layer														
00 A	layer		Total	3-Ptr		Ret	ound:	s							
00 A			FG-FGA	FG-FGA	FT-FTA	Off	Def T	ot	PF	TP	Α	то	Blk	StI	Mir
11 N	shley Kelsick	*	5-13	2-5	0-0	5	0	5	4	12	- 1	6	0	0	2:
	licole Boudreau	*	2-8	0-4	0-0	0	6	6	1	4	3	0	0	1	3(
15 L	auren Engeln	*	1-7	0-0	0-0	1	1	2	3	2	1	2	0	0	1
23 K	elly Hughes	*	2-10	1-4	4-5	0	1	1	1	9	0	1	0	2	2
42 K	atie Quandt	*	1-3	0-0	0-0	0	0	0	2	2	0	1	0	0	1
13 A	lexa Coulombe		1-1	0-0	0-0	1	1	2	2	2	1	1	0	1	1
20 S	hayra Brown		0-4	0-0	5-6	1	3	4	1	5	0	1	0	1	1
	lartina Mosetti		2-4	1-1	2-2	0		0	0	7	0	4	0	1	1
	milee Daley		1-1	0-0	2-2	0	2	2	0	4	0	1	0	0	1
	arima Gabriel		1-6	0-0	0-1	3		7	3	2	0	0	3	2	1
	at Cooper		1-5	0-1	2-2	0	3	3	0	4	2	0	0	1	1
	eam otals		17-62	4-15	15-18	4	5 26 4	9	17	53	8	17	3	9	20
MIAI	i 1st Half: 5-6 83.3% MI 74 • 11-3, 1-0 A		half: 10	9-6 33.3 1-12 83.3			5-18		796					R	lebou 1
	MI 74 • 11-3, 1-0 A		half: 10	-12 83.3 3-Ptr	8% Gan	ne: 1	5-18 oound:	26.7 83.3	7% 3%						1
## P	MI 74 • 11-3, 1-0 A	cc	Total FG-FGA	3-Ptr FG-FGA	FT-FTA	Ret	5-18 oound: Def T	26.7 83.3 s	7% 3% PF	ТР		то		Sti	Mi
## P	MI 74 • 11-3, 1-0 A	.cc	Total FG-FGA 4-11	3-Ptr FG-FGA 3-8	FT-FTA	Ret Off	5-18 bound: Def T	26.7 83.3 s ot 4	7% 3% PF 1	12	3	1	0	Stl 0	Mi 2
## P	MI 74 • 11-3, 1-0 A layer essica Thomas aura Quevedo	.cc	Total FG-FGA 4-11 4-6	3-Ptr FG-FGA 3-8 4-6	FT-FTA 1-2 1-2	Ret Off 0	5-18 bound: Def T 4 7	26.7 83.3 s ot 4	PF 1 0	12 13	3	1 2	0	Sti 0 1	1 Mi 2
## P	MI 74 • 11-3, 1-0 A layer essica Thomas aura Quevedo assany Williams	.cc	Total FG-FGA 4-11 4-6 1-3	3-Ptr FG-FGA 3-8 4-6 0-0	FT-FTA 1-2 1-2 1-2	Ret Off 0 1 4	5-18 cound: Def T 4 7 3	26.7 83.3 s ot 4 8 7	PF 1 0 2	12 13 3	3 2 0	2 2	0 0 4	Sti 0 1 2	Mi 2 1 1
## P 03 Je 12 L 21 Je 23 A	MI 74 • 11-3, 1-0 A layer essica Thomas aura Quevedo assany Williams drienne Motley	* *	Total FG-FGA 4-11 4-6	3-Ptr FG-FGA 3-8 4-6	FT-FTA 1-2 1-2	Ret Off 0	5-18 cound: Def T 4 7 3	26.7 83.3 s ot 4	PF 1 0 2 3	12 13 3 16	3	1 2	0	Sti 0 1	Mi 2 1 1 2
## P 03 Je 12 L 21 Je 23 A 33 S	MI 74 • 11-3, 1-0 A layer essica Thomas aura Quevedo assany Williams drienne Motley uriya McGuire	* *	Total FG-FGA 4-11 4-6 1-3 6-9	3-Ptr FG-FGA 3-8 4-6 0-0 1-2	FT-FTA 1-2 1-2 1-2 1-2 3-3	Ret Off 0 1 4 1	5-18 bound: Def T 4 7 3 3	26.7 83.3 s ot 4 8 7	PF 1 0 2	12 13 3	3 2 0 3	1 2 2 2	0 0 4 0	Stl 0 1 2 5	1 2 1 2 1
## P 03 Ji 12 L 21 Ji 23 A 33 S	MI 74 • 11-3, 1-0 A layer essica Thomas aura Quevedo assany Williams drienne Motley	* *	Total FG-FGA 4-11 4-6 1-3 6-9 4-11	3-Ptr FG-FGA 3-8 4-6 0-0 1-2 1-2	FT-FTA 1-2 1-2 1-2 1-2 1-2 3-3 1-3	Ret Off 0 1 4 1 4	5-18 bound: Def T 4 7 3 3	26.7 83.3 s ot 4 8 7 4	PF 1 0 2 3 2	12 13 3 16 10	3 2 0 3 1	1 2 2 2 1	0 0 4 0	Stl 0 1 2 5 0	Mi 2 1 1 2 1
## P 03 Jo 12 L 21 Jo 23 A 33 S 00 K 05 N	MI 74 • 11-3, 1-0 A layer essica Thomas aura Quevedo assany Williams drienne Motley uriya McGuire eyanna Harris	* *	Total FG-FGA 4-11 4-6 1-3 6-9 4-11 0-0	3-Ptr FG-FGA 3-8 4-6 0-0 1-2 1-2 0-0	FT-FTA 1-2 1-2 1-2 1-2 3-3 1-3 0-0	Ret Off 0 1 4 1 4 0	5-18 bound: Def T 4 7 3 3 3	26.7 83.3 s ot 4 8 7 4 7	PF 1 0 2 3 2 2	12 13 3 16 10 0	3 2 0 3 1	1 2 2 2 1 0	0 4 0 0 0	Stl 0 1 2 5 0 0 0	1 2 1 2 1 2 2
## P 03 Jo 12 L 21 Jo 23 A 33 S 00 K 05 N 10 M	MI 74 • 11-3, 1-0 A layer essica Thomas ausra Quevedo ausra Quevedo drienne Motley uriya McGuire eyanna Harris ligia Greene lichelle Woods ecole Sterling	* *	Total FG-FGA 4-11 4-6 1-3 6-9 4-11 0-0 1-8	3-Ptr FG-FGA 3-8 4-6 0-0 1-2 1-2 0-0 0-4	FT-FTA 1-2 1-2 1-2 3-3 1-3 0-0 0-0	Ret Off 0 1 4 1 4 0 1	5-18 pound: Def T 4 7 3 3 3 0 2	26.7 83.3 s ot 4 8 7 4 7 0 3 7	PF 1 0 2 3 2 2 1 3 1	12 13 3 16 10 0 2 3 4	3 2 0 3 1 0	1 2 2 2 2 1 0	0 0 4 0 0 0 0	Sti 0 1 2 5 0 0 1 0 1 1	1 2 1 2 2 2 2
## P 03 Je 12 L 21 Je 23 A 33 S 00 K 05 N 10 M 15 N 25 K	MI 74 • 11-3, 1-0 A layer essica Thomas aura Quevedo assany Williams drienne Motley uriya McGuire eyanna Harris igla Greene ichelle Woods ecole Sterling halla Prather	* *	Total FG-FGA 4-11 4-6 1-3 6-9 4-11 0-0 1-8 1-5 2-6 2-3	3-Ptr FG-FGA 3-8 4-6 0-0 1-2 1-2 0-0 0-4 1-3 0-1 0-0	FT-FTA 1-2 1-2 1-2 3-3 1-3 0-0 0-1 0-0 0-0	Ret Off 0 1 4 1 4 0 1 1 0 1 1	5-18 bound: Def T 4 7 3 3 3 0 2 6 1	26.7 83.3 s sot 4 8 7 4 7 0 3 7 1 1 2	PF 1 0 2 3 2 2 1 3 1 2	12 13 3 16 10 0 2 3 4 4	3 2 0 3 1 0 0 4 1	1 2 2 2 2 1 0 0 3 1	0 0 4 0 0 0 0 0	Stl 0 1 2 5 0 0 1 1 0 0 1 0 0	Mi 2 1 1 2 1 2 2 1 2 2 1
## P 03 Ji 12 L 21 Ji 23 A 33 S 00 K 05 N 10 M 15 N 25 K 30 E	MI 74 • 11-3, 1-0 A layer essica Thomas ausra Quevedo ausra Quevedo drienne Motley uriya McGuire eyanna Harris ligia Greene lichelle Woods ecole Sterling	* *	Total FG-FGA 4-11 4-6 1-3 6-9 4-11 0-0 1-8 1-5 2-6	3-Ptr FG-FGA 3-8 4-6 0-0 1-2 1-2 0-0 0-4 1-3 0-1	FT-FTA 1-2 1-2 1-2 1-2 3-3 1-3 0-0 0-0 0-1 0-0	Ret Off 0 1 4 1 4 0 1 1	5-18 bound: Def T 4 7 3 3 3 0 2 6	26.7 83.3 s ot 4 8 7 4 7 0 3 7	PF 1 0 2 3 2 2 1 3 1	12 13 3 16 10 0 2 3 4	3 2 0 3 1 0 0 4 1	1 2 2 2 1 0 0 3 1	0 0 4 0 0 0 0	Sti 0 1 2 5 0 0 1 0 1 1	

	nkU	nited	Center	Coral	Gal	oles, F	la.						
Clemson 42 • 9-9, 1-4 AC													
DI		Total	3-Ptr	FT-FTA		ounds	l						Mi
## Player	*				Off			TP 2	_A	10	Blk		
01 LEWIS,TIFFANY	*	0-5	0-3 3-3	2-3 0-0	0	0 0		9	0	2	0	1	2
02 LINDSAY,CHELSEA 10 TAGLIAPIETRA,FRAN	*	1-4	0-1	3-4	0	0 0		5	0	1	0	1	2
10 TAGLIAPIETRA,FRAN 21 DIXON,NIKKI		3-12	0-1	4-6	2	4 6		10	1	2	3	1	3
24 ATKISM.IVY	*	1-1	0-0	0-0	1	1 2		20	0	4	1	0	- 3
00 DAVENPORT.SHELBIE	-	1-1	0-0	0-0	0	1 1		2	0	1	0	0	1
03 CARDACI.VICTORIA		1-1	1-1	0-0	0	0 0		3	0	0	0	0	-
05 CARTER,ALEXIS		1-3	0-2	0-0	0	0 0		2	1	0	0	0	1
14 MOSLEY,PAIGE		1-2	0-0	0-2	0	0 0		2	Ô	1	0	1	1
25 PERRY,CHA'NELLE		1-4	0-0	1-2	1	4 5		3	0	3	0	0	2
34 WRIGHT, JUSTICE		1-4	0-0	0-0	ô	0 0		2	0	ő	ő	0	-
Team					1	5 6		-	Ť	2	Ť	, i	
Totals	1	14-42	4-15	10-17	5	17 22	17	42	3	17	4	4	20
3FG % 1st Half: 2-7 28.6% FT % 1st Half: 6-9 66.7%	2nd h 2nd h		-8 25.0	% Gan	ne:	4-42 3 4-15 2 0-17 5	6.7%						Dead lebou 4
MIAMI 79 • 14-3, 4-0 AC		Total	3-Ptr		D - 1	nounds							
## Plaver				FT-FTA			l nr	TP		то.	Blk	cul	Мі
na lessica Thomas	*	3-8	1-3	2-2	1	1 2		9	- 2	0	0	0	_ MI
15 Necole Sterling	*	6-9	4-6	1-1	2	2 4		17	1	1	0	0	2
21 Jassany Williams	*	3-6	0-0	4-6	5	5 10		10	1	0	2	1	2
23 Adrienne Motley	*	5-8	2-3	3-5	3	1 4		15	0	1	0	1	2
	*	3-8	0-1	2-2	1	5 6	1	8	5	- 1	0	2	2
33 Suriva McGuire		0-1	0-0	0-0	0	1 1	2	0	0	1	0	1	1
33 Suriya McGuire 00 Kevanna Harris							0					- 2	2
		1-6	1-5	1-2	0	3 3		4	1	1	0		
oo Keyanna Harris	ł				0	3 4		12	2	2	1	0	2
oo Keyanna Harris os Nigia Greene		1-6	1-5	1-2			2						2
oo Keyanna Harris os Nigia Greene 10 Michelle Woods 25 Khaila Prather		1-6 4-6	1-5 2-3	1-2 2-2	1	3 4	2	12	2	2	1	0	1
00 Keyanna Harris 05 Nigia Greene 10 Michelle Woods 25 Khaila Prather		1-6 4-6 1-5 1-2	1-5 2-3 0-0 0-0	1-2 2-2 0-2 0-0	1 3 1 1	3 4 2 5 1 2 2 3	1 3	12 2 2	2	2	0 0	0	1
00 Keyanna Harris 05 Nigia Greene 10 Michelle Woods 25 Khaila Prather 30 Erykah Davenport	2	1-6 4-6 1-5	1-5 2-3 0-0 0-0	1-2 2-2 0-2	1 3 1 1	2 5	1 3	12	2	1 0	1	0	1-
00 Keyanna Harris 50 Nigia Greene 10 Michelle Woods 25 Khaila Prather Terykah Davenport Team Totals FG % 1st Half: 15-35 42.9% 3FG % 1st Half: 5-11 45.5% FF % 1st Half: 10-14 71.4%	2nd h 2nd h 2nd h	1-6 4-6 1-5 1-2 27-59 nalf: 12 nalf: 5-	1-5 2-3 0-0 0-0 10-21 -24 50.0 -8 62.5	1-2 2-2 0-2 0-0 15-22	1 3 1 1 18 ne: 2 ne: 1	3 4 2 5 1 2 2 3	2 1 3 1 17 5.8% 7.6%	12 2 2	0 0	2 1 0 3	0 0	0 0 0	1-
00 Keyanna Harris 50 Nigia Greene 10 Michelle Woods 50 Khaila Prather 10 Erykah Davenport Team Totals FG % 1st Helf: 15-35 42.9% 3RG % 1st Helf: 5-11 45.5% FT % 1st Helf: 10-14 71.4% Officials: Joseph Vaszily, Maj Forsi	2nd h 2nd h 2nd h 2nd h	1-6 4-6 1-5 1-2 27-59 nalf: 12 nalf: 5- nalf: 5 Daryl Hi	1-5 2-3 0-0 0-0 10-21 -24 50.0 -8 62.5	1-2 2-2 0-2 0-0 15-22	1 3 1 1 18 ne: 2 ne: 1	3 4 2 5 1 2 2 3 26 44 7-59 4 0-21 4 5-22 6	2 1 3 17 5.8% 7.6% 8.2%	12 2 2 79	12	2 1 0 3 11	1 0 0	0 0 0 7	20 Dead tebou 4
00 Keyanna Harris 50 Nigia Greene 10 Michelle Woods 25 Khaila Prather 10 Erykah Davenport Team Totals 16 % 1st Half: 15-35 42.9% 376 % 1st Half: 5-11 45.5% 17 % 1st Half: 10-14 71.4% Officials: Joseph Vaszily, Maj Forst	2nd h 2nd h 2nd h berg, l IAMI-f	1-6 4-6 1-5 1-2 27-59 nalf: 12 nalf: 5- nalf: 5 Daryl Hi None.	1-5 2-3 0-0 0-0 10-21 -24 50.0 10 50.0 -8 62.5	1-2 2-2 0-2 0-0 15-22	1 3 1 1 18 1e: 2 1e: 1	3 4 2 5 1 2 26 44 7-59 4 0-21 4 5-22 6	1 1 3 1 17 5.8% 7.6% 8.2%	12 2 2 79	2 0 0 0	2 1 0 3 11	1 0 0	0 0 0 7 I R	20 Dead tebou 4
00 Keyanna Harris 50 Nigia Greene 10 Michelle Woods 52 Khaila Prather 10 Erykah Davenport Team Totals 36 % 1st Half: 15-35 42.9% 376 % 1st Half: 5-11 45.5% 77 % 1st Half: 10-14 71.4% Officials: Joseph Vaszily, Maj Forsb	2nd h 2nd h 2nd h 2nd h eerg, l IAMI-l	1-6 4-6 1-5 1-2 27-59 nalf: 12 nalf: 5- nalf: 5 Daryl Hi None.	1-5 2-3 0-0 0-0 10-21 -24 50.0 10 50.0 -8 62.5	1-2 2-2 0-2 0-0 15-22	1 3 1 1 18 1e: 2 1e: 1	3 4 2 5 1 2 2 3 26 44 7-59 4 0-21 4 5-22 6	2 1 3 17 5.8% 7.6% 8.2%	12 2 2 79	12	2 1 0 3 11	1 0 0	0 0 0 7 I R	1 20 Dead

Official Basketball Box S Florida A&M vs MIAMI														
12/28/14 1:00 p.m. at E	lani	kUnited	Cente	r Cora	l Ga	ble	s, F	la.						
Florida A&M 47 • 3-7														
		Total	3-Ptr	i		boun								
## Player	-			FT-FTA		Def			TP			Blk		
02 KING,Dawn	*	0-5	0-2	0-1	0	1	1	2	0	2	4	0	1	24
11 YOUNG,Khaderja	*	1-5	0-0	5-7	1	3	4	2	7	2	5	0	2	38
32 RUBIN, Taneka		4-11 0-0	2-2 0-0	4-4 0-0	0	3	2	3	14	3	4	0	2	30 17
35 HUBBARD, Lorena		2-3			3	1	4	3	0	0	2	0	0	1/
40 BURNEY-ROBINSON,SI	1 ~	2-3	0-0	0-0	0	1		0	5	0	0	0	0	
01 JONES,Alicia		0-2	1-1	0-0	0	2	1		0	0	0	0	0	12
22 BLUE, Jaleesa			0-0	0-0			2	2						
24 McGRAW, Brooksie		2-4	0-0	1-4	3	4	7	2	5	0	0	1	0	22
31 ANTILLA,Olivia		3-13	3-9	3-6	2	1	3	3	12	0	5	0	0	33
33 DAWODU,Adenike		0-1	0-0	0-0	0	0	0	0	0	0	0	0	0	3
Team					.3	4	_7			_	_1	-	_	
Totals		14-46	6-14	13-22	13	21	34	19	47	7	22	1	5	200
FG % 1st Half: 7-21 33.3%			25 28.0			4-46								Deadball
3FG % 1st Half: 3-7 42.9%			-7 42.9			6-14							R	ebounds
FT % 1st Half: 6-9 66.7%	2ne	d half: 7	13 53.8	3% Gar	ne: 1	13-22	59	.1%						4
MIAMI 83 • 9-3														
MIAMI 65 + 9-5		Total	3-Ptr		D-1	houn								
Discourse				l						١.				
## Player	*			FT-FTA		Def			TP	A		Blk		Min
03 Jessica Thomas		3-6	3-6	2-2	0	0	0	1	11	3	1	0	5	22
12 Laura Quevedo		1-4	1-4	6-6	2	4	6	3	9	3	4	0	1	20
21 Jassany Williams	*	5-8	0-0	0-0		3	6	1	10	0	0	1	0	17
23 Adrienne Motley	*	4-9	1-5	3-4	0	4	4	0	12	5	1	0	1	22
33 Suriya McGuire	-	0-2	0-0	0-0	1	0	1	0	0	1	1	0	1	3
00 Keyanna Harris		0-1	0-0	0-0	0	2	2	3	0	0	1	1	0	13
os Nigia Greene		5-7	3-5	1-2	1	2	3	2	14	2	0	0	3	27
10 Michelle Woods		6-9	4-5	1-1	1	4	5	2	17	4	2	0	1	23
15 Necole Sterling		1-6	1-4	0-0	0	0	0	5	3	1	0	0	0	14
25 Khaila Prather		3-6	0-0	0-3	4	1	5	2	6	1	0	1	1	21
30 Erykah Davenport		0-4	0-0	1-2	3	2	5	4	1	0	1	0	1	18
Team					2	2	4				1	_		
Totals		28-62	13-29	14-20	17	24	41	23	83	20	12	3	14	200
FG % 1st Half: 14-34 41.2%	2no	d half: 14	-28 50.0	0% Gar	ne: 2	8-62	45	.2%						Deadball
3FG % 1st Half: 6-16 37.5%	2no	half: 7	13 53.8	3% Gar	ne: 1	13-29	44	.8%						ebounds
FT % 1st Half: 7-10 70.0%	2no	d half: 7	10 70.0	0% Gar	ne: 1	14-20	70	1.0%						2
Officials: Edward Sidlasky, Will S		has Time!	Salau.											
Technical fouls: Florida A&M-Non	e Mi	IAMI-None	Jaiey											
Attendance: 1167														
	_													
	1st		otal			Point		In Paint	O T/		2nd	Fa e Bro	st	Bench
	23		17			FAMU		Paint 12	1/		nano.		3	Bench 22
MIAMI	41	42 1	33			UM		26	3		9	-	ē	41
Last FG - FAMUW 2nd-03:39. UM 2nd								_	core t					
Last FG - FAMUW 2nd-03:39, UM 2ni Largest lead - FAMUW by 5 1st-12:2			-03:48.						core t ead ch					
,		,									_			

Official Basketball Box S	cor	e Gai	ne Tota	als Fi	nal:	Stat	isti	cs					_	
#4/4 Notre Dame vs MI														
01/08/15 7:00 p.m. at E	Banl	kUnited	Cente	r Cora	I Ga	ble	5, F	la.						
#4/4 Notre Dame 63 • :	14-	2 2-1 4	cc											
#4/4 Notice Daille 03 V		Total	3-Ptr		Pol	nun	de							
## Plaver				FT-FTA				PF	TP	А	то	Blk	Stl	Min
11 Brianna Turner	f	7-12	0-0	3-7	4	6	10	4	17	0	4	2	0	26
15 Lindsav Allen	q	2-5	0-1	4-4	0	2	2	2	8	6	2	0	0	33
22 Madison Cable	q	2-7	0-1	0-0	2	3	5	4	4	0	1	0	0	32
23 Michaela Mabrev	a	0-5	0-3	0-0	0	0	0	3	0	0	0	0	0	18
32 Jewell Loyd	q	9-20	1-4	8-10	0	7	7	4	27	1	3	0	2	35
14 Mychal Johnson		1-4	0-2	0-0	0	1	1	3	2	0	0	0	0	16
24 Hannah Huffman		0-1	0-0	0-0	0	0	0	2	0	0	0	0	0	9
33 Kathryn Westbeld		2-10	0-1	1-1	3	5	8	3	5	4	3	0	1	24
34 Markisha Wright		0-0	0-0	0-0	0	1	1	0	0	0	0	0	1	7
Team					5	3	8							
Totals		23-64	1-12	16-22	14	28	42	25	63	11	13	2	4	200
FG % 1st Half: 6-25 24.0%	2nd	1 half: 17	-39 43.6	5% Gan	ne: 2	3-64	35	.9%						Deadball
3FG % 1st Half: 0-6 0.0%			-6 16.7		ne:			.3%					R	ebounds
FT % 1st Half: 8-11 72.7%	2no	d half: 8-	11 72.7	7% Gan	ne: 1	6-22	72	.7%						2
MIAMI 78 • 12-3, 2-0 A	rr													
-11AI-11 76 • 12-3, 2-0 A		Total	3-Ptr		Dol	nun	de							
P.I														
			FC FCA	CT CTA	066	D-6	I	DE	Tol		T0	DIII.	CH	Marin.
	f			FT-FTA				PF 2	TP 6		TO		Stl	
2 Laura Quevedo	f	2-4	1-3	1-3	0	2	2	2	6	2	0	0	1	36
12 Laura Quevedo 21 Jassany Williams	f	2-4 2-4	1-3 0-0	1-3 2-2	0	7	2	2	6	2	0	0	1	36 27
Laura Quevedo	f g	2-4 2-4 1-4	1-3 0-0 0-0	1-3 2-2 0-0	0 1 0	2 7 2	8 2	2 4 3	6 6 2	2 0 0	0 2 3	0 9 0	1 0 0	36 27 14
Laura Quevedo Laura Laura Quevedo Laura Laura Quevedo Laura Laura Quevedo Laura La	f g	2-4 2-4	1-3 0-0 0-0 0-0	1-3 2-2	0	7	2	2	6 6 2 32	2	0	0	1	36 27
Laura Quevedo La Jassany Williams Laura Guevedo La Jassany Williams Laura Guevedo Laura Quevedo Laur	f g	2-4 2-4 1-4 13-19	1-3 0-0 0-0	1-3 2-2 0-0 6-10	0 1 0	2 7 2 7	2 8 2 7	2 4 3 0	6 2 32 11	2 0 0 4	0 2 3	0 9 0	1 0 0	36 27 14 36
Laura Quevedo Jassany Williams Jassica Thomas Adrienne Motley Suriya McGuire Nigia Greene	f g	2-4 2-4 1-4 13-19 4-7	1-3 0-0 0-0 0-0 0-1	1-3 2-2 0-0 6-10 3-7	0 1 0 0 3	2 7 2 7 5	2 8 2 7 8	2 4 3 0 3	6 6 2 32	2 0 0 4 2	0 2 3 1	0 9 0 0	1 0 0 1	36 27 14 36 23
Laura Quevedo La Jassany Williams Jessica Thomas Adrienne Motley Suriya McGuire Nigia Greene Michelle Woods	f g	2-4 2-4 1-4 13-19 4-7 1-2	1-3 0-0 0-0 0-0 0-1 0-1	1-3 2-2 0-0 6-10 3-7 0-0	0 1 0 0 3	2 7 2 7 5	2 8 2 7 8 0 2	2 4 3 0 3	6 2 32 11 2 9	2 0 0 4 2	0 2 3 1 1 2	0 9 0 0 1	1 0 0 1 1	36 27 14 36 23 12
Laura Quevedo La	f g	2-4 2-4 1-4 13-19 4-7 1-2 2-7	1-3 0-0 0-0 0-0 0-1 0-1 1-5	1-3 2-2 0-0 6-10 3-7 0-0 4-5	0 1 0 0 3 0	2 7 2 7 5 0 2	2 8 2 7 8 0	2 4 3 0 3 2 4	6 2 32 11 2	2 0 0 4 2 0 2	0 2 3 1 1 2	0 9 0 0 1 0	1 0 0 1 1 1	36 27 14 36 23 12 25
Laura Quevedo Laura Quevedo Laura Quevedo Laura Quevedo Laura Carlonas Laura Carlonas Laura Carlonas Laura Carlonas Laura Cuevedo Laura Cueved	f g	2-4 2-4 1-4 13-19 4-7 1-2 2-7 3-7	1-3 0-0 0-0 0-0 0-1 0-1 1-5 2-2	1-3 2-2 0-0 6-10 3-7 0-0 4-5 0-1	0 1 0 0 3 0 0	2 7 2 7 5 0 2	2 8 2 7 8 0 2	2 4 3 0 3 2 4 0	6 2 32 11 2 9	2 0 0 4 2 0 2	0 2 3 1 1 2 1 0	0 9 0 0 1 0 0	1 0 0 1 1 1 0 0	36 27 14 36 23 12 25 14
2 Laura Quevedo 3 Jassany Williams 3 Jessica Thomas 3 Adrienne Motley 5 Suriya McGuire 15 Nigia Greene 6 Michelle Woods 5 Necole Sterling 16 Khaila Prather	f g	2-4 2-4 1-4 13-19 4-7 1-2 2-7 3-7 1-1	1-3 0-0 0-0 0-0 0-1 0-1 1-5 2-2 0-0	1-3 2-2 0-0 6-10 3-7 0-0 4-5 0-1 0-0	0 1 0 0 3 0 0 1	2 7 2 7 5 0 2 1	2 8 2 7 8 0 2 2 3	2 4 3 0 3 2 4 0 4	6 2 32 11 2 9 8 2	2 0 0 4 2 0 2 1 0	0 2 3 1 1 2 1 0 0	0 9 0 0 1 0 0	1 0 0 1 1 1 0 0	36 27 14 36 23 12 25 14 6
121 Laura Quevedo 22 Jassany Williams 23 Jessica Thomas 23 Adrienne Motley 23 Suriya McGuire 25 Nigia Greene 26 Michelle Woods 26 Necole Sterling 26 Khaila Prather 27 Erykah Davenport	f g	2-4 2-4 1-4 13-19 4-7 1-2 2-7 3-7 1-1	1-3 0-0 0-0 0-0 0-1 0-1 1-5 2-2 0-0	1-3 2-2 0-0 6-10 3-7 0-0 4-5 0-1 0-0	0 1 0 0 3 0 0 1 1	2 7 2 7 5 0 2 1 2	2 8 2 7 8 0 2 2 3 0	2 4 3 0 3 2 4 0 4 2	6 2 32 11 2 9 8 2 0	2 0 0 4 2 0 2 1 0	0 2 3 1 1 2 1 0 0	0 9 0 0 1 0 0	1 0 0 1 1 1 0 0	36 27 14 36 23 12 25 14 6
12 Laura Quevedo 22 Jassany Williams 23 Jassany Williams 24 Adrienne Motley 25 Adrienne Motley 26 Miglia Greene 27 Miglia Greene 28 Miglia Greene 29 Kepila Parther 29 Kapila Parther 20 Erykah Davenport 20 Totals	f g g	2-4 2-4 1-4 13-19 4-7 1-2 2-7 3-7 1-1 0-0	1-3 0-0 0-0 0-0 0-1 0-1 1-5 2-2 0-0 0-0	1-3 2-2 0-0 6-10 3-7 0-0 4-5 0-1 0-0 0-0	0 1 0 0 3 0 0 1 1 0 2	2 7 2 7 5 0 2 1 2 0 3	2 8 2 7 8 0 2 2 3 0 5	2 4 3 0 3 2 4 0 4 2	6 2 32 11 2 9 8 2 0	2 0 0 4 2 0 2 1 0	0 2 3 1 1 2 1 0 0	0 9 0 0 1 0 0 0	1 0 0 1 1 1 0 0 0 0	36 27 14 36 23 12 25 14 6 7
12 Laura Quevedo 22 Jassany Williams 33 Jessica Thomas 34 Adrienne Motley 35 Suriya McGuire 55 Nigia Greene 105 Michelle Woods 15 Necole Sterling 155 Necole Sterling 156 Malla Prather 167 Team 168 Teather 168 1st Half: 15-29 51.7%	f g g g	2-4 2-4 1-4 13-19 4-7 1-2 2-7 3-7 1-1 0-0	1-3 0-0 0-0 0-0 0-1 0-1 1-5 2-2 0-0 0-0	1-3 2-2 0-0 6-10 3-7 0-0 4-5 0-1 0-0 0-0	0 1 0 0 3 0 0 1 1 0 2	2 7 2 7 5 0 2 1 2 0 3	2 8 2 7 8 0 2 2 3 0 5 39	2 4 3 0 3 2 4 0 4 2	6 2 32 11 2 9 8 2 0	2 0 0 4 2 0 2 1 0	0 2 3 1 1 2 1 0 0	0 9 0 0 1 0 0 0	1 0 0 1 1 1 1 0 0 0 0	36 27 14 36 23 12 25 14 6 7
12 Laura Quevedo 22 Jassany Williams 33 Jessica Thomas 34 Adrienne Motley 35 Suriya McGuire 55 Nigia Greene 105 Michelle Woods 15 Necole Sterling 155 Necole Sterling 156 Malla Prather 167 Team 168 Teather 168 1st Half: 15-29 51.7%	f g g g	2-4 2-4 1-4 13-19 4-7 1-2 2-7 3-7 1-1 0-0	1-3 0-0 0-0 0-0 0-1 0-1 1-5 2-2 0-0 0-0 4-12	1-3 2-2 0-0 6-10 3-7 0-0 4-5 0-1 0-0 0-0	0 1 0 0 3 0 0 1 1 0 2 8	2 7 2 7 5 0 2 1 2 0 3 31	2 8 2 7 8 0 2 2 3 0 5 3 3 9	2 4 3 0 3 2 4 0 4 2 24 .7%	6 2 32 11 2 9 8 2 0	2 0 0 4 2 0 2 1 0	0 2 3 1 1 2 1 0 0	0 9 0 0 1 0 0 0	1 0 0 1 1 1 1 0 0 0 0	36 27 14 36 23 12 25 14 6 7
12 Laura Quevedo 12 Jassany Williams 03 Jessica Thomas 03 Jessica Thomas 03 Suriya McGuire 05 Nigla Greene 06 Migla Greene 10 Michelle Woods 10 Khelle Woods 10 Erykah Davenport Team Totals 176 % 1st Haif: 3-10 30 30 47 74 58 18 18 18 19 10 30 10 10 10 10 10 10 10 10 10 10 10 10 10	f g g g	2-4 2-4 1-4 13-19 4-7 1-2 2-7 3-7 1-1 0-0 29-55 shalf: 14 shalf: 9	1-3 0-0 0-0 0-0 0-1 0-1 1-5 2-2 0-0 0-0 4-12 -26 53.8 -2 50.0 16 56.3	1-3 2-2 0-0 6-10 3-7 0-0 4-5 0-1 0-0 0-0	0 0 0 3 0 0 1 1 0 2 8	2 7 2 7 5 0 2 1 2 0 3 31	2 8 2 7 8 0 2 2 3 0 5 3 3 9	2 4 3 0 3 2 4 0 4 2 24 .7%	6 2 32 11 2 9 8 2 0	2 0 0 4 2 0 2 1 0	0 2 3 1 1 2 1 0 0	0 9 0 0 1 0 0 0	1 0 0 1 1 1 1 0 0 0 0	36 27 14 36 23 12 25 14 6 7
12 Laura Quevedo 12 Laura Quevedo 12 Jassany Williams 13 Jessica Thomas 13 Suriya McGuire 13 Suriya McGuire 15 Nigia Greene 10 Michelle Woods 15 Necole Sterling 15 Necole Sterling 15 Necole Sterling 16 Was the Haft 15-29 51.7% 16 Was the Haft 15-20 51.7% 16 Haft 15-10 10.0%	f g g g g	2-4 2-4 1-4 13-19 4-7 1-2 2-7 3-7 1-1 0-0 29-55 di half: 14 di half: 9- tevin Spar	1-3 0-0 0-0 0-0 0-1 0-1 1-5 2-2 0-0 0-0 4-12	1-3 2-2 0-0 6-10 3-7 0-0 4-5 0-1 0-0 0-0	0 0 0 3 0 0 1 1 0 2 8	2 7 2 7 5 0 2 1 2 0 3 31	2 8 2 7 8 0 2 2 3 0 5 3 3 9	2 4 3 0 3 2 4 0 4 2 24 .7%	6 2 32 11 2 9 8 2 0	2 0 0 4 2 0 2 1 0	0 2 3 1 1 2 1 0 0	0 9 0 0 1 0 0 0	1 0 0 1 1 1 1 0 0 0 0	36 27 14 36 23 12 25 14 6 7
12 Laura Quevedo 22 Jassany Williams 20 Jessica Thomas 20 Jessica Thomas 21 Adrienne Motley 21 Adrienne Motley 21 Suriya McGuire 20 Niglia Greene 21 Michelle Woods 21 Necole Sterling 21 Necole Sterling 22 Erykah Davenport 22 Team 23 Team 24 Team 25 Team 26 Sterling 26 Sterling 26 Sterling 26 Sterling 26 Sterling 27 Sterling 28 S	f g g g g	2-4 2-4 1-4 13-19 4-7 1-2 2-7 3-7 1-1 0-0 29-55 di half: 14 di half: 9- tevin Spar	1-3 0-0 0-0 0-0 0-1 0-1 1-5 2-2 0-0 0-0 4-12	1-3 2-2 0-0 6-10 3-7 0-0 4-5 0-1 0-0 0-0	0 0 0 3 0 0 1 1 0 2 8	2 7 2 7 5 0 2 1 2 0 3 31	2 8 2 7 8 0 2 2 3 0 5 3 3 9	2 4 3 0 3 2 4 0 4 2 24 .7%	6 2 32 11 2 9 8 2 0	2 0 0 4 2 0 2 1 0	0 2 3 1 1 2 1 0 0	0 9 0 0 1 0 0 0	1 0 0 1 1 1 1 0 0 0 0	36 27 14 36 23 12 25 14 6 7
12 Laura Quevedo 12 Laura Quevedo 12 Jassany Williams 13 Jessica Thomas 13 Suriya McGuire 15 Nigia Greene 16 Michelle Woods 15 Necole Sterling 15 Necole Sterling 15 Necole Sterling 16 Necole Sterling 16 Nes Half: 15-20 51.7% 17 Nat Half: 3-10 30.0% 18 Nat Half: 3-10 30.0% 18 Nat Half: 3-10 30.0% 19 Nat Half: 3-10 30.	f g g g g	2-4 2-4 1-4 13-19 4-7 1-2 2-7 3-7 1-1 0-0 29-55 d half: 14 d half: 9 d half: 9 devin Sparne. MIAMI	1-3 0-0 0-0 0-1 0-1 1-5 2-2 0-0 0-0 4-12 -26 53.8 -2 50.0 16 56.3 rock i-None.	1-3 2-2 0-0 6-10 3-7 0-0 4-5 0-1 0-0 0-0	0 0 0 3 0 0 1 1 0 2 8	2 7 2 7 5 0 2 1 2 0 3 31	2 8 2 7 8 0 2 2 3 0 5 3 3 9	2 4 3 0 3 2 4 0 4 2 2 24 .7% .3% .1%	6 6 2 32 11 2 9 8 2 0	2 0 0 4 2 0 2 1 0 0	0 2 3 1 1 2 1 0 0 0	0 9 0 0 1 0 0 0 0 0	1 0 0 1 1 1 1 0 0 0 0	36 27 14 36 23 12 25 14 6 7
12 Laura Quevedo 12 Laura Quevedo 12 Jassany Williams 13 Jessica Thomas 13 Suriya McGuire 13 Suriya McGuire 15 Nigia Greens 16 Nigia Greens 16 Nigia Greens 17 Nigia Greens 18	f g g g g	2-4 2-4 1-4 13-19 4-7 1-2 2-7 3-7 1-1 0-0 29-55 d half: 14 d half: 9- sevin Spar ne. MIAMI	1-3 0-0 0-0 0-0 0-1 0-1 1-5 2-2 0-0 0-0 4-12 -26 53.8 -2 50.0 16 56.3 rock	1-3 2-2 0-0 6-10 3-7 0-0 4-5 0-1 0-0 0-0	0 0 0 3 0 0 1 1 0 2 8	2 7 2 7 5 0 2 1 2 0 3 31 31 9-55 4-12 6-28	2 8 2 7 8 0 2 2 3 0 5 39 5 57	2 4 3 0 3 2 4 0 4 2 2 24 .7% .3% .1%	6 6 2 32 11 2 9 8 2 0	2 0 0 4 2 0 2 1 0 0	0 2 3 1 1 2 1 0 0 0	0 9 0 0 1 0 0 0 0 0	1 0 0 1 1 1 1 0 0 0 0 4	36 27 14 36 23 12 25 14 6 7 200 Deadball ebounds 2
12 Laura Quevedo 12 Laura Quevedo 12 Jassany Williams 13 Jessica Thomas 13 Jessica Thomas 14 Jessica Thomas 15 Jessica Thomas 16 Jessica Thomas 16 Jessica Thomas 17 Jessica Theodore 18 Jessica Theodore 18 Jessica Theodore 18 Jessica Theodore 18 Jessica Thomas 18 J	g g g g g g g g g g	2-4 2-4 1-4 13-19 4-7 1-2 2-7 3-7 1-1 0-0 29-55 de half: 14 d half: 9 devin Sparne. MIAMI	1-3 0-0 0-0 0-1 0-1 1-5 2-2 0-0 0-0 4-12 4-12 1-26 53.8 1-2 50.8 1-None.	1-3 2-2 0-0 6-10 3-7 0-0 4-5 0-1 0-0 0-0	0 0 0 3 0 0 1 1 0 2 8	2 7 2 7 5 0 2 1 2 0 3 3 3 1 29-55 4-12 6-28	2 8 2 7 8 0 2 2 3 0 5 39 5 57	2 4 3 0 3 2 4 0 4 2 2 24 .7% .3% .1%	6 6 2 32 111 2 9 8 2 0 78	2 0 0 4 2 0 2 1 0 0	0 2 3 1 1 2 1 0 0 0 0	0 9 0 0 0 1 1 0 0 0 0 0 0 1 1 0 1 0 1 0	1 0 0 0 1 1 1 1 0 0 0 0 0 4 1 1 R	36 27 14 36 23 12 25 14 6 7 200 Deadball lebounds 2
12 Laura Quevedo 12 Laura Quevedo 12 Jassany Williams 13 Jessica Thomas 13 Jessica Thomas 14 Jessica Thomas 15 Jessica Thomas 16 Jessica Thomas 16 Jessica Thomas 17 Jessica Theodore 18 Jessica Theodore 18 Jessica Theodore 18 Jessica Theodore 18 Jessica Thomas 18 J	f g g g g	2-4 2-4 1-4 13-19 4-7 1-2 2-7 3-7 1-1 0-0 29-55 d half: 14 d half: 9 levin Spar ne. MIAMI	1-3 0-0 0-0 0-0 0-1 0-1 1-5 2-2 0-0 0-0 4-12 -26 53.8 -2 50.0 16 56.3 rock	1-3 2-2 0-0 6-10 3-7 0-0 4-5 0-1 0-0 0-0	0 0 0 3 0 0 1 1 0 2 8	2 7 2 7 5 0 2 1 2 0 3 3 31 29-55 4-12 6-28	2 8 2 7 8 0 2 2 3 0 5 39 5 57	2 4 3 0 3 2 4 0 4 2 2 24 7% 3% 11%	6 6 6 2 32 111 2 9 8 2 0 78	2 0 0 4 2 0 2 1 0 0	0 2 3 1 1 2 1 0 0 0 0	0 9 0 0 1 0 0 0 0 0 0	1 0 0 0 1 1 1 1 0 0 0 0 0 4 1 1 R	36 27 14 36 23 12 25 14 6 7 200 Deadball ebounds 2
22 Laura Quevedo 22 Laura Quevedo 23 Jassany Williams 23 Jessica Thomas 23 Jessica Thomas 25 Adrienne Modey 25 Adrienne Modey 26 Michelle Woods 25 Williams 26 Williams 27 Michelle Woods 26 Khalia Partale 27 Khalia Partale 28 Kha	g g g g g g	2-4 2-4 1-4 13-19 4-7 1-2 2-7 3-7 1-1 0-0 29-55 de half: 14 d half: 9 devin Sparne. MIAMI	1-3 0-0 0-0 0-1 0-1 1-5 2-2 0-0 0-0 4-12 4-12 1-26 53.8 1-2 50.8 1-None.	1-3 2-2 0-0 6-10 3-7 0-0 4-5 0-1 0-0 0-0	0 0 0 3 0 0 1 1 0 2 8	2 7 2 7 5 0 2 1 2 0 3 3 3 1 29-55 4-12 6-28	2 8 2 7 8 0 2 2 3 0 5 39 5 57	2 4 3 0 3 2 4 0 4 2 24 2 24 7% 33% 1.1%	6 6 2 32 111 2 9 8 2 0 78	2 0 0 4 2 1 0 0 11	0 2 3 1 1 2 1 0 0 0 10 10 10 12 5	0 9 0 0 1 0 0 0 0 0 0 1 1 0 1 0 1 0 1 0	1 0 0 0 1 1 1 1 0 0 0 0 0 4 1 1 R	36 27 14 36 23 12 25 14 6 7 200 Deadball lebounds 2

Player		re Ga	me Tota	als Fi	nal	Sta	tisti	ics						
MIAMI 53 • 14-4, 4-1 ACC Total 3-Ptr Rebounds FG-FGA FG-		am N C	(Cami	eron In	doo	r St	adi	ım)						
Player			. (Cuiii		u oo			,						
12 Player	11AMI 53 • 14-4, 4-1 ACC		2 04-		n -									
13 Necole Sterling	- Diavor			l				DE.	TO		TO	DII.	cul	Min
132 Jassany Williams 1 2-3 0-0 1-1 1 2 3 4 5 0 1 2 2 2 2 2 2 1 1 1													1	31
32 Jessica Thomas 9 3-12 1-9 1-1 1 1 1 2 1 8 3 1 0 3 1 0 3 23 deficiente Motors 9 3-16 0-5 2-2 2 1 3 3 0 8 1 2 0 0 3 5 3 1 0 10 5 2 1 1 1 1 2 0 0 0 1 1 1 1 1 1 1 1 1 1 1													1	12
23 Addrenne Motley 3 3-16 0-5 2-2 2 1 3 0 8 1 2 0 3													0	24
33 Surfye McGuire													3	36
0x Keyaman Barrirs 0-0 0-0 0-0 0-1 1 0 </td <td></td> <td>1</td> <td>24</td>													1	24
Some 10 10 10 10 10 10 10 1			0-0	0-0	0	1	1	0	0	0	0	0	0	1
10 10 10 10 10 10 10 10		2-6	2-6	0-0	0	0	0	0	6	0	0	0	0	18
10	10 Michelle Woods	0-8	0-5	2-4	2	1	3			3	1	0	0	19
Team	s Khaila Prather	0-2	0-0	2-2	3	0	3	3	2	0	1	0	0	11
Totals		2-5	0-0	0-0				4	4	1		0	1	24
150		18-69	8-37	9-12				18	53	10		2	7	200
12 Player	FT % 1st Half: 4-5 80.0% 2	nd half: 5	5-7 71.4		ne:	9-12	75						R	ebounds 3
13 Azura Stevens 9-13 0-0 2-5 2 5 7 1 20 3 4 1				I									1	
100 Amber Henson 1 1-3 0-1 1-2 1 9 10 2 3 2 5 3													Stl 1	Min
Self													0	35
ida Kal'ila Johnson g 4-6 1; 2 0-1 1 6 7 3 9 4 1 0 2 2 3 9 4 1 0 2 2 3 5 0 4 1 2 3 5 0 0 1 0 0 2 2 0 0 1 0 1 0 </td <td></td> <td>1</td> <td>36</td>													1	36
22 Rebeca Greenwell 0 2-9 1-4 0-0 2 0 2 3 5 0 4 0 2 2 2 2 3 5 0 4 0 2 2 2 2 2 2 2 2 2 2 2 2 2 2 2 2 2 2													2	29
22 Mercades Riggs													0	27
22 Eendall Cooper 2-5 0-0 3-4 1 2 3 4 7 1 0 2													0	18
ss Jenna Frush		2-5	0-0	3-4	1	2		4	7	1	0	2	0	15
Team		0-0	0-0	0-0	0	3	3	0	0	1	0	0	0	8
Totals 30-55 2-8 6-13 13 34 47 16 68 13 19 7 FGN 1st Half 13-23 56-5% 2nd half 1-71 23 31% Game: 30-55 34 27 16 68 13 19 7 FGN 1st Half 13-23 36-5% 2nd half 1-72 33.1% Game: 30-55 54-5% 2nd half 2-6 33.3% Game: 2-8 25.0% Officials: Insonifer Reac, Ray Gulberan, Kenin Dillard Officials: Insonifer Reac, Ray Gulberan, Kenin Dillard Half 1-72 26-75 (1-72 40 1-	32 Erin Mathias	0-0	0-0	0-0				0	0	0		0	0	0+
FG % 1st Half: 13-23 56.5% 2nd half: 17-32 53.1% Game: 30-55 54.5% IGG % 1st Half: 0-2 0.0% 2nd half: 2-6 33.3% Game: 2-8 35.0% IGG % 1st Half: 0-6 60.7% 2nd half: 2-6 33.3% Game: 2-8 35.0% IGG % 1st Half: 0-6 60.7% 2nd half: 2-7 28.6% Game: 6-13 46.2% IGG %	s Jenna Frush				0	2		1.0	69	12		7	- 4	200
RG %stsfall: 0-2 0.0% 2nd half 2-6 33.3% Game: 2-8 25.0% FT% stsfall: 6-6.7% 2nd half 2-7 28.6% Game: 6-13 46.2% HTGsist: Jennife Reze, Roy Gulbeyan, Kevin Oillard Horizottical flost: MtMcNene. #16/14 04.8-None. Iterafance: 4564 Kore by periods Ist 2nd Total In Off 2nd Fc	s Jenna Frush Team	20-55	7-0	6-12	12	3/1					19	,	71	
echnical fouls: MIAMI-None. #16/14 Duke-None. ttendance: 4564 Score by periods	Jenna Frush Team Totals	,							00					
	S Jenna Frush Team Totals FG % 1st Half: 13-23 56.5% 2: 3FG % 1st Half: 0-2 0.0% 2:	nd half: 17	7-32 53.1 2-6 33.3	1% Gan	ne: :	30-55 2-8	54	.5%	001					eadball ebounds 2,1
	Team Totals FG % 1st Half: 13-23 56.5% 2 3RG % 1st Half: 0-2 0.0% 2 FF % 1st Half: 4-6 66.7% 2 00 % 2 FF will thalf: 4-6 66.7% 2 00 % 2 FF will thalf: 4-6 66.7% 2 00 % 2 FF will thalf: 4-6 66.7% 2 00 % 2 FF will thalf: 4-6 66.7% 2 00 % 2 FF will thalf: 4-6 66.7% 2 00 % 2 FF will thalf th	nd half: 17 nd half: 2 nd half: 2 ran, Kevin I	7-32 53.1 2-6 33.3 2-7 28.6	1% Gan	ne: :	30-55 2-8	54	.5%	55					ebounds
71APII 23 20 33	Senna Frush Team Totals	nd half: 17 nd half: 2 nd half: 2 ran, Kevin I 4 Duke-No	7-32 53.1 2-6 33.3 2-7 28.6 Dillard ne.	1% Gan	ne: :	30-55 2-8 6-13	54 25 46	.5% i.0% i.2%	0	ır			R	ebounds 2,1
#16/14 Duke 30 38 68 DUKE 52 16 14	35	nd half: 17 nd half: 2 nd half: 2 ran, Kevin I 4 Duke-No	7-32 53.1 2-6 33.3 2-7 28.6 Dillard ne.	1% Gan	ne: :	30-55 2-8 6-13	54 25 46	.5% .0% .2%	O T/	ff o	Chano	e Bre	R	ebounds



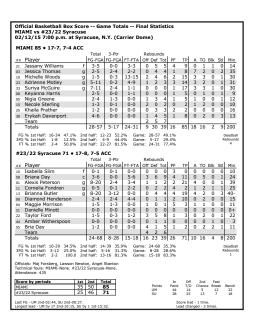
Official Basketball Box 5 MIAMI vs #4/4 Louisvil		e Ga	me Tota	ıls Fi	nal s	Stati	stics					
01/25/15 5:04PM at KF	C Yı	ım! Cer	nter, Lo	uisville	, KY							
MIAMI 55 • 15-5, 5-2 A	cc											
		Total	3-Ptr		Reb	oound:	s					
## Player		FG-FGA	FG-FGA	FT-FTA	Off	Def T	ot PF	TP	А ТО	Blk	StI	Min
15 Necole Sterling	f	3-8	2-6	0-0	0	6	6 2	8	1 1	0	1	23
21 Jassany Williams	f	2-4	0-0	2-2	1	1	2 4	6	0 1	1	0	22
03 Jessica Thomas	g	3-14	1-7	1-2	1	3	4 4	8	3 0	0	3	35
23 Adrienne Motley	g	8-12	1-3	1-4	1	3	4 3	18	2 4	0	2	36
33 Suriya McGuire	g	1-3	0-0	1-2	2	6	8 2	3	1 6	1	1	22
ns Nigia Greene no Michelle Woods		0-2 4-12	0-1 2-4	0-0	0	1	1 1	10	1 1	0	0	7
S Khaila Prather		1-3	0-0	0-0	1	2	3 2	2	0 0	2	1	16
Ervkah Davenport		0-1	0-0	0-0	1	1	2 2	0	0 0	0	0	10
Team		0-1	0-0	0-1	0	0	0 2	۰	2			,
Totals		22-59	6-21	5-12	8	26 3	34 23	55		4	11	200
3FG % 1st Half: 2-9 22.2% FT % 1st Half: 3-8 37.5% #4/4 Louisville 68 • 18	2nd		-4 50.0		ne: 6		28.6% 41.7%				R	ebounds 3
## Plaver			FG-FGA			Def T		TP	а то	DII.	Stil	Min
00 HAMMOND, Sara	f	0-3	0-1	0-2	011	4	4 2	0	0 3	1	2	21
MOORE, Mariya	f	3-10	1-5	6-7	0	4	4 3	13	7 3	0	1	36
12 DYER, Shawnta'	f	3-6	0-0	4-6	3	5	8 1	10	0 3	1	1	23
11 CARTER, Arica	g	0-2	0-0	0-0	0	0	0 2	0	1 1	0	1	15
22 SCHIMMEL, Jude	g	1-4	1-2	0-0	1	2	3 0	3	4 3	0	0	31
12 HINES-ALLEN, Myisha		10-11	0-0	3-5	0	8	8 1	23	1 1	0	0	29
5 DEINES, Megan 11 SMITH, Bria		0-1 4-10	0-0	0-0 5-8	0	5	0 0	13	6 1	0	0	36
21 SMITH, Bria 32 HENDERSON, Emmon	ni	3-7	0-0	0-0	1	5	6 1	6	0 0	0	0	7
Team		3-7	0-0	0-0	2	0	2 1	۰	1			
Totals		24-54	2-8	18-28			12 13	68	19 16	2	9	200
FG % 1st Half: 13-34 38.2% 3FG % 1st Half: 1-5 20.0% FT % 1st Half: 0-0 0.0% Officials: Edward Sidlasky, Joe C fechnical fouls: MIAMI-None. #4	2nd 2nd unnin	l half: 1 l half: 18 gham, Da		% Gan	ne:	2-8	44.4% 25.0% 64.3%					Deadball ebounds 5
Score by periods	1st		otal			Delete	In	. 0				n
MIAMI	31		55			Points UM	Pair 18	1	4 3	e Bre		Bench 12
#4/4 Louisville	27	41 (58			LOU	30	1	7 10	٤	1	42
ast FG - UM 2nd-00:43, LOU 2nd-0 argest lead - UM by 13 1st-06:04,		/ 17 2nd-0	5:38.						ied - 2 tim anged - 2			

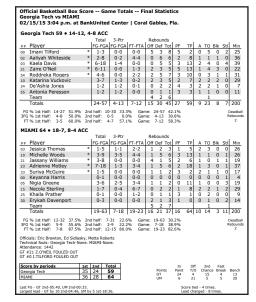
Official Basketball Box	Scor	e Ga	me Tot	als Fi	nal	Stat	isti	cs						
MIAMI vs Pittsburgh 02/01/15 1:00 PM at P		E	Ca	-t Di										
02/01/15 1:00 PM at P	eter	sen Eve	iiis ce	iitei, Pi	เเรม	urg	ıı, r	•						
MIAMI 66 • 15-6, 5-3 A	CC													
		Total	3-Ptr		Rel	ooun	ds							
## Plaver		FG-FGA	FG-FGA	FT-FTA	Off	Def	Tot	PF	TP	A	то	Blk	StI	Min
15 Necole Sterling	f	1-6	1-3	1-2	1	0	1	2	4	3	- 1	0	0	20
21 Jassany Williams	f	1-3	0-0	2-2	2	2	4	1	4	0	2	2	1	16
03 Jessica Thomas	q	3-11	1-3	0-0	1	2	3	4	7	0	0	0	0	19
23 Adrienne Motley	q	7-17	1-2	2-2	1	6	7	3	17	2	0	0	0	32
33 Suriya McGuire	q	1-6	0-0	8-10	5	4	9	2	10	1	3	0	1	27
oo Keyanna Harris		0-0	0-0	0-0	1	0	1	1	0	0	0	0	1	4
os Nigia Greene		0-3	0-2	0-0	0	0	0	0	0	0	2	0	0	12
10 Michelle Woods		4-13	3-5	0-0	1	2	3	1	11	3	2	0	1	30
25 Khaila Prather		0-1	0-0	0-0	1	5	6	3	0	0	1	1	0	20
30 Erykah Davenport		6-10	0-0	1-2	6	2	8	2	13	0	2	2	0	20
Team					4	2	6					_		
Totals		23-70	6-15	14-18	23	25	48	19	66	9	13	5	4	200
FG % 1st Half: 11-31 35.5%	2ni	d half: 12	-39 30.1	3% Gan	ne: 2	3-70	32	.9%						Deadball
3FG % 1st Half: 3-8 37.5%			-7 42.9		ne:			.0%					R	ebounds 1
FT % 1st Half: 7-10 70.0%	2ni	d half: 7	-8 87.	5% Gan	ne: 1	4-18	77	.8%						1
Pittsburgh 81 • 14-7, 4	-4 6	cc												
ricisburgii oi • 14-7, 4		Total	3-Ptr		D of	nun	de							
## Player				FT-FTA				PF	TP	A	то	Blk	Stl	Min
12 Yacine Diop	f	3-7	0-0	2-2	1	3	4	5	8	0	2	0	1	14
24 Monica Wignot	f	4-10	2-5	5-5	2	5	7	1	15	2	1	5	0	32
35 Stasha Carev	f	6-11	2-6	0-1	2	4	6	4	14	1	2	5	2	30
02 Avsia Bugg	a	1-4	0-0	4-6	0	3	3	2	6	3	0	0	0	28
na Brianna Kiesel	a	6-14	1-5	10-10	1	5	6	1	23	7	3	0	5	36
14 Fred Potvin	9	1-7	1-5	0-0	1	1	2	1	3	3	0	0	2	21
22 Chelsea Welch		3-5	3-3	3-4	1	3	4	Ô	12	1	0	0	0	26
51 Cora McManus		0-0	0-0	0-0	0	2	2	2	0	0	0	0	0	13
Team					3	1	4	_	-	-	-	-	_	
Totals		24-58	9-24	24-28	11	27	38	16	81	17	8	10	10	200
FG N 4-11-15 40 35														
FG % 1st Half: 10-29 34.5% 3FG % 1st Half: 5-13 3R.5%		1 half: 14			ne: 2			.4%						Deadball
FT % 1st Half: 12-13 92.3%		d half: 12			ne: 2									2
Officials: Joe Vaszily (R), Karen Technical fouls: MIAMI-None, Pi			terline											
Attendance: 1401	csour	gir-None.												
Score by periods			otal					In	0		2nd		ist	
MIAMI	32		56			Point UM	s	Paint 22	·		31		6	Bench 24
Pittsburgh	37	44 8	31			UP		24	1	6	8		.5	15
Last FG - UM 2nd-01:45. UP 2nd-03	-12													
Largest lead - UM by 2 1st-19:35, L	P by 1	7 2nd-04:	36.						core t					

02/	705/15 7:00 p.m. at	Bani			•										
Vir	ginia Tech 39 • 10-1	3, 1													
			Total	3-Ptr			ound			1					
	Player	_			FT-FTA				PF	TP		TO			
02	Sidney Cook		0-4	0-0	0-0	6	3	9	2	0	1	1	0	0	13
	Hannah Young	-:	0-2	0-2	0-0	0	4	4	0	0	0	2	0	1	16
05	Vanessa Panousis Taiiah Campbell		4-19 4-8	1-13 0-0	3-4	1 2	5	7	5	10	3	4	0	2	39
	Samantha Hill	- 1	2-5	1-2	0-0	0	0	0	3	5	1	1	0	0	21
25		-	0-2	0-1	0-0	1	0	1	0	0	0	3	0	0	2.
	Lindsey Oblitey Rachel Camp		0-2	0-1	0-0	0	3	3	3	0	0	2	1	0	15
	Kachel Camp Kelsev Convers		1-6	0-2	0-0	2	1	3	3	2	1	2	0	1	26
	Tara Nahodil		1-6	0-4	0-0	0	4	4	0	2	0	1	1	0	18
35				0-0	7-4				4		0	U	U		
	Dominique Powell		3-5			2	2	4	4	8	0			0	15
45	Khadedra Croker		0-0	0-0	0-0	0	2	2	U	0	U	0	0	0	7
	Team Totals		15-62	2-24	7-11	17		7 51	25	39	6	19	3	4	200
FT	% 1st Half: 0-0 0.0%	_o 2nd	half: 7	-11 63 /			7-11								1
	AMI 42 • 16-6, 6-3	ACC	Total	3-Ptr		Reb	ounc	ds .		1				ادیم	
	Player		FG-FGA	FG-FGA	FT-FTA	Reb	ound	ds Tot	PF	ТР		то			
## 03	Player Jessica Thomas		FG-FGA 0-7	FG-FGA 0-3	FT-FTA	Reb Off	ound Def	ds Tot	PF 1	2	0	2	0	0	25
## 03 10	Player Jessica Thomas Michelle Woods		FG-FGA 0-7 3-7	FG-FGA 0-3 1-5	FT-FTA 2-2 1-5	Reb Off 0	ound Def	is Tot 3	PF 1 1	2	0	2	0	0	25 21
## 03 10 15	Player Jessica Thomas Michelle Woods Necole Sterling		FG-FGA 0-7 3-7 2-8	FG-FGA 0-3 1-5 0-4	FT-FTA 2-2 1-5 1-5	Reb Off 0 3	Def 3	ds Tot 3 8	PF 1 1 2	2 8 5	0	2 0	0	0 0 1	25 21 27
## 03 10 15 21	Player Jessica Thomas Michelle Woods Necole Sterling Jassany Williams	:	0-7 3-7 2-8 1-5	0-3 1-5 0-4 0-0	FT-FTA 2-2 1-5 1-5 1-2	Ret Off 0 3 1	Def 3	is Tot 3 8 4	PF 1 1 2 3	2 8 5 3	0 0 0	2 2 0 0	0 0 0 4	0 0 1	25 21 27 23
## 03 10 15 21 23	Player Jessica Thomas Michelle Woods Necole Sterling Jassany Williams Adrienne Motley	:	FG-FGA 0-7 3-7 2-8 1-5 6-13	FG-FGA 0-3 1-5 0-4 0-0 1-4	FT-FTA 2-2 1-5 1-5 1-2 3-5	Ret Off 0 3 1 1	Def 3 5 3 2	ds Tot 3 8 4 3	PF 1 1 2 3 3 3	2 8 5 3 16	0 0 0 0	2 2 0 0	0 0 0 4 0	0 0 1 0 2	25 21 27 23 33
## 03 10 15 21 23 00	Player Jessica Thomas Michelle Woods Necole Sterling Jassany Williams Adrienne Motley Keyanna Harris	:	FG-FGA 0-7 3-7 2-8 1-5 6-13 0-1	FG-FGA 0-3 1-5 0-4 0-0 1-4 0-1	FT-FTA 2-2 1-5 1-5 1-2 3-5 0-0	Ret Off 0 3 1 1 0	Def 3 5 3 2 5	1s Tot 3 8 4 3 5	PF 1 1 2 3 3 1	2 8 5 3 16 0	0 0 0 0 0	2 2 0 0 2 0	0 0 0 4 0	0 0 1 0 2	25 21 27 23 33
## 03 10 15 21 23 00 05	Player Jessica Thomas Michelle Woods Necole Sterling Jassany Williams Adrienne Motley Keyanna Harris Nigia Greene	:	FG-FGA 0-7 3-7 2-8 1-5 6-13 0-1 0-0	FG-FGA 0-3 1-5 0-4 0-0 1-4 0-1 0-0	FT-FTA 2-2 1-5 1-5 1-2 3-5 0-0 0-0	Ret Off 0 3 1 1 0 0	3 5 3 2 5	1s Tot 3 8 4 3 5	PF 1 1 2 3 3 1 0	2 8 5 3 16 0	0 0 0 0 1 0	2 2 0 0 2 0 2	0 0 0 4 0 0	0 0 1 0 2 1 0	25 21 27 23 33 4
## 03 10 15 21 23 00 05 25	Player Jessica Thomas Michelle Woods Necole Sterling Jassany Williams Adrienne Motley Keyanna Harris Nigia Greene Khaila Prather	:	FG-FGA 0-7 3-7 2-8 1-5 6-13 0-1 0-0 0-1	FG-FGA 0-3 1-5 0-4 0-0 1-4 0-1 0-0 0-0	FT-FTA 2-2 1-5 1-5 1-2 3-5 0-0 0-0	Ret Off 0 3 1 1 0	Def 3 5 3 2 5 1 1	1s Tot 3 8 4 3 5 1 1	PF 1 1 2 3 3 1 0 0 0	2 8 5 3 16 0 0	0 0 0 0 1 0 0 2	2 2 0 0 2 0 2	0 0 0 4 0 0 0	0 0 1 0 2 1 0	25 21 27 23 33 4 10
## 03 10 15 21 23 00 05 25 30	Player Jessica Thomas Michelle Woods Necole Sterling Jassany Williams Adrienne Motley Keyanna Harris Nigia Greene Khaila Prather Erykah Davenport	:	FG-FGA 0-7 3-7 2-8 1-5 6-13 0-1 0-0 0-1 2-3	FG-FGA 0-3 1-5 0-4 0-0 1-4 0-1 0-0 0-0 0-0	FT-FTA 2-2 1-5 1-5 1-2 3-5 0-0 0-0 0-0	Ret Off 0 3 1 1 0 0 0	Def 3 5 3 2 5 1 1 2	1s Tot 3 8 4 3 5 1 1 2	PF 1 1 2 3 3 1 0 0 0 1	2 8 5 3 16 0 0 0	0 0 0 0 1 0 0 2	2 2 0 0 2 0 2	0 0 0 4 0 0 0 2	0 0 1 0 2 1 0 1	25 21 27 23 33 4 10 14 16
## 03 10 15 21 23 00 05 25 30	Player Jessica Thomas Michelle Woods Necole Sterling Jassany Williams Adrienne Motley Keyanna Harris Nigia Greene Khaila Prather Erykah Davenport Suriya McGuire	:	FG-FGA 0-7 3-7 2-8 1-5 6-13 0-1 0-0 0-1	FG-FGA 0-3 1-5 0-4 0-0 1-4 0-1 0-0 0-0	FT-FTA 2-2 1-5 1-5 1-2 3-5 0-0 0-0	Ret Off 0 3 1 1 0 0 0 0	5 3 5 3 2 5 1 1 2 6	ds Tot 3 8 4 3 5 1 1 2 7	PF 1 1 2 3 3 1 0 0 0	2 8 5 3 16 0 0	0 0 0 0 1 0 0 2	2 0 0 2 0 2 0 2	0 0 0 4 0 0 0	0 0 1 0 2 1 0	25 21 27 23 33 4 10 14 16
## 03 10 15 21 23 00 05 25 30	Player Jessica Thomas Michelle Woods Necole Sterling Jassany Williams Adrienne Motley Keyanna Harris Nigia Greene Khaila Prather Erykah Davenport	:	FG-FGA 0-7 3-7 2-8 1-5 6-13 0-1 0-0 0-1 2-3	FG-FGA 0-3 1-5 0-4 0-0 1-4 0-1 0-0 0-0 0-0 0-1	FT-FTA 2-2 1-5 1-5 1-2 3-5 0-0 0-0 0-0	Ret Off 0 3 1 1 0 0 0	Def 3 5 3 2 5 1 1 2 6 3 2	1s Tot 3 8 4 3 5 1 1 2	PF 1 1 2 3 3 1 0 0 0 1	2 8 5 3 16 0 0 0	0 0 0 0 1 0 0 2 0 2	2 0 0 2 0 2 0 2	0 0 0 4 0 0 0 2	0 0 1 0 2 1 0 1	25 21 21 21 31 4 10 14 16 21
## 03 10 15 21 23 00 05 25 30 33 FG FT Offic Tech	Player Jessica Thomas Michelle Woods Necole Sterling Jassary Williams Adrienne Motley Keyanna Harris Nigia Greene Krahale Prather Forman Totals % 1st Half: 0-9 0.0% % 1st Half: 0-9 0.0% % 1st Half: 0-9 0.0% 1st Half: 0-9 0.0%	b 2nc	FG-FGA 0-7 3-7 2-8 1-5 6-13 0-1 0-0 0-1 2-3 1-6 15-51 4 half: 8 5 half: 8	FG-FGA 0-3 1-5 0-4 0-0 1-4 0-1 0-0 0-0 0-0 0-1 2-18 -22 36.4 -9 22.1 -9 22.1 -9 22.1 -9 -9 -9 -9 -9 -9 -9 -9 -9 -9	FT-FTA 2-2 1-5 1-5 1-2 3-5 0-0 0-0 1-2 1-4 10-25	Ret Off 0 3 1 1 0 0 0 0 0 1 0 3	Def 3 5 3 5 3 2 5 1 1 2 6 3 2 3 3 5 5 3 2 5 5 1 1 2 6 6 7 8 7 8 7 8 7 8 7 8 7 8 8 7 8 7 8 7	1s Tot 3 8 4 3 5 1 1 2 7 3 5 4 2 7 3 5	PF 1 1 2 3 3 3 1 0 0 1 1 3 3 15 4% 1%	2 8 5 3 16 0 0 0 5 3	0 0 0 0 1 0 0 2 0 2	2 2 0 0 2 0 2 0 2 4	0 0 4 0 0 0 2 0	0 0 1 0 2 1 0 1 0 0 5	25 21 27 23 33 4 10 14 16 27
9 9 9 9 9 9 9 9 9 9 9 9 9 9 9 9 9 9 9	Player Jessica Thomas Michelle Woods Necole Sterling Necole Sterling Necole Sterling Necole Sterling Necole Sterling Necole Neco	* * * * * * * * * * * * * * * * * * *	FG-FGA 0-7 3-7 2-8 1-5 6-13 0-1 0-0 0-1 1-6 15-51 Half: 8 Half: 8 Half: 8 Islamidami-Nor	FG-FGA 0-3 1-5 0-4 0-0 1-4 0-1 0-0 0-0 0-0 0-1 2-18 22 36.4 29 22.2 21 38.3	FT-FTA 2-2 1-5 1-5 1-2 3-5 0-0 0-0 1-2 1-4 10-25	Reb Off 0 3 1 1 0 0 0 0 0 1 0 0 3 9	Def 3 5 3 5 3 2 5 1 1 2 6 3 2 3 3 5 5 3 2 5 5 1 1 2 6 6 7 8 7 8 7 8 7 8 7 8 7 8 8 7 8 7 8 7	1s Tot 3 8 4 3 5 1 1 2 7 3 5 4 2 7 3 5	PF 1 1 2 3 3 1 0 0 1 3 15 4% 4% 1% 0%	2 8 5 3 16 0 0 0 5 3 3 42	0 0 0 0 1 0 0 2 0 2	2 2 0 0 2 0 2 0 2 4	0 0 0 4 0 0 0 2 0 0	0 0 1 0 2 1 0 0 1 0 0	25 21 27 23 33 4 10 14 16 27 200 Deadb
## 03 10 15 21 23 00 05 25 30 33 33 FG FT Offich	Player Jessica Thomas Michelle Woods Necole Sterling Jassary Williams Adrienne Motley Keyanna Harris Nigia Greene Krahale Prather Forman Totals % 1st Half: 0-9 0.0% % 1st Half: 0-9 0.0% % 1st Half: 0-9 0.0% 1st Half: 0-9 0.0%	b 2nc	FG-FGA 0-7 3-7 2-8 1-5 6-13 0-1 0-0 0-1 2-3 1-6 15-51 half: 8-8 half: 2 half: 8-5 , Metta Filiami-Nor	FG-FGA 0-3 1-5 0-4 0-0 1-4 0-1 0-0 0-0 0-0 0-1 2-18 -22 36.4 -9 22.1 -9 22.1 -9 22.1 -9 -9 -9 -9 -9 -9 -9 -9 -9 -9	FT-FTA 2-2 1-5 1-5 1-2 3-5 0-0 0-0 1-2 1-4 10-25	Reb Off 0 3 1 1 0 0 0 0 0 1 0 0 3 9	Def 3 5 3 5 3 2 5 1 1 2 6 3 2 3 3 5 5 3 2 5 5 1 1 2 6 6 7 8 7 8 7 8 7 8 7 8 7 8 8 7 8 7 8 7	ds Tot 3 8 4 3 5 1 1 2 7 3 5 42 29 11. 40.	PF 1 1 2 3 3 3 1 0 0 1 1 3 3 15 4% 1%	2 8 5 3 16 0 0 0 5 3	0 0 0 0 1 0 0 2 0 2	2 2 0 0 2 0 2 0 2 4	0 0 0 4 0 0 0 2 0 0	0 0 1 0 2 1 0 0 1 0 5	25 21 27 23 33 4 10 14 16 27 200 Deadb

MIAMB 60 • 16-7, 6-4 ACC Total 3-Ptr Rebounds F TP A TO Bit MIAMB TO Bit TO		/08/15 2:00 pm at D			cker Ce	nter, T	allal	nas	see	, FL						
2 Player	мі	AMI 60 • 16-7, 6-4	cc													
23 Assamy Williams																
September Sept	22	Player		FG-FGA	FG-FGA	FT-FTA	Off	Def	Tot	PF	TP	Α	TO	Blk	StI	Min
10 Michelle Woods	21	Jassany Williams	f	5-11	0-0	0-0	1	0		4	10	1	1	1	0	20
10 Michelle Woods	03	Jessica Thomas	а	5-15	2-7	2-2	0	3	3	3	14	1	4	0	1	33
23 Adrienne Motley G 5-17 O-3 4-4 O 3 3 O 14 4 2 O 3 3 Surrya McColler 9 3-9 O-1 3-4 2 3 5 4 9 O 2 O 1 2 Segrama Harris 1-2 O-0 O-1 O 1 O 1 O 1 O 1 O 1 O 1 Segrama Harris 1-2 O-0 O-1 O 1 O 1 O 1 O 1 O 1 O 1 Segrama Harris 1-2 O-0 O-0 O 0 O 1 O 1 O 1 O 1 O 1 Segrama Harris 1-2 O-0 O-0 O 0 O 0 O 0 O 0 O 1 O 1 Segrama Harris 1-2 O-0 O-0 O 0 O 0 O 0 O 0 O 0 O 0 Segrama Harris 1-2 O-0 O-0 O 0 O 0 O 0 O 0 O 0 O 0 Segrama Harris 1-2 O-0 O-0 O 0 O 0 O 0 O 0 O 0 Segrama Harris 1-2 O-0 O-0 O-0 O 0 O 0 O 0 Segrama Harris 1-2 O-0 O-0 O-0 O 0 O 0 O 0 Segrama Harris 1-2 O-0 O-0 O-0 O-0 O 0 O 0 Fig. 12 Harris 1-2 O-0 O-0 O-0 O-0 O-0 O-0 Fig. 12 Harris 1-2 O-0 O-0 O-0 O-0 O-0 Fig. 12 Harris 1-2 O-0 O-0 O-0 O-0 Fig. 12 Harris 1-2 O-0 O-0 O-0 O-0 Segrama Harris O-0 O-0 O-0 O-0 O-0 Segrama Harris O-0 O-0 O-0 O-0 O-0 O-0 O-0 Segrama Harris O-0 O-0 O-0 O-0 O-0 O-0 O-0 Segrama Harris O-0 O-0 O-0 O-0 O-0 O-0 O-0 Segrama Harris O-0 O-0 O-0 O-0 O-0 O-0 O-0 Segrama Harris O-0 O-0 O-0 O-0 O-0 Segrama Harris O-0 O-0 O-0 O-0	10	Michelle Woods		1-1	1-1	2-2	0	1	1	3	5	3	3	0	0	27
Section Sect	23	Adrienne Motley		5-17	0-3	4-4	0	3	3	0	14	4	2	0	3	37
See Nalia Greene	33	Suriya McGuire	q	3-9	0-1	3-4	2	3	5	4	9	0	2	0	1	29
22 23 3 7 10 3 2 0 3 1 2 7	00	Kevanna Harris		1-2	0-0	0-1	0	1	1	1	2	0	0	0	0	8
20	05	Nigia Greene		1-1	0-0	0-0	0	0	0	0	2	0	2	0	0	8
Totals	25	Khaila Prather		0-3	0-0	2-3	3	7	10	3	2	0	3	1	1	27
Totals	30	Erykah Davenport		1-3	0-0	0-0	1	2		5	2	0	2	1	0	11
Fo is statisf. 13-26 50.0%. 2or half: 9-36 52.0%. Game: 21-26.25.5%. Single Statisf. 13-26 50.0%. Sor half: 9-31 52.0%. Game: 31-2 50.0%. Sor half: 9-31 5		Team					3	0	3							
376 \ \text{str latf.} \ \frac{2-3}{2-3} \ \frac{6-7}{6-76} \ \frac{7-6}{76-76} \ \fra		Totals		22-62	3-12	13-16	10	20	30	23	60	9	19	3	6	200
376 \ \text{str latf.} \ \frac{2-3}{2-3} \ \frac{6-7}{6-76} \ \frac{7-6}{76-76} \ \fra										For					- 3	
### First Half: \$48																
Total 3																3,1
Total 3																
Fee	#9	/8 Florida State 80	22.													
23 Slaughter, Ivey																
© Bulgak, Adut	22	Player		FG-FGA	FG-FGA	FT-FTA	Off	Def	Tot	PF	TP	A	TO	Blk	StI	Min
0.3 Dones, Morgan g 2-4 0-0 0-0 1 3 4 2 4 2 1 0 2 16	23	Slaughter, Ivey	f	4-9	0-0	0-1	1	1				1		0		17
10	02	Bulgak, Adut	С				8		17							34
12 13 13 12 13 13 13 14 15 15 15 15 15 15 15	01	Jones, Morgan	g													
Bingley, Emilah 1-5 1-3 2-6 1 2 3 1 5 2 2 0 1 15	10	Romero, Leticia	q	5-6	1-2	1-3	2	3	5	0	12	5	6	0	2	29
12 Brown, Brittany	15	Conwright, Maegan	q	6-15	1-3	0-0	0	1		0		1	3	2	0	34
20	03	Bingley, Emiah		1-5	1-3	2-6	1	2		1			2	0	1	15
28 Richardson, Shakena 1-2 0-1 0-0 0 1 1 1 2 3 0 0 1 1 1 2 2 3 0 0 1 1 1 2 2 3 0 0 1 1 1 2 2 3 0 0 1 1 1 2 2 2 2 0 0 0 0 0 0	12	Brown, Brittany														
22 Degbeon, Áma 0-0 0-0 0-0 0 0 0 0 0 0 0 0 0 0	20			4-9	0-0	4-5										
20 20 20 20 20 20 20 20	24															
23 James, Kal	25			0-0	0-0	0-0	0	0		0		0	0	0		
Team	32															
Totals	42			0-1	0-0	0-0				2	0	0	1	0	0	4
FG %s. talafi: 18-43 41,0% 20% 20 half: 13-20 46,4% Garne: 31-37, 43.7% 37% 37% 37% 37% 37% 37% 37% 37% 37% 3		Team					2	2								
37G % Let Half. 1-5 20.0% Znd half: 4-9 44.4% Game: 5-14 35.7% Redoxod. 5-17 % Let Half. 1-25 50.0% Znd half: 2-23 57.4% Game: 13-23 56.5% 5.1 Clificals: Billy Smith, Timothy Byranf, Fatou Cissolor-Stephens Technical India: Mid-Mone: #9/8 Pichos State-None. Footed on for Pilly 22-5 State None. Footed Conf. Footed on for Pilly 22-5 State None. Footed Conf. Footed on for Pilly 22-5 State None. Footed Conf. Footed		Totals		31-71	5-14	13-23	24	29	53	19	80	17	20	6	9	200
37G % Let Half. 1-5 20.0% Znd half: 4-9 44.4% Game: 5-14 35.7% Redoxod. 5-17 % Let Half. 1-25 50.0% Znd half: 2-23 57.4% Game: 13-23 56.5% 5.1 Clificals: Billy Smith, Timothy Byranf, Fatou Cissolor-Stephens Technical India: Mid-Mone: #9/8 Pichos State-None. Footed on for Pilly 22-5 State None. Footed Conf. Footed on for Pilly 22-5 State None. Footed Conf. Footed on for Pilly 22-5 State None. Footed Conf. Footed	-	OV 1-1-16- 10-43-41-00	2		20 46 4			. 71	42	70/						
FF is striaff: 12 50.0% 2nd haft: 12-21 57.1% Game: 13-23 56.5% 5.1 Officiate: Billy Senti, mutually Payars, Fastor Classico-Stephens Technical Folia: MIAH-1-Fone: 94/9 Florida State-None. Februari Folia: MIAH-1-Fone: 94/9 Florida State-None. Foodled out for Mamir: 23/0-Doverpoort at 7-59 (2nd). Foodled out for Miah: 23/0-Doverpoort at 7-59 (2nd). Foodled out foodled out for Miah: 23/0-Doverpoort at 7-59 (2nd). Foodled out fo																
Technical folia: MIAH-None. 9/9/ Florida State-None. **Membrane: 23-12. **Factorization: 23-12																5,1
Technical folia: MIAH-Hone. #9/8 Florids State-None. **Methadrance: 343.4 **Factorization: 343.4 **Factorization: 343.4 **Factorization: 343.4 **Factorization: 343.4 **Factorization: 343.4 **Factorization: 344.4 **																
Attendance: 3435 Choule out for Mammi: #30-Deveroport at 7:59 (2nd).						phens										
Fouled out for Manni: #30-Deverport at 7:59 (2nd). Fouled out for FSI2-Shaughter at 400 (2nd). Score by periods			2/0 FI	ui iua stat	e-None.											
Score by periods	Foul	ed out for Miami: #30-Dave														
MIAM 33 27 60 Points Paint T/O Chance Break Bench 8/9/8 Florida State 38 42 80 PS 40 52 46 24 East FG - UN 2nd-04:57, FS 2nd-001:7.	Foul	ed out for FSU: #23-Slaugh	ter at	4:04 (2n	d).											
MIAM 33 27 60 Points Paint T/O Chance Break Bench 8/9/8 Florida State 38 42 80 PS 40 52 46 24 East FG - UN 2nd-04:57, FS 2nd-001:7.	-		_													
#9/8 Florida State 38 42 80 FS 40 15 24 6 24 Last FG - UM 2nd-04:57, FS 2nd-00:17. Score tied - 2 times.								Boin								Booch
Last FG - UM 2nd-04:57, FS 2nd-00:17. Score tied - 2 times.								UM		26	1	2	6		4	8
Last FG - UM 2nd-04:57, F5 2nd-00:17. Score tied - 2 times. Largest lead - UM by 2 1st-19:48, F5 by 20 2nd-00:17. Lead changed - 1 time.	#9/	8 Florida State	38	42 8	30			FS		40	1	5	24		6	24
Largest lead - UM by 2 1st-19:48, FS by 20 2nd-00:17. Lead changed - 1 time.	Lart	EG - IIM 2nd-04:57 EG 2nd-00	17								none +	od -	7 tim	~		
	Larg	est lead - UM by 2 1st-19:48, F	5 by 2	0 2nd-00:	17.											
	_															

Official Basketball Box Score -- Game Totals -- Final Statistics MIAMI vs #9/8 Florida State





## Player 10	foods filliams foliey Guire Harris ene erling ther evenport	* * * *	Total FG-FGA 0-5 7-14 1-3 11-16 2-4 0-0 0-1 3-9 0-1 2-5	3-Ptr FG-FGA 0-4 4-9 0-0 3-4 1-1 0-0 0-1 1-5 0-0	FT-FTA 0-0 2-2 0-0 2-2 0-0 0-0 0-0 0-0		Def 2 5 5 7 6 1	Tot 2 5 8 8 7	PF 4 2 1 1 2 1	TP 0 20 2 27 5	A 5 1 0 2 5	TO 1 6 1 1 1 1 1	0 0 2 0	0 1 0 0	Min 20 34 20 37 30
oo Jessica Th oo Michelle W Jassany W Adrienne I Souriya Mc Keyanna I Nigia Gree Necole Str Khaila Pra Erykah Da Team Totals FG % 1st Half:	foods filliams foliey Guire Harris ene erling ther evenport	*	0-5 7-14 1-3 11-16 2-4 0-0 0-1 3-9 0-1	0-4 4-9 0-0 3-4 1-1 0-0 0-1 1-5 0-0	0-0 2-2 0-0 2-2 0-0 0-0 0-0	0 0 3 1 1 0 0	2 5 5 7 6	2 5 8 8 7	4 2 1 1 2	0 20 2 27 5	5 1 0 2 5	1 6 1 1	0 0 2 0	0 1 0 0	20 34 20 37
oo Jessica Th oo Michelle W Jassany W Adrienne I Souriya Mc Keyanna I Nigia Gree Necole Str Khaila Pra Erykah Da Team Totals FG % 1st Half:	foods filliams foliey Guire Harris ene erling ther evenport	*	0-5 7-14 1-3 11-16 2-4 0-0 0-1 3-9 0-1	0-4 4-9 0-0 3-4 1-1 0-0 0-1 1-5 0-0	0-0 2-2 0-0 2-2 0-0 0-0 0-0	0 0 3 1 1 0 0	2 5 5 7 6	2 5 8 8 7	4 2 1 1 2	0 20 2 27 5	5 1 0 2 5	1 6 1 1	0 0 2 0	0 1 0 0	20 34 20 37
10 Michelle W 21 Jassany W 23 Adrienne I 33 Suriya Mc 60 Keyanna I 65 Nigia Gree 65 Necole Str 66 Khaila Pra 70 Erykah Da Team Totals FG % 1st Half:	foods filliams foliey Guire Harris ene erling ther evenport	*	7-14 1-3 11-16 2-4 0-0 0-1 3-9 0-1	4-9 0-0 3-4 1-1 0-0 0-1 1-5 0-0	2-2 0-0 2-2 0-0 0-0 0-0 0-0	0 3 1 1 0 0	5 7 6	5 8 7 1	2 1 1 2	20 2 27 5	1 0 2 5	6 1 1	0 2 0 0	0 0 1	34 20 37
21 Jassany W 22 Adrienne 33 Suriya Mc 05 Keyanna I 05 Nigja Gree 15 Necole Str 25 Khaila Pra 30 Erykah Da Team Totals FG % 1st Half:	illiams Motley Guire Harris Ha	*	1-3 11-16 2-4 0-0 0-1 3-9 0-1	0-0 3-4 1-1 0-0 0-1 1-5 0-0	0-0 2-2 0-0 0-0 0-0 0-0	3 1 1 0 0	5 7 6	8 7 1	1 1 2	2 27 5	0 2 5	1 1 1	0	0	20 37
23 Adrienne 33 Suriya Mc 00 Keyanna I 05 Nigia Gree 15 Necole Str 25 Khaila Pra 30 Erykah Da Team Totals FG % 1st Half: 3FG % 1st Half:	Motley Guire Harris ene erling ther enport		11-16 2-4 0-0 0-1 3-9 0-1	3-4 1-1 0-0 0-1 1-5 0-0	2-2 0-0 0-0 0-0 0-0	1 1 0 0	7 6 1	8 7	1 2	27 5	2	1	0	0	37
33 Suriya Mc 00 Keyanna I 05 Nigia Gree 15 Necole Str 15 Khaila Pra 25 Khaila Pra 26 Team Totals FG % 1st Half: 3FG % 1st Half:	Guire Harris Ine Ine Ing Ither Ivenport		2-4 0-0 0-1 3-9 0-1	1-1 0-0 0-1 1-5 0-0	0-0 0-0 0-0 0-0	1 0 0	6	7	2	5	5	1	0	1	
00 Keyanna I 05 Nigia Gree 15 Necole Str 25 Khaila Pra 30 Erykah Da Team Totals FG % 1st Half: 3FG % 1st Half:	larris ine erling ther venport		0-0 0-1 3-9 0-1	0-0 0-1 1-5 0-0	0-0 0-0 0-0	0	1	1							
os Nigia Gree 15 Necole Str 25 Khaila Pra 30 Erykah Da Team Totals FG % 1st Half: 3FG % 1st Half:	ene erling ther venport		0-1 3-9 0-1	0-1 1-5 0-0	0-0	0									4
15 Necole Str 25 Khaila Pra 30 Erykah Da Team Totals FG % 1st Half: 3FG % 1st Half:	erling ther venport		3-9 0-1	1-5 0-0	0-0			0	0	0	0	1	0	1	6
25 Khaila Pra 30 Erykah Da Team Totals FG % 1st Half: 3FG % 1st Half:	ther venport		0-1	0-0			1	1	1	7	1	3	0	1	25
30 Erykah Da Team Totals FG % 1st Half: 3FG % 1st Half:	venport					0	1	1	1	6	0	2	1	0	10
Team Totals FG % 1st Half: 3FG % 1st Half:	•		2-5		0-0	2	1	3	1	4	1	1	0	1	14
Totals FG % 1st Half: 3FG % 1st Half:	17-32 53.1%			0-0	0-2	0	1	1	1	4	1	1	U	1	14
FG % 1st Half: 3FG % 1st Half:	17-32 53.1%		26-58	9-24	4-6	7	30	37	14	65	1.5	18	3	5	200
## Plaver		1	Total FG-FGA	3-Ptr FG-FGA	FT-FTA		Def		PF	тр	Α	то	Blk	Sti	Min
02 Len'Nique	Brown	*	6-13	2-6	6-7	1	4	5	1	20	4	1	0	3	39
03 Miah Sper		*	8-14	2-3	1-3	0	2	2	3	19	1	3	0	1	32
11 Jennifer M	athurin	*	3-7	1-4	0-0	1	8	9	1	7	1	3	1	0	31
22 Dominique	Wilson	*	3-16	0-8	2-2	1	6	7	1	8	3	3	0	3	37
25 Carlee Sci	nuhmacher	*	3-6	1-1	0-0	0	0	0	3	7	1	1	0	0	22
04 Ashley Wi	liams		0-2	0-2	0-0	0	1	1	0	0	0	0	0	0	12
os Chelsea N	elson		2-3	1-1	2-3	0	4	4	1	7	0	2	0	3	27
Team						6	0	6							
Totals			25-61	7-25	11-15	9	25	34	10	68	10	13	1	10	200
FG % 1st Half: 3FG % 1st Half: FT % 1st Half: Officials: Bryan B	2-13 15.4% 2-2 100.0 runette, Joseph	2nd 2nd Vasz	half: 5 half: 9 ily, Jules	5-31 48.4 -12 41.7 -13 69.2 Gallien	% Gan	ne: 2 ne: 1	7-25	28	.0%						Deadb ebour 1
Technical fouls: N Attendance: 1570 Flagrant Foul: Mi	mi: #15 Sterlin	ng, N.	@ 11::3		d half										
Score by period				otal			Delet		In	Ot T/		2nd hance	Fa		Bench
MIAMI		24		65 68			Point	3	Paint) (nance			

Official Basketball Box S #17/14 North Carolina v 02/22/15 3:04 p.m. at E	s M	IMAI												
#17/14 North Carolina	66 •	22-6, Total	9-5 AC	С	Pol	noun	de							
## Plaver				FT-FTA				PF	TP		то	DII.	cul	Min
01 Stephanie Mavunga	*	6-18	0-0	2-2	8	6	14	4	14	1	2	2	1	31
nz Latifah Coleman	*	3-14	0-0	0-0	0	3	3	1	6	2	1	0	1	34
11 Brittany Rountree	*	4-7	2-4	0-0	0	1	1	2	10	1	Ô	0	0	33
15 Allisha Grav	*	5-11	2-4	3-5	2	4	6	0	15	3	2	1	2	32
22 N'Dea Bryant	*	4-7	0-0	3-4	3	6	9	2	11	0	2	1	2	32
oo Jamie Cherry		0-1	0-1	2-2	0	1	1	1	2	2	0	0	0	6
10 Danielle Butts		0-3	0-0	0-0	1	î	2	Ô	õ	ñ	5	0	2	8
13 Hillary Fuller		0-1	0-0	0-0	1	2	3	1	0	0	1	0	1	3
24 Jessica Washington		3-4	1-2	1-1	0	1	1	1	8	0	1	0	2	14
30 Hillary Summers		0-1	0-0	0-0	0	1	1	0	0	0	1	1	0	7
Team					2	1	3							
Totals		25-67	5-14	11-14	17	27	44	12	66	9	15	5	11	200
FG % 1st Half: 11-33 33.3% 3FG % 1st Half: 5-9 55.6% FT % 1st Half: 6-8 75.0% MIAMI 65 • 18-9, 8-6 Al	2nd 2nd		-34 41.2 -5 0.0 -6 83.3	9% Gan	ne: 2 ne: : ne: 1	5-14	35 78	.3% .7% .6%						Deadball ebounds 1
## Plaver				FT-FTA				PF	TP	Α	то	DIL	Sti	Min
ns lessica Thomas	*	5-11	2-5	0-0	011	Q	9	4	12	1	2	1	1	32
10 Michelle Woods	*	6-13	2-5	4-8	1	5	6	1	18	1	1	0	0	34
21 Jassanv Williams	*	1-5	0-0	1-2	4	5	9	0	3	0	0	4	0	20
23 Adrienne Motley	*	6-12	1-3	0-0	0	2	2	1	13	1	4	0	2	37
33 Suriva McGuire	*	0-2	0-0	0-0	0	2	2	3	0	1	4	1	0	17
os Nigia Greene		0-3	0-3	0-0	0	0	0	0	0	1	0	0	1	15
15 Necole Sterling		3-7	2-4	0-0	0	0	0	0	8	0	2	0	1	24
25 Khaila Prather		0-1	0-0	1-2	2	0	2	1	1	0	1	0	0	4
30 Erykah Davenport		4-7	0-0	2-2	1	2	3	4	10	0	1	1	1	17
Team					4	2	6				2			
Totals		25-61	7-20	8-14	12	27	39	14	65	5	17	7	6	200
FG % 1st Half: 13-32 40.6% 3FG % 1st Half: 4-9 44.4% FT % 1st Half: 4-8 50.0% Officials: Wesley Dean, Denise Br	2nd 2nd		11 27.3 -6 66.7 orris	9% Gar 19% Gar	ne: 2 ne: i		35	.0% .0% '.1%						Deadball ebounds 3
Technical fouls: #17/14 North Ca Attendance: 2132			IIAMI-Noi	ne.				In	o		2nd	Fa		
	33		66			Point	s	Paint	T/	0 0	hance	Bre	aak	Bench
	34		55			NC UM		24	19		6 13	1		10 19
Last FG - NC 2nd-03:00, UM 2nd-00: Largest lead - NC by 8 1st-14:31, UM						UN1		s	core ti	ed - 4	time	5.		.,

MIAMI vs Wake Fe 02/26/15 7:00 p.		ısto	n-Sa	iem, N	.C. (LJV	МС	olis	·u.							
MIAMI 59 • 18-10), 8-7 AC	С													
			otal	3-Ptr			oun								
## Plaver		IFG-	FGA	FG-FGA	FT-FTA	Off	Def	Tot	PF	TP	A	TO	Blk	StI	Mir
21 Jassany William	s	f 4	-7	0-0	1-4	3	2	5	3	9	0	0	0	1	2
03 Jessica Thomas		1	-6	1-4	1-4	1	4	5	3	4	3	1	0	0	2
10 Michelle Woods			-6	3-6	0-0	0	0	0	2	9	2	2	2	0	2
23 Adrienne Motley	,	7	14	4-8	1-2	2	1	3	1	19	3	1	1	0	3
33 Suriya McGuire		1	-4	0-1	0-0	0	3	3	0	2	2	2	0	4	2
00 Kevanna Harris		1 0	-1	0-0	3-4	0	0	0	1	3	3	0	0	1	
os Nigia Greene		1	-2	1-2	1-2	0	1	1	2	4	0	1	0	1	1
15 Necole Sterling		1 2	-7	1-4	0-0	0	2	2	2	5	1	1	1	1	2
25 Khaila Prather		0	-0	0-0	0-0	0	2	2	3	0	0	0	0	0	
30 Erykah Davenpo	ort	1 2	-3	0-0	0-0	0	2	2	4	4	0	3	0	0	1
Team						3	0	3				1			
Totals		21	-50	10-25	7-16	9	17	26	21	59	14	12	4	8	20
FT % 1st Half: 3-6	50.0% 2	nd hal		12 33.3 10 40.0		ne:			.0%					R	
FT % 1st Half: 3-6 Wake Forest 60 •		-13	f: 4-	10 40.0		ne:		43						R	3,2
		-13 To	f: 4- ACC otal	10 40.0 3-Ptr		ne: :	7-16 ioun	43 ds	.8%	TP	А	то	Blk		3,2
Wake Forest 60 •	11-18, 2	76 FG-	f: 4- ACC otal	10 40.0 3-Ptr	1% Gan	ne: :	7-16 ioun	43 ds	.8%	TP 9	A 2	TO 2	Blk 0		3,2
Wake Forest 60 •	11-18, 2	FG- FG-	ACC otal FGA	3-Ptr FG-FGA	M Gan	Reb Off	7-16 ioun Def	ds Tot	.8% PF					Stl	3,2 Mi
## Player Shall, Kandice Campbell, Ambi	11-18, 2	FG- FG- F 3- F 2	ACC otal FGA	3-Ptr FG-FGA 2-3	FT-FTA	Ret Off 2 5 2	7-16 noun Def 6 6	ds Tot 8 11 3	PF 2 2 2 2	9 6 9	2 1 1	1 4	0 2 0	Stl 0	3,2 Mi 3
## Player Player Player	11-18, 2	FG- FG- F 3- F 2	ACC otal FGA 15	3-Ptr FG-FGA 2-3 0-0 1-4 0-0	FT-FTA 1-3 2-4 0-0 1-4	Ret Off 2 5 2	7-16 noun Def 6 6 1	ds Tot 8 11 3	PF 2 2 2 3	9 6 9	2	2 1 4 3	0	Stl 0 0 0 1	3,: Mi 3 2 3 2
Wake Forest 60 ● ## Player Hamby, Dearica	11-18, 2	FG 3- F 3- F 2- F 4- F 4- F 6	f: 4- ACC otal -FGA -15 6 10 6	3-Ptr FG-FGA 2-3 0-0 1-4 0-0 5-7	FT-FTA 1-3 2-4 0-0 1-4 1-2	Reb Off 2 5 2 0	7-16 noun Def 6 6 1 3	ds Tot 8 11 3 3	PF 2 2 2 3 1	9 6 9 9	2 1 1 3	2 1 4 3 2	0 2 0 0	Stl 0 0 0 1 2	3,2 3 2 3 2
## Player Hamby, Dearica	11-18, 2	FG FG 2 4 4 9 6 0 0	FGA 15 -6 10 -6 -9	3-Ptr FG-FGA 2-3 0-0 1-4 0-0	FT-FTA 1-3 2-4 0-0 1-4	Reb Off 2 5 2 0	7-16 noun Def 6 6 1 3 2	ds Tot 8 11 3 3 2	PF 2 2 2 3 1 1 1	9 6 9 9 18 2	2 1 1 3 1 2	2 1 4 3 2 0	0 2 0 0 0	Stl 0 0 0 1 2	3,2 3 2 3 2 3 2
## Player Hamby, Dearica	11-18, 2	FG- FG- 2- 4- 9 4- 9 6 0 0	FGA 15 -6 -10 -6 -9 -1	3-Ptr FG-FGA 2-3 0-0 1-4 0-0 5-7 0-1 0-0	FT-FTA 1-3 2-4 0-0 1-4 1-2 2-2 0-0	Ret Off 2 5 2 0 1 0 0	7-16 noun Def 6 6 1 3 2 2	ds Tot 8 11 3 3 3 2	PF 2 2 2 3 1 1 0	9 6 9 9 18 2	2 1 1 3 1 2 0	2 1 4 3 2 0	0 2 0 0 0 0	Stl 0 0 0 1 2 0 0 0	3,1 3 2 3 2 3 2
Wake Forest 60 ● ### Player 25 Hamby, Dearica 42 Ball, Kandice 62 Campbell, Amb 63 Taylor, Ataijah 15 Calicott, Millesa 44 Jones, Mykia 24 Atkinson, Kelila 32 Quinn, Milan	11-18, 2	FG: FG: 4-19 4-19 60 00 00 00 00 00 00 00 00 00 00 00 00	FGA 15 -6 10 -6 -9 -1 -0 -2	3-Ptr FG-FGA 2-3 0-0 1-4 0-0 5-7 0-1 0-0 0-0	FT-FTA 1-3 2-4 0-0 1-4 1-2 2-2 0-0 0-0	Reb Off 2 5 2 0 1 0 0 2	7-16 noun Def 6 6 1 3 2 2 0	ds Tot 8 11 3 3 3 2 0 3	PF 2 2 2 3 1 1 0 2	9 6 9 9 18 2 0 4	2 1 1 3 1 2 0	2 1 4 3 2 0 1 3	0 2 0 0 0 0 1	Stl 0 0 0 1 2 0 0 2	3,2 3 2 3 2 3 2
Wake Forest 60 ● ## Player 25 Hamby, Dearica 42 Ball, Kandice 50 Campbell, Ambi 51 Taylor, Atajjah 51 Calicott, Millesa 4 Jones, Mykia 4 Atkinson, Kelila 52 Quinn, Milan 64 Floyd, Nicole	11-18, 2	FG: FG: 4-19 4-19 60 00 00 00 00 00 00 00 00 00 00 00 00	FGA 15 -6 -10 -6 -9 -1	3-Ptr FG-FGA 2-3 0-0 1-4 0-0 5-7 0-1 0-0	FT-FTA 1-3 2-4 0-0 1-4 1-2 2-2 0-0	Reb Off 2 5 2 0 1 0 0 2	7-16 Def 6 6 1 3 2 2 0 1	ds Tot 8 11 3 3 2 0 3 1	PF 2 2 2 3 1 1 0	9 6 9 9 18 2	2 1 1 3 1 2 0	2 1 4 3 2 0 1 3 0	0 2 0 0 0 0	Stl 0 0 0 1 2 0 0 0	3,2 3 2 3 2 3 2
Wake Forest 60 • ss Player Shamby, Dearica Ball, Kandice And Shamby, Ataijah Taylor, Ataijah Alkinson, Kelila Jones, Mykia Akinson, Kelila Jones, Mykia Akinson, Kelila Jones, Mykia Hoyd, Nicole Team	11-18, 2	FG- FG- FG- FG- FG- F 2- 4- 9 6 0 0 0 2 2 1	f: 4- ACC otal -FGA -15 -6 -9 -1 -0 -2 -1	3-Ptr FG-FGA 2-3 0-0 1-4 0-0 5-7 0-1 0-0 0-0 1-1	FT-FTA 1-3 2-4 0-0 1-4 1-2 2-2 0-0 0-0	Reb Off 2 5 2 0 1 0 0 2	7-16 noun Def 6 6 1 3 2 2 0 1 1 4	ds Tot 8 11 3 3 3 2 0 3 1 4	PF 2 2 2 3 1 1 0 2 0	9 6 9 9 18 2 0 4 3	2 1 3 1 2 0 0 2	2 1 4 3 2 0 1 3 0	0 2 0 0 0 0 1 1	Stl 0 0 0 1 2 0 0 2 0	Mi 3 2 3 2 3 2 3 2
Wake Forest 60 • ## Player 25 Hamby, Dearice 42 Ball, Kandice 92 Campbell, Amb 13 Taylor, Ataijah 15 Calicott, Millesa 40 Jones, Mykia 24 Atkinson, Kellia 29 Quinn, Milan 16 Floyd, Nicole Team Totals	11-18, 2	FG- FG- FG- FG- F 2- 1 4- 1 4- 1 4- 1 4- 1 4- 1 4- 1 1 4- 1 1 4- 1 1 1 1 1 1 1 1 1 1 1 1 1 1 1 1 1 1 1	FGA -15 -6 -10 -6 -9 -1 -0 -2 -1	3-Ptr FG-FGA 2-3 0-0 1-4 0-0 5-7 0-1 0-0 0-0 1-1	FT-FTA 1-3 2-4 0-0 1-4 1-2 2-2 0-0 0-0 0-0	Ret Off 2 5 2 0 1 0 0 2 0 0 1 1 2	7-16 noun Def 6 6 1 3 2 2 0 1 1 4	ds Tot 8 11 3 3 2 0 3 1 4	PF 2 2 2 3 1 1 0 2 0	9 6 9 9 18 2 0 4	2 1 3 1 2 0 0 2	2 1 4 3 2 0 1 3 0	0 2 0 0 0 0 1	Sti 0 0 0 1 2 0 0 2 0 5	3,; Mi 3 2 3 2 3 2 1
## Player ### Player ### Player ### Player ### Player ### Ball, kandice ### Campbell, Amb ### Taylor, Atajjah ### Campbell, Amb ### Campb	11-18, 2	P-13 To FG-	f: 4- ACC otal FGA 15 -6 -10 -6 -9 -1 -0 -2 -1 -50 f: 33 tine S	3-Ptr FG-FGA 2-3 0-0 1-4 0-0 5-7 0-1 0-0 1-1 9-16 -24 41.7 -7 42.5	FT-FTA 1-3 2-4 0-0 1-4 1-2 2-2 0-0 0-0 7-15	Reb Off 2 5 2 0 1 0 0 2	7-16 noun Def 6 6 1 3 2 2 0 1 1 4 26 2-50 9-16	ds Tot 8 11 3 3 3 2 0 3 1 4 38	PF 2 2 2 3 1 1 0 0 2 0 13 .0% .3%	9 6 9 9 18 2 0 4 3	2 1 3 1 2 0 0 2	2 1 4 3 2 0 1 3 0	0 2 0 0 0 0 1 1	Stl 0 0 0 1 2 0 0 0 5 5	3,; Mi 3 2 3 2 3 2 1
Wake Forest 60 • ### Player 25 Hamby, Dearicz 58 Ball, Kandice 20 Campbell, Amb 20 Campbell, Amb 5 Calicott, Millesa 84 Jones, Mykia 20 Quinn, Milan 7 Totals FG % 1st Half: 12-26 FG % 1st Half: 6-9 FT % 1st Half: 6	46.2% 2 66.7% 2 50.0% 2 ron Preato, tone. Wake	7-13 To FG-	f: 4- ACC btal FGA 15 -6 -10 -6 -9 -1 -50 f: 3 f: 3 f: 3 iine S i-None	3-Ptr FG-FGA 2-3 0-0 1-4 0-0 5-7 0-1 0-0 0-0 1-1 9-16 -24 41.7 -7 42.5 mith	FT-FTA 1-3 2-4 0-0 1-4 1-2 2-2 0-0 0-0 7-15	Reb Off 2 5 2 0 1 0 0 2 0 0 12	7-16 noun Def 6 6 1 3 2 2 0 1 1 4 26 2-50 9-16	ds Tot 8 11 3 3 3 2 0 3 1 4 38	PF 2 2 2 3 1 1 0 2 0 13 .0% .3% .7%	9 6 9 9 18 2 0 4 3	2 1 3 1 2 0 0 2	2 1 4 3 2 0 1 3 0 1 1 7 17	0 2 0 0 0 0 1 1 1	Stil 0 0 0 1 2 0 0 2 0 5 R	3,; Mil 3 2 3 2 3 2 1
Wake Forest 60 • ### Player SHamby, Dearice Ball, Kandice Campbell, Amb Taylor, Atajjah Campbell, Amb Taylor, Atajjah Campbell, Amb Tolas Autinson, Keilla Calinson, Milan Tolas Olinson, Milan Tolas	11-18, 2 11-18, 2 11-18, 2 11-18, 2 146.2% 2 166.7% 2 166.7% 2 150.0% 2 17-18, 2 18-18,	2-13 To FG F	f: 4- ACC btal FGA 15 -6 -10 -6 -9 -1 -0 -2 -1 -50 f: 10 f: 3 f: 3 line S t-None	3-Ptr FG-FGA 2-3 0-0 1-4 0-0 5-7 0-1 0-0 0-0 1-1 9-16 -24 41.7 -7 42.5 mith e.	FT-FTA 1-3 2-4 0-0 1-4 1-2 2-2 0-0 0-0 7-15	Reb Off 2 5 2 0 1 0 0 2 0 0 12	7-16 noun Def 6 6 1 3 2 2 0 1 1 4 26 2-50 9-16 7-15	ds Tot 8 11 3 3 2 0 3 1 4 38 1 4 56 46	PF 2 2 2 3 1 1 0 2 0 13 .0% .3% .7%	9 6 9 9 18 2 0 4 4 3	2 1 3 1 2 0 0 2	2 1 4 3 2 0 1 3 0 1 17	0 2 0 0 0 0 0 1 1 1 0	Stil 0 0 0 1 2 0 0 2 0 5	3,1 3 2 3 2 3 2 2 1
Wake Forest 60 • ### Player 25 Hamby, Dearicz 58 Ball, Kandice 20 Campbell, Amb 20 Campbell, Amb 5 Calicott, Millesa 84 Jones, Mykia 20 Quinn, Milan 7 Totals FG % 1st Half: 12-26 FG % 1st Half: 6-9 FT % 1st Half: 6	46.2% 2 66.7% 2 50.0% 2 ren Preato, ione. Wake	2-13 To FG F	f: 4- ACC btal FGA -15 -6 -10 -6 -9 -1 -0 -2 -1 -50 f: 10 f: 3 f: 3 tine S t-None	3-Ptr FG-FGA 2-3 0-0 1-4 0-0 5-7 0-1 0-0 0-0 1-1 9-16 -24 41.7 -7 42.5 mith	FT-FTA 1-3 2-4 0-0 1-4 1-2 2-2 0-0 0-0 7-15	Rebt Off 2 5 2 0 0 0 2 0 0 12 0 0 12 0 0 0 12 0 0 0 0	7-16 noun Def 6 6 1 3 2 2 0 1 1 4 26 2-50 9-16	ds Tot 8 11 3 3 2 0 3 1 4 38 1 4 56 46	PF 2 2 2 3 1 1 0 2 0 13 .0% .3% .7%	9 6 9 9 18 2 0 4 4 3	2 1 1 3 1 2 0 0 2	2 1 4 3 2 0 1 3 0 1 1 7 17	0 2 0 0 0 0 0 1 1 0	Stil 0 0 0 1 2 0 0 2 0 5	3,2 3 2 3 2 3 2 1 2 0 0 0 0 0 0 0 0 0 0 0 0 0 0 0 0 0

9/8 Florida State vs M		e Ga II	me Tot	als Fi	nal :	Stat	isti	ics						
3/01/15 3:00 p.m. at	Ban	kUnited	Cente	r Cora	I Ga	ble	s, F	la.						
#9/8 Florida State 69	• 27	-3, 14-2	ACC											
		Total	3-Ptr			oun								
# Player		FG-FGA	FG-FGA	FT-FTA	Off	Def		PF	TP	A	TO	Blk	Stl	Min
2 Bulgak, Adut	*	3-7	0-2	0-0	0	5	5	4	6	0	1	0	1	16
o Romero, Leticia	*	4-7	0-0	4-4	5	7	12	1	12	6	5	0	2	31
2 Brown, Brittany	*	0-5	0-1	0-0	2	3	5	0	0	1	2	0	1	14
5 Conwright, Maegan	*	7-19	1-7	2-2	1	3	4	1	17	2	3	0	2	34
3 Slaughter, Ivey	*	3-6	0-0	7-10	3	6	9	1	13	1	4	1	0	36
Jones, Morgan		2-3	1-1	2-2	2	2	4	1	7	2	0	0	0	24
 Bingley, Emiah 		1-2	1-1	0-0	0	2	2	1	3	0	1	0	0	8
o Thomas, Shakayla		5-7	0-0	1-2	1	1	2	3	11	0	0	1	2	22
4 Richardson, Shakena		0-2	0-1	0-0	0	0	0	2	0	2	2	0	0	10
2 Coleman, Lauren		0-0	0-0	0-0	0	1	1	1	0	0	0	0	0	2
2 James, Kai		0-2	0-0	0-0	0	0	0	0	0	0	0	0	0	3
Team					4	3	7							
Totals		25-60	3-13	16-20	18	33	51	15	69	14	18	2	8	200
FT % 1st Half: 6-8 75.0% 4IAMI 55 • 18-11, 8-8		d half: 10	3-Ptr	3% Gar	ne: 1	0-20		1.0%						2
# Plaver				FT-FTA				PF	TP		то	DII.	cul	Min
n Michelle Woods	*	3-9	0-3	6-7	1	2	3	4	12	6	4	0	1	36
s Necole Sterling	*	3-13	2-6	1-3	3	2	5	3	9	0	2	0	0	25
Jassanv Williams	*	0-1	0-0	0-0				4	0	0	0	5	1	22
					2	4								
a Adrienne Motley	100	8-18	3.7		2	4	6							
	*	8-18	3-7	1-1	2	3	5	2	20	2	3	0	2	36
3 Suriya McGuire	*	0-4 0-1	3-7 0-1 0-0											36 12
3 Suriya McGuire o Keyanna Harris	*	0-4	0-1	1-1 0-0	0	3	5	2	20	2	3	0	0	36
3 Suriya McGuire o Keyanna Harris 3 Jessica Thomas	*	0-4 0-1	0-1	1-1 0-0 0-0	2 0 0	1 0	5 1 0	0 0	20 0 0	0 0	3 1 0	0	0	36 12 5 23
Suriya McGuire Keyanna Harris Jessica Thomas Nigia Greene		0-4 0-1 1-6	0-1 0-0 1-4	1-1 0-0 0-0 0-0	0 0 0	3 1 0 0	5 1 0	0 0	20 0 0 3	0 0	3 1 0	0 0 0	0 0 3	36 12 5
Suriya McGuire Keyanna Harris Jessica Thomas Nigia Greene Khaila Prather	*	0-4 0-1 1-6 2-3	0-1 0-0 1-4 0-1	1-1 0-0 0-0 0-0 0-0	0 0 0 0	3 1 0 0 2	5 1 0 0 2	2 0 0 0	20 0 0 3 4	0 0 0	3 1 0 1 0	0 0 0 0	0 0 3 2	36 12 5 23 14
Suriya McGuire Keyanna Harris Jessica Thomas Nigia Greene Khaila Prather	:	0-4 0-1 1-6 2-3 0-1	0-1 0-0 1-4 0-1 0-0	1-1 0-0 0-0 0-0 0-0 2-4	0 0 0 0	3 1 0 0 2 2	5 1 0 0 2 2	0 0 0 0 2	20 0 0 3 4 2	0 0 0 0 0	3 1 0 1 0 0	0 0 0	2 0 0 3 2	36 12 5 23 14 12
Suriya McGuire Keyanna Harris Sessica Thomas Nigia Greene Khaila Prather Erykah Davenport	:	0-4 0-1 1-6 2-3 0-1	0-1 0-0 1-4 0-1 0-0	1-1 0-0 0-0 0-0 0-0 2-4	2 0 0 0 0 0 2 3	3 1 0 0 2 2 1	5 1 0 0 2 2 3	2 0 0 0 0 2 3	20 0 0 3 4 2	0 0 0 0 0	3 1 0 1 0 0	0 0 0	2 0 0 3 2	36 12 5 23 14 12 15
Suriya McGuire	6 2ni	0-4 0-1 1-6 2-3 0-1 2-5 19-61 1 half: 11 4 half: 4 4 half: 7	0-1 0-0 1-4 0-1 0-0 0-0 6-22 -27 40.: -10 40.6	1-1 0-0 0-0 0-0 0-0 2-4 1-2 11-17	2 0 0 0 0 0 2 3	3 1 0 0 2 2 1 2 19 9-61 5-22	5 1 0 2 2 3 5 32	2 0 0 0 0 2 3 18	20 0 0 3 4 2 5	0 0 0 0 0	3 1 0 1 0 0 2	0 0 0 0 0 0	2 0 3 2 1 1	36 12 5 23 14 12 15
Keyanna Harris Jessica Thomas Signature Signat	6 2ni	0-4 0-1 1-6 2-3 0-1 2-5 19-61 d half: 11 d half: 4 d half: 7	0-1 0-0 1-4 0-1 0-0 0-0 6-22 -27 40.: -10 40.: -11 63.: Cantner	1-1 0-0 0-0 0-0 0-0 2-4 1-2 11-17	2 0 0 0 0 0 2 3 13	3 1 0 0 2 2 1 2 19 9-61 5-22	5 1 0 2 2 3 5 32	2 0 0 0 0 2 3 18	20 0 0 3 4 2 5	0 0 0 0 0	3 1 0 1 0 0 2	0 0 0 0 0 0	2 0 3 2 1 1	36 12 5 23 14 12 15 200 Deadball tebounds
33 Suriya McGuire 06 Keyanna Harris 130 Jessica Thomas 130 Jessica Thomas 130 Nigia Greene 151 Khalia Prather 152 Khalia Prather 153 Totals 154 Nigia Greene 154 Nigia Rivers 155 Nigia Rivers 15	6 2ni 6 2ni 6 2ni 8 Suff ate-Ni	0-4 0-1 1-6 2-3 0-1 2-5 19-61 1 d half: 11 d half: 4 d half: 7 ren, Dee I	0-1 0-0 1-4 0-1 0-0 0-0 6-22 -27 40.: -10 40.0 -11 63.0 (anther II-None.	1-1 0-0 0-0 0-0 0-0 2-4 1-2 11-17	2 0 0 0 0 0 2 3 13	3 1 0 0 2 2 1 2 19 9-61 5-22 1-17	5 1 0 0 2 2 3 5 32 32 64	2 0 0 0 0 0 2 3 18 .1% .3% .7%	20 0 0 3 4 2 5	2 0 0 0 0 0 0 0 0 8	3 1 0 1 0 0 0 2	0 0 0 0 0 0 0 0	2 0 0 3 2 1 1 11 R	36 12 5 23 14 12 15 200 Deadball tebounds 2
a Suriya McGuire o Keyanna Harris a Jessica Thomas o Nigia Greene s Khaila Prather Erykäh Davenport Team Totals Totals F6 % 1st Half: 8-34 23.5% F6 % 1st Half: 2-12 16.7% F7 % 1st Half: 2-46 66.7% Company 1st Half: 8-34 66.87% Company 1st Half: 8	6 2ni 6 2ni 6 2ni 6 2ni a Suff	0-4 0-1 1-6 2-3 0-1 2-5 19-61 d half: 11 d half: 4 d half: 7 ren, Deel one. MIAM	0-1 0-0 1-4 0-1 0-0 0-0 6-22 -27 40.: -10 40.1 -11 63.0 Kantner II-None.	1-1 0-0 0-0 0-0 0-0 2-4 1-2 11-17	2 0 0 0 0 0 2 3 13	3 1 0 0 2 2 1 2 1 2 19 9-61 5-22 1-17	5 1 0 0 2 2 3 5 32 32 64	2 0 0 0 0 2 3 18 .1% .3% .7%	20 0 0 3 4 2 5	2 0 0 0 0 0 0 0 0	3 1 0 1 0 0 2 13	0 0 0 0 0 0 0 0	2 0 0 3 2 1 1 1 1 1 1 1 1 1 1 1 1	36 12 5 23 14 12 15 200 Deadball lebounds 2
us Suriya McGuire o Keyanna Harris us Jessica Thomas us Nigia Greene thaila Prather Erykah Davenport Team Totals Total	* b 2nn b 2nn b 2nn b 2nn b 2nn b 3nn b 2nn b 2	0-4 0-1 1-6 2-3 0-1 2-5 19-61 d half: 11 d half: 4 d half: 7 ren, Deel one. MIAM	0-1 0-0 1-4 0-1 0-0 0-0 6-22 -27 40.:-10 40.1-11 63.4 (anther II-None.	1-1 0-0 0-0 0-0 0-0 2-4 1-2 11-17	2 0 0 0 0 0 2 3 13	3 1 0 0 2 2 1 2 19 9-61 5-22 1-17	5 1 0 0 2 2 3 5 32 32 64	2 0 0 0 0 2 3 18 18 .1% .3% .7%	20 0 0 3 4 2 5	2 0 0 0 0 0 0 0 0 8	3 1 0 1 0 0 0 2 13	0 0 0 0 0 0 0 0 0	2 0 0 3 2 1 1 11	36 12 5 23 14 12 15 200 Deadball tebounds 2

MIAMI Combined Team Statistics (as of Mar 02, 2015) All games

	RE	CORE) :			ov	'ERA	LL	н	ОМЕ		A	WAY	7		NEU [.]	TR/	AL	_				
		GAM	_			1	8-11			15-3			2-8				-0		_				
		NFER			_		8-8			6-2			2-6				-0						
	NO	N-CO	NFE	RENC	Œ		10-3			9-1			0-2			1	-0						
						Total		3-Poir	nt	F-Thro	W		Rebou	ınds									
##	Player	aı	p-as	min	avq	fg-fga	fa%		3fg%	ft-fta	ft%	off	def	tot	avq	pf	da	а	to	blk	stl	pts	avq
23	Adrienne Motley		9-29	897		188-378	.497			82-106	.774	41	85	126	4.3	46	0	61	48		41	489	16.9
10	Michelle Woods		9-11			73-206		33-102	.324	68-99	.687	29	84	113	3.9	77	2	66	60			247	8.5
03	Jessica Thomas		9-28	731		80-253		37-131	.282	39-52	.750	9	64	73	2.5	55	0	66	58	2		236	8.1
33	Suriya McGuire		9-23	641		67-186	.360			59-101	.584	41	88	129	4.4	53	0	48	53		33	203	7.0
15	Necole Sterling		28-8	-		66-196	.337		.333	18-32	.563	24	43	67	2.4	55	1	25	31	4	21	185	6.6
12	Laura Quevedo		5-13		22.0		.370		.340	18-23	.783	23	49	72	4.8	30	0	19	23		14	89	5.9
05	Nigia Greene		9-4			56-143	.392		.295	18-22	.818	9	30	39	1.3	20	0	12	25	0	34	158	5.4
21	Jassany Williams		9-29			59-148	.399	0-0	.000	33-46	.717	79	96	175	6.0	73	1	4	27		30	151	5.2
30	Erykah Davenport		29-0			48-103	.466	0-0	.000	13-32	.406	39	61	100	3.4	66	2	3	41		20	109	3.8
25	Khaila Prather		29-0		12.7		.313	0-0	.000	16-31	.516	37	61	98	3.4	55	0	7	28	14		56	1.9
00	Keyanna Harris		23-0	148		8-23	.348	1-5	.200	8-11	.727	6	9	15	0.7	24	0	8	14		14	25	1.1
00	Team		.0 0	170	0.4	0 20	.0+0	10	.200	0 11	.121	77	54	131	0.7	27	Ü		20		17	20	
	Total		29	5800		692-1773	390	192-612	314	372-555	.670	414		1138	39.2	554	6	319	428	121	283	1948	67.2
	Opponents		29	5800		611-1585		136-445		356-535	.665			1116				310	561				59.1
	Орронопо		25	3000		011-1000	.000	100 440	.000	000 000	.000	070	101	1110	00.0	001		010	001	50	134	1117	00.1
	AM STATISTICS				UM	OF				Date	0	ppone	ent							Scor	re		Att.
	ORING				948	17′				11/14/14		AKLAI						W		66-5			726
	oints per game				57.2	59	.1			11/17/14		Middl			е			L		48-5			806
	coring margin			+ 692-1	-8.1	611-158	-			11/21/14		ORTH						W		81-5			674
	ELD GOALS-ATT ield goal pct				773 390	38.				11/25/14		RIZON						L		61-6			584
	POINT FG-ATT			192-		136-44				11/28/14 11/29/14		LINOI: JLSA	3 3 I F	\IE				W W		95-4 69-5			600 558
	-point FG pct				314	.30				12/04/14		ISCO	NSIN					W		66-5			593
	pt FG made per gan	ne			6.6		.7			12/06/14		CKS		LE				W		65-3			638
	EE THROWS-ATT			372-		356-53				12/13/14		OPPIN	-	TE				W		70-5			546
	ree throw pct				670	.66				12/18/14		UCL/						W		74-6			213
	-Throws made per ga BOUNDS	ame			12.8 138	12 11				12/19/14		Tulan						L		65-7			022
	ebounds per game				39.2	38				12/28/14 12/29/14		Lorid Su	A A&I	IVI				W		83-4 76-7			167 134
	ebounding margin				+0.8	00	-		*	01/04/15		SU OSTO	N CO	LLEGI	F			W		76-7 74-5			095
	SISTS				319	3′	10			01/08/15		1/4 NC						W		78-6			836
	ssists per game				11.0	10				01/11/15		Virgin						W		62-4			627
_	IRNOVERS				428	56				01/15/15	CI	LEMS	ON					W		79-4			248
	urnovers per game				14.8	19	.3			01/18/15		#16/1		ке				L		53-6			564
	urnover margin ssist/turnover ratio				+4.6 0.7	0	.6			01/21/15		RGIN						W		67-5			406
	EALS				283		.0 94			01/25/15		#4/4 [/Ille				L		55-6			1887 101
	teals per game				9.8		.7			02/01/15 02/05/15		Pittsb RGIN		СП				L W		66-8 42-3			401 109
	OCKS				121		90			02/03/15		#9/8 I			2			L VV		42-3 60-8			435
	locks per game				4.2		.1			02/12/15		#23/2			,			W		85-7			435
ΑT	TENDANCE				565	2827				02/15/15		EORG						W		64-5			442
	ome games-Avg/Gar			18-1	254	10-280				02/19/15	at	NC S	tate					L		65-6	8	1	570
N	eutral site-Avg/Game	Э			-	1-2	13			02/22/15		17/14 I			ROLIN	۱A		L		65-6			132
Ca	ara by Dariada	1+	200	۱ T.	tolo					02/26/15		Wake						L		59-6			318
MIA	ore by Periods AMI	1st 958	2nd 99 0		tals 1 948				*	03/01/15	#9	9/8 FL	OKID	ASIA	ΙĖ			L		55-6	9	2	1077
	ponents	759			714				* _	Conferen	ce dan	ne											
- 10					-				_		oo gan												

MIAMI Combined Team Statistics (as of Mar 02, 2015) Conference games

RECORD:	OVERALL	HOME	AWAY	NEUTRAL
ALL GAMES	8-8	6-2	2-6	0-0
CONFERENCE	8-8	6-2	2-6	0-0
NON-CONFERENCE	0-0	0-0	0-0	0-0

					Total		3-Poir	nt	F-Thro	W		Rebou	ınds									
##	Player	gp-gs	min	avg	fg-fga	fg%	3fg-fga	3fg%	ft-fta	ft%	off	def	tot	avg	pf	dq	а	to	blk	stl	pts	avg
23	Adrienne Motley	16-16	540	33.8	108-227	.476	18-55	.327	43-62	.694	22	53	75	4.7	27	0	31	30	1	24	277	17.3
10	Michelle Woods	16-8	434	27.1	48-130	.369	24-70	.343	42-60	.700	14	48	62	3.9	38	0	41	35	3	9	162	10.1
12	Laura Quevedo	2-2	52	26.0	6-10	.600	5-9	.556	2-5	.400	1	9	10	5.0	2	0	4	2	0	2	19	9.5
03	Jessica Thomas	16-15	412	25.8	41-141	.291	18-69	.261	21-27	.778	6	41	47	2.9	35	0	33	24	1	14	121	7.6
15	Necole Sterling	15-8	327	21.8	38-117	.325	20-61	.328	10-21	.476	12	26	38	2.5	24	0	14	19	2	9	106	7.1
33	Suriya McGuire	16-15	361	22.6	32-98	.327	5-18	.278	28-46	.609	24	51	75	4.7	32	0	27	35	6	13	97	6.1
21	Jassany Williams	16-16	325	20.3	31-81	.383	0-0	.000	21-30	.700	40	57	97	6.1	45	1	3	11	47	9	83	5.2
30	Erykah Davenport	16-0	224	14.0	31-66	.470	0-0	.000	7-15	.467	29	37	66	4.1	40	1	2	22	8	12	69	4.3
05	Nigia Greene	16-0	230	14.4	21-60	.350	10-42	.238	7-10	.700	5	14	19	1.2	7	0	6	13	0	14	59	3.7
25	Khaila Prather	16-0	229	14.3	9-32	.281	0-0	.000	8-15	.533	19	38	57	3.6	33	0	4	13	9	5	26	1.6
00	Keyanna Harris	13-0	66	5.1	3-12	.250	0-1	.000	4-6	.667	1	5	6	0.5	10	0	3	3	0	7	10	0.8
	Team										40	24	64					13				
	Total	16	3200		368-974	.378	100-325	.308	193-297	.650	213	403	616	38.5	293	2	168	220	77	118	1029	64.3
	Opponents	16	3200		361-932	.387	73-259	.282	195-286	.682	215	446	661	41.3	290	-	179	267	68	108	990	61.9

Date

* 01/08/15

* 01/11/15

* 01/15/15

* 01/18/15

01/21/15

01/25/15

02/01/15

02/05/15

02/08/15

02/12/15

02/15/15

02/19/15

01/04/15

Opponent

BOSTON COLLEGE

#4/4 NOTRE DAME

at Virginia Tech

at #16/14 Duke

at #4/4 Louisville

VIRGINIA TECH

at #9/8 Florida State

at #23/22 Syracuse

GEORGIA TECH

at NC State

CLEMSON

VIRGINIA

at Pittsburgh

Score

74-53

78-63

62-45

79-42

53-68

67-58

55-68

66-81

42-39

60-80

85-71

64-59

65-68

65-66

59-60

55-69

W

W

W

L

W

L

L

W

L

W

W

L

L

L

Att.

1095

1836

1627

1248

4564

1406

9887

1401

1109

3435

435

1442

1570

2132

318

2077

TEAM STATISTICS	UM	OPP
SCORING	1029	990
Points per game	64.3	61.9
Scoring margin	+2.4	-
FIELD GOALS-ATT	368-974	361-932
Field goal pct	.378	.387
3 POINT FG-ATT	100-325	73-259
3-point FG pct	.308	.282
3-pt FG made per game	6.3	4.6
FREE THROWS-ATT	193-297	195-286
Free throw pct	.650	.682
F-Throws made per game	12.1	12.2
REBOUNDS	616	661
Rebounds per game	38.5	41.3
Rebounding margin	-2.8	-
ASSISTS	168	179
Assists per game	10.5	11.2
TURNOVERS	220	267
Turnovers per game	13.8	16.7
Turnover margin	+2.9	-
Assist/turnover ratio	0.8	0.7
STEALS	118	108
Steals per game	7.4	6.8
BLOCKS	77	68
Blocks per game	4.8	4.3
ATTENDANCE	12345	23237
Home games-Avg/Game	8-1543	8-2905
Neutral site-Avg/Game	-	0-0

2nd

506 523

441 549

Totals

1029

990

* 02/22/	5 #17/14 NORTH CAROLI	NA
* 02/26/	5 at Wake Forest	
* 03/01/	5 #9/8 FLORIDA STATE	
* = Confe	ence game	

Score by Periods

MIAMI

Opponents

MIAMI Team Game-by-Game (as of Mar 02, 2015) All games

TEAM STATISTICS

				Total		3-Point	ers	Free thr	ows		Rebou	ınds								
Opponent	Date	Score		fg-fga	pct	3fg-fga	pct	ft-fta	pct	off	def	tot	avg	pf	а	t/o	blk	stl	pts	avg
OAKLAND	11/14/14	66-53	W	24-59	.407	7-21	.333	11-16	.688	13	31	44	44.0	20	11	16	5	12	66	66.0
at Middle Tennessee	11/17/14	48-53	L	14-53	.264	5-19	.263	15-22	.682	9	28	37	40.5	24	5	20	5	9	48	57.0
NORTH FLORIDA	11/21/14	81-53	W	28-65	.431	10-23	.435	15-18	.833	19	27	46	42.3	21	16	15	2	6	81	65.0
ARIZONA STATE	11/25/14	61-65	L	24-52	.462	3-11	.273	10-13	.769	10	25	35	40.5	21	6	15	4	7	61	64.0
ILLINOIS STATE	11/28/14	95-44	W	39-80	.488	9-27	.333	8-13	.615	21	30	51	42.6	21	16	16	4	17	95	70.2
TULSA	11/29/14	69-57	W	25-60	.417	3-16	.188	16-28	.571	20	30	50	43.8	20	10	13	3	6	69	70.0
WISCONSIN	12/04/14	66-54	W	25-72	.347	7-27	.259	9-12	.750	21	13	34	42.4	17	9	11	2	18	66	69.4
JACKSONVILLE	12/06/14	65-36	W	23-64	.359	7-27	.259	12-14	.857	17	19	36	41.6	18	12	14	2	17	65	68.9
COPPIN STATE	12/13/14	70-54	W	23-60	.383	6-28	.214	18-27	.667	15	26	41	41.6	14	13	16	5	19	70	69.0
vs UCLA	12/18/14	74-67	W	22-56	.393	8-20	.400	22-28	.786	8	28	36	41.0	18	12	18	4	10	74	69.5
at Tulane	12/19/14	65-70	L	23-57	.404	7-19	.368	12-25	.480	14	19	33	40.3	26	10	22	3	17	65	69.1
FLORIDA A&M	12/28/14	83-47	W	28-62	.452	13-29	.448	14-20	.700	17	24	41	40.3	23	20	12	3	14	83	70.2
LSU	12/29/14	76-71	W	26-59	.441	7-20	.350	17-22	.773	17	21	38	40.2	18	11	20	2	13	76	70.7
BOSTON COLLEGE	01/04/15	74-53	W	28-68	.412	10-26	.385	8-15	.533	18	32	50	40.9	18	14	16	8	10	74	70.9
#4/4 NOTRE DAME	01/08/15	78-63	W	29-55	.527	4-12	.333	16-28	.571	8	31	39	40.7	24	11	10	10	4	78	71.4
at Virginia Tech	01/11/15	62-45	W	21-67	.313	3-18	.167	17-23	.739	21	25	46	41.1	14	5	8	9	8	62	70.8
CLEMSON	01/15/15	79-42	W	27-59	.458	10-21	.476	15-22	.682	18	26	44	41.2	17	12	11	3	7	79	71.3
at #16/14 Duke	01/18/15	53-68	L	18-69	.261	8-37	.216	9-12	.750	16	17	33	40.8	18	10	11	2	7	53	70.3
VIRGINIA	01/21/15	67-58	W	25-64	.391	4-19	.211	13-19	.684	16	24	40	40.7	23	12	11	3	6	67	70.1
at #4/4 Louisville	01/25/15	55-68	L	22-59	.373	6-21	.286	5-12	.417	8	26	34	40.4	23	11	17	4	11	55	69.3
at Pittsburgh	02/01/15	66-81	L	23-70	.329	6-15	.400	14-18	.778	23	25	48	40.8	19	9	13	5	4	66	69.2
VIRGINIA TECH	02/05/15	42-39	W	15-51	.294	2-18	.111	10-25	.400	9	33	42	40.8	15	5	14	6	5	42	68.0
at #9/8 Florida State	02/08/15	60-80	L	22-62	.355	3-12	.250	13-16	.813	10	20	30	40.3	23	9	19	3	6	60	67.6
at #23/22 Syracuse	02/12/15	85-71	W	28-57	.491	5-17	.294	24-31	.774	9	30	39	40.3	16	18	16	2	9	85	68.3
GEORGIA TECH	02/15/15	64-59	W	19-63	.302	7-18	.389	19-23	.826	16	21	37	40.2	16	10	14	3	11	64	68.2
at NC State	02/19/15	65-68	L	26-58	.448	9-24	.375	4-6	.667	7	30	37	40.0	14	15	18	3	5	65	68.0
#17/14 NORTH CAROLINA	A 02/22/15	65-66	L	25-61	.410	7-20	.350	8-14	.571	12	27	39	40.0	14	5	17	7	6	65	67.9
at Wake Forest	02/26/15	59-60	L	21-50	.420	10-25	.400	7-16	.438	9	17	26	39.5	21	14	12	4	8	59	67.6
#9/8 FLORIDA STATE	03/01/15	55-69	L	19-61	.311	6-22	.273	11-17	.647	13	19	32	39.2	18	8	13	5	11	55	67.2
MIAMI		1948		692-1773	.390	192-612	.314	372-555	.670	414	724	1138	39.2	554	319	428	121	283	1948	67.2
Opponents		1714		611-1585	.385	136-445	.306	356-535	.665	349	767	1116	38.5	537	310	561	90	194	1714	59.1

Games played: 29 Points/game: 67.2 FG Pct: 39.0 3FG Pct: 31.4 FT Pct: 67.0 Rebounds/game: 39.2 Assists/game: 11.0 Turnovers/game: 14.8 Assist/turnover ratio: 0.7 Steals/game: 9.8 Blocks/game: 4.2

MIAMI Team High/Low Analysis (as of Mar 02, 2015) All games

MIAMI - TEAM GAME HIGHS

POINTS	95		ILLINOIS STATE (11/28/14)
	85		at #23/22 Syracuse (02/12/15)
	83		FLORIDA A&M (12/28/14)
	81		NORTH FLORIDA (11/21/14)
	79		CLEMSON (01/15/15)
FIELD GOALS MADE	39		ILLINOIS STATE (11/28/14)
	29		#4/4 NOTRE DAME (01/08/15)
FIELD GOAL ATTEMPTS	80		ILLINOIS STATE (11/28/14)
	72		WISCONSIN (12/04/14)
FIELD GOAL PERCENTAGE	.527	(29-55)	#4/4 NOTRE DAME (01/08/15)
	.491	(28-57)	at #23/22 Syracuse (02/12/15)
3 PT FIELD GOALS MADE	13	,	FLORIDA A&M (12/28/14)
	10		at Wake Forest (02/26/15)
	10		CLEMSON (01/15/15)
	10		BOSTON COLLEGE (01/04/15)
	10		NORTH FLORIDA (11/21/14)
3 PT FG ATTEMPTS	37		at #16/14 Duke (01/18/15)
	29		FLORIDA A&M (12/28/14)
3 PT FG PERCENTAGE	.476	(10-21)	CLEMSON (01/15/15)
	.448	(13-29)	FLORIDA A&M (12/28/14)
FREE THROWS MADE	24	`	at #23/22 Syracuse (02/12/15)
	22		vs UCLA (12/18/14)
FREE THROW ATTEMPTS	31		at #23/22 Syracuse (02/12/15)
	28		#4/4 NOTRE DAME (01/08/15)
	28		vs UCLA (12/18/14)
	28		TULSA (11/29/14)
FREE THROW PERCENTAGE	.857	(12-14)	JACKSONVILLE (12/06/14)
	.833	(15-18)	NORTH FLORIDA (11/21/14)
REBOUNDS	51		ILLINOIS STATE (11/28/14)
	50		BOSTON COLLEGE (01/04/15)
	50		TULSA (11/29/14)
ASSISTS	20		FLORIDA A&M (12/28/14)
	18		at #23/22 Syracuse (02/12/15)
STEALS	19		COPPIN STATE (12/13/14)
	18		WISCONSIN (12/04/14)
BLOCKED SHOTS	10		#4/4 NOTRE DAME (01/08/15)
	9		at Virginia Tech (01/11/15)
TURNOVERS	22		at Tulane (12/19/14)
	20		LSU (12/29/14)
	20		at Middle Tennessee (11/17/14)
FOULS	26		at Tulane (12/19/14)
	24		#4/4 NOTRE DAME (01/08/15)
	24		at Middle Tennessee (11/17/14)

MIAMI Category Leaders (as of Mar 02, 2015) All games

Points	G	Pts	Pts/G	Scoring Average	G	Pts	Avg/G
Adrienne Motley	29	489	16.9	Adrienne Motley	29	489	16.9
Michelle Woods	29	247	8.5	Michelle Woods	29	247	8.5
Jessica Thomas	29	236	8.1	Jessica Thomas	29	236	8.1
Suriya McGuire	29	203	7.0	Suriya McGuire	29	203	7.0
Necole Sterling	28	185	6.6	Necole Sterling	28	185	6.6
Nigia Greene	29	158	5.4	Laura Quevedo	15	89	5.9
Jassany Williams	29	151	5.2	Nigia Greene	29	158	5.4
Erykah Davenport	29	109	3.8	Jassany Williams	29	151	5.2
Laura Quevedo	15	89	5.9	Erykah Davenport	29	109	3.8
Khaila Prather	29	56	1.9	Khaila Prather	29	56	1.9
Keyanna Harris	23	25	1.1	Keyanna Harris	23	25	1.1
•				•			
FG Percentage	FG	Att	Pct	Field Goal Attempts	G	Att	Att/G
Adrienne Motley	188	378	.497	Adrienne Motley	29	378	13.0
Erykah Davenport	48	103	.466	Jessica Thomas	29	253	8.7
Jassany Williams	59	148	.399	Michelle Woods	29	206	7.1
Nigia Greene	56	143	.392	Necole Sterling	28	196	7.0
Laura Quevedo	27	73	.370	Suriya McGuire	29	186	6.4
Suriya McGuire	67	186	.360				
Michelle Woods	73	206	.354	Field Goals Made	G	Made	Made/G
Keyanna Harris	8	23	.348	Adrienne Motley	29	188	6.5
Necole Sterling	66	196	.337	Jessica Thomas	29	80	2.8
Jessica Thomas	80	253	.316	Michelle Woods	29	73	2.5
Khaila Prather	20	64	.313	Suriya McGuire	29	67	2.3
				Necole Sterling	28	66	2.4
3-Point Percentage	3FG	Att	Pct	3-Point FG Attempts	G	Att	Att/G
Adrienne Motley	31	87	.356	Jessica Thomas	29	131	4.5
Laura Quevedo	17	50	.340	Necole Sterling	28	105	3.8
Necole Sterling	35	105	.333	Michelle Woods	29	102	3.5
Michelle Woods	33	102	.324	Nigia Greene	29	95	3.3
Nigia Greene	28	95	.295	Adrienne Motley	29	87	3.0
Jessica Thomas	37	131	.282				
Suriya McGuire	10	37	.270	3-Point FG Made	G		Made/G
Keyanna Harris	1	5	.200	Jessica Thomas	29	37	1.3
				Necole Sterling	28	35	1.3
				Michelle Woods	29	33	1.1
				Adrienne Motley	29	31	1.1
				Nigia Greene	29	28	1.0
					_	_	
Free Throw Percent	FG	Att	Pct	Free Throw Attempts	<u>G</u>	Att	Att/G
Nigia Greene	18	22	.818	Adrienne Motley	29	106	3.7
Laura Quevedo	18	23	.783	Suriya McGuire	29	101	3.5
Adrienne Motley	82	106	.774	Michelle Woods	29	99	3.4
Jessica Thomas	39	52	.750	Jessica Thomas	29	52	1.8
Keyanna Harris	8	11	.727	Jassany Williams	29	46	1.6
Jassany Williams	33	46	.717				
Michelle Woods	68	99	.687	Free Throws Made	G		Made/G
Suriya McGuire	59	101	.584	Adrienne Motley	29	82	2.8
Necole Sterling	18	32	.563	Michelle Woods	29	68	2.3
Khaila Prather	16	31	.516	Suriya McGuire	29	59	2.0
Erykah Davenport	13	32	.406	Jessica Thomas	29	39	1.3
				Jassany Williams	29	33	1.1

MIAMI Category Leaders (as of Mar 02, 2015) All games

Rebounds	G	Reb	Reb/G	Assists	G	No.	Ast/G
Jassany Williams	29	175	6.0	Michelle Woods	29	66	2.3
Suriya McGuire	29	129	4.4	Jessica Thomas	29	66	2.3
Adrienne Motley	29	126	4.3	Adrienne Motley	29	61	2.1
Michelle Woods	29	113	3.9	Suriya McGuire	29	48	1.7
Erykah Davenport	29	100	3.4	Necole Sterling	28	25	0.9
Rebound Average	G	Reb	Avg/G	Steals	G	No.	StI/G
Jassany Williams	29	175	6.0	Adrienne Motley	29	41	1.4
Laura Quevedo	15	72	4.8	Jessica Thomas	29	38	1.3
Suriya McGuire	29	129	4.4	Nigia Greene	29	34	1.2
Adrienne Motley	29	126	4.3	Suriya McGuire	29	33	1.1
Michelle Woods	29	113	3.9	Jassany Williams	29	30	1.0
Offensive Rebounds	G	No.	Avg/G	Blocked Shots	G	No.	Blk/G
Jassany Williams	29	79	2.7	Jassany Williams	29	66	2.3
Suriya McGuire	29	41	1.4	Khaila Prather	29	14	0.5
Adrienne Motley	29	41	1.4	Erykah Davenport	29	14	0.5
Erykah Davenport	29	39	1.3	Suriya McGuire	29	10	0.3
Khaila Prather	29	37	1.3	Michelle Woods	29	5	0.2
Defensive Rebounds	G	No.	Avg/G	Minutes	G	No.	Min/G
<u>Defensive Rebounds</u> Jassany Williams	G 29	No. 96	Avg/G 3.3	Minutes Adrienne Motley	G 29	No. 897	Min/G 30.9
							30.9 25.2
Jassany Williams	29	96	3.3	Adrienne Motley Jessica Thomas Michelle Woods	29	897	30.9
Jassany Williams Suriya McGuire	29 29	96 88	3.3 3.0	Adrienne Motley Jessica Thomas	29 29	897 731	30.9 25.2
Jassany Williams Suriya McGuire Adrienne Motley	29 29 29	96 88 85	3.3 3.0 2.9	Adrienne Motley Jessica Thomas Michelle Woods	29 29 29	897 731 727	30.9 25.2 25.1
Jassany Williams Suriya McGuire Adrienne Motley Michelle Woods	29 29 29 29	96 88 85 84	3.3 3.0 2.9 2.9	Adrienne Motley Jessica Thomas Michelle Woods Suriya McGuire	29 29 29 29	897 731 727 641	30.9 25.2 25.1 22.1
Jassany Williams Suriya McGuire Adrienne Motley Michelle Woods Jessica Thomas	29 29 29 29 29	96 88 85 84 64	3.3 3.0 2.9 2.9 2.2	Adrienne Motley Jessica Thomas Michelle Woods Suriya McGuire Jassany Williams	29 29 29 29 29	897 731 727 641 605	30.9 25.2 25.1 22.1 20.9
Jassany Williams Suriya McGuire Adrienne Motley Michelle Woods Jessica Thomas	29 29 29 29 29	96 88 85 84 64	3.3 3.0 2.9 2.9 2.2 Per/G	Adrienne Motley Jessica Thomas Michelle Woods Suriya McGuire Jassany Williams Turnovers	29 29 29 29 29	897 731 727 641 605	30.9 25.2 25.1 22.1 20.9
Jassany Williams Suriya McGuire Adrienne Motley Michelle Woods Jessica Thomas Fouls Michelle Woods	29 29 29 29 29 29	96 88 85 84 64 No.	3.3 3.0 2.9 2.9 2.2 Per/G	Adrienne Motley Jessica Thomas Michelle Woods Suriya McGuire Jassany Williams Turnovers Michelle Woods	29 29 29 29 29 29	897 731 727 641 605 No.	30.9 25.2 25.1 22.1 20.9 TO/G
Jassany Williams Suriya McGuire Adrienne Motley Michelle Woods Jessica Thomas Fouls Michelle Woods Jassany Williams	29 29 29 29 29 29 G	96 88 85 84 64 No. 77 73	3.3 3.0 2.9 2.9 2.2 Per/G 2.7 2.5	Adrienne Motley Jessica Thomas Michelle Woods Suriya McGuire Jassany Williams Turnovers Michelle Woods Jessica Thomas	29 29 29 29 29 29 G 29	897 731 727 641 605 No. 60 58	30.9 25.2 25.1 22.1 20.9 TO/G 2.1 2.0
Jassany Williams Suriya McGuire Adrienne Motley Michelle Woods Jessica Thomas Fouls Michelle Woods Jassany Williams Erykah Davenport	29 29 29 29 29 29 29 29	96 88 85 84 64 No. 77 73 66	3.3 3.0 2.9 2.9 2.2 Per/G 2.7 2.5 2.3	Adrienne Motley Jessica Thomas Michelle Woods Suriya McGuire Jassany Williams Turnovers Michelle Woods Jessica Thomas Suriya McGuire	29 29 29 29 29 29 G 29 29	897 731 727 641 605 No. 60 58 53	30.9 25.2 25.1 22.1 20.9 TO/G 2.1 2.0 1.8
Jassany Williams Suriya McGuire Adrienne Motley Michelle Woods Jessica Thomas Fouls Michelle Woods Jassany Williams Erykah Davenport Khaila Prather	29 29 29 29 29 G 29 29 29	96 88 85 84 64 No. 77 73 66 55	3.3 3.0 2.9 2.9 2.2 Per/G 2.7 2.5 2.3 1.9	Adrienne Motley Jessica Thomas Michelle Woods Suriya McGuire Jassany Williams Turnovers Michelle Woods Jessica Thomas Suriya McGuire Adrienne Motley	29 29 29 29 29 29 29 29 29	897 731 727 641 605 No. 60 58 53 48	30.9 25.2 25.1 22.1 20.9 TO/G 2.1 2.0 1.8 1.7
Jassany Williams Suriya McGuire Adrienne Motley Michelle Woods Jessica Thomas Fouls Michelle Woods Jassany Williams Erykah Davenport Khaila Prather Jessica Thomas	29 29 29 29 29 29 29 29 29	96 88 85 84 64 No. 77 73 66 55 55	3.3 3.0 2.9 2.9 2.2 Per/G 2.7 2.5 2.3 1.9 1.9	Adrienne Motley Jessica Thomas Michelle Woods Suriya McGuire Jassany Williams Turnovers Michelle Woods Jessica Thomas Suriya McGuire Adrienne Motley	29 29 29 29 29 29 29 29 29	897 731 727 641 605 No. 60 58 53 48	30.9 25.2 25.1 22.1 20.9 TO/G 2.1 2.0 1.8 1.7
Jassany Williams Suriya McGuire Adrienne Motley Michelle Woods Jessica Thomas Fouls Michelle Woods Jassany Williams Erykah Davenport Khaila Prather Jessica Thomas Necole Sterling	29 29 29 29 29 29 29 29 29 29 28	96 88 85 84 64 No. 77 73 66 55 55	3.3 3.0 2.9 2.9 2.2 Per/G 2.7 2.5 2.3 1.9 1.9	Adrienne Motley Jessica Thomas Michelle Woods Suriya McGuire Jassany Williams Turnovers Michelle Woods Jessica Thomas Suriya McGuire Adrienne Motley	29 29 29 29 29 29 29 29 29	897 731 727 641 605 No. 60 58 53 48	30.9 25.2 25.1 22.1 20.9 TO/G 2.1 2.0 1.8 1.7
Jassany Williams Suriya McGuire Adrienne Motley Michelle Woods Jessica Thomas Fouls Michelle Woods Jassany Williams Erykah Davenport Khaila Prather Jessica Thomas Necole Sterling Foulouts	29 29 29 29 29 29 29 29 29 28	96 88 85 84 64 No. 77 73 66 55 55 55	3.3 3.0 2.9 2.9 2.2 Per/G 2.7 2.5 2.3 1.9 1.9	Adrienne Motley Jessica Thomas Michelle Woods Suriya McGuire Jassany Williams Turnovers Michelle Woods Jessica Thomas Suriya McGuire Adrienne Motley	29 29 29 29 29 29 29 29 29	897 731 727 641 605 No. 60 58 53 48	30.9 25.2 25.1 22.1 20.9 TO/G 2.1 2.0 1.8 1.7
Jassany Williams Suriya McGuire Adrienne Motley Michelle Woods Jessica Thomas Fouls Michelle Woods Jassany Williams Erykah Davenport Khaila Prather Jessica Thomas Necole Sterling Foulouts Michelle Woods	29 29 29 29 29 29 29 29 29 28 G	96 88 85 84 64 No. 77 73 66 55 55 55 No. 2	3.3 3.0 2.9 2.9 2.2 Per/G 2.7 2.5 2.3 1.9 1.9	Adrienne Motley Jessica Thomas Michelle Woods Suriya McGuire Jassany Williams Turnovers Michelle Woods Jessica Thomas Suriya McGuire Adrienne Motley	29 29 29 29 29 29 29 29 29	897 731 727 641 605 No. 60 58 53 48	30.9 25.2 25.1 22.1 20.9 TO/G 2.1 2.0 1.8 1.7

MIAMI Player High/Low Analysis (as of Mar 02, 2015) All games

MIAMI - INDIVIDUAL GAME HIGHS

Points	32		Adrienne Motley vs #4/4 Notre Dame (01/08/15)
	27		Adrienne Motley at NC State (02/19/15)
	23		Adrienne Motley vs UCLA (12/18/14)
	22		Adrienne Motley at Virginia Tech (01/11/15)
	21		Adrienne Motley vs Wisconsin (12/04/14)
	21		Adrienne Motley vs Arizona State (11/25/14)
	21		Adrienne Motley vs North Florida (11/21/14)
	21		Adrienne Motley vs Oakland (11/14/14)
Field Goals Made	13		Adrienne Motley vs #4/4 Notre Dame (01/08/15)
	11		Adrienne Motley at NC State (02/19/15)
Field Goal Att.	19		Adrienne Motley vs #4/4 Notre Dame (01/08/15)
	18		Adrienne Motley vs #9/8 Florida State (03/01/15)
	18		Adrienne Motley vs Georgia Tech (02/15/15)
FG Pct (min 5 made)	.800	(8-10)	Adrienne Motley vs North Florida (11/21/14)
	.778	(7-9)	Adrienne Motley vs Illinois State (11/28/14)
3-Point FG Made	5		Necole Sterling at #16/14 Duke (01/18/15)
	4		Adrienne Motley at Wake Forest (02/26/15)
	4		Michelle Woods at NC State (02/19/15)
	4		Necole Sterling vs Clemson (01/15/15)
	4		Laura Quevedo vs Boston College (01/04/15)
	4		Michelle Woods vs Florida A&M (12/28/14)
	4		Necole Sterling at Tulane (12/19/14)
3-Point FG Att.	11		Necole Sterling at #16/14 Duke (01/18/15)
	9		Michelle Woods at NC State (02/19/15)
	9		Jessica Thomas at #16/14 Duke (01/18/15)
3-Pt FG Pct (min 2 made)	1.000	(2-2)	Necole Sterling vs #4/4 Notre Dame (01/08/15)
	1.000	(2-2)	Adrienne Motley vs North Florida (11/21/14)
Free Throws Made	13	,	Michelle Woods at #23/22 Syracuse (02/12/15)
	8		Suriya McGuire at Pittsburgh (02/01/15)
	8		Adrienne Motley at Virginia Tech (01/11/15)
	8		Suriya McGuire vs Coppin State (12/13/14)
Free Throw Att.	15		Michelle Woods at #23/22 Syracuse (02/12/15)
	13		Michelle Woods at Middle Tennessee (11/17/14)
FT Pct (min 3 made)	1.000	(7-7)	Adrienne Motley vs UCLA (12/18/14)
,	1.000	(6-6)	Adrienne Motley vs LSU (12/29/14)
	1.000	(6-6)	Laura Quevedo vs Florida A&M (12/28/14)
	1.000	(6-6)	Michelle Woods vs UCLA (12/18/14)
	1.000	(4-4)	Michelle Woods vs Georgia Tech (02/15/15)
	1.000	(4-4)	Adrienne Motley at #9/8 Florida State (02/08/15)
	1.000	(4-4)	Jessica Thomas vs Virginia (01/21/15)
	1.000	(4-4)	Adrienne Motley vs Jacksonville (12/06/14)
	1.000	(3-3)	Jassany Williams at #23/22 Syracuse (02/12/15)
	1.000	(3-3)	Adrienne Motley vs Boston College (01/04/15)
	1.000	(3-3)	Michelle Woods vs Arizona State (11/25/14)
	1.000	(3-3)	Adrienne Motley vs North Florida (11/21/14)
Rebounds	12	()	Jassany Williams at Virginia Tech (01/11/15)
	12		Jassany Williams vs Tulsa (11/29/14)
Assists	7		Jessica Thomas at #23/22 Syracuse (02/12/15)
	6		Michelle Woods vs #9/8 Florida State (03/01/15)
	6		Adrienne Motley vs Wisconsin (12/04/14)
Steals	5		Adrienne Motley vs Boston College (01/04/15)
_ 300.0	5		Jessica Thomas vs Florida A&M (12/28/14)
	5		Suriya McGuire vs Wisconsin (12/04/14)
	_		(-2, 0, 1, 2, 1)

Blocked Shots	9	Jassany Williams vs #4/4 Notre Dame (01/08/15)
	8	Jassany Williams at Virginia Tech (01/11/15)
Turnovers	6	Michelle Woods at NC State (02/19/15)
	6	Suriya McGuire at #4/4 Louisville (01/25/15)
Fouls	5	Erykah Davenport at #9/8 Florida State (02/08/15)
	5	Jassany Williams vs Virginia (01/21/15)
	5	Necole Sterling vs Florida A&M (12/28/14)
	5	Michelle Woods at Tulane (12/19/14)
	5	Michelle Woods vs Wisconsin (12/04/14)
	5	Erykah Davenport vs Illinois State (11/28/14)

MIAMI Season Schedule/Results & Leaders (as of Mar 02, 2015) All games

RECORD:	OVERALL	HOME	AWAY	NEUTRAL
ALL GAMES	18-11	15-3	2-8	1-0
CONFERENCE	8-8	6-2	2-6	0-0
NON-CONFERENCE	10-3	9-1	0-2	1-0

Date	Opponent		Score		Att.	High Points	High Rebounds
11/14/14	OAKLAND	W	66-53		2726	(21)Adrienne Motley	(10)Suriya McGuire
11/17/14	at Middle Tennessee		48-53	L	3806	(17)Jessica Thomas	(6)Jassany Williams
						,	(6)Suriya McGuire
11/21/14	NORTH FLORIDA	W	81-53		674	(21)Adrienne Motley	(6)Laura Quevedo
						,	(6)Khaila Prather
11/25/14	ARIZONA STATE		61-65	L	584	(21)Adrienne Motley	(9)Laura Quevedo
11/28/14	ILLINOIS STATE	W	95-44		600	(16)Adrienne Motley	(7)Jassany Williams
						(16)Nigia Greene	(7)Laura Quevedo
11/29/14	TULSA	W	69-57		558	(17)Adrienne Motley	(12)Jassany Williams
12/04/14	WISCONSIN	W	66-54			(21)Adrienne Motley	(7)Adrienne Motley
12/06/14	JACKSONVILLE	W	65-36			(17)Adrienne Motley	(5)Khaila Prather
, ,						` ,	(5)Erykah Davenport
							(5)Jessica Thomas
12/13/14	COPPIN STATE	W	70-54		1546	(11)Nigia Greene	(7)Laura Quevedo
12/18/14	vs UCLA	W	74-67			(23)Adrienne Motley	(9)Jassany Williams
12/19/14	at Tulane		65-70	L		(20)Necole Sterling	(9)Jassany Williams
12/28/14	FLORIDA A&M	W	83-47			(17)Michelle Woods	(6)Jassany Williams
,,						(,,	(6)Laura Quevedo
12/29/14	LSU	W	76-71		1134	(16)Adrienne Motley	(6)Khaila Prather
01/04/15	*BOSTON COLLEGE	W	74-53			(16)Adrienne Motley	(8)Laura Quevedo
01/08/15	*#4/4 NOTRE DAME	W	78-63			(32)Adrienne Motley	(8)Jassany Williams
-, -, -,	,					(,,,,,,,,,,,,,	(8)Suriya McGuire
01/11/15	*at Virginia Tech	W	62-45		1627	(22)Adrienne Motley	(12)Jassany Williams
01/15/15	*CLEMSON	W	79-42			(17)Necole Sterling	(10)Jassany Williams
01/18/15	*at #16/14 Duke		53-68	L		(17)Necole Sterling	(7)Erykah Davenport
01/21/15	*VIRGINIA	W	67-58			(18)Jessica Thomas	(9)Erykah Davenport
01, 21, 10	12.102.112.1		0, 00		2.00	(10)3000.00 11.01.100	(9)Jassany Williams
01/25/15	*at #4/4 Louisville		55-68	L	9887	(18)Adrienne Motley	(8)Suriya McGuire
02/01/15	*at Pittsburgh		66-81	L		(17)Adrienne Motley	(9)Suriya McGuire
02/05/15	*VIRGINIA TECH	W	42-39	_		(16)Adrienne Motley	(8)Michelle Woods
02/08/15	*at #9/8 Florida State		60-80	L		(14)Adrienne Motley	(10)Khaila Prather
02,00,13	at # 57 6 1 forfact State		00 00	_	3 133	(14)Jessica Thomas	(10)Milana Fractici
02/12/15	*at #23/22 Syracuse	W	85-71		435	(17)Suriya McGuire	(6)Michelle Woods
02/15/15	*GEORGIA TECH	W	64-59			(18)Adrienne Motley	(6)Michelle Woods
02/13/13	GEORGIA TECH	**	01 33		1112	(10)Adrictine Hoticy	(6)Adrienne Motley
02/19/15	*at NC State		65-68	L	1570	(27)Adrienne Motley	(8)Adrienne Motley
02,13,13	at the state		33 00	L	1370	(27), tarierine Hotley	(8)Jassany Williams
02/22/15	*#17/14 NORTH CAROLINA		65-66	L	2132	(18)Michelle Woods	(9)Jessica Thomas
02/22/13	"17/14 NORTH CAROLINA		33 00	L	2132	(10) Heriene Woods	(9)Jassany Williams
02/26/15	*at Wake Forest		59-60	L	318	(19)Adrienne Motley	(5)Jassany Williams
02/20/13	at wake i diest		33-00	L	310	(1) Adriente Housey	(5)Jessica Thomas
03/01/15	*#9/8 FLORIDA STATE		55-69	L	2077	(20)Adrienne Motley	(6)Jassany Williams
03/01/13	# 5/0 FLORIDA STATE		33-09	L	20//	(20)Adrienne Modey	(U)Jassaily Williailis

^{* =} Conference game

Attendance Summary	Games	Attend	Avg/Game
Home	18	22565	1254
Away	10	28065	2806
Neutral	1	213	213
Total	29	50843	1753