

### 2015-16 @CANESWBB GAME NOTES

Miami Athletics Communications • 5821 San Amaro Drive • Coral Gables, FL 33146 • HurricaneSports.com Assistant Director of Communications: Alex Schwartz • Email: alexschwartz@miami.edu • Phone: 609-802-3674/305-284-3249 Twitter: @CanesWBB | Instagram: @CanesWBB | Facebook: /CanesWBB | Team Website: CanesWBB.com

TOP OF THE LIST

Emese Hof is shooting 61.3 percent (76-of-124) from the field this season, good for the No. 1 mark in the ACC.

CHAPEL THRILL-ING WIN

North Carolina's 15-point loss to Miami was its biggest at home since 12/16/14 (70-55 vs. No. 16/14 Oregon State). 15

RARE AIR

Miami has started a season with 17-plus wins and only two losses just twice before: 1991-92 (30-2) and 2010-11 (20-2).

The Hurricanes have tallied 20-plus wins in five of the last six 20 seasons after doing so once in the prior 17.

SENIOR CLASS AWARD

Michelle Woods is one of **30** candidates for the 2015-16 women's basketball Senior CLASS Award. Adut Bulgak of Florida State is the only other nominee from the ACC. 30

ACC SUCCESS

The Hurricanes' 58 victories in ACC play over the past five 58 seasons rank second in the conference, behind only Duke (70).

STAYING IN FRONT

150 In Miami's last four games, it has trailed for just 150 seconds (2:30), including never falling behind Pittsburgh or Clemson.

CONGRATS, COACH!

DATE

200 With Miami's 76.61 victory at North Carolina, Katie Meier became the second head coach to record 200 wins at Miami.

CONSISTENT CANES

**OPPONENT** 

At 128-52 since the start of 2010-11, Miami's .711 winning percentage is third among the 11 ACC schools in the league that entire time (1. Duke-.809, 2. North Carolina-.721).

#### 2015-16 SCHEDULE

NOVA COLITHEACTEDN (ovb.)

Nov. 4	NOVA SOUTHEASTERN (exh.)	W, 83-53 ( <i>ESPN3)</i>
Nov. 13	WRIGHT STATE	W, 80-67 (ESPN3)
Nov. 15	BETHUNE-COOKMAN	W, 55-47 (ESPN3)
Nov. 17	at Old Dominion	W, 61-35
Nov. 21	at Loyola Chicago	W, 77-50 (ESPN3)
Nov. 23	at Charlotte	W, 77-70
Nov. 27	MILWAUKEE^	W, 77-38 (ESPN3)
Nov. 29	LA SALLE^	W, 86-58 (ESPN3)
Dec. 2	ILLINOIS!	W, 73-64 (ESPN3)
Dec. 4	COPPIN STATE	W, 78-59 (ESPN3)
Dec. 6	UMASS LOWELL	W, 84-53 (ESPN3)
Dec. 19	[23/21] vs. No. 4/4 Baylor#	L, 88-81
Dec. 20	[23/21] vs. Indiana#	W, 89-75
Dec. 22	[23/20] FIU	W, 83-55 (ESPN3)
Dec. 30	[22/20] NC STATE*	W, 73-44 (ESPN3)
Jan. 3	[22/20] at Virginia*	L, 76-56 (RSN/ESPN3)
Jan. 7	PITTSBURGH*	W, 79-55 (ESPN3)
Jan. 10	at Clemson*	W, 83-49 (ESPN3)
Jan. 14	[21/20] WAKE FOREST*	W, 71-60 (ESPN3)
Jan. 17	[21/20] at/RV North Carolina*	W, 76-61 (RSN/ESPN3)
Jan. 24	[16/16] 14/13 FLORIDA STATE*	1 p.m. (ESPN3)
Jan. 28	at Virginia Tech*	7 p.m.
Feb. 1	SYRACUSE*	7 p.m. (RSN/ESPN3)
Feb. 4	at Boston College*	7 p.m.
Feb. 7	DUKE*	1 p.m. (RSN/ESPN3)
Feb. 11	at Georgia Tech*	7 p.m. <i>(ESPN3)</i>
Feb. 14	at Notre Dame*	1 p.m. (RSN/ESPN3)
Feb. 21	VIRGINIA TECH*	4 p.m. (ESPN3)
Feb. 25	LOUISVILLE*	7 p.m. (ESPN3)
Feb. 28	at Florida State*	TBA (ESPN2 or ESPN3)
March 2-6	ACC Tournament (Greensboro, N.C	) RSN/ESPNU/ESPN

BOLD CAPS - home game, played at the BankUnited Center in Coral Gables, Fla.

[#/#] - Miami's Associated Press Poll/USA TODAY Coaches Poll rankings

\* - ACC game

^ - Miami Thanksgiving Classic (Coral Gables, Fla.)

! - Big Ten/ACC Challenge # - Florida Sunshine Classic (Winter Park, Fla.)

GAME 20 JAN. 24, 2016 • 1:00 P.M. ET • CORAL GABLES, FLA.



### 

Head Coach: Katie Meier (Duke, 1989 [B.A], 1990 [M.A.]) Record at UM: 200-136 (11th season), Career Record: 276-181 (15th season)

### 14/13 FLORIDA STATE SEMINOLES (15-4, 5-1 ACC)



Head Coach: Sue Semrau (UC-San Diego, 1985) Record at FSU: 363-222 (19th season), Career Record: 414-269 (23rd season)

Florida State has a 37-12 lead in the all-time series against the Hurricanes, with five of Miami's wins coming since 2010. In the teams' most recent matchup, the Seminoles earned a 69-55 road victory on March 1, 2015.

ESPN3 • Play-by-Play: Joe Zagacki • Color: Kelly Schumacher | http://es.pn/10kZ3hd WVUM 90.5 FM • Isaiah Kim-Martinez • Harry Kroll | WVUM.org

#### **NEWS & NOTES**

STATS RANKINGS (through 1/22)

Miami is top-25 in DI in nine categories: No. 8 in winning percentage (.895), No. 12 in scoring margin (+17.6), No. 12 in assists (330), No. 15 in offensive rebounds per game (16.6), No. 16 in turnover margin (+5.16), No.16 in assists per game (17.4), No. 18 in rebounds (808), No. 21 in assist/turnover ratio (1.20) and No. 22 in steals (196).

#### SUNSHINE STATE SHOWDOWN

Sunday's meeting between Miami and Florida State marks the first time the teams have squared off with both ranked in the top 25 since Jan. 13, 2013, when the No. 18/22 Seminoles topped the No. 24/25 Hurricanes in Tallahassee, Fla., 86-65. The last meeting in Coral Gables, Fla., with both teams nationally ranked was on Feb. 24, 2011 and No. 12/14 Miami earned an 84-68 victory over No. 14/12 Florida State.

#### POURING IN THE POINTS

Miami has scored 70-plus points 16 times in 19 games this season after doing so 12 times in 33 games in 2014-15. Additionally, the Hurricanes have posted 80-plus on seven occassions this year after doing so five times last season. Miami has also won by double figures in 14 of its 17 victories, with eight wins by greather than 25 points.

TIME/SCORE (TV)

W 92-52 (ECDN2)

The University of Miami is among just three schools in the nation to have its men's and women's basketball teams ranked in the top 16 of both the AP Poll and the USA TODAY Coaches Poll, along with Maryland and Texas A&M.

#### PICKING UP THEIR PLAY

In her first 11 games, Laura Cornelius averaged 4.7 points on 38.5 percent shooting from the field, including 34.3 percent shooting from 3-point range. In the eight games since then, she is posting 9.9 points (+5.2) while shooting 50.0 percent (+11.5) from the floor and 55.3 percent (+21.0) from beyond the arc. Meanwhile, Adrienne Motley is averaging 19.0 points over the last four games after tallying 10 total points in the first two games of ACC play.

Miami has made a postseason tournament each of the last six seasons, doubling the previous program record (2002-04) and matching its total from the prior 16 years. Additionally, the Hurricanes have been selected for the NCAA Tournament four times in the last five years after making three appearances in the previous 17 seasons.

The Seminoles, at 15-4 (5-1 ACC), are led in scoring by sophomore forward Shakayla Thomas (17.4 ppg). Florida State, tabbed second in the ACC preseason poll, went 32-5 (14-2 ACC) and reached the Elite Eight last year.

PRO	JECTED	STARTERS
Jessica Thomas		CAREER HIGH

5-6 | G | Jr. Gainesville, Fla.

HS Points: 24 Rebounds: 9 Assists: 7

Steals: 5 Blocks: 2 Minutes: 37

Michelle Woods 5-8 | G | RSr. Naples, Fla.

**CAREER HIGHS** Points: 20 Rebounds: 10

Steals: 6 Blocks: 2 Minutes: 36

**Keyona Hayes** 20 6-1 | F | RJr. Marrieta, Ga.

**CAREER HIGHS** Points: 22 Rebounds: 15 Assists: 5

Assists: 9

Steals: 3 Blocks: 4 Minutes: 36

**Emese Hof** 6-3 | F/C | Fr. Utrecht, Netherlands

Adrienne Motley

Newport News, Va.

5-9 | G | Jr.

Points: 26 Rebounds: 15 Assists: 4

**CAREER HIGHS** 

Steals: 4 Blocks: 4 Minutes: 28

**CAREER HIGHS** Points: 32 Rebounds: 8 Assists: 8

Steals: 5 Blocks: 1 Minutes: 37

HURRICANESPORTS.COM

### ROSTER BREAKDOWN

NUMERI	CAL ROSTER				
NO.	NAME	POS	HT	CL	HOMETOWN / LAST SCHOOL
0	Keyanna Harris	F	6-0	So.	Riviera Beach, Fla. / William T. Dwyer
1	Laura Cornelius	G	5-8	Fr.	Groningen, Netherlands / Caland Lyceum
3	Jessica Thomas	G	5-6	Jr.	Gainesville, Fla. / Buchholz
4	Shaneese Bailey	G/F	5-9	Jr.	Callahan, Fla. / Florida Atlantic / University Christian School
5	Nigia Greene	G	5-10	RSo.	Atlanta, Ga. / St. Francis
10	Michelle Woods	G	5-8	RSr.	Naples, Fla. / Community
15	Neydja Petithomme	G	5-8	So.	Boca Raton, Fla. / Auburn / Grandview Prep
20	Keyona Hayes	F	6-1	RJr.	Marietta, Ga. / St. Francis
21	Emese Hof	F/C	6-3	Fr.	Utrecht, Netherlands / Caland Lyceum
22	Zada Williams	F/C	6-2	Fr.	Babson Park, Fla. / Lake Wales
23	Adrienne Motley	G	5-9	Jr.	Newport News, Va. / Woodside
25	Khaila Prather	F	6-1	So.	Upper Marlboro, Md. / Riverdale Baptist
30	Erykah Davenport	F/C	6-2	So.	Tucker, Ga. / Tucker
AI DH AR	ETICAL ROSTER				
				01	HOMETOWN / LAST SCHOOL
////	NAME	PNS	HI	1.1	
<i>NO.</i>	NAME Shaneese Bailev	<i>POS</i>	<i>HT</i> 5-9	<i>CL</i> Jr.	
1 1	Shaneese Bailey	<i>POS</i> G/F G	5-9		Callahan, Fla. / Florida Atlantic / University Christian School
1	Shaneese Bailey Laura Cornelius	G/F		Jr.	Callahan, Fla. / Florida Atlantic / University Christian School Groningen, Netherlands / Caland Lycecum
1 30 5	Shaneese Bailey Laura Cornelius Erykah Davenport	G/F G	5-9 5-8	Jr. Fr.	Callahan, Fla. / Florida Atlantic / University Christian School Groningen, Netherlands / Caland Lycecum Tucker, Ga. / Tucker
1	Shaneese Bailey Laura Cornelius Erykah Davenport Nigia Greene	G/F G F/C	5-9 5-8 6-2	Jr. Fr. So.	Callahan, Fla. / Florida Atlantic / University Christian School Groningen, Netherlands / Caland Lycecum Tucker, Ga. / Tucker Atlanta, Ga. / St. Francis
4 1 30 5 0	Shaneese Bailey Laura Cornelius Erykah Davenport Nigia Greene Keyanna Harris	G/F G F/C	5-9 5-8 6-2 5-10	Jr. Fr. So. RSo.	Callahan, Fla. / Florida Atlantic / University Christian School Groningen, Netherlands / Caland Lycecum Tucker, Ga. / Tucker
4 1 30 5	Shaneese Bailey Laura Cornelius Erykah Davenport Nigia Greene	G/F G F/C	5-9 5-8 6-2 5-10 6-0	Jr. Fr. So. RSo. So.	Callahan, Fla. / Florida Atlantic / University Christian School Groningen, Netherlands / Caland Lycecum Tucker, Ga. / Tucker Atlanta, Ga. / St. Francis Riviera Beach, Fla. / William T. Dwyer Marietta, Ga. / St. Francis
4 1 30 5 0 20 21	Shaneese Bailey Laura Cornelius Erykah Davenport Nigia Greene Keyanna Harris Keyona Hayes Emese Hof	G/F G F/C G F	5-9 5-8 6-2 5-10 6-0 6-1	Jr. Fr. So. RSo. So. RJr.	Callahan, Fla. / Florida Atlantic / University Christian School Groningen, Netherlands / Caland Lycecum Tucker, Ga. / Tucker Atlanta, Ga. / St. Francis Riviera Beach, Fla. / William T. Dwyer Marietta, Ga. / St. Francis Utrecht, Netherlands / Caland Lyceum
4 1 30 5 0 20 21 23	Shaneese Bailey Laura Cornelius Erykah Davenport Nigia Greene Keyanna Harris Keyona Hayes Emese Hof Adrienne Motley	G/F G F/C G F F	5-9 5-8 6-2 5-10 6-0 6-1 6-3	Jr. Fr. So. RSo. So. RJr. Fr.	Callahan, Fla. / Florida Atlantic / University Christian School Groningen, Netherlands / Caland Lycecum Tucker, Ga. / Tucker Atlanta, Ga. / St. Francis Riviera Beach, Fla. / William T. Dwyer Marietta, Ga. / St. Francis Utrecht, Netherlands / Caland Lyceum Newport News, Va. / Woodside
4 1 30 5 0 20 21	Shaneese Bailey Laura Cornelius Erykah Davenport Nigia Greene Keyanna Harris Keyona Hayes Emese Hof	G/F G F/C G F F F/C	5-9 5-8 6-2 5-10 6-0 6-1 6-3 5-9	Jr. Fr. So. RSo. So. RJr. Fr.	Callahan, Fla. / Florida Atlantic / University Christian School Groningen, Netherlands / Caland Lycecum Tucker, Ga. / Tucker Atlanta, Ga. / St. Francis Riviera Beach, Fla. / William T. Dwyer Marietta, Ga. / St. Francis Utrecht, Netherlands / Caland Lyceum Newport News, Va. / Woodside Boca Raton, Fla. / Auburn / Grandview Prep
4 1 30 5 0 20 21 23	Shaneese Bailey Laura Cornelius Erykah Davenport Nigia Greene Keyanna Harris Keyona Hayes Emese Hof Adrienne Motley Neydja Petithomme	G/F G F/C G F F F/C	5-9 5-8 6-2 5-10 6-0 6-1 6-3 5-9 5-8	Jr. Fr. So. RSo. So. RJr. Fr. Jr.	Callahan, Fla. / Florida Atlantic / University Christian School Groningen, Netherlands / Caland Lycecum Tucker, Ga. / Tucker Atlanta, Ga. / St. Francis Riviera Beach, Fla. / William T. Dwyer Marietta, Ga. / St. Francis Utrecht, Netherlands / Caland Lyceum Newport News, Va. / Woodside
4 1 30 5 0 20 21 23 15 25	Shaneese Bailey Laura Cornelius Erykah Davenport Nigia Greene Keyanna Harris Keyona Hayes Emese Hof Adrienne Motley Neydja Petithomme Khaila Prather	G/F G F/C G F F F/C G G	5-9 5-8 6-2 5-10 6-0 6-1 6-3 5-9 5-8 6-1	Jr. Fr. So. RSo. So. RJr. Fr. Jr. So.	Callahan, Fla. / Florida Atlantic / University Christian School Groningen, Netherlands / Caland Lycecum Tucker, Ga. / Tucker Atlanta, Ga. / St. Francis Riviera Beach, Fla. / William T. Dwyer Marietta, Ga. / St. Francis Utrecht, Netherlands / Caland Lyceum Newport News, Va. / Woodside Boca Raton, Fla. / Auburn / Grandview Prep Upper Marlboro, Md. / Riverdale Baptist

Head Coach: Katie Meier (Duke '89 [B.A] & '90 [M.A.], 11th season)

Assistant Coach: Octavia Blue (Miami '98, fourth season) Assistant Coach: Tia Jackson (lowa '95, first season)

Assistant Coach: Fitzroy Anthony (Palm Beach Atlantic '08, first season)

Director of Operations / Recruiting: Lonnette Hall (Cal State Northridge '94, ninth season)

Director of Operations / Assistant to HC: Margie Gill (Florida '03, second season) Director of Video Operations: Sarah Smoak (Lynchburg '06, first season)

Athletic Trainer: Alana Brown (UCF '03, seventh season) Athletic Trainer: Natalie Fontela (Miami '13, first season)

Strength & Conditioning Coach: Tyler Farwell (Illinois State '10, first season)

#### RETURNEES

Keyanna Harris No. 0

No. 3 Jessica Thomas

Nigia Greene No. 5

No. 10 Michelle Woods

No. 20 Keyona Hayes (redshirted last year)

No. 23 Adrienne Motlev

No. 25 Khaila Prather

Erykah Davenport

#### FRESHMEN

Laura Cornelius No. 1

No. 21 Emese Hof

No. 22 Zada Williams

#### **JUNIORS**

No. 3 Jessica Thomas

No. 4 Shaneese Bailey

Keyona Hayes (redshirt) No. 20

No. 23 Adrienne Motley

#### **NEWCOMERS**

Laura Cornelius

No. 4 Shaneese Bailey

No. 15 Neydja Petithomme

No. 21 Emese Hof

No. 22 Zada Williams

#### **SOPHOMORES**

Keyanna Harris No. 0

No. 5 Nigia Greene (redshirt)

No. 15 Nevdja Petithomme

Khaila Prather No. 25

Erykah Davenport

#### **SENIORS**

No. 10 Michelle Woods (redshirt)

### **GEOGRAPHIC** BREAKDOWN

#### **FLORIDA**

Keyanna Harris No. O

Jessica Thomas No. 3

Shaneese Bailey

No. 10 Michelle Woods

No. 15 Neydja Petithomme

No. 22 Zada Williams

#### **GEORGIA**

No. 5 Nigia Greene

No. 20 Keyona Hayes

No. 30 Erykah Davenport

#### THE NETHERLANDS

No. 1 Laura Cornelius No. 21 Emese Hof

#### MARYLAND

No. 25 Khaila Prather

#### **VIRGINIA**

No. 23 Adrienne Motley

#### PRONUNCIATION GUIDE

Coach Katie Meier: MY-Urr No. O Keyanna Harris: Key-AH-Nuh No. 4 Shaneese Bailey: Shuh-NEESE

No. 5 Nigia Greene: Nye-ZHEE-Uh

No. 15 Neydja Petithomme: NEE-Zhuh PET-Ee-Home

No. 20 Keyona Hayes: Key-AH-Nuh No. 21 Emese Hof: Uh-MASE-Uh HOFF

No. 22 Zada Williams: ZAY-Duh

No. 25 Khaila Prather: KAY-Luh PRAY-Thur

### PLAYER SPOTLIGHTS



0 • KEYANNA HARRIS• SO • F GP-GS PPG RPG APG MIN



3 • JESSICA THOMAS • JR • G

GP-GS	PPG	RPG	APG	MIN
19-19	12.1	3.2	3.7	30.3



5 • NIGIA GREENE • RSO • G

GP-GS	PPG	RPG	APG	MIN
8-0	3.6	1.1	0.4	12.8



10 • MICHELLE WOODS • RSR • G 1 • LAURA CORNELIUS • FR • G

GP-GS	PPG	RPG	APG	MIN
19-19	7.2	4.3	3.4	26.4



GP-GS	PPG	RPG	APG	MIN
19-0	6.9	2.3	3.1	22.3



20 • KEYONA HAYES • RJR • F

GP-GS	PPG	RPG	APG	MIN
19-19	9.3	6.2	1.7	24.2



21 • EMESE HOF • FR • F/C

GP-GS	PPG	RPG	APG	MIN
19-8	9.2	6.2	0.9	18.7



23 • ADRIENNE MOTLEY • JR • G

GP-GS	PPG	RPG	APG	MIN
19-19	16.2	3.8	2.8	28.3



GP-GS	PPG	RPG	APG	MIN
19-0	2.4	3.5	0.2	11.8



25 • KHAILA PRATHER • SO • F 30 • ERYKAH DAVENPORT • SO • F/C 22 • ZADA WILLIAMS • FR • F/C

GP-GS	PPG	RPG	APG	MIN
19-11	6.4	4.7	0.4	16.5



GP-GS	PPG	RPG	APG	MIN
14-0	1.9	1.9	0.3	5.4



#### STELLAR START

Miami opened the 2015-16 season by winning its first 10 games, good for the second-best start in program history. It was the second time the team has logged double-digit wins before recording a loss, joining a 12-0 beginning to the 2003-04 campaign.

When Miami topped UMass Lowell 84-53 on Dec. 6 for its 10th win of the season, it became the first team in Division I to have double-digit victories in 2015-16.

The Hurricanes were one of the final 13 remaining undefeated Division I teams this season before falling 88-81 to fourth-ranked Baylor, also among the unbeatens then, on Dec. 19. The other schools were Connecticut, Kentucky, Maryland, Missouri, Northwestern, Oklahoma State, Oregon, Oregon State, USC, South Carolina and Texas. Two of those teams, Oregon State and Northwestern, also suffered their first loss the same day as Miami.

#### STARTING LINEUPS

Miami has used just two starting lineups this season and four players have been on the court to open every game. Below is each lineup, the Hurricanes' record with that starting five and the most recent game it was used. Davenport/Hayes/Motley/Thomas/Woods – 10-1 (most recently on 12/19/15) Hof/Hayes/Motley/Thomas/Woods – 7-1 (most recently on 1/17/16)

#### **TOP-25 ONCE AGAIN**

Miami entered the Top 25 of both The Associated Press Poll and USA TODAY Coaches Poll this season for the first time since the week of Jan. 7, 2013. Below is Miami's ranking (points received in parenthesis) by week this season, with the AP Poll listed first and then the Coaches Poll. Preseason: RV (1) / RV (11) ... Week 2: RV (1) / RV (6) ... Week 3: RV (1) / RV (17) ... Week 4: RV (13) / RV (50) ... Week 5: RV (78) / 22 (118) ... Week 6: 23 (98) / 21 (138) ... Week 7: 23 (124) / 20 (180) ... Week 8: 22 (119) / 20 (165) ... Week 9: RV (43) / RV (62) ... Week 10: 21 (121) / 20 (150) ... Week 11: 16 (267) / 16 (318).

#### 1,000 POINTS CLUB

Junior guard Adrienne Motley entered 2015-16 with exactly 900 points and reached 1,000 with her first basket in the season's seventh game. She is the 24th Hurricane to score quadruple digits and the 13th to do so in fewer than four years of play. Motley currently ranks No. 15 on the program's all-time scoring list with 1,208 points. The next three players just above Motley are listed below.

- 14. Desma Thomas (1992-97) 1,287
- 13. Robin Harmony (1980-84) 1,308
- 12. Morgan Stroman (2009-13) 1,371

### **EXTENSION, DONATION, CHALLENGE**

On Oct. 13, 2014, head coach Katie Meier received a contract extension from Miami that runs through the 2021 season. Upon signing the deal, Meier announced plans to contribute \$75,000 back to the school, to go towards women's athletics. Meier also issued a challenge to the UM and south Florida communities to donate, too.

#### WELCOME TO THE U

Head coach Katie Meier announced on Dec. 17 the signing of Auburn transfer Neydja Petithomme. A 5-foot-8-inch guard from nearby Boca Raton, Fla., Petithomme led the Tigers in assists as a freshman in 2014-15, posting 3.2 per game. A graduate of Grandview Prep (Fla.), where she won MVP honors in the state title game victory as a senior, Petithomme joined Miami for the spring semester. In accordance with NCAA transfer rules, she will be eligible to begin playing for the Hurricanes after final exams in December of 2016.

#### **RECORD AGAINST 2015-16 OPPONENTS**

Prior to the start of the season, the Hurricanes were 186-192 all-time against their 2015-16 opponents. Below are Miami's records against those teams, as well as the current streak and result of their last meetings. Games this season are not included.

<b>OPPONENT</b>	RECORD	STREAK	LAST MEETING
Wright State	n/a	n/a	n/a
Bethune-Cookman	7-1	W5	11/18/09, W, 88-46, home
Old Dominion	0-3	L3	12/1/96, L, 94-55, away
Loyola Chicago	n/a	n/a	n/a
Charlotte	0-1	L1	3/24/90, L, 82-80, neutral (WNIT)
Milwaukee	2-0	W2	11/28/07, W, 73-70 (OT), away
La Salle	n/a	n/a	n/a
Illinois	0-2	L2	12/30/87, L, 85-83, home
Coppin State	2-0	W2	12/13/14, W, 70-54, home
UMass Lowell	n/a	n/a	n/a
Baylor	1-0	W1	11/30/85, W, 64-55, neutral
Indiana	1-1	L1	12/5/08, L, 69-54, home
FIU	33-22	W1	11/25/08, W, 66-49, away
NC State	8-10	L1	2/19/15, L, 68-65, away
Virginia	7-8	W3	3/5/15, W, 62-52, neutral (ACCT)
Pittsburgh	17-9	L1	2/1/15, L, 81-66, away
Clemson	8-6	W1	1/15/15, W, 79-42, home
Wake Forest	8-8	L1	2/26/15, L, 60-59, away
North Carolina	6-13	L1	2/22/15, L, 66-65, home
Florida State	12-37	L3	3/1/15, L, 69-55, home
Virginia Tech	14-6	W8	2/5/15, W, 42-39, home
Syracuse	18-7	W1	2/12/15, W, 85-71, away
Boston College	24-17	W1	1/4/15, W, 74-53, home
Duke	1-12	L2	1/18/15, L, 68-55, away
Georgia Tech	12-13	W1	2/15/15, W, 64-59, home
Notre Dame	4-15	L1	3/6/15, L, 77-61, neutral (ACCT)
Louisville	1-1	L1	1/25/15, L, 68-55, away

### **UPCOMING CAREER MILESTONES**

Laura Cornelius is three field goals made away from 50 and six rebounds from 50 ... Erykah Davenport is 13 points away from 250 ... Keyona Hayes is six free throws attempted away from 200 and 13 rebounds from 500 ... Adrienne Motley is three free throws made away from 100 and 20 minutes played from 2,500 ... Jessica Thomas is five assists from 200, six points from 700, seven field goals made from 250 and 23 minutes played from 2,000 ... Michelle Woods is one game started away from 50, two 3-pointers made from 100 and three points from 700.

#### 200 WINS AT THE U

With a 76-61 victory at North Carolina on Jan. 17, Katie Meier became the second head coach to win 200 games at the helm of the Hurricanes. Meier has led Miami to a 150-66 (.694) record since the start of the 2009-10 season.

#### **SENIOR CLASS AWARD**

On Jan. 19, redshirt senior Michelle Woods was announced as one of 30 candidates for the 2015-16 women's basketball Senior CLASS Award. The guard from Naples, Fla., is one of two ACC players on the list, along with Adut Bulgak of Florida State. The award recognizes Division I seniors with notable achievements in four areas of excellence: community, classroom, character and competition.

#### **NAISMITH WATCH LIST**

Junior guard Adrienne Motley was announced on Dec. 9 as one of 50 players on the Naismith Trophy Women's College Player of the Year Early Season Watch List. The Newport News, Va., native is one of seven ACC players on the list and one of 26 non-seniors among the group. Prior to the season, Motley was named Preseason All-ACC by both the Blue Ribbon Panel and the ACC Coaches.

#### 2014-15 SEASON RESULTS

	ZUT4-TJ SLASUN NLSULTS	
DATE	<i>OPPONENT</i>	RESULT
Nov. 14	OAKLAND	W, 66-53
Nov. 17	at Middle Tennessee	L, 53-48
Nov. 21	NORTH FLORIDA	W, 81-53
Nov. 25	RV/RV ARIZONA STATE	L, 65-61
Nov. 28	ILLINOIS STATE @	W, 95-44
Nov. 29	TULSA @	W, 69-57
Dec. 4	WISCONSIN#	W, 66-54
Dec. 6	JACKSONVILLE	W, 65-36
Dec. 13	COPPIN STATE	W, 70-54
Dec. 18	vs. UCLA ^	W, 74-67
Dec. 19	at/RV Tulane ^	L, 70-65
Dec. 28	FLORIDA A&M!	W, 83-47
Dec. 29	LSU!	W, 76-71
Jan. 4	BOSTON COLLEGE *	W, 74-53
Jan. 8	4/4 NOTRE DAME *	W, 78-63
Jan. 11	at Virginia Tech *	W, 62-45
Jan. 15	CLEMSON *	W, 79-42
Jan. 18	at 16/14 Duke *	L, 68-53
Jan. 21	VIRGINIA	W, 67-58
Jan. 25	at 4/4 Louisville *	L, 68-55
Feb. 1	at Pittsburgh *	L, 81-66
Feb. 5	VIRGINIA TECH *	W, 42-39
Feb. 8	at 9/8 Florida State *	L, 80-60
Feb. 12	at 23/22 Syracuse *	W, 85-71
Feb. 15	GEORGIA TECH *	W, 64-59
Feb. 19	at NC State *	L, 68-65
Feb. 22	17/14 NORTH CAROLINA *	L, 66-65
Feb. 26	at Wake Forest	L, 60-59
March 1	9/8 FLORIDA STATE *	L, 69-55
March 5	vs. Virginia %	W, 62-52
March 6	vs. 2/2 Notre Dame %	L, 77-61
March 20	vs. Washington +	W, 86-80
March 22	at 18/15 lowa +	L, 88-70

BOLD CAPS - home game, played at the BankUnited Center in Coral Gables, Fla.

- \* ACC game
- @ Miami Thanksgiving Tournament (Coral Gables, Fla.)
- # ACC/Big Ten Challenge
- ^ Tulane/DoubleTree Classic (New Orleans, La.)
- ! Miami Holiday Tournament (Coral Gables, Fla.)
- % ACC Tournament (Greensboro, N.C.)
- + NCAA Tournament (Iowa City, Iowa)

#### **RETURNING NUMBERS FROM 2014-15**

CATEGORY	AVG.	PCT.
Points	45.8	.679
Rebounds	23.9	.613
Assists	7.5	.703
Blocks	1.4	.326
Steals	6.1	.662
Starts	84 of 165	.509

#### **AP PRESEASON POLL**

The Hurricanes are scheduled to play eight games this season against teams ranked in the Associated Press preseason poll. Four of those contests will come away from the BankUnited Center, with three of them being true road games. Below is the preseason AP Poll, with Miami's 2015-16 opponents listed in bold.

1.	Connecticut
2.	South Carolina
3.	Notre Dame
4.	Tennessee
5.	Baylor
6.	Ohio State
7.	Florida State (two meetings)
8.	Louisville
9.	Maryland

10. Oregon State
11. Mississippi State
12. Texas
13. Texas A&M

14. Duke
15. Arizona State
16. Stanford
17. Oklahoma
18. Kentucky

31-66 19. Northwestern USF

21. George Washington
22. North Carolina

23. Syracuse24. Michigan State25. Chattanooga

Although it did not receive votes in the AP Poll, Virginia did earn votes in the preseason USA TODAY Coaches Poll and the Hurricanes will face the Cavaliers this year, too.

### **NEW AT THE U**

Miami has two new assistant coaches this season in Tia Jackson and Fitzroy Anthony. Jackson has 19 years of coaching experience, including four as the head coach at the University of Washington, and was an assistant at Rutgers University for the last four seasons. Anthony spent three years as an assistant coach at Florida Atlantic University and was the head coach at Coral Springs (Fla.) Charter School prior to that. In addition to Jackson and Anthony, Sarah Smoak (director of video operations), Natalie Fontela (athletic trainer) and Tyler Farwell (strength & conditioning coach) are also new members of the Hurricanes' staff this season.

#### 2014-15 STANDINGS

Miami finished in eighth place in the ACC last season, the same spot it was picked in the preseason poll by both the Blue Ribbon Panel and the ACC Coaches. It marked the fifth-consecutive year the Hurricanes went at least .500 in ACC play and ended the season top eight of the conference standings.

1.	Notre Dame	15-1
2.	Florida State	14-2
3.	Louisville	12-4
4.	Duke	11-5
5.	Syracuse	11-5
6.	North Carolina	10-6
7.	Pittsburgh	9-7
8.	Miami	8-8
9.	Virginia	7-9
10.	NC State	7-9
11.	Georgia Tech	7-9
12.	<b>Boston College</b>	5-11
13.	Wake Forest	2-14
14.	Clemson	1-15
15.	Virginia Tech	1-15

### **ACC PRESEASON POLL**

Miami was picked to finish sixth in the ACC this year by the Blue Ribbon Panel and the ACC Coaches. It is the highest the team has been tabbed since 2012-13, when it was also sixth and went on to finish tied for fourth. Below are the preseason polls from both outlets, with the number of points and first place votes (in parenthesis) received.

No.	Team	BRP	COACH
1.	Notre Dame	753 (41)	221 (11)
2.	Florida State	695 (8)	212 (4)
3.	Louisville	649 (2)	190
4.	Duke	638	185
5.	Syracuse	544	162
6.	Miami	477	146
7.	North Carolina	435	118
8.	Virginia	364	113
9.	NC State	336	105
10.	Pittsburgh	329	93
11.	Georgia Tech	328	85
12.	<b>Boston College</b>	204	57
13.	Virginia Tech	148	52
14.	Wake Forest	139	43
15.	Clemson	81	18

#### **BIG YEAR AT THE BUC**

Miami was one of just three schools predicted to finish in the top six of the ACC preseason poll in both men's and women's basketball, along with Duke and Notre Dame. The Hurricane men were selected fifth in the voting.

#### **QUICK FACTS**

UNIVERSITY INFORMATION	
Location	Coral Gables, Fla.
Enrollment	16,188
Founded	1925
Nickname	Hurricanes
Colors	Orange (PMS 1665), Green (PMS 3435) and White
President	Dr. Julio Frenk
Director of Athletics	Blake James
Conference	Atlantic Coast Conference
Arena / Capacity	BankUnited Center / 7.972

#### **COACHING STAFF**

2014-15 Overall Record

**WNIT Appearances** 

**Last WNIT Opponent** 

**Press Row** 

**Ticket Office Phone** 

Katie Meier (Duke, 1989 [B.A.], 1990 [M.A.]) **Head Coach** 200-136 (11th season) Record at Miami Career Record 276-181 (15th season) **Assistant Coach** Octavia Blue (Miami '98, fourth season) **Assistant Coach** Tia Jackson (Iowa '95, first season) Fitzroy Anthony (Palm Beach Atlantic '08, first season) Assistant Coach **Director of Operations / Recruiting** Lonnette Hall (Cal State Northridge '94, ninth season) Director of Operations / Assistant to HC Margie Gill (Florida '03, second season) **Director of Video Operations** Sarah Smoak (Lynchburg '06, first season) **Athletic Trainer** Alana Brown (UCF '03, seventh season) **Athletic Trainer** Natalie Fontela (Miami '13, first season) **Strength & Conditioning Coach** Tyler Farwell (Illinois State '10, first season)

P	
ŀ	
II	
G	
R	
Δ	
Ν	
Л	
I	
V	
3	
R	
١	
И	
Δ	
Т	
ı	
Ν	
l	

Home / Away / Neutral			1	15-3   2-9   3-1
ACC Record / Finish				8-8 / 8th
Letterwinners Returning / Lost				8 / 4
Newcomers				5
RETURNING STARTERS	YEAR	POS	PPG	RPG
Adrienne Motley	Jr.	G	16.9	4.2
Jessica Thomas	Jr.	G	9.3	2.7
Michelle Woods	RSr.	G	8.5	3.8
KEY LOSSES		POS	PPG	RPG
Suriya McGuire		G	6.5	4.3
Necole Sterling		F	7.2	2.7
Jassany Williams		F	5.5	6.0
PROGRAM HISTORY				
First Year of Basketball				1972-73
All-Time Record			7	06-510 (.581)
All-Time ACC Record				78-92 (.459)
NCAA Tournament Appearances	10 (1989,	'92, '93, '9	8, 2003, '04, '11,	, '12, '13, '15)
Last NCAA Tournament Opponent				Iowa (2015)
East work roundinent opponent				10444 (2010

#### ATHLETICS COMMUNICATIONS

Assistant Director of Communications (Women's Basketball) Alex Schwartz Cell 609-802-3674 Office 305-284-3249 alexschwartz@miami.edu **Email** Twitter @AlexJSchwartz **Athletics Website** HurricaneSports.com **Team Website** CanesWBB.com **Twitter** @CanesWBB **Coach Meier Twitter** @CoachKatieMeier **Facebook** /CanesWBB Instagram @CanesWBB 5821 San Amaro Drive, Coral Gables, FL 3314 **Mailing Address** 

#### THE LAST TIME IT HAPPENED...

#### TEAM SCORING

 Miami scored 100 + points
 103 vs. Louisiana-Monroe (12/16/11)

 An opponent scored 100 + points
 111 by [1/1] Maryland (1/10/07)

 Miami scored 90-99 points
 95 vs. Illinois State (11/28/14)

 An opponent scored 90-99 points
 93 by [19/20] Florida State (2/10/13)

 Miami scored 80-89 points
 83 at Clemson (1/10/16)

 An opponent scored 80-89 points
 88 by [4/4] Baylor (12/19/15)

#### MARGIN OF VICTORY

305-284-2263

305-284-2111

 Miami won by 50 + points
 51 vs. Illinois State (11/28/14)

 An opponent won by 50 + points
 58 by Maryland (1/10/07)

 Miami won by 40-49 points
 40 vs. North Florida (11/8/13)

 An opponent won by 40-49 points
 40 by Maryland (1/31/08)

 Miami won by 30-39 points
 34 at Clemson (1/10/16)

 An opponent won by 30-39 points
 39 by [5/4] Duke (1/31/13)

#### **O**VERTIME

Miami won in overtime 91-82 (20T) vs. [11/11] Rutgers (12/5/11)
Miami lost in overtime 72-67 (0T) vs. Florida State (3/6/14)

#### **RANKINGS**

Miami defeated a ranked opponent 85-71 at [23/22] Syracuse (2/12/15) Miami lost to a ranked opponent 88-81 vs. [4/4] Baylor (12/19/15) Miami defeated a top 11-15 opponent 92-81 vs. [11/11] Rutgers (12/15/11) 88-70 vs. [18/15] lowa (3/22/15) Miami lost to a top 11-15 opponent 83-80 at [6/6] North Carolina (2/2/14) Miami defeated a top 6-10 opponent 69-55 vs. [9/8] Florida State (3/1/15) Miami lost to a top 6-10 opponent 78-63 vs. [4/4] Notre Dame (1/8/15) Miami defeated a top 5 opponent Miami lost to a top 5 opponent 88-81 vs. [4/4] Baylor (12/19/15)

#### **P**OINTS

20-13

Result: L, 88-70 (Second Round)

Result: L, 70-63 (First Round)

Stetson (2014)

Six (1990, '99, 2002, '06, '10, '14)

A UM player scored 40 + points
An opponent scored 40 + points
A UM player scored 30-39 points
An opponent scored 30-39 points
An opponent scored 30-39 points
An opponent scored 30-39 points
30 by Adrienne Motley vs. Washington (3/20/15)
37 by Ty Marshall of Georgia Tech (2/24/13)

#### REBOUNDS

A UM player had 20+ rebounds
An opponent had 20+ rebounds
A UM player had 15-19 rebounds
An opponent 15-19 rebounds

#### **A**ssists

A UM player had 10 + assists 10 by Riquna Williams at Cornell (12/21/09) An opponent had 10 + assists 11 by Emily Pollock of Austin Peay (11/28/08)

#### STEALS

A UM player had 5+ steals 5 by Jessica Thomas vs. Illinois (12/2/15)
An opponent had 5+ steals 5 by Kyley Simmons of Illinos (12/2/15)

#### **BLOCKED SHOTS**

A UM player had 5+ blocks 5 by Erykah Davenport at Loyola Chicago (11/21/15) An opponent had 5+ blocks 5 by Monica Wignot & Stasha Carey of Pitt (2/1/15)

#### SIX-STRAIGHT YEARS OF POSTSEASON PLAY

Miami has made the postseason each of the last six years, doubling the program's prior top streak. Below are the results from each of those tournaments and the team's final records. **2009-10:** WNIT Finals (22-14, 4-10 ACC)

**2010-11:** NCAA Tournament Second Round (28-5, 12-2 ACC) **2011-12:** NCAA Tournament Second Round (26-6, 14-2 ACC) **2012-13:** NCAA Tournament First Round (21-11, 11-7 ACC)

2013-14: WNIT First Round (16-15, 8-8 ACC)

2014-15: NCAA Tournament Second Round (20-13, 8-8 ACC)



# HEAD COACH KATIE MEIER

11th Season | Duke, 1989 (B.A.) | Duke, 1990 (M.A.)

Hometown: Wheaton, III. Head Coach: Charlotte, 2001-05 Miami, 2005-present

#### **MEIER'S CAREER**

Assistant 1993-94

**UNC** Asheville

1994-99 Tulane

**Associate Head Coach** 

1999-2001 Tulane

**Head Coach** 

Charlotte

2001-05 2005-pres. Miami

#### **EDUCATION**

Wheaton (III.) High School, 1985 Duke University, 1989 B.A. English (Literature) Duke University, 1990

M.A. English (Teaching English)

#### **NCAA APPEARANCES**

2003 - Charlotte

2011 - Miami

2012 - Miami

2013 - Miami

2015 - Miami

#### WNIT APPEARANCES

2004 - Charlotte

2005 - Charlotte

2006 - Miami

2010 - Miami

2014 - Miami

#### **PLAYING CAREER**

Wheaton High School, 1981-85 Duke University, 1985-90 BBC Mini-Flat Waregem (Belgium), 1990-93

#### **MISCELLANEOUS**

ACC Rookie of the Year, 1986 GTE Academic All-American, 1988 First Team All-ACC, 1990 Kodak/WBCA District All-American, 1990 Duke Hall of Honor Inductee, 2002 ACC Tournament Legend, 2006 ACC Coach of the Year, 2011 AP National Coach of the Year, 2011 USA Basketball Coach of the Year, 2013

#### **PERSONAL**

Hometown: Wheaton, III.

Katie Meier completed her 10th season as the head coach of the Hurricanes' women's basketball program in 2014-15. A well-known and respected figure in women's basketball, Meier has worked tirelessly to put her mark on Miami's program and to build a winning tradition. In 2014-15, Meier guided her team to a sixth-consecutive postseason, a fourth trip to the NCAA Tournament in the last five years, and a fifth 20-plus win season in the last six years, all program records.

In January 2014, Meier was named a co-recipient of the 2013 USA Basketball National Coach of the Year award after leading the USA U-19 team to a gold medal and perfect 9-0 record at the 2013 FIBA U-19 World Championship.

All of her hard work was rewarded after the 2010-11 season when she was named the Associated Press National Coach of the Year sharing the award with Connecticut's Geno Auriemma and Stanford's Tara VanDerveer.

That season, Meier led the Hurricanes into the NCAA tournament for the first time since 2004 and their win over Gardner-Webb in the first round was the first tournament win for Miami since 1993. The Canes entered the 2010-11 season with high internal expectations, but were picked eighth in the Preseason ACC Poll after a season in which they were the No. 12 seed in the ACC Tournament.

However, the Hurricanes exceeded all of the outside expectations and, at one point, won 17-straight games. They were a perfect 20-0 inside the BankUnited Center and finished 12-2 in ACC play - earning their first regular season conference title since joining the league in 2004. As a reward, Meier was named the ACC Coach of the Year and later would be selected as the WBCA/RUSSELL ATHLETIC Region 2 Coach of the Year, as voted on by her peers.

Meier continued that success into the 2011-12 season, a year in which the Canes accomplished many firsts for the program.

Miami defeated Maryland - the eventual ACC Tournament champ - twice during the regular season, the first when the Terrapins were ranked fifth in the nation. It was the first time in program history that the Hurricanes had defeated a top-five team. Later in the year, UM ascended to its highest ranking ever, also at No. 5.

The Hurricanes have proved to be formidable on the court in the BankUnited Center, as the 2011-12 season saw Miami go undefeated at home for the second-consecutive season. Their 16-0 mark on the year pushed the Canes record home win streak to 40-straight games. Only Stanford ended the season with a longer active streak.

For her dedication to the University of Miami and the athletic department, Meier was signed to a two-year contract extension, securing the Wheaton, Ill., native through the 2017-18 season, Prior to the 2014-15 season, Meier received another extension, through the 2020-21 campaign, and donated \$75,000 back to the school to go towards women's athletics as well as challenged to community to contribute too.

Five people who have been assistants for Meier during her head coaching career have gone on to earn Division I head coaching positions: Lynn Bria (Stetson), Amanda Butler (Florida), Darrick Gibbs (North Florida), Carolyn Kieger (Marquette) and Stephanie McCormick (Western

Through the 2014-15 season, Meier has a career record of 259-179, including a 183-134 mark at Miami.

#### A New Era

Hired April 19, 2005, Meier was appointed by then-Miami AD Paul Dee in front of national and local media, fans, alumni and support staff, signifying the beginning of a new era.

Following an unprecedented career as one of the greatest athletes to ever play in the Atlantic Coast Conference, Meier quickly established herself in the coaching ranks. Following an impressive four-year tenure as the head coach at Charlotte where she helped bring the 49er program into national prominence, Meier made it clear that her goal was to make Miami one of the premier women's basketball programs in the country.

MEIER'S CAREER RECORDS					
School Years Overall Conference					
Charlotte	2001-05	76-45	36-20		
Miami	2005-pres.	200-136	74-82		
Overall	15	276-181	110-102		

#### Creating a Winning Program

In her first season, Meier wasted little time in making the first steps towards those goals. After receiving little attention in the ACC preseason polls, the Hurricanes posted an impressive overall record of 17-13. They fought through a conference that would send nine teams to the postseason, including three to the NCAA Final Four. Miami finished with a sixth-place, 6-8 record in ACC play en route to earning a berth into the second round of the 2006 Women's National Invitation Tournament.

During the season, Miami posted wins over ranked teams such as No. 25 Mississippi, No. 21 Boston College and No. 25 Virginia Tech. and nearly knocked off then-No. 1 Duke in double overtime. The Hurricanes also recorded wins over two eventual conference champions in Hartford (America East) and Oakland (Mid-Continent). Under Meier's direction, in 2005-06, standout Tamara James produced one of the greatest seasons ever seen by a UM player, becoming the Miami's all-time leading scorer. James was selected with the eighth overall pick in the 2006 WNBA Draft by the Washington Mystics.

In Meier's second season in 2006-07, the Hurricanes got off to a strong start, winning seven of their first eight games-including a 79-70 win over Indiana to claim the UM Thanksgiving Tournament title. On Dec. 1, Meier picked up her 100th career victory as the Hurricanes defeated Jackson State, 77-50. However, with only eight healthy players to call upon by the start of the ACC schedule, Miami faced challenge after challenge competing in a league that ranked among the top-three strongest women's basketball conferences nationally and produced two of the NCAA Tournament's four No. 1 seeds in 2006-07.

Renee Taylor emerged as the ACC's leading scorer--upholding Miami's streak of producing the league's leading scorer in all three years it had been a member. The All-ACC Second Team selection set school records in single-game scoring with 42 points at Houston and becoming the 19th Hurricane to score at least 1,000 points--and just the sixth to do so in her first two seasons. In addition, transfer Maurita Reid emerged as a defensive threat, tying the school record with 10 steals versus Wake Forest and finishing among the ACC's leaders and NCAA's top 10 in steals per game.

The 2007-08 season, Meier's third with the Hurricanes, saw Maurita Reid continue her rise among the ACC elite. The senior was nothing short of impressive shooting beyond the arc and picking opponent's pockets. She hit four or more 3-pointers on 10 different occasions and finished the season with 110 steals, good for second in the conference and fifth in the NCAA. The Queens, N.Y. native led the team in points (15.3 ppg) and rebounding (5.6 rpg) and was named to the All-ACC Defensive Team.

With the No. 21-ranked incoming recruiting class, Meier and the Hurricanes saw significant improvement during the 2008-09 season. The freshman class was highlighted by McDonald's All-American Shenise Johnson - out of Henrietta, N.Y. - and Riguna Williams - from nearby Pahokee, Fla.

Johnson lived up to the hype, as she was the team leader on the season in points, rebounds, assists and steals. Under Meier's guidance, Johnson was named the ACC Rookie of the Week on three occasions and was named to the ACC All-Freshmen team as well as ACC Honorable Mention. The versatile guard/forward also led the U19 USA team to a gold medal finish in the 2009 World Championships in Bangkok, Thailand

The 2009-10 season was one of the most successful in program history. Under Meier's vision, the Hurricanes advanced to the WNIT Championship game. Miami posted a 22-14 overall record - the first 20-win campaign since the 2002-03 season and just the eighth all-time in history.

In her sophomore season, Johnson was joined by a healthy Riquna Williams and the duo racked up accolades throughout the season. Johnson was named first team All-ACC, while Williams garnered second-team honors. The tandem led Miami to a 5-1 WNIT record - the deepest postseason run in team history - with both earning all-tournament honors along the way.

Following the 2009-10 campaign, then-Miami AD Kirby Hocutt announced that Meier signed a contract extension through 2015.

"We are excited about the tremendous progress our women's basketball team achieved this past season," said Hocutt. "Coach Meier continues to assemble a special group of talented young women at the University of Miami and we look forward to the future success of our program."

Miami's success proved to be immediate, as it earned a conference regular season title in 2010-11 and returned to the NCAA Tournament for the first time in seven seasons.

Johnson and Williams proved to be the All-America candidates that they were expect to come. In fact, Johnson was named to four different All-America squads, including the prestigious WBCA/State Farm Coaches' All-America Team. She also earned AP, USBWA and Full Court Press honors and became the

second player in program history to be named the conference player of the year (Frances Savage - BIG EAST - 1992). Johnson also garnered All-ACC Defensive Team honors for the second-straight season and was named to the ACC Tournament Team. Williams, along with Johnson, was named first team All-ACC and was the conference scoring champion, pouring in 21.7 points per game.

The duo combined for seven ACC Player of the Week accolades on the season as Williams took home the award on four occasions. No other team in the league was recognized more than twice for the weekly honor.

The season also saw the emergence of sophomore forward Morgan Stroman. The 6-foot-1, 2009 McDonald's All-American matched Johnson for the team lead with 11 double-doubles on the season, as she scored 13.6 points and grabbed 8.2 rebounds per game. For her efforts she was named third team All-ACC.

Miami's success continued into the 2011-12 season. The Canes finished second in the conference standings with a record of 14-2 and were 26-6 overall. UM also defeated the eventual conference tournament champion - Maryland - both times they battled in the regular season.

Seniors Shenise Johnson and Riquna Williams continued to live up to the hype of being the nation's top backcourt duo as they were second and third in the league in scoring and each were again named first team All-ACC. The accolade was the third-straight honor for Johnson and the second for Williams. Johnson was also named to the All-ACC Defensive Team for the third-consecutive season. Johnson earned a place on five different All-America teams, including the WBCA squad for the second-straight year. Williams earned AP All-America third team recognition in her final collegiate campaign as well.

Unfortunately, Morgan Stroman suffered a season-ending injury midway through the conference schedule, leaving a seemingly insurmountable void in the lineup. However, junior guard Stefanie Yderstrom stepped up to the occasion. The native of Sweden ended the season with more 3-pointers than any other player in the league as was rewarded with a Third Team All-ACC selection.

Miami once again advanced to the NCAA Tournament as a No. 3 seed. The Canes traveled to Spokane, Wash., and defeated the No. 14 seed, Idaho State in the first round, but fell to host Gonzaga in the second.

The Hurricanes went to a school record third-straight NCAA Tournament in 2012-13, earning a No. 8 seed. Miami dropped its first round contest to ninth-seeded lowa, the host school, but picked up two top-10 wins during the season. Meier's Hurricanes defeated No. 6/7 Penn State and knocked off No. 5/4 Duke on senior day, marking the first win over a team in the top four of either poll in program history and the school's first win over the Blue Devils, who went 20-1 against ACC opponents that season, including winning the ACC Tournament. Stroman averaged 12.9 points and 8.8 rebounds, while Yderstrom posted 11.7 points per game, and both received First Team All-ACC honors.

After reaching the WNIT in 2014, Meier guided the Hurricanes back to the NCAA Tournament in 2015 and the 11th-seeded Hurricanes defeated No. 6 seed Washington in the first round, before dropping their second round matchup against third-seeded lowa, the host school. The victory over the Huskies made Meier the first coach in program history to win an NCAA Tournament game in three different years.

Earlier in the 2014-15 season, Meier also led the Hurricanes to the program's first win over a team in the top four of the AP Poll. They defeated No. 4/4 Notre Dame, 78-63, the Fighting Irish's only loss in their first two years in the ACC. Sophomore guard Adrienne Motley scored 32 points in the game and went on to be named First Team All-ACC by both the Blue Ribbon Panel and the ACC Coaches after averaging 16.9 points on 49.2 percent shooting. Meier also earned her 250th career win during the season.

#### Establishing Her Legacy as a Player

Meier's success as a coach is a direct reflection of her playing career as a standout at Duke University. A four-year letter winner for the Blue Devils under head coach Debbie Leonard from 1986-90, Meier's name is scattered throughout the Duke record books.

She currently ranks among the school's all-time career leaders in scoring average (16.2 points per game), steals (232), free throws made (447) and free throws attempted (624). She is also listed among Duke's leaders in career points (1,761), field goals made (653), field goals attempted (1,283), assists (409) and rebounding average (6.1 rebounds per game).

Meier wasted no time making her mark at Duke, earning ACC Rookie of the Year and Basketball Yearbook Freshman All-America honors in 1986. Meier injured her knee in 1988 during her junior season and ultimately missed the entire 1988-89 campaign while recovering.

Meier returned to Duke for her senior season in 1990 without missing a beat, earning Kodak/WBCA District 2 All-America and All-ACC first team accolades while being named the Blue Devils'

In 2002, Meier was honored by Duke for her efforts as a player when she was named to the inaugural induction class in the Blue Devils' Hall of Honor. That same year Meier was named to the Atlantic Coast Conference's 50th Anniversary Team. In 2006, she was once again honored by the conference when she was named one of 12 ACC Tournament Legends at the 2006 ACC Women's Basketball Tournament.

Meier's success on the court was only outdone by her accomplishments in the classroom. She was named to the Dean's List from 1986-88. In 1988 she also earned GTE Academic All-America Second Team honors.

After receiving a bachelor's degree in English literature with cum laude honors in 1989, Meier went on to earn a master's degree in teaching English from Duke in 1990.

Following her career at Duke, Meier moved overseas to play three seasons with BBC Mini-Flat Waregem in Belgium from 1990-93. There, she helped lead her team to three First Division regular season titles and one Belgian Cup Championship. While in Belgium, Meier also spent time teaching classes of conversational English while coaching teams of 15- to 17-year-olds.

A native of Wheaton, Ill., Meier graduated from Wheaton High School in 1985 and in October 2009 was inducted into her high school's athletic hall of fame.

MEIER	YEAR-BY-YEAR				
		Overall	Confe	erence	Post-
Year	School	W-L	W-L	Finish	Season
2001-02	Charlotte	16-13	7-7	t-7	
2002-03	Charlotte	21-9	12-2	1	NCAA 0-1
2003-04	Charlotte	17-14	8-6	7	WNIT 1-1
2004-05	Charlotte	22-9	9-5	t-5	WNIT 0-1
2005-06	Miami	17-13	6-8	6	WNIT 1-1
2006-07	Miami	11-19	2-12	11	
2007-08	Miami	9-21	2-12	12	
2008-09	Miami	13-17	2-12	t-10	
2009-10	Miami	22-14	4-10	t-10	WNIT 5-1
2010-11	Miami	28-5	12-2	t-1	NCAA 1-1
2011-12	Miami	26-6	14-2	2	NCAA 1-1
2012-13	Miami	21-11	11-7	t-4	NCAA 0-1
2013-14	Miami	16-15	8-8	8	WNIT 0-1
2014-15	Miami	20-13	8-8	8	NCAA 1-1
2015-16	Miami	17-2	5-1		
	Overall	276-181	110-1	02	10-10



# SHANEESE BAILEY

Junior | Guard/Forward | 5-9

#### Callahan. Fla. 🛚 Florida Atlantic **University Christian School**

- Sitting out the 2014-15 season in accordance with NCAA transfer rules and then will have two seasons of eligibility left beginning in 2015-16
- One of four Floridians from the Orlando area and above to play for Katie Meier at Miami
- Had the highest single game rebounding total at Florida Atlantic in both of her seasons there (15 as a freshman, 17 as a sophomore)
- Listed by Katie Meier as possibly the most athletic player she has ever coached
- Explosive, can make plays in the air and a versatile defender

#### As a Sophomore at Florida Atlantic (2014-15): 2014-15 First Team All-C-USA ... C-USA Co-Player of the Week (12/1/14)

Played in 29 of 30 games with 28 starts and scored in double figures 25 times, including 16 games in a row ... Posted 15-plus points on 16 occasions and had a stretch of three-straight games with 27-plus points ... Led the team in points per game (16.2), steals (34), field goal percentage (51.3), field goals made (175), free throws made (107) and free throws attempted (138) ... Ranked second on Florida Atlantic in rebounds per game (5.3), 3-point field goal percentage (min. 1 3PA per game, 35.3) and free throw percentage (77.5), as well as third in offensive rebounds (42) ... Finished fifth in Conference USA in field goal percentage, seventh in scoring and seventh in free throw percentage, one of just two players in the top seven of all three categories ... Set a career high with 37 minutes played in the season opener at UCF (11/14) and scored 10 points ... Tallied 16 points and seven rebounds in a victory at Bethune-Cookman (11/16) ...

Posted a double-double with 26 points on 11-of-21 shooting and a career-high 17 rebounds, the most by an Owl all season, against NJIT (11/28), while setting a career high with three assists ... Scored 21 points and tied her career high with three assists in a win over Northeastern (11/29) ... Logged 17 points on 7-of-11 shooting in only 15 minutes in a victory over Webber International (12/6) ... Netted 16 points on 7 of 9 shooting against Long Beach State (12/19) and set a career high with five steals ... Recorded a double-double against New Mexico State (12/20) with 12 points and 12 rebounds ... Poured in a career-high 29 points on a career-best 12 made field goals (12-of-18) in a victory at FIU (1/4) ... Matched her career highs in minutes (37) and points (29) on 11-of-21 shooting in a win against UAB (1/8) and also had 11 rebounds for a double-double ... Tallied 27 points and seven rebounds against Middle Tennessee State (1/10) ... Logged 14 points and nine rebounds at Western Kentucky (1/15) ... Scored 16 points and shot 10-of-13 at the free throw line at Marshall (1/17) ... Had 25 points on 11-of-16 shooting to go along with four steals in only 18 minutes in a win over FIU (1/24) ... Netted 15 points on 7 of 11 shooting and had seven rebounds in just 18 minutes against Old Dominion (1/31) ... Recorded 24 points on 9-of-17 shooting against Louisiana Tech (2/12) ... Posted 17 points and shot 7 of 10 at the free throw line at North Texas (2/19) ... Tallied 19 points, seven rebounds and a career-high-tying three assists against Western Kentucky (2/26), while shooting 7 of 9 at the free throw line ... Had 19 points and seven rebounds in 34 minutes in

a victory over Marshall (2/28) ... Scored 19 points in the C-USA Tournament opener against Louisiana Tech (3/11).

2014-15 (at Florida Atlantic)										
2014-15 (at Florida Apposition	a Atla <i>P</i>	ntic) R	А							
t UCF	10	- <i>n</i>	1							
t Bethune-Cookman	16	-	0							
leveland State	9		1							
Vestern Illinnis	6		0							
Vesterii illiliois LIIT	26		3							
lortheastern	21		3							
venher International	17	-	2							
		-	1							
t Colorado State	11									
t Long Beach State	16		1							
s. New Mexico State			0							
INC-Wilmington	12	3	2							
t FIU	29	4	1							
IAB	29		0							
Middle Tennessee	27	-	0							
t Western Kentucky	14		1							
t Marshall	16		1							
IU	25		0							
harlotte	10	6	1							
Ild Dominion	15	7	1							
t UTEP	12	5	0							
t UTSA	9	2	0							
ouisiana Tech	24	3	2							
outhern Miss	11	3	0							
t North Texas	17	5	1							
t Rice										
lestern Kentucky	19	4	3							
larshall ,	19	7	1							
t UAB	13	3	2							
t Middle Tennessee	5	2	0							
s. Louisiana Tech	19	3	1							

#### **Bailey Season / Career Highs**

(Recorded at Florida Atlantic University) **Points** 

Season: N/A

Career: 29, vs. UAB, 1/8/15

Rebounds

Season: N/A Career: 17, vs. NJIT, 11/28/14

Assists

Season: N/A

Career: 3\*, vs. Western Kentucky, 2/26/15

Career: 5, at Long Beach State, 12/19/14
Blocked Shots

Season: N/A

Career: 1\*, at Middle Tennessee, 3/7/15 Field Goals Made

Season: N/A

Career: 12, at FIU, 1/4/15

Field Goal Attempts

Season: N/A

Career: 21\*, vs. UAB, 1/8/15 Free Throws Made

Season: N/A

Career: 10, at Marshall, 1/17/15

Free Throw Attempts

Season: N/A

Career: 13, at Marshall, 1/17/15
3-Point Field Goals Made

Season: N/A

Career: 2, vs. UAB, 1/8/15 3-Point Field Goal Attempts

Season: N/A

Career: 4, vs. UAB, 1/8/15

Minutes

Season: N/A

Career: 37\*, vs. UAB, 1/8/15

\*Recorded more than once with most recent listed

#### As a Freshman at Florida Atlantic (2013-14): C-USA Freshman of the Week (3/3/14)

Played in all 30 games with five starts and scored double digits seven times, including in three of the final five games of the season ... Finished second on the team in field goal percentage (48.6), third in offensive rebounds (50), fourth in rebounds per game (3.6), fourth in free throws attempted (64) and fifth in free throws made (41) ... Made her college debut at Akron (11/8), scoring two points in five minutes ... Poured in 15 points on 6-of-9 shooting in just 15 minutes in a win over Florida Memorial (11/16), also recording her first career blocked shot ... Logged nine points, nine rebounds and a season-high four steals in a double overtime victory against UCF (12/13) ... Scored eight points in her first career start, a win over Bethune-Cookman (1/2) ... Started and posted 11 points in a win against Rice (1/11) ... Tallied 11 points in only 13 minutes in a victory over North Texas (1/25) ... Recorded her first career double-double with 14 points on 7-of-13 shooting and 10 rebounds at FIU (2/1) ... Scored a season-high 18 points on 6-of-9 shooting in just 20 minutes against Southern Miss (2/22), while also tying her season high with four steals and making the first 3-pointer of her career ... Played a season-high 24 minutes and logged a doubledouble with 13 points and a season-best 15 rebounds, the highest total by an Owl all season, in a win at Marshall (2/26), while also shooting 7-of-10 at the free throw line, both season highs ... Netted 11 points and pulled down seven rebounds in the first round of the C-USA Tournament against Marshall (3/11).

High School: Graduated from University Christian School ... Ranked among the top 250 prospects in her class by Collegiate Girls Basketball Report ... Listed as a three-star recruit by espnW HoopGurlz ... Scored over 1,000 points in her career ... Selected to the FABC/Source Hoops 3A All-State Team as a senior ... Named to the Florida Times Union All-First Coast First Team as a senior, the second team as a junior and the third team as a sophomore and freshman ... Helped team to a 44-8 record over her final two seasons and won the district title both years ... Attended West Nassau High School as a freshman and led the 3A state classification in scoring ... Lettered in track and field all four years of high school and finished fourth in the 2A state high jump finals as a sophomore ... Earned a letter in volleyball as a freshman ... Member of the National Honor Society.

Personal: Full name is Shaneese Renae Bailey ... Born Sept. 15, 1994 ... Parents are Ken and Alma Bailey ... Mother is a physical education teacher ... Has an older sister, Shayla, and an older brother, Shannon ... Cousin of former NFL players Champ Bailey, a 12-time Pro Bowl selection, and Boss Bailey ... Intends to major in communication studies ... Favorite athlete is Kobe Bryant because he will do whatever it takes to win ... Best sports memory is signing with Miami ... Chose Miami because of its atmosphere of both family and competition on the court and in the classroom ... Committed to Miami over Auburn, St. John's, USF and Temple.

CAREER	R STA	TIS	ΓICS		Tota	ı		3-Po	oint		Free	Throw	S		Rebo	unds								Scor	ing
Year	GP	GS	Min	Avg	FG	FGA	Pct	FG	FGA	Pct	FT	FTA	Pct	Off	Def	Tot	Avg	PF	F0	Ast	TO	Blk	Stl	Pts	Āvg
2013-14*	30	5	421	14.0	70	144	.486	1	12	.083	41	64	.640	50	59	109	3.6	72	2	15	27	2	37	182	6.1
2014-15*	29	28	730	25.2	175	341	.513	12	34	.353	107	138	.775	42	112	154	5.3	80	2	29	59	1	34	469	16.2
2015-16	0	0	0	0.0	0	0	.000	0	0	.000	0	0	.000	0	0	0	0.0	0	0	0	0	0	0	0	0.0
TOTAL	59	33	1151	19.5	245	485	.505	13	46	.283	148	202	.733	92	171	263	4.6	152	4	44	86	3	71	651	11.0
* - at Florid	da Atl	antic l	Universit	ty																					



## LAURA CORNELIUS

# 1

Freshman | Guard | 5-8

#### Groningen, Netherlands | Caland Lyceum

- Shot 6-of-6 from 3-point range in her first-career ACC game (vs. NC State, 12/30/15), making her the first-ever Hurricane to connect on six long range shots in a game without a miss and the eighth (16th occurrence) with at least six threes in a game
- As natives of the Netherlands, she and fellow Miami freshman Emese Hof represent the seventh different country outside the United States Katie Meier has signed a recruit from
- Verbally committed to Gonzaga as a class of 2014 prospect, but reopened her recruitment after a right knee injury
- True court leader who possesses elite court vision and basketball IQ
- Excels in the pick and roll game

**High School**: Graduated from Caland Lyceum ... Played for CTO Amsterdam in Women's First Division in the Netherlands ... Averaged 15.8 points, 6.1 rebounds, 3.3 assists and 2.7 steals per game in 2013-14 ... Listed by ProspectsNation.com as a five-star prospect and the third-best international prospect in her class, including the top point guard ... Named to the Women's First Division All-Star Team in 2014 and helped her team reach the playoff semifinals ... Set the CTO Amsterdam career records for points, assists and steals, as well as ranked third in rebounds ... Named the Rookie of the Year in the Dutch Eredivisie in 2012-13 after posting 12.0 points, 4.3 rebounds,

4.0 assists and 1.6 steals per game ... Helped her team advance to the playoff semifinals that season ... Recorded 6.7 points, 3.3 rebounds, 2.8 assists and 1.0 steal per game in 2011-12 ... In July 2015, led the FIBA U-19 World Championship in assists (6.7) and ranked fifth in average efficiency rating (18.1) ... Part of the first Dutch team regardless of age or gender to win a top-flight medal at a European Championship, earning bronze at the FIBA U-20 European Championship in July 2015 ... Ranked eighth in the tournament in 3-point percentage (42.9) and ninth in assists (2.9) ... Averaged 11.4 points per game at the FIBA U-19 World Championship in July 2013 ... Selected to the All-Star Five at the FIBA U-18 European Championship Division A in July 2013 after finishing first in free throw percentage (85.2), seventh in 3-point percentage (40.0), eighth in field goal percentage (42.7) and ninth in assists (3.0) ... Also played in four other FIBA competitions from 2010-15, for a total of eight.

**Personal:** Full name is Laura Cornelius ... Born Feb. 8, 1996 ... Parents are Ernst-Jan Cornelius and Marie-Louise Cornelius-DeJonge ... Father is an agriculture official and mother works at a law firm ... Has a younger brother, Stefan ... Intends to major in public health ... Favorite athletes are Stephen Curry because of his shooting ability and great skills, and LeBron James because of his strong mentality and athleticism ... Best sports memory is winning the bronze medal at the 2015 U-20 FIBA European Championship Division A ... Chose Miami because of its basketball program and high-level academics ... Committed to Miami over Duke, Gonzaga, Iowa State and Kansas State.

Opposition	Р	R	
Wright State	6	4	
Bethune-Cookman	6	1	
at Old Dominion	8	4	
at Loyola Chicago	5	0	
at Charlotte	2	1	
Milwaukee	10	3	
La Salle	2	1	
Illinois	0	2	
Coppin State	3	2	
UMass Lowell	3	4	
vs. Baylor	7	1	
vs. Indiana	12	1	
FIU	6	1	
NC State	20	1	
at Virginia	7	4	
Pittsburgh	4	2	
at Clemson	17	1	
Wake Forest	0	3	
at North Carolina	13	8	
Florida State			
at Virginia Tech			
Syracuse			
at Boston College			
Duke			
at Georgia Tech			
at Notre Dame			
Virginia Tech			
Louisville			
at Florida State			

### Cornelius Season / Career Highs

20, vs. NC State, 12/30/15

**Points** Season: 20, vs. NC State, 12/30/15 Career: 20, vs. NC State, 12/30/15

Rebounds

Season: 8, at North Carolina, 1/17/16 Career: 8, at North Carolina, 1/17/16 ACC: 8, at North Carolina, 1/17/16

Assists

Season: 7, at North Carolina, 1/17/16 Career: 7, at North Carolina, 1/17/16 ACC: 7, at North Carolina, 1/17/16

Steals

Season: 3, vs. Pittsburgh, 1/7/16 Career: 3, vs. Pittsburgh, 1/7/16 ACC: 3, vs. Pittsburgh, 1/7/16

Blocked Shots
Season: N/A
Career: N/A
ACC: N/A

Field Goals Made

Season: 6, vs. NC State, 12/30/15 Career: 6, vs. NC State, 12/30/15 ACC: 6, vs. NC State, 12/30/15

Field Goal Attempts

Season: 10, at North Carolina, 1/17/16 Career: 10, at North Carolina, 1/17/16 ACC: 10, at North Carolina, 1/17/16

Free Throws Made

Season: 2\*, at Clemson, 1/10/16 Career: 2\*, at Clemson, 1/10/16 ACC: 2\*, at Clemson, 1/10/16

Free Throw Attempts

Season: 2\*, at Clemson, 1/10/16 Career: 2\*, at Clemson, 1/10/16 ACC: 2\*, at Clemson, 1/10/16

3-Point Field Goals Made

Season: 6, vs. NC State, 12/30/15 Career: 6, vs. NC State, 12/30/15 ACC: 6, vs. NC State, 12/30/15

3-Point Field Goal Attempts

Season: 8\*, at North Carolina, 1/17/16 Career: 8\*, at North Carolina, 1/17/16 ACC: 8\*, at North Carolina, 1/17/16

Minutes

Minutes Season: 34, at North Carolina, 1/17/16 Career: 34, at North Carolina, 1/17/16 ACC: 34, at North Carolina, 1/17/16

\* Recorded more than once with most recent listed

CAI	REER	STA	TIST	ΓICS		Tota	ı		3-Pc	oint		Free	Throws	5		Rebo	ounds								Scori	ing
Year	r	GP	GS	Min	Avg	FG	FGA	Pct	FG	FGA	Pct	FT	FTA	Pct	0ff	Def	Tot	Avg	PF	F0	Ast	TO	Blk	Stl	Pts	Āvg
2015	5-16	19	0	423	22.3	47	106	.443	33	73	.452	4	4	1.000	7	37	44	2.3	29	0	59	28	0	15	131	6.9
TOTA	۱L	19	0	423	22.3	47	106	.443	33	73	.452	4	4	1.000	7	37	44	2.3	29	0	59	28	0	15	131	6.9



# ERYKAH DAVENPORT

Davenport Season / Career Highs

13, at Pittsburgh, 2/1/15

Season: 9\*, at Loyola Chicago, 11/21/15 Career: 13+, vs. Washington, 3/20/15

9 vs. Virginia, 1/21/15

Season: 12\*, at Clemson, 1/10/16 Career: 13, at Pittsburgh, 2/1/15

Points

Rebounds

SOPHOMORE | FORWARD/CENTER | 6-2

Tucker, Ga. | **Tucker** 

- First Hurricane freshman in the Meier era to record 13 rebounds in a game away from home, with Shenise Johnson (12 at FIU, 11/25/08) the only prior one with even 12
- One of three Hurricanes from the Atlanta area, along with Nigia Greene (Atlanta) and Keyona Hayes (Marietta)
- Might be the most improved player on the team after giving full commitment to conditioning in the offseason
- Possesses tremendous athleticism, as well as quality composure and leadership

As a Freshman (2014-15): Played in all 33 games, twice scored double figures and finished second on Miami with 18 blocks ... Ranked fifth on the team with 121 rebounds on the season and had the most boards of any Hurricane in a single game with 13 in the first round of the NCAA Tournament ... Had six points, two rebounds and one block in her Hurricane debut against Oakland (11/14) ... Recorded a block in each of the first five games of her career ... Set then-career bests in points (nine), rebounds (five), field goals (four) and field goal attempts (six) in the win

over Jacksonville (12/6), with her five boards tying for the team lead ... Scored seven points, pulled down four rebounds and recorded multiple blocks for the first time in

her career in Miami's win over Boston College (1/4) ... Set a career high with three steals at Virginia Tech (1/11) and also equaled her then career best with five rebounds ... Set a then career best with a team-high seven rebounds and also played a career-high 24 minutes at fourth-ranked Duke (1/18) ... Set a new career high in rebounds for the second-consecutive game, this time grabbing nine to tie for the game's top mark in the win over Virginia (1/21) ... Recorded a career-high 13 points and pulled down eight rebounds, including a career-high six on the offensive end, at Pittsburgh (2/1), while also equaling her career best with two blocks ... Had seven rebounds in the win over Virginia Tech (2/5), the fourth time in a five-game stretch she had seven-plus boards ... Posted eight points, five rebounds and a career-high-tying three steals in the victory at No. 23/22 Syracuse (2/12) ... Scored in double figures for the second time in her career with 10 points against No. 17/14 North Carolina (2/22), giving her 100 points as a Hurricane ... Scored six points and led all players with a career-high 13 rebounds in the win over No. 6 seed Washington (3/20) in the first round of the NCAA Tournament, with the 13 boards placing her tied for seventh in prorgram history in NCAA Tournament action, her five offensive rebounds tied for eighth and eight defensive boards tied for sixth ... Became the eighth player in program history with a block in multiple NCAA Tournament games when she recorded one in the second round against third-seeded lowa (3/22).

High School: Graduated from Tucker High School ... Averaged 15.0 points, 10.0 rebounds, 6.0 assists and 4.0 steals per game as a senior, leading her team in scoring, rebounding and steals ... Ranked as a three-star prospect and top-25 forward recruit by ESPN HoopGurlz ... Selected as the 5A Georgia Player of the Year as

a senior ... Team captain and team MVP as both a junior and senior ... Won the first state title in school history as a senior, finishing the season with a 27-4 record ... Averaged 16 points and nine rebounds as a junior ... Named all-state as a sophomore and junior ... Received a varsity letter in basketball all four years of high school ... Played on the volleyball team as a junior and senior ... Junior class president ... Graduated with honors distinction ... Member of the beta club ... Part of the Cupcake Kids, a volunteer organization ... High school prom gueen ... Notable Tucker alumni in athletics include Dwayne Harris of the New York Giants and former NBA player MarShon Brooks, who now plays in China.

Personal: Full name is Erykah Joyn'e Davenport ... Nickname is "E" ... Born July 24, 1996 ... Mother is Quovadis Davenport ... Has an older brother, Erus ... Majoring in business ... Enjoys singing and taking pictures ... Favorite athlete is Érika de Souza of the Atlanta Dream.

2015-16	i			2014-15			
Opposition	Р	R	Α	Opposition	Р	R	Α
Wright State	2	4	0	Oakland	6	2	0
Bethune-Cookman	6	6	-1	at Middle Tennessee	0	2	0
at Old Dominion	10	9	0	North Florida	2	4	0
at Loyola Chicago	6	9	2	Arizona State	4	2	0
at Charlotte	3	4	0	Illinois State	5	2	0
Milwaukee	8	6	0	Tulsa	0	0	0
La Salle	12	3	-1	Wisconsin	0	2	0
Illinois	6	1	0	Jacksonville	9	5	1
Coppin State	10	7	0	Coppin State	5	5	0
UMass Lowell	10	5	0	vs. UCLA	4	4	0
vs. Baylor	2	2	0	at Tulane	4	0	0
vs. Indiana	2	5	0	Florida A&M	1	5	0
FIU	11	4	1	LSU	0	1	0
NC State	0	5	0	Boston College	7	4	0
at Virginia	9	5	0	Notre Dame	0	0	0
Pittsburgh	6	4	1	at Virginia Tech	2	5	0
at Clemson	12	4	0	Clemson	2	2	0
Wake Forest	2	2	0	at Duke	4	7	1
at North Carolina	4	5	1	Virginia	3	9	0
Florida State				at Louisville	0	2	0
at Virginia Tech				at Pittsburgh	13	8	0
Syracuse				Virginia Tech	5	7	0
at Boston College				at Florida State	2	3	0
Duke				at Syracuse	8	5	0
at Georgia Tech				Georgia Tech	0	3	0
at Notre Dame				at NC State	4	3	1
Virginia Tech				North Carolina	10	3	0
Louisville				at Wake Forest	4	2	0
at Florida State				Florida State	5	3	0
				vs. Virginia	0	2	0
				vs. Notre Dame	1	3	0

115-16				2014-15			
	Р	R	Α	Opposition	Р	R	Α
	2	4	0	Oakland	6	2	0
n	6	6	1	at Middle Tennessee	0	2	0
	10	9	0	North Florida	2	4	0
)	6	9	2	Arizona State	4	2	0
	3	4	0	Illinois State	5	2	0
	8	6	0	Tulsa	0	0	0
	12	3	-1	Wisconsin	0	2	0
	6	1	0	Jacksonville	9	5	1
	10	7	0	Coppin State	5	5	0
	10	5	0	vs. UCLA	4	4	0
	2	2	0	at Tulane	4	0	0
	2	5	0	Florida A&M	1	5	0
	11	4	1	LSU	0	1	0
	0	5	0	Boston College	7	4	0
	9	5	0	Notre Dame	0	0	0
	6	4	-1	at Virginia Tech	2	5	0
	12	4	0	Clemson	2	2	0
	2	2	0	at Duke	4	7	1
	4	5	-1	Virginia	3	9	0
				at Louisville	0	2	0
				at Pittsburgh	13	8	0
				Virginia Tech	5	7	0
1				at Florida State	2	3	0
				at Syracuse	8	5	0
				Georgia Tech	0	3	0
				at NC State	4	3	1
		-		North Carolina	10	3	0
				at Wake Forest	4	2	0
				Florida State	5	3	0
				vs. Virginia	0	2	0

Season: 2, at Loyola Chicago, 11/21/15 Career: 2, at Loyola Chicago, 11/21/15 1\*, at North Carolina, 1/17/16 Steals Season: 4, vs. La Salle, 11/29/15 Career: 4, vs. La Salle, 11/29/15 ACC: 3\*, at Syracuse, 2/12/15

Blocked Shots Season: 5, at Loyola Chicago, 11/21/15 Career: 5, at Loyola Chicago, 11/21/15 ACC: 2\*, at Pittsburgh, 2/1/15 Field Goals Made Season: 5\*, vs. FIU, 12/22/15 Career: 6, at Pittsburgh, 2/1/15 6, at Pittsburgh, 2/1/15 Field Goal Attempts Season: 10, vs. UMass Lowell, 12/6/15 Career: 10\*, vs. UMass Lowell, 12/6/15 10, at Pittsburgh, 2/1/15 Free Throws Made Season: 6, vs. Pittsburgh, 1/7/16 Career: 6, vs. Pittsburgh, 1/7/16 ACC: 6, vs. Pittsburgh, 1/7/16 Free Throw Attempts Season: 8, vs. Pittsburgh, 1/7/16 Career: 8, vs. Pittsburgh, 1/7/16 8, vs. Pittsburgh, 1/7/16

3-Point Field Goals Made Season: N/A Career: N/A

3-Point Field Goal Attempts Season: N/A

Career: N/A ACC: N/A Minutes Season: 25\*, vs. FIU, 12/22/15

Career: 25\*, vs. FIU, 12/22/15 ACC: 24, at Duke, 1/18/15

\* Recorded more than once with most recent listed + NCAA Tournament game

CAREER	R STA	TIST	ΓICS		Tota			3-Pc	int		Free	Throws	5		Rebo	unds								Scor	ing
Year	GP	GS	Min	Avg	FG	FGA	Pct	FG	FGA	Pct	FT	FTA	Pct	0ff	Def	Tot	Avg	PF	F0	Ast	TO	Blk	Stl	Pts	Āvg
2014-15	33	0	409	12.4	50	114	.439	0	0	.000	16	37	.432	47	74	121	3.7	76	2	4	48	18	21	116	3.5
2015-16	19	11	314	16.5	51	101	.505	0	0	.000	19	40	.475	36	54	90	4.7	44	1	7	21	12	17	121	6.4
TOTAL	52	11	723	13.9	101	215	.470	0	0	.000	35	77	.455	83	128	211	4.1	120	3	11	69	30	38	237	4.6



# NIGIA GREENE

RS SOPHOMORE | GUARD | 5-10

St. Francis Atlanta, Ga.

- Spent one year, 2011-12, as a high school teammate of fellow Hurricane Keyona Hayes
- As a redshirt freshman, one of her two ACC contests with double-digit points and three of her season highs came in her first-career game against her hometown school, Georgia Tech
- Working her way back to being a complete player after knee injuries and used the 3-point shot to help keep her game at a high level in 2014-15
- Taken on the role as a tough on-ball defender

As a Redshirt Freshman (2014-15): Played in all 33 games with four starts and scored double digits seven times ... Shot 81.8 percent (18-of-22) from the free throw line, the best mark of any Hurricane, and also finished third on the team in total steals (35) ... Scored eight points and shot 2-of-3 from 3-point range in her Miami debut against Oakland (11/14) ... Scored 10 points in her first career road game at Middle Tennessee (11/17) ... Posted seven points in the first start of her career in Miami's win over North Florida (11/21) ... Tied for the team lead with a

career-high 16 points against Illinois State (11/28) and also posted multiple steals for third-straight game, leading or sharing the team lead each time ... Had 12 points in

the Hurricanes' win over Jacksonville (12/6) ... Scored a game-high 11 points against Coppin State (12/13), giving her double digits for the fourth time in her first nine career games ... Had eight points and hit two 3-pointers in Miami's win over UCLA (12/18) ... Posted 14 points and set career highs in made 3-pointers (three) and minutes played (27) against Florida A&M (12/28) ... Recorded 12 points, the second most on the team, in a victory at Virginia Tech (1/11) ... Scored 11 points, tied a career best with a team-high three steals and set career highs in free throws made (three) and attempted (four) against Georgia Tech (2/15).

As a Freshman (2013-14): Redshirted due to right knee injury.

High School: Graduated from St. Francis High School ... Ranked No. 41 overall in the nation and eighth at position according to ESPN HoopGurlz ... Averaged 18.0 points per game while leading St. Francis to a 25-6 record ... Played for Peak Performance National ... Named to North Fulton All-Metro Honorable Mention ... As a sophomore was named Georgia All-State Class A Second Team.

Personal: Full name is Nigia Greene ... First name is pronounced Nye-ZHEE-Uh ... Goes by Gia ... Born on Oct. 5, 1994, in Chesapeake, Va. ... Majoring in communication ... Hobbies include shopping and listening to music ... Daughter of Shikena Greene.

2015-1	6			
Opposition	Р	R	Α	Opposition
Wright State				Oakland
Bethune-Cookman				at Middle Te
at Old Dominion				North Florida
at Loyola Chicago	3	1	0	Arizona Stat
at Charlotte	3	0	1	Illinois State
Milwaukee	3	1	0	Tulsa
La Salle	5	1	0	Wisconsin
Illinois	2		1	Jacksonville
Coppin State	3		0	Coppin State
UMass Lowell	10	-1	-1	vs. UCLA
vs. Baylor	0	2	0	at Tulane
vs. Indiana				Florida A&N
FIU				LSU
NC State				Boston Colle
at Virginia				Notre Dame
Pittsburgh				at Virginia T
at Clemson				Clemson
Wake Forest				at Duke
at North Carolina				Virginia
Florida State				at Louisville
at Virginia Tech				at Pittsburgl
Syracuse				Virginia Tecl
at Boston College				at Florida St
Duke				at Syracuse
at Georgia Tech				Georgia Tec
at Notre Dame				at NC State
Virginia Tech				North Caroli
Louisville				at Wake For
at Florida State				Florida State
				vs. Virginia
				vs. Notre Da
				vs. Washing

2014-15	,		
Opposition	Р	R	Α
Oakland	8	1	0
at Middle Tennessee	10	3	0
North Florida	7	2	2
Arizona State	0	1	0
Illinois State	16	2	0
Tulsa	3	2	0
Wisconsin	3	0	0
Jacksonville	12	1	1
Coppin State	11	3	0
vs. UCLA	8	1	1
at Tulane	0	0	0
Florida A&M	14	3	2
LSU	7	1	0
Boston College	2	3	0
Notre Dame	2	0	0
at Virginia Tech	12	2	0
Clemson	4	3	1
at Duke	6	0	0
Virginia	7	0	1
at Louisville	0	1	1
at Pittsburgh	0	0	0
Virginia Tech	0	1	0
at Florida State	2	0	0
at Syracuse	5	4	1
Georgia Tech	11	2	1
at NC State	0	0	0
North Carolina	0	0	1
at Wake Forest	4	1	0
Florida State	4	2	0
vs. Virginia	4	3	0
vs. Notre Dame	2	2	1

### Greene Season / Career Highs

Season: 10, vs. UMass Lowell, 12/6/15 Career: 16, vs. Illinois State, 11/28/14 12, at Virginia Tech, 1/11/15

Rebounds

Season: 2, vs. Coppin State, 12/4/15 Career: 4, at Syracuse, 2/12/15 4, at Syracuse, 2/12/15

Season: 1\*, vs. UMass Lowell, 12/6/15 Career: 2\*, vs. Florida A&M, 12/28/14 1\*, vs. North Carolina, 2/22/15

Steals

Season: 2, vs. UMass Lowell, 12/6/15 Career: 3\*, vs. Georgia Tech, 2/15/15 3, vs. Georgia Tech, 2/15/15 ACC:

**Blocked Shots** Season: N/A Career: N/A

ACC: N/A Field Goals Made

Season: 4, vs. UMass Lowell, 12/6/15 Career: 6, vs. Illinois State, 11/28/14 4, at Virginia Tech, 1/11/15

Field Goal Attempts

Season: 10, vs. UMass Lowell, 12/6/15 Career: 15, vs. Illinois State, 11/28/14 ACC: 8, vs. Boston College, 1/4/15

Free Throws Made

Season: 2, vs. Illinois, 12/2/15 Career: 3, vs. Georgia Tech, 2/15/15 ACC: 3, vs. Georgia Tech, 2/15/15

Free Throw Attempts

Season: 4, vs. Milwaukee, 11/27/15 Career: 4\*, vs. Milwaukee, 11/27/15 ACC: 4, vs. Georgia Tech, 2/15/15

3-Point Field Goals Made

Season: 2, vs. UMass Lowell, 12/6/15 Career: 3, vs. Florida A&M, 12/28/14 ACC: 2\*, vs. Georgia Tech, 2/15/15

3-Point Field Goal Attempts

Season: 7, vs. Coppin State, 12/4/15 Career: 8, vs. Coppin State, 12/13/14

6, at Duke, 1/18/15

Minutes

Season: 18, vs. Coppin State, 12/4/15 Career: 27, vs. Florida A&M, 12/28/14 23, at Virginia Tech, 1/11/15

\* Recorded more than once with most recent listed

CAREER	R STA	TIS	ΓICS		Tota	ıl		3-Pc	oint		Free	Throw	5		Rebo	unds								Scor	ing
Year	GP	GS	Min	Avg	FG	FGA	Pct	FG	FGA	Pct	FT	FTA	Pct	Off	Def	Tot	Avg	PF	F0	Ast	TO	Blk	Stl	Pts	Āvg
2014-15	33	4	497	15.1	60	155	.387	29	103	.282	18	22	.818	12	34	46	1.4	24	0	14	27	0	35	167	5.1
2015-16	8	0	102	12.8	10	40	.250	6	27	.222	3	6	.500	1	8	9	1.1	2	0	3	5	0	7	29	3.6
TOTAL	41	4	599	14.6	70	195	.359	35	130	.269	21	28	.750	13	42	55	1.3	26	0	17	32	0	42	196	4.8



# KEYANNA HARRIS

#0

SOPHOMORE | FORWARD | 6-0

Riviera Beach, Fla. | William T. Dwyer

- Went to high school with Gage Batten, a fullback on the Miami football team
- High energy player who excels in pressing situations
- Has greatly improved her shot from 3-point range

As a Freshman (2014-15): Played in 23 games and finished the season with 25 points, 15 rebounds, 14 steals and eight assists ... Connected on 8-of-11 free throws in her first season at Miami ... Made her Hurricane debut against Oakland (11/14), recording two steals ... Posted the first points, rebound and assist of her career in the win over North Florida (11/21) ... Set several career highs against Illinois State (11/28), including minutes (17), points (nine), assists (three), field goals (four) and field goal attempts (five), as well recorded her first block and made 3-pointer ... Scored her first career points in ACC play at No. 9/8 Florida State (2/8) ... Scored five points, the second most of her career, to help Miami to a win at No. 23/22 Syracuse (2/12) ... Had three assists at Wake Forest (2/26), tying for the team lead and matching her career high, while also setting career bests in free throws made (three) and attempted (three).

2015-1		
Opposition	Р	R
Wright State	4	1
Bethune-Cookman	0	1
at Old Dominion	2	1
at Loyola Chicago	2	2
at Charlotte	10	3
Milwaukee	4	5
La Salle	3	2
Illinois	0	0
Coppin State	10	5
UMass Lowell	8	2
vs. Baylor	0	0
vs. Indiana	2	0
FIU	4	4
NC State	2	2
at Virginia	0	2
Pittsburgh	5	4
at Clemson	0	3
Wake Forest	0	1
at North Carolina	5	2
Florida State		
at Virginia Tech		
Syracuse		
at Boston College		
Duke		
at Georgia Tech		
at Notre Dame		
Virginia Tech		
Louisville		
at Florida State		

2014-15			
Opposition	Ρ	R	A
Oakland	0	0	0
at Middle Tennessee	0	0	0
North Florida	2	1	-1
Arizona State			
Illinois State	9	2	3
Tulsa	0	1	0
Wisconsin	0	0	0
Jacksonville	2	2	0
Coppin State	2	0	-1
vs. UCLA			
at Tulane	0	0	0
Florida A&M	0	2	0
LSU			
Boston College	0	0	0
Notre Dame			
at Virginia Tech	0	0	0
Clemson	0	1	0
at Duke	0	1	0
Virginia	0	0	0
at Louisville			
at Pittsburgh	0	1	0
Virginia Tech	0	1	0
at Florida State	2	1	0
at Syracuse	5	0	0
Georgia Tech	0	0	0
at NC State	0	1	0
North Carolina			
at Wake Forest	3	0	3
Florida State	0	0	0
vs. Virginia			
vs. Notre Dame			
vs. Washington			
at Iowa			

Season: 10\*, vs. Coppin State, 12/4/15
Career: 10\*, vs. Coppin State, 12/4/15
ACC: 5\*, at North Carolina, 1/17/16
Rebounds
Season: 5\*, vs. Coppin State, 12/4/15
Career: 5\*, vs. Coppin State, 12/4/15
ACC: 4, vs. Pittsburgh, 1/7/16
Assits
Season: 4, vs. FIU, 12/22/15
Career: 4, vs. FIU, 12/22/15
ACC: 3\*, at Wake Forest, 2/26/15

Harris Season / Career Highs

ACC: 2\*, at Clemson, 1/10/11
Blocked Shots
Season: 1\*, at Virginia, 1/3/16
Career: 1\*, at Virginia, 1/3/16
ACC: 1, at Virginia, 1/3/16

Field Goals Made
Season: 5, at Charlotte, 11/23/15
Career: 5, at Charlotte, 11/23/15
ACC: 2\*, at North Carolina, 1/17/16

Field Goal Attempts
Season: 6\*, vs. UMass Lowell, 12/6/15
Career: 6\*, vs. UMass Lowell, 12/6/15
ACC: 5\*, at North Carolina, 1/17/16

Free Throws Made
Season: 4\*, vs. FIU, 12/22/15
Career: 4\*, vs. FIU, 12/22/15
ACC: 3, at Wake Forest, 2/26/15

Free Throw Attempts
Season: 5, vs. Coppin State, 12/4/15
Career: 5, vs. Coppin State, 12/4/15
ACC: 4, at Wake Forest, 2/26/15

3-Point Field Goals Made Season: 1, at North Carolina, 1/17/16 Career: 1\*, at North Carolina, 1/17/16 ACC: 1, at North Carolina, 1/17/16 3-Point Field Goal Attempts

Season: 3, at Old Dominion, 11/17/15 Career: 3, at Old Dominion, 11/17/15 ACC: 2, at North Carolina, 1/17/16 Minutes

Season: 21, vs. FIU, 12/22/15 Career: 21, vs. FIU, 12/22/15 ACC: 16, at Clemson, 1/10/16

\*Recorded more than once with most recent listed

**High School**: Graduated from William T. Dwyer High School ... Averaged 20.4 points, 9.3 rebounds, 4.1 assists and 5.3 steals as a senior ... Ranked as a three-star prospect and a top-25 forward recruit by ESPN HoopGurlz ... McDonald's All-American Game nominee ... Named the Palm Beach Post Large Schools Player of the Year as a junior, as well as the *Sun Sentinel* 8A Player of the Year ... Palm Beach County Athletic Association First Team selection as a junior ... Won a district title and finished as the state runner-up her junior year ... First team all-conference as a sophomore ... Second team all-county and Outstanding Rookie of the Year as a freshman ... Member of the track and field team ... Set the school record in the high jump and made regionals ... Named to the honor roll ... Notable Dwyer alumni in athletics include Alonzo Gee of the New Orleans Pelicans and Matt Elam of the Baltimore Ravens.

**Personal:** Full name is Keyanna Renika Harris ... Nickname is Keke ... Born Feb. 14, 1995 ... Parents are Lamar and Beverly Harris ... Has an older sister, Shamar, and an older brother, Chris ... Sister played basketball at Lynn University ... Cousin of former NBA player Jumaine Jones ... Majoring in communication ... Loves to dance ... Lists former Miami All-American Shenise Johnson as her role model and favorite athlete.

CAREER	R STA	TIST	ΓICS		Tota	ıl		3-Pc	oint		Free	Throws	;		Rebo	unds								Scor	ing
Year	GP	GS	Min	Avg	FG	FGA	Pct	FG	FGA	Pct	FT	FTA	Pct	0ff	Def	Tot	Avg	PF	F0	Ast	TO	Blk	Stl	Pts	Āvg
2014-15	23	0	148	6.4	8	23	.348	1	5	.200	8	11	.727	6	9	15	0.7	24	0	8	14	2	14	25	1.1
2015-16	19	0	231	12.2	22	59	.373	1	14	.071	16	24	.667	18	22	40	2.1	32	0	14	23	3	14	61	3.2
TOTAL	42	0	379	9.0	30	82	.366	2	19	.105	24	35	.686	24	31	55	1.3	56	0	22	37	5	28	86	2.0



# Keyona Hayes

RS JUNIOR | FORWARD | 6-1

#### Marietta, Ga. St. Francis

- Recorded nine double-doubles in her career, including eight in her first two seasons, and has come within one rebound or one made field goal (two points) eight other times
- Pulled down eight rebounds in Miami's 2014 exhibition game before missing the season due to an injury to her right ankle
- One of five Hurricanes to ever be named ACC Rookie of the Week
- Possesses the best hands on the team and loves to finish with contact
- Has extended her game to the 3-point line

As a Junior (2014-15): Redshirted due to right ankle injury.

minutes ... Hit 50.6 percent (127-251) shots from field, 27.3 (38-

Opposition
Wright State Bethune-Cookmar 12 11 4 8 at Old Dominion 3 at Loyola Chicago at Charlotte Milwaukee La Salle Coppin State UMass Lowell vs. Baylor vs. Indiana NC State at Virginia Pittsburgh at Clemson Wake Forest at North Carolina Florida State at Virginia Tech Syracuse at Boston College at Georgia Tech

2013-14	ļ				2012-13		
Opposition	Р	R	Α		Opposition	Р	R
North Florida	13	9	2		North Florida	4	2
Richmond	2	6	0		at Richmond	10	11
Middle Tennessee	12	1	0		Tennessee	7	6
at Oakland	15	5	2		Florida Atlantic	14	11
Yale	17	7	0		Radford	0	5
St. Francis Brooklyn	15	5	0		Penn State	4	6
Missouri	0	8	2		Alcorn State	3	0
at Minnesota	20	6	2		Davidson	12	4
Coppin State	8	12	0		at Rutgers	0	3
at Arizona State	15	6	2		NC State	10	4
Morgan State	17	10	4		Central Conn. State	11	15
New Mexico	12	8	2		Wisconsin	6	9
Penn	3	1	1		Clemson	5	1
at Wake Forest	8	4	0		Virginia	4	1
Florida State	2	3	1		at Maryland	2	3
at Virginia Tech	6	12	0		at Florida State	7	3
at Boston College	-11	13	1		Georgia Tech	2	1
NC State	4	3	1		at Virginia	8	5
at Notre Dame	0	7	0		at Wake Forest	3	2
at Clemson	11	7	0		North Carolina	0	1
Duke	2	2	0		at Duke	2	8
at North Carolina	14	3	0		Virginia Tech	8	11
Georgia Tech	14	7	2		at Clemson	12	10
Maryland	2	1	0		Florida State	8	10
at Florida State	22	8	3		Boston College	7	9
Syracuse	6	7	1		at NC State	4	6
Wake Forest	12	4	0		at Georgia Tech	14	11
at Virginia	22	9	2		Duke	2	2
Pittsburgh	19	7	1		at Virginia Tech	2	3
vs. Florida State	10	7	4		vs. Virginia Tech	2	1
Stetson	13	15	1		vs. Florida State	1	1
					at lowa	0	1
				1			

4	Opposition	Р	R	Α	
<u>4</u>	North Florida	4	2	0	
0	at Richmond	10	11	2	
0	Tennessee	7	6	1	
2	Florida Atlantic	14	11	0	
0	Radford	0	5	0	
0	Penn State	4	6	0	
2	Alcorn State	3	0	0	
2	Davidson	12	4	0	
0	at Rutgers	0	3	1	
2	NC State	10	4	0	
4	Central Conn. State	11	15	0	
2	Wisconsin	6	9	0	
1	Clemson	5	1	0	
0	Virginia	4	1	0	
1	at Maryland	2	3	0	
0	at Florida State	7	3	2	
1	Georgia Tech	2	1	0	
1	at Virginia	8	5	0	
0	at Wake Forest	3	2	0	
0	North Carolina	0	1	0	
0	at Duke	2	8	0	
0	Virginia Tech	8	11	0	
2	at Clemson	12	10	0	
0	Florida State	8	10	1	
3	Boston College	7	9	1	
1	at NC State	4	6	1	
0	at Georgia Tech	14	11	1	
2	Duke	2	2	1	
1	at Virginia Tech	2	3	0	
4	vs. Virginia Tech	2	1	0	
1	vs. Florida State	1	1	1	
	at lowa	0	1	0	

As a Sophomore (2013-14): Started 28 Virginia Tech Louisville		
of 31 games Averaged 10.5 points, 6.5	•	
rebounds, 1.1 assists in 23.7 minutes per	1	70
game Totaled 327 points, 203 rebounds, 34 assists a minutes Hit 50 6 percent (127-251) shots from field, 27		

115) shots from three and 67.3 (70-104) of shots at free throw line ... Started 11 of 16 ACC games ... In ACC play averaged 9.7 points and 6.1 rebounds in 22.1 minutes ... Totaled 155 points, 12 assists and 97 rebounds ... Connected on 51.7 percent (60-116) from field, 33.3 percent (33-46) from three and 71.7 percent (33-46) at free throw line ... Scored in double-figures in 19 games ... Led Canes in scoring in seven games ... Averaged team-high 14 ppg over last three games while shooting team-best 58 percent ... Finished season with team-high three double-doubles (12/28/13 vs Morgan State, 1/16/14 at Boston College, 3/20/14 vs. Stetson) ... Season highs: 22 points at Virginia, 02/27/14; 13 rebounds at Boston College, 01/16/14; 4 assists vs. Morgan State, 12/28/13; 32 minutes vs. Wake Forest, 02/23/14.

#### As a Freshman (2012-13): ACC Rookie of the Week (1/11/13) ... Miami Holiday Tournament All-Tournament Team

Scored four points and grabbed two rebounds in collegiate debut vs. North Florida (11/9) ... Recorded first double-double of collegiate career with 10 points and 11 rebounds at Richmond (11/12) ... Second doubledouble came vs. Florida Atlantic, scored new career-high 14 points and grabbed 14 boards (11/23) ... Pulled down six rebounds in win over No. 6 Penn State (11/29) ... Scored 12 points to go with four rebounds and a season-best four block vs. Davidson (12/8) ... Poured in 10 points in ACC opener against NC State (12/20) ... Third double-double came with 11 points and 15 rebounds vs. Central Connecticut State (12/28) ... Scored seven points at Florida State (1/13) ... Led Miami with 11 rebounds vs. Virginia Tech (2/3), also scored eight points ... Netted fourth double-double of season with 12 points and 10 rebounds at Clemson (2/7) ... Pulled down nine rebounds and scored seven points vs. Boston College (2/17) ... Recorded her fifth double-double of the season with 14 points and 11 rebounds at Georgia Tech (2/24).

### Hayes Season / Career Highs

Season: 22, vs. Wake Forest, 1/14/16 Career: 22\*, vs. Wake Forest, 1/14/16 ACC: 22\*, vs. Wake Forest, 1/14/16

Rebounds

Season: 11, vs. Bethune-Cookman, 11/15/15 Career: 15#\*, vs. Stetson, 3/20/14 13, at Boston College, 1/16/14

Season: 5, vs. UMass Lowell, 12/6/15 Career: 5, vs. UMass Lowell, 12/6/15 3, at Florida State, 2/16/14

Steals

Season: 3\*, vs. Wake Forest, 1/14/16 Career: 3\*, vs. Wake Forest, 1/14/16 ACC: 3\*, vs. Wake Forest, 1/14/16 Blocked Shots

Season: 3, at Loyola Chicago, 11/21/15 Career: 4, vs. Davidson, 12/8/12 ACC: 2\*, vs. Wake Forest, 1/14/16
Field Goals Made

Season: 8, vs. Wake Forest, 1/14/16 Career: 10, at Virginia, 2/27/14 10, at Virginia, 2/27/14

Field Goal Attempts

Season: 12, vs. Wright State, 11/13/15 Career: 16\*, at Florida State, 2/16/14 16, at Florida State, 2/16/14

Free Throws Made

Season: 3, at Virginia, 1/3/16 Career: 10, vs. Georgia Tech, 2/9/14 ACC: 10, vs. Georgia Tech, 2/9/14

Free Throw Attempts Season: 5, at Virginia, 1/3/16

Career: 10, vs. Georgia Tech, 2/9/14 10, vs. Georgia Tech, 2/9/14

3-Point Field Goals Made

Season: 1\*, at North Carolina, 1/17/16 Career: 1\*, at North Carolina, 1/17/16 ACC: 1\*, at North Carolina, 1/17/16

3-Point Field Goal Attempts

Season: 2\*, at North Carolina, 1/17/16 Career: 2\*, at North Carolina, 1/17/16 ACC: 2\*, at North Carolina, 1/17/16

Minutes

Season: 33, vs. Wake Forest, 1/14/16 Career: 36!, vs. Florida State, 3/6/14 33, vs. Wake Forest, 1/14/16

\* Recorded more than once with most recent listed ! ACC Tournament game # WNIT game

High School: Graduated from St. Francis High School ... Ranked as high as No. 31 overall prospect by Blue Star Basketball ... ESPN HoopGurlz ranked her as the No. 11 forward in nation ... Named to 2012 GSWA Class A All-State First Team and 2012 Atlanta Journal-Constitution Class A All-State First Team averaging 16.0 points and 6.0 rebounds per game as a senior ... Averaged 18.0 points, 12.0 rebounds, 6.0 assists and 5.0 blocks a game as junior ... Posted 19.0 points and 13.0 rebounds per game as sophomore.

CAREE	R STA	TIST	ICS		Total			3-Po	int		Free	Throws	;		Rebo	unds								Scor	ing
Year	GP	GS	Min	Avg	FG	FGA	Pct	FG	FGA	Pct	FT	FTA	Pct	0ff	Def	Tot	Avg	PF	F0	Ast	TO	Blk	Stl	Pts	Āvg
2012-13	32	0	458	14.3	67	154	.435	0	1	.000	40	59	.678	65	101	166	5.2	45	0	12	41	18	25	174	5.4
2013-14	31	23	734	23.7	127	251	.506	3	11	.273	70	104	.673	72	131	203	6.5	86	3	34	68	18	39	327	10.5
2014-15	0	0	0	0.0	0	0	.000	0	0	.000	0	0	.000	0	0	0	0.0	0	0	0	0	0	0	0	0.0
2015-16	19	19	460	24.2	77	147	.524	2	10	.200	20	31	.645	48	70	118	6.2	35	0	32	26	7	25	176	9.3
TOTAL	82	42	1652	20.1	271	552	.491	5	22	.227	130	194	.670	185	302	487	5.9	166	3	78	135	43	89	677	8.3



# **E**MESE **H**OF

Freshman | Forward/Center | 6-3



#### Utrecht, Netherlands **Caland Lyceum**

- Logged 15 rebounds in the fifth game of her career, two more than any Hurricane had in any contest during the 2014-15 season and the most by a Miami freshman in a game away from home during the Meier era
- Tallest player Miami has signed out of high school since 2010
- Played with fellow Hurricane freshman Laura Cornelius in the Netherlands, but the two made independent decisions to attend Miami
- Has tremendous touch for a post player and shares the ball as well as anyone on the team
- Plays with great flow to her game

High School: Graduated from Caland Lyceum ... Played for CTO Amsterdam in the Women's First Division in the Netherlands ... Listed by ProspectsNation.com as a fourstar recruit and the No. 14 international prospect in her class, including fifth among post players ... Named to the Women's First Division All-Star Team in 2015 and helped lead the team to the playoff semifinals ... Set the CTO Amsterdam career records for rebound and blocks, while ranking second in points and steals, as well as fourth in assists ... At the FIBA U-19 World Championship in July 2015, ranked in the top five of the tournament in six different categories, finishing second in average efficiency rating (24.4) and free throw percentage (83.3), third in field goal percentage (51.8),

fourth in both scoring (16.9) and rebounding (10.0) and fifth in blocks (2.1) ... Selected to the All-Star Five at the 2015 FIBA U-20 European Championship Division A in July 2015 after helping the Netherlands win the bronze medal, the nation's first top-flight medal at the European Championship, regardless of age or gender ... Led all players in the tournament in field goal percentage (55.0), tied for third in double-doubles (three), ranked fourth in scoring (14.8) and finished fifth in both rebounding (7.9) and blocks (1.4) ... Finished fifth in blocks (1.1) and sixth in rebounding (7.9) at the FIBA U-18 European Championship Division A in July 2014 ... Ranked fourth in field goal percentage (43.2), sixth in blocks (1.2) and seventh in offensive rebounds (3.0) at the FIBA U-18 European Championship Division A in July 2013 ... Averaged a double-double with 13.7 points and 11.7 rebounds in the FIBA U-16 European Championship in July 2012 ... Also participated in four other FIBA competitions from 2011-15, for a total of nine.

Personal: Full name is Emese Eva Hof ... Name is pronounced Uh-MASE-Uh HOFF ... Nickname is Mese ... Born May 29, 1996 ... Parents are Ed Hof and Lia Mourits ... Father is an ICT system analyst and mother runs a physiotherapy practice ... Has an older sister, Roos, and a younger brother, Rik ... Parents both played basketball and sister plays professionally in the Netherlands ... Major is undecided ... Favorite athlete is Elena Delle Donne of the Chicago Sky ... Best sports memory is winning the bronze medal at the 2015 U-20 FIBA European Championship Division A ... Chose Miami because she felt it would help her grow on and off the court, as well as its academic quality and scenic campus ... Committed to Miami over Syracuse and Vanderbilt.

2015-16			
Opposition	P	R	A 1
Wright State	6	8	
Bethune-Cookman	0	1	0
at Old Dominion	8	8	1
at Loyola Chicago	14	7	2
at Charlotte	11	15	2
Milwaukee	6	7	0
La Salle	12	6	4
Illinois	13	6	0
Coppin State	9	5	1
UMass Lowell	11	3	-1
vs. Baylor	9	4	0
vs. Indiana	26	14	-1
FIU	4	2	0
NC State	8	6	-1
at Virginia	8	3	-1
Pittsburgh	8	8	0
at Clemson	7	5	-1
Wake Forest	4	5	0
at North Carolina	10	4	2
Florida State			
at Virginia Tech			
Syracuse			
at Boston College			
Duke			
at Georgia Tech			
at Notre Dame			
Virginia Tech			
Louisville			
at Florida State			

#### **Hof Season / Career Highs**

Season: 26, vs. Indiana, 12/20/15 Career: 26, vs. Indiana, 12/20/15 10, at North Carolina, 1/17/16

Rebounds

Season: 15, at Charlotte, 11/23/15 Career: 15. at Charlotte. 11/23/15 8, vs. Pittsburgh, 1/7/16

Assists

Season: 4, vs. La Salle, 11/29/15 Career: 4, vs. La Salle, 11/29/15 2, at North Carolina, 1/17/16

Steals

Season: 4, vs. La Salle, 11/29/15 Career: 4, vs. La Salle, 11/29/15 ACC: 1\*, at North Carolina, 1/17/16

Blocked Shots

Season: 4, vs. Pittsburgh, 1/7/16 Career: 4, vs. Pittsburgh, 1/7/16 ACC: 4, vs. Pittsburgh, 1/7/16

Field Goals Made

Season: 6\*, vs. Illinois, 12/2/15 Career: 6\*, vs. Illinois, 12/2/15 ACC: 5, at North Carolina, 1/17/16

Field Goal Attempts

Season: 10\*, vs. Pittsburgh, 1/7/16 Career: 10\*, vs. Pittsburgh, 1/7/16 10, vs. Pittsburgh, 1/7/16

Free Throws Made

Season: 6, vs. Indiana, 12/20/15 Career: 6, vs. Indiana, 12/20/15 1, at Clemson, 1/10/16

Free Throw Attempts

Season: 7, vs. Indiana, 12/20/15 Career: 7, vs. Indiana, 12/20/15 3, at Clemson, 1/10/16 3-Point Field Goals Made

Season: N/A Career: N/A

ACC:

3-Point Field Goal Attempts Season: N/A

Career: N/A N/A ACC: Minutes

Season: 28, vs. Indiana, 12/20/15 Career: 28. vs. Indiana, 12/20/15 22. vs. NC State, 12/30/15

\*Recorded more than once with most recent listed

CAREEF	R STA	<b>NTIS</b> T	ΓICS		Tota	1		3-Pc	oint		Free	Throws	s		Rebo	unds								Scori	ing
Year	GP	GS	Min	Avg	FG	FGA	Pct	FG	FGA	Pct	FT	FTA	Pct	Off	Def	Tot	Avg	PF	F0	Ast	TO	Blk	Stl	Pts	Avg
2015-16	19	8	356	18.7	76	124	.613	0	0	.000	22	33	.667	54	63	117	6.2	45	1	18	32	21	17	174	9.2
TOTAL	19	8	356	18.7	76	124	.613	0	0	.000	22	33	.667	54	63	117	6.2	45	1	18	32	21	17	174	9.2



# ADRIENNE MOTLEY

JUNIOR | GUARD | 5-9

#### Newport News, Va. Woodside

- Team co-captain
- In the seventh game of this season, became the 24th Hurricane to reach 1,000 points and the 13th to do so in fewer than four years ACC's leading returning scorer posted fewer than eight points just twice as a sophomore

  One of three Hurricanes born in the Netherlands, as her parents
- were both stationed there at the time with the United States Military (father with Air Force, mother with Army)
  - Katie Meier's first recruit at Miami from the state of Virginia
- Consistently hits the difficult midrange jump shot and has now
- improved her 3-point shooting and passing
- Steadying force on the team who shines in big-time moments

As a Junior (2015-16): 2015-16 Blue Ribbon Panel Preseason All-ACC Team & ACC Coaches Preseason All-ACC Team ... 2015-16 College Sports Madness Preseason First Team All-ACC ... Naismith Trophy Player of the Year Early Season Watch List ... Florida Sunshine Classic All-Tournament Team

As a Sophomore (2014-15): 2014-15 Blue Ribbon Panel First Team All-ACC & Coaches First Team All-ACC ... 2014-15 College Sports Madness First Team All-ACC ... espnW National Player of the Week (1/12/15) ... ACC Player of the Week (1/12/15) ... Miami Thanksgiving Tournament MVP ... Tulane/ DoubleTree Classic MVP ... Miami Holiday Tournament MVP One of two Hurricanes to start all 33 games and posted double figures 29 times, with 15-plus on 24 occassions ... Led the team in field goals made (214), field goal percentage (49.2), free throws made (94), free throw percentage (min. 1 FTA per game, 76.4) and steals (47) ... Ranked first on Miami in points (16.9) and minutes

(31.4) per game, as well as third in rebounds (4.2) and assists (2.1) ... Finished fifth in the ACC in scoring, 11th in free throw percentage, 12th in field goal percentage and 15th in 3-point percentage,

as the only player in the conference top 12 in the first three categories or top 15 in all four ... Ranked eighth in the NCAA among guards in field goal percentage and 11th among players under six-foot ... Scored a team-high 21 points, grabbed six rebounds and tied for a game-best three steals in the season-opening win over Oakland (11/14) ... Led all players with 21 points in just 22 minutes on 8-of-10 shooting against North Florida (11/21) ... Scored a game-high 21 points against Arizona State (11/25) ... Tied for the game lead with 16 points in only 18 minutes on 7-of-9 shooting in Miami's victory over Illinois State (11/28) ... Tied for a game-high 17 points in the Miami Thanksgiving Tournament championship game win against Tulsa (11/29) ... Led all players in points (21), rebounds (seven) and assists (six) in the ACC/Big Ten Challenge win over Wisconsin (12/4) ... Posted game highs in points (17) and assists (three) against Jacksonville (12/6) ... In the win over Coppin State (12/13), tied for game highs with five assists and three steals ... Scored 23 points and shot 7-of-7 at the free throw line in Miami's victory against UCLA (12/18) ... Posted 17 points at Tulane (12/19), scoring in double digits for the 10th-straight game ... Recorded five assists in the in Windows and (12/28) ... Posted a team-high 16 points at Tulane (12/19), Scoring in double digits for the 10th-straight game ... Recorded five assists in the over LSU (12/29) ... Posted a team-high 16 points in the Miami Holiday Tournament championship game win over LSU (12/29) ... Recorded 16 points and a career-high five steals against Boston College (14) ... Set career highs in points (32), field goals made (13), field goals attempted (19) and free throws attempted (10) in Miami's win over fourth-ranked Notre Dame (1/8), and also matched her then-career high in minutes (36) and then-season high in rebounds (seven) as well as led the team with four assists ... Scored a game-high 22 points and equaled a career high with eight rebounds at Virginia Tech (1/11) ... Scored 15 points in Miami's win over Clemson (1/15), her fifth-consecutive game with 15-plus points ... Led the team with 18 points on 8-of-12 shooting at fourth-ranked Louisville (1/25) ... Netted 17 points and grabbed seven rebounds at Pittsburgh (2/1) ... Scored a game-high 16 points in the win over Virginia Tech (2/5) ... Had a team-high four assists and a game-high three and grabbed sever recording a fristing fright of points in the wictory at No. 23/12 Syracuse (2/12) .... Led all players with 18 points against Georgia Tech (2/15) and tied for the team high with six rebounds ... Scored a game-high 27 points, including 17 in the first half, on 11-of-16 shooting at NC State (2/19) and equaled her career bests with three made 3-pointers, 37 minutes played and a team-high-tying eight rebounds ... Scored 13 points against No. 17/14 North Carolina (2/22) and also played a career-high-tying 37 minutes for the third game in a row ... Poured in a game-high 19 points at Wake Forest (2/26), plus set a career high with four made 3-pointers and tied for the team lead with three assists ... Led all scorers with 20 points against No. 9/8 Florida State (3/1), her 10th game with 20-plus points on the season ... Scored a game-high 15 points, her 28th-straight outing with eight-plus points, and tied for the game lead with three assists in the victory over Virginia (3/5) in the ACC Tournament . Garnered "Performance of the Day" honors from expnW on the first day of the NCAA Tournament after scoring a school NCAA Tournament record 30 points in Miami's first round victory against sixth-seeded Washington (3/20) to lead all scorers across all games on the day, and also shot 8-of-10 at the free throw line, both marks tying career highs ... Made her mark in Miami's NCAA Tournament record books against Washington, finishing tied for second in field goals made with 10 and free throws made, tied for fifth in free throws attempted, seventh in field goal percentage (min. 10 FGA) at 55.6 percent (10-of-18), ninth in free throw percentage (min. 6 FTA), and becoming one of three players to make multiple 3-pointers without a miss ... Scored 18 points, including 14 in a stretch of six and a half minutes in the second half, in the second round of the NCAA Tournament at No. 3 seed lowa (3/22) and her eight made field goals tied for the ninth most in NCAA Tournament play in program history.

#### As a Freshman (2013-14): 2013-14 Blue Ribbon Panel ACC All-Freshman Team & Coaches ACC All-Freshman Team ... 2013-14 All-ACC Academic Team ACC Rookie of the Week (2/3/14)

Started 28 of 31 games played ... Averaged team-leading 11.1 points, 3.9 rebounds, 2.6 assists in 29.3 minutes per game ... Totaled 343 points, 122 rebounds, 82 assists and 908 minutes ... Hit 44.4 percent of shots from field, 30.0 percent (21.70) of shots from three and 72.5 percent (66.91) of shots at free throw line ... Started all 16 ACC games ... In ACC play averaged team-best 13.2 points and 4.3 rebounds in 31.1 minutes ... Totaled 211 points, team-high 43 assists and 68 rebounds ... Connected on 48.5 percent (79.of-163) from field, 38.9 percent (14.of-36) from three and 70.9 percent (39.of-55) at free points and 4.5 depoints at 1.7 depoint of the points, tealming 4.2 assists and of resonance of the points and 4.5 depoints at 1.2 depoints and 4.5 depoints at 1.2 depoint at 1.2 depoint

High School: Graduated from Woodside High School ... Ranked as the No. 27 overall player in the nation and seventh at her position by ESPN HoopGurlz ... TCIS Player of the Year ... Named TCIS First Team All-Conference ... Named 2011, 2012 and 2013 Peninsula District Player of the Year ... 2012 and 2013 Gatorade Player of the Year Finalist ... 2012 and 2013 first team all-state ... Nominee for 2013 McDonald's All-American Game ... Rated No. 27 overall and No. 7 guard in 2013 ESPN HoopGurlz rankings ... Recipient of 2013 Peninsula Sports Club Award, Outstanding High School Female Athlete of the Year ... 2012 Virginia Co-Player of the Year ... 2011-12 Eastern Region Player of the Year.

Personal: Born Sept. 27, 1995, in Amsterdam, Netherlands ... Moved to the United States at age two ... Hobbies include listening to music ... Majoring in communication ... Held summer jobs at Hampton University communications program and as youth league coach ... Names Rajon Rondo as athletic role model ... Her uncle, Kenny Harris, played basketball at VCU ... Daughter of Adrian and Norma Motley ... Has two sisters, Nikesha Williams and Dominique Mason.

CAREER				A	Tota	•	D-4	3-Po		D-4		Throws		Off		unds	A	DE	<b>F</b> 0	A - 4	TO	DII.	CAL	Scori	
Year	GP	G2	Min	Avg	FG	FGA	Pct	FG	FGA	Pct	FT	FTA	Pct	Off	ver	Tot	AVG	PF	FU	Ast	TO	Blk	Stl	Pts	Avg
2013-14	31	28	908	29.3	128	288	.444	21	70	.300	66	91	.725	49	73	122	3.9	69	1	82	64	5	39	343	11.1
2014-15	33	33	1035	31.4	214	435	.492	35	99	.354	94	123	.764	43	96	139	4.2	56	0	68	55	3	47	557	16.9
2015-16	19	19	537	28.3	120	250	.480	31	83	.373	37	49	.755	38	34	72	3.8	23	0	54	27	0	30	308	16.2
TOTAL	83	80	2480	29.9	462	973	.475	87	252	.345	197	263	.749	130	203	333	4.0	148	1	204	147	8	116	1208	14.6

2015-16				2014-1					2013-	14
Opposition	Р	R	<u>A</u>	<u>Opposition</u>	Р	R	Α		Opposition	Р
Wright State	13	3	3	Oakland	21	6	3		North Florida	9
Bethune-Cookman	7	3	4	at Middle Tennessee	0	3	0	1 116	Richmond	0
at Old Dominion	22	4	2	North Florida	21	4	1		Middle Tennessee	2
at Loyola Chicago	17	3	4	Arizona State	21	3	0		at Oakland	8
at Charlotte	22	5	4	Illinois State	16	4	2		Yale	4
Milwaukee	17	5	3	Tulsa	17	5	0		St. Francis Brooklyn	9
La Salle	14	7	5	Wisconsin	21	7	6		Missouri	12
Illinois	24	6	4	Jacksonville	17	1	3		at Minnesota	2
Coppin State	7	2	3	Coppin State	10	3	5		Coppin State	8
UMass Lowell	18	5	2	vs. UCLA	23	3	3		at Arizona State	6
vs. Baylor	24	1	2	at Tulane	17	3	- 1		Morgan State	10
vs. Indiana	18	5	4	Florida A&M	12	4	5		New Mexico	18
FIU	19	3	1	LSU	16	5	- 1		Penn	17
NC State	5	4	2	Boston College	16	4	3		at Wake Forest	10
at Virginia	5	3	1	Notre Dame	32	7	4		Florida State	8
Pittsburgh	20	2	1	at Virginia Tech	22	8	0		at Virginia Tech	- 11
at Clemson	18	4	4	Clemson	15	4	0		at Boston College	- 11
Wake Forest	18	5	2	at Duke	8	3	-1		NC State	14
at North Carolina	20	2	3	Virginia	8	3	2		at Notre Dame	10
Florida State				at Louisville	18	4	2		at Clemson	14
at Virginia Tech				at Pittsburgh	17	7	2		Duke	15
Syracuse				Virginia Tech	16	5	-1		at North Carolina	27
at Boston College				at Florida State	14	3	4		Georgia Tech	26
Duke				at Syracuse	14	3	3		Maryland	12
at Georgia Tech				Georgia Tech	18	6	-1		at Florida State	10
at Notre Dame		-		at NC State	27	8	2		Syracuse	5
Virginia Tech		-		North Carolina	13	2	- 1		Wake Forest	15
Louisville		-		at Wake Forest	19	3	3		at Virginia	21
at Florida State		-		Florida State	20	5	2		Pittsburgh	2
				vs. Virginia	15	5	3		vs. Florida State	-11
				vs. Notre Dame	5	2	2		Stetson	16

18 2 1

014 15				2013-	1.4		
014-15	Р	R	А	Opposition 2013-	14 P	R	А
	21	6	<u>A</u>	North Florida	9	8	<u></u> 2
ssee	0	3	0	Richmond	Ö	3	3
	21	4	1	Middle Tennessee	2	3	4
	21	3	0	at Oakland	8	3	3
	16	4	2	Yale	4	4	2
	17	5	0	St. Francis Brooklyn	9	4	2
	21	7	6	Missouri	12	4	3
	17	1	3	at Minnesota	2	0	1
	10	3	5	Coppin State	8	1	5
	23	3	3	at Arizona State	6	1	2
	17	3	1	Morgan State	10	4	2
	12	4	5	New Mexico	18	3	2
	16	5	1	Penn	17	6	2
	16	4	3	at Wake Forest	10	6	-1
	32	7	4	Florida State	8	4	5
	22	8	0	at Virginia Tech	-11	3	3
	15	4	0	at Boston College	-11	5	0
	8	3	1	NC State	14	2	3
	8	3	2	at Notre Dame	10	5	-1
	18	4	2	at Clemson	14	3	-1
	17	7	2	Duke	15	7	6
	16	5	1	at North Carolina	27	8	2
	14	3	4	Georgia Tech	26	3	8
	14	3	3	Maryland	12	2	0
	18	6	1	at Florida State	10	3	0
	27	8	2	Syracuse	5	1	3
	13	2	1	Wake Forest	15	3	4
	19	3	3	at Virginia	21	7	4
	20	5	2	Pittsburgh	2	6	2
	15	5	3	vs. Florida State	11	5	3
	5	2	2	Stetson	16	5	3
	30	4	1				

#### Motley Season / Career Highs

**Points** Season: 24\*, vs. Baylor, 12/19/15 Career: 32, vs. Notre Dame, 1/8/15 ACC: 32, vs. Notre Dame, 1/8/15

Rehounds

Season: 7, vs. La Salle, 11/29/15 Career: 8\*, at NC State, 2/19/15 ACC: 8\*, at NC State, 2/19/15

Assists

Season: 5, vs. La Salle, 11/29/15 Career: 8, vs. Georgia Tech, 2/9/14 8, vs. Georgia Tech, 2/9/14

Season: 3\*, vs. Pittsburgh, 1/7/16 Career: 5, vs. Boston College, 1/4/15 ACC: 5, vs. Boston College, 1/4/15
Blocked Shots

Season: N/A

Career: 1\*, at Wake Forest, 2/26/15 ACC: 1\*, at Wake Forest, 2/26/15 Field Goals Made

Season: 11, vs. Illinois, 12/2/15 Career: 13, vs. Notre Dame, 1/8/15 13, vs. Notre Dame, 1/8/15

Field Goal Attempts

Season: 18\*, at North Carolina, 1/17/16 Career: 19, vs. Notre Dame, 1/8/15 19, vs. Notre Dame, 1/8/15

Free Throws Made

Season: 7, at North Carolina, 1/17/16 Career: 8 + \*, vs. Washington, 3/20/15 8, at Virginia Tech, 1/11/15

Free Throw Attempts

Season: 8. at North Carolina, 1/17/16 Career: 10+\*, vs. Washington, 3/20/15 ACC: 10, vs. Notre Dame, 1/8/15

3-Point Field Goals Made

Season: 5, vs. Baylor, 12/19/15 Career: 5, vs. Baylor, 12/19/15 ACC: 4\*, at Clemson, 1/10/16 3-Point Field Goal Attempts

Season: 7\*, vs. Baylor, 12/19/15 Career: 8, at Wake Forest, 2/26/15 ACC: 8, at Wake Forest, 2/26/15

Minutes

Season: 36, vs. Illinois, 12/2/15 Career: 37\*, vs. North Carolina, 2/22/15 ACC: 37\*, vs. North Carolina, 2/22/15

\*Recorded more than once with most recent listed + NCAA Tournament game



## NEYDJA PETITHOMME

#15

SOPHOMORE | GUARD | 5-8

Boca Raton, Fla. | Auburn | Grandview Prep

- Joined Miami for the 2016 spring semester and, in accordance with NCAA transfer rules, will be eligible to begin playing after final exams in December of 2016
- Most local player on the Miami roster, hailing from Palm Beach County
- A competitor at the point guard position who plays at a great pace and excels in the transition game
- Defends with toughness and effort

As a Freshman at Auburn (2014-15): Played in all 31 games, starting the final 16 ... Scored in double digits five times ... Led the Tigers in assists per game (3.2) and finished third in steals (38) ... Also ranked fifth on the team in points per game (5.5) ... Made her college debut against Troy (11/14), tallying six points, five assists and four rebounds in 21 minutes ... Recorded 11 points and connected on a season-high three 3-pointers against Southeastern Louisiana (12/4) ... Scored 10 points and tallied a season-best eight assists at FIU (12/29) ... Posted 10 points her first-career conference game at top-ranked South Carolina (1/2) ... Logged five assists in the first start of her career at No. 10/11 Kentucky (1/8) ... Scored 11 points against No. 18/20 Mississippi State (1/26) ... Posted eight points and pulled down a season-high nine rebounds at Missouri (2/8) ... Tallied nine points in a season-high-tying 30 minutes of action at Vanderbilt (2/26) ... Notched a season-high 12 points at Alabama (3/1).

2014-15 (at Au	burn		
Opposition	Р	R	<u>A</u>
Troy	6	4	5
Grambling State	4	3	5
FGCU	7	0	-1
at Virginia	5	1	2
at Winthrop	0	2	4
Marquette	8	1	3
Southeastern Louisiana		3	6
Samford	9	1	-1
Savannah State	4	1	-1
at St. John's	0	0	0
at SMU	0	0	4
at FIU	10	4	8
vs. Hampton	0	1	-1
at South Carolina	10	4	3
Florida	7	1	3
at Kentucky	4	3	5
Georgia	9	2	4
Tennessee	0	1	3
at Alabama	5	3	3
Mississippi State	11	0	3
at Arkansas	1	0	3
at Texas A&M	6	1	2
LSU	0	2	0
at Missouri	8	9	5
Arkansas	7	2	-1
Ole Miss	2	4	2
at Georgia	4	5	6
at Vanderbilt	9	3	3
Alabama	12	3	5
vs. Florida	8	1	4
vs. Texas A&M	4	1	2

High School: Graduated from Grandview Prep ... Rated as a three-star prospect by ESPN and ProspectsNation. com ... Ranked as the No. 19 guard nationally by ESPN ... Finalist for selection consideration as a McDonald's All-American ... Played at Grandview Preparatory School ... School's all-time leader in points, assists and steals ... Scored greater than 1,800 points in her career ... Helped team to class 2A state title as a senior ... Named MVP of state championship game ... Helped team to four-straight district titles and three-straight state semifinal appearances ... Three-time first team all-state selection ... As a junior in 2013, was named the FACA Player of the Year and the *Palm Beach Post* Small Schools Player of the Year ... Named the Miss Florida Basketball runner-up as a junior, too ... *Sun Sentinel* Player of the Year as a sophomore ... Team captain all four years ... Four-time all-county selection ... Also ran track and played tennis.

**Personal:** Full name is Neydja D'Jenay Petithomme ... Name is pronounced NEE-Zhuh PET-Ee-Home ... Parents are Dr. Yveny Petithomme II and Junette Petithomme ... Has a brother, Yveny III ... Plays the piano.

Petithomme Season / Career Highs
(Recorded at Auburn University)
Points
Season: N/A
Career: 12, at Vanderbilt, 2/26/15
Rebounds
Season: N/A
Career: 9, at Missouri, 2/8/15
Assists
Season: N/A
Career: 8, at FIU, 12/29/14
Steals
Season: N/A
Career: 4, vs. Grambling State, 11/17/14
Blocked Shots
Season: N/A
Career: 1*, at Missouri, 2/8/15
Field Goals Made
Season: N/A
Career: 5, vs. Mississippi State, 1/26/15
Field Goal Attempts
Season: N/A
Career: 13, vs. Mississippi State, 1/26/15
Free Throws Made
Season: N/A
Career: 4=, vs. Florida, 3/4/15
Free Throw Attempts
Season: N/A

Datithamma Cassan / Caroor Highs

Career: 5\*, vs. Arkansas, 2/15/15
Minutes
Season: N/A

Career: 3, vs. SE Lousiana, 12/4/14
3-Point Field Goal Attempts

Career: 7, vs. Alabama, 3/1/15 3-Point Field Goals Made

Season: N/A

Season: N/A

Career: 30\*, at Vanderbilt, 2/26/15

\*Recorded more than once with most recent listed = SEC Tournament game

CARE	ER:	STA	TIST	rics		Tota	ı		3-Po	int		Free	Throws	5		Rebo	unds								Scor	ing
Year		GP	GS	Min	Avg	FG	FGA	Pct	FG	FGA	Pct	FT	FTA	Pct	Off	Def	Tot	Avg	PF	F0	Ast	TO	Blk	Stl	Pts	Āvg
2014-1	5*	31	16	683	22.0	67	206	.325	19	66	.288	18	39	.462	13	53	66	2.1	40	0	98	87	3	38	171	5.5
2015-1	6	0	0	0	0.0	0	0	.000	0	0	.000	0	0	.000	0	0	0	0.0	0	0	0	0	0	0	0	0.0
TOTAL		31	16	683	22.0	67	206	.325	19	66	.288	18	39	.462	13	53	66	2.1	40	0	98	87	3	38	171	5.5
* - at A	uburi	n Uni	versit	ty																						



# KHAILA PRATHER

SOPHOMORE | FORWARD | 6-1

#### Upper Marlboro, Md. **Riverdale Baptist**

- Katie Meier's first recruit at Miami from the state of Maryland
- Member of the UM Student-Athlete Advisory Committee
- Possesses the length and energy typically seen on successful Miami teams
- Incredibly intelligent, plays with high mental energy and can defend anywhere on the floor

As a Freshman (2014-15): Played in all 33 games and ranked third on the team with 15 blocked shots ... Grabbed 105 rebounds on the season ... Made her Miami debut against Oakland (11/14), scoring four points in the game ... Had a then-career-best six rebounds in 13 minutes in the win over North Florida (11/21) to tie for the game high ... Grabbed five rebounds against Illinois State (11/28) ... Her five rebounds in 11 minutes against Jacksonville (12/6) tied for the game high ... Set career highs with six points and three made field goals against Florida A&M (12/28), also grabbing five rebounds in the game ... Matched career highs with six points, a team-high six rebounds, three made field goals and two steals in the Miami Holiday Tournament championship game

against LSU (12/29) ... Blocked multiple shots for the first time in her career in the win over Boston College (1/4) ... Matched a career high with six rebounds in 20 minutes of

action at Virginia Tech (1/11) ... Set a then-career high with 23 minutes played against Virginia (1/21) and also equaled her then-career best with six rebounds ... Blocked two shots at fourth-ranked Louisville (1/25), tying her career best ... Recorded multiple assists for the first time in her career against Virginia Tech (2/5) and also equaled her career high with two blocks ... Grabbed a team-leading, career-high 10 rebounds at No. 9/8 Florida State (2/8) and also played a career-high 27 minutes in the game.

High School: Graduated from Riverdale Baptist School ... Averaged 12 points, 12 rebounds and 2.5 blocks as a senior, and her team was ranked No. 10 by ESPN ... Won the Dick's Sporting Goods High School National Tournament at Madison Square Garden as a senior and the National Association of Christian Athletes championship ... McDonald's All-American Game nominee and MVP of the 2014 Roundball Classic ... Selected to the All-Gazette Second Team as a senior ... As a junior at North Point High School, helped the team to a 4A state title and the first undefeated season in school history at 27-0, finishing No. 25 in the ESPN rankings ... Started every game of her high school basketball career ... Received two varsity letters in cross country and two in track and field ... Won the Minds in Motion Scholar Award and the Scholar Athlete Award at North Point ... Riverdale Baptist Distinguished Honor Roll as a senior, North Point Highest Honors and Honor Roll the prior three years ... Member of the National Honor Society ... Tianna Hawkins of the Washington Mystics also attended Riverdale Baptist.

Wright State Bethune-Cookman at Old Dominion at Middle Ten North Florida at Loyola Chicago at Charlotte Illinois State Tulsa Wisconsin Jacksonville Illinois Coppin State UMass Lowell Coppin State vs. UCLA at Tulane Florida A&M vs. Baylor vs. Indiana LSU Boston College at Virginia Pittsburgh at Clemson Wake Forest at Virginia Tech 6 5 3 6 3 6 2 10 at Duke Virginia at North Carolina Florida State at Louisville at Pittsburgh Virginia Tech at Florida State t Virginia Tech at Boston College at Syracuse 3 at Georgia Tech Georgia Tech at NC State at Notre Dame Virginia Tech Louisville at Florida State North Carolina at Wake Forest Florida State vs. Virginia vs. Notre Dame vs. Washington at Iowa

Prather Season / Career Highs Season: 6, vs. Milwaukee, 11/27/15

Career: 6\*, vs. Milwaukee, 11/27/15 4\*, at Virginia, 1/3/16

Rebounds

Season: 8, vs. UMass Lowell, 12/6/15 Career: 10, at Florida State, 2/8/15 10, at Florida State, 2/8/15

Season: 1\*, at North Carolina, 1/17/16 Career: 2, vs. Virginia Tech, 2/5/15 2, vs. Virginia Tech, 2/5/15

Steals

Season: 1 \*, vs. UMass Lowell, 12/6/15 Career: 2\*, vs. LSU, 12/29/14 ACC: 1\*, vs. Florida State, 3/1/15 Blocked Shots

Season: 1\*, vs. Illinois, 12/2/15 Career: 2\*, vs. Virginia Tech, 2/5/15 ACC: 2\*, vs. Virginia Tech, 2/5/15 Field Goals Made

Season: 3, vs. Milwaukee, 11/27/15 Career: 3\*, vs. Milwaukee, 11/27/15 ACC: 2\*, vs. Virginia Tech, 2/5/15 Field Goal Attempts

Season: 7, at Old Dominion, 11/17/15 Career: 7, at Old Dominion, 11/17/15 5, at North Carolina, 1/17/16

Free Throws Made

Season: 3\*, vs. NC State, 12/30/15 Career: 3\*, vs. NC State, 12/30/15 3, vs. NC State, 12/30/15

Free Throw Attempts

Season: 6, vs. FIU, 12/22/15 Career: 6, vs. FIU, 12/22/15 4\*, vs. Pittsburgh, 1/7/16 3-Point Field Goals Made

Season: N/A Career: N/A

3-Point Field Goal Attempts

Season: N/A Career: N/A

Minutes

Season: 21, at North Carolina, 1/17/16 Career: 27, at Florida State, 2/8/15 27. at Florida State, 2/8/15

\* Recorded more than once with most recent listed

Personal: Full name is Khaila Alese Prather ... Name is pronounced KAY-Luh PRAY-Thur ... Nicknames are "KP" and "KK" ... Born June 21, 1996 ... Parents are Craig and Susan Prather ... Has an older brother, Craig, Jr. ... Father is a captain in the U.S. Navy and played basketball at the U.S. Naval Academy, where he was a teammate of eventual NBA Hall of Famer David Robinson on the 1986-87 team that went 30-5 ... Majoring in arts and sciences (pre-health) ... Career goal is to be a pediatrician ... Enjoys writing poetry and reading ... Athletic role models are Elena Delle Donne of the Chicago Sky and Candace Parker of the Los Angeles Sparks.

CAREE	R STA	TIST	ΓICS		Tota			3-Po	int		Free	Throws	s		Rebo	unds								Scor	ing
Year	GP	GS	Min	Avg	FG	FGA	Pct	FG	FGA	Pct	FT	FTA	Pct	Off	Def	Tot	Avg	PF	F0	Ast	TO	Blk	Stl	Pts	Āvg
2014-15	33	0	393	11.9	22	69	.319	0	0	.000	17	36	.472	41	64	105	3.2	61	0	7	30	15	11	61	1.8
2015-16	19	0	225	11.8	16	54	.296	0	0	.000	14	28	.500	30	36	66	3.5	28	0	3	22	2	6	46	2.4
TOTAL	52	0	618	11.9	38	123	.309	0	0	.000	31	64	.484	71	100	171	3.3	89	0	10	52	17	17	107	2.1



## **J**ESSICA THOMAS

JUNIOR | GUARD | 5-6

Gainesville, Fla. **Buchholz** 

- Team co-captain
- Holds the program record for 3-point field goal attempts in an NCAA Tournament game with 11 at lowa (3/22/15)
- Motor of the team who provides the fuel and the spark, and challenges her teammates vocally
- Has developed into a triple-threat point guard

### All-Tournament Team

As a Sophomore (2014-15): Started 32 of 33 games and led Miami in total assists (74) and made 3-pointers (45) ... Finished second on the team in points (9.3), steals (1.2) and minutes (26.3) per game ... Posted double figures 13 times, ending the season with the three highest points totals of her career in the final three games ... Pulled down five-plus rebounds four times in the final seven games of the year after doing so just twice in the first 57 games of her career ... Recorded a game-high four assists in the season opener against Oakland (11/14) ... Led the team with a then-career-high 17 points and three made 3-pointers at Middle Tennessee (11/17)

2015-1		_	
<u>Opposition</u>	Р	R	/
Wright State	17	3	
Bethune-Cookman	3	4	
at Old Dominion	1	3	
at Loyola Chicago	17	5	
at Charlotte	11	3	-
Milwaukee	9	3	-
La Salle	12	0	
Illinois	15	4	
Coppin State	16	0	
UMass Lowell	8	-1	
vs. Baylor	18	4	-
vs. Indiana	14	2	,
FIU	15	6	
NC State	14	5	,
at Virginia	12	2	
Pittsburgh	9	4	
at Clemson	13	4	
Wake Forest	12	2	
at North Carolina	13	5	,
Florida State			
at Virginia Tech			
Syracuse			
at Boston College			
Duke			
at Georgia Tech			
at Notre Dame			
Virginia Tech			
Louisville			
at Florida State			

2014-15			
Opposition 2014-15	Р	R	,
Oakland	7	2	-
at Middle Tennessee	17	2	(
North Florida	11	3	
Arizona State	5	0	- 2
Illinois State	14	1	Ę
Tulsa	10	4	
Wisconsin	5	1	
Jacksonville	13	5	1
Coppin State	8	2	Ę
vs. UCLA	0	2	1
at Tulane	5	3	
Florida A&M	11	0	
LSU	9	1	2
Boston College	12	4	3
Notre Dame	2	2	(
at Virginia Tech	9	1	1
Clemson	9	2	2
at Duke	8	2	
Virginia	18	0	2
at Louisville	8	3	4
at Pittsburgh	7	3	(
Virginia Tech	2	3	(
at Florida State	14	3	
at Syracuse	8	4	-
Georgia Tech	5	3	2
at NC State	0	2	
North Carolina	12	9	
at Wake Forest	4	5	3
Florida State	3	0	-
vs. Virginia	8	5	;
vs. Notre Dame	24	3	
vs. Washington	19	6	
at lowa	20	1	;

2013-14			
Opposition	Р	R	Α
North Florida	13	2	2
Richmond	10		1
Middle Tennessee	11	4	2
at Oakland	15	5	6
Yale	10	2	3
St. Francis Brooklyn	7	2	2
Missouri	3	1	0
at Minnesota	0	1	0
Coppin State	4	2	0
at Arizona State	10	2	- 1
Morgan State	2	4	3
New Mexico	2	1	- 1
Penn	3	1	2
at Wake Forest	4	4	0
Florida State	0	1	- 1
at Virginia Tech	9	3	2
at Boston College	4	0	-1
NC State	5	0	-1
at Notre Dame	7	2	3
at Clemson	11	3	2
Duke	0	2	2
at North Carolina	4	3	5
Georgia Tech	11	3	4
Maryland	0	0	0
at Florida State	0	1	0
Syracuse	2	0	0
Wake Forest	0	0	0
at Virginia	3	2	0
Pittsburgh	0	0	1
vs. Florida State	6	1	2
	2	2	3

### Thomas Season / Career Highs

Season: 18, vs. Baylor, 12/19/15 Career: 24!, vs. Notre Dame, 3/6/15 18, vs. Virginia, 1/21/15

#### Rebounds

Season: 6, vs. FIU, 12/22/15

Career: 9, vs. North Carolina, 2/22/15 9, vs. North Carolina, 2/22/15

#### Assists

Season: 7, at Clemson, 1/10/16 Career: 7\*, at Clemson, 1/10/16 7\*, at Clemson, 1/10/16

#### Steals

Season: 5, vs. Illinois, 12/2/15 Career: 5\*, vs. Illinois, 12/2/15 ACC: 4, vs. Virginia, 1/21/15

#### **Blocked Shots**

Season: 2, vs. Illinois, 12/2/15 Career: 2, vs. Illinois, 12/2/15

1\*, vs. North Carolina, 2/22/15

Field Goals Made Season: 7\* vs. Baylor, 12/19/15 Career: 9!, vs. Notre Dame, 3/6/15 ACC: 6, vs. Virginia
Field Goal Attempts 6, vs. Virginia, 1/21/15

Season: 17, at North Carolina, 1/17/16 Career: 22+, at lowa, 3/22/15 17, at North Carolina, 1/17/16

#### Free Throws Made

Season: 5, vs. NC State, 12/30/15 Career: 6+\*, vs. Washington, 3/20/15 6, at Clemson, 1/26/14

#### Free Throw Attempts

Season: 8, vs. NC State, 12/30/15 Career: 10, vs. Washington, 3/20/15 8, vs. NC State, 12/30/15

#### 3-Point Field Goals Made

Season: 3\*, at North Carolina, 1/17/16 Career: 4, at Oakland, 11/19/13 3\*, at North Carolina, 1/17/16

#### **3-Point Field Goal Attempts**

Season: 10, at North Carolina, 1/17/16 Career:  $11 + \sim$ , at Iowa, 3/22/15ACC: 10, at North Carolina, 1/17/16

#### Minutes

Season: 37\*, vs. Wake Forest, 1/14/16 Career: 37\*, vs. Wake Forest, 1/14/16 37, vs. Wake Forest, 1/14/16

- \* Recorded more than once with most recent listed ! ACC Tournament game
- + NCAA Tournament game
- ~ Program NCAA Tournament record

As a Junior (2015-16): Florida Sunshine Classic

... Scored 11 points and had a game-high five assists in the win over North Florida (11/21) ... Had 14 points and a game-high five assists against Illinois

State (11/28) ... Posted 10 points and tied for a game-high three assists in the Miami Thanksgiving Tournament championship win over Tulsa (11/29) ... Scored 13 points, hit three shots from 3-point range and tied for a game-high five rebounds against Jacksonville (12/6) ... Tied game highs with five assists, matching her season best, and three steals, equaling her then-career high, in the win over Coppin State (12/13) ... Scored 11 points in the victory against Florida A&M (12/28) and set a new career high in steals with five ... Finished with 12 points, four rebounds and three assists against Boston College (1/4) ... Netted a then-career-high 18 points and matched her then-career best with six made field goals in the victory over Virginia (1/21), while also committing just one turnover in 25 minutes and making all four of her free throw attempts ... Had zero turnovers in a then-career-high 35 minutes at fourth-ranked Louisville (1/25), while tying for the team lead in assists and steals with three each ... Posted 14 points at No. 9/8 Florida State (2/8) to tie for the team lead ... Had a career-high seven assists and just two turnovers in a then career high tying 35 minutes of play in the win at No. 23/22 Syracuse (2/12) ... Dished out a game-high-tying five assists at NC State (2/19), her fifth game of the season with five-plus assists ... Scored 12 points and tied for the team lead with a career-high nine rebounds against No. 17/14 North Carolina (2/22) ... Posted five rebounds and tied for the game high with three assists in the win over Virginia (3/5) in the second round of the ACC Tournament ... Scored a career-high 24 points on 9-of-14 shooting to lead all players in scoring against second ranked Notre Dame (3/6) in the ACC Tournament quarterfinals, while also setting career bests in field goals made (nine) and minutes played (36) ... Posted 19 points and six rebounds in Miami's win over No. 6 seed Washington (3/20) in the first round of the NCAA Tournament and also set career highs in free throws made (six) and attempted (10), with the six makes tied for ninth in an NCAA Tournament game in program history and the 10 attempts tied for fifth ... Scored a team-high 20 points to become the 16th Hurricane to reach 20 in an NCAA Tournament game, tied for the team lead with three assists and played a career-high 37 minutes in the second round against third seeded lowa (3/22), with her 11 3-point attempts the most in an NCAA Tournament contest in program history, her 22 field goal attempts tied for fourth and her three made 3-pointers tied for third.

As a Freshman (2013-14): Played in all 31 games, starting two ... Averaged 5.1 points, 1.9 rebounds and 1.6 assists in 17.2 minutes per game ...Totaled 158 points, 58 rebounds and 50 assists in 533 minutes ... Hit 34.2 percent (52 of 152) of shots from field, 26.1 percent (24-of-92) from 3-point range and 73.2 percent (30-of-41) at free throw line ... Appeared in every ACC game where she averaged 3.8 points and 1.5 rebounds in 14.7 minutes ... Totaled 60 points, 22 assists and 24 rebounds... Hit 29.9 percent (20-67) shots from field, 17.5 percent (7-of-40) from three and 92.9 percent (13-of-14) at free throw line ... Scored in double figures in first five

games of career ... Finished the year with eight double-digit scoring games ... Season highs: 15 points at Oakland, 11/19/13; 5 rebounds at Oakland, 11/19/13; 6 assists at Oakland, 11/19/13; 3 steals vs. Yale, 11/25/13; 29 minutes played vs. North Florida, 11/8/13.

High School: Graduated from Buchholz High School ... Named 2013 Florida Miss Basketball ... Named all-state, first team all-area, 7A MVP and Father Lopez Christmas Tournament MVP ... Named team captain and Queen of the Court ... Averaged 32.0 points, 6.0 assists and 3.0 steals in senior season ... Team won class 7A State Championship ... Also member of the golf team ... Member of National Honor Society and was named Scholar-Athlete of the Year.

Personal: Full name is Jessica Lauren Thomas ... Goes by "JT" ... Born Oct. 27, 1994, in Gainesville, Fla. ... Majoring in communications ... Daughter of Tara and Larone Thomas ... Has three older brothers, Eric, Daren and Lamar, who played football at Miami and in the NFL.

CAREE	R STA	TIST	<b>TICS</b>		Tota			3-Po	int		Free	Throws				unds								Scori	ing
Year	GP	GS	Min	Avg	FG	FGA	Pct	FG	FGA	Pct	FT	FTA	Pct	0ff	Def	Tot	Avg	PF	F0	Ast	TO	Blk	Stl	Pts	Āvg
2013-14	31	2	533	17.2	52	152	.342	24	92	.261	30	41	.732	11	47	58	1.9	50	1	50	57	3	27	158	5.1
2014-15	33	32	868	26.3	106	309	.343	45	155	.290	50	68	.735	9	79	88	2.7	64	0	74	67	2	41	307	9.3
2015-16	19	19	576	30.3	85	215	.395	36	106	.340	23	36	.639	7	53	60	3.2	25	0	71	33	2	37	229	12.1
TOTAL	83	53	1977	23.8	243	676	.359	105	353	.297	103	145	.710	27	179	206	2.5	139	1	195	157	7	105	694	8.4



## ZADA WILLIAMS

#22

Freshman | Forward/Center | 6-2

#### Babson Park, Fla. | Lake Wales

- Set career highs in seven statistical categories and tied her top mark in an eighth in Miami's win over FIU (12/22/15)
- Lone first-year player to go with the Hurricanes on their European tour in the summer of 2015
- Great defensive rebounder who will put a body on someone
- Especially good pinch post player

**High School:** Graduated from Lake Wales High School ... Ranked as a three-star recruit by espnW HoopGurlz ... FABC/Source Hoops 6A Second Team All-State and PolkPreps.com First Team All-County as a senior ... McDonald's All-American Game nominee ... As a team captain, led her team to a 19-4 record as a senior, including 9-3 in conference play ... Named First Team All-County by PolkPreps.com as a junior after averaging 16.2 points, 10.0 rebounds and 4.0 assists per game and was selected to the second team as a sophomore ... Helped her team to a regional championship game appearance as a sophomore ... Tabbed as the Region 13 5A Player of the Year as a freshman ... Earned one varsity letter in volleyball and one in track and field ... Named to the honor roll.

Personal: Full name is Zada Keandre Williams ... First name is pronounced ZAY-Duh ... Born Dec. 12, 1996 ... Parents are Kindreek and Andrea Williams ... Father is a teacher and mother is a guidance counselor ... Has a younger sister, Zaria ... Intends to major in chemistry on a pre-med track ... Career goal is to work in forensic science ... Favorite athlete is LeBron James ... Best sports memory is making the regional finals as a sophomore ... Chose Miami because of its blend of great academics and a great basketball experience ... Committed to Miami over Auburn, LIU. Southern Miss and Virginia Tech.

Opposition
Wright State Bethune-Cookma at Old Dominion at Charlotte Milwaukee La Salle Illinois Coppin State UMass Lowell vs. Indiana 6 NC State at Virginia Pittsburgh at Clemson Wake Forest at North Carolina Florida State at Virginia Tech Syracuse at Boston College at Georgia Tech Virginia Tech at Florida State

#### Williams Season / Career Highs Season: 7, vs. FIU, 12/22/15 Career: 7, vs. FIU, 12/22/15 ACC: 3, at Clemson, 1/10/16 Rebounds Season: 6, vs. FIU, 12/22/15 Career: 6, vs. FIU, 12/22/15 3\*, vs. Wake Forest, 1/14/16 Season: 2, vs. FIU, 12/22/15 Career: 2, vs. FIU, 12/22/15 ACC: N/A Steals Season: 2, vs. La Salle, 11/29/15 Career: 2, vs. La Salle, 11/29/15 at North Carolina, 1/17/16 ACC: **Blocked Shots** Season: 1, vs. NC State, 12/30/15 Career: 1, vs. NC State, 12/30/15 ACC: 1, vs. NC S Field Goals Made 1, vs. NC State, 12/30/15 Season: 3, vs. FIU, 12/22/15 Career: 3, vs. FIU, 12/22/15 ACC: 1\*, vs. Wake Forest, 1/14/16 Field Goal Attempts Season: 6, vs. FIU, 12/22/15 Career: 6, vs. FIU, 12/22/15 1\*, vs. Wake Forest, 1/14/16 ACC: Free Throws Made Season: 3, at Clemson, 1/10/16 Career: 3, at Clemson, 1/10/16 3, at Clemson, 1/10/16 Free Throw Attempts Season: 8, at Clemson, 1/10/16 Career: 8, at Clemson, 1/10/16 ACC: 8, at Clemson, 1/10/16 3-Point Field Goals Made Season: N/A Career: N/A

3-Point Field Goal Attempts

Season: 12, at Clemson, 1/10/16
Career: 12, at Clemson, 1/10/16
ACC: 12, at Clemson, 1/10/16
\* Recorded more than once with most recent listed

Season: N/A Career: N/A ACC: N/A Minutes

CAREER STATISTICS **Total** 3-Point **Free Throws** Rebounds Scoring Year GP GS FG Pct FG Pct FTA Def Tot Pts Avo .000 458



# MICHELLE WOODS

RS SENIOR | GUARD | 5-8

#### Naples, Fla. Community

- Team co-cantain
- Began playing high school basketball in eighth grade
- After returning from injury, averaged 4.6 points and 1.4 assists per game in the first nine games of 2014-15 and then 9.9 points and 2.5 assists in the final 24
- Team's most reliable player utilizes her strength well on the defensive end
- Uses strong cutbacks and slashes to complement a very accurate 3-point shot

Redshirt Junior As a (2014-15): Played in all 33 games with 15 starts and posted double figures in points 13 times, with 10 in the final 17 games ... Ranked second on the team in total assists (73), free throws made (77) and free throws attempted (112), plus third in made 3-pointers (36) ...

*Opposition*Wright State Bethune-Cookmar 17 at Old Dominion at Loyola Chicago at Charlotte Milwaukee La Salle Coppin State 5 2 3 3 UMass Lowell 0 4 3 vs. Indiana 10 10 2 3 9 0 5 1 NC State at Virginia Pittsburgh 0 3 2 at Clemson Wake Forest at North Carolina Florida State at Virginia Tech Syracuse at Boston College at Georgia Tech at Notre Dame Virginia Tech at Florida State

at Middle Ten 0 North Florida Arizona State Illinois State Tulsa 5 4 2 5 2 5 Wisconsin Jacksonville Coppin State 17 5 17 vs. UCLA at Tulane Florida A&M LSU Boston College at Virginia Tech 12 at Duke Virginia at Louisville 10 at Pittsburgh Virginia Tech at Florida State 15 at Syracuse Georgia Tech at NC State North Carolina 18 at Wake Forest Florida State vs. Virginia

North Florida at Richmond 20 Radford Penn State 5 3 4 1 Alcorn State at Rutgers Wisconsin Clemson 3 2 0 at Florida State Georgia Tech 0 1 1 3 5 2 North Carolina at Duke Virginia Tech at Clemson Florida State Roston College at Georgia Tech Duke 3 1 8 2 7 at Virginia Tech vs. Virginia Tech vs. Florida State

Opposition Texas Pan-Amer at Tennessee Prairie View A&M at Alaska-Anchorage vs. USF Longwood at Michigan State Rutgers Mississipp Louisiana-Monroe at Georgetown Holy Cross 3 1 4 0 0 0 0 VCU at North Carolina NC State at Georgia Tech Maryland at Florida State 0 0 2 3 0 4 5 2 1 0 at Virginia Virginia Tech Wake Forest at Boston College North Carolina at Maryland at NC State Florida State at Duke 0 2 1 Boston College vs. Wake Forest vs. Idaho State 0 at Gonzaga

Woods Season / Career Highs

Season: 17\*, vs. La Salle, 11/29/15 Career: 20\*, at NC State, 2/19/15 ACC: 20, at NC State, 2/19/15

Season: 10, vs. FIU, 12/22/15 Career: 10, vs. FIU, 12/22/15 9, vs. Pittsburgh, 1/7/16

Season: 9, vs. Pittsburgh, 1/7/16 Career: 9, vs. Pittsburgh, 1/7/16 9, vs. Pittsburgh, 1/7/16

Steals

Season: 3\*, vs. Milwaukee, 11/27/15 Career: 6, vs. Prairie View A&M, 11/17/11

ACC: 3\*, at Louisville, 1/25/15 Blocked Shots

Season: 2, vs. FIU, 12/22/15 Career: 2\*, vs. FIU, 12/22/15 ACC: 2, at Wake Forest, 2/26/15

Field Goals Made

Season: 6\*, vs. La Salle, 11/29/15 Career: 7\*, at NC State, 2/19/15 ACC: 7, at NC State, 2/19/15

Field Goal Attempts

Season: 14, vs. Bethune-Cookman, 11/15/15 Career: 14\*, vs. Bethune-Cookman, 11/15/15

14, at NC State, 2/19/15

Free Throws Made Season: 2\*, vs. FIU, 12/22/15 Career: 13, at Syracuse, 2/12/15

13, at Syracuse, 2/12/15 **Free Throw Attempts** Season: 2\*, vs. FIU, 12/22/15 Career: 15, at Syracuse, 2/12/15

15, at Syracuse, 2/12/15 3-Point Field Goals Made Season: 4\*, vs. Bethune-Cookman, 11/15/15

Career: 5, vs. North Florida, 11/9/12 4, at NC State, 2/19/15 3-Point Field Goal Attempts

Season: 10, vs. Bethune-Cookman, 11/15/15 Career: 10, vs. Bethune-Cookman, 11/15/15 9, at NC State, 2/19/15

Season: 34\*, vs. Indiana, 12/20/15 Career: 36, vs. Florida State, 3/1/15 36, vs. Florida State, 3/1/15

\*Recorded more than once with most recent listed

(25.9) per game ... Started the season opener against Oakland (11/14) in her return to the court after missing 2013-14 due to injury ... Scored 11 points in the road opener at Middle Tennessee (11/17), setting then-career highs in free throws made (seven) and attempted (13) ... Scored a then-season-high 17 points against UCLA (12/18), connecting on three shots from 3-point range to also set a then-season best ... Led all scorers by tying her then-season best with 17 points in Miami's victory over Florida A&M (12/28) and also set new then season bests in assists (four), made 3-pointers (four) and made field goals (six), and her 80 percent shooting from beyond the arc tied the eighth-best mark in program history (min. 4 3PA). ... Matched her then-season high with a game-high four assists in the Miami Holiday Tournament championship game win over LSU (12/29) ... Recorded four assists for the third-straight game and also set a then-season best with seven rebounds against Boston College (1/4) ... Scored nine points in the victory over fourth-ranked Notre Dame (1/8) ... Netted 12 points in the win against Clemson (1/15) ... Scored 12 points and dished out a game-high five assists, good for a then-season best, in Miami's win against Virginia (1/21) ... Posted 10 points at fourth-ranked Louisville (1/25) and also tied for the team lead in assists (three) and steals (three) ... Scored double digits for the third-consecutive game, recording 11 points at Pittsburgh (2/1), and also tied for the team lead with three assists ... Matched her career best with a team-high eight rebounds in the win over Virginia Tech (2/5) ... Scored 15 points and grabbed a team-high six rebounds in the victory at No. 23/22 Syracuse (2/12), while setting career highs in free throws made (13) and attempted (15) ... Had 13 points, with 10 in the final four minutes, including the go-ahead 3-pointer with 33 seconds left, against Georgia Tech (2/15) and also tied for the team lead with six rebounds ... Tied career highs in points (20) and field goals made (seven) at NC State (2/19), as well as matched her season high in 3-pointers made (four) ... Poured in a game high 18 points and grabbed six rebounds against No. 17/14 North Carolina (2/22), her fourth-straight game with 13-plus points and five-plus rebounds .. Played a career-high 36 minutes, scored 12 points and matched a career best with six assists to tie for the game high against No. 9/8 Florida State (3/1) ... Recorded 17 points and shot 7-of-11 at the free throw line in the victory over sixth-seeded Washington (3/20) in the first round of the NCAA Tournament, with the seven makes tied for fifth in program history in an NCAA Tournament game and the 11 attempts tied for second ... Her game-high three steals against lowa (3/22) in the second round of the NCAA Tournament tied for the ninth-most in an NCAA Tournament game in program history.

As a Junior (2013-14): Redshirted due to chest injury.

Finished third on Miami in both points (8.5) and minutes

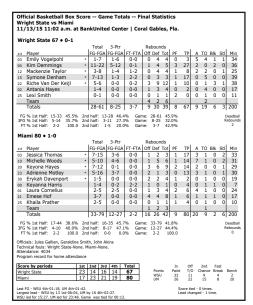
As a Sophomore (2012-13): Scored career-best 19 points while hitting 5-of-7 3-pointers, also added four rebounds vs. North Florida (11/9) ... For second-straight game, scored a new career best, pouring in 20 at Richmond (11/12) ... Scored 11 points and grabbed five rebounds in Miami's win over No. 6 Penn State (11/29) ... Dished out a career-best six assists to go with nine points vs. Alcorn State (12/3) ... Scored 15 points to go with five rebounds and four assists vs. NC State (12/20) ... Poured in 15 points, grabbed five rebounds and dished out six assists vs. Virginia Tech (2/3) ... Scored nine points vs. Florida State (2/10) ... Grabbed a career-best eight rebounds vs. Virginia Tech in the first round of the ACC Tournament (3/7).

As a Freshman (2011-12): In collegiate debut against Texas-Pan American (11/11), scored seven points and hit one of three UM 3-pointers, to go along with three steals ... Had six steals to go with five points and three assists against Prairie View A&M (11/17) ... Scored seven points with pair of assists vs. USF (11/24) ... Scored freshman season-high 13 points vs. Louisiana-Monroe (12/16) to go along with five assists and three steals ... In only 11 minutes at Georgetown (12/21), hit three 3-pointers in seven attempts, for all nine of her points ... Grabbed season-best four rebounds vs. Holy Cross (12/28) Scored nine points and grabbed three rebounds vs. Wake Forest (1/26) ... Dished out team-high four assists at Boston College (1/29) ... Scored eight points to go with three assists vs. Clemson (2/5) ... Grabbed season-best five rebounds vs. North Carolina (2/8).

High School: Graduated from Community School of Naples ... Ranked as high as No. 44 overall prospect by ESPN HoopGurlz and No. 10 best shooting guard by AllStarGirlsReport.com ... Finished high school with 2,365 career points ... Averaged 18 points, 5.5 rebounds and 4.0 assists per game at Naples Community School ... Named 2A State Player of the Year during sophomore and senior years ... Led team to two state championships and five district championships.

CAREER Year	R STA GP	TIST GS	TICS Min	Avg	Total FG	I FGA	Pct	3-Po FG	int FGA	Pct	Free FT	Throws FTA	Pct	Off	Rebo Def	unds Tot	Avg	PF	F0	Ast	TO	Blk	Stl	Scori Pts	ing Avg
2011-12	31	0	350	11.3	29	92	.315	15	58	.259	24	33	.727	17	27	44	1.4	48	0	30	31	0	31	97	3.1
2012-13	31	15	698	22.5	62	183	.339	24	83	.289	36	62	.581	32	56	88	2.8	67	0	67	85	7	35	184	5.9
2013-14	0	0	0	0.0	0	0	.000	0	0	.000	0	0	.000	0	0	0	0.0	0	0	0	0	0	0	0	0.0
2014-15	33	15	856	25.9	83	240	.346	36	114	.316	77	112	.688	31	95	126	3.8	90	3	73	66	5	31	279	8.5
2015-16	19	19	501	26.4	49	144	.340	23	80	.288	16	21	.762	13	68	81	4.3	39	0	65	42	7	24	137	7.2
TOTAL	114	49	2405	21.1	223	659	.338	98	335	.293	153	228	.671	93	246	339	3.0	244	3	235	224	19	121	697	6.1

### **BOX SCORES**



Bethune-Cookman 47 •	0-2	Total	3-Ptr			nun								
			FG-FGA					PF	трІ		то		اسم	
## Player	-							3	0	A 3			Stl	Min
11 Ashanti Hunt 21 Jasmine Knowles		0-1	0-0 3-5	0-2	0	2	2	4	11	3	6	0	2	28
	- :	1-4	1-2	0-2	1	3	4	2	3	1	2	0	0	27
22 Lyndsey Edwards 30 Kailvn Williams	- :	2-5	0-0	1-1	2	6	8	1	5	1	1	0	3	39
35 Taylor Houston	- :	6-9	1-2	2-2	1	3	4	2	15	0	2	0	0	38
33 Taylor Houston	-	0-1	0-0	0-0	0	0	0	0	0	2	1	0	0	4
12 Chasimmie Brown		0-0	0-0	0-0	0	0	0	0	0	0	0	0	0	1
24 Angel Golden		4-9	4-6	1-2	1	3	4	0	13	1	0	0	1	27
Team		. 9	0	1.2	1	2	3	J	-3	-	5	3		21
Totals	_	17-41	9-15	4-11	6	20	26	12	47	12	17	0	7	200
Miami 55 • 2-0														
		Total	3-Ptr	i		oun								
## Player		FG-FGA	FG-FGA		Off	Def	Tot		TP		то			
## Player 33 Jessica Thomas		FG-FGA 0-7	FG-FGA 0-6	3-4	Off 2	Def 2	Tot 4	1	3	1	1	0	0	26
Player Jessica Thomas Michelle Woods	*	0-7 6-14	FG-FGA 0-6 4-10	3-4 1-2	Off 2 0	Def 2 3	Tot 4 3	1	3 17	1	1 2	0	0	26 27
Player 33 Jessica Thomas 40 Michelle Woods 40 Keyona Hayes		FG-FGA 0-7 6-14 5-8	FG-FGA 0-6 4-10 0-0	3-4 1-2 2-4	Off 2 0 7	2 3 4	Tot 4 3 11	1 1 1	3 17 12	1 3 2	1 2 1	0	0 3	26 27 28
Player Pl	•	0-7 6-14 5-8 3-10	FG-FGA 0-6 4-10 0-0 1-4	3-4 1-2 2-4 0-0	Off 2 0 7	2 3 4 2	Tot 4 3 11 3	1 1 1	3 17 12 7	1 3 2 4	1 2 1 2	0 0 0	0 3 1	26 27 28 34
Player Jessica Thomas Michelle Woods Keyona Hayes Adrienne Motley Frykah Davenport		0-7 6-14 5-8 3-10 3-7	FG-FGA 0-6 4-10 0-0 1-4 0-0	3-4 1-2 2-4 0-0 0-0	Off 2 0 7 1 4	Def 2 3 4 2 2	Tot 4 3 11 3 6	1 1 1 1 2	3 17 12 7 6	1 3 2 4 1	1 2 1 2 3	0 0 0 0	0 3 1 1 0	26 27 28 34 16
Player Pl	•	FG-FGA 0-7 6-14 5-8 3-10 3-7 0-0	FG-FGA 0-6 4-10 0-0 1-4 0-0 0-0	3-4 1-2 2-4 0-0 0-0 0-0	Off 2 0 7 1 4	Def 2 3 4 2 2 0	Tot 4 3 11 3 6 1	1 1 1 2 2	3 17 12 7 6 0	1 3 2 4 1	1 2 1 2 3	0 0 0 0 1	0 3 1 1 0	26 27 28 34 16 20
Player Jos Jessica Thomas Michelle Woods Keyona Hayes Adrienne Motley Frykah Davenport Keyanna Harris Laura Cornelius	•	FG-FGA 0-7 6-14 5-8 3-10 3-7 0-0 2-7	FG-FGA 0-6 4-10 0-0 1-4 0-0 0-0 2-6	3-4 1-2 2-4 0-0 0-0 0-0 0-0	Off 2 0 7 1 4 1	Def 2 3 4 2 2 0 1	Tot 4 3 11 3 6 1	1 1 1 1 2 2 2	3 17 12 7 6 0 6	1 3 2 4 1 2	1 2 1 2 3 1 1	0 0 0 0 1 0	0 3 1 1 0 1 0	26 27 28 34 16 20 19
Player Jay Player Michelle Woods Veyona Hayes Adrienne Motley Frykah Davenport Keyanna Harris Laura Cornelius Emese Hof	•	FG-FGA 0-7 6-14 5-8 3-10 3-7 0-0	FG-FGA 0-6 4-10 0-0 1-4 0-0 0-0	3-4 1-2 2-4 0-0 0-0 0-0	Off 2 0 7 1 4	Def 2 3 4 2 2 0	Tot 4 3 11 3 6 1	1 1 1 2 2	3 17 12 7 6 0	1 3 2 4 1	1 2 1 2 3	0 0 0 0 1	0 3 1 1 0	26 27 28 34 16 20 19
Player Jay Player Michelle Woods Keyona Hayes Adrienne Motley Frykah Davenport Keyanna Harris Laura Comelius Emese Hof	•	FG-FGA 0-7 6-14 5-8 3-10 3-7 0-0 2-7 0-2	FG-FGA 0-6 4-10 0-0 1-4 0-0 0-0 2-6 0-0	3-4 1-2 2-4 0-0 0-0 0-0 0-0 0-0	Off 2 0 7 1 4 1 0	Def 2 3 4 2 2 0 1 1	Tot 4 3 11 3 6 1 1	1 1 1 1 2 2 2 4	3 17 12 7 6 0 6	1 3 2 4 1 2 2 0	1 2 1 2 3 1 1	0 0 0 0 0 1 0 0	0 3 1 1 0 1 0 0	26 27 28 34 16 20 19
Player Jessica Thomas Michelle Woods Keyona Hayes Adrienne Motley Erykah Davenport Keyanna Harris Laura Cornelius Emese Hof Skhalla Prather	•	FG-FGA 0-7 6-14 5-8 3-10 3-7 0-0 2-7 0-2	FG-FGA 0-6 4-10 0-0 1-4 0-0 0-0 2-6 0-0	3-4 1-2 2-4 0-0 0-0 0-0 0-0 0-0	Off 2 0 7 1 4 1 0 0 2	Def 2 3 4 2 2 0 1 1 4 3	Tot 4 3 11 3 6 1 1 1 6	1 1 1 1 2 2 2 4 2	3 17 12 7 6 0 6	1 3 2 4 1 2 2 0	1 2 1 2 3 1 1 1	0 0 0 0 0 1 0 0	0 3 1 1 0 1 0 0	26 27 28 34 16 20 19 10 20
Player 33 Jessica Thomas 33 Jessica Thomas 34 Jessica Thomas 36 Mirhelle Woods 36 Keyona Hayes 32 Adrienne Mottey 30 Erykah Davenport 30 Evana Harris 31 Laura Cornelius 31 Emese Hof 35 Khalia Prather Team Totals 57 6% 1st Haif: 1-13 7.7% 376 % 1st Haif: 1-13 7.7% 376 fixed Haif: 1-13 7.7% 376 Mirchia Haif: 1-13 7.7% 376 Mirchia Haif: 1-13 7.7% 376 Mirchia Limpson Newton, Nation	2nd 2nd 2nd ha Ha	FG-FGA 0-7 6-14 5-8 3-10 3-7 0-0 2-7 0-2 2-3 21-58 half: 12 half: 6- half: 6-	FG-FGA 0-6 4-10 0-0 1-4 0-0 0-0 2-6 0-0 0-0 7-26 -29 41.4 13 46.2 10 60.0 Miles	3-4 1-2 2-4 0-0 0-0 0-0 0-0 0-2 6-12	Off 2 0 7 1 4 1 0 0 2 4	Def 2 3 4 2 2 0 1 1 4 3 22 1-58 7-26	Tot 4 3 11 3 6 1 1 1 1 6 7 43	1 1 1 1 2 2 2 4 2	3 17 12 7 6 0 6 0 4	1 3 2 4 1 2 2 0	1 2 1 2 3 1 1 1 1	0 0 0 0 1 0 0 0	0 3 1 1 0 0 1 0 0 1	26 27 28 34 16 20 19 10 20
Player 33 Jessica Thomas 34 Jessica Thomas 36 Michelle Woods 36 Keyona Hayes 32 Adrienne Motley 36 Frykah Davenport 37 Keyanna Harris 38 Emses Hof 38 Harris 38 Khalia Prather 38 Totals 57 Wis Hair. 9-29 31.0% 57 Wis Hair. 13 7.7% 57 His Hair. 9-20 31.0% 57 His Hair. 9-20 31.0% 57 His Hair. 9-20 31.0% 58 Chinding Hair. 9-20 31.0% 58 C	2nd	FG-FGA 0-7 6-14 5-8 3-10 3-7 0-0 2-7 0-2 2-3 21-58 half: 12 half: 6- half: 6- rris, Lindane. Miam	FG-FGA 0-6 4-10 0-0 1-4 0-0 0-0 2-6 0-0 0-0 7-26 -29 41.4 13 46.2 10 60.0 a Miles i-None.	3-4 1-2 2-4 0-0 0-0 0-0 0-0 0-0 0-2 6-12 % Gar	Off 2 0 7 1 4 1 0 0 2 4 21 ne: 2 ne: 2	Def 2 3 4 2 2 0 1 1 4 3 22 1-58 7-26	Tot 4 3 11 3 6 1 1 1 1 6 7 43	1 1 1 1 1 2 2 2 4 2 4 2 16 .2% .9%	3 17 12 7 6 0 6 0 4	1 3 2 4 1 2 2 0 0	1 2 1 2 3 1 1 1 1 1 1 1	0 0 0 0 0 1 0 0 0 0	0 3 1 1 0 0 0 1	26 27 28 34 16 20 19 10 20 200
22 Player  33 Jessica Thomas  34 Michelle Woods  35 Michelle Woods  36 Keyona Hoydes  36 Aleineme Motles  36 Erykah Davenport  36 Keyanna Harris  31 Laura Comrelius  32 Emese Hof  32 Khaila Prather  Team  Totals  56 % 1st Haif: 9-29 31.0%	2nd 2nd 2nd ha Ha	FG-FGA 0-7 6-14 5-8 3-10 3-7 0-0 2-7 0-2 2-3 21-58 half: 12 half: 6- half: 6-	FG-FGA 0-6 4-10 0-0 1-4 0-0 0-0 2-6 0-0 0-0 7-26 -29 41.4 13 46.2 10 60.0  Miles i-None.	3-4 1-2 2-4 0-0 0-0 0-0 0-0 0-2 6-12	Off 2 0 7 1 4 1 0 0 2 4 21 ne: 2 ne: 2	Def 2 3 4 2 2 0 1 1 4 3 22 1-58 7-26	Tot 4 3 11 3 6 1 1 1 1 6 7 43 36 50	1 1 1 1 2 2 2 2 4 2 4 2	3 17 12 7 6 0 6 0 4	1 3 2 4 1 2 2 0 0	1 2 1 2 3 1 1 1 1	0 0 0 0 0 1 0 0 0 0	0 3 1 1 0 0 1 0 0 1	26 27 28 34 16 20 19 10 20 200

	ami 61 • 3-0														
••••	01 - 5 0		Total	3-Ptr		Rel	noun	19							
	Player				Let-eta		Def :		PF	TP	Α	то	RIL	stil	Min
20	Kevona Haves	f	2-6	0-0	2-2	2	2	4	2	6	0	0	0	2	23
an	Erykah Davenport	r	5-6	0-0	0-2	2	7	9	3	10	0	1	0	1	25
13	Jessica Thomas	9	0-9	0-6	1-4	0	3	3	3	1	2	3	0	5	31
0	Michelle Woods	9	0-5	0-3	2-2	1	6	7	3	2	4	1	0	1	30
3	Adrienne Motley	9	10-17	2-5	0-0	3	1	4	1	22	2	ô	ő	î	34
0	Kevanna Harris	-	1-4	0-3	0-0	0	1	1	4	2	1	0	0	0	9
1	Laura Cornelius		3-7	2-4	0-0	ō	4	4	2	8	5	4	0	1	14
1	Emese Hof		4-7	0-0	0-0	3	5	8	2	8	1	1	2	3	16
2	Zada Williams		0-0	0-0	0-0	1	0	1	0	0	0	0	0	0	3
5	Khaila Prather		1-7	0-0	0-0	3	2	5	1	2	0	0	0	0	15
	Team					4	2	6				2			
	Totals		26-68	4-21	5-10	19	33	52	21	61	15	12	2	11	200
ole	d Dominion 35 • 1-2		Total	3-Ptr			oun								
	Player		FG-FGA	FG-FGA	FT-FTA	Off	Def :	Tot	PF	TP	Α	TO	Blk	Sti	Min
3	Ije Ajemba	f	2-4	0-0	4-6	3	4	7	1	8	0	2	0	1	32
0	Destinee Young	f	2-6	0-0	0-0	0	4	4	0	4	0	1	1	0	35
2	Makayla Timmons	9	0-1	0-1	0-0	0	1	1	1	0	1	1	0	0	19
94	Laquanda Younger	9	1-4	1-2	2-2	0	2	2	1	5	0	2	0	0	28
5	Jennie Simms	q	5-19	2-7	4-11	1	8	9	2	16	2	7	1	1	37
0	Rhaven Kemp Carolina Bernardeco		1-5	0-3	0-0	0	0	0	3	2	3	2	0	1	11
13	Carolina Bernardeco Gianna Smith		0-0	0-0	0-0	0	0	1	1	0	0	2	0	0	3
15			0-1	0-1	0-0	0			2	0	0	0	0	0	12
4	Annika Holopainen Kevana Brown		0-3	0-1	0-0	0	2	2	0	0	0	0	0	0	5
	Ashlev Jackson		0-3	0-2	0-0	1	1	2	1	0	0	0	0	0	13
	Team		0-1	0-0	0-0	3	2	5		۷	0	0	0	۷	13
	Totals	_	11-47	3-17	10-19	8	25	33	12	35	6	19	2	3	200
			half- 6-	25 24.		ne: 1	3-17	17	.6%						leadball ebounds 4
FC SFC FI officed atte	6 % 1st Half: 5-22 22.7% 6 % 1st Half: 2-8 25.0% 6 % 1st Half: 8-16 50.0% 6 % 1st Half: 8-16 50.0% 6 isls: Sue Blauch, Angelica S onical fouls: Miami-None. Old ordance: 2576	2nd 2nd uffred	n. Frank S	-3 66. teratore	7% Ga	ne: 1	.0-19	32							
FC FT editte	3 % 1st Half: 2-8 25.0% 1 % 1st Half: 8-16 50.0% ials: Sue Blauch, Angelica S inical fouls: Miami-None. Old indance: 2576	2nd 2nd uffred I Don	d half: 2 n, Frank S ninion-Nor	-3 66. teratore ne.		ne: 1	.0-19	-	To.	01	,	Test		urt.	
FG FG FT ech ech tte :4:	3 % 1st Half: 2-8 25.0% 1 % 1st Half: 8-16 50.0% cials: Sue Blauch, Angelica S inical fouls: Miami-None. Old ndance: 2576 7	2nd 2nd uffred I Don	d half: 2 n, Frank S ninion-Nor	-3 66. teratore ne.	7% Ga	ne: 1	Point		Paint		0 0	2nd Thanc	e Bri	ak	Bench
FC SFC Officient (tte	3 % 1st Half: 2-8 25.0% 1 % 1st Half: 8-16 50.0% cials: Sue Blauch, Angelica S inical fouls: Miami-None. Old ndance: 2576 7	2nd 2nd uffred Don	d half: 2 n, Frank S ninion-Nor	-3 66. teratore ne.	Total	ne: 1					0 0		e Bri	ak 4	Bench 20 2

Miami vs Loyola Chicaç l 1-21-15 1:30 p.m. at		ile Arei												
Miami 77 • 4-0														
		Total	3-Ptr			ound								
* Player		FG-FGA	FG-FGA	FT-FTA	Off I	Def 1	Tot	PF	TP	Α	то	Blk	Stl	Min
3 Jessica Thomas	×	7-11	2-4	1-2	0	5	5	1	17	2	0	0	2	27
o Michelle Woods	×	2-9	1-6	0-0	0	1	1	2	5	2	1	0	0	25
No Keyona Hayes	*	3-8	0-0	2-3	2	6	8	3	8	3	4	3	2	21
3 Adrienne Motley	*	8-17	1-7	0-0	2	1	3	3	17	4	0	0	3	27
Erykah Davenport		3-7	0-0	0-3	1	8	9	2	6	2	0	5	2	21
o Keyanna Harris		0-2	0-0	2-2	1	1	2	2	2	0	3	0	1	13
1 Laura Cornelius		2-5	1-3	0-0	0	0	0	1	5	4	1	0	0	26
s Nigia Greene		1-5	1-4	0-0	0	1	1	0	3	0	1	0	0	15
Emese Hof		6-6	0-0	2-2	3	4	7	3	14	2	2	0	0	13
2 Zada Williams		0-1	0-0	0-0	0	0	0	0	0	0	0	0	0	3
S Khaila Prather		0-2	0-0	0-0	1 5	2	7	2	0	0	0	0	0	9
Team Totals		32-73	6-24	7-12			46	19	77	19	12	8	10	200
		d half: 6	-11 54.	5% Gan	ne: 6	-12		.0% .3%					R	1
oyola Chicago 50 • 1-		Total	3-Ptr		ne: 7	ound	58. is	.3%						
Loyola Chicago 50 • 1	-2	Total FG-FGA	3-Ptr FG-FGA	FT-FTA	Reb Off I	ound	58. Is	.3% PF	TP		то		Sti	Min
Loyola Chicago 50 • 1	-2	Total FG-FGA 1-7	3-Ptr FG-FGA 0-4	FT-FTA 2-3	Reb Off I	0und	ss fot	.3% PF 2	4	1	1	1	Sti 0	Min 24
Loyola Chicago 50 • 1-	-2	Total FG-FGA 1-7 2-3	3-Ptr FG-FGA 0-4 0-0	FT-FTA 2-3 0-0	Reb Off I	ound Def 1	58. Is Fot 5	PF 2 1	4	1	1	1 2	Stl 0 2	Min 24 22
Loyola Chicago 50 • 1-  Player  Dakota Vann  Ryaen Johnson  Taylor Johnson	-2 * *	Total FG-FGA 1-7 2-3 5-11	3-Ptr FG-FGA 0-4 0-0 0-1	FT-FTA 2-3 0-0 0-0	Reb Off I	ound Def 1 4 5	58. Is Fot 5 6	PF 2 1 3	4 4 10	0 2	0	1 2 2	Stl 0 2 2	Min 24 22 25
Player Dakota Vann Ryaen Johnson Taylor Johnson Nieka Wheeler	-2	Total FG-FGA 1-7 2-3 5-11 2-7	3-Ptr FG-FGA 0-4 0-0 0-1 0-2	FT-FTA 2-3 0-0 0-0 4-6	Reb Off I 1 1 1	ound Def 1 4 5 2	58. fot 5 6 3	PF 2 1 3 3 3	4 4 10 8	1 0 2 0	1 0 6 3	1 2 2 0	Sti 0 2 2	Min 24 22 25 28
Loyola Chicago 50 • 1- Player Dakota Vann Ryaen Johnson Taylor Johnson Nieka Wheeler Taylor Manuel	-2 * * *	Total FG-FGA 1-7 2-3 5-11	3-Ptr FG-FGA 0-4 0-0 0-1	FT-FTA 2-3 0-0 0-0	Reb Off I	ound Def 1 4 5	58. Fot 5 6 3 10 3	PF 2 1 3	4 4 10	0 2	0	1 2 2	Stl 0 2 2 1	Min 24 22 25 28 26
Loyola Chicago 50 • 1- Player  Dakota Vann Ryaen Johnson Taylor Johnson Nieka Wheeler Taylor Manuel Whisper Fisher	-2 * * *	Total FG-FGA 1-7 2-3 5-11 2-7 4-11	3-Ptr FG-FGA 0-4 0-0 0-1 0-2 0-0	FT-FTA 2-3 0-0 0-0 4-6 3-3	Reb Off 1 1 1 5	ound Def 1 4 5 2 5	58. fot 5 6 3	PF 2 1 3 3 2	4 4 10 8 11	1 0 2 0 2	1 0 6 3 4	1 2 2 0 1	Sti 0 2 2	Min 24 22 25 28
Loyola Chicago 50 • 1- Player  A Dakota Vann Ryaen Johnson Taylor Johnson Taylor Johnson Taylor Manuel Taylor Manuel Taylor Manuel Taylor Manuel Taylor Manuel Taylor Manuel	-2 * * *	Total FG-FGA 1-7 2-3 5-11 2-7 4-11 0-0	3-Ptr FG-FGA 0-4 0-0 0-1 0-2 0-0 0-0	FT-FTA 2-3 0-0 0-0 4-6 3-3 0-0	Reb Off 1 1 1 5 0	ound Def 1 4 5 2 5 3	58 fot 5 6 3 10 3	PF 2 1 3 3 2 0	4 4 10 8 11 0	1 0 2 0 2 0	1 0 6 3 4 0	1 2 2 0 1	Stl 0 2 2 1 1	Min 24 22 25 28 26 8
Loyola Chicago 50 • 1-  Player  Dakota Vann  Ryaen Johnson  Taylor Johnson  Neka Wheeler  Taylor Manuel  Whisper Fisher  Brandl Segars  Citiana Negatu	-2 * * *	Total FG-FGA 1-7 2-3 5-11 2-7 4-11 0-0 3-5	3-Ptr FG-FGA 0-4 0-0 0-1 0-2 0-0 0-0 0-0	FT-FTA 2-3 0-0 0-0 4-6 3-3 0-0 2-4	Reb Off 1 1 1 5 0	ound Def 1 4 5 2 5 3 1	58 fot 5 6 3 10 3 2	PF 2 1 3 3 2 0 0 0	4 4 10 8 11 0 8	1 0 2 0 2 0 0	1 0 6 3 4 0	1 2 2 0 1 0	Stl 0 2 2 1 1 0 0 0	Min 24 22 25 28 26 8
Loyola Chicago 50 • 1-  Player  Dakota Vann  Read Johnson  Taylor Johnson  Kana Johnson  Neka Wheeler  Taylor Manuel  Whisper Fisher  Brandl Segars  Citiana Negatu  Katie Salmon	-2 * * *	Total FG-FGA 1-7 2-3 5-11 2-7 4-11 0-0 3-5 0-2	3-Ptr FG-FGA 0-4 0-0 0-1 0-2 0-0 0-0 0-0 0-1	FT-FTA 2-3 0-0 0-0 4-6 3-3 0-0 2-4 0-0	Reb Off 1 1 1 5 0 1 0	ound Def 1 4 5 2 5 3 1 1	58 fot 5 6 3 10 3 2 1	PF 2 1 3 3 2 0 0 1	4 4 10 8 11 0 8	1 0 2 0 2 0 0 1	1 0 6 3 4 0 1	1 2 2 0 1 0 0	Stl 0 2 2 1 1 0 0 0 0	Min 24 22 25 28 26 8 11 9
Loyola Chicago 50 • 1-  Player  Dakota Vann  Royaen Johnson  Nayeen Johnson  N	-2 * * *	Total FG-FGA 1-7 2-3 5-11 2-7 4-11 0-0 3-5 0-2 0-3	3-Ptr FG-FGA 0-4 0-0 0-1 0-2 0-0 0-0 0-0 0-1 0-0	FT-FTA 2-3 0-0 0-0 4-6 3-3 0-0 2-4 0-0 0-0	Reb Off 1 1 1 5 0 1 0 0 1	0und 0ef 1 4 5 2 5 3 1 1 1 2 2	58 fot 5 6 3 10 3 2 1 1 2 2 2	PF 2 1 3 3 2 0 0 1 1 1	4 4 10 8 11 0 8 0 0	1 0 2 0 2 0 0 1	1 0 6 3 4 0 1 0	1 2 2 0 1 0 0 0	Stl 0 2 2 1 1 0 0 0 0 0	Min 24 22 25 28 26 8 11 9 7
oyola Chicago 50 • 1.  Player  Description  Ryaen Johnson  Nieka Wheeler  Nieka Wheeler  Nieka Wheeler  Nord Manuel  Whisper Fisher  Brandi Segars  Citiana Negatu  Kate Salmon  Grace Goodhart  Beca Smith  Team	-2 * * *	Total FG-FGA 1-7 2-3 5-11 2-7 4-11 0-0 3-5 0-2 0-3 0-8 2-4	3-Ptr FG-FGA 0-4 0-0 0-1 0-2 0-0 0-0 0-0 0-0 0-1 0-0 1-1	FT-FTA 2-3 0-0 0-0 4-6 3-3 0-0 2-4 0-0 0-0 0-0	Reb Off 1 1 1 5 0 1 0 0 1 0 0 3	ound Def 1 4 5 2 5 3 1 1 1 1 2 2 3	58 fot 5 6 3 10 3 2 1 1 2 2 2 6	PF 2 1 3 3 2 0 0 1 1 0 1	4 4 10 8 11 0 8 0 0 0 5	1 0 2 0 2 0 0 1 1 1	1 0 6 3 4 0 1 0 0 2 2	1 2 2 0 1 0 0 0 0 0	Stil 0 2 2 1 1 1 0 0 0 0 0 0 0 0	Min 24 22 25 28 26 8 11 9 7 17 23
oyola Chicago 50 • 1- Player Dakota Vann Dakota Vann Ryaen Johnson Taylor Johnson Nieka Wheeler Taylor Johnson Hikka Wheeler Daylor Manuel Whisper Fisher Brandi Segars Citiana Negatu Skate Salmon Grace Goodhart Becca Smith	-2 * * *	Total FG-FGA 1-7 2-3 5-11 2-7 4-11 0-0 3-5 0-2 0-3 0-8	3-Ptr FG-FGA 0-4 0-0 0-1 0-2 0-0 0-0 0-0 0-1 0-0	2-3 0-0 0-0 4-6 3-3 0-0 2-4 0-0 0-0	Reb Off 1 1 1 5 0 1 0 0 1 0 0 3	ound Def 1 4 5 2 5 3 1 1 1 1 2 2 3	58 fot 5 6 3 10 3 2 1 1 2 2 2	PF 2 1 3 3 2 0 0 1 1 0	4 4 10 8 11 0 8 0 0	1 0 2 0 2 0 0 1 1 1	1 0 6 3 4 0 1 0 0 2	1 2 2 0 1 0 0 0 0	Stl 0 2 2 1 1 0 0 0 0 0 0 0	Min 24 22 25 28 26 8 11 9 7 17 23
Loyola Chicago 50 • 1.  Je Player  Dakota Vann  Dakota Vann  Dakota Shinson  Saylor Johnson  Nieka Wheeler  Daylor Manuel  Hista Wheeler  Daylor Manuel  Whisper Fisher  Histand Segars  Citiana Negatu  Citiana Negatu  Citiana Negatu  Citiana Negatu  Totals  Grace Goodhart  Team  Totals  Totals  Totals  Totals  Totals	-2 * * * * * * * * * * * * * * * * * * *	Total FG-FGA 1-7 2-3 5-11 2-7 4-11 0-0 3-5 0-2 0-3 0-8 2-4 19-61 i half: 1:	3-Ptr FG-FGA 0-4 0-0 0-1 0-2 0-0 0-0 0-0 0-0 0-1 0-0 1-1	FT-FTA  2-3  0-0  0-0  4-6  3-3  0-0  2-4  0-0  0-0  0-0  11-16	Reb Off 1 1 1 5 0 1 0 0 1 0 0 3	ound Def 1 4 5 2 5 3 1 1 1 1 2 2 3 3 0 9-61	58. Is Fot 5 6 3 10 3 2 1 1 2 2 2 6 43	PF 2 1 3 3 2 0 0 1 1 1 0 1 1 1 1 1 1 1 1 1 1 1 1 1	4 4 10 8 11 0 8 0 0 0 5	1 0 2 0 2 0 0 1 1 1	1 0 6 3 4 0 1 0 0 2 2	1 2 2 0 1 0 0 0 0 0	Stil 0 2 2 1 1 0 0 0 0 0 0 0 0 0 0 0 0 0 0 0	Min 24 22 25 28 26 8 11 9 7 17 23
Loyola Chicago 50 • 1  22 Player  23 Discovery Chicago 50 • 1  24 Player  25 Discovery Chicago 50  26 Discovery Chicago 50  26 Discovery Chicago 50  26 Discovery Chicago 50  27 Discovery Chicago 50  27 Discovery Chicago 50  28 Discovery Chicago 5	-2   x x x x x x x x x x x x x x x x x x	Total FG-FGA 1-7 2-3 5-11 2-7 4-11 0-0 3-5 0-2 0-3 0-8 2-4 19-61 half: 1 i half: 1 i half: 6 in hal	3-Ptr FG-FGA 0-4 0-0 0-1 0-2 0-0 0-0 0-1 0-0 0-4 1-1 1-13 2-32 37.9 0-4 0.6 1-6 66.3 Stewart	FT-FTA  2-3  0-0  0-0  4-6  3-3  0-0  2-4  0-0  0-0  0-0  11-16	Reb Off I 1 1 1 5 0 0 1 0 0 0 1 3 13	ound Def 1 4 5 2 5 3 1 1 1 1 2 2 3 3 0 9-61	58. Is Fot 5 6 3 10 3 2 1 1 2 2 2 6 43	PF 2 1 3 3 2 0 0 1 1 1 0 1 1 1 1 1 1 1 1 1 1 1 1 1	4 4 10 8 11 0 8 0 0 0 5	1 0 2 0 2 0 0 1 1 1	1 0 6 3 4 0 1 0 0 2 2	1 2 2 0 1 0 0 0 0 0	Stil 0 2 2 1 1 0 0 0 0 0 0 0 0 0 0 0 0 0 0 0	Min 24 22 25 28 26 8 11 9 7 17 23 200 Decadball
Loyola Chicago 50 • 1  2 Flayer  3 Dalocta Vann  10 Rydean Johnson  11 Rydean Johnson  11 Rydean Johnson  12 Rydean Johnson  12 Rydean  13 Katte Salmon  13 Grace Goodhart  13 Garce Goodhart  13 Becca Smith  17 Rydean  17 Rydean  18 Rydean  19 Rydean  10	× × × × × × × × × × × × × × × × × × ×	Total FG-FGA 1-7 2-3 5-11 2-7 4-11 0-0 3-5 0-2 0-3 0-8 2-4 19-61 d half: 1 d half: 6 d	3-Ptr FG-FGA 0-4 0-0 0-1 0-2 0-0 0-0 0-1 1-13 2-32 37.9 3-4 0.6 4-6 66.3 Stewart one.	2-3 0-0 0-0 4-6 3-3 0-0 2-4 0-0 0-0 0-0 0-0 11-16 5% Gam	Reb Off 1 1 1 1 5 0 0 1 0 0 0 3 13	ound Def 1 4 5 2 5 3 1 1 1 2 2 3 30 9-61 1-13 1-16	58. Is Fot 5 6 3 10 3 2 1 1 2 2 6 43 31. 7 68.	PF 2 1 3 3 3 2 0 0 1 1 1 0 1 1 1 1 1 1 1 1 1 1 1 1 1	4 4 4 10 8 11 0 8 0 0 0 0 5	1 0 2 0 2 0 0 1 1 1 1	1 0 6 3 4 0 1 0 0 2 2 2	1 2 2 0 0 1 0 0 0 0 0 0	Stil 0 2 2 1 1 0 0 0 0 0 0 0 6 Rest	Min 24 22 25 28 26 8 11 9 7 7 23 200 Deadbal 3
Loyola Chicago 50 • 1-  Player  Davida Chicago 50 • 1-  Player  Davida Chicago 50 • 1-  Player  Davida Nieka Wheeler  Davida Miseka Wheeler  Davida Miseka Pisher  Team  Totals  For % 1st Helf: 7-29 24.13	× × × × × × × × × × × × × × × × × × ×	Total FG-FGA 1-7 2-3 5-11 2-7 4-11 0-0 3-5 0-2 0-3 0-8 2-4 19-61 d half: 1: d half: 6: d	3-Ptr FG-FGA 0-4 0-0 0-1 0-2 0-0 0-0 0-1 0-0 0-1 1-1 1-13 2-32 37.9 1-6 66.3 Stewart one.	2-3 0-0 0-0 4-6 3-3 0-0 2-4 0-0 0-0 0-0 0-0 11-16	Reb Off I 1 1 1 5 0 0 0 1 1 0 0 0 3 13 ne: 1	ound Def 1 4 5 2 5 3 1 1 1 1 2 2 3 3 0 9-61	58. Is Fot 5 6 3 10 3 2 1 1 2 2 6 43 31. 7 68.	PF 2 1 3 3 2 0 0 1 1 1 0 1 1 1 1 1 1 1 1 1 1 1 1 1	4 4 4 10 8 11 0 8 0 0 0 0 5	1 0 2 0 0 2 0 0 0 1 1 1 1	1 0 6 3 4 0 1 0 0 2 2	1 2 2 0 0 1 0 0 0 0 0 0	Stil 0 2 2 2 1 1 1 0 0 0 0 0 0 0 0 6 Rest	Min 24 22 25 28 26 8 11 9 7 17 23 200 Decadball

,,	aito	n Are	na											
Miami 77 • 5-0														
		Tota				ooun								
## Player				A FT-FTA		Def			TP		TO		Stl	
20 Keyona Hayes	f	5-8	0-0	0-0	4	5	9	2	10	0	1	0	1	26
30 Erykah Davenport	f	1-5		1-2	2	2	4	1	3	0	1	0	1	13
3 Jessica Thomas	9	3-10		3-5	0	3	3	1	11	4	2	0	1	31
10 Michelle Woods	9	2-5		0-0	0	4	4	4	5	3	2	0	1	20
23 Adrienne Motley	9	8-1		5-6	2	3	5	0	22	4	2	0	3	35
o Keyanna Harris		5-6		0-1	1	2	3	2	10	0	0	0	1	12
1 Laura Cornelius		1-6		0-0	1	0	1	1	2	2	1	0	0	24
ns Nigia Greene		1-4 5-9		1-3	9	6	15	2	11	2	1 2	0	1	10 24
		0-0		0-0	0	3	15	3	11	0	1	0	0	24 5
		0-0	0-0	0-0	0	0	0	3	0	0	- 1	0	0	- 5
Team Totals		31-6	9 5-19	10-17		28	47	16	77	16		1	_	200
lotais		31-6	a   2-1a	10-17	119	28	4/	10	//	10	13	1	9	200
FG % 1st Half: 15-38 39.5%			16-31 51		me: 3			.9%						Deadba
FG % 1st Half: 3-10 30.0% FT % 1st Half: 2-5 40.0%		d half:	2-9 22 8-12 66		me: me: 1			.3%						lebound 1
F1 % 15CHBH. 2-3 40.0%	2111	ı ııaıı.	0-12 UL	1.770 Ga	ne. i	0-17	, 30	.070						
Charlotte 70 • 2-2		Tota	I 3-Ptr			חווחר								
P.I				A FT-FTA				PF	TP	٠.		Blk		Min
## Player			A FG-FG											
					-	_								
	f	7-9		7-9	2	8	10	1	24	0	1	0	0	36
32 Alexis Alexander	f	7-1	1 0-0	3-4	4	6	10	2	24 17	0	1	0	0	29
2 Alexis Alexander 21 Ciara Gregory	f g	7-1-	1 0-0 2-4	3-4 0-0	4	6	10	2	24 17 6	0 1 1	1 1 5	0 1 0	0 1 1	29 25
Alexis Alexander Ciara Gregory Laia Raventos	f 9	7-1- 2-5 3-8	1 0-0 2-4 0-1	3-4 0-0 0-0	0 0	0	10 0 0	3 2	24 17 6 6	0 1 1 6	1 1 5	0 1 0 0	0 1 1 3	29 25 36
Alexis Alexander Ciara Gregory Laia Raventos Lefty Webster	f g	7-1- 2-5 3-8 4-1	1 0-0 2-4 0-1 5 0-3	3-4 0-0 0-0 2-2	0 0 1	6 0 0 3	10 0 0 4	2 3 2 2	24 17 6 6 10	0 1 1 6 2	1 1 5 1 2	0 1 0 0	0 1 1 3	29 25 36 34
Alexis Alexander Ciara Gregory Laia Raventos Lefty Webster Amaya Ransom	f 9	7-1- 2-5 3-8 4-1: 0-0	0-0 2-4 0-1 5 0-3 0-0	3-4 0-0 0-0 2-2 0-0	4 0 0 1	6 0 0 3	10 0 0 4 1	2 3 2 2 0	24 17 6 6 10 0	0 1 1 6 2 0	1 1 5 1 2	0 1 0 0 0	0 1 1 3 1 0	29 25 36 34 10
Alexis Alexander Ciara Gregory Laia Raventos Lefty Webster Amaya Ransom Kenya Olley	f 9	7-1- 2-5 3-8 4-1: 0-0 2-4	0-0 2-4 0-1 0-3 0-0 0-0	3-4 0-0 0-0 2-2 0-0 0-0	4 0 0 1 0 0	6 0 0 3 1 3	10 0 0 4 1 3	2 3 2 2 0 4	24 17 6 6 10 0 4	0 1 1 6 2 0	1 1 5 1 2 1 0	0 1 0 0 0 0 0	0 1 1 3 1 0	29 25 36 34 10 18
Alexis Alexander Ciara Gregory Laia Raventos Lefty Webster Amaya Ransom Kenya Olley Grace Hunter	f 9	7-1- 2-5 3-8 4-1: 0-0	0-0 2-4 0-1 5 0-3 0-0	3-4 0-0 0-0 2-2 0-0	4 0 0 1 0 0	6 0 0 3 1 3 3	10 0 0 4 1 3 4	2 3 2 2 0	24 17 6 6 10 0	0 1 1 6 2 0	1 1 5 1 2	0 1 0 0 0	0 1 1 3 1 0	29 25 36 34 10
Alexis Alexander Ciara Gregory Laia Raventos Lefty Webster Amaya Ransom Kenya Olley	f 9	7-1- 2-5 3-8 4-1: 0-0 2-4	0-0 2-4 0-1 5 0-3 0-0 0-0 0-1	3-4 0-0 0-0 2-2 0-0 0-0 1-2	4 0 0 1 0 0	6 0 0 3 1 3	10 0 0 4 1 3	2 3 2 2 0 4	24 17 6 6 10 0 4	0 1 1 6 2 0	1 1 5 1 2 1 0	0 1 0 0 0 0 0	0 1 1 3 1 0	29 25 36 34 10 18 12
Alexis Alexander Ciara Gregory Laia Raventos	f 9 9	7-1- 2-5 3-8 4-1! 0-0 2-4 1-5	0-0 2-4 0-1 5 0-3 0-0 0-0 0-1 0 5-13	3-4 0-0 0-0 2-2 0-0 0-0 1-2	4 0 0 1 0 0 1 1 1 9	6 0 0 3 1 3 3 1 25	10 0 0 4 1 3 4 2	2 3 2 2 0 4 0	24 17 6 6 10 0 4	0 1 1 6 2 0 0	1 1 5 1 2 1 0	0 1 0 0 0 0 4	0 1 1 3 1 0 1 0	29 25 36 34 10 18 12
Alexis Alexander Alexander Ciara Gregory Laia Rayentos Lefty Webster Amaya Ransom Kenya Olley Grace Hunter Team Totals FG % 1st Half: 14-35 40.0%	f g g g	7-1- 2-5 3-8 4-1: 0-0 2-4 1-5	4 0-0 2-4 0-1 5 0-3 0-0 0-0 0-1 0 5-13	3-4 0-0 0-0 2-2 0-0 0-0 1-2 13-17	4 0 0 1 0 0 1 1	6 0 3 1 3 3 1 25	10 0 0 4 1 3 4 2 34	2 3 2 2 0 4 0	24 17 6 6 10 0 4	0 1 1 6 2 0 0	1 1 5 1 2 1 0	0 1 0 0 0 0 4	0 1 1 3 1 0 1 0	29 25 36 34 10 18 12 200
Alexis Alexander Clara Gregory Laia Raventos Lefty Webster Manya Ransom Kenya Olley Grace Hunter Team Totals FG % 1st Half: 14-35 40.0%	f g g g	7-1- 2-5 3-8 4-1: 0-0 2-4 1-5	4 0-0 2-4 0-1 5 0-3 0-0 0-0 0-1 0 5-13	3-4 0-0 0-0 2-2 0-0 0-0 1-2 13-17	4 0 0 1 0 0 1 1 1 9	6 0 0 3 1 3 1 25	10 0 0 4 1 3 4 2 34 2 34	2 3 2 2 0 4 0	24 17 6 6 10 0 4	0 1 1 6 2 0 0	1 1 5 1 2 1 0	0 1 0 0 0 0 4	0 1 1 3 1 0 1 0	29 25 36 34 10 18 12
122 Alexis Alexander	f g g g g 2ni 2ni 2ni 2ni	7-1- 2-5 3-8 4-1! 0-0 2-4 1-5 26-6 4 half: 4 half:	4 0-0 2-4 0-1 5 0-3 0-0 0-0 0-1 0 5-13 12-25 48 2-6 33 5-8 62	3-4 0-0 0-0 2-2 0-0 0-0 1-2 13-17	4 0 0 1 0 0 1 1 1 1 9	6 0 0 3 1 3 1 25	10 0 0 4 1 3 4 2 34 2 34	2 3 2 2 0 4 0	24 17 6 6 10 0 4	0 1 1 6 2 0 0	1 1 5 1 2 1 0	0 1 0 0 0 0 4	0 1 1 3 1 0 1 0	29 25 36 34 10 18 12 200 Deadbatebound
122 Alexis Alexander	f g g g g	7-1- 2-5 3-8 4-1: 0-0 2-4 1-5 26-6 4 half: 4 half: 6 half:	4 0-0 2-4 0-1 5 0-3 0-0 0-0 0-1 0 5-13 12-25 48 2-6 33 5-8 62	3-4 0-0 0-0 2-2 0-0 0-0 1-2 13-17	4 0 0 1 0 0 1 1 1 1 9	6 0 0 3 1 3 1 25	10 0 0 4 1 3 4 2 34 2 34	2 3 2 2 0 4 0	24 17 6 6 10 0 4	0 1 1 6 2 0 0	1 1 5 1 2 1 0	0 1 0 0 0 0 4	0 1 1 3 1 0 1 0	29 25 36 34 10 18 12 200 Deadbatebound
Alexis Alexander     Alexis Alexander     Alexis Alexander     Alexis Alexander	f g g g g	7-1- 2-5 3-8 4-1: 0-0 2-4 1-5 26-6 4 half: 4 half: 6 half:	4 0-0 2-4 0-1 5 0-3 0-0 0-0 0-1 0 5-13 12-25 48 2-6 33 5-8 62	3-4 0-0 0-0 2-2 0-0 0-0 1-2 13-17	4 0 0 1 0 0 1 1 1 1 9	6 0 0 3 1 3 1 25	10 0 0 4 1 3 4 2 34 2 34	2 3 2 2 0 4 0	24 17 6 6 10 0 4	0 1 1 6 2 0 0	1 1 5 1 2 1 0	0 1 0 0 0 0 4	0 1 1 3 1 0 1 0	29 25 36 34 10 18 12 200 Deadbatebound
122 Alexis Alexander 125 Clara Gregory 126 Laia Raventos 12 Lefty Webster 126 Alexis Alexis Alexis 126 Alexis Alexis 127	f g g g g g 2nn 2nn 2nn 2nn 2nn 2nn 2nn 2	7-1- 2-5 3-8 4-1! 0-0 2-4 1-5 26-6 d half: d half: d half:	4 0-0 2-4 0-1 5 0-3 0-0 0-0 0-1 0 5-13 12-25 48 2-6 33 5-8 62	3-4 0-0 0-0 2-2 0-0 0-0 1-2 13-17 1.0% Ga 1.3% Ga	4 0 0 1 0 0 1 1 1 1 9	6 0 0 3 1 3 1 25	10 0 0 4 1 3 4 2 34 2 34	2 3 2 2 0 4 0 14 .5%	24 17 6 6 10 0 4 3	0 1 1 6 2 0 0 2	1 1 5 1 2 1 0 1	0 1 0 0 0 0 0 4 0	0 1 1 3 1 0 1 0	29 25 36 34 10 18 12 200 Deadbatebound
22. Alexis Alexander 23. Clara Gregory 24. Laia Raventos 25. Lefty Webster 26. Amaya Ransom 27. Kenya Olley 26. Grace Hunter Team Totals 27. To 42. Sept. 14.35. 40.0% 27. This List Haif: 14.35. 40.	f g g g g g g s 2nn 2nn 2nn 2nn 2nn 2nn 2nn 2nn 2nn 2	7-1- 2-5 3-8 4-1! 0-0 2-4 1-5 26-6 4 half: 4 half: 6 half: 9 half: 9 half:	4 0-0 2-4 0-1 5 0-3 0-0 0-0 0-1 0 5-13 12-25 48 2-6 33 5-8 62	3-4 0-0 0-0 2-2 0-0 0-0 1-2 13-17 8.0% Ga 1.3% Ga	4 0 0 1 0 0 1 1 1 1 9	6 0 0 3 1 3 3 1 25 26-66 5-13 13-17	10 0 0 4 1 3 4 2 34 2 34 7 76	2 3 2 2 0 4 0 14 .5%	24 17 6 6 10 0 4 3	0 1 1 6 2 0 0 2	1 1 5 1 2 1 0 1 1	0 1 0 0 0 0 0 4 0	0 1 1 3 1 0 1 0 7	29 25 36 34 10 18 12 200 Desadbat tebounce
122 Alexis Alexander 125 Clara Gregory 126 Laia Raventos 12 Lefty Webster 126 Annya Ransom 127 Kenya Olley 126 Grace Hunter 126 March Hart 127 State Hart 12	f g g g g g g g s 2nn 2nn 2nn 2nn 2nn 2nn 2nn 2nn 2nn 2	7-1- 2-5 3-8 4-1: 0-0 2-4 1-5 26-6 d half: d half: d half: d half:	4 0-0 2-4 0-1 5 0-3 0-0 0-0 0-1 0 5-13 12-25 48 2-6 33 5-8 62 een	3-4 0-0 0-0 2-2 0-0 0-0 1-2 13-17 1.0% Ga 3.3% Ga 5.5% Ga	4 0 0 1 0 0 1 1 1 1 9	6 0 0 3 1 3 3 1 25 26-60 5-13 3-17	10 0 0 4 1 3 4 2 34 2 34 7 76	2 3 2 2 0 4 0 14 3.3% i.5% i.5%	24 17 6 6 10 0 4 3	0 1 1 6 2 0 0 2 12	1 1 5 1 2 1 0 1 1 12	0 1 0 0 0 0 0 4 0	0 1 1 3 1 0 1 0 7	29 25 36 34 10 18 12 200 Deadbail 200 Deadbail 1
122 Alexis Alexander 125 Clara Gregory 126 Laia Raventos 12 Lefty Webster 126 Alexis Alexis Alexis 126 Alexis Alexis 127	f g g g g g g s 2nn 2nn 2nn 2nn 2nn 2nn 2nn 2nn 2nn 2	7-1- 2-5 3-8 4-1: 0-0 2-4 1-5 26-6 d half: d half: d half: d half:	4 0-0 2-4 0-1 5 0-3 0-0 0-0 0-1 0 5-13 12-25 48 2-6 33 5-8 62	3-4 0-0 0-0 2-2 0-0 0-0 1-2 13-17 8.0% Ga 1.3% Ga	4 0 0 1 0 0 1 1 1 1 9	6 0 0 3 1 3 3 1 25 26-66 5-13 13-17	10 0 0 4 1 3 4 2 34 2 34 7 76	2 3 2 2 0 4 0 14 .5% .5%	24 17 6 6 10 0 4 3	0 1 1 6 2 0 0 2 12	1 1 5 1 2 1 0 1 1 12	0 1 0 0 0 0 0 4 0	0 1 1 3 1 0 1 0 7	29 25 36 34 10 18 12 200 Deadbatebound 1
122 Alexis Alexander 125 Clara Gregory 126 Laia Raventos 12 Lefty Webster 126 Annya Ransom 127 Kenya Olley 126 Grace Hunter 126 March Hart 127 State Hart 12	g g g g g g g s s s s s s s s s s s s s	7-1- 2-5 3-8 4-1: 0-0 2-4 1-5 26-6 d half: d half: d half: d half:	4 0-0 2-4 0-1 5 0-3 0-0 0-0 0-1 0 5-13 12-25 48 2-6 33 5-8 62 een	3-4 0-0 0-0 2-2 0-0 0-0 1-2 13-17 1.0% Ga 3.3% Ga 5.5% Ga	4 0 0 1 0 0 1 1 1 1 9	6 0 0 3 1 3 3 1 25 26-60 5-13 3-17	10 0 0 4 1 3 4 2 34 2 34 7 76	2 3 2 2 0 4 0 14 3.3% 5.5% In Paint 42 32	24 17 6 6 10 0 4 3	0 1 1 6 2 0 0 2 1 1 1 6 7	1 1 5 1 2 1 0 1 1 12 2 1 1 2 1 1 2 1 1 1 1 1	0 1 0 0 0 0 0 4 0 5	0 1 1 3 1 0 1 0 7	29 25 36 34 10 18 12 200 Deadbail 200 Deadbail 1

Official Basketball Box Milwaukee vs Miami 11/27/15 1:00 p.m. at														
Milwaukee 38 • 1-2				,										
		Total	3-Ptr			boun								.
es Player		FG-FGA	FG-FGA	FT-FTA	Off	Def	Tot	PF	TP	Α	TO	Blk	Sti	Min
os Alexis Lindstrom	×	3-6	1-3	0-0	1	0	1	1	7	1	1	0	0	21
15 Sydney Howard	×	2-5	2-3	0-0	1	1	2	3	6	2	1	0	0	24
20 Jenny Lindner	×	4-10	1-6	3-4	1	5	6	2	12	0	2	0	0	28
30 S. Ford-Washington	×	1-6	0-1	2-2	1	1	2	0	4	1	3	0	1	18
32 Steph Kostowicz		2-12	0-0	3-4	7	6	13	2	7	2	6	2	0	26
02 Akaylah Hayes		0-2	0-0	0-0	1	1	2	0	0	0	2	1	0	7
12 Kelsey Cunningham		1-5	0-1	0-0	0	2	2	0	2	0	2	0	1	16
14 Alba Izquierdo		0-3	0-0	0-0	0	1	1	0	0	0	2	0	0	13
21 Alyssa Fischer		0-5	0-1	0-0	1	2	3	0	0	0	2	0	0	15
23 Taylor Baker		0-1	0-1	0-0	0	0	0	1	0	0	0	0	0	5
40 Emma Dau		0-1	0-1	0-0	1	2	3	1	0	0	1	0	0	12
43 Christina Wakeman		0-2	0-0	0-2	0	0	7	1	0	0	0	0	0	15
Team		40.50	4 4 7	0.40		25	42		38	_	23	3	-	200
Totals		13-58	4-17	8-12	17	25	42	11	38	6	23	3	2	200
FG % 1st Half: 6-30 20.0% 3FG % 1st Half: 3-6 50.0% FT % 1st Half: 4-8 50.0% Miami 77 • 6-0	2no	half: 1	28 25.0 -11 9.1 -4 100	% Gar	ne: I ne: ne:	4-17	23	.4% .5% .7%						Deadball sebounds 2
Maiii 77 • 0-0		Total	3-Ptr		Del	houn	do							
** Player			FG-FGA	ET ETA		Def		PF	тр	Α	то	DIL	SH	Min
03 Jessica Thomas		4-10	1-2	0-0	011	3	3	1	9	6	0	0	3u	27
10 Michelle Woods		2-10	0-4	0-0	1	3	4	1	4	4	2	1	3	28
20 Kevona Haves		4-11	0-0	0-0	4	3	7	0	8	0	2	0	1	23
23 Adrienne Motlev	×	7-12	2-4	1-2	2	3	5	0	17	3	0	0	2	25
30 Erykah Davenport	-	4-6	0-0	0-0	4	2	6	3	8	0	1	0	1	14
00 Kevanna Harris		2-5	0-1	0-2	0	5	5	2	4	0	2	0	0	17
or Laura Cornelius		4-4	2-2	0-0	1	2	3	2	10	2	1	0	1	20
os Nigia Greene		1-7	0-5	1-4	0	1	1	1	3	0	0	0	1	16
21 Emese Hof		2-4	0-0	2-2	3	4	7	3	6	0	1	2	1	13
22 Zada Williams		1-2	0-0	0-0	2	1	3	1	2	1	0	0	0	4
25 Khaila Prather		2-4	0-0	2-2	2	0	2	2	6	1	0	1	1	13
Team					2	3	5	-	-	-	1	-	-	
Totals		33-75	5-18	6-13	21	30	51	16	77	17	10	4	15	200
FG % 1st Half: 16-38 42.19 3FG % 1st Half: 3-9 33.39 FT % 1st Half: 0-3 0.09	2no		-37 45.9 -9 22.2 -10 60.0	% Gar	ne: 3 ne: ne:	5-18	27	.0% .8% .2%						Deadball sebounds 3
Officials: Joe Cunningham, Deni Technical fouls: Milwaukee-Non- Attendance: 631			sti Vera											
Score by periods	1st	2nd 3rd		Total				In	0		2nd		ist	
Milwaukee	9	10 15		38		Point	s	Paint 8	T/	0 0	hance	Br	ak	Bench 2
Miami	19	16 16	26	77		UMN		44	3		21		4	31
Last FG - UWM 4th-03:52, UM 4th-1 Largest lead - UWM by 1 1st-08:36, UWM led for 00:15. UM led for 38:5	UM be	y 39 4th-00 ne was tie	l:41. d for 00:31						core ti					

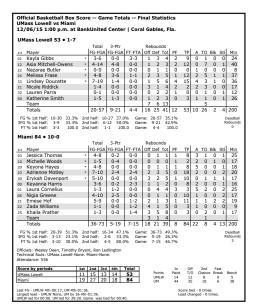
	Salle vs Miami /29/15 1:00 p.m. at	Ban	kUnite	d Cente	r   Cora	ıl Ga	ble	5, r	ıa.						
La	Salle 58 • 0-6														
			Total	3-Ptr			oun								
	Player		FG-FG	FG-FGA	FT-FTA	Off	Def	Tot	PF	TP	Α	TO	Blk	Stl	Min
11	Jasmine Alston	*	1-7	1-3	0-0	2	3	5	3	3	9	6	1	3	37
15	Adreana Miller	*	3-9	2-5	0-0	0	3	3	4	8	0	4	0	0	39
22	Deja Bullock	*	1-5	0-0	0-0	0	0	0	3	2	1	7	2	0	28
34	Micahya Owens	*	9-17	3-8	2-3	1	4	5	0	23	3	3	0	4	37
44	Ashanti Freeland	*	7-12	0-0	0-0	3	1	4	4	14	0	0	2	0	31
04	Jordan Williams		0-0	0-0	0-0	0	0	0	0	0	1	0	0	0	3
	Iyonna Crenshaw		1-2	0-0	0-1	2	2	4	0	2	0	0	1	1	12
31	Ebony Wells		3-6	0-0	0-0	1	3	4	3	6	1	5	1	0	13
	Team					1	3	4				1			
	Totals		25-58	6-16	2-4	10	19	29	17	58	15	26	7	8	200
	ami 86 • 7-0		Total	3-Ptr	l		oun								١
	Player		FG-FG	FG-FGA		Off	Def	Tot		TP		то			
##	Player Jessica Thomas		FG-FG	FG-FGA 2-2	0-2	Off 0	Def 0	Tot 0	1	12	2	3	0	2	25
## 03 10	Player Jessica Thomas Michelle Woods		FG-FG 5-7 6-10	2-2 3-4	0-2 2-2	Off 0 3	Def 0 4	Tot 0 7	1	12 17	2	3	0	2	25 25
## 03 10 20	Player Jessica Thomas Michelle Woods Keyona Hayes		FG-FG 5-7 6-10 3-6	2-2 3-4 0-0	0-2 2-2 0-0	Off 0 3 2	0 4 2	Tot 0 7 4	1 0 1	12 17 6	2 3 1	3 1 1	0 1 0	2 0 1	25 25 21
## 03 10 20 23	Player Jessica Thomas Michelle Woods Keyona Hayes Adrienne Motley	*	5-7 6-10 3-6 5-9	2-2 3-4 0-0 1-2	0-2 2-2 0-0 3-3	Off 0 3 2 4	0 4 2 3	Tot 0 7 4	1 0 1 2	12 17 6 14	2 3 1 5	3 1 1 3	0 1 0	2 0 1 2	25 25 21 25
## 03 10 20 23	Player Jessica Thomas Michelle Woods Keyona Hayes Adrienne Motley Erykah Davenport		5-7 6-10 3-6 5-9 5-8	2-2 3-4 0-0	0-2 2-2 0-0 3-3 2-5	Off 0 3 2	0 4 2	Tot 0 7 4	1 0 1	12 17 6 14 12	2 3 1	3 1 1	0 1 0	2 0 1	25 25 21
03 10 20 23 30	Player Jessica Thomas Michelle Woods Keyona Hayes Adrienne Motley Erykah Davenport Keyanna Harris		5-7 6-10 3-6 5-9 5-8 1-5	2-2 3-4 0-0 1-2 0-0 0-0	0-2 2-2 0-0 3-3 2-5 1-2	Off 0 3 2 4 0	0 4 2 3 3	Tot 0 7 4 7 3	1 0 1 2 0	12 17 6 14 12 3	2 3 1 5 1 0	3 1 1 3 2 2	0 1 0 0 2	2 0 1 2 4	25 25 21 25 16 14
## 03 10 20 23 30 00 01	Player Jessica Thomas Michelle Woods Keyona Hayes Adrienne Motley Erykah Davenport Keyanna Harris Laura Cornelius		5-7 6-10 3-6 5-9 5-8	2-2 3-4 0-0 1-2 0-0	0-2 2-2 0-0 3-3 2-5	Off 0 3 2 4 0	0 4 2 3	Tot 0 7 4 7 3	1 0 1 2 0	12 17 6 14 12 3	2 3 1 5	3 1 1 3 2	0 1 0 0 2	2 0 1 2 4	25 25 21 25 16
## 03 10 20 23 30 00 01 05	Player Jessica Thomas Michelle Woods Keyona Hayes Adrienne Motley Erykah Davenport Keyanna Harris		5-7 6-10 3-6 5-9 5-8 1-5 1-3	2-2 3-4 0-0 1-2 0-0 0-0 0-2	0-2 2-2 0-0 3-3 2-5 1-2 0-0	Off 0 3 2 4 0 1	Def 0 4 2 3 3 1	Tot 0 7 4 7 3 2	1 0 1 2 0 1	12 17 6 14 12 3	2 3 1 5 1 0 3	3 1 1 3 2 2	0 1 0 0 2 1	2 0 1 2 4 1	25 25 21 25 16 14 19
98 03 10 20 23 30 00 01 05 21	Player Jessica Thomas Michelle Woods Keyona Hayes Adrienne Motley Erykah Davenport Keyanna Harris Laura Cornelius Nigia Greene Ernese Hof		5-7 6-10 3-6 5-9 5-8 1-5 1-3 2-4	2-2 3-4 0-0 1-2 0-0 0-0 0-2 1-2	0-2 2-2 0-0 3-3 2-5 1-2 0-0 0-0	0 3 2 4 0 1 0	Def 0 4 2 3 3 1 1	Tot 0 7 4 7 3 2 1	1 0 1 2 0 1 1	12 17 6 14 12 3 2	2 3 1 5 1 0 3	3 1 1 3 2 2 1	0 1 0 0 2 1 0	2 0 1 2 4 1 1	25 25 21 25 16 14 19 13
## 03 10 20 23 30 00 01 05 21	Player Jessica Thomas Michelle Woods Keyona Hayes Adrienne Motley Erykah Davenport Keyanna Harris Laura Cornelius Nigia Greene Emese Hof		FG-FG. 5-7 6-10 3-6 5-9 5-8 1-5 1-3 2-4 4-6	A FG-FGA 2-2 3-4 0-0 1-2 0-0 0-0 0-2 1-2 0-0	0-2 2-2 0-0 3-3 2-5 1-2 0-0 0-0 4-4	Off 0 3 2 4 0 1 0 0 2	Def 0 4 2 3 3 1 1 1	Tot 0 7 4 7 3 2 1 1 6	1 0 1 2 0 1 1 0 1	12 17 6 14 12 3 2 5	2 3 1 5 1 0 3 0 4	3 1 1 3 2 2 1 1 2	0 1 0 0 2 1 0 0	2 0 1 2 4 1 1 1	25 25 21 25 16 14 19 13 23
## 03 10 20 23 30 00 01 05 21 22	Player Jessica Thomas Michelle Woods Keyona Hayes Adrienne Motley Erykah Davenport Keyanna Harris Laura Cornelius Nigia Greene Emese Hof Zada Williams		FG-FG. 5-7 6-10 3-6 5-9 5-8 1-5 1-3 2-4 4-6 1-4	A FG-FGA 2-2 3-4 0-0 1-2 0-0 0-0 0-2 1-2 0-0 0-0	0-2 2-2 0-0 3-3 2-5 1-2 0-0 0-0 4-4 0-0	Off 0 3 2 4 0 1 0 0 2	Def 0 4 2 3 3 1 1 1 4	Tot 0 7 4 7 3 2 1 1 6	1 0 1 2 0 1 1 0 1	12 17 6 14 12 3 2 5 12	2 3 1 5 1 0 3 0 4	3 1 1 3 2 2 1 1 2 2	0 1 0 0 2 1 0 0 0	2 0 1 2 4 1 1 1 4 2	25 25 21 25 16 14 19 13 23
## 03 10 20 23 30 00 01 05 21	Player Jessica Thomas Michelle Woods Keyona Hayes Adrienne Motley Erykah Davenport Keyanna Harris Laura Cornelius Nigia Greene Emese Hof Zada Williams Khaila Prather		FG-FG. 5-7 6-10 3-6 5-9 5-8 1-5 1-3 2-4 4-6 1-4	2-2 3-4 0-0 1-2 0-0 0-0 0-2 1-2 0-0 0-0 0-0	0-2 2-2 0-0 3-3 2-5 1-2 0-0 0-0 4-4 0-0	Off 0 3 2 4 0 1 0 0 2 0 1 4	Def 0 4 2 3 3 1 1 1 4 0 2	Tot 0 7 4 7 3 2 1 6 0 3	1 0 1 2 0 1 1 0 1	12 17 6 14 12 3 2 5 12 2	2 3 1 5 1 0 3 0 4	3 1 1 3 2 2 1 1 2 2	0 1 0 0 2 1 0 0 0	2 0 1 2 4 1 1 1 4 2 0	25 25 21 25 16 14 19 13 23 4 15
03 10 20 23 30 00 01 05 21 22 25	Player Jessica Thomas Michelle Woods Keyona Hayes Adrienne Motley Erykah Davenport Keyanna Harris Laura Cornelius Nigia Greene Emese Hof Zada Williams Kahalle Prather Team	:	FG-FG 5-7 6-10 3-6 5-9 5-8 1-5 1-3 2-4 4-6 1-4 0-2	A FG-FGA 2-2 3-4 0-0 1-2 0-0 0-0 0-2 1-2 0-0 0-0 0-0 0-0	0-2 2-2 0-0 3-3 2-5 1-2 0-0 0-0 4-4 0-0 1-2	Off 0 3 2 4 0 1 0 0 2 0 1 4	Def 0 4 2 3 3 1 1 1 4 0 2 3 3	Tot 0 7 4 7 3 2 1 1 6 0 3 7 41	1 0 1 2 0 1 1 0 1 0 2	12 17 6 14 12 3 2 5 12 2	2 3 1 5 1 0 3 0 4 0	3 1 1 3 2 2 1 1 2 2	0 1 0 0 2 1 0 0 0 0	2 0 1 2 4 1 1 1 4 2 0	25 25 21 25 16 14 19 13 23 4 15
## 03 10 20 23 30 00 01 05 21 22 25	Player  Jessica Thomas Michelle Woods Keyona Hayes Adrienne Motley Erykah Davenport Keyanna Harris Laura Cornelius Nigia Greene Ermese Hof Zada Williams Teams Totals % 1st Half: 19-33 57.6% % 1st Half: 19-39 66.7% % 1st Half: 9-3 66.7%	* * * * * * * * * * * * * * * * * * *	FG-FG 5-7 6-10 3-6 5-9 5-8 1-5 1-3 2-4 4-6 1-4 0-2 33-6 <sup>2</sup>	A FG-FGA 2-2 3-4 0-0 1-2 0-0 0-2 1-2 0-0 0-0 0-2 1-2 1-2 1-2 1-2 1-3 33.3	0-2 2-2 0-0 3-3 2-5 1-2 0-0 0-0 4-4 0-0 1-2 13-20 2% Gar 3% Gar	Off 0 3 2 4 0 1 0 0 2 0 1 4 1 7 ne: 3	Def 0 4 2 3 3 1 1 4 0 2 3 24 3-64 7-12	Tot 0 7 4 7 3 2 1 1 6 0 3 7 41 51 58	1 0 1 2 0 1 1 0 1 0 2	12 17 6 14 12 3 2 5 12 2	2 3 1 5 1 0 3 0 4 0	3 1 1 3 2 2 1 1 2 2	0 1 0 0 2 1 0 0 0 0	2 0 1 2 4 1 1 1 4 2 0	25 25 21 25 16 14 19 13 23 4 15
## 03 10 20 23 30 00 01 05 21 22 25	Player  Jessica Thomas Michelle Woods Keyona Hayes Adrienne Motley Erykah Davenport Keyanna Harris Laura Cornelius Nigia Greene Ermese Hof Zada Williams Teams Totals % 1st Half: 19-33 57.6% % 1st Half: 19-39 66.7% % 1st Half: 9-3 66.7%	* * * * * * * * * * * * * * * * * * *	FG-FG 5-7 6-10 3-6 5-9 5-8 1-5 1-3 2-4 4-6 1-4 0-2 33-6 <sup>2</sup>	A FG-FGA 2-2 3-4 0-0 1-2 0-0 0-2 1-2 0-0 0-0 0-2 1-2 4-31 45 4-31 45	0-2 2-2 0-0 3-3 2-5 1-2 0-0 0-0 4-4 0-0 1-2 13-20 2% Gar 3% Gar	Off 0 3 2 4 0 1 0 0 2 0 1 4 1 7	Def 0 4 2 3 3 1 1 4 0 2 3 24 3-64 7-12	Tot 0 7 4 7 3 2 1 1 6 0 3 7 41 51 58	1 0 1 2 0 1 1 0 1 0 2	12 17 6 14 12 3 2 5 12 2	2 3 1 5 1 0 3 0 4 0	3 1 1 3 2 2 1 1 2 2	0 1 0 0 2 1 0 0 0 0	2 0 1 2 4 1 1 1 4 2 0	25 25 21 25 16 14 19 13 23 4 15
03 10 20 23 30 00 01 05 21 22 25 FC 3FC F	Player Jessica Thomas Michelle Woods Keyona Hayes Michelle Woods Keyona Hayes Adrienne Motley Erykah Davenport Keyanna Harris Laura Cornelius Nigia Greene Ermese Hof Zada Williams Khaila Prather Team Totals % 1st Half: 19-33 57.6% % 1st Half: 69 66.7% % 1st Half: 63 33.5%	* * * * * * * * * * * * * * * * * * *	FG-FG 5-7 6-10 3-6 5-9 5-8 1-5 1-3 2-4 4-6 1-4 0-2 33-64 i half:	A FG-FGA 2-2 3-4 0-0 1-2 0-0 0-0 0-2 1-2 1-2 0-0 0-0 0-0 0-0 1-2 1-2 1-2 1-2 1-2 1-2 1-2 1-2 1-2 1-2	0-2 2-2 0-0 3-3 2-5 1-2 0-0 0-0 4-4 0-0 1-2 13-20 2% Gar 3% Gar	Off 0 3 2 4 0 1 0 0 2 0 1 4 1 7 ne: 3	Def 0 4 2 3 3 1 1 4 0 2 3 24 3-64 7-12	Tot 0 7 4 7 3 2 1 1 6 0 3 7 41 51 58	1 0 1 2 0 1 1 0 1 0 2	12 17 6 14 12 3 2 5 12 2	2 3 1 5 1 0 3 0 4 0	3 1 1 3 2 2 1 1 2 2	0 1 0 0 2 1 0 0 0 0	2 0 1 2 4 1 1 1 4 2 0	25 25 21 25 16 14 19 13 23 4 15
03 10 20 23 30 00 01 05 21 22 25 F( 3F( F	Player  Jessica Thomas Michelle Woods Keyona Hayes Adrienne Motley Erykah Davenport Keyanna Harris Laura Cornelius Nigia Greene Ermese Hof Zada Williams Teams Totals % 1st Half: 19-33 57.6% % 1st Half: 19-39 66.7% % 1st Half: 9-3 66.7%	2nn 2nn Span	FG-FG. 5-7 6-10 3-6 5-9 5-8 1-5 1-3 2-4 4-6 1-4 0-2 33-64 d half: 1 d half: 1 cock, Jeff	A FG-FGA 2-2 3-4 0-0 1-2 0-0 0-0 0-2 1-2 1-2 0-0 0-0 0-0 0-0 1-2 1-2 1-2 1-2 1-2 1-2 1-2 1-2 1-2 1-2	0-2 2-2 0-0 3-3 2-5 1-2 0-0 0-0 4-4 0-0 1-2 13-20 2% Gar 3% Gar	Off 0 3 2 4 0 1 0 0 2 0 1 4 1 7 ne: 3	Def 0 4 2 3 3 1 1 4 0 2 3 24 3-64 7-12	Tot 0 7 4 7 3 2 1 1 6 0 3 7 41 51 58	1 0 1 2 0 1 1 0 1 0 2	12 17 6 14 12 3 2 5 12 2	2 3 1 5 1 0 3 0 4 0	3 1 1 3 2 2 1 1 2 2	0 1 0 0 2 1 0 0 0 0	2 0 1 2 4 1 1 1 4 2 0	25 25 21 25 16 14 19 13 23 4 15
03 10 20 23 30 00 01 05 21 22 25 FC 3FC FC Offi Fec Atte	Player Jessica Thomas Mitchelle Woods Keyona Hayes Adrienne Motley Erykah Davenport Keyanna Harris Laura Cornelius Laura Cornelius Ermese Hof Zada Williams Khaila Prather Team Totals % 1st Haif: 6-66,7% % 1st Haif: 2-6 66,7% % 1st Haif: 2-4 33,3% sold Sadas Evyan Erterlia Sadas Evy	2nn 2nn 2nn 2nn Sparr Miami	FG-FG 5-7 6-10 3-6 5-9 5-8 1-5 1-3 2-4 4-6 1-4 0-2 33-6 <sup>4</sup> d half: 1 d half: 1 ock, Jeft-None.	A FG-FGA 2-2 3-4 0-0 1-2 0-0 0-2 1-2 0-0 0-0 0-0 1-7-12 4-31 45. 1-3 33. 1-14 78.	0-2 2-2 0-0 3-3 2-5 1-2 0-0 0-0 4-4 0-0 1-2 13-20 2% Gar 3% Gar	Off 0 3 2 4 0 1 0 0 2 0 1 4 1 7 ne: 3	Def 0 4 2 3 3 1 1 4 0 2 3 24 3-64 7-12	Tot 0 7 4 7 3 2 1 1 6 0 3 7 41 51 58	1 0 1 2 0 1 1 0 1 0 2	12 17 6 14 12 3 2 5 12 2	2 3 1 5 1 0 3 0 4 0 0	3 1 1 3 2 2 1 1 2 2	0 1 0 0 2 1 0 0 0 0	2 0 1 2 4 1 1 1 4 2 0	25 25 21 25 16 14 19 13 23 4 15
9 8 9 03 10 20 23 30 00 01 05 21 22 25 FG 3FG F COffi Tecc Atte	Player Jessica Thomas Michelle Woods Keyona Hayes Adrienne Mottey Erykah Davenport Erykah Davenport Laura Cornellius Nigia Greene Ermese Hof Zada Williams Khaila Prather Team 7 totals % 1st Half: 19-31 67,674 W1 Ist Half: 19-36 66,774 Siziaki Bryan Estettine, Kevin Kalale Totals Lakis Bryan Estettine, Kevin Kalale Totals Salle-Kone, 18-38 18-18-18-18-18-18-18-18-18-18-18-18-18-1	2nn 2nn 2nn 2nn Sparr Miami	FG-FG. 5-7 6-10 3-6 5-9 5-8 1-5 1-3 2-4 4-6 1-4 0-2 33-64 d half: 1	A FG-FGA 2-2 3-4 0-0 1-2 0-0 0-2 1-2 0-0 0-0 0-0 7-12 4-31 45. 1-3 33. 1-14 78. rey Smith	0-2 2-2 0-0 3-3 2-5 1-2 0-0 0-0 4-4 0-0 1-2 13-20 Gar 5% Gar	Off 0 3 2 4 0 0 1 1 0 0 2 0 1 1 4 1 17 nne: 3 nne: 1 1 nne: 1 1	Def 0 4 2 3 3 1 1 4 0 2 3 24 3-64 7-12	Tot 0 7 4 7 7 3 2 1 1 6 0 3 7 41 58 65	1 0 1 2 0 1 1 0 1 0 2 9	12 17 6 14 12 3 2 5 12 2 1	2 3 1 5 1 0 3 0 4 0 0 0	3 1 1 3 2 2 1 1 2 2 1 1 19	0 1 0 0 2 1 0 0 0 0 0 0 0	2 0 1 2 4 1 1 1 1 4 2 0	25 25 21 25 16 14 19 13 23 4 15

Illinois vs Miami 12/02/15 7:04 p.m. at			Cente	r   Cora	ıl Gab	les, F	la.						
Illinois 64 • 4-1													
1013 04 4 4 1		Total	3-Ptr		Rebo	unde							
## Player			FG-FGA	FT-FTA			PF	TP	Δ	то	RIL	Sti	Min
32 Chatrice White	c	2-9	1-4	1-2		4 7	3	6	1	3	1	3	35
00 Sarah Hartwell		3-6	2-2	0-0		3 5	2	8	1	4	0	3	34
os Cierra Rice	9	8-14	1-2	5-6		4 7	2	22	1	3	0	1	35
15 Kyley Simmons	9	4-11	2-9	0-0		1 1	5	10	5	3	0	5	34
25 Kennedy Cattenhead	9	3-8	0-0	3-6		4 6	4	9	0	2	0	0	24
21 Brooke Kissinger	9	2-5	2-5	0-0		2 2	0	6	3	2	0	0	17
23 Jaelyne Kirkpatrick		1-3	1-2	0-0		1 1	1	3	0	3	0	0	8
35 Alex Wittinger		0-1	0-0	0-0		2 3	1	0	0	2	0	0	13
Team		0-1	0-0	0-0		3 5	-	- 0	U	4	U	- 0	13
Totals		23-57	9-24	9-14		4 37	18	64	11	26	1	12	200
					113 2	4 3/	10	04	11	20	1	12	200
FG % 1st Half: 13-27 48.19 3FG % 1st Half: 5-13 38.59 FT % 1st Half: 4-6 66.79	2nd	half: 10 half: 4 half: 5		1% Gar	ne: 23- ne: 9- ne: 9-	24 37	.4% .5% .3%						Deadball ebounds 2
Miami 73 • 8-0													
		Total	3-Ptr		Rebo								
## Player		FG-FGA	FG-FGA	FT-FTA	Off De	ef Tot	PF	TP	Α	TO	Blk	Stl	Min
20 Keyona Hayes	f	3-8	0-1	0-0	2	3 5	2	6	3	0	1	1	31
30 Erykah Davenport	c	2-6	0-0	2-3	0	1 1	3	6	0	0	0	0	14
03 Jessica Thomas	9	6-14	1-6	2-2	0	4 4	1	15	5	1	2	5	37
10 Michelle Woods	9	2-6	1-4	2-2		8 8	3	7	5	7	0	2	29
23 Adrienne Motley	9	11-18	2-4	0-0	5	1 6	1	24	4	1	0	1	36
oo Keyanna Harris		0-1	0-1	0-0		0 0	0	0	0	1	0	1	2
01 Laura Cornelius		0-3	0-2	0-0		2 2	1	0	2	2	0	0	15
os Nigia Greene		0-1	0-1	2-2	0	1 1	0	2	1	0	0	1	5
21 Emese Hof		6-10	0-0	1-2		2 6	5	13	0	4	1	0	26
25 Khaila Prather		0-0	0-0	0-0	1	1 2	0	0	0	2	1	1	5
Team					3	1 4		- 1					
Totals		30-67	4-19	9-11	15 2	4 39	16	73	20	18	5	12	200
FG % 1st Half: 13-35 37.19 3FG % 1st Half: 1-10 10.09 FT % 1st Half: 1-1 100.0	2nd	half: 8	-9 33.3 -10 80.0	8% Gar	ne: 30- ne: 4- ne: 9-	19 21	.8% .1% .8%						Deadball ebounds 0
Officials: Denise Brooks, Billy St Technical fouls: Illinois-None. M Attendance: 910 Program record for student atte	iami-f ndanc	ione. e (284)											
Score by periods		2nd 3rd		Total	_		In	0		2nd	Fa		
Illinois	21	14 17		64	Pi Ti	oints	Paint 16	T/		hance 12	Bre f		Bench
Miami	18	10 21	24	73	Ü		34	3		6	1		15
Last FG - ILL 4th-00:32, UM 4th-00 Largest lead - ILL by 13 2nd-08:03, ILL led for 28:34. UM led for 08:28.	UM by	9 4th-03: was tied	11. for 02:30.					core ti					

Official Basketball Box Score -- Game Totals -- Final Statistics

Official Basketball Box Sco Coppin State vs Miami 12/04/15 7:02 p.m. at Bai													
Coppin State 59 • 2-5	ikoiiitet	Cente	1   CO12	11 00	Dies	, .	ıa.						
Coppin State 59 • 2-5	Total	3-Ptr		n - 1	noun								
			ET-ETA				PF	TP	Ι Δ	то		Stil	
ee Player		n-n	0-0	Off	Def 2	1ot 2	4	2	A 0	10	BIK	Sti	Min
	3-12	0-0	6-6	0	5	5	3	12	2	6	0	2	33
02 Genesis Lucas 10 Amber Griffin		0-4	2-2	0	2	2	3	10	5	3	0	0	38
	4-12	0-0	0-0	0	0	0	2	8	0	3	0	2	27
23 Jordan Swails		2-2	4-6	0	3	3	3	10	1	4	0	2	32
3 Tanavsa Henderson	2-3	0-0	0-0	0	1	1	0	4	0	2	0	1	6
D'Aiahnae Smith	0-1	0-0	0-0	0	1	1	0	0	0	0	0	Ô	3
1 Candice Beverly	1-2	0-0	2-2	1	2	3	2	4	0	0	0	0	13
NEAL.VANESSA	0-0	0-0	0-0	0	0	0	0	0	0	0	0	0	1
MERCHANIS	0-0	0-0	0-0	0	0	0	0	0	0	0	0	0	0+
2 Omaah Tayong	4-12	0-0	1-4	5		10	3	9	2	2	0	0	25
34 Oluwaseun Adeiini	0-1	0-0	0-0	0	0	0	3	0	0	2	0	0	13
Team	1 0 1		0.0	7		11		-	-	-	-	-	13
Totals	21-59	2-7	15-20	13		38	21	59	10	23	0	7	200
Miami 78 • 9-0	Total	3-Ptr		Rel	nouni	ds							
es Plaver	IFG-FGA	FG-FGA	FT-FTA	Off	Def	Tot	PF	TP	l A	то	Blk	Stil	Min
20 Kevona Haves	4-6	0-0	0-0	2	7	9	4	8	1	1	0	3	22
30 Erykah Davenport	4-6	0-0	2-3	2	5	7	2	10	0	2	1	2	17
3 Jessica Thomas	5-12	3-7	3-4	0	0	0	2	16	5	2	0	2	28
10 Michelle Woods	1-5	1-5	0-0	0	4	4	1	3	5	3	0	0	21
	3-8	0-3	1-3	2	0	2	2	7	3	3	0	1	21
o Keyanna Harris	3-6	0-1	4-5	3	2	5	3	10	1	1	0	1	17
1 Laura Cornelius	1-4	1-4	0-0	1	1	2	0	3	3	1	0	1	24
os Nigia Greene	1-8	1-7	0-0	1	1	2	1	3	0	2	0	0	18
21 Emese Hof	4-6	0-0	1-4	1	4	5	3	9	1	1	2	1	16
22 Zada Williams	2-2	0-0	0-0	1	1	2	0	4	0	0	0	0	4
25 Khaila Prather	1-2	0-0	3-4	0	2	2	1	5	0	3	0	0	12
Team				4	0	4				1	_		
Totals	29-65	6-27	14-23	17	27	44	19	78	19	20	3	11	200
				ne: :	9-65	44	.6%						Deadball
3FG % 1st Half: 3-11 27.3% 2		-34 50.0 -16 18.8 -7 57.1	8% Gar	ne:	5-27	22	.2% .9%					R	ebounds 3
3FG % 1st Half: 3-11 27.3% 2 FT % 1st Half: 10-16 62.5% 2 Officials: Angela Lewis, Rachelle Jon Technical fouls: Coppin State-None.	nd half: 3 nd half: 4 es, Fatou C	-16 18.8 I-7 57.1 Issoko-St	8% Gar 1% Gar	ne:	5-27	22						R	
3FG % 1st Half: 3-11 27.3% 2 FT % 1st Half: 10-16 62.5% 2 Officials: Angela Lewis, Rachelle Jon Technical fouls: Coppin State-None. Attendance: 616	nd half: 3 nd half: 4 es, Fatou C Miami-Non	-16 18.8 I-7 57.1 Issoko-St e.	8% Gar 1% Gar	ne:	5-27 4-23	22 60	.9% In	0		2nd		ıst	3
3FG % 1st Half: 3-11 27.3% 2 FT % 1st Half: 10-16 62.5% 2 Officials: Angela Lewis, Rachelle Jon Technical fouls: Coppin State-None. Attendance: 616	nd half: 3 nd half: 4 es, Fatou C Miami-Non 2nd 3re 15 12	-16 18.8 i-7 57.1 issoko-St e.	3% Gar 1% Gar ephens Total 59	ne:	6-27 4-23	22 60	.9% In Paint	T/	0 0	Chano	e Bre	ist aak	3 Bench
3FG % 1st Half: 3-11 27.3% 2 FT % 1st Half: 10-16 62.5% 2 Officials: Angela Lewis, Rachelle Jon Technical fouls: Coppin State-None. Attendance: 616	nd half: 3 nd half: 4 es, Fatou C Miami-Non	-16 18.8 i-7 57.1 issoko-St e.	8% Gar 1% Gar ephens	ne:	5-27 4-23	22 60	.9% In		5		e Br	ist aak	3

### **BOX SCORES**



#4/4 Baylor 88 • 12-0														
,		Total	3-Ptr		Reh	nun	ds							
** Player		FG-FGA	FG-FGA	FT-FTA	Off	Def :	Tot	PF	TP	Α	то	RIk	Stil	Min
13 Nina Davis	- 1	10-17	0-0	5-5	4	3	7	2	25	3	0	1	3	40
32 Beatrice Mompremier	f	2-4	0-0	1-2	2	5	7	1	5	0	3	0	0	12
44 Kristina Higgins	- 7	5-8	0.0	1-2	4	9	13	î	11	1	2	0	0	28
2 Niva Johnson	· a	4-6	0-0	3-3	1	3	4	3	11	4	5	1	0	33
Alexis Jones	9	8-20	2-7	6-8	1	0	1	3	24	6	3	Ô	1	31
Dekeiva Cohen	9	0-0	0-0	0-0	0	0	Ô	0	0	0	0	0	Ô	2
4 Kristy Wallace		0-5	0-2	0-2	0	2	2	1	ő	4	2	1	2	28
21 Kalani Brown		1-2	0-0	0-0	1	1	2	2	2	0	1	0	0	5
ss Khadiiiah Cave		5-9	0-0	0-0	5	3	8	1	10	2	1	0	0	21
Team		3.9	5.0	5.0	2	1	3	-	-0	-		J	٥	21
Totals		35-71	2-9	16-22			47	14	88	20	17	3	6	200
	1	Total	3-Ptr			oun								
Player	1	FG-FGA	FG-FGA		Off	Def	Tot		ТР		то		Sti	
Player  Keyona Hayes	f	FG-FGA 3-9	FG-FGA 1-2	0-2	Off 2	Def 3	Tot 5	3	7	2	2	0	1	24
Player Reyona Hayes Erykah Davenport	f	FG-FGA 3-9 1-1	FG-FGA 1-2 0-0	0-2	Off 2	Def 3	Tot 5	3	7	2	2	0	1	24
Player  Keyona Hayes  Frykah Davenport  Jessica Thomas	f c g	7-14	FG-FGA 1-2 0-0 3-7	0-2 0-0 1-1	Off 2 1	3 1 3	Tot 5 2 4	3 3	7 2 18	0	1	0	1 0 1	24 10 33
Player Erykah Davenport Jessica Thomas Michelle Woods	f c g	FG-FGA 3-9 1-1 7-14 3-9	FG-FGA 1-2 0-0 3-7 1-5	0-2 0-0 1-1 3-6	Off 2 1 1	Def 3 1 3 4	Tot 5 2 4 4	3 3 2	7 2 18 10	0 6 3	2 1 1 2	0 0 0	1 0 1 0	24 10 33 34
Player  Keyona Hayes  Erykah Davenport  Sessica Thomas  Michelle Woods  Adrienne Motley	f c g	7-14 3-9 1-1 7-14 3-9 9-16	FG-FGA 1-2 0-0 3-7 1-5 5-7	0-2 0-0 1-1 3-6 1-1	Off 2 1 1 0 0	3 1 3 4	Tot 5 2 4 4 1	3 3 3 2 2	7 2 18 10 24	0 6 3 2	2 1 1 2 4	0 0 0 0	1 0 1 0 2	24 10 33 34 31
Keyona Hayes Erykah Davenport Sessica Thomas Michelle Woods Adrienne Motley Keyanna Harris	f c g	FG-FGA 3-9 1-1 7-14 3-9 9-16 0-0	FG-FGA 1-2 0-0 3-7 1-5 5-7 0-0	0-2 0-0 1-1 3-6 1-1 0-0	Off 2 1 1 0 0	3 1 3 4 1 0	Tot 5 2 4 4 1	3 3 2 2 0	7 2 18 10 24 0	2 0 6 3 2	2 1 1 2 4 0	0 0 0 0 0 0	1 0 1 0 2	24 10 33 34 31
Player Reyona Hayes Reyona Hayes Reyona Hayes Reyona Hayes Reyona Hayes Reyona Hayes Adrienne Motley Reyanna Harris Laura Cornelius	f c g	FG-FGA 3-9 1-1 7-14 3-9 9-16 0-0 3-5	FG-FGA 1-2 0-0 3-7 1-5 5-7 0-0 1-1	0-2 0-0 1-1 3-6 1-1 0-0 0-0	Off 2 1 1 0 0 0 0 0 0	3 1 3 4 1 0	Tot 5 2 4 4 1 0	3 3 2 2 0	7 2 18 10 24 0 7	2 0 6 3 2 0 2	2 1 1 2 4 0	0 0 0 0 0	1 0 1 0 2 0 2	24 10 33 34 31 6
Player Reyona Hayes Frykah Davenport Si Jessica Thomas Michelle Woods Keyanna Harris Laura Cornelius Si Nigia Greene	f c g	FG-FGA 3-9 1-1 7-14 3-9 9-16 0-0 3-5 0-1	FG-FGA 1-2 0-0 3-7 1-5 5-7 0-0 1-1 0-0	0-2 0-0 1-1 3-6 1-1 0-0 0-0	0 0 0 0 0 0 0	Def 3 1 3 4 1 0 1	Tot 5 2 4 4 1 0 1 2	3 3 2 2 0 1	7 2 18 10 24 0 7	2 0 6 3 2 0 2	2 1 1 2 4 0 0	0 0 0 0 0 0	1 0 1 0 2 0 2	24 10 33 34 31 6 18
Player Keyona Hayes Frykah Davenport Jessica Thomas Arienne Motley Keyana Harris Laura Cornelius Michiglia Greene Emese Hof	f c g	FG-FGA 3-9 1-1 7-14 3-9 9-16 0-0 3-5 0-1 3-5	FG-FGA 1-2 0-0 3-7 1-5 5-7 0-0 1-1 0-0 0-0	0-2 0-0 1-1 3-6 1-1 0-0 0-0 0-0 3-4	0 0 0 0 0 3	Def 3 1 3 4 1 0 1 2	Tot 5 2 4 4 1 0 1 2 4	3 3 3 2 2 0 1 0 4	7 2 18 10 24 0 7 0 9	2 0 6 3 2 0 2 0	2 1 1 2 4 0 0 0	0 0 0 0 0 0 0	1 0 1 0 2 0 2 1 1	24 10 33 34 31 6 18 8 23
Player Keyona Hayes Keyona Hayes Erykah Davenport Jessica Thomas Michelle Woods Adrienne Motley Keyanna Harris Laura Comellus Si Nigia Greene Greene	f c g	FG-FGA 3-9 1-1 7-14 3-9 9-16 0-0 3-5 0-1 3-5 0-0	FG-FGA 1-2 0-0 3-7 1-5 5-7 0-0 1-1 0-0 0-0	0-2 0-0 1-1 3-6 1-1 0-0 0-0 0-0 3-4 0-0	0 0 0 0 0 3 0 0	3 1 3 4 1 0 1 2 1	Tot 5 2 4 4 1 0 1 2 4 0 0	3 3 3 2 2 0 1 0 4 0	7 2 18 10 24 0 7 0 9	2 0 6 3 2 0 2 0 0	2 1 1 2 4 0 0 0 2 0	0 0 0 0 0 0 0 0	1 0 1 0 2 0 2 1 1	24 10 33 34 31 6 18 23
Player Keyona Hayes Erykah Davenport Jessica Thomas Michelle Woods Adrienne Motley Keyanna Harris Laura Cornelius Singia Greene Emese Hof Zada Williams Skalaines Skalaines Skalaines Skalaines Skalaines Skalaines Skalaines	f c g	FG-FGA 3-9 1-1 7-14 3-9 9-16 0-0 3-5 0-1 3-5	FG-FGA 1-2 0-0 3-7 1-5 5-7 0-0 1-1 0-0 0-0	0-2 0-0 1-1 3-6 1-1 0-0 0-0 0-0 3-4	Off 2 1 1 0 0 0 0 0 0 0 2	3 1 3 4 1 0 1 2 1 0	Tot 5 2 4 4 1 0 1 2 4 0 2	3 3 3 2 2 0 1 0 4	7 2 18 10 24 0 7 0 9	2 0 6 3 2 0 2 0	2 1 1 2 4 0 0 0	0 0 0 0 0 0 0	1 0 1 0 2 0 2 1 1	24 10 33 34 31 6 18 23
Player Keyona Hayes Keyona Hayes Erykah Davenport Jessica Thomas Michelle Woods Adrienne Motley Keyanna Harris Laura Comellus Si Nigia Greene Greene	f c g	FG-FGA 3-9 1-1 7-14 3-9 9-16 0-0 3-5 0-1 3-5 0-0 2-5	FG-FGA 1-2 0-0 3-7 1-5 5-7 0-0 1-1 0-0 0-0	0-2 0-0 1-1 3-6 1-1 0-0 0-0 0-0 3-4 0-0 0-0	Off 2 1 1 0 0 0 0 0 0 2 2 0 0 0 0 0 0 0 0 0	3 1 3 4 1 0 1 2 1	Tot 5 2 4 4 1 0 1 2 4 0 0	3 3 3 2 2 0 1 0 4 0 3	7 2 18 10 24 0 7 0 9	2 0 6 3 2 0 2 0 0 0	2 1 1 2 4 0 0 0 2 0	0 0 0 0 0 0 0 0	1 0 1 0 2 0 2 1 1	24 10 33 34 31 6 18 23 23
Player  Jesus Player  Keyon Hayes  Erykah Davenport  Jessica Thomas  Michelle Woods  Michelle Woods  Michelle Woods  Michelle Woods  Keyanna Harris  Laura Comelius  Niglia Greene  Emese Hof  Zeda Williams  Totals  For % 1st Heir: 16-30 \$3.3%  For which is the for heir heir heir heir heir heir heir hei	f c g g g g g 2nd	FG-FGA 3-9 1-1 7-14 3-9 9-16 0-0 3-5 0-1 3-5 0-0 2-5 31-65 half: 15 half: 4-1 half: 3 Kelly John 33/21 Mia	FG-FGA 1-2 0-0 3-7 1-5 5-7 0-0 1-1 0-0 0-0 0-0 0-0 11-22 -35 42.9 10 40.0 -6 50.0	0-2 0-0 1-1 3-6 1-1 0-0 0-0 0-0 3-4 0-0 0-0 0-0	Off 2 1 1 0 0 0 0 0 0 2 2 0 0 0 0 0 0 0 0 0	Def 3 1 3 4 1 0 1 2 1 0 0 3 19 1-65 1-22	Tot 5 2 4 4 1 1 0 1 1 2 4 0 0 2 3 28 47 50	3 3 3 2 2 0 1 0 4 0 3	7 2 18 10 24 0 7 0 9 0 4	2 0 6 3 2 0 2 0 0 0	2 1 1 2 4 0 0 0 2 0 2	0 0 0 0 0 0 0 0 0 2 0	1 0 1 0 2 0 2 1 1 0 0 0 2 1 1 0 0 8	24 10 33 34 31 6 18 23 2 11
Player  20 Keyona Hayes  20 Keyona Hayes  20 Erykah Davenport  23 Jessica Thomas  20 Adrienne Motley  20 Adrienne Motley  21 Adrienne Motley  22 Adrienne Motley  25 King Greene  26 Temse Hof  27 Adrienne Hotley  27 Temse Hof  28 Temse Hof  29 Temse Hof  20 Temse Hof	f c g g g g g g g g g g g g g g g g g g	FG-FGA 3-9 1-1 7-14 3-9 9-16 0-0 3-5 0-1 3-5 0-0 2-5 31-65 1 half: 15 half: 15 half: 3 Kelly John 23/21 Mia	FG-FGA 1-2 0-0 3-7 1-5 5-7 0-0 1-1 0-0 0-0 0-0 11-22 -35 42.9 10 40.0 -6 50.0	0-2 0-0 1-1 3-6 1-1 0-0 0-0 3-4 0-0 0-0 8-14	Off 2 1 1 0 0 0 0 0 0 3 0 2 0 9 ne: 3 ne: 1	Def 3 1 3 4 1 0 1 2 1 0 0 3 19 1-65 1-22	Tot 5 2 4 4 1 1 0 1 1 2 4 0 0 2 3 28 47 50	3 3 3 2 2 0 1 0 4 0 3	7 2 18 10 24 0 7 0 9 0 4	2 0 6 3 2 0 2 0 0 0 0	2 1 1 2 4 0 0 0 2 0 2	0 0 0 0 0 0 0 0 0 0 0 0 2 0 0	1 0 1 0 2 0 2 1 1 0 0 0 8	24 10 33 34 31 6 18 8 23 2 11
Player  Player  Reyond Hayes  Erykah Davenport  Player  Player	f c g g g g g g g g g g g g g g g g g g	FG-FGA 3-9 1-1 7-14 3-9 9-16 0-0 3-5 0-1 3-5 0-0 2-5 31-65 half: 15 half: 4-1 half: 3 Kelly John 33/21 Mia	FG-FGA 1-2 0-0 3-7 1-5 5-7 0-0 1-1 0-0 0-0 0-0 11-22 -35 42.9 10 40.0 -6 50.0	0-2 0-0 1-1 3-6 1-1 0-0 0-0 0-0 3-4 0-0 0-0 0-0	Off 2 1 1 0 0 0 0 0 0 3 0 0 2 0 9 9 ne: 3 ne: 1 ne: 8	Def 3 1 3 4 1 0 1 2 1 0 0 3 19 1-65 1-22	Tot 5 2 4 4 1 0 1 1 2 4 0 0 2 3 28 57	3 3 3 2 2 0 1 0 4 0 3 2 2 0 4 0 3 2 1 7 6 6 6 6 7 6 7 6 7 6 7 6 7 6 7 6 7 6	7 2 18 10 24 0 7 0 9 0 4	2 0 6 3 2 0 0 0 0 0	2 1 1 2 4 0 0 0 2 0 2	0 0 0 0 0 0 0 0 0 0 2 0 0	1 0 1 0 2 0 2 1 1 0 0 8	Min 244 10 33 344 31 6 188 8 23 11 2000 Seablos 4 Bench 12

#2	icial Basketball Box 3/21 Miami vs India /20/15 7:15 p.m. at	ına							cs						
#2	3/21 Miami 89 • 11	-1													
			Total	3-Ptr			oun								
	Player		FG-FGA	FG-FGA	FT-FTA	Off	Def	Tot	PF	TP	Α	TO	Blk	Stl	Min
20	Keyona Hayes	f	5-9	0-2	0-0	3	6	9	1	10	2	1	1	1	30
21	Emese Hof	с	10-13	0-0	6-7	5	9	14	1	26	1	1	1	2	28
03	Jessica Thomas	9	6-12	2-5	0-0	0	2	2	3	14	4	3	0	3	31
10	Michelle Woods	9	2-12	1-6	0-0	0	3	3	3	5	3	1	0	2	34
23	Adrienne Motley	9	8-14	1-4	1-2	3	2	5	1	18	4	1	0	2	29
00	Keyanna Harris		1-3	0-1	0-1	0	0	0	4	2	0	2	0	0	8
01	Laura Cornelius		4-7	4-5	0-0	0	1	1	1	12	3	2	0	0	21
25	Khaila Prather		0-1	0-0	0-0	0	2	2	1	0	0	1	0	0	4
30	Erykah Davenport		1-2	0-0	0-0	1	4	5	1	2	0	0	1	0	15
	Team Totals		37-73	8-23	7-10	3 15	29	3 44	16	89		12	3	10	200
3FG FT	% 1st Half: 16-35 45.76 % 1st Half: 4-14 28.66 % 1st Half: 3-5 60.09 diana 75 • 7-3	% 2n		1-38 55. 1-9 44. 1-5 80.	4% Gar	ne: 3 ne: i	8-23	34	.7% .8% .0%						Deadball ebounds 0
			Total	3-Ptr		Ret	noun	ds							
	Plaver		FG-FGA	FG-FGA	FT-FTA	Off	Def	Tot	PF	TP	Α	то	Blk	Stil	Min
33	Amanda Cahill	f	6-13	3-5	0-2	3	3	6	2	15	Ω	6	0	2	31
43	Jenn Anderson	c	3-6	0-0	2-2	1	1	2	2	8	2	0	0	0	24
03	Tyra Buss	0	10-18	3-4	5-7	1	6	7	2	28	4	2	0	2	36
23	Alexis Gassion	9	8-17	2-3	1-2	0	3	3	1	19	0	1	1	3	36
24	Tyshee Towner	9	0-2	0-2	0-0	0	0	0	1	0	1	0	0	0	16
02	Jess Walter		0-5	0-3	0-0	0	1	1	1	0	0	0	0	0	23
11	Kym Royster		0-1	0-0	0-0	1	0	1	0	0	0	2	0	0	5
21	Karlee McBride		0-0	0-0	2-2	0	0	0	1	2	0	1	0	0	8
40	Lyndsay Leikem		1-1	1-1	0-0	1	6	7	0	3	3	0	1	1	21
	Team					2	2	4	1						
FT	Totals % 1st Half: 15-35 42.9 % 1st Half: 6-11 54.5 % 1st Half: 4-7 57.1	% 2n % 2n	d half: 3 d half: 6	3-28 46. 3-7 42. 5-8 75.	9% Gar	9 ne: 2 ne: 1	9-18	50	.0%	75	10	12	2		200 Deadball ebounds 2,2
Atte 201	cials: Ed Sidlasky, Pualani S inical fouls: #23/21 Miami- ndance: 1367 5 Florida Sunshine Classic (	None. Same	Indiana-1	TEAM.											
	re by periods		2nd 3n		Total		Point	_	In Paint	Of T/		2nd hano	Fa		Rench
		18	21 30		89		LIM	-	44	20		14		3 3	16
#23	I/21 Miami														
#23	ana	24	16 15	20	75		IND		32	16	5	7	- 3	,	5

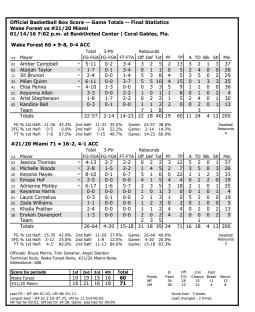
k Stl Mir 0 0 10 0 4 37 1 0 32 0 1 38 0 0 36 0 0 35
0 0 10 0 4 37 1 0 32 0 1 38 0 0 36 0 0 35
0 4 37 1 0 32 0 1 38 0 0 36 0 0 35
1 0 32 0 1 38 0 0 36 0 0 35
0 1 38 0 0 36 0 0 35
0 0 36
0 0 35
า กไ 12
1 5 200
k Stil Mir
0 2 29
2 1 30
0 1 23
0 0 7
0 0 22
0 0 21
0 1 21
0 1 21
0 1 21 0 0 11 0 0 11
0 1 21

NC State vs #22/20 Mia 12/30/15 7:02 p.m. at E	mi		me Toti I Cente										
NC State 44 • 9-5, 0-1	cc												
** Player		Total	3-Ptr FG-FGA	let eta		ounds Def To	tl pr	TP	ΙA	то	Blk	Stl	Mi
	-	1-10	0-5	0-0	3		4	2	1 1	10	O O	0	2·
11 Jennifer Mathurin 25 Carlee Schuhmacher	f c	0-4	0-5	0-0	2		1	0	0	0	0	0	1
03 Miah Spencer	0	4-11	1-1	2-3	0		4	11	4	5	0	0	3
04 Ashley Williams	9	2-5	2-5	1-2	1		2 2	7	1	3	0	1	2
22 Dominique Wilson	9	3-9	2-6	3-4	Î		1	11	Ô	2	0	ô	2
on Camille Anderson	,	1-3	1-3	0-0	0		0	3	0	0	0	0	1
os Chelsea Nelson		2-4	0-0	3-11	2	5	2 2	7	1	1	0	1	1
10 Ashlev Eli		0-0	0-0	0-0	0	1	0	0	0	1	0	0	1
15 Sara Boric		0-1	0-0	0-0	0	0	0	0	0	0	0	0	
21 DD Rogers		0-2	0-0	0-0	2	0	0	0	0	1	1	1	1
23 Amber Richardson		1-6	1-3	0-2	3	0	3 2	3	1	1	0	0	1
24 Lena Niang		0-1	0-0	0-0	0	0	0 0	0	0	0	0	1	
32 Akela Maize		0-0	0-0	0-0	0		0 0	0	0	0	0	0	
44 Nae Nae Cole		0-1	0-0	0-0	0		0	0	0	1	0	0	
Team					3	4	7			1			
3FG % 1st Half: 4-14 28.6% FT % 1st Half: 3-8 37.5%		half: 3- half: 6-	-10 30.0 -14 42.9				9.2%						Reboi 7
	1, 1	Total	3-Ptr	let eta		ounds	d ne	-rol	١.	то.	DIIL	CH.	L
** Player		Total FG-FGA	FG-FGA		Off	Def To		TP			Blk	Stl	
** Player 20 Keyona Hayes	ŕ	Total		FT-FTA 2-2 0-0		Def To	7 3	8	A 1	TO 2 2	Blk 0	2	2
Player Reyona Hayes Emese Hof	f	Total FG-FGA 3-7	FG-FGA 0-1	2-2	Off 1	Def To 6 3	7 3		1	2	0		2
Player Reyona Hayes Emese Hof Jessica Thomas	f f	Total FG-FGA 3-7 4-8	FG-FGA 0-1 0-0	2-2 0-0	Off 1 3	6 3 4	3 3 0	8	1	2	0	2 1 2	2 2
Player 20 Keyona Hayes 21 Emese Hof 3 Jessica Thomas 3 Michelle Woods	f f g	Total FG-FGA 3-7 4-8 4-10	FG-FGA 0-1 0-0 1-5	2-2 0-0 5-8	Off 1 3 1	6 3 4 2	3 3 0	8 8 14	1 1 4	2 2	0	2	2 2 2
Player  Keyona Hayes  Emese Hof  Sessica Thomas  Michelle Woods  Adrienne Motley	f f	Total FG-FGA 3-7 4-8 4-10 4-7	0-1 0-0 1-5 2-3	2-2 0-0 5-8 1-1	Off 1 3 1	6 3 4 2	7 3 5 3 6 0 2 3	8 8 14 11	1 1 4 3	2 2 2	0 0	2 1 2	2 2 2 2
Player  Keyona Hayes  Emese Hof  Jessica Thomas  Michelle Woods  Adrienne Motley  Keyanna Harris	f f g	Total FG-FGA 3-7 4-8 4-10 4-7 2-10	FG-FGA 0-1 0-0 1-5 2-3 0-2	2-2 0-0 5-8 1-1 1-2	Off 1 3 1 0 1 0	Def To 6 3 4 2 3 2	3 3 3 5 0 2 3 4 0 0 1 2 0 1 2	8 8 14 11 5 2	1 4 3 2	2 2 2 2	0 0 0	2 1 2 1 1 0 0	2 2 2 2 2
Player Reyona Hayes Emese Hof So Jessika Thomas Michelle Woods Adrienne Motley Keyanna Harris Laura Cornelius Z Zada Williams	f f g	Total FG-FGA 3-7 4-8 4-10 4-7 2-10 1-3 6-7 1-1	FG-FGA 0-1 0-0 1-5 2-3 0-2 0-0 6-6 0-0	2-2 0-0 5-8 1-1 1-2 0-0 2-2 0-0	Off 1 3 1 0 1 0 0 0	Def To 6 3 4 2 3 2 1 3	3 3 3 5 0 2 3 4 0 0 2 0 1 2 3 2	8 8 14 11 5 2 20 2	1 4 3 2 1 0	2 2 2 2 2 1 2 0	0 0 0 0 0 0 0	2 1 2 1 1 0 0	2 2 2 2 2 2 1 1
Player Reyona Hayes Freese Hof Substitute Hofe Reyona Hayes Freese Hof Substitute Homas Horhelle Woods Adrienne Motley Keyanna Harris Laura Cornellus Zada Williams Khalla Prather	f f g	Total FG-FGA 3-7 4-8 4-10 4-7 2-10 1-3 6-7 1-1 0-1	FG-FGA 0-1 0-0 1-5 2-3 0-2 0-0 6-6 0-0 0-0	2-2 0-0 5-8 1-1 1-2 0-0 2-2 0-0 3-4	0ff 1 3 1 0 1 0 0 0 0 0 3	Def To 6 3 4 2 3 2 1 3	3 3 3 5 0 2 3 4 0 0 1 2 0 1 2 3 2 5 2 5 2	8 8 14 11 5 2 20 2 3	1 4 3 2 1 0 0	2 2 2 2 2 1 2 0 0	0 0 0 0 0 0 0 0	2 1 2 1 1 0 0 0	2 2 2 2 2 1 1 2
** Player  20 Keyona Hayes 21 Emese Hof 21 Emese Hof 22 Jessica Thomas 23 Jessica Thomas 24 Adrienne Motley 25 Adrienne Motley 26 Keyanna Harris 27 Laura Comellus 27 Zada Williams 28 Khaila Prather 29 Erykah Davenport	f f g	Total FG-FGA 3-7 4-8 4-10 4-7 2-10 1-3 6-7 1-1	FG-FGA 0-1 0-0 1-5 2-3 0-2 0-0 6-6 0-0	2-2 0-0 5-8 1-1 1-2 0-0 2-2 0-0	Off 1 3 1 0 1 0 0 0 0 3 2	Def To 6 3 4 2 3 2 1 3 2 1 3 2	3 3 3 5 0 2 3 4 0 0 2 0 1 2 2 3 2 2 3 3 2 2 3 3 3	8 8 14 11 5 2 20 2	1 4 3 2 1 0	2 2 2 2 2 1 2 0	0 0 0 0 0 0 0	2 1 2 1 1 0 0	2 2 2 2 2 1 1 2
ve Player  New York New York  New Yo	f f g	Total FG-FGA 3-7 4-8 4-10 4-7 2-10 1-3 6-7 1-1 0-1 0-3	FG-FGA 0-1 0-0 1-5 2-3 0-2 0-0 6-6 0-0 0-0	2-2 0-0 5-8 1-1 1-2 0-0 2-2 0-0 3-4 0-2	Off 1 3 1 0 1 0 0 0 3 2 2	Def To 6 3 4 2 3 2 1 3 2 3 2	3 3 3 0 0 2 3 4 0 0 2 0 1 2 2 3 2 3 3 5 3 5 5 5 5 5 5 5 5 5 5 5 5	8 8 14 11 5 2 20 2 3 0	1 4 3 2 1 0 0 0	2 2 2 2 2 1 2 0 0	0 0 0 0 0 0 0 0 1	2 1 2 1 1 0 0 0 0	2 2 2 2 2 1 2 1
** Player  20 Keyona Hayes 21 Emese Hof 21 Emese Hof 22 Jessica Thomas 23 Jessica Thomas 24 Adrienne Motley 25 Adrienne Motley 26 Keyanna Harris 27 Laura Comellus 27 Zada Williams 28 Khaila Prather 29 Erykah Davenport	f f g	Total FG-FGA 3-7 4-8 4-10 4-7 2-10 1-3 6-7 1-1 0-1	FG-FGA 0-1 0-0 1-5 2-3 0-2 0-0 6-6 0-0 0-0	2-2 0-0 5-8 1-1 1-2 0-0 2-2 0-0 3-4	Off 1 3 1 0 1 0 0 0 0 3 2	Def To 6 3 4 2 3 2 1 3 2 1 3 2	3 3 3 0 0 2 3 4 0 0 2 0 1 2 2 3 2 3 3 5 3 5 5 5 5 5 5 5 5 5 5 5 5	8 8 14 11 5 2 20 2 3	1 4 3 2 1 0 0 0	2 2 2 2 2 1 2 0 0	0 0 0 0 0 0 0 0	2 1 2 1 1 0 0 0	2 2 2 2 2 1 2 1
Player  20 Keyona Hayes  20 Keyona Hayes  21 Emese Hof  30 Jessica Thomas  31 Michelle Woods  40 Michelle Woods  40 Keyanna Harris  50 Kayanna Harris  51 Laura Comelius  52 Zada Williams  52 Khaila Prather  50 Erykah Davenport  70 Michelle Harris  50 Fight Harris  50 Fight Harris  60 Fight Harr	f f g g g q	Total FG-FGA 3-7 4-8 4-10 4-7 2-10 1-3 6-7 1-1 0-1 0-1 25-57 half: 12 half: 3 half: 8	FG-FGA 0-1 0-0 1-5 2-3 0-2 0-0 6-6 0-0 0-0 0-0 9-17 -26 46.2 -19 33.3 -13 61.5	2-2 0-0 5-8 1-1 1-2 0-0 2-2 0-0 3-4 0-2 14-21	Off 1 3 1 0 1 0 0 0 0 3 2 2 13 ne: 2	Def To 6 3 4 2 3 2 1 3 2 3 3 3 4 5-57	7 3 3 5 0 0 2 3 4 0 0 1 2 0 1 2 0 1 2 0 1 2 1 5 1 8 1 3 1 9 % 1 2 1 9 %	8 8 14 11 5 2 20 2 3 0	1 4 3 2 1 0 0 0	2 2 2 2 2 1 2 0 0	0 0 0 0 0 0 0 0 1	2 1 2 1 1 0 0 0 0 0	2 2 2 2 2 2 1 1 2 2 2 1 1 1
20 Keyona Hayes 22 Emese Hof 30 Jessica Thomas 30 Michelle Woods 40 Michelle Woods 40 Michelle Woods 40 Keyanna Harris 50 Keyanna Harris 50 Erykanna Harris 50 Erykanna Parther 50 Erykanna Davenport 50 Totals 50 Fin Harris 50 F	2nd 2nd 2nd 2nd 2nd 2nd 2nd	Total FG-FGA 3-7 4-8 4-8 4-10 4-7 2-10 1-3 6-7 1-1 0-1 0-3 25-57 half: 12 half: 3 half: 8-ma Jones 20 Miami-	FG-FGA 0-1 0-0 1-5 2-3 0-2 0-0 6-6 0-0 0-0 0-0 9-17 1-2-26 1-9 33.3 1-3 61.5	2-2 0-0 5-8 1-1 1-2 0-0 2-2 0-0 3-4 0-2 14-21 2% Gar 3% Gar	Off 1 3 1 0 1 0 0 0 0 3 2 2 13 ne: 2	Def To 6 3 4 2 3 2 1 3 2 3 3 3 3 4 5-57	7 3 3 5 0 0 2 3 0 0 2 0 0 2 0 0 2 0 0 0 0 0 0 0	8 8 8 14 11 5 2 20 2 3 0 0 73	1 1 4 3 2 1 0 0 0 0	2 2 2 2 2 2 1 2 0 0 0	0 0 0 0 0 0 0 0 0 1	2 1 2 1 1 0 0 0 0 0 7	Mi 2 2 2 2 2 2 2 2 1 1 2 2 1 1 1 1 2 0 Dead Reboot 2
Player  20 Keyona Hayes  20 Keyona Hayes  22 Emese Hof  23 Emese Hof  24 Emese Hof  25 Emese Hof  26 Emese Hof  26 Emese Hof  26 Emese  26 Adrienne Motey  26 Keyanna Harris  26 Khalia Prather  26 Kyalan Parther  27 Erykah Daveport  Team  70 tols  27 Totals  27 Totals  27 Harris  26 Harris  26 Harris  27 Harris  27 Harris  27 Harris  27 Harris  27 Harris  28 Har	2nd	Total FG-FGA 3-7 4-8 4-10 4-7 2-10 1-3 6-7 1-1 0-3 25-57 half: 12 half: 12 half: 8-ma Jones 20 Miami-	FG-FGA 0-1 0-0 1-5 2-3 0-2 0-0 6-6 0-0 0-0 0-0 9-17 1-26 46.2 1-3 1-3 1-3 1-5 1-5 1-5 1-5 1-5 1-5 1-5 1-5	2-2 0-0 5-8 1-1 1-2 0-0 2-2 0-0 3-4 0-2 14-21 196 Gard 5% Gard	Off 1 3 1 0 1 0 0 0 0 3 2 2 13 ne: 2	Def To 6 3 4 2 3 2 1 3 2 3 3 3 3 4 5-57	7 3 3 5 0 0 2 3 1 0 0 1 2 2 3 2 5 2 3 5 18 13.9% 66.7%	8 8 14 11 5 2 20 2 3 3 0 7 3	1 1 4 3 2 1 0 0 0 0	2 2 2 2 2 1 2 0 0 0	0 0 0 0 0 0 0 0 0 0 0 0 1 0 0	2 1 2 1 1 0 0 0 0 0 7	2 2 2 2 1 2 1 1 1
J. Player J. Reyona Hayes J. Reyona Hayes J. Ernese Hof J. Linder Homas J. Michelle Woods J. Adrienne Motley J. Adrienne Motley J. Adrienne Motley J. Adrienne Harris J. Khalia Prather J. Erlykah Dawenport Totals T. Totals T. Totals T. Totals T. W. Linder, J. J. J. J. M. J. J. J. M. J. J. J. M. J. J. J. M. J. J. J. J. M. J. J. J. M. J. J. J. J. J. M. J.	f f g g g q 2nd	Total FG-FGA 3-7 4-8 4-10 4-7 2-10 1-3 6-7 1-1 0-1 0-3 25-57 half: 12 half: 3 half: 8-ma Jones 20 Miami-2nd 3rd 15 13	FG-FGA 0-1 0-0 1-5 2-3 0-2 0-0 6-6 0-0 0-0 9-17 -26 46.2 -13 61.5 -None.	2-2 0-0 5-8 1-1 1-2 0-0 2-2 0-0 3-4 0-2 14-21 196 Gar 5% Gar	Off 1 3 1 0 1 0 0 0 0 3 2 2 13 ne: 2	Def To 6 3 4 2 3 2 1 3 2 2 3 3 3 3 3 4 5-57 9-17 4-21	7 3 3 5 3 6 0 2 3 1 0 0 2 3 1 0 0 1 2 2 3 2 5 2 3 3 5 1 8 13.9% 66.7%	8 8 14 11 5 2 20 2 3 3 0 7 3	1 1 4 3 2 1 0 0 0 0	2 2 2 2 2 1 2 0 0 0 1 3	0 0 0 0 0 0 0 0 0 0 1 0 0	2 1 2 1 1 0 0 0 0 0 7 7 F	2 2 2 2 2 2 2 2 2 2 2 1 1 2 2 2 2 2 2 2
Player  Player  Nevona Hayes  Emese Hof  Emese Hof  Emese Hof  Emese Hof  Emese Hof  Michael Woods  Adrienne Mottey  Never Hof  English Horizo  Evylan Barris  Enylan Davenport  Team  Tea	2nd	Total FG-FGA 3-7 4-8 4-10 4-7 2-10 1-3 6-7 1-1 0-3 25-57 half: 12 half: 12 half: 8-ma Jones 20 Miami-	FG-FGA 0-1 0-0 1-5 2-3 0-2 0-0 6-6 0-0 0-0 9-17 -26 46.2 -13 61.5 -None.	2-2 0-0 5-8 1-1 1-2 0-0 2-2 0-0 3-4 0-2 14-21 196 Gard 5% Gard	Off 1 3 1 0 1 0 0 0 0 3 2 2 13 ne: 2	Def To 6 3 4 2 3 2 1 3 2 1 3 3 2 4 5-57 9-17 4-21	7 3 3 5 0 0 2 3 0 0 0 0 0 0 0 0 0 0 0 0 0 0 0 0	8 8 14 11 5 2 20 2 3 0 0 73	1 1 4 3 2 1 0 0 0 0	2 2 2 2 2 1 2 0 0 0 0	0 0 0 0 0 0 0 0 0 0 1 0 0	2 1 2 1 1 0 0 0 0 0 7	2 2 2 2 2 2 2 2 1 1 2 2 1 1 1 1 1 2 0 Dead Rebook 2

Official Basketball E #22/20 Miami vs Vi 01/03/16 1 p.m. at	rginia					Stat	isti	cs						
#22/20 Miami 56 •	13-2, 1	-1 ACC												
		Total	3-Ptr			boun								
## Player				FT-FTA		Def		PF	TP		TO			
20 Keyona Hayes	f	3-4	0-0	3-5	1	4	5	1	9	2	3	0	0	21
21 Emese Hof	с	4-6	0-0	0-0	1	2	3	1	8	1	4	0	1	20
03 Jessica Thomas	9	4-11	2-6	2-2	1	1	2	1	12	3	5	0	3	35
10 Michelle Woods	9	0-5	0-2	0-0	1	2	3	3	0	1	4	0	2	26
23 Adrienne Motley	9	0-9	0-3	5-6	2	1	3	3	5	1	3	0	0	23
oo Keyanna Harris		0-1	0-0	0-0	0	2	2	1	0	1	1	1	2	11
01 Laura Cornelius		3-6	1-3	0-0	0	4	4	4	7	2	3	0	0	28
22 Zada Williams		1-1	0-0	0-0	1	0	1	1	2	0	0	0	0	3
25 Khaila Prather		2-4	0-0	0-0	2	2	4	0	4	0	3	0	0	12
30 Erykah Davenport		4-7	0-0	1-4	2	3	5 7	5	9	0	1	0	1	21
Team Totals		21-54	3-14	11-17	14	25	39	20	56	11	28	1	9	200
									201	11	20	1	-	
		f half: 14 f half: 2	-31 45.2 -8 25.0		ne: 2			.9%						Deadball Sebounds
	3.3% 2nd				ne: ne: 1								-	2
F1 70 15C Hall. 3*0 C	3.376 2110	a main. O	11 34	110 Gai	iie	1-1/	04	. / 70						-
Virginia 76 • 11-4,	1-0 ACC													
		Total	3-Ptr		Rel	boun	ds							
## Player		FG-FGA	FG-FGA	FT-FTA	Off	Def	Tot	PF	TP	Α	TO	Blk	Stl	Min
21 Lauren Moses	f	7-11	0-0	2-4	2	4	6	4	16	0	3	2	3	32
44 Sydney Umeri	f	1-4	0-0	0-0	0	1	1	3	2	1	1	1	1	18
01 Mikayla Venson	q	4-12	1-2	3-4	0	0	0	2	12	5	5	0	1	36
12 Breyana Mason	g	7-11	0-0	0-0	1	6	7	0	14	3	2	0	1	33
20 Faith Randolph	9	5-11	1-3	5-6	1	3	4	2	16	8	1	0	4	32
10 J'Kyra Brown		1-2	1-1	0-0	0	1	1	1	3	1	1	0	0	11
23 Aliyah Huland El		3-6	3-3	2-2	0	2	2	3	11	1	1	3	0	27
32 Mone Jones		1-3	0-0	0-0				1	2	0	2	- 1	0	11
					0	1	1							
Team			-		4	5	9				1		_	
Team Totals		29-60	6-9	12-16					76	19		7	10	200
Totals	1 5% 200	29-60	6-9	12-16	8	23	9 31	16	76	19	1		10	
Totals FG % 1st Half: 17-33 5 3FG % 1st Half: 4-4	100.0 2nd	29-60 thalf: 12 thalf: 2	6-9 -27 44.4 -5 40.0	12-16 1% Gar 1% Gar	4 8 ne: 2	23 29-60 6-9	9 31 48 66	16 .3%	76	19	1		10	Deadball
Totals FG % 1st Half: 17-33 5 3FG % 1st Half: 4-4	100.0 2nd	29-60 half: 12	6-9 -27 44.4 -5 40.0	12-16 1% Gar 1% Gar	8 ne: 2	23 29-60 6-9	9 31 48 66	16 .3%	76	19	1		10	Deadball
Totals FG % 1st Half: 17-33 5 3FG % 1st Half: 4-4 FT % 1st Half: 2-2	100.0 2nd 100.0 2nd	29-60 5 half: 12 5 half: 2 5 half: 10	6-9 -27 44.4 -5 40.0 -14 71.4	12-16 1% Gar 1% Gar	4 8 ne: 2	23 29-60 6-9	9 31 48 66	16 .3%	76	19	1		10	Deadball
Totals  FG % 1st Half: 17-33 5 3FG % 1st Half: 4-4 FT % 1st Half: 2-2  Officials: Denise Brooks, D Technical fouls: #22/20 Mi	100.0 2nd 100.0 2nd ennis DeMa	29-60 d half: 12 d half: 2 d half: 10 d half: 10	6-9 -27 44.4 -5 40.0 -14 71.4	12-16 1% Gar 1% Gar	4 8 ne: 2	23 29-60 6-9	9 31 48 66	16 .3%	76	19	1		10	Deadball
Totals FG % 1st Half: 17-33 5 3FG % 1st Half: 4-4 FT % 1st Half: 2-2 Officials: Denise Brooks, D Technical fouls: #22/20 Mi Attendance: 3656	100.0 2nd 100.0 2nd ennis DeMa emi-None.	29-60 d half: 12 d half: 2 d half: 10 dyo, Jennit Virginia-N	6-9 -27 44.4 -5 40.0 -14 71.4	12-16 1% Gar 1% Gar	4 8 ne: 2	23 29-60 6-9	9 31 48 66	16 .3%	76	19	1		10	Deadball
Totals FG % 1st Half: 17-33 5 3FG % 1st Half: 4-4 FT % 1st Half: 2-2 Officials: Denise Brooks, D Technical fouls: #22/20 Mi	100.0 2nd 100.0 2nd ennis DeMa emi-None.	29-60 d half: 12 d half: 2 d half: 10 dyo, Jennit Virginia-N	6-9 -27 44.4 -5 40.0 -14 71.4	12-16 1% Gar 1% Gar	4 8 ne: 2	23 29-60 6-9	9 31 48 66	16 .3%	76	19	1		10	Deadball
Totals FG % 1st Half: 17-33 5 3FG % 1st Half: 4-4 FT % 1st Half: 2-2 Officials: Denise Brooks, D Technical fouls: #22/20 Mi Attendance: 3556 Miami: Erykah Davenport f	100.0 2nd 100.0 2nd ennis DeMa ami-None.	29-60 d half: 12 d half: 2 d half: 10 d yo, Jennii Virginia-N	6-9 -27 44.4 -5 40.0 -14 71.4 fer Rezac	12-16 1% Gar 1% Gar 1% Gar	4 8 ne: 2	23 29-60 6-9	9 31 48 66	16 .3% .7% .0%			17	7	10 R	Deadball
Totals FG % 1st Half: 17-33 5 3FG % 1st Half: 4-4 FT % 1st Half: 2-2 Officials: Denise Brooks, D Technical fouls: #22/20 Mi Attendance: 3656	100.0 2nd 100.0 2nd ennis DeMa ami-None.	29-60 d half: 12 d half: 2 d half: 10 d yo, Jennii Virginia-N	6-9 -27 44.4 -5 40.0 -14 71.4 fer Rezactione.	12-16 1% Gar 1% Gar	4 8 ne: 2	5 23 29-60 6-9 12-16	9 31 48 66 75	16 .3% .7% .0%	O T/	ff 0 0	1 17	7	10	Deadball iebounds 2
Totals  FG % 1st Half: 17-33 5  FG % 1st Half: 4-4  FT % 1st Half: 2-2  Officials: Denise Brooks, D  Technical fouls: #22/20 Mi  Attendance: 3656  Miami: Erykah Davenport f  Score by periods	100.0 2nd 100.0 2nd ennis DeMa emi-None. ouled out 2	29-60 d half: 12 d half: 2 d half: 10 syo, Jennii Virginia-N 2:44 (IV)	6-9 -27 44.4 -5 40.6 -14 71.4 fer Rezactione.	12-16 % Gar % Gar 1% Gar	4 8 ne: 2	5 23 29-60 6-9 12-16	9 31 48 66 75	16 .3% .7% .0%	O T// 8	ff o	1 17 2nd thance	7	10	Deadball Debounds 2 Bench 22
Totals FG % 1st half: 17-33 5 3FG % 1st half: 4-7 FT % 1st half: 2-2 Officials: Denise Brooks, D Technical fouts: #22/20 Mi Attendance: 3656 Miami: Erykah Davenport f Score by periods #22/20 Miami	100.0 2nd 100.0 2nd ennis DeMa ami-None. ouled out 2	29-60  1 half: 12 1 half: 2 1 half: 10 1 half: 10 1 half: 10 2 half: 10 2 half: 10 2 half: 10 2 half: 10 3 half: 10 4 hal	6-9 -27 44.4 -5 40.6 -14 71.4 fer Rezactione.	12-16 1% Gar 1% Gar 1% Gar	4 8 ne: 2	5 23 29-60 6-9 12-16	9 31 48 66 75	16 .3% .7% .0%	O T/	ff o	1 17	7	10	Deadball iebounds 2
Totals  FG % 1st Half: 17-33 5  3FG % 1st Half: 4-4  FT % 1st Half: 2-2  Officials: Denise Brooks, D  Technical fouls: #22/20 Miami  Excore by periods  #22/20 Miami  Uriginia  Last FG - UM 4th-00:50, VA 4  Last FG - UM 4th-00:50, VA 4	ami-None.  Ist  111  12  1-01:21.	29-60 d half: 12 d half: 2 d half: 2 d half: 10 kyo, Jennit Virginia-N 2:44 (IV)  2nd 3rc 9 12 28 23	6-9 -27 44.4 -5 40.6 -14 71.4 fer Rezactione.	12-16 1% Gar 1% Gar 1% Gar	4 8 ne: 2	5 23 29-60 6-9 12-16	9 31 48 66 75	16 .3% .7% .0%	Or T/ 8 2	ff O C I 5	1 17 2nd chance 9 9	7	10	Deadball Debounds 2 Bench 22
Totals  FG % 1st Half: 17-33 '5  FG % 1st Half: 4-4  FF % 1st Half: 4-2  Officials: Denise Brooks, D  Technical flost: #22/20 Mi Manni: Erykan Devenport f  Score by periods  #22/20 Miami  Virginia  Last FG - UM 4th-00:50, VA & Last FG - UM Hono; VA by  Last FG - UM 4th-00:50, VA & Largest last - UM Hono; VA by	100.0 2nd 100.0 2nd ennis DeMa emi-None. ouled out 2 1st 11 12 th-01:21.	29-60  d half: 12 d half: 2 d half: 2 d half: 10 d hyo, Jennil Virginia-N 2:44 (IV)  2nd 3rc 9 12 28 23	6-9 -27 44.6 -5 40.0 -14 71.6 fer Rezactione.	12-16 1% Gar 1% Gar 1% Gar	4 8 ne: 2	5 23 29-60 6-9 12-16	9 31 48 66 75	16 .3% .7% .0%	Or T/ 8 2	ff O C I 5	1 17 2nd thance	7	10	Deadball Debounds 2 Bench 22
Totals  FG % 1st Half: 17-33 5  FG % 1st Half: 4-4  FF % 1st Half: 2-2  Officials: Denies Brooks, D  Attendance: 3656  Score by periods  #22/20 Miami  Virginia  Last FG - UM 4th-00:50, VA 4	100.0 2nd 100.0 2nd ennis DeMa emi-None. ouled out 2 1st 11 12 th-01:21.	29-60  d half: 12 d half: 2 d half: 2 d half: 10 d hyo, Jennil Virginia-N 2:44 (IV)  2nd 3rc 9 12 28 23	6-9 -27 44.6 -5 40.0 -14 71.6 fer Rezactione.	12-16 1% Gar 1% Gar 1% Gar	4 8 ne: 2	5 23 29-60 6-9 12-16	9 31 48 66 75	16 .3% .7% .0%	Or T/ 8 2	ff O C I 5	1 17 2nd chance 9 9	7	10	Deadball Debounds 2 Bench 22

	icial Basketball Box ! tsburgh vs Miami	30011							_						
01,	/07/16 7:02 p.m. at	Bank	United	Cente	r   Cora	ıl Ga	bles	, FI	a.						
Pit	tsburgh 55 • 8-7, 0-	2 AC													
			Total	3-Ptr			ound								
••	Player		FG-FGA	FG-FGA	FT-FTA	Off			PF	TP		TO	Blk		Mi
12	Yacine Diop	f	4-13	0-2	0-0	2	3	5	2	8	3	3	0	0	24
32	Kalista Walters	f	5-11	0-0	1-1	1	0	1	2	11	0	1	1	2	19
35	Stasha Carey	f	1-10	0-3	1-2	3	6	9	1	3	1	5	0	4	3
	Aysia Bugg	9	1-3	0-1	0-0	0	1	1	1	2	3	6	0	0	2
50	Brenna Wise	q	7-13	0-1	1-2	2	4	6	4	15	2	2	1	0	3
04	Tania Lamb		4-5	3-4	1-3	0	0	0	1	12	0	0	0	0	
05	Kauai Bradley		1-2	0-1	0-2	0	1	1	0	2	1	1	0	0	1.
	Cassidy Walsh		0-4	0-2	0-0	2	0	2	1	0	2	0	0	2	1
14	Fred Potvin		0-1	0-1	0-0	0	0	0	0	0	0	0	0	0	-
22	Destinie Gibbs		0-2	0-0	0-0	1	1	2	2	0	0	0	0	0	
24	SERIO, MADISON		0-0	0-0	0-0	0	0	0	0	0	0	0	0	0	- 2
25	Brittany Gordon		1-2	0-0	0-0	1	0	1	1	2	3	1	1	2	12
	Team Totals	_	24-66			1		51				1		- 1	_
								22				20	~	10	
3FG FT	6 % 1st Half: 10-30 33.3% 6 % 1st Half: 0-5 0.0%	6 2nd	half: 14 half: 3-		0% Gan	ne: 2 ne: 3 ne: 4	4-66 3-15	36.4 20.0 40.0	0%	55	15	20	3		Deadt
3FG FT	6 % 1st Half: 10-30 33.3% 6 % 1st Half: 0-5 0.0% 6 % 1st Half: 2-5 40.0% ami 79 • 14-2, 2-1 A	6 2nd	half: 14 half: 3- half: 2 Total FG-FGA	3-Ptr	9% Gan 1% Gan 1% Gan	ne: 2 ne: 3 ne: 4	24-66 3-15 4-10 oound	36.4 20.1 40.1 1s	4% 0% 0%	тр	A	то		R	Deadt sebou 3
3FG FT Mia	5 % 1st Half: 10-30 33.3% 5 % 1st Half: 0-5 0.0% 7 % 1st Half: 2-5 40.0% ami 79 • 14-2, 2-1 Al Player Keyona Hayes	6 2nd	half: 14 half: 3- half: 2 Total FG-FGA 7-7	3-96 38.9 -10 30.0 -5 40.0 3-Ptr FG-FGA 0-0	9% Gan 9% Gan 9% Gan 9% Gan FT-FTA 1-3	Reb	24-66 3-15 4-10 bound Def 1	36.4 20.1 40.1 is	4% 0% 0% PF 2	TP 15	A 0	TO 2	Blk 0	Sti 1	Deadt lebou 3
3FG FT Mia	is % 1st Half: 10-30 33.3% % 1st Half: 0-5 0.0% f % 1st Half: 2-5 40.0% ami 79 • 14-2, 2-1 Av Player Keyona Hayes Emese Hof	6 2nd 6 2nd	half: 14 half: 3- half: 2 Total FG-FGA 7-7 4-10	3-96 38.9 -10 30.0 -5 40.0 3-Ptr FG-FGA 0-0 0-0	9% Gan 9% Gan 9% Gan 1% Gan 1-3 1-3	Reb Off I	24-66 3-15 4-10 Dound Def 1 2	36.4 20.1 40.1 1s Fot 5	4% 0% 0% PF 2	TP 15 8	A 0 0	TO 2 4	Blk 0 4	Sti 1	Mi 2:
Mii Mii 20	% 1st Half: 10-30 33.3% % 1st Half: 0-5 0.0% f % 1st Half: 2-5 40.0% ami 79 • 14-2, 2-1 A Player Keyona Hayes Emese Hof Jessica Thomas	6 2nd 6 2nd	half: 14 half: 3- half: 2 Total FG-FGA 7-7 4-10 3-8	3-96 38.9 -10 30.0 -5 40.0 3-Ptr FG-FGA 0-0 0-0 3-4	9% Gan 9% Gan 9% Gan 1% Gan 1-3 1-3 0-0 0-0	Reb Off I	24-66 3-15 4-10 Dound Def 1 2 6 4	36.4 20.1 40.1 1s Fot 8	4% 0% 0% PF 2 1	TP 15 8 9	A 0 0 2	TO 2 4 0	Blk 0 4 0	Stl 1 0 3	Mi 2 2
3FG FT Mia 20 21 03 10	3 % 1st Half: 10-30 33.3% % 1st Half: 0-5 0.0% 7 % 1st Half: 0-5 40.0% ami 79 ● 14-2, 2-1 A Player Keyona Hayes Emese Hof Jessica Thomas Michelle Woods	6 2nd 6 2nd CCC	half: 14 half: 3- half: 2 Total FG-FGA 7-7 4-10 3-8 5-9	3-Ptr FG-FGA 0-0 0-0 3-4 1-4	9% Gan 0% Gan 0% Gan 1-3 0-0 0-0 0-0	Reb Off I 3 2 0	24-66 3-15 4-10 00und Def 1 2 6 4 7	36.4 20.1 40.1 1s Fot 5 8 4	4% 0% 0% 0% PF 2 1 0 3	TP 15 8 9	A 0 0 2 9	TO 2 4 0 5	Blk 0 4 0	Stl 1 0 3 1	Mi 2: 2: 2:
3FG FI Mia 20 21 03 10 23	% 1st Half: 10-30 33.3% % 1st Half: 0-5 0.0% 76 1st Half: 2-5 40.0% ami 79 ● 14-2, 2-1 A Player Keyona Hayes Emese Hof Jessica Thomas Michelle Woods Adrienne Motley	6 2nd	half: 14 half: 3- half: 2 Total FG-FGA 7-7 4-10 3-8 5-9 8-11	3-Ptr FG-FGA 0-0 0-0 3-4 1-4 4-4	9% Gan 0% Gan 0% Gan 0% Gan 0 Gan 0 Gan 0 Gan 0 Gan 0 Gan 0 Gan 0 Gan 0 Gan 0 Gan	Reb Off I 3 2 0	24-66 3-15 4-10 Dound Def 1 2 6 4 7 2	36.4 20.1 40.1 1s Fot 5 8 4 9	4% 0% 0% 0% PF 2 1 0 3 1	TP 15 8 9 11 20	A 0 0 2 9	TO 2 4 0 5 0	Blk 0 4 0 1	Stl 1 0 3 1 3	Mii 2: 2: 3: 3: 2: 3: 2:
3FG FT Mia 20 21 03 10 23 00	% 1st Half: 10-30 33.3% % 1st Half: 0-5 0.0% % 1st Half: 2-5 40.0% ami 79 • 14-2, 2-1 A Player Keyona Hayes Ermese Hof Jessica Thomas Michelle Woods Adrienne Motley Keyanna Harris	6 2nd 6 2nd CCC	half: 14 half: 3- half: 2 Total FG-FGA 7-7 4-10 3-8 5-9 8-11 2-4	3-9tr FG-FGA 0-0 3-9tr FG-FGA 0-0 3-4 1-4 4-4 0-0	9% Gan 9% Gan 9% Gan 9% Gan 1-3 0-0 0-0 0-0 0-0 1-2	Reb Off I 3 2 0 2 0 2	24-66 3-15 4-10 Dound Def 1 2 6 4 7 2	36.4 20.1 40.1 1s Fot 5 8 4 9 2 4	4% 0% 0% 0% PF 2 1 0 3 1 3	TP 15 8 9 11 20 5	A 0 0 2 9 1 0	TO 2 4 0 5 0 3	Blk 0 4 0 1 0 0 0	Stl 1 0 3 1 3 1	Mi 2: 2: 3: 2: 3: 2:
3FG FT Mia 20 21 03 10 23 00 01	% 1st Half: 10-30 33.3% % 1st Half: 0-5 0.0% W 1st Half: 2-5 40.0% ami 79 • 14-2, 2-1 A Player Keyona Hayes Emese Hof Jessica Thomas Michelle Woods Adrienne Motley Keyanna Harris Laura Correllius	6 2nd 6 2nd CCC	Total FG-FGA 7-7 4-10 3-8 5-9 8-11 2-4 2-5	3-96 38.5 10 30.0 2-5 40.0 3-Ptr FG-FGA 0-0 0-0 3-4 1-4 4-4 0-0 0-1	9% Gam 9% Gam 9% Gam 9% Gam 900 Gam 1-3 0-0 0-0 0-0 0-0 1-2 0-0	Reb Off I 3 2 0 2 0 2	24-66 3-15 4-10 Dound Def 1 2 6 4 7 2 2	36.4 20.1 40.1 1s Fot 5 8 4 9 2 4 2	4% 0% 0% 0% 1 0 3 1 3	TP 15 8 9 11 20 5	A 0 0 2 9 1 0 5	TO 2 4 0 5 0 3 1	Blk 0 4 0 1 0 0 0 0	Stl 1 0 3 1 3 1 3	Min 2: 2: 3: 2: 1: 2:
3FG FT Mia 20 21 03 10 23 00 01 22	% 1st Half: 10-30 33.3% % 1st Half: 0-5 0.0% % 1st Half: 2-5 40.0% ami 79 • 14-2, 2-1 A Player Keyona Hayes Ermese Hof Jessica Thomas Michelle Woods Adrienne Motley Keyanna Harris Laura Cornelius Zada Williams	6 2nd 6 2nd CCC	Total FG-FGA 7-7 4-10 3-8 5-9 8-11 2-4 2-5 0-1	3-96 38.5 10 30.6 10 30.6 10 30.6 10 40.6 3-Ptr FG-FGA 0-0 0-0 3-4 1-4 4-4 0-0 0-1 0-0	9% Gan 9% Gan 9% Gan 9% Gan 1-3 0-0 0-0 0-0 1-2 0-0 0-0	Reb Off I 3 2 0 2 0 2 0	2 6 4 7 2 2 2 0	36.4 20.1 40.1 1s Fot 5 8 4 9 2 4 2 0	4% 0% 0% 0% 1 0 3 1 3 1 2	TP 15 8 9 11 20 5 4	A 0 0 2 9 1 0 5 0	TO 2 4 0 5 0 3 1 0	Blk 0 4 0 1 0 0 0	Stl 1 0 3 1 3 1 3 0	Mii 2: 2: 3: 3: 2: 1: 2: 2: 3: 3: 3: 3: 3: 3: 3: 3: 3: 3: 3: 3: 3:
3FG FT Mia 20 21 03 10 23 00 01 22 25	18 tal Hef: 10-30 32 32 38 14 Hef: 10-5 30 98 39 14 Hef: 0-5 30 98	6 2nd 6 2nd CCC	Total FG-FGA 7-7 4-10 3-8 5-9 8-11 2-4 2-5 0-1 0-3	3-96 38.5 10 30.0 10 30.0 10 30.0 10 40.0 3-Ptr FG-FGA 0-0 0-0 3-4 1-4 4-4 0-0 0-1 0-0 0-0	9% Gan 9% Gan 9% Gan 9% Gan 1-3 0-0 0-0 0-0 1-2 0-0 1-4	Reb Off 1 3 2 0 2 0 2 0	24-66 3-15 4-10 Dound Def 1 2 6 4 7 2 2 2 2	36.4 20.1 40.1 5 5 8 4 9 2 4 2 0 2	4% 0% 0% 0% 0% 1 0 3 1 3 1 2 2	TP 15 8 9 11 20 5 4 0	A 0 0 2 9 1 0 5 0 0	TO 2 4 0 5 0 3 1 0 2	Bik 0 4 0 1 0 0 0 0 0 0 0	Stil 1 0 3 1 3 1 3 0 0	Mii 2: 2: 2: 3: 3: 1: 1:
3FG FT Mia 20 21 03 10 23 00 01 22 25	1% tet Heff: 10-30 32,9 % 18 Heff: 0-5 0.00 % 18 Heff: 0-5 0.00 % % 18 Heff: 2-5 40.0% ami 79 • 14-2, 2-1 Å Heff: 2-5 Heff: 0-5 Heff: 0-	6 2nd 6 2nd CCC	Total FG-FGA 7-7 4-10 3-8 5-9 8-11 2-4 2-5 0-1	3-96 38.5 10 30.6 10 30.6 10 30.6 10 40.6 3-Ptr FG-FGA 0-0 0-0 3-4 1-4 4-4 0-0 0-1 0-0	9% Gan 9% Gan 9% Gan 9% Gan 1-3 0-0 0-0 0-0 1-2 0-0 0-0	Reb Off 1 3 2 0 2 0 0 1	24-66 3-15 4-10 Dound Def 1 2 6 4 7 2 2 2 2 0 2	36.4 20.1 40.1 45.5 8 4 9 9 2 4 2 0 2 4	4% 0% 0% 0% 1 0 3 1 3 1 2	TP 15 8 9 11 20 5 4	A 0 0 2 9 1 0 5 0	TO 2 4 0 5 0 3 1 0 2 3	Blk 0 4 0 1 0 0 0	Stl 1 0 3 1 3 1 3 0	Mii 2: 2: 2: 3: 3: 1: 1:
3FG FT Mia 20 21 03 10 23 00 01 22 25	% 1st Half: 10-30 32 % % 1st Half: 0-5 0.00 % 1st H	6 2nd 6 2nd CCC	Total FG-FGA 7-7 4-10 3-8 5-9 8-11 2-4 2-5 0-1 0-3 0-1	3-Ptr FG-FGA 0-0 3-4 1-4 4-4 0-0 0-1 0-0 0-0 0-0	PM Gam  PT-FTA  1-3  0-0  0-0  0-0  1-2  0-0  1-4  6-8	Reb Off I 3 2 0 2 0 0 1 4	24-66 3-15 4-10 Def 1 2 6 4 7 2 2 2 2 0 2	36.4 20.1 40.1 40.1 5 8 4 9 2 4 2 0 2 4 6	PF 2 1 0 3 1 3 1 2 2 3	TP 15 8 9 11 20 5 4 0 1 1 6	A 0 0 2 9 1 0 5 0 0	TO 2 4 0 5 0 3 1 0 2 3 3 3	Blk 0 4 0 1 0 0 0 0 0 0 0 0	Stl 1 0 3 1 3 1 3 0 0 0 0	Mii 2: 2: 3: 3: 2: 1: 1: 1: 1: 1: 1: 1: 1: 1: 1: 1: 1: 1:
3FG FT Mia 20 21 03 10 23 00 01 22 25	1% tet Heff: 10-30 32,9 % 18 Heff: 0-5 0.00 % 18 Heff: 0-5 0.00 % % 18 Heff: 2-5 40.0% ami 79 • 14-2, 2-1 Å Heff: 2-5 Heff: 0-5 Heff: 0-	6 2nd 6 2nd CCC	Total FG-FGA 7-7 4-10 3-8 5-9 8-11 2-4 2-5 0-1 0-3	3-96 38.5 10 30.0 10 30.0 10 30.0 10 40.0 3-Ptr FG-FGA 0-0 0-0 3-4 1-4 4-4 0-0 0-1 0-0 0-0	9% Gan 9% Gan 9% Gan 9% Gan 1-3 0-0 0-0 0-0 1-2 0-0 1-4	Reb Off I 3 2 0 2 0 0 1 4	24-66 3-15 4-10 Def 1 2 6 4 7 2 2 2 2 0 2	36.4 20.1 40.1 40.1 5 8 4 9 2 4 2 0 2 4 6	4% 0% 0% 0% 0% 1 0 3 1 3 1 2 2	TP 15 8 9 11 20 5 4 0	A 0 0 2 9 1 0 5 0 0	TO 2 4 0 5 0 3 1 0 2 3	Bik 0 4 0 1 0 0 0 0 0 0 0	Stl 1 0 3 1 3 1 3 0 0 0 0	Mil 2 2 2 3 2 1 2 1
3FG FT Mia 20 21 03 10 23 00 01 22 25 30	1% ist Half: 10-30 33,9 % ist Half: 0-5 0.0% % ist Half: 0-5 0.0% % ist Half: 0-5 0.0% % ist Half: 2-5 40.0% ami 79 • 14-2, 2-1 Å Player Keyona Hayes Emese Hof Jessica Thomas Michelle Woods Adrienne Motley Keyanna Harris Ladda Williams Khalla Prather Erykah Davenport Team Totals % ist Half: 15-34 44.1%	% 2nd	Total FG-FGA 7-7 4-10 3-8 5-9 8-11 2-4 2-5 0-1 0-3 0-1 31-59 6 half: 16	3-Ptr FG-FGA 0-0 0-0 3-4 1-4 4-4 0-0 0-0 0-0 8-13	996 Gan 996 Gan 997 Gan 998 Gan 1-3 0-0 0-0 0-0 1-2 0-0 1-4 6-8 9-17	Reb 0ff 1 3 2 0 2 0 0 1 1 4	24-66 3-15 4-10 000und Def 1 2 6 4 7 2 2 2 2 0 2 3 2 3 11-59	36.4 20.1 40.1 40.1 5 8 4 9 9 2 4 2 0 2 4 6 6	4% 0% 0% 0% 0% 2 1 0 3 1 2 2 3 1 8 5%	TP 15 8 9 11 20 5 4 0 1 1 6	A 0 0 2 9 1 0 5 0 0	TO 2 4 0 5 0 3 1 0 2 3 3 3	Blk 0 4 0 1 0 0 0 0 0 0 0 0	Sti 1 0 3 1 3 1 3 0 0 0 0 12	Mi 2 2 2 3 2 1 1 2 20
3FG F1 Mia 20 21 03 10 23 00 01 22 25 30	1% ist Helf: 10-30 33,9% 18 Helf: 10-30 33,9% 18 Helf: 0-5 0.0% 18 Helf: 15-36 48,19% 18 Helf: 15-36 68,5% 18 Helf: 15-36 68,5% 18 Helf: 15-36 68,5% 18 Helf: 15-36 68,5%	6 2nd 6 2nd CC  r r g g g g 2nd 6 2nd	Total FG-FGA 7-7 4-10 3-8 5-9 8-11 2-4 2-5 0-1 31-59 half: 16 half: 3 half: 16 half: 3 ha	3-Ptr FG-FGA 0-0 0-1 1-4 4-4 0-0 0-1 0-0 0-0 8-13 6-25 64.0	FT-FTA 1-3 0-0 0-0 1-2 0-0 1-4 6-8 9-17 Garn 19%	Reb Off 1 3 2 0 2 0 0 2 0 0 1 1 4	24-66 3-15 4-10 00und 00und 00und 00und 00und 12 6 4 7 2 2 2 2 0 2 3 2 3 11-59 8-13	36.4 20.1 40.1 1s Fot 5 8 4 9 2 4 2 0 2 4 6 6	4% 00% 00% 00% 2 1 0 3 1 1 2 2 3 1 1 8 5% 5%	TP 15 8 9 11 20 5 4 0 1 1 6	A 0 0 2 9 1 0 5 0 0	TO 2 4 0 5 0 3 1 0 2 3 3 3	Blk 0 4 0 1 0 0 0 0 0 0 0 0	Sti 1 0 3 1 3 1 3 0 0 0 0 12	Mi 2 2 2 3 2 1 1 2 20
3FG F1 Mia 20 21 03 10 23 00 01 22 25 30	1% ist Helf: 10-30 33,9% 18 Helf: 10-30 33,9% 18 Helf: 0-5 0.0% 18 Helf: 15-36 48,19% 18 Helf: 15-36 68,5% 18 Helf: 15-36 68,5% 18 Helf: 15-36 68,5% 18 Helf: 15-36 68,5%	% 2nd	Total FG-FGA 7-7 4-10 3-8 5-9 8-11 2-4 2-5 0-1 31-59 half: 16 half: 3 half: 16 half: 3 ha	3-Ptr FG-FGA 0-0 0-0 3-4 1-4 4-4 0-0 0-0 0-0 8-13	FT-FTA 1-3 0-0 0-0 1-2 0-0 1-4 6-8 9-17 Garn 19%	Reb 0ff 1 3 2 0 2 0 0 1 1 4	24-66 3-15 4-10 00und 00und 00und 00und 00und 12 6 4 7 2 2 2 2 0 2 3 2 3 11-59 8-13	36.4 20.1 40.1 40.1 5 8 4 9 9 2 4 2 0 2 4 6 6	4% 00% 00% 00% 2 1 0 3 1 1 2 2 3 1 1 8 5% 5%	TP 15 8 9 11 20 5 4 0 1 1 6	A 0 0 2 9 1 0 5 0 0	TO 2 4 0 5 0 3 1 0 2 3 3 3	Blk 0 4 0 1 0 0 0 0 0 0 0 0	Sti 1 0 3 1 3 1 3 0 0 0 0 12	Mi 2 2 2 3 2 1 1 2 2 0 0 0 0 0 0 0 0 0 0 0 0 0 0 0
3FG FI Mia 20 21 03 10 23 00 01 22 25 30 FI Office	1,5 12 Hef. 10-30 33.3% (% 12 Hef. 10-30 33.3% (% 12 Hef. 10-30 33.3% (% 12 Hef. 25 40.0% amil 79 * 14-2, 2-1 Å Player Keyona Hayes Emese Hof Emese Hof Jessica Thomas Michelle Woods Keyona Harris Laura Cornellus Zada Williams Khalia Prather Erykah Davenport Erykah Davenport Chalia (% 12 Hef. 15-34 44.1% (% 12 Hef. 15-36	6 2nd	Total FG-FGA 7-7 4-10 3-8 5-9 8-11 0-3 0-1 31-59 8 half: 3 6 half: 3 6 half: 3 6 half: 7-7 7-7 7-7 8 1-10 7-3 7-7 8 7-7 7-7 7-7 7-7 7-7 7-7 7-7 7-7 8 1-10	3-Ptr FG-FGA 0-0 0-0 3-4 1-4 4-4 0-0 0-1 0-0 0-0 8-13 8-25 64.6 1-3 5-5 60.6 1-3 5-5 60.6 1-3 5-5 60.6	FT-FTA 1-3 0-0 0-0 1-2 0-0 1-4 6-8 9-17 Garn 19%	Reb Off 1 3 2 0 2 0 0 2 0 0 1 1 4	24-66 3-15 4-10 00und 00und 00und 00und 00und 12 6 4 7 2 2 2 2 0 2 3 2 3 11-59 8-13	36.4 20.1 40.1 1s Fot 5 8 4 9 2 4 2 0 2 4 6 6	4% 00% 00% 00% 2 1 0 3 1 1 2 2 3 1 1 8 5% 5%	TP 15 8 9 11 20 5 4 0 1 1 6	A 0 0 2 9 1 0 5 0 0	TO 2 4 0 5 0 3 1 0 2 3 3 3	Blk 0 4 0 1 0 0 0 0 0 0 0 0	Sti 1 0 3 1 3 1 3 0 0 0 0 12	Mi 2 2 2 3 2 1 1 2 2 0 0 0 0 0 0 0 0 0 0 0 0 0 0 0
96 F1 P2 P3 P4	1% 1st Heft 10-30 33.3% (% 1st Heft 10-30 33.3% (% 1st Heft 10-30 33.3% (% 1st Heft 20-5 40.0% amit 79 • 14-2, 2-1 A  Player Keyona Hayes Emese Hof Jessica Thomas Michelle Woods Adrienne Motley Keyona Harris Cada Williams Khalle Prather Enykah Davenport Totals Totals  Volume 15-34 44.1% (% 1st Heft 15-34 44.1% (% 1st Heft 15-36 42.5% (% 1st	6 2nd	Total FG-FGA 7-7 4-10 3-8 5-9 8-11 0-3 0-1 31-59 8 half: 3 6 half: 3 6 half: 3 6 half: 7-7 7-7 7-7 8 1-10 7-3 7-7 8 7-7 7-7 7-7 7-7 7-7 7-7 7-7 7-7 8 1-10	3-Ptr FG-FGA 0-0 0-0 3-4 1-4 4-4 0-0 0-1 0-0 0-0 8-13 8-25 64.6 1-3 5-5 60.6 1-3 5-5 60.6 1-3 5-5 60.6	FT-FTA 1-3 0-0 0-0 1-2 0-0 1-4 6-8 9-17 Garn 19%	Reb Off 1 3 2 0 2 0 0 2 0 0 1 1 4	24-66 3-15 4-10 00und 00und 00und 00und 00und 12 6 4 7 2 2 2 2 0 2 3 2 3 11-59 8-13	36.4 20.1 40.1 1s Fot 5 8 4 9 2 4 2 0 2 4 6 6	4% 00% 00% 00% 2 1 0 3 1 1 2 2 3 1 1 8 5% 5%	TP 15 8 9 11 20 5 4 0 1 1 6	A 0 0 2 9 1 0 5 0 0	TO 2 4 0 5 0 3 1 0 2 3 3 3	Blk 0 4 0 1 0 0 0 0 0 0 0 0	Sti 1 0 3 1 3 1 3 0 0 0 0 12	Mi 2 2 2 3 2 1 1 2 2 0 0 0 0 0 0 0 0 0 0 0 0 0 0 0
## 20 21 03 10 23 00 01 22 25 30 FG 3FG FT Atte	1% 1st Neft 1-0-30 33.3% % 1st Neft 1-0-30 33.3% % 1st Neft 1-0-5 % 1st Neft 2-5 60.0% amil 79 • 14-2, 2-1 Å Player Keyona Hayes Emese Hot Emese Hot Lessica Thomas Michelle Woods Michelle Woods Lessica Thomas Michelle Woods Keyanan Harris Laura Comellus Zada Williams Khalis Prathe Erykah Davenport Totalis % 1st Neft 1-5-2 6 4.21% % 1st Neft 1-5-3 6 4.21% % 1st Neft 1-5-4 6.00% % 1st Neft 1-5-5 6 6.21% % 1st Neft 1-5-5 6 6 6.21% % 1st Neft 1-5-5 6 6 6.21% % 1st Neft 1-5-5 6 6 6 6 6 6 6 6 6 6 6 6 6 6 6 6 6 6	6 2nd	Total FG-FGA 7-7 4-10 3-8 5-9 8-11 2-4 2-5 0-1 0-3 0-1 31-59 half: 16 half: 16 half: 7-Pualani Sni-None.	3-Ptr FG-FGA 0-0 3-4 1-4 4-4 0-0 0-0 0-0 0-0 0-0 0-0 0-0 0-0 0	9% Gan 9% Gan 9% Gan 1-3 0-0 0-0 0-0 0-0 1-2 0-0 1-4 6-8 9-17 9% Gan 9% Gan	Reb Off 1 3 2 0 2 0 0 2 0 0 1 1 4	24-66 3-15 4-10 00und 00und 00und 00und 00und 12 6 4 7 2 2 2 2 0 2 3 2 3 11-59 8-13	36.4 20.1 40.1 1s Fot 5 8 4 9 2 4 2 0 2 4 6 6	4% 0% 0% 0% 0% 0% 1 0 3 1 2 2 3 1 1 2 2 3	TP 15 8 9 11 20 5 4 0 1 1 6	A 0 0 2 9 1 0 5 0 0 1	TO 2 4 0 0 5 0 0 3 1 0 2 3 3 3 23	Bik 0 4 0 1 0 0 0 0 0 0 0 0 5	Stil 1 0 3 1 1 3 0 0 0 0 12	Mi 2 2 2 3 2 1 1 2 2 0 0 0 0 0 0 0 0 0 0 0 0 0 0 0
## 20 21 03 10 01 22 25 30 FG FT Cert Atte	1% 15 Hef. 10-30 33.3% % 15 Hef. 10-30 33.3% % 15 Hef. 10-30 33.3% % 15 Hef. 2-5 40.0% mm! 79 s 14-2, 2-1 A. Player Keyona Hayes Emese Hof. Emese Hof. Keyona Hayes Emese Hof. Adrienne Motley Keyanah Harris Laura Comellus Kohala Prather Enykah Davenport. Toam  Totals % 15 Hef. 15-34 44.1% % 15 Hef. 15-3 44.1% % 15 Hef. 15-3 44.1% Linker Hof. 15 Hef. 15-3 44.1% M. 15 Hef. 15-3 44.1% M. 15 Hef. 15-3 45.1% M. 15 Hef. 1	6 2nd	Total FG-FGA 7-7 4-10 3-8 5-9 8-11 2-4 2-5 0-1 0-3 0-1 31-59 l half: 16 half: 16 half: 7-Pualani Sni-None.	3-Ptr FG-FGA 0-0 3-4 1-4 0-0 0-1 0-0 0-0 8-13 3-25 64.6 5-5 60.6 1-35 8-13 5-25 64.6	FT-FTA 1-3 0-0 0-0 1-2 0-0 1-4 6-8 9-17 Garn 19%	Reb Off 1 3 2 0 0 2 0 0 1 1 4 14	24-66 3-15 4-10 00und 00und 00und 00und 00und 12 6 4 7 2 2 2 2 0 2 3 2 3 11-59 8-13	36.4 20.1 40.1 1s Fot 5 8 4 9 2 4 2 0 2 4 6 6 1.5 5 2.2 1.5 1.5 1.5 1.5 1.5 1.5 1.5 1.5 1.5 1.5	4% 00% 00% 00% 2 1 0 3 1 1 2 2 3 1 1 8 5% 5%	TP 15 8 9 11 200 5 4 0 1 6 79	A 0 0 2 9 1 0 5 0 0 1 1 18	TO 2 4 0 5 0 3 1 0 2 3 3 3	Bik 0 4 0 1 0 0 0 0 0 0 0 5	Stl 1 0 3 3 1 3 3 0 0 0 12 12 R	Mii 2 2 2 3 2 1 1 2 2 0 Deadle book

Miami vs Clemson 01/10/16 4:00 PM at Clemson, S.C.   Jervey Gym
Miami 83 • 15-2, 3-1 ACC
Total 3-Ptr Rebounds
** Player FGA FG-FGA FT-FTA Off Def Tot PF TP A TO BIK Stil Min
03 Jessica Thomas * 5-11 3-7 0-0 0 4 4 1 13 7 2 0 1 32
10 Michelle Woods * 2-5 0-2 1-1 0 0 0 2 5 0 2 1 2 24
20 Keyona Hayes * 3-7 0-0 2-3 1 2 3 3 8 2 2 0 1 23
21 Emese Hof * 3-3 0-0 1-3 2 3 5 3 7 1 0 0 0 19
23 Adrienne Motley * 5-8 4-6 4-4 1 3 4 1 18 4 1 0 2 23
oo Keyanna Harris   0-1   0-0   0-0   1 2 3 0 0 2 3 0 2 16
o1 Laura Cornelius   5-9   5-8   2-2   0 1 1 1 17 2 0 0 2 25
22 Zada Williams 0-2 0-0 3-8 1 1 2 3 3 0 0 0 1 12
25 Khaila Prather 0-1 0-0 0-0 0 1 1 1 0 0 1 0 0 7
30 Erykah Davenport   4-8   0-0   4-6   2 2 4   1 12   0 0 1 1   19
Totals   27-55   12-23   17-27   9 20 29   16 83   18 12 2 12   200
FG % 111 Half: 15-28 53.6% 2nd half: 12-27 44.4% Game: 27-55 49.1% Deachall 30.76 % 112 Half: 10-15 6.6% 2nd half: 2-8 2.50% Game: 12-32 52.2% Rebound FT % 111 Half: 7-13 53.8% 2nd half: 10-14 71.4% Game: 17-27 63.0% 6  Clemson 49 • 4-11, 0-2 ACC
Total 3-Ptr Rebounds
## Player FG-FGA FG-FGA FT-FTA Off Def Tot PF TP A TO Blk Stl Min
oo Perry,Nelly * 4-9 1-4 5-5 2 1 3 1 14 4 2 0 1 33
os Edwards, Danielle * 2-4 0-1 0-0 0 2 2 3 4 1 1 0 1 21
14 Mosley,Paige * 2-4 0-0 0-0 0 5 5 3 4 0 3 0 0 24
33 Carter,Alexis * 4-6 0-0 1-2 0 1 1 1 9 1 4 0 0 31
34 Wright, Justice * 1-4 0-0 0-4 0 0 0 1 2 0 0 0 0 7
03 Cardaci,Victoria 0-1 0-1 0-0 0 0 0 3 0 2 1 0 3 19
12 Collier,Aliyah 4-8 0-0 0-2 2 6 8 3 8 3 9 1 0 32
20 Diarra,Sirah 3-4 0-0 0-0 2 3 5 1 6 0 4 0 1 22
21 Johnson, Makayla 0-0 0-0 1-2 0 3 3 3 1 0 1 0 1 7
32 Roos,Morgan 0-0 0-0 1-2 0 0 0 1 1 0 0 0 1 4
Team 0 1 1 1 1 1 Totals 20-40 1-6 8-17 6 22 28 20 49 11 26 1 8 200
Totals   20-40   1-6   8-17   6 22 28 20 49 11 26 1 8 200
FG % 1st Helf: 6-16 37.5% 2nd helf: 14-24 \$8.3% Game: 20-40 \$0.0% Deachball \$3G % 1st Helf: 0-2 0.0% 2nd helf: 1-4 25.0% Game: 1-6 16.7% Rebound FT % 1st Helf: 3-7 42.9% 2nd helf: 5-10 50.0% Game: 8-17 47.1% 4
Officials: Technical Fouis: Miami-None. Clemson-None. Attendance: 733
Score by periods 1st 2nd 3rd 4th Total In Off 2nd Fast
Miami 26 21 22 14 83 Points Paint T/O Chance Break Bench UM 22 34 10 2 32
Clemson 4 11 20 14 49 CU 24 7 4 4 16
Last FG - UM 4th-01:53, CU 4th-03:18. Score tied - 0 times. Largest lead - UM by 40 3f-06:45, CU None. Lead changed - 0 times. Lead changed - 0 times. UM 6d for 36-2C. Ullee for 0:00:00. Game was tied for 00:18.



### **BOX SCORES**

5	3-6 5-5 5-17 1-2	3-Ptr FG-FGA 1-2 0-0 3-10 0-0 1-6 1-2	0-0 0-0 0-0 0-0 7-8		Def Tot 4 7 3 4 5 5	PF 4 3 0	7 10 13	1 2	TO 1	0	Stl 1	Min 16
9	3-6 5-5 5-17 1-2 6-18 2-5	1-2 0-0 3-10 0-0 1-6	0-0 0-0 0-0 0-0 7-8	3 1 0	4 7	4	7 10	1 2	1	0	1	16
9	5-5 5-17 1-2 6-18 2-5	0-0 3-10 0-0 1-6	0-0 0-0 0-0 7-8	3 1 0	4 7	4	7 10	1 2	1	0	1	16
ç	5-17 1-2 6-18 2-5	3-10 0-0 1-6	0-0 0-0 7-8	0							1	20
ç	5-17 1-2 6-18 2-5	0-0 1-6	0-0 7-8									
9	1-2 6-18 2-5	0-0 1-6	0-0 7-8					4	4	0	0	34
	6-18 2-5	1-6	7-8		1 1	3	2	2	0	0	0	15
,	2-5			1	1 2	2	20	3	1	0	2	30
			0-0	2	0 2	1	5	0	0	0	1	15
		3-8	0-0	ĩ	7 8	1	13	7	2	0	1	34
	0-2	0-0	0-0	1	0 1	1	0	0	0	0	1	
	1-5	0-0	0-0	4	3 7	1	2	1	0	0	0	21
rt	2-2	0-0	0-0	3	2 5	3	4	1	2	0	0	10
				1	0 1	-	- 1	-	_	-	-	-
	30-72	9-28	7-8	17		19	76	21	11	1	7	200
							TP					Mir
												39
g												40
												37
												35
ç							0	3				30
	0-3	0-0	0-0	0	0 0	1						
						_	U	- 3	0	0	0	19
	22.61	2 17	12 10	2	2 4	15	-	_	_	_	_	
20.0% 2r		3-17 -29 37.9 -7 14.3 -6 50.0	% Gar	14 ne: 2 ne: :	23 37 3-61 3	7.7%	61	15	15	3	4	200 eadb
20.0% 2r	nd half: 11 nd half: 1 nd half: 3 n, Angelica . North Car	-29 37.9 -7 14.3 -6 50.0 Suffren olina-Non	1% Gar 1% Gar 1% Gar	14 ne: 2 ne: :	23 37 3-61 3 3-17 1	7.7%	-	15	_	3	4 E	ebour
	42.9% 2r 83.3% 2r • 12-8,	30-72 42.9% 2nd half: 15 42.9% 2nd half: 3 83.3% 2nd half: 2  • 12-8, 2-3 ACC  FG-FGA   f 7-16  g 6-15  g 4-11  g 4-8  g 2-8	30-72 9-28 42.9% 2nd half: 15-37 40.5 42.9% 2nd half: 3-14 21.4 83.3% 2nd half: 2-2 100 • 12-8, 2-3 ACC Total 3-Ptr FO-FGA FG-FGA 6 f 7-16 0-0 9 6-15 2-8 9 4-11 1-4 9 4-8 0-0 9 2-8 0-5	30-72   9-28   7-8 42-99	30-72   9-28   7-8   1 42-9% 2nd half: 15-37 40.5%   Game: 3 42-5% 2nd half: 3-14   21-4%   Game: 4 3-3% 2nd half: 3-14   21-4%   Game: 4 3-15   2-8   3-15   7-17   Off- i   7-16   0-0   3-4   5-15   i   6-15   2-8   5-8   4 9   4-11   1-4   0-2   9   4-8   0-0   4-4   2 9   2-8   0-5   0-0   4-4   2 9   2-8   0-5   0-0   4-4   2	1 0 1 0 1 1 0 1 1 0 1 1 0 1 0 1 1 0 1 0 1 1 0 1 0 1 1 0 1 0 1 1 0 1 0 1 1 0 1 0 1 1 0 1 0 1 1 0 1 0 1 0 1 1 0 1 0 1 0 1 1 0 1 0 1 0 1 1 0 1 0 1 0 1 0 1 1 0	30-72   9-28   7-8   1 0 1	30-72   9-28   7-8   1 0 1	30-72   9-28   7-8   17-26 43   19-76   21	30-72   9-28   7-8   17 26 43   19 76   21 11	30-72   9-28   7-8   1 0 1   7   21 11 1   1   1   1   1   1   1   1	10 - 12   30 - 72   9 - 28   7 - 8   17 - 26   31 9   76   21   11   7

### Miami Combined Team Statistics (as of Jan 17, 2016) All games

RECORD:	OVERALL	HOME	AWAY	NEUTRAL
ALL GAMES	17-2	11-0	5-1	1-1
CONFERENCE	5-1	3-0	2-1	0-0
NON-CONFERENCE	12-1	8-0	3-0	1-1

					Total		3-Poir	nt	F-Thro	W		Rebou	ınds									
##	Player	gp-gs	min	avg	fg-fga	fg%	3fg-fga	3fg%	ft-fta	ft%	off	def	tot	avg	pf	dq	а	to	blk	stl	pts	avg
23	Adrienne Motley	19-19	537	28.3	120-250	.480	31-83	.373	37-49	.755	38	34	72	3.8	23	0	54	27	0	30	308	16.2
03	Jessica Thomas	19-19	576	30.3	85-215	.395	36-106	.340	23-36	.639	7	53	60	3.2	25	0	71	33	2	37	229	12.1
20	Keyona Hayes	19-19	460	24.2	77-147	.524	2-10	.200	20-31	.645	48	70	118	6.2	35	0	32	26	7	25	176	9.3
21	Emese Hof	19-8	356	18.7	76-124	.613	0-0	.000	22-33	.667	54	63	117	6.2	45	1	18	32	21	17	174	9.2
10	Michelle Woods	19-19	501	26.4	49-144	.340	23-80	.288	16-21	.762	13	68	81	4.3	39	0	65	42	7	24	137	7.2
01	Laura Cornelius	19-0	423	22.3	47-106	.443	33-73	.452	4-4	1.000	7	37	44	2.3	29	0	59	28	0	15	131	6.9
30	Erykah Davenport	19-11	314	16.5	51-101	.505	0-0	.000	19-40	.475	36	54	90	4.7	44	1	7	21	12	17	121	6.4
05	Nigia Greene	8-0	102	12.8	10-40	.250	6-27	.222	3-6	.500	1	8	9	1.1	2	0	3	5	0	7	29	3.6
00	Keyanna Harris	19-0	231	12.2	22-59	.373	1-14	.071	16-24	.667	18	22	40	2.1	32	0	14	23	3	14	61	3.2
25	Khaila Prather	19-0	225	11.8	16-54	.296	0-0	.000	14-28	.500	30	36	66	3.5	28	0	3	22	2	6	46	2.4
22	Zada Williams	14-0	75	5.4	11-24	.458	0-0	.000	5-13	.385	16	11	27	1.9	10	0	4	3	1	4	27	1.9
	Team										48	36	84					13				
	Total	19	3800		564-1264	.446	132-393	.336	179-285	.628	316	492	808	42.5	312	2	330	275	55	196	1439	75.7
	Opponents	19	3800		418-1086	.385	97-298	.326	171-275	.622	231	447	678	35.7	282	-	220	373	57	126	1104	58.1

TEAM STATISTICS	UM	OPP
SCORING	1439	1104
Points per game	75.7	58.1
Scoring margin	+17.6	-
FIELD GOALS-ATT	564-1264	418-1086
Field goal pct	.446	.385
3 POINT FG-ATT	132-393	97-298
3-point FG pct	.336	.326
3-pt FG made per game	6.9	5.1
FREE THROWS-ATT	179-285	171-275
Free throw pct	.628	.622
F-Throws made per game	9.4	9.0
REBOUNDS	808	678
Rebounds per game	42.5	35.7
Rebounding margin	+6.8	-
ASSISTS	330	220
Assists per game	17.4	11.6
TURNOVERS	275	373
Turnovers per game	14.5	19.6
Turnover margin	+5.2	-
Assist/turnover ratio	1.2	0.6
STEALS	196	126
Steals per game	10.3	6.6
BLOCKS	55	57
Blocks per game	2.9	3.0
ATTENDANCE	10777	13823
Home games-Avg/Game	11-980	6-1778
Neutral site-Avg/Game	-	2-1578

Score by Periods	1st	2nd	3rd	4th	Totals
Miami Opponents		362 291			1439 1104

	Date	Opponent		Score	Att.
	11/13/15	WRIGHT STATE	W	80-67	4034
	11/15/15	BETHUNE-COOKMAN	W	55-47	718
	11/17/15	at Old Dominion	W	61-35	2576
	11/21/15	at Loyola Chicago	W	77-50	221
	11/23/15	at Charlotte	W	77-70	720
%	11/27/15	MILWAUKEE	W	77-38	631
%	11/29/15	LA SALLE	W	86-58	570
٨	12/02/15	ILLINOIS	W	73-64	910
	12/04/15	COPPIN STATE	W	78-59	616
	12/06/15	UMASS LOWELL	W	84-53	556
@	12/19/15	vs #4/4 Baylor	L	81-88	1789
@	12/20/15	vs Indiana	W	89-75	1367
	12/22/15	FIU	W	83-55	650
*	12/30/15	NC STATE	W	73-44	857
*	01/03/16	at Virginia	L	56-76	3656
*	01/07/16	PITTŠBURGH	W	79-55	629
*	01/10/16	at Clemson	W	83-49	733
*	01/14/16	WAKE FOREST	W	71-60	606
*	01/17/16	at North Carolina	W	76-61	2761

<sup>\* =</sup> Conference game

<sup>% =</sup> Miami Thanksgiving Classic (Coral Gables, Fla.)

<sup>^ =</sup> Big Ten/ACC Challenge

<sup>@ =</sup> Florida Sunshine Classic (Winter Park, Fla.)

### Miami Combined Team Statistics (as of Jan 17, 2016) **Conference games**

RECORD:	OVERALL	HOME	AWAY	NEUTRAL
ALL GAMES	5-1	3-0	2-1	0-0
CONFERENCE	5-1	3-0	2-1	0-0
NON-CONFERENCE	0-0	0-0	0-0	0-0

					Total		3-Poii	nt	F-Thro	WC		Rebou	ınds									
##	Player	gp-gs	min	avg	fg-fga	fg%	3fg-fga	3fg%	ft-fta	ft%	off	def	tot	avg	pf	dq	а	to	blk	stl	pts	avg
23	Adrienne Motley	6-6	168	28.0	27-73	.370	10-27	.370	22-27	.815	7	13	20	3.3	10	0	13	8	0	9	86	14.3
03	Jessica Thomas	6-6	193	32.2	25-70	.357	14-39	.359	9-12	.750	2	20	22	3.7	5	0	25	15	0	10	73	12.2
20	Keyona Hayes	6-6	141	23.5	27-41	.659	1-4	.250	14-20	.700	14	19	33	5.5	13	0	7	11	2	8	69	11.5
01	Laura Cornelius	6-0	153	25.5	21-40	.525	15-27	.556	4-4	1.000	3	16	19	3.2	10	0	21	10	0	6	61	10.2
21	Emese Hof	6-6	121	20.2	22-37	.595	0-0	.000	1-3	.333	13	18	31	5.2	15	0	5	13	7	3	45	7.5
10	Michelle Woods	6-6	150	25.0	14-36	.389	4-16	.250	4-4	1.000	4	16	20	3.3	16	0	18	18	2	9	36	6.0
30	Erykah Davenport	6-0	92	15.3	11-24	.458	0-0	.000	11-20	.550	12	13	25	4.2	19	1	2	6	1	4	33	5.5
25	Khaila Prather	6-0	78	13.0	5-18	.278	0-0	.000	4-8	.500	10	11	21	3.5	10	0	1	8	0	2	14	2.3
00	Keyanna Harris	6-0	69	11.5	5-14	.357	1-2	.500	1-2	.500	6	8	14	2.3	8	0	4	9	1	7	12	2.0
22	Zada Williams	6-0	35	5.8	3-8	.375	0-0	.000	3-8	.375	4	6	10	1.7	9	0	0	1	1	2	9	1.5
	Team										13	13	26					6				
	Total	6	1200		160-361	.443	45-115	.391	73-108	.676	88	153	241	40.2	115	1	96	105	14	60	438	73.0
	Opponents	6	1200		132-341	.387	22-85	.259	59-106	.557	80	130	210	35.0	101	-	79	119	19	48	345	57.5

TEAM STATISTICS	UM	OPP
SCORING	438	345
Points per game	73.0	57.5
Scoring margin	+15.5	-
FIELD GOALS-ATT	160-361	132-341
Field goal pct	.443	.387
3 POINT FG-ATT	45-115	22-85
3-point FG pct	.391	.259
3-pt FG made per game	7.5	3.7
FREE THROWS-ATT	73-108	59-106
Free throw pct	.676	.557
F-Throws made per game	12.2	9.8
REBOUNDS	241	210
Rebounds per game	40.2	35.0
Rebounding margin	+5.2	-
ASSISTS	96	79
Assists per game	16.0	13.2
TURNOVERS	105	119
Turnovers per game	17.5	19.8
Turnover margin	+2.3	-
Assist/turnover ratio	0.9	0.7
STEALS	60	48
Steals per game	10.0	8.0
BLOCKS	14	19
Blocks per game	2.3	3.2
ATTENDANCE	2092	7150
Home games-Avg/Game	3-697	3-2383
Neutral site-Avg/Game	-	0-0

Score by Periods	1st	2nd	3rd	4th	<u>Totals</u>
Miami	104	116	120	98	438
Opponents	64	100	101	80	345

	Date	Opponent		Score	Att.
*	12/30/15	NC STATE	W	73-44	857
*	01/03/16	at Virginia	L	56-76	3656
*	01/07/16	PITTSBURGH	W	79-55	629
*	01/10/16	at Clemson	W	83-49	733
*	01/14/16	WAKE FOREST	W	71-60	606
*	01/17/16	at North Carolina	W	76-61	2761

<sup>\* =</sup> Conference game

<sup>% =</sup> Miami Thanksgiving Classic (Coral Gables, Fla.)

<sup>^ =</sup> Big Ten/ACC Challenge @ = Florida Sunshine Classic (Winter Park, Fla.)

## Miami Player High/Low Analysis (as of Jan 17, 2016) All games

#### **Miami - INDIVIDUAL GAME HIGHS**

Points	26		Emese Hof vs Indiana (12/20/15)
. Cirres	24		Adrienne Motley vs #4/4 Baylor (12/19/15)
	24		Adrienne Motley vs Illinois (12/02/15)
	22		Keyona Hayes vs Wake Forest (01/14/16)
	22		Adrienne Motley at Charlotte (11/23/15)
	22		Adrienne Motley at Old Dominion (11/17/15)
Field Goals Made	11		Adrienne Motley vs Illinois (12/02/15)
	10		Emese Hof vs Indiana (12/20/15)
	10		Adrienne Motley at Old Dominion (11/17/15)
Field Goal Att.	18		Adrienne Motley at North Carolina (01/17/16)
	18		Adrienne Motley vs Illinois (12/02/15)
FG Pct (min 5 made)	1.000	(7-7)	Keyona Hayes vs Pittsburgh (01/07/16)
	1.000	(6-6)	Emese Hof at Loyola Chicago (11/21/15)
	1.000	(5-5)	Emese Hof at North Carolina (01/17/16)
3-Point FG Made	6	( )	Laura Cornelius vs NC State (12/30/15)
	5		Laura Cornelius at Clemson (01/10/16)
	5		Adrienne Motley vs #4/4 Baylor (12/19/15)
3-Point FG Att.	10		Jessica Thomas at North Carolina (01/17/16)
	10		Michelle Woods vs Bethune-Cookman (11/15/15)
3-Pt FG Pct (min 2 made)	1.000	(6-6)	Laura Cornelius vs NC State (12/30/15)
,	1.000	(4-4)	Adrienne Motley vs Pittsburgh (01/07/16)
	1.000	(2-2)	Jessica Thomas vs La Salle (11/29/15)
	1.000	(2-2)	Laura Cornelius vs Milwaukee (11/27/15)
Free Throws Made	7	,	Adrienne Motley at North Carolina (01/17/16)
	6		Keyona Hayes vs Wake Forest (01/14/16)
	6		Erykah Davenport vs Pittsburgh (01/07/16)
	6		Emese Hof vs Indiana (12/20/15)
Free Throw Att.	8		Adrienne Motley at North Carolina (01/17/16)
	8		Zada Williams at Clemson (01/10/16)
	8		Erykah Davenport vs Pittsburgh (01/07/16)
	8		Jessica Thomas vs NC State (12/30/15)
FT Pct (min 3 made)	1.000	(4-4)	Adrienne Motley at Clemson (01/10/16)
,	1.000	(4-4)	Keyanna Harris vs FIU (12/22/15)
	1.000	(4-4)	Emese Hof vs La Salle (11/29/15)
	1.000	(3-3)	Adrienne Motley vs La Salle (11/29/15)
Rebounds	15	` ,	Emese Hof at Charlotte (11/23/15)
	14		Emese Hof vs Indiana (12/20/15)
Assists	9		Michelle Woods vs Pittsburgh (01/07/16)
	7		Laura Cornelius at North Carolina (01/17/16)
	7		Jessica Thomas at Clemson (01/10/16)
	7		Michelle Woods vs Wright State (11/13/15)
Steals	5		Jessica Thomas vs Illinois (12/02/15)
	4		Emese Hof vs La Salle (11/29/15)
	4		Erykah Davenport vs La Salle (11/29/15)
	4		Jessica Thomas vs Milwaukee (11/27/15)
Blocked Shots	5		Erykah Davenport at Loyola Chicago (11/21/15)
	4		Emese Hof vs Pittsburgh (01/07/16)
Turnovers	7		Michelle Woods vs Illinois (12/02/15)
	5		Michelle Woods vs Wake Forest (01/14/16)
	5		Michelle Woods vs Pittsburgh (01/07/16)
	5		Jessica Thomas at Virginia (01/03/16)
Fouls	5		Erykah Davenport at Virginia (01/03/16)
	5		Emese Hof vs Illinois (12/02/15)

Minutes	37	Jessica Thomas vs Wake Forest (01/14/16)
	37	Jessica Thomas vs Illinois (12/02/15)
	36	Adrienne Motley vs Illinois (12/02/15)
	35	Adrienne Motley vs Wake Forest (01/14/16)
	35	Jessica Thomas at Virginia (01/03/16)
	35	Adrienne Motley at Charlotte (11/23/15)

## Miami Team High/Low Analysis (as of Jan 17, 2016) All games

#### **Miami - TEAM GAME HIGHS**

POINTS	89		vs Indiana (12/20/15)
	86		LA SALLE (11/29/15)
	84		UMASS LOWELL (12/06/15)
	83		at Clemson (01/10/16)
	83		FIU (12/22/15)
FIELD GOALS MADE	37		vs Indiana (12/20/15)
	36		UMASS LOWELL (12/06/15)
FIELD GOAL ATTEMPTS	79		WRIGHT STATE (11/13/15)
	75		MILWAUKEE (11/27/15)
FIELD GOAL PERCENTAGE	.525	(31-59)	PITTSBURGH (01/07/16)
	.516	(33-64)	LA SALLE (11/29/15)
3 PT FIELD GOALS MADE	12	Ì	at Clemson (01/10/16)
	12		WRIGHT STATE (11/13/15)
3 PT FG ATTEMPTS	28		at North Carolina (01/17/16)
	27		COPPIN STATE (12/04/15)
	27		WRIGHT STATE (11/13/15)
3 PT FG PERCENTAGE	.615	(8-13)	PITTSBURGH (01/07/16)
	.583	(7-12)	LA SALLE (11/29/15)
FREE THROWS MADE	17	,	at Clemson (01/10/16)
	15		WAKE FOREST (01/14/16)
FREE THROW ATTEMPTS	27		at Clemson (01/10/16)
	23		COPPIN STATE (12/04/15)
FREE THROW PERCENTAGE	1.000	(2-2)	WRIGHT STATE (11/13/15)
	.875	(7-8)	at North Carolina (01/17/16)
REBOUNDS	52	,	at Old Dominion (11/17/15)
	51		FIU (12/22/15)
	51		MILWAUKEE (11/27/15)
ASSISTS	22		UMASS LOWELL (12/06/15)
	21		at North Carolina (01/17/16)
STEALS	18		LA SALLE (11/29/15)
	15		MILWAUKEE (11/27/15)
BLOCKED SHOTS	8		at Loyola Chicago (11/21/15)
	5		PITTSBURGH (01/07/16)
	5		ILLINOIS (12/02/15)
TURNOVERS	28		at Virginia (01/03/16)
	23		PITTSBURGH (01/07/16)
FOULS	24		WAKE FOREST (01/14/16)
	21		vs #4/4 Baylor (12/19/15)
	21		at Old Dominion (11/17/15)

### Miami Season Schedule/Results & Leaders (as of Jan 17, 2016) All games

RECORD:	OVERALL	HOME	AWAY	NEUTRAL
ALL GAMES	17-2	11-0	5-1	1-1
CONFERENCE	5-1	3-0	2-1	0-0
NON-CONFERENCE	12-1	8-0	3-0	1-1

Date	Opponent		Score	Att	High Points	High Rebounds
11/13/15	WRIGHT STATE	W	80-67	4034	(17)Jessica Thomas	(9)Keyona Hayes
11/15/15	BETHUNE-COOKMAN	W	55-47	718	(17)Michelle Woods	(11)Keyona Hayes
11/17/15	at Old Dominion	W	61-35	2576	(22)Adrienne Motley	(9)Erykah Davenport
11/21/15	at Loyola Chicago	W	77-50	221	(17)Jessica Thomas	(9)Erykah Davenport
					(17)Adrienne Motley	
11/23/15	at Charlotte	W	77-70	720	(22)Adrienne Motley	(15)Emese Hof
11/27/15	%MILWAUKEE	W	77-38	631	(17)Adrienne Motley	(7)Emese Hof
						(7)Keyona Hayes
11/29/15	%LA SALLE	W	86-58	570	(17)Michelle Woods	(7)Adrienne Motley
						(7)Michelle Woods
12/02/15	^ILLINOIS	W	73-64	910	(24)Adrienne Motley	(8)Michelle Woods
12/04/15	COPPIN STATE	W	78-59	616	(16)Jessica Thomas	(9)Keyona Hayes
12/06/15	UMASS LOWELL	W	84-53	556	(18)Adrienne Motley	(8)Khaila Prather
12/19/15	@vs #4/4 Baylor		81-88	L 1789	(24)Adrienne Motley	(5)Keyona Hayes
12/20/15	@vs Indiana	W	89-75	1367	(26)Emese Hof	(14)Emese Hof
12/22/15	FIU	W	83-55	650	(19)Adrienne Motley	(10)Michelle Woods
12/30/15	*NC STATE	W	73-44	857	' (20)Laura Cornelius	(7)Keyona Hayes
01/03/16	*at Virginia		56-76	L 3656	(12)Jessica Thomas	(5)Erykah Davenport
						(5)Keyona Hayes
01/07/16	*PITTSBURGH	W	79-55	629	(20)Adrienne Motley	(9)Michelle Woods
01/10/16	*at Clemson	W	83-49	733	(18)Adrienne Motley	(5)Emese Hof
01/14/16	*WAKE FOREST	W	71-60	606	(22)Keyona Hayes	(6)Keyona Hayes
01/17/16	*at North Carolina	W	76-61	2761	(20)Adrienne Motley	(8)Laura Cornelius

Attendance Summary	Games	Attend	Avg/Game
Home	11	10777	980
Away	6	10667	1778
Neutral	2	3156	1578
Total	19	24600	1295

<sup>\* =</sup> Conference game % = Miami Thanksgiving Classic (Coral Gables, Fla.) ^ = Big Ten/ACC Challenge @ = Florida Sunshine Classic (Winter Park, Fla.)

### Miami Team Game-by-Game (as of Jan 17, 2016) All games

#### TEAM STATISTICS

				Total		3-Point	ers	Free thi	OWS		Rebou	nds								
Opponent	Date	Score		fg-fga	pct	3fg-fga	pct	ft-fta	pct	off	def	tot	avg	pf	а	t/o	blk	stl	pts	avg
WRIGHT STATE	11/13/15	80-67	W	33-79	.418	12-27	.444	2-2	1.000	16	26	42	42.0	9	20	9	2	6	80	0.08
BETHUNE-COOKMAN	11/15/15	55-47	W	21-58	.362	7-26	.269	6-12	.500	21	22	43	42.5	16	15	14	1	7	55	67.5
at Old Dominion	11/17/15	61-35	W	26-68	.382	4-21	.190	5-10	.500	19	33	52	45.7	21	15	12	2	11	61	65.3
at Loyola Chicago	11/21/15	77-50	W	32-73	.438	6-24	.250	7-12	.583	15	31	46	45.8	19	19	12	8	10	77	68.2
at Charlotte	11/23/15	77-70	W	31-69	.449	5-19	.263	10-17	.588	19	28	47	46.0	16	16	13	1	9	77	70.0
MILWAUKEE	11/27/15	77-38	W	33-75	.440	5-18	.278	6-13	.462	21	30	51	46.8	16	17	10	4	15	77	71.2
LA SALLE	11/29/15	86-58	W	33-64	.516	7-12	.583	13-20	.650	17	24	41	46.0	9	19	19	4	18	86	73.3
ILLINOIS	12/02/15	73-64	W	30-67	.448	4-19	.211	9-11	.818	15	24	39	45.1	16	20	18	5	12	73	73.2
COPPIN STATE	12/04/15	78-59	W	29-65	.446	6-27	.222	14-23	.609	17	27	44	45.0	19	19	20	3	11	78	73.8
UMASS LOWELL	12/06/15	84-53	W	36-73	.493	5-19	.263	7-15	.467	18	21	39	44.4	8	22	8	4	13	84	74.8
vs #4/4 Baylor	12/19/15	81-88	L	31-65	.477	11-22	.500	8-14	.571	9	19	28	42.9	21	15	14	2	8	81	75.4
vs Indiana	12/20/15	89-75	W	37-73	.507	8-23	.348	7-10	.700	15	29	44	43.0	16	17	12	3	10	89	76.5
FIU	12/22/15	83-55	W	32-74	.432	7-21	.333	12-18	.667	26	25	51	43.6	11	20	9	2	6	83	77.0
NC STATE	12/30/15	73-44	W	25-57	.439	9-17	.529	14-21	.667	13	32	45	43.7	18	12	13	1	7	73	76.7
at Virginia	01/03/16	56-76	L	21-54	.389	3-14	.214	11-17	.647	14	25	39	43.4	20	11	28	1	9	56	75.3
PITTSBURGH	01/07/16	79-55	W	31-59	.525	8-13	.615	9-17	.529	14	32	46	43.6	18	18	23	5	12	79	75.6
at Clemson	01/10/16	83-49	W	27-55	.491	12-23	.522	17-27	.630	9	20	29	42.7	16	18	12	2	12	83	76.0
WAKE FOREST	01/14/16	71-60	W	26-64	.406	4-20	.200	15-18	.833	21	18	39	42.5	24	16	18	4	13	71	75.7
at North Carolina	01/17/16	76-61	W	30-72	.417	9-28	.321	7-8	.875	17	26	43	42.5	19	21	11	1	7	76	75.7
Miami		1439		564-1264	.446	132-393	.336	179-285	.628	316	492	808	42.5	312	330	275	55	196	1439	75.7
Opponents		1104		418-1086	.385	97-298	.326	171-275	.622	231	447	678	35.7	282	220	373	57	126	1104	58.1

Games played: 19 Points/game: 75.7 FG Pct: 44.6 3FG Pct: 33.6 FT Pct: 62.8 Rebounds/game: 42.5 Assists/game: 17.4 Turnovers/game: 14.5 Assist/turnover ratio: 1.2 Steals/game: 10.3 Blocks/game: 2.9