

2015-16 @CANESWBB GAME NOTES

Miami Athletics Communications • 5821 San Amaro Drive • Coral Gables, FL 33146 • HurricaneSports.com Assistant Director of Communications: Alex Schwartz • Email: alexschwartz@miami.edu • Phone: 609-802-3674/305-284-3249 Twitter: @CanesWBB | Instagram: @CanesWBB | Facebook: /CanesWBB | Team Website: CanesWBB.com

Top 10

Adrienne Motley is one of just two (2) players in the top 10 in the ACC in PPG (No. 5), FT% (No. 9) and 3P% (No. 10).

BACK-TO-BACK STARTS

Khaila Prather has started each of the past two (2) games after not previously starting in her collegiate career.

SELECT GROUP

Miami is one of just four (4) teams to outrebound Florida 4 State this season, topping the Seminoles 35-32 on the glass.

DOUBLE-DIGIT W'S

Miami, Duke and Florida State are the only schools with 10-10 plus ACC victories in at least four of the past six seasons.

Miami, Kentucky and Maryland are the only schools whose men's and women's basketball teams are ranked in the top 18 of both the AP Poll and the USA TODAY Coaches Poll. 18

VICTORIES

The Hurricanes have tallied **20**-plus wins for the sixth time in the past seven seasons after doing so once in the prior 17. 20

LONG RANGE LAURA

45.3 Laura Cornelius' 42.4 3-point percentage is third in the ACC and her 45.3 mark in conference play is second.

The Hurricanes' 63 wins in ACC play since the start of 2010-63 11 rank second in the conference, behind only Duke (74).

CONSISTENT CANES

At133-56 since the start of 2010-11, Miami's .704 winning .704 percentage ranks second among the 11 ACC schools in the league that entire time, behind only Duke (.793).

2015-16 SCHEDULE

DATE	OPPONENT	TIME/SCORE (TV)
Nov. 4	NOVA SOUTHEASTERN (exh.)	W, 83-53 (ESPN3)
Nov. 13	WRIGHT STATE	W, 80-67 (ESPN3)
Nov. 15	BETHUNE-COOKMAN	W, 55-47 (ESPN3)
Nov. 17	at Old Dominion	W, 61-35
Nov. 21	at Loyola Chicago	W, 77-50 <i>(ESPN3)</i>
Nov. 23	at Charlotte	W, 77-70
Nov. 27	MILWAUKEE^	W, 77-38 (ESPN3)
Nov. 29	LA SALLE^	W, 86-58 (ESPN3)
Dec. 2	ILLINOIS!	W, 73-64 (ESPN3)
Dec. 4	COPPIN STATE	W, 78-59 (ESPN3)
Dec. 6	UMASS LOWELL	W, 84-53 <i>(ESPN3)</i>
Dec. 19	[23/21] vs. No. 4/4 Baylor#	L, 88-81
Dec. 20	[23/21] vs. Indiana#	W, 89-75
Dec. 22	[23/20] FIU	W, 83-55 <i>(ESPN3)</i>
Dec. 30	[22/20] NC STATE*	W, 73-44 (ESPN3)
Jan. 3	[22/20] at Virginia*	L, 76-56 (RSN/ESPN3)
Jan. 7	PITTSBURGH*	W, 79-55 (ESPN3)
Jan. 10	at Clemson*	W, 83-49 (ESPN3)
Jan. 14	[21/20] WAKE FOREST*	W, 71-60 (ESPN3)
Jan. 17	[21/20] at/RV North Carolina*	W, 76-61 (RSN/ESPN3)
Jan. 24	[16/16] 14/13 FLORIDA STATE*	, ,
Jan. 28	[17/17] at Virginia Tech*	W, 57-45 (ESPN3)
Feb. 1		L, 57-51 (RSN/ESPN3)
Feb. 4	[16/20] at Boston College*	W, 67-62
Feb. 7		N, 61-53 (RSN/ESPN3)
Feb. 11	[19/17] at Georgia Tech*	W, 58-55 (ESPN3)
Feb. 14	[19/17] at 3/3 Notre Dame*	L, 90-69 (RSN/ESPN3)
Feb. 21		N, 67-56 (OT) (ESPN3)
Feb. 25	[17/17] 10/10 LOUISVILLE*	L, 79-51 (ESPN3)
Feb. 28	[17/17] at 12/12 Florida State*	3 p.m. (ESPN2)
March 2-6	ACC Tournament (Greensboro, N.C	C.) RSN/ESPNU/ESPN

BOLD CAPS - home game, played at the BankUnited Center in Coral Gables, Fla.

[#/#] - Miami's Associated Press Poll/USA TODAY Coaches Poll rankings

* - ACC game

^ - Miami Thanksgiving Classic (Coral Gables, Fla.)

! - Big Ten/ACC Challenge # - Florida Sunshine Classic (Winter Park, Fla.)

GAME 29 FEB. 28, 2016 • 3:00 P.M. ET • TALLAHASSEE, FLA.



17/17 **MIAMI HURRICANES** (22-6, 10-5 ACC)

Head Coach: Katie Meier (Duke, 1989 [B.A], 1990 [M.A.]) Record at UM: 205-140 (11th season), Career Record: 281-185 (15th season)

12/12 FLORIDA STATE SEMINOLES (22-6, 12-3 ACC)



Head Coach: Sue Semrau (UC-San Diego, 1985) Record at FSU: 370-224 (19th season), Career Record: 421-271 (23rd season)

The Seminoles have a 38-12 lead in the all-time series against the Hurricanes and they have split the past four meetings in Tallahassee, Fla. Florida State won 69-58 at Miami in the first matchup this season on Jan. 24, 2016.

BROADCAST INFORMATION

ESPN2 • Play-by-Play: Tiffany Greene • Color: Sue Bird | http://es.pn/1PLQHQc WVUM 90.5 FM • Teddy Monogue | WVUM.org

NEWS & NOTES

TOP FIVE

The Hurricanes will finish the season in fifth place in the ACC, their sixth-straight top-eight mark and their best finish since 2012-13 when they tied with Florida State for fourth. Miami will open ACC Tournament action Wednesday, March 3, at 11 a.m. at the Greensboro (N.C.) Coliseum against the winner of Tuesday's matchup between the No. 12 and No. 13 seeds. The Hurricanes will face either North Carolina, Pittsburgh or Virginia Tech.

THOMAS TAKING CARE OF BUSINESS (AND THE BALL)

With a 2.17:1 assist/turnover ratio, Jessica Thomas is one of just two players in the ACC with a mark above 2:1. Her 1.93:1 ratio in ACC play is also second-best in the conference. Over the past six games, Thomas has 24 assists and just five turnovers, good for a 4.80:1 mark. Last year, Thomas finished the season with a 1.10:1 ratio, making her current 2.17:1 number an improvement of over one full assist.

No. 17/17 Miami's matchup against No. 12/12 Florida State is its third contest in its last four games of the season against a team ranked in the top 12 of both The Associated Press Poll and the USA TOĎAY Coaches Poll. The Hurricanes played at No. 3/3 Notre Dame Feb. 14 and hosted No. 10/10 Louisville Thursday.

SEASON'S SECOND TOP-25 SUNSHINE STATE SHOWDOWN

The last time Miami and Florida State met twice in the same season with both ranked in the top 25 was 2010-11. The No. 21/16 Seminoles won at home, 66-59, over the No. 16/22 Hurricanes on Jan. 24, 2011, and then No. 12/14 Miami earned an 84-68 home victory against No. 14/12 Florida State on Feb. 24, 2011.

PROCANES OVERSEAS

Eleven Miami alums are currently playing professionally overseas, including WNBA players Shenise Johnson and Riguna Williams. The 11 Hurricanes are spread out over eight countries across three different continents.

Miami has made a postseason tournament each of the last six seasons, doubling the previous program record (2002-04) and matching its total from the prior 16 years. Additionally, the Hurricanes have been selected for the NCAA Tournament four times in the last five years after making three appearances in the previous 17 seasons.

The Seminoles, at 22-6 (12-3 ACC), are led in scoring by sophomore forward Shakayla Thomas (17.1 ppg). Florida State was picked No. 2 in the ACC preseason poll after going (32-5, 14-2 ACC) last year, reaching the Elite Eight.

PROJECTED STARTERS

Jessica Thomas 5-6 | G | Jr. Gainesville, Fla.

CAREER HIGHS Points: 24 Rebounds: 9 Assists: 7

Steals: 5 Blocks: 2 Minutes: 38

Michelle Woods 5-8 | G | RSr. Naples, Fla.

CAREER HIGHS Points: 20

Steals: 6 Rebounds: 10 Blocks: 2 Assists: 9 Minutes: 36

Adrienne Motley 5-9 | G | Jr. Newport News, Va.

CAREER HIGHS Points: 32 Rebounds: 8

Steals: 5 Blocks: 1 Assists: 8 Minutes: 38

Khaila Prather 6-1 | F | So. Upper Marlboro, Md.

CAREER HIGHS Points: 6 Rebounds: 10 Assists: 2

Steals: 3 Blocks: 3 Minutes: 27

Erykah Davenport 30 6-2 | F/C | So. Tucker, Ga.



CAREER HIGHS Points: 13 Rebounds: 15 Assists: 2

Steals: 4 Blocks: 5 Minutes: 25

ROSTER BREAKDOWN

NUMERI	CAL ROSTER				
NO.	NAME	POS	HT	CL	HOMETOWN / LAST SCHOOL
0	Keyanna Harris	F	6-0	So.	Riviera Beach, Fla. / William T. Dwyer
1	Laura Cornelius	G	5-8	Fr.	Groningen, Netherlands / Caland Lyceum
3	Jessica Thomas	G	5-6	Jr.	Gainesville, Fla. / Buchholz
4	Shaneese Bailey	G/F	5-9	Jr.	Callahan, Fla. / Florida Atlantic / University Christian School
5	Nigia Greene	G	5-10	RSo.	Atlanta, Ga. / St. Francis
10	Michelle Woods	G	5-8	RSr.	Naples, Fla. / Community
15	Neydja Petithomme	G	5-8	So.	Boca Raton, Fla. / Auburn / Grandview Prep
20	Keyona Hayes	F	6-1	RJr.	Marietta, Ga. / St. Francis
21	Emese Hof	F/C	6-3	Fr.	Utrecht, Netherlands / Caland Lyceum
22	Zada Williams	F/C	6-2	Fr.	Babson Park, Fla. / Lake Wales
23	Adrienne Motley	G	5-9	Jr.	Newport News, Va. / Woodside
25	Khaila Prather	F	6-1	So.	Upper Marlboro, Md. / Riverdale Baptist
30	Erykah Davenport	F/C	6-2	So.	Tucker, Ga. / Tucker
AI DH AR	ETICAL ROSTER				
				01	HOMETOWN / LAST SCHOOL
////	NAME	PNS	HI	1.1	
<i>NO.</i>	NAME Shaneese Bailev	<i>POS</i>	<i>HT</i> 5-9	<i>CL</i> Jr.	
1 1	Shaneese Bailey	<i>POS</i> G/F G	5-9		Callahan, Fla. / Florida Atlantic / University Christian School
1	Shaneese Bailey Laura Cornelius	G/F		Jr.	Callahan, Fla. / Florida Atlantic / University Christian School Groningen, Netherlands / Caland Lycecum
1 30 5	Shaneese Bailey Laura Cornelius Erykah Davenport	G/F G	5-9 5-8	Jr. Fr.	Callahan, Fla. / Florida Atlantic / University Christian School Groningen, Netherlands / Caland Lycecum Tucker, Ga. / Tucker
1	Shaneese Bailey Laura Cornelius Erykah Davenport Nigia Greene	G/F G F/C	5-9 5-8 6-2	Jr. Fr. So.	Callahan, Fla. / Florida Atlantic / University Christian School Groningen, Netherlands / Caland Lycecum Tucker, Ga. / Tucker Atlanta, Ga. / St. Francis
4 1 30 5 0	Shaneese Bailey Laura Cornelius Erykah Davenport Nigia Greene Keyanna Harris	G/F G F/C	5-9 5-8 6-2 5-10	Jr. Fr. So. RSo.	Callahan, Fla. / Florida Atlantic / University Christian School Groningen, Netherlands / Caland Lycecum Tucker, Ga. / Tucker
4 1 30 5	Shaneese Bailey Laura Cornelius Erykah Davenport Nigia Greene	G/F G F/C	5-9 5-8 6-2 5-10 6-0	Jr. Fr. So. RSo. So.	Callahan, Fla. / Florida Atlantic / University Christian School Groningen, Netherlands / Caland Lycecum Tucker, Ga. / Tucker Atlanta, Ga. / St. Francis Riviera Beach, Fla. / William T. Dwyer Marietta, Ga. / St. Francis
4 1 30 5 0 20 21	Shaneese Bailey Laura Cornelius Erykah Davenport Nigia Greene Keyanna Harris Keyona Hayes Emese Hof	G/F G F/C G F	5-9 5-8 6-2 5-10 6-0 6-1	Jr. Fr. So. RSo. So. RJr.	Callahan, Fla. / Florida Atlantic / University Christian School Groningen, Netherlands / Caland Lycecum Tucker, Ga. / Tucker Atlanta, Ga. / St. Francis Riviera Beach, Fla. / William T. Dwyer Marietta, Ga. / St. Francis Utrecht, Netherlands / Caland Lyceum
4 1 30 5 0 20 21 23	Shaneese Bailey Laura Cornelius Erykah Davenport Nigia Greene Keyanna Harris Keyona Hayes Emese Hof Adrienne Motley	G/F G F/C G F F	5-9 5-8 6-2 5-10 6-0 6-1 6-3	Jr. Fr. So. RSo. So. RJr. Fr.	Callahan, Fla. / Florida Atlantic / University Christian School Groningen, Netherlands / Caland Lycecum Tucker, Ga. / Tucker Atlanta, Ga. / St. Francis Riviera Beach, Fla. / William T. Dwyer Marietta, Ga. / St. Francis Utrecht, Netherlands / Caland Lyceum Newport News, Va. / Woodside
4 1 30 5 0 20 21	Shaneese Bailey Laura Cornelius Erykah Davenport Nigia Greene Keyanna Harris Keyona Hayes Emese Hof	G/F G F/C G F F F/C	5-9 5-8 6-2 5-10 6-0 6-1 6-3 5-9	Jr. Fr. So. RSo. So. RJr. Fr. Jr.	Callahan, Fla. / Florida Atlantic / University Christian School Groningen, Netherlands / Caland Lycecum Tucker, Ga. / Tucker Atlanta, Ga. / St. Francis Riviera Beach, Fla. / William T. Dwyer Marietta, Ga. / St. Francis Utrecht, Netherlands / Caland Lyceum Newport News, Va. / Woodside Boca Raton, Fla. / Auburn / Grandview Prep
4 1 30 5 0 20 21 23	Shaneese Bailey Laura Cornelius Erykah Davenport Nigia Greene Keyanna Harris Keyona Hayes Emese Hof Adrienne Motley Neydja Petithomme	G/F G F/C G F F F/C	5-9 5-8 6-2 5-10 6-0 6-1 6-3 5-9 5-8	Jr. Fr. So. RSo. So. RJr. Fr. Jr.	Callahan, Fla. / Florida Atlantic / University Christian School Groningen, Netherlands / Caland Lycecum Tucker, Ga. / Tucker Atlanta, Ga. / St. Francis Riviera Beach, Fla. / William T. Dwyer Marietta, Ga. / St. Francis Utrecht, Netherlands / Caland Lyceum Newport News, Va. / Woodside
4 1 30 5 0 20 21 23 15 25	Shaneese Bailey Laura Cornelius Erykah Davenport Nigia Greene Keyanna Harris Keyona Hayes Emese Hof Adrienne Motley Neydja Petithomme Khaila Prather	G/F G F/C G F F F/C G G	5-9 5-8 6-2 5-10 6-0 6-1 6-3 5-9 5-8 6-1	Jr. Fr. So. RSo. So. RJr. Fr. Jr. So.	Callahan, Fla. / Florida Atlantic / University Christian School Groningen, Netherlands / Caland Lycecum Tucker, Ga. / Tucker Atlanta, Ga. / St. Francis Riviera Beach, Fla. / William T. Dwyer Marietta, Ga. / St. Francis Utrecht, Netherlands / Caland Lyceum Newport News, Va. / Woodside Boca Raton, Fla. / Auburn / Grandview Prep Upper Marlboro, Md. / Riverdale Baptist

Head Coach: Katie Meier (Duke '89 [B.A] & '90 [M.A.], 11th season)

Assistant Coach: Octavia Blue (Miami '98, fourth season) Assistant Coach: Tia Jackson (lowa '95, first season)

Assistant Coach: Fitzroy Anthony (Palm Beach Atlantic '08, first season)

Director of Operations / Recruiting: Lonnette Hall (Cal State Northridge '94, ninth season)

Director of Operations / Assistant to HC: Margie Gill (Florida '03, second season) Director of Video Operations: Sarah Smoak (Lynchburg '06, first season)

Athletic Trainer: Alana Brown (UCF '03, seventh season) Athletic Trainer: Natalie Fontela (Miami '13, first season)

Strength & Conditioning Coach: Tyler Farwell (Illinois State '10, first season)

RETURNEES

Keyanna Harris No. 0

No. 3 Jessica Thomas

Nigia Greene No. 5

No. 10 Michelle Woods

No. 20 Keyona Hayes (redshirted last year)

No. 23 Adrienne Motlev

No. 25 Khaila Prather

Erykah Davenport

FRESHMEN

Laura Cornelius No. 1

No. 21 Emese Hof

No. 22 Zada Williams

JUNIORS

No. 3 Jessica Thomas

No. 4 Shaneese Bailey

Keyona Hayes (redshirt) No. 20

No. 23 Adrienne Motley

NEWCOMERS

Laura Cornelius

No. 4 Shaneese Bailey

No. 15 Neydja Petithomme

No. 21 Emese Hof

No. 22 Zada Williams

SOPHOMORES

Keyanna Harris No. 0

No. 5 Nigia Greene (redshirt)

No. 15 Nevdja Petithomme

Khaila Prather No. 25

Erykah Davenport

SENIORS

No. 10 Michelle Woods (redshirt)

GEOGRAPHIC BREAKDOWN

FLORIDA

Keyanna Harris No. O

Jessica Thomas No. 3

Shaneese Bailey

No. 10 Michelle Woods

No. 15 Neydja Petithomme

No. 22 Zada Williams

GEORGIA

No. 5 Nigia Greene

No. 20 Keyona Hayes

No. 30 Erykah Davenport

THE NETHERLANDS

No. 1 Laura Cornelius No. 21 Emese Hof

MARYLAND

No. 25 Khaila Prather

VIRGINIA

No. 23 Adrienne Motley

PRONUNCIATION GUIDE

Coach Katie Meier: MY-Urr No. O Keyanna Harris: Key-AH-Nuh No. 4 Shaneese Bailey: Shuh-NEESE

No. 5 Nigia Greene: Nye-ZHEE-Uh

No. 15 Neydja Petithomme: NEE-Zhuh PET-Ee-Home

No. 20 Keyona Hayes: Key-AH-Nuh No. 21 Emese Hof: Uh-MASE-Uh HOFF

No. 22 Zada Williams: ZAY-Duh

No. 25 Khaila Prather: KAY-Luh PRAY-Thur

PLAYER SPOTLIGHTS



0 • KEYANNA HARRIS• SO • F

	GP-GS	PPG	RPG	APG	MIN
2015-16	28-0	2.9	2.0	0.6	11.4
CAREER	51-0	2.1	1.4	0.5	9.1



1 • LAURA CORNELIUS • FR • G

	GP-GS	PPG	RPG	APG	MIN
2015-16	28-0	5.7	2.2	2.7	22.8
CAREER	28-0	5.7	2.2	2.7	22.8



3 • JESSICA THOMAS • JR • G

	GP-GS	PPG	RPG	APG	MIN
2015-16	28-28	11.5	3.7	3.6	31.2
CAREER	92-62	8.6	2.7	2.5	24.7



5 • NIGIA GREENE • RSO • G

	GP-GS	PPG	RPG	APG	MIN
2015-16	11-0	3.9	0.9	0.4	12.8
CAREER	44-4	4.8	1.3	0.4	14.5



10 • MICHELLE WOODS • RSR • G

	GP-GS	PPG	RPG	APG	MIN
2015-16	28-38	6.3	3.9	2.8	25.3
CAREER	123-58	6.0	3.0	2.0	21.2



20 • KEYONA HAYES • RJR • F

	GP-GS	PPG	RPG	APG	MIN
2015-16	28-26	9.0	5.5	1.6	23.9
CAREER	91-49	8.3	5.7	1.0	20.5



21 • EMESE HOF • FR • F/C

	GP-GS	PPG	RPG	APG	MIN
2015-16	28-12	8.1	5.6	0.8	18.9
CAREER	28-12	8.1	5.6	0.8	18.9



23 • ADRIENNE MOTLEY • JR • G

	GP-GS	PPG	RPG	APG	MIN
2015-16	28-28	15.7	3.5	2.5	29.7
CAREER	92-89	14.6	3.9	2.4	30.2



25 • KHAILA PRATHER • SO • F

	GP-GS	PPG	RPG	APG	MIN
2015-16	28-2	2.2	3.0	0.2	11.7
CAREER	61-2	2.0	3.1	0.2	11.8



30 • ERYKAH DAVENPORT • SO • F/C

	GP-GS	PPG	RPG	APG	MIN
2015-16	28-16	6.3	5.2	0.5	17.5
CAREER	61-16	4.8	4.4	0.3	14.8



22 • ZADA WILLIAMS • FR • F/C

	GP-GS	PPG	RPG	APG	MIN
2015-16	19-0	2.0	1.7	0.3	5.3
CAREER	19-0	2.0	1.7	0.3	5.3



STELLAR START

Miami opened 2015-16 by winning its first 10 games, good for the second-best start in program history. It was the second time the team has logged double-digit wins before logging a loss, joining a 12-0 beginning in 2003-04. When Miami beat UMass Lowell 84-53 on Dec. 6 for its 10th victory of the year, it became the first Division I team with double-digit wins in 2015-16. The Hurricanes were one of the final 13 remaining undefeated Division I teams this season before falling 88-81 to fourth-ranked Baylor, also among the unbeatens then, on Dec. 19. The other schools were Connecticut, Kentucky, Maryland, Missouri, Northwestern, Oklahoma State, Oregon, Oregon State, USC, South Carolina and Texas. Two of those teams, Oregon State and Northwestern, also suffered their first loss the same day as Miami.

STARTING LINEUPS

Miami has used just two starting lineups this season and three players have been on the court to open every game. Below is each lineup, the Hurricanes' record with that starting five and the most recent game it was used. Davenport/Hayes/Motley/Thomas/Woods - 12-2 (most recently on 2/14/16) Hof/Hayes/Motley/Thomas/Woods - 9-3 (most recently on 2/4/16) Davenport/Motley/Prather/Thomas/Woods - 1-1 (most recently on 2/25/16)

TOP-25 ONCE AGAIN

Miami entered the Top 25 of both The Associated Press Poll and USA TODAY Coaches Poll this season for the first time since the week of Jan. 7, 2013. Below is Miami's ranking (points received in parenthesis) by week this season, with the AP Poll listed first and then the Coaches Poll. Preseason: RV (1) / RV (11) ... Week 2: RV (1) / RV (6) ... Week 3: RV (1) / RV (17) ... Week 4: RV (13) / RV (50) ... Week 5: RV (78) / 22 (118) ... Week 6: 23 (98) / 21 (138) ... Week 7: 23 (124) / 20 (180) ... Week 8: 22 (119) / 20 (165) ... Week 9: RV (43) / RV (62) ... Week 10: 21 (121) / 20 (150) ... Week 11: 16 (267) / 16 (318) ... Week 12: 17 (240) / 17 (255) ... Week 13: 16 (292) / 20 (210) ... Week 14: 19 (219) / 17 (265) ... Week 15: 18 (215) / 17 (281) ... Week 16: 17 (258) / 17 (291).

1,000 POINTS CLUB

Junior guard Adrienne Motley entered 2015-16 with 900 points and reached 1,000 with her first basket of the seventh game. She is the 24th Hurricane to score quadruple digits and the 13th to do so in under four years. Motley is currently No. 13 on the program's all-time scoring list with 1,340 points. The next player in front of Motley is Morgan Stroman (2009-13) with 1,371.

CAREER PARTICIPATION LIST

Redshirt senior guard Michelle Woods currently ranks ninth on Miami's career appearances list with 123 games played. The next player in front of Woods is Charmaine Clark (2006-10) with 124.

EXTENSION, DONATION, CHALLENGE

On Oct. 13, 2014, coach Katie Meier received a contract extension from Miami that runs through 2020-21. Upon signing the deal, Meier announced plans to contribute \$75,000 back to the school towards women's athletics and she challenged the UM and south Florida communities to donate, too.

WELCOME TO THE U

Katie Meier announced on Dec. 17 the signing of Auburn transfer Neydja Petithomme. The 5-foot-8-inch guard from Boca Raton, Fla., led the Tigers in assists as a freshman in 2014-15 at 3.2 per game. A graduate of Grandview Prep (Fla.), where she won MVP honors in the state title game victory as a senior, Petithomme joined Miami for the spring semester. She will be eligible to begin playing for the Hurricanes after final exams in December of 2016.

RECORD AGAINST 2015-16 OPPONENTS

Prior to the start of the season, the Hurricanes were 186-192 all-time against their 2015-16 opponents. Below are Miami's records against those teams, as well as the current streak and result of their last meetings. Games this season are not included.

OPPONENT	RECORD	STREAK	LAST MEETING
Wright State	n/a	n/a	n/a
Bethune-Cookman	7-1	W5	11/18/09, W, 88-46, home
Old Dominion	0-3	L3	12/1/96, L, 94-55, away
Loyola Chicago	n/a	n/a	n/a
Charlotte	0-1	L1	3/24/90, L, 82-80, neutral (WNIT)
Milwaukee	2-0	W2	11/28/07, W, 73-70 (OT), away
La Salle	n/a	n/a	n/a
Illinois	0-2	L2	12/30/87, L, 85-83, home
Coppin State	2-0	W2	12/13/14, W, 70-54, home
UMass Lowell	n/a	n/a	n/a
Baylor	1-0	W1	11/30/85, W, 64-55, neutral
Indiana	1-1	L1	12/5/08, L, 69-54, home
FIU	33-22	W1	11/25/08, W, 66-49, away
NC State	8-10	L1	2/19/15, L, 68-65, away
Virginia	7-8	W3	3/5/15, W, 62-52, neutral (ACCT)
Pittsburgh	17-9	L1	2/1/15, L, 81-66, away
Clemson	8-6	W1	1/15/15, W, 79-42, home
Wake Forest	8-8	L1	2/26/15, L, 60-59, away
North Carolina	6-13	L1	2/22/15, L, 66-65, home
Florida State	12-37	L3	3/1/15, L, 69-55, home
Virginia Tech	14-6	W8	2/5/15, W, 42-39, home
Syracuse	18-7	W1	2/12/15, W, 85-71, away
Boston College	24-17	W1	1/4/15, W, 74-53, home
Duke	1-12	L2	1/18/15, L, 68-55, away
Georgia Tech	12-13	W1	2/15/15, W, 64-59, home
Notre Dame	4-15	L1	3/6/15, L, 77-61, neutral (ACCT)
Louisville	1-1	L1	1/25/15, L, 68-55, away

UPCOMING CAREER MILESTONES

Erykah Davenport is two free throws made away from 50, two free throws attempted from 100 and eight points from 300 ... Keyanna Harris is two free throws attempted away from 50 ... Keyona Hayes is one game started away from 50 ... Emese Hof is seven field goals made away from 100 and eight free throws made from 50 ... Adrienne Motley is one free throw attempted away from 300 and 10 points from 1,350 ... Jessica Thomas is one rebound away from 250 and 13 points from 800 ... Michelle Woods is one assist away from 250.

200 WINS AT THE U

With a 76-61 victory at North Carolina on Jan. 17, Katie Meier became the second head coach to win 200 games at the helm of the Hurricanes. Meier has led Miami to a 155-70 (.689) record since 2009-10, including 133-56 since 2010-11 (.704).

SENIOR CLASS AWARD

On Jan. 19, redshirt senior Michelle Woods was announced as one of 30 candidates for the 2015-16 women's basketball Senior CLASS Award. The guard from Naples, Fla., is one of two ACC players on the list, along with Adut Bulgak of Florida State. The award recognizes Division I seniors with notable achievements in four areas of excellence: community, classroom, character and competition.

MOTLEY ON WATCH LISTS

Junior guard Adrienne Motley was announced on Dec. 9 as one of 50 players on the Naismith Trophy Women's College Player of the Year Early Season Watch List. She is one of seven ACC players on the list and one of 26 non-seniors among the group. On Jan. 28, Motley was one of 18 players—just three are from the ACC—named to The Dawn Staley Award Mid-Season Watch List of the nation's best guards.

2014-15 SEASON RESULTS

	ZUT4-TJ SLASUN NESULTS	
DATE	<i>OPPONENT</i>	RESULT
Nov. 14	OAKLAND	W, 66-53
Nov. 17	at Middle Tennessee	L, 53-48
Nov. 21	NORTH FLORIDA	W, 81-53
Nov. 25	RV/RV ARIZONA STATE	L, 65-61
Nov. 28	ILLINOIS STATE @	W, 95-44
Nov. 29	TULSA @	W, 69-57
Dec. 4	WISCONSIN#	W, 66-54
Dec. 6	JACKSONVILLE	W, 65-36
Dec. 13	COPPIN STATE	W, 70-54
Dec. 18	vs. UCLA ^	W, 74-67
Dec. 19	at/RV Tulane ^	L, 70-65
Dec. 28	FLORIDA A&M!	W, 83-47
Dec. 29	LSU!	W, 76-71
Jan. 4	BOSTON COLLEGE *	W, 74-53
Jan. 8	4/4 NOTRE DAME *	W, 78-63
Jan. 11	at Virginia Tech *	W, 62-45
Jan. 15	CLEMSON *	W, 79-42
Jan. 18	at 16/14 Duke *	L, 68-53
Jan. 21	VIRGINIA	W, 67-58
Jan. 25	at 4/4 Louisville *	L, 68-55
Feb. 1	at Pittsburgh *	L, 81-66
Feb. 5	VIRGINIA TECH *	W, 42-39
Feb. 8	at 9/8 Florida State *	L, 80-60
Feb. 12	at 23/22 Syracuse *	W, 85-71
Feb. 15	GEORGIA TECH *	W, 64-59
Feb. 19	at NC State *	L, 68-65
Feb. 22	17/14 NORTH CAROLINA *	L, 66-65
Feb. 26	at Wake Forest	L, 60-59
March 1	9/8 FLORIDA STATE *	L, 69-55
March 5	vs. Virginia %	W, 62-52
March 6	vs. 2/2 Notre Dame %	L, 77-61
March 20	vs. Washington +	W, 86-80
March 22	at 18/15 lowa +	L, 88-70

BOLD CAPS - home game, played at the BankUnited Center in Coral Gables, Fla.

RETURNING NUMBERS FROM 2014-15

CATEGORY	AVG.	PCT.
Points	45.8	.679
Rebounds	23.9	.613
Assists	7.5	.703
Blocks	1.4	.326
Steals	6.1	.662
Starts	84 of 165	.509

AP PRESEASON POLL

The Hurricanes are scheduled to play eight games this season against teams ranked in the Associated Press preseason poll. Four of those contests will come away from the BankUnited Center, with three of them being true road games. Below is the preseason AP Poll, with Miami's 2015-16 opponents listed in bold.

1.	Connecticut
2.	South Carolina
3.	Notre Dame
4.	Tennessee
5.	Baylor
6.	Ohio State
7.	Florida State (two meetings)
8.	Louisville
9.	Maryland
10.	Oregon State

11. Mississippi State12. Texas13. Texas A&M14. Duke

53 15. Arizona State
 58 16. Stanford
 17. Oklahoma
 18. Kentucky
 66 19. Northwestern
 20. USF

21. George Washington22. North Carolina23. Syracuse

24. Michigan State25. Chattanooga

Although it did not receive votes in the AP Poll, Virginia did earn votes in the preseason USA TODAY Coaches Poll and the Hurricanes will face the Cavaliers this year, too.

NEW AT THE U

Miami has two new assistant coaches this season in Tia Jackson and Fitzroy Anthony. Jackson has 19 years of coaching experience, including four as the head coach at the University of Washington, and was an assistant at Rutgers University for the last four seasons. Anthony spent three years as an assistant coach at Florida Atlantic University and was the head coach at Coral Springs (Fla.) Charter School prior to that. In addition to Jackson and Anthony, Sarah Smoak (director of video operations), Michael Yordan (video coordinator), Natalie Fontela (athletic trainer) and Tyler Farwell (strength & conditioning coach) are also new members of the Hurricanes' staff.

2014-15 STANDINGS

Miami finished in eighth place in the ACC last season, the same spot it was picked in the preseason poll by both the Blue Ribbon Panel and the ACC Coaches. It marked the fifth-consecutive year the Hurricanes went at least .500 in ACC play and ended the season top eight of the conference standings.

1.	Notre Dame	15-1
2.	Florida State	14-2
3.	Louisville	12-4
4.	Duke	11-5
5.	Syracuse	11-5
6.	North Carolina	10-6
7.	Pittsburgh	9-7
8.	Miami	8-8
9.	Virginia	7-9
10.	NC State	7-9
11.	Georgia Tech	7-9
12.	Boston College	5-11
13.	Wake Forest	2-14
14.	Clemson	1-15
15.	Virginia Tech	1-15

ACC PRESEASON POLL

Miami was picked to finish sixth in the ACC this year by the Blue Ribbon Panel and the ACC Coaches. It is the highest the team has been tabbed since 2012-13, when it was also sixth and went on to finish tied for fourth. Below are the preseason polls from both outlets, with the number of points and first place votes (in parenthesis) received.

	No.	.Team	BRP	COACH
	1.	Notre Dame	753 (41)	221 (11)
	2.	Florida State	695 (8)	212 (4)
	3.	Louisville	649 (2)	190
	4.	Duke	638	185
	5.	Syracuse	544	162
	6.	Miami	477	146
	7.	North Carolina	435	118
	8.	Virginia	364	113
2. Florida 3. Louisvi 4. Duke 5. Syracu 6. Miami 7. North 8. Virginia 9. NC Sta 10. Pittsbu 11. Georgi		NC State	336	105
	10.	Pittsburgh	329	93
	11.	Georgia Tech	328	85
	12.	Boston College	204	57
	13.	Virginia Tech	148	52
	14.	Wake Forest	139	43
	15.	Clemson	81	18

BIG YEAR AT THE BUC

Miami was one of just three schools predicted to finish in the top six of the ACC preseason poll in both men's and women's basketball, along with Duke and Notre Dame. The Hurricane men were selected fifth in the voting.

^{* -} ACC game

^{@ -} Miami Thanksgiving Tournament (Coral Gables, Fla.)

^{# -} ACC/Big Ten Challenge

^{^ -} Tulane/DoubleTree Classic (New Orleans, La.)

^{! -} Miami Holiday Tournament (Coral Gables, Fla.)

^{% -} ACC Tournament (Greensboro, N.C.)

^{+ -} NCAA Tournament (Iowa City, Iowa)

QUICK FACTS

UNIVERSITY INFORMATION	
Location	Coral Gables, Fla.
Enrollment	16,188
Founded	1925
Nickname	Hurricanes
Colors	Orange (PMS 1665), Green (PMS 3435) and White
President	Dr. Julio Frenk
Director of Athletics	Blake James
Conference	Atlantic Coast Conference
Arena / Capacity	BankUnited Center / 7,972

COACHING STAFF

2014-15 Overall Record

Press Row

Ticket Office Phone

Katie Meier (Duke, 1989 [B.A.], 1990 [M.A.]) **Head Coach** 205-140 (11th season) Record at Miami Career Record 281-185 (15th season) **Assistant Coach** Octavia Blue (Miami '98, fourth season) **Assistant Coach** Tia Jackson (Iowa '95, first season) Fitzroy Anthony (Palm Beach Atlantic '08, first season) Assistant Coach **Director of Operations / Recruiting** Lonnette Hall (Cal State Northridge '94, ninth season) Director of Operations / Assistant to HC Margie Gill (Florida '03, second season) **Director of Video Operations** Sarah Smoak (Lynchburg '06, first season) **Video Coordinator** Michael Yordan (Miami '15, first season) **Athletic Trainer** Alana Brown (UCF '03, seventh season) **Athletic Trainer** Natalie Fontela (Miami '13, first season) **Strength & Conditioning Coach** Tyler Farwell (Illinois State '10, first season)

PROGRAM INFORMATION

Home / Away / Neutral			15-3	2-9 3-1
ACC Record / Finish				8-8 / 8th
Letterwinners Returning / Lost				8 / 4
Newcomers				5
RETURNING STARTERS	YEAR	POS	PPG	RPG
Adrienne Motley	Jr.	G	16.9	4.2
Jessica Thomas	Jr.	G	9.3	2.7
Michelle Woods	RSr.	G	8.5	3.8
KEY LOSSES		POS	PPG	RPG
Suriya McGuire		G	6.5	4.3
Necole Sterling		F	7.2	2.7
Jassany Williams		F	5.5	6.0
PROGRAM HISTORY				
First Year of Basketball				1972-73
All-Time Record			711-	514 (.580)
All-Time ACC Record			83	3-96 (.464)
NCAA Tournament Appearances	10 (198	9, '92, '93, '98, 2	2003, '04, '11, '12	2, '13, '15)
Last NCAA Tournament Opponent			lo	wa (2015)

WNIT Appearances Six (1990, '99, 2002, '06, '10, '14)
Last WNIT Opponent Stetson (2014)
Result: L, 70-63 (First Round)

ATHLETICS COMMUNICATIONS

Assistant Director of Communications (Women's Basketball) Alex Schwartz Cell 609-802-3674 Office 305-284-3249 alexschwartz@miami.edu **Email** Twitter @AlexJSchwartz **Athletics Website** HurricaneSports.com **Team Website** CanesWBB.com Twitter @CanesWBB **Coach Meier Twitter** @CoachKatieMeier **Facebook** /CanesWBB Instagram @CanesWBB 5821 San Amaro Drive, Coral Gables, FL 3314 **Mailing Address**

THE LAST TIME IT HAPPENED...

TEAM SCORING

 Miami scored 100 + points
 103 vs. Louisiana-Monroe (12/16/11)

 An opponent scored 100 + points
 111 by [1/1] Maryland (1/10/07)

 Miami scored 90-99 points
 95 vs. Illinois State (11/28/14)

 An opponent scored 90-99 points
 90 by [3/3] Notre Dame (2/14/16)

 Miami scored 80-89 points
 83 at Clemson (1/10/16)

 An opponent scored 80-89 points
 88 by [4/4] Baylor (12/19/15)

MARGIN OF VICTORY

 Miami won by 50 + points
 51 vs. Illinois State (11/28/14)

 An opponent won by 50 + points
 58 by [1/1] Maryland (1/10/07)

 Miami won by 40-49 points
 40 vs. North Florida (11/8/13)

 An opponent won by 40-49 points
 40 by [5/5] Maryland (1/31/08)

 Miami won by 30-39 points
 34 at Clemson (1/10/16)

 An opponent won by 30-39 points
 39 by [5/4] Duke (1/31/13)

OVERTIME

305-284-2263

305-284-2111

Miami won in overtime 67-56 (OT) vs. Virginia Tech (2/21/16)
Miami lost in overtime 72-67 (OT) vs. Florida State (3/6/14)

RANKINGS

Miami defeated a ranked opponent 85-71 at [23/22] Syracuse (2/12/15) Miami lost to a ranked opponent 79-51 vs. [10/10] Louisville (2/25/16) Miami defeated a top 11-15 opponent 92-81 vs. [11/11] Rutgers (12/15/11) Miami lost to a top 11-15 opponent 69-58 vs. [14/13] Florida State (1/24/16) 83-80 at [6/6] North Carolina (2/2/14) Miami defeated a top 6-10 opponent 79-51 vs. [10/10] Louisville (2/25/16) Miami lost to a top 6-10 opponent Miami defeated a top 5 opponent 78-63 vs. [4/4] Notre Dame (1/8/15) Miami lost to a top 5 opponent 90-69 at [3/3] Notre Dame (2/14/16)

POINTS

20 - 13

Result: L, 88-70 (Second Round)

A UM player scored 40 + points
An opponent scored 40 + points
A UM player scored 30-39 points
An opponent scored 30-39 points

REBOUNDS

A UM player had 20+ rebounds
An opponent had 20+ rebounds
A UM player had 15-19 rebounds
An opponent 15-19 rebounds

Assists

A UM player had 10 + assists 10 by Riquna Williams at Cornell (12/21/09) An opponent had 10 + assists 11 by Emily Pollock of Austin Peay (11/28/08)

STEALS

A UM player had 5+ steals 5 by Jessica Thomas vs. Illinois (12/2/15)
An opponent had 5+ steals 5 by Kyley Simmons of Illinos (12/2/15)

BLOCKED SHOTS

A UM player had 5+ blocks 5 by Erykah Davenport at Loyola Chicago (11/21/15) An opponent had 5+ blocks 6 by Brianna Turner of Notre Dame (2/14/16)

SIX-STRAIGHT YEARS OF POSTSEASON PLAY

Miami has made the postseason each of the last six years, doubling the program's prior top streak. Below are the results from each of those tournaments and the team's final records. **2009-10:** WNIT Finals (22-14, 4-10 ACC)

2010-11: NCAA Tournament Second Round (28-5, 12-2 ACC) **2011-12:** NCAA Tournament Second Round (26-6, 14-2 ACC) **2012-13:** NCAA Tournament First Round (21-11, 11-7 ACC)

2013-14: WNIT First Round (16-15, 8-8 ACC)

2014-15: NCAA Tournament Second Round (20-13, 8-8 ACC)



HEAD COACH KATIE MEIER

11th Season | Duke, 1989 (B.A.) | Duke, 1990 (M.A.)

Hometown: Wheaton, III. | Head Coach: Charlotte, 2001-05 | Miami, 2005-present

MEIER'S CAREER

Assistant 1993-94

UNC Asheville

1994-99 Tulane

Associate Head Coach

1999-2001 Tulane

Head Coach 2001-05

Charlotte

2005-pres. Miami

EDUCATION

Wheaton (III.) High School, 1985 Duke University, 1989 B.A. English (Literature)

Duke University, 1990

M.A. English (Teaching English)

NCAA APPEARANCES

2003 - Charlotte

2011 - Miami

2012 - Miami

2013 - Miami

2015 - Miami

WNIT APPEARANCES

2004 - Charlotte

2005 - Charlotte

2006 - Miami

2010 - Miami

2014 - Miami

PLAYING CAREER

Wheaton High School, 1981-85 Duke University, 1985-90 BBC Mini-Flat Waregem (Belgium), 1990-93

MISCELLANEOUS

ACC Rookie of the Year, 1986
GTE Academic All-American, 1988
First Team All-ACC, 1990
Kodak/WBCA District All-American,1990
Duke Hall of Honor Inductee, 2002
ACC Tournament Legend, 2006
ACC Coach of the Year, 2011
AP National Coach of the Year, 2011
USA Basketball Coach of the Year, 2013

PERSONAL

Hometown: Wheaton, III.

Katie Meier completed her 10th season as the head coach of the Hurricanes' women's basketball program in 2014-15. A well-known and respected figure in women's basketball, Meier has worked tirelessly to put her mark on Miami's program and to build a winning tradition. In 2014-15, Meier guided her team to a sixth-consecutive postseason, a fourth trip to the NCAA Tournament in the last five years, and a fifth 20-plus win season in the last six years, all program records.

In January 2014, Meier was named a co-recipient of the 2013 USA Basketball National Coach of the Year award after leading the USA U-19 team to a gold medal and perfect 9-0 record at the 2013 FIBA U-19 World Championship.

All of her hard work was rewarded after the 2010-11 season when she was named the Associated Press National Coach of the Year-sharing the award with Connecticut's Geno Auriemma and Stanford's Tara VanDerveer.

That season, Meier led the Hurricanes into the NCAA tournament for the first time since 2004 and their win over Gardner-Webb in the first round was the first tournament win for Miami since 1993. The Canes entered the 2010-11 season with high internal expectations, but were picked eighth in the Preseason ACC Poll after a season in which they were the No. 12 seed in the ACC Tournament.

However, the Hurricanes exceeded all of the outside expectations and, at one point, won 17-straight games. They were a perfect 20-0 inside the BankUnited Center and finished 12-2 in ACC play - earning their first regular season conference title since joining the league in 2004. As a reward, Meier was named the ACC Coach of the Year and later would be selected as the WBCA/RUSSELL ATHLETIC Region 2 Coach of the Year, as voted on by her peers.

Meier continued that success into the 2011-12 season, a year in which the Canes accomplished many firsts for the program.

Miami defeated Maryland - the eventual ACC Tournament champ - twice during the regular season, the first when the Terrapins were ranked fifth in the nation. It was the first time in program history that the Hurricanes had defeated a top-five team. Later in the year, UM ascended to its highest ranking ever, also at No. 5.

The Hurricanes have proved to be formidable on the court in the BankUnited Center, as the 2011-12 season saw Miami go undefeated at home for the second-consecutive season. Their 16-0 mark on the year pushed the Canes record home win streak to 40-straight games. Only Stanford ended the season with a longer active streak.

For her dedication to the University of Miami and the athletic department, Meier was signed to a two-year contract extension, securing the Wheaton, III., native through the 2017-18 season. Prior to the 2014-15 season, Meier received another extension, through the 2020-21 campaign, and donated \$75,000 back to the school to go towards women's athletics as well as challenged to community to contribute too.

Five people who have been assistants for Meier during her head coaching career have gone on to earn Division I head coaching positions: Lynn Bria (Stetson), Amanda Butler (Florida), Darrick Gibbs (North Florida), Carolyn Kieger (Marquette) and Stephanie McCormick (Western Carolina).

Through the 2014-15 season, Meier has a career record of 259-179, including a 183-134 mark at Miami.

A New Era

Hired April 19, 2005, Meier was appointed by then-Miami AD Paul Dee in front of national and local media, fans, alumni and support staff, signifying the beginning of a new era.

Following an unprecedented career as one of the greatest athletes to ever play in the Atlantic Coast Conference, Meier quickly established herself in the coaching ranks. Following an impressive four-year tenure as the head coach at Charlotte where she helped bring the 49er program into national prominence, Meier made it clear that her goal was to make Miami one of the premier women's basketball programs in the country.

MEIER'S CAR	EER RECOR	DS	
School	Years	Overall	Conference
Charlotte	2001-05	76-45	36-20
Miami	2005-pres.	205-140	79-86
Overall	15	281-185	115-106
Uverali	10	201-100	110-100

Creating a Winning Program

In her first season, Meier wasted little time in making the first steps towards those goals. After receiving little attention in the ACC preseason polls, the Hurricanes posted an impressive overall record of 17-13. They fought through a conference that would send nine teams to the postseason, including three to the NCAA Final Four. Miami finished with a sixth-place, 6-8 record in ACC play en route to earning a berth into the second round of the 2006 Women's National Invitation Tournament.

During the season, Miami posted wins over ranked teams such as No. 25 Mississippi, No. 21 Boston College and No. 25 Virginia Tech, and nearly knocked off then-No. 1 Duke in double overtime. The Hurricanes also recorded wins over two eventual conference champions in Hartford (America East) and Oakland (Mid-Continent). Under Meier's direction, in 2005-06, standout Tamara James produced one of the greatest seasons ever seen by a UM player, becoming the Miami's all-time leading scorer. James was selected with the eighth overall pick in the 2006 WNBA Draft by the Washington Mystics.

In Meier's second season in 2006-07, the Hurricanes got off to a strong start, winning seven of their first eight games-including a 79-70 win over Indiana to claim the UM Thanksgiving Tournament title. On Dec. 1, Meier picked up her 100th career victory as the Hurricanes defeated Jackson State, 77-50. However, with only eight healthy players to call upon by the start of the ACC schedule, Miami faced challenge after challenge competing in a league that ranked among the top-three strongest women's basketball conferences nationally and produced two of the NCAA Tournament's four No. 1 seeds in 2006-07.

Renee Taylor emerged as the ACC's leading scorer-upholding Miami's streak of producing the league's leading scorer in all three years it had been a member. The All-ACC Second Team selection set school records in single-game scoring with 42 points at Houston and becoming the 19th Hurricane to score at least 1,000 points-and just the sixth to do so in her first two seasons. In addition, transfer Maurita Reid emerged as a defensive threat, tying the school record with 10 steals versus Wake Forest and finishing among the ACC's leaders and NCAA's top 10 in steals per game.

The 2007-08 season, Meier's third with the Hurricanes, saw Maurita Reid continue her rise among the ACC elite. The senior was nothing short of impressive shooting beyond the arc and picking opponent's pockets. She hit four or more 3-pointers on 10 different occasions and finished the season with 110 steals, good for second in the conference and fifth in the NCAA. The Queens, N.Y. native led the team in points (15.3 ppg) and rebounding (5.6 rpg) and was named to the All-ACC Defensive Team.

With the No. 21-ranked incoming recruiting class, Meier and the Hurricanes saw significant improvement during the 2008-09 season. The freshman class was highlighted by McDonald's All-American Shenise Johnson - out of Henrietta, N.Y. - and Riguna Williams - from nearby Pahokee, Fla.

Johnson lived up to the hype, as she was the team leader on the season in points, rebounds, assists and steals. Under Meier's guidance, Johnson was named the ACC Rookie of the Week on three occasions and was named to the ACC All-Freshmen team as well as ACC Honorable Mention. The versatile guard/forward also led the U19 USA team to a gold medal finish in the 2009 World Championships in Bangkok, Thailand

The 2009-10 season was one of the most successful in program history. Under Meier's vision, the Hurricanes advanced to the WNIT Championship game. Miami posted a 22-14 overall record - the first 20-win campaign since the 2002-03 season and just the eighth all-time in history.

In her sophomore season, Johnson was joined by a healthy Riquna Williams and the duo racked up accolades throughout the season. Johnson was named first team All-ACC, while Williams garnered second-team honors. The tandem led Miami to a 5-1 WNIT record - the deepest postseason run in team history - with both earning all-tournament honors along the way.

Following the 2009-10 campaign, then-Miami AD Kirby Hocutt announced that Meier signed a contract extension through 2015.

"We are excited about the tremendous progress our women's basketball team achieved this past season," said Hocutt. "Coach Meier continues to assemble a special group of talented young women at the University of Miami and we look forward to the future success of our program."

Miami's success proved to be immediate, as it earned a conference regular season title in 2010-11 and returned to the NCAA Tournament for the first time in seven seasons.

Johnson and Williams proved to be the All-America candidates that they were expect to come. In fact, Johnson was named to four different All-America squads, including the prestigious WBCA/State Farm Coaches' All-America Team. She also earned AP, USBWA and Full Court Press honors and became the

second player in program history to be named the conference player of the year (Frances Savage - BIG EAST - 1992). Johnson also garnered All-ACC Defensive Team honors for the second-straight season and was named to the ACC Tournament Team. Williams, along with Johnson, was named first team All-ACC and was the conference scoring champion, pouring in 21.7 points per game.

The duo combined for seven ACC Player of the Week accolades on the season as Williams took home the award on four occasions. No other team in the league was recognized more than twice for the weekly honor.

The season also saw the emergence of sophomore forward Morgan Stroman. The 6-foot-1, 2009 McDonald's All-American matched Johnson for the team lead with 11 double-doubles on the season, as she scored 13.6 points and grabbed 8.2 rebounds per game. For her efforts she was named third team All-ACC.

Miami's success continued into the 2011-12 season. The Canes finished second in the conference standings with a record of 14-2 and were 26-6 overall. UM also defeated the eventual conference tournament champion - Maryland - both times they battled in the regular season.

Seniors Shenise Johnson and Riquna Williams continued to live up to the hype of being the nation's top backcourt duo as they were second and third in the league in scoring and each were again named first team All-ACC. The accolade was the third-straight honor for Johnson and the second for Williams. Johnson was also named to the All-ACC Defensive Team for the third-consecutive season. Johnson earned a place on five different All-America teams, including the WBCA squad for the second-straight year. Williams earned AP All-America third team recognition in her final collegiate campaign as well.

Unfortunately, Morgan Stroman suffered a season-ending injury midway through the conference schedule, leaving a seemingly insurmountable void in the lineup. However, junior guard Stefanie Yderstrom stepped up to the occasion. The native of Sweden ended the season with more 3-pointers than any other player in the league as was rewarded with a Third Team All-ACC selection.

Miami once again advanced to the NCAA Tournament as a No. 3 seed. The Canes traveled to Spokane, Wash., and defeated the No. 14 seed, Idaho State in the first round, but fell to host Gonzaga in the second.

The Hurricanes went to a school record third-straight NCAA Tournament in 2012-13, earning a No. 8 seed. Miami dropped its first round contest to ninth-seeded lowa, the host school, but picked up two top-10 wins during the season. Meier's Hurricanes defeated No. 6/7 Penn State and knocked off No. 5/4 Duke on senior day, marking the first win over a team in the top four of either poll in program history and the school's first win over the Blue Devils, who went 20-1 against ACC opponents that season, including winning the ACC Tournament. Stroman averaged 12.9 points and 8.8 rebounds, while Yderstrom posted 11.7 points per game, and both received First Team All-ACC honors.

After reaching the WNIT in 2014, Meier guided the Hurricanes back to the NCAA Tournament in 2015 and the 11th-seeded Hurricanes defeated No. 6 seed Washington in the first round, before dropping their second round matchup against third-seeded lowa, the host school. The victory over the Huskies made Meier the first coach in program history to win an NCAA Tournament game in three different years.

Earlier in the 2014-15 season, Meier also led the Hurricanes to the program's first win over a team in the top four of the AP Poll. They defeated No. 4/4 Notre Dame, 78-63, the Fighting Irish's only loss in their first two years in the ACC. Sophomore guard Adrienne Motley scored 32 points in the game and went on to be named First Team All-ACC by both the Blue Ribbon Panel and the ACC Coaches after averaging 16.9 points on 49.2 percent shooting. Meier also earned her 250th career win during the season.

Establishing Her Legacy as a Player

Meier's success as a coach is a direct reflection of her playing career as a standout at Duke University. A four-year letter winner for the Blue Devils under head coach Debbie Leonard from 1986-90, Meier's name is scattered throughout the Duke record books.

She currently ranks among the school's all-time career leaders in scoring average (16.2 points per game), steals (232), free throws made (447) and free throws attempted (624). She is also listed among Duke's leaders in career points (1,761), field goals made (653), field goals attempted (1,283), assists (409) and rebounding average (6.1 rebounds per game).

Meier wasted no time making her mark at Duke, earning ACC Rookie of the Year and Basketball Yearbook Freshman All-America honors in 1986. Meier injured her knee in 1988 during her junior season and ultimately missed the entire 1988-89 campaign while recovering.

Meier returned to Duke for her senior season in 1990 without missing a beat, earning Kodak/WBCA District 2 All-America and All-ACC first team accolades while being named the Blue Devils' most valuable player.

In 2002, Meier was honored by Duke for her efforts as a player when she was named to the inaugural induction class in the Blue Devils' Hall of Honor. That same year Meier was named to the Atlantic Coast Conference's 50th Anniversary Team. In 2006, she was once again honored by the conference when she was named one of 12 ACC Tournament Legends at the 2006 ACC Women's Basketball Tournament.

Meier's success on the court was only outdone by her accomplishments in the classroom. She was named to the Dean's List from 1986-88. In 1988 she also earned GTE Academic All-America Second Team honors.

After receiving a bachelor's degree in English literature with cum laude honors in 1989, Meier went on to earn a master's degree in teaching English from Duke in 1990.

Following her career at Duke, Meier moved overseas to play three seasons with BBC Mini-Flat Waregem in Belgium from 1990-93. There, she helped lead her team to three First Division regular season titles and one Belgian Cup Championship. While in Belgium, Meier also spent time teaching classes of conversational English while coaching teams of 15- to 17-year-olds.

A native of Wheaton, Ill., Meier graduated from Wheaton High School in 1985 and in October 2009 was inducted into her high school's athletic hall of fame.

MEIER Y	YEAR-BY-YEAR				
		Overall	Confe	erence	Post-
Year	School	W-L	W-L	Finish	Season
2001-02	Charlotte	16-13	7-7	t-7	
2002-03	Charlotte	21-9	12-2	1	NCAA 0-1
2003-04	Charlotte	17-14	8-6	7	WNIT 1-1
2004-05	Charlotte	22-9	9-5	t-5	WNIT 0-1
2005-06	Miami	17-13	6-8	6	WNIT 1-1
2006-07	Miami	11-19	2-12	11	
2007-08	Miami	9-21	2-12	12	
2008-09	Miami	13-17	2-12	t-10	
2009-10	Miami	22-14	4-10	t-10	WNIT 5-1
2010-11	Miami	28-5	12-2	t-1	NCAA 1-1
2011-12	Miami	26-6	14-2	2	NCAA 1-1
2012-13	Miami	21-11	11-7	t-4	NCAA 0-1
2013-14	Miami	16-15	8-8	8	WNIT 0-1
2014-15	Miami	20-13	8-8	8	NCAA 1-1
2015-16	Miami	22-6	10-5		
	Overall	281-185	115-1	06	10-10



SHANEESE BAILEY

Junior | Guard/Forward | 5-9

Florida Atlantic Callahan. Fla. 🛚 **University Christian School**

- Sitting out the 2014-15 season in accordance with NCAA transfer rules and then will have two seasons of eligibility left beginning in 2015-16
- One of four Floridians from the Orlando area and above to play for Katie Meier at Miami
- Had the highest single game rebounding total at Florida Atlantic in both of her seasons there (15 as a freshman, 17 as a sophomore)
- Listed by Katie Meier as possibly the most athletic player she has ever coached
- Explosive, can make plays in the air and a versatile defender

As a Sophomore at Florida Atlantic (2014-15): 2014-15 First Team All-C-USA ... C-USA Co-Player of the Week (12/1/14)

Played in 29 of 30 games with 28 starts and scored in double figures 25 times, including 16 games in a row ... Posted 15-plus points on 16 occasions and had a stretch of three-straight games with 27-plus points ... Led the team in points per game (16.2), steals (34), field goal percentage (51.3), field goals made (175), free throws made (107) and free throws attempted (138) ... Ranked second on Florida Atlantic in rebounds per game (5.3), 3-point field goal percentage (min. 1 3PA per game, 35.3) and free throw percentage (77.5), as well as third in offensive rebounds (42) ... Finished fifth in Conference USA in field goal percentage, seventh in scoring and seventh in free throw percentage, one of just two players in the top seven of all three categories ... Set a career high with 37 minutes played in the season opener at UCF (11/14) and scored 10 points ... Tallied 16 points and seven rebounds in a victory at Bethune-Cookman (11/16) ...

Posted a double-double with 26 points on 11-of-21 shooting and a career-high 17 rebounds, the most by an Owl all season, against NJIT (11/28), while setting a career high with three assists ... Scored 21 points and tied her career high with three assists in a win over Northeastern (11/29) ... Logged 17 points on 7-of-11 shooting in only 15 minutes in a victory over Webber International (12/6) ... Netted 16 points on 7 of 9 shooting against Long Beach State (12/19) and set a career high with five steals ... Recorded a double-double against New Mexico State (12/20) with 12 points and 12 rebounds ... Poured in a career-high 29 points on a career-best 12 made field goals (12-of-18) in a victory at FIU (1/4) ... Matched her career highs in minutes (37) and points (29) on 11-of-21 shooting in a win against UAB (1/8) and also had 11 rebounds for a double-double ... Tallied 27 points and seven rebounds against Middle Tennessee State (1/10) ... Logged 14 points and nine rebounds at Western Kentucky (1/15) ... Scored 16 points and shot 10-of-13 at the free throw line at Marshall (1/17) ... Had 25 points on 11-of-16 shooting to go along with four steals in only 18 minutes in a win over FIU (1/24) ... Netted 15 points on 7 of 11 shooting and had seven rebounds in just 18 minutes against Old Dominion (1/31) ... Recorded 24 points on 9-of-17 shooting against Louisiana Tech (2/12) ... Posted 17 points and shot 7 of 10 at the free throw line at North Texas (2/19) ... Tallied 19 points, seven rebounds and a career-high-tying three assists against Western Kentucky (2/26), while shooting 7 of 9 at the free throw line ... Had 19 points and seven rebounds in 34 minutes in a victory over Marshall (2/28) ... Scored 19 points in the C-USA Tournament opener against Louisiana Tech (3/11).

2014-15 (at Florid			
Opposition	Р	R	_ <u>A</u>
t UCF	10	5	
t Bethune-Cookman			0
Cleveland State	9		1
Vestern Illinois	6		0
IJIT	26		3
lortheastern	21		3
Vebber International	17		2
t Colorado State	11		1
t Long Beach State			1
s. New Mexico State			0
JNC-Wilmington	12	-	2
rt FIU	29		1
JAB	29		0
Middle Tennessee	27		0
t Western Kentucky	14		1
it Marshall	16		1
IU	25	4	0
Charlotte	10		1
Old Dominion	15		1
t UTEP	12		0
it UTSA	9		0
ouisiana Tech	24		2
Southern Miss	11		0
t North Texas	17	5	1
t Rice			
Vestern Kentucky	19		3
Marshall	19		1
t UAB	13		2
t Middle Tennessee	5		0
a Lauisiana Taab	10	2	1

Bailey Season / Career Highs

(Recorded at Florida Atlantic University) **Points**

Season: N/A

Career: 29, vs. UAB, 1/8/15

Rebounds Season: N/A

Career: 17, vs. NJIT, 11/28/14

Assists

Season: N/A

Career: 3*, vs. Western Kentucky, 2/26/15

Career: 5, at Long Beach State, 12/19/14
Blocked Shots

Season: N/A

Career: 1*, at Middle Tennessee, 3/7/15 Field Goals Made

Season: N/A

Career: 12, at FIU, 1/4/15

Field Goal Attempts

Season: N/A

Career: 21*, vs. UAB, 1/8/15 Free Throws Made

Season: N/A Career: 10, at Marshall, 1/17/15

Free Throw Attempts

Season: N/A

Career: 13, at Marshall, 1/17/15
3-Point Field Goals Made

Season: N/A

Career: 2, vs. UAB, 1/8/15 3-Point Field Goal Attempts

Season: N/A

Career: 4, vs. UAB, 1/8/15

Minutes

Season: N/A

Career: 37*, vs. UAB, 1/8/15

*Recorded more than once with most recent listed

As a Freshman at Florida Atlantic (2013-14): C-USA Freshman of the Week (3/3/14)

Played in all 30 games with five starts and scored double digits seven times, including in three of the final five games of the season ... Finished second on the team in field goal percentage (48.6), third in offensive rebounds (50), fourth in rebounds per game (3.6), fourth in free throws attempted (64) and fifth in free throws made (41) ... Made her college debut at Akron (11/8), scoring two points in five minutes ... Poured in 15 points on 6-of-9 shooting in just 15 minutes in a win over Florida Memorial (11/16), also recording her first career blocked shot ... Logged nine points, nine rebounds and a season-high four steals in a double overtime victory against UCF (12/13) ... Scored eight points in her first career start, a win over Bethune-Cookman (1/2) ... Started and posted 11 points in a win against Rice (1/11) ... Tallied 11 points in only 13 minutes in a victory over North Texas (1/25) ... Recorded her first career double-double with 14 points on 7-of-13 shooting and 10 rebounds at FIU (2/1) ... Scored a season-high 18 points on 6-of-9 shooting in just 20 minutes against Southern Miss (2/22), while also tying her season high with four steals and making the first 3-pointer of her career ... Played a season-high 24 minutes and logged a doubledouble with 13 points and a season-best 15 rebounds, the highest total by an Owl all season, in a win at Marshall (2/26), while also shooting 7-of-10 at the free throw line, both season highs ... Netted 11 points and pulled down seven rebounds in the first round of the C-USA Tournament against Marshall (3/11).

High School: Graduated from University Christian School ... Ranked among the top 250 prospects in her class by Collegiate Girls Basketball Report ... Listed as a three-star recruit by espnW HoopGurlz ... Scored over 1,000 points in her career ... Selected to the FABC/Source Hoops 3A All-State Team as a senior ... Named to the Florida Times Union All-First Coast First Team as a senior, the second team as a junior and the third team as a sophomore and freshman ... Helped team to a 44-8 record over her final two seasons and won the district title both years ... Attended West Nassau High School as a freshman and led the 3A state classification in scoring ... Lettered in track and field all four years of high school and finished fourth in the 2A state high jump finals as a sophomore ... Earned a letter in volleyball as a freshman ... Member of the National Honor Society.

Personal: Full name is Shaneese Renae Bailey ... Born Sept. 15, 1994 ... Parents are Ken and Alma Bailey ... Mother is a physical education teacher ... Has an older sister, Shayla, and an older brother, Shannon ... Cousin of former NFL players Champ Bailey, a 12-time Pro Bowl selection, and Boss Bailey ... Intends to major in communication studies ... Favorite athlete is Kobe Bryant because he will do whatever it takes to win ... Best sports memory is signing with Miami ... Chose Miami because of its atmosphere of both family and competition on the court and in the classroom ... Committed to Miami over Auburn, St. John's, USF and Temple.

CAREER	R STA	TIST	ΓICS		Tota			3-Po	int		Free	Throws	S		Rebo	unds								Scori	ing
Year	GP	GS	Min	Avg	FG	FGA	Pct	FG	FGA	Pct	FT	FTA	Pct	Off	Def	Tot	Avg	PF	F0	Ast	TO	Blk	Stl	Pts	Āvg
2013-14*	30	5	421	14.0	70	144	.486	1	12	.083	41	64	.640	50	59	109	3.6	72	2	15	27	2	37	182	6.1
2014-15*	29	28	730	25.2	175	341	.513	12	34	.353	107	138	.775	42	112	154	5.3	80	2	29	59	1	34	469	16.2
2015-16	0	0	0	0.0	0	0	.000	0	0	.000	0	0	.000	0	0	0	0.0	0	0	0	0	0	0	0	0.0
TOTAL	59	33	1151	19.5	245	485	.505	13	46	.283	148	202	.733	92	171	263	4.6	152	4	44	86	3	71	651	11.0
* - at Florida Atlantic University																									



LAURA CORNELIUS

1

Freshman | Guard | 5-8

Groningen, Netherlands | Caland Lyceum

- Shot 6-of-6 from 3-point range in her first-career ACC game (vs. NC State, 12/30/15), making her the first-ever Hurricane to connect on six long range shots in a game without a miss and the eighth (16th occurrence) with at least six threes in a game
- As natives of the Netherlands, she and fellow Miami freshman Emese Hof represent the seventh different country outside the United States Katie Meier has signed a recruit from
- Verbally committed to Gonzaga as a class of 2014 prospect, but reopened her recruitment after a right knee injury
- True court leader who possesses elite court vision and basketball IQ
- Excels in the pick and roll game

High School: Graduated from Caland Lyceum ... Played for CTO Amsterdam in Women's First Division in the Netherlands ... Averaged 15.8 points, 6.1 rebounds, 3.3 assists and 2.7 steals per game in 2013-14 ... Listed by ProspectsNation.com as a five-star prospect and the third-best international prospect in her class, including the top point guard ... Named to the Women's First Division All-Star Team in 2014 and helped her team reach the playoff semifinals ... Set the CTO Amsterdam career records for points, assists and steals, as well as ranked third in rebounds ... Named the Rookie of the Year in the Dutch Eredivisie in 2012-13 after posting 12.0 points, 4.3 rebounds,

of the Year in the Dutch Eredivisie in 2012-13 after posting 12.0 points, 4.3 rebounds, 4.0 assists and 1.6 steals per game ... Helped her team advance to the playoff semifinals that season ... Recorded 6.7 points, 3.3 rebounds, 2.8 assists and 1.0 steal per game in 2011-12 ... In July 2015, led the FIBA U-19 World Championship in assists (6.7) and ranked fifth in average efficiency rating (18.1) ... Part of the first Dutch team regardless of age or gender to win a top-flight medal at a European Championship, earning bronze at the FIBA U-20 European Championship in July 2015 ... Ranked eighth in the tournament in 3-point percentage (42.9) and ninth in assists (2.9) ... Averaged 11.4 points per game at the FIBA U-19 World Championship in July 2013 ... Selected to the All-Star Five at the FIBA U-18 European Championship Division A in July 2013 after finishing first in free throw percentage (85.2), seventh in 3-point percentage (40.0), eighth in field goal percentage (42.7) and ninth in assists (3.0) ... Also played in four other FIBA competitions from 2010-15, for a total of eight.

Personal: Full name is Laura Cornelius ... Born Feb. 8, 1996 ... Parents are Ernst-Jan Cornelius and Marie-Louise Cornelius-DeJonge ... Father is an agriculture official and mother works at a law firm ... Has a younger brother, Stefan ... Intends to major in public health ... Favorite athletes are Stephen Curry because of his shooting ability and great skills, and LeBron James because of his strong mentality and athleticism ... Best sports memory is winning the bronze medal at the 2015 U-20 FIBA European Championship Division A ... Chose Miami because of its basketball program and high-level academics ... Committed to Miami over Duke, Gonzaga, Iowa State and Kansas State.

Opposition	Р	R	1
Wright State	6	4	4
Bethune-Cookman	6	1	2
at Old Dominion	8	4	Ę
at Loyola Chicago	5	0	4
at Charlotte	2	1	2
Milwaukee	10	3	2
La Salle	2	1	:
Illinois	0	2	2
Coppin State	3	2	:
UMass Lowell	3	4	Ę
vs. Baylor	7	1	2
vs. Indiana	12	1	:
FIU	6	1	1
NC State	20	1	(
at Virginia	7	4	2
Pittsburgh	4	2	Ę
at Clemson	17	1	2
Wake Forest	0	3	Ę
at North Carolina	13	8	7
Florida State	0	2	1
at Virginia Tech	3	2	2
Syracuse	8	2	2
at Boston College	6	0	1
Duke	3	5	:
at Georgia Tech	3	1	2
at Notre Dame	0	0	2
Virginia Tech	3	2	1
Louisville	3	1	Ę
at Florida State			

Cornelius Season / Career Highs Points

Season: 20, vs. NC State, 12/30/15 Career: 20, vs. NC State, 12/30/15 ACC: 20, vs. NC State, 12/30/15

Rebounds

Season: 8, at North Carolina, 1/17/16 Career: 8, at North Carolina, 1/17/16 ACC: 8, at North Carolina, 1/17/16

Assists

Season: 7, at North Carolina, 1/17/16 Career: 7, at North Carolina, 1/17/16 ACC: 7, at North Carolina, 1/17/16

Steals

Season: 3, vs. Pittsburgh, 1/7/16 Career: 3, vs. Pittsburgh, 1/7/16 ACC: 3, vs. Pittsburgh, 1/7/16

Blocked Shots

Season: 1, at Georgia Tech, 2/11/16 Career: 1, at Georgia Tech, 2/11/16 ACC: 1, at Georgia Tech, 2/11/16

Field Goals Made

Season: 6, vs. NC State, 12/30/15 Career: 6, vs. NC State, 12/30/15 ACC: 6, vs. NC State, 12/30/15

Field Goal Attempts

Season: 10, at North Carolina, 1/17/16 Career: 10, at North Carolina, 1/17/16 ACC: 10, at North Carolina, 1/17/16

Free Throws Made

Season: 2*, at Clemson, 1/10/16 Career: 2*, at Clemson, 1/10/16 ACC: 2*, at Clemson, 1/10/16

Free Throw Attempts

Season: 2*, at Clemson, 1/10/16 Career: 2*, at Clemson, 1/10/16 ACC: 2*, at Clemson, 1/10/16

3-Point Field Goals Made

Season: 6, vs. NC State, 12/30/15 Career: 6, vs. NC State, 12/30/15 ACC: 6, vs. NC State, 12/30/15

3-Point Field Goal Attempts

Season: 8*, at North Carolina, 1/17/16 Career: 8*, at North Carolina, 1/17/16 ACC: 8*, at North Carolina, 1/17/16

Minutes

Season: 34, at North Carolina, 1/17/16 Career: 34, at North Carolina, 1/17/16 ACC: 34, at North Carolina, 1/17/16

CAREE					Tota			3-Po				Throws				ounds								Scori	
Year	GP	GS	Min	Avg	FG	FGA	Pct	FG	FGA	Pct	FT	FTA	Pct	Off	Def	Tot	Avg	PF	F0	Ast	TO	Blk	Stl	Pts	Āvg
2015-16	28	0	637	22.8	56	147	.381	42	99	.424	6	6	1.000	12	49	61	2.2	46	0	76	49	1	22	160	5.7
TOTAL	28	0	637	22.8	56	147	.381	42	99	.424	6	6	1.000	12	49	61	2.2	46	0	76	49	1	22	160	5.7

^{*} Recorded more than once with most recent listed



ERYKAH DAVENPORT

Davenport Season / Career Highs

Season: 12*, at Georgia Tech, 2/11/16 Career: 13, at Pittsburgh, 2/1/15

Season: 15, vs. Duke, 2/7/16

13, at Pittsburgh, 2/1/15

Points

Rebounds

SOPHOMORE | FORWARD/CENTER | 6-2

Tucker, Ga. | **Tucker**

- First Hurricane freshman in the Meier era to record 13 rebounds in a game away from home, with Shenise Johnson (12 at FIU, 11/25/08) the only prior one with even 12
- One of three Hurricanes from the Atlanta area, along with Nigia Greene (Atlanta) and Keyona Hayes (Marietta)
- Might be the most improved player on the team after giving full commitment to conditioning in the offseason
- Possesses tremendous athleticism, as well as quality composure and leadership

As a Freshman (2014-15): Played in all 33 games, twice scored double figures and finished second on Miami with 18 blocks ... Ranked fifth on the team with 121 rebounds on the season and had the most boards of any Hurricane in a single game with 13 in the first round of the NCAA Tournament ... Had six points, two rebounds and one block in her Hurricane debut against Oakland (11/14) ... Recorded a block in each of the first five games of her career ... Set then-career bests in points (nine), rebounds (five), field goals (four) and field goal attempts (six) in the win

over Jacksonville (12/6), with her five boards tying for the team lead ... Scored seven points, pulled down four rebounds and recorded multiple blocks for the first time in

her career in Miami's win over Boston College (1/4) ... Set a career high with three steals at Virginia Tech (1/11) and also equaled her then career best with five rebounds ... Set a then career best with a team-high seven rebounds and also played a career-high 24 minutes at fourth-ranked Duke (1/18) ... Set a new career high in rebounds for the second-consecutive game, this time grabbing nine to tie for the game's top mark in the win over Virginia (1/21) ... Recorded a career-high 13 points and pulled down eight rebounds, including a career-high six on the offensive end, at Pittsburgh (2/1), while also equaling her career best with two blocks ... Had seven rebounds in the win over Virginia Tech (2/5), the fourth time in a five-game stretch she had seven-plus boards ... Posted eight points, five rebounds and a career-high-tying three steals in the victory at No. 23/22 Syracuse (2/12) ... Scored in double figures for the second time in her career with 10 points against No. 17/14 North Carolina (2/22), giving her 100 points as a Hurricane ... Scored six points and led all players with a career-high 13 rebounds in the win over No. 6 seed Washington (3/20) in the first round of the NCAA Tournament, with the 13 boards placing her tied for seventh in prorgram history in NCAA Tournament action, her five offensive rebounds tied for eighth and eight defensive boards tied for sixth ... Became the eighth player in program history with a block in multiple NCAA Tournament games when she recorded one in the second round against third-seeded lowa (3/22).

High School: Graduated from Tucker High School ... Averaged 15.0 points, 10.0 rebounds, 6.0 assists and 4.0 steals per game as a senior, leading her team in scoring, rebounding and steals ... Ranked as a three-star

prospect and top-25 forward recruit by ESPN HoopGurlz ... Selected as the 5A Georgia Player of the Year as a senior ... Team captain and team MVP as both a junior and senior ... Won the first state title in school history as a senior, finishing the season with a 27-4 record ... Averaged 16 points and nine rebounds as a junior ... Named all-state as a sophomore and junior ... Received a varsity letter in basketball all four years of high school ... Played on the volleyball team as a junior and senior ... Junior class president ... Graduated with honors distinction ... Member of the beta club ... Part of the Cupcake Kids, a volunteer organization ... High school prom queen ... Notable Tucker alumni in athletics include Dwayne Harris of the New York Giants and former NBA player MarShon Brooks, who now plays in China.

Personal: Full name is Erykah Joyn'e Davenport ... Nickname is "E" ... Born July 24, 1996 ... Mother is Quovadis Davenport ... Has an older brother, Erus ... Majoring in business ... Enjoys singing and taking pictures ... Favorite athlete is Érika de Souza of the Atlanta Dream.

2015-10	6 P	0		2014-15	Р	0	
Opposition	2 2	R 4	_ <u>A</u>	Opposition Oakland	6	2 2	_ <u>A</u>
Wright State	_		1		-		U
Bethune-Cookman	6	6	n	at Middle Tennessee	0	2	•
at Old Dominion	10	9		North Florida	2		0
at Loyola Chicago	6	9	2	Arizona State	4	2	•
at Charlotte	3	4	0	Illinois State	5	2	0
Milwaukee	8	6	0	Tulsa	0	0	0
La Salle	12	3	-1	Wisconsin	0	2	0
Illinois	6	1	0	Jacksonville	9	5	1
Coppin State	10	7	0	Coppin State	5	5	0
UMass Lowell	10	5	0	vs. UCLA	4	4	0
vs. Baylor	2	2	0	at Tulane	4	0	0
vs. Indiana	2	5	0	Florida A&M	1	5	0
FIU	11	4	-1	LSU	0	1	0
NC State	0	5	0	Boston College	7	4	0
at Virginia	9	5	0	Notre Dame	0	0	0
Pittsburgh	6	4	1	at Virginia Tech	2	5	0
at Clemson	12	4	0	Clemson	2	2	0
Wake Forest	2	2	0	at Duke	4	7	1
at North Carolina	4		-1	Virginia	3	9	0
Florida State	2	2	2	at Louisville	0	2	0
at Virginia Tech	9	7	0	at Pittsburgh	13	8	0
Syracuse	2	8	0	Virginia Tech	5	7	0
at Boston College	8	9	1	at Florida State	2	3	0
Duke	6	15	1	at Syracuse	8	5	0
at Georgia Tech	12	4	0	Georgia Tech	0	3	0
at Notre Dame	4	2	0	at NC State	4	3	1
Virginia Tech	5	7	2	North Carolina	10	3	0
Louisville	7	2	0	at Wake Forest	4	2	0
at Florida State				Florida State	5	3	0
				vs. Virginia	0	2	0
				vs. Notre Dame	1	3	0
				100		40	

		2014-15			
<u>A</u>		Opposition	Р	R	<u>A</u>
		Oakland	6	2	
1		at Middle Tennessee	0	2	0
0		North Florida	2	4	0
2		Arizona State	4	2	0
0		Illinois State	5	2	0
0		Tulsa	0	0	0
1		Wisconsin	0	2	0
0		Jacksonville	9	5	1
0		Coppin State	5	5	0
0		vs. UCLA	4	4	0
0		at Tulane	4	0	0
0		Florida A&M	1	5	0
1		LSU	0	1	0
0		Boston College	7	4	0
0		Notre Dame	0	0	0
1		at Virginia Tech	2	5	0
0		Clemson	2	2	0
0		at Duke	4	7	1
1		Virginia	3	9	0
2		at Louisville	0	2	0
0		at Pittsburgh	13	8	0
0		Virginia Tech	5	7	0
1		at Florida State	2	3	0
1		at Syracuse	8	5	0
0		Georgia Tech	0	3	0
0		at NC State	4	3	1
2		North Carolina	10	3	0
0		at Wake Forest	4	2	0
		Florida State	5	3	0
		vs. Virginia	0	2	0
	١.	vs. Notre Dame	1	3	0

Career: 15, vs. Duke, 2/7/16 15, vs. Duke, 2/7/16 Season: 2*, vs. Florida State, 1/24/16 Career: 2*, vs. Florida State, 1/24/16 2, vs. Florida State, 1/24/16 Steals Season: 4, vs. La Salle, 11/29/15 Career: 4, vs. La Salle, 11/29/15 ACC: , at Syracuse, 2/12/15 Blocked Shots Season: 5, at Loyola Chicago, 11/21/15 Career: 5, at Loyola Chicago, 11/21/15 ACC: 2*, at Pittsburgh, 2/1/15
Field Goals Made Season: 5*, at Georgia Tech. 2/11/16 Career: 6, at Pittsburgh, 2/1/15 6, at Pittsburgh, 2/1/15 Field Goal Attempts Season: 10, vs. UMass Lowell, 12/6/15 Career: 10*, vs. UMass Lowell, 12/6/15 10, at Pittsburgh, 2/1/15 Free Throws Made Season: 6, vs. Pittsburgh, 1/7/16 Career: 6, vs. Pittsburgh, 1/7/16

ACC: 6, vs. Pittsburgh, 1/7/16 Free Throw Attempts Season: 8, vs. Pittsburgh, 1/7/16 Career: 8, vs. Pittsburgh, 1/7/16 8, vs. Pittsburgh, 1/7/16 3-Point Field Goals Made

Season: N/A Career: N/A

3-Point Field Goal Attempts Season: 1, vs. Virginia Tech, 2/21/16 Career: 1, vs. Virginia Tech, 2/21/16 1, vs. Virginia Tech, 2/21/16

Minutes Season: 25*, vs. FIU, 12/22/15 Career: 25*, vs. FIU, 12/22/15 ACC: 24*, vs. Virginia Tech, 2/21/16

* Recorded more than once with most recent listed

CAREER STATISTICS **Total Free Throws** Rebounds Scoring GS Min FG **FGA** Tot Avg Year FTA .432 2014-15 50 72 .000 33 409 12.4 114 .439 n 16 47 <u>121</u> 76 116 3.5 .511 99 28 491 141 .000 32 .525 47 146 122 255 .478 267



NIGIA GREENE

#5

RS SOPHOMORE | GUARD | 5-10

Atlanta, Ga. | St. Francis

- Spent one year, 2011-12, as a high school teammate of fellow Hurricane Keyona Hayes
- As a redshirt freshman, one of her two ACC contests with double-digit points and three of her season highs came in her first-career game against her hometown school, Georgia Tech
- Working her way back to being a complete player after knee injuries and used the 3-point shot to help keep her game at a high level in 2014-15
- Taken on the role as a tough on-ball defender

As a Redshirt Freshman (2014-15): Played in all 33 games with four starts and scored double digits seven times ... Shot 81.8 percent (18-of-22) from the free throw line, the best mark of any Hurricane, and also finished third on the team in total steals (35) ... Scored eight points and shot 2-of-3 from 3-point range in her Miami debut against Oakland (11/14) ... Scored 10 points in her first career road game at Middle Tennessee (11/17) ... Posted seven points in the first start of her career in Miami's win over North Florida (11/21) ... Tied for the team lead with a

career-high 16 points against Illinois State (11/28) and also posted multiple steals for third-straight game, leading or sharing the team lead each time ... Had 12 points in

the Hurricanes' win over Jacksonville (12/6) ... Scored a game-high 11 points against Coppin State (12/13), giving her double digits for the fourth time in her first nine career games ... Had eight points and hit two 3-pointers in Miami's win over UCLA (12/18) ... Posted 14 points and set career highs in made 3-pointers (three) and minutes played (27) against Florida A&M (12/28) ... Recorded 12 points, the second most on the team, in a victory at Virginia Tech (1/11) ... Scored 11 points, tied a career best with a team-high three steals and set career highs in free throws made (three) and attempted (four) against Georgia Tech (2/15).

As a Freshman (2013-14): Redshirted due to right knee injury.

High School: Graduated from St. Francis High School ... Ranked No. 41 overall in the nation and eighth at position according to ESPN HoopGurlz ... Averaged 18.0 points per game while leading St. Francis to a 25-6 record ... Played for Peak Performance National ... Named to North Fulton All-Metro Honorable Mention ... As a sophomore was named Georgia All-State Class A Second Team.

Personal: Full name is Nigia Greene ... First name is pronounced Nye-ZHEE-Uh ... Goes by Gia ... Born on Oct. 5, 1994, in Chesapeake, Va. ... Majoring in communication ... Hobbies include shopping and listening to music ... Daughter of Shikena Greene.

2015-16				
Opposition Weight State	Р	R	A	Opposition Oakland
Wright State Bethune-Cookman				at Middle
at Old Dominion	-	:		North Flo
at Loyola Chicago	3	1	0	Arizona S
at Charlotte	3	0	1	Illinois S
Milwaukee	3	1	0	Tulsa
La Salle	5	1	0	Wisconsi
Illinois	2	1	1	Jackson
Coppin State	3	2	0	Coppin S
UMass Lowell	10	1	1	vs. UCLA
vs. Baylor	0	2	0	at Tulani
vs. Indiana				Florida A
FIU				LSU
NC State				Boston C
at Virginia				Notre Da
Pittsburgh				at Virgini
at Clemson				Clemson
Wake Forest				at Duke
at North Carolina				Virginia
Florida State				at Louisv
at Virginia Tech				at Pittsb
Syracuse				Virginia 1
at Boston College				at Florida
Duke				at Syrac
at Georgia Tech				Georgia '
at Notre Dame	8	0	1	at NC St
Virginia Tech	6	1	0	North Ca
Louisville	0	0	0	at Wake
at Florida State	Ĺ	Ĺ	į.	Florida S
				vs. Virgin
				vs. Notre

2014-1			
Opposition	Р	R	<u>A</u>
Oakland	8	1	0
at Middle Tennessee	10	3	0
North Florida	7	2	2
Arizona State	0	1	0
Illinois State	16		0
Tulsa	3	2	0
Wisconsin	3	0	0
Jacksonville	12	1	1
Coppin State	11	3	0
vs. UCLA	8	1	1
at Tulane	0	0	
Florida A&M	14	3	2
LSU	7	1	0
Boston College	2	3	0
Notre Dame	2	0	0
at Virginia Tech	12	2	0
Clemson	4	3	1
at Duke	6	0	0
Virginia	7	0	1
at Louisville	0	1	1
at Pittsburgh	0	0	0
Virginia Tech	0	1	0
at Florida State	2	0	0
at Syracuse	5	4	1
Georgia Tech	-11	2	1
at NC State	0	0	0
North Carolina	0	0	1
at Wake Forest	4	1	0
Florida State	4	2	0
vs. Virginia	4	3	0
vs. Notre Dame	2	2	1
vs. Washington	0	0	1
			-

Greene Season / Career Highs

Season: 10, vs. UMass Lowell, 12/6/15 Career: 16, vs. Illinois State, 11/28/14

12, at Virginia Tech, 1/11/15

Rebounds

ACC:

Season: 2, vs. Coppin State, 12/4/15 Career: 4, at Syracuse, 2/12/15 ACC: 4, at Syracuse, 2/12/15

Assists

Season: 1*, at Notre Dame, 2/14/16 Career: 2*, vs. Florida A&M, 12/28/14 ACC: 1*, at Notre Dame, 2/14/16

Steals

Season: 2*, at Notre Dame, 2/14/16 Career: 3*, vs. Georgia Tech, 2/15/15 ACC: 3, vs. Georgia Tech, 2/15/15

Blocked Shots Season: N/A Career: N/A ACC: N/A

ACC: N/A Field Goals Made

Season: 4, vs. UMass Lowell, 12/6/15 Career: 6, vs. Illinois State, 11/28/14 ACC: 4, at Virginia Tech, 1/11/15

Field Goal Attempts

Season: 10, vs. UMass Lowell, 12/6/15 Career: 15, vs. Illinois State, 11/28/14 ACC: 8, vs. Boston College, 1/4/15

Free Throws Made

Season: 2, vs. Illinois, 12/2/15 Career: 3, vs. Georgia Tech, 2/15/15 ACC: 3, vs. Georgia Tech, 2/15/15

Free Throw Attempts

Season: 4, vs. Milwaukee, 11/27/15 Career: 4*, vs. Milwaukee, 11/27/15 ACC: 4, vs. Georgia Tech, 2/15/15

3-Point Field Goals Made

Season: 2*, vs. Virginia Tech, 2/21/16 Career: 3, vs. Florida A&M, 12/28/14 ACC: 2*, vs. Virginia Tech, 2/21/16

3-Point Field Goal Attempts

Season: 7, vs. Coppin State, 12/4/15 Career: 8, vs. Coppin State, 12/13/14 ACC: 6, at Duke, 1/18/15

Minutes

Season: 18, vs. Coppin State, 12/4/15 Career: 27, vs. Florida A&M, 12/28/14 ACC: 23, at Virginia Tech, 1/11/15

* Recorded more than once with most recent listed

CAREER						ıl			int			Throw				unds								Scor	
Year	GP	GS	Min	Avg	FG	FGA	Pct	FG	FGA	Pct	FT	FTA	Pct	Off	Def	Tot	Avg	PF	F0	Ast	TO	Blk	Stl	Pts	Āvg
2014-15	33	4	497	15.1	60	155	.387	29	103	.282	18	22	.818	12	34	46	1.4	24	0	14	27	0	35	167	5.1
2015-16	11	0	141	12.8	15	53	.283	10	36	.278	3	6	.500	1	9	10	0.9	3	0	4	7	0	9	43	3.9
TOTAL	44	4	638	14.5	75	208	.361	39	139	.281	21	28	.750	13	43	56	1.3	27	0	18	34	0	44	210	4.8



KEYANNA HARRIS

#0

SOPHOMORE | FORWARD | 6-0

Riviera Beach, Fla. | William T. Dwyer

- Went to high school with Gage Batten, a fullback on the Miami football team
- High energy player who excels in pressing situations
- Has greatly improved her shot from 3-point range

As a Freshman (2014-15): Played in 23 games and finished the season with 25 points, 15 rebounds, 14 steals and eight assists ... Connected on 8-of-11 free throws in her first season at Miami ... Made her Hurricane debut against Oakland (11/14), recording two steals ... Posted the first points, rebound and assist of her career in the win over North Florida (11/21) ... Set several career highs against Illinois State (11/28), including minutes (17), points (nine), assists (three), field goals (four) and field goal attempts (five), as well recorded her first block and made 3-pointer ... Scored her first career points in ACC play at No. 9/8 Florida State (2/8) ... Scored five points, the second most of her career, to help Miami to a win at No. 23/22 Syracuse (2/12) ... Had three assists at Wake Forest (2/26), tying for the team lead and matching her career high, while also setting career bests in free throws made (three) and attempted (three).

2015-1			
Opposition	Р	R	A
Wright State	4	1	0
Bethune-Cookman	0	1	2
at Old Dominion	2	1	1
at Loyola Chicago	2	2	0
at Charlotte	10	3	0
Milwaukee	4	5	0
La Salle	3	2	0
Illinois	0	0	0
Coppin State	10	5	1
UMass Lowell	8	2	2
vs. Baylor	0	0	0
vs. Indiana	2	0	0
FIU	4	4	4
NC State	2	2	1
at Virginia	0	2	1
Pittsburgh	5	4	0
at Clemson	0	3	2
Wake Forest	0	1	0
at North Carolina	5	2	0
Florida State	1	0	2
at Virginia Tech	3	0	0
Syracuse	2	3	0
at Boston College	2	2	1
Duke	0	3	0
at Georgia Tech	2	1	1
at Notre Dame	3	1	0
Virginia Tech	2	1	0
Louisville	5	4	0
at Florida State		i.	

2014-15			
Opposition	Р	R	A
Oakland	0	0	0
at Middle Tennessee	0	0	0
North Florida	2	1	-1
Arizona State			
Illinois State	9	2	3
Tulsa	0	1	0
Wisconsin	0	0	0
Jacksonville	2	2	0
Coppin State	2	0	-1
vs. UCLA			
at Tulane	0	0	0
Florida A&M	0	2	0
LSU			
Boston College	0	0	0
Notre Dame			
at Virginia Tech	0	0	0
Clemson	0	1	0
at Duke	0	1	0
Virginia	0	0	0
at Louisville			
at Pittsburgh	0	1	0
Virginia Tech	0	1	0
at Florida State	2	1	0
at Syracuse	5	0	0
Georgia Tech	0	0	0
at NC State	0	1	0
North Carolina			
at Wake Forest	3	0	3
Florida State	0	0	0
vs. Virginia			
vs. Notre Dame			
vs. Washington			
at lowa			

Career: 10*, vs. Coppin State, 12/4/15 ACC: 5*, vs. Louisville, 2/25/16 Rebounds Season: 5*, vs. Coppin State, 12/4/15 Career: 5*, vs. Coppin State, 12/4/15 4*, vs. Louisville, 2/25/16 Season: 4, vs. FIU, 12/22/15 Career: 4, vs. FIU, 12/22/15 3*, at Wake Forest, 2/26/15 Steals Season: 2* *, at Clemson, 1/10/16 Career: 2*, at Clemson, 1/10/16
ACC: 2*, at Clemson, 1/10/16
Blocked Shots Season: 1*, at Boston College, 2/4/16 Career: 1*, at Boston College, 2/4/16 ACC: 1*, at Boston College, 2/4/16 Field Goals Made Season: 5. at Charlotte, 11/23/15 Career: 5, at Charlotte, 11/23/15 ACC: 2*, at North Carolina, 1/17/16

Harris Season / Career Highs

Season: 10*, vs. Coppin State, 12/4/15

Field Goal Attempts
Season: 6*, vs. UMass Lowell, 12/6/15
Career: 6*, vs. UMass Lowell, 12/6/15
ACC: 5*, at Boston College, 2/4/16
Free Throws Made

Season: 4*, vs. FIU, 12/22/15 Career: 4*, vs. FIU, 12/22/15 ACC: 3*, vs. Louisville, 2/25/16 Free Throw Attempts

Season: 6, vs. Louisville, 2/25/16 Career: 6, vs. Louisville, 2/25/16 ACC: 6, vs. Louisville, 2/25/16 **3-Point Field Goals Made**

Season: 1, at North Carolina, 1/17/16 Career: 1*, at North Carolina, 1/17/16 ACC: 1, at North Carolina, 1/17/16 3-Point Field Goal Attempts

Season: 3, at Old Dominion, 11/17/15 Career: 3, at Old Dominion, 11/17/15 ACC: 2*, at Boston College, 2/4/16 Minutes

Season: 21, vs. FIU, 12/22/15 Career: 21, vs. FIU, 12/22/15 ACC: 16*, vs. Louisville, 2/25/16

*Recorded more than once with most recent listed

High School: Graduated from William T. Dwyer High School ... Averaged 20.4 points, 9.3 rebounds, 4.1 assists and 5.3 steals as a senior ... Ranked as a three-star prospect and a top-25 forward recruit by ESPN HoopGurlz ... McDonald's All-American Game nominee ... Named the Palm Beach Post Large Schools Player of the Year as a junior, as well as the *Sun Sentinel* 8A Player of the Year ... Palm Beach County Athletic Association First Team selection as a junior ... Won a district title and finished as the state runner-up her junior year ... First team all-conference as a sophomore ... Second team all-county and Outstanding Rookie of the Year as a freshman ... Member of the track and field team ... Set the school record in the high jump and made regionals ... Named to the honor roll ... Notable Dwyer alumni in athletics include Alonzo Gee of the New Orleans Pelicans and Matt Elam of the Baltimore Ravens.

Personal: Full name is Keyanna Renika Harris ... Nickname is Keke ... Born Feb. 14, 1995 ... Parents are Lamar and Beverly Harris ... Has an older sister, Shamar, and an older brother, Chris ... Sister played basketball at Lynn University ... Cousin of former NBA player Jumaine Jones ... Majoring in communication ... Loves to dance ... Lists former Miami All-American Shenise Johnson as her role model and favorite athlete.

CAREER	R STA	TIST	rics		Tota	l		3-Pc	int		Free	Throws	;		Rebo	unds								Scor	ing
Year	GP	GS	Min	Avg	FG	FGA	Pct	FG	FGA	Pct	FT	FTA	Pct	Off	Def	Tot	Avg	PF	F0	Ast	TO	Blk	Stl	Pts	Āvg
2014-15	23	0	148	6.4	8	23	.348	1	5	.200	8	11	.727	6	9	15	0.7	24	0	8	14	2	14	25	1.1
2015-16	28	0	318	11.4	28	78	.359	1	17	.059	24	37	.649	23	32	55	2.0	44	0	18	26	5	20	81	2.9
TOTAL	51	0	466	9.1	36	101	.356	2	22	.091	32	48	.667	29	41	70	1.4	68	0	26	40	7	34	106	2.1



Keyona Hayes

RS Junior | Forward | 6-1

Marietta, Ga. St. Francis

- Recorded nine double-doubles in her career, including eight in her first two seasons, and has come within one rebound or one made field goal (two points) eight other times
- Pulled down eight rebounds in Miami's 2014 exhibition game before missing the season due to an injury to her right ankle
- One of five Hurricanes to ever be named ACC Rookie of the Week
- Possesses the best hands on the team and loves to finish with contact
- Has extended her game to the 3-point line

As a Junior (2014-15): Redshirted due to right ankle injury.

As a Sophomore (2013-14): Started 28 of 31 games ... Averaged 10.5 points, 6.5

game ... Totaled 327 points, 203 rebounds, 34 assists and 734 minutes ... Hit 50.6 percent (127-251) shots from field, 27.3 (38-

Opposition Wright State Bethune-Cookmar 12 11 4 8 at Old Dominion 3 at Loyola Chicago at Charlotte Milwaukee La Salle Coppin State UMass Lowell vs. Baylor vs. Indiana NC State at Virginia Pittsburgh at Clemson Wake Forest at North Carolina Florida State at Virginia Tech Syracuse at Boston College at Georgia Tech at Notre Dame Virginia Tech

2013-14				2012
Opposition	Р	R	<u>A</u>	Opposition
North Florida	13	9	2	North Florida
Richmond	2	6	0	at Richmond
Middle Tennessee	12	1	0	Tennessee
at Oakland	15		2	Florida Atlantic
Yale	17	7	0	Radford
St. Francis Brooklyn	15	5	0	Penn State
Missouri	0	8	2	Alcorn State
at Minnesota	20	6	2	Davidson
Coppin State	8	12	0	at Rutgers
at Arizona State	15	6	2	NC State
Morgan State	17	10	4	Central Conn. State
New Mexico	12	8	2	Wisconsin
Penn	3	1	1	Clemson
at Wake Forest	8	4	0	Virginia
Florida State	2	3	1	at Maryland
at Virginia Tech	6	12	0	at Florida State
at Boston College	11	13	1	Georgia Tech
NC State	4	3	1	at Virginia
at Notre Dame	0	7	0	at Wake Forest
at Clemson	11	7	0	North Carolina
Duke	2	2	0	at Duke
at North Carolina	14	3	0	Virginia Tech
Georgia Tech	14	7	2	at Clemson
Maryland	2	1	0	Florida State
at Florida State	22	8	3	Boston College
Syracuse	6	7	1	at NC State
Wake Forest	12	4	0	at Georgia Tech
at Virginia	22	9	2	Duke
Pittsburgh	19	7	1	at Virginia Tech
vs. Florida State	10	7	4	vs. Virginia Tech
Stetson	13	15	1	vs. Florida State
				at lows

at Florida State rebounds, 1.1 assists in 23.7 minutes per

115) shots from three and 67.3 (70-104) of shots at free throw line ... Started 11 of 16 ACC games ... In ACC play averaged 9.7 points and 6.1 rebounds in 22.1 minutes ... Totaled 155 points, 12 assists and 97 rebounds ... Connected on 51.7 percent (60-116) from field, 33.3 percent (33-46) from three and 71.7 percent (33-46) at free throw line ... Scored in double-figures in 19 games ... Led Canes in scoring in seven games ... Averaged team-high 14 ppg over last three games while shooting team-best 58 percent ... Finished season with team-high three double-doubles (12/28/13 vs Morgan State, 1/16/14 at Boston College, 3/20/14 vs. Stetson) ... Season highs: 22 points at Virginia, 02/27/14; 13 rebounds at Boston College, 01/16/14; 4 assists vs. Morgan State, 12/28/13; 32 minutes vs. Wake Forest, 02/23/14.

As a Freshman (2012-13): ACC Rookie of the Week (1/11/13) ... Miami Holiday Tournament All-Tournament Team

Scored four points and grabbed two rebounds in collegiate debut vs. North Florida (11/9) ... Recorded first double-double of collegiate career with 10 points and 11 rebounds at Richmond (11/12) ... Second doubledouble came vs. Florida Atlantic, scored new career-high 14 points and grabbed 14 boards (11/23) ... Pulled down six rebounds in win over No. 6 Penn State (11/29) ... Scored 12 points to go with four rebounds and a season-best four block vs. Davidson (12/8) ... Poured in 10 points in ACC opener against NC State (12/20) ... Third double-double came with 11 points and 15 rebounds vs. Central Connecticut State (12/28) ... Scored seven points at Florida State (1/13) ... Led Miami with 11 rebounds vs. Virginia Tech (2/3), also scored eight points ... Netted fourth double-double of season with 12 points and 10 rebounds at Clemson (2/7) ... Pulled down nine rebounds and scored seven points vs. Boston College (2/17) ... Recorded her fifth double-double of the season with 14 points and 11 rebounds at Georgia Tech (2/24).

Hayes Season / Career Highs

Points Season: 22, vs. Wake Forest, 1/14/16 Career: 22*, vs. Wake Forest, 1/14/16 ACC: 22*, vs. Wake Forest, 1/14/16

Rebounds

Season: 11, vs. Bethune-Cookman, 11/15/15 Career: 15#*, vs. Stetson, 3/20/14 13, at Boston College, 1/16/14

Season: 5, vs. UMass Lowell, 12/6/15 Career: 5, vs. UMass Lowell, 12/6/15 3, at Florida State, 2/16/14

Steals

Season: 3*, vs. Florida State, 1/24/16 Career: 3*, vs. Florida State, 1/24/16 ACC: 3*, vs. Florida State, 1/24/16 Blocked Shots

Season: 3, at Loyola Chicago, 11/21/15 Career: 4, vs. Davidson, 12/8/12 ACC: 2*, vs. Wake Forest, 1/14/16
Field Goals Made

Season: 8, vs. Wake Forest, 1/14/16 Career: 10, at Virginia, 2/27/14 10, at Virginia, 2/27/14

Field Goal Attempts

Season: 12, vs. Wright State, 11/13/15 Career: 16*, at Florida State, 2/16/14 16, at Florida State, 2/16/14

Free Throws Made

Season: 6, vs. Wake Forest, 1/14/16 Career: 10, vs. Georgia Tech, 2/9/14 10, vs. Georgia Tech, 2/9/14

Free Throw Attempts

Season: 7, vs. Wake Forest, 1/14/16 Career: 10, vs. Georgia Tech, 2/9/14 10, vs. Georgia Tech, 2/9/14

3-Point Field Goals Made Season: 1*, at Georgia Tech, 2/11/16 Career: 1*, at Georgia Tech, 2/11/16 ACC: 1*, at Georgia Tech, 2/11/16

3-Point Field Goal Attempts

Season: 2*, at North Carolina, 1/17/16 Career: 2*, at North Carolina, 1/17/16 2*, at North Carolina, 1/17/16

Minutes

Season: 33*, vs. Florida State, 1/24/16 Career: 36!, vs. Florida State, 3/6/14 33*, vs. Florida State, 1/24/16

* Recorded more than once with most recent listed ! ACC Tournament game # WNIT game

High School: Graduated from St. Francis High School ... Ranked as high as No. 31 overall prospect by Blue Star Basketball ... ESPN HoopGurlz ranked her as the No. 11 forward in nation ... Named to 2012 GSWA Class A All-State First Team and 2012 Atlanta Journal-Constitution Class A All-State First Team averaging 16.0 points and 6.0 rebounds per game as a senior ... Averaged 18.0 points, 12.0 rebounds, 6.0 assists and 5.0 blocks a game as junior ... Posted 19.0 points and 13.0 rebounds per game as sophomore.

CAREER	R STA	TIST	ICS		Total	l		3-Po	int		Free	Throws			Rebo	unds								Scor	ing
Year	GP	GS	Min	Avg	FG	FGA	Pct	FG	FGA	Pct	FT	FTA	Pct	0ff	Def	Tot	Avg	PF	F0	Ast	TO	Blk	Stl	Pts	Āvg
2012-13	32	0	458	14.3	67	154	.435	0	1	.000	40	59	.678	65	101	166	5.2	45	0	12	41	18	25	174	5.4
2013-14	31	23	734	23.7	127	251	.506	3	11	.273	70	104	.673	72	131	203	6.5	86	3	34	68	18	39	327	10.5
2014-15	0	0	0	0.0	0	0	.000	0	0	.000	0	0	.000	0	0	0	0.0	0	0	0	0	0	0	0	0.0
2015-16	28	26	670	23.9	108	210	.514	4	15	.267	33	49	.673	59	95	154	5.5	52	0	44	48	8	39	253	9.0
TOTAL	91	49	1862	20.5	302	615	.491	7	27	.259	143	212	.675	196	327	523	5.7	183	3	90	157	44	103	754	8.3



EMESE HOF

Freshman | Forward/Center | 6-3



Utrecht, Netherlands | Caland Lyceum

- Logged 15 rebounds in the fifth game of her career, two more than any Hurricane had in any contest during the 2014-15 season and the most by a Miami freshman in a game away from home during the Meier era
- Tallest player Miami has signed out of high school since 2010
- Played with fellow Hurricane freshman Laura Cornelius in the Netherlands, but the two made independent decisions to attend Miami
- Has tremendous touch for a post player and shares the ball as well as anyone on the team
- Plays with great flow to her game

High School: Graduated from Caland Lyceum ... Played for CTO Amsterdam in the Women's First Division in the Netherlands ... Listed by ProspectsNation.com as a fourstar recruit and the No. 14 international prospect in her class, including fifth among post players ... Named to the Women's First Division All-Star Team in 2015 and helped lead the team to the playoff semifinals ... Set the CTO Amsterdam career records for rebound and blocks, while ranking second in points and steals, as well as fourth in assists ... At the FIBA U-19 World Championship in July 2015, ranked in the top five of the tournament in six different categories, finishing second in average efficiency rating (24.4) and free throw percentage (83.3), third in field goal percentage (51.8),

fourth in both scoring (16.9) and rebounding (10.0) and fifth in blocks (2.1) ... Selected to the All-Star Five at the 2015 FIBA U-20 European Championship Division A in July 2015 after helping the Netherlands win the bronze medal, the nation's first top-flight medal at the European Championship, regardless of age or gender ... Led all players in the tournament in field goal percentage (55.0), tied for third in double-doubles (three), ranked fourth in scoring (14.8) and finished fifth in both rebounding (7.9) and blocks (1.4) ... Finished fifth in blocks (1.1) and sixth in rebounding (7.9) at the FIBA U-18 European Championship Division A in July 2014 ... Ranked fourth in field goal percentage (43.2), sixth in blocks (1.2) and seventh in offensive rebounds (3.0) at the FIBA U-18 European Championship Division A in July 2013 ... Averaged a double-double with 13.7 points and 11.7 rebounds in the FIBA U-16 European Championship in July 2012 ... Also participated in four other FIBA competitions from 2011-15, for a total of nine.

Personal: Full name is Emese Eva Hof ... Name is pronounced Uh-MASE-Uh HOFF ... Nickname is Mese ... Born May 29, 1996 ... Parents are Ed Hof and Lia Mourits ... Father is an ICT system analyst and mother runs a physiotherapy practice ... Has an older sister, Roos, and a younger brother, Rik ... Parents both played basketball and sister plays professionally in the Netherlands ... Major is undecided ... Favorite athlete is Elena Delle Donne of the Chicago Sky ... Best sports memory is winning the bronze medal at the 2015 U-20 FIBA European Championship Division A ... Chose Miami because she felt it would help her grow on and off the court, as well as its academic quality and scenic campus ... Committed to Miami over Syracuse and Vanderbilt.

2015-16			
Opposition	Р	R	A
Wright State	6	8	-1
Bethune-Cookman	0	1	0
at Old Dominion	8	8	-1
at Loyola Chicago	14	7	2
at Charlotte	11	15	2
Milwaukee	6	7	0
La Salle	12	6	4
Illinois	13	6	0
Coppin State	9	5	1
UMass Lowell	11	3	1
vs. Baylor	9	4	0
vs. Indiana	26	14	1
FIU	4	2	0
NC State	8	6	1
at Virginia	8	3	1
Pittsburgh	8	8	0
at Clemson	7	5	-1
Wake Forest	4	5	0
at North Carolina	10	4	2
Florida State	6	4	0
at Virginia Tech	0	2	-1
Syracuse	6	7	0
at Boston College	6	2	0
Duke	3	6	2
at Georgia Tech	2	3	-1
at Notre Dame	12	5	0
Virginia Tech	15	7	0
Louisville	4	3	0
at Florida State			

Hof Season / Career Highs Points

Points
Season: 26, vs. Indiana, 12/20/15
Career: 26, vs. Indiana, 12/20/15
ACC: 15, vs. Virginia Tech, 2/21/16

Rebounds

Season: 15, at Charlotte, 11/23/15 Career: 15, at Charlotte, 11/23/15 ACC: 8, vs. Pittsburgh, 1/7/16

Assists

Season: 4, vs. La Salle, 11/29/15 Career: 4, vs. La Salle, 11/29/15 ACC: 2*, at Georgia Tech, 2/11/16

Steals

Season: 4, vs. La Salle, 11/29/15 Career: 4, vs. La Salle, 11/29/15 ACC: 2, at Boston College, 2/4/16

Blocked Shots

Season: 4, vs. Pittsburgh, 1/7/16 Career: 4, vs. Pittsburgh, 1/7/16 ACC: 4, vs. Pittsburgh, 1/7/16

Field Goals Made

Season: 10, vs. Indiana, 12/20/15 Career: 10, vs. Indiana, 12/20/15 ACC: 5, at Notre Dame, 2/14/16

Field Goal Attempts

Season: 13, vs. Indiana, 12/20/15 Career: 13, vs. Indiana, 12/20/15 ACC: 10, vs. Pittsburgh, 1/7/16

Free Throws Made

Season: 9, vs. Virginia Tech, 2/21/16 Career: 9, vs. Virginia Tech, 2/21/16 ACC: 9, vs. Virginia Tech, 2/21/16

Free Throw Attempts

Season: 11, vs. Virginia Tech, 2/21/16 Career: 11, vs. Virginia Tech, 2/21/16 ACC: 11, vs. Virginia Tech, 2/21/16

3-Point Field Goals Made

Season: N/A Career: N/A ACC: N/A

ACC: N/A
3-Point Field Goal Attempts

Season: N/A Career: N/A ACC: N/A Minutes

Season: 31, vs. Virginia Tech, 2/21/16 Career: 31, vs. Virginia Tech, 2/21/16 ACC: 31, vs. Virginia Tech, 2/21/16

*Recorded more than once with most recent listed

CAREEF	R STA	TIST	rics		Tota	ıl		3-Pc	int		Free	Throws	;		Rebo	unds								Scori	ing
Year	GP	GS	Min	Avg	FG	FGA	Pct	FG	FGA	Pct	FT	FTA	Pct	0ff	Def	Tot	Avg	PF	F0	Ast	TO	Blk	Stl	Pts	Āvg
2015-16	28	12	528	18.9	93	176	.528	0	0	.000	42	68	.618	67	89	156	5.6	72	1	22	47	31	21	228	8.1
TOTAL	28	12	528	18.9	93	176	.528	0	0	.000	42	68	.618	67	89	156	5.6	72	1	22	47	31	21	228	8.1



ADRIENNE MOTLEY

JUNIOR | GUARD | 5-9

Newport News, Va. Woodside

- Team co-captain
- In the seventh game of 2015-16, became the 24th Hurricane to reach 1,000 points and the 13th to do so in fewer than four years
- ACC's leading returning scorer posted fewer than eight points just twice as a sophomore
 One of three Hurricanes born in the Netherlands, as her parents
- were both stationed there at the time with the United States Military
- (father with Air Force, mother with Army)
 Katie Meier's first recruit at Miami from the state of Virginia
- Consistently hits the difficult midrange jump shot and has now improved her 3-point shooting and passing - Steadying force on the team who shines in big-time moments

As a Junior (2015-16): 2015-16 Blue Ribbon Panel Preseason All-ACC Team & ACC Coaches Preseason All-ACC Team ... 2015-16 College Sports Madness Preseason First Team All-ACC ... Naismith Trophy Player of the Year Early Season Watch List ... The Dawn Staley Award Mid-Season Watch List .. Florida Sunshine Classic All-Tournament Team

As a Sophomore (2014-15): 2014-15 Blue Ribbon Panel First Team All-ACC & Coaches First Team All-ACC ... 2014-15 College Sports Madness First Team All-ACC ... espnW National Player of the Week (1/12/15) ... ACC Player of the Week (1/12/15) ... Miami Thanksgiving Tournament MVP ... Tulane/ DoubleTree Classic MVP ... Miami Holiday Tournament MVP One of two Hurricanes to start all 33 games and posted double figures 29 times, with 15-plus on 24 occassions ... Led the team in field goals made (214), field goal percentage (49.2), free throws made (94), free throw percentage (min. 1 FTA per game, 76.4) and

Tournament play in program history.

made (94), free throw percentage (min. 1 FTA per game, 70-4) and steals (47) ... Ranked first on Miami in points (16.9) and minutes (31.4) per game, as well as third in rebounds (4.2) and assists (2.1) ... Finished fifth in the ACC in scoring, 11th in free throw percentage, 12th in field goal percentage and 15th in 3-point percentage, as the only player in the conference top 12 in the first three categories or top 15 in all four ... Ranked eighth in the NCAA among guards in field goal percentage and 11th among players under six-foot ... Scored 12 in the categories or top 15 in all four ... Ranked eighth in the NCAA among guards in field goal percentage and 11th among players under six-foot ... Scored 12 in the first three categories or top 15 in all four ... Hanked eighth in the NCAA among guards in field goal percentage and 11th among players under six-foot ... Scored a team-high 21 points, grabbed six rebounds and tied for a game-best three steals in the season-opening win over Oakland (11/14) ... Led all players with 21 points in just 22 minutes on 8-of-10 shooting against North Florida (11/21) ... Scored a game-high 21 points against Arizona State (11/25) ... Tied for the game lead with 16 points in only 18 minutes on 7-of-9 shooting in Miami's victory over Illinois State (11/28) ... Tied for a game-high 17 points in the Miami Thanksgiving Tournament championship game win against Tulsa (11/29) ... Led all players in points (21), rebounds (seven) and assists (six) in the ACC/Big Ten Challenge win over Wisconsin (12/4) ... Posted

game highs in points (17) and assists (three) against Jacksonville (12/6) ... In the win over Coppin State (12/13), tied for game highs with five assists and three steals ... Scored 23 points and shot 7-of-7 at the free throw line in Miami's victory against UCLA (12/18) ... Posted 17 points at Tulane (12/19), scoring in double digits for the 10th-straight game ... Recorded five assists in the win over Florida A&M (12/28) ... Posted a team-high 16 points in the Miami Holiday Tournament championship game win over LSU (12/29) ... Recorded 16 points and a career-high five steals against Boston College (1/4) ... Set career high in points (32), field goals attempted (19) and free throws attempted (10) in Miami's win over fourth-ranked Notre Dame (1/8), and also matched her then-career high in minutes (36) and then-season high in rebounds (seven) as well as led the team with four assists ... Scored a game-high 22 points and equaled a career high with eight rebounds at Virginia Tech (1/11) ... Scored 15 points in Miami's win over Clemson (1/15), her fifth-consecutive game with 15-plus points ... Led the team with 18 points on 8-of-12 shooting at fourth-ranked Louisville (1/25) ... Netted 17 points and grabbed seven rebounds at Pittsburgh (2/1) ... Scored a game-high 16 points in the win over Virginia Tech (2/5) ... Had a team-high four assists and a game-high three steals at No. 9/8 Florida State (2/8) ... Posted 14 points in the victory at No. 23/22 Syracuse (2/12) ... Led all players with 18 points against Georgia Tech (2/15) and tied for the team high with six rebounds ... Scored a game-high 27 points, including 17 in the first half, on 11-of-16 shooting at NC State (2/19) and equaled her career bests with three made 3-pointers, 37 minutes played and a team-high-tying eight rebounds ... Scored 13 points against No. 17/14 North Carolina (2/22) and also played a career-high-tying 37 minutes for the third game in a row ... Poured in a game-high 19 points at Wake Forest (2/26), plus set a career high with four made 3-pointers and tied for the team lead with three assists ... Led all scorers with 20 points against No. 9/8 Florida State (3/1), her 10th game with 20-plus points on the season ... Scored a game-high 15 points, her 28th-straight outing with eight-plus points, and tied for the game lead with three assists in the victory over Virginia (3)(5) in the ACC Tournament ... Garnered "Performance of the Day" honors from esphW on the first day of the NCAA Tournament after scoring a school NCAA Tournament record 30 points in Miami's first round victory against sixth-seeded Washington (3)(20) to lead all scorers across all games on the day, and also shot 8-of-10 at the free throw line, both marks tying career highs ... Made her mark in Miami's NCAA Tournament record books against Washington, finishing tied for second in field goals made with 10 and free throws made, tied for fifth in free throws attempted, seventh in field goal percentage (min. 10 FGA) at 55.6 percent (10-of-18), ninth in free throw percentage (min. 6 FTA), and becoming one of three players to make multiple 3-pointers without a miss ... Scored 18 points, including 14 in a stretch of six and a half minutes in the second half, in the second round of the NCAA Tournament at No. 3 seed lowa (3/22) and her eight made field goals tied for the ninth most in NCAA

As a Freshman (2013-14): 2013-14 Blue Ribbon Panel ACC All-Freshman Team & Coaches ACC All-Freshman Team ... 2013-14 All-ACC Academic Team ACC Rookie of the Week (2/3/14)
Started 28 of 31 games played ... Averaged team-leading 11.1 points, 3.9 rebounds, 2.6 assists in 29.3 minutes per game ... Totaled 343 points, 122 rebounds, 82 assists

and 908 minutes ... Hit 44.4 percent of shots from field, 30.0 percent (21-70) of shots from three and 72.5 percent (66-91) of shots after throw line ... Started all 16 ACC games ... In ACC play averaged team-best 13.2 points and 4.3 rebounds in 31.1 minutes ... Totaled 211 points, team-high 43 assists and 68 rebounds ... Connected on 48.5 percent (79-of-163) from field, 38.9 percent (14-of-36) from three and 70.9 percent (39-of-55) at free throw line ... Reached double-figures in 10-straight ACC games from 1/9/14 to 1/16/14 ... Reached double-figures scoring in all but three ACC games ... Led the team in scoring in nine games ... Finished fifth among freshman in ACC play with 13.2 ppg ... Averaged impressive 15.8 ppg against top-10 opponents (Notre Dame, Duke, North Carolina, Maryland) ... Season highs: 26 points at No. 6 North Carolina, 2/2/14; 8 rebounds at No. 6 North Carolina, 2/2/14; 4 steals vs. Wake Forest 2/23/14; 36 minutes vs. Georgia Tech, 2/9/14.

High School: Graduated from Woodside High School ... Ranked as the No. 27 overall player in the nation and seventh at her position by ESPN HoopGurlz ... TCIS Player of the Year ... Named TCIS First Team All-Conference ... Named 2011, 2012 and 2013 Peninsula District Player of the Year ... 2012 and 2013 Gatorade Player of the Year Finalist ... 2012 and 2013 first team all-state ... Nominee for 2013 McDonald's All-American Game ... Rated No. 27 overall and No. 7 guard in 2013 ESPN HoopGurlz rankings ... Recipient of 2013 Peninsula Sports Club Award, Outstanding High School Female Athlete of the Year ... 2012 Virginia Co-Player of the Year ... 2011-12 Eastern

Personal: Born Sept. 27, 1995, in Amsterdam, Netherlands ... Moved to the United States at age two ... Hobbies include listening to music ... Majoring in communication ... Held summer jobs at Hampton University communications program and as youth league coach ... Names Rajon Rondo as athletic role model ... Her uncle, Kenny Harris, played basketball at VCU ... Daughter of Adrian and Norma Motley ... Has two sisters, Nikesha Williams and Dominique

CAREER	ST <i>F</i>	ATIST	TICS		Tota			3-Po	int		Free	Throws	S			unds								Scori	
Year	GP	GS	Min	Avg	FG	FGA	Pct	FG	FGA	Pct	FT	FTA	Pct	Off	Def	Tot	Avg	PF	F0	Ast	TO	Blk	Stl	Pts	Āvg
2013-14	31	28	908	29.3	128	288	.444	21	70	.300	66	91	.725	49	73	122	3.9	69	1	82	64	5	39	343	11.1
2014-15	33	33	1035	31.4	214	435	.492	35	99	.354	94	123	.764	43	96	139	4.2	56	0	68	55	3	47	557	16.9
2015-16	28	28	831	29.7	163	366	.445	49	131	.374	65	85	.765	47	51	98	3.5	44	0	70	43	2	41	440	15.7
TOTAL	92	89	2774	30.2	505	1089	.464	105	300	.350	225	299	.753	139	220	359	3.9	169	1	220	163	10	127	1340	14.6

2015-1		_	
Opposition	P	R	<u>A</u>
Wright State	13	3	
Bethune-Cookman	7	3	4
at Old Dominion	22	4	2
at Loyola Chicago	17	3	4
at Charlotte	22	5	4
Milwaukee	17	5	3
La Salle	14	7	5
Illinois	24	6	4
Coppin State	7	2	3
UMass Lowell	18	5	2
vs. Baylor	24	1	2
vs. Indiana	18	5	4
FIU	19	3	-1
NC State	5	4	2
at Virginia	5	3	1
Pittsburgh	20	2	1
at Clemson	18	4	4
Wake Forest	18	5	2
at North Carolina	20	2	3
Florida State	20	3	1
at Virginia Tech	17	6	1
Syracuse	16	4	4
at Boston College	13	0	1
Duke	21	1	1
at Georgia Tech	13	4	1
at Notre Dame	8	0	3
Virginia Tech	12	5	3
Louisville	12	3	1
at Florida State			

2014-15 Opposition	Р	R	Α	2013-1 Opposition	4 P	R	А
Nakland	21	6	3	North Florida	9	8	- 2
at Middle Tennessee	n	3	n	Richmond	n	3	3
North Florida	21	4	1	Middle Tennessee	2	3	4
Arizona State	21	3	'n	at Oakland	8	3	3
Illinois State	16	4	2	Yale	4	4	2
Tulsa	17	5	0	St. Francis Brooklyn	9	4	2
Wisconsin	21	7	6	Missouri	12	4	3
Jacksonville	17	1	3	at Minnesota	2	0	1
Coppin State	10	3	5	Coppin State	8	1	5
vs. UCLA	23	3	3	at Arizona State	6	1	2
at Tulane	17	3	1	Morgan State	10	4	2
Florida A&M	12	4	5	New Mexico	18	3	2
LSU	16	5	1	Penn	17	6	2
Boston College	16	4	3	at Wake Forest	10	6	1
Notre Dame	32	7	4	Florida State	8	4	5
at Virginia Tech	22	8	0	at Virginia Tech	11	3	3
Clemson	15	4	0	at Boston College	11	5	0
at Duke	8	3	1	NC State	14	2	3
Virginia	8	3	2	at Notre Dame	10	5	1
at Louisville	18	4	2	at Clemson	14	3	1
at Pittsburgh	17	7	2	Duke	15	7	6
Virginia Tech	16	5	1	at North Carolina	27	8	2
at Florida State	14	3	4	Georgia Tech	26	3	8
at Syracuse	14	3	3	Maryland	12	2	0
Georgia Tech	18	6	1	at Florida State	10	3	0
at NC State	27	8	2	Syracuse	5	1	3
North Carolina	13	2	1	Wake Forest	15	3	4
at Wake Forest	19	3	3	at Virginia	21	7	4
Florida State	20	5	2	Pittsburgh	2	6	2
vs. Virginia	15	5	3	vs. Florida State	11	5	3
vs. Notre Dame	5	2	2	Stetson	16	5	3
vs. Washington	30	4	1				
at lowa	18	2	1				

	1				
		2013-	14		
		Opposition	Р	R	Α
		North Florida	9	8	<u>A</u> 2
1		Richmond	0	3	
		Middle Tennessee	2	3	4
1		at Oakland	8	3	3
		Yale	4	4	2
1		St. Francis Brooklyn	9	4	
i		Missouri	12	4	3
		at Minnesota	2	0	1
i		Coppin State	8	1	5
		at Arizona State	6	1	2
		Morgan State	10	4	
i		New Mexico	18	3	
		Penn	17		
		at Wake Forest	10	6	1
		Florida State	8		5
1			11		
1		at Boston College	11	5	0
		NC State	14	2	3
		at Notre Dame	10	5	1
		at Clemson	14	3	1
		Duke	15		
			27		
		Georgia Tech	26		
		Maryland	12		0
		at Florida State	10	3	0
		Syracuse	5	1	3
			15		
			21		
		Pittsburgh	2		2
		vs. Florida State	-11		3
	l	Stetson	16	5	3

Motley Season / Career Highs

Points Season: 24*, vs. Baylor, 12/19/15 Career: 32, vs. Notre Dame, 1/8/15 ACC: 32, vs. Notre Dame, 1/8/15

Rehounds

Season: 7, vs. La Salle, 11/29/15 Career: 8*, at NC State, 2/19/15 ACC: 8*, at NC State, 2/19/15

Assists

Season: 5, vs. La Salle, 11/29/15 Career: 8, vs. Georgia Tech, 2/9/14 8, vs. Georgia Tech, 2/9/14

Season: 3*, vs. Pittsburgh, 1/7/16 Career: 5, vs. Boston College, 1/4/15 ACC: 5, vs. Boston College, 1/4/15
Blocked Shots

Season: 1*, vs. Louisville, 2/25/16 Career: 1*, vs. Louisville, 2/25/16 ACC: 1*, vs. Louisville, 2/25/16 Field Goals Made

Season: 11, vs. Illinois, 12/2/15 Career: 13, vs. Notre Dame, 1/8/15 13, vs. Notre Dame, 1/8/15

Field Goal Attempts

Season: 18*, vs. Duke, 2/7/16 Career: 19, vs. Notre Dame, 1/8/15 19, vs. Notre Dame, 1/8/15

Free Throws Made

Season: 7, at North Carolina, 1/17/16 Career: 8 + *, vs. Washington, 3/20/15 8, at Virginia Tech, 1/11/15

Free Throw Attempts

Season: 9, vs. Duke, 2/7/16 Career: 10+*, vs. Washington, 3/20/15 ACC: 10, vs. Notre Dame, 1/8/15

3-Point Field Goals Made

Season: 5, vs. Baylor, 12/19/15 Career: 5, vs. Baylor, 12/19/15 ACC: 4*, at Clemson, 1/10/16 3-Point Field Goal Attempts

Season: 7*, vs. Syracuse, 2/1/16 Career: 8, at Wake Forest, 2/26/15 ACC: 8, at Wake Forest, 2/26/15

Minutes

Season: 38, at Georgia Tech, 2/11/16 Career: 38, at Georgia Tech, 2/11/16 38, at Georgia Tech, 2/11/16

*Recorded more than once with most recent listed + NCAA Tournament game



NEYDJA PETITHOMME

#15

SOPHOMORE | GUARD | 5-8

Boca Raton, Fla. | Auburn | Grandview Prep

- Joined Miami for the 2016 spring semester and, in accordance with NCAA transfer rules, will be eligible to begin playing after final exams in December of 2016
- Most local player on the Miami roster, hailing from Palm Beach County
- A competitor at the point guard position who plays at a great pace and excels in the transition game
- Defends with toughness and effort

As a Freshman at Auburn (2014-15): Played in all 31 games, starting the final 16 ... Scored in double digits five times ... Led the Tigers in assists per game (3.2) and finished third in steals (38) ... Also ranked fifth on the team in points per game (5.5) ... Made her college debut against Troy (11/14), tallying six points, five assists and four rebounds in 21 minutes ... Recorded 11 points and connected on a season-high three 3-pointers against Southeastern Louisiana (12/4) ... Scored 10 points and tallied a season-best eight assists at FIU (12/29) ... Posted 10 points her first-career conference game at top-ranked South Carolina (1/2) ... Logged five assists in the first start of her career at No. 10/11 Kentucky (1/8) ... Scored 11 points against No. 18/20 Mississippi State (1/26) ... Posted eight points and pulled down a season-high nine rebounds at Missouri (2/8) ... Tallied nine points in a season-high-tying 30 minutes of action at Vanderbilt (2/26) ... Notched a season-high 12 points at Alabama (3/1).

2014-15 (at Au	ıhıırn)	
Opposition	P	R	А
Troy	6	4	- 5
Grambling State	4	3	5
FGCU	7	0	-1
at Virginia	5	1	2
at Winthrop	0	2	4
Marquette	8	1	3
Southeastern Louisiana	11	3	6
Samford	9	1	-1
Savannah State	4	1	-1
at St. John's	0	0	0
at SMU	0	0	4
at FIU	10	4	8
vs. Hampton	0	1	-1
at South Carolina	10	4	3
Florida	7	1	3
at Kentucky	4	3	5
Georgia	9	2	4
Tennessee	0	1	3
at Alabama	5	3	3
Mississippi State	11	0	3
at Arkansas	1	0	3
at Texas A&M	6	1	2
LSU	0	2	0
at Missouri	8	9	5
Arkansas	7	2	-1
Ole Miss	2	4	2
at Georgia	4	5	6
at Vanderbilt	9	3	3
Alabama	12	3	5
vs. Florida	8	1	4
vs. Texas A&M	4	1	2

High School: Graduated from Grandview Prep ... Rated as a three-star prospect by ESPN and ProspectsNation. com ... Ranked as the No. 19 guard nationally by ESPN ... Finalist for selection consideration as a McDonald's All-American ... Played at Grandview Preparatory School ... School's all-time leader in points, assists and steals ... Scored greater than 1,800 points in her career ... Helped team to class 2A state title as a senior ... Named MVP of state championship game ... Helped team to four-straight district titles and three-straight state semifinal appearances ... Three-time first team all-state selection ... As a junior in 2013, was named the FACA Player of the Year and the *Palm Beach Post* Small Schools Player of the Year ... Named the Miss Florida Basketball runner-up as a junior, too ... *Sun Sentinel* Player of the Year as a sophomore ... Team captain all four years ... Four-time all-county selection ... Also ran track and played tennis.

Personal: Full name is Neydja D'Jenay Petithomme ... Name is pronounced NEE-Zhuh PET-Ee-Home ... Parents are Dr. Yveny Petithomme II and Junette Petithomme ... Has a brother, Yveny III ... Plays the piano.

	omme Season / Career Highs od at Auburn University)
Season	. NI/A
Rehour	12, at Vanderbilt, 2/26/15
Season	
	9, at Missouri, 2/8/15
Assists	•
Season	
	8, at FIU, 12/29/14
Steals	
Season	•
	4, vs. Grambling State, 11/17/14
	d Shots
Season	
	1*, at Missouri, 2/8/15
	oals Made
Season	
	5, vs. Mississippi State, 1/26/15
	oal Attempts
Season	•
	13, vs. Mississippi State, 1/26/15
	rows Made
Season	•
Career:	4=, vs. Florida, 3/4/15
Free T	row Attempts
Season	: N/A

Career: 3, vs. SE Lousiana, 12/4/14
3-Point Field Goal Attempts
Season: N/A
Career: 5*, vs. Arkansas, 2/15/15

Career: 7, vs. Alabama, 3/1/15 3-Point Field Goals Made

Minutes Season: N/A

Season: N/A

Career: 30*, at Vanderbilt, 2/26/15

*Recorded more than once with most recent listed = SEC Tournament game

CARE	ER :	STA	TIST	rics		Tota	1		3-Po	int		Free	Throws	S		Rebo	unds								Scor	ring
Year		GP	GS	Min	Avg	FG	FGA	Pct	FG	FGA	Pct	FT	FTA	Pct	Off	Def	Tot	Avg	PF	F0	Ast	TO	Blk	Stl	Pts	Āvg
2014-1	5*	31	16	683	22.0	67	206	.325	19	66	.288	18	39	.462	13	53	66	2.1	40	0	98	87	3	38	171	5.5
2015-1	6	0	0	0	0.0	0	0	.000	0	0	.000	0	0	.000	0	0	0	0.0	0	0	0	0	0	0	0	0.0
TOTAL		31	16	683	22.0	67	206	.325	19	66	.288	18	39	.462	13	53	66	2.1	40	0	98	87	3	38	171	5.5
* - at A	uburi	n Uni	versit	ty																						



KHAILA PRATHER

#25

SOPHOMORE | FORWARD | 6-1

Upper Marlboro, Md. | Riverdale Baptist

- Earned the first start of her career on 2/21/16 against Virginia Tech and scored the Hurricanes' first basket of the game
- Katie Meier's first recruit at Miami from the state of Maryland
- Member of the UM Student-Athlete Advisory Committee
- Possesses the length and energy typically seen on successful Miami teams
- Incredibly intelligent, plays with high mental energy and can defend anywhere on the floor

As a Freshman (2014-15): Played in all 33 games and ranked third on the team with 15 blocked shots ... Grabbed 105 rebounds on the season ... Made her Miami debut against Oakland (11/14), scoring four points in the game ... Had a then-career-best six rebounds in 13 minutes in the win over North Florida (11/21) to tie for the game high ... Grabbed five rebounds against Illinois State (11/28) ... Her five rebounds in 11 minutes against Jacksonville (12/6) tied for the game high ... Set career highs with six points and three made field goals against Florida A&M (12/28), also grabbing five rebounds in the game ... Matched

career highs with six points, a team-high six rebounds, three made field goals and two steals in the Miami Holiday Tournament championship game against LSU (12/29)

... Blocked multiple shots for the first time in her career in the win over Boston College (1/4) ... Matched a career high with six rebounds in 20 minutes of action at Virginia Tech (1/11) ... Set a then-career high with 23 minutes played against Virginia (1/21) and also equaled her then-career best with six rebounds ... Blocked two shots at fourth-ranked Louisville (1/25), tying her career best ... Recorded multiple assists for the first time in her career against Virginia Tech (2/5) and also equaled her career high with two blocks ... Grabbed a team-leading, career-high 10 rebounds at No. 9/8 Florida State (2/8) and also played a career-high 27 minutes in the game.

High School: Graduated from Riverdale Baptist School ... Averaged 12 points, 12 rebounds and 2.5 blocks as a senior, and her team was ranked No. 10 by ESPN ... Won the Dick's Sporting Goods High School National Tournament at Madison Square Garden as a senior and the National Association of Christian Athletes championship ... McDonald's All-American Game nominee and MVP of the 2014 Roundball Classic ... Selected to the All-*Gazette* Second Team as a senior ... As a junior at North Point High School, helped the team to a 4A state title and the first undefeated season in school history at 27-0, finishing No. 25 in the ESPN rankings ... Started every game of her high school basketball career ... Received two varsity letters in cross country and two in track and field ... Won the Minds in Motion Scholar Award and the Scholar Athlete Award at North Point ... Riverdale Baptist Distinguished Honor Roll as a senior, North Point Highest Honors and Honor Roll the prior three years ... Member of the National Honor Society ... Tianna Hawkins of the Washington Mystics also attended Riverdale Baptist.

201				2014-1			
Opposition	Р	R	A	Opposition	Р	R	<u>A</u>
Wright State	4	-1	0	Oakland	4	1	0
Bethune-Cookman	4	6	0	at Middle Tennessee	0	3	0
at Old Dominion	2	5	0	North Florida	3	6	0
at Loyola Chicago	0	3	0	Arizona State	0	0	0
at Charlotte	0	3	0	Illinois State	2	5	0
Milwaukee	6	2	- 1	Tulsa	2	4	-1
La Salle	1	3	0	Wisconsin	0	2	0
Illinois	0	2	0	Jacksonville	2	5	0
Coppin State	5	2	0	Coppin State	5	4	-1
UMass Lowell	3	8	0	vs. UCLA	0	0	0
vs. Baylor	4	2	0	at Tulane	0	0	0
vs. Indiana	0	2	0	Florida A&M	6	5	- 1
FIU	3	6	- 1	LSU	6	6	0
NC State	3	5	0	Boston College	4	2	0
at Virginia	4	4	0	Notre Dame	2	3	0
Pittsburgh	1	2	0	at Virginia Tech	4	6	-1
at Clemson	0	-1	0	Clemson	2	5	0
Wake Forest	4	2	0	at Duke	2	3	0
at North Carolina	2	7	- 1	Virginia	2	6	-1
Florida State	0	0	- 1	at Louisville	2	3	0
at Virginia Tech	4	2	0	at Pittsburgh	0	6	0
Syracuse	0	1	0	Virginia Tech	0	2	2
at Boston College	2	2	0	at Florida State	2	10	0
Duke	2	0	2	at Syracuse	2	3	0
at Georgia Tech	0	2	0	Georgia Tech	- 1	1	0
at Notre Dame	6	6	- 1	at NC State	0	1	0
Virginia Tech	2	1	0	North Carolina	- 1	2	0
Louisville	0	5	0	at Wake Forest	0	2	0
at Florida State				Florida State	2	2	0
				vs. Virginia	0	0	0
				vs. Notre Dame	2	3	0
				vs. Washington	- 1	1	0
ade field	nnals	3	anr	at Iowa	2	3	0

Prather Season / Career Highs

Season: 6*, at Notre Dame, 2/14/16 Career: 6*, at Notre Dame, 2/14/16 ACC: 6, at Notre Dame, 2/14/16

Rebounds

Season: 8, vs. UMass Lowell, 12/6/15 Career: 10, at Florida State, 2/8/15 ACC: 10, at Florida State, 2/8/15

Assists

Season: 1*, at North Carolina, 1/17/16 Career: 2, vs. Virginia Tech, 2/5/15 ACC: 2, vs. Virginia Tech, 2/5/15

Steals

Season: 3, at Notre Dame, 2/14/16 Career: 3, at Notre Dame, 2/14/16 ACC: 3, at Notre Dame, 2/14/16

Blocked Shots

Season: 3, at Notre Dame, 2/14/16 Career: 3, at Notre Dame, 2/14/16 ACC: 3, at Notre Dame, 2/14/16

Field Goals Made

Season: 3*, at Notre Dame, 2/14/16
Career: 3*, at Notre Dame, 2/14/16
ACC: 3, at Notre Dame, 2/14/16
Field Goal Attempts

Season: 7, at Old Dominion, 11/17/15 Career: 7, at Old Dominion, 11/17/15 ACC: 5, at North Carolina, 1/17/16

Free Throws Made

Season: 3*, vs. NC State, 12/30/15 Career: 3*, vs. NC State, 12/30/15 ACC: 3, vs. NC State, 12/30/15

Free Throw Attempts

Season: 6, vs. FIÜ, 12/22/15 Career: 6, vs. FIU, 12/22/15 ACC: 4*, vs. Pittsburgh, 1/7/16 3-Point Field Goals Made

Season: N/A

Career: N/A ACC: N/A

3-Point Field Goal Attempts

Season: N/A Career: N/A ACC: N/A

Minutes

Season: 21*, at Notre Dame, 2/14/16 Career: 27, at Florida State, 2/8/15 ACC: 27, at Florida State, 2/8/15

* Recorded more than once with most recent listed

Personal: Full name is Khaila Alese Prather ... Name is pronounced KAY-Luh PRAY-Thur ... Nicknames are "KP" and "KK" ... Born June 21, 1996 ... Parents are Craig and Susan Prather ... Has an older brother, Craig, Jr. ... Father is a captain in the U.S. Navy and played basketball at the U.S. Naval Academy, where he was a teammate of eventual NBA Hall of Famer David Robinson on the 1986-87 team that went 30-5 ... Majoring in arts and sciences (pre-health) ... Career goal is to be a pediatrician ... Enjoys writing poetry and reading ... Athletic role models are Elena Delle Donne of the Chicago Sky and Candace Parker of the Los Angeles Sparks.

CAREE	R STA	TIST	ICS		Tota			3-Po	int		Free	Throw	S		Rebo	unds								Scor	ing
Year	GP	GS	Min	Avg	FG	FGA	Pct	FG	FGA	Pct	FT	FTA	Pct	Off	Def	Tot	Avg	PF	F0	Ast	TO	Blk	Stl	Pts	Āvg
2014-15	33	0	393	11.9	22	69	.319	0	0	.000	17	36	.472	41	64	105	3.2	61	0	7	30	15	11	61	1.8
2015-16	28	2	328	11.7	24	66	.364	0	0	.000	14	35	.400	37	48	85	3.0	43	0	5	36	9	12	62	2.2
TOTAL	61	2	721	11.8	46	135	.341	0	0	.000	31	71	.437	78	112	190	3.1	104	0	12	66	24	23	123	2.0



JESSICA THOMAS

JUNIOR | GUARD | 5-6

Gainesville, Fla. **Buchholz**

- Team co-captain
- Holds the program record for 3-point field goal attempts in an NCAA Tournament game with 11 at lowa (3/22/15)
- Motor of the team who provides the fuel and the spark, and challenges her teammates vocally
- Has developed into a triple-threat point guard

As a Junior (2015-16): Florida Sunshine Classic All-Tournament Team

As a Sophomore (2014-15): Started 32 of 33 3-pointers (45) ... Finished second on the team in ... Posted double figures 13 times, ending the season with the three highest points totals of her career in the final three games ... Pulled down five-plus rebounds four times in the final seven games of the year after doing so just twice in the first 57 games of her career ... Recorded a game-high four assists in the season opener against Oakland (11/14) ... Led the team with a then-career-high 17 points and three made 3-pointers at Middle Tennessee (11/17)

2015-1	16		
Opposition	Р	R	,
Wright State	17	3	
Bethune-Cookman	3	4	
at Old Dominion	1	3	
at Loyola Chicago	17	5	
at Charlotte	11	3	
Milwaukee	9	3	
La Salle	12	0	
Illinois	15	4	
Coppin State	16	0	
UMass Lowell	8	1	
vs. Baylor	18	4	
vs. Indiana	14	2	
FIU	15	6	
NC State	14	5	
at Virginia	12	2	
Pittsburgh	9	4	
at Clemson	13	4	
Wake Forest	12	2	
at North Carolina	13	5	
Florida State	9	3	
at Virginia Tech	14	7	
Syracuse	5	5	
at Boston College	14	6	
Duke	13	5	
at Georgia Tech	10	4	
at Notre Dame	12	4	
Virginia Tech	7	5	
Louisville	9	4	
at Florida State			

2014-15			
Opposition 2014-15	Р	R	,
Oakland	7	2	-
at Middle Tennessee	17	2	-
North Florida	11	3	
Arizona State	5	0	
Illinois State	14	1	
Tulsa	10	4	
Wisconsin	5	1	
Jacksonville	13	5	
Coppin State	8	2	
vs. UCLA	0	2	
at Tulane	5	3	
Florida A&M	11	0	
LSU	9	1	
Boston College	12	4	
Notre Dame	2	2	-
at Virginia Tech	9	1	
Clemson	9	2	
at Duke	8	2	
Virginia	18	0	
at Louisville	8	3	
at Pittsburgh	7	3	-
Virginia Tech	2	3	-
at Florida State	14	3	
at Syracuse	8	4	
Georgia Tech	5	3	
at NC State	0	2	
North Carolina	12	9	
at Wake Forest	4	5	;
Florida State	3	0	;
vs. Virginia	8	5	:
vs. Notre Dame	24	3	
vs. Washington	19	6	
at lowa	20	1	;

2013-14			
Opposition North Florida	13	2 2	<u>A</u>
North Florida Richmond	10	4	1
Middle Tennessee	11	4	2
at Oakland	15	5	6
Yale	10	2	3
St. Francis Brooklyn	7	2	2
Missouri	3	1	n 2
at Minnesota	0	1	0
at Minnesota Coppin State	4	2	0
at Arizona State	10	2	1
	2	4	3
Morgan State New Mexico	2	1	ა 1
Penn	3	1	2
at Wake Forest	4	4	0
Florida State	4 N	1	1
	9	3	2
at Virginia Tech	4	J N	1
at Boston College NC State	5	n	1
	5 7	•	3
at Notre Dame	11	2	
at Clemson Duke	n n	-	2
	4	2	5
at North Carolina	11	-	4
Georgia Tech		3	
Maryland	0 n	0	0
at Florida State	•		•
Syracuse	2	0	0
Wake Forest	0	0	0
at Virginia	3 n	2	0
Pittsburgh	•	0	1
vs. Florida State	6	1	2
Stetson	2	2	3

Th	10	mas	Season	I	Career	Highs

Season: 18, vs. Baylor, 12/19/15 Career: 24!, vs. Notre Dame, 3/6/15 18, vs. Virginia, 1/21/15

Rebounds

Season: 7, at Virginia Tech, 1/28/16 Career: 9, vs. North Carolina, 2/22/15 9, vs. North Carolina, 2/22/15

Assists

Season: 7, at Clemson, 1/10/16 Career: 7*, at Clemson, 1/10/16 7*, at Clemson, 1/10/16

Steals

Season: 5, vs. Illinois, 12/2/15 Career: 5*, vs. Illinois, 12/2/15 ACC: 4, vs. Virginia, 1/21/15

Blocked Shots

Season: 2, vs. Illinois, 12/2/15 Career: 2, vs. Illinois, 12/2/15 ACC: 1*, vs. Louisville, 2/25/16 Field Goals Made

Season: 7* vs. Baylor, 12/19/15 Career: 9!, vs. Notre Dame, 3/6/15 ACC: 6, vs. Virginia
Field Goal Attempts 6, vs. Virginia, 1/21/15

Season: 17, at North Carolina, 1/17/16 Career: 22+, at lowa, 3/22/15

17, at North Carolina, 1/17/16

Free Throws Made Season: 8, at Boston College, 2/4/16 Career: 8, at Boston College, 2/4/16 8, at Boston College, 2/4/16

Free Throw Attempts Season: 9, at Boston College, 2/4/16 Career: 10+, vs. Washington, 3/20/15

9, at Boston College, 2/4/16 3-Point Field Goals Made Season: 3*, at North Carolina, 1/17/16

Career: 4, at Oakland, 11/19/13 3*, at North Carolina, 1/17/16 **3-Point Field Goal Attempts**

Season: 10, at North Carolina, 1/17/16 Career: $11 + \sim$, at Iowa, 3/22/15ACC: 10, at North Carolina, 1/17/16

Minutes

Season: 38, vs. Duke, 2/7/16 Career: 38, vs. Duke, 2/7/16 38. vs. Duke. 2/7/16

- * Recorded more than once with most recent listed
- ! ACC Tournament game + NCAA Tournament game
- ~ Program NCAA Tournament record

games and led Miami in total assists (74) and made points (9.3), steals (1.2) and minutes (26.3) per game

... Scored 11 points and had a game-high five assists in the win over North Florida (11/21) ... Had 14 points and a game-high five assists against Illinois State (11/28) ... Posted 10 points and tied for a game-high three assists in the Miami Thanksgiving Tournament championship win over

Tulsa (11/29) ... Scored 13 points, hit three shots from 3-point range and tied for a game-high five rebounds against Jacksonville (12/6) ... Tied game highs with five assists, matching her season best, and three steals, equaling her then-career high, in the win over Coppin State (12/13) ... Scored 11 points in the victory against Florida A&M (12/28) and set a new career high in steals with five ... Finished with 12 points, four rebounds and three assists against Boston College (1/4) ... Netted a then-career-high 18 points and matched her then-career best with six made field goals in the victory over Virginia (1/21), while also committing just one turnover in 25 minutes and making all four of her free throw attempts ... Had zero turnovers in a then-career-high 35 minutes at fourth-ranked Louisville (1/25), while tying for the team lead in assists and steals with three each ... Posted 14 points at No. 9/8 Florida State (2/8) to tie for the team lead ... Had a career-high seven assists and just two turnovers in a then career high tying 35 minutes of play in the win at No. 23/22 Syracuse (2/12) ... Dished out a game-high-tying five assists at NC State (2/19), her fifth game of the season with five-plus assists ... Scored 12 points and tied for the team lead with a career high nine rebounds against No. 17/14 North Carolina (2/22) ... Posted five rebounds and tied for the game high with three assists in the win over Virginia (3/5) in the second round of the ACC Tournament ... Scored a career-high 24 points on 9-of-14 shooting to lead all players in scoring against second ranked Notre Dame (3/6) in the ACC Tournament quarterfinals, while also setting career bests in field goals made (nine) and minutes played (36) ... Posted 19 points and six rebounds in Miami's win over No. 6 seed Washington (3/20) in the first round of the NCAA Tournament and also set career highs in free throws made (six) and attempted (10), with the six makes tied for ninth in an NCAA Tournament game in program history and the 10 attempts tied for fifth ... Scored a team-high 20 points to become the 16th Hurricane to reach 20 in an NCAA Tournament game, tied for the team lead with three assists and played a career-high 37 minutes in the second round against third seeded lowa (3/22), with her 11 3-point attempts the most in an NCAA Tournament contest in program history, her 22 field goal attempts tied for fourth and her three made 3-pointers tied for third.

As a Freshman (2013-14): Played in all 31 games, starting two ... Averaged 5.1 points, 1.9 rebounds and 1.6 assists in 17.2 minutes per game ...Totaled 158 points, 58 rebounds and 50 assists in 533 minutes ... Hit 34.2 percent (52 of 152) of shots from field, 26.1 percent (24-of-92) from 3-point range and 73.2 percent (30-of-41) at free throw line ... Appeared in every ACC game where she averaged 3.8 points and 1.5 rebounds in 14.7 minutes ... Totaled 60 points, 22 assists and 24 rebounds... Hit 29.9 percent (20-67) shots from field, 17.5 percent (7-of-40) from three and 92.9 percent (13-of-14) at free throw line ... Scored in double figures in first five

games of career ... Finished the year with eight double-digit scoring games ... Season highs: 15 points at Oakland, 11/19/13; 5 rebounds at Oakland, 11/19/13; 6 assists at Oakland, 11/19/13; 3 steals vs. Yale, 11/25/13; 29 minutes played vs. North Florida, 11/8/13.

High School: Graduated from Buchholz High School ... Named 2013 Florida Miss Basketball ... Named all-state, first team all-area, 7A MVP and Father Lopez Christmas Tournament MVP ... Named team captain and Queen of the Court ... Averaged 32.0 points, 6.0 assists and 3.0 steals in senior season ... Team won class 7A State Championship ... Also member of the golf team ... Member of National Honor Society and was named Scholar-Athlete of the Year.

Personal: Full name is Jessica Lauren Thomas ... Goes by "JT" ... Born Oct. 27, 1994, in Gainesville, Fla. ... Majoring in communications ... Daughter of Tara and Larone Thomas ... Has three older brothers, Eric, Daren and Lamar, who played football at Miami and in the NFL.

CAREEF	R STA	TIST	rics		Tota	ı		3-Po	int		Free	Throws	S		Rebo	unds								Scor	ing
Year	GP	GS	Min	Avg	FG	FGA	Pct	FG	FGA	Pct	FT	FTA	Pct	Off	Def	Tot	Avg	PF	FO	Ast	TO	Blk	Stl	Pts	Āvg
2013-14	31	2	533	17.2	52	152	.342	24	92	.261	30	41	.732	11	47	58	1.9	50	1	50	57	3	27	158	5.1
2014-15	33	32	868	26.3	106	309	.343	45	155	.290	50	68	.735	9	79	88	2.7	64	0	74	67	2	41	307	9.3
2015-16	28	28	873	31.2	115	302	.381	49	153	.320	43	69	.623	9	94	103	3.7	41	0	102	47	4	42	322	11.5
TOTAL	92	62	2274	24.7	273	763	.358	118	400	.295	123	178	.691	29	220	249	2.7	155	1	226	171	9	110	787	8.6



ZADA WILLIAMS

#22

Freshman | Forward/Center | 6-2

Babson Park, Fla. | Lake Wales

- Set career highs in seven statistical categories and tied her top mark in an eighth in Miami's win over FIU (12/22/15)
- Lone first-year player to go with the Hurricanes on their European tour in the summer of 2015
- Great defensive rebounder who will put a body on someone
- Especially good pinch post player

High School: Graduated from Lake Wales High School ... Ranked as a three-star recruit by espnW HoopGurlz ... FABC/Source Hoops 6A Second Team All-State and PolkPreps.com First Team All-County as a senior ... McDonald's All-American Game nominee ... As a team captain, led her team to a 19-4 record as a senior, including 9-3 in conference play ... Named First Team All-County by PolkPreps.com as a junior after averaging 16.2 points, 10.0 rebounds and 4.0 assists per game and was selected to the second team as a sophomore ... Helped her team to a regional championship game appearance as a sophomore ... Tabbed as the Region 13 5A Player of the Year as a freshman ... Earned one varsity letter in volleyball and one in track and field ... Named to the honor roll.

Personal: Full name is Zada Keandre Williams ... First name is pronounced ZAY-Duh ... Born Dec. 12, 1996 ... Parents are Kindreek and Andrea Williams ... Father is a teacher and mother is a guidance counselor ... Has a younger sister, Zaria ... Intends to major in chemistry on a pre-med track ... Career goal is to work in forensic science ... Favorite athlete is LeBron James ... Best sports memory is making the regional finals as a sophomore ... Chose Miami because of its blend of great academics and a great basketball experience ... Committed to Miami over Auburn, LIU. Southern Miss and Virginia Tech.

Opposition
Wright State Bethune-Cookma at Old Dominion at Charlotte Milwaukee La Salle Illinois Coppin State UMass Lowell vs. Indiana 6 NC State at Virginia Pittsburgh at Clemson Wake Forest at North Carolina Florida State 0 0 0 at Virginia Tech Syracuse at Boston College 0 2 0 at Georgia Tech Virginia Tech at Florida State

Williams Season / Career Highs Points Season: 7, vs. FIU, 12/22/15

Career: 7, vs. FIU, 12/22/15 ACC: 6, vs. Louisville, 2/26/16 **Rebounds**

Season: 6, vs. FIU, 12/22/15 Career: 6, vs. FIU, 12/22/15

CC: 3*, vs. Wake Forest, 1/14/16

Season: 2*, at Notre Dame, 2/14/16 Career: 2*, at Notre Dame, 2/14/16 ACC: 2, at Notre Dame, 2/14/16

Steals
Season: 2*, at Notre Dame, 2/14/16
Career: 2*, at Notre Dame, 2/14/16
ACC: 2, at Notre Dame, 2/14/16

Blocked Shots Season: 1, vs. NC State, 12/30/15 Career: 1, vs. NC State, 12/30/15 ACC: 1, vs. NC State, 12/30/15 Field Goals Made

Field Goals Made
Season: 3*, vs. Louisville, 2/26/16
Career: 3*, vs. Louisville, 2/26/16
ACC: 3, vs. Louisville, 2/26/16

Field Goal Attempts
Season: 6, vs. FIU, 12/22/15
Career: 6, vs. FIU, 12/22/15
ACC: 5, vs. Louisville, 2/26/16

Free Throws Made Season: 3, at Clemson, 1/10/16 Career: 3, at Clemson, 1/10/16 ACC: 3, at Clemson, 1/10/16 Free Throw Attempts

Season: 8, at Clemson, 1/10/16 Career: 8, at Clemson, 1/10/16 ACC: 8, at Clemson, 1/10/16 3-Point Field Goals Made

Season: N/A
Career: N/A
ACC: N/A
3-Point Field Goa

3-Point Field Goal Attempts Season: N/A

Season: N/A Career: N/A ACC: N/A Minutes

Season: 12, at Clemson, 1/10/16 Career: 12, at Clemson, 1/10/16 ACC: 12, at Clemson, 1/10/16

CAREEF	R STA	\TIS1	TICS		Tota	ıl		3-Pc	int		Free	Throws	5		Rebo	ounds								Scor	ing
Year	GP	GS	Min	Avg	FG	FGA	Pct	FG	FGA	Pct	FT	FTA	Pct	Off	Def	Tot	Avg	PF	F0	Ast	TO	Blk	Stl	Pts	Āvg
2015-16	19	0	101	5.3	16	33	.485	0	0	.000	6	16	.375	16	16	32	1.7	12	0	6	4	1	7	38	2.0
TTOTAL	19	0	101	5.3	16	33	.485	0	0	.000	6	16	.375	16	16	32	1.7	12	0	6	4	1	7	38	2.0

^{*} Recorded more than once with most recent listed



MICHELLE WOODS

RS SENIOR | GUARD | 5-8

Naples, Fla. Community

- Team co-captain
- Began playing high school basketball in eighth grade
- After returning from injury, averaged 4.6 points and 1.4 assists per game in the first nine games of 2014-15 and then 9.9 points and 2.5 assists in the final 24
- Team's most reliable player utilizes her strength well on the defensive end
- Uses strong cutbacks and slashes to complement a very accurate 3-point shot

As a Redshirt Senior (2015-16): 2015-16 Senior **CLASS Award candidate**

2014-15			
Opposition	Р	R	<u>A</u>
Oakland	5	4	2
at Middle Tennessee	11	4	0
North Florida	2	3	3
Arizona State	9	3	2
Illinois State	8	6	1
Tulsa	3	5	2
Wisconsin	0	4	0
Jacksonville	3	4	2
Coppin State	0	2	1
vs. UCLA	17	5	3
at Tulane	5	2	1
Florida A&M	17	5	4
LSU	5	4	4
Boston College	3	7	4
Notre Dame	9	2	2
at Virginia Tech	3	3	2
Clemson	12	4	2
at Duke	2	3	3
Virginia	12	1	5
at Louisville	10	4	3
at Pittsburgh	11	3	3
Virginia Tech	8	8	0
at Florida State	5	1	3
at Syracuse	15	6	3
Georgia Tech	13	6	1
at NC State	20	5	1
North Carolina	18	6	1
at Wake Forest	9	0	2
Florida State	12	3	6
vs. Virginia	5	4	1
vs. Notre Dame	4	3	1
vs. Washington	17	4	2
at lawa	0	2	9

due to injury ... Scored 11 points in the road opener at Middle Tennessee (11/17), setting then career highs in free throws made (seven) and attempted

(13) ... Scored a then-season-high 17 points against UCLA (12/18), connecting on three shots from 3-point range to also set a then-season best ... Led all

scorers by tying her then-season best with 17 points in Miami's victory over Florida A&M (12/28) and also set new then-season bests in assists (four),

made 3-pointers (four) and made field goals (six), and her 80 percent shooting from beyond the arc tied the eighth-best mark in program history (min. 4 3PA) ... Matched her then season high with a game-high four assists in the Miami Holiday Tournament championship game win over LSU (12/29) ...

Recorded four assists for the third-straight game and also set a then-season best with seven rebounds against Boston College (1/4) ... Scored nine points in the victory over fourth-ranked Notre Ďame (1/8) ... Netted 12 points in the win against Clemson (1/15) ... Scored 12 points and dished out a game-high

five assists, good for a then-season best, in Miami's win against Virginia (1/21) ... Posted 10 points at fourth-ranked Louisville (1/25) and also tied for the

team lead in assists (three) and steals (three) ... Scored double digits for the third-consecutive game, recording 11 points at Pittsburgh (2/1), and also tied

for the team lead with three assists ... Matched her career best with a team-high eight rebounds in the win over Virginia Tech (2/5) ... Scored 15 points

and grabbed a team-high six rebounds in the victory at No. 23/22 Syracuse (2/12), while setting career highs in free throws made (13) and attempted

(15) ... Had 13 points, with 10 in the final four minutes, including the go-ahead 3-pointer with 33 seconds left, against Georgia Tech (2/15) and also tied

for the team lead with six rebounds ... Tied career highs in points (20) and field goals made (seven) at NC State (2/19), as well as matched her season

high in 3-pointers made (four) ... Poured in a game-high 18 points and grabbed six rebounds against No. 17/14 North Carolina (2/22), her fourth-straight

game with 13-plus points and five-plus rebounds ... Played a career-high 36 minutes, scored 12 points and matched a career best with six assists to tie for the game high against No. 9/8 Florida State (3/1) ... Recorded 17 points and shot 7-of-11 at the free throw line in the victory over sixth-seeded

Washington (3/20) in the first round of the NCAA Tournament, with the seven makes tied for fifth in program history in an NCAA Tournament game and

the 11 attempts tied for second ... Her game-high three steals against lowa (3/22) in the second round of the NCAA Tournament tied for the ninth-most

2012-13			
Opposition 2012-13	Р	R	А
North Florida	19	4	0
at Richmond	20	2	1
Tennessee	17	4	2
Florida Atlantic	4	4	4
Radford	4	1	2
Penn State	11	5	1
Alcorn State	9	3	6
Davidson	5	4	1
at Rutgers	1	1	0
NC State	15	5	4
Central Conn. State	0	2	4
Wisconsin	6	3	4
Clemson	8	2	4
Virginia	2	3	2
at Maryland	1	2	2
at Florida State	0	0	1
Georgia Tech			
at Virginia	0	0	0
at Wake Forest	7	1	1
North Carolina	4	1	0
at Duke	6	3	4
Virginia Tech	15	5	6
at Clemson	0	2	1
Florida State	9	2	2
Boston College	3	4	4
at NC State	2	1	2
at Georgia Tech	3	3	1
Duke	2	3	2
at Virginia Tech	3	1	4
vs. Virginia Tech	4	8	1
vs. Florida State	2	2	0
at lowa	2	7	1

- Began playing high school	2015-16				2014-15					2012-1				2011-12	!			
basketball in eighth grade	Opposition	P		<u>A</u>	<u>Opposition</u>	P		<u>A</u>		Opposition	P		<u>A</u>	Opposition .	P	R	<u>A</u>	
- After returning from injury,	Wright State Bethune-Cookman	14 17	6	3	Oakland at Middle Tennessee	5 11	4	2		North Florida at Richmond	19 20	4	0	Texas Pan-American at Tennessee	/	1	0	
	at Old Dominion	2	7	4	North Florida	2	3	3		Tennessee	17	4	2	Prairie View A&M	U	1	3	
averaged 4.6 points and	at Loyola Chicago	5	1	2	Arizona State	9	3	2		Florida Atlantic	4	4	4	at Alaska-Anchorage	4	0	1	
1.4 assists per game in the	at Charlotte	5	4	3	Illinois State	8	6	1		Radford	4	1	2	vs. USF	7	2	2	
first nine games of 2014-15	Milwaukee	4	4	4	Tulsa	3	5	2		Penn State	11	5	1	Longwood	2	3	1	
and then 9.9 points and 2.5	La Salle	17	7	3	Wisconsin	Ō	4	0		Alcorn State	9	3	6	at Michigan State	5	2	0	
assists in the final 24	Illinois	7	8	5	Jacksonville	3	4	2		Davidson	5	4	1	Rutgers	0	2	0	
	Coppin State	3	4	5	Coppin State	0	2	1		at Rutgers	1	1	0	Mississippi	3	2	0	
- Team's most reliable player	UMass Lowell	2	0	2	vs. UCLA	17	5	3		NC State	15	5	4	Louisiana-Monroe	13	3	5	
utilizes her strength well on	vs. Baylor	10	4	3	at Tulane	5	2	1		Central Conn. State	0	2	4	at Georgetown	9	1	0	
the defensive end	vs. Indiana	5	3	3	Florida A&M	17	5	4		Wisconsin	6	3	4	Holy Cross	2	4	0	
 Uses strong cutbacks and 	FIU	10	10	3	LSU	5	7	4		Clemson	8	2	4	VCU	U	0	3	
slashes to complement a very	NC State at Virginia	11 0	2	3	Boston College Notre Dame	3	2	2		Virginia at Maryland	2	3	2	at North Carolina NC State	0 n	0 n	0	
	at virginia Pittsburgh	11	9	9	at Virginia Tech	3	3	2		at Maryland at Florida State	0	0	1	at Georgia Tech	2	0	1	
accurate 3-point shot	at Clemson	5	0	0	Clemson	12	4	2		Georgia Tech				Maryland			Ü	
	Wake Forest	7	5	3	at Duke	2	3	3		at Virginia	0	0	0	at Florida State	n	0	0	
As a Redshirt Senior	at North Carolina	2	1	2	Virginia	12	1	5		at Wake Forest	7	1	1	at Virginia	n	0	1	
(2015-16): 2015-16 Senior	Florida State	2	5	1	at Louisville	10	4	3		North Carolina	4	1	0	Virginia Tech	1	2	1	
CLASS Award candidate	at Virginia Tech	0	7	2	at Pittsburgh	11	3	3		at Duke	6	3	4	Wake Forest	9	3	0	
CLASS AWaru canuluate	Syracuse	8	6	1	Virginia Tech	8	8	0		Virginia Tech	15	5	6	at Boston College	0	0	4	
	at Boston College	5	0	1	at Florida State	5	1	3		at Clemson	0	2	1	Clemson	8	4	3	
As a Redshirt Junior (2014-	Duke	0	2	1	at Syracuse	15	6	3		Florida State	9	2	2	North Carolina	- 1	5	2	
15): Played in all 33 games	at Georgia Tech	0	1	2	Georgia Tech	13	6	1		Boston College	3	4	4	at Maryland	1	2	0	
with 15 starts and posted	at Notre Dame	9	2	1	at NC State	20	5	1		at NC State	2	1	2	at NC State	3	1	1	
double figures in points 13	Virginia Tech Louisville	9 5	3	4	North Carolina at Wake Forest	18 9	6 0	1 2		at Georgia Tech Duke	3	3	1 2	Florida State at Duke	0	0	0	
	at Florida State	э	- 1	'	Florida State	12	3	6		at Virginia Tech	3	1	4	Boston College	2	2	0	
times, with 10 in the final 17	at Fibrida State				vs. Virginia	5	4	1		vs. Virginia Tech	4		1	vs. Wake Forest	2	1	0	
games Ranked second on					vs. Notre Dame	4	3	1		vs. Florida State	2	2	o l	vs. Idaho State	7	1	0	
the team in total assists (73),					vs. Washington	17	4	2		at lowa	2	7	1	at Gonzaga	2	1	0	
free throws made (77) and fre	e throws attemi	otec	1 (1	12)	at Iowa	6	2	3										
plus third in made 3-pointers (36																		
in both points (8.5) and minutes					e season onener	ana	inst	Πa	kla	nd (11/14) in he	r ret	ıırn	to th	e court after miss	inn	201	3-1	14
so pointo (o.o, ana illinatos	,_c.o, por game	'	- cui		 - ccaoon opono	agu				, , ,		w111		o ocare areor filloc	9		-	• •

R	Λ	woods Season / Career mights
1	<u></u>	Points
1	0	Season: 17*, vs. La Salle, 11/29/15
1	3	Career: 20*, at NC State, 2/19/15

20, at NC State, 2/19/15 Rebounds

Season: 10, vs. FIU, 12/22/15 Career: 10, vs. FIU, 12/22/15 9, vs. Pittsburgh, 1/7/16

Season: 9, vs. Pittsburgh, 1/7/16 Career: 9, vs. Pittsburgh, 1/7/16 9, vs. Pittsburgh, 1/7/16

Steals

Season: 4, at Boston College, 2/4/16 Career: 6, vs. Prairie View A&M, 11/17/11 4, at Boston College, 2/4/16

Blocked Shots

Season: 2, vs. FIU, 12/22/15 Career: 2*, vs. FIU, 12/22/15 ACC: 2, at Wake Forest, 2/26/15

Field Goals Made

Season: 6*, vs. La Salle, 11/29/15 Career: 7*, at NC State, 2/19/15 ACC: 7, at NC State, 2/19/15

Field Goal Attempts

Season: 14, vs. Bethune-Cookman, 11/15/15 Career: 14*, vs. Bethune-Cookman, 11/15/15

14, at NC State, 2/19/15 Free Throws Made

Season: 2*, vs. FIU, 12/22/15 Career: 13, at Syracuse, 2/12/15 13, at Syracuse, 2/12/15

Free Throw Attempts Season: 2*, vs. FIU, 12/22/15 Career: 15, at Syracuse, 2/12/15 ACC: 15, at Syracuse, 2/12/15

Season: 4*, vs. Bethune-Cookman, 11/15/15 Career: 5, vs. North Florida, 11/9/12 4, at NC State, 2/19/15

3-Point Field Goal Attempts

3-Point Field Goals Made

Season: 10, vs. Bethune-Cookman, 11/15/15 Career: 10, vs. Bethune-Cookman, 11/15/15 9, at NC State, 2/19/15

Season: 34*, vs. Indiana, 12/20/15 Career: 36, vs. Florida State, 3/1/15 36, vs. Florida State, 3/1/15

*Recorded more than once with most recent listed

As a Junior (2013-14): Redshirted due to chest injury.

in an NCAA Tournament game in program history.

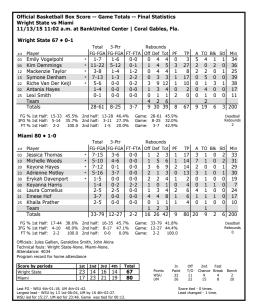
As a Sophomore (2012-13): Scored career-best 19 points while hitting 5-of-7 3-pointers, also added four rebounds vs. North Florida (11/9) ... For second-straight game, scored a new career best, pouring in 20 at Richmond (11/12) ... Scored 11 points and grabbed five rebounds in Miami's win over No. 6 Penn State (11/29) ... Dished out a career-best six assists to go with nine points vs. Alcorn State (12/3) ... Scored 15 points to go with five

rebounds and four assists vs. NC State (12/20) ... Poured in 15 points, grabbed five rebounds and dished out six assists vs. Virginia Tech (2/3) ... Scored nine points vs. Florida State (2/10) ... Grabbed a career-best eight rebounds vs. Virginia Tech in the first round of the ACC Tournament (3/7).

As a Freshman (2011-12): In collegiate debut against Texas-Pan American (11/11), scored seven points and hit one of three UM 3-pointers, to go along with three steals ... Had six steals to go with five points and three assists against Prairie View A&M (11/17) ... Scored seven points with pair of assists vs. USF (11/24) ... Scored freshman season-high 13 points vs. Louisiana-Monroe (12/16) to go along with five assists and three steals ... In only 11 minutes at Georgetown (12/21), hit three 3-pointers in seven attempts, for all nine of her points ... Grabbed season-best four rebounds vs. Holy Cross (12/28) Scored nine points and grabbed three rebounds vs. Wake Forest (1/26) ... Dished out team high four assists at Boston College (1/29) ... Scored eight points to go with three assists vs. Clemson (2/5) ... Grabbed season-best five rebounds vs. North Carolina (2/8).

High School: Graduated from Community School of Naples ... Ranked as high as No. 44 overall prospect by ESPN HoopGurlz and No. 10 best shooting guard by AllStarGirlsReport.com ... Finished high school with 2,365 career points ... Averaged 18 points, 5.5 rebounds and 4.0 assists per game at Naples Community School ... Named 2A State Player of the Year during sophomore and senior years ... Led team to two state championships and five district championships.

CAREER	R STA	TIST	TICS		Total			3-Po				Throws			Rebo									Scori	ing
Year	GP	GS	Min	Avg	FG	FGA	Pct	FG	FGA	Pct	FT	FTA	Pct	0ff	Def	Tot	Avg	PF	F0	Ast	TO	Blk	Stl	Pts	Āvg
2011-12	31	0	350	11.3	29	92	.315	15	58	.259	24	33	.727	17	27	44	1.4	48	0	30	31	0	31	97	3.1
2012-13	31	15	698	22.5	62	183	.339	24	83	.289	36	62	.581	32	56	88	2.8	67	0	67	85	7	35	184	5.9
2013-14	0	0	0	0.0	0	0	.000	0	0	.000	0	0	.000	0	0	0	0.0	0	0	0	0	0	0	0	0.0
2014-15	33	15	856	25.9	83	240	.346	36	114	.316	77	112	.688	31	95	126	3.8	90	3	73	66	5	31	279	8.5
2015-16	28	28	707	25.3	61	190	.321	27	101	.267	26	32	.813	17	91	108	3.9	64	0	79	64	7	35	175	6.3
TOTAL	123	58	2611	21.2	235	705	.333	102	356	.287	163	239	.682	97	269	366	3.0	269	3	249	246	19	132	735	6.0



Bethune-Cookman 47 •	0-2	Total	3-Ptr			nun								
			FG-FGA					PF	трІ		то		اسم	
## Player	-							3	0	A 3			Stl	Min
11 Ashanti Hunt 21 Jasmine Knowles		0-1	0-0 3-5	0-2	0	2	2	4	11	3	6	0	2	28
	- :	1-4	1-2	0-2	1	3	4	2	3	1	2	0	0	27
22 Lyndsey Edwards 30 Kailvn Williams	- :	2-5	0-0	1-1	2	6	8	1	5	1	1	0	3	39
35 Taylor Houston	- :	6-9	1-2	2-2	1	3	4	2	15	0	2	0	0	38
33 Taylor Houston	-	0-1	0-0	0-0	0	0	0	0	0	2	1	0	0	4
12 Chasimmie Brown		0-0	0-0	0-0	0	0	0	0	0	0	0	0	0	1
24 Angel Golden		4-9	4-6	1-2	1	3	4	0	13	1	0	0	1	27
Team		. 9	0	1.2	1	2	3	J	-3	-	5	3		21
Totals	_	17-41	9-15	4-11	6	20	26	12	47	12	17	0	7	200
Miami 55 • 2-0														
		Total	3-Ptr	i		oun								
## Player		FG-FGA	FG-FGA		Off	Def	Tot		TP		то			
## Player 33 Jessica Thomas		FG-FGA 0-7	FG-FGA 0-6	3-4	Off 2	Def 2	Tot 4	1	3	1	1	0	0	26
Player Jessica Thomas Michelle Woods	*	0-7 6-14	FG-FGA 0-6 4-10	3-4 1-2	Off 2 0	Def 2 3	Tot 4 3	1	3 17	1	1 2	0	0	26 27
Player 33 Jessica Thomas 40 Michelle Woods 40 Keyona Hayes		FG-FGA 0-7 6-14 5-8	FG-FGA 0-6 4-10 0-0	3-4 1-2 2-4	Off 2 0 7	2 3 4	Tot 4 3 11	1 1 1	3 17 12	1 3 2	1 2 1	0	0 3	26 27 28
Player Pl	•	0-7 6-14 5-8 3-10	FG-FGA 0-6 4-10 0-0 1-4	3-4 1-2 2-4 0-0	Off 2 0 7	2 3 4 2	Tot 4 3 11 3	1 1 1	3 17 12 7	1 3 2 4	1 2 1 2	0 0 0	0 3 1	26 27 28 34
Player Jessica Thomas Michelle Woods Keyona Hayes Adrienne Motley Frykah Davenport		0-7 6-14 5-8 3-10 3-7	FG-FGA 0-6 4-10 0-0 1-4 0-0	3-4 1-2 2-4 0-0 0-0	Off 2 0 7 1 4	Def 2 3 4 2 2	Tot 4 3 11 3 6	1 1 1 1 2	3 17 12 7 6	1 3 2 4 1	1 2 1 2 3	0 0 0 0	0 3 1 1 0	26 27 28 34 16
Player Pl	•	FG-FGA 0-7 6-14 5-8 3-10 3-7 0-0	FG-FGA 0-6 4-10 0-0 1-4 0-0 0-0	3-4 1-2 2-4 0-0 0-0	Off 2 0 7 1 4	Def 2 3 4 2 2 0	Tot 4 3 11 3 6 1	1 1 1 2 2	3 17 12 7 6 0	1 3 2 4 1	1 2 1 2 3	0 0 0 0 1	0 3 1 1 0	26 27 28 34 16 20
Player Jos Jessica Thomas Michelle Woods Keyona Hayes Adrienne Motley Frykah Davenport Keyanna Harris Laura Cornelius	•	FG-FGA 0-7 6-14 5-8 3-10 3-7 0-0 2-7	FG-FGA 0-6 4-10 0-0 1-4 0-0 0-0 2-6	3-4 1-2 2-4 0-0 0-0 0-0 0-0	Off 2 0 7 1 4 1	Def 2 3 4 2 2 0 1	Tot 4 3 11 3 6 1	1 1 1 1 2 2 2	3 17 12 7 6 0 6	1 3 2 4 1 2	1 2 1 2 3 1 1	0 0 0 0 1 0	0 3 1 1 0 1 0	26 27 28 34 16 20 19
Player Jay Player Michelle Woods Veyona Hayes Adrienne Motley Frykah Davenport Keyanna Harris Laura Cornelius Emese Hof	•	FG-FGA 0-7 6-14 5-8 3-10 3-7 0-0	FG-FGA 0-6 4-10 0-0 1-4 0-0 0-0	3-4 1-2 2-4 0-0 0-0	Off 2 0 7 1 4	Def 2 3 4 2 2 0	Tot 4 3 11 3 6 1	1 1 1 2 2	3 17 12 7 6 0	1 3 2 4 1	1 2 1 2 3	0 0 0 0 1	0 3 1 1 0	26 27 28 34 16 20 19
Player Jay Player Michelle Woods Keyona Hayes Adrienne Motley Frykah Davenport Keyanna Harris Laura Comelius Emese Hof	•	FG-FGA 0-7 6-14 5-8 3-10 3-7 0-0 2-7 0-2	FG-FGA 0-6 4-10 0-0 1-4 0-0 0-0 2-6 0-0	3-4 1-2 2-4 0-0 0-0 0-0 0-0 0-0	Off 2 0 7 1 4 1 0	Def 2 3 4 2 2 0 1 1	Tot 4 3 11 3 6 1 1	1 1 1 1 2 2 2 4	3 17 12 7 6 0 6	1 3 2 4 1 2 2 0	1 2 1 2 3 1 1	0 0 0 0 0 1 0 0	0 3 1 1 0 1 0 0	26 27 28 34 16 20 19
Player Jessica Thomas Michelle Woods Keyona Hayes Adrienne Motley Erykah Davenport Keyanna Harris Laura Cornelius Emese Hof Skhalla Prather	•	FG-FGA 0-7 6-14 5-8 3-10 3-7 0-0 2-7 0-2	FG-FGA 0-6 4-10 0-0 1-4 0-0 0-0 2-6 0-0	3-4 1-2 2-4 0-0 0-0 0-0 0-0 0-0	Off 2 0 7 1 4 1 0 0 2	Def 2 3 4 2 2 0 1 1 4 3	Tot 4 3 11 3 6 1 1 1 6	1 1 1 1 2 2 2 4 2	3 17 12 7 6 0 6	1 3 2 4 1 2 2 0	1 2 1 2 3 1 1 1	0 0 0 0 0 1 0 0	0 3 1 1 0 1 0 0	26 27 28 34 16 20 19 10 20
Player 33 Jessica Thomas 33 Jessica Thomas 34 Jessica Thomas 36 Mirhelle Woods 36 Keyona Hayes 36 Adrienne Mottey 36 Erikah Davenport 36 Evana Harris 31 Laura Cornelius 31 Emese Hof 35 Khalia Prather Team Totals 57 6% 1st Haif: 1-13 7.7% 376 % 1st Haif: 1-13 7.7% 376 fixed Haif: 1-12 7.7% 376 Mirchia Haif: 1-13 7.7% 376 Mirchia Limpson Newton, Nation	2nd 2nd 2nd ha Ha	FG-FGA 0-7 6-14 5-8 3-10 3-7 0-0 2-7 0-2 2-3 21-58 half: 12 half: 6- half: 6-	FG-FGA 0-6 4-10 0-0 1-4 0-0 0-0 2-6 0-0 0-0 7-26 -29 41.4 13 46.2 10 60.0 Miles	3-4 1-2 2-4 0-0 0-0 0-0 0-0 0-2 6-12	Off 2 0 7 1 4 1 0 0 2 4	Def 2 3 4 2 2 0 1 1 4 3 22 1-58 7-26	Tot 4 3 11 3 6 1 1 1 1 6 7 43	1 1 1 1 2 2 2 4 2	3 17 12 7 6 0 6 0 4	1 3 2 4 1 2 2 0	1 2 1 2 3 1 1 1 1	0 0 0 0 1 0 0 0	0 3 1 1 0 0 1 0 0 1	26 27 28 34 16 20 19 10 20
Player 33 Jessica Thomas 34 Jessica Thomas 36 Michelle Woods 36 Keyona Hayes 32 Adrienne Motley 36 Frykah Davenport 37 Keyanna Harris 38 Emses Hof 38 Harris 38 Khalia Prather 38 Totals 57 Wis Hair. 9-29 31.0% 57 Wis Hair. 13 7.7% 57 His Hair. 9-20 31.0% 57 His Hair. 9-20 31.0% 57 His Hair. 9-20 31.0% 58 Chinding Hair. 9-20 31.0% 58 C	2nd	FG-FGA 0-7 6-14 5-8 3-10 3-7 0-0 2-7 0-2 2-3 21-58 half: 12 half: 6- half: 6- rris, Lindane. Miam	FG-FGA 0-6 4-10 0-0 1-4 0-0 0-0 2-6 0-0 0-0 7-26 -29 41.4 13 46.2 10 60.0 a Miles i-None.	3-4 1-2 2-4 0-0 0-0 0-0 0-0 0-0 0-2 6-12 % Gar	Off 2 0 7 1 4 1 0 0 2 4 21 ne: 2 ne: 2	Def 2 3 4 2 2 0 1 1 4 3 22 1-58 7-26	Tot 4 3 11 3 6 1 1 1 1 6 7 43	1 1 1 1 1 2 2 2 4 2 2 4 2 16 .2% .9%	3 17 12 7 6 0 6 0 4	1 3 2 4 1 2 2 0 0	1 2 1 2 3 1 1 1 1 1 1 1	0 0 0 0 0 1 0 0 0 0	0 3 1 1 0 0 0 1	26 27 28 34 16 20 19 10 20 200
22 Player 33 Jessica Thomas 34 Michelle Woods 35 Michelle Woods 36 Keyona House 36 Aller House 36 Aller House 37 Aller House 38 Aller House 38 Aller House 38 Aller House 39 Aller House 39 Aller House 30 Aller	2nd 2nd 2nd ha Ha	FG-FGA 0-7 6-14 5-8 3-10 3-7 0-0 2-7 0-2 2-3 21-58 half: 12 half: 6- half: 6-	FG-FGA 0-6 4-10 0-0 1-4 0-0 0-0 2-6 0-0 0-0 7-26 -29 41.4 13 46.2 10 60.0 Miles i-None.	3-4 1-2 2-4 0-0 0-0 0-0 0-0 0-2 6-12	Off 2 0 7 1 4 1 0 0 2 4 21 ne: 2 ne: 2	Def 2 3 4 2 2 0 1 1 4 3 22 1-58 7-26	Tot 4 3 11 3 6 1 1 1 1 6 7 43 36 50	1 1 1 1 2 2 2 2 4 2 4 2	3 17 12 7 6 0 6 0 4	1 3 2 4 1 2 2 0 0	1 2 1 2 3 1 1 1 1	0 0 0 0 0 1 0 0 0 0	0 3 1 1 0 0 1 0 0 1	26 27 28 34 16 20 19 10 20 200

	ami 61 • 3-0														
••••	01 - 5 0		Total	3-Ptr		Rel	noun	19							
	Player				Let-eta		Def :		PF	TP	Α	то	RIL	stil	Min
20	Kevona Haves	f	2-6	0-0	2-2	2	2	4	2	6	0	0	0	2	23
an	Erykah Davenport	r	5-6	0-0	0-2	2	7	9	3	10	0	1	0	1	25
13	Jessica Thomas	9	0-9	0-6	1-4	0	3	3	3	1	2	3	0	5	31
0	Michelle Woods	9	0-5	0-3	2-2	1	6	7	3	2	4	1	0	1	30
3	Adrienne Motley	9	10-17	2-5	0-0	3	1	4	1	22	2	ô	ő	î	34
0	Kevanna Harris	-	1-4	0-3	0-0	0	1	1	4	2	1	0	0	0	9
1	Laura Cornelius		3-7	2-4	0-0	ō	4	4	2	8	5	4	0	1	14
1	Emese Hof		4-7	0-0	0-0	3	5	8	2	8	1	1	2	3	16
2	Zada Williams		0-0	0-0	0-0	1	0	1	0	0	0	0	0	0	3
5	Khaila Prather		1-7	0-0	0-0	3	2	5	1	2	0	0	0	0	15
	Team					4	2	6				2			
	Totals		26-68	4-21	5-10	19	33	52	21	61	15	12	2	11	200
ole	d Dominion 35 • 1-2		Total	3-Ptr			oun								
	Player		FG-FGA	FG-FGA	FT-FTA	Off	Def :	Tot	PF	TP	Α	TO	Blk	Sti	Min
3	Ije Ajemba	f	2-4	0-0	4-6	3	4	7	1	8	0	2	0	1	32
0	Destinee Young	f	2-6	0-0	0-0	0	4	4	0	4	0	1	1	0	35
2	Makayla Timmons	9	0-1	0-1	0-0	0	1	1	1	0	1	1	0	0	19
94	Laquanda Younger	9	1-4	1-2	2-2	0	2	2	1	5	0	2	0	0	28
5	Jennie Simms	q	5-19	2-7	4-11	1	8	9	2	16	2	7	1	1	37
0	Rhaven Kemp Carolina Bernardeco		1-5	0-3	0-0	0	0	0	3	2	3	2	0	1	11
13	Carolina Bernardeco Gianna Smith		0-0	0-0	0-0	0	0	1	1	0	0	2	0	0	3
15			0-1	0-1	0-0	0			2	0	0	0	0	0	12
4	Annika Holopainen Kevana Brown		0-3	0-1	0-0	0	2	2	0	0	0	0	0	0	5
	Ashlev Jackson		0-3	0-2	0-0	1	1	2	1	0	0	0	0	0	13
	Team		0-1	0-0	0-0	3	2	5		۷	0	0	0	۷	13
	Totals	_	11-47	3-17	10-19	8	25	33	12	35	6	19	2	3	200
			half- 6-	25 24.		ne: 1	3-17	17	.6%						eadball ebounds 4
FC SFC FI officed atte	6 % 1st Half: 5-22 22.7% 6 % 1st Half: 2-8 25.0% 6 % 1st Half: 8-16 50.0% 6 % 1st Half: 8-16 50.0% 6 isls: Sue Blauch, Angelica S onical fouls: Miami-None. Old ordance: 2576	2nd 2nd uffred	n. Frank S	-3 66. teratore	7% Ga	ne: 1	.0-19	32							
FC FT editte	3 % 1st Half: 2-8 25.0% 1 % 1st Half: 8-16 50.0% ials: Sue Blauch, Angelica S inical fouls: Miami-None. Old indance: 2576	2nd 2nd uffred I Don	d half: 2 n, Frank S ninion-Nor	-3 66. teratore ne.		ne: 1	.0-19	-	To.	01	,	Test		urt.	
FG FG FT ech ech tte :4:	3 % 1st Half: 2-8 25.0% 1 % 1st Half: 8-16 50.0% cials: Sue Blauch, Angelica S inical fouls: Miami-None. Old ndance: 2576 7	2nd 2nd uffred I Don	d half: 2 n, Frank S ninion-Nor	-3 66. teratore ne.	7% Ga	ne: 1	Point		Paint		0 0	2nd Thanc	e Bri	ak	Bench
FC SFC Officient (tte	3 % 1st Half: 2-8 25.0% 1 % 1st Half: 8-16 50.0% cials: Sue Blauch, Angelica S inical fouls: Miami-None. Old ndance: 2576 7	2nd 2nd uffred Don	d half: 2 n, Frank S ninion-Nor	-3 66. teratore ne.	Total	ne: 1					0 0		e Bri	ak 4	Bench 20 2

Miami vs Loyola Chicaç l 1-21-15 1:30 p.m. at		ile Arei												
Miami 77 • 4-0														
		Total	3-Ptr			ound								
* Player		FG-FGA	FG-FGA	FT-FTA	Off I	Def 1	Tot	PF	TP	Α	TO	Blk	Stl	Min
3 Jessica Thomas	×	7-11	2-4	1-2	0	5	5	1	17	2	0	0	2	27
o Michelle Woods	×	2-9	1-6	0-0	0	1	1	2	5	2	1	0	0	25
No Keyona Hayes	*	3-8	0-0	2-3	2	6	8	3	8	3	4	3	2	21
3 Adrienne Motley	*	8-17	1-7	0-0	2	1	3	3	17	4	0	0	3	27
Erykah Davenport		3-7	0-0	0-3	1	8	9	2	6	2	0	5	2	21
o Keyanna Harris		0-2	0-0	2-2	1	1	2	2	2	0	3	0	1	13
1 Laura Cornelius		2-5	1-3	0-0	0	0	0	1	5	4	1	0	0	26
s Nigia Greene		1-5	1-4	0-0	0	1	1	0	3	0	1	0	0	15
Emese Hof		6-6	0-0	2-2	3	4	7	3	14	2	2	0	0	13
2 Zada Williams		0-1	0-0	0-0	0	0	0	0	0	0	0	0	0	3
S Khaila Prather		0-2	0-0	0-0	1 5	2	7	2	0	0	0	0	0	9
Team Totals		32-73	6-24	7-12			46	19	77	19	12	8	10	200
		d half: 6	-11 54.	5% Gan	ne: 6	-12		.0% .3%					R	1
oyola Chicago 50 • 1-		Total	3-Ptr		ne: 7	ound	58. is	.3%						
Loyola Chicago 50 • 1	-2	Total FG-FGA	3-Ptr FG-FGA	FT-FTA	Reb Off I	ound	58. Is	.3% PF	TP		то		Sti	Min
Loyola Chicago 50 • 1	-2	Total FG-FGA 1-7	3-Ptr FG-FGA 0-4	FT-FTA 2-3	Reb Off I	0und	ss fot	.3% PF 2	4	1	1	1	Sti 0	Min 24
Loyola Chicago 50 • 1-	-2	Total FG-FGA 1-7 2-3	3-Ptr FG-FGA 0-4 0-0	FT-FTA 2-3 0-0	Reb Off I	ound Def 1	58. Is Fot 5	PF 2 1	4	1	1	1 2	Stl 0 2	Min 24 22
Loyola Chicago 50 • 1- Player Dakota Vann Ryaen Johnson Taylor Johnson	-2 * *	Total FG-FGA 1-7 2-3 5-11	3-Ptr FG-FGA 0-4 0-0 0-1	FT-FTA 2-3 0-0 0-0	Reb Off I	ound Def 1 4 5	58. Is Fot 5 6	PF 2 1 3	4 4 10	0 2	0	1 2 2	Stl 0 2 2	Min 24 22 25
Player Dakota Vann Ryaen Johnson Taylor Johnson Nieka Wheeler	-2	Total FG-FGA 1-7 2-3 5-11 2-7	3-Ptr FG-FGA 0-4 0-0 0-1 0-2	FT-FTA 2-3 0-0 0-0 4-6	Reb Off I 1 1 1	ound Def 1 4 5 2	58. fot 5 6 3	PF 2 1 3 3 3	4 4 10 8	1 0 2 0	1 0 6 3	1 2 2 0	Sti 0 2 2 1	Min 24 22 25 28
Loyola Chicago 50 • 1- Player Dakota Vann Ryaen Johnson Taylor Johnson Nieka Wheeler Taylor Manuel	-2 * * *	Total FG-FGA 1-7 2-3 5-11	3-Ptr FG-FGA 0-4 0-0 0-1	FT-FTA 2-3 0-0 0-0	Reb Off I	ound Def 1 4 5	58. Fot 5 6 3 10 3	PF 2 1 3	4 4 10	0 2	0	1 2 2	Stl 0 2 2 1	Min 24 22 25 28 26
Loyola Chicago 50 • 1- Player Dakota Vann Ryaen Johnson Taylor Johnson Nieka Wheeler Taylor Manuel Whisper Fisher	-2 * * *	Total FG-FGA 1-7 2-3 5-11 2-7 4-11	3-Ptr FG-FGA 0-4 0-0 0-1 0-2 0-0	FT-FTA 2-3 0-0 0-0 4-6 3-3	Reb Off 1 1 1 5	ound Def 1 4 5 2 5	58. fot 5 6 3	PF 2 1 3 3 2	4 4 10 8 11	1 0 2 0 2	1 0 6 3 4	1 2 2 0 1	Sti 0 2 2 1	Min 24 22 25 28
Loyola Chicago 50 • 1- Player A Dakota Vann Ryaen Johnson Taylor Johnson Taylor Johnson Taylor Manuel Taylor Manuel Taylor Manuel Taylor Manuel Taylor Manuel Taylor Manuel	-2 * * *	Total FG-FGA 1-7 2-3 5-11 2-7 4-11 0-0	3-Ptr FG-FGA 0-4 0-0 0-1 0-2 0-0 0-0	FT-FTA 2-3 0-0 0-0 4-6 3-3 0-0	Reb Off 1 1 1 5 0	ound Def 1 4 5 2 5 3	58 fot 5 6 3 10 3	PF 2 1 3 3 2 0	4 4 10 8 11 0	1 0 2 0 2 0	1 0 6 3 4 0	1 2 2 0 1	Stl 0 2 2 1 1	Min 24 22 25 28 26 8
Loyola Chicago 50 • 1- Player Dakota Vann Ryaen Johnson Taylor Johnson Neka Wheeler Taylor Manuel Whisper Fisher Brandl Segars Citiana Negatu	-2 * * *	Total FG-FGA 1-7 2-3 5-11 2-7 4-11 0-0 3-5	3-Ptr FG-FGA 0-4 0-0 0-1 0-2 0-0 0-0 0-0	FT-FTA 2-3 0-0 0-0 4-6 3-3 0-0 2-4	Reb Off 1 1 1 5 0	ound Def 1 4 5 2 5 3 1	58 fot 5 6 3 10 3 2	PF 2 1 3 3 2 0 0 0	4 4 10 8 11 0 8	1 0 2 0 2 0 0	1 0 6 3 4 0	1 2 2 0 1 0	Stl 0 2 2 1 1 0 0	Min 24 22 25 28 26 8
Loyola Chicago 50 • 1- Player Dakota Vann Read Johnson Taylor Johnson Kana Johnson Neka Wheeler Taylor Manuel Whisper Fisher Brandl Segars Citiana Negatu Katie Salmon	-2 * * *	Total FG-FGA 1-7 2-3 5-11 2-7 4-11 0-0 3-5 0-2	3-Ptr FG-FGA 0-4 0-0 0-1 0-2 0-0 0-0 0-0 0-1	FT-FTA 2-3 0-0 0-0 4-6 3-3 0-0 2-4 0-0	Reb Off 1 1 1 5 0 1 0	ound Def 1 4 5 2 5 3 1 1	58 fot 5 6 3 10 3 2 1	PF 2 1 3 3 2 0 0 1	4 4 10 8 11 0 8	1 0 2 0 2 0 0 1	1 0 6 3 4 0 1	1 2 2 0 1 0 0	Stl 0 2 2 1 1 0 0 0 0	Min 24 22 25 28 26 8 11 9
Loyola Chicago 50 • 1- Player Dakota Vann Royaen Johnson Nayeen Johnson N	-2 * * *	Total FG-FGA 1-7 2-3 5-11 2-7 4-11 0-0 3-5 0-2 0-3	3-Ptr FG-FGA 0-4 0-0 0-1 0-2 0-0 0-0 0-0 0-1 0-0	FT-FTA 2-3 0-0 0-0 4-6 3-3 0-0 2-4 0-0 0-0	Reb Off 1 1 1 5 0 1 0 0 1	0und 0ef 1 4 5 2 5 3 1 1 1 2 2	58 fot 5 6 3 10 3 2 1 1 2 2 2	PF 2 1 3 3 2 0 0 1 1 1	4 4 10 8 11 0 8 0 0	1 0 2 0 2 0 0 1	1 0 6 3 4 0 1 0	1 2 2 0 1 0 0 0	Stl 0 2 2 1 1 0 0 0 0 0	Min 24 22 25 28 26 8 11 9 7
oyola Chicago 50 • 1- Player Description Player Description Descr	-2 * * *	Total FG-FGA 1-7 2-3 5-11 2-7 4-11 0-0 3-5 0-2 0-3 0-8 2-4	3-Ptr FG-FGA 0-4 0-0 0-1 0-2 0-0 0-0 0-0 0-0 0-1 0-0 1-1	FT-FTA 2-3 0-0 0-0 4-6 3-3 0-0 2-4 0-0 0-0 0-0	Reb Off 1 1 1 5 0 1 0 0 1 0 0 3	ound Def 1 4 5 2 5 3 1 1 1 1 2 2 3	58 fot 5 6 3 10 3 2 1 1 2 2 2 6	PF 2 1 3 3 2 0 0 1 1 0 1	4 4 10 8 11 0 8 0 0 0 5	1 0 2 0 2 0 0 1 1 1	1 0 6 3 4 0 1 0 0 2 2	1 2 2 0 1 0 0 0 0 0	Stil 0 2 2 1 1 1 0 0 0 0 0 0 0 0	Min 24 22 25 28 26 8 11 9 7 17 23
oyola Chicago 50 • 1- Player Dakota Vann Dakota Vann Ryaen Johnson Taylor Johnson Nieka Wheeler Taylor Johnson Hikka Wheeler Daylor Manuel Whisper Fisher Brandi Segars Citiana Negatu Skate Salmon Grace Goodhart Becca Smith	-2 * * *	Total FG-FGA 1-7 2-3 5-11 2-7 4-11 0-0 3-5 0-2 0-3 0-8	3-Ptr FG-FGA 0-4 0-0 0-1 0-2 0-0 0-0 0-0 0-1 0-0	2-3 0-0 0-0 4-6 3-3 0-0 2-4 0-0 0-0	Reb Off 1 1 1 5 0 1 0 0 1 0 0 3	ound Def 1 4 5 2 5 3 1 1 1 1 2 2 3	58 fot 5 6 3 10 3 2 1 1 2 2 2	PF 2 1 3 3 2 0 0 1 1 0	4 4 10 8 11 0 8 0 0	1 0 2 0 2 0 0 1 1 1	1 0 6 3 4 0 1 0 0 2	1 2 2 0 1 0 0 0 0	Stl 0 2 2 1 1 0 0 0 0 0 0 0	Min 24 22 25 28 26 8 11 9 7 17 23
Loyola Chicago 50 • 1. Je Player Dakota Vann Dakota Vann Dakota Shinson Saylor Johnson Nieka Wheeler Daylor Manuel Whisper Fisher Harud Segars Citiana Negatu Citiana Negatu Segars Citiana Negatu Totals Totals Totals Totals Totals Totals	-2 * * * * * * * * * * * * * * * * * * *	Total FG-FGA 1-7 2-3 5-11 2-7 4-11 0-0 3-5 0-2 0-3 0-8 2-4 19-61 i half: 1:	3-Ptr FG-FGA 0-4 0-0 0-1 0-2 0-0 0-0 0-0 0-0 0-1 0-0 1-1	FT-FTA 2-3 0-0 0-0 4-6 3-3 0-0 2-4 0-0 0-0 0-0 11-16	Reb Off 1 1 1 5 0 1 0 0 1 0 0 3	ound Def 1 4 5 2 5 3 1 1 1 1 2 2 3 3 0 9-61	58. Is Fot 5 6 3 10 3 2 1 1 2 2 2 6 43	PF 2 1 3 3 2 0 0 1 1 1 0 1 1 1 1 1 1 1 1 1 1 1 1 1	4 4 10 8 11 0 8 0 0 0 5	1 0 2 0 2 0 0 1 1 1	1 0 6 3 4 0 1 0 0 2 2	1 2 2 0 1 0 0 0 0 0	Stil 0 2 2 1 1 0 0 0 0 0 0 0 0 0 0 0 0 0 0 0	Min 24 22 25 28 26 8 11 9 7 17 23
Loyola Chicago 50 • 1 22 Player 23 Diagram 24 Dakota Vann 25 Ryaen Johnson 26 Ryaen Johnson 27 Ryaen Johnson 27 Ryaen Johnson 28 Nieka Wheeler 20 Taylor Manuel 21 Brandl Segars 22 Citiana Negatu 23 Katle Salmon 25 Grace Goodhart 26 Grace Goodhart 27 Totals 26 Totals 27 Totals 27 Totals 28 Totals 28 Totals 29 24.17 21 Totals 22 Totals 23 Totals 24 Totals 25 Totals 26 Totals 27 Totals	-2	Total FG-FGA 1-7 2-3 5-11 2-7 4-11 0-0 3-5 0-2 0-3 0-8 2-4 19-61 half: 1 i half: 1 i half: 6 i half: 6 er, David er, David	3-Ptr FG-FGA 0-4 0-0 0-1 0-2 0-0 0-0 0-1 0-0 0-4 1-1 1-13 2-32 37.9 0-4 0.6 1-6 66.3 Stewart	FT-FTA 2-3 0-0 0-0 4-6 3-3 0-0 2-4 0-0 0-0 0-0 11-16	Reb Off I 1 1 1 5 0 0 1 0 0 0 1 3 13	ound Def 1 4 5 2 5 3 1 1 1 1 2 2 3 3 0 9-61	58. Is Fot 5 6 3 10 3 2 1 1 2 2 2 6 43	PF 2 1 3 3 2 0 0 1 1 1 0 1 1 1 1 1 1 1 1 1 1 1 1 1	4 4 10 8 11 0 8 0 0 0 5	1 0 2 0 2 0 0 1 1 1	1 0 6 3 4 0 1 0 0 2 2	1 2 2 0 1 0 0 0 0 0	Stil 0 2 2 1 1 0 0 0 0 0 0 0 0 0 0 0 0 0 0 0	Min 24 22 25 28 26 8 11 9 7 17 23
Loyola Chicago 50 • 1 2 Flayer 3 Dalocta Vann 10 Rydean Johnson 10 Rydean 10 Rydean 10 Rydean 10 Rydean 11 Rydean 11 Rydean 12 Citiana Negatu 13 Katle Salmon 15 Grace Goodhart 15 Grace Goodhart 16 Grace Harliff 17 Rydean 17 Rydean 17 Rydean 18 Rydean 19 Rydean 19 Rydean 19 Rydean 19 Rydean 19 Rydean 19 Rydean 10 Ryd	× × × × × × × × × × × × × × × × × × ×	Total FG-FGA 1-7 2-3 5-11 2-7 4-11 0-0 3-5 0-2 0-3 0-8 2-4 19-61 d half: 1 d half: 6 d	3-Ptr FG-FGA 0-4 0-0 0-1 0-2 0-0 0-0 0-1 1-13 2-32 37.9 3-4 0.6 4-6 66.3 Stewart one.	2-3 0-0 0-0 4-6 3-3 0-0 2-4 0-0 0-0 0-0 0-0 11-16 5% Gam	Reb Off 1 1 1 1 5 0 0 1 0 0 0 3 13	ound Def 1 4 5 2 5 3 1 1 1 2 2 3 30 9-61 1-13 1-16	58. Is Fot 5 6 3 10 3 2 1 1 2 2 6 43 31. 7 68.	PF 2 1 3 3 3 2 0 0 1 1 1 0 1 1 1 1 1 1 1 1 1 1 1 1 1	4 4 4 10 8 11 0 8 0 0 0 0 5	1 0 2 0 2 0 0 1 1 1 1	1 0 6 3 4 0 1 0 0 2 2 2	1 2 2 0 0 1 0 0 0 0 0 0	Stil 0 2 2 1 1 0 0 0 0 0 0 0 6 Rest	Min 24 22 25 28 26 8 11 9 7 7 23 200 Deadbal 3
Loyola Chicago 50 • 1- Player Davida Chicago 50 • 1- Player Davida Chicago 50 • 1- Player Davida Chicago Davida Chicago	× × × × × × × × × × × × × × × × × × ×	Total FG-FGA 1-7 2-3 5-11 2-7 4-11 0-0 3-5 0-2 0-3 0-8 2-4 19-61 d half: 1: d half: 6: d	3-Ptr FG-FGA 0-4 0-0 0-1 0-2 0-0 0-0 0-1 0-0 0-1 1-1 1-13 2-32 37.9 1-6 66.3 Stewart one.	2-3 0-0 0-0 4-6 3-3 0-0 2-4 0-0 0-0 0-0 0-0 11-16	Reb Off I 1 1 1 5 0 0 0 1 1 0 0 0 3 13 ne: 1	ound Def 1 4 5 2 5 3 1 1 1 1 2 2 3 3 0 9-61	58. Is Fot 5 6 3 10 3 2 1 1 2 2 6 43 31. 7 68.	PF 2 1 3 3 2 0 0 1 1 1 0 1 1 1 1 1 1 1 1 1 1 1 1 1	4 4 4 10 8 11 0 8 0 0 0 0 5	1 0 2 0 0 2 0 0 0 1 1 1 1	1 0 6 3 4 0 1 0 0 2 2	1 2 2 0 0 1 0 0 0 0 0 0	Stil 0 2 2 2 1 1 1 0 0 0 0 0 0 0 0 6 Rest	Min 24 22 25 28 26 8 11 9 7 17 23

,,	aito	n Are	na											
Miami 77 • 5-0														
		Tota				ooun								
## Player				A FT-FTA		Def			TP		TO		Stl	
20 Keyona Hayes	f	5-8	0-0	0-0	4	5	9	2	10	0	1	0	1	26
30 Erykah Davenport	f	1-5		1-2	2	2	4	1	3	0	1	0	1	13
3 Jessica Thomas	9	3-10		3-5	0	3	3	1	11	4	2	0	1	31
10 Michelle Woods	9	2-5		0-0	0	4	4	4	5	3	2	0	1	20
23 Adrienne Motley	9	8-1		5-6	2	3	5	0	22	4	2	0	3	35
o Keyanna Harris		5-6		0-1	1	2	3	2	10	0	0	0	1	12
1 Laura Cornelius		1-6		0-0	1	0	1	1	2	2	1	0	0	24
ns Nigia Greene		1-4 5-9		1-3	9	6	15	2	11	2	1 2	0	1	10 24
		0-0		0-0	0	3	15	3	11	0	1	0	0	24 5
		0-0	0-0	0-0	0	0	0	3	0	0	- 1	0	0	- 5
Team Totals		31-6	9 5-19	10-17		28	47	16	77	16		1	_	200
lotais		31-6	a 2-1a	10-17	119	28	4/	10	//	10	13	1	9	200
FG % 1st Half: 15-38 39.5%			16-31 51		me: 3			.9%						Deadba
FG % 1st Half: 3-10 30.0% FT % 1st Half: 2-5 40.0%		d half:	2-9 22 8-12 66		me: me: 1			.3%						lebound 1
F1 % 15CHBH. 2-3 40.0%	2111	ı ııaıı.	0-12 UL	1.770 Ga	ne. i	0-17	, 30	.070						
Charlotte 70 • 2-2		Tota	I 3-Ptr			חווחר								
P.I				A FT-FTA				PF	TP	٠.		Blk		Min
## Player			A FG-FG											
					-	_								
	f	7-9		7-9	2	8	10	1	24	0	1	0	0	36
32 Alexis Alexander	f	7-1	1 0-0	3-4	4	6	10	2	24 17	0	1	0	0	29
2 Alexis Alexander 21 Ciara Gregory	f g	7-1-	1 0-0 2-4	3-4 0-0	4	6	10	2	24 17 6	0 1 1	1 1 5	0 1 0	0 1 1	29 25
Alexis Alexander Ciara Gregory Laia Raventos	f 9	7-1- 2-5 3-8	1 0-0 2-4 0-1	3-4 0-0 0-0	0 0	0	10 0 0	3 2	24 17 6 6	0 1 1 6	1 1 5	0 1 0 0	0 1 1 3	29 25 36
Alexis Alexander Ciara Gregory Alexis Laia Raventos Lefty Webster	f g	7-1- 2-5 3-8 4-1	1 0-0 2-4 0-1 5 0-3	3-4 0-0 0-0 2-2	0 0 1	6 0 0 3	10 0 0 4	2 3 2 2	24 17 6 6 10	0 1 1 6 2	1 5 1 2	0 1 0 0	0 1 1 3	29 25 36 34
Alexis Alexander Ciara Gregory Laia Raventos Lefty Webster Amaya Ransom	f 9	7-1- 2-5 3-8 4-1: 0-0	0-0 2-4 0-1 5 0-3 0-0	3-4 0-0 0-0 2-2 0-0	4 0 0 1	6 0 0 3 1	10 0 0 4 1	2 3 2 2 0	24 17 6 6 10 0	0 1 1 6 2 0	1 1 5 1 2	0 1 0 0 0	0 1 1 3 1 0	29 25 36 34 10
Alexis Alexander Ciara Gregory Laia Raventos Lefty Webster Amaya Ransom Kenya Olley	f 9	7-1- 2-5 3-8 4-1: 0-0 2-4	0-0 2-4 0-1 0-3 0-0 0-0	3-4 0-0 0-0 2-2 0-0 0-0	4 0 0 1 0 0	6 0 0 3 1 3	10 0 0 4 1 3	2 3 2 2 0 4	24 17 6 6 10 0 4	0 1 1 6 2 0	1 1 5 1 2 1 0	0 1 0 0 0 0 0	0 1 1 3 1 0	29 25 36 34 10 18
Alexis Alexander Ciara Gregory Laia Raventos Lefty Webster Amaya Ransom Kenya Olley Grace Hunter	f 9	7-1- 2-5 3-8 4-1: 0-0	0-0 2-4 0-1 5 0-3 0-0	3-4 0-0 0-0 2-2 0-0	4 0 0 1 0 0	6 0 0 3 1 3 3	10 0 0 4 1 3 4	2 3 2 2 0	24 17 6 6 10 0	0 1 1 6 2 0	1 1 5 1 2	0 1 0 0 0	0 1 1 3 1 0	29 25 36 34 10
Alexis Alexander Ciara Gregory Laia Raventos Lefty Webster Amaya Ransom Kenya Olley	f 9	7-1- 2-5 3-8 4-1: 0-0 2-4	0-0 2-4 0-1 5 0-3 0-0 0-0 0-1	3-4 0-0 0-0 2-2 0-0 0-0 1-2	4 0 0 1 0 0	6 0 0 3 1 3	10 0 0 4 1 3	2 3 2 2 0 4	24 17 6 6 10 0 4	0 1 1 6 2 0	1 1 5 1 2 1 0	0 1 0 0 0 0 0	0 1 1 3 1 0	29 25 36 34 10 18 12
Alexis Alexander Ciara Gregory Laia Raventos	f 9 9	7-1- 2-5 3-8 4-1! 0-0 2-4 1-5	0-0 2-4 0-1 5 0-3 0-0 0-0 0-1 0 5-13	3-4 0-0 0-0 2-2 0-0 0-0 1-2	4 0 0 1 0 0 1 1 1 9	6 0 0 3 1 3 3 1 25	10 0 0 4 1 3 4 2	2 3 2 2 0 4 0	24 17 6 6 10 0 4	0 1 1 6 2 0 0	1 1 5 1 2 1 0	0 1 0 0 0 0 4	0 1 1 3 1 0 1 0	29 25 36 34 10 18 12
Alexis Alexander Alexander Ciara Gregory Laia Rayentos Lefty Webster Amaya Ransom Kenya Olley Grace Hunter Team Totals FG % 1st Half: 14-35 40.0%	f g g g	7-1- 2-5 3-8 4-1: 0-0 2-4 1-5	4 0-0 2-4 0-1 5 0-3 0-0 0-0 0-1 0 5-13	3-4 0-0 0-0 2-2 0-0 0-0 1-2 13-17	4 0 0 1 0 0 1 1	6 0 3 1 3 3 1 25	10 0 0 4 1 3 4 2 34	2 3 2 2 0 4 0	24 17 6 6 10 0 4	0 1 1 6 2 0 0	1 1 5 1 2 1 0	0 1 0 0 0 0 4	0 1 1 3 1 0 1 0	29 25 36 34 10 18 12 200
Alexis Alexander Clara Gregory Laia Raventos Lefty Webster Manya Ransom Kenya Olley Grace Hunter Team Totals FG % 1st Half: 14-35 40.0%	f g g g	7-1- 2-5 3-8 4-1: 0-0 2-4 1-5	4 0-0 2-4 0-1 5 0-3 0-0 0-0 0-1 0 5-13	3-4 0-0 0-0 2-2 0-0 0-0 1-2 13-17	4 0 0 1 0 0 1 1 1 9	6 0 0 3 1 3 1 25	10 0 0 4 1 3 4 2 34 2 34	2 3 2 2 0 4 0	24 17 6 6 10 0 4	0 1 1 6 2 0 0	1 1 5 1 2 1 0	0 1 0 0 0 0 4	0 1 1 3 1 0 1 0	29 25 36 34 10 18 12
122 Alexis Alexander	f g g g g 2ni 2ni 2ni 2ni	7-1- 2-5 3-8 4-1! 0-0 2-4 1-5 26-6 4 half: 4 half:	4 0-0 2-4 0-1 5 0-3 0-0 0-0 0-1 0 5-13 12-25 48 2-6 33 5-8 62	3-4 0-0 0-0 2-2 0-0 0-0 1-2 13-17	4 0 0 1 0 0 1 1 1 1 9	6 0 0 3 1 3 1 25	10 0 0 4 1 3 4 2 34 2 34	2 3 2 2 0 4 0	24 17 6 6 10 0 4	0 1 1 6 2 0 0	1 1 5 1 2 1 0	0 1 0 0 0 0 4	0 1 1 3 1 0 1 0	29 25 36 34 10 18 12 200 Deadba
122 Alexis Alexander	f g g g g	7-1- 2-5 3-8 4-1: 0-0 2-4 1-5 26-6 4 half: 4 half: 6 half:	4 0-0 2-4 0-1 5 0-3 0-0 0-0 0-1 0 5-13 12-25 48 2-6 33 5-8 62	3-4 0-0 0-0 2-2 0-0 0-0 1-2 13-17	4 0 0 1 0 0 1 1 1 1 9	6 0 0 3 1 3 1 25	10 0 0 4 1 3 4 2 34 2 34	2 3 2 2 0 4 0	24 17 6 6 10 0 4	0 1 1 6 2 0 0	1 1 5 1 2 1 0	0 1 0 0 0 0 4	0 1 1 3 1 0 1 0	29 25 36 34 10 18 12 200 Deadba
Alexis Alexander Alexis Alexander Alexis Alexander Alexis Alexander	f g g g g	7-1- 2-5 3-8 4-1: 0-0 2-4 1-5 26-6 4 half: 4 half: 6 half:	4 0-0 2-4 0-1 5 0-3 0-0 0-0 0-1 0 5-13 12-25 48 2-6 33 5-8 62	3-4 0-0 0-0 2-2 0-0 0-0 1-2 13-17	4 0 0 1 0 0 1 1 1 1 9	6 0 0 3 1 3 1 25	10 0 0 4 1 3 4 2 34 2 34	2 3 2 2 0 4 0	24 17 6 6 10 0 4	0 1 1 6 2 0 0	1 1 5 1 2 1 0	0 1 0 0 0 0 4	0 1 1 3 1 0 1 0	29 25 36 34 10 18 12 200 Deadba
122 Alexis Alexander 125 Clara Gregory 126 Laia Raventos 12 Lefty Webster 126 Alexis Alexis Alexis 126 Alexis Alexis 127	f g g g g g 2nn 2nn 2nn 2nn 2nn 2nn 2nn 2	7-1- 2-5 3-8 4-1! 0-0 2-4 1-5 26-6 d half: d half: d half:	4 0-0 2-4 0-1 5 0-3 0-0 0-0 0-1 0 5-13 12-25 48 2-6 33 5-8 62	3-4 0-0 0-0 2-2 0-0 0-0 1-2 13-17 1.0% Ga 1.3% Ga	4 0 0 1 0 0 1 1 1 1 9	6 0 0 3 1 3 1 25	10 0 0 4 1 3 4 2 34 2 34	2 3 2 2 0 4 0 14 .5%	24 17 6 6 10 0 4 3	0 1 1 6 2 0 0 2	1 1 5 1 2 1 0 1	0 1 0 0 0 0 0 4 0	0 1 1 3 1 0 1 0	29 25 36 34 10 18 12 200 Deadba
22. Alexis Alexander 23. Claris Gregory 24. Laia Raventos 25. Lefty Webster 26. Amaya Ransom 27. Kenya Olley 26. Grace Hunter Team Totals 27. To 42. Sept. 14.35. 40.0% 27. The	f g g g g g g s 2nn 2nn 2nn 2nn 2nn 2nn 2nn 2nn 2nn 2	7-1- 2-5 3-8 4-1! 0-0 2-4 1-5 26-6 d half: d half: d half:	4 0-0 2-4 0-1 5 0-3 0-0 0-0 0-1 0 5-13 12-25 48 2-6 33 5-8 62	3-4 0-0 0-0 2-2 0-0 0-0 1-2 13-17 8.0% Ga 1.3% Ga	4 0 0 1 0 0 1 1 1 1 9	6 0 0 3 1 3 3 1 25 26-66 5-13 13-17	10 0 0 4 1 3 4 2 34 2 34 7 76	2 3 2 2 0 4 0 14 .5%	24 17 6 6 10 0 4 3	0 1 1 6 2 0 0 2	1 1 5 1 2 1 0 1 1	0 1 0 0 0 0 0 4 0	0 1 1 3 1 0 1 0 7	29 25 36 34 10 18 12 200 Desadbat tebounce
122 Alexis Alexander 125 Clara Gregory 126 Laia Raventos 12 Lefty Webster 126 Annya Ransom 127 Kenya Olley 126 Grace Hunter 126 March Harls 14-35 40 00 1376 % 1st Harls 14-35 40 00 1376 % 15 Harls 1	f g g g g g g g s 2nn 2nn 2nn 2nn 2nn 2nn 2nn 2nn 2nn 2	7-1- 2-5 3-8 4-1: 0-0 2-4 1-5 26-6 d half: d half: d half: d half: d half:	4 0-0 2-4 0-1 5 0-3 0-0 0-0 0-1 0 5-13 12-25 48 2-6 33 5-8 62 een	3-4 0-0 0-0 2-2 0-0 0-0 1-2 13-17 1.0% Ga 3.3% Ga 5.5% Ga	4 0 0 1 0 0 1 1 1 1 9	6 0 0 3 1 3 3 1 25 26-60 5-13 3-17	10 0 0 4 1 3 4 2 34 2 34 7 76	2 3 2 2 0 4 0 14 3.3% i.5% i.5%	24 17 6 6 10 0 4 3	0 1 1 6 2 0 0 2 12	1 1 5 1 2 1 0 1 1 12	0 1 0 0 0 0 0 4 0	0 1 1 3 1 0 1 0 7	29 25 36 34 10 18 12 200 Deadbail 200 Deadbail 1
122 Alexis Alexander 125 Clara Gregory 126 Laia Raventos 12 Lefty Webster 126 Alexis Alexis Alexis 126 Alexis Alexis 127	f g g g g g g s 2nn 2nn 2nn 2nn 2nn 2nn 2nn 2nn 2nn 2	7-1- 2-5 3-8 4-1: 0-0 2-4 1-5 26-6 d half: d half: d half: d half: d half:	4 0-0 2-4 0-1 5 0-3 0-0 0-0 0-1 0 5-13 12-25 48 2-6 33 5-8 62	3-4 0-0 0-0 2-2 0-0 0-0 1-2 13-17 8.0% Ga 1.3% Ga	4 0 0 1 0 0 1 1 1 1 9	6 0 0 3 1 3 3 1 25 26-66 5-13 13-17	10 0 0 4 1 3 4 2 34 2 34 7 76	2 3 2 2 0 4 0 14 .5% .5%	24 17 6 6 10 0 4 3	0 1 1 6 2 0 0 2 12	1 1 5 1 2 1 0 1 1 12	0 1 0 0 0 0 0 4 0	0 1 1 3 1 0 1 0 7	29 25 36 34 10 18 12 200 Deadbatebound 1
122 Alexis Alexander 125 Clara Gregory 126 Laia Raventos 12 Lefty Webster 126 Annya Ransom 127 Kenya Olley 126 Grace Hunter 126 March Harls 14-35 40 00 1376 % 1st Harls 14-35 40 00 1376 % 15 Harls 1	g g g g g g g s s s s s s s s s s s s s	7-1- 2-5 3-8 4-1: 0-0 2-4 1-5 26-6 d half: d half: d half: d half: d half:	4 0-0 2-4 0-1 5 0-3 0-0 0-0 0-1 0 5-13 12-25 48 2-6 33 5-8 62 een	3-4 0-0 0-0 2-2 0-0 0-0 1-2 13-17 1.0% Ga 3.3% Ga 5.5% Ga	4 0 0 1 0 0 1 1 1 1 9	6 0 0 3 1 3 3 1 25 26-60 5-13 3-17	10 0 0 4 1 3 4 2 34 2 34 7 76	2 3 2 2 0 4 0 14 3.3% 5.5% In Paint 42 32	24 17 6 6 10 0 4 3	0 1 1 6 2 0 0 2 1 1 1 6 7	1 1 5 1 2 1 0 1 1 12 2 1 1 2 1 1 2 1 1 1 1 1	0 1 0 0 0 0 0 4 0 5	0 1 1 3 1 0 1 0 7	29 25 36 34 10 18 12 200 Deadbail 200 Deadbail 1

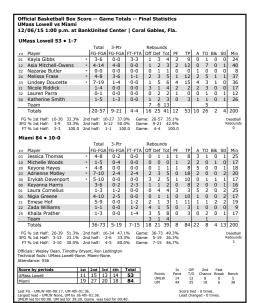
Official Basketball Box Milwaukee vs Miami 11/27/15 1:00 p.m. at														
Milwaukee 38 • 1-2				,										
		Total	3-Ptr			boun								.
es Player		FG-FGA	FG-FGA	FT-FTA	Off	Def	Tot	PF	TP	A	TO	Blk	Sti	Min
os Alexis Lindstrom		3-6	1-3	0-0	1	0	1	1	7	1	1	0	0	21
15 Sydney Howard	×	2-5	2-3	0-0	1	1	2	3	6	2	1	0	0	24
20 Jenny Lindner	×	4-10	1-6	3-4	1	5	6	2	12	0	2	0	0	28
30 S. Ford-Washington	×	1-6	0-1	2-2	1	1	2	0	4	1	3	0	1	18
32 Steph Kostowicz		2-12	0-0	3-4	7	6	13	2	7	2	6	2	0	26
02 Akaylah Hayes		0-2	0-0	0-0	1	1	2	0	0	0	2	1	0	7
12 Kelsey Cunningham		1-5	0-1	0-0	0	2	2	0	2	0	2	0	1	16
14 Alba Izquierdo		0-3	0-0	0-0	0	1	1	0	0	0	2	0	0	13
21 Alyssa Fischer		0-5	0-1	0-0	1	2	3	0	0	0	2	0	0	15
23 Taylor Baker		0-1	0-1	0-0	0	0	0	1	0	0	0	0	0	5
40 Emma Dau		0-1	0-1	0-0	1	2	3	1	0	0	1	0	0	12
43 Christina Wakeman		0-2	0-0	0-2	0	0	7	1	0	0	0	0	0	15
Team		40.50	4 4 7	0.40		25	42		38	_	23	3	-	200
Totals		13-58	4-17	8-12	17	25	42	11	38	6	23	3	2	200
FG % 1st Half: 6-30 20.0% 3FG % 1st Half: 3-6 50.0% FT % 1st Half: 4-8 50.0% Miami 77 • 6-0	2no	half: 1	28 25.0 -11 9.1 -4 100	% Gar	ne: I ne: ne:	4-17	23	.4% .5% .7%						Deadball sebounds 2
Maiii 77 • 0-0		Total	3-Ptr		Del	houn	do							
** Player			FG-FGA	ET ETA		Def		PF	тр	Α	то	DIL	SH	Min
03 Jessica Thomas		4-10	1-2	0-0	011	3	3	1	9	6	0	0	3u	27
10 Michelle Woods		2-10	0-4	0-0	1	3	4	1	4	4	2	1	3	28
20 Kevona Haves		4-11	0-0	0-0	4	3	7	0	8	0	2	0	1	23
23 Adrienne Motlev	×	7-12	2-4	1-2	2	3	5	0	17	3	0	0	2	25
30 Erykah Davenport		4-6	0-0	0-0	4	2	6	3	8	0	1	0	1	14
00 Kevanna Harris		2-5	0-1	0-2	0	5	5	2	4	0	2	0	0	17
or Laura Cornelius		4-4	2-2	0-0	1	2	3	2	10	2	1	0	1	20
os Nigia Greene		1-7	0-5	1-4	0	1	1	1	3	0	0	0	1	16
21 Emese Hof		2-4	0-0	2-2	3	4	7	3	6	0	1	2	1	13
22 Zada Williams		1-2	0-0	0-0	2	1	3	1	2	1	0	0	0	4
25 Khaila Prather		2-4	0-0	2-2	2	0	2	2	6	1	0	1	1	13
Team					2	3	5	-	-	-	1	-	-	
Totals		33-75	5-18	6-13	21	30	51	16	77	17	10	4	15	200
FG % 1st Half: 16-38 42.19 3FG % 1st Half: 3-9 33.39 FT % 1st Half: 0-3 0.09	2no		-37 45.9 -9 22.2 -10 60.0	% Gar	ne: 3 ne: ne:	5-18	27	.0% .8% .2%						Deadball sebounds 3
Officials: Joe Cunningham, Deni Technical fouls: Milwaukee-Non- Attendance: 631			sti Vera											
Score by periods	1st	2nd 3rd		Total				In	0		2nd		ist	
Milwaukee	9	10 15		38		Point	s	Paint 8	T/	0 0	hance	Br	ak	Bench 2
Miami	19	16 16	26	77		UMN		44	3		21		4	31
Last FG - UWM 4th-03:52, UM 4th-1 Largest lead - UWM by 1 1st-08:36, UWM led for 00:15. UM led for 38:5	UM be	y 39 4th-00 ne was tie	l:41. d for 00:31						core ti					·

	Salle vs Miami /29/15 1:00 p.m. at	Ban	kUnite	d Cente	r Cora	ıl Ga	ble	5, r	ıa.						
La	Salle 58 • 0-6														
			Total	3-Ptr			oun								
	Player		FG-FG	FG-FGA	FT-FTA	Off	Def	Tot	PF	TP	Α	TO	Blk	Stl	Min
11	Jasmine Alston	*	1-7	1-3	0-0	2	3	5	3	3	9	6	1	3	37
15	Adreana Miller	*	3-9	2-5	0-0	0	3	3	4	8	0	4	0	0	39
22	Deja Bullock	*	1-5	0-0	0-0	0	0	0	3	2	1	7	2	0	28
34	Micahya Owens	*	9-17	3-8	2-3	1	4	5	0	23	3	3	0	4	37
44	Ashanti Freeland	*	7-12	0-0	0-0	3	1	4	4	14	0	0	2	0	31
04	Jordan Williams		0-0	0-0	0-0	0	0	0	0	0	1	0	0	0	3
	Iyonna Crenshaw		1-2	0-0	0-1	2	2	4	0	2	0	0	1	1	12
31	Ebony Wells		3-6	0-0	0-0	1	3	4	3	6	1	5	1	0	13
	Team					1	3	4				1			
	Totals		25-58	6-16	2-4	10	19	29	17	58	15	26	7	8	200
	ami 86 • 7-0		Total	3-Ptr	l		oun								١
	Player		FG-FG	FG-FGA		Off	Def	Tot		TP		то			
##	Player Jessica Thomas		FG-FG	FG-FGA 2-2	0-2	Off 0	Def 0	Tot 0	1	12	2	3	0	2	25
## 03 10	Player Jessica Thomas Michelle Woods		FG-FG 5-7 6-10	2-2 3-4	0-2 2-2	Off 0 3	Def 0 4	Tot 0 7	1	12 17	2	3	0	2	25 25
## 03 10 20	Player Jessica Thomas Michelle Woods Keyona Hayes		FG-FG 5-7 6-10 3-6	2-2 3-4 0-0	0-2 2-2 0-0	Off 0 3 2	0 4 2	Tot 0 7 4	1 0 1	12 17 6	2 3 1	3 1 1	0 1 0	2 0 1	25 25 21
## 03 10 20 23	Player Jessica Thomas Michelle Woods Keyona Hayes Adrienne Motley	*	5-7 6-10 3-6 5-9	2-2 3-4 0-0 1-2	0-2 2-2 0-0 3-3	Off 0 3 2 4	0 4 2 3	Tot 0 7 4 7	1 0 1 2	12 17 6 14	2 3 1 5	3 1 1 3	0 1 0	2 0 1 2	25 25 21 25
## 03 10 20 23	Player Jessica Thomas Michelle Woods Keyona Hayes Adrienne Motley Erykah Davenport		5-7 6-10 3-6 5-9 5-8	2-2 3-4 0-0	0-2 2-2 0-0 3-3 2-5	Off 0 3 2	0 4 2	Tot 0 7 4	1 0 1	12 17 6 14 12	2 3 1	3 1 1	0 1 0	2 0 1	25 25 21
03 10 20 23 30	Player Jessica Thomas Michelle Woods Keyona Hayes Adrienne Motley Erykah Davenport Keyanna Harris		5-7 6-10 3-6 5-9 5-8 1-5	2-2 3-4 0-0 1-2 0-0 0-0	0-2 2-2 0-0 3-3 2-5 1-2	Off 0 3 2 4 0	0 4 2 3 3	Tot 0 7 4 7 3	1 0 1 2 0	12 17 6 14 12 3	2 3 1 5 1 0	3 1 1 3 2 2	0 1 0 0 2	2 0 1 2 4	25 25 21 25 16 14
## 03 10 20 23 30 00 01	Player Jessica Thomas Michelle Woods Keyona Hayes Adrienne Motley Erykah Davenport Keyanna Harris Laura Cornelius		5-7 6-10 3-6 5-9 5-8	2-2 3-4 0-0 1-2 0-0	0-2 2-2 0-0 3-3 2-5	Off 0 3 2 4 0	0 4 2 3	Tot 0 7 4 7 3	1 0 1 2 0	12 17 6 14 12 3	2 3 1 5	3 1 1 3 2	0 1 0 0 2	2 0 1 2 4	25 25 21 25 16
## 03 10 20 23 30 00 01 05	Player Jessica Thomas Michelle Woods Keyona Hayes Adrienne Motley Erykah Davenport Keyanna Harris		5-7 6-10 3-6 5-9 5-8 1-5 1-3	2-2 3-4 0-0 1-2 0-0 0-0 0-2	0-2 2-2 0-0 3-3 2-5 1-2 0-0	Off 0 3 2 4 0 1	Def 0 4 2 3 3 1	Tot 0 7 4 7 3 2	1 0 1 2 0 1	12 17 6 14 12 3	2 3 1 5 1 0 3	3 1 1 3 2 2	0 1 0 0 2 1	2 0 1 2 4 1	25 25 21 25 16 14 19
98 03 10 20 23 30 00 01 05 21	Player Jessica Thomas Michelle Woods Keyona Hayes Adrienne Motley Erykah Davenport Keyanna Harris Laura Cornelius Nigia Greene Ernese Hof		5-7 6-10 3-6 5-9 5-8 1-5 1-3 2-4	2-2 3-4 0-0 1-2 0-0 0-0 0-2 1-2	0-2 2-2 0-0 3-3 2-5 1-2 0-0 0-0	0 3 2 4 0 1 0	Def 0 4 2 3 3 1 1	Tot 0 7 4 7 3 2 1	1 0 1 2 0 1 1	12 17 6 14 12 3 2	2 3 1 5 1 0 3	3 1 1 3 2 2 1	0 1 0 0 2 1 0	2 0 1 2 4 1 1	25 25 21 25 16 14 19 13
## 03 10 20 23 30 00 01 05 21	Player Jessica Thomas Michelle Woods Keyona Hayes Adrienne Motley Erykah Davenport Keyanna Harris Laura Cornelius Nigia Greene Ernese Hof		FG-FG. 5-7 6-10 3-6 5-9 5-8 1-5 1-3 2-4 4-6	A FG-FGA 2-2 3-4 0-0 1-2 0-0 0-0 0-2 1-2 0-0	0-2 2-2 0-0 3-3 2-5 1-2 0-0 0-0 4-4	Off 0 3 2 4 0 1 0 0 2	Def 0 4 2 3 3 1 1 1	Tot 0 7 4 7 3 2 1 1 6	1 0 1 2 0 1 1 0 1	12 17 6 14 12 3 2 5	2 3 1 5 1 0 3 0 4	3 1 1 3 2 2 1 1 2	0 1 0 0 2 1 0 0	2 0 1 2 4 1 1 1	25 25 21 25 16 14 19 13 23
## 03 10 20 23 30 00 01 05 21 22	Player Jessica Thomas Michelle Woods Keyona Hayes Adrienne Motley Erykah Davenport Keyanna Harris Laura Cornelius Nigia Greene Emese Hof Zada Williams		FG-FG. 5-7 6-10 3-6 5-9 5-8 1-5 1-3 2-4 4-6 1-4	A FG-FGA 2-2 3-4 0-0 1-2 0-0 0-0 0-2 1-2 0-0 0-0	0-2 2-2 0-0 3-3 2-5 1-2 0-0 0-0 4-4 0-0	Off 0 3 2 4 0 1 0 0 2	Def 0 4 2 3 3 1 1 1 4	Tot 0 7 4 7 3 2 1 1 6	1 0 1 2 0 1 1 0 1	12 17 6 14 12 3 2 5 12	2 3 1 5 1 0 3 0 4	3 1 1 3 2 2 1 1 2 2	0 1 0 0 2 1 0 0 0	2 0 1 2 4 1 1 1 4 2	25 25 21 25 16 14 19 13 23
## 03 10 20 23 30 00 01 05 21	Player Jessica Thomas Michelle Woods Keyona Hayes Adrienne Motley Erykah Davenport Keyanna Harris Laura Cornelius Nigia Greene Emese Hof Zada Williams Khaila Prather		FG-FG. 5-7 6-10 3-6 5-9 5-8 1-5 1-3 2-4 4-6 1-4	2-2 3-4 0-0 1-2 0-0 0-0 0-2 1-2 0-0 0-0 0-0	0-2 2-2 0-0 3-3 2-5 1-2 0-0 0-0 4-4 0-0	Off 0 3 2 4 0 1 0 0 2 0 1 4	Def 0 4 2 3 3 1 1 1 4 0 2	Tot 0 7 4 7 3 2 1 6 0 3	1 0 1 2 0 1 1 0 1	12 17 6 14 12 3 2 5 12 2	2 3 1 5 1 0 3 0 4	3 1 1 3 2 2 1 1 2 2	0 1 0 0 2 1 0 0 0	2 0 1 2 4 1 1 1 4 2 0	25 25 21 25 16 14 19 13 23 4 15
03 10 20 23 30 00 01 05 21 22 25	Player Jessica Thomas Michelle Woods Keyona Hayes Adrienne Motley Erykah Davenport Keyanna Harris Laura Cornelius Nigia Greene Emese Hof Zada Williams Kahalle Prather Team	:	FG-FG 5-7 6-10 3-6 5-9 5-8 1-5 1-3 2-4 4-6 1-4 0-2	A FG-FGA 2-2 3-4 0-0 1-2 0-0 0-0 0-2 1-2 0-0 0-0 0-0 0-0	0-2 2-2 0-0 3-3 2-5 1-2 0-0 0-0 4-4 0-0 1-2	Off 0 3 2 4 0 1 0 0 2 0 1 4	Def 0 4 2 3 3 1 1 1 4 0 2 3 3	Tot 0 7 4 7 3 2 1 1 6 0 3 7 41	1 0 1 2 0 1 1 0 1 0 2	12 17 6 14 12 3 2 5 12 2	2 3 1 5 1 0 3 0 4 0	3 1 1 3 2 2 1 1 2 2	0 1 0 0 2 1 0 0 0	2 0 1 2 4 1 1 1 4 2 0	25 25 21 25 16 14 19 13 23 4 15
## 03 10 20 23 30 00 01 05 21 22 25	Player Jessica Thomas Michelle Woods Keyona Hayes Adrienne Motley Erykah Davenport Keyanna Harris Laura Cornelius Nigia Greene Ermese Hof Zada Williams Teams Totals % 1st Half: 19-33 57.6% % 1st Half: 19-39 66.7% % 1st Half: 9-3 66.7%	* * * * * * * * * * * * * * * * * * *	FG-FG 5-7 6-10 3-6 5-9 5-8 1-5 1-3 2-4 4-6 1-4 0-2 33-6 ²	A FG-FGA 2-2 3-4 0-0 1-2 0-0 0-2 1-2 0-0 0-0 0-2 1-2 1-2 1-2 1-2 1-3 33.3	0-2 2-2 0-0 3-3 2-5 1-2 0-0 0-0 4-4 0-0 1-2 13-20 2% Gar 3% Gar	Off 0 3 2 4 0 1 0 0 2 0 1 4 1 7 ne: 3	Def 0 4 2 3 3 1 1 4 0 2 3 24 3-64 7-12	Tot 0 7 4 7 3 2 1 1 6 0 3 7 41 51 58	1 0 1 2 0 1 1 0 1 0 2	12 17 6 14 12 3 2 5 12 2	2 3 1 5 1 0 3 0 4 0	3 1 1 3 2 2 1 1 2 2	0 1 0 0 2 1 0 0 0	2 0 1 2 4 1 1 1 4 2 0	25 25 21 25 16 14 19 13 23 4 15
## 03 10 20 23 30 00 01 05 21 22 25	Player Jessica Thomas Michelle Woods Keyona Hayes Adrienne Motley Erykah Davenport Keyanna Harris Laura Cornelius Nigia Greene Ermese Hof Zada Williams Teams Totals % 1st Half: 19-33 57.6% % 1st Half: 19-39 66.7% % 1st Half: 9-3 66.7%	* * * * * * * * * * * * * * * * * * *	FG-FG 5-7 6-10 3-6 5-9 5-8 1-5 1-3 2-4 4-6 1-4 0-2 33-6 ²	A FG-FGA 2-2 3-4 0-0 1-2 0-0 0-2 1-2 0-0 0-0 0-2 1-2 4-31 45 4-31 45	0-2 2-2 0-0 3-3 2-5 1-2 0-0 0-0 4-4 0-0 1-2 13-20 2% Gar 3% Gar	Off 0 3 2 4 0 1 0 0 2 0 1 4 1 7	Def 0 4 2 3 3 1 1 4 0 2 3 24 3-64 7-12	Tot 0 7 4 7 3 2 1 1 6 0 3 7 41 51 58	1 0 1 2 0 1 1 0 1 0 2	12 17 6 14 12 3 2 5 12 2	2 3 1 5 1 0 3 0 4 0	3 1 1 3 2 2 1 1 2 2	0 1 0 0 2 1 0 0 0	2 0 1 2 4 1 1 1 4 2 0	25 25 21 25 16 14 19 13 23 4 15
03 10 20 23 30 00 01 05 21 22 25 FC 3FC F	Player Jessica Thomas Michelle Woods Keyona Hayes Michelle Woods Keyona Hayes Adrienne Motley Erykah Davenport Keyanna Harris Laura Cornelius Nigia Greene Ermese Hof Zada Williams Khaila Prather Team Totals % 1st Half: 19-33 57.6% % 1st Half: 69 66.7% % 1st Half: 63 33.5%	* * * * * * * * * * * * * * * * * * *	FG-FG 5-7 6-10 3-6 5-9 5-8 1-5 1-3 2-4 4-6 1-4 0-2 33-64 4 half:	A FG-FGA 2-2 3-4 0-0 1-2 0-0 0-0 0-2 1-2 1-2 0-0 0-0 0-0 0-0 1-2 1-2 1-2 1-2 1-2 1-2 1-2 1-2 1-2 1-2	0-2 2-2 0-0 3-3 2-5 1-2 0-0 0-0 4-4 0-0 1-2 13-20 2% Gar 3% Gar	Off 0 3 2 4 0 1 0 0 2 0 1 4 1 7 ne: 3	Def 0 4 2 3 3 1 1 4 0 2 3 24 3-64 7-12	Tot 0 7 4 7 3 2 1 1 6 0 3 7 41 51 58	1 0 1 2 0 1 1 0 1 0 2	12 17 6 14 12 3 2 5 12 2	2 3 1 5 1 0 3 0 4 0	3 1 1 3 2 2 1 1 2 2	0 1 0 0 2 1 0 0 0	2 0 1 2 4 1 1 1 4 2 0	25 25 21 25 16 14 19 13 23 4 15
03 10 20 23 30 00 01 05 21 22 25 F(3F(F	Player Jessica Thomas Michelle Woods Keyona Hayes Adrienne Motley Erykah Davenport Keyanna Harris Laura Cornelius Nigia Greene Ermese Hof Zada Williams Teams Totals % 1st Half: 19-33 57.6% % 1st Half: 19-39 66.7% % 1st Half: 9-3 66.7%	2nn 2nn Span	FG-FG. 5-7 6-10 3-6 5-9 5-8 1-5 1-3 2-4 4-6 1-4 0-2 33-64 d half: 1 d half: 1 cock, Jeff	A FG-FGA 2-2 3-4 0-0 1-2 0-0 0-0 0-2 1-2 1-2 0-0 0-0 0-0 0-0 1-2 1-2 1-2 1-2 1-2 1-2 1-2 1-2 1-2 1-2	0-2 2-2 0-0 3-3 2-5 1-2 0-0 0-0 4-4 0-0 1-2 13-20 2% Gar 3% Gar	Off 0 3 2 4 0 1 0 0 2 0 1 4 1 7 ne: 3	Def 0 4 2 3 3 1 1 4 0 2 3 24 3-64 7-12	Tot 0 7 4 7 3 2 1 1 6 0 3 7 41 51 58	1 0 1 2 0 1 1 0 1 0 2	12 17 6 14 12 3 2 5 12 2	2 3 1 5 1 0 3 0 4 0	3 1 1 3 2 2 1 1 2 2	0 1 0 0 2 1 0 0 0	2 0 1 2 4 1 1 1 4 2 0	25 25 21 25 16 14 19 13 23 4 15
03 10 20 23 30 00 01 05 21 22 25 FC 3FC FC Offi Fec Atte	Player Jessica Thomas Mitchelle Woods Keyona Hayes Adrienne Motley Erykah Davenport Keyanna Harris Laura Cornelius Laura Cornelius Ermese Hof Zada Williams Khaila Prather Team Totals % 1st Haif: 6-66,7% % 1st Haif: 2-6 66,7% % 1st Haif: 2-4 33,3% sold Sadas Evyan Erterlia La Salle-None.	2nd	FG-FG 5-7 6-10 3-6 5-9 5-8 1-5 1-3 2-4 4-6 1-4 0-2 33-6 ⁴ d half: 1 d half: 1 ock, Jeff-None.	A FG-FGA 2-2 3-4 0-0 1-2 0-0 0-2 1-2 0-0 0-0 0-0 1-7-12 4-31 45. 1-3 33. 1-14 78.	0-2 2-2 0-0 3-3 2-5 1-2 0-0 0-0 4-4 0-0 1-2 13-20 2% Gar 3% Gar	Off 0 3 2 4 0 1 0 0 2 0 1 4 1 7 ne: 3	Def 0 4 2 3 3 1 1 4 0 2 3 24 3-64 7-12	Tot 0 7 4 7 3 2 1 1 6 0 3 7 41 51 58	1 0 1 2 0 1 1 0 1 0 2	12 17 6 14 12 3 2 5 12 2	2 3 1 5 1 0 3 0 4 0 0	3 1 1 3 2 2 1 1 2 2	0 1 0 0 2 1 0 0 0	2 0 1 2 4 1 1 1 4 2 0	25 25 21 25 16 14 19 13 23 4 15
9 8 9 03 10 20 23 30 00 01 05 21 22 25 FG 3FG F COffi Tecc Atte	Player Jessica Thomas Michelle Woods Keyona Hayes Adrienne Mottey Erykah Davenport Erykah Davenport Laura Cornellius Nigia Greene Ermese Hof Zada Williams Khaila Prather Team 7 totals % 1st Half: 19-31 67,674 W1 Ist Half: 19-36 66,774 Siziaki Bryan Estettine, Kevin Kalale Totals Lakis Bryan Estettine, Kevin Kalale Hone, Baller-Hone, Istalinal Goulds Saller-Hone, I	2nd	FG-FG. 5-7 6-10 3-6 5-9 5-8 1-5 1-3 2-4 4-6 1-4 0-2 33-64 d half: 1	A FG-FGA 2-2 3-4 0-0 1-2 0-0 0-2 1-2 0-0 0-0 0-0 7-12 4-31 45. 1-3 33. 1-14 78. rey Smith	0-2 2-2 0-0 3-3 2-5 1-2 0-0 0-0 4-4 0-0 1-2 13-20 Gar 5% Gar	Off 0 3 2 4 0 0 1 1 0 0 2 0 1 1 4 1 17 nne: 3 nne: 1 1 nne: 1 1	Def 0 4 2 3 3 1 1 4 0 2 3 24 3-64 7-12	Tot 0 7 4 7 7 3 2 1 1 6 0 3 7 41 58 65	1 0 1 2 0 1 1 0 1 0 2 9	12 17 6 14 12 3 2 5 12 2 1	2 3 1 5 1 0 3 0 4 0 0 0	3 1 1 3 2 2 1 1 2 2 1 1 19	0 1 0 0 2 1 0 0 0 0 0 0 0	2 0 1 2 4 1 1 1 1 4 2 0	25 25 21 25 16 14 19 13 23 4 15

Illinois vs Miami 12/02/15 7:04 p.m. at			Cente	r Cora	ıl Gab	les, F	la.						
Illinois 64 • 4-1													
1013 04 4 4 1		Total	3-Ptr		Rebo	unde							
## Player			FG-FGA	FT-FTA			PF	TP	Δ	то	RIL	Sti	Min
32 Chatrice White	c	2-9	1-4	1-2		4 7	3	6	1	3	1	3	35
oo Sarah Hartwell		3-6	2-2	0-0		3 5	2	8	1	4	0	3	34
os Cierra Rice	9	8-14	1-2	5-6		4 7	2	22	1	3	0	1	35
15 Kyley Simmons	9	4-11	2-9	0-0		1 1	5	10	5	3	0	5	34
25 Kennedy Cattenhead	9	3-8	0-0	3-6		4 6	4	9	0	2	0	0	24
21 Brooke Kissinger	9	2-5	2-5	0-0		2 2	0	6	3	2	0	0	17
23 Jaelyne Kirkpatrick		1-3	1-2	0-0		1 1	1	3	0	3	0	0	8
35 Alex Wittinger		0-1	0-0	0-0		2 3	1	0	0	2	0	0	13
Team		0-1	0-0	0-0		3 5	-	- 0	U	4	U	- 0	13
Totals		23-57	9-24	9-14		4 37	18	64	11	26	1	12	200
					113 2	4 3/	10	04	11	20	1	12	200
FG % 1st Half: 13-27 48.19 3FG % 1st Half: 5-13 38.59 FT % 1st Half: 4-6 66.79	2nd	half: 10 half: 4 half: 5		1% Gar	ne: 23- ne: 9- ne: 9-	24 37	.4% .5% .3%						Deadball ebounds 2
Miami 73 • 8-0													
		Total	3-Ptr		Rebo								
## Player		FG-FGA	FG-FGA	FT-FTA	Off De	ef Tot	PF	TP	Α	TO	Blk	Stl	Min
20 Keyona Hayes	f	3-8	0-1	0-0	2	3 5	2	6	3	0	1	1	31
30 Erykah Davenport	c	2-6	0-0	2-3	0	1 1	3	6	0	0	0	0	14
03 Jessica Thomas	9	6-14	1-6	2-2	0	4 4	1	15	5	1	2	5	37
10 Michelle Woods	9	2-6	1-4	2-2		8 8	3	7	5	7	0	2	29
23 Adrienne Motley	9	11-18	2-4	0-0	5	1 6	1	24	4	1	0	1	36
oo Keyanna Harris		0-1	0-1	0-0		0 0	0	0	0	1	0	1	2
01 Laura Cornelius		0-3	0-2	0-0		2 2	1	0	2	2	0	0	15
os Nigia Greene		0-1	0-1	2-2	0	1 1	0	2	1	0	0	1	5
21 Emese Hof		6-10	0-0	1-2		2 6	5	13	0	4	1	0	26
25 Khaila Prather		0-0	0-0	0-0	1	1 2	0	0	0	2	1	1	5
Team					3	1 4		- 1					
Totals		30-67	4-19	9-11	15 2	4 39	16	73	20	18	5	12	200
FG % 1st Half: 13-35 37.19 3FG % 1st Half: 1-10 10.09 FT % 1st Half: 1-1 100.0	2nd	half: 8	-9 33.3 -10 80.0	8% Gar	ne: 30- ne: 4- ne: 9-	19 21	.8% .1% .8%						Deadball ebounds 0
Officials: Denise Brooks, Billy St Technical fouls: Illinois-None. M Attendance: 910 Program record for student atte	iami-f ndanc	ione. e (284)											
Score by periods		2nd 3rd		Total	_		In	0		2nd	Fa		
Illinois	21	14 17		64	Pi Ti	oints	Paint 16	T/		hance 12	Bre f		Bench
Miami	18	10 21	24	73	Ü		34	3		6	1		15
Last FG - ILL 4th-00:32, UM 4th-00 Largest lead - ILL by 13 2nd-08:03, ILL led for 28:34. UM led for 08:28.	UM by	9 4th-03: was tied	11. for 02:30.					core ti					

Official Basketball Box Score -- Game Totals -- Final Statistics

Official Basketball Box Sco Coppin State vs Miami 12/04/15 7:02 p.m. at Bai													
Coppin State 59 • 2-5	ikoiiitet	Cente	i i cora	11 00	Dies	, .	ıa.						
Coppin State 59 • 2-5	Total	3-Ptr		n - 1	noun								
			ET-ETA				PF	TP	Ι Δ	то		Stil	
ee Player		0-0	0-0	Off	Def 2	1ot 2	4	2	A 0	10	BIK	Sti	Min
	3-12	0-0	6-6	0	5	5	3	12	2	6	0	2	33
02 Genesis Lucas 10 Amber Griffin		0-4	2-2	0	2	2	3	10	5	3	0	0	38
	4-12	0-0	0-0	0	0	0	2	8	0	3	0	2	27
23 Jordan Swails		2-2	4-6	0	3	3	3	10	1	4	0	2	32
3 Tanavsa Henderson	2-3	0-0	0-0	0	1	1	0	4	0	2	0	1	6
D'Aiahnae Smith	0-1	0-0	0-0	0	1	1	0	0	0	0	0	Ô	3
1 Candice Beverly	1-2	0-0	2-2	1	2	3	2	4	0	0	0	0	13
NEAL.VANESSA	0-0	0-0	0-0	0	0	0	0	0	0	0	0	0	1
MERCHANIS	0-0	0-0	0-0	0	0	0	0	0	0	0	0	0	0+
2 Omaah Tayong	4-12	0-0	1-4	5		10	3	9	2	2	0	0	25
34 Oluwaseun Adeiini	0-1	0-0	0-0	0	0	0	3	0	0	2	0	0	13
Team	1 0 1		0.0	7		11		-	-	-	-	-	13
Totals	21-59	2-7	15-20	13		38	21	59	10	23	0	7	200
Miami 78 • 9-0	Total	3-Ptr		Rel	noun	ds							
es Plaver	IFG-FGA	FG-FGA	FT-FTA	Off	Def	Tot	PF	TP	l A	то	Blk	Stil	Min
20 Kevona Haves	4-6	0-0	0-0	2	7	9	4	8	1	1	0	3	22
30 Erykah Davenport	4-6	0-0	2-3	2	5	7	2	10	0	2	1	2	17
3 Jessica Thomas	5-12	3-7	3-4	0	0	0	2	16	5	2	0	2	28
10 Michelle Woods	1-5	1-5	0-0	0	4	4	1	3	5	3	0	0	21
	3-8	0-3	1-3	2	0	2	2	7	3	3	0	1	21
o Keyanna Harris	3-6	0-1	4-5	3	2	5	3	10	1	1	0	1	17
1 Laura Cornelius	1-4	1-4	0-0	1	1	2	0	3	3	1	0	1	24
os Nigia Greene	1-8	1-7	0-0	1	1	2	1	3	0	2	0	0	18
21 Emese Hof	4-6	0-0	1-4	1	4	5	3	9	1	1	2	1	16
22 Zada Williams	2-2	0-0	0-0	1	1	2	0	4	0	0	0	0	4
25 Khaila Prather	1-2	0-0	3-4	0	2	2	1	5	0	3	0	0	12
Team				4	0	4				1	_		
Totals	29-65	6-27	14-23	17	27	44	19	78	19	20	3	11	200
				ne: :	9-65	44	.6%						Deadball
3FG % 1st Half: 3-11 27.3% 2		-34 50.0 -16 18.8 -7 57.1	8% Gar	ne:	5-27	22	.2% .9%					R	ebounds 3
3FG % 1st Half: 3-11 27.3% 2 FT % 1st Half: 10-16 62.5% 2 Officials: Angela Lewis, Rachelle Jon Technical fouls: Coppin State-None.	nd half: 3 nd half: 4 es, Fatou C	-16 18.8 I-7 57.1 Issoko-St	8% Gar 1% Gar	ne:	5-27	22						R	
3FG % 1st Half: 3-11 27.3% 2 FT % 1st Half: 10-16 62.5% 2 Officials: Angela Lewis, Rachelle Jon Technical fouls: Coppin State-None. Attendance: 616	nd half: 3 nd half: 4 es, Fatou C Miami-Non	-16 18.8 I-7 57.1 Issoko-St e.	8% Gar 1% Gar	ne:	5-27 4-23	22 60	.9% In	0		2nd		ıst	3
3FG % 1st Half: 3-11 27.3% 2 FT % 1st Half: 10-16 62.5% 2 Officials: Angela Lewis, Rachelle Jon Technical fouls: Coppin State-None. Attendance: 616	nd half: 3 nd half: 4 es, Fatou C Miami-Non	-16 18.8 i-7 57.1 issoko-St e.	3% Gar 1% Gar ephens Total 59	ne:	6-27 4-23	22 60	.9% In Paint	T/	0 0	Chano	e Bre	ist aak	3 Bench
3FG % 1st Half: 3-11 27.3% 2 FT % 1st Half: 10-16 62.5% 2 Officials: Angela Lewis, Rachelle Jon Technical fouls: Coppin State-None. Attendance: 616	nd half: 3 nd half: 4 es, Fatou C Miami-Non	-16 18.8 i-7 57.1 issoko-St e.	8% Gar 1% Gar ephens	ne:	5-27 4-23	22 60	.9% In		5		e Br	ist aak	3



#4/4 Baylor vs #23/21 12/19/15 7:00 p.m. at V		er Park	c, Fla -	waruei	1 Are	illa								
#4/4 Baylor 88 • 12-0														
		Total	3-Ptr			ound								
** Player		FG-FGA	FG-FGA	FT-FTA	Off	Def :	Tot	PF	TP	A	TO	Blk	Stl	Min
13 Nina Davis	f	10-17	0-0	5-5	4	3	7	2	25	3	0	1	3	40
2 Beatrice Mompremier	f	2-4	0-0	1-2	2	5	7	1	5	0	3	0	0	12
4 Kristina Higgins	f	5-8	0-0	1-2	4		13	1	11	1	2	0	0	28
2 Niya Johnson	9	4-6	0-0	3-3	1	3	4	3	11	4	5	1	0	33
30 Alexis Jones	9	8-20	2-7	6-8	1	0	1	3	24	6	3	0	1	31
Dekeiya Cohen		0-0	0-0	0-0	0	0	0	0	0	0	0	0	0	2
4 Kristy Wallace		0-5	0-2	0-2	0	2	2	1	0	4	2	1	2	28
1 Kalani Brown		1-2	0-0	0-0	1	1	2	2	2	0	1	0	0	5
s Khadijiah Cave		5-9	0-0	0-0	5	3	8	1	10	2	1	0	0	21
Team					2	1	3							
Totals		35-71	2-9	16-22	20	27	47	14	88	20	17	3	6	200
#23/21 Miami 81 • 10-1	L													
		Total	3-Ptr			ound								
Player			3-Ptr FG-FGA	FT-FTA				PF	тр	А	то	Blk	Sti	Min
	f			FT-FTA 0=2			Tot 5	3	7	A 2	TO 2	Blk 0	Sti	
o Keyona Hayes o Erykah Davenport	f	FG-FGA 3-9 1-1	FG-FGA 1-2 0-0	0-2	Off 2	Def 3	Tot 5	3	7	2	2	0	1	24
Keyona Hayes Erykah Davenport Jessica Thomas		7-14	FG-FGA 1-2 0-0 3-7	0-2 0-0 1-1	Off 2 1	3 1 3	Tot 5 2 4	3 3 3	7 2 18	0 6	1	0	1 0 1	24 10 33
Keyona Hayes Erykah Davenport Jessica Thomas Michelle Woods	c	FG-FGA 3-9 1-1 7-14 3-9	FG-FGA 1-2 0-0 3-7 1-5	0-2 0-0 1-1 3-6	Off 2 1 1	Def 3 1 3 4	Tot 5 2 4 4	3 3 3	7 2 18 10	0 6 3	2 1 1 2	0 0 0	1 0 1 0	24 10 33 34
Keyona Hayes Erykah Davenport Jessica Thomas Michelle Woods	c g	7-14	FG-FGA 1-2 0-0 3-7	0-2 0-0 1-1 3-6 1-1	Off 2 1 1 0 0	3 1 3 4 1	Tot 5 2 4 4	3 3 3 2 2	7 2 18 10 24	2 0 6 3 2	1	0 0 0	1 0 1 0 2	24 10 33 34 31
0 Keyona Hayes 0 Erykah Davenport 3 Jessica Thomas 0 Michelle Woods 3 Adrienne Motley 0 Keyanna Harris	g 9	FG-FGA 3-9 1-1 7-14 3-9 9-16 0-0	FG-FGA 1-2 0-0 3-7 1-5 5-7 0-0	0-2 0-0 1-1 3-6 1-1 0-0	Off 2 1 1 0 0	3 1 3 4 1 0	Tot 5 2 4 4 1 0	3 3 2 2 0	7 2 18 10 24 0	2 0 6 3 2 0	2 1 1 2 4 0	0 0 0 0 0	1 0 1 0 2	24 10 33 34 31
0 Keyona Hayes 0 Erykah Davenport 3 Jessica Thomas 0 Michelle Woods 3 Adrienne Motley 0 Keyanna Harris 1 Laura Cornelius	g 9	FG-FGA 3-9 1-1 7-14 3-9 9-16 0-0 3-5	FG-FGA 1-2 0-0 3-7 1-5 5-7 0-0 1-1	0-2 0-0 1-1 3-6 1-1 0-0 0-0	Off 2 1 1 0 0 0 0 0 0	3 1 3 4 1 0	Tot 5 2 4 4 1 0 1	3 3 3 2 2 0	7 2 18 10 24 0 7	2 0 6 3 2 0 2	2 1 1 2 4 0	0 0 0 0 0	1 0 1 0 2 0 2	24 10 33 34 31 6
0 Keyona Hayes 0 Erykah Davenport 10 Sesica Thomas 10 Michelle Woods 11 Adrienne Motley 12 Laura Cornelius 15 Nigia Greene	g 9	FG-FGA 3-9 1-1 7-14 3-9 9-16 0-0 3-5 0-1	FG-FGA 1-2 0-0 3-7 1-5 5-7 0-0 1-1 0-0	0-2 0-0 1-1 3-6 1-1 0-0 0-0	0 0 0 0 0 0 0	Def 3 1 3 4 1 0 1	Tot 5 2 4 4 1 0 1 2	3 3 2 2 0 1	7 2 18 10 24 0 7	2 0 6 3 2 0 2	2 1 1 2 4 0 0	0 0 0 0 0 0	1 0 1 0 2 0 2	24 10 33 34 31 6 18
termina (New York) Keyona Hayes Keykah Davenport Jessica Thomas Michelle Woods Adrienne Motley Keyanna Harris Laura Cornelius Nigia Greene Emese Hof	g 9	FG-FGA 3-9 1-1 7-14 3-9 9-16 0-0 3-5 0-1 3-5	FG-FGA 1-2 0-0 3-7 1-5 5-7 0-0 1-1 0-0 0-0	0-2 0-0 1-1 3-6 1-1 0-0 0-0 0-0 3-4	0 0 0 0 0 3	Def 3 1 3 4 1 0 1 2	Tot 5 2 4 4 1 0 1 2 4	3 3 3 2 2 0 1 0 4	7 2 18 10 24 0 7 0 9	2 0 6 3 2 0 2 0	2 1 1 2 4 0 0 0	0 0 0 0 0 0 0	1 0 1 0 2 0 2 1 1	24 10 33 34 31 6 18 8 23
6 Keyona Hayes Erykah Davenport 3 Jessica Thomas 6 Michelle Woods 3 Adrienne Motley 6 Keyanna Harris 1 Laura Comelius 5 Nigia Greene 1 Emese Hof 2 Zada Williams	g 9	FG-FGA 3-9 1-1 7-14 3-9 9-16 0-0 3-5 0-1 3-5 0-0	FG-FGA 1-2 0-0 3-7 1-5 5-7 0-0 1-1 0-0 0-0	0-2 0-0 1-1 3-6 1-1 0-0 0-0 0-0 3-4 0-0	0 0 0 0 0 3 0 0	Def 3 1 3 4 1 0 1 2 1	Tot 5 2 4 4 1 0 1 2 4 0	3 3 3 2 2 0 1 0 4	7 2 18 10 24 0 7 0 9	2 0 6 3 2 0 2 0 0	2 1 1 2 4 0 0 0 2 0	0 0 0 0 0 0 0 0	1 0 1 0 2 0 2 1 1	24 10 33 34 31 6 18 23
o Keyona Hayes Jessica Thomas Jessica Thomas Michelle Woods Adrienne Motley Keyanna Harris Laura Cornelius S Nigia Greene Emese Hof Zada Williams Khaila Pratther	g 9	FG-FGA 3-9 1-1 7-14 3-9 9-16 0-0 3-5 0-1 3-5	FG-FGA 1-2 0-0 3-7 1-5 5-7 0-0 1-1 0-0 0-0	0-2 0-0 1-1 3-6 1-1 0-0 0-0 0-0 3-4	Off 2 1 0 0 0 0 0 0 0 2	Def 3 1 3 4 1 0 1 2 1 0	Tot 5 2 4 4 1 0 1 2 4 0 2	3 3 3 2 2 0 1 0 4	7 2 18 10 24 0 7 0 9	2 0 6 3 2 0 2 0	2 1 1 2 4 0 0 0	0 0 0 0 0 0 0	1 0 1 0 2 0 2 1 1	24 10 33 34 31 6 18 23
o Keyona Hayes o Erykah Davenport Jessica Thomas o Michelle Woods Adrienne Motley o Keyanna Harris Laura Cornelius S Nigia Greene Ernese Hof Zada Williams S Khalia Prather Team	g 9	FG-FGA 3-9 1-1 7-14 3-9 9-16 0-0 3-5 0-1 3-5 0-0 2-5	FG-FGA 1-2 0-0 3-7 1-5 5-7 0-0 1-1 0-0 0-0 0-0	0-2 0-0 1-1 3-6 1-1 0-0 0-0 0-0 3-4 0-0 0-0	Off 2 1 1 0 0 0 0 0 0 2 2 0 0 0 0 0 0 0 0 0	Def 3 1 3 4 1 0 1 2 1 0 0 3	Tot 5 2 4 4 1 0 1 2 4 0 2 3	3 3 3 2 2 0 1 0 4 0 3	7 2 18 10 24 0 7 0 9 0 4	2 0 6 3 2 0 2 0 0 0	2 1 1 2 4 0 0 0 2 0 2	0 0 0 0 0 0 0 0 0	1 0 1 0 2 0 2 1 1 0 0	24 10 33 34 31 6 18 23 2
o Keyona Hayes o Erykah Davenport so Jessica Thomas o Michelle Woods a Adrienne Motley Keyanna Harris Laura Cornelius Nigla Greene 1 Emese Hof 2 Zada Williams s Khalia Pratther Team Totalis 6% 1st Haif: 6-30 53.3% 16% 1st Haif: 7-12 58.3%	c g g g g	FG-FGA 3-9 1-1 7-14 3-9 9-16 0-0 3-5 0-1 3-5 0-0 2-5 31-65 half: 15 half: 4-1 half: 3	FG-FGA 1-2 0-0 3-7 1-5 5-7 0-0 1-1 0-0 0-0 0-0 11-22 -35 42.9 10 40.0 -6 50.0	0-2 0-0 1-1 3-6 1-1 0-0 0-0 0-0 3-4 0-0 0-0 0-0	Off 2 1 1 0 0 0 0 0 0 2 2 0 0 0 0 0 0 0 0 0	Def 3 1 3 4 1 0 1 2 1 0 0 3 19 1-65 1-22	Tot 5 2 4 4 1 0 1 1 2 4 0 2 3 28 47.	3 3 3 2 2 0 1 0 4 0 3	7 2 18 10 24 0 7 0 9	2 0 6 3 2 0 2 0 0 0	2 1 1 2 4 0 0 0 2 0 2	0 0 0 0 0 0 0 0	1 0 1 0 2 0 2 1 1 0 0 0 2 1 1 0 0 8	24 10 33 34 31 6 18 23 2 11
Io Keyona Hayes Io Erykah Davenport Io Jessica Thomas Io Hichele Woods Michelle Woods Michelle Woods Michelle Woods Io Laura Comelius Io Silvana Harris Io Laura Comelius Io Nigla Greene I Emese Hof Io Zada Williams Totals Totals Totals To Harris Totals To Wast Hair: 16-30 S3.3%, Ifficials: Pusaleni Spuriok, Ersck. 67 Michelle Hayer Michelle Silvana Silvanick, Ersck. 68 Michelle Hayer Michelle Silvanica Silvanica Michelle Hayer Michelle Silvanica Michelle Michelle Michelle Silvanica Michelle Michelle Silvan	g g g g g	FG-FGA 3-9 1-1 7-14 3-9 9-16 0-0 3-5 0-1 3-5 0-0 2-5 31-65 half: 15 half: 4-1 half: 3 Kelly John 33/21 Mia	FG-FGA 1-2 0-0 3-7 1-5 5-7 0-0 1-1 0-0 0-0 0-0 0-0 11-22 -35 42.9 10 40.0 -6 50.0	0-2 0-0 1-1 3-6 1-1 0-0 0-0 0-0 3-4 0-0 0-0 0-0	Off 2 1 1 0 0 0 0 0 3 0 2 0 9 ne: 3 ne: 1	Def 3 1 3 4 1 0 1 2 1 0 0 3 19 1-65 1-22	Tot 5 2 4 4 1 0 1 1 2 4 0 2 3 28 47.50	3 3 3 2 2 0 1 0 4 0 3	7 2 18 10 24 0 7 0 9 0 4	2 0 6 3 2 0 2 0 0 0	2 1 1 2 4 0 0 0 2 0 2	0 0 0 0 0 0 0 0 0	1 0 1 0 2 0 2 1 1 0 0 0 2 1 1 0 0 8	24 10 33 34 31 6 18 8 23 2 11
to Keyona Hayes De Frykah Davenport De Frykah Davenport De State Thomas Arisen Holdey De State Thomas	c g g g g g	FG-FGA 3-9 1-1 7-14 3-9 9-16 0-0 3-5 0-1 3-5 0-0 2-5 31-65 half: 14-1 half: 3 Kelly Johr 23/21 Mia	FG-FGA 1-2 0-0 3-7 1-5 5-7 0-0 1-1 0-0 0-0 0-0 11-22 -35 42.9 10 40.0 -6 50.0	0-2 0-0 1-1 3-6 1-1 0-0 0-0 3-4 0-0 0-0 8-14	Off 2 1 1 0 0 0 0 0 3 0 2 0 9 ne: 3 ne: 1	Def 3 1 3 4 1 0 1 2 1 0 0 3 19 1-65 1-22	Tot 5 2 4 4 1 0 1 1 2 4 0 2 3 28 47.50	3 3 3 3 2 2 0 1 0 4 0 3 2 2 1 7% 0 9% 1 19% 1 19% 1 19% 1 19% 1 19% 1 19% 1 19% 1 19% 1 19% 1 19% 1 19% 1 19% 1 19% 1 19% 1 19% 1 19% 1 19% 1 19% 1 19% 1 19% 1 19% 1 19% 1 19% 1 19% 1 19% 1 19% 1 19% 1 19% 1 19% 1 19% 1 19% 1 19% 1 19% 1 19% 1 19% 1 19% 1 19% 1 19% 1 19% 1 19% 1 19% 1 19% 1 19% 1 19% 1 19% 1 19% 1 19% 1 19% 1 19% 1 19% 1 19% 1 19% 1 19% 1 19% 1 19% 1 19% 1 19% 1 19% 1 19% 1 19% 1 19% 1 19% 1 19% 1 19% 1 19% 1 19% 1 19% 1 19% 1 19% 1 19% 1 19% 1 19% 1 19% 1 19% 1 19% 1 19% 1 19% 1 19% 1 19% 1 19% 1 19% 1 19% 1 19% 1 19% 1 19% 1 19% 1 19% 1 19% 1 19% 1 19% 1 19% 1 19% 1 19% 1 19% 1 19% 1 19% 1 19% 1 19% 1 19% 1 19% 1 19% 1 19% 1 19% 1 19% 1 19% 1 19% 1 19% 1 19% 1 19% 1 19% 1 19% 1 19% 1 19% 1 19% 1 19% 1 19% 1 19% 1 19% 1 19% 1 19% 1 19% 1 19% 1 19% 1 19% 1 19% 1 19% 1 19% 1 19% 1 19% 1 19% 1 19% 1 19% 1 19% 1 19% 1 19% 1 19% 1 19% 1 19% 1 19% 1 19% 1 19% 1 19% 1 19% 1 19% 1 19% 1 19% 1 19% 1 19% 1 19% 1 19% 1 19% 1 19% 1 19% 1 19% 1 19% 1 19% 1 19% 1 19% 1 19% 1 19% 1 19% 1 19% 1 19% 1 19% 1 19% 1 19% 1 19% 1 19% 1 19% 1 19% 1 19% 1 19% 1 19% 1 19% 1 1 19% 1 19% 1 19% 1 19% 1 19% 1 19% 1 19% 1 19% 1 1 1 1	7 2 18 10 24 0 7 0 9 0 4	2 0 6 3 2 0 2 0 0 0 0	2 1 1 2 4 0 0 0 2 0 2	0 0 0 0 0 0 0 0 0 0 0 0 0 0 0 0 0 0 0 0	1 0 1 0 2 0 2 1 1 0 0 0 8	24 10 33 34 31 6 18 8 23 2 11
to Keyona Hayes De Frykah Davenport De Frykah Davenport De State Thomas Michelle Woods Michelle Woods Michelle Woods Keyanna Harris Laura Comelius Si Nigia Greene I Emese Holf Z Zada Williams Totals Team Totals For % 1st Hair: 16-30 \$3.3% For % 1st Hair: 16-30 \$3.3% For % 1st Hair: 5-30 \$3.3% For % 1st Hair: 5-30 \$3.3% For % 1st Hair: 5-30 \$3.3% De State Hair: 16-30 \$3.3% Totals To	c g g g g g	FG-FGA 3-9 1-1 7-14 3-9 9-16 0-0 3-5 0-1 3-5 0-0 2-5 31-65 1 half: 15 half: 15 half: 3 Kelly John 23/21 Mia	FG-FGA 1-2 0-0 3-7 1-5 5-7 0-0 1-1 0-0 0-0 0-0 0-0 11-22 -35 42.9 10 40.0 -6 50.0 11 -5 -6 50.0	0-2 0-0 1-1 3-6 1-1 0-0 0-0 0-0 3-4 0-0 0-0 0-0	Off 2 1 1 0 0 0 0 0 3 0 2 0 9 ne: 3 ne: 1	Def 3 1 3 4 1 0 1 2 1 0 0 3 19 1-65 1-22	Tot 5 2 4 4 1 1 0 1 1 2 4 4 0 2 2 3 28 47.50.57.	3 3 3 2 2 0 1 0 4 0 3	7 2 18 10 24 0 7 0 9 0 4	2 0 6 3 2 0 0 0 0 0 0	2 1 1 2 4 0 0 0 2 0 2	0 0 0 0 0 0 0 0 0 0 0 0 0 0 2 0	1 0 1 0 2 0 2 1 1 0 0 0 8	34 31 6 18 8 23 2 11 200

Official Basketball Box #23/21 Miami vs India 12/20/15 7:15 p.m. at	ına							ics						
#23/21 Miami 89 • 11	-1													
		Total	3-Ptr			oun								
## Player				FT-FTA				PF	TP		TO		Stl	Min
20 Keyona Hayes	f	5-9	0-2	0-0	3	6	9	1	10	2	1	1	1	30
21 Emese Hof	c	10-13	0-0	6-7	5	9	14	1	26	1	1	1	2	28
03 Jessica Thomas	9	6-12	2-5	0-0	0	2	2	3	14	4	3	0	3	31
10 Michelle Woods	9	2-12	1-6	0-0	0	3	3	3	5	3	1	0	2	34
23 Adrienne Motley	9	8-14	1-4	1-2	3	2	5	1	18	4	1	0	2	29
oo Keyanna Harris		1-3	0-1	0-1	0	0	0	4	2	0	2	0	0	8
01 Laura Cornelius		4-7	4-5	0-0	0	1	1	1	12	3	2	0	0	21
25 Khaila Prather		0-1	0-0	0-0	0	2	2	1	0	0	1	0	0	4
30 Erykah Davenport		1-2	0-0	0-0	1	4	5	1	2	0	0	1	0	15
Team					3	0	3							
Totals		37-73	8-23	7-10	15	29	44	16	89	17	12	3	10	200
FG % 1st Half: 16-35 45.7% 3FG % 1st Half: 4-14 28.6% FT % 1st Half: 3-5 60.0% Indiana 75 • 7-3	% 2nd	I half: 4	-9 44.4 -5 80.0	1% Gar	ne: 3 ne: 8 ne: 7	3-23 7-10	34 70	1.7% 1.8% 1.0%						Deadball ebounds 0
		Total	3-Ptr			oun								
## Player		FG-FGA	FG-FGA	FT-FTA	Off	Def	Tot	PF	TP	Α	TO	Blk	Stl	Min
33 Amanda Cahill	f	6-13	3-5	0-2	3	3	6	2	15	0	6	0	2	31
43 Jenn Anderson	c	3-6	0-0	2-2	1	1	2	2	8	2	0	0	0	24
03 Tyra Buss	g	10-18	3-4	5-7	1	6	7	2	28	4	2	0	2	36
23 Alexis Gassion	9	8-17	2-3	1-2	0	3	3	1	19	0	1	1	3	36
24 Tyshee Towner	9	0-2	0-2	0-0	0	0	0	1	0	1	0	0	0	16
nz Tess Walter		0-5	0-3	0-0	0	1	1	1	0	0	0	0	0	23
11 Kym Royster		0-1	0-0	0-0	1	0	1	0	0	0	2	0	0	- 5
21 Karlee McBride		0-0	0-0	2-2	0	0	0	1	2	0	1	0	0	8
40 Lyndsay Leikem		1-1	1-1	0-0	1	6	7	0	3	3	0	1	1	21
Team					2	2	4	1		_		-	- 1	
Totals		28-63	9-18	10-15	9	22	31		75	10	12	2	8	200
FG % 1st Half: 15-35 42.94 3FG % 1st Half: 6-11 54.55 FT % 1st Half: 4-7 57.15 Officials: Ed Sidlasky, Pualani S Technical fouls: #23/21 Miami- Attendance: 1367 2015 Florida Sunshine Classic 6	% 2nd % 2nd Spurlod None.	l half: 6 k, Luis Go Indiana-T	-7 42.9 -8 75.0 nzalez	9% Gar	ne: 2 ne: 9 ne: 1	9-18	50	1.0%						Deadball ebounds 2,2
2023 Florido Salisilile Classic (Junite 1													
Score by periods	1st			Total				In	0		2nd	Fa		
#23/21 Miami	18	21 30		89		Point	s	Paint 44	T/		hance 14	Bri		Bench 16
Indiana	24	16 15	20	75		IND		32	1		7	1		16 5
Last FG - UM 4th-00:44, IND 4th-0 Largest lead - UM by 18 4th-00:44 UM led for 21:36. IND led for 17:2	, IND by								core ti				s.	

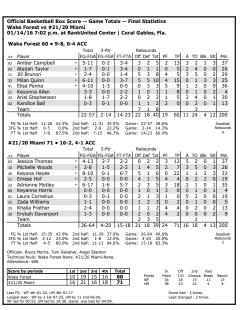
	icial Basketball Box : J vs #23/20 Miami	Score	e Gar	ne Tota	als Fi	nal S	Stat	isti	cs						
	/22/15 2:02 p.m. at	Bank	United	Center	r Cora	l Ga	ble	s, F	la.						
FIL	J 55 • 2-7														
			Total	3-Ptr		Reb	oun	ds							
	Player		FG-FGA	FG-FGA	FT-FTA	Off I	Def	Tot	PF	TP	Α	TO	Blk	Stl	Min
)2	Jade Cheek		0-0	0-0	0-0	0	0	0	0	0	0	0	0	0	10
	Taylor Shade		5-12	3-6	2-2	0	3	3	2	15	3	2	0	4	37
	Janka Hegedus		3-9	0-1	1-2	2	2	4	5	7	1	4	1	0	32
	Kristian Hudson	٠	7-14	2-6	4-4	1	6	7	3	20	3	8	0	1	38
	Destini Feagin	٠	4-10	2-3	0-0	2	5	7	3	10	2	1	0	0	36
	Nikolina Todorovic		1-2	1-1	0-0	0	1	1	3	3	2	0	0	0	35
	Soraya Page		0-5	0-1	0-0	0	1	1	1	0	0	0	0	0	12
	Team					3	2	5							
	Totals		20-52	8-18	7-8	8	20	28	17	55	11	15	1	5	200
FT	i % 1st Half: 5-11 45.5% i % 1st Half: 2-2 100.0 3/20 Miami 83 • 12-	2nd		-7 42.9 -6 83.3			7-8	87	.4% .5%						eboun 0
	Plaver				FT-FTA				PF	TP	Α	то	RIL	Stil	Min
13	lessica Thomas		6-16	3-8	0-0	1	5	6	1	15	3	0	0	2	29
	Michelle Woods		3-8	2-5	2-2	3	7	10	1	10	3	1	2	1	30
	Keyona Hayes		2-7	0-0	0-0	1	3	4	0	4	4	2	0	1	23
	Emese Hof		2-3	0-0	0-0	2	0	2	0	4	0	0	0	0	7
23	Adrienne Motley		9-14	0-1	1-1	3	0	3	0	19	1	2	0	0	22
00	Keyanna Harris		0-3	0-1	4-4	3	1	4	4	4	4	1	0	0	21
	Laura Cornelius		2-7	2-6	0-0	0	1	1	2	6	1	1	0	1	21
22	Zada Williams		3-6	0-0	1-3	4	2	6	0	7	2	0	0	0	11
	Khaila Prather		0-2	0-0		5	1	6		3	1	0	0	0	11
					3-6				0						
	Erykah Davenport		5-8	0-0	1-2	2	2	4	3	11	1	2	0	1	
	Erykah Davenport Team		5-8	0-0	1-2	2	2	4	3	11	1	2	Ö	1	25
	Erykah Davenport			0-0		2	2	4			1			1	25
FG 3FG	Erykah Davenport Team Totals % 1st Half: 18-39 46.2% % 1st Half: 4-12 33.3%	2nd	5-8 32-74 half: 14	7-21 -35 40.0	1-2 12-18 1% Gan	2	2 25 2-74 7-21	5 51 43 33	3 11 .2% .3%	11	1	2	Ö	6	25 200 eadb
FG 3FG FT Offic Fech	Erykah Davenport Team Totals % 1st Half: 18-39 46.2% % 1st Half: 4-12 33.3% % 1st Half: 4-6 66.7% (alsis: Joseph Vaszily, Carla Finical fouls: FIU-None. #23/ndance: 650	2nd 2nd ounta	5-8 32-74 half: 14 half: 3 half: 8-	7-21 -35 40.0 -9 33.3 -12 66.7 4cClenney	1-2 12-18 1% Gan 1% Gan	2 26 ne: 3	2 25 2-74 7-21	5 51 43 33	3 11 .2% .3%	11	1	2	Ö	6	200 Deadbourn
FG 3FG FT Offic Fech Atter	Erykah Davenport Team Totals '% 1st Half: 18-39 46.2% % 1st Half: 4-12 33.3% % 1st Half: 4-6 66.7% ials: Joseph Vaszily, Carla F inical fouls: FIU-None. #23/	o 2nd o 2nd ounta 20 Mia	5-8 32-74 half: 14 half: 3 half: 8- in, Mark Nami-None.	7-21 -35 40.0 -9 33.3 -12 66.7 4cClenney	1-2 12-18 1% Gan 1% Gan	2 26 ne: 3 ne: 1	2 3 25 2-74 7-21 2-18	4 5 51 43 33 66	3 11 .2% .3% .7%	11 83	20	9 2nd	0 2	1 6 R	200 Deadbarebourn 2
FG 3FG FT Office Fech Atter	Erykah Davenport Team Totals % 1st Half: 18-39 46.2% % 1st Half: 4-12 33.3% % 1st Half: 4-6 66.7% lais: Joseph Vaszily, Carla Funcial fouls: FIU-None. #23/ ndance: 650 re by periods	o 2nd o 2nd ounta 20 Min	5-8 32-74 half: 14 half: 3 half: 8- in, Mark N mi-None. 2nd 3rd 15 16	7-21 -35 40.0 -9 33.3 -12 66.7 4cClenney	1-2 12-18 1% Gan 1% Gan 7% Gan	2 26 ne: 3 ne: 1	2 3 25 2-74 7-21 2-18	4 5 51 43 33 66	3 11 .2% .3% .7%	11 83	20	2 9	0 2	1 6 E R	200 Deadbueboun 2
FG 3FG FT Office ech Mtter	Erykah Davenport Team Totals % 1st Half: 18-39 46.2% % 1st Half: 4-12 33.3% % 1st Half: 4-6 66.7% (alsis: Joseph Vaszily, Carla Finical fouls: FIU-None. #23/ndance: 650	o 2nd o 2nd ounta 20 Mia	5-8 32-74 half: 14 half: 3 half: 8- in, Mark Nami-None.	7-21 -35 40.0 -9 33.3 -12 66.7 4cClenney	1-2 12-18 1% Gan 1% Gan	2 26 ne: 3 ne: 1	2 3 25 2-74 7-21 2-18	4 5 51 43 33 66	3 11 .2% .3% .7%	11 83	20 f	9 2nd	0 2	1 6 E R	200 Deadbarebourn 2

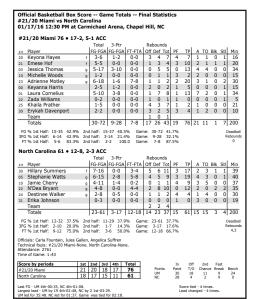
Official Basketball Box 5 NC State vs #22/20 Mia		e Ga	me Tot	als Fi	nal :	Stat	isti	C5						
12/30/15 7:02 p.m. at		kUnited	Cente	r Cora	ıl Ga	bles	, F	la.						
NC State 44 • 9-5, 0-1	ACC													
Di		Total	3-Ptr	I FT-FTA		ound		PF	трІ		то	ъ	Stil	Mir
Player			0-5				9	4					O O	24
Jennifer Mathurin S Carlee Schuhmacher	f	1-10	0-5	0-0	2	6	2	1	2	0	1	0	0	11
Miah Spencer	c q	4-11	1-1	2-3	0	2	2	4	11	4	5	0	0	3
Ashlev Williams	9	2-5	2-5	1-2	1	1	2	2	7	1	3	0	1	2
2 Dominique Wilson	9	3-9	2-6	3-4	î	5	6	1	11	ô	2	0	ô	2
o Camille Anderson		1-3	1-3	0-0	0	0	0	0	3	0	0	0	0	1
s Chelsea Nelson		2-4	0-0	3-11	2	5	7	2	7	1	1	0	1	13
o Ashley Eli		0-0	0-0	0-0	0	1	1	0	0	0	1	0	0	
s Sara Boric		0-1	0-0	0-0	0	0	0	0	0	0	0	0	0	
1 DD Rogers		0-2	0-0	0-0	2	0	2	0	0	0	1	1	1	1
3 Amber Richardson		1-6	1-3	0-2	3	0	3	2	3	1	1	0	0	1
4 Lena Niang		0-1	0-0	0-0	0	0	0	0	0	0	0	0	1	
2 Akela Maize		0-0	0-0	0-0	0	0	0	0	0	0	0	0	0	- 1
4 Nae Nae Cole Team		0-1	0-0	0-0	3	4	0	0	0	0	1	0	U	
Totals		14-57	7-24	9-22	17		41	10	44	8	17	1	-	20
		d half: 3	10 30.0	1% Gan		1-24	29	.6% .2%						Rebou
FT % 1st Half: 3-8 37.5%	2nd	half: 3 half: 6	-10 30.0 -14 42.5	1% Gan	ne:	7-24 3-22	29 40							Deadt Rebou 7
FT % 1st Half: 3-8 37.5% #22/20 Miami 73 • 13-	2nd	half: 3 half: 6 -0 ACC Total	-10 30.6 -14 42.5 3-Ptr	9% Gan 9% Gan	ne:	7-24 3-22 sound	29 40 is	.2% .9%					R	Rebou 7
FT % 1st Half: 3-8 37.5% #22/20 Miami 73 • 13-	2nd	half: 3 half: 6 -0 ACC Total FG-FGA	3-Ptr	9% Gan	Ret	7-24 9-22 ound	29 40 Is	.2% .9% PF	TP		то		StI	Rebou 7
FT % 1st Half: 3-8 37.5% #22/20 Miami 73 • 13- *** Player **** Keyona Hayes	2nd	half: 3 half: 6 -O ACC Total FG-FGA 3-7	3-Ptr FG-FGA	% Gan	Ret Off	0-24 0-22 ound	29 40 is Tot	.2% .9% PF	8	1	2	0	Sti 2	Mi 2:
FT % 1st Half: 3-8 37.5% #22/20 Miami 73 • 13	2nd	half: 3- half: 6 -0 ACC Total FG-FGA 3-7 4-8	3-Ptr FG-FGA 0-1 0-0	FT-FTA 2-2 0-0	Ret Off	7-24 9-22 sound Def 6 3	29 40 is Tot 7	.2% .9% PF 3	8	1	2	0	Sti 2	Mi 2:
FT % 1st Half: 3-8 37.5% #22/20 Miami 73 • 13- ## Player ## Keyona Hayes ## Emese Hof ## Jessica Thomas	1, 1	half: 3- half: 6- Total FG-FGA 3-7 4-8 4-10	3-Ptr FG-FGA 0-1 0-0 1-5	FT-FTA 2-2 0-0 5-8	Ret Off 1 3 1	7-24 3-22 sound Def 6 3	29 40 is Tot 7 6	.2% .9% PF 3 3 0	8 8 14	1 1 4	2 2 2	0	Stl 2 1 2	Mi 2:
FT % 1st Half: 3-8 37.5% #22/20 Miami 73 • 13- #2 Player #2 Keyona Hayes #2 Emese Hof #3 Jessica Thomas #3 Michelle Woods	2nd	half: 3 half: 6 -0 ACC Total FG-FGA 3-7 4-8 4-10 4-7	3-Ptr FG-FGA 0-1 0-0	FT-FTA 2-2 0-0	Ret Off	7-24 9-22 sound Def 6 3	29 40 is Tot 7	.2% .9% PF 3	8	1	2	0	Sti 2	Mi 2: 2: 2: 2: 2:
FT % 1st Half: 3-8 37.5% #22/20 Miami 73 • 13- # Player 10 Keyona Hayes 11 Emese Hof 12 Jessica Thomas 13 Adrienne Motley 13 Adrienne Motley	1, 1	half: 3- half: 6- Total FG-FGA 3-7 4-8 4-10	3-Ptr FG-FGA 0-1 0-0 1-5 2-3	FT-FTA 2-2 0-0 5-8 1-1	Ret Off 1 3 1 0	7-24 9-22 sound Def 6 3 4 2	29 40 is Tot 7 6 5 2	.2% .9% PF 3 3 0	8 8 14 11	1 4 3	2 2 2 2	0 0 0	Stl 2 1 2 1	Mi 2: 2: 2: 2: 2: 2:
FT % 1st half: 3-8 37.5% #22/20 Miami 73 • 13- ## Player Emese Hof 33 Jessica Thomas Michelle Woods 43 Adrienne Motley 50 Keyanna Harris	1, 1	half: 3 half: 6 -0 ACC Total FG-FGA 3-7 4-8 4-10 4-7 2-10	3-Ptr FG-FGA 0-1 0-0 1-5 2-3 0-2	FT-FTA 2-2 0-0 5-8 1-1 1-2	Ret Off 1 3 1 0 1	7-24 9-22 sound Def 6 3 4 2 3	29 40 is Tot 7 6 5 2 4	.9% .9% PF 3 3 0 3	8 8 14 11 5	1 4 3 2	2 2 2 2	0 0 0 0	Sti 2 1 2 1 1 1	Mi 2: 2: 2: 2: 2: 1:
FF % 1st Half: 3-8 37.5% #22/20 Miami 73 • 13- #2 Player 10 Keyona Hayes #1 Emese Hof #3 Jessica Thomas #3 Adrienne Motley #3 Keyana Harris #3 Laura Comellus #2 Zada Williams	1, 1	Half: 3 Half: 6 FG-FGA 3-7 4-8 4-10 4-7 2-10 1-3 6-7 1-1	3-Ptr FG-FGA 0-1 0-0 1-5 2-3 0-2 0-0 6-6 0-0	FT-FTA 2-2 0-0 5-8 1-1 1-2 0-0 2-2 0-0	Ret Off 1 3 1 0 0 0 0 0	7-24 9-22 nounce Def 6 3 4 2 3 2	29 40 is Tot 7 6 5 2 4 2 1 3	.2% .9% PF 3 3 0 0 2 2	8 8 14 11 5 2 20 2	1 1 4 3 2 1 0	2 2 2 2 2 1 2 0	0 0 0 0 0 0 0	Sti 2 1 1 0 0 0 0	Mi 2: 2: 2: 2: 2: 1: 2:
FF% Lat Half: 3-8 37.5% #22/20 Miami 73 • 13- # Player	1, 1	Half: 3 half: 6 half:	3-Ptr FG-FGA 0-1 0-0 1-5 2-3 0-2 0-0 6-6 0-0	FT-FTA 2-2 0-0 5-8 1-1 1-2 0-0 2-2 0-0 3-4	Ret Off 1 3 1 0 0 0 0 3	7-24 9-22 sound Def 6 3 4 2 3 2 1 3	29 40 is 7 6 5 2 4 2 1 3 5	.2% .9% PF 3 3 0 0 0 2 2	8 8 14 11 5 2 20 2 3	1 4 3 2 1 0 0	2 2 2 2 2 2 1 2 0 0	0 0 0 0 0 0 0	Sti 2 1 2 1 1 0 0 0 0 0	Mi 2: 2: 2: 2: 2: 1: 2: 1: 1: 1: 1: 1: 1: 1: 1: 1: 1: 1: 1: 1:
FF% 1st Half: 3-8 37.5% #22/20 Miami 73 • 13- #23/20 Keyona Hayes #24/20 Miami 74 #25/20 Miami 75 #25/	1, 1	Half: 3 Half: 6 FG-FGA 3-7 4-8 4-10 4-7 2-10 1-3 6-7 1-1	3-Ptr FG-FGA 0-1 0-0 1-5 2-3 0-2 0-0 6-6 0-0	FT-FTA 2-2 0-0 5-8 1-1 1-2 0-0 2-2 0-0	Ret Off 1 3 1 0 1 0 0 0 3 2	7-24 9-22 nound Def 6 3 4 2 3 2 1 3 2	29 40 fs 7 6 5 2 4 2 1 3 5	.2% .9% PF 3 3 0 0 2 2	8 8 14 11 5 2 20 2	1 1 4 3 2 1 0	2 2 2 2 2 1 2 0	0 0 0 0 0 0 0	Sti 2 1 1 0 0 0 0	Mi 2: 2: 2: 2: 2: 1: 2: 1: 1: 1: 1: 1: 1: 1: 1: 1: 1: 1: 1: 1:
FT% Lt Half: 3-8 37.5% #22/20 Miami 73 • 13- # Player	1, 1	half: 3 half: 6 half:	3-Ptr FG-FGA 0-1 0-0 1-5 2-3 0-2 0-0 6-6 0-0 0-0	9% Gar 9% Gar 2-2 0-0 5-8 1-1 1-2 0-0 2-2 0-0 3-4 0-2	Ret Off 1 3 1 0 1 0 0 3 2 2	7-24 3-22 sound Def 1 6 3 4 2 3 2 1 3 2 3 3	29 40 fis 7 6 5 2 4 2 1 3 5 5	.2% .9% .9% 3 0 0 2 2 2	8 8 14 11 5 2 20 2 3 0	1 4 3 2 1 0 0 0	2 2 2 2 2 2 1 2 0 0	0 0 0 0 0 0 0 0	Sti 2 1 2 1 1 0 0 0 0 0 0 0	Mii 2: 2: 2: 2: 1: 1: 1:
Ff % iz Half: 2-8 37.5% ye2/2/00 Miami 73 • 13- ye1ayer Keyson Hayes Keyson Hoft Selection Michele Woods Adrienne Motley Keyanna Harris Laura Cornellus Zada Williams Khalia Prather Erykah Davenport Team	2nd	half: 3 half: 6 half:	3-Ptr FG-FGA 0-1 0-0 1-5 2-3 0-2 0-0 6-6 0-0 0-0 9-17	FT-FTA 2-2 0-0 5-8 1-1 1-2 0-0 2-2 0-0 3-4 0-2	Retb. Off 1 3 1 0 0 0 0 3 2 2 1 1 3	7-24 3-22 sound Def - 6 3 4 2 3 2 1 3 2 1 3 3 3 3 3	29 40 7 6 5 2 4 2 1 3 5 5 5	PF 3 3 0 0 0 2 2 2 3 3 18	8 8 14 11 5 2 20 2 3 0	1 4 3 2 1 0 0	2 2 2 2 2 2 1 2 0 0	0 0 0 0 0 0 0	Stl 2 1 2 1 1 0 0 0 0 0 7	Mi 2 2 2 2 2 2 1 1 2 2 2 2 2 2 2 2 2 2 2
FF % Let Mair. 2-8 37.5% \$22/20 Miami 73 - 13- \$22/20 Michaelle Woods \$23/20 Michaelle Woods \$24/20 Michaelle Woods \$24/20 Michaelle Woods \$24/20 Milliams \$24/20 Millia	f f g g g q	d half: 3 d half: 6 -0 ACC Total FG-FGA 3-7 4-8 4-10 1-3 6-7 1-1 0-1 0-3 25-57 d half: 12 d half: 8 ma Jones ma Jones	3-Ptr FG-FGA 0-1 0-0 1-5 2-3 0-2 0-0 0-0 0-0 0-0 9-17 1-3 6-6 6-6 0-0 0-0 1-5 1-5 1-5 1-5 1-5 1-5 1-5 1-5 1-5 1-5	9% Gar FT-FTA 2-2 0-0 5-8 1-1 1-2 0-0 2-2 0-0 3-4 0-2 14-21 2% Gar 8% Gar	Ret Off 1 3 1 0 1 0 0 3 2 2	7-24 3-22 sound Def 6 3 4 2 3 2 1 3 2 3 3 3 3 3 5 5-57 3-17	29 40 fs 7 6 5 2 4 2 1 3 5 5 5 5 4 2 4 2 4 4 4 4 5 5 5 5 5 5 5 5	2% 9% PF 3 3 0 0 0 2 2 2 3 18	8 8 14 11 5 2 20 2 3 0	1 4 3 2 1 0 0 0	2 2 2 2 2 2 1 2 0 0	0 0 0 0 0 0 0 0	Stl 2 1 2 1 1 0 0 0 0 0 0 7	Mii 2: 2: 2: 2: 1: 1: 1: 2: 0: Dead!
FF % Let Malt: 3-8 37.5% 22.2/20 Miam 73 • 13- 22.2/20 Miam 73 • 13- 23.2/20 Miam 73 • 13- 24. Player 0 Keyona Hayes 0 Keyona Hayes 0 Jessica Thomas 0 Michelle Woods 0 Adrienne Mottey 10 Laura Comelius 2 Zada Williams 10 Khalia Prather 10 Kalia Prather 10 Keyona Hayes 10 Kalia Prather	f f g g q a 2ncc 2ncc 2ncc 2ncc 2ncc 2ncc 2ncc 2n	d half: 3 d half: 3 d half: 6 -0 ACC Total FG-FGA 3-7 4-8 4-10 4-7 2-10 1-3 6-7 1-1 0-1 0-3 d half: 12 d half: 8 ma Jones 20 Miami-	3-Ptr FG-FGA 0-1 0-0 1-5 2-3 0-2 0-0 6-6 0-0 0-0 9-17 1-26 46.1 1-9 33.1 1-3 61.1	9% Gar 9% Gar 2-2 0-0 5-8 1-1 1-2 0-0 2-2 0-0 3-4 0-2 14-21 14-21 14-36 6 Gar 5% Gar	Ret Off 1 3 1 0 0 0 0 3 2 2 13 ne: 2 2 ne:	7-24 3-22 sound Def 6 3 4 2 3 2 1 3 2 3 3 3 3 3 5 5-57 3-17	29 40 fs 7 6 5 2 4 2 1 3 5 5 5 5 4 2 4 2 4 4 4 4 5 5 5 5 5 5 5 5	2% 9% PF 3 3 0 0 0 2 2 2 3 18 9%	8 8 8 14 111 5 2 20 2 3 0 0 73	1 1 4 3 2 1 0 0 0 0	2 2 2 2 2 2 2 2 1 2 0 0 0	0 0 0 0 0 0 0 0 0 0 0 0 1 1	Stl 2 1 1 2 1 1 1 0 0 0 0 0 0 7 R	Mi 2: 2: 2: 2: 2: 1: 1: 1: 2: 0: Deadit Rebou
FT % Let kalf: 3-8 37.5% \$22 / 20 Miami 73 - 13- 19 Player 10 Keyona Hayes 10 Evona Hayes 10 Evona Hayes 10 Evona Hayes 10 Michelle Woods 10 Adrienne Motley 10 Evanna Harris 10 Laura Comellus 10 Zada Williams 10 Zada Williams 10 Erykah Davenport Team 10 Totals 10 Totals 10 Totals 10 Hayes 10 Let Half: 13-31 41.9% 10 Hayes 1	f f g g g q 2ncc 2ncc 2ncc 2ncc 2ncc 2ncc 2ncc 2n	d half: 3 d half: 6 -O ACC Total FG-FGA 3-7 4-8 4-10 1-3 6-7 1-1 0-1 0-3 25-57 d half: 12 d half: 3 d hal	3-Ptr FG-FGA 0-1 0-0 1-5 2-3 0-2 0-0 6-6 0-0 0-0 0-0 9-17 1-9 33 13 61	9% Gar 9% Gar 2-2 0-0 5-8 1-1 1-2 0-0 2-2 0-0 3-4 0-2 14-21 9% Gar 9% Gar 9% Gar	Ret Off 1 3 1 0 0 0 0 3 2 2 13 ne: 2 2 ne:	7-24 3-22 sound Def 6 3 4 2 3 2 1 3 2 3 3 3 3 3 5 5-57 3-17	29 40 7 6 5 2 4 2 1 3 5 5 5 4 4 4 5 4 4 4 5 4 6 6 6 6 6 6 6 6	2% 9% PF 3 3 0 0 0 2 2 2 3 18	8 8 8 14 11 5 2 20 2 2 3 0 0 73	1 1 4 3 2 1 0 0 0 0	2 2 2 2 2 2 1 2 0 0	0 0 0 0 0 0 0 0 0 1 0 0	Sti 2 1 2 1 1 0 0 0 0 0 7 1 R	Mi 2: 2: 2: 2: 2: 1: 1: 1: 2: 0: Deadit Rebou
FT % Let half: 3-8 37.5% 222/20 Miami 73 • 13- 24 Player 0 Keyona Hayes 0 Keyona Hayes 0 Keyona Hayes 10 Jessica Thomas 0 Michelle Woods 10 Adrienne Motley 10 Keyanna Harris	f f g g g g q 2ncc 2ncc 2ncc 2ncc 2ncc 2ncc 2ncc 2n	d half: 3 d half: 8 d half	3-Ptr FG-FGA 0-1 0-0 1-5 2-3 0-2 0-0 0-0 0-0 0-0 0-0 0-0 0-0 0-0 0-0	9% Gar FT-FTA 2-2 0-0 5-8 1-1 1-2 0-0 2-2 0-0 3-4 0-2 14-21 14-21 9% Gar 5% Gar	Ret Off 1 3 1 0 0 0 0 3 2 2 13 ne: 2 2 ne:	7-24 3-22 3-20 6 3 4 2 3 2 1 3 2 2 3 3 3 3 3 2 5-57 3-17 4-21	29 40 7 6 5 2 4 2 1 3 5 5 5 4 4 4 5 4 4 5 4 6 6 6 6 6 6 6 6 6	2% 9% 9% 3 3 0 0 2 2 2 3 18 18 18 19%	8 8 8 14 11 5 2 20 2 2 3 0 0 73	1 1 4 3 2 1 0 0 0 0	2 2 2 2 2 2 2 1 2 0 0 0 0	0 0 0 0 0 0 0 0 0 0 0 1	Std 2 1 2 1 1 0 0 0 0 0 7 7 R	Mii 2: 2: 2: 2: 1: 1: 1: 2: 2: 2: 2: 2: 2: 2: 2: 2: 2: 2: 2: 2:
FT % Let kalf: 3-8 37.5% \$22 / 20 Miami 73 - 13- 19 Player 10 Keyona Hayes 10 Evona Hayes 10 Evona Hayes 10 Evona Hayes 10 Michelle Woods 10 Adrienne Motley 10 Evanna Harris 10 Laura Comellus 10 Zada Williams 10 Zada Williams 10 Erykah Davenport Team 10 Totals 10 Totals 10 Totals 10 Hayes 10 Let Half: 13-31 41.9% 10 Hayes 1	f f g g g q 2ncc 2ncc 2ncc 2ncc 2ncc 2ncc 2ncc 2n	d half: 3 d half: 6 -O ACC Total FG-FGA 3-7 4-8 4-10 1-3 6-7 1-1 0-1 0-3 25-57 d half: 12 d half: 3 d hal	3-Ptr FG-FGA 0-1 0-0 1-5 2-3 0-2 0-0 0-0 0-0 0-0 0-0 0-0 0-0 0-0 0-0	9% Gar 9% Gar 2-2 0-0 5-8 1-1 1-2 0-0 2-2 0-0 3-4 0-2 14-21 9% Gar 9% Gar 9% Gar	Ret Off 1 3 1 0 0 0 0 3 2 2 13 ne: 2 2 ne:	7-24 9-22 sound Def 6 3 4 2 3 2 1 3 2 3 3 3 3 3 3 7 9-17 4-21	29 40 7 6 5 2 4 2 1 3 5 5 5 4 4 4 5 4 4 5 4 6 6 6 6 6 6 6 6 6	2% 99% PF 3 3 0 0 0 2 2 2 3 18 9% 9% 17%	8 8 8 14 11 5 2 20 2 2 3 0 0 73	1 1 4 3 2 1 0 0 0 0	2 2 2 2 2 2 2 1 2 0 0 0 0	0 0 0 0 0 0 0 0 0 0 0 0 0 1	Std 2 1 2 1 1 0 0 0 0 0 7 7 R	Mil 2: 2: 2: 2: 2: 2: 2: 1: 1: 1: 1: 1: 2: 2: 2: 2: 2: 2: 2: 2: 2: 2: 2: 2: 2:

#22/20 Miami vs Virgii 01/03/16 1 p.m. at JPJ	nia			als Fi ville, Va		Stat	isti	cs						
#22/20 Miami 56 • 13	-2, 1	-1 ACC												
		Total	3-Ptr			oun								
## Player		FG-FGA	FG-FGA	FT-FTA	Off	Def	Tot	PF	TP	Α	TO	Blk	Stl	Min
20 Keyona Hayes	f	3-4	0-0	3-5	1	4	5	1	9	2	3	0	0	21
21 Emese Hof	с	4-6	0-0	0-0	1	2	3	1	8	1	4	0	1	20
03 Jessica Thomas	9	4-11	2-6	2-2	1	1	2	1	12	3	5	0	3	35
10 Michelle Woods	9	0-5	0-2	0-0	1	2	3	3	0	1	4	0	2	26
23 Adrienne Motley	9	0-9	0-3	5-6	2	1	3	3	5	1	3	0	0	23
oo Keyanna Harris		0-1	0-0	0-0	0	2	2	1	0	1	1	1	2	11
01 Laura Cornelius		3-6	1-3	0-0	0	4	4	4	7	2	3	0	0	28
22 Zada Williams		1-1	0-0	0-0	1	0	1	1	2	0	0	0	0	3
25 Khaila Prather		2-4	0-0	0-0	2	2	4	0	4	0	3	0	0	12
30 Erykah Davenport		4-7	0-0	1-4	2	3	5	5	9	0	1	0	1	21
Team Totals		21-54	3-14	11-17	3 14	4 25	7 39		56		28	1	9	200
3FG % 1st Half: 1-6 16.79 FT % 1st Half: 5-6 83.39 Virginia 76 ● 11-4, 1-0	6 2nd	I half: 2 I half: 6-			ne: 1	1-17	64							eboun 2
		Total		FT-FTA		oun Def		PF					اسم	
## Player 21 Lauren Moses	f	7-11	n-n	7-4	2	Der 4	10t 6	4	TP 16	A 0	TO 3	2 2	Stl 3	Min 32
		/-II												
		1-4	0-0			1	1	2	2	- 1	- 1	- 1	- 1	
44 Sydney Umeri	f	1-4	0-0	0-0	0	1	1	3	12	1	1 5	1	1	18
44 Sydney Umeri 01 Mikayla Venson	g	4-12	1-2	0-0 3-4	0	0	0	2	12	5	5	0	1	36
44 Sydney Umeri 01 Mikayla Venson 12 Breyana Mason	9			0-0	0									36
Sydney Umeri Mikayla Venson Breyana Mason Faith Randolph	g	4-12 7-11	1-2	0-0 3-4 0-0	0 0	6	0 7	0	12 14	5	5	0	1	36 33
Sydney Umeri Mikayla Venson Breyana Mason Faith Randolph J'Kyra Brown	9	4-12 7-11 5-11	1-2 0-0 1-3	0-0 3-4 0-0 5-6	0 0 1 1	6	0 7 4	0 2	12 14 16	5 3 8	2	0	1 1 4	36 33 32
Sydney Umeri Mikayla Venson Breyana Mason Faith Randolph J'Kyra Brown Aliyah Huland El	9	4-12 7-11 5-11 1-2	1-2 0-0 1-3 1-1	0-0 3-4 0-0 5-6 0-0	0 0 1 1	0 6 3 1	0 7 4 1	2 0 2 1	12 14 16 3	5 3 8 1	5 2 1	0 0 0	1 1 4 0	36 33 32 11 27
Sydney Umeri Mikayla Venson Breyana Mason Faith Randolph J'Kyra Brown Aliyah Huland El	9	4-12 7-11 5-11 1-2 3-6	1-2 0-0 1-3 1-1 3-3	0-0 3-4 0-0 5-6 0-0 2-2	0 0 1 1 0 0	0 6 3 1 2	0 7 4 1 2	2 0 2 1 3	12 14 16 3 11	5 3 8 1	5 2 1 1	0 0 0 0 3	1 4 0 0	36 33 32 11 27
Sydney Umeri Mikayla Venson Breyana Mason Faith Randolph J'Kyra Brown Aliyah Huland El Mone Jones	9	4-12 7-11 5-11 1-2 3-6	1-2 0-0 1-3 1-1 3-3	0-0 3-4 0-0 5-6 0-0 2-2	0 0 1 1 0 0 0 4	0 6 3 1 2	0 7 4 1 2	2 0 2 1 3	12 14 16 3 11	5 3 8 1 1 0	5 2 1 1 1 2	0 0 0 0 3	1 4 0 0	36 33 32 11 27
Sydney Umeri Mikayla Venson Mikayla Venson Fath Randolph Fath Randolph Mikyra Brown Aliyah Huland El Mone Jones Team Totals FG % 1st Helf: 17-33 51.59 FG % 1st Helf: 2-2 100. Middle Brooks, Denib	9 9 9 9 0 2nd 0 2nd 0 2nd	4-12 7-11 5-11 1-2 3-6 1-3 29-60 half: 12 half: 2 half: 10 nyo, Jennii	1-2 0-0 1-3 1-1 3-3 0-0 6-9 -27 44.6 -5 40.0 -14 71.6	0-0 3-4 0-0 5-6 0-0 2-2 0-0 12-16	0 0 1 1 0 0 0 4	0 6 3 1 2 1 5 23	0 7 4 1 2 1 9 31	2 0 2 1 3 1	12 14 16 3 11 2	5 3 8 1 1 0	5 2 1 1 1 2 1	0 0 0 0 3 1	1 4 0 0 0	36 33 32 11 27 11 200
44 Sydney Umeri oi Mikayla Venson 12 Breyana Mason 12 Breyana Mason 12 Breyana Mason 10 Jikyra Brown 10 Jikyra	g g g 6 2nd 0 2nd 0 2nd s DeMa None.	4-12 7-11 5-11 1-2 3-6 1-3 29-60 1 half: 12 1 half: 2 1 half: 10 1 hyo, Jennil Virginia-N	1-2 0-0 1-3 1-1 3-3 0-0 6-9 -27 44.4 -5 40.0 -14 71.4 fer Rezactione.	0-0 3-4 0-0 5-6 0-0 2-2 0-0 12-16 1% Gan 1% Gan	0 0 1 1 0 0 0 4 8	0 6 3 1 2 1 5 23	0 7 4 1 2 1 9 31	2 0 2 1 3 1 16 .3% .7%	12 14 16 3 11 2	5 3 8 1 1 0	5 2 1 1 1 2 2 1 17	0 0 0 0 3 1 7	1 4 0 0 0 10	36 33 32 11 27 11 200 Deadba
sa Sydney Umeri o Mikayla Venson 12 Breyana Mason 21 Breyana Mason 21 Breyana Mason 21 Breyana Mason 21 Breyana Mason 22 Aliyah Huland El 23 Miyone Jones 21 Aliyah Huland El 25 Mone Jones 25 Miyone Jones 26 Sept Huland 12 10 10 10 10 10 10 10 10 10 10 10 10 10	9 9 9 9 6 2nd 0 2nd 0 2nd s DeMa None.	4-12 7-11 5-11 1-2 3-6 1-3 29-60 8 half: 12 8 half: 12 9 half: 12 9 half: 12 10 half: 12 11 half: 12 12 half: 12 13 half: 12 14 half: 12 15 half: 12 16 half: 12 17 half: 12 18 half:	1-2 0-0 1-3 1-1 3-3 0-0 6-9 -27 44.4 -5 40.0 -14 71.4 fer Rezacione.	0-0 3-4 0-0 5-6 0-0 2-2 0-0 12-16	0 0 1 1 0 0 0 4 8	0 6 3 1 2 1 5 23	0 7 4 1 2 1 9 31 48 66 75	2 0 2 1 3 1 16 3% .7% .0%	12 14 16 3 11 2 76	5 3 8 1 1 0	5 2 1 1 1 2 1 17	0 0 0 0 3 1	1 1 4 0 0 0 10	36 33 32 11 27 11 200 Deadba
sse Sydney Umeri oi Mikayla Verson i Breyana Mason oo Faith Randolph io J'Kyra Brown io J'Kyra Brown Totals io Mone Jones Team Totals JFG % 1st Half: 17-33 51.59 JFG % 1st Half: 2-2 100. Officials: Denise Brooks, Denish ttendance: 3556 dami: Erykah Devenport foules Score by periods 22/270 Mami-	9 9 9 9 6 2nd 0 2nd 0 2nd s DeMa None.	4-12 7-11 5-11 1-2 3-6 1-3 29-60 8 half: 12 8 half: 2 9 half: 10 10 half: 10 11 half: 10 12 half: 10 13 half: 10 14 half: 10 15 half: 10 16 half: 10 17 half: 10 18 half: 10 19 half: 10 10 half: 10 half: 10 10 half: 10	1-2 0-0 1-3 1-1 3-3 0-0 6-9 -27 44,6 -5 40,6 -14 71,6 fer Rezacione.	0-0 3-4 0-0 5-6 0-0 2-2 0-0 12-16 196 Gan 196 Gan	0 0 1 1 1 0 0 0 4 8 ne: 2	0 6 3 1 2 1 5 23 29-60 6-9 2-16	0 7 4 1 2 1 9 31 48 66 75	2 0 2 1 3 1 16 .3% .7% .0%	12 14 16 3 11 2 76	5 3 8 1 1 0	5 2 1 1 1 2 1 17	0 0 0 0 3 1	1 1 4 0 0 0 0 10	36 33 32 11 27 11 200 Deadba ebouni 2
48 Sydney Umeri 50 Mikayla Verson 12 Breyana Mason 50 Faith Randolph 10 Fayra Brown 10 JRyra Brown <	9 9 9 9 6 2nd 0 2nd 0 2nd s DeMa None.	4-12 7-11 5-11 1-2 3-6 1-3 29-60 8 half: 12 8 half: 12 9 half: 12 9 half: 12 10 half: 12 11 half: 12 12 half: 12 13 half: 12 14 half: 12 15 half: 12 16 half: 12 17 half: 12 18 half:	1-2 0-0 1-3 1-1 3-3 0-0 6-9 -27 44,6 -5 40,6 -14 71,6 fer Rezacione.	0-0 3-4 0-0 5-6 0-0 2-2 0-0 12-16	0 0 1 1 1 0 0 0 4 8 ne: 2	0 6 3 1 2 1 5 23 29-60 6-9 2-16	0 7 4 1 2 1 9 31 48 66 75	2 0 2 1 3 1 16 3% .7% .0%	12 14 16 3 11 2 76	5 3 8 1 1 0	5 2 1 1 1 2 1 17	0 0 0 0 0 3 1	1 1 4 0 0 0 0 10	36 33 32 11 27 11 200 Deadban 2

	ficial Basketball Box S tsburgh vs Miami	cor	e Ga											
	/07/16 7:02 p.m. at E	Bank	United	Cente	r Cora	ıl Ga	bles,	Fla.						
Pit	tsburgh 55 • 8-7, 0-2	2 AC	С											
			Total	3-Ptr			oound:							
	Player		FG-FGA	FG-FGA	FT-FTA	Off			TP			Blk		
12	Yacine Diop	r	4-13	0-2	0-0	2	3	5 2	8	3	3	0	0	2
32	Kalista Walters	r	5-11	0-0	1-1	1	0	1 2	11	0	1	1	2	1
35	Stasha Carey	f	1-10	0-3	1-2	3	6	9 1	3	1	5	0	4	3
02	Aysia Bugg	9	1-3	0-1	0-0	0	1	1 1	2	3	6	0	0	2
50	Brenna Wise	q	7-13	0-1	1-2	2	4	6 4	15	2	2	1	0	3
04	Tania Lamb		4-5	3-4	1-3	0	0	0 1	12	0	0	0	0	
05	Kauai Bradley		1-2	0-1	0-2	0	1	1 0	2	1	1	0	0	1
10	Cassidy Walsh		0-4	0-2	0-0	2	0	2 1	0	2	0	0	2	1
14	Fred Potvin		0-1	0-1	0-0	0	0	0 0	0	0	0	0	0	
22	Destinie Gibbs		0-2	0-0	0-0	1	1	2 2	0	0	0	0	0	
24	SERIO, MADISON		0-0	0-0	0-0	0	0	0 0	0	0	0	0	0	
25	Brittany Gordon		1-2	0-0	0-0	1	0	1 1	2	3	1	1	2	1
	Team		24-66	3-15		1	4	5			1			_
	Totals 3 % 1st Half: 10-30 33.3% 3 % 1st Half: 0-5 0.0%	2nd	half: 14 half: 3	4-36 38.9 -10 30.0	9% Gan 1% Gan	13 ne: 2 ne:	4-66 3-15	3 15 36.4% 20.0%	55	15	20	3		Dead
3FG FT	G % 1st Half: 10-30 33.3% G % 1st Half: 0-5 0.0% T % 1st Half: 2-5 40.0%	2nd 2nd	half: 14 half: 3	1-36 38.9	9% Gan 9% Gan	ne: 2	4-66	36.4% 20.0%	55	15	20	3		Dead
3FG FT	3 % 1st Half: 10-30 33.3% 3 % 1st Half: 0-5 0.0%	2nd 2nd	half: 14 half: 3	4-36 38.9 -10 30.0	9% Gan 9% Gan	ne: 2 ne: :	4-66 3-15	36.4% 20.0% 40.0%	55	15	20	3		Dead
3FG FT	G % 1st Half: 10-30 33.3% G % 1st Half: 0-5 0.0% T % 1st Half: 2-5 40.0%	2nd 2nd	half: 1e half: 3 half: 3	4-36 38.9 -10 30.0 2-5 40.0 3-Ptr	9% Gan 1% Gan 1% Gan	ne: 2 ne: ne: Ret	4-66 3-15 4-10 oound:	36.4% 20.0% 40.0%	TP	LA	то	Blk	Sti	Dead Rebox 3
3FG FT Mia	6 % 1st Half: 10-30 33.3% 6 % 1st Half: 0-5 0.0% 7 % 1st Half: 2-5 40.0% ami 79 • 14-2, 2-1 AC	2nd 2nd	half: 14 half: 3 half: 3	4-36 38.5 -10 30.0 2-5 40.0 3-Ptr FG-FGA 0-0	9% Gan 1% Gan 1% Gan 1 FT-FTA 1-3	ne: 2 ne: ne: Ret	24-66 3-15 4-10 bound:	36.4% 20.0% 40.0%	TP 15		TO 2	Blk 0	Sti 1	Dead teboi 3
3FG FT Mia	G % 1st Half: 10-30 33.3% G % 1st Half: 0-5 0.0% I % 1st Half: 2-5 40.0% ami 79 • 14-2, 2-1 AC	2nd 2nd	half: 1e half: 3 half: 3	4-36 38.9 -10 30.0 2-5 40.0 3-Ptr	9% Gan 1% Gan 1% Gan	ne: 2 ne: ne: Ret	24-66 3-15 4-10 bound:	36.4% 20.0% 40.0% bt PF 5 2	TP 15	LA	то	Blk 0 4	Sti 1	Dead Rebox 3
Mii Mii 20	3 % 1st Half: 10-30 33.3% 3 % 1st Half: 0-5 0.0% 7 % 1st Half: 0-5 0.0% ami 79 • 14-2, 2-1 AC Player Keyona Hayes Emese Hof Jessica Thomas	2nd 2nd	half: 14 half: 3 half: 3 half: 3 Total FG-FGA 7-7 4-10 3-8	4-36 38.9 -10 30.0 2-5 40.0 3-Ptr FG-FGA 0-0 0-0 3-4	9% Gan 9% Gan 9% Gan 1% Gan 1-3 1-3 0-0 0-0	Ret Off	24-66 3-15 4-10 bound: Def T 2 6 4	36.4% 20.0% 40.0% 5 2 8 1 4 0	TP 15	A 0 0 2	TO 2 4 0	Blk 0 4 0	Sti 1 0 3	Dead Rebox
3FG FT Mia 20 21 03 10	3 % 1st Half: 10-30 33.3% 3 % 1st Half: 0-5 0.0% 7 % 1st Half: 0-5 40.0% ami 79 • 14-2, 2-1 AC Player Keyona Hayes Emese Hof Jessica Thomas Michelle Woods	2nd 2nd CC	Total FG-FGA 7-7 4-10 3-8 5-9	3-Ptr FG-FGA 0-0 3-4 1-4	9% Gan 0% Gan 0% Gan 1-3 0-0 0-0 0-0	Rel Off 3 2 0	24-66 3-15 4-10 bound: Def T 2 6 4 7	36.4% 20.0% 40.0% 5 PF 5 2 8 1 4 0 9 3	TP 15 8 9	A 0 0 2 9	TO 2 4 0 5	Blk 0 4 0	Sti 1 0 3 1	M 2 2 3
3FG FT Mia 20 21 03 10	3 % 1st Half: 10-30 33.3% % 1st Half: 0-5 0.0% 76 1st Half: 2-5 40.0% ami 79 ● 14-2, 2-1 AC Player Keyona Hayes Emese Hof Jessica Thomas Michelle Woods Adrienne Motley	2nd 2nd 2nd CC	Total FG-FGA 7-7 4-10 3-8 5-9 8-11	3-Ptr FG-FGA 0-0 3-4 1-4 4-4	9% Gan 0% Gan 0% Gan 0% Gan 0 Gan 0 Gan 0 Gan 0 Gan 0 Gan 0 Gan 0 Gan 0 Gan 0 Gan	Ret Off 3 2 0 0 0	24-66 3-15 4-10 Def T 2 6 4 7	36.4% 20.0% 40.0% 5 2 8 1 4 0 9 3 2 1	TP 15 8 9 11 20	A 0 0 2 9	TO 2 4 0 5 0	Blk 0 4 0 1	Sti 1 0 3 1 3	Dead Rebox 3
3FG FT Mia 20 21 03 10	3 % 1st Helf: 10-30 33.3% % 1st Helf: 0-5 0.0% % 1st Helf: 2-5 40.0% ami 79 • 14-2, 2-1 AC Player Keyona Hayes Emese Hof Jessica Thomas Michelle Woods Adrienne Motley Keyanna Harris	2nd 2nd 2nd CC	Total FG-FGA 7-7 4-10 3-8 5-9 8-11 2-4	4-36 38.5 -10 30.0 2-5 40.0 3-Ptr FG-FGA 0-0 0-0 3-4 1-4 4-4 0-0	FT-FTA 1-3 0-0 0-0 0-0 0-0 1-2	Ret Off 3 2 0 2 0 2 2	24-66 3-15 4-10 bound: Def T 2 6 4 7 2 2	36.4% 20.0% 40.0% 5 2 8 1 4 0 9 3 2 1 4 3	TP 15 8 9 11 20 5	A 0 0 2 9 1	TO 2 4 0 5 0 3	Blk 0 4 0 1 0	Sti 1 0 3 1 3 1	M 2 2 3 3 2 1 1
3FG FT Mia 20 21 03 10 23 00 01	3 % 1st Half: 10-30 33.3% % 1st Half: 0-5 0.0% % 1st Half: 2-5 40.0% ami 79 ● 14-2, 2-1 AC Player Keyona Hayes Emese Hof Jessica Thomas Michelle Woods Adrienne Mottey Keyanna Harris Laura Cornelius	2nd 2nd 2nd CC	Total FG-FGA 7-7 4-10 3-8 5-9 8-11 2-4 2-5	3-Ptr FG-FGA 0-0 3-Ptr FG-FGA 0-0 0-0 3-4 1-4 4-4 0-0 0-1	9% Gam 9% Gam 9% Gam 9% Gam 900 Gam 1-3 0-0 0-0 0-0 0-0 1-2 0-0	Ret Off 3 2 0 2 0 2 0 0	24-66 3-15 4-10 bound: Def T 2 6 4 7 2 2	36.4% 20.0% 40.0% 5 2 8 1 4 0 9 3 2 1 4 3 2 1	TP 15 8 9 11 20 5	A 0 0 2 9 1 0 5	TO 2 4 0 5 0 3 1	Blk 0 4 0 1 0 0	Sti 1 0 3 1 3 1 3	M 2 2 2 3 3 2 1 1 2 2
3FG FT Mia 20 21 03 10 23 00 01 22	3 % 1st Half: 10-30 33.3 % % 1st Half: 0-5 0.0 % 31 % % 1st Half: 0-5 0.0 % 31 % 31 % 31 % 31 % 31 % 31 % 31 % 3	2nd 2nd 2nd CC	Total FG-FGA 7-7 4-10 3-8 5-9 8-11 2-4 2-5 0-1	3-Ptr FG-FGA 0-0 0-0 3-4 1-4 4-4 0-0 0-1 0-0	9% Gan 9% Gan 9% Gan 9% Gan 1-3 0-0 0-0 0-0 1-2 0-0 0-0	Ret Off 3 2 0 2 0 0 0 0	24-66 3-15 4-10 bound: Def T 2 6 4 7 2 2 2	36.4% 20.0% 40.0% 5 2 8 1 4 0 9 3 2 1 4 3 2 1 0 2	TP 15 8 9 11 20 5 4	A 0 0 2 9 1 0 5 0	TO 2 4 0 5 0 3 1 0	Blk 0 4 0 1 0 0	Stil 1 0 3 1 1 3 1 3 0	M 2 2 2 3 3 2 1 1 2
3FG FT Mia 20 21 03 10 23 00 01 22 25	5 %, 1st Heif: 10-30 32 32 % 5 % 1st Heif: 0.5 10.0% 6 % 1st Heif: 2-5 40.0% ami 79 • 14-2, 2-1 AC Player Keyona Hayes Emese Hof Jessica Thomas Michelle Woods Adrienne Motley Keyana Harris Laura Cornellus Zada Williams	2nd 2nd 2nd CC	Total FG-FGA 7-7 4-10 3-8 5-9 8-11 2-4 2-5 0-1 0-3	3-Ptr FG-FGA 0-0 0-0 3-Ptr FG-FGA 0-0 0-0 3-4 1-4 4-4 0-0 0-1 0-0	9% Gan 9% Gan 9% Gan 9% Gan 1-3 0-0 0-0 0-0 1-2 0-0 1-4	Rel Off 3 2 0 2 0 2 0 0	24-66 3-15 4-10 bound: Def T 2 6 4 7 2 2 2 2 0	36.4% 20.0% 40.0% 5 2 8 1 4 0 9 3 2 1 4 3 2 1 0 2 2 2	TP 15 8 9 11 20 5 4 0	A 0 0 2 9 1 0 5 0 0	TO 2 4 0 0 5 0 3 1 0 0 2	Blk 0 4 0 1 0 0 0 0 0 0 0 0	Stil 1 0 3 1 3 1 3 0 0 0	M 2 2 2 3 3 2 1 1 2
3FG FT Mia 20 21 03 10 23 00 01 22 25	1% tet Hef: 10-30 33 32 % 18 Hef: 10-30 33 32 % 18 Hefi: 05 5 0.0% 18 Hefi: 05 5 0.0% 18 Hefi: 25 40.0% ami 79 • 14-2, 2-1 AC Player Keyona Hayes Ernese Hof Jessica Thomas Akferiane Motley Keyama Harris Laura Comelius Zada Williams Khaila Prather Erykah Davenport	2nd 2nd 2nd CC	Total FG-FGA 7-7 4-10 3-8 5-9 8-11 2-4 2-5 0-1	3-Ptr FG-FGA 0-0 0-0 3-4 1-4 4-4 0-0 0-1 0-0	9% Gan 9% Gan 9% Gan 9% Gan 1-3 0-0 0-0 0-0 1-2 0-0 0-0	Ret Off 3 2 0 0 2 0 0 0 1	24-66 3-15 4-10 bound: Def T 2 6 4 7 2 2 2 2 0 2	36.4% 20.0% 40.0% 5 2 8 1 4 0 9 3 2 1 4 3 2 1 0 2 2 2 4 3	TP 15 8 9 11 20 5 4	A 0 0 2 9 1 0 5 0	TO 2 4 0 0 5 0 3 1 0 0 2 3	Blk 0 4 0 1 0 0	Stil 1 0 3 1 1 3 1 3 0	M 2 2 2 3 3 2 1 1 2
3FG FT Mia 20 21 03 10 23 00 01 22	19 st st Haff: 10-30 33 33 % st Haff: 10-50 30 35 % st Haff: 10-5 10.0% st Later Haff: 2-5 40.0% ami 79 e 14-2, 2-1 AC Player Keyona Hayes Emses Hof Jessica Thomas Michelle Woods Adrienne Mottey Keyanna Harris Laura Comellus Keyanna Harris Laura Comellus Keyanna Harris Laura Comellus Fathalla Prather Erykah Dawenport Team	2nd 2nd 2nd CC	Total FG-FGA 7-7 4-10 3-8 5-9 8-11 2-4 2-5 0-1 0-3 0-1	3-Ptr FG-FGA 0-0 3-4 1-4 4-4 0-0 0-1 0-0 0-0	PM Gam PT-FTA 1-3 0-0 0-0 0-0 1-2 0-0 1-4 6-8	Ret Off 3 2 0 0 2 2 0 0 0 1 4	24-66 3-15 4-10 Doound: Def T 2 6 4 7 2 2 2 2 0 2	36.4% 20.0% 40.0% 5 PF 5 2 8 1 4 0 9 3 2 1 4 3 2 1 2 2 2 2 2 2 4 3	TP 15 8 9 11 20 5 4 0 1 6	A 0 0 2 9 1 0 5 0 0 1	TO 2 4 0 0 5 0 3 1 0 0 2 3 3 3 3	Blk 0 4 0 1 0 0 0 0 0 0 0 0	Stil 1 0 3 1 1 3 1 2 3 0 0 0 0	Dead Rebox 3 3 2 2 2 2 2 1 1 1 1
3FG FT Mia 20 21 03 10 23 00 01 22 25 30	s tet Heff 10-30 33 32 53 55 16 16 16 16 16 16 16 16 16 16 16 16 16	2nd 2nd CCC	Total FG-FGA 7-7 4-10 3-8 5-9 8-11 2-4 2-5 0-1 0-3 0-1 31-59	1-36 38.5 -10 30.6 2-5 40.0 3-Ptr FG-FGA 0-0 0-0 3-4 1-4 4-4 0-0 0-1 0-0 0-0 0-0 8-13	FT-FTA 1-3 0-0 0-0 0-0 0-0 1-2 0-0 1-4 6-8	Ret 2 0 0 0 0 1 1 4 14	24-66 3-15 4-10 Def T 2 6 4 7 2 2 2 2 0 2 3 32 4	36.4% 20.0% 40.0% 40.0% 5 2 8 1 4 0 9 3 2 1 4 3 2 1 0 2 2 2 2 4 3 6 18	TP 15 8 9 11 20 5 4 0	A 0 0 2 9 1 0 5 0 0	TO 2 4 0 0 5 0 3 1 0 0 2 3	Blk 0 4 0 1 0 0 0 0 0 0 0 0	Stil 1 0 3 1 3 1 3 0 0 0 0 12	M 2 2 2 2 1 1 1 2 2 0
3FG F1 Mia 20 21 03 10 23 00 01 22 25 30	1% ist Half: 10-30 33.3% is 14 Half: 05 5 0.0% is 14 Half: 05 0.0% is 15 14 Half: 2-5 40.0% ami 79 % 14 Half: 2-5 40.0% ami 79 % 14-2, 2-1 AC Player Keyona Hayes Emese Hof Jessica Thomas Michelle Woods Michelle Woods Half: 10-20 Half:	2nd 2nd CCC	Total FG-FGA 7-7 4-10 3-8 5-9 8-11 2-4 2-5 0-1 31-59 half: 11 half: 11 half: 11 half: 11 half: 11 half: 11	3-Ptr FG-FGA 0-0 0-1 0-1 0-0 0-0 0-1 0-0 0-0 0-0 0-0	FT-FTA 1-3 0-0 0-0 1-2 0-0 1-4 6-8 9-17 Garn 19%	Red Off 3 2 0 0 2 2 0 0 0 1 1 4 1 1 4 1 1 4 1 1 4 1 1 1 1 1	24-66 3-15 4-10 Dound: 2 6 4 7 2 2 2 2 0 2 32 4 11-59 8-13	36.4% 20.0% 40.0% 40.0% 55 2 8 1 4 0 9 3 2 1 4 3 2 1 0 2 2 2 4 3 6 18 52.5% 61.5%	TP 15 8 9 11 20 5 4 0 1 6	A 0 0 2 9 1 0 5 0 0	TO 2 4 0 0 5 0 3 1 0 0 2 3 3 3 3	Blk 0 4 0 1 0 0 0 0 0 0 0 0	Stil 1 0 3 1 3 1 3 0 0 0 0 12	M 2 2 2 3 3 2 2 1 1 1 2 0 Dead Reboi
3FG F1 Mia 20 21 03 10 23 00 01 22 25 30	19 is it indicated by the second of the seco	2nd 2nd CCC	Total FG-FGA 7-7 4-10 3-8 5-9 8-11 2-4 2-5 0-1 31-59 half: 11 half: 11 half: 11 half: 11 half: 11 half: 11	3-Ptr FG-FGA 0-0 0-0 3-4 1-4 0-0 0-1 0-0 0-0 8-13 5-25 64.0	FT-FTA 1-3 0-0 0-0 1-2 0-0 1-4 6-8 9-17 Garn 19%	Ret Off 3 2 0 0 0 0 1 4 4 14 ne: 3	24-66 3-15 4-10 Dound: 2 6 4 7 2 2 2 2 0 2 32 4 11-59 8-13	36.4% 20.0% 40.0% 40.0% 55 2 8 1 4 0 9 3 2 1 4 3 2 1 2 1 0 2 2 2 4 3 6 18 52.5%	TP 15 8 9 11 20 5 4 0 1 6	A 0 0 2 9 1 0 5 0 0	TO 2 4 0 0 5 0 3 1 0 0 2 3 3 3 3	Blk 0 4 0 1 0 0 0 0 0 0 0 0	Stil 1 0 3 1 3 1 3 0 0 0 0 12	Dead Rebox 3 3 2 2 2 2 1 1 1 1 2 0 Dead
3FG FI Mia 20 21 03 10 23 00 01 22 25 30 FI	18 ist Half: 10-30 33 33: 89 ist Half: 05 0.00% 10: 18: 18: 16: 5 0.00% 10: 18: 18: 18: 5 0.00% 10: 18: 18: 18: 18: 18: 18: 18: 18: 18: 18	2nd 2nd 2nd CCC	Total FG-FGA 7-7 4-10 3-8 5-9 8-11 2-4 2-5 0-1 31-59 i half: 16 half: 16 half: 7 16 half	3-Ptr FG-FGA 0-0 0-0 3-4 1-4 4-4 0-0 0-1 0-0 0-0 8-13 8-25 64.0 3-8 1-4 4-4 0-0 0-1 0-0 0-1 0-0 0-0	FT-FTA 1-3 0-0 0-0 1-2 0-0 1-4 6-8 9-17 Garn 19%	Red Off 3 2 0 0 2 2 0 0 0 1 1 4 1 1 4 1 1 4 1 1 4 1 1 1 1 1	24-66 3-15 4-10 Dound: 2 6 4 7 2 2 2 2 0 2 32 4 11-59 8-13	36.4% 20.0% 40.0% 40.0% 55 2 8 1 4 0 9 3 2 1 4 3 2 1 0 2 2 2 4 3 6 18 52.5% 61.5%	TP 15 8 9 11 20 5 4 0 1 6	A 0 0 2 9 1 0 5 0 0	TO 2 4 0 0 5 0 3 1 0 0 2 3 3 3 3	Blk 0 4 0 1 0 0 0 0 0 0 0 0	Stil 1 0 3 1 3 1 3 0 0 0 0 12	M 2 2 2 3 3 2 2 1 1 1 2 0 Dead Reboi
96 F1 P2 P3 P4	1% ist Half: 10-30 33.3% is 14 Half: 05 5 0.0% is 14 Half: 05 0.0% is 15 14 Half: 2-5 40.0% ami 79 % 14 Half: 2-5 40.0% ami 79 % 14-2, 2-1 AC Player Keyona Hayes Emese Hof Jessica Thomas Michelle Woods Michelle Woods Half: 10-20 Half:	2nd 2nd 2nd CCC f f f g g g g	Total FG-FGA 7-7 4-10 3-8 5-9 8-11 2-4 2-5 0-1 0-3 1-59 half: 10 h	3-Ptr FG-FGA 0-0 0-0 3-4 1-4 4-4 0-0 0-1 0-0 0-0 8-13 8-25 64.0 3-8 1-4 4-4 0-0 0-1 0-0 0-1 0-0 0-0	FT-FTA 1-3 0-0 0-0 1-2 0-0 1-4 6-8 9-17 Garn 19%	Red Off 3 2 0 0 2 2 0 0 0 1 1 4 1 1 4 1 1 4 1 1 4 1 1 1 1 1	24-66 3-15 4-10 Dound: 2 6 4 7 2 2 2 2 0 2 32 4 11-59 8-13	36.4% 20.0% 40.0% 40.0% 55 2 8 1 4 0 9 3 2 1 4 3 2 1 0 2 2 2 4 3 6 18 52.5% 61.5%	TP 15 8 9 11 20 5 4 0 1 6	A 0 0 2 9 1 0 5 0 0	TO 2 4 0 0 5 0 3 1 0 0 2 3 3 3 3	Blk 0 4 0 1 0 0 0 0 0 0 0 0	Stil 1 0 3 1 3 1 3 0 0 0 0 12	M 2 2 2 3 3 2 2 1 1 1 2 0 Dead Reboi
## 20 21 03 10 23 00 01 22 25 30 FG 3FG FT Atte	1% 1st Neft 1-9-30 33.3% Ne 1st Neft 1-9-30 33.3% Ne 1st Neft 1-9-5 40.0% amil 19 • 14-2, 2-1 AC Player Keyona Hayes Emese Hol Emese Hol House Mechanism Nethelle Woods Weller House Nethelle Woods Weller House House State Nethelle Woods Nethelle W	2nd 2nd 2nd CCC f f f g g g g	Total FG-FGA 7-7 4-10 3-8 5-9 8-11 2-4 2-5 0-1 31-59 half: 1 half: 2 half: 7-7 1 half: 7-7	3-Ptr FG-FGA 0-0 3-4 1-4 4-4 0-0 0-0 0-0 8-13 5-25 64.6 5-25 64.6 5-25 64.6 5-25 64.6 5-25 64.6 5-25 64.6 5-25 64.6 5-25 64.6 5-25 64.6 5-25 64.6 5-25 64.6 5-25 64.6 5-25 64.6 5-25 64.6 5-25 64.6 5-25 64.6 5-25 64.6 5-25 64.6 5-25 64.6 5-25 64.6 5-25 64.6 5-25 64.6 5-25 64.6 5-25 64.6 5-25 64.6 5-25 64.6 5-25 64.6 5-25 64.6 5-25 64.6 5-25 64.6 5-25 64.6 5-25 64.6 5-25 64.6 5-25 64.6 5-25 64.6 5-25 64.6 5-25 64.6 5-25 64.6 5-25 64.6 5-25 64.6 5-25 64.6 5-25 64.6 5-25 64.6 5-25 64.6 5-25 64.6 5-25 64.6 5-25 64.6 5-25 64.6 5-25 64.6 5-25 64.6 5-25 64.6 5-25 64.6 5-25 64.6 5-25 64.6 5-25 64.6 5-25 64.6 5-25 64.6 5-25 64.6 5-25 64.6 5-25 64.6 5-25 64.6 5-25 64.6 5-25 64.6 5-25 64.6 5-25 64.6 5-25 64.6 5-25 64.6 5-25 64.6 5-25 64.6 5-25 64.6 5-25 64.6 5-25 64.6 5-25 64.6 5-25 64.6 5-25 64.6 5-25 64.6 5-25 64.6 5-25 64.6 5-25 64.6 5-25 64.6 5-25 64.6 5-25 64.6 5-25 64.6 5-25 64.6 5-25 64.6 5-25 64.6 5-25 64.6 5-25 64.6 5-25 64.6 5-25 64.6 5-25 64.6 5-25 64.6 5-25 64.6 5-25 64.6 5-25 64.6 5-25 64.6 5-25 64.6 5-25 64.6 5-25 64.6 5-25 64.6 5-25 64.6 5-25 64.6 5-25 64.6 5-25 64.6 5-25 64.6 5-25 64.6 5-25 64.6 5-25 64.6 5-25 64.6 5-25 64.6 5-25 64.6 5-25 64.6 5-25 64.6 5-25 64.6 5-25 64.6 5-25 64.6 5-25 64.6 5-25 64.6 5-25 64.6 5-25 64.6 5-25 64.6 5-25 64.6 5-25 64.6 5-25 64.6 5-25 64.6 5-25 64.6 5-25 64.6 5-25 64.6 5-25 64.6 5-25 64.6 5-25 64.6 5-25 64.6 5-25 64.6 5-25 64.6 5-25 64.6 5-25 64.6 5-25 64.6 5-25 64.6 5-25 64.6 5-25 64.6 5-25 64.6 5-25	FT-FTA 1-3 0-0 0-0 1-2 0-0 1-4 6-8 9-17 Garn 19%	Red Off 3 2 0 0 2 2 0 0 0 1 1 4 1 1 4 1 1 4 1 1 4 1 1 1 1 1	24-66 3-15 4-10 20 20 20 20 20 20 20 20 20 20 20 20 20	36.4% 20.0% 40.0% 50t PF 25 88 1 4 0 0 2 2 1 1 4 3 2 1 1 7 3 2 1 8 52.5% 6 1.5% 6 18 52.5%	TP 155 8 9 9 111 200 5 4 4 0 0 1 6 6 7 9	A 0 0 2 9 1 0 5 0 0 1 1 18	TO 2 4 4 0 5 0 0 3 1 1 0 0 2 3 3 3 2 3	Blk 0 4 0 0 1 0 0 0 0 0 0 5	Stil 1 0 3 1 3 1 3 0 0 0 0 1 1 2	Dead Rebox 3 3 2 2 2 2 1 1 1 1 2 0 Dead Rebox 2
## 20 21 03 10 01 22 25 30 FG FT Cert Atte	19 to 1 tel. 10-20 3.3.3% is 1 tel. 10-20 3.3.3% is 1 tel. 10-20 3.3.3% is 1 tel. 10-20 4.0.0% is 1 tel. 2-5 4.0.0% is 1 tel. 15-3 4.0.0% is 1	2nd 2nd 2nd r r r g g g g	Total FG-FGA 7-7 4-10 3-8 5-9 8-11 2-4 2-5 0-1 31-59 half: 1 half: 2 half: 7-7 1 half: 7-7	3-Ptr FG-FGA 0-0 0-0 3-4 1-4 4-4 0-0 0-0 0-0 8-13 5-25 64.6 3-5 64.6 3-5 64.6 3-5 65.6 64.6 4th 5-18 8-18 8-18 8-18 8-18 8-18 8-18 8-18	9% Gan 9% Gan 9% Gan 1-3 0-0 0-0 0-0 0-0 1-2 0-0 1-4 6-8 9-17 9% Gan 9% Gan	Red Off 3 2 0 0 2 2 0 0 0 1 1 4 1 1 4 1 1 4 1 1 4 1 1 1 1 1	24-66 3-15 4-10 Dound: 2 6 4 7 2 2 2 2 0 2 32 4 11-59 8-13	36.4% 220.0% 40.0% bt PFF 5 2 2 8 1 4 0 0 9 3 2 1 1 4 3 2 1 1 6 6 18 52.5%	TP 155 8 8 9 9 111 200 5 4 4 0 0 1 6 6 79	A 0 0 2 9 1 0 5 0 0 1 1 18	TO 2 4 4 0 5 0 0 3 1 1 0 0 2 3 3 3 2 3	Blk 0 4 4 0 1 1 0 0 0 0 0 0 0 5 5	Stil 1 0 3 1 3 1 3 0 0 0 0 1 1 2	Dead Rebot 3 3 2 2 2 2 1 1 1 2 0 Dead Rebot 2 2 2 2 2 2 2 2 2 2 2 2 2 2 2 2 2 2 2

Official Basketball Box Miami vs Clemson 01/10/16 4:00 PM at C						Stati	isti	ics						
Miami 83 • 15-2, 3-1 A	сс													
		Total	3-Ptr			oound								
## Player			FG-FGA			Def 1		PF	TP		TO		Stl	Min
03 Jessica Thomas	*	5-11	3-7	0-0	0	4	4	1	13	7	2	0	1	32
10 Michelle Woods	*	2-5	0-2	1-1	0	0	0	2	5	0	2	1	2	24
20 Keyona Hayes	*	3-7	0-0	2-3	1	2	3	3	8	2	2	0	1	23
21 Emese Hof	*	3-3	0-0	1-3	2	3	5	3	7	1	0	0	0	19
23 Adrienne Motley	*	5-8	4-6	4-4	1	3	4	1	18	4	1	0	2	23
oo Keyanna Harris		0-1	0-0	0-0	1	2	3	0	0	2	3	0	2	16
01 Laura Cornelius		5-9	5-8	2-2	0	1	1	1	17	2	0	0	2	25
22 Zada Williams		0-2	0-0	3-8	1	1	2	3	3	0	0	0	1	12
25 Khaila Prather		0-1	0-0	0-0	0	1	1	1	0	0	1	0	0	7
30 Erykah Davenport		4-8	0-0	4-6	2	2	4	1	12	0	0	1	1	19
Team					1	1	2				1			
Totals		27-55	12-23	17-27	9	20	29	16	83	18	12	2	12	200
FG % 1st Half: 15-28 53.69		i half: 12			ne: 2			.1%						Deadball
3FG % 1st Half: 10-15 66.79			-8 25.0			2-23		.2%					R	ebounds
FT % 1st Half: 7-13 53.89	2no	d half: 10	-14 71.4	1% Gan	ne: 1	7-27	63	.0%						ь
Clemson 49 • 4-11, 0-2	AC													
		Total	3-Ptr			oound								
## Player			FG-FGA			Def 1		PF	TP	Α	TO		Stl	Min
oo Nelly Perry	*	4-9	1-4	5-5	2	1	3	1	14	4	2	0	1	33
os Danielle Edwards	*	2-4	0-1	0-0	0	2	2	3	4	1	1	0	1	21
14 Paige Mosley	*	2-4	0-0	0-0	0	5	5	3	4	0	3	0	0	24
33 Alexis Carter	*	4-6	0-0	1-2	0	1	1	1	9	1	4	0	0	31
34 Justice Wright	*	1-4	0-0	0-4	0	0	0	1	2	0	0	0	0	7
03 Victoria Cardaci		0-1	0-1	0-0	0	0	0	3	0	2	1	0	3	19
12 Aliyah Collier		4-8	0-0	0-2	2	6	8	3	8	3	9	1	0	32
20 Sirah Diarra		3-4	0-0	0-0	2	3	5	1	6	0	4	0	1	22
21 Makayla Johnson		0-0	0-0	1-2	0	3	3	3	1	0	1	0	1	7
32 Morgan Roos		0-0	0-0	1-2	0	0	0	1	1	0	0	0	1	4
Team					0	1	1				1			
Totals		20-40	1-6	8-17	6	22	28	20	49	11	26	1	8	200
FG % 1st Half: 6-16 37.59	2	d half: 14	-24 58.3	10/ Can	ne: 2	0 40	E0	0%						Deadball
3FG % 1st Half: 0-2 0.09			-24 58.3 -4 25.0			1-6		.7%						ebounds
FT % 1st Half: 3-7 42.99			10 50.0		ne:		47	.1%						4
Officials:														
Officials: Technical fouls: Miami-None, Cl	meor	-None												
Attendance: 733	501	recell.												
Score by periods		2nd 3rd		Total				In	0		2nd	Fa		
Miami	26	21 22		83		Points		Paint 22	T/ 3		hanci 10	Bro		Bench 32
Clemson	4	11 20	14	49		CU		24	7	7	4	- 2		16
								_						
Last FG - UM 4th-01:53, CU 4th-03 Largest lead - UM by 40 3rd-06:45.		ine							core t					
UM led for 39:42. CU led for 00:00.			or 00:18.							ye				
							_							





Official Basketball Box 5	cor	e Gar	ne Tota	ıls Fi	nal S	Stat	istic	cs					_	_
#14/13 Florida State vs														
01/24/16 1:00 p.m. at	Banı	United	Center	Cora	I Ga	bles	, FI	a.						
#14/13 Florida State 6	9 . 1	16-4 6	1 ACC											
#14/13 Horida State 0		Total	3-Ptr		Roh	nunc	łc							
## Player			FG-FGA	FT FT4				PF	трІ		то	DII.	ابت	Min
	-	3-5	1-2	3-4	2	3	5	4	10	2	2	O O	1	19
02 Adut Bulgak 03 Emiah Bingley		0-3	0-0	1-2	0	0	0	5	1	1	1	0	2	28
03 Emiah Bingley 10 Leticia Romero	- :	6-10	1-1	6-6	2	3	5	3	19	6	6	0	3	36
10 Leticia Komero 12 Brittany Brown	- :	3-7	2-3	0-0	1	3	4	2	19	4	2	0	2	38
	- :	3-7	0-1	4-4	1	4	5	2	10	1	3	1	4	35
23 Ivey Slaughter	•						0	0					0	
11 Maria Conde		0-0 6-14	0-0	0-0 3-4	2	6	8	3	15	0	1	0	1	31
20 Shakayla Thomas												0		
42 Kai James		3-5	0-0	0-0	1	0	1	4	6	0	1	0	0	12
Team					0	4	4							
Totals		24-51	4-7	17-22	9	23	32	23	69	14	17	1	13	200
3FG % 1st Half: 1-1 100.0 FT % 1st Half: 8-10 80.0% #16/16 Miami 58 • 17-	2nd	half: 9-			ne: 1								Re	boun 1
		Total	3-Ptr			ound								
## Player		FG-FGA	FG-FGA	FT-FTA	Off	Def '	Tot	PF	TP	Α	TO	Blk	Stl	Min
03 Jessica Thomas	*	3-9	1-4	2-4	0	3	3	1	9	1	1	0	0	35
10 Michelle Woods		1-3	0-2	0-0	2	3	5	1	2	1	3	0	0	25
20 Keyona Hayes		7-11	0-0	4-5	0	7	7	3	18	2	2	0	3	33
21 Emese Hof		1-6	0-0	4-8	2	2	4	4	6	0	2	1	1	20
23 Adrienne Motlev		7-15	3-5	3-4	3	0	3	3	20	1	3	0	1	35
oo Kevanna Harris		0-0	0-0	1-2	0	0	0	1	1	2	1	0	0	5
01 Laura Cornelius		0-4	0-3	0-0	1	1	2	3	0	1	4	0	1	25
25 Khaila Prather		0-1	0-0	0-0	0	0	0	2	0	1	2	0	0	14
30 Erykah Davenport		1-2	0-0	0-0	2	0	2	2	2	2	2	0	1	8
Team					3	6	9			ň	1	-	1	Ť
Totals		20-51	4-14	14-23	13	22	35	20	58	11	21	1	7	200
FG % 1st Half: 11-25 44.0% 3FG % 1st Half: 3-7 42.9% FT % 1st Half: 6-9 66.7%	2nd	half: 9- half: 1 half: 8-	-7 14.3	% Gan	ne: 2 ne: 4 ne: 1	1-14		6%	·					boun 4
Officials: Denise Brooks, Bob Ent Technical fouls: #14/13 Florida : Attendance: 2313 Program record for student atter	State-	None. #1		ni-None.										
Score by periods		2nd 3rd		Total				In	Off		2nd	Fa		
#14/13 Florida State	17	14 18		69		Point FS	5	Paint 26	T/C	0 0	hance 4	Bre 4	ak E	Sench 21
#16/16 Miami	12	19 12	15	58		FS UM		26 28	17		7	6		3
Last FG - FS 4th-01:37, UM 4th-02: Largest lead - FS by 13 4th-00:38, U FS led for 28:59. UM led for 07:44.	JM by	5 2nd-01:3	12.						ore tie					

	/28/16 7:00 PM at C			eum, Bi	аскѕои	irg, i	va.								
#1	7/17 Miami 57 • 18	-3, 6													
			Total	3-Ptr			ound								
22	Player			FG-FGA			Def 1		PF	TP		TO			
20	Keyona Hayes	f	3-10	1-2	0-0	3	4	7	0	7	1	3	1	1	25
21	Emese Hof	c	0-2	0-0	0-0	0	2	2	1	0	1	2	0	0	15
03	Jessica Thomas	9	4-13	2-7	4-4	0	7	7	2	14	4	4	0	0	36
10	Michelle Woods	9	0-2	0-1	0-0	1	6	7	4	0	2	1	0	0	18
23	Adrienne Motley	9	6-14	1-5	4-4	2	4	6	1	17	1	1	0	2	37
00	Keyanna Harris		1-1	0-0	1-1	0	0	0	2	3	0	0	1	0	6
01	Laura Cornelius		1-7	1-3	0-0	1	1	2	2	3	2	2	0	1	24
22	Zada Williams		0-0	0-0	0-0	0	0	0	0	0	0	0	0	0	2
25	Khaila Prather		2-2	0-0	0-0	0	2	2	1	4	0	1	0	0	14
30			4-7	0-0	1-3	1	6	7	1	9	0	3	1	1	23
_	Team Totals		21-58	5-18	10-12	10	34 -	4	14	57		17	3	5	200
	r % 1st Half: 3-3 100. rginia Tech 45 • 14-6	0 2nd 5, 2-5	5	7-9 77.8	1% Gar	ne: 1			.3%						2
			Total	3-Ptr			ound								
	Player		FG-FGA	FG-FGA	FT-FTA	Off	Def 1	Γot	PF	TP	Α	TO	Blk	Stl	Min
	Hannah Young	f	1-9	1-6	1-2	1	8	9	1	4	- 1	0	Ω	0	30
11	Regan Magarity	f	4-8	2-3	1-2	4	1	5	2	11	0	5	0	1	28
11 40	Regan Magarity Dominique Powell	f	2-7	0-0	1-2	4	1 5	5	2	11	0	5	0	1	28
11 40 05	Regan Magarity Dominique Powell Vanessa Panousis	f g	2-7 2-12	0-0 1-6	1-2 1-2 3-3	4 2 0	1 5 4	5 7 4	2 2 5	11 5 8	3	5 2 3	0 1 0	1 1 0	28 31
11 40 05 12	Regan Magarity Dominique Powell Vanessa Panousis Chanette Hicks	f	2-7 2-12 2-3	0-0 1-6 0-0	1-2 1-2 3-3 1-2	4 2 0 0	1 5 4 2	5 7 4 2	2 2 5 4	11 5 8 5	0 3 0 3	5 2 3 2	0 1 0 2	1 0 3	28 31 32
04 11 40 05 12 02	Regan Magarity Dominique Powell Vanessa Panousis Chanette Hicks Sidney Cook	f g	2-7 2-12 2-3 4-10	0-0 1-6 0-0 0-3	1-2 1-2 3-3 1-2 0-0	4 2 0 0	1 5 4 2 3	5 7 4 2 4	2 2 5 4	11 5 8 5	0 3 0 3 0	5 2 3 2 0	0 1 0 2 1	1 0 3	28 31 32 22
11 40 05 12 02 22	Regan Magarity Dominique Powell Vanessa Panousis Chanette Hicks Sidney Cook Alana Gilmer	f g	2-7 2-12 2-3 4-10 0-1	0-0 1-6 0-0 0-3 0-0	1-2 1-2 3-3 1-2 0-0 0-0	4 2 0 0 1	1 5 4 2 3 0	5 7 4 2 4 0	2 2 5 4 1 0	11 5 8 5 8 0	0 3 0 3 0	5 2 3 2 0 0	0 1 0 2 1 0	1 0 3 1 0	28 31 32 22 1
11 40 05 12 02 22 23	Regan Magarity Dominique Powell Vanessa Panousis Chanette Hicks Sidney Cook Alana Gilmer Rachel Camp	f g	2-7 2-12 2-3 4-10 0-1 1-3	0-0 1-6 0-0 0-3 0-0 0-1	1-2 1-2 3-3 1-2 0-0 0-0 2-4	4 2 0 0 1 0	1 5 4 2 3 0	5 7 4 2 4 0 1	2 2 5 4 1 0 2	11 5 8 5 8 0 4	0 3 0 3 0 0 0	5 2 3 2 0 0	0 1 0 2 1 0 0	1 0 3 1 0 0	28 31 32 22 1
11 40 05 12 02 22 23	Regan Magarity Dominique Powell Vanessa Panousis Chanette Hicks Sidney Cook Alana Gilmer Rachel Camp Samantha Hill	f g	2-7 2-12 2-3 4-10 0-1	0-0 1-6 0-0 0-3 0-0	1-2 1-2 3-3 1-2 0-0 0-0	4 2 0 0 1 0 0	1 5 4 2 3 0 1	5 7 4 2 4 0 1	2 2 5 4 1 0	11 5 8 5 8 0	0 3 0 3 0	5 2 3 2 0 0 1	0 1 0 2 1 0	1 0 3 1 0	28 31 32 22 1
11 40 05 12 02 22 23	Regan Magarity Dominique Powell Vanessa Panousis Chanette Hicks Sidney Cook Alana Gilmer Rachel Camp Samantha Hill Team	f g	2-7 2-12 2-3 4-10 0-1 1-3 0-4	0-0 1-6 0-0 0-3 0-0 0-1 0-2	1-2 1-2 3-3 1-2 0-0 0-0 2-4 0-2	4 2 0 0 1 0 0 0 0	1 5 4 2 3 0 1 0 3	5 7 4 2 4 0 1 0 3	2 2 5 4 1 0 2 3	11 5 8 5 8 0 4 0	0 3 0 3 0 0 0	5 2 3 2 0 0 1 0	0 1 0 2 1 0 0 2	1 0 3 1 0 0	28 31 32 22 1 13 15
11 40 05 12 02 22 23 25 FG 3FG	Regan Magarity Dominique Powell Vanessa Panousis Chanette Hicks Sidney Cook Alana Gilmer Rachel Camp Samantha Hill Team Totals % 1st Half: 9-29 31,00 % 1st Half: 3-8 37.5%	f 9 9 9 6 2nd 6 2nd	2-7 2-12 2-3 4-10 0-1 1-3 0-4 16-57 1 half: 7-1 1 half: 2-1 1 half: 6	0-0 1-6 0-0 0-3 0-0 0-1 0-2 4-21 -28 25.0 -11 18.2 i-9 66.7	1-2 1-2 3-3 1-2 0-0 0-0 2-4 0-2 9-17	4 2 0 0 1 0 0 0 0	1 5 4 2 3 0 1 0 3 27 6-57	5 7 4 2 4 0 1 0 3 35	2 2 5 4 1 0 2 3	11 5 8 5 8 0 4	0 3 0 3 0 0 0	5 2 3 2 0 0 1	0 1 0 2 1 0 0	1 0 3 1 0 0 1	28 31 32 22 1
11 40 05 12 02 22 23 25 FG 3FG FT Office	Regan Magarity Dominique Powell Vaniessa Panousis Chanette Hicks Sidney Cook Alana Gilmer Rachel Camp Samantha Hill Team Totals % 1st Half: 9-29 31.09 % 1st Half: 2-10 20.09	g g g 6 2nd 6 2nd 6 2nd 6 2nd 7 Dean None.	2-7 2-12 2-3 4-10 0-1 1-3 0-4 16-57 1 half: 7-1 half: 2-1 half: 6	0-0 1-6 0-0 0-3 0-0 0-1 0-2 4-21 4-21 18.2 i-9 66.7 e Jones ech-None	1-2 1-2 3-3 1-2 0-0 0-0 2-4 0-2 9-17 % Gar % Gar	4 2 0 0 1 0 0 0 0 8 ne: 1	1 5 4 2 3 0 1 0 3 27 6-57	5 7 4 2 4 0 1 0 3 35	2 2 5 4 1 0 2 3 20 .1%	11 5 8 5 8 0 4 0	0 3 0 3 0 0 0 0	5 2 3 2 0 0 1 0	0 1 0 2 1 0 0 2 2 1 6	1 0 3 1 0 0 1	28 31 32 22 1 13 15 200 Deadba
11 40 05 12 02 22 23 25 FG 3FG FT Office Atte	Regan Magarity Dominique Powell Vanessa Panousis Chanette Hicks Sidney Cook Alana Gilmer Rachel Camp Samantha Hill Team Totals % ist Half: 9-29 31.09 % ist Half: 2-10 20.09 % ist Half: 3-8 37.99 istals: Joseph Vaszily, Weslewinkal foots inical foots: #17/17 Mamindal foots: #	g g g 6 2nd 6 2nd 6 2nd 6 2nd 7 Dean None.	2-7 2-12 2-3 4-10 0-1 1-3 0-4 16-57 I half: 7- I half: 2- I half: 6 I half: 6 I half: 6 I half: 6	0-0 1-6 0-0 0-3 0-0 0-1 0-2 4-21 4-21 18.2 i-9 66.7 e Jones ech-None	1-2 1-2 3-3 1-2 0-0 0-0 2-4 0-2 9-17 % Gar % Gar	4 2 0 0 1 0 0 0 0 8 ne: 1	1 5 4 2 3 0 1 0 3 27 1 4-21 3-17	5 7 4 2 4 0 1 0 3 3 35 28. 19. 52.	2 2 5 4 1 0 2 3 2 3 20 1% 0% 9%	11 5 8 5 8 0 4 0 45	0 3 0 3 0 0 0 0 0	5 2 3 2 0 0 1 0 1 1 14	0 1 0 2 1 0 0 2 2 6	1 1 0 3 1 0 0 1 7	28 31 32 22 1 13 15 200 Deadba ebound 7
11 40 05 12 02 22 23 25 FG 3FG FT Office Atte	Regan Magarity Dominique Powell Vanessa Panousis Chanette Hicks Sidney Cook Alana Gilmer Rachel Camp Samantha Hill Team Totals (% 1st Half: 9-29 31.0) % 1st Half: 3-8 37.59 % 1st Half: 3-8 37.59 (% 1st Half: 3-8 37.59 km 1st Half	6 2nd 6 2nd 6 2nd 6 2nd 7 Dean None.	2-7 2-12 2-3 4-10 0-1 1-3 0-4 16-57 I half: 2-1 I half: 3-1 I half	0-0 1-6 0-0 0-3 0-0 0-1 0-2 4-21 4-21 18.2 11 18.2 19 66.7	1-2 1-2 3-3 1-2 0-0 0-0 2-4 0-2 9-17 1% Gar % Gar	4 2 0 0 1 0 0 0 0 8 ne: 1	1 5 4 2 3 0 1 0 3 27 3 6-57 1-21 3-17	5 7 4 2 4 0 1 0 3 3 35 28. 19. 52.	2 2 5 4 1 0 2 3 2 3 20 11% 00% 9%	11 5 8 5 8 0 4 0	0 3 0 3 0 0 0 0 0	5 2 3 2 0 0 1 0 1 14	0 1 0 2 1 0 0 2 2	1 1 0 3 1 0 0 1	28 31 32 22 1 13 15 200 Deadba

Sv	racuse 57 • 16-6, 6-	3 40	r												
٠,	140450 57 - 20 0, 0	<i>-</i> ~ ~ ~	Total	3-Ptr		Reb	ound	ds							
	Player		FG-FGA	FG-FGA	FT-FTA	Off	Def "	Tot	PF	TP	А	то	Blk	Stl	Min
10	Isahella Slim	f	1-2	1-2	0-0	0	4	4	0	3	0	0	0	1	17
50	Briana Day	c	3-6	0-0	0-0	3	4	7	5	6	0	1	1	2	22
01	Alexis Peterson	9	5-15	0-2	6-8	ő	3	3	3	16	3	5	Ô	4	32
13	Brianna Butler	9	3-19	3-14	0-0	0	4	4	2	9	2	3	0	1	33
20	Brittney Sykes	9	3-9	0-4	2-4	2	3	5	1	8	0	2	0	3	32
03	Julia Chandler		0-2	0-1	0-0	0	0	0	0	0	0	0	0	0	5
04	Maggie Morrison		0-2	0-1	0-0	ő	0	0	0	0	0	0	0	0	6
	Cornelia Fondren		3-10	0-0	4-4	4	3	7	1	10	3	2	0	1	26
22	Taylor Ford		0-3	0-3	0-0	0	2	2	1	0	0	1	0	1	14
	Bria Dav		2-2	0-0	1-2	3	2	5	0	5	0	Û	0	0	13
	Team					6	1	7	-	-	-	1	-	-	
	Totals		20-70	4-27	13-18			44	13	57	8	15	1	13	200
F	3 % 1st Half: 3-15 20.09 7 % 1st Half: 5-6 83.39 16/17 Miami 51 • 18	6 2nd		-12 66.7		ne: 2 ne: 4 ne: 1	I-27 3-18	72						F	ebound 2
#1	T % 1st Half: 5-6 83.3%	6 2nd	half: 8 -3 ACC Total		% Gan	ne: 4 ne: 1 Reb	1-27 3-18 ound	72 ds	.2%	тр	A	TΩ	Blk	F	2
F	T % 1st Half: 5-6 83.3% 16/17 Miami 51 • 18- Player	6 2nd	half: 8 -3 ACC Total FG-FGA	-12 66.7 3-Ptr	% Gan	ne: 4 ne: 1 Reb	1-27 3-18 ound	72 ds Tot	.2%	TP 4	A 2	TO 5	Blk 0		2
#1	T % 1st Half: 5-6 83.3%	6 2nd	half: 8 -3 ACC Total	-12 66.7 3-Ptr FG-FGA	% Gan	ne: 4 ne: 1 Reb	0und	72 ds Tot 2	.2% PF	4				Sti	2 Min
#1 #2 20 21	T % 1st Half: 5-6 83.39 16/17 Miami 51 • 18- Player Keyona Hayes	6 2nd	-3 ACC Total FG-FGA 2-8	3-Ptr FG-FGA 0-1	% Gan	Reb	0unc 0ef	72 ds Tot	.2% PF 2		2	5	0	Sti 0	Min 24
#1 #2 20 21 03	T % 1st Half: 5-6 83.3% 1.6/17 Miami 51 • 18- Player Keyona Hayes Emese Hof Jessica Thomas	6 2nd	Total FG-FGA 2-8 2-7 2-8	3-Ptr FG-FGA 0-1 0-0	% Gan	Reb Off I	ound Def 2 5	72 ds Tot 2 7	.2% PF 2 4	4 6 5	2	5	0	Sti 0	Min 24 18
#1 20 21 03 10	T % 1st Half: 5-6 83.39 16/17 Miami 51 • 18- Player Keyona Hayes Emese Hof	6 2nd	Total FG-FGA 2-8 2-7	3-Ptr FG-FGA 0-1 0-0 1-5	FT-FTA 0-0 2-4 0-0	Reb Off I	0unc 0ef 2	72 ds Tot 2 7 5	PF 2 4 2	4	2 0 2	5 2 4	0 1 0	Sti 0 0 2	Min 24 18 34
#1 20 21 03 10 23	T % 1st Half: 5-6 83.3% 1.6/17 Miami 51 • 18- Player Keyona Hayes Emese Hof Jessica Thomas Michelle Woods	f c g	Total FG-FGA 2-8 2-7 2-8 3-7	3-Ptr FG-FGA 0-1 0-0 1-5 0-4	FT-FTA 0-0 2-4 0-0 2-2	Reb Off I 0 2 0	ound Def 2 5 5	72 ds Tot 2 7 5 6	PF 2 4 2 1	4 6 5 8	2 0 2	5 2 4 5	0 1 0	Sti 0 0 2 0	Min 24 18 34 33
#1 #2 20 21 03 10 23 00	T % 1st Half: 5-6 83.3% 1.6/17 Miami 51 • 18- Player Keyona Hayes Emese Hof Jessica Thomas Michelle Woods Adrienne Motley	f c g	FG-FGA 2-8 2-7 2-8 3-7 6-15	3-Ptr FG-FGA 0-1 0-0 1-5 0-4 2-7	FT-FTA 0-0 2-4 0-0 2-2 2-2	Reb Off I 0 2 0 1	ound Def 2 5 5 5	72 ds Tot 2 7 5 6 4	PF 2 4 2 1 4	4 6 5 8 16	2 0 2 1 4	5 2 4 5 3	0 1 0 0	Sti 0 0 2 0 0 1 0 0	Min 24 18 34 33 36
#1 20 21 03 10 23 00 01	T % 1st Half: 5-6 83.3% 16/17 Miami 51 • 18- Player Keyona Hayes Emese Hof Jessica Thomas Michelle Woods Adrienne Motley Keyanna Harris	f c g	FG-FGA 2-8 2-7 2-8 3-7 6-15 1-3	3-Ptr FG-FGA 0-1 0-0 1-5 0-4 2-7 0-0	FT-FTA 0-0 2-4 0-0 2-2 2-2 0-0	Reb Off I 0 2 0 1 1	ound Def 2 5 5 5 1	72 ds Tot 2 7 5 6 4	PF 2 4 2 1 4 0	4 6 5 8 16 2	2 0 2 1 4	5 2 4 5 3	0 1 0 0 0	Stl 0 0 2 0 0 1	Min 24 18 34 33 36 12
#1 #2 20 21 03 10 23 00 01 25	1% 1st Half: 5-6 83.3% 16/17 Miami 51 • 18- Player Keyona Hayes Emese Hof Jessica Thomas Michelle Woods Adrienne Motley Keyanna Harris Laura Cornelius Khaila Prather	f c g	Thalf: 8 Total FG-FGA 2-8 2-7 2-8 3-7 6-15 1-3 2-3	3-Ptr FG-FGA 0-1 0-0 1-5 0-4 2-7 0-0 2-3	FT-FTA 0-0 2-4 0-0 2-2 2-2 0-0 2-2	Reb Off I 0 2 0 1 1 2 1 0	0unc 0ef 2 5 5 5 1 1 8	72 ds Tot 2 7 5 6 4 3 2 1 8	PF 2 4 2 1 4 0 2	4 6 5 8 16 2 8	2 0 2 1 4 0 2	5 2 4 5 3 0 3	0 1 0 0 0 0	Sti 0 0 2 0 0 1 0 0	Min 24 18 34 33 36 12 18
#1 #2 20 21 03 10 23 00 01 25	1% ist Half: 5-6 83.3% 1.6/17 Miami 51 • 18- 18- 18- 18- 18- 18- 18- 18- 18- 18-	f c g	FG-FGA 2-8 2-7 2-8 2-7 2-8 3-7 6-15 1-3 2-3 0-0 1-1	3-Ptr FG-FGA 0-1 0-0 1-5 0-4 2-7 0-0 2-3 0-0	FT-FTA 0-0 2-4 0-0 2-2 2-2 0-0 2-2 0-0 0-0	Reb Off I 0 2 0 1 1 2 1 0 0	ounco Def ' 2 5 5 5 3 1 1 1 8 4	72 ds Tot 2 7 5 6 4 3 2 1 8 5	PF 2 4 2 1 4 0 2 1 1 1	4 6 5 8 16 2 8 0 2	2 0 2 1 4 0 2 0	5 2 4 5 3 0 3 0 3	0 1 0 0 0 0 0	Sti 0 0 0 2 0 0 0 0 0 0 0 0 0	Min 24 18 34 33 36 12 18 3 22
#1 #2 20 21 03 10 23 00 01 25	1% 1st Half: 5-6 83.3% 16/17 Miami 51 • 18- Player Keyona Hayes Emese Hof Jessica Thomas Michelle Woods Adrienne Motley Keyanna Harris Laura Cornelius Khaila Prather	f c g	Total FG-FGA 2-8 2-7 2-8 3-7 6-15 1-3 2-3 0-0	3-Ptr FG-FGA 0-1 0-0 1-5 0-4 2-7 0-0 2-3 0-0	% Gan FT-FTA 0-0 2-4 0-0 2-2 2-2 0-0 2-2 0-0	Reb Off I 0 2 0 1 1 2 1 0	ounco Def ' 2 5 5 5 3 1 1 1 8 4	72 ds Tot 2 7 5 6 4 3 2 1 8	PF 2 4 2 1 4 0 2 1 1 1	4 6 5 8 16 2 8 0 2	2 0 2 1 4 0 2	5 2 4 5 3 0 3 0 3	0 1 0 0 0 0	Sti 0 0 2 0 0 0 1 0 0 0	Min 24 18 34 33 36 12 18 3 22
#1 20 21 03 10 23 00 01 25 30 FG 3FG FF Tech	1% ist Mari. 5-6 83.9% 6/17 Miami 51 • 18* Player Keyona Hayes Emesse Hoff Lessica Thomas Michaels Woods Michaels Woods Michaels Woods Michaels Woods Michaels Woods Michaels Woods Michaels Woods Michaels Woods Michaels Woods Michaels Woods Khalla Prattier Erykah Davenport Team Totals % ist Melir 2-10 2009 % ist Melir 2-10 2009 % ist Melir 2-10 2009 % ist Melir 2-10 2009 % ist Melir 2-10 2009 Selation Woods Woods Woods Woods Selation Woods Woods Woods Selation Woods Woods Selation Woods Selati	f c g g g g 9	Total FG-FGA 2-8 2-7 6-15 1-3 2-3 0-0 1-1 19-52 Inalf: 8 Inalf: 8 Kevin Pet	3-Ptr FG-FGA 0-1 0-0 1-5 0-4 2-7 0-0 2-3 0-0 0-0 5-20 5-20	FT-FTA 0-0 2-4 0-0 2-2 2-2 2-2 0-0 2-2 0-0 8-10	Reb Off I 0 2 0 1 1 2 1 0 0	ound Def 2 5 5 5 5 5 5 3 1 1 1 8 4 35 9-52 9-52 9-52	72 ds Tot 2 7 5 6 4 3 2 1 8 5 43	PF 2 4 2 1 4 0 2 1 1 17 .5% .0%	4 6 5 8 16 2 8 0 2	2 0 2 1 4 0 2 0	5 2 4 5 3 0 3 0 3	0 1 0 0 0 0 0	Stl 0 0 0 2 0 0 0 0 0 0 0 0 0 0 0 0 0 0 0	Min 24 18 34 33 36 12 18 3 22
#1 20 21 03 10 23 00 01 25 30 FG 3FG FT Office Atte	T% 1st Hart. 5-6 83.39 (6)(7) Miami 51 • 18 Player Keynan Hayes Emese Hor Jessica Thomas Michelle Woods Adrienne Motley Keynan Harris Laura Cornelius Keynan Harris Laura Cornelius Tearni Totals % 1st Hart. 11-26 42.39 % 1st Hart. 11-26 42.39 % 1st Hart. 11-26 for 18	f c 2nc 9 9 9 9 9 6 2nc reato, . #16/	Total FG-FGA 2-8 2-7 2-8 3-7 6-15 1-3 2-3 0-0 1-1 19-52 I half: 8 Kevin Pet 17 Miami	-12 66.7 3-Ptr FG-FGA 0-1 0-0 1-5 0-4 2-7 0-0 2-3 0-0 0-0 5-20 30.6 10 30.6 10 80.6 hel	FT-FTA 0-0 2-4 0-0 2-2 0-0 2-2 0-0 0-0 8-10 8-10 6 Gan	Reb Off I 0 2 0 1 1 2 1 0 0 1 1 8	ound Def 2 5 5 5 5 5 5 3 1 1 1 8 4 35 9-52 9-52 9-52	72 ds Tot 2 7 5 6 4 3 2 1 8 5 43	PF 2 4 2 1 4 0 2 1 1 1 17 17 55% 0.0%	4 6 5 8 16 2 8 0 2	2 0 2 1 4 0 2 0 0	5 2 4 5 3 0 3 0 3 1 26	0 1 0 0 0 0 0 0 0 0 1	Stil 0 0 2 0 0 0 0 0 0 0 0 0 0 0 0 0 0 0 0	Min 24 18 34 33 36 12 18 3 22 200 Deadbal debound
#1 20 21 03 10 23 00 01 25 30 FG Atte	1% ist Mari. 5-6 83.9% 6/17 Miami 51 • 18* Player Keyona Hayes Emesse Hoff Lessica Thomas Michaels Woods Michaels Woods Michaels Woods Michaels Woods Michaels Woods Michaels Woods Michaels Woods Michaels Woods Michaels Woods Michaels Woods Khalla Prattier Erykah Davenport Team Totals % ist Melir 2-10 2009 % ist Melir 2-10 2009 % ist Melir 2-10 2009 % ist Melir 2-10 2009 % ist Melir 2-10 2009 Selation Woods Woods Woods Woods Selation Woods Woods Woods Selation Woods Woods Selation Woods Selati	f c g g g g 9	Total FG-FGA 2-8 2-7 2-8 3-7 6-15 1-3 2-3 0-0 1-1 19-52 I half: 8 Kevin Pet 17 Miami	3-Ptr FG-FGA 0-1 0-0 1-5 0-4 2-7 0-0 2-3 0-0 0-0 5-20 2-6 30.8 10 30.0 1-10 80.0	FT-FTA 0-0 2-4 0-0 2-2 2-2 2-2 0-0 2-2 0-0 8-10	Reb Off I 0 2 0 1 1 1 0 0 0 1 1 8 ne: 1	ound Def 2 5 5 5 5 5 5 3 1 1 1 8 4 35 9-52 9-52 9-52	72 ds Tot 2 7 5 6 4 3 2 1 8 5 43 3 6 43 3 8 5 8 8 8 8 8 8 8 8 8 8 8 8 8 8 8 8	PF 2 4 2 1 4 0 2 1 1 17 .5% .0%	4 6 5 8 16 2 8 0 2	2 0 2 1 4 0 2 0 0	5 2 4 5 3 0 3 0 3	0 1 0 0 0 0 0 0 0 1	Stil 0 0 0 2 0 0 0 0 0 0 0 0 0 0 0 0 0 0 0	Min 24 18 34 33 36 12 18 3 22 200 Deadbal debound

Official Basketball Box #16/20 Miami vs Bosl 02/04/16 7:05 p.m. a	on Co	llege												
#16/20 Miami 67 • 1	9-4, 7	-3 ACC												
		Total	3-Ptr			ounc								
** Player			FG-FGA					PF	TP		TO		Stl	Min
20 Keyona Hayes	f	5-9	0-0	1-1	0	2	2	2	11	1	3	0	2	24
21 Emese Hof	с	2-6	0-0	2-4	1	1	2	4	6	0	1	1	2	15
33 Jessica Thomas	q	3-9	0-4	8-9	0	6	6	0	14	3	1	0	1	33
10 Michelle Woods	9	1-4	1-2	2-2	0	0	0	3	5	1	1	0	4	18
3 Adrienne Motley	9	4-12	2-5	3-4	0	0	0	1	13	1	2	0	1	34
o Keyanna Harris		1-5	0-2	0-0	0	2	2	1	2	1	0	1	2	11
1 Laura Cornelius		2-7	2-4	0-0	0	0	0	2	6	1	0	0	2	31
2 Zada Williams		0-1	0-0	0-0	0	2	2	0	0	0	1	0	0	4
s Khaila Prather		1-1	0-0	0-0	1	1	2	1	2	0	2	2	0	7
 Erykah Davenport 		3-4	0-0	2-2	1	8	9	3	8	1	2	1	2	23
Team Totals		22-58	5-17	18-22	7	22	7 32	17	67	9	14	5	16	200
FT % 1st Half: 9-9 100 Boston College 62 • 1			-13 69.2	₹% Gan	ne: 1	8-22	81.	.8%						1
-	3-9, 1													
- Di	J-9, 1	Total	3-Ptr	le es		ounc		25	Tol		то.	DII.	اد	***
		Total FG-FGA	3-Ptr FG-FGA		Off I	Def 1	Tot	PF	TP		TO		StI	
3 Alexa Coulombe	ŕ	Total FG-FGA 3-4	3-Ptr FG-FGA 0-0	2-2	Off I	0ef 1	Tot 5	1	8	2	3	1	0	22
3 Alexa Coulombe 4 Mariella Fasoula	f	Total FG-FGA 3-4 7-15	3-Ptr FG-FGA 0-0 0-0	2-2 5-5	Off I	0ef 1 4 4	Tot 5 6	1 3	8 19	2	3	1	0	22 32
3 Alexa Coulombe 4 Mariella Fasoula 1 Nicole Boudreau	f c	Total FG-FGA 3-4 7-15 3-5	3-Ptr FG-FGA 0-0 0-0 2-2	2-2 5-5 0-0	0ff I 2 0	0ef 1 4 4 4	5 6 4	1	8 19 8	2 2 3	3 0 0	1 1 3	0 0 2	22 32 31
3 Alexa Coulombe 4 Mariella Fasoula 1 Nicole Boudreau 1 Martina Mosetti	f c g	Total FG-FGA 3-4 7-15	3-Ptr FG-FGA 0-0 0-0	2-2 5-5	Off I	0ef 1 4 4	Tot 5 6	1 3 1	8 19	2	3	1	0	22 32 31
3 Alexa Coulombe 4 Mariella Fasoula 1 Nicole Boudreau 1 Martina Mosetti 3 Kelly Hughes	f c	Total FG-FGA 3-4 7-15 3-5 1-4 4-14	3-Ptr FG-FGA 0-0 0-0 2-2 0-0 1-5	2-2 5-5 0-0 0-0	0 Off 1 2 0 0 0	0ef 1 4 4 4 4	5 6 4	1 3 1 4	8 19 8 2 12	2 2 3 2	3 0 0 6	1 1 3	0 2 2	22 32 31 24 34
3 Alexa Coulombe 4 Mariella Fasoula 1 Nicole Boudreau 1 Martina Mosetti 3 Kelly Hughes 1 Stephanie Jones	f c g	Total FG-FGA 3-4 7-15 3-5 1-4	3-Ptr FG-FGA 0-0 0-0 2-2 0-0	2-2 5-5 0-0 0-0 3-3	0 Off 1 2 0 0 0 0	0ef 1 4 4 4 1 6	5 6 4 1 6	1 3 1 4	8 19 8 2	2 2 3 2 0	3 0 0 6	1 3 1	0 2 2 0	22 32 31 24
3 Alexa Coulombe 4 Mariella Fasoula 1 Nicole Boudreau 1 Martina Mosetti 3 Kelly Hughes 1 Stephanie Jones 0 Ella Awobajo	f c g	Total FG-FGA 3-4 7-15 3-5 1-4 4-14 0-2 3-4	3-Ptr FG-FGA 0-0 0-0 2-2 0-0 1-5 0-2 0-0	2-2 5-5 0-0 0-0 3-3 2-4 0-0	0 0 0 0 0	0ef 1 4 4 4 1 6	5 6 4 1 6 1 5	1 3 1 4 1 3	8 19 8 2 12 2 6	2 2 3 2 0 1	3 0 0 6 1 4	1 1 3 1 1 1	0 0 2 2 0 0	22 32 31 24 34 16
3 Alexa Coulombe 4 Mariella Fasoula 1 Nicole Boudreau 1 Martina Mosetti 3 Kelly Hughes 1 Stephanie Jones 0 Ella Awobajo 4 Kailey Edwards	f c g	Total FG-FGA 3-4 7-15 3-5 1-4 4-14 0-2	3-Ptr FG-FGA 0-0 0-0 2-2 0-0 1-5 0-2	2-2 5-5 0-0 0-0 3-3 2-4	0 0 0 0 0 2	0ef 1 4 4 4 1 6 1 3	5 6 4 1 6	1 3 1 4 1 3 3	8 19 8 2 12 2	2 2 3 2 0 1	3 0 0 6 1 4	1 1 3 1 1 1 0	0 0 2 2 0	22 32 31 24 34 16
3 Alexa Coulombe 4 Mariella Fasoula 1 Nicole Boudreau 1 Martina Mosetti 3 Kelly Hughes 1 Stephanie Jones 0 Ella Awobajo 4 Kailey Edwards 2 Emilee Daley	f c g	Total FG-FGA 3-4 7-15 3-5 1-4 4-14 0-2 3-4 1-1	3-Ptr FG-FGA 0-0 0-0 2-2 0-0 1-5 0-2 0-0 0-0	2-2 5-5 0-0 0-0 3-3 2-4 0-0 0-0	0 0 0 0 0 2 0 0	0ef 1 4 4 4 1 6 1 3	5 6 4 1 6 1 5	1 3 1 4 1 3 3 2	8 19 8 2 12 2 6 2	2 2 3 2 0 1 1	3 0 0 6 1 4 1 2	1 1 3 1 1 1 0 0	0 2 2 0 0 1	22 32 31 24 34 16 15
3 Alexa Coulombe 4 Mariella Fasoula 1 Nicole Boudreau 1 Martina Mosetti 3 Kelly Hughes 1 Stephanie Jones 6 Ella Awobajo 4 Kailey Edwards 5 Emilee Daley 6 Kate Quandt 7 Team	f c g	Total FG-FGA 3-4 7-15 3-5 1-4 4-14 0-2 3-4 1-1 0-1 0-2	3-Ptr FG-FGA 0-0 0-0 2-2 0-0 1-5 0-2 0-0 0-0 0-0	2-2 5-5 0-0 0-0 3-3 2-4 0-0 0-0 2-2 1-2	0 0 0 0 0 0 0 0 0 4	0ef 1 4 4 4 1 6 1 3 0 1 1	5 6 4 1 6 1 5 0 1	1 3 1 4 1 3 3 2 0 2	8 19 8 2 12 2 6 2 2	2 2 3 2 0 1 1 0 0	3 0 0 6 1 4 1 2 2	1 1 3 1 1 1 0 0 0	0 0 2 2 0 0 1 1 1	22 32 31 24 34 16 15 16 2 8
3 Alexa Coulombe 4 Mariella Fasoula 1 Nicole Boudreau 1 Martina Mosetti 3 Kelly Hughes 10 Stephanie Jones 10 Ella Awobajo 11 Kalley Edwards 12 Emilee Daley 12 Katie Quandt 12 Team 12 Totals 16 % 1st Half: 12-25 48.6	f c 9 9 9 9 9 9 9 9 9 9 9 9 9 9 9 9 9 9	Total FG-FGA 3-4 7-15 3-5 1-4 4-14 0-2 3-4 1-1 0-2 22-52 thalf: 14 thalf:	3-Ptr FG-FGA 0-0 0-0 2-2 0-0 1-5 0-2 0-0 0-0	2-2 5-5 0-0 0-0 3-3 2-4 0-0 0-0 2-2 1-2 15-18	0 0 0 0 0 0 0 0 0 4	Def 1 4 4 4 4 1 6 1 3 0 1 1 4 29 2-52 3-9	Tot 5 6 4 1 6 1 5 0 1 1 8 38 42 33 38	1 3 1 4 1 3 3 2 0 2	8 19 8 2 12 2 6 2 2	2 2 3 2 0 1 1 0 0	3 0 0 6 1 4 1 2 2	1 1 3 1 1 1 0 0	0 0 2 2 0 0 1 1 1 1	22 32 31 24 34 16 15 16 2 8
3 Alexa Coulombe 4 Mariella Fasoula 1 Nicole Boudreau 1 Nicole Boudreau 1 Nicole Boudreau 1 Martina Mosetti 3 Kelly Hughes 1 Stephanie Jones 0 Ella Awobaio 4 Kailey Edwards 2 Ernilee Daley 1 Katie Quandt 1 Tearn 1 Totals 1 Total	f c g g g g g g g g g g g g g g g g g g	Total FG-FGA 3-4 7-15 3-5 1-4 4-14 0-2 3-4 1-1 0-1 0-2 22-52 d half: 11 d half: 1 d half: 1 d half: 1 tte, Mark Boston C	3-Ptr FG-FGA 0-0 0-0 2-2 0-0 1-5 0-2 0-0 0-0 0-0 0-0 3-9 0-27 37.1 1-4 25.1 2-14 85.3 Resch	2-2 5-5 0-0 0-0 3-3 2-4 0-0 0-0 2-2 1-2 15-18 9% Gar 7% Gar	Off I 2 0 0 0 2 0 0 4 9 ne: 2	Def 1 4 4 4 4 1 6 1 3 0 1 1 4 29 2-52 3-9	Tot 5 6 4 1 6 1 5 0 1 1 8 38 42 33 38	1 3 1 4 1 3 3 2 0 2 2 20 3% 3% 3% 3%	8 19 8 2 12 2 6 2 2 1 1	2 2 3 2 0 1 1 0 0 0	3 0 0 6 1 4 1 2 2 0	1 1 3 1 1 1 0 0 0 0	0 0 2 2 0 0 1 1 1 1	32 31 24 34 16 15 16 2 8 200
3 Alexa Coulombe 4 Mariella Fasoula 1 Nicole Boudreau 1 Nicole Boudreau 1 Nicole Boudreau 1 Martina Mosetti 2 Kelly Hughes 1 Stephanie Jones 6 Elia Awobalo 6 Elia Awobalo 6 Elia Awobalo 6 Elia Fasoula 7 Emilies Daley 2 Katie Quandt 7 Team 7 Totals 7 K% 1st Haff: 12-25 48.6 7 K% 1st Haff: 12-25 48.6 7 Kindais Haff: 147-8 7 Kindais Haff: 147-9 7 Kindai	f c g g g g g g g g s s s s s s s s s s s	Total FG-FGA 3-4 7-15 3-5 1-4 4-14 0-2 3-4 1-1 0-1 0-2 22-52 d half: 11 half: 1 half: 1 tte, Mark Boston C 2nd 3nd 3nd 3nd 3nd 3nd 3nd 3nd 3nd 3nd 3	3-Ptr FG-FGA 0-0 0-0 0-0 2-2 0-0 1-5 0-2 0-0 0-0 0-0 0-0 3-9 0-27 37.1 1-4 25.1 Resch	2-2 5-5 0-0 0-0 3-3 2-4 0-0 0-0 2-2 1-2 15-18 9% Gar 9% Gar ne.	0ff 1 2 0 0 0 0 0 2 0 0 0 4 9	Def 1 4 4 4 4 1 6 1 3 0 1 1 4 29 2-52 3-9 5-18	5 6 4 1 6 1 5 0 1 1 8 8 38 42. 33. 83.	1 3 1 4 1 1 3 3 2 0 2 2 2 20 3% 3% 3% 3%	8 19 8 2 12 2 6 6 2 2 1	2 2 3 2 0 1 1 0 0 0	3 0 0 6 1 4 1 2 2 0	1 1 3 1 1 1 1 0 0 0 0	0 0 2 2 0 0 1 1 1 1 1 8	22 32 31 24 34 16 15 16 2 8 200 Deadbaseboun 2
3 Alexa Coulombe 4 Mariella Fasoula 1 Nicole Boudreau 1 Nicole Boudreau 1 Nicole Boudreau 1 Martina Mosetti 3 Kelly Hughes 6 Ella Awobajo 4 Kailey Edwards 2 Emilee Daley 2 Katie Quandt Team 7 Total 7 Total 7 Total 6 September 12-25 48.0 FT % 1st Half: 12-25 48.0 FT % 1st Half: 12-35 48.0 FT % 1st Half: 12-35 48.0 FT % 1st Half: 13-4 75.0 FT % 1	f c g g g g g g g g s 2nr. 1%	Total FG-FGM 3-4 7-15 3-5 1-4 4-14 0-2 3-4 1-1 0-2 22-52 d half: 11 dhalf: 12 dhalf: 1	3-Ptr FG-FGA 0-0 0-0 0-0 2-2 0-0 1-5 0-2 0-0 0-0 0-0 0-0 3-9 1-4 25.1 2-14 85.2 Reschollege-Nor	2-2 5-5 0-0 0-0 3-3 2-4 0-0 0-0 2-2 1-2 15-18	0ff 1 2 0 0 0 0 0 2 0 0 0 4 9	Def 1 4 4 4 4 1 6 1 3 0 1 1 4 29 2-52 3-9 5-18	5 6 4 1 6 1 5 0 1 1 8 8 38 42. 33. 83.	1 3 1 4 1 3 3 2 0 2 2 20 3% 3% 3% 3%	8 19 8 2 12 2 6 2 2 1 1 62	2 2 3 2 0 1 1 0 0 0	3 0 0 6 1 4 1 2 2 0	1 1 3 1 1 1 1 0 0 0 0	0 0 2 2 0 0 1 1 1 1 1 1 1 1 1 1 1 1 1 1	22 32 31 24 34 16 15 16 2 8 200
3 Alexa Coulombe 4 Mariella Fasoula 1 Nicole Boudreau 1 Nicole Boudreau 1 Martina Mosetti 3 Kelly Hughes 1 Stephanie Jones 0 Ella Awobajo 4 Kalley Edwards 2 Ernilee Daley 2 Katie Quandt Team Totals 76 % 1st Haff: 12-25 48.6 76 % 1st Haff: 12-5 48.6 76 fistals Kalley Forbern, Mark 1	f c g g g g g g g g s s s s s s s s s s s	Total FG-FGA 3-4 7-15 3-5 1-4 4-14 0-2 3-4 1-1 0-1 0-2 22-52 d half: 11 half: 1 half: 1 tte, Mark Boston C 2nd 3nd 3nd 3nd 3nd 3nd 3nd 3nd 3nd 3nd 3	3-Ptr FG-FGA 0-0 0-0 0-0 2-2 0-0 1-5 0-2 0-0 0-0 0-0 0-0 3-9 1-4 25.1 2-14 85.2 Reschollege-Nor	2-2 5-5 0-0 0-0 3-3 2-4 0-0 0-0 2-2 1-2 15-18 9% Gar 9% Gar ne.	0ff 1 2 0 0 0 0 0 2 0 0 0 4 9	Def 1 4 4 4 4 1 6 1 1 3 0 1 1 1 4 29 2-52 3-9 5-18	5 6 4 1 6 1 5 0 1 1 8 8 38 42. 33. 83.	1 3 1 4 1 3 3 2 0 2 2 20 3% 3% 3% 3%	8 19 8 2 12 2 6 2 2 1 6 6 2 2 1	2 2 3 2 0 1 1 0 0 0	3 0 0 6 1 4 1 2 2 0	1 1 3 1 1 1 1 0 0 0 0	0 0 2 2 0 0 1 1 1 1 1 1 1 8 8 R 8 R 8 R 8 R 8 R 8 R	22 32 31 24 34 16 15 16 2 8 200 Deadba aboun 2

Official Basketball Box Score - Game Totals Final Statistics Duke s. 9.16, 20 Miami 02/07/16 1:00 p.m. at BankUnited Center Coral Gables, Fia. Suble 53 + 17-8, 6-5 ACC																
Duke 53 * 17-8, 6-5 ACC	Dul	ce vs #16/20 Miami														
March Marc						. ,			, .							
22 Oderah Chidom				Total	3-Ptr		Rel	houn	ds							
22 Oderah Chidom		Diavor		EC ECA	EC ECA	ET ETA	Off	Dof	Tot	DE	тр	٨	TO	DII	СН	Min
30 Amber Henson 1			-													
03 Angela Salvadores 9 1-8 0-5 0-2 0-0 0 1 1 3 0 2 2 0 0 2 8 2																
15 Kyra Chreenwell 9 4-14 2-6 6-7 2-5 7 4 16 1 3 0 2 2 0 0 2 87 2 2 Rebecca Greenwell 9 4-14 2-6 6-7 2-5 7 4 16 1 3 0 0 2 2 8 2 8 Rebecca Greenwell 9 4-14 2-6 6-7 2-5 7 4 16 1 3 0 0 2 2 0 0 2 8 7 2 8 Rebecca Greenwell 9 4-14 2-6 6-7 2-5 7 4 16 1 3 0 0 2 2 0 0 2 1 2 8 7 2 1 2 1 2 1 2 1 2 1 2 1 2 1 2 1 2 1 2																
23 Rebecked Greenwigs																
12				4-14	2-6	6-7	2	5		4	16	1	3	0	2	37
14 Faith Suggs	12			0-0	0-0	0-0	0	0	0	1	0	0	0	0	0	1
Section Sect	13			3-9	0-0	1-2	2	3	5	3	7	0	0	0	2	26
34	14	Faith Suggs		0-2	0-2	0-2	1	4	5	1	0	0	2	0	0	5
Totals	34			0-0	0-0	0-0	1	1	2	1	ō	0	1	0	0	5
Totals	35	Erin Mathias		0-1	0-0	0-0	0	0	0	0	0	0	1	1	0	5
Total 1-20 1-20 1-20 1-20 1-20 1-20 1-20 1-20 1-20 1-20 1-20 1-20 1-20 1-20 1-20 1-20 1-20 1-20 1-20 1-20 1-20 1-20 1-20 1-20 1-20 1-20 1-20 1-20 1-20 1-20 1-20 1-20 1-20 1-20 1-20 1-20 1-20 1-20 1-20 1-20 1-20 1-20 1-20 1-20 1-20 1-20 1-20 1-20 1-20 1-20 1-20 1-20 1-20 1-20 1-20 1-20 1-20 1-20 1-20 1-20 1-20 1-20 1-20 1-20 1-20 1-20 1-20 1-20 1-20 1-20 1-20 1-20 1-20 1-20 1-20 1-20 1-20 1-20 1-20 1-20 1-20 1-20 1-20 1-20 1-20 1-20 1-20 1-20 1-20 1-20 1-20 1-20 1-20 1-20 1-20 1-20 1-20 1-20 1-20 1-20 1-20 1-20 1-20 1-20 1-20 1-20 1-20 1-20 1-20 1-20 1-20 1-20 1-20 1-20 1-20 1-20 1-20 1-20 1-20 1-20 1-20 1-20 1-20 1-20 1-20 1-20 1-20 1-20 1-20 1-20 1-20 1-20 1-20 1-20 1-20 1-20 1-20 1-20 1-20 1-20 1-20 1-20 1-20 1-20 1-20 1-20 1-20 1-20 1-20 1-20 1-20 1-20 1-20 1-20 1-20 1-20 1-20 1-20 1-20 1-20 1-20 1-20 1-20 1-20 1-20 1-20 1-20 1-20 1-20 1-20 1-20 1-20 1-20 1-20 1-20 1-20 1-20 1-20 1-20 1-20 1-20 1-20 1-20 1-20 1-20 1-20 1-20 1-20 1-20 1-20 1-20 1-20 1-20 1-20 1-20 1-20 1-20 1-20 1-20 1-20 1-20 1-20 1-20 1-20 1-20 1-20 1-20 1-20 1-20 1-20 1-20 1-20 1-20 1-20 1-20 1-20 1-20 1-20 1-20 1-20 1-20 1-20 1-20 1-20 1-20 1-20 1-20 1-20 1-20 1-20 1-20 1-20 1-20 1-20 1-20 1-20 1-20 1-20 1-20 1-20 1-20 1-20 1-20 1-20 1-20 1-20 1-20 1-20 1-20 1-20 1-20 1-20 1-20 1-20 1-20 1-20 1-20 1-20 1-20 1-20 1-20 1-20 1-20 1-20 1-20 1-20 1-20 1-20 1-20 1-20 1-20 1-20 1-20 1-20 1-20 1-20 1-20 1-20 1-20 1-20 1-20 1-20 1-20 1-20 1-20 1-20 1-20 1-20 1-20 1-20 1-20		Team					5	1	6							
Total 1-20 1-20 1-20 1-20 1-20 1-20 1-20 1-20 1-20 1-20 1-20 1-20 1-20 1-20 1-20 1-20 1-20 1-20 1-20 1-20 1-20 1-20 1-20 1-20 1-20 1-20 1-20 1-20 1-20 1-20 1-20 1-20 1-20 1-20 1-20 1-20 1-20 1-20 1-20 1-20 1-20 1-20 1-20 1-20 1-20 1-20 1-20 1-20 1-20 1-20 1-20 1-20 1-20 1-20 1-20 1-20 1-20 1-20 1-20 1-20 1-20 1-20 1-20 1-20 1-20 1-20 1-20 1-20 1-20 1-20 1-20 1-20 1-20 1-20 1-20 1-20 1-20 1-20 1-20 1-20 1-20 1-20 1-20 1-20 1-20 1-20 1-20 1-20 1-20 1-20 1-20 1-20 1-20 1-20 1-20 1-20 1-20 1-20 1-20 1-20 1-20 1-20 1-20 1-20 1-20 1-20 1-20 1-20 1-20 1-20 1-20 1-20 1-20 1-20 1-20 1-20 1-20 1-20 1-20 1-20 1-20 1-20 1-20 1-20 1-20 1-20 1-20 1-20 1-20 1-20 1-20 1-20 1-20 1-20 1-20 1-20 1-20 1-20 1-20 1-20 1-20 1-20 1-20 1-20 1-20 1-20 1-20 1-20 1-20 1-20 1-20 1-20 1-20 1-20 1-20 1-20 1-20 1-20 1-20 1-20 1-20 1-20 1-20 1-20 1-20 1-20 1-20 1-20 1-20 1-20 1-20 1-20 1-20 1-20 1-20 1-20 1-20 1-20 1-20 1-20 1-20 1-20 1-20 1-20 1-20 1-20 1-20 1-20 1-20 1-20 1-20 1-20 1-20 1-20 1-20 1-20 1-20 1-20 1-20 1-20 1-20 1-20 1-20 1-20 1-20 1-20 1-20 1-20 1-20 1-20 1-20 1-20 1-20 1-20 1-20 1-20 1-20 1-20 1-20 1-20 1-20 1-20 1-20 1-20 1-20 1-20 1-20 1-20 1-20 1-20 1-20 1-20 1-20 1-20 1-20 1-20 1-20 1-20 1-20 1-20 1-20 1-20 1-20 1-20 1-20 1-20 1-20 1-20 1-20 1-20 1-20 1-20 1-20 1-20 1-20 1-20 1-20 1-20 1-20 1-20 1-20 1-20 1-20 1-20 1-20 1-20 1-20 1-20 1-20 1-20 1-20 1-20 1-20 1-20 1-20 1-20 1-20 1-20 1-20 1-20 1-20 1-20 1-20 1-20 1-20 1-20 1-20 1-20 1-20 1-20 1-20		Totals		17-61	3-15	16-24	15	26	41	23	53	8	13	6	8	200
A			_													
"If % is their: 3-8 37.5% 2nd hair: 13-16 81.3% Game: 16-24 66.7% 3 "If % 20 Mamin 61 • 20-4,8-3-4 CC Total 3-Pr Total 3-Pr Player Perf-Range For All F-FTA Orb Def Tee Pr Player Perf-Range For All F-FTA Orb Def Tee Pr Player Perf-Range For All F-FTA Orb Def Tee Pr Player Perf-Range For All F-FTA Orb Def Tee Pr Player Perf-Range For All F-FTA Orb Def Tee Pr Player P																
Payer For-GAR-FCAR FFFTA Rebounds FFTA A TO Bik SD Min																
Player																
24 Player	#1	6/20 Miami 61 • 20-	4, 8	-3 ACC												
20 Keyono Hayes 1 5-6 0-0 3-6 4 3 7 2 13 2 2 0 2 31				Total	3-Ptr		Rel	boun	ds							
30		Player		FG-FGA	FG-FGA	FT-FTA	Off	Def	Tot	PF	TP	Α	TO	Blk	Stl	Min
02 Jessica Thomas 9 4-10 4-7 1-2 1 4-5 2 13 4 0 0 0 88 10 Michelle Woods 9 -3 0-2 0-0 0-0 2 2 4 0 1 10 0 0 38 22 Addrenne Mottey 9 6-18 3-9 6-9 1 0 1 1 21 1 2 1 2 34 23 Expansion 1-3 0-0 0-0 0-0 0 3 3 1 0 0 0 0 0 24 Expansion 1-3 0-0 0-0 0-0 0 3 3 1 0 0 0 0 0 25 Expansion 1-3 0-0 0-0 0-0 0 3 3 1 0 0 0 0 26 Expansion 1-3 0-0 0-0 0-0 0 0 0 0 0	20	Keyona Hayes	f	5-6	0-0	3-6	4	3		2	13	2		0	2	31
120 Michelle Woods 6 0-3 0-2 0-0 0 2 2 4 0 1 1 0 0 1 2 2 2 4 4 0 1 1 0 0 1 2 2 3 4 4 0 2 2 4 4 0 1 1 0 0 1 2 3 4 4 4 4 4 4 4 4 4	30	Erykah Davenport	c	1-5	0-0	4-4	3	12	15	4	6	1	3	1	0	22
222 Addrene Mottley	03	Jessica Thomas	9	4-10	4-7	1-2	1				13			0		
XM (A) (MIR) Mode (MIR) 0.1 0.0 0.0 0.0 0.0 0.0 0.0 0.0 0.0 0.0 0.0 0.0 0.0 0.0 0.0 0.0 0.0 0.0 0.0 0.0 0.0 0.0 0.0 0.0 0.0 0.0 0.0 0.0 0.0 0.0 0.0 0.0 0.0 0.0 0.0 0.0 0.0 0.0 0.0 0.0 0.0 0.0 0.0 0.0 0.0 0.0 0.0 0.0 0.0 0.0 0.0 0.0 0.0 0.0 0.0 0.0 0.0 0.0 0.0 0.0 0.0 0.0 0.0 0.0 0.0 0.0 0.0 0.0 0.0 0.0 0.0 0.0 0.0 0.0 0.0 0.0 0.0 0.0 0.0 0.0 0.0 0.0 0.0 0.0 0.0 0.0 0.0 0.0 0.0 0.0 0.0 0.0 0.0 0.0	10	Michelle Woods	g	0-3	0-2	0-0	0	2	2	4	0	1	1	0	0	15
01. Laura Cornelius 1-3 1-3 0-0 1 4 5 0 3 3 4 0 0 2 2 2 0 0 2 2 1 1 0 0 0 0 0 0 0 0 2 2 0 1 1 9 2 2 0 1 1 1 9 2 0 0 0 0 0 0 0 0 0 0 0 0 0 0 0 0 0 0 0 0 0 0 0 0 0 0 0 0 0 0 0 0 0 0 0 0 0 0 0 0 0 0 0 0 0 0 0 0 0 0 0 0 0 0 0 0 0 0 0 0 0 0 0 0 <t< td=""><td>23</td><td>Adrienne Motley</td><td>g</td><td>6-18</td><td>3-9</td><td>6-9</td><td>1</td><td>0</td><td>1</td><td>1</td><td>21</td><td>1</td><td>2</td><td>1</td><td>2</td><td>34</td></t<>	23	Adrienne Motley	g	6-18	3-9	6-9	1	0	1	1	21	1	2	1	2	34
22 Emese Hof	00	Keyanna Harris		0-1	0-0	0-0	0	3	3	1	0	0	0	0	0	10
25 Khalis Prather	01	Laura Cornelius		1-3	1-3	0-0	1	4	5	0	3	3	4	0	0	23
Team	21	Emese Hof		1-5	0-0	1-6	1	5	6	4	3	2	2	1	0	18
Totals 19-53 8-21 15-27 14 34 48 20 61 14 17 4 5 200	25	Khaila Prather		1-2	0-0	0-0	0	0	0	2	2	0	1	1	1	9
16 16 14 15 23 34 36 37 24 34 11 30 37 36 36 11 35 35 36 36 36 36 36 36		Team						1	4				2			
## 50% 151 Half: 5-10 \$0.0% 2nd half: 3-11 27.3% Game: 8-21 \$8.1% Rebounds Fif % 151 Half: 51 \$0.0% 2nd half: 9-15 \$0.0% Game: 15-27 \$5.0% ### 51 Half: 51 \$0.0% 2nd half: 9-15 \$0.0% Game: 15-27 \$5.0% ### 61 Half: 51 \$0.0% 2nd half: 9-15 \$0.0% Game: 15-27 \$5.0% ### 61 Half: 51 \$0.0% 2nd half: 9-15 \$0.0% Game: 15-27 \$5.0% ### 61 Half: 51 \$0.0% 2nd half: 9-15 \$0.0% Game: 15-27 \$5.0% ### 61 Half: 51 \$0.0% 2nd half: 9-15 \$0.0% Game: 15-27 \$5.0% ### 61 Half: 51 \$0.0% 2nd half: 9-15 \$0.0% Game: 15-27 \$5.0% ### 61 Half: 51 \$0.0% 2nd half: 9-15 \$0.0% Game: 15-27 \$5.0% ### 61 Half: 51 \$0.0% 2nd half: 9-15 \$0.0% Game: 15-27 \$5.0% ### 61 Half: 51 \$0.0% 2nd half: 9-15 \$0.0% Game: 15-27 \$5.0% ### 61 Half: 51 \$0.0% 2nd half: 9-15 \$0.0% Game: 15-27 \$5.0% ### 61 Half: 51 \$0.0% 2nd half: 9-15 \$0.0% Game: 15-27 \$5.0% ### 61 Half: 51 \$0.0% 2nd half: 9-15 \$0.0% Game: 15-27 \$5.0% ### 61 Half: 51 \$0.0% 2nd half: 9-15 \$0.0% Game: 15-27 \$5.0% ### 61 Half: 51 \$0.0% 2nd half: 9-15 \$0.0% Game: 15-27 \$5.0% ### 61 Half: 51 \$0.0% 2nd half: 9-15 \$0.0% Game: 15-27 \$5.0% ### 61 Half: 51 \$0.0% 2nd half: 9-15 \$0.0% Game: 15-27 \$5.0% ### 61 Half: 51 \$0.0% 2nd half: 9-15 \$0.0% Game: 15-27 \$5.0% ### 61 Half: 51 \$0.0% 2nd half: 9-15 \$0.0% Game: 15-27 \$5.0% ### 61 Half: 51 \$0.0% 2nd half: 9-15 \$0.0% Game: 15-27 \$5.0% ### 61 Half: 51 \$0.0% 2nd half: 9-15 \$0.0% Came: 15-27 \$5.0% ### 61 Half: 51 \$0.0% 2nd half: 9-15 \$0.0% Came: 15-27 \$5.0% ### 61 Half: 51 \$0.0% 2nd half: 9-15 \$0.0% Came: 15-27 \$5.0% ### 61 Half: 51 \$0.0% 2nd half: 9-15 \$0.0% Came: 15-27 \$0.0% C		Totals		19-53	8-21	15-27	14	34	48	20	61	14	17	4	5	200
376 % 1st Half: 5-10 \$0.00% 2nd half: 3-11 27.3% Game: 8-21 \$8.1% Rebounds Fif % Ist Half: 5-12 3.00% 2nd half: 9-15 \$0.00% Game: 15-27 \$5.0% 6 6 6 6 6 6 6 6 6		a							25	-						
FT %s 1st Helf: 6-12 \$0.0% 2nd helf: 9-15 \$0.0% Game: 15-27 \$5.6% 6 Griddings Circ Proteon Payora Bornates, Each of Humpfrey Technical (blue): Disk-Home, \$16/20 Mann-Home. Score by periods 1st 2nd 2nd 4th Total Duke 9 2 25 177 \$3 ESCORE by Periods 15 15 12 17 17 17 61 Last (5-0.0 Mann-Home): Milk -0.0																
Technical Fouris: Duke-None, #16/20 Mean-Hone. Man-Hone. Man	FT	% 1st Half: 6-12 50.0%	2n	half: 9	-15 60.0	1% Gar	ne: 1	15-27	55							6
Technical Fouris: Duke-None, #16/20 Mean-Hone. Man-Hone. Man	oe -	into Edo Borodo Bross Bo														
Attendance: 1293 Source by periods 1st 2 2nd 3rd 4nh Total Duke 9 2 25 17 53 Posts Fapt 7/0 Charce Browk Bench 15 12 17 17 61 W1 12 18 17 18 18 18 18 18 18 18 18 18 18 18 18 18	Utfic Tech	nical fouls: Duke-None #1#	unett	e, uaryl H Miami-No	iumphrey ne											
Duke 9 2 25 17 53 UN Paint 7/0 Chance Break Bench #16/20 Miami 15 12 17 17 61 UN 18 9 16 8 8			., _ 0													
Duke 9 2 25 17 53 UN Paint 7/0 Chance Break Bench #16/20 Miami 15 12 17 17 61 UN 18 9 16 8 8		······														
Under 1								Doles	-							Beach
#16/20 Mismi									>							
Largest lead - DU by 2 1st-09:09, UM by 19 3rd-09:44. Lead changed - 1 time.	#16	/20 Miami	15	12 17	17	61										
Largest lead - DU by 2 1st-09:09, UM by 19 3rd-09:44. Lead changed - 1 time.	Lact	DG - DI JAH-00:07 IM 44- 01-	16								com *	md.	1 10-			
				19 3rd-09:	14.											
·												ye				

#1	9/17 Miami 58 • 21-4	, 9	-3 ACC												
			Total	3-Ptr			oun								
	Player		FG-FGA	FG-FGA	FT-FTA	Off	Def			TP	Α	TO	Blk	Stl	Min
20	Keyona Hayes	f	6-9	1-1	3-4	1	4	5	2	16	1	2	0	2	32
30	Erykah Davenport	f	5-7	0-0	2-4	0	4	4	3	12	0	1	2	0	23
03	Jessica Thomas	g	4-9	1-5	1-4	0	4	4	2	10	3	1	0	0	34
10	Michelle Woods	9	0-2	0-0	0-0	0	1	1	4	0	2	2	0	2	18
23	Adrienne Motley	9	4-11	2-5	3-4	0	4	4	4	13	1	0	0	2	38
00	Keyanna Harris		1-1	0-0	0-0	0	1	1	2	2	1	0	0	0	9
01	Laura Cornelius		1-5	1-4	0-0	1	0	1	0	2	2	2	2	0	22
21	Emese Hof		1-5	0-0	0-0	1		2	0		1	0		0	18
25	Khaila Prather Team		0-0	0-0	0-0	0	2	5	2	0	0	2	0	0	6
	Totals	_	22-49	5-15	9-16	6	24	30	19	58	11	12	5	6	200
	T % 1st Half: 2-4 50.0% corgia Tech 55 • 14-11,			-12 58 3-Ptr	1% Gan		noun		1.3%						1,1
			-8 ACC Total	3-Ptr	FT-FTA	Reb		ds Tot		TP	А	то	Blk	Stl	Min
Ge	eorgia Tech 55 • 14-11, Player Katarina Vuckovic		Total FG-FGA 1-10	3-Ptr FG-FGA 0-4	FT-FTA	Reb Off	Def 1	ds Tot	PF 0	2	1	3	0	0	Min 33
## 10 54	eorgia Tech 55 • 14-11, Player Katarina Vuckovic Roddreka Rogers	, 4	FG-FGA 1-10 7-13	3-Ptr FG-FGA 0-4 0-0	FT-FTA 0-0 1-2	Reb Off 4	Def 1 9	ds Tot 5	PF 0 4	15	1	3	0	0	Min 33 37
## 10 54	Player Katarina Vuckovic Roddreka Rogers Imani Tilford	, 4	-8 ACC Total FG-FGA 1-10 7-13 1-5	3-Ptr FG-FGA 0-4 0-0 0-0	FT-FTA 0-0 1-2 2-6	Reb Off 4 5	Def 1 9 2	ds Tot 5 14	PF 0 4 3	2 15 4	1 2	3 1 4	0 0 2	0 1 1	Min 33 37 27
## 10 54 00	Player Katarina Vuckovic Roddreka Rogers Imani Tilford Aaliyah Whiteside	f f g g	FG-FGA 1-10 7-13 1-5 5-13	3-Ptr FG-FGA 0-4 0-0 0-0 1-1	FT-FTA 0-0 1-2 2-6 9-9	Reb Off 4 5 1	Def 1 9 2 7	ds Tot 5 14 3	PF 0 4 3 1	2 15 4 20	1 1 2	3 1 4 2	0 0 2 0	0 1 1 2	Min 33 37 27 38
## 10 54 00 02 55	Player Katarina Vuckovic Roddreka Rogers Imani Tilford Aaliyah Whiteside Antonia Peresson	f f g	FG-FGA 1-10 7-13 1-5 5-13 2-8	3-Ptr FG-FGA 0-4 0-0 0-0 1-1 1-7	FT-FTA 0-0 1-2 2-6 9-9 0-0	Reb Off 4 5 1 3	Def 1 9 2 7	ds Tot 5 14 3 10	PF 0 4 3 1 2	2 15 4 20 5	1 1 2 1 0	3 1 4 2 1	0 0 2 0	0 1 1 2 0	Min 33 37 27 38 22
## 10 54 00 02 55 05	Player Katarina Vuckovic Roddreka Rogers Imani Tilford Aaliyah Whiteside Antonia Peresson Ciani Cryor	f f g g	7-13 1-5 5-13 2-8 2-8	3-Ptr FG-FGA 0-4 0-0 0-0 1-1 1-7 2-3	FT-FTA 0-0 1-2 2-6 9-9 0-0 0-0	Ret Off 4 5 1 3 0	Def 1 9 2 7 1	ds Tot 5 14 3 10 1	PF 0 4 3 1 2 4	2 15 4 20 5 6	1 2 1 0 4	3 1 4 2 1 2	0 0 2 0 0	0 1 1 2 0	Min 33 37 27 38 22 21
## 10 54 00 02 55 05	Player Katarina Vuckovic Roddreka Rogers Imani Tilford Aaliyah Whiteside Antonia Peresson Ciani Cryor Simina Avram	f f g g	7-13 1-5 5-13 2-8 2-8 0-1	3-Ptr FG-FGA 0-4 0-0 0-0 1-1 1-7 2-3 0-0	FT-FTA 0-0 1-2 2-6 9-9 0-0 0-0 1-2	Ret Off 4 5 1 3 0 3	Def 1 9 2 7 1 1	ds Tot 5 14 3 10 1 4 3	PF 0 4 3 1 2 4 2	2 15 4 20 5 6	1 2 1 0 4 0	3 1 4 2 1 2	0 0 2 0 0 0	0 1 1 2 0 1	Min 33 37 27 38 22 21
## 10 54 00 02 55 05 14 15	player Katarina Vuckovic Roddreka Rogers Imani Tilford Aaliyah Whiteside Antonia Peresson Ciani Cryor Simina Avram	f f g g	7-13 1-5 5-13 2-8 2-8 0-1 0-0	3-Ptr FG-FGA 0-4 0-0 0-0 1-1 1-7 2-3 0-0 0-0	FT-FTA 0-0 1-2 2-6 9-9 0-0 0-0 1-2 0-0	Ret Off 4 5 1 3 0	Def 1 9 2 7 1 1 0	ds Tot 5 14 3 10 1 4 3	PF 0 4 3 1 2 4 2 0	2 15 4 20 5 6 1	1 2 1 0 4 0	3 1 4 2 1 2 1 0	0 0 2 0 0 0 0	0 1 1 2 0 1 0	Min 33 37 27 38 22 21 9
## 10 54 00 02 55 05 14 15	player Katarina Vuckovic Roddreka Rogers Imani Tilford Aaliyah Whiteside Antonia Peresson Ciani Cryor Simina Avram Chelsea Guimaraes Zaire O'Neil	f f g g	7-13 1-5 5-13 2-8 2-8 0-1	3-Ptr FG-FGA 0-4 0-0 0-0 1-1 1-7 2-3 0-0	FT-FTA 0-0 1-2 2-6 9-9 0-0 0-0 1-2	Ret Off 4 5 1 3 0 3 3 0	Def 1 9 2 7 1 1 0	ds Tot 5 14 3 10 1 4 3 1	PF 0 4 3 1 2 4 2	2 15 4 20 5 6	1 2 1 0 4 0	3 1 4 2 1 2	0 0 2 0 0 0	0 1 1 2 0 1	Min 33 37 27 38 22 21
## 10 54 00 02 55 05 14 15	player Katarina Vuckovic Roddreka Rogers Imani Tilford Aaliyah Whiteside Antonia Peresson Ciani Cryor Simina Avram	f f g g	7-13 1-5 5-13 2-8 2-8 0-1 0-0	3-Ptr FG-FGA 0-4 0-0 0-0 1-1 1-7 2-3 0-0 0-0	FT-FTA 0-0 1-2 2-6 9-9 0-0 0-0 1-2 0-0	Reb Off 4 5 1 3 0 3 3 0 0 2	Def 1 9 2 7 1 1 0	ds Tot 5 14 3 10 1 4 3	PF 0 4 3 1 2 4 2 0	2 15 4 20 5 6 1 0 2	1 2 1 0 4 0	3 1 4 2 1 2 1 0	0 0 2 0 0 0 0	0 1 1 2 0 1 0 0	Min 33 37 27 38 22 21 9
## 10 54 00 02 55 05 14 15 21	orgia Tech 55 • 14-11, Player Katarina Vuckovic Katarina Vuckovic Roddreka Rogers Imani Tilford Aaliyah Whiteside Antonia Peresson Clani Cryor Simina Avram Chelsea Guimaraes Zaire O'Nell Team	f f g g	Total FG-FGA 1-10 7-13 1-5 5-13 2-8 2-8 0-1 0-0 1-5	3-Ptr FG-FGA 0-4 0-0 0-0 1-1 1-7 2-3 0-0 0-0 0-0	FT-FTA 0-0 1-2 2-6 9-9 0-0 0-0 1-2 0-0 0-2	Ret Off 4 5 1 3 0 3 3 0 0 2 21	Def 1 9 2 7 1 1 0 1 1 2	ds Tot 5 14 3 10 1 4 3 1 1 4 4 4 4 4 4 4 4	PF 0 4 3 1 2 4 2 0 1 1 17	2 15 4 20 5 6 1 0 2	1 1 2 1 0 4 0 0	3 1 4 2 1 2 1 0 0	0 0 2 0 0 0 0	0 1 1 2 0 1 0 0 0	Min 33 37 27 38 22 21 9 2 11
## 10 54 00 02 55 05 14 15 21	progia Tech 55 • 14-11, Player Katarina Vuckovic Katarina Vuckovic Roddreka Rogers Imani Tilford Aaliyah Whiteside Antonia Peresson Clani Cryor Simina Avram Chelsea Guimaraes Zaire O'Neil Team Totals Totals % 1st Haft: 8-32 25.0%	f f g g g	Total FG-FGA 1-10 7-13 1-5 5-13 2-8 2-8 0-1 1-5 19-63	3-Ptr FG-FGA 0-4 0-0 0-0 1-1 1-7 2-3 0-0 0-0 0-0 4-15	FT-FTA 0-0 1-2 2-6 9-9 0-0 0-0 1-2 0-0 0-2 13-21	Ret Off 4 5 1 3 0 3 3 3 0 0 2 21 nne: 1	Def 1 9 2 7 1 1 0 1 1 2 25	ds Tot 5 14 3 10 1 4 3 1 1 4 4 4 6	PF 0 4 3 1 2 4 2 0 1 1 17 0.2%	2 15 4 20 5 6 1 0 2	1 1 2 1 0 4 0 0	3 1 4 2 1 2 1 0 0	0 0 2 0 0 0 0	0 1 1 2 0 1 0 0 0	Min 33 37 27 38 22 21 9 2
## 10 54 00 02 55 05 14 15 21	progia Tech 55 • 14-11, Player Katarina Vuckovic Katarina Vuckovic Roddreka Rogers Imani Tilford Aaliyah Whiteside Antonia Peresson Camic Ore Cami	f f g g g	FG-FGA 1-10 7-13 1-5 5-13 2-8 2-8 0-1 0-0 1-5	3-Ptr FG-FGA 0-4 0-0 0-0 1-1 1-7 2-3 0-0 0-0 0-0	FT-FTA 0-0 1-2 2-6 9-9 0-0 0-0 1-2 0-0 0-2	Ret Off 4 5 1 3 0 3 3 0 0 2 21	Def 1 9 2 7 1 1 0 1 1 2 25 9-63 4-15	ds Tot 5 14 3 10 1 4 3 1 1 4 4 4 6	PF 0 4 3 1 2 4 2 0 1 177.2% i.7%	2 15 4 20 5 6 1 0 2	1 1 2 1 0 4 0 0	3 1 4 2 1 2 1 0 0	0 0 2 0 0 0 0	0 1 1 2 0 1 0 0 0	Min 33 37 27 38 22 21 9 2 11
## 10 54 00 02 55 05 14 15 21	progia Tech 55 • 14-11, Player Katarina Vuckovic Katarina Vuckovic Roddreka Rogers Imani Tilford Aaliyah Whiteside Antonia Peresson Clani Cryor Simina Avram Chelsea Guimaraes Zaire O'Neil Team Totals White Hari 8-32 25.0% % 1at Half: 8-32 33.3% % 1at Half: 8-3 33.3%	f f g g g 2nd	-8 ACC Total FG-FGA 1-10 7-13 1-5 5-13 2-8 0-1 0-0 1-5 19-63 half: 11 half: 9	3-Ptr FG-FGA 0-4 0-0 0-0 1-1 1-7 2-3 0-0 0-0 0-0 4-15 -31 35.1 -6 16.1 13 69.2	FT-FTA 0-0 1-2 2-6 9-9 0-0 0-0 1-2 0-0 0-2	Reb Off 4 5 1 3 0 3 3 3 0 0 2 21 ne: 1	Def 1 9 2 7 1 1 0 1 1 2 25 9-63 4-15	ds Tot 5 14 3 10 1 4 3 1 1 4 4 4 6	PF 0 4 3 1 2 4 2 0 1 177.2% i.7%	2 15 4 20 5 6 1 0 2	1 1 2 1 0 4 0 0	3 1 4 2 1 2 1 0 0	0 0 2 0 0 0 0	0 1 1 2 0 1 0 0 0	Min 33 37 27 38 22 21 9 2 11 200
## 10 54 00 02 55 05 14 15 21 FC 3FC F	progia Tech 55 • 14-11, Player Katarina Vuckovic Katarina Vuckovic Roddreka Rogers Imani Tilford Aaliyah Whiteside Antonia Peresson Camic Ore Cami	f f g g g 2nd	FG-FGA 1-10 7-13 1-5 5-13 2-8 0-1 0-0 1-5 19-63 1 half: 11 1 half: 9-	3-Ptr FG-FGA 0-4 0-0 0-0 1-1 1-7 2-3 0-0 0-0 0-0 4-15 -6 16::-13 69:2	FT-FTA 0-0 1-2 2-6 9-9 0-0 1-2 0-0 0-2 13-21 5% Gan	Reb Off 4 5 1 3 0 3 3 3 0 0 2 21 ne: 1	Def 1 9 2 7 1 1 0 1 1 2 25 9-63 4-15	ds Tot 5 14 3 10 1 4 3 1 1 4 4 4 6	PF 0 4 3 1 2 4 2 0 1 177.2% i.7%	2 15 4 20 5 6 1 0 2	1 1 2 1 0 4 0 0	3 1 4 2 1 2 1 0 0	0 0 2 0 0 0 0	0 1 1 2 0 1 0 0 0	Min 33 37 27 38 22 21 9 2 11 200
## 10 54 00 02 55 05 14 15 21 FG 3FG FG F	progia Tech 55 • 14-11, Player Katarina Vuckovic Katarina Vuckovic Roddreka Rogers Imani Tilford Aaliyah Whiteside Antonio Peresson Simina Avram Chelses Guimaraes Zaire O'Nell Team Totals % 1st Haff: 8-12 25.0% % 1st Haff: 8-32 35.0% % 1st Haff: 4-8 50.0%	f f g g g 2nd	FG-FGA 1-10 7-13 1-5 5-13 2-8 0-1 0-0 1-5 19-63 1 half: 11 1 half: 9-	3-Ptr FG-FGA 0-4 0-0 0-0 1-1 1-7 2-3 0-0 0-0 0-0 4-15 -6 16::-13 69:2	FT-FTA 0-0 1-2 2-6 9-9 0-0 1-2 0-0 0-2 13-21 5% Gan	Reb Off 4 5 1 3 0 3 3 3 0 0 2 21 ne: 1	Def 1 9 2 7 1 1 0 1 1 2 25 9-63 4-15	ds Tot 5 14 3 10 1 4 3 1 1 4 4 4 6	PF 0 4 3 1 2 4 2 0 1 177.2% i.7%	2 15 4 20 5 6 1 0 2	1 1 2 1 0 4 0 0	3 1 4 2 1 2 1 0 0	0 0 2 0 0 0 0	0 1 1 2 0 1 0 0 0	Min 33 37 27 38 22 21 9 2 11 200
## 10 54 00 02 55 05 14 15 21 FC 3FC F Offit Tech	progia Tech 55 • 14-11, Player Katarina Vuckovic Katarina Vuckovic Roddreka Rogers Imani Tilford Adilyah Whiteside Adilyah Whiteside Adilyah Whiteside Adilyah Whiteside Ciani Cryor Simina Avram Chelsea Guimaraes Zaire O'Nell Team Totals 76 1st Haff: 8-32 5.0%, % 1st Haff: 8-3 31.3% % 1st Haff: 8-4 50.0% % 1st Haff: 4-8 50.0% inclassibe Kenkarher, Judes Gallie Inclassibes: #151/17 Mlami-Norindiner: 973	f f g g g 2nc	-8 ACC Total FG-FGA 1-10 7-13 1-5 5-13 2-8 2-8 0-1 0-0 1-5 19-63 I half: 11 I half: 9 kngelica S Georgia T	3-Ptr FG-FGA 0-4 0-0 0-0 1-1 1-7 2-3 0-0 0-0 4-15 -31 35.5 -6 16.1 13 69.2 uffren ech-None	FT-FTA 0-0 1-2 2-6 9-9 0-0 0-0 1-2 0-0 0-2 13-21 13-21	Reb Off 4 5 1 3 0 3 3 3 0 0 2 21 ne: 1	Def 1 9 2 7 1 1 0 1 1 2 25 9-63 4-15	ds Tot 5 14 3 10 1 4 3 1 1 4 4 4 6	PF 0 4 3 1 2 4 2 0 1 1 17 17 1.2% i.7% i.9%	2 15 4 20 5 6 1 0 2	1 1 2 1 0 4 0 0 1	3 1 4 2 1 2 1 0 0	0 0 2 0 0 0 0 0 0	0 1 1 2 0 1 0 0 0 0	Min 33 37 27 38 22 21 9 2 11 200
## 10 54 00 02 55 05 14 15 21 FC 3FC Fec Atte	prigia Tech 55 • 14-11, Player Katarina Vuckovic Katarina Vuckovic Roddreka Rogers Roddreka Rogers Aaliyah Whiteside Antonia Peresson Ciani Cryor Simina Avram Chelese Guimaraes Zalre O'Nell Totals 70, 1st Haff 8-32 25,0% 70, 1st Haff 8-32 93,3% 70, 1st Haff 8-30,0% Calasi: Dee Kantner, Jules Gallier Line Roddrek Rodd	f f g g g 2nc	FG-FGA 1-10 7-13 1-5 5-13 2-8 0-1 0-0 1-5 19-63 1 half: 11 1 half: 9-	3-Ptr FG-FGA 0-4 0-0 0-0 1-1 1-7 2-3 0-0 0-0 0-0 4-15 -31 35.1 -6 16.1 13 69.2 uffren ech-None	FT-FTA 0-0 1-2 2-6 9-9 0-0 1-2 0-0 0-2 13-21 5% Gan	Ret Off 4 5 1 3 0 3 3 0 0 2 21 ne: 1	Def 1 9 2 7 1 1 0 1 1 2 25 9-63 4-15	ds Tot 5 14 3 10 1 4 3 1 1 4 46 61	PF 0 4 3 1 2 4 2 0 1 177.2% i.7%	2 15 4 20 5 6 1 0 2	1 1 2 1 0 4 0 0 1	3 1 4 2 1 2 1 0 0	0 0 0 0 0 0 0 0 0	0 1 1 2 0 1 0 0 0 0	Min 33 37 27 38 22 21 9 2 11 200

Official Basketball Box #19/17 Miami vs #3/3				als Fi	nal s	Stat	isti	ics						
02/14/16 1 p.m. at No				rcell Pa	vilio	n)								
#19/17 Miami 69 • 21	-5. 9	-4 ACC												
,	-, -	Total	3-Ptr		Reh	oun	15							
** Player				FT-FTA	Off	Def	Tot	PF	TP	A	TO	Blk	Stl	Min
20 Keyona Hayes	ſ	1-4	0-1	0-0	1	1	2	1	2	1	2	0	2	18
30 Erykah Davenport	- 1	1-5	0-0	2-2	1	1	2	1	4	0	3	1	0	14
03 Jessica Thomas	9	5-12	2-7	0-0	1	3	4	3	12	5	1	1	0	31
10 Michelle Woods	9	3-7	1-4	2-2	0	2	2	2	9	1	4	0	2	21
23 Adrienne Motley	9	3-13	2-6	0-0	0	0	0	3	8	3	0	0	1	25
00 Keyanna Harris		0-2	0-0	3-4	0	1	1	2	3	0	2	0	0	9
01 Laura Cornelius		0-4	0-2	0-0	0	2	2	4	0	0	2	0	2	22
os Nigia Greene		3-6	2-3	0-0	0	0	0	0	8	1	0	0	2	13
21 Emese Hof		5-9	0-0	2-2	3	2	5	4	12	0	1	2	0	18
22 Zada Williams		2-2	0-0	1-2	0	1	1	0	5	2	0	0	2	8
25 Khaila Prather		3-4	0-0	0-2	4	2	6	1	6	1	2	3	3	21
Team					1	1	2							
Totals		26-68	7-23	10-14	11	16	27	21	69	14	17	7	14	200
#3/3 Notre Dame 90 •	24-	1, 12-0 Total	3-Ptr		Reb	oun	ds							
** Player		FG-FGA	FG-FGA	FT-FTA	Off I	Def :	Tot	PF	TP		TO	Blk	Stl	Min
11 Brianna Turner	f	7-10	0-0	1-3	4	2	6	1	15	3	1	6	0	24
33 Kathryn Westbeld	f	3-5	0-0	0-0	4	4	8	1	6	1	1	0	0	14
15 Lindsay Allen	q	4-6	0-0	4-6	0	3	3	2	12	2	3	0	0	16
22 Madison Cable	9	3-6	1-2	2-2	0	8	8	0	9	3	0	0	3	23
23 Michaela Mabrey	9	2-4	2-4	2-2	0	0	0	1	8	0	4	0	2	28
02 Arike Ogunbowale		5-8	0-2 2-3	8-9	2	4	6	0	18	3	7	0	2	25
03 Marina Mabrey 14 Mychal Johnson		5-10 1-5	0-1	2-2	0	1	1	1 4	4	4	1	2	0	18
21 Kristina Nelson		0-3	0-1	0-0	2	2	4	0	0	1	1	0	0	10
24 Hannah Huffman		1-1	0-0	0-0	0	2	2	0	2	0	1	0	0	14
35 Diamond Thompson		1-1	0-0	0-0	0	ñ	0	3	2	0	3	0	0	5
Team					1	1	2	-	-	-	-	Ť	Ť	_
Totals		32-59	5-12	21-26	14	32	46	13	90	18	23	8	10	200
FG % 1st Half: 16-26 61 59		half: 16			ne: 3				1					headhal
3FG % 1st Half: 3-5 60.09 FT % 1st Half: 9-10 90.09	6 2ni		-7 28.6	5% Gar	ne: 3 ne: 5	5-12	41	.7%						ebound 2,1
Officials: Billy Smith, Dennis De Technical fouls: #19/17 Miami-	Mayo,	#3/3 Not	arrock	None										
Attendance: 9149	worle.	-3,3 NOL	e ballie-	reone.										
Score by periods	1st	2nd 3rd	4th	Total				In	0	rr	2nd		st	
#19/17 Miami	14	11 15		69		Point	s	Paint 30	T/	0 0	hance		aak	Bench 34
#3/3 Notre Dame	26	18 28	18	90		ND ND		30 44	2		9 15		3	34 40
														-
Last FG - UM 4th-00:23, ND 4th-01	:36.							S	core t	ied - I	0 time	s.		

Manual Young 6-17 2-8 1-2 1 3 4 3 15 2 4 0 1 4 0 0 3	4in 43 31 38 28 12 35 35 33
Virginia Tech 56 • 15-12, 3-11 ACC *** Pisyer Total 3 -Prr To	43 31 38 28 12 35 33
Payer	43 31 38 28 12 35 33
	43 31 38 28 12 35 33
Mancha Young 6-17 2-8 1-2 1 3 4 3 15 2 4 0 1 4 5 5	43 31 38 28 12 35 33
05	31 38 28 12 35 33
24 Tajah Campbell	38 28 12 35 33
28 Samantha Hill * 0.1 0.0 0.0 0.1 1 1 4 0 1 1 4 0 1 1 2 5 0 0 0 0 0 0 0 1 2 3 5 2 1 0 1 1 1 1 2 5 0 0 0 0 0 0 0 0 0 1 2 3 5 2 1 0 0 1 1 1 1 2 5 0 0 0 0 0 0 0 0 1 2 3 5 2 1 0 0 1 1 1 1 2 5 0 0 0 0 0 0 0 0 0 0 0 0 0 0 0 0 0 0	28 12 35 33
40 Dominique Powell * 1-1 0-0 0-0 1 2 3 5 2 1 0 1 1 1 3	12 35 33
□ Sidney Cook	35 33
12 Chanette Hicks 4-8 0-0 1-2 1 1 2 4 9 4 6 0 3 2 5 7 are Nahodi	33
35 Tara Nahodil	
Team	5
Totals 17-55 4-17 18-21 8 3 4 42 29 56 10 23 7 10 22 7 10 22 7 10 22 7 10 22 7 10 22 7 10 22 7 10 22 7 10 22 7 10 22 7 10 22 7 10 10 10 10 10 10 10	
FG % Ist Half: 9-33 9-31% and half: 7-24 22-3% OTI: 1-8 12-25% Game: 17-55 30-9% end for % Ist Half: 2-7 2-86% and half: 17-1 13-3% OTI: 1-3 33-3% Game: 4-17 23-3% for 8-25% fo	_
376 % Ist Helf: 2-7 & 286% 2nd Helf: 1-7 14.3% 07: 1-1 31.3% 6ame: 4-17 21.5% Rebounds 7% 15 14.3% 07: 1-2 13.3% 6ame: 18-21 85.7% 27 21.4% 21.4% 21.4% 21.4% 21.4% 21.4% 21.4% 21.4% 21.4% 21.4% 21.4% 21.4% 21.4% 21.4% 21.4% 21.4% 21.4% 21.4% 21.4% 21.4% 21.4% 21.4% 21.4% 21.4% 21.4% 21.4% 21.4% 21.4% 21.4% 21.4% 21.4% 21.4% 21.4% 21.4% 21.4% 21.4% 21.4% 21.4% 21.4% 21.4% 21.4% 21.4% 21.4% 21.4% 21.4% 21.4% 21.4% 21.4% 21.4% 21.4% 21.4% 21.4% 21.4% 21.4% 21.4% 21.4% 21.4% 21.4% 21.4% 21.4% 21.4% 21.4% 21.4% 21.4% 21.4% 21.4% 21.4% 21.4% 21.4% 21.4% 21.4% 21.4% 21.4% 21.4% 21.4% 21.4% 21.4% 21.4% 21.4% 21.4% 21.4% 21.4% 21.4% 21.4% 21.4% 21.4% 21.4% 21.4% 21.4% 21.4% 21.4% 21.4% 21.4% 21.4% 21.4% 21.4% 21.4% 21.4% 21.4% 21.4% 21.4% 21.4% 21.4% 21.4% 21.4% 21.4% 21.4% 21.4% 21.4% 21.4% 21.4% 21.4% 21.4% 21.4% 21.4% 21.4% 21.4% 21.4% 21.4% 21.4% 21.4% 21.4% 21.4% 21.4% 21.4% 21.4% 21.4% 21.4% 21.4% 21.4% 21.4% 21.4% 21.4% 21.4% 21.4% 21.4% 21.4% 21.4% 21.4% 21.4% 21.4% 21.4% 21.4% 21.4% 21.4% 21.4% 21.4% 21.4% 21.4% 21.4% 21.4% 21.4% 21.4% 21.4% 21.4% 21.4% 21.4% 21.4% 21.4% 21.4% 21.4% 21.4% 21.4% 21.4% 21.4% 21.4% 21.4% 21.4% 21.4% 21.4% 21.4% 21.4% 21.4% 21.4% 21.4% 21.4% 21.4% 21.4% 21.4% 21.4% 21.4% 21.4% 21.4% 21.4% 21.4% 21.4% 21.4% 21.4% 21.4% 21.4% 21.4% 21.4% 21.4% 21.4% 21.4% 21.4% 21.4% 21.4% 21.4% 21.4% 21.4% 21.4% 21.4% 21.4% 21.4% 21.4% 21.4% 21.4% 21.4% 21.4% 21.4% 21.4% 21.4% 21.4% 21.4% 21.4% 21.4% 21.4% 21.4% 21.4% 21.4% 21.4% 21.4% 21.4% 21.4% 21.4% 21.4% 21.4% 21.4% 21.4% 21.4% 21.4% 21.4% 21.4% 21.4%	25
#18/17 Miami 67 * 22-5, 10-4 ACC Total 3-Per ***Player F6-F6-F6-F6-F6-F6-F6-F6-F6-F6-F6-F6-F6-F	ounds
Player Total 3-Pr Rebounds 1	
se Player FG-FGA FC-FGA FT-FTA Off Def Tot FF TP A TO BML SD II 00 Jessical Thomas 1 6 1.4 4.8 0 5 2.7 4 1.0 1.1 10 Michelle Woods 2 1.0 2.4 3.4 0 3 3 4 9 4.3 0 1.2 1.2 3 0 1.2 0 0 1.2 2.0 1.2 2 0 1.3 0 1.2 2 0 1.1 2 2 0 1.1 2 2 0 1.1 2 2 0 1.1 2 2 0 1.1 2 0 0 0 1.1 1.2 2 0 0 0 0 1.1 1.2 2 0 0 0 1.1 1.2 0 0 0 0 1.1 1.2 0 0 0 0 1.1 1.2	
00 166 1-4 4-8 0 5 5 2 7 4 1 0 1 0 1 0 1 0 1 0 1 0 1 0 0 2 0 0 0 0 0 0 0 0 0 0 0 0 0 0 0 0 0 0 0 0 0 0 0 0 0 0 0 0 0 0 0 0 0 0 0 0 0 0 0 0 0 0 0 0 0 0 0 0 0 0 0 0 0 0 0 0 0 0 0 0 0 0 0 0 0 0 0 0 0 0 0 0 0 0 0 0 0 0 0 0 0<	
00 Jessica Thomas * 1.6 1.4 4.8 0 5 5 2 7 4 1 0 13 3 3 4 9 4 3 0 2 3 2 0 2 3 2 0 2 3 2 0 2 3 1 0 2 3 2 0 2 0 1 3 1 1 2 0 0 1 3 1 1 2 2 0 0 1 1 3 4 7 3 5 2 1 1 2 0 1 1 2 2 0 0 1 1 3 4 7 3 5 2 1 1 2 2 1 2 2 1 1 2 2 1 1 2 2 1 1 2 2 1 1 2 <td>4in</td>	4in
100 Michelle Woods * 2-10 2-4 3-4 0 3 3 4 9 4 3 0 2 4 6 2 5 3 1 2 3 0 1 2 0 1 3 1 2 2 0 1 3 1 2 2 0 1 3 0 2 1 1 2 0 0 1 1 2 2 0 1 1 2 2 0 1 1 2 2 0 1 1 2 2 0 1 1 2 2 0 1 1 2 2 0 1 1 2 2 0 1 1 2 2 0 1 1 2 2 0 1 1 2 2 0 1 1 1 2 2 0 1 1 1 2<	31
222 Adrienne Mottley * 3-9 2-4 4-6 2 3 5 3 12 3 2 0 1 25 Khalia Pratter * 1-2 0-0 0-3 1 0 1 2 0 1 0 1 30 Erykah Davenport * 2-6 0-1 1-4 3 4 7 3 5 2 1 1 2 00 Keyamat Harts * 1-2 0-1 0-1 0 1 1 2 0 0 0 00 Nigia Greene 2-3 2-3 0-2 0 1 1 1 6 0 1 0 1 0 1 0 1 0 1 0 0 0 0 00 Nigia Greene 2-3 2-3 0-0 0 1 1 1 6 0 1 0 1 0 0 1 0 0 1 0 0 1 0 0 1 0 0 1 0 0 1 0 0 0 0 0 0 0 0 0 0 0 0 0 0 0 0 0 0 <t< td=""><td>33</td></t<>	33
30 Erykah Davenport * 2-6 0-1 1-4 3 4 7 3 5 2 2 1 1 00 Keyanna Harris 1-3 0-1 0-0 0 1 1 1 2 0 0 0 0 01 Laura Cornelius 1-2 1-1 0-0 0 2 2 1 3 1 2 0 0 0 2 05 Nigia Greene 2-3 2-3 3 0-0 0 1 1 6 0 1 0 0 0 0 20 Keyona Hayes 2-5 0-0 2-2 1 1 2 6 2 0 2	30
00 Keyanna Harris 1-3 0-1 0-0 0 1 1 1 2 0 0 0 01 Laura Cornelius 1-2 1-1 0-0 0 2 1 3 1 2 0 0 0 05 Nigia Greene 2-3 2-3 0-0 0 1 1 1 6 0 1 0 1 1 2 6 2 1 0 2 1 1 2 6 2 1 0 2 1 1 2 6 2 1 0 2 1 1 2 6 2 1 0 2 2 1 1 2 6 2 1 0 2 2 1 1 2 6 2 1 0 2 2 1 1 2 6 2 1 0 2 2 1 2	14
01 Laura Cornelius 1-2 1-1 0-0 0 2 2 1 3 1 2 0 0 2 2 1 3 1 2 0 0 2 2 1 3 1 2 0 0 2 2 1 3 1 2 0 0 2 2 1 3 1 2 0 0 1 2 1 2 1 2 1 2 1 2 1 2 1 2 1 2	24
os Nigia Greene 2-3 2-3 0-0 0 1 1 1 6 0 1 0 0 20 Keyona Hayes 2-5 0-0 2-2 1 1 2 2 6 2 1 0 2 1	9
20 Keyona Hayes 2-5 0-0 2-2 1 1 2 2 6 2 1 0 2 1	23
	9
21 Fmese Hof 3-7 0-0 9-11 1 6 7 4 15 0 3 1 1 3	17
	31
	4
Team 5 4 9 1	
Totals 18-54 8-18 23-38 13 31 44 23 67 16 18 2 9 22	25
FG % 1st Half: 10-24 41.7% 2nd half: 5-25 20.0% OT: 3-5 60.0% Game: 18-54 33.3% Dead	dball
3FG % 1st Half: 4-8 50.0% 2nd half: 3-9 33.3% OT: 1-1 100.0 Game: 8-18 44.4% Rebot	ounds
FT % 1st Half: 3-5 60.0% 2nd half: 10-17 58.8% OT: 10-16 62.5% Game: 23-38 60.5% 4	4
Officials: Tom Danaher, Kevin Dillard, Dawn Marsh	
Technical fouls: Virginia Tech-None. #18/17 Miami-None.	
Attendance: 2180	
Score by periods 1st 2nd 3rd 4th OT Total in Off 2nd East	
VII 16 9 4 4 26	ach
#18/17 Miami 11 16 11 12 17 67 UM 20 21 12 4 32	6
Last FG - VT OT-04:18, UM OT-00:14. Score tied - 4 times.	6
Largest lead - VT by 9 1st-01:35, UM by 11 OT-00:14. VT led for 16:25, UM led for 24:21, Game, was tied for 04:08.	6

Official Basketball Box Se #10/10 Louisville vs #17 02/25/16 7:00 p.m. at B	//1	7 Mian	ıi											
#10/10 Louisville 79 • 2	3-6	5, 14-1 Total	ACC 3-Ptr		D - h	nun								
Discourage Contract C	- 1			FT-FTA		ioun Def		PF	тр			Blk	Stil	Min
** Player	_	3-12	n-n		Off 5	Der 4	10t 9	0	15	A 4	0	2 Blk		27
02 Myisha Hines-Allen		5-7	4-6	9-10	1	2		4	14	3	2	0	0	23
04 Mariya Moore		1-6	0-1	0-0	0		3	3		1	2	0	2	15
11 Arica Carter 13 Cortnee Walton	×	2-5	0-0	1-2	3	1	6	3	2 5	0	2	0	0	23
23 Briahanna lackson	0	6-12	1-2	0-2	1	6	7	2	13	2	3	0	2	27
01 Erin Degrate	-	1-2	0-0	4-8	3	3	6	1	6	0	1	2	0	11
os Sam Fuehring		3-5	0-0	1-3	2	4	6	1	7	1	3	1	0	19
os Taia Cole		2-4	0-1	2-2	1	2	3	1	6	2	2	0	0	18
15 Dakota Weatherford		0-2	0-1	0-0	1	2	3	1	0	0	0	0	0	8
22 Brianna lones		0-4	0-2	0-0	0	2	2	3	0	0	1	0	0	13
25 Asia Durr		5-7	0-0	1-1	2	1	3	1	11	0	1	0	1	16
Team					3	1	4	-		-	-	-	-1	
Totals	\equiv	28-66	5-14	18-28	22	31	53	20	79	13	17	5	5	200
FG % 1st Half: 15-36 41.7% 3FG % 1st Half: 2-5 40.0% FT % 1st Half: 8-12 66.7% #17/17 Miami 51 • 22-6	2nd 2nd	half: 10	-9 33.3 -16 62.5	1% Gan	ne: 2 ne: ! ne: 1	5-14	35	.4% .7% .3%						Peadball ebound: 6
		Total	3-Ptr		Reb	oun	ds							
** Player		FG-FGA	FG-FGA	FT-FTA	Off	Def	Tot	PF	TP	Α	то	Blk	Stil	Min
03 Jessica Thomas	×	4-11	1-4	0-2	0	4	4	2	9	5	1	1	1	25
10 Michelle Woods	×	2-8	0-2	1-1	0	1	1	2	5	1	2	0	1	25
23 Adrienne Motley	×	4-9	1-2	3-3	0	3	3	1	12	1	3	1	1	25
25 Khaila Prather	×	0-0	0-0	0-2	1	4	5	3	0	0	2	1	1	15
30 Erykah Davenport	×	3-3	0-0	1-2	0	2	2	3	7	0	1	1	1	18
00 Keyanna Harris		1-3	0-0	3-6	3	1	4	2	5	0	0	0	3	16
01 Laura Cornelius		1-6	1-3	0-0	0	1	1	3	3	5	2	0	1	26
os Nigia Greene		0-4	0-3	0-0	0	0	0	0	0	0	1	0	0	17
20 Keyona Hayes		0-1	0-0	0-0	1	1	2	3	0	0	2	0	0	6
21 Emese Hof		2-5	0-0	0-0	2	1	3	2	4	0	2	1	0	19
22 Zada Williams	_	3-5	0-0	0-1	0	1	1	2	6	0	0	0	1	8
Team Totals		20-55	3-14	8-17	8	20	28	23	51	12	18	5	10	200
FG % 1st Half: 9-28 32.1% 3FG % 1st Half: 1-6 16.7% FT % 1st Half: 2-2 100.0 Officials: Bryan Brunette, Karen P Fechnical fouls: #10/10 Louisville Mtendance: 1378	2nd 2nd	half: 6	-8 25.0 -15 40.0 4orris	196 Gan 196 Gan	ne: 2 ne: i	3-14	21	.4% .4% .1%	- '					Deadbal ebound 5
	st	2nd 3rd	1 4th	Total				In	0	nr	2nd	Fa	st	
	8	22 24		79		Point	s	Paint	T/	o c	hanc	e Bre	sak	Bench
	13	8 9	21	51		LOU		32	3		22			30
Last FG - LOU 4th-02:18, UM 4th-00: Largest lead - LOU by 38 4th-08:09, U LOU led for 36:45, UM led for 00:38, I	JM by	/ 2 1st-08:				300		s	core t	ied - !	L time	2.		10

Miami Combined Team Statistics (as of Feb 25, 2016) All games

HOME

AWAY

NEUTRAL

OVERALL

	ALL GA	AMES				22-6			13-3			8-2			1.	-1		_				
	CONFE	RENC	E			10-5			5-3			5-2			0-	-0						
	NON-C	ONFE	RENC	Έ		12-1			8-0			3-0			1	-1						
					Total		3-Poir	ıt	F-Thro	W		Rebou	nds									
##	Player	gp-gs	min	avg	fg-fga		3fg-fga	3fg%	ft-fta	ft%	off	def	tot	avg	pf	dq	а		blk	stl	pts	avg
23	Adrienne Motley	28-28	831		163-366	.445	49-131	.374	65-85	.765	47	51	98	3.5	44	0	70	43		41	440	15.7
03	Jessica Thomas	28-28			115-302	.381	49-153	.320	43-69	.623	9	94	103	3.7	41	0	102	47			322	11.5
20	Keyona Hayes	28-26			108-210	.514	4-15	.267	33-49	.673	59	95	154	5.5	52	0	44	48	8		253	9.0
21	Emese Hof	28-12			93-176	.528	0-0	.000	42-68	.618	67	89	156	5.6	72	1	22	47			228	8.1
30	Erykah Davenport	28-16			72-141	.511	0-1	.000	32-61	.525	47	99	146	5.2	65	1	13	41			176	6.3
10	Michelle Woods	28-28	707	25.3	61-190	.321	27-101	.267	26-32	.813	17	91	108	3.9	64	0	79	64	7	35	175	6.3
01	Laura Cornelius	28-0	637	22.8	56-147	.381	42-99	.424	6-6	1.000	12	49	61	2.2	46	0	76	49	1	22	160	5.7
05	Nigia Greene	11-0	141	12.8	15-53	.283	10-36	.278	3-6	.500	1	9	10	0.9	3	0	4	7	0	9	43	3.9
00	Keyanna Harris	28-0	318	11.4	28-78	.359	1-17	.059	24-37	.649	23	32	55	2.0	44	0	18	26	5	20	81	2.9
25	Khaila Prather	28-2	328	11.7	24-66	.364	0-0	.000	14-35	.400	37	48	85	3.0	43	0	5	36	9	12	62	2.2
22	Zada Williams	19-0	101	5.3	16-33	.485	0-0	.000	6-16	.375	16	16	32	1.7	12	0	6	4	1	7	38	2.0
	Team										74	57	131					23				
	Total	28	5625		751-1762	.426	182-553	.329	294-464	.634	409	730	1139	40.7	486	2	439	435	89	271	1978	70.6
	Opponents	28	5625		613-1620	.378	133-435	.306	311-470	.662	355	700	1055	37.7	460	-	319	528	101	205	1670	59.6
TE	AM STATISTICS			UM	OP	Р			Date	0	ppone	ent							Scor	e		Att.
	ORING		1	978	167				11/13/15	W	RIGH	T STA	TE				W		80-6			034
	oints per game			70.6	59	.6			11/15/15			NE-C		IAN			W		55-4			718
	coring margin			11.0		-			11/17/15			omini)					W		61-3			576
	ELD GOALS-ATT		751-1		613-162				11/21/15			a Chic	ago				W		77-5			221
	ield goal pct			426	.37				11/23/15		Charl						W		77-7			720
	POINT FG-ATT		182-		133-43 .30				11/27/15		ILWA						W		77-3			631
	-point FG pct -pt FG made per game			329 6.5	.30				11/29/15		SAL						W		86-5			570
	REE THROWS-ATT		294-		311-47				12/02/15 12/04/15			S NSTA	T-				W		73-6 78-5			910 616
	ree throw pct			634	.66				12/04/15			LOW					W		76-5 84-5			556
	-Throws made per game			10.5	11.				12/19/15			Baylo					L VV		81-8			789
	BOUNDS			139	105			_	12/20/15		India						W		89-7			367
R	lebounds per game		4	10.7	37	.7			12/22/15	FI							W		83-5			650
	lebounding margin			-3.0		-			12/30/15	N	C STA	ΙΤΕ					W		73-4			857
	SSISTS			439	31			*	01/03/16	at	Virgir	nia					L		56-7	6		656
	ssists per game			15.7	11				01/07/16	PI	TTSB	URGH	ł				W		79-5			629
	IRNOVERS			435	52				01/10/16		Clem						W		83-4			733
	urnovers per game			15.5 -3.3	18	.9			01/14/16			ORE					W		71-6		_	606
	urnover margin ssist/turnover ratio			1.0	0	6			01/17/16			Carol		_,			W		76-6			761
	EALS			271	20				01/24/16 01/28/16			FLOR		IAIE			L		58-6 57-4			313 447
	teals per game			9.7	7				02/01/16		VIIGII YRAC	ia Ted	JI I				W		51-4 51-5			745
	OCKS			89	10				02/04/16	_		ose n Coll	۵۵۵				L W		51-5 67-6			406
	locks per game			3.2	3				02/07/16		UKE	// OOI	ogo				W		61-5			293
	TENDANČE		18	686	2580				02/11/16			gia Te	ch				W		58-5			975
Н	lome games-Avg/Game		16-1	168	10-226				02/14/16			Notre					L		69-9			149
N	leutral site-Avg/Game			-	2-157	8'			02/21/16			IA TE					Wo		67-5			180
_						.		*	02/25/16	#1	10/10 I	LOUIS	VILLE	Ξ			L		51-7			378
		st 2nd				Totals																
Mia		61 49 [.]				1978			Conferen			OI .	/-			- , ,						
υp	ponents 4	11 39	5 44	7 41	1 6	1670	J		= Miami T				c (Coi	rai Ga	ibles, F	-ıa.)						
									Big Ten/				Minto	r Dark	· Ela \							

@ = Florida Sunshine Classic (Winter Park, Fla.)

SIX-STRAIGHT POSTSEASON APPEARANCES | 2010-11 ACC REGULAR SEASON CHAMPIONS | HURRICANESPORTS.COM

Miami Combined Team Statistics (as of Feb 25, 2016) **Conference games**

RECORD:	OVERALL	HOME	AWAY	NEUTRAL
ALL GAMES	10-5	5-3	5-2	0-0
CONFERENCE	10-5	5-3	5-2	0-0
NON-CONFERENCE	0-0	0-0	0-0	0-0

					Total		3-Poi	nt	F-Thro	W		Rebou	ınds									
##	Player	gp-gs	min	avg	fg-fga	fg%	3fg-fga	3fg%	ft-fta	ft%	off	def	tot	avg	pf	dq	а	to	blk	stl	pts	avg
23	Adrienne Motley	15-15	462	30.8	70-189	.370	28-75	.373	50-63	.794	16	30	46	3.1	31	0	29	24	2	20	218	14.5
03	Jessica Thomas	15-15	490	32.7	55-157	.350	27-86	.314	29-45	.644	4	61	65	4.3	21	0	56	29	2	15	166	11.1
20	Keyona Hayes	15-13	351	23.4	58-104	.558	3-9	.333	27-38	.711	25	44	69	4.6	30	0	19	33	3	22	146	9.7
21	Emese Hof	15-10	293	19.5	39-89	.438	0-0	.000	21-38	.553	26	44	70	4.7	42	0	9	28	17	7	99	6.6
01	Laura Cornelius	15-0	367	24.5	30-81	.370	24-53	.453	6-6	1.000	8	28	36	2.4	27	0	38	31	1	13	90	6.0
30	Erykah Davenport	15-5	269	17.9	32-64	.500	0-1	.000	24-41	.585	23	58	81	5.4	40	1	8	26	10	10	88	5.9
10	Michelle Woods	15-15	356	23.7	26-82	.317	8-37	.216	14-15	.933	8	39	47	3.1	41	0	32	40	2	20	74	4.9
05	Nigia Greene	3-0	39	13.0	5-13	.385	4-9	.444	0-0	.000	0	1	1	0.3	1	0	1	2	0	2	14	4.7
00	Keyanna Harris	15-0	156	10.4	11-33	.333	1-5	.200	9-15	.600	11	18	29	1.9	20	0	8	12	3	13	32	2.1
25	Khaila Prather	15-2	181	12.1	13-30	.433	0-0	.000	4-15	.267	17	23	40	2.7	25	0	3	22	7	8	30	2.0
22	Zada Williams	11-0	61	5.5	8-17	.471	0-0	.000	4-11	.364	4	11	15	1.4	11	0	2	2	1	5	20	1.8
	Team										39	34	73					16				
	Total	15	3025		347-859	.404	95-275	.345	188-287	.655	181	391	572	38.1	289	1	205	265	48	135	977	65.1
	Opponents	15	3025		327-875	.374	58-222	.261	199-301	.661	204	383	587	39.1	279	-	178	274	63	127	911	60.7

TEAM STATISTICS	UM	OPP
SCORING	977	911
Points per game	65.1	60.7
Scoring margin	+4.4	-
FIELD GOALS-ATT	347-859	327-875
Field goal pct	.404	.374
3 POINT FG-ATT	95-275	58-222
3-point FG pct	.345	.261
3-pt FG made per game	6.3	3.9
FREE THROWS-ATT	188-287	199-301
Free throw pct	.655	.661
F-Throws made per game	12.5	13.3
REBOUNDS	572	587
Rebounds per game	38.1	39.1
Rebounding margin	-1.0	-
ASSISTS	205	178
Assists per game	13.7	11.9
TURNOVERS	265	274
Turnovers per game	17.7	18.3
Turnover margin	+0.6	-
Assist/turnover ratio	0.8	0.6
STEALS	135	127
Steals per game	9.0	8.5
BLOCKS	48	63
Blocks per game	3.2	4.2
ATTENDANCE	10001	19127
Home games-Avg/Game	8-1250	7-2732
Neutral site-Avg/Game	-	0-0

Score by Periods	1st	2nd	3rd	4th	OT	<u>Totals</u>
Miami	224	245	237	254	17	977
Opponents	215	204	254	232	6	911

	Date	Opponent		Score	Att.
*	12/30/15	NC STATE	W	73-44	857
*	01/03/16	at Virginia	L	56-76	3656
*	01/07/16	PITTSBURGH	W	79-55	629
*	01/10/16	at Clemson	W	83-49	733
*	01/14/16	WAKE FOREST	W	71-60	606
*	01/17/16	at North Carolina	W	76-61	2761
*	01/24/16	#14/13 FLORIDA STATE	L	58-69	2313
*	01/28/16	at Virginia Tech	W	57-45	1447
*	02/01/16	SYRACUSE	L	51-57	745
*	02/04/16	at Boston College	W	67-62	406
*	02/07/16	DUKE	W	61-53	1293
*	02/11/16	at Georgia Tech	W	58-55	975
*	02/14/16	at #3/3 Notre Dame	L	69-90	9149
*	02/21/16	VIRGINIA TECH	Wot	67-56	2180
*	02/25/16	#10/10 LOUISVILLE	L	51-79	1378

^{* =} Conference game
% = Miami Thanksgiving Classic (Coral Gables, Fla.)
^ = Big Ten/ACC Challenge
@ = Florida Sunshine Classic (Winter Park, Fla.)

Miami Player High/Low Analysis (as of Feb 25, 2016) All games

Miami - INDIVIDUAL GAME HIGHS

Points	26		Emese Hof vs Indiana (12/20/15)
Tomics	24		Adrienne Motley vs #4/4 Baylor (12/19/15)
	24		Adrienne Motley vs Illinois (12/02/15)
	22		Keyona Hayes vs Wake Forest (01/14/16)
	22		Adrienne Motley at Charlotte (11/23/15)
	22		Adrienne Motley at Old Dominion (11/17/15)
Field Goals Made	11		Adrienne Motley vs Illinois (12/02/15)
Ticia dodis Flade	10		Emese Hof vs Indiana (12/20/15)
	10		Adrienne Motley at Old Dominion (11/17/15)
Field Goal Att.	18		Adrienne Motley vs Duke (02/07/16)
rield Goal Att.	18		Adrienne Motley at North Carolina (01/17/16)
	18		Adrienne Motley vs Illinois (12/02/15)
FG Pct (min 5 made)	1.000	(7-7)	Keyona Hayes vs Pittsburgh (01/07/16)
1 d 1 ct (IIIII 3 IIIdde)	1.000	(6-6)	Emese Hof at Loyola Chicago (11/21/15)
	1.000	(5-5)	Emese Hof at North Carolina (01/17/16)
3-Point FG Made	6	(3-3)	Laura Cornelius vs NC State (12/30/15)
3-Follit 1 d Made	5		Laura Cornelius at Clemson (01/10/16)
	5		Adrienne Motley vs #4/4 Baylor (12/19/15)
3-Point FG Att.	10		Jessica Thomas at North Carolina (01/17/16)
5-Pollit Pd Att.	10		Michelle Woods vs Bethune-Cookman (11/15/15)
3-Pt FG Pct (min 2 made)	1.000	(6-6)	Laura Cornelius vs NC State (12/30/15)
5-Ft 1 G Fct (IIIII 2 IIIaue)	1.000	(4-4)	Adrienne Motley vs Pittsburgh (01/07/16)
	1.000	(2-2)	Jessica Thomas vs La Salle (11/29/15)
	1.000	(2-2)	Laura Cornelius vs Milwaukee (11/27/15)
Free Throws Made	9	(2-2)	Emese Hof vs Virginia Tech (02/21/16)
riee illiows Made	8		Jessica Thomas at Boston College (02/04/16)
Free Throw Att.	11		Emese Hof vs Virginia Tech (02/21/16)
Tiee mow Att.	9		Adrienne Motley vs Duke (02/07/16)
	9		Jessica Thomas at Boston College (02/04/16)
FT Pct (min 3 made)	1.000	(4-4)	Erykah Davenport vs Duke (02/07/16)
11 FCC (IIIIII 5 IIIade)	1.000	(4-4)	Jessica Thomas at Virginia Tech (01/28/16)
	1.000	(4-4)	Adrienne Motley at Virginia Tech (01/28/16)
	1.000	(4-4)	Adrienne Motley at Clemson (01/10/16)
	1.000	(4-4)	Keyanna Harris vs FIU (12/22/15)
	1.000	(4-4)	Emese Hof vs La Salle (11/29/15)
	1.000	(3-3)	Adrienne Motley vs #10/10 Louisville (02/25/16)
	1.000	(3-3)	Adrienne Motley vs #10/10 Louisville (02/25/10) Adrienne Motley vs La Salle (11/29/15)
Rebounds	15	(3 3)	Erykah Davenport vs Duke (02/07/16)
Rebounds	15		Emese Hof at Charlotte (11/23/15)
Assists	9		Michelle Woods vs Pittsburgh (01/07/16)
71001010	7		Laura Cornelius at North Carolina (01/17/16)
	7		Jessica Thomas at Clemson (01/10/16)
	7		Michelle Woods vs Wright State (11/13/15)
Steals	5		Jessica Thomas vs Illinois (12/02/15)
Stears	4		Michelle Woods at Boston College (02/04/16)
	4		Emese Hof vs La Salle (11/29/15)
	4		Erykah Davenport vs La Salle (11/29/15)
	4		Jessica Thomas vs Milwaukee (11/27/15)
Blocked Shots	5		Erykah Davenport at Loyola Chicago (11/21/15)
2.03.000	4		Emese Hof vs Pittsburgh (01/07/16)
Turnovers	7		Michelle Woods vs Illinois (12/02/15)
	5		Michelle Woods vs Syracuse (02/01/16)
	5		Keyona Hayes vs Syracuse (02/01/16)
	3		, (02/02/10)

	5	Michelle Woods vs Wake Forest (01/14/16)
	5	Michelle Woods vs Pittsburgh (01/07/16)
	5	Jessica Thomas at Virginia (01/03/16)
Fouls	5	Erykah Davenport at Virginia (01/03/16)
	5	Emese Hof vs Illinois (12/02/15)
Minutes	38	Adrienne Motley at Georgia Tech (02/11/16)
	38	Jessica Thomas vs Duke (02/07/16)
	37	Adrienne Motley at Virginia Tech (01/28/16)
	37	Jessica Thomas vs Wake Forest (01/14/16)
	37	Jessica Thomas vs Illinois (12/02/15)

Miami Team High/Low Analysis (as of Feb 25, 2016) All games

Miami - TEAM GAME HIGHS

POINTS	89		vs Indiana (12/20/15)
	86		LA SALLE (11/29/15)
	84		UMASS LOWELL (12/06/15)
	83		at Clemson (01/10/16)
	83		FIU (12/22/15)
FIELD GOALS MADE	37		vs Indiana (12/20/15)
	36		UMASS LOWELL (12/06/15)
FIELD GOAL ATTEMPTS	79		WRIGHT STATE (11/13/15)
	75		MILWAUKEE (11/27/15)
FIELD GOAL PERCENTAGE	.525	(31-59)	PITTSBURGH (01/07/16)
	.516	(33-64)	LA SALLE (11/29/15)
3 PT FIELD GOALS MADE	12		at Clemson (01/10/16)
	12		WRIGHT STATE (11/13/15)
3 PT FG ATTEMPTS	28		at North Carolina (01/17/16)
	27		COPPIN STATE (12/04/15)
	27		WRIGHT STATE (11/13/15)
3 PT FG PERCENTAGE	.615	(8-13)	PITTSBURGH (01/07/16)
	.583	(7-12)	LA SALLE (11/29/15)
FREE THROWS MADE	23		VIRGINIA TECH (02/21/16)
	18		at Boston College (02/04/16)
FREE THROW ATTEMPTS	38		VIRGINIA TECH (02/21/16)
	27		DUKE (02/07/16)
	27		at Clemson (01/10/16)
FREE THROW PERCENTAGE	1.000	(2-2)	WRIGHT STATE (11/13/15)
	.875	(7-8)	at North Carolina (01/17/16)
REBOUNDS	52		at Old Dominion (11/17/15)
	51		FIU (12/22/15)
	51		MILWAUKEE (11/27/15)
ASSISTS	22		UMASS LOWELL (12/06/15)
	21		at North Carolina (01/17/16)
STEALS	18		LA SALLE (11/29/15)
	16		at Boston College (02/04/16)
BLOCKED SHOTS	8		at Loyola Chicago (11/21/15)
	7		at #3/3 Notre Dame (02/14/16)
TURNOVERS	28		at Virginia (01/03/16)
	26		SYRACUSE (02/01/16)
FOULS	24		WAKE FOREST (01/14/16)
	23		#10/10 LOUISVILLE (02/25/16)
	23		VIRGINIA TECH (02/21/16)

Miami Season Schedule/Results & Leaders (as of Feb 25, 2016) All games

RECORD:	OVERALL	HOME	AWAY	NEUTRAL
ALL GAMES	22-6	13-3	8-2	1-1
CONFERENCE	10-5	5-3	5-2	0-0
NON-CONFERENCE	12-1	8-0	3-0	1-1

Date	Opponent		Score		Att.	High Points	High Rebounds
11/13/15	WRIGHT STATE	W	80-67		4034	(17)Jessica Thomas	(9)Keyona Hayes
11/15/15	BETHUNE-COOKMAN	W	55-47		718	(17)Michelle Woods	(11)Keyona Hayes
11/17/15	at Old Dominion	W	61-35		2576	(22)Adrienne Motley	(9)Erykah Davenport
11/21/15	at Loyola Chicago	W	77-50		221	(17)Jessica Thomas	(9)Erykah Davenport
	·					(17)Adrienne Motley	. , .
11/23/15	at Charlotte	W	77-70		720	(22)Adrienne Motley	(15)Emese Hof
11/27/15	%MILWAUKEE	W	77-38		631	(17)Adrienne Motley	(7)Emese Hof
							(7)Keyona Hayes
11/29/15	%LA SALLE	W	86-58		570	(17)Michelle Woods	(7)Adrienne Motley
							(7)Michelle Woods
12/02/15	^ILLINOIS	W	73-64		910	(24)Adrienne Motley	(8)Michelle Woods
12/04/15	COPPIN STATE	W	78-59		616	(16)Jessica Thomas	(9)Keyona Hayes
12/06/15	UMASS LOWELL	W	84-53		556	(18)Adrienne Motley	(8)Khaila Prather
12/19/15	@vs #4/4 Baylor		81-88	L	1789	(24)Adrienne Motley	(5)Keyona Hayes
12/20/15	@vs Indiana	W	89-75		1367	(26)Emese Hof	(14)Emese Hof
12/22/15	FIU	W	83-55		650	(19)Adrienne Motley	(10)Michelle Woods
12/30/15	*NC STATE	W	73-44			(20)Laura Cornelius	(7)Keyona Hayes
01/03/16	*at Virginia		56-76	L	3656	(12)Jessica Thomas	(5)Erykah Davenport
							(5)Keyona Hayes
01/07/16	*PITTSBURGH	W	79-55		629	(20)Adrienne Motley	(9)Michelle Woods
01/10/16	*at Clemson	W	83-49		733	(18)Adrienne Motley	(5)Emese Hof
01/14/16	*WAKE FOREST	W	71-60		606	(22)Keyona Hayes	(6)Keyona Hayes
01/17/16	*at North Carolina	W	76-61		2761	(20)Adrienne Motley	(8)Laura Cornelius
01/24/16	*#14/13 FLORIDA STATE		58-69	L	2313	(20)Adrienne Motley	(7)Keyona Hayes
01/28/16	*at Virginia Tech	W	57-45		1447	(17)Adrienne Motley	(7)Keyona Hayes
							(7)Jessica Thomas
							(7)Michelle Woods
02/01/16	*SYRACUSE		51-57	L	745	(16)Adrienne Motley	(8)Erykah Davenport
02/04/16	*at Boston College	W	67-62		406	(14)Jessica Thomas	(9)Erykah Davenport
02/07/16	*DUKE	W	61-53		1293	(21)Adrienne Motley	(15)Erykah Davenport
02/11/16	*at Georgia Tech	W	58-55			(16)Keyona Hayes	(5)Keyona Hayes
02/14/16	*at #3/3 Notre Dame		69-90	L	9149	(12)Emese Hof	(6)Khaila Prather
						(12)Jessica Thomas	
02/21/16	*VIRGINIA TECH	Wot	67-56		2180	(15)Emese Hof	(7)Erykah Davenport
							(7)Emese Hof
02/25/16	*#10/10 LOUISVILLE		51-79	L	1378	(12)Adrienne Motley	(5)Khaila Prather

Attendance Summary	Games	Attend	Avg/Game
Home	16	18686	1168
Away	10	22644	2264
Neutral	2	3156	1578
Total	28	44486	1589

^{* =} Conference game % = Miami Thanksgiving Classic (Coral Gables, Fla.) ^ = Big Ten/ACC Challenge @ = Florida Sunshine Classic (Winter Park, Fla.)

Miami Team Game-by-Game (as of Feb 25, 2016) All games

TEAM STATISTICS

				Total		3-Point	ers	Free thi	ows		Rebou	ınds								
Opponent	Date	Score		fg-fga	pct	3fg-fga	pct	ft-fta	pct	off	def	tot	avg	pf	а	t/o	blk	stl	pts	avg
WRIGHT STATE	11/13/15	80-67	W	33-79	.418	12-27	.444	2-2	1.000	16	26	42	42.0	9	20	9	2	6	80	80.0
BETHUNE-COOKMAN	11/15/15	55-47	W	21-58	.362	7-26	.269	6-12	.500	21	22	43	42.5	16	15	14	1	7	55	67.5
at Old Dominion	11/17/15	61-35	W	26-68	.382	4-21	.190	5-10	.500	19	33	52	45.7	21	15	12	2	11	61	65.3
at Loyola Chicago	11/21/15	77-50	W	32-73	.438	6-24	.250	7-12	.583	15	31	46	45.8	19	19	12	8	10	77	68.2
at Charlotte	11/23/15	77-70	W	31-69	.449	5-19	.263	10-17	.588	19	28	47	46.0	16	16	13	1	9	77	70.0
MILWAUKEE	11/27/15	77-38	W	33-75	.440	5-18	.278	6-13	.462	21	30	51	46.8	16	17	10	4	15	77	71.2
LA SALLE	11/29/15	86-58	W	33-64	.516	7-12	.583	13-20	.650	17	24	41	46.0	9	19	19	4	18	86	73.3
ILLINOIS	12/02/15	73-64	W	30-67	.448	4-19	.211	9-11	.818	15	24	39	45.1	16	20	18	5	12	73	73.2
COPPIN STATE	12/04/15	78-59	W	29-65	.446	6-27	.222	14-23	.609	17	27	44	45.0	19	19	20	3	11	78	73.8
UMASS LOWELL	12/06/15	84-53	W	36-73	.493	5-19	.263	7-15	.467	18	21	39	44.4	8	22	8	4	13	84	74.8
vs #4/4 Baylor	12/19/15	81-88	L	31-65	.477	11-22	.500	8-14	.571	9	19	28	42.9	21	15	14	2	8	81	75.4
vs Indiana	12/20/15	89-75	W	37-73	.507	8-23	.348	7-10	.700	15	29	44	43.0	16	17	12	3	10	89	76.5
FIU	12/22/15	83-55	W	32-74	.432	7-21	.333	12-18	.667	26	25	51	43.6	11	20	9	2	6	83	77.0
NC STATE	12/30/15	73-44	W	25-57	.439	9-17	.529	14-21	.667	13	32	45	43.7	18	12	13	1	7	73	76.7
at Virginia	01/03/16	56-76	L	21-54	.389	3-14	.214	11-17	.647	14	25	39	43.4	20	11	28	1	9	56	75.3
PITTSBURGH	01/07/16	79-55	W	31-59	.525	8-13	.615	9-17	.529	14	32	46	43.6	18	18	23	5	12	79	75.6
at Clemson	01/10/16	83-49	W	27-55	.491	12-23	.522	17-27	.630	9	20	29	42.7	16	18	12	2	12	83	76.0
WAKE FOREST	01/14/16	71-60	W	26-64	.406	4-20	.200	15-18	.833	21	18	39	42.5	24	16	18	4	13	71	75.7
at North Carolina	01/17/16	76-61	W	30-72	.417	9-28	.321	7-8	.875	17	26	43	42.5	19	21	11	1	7	76	75.7
#14/13 FLORIDA STATE	01/24/16	58-69	L	20-51	.392	4-14	.286	14-23	.609	13	22	35	42.2	20	11	21	1	7	58	74.8
at Virginia Tech	01/28/16	57-45	W	21-58	.362	5-18	.278	10-12	.833	10	34	44	42.2	14	11	17	3	5	57	74.0
SYRACUSE	02/01/16	51-57	L	19-52	.365	5-20	.250	8-10	.800	8	35	43	42.3	17	11	26	2	3	51	73.0
at Boston College	02/04/16	67-62	W	22-58	.379	5-17	.294	18-22	.818	10	22	32	41.8	17	9	14	5	16	67	72.7
DUKE	02/07/16	61-53	W	19-53	.358	8-21	.381	15-27	.556	14	34	48	42.1	20	14	17	4	5	61	72.2
at Georgia Tech	02/11/16	58-55	W	22-49	.449	5-15	.333	9-16	.563	6	24	30	41.6	19	11	12	5	6	58	71.6
at #3/3 Notre Dame	02/14/16	69-90	L	26-68	.382	7-23	.304	10-14	.714	11	16	27	41.0	21	14	17	7	14	69	71.5
VIRGINIA TECH	02/21/16	67-56	Wot	18-54	.333	8-18	.444	23-38	.605	13	31	44	41.1	23	16	18	2	9	67	71.4
#10/10 LOUISVILLE	02/25/16	51-79	L	20-55	.364	3-14	.214	8-17	.471	8	20	28	40.7	23	12	18	5	10	51	70.6
Miami		1978		751-1762	.426	182-553	.329	294-464	.634	409	730	1139	40.7	486	439	435	89	271	1978	70.6
Opponents		1670		613-1620	.378	133-435	.306	311-470	.662	355	700	1055	37.7	460	319	528	101	205	1670	59.6

Games played: 28 Points/game: 70.6 FG Pct: 42.6 3FG Pct: 32.9 FT Pct: 63.4 Rebounds/game: 40.7 Assists/game: 15.7 Turnovers/game: 15.5 Assist/turnover ratio: 1.0 Steals/game: 9.7 Blocks/game: 3.2