

2017-18 @CANESWBB GAME NOTES

Miami Athletics Communications • 5821 San Amaro Drive • Coral Gables, FL 33146 • HurricaneSports.com Assistant Director of Communications: Alex Schwartz • Email: alexschwartz@miami.edu • Phone: 609-802-3674/305-284-3249 Twitter: @CanesWBB | Instagram: @CanesWBB | Facebook: /CanesWBB

APPROACHING A MILESTONE

Katie Meier is one (1) win away from joining Ferne Labati as the only head coaches to record 250 victories at Miami.

SELECT FEW

Four (4) Hurricanes have played in every game this year: Endia Banks, Mykea Gray, Keyanna Harris and Taylor Mason.

DOUBLE-DIGIT W's

Miami, Duke, Notre Dame and Florida State are the only teams with **10**-plus ACC wins in five of the past eight years. 10

DOMINANT DOWN LOW

In the paint, the Hurricanes have outscored opponents by 292 points this year, good for a +11.2 margin, and have led in paint scoring in 18 of their 26 outings, tying in another.

HEATING UP

Erykah Davenport has **20**-plus points in four of the past five games, eclipsing her total from the rest of her career. **20**

The Hurricanes have recorded 20-plus wins in seven of the past eight seasons after doing so once in the prior 16 years.

LOCKDOWN DEFENSE

The 43 points the Hurricanes allowed at Boston College are 43 the fewest they have ever conceded in an ACC road game.

Erykah Davenport is just one game played away from **125**, which would tie her for No. 10 on Miami's career list.

CONSISTENT CANES

With a 177-76 record since the start of the 2010-11 season, .700 Miami's .700 winning percentage is the third-best of any team that has been in the ACC for that entire stretch.

2017-18 SCHEDULE

DATE	OPPONENT	TIME/SCORE (TV)
OCT. 31	NOVA SOUTHEASTERN (EXHIB.)	W, 102-47 (ACCN Extra)
NOV. 10	[RV/24] FIU	W, 77-69 (ACCN Extra)
NOV. 12	IRV/241 VERMONT	W, 73-49 (ACCN Extra)
Nov. 18	[RV/24] at Colorado	L, 67-61 (<i>Pac-12 Plus</i>)
NOV. 21	[/24] NEW ORLEANS	W, 76-46 (ACCN Extra)
NOV. 24	[/RV] MAINE^	W, 80-70 (ACCN Extra)
NOV. 26	[/RV] 15/15 MARYLAND^	L, 79-71 (ACCN Extra)
NOV. 30	[/RV] RV/RV MICHIGAN STATE!	W, 67-57 (ACCN Extra)
DEC. 3	[/RV] ST. JOHN'S	L, 74-64 (ACCN Extra)
DEC. 10	20/23 KENTUCKY	W, 65-54 (ACCN Extra)
DEC. 15	[/RV] ALABAMA STATE	W, 79-31 (ACCN Extra)
Dec. 18	[/RV] vs. Sacramento State%	W, 82-56 (<i>Facebook</i>)
Dec. 20	[/RV] vs. Southern Illinois%	W, 75-65 (<i>Facebook</i>)
DEC. 28	BETHUNE-COOKMAN	W, 85-39 (ACCN Extra)
DEC. 31	14/15 DUKE*	W, 51-48 (RSN)
Jan. 4	[RV/RV] at 2/2 Notre Dame*	L, 83-76 (ACCN Extra)
JAN. 7	[RV/RV] WAKE FOREST*	L, 61-50 (ACCN Extra)
Jan. 11	at 13/12 Florida State*	L, 105-67 (RSN)
Jan. 14	at Clemson*	W, 72-60 (ACCN Extra)
JAN. 18	RV/RV SYRACUSE*	W, 72-67 (RSN)
Jan. 21	at Boston College*	W, 65-43 (ACCN Extra)
JAN. 25	[/RV] 4/4 LOUISVILLE*	L, 84-74 (ACCN Extra)
Jan. 28	[/RV] at Virginia Tech*	W, 82-78 (ACCN Extra)
Feb. 4	[/RV] at North Carolina*	W, 92-72 (ACCN Extra)
FEB. 8	/RV [23/23] NC STATE*	W, 52-48 (ACCN Extra)
FEB. 11	/RV [12/12] FLORIDA STATE*	L, 91-71 (ESPN2)
FEB. 15	RV/RV PITTSBURGH*	W, 82-58 (ACCN Extra)
Feb. 18	RV/RV at [/RV] Virginia*	12:30 p.m. (RSN)
Feb. 22 Feb. 25	at Georgia Tech* VIRGINIA TECH*	7 p.m. (RSN)
rep. 25	VIKGINIA IECH	4 p.m. (ACCN Extra)
BULD CADS	- home game inlayed at the Watson Center	in Coral Gables Fla

BOLD CAPS - home game, played at the Watsco Center in Coral Gables, Fla.

[#/#] - Miami's Associated Press Poll/USA TODAY Coaches Poll rankings

- ACC game

- Miami Thanksgiving Tournament (Coral Gables, Fla.)

! - Big Ten/ACC Challenge (Coral Gables, Fla.)

% - Puerto Rico Classic (Trujillo Alto, P.R.) All times Eastern and subject to change

RV/RV MIAMI HURRICANES (18-8, 8-5 ACC) Head Coach: Katie Meier (Duke, 1989 [B.A.], 1990 [M.A.]) Record at UM: 248-160 (13th season), Career Record: 324-205 (17th season)

GAME 27 | FEB. 18, 2018 • 12:30 P.M. ET • CHARLOTTESVILLE, VA.



VIRGINIA CAVALIERS (16-10, 9-4 ACC)

Head Coach: Joanne Boyle (Duke. 1984) Record at UVA: 126-95 (seventh season), Career Record: 330-188 (16th season)

SERIES HISTORY

After winning seven of the past nine contests, the Hurricanes are now 8-9 all-time against Virginia. In the most recent meeting, a year ago, Miami recorded a 63-52 home triumph on Feb. 9, 2017.

REPORT AST INFORMATION

RSN/ACCN Extra • Play-by-Play: Chelsea Shine • Color: Mike Hogewood | FOX Sports Sun | http://es.pn/2EtvsQh WVUM 90.5 FM • Matt Walter | WVUM.org

NEWS & NOTES

DUKE CONNECTION

Katie Meier and Joanne Boyle are both Duke graduates and their careers spanned nine consecutive years there. Boyle played from 1981-85 and Meier was there 1985-90, starting her tenure the season after Boyle finished.

Miami has faced all 13 ACC players averaging at least 15.0 points per game, including the two from Florida State twice. Of the 15 times the Hurricanes played that group, only three players have reached their current season average, with three totaling 20-plus points. The group is shooting just 40.5 percent (77-of-190) against Miami.

PICKING UP THE PACE

In her first 15 outings, Kelsey Marshall was sixth on Miami at 6.9 points per game while shooting 28.9, 25.0 and 66.7 percent clips. In her last 10, she is second with 10.5 points per game and is posting 45.3, 44.7 and 80.0 percent marks. She had four double-digit performances in her first 15 games and has seven over the past 10.

Of the 24 games she has played at least 10 minutes this year, Erykah Davenport has led Miami in rebounding 17 times, doing so outright on 15 occasions. She has paced the Hurricanes in scoring 10 times, solely atop the list in nine games. The senior has nine double-doubles, tied for sixth in the ACC. Davenport has double-digit points 18 times, with 20-plus in seven outings, and 10-plus boards 10 times, the latter tied for fifth in the ACC. She is fifth in the conference with 8.7 rebounds per game and ranks second with 3.5 offensive boards per contest.

Miami's Katie Meier, Jim Larrañaga, Mark Richt and Jim Morris form the lone group of active coaches in their respective sports at the same school who have all won ACC Coach of the Year. It is the sixth such occurrence—fifth different school—in league history in those four sports and first since Florida State and Virginia in 2009.

Miami has made the postseason in eight straight seasons, far more than doubling the previous program record (2002-04) and surpassing its total (six) from the prior 16 years. Additionally, the Hurricanes have reached the NCAA Tournament six times in the last seven years after making three appearances in the previous 17 seasons.

The Cavaliers, 16-10 (9-4 ACC) so far, are led by sophomore guard Dominique Toussaint's 11.0 points per game Virginia, No. 6/5 in the ACC preseason polls, went 20-13 (7-9 ACC) in 2016-17, making the WNIT secound round.

PROJECTED STARTERS

Kevanna Harris 6-0 | F | Sr. Riviera Beach, Fla. **Endia Banks**

CAREER HIGHS Points: 17 Rebounds: 10 Assists: 7

Steals: 6 Blocks: 2 Minutes: 35

5-9 | G | Fr. Duluth, Ga.

CAREER HIGHS Points: 15 Rebounds: 8

Assists: 8

Steals: 3 Blocks: 1 Minutes: 36

Upper Marlboro, Md.

Mykea Gray 5-4 | G | Fr. **CAREER HIGHS** Points: 27 Rebounds: 7 Assists: 5

Steals: 4 Blocks: 0 Minutes: 35

Emese Hof 6-3 | F/C | Jr. Utrecht, Netherlands

CAREER HIGHS Points: 26 Rebounds: 15 Assists: 4

Steals: 4 Blocks: 4 Minutes: 33

Erykah Davenport 6-2 | F/C | Sr. Decatur, Ga.



CAREER HIGHS Points: 24 Rebounds: 19 Assists: 4

Steals: 6 Blocks: 5 Minutes: 35

Roster Breakdown

NUMERICAL ROST	

NO.	NAME	POS	HT	CL	HOMETOWN / LAST SCHOOL
0	Keyanna Harris	F	6-0	Sr.	Riviera Beach, Fla. / William T. Dwyer
1	Laura Cornelius	G	5-8	Jr.	Groningen, Netherlands / Caland Lyceum
3	Endia Banks	G	5-9	Fr.	Duluth, Ga. / Duluth
4	Shaneese Bailey	G/F	5-9	RSr.	Callahan, Fla. / Florida Atlantic / University Christian School
5	Mykea Gray	G	5-4	Fr.	Upper Marlboro, Md. / National Christian Academy
12	Sarah Mortensen	G/F	6-1	So.	Copenhagen, Denmark / Long Island Luthern (N.Y.)
13	Taylor Mason	G	5-9	Fr.	Decatur, Ga. / Norcross
15	Neydja Petithomme	G	5-8	Sr.	Boca Raton, Fla. / Auburn / Grandview Prep
20	Kelsey Marshall	G	5-9	Fr.	Davie, Fla. / Miami Country Day School
21	Emese Hof	F/C	6-3	Jr.	Utrecht, Netherlands / Caland Lyceum
23	Rebecca Ripley	G/F	6-0	Fr.	Stratham, N.H. / New Hampton School
25	Khaila Prather	F	6-1	Sr.	Upper Marlboro, Md. / Riverdale Baptist
30	Erykah Davenport	F/C	6-2	Sr.	Decatur, Ga. / Tucker
32	Beatrice Mompremier	F	6-4	Jr.	Miami, Fla. / Baylor / Miami Senior
51	Serena-Lynn Geldof	С	6-6	So.	Ostend, Belgium / KA Redingenhof Leuven
ALPHABE	TICAL ROSTER				

ALI IIADE	I ICAL NOSI EN				
NO.	NAME	POS	HT	CL	HOMETOWN / LAST SCHOOL
4	Shaneese Bailey	G/F	5-9	RSr.	Callahan, Fla. / Florida Atlantic / University Christian School
3	Endia Banks	G	5-9	Fr.	Duluth, Ga. / Duluth
1	Laura Cornelius	G	5-8	Jr.	Groningen, Netherlands / Caland Lycecum
30	Erykah Davenport	F/C	6-2	Sr.	Decatur, Ga. / Tucker
51	Serena-Lynn Geldof	C	6-6	So.	Ostend, Belgium / KA Redingenhof Leuven
5	Mykea Gray	G	5-4	Fr.	Upper Marlboro, Md. / National Christian Academy
0	Keyanna Harris	F	6-0	Sr.	Riviera Beach, Fla. / William T. Dwyer
21	Emese Hof	F/C	6-3	Jr.	Utrecht, Netherlands / Caland Lyceum
20	Kelsey Marshall	G	5-9	Fr.	Davie, Fla. / Miami Country Day School
13	Taylor Mason	G	5-9	Fr.	Decatur, Ga. / Norcross
32	Beatrice Mompremier	F	6-4	Jr.	Miami, Fla. / Baylor / Miami Senior
12	Sarah Mortensen	G/F	6-1	So.	Copenhagen, Denmark / Long Island Luthern (N.Y.)
15	Neydja Petithomme	G	5-8	Sr.	Boca Raton, Fla. / Auburn / Grandview Prep
25	Khaila Prather	F	6-1	Sr.	Upper Marlboro, Md. / Riverdale Baptist
23	Rebecca Ripley	G/F	6-0	Fr.	Stratham, N.H. / New Hampton School

Head Coach: Katie Meier (Duke '89 [B.A] & '90 [M.A.], 13th season)

Assistant Coach: Octavia Blue (Miami '98, sixth season) Assistant Coach: Tia Jackson (lowa '95, third season)

Assistant Coach: Fitzroy Anthony (Palm Beach Atlantic '08, third season))

Director of Basketball Operations & Special Projects: Margie Gill (Florida '03, fourth season)

Strength & Conditioning Coach: Kristin Zdanczewicz (UW-Whitewater '03, first season) Director of Basketball Operations / Coordinator of Recruiting: Lonnette Hall (Cal State Northridge '94, 11th season)

RETURNEES (9)

No. 0 Keyanna Harris No. 1 Laura Cornelius No. 4 Shaneese Bailey No. 12 Sarah Mortensen No. 15 Neydja Petithomme No. 21 Emese Hof No. 25 Khaila Prather No. 30 Erykah Davenport

Serena-Lynn Geldof

No. 51

NEWCOMERS (6)

No. 3 Endia Banks No. 5 Mykea Gray No. 13 Taylor Mason No. 20 Kelsey Marshall No. 23 Rebecca Ripley

Beatrice Mompremier (redshirting as a transfer)

FRESHMEN (5)

Endia Banks No. 3 No. 5 Mykea Gray No. 13 Taylor Mason No. 20 Kelsey Marshall Rebecca Ripley

SOPHOMORES (2)

No. 12 Sarah Mortensen Serena-Lynn Geldof

JUNIORS (3)

Laura Cornelius No. 21 Emese Hof

Beatrice Mompremier (redshirting as a transfer)

SENIORS (5)

Keyanna Harris No. 4 Shaneese Bailey (redshirt) No. 15 Neydja Petithomme Khaila Prather Erykah Davenport

GEOGRAPHIC BREAKDOWN

FLORIDA (5)

Coordinator of Video Operations: Michael Whalen (Ohio State '16, second season)

Coordinator of Program & Player Development: Sakellie Daniels (Charlotte '06, first season)

Assistant Video Coordinator: Jay Carroll (North Carolina '16, first season)

Athletic Trainer: Natalie Fontela (Miami '13, third season)

No. 0 Keyanna Harris Shaneese Bailey No. 4 No. 15 Neydja Petithomme Kelsey Marshall No. 20 Beatrice Mompremier No. 32

GEORGIA (3)

Endia Banks No 3 No. 13 Taylor Mason Erykah Davenport No. 30

MARYLAND (2)

Mykea Gray No. 5 No. 25 Khaila Prather

NETHERLANDS (2)

Laura Cornelius No. 21 Emese Hof

BELGIUM (1)

No. 51 Serena-Lynn Geldof

DENMARK (1)

Sarah Mortensen

NEW HAMPSHIRE (1)

No. 23 Rebecca Ripley

PRONUNCIATION GUIDE

Katie Meier: MY-Urr **Sakellie** Daniels: Suh-KELLY Kristin **Zdanczewicz**: Zuh-DAN-Sih-Vich **Shaneese** Bailey: Shuh-NEESE


Endia Banks: IN-Dee-Uh **Erykah** Davenport: Erica Mykea Gray: My-KEY-Uh Keyanna Harris: Key-AH-Nuh Emese Hof: Uh-MASE-Uh HOFF

Neydja Petithomme: NEE-Zhuh PET-Ee-Home

Khaila Prather: KAY-Luh PRAY-Thur

Beatrice Mompremier: BEE-Uh-Triss MOM-Prih-Meer

PLAYER SPOTLIGHTS



#O KEYANNA HARRIS SR • F • 6-0 • Riviera Beach, Fla.

	GP-GS	PPG	RPG	APG	MPG
2017-18	26-12	6.8	4.5	2.2	23.2
CAREER	114-39	4.0	2.7	1.0	15.6



#1 LAURA CORNELIUS
JR • G • 5-8 • Groningen, Netherlands

			. ,		
	GP-GS	PPG	RPG	APG	MPG
2017-18	-	-	-	-	-
CAREER	64-6	6.8	2.6	2.7	24.0



#3 ENDIA BANKS FR • G • 5-9 • Duluth, Ga.

	GP-GS	PPG	RPG	APG	MPG
2017-18	26-26	7.6	4.5	2.8	26.0
CAREER	26-26	7.6	4.5	2.8	26.0



#4 SHANEESE BAILEY RSR • G/F • 5-9 • Callahan, Fla.

	GP-GS	PPG	RPG	APG	MPG
2017-18	25-17	7.6	4.0	1.0	22.4
CAREER	118-52	8.1	3.6	0.7	17.5



#5 MYKEA GRAY
FR • G • 5-4 • Upper Marlboro, Md.

	GP-GS	PPG	RPG	APG	MPG
2017-18	26-26	11.8	1.7	2.4	24.8
CAREER	26-26	11.8	1.7	2.4	24.8



#12 SARAH MORTENSEN
SO • G/F • 6-1 • Copenhagen, Denmark

	GP-GS	PPG	RPG	APG	MPG
2017-18	20-5	4.4	2.5	0.3	14.4
CAREER	50-5	3.2	2.0	0.4	10.1



#13 TAYLOR MASON FR • G • 5-9 • Decatur, Ga.

	GP-GS	PPG	RPG	APG	MPG
2017-18	26-0	2.3	1.3	0.7	11.9
CAREER	26-0	2.3	1.3	0.7	11.9



#15 NEYDJA PETITHOMME SR • G • 5-8 • Boca Raton, Fla.

	GP-GS	PPG	RPG	APG	MPG
2017-18	21-0	3.2	1.5	1.7	13.4
CAREER	59-16	4.1	1.7	2.3	16.6



#20 KELSEY MARSHALL FR • G • 5-9 • Davie, Fla.

	GP-GS	PPG	RPG	APG	MPG	
2017-18	25-0	8.3	2.1	1.2	19.6	
CAREER	25-0	8.3	2.1	1.2	19.6	



#21 EMESE HOF
JR • F/C • 6-3 • Utrecht, Netherlands

	GP-GS	PPG	RPG	APG	MPG
2017-18	23-19	8.3	5.3	1.0	21.7
CAREER	87-34	7.8	5.0	0.9	18.9



#23 REBECCA RIPLEY FR • G/F • 6-0 • Stratham, N.H.

	GP-GS	PPG	RPG	APG	MPG
2017-18	-	-	-	-	-
CAREER	-	-	-	-	-



#25 KHAILA PRATHER SR • F • 6-1 • Upper Mariboro, Md.

	GP-GS	PPG	RPG	APG	MPG
2017-18	-	-	-	-	-
CAREER	93-2	1.7	2.8	0.1	10.4



#30 ERYKAH DAVENPORT SR • F/C • 6-2 • Decatur, Ga.

	GP-GS	PPG	RPG	APG	MPG
2017-18	25-25	12.3	8.7	1.0	25.2
CAREER	124-76	6.9	5.4	0.5	18.1



#32 BEATRICE MOMPREMIER
JR • F • 6-4 • Miami, Fla.

	GP-GS	PPG	RPG	APG	MPG	
2017-18	-	-	-	-	-	
CAREER	70-36	7.7	6.3	0.6	14.7	



#51 SERENA-LYNN GELDOF SO • C • 6-6 • Ostend, Belgium

	GP-GS	PPG	RPG	APG	MPG
2017-18	22-0	3.0	2.5	0.2	9.7
CAREER	34-0	2.5	2.1	0.1	7.8



UPCOMING CAREER MILESTONES

Shaneese Bailey is one made free throw away from 250 . . . **Endia Banks** is two made free throws away from 50 and three points from 200 . . . **Erykah Davenport** is one game played away from 125 and 11 minutes played from 2,250 . . . **Mykea Gray** is one made field goal away from 100 . . **Kelsey Marshall** is nine minutes played away from 500.

STARTING LINEUPS

The Hurricanes have used five starting lineups thus far in 2017-18.

- ~ Banks/Davenport/Gray/Harris/Mortensen: 4-1 (most recent: 11/24/17)
- ~ Banks/Davenport/Gray/Harris/Hof: 2-2 (most recent: 2/15/18)
- ~ Bailey/Banks/Davenport/Gray/Hof: 10-4 (most recent: 2/11/18)
- ~ Bailey/Banks/Gray/Harris/Hof: 1-0 (most recent: 12/20/17)
- ~ Bailey/Banks/Davenport/Gray/Harris: 1-1 (most recent: 1/25/18)

ALL IN THE FAMILY

Four Hurricanes, three of whom are newcomers, have older brothers who play(ed) college basketball. Kelsey Marshall's brother, Khyle, was a three-year starter at Butler and made the 2011 NCAA title game. Taylor Mason's brother, Nate, is a senior at Minnesota and was a First Team All-Big Ten pick in 2016-17. Beatrice Mompremier's brother, Wadly, is a senior at Arkansas-Little Rock after playing three seasons at Ohio. Sarah Mortensen's brother, Daniel, is a junior at Barry and made the SSC All-Newcomer Team last year after transferring from Wright State. Both of Mortensen's parents also played basketball growing up. In addition. four other Miami players have direct relatives who play(ed) basketball. Keyanna Harris' sister, Shamar, played at Lynn. Emese Hof's parents both played and her sister, Roos, is a professional player in the Netherlands. Khaila Prather's father, Craig, was a teammate of David Robinson at Navy and was on the 1986-87 team that went 30-5. Rebecca Ripley's mother, Jen, played at UMass Dartmouth. Eight of the 15 Hurricanes have a sibling and/or parent who played basketball in college and/or professionally.

FROM NEAR AND FAR

Miami has four players from South Florida in Keyanna Harris (Riviera Beach), Kelsey Marshall (Davie), Beatrice Mompremier (Miami) and Neydja Petithomme (Boca Raton), plus a fifth in-state player in Shaneese Bailey (Callahan). The Hurricanes also have four players born outside the United States in Laura Cornelius (Netherlands), Serena-Lynn Geldof (Belgium), Emese Hof (Netherlands) and Sarah Mortensen (Denmark).

MAYOR JAMES

Miami's all-time leading scorer, Tamara James, is the mayor of Dania Beach, Fla. In 2006, the three-time conference scoring champion and UMSHoF member was an All-American and went No. 8 in the WNBA Draft.

TV TIME

This season, for the first time ever, all of Miami's games will be televised, with five set to be on RSN and one on ESPN2. Additionally, for the third straight year, each of the Hurricanes' home games will be broadcast live.

PRESEASON PICKS

Miami was one of seven schools—four were from the ACC—with its men's and women's basketball teams in the preseason USA TODAY Coaches Poll, along with Baylor, Duke, Louisville, Notre Dame, UCLA and West Virginia.

ERYKAH'S ACCOLADE

Erykah Davenport was one of 20 power forwards—three were from the ACC—named to the Katrina McClain Award Watch List before the season.

RECORDS AGAINST 2017-18 OPPONENTS

OPPONENT	RECORD	STREAK	LAST MEETING
FIU	35-22	W3	12/16/16, W, 69-49, away
Vermont	n/a	n/a	n/a
Colorado	n/a	n/a	n/a
New Orleans	1-0	W1	11/26/84, W, 77-57, neutral
Maine	2-2	W1	12/20/16, W, 76-51, home
Maryland	5-10	L2	2/13/14, L, 67-52, home
Michigan State	2-2	W1	12/1/11, W, 76-60, away
St. John's	19-6	W9	11/20/16, W, 62-50, away
Kentucky	1-6	L2	11/11/16, L, 82-66, away
Alabama State	n/a	n/a	n/a
Sacramento State	n/a	n/a	n/a
Southern Illinois	1-0	W1	12/20/95, W, 70-61, home
Bethune-Cookman	8-1	W6	11/15/15, W, 55-47, home
Duke	2-14	L2	3/4/17, L, 57-52, neutral (ACCT)
Notre Dame	4-18	L4	1/8/17, L, 67-55, home
Wake Forest	10-8	W2	2/2/17, W, 79-56, away
Florida State	14-41	W1	3/3/17, W, 56-54, neutral (ACCT)
Clemson	10-6	W3	2/12/17, W, 81-57, home
Syracuse	18-9	L2	1/22/17, L, 81-48, away
Boston College	26-17	W3	1/29/17, W, 58-51, home
Louisville	1-3	L3	1/15/17, L, 63-59, away
Virginia Tech	18-7	W12	2/23/17, W, 79-68, away
North Carolina	8-13	W2	1/26/17, W, 100-88, home
NC State	10-10	W2	1/5/17, W, 67-64, away
Pittsburgh	20-9	W3	1/2/17, W, 82-50, away
Virginia	8-9	W1	2/9/17, W, 63-52, home
Georgia Tech All information is as of th	15-13 e start of the 2017	W4 -18 season	3/2/17, W, 87-71, neutral (ACCT)

MEIER AT MIAMI

One of two coaches with over 200 wins at Miami, Katie Meier has led the team to a 199-90 (.689) mark since 2009-10, including 177-76 (.700) since 2010-11. Her nine postseason appearances in 12 seasons with the Hurricanes are two fewer than the program's six other coaches combined for in 33 years.

WELCOME TO THE HALL

Katie Meier was a part of the University of Miami Sports Hall of Fame's Class of 2017. The fourth Miami basketball coach, male or female, to be in inducted, Meier was joined by Ryan Braun, Jeremy Shockey and six others in the class. She is one of five female coaches in the UMSHoF, three of whom are still active at Miami. Chanivia Broussard (2000-04) will soon become the 10th former Miami women's basketball player to make the UMSHoF, as one of nine Class of 2018 honorees, along with Frank Gore, Devin Hester, John Salmons and five other greats.

MEIER'S PROCANES

Twenty of Katie Meier's players at Miami have played professionally: Diane Barnes, Maria Brown, Charmaine Clark, LaToya Drake, Keyona Hayes, Tamara James, Shenise Johnson, Suriya McGuire, Adrienne Motley, Laura Quevedo, Maurita Reid, Necole Sterling, Morgan Stroman, Renee Taylor, Jessica Thomas, Carla Williams, Jassany Williams, Riquna Williams, Shawnice Wilson and Stefanie Yderstrom. Of those 20, James, Johnson and Williams have all played in WNBA regular season games. Motley was also a WNBA draftee, while Hayes, Thomas and Wilson signed WNBA contracts.

DIFFERENT DYNAMIC

In 2016-17, Miami returned over 90 percent of its scoring, rebounding and blocks and at least 80 percent of its assists, steals and starts. This year, it brought back under 70 percent in all those areas, including below 45 percent in half of them.

TREMENDOUS TRIO

Three members of Miami's 2016-17 senior class—Keyona Hayes, Adrienne Motley and Jessica Thomas—signed WNBA contracts, becoming the first graduating trio in program history to do so. They were also the second trio of active Hurricanes to all have 1,000 points, finishing their careers with a combined total of 4,266. Motley and Thomas, All-ACC honorees who went on to be teammates in Sweden, placed sixth and No. 16, respectively, on the Hurricanes' all-time scoring list. Meanwhile, Hayes ended her career at No. 21 on the Hurricanes' leaderboard. Each finished top-10 all-time at Miami in at least three statistical categories. In both 2015-16 and 2016-17, Hayes, Motley and Thomas were Miami's top three scorers, averaging a combined 36.6 points per game last year and 36.5 the prior season. The three also combined for 194 of a possible 198 starts the past two years.

TWO YEARS TO REMEMBER

During the 2015-16 and 2016-17 seasons, the Miami men's and women's basketball teams combined to go 96-38, a .716 winning percentage. The 96 victories tied with 2011-12 and 2012-13 for the most the two teams have combined to post in a two-year span. The .716 mark ranks second behind 2011-12 and 2013-13 (.722) for the best two-year winning percentage between the two. In addition, 2015-16 and 2016-17 was the first time both Miami teams reached the NCAA Tournament in back-to-back campaigns.

WATSCO CENTER

After 13-plus years as the BankUnited Center, Miami's on-campus arena is now the Watsco Center. Watsco, Inc., based in Miami, is traded on the NYSE and is the largest distributor of air conditioning, heating and refrigeration products with annual sales of more than \$4 billion, 5,000 employees and 563 locations in North America. Watsco has provided funding to Miami since the 1990s through its "Watsco's Kids" program, giving kids in the community free access to performance arts, sports and other events at UM.

FACILITY UPGRADES

The Miami basketball facility has undergone a multimillion-dollar renovation. The project featured upgrades to the locker rooms, studentathlete lounges, office spaces, weight room, practice facility hallways and concourse. The coaches' offices and hallways of the facility now showcase highlights from great moments in program history, plus photos of select stars from both the men's and women's teams. Also on display are largescale images of UM's ProCanes, as well as the newest Miami adidas gear. The players' lounge has a gaming center with couches and televisions. The walls of the practice facility show photos of celebrity Canes fans throwing up the U. Student-athletes have custom lockers and the sound system in the locker room, film room, lounges and coaches' offices were upgraded, too. The concourse features a variety of changes and has new displays.

HERE TO STAY

On April 10, 2017, Miami Director of Athletics Blake James announced a three-year contract extension for Katie Meier through the 2023-24 season.

PRESEASON POLL

The Hurricanes will play six games this season against teams in the top 15 of the preseason USA TODAY Coaches Poll. Below is the full poll, in which Miami was No. 24, with the Hurricanes'

2017-18 opponents listed in bold.				
1.	Connecticut			
2.	South Carolina			
3.	Baylor			
4.	Mississippi State			
5.	Notre Dame			
6.	Texas			
7.	UCLA			
8.	Ohio State			
9.	Stanford			
10.	Louisville			
11.	Oregon			
12.	Duke			
13.	Maryland			
14.	Florida State (two meetings)			
15.	West Virginia			

;)

16. Missouri

17. Oregon State 18. Tennessee

19. Marguette

DePaul 20.

21. Oklahoma

22. USF

23. Michigan

24. Miami T- 25. California

T-25. Washington

Miami has also has eight games against teams that received votes in the preseason USA TODAY Coaches Poll: Georgia Tech, Kentucky, Michigan State, NC State, Syracuse, Virginia and Virginia Tech (two meetings).

NEW AT THE U

Miami has three newcomers on its staff this year. Jay Carroll joins the fold as the assistant video coordinator, while Sakellie Daniels, who played for Katie Meier at Charlotte, is now the coordinator of program & player development and Kristin Zdanczewicz is the strength & conditioning coach.

FINAL ACC STANDINGS

Miami finished seventh in the ACC last season. It marked the seventh straight year the Hurricanes went at least .500 in ACC play and ended top-eight in the standings. It was also the fifth time in the last seven seasons Katie Meier led Miami to 10-plus ACC wins.

1.	Notre Dame	15-1
2.	Florida State	13-3
3.	Duke	13-3
4.	NC State	12-4
5.	Louisville	12-4
6.	Syracuse	11-5
7.	Miami	10-6
8.	Virginia	7-9
9.	Wake Forest	6-10
10.	Georgia Tech	5-11
11.	Pittsburgh	4-12
12.	Virginia Tech	4-12
13.	Clemson	3-13
14.	North Carolina	3-13
15.	Boston College	2-14

ACC PRESEASON POLL

Miami was picked to finish fifth in the ACC this year by the Blue Ribbon Panel and eighth by the ACC Coaches. It marked the second straight year the Hurricanes were voted fifth by the Blue Ribbon Panel. Below are the preseason polls from both outlets, with the number of points and first place votes received.

#	BRP	COACH
1.	ND (858, 35)	ND (212, 8)
2.	UL (809, 5)	UL (205, 1)
3.	DU (799, 10)	DU (200, 3)
4.	FS (752, 10)	FS (188, 3)
5.	UM (515)	VA (148)
6.	VA (505)	GT (141)
7.	SU (497)	SU (122)
8.	ST (463)	UM (113)
9.	GT (456)	NC (103)
10.	NC (434)	ST (97)
11.	VT (334)	WF (90)
12.	WF (316)	VT (82)
13.	UP (193)	CU (43)
14.	CU (164)	UP (37)
15.	BC (86)	BC (19)

WELCOME TO THE U

Miami inked one player in the early signing period, officially adding 6-foot forward Jamir Huston to the program. A Cleveland native who attends John Hay High School, Huston is ranked by espnW HoopGurlz as the No. 14 wing prospect in the 2018 class.

FIVE FANTASTIC FRESHMEN

Miami's 2017 signing class was one of the best in program history and includes five talented prospects. The group was ranked as a top-20 class by both ProspectsNation.com and espnW HoopGurlz. Four of Miami's signees were at least four-star, top-70 recruits according to both outlets, while all were four-star, top-125 players on at least one site.

- ~ Endia Banks, 5-9, Guard, Duluth, Ga.: ProspectsNation: 4 stars, No. 53 . . . espnW: 3 stars, unranked
- ~ Mykea Gray, 5-4, Guard, Upper Marlboro, Md.: ProspectsNation: 4 stars, No. 60 . . . espnW: 4 stars, No. 69
- ~ Kelsey Marshall, 5-9, Guard, Davie, Fla.: ProspectsNation: 4 stars, No. 90 . . . espnW: 5 stars, No. 44
- ~ Taylor Mason, 5-9, Guard, Decatur, Ga.: ProspectsNation: 4 stars, No. 82 . . . espnW: 4 stars, No. 66
- ~ Rebecca Ripley, 6-0, Guard/Forward, Stratham, N.H.: ProspectsNation: 4 stars, No. 125 . . . espnW: 3 stars, unranked

QUICK FACTS

UNIVERSITY INFORMATION Coral Gables, Fla. Location **Enrollment** 17.021 Founded 1925 Nickname Hurricanes Colors Orange (PMS 1665), Green (PMS 3435) and White President Dr. Julio Frenk **Director of Athletics** Blake James Conference Atlantic Coast Conference Arena / Capacity Watsco Center / 7.972 Ticket Office / Press Row 1-800-GO-CANES / 305-284-2111

COACHING STAFF Katie Meier (Duke, 1989 [B.A.], 1990 [M.A.]) **Head Coach** Record at Miami 249-160 (13th season) Career Record 325-205 (17th season) **Assistant Coach** Octavia Blue (Miami '98, sixth season) **Assistant Coach** Tia Jackson (Iowa '95, third season) Fitzroy Anthony (Palm Beach Atlantic '08, third season) **Assistant Coach Director of Ops / Coordinator of Recruiting** Lonnette Hall (Cal State Northridge '94, 11th season) **Director of Ops & Special Projects** Margie Gill (Florida '03, fourth season) Michael Whalen (Ohio State '16, second season) Coordinator of Video Operations **Assistant Video Coordinator** Jay Carroll (North Carolina '16, first season Coordinator of Program & Player Development Sakellie Daniels (Charlotte '06, first season) Athletic Trainer Natalie Fontela (Miami '13. third season) **Strength & Conditioning Coach** Kristin Zdanczewicz (UW-Whitewater '03, first season)

PROGRAM INFORMATION

First Year of Basketball					1972-73
All-Time Record				755-5	34 (.586)
All-Time ACC Record				101-10	08 (.483)
NCAA Tournament Appearan	ces 12 (1989, '92, '93, '	⁶ 98, 2003, ⁶ 04	I, '11, '12, '13, '1 ⁵	5, '16, '17)
Last NCAA Tournament Oppo	nent	Quinni	piac, 2017 (L,	85-78, Second	d Round)
WNIT Appearances			Six (1990,	'99, 2002, '06	, '10, '14)
Last WNIT Opponent			Stetson, 2014	(L, 70-63, Firs	t Round)
2016-17 Overall Record					24-9
Home / Away / Neutral				,	7-5 / 3-2
ACC Record / Finish				1	0-6 / 7th
Letter Winners Returning / Lo	ost				9/5
Starters Returning / Lost					2/3
Newcomers					6
RETURNING STARTERS	CL	POS	PPG	RPG	APG
Erykah Davenport	Sr.	F/C	6.8	4.9	0.4
Keyanna Harris	Sr.	F	4.8	3.5	1.0
KEY LOSSES (5.0+PPG)		POS	PPG	RPG	APG
Keyona Hayes (graduation)		F	10.3	6.1	1.2
Adrienne Motley (graduation)		G	13.3	12.9	2.7
Jessica Thomas (graduation)		G	13.0	2.4	3.9
RETURNING NUMBERS		AVG/NUI	Ψ	PCT	
Points		32.2		.447	
Rebounds		25.5		.669	
Assists		5.8		.414	
Blocks		2.4		.661	
Steals		5.5		.586	
Starts		68 of 165		.412	
NEWCOMERS		POS	HT	CL	
Endia Banks		G	5-9	Fr.	
Mykea Gray		G	5-4	Fr.	
Kelsey Marshall		G	5-9	Fr.	
Taylor Mason		G	5-9	Fr.	
Beatrice Mompremier (redshirtin	ng as a transfer		6-4	Jr.	
Rebecca Ripley		G/F	6-0	Fr.	

EIGHT STRAIGHT POSTSEASON BERTHS

Miami has now made the postseason in each of the last eight years, far more than doubling the program's prior top streak of three, which was set from 2002 to 2004.

2009-10: WNIT Finals (22-14, 4-10 ACC)

2010-11: NCAA Tournament Second Round (28-5, 12-2 ACC) **2011-12:** NCAA Tournament Second Round (26-6, 14-2 ACC)

2012-13: NCAA Tournament First Round (21-11, 11-7 ACC)

2013-14: WNIT First Round (16-15, 8-8 ACC)

2014-15: NCAA Tournament Second Round (20-13, 8-8 ACC) **2015-16:** NCAA Tournament First Round (24-9, 10-6 ACC) **2016-17:** NCAA Tournament Second Round (24-9, 10-6 ACC)

THE LAST TIME IT HAPPENED...

TEAM SCORING

 Miami scored 100+ points
 100 vs. North Carolina (1/26/17)

 An opponent scored 100+ points
 105 by [13/12] Florida State (1/11/18)

 Miami scored 90-99 points
 92 at North Carolina (2/4/18)

 An opponent scored 90-99 points
 91 by [12/12] Florida State (2/11/18)

 Miami scored 80-89 points
 82 vs. Pittsburgh (2/15/18)

 An opponent scored 80-89 points
 84 by [4/4] Louisville (1/25/18)

MARGIN OF VICTORY

 Miami won by 50+ points
 51 vs. Illinois State (11/28/14)

 An opponent won by 50+ points
 58 by [1/1] Maryland (1/10/07)

 Miami won by 40-49 points
 46 vs. Bethune-Cookman (12/28/17)

 An opponent won by 40-49 points
 40 by [5/5] Maryland (1/31/08)

 Miami won by 30-39 points
 30 vs. New Orleans (11/21/17)

 An opponent won by 30-39 points
 38 by [13/12] Florida State (1/11/18)

OVERTIME

Miami won in overtime 94-89 (OT) at [9/10] Ohio State (12/1/16)

Miami lost in overtime 72-67 (OT) vs. Florida State (3/6/14)

RANKINGS

Miami defeated a ranked opponent 52-48 vs. [23/23] NC State (2/8/18) Miami lost to a ranked opponent 91-71 vs. [12/12] Florida State (2/211/18) 51-48 vs. [14/15] Duke (12/31/17) Miami defeated a top 11-15 opponent Miami lost to a top 11-15 opponent 91-71 vs. [12/12] Florida State (2/211/18) Miami defeated a top 6-10 opponent 56-54 vs. [8/12] Florida State (3/3/17) 63-59 at [9/8] Louisville (1/15/17) Miami lost to a top 6-10 opponent 78-63 vs. [4/4] Notre Dame (1/8/15) Miami defeated a top 5 opponent Miami lost to a top 5 opponent 84-74 vs. [4/4] Louisville (1/25/18)

POINTS

A UM player scored 40+ points
An opponent scored 40+ points
A UM player scored 30-39 points
A UM player scored 30-39 points
An opponent scored 30-39 points
30 by Adrienne Motley vs. Washington (3/20/15)
An opponent scored 30-39 points
31 by Paris Kea of North Carolina (2/4/18)

REBOUNDS

A UM player had 20+ rebounds
An opponent had 20+ rebounds
A UM player had 15-19 rebounds
A UM player had 15-19 rebounds
An opponent 15-19 rebounds

Assists

A UM player had 10+ assists 10 by Riquna Williams at Cornell (12/21/09) An opponent had 10+ assists 10 by Nausia Woolfolk of Florida State (2/11/18)

STEALS

A UM player had 5+ steals 6 by Erykah Davenport vs. Louisville (1/25/18) An opponent had 5+ steals 7 by Amber Campbell of Wake Forest (1/7/18)

BLOCKED SHOTS

A UM player had 5+ blocks 5 by Erykah Davenport at Loyola Chicago (11/21/15) An opponent had 5+ blocks 6 by Brianna Turner of Notre Dame (2/14/16)

ATHLETICS COMMUNICATIONS

Assistant Director of Communications (Women's Basketball Primary) Alex Schwartz Phone C: 609-802-3674 / O: 305-284-3249 **Fmail** alexschwartz@miami.edu Twitter @AlexJSchwartz Communications Assistant (Women's Basketball Secondary) Teodor Handarov Phone / Email C: 757-332-1542 / txh480@miami.edu **Athletics Website** HurricaneSports.com Twitter @CanesWBB | @MiamiHurricanes **Coach Meier Twitter** @CoachKatieMeier Instagram @CanesWBB | @Miami Hurricanes /CanesWBB | /MiamiHurricanes Facebook 5821 San Amaro Drive, Coral Gables, FL 3314 **Mailing Address**



HEAD COACH KATIE MEIER

13th Season | Duke, 1989 (B.A.) | Duke, 1990 (M.A.)

Hometown: Wheaton, III. | Head Coach: Charlotte, 2001-05 | Miami, 2005-present

MEIER'S CAREER

Assistant Coach

1993-94 **UNC** Asheville 1994-99 Tulane Associate Head Coach

Tulane

1999-2001

Head Coach 2001-05 Charlotte 2005-pres. Miami

EDUCATION

Wheaton Central High School, 1985 Duke University, 1989 B.A. English (Literature) Duke University, 1990 M.A. English (Teaching English)

NCAA APPEARANCES

2003 - Charlotte

2011 - Miami

2012 - Miami

2013 - Miami

2015 - Miami

2016 - Miami 2017 - Miami

WNIT APPEARANCES

2004 - Charlotte

2005 - Charlotte

2006 - Miami

2010 - Miami

2014 - Miami

PLAYING CAREER

Wheaton Central High School, 1981-85 Duke University, 1985-90 BBC Mini-Flat Waregem (Belgium), 1990-93

MISCELLANEOUS

ACC Rookie of the Year, 1986 GTE Academic All-American, 1988 First Team All-ACC, 1990 Kodak/WBCA District All-American, 1990 Duke Hall of Honor Inductee, 2002 C-USA Coach of the Year. 2003 WBCA Region 4 Coach of the Year, 2003 ACC Tournament Legend, 2006 ACC Coach of the Year, 2011 WBCA Region 2 Coach of the Year, 2011 AP National Coach of the Year, 2011 USA Basketball Coach of the Year, 2013

PERSONAL

Hometown: Wheaton, III.

Katie Meier completed her 12th season at the helm of the Hurricanes' women's basketball program in 2016-17. A well-known and respected figure in women's basketball with 16 years of head coaching experience, Meier has worked tirelessly to put her mark on Miami's program and to build a winning tradition.

In 2016-17, Meier guided her team to an eighth consecutive postseason, a sixth trip to the NCAA Tournament in the last seven years, and a seventh 20-plus win season in the last eight years, all extending program records. The Hurricanes finished with a 24-9 record, tied for the fifth-most wins in a single campaign in program history, and made the ACC Tournament semifinals for the second straight year.

Following the season, Meier was indcuted into the University of Miami Sports Hall of Fame, becoming the fourth basketball coach, male or female, to garner the prestigious honor.

In January 2014, Meier was named a co-recipient of the 2013 USA Basketball National Coach of the Year award after leading the USA U19 team to a gold medal and perfect 9-0 record at the 2013 FIBA U19 World Championship.

All of her hard work was rewarded after the 2010-11 season when she was named the Associated Press National Coach of the Year - sharing the award with Connecticut's Geno Auriemma and Stanford's Tara VanDerveer.

That season, Meier led the Hurricanes into the NCAA tournament for the first time since 2004 and their win over Gardner-Webb in the first round was the first tournament win for Miami since 1993. The Canes entered the 2010-11 season with high internal expectations, but were picked eighth in the Preseason ACC Poll after a season in which they were the No. 12 seed in the Atlantic Coast Conference Tournament.

However, the Hurricanes exceeded all of the outside expectations and, at one point, won 17 straight games. They were a perfect 20-0 inside the BankUnited Center and finished 12-2 in ACC play - earning their first regular season conference title since joining the league in 2004. As a reward, Meier was named the ACC Coach of the Year and later would be selected as the WBCA/RUSSELL ATHLETIC Region 2 Coach of the Year, as voted on by her peers.

Meier continued that success into the 2011-12 season, a year in which the Canes accomplished many firsts for the program. Miami defeated Maryland - the eventual ACC Tournament champ - twice during the regular season, the first when the Terrapins were ranked fifth in the nation. It was the first time in program history that the Hurricanes had defeated a top-five

team. Later in the year, UM ascended to its highest ranking ever, also at No. 5.

The Hurricanes have proved to be formidable on the court in the BankUnited Center, as the 2011-12 season saw Miami go undefeated at home for the second consecutive season. Their 16-0 mark on the year pushed the Canes record home win streak to 40 straight games. Only Stanford ended the season with a longer active streak.

For her dedication to the University of Miami and the athletic department, Meier was signed to a two-year contract extension, securing the Wheaton, III., native through the 2017-18 season. Prior to the 2014-15 season, Meier received another extension, through the 2020-21 campaign, and donated \$75,000 back to the school to go towards women's athletics as well as challenged to community to contribute as well.

Meier earned another well-deserved extension after a 2016-17 season that included the Hurricanes hosting NCAA Tournament play for the first time since 1993. The new deal added three years to her contract, which now runs through the 2023-24 season.

School

Miami

Charlotte

Five people who have been assistants for Meier during her head coaching career have gone on to earn Division I head coaching positions: Lynn Bria (Stetson), Amanda Butler (Florida), Darrick Gibbs (North Florida), Carolyn Kieger (Marquette) and Stephanie McCormick (Western Carolina). Additionally, 20 of Meier's players at Miami have signed professional contracts after their college careers.

Through the 2016-17 campaign, Meier has a career record of 307-197, including a 231-152 mark at Miami.

A New Era

Hired April 19, 2005, Meier was appointed by then-Miami AD Paul Dee in front of national and local media, fans, alumni and support staff, signifying the beginning of

Overall 325-205 133-118

Conference

36-20

Overall

76-45

2005-pres. 249-160 97-98

MEIER'S CAREER RECORDS

Years

2001-05

Following an unprecedented career as one of the greatest athletes to ever play in the Atlantic Coast Conference, Meier quickly established herself in the coaching ranks. Following an impressive four-year tenure as the head coach at Charlotte where she helped bring the 49er program into national prominence, Meier made it clear that her goal was to make Miami one of the premier women's basketball programs in the country.

Creating a Winning Program

In her first season, Meier wasted little time in making the first steps towards those goals. After receiving little attention in the ACC preseason polls, the Hurricanes posted an impressive overall record of 17-13. They fought through a conference that would send nine teams to the postseason, including three to the NCAA Final Four. Miami finished with a sixth-place, 6-8 record

in ACC play en route to earning a berth into the second round of the 2006 Women's National Invitation Tournament.

During the season, Miami posted wins over ranked teams such as No. 25 Mississippi, No. 21 Boston College and No. 25 Virginia Tech, and nearly knocked off then-No. 1 Duke in double overtime. The Hurricanes also recorded wins over two eventual conference champions in Hartford (America East) and Oakland (Mid-Continent). Under Meier's direction, in 2005-06, standout Tamara James produced one of the greatest seasons ever seen by a UM player, becoming the Miami's all-time leading scorer. James was selected with the eighth overall pick in the 2006 WNBA Draft by the Washington Mystics.

In Meier's second season in 2006-07, the Hurricanes got off to a strong start, winning seven of their first eight games-including a 79-70 win over Indiana to claim the UM Thanksgiving Tournament title. On Dec. 1, Meier picked up her 100th career

victory as the Hurricanes defeated Jackson State, 77-50.

Renee Taylor emerged as the ACC's leading scorer, upholding Miami's streak of producing the league's leading scorer in all three years it had been a member. The All-ACC Second Team selection a set school records in single-game scoring with 42 points at Houston. In addition, transfer Maurita Reid emerged as a defensive threat, tying the school record with 10 steals versus Wake Forest and finishing among the ACC's leaders and NCAA's top 10 in steals per game.

The 2007-08 season, Meier's third with the Hurricanes, saw Maurita Reid continue her rise among the ACC elite. The senior was nothing short of impressive shooting beyond the

arc and picking opponent's pockets. She hit four or more 3-pointers on 10 different occasions and finished the season with 110 steals, good for second in the conference and fifth in the NCAA. The Queens, N.Y. native led the team in points (15.3 ppg) and rebounding (5.6 rpg) and was named to the All-ACC Defensive Team.

With the No. 21-ranked incoming recruiting class, Meier and the Hurricanes saw significant improvement during the 2008-09 season. The freshman class was highlighted by McDonald's All-American Shenise Johnson of Henrietta, N.Y., and Riguna Williams from nearby Pahokee, Fla.

Johnson lived up to the hype, as she was the team leader on the season in points, rebounds, assists and steals. Under Meier's guidance, Johnson was named the ACC Rookie of the Week on three occasions and was named to the ACC All-Freshmen team as well as ACC Honorable Mention. The versatile guard/forward also led the U19 USA team to a gold medal finish in the 2009 World Championships in Bangkok, Thailand

The 2009-10 season was one of the most successful in program history. Under Meier's vision, the Hurricanes advanced to the WNIT Championship game. Miami posted a 22-14 overall record - the first 20-win campaign since the 2002-03 season and just the eighth all-time in history.

In her sophomore season, Johnson was joined by a healthy Riquna Williams and the duo racked up accolades throughout the season. Johnson was named first team All-ACC, while Williams garnered second-team honors. The tandem led Miami to a 5-1 WNIT record - the deepest postseason run in team history, with both earning all-tournament honors along the way.

Following the 2009-10 campaign, then-Miami AD Kirby Hocutt announced that Meier signed a contract extension through 2015.

Miami's success proved to be immediate, as it earned a conference regular season title in 2010-11

and returned to the NCAA Tournament for the first time in seven seasons.

Johnson and Williams turned out to be the All-America candidates that they were expected to become. In fact, Johnson was named to four different All-America squads and became the second player in program history to be named the conference player of the year (Frances Savage - BIG EAST - 1992). Johnson also garnered All-ACC Defensive Team honors for the second straight season and was named to the ACC All-Tournament Team. Williams, along with Johnson, was named First Team All-ACC and was the conference scoring leader, posting 21.7 points per game.

The duo combined for seven ACC Player of the Week accolades on the season as Williams took home the award on four occasions. No other team in the league was recognized more than twice for the weekly honor.

Miami's success continued into the 2011-12 season. The Canes finished second in the conference standings with a record of 14-2 and were 26-6 overall. UM also defeated the eventual conference tournament champion, Maryland, both times they played in the regular season.

Seniors Shenise Johnson and Riguna Williams continued to live up to the hype of being the nation's top backcourt duo as they were second and third in the league in scoring and each were again named First Team All-ACC. The accolade was the third straight honor for Johnson and the second for Williams. Johnson was also named to the All-ACC Defensive Team for the third consecutive season. Johnson earned a place on five different All-America teams, including the WBCA squad for the second straight year. Williams eanred AP All-America third team recognition in her final collegiate campaign as well.

Unfortunately, junior forward Morgan Stroman, a former McDonald's All-American who was a Third Team All-ACC pick in 2010-11 after posting a team-best 11 double-doubles, suffered a season-ending injury midway through the conference schedule. However, junior guard Stefanie Yderstrom stepped up and ended the season with more 3-pointers than any other player in the league and was rewarded with a Third Team All-ACC nod.

Miami once again advanced to the NCAA Tournament as a No. 3 seed. The Canes traveled to Spokane, Wash., and defeated the No. 14 seed, Idaho State in the first round, but fell to host Gonzaga in the second.

The Hurricanes went to a school record third straight NCAA Tournament in 2012-13, earning a No. 8 seed. Miami dropped its first round contest to ninth-seeded lowa, the host school, but picked up two top-10 wins during the season. Meier's Hurricanes defeated No. 6/7 Penn State and knocked off No. 5/4 Duke on senior day, marking the first win over a team in the top four of either poll in program history and the school's first win over the Blue Devils, who went 20-1 against ACC opponents that season, including winning the ACC Tournament. Stroman averaged 12.9 points and 8.8 rebounds, while Yderstrom posted 11.7 points per game, and both received First Team All-ACC honors.

After reaching the WNIT in 2014, Meier guided the Hurricanes back to the NCAA Tournament in 2015 and the 11th-seeded Hurricanes defeated No. 6 seed Washington in the first round, before dropping their second round matchup against third-seeded lowa, the host school. The victory over the Huskies made Meier the first coach in program history to win an NCAA Tournament game in three different years.

Earlier in the 2014-15 season, Meier also led the Hurricanes to the program's first win over a team in the top four of the AP Poll. They defeated No. 4/4 Notre Dame, 78-63, the Fighting Irish's only loss in their first two years in the ACC. Sophomore guard Adrienne Motley went on to be named a consensus First Team All-ACC pick after averaging 16.9 points on 49.2 percent shooting. Meier also earned her 250th career win during the season.

In 2015-16, Meier led Miami to a 24-9 record to tie for the fifth-most wins in a season in program history. The Hurricanes defeated No. 14/10 Florida State, 74-56, to reach the ACC Tournament semifinals for the second time. Miami received a No. 5 seed the NCAA Tournament and made its fifth appearance in the field in the past six years.

The 2015-16 campaign also saw the Hurricanes beat both Duke and North Carolina in the same year for the first time. The victory at North Carolina was good for the 200th of Meier's tenure at Miami. Adrienne Motley was also tabbed as a consensus First Team All-ACC honoree for the second straight year, in addition to garnering WBCA All-America Team Honorable Mention recognition.

In 2016-17, Meier guided the Hurricanes to a second straight 24-9 record. In the quarterfinals of the ACC Tournament, Miami again defeated a Florida State team ranked in the top 10, downing the No. 8/12 Seminoles, 56-54, to earn back-to-back semifinal appearances for the first time. The Hurricanes beat four top-25 teams, defeating three ranked teams – two of which were in the top 10 - away from home for the first time in the ACC era. Miami earned a No. 4 seed in the NCAA Tournament, hosting the first two rounds of play, and reached the second round for the fourth time in seven years.

Adrienne Motley and Jessica Thomas were both consensus Second Team All-ACC picks in 2016-17, with Motley becoming Miami's fifth WNBA Draft pick. In addition, Motley, Thomas and Keyona Hayes formed the second Miami teammate trio to all reach 1,000 points and each signed a WNBA contract, the first time three Hurricanes in the same class did so.

Establishing Her Legacy as a Player

Meier's success as a coach is a direct reflection of her playing career as a standout at Duke University. A four-year letter winner for the Blue Devils under head coach Debbie Leonard from 1986-90, Meier's name is scattered throughout the Duke record books.

She currently ranks among the school's all-time career leaders in scoring average (16.2 points per game), steals (232), free throws made (447) and free throws attempted (624). She is also listed among Duke's leaders in career points (1,761), field goals made (653), field goals attempted (1,283), assists (409) and rebounding average (6.1 rebounds per game). Meier wasted no time making her mark at Duke, earning ACC Rookie of the Year and Basketball Yearbook Freshman All-America honors in 1986. Meier injured her knee in 1988 during her junior season and ultimately missed the entire 1988-89 campaign while recovering.

Meier returned to Duke for her senior season in 1990 without missing a beat, earning Kodak/WBCA District 2 All-America and All-ACC first team accolades while being named the Blue Devils' most valuable player.

In 2002, Meier was honored by Duke for her efforts as a player when she was named to the inaugural induction class in the Blue Devils' Hall of Honor. That same year, Meier was named to the ACC's 50th Anniversary Team. In 2006, she was once again honored by the conference when she was named an ACC Legend at the 2006 ACC Women's Basketball Tournament.

Meier's success on the court was only outdone by her accomplishments in the classroom. She was named to the Dean's List from 1986-88. In 1988 she also earned GTE Academic All-America Second Team honors.

After receiving a bachelor's degree in English literature with cum laude honors in 1989, Meier went on to earn a master's degree in teaching English from Duke in 1990.

Following her career at Duke, Meier moved overseas to play three seasons with BBC Mini-Flat Waregem in Belgium from 1990-93. There, she helped lead her team to three First Division regular season titles and one Belgian Cup Championship. While in Belgium, Meier also spent time teaching classes of conversational English while coaching teams of 15- to

A native of Wheaton, Ill., Meier graduated from Wheaton Central High School in 1985 and in October 2009 was inducted into her high school's athletic hall of fame.

MEIER Y	EAR-BY-YEAR				
		Overall	Confe	erence	Post-
Year	School	W-L	W-L	Finish	Season
2001-02	Charlotte	16-13	7-7	t-7	
2002-03	Charlotte	21-9	12-2	1	NCAA 0-1
2003-04	Charlotte	17-14	8-6	7	WNIT 1-1
2004-05	Charlotte	22-9	9-5	t-5	WNIT 0-1
2005-06	Miami	17-13	6-8	6	WNIT 1-1
2006-07	Miami	11-19	2-12	11	
2007-08	Miami	9-21	2-12	12	
2008-09	Miami	13-17	2-12	t-10	
2009-10	Miami	22-14	4-10	t-10	WNIT 5-1
2010-11	Miami	28-5	12-2	t-1	NCAA 1-1
2011-12	Miami	26-6	14-2	2	NCAA 1-1
2012-13	Miami	21-11	11-7	t-4	NCAA 0-1
2013-14	Miami	16-15	8-8	8	WNIT 0-1
2014-15	Miami	20-13	8-8	8	NCAA 1-1
2015-16	Miami	24-9	10-6	t-5	NCAA 0-1
2016-17	Miami	24-9	10-6	7	NCAA 1-1
2017-18	Miami	18-8	8-5		
	Overall	325-205	133-1	18	11-12

MEIED VEAD DV VEAD



SHANEESE BAILEY

2016-17

Opposition at Kentucky vs. Albany Charlotte

at St. John's

Texas Tech

at Ohio State

Old Dominion

Loyola Chicago at FIU

Coppin State

at Pittsburgh

Notre Dame Virginia Tech

at Louisville

Boston College

at Wake Forest

at Florida State

at Virginia Tech Georgia Tech

vs. Georgia Tech

vs. Florida State vs. Duke FGCU

Quinnipiac

Virginia

Clemson

at Duke

at NC State

5 10 #4

REDSHIRT SENIOR | GUARD/FORWARD | 5-9

Callahan, Fla. | Florida Atlantic | University Christian School

0

0

4

2

2014-15 (at Florida Atlantic)

29 29

10

24

19

Cleveland State

Western Illinois

Webber International

at Colorado State at Long Beach State vs. New Mexico State

UNC-Wilmington

Middle Tennessee

at Marshall

Charlotte

at UTSA

at Rice

Old Dominion

Louisiana Tech

Southern Miss at North Texas

Western Kentucky

at Middle Tennessee

vs. Louisiana Tech

at Western Kentucky

at FIU

NJIT Northeastern 2013-14 (at Florida Atlantic)

Florida Memorial

at Western Illinois at Cleveland State Georgia Southern

vs. Abilene Christian at Texas Tech

at UNC-Wilmington Bethune-Cookman

vs. Jacksonville

at East Carolina

at Old Dominion

at Louisiana Tech

North Texas

at Charlotte

vs. Marshall

Southern Miss

at FIU UAB

UTEP

at Tulsa

15

Rhode Island

- Did not play versus Pittsburgh (2/15/18) because of an injury to a lower extremity, ending a streak of 17 straight starts and marking the first time in 59 games with Miami she did not take the court
- Has scored doubledigit points in nine of her 19 starts as a Hurricane and done so once in her other 39 outings with Miami
- Earned the first start of her Miami career against North Carolina (1/26/17) and set a

season high in points (17), matching her total from the prior 12 games, as well as in

rebounds (six), field goals made (seven) and minutes (24)

- One of four Floridians from the Orlando area and above to play for Katie Meier at Miami

2017-18

Vermont at Colorado

New Orleans

Michigan State

Kentucky Alabama State

at Notre Dame

Wake Forest at Florida State

Syracuse at Boston College

at Virginia Tech at North Carolina NC State

Pittsburgh at Virginia at Georgia Tech

Virginia Tech

Florida State

at Clemson

Louisville

vs. Sacramento State

Maine Maryland

St. John's

Duke

- Recorded the highest single-game rebounding total in each of her seasons at Florida Atlantic (15 as a freshman, 17 as a sophomore)
- Listed by Katie Meier as possibly the most athletic player she has ever coached
- Versatile defender who is explosive, can make plays in the air and has improved her 3-point range

As a Redshirt Junior (2016-17): Played in all 33 games and earned a pair of starts ... Averaged 3.3 points and 1.7 rebounds in 10.1 minutes per game ... Shot 36-of-43 from the free throw line to post a team-best (no min.) clip of 83.7 percent and rank fourth in makes ... Co-led Miami in rebounding on one occasion ... Notched a pair of rebounds in seven minutes of action her Miami debut at No. 19/19 Kentucky (11/11) ... Scored her first three points as a Hurricane and logged a co-season-high two steals versus Albany (11/13) ... Registered four points, three rebounds and her first two assists as a Hurricane in the home opener against Charlotte (11/16) ... Notched four points and the first blocked shot of her career at St. John's (11/20) ... Logged nine points on 4-of-5 shooting and a season-high-tying two steals versus Grambling State (11/25) ... Registered seven points and a season-high-tying two assists against Loyola Chicago (12/6) ... Scored six points in her first ACC road game at Pittsburgh (1/2) ... In her first start as a Hurricane versus North Carolina (1/26), set season highs in points (17), rebounds (six), minutes (24), field goals made (seven) and field goals attempted (10), plus tied her season best with two assists ... Scored Miami's first nine points against

Bailey Season / Career Highs
(Career includes two seasons at Florida Atlantic)
Points
Season: 14, vs. New Orleans, 11/21/17
Career: 29, vs. UAB, 1/8/15
ACC: 17, vs. North Carolina, 1/26/17
Rebounds
Season: 10, vs. Alabama State, 12/15/17
Career: 17, vs. NJIT, 11/28/14
ACC: 6, vs. North Carolina, 1/26/17

Assists
Season: 4, at Notre Dame, 1/4/18
Career: 4, at Notre Dame, 1/4/18

ACC: 4, at Notre Dame, 1/4/18
Steals

Season: 2*, vs. Florida State, 2/11/18 Career: 5, at Long Beach State, 12/19/14 ACC: 2*, vs. Florida State, 2/11/18 Blocked Shots

Season: 1*, vs. NC State, 2/8/18 Career: 1*, vs. NC State, 2/8/18 ACC: 1*, vs. NC State, 2/8/18 Field Goals Made

Season: 6, vs. Duke, 12/31/17 Career: 12, at FIU, 1/4/15 ACC: 7, vs. North Carolina, 1/26/17

Field Goal Attempts
Season: 11, vs. Duke, 12/31/17
Career: 21*, vs. UAB, 1/8/15
ACC: 11, vs. Duke, 12/31/17
Free Throws Made

Season: 6, vs. Louisville, 1/28/17 Career: 10, at Marshall, 1/17/15 ACC: 6, vs. Louisville, 1/28/17

Free Throw Attempts
Season: 9, vs. Louisville, 1/28/17
Career: 13, at Marshall, 1/17/15
ACC: 9, vs. Louisville, 1/28/17
3-Point Field Goals Made

Season: 2, at Colorado, 11/18/17 Career: 2*, at Colorado, 11/18/17 ACC: N/A

3-Point Field Goal Attempts Season: 3, at Colorado, 11/18/17 Career: 4, vs. UAB, 1/8/15 ACC: 2, vs. Duke, 12/31/17

Minutes
Season: 35, at Notre Dame, 1/4/18
Career: 37*, vs. UAB, 1/8/15
ACC: 35, at Notre Dame, 1/4/18

* Recorded more than once with most recent listed

the Tar Heels, matching her highest mark in any other full game all season ... Also earned the starting nod against Boston College (1/29), logging four points ... Posted six points and made all four of her free throw attempts at fifth-ranked Florida State (2/6) ... Registered eight points and went 4-of-4 from the stripe in the regular season finale against Georgia Tech (2/26) ... Totaled eight points, a co-game-high five rebounds and a season-high-tying two assists versus Georgia Tech (3/2) in the ACC Tournament opener.

As a Junior (2015-16): Transferred from Florida Atlantic University ... Sat out season due to NCAA transfer rules.

As a Sophomore at Florida Atlantic (2014-15): First Team All-C-USA ... C-USA Co-Player of the Week (12/1/14)

Played in 29 of 30 games with 28 starts and scored in double figures 25 times, including 16 games in a row ... Posted 15-plus points on 16 occasions and had a stretch of three straight games with 27-plus points ... Led the team in points per game (16.2), steals (34), field goal percentage (51.3), field goals made (175), free throws made (107) and free throws attempted (138) ... Ranked second on Florida Atlantic in rebounds per game (5.3), 3-point field goal percentage (min. 1 3PA per game, 35.3) and free throw percentage (77.5), as well as third in offensive rebounds (42) ... Finished fifth in Conference USA in field goal percentage, seventh in scoring and seventh in free throw percentage, one of just two players in the top seven

Continued on next page

SHANEESE BAILEY



of all three categories ... Set a career high with 37 minutes played in the season opener at UCF (11/14) and scored 10 points ... Tallied 16 points and seven rebounds in a victory at Bethune-Cookman (11/16) ... Posted a double-double with 26 points on 11-of-21 shooting and a career-high 17 rebounds, the most by an Owl all season, against NJIT (11/28), while setting a career high with three assists ... Scored 21 points and tied her career high with three assists in a win over Northeastern (11/29) ... Logged 17 points on 7-of-11 shooting in only 15 minutes in a victory over Webber International (12/6) ... Netted 16 points on 7-of-9 shooting against Long Beach State (12/19) and set a career high with five steals ... Recorded a double-double against New Mexico State (12/20) with 12 points and 12 rebounds ... Poured in a career-high 29 points on a career-best 12 made field goals (12-of-18) in a victory at FIU (1/4) ... Matched her career highs in minutes (37) and points (29) on 11-of-21 shooting in a win against UAB (1/8) and also had 11 rebounds for a double-double ... Tallied 27 points and seven rebounds against Middle Tennessee State (1/10) ... Logged 14 points and nine rebounds at Western Kentucky (1/15) ... Scored 16 points and shot 10-of-13 at the free throw line at Marshall (1/17) ... Had 25 points on 11-of-16 shooting to go along with four steals in only 18 minutes in a win over FIU (1/24) ... Netted 15 points on 7-of-11 shooting and had seven rebounds in just 18 minutes against Old Dominion (1/31) ... Recorded 24 points on 9-of-17 shooting against Louisiana Tech (2/12) ... Posted 17 points and shot 7-of-10 at the free throw line at North Texas (2/19) ... Tallied 19 points, seven rebounds in 34 minutes in a victory over Marshall (2/28) ... Scored 19 points in the C-USA Tournament opener against Louisiana Tech (3/11).

As a Freshman at Florida Atlantic (2013-14): C-USA Freshman of the Week (3/3/14)

Played in all 30 games with five starts and scored double digits seven times, including in three of the final five games of the season ... Finished second on the team in field goal percentage (48.6), third in offensive rebounds (50), fourth in rebounds per game (3.6), fourth in free throws attempted (64) and fifth in free throws made (41) ... Made her college debut at Akron (11/8), scoring two points in five minutes ... Poured in 15 points on 6-of-9 shooting in just 15 minutes in a win over Florida Memorial (11/16), also recording her first blocked shot ... Logged nine points, nine rebounds and a season-high four steals in a double overtime victory against UCF (12/13) ... Scored eight points in her first start, a win over Bethune-Cookman (1/2) ... Started and posted 11 points in a win against Rice (1/11) ... Tallied 11 points in only 13 minutes in a victory over North Texas (1/25) ... Tallied her first double-double with 14 points on 7-of-13 shooting and 10 rebounds at FIU (2/1) ... Scored a season-high 18 points on 6-of-9 shooting in just 20 minutes against Southern Miss (2/22), while also tying her season high with four steals and making the first 3-pointer of her career ... Played a season-high 24 minutes and logged a double-double with 13 points and a season-best 15 rebounds, the highest total by an Owl all season, in a win at Marshall (2/26), while also shooting 7-of-10 at the free throw line, both season highs ... Netted 11 points and pulled down seven rebounds in the first round of the C-USA Tournament against Marshall (3/11).

High School: Graduated from University Christian School ... Ranked among the top 250 prospects in her class by Collegiate Girls Basketball Report ... Listed as a three-star recruit by espnW HoopGurlz ... Scored over 1,000 points in her career ... Selected to the FABC/Source Hoops 3A All-State Team as a senior ... Named to the Florida Times-Union All-First Coast First Team as a senior, the second team as a junior and the third team as a sophomore and freshman ... Helped team to a 44-8 record over her final two seasons and won the district title both years ... Attended West Nassau High School as a freshman and led the 3A state classification in scoring ... Lettered in track and field all four years of high school and finished fourth in the 2A state high jump finals as a sophomore ... Earned a letter in volleyball as a freshman ... Member of the National Honor Society.

Personal: Full name is Shaneese Renae Bailey ... First name is pronounced Shuh-NEESE ... Born Sept. 15, 1994 ... Parents are Ken and Alma Bailey ... Mother is a physical education teacher ... Has an older sister, Shayla, and an older brother, Shannon ... Cousin of former NFL players Champ Bailey, a 12-time Pro Bowl selection, and Boss Bailey ... Majoring in communication studies ... Favorite athlete is Kobe Bryant because he will do whatever it takes to win ... Best sports memory is signing with Miami ... Chose Miami because of its atmosphere of both family and competition on the court and in the classroom ... Committed to Miami over Auburn, St. John's, USF and Temple.

CAREE	R ST	ATIS	TICS		Tota			3-Pc	oint		Free	Throw	S		Rebo	ounds								Scori	ing
Year	GP	GS	Min	Avg	FG	FGA	Pct	FG	FGA	Pct	FT	FTA	Pct	Off	Def	Tot	Avg	PF	FO	Ast	TO	Blk	Stl	Pts	Avg
2013-14*	30	5	421	14.0	70	144	.486	1	12	.083	41	64	.640	50	59	109	3.6	72	2	15	27	2	37	182	6.1
2014-15*	29	28	730	25.2	175	341	.513	12	34	.353	107	138	.775	42	112	154	5.3	80	2	29	59	1	34	469	16.2
2015-16	DNI)																							
2016-17	33	2	333	10.1	36	86	.419	0	10	.000	36	43	.837	21	36	57	1.7	50	1	14	36	1	15	108	3.3
2017-18	25	17	559	22.4	61	142	.430	4	23	.174	65	88	.739	35	64	99	4.0	44	1	25	43	5	16	191	7.6
TOTAL	117	52	2043	17.5	342	713	.480	17	79	.215	249	333	.748	148	271	419	3.6	246	6	83	165	9	102	950	8.1
* - at Flor	rida A	tlant	ic Univ	ersity																					



ENDIA BANKS

Freshman | Guard | 5-9



Duluth, Ga. | Duluth

- In the ninth game of her career, against No. 20/23 Kentucky (12/10/17). became the first Hurricane in over a year to record eight assists in an outing
- One of three Miami players from the Atlanta area, along with fellow freshman Taylor Mason (Decatur) and senior Erykah Davenport (Decatur)
- Of Miami's five freshmen, she is one of three who are 5-foot-9
- Possesses a high basketball IQ, has great command on the court and knows where everyone should be
- Has made a very smooth transition to the college game and can be a go-to scorer when needed

High School: Graduated from Duluth High School ... Listed by Prospects Nation. com as a four-star recruit and the No. 53 player in the country, including the No. 13 guard and the eighth-best player in Georgia ... McDonald's All-American Game nominee ... As a senior, named the Region 6-7A Player of the Year by the league's coaches and a Gwinnett Daily Post Super Six selection ... Helped lead her team to the state Sweet 16 while serving as a captain ... Tabbed as a Second Team All- Region 7-6A pick following a junior year in which she averaged 13.6 points, 7.0 rebounds, 3.9 assists, 2.4 steals

and 1.3 blocks per game ... Also chosen as a Second Team All-Region 6-7A pick as a sophomore ... George Rogers, the 1980 Heisman Trophy winner and first pick in the 1981 NFL Draft, also attended Duluth, as did Brian McCann of the Houston Astros and former MLB player Nick Green.

Personal: Full name is Endia Nakvra Banks ... First name is pronounced IN-Dee-Uh, like the country ... Born Feb. 9, 1999 in Starkville, Miss. ... Parents are Dewitt Banks and Yalunda Winters ... Has two younger sisters, Olivia and London ... Intends to major in physical therapy ... Enjoys playing the piano and drawing ... Favorite athlete is LeBron James because he is a champion and it is so rare it is to find a player with his size and athleticism ... Best sports memory is defeating her top rival, Norcross High School, as a freshman ... Chose Miami because of the way the coaches treated her and the family-oriented nature of the program ... Committed to Miami over Auburn, Cincinnati and Georgia Tech.

2017-18			
Opposition	Р	R	Α
FIU	15	8	4
Vermont	3	4	5
at Colorado	11	4	5
New Orleans	2	3	5 5 2 2
Maine	4	3	2
Maryland	10	3	1
Michigan State	10	2	1
St. John's	10	6	0
Kentucky	13	2	8
Alabama State	7	6	3
vs. Sacramento State	6	10	5
vs. Southern Illinois	14	6	5
Bethune-Cookman	4	3	1
Duke	6	3	4
at Notre Dame	8	6	6
Wake Forest	8	4	1
at Florida State	14	6	1
at Clemson	8	4	0
Syracuse	5	4	3
at Boston College	6	5	2
Louisville	9	2	0
at Virginia Tech	4	5	2
at North Carolina	9	8	6
NC State	0	1	1
Florida State	6	2	2
Pittsburgh	5	7	4
at Virginia	-	-	-
at Georgia Tech	-	-	-
Virginia Tech	-	-	-

Banks Season / Career Highs

Points

Season: 15, vs. FIU, 11/10/17 Career: 15, vs. FIU, 11/10/17 14, at Florida State, 1/11/18

Rebounds

Season: 10, vs. Sacramento State, 12/18/17 Career: 10, vs. Sacramento State, 12/18/17 8, at North Carolina, 2/4/18

Assists

Season: 8, vs. Kentucky, 12/10/17 Career: 8, vs. Kentucky, 12/10/17 6*, at North Carolina, 2/4/18

Season: 3*, vs. Duke, 12/31/17 Career: 3*, vs. Duke, 12/31/17 vs. Duke, 12/31/17

Blocked Shots

Season: 1, at Boston College, 1/21/18 Career: 1, at Boston College, 1/21/18 1, at Boston College, 1/21/18

Field Goals Made

Season: 7, vs. FIU, 11/10/17 Career: 7, vs. FIU, 11/10/17 6, at Florida State, 1/11/18

Field Goal Attempts

Season: 13, vs. FIU, 11/10/17 Career: 13, vs. FIU, 11/10/17 10, at Florida State, 1/11/18

Free Throws Made

Season: 6, vs. Michigan State, 11/30/17 Career: 6, vs. Michigan State, 11/30/17 2*, at Clemson, 1/14/18

Free Throw Attempts

Season: 8, vs. Southern Illinois, 12/20/17 Career: 8, vs. Southern Illinois, 12/20/17 2*, vs. Louisville, 1/28/17

3-Point Field Goals Made

Season: 1*, at North Carolina, 2/4/18 Career: 1*, at North Carolina, 2/4/18 ACC: 1*, at North Carolina, 2/4/18

3-Point Field Goal Attempts

Season: 3*, vs. Sacramento State, 12/18/17 Career: 3*, vs. Sacramento State, 12/18/17 2*, at Virginia Tech, 1/28/18

Minutes

Season: 36, vs. Southern Illinois, 12/20/17 Career: 36, vs. Southern Illinois, 12/20/17 32, at North Carolina, 2/4/18

* Recorded more than once with most recent listed

CAREE	R ST	ATIS	STICS		Tota	ıl		3-P	oint		Free	Throw	S		Rebo	ounds								Scor	ring
Year																									
2017-18	26	26	677	26.0	79	181	.436	7	38	.184	32	48	.667	31	86	117	4.5	48	0	74	75	2	27	197	7.6
TOTAL	26	26	677	26.0	79	181	.436	7	38	.184	32	48	.667	31	86	117	4.5	48	0	74	75	2	27	197	7.6



LAURA CORNELIUS

JUNIOR | GUARD | 5-8

Groningen, Netherlands | Caland Lyceum

Opposition FIU

Vermont at Colorado New Orleans Maine

Maryland Michigan State St. John's

Duke at Notre Dame

at Florida State at Clemson

at Boston College

at Virginia Tech

at North Carolina

NC State Florida State Pittsburgh

at Virginia at Georgia Tech Virginia Tech

Wake Forest

Syracuse

Kentucky Alabama State vs. Sacramento State vs. Southern Illinois

2017-18

- While injured this season, team cocaptain is serving phenomenally on the sidelines helping the coaches, as well as taking the other guards under her wing and aiding in the film room
- In her first 45 games at Miami, recorded three of the 18 occurrences in program history of a player making at least six 3-pointers
- Has twice shot 6-of-6 from 3-point range, something no other Hurricane has done even once, doing so against NC State (12/30/15) in her first-career ACC game and at Pittsburgh (1/2/17)
- Missed Miami's game at St. John's last season due her to participation in the 2017 FIBA EuroBasket Qualifiers with the Dutch National Team and then did not play in the next game versus Grambling State as a coach's decision
- Verbally committed to Gonzaga as a class of 2014 prospect, but reopened her recruitment after a right knee injury
- True court leader who excels in the pick and roll game and possesses both elite court vision and basketball IQ

As a Sophomore (2016-17): All-ACC Academic Team ... Miami Thanksgiving Tournament All-Tournament Team

Played in 31 of 33 games and earned six starts ... Scored in double figures 10 times, including posting 20-plus twice ... Led Miami in 3-point percentage (min. 1 3PM per game, 37.3) and placed second in assists (2.8) ... Ranked third on the team in minutes (25.8) and 3-pointers made (44) ... Finished fourth among Hurricanes in scoring (8.0), steals (1.2) and defensive rebounding (2.5), as well as tied for fifth in field goals made (87) ... Recorded the most 3-pointers made (six), 3-pointers made without a miss (six) and field goals made without a miss (eight) by a Hurricane all season ... Led or co-led Miami in scoring four times, in rebounding twice and in assists eight times ... Posted a top-10 singleseason 3-point percentage for the second year in a row, tying for No. 10 in the Miami record book ... Connected on six 3-pointers in a game without a miss for the second straight season, something no other Hurricane has done even once ... Logged the 17th and 18th occurences in program history of a Miami player making at least six 3-pointers in a game ... Lone player in the ACC all season to make eight field goals in a game without a miss and to make six 3-pointers without a miss ... Ranked No. 14

Opposition Opposition Wright State Bethune-Cookman at Old Dominion at Kentucky vs. Albany Charlotte 4 at St. John's at Lovola Chicago Grambling State
Texas Tech
at Ohio State at Charlotte Milwaukee La Salle Old Dominion 0 Illinois Loyola Chicago at FIU Coppin State UMass Lowell vs. Baylor Coppin State Maine vs. Indiana Florida State at Pittsburgh NC State at NC State at Virginia Pittsburgh at Clemson Wake Forest Notre Dame Virginia Tech at Louisville at Syracuse 0 at North Carolina North Carolina Florida State at Wake Forest Syracuse at Florida State at Boston College Virginia Clemson 0 14 10 at Notre Dame at Duke at Virginia Tech Georgia Tech vs. Georgia Tech Virginia Tech Louisville at Florida State vs. Florida State vs. Pittsburgh vs. Florida State vs. Notre Dame 2 vs. South Dakota State 18

Career: 24, at Pittsburgh, 1/2/17 24, at Pittsburgh, 1/2/17 Rebounds Season: N/A Career: 8, at North Carolina, 1/17/16 8. at North Carolina, 1/17/16 Assists Season: N/A Career: 7*, at Kentucky, 11/11/16 7, at North Carolina, 1/17/16 Steals Season: N/A Career: 3*, at Wake Forest, 2/2/17 ACC: 3*, at Wake Forest, 2/2/17 **Blocked Shots** Season: N/A Career: 1, at Georgia Tech, 2/11/16 1, at Georgia Tech, 2/11/16 Field Goals Made

Points

Season: N/A

Cornelius Season / Career Highs

Season: N/A Career: 8*, at Pittsburgh, 1/2/17 8, at Pittsburgh, 1/2/17 Field Goal Attempts Season: N/A

Career: 14, vs. North Carolina, 1/26/17 14, vs. North Carolina, 1/26/17 Free Throws Made

Season: N/A Career: 4!*, vs. Georgia Tech, 3/2/17 ACC: 3*, at Duke, 2/19/17

Free Throw Attempts Season: N/A Career: 6, at Ohio State, 12/1/16

4* at Duke 2/19/17 3-Point Field Goals Made Season: N/A

Career: 6*, at Pittsburgh, 1/2/17 ACC: 6*, at Pittsburgh, 1/2/17

3-Point Field Goal Attempts Season: N/A

Career: 10, vs. Texas Tech, 11/27/16 8*, vs. North Carolina, 1/26/17 Minutes

Season: N/A Career: 36, vs. North Carolina, 1/26/17 36, vs. North Carolina, 1/26/17

* Recorded more than once with most recent listed ! ACC Tournament game

in the conference in 3-point percentage and placed No. 10 in ACC-only play (39.1) ... In conference action only, also finished No. 11 in assist/ turnover ratio (1.26:1) and No. 13 in assists (3.1) ... Making her first start as a collegian, logged a career-high-tying seven assists, good for a game best, at No. 19/19 Kentucky (11/11) in the season opener ... Had a team-best 12 points on 5-of-7 shooting, plus a co-season-high three steals, tying for the game lead, in a team-high 27 minutes versus Albany (11/13) ... Missed Miami's game at St. John's (11/20) due to her participation in the 2017 FIBA EuroBasket Qualifiers with the Dutch National Team and then did not play in the following game versus Grambling State (11/25) due to a coach's decision ... Upon returning to the court, scored a game-high 22 points, then a career best, against Texas Tech (11/27), shooting 8-of-13 from the field, including 6-of-10 from long range, with both marks co-career-highs in makes ... Logged 11 points and three assists in the overtime triumph at No. 9/10 Ohio State (12/1) ... Scored 13 points versus Loyola Chicago (12/6) ... Pulled down a team-best six boards at FIU (12/16) ... Tallied a season- and game-high 24 points in just 21 minutes at Pittsburgh (1/2), hitting all eight of her field goal attempts, including finishing 6-of-6 from beyond the arc ... Scored nine points and dished out a co-game-high five assists, with just one turnover, in 34 minutes in the win at RV/No. 23 NC State (1/5) ... Posted eight points at No. 9/8 Louisville (1/15) ... Recorded a team-best six assists versus No. 7/6 Notre Dame (2/8) ... Finished with 13 points and six rebounds against

Quinnipiac

Continued on next page

Laura Cornelius



No. 15/16 Virginia Tech (1/11) ... Playing a career- and game-high 36 minutes, registered 19 points, shooting 5-of-8 from 3-point range, and grabbed six boards versus North Carolina (1/26) ... Notched 15 points, tying for the team lead, against Boston College (1/29), shooting 5-of-6 from the floor, including 3-of-4 from beyond the arc ... At Wake Forest (2/2), logged eight points, a co-team-best five assists and a season-high-tying three steals ... Scored 14 points against Clemson (2/12) ... Had 10 points and a game-leading five assists at No. 13/14 Duke ... Tallied six boards at Virginia Tech (2/23) ... Scored eight points, grabbed a co-game-best five boards and tied her career high in free throws made by finishing 4-of-4 at the line versus Georgia Tech (3/2) in the ACC Tournament opener ... Logged nine points and a team-high four assists in the ACC Tournament quarterfinal win over No. 8/12 Florida State (3/3) ... Pulled down a season-best seven rebounds against FGCU (3/18) in the first round of the NCAA Tournament.

As a Freshman (2015-16): Played in all 33 games, logging double-digit points in six of them ... Led the team in 3-point percentage (42.3) and finished third in 3-pointers made (47) ... Also tied for third on the team in assists (2.5) and ranked fifth in minutes (22.4) ... Posted the third-best 3-point percentage in a single season in program history ... Tied the school record with four 3-pointers made in an NCAA Tournament game ... Became the first Hurricane to make six 3-pointers in a game without a miss and was the eighth (16th occurrence) with at least a half-dozen 3-pointers in a contest ... Finished third in the ACC in 3-point percentage and also ranked third in conferenceonly games with a 43.6 percent clip ... Ranked fourth among ACC freshmen in assists ... One of two ACC players to make six 3-pointers in game without a miss and the only one to do so in an ACC contest ... Made her Hurricane debut against Wright State (11/13), finishing with six points and four assists in 24 minutes ... Scored eight points and dished out a game-high five assists at Old Dominion (11/17) ... Logged her first double-digit scoring game with 10 points against Milwaukee (11/27), shooting 4-of-4 from the floor and 2-of-2 at the stripe ... Tallied a co-game-high five assists to go along with two assists, her first-career multi-steal game, versus UMass Lowell (12/6) ... Scored 12 points in the win over Indiana (12/20) ... In the first ACC game of her career, shot 6-of-6 from 3-point range and 2-of-2 at the line to tally a season-high 20 points in the victory against NC State (12/30) ... Posted five assists and a season-high three steals versus Pittsburgh (1/7) ... Poured in 17 points and shot 5-of-8 from 3-point range at Clemson (1/10) ... Filled the stat sheet in Miami's win at North Carolina (1/17), tallying 13 points, a team-best eight rebounds and a season- and game-high seven assists in a season-high 34 minutes ... Registered co-game-high five assists versus No. 10/10 Louisville (2/25) ... Scored 18 points on 7-of-11 shooting from the floor, including 4-of-6 from beyond the arc, in the NCAA Tournament against South Dakota State (3/19).

High School/Prior to Miami: Graduated from Caland Lyceum ... Played for CTO Amsterdam in Women's First Division in the Netherlands ... Averaged 15.8 points, 6.1 rebounds, 3.3 assists and 2.7 steals per game in 2013-14 ... Listed by ProspectsNation.com as a five-star prospect and the third-best international prospect in her class, including the top point guard ... Named to the Women's First Division All-Star Team in 2014 and helped her team reach the playoff semifinals ... Set the CTO Amsterdam career records for points, assists and steals, as well as ranked third in rebounds ... Named the Rookie of the Year in the Dutch Eredivisie in 2012-13 after posting 12.0 points, 4.3 rebounds, 4.0 assists and 1.6 steals per game ... Helped her team advance to the playoff semifinals that season ... Recorded 6.7 points, 3.3 rebounds, 2.8 assists and 1.0 steal per game in 2011-12 ... In July 2015, led the FIBA U19 World Championship in assists (6.7) and ranked fifth in average efficiency rating (18.1) ... Part of the first Dutch team regardless of age or gender to win a top-flight medal at a European Championship, earning bronze at the FIBA U20 European Championship in July 2015 ... Ranked eighth in the tournament in 3-point percentage (42.9) and ninth in assists (2.9) ... Averaged 11.4 points per game at the FIBA U19 World Championship in July 2013 ... Selected to the All-Star Five at the FIBA U18 European Championship Division A in July 2013 after finishing first in free throw percentage (85.2), seventh in 3-point percentage (40.0), eighth in field goal percentage (42.7) and ninth in assists (3.0) ... Also played in four other FIBA competitions from 2010-15, for a total of eight.

Personal: Full name is Laura Cornelius ... Born Feb. 8, 1996 ... Parents are Ernst-Jan Cornelius and Marie-Louise Cornelius-DeJonge ... Father is an agriculture official and mother works at a law firm ... Has a younger brother, Stefan ... Intends to major in public health ... Favorite athletes are Stephen Curry because of his shooting ability and great skills, and LeBron James because of his strong mentality and athleticism ... Best sports memory is winning the bronze medal at the 2015 U20 FIBA European Championship Division A ... Chose Miami because of its basketball program and high-level academics ... Committed to Miami over Duke, Gonzaga, Iowa State and Kansas State.

CAREE	R ST	ATIS	STICS		Tota	ıl		3-P	oint		Free	Throw	S		Rebo	ounds								Scori	ing
Year	GP	GS	Min	Avg	FG	FGA	Pct	FG	FGA	Pct	FT	FTA	Pct	Off	Def	Tot	Avg	PF	FO	Ast	TO	Blk	Stl	Pts	Avg
2015-16	33	0	738	22.4	66	167	.395	47	111	.423	8	10	.800	14	53	67	2.0	55	1	84	56	1	23	187	5.7
2016-17	31	6	799	25.8	87	215	.405	44	118	.373	31	41	.756	25	77	102	3.3	59	1	88	77	0	38	249	8.0
2017-18	0	0	0	0.0	0	0	.000	0	0	.000	0	0	.000	0	0	0	0.0	0	0	0	0	0	0	0	0.0
TOTAL	64	6	1537	24.0	153	382	.401	91	229	.397	39	51	.765	39	130	169	2.6	114	2	172	133	1	61	436	6.8



ERYKAH DAVENPORT

Wright State

at Charlotte Milwaukee La Salle

Coppin State UMass Lowell

vs. Baylor

NC State at Virginia

Pittsburgh at Clemson Wake Forest

Florida State

at Virginia Tech

at Boston College

at Georgia Tech

at Notre Dame

Virginia Tech Louisville at Florida State

vs. Pittsburgh

vs. Florida State

vs. Notre Dame vs. South Dakota State

at North Carolina

vs. Indiana

Illinois

0

Bethune-Cookman at Old Dominion

at Lovola Chicago

SENIOR | FORWARD/CENTER | 6-2

Opposition

at Kentucky

vs. Albany

at St. John's

Grambling State
Texas Tech
at Ohio State

Old Dominion

Loyola Chicago at FIU

Coppin State

Florida State

at NC State

Virginia Tech

at Louisville

at Syracuse

North Carolina Boston College

at Wake Forest

at Florida State

at Virginia Tech Georgia Tech vs. Georgia Tech

vs. Florida State

Virginia Clemson

at Duke

vs. Duke

Quinnipiac

Charlotte

Decatur, Ga. | Tucker

6 8 19

12 7 1

10 9 5

20

0

2017-18

Opposition

New Orleans

Maine Maryland Michigan State

Kentucky Alabama State

vs. Sacramento State

vs. Southern Illinois

Bethune-Cookman

Duke at Notre Dame

at Florida State

at Boston College

Louisville at Virginia Tech

at North Carolina

Florida State

at Virginia at Georgia Tech Virginia Tech

Pittsburgh

at Clemson

Syracuse

NC State

St. John's

FIU

- Logged 11 doubledoubles in her career, including four against ranked teams, versus ACC opponents and nine this season
- Has seven 20-point outings this year after tallying zero in her first three campaigns
- Suffered a lower extremity injury versus Sacramento State (12/18/17) and played iust three minutes
- In Miami's victory over Southern Illinois (12/20/17), did not play for the first time as a collegian, snapping a

streak of 110 straight appearances

- In Miami's victory over New Orleans

(11/21/17), had the 18th 19-rebound game in

program history, tied for ninth on the single-game list and good for the most since Tamara James had 21 in 2002

- Against New Orleans (11/21/17) and Maine (11/24/17), became the first Hurricane with a double-double in consecutive games since Shawnice Wilson on 3/8/13 and 3/24/13, as well as the first with 30 rebounds in a two-game stretch since Wilson did so in the same two
- Versus New Orleans (11/21/17), Maine (11/24/17) and Maryland (11/26/17), became the first Miami player with double-digit rebounds in three straight games since Shawnice Wilson on 2/21/13, 2/24/13 and 2/28/13
- Against Clemson (1/14/18), Syracuse (1/18/18) and Boston College (1/21/18), became the first Miami player with three consecutive double-doubles since Shawnice Wilson on 2/21/13, 2/24/13 and 2/28/13
- Team co-captain represented Miami at 2017 ACC Women's Basketball Media Day
- First Hurricane freshman in the Meier era to record 13 rebounds in a game away from home (3/20/15 vs. Washington), with Shenise Johnson (FIU, 11/25/08) the only prior one with even 12
- Possesses quality composure and leadership, as well as tremendous athleticism
- Runs the floor well, has great speed and has improved her game to include pinch post play and a 10-foot jump shot

As a Senior (2017-18): Katrina McClain Award Watch List, Miami Thanksgiving Tournament All-Tournament

νa	venport Season / Career Highs
Poi	nts
Sea	nson: 24, at Notre Dame, 1/4/18
Car	eer: 24, at Notre Dame, 1/4/18
AC(C: 24, at Notre Dame, 1/4/18
Rel	oounds
Can	son, 10 vs. Nov. Orleans, 11/21/17

Opposition

0

at Middle Tenne

North Florida

Arizona State

Illinois State Tulsa

Wisconsin

at Tulane

LSII

Florida A&M

Boston College

at Virginia Tech

Notre Dame

Clemson at Duke

Virginia

at Louisville at Pittsburgh Virginia Tech

at Florida State

at Syracuse Georgia Tech at NC State

North Carolina

at Wake Forest Florida State

vs. Notre Dame

vs. Washington

vs. Virginia

at Iowa

10

0

Jacksonville

Coppin State vs. UCLA

Season: 19. vs. New Orleans. 11/21/17 Career: 19, vs. New Orleans, 11/21/17 15, vs. Duke, 2/7/16 Assists

Season: 4, vs. Pittsburgh, 2/18/18 Career: 4, vs. Pittsburgh, 2/18/18 4, vs. Pittsburgh, 2/18/18 Steals

Season: 6, vs. Louisville, 1/28/17 Career: 6, vs. Louisville, 1/28/17 ACC: 6, vs. Louisville, 1/28/17 **Blocked Shots**

Season: 3, vs. Kentucky, 12/10/17 Career: 5, at Loyola Chicago, 11/21/15 ACC: 2*, vs. Florida State, 2/11/18 **Field Goals Made**

Season: 12, at Notre Dame, 1/4/18 Career: 12, at Notre Dame, 1/4/18 12, at Notre Dame, 1/4/18 **Field Goal Attempts**

Season: 19, at Notre Dame, 1/4/18 Career: 19, at Notre Dame, 1/4/18 19, at Notre Dame, 1/4/18

Free Throws Made Season: 10, at Virginia Tech, 1/28/18 Career: 10, at Virginia Tech, 1/28/18 10, at Virginia Tech, 1/28/18

Free Throw Attempts Season: 12, at Virginia Tech, 1/28/18 Career: 12, at Virginia Tech, 1/28/18 12, at Virginia Tech, 1/28/18 3-Point Field Goals Made

Season: N/A Career: N/A

3-Point Field Goal Attempts Season: N/A

Career: 1, vs. Virginia Tech, 2/21/16 1, vs. Virginia Tech, 2/21/16 Minutes

Season: 35, vs. Kentucky, 12/10/17 Career: 35, vs. Kentucky, 12/10/17 34. vs. Duke. 12/31/17

* Recorded more than once with most recent listed

As a Junior (2016-17): Miami Holiday Tournament All-Tournament Team

Played in all 33 games, starting the first 18 outings and the final 12 for a total of 30 ... Scored double-digit points nine times, including eight times in the first 12 games of the season ... Posted 10 rebounds twice and had five steals three times ... Finished with two double-doubles ... Led the Hurricanes in field goal percentage (min. 1 FGM per game, 56.5) ... Ranked second on the team in blocked shots (23), rebounding (4.9), offensive rebounding (2.0) and defensive rebounding (2.9) ... Placed third among Hurricanes in steals (1.4), fourth in field goals made (95) and fifth in both scoring (6.8) and free throws made (33) ... Paced Miami in scoring twice and led or co-led the team in rebounding seven times ... Just missed qualifying for the ACC field goal percentage leaderboard and would have finished fifth if eligible ... Had 10 points and five rebounds in the season opener at No. 19/19 Kentucky (11/11) ... Posted 10 points and a co-game-high three steals versus Albany (11/13), finishing 4-of-5 at the line ... Notched 11 points on 5-of-5 shooting to go along with a game-leading four steals and a career-high-tying two assists against Charlotte (11/16) ... Set career highs in points (team-high 16) and minutes (34) at St. John's (11/20), as well as posted co-season-highs in field goals made (six), free throws made (four) and blocks (co-game-high two), plus grabbed nine rebounds ... Marked the fourth game in a row she scored in double figures ... Shot 3-of-3 from the field and from the line to finish with nine points against Grambling State (11/25) ... Logged eight points and eight rebounds versus Texas Tech (11/27) ... Posted 10 points on 5-of-7 shooting and a co-season-high 10 rebounds, good for the team lead, in the overtime victory at No. 9/10 Ohio State (12/1), earning her first double-double in 32 minutes of action ... Recorded eight points, five rebounds, a co-season-high five steals and a co-season-high two blocks, leading all players in the

Continued on next page

ERYKAH DAVENPORT

latter two categories, versus Old Dominion (12/4) ... Finished with 10 points on 5-of-6 shooting to go along with a game-best nine rebounds against Loyola Chicago (12/6) ... Scored a co-game-high 15 points on 6-of-7 shooting from the field versus Coppin State (12/19) ... Registered her second double-double against Maine, tallying 10 points on 5-of-7 shooting and a game-best 10 boards, tying her season high ... Recorded eight points and a team-leading six rebounds to go along with a co-game-high two steals at Pittsburgh (1/2) ... Had a co-game-high three steals versus No. 7/6 Notre Dame (1/8) ... Grabbed eight rebounds in the win at RV/No. 23 NC State (1/5) ... Logged a season-high-tying five steals, tied for the game lead, against Boston College (1/29) ... At Wake Forest (2/2), had eight points and a co-season-high two blocked shots, tying for the game high ... Posted nine points, a team-high-tying five rebounds and a co-season-best two blocks, good for the game lead, at fifth-ranked Florida State (2/6) ... Against Virginia (2/9), led the team with a pair of blocks, notching two for the third game in a row ... Tallied 10 points, a co-team-high five boards and a game-best five steals, tying a season high, versus Clemson (2/12) ... Finished with eight points and a career-high-tying two steals against Georgia Tech (2/26) ... Co-led all players with five rebounds versus Georgia Tech (3/2) in the ACC Tournament opener ... Notched eight rebounds in both of Miami's NCAA Tournament games, against FGCU (3/18) and Quinnipiac (3/20), tying for the team lead in the latter.

As a Sophomore (2015-16): Played in all 33 games, starting the first 11 contests and the final 10 for a total of 21 ... Scored in double figures seven times ... Lone Hurricane to tally five blocked shots in a game and tied for the most rebounds (15) and steals (five) on the team in a game all season ... Led Miami in defensive rebounds (3.6) and finished second in blocked shots (25) ... Ranked third on the team in field goal percentage (51.2) and rebounding (5.2) ... Fourth among Hurricanes in offensive rebounding (1.6) and free throws attempted (72), as well as fifth in steals (31) ... Averaged 6.2 points, scoring a total of 203 points on the season ... Made her first-career start in the season opener against Wright State (11/13) ... Nearly recorded a double-double with 10 points on 5-of-6 shooting and a co-game-high nine rebounds at Old Dominion (11/17) ... Led the Hurricanes in rebounding for the second game in a row with nine at Loyola Chicago (11/21) ... Scored 12 points, recorded four steals and blocked two shots versus La Salle (11/29) ... Recorded double-digit points in back-to-back games for the first time in her career with 10 against both Coppin State (12/4) and UMass Lowell (12/6) ... Posted 11 points in Miami's victory over FIU (12/22) ... Tallied 12 points at Clemson (1/10) ... Finished with nine points and a co-team-high seven boards at Virginia Tech (1/28) ... Led all players with eight rebounds against eventual NCAA runner-up Syracuse (2/1) ... Scored eight points and grabbed a game-high nine rebounds versus Boston College (2/4) ... Set a career best with a game-high 15 rebounds in the Hurricanes' victory over Duke (2/7), marking her fourth straight game with at least seven boards ... Logged 12 points on 5-of-7 shooting blocked a pair of shots in her first-career game in her home state when Miami won at Georgia Tech (2/11) ... Tied for the team lead with seven rebounds against Virginia Tech (2/21) ... Registered nine points, seven rebounds, a game- and career-high five steals and two blocks at N

As a Freshman (2014-15): Played in all 33 games, twice scored double figures and finished second on Miami with 18 blocks ... Ranked fifth on the team with 121 rebounds on the season and had the most boards of any Hurricane in a single game with 13 in the first round of the NCAA Tournament ... Had six points, two rebounds and one block in her Hurricane debut against Oakland (11/14) ... Recorded a block in each of the first five games of her career ... Set then-career bests in points (nine), rebounds (five), field goals (four) and field goal attempts (six) in the win over Jacksonville (12/6), with her five boards tying for the team lead ... Recorded multiple blocks for the first time in her career in Miami's win over Boston College (1/4) ... Set a season high with three steals at Virginia Tech (1/11) and also had five rebounds ... Set a then-career best with a team-high seven rebounds and also played a season-high 24 minutes at No. 16/14 Duke (1/18) ... Set a new career high in rebounds for the second consecutive game, this time grabbing nine to tie for the game's top mark in the win over Virginia (1/21) ... Recorded a season-high 13 points and pulled down eight rebounds, including a career-high six on the offensive end, at Pittsburgh (2/1), while also equaling her career best with two blocks ... Had seven rebounds in the win over Virginia Tech (2/5), the fourth time in a five-game stretch she had seven-plus boards ... Posted eight points and a season-high-tying three steals in the victory at No. 23/22 Syracuse (2/12) ... Scored in double figures for the second time in her career with 10 points against No. 17/14 North Carolina (2/22), giving her 100 points as a Hurricane ... Led all players with a season-high 13 rebounds in the win over No. 6 seed Washington (3/20) in the first round of the NCAA Tournament, with the 13 boards placing her tied for seventh in program history in NCAA Tournament action, her five offensive rebounds tied for eighth and eight defensive boards tied for sixth ... Became the eighth player

High School: Graduated from Tucker High School ... Averaged 15.0 points, 10.0 rebounds, 6.0 assists and 4.0 steals per game as a senior, leading her team in scoring, rebounding and steals ... Ranked as a three-star prospect and top-25 forward recruit by ESPN HoopGurlz ... Selected as the 5A Georgia Player of the Year as a senior ... Team captain and team MVP as both a junior and senior ... Won the first state title in school history as a senior, finishing the season with a 27-4 record ... Averaged 16 points and nine rebounds as a junior ... Named all-state as a sophomore and junior ... Received a varsity letter in basketball all four years of high school ... Played on the volleyball team as a junior and senior ... Junior class president ... Graduated with honors distinction ... Member of the beta club ... Part of the Cupcake Kids, a volunteer organization ... High school prom queen ... Notable Tucker alumni in athletics include Dwayne Harris of the New York Giants and former NBA player MarShon Brooks, who now plays in China.

Personal: Full name is Erykah Joyn'e Davenport ... First name is pronounced like Erica ... Nickname is "E" ... Born July 24, 1996 ... Mother is Quovadis Davenport ... Has an older brother, Erus ... Majoring in broadcast journalism ... Enjoys singing and taking pictures ... Favorite athlete is Érika de Souza of the Atlanta Dream.

CAREE Year			STICS Min	Avg	Tota FG	I FGA	Pct	3-Po FG		Pct	Free FT	Throw FTA	s Pct	Off	Rebo Def	ounds Tot	Avg	PF	FO	Ast	то	Blk	Stl	Scor Pts	
2014-15	33	0	409	12.4	50	114	.439	0	0	.000	16	37	.432	47	74	121	3.7	76	2	4	48	18	21	116	3.5
2015-16	33	21	591	17.9	83	162	.512	0	1	.000	37	72	.514	53	119	172	5.2	80	3	14	53	25	31	203	6.2
2016-17	33	30	609	18.5	95	168	.565	0	0	.000	33	60	.550	65	97	162	4.9	86	3	13	50	23	45	223	6.8
2017-18	25	25	630	25.2	122	225	.542	0	0	.000	64	100	.640	85	132	217	8.7	72	0	26	54	19	35	308	12.3
TOTAL	124	76	2239	18.1	350	669	.523	0	1	.000	150	269	.558	250	422	672	5.4	314	8	57	205	85	132	850	6.9



SERENA-LYNN GELDOF

SOPHOMORE | CENTER | 6-6

Ostend, Belgium | KA Redingenhof Leuven

- After participating in just 12 of 33 games as a freshman. played in each of Miami's first 13 games this season
- Had at least eight points and seven rebounds in back-to-back games, against Alabama State (12/15/17) and Sacramento State (12/18/17), after never reaching either number once previously
- Blocked four shots in the victory over Vermont (11/12/17), matching her total from the entire 2016-17 season
- Tallest player Miami has signed out of high school under Katie Meier
- Joins fellow 6-foot-6 center Shawnice "Pepper" Wilson as the two tallest Hurricanes to play for Meier
- Highly-skilled post player with great fluidity and dexterity for her size, allowing her to play in Miami's system
- Added about 15 pounds to her frame since her freshman year and is a player whose potential and development the staff is excited about
- Gained confidence while playing with the Belgian National Team at the 2017 FIBA European Championships, as the team won a bronze medal

Deposition							
FIU 3 2 0 Vermont 7 3 0 2 0 at Colorado 5 4 0 Charlotte 0 1 New Orleans 6 2 0 Grambiling State Maryland 5 2 1 1 Michigan State 0 1 0 0 St. John's 4 5 0 Michigan State 8 7 1 at FIU 2 2 vs. Sacramento State 8 8 0 0 Nes Orleans 4 5 0 Old Dominion Mentucky 0 0 0 0 Loyola Chicago 2 0 Duke 1 1 0 1 0 1 New Orleans 6 2 0 0 Duke 1 0 1 0 0 Duke 1 0 1 0 0 Duke 1 0 1 0 0 0 Duke 1 0 1 0 0 0 Duke 1 0 0 0 0 0 Duke 1 0 0 0 0 0 Duke 1 0 0 0 0 0 0 Duke 1 0 0 0 0 0 0 0 Duke 1 0 0 0 0 0 0 0 0 0 Duke 1 0 0 0 0 0 0 0 0 0 0 0 0 0 0 0 0 0 0		n	n	4		D	
Vermont 7 3 0 vs. Albany 0 3 at Colorado 5 4 0 Acharlotte 0 1 Maine 6 2 0 at St. John's 3 2 Maine 6 2 0 Grambling State - - Michigan State 5 2 1 Texas Fech - - Michigan State 4 5 0 ID Obermion - - Kentucky 0 0 0 Loyola Chicago 2 0 Xys Southern Illinois 8 8 0 Coppin State 2 1 Xys Southern Illinois 3 0 Horida State - -						K	_
at Colorado 5 4 0 Charlotte 3 1 New Orleans 6 2 0 Grambling State - Maryland 5 2 1 1 Fexas Fech - Fexas Fexa	110					7	
New Orleans 6 3 0 at St. John's 3 2 Maine 6 2 0 at St. John's 3 2 Maryland 5 2 1 Texas Tech - - Michigan State 0 1 0 oth Old Dominion - - Kentucky 0 0 0 Loyola Chicago 2 0 Alabama State 8 7 1 at FIL 2 2 vs. Southern Illinois 0 3 0 Maine 0 1 3 0 Hentuck 2 1 vs. Southern Illinois 0 3 0 Honda State 2 1 1 2 2 Abuke - - - - - at Not State - - - at Not State - - - at Not State - - - - - - - - -<							
Maine 6 2 0 Grambling State - - Maryland 5 2 1 Texas Tech - - Michigan State 0 1 0 at Olio State - - St. John's 4 5 0 Old Dominion - - Kentucky 0 0 0 Loydo Chicago 2 0 Alabama State 8 7 1 at FIU 2 2 2 vs. Southern Illinois 0 3 0 Maine 0 1 Pido Chicago 0 1 Pido Chicago 0 1 Pido Chicago 0 0 0 0 0 0 0 <td< td=""><td></td><td></td><td></td><td></td><td></td><td></td><td></td></td<>							
Maryland 5 2 1 Texas Tech -						-	
Michigan State 0 1 0 1 0 0 1 1 0 1 0 1 0 1 0 1 0 1 0 1 0 1 0 1 0 1 0 1 0 1 0 1 0 1 0 1 0 1 0 1 1 0 1 0 1 1 0 1 1 0 1				•			
St. John's							
Kentucky 0 0 0 0 1				•			
Alabama State 8 7 1				•			
vs. Sacramento State 8 8 0 Coppin State 2 1 vs. Southern Illinois 0 3 0 Marine 0 1 Bethune-Cookman 4 3 0 Florida State - - Juke - - - at Pittsburgh 2 1 at Notre Dame - - at Notre State - - at Notre Dame - - at Clemson 0 0 0 at Louisville - - - at Boston College 3 2 1 North Carolina - <							
vs. Southern Illinois 0 3 0 Maine 0 1 Bethune-Cookman 4 3 0 Florida State - - at Plittsburgh 2 1 at Norb Dame - - - at NC State - - - Wake Forest 0 0 0 Norb Dame -<				0			
Duke		0	3	0		1	
at Notre Dame	Bethune-Cookman	4	3	0	Florida State -	-	
Wake Forest 0 0 0 Notre Dame - - at Florida State 0 0 0 at Louisville - - st Ostor College 3 2 1 North Carolina - - Louisville - - - - Boston College - - at Virginia Tech 0 0 0 at Whee Forest 0 0 AC State 0 2 0 Virginia - - Florida State 0 0 0 Clemson 2 3 Pittsburgh 6 4 1 at Duke - - at Georgia Tech - - - at Wirginia Tech - - Virginia Tech -	Duke	-	-	-	at Pittsburgh 2	1	
at Florida State 0 3 0 Virginia Tech 1 - 1 at Clemson 0 0 0 at Louisville - 2 at Syracuse - 2 at Syracuse 4 2 at Boston College 3 2 1 Louisville - 2 Boston College 3 2 1 North Carolina - 2 Boston College 3 4 Wriginia Tech 0 0 0 at North Carolina 0 1 0 to At Florida State - 2 Florida State 2 0 0 Virginia - 2 Florida State 2 0 0 Virginia - 3 at Duke 3 at Duke 4 at Wirginia Cech 4 at Wirginia Tech 5 at Georgia Tech 5 vs. Georgia Tech 5 vs. Georgia Tech 5 vs. Florida State 5 vs. Subke 5 vs. Duke 6 vs. Cecropia Tech 7 vs. Florida State 7 vs. Duke 7 vs. D	at Notre Dame	-	-	-	at NC State -	-	
at Clemson 0 0 0 at Louisville 1	Wake Forest	0	0	0	Notre Dame -	-	
Syracuse	at Florida State	0	3	0	Virginia Tech -	-	
at Boston College 3 2 1 Louisville Boston College Boston College at Virginia Tech 0 0 0 at North Carolina 0 1 0 at North Carolina 0 1 0 at North Carolina 0 1 0 at Florida State 2 Florida State 0 2 0 Virginia 2 Florida State 2 0 Virginia 2 at Virginia at Virginia Tech 2 at Georgia Tech 0 0 Virginia Tech 2 vs. Georgia Tech 0 0 vs. Florida State vs. Duke vs. Duke vs. Duke FGCU vs. Florida State vs. Duke vs. Duke vs. Florida State vs. Duke vs. Duke vs. Florida State vs. Duke	at Clemson	0	0	0	at Louisville -	-	
Louisville	Syracuse	-	-	-	at Syracuse 4	2	
at Virginia Tech 0 0 0 0 at Warke Forest 0 0 at North Carolina 0 1 0 at Florida State State 0 2 0 Virginia Florida State 2 0 0 Virginia Florida State 2 0 0 0 Flitsburgh 6 4 1 at Virginia at Georgia Tech at Georgia Tech vs. Florida State vs. Florida State vs. Duke FGCU FGCU	at Boston College	3	2	1	North Carolina -	-	
at North Carolina 0 1 0 at Florida State Wrignia Wrignia Wrignia	Louisville	-	-	-	Boston College -	-	
NC State 0 2 0 Virginia	at Virginia Tech	0	0	0	at Wake Forest 0	0	
Florida State	at North Carolina	0		0	at Florida State -	-	
Pittsburgh 6 4 1 at Duke - - - at Virginia Tech - <t< td=""><td>NC State</td><td></td><td>2</td><td>0</td><td></td><td>-</td><td></td></t<>	NC State		2	0		-	
at Virginia	Florida State				Clemson 2	3	
at Georgia Tech	Pittsburgh	6	4	1	at Duke -	-	
Virginia Tech vs. Georgia Tech vs. Florida State - vs. Duke FGCU	at Virginia	-	-	-	at Virginia Tech -	-	
vs. Florida State vs. Duke FGCU		-	-	-		0	
vs. Duke FGCU	Virginia Tech	-	-	-		-	
FGCU						-	
						-	
Quinnipiac						-	
					Quinnipiac -	-	

As a Freshman (2016-17): Played in 12 games and ended the year with 17 points, 16 rebounds and four blocked shots ... Shot 53.8 percent from the floor, connecing on seven of her 13 field goal attempts ... Made all three of her free throws ... Debuted with a co-season-high three rebounds and one blocked shot against Albany (11/13) ... Notched her first three points, plus two rebounds, versus Grambling State (11/25) in her first home appearance ... Logged two points and two rebounds in a season-high eight minutes against Coppin State (12/19) ... Had two points and one rebound at Pittsburgh (1/2) in her first ACC action ... Scored a season-best four points and pulled down a pair of rebounds at RV/No. 24 Syracuse (1/22) ... Recorded two points and season-high-tying three boards against Clemson (2/12).

High School/Prior to Miami: Graduated from KA Redingenhof Leuven ... Ranked by ProspectsNation. com as a four-star recruit and the No. 18 international player in her class, including fifth among post players ... Averaged 8.1 points and 8.3 rebounds per game at the U20 FIBA European Championship Division A in July 2016 ... Tallied 10.2 points, 8.1 rebounds and 2.1 blocks per contest at the FIBA U18 European Championship Division A in August 2015 ... Led all players in the event in blocks per game and single-game blocks (five), plus ranked ninth in defensive rebounds per contest (5.9) ... Notched 8.7 points and 6.1 rebounds a game at the FIBA U19 World Championship in July 2015 ... Averaged 10.8 points, 6.8 rebounds and 3.8 blocks an outing at the FIBA U16 European Championship Division A in July 2013 ... Logged two double-doubles in the tournament, led all players in blocks per game and single-

game blocks (10), as well as finished fourth in field goal percentage (45.7) ... Also played in three other FIBA tournaments with Belgium from 2012-16 for a total of seven ... Participated in the EuroCup with the Lotto Young Cats in both 2014 and 2015 ... Soccer player Dries Mertens of the Belgian Men's National Team and former Alabama men's basketball player Retin Obasohan also attended KA Redingenhof Leuven.

Personal: Full name is Serena-Lynn Petra G Geldof ... The "G" in her middle name is for her godfather, whose name is Guy ... Goes by Serena ... Born March 2, 1997 ... Parents are Paul Covernaecker and Sandra Geldof ... Father is a mechanist and mother is a physiotherapist ... Has an older stepbrother, Vic ... Intends to major in forensic science ... Career goal is to be a forensic scientist for the police ... Enjoys swimming, lifeguarding and reading ... Favorite athletes are Ann Wauters and Emma Meesseman because they are Belgian centers who played in the WNBA ... Best sports memory is winning a tournament in Vienna ... Chose Miami because of the coaching staff, the vibe of the team and

Katie Me	eier's	fan	niliari	ty wit	h pla	ying o	versea	ıs (Commi	tted to) Mia	mi ove	er Illino	is.											
CAREE	CAREER STATISTICS Total 3-Point Free Throws Rebounds Scoring Year GP GS Min Avg FG FGA Pct FG FGA Pct FT FTA Pct Off Def Tot Avg PF FO Ast TO BIk Stl Pts Avg																								
Year	GP	GS	Min	Avg	FG	FGA	Pct	FG	FGA	Pct	FT	FTA	Pct	Off	Def	Tot	Avg	PF	F0	Ast	TO	Blk	Stl	Pts	Avg
2016-17	12	0	52	4.3	7	13	.538	0	0	.000	3	3	1.000	7	9	16	1.3	11	0	0	4	4	3	17	1.4
2017-18	22	0	213	9.7	29	61	.475	0	0	.000	9	21	.429	24	31	55	2.5	36	1	4	17	25	11	67	3.0
TOTAL	34	0	265	7.8	36	74	.486	0	0	.000	12	24	.500	31	40	71	2.1	47	1	4	21	29	14	84	2.5

Geldof Season / Career Highs

Season: 8*, vs. Sacramento State, 12/18/17 Career: 8*, vs. Sacramento State, 12/18/17 6, vs. Pittsburgh, 2/18/18

Rebounds

Season: 8, vs. Sacramento State, 12/18/17 Career: 8, vs. Sacramento State, 12/18/17 4, vs. Pittsburgh, 2/18/18

Season: 1*, vs. Pittsburgh, 2/18/18 Career: 1*, vs. Pittsburgh, 2/18/18 1*, vs. Pittsburgh, 2/18/18

Steals

Season: 2*, at Boston College, 1/21/18 Career: 2*, at Boston College, 1/21/18 2, at Boston College, 1/21/18

Blocked Shots

Season: 4, vs. Vermont, 11/12/17 Career: 4, vs. Vermont, 11/12/17 ACC: 2, vs. Pittsburgh, 2/18/18

Field Goals Made

Season: 4*, vs. Sacramento State, 12/18/17 Career: 4*, vs. Sacramento State, 12/18/17 ACC: 2, at Syracuse, 1/22/17

Field Goal Attempts

Season: 8, vs. Alabama State, 12/15/17 Career: 8, vs. Alabama State, 12/15/17 2*, at Boston College, 1/21/18

Free Throws Made

Season: 3, vs. Vermont, 11/12/17 Career: 3, vs. Vermont, 11/12/17 2, vs. Clemson, 2/12/17

Free Throw Attempts

Season: 4, vs. Vermont, 11/12/17 Career: 4, vs. Vermont, 11/12/17 ACC: 2*, at Virginia Tech, 1/28/18

3-Point Field Goals Made

Season: N/A Career: N/A

3-Point Field Goal Attempts

Season: N/A Career: N/A N/A

Minutes

Season: 20. vs. Sacramento State. 12/18/17 Career: 20, vs. Sacramento State, 12/18/17 17. at Boston College, 1/21/18

* Recorded more than once with most recent listed



MYKEA GRAY

Freshman | Guard | 5-4



Upper Marlboro, Md. | National Christian Academy

- Scored double-digit points in each of her first six collegiate games, posting over 20 in three of them
- One of two players in program history to win multiple ACC Rookie of the Week honors, along with Shenise Johnson (three in 2008-09)
- Meier's second recruit at Miami from Maryland, following teammate Khaila Prather, who is also from Upper Marlboro
- Fourth player 5-foot-4 or shorter whom Katie Meier has coached at Miami, along with 5-foot-2-inch Renee Taylor (2005-07), 5-foot-3-inch Lee Anna Osei (2009-10) and 5-foot-4-inch Tara Schwitter (2013-14)
- Electrifying point guard who reminds Katie Meier of Renee Taylor
- Plays downhill all the time offensively and is also a deceptively good, smart defender

As a Freshman (2017-18): Two-time ACC Rookie of the Week (11/13/17, 11/27/17), Miami Thanksgiving Tournament All-Tournament Team

High School: Graduated from SHABACH! Christian Academy Homeschool and played basketball for National Christian Academy ... Listed by

ProspectsNation.com as a four-star recruit, the No. 60 overall player and the No. 16 point guard ... Ranked as a four-star prospect and the No. 69 prospect in the country by espnW HoopGurlz, as well as the No. 14 point guard and third-best player in Maryland ... Two-time *Washington Post* First Team All-Met selection and a McDonald's All-American Game nominee ... Averaged 18.9 points per game as a senior, helping her team to a 25-7 record and a No. 3 finish in the *Washington Post*'s area rankings ... Tabbed as the Maryland Gatorade Player of the Year and a *USA TODAY* First Team All-State pick as a junior ... Logged 18.1 points, 4.2 assists and 2.9 assists, as her team finished a perfect 30-0 ... Attended Capital Christian Academy as a freshman ... Member of the honor society ... Played on the AAU circuit with the Fairfax Stars and won the Nike EYBL championship in 2015 ... Dante Taylor, a 2013 McDonald's All-American, also played for National Christian Academy, as did Kevin Durant for his first two years of high school.

Personal: Full name is Mykea Denise Gray ... First name is pronounced My-KEY-Uh ... Nickname is Kea ... Born May 19, 1998 ... Parents are Michael II and Nakia Gray ... Father is a realtor and mother is a lawyer ... Has a younger brother, Michael III ... Intends to major in criminal justice ... Career goal is to be an FBI agent ... Enjoys dancing and listening to music ... Favorite athlete is Kyrie Irving because of how difficult he is to guard ... Best sports memory is hitting a gamewinning shot at the buzzer while playing up in age as a seventh grader and hugging her dad

Gray Season / Career Highs Points

Season: 27, vs. FIU, 11/10/17 Career: 27, vs. FIU, 11/10/17 ACC: 17, vs. Pittsburgh, 2/18/18

Rebounds

Season: 7, vs. NC State, 2/8/18 Career: 7, vs. NC State, 2/8/18 ACC: 7, vs. NC State, 2/8/18

Assists

Season: 5*, vs. Pittsburgh, 2/18/18 Career: 5*, vs. Pittsburgh, 2/18/18 ACC: 5*, vs. Pittsburgh, 2/18/18

Steals

Season: 4, vs. Sacramento State, 12/18/17 Career: 4, vs. Sacramento State, 12/18/17 ACC: 3*, vs. Florida State, 2/11/18

Blocked Shots Season: N/A Career: N/A

ACC: N/A
Field Goals Made

Season: 8*, vs. Bethune-Cookman, 12/28/17 Career: 8*, vs. Bethune-Cookman, 12/28/17

ACC: 6, vs. Pittsburgh, 2/18/18 Field Goal Attempts

Season: 17, vs. Vermont, 11/12/17 Career: 17, vs. Vermont, 11/12/17 ACC: 16, vs. Louisville, 1/28/17

Free Throws Made

Season: 8, vs. FIU, 11/10/17 Career: 8, vs. FIU, 11/10/17 ACC: 6, at Florida State, 1/11/18

Free Throw Attempts

Season: 11, vs. FIU, 11/10/17 Career: 11, vs. FIU, 11/10/17 ACC: 7, at Florida State, 1/11/18

3-Point Field Goals Made

Season: 4*, vs. Pittsburgh, 2/18/18 Career: 4*, vs. Pittsburgh, 2/18/18 ACC: 4, vs. Pittsburgh, 2/18/18

3-Point Field Goal Attempts Season: 8*, vs. Vermont, 11/12/17

Career: 8*, vs. Vermont, 11/12/17 ACC: 7, vs. Duke, 12/31/17

Minutes_

Season: 35, vs. FIU, 11/10/17 Career: 35, vs. FIU, 11/10/17 ACC: 34, vs. Louisville, 1/28/17

* Recorded more than once with most recent listed

afterwards ... Chose Miami because it was the best school she visited in terms of the combination of academics and basketball ... Committed to Miami over DePaul, George Washington, Georgia, Penn State, Rhode Island, Seton Hall, USF and Temple.

CAREE	R ST	ATIS	STICS		Tota	ıl		3-P	oint		Free	Throw	S		Rebo	ounds								Scoring
																								Pts Avg
2017-18	26	26	646	24.8	99	273	.363	38	123	.309	72	92	.783	7	36	43	1.7	57	0	63	70	0	38	308 11.8
TOTAL	26	26	646	24.8	99	273	.363	38	123	.309	72	92	.783	7	36	43	1.7	57	0	63	70	0	38	308 11.8



KEYANNA HARRIS

SENIOR | FORWARD | 6-0



Riviera Beach, Fla. | William T. Dwyer

- In the win at Virginia Tech (1/28/18), grabbed double-digit rebounds for the first time and had her first double-double
- Has tallied five-plus steals in a game six times as a Hurricane - Started 27 of 33 games as a junior after starting none in her
- first two years as a Hurricane Went to high school with Gage Batten, a fullback on the Miami football team in 2015 and 2016
- Really active, high-energy player who makes hustle plays and excels in pressing situations Has become more of a facilitator and some one whom the ball can swing through and will make the right reads

As a Junior (2016-17): Played in all 33 games and started 27, including each of the final 12 ... Averaged 4.8 points, 3.5 rebounds, 1.0 assist and 1.8 steals in 20.1 minutes per game ... Recorded double-digit points four times ... Placed

second on the team in steals, plus fourth in rebounding and offensive rebounding (1.5) ... Ranked fifth on Miami in both assists, blocks and minutes ... Led or co-led the Hurricanes in

in the second round of the NCAA Tournament, plus tallied a co-game-high two steals.

Vermont at Colorado Maryland Michigan State St. John's Kentucky Alabama State vs. Sacramento State vs. Southern Illinois Bethune-Cookman Duke at Notre Dame at Florida State at Boston College Louisville at Virginia Tech at North Carolina NC State Florida State Pittsburgh at Virginia at Georgia Tech Virginia Tech

2010-17			
<u>Opposition</u>	Р	R	Α
at Kentucky	4	3	0
vs. Albany	11	4	0
Charlotte	2	9	3
at St. John's	2	5	0
Grambling State	7	8	3
Texas Tech	4	5	-1
at Ohio State	8	6	1
Old Dominion	2	3	3
Loyola Chicago	4	3	-1
at FIU	6	5	-1
Coppin State	6	4	2
Maine	9	2	C
Florida State	5	4	3
at Pittsburgh	2	6	-1
at NC State	6	3	0
Notre Dame	2	2	3
Virginia Tech	3	2	-1
at Louisville	0	0	C
at Syracuse	0	0	C
North Carolina	17	1	2
Boston College	0	4	2
at Wake Forest	10	3	-1
at Florida State	0	1	C
Virginia	8	5	1
Clemson	6	5	1
at Duke	6	2	0
at Virginia Tech	5	6	C
Georgia Tech	3	2	C
vs. Georgia Tech	3	1	C
vs. Florida State	4	3	2
vs. Duke	0	2	1
FGCU	4	3	1

rebounding five times and co-led the team in assists once ... Became the fourth player in program history to make multiple 3-pointers in an NCAA

Tournament game without a miss ... Scored 11 points on 5-of-10 shooting and grabbed four rebounds versus Albany (11/13) ... Registered a game- and career-high nine rebounds and a co-season-high three assists in a team-best 27 minutes against Charlotte (11/16) in the home opener ... Grabbed five

rebounds and a co-game-high two steals at St. John's (11/20) in the first start of her career ... Posted seven points, a game-high eight rebounds and a game-best four steals in 26 minutes versus Grambling State (11/25) ... Had eight points, six boards in the overtime victory at No. 9/10 Ohio State (12/1), shooting 2-of-2 from beyond the arc for her first outing with multiple made 3-pointers ... Notched six points and five rebounds are FIU (12/16) ... Totaled six points, four rebounds and a co-game-high three steals versus Coppin State (12/19) ... Tallied nine points against Maine (12/20) ... Posted five points, four

rebounds, a season-high-tying three assists, good for the team lead, and a co-team-high two steals versus seventh-ranked Florida (12/29) ... Grabbed a

co-team-best six rebounds at Pittsburgh (1/2) ... Set career highs in points (17), field goals made (six) and free throws made (four) versus North Carolina

(1/26), finishing 6-of-9 from the field and 4-of-4 at the line in 27 minutes of court time ... Logged four rebounds and a game-high-tying five steals against

Boston College (1/29) ... Put up 10 points at Wake Forest (2/2) ... Tallied eight points, five rebounds and a game-leading five steals versus Virginia (2/9)

... Recorded six points and a co-team-high five rebounds against Clemson (2/12) ... Registered five points and six boards at Virginia Tech (2/23) ... Tied

a career best with a game-high two blocked shots in a career-high 29 minutes versus FGCU (3/18) in the opening round of the NCAA Tournament, also tying for the game lead with two steals ... Finished with 10 points on 4-of-5 shooting, including making both of her 3-pointers, against Quinnipiac (3/20)

2015-16				2014-15			
Opposition	Р	R	A	Opposition	Р	R	_
Wright State	4	1	0	Oakland	0	0	
Bethune-Cookman	0	1	2	at Middle Tennessee	0	0	
at Old Dominion	2	1	1	North Florida	2	1	
at Loyola Chicago	2	2	0	Arizona State	-	-	
at Charlotte	10	3	0	Illinois State	9	2	
Milwaukee	4	5	0	Tulsa	0	1	
La Salle	3	2	0	Wisconsin	0	0	
Illinois	0	0	0	Jacksonville	2	2	
Coppin State	10	5	1	Coppin State	2	1	
UMass Lowell	8	2	2	vs. UCLA	-	-	
vs. Baylor	0	0	0	at Tulane	0	0	
vs. Indiana	2	0	0	Florida A&M	0	2	
FIU	4	4	4	LSU	-	-	
NC State	2	2	1	Boston College	0	0	
at Virginia	0	2	1	Notre Dame	-	-	
Pittsburgh	5	4	0	at Virginia Tech	0	0	
at Clemson	0	3	2	Clemson	0	1	
Wake Forest	0	1	0	at Duke	0	1	
at North Carolina	5	2	0	Virginia	0	0	
Florida State	1	0	2	at Louisville	-	-	
at Virginia Tech	3	0	0	at Pittsburgh	0	1	
Syracuse	2	3	0	Virginia Tech	0	1	
at Boston College	2	2	1	at Florida State	2	1	
Duke	0	3	0	at Syracuse	5	0	
at Georgia Tech	2	1	1	Georgia Tech	0	0	
at Notre Dame	3	1	0	at NC State	0	1	
Virginia Tech	2	1	0	North Carolina	-	-	
Louisville	5	4	0	at Wake Forest	3	0	
at Florida State	-	-	-	Florida State	0	0	
vs. Pittsburgh	2	1	0	vs. Virginia	-	-	
vs. Florida State	0	2	0	vs. Notre Dame	-	-	
vs. Notre Dame	4	1	0	vs. Washington	-	-	
vs. South Dakota State	6	3	1	at Iowa	-	-	

Opposition	Р	R	A
Oakland	0	0	0
at Middle Tennessee	0	0	0
North Florida	2	1	1
Arizona State	-	-	-
Illinois State	9	2	3
Tulsa	0	1	0
Wisconsin	0	0	0
Jacksonville	2	2	0
Coppin State	2	1	1
vs. UCLA	-	-	-
at Tulane	0	0	0
Florida A&M	0	2	0
LSU	-	-	-
Boston College	0	0	0
Notre Dame	-	-	-
at Virginia Tech	0	0	0
Clemson	0	1	0
at Duke	0	1	0
Virginia	0	0	0
at Louisville	-	-	-
at Pittsburgh	0	1	0
Virginia Tech	0	1	0
at Florida State	2	1	0
at Syracuse	5	0	0
Georgia Tech	0	0	0
at NC State	0	1	0
North Carolina	-	-	-
at Wake Forest	3	0	3
Florida State	0	0	0
vs. Virginia	-	-	-
vs. Notre Dame	-	-	-
vs. Washington	-	-	-
at Iowa	-	-	-

Harris Season / Career Highs

Season: 17, vs. NC State, 2/8/18 Career: 17*, vs. NC State, 2/8/18 ACC: 17*, vs. NC State, 2/8/18

Rebounds

Season: 10, at Virginia Tech, 1/28/18 Career: 10, at Virginia Tech, 1/28/18 10, at Virginia Tech, 1/28/18

Assists

Season: 7, vs. Pittsburgh, 2/18/18 Career: 7, vs. Pittsburgh, 2/18/18 7, vs. Pittsburgh, 2/18/18

Steals

Season: 6, vs. Southern Illinois, 12/20/17 Career: 6, vs. Southern Illinois, 12/20/17 ACC: 5*, vs. Virginia, 2/9/17

Blocked Shots

Season: 1*, vs. Wake Forest, 1/7/18 Career: 2+*, FGCU, 3/18/17 ACC: 1*, vs. Wake Forest, 1/7/18

Field Goals Made

Season: 7, vs. Syracuse, 1/18/18 Career: 7, vs. Syracuse, 1/18/18 ACC: 7, vs. Syracuse, 1/18/18 Field Goal Attempts

Season: 14*, vs. Pittsburgh, 2/18/18 Career: 14*, vs. Pittsburgh, 2/18/18 ACC: 14*, vs. Pittsburgh, 2/18/18

Free Throws Made

Season: 4, at Virginia Tech, 1/28/18 Career: 4*, at Virginia Tech, 1/28/18 ACC: 4, at Virginia Tech, 1/28/18

Free Throw Attempts

Season: 5, at Virginia Tech, 1/28/18 Career: 6, vs. Louisville, 2/25/16 6, vs. Louisville, 2/25/16

3-Point Field Goals Made

Season: 2, vs. Southern Illinois, 12/20/17 Career: 2*, vs. Southern Illinois, 12/20/17 ACC: 1*, at Virginia Tech, 1/28/18

3-Point Field Goal Attempts

Season: 4, vs. Syracuse, 1/18/18 Career: 4*, vs. Syracuse, 1/18/18 4, vs. Syracuse, 1/18/18

Minutes

Season: 35, vs. Pittsburgh, 2/18/18 Career: 35, vs. Pittsburgh, 2/18/18 35. vs. Pittsburgh. 2/18/18

* Recorded more than once with most recent listed

As a Sophomore (2015-16): Played in 32 of 33 games ... Averaged 2.9 points and 1.9 rebounds ... Tallied 22 steals ... Shot 26-of-39 at the free throw line ... Ranked fourth on the team in free throw percentage (min. 1 FTA per game, 66.7) ... Recorded her first double-digit scoring game with 10 points on a career-high five made field goals at Charlotte (11/23) ... Set a career best with five rebounds against Milwaukee (11/27) ... Posted 10 points for the second time in her career a win against Coppin State (12/4), while also matching her career best with five rebounds and shooting 4-of-5 at the stripe... Scored eight points against UMass Lowell (12/6) ... Logged a career-high and co-game-high four assists in a career-best 21 minutes the Hurricanes' victory over FIÚ (12/22) and also shot 4-of-4 at the line ... Posted three steals in a game for the first time against No. 10/10 Louisville (2/25), while also setting a career

high with six free throws attempted ... Scored six points in Miami's NCAA Tournament game versus South Dakota State (3/19).

As a Freshman (2014-15): Played in 23 games and finished the season with 25 points, 15 rebounds, 14 steals and eight assists ... Connected on 8-of-11 free throws in her first season at Miami ... Made her Hurricane debut against Oakland (11/14), recording two steals ... Posted the first points, rebound and assist of her career in the win over North Florida (11/21) ... Set several season highs against Illinois State (11/28), including minutes (17), points (nine),

assists (three), field goals made (four) and field goal attempts (five), as well recorded her first block and made 3-pointer ... Scored her first career points in ACC play at No. 9/8 Florida State (2/8) ... Scored five points, the second-most of her season, to help Miami to a win at No. 23/22 Syracuse (2/12) ... Had three assists at Wake Forest (2/26), tying for the team lead and matching her season high, while also setting season bests in free throws made (three) and attempted (three).

High School: Graduated from William T. Dwyer High School ... Averaged 20.4 points, 9.3 rebounds, 4.1 assists and 5.3 steals as a senior ... Ranked as a three-star prospect and a top-25 forward recruit by ESPN HoopGurlz ... McDonald's All-American Game nominee ... Named the Palm Beach Post Large Schools Player of the Year as a junior, as well as the Sun Sentinel 8A Player of the Year ... Palm Beach County Athletic Association First Team selection as a junior ... Won a district title and finished as the state runner-up her junior year ... First team all-conference as a sophomore ... Second team all-county and Outstanding Rookie of the Year as a freshman ... Member of the track and field team ... Set the school record in the high jump and made regionals ... Named to the honor roll ... Notable Dwyer alumni in athletics include eight-year NBA veteran Alonzo Gee, four-year NFL veteran Matt Elam and Nick O'Leary of the Buffalo Bills.

Personal: Full name is Keyanna Renika Harris ... Nickname is Keke ... Born Feb. 14. 1995 ... Parents are Lamar and Beverly Harris ... Has an older sister. Shamar, and an older brother. Chris ... Sister played basketball at Lynn University ... Cousin of former NBA player Jumaine Jones ... Majoring in criminology ... Loves to dance ... Lists former Miami All-American Shenise Johnson, a current standout with the Indiana Fever, as her role model and favorite athlete.

CAREE	R ST	ATIS	TICS		Tota	ı		3-P	oint		Free	: Throw	'S		Rebo	ounds								Scor	ring
Year	GP	GS	Min	Avg	FG	FGA	Pct	FG	FGA	Pct	FT	FTA	Pct	Off	Def	Tot	Avg	PF	FO	Ast	TO	Blk	Stl	Pts	Avg
2014-15	23	0	148	6.4	8	23	.348	1	5	.200	8	11	.727	6	9	15	0.7	24	0	8	14	2	14	25	1.1
2015-16	32	0	361	11.3	33	87	.379	1	18	.056	26	39	.667	25	37	62	1.9	45	0	19	27	7	22	93	2.9
2016-17	33	27	662	20.1	65	153	.425	10	37	.270	19	35	.543	48	69	117	3.5	56	1	34	49	11	48	159	4.8
2017-18	26	12	604	23.2	73	176	.415	12	40	.300	19	31	.613	34	82	116	4.5	67	2	57	51	4	55	177	6.8
TOTAL	114	39	1775	15.6	179	439	.408	24	100	.240	72	116	.621	113	197	310	2.7	192	3	118	141	24	139	454	4.0



EMESE HOF

JUNIOR | FORWARD/CENTER | 6-3

10

0

Quinnipiac



Utrecht, Netherlands | Caland Lyceum

Vermont

at Colorado

New Orleans Maine

Alabama State

at Notre Dame Wake Forest at Florida State

Syracuse at Boston College

at Virginia Tech at North Carolina

at Clemson

Louisville

NC State

Florida State

Virginia Tech

Pittsburgh at Virginia at Georgia Tech

Duke

vs. Sacramento State vs. Southern Illinois Bethune-Cookman

Marvland Michigan State St. John's Kentucky

- Serving as a team co-captain along with Laura Cornelius and Erykah Davenport
- Has four double-doubles in her career. including two this season
- Did not play in the Hurricanes' exhibition contest (injury) or their games against Vermont (injury), New Orleans (injury) and Boston College (fever)
- Tied for the third-best field goal percentage at the 2016 ACC Tournament (71.4 percent, 15-of-21)
- Logged 15 rebounds in the fifth game of her career, the most by a Miami freshman in a game away from home during the Meier era
- Did not play in Miami's game at St. John's last year due her to participation in the 2017 FIBA EuroBasket Qualifiers with the Dutch National Team and then missed

the following game against Grambling State due to injury

- Played with fellow Hurricane freshman Laura Cornelius in the

Netherlands, but the two made independent decisions to attend Miami

- Played through a significant ankle injury in 2016-17 and is more mobile this season
- Has tremendous touch for a post player, shares the ball as well as ant Hurricane and plays with great flow to her game
- Experienced player has extended her offensive game to 15 feet and is a high-level defender

As a Sophomore (2016-17): All-ACC Academic Team

Played in 31 of 33 games, making three starts ... Registered double-digit points eight times ... Led Miami in blocked shots (31) ... Placed third in field goal percentage (min. 1 FGM per game, 51.5), rebounding (4.1) and defensive rebounding (2.8) ... Also ranked fifth on the team in offensive rebounding (1.4) and free throws attempted (45), plus tied for fifth in field goals made (87) ... Topped Miami in scoring once, led or co-led the Hurricanes in rebounding seven times and tied for the lead in assists once ... Tied for No. 13 in the ACC in blocks per game (1.0) ... In ACC play only, shot 53.8 percent, good for the seventhbest mark in the conference ... Also tied for No. 13 in ACC-only acion with 1.1 blocks per outing ... Logged eight points and five rebounds in the home opener against Charlotte (11/16) ... Missed Miami's game at St. John's (11/20) due to her participation in the 2017 FIBA EuroBasket Qualifiers with the Dutch National Team and then did not play in the following game versus Grambling State (11/25) due to injury ... Recorded a co-season-high three blocked shots, good for the game lead, against Loyola Chicago

2016-17 Opposition at Kentucky vs. Albany Charlotte at St. John's Grambling State Texas Tech at Ohio State Loyola Chicago at FIU Coppin State Maine Florida State at Pittsburgh at NC State Virginia Tech at Louisville at Syracuse North Carolina Boston College at Wake Forest at Florida State Virginia at Duke at Virginia Tech Georgia Tech vs. Georgia Tech vs. Florida State vs. Duke FGCU

		ı				
			2015-16			
)	<u>A</u> 0		Opposition	Р	R	_A
)	0		Wright State	6	8	1
,	1		Bethune-Cookman	0	1	0
,	1		at Old Dominion	8	8	1
	-		at Loyola Chicago	14	7	2
	-		at Charlotte	11	15	2
	0		Milwaukee	6	7	0
,	0		La Salle	12	6	4
,	1		Illinois	13	6	0
	1		Coppin State	9	5	1
	0		UMass Lowell	11	3	1
,	1		vs. Baylor	9	4	0
	1		vs. Indiana	26	14	1
,	1 2 4		FIU	4	2	0
			NC State	8	6	1
	0		at Virginia	8	3	1
,	0		Pittsburgh	8	8	0
	1		at Clemson	7	5	1
,	1		Wake Forest	4	5	0
ļ	1 2 2		at North Carolina	10	4	2
,	2		Florida State	6	4	0
	0		at Virginia Tech	0	2	1
)	0		Syracuse	6	7	0
,	0		at Boston College	6	2	0
	0		Duke	3	6	2
	0		at Georgia Tech	2	3	1
,	3		at Notre Dame	12	5	0
	2		Virginia Tech	15	7	0
,	0		Louisville	4	3	0
,	2		at Florida State	5	3	0
;	0		vs. Pittsburgh	11	5	1

vs. South Dakota State 17

2015-16				Hof Se
Opposition				
Wright State	6	8	1	Points
Bethune-Cookman			0	Season
	8			Career:
at Loyola Chicago			2	
	11			ACC:
	6	7	0	Rebour
	12		4	Season:
Illinois	13		0	
	9		1	Career:
	11	3		ACC:
	9		0	Assists
vs. Indiana FIU	26 4	14	0	Season
NC State	8		1	
	8		1	Career:
at Virginia Pittsburgh	8			ACC:
at Clemson	7		1	Steals
	4			
	10		2	Season:
Florida State	6		0	Career:
at Virginia Tech	0		1	ACC:
Syracuse		7	0	Blocke
	6		0	
Duke	3	6	2	Season:
at Goorgia Toch	2	z	1	Career:

eason / Career Highs

n: 21, vs. Sacramento State, 12/18/17 26, vs. Indiana, 12/20/15 20, vs. Louisville, 1/28/17

n: 11, at Clemson, 1/14/18 15, at Charlotte, 11/23/15 11, at Clemson, 1/14/18

n: 3*, at North Carolina, 2/4/18 4*, at Pittsburgh, 1/2/17 4, at Pittsburgh, 1/2/17

n: 3*, at Notre Dame, 1/4/18 4, vs. La Salle, 11/29/15 3*, at Notre Dame, 1/4/18

d Shots

: 4*, vs. Wake Forest, 1/7/18 Career: 4*, vs. Wake Forest, 1/7/18 ACC: 4*, vs. Wake Forest, 1/7/18

Field Goals Made

Season: 10. vs. Sacramento State. 12/18/17 Career: 10*, vs. Sacramento State, 12/18/17 ACC: 7*, vs. Louisville, 1/28/17

Field Goal Attempts

Season: 14, at Notre Dame, 1/4/18 Career: 14*, at Notre Dame, 1/4/18 14, at Notre Dame, 1/4/18

Free Throws Made

Season: 6, vs. Louisville, 1/28/17 Career: 9, vs. Virginia Tech, 2/21/16 9, vs. Virginia Tech, 2/21/16

Free Throw Attempts

Season: 8, vs. Alabama State, 12/15/17 Career: 11, vs. Virginia Tech, 2/21/16 11, vs. Virginia Tech, 2/21/16

3-Point Field Goals Made

Season: N/A Career: N/A

3-Point Field Goal Attempts

Season: N/A

Career: 1+, vs. South Dakota State, 3/19/16

N/A

Minutes

Season: 33*, vs. NC State, 2/8/18 Career: 33*, vs. NC State, 2/8/18 ACC: 33*, vs. NC State, 2/8/18

* Recorded more than once with most recent listed

(12/6) ... Had eight points and six rebounds versus Coppin State (12/19) ... Registered 12 points on 5-of-7 shooting to go along with six rebounds and a game-best two blocks against seventh-ranked Florida State (12/29) ... Notched eight points and a career-high-tying four assists, matching the team high, at Pittsburgh (1/2) ... Posted 11 points and a team-leading six rebounds in a co-season-best 26 minutes versus No. 7/6 Notre Dame (1/8) ... Logged a co-season-best 14 points to go along with a team- and season-high seven rebounds against No. 15/16 Virginia Tech (1/11), connecing on a season-high seven field goals ... Totaled 10 points on 5-of-7 shooting, plus five rebounds, in a season-high-tying 26 minutes of action at No. 9/8 Louisville (1/15) ... Scored in double figures for the fourth straight game with a co-teambest 12 points at RV/No. 24 Syracuse (1/22) in her first start of the year ... Started against North Carolina (1/26) and finished with eight points, five rebounds and a game-high two blocked shots ... Pulled down a season-best nine rebounds at Wake Forest (2/2) to lead all Hurricanes ... Tied for the team lead with five boards at fifth-ranked Florida State (2/6) ... Posted a team-high five rebounds and season-best three steals, tied for the game lead, at No. 13/14 Duke (2/19) ... Recorded 12 points, six rebounds and a co-game-high two blocks at Virginia Tech (2/23) ... Blocked a co-season-high three shots, good for the game lead, and grabbed six boards against Georgia Tech (2/26) ... Shot 7-of-11 in the ACC Tournament opener versus Georgia Tech (3/2), tying season bests in field goals made, points (14) and blocked shots (three), leading all players in blocks ... Tallied a season-high-tying 14 points against FGCU (3/18) in the opening round of the NCAA Tournament.

Continued on next page

EMESE HOF

As a Freshman (2015-16): All-ACC Academic Team

Played in 33 games, starting 12 of them ... Scored in double figures 12 times and tallied a pair of double-doubles ... Led the Hurricanes in field goal percentage (54.2), offensive rebounding (2.2) blocked shots (42) ... Ranked second on the team in rebounding (5.5), free throws made (50) and free throws attempted (81) ... Fourth on Miami in scoring (8.6) and field goals made (117) ... Scored the most points (26) and tied for the most rebounds (15) by a Hurricane all season ... Recorded the fourth-best single-season field goal percentage in program history, as well as the No. 10 single-season blocks total ... Tied the program record with four blocked shots in an NCAA Tournament game ... Became the first Hurricane in the Katie Meier era to log 15 rebounds in a game away from home ... Ranked fifth in the ACC in field goal percentage ... Also finished No. 11 in the ACC in blocked shots (1.3) and tied for No. 12 in conference-only games (1.1) ... Ranked second among ACC freshmen in both field goal percentage and blocked shots ... Also finished sixth among ACC freshmen in rebounding and No. 12 (min. 10 games played) in scoring ...Tied for the third-best field goal percentage at the 2016 ACC Tournament (71.4, 15-of-21) ... Made her Miami debut with six points and eight rebounds versus Wright State (11/13) ... Recorded eight points, the first three steals of her career and her first multi-block game at Old Dominion (11/17) ... Tallied her first double-digit scoring game with 14 points at Lovola Chicago (11/21), shooting 6-of-6 from the floor and 2-of-2 at the line, to go along with seven rebounds ... Registered her first double-double with 11 points and a season- and game-high 15 rebounds at Charlotte (11/23) ... Against La Salle (11/29), scored 12 points, shot 4-of-4 at the stripe and set season highs in assists (four) and steals (four) ... Logged 13 points on 6-of-10 shooting in the win over Illinois (12/2) ... Posted 11 points versus UMass Lowell (12/6) ... In the first start of her career, against Indiana (12/20), poured in a team-high 26 points and a game-high 14 rebounds for her second-career double-double, while shooting 10-of-13 from the floor and 6-of-7 from the line ... Recorded eight points, eight rebounds and a game-high four steals against Pittsburgh (1/7) ... Shot 5-of-5 in the victory at North Carolina (1/17) to finish with 10 points ... Tallied 12 points at thirdranked Notre Dame (2/14) ... Scored 15 points, pulled down a co-team-high seven boards and set season bests in free throws made (nine) and attempted (11) ... Registered 11 points in the ACC Tournament against Pittsburgh (3/3) ... Scored 15 points on 7-of-10 shooting in a season-best 32 minutes played in the ACC Tournament quarterfinal win versus No. 14/10 Florida State (3/4) ... Scored 17 points and tied her season high with four blocks in the NCAA Tournament against South Dakota State (3/19).

High School/Prior to Miami: Graduated from Caland Lyceum ... Played for CTO Amsterdam in the Women's First Division in the Netherlands ... Listed by ProspectsNation.com as a four-star recruit and the No. 14 international prospect in her class, including fifth among post players ... Named to the Women's First Division All-Star Team in 2015 and helped lead the team to the playoff semifinals ... Set the CTO Amsterdam career records for rebound and blocks, while ranking second in points and steals, as well as fourth in assists ... At the FIBA U19 World Championship in July 2015, ranked in the top five of the tournament in six different categories, finishing second in average efficiency rating (24.4) and free throw percentage (83.3), third in field goal percentage (51.8), fourth in both scoring (16.9) and rebounding (10.0) and fifth in blocks (2.1) ... Selected to the All-Star Five at the FIBA U20 European Championship Division A in July 2015 after helping the Netherlands win the bronze medal, the nation's first top-flight medal at the European Championship, regardless of age or gender ... Led all players in the tournament in field goal percentage (55.0), tied for third in double-doubles (three), ranked fourth in scoring (14.8) and finished fifth in both rebounding (7.9) and blocks (1.4) ... Finished fifth in blocks (1.1) and sixth in rebounding (7.9) at the FIBA U18 European Championship Division A in July 2014 ... Ranked fourth in field goal percentage (43.2), sixth in blocks (1.2) and seventh in offensive rebounds (3.0) at the FIBA U18 European Championship Division A in July 2012 ... Also participated in four other FIBA competitions from 2011-15, for a total of nine.

Personal: Full name is Emese Eva Hof ... Name is pronounced Uh-MASE-Uh HOFF ... Nickname is Mese ... Born May 29, 1996 ... Parents are Ed Hof and Lia Mourits ... Father is an ICT system analyst and mother runs a physiotherapy practice ... Has an older sister, Roos, and a younger brother, Rik ... Parents both played basketball and sister plays professionally in the Netherlands ... Major is undecided ... Favorite athlete is Elena Delle Donne of the Chicago Sky ... Best sports memory is winning the bronze medal at the 2015 U20 FIBA European Championship Division A ... Chose Miami because she felt it would help her grow on and off the court, as well as its academic quality and scenic campus ... Committed to Miami over Syracuse and Vanderbilt.

CAREE	R ST	ATIS	STICS		Tota			3-P	oint		Free	Throw	S		Rebo	ounds								Scorin	ıg
Year	GP	GS	Min	Avg	FG	FGA	Pct	FG	FGA	Pct	FT	FTA	Pct	Off	Def	Tot	Avg	PF	FO	Ast	TO	Blk	Stl	Pts A	Avg
2015-16	33	12	631	19.1	117	216	.542	0	1	.000	50	81	.617	73	107	180	5.5	88	1	24	57	42	25	284 8	3.6
2016-17	31	3	510	16.5	87	169	.515	0	1	.000	27	45	.600	42	86	128	4.1	84	4	26	41	31	15	201 6	5.5
2017-18	23	19	500	21.7	78	147	.531	0	0	.000	34	52	.654	38	85	123	5.3	62	1	24	37	30	17	190 8	3.3
TOTAL	87	34	1641	18.9	282	532	.530	0	2	.000	111	178	.624	153	278	431	5.0	234	6	74	135	103	57	675 7	7.8





KELSEY MARSHALL

Freshman | Guard | 5-9

#20

Davie, Fla. | Miami Country Day School

- In the victory at Clemson (1/14/18), set new career highs in points (19), assists (four), made field goals (five) and made free throws (five), as well as tied her top marks in made 3-pointers (four) and free-throw attempts (six)
- Did not play in the season opener due to a family matter
- One of four Hurricanes from South Florida, including the only one from Broward County
- Miami's first player from Broward County since fellow Davie native Jassany Williams (2013-15)
- Brings a winning pedigree, a scorer's mentality and great shooting range to the team
- A confident player who believes she is ready for any challenge and is adaptive to whatever is needed on the floor

High School: Graduated from Miami Country Day School ... Listed by espnW HoopGurlz as a five-star prospect and the No. 44 player in the nation, including the No. 13 guard and third-best Floridian ... Considered a four-star recruit by ProspectsNation.com, which ranked her No. 90 overall, No. 20 among guards and eighth in the state ... Four-year starter, three-time *Miami*

Herald First Team All-Dade selection and a McDonald's All-American Game nominee ... Aided her team to four state titles and the DICK's Nationals crown as both a senior and sophomore ... Served as a captain as a senior and averaged 18.5 points, 7.5 rebounds and 4.5 assists ... Led her team to a 29-1 and No. 1 national ranking in the USA TODAY Super 25 Expert Rankings in 2016-17 ... Posted 17.5 points, 6.2 rebounds and 4.7 assists per outing during a 21-6 junior campaign ... Attended The Sagemont School as a freshman ... Member of the honor roll her senior year ... Manny Diaz, the defensive coordinator of the Miami football team, also attended MCDS, as did singer Emily Estefan and actresses Zoë Kravitz and Navi Rawat.

Personal: Full name is Kelsey Allysandra Marshall ... Nickname is Kels ... Born Feb. 26, 1999 ... Parents are Joseph and Myrline Marshall ... Father is a culinary arts teacher and mother is the head manager of a hospital ... Has two older brothers, Khyle and Brandon ... Khyle, a former professional basketball player, was a three-year starter at Butler and played in the 2011 national title game ... Major is undecided ... Enjoys listening to music ... Favorite athlete is LeBron James because he is so versatile and is a hard worker ... Best sports memory is winning the DICK's Nationals title at Madison Square Garden in 2015 ... Chose Miami because of how much she liked the coaches and players when she visited ... Committed to Miami over Illinois and USF.

2017-18			
Opposition	Р	R	Α
FIU	-	-	-
Vermont	5	2	3
at Colorado	3	2	2
New Orleans	7	0	
Maine	5	1	0
Maryland	11	2	0
Michigan State	11	2	0
St. John's	8	1	2
Kentucky	9	4	-1
Alabama State	5	2	0
vs. Sacramento State	8	2	0
vs. Southern Illinois	10	5	- 1
Bethune-Cookman	14	1	3
Duke	0	2	0
at Notre Dame	2	3	2
Wake Forest	5	3	2
at Florida State	11	1	0
at Clemson	19	3	4
Syracuse	3	1	0
at Boston College	7	1	2
Louisville	11	2	0
at Virginia Tech	14	3	1 2
at North Carolina	10	4	2
NC State	14	2	0
Florida State	10	1	2
Pittsburgh	6	3	3
at Virginia	-	-	-
at Georgia Tech	-	-	-
Virginia Tech	-	-	-

Marshall Season / Career Highs

Points

Season: 19, at Clemson, 1/14/18 Career: 19, at Clemson, 1/14/18 ACC: 19, at Clemson, 1/14/18

Rebounds

Season: 5, vs. Southern Illinois, 12/20/17 Career: 5, vs. Southern Illinois, 12/20/17 ACC: 4, at North Carolina, 2/4/18

Assists

Season: 4, at Clemson, 1/14/18 Career: 4, at Clemson, 1/14/18 ACC: 4, at Clemson, 1/14/18

Steals

Season: 4, vs. Vermont, 11/12/17 Career: 4, vs. Vermont, 11/12/17 ACC: 2*, vs. NC State, 2/8/18

Blocked Shots Season: N/A Career: N/A

Field Goals Made

Season: 5*, vs. NC State, 2/8/18 Career: 5*, vs. NC State, 2/8/18 ACC: 5*, vs. NC State, 2/8/18

Field Goal Attempts

Season: 11*, vs. Kentucky, 12/10/17 Career: 11*, vs. Kentucky, 12/10/17 ACC: 10*, vs. Florida State, 2/11/18

Free Throws Made

Season: 5, at Clemson, 1/14/18 Career: 5, at Clemson, 1/14/18 ACC: 5, at Clemson, 1/14/18

Free Throw Attempts

Season: 6*, at Clemson, 1/14/18 Career: 6*, at Clemson, 1/14/18 ACC: 6, at Clemson, 1/14/18 **3-Point Field Goals Made**

Season: 4*, at Clemson, 1/14/18 Career: 4*, at Clemson, 1/14/18 ACC: 4, at Clemson, 1/14/18

3-Point Field Goal Attempts

Season: 9, vs. Maryland, 11/26/17 Career: 9, vs. Maryland, 11/26/17 ACC: 7, vs. Louisville, 1/28/17

Minutes

Season: 28, at Virginia Tech, 1/28/18 Career: 28, at Virginia Tech, 1/28/18 ACC: 28, at Virginia Tech, 1/28/18

* Recorded more than once with most recent listed

CA	REE	R ST	ATIS	STICS		Tota	ıl		3-P	oint		Free	Throw	S		Rebo	ounds								Scoring
Yea																									Pts Avg
201	7-18	25	0	491	19.6	67	189	.354	42	131	.321	32	44	.727	8	45	53	2.1	43	0	31	39	0	22	208 8.3
TOT	AL	25	0	491	19.6	67	189	.354	42	131	.321	32	44	.727	8	45	53	2.1	43	0	31	39	0	22	208 8.3





Taylor Mason

Freshman | Guard | 5-9

#13

Decatur, Ga. | Norcross

- One of two Decatur natives on Miami's roster, along with senior Erykah Davenport
- Attended the rival high school of fellow Miami freshman Endia Banks
- Coached at Norcross by Angie Hembree, who was an assistant under Katie Meier at Miami from 2005-07 and coached Maya Moore in high school
- Gritty, gutsy, tough and a fearless competitor
- Plays with both speed and poise

High School: Graduated from Norcross High School ... Tabbed by espnW HoopGurlz as a four-star prospect and the nation's No. 66 recruit, including No. 21 among guards and sixth in Georgia ... Ranked as a four-star player by ProspectsNation.com, which ranks her No. 82 overall, No. 18 at the guard position and No. 13 among Georgians ... McDonald's All-American Game nominee ... Aided her team to the region title every year and earned all-county honors three times ... As a senior, selected as a 7A North All-State pick and First Team All-Region 7-7A choice by the coaches ... Also tabbed as a *Gwinnett Daily Post* First Team All-County and Super Six honoree ... Served as a captain and helped her team to the 7A state championship game, while

vs. Sacram
vs. Souther
Bethune-Co
Duke
at Notre De
Wake Fore
at Florida S
Wake Fore
at Florida S
at Clemson
Stracuse
at Boston Clouisville
at North Co
Louisville
at North Co
State
Pictria State
Deed as
Served
While
.... As a junior.

finishing 29-3 ... Posted 17 points and eight rebounds in the state final ... As a junior, chosen as a *Gwinnett Daily Post* Second Team All-County pick, as well as a *The Atlanta Journal Constitution* Class 6A all-state honorable mention ... Team captain as a junior and led her team to a 25-5 record ... Averaged 10.8 points, 6.4 rebounds and 2.4 assists per outing ... *Gwinnett Daily Post* Third Team All-County choice as a sophomore ... Reached the 6A state championship game ... Teammate of Diamond DeShields as a freshman ... Won the 2016 Nike EYBL title with Team Elite ... NBA players Al-Farouq Aminu, Jeremy Lamb, Gani Lawal and Jodie Meeks also attended Norcross, as did NFL players Jeff Backus, Brice Butler, Geremy Davis, Max Garcia, Larry Grant and Alvin Kamara.

Personal: Full name is Taylor Symone Mason ... Nickname is Taymay ... Born Sept. 8, 1998 in Baltimore ... Parents are Nate and LaTonya Mason ... Father is a car dealer and mother is a letter carrier ... Has an older brother, Nate, who plays basketball at Minnesota and was a First Team All-Big Ten pick in 2016-17 ... Intends to major in human development ... Career goal is play basketball and be an entrepreneur ... Enjoys running, writing poetry, meditating and listening to music ... Favorite athlete is Maya Moore because she is an all-around player who never quits or shows weakness ... Chose Miami because of the coaching staff, the genuine love the school is filled with and the family feeling of the basketball program ... Committed to Miami over Auburn, Georgia, Ole Miss and Virginia.

2017-18			
Opposition	Ρ	R	<u>A</u>
FIU	0	1	1
Vermont	6	4	1
at Colorado	0	2	1
New Orleans	9	1	0
Maine	4	1	1
Maryland	4	1	1
Michigan State	3	2	1
St. John's	2	1	1
Kentucky	0	1	0
Alabama State	0	4	2
vs. Sacramento State	4	0	0
vs. Southern Illinois	2	2	0
Bethune-Cookman	4	3	3
Duke	0	0	0
at Notre Dame	0	1	0
Wake Forest	0	0	1
at Florida State	2	1	1
at Clemson	4	0	0
Syracuse	0	1	1
at Boston College	2	0	0
Louisville	0	0	0
at Virginia Tech	3	2	0
at North Carolina	4	1	1
NC State	0	1	0
Florida State	6	0	2
Pittsburgh	2	5	0
at Virginia	-	-	-
at Georgia Tech	-	-	-
Virginia Tech	-	-	-

Mason Season / Career Highs

Points

Season: 9, vs. New Orleans, 11/21/17 Career: 9, vs. New Orleans, 11/21/17 ACC: 6, vs. Florida State, 2/11/18

Rebounds

Season: 5, vs. Pittsburgh, 2/18/18 Career: 5, vs. Pittsburgh, 2/18/18 ACC: 5, vs. Pittsburgh, 2/18/18

Assists

Season: 3, vs. Bethune-Cookman, 12/28/17 Career: 3, vs. Bethune-Cookman, 12/28/17 ACC: 2, vs. Florida State, 2/11/18

Steals

Season: 2*, vs. Southern Illinois, 12/20/17 Career: 2*, vs. Southern Illinois, 12/20/17

Blocked Shots

Season: N/A Career: N/A ACC: N/A

Field Goals Made

Season: 3, vs. New Orleans, 11/21/17 Career: 3, vs. New Orleans, 11/21/17 ACC: 2*, vs. Florida State, 2/11/18

Field Goal Attempts

Season: 5*, vs. Pittsburgh, 2/18/18 Career: 5*, vs. Pittsburgh, 2/18/18 ACC: 5*, vs. Pittsburgh, 2/18/18

Free Throws Made

Season: 4, vs. Vermont, 11/12/17 Career: 4, vs. Vermont, 11/12/17 ACC: 1, vs. Florida State, 2/11/18

Free Throw Attempts

Season: 6, vs. Vermont, 11/12/17 Career: 6, vs. Vermont, 11/12/17 ACC: 2*, vs. Florida State, 2/11/18

3-Point Field Goals Made

Season: 1*, vs. Florida State, 2/11/18 Career: 1*, vs. Florida State, 2/11/18 ACC: 1*, vs. Florida State, 2/11/18

3-Point Field Goal Attempts

Season: 2*, at Florida State, 1/11/18 Career: 2*, at Florida State, 1/11/18 ACC: 2, at Florida State, 1/11/18

Minutes

Season: 18*, vs. Pittsburgh, 2/18/18 Career: 18*, vs. Pittsburgh, 2/18/18 ACC: 18*, vs. Pittsburgh, 2/18/18

* Recorded more than once with most recent listed

C	AREE	R ST	ATIS	STICS		Tota	ıl		3-Pc	oint		Free	Throw	S		Rebo	ounds								Sco	ring
																										Avg
20)17-18	26	0	310	11.9	21	65	.323	3	12	.250	16	28	.571	13	22	35	1.3	25	0	18	23	0	12	61	2.3
TC	TAL	26	0	310	11.9	21	65	.323	3	12	.250	16	28	.571	13	22	35	1.3	25	0	18	23	0	12	61	2.3



BEATRICE MOMPREMIER

#32

JUNIOR | FORWARD | 6-4

Miami, Fla. | Baylor | Miami Senior

- Redshirting this season after transferring to Miami from Baylor
- Former top-20 prospect is one of the most highly-recruited players to ever attend Miami
- In her 12th game as a freshman at Baylor, earned her third collegiate start versus the Hurricanes, finishing with five points and seven rebounds in 12 minutes of action in a neutral-site contest in Winter Park. Fla.
- Great help in Miami practices while redshirting, making her fellow post players better
- Intense competitor is mobile, rangy and makes it difficult to get shots off against her

As a Junior (2017-18): Transferred from Baylor University ... Sitting out season due to NCAA transfer rules.

As a Sophomore at Baylor (2016-17): Played in 32 of 37 games and started 10, all consecutively to open the season ... Scored double-digit points 13 times, doing so in 10 of the first 16 games and tallying 15-plus three times ... Finished with double figures in the rebounding column eight times, including 15-plus twice ... Recorded six double-doubles ... Ranked second on the team in rebounds per game (6.5), as well as third in both offensive (2.2) and defensive (4.3) board

per game ... Also ranked third in blocks (47) and free throw attempts (102) ... Placed fourth in field goal percentage (55.0) and free throws made (59), plus fifth in points per game (8.3) and field goals made (104) ... Opened the year with 14 points on 7-of-11 shooting and seven rebounds against Houston Baptist (11/11) ... Pulled down 10 boards at top-ranked Connecticut (11/17) ... Notched 11 points and 15 rebounds against Mississippi Valley State (11/20), shooting 7-of-10 at the line and blocking three shots ... Scored 18 points on 8-of-9 shooting against Southeastern Louisiana (11/22) ... Registered 14 points on 6-of-9 shooting in a season-high 26 minutes versus No. 18/17 DePaul (11/26) ... Posted 13 points, 14 rebounds and a co-season-best four blocks in a win over eighth-ranked Ohio State (11/27) ... Scored

2016-17 (at Baylor) 2015-16 (at Baylor) Houston Baptist UCLA UT Arlington at Connecticut USF Mississippi Valley State Southeastern Louisiana DePaul vs. Cincinnati vs. Michigan State vs. Kent State vs DePaul Rice 0 vs. Ohio State Abilene Christian 13 Grambling State at Tennessee McNeese State 13 Texas State Oral Roberts Winthrop Kansas State vs. Miami vs. James Madison Kansas 15 10 at Oklahoma State 10 at West Virginia Oklahoma at Oklahoma State at Kansas TCU at Kansas West Virginia 0 Iowa State West Virginia at Texas at Iowa State at Kansas State Texas Tech Oklahoma at Iowa State at West Virginia Kansas State 15 6 12 0 at Texas Tech Texas at TCU 0 at TCU at Texas Tech Oklahoma State 0 6 2 Oklahoma Stati at Texas Iowa State Texas Tech at Oklahoma vs. Texas Tech at Oklahoma at Kansas State vs. Texas Tech vs. Kansas State vs. West Virginia Texas Southern California vs. Oklahoma 0 2 0 Idaho vs. Louisville vs. Mississippi State 13 Auburn vs. Florida State

Mompremier Season / Career Highs (Recorded at Baylor University) Points

Season: 22+, vs. Texas Southern, 3/18/17 Career: 22+, vs. Texas Southern, 3/18/17 **Rebounds**

Season: 17, vs. Winthrop, 12/15/16 Career: 17*, vs. Winthrop, 12/15/16

Assists Season: 4+, vs. Texas Southern, 3/18/17 Career: 4+*, vs. Texas Southern, 3/18/17

Steals Season: 1!*, vs. Louisville, 3/24/17

Career: 3*, at Kansas State, 2/27/16

Blocked Shots

Season: 4*, vs. Kansas, 1/1/17 Career: 5, vs. Oklahoma State, 2/17/16 Field Goals Made

Season: 10+, vs. Texas Southern, 3/18/17 Career: 10+, vs. Texas Southern, 3/18/17

Field Goal Attempts Season: 14!, vs. Texas Southern, 3/18/17 Career: 15, at West Virginia, 1/30/16

Free Throws Made Season: 9, vs. Kansas, 1/1/17 Career: 9, vs. Kansas, 1/1/17

Free Throw Attempts
Season: 12, vs. Kansas, 1/1/17

Career: 13, vs. TCU, 1/9/16
3-Point Field Goals Made

Season: N/A Career: N/A

3-Point Field Goal Attempts Season: N/A

Career: N/A Minutes

Season: 26, vs. DePaul, 11/26/16 Career: 26*, vs. DePaul, 11/26/16

* Recorded more than once with most recent listed + NCAA Tournament game

12 points against Texas State (12/6) ... Tallied nine points, a season-best 17 boards and a season-high-tying four blocks versus Winthrop (12/15) ... Had 15 points, 10 rebounds and a co-season-high four blocked shots against Kansas (1/1) and went 9-of-12 at the line, both career bests ... Recorded 12 points and eight rebounds in the victory at No. 17/16 West Virginia (1/4) ... Scored 12 points at Oklahoma State (1/7) ... Logged 11 points and 11 rebounds versus Texas Tech (2/25) ... Registered nine points and eight boards in the win at No. 19/16 Oklahoma (2/27) ... Tallied a career-high 22 points on 10-of-14 shooting, both season bests, and added 11 rebounds, a season-high four assists and three blocks in just 21 minutes versus Texas Southern (3/18) in the opening round of the NCAA Tournament ... Posted 14 points and 13 rebounds in the victory over No. 13/12 Louisville (3/24) in the Sweet 16.

As a Freshman at Baylor (2015-16): Big 12 All-Freshman Team (unanimous) ... Two-time Big 12 Freshman of the Week (12/28/15, 3/3/16)

One of five Lady Bears to play in all 38 games ... Earned 26 starts, including each of the final 22 ... Scored in double figures nine times, including 15-plus on five occasions ... Grabbed double-digit rebounds in five outings, recording 15-plus twice ... Tallied four double-doubles ... Notched three-plus blocks 10 times ... Co-led the team in rebounds (6.1) and offensive rebounds per game (2.3), as well as placed second in defensive rebounds per game (3.9) ... Also paced Baylor in blocked shots (60) ... Ranked fourth in field goal percentage (53.5), field goals made (116) and free throws attempted (101), as well as fifth in points per game (7.2) and steals (25) ... Posted eight points and six rebounds in 14 minutes in her college debut against UT Arlington (11/13) ... Notched nine points, seven boards and her first two collegiate blocks and steals versus Southern Miss (11/16) ... Tallied a co-season-best four assists versus Cincinnati (11/26) ... Registered 12 points of 6-of-7 shooting to go along with seven rebounds against Northwestern State (12/4) ... Posted co-season-highs in points and field goals made against Grambling State (12/6), finishing with 18 points on 8-of-11 shooting and adding eight rebounds ... Recorded her first double-double with 15 points and 13 boards in her opening start against McNeese State (12/13), going 7-of-9 from the floor and posting a trio of

Continued on next page

BEATRICE MOMPREMIER

both assists and blocks ... Playing against No. 23/21 Miami (12/19), had five points and seven rebounds ... In a co-season-high 26 minutes versus James Madison (12/21), tallied 14 points and a season-best 17 rebounds ... Logged 10 points and seven boards at Oklahoma State (12/30) in her first conference game ... Scored a season-high-tying 18 points on a co-season-best eight made field goals against TCU (1/9) and set a season high with 13 free throw attempts ... Registered 16 points and 15 rebounds at No. 24/RV West Virginia (1/30) and set or tied season highs in minutes (26), field goals made (eight) and field goal attempts (15) ... Notched 14 points and 12 rebounds against Kansas (2/6) and made a season-best four free throws on five attempts ... Set a season high with five blocks in the win over No. 17/24 Oklahoma State (2/17) ... Finished with nine points and nine rebounds at No. 20/21 Oklahoma (2/22) ... Against No. 6/8 Texas (2/29), notched nine points, 10 rebounds and three blocked shots ... Tied a season high with four assists in the Big 12 Tournament quarterfinals versus Texas Tech (3/5) ... Blocked four shots in the semifinals in a win over No. 24/22 Oklahoma (3/6) ... Tallied 15 points on 6-of-10 shooting and added nine boards versus seventh-ranked Texas (3/7) to help the Lady Bears win the conference title ... Started all four of Baylor's NCAA Tournament games.

High School: Graduated from Miami Senior High School ... Started in the McDonald's All-American Game and also made the Jordan Brand Classic ... Ranked as a four-star prospect and the No. 11 player in the country, including third-best post recruit and top Floridian, by ProspectsNation.com ... Tabbed by espnW HoopGurlz as a five-star recruit, the No. 20 overall prospect, third-ranked post player and second-best Floridian ... Helped the USA U18 National Team to a FIBA Americas Championship gold medal in 2014 ... Played in all five games in the tournament, averaging 9.0 points and 5.4 rebounds, shooting 58.1 percent from the field, fourth-best among all players ... Two-time Florida Gatorade Player of the Year, three-time first team all-state pick and the 2015 Miss Florida Basketball honoree ... Two-time South Florida player of the year and three-time Miami Herald First Team All-Dade selection ... Named the Miami Herald All-Dade 8A-6A Girls' Athlete of the Year as a senior, becoming the first Miami High athlete to win the award in any classification ... Also tabbed as the 8A-6A Player of the Year as a senior ... Garnered 8A state tournament MVP honors and USA TODAY Florida Player of the Year recognition as a junior ... Won back-to-back 8A state titles to conclude her career after finishing as the runner-up her sophomore season ... Averaged a double-double all four years ... Posted 25.2 points, 15.2 rebounds, 5.0 blocks, 3.5 steals and 2.6 assists per game as a senior, shooting 63.2 percent and helping the team finish 29-3 ... As a junior, logged 14.2 points and 13.6 rebounds per outing, as the team went 31-1 ... Averaged 11.9 points and 14.5 rebounds per game in a 25-7 campaign as a sophomore ... Tallied 10.5 points and 13.5 rebounds per game her freshman year ... Also competed in volleyball and cross country ... Volunteered as a youth basketball instructor and scorekeeper with the school's special education program, as well as with Key Club International and Kiwanis International ... Among the many notable Miami High alumni are former University of Miami stars Eddie Brown, Doug Edwards, Andre Johnson Gardnar Mulloy and Roscoe Parrish, basketball coaches Anthony Grant and Frank Martin, Udonis Haslem of the Miami HEAT, Atlanta Falcons defensive coordinator Marquand Manuel, 1953 American League MVP AI Rosen, Pulitzer Prize-winning poet Donald Justice and 18-year U.S. Senator George Smathers.

Personal: Full name is Beatrice Mompremier ... Name is pronounced BEE-Uh-Triss MOM-Prih-Meer ... Nickname is "Born Aug. 8, 1996 ... Parents are Madilien Mompremier and Marie Claude Edouard ... Has three older brothers, Clifford, Wadly and Claudy, a younger brother, Rodney, and a younger sister, Marilyn ... Wadly plays basketball at Arkansas-Little Rock ... Intends to major within the business school ... Enjoys singing, reading comic books and doing yoga ... Speaks Creole ... Favorite athlete is Chris Bosh because he is a great athlete and she would like to expand her game like his ... Best sports memories are winning two state titles in high school ... Chose Miami because of the environment, the proximity to home and the quality of business school ... Committed to Miami over Florida State.

CARE	ER ST	ATIS	STICS		Tota	ı		3-Pc	oint		Free	Throw	S		Rebo	ounds								Scorin	ng
Year																								Pts A	
2015-16	* 38	26	568	14.9	116	217	.535	0	0	.000	41	101	.406	86	147	233	6.1	66	0	25	69	60	25	273 7.	/.2
2016-17	* 32	10	464	14.5	104	189	.550	0	0	.000	59	102	.578	69	139	208	6.5	52	1	17	55	47	3	267 8	3.3
TOTAL	70	36	1032	14.7	220	406	.542	0	0	.000	100	203	.493	155	286	441	6.3	118	1	42	124	107	28	540 7.	7.7
* - at B	aylor U	niver	sity																						





SARAH MORTENSEN

SOPHOMORE | GUARD/FORWARD | 6-1

Copenhagen, Denmark | Long Island Lutheran (N.Y.)

- Missed the final five games of non-conference play this season because
- At Boston College (1/21/18), set new career highs for ACC play in points (11), made 3-pointers (three), 3-point attempts (five) and minutes (21), as well as tied her top marks in made field goals (four) and field-goal
- Earned the first start of her career in Miami's 2017-18 season opener against FIU, beginning a stretch of five consecutive starting nods
- Made all three of her field-goal attempts in the first ACC Tournament game of her career, a win over Georgia Tech (3/2/17)
- The Denmark native and Belgian sophomore Serena-Lynn Geldof represent the eighth and ninth different nations Katie Meier has had a player from at Miami (Belgium, Canada, Denmark, England, Jamaica, Lithuania, the Netherlands, Sweden and the U.S.)
- Swing player with deep 3-point range who is also a deceptive offensive rebounder and a quality back-side rebounder on the defensive end
- Highly coachable, has strong fundamentals, does things the right way on the court and has a great nose for the ball

As a Freshman (2016-17): Played in 30 of 33 games ... Averaged 2.4 points and 1.7 rebounds per outing ... Twice scored in double figures ... Shot 40.0 percent from 3-point range, the best mark on the team (no

min.) ... Ranked fifth on Miami in 3-pointers made (16) ... Led the Hurricanes in rebounding on one occasion and tied for the lead in assists once ... Made her collegiate debut with one assist in five minutes of play at No. 19/19 Kentucky (11/11) ... Pulled down the first four rebounds of her career

versus Albany (11/13) ... Got in the scoring column for the first time by posting two points in the home opener against Charlotte (11/16) ... Recorded six points, four rebounds and the first steal of her career in a season-high 20 minutes versus Grambling State (11/25) ... Posted six points, six rebounds and a co-season-best three assists against Lovola Chicago (12/6) ... Scored a season-high 12 points in 12 minutes at FIU (12/16), shooting 4-of-5 from the field, including 3-of-3 from beyond the arc ... Notched six points and a season-best seven rebounds, good for a game high, versus Coppin State (12/19) ... Tied her season high with a co-team-leading three assists against seventh-ranked Florida State (12/29) ... Registered 10 points in 15 minutes against No. 15/16 Virginia Tech (1/11), tying a season high with four made field goals and recording her first blocked shot ... Grabbed four rebounds at RV/No. 24 Syracuse (1/22) ... Totaled six points at fifthranked Florida State (2/6), making both of her shots from 3-point range ... Scored six points, connecting on both of her long range attempts, at No. 13/14 Duke (2/19) ... Logged seven points in the ACC Tournament opener against Georgia Tech (3/2), hitting all three of her shots from the floor.

High School: Attended Long Island Lutheran (N.Y.) High School as a senior ... Went to Falkonergården in Denmark prior to coming to the United States ... Ranked by ProspectsNation.com as a four-star recruit and the No. 15 international player in her class, including third among wings ... Led Long Island Lutheran to the AA state title game as a senior in 2015-16, as the team finished 19-5 and ranked third in the MSG Varsity tri-state (CT/NJ/NY) rankings ... Named by MSG Varsity as the Long Island Player of the Year and an All-Metro First Team pick as a senior ... Also selected as the team MVP after averaging 22.5 points, 9.5 rebounds and 3.0 assists, while shooting 57.0 percent from the field ... Averaged 14.0 points, 8.4 rebounds and 2.6 assists at the U18 European Championship Division B in July 2015 ... Recorded two double-doubles in the tournament, including posting 26 points and 13 rebounds against the host nation of Romania ... Led all players in the tournament in

free throw percentage (85.7), while ranking fourth in free throws made per game (3.6), eighth in scoring and ninth in

rebounding ... Tallied 14.3 points and 8.9 rebounds per game at the U16 European Championship Division B in July 2013 ... Averaged 13.7 points and 11.1 rebounds at the U16 European Championship Division B in July 2012 ... Led Denmark to the U-18 Nordic Championship title in May 2015 and was selected as the tournament MVP ... Played club basketball with BMS at both the senior and U-19 level in 2014-15 ... Named tournament MVP after the U-19 team won the Nordic Championship ... In the senior age group, averaged 18.1 points, 9.3 rebounds, 2.3 assists and shot 45.8 percent from the field, en route to earning the Talent of the Year award, given to the top young player ... Played in the Eastern European Basketball League with BMS at the U-18 level in 2013-14 and the U-17 level in 2012-13 ... Selected as an all-star both years after leading the league in scoring ... Named to the honor roll her senior year ... Three-time NBA champion Bill Wennington also attended Long Island Lutheran.

Personal: Full name is Sarah Sofie Mortensen ... Nickname is Sosa ... Born May 5, 1997 ... Parents are René and Pia Mortensen ... Father is an appraiser and mother is a secretary ... Both parents played basketball growing up ... Has an older brother, Daniel, and a younger sister, Josefine ... Brother plays basketball at Barry ... Intends to major within the arts and sciences department ... Enjoys cooking and baking ... Favorite athlete is Maya Moore because of how she plays the game and how humble and likeable she is ... Best sports memories are winning Nordic Championships with both her club team and national team ... Chose Miami because of the coaching staff, family atmosphere and the hard competition in the ACC ... Committed to Miami over Boston College, George Washington and Virginia Tech.

CAREE	R ST	ATI:	STICS		Tota	ıl		3-P	oint		Free	e Throw	S		Rebo	ounds								Scoi	ring
Year													Pct												
2016-17	30	0	217	7.2	26	69	.377	16	40	.400	4	9	.444	18	32	50	1.7	28	0	13	13	2	4	72	2.4
2017-18	20	5	288	14.4	33	84	.393	14	46	.304	7	11	.636	20	30	50	2.5	24	0	6	10	4	8	87	4.4
TOTAL	50	5	505	10.1	59	153	.386	30	86	.349	11	20	.550	38	62	100	2.0	52	0	19	23	6	12	159	3.2

2017-18				2016-17	7		
Opposition	Р	R	A	<u>Opposition</u>	Р	R	A
FIU	2	3	1	at Kentucky	0	0	-1
Vermont	3	4	0	vs. Albany	0	4	0
at Colorado	9	3	0	Charlotte	2	1	0
New Orleans	6	3	0	at St. John's	1	1	0
Maine	0	4	0	Grambling State	6	4	2
Maryland	5	4	1	Texas Tech	0	0	0
Michigan State	4	4	0	at Ohio State	-	-	-
St. John's	6	1	1	Old Dominion	0	0	0
Kentucky	-	-	-	Loyola Chicago	6	6	3
Alabama State	-	-	-	at FIU	12	3	0
vs. Sacramento State	-	-	-	Coppin State	6	7	1
vs. Southern Illinois	-	-	-	Maine	0	0	1
Bethune-Cookman	-	-	-	Florida State	0	1	3
Duke	0	0	0	at Pittsburgh	3	1	0
at Notre Dame	-	-	-	at NC State	-	-	-
Wake Forest	0	1	0	Notre Dame	0	0	0
at Florida State	7	3	1	Virginia Tech	10	3	0
at Clemson	4	3	0	at Louisville	0	2	0
Syracuse	7	1	0	at Syracuse	0	4	0
at Boston College	11	3	0	North Carolina	3	1	0
Louisville	0	3	0	Boston College	1	2	0
at Virginia Tech	8	2	0	at Wake Forest	3	1	-1
at North Carolina	13	4	2	at Florida State	6	2	0
NC State	0	2	0	Virginia	0	0	0
Florida State	0	1	0	Clemson	0	1	0
Pittsburgh	2	1	0	at Duke	6	0	0
at Virginia	-	-	-	at Virginia Tech	0	4	-1
at Georgia Tech	-	-	-	Georgia Tech	0	1	0
Virginia Tech	-	-	-	vs. Georgia Tech	7	1	0
				vs. Florida State	0	0	0
				vs. Duke	0	0	0

Mortensen Season / Career Highs **Points**

Season: 13, at North Carolina, 2/4/18 Career: 13, at North Carolina, 2/4/18 13, at North Carolina, 2/4/18

Rebounds

Season: 4*, at North Carolina, 2/4/18 Career: 7, vs. Coppin State, 12/19/16 4*, at North Carolina, 2/4/18

Assists

Season: 2, at North Carolina, 2/4/18 Career: 3*, vs. Florida State, 12/29/16 3, vs. Florida State, 12/29/16

Season: 2, at Florida State, 1/11/18 Career: 2, at Florida State, 1/11/18 at Florida State, 1/11/18

Blocked Shots

Season: 1*, at Colorado, 11/18/17 Career: 1*, at Colorado, 11/18/17 1*, at Virginia Tech, 2/23/17

Field Goals Made

Season: 5. at North Carolina. 2/4/18 Career: 5, at North Carolina, 2/4/18 5, at North Carolina, 2/4/18

Field Goal Attempts

Season: 9, at North Carolina, 2/4/18 Career: 9, at North Carolina, 2/4/18 ACC: 9, at North Carolina, 2/4/18

Free Throws Made

Season: 3, vs. Vermont, 11/12/17 Career: 3, vs. Vermont, 11/12/17 ACC: 2, at Florida State, 1/11/18

Free Throw Attempts

Season: 4*, vs. St. John's, 12/3/17 Career: 4*, vs. St. John's, 12/3/17 ACC: 2*, at Florida State, 1/11/18

3-Point Field Goals Made

Season: 3*, at North Carolina, 2/4/18 Career: 3*, at North Carolina, 2/4/18 ACC: 3*, at North Carolina, 2/4/18

3-Point Field Goal Attempts

Season: 6, vs. New Orleans, 11/21/17 Career: 6, vs. New Orleans, 11/21/17 5, at Boston College, 1/21/18

Minutes

Season: 23, vs. New Orleans, 11/21/17 Career: 23, vs. New Orleans, 11/21/17 21, at Boston College, 1/21/18

* Recorded more than once with most recent listed



NEYDJA **P**ETITHOMME

SENIOR | GUARD | 5-8

Boca Raton, Fla. | Auburn | Grandview Prep

Suffered a season-ending injury to a lower extremity prior to the Hurricanes' game at Virginia Tech (1/28/18) and had surgery later that week

Set new then-highs for her Miami career in points (nine), assists (five) and minutes (21), plus free throws made (four) and attempted (four) against Michigan State (11/30/17), all eclipsing or tying her full totals from the 2016-17 season

- Connected on two 3-pointers in the win over Vermont (11/12/17) after not making one since March 1, 2015 as a freshman at Auburn

 Joined Miami for the 2016 spring semester and. in accordance with NCAA transfer rules, was eligible to begin competing for the Hurricanes following the 2016 fall semester when they played at FIU (12/16/16)

- Hails from Palm Beach County and is one of four South Florida natives on Miami's roster

 Speedy guard who plays the game at a great pace

As a Junior (2016-17): Sat out the first nine games of the season during the fall semester in accordance with NCAA transfer rules ... Played in seven

games, finishing the year with two points, two rebounds and three assists

- Defends with toughness and effort

transfer rules.

at Alabama (3/1).

2017-18 Opposition FIU Vermont at Colorado New Orleans Maine Maryland Michigan State St. John's Kentucky Alabama State vs. Sacramento State 6 0 3 0 3 0 0 3 0 3 2 vs. Southern Illinois Bethune-Cookman at Notre Dame Wake Forest at Florida State at Clemson 0 Syracuse at Boston College Louisville at Virginia Tech at North Carolina NC State Florida State Pittsburgh at Virginia at Georgia Tech Virginia Tech

... Committed just one turnover ... Made her Miami debut at FIU (12/16) ... Tallied a pair of assists in the first home outing of

her career against Coppin State (12/19) ... Notched her first point and rebound as a Hurricane in a season-high five minutes

As a Sophomore (2015-16): Transferred from Auburn University after the fall semester ... Sat out season due to NCAA

As a Freshman at Auburn (2014-15): Played in all 31 games, starting the final 16 ... Scored in double digits five times ... Led the Tigers in assists per game (3.2) and finished third in steals (38) ... Also ranked fifth on the team in points per game (5.5) ... Made her college debut against Troy (11/14), tallying six points, five assists and four rebounds in 21 minutes ... Recorded

11 points and connected on a season-high three 3-pointers against Southeastern Louisiana (12/4) ... Scored 10 points and tallied a season-best eight assists at FIU (12/29) ... Posted 10 points her first-career conference game at top-ranked South

Carolina (1/2) ... Logged five assists in the first start of her career at No. 10/11 Kentucky (1/8) ... Scored 11 points against

No. 18/20 Mississippi State (1/26) ... Posted eight points and pulled down a season-high nine rebounds at Missouri (2/8) ... Tallied nine points in a season-high-tying 30 minutes of action at Vanderbilt (2/26) ... Notched a season-high 12 points

at Pittsburgh (1/2) in the first ACC playing time of her career ... Registered one point at RV/No. 24 Syracuse (1/22).

Opposition at Kentucky vs. Albany Charlotte at St. John's Grambling State Texas Tech at Ohio State Old Dominion Loyola Chicago at FIU 0 0 0 Coppin State Maine Florida State at Pittsburgh at NC State Notre Dame Virginia Tech at Louisville at Syracuse 0 North Carolina Boston College at Wake Forest at Florida State at Duke at Virginia Tech Georgia Tech vs. Georgia Tech vs. Florida State vs. Duke FGCU Quinnipiac

2014-15 (at Auburn) Oppositio Troy Grambling State FGCU at Virginia at Winthrop Marquette Southeastern Louisiana Samford Savannah State at St. John's at SMU at FIU vs. Hampton at South Carolina at Kentucky at Alabama Mississippi State at Arkansas at Texas A&M LSU at Missouri Arkansas Ole Miss at Georgia at Vanderbilt Alabama vs. Florida vs. Texas A&M

Petithomme Season / Career Highs (Career includes one season at Auburn)

Season: 9*, vs. Southern Illinois, 12/20/17 Career: 12, vs. Alabama, 3/1/15 6, at Notre Dame, 1/4/18

Rebounds

Season: 5, vs. Vermont, 11/12/17 Career: 9, at Missouri, 2/8/15 4, vs. Syracuse, 1/18/18 ACC:

Assists

Season: 6, vs. Sacramento State, 12/18/17

Career: 8, at FIU, 12/29/14

3*, at Boston College, 1/21/18

Steals

Season: 3, vs. Maine, 11/24/17

Career: 4, vs. Grambling State, 11/17/14 2, vs. Wake Forest, 1/7/18

Blocked Shots

Season: N/A

Career: 1*, at Missouri, 2/8/15

N/A Field Goals Made

Season: 3, vs. Southern Illinois, 12/20/17 Career: 5, vs. Mississippi State, 1/26/15 ACC: 2*, at Notre Dame, 1/4/18

Field Goal Attempts

Season: 6*, vs. Duke, 12/31/17

Career: 13, vs. Mississippi State, 1/26/15 6, vs. Duke, 12/31/17

Free Throws Made

Season: 4, vs. Michigan State, 11/30/17 Career: 4=, vs. Florida, 3/4/15

1*, at Syracuse, 1/22/17

Free Throw Attempts Season: 4, vs. Michigan State, 11/30/17

Career: 7, vs. Alabama, 3/1/15 ACC: 2*, at Syracuse, 1/22/17 **3-Point Field Goals Made**

Season: 2*, at Notre Dame, 1/4/18

Career: 3, vs. SE Lousiana, 12/4/14 ACC: 2, at Notre Dame, 1/4/18

3-Point Field Goal Attempts

Season: 5, vs. Duke, 12/31/17 Career: 5*, vs. Arkansas, 2/15/15 ACC

5, vs. Duke, 12/31/17 Minutes Season: 24*, vs. Syracuse, 1/18/18

Career: 30*, at Vanderbilt, 2/26/15 24, vs. Syracuse, 1/18/18

* Recorded more than once with most recent listed = SEC Tournament game

High School: Graduated from Grandview Preparatory School ... Played varsity basketball at American Heritage (Delray Beach) School in eighth and ninth grade ... Rated as a three-star prospect and a top-20 guard recruit by ESPN HoopGurlz McDonald's All-American Game nominee ... Grandview Prep's all-time leader in points, assists and steals ... Scored over 1,800 points in her career ... Four-time team captain and four-time district champion ... As a senior year, helped team to the class 2A state title, the first in school history ... Named MVP of the state final ... Tabbed as an FABC First Team All-State selection as a senior ... Chosen as the Palm Beach Post Small Schools Player of the Year as a junior ... Selected as the Sun

Sentinel 5A-2A Player of the Year as a sophomore after leading the team to the first of three consecutive 2A state semifinal trips ... Four-time Sun Sentinel All-County selection, including as an eighth grader ... Participated in the 2011 USA U16 National Team Trials in Colorado Springs, Colo. ... Member of the Spanish National Honor Society, chess club and debate club.

Personal: Full name is Neydja D'Jenay Petithomme ... Name is pronounced NEE-Zhuh PET-Ee-Home ... Parents are Dr. Yveny Petithomme II and Junette Petithomme ... Father is a doctor and mother is a nurse ... Has a younger brother, Yveny III ... Majoring in broadcast journalism ... Career goal is to be a television anchor or broadcaster ... Enjoys playing the piano and volunteering at her church ... Favorite athlete is Chris Paul because of his finesse, smooth style of play ... Best sports memory is winning the state championship as a high school senior ... Chose Miami because of its great academics, quality of its conference and the coaching staff.

CAREE	R ST	ATIS	STICS		Tota			3-Pc	oint		Free	Throw	s		Rebo	ounds								Scor	ring
Year	GP	GS	Min	Avg	FG	FGA	Pct	FG	FGA	Pct	FT	FTA	Pct	Off	Def	Tot	Avg	PF	FO	Ast	TO	Blk	Stl	Pts	Avg
2014-15*	31	16	683	22.0	67	206	.325	19	66	.288	18	39	.462	13	53	66	2.1	40	0	98	87	3	38	171	5.5
2015-16	DNI	P																							
2016-17	7	0	13	1.9	0	2	.000	0	0	.000	2	4	.500	0	2	2	0.3	1	0	3	1	0	1	2	0.3
2017-18	21	0	282	13.4	22	62	.355	12	36	.333	11	14	.786	4	28	32	1.5	15	0	36	28	0	12	67	3.2
TOTAL	59	16	978	16.6	89	270	.330	31	102	.304	31	57	.544	17	83	100	1.7	56	0	137	116	3	51	240	4.1
* - at Aul	burn l	Jnive	ersity																						



KHAILA PRATHER

Junior | Forward | 6-1



Upper Marlboro, Md. | Riverdale Baptist

- Will not play this year due to offseason surgery and will return to Miami in 2018-19 to conclude her eligibility in a fifth year with the Hurricanes
- Member of Miami's Student-Athlete Advisory Committee (SAAC) Executive Board
- Missed the both 2017 ACC Tournament and NCAA Tournament because of a left leg injury - Katie Meier's first recruit at
- Miami from Maryland
 Possesses the length and
- energy typically seen on successful Miami teams
- A tremendous leader who is incredibly intelligent, plays with high mental energy, can defend anywhere on the floor and is relentless on the glass

As a Junior (2016-17): Allstate WBCA Good Works Team Nominee

Played in 27 games ... Missed

the final five games of the season with a left leg injury .. Averaged 1.2 points and 2.5 rebounds ... Ranked third among Hurricanes in offensive rebounding (1.5) ... Co-led

iniury in Miami's regular season finale versus Georgia Tech (2/26).

2017-18 **Opposition** Vermont at Colorado New Orleans Maryland Michigan State St. John's Kentucky Alabama State vs. Southern Illinois Duke at Notre Dame Wake Forest at Florida State at Clemson Syracuse at Boston College at Virginia Tech at North Carolina NC State Florida State Pittsburgh at Virginia at Georgia Tech Virginia Tech

2016-17			
Opposition	Р	R	A
at Kentucky	0	0	0
vs. Albany	2	1	0
Charlotte	5	4	0
at St. John's	1	4	0
Grambling State	5	5	0
Texas Tech	0	0	0
at Ohio State	0	0	0
Old Dominion	0	0	C
Loyola Chicago	2	5	C
at FIU	0	2	C
Coppin State	0	5	C
Maine	0	0	C
Florida State	-	-	
at Pittsburgh	0	2	C
at NC State	0	0	C
Notre Dame	2	2	C
Virginia Tech	2	4	1
at Louisville	0	6	C
at Syracuse	0	1	C
North Carolina	0	4	C
Boston College	2	2	C
at Wake Forest	2	5	C
at Florida State	4	2	C
Virginia	0	2	C
Clemson	2	1	C
at Duke	4	4	C
at Virginia Tech	0	5	C
Georgia Tech	0	1	C
vs. Georgia Tech	-	-	-
vs. Florida State	-	-	-
vs. Duke	-	-	-
FGCU	-	-	-
Quinnipiac	-	-	

Opposition	P	r	<u> </u>		Opposition
Wright State	4	1	0		Oakland
Bethune-Cookman	4	6	0		at Middle Tenn
at Old Dominion	2		0		North Florida
at Loyola Chicago	0	3	0		Arizona State
at Charlotte	0	3	0		Illinois State
Milwaukee	6	2	1		Tulsa
La Salle	1	3	0		Wisconsin
Illinois	0	2	0		Jacksonville
Coppin State	5	2	0		Coppin State
UMass Lowell	3	8	0		vs. UCLA
vs. Baylor	4	2	0		at Tulane
vs. Indiana	0	2	0		Florida A&M
FIU	3		1		LSU
NC State	3	5	0		Boston College
at Virginia	4	4	0		Notre Dame
Pittsburgh	1	2	0		at Virginia Tecl
at Clemson	0	1	0		Clemson
Wake Forest	4	2	0		at Duke
at North Carolina	2	7	1		Virginia
Florida State	0	0	1		at Louisville
at Virginia Tech	4	2	0		at Pittsburgh
Syracuse	0	1	0		Virginia Tech
at Boston College	2	2	0		at Florida State
Duke	2	0	0		at Syracuse
at Georgia Tech	0	2	0		Georgia Tech
at Notre Dame	6	6	1		at NC State
Virginia Tech	2	1	0		North Carolina
Louisville	0	5	0		at Wake Forest
at Florida State	0	0	0		Florida State
vs. Pittsburgh	0	1	0		vs. Virginia
vs. Florida State	0	1	0		vs. Notre Dame
vs. Notre Dame	0	1	0		vs. Washingtor
vs. South Dakota State	0	0	0		at Iowa
				1	

2015-16

Tulsa 2	
	4 1
	2 0
	5 0
	4 1
	0 0
	0 0
	5 1
	6 0
	2 0
	3 0
	5 1
	5 0
	3 0
	5 1
	3 0
	6 0
	2 2
at Florida State 2 1	0 0
	3 0
Georgia Tech 1	
at NC State 0	
North Carolina 1	
at Wake Forest 0	2 0
Florida State 2	
	0 0
	3 0
vs. Washington 1	
at Iowa 2	3 0

		2014-15			
1		<u>Opposition</u>	Р	R	<u>A</u>
100000000000000000000000000000000000000		Oakland	4	1	0
)		at Middle Tennessee	0	3	0
)		North Florida	3	6	0
)		Arizona State	0	0	0
)		Illinois State	2	5	0
		Tulsa	2	4	1
)		Wisconsin	0	2	0
)		Jacksonville	2	5	0
)		Coppin State	5	4	1
))))		vs. UCLA	0	0	0
)		at Tulane	0	0	0
)		Florida A&M	6	5	1
ı		LSU	6	6	0
)		Boston College	4	2	0
)		Notre Dame	2	3	0
)		at Virginia Tech	4	6	1
)		Clemson	2	5	0
		at Duke	2	3	0
ı		Virginia	2	6	1
		at Louisville	2	3	0
		at Pittsburgh	0	6	0
)		Virginia Tech	0	2	2
)		at Florida State	2	10	0
)		at Syracuse	2	3	0
)		Georgia Tech	1	1	0
		at NC State	0	1	0
)		North Carolina	1	2	0
)		at Wake Forest	0	2	0
)		Florida State	2	2	0
)		vs. Virginia	0	0	0
	1	. N. I . D	-	-	^

Prather Season / Career Highs Points

Season: N/A

Career: 6*, at Notre Dame, 2/14/16 6, at Notre Dame, 2/14/16

Rebounds

Season: N/A Career: 10, at Florida State, 2/8/15 10, at Florida State, 2/8/15

Assists Season: N/A

Career: 2, vs. Virginia Tech, 2/5/15 2, vs. Virginia Tech, 2/5/15

Steals

Season: N/A Career: 3, at Notre Dame, 2/14/16 at Notre Dame, 2/14/16

Blocked Shots Season: N/A

Career: 3, at Notre Dame, 2/14/16 ACC: 3, at Notre Dame, 2/14/16

Field Goals Made Season: N/A

Career: 3*, at Notre Dame, 2/14/16 ACC: 3, at Notre Dame, 2/14/16

Field Goal Attempts

Season: N/A Career: 7, at Old Dominion, 11/17/15 ACC: 5, at North Carolina, 1/17/16

Free Throws Made Season: N/A

Career: 3*, vs. Grambling State, 11/25/16 ACC: 3, vs. NC State, 12/30/15

Free Throw Attempts

Season: N/A

Career: 6, vs. Loyola Chicago, 12/6/16 4*, at Virginia Tech, 2/23/17

3-Point Field Goals Made Season: N/A

Career: N/A

3-Point Field Goal Attempts

Season: N/A Career: N/A N/A Minutes

Season: N/A

Career: 27, at Florida State, 2/8/15 27. at Florida State, 2/8/15

* Recorded more than once with most recent listed

As a Sophomore (2015-16): Played in all 33 games and earned a pair of starts ... Averaged 1.9 points and 2.7 rebounds ... Finished fifth on the team in both blocked shots (nine) and offensive rebounds (38) ... Scored four points and grabbed six rebounds in 20 minutes against Bethune-Cookman (11/15) ... Tallied six points and made both of her free throw attempts versus Milwaukee (11/27) ... Led all players with eight rebounds in Miami's win over UMass Lowell (12/6) ... Recorded six boards and attempted a career-high six free throws against FIU (12/22) ... Pulled down seven rebounds in a co-season-high 21 minutes in the Hurricanes' victory at North Carolina (1/17) ... Blocked two shots at Boston College (2/4) ... Logged six points on 3-of-4 shooting to go along with a team-best six rebounds, a game- and career-high three blocked shots and a co-game-high, career-high-tying three steals at third-ranked Notre Dame (3/5) ... Made the first start of her career in an overtime win versus Virginia Tech (2/21) ... Also received the starting nod against No. 10/10 Louisville (2/25).

the team in rebounding one time ... Registered a co-season-high five points to go along with four rebounds against Charlotte (11/16) ... Posted a season-high-tying five points versus Grambling State (11/25), also pulling down five rebounds ... Notched two points and five rebounds against Loyola

Chicago (12/6) ... Blocked a season-best two shots, good for a game high, and had two rebounds at FIU (12/16) ... Posted two points and four rebounds

against No. 15/16 Virginia Tech (1/11) ... Tallied a season-high six rebounds, tied for the most on the team, at No. 9/8 Louisville (1/15) ... Registered two

points and five boards at Wake Forest (2/2) ... Finished with four points, two rebounds and a season-high two steals, tied for the game lead, at fifthranked Florida State (2/6) ... Recorded four points and four rebounds in a season-high 17 minutes at No. 13/14 Duke (2/19) ... Suffered a season-ending

As a Freshman (2014-15): Played in all 33 games and ranked third on the team with 15 blocked shots ... Grabbed 105 rebounds on the season ... Made her Miami debut against Oakland (11/14), scoring four points in the game ... Had a then-career-best six rebounds in 13 minutes in the win over North Florida (11/21) to tie for the game high ... Grabbed five rebounds against Illinois State (11/28) ... Her five rebounds in 11 minutes against Jacksonville (12/6) tied for the game high ... Set career highs with six points and three made field goals against Florida A&M (12/28), also grabbing five rebounds in the game ... Matched career highs with six points, a team-high six rebounds, three made field goals and two steals in the Miami Holiday Tournament championship game against LSU (12/29) ... Blocked multiple shots for the first time in her career in the win over Boston College (1/4) ... Matched a then-career high with six rebounds in 20 minutes of action at Virginia Tech (1/1)... Set a then-career high with 23 minutes played against Virginia (1/21) and also equaled her then-career best with six rebounds ... Blocked two shots at fourth-ranked Louisville (1/25), tying her season best ... Recorded multiple assists for the first time in her career against Virginia Tech (2/5) and also equaled her season high with two blocks ... Grabbed a team-leading, career-high 10 rebounds at No. 9/8 Florida State (2/8) and also played a career-high 27 minutes in the game.

High School: Graduated from Riverdale Baptist School ... Averaged 12 points, 12 rebounds and 2.5 blocks as a senior, and her team was ranked No. 10 by ESPN ... Won the Dick's Sporting Goods High School National Tournament at Madison Square Garden as a senior and the National Association of Christian Athletes championship ... McDonald's All-American Game nominee and MVP of the 2014 Roundball Classic ... Selected to the All-Gazette Second Team as a senior ... As a junior at North Point High School, helped the team to a 4A state title and the first undefeated season in school history at 27-0, finishing No. 25 in the ESPN rankings ... Started every game of her high school basketball career ... Received two varsity letters in cross country and two in track and field ... Won the Minds in Motion Scholar Award and the Scholar Athlete Award at North Point ... Riverdale Baptist Distinguished Honor Roll as a senior, North Point Highest Honors and Honor Roll the prior three years ... Member of the National Honor Society ... Three-year WNBA veteran Tianna Hawkins also attended Riverdale Baptist.

Personal: Full name is Khaila Alese Prather ... Name is pronounced KAY-Luh PRAY-Thur ... Nicknames are "KP" and "KK" ... Born June 21, 1996 ... Parents are Craig and Susan Prather ... Has an older brother, Craig, Jr. ... Father is a captain in the U.S. Navy and played basketball at the U.S. Naval Academy, where he was a teammate of eventual NBA Hall of Famer David Robinson on the 1986-87 team that went 30-5... Career goal is to be a pediatrician ... Énjoys writing poetry and reading ... Athletic role models are Elena Delle Donne of the Washington Mystics and Candace Parker of the Los Angeles Sparks.

CAREE! Year		ATIS GS		Avq	Tota FG	il FGA	Pct	3-Po FG	oint FGA	Pct	Free	Throw	s Pct	Off	Rebo Def	ounds Tot	Avg	PF	FO	Ast	то	Blk	Stl	Scor Pts	
2014-15	33	0	393	11.9	22	69	.319	0	0	.000	17	36	.472	41	64	105	3.2	61	0	7	30	15	11	61	1.8
2015-16	33	2	351	10.6	24	67	.358	0	0	.000	14	35	.400	38	50	88	2.7	48	0	5	40	9	16	62	1.9
2016-17	27	0	220	8.1	12	43	.279	0	0	.000	9	26	.346	41	26	67	2.5	36	1	1	19	6	11	33	1.2
2017-18	0	0	0	0.0	0	0	.000	0	0	.000	0	0	.000	0	0	0	0.0	0	0	0	0	0	0	0	0.0
TOTAL	93	2	964	10.4	58	179	.324	0	0	.000	40	97	.412	120	140	260	2.8	145	1	13	89	30	38	156	1.7





REBECCA RIPLEY

#23

Freshman | Guard/Forward | 6-0

Stratham, N.H. | New Hampton School

- Will not play this season after having surgery on Nov. 22, 2017 on a lower extremity injury
- The first player from New England whom Meier has signed in her tenure at Miami
- Only member of Miami's five-player freshman class who is not a pure guard and is over 5-foot-9
- Can stretch the floor with her shooting range and brings physicality to the guard/forward spot
- Relentless competitor on the glass who rebounds well

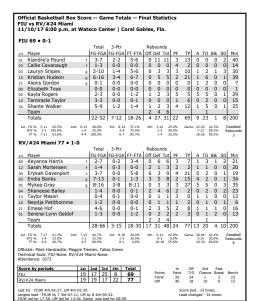
High School: Graduated from New Hampton School ... Ranked by ProspectsNation.com as a four-star recruit and the No. 125 player in the nation, including No. 21 among wings ... Four-year high school starter competed in the 2017 Rose Classic and was a McDonald's All-American Game nominee ... Averaged 20.0 points, 10.0 rebounds and 2.0 assists per game as a senior ... Garnered MVP honors and All-NEPSAC distinction for the second year in a row ... Aided her team to a 20-7 record and a berth in the NEPSAC AA championship game ... Named the New Hampshire Gatorade Player of the Year as a junior ... Posted 15.2 points, 10.5 points, 1.9 assists and 1.3 blocks per game ... Helped her team to a 21-7 mark and a NEPSAC AA semifinals appearance ... Averaged 15.0 points and 9.0 rebounds per game as a sophomore ... Logged 13.0 points and 8.0 rebounds an outing during her freshman season ... Member of the high honor roll her final three years of high school ... For her AAU basketball, played with the New York Gauchos on the Nike EYBL circuit ... Current NBA players Tyler Lydon and Noah Vonleh also attended New Hampton, as did former NBA players Rashad McCants and Darius Songaila, two-time MLB All-Star Roberto Hernandez, former U.S. Supreme Court justice Nathan Clifford and three ex-governors.

2017-18 Opposition	Р	R
FILI	-	-
Vermont	-	-
at Colorado	-	-
New Orleans	-	-
Maine	-	-
Maryland	-	-
Michigan State	-	-
St. John's	-	-
Kentucky	-	-
Alabama State	-	-
vs. Sacramento State	-	-
vs. Southern Illinois	-	-
Bethune-Cookman	-	-
Duke	-	-
at Notre Dame	-	-
Wake Forest	-	-
at Florida State	-	-
at Clemson	-	-
Syracuse	-	-
at Boston College	-	-
Louisville	-	-
at Virginia Tech	-	-
at North Carolina	-	-
NC State	-	-
Florida State	-	-
Pittsburgh	-	-
at Virginia	-	-
at Georgia Tech	-	-
Virginia Tech	-	-

Personal: Full name is Rebecca Rae Ripley ... Goes by Becca ... Born Nov. 11, 1998 ... Parents are Jen and Bill Ripley ... Mother, a teacher, played Division III basketball at UMass Dartmouth ... Has an older brother, Neil ... Intends to major in marketing ... Career goal is to own a business or work at a large corporation ... Enjoys surfing, swimming and doing community service ... Favorite athlete is LeBron James because of his relentlessness, effort and ability ... Best sports memory is defeating the top team her league, Worcester Academy, to reach the championship game as a senior ... Chose Miami because of its location, the quality of the ACC and the coaching staff, with whom she formed a great bond ... Committed to Miami over Ohio State, St. John's and Syracuse.

				STICS		Tota			3-Pc				Throw				ounds								Scor	
														Pct												
201	7-18	0	0	0.0	0	0	0	.000	0	0	.000	0	0	.000	0	0	0	0.0	0	0	0	0	0	0	0	0.0
TOT	TAL	0	0	0.0	0	0	0	.000	0	0	.000	0	0	.000	0	0	0	0.0	0	0	0	0	0	0	0	0.0

BOX SCORES



Official Basketball Box So Vermont vs RV/#24 Miar 11/12/17 2:02 p.m. at W	ni													
Vermont 49 • 0-2														
		Total	3-Ptr			boun								
** Player			FG-FGA						TP			Blk		Min
03 Sydney Smith	*	1-6	0-1	0-0	0	0	0	3	2	0	4	0	0	16
10 Hanna Crymble	*	3-6	0-1	3-3	1	2	3	4	9	0	1	0	0	21
12 Katie Lavelle	*	1-3	0-0	4-6	2	1	3	3	6	4	6	0	1	30
13 Kristina White	*	4-12	2-7	1-3	1	2	3	2	11	3	3	0	3	30
15 Cassidy Derda	*	0-2	0-2	0-0	0	2	2	3	0	1	2	0	1	17
02 Josie Larkins		0-2	0-2	0-0	0	0	0	2	0	0	0	1	0	10
04 Hayley Robertson		0-7	0-1	0-0	1	4	5	2	0	2	3	0	1	24
os Kianna Funderburk		2-3	0-0	1-2	0	1	1	5	5	1	4	0	1	10
11 Candice Wright		1-3	0-1	2-2	2	4	6	2	4	0	4	0	0	21
14 Lauren Handy		4-6	2-3	0-0	0	2	2	2	10	1	1	0	0	15
21 Courtney Wright		0-0	0-0	0-0	0	1	1	0	0	0	1	0	0	5
24 Carmen Handy		0-0	0-0	2-2	0	0	0	0	2	0	0	0	0	1
Team					4	5	9		_		1		_	
Totals		16-50	4-18	13-18	11	24	35	28	49	12	30	1	7	200
RV/#24 Miami 73 • 2-0		Total	3-Ptr		Re	boun	ds							
** Player		FG-FGA	FG-FGA	FT-FTA	Off	Def :	Tot	PF	TP	Α	TO	Blk	Stl	Min
oo Keyanna Harris	*	5-9	0-0	0-0	3	1	4	2	10	2	2	0	5	24
03 Endia Banks	*	1-2	0-0	1-2	0	4	4	2	3	5	2	0	1	28
os Mykea Gray	*	8-17	4-8	1-2	0	1	1	2	21	0	1	0	1	25
12 Sarah Mortensen	*	0-4	0-3	3-4	3	1	4	1	3	0	4	1	1	20
30 Erykah Davenport	*	4-7	0-0	2-5	2	4	6	2	10	0	3	0	1	15
04 Shaneese Bailey		1-3	0-0	0-0	1	4	5	1	2	2	1	0	0	23
13 Taylor Mason		1-2	0-1	4-6	3	1	4	3	6	1	2	0	1	14
15 Neydja Petithomme		2-5	2-4	0-2	0	5	5	0	6	2	0	0	0	13
20 Kelsey Marshall		1-9	1-5	2-2	1	1	2	3	5	3	2	0	4	20
51 Serena-Lynn Geldof		2-2	0-0	3-4	1	2	3	3	7	0	4	4	1	18
Team Totals	_	25-60	7-21	16-27	17	26	5 43	19	73	15	23	5	15	200
TULdIS		25-60	/-21	10-2/	11/	26	43	19	/3	15	23	5	12	200
FT %: 4-6 66.7%	1-6	53.3% 50.0% 66.7%	3rd: 6-13 1-4 7-10	25.0%	4th	6-16 3-8 1-5	37	7.5% 7.5% 3.0%	Game	7-2 7-2 16-	60 4 11 3 27 5	11.7% 13.3% 19.3%		Deadbal ebound 5
Officials: Eric Brewton, Norma Jon Technical fouls: Vermont-None. R Attendance: 777														
		2nd 3re		Total				In	O		2nd	Fa		
	.3	13 6	17	49		Point		Paint 18	T/		hance 8	e Bre		Bench 21
RV/#24 Miami 1	.5	22 20	16	73		UM	IUN	18 32	3:		8 17	1		21 26

Official Basketball Box RV/#24 Miami vs Color 11/18/17 1:02 p.m. at	ado													
RV/#24 Miami 61 • 2-	1													
		Total	3-Ptr		Rel	ooune	ds							
** Plaver		FG-FGA	FG-FGA	FT-FTA	Off	Def :	Tot	PF	TP	Α	то	Blk	Stil	Min
oo Kevanna Harris	ſ	1-4	0-0	1-2	2	1	3	5	3	1	4	0	0	24
12 Sarah Mortensen	f	4-6	1-2	0-0	1	2	3	3	9	0	0	1	1	18
30 Erykah Davenport	c	3-7	0-0	0-0	0	8	8	3	6	0	2	0	1	24
na Endia Banks	9	4-11	0-2	3-4	3	1	4	3	11	5	3	0	2	25
os Mykea Grav		2-11	1-7	5-5	0	2	2	4	10	3	2	0	2	21
o4 Shaneese Bailey		3-6	2-3	0-0	2	2	4	1	8	1	3	1	1	20
13 Taylor Mason		0-2	0-0	0-2	0	2	2	1	0	1	1	0	0	14
15 Nevdia Petithomme		0-1	0-0	0-0	1	0	1	0	0	1	1	0	0	10
20 Kelsev Marshall		1-7	0-4	1-2	0	2	2	1	3	2	1	0	0	17
21 Emese Hof		3-6	0-0	0-0	0	2	2	4	6	0	2	1	0	18
sı Serena-Lvnn Geldof		2-6	0-0	1-2	3	1	4	2	5	0	0	0	- 1	9
Team					0	3	3						-1	
Totals		23-67	4-18	11-17	12	26	38	27	61	14	19	3	8	200
1st - FG %: 0-16 0.0% 2nd: 3FG %: 0-4 0.0% FT %: 1-2 50.0% Colorado 67 • 3-1	9-16 3-6 2-2	56.3% 50.0% 100.0%	3rd: 4-18 1-3 3-4	22.2% 33.3% 75.0%	4th:	10-11 0-5 5-9	- 1	3.8% 3.0% 5.6%	Game	23-4 4-1 11-	8 2	4.3% 2.2% 4.7%		Deadball ebounds 3
COIOI 800 07 ¥ 3-1		Total	3-Ptr		Dol	noun	de							
es Player			FG-FGA			Def :		PF	TP		то	nu.	sH	Min
	_	3-6		2-3		8	9	4	8		2	3	0	28
oi Janea Bunn	f	6-14	0-0	2-3	1	11	12	3	14	0	4	1	0	36
25 Annika Jank 00 Ouinessa Cavlao-Do	f	1-2	0-2	0-2	1	2	12	2	2	1	4	1	2	17
14 Kennedy Leonard	9	1-8	0-4	9-16	1	2	3	2	11	8	3	0	5	38
24 Aubrey Knight		2-5	0-1	0-0	2	5	7	4	4	1	1	0	2	28
02 Alexis Robinson	9	3-6	1-3	0-0	1	0	1	0	7	0	0	0	0	13
13 Brecca Thomas		7-9	0-1	2-2	0	0	0	2	16	1	6	0	1	25
15 Zoe Correal		1-1	0-1	3-7	0	3	3	1	5	0	2	0	0	11
21 Mva Hollingshed		0-1	0-0	0-0	0	1	1	0	0	0	1	0	0	4
21 Mya Hollingsned 23 Mathilde Diop		0-0	0-0	0-0	0	0	0	0	0	0	0	0	0	0+
Z3 Matrilide Diop		0-0	0-0	0-0	1	3	4	U	U	U	1	U	U	0+
Totals	_	24-52	1-12	18-32	8		43	18	67	12	24	5	10	200
1st - FG %: 3-12 25.0% 2nd: 3FG %: 0-3 0.0% FT %: 1-5 20.0%	7-12 0-3 3-5	58.3% 0.0% 60.0%	3rd: 9-15 1-4 7-12	60.0% 25.0% 58.3%	4th:	5-13 0-2 7-10	- 1	3.5%	Game		52 4 2	6.2% 8.3% 6.3%		Deadball ebounds 8
Officials: Michol Murray (R), Kin Technical fouls: RV/#24 Miami- Attendance: 1450 Miami is ranked No. 24 in the W Miami #0 fouled out with 1:45	None. /BCA p	Colorado		•										
Score by periods	1st	2nd 3rd		Total				In	Off		2nd	Fa		
RV/#24 Miami	1	23 12		61		Point	s	Paint 32	T/0		hance 10	Bre 8		Bench 22
Colorado	7	17 26	17	67		COLC)	34	11		8	8		28
Last FG - UM 4th-00:10, COLO 4th- Largest lead - UM by 2 2nd-05:57, UM led for 02:23, COLO led for 29:	COLO I	by 15 3rd-0 me was tie	00:34. ad for 08:2	5.					core tie					

Official Basketball Box			ame Tot	als Fi	inal S	Stat	isti	cs						
New Orleans vs/#24 11/21/17 11:02 a.m. a			enter I	Coral G	able	s, F	la.							
	•				u	-,	•							
New Orleans 46 • 1-3		Total	3-Ptr		Reh	oun	de							
ee Player			A FG-FGA	I ET-ETA				PF	TP	Δ	то	BIL	sыl	Min
21 Whitley Larry		0-2	0-0	0-0	011	1	1	3	0	0	0	O O	0	17
21 William Larry 22 Randi Brown	×	9-18		3-4	0	4	4	1	26	0	7	0	2	36
22 Kandi brown 23 Mariah Wright		0-3	0-0	0-0	1	3	4	2	0	3	3	0	1	30
30 Shania Woods	×	2-10		3-3	3	6	9	3	7	0	0	1	2	24
32 Kavla Mundv		4-7	2-3	0-0	0	0	0	5	10	0	5	0	0	29
00 Halie Matthews		0-6	0-0	0-0	1	5	6	3	0	1	0	0	0	21
1 Jada Duncantell		0-3	0-1	0-0	1	0	1	ő	0	ō	2	0	0	7
03 Dionjhae Thomas		0-0	0-0	0-0	Ô	0	0	1	0	0	0	0	0	3
11 Annalise Brisco		0-1	0-0	0-0	0	0	0	1	0	0	0	0	0	3
20 Jada Swafford		0-0	0-0	0-0	0	0	0	2	0	0	2	0	0	5
24 Katarina Maricic		0-1	0-0	0-0	0	0	0	1	0	0	0	0	0	3
25 Alyssa Quixley		0-2	0-1	0-0	0	0	0	1	0	0	3	0	0	8
31 Asia Woods		1-5	0-0	0-4	4	1	5	1	2	2	0	0	1	12
33 Nicole Hutchins		0-0	0-0	1-2	0	1	1	1	1	0	0	0	0	2
Team			1		3	4	7	-		_	1	_	-	- 00
Totals		16-58	3 7-17	7-13	13	25	38	25	46	6	23	1	ы	200
1st - FG %: 3-15 20.0% 2nd: 3FG %: 1-2 50.0% FT %: 1-3 33.3%	4-11 1-6 0-0	36.4% 16.7% 0.0%	3rd: 7-17 4-6 1-2	41.2% 66.7% 50.0%	4th:	2-15 1-3 5-8	33	1.3%	Game	7-1 7-1	7 4	7.6% 1.2% 3.8%	R	eboun 4
3rg %: 1-2 50.0% PT %: 1-3 33.3% /#24 Miami 76 ● 3-1	1-6	16.7% 0.0% Total	4-6 1-2 3-Ptr	66.7% 50.0%	Reb	1-3 5-8 oun	as ds	1.5%		7-1	17 4 13 5	1.2% 3.8%	R	eboun 4
3rc %: 1-2 50.0% rr %: 1-3 33.3% /#24 Miami 76 • 3-1	1-6 0-0	Total	3-Ptr A FG-FGA	66.7% 50.0%	Reb Off I	ound	ds Tot	1.5% PF	TP	7-1 7-1	7 4 13 5	1.2% 3.8% Blk	Sti	eboun 4 Min
376 %: 1-2 50.0% FT %: 1-3 33.3% /#24 Miami 76 ● 3-1 •• Player 00 Keyanna Harris	1-6 0-0	Total FG-FG	3-Ptr A FG-FGA 0-3	66.7% 50.0% FT-FTA	Reb Off I	ouni Def	ds Tot	PF 0	TP 2	7-: 7-: A	TO 2	1.2% 3.8% Blk	Sti 5	Min 20
3rg %: 1-2 50.5% rT %: 1-3 33.3% /#24 Miami 76 ● 3-1 ●● Player O Keyanna Harris Endia Banks	1-6 0-0	Total FG-FG 1-5	3-Ptr A FG-FGA 0-3 0-2	66.7% 50.0% FT-FTA 0-0 0-1	Reb Off I	ound Def	ds Tot 5	PF 0 3	TP 2 2	A 6 2	TO 2	Blk 1 0	Sti 5	Min 20 22
# 1-2 50.0% FT %: 1-3 33.3% /#24 Miami 76 ● 3-1 # Player	1-6 0-0	Total FG-FG 1-5 1-5 4-11	3-Ptr A FG-FGA 0-3 0-2 0-4	66.7% 50.0% FT-FTA 0-0 0-1 5-8	Reb Off I	0uni Def 5 2	ds Tot 5	PF 0 3 2	TP 2 2 13	A 6 2 4	TO 2 3 3	Blk 1 0	Sti 5 1 2	Min 20 22 26
### 12 50.0% ### 13 33.3% /#24 Miami 76 • 3-1 ### Player ### 20 Keyanna Harris ### 20 Endia Banks ### 55 Mykea Gray ### 22 Sarah Mortensen	1-6 0-0	Total FG-FG. 1-5 1-5 4-11 2-8	3-Ptr A FG-FGA 0-3 0-2 0-4 2-6	FT-FTA 0-0 0-1 5-8 0-0	Reb Off I	0uni Def 5 2 1	ds Tot 5 3 2	PF 0 3 2 1	TP 2 2 13 6	A 6 2 4 0	TO 2 3 3 0	Blk 1 0 0	Stl 5 1 2 0	Min 20 22 26 23
3rc %: 1-2 50.0% rr %: 1-3 33.3% /#24 Miami 76 ● 3-1 Player 00 Keyanna Harris 03 Endia Banks 05 Mykea Gray 12 Sarah Mortensen 05 Erykah Davenport	1-6 0-0	Total FG-FG. 1-5 1-5 4-11 2-8 5-9	3-Ptr A FG-FGA 0-3 0-2 0-4 2-6 0-0	FT-FTA 0-0 0-1 5-8 0-0 6-9	Reb Off I 0 1 1 2	0uni Def 5 2 1 1	ds Tot 5 3 2 3	PF 0 3 2 1 0	TP 2 2 13 6 16	A 6 2 4 0	TO 2 3 3 0 1	Blk 0 0 0 2	Sti 5 1 2 0 1	Min 20 22 26 23 30
# 12 50.0% 1-2 50.0% 1-3 33.3% 1-3	1-6 0-0	Total FG-FG. 1-5 1-5 4-11 2-8 5-9 5-9	3-Ptr A FG-FGA 0-3 0-2 0-4 2-6 0-0 0-1	FT-FTA 0-0 0-1 5-8 0-0 6-9 4-5	Reb Off I 0 1 1 2 7	0uni Def 5 2 1 1 12 2	ds Tot 5 3 2 3 19 7	PF 0 3 2 1 0 4	TP 2 2 13 6 16 14	A 6 2 4 0 0	TO 2 3 3 0 1 3	Blk 1 0 0 2 0	Stl 5 1 2 0 1 2	Min 20 22 26 23 30 18
3rG %: 1-2 50.0% FT %: 1-3 33.3% /#24 Miami 76 • 3-1 ** Player 00 Keyanna Harris 05 Endia Banks 05 Mykea Gray 12 Sarah Mortensen 12 Sarah Mortensen 14 Saneese Bailey 13 Taylor Mason	1-6 0-0	Total FG-FG. 1-5 1-5 4-11 2-8 5-9 5-9 3-3	3-Ptr A FG-FGA 0-3 0-2 0-4 2-6 0-0 0-1 0-0	FT-FTA 0-0 0-1 5-8 0-0 6-9 4-5 3-4	Reb Off I 0 1 1 2 7 5	5 2 1 1 12 2 1	ds Tot 5 3 2 3 19 7	PF 0 3 2 1 0 4 2	TP 2 2 13 6 16 14 9	A 6 2 4 0 0 2	TO 2 3 3 0 1 3 1	Blk 1 0 0 0 2 0	Stl 5 1 2 0 1 2 0 0	Min 20 22 26 23 30 18
3rG Ne 1-2 50.0% Fr %: 1-3 31.3% /#24 Miami 76 • 3-1 Player Player Player Player Player Player Player Player Sendla Banks Mykea Gray Sarah Mortensen Sarah Mortensen Sarah Savenses Balley Tylor Mason Neydja Petithomme	1-6 0-0	Total FG-FG 1-5 1-5 4-11 2-8 5-9 5-9 3-3 0-1	3-Ptr A FG-FGA 0-3 0-2 0-4 2-6 0-0 0-1 0-0 0-1	FT-FTA 0-0 0-1 5-8 0-0 6-9 4-5 3-4 1-2	Reb Off I 0 1 1 2 7 5 0	5 2 1 1 12 2 1	ds Tot 5 3 2 3 19 7	PF 0 3 2 1 0 4 2 0	TP 2 2 13 6 16 14 9	A 6 2 4 0 0 2 0	TO 2 3 3 0 1 3 1 0	Blk 1 0 0 0 2 0 0 0 0	Sti 5 1 2 0 1 2 0 0 0	Min 20 22 26 23 30 18 16
3rG si. 1.2 50.0% Fr si. 1.3 33.3% 24 Miami 76 • 3-1 Player O Keyanna Harris OI Endia Banks OI Endia Banks OI Erykah Davenport OI Erykah Davenport OI Taylor Mason 15 Neydja Petithomme 26 Kelsey Marshall	1-6 0-0	Total FG-FG. 1-5 1-5 4-11 2-8 5-9 5-9 3-3 0-1 1-8	3-Ptr A FG-FGA 0-3 0-2 0-4 2-6 0-0 0-1 0-0	FT-FTA 0-0 0-1 5-8 0-0 6-9 4-5 3-4	Reb Off I 0 1 1 2 7 5	5 2 1 1 12 2 1	ds Tot 5 3 2 3 19 7	PF 0 3 2 1 0 4 2	TP 2 2 13 6 16 14 9	A 6 2 4 0 0 2	TO 2 3 3 0 1 3 1	Blk 1 0 0 0 2 0	Stl 5 1 2 0 1 2 0 0	Min 20 22 26 23 30 18 16 7 24
3°C si. 1.2 50.5% Fr %: 1.3 50.5% 2.4 Miami 76 • 3-1 2.5 Player Digyer Mykea Gray 12 Sarah Mortensen 13 Sarah Mortensen 14 Shanese Balley 13 Taylor Mason 15 Neydja Petthomme 26 Kelsey Marshall 15 Serena-Lynn Geldof	1-6 0-0	Total FG-FG 1-5 1-5 4-11 2-8 5-9 5-9 3-3 0-1	3-Ptr A FG-FGA 0-2 0-4 2-6 0-0 0-1 0-0 0-1 1-8	FT-FTA 0-0 0-1 5-8 0-9 4-5 3-4 1-2 4-6	Reb Off I 0 1 1 2 7 5 0 0	5 2 1 1 1 2 2 1 1 0	ds Tot 5 3 2 3 19 7 1 1 0 3	PF 0 3 2 1 0 4 2 0 1	TP 2 2 13 6 16 14 9 1 7	A 6 2 4 0 0 2 0 1	TO 2 3 3 0 1 3 1 0 1	Blk 1 0 0 0 2 0 0 0 0 0 0	Sti 5 1 2 0 1 2 0 0 3	Min 20 22 26 23 30 18 16 7
3rG si. 1.2 50.0% Fr si. 1.3 33.3% 24 Miami 76 • 3-1 Player O Keyanna Harris OI Endia Banks OI Endia Banks OI Erykah Davenport OI Erykah Davenport OI Taylor Mason 15 Neydja Petithomme 26 Kelsey Marshall	1-6 0-0	Total FG-FG. 1-5 1-5 4-11 2-8 5-9 5-9 3-3 0-1 1-8	3-Ptr A FG-FGA 0-3 0-2 0-4 2-6 0-0 0-1 1-8 0-0	FT-FTA 0-0 0-1 5-8 0-9 4-5 3-4 1-2 4-6	Reb 0 1 1 2 7 5 0 0 0 1 1	5-8 0uni 0ef 5 2 1 12 2 1 10 2	ds Tot 5 3 2 3 19 7 1	PF 0 3 2 1 0 4 2 0 1	TP 2 2 13 6 16 14 9 1 7	A 6 2 4 0 0 2 0 1	TO 2 3 3 0 1 3 1 0 1 1 1	Blk 1 0 0 0 2 0 0 0 0 0 0	Sti 5 1 2 0 1 2 0 0 3	Min 20 22 26 23 30 18 16 7 24
370% 1.3 50.0%	1-6 0-0 * * * * * * * * * * * * * * * * * * *	Total FG-FG 1-5 1-5 4-11 2-8 5-9 3-3 0-1 1-8 3-5 25-64 23.5% 18.2% fren, Me	3-Ptr A FG-FGA 0-3 0-2 0-4 2-6 0-0 0-1 1-8 0-0 3-3 s-25 3-6-13 -2-26 0-10 0-5 6-13 -2-26 0-10 0-5 6-13 -2-26 0-10 0-5 6-13 -2-26 0-10 0-5 6-13 -2-26 0-10 0-5 6-13 -2-26 0-10 0-5 6-13 -2-26 0-10 0-5 6-13 -2-26 0-10 0-5 6-13 -2-26 0-10 0-5 6-13 -2-26 0-10 0-5 6-13 -2-26 0-10 0-5 6-13 -2-26 0-10 0-5 6-13 -2-26 0-10 0-5 6-13 -2-26 0-10 0-5 6-13 -2-26 0-10 0-5 6-13 -2-26 0-10 0-5 6-13 -2-26 0-10 0-10 0-10 0-10 0-10 0-10 0-10 0-1	65.7% 50.0% FT-FTA 0-0 0-1 5-8 0-0 6-9 4-5 3-4 1-2 4-6 0-2 23-37 33.2% 54.5%	Reb Off I 1 2 7 5 0 0 1 2 1 2 7	1-3 5-8 ound 5 2 1 1 12 2 1 1 0 2 4	ds Tot 5 3 2 3 19 7 1 1 0 3 6	PF 0 3 2 1 0 4 2 0 1 2	TP 2 2 13 6 16 14 9 1 7 6	A 6 2 4 0 0 2 0 1 1 0	TO 2 3 3 0 1 1 3 1 1 1 1 1 1 1 1 1 1 1 1 1 1	Blk 1 0 0 0 2 0 0 0 1	Sti 5 1 2 0 0 1 2 0 0 3 0 0 14	Min 200 22 26 23 30 18 16 7 24 14 200 200 200 200 200 200 200 200 200 20
## 13 500 ## 13 500 ## 13 500 ## 13 500 ## 14 500 ## 14 500 ## 14 500 ## 15	* * * * * * * * * * * * * * * * * * *	Total FG-FG. 1-5 1-5 1-5 1-5 1-5 1-5 1-5 1-5 1-5 1-5	3-Ptr A FG-FGA 0-3 0-2 0-4 2-6 0-0 0-1 1-8 0-0 0-1 3-25 0-1 3-3 0-2 0-1 1-8 0-0 0-1 1-8 0-0 0-1 1-8 0-0 0-1 1-8 0-0 0-1 1-8 0-1 0-1 0-1 0-1 0-1 0-1 0-1 0-1 0-1 0-1	FT-FTA 0-0 0-1 5-8 0-0 6-9 4-5 3-4 1-2 4-6 0-2 23-37 33.9% 54.5% 54.5%	Reb Off I 1 2 7 5 0 0 1 2 1 2 7	0uni Def 5 2 1 1 12 2 1 1 0 2 4 31	ds Tot 5 3 2 3 19 7 1 1 0 3 6	PF 0 3 2 1 0 4 4 2 0 1 1 2 1 5 1.0%	TP 2 2 13 6 16 14 9 1 7 6	A 6 2 4 0 0 2 0 1 1 0	TO 2 3 3 0 1 1 1 1 1 1 1 1 1 1 1 1 1 1 1 1 1	Blk 1 0 0 0 2 0 0 0 1 1 4 4 9.1%	Stil 5 1 2 0 0 1 2 0 0 0 3 0 0 14	Min 20 22 26 23 30 18 16 7 24 14 200 0 eadb:
## 1-3 5.00%	1-6 0-0 * * * * * * * * * * * * * * * * * * *	Total FG-FG 1-5 1-5 1-5 1-5 1-5 1-5 1-5 1-5 1-5 1-5	3-Ptr A FG-FGA 0-3 0-2 0-4 2-6 0-0 0-1 1-8 0-0 1 1-8 0-0 1 1-8 0-0 1 1-8 0-0 1 1-8 0-1 1 1-8 0-1 1 1-8 0-1 1 1-8 0-1 1 1-8 0-1 1 1-8 0-1 1 1-8 0-1 1 1-8 0-1 1 1-8 0-1 1 1-8 0-1 1 1-8 0-1 1 1-8 0-1 1 1-8 0-1 1 1-8 0-1 1 1 1-8 0-1 1 1 1 1 1 1 1 1 1 1 1 1 1 1 1 1 1 1	FT-FTA 0-0 0-1 5-8 0-0 4-5 3-4 1-2 4-6 0-2 23-37 38.9% 54.5% street	Reb Off I 0 1 1 2 7 5 0 0 0 1 1 2 7 5 0 4 4 4 4 4 4 4 4 4 4 4 4 4 4 4 4 4 4	0uni Def 5 2 1 1 12 2 1 1 0 2 4 31	ds Tot 5 3 2 3 19 7 1 1 0 3 6 5 5 5	PF 0 3 2 1 0 4 2 0 1 2 2 15 15%	TP 2 2 2 13 6 16 14 9 1 7 6 Games	A 6 2 4 0 0 2 0 1 1 0 0 16 23-323-33-33-31	TO 2 3 3 0 1 1 3 1 1 1 1 1 1 1 1 1 1 1 1 1 1	Blk 1 0 0 0 2 0 0 0 1 1 4 4 9.1% Fa	Sti 5 1 2 0 1 2 0 0 3 0 14 ER	Min 20 22 26 23 30 18 16 7 24 14 200 Deadbar
## 13 500 ## 13 500 ## 13 500 ## 13 500 ## 14 500 ## 14 500 ## 14 500 ## 15	* * * * * * * * * * * * * * * * * * *	Total FG-FG 1-5 1-5 1-5 1-5 1-5 1-5 1-5 1-5 1-5 1-5	3-Ptr A FG-FGA 0-3 0-2 0-4 2-6 0-0 0-1 1-8 0-0 0-1 3-25 0-1 3-3 0-2 0-1 3-8 0-0 0-1 1-8 0-0 0-1 1-8 0-0 0-1 1-8 0-0 0-1 1-8 0-0 0-1 1-8 0-0 0-1 1-8 0-1 0-1 0-1 0-1 0-1 0-1 0-1 0-1 0-1 0-1	FT-FTA 0-0 0-1 5-8 0-0 6-9 4-5 3-4 1-2 4-6 0-2 23-37 33.9% 54.5% 54.5%	Reb Off 1 1 1 2 7 5 0 0 0 1 1 2 2 7 1 9 1 9 1 9 1 9 1 9 1 9 1 9 1 9 1 9 1	1-3 5-8 ound Def 5 2 1 1 1 2 2 1 1 0 2 4 31	ds Tot 5 3 2 3 19 7 1 1 0 3 6 5 5 5	PF 0 3 2 1 0 4 4 2 0 1 1 2 15 15 15 15 15 15 15 15 15 15 15 15 15	TP 2 2 2 13 6 16 14 9 1 7 6 Games	A 6 2 4 0 0 2 0 1 1 0 0 16 225-3-23-	TO 2 3 3 0 1 1 3 1 1 1 1 1 1 1 1 1 1 1 1 1 2 2 2 2	Blk 1 0 0 0 2 0 0 0 1 1 4 4 9.1% Fa	Stt 5 1 2 0 0 1 2 0 0 3 0 0 14	Min 20 22 26 23 30 18 16 7 24 14 200 eadb
## 13 500 ## 13 500 ## 13 500 ## 13 500 ## 14 500 ## 14 500 ## 14 500 ## 15	* * * * * * * * * * * * * * * * * * *	Total FG-FG. 1-5 1-5 1-5 1-5 1-5 1-5 1-5 1-5 1-5 1-5	3-Ptr A FG-FGA 0-3 0-2 0-4 2-6 0-0 0-1 1-8 0-0 0-1 3-25 0-1 3-3 0-2 0-1 3-8 0-0 0-1 1-8 0-0 0-1 1-8 0-0 0-1 1-8 0-0 0-1 1-8 0-0 0-1 1-8 0-0 0-1 1-8 0-1 0-1 0-1 0-1 0-1 0-1 0-1 0-1 0-1 0-1	FT-FTA 0-0 0-1 5-8 0-0 6-9 4-5 3-4 1-2 4-6 0-2 23-37 33.9% 54.5% 54.5%	Reb Off I 1 2 7 5 0 0 1 2 1 2 7	0uni Def 5 2 1 1 12 2 1 1 0 2 4 31	ds Tot 5 3 2 3 19 7 1 1 0 3 6	PF 0 3 2 1 0 4 4 2 0 1 1 2 1 5 1.0%	TP 2 2 13 6 16 14 9 1 7 6	A 6 2 4 0 0 2 0 1 1 0	TO 2 3 3 0 1 1 1 1 1 1 1 1 1 1 1 1 1 1 1 1 1	Blk 1 0 0 0 2 0 0 0 1 1 4 4 9.1%	Stil 5 1 2 0 0 1 2 0 0 0 3 0 0 14	

	/24/17 4:20 p.m. at Wa	ats	sco cen												
Ma	ine 70 • 3-2			3-Ptr											
	Player		Total	J-Ptr FG-FGA	l		ound Def T			теП		то	nu.	Sti	Min
10		-	1-1	1-1	0-0	011	n n		3	3	0	0	0	<u>5u</u>	
12	Parise Rossignol	_		2-5	1-2	0	2		პ ი		5	6	0	1	10
15	Dor Saar Blanca Millan	*	3-6 6-16	4-8	5-6	0	4			9	3	0	1	6	39
22	Tanesha Sutton	*	2-6	0-1	1-1	4	2		5	5	4	4	0	0	20
51	Fanny Wadling		4-7	1-1	0-2	0	7		2	9	2	5	1	1	30
12	Sierra Tapley	-	0-0	0-0	0-2	0	0		1	0	0	0	0	0	- 0
04	Maddy McVicar		0-0	0-0	1-2	0	0		1	1	0	2	0	0	9
	Maeve Carroll		0-0	0-0	0-0	1	0		1	0	0	2	0	0	3
10	Tulie Brosseau		5-12	3-9	7-8	1	3			0	2	1	0	0	33
32	Kira Barra		0-2	0-0	0-0	0	2		2	0	0	0	0	0	9
32	Kirsten Johnson		1-2	0-0	0-0	1	1		3	2	0	2	0	0	18
33	Team		1-2	0-0	0-0	3	3	6	,	4	U	1	J	U	10
-	Totals		22-53	11-26	15-21			34 2	1 -	70	16		2	9	200
	-FG %: 4-10 40.0% 2nd: 7-1 3FG %: 3-7 42.9% 4- FT %: 5-6 83.3% 3- ami 80 • 4-1	-5	63.6% 80.0% 75.0%	3rd: 4-16 0-6 6-10	0.0%	4th:	7-16 4-8 1-1	43.8° 50.0° 100.0°	6	iame:		3 4: 6 4: 1 7:			Deadbai ebound 5
MIA	00 - 4 1		Total	3-Ptr		Ret	nound	s							
					let-eta				F .	тоІ		TO I	RIL	SH	Min
	Player		FG-FGA	FG-FGA		Off	Def T	ot F		TP		TO 1		Stl	Min 27
00	Player Keyanna Harris				FT-FTA 2-2 0-0			ot F	3 :	TP 10	3	TO 1	Blk 0	3	Min 27 21
00	Player Keyanna Harris Endia Banks		FG-FGA 4-9	FG-FGA 0-0	2-2	Off 3	Def T	ot F	3 :	10		4	0	3	27
MIA 00 03 05	Player Keyanna Harris Endia Banks Mykea Gray	*	FG-FGA 4-9 2-3 6-11	FG-FGA 0-0 0-0	2-2 0-0	Off 3	Def T	ot F 6 3	3 :	4	3	4	0	3	27 21
00 03 05 12	Player Keyanna Harris Endia Banks	*	FG-FGA 4-9 2-3	0-0 0-0 3-6	2-2 0-0 1-3	0ff 3 1 0	Def T 3 2 1 4	ot F 6 3 1	3 :	4	3 2 4	4 1 4	0	3 0 2	27 21 28
00 03 05 12	Player Keyanna Harris Endia Banks Mykea Gray Sarah Mortensen Erykah Davenport	* *	FG-FGA 4-9 2-3 6-11 0-3	0-0 0-0 3-6 0-3	2-2 0-0 1-3 0-0	Off 3 1 0	Def T 3 2 1 4	ot F 6 3 1 4	3 :	10 4 16 0	3 2 4 0	4 1 4 0	0 0 0	0 2 0	27 21 28 14
00	Player Keyanna Harris Endia Banks Mykea Gray Sarah Mortensen	* *	FG-FGA 4-9 2-3 6-11 0-3 6-11	0-0 0-0 3-6 0-3 0-0	2-2 0-0 1-3 0-0 8-10	Off 3 1 0 0 7	Def T 3 2 1 4 4	ot F 6 3 1 4 11	3 : 2 3 : 0	4 16 0	3 2 4 0 2	4 1 4 0 1	0 0 0	3 0 2 0 2	27 21 28 14 32
00 03 05 12 30 04 13	Player Keyanna Harris Endia Banks Mykea Gray Sarah Mortensen Erykah Davenport Shanesse Bailey	* *	FG-FGA 4-9 2-3 6-11 0-3 6-11 1-3	FG-FGA 0-0 0-0 3-6 0-3 0-0 0-2	2-2 0-0 1-3 0-0 8-10 3-5	Off 3 1 0 0 7	Def T 3 2 1 4 4 1	Tot F 6 3 1 4 11 1 1 1 1 1 1 1	3 : 2 3 : 0 1 :	10 4 16 0 20 5	3 2 4 0 2	4 1 4 0 1 0	0 0 0 0 0	3 0 2 0 2	27 21 28 14 32 19
00 03 05 12 30 04 13	Player Keyanna Harris Endia Banks Mykea Gray Sarah Mortensen Erykah Davenport Shaneese Bailey Taylor Mason	* *	FG-FGA 4-9 2-3 6-11 0-3 6-11 1-3 1-1	FG-FGA 0-0 0-0 3-6 0-3 0-0 0-2 0-0	2-2 0-0 1-3 0-0 8-10 3-5 2-2	0 0 0 7 0 0 0	Def T 3 2 1 4 4 3	ot F 6 3 1 4 11 1	3 1 2 3 1 0 1 2 1	10 4 16 0 20 5 4	3 2 4 0 2 0	4 1 4 0 1 0 3	0 0 0 0 0	3 0 2 0 2 0 2	27 21 28 14 32 19
00 03 05 12 30 04 13 15	Player Keyanna Harris Endia Banks Mykea Gray Sarah Mortensen Erykah Davenport Shaneese Bailey Taylor Mason Neydja Petithomme	* *	FG-FGA 4-9 2-3 6-11 0-3 6-11 1-3 1-1 2-3	FG-FGA 0-0 0-0 3-6 0-3 0-0 0-2 0-0	2-2 0-0 1-3 0-0 8-10 3-5 2-2 2-2	0 0 0 0 0 0 0	Def T 3 2 1 4 4 1 1	ot F 6 3 1 4 11 1 1 1 1 2	3 1 2 3 1 0 1 2 1 1 1 1 3 2	10 4 16 0 20 5 4	3 2 4 0 2 0 1 2	4 1 4 0 1 0 3 1	0 0 0 0 0 0	3 0 2 0 2 0 2 3	27 21 28 14 32 19 10
10 10 13 15 12 10 13 15 10	Player Keyanna Harris Endia Banks Mykea Gray Sarah Mortensen Erykah Davenport Shaneese Bailey Taylor Mason Neydja Petithomme Kelsey Marshall	* *	FG-FGA 4-9 2-3 6-11 0-3 6-11 1-3 1-1 2-3 1-7	FG-FGA 0-0 0-0 3-6 0-3 0-0 0-2 0-0 0-1 1-7	2-2 0-0 1-3 0-0 8-10 3-5 2-2 2-2 2-4	Off 3 1 0 0 7 0 0 0 0 0 1 1	Def T 3 2 1 4 4 1 1 1 1 1	Tot F 6 3 1 4 11 1 1 1 2 2	3 1 2 3 1 0 0 1 1 2 1 1 1 3	10 4 16 0 20 5 4 6	3 2 4 0 2 0 1 2	4 1 4 0 1 0 3 1	0 0 0 0 0 0	3 0 2 0 2 0 2 3	27 21 28 14 32 19 10 14 15
10 10 13 15 12 10 13 15 10	Player Keyanna Harris Endia Banks Mykea Gray Sarah Mortensen Erykah Dawenport Shaneese Bailey Taylor Mason Nevdja Petithomme Kelsey Marshall Ermese Hof Serena-Lynn Geldof Team	* *	FG-FGA 4-9 2-3 6-11 0-3 6-11 1-3 1-1 2-3 1-7 1-3 3-4	FG-FGA 0-0 0-0 3-6 0-3 0-0 0-2 0-0 0-1 1-7 0-0 0-0	2-2 0-0 1-3 0-0 8-10 3-5 2-2 2-2 2-4 2-2 0-1	Off 3 1 0 0 7 0 0 0 0 0 1 1	Def T 3 2 1 4 4 1 1 1 1 2	Tot F 6 3 1 4 11 1 1 1 2 2 2	3 : 2 3 : 0 1 : 1 1 1 1 3 2 2	10 4 16 0 20 5 4 6 5 4	3 2 4 0 2 0 1 2 0 0 0	4 1 4 0 1 0 3 1 1 0 0 1	0 0 0 0 0 0 0 0	3 0 2 0 2 0 2 3 0 0	27 21 28 14 32 19 10 14 15 11
00 03 05 12 30 04 13 15 20	Player Keyanna Harris Endia Banks Mykea Gray Sarah Mortensen Erykah Davenport Shaneese Bailey Taylor Mason Neydja Petithomme Kelsey Marshall Emese Hof Serena-Lynn Geldof	* *	FG-FGA 4-9 2-3 6-11 0-3 6-11 1-3 1-1 2-3 1-7 1-3	FG-FGA 0-0 0-0 3-6 0-3 0-0 0-2 0-0 0-1 1-7 0-0	2-2 0-0 1-3 0-0 8-10 3-5 2-2 2-2 2-4 2-2	Off 3 1 0 0 7 0 0 0 0 0 1 1	Def T 3 2 1 4 4 1 1 1 1 2	Tot F 6 3 1 4 11 1 1 1 2 2	3 : 2 3 : 0 1 : 1 1 1 1 3 2 2	10 4 16 0 20 5 4 6 5 4	3 2 4 0 2 0 1 2 0 0 0	4 1 4 0 1 0 3 1 1 0 0	0 0 0 0 0 0 0	3 0 2 0 2 0 2 3 0	27 21 28 14 32 19 10 14 15 11
00 03 05 12 30 04 13 15 20 21	Player Keyanna Harris Endia Banks Mykea Gray Sarah Mortensen Erykah Davenport Erykah Davenport Taylor Mason Neydja Pettthomme Kelsey Marshall Emese Hof Serena-Lynn Geldof Todals Todals 10 121 1 121 1 121 1 121 1 121 1 1	* * * * * * * * * * * * * * * * * * *	FG-FGA 4-9 2-3 6-11 0-3 1-1 2-3 1-7 1-3 3-4 27-58 27-58 83.3%	FG-FGA 0-0 0-0 3-6 0-3 0-0 0-2 0-0 0-1 1-7 0-0 0-0 4-19 3rd: 8-17 1-4 12-11	2-2 0-0 1-3 0-0 8-10 3-5 2-2 2-2 2-4 2-2 0-1 22-31	Off 3 1 0 0 7 0 0 0 0 1 1 1 0	Def T 3 2 1 4 4 1 1 1 1 2	Tot F 6 3 1 4 11 1 1 1 2 2 2	3 1 2 3 1 0 1 2 1 1 1 1 3 2 2 2	10 4 16 0 20 5 4 6 5 4 6	3 2 4 0 2 0 1 2 0 0 0 0 1 2 0 0 0	4 1 4 0 1 0 3 1 1 0 0 1	0 0 0 0 0 0 0 0 0 0 0	3 0 2 0 2 0 2 3 0 0 1	27 21 28 14 32 19 10 14 15 11
100 033 05 112 300 04 13 115 20 21 1st Office	Player Keyanna Harris Endia Banks Mykea Gray Endia Banks Mykea Gray Shaneses Erykah Davenport Shaneses Balley Taylor Mason Neydja Pettthomme Kesley Marshall Serena-Lynn Geldof Team Totals Tot	* * * * * * * * * * * * * * * * * * *	FG-FGA 4-9 2-3 6-11 1-3 1-1 2-3 1-7 1-3 3-4 27-58 27-58 27-58 27-58 27-58 27-58 27-58 27-58	FG-FGA 0-0 0-0 0-0 3-6 0-3 0-0 0-2 0-0 0-1 1-7 0-0 0-0 4-19 3rd: 8-17 1-4 12-11	2-2 0-0 1-3 0-0 8-10 3-5 2-2 2-2 2-4 2-2 0-1 22-31 47.1% 25.0% 75.0%	Off 3 1 0 0 7 0 0 0 0 1 1 1 0	Def T 3 2 1 4 4 1 1 1 1 2 22 3 5-12 2-5	Tot F 6 3 1 4 11 1 1 1 1 2 2 2 41.7* 40.0*	3 1 2 3 1 0 1 2 1 1 1 1 3 2 2 2	10 4 16 0 20 5 4 6 5 4 6	3 2 4 0 2 0 1 2 0 0 0 0 1 4 0 2 0 0 1 1 2 0 0	4 1 4 0 1 0 3 1 1 0 0 1 1 0 0 1 1 0 0 1 1 1 1	0 0 0 0 0 0 0 0 0 0 0	3 0 2 0 2 0 2 3 0 0 1	27 21 28 14 32 19 10 14 15 11 9
130 133 130 141 131 1520 211 1st Office ech	Player Keyanna Harris Endia Banks Endia Banks Endia Banks Sarah Mortensen Erykah Davenport Shanesse Bailey Taylor Mason T	11 -4 -6 h, li-N	FG-FGA 4-9 2-3 6-11 1-3 1-1 2-3 1-7 1-3 3-4 27-58 227-58 83.3% Linda Mileone.	FG-FGA 0-0 0-0 3-6 0-3 0-0 0-2 0-0 0-1 1-7 0-0 0-0 4-19 3rd: 8-17 1-4 12-11	2-2 0-0 1-3 0-0 8-10 3-5 2-2 2-2 2-4 2-2 0-1 22-31 47.1% 25.0%	Off 3 1 0 0 7 0 0 0 0 1 1 1 0	Def T 3 2 1 4 4 1 1 1 1 1 2 22 3 5-12 2-5 2-4	Tot F 6 3 1 1 4 11 1 1 1 1 1 1 1 1 1 1 1 1 1 1	33 1 22 2 30 1 11 1 11 1 11 1 11 1 13 3 22 2 22 2	10 4 16 0 20 5 4 6 5 4 6	3 2 4 0 2 0 1 2 0 0 0 0 1 4 2 0 0 1 2 0 0 1 4 1 4 1 4 1 4 1 1 1 1 1 1 1 1 1 1	4 1 4 0 1 0 3 1 1 0 0 1 1 1 0 1 1 1 0 1 1 1 1	0 0 0 0 0 0 0 0 0 0 0 0 0 0 0 0 0 0 0	3 0 2 0 2 0 2 3 0 0 1 1	27 21 28 14 32 19 10 14 15 11 9 200 Deadbal abound 3
100 033 05 112 300 04 13 115 20 21 1st Office	Player Keyanna Harris Endia Banks Mykea Gray Sarah Mortenen Sarah Mortenen Sarah Mortenen Sarah Mortenen Shanesea Balley Taylor Mason Neydja Pettthomme Kelsey Marshall Emesse Hof Totals Total	11 -4 -6 h, I	FG-FGA 4-9 2-3 6-11 1-3 1-1 2-3 1-7 1-3 3-4 27-58 27-58 27-58 27-58 27-58 27-58 27-58 27-58	FG-FGA 0-0 0-0 3-6 0-3 0-0 0-2 0-0 0-1 1-7 0-0 0-0 4-19 3rd: 8-17 1-4 12-11	2-2 0-0 1-3 0-0 8-10 3-5 2-2 2-2 2-4 2-2 0-1 22-31 47.1% 25.0% 75.0%	Off 3 1 0 0 7 0 0 0 0 1 1 1 0	Def T 3 2 1 4 4 1 1 1 1 2 22 3 5-12 2-5	Tot F 6 3 1 1 4 11 1 1 1 1 1 1 1 1 1 1 1 1 1 1	9 8	10 4 16 0 20 5 4 6 5 4 6	3 2 4 0 2 0 1 2 0 0 0 0 1 4 2 0 0 1 2 0 0 1 4 1 4 1 4 1 4 1 1 1 1 1 1 1 1 1 1	4 1 4 0 1 0 3 1 1 0 0 1 1 1 6 8 8 4 9 9 9 1 1 1 7 1 7 1 7 1 7 1 7 1 7 1 7 1	0 0 0 0 0 0 0 0 0 0 0 0 0 0 0 0 0 0 0	3 0 2 0 2 0 2 3 0 0 1 1 13	27 21 28 14 32 19 10 14 15 11 9

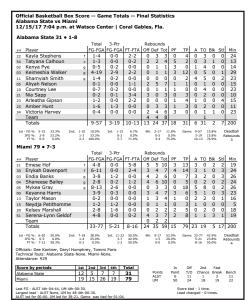
#1	icial Basketball Box 5/15 Maryland vs Mi /26/17 12:02 p.m. a	ami							ics						
#1	5/15 Maryland 79 •	5-2													
			Total	3-Ptr		Ret	oun	ds							
	Player		FG-FGA	FG-FGA	FT-FTA	Off	Def	Tot	PF	TP	Α	TO	Blk	Stl	Min
03	Channise Lewis		5-11	0-2	2-2	1	4	5	0	12	3	3	2	1	40-
05	Kaila Charles		9-13	0-0	0-0	4	8	12	4	18	1	7	0	3	31
12	Kristen Confroy		4-14	2-10	0-0	1	2	3	4	10	5	3	0	3	36
22	Blair Watson		1-8	1-7	0-0	2	1	3	1	3	1	2	1	0	15
24	Stephanie Jones		4-6	0-0	2-4	2	2	4	3	10	1	2	1	1	29
01	Ieshia Small		7-10	0-1	9-10	5	5	10	4	23	3	2	0	1	32
21	Sarah Myers		0-0	0-0	0-0	0	0	0	0	0	0	0	0	0	0+
34	Brianna Fraser		1-3	0-0	1-1	1	3	4	3	3	1	1	1	0	17
	Team					1	2	3							
	Totals		31-65	3-20	14-17	17	27	44	19	79	15	20	5	9	200
1st	FG %: 6-12 50.0% 2nd: 3FG %: 1-4 25.0% FT %: 3-4 75.0%	8-19 0-6 4-4	42.1% 0.0% 100.0%	3rd: 9-20 2-9 2-3	45.0% 22.2% 66.7%	4th:	8-14 0-1 5-6		7.1% 0.0% 3.3%	Game	31- 3-2 14-	0 1	7.7% 5.0% 2.4%		Deadball ebounds 0,2
Mia	ami 71 • 4-2														
			Total	3-Ptr			oun								
**	Player		FG-FGA	FG-FGA	FT-FTA	Off	Def	Tot	PF	TP	Α	TO	Blk	Stl	Min
00	Keyanna Harris		0-4	0-1	1-2	0	0	0	3	1	2	3	0	0	13
03	Endia Banks		5-8	0-1	0-0	2	1	3	2	10	1	2	0	3	30
05	Mykea Gray		8-15	3-4	2-4	0	0	0	4	21	0	1	0	1	24
21	Emese Hof		2-7	0-0	0-0	5	0	5	2	4	0	0	0	0	20
30	Erykah Davenport		2-11	0-0	1-2	5	10	15	3	5	2	3	1	1	31
04	Shaneese Bailey		0-3	0-2	0-0	2	2	4	0	0	0	0	0	0	14
12	Sarah Mortensen		2-6	0-2	1-1	4	0	4	0	5	1	0	0	1	11
13	Taylor Mason		1-2	0-0	2-2	1	0	1	1	4	1	2	0	1	12
15	Neydja Petithomme		2-5	1-2	0-0	0	2	2	1	5	1	1	0	0	9
20	Kelsey Marshall		4-11	3-9	0-0	0	2	2	1	11	0	1	0	0	22
51	Serena-Lynn Geldof		2-3	0-0	1-2	1	1	2	2	5	1	2	1	0	14
	Team Totals		20.75	7.74	0.43	0	2	2	10	7.	9	1	_	_	200
	lotais		28-75	7-21	8-13	20	20	40	19	71	9	16	2	7	200
1st	- FG %: 9-18 50.0% 2nd: 3FG %: 2-6 33.3% FT %: 0-0 0.0%	6-19 2-4 1-2	31.6% 50.0% 50.0%	3rd: 8-19 3-6 3-5	42.1% 50.0% 60.0%	4th:	5-19 0-5 4-6		6.3% 0.0% 6.7%	Game	28- 7-2 8-1	11 3	7.3% 3.3% 1.5%		Deadball ebounds 3
Offic	ials: Joseph Vaszily, Maj Fo	rshen	n Felicia (Srinter											-
Tech	inical fouls: #15/15 Marylai ndance: 884														
Sco	re by periods	1st	2nd 3rd	d 4th	Total				In	Of		2nd	Fa		
#15	/15 Maryland	16	20 22		79		Point	s	Paint	T/\		hance 16	Bro		Bench 26
Mia	mi	20	15 22	14	71		UMD		38 36	15		16 19	1		26 30
Large	FG - UMD 4th-01:01, UM 4th-0 est lead - UMD by 11 4th-02:5 led for 28:10. UM led for 04:4	, UM I								ore ti				s.	

	icial Basketball Box Sco	re (Gan	ne Tota	als Fi	nal :	Stati	sti							
	:higan State vs Miami /30/17 7:00 p.m. at Wa	tsco (Cent	ter C	oral Ga	bles	, Fla								
Mic	chigan State 57 • 4-2														
		Total	al	3-Ptr		Reb	ound	5							
	Player	IFG-F	GAL	FG-FGA	FT-FTA	Off	Def T	ot	PF	TP	Α	то	Blk	Stl	Mi
01	Sidney Cooks			2-3	1-2	1	1	2	4	9	1	1	0	0	1
02	Mardrekia Cook		5	0-0	2-4	4	0	4	3	6	1	3	0	1	1
15	Victoria Gaines			0-2	0-0	2	3	5	5	2	1	2	1	1	2
00	Shav Colley	1 -		1-5	3-7	1	3	4	3	8	6	3	2	3	3
04	Taryn McCutcheon			4-4	0-0	î	1	2	1	14	3	4	õ	ő	3
10	Branndais Agee	1-3	3	1-3	0-0	1	3	4	2	3	0	6	0	2	1
12	Nia Hollie	1-3		0-0	0-0	0	1	1	1	2	2	0	0	0	1
24	Lexi Gussert	1-3		1-3	0-0	0	0	0	0	3	1	1	0	0	ī
32	Tava Reimer	3-9	9	0-0	0-1	1	6	7	3	6	1	4	1	0	2
33		2-3	3	0-1	0-0	0	2	2	3	4	0	3	1	0	ī
55	Kennedy Johnson	0-3		0-0	0-0	1	1	2	2	0	0	0	0	1	
	Team					3	3	6		-		1			
	Totals	21-	54	9-21	6-14	15	24 3	9	27	57	16	28	5	8	20
148	- FG %: 7-18 38.9% 2nd: 4-14	28.69		3rd: 5-10	50.0%	4th	5-12	41	.7%	Gam	e: 21-	54	8.9%		Dead
	3FG %: 3-10 30.0% 2-5 FT %: 1-1 100.0% 0-0	40.09	6	0-1	0.0%		4-5	80	1.0%	Committee	9-	21 4	2.9%		ebou
								-			6-	14 .	2.5%		4
Mia	ami 67 • 5-2	Tot		3-Ptr			ound								
Mia	Player	FG-F	GA	FG-FGA	FT-FTA	Off	Def T	s ot	PF	TP	A	то	Blk	Sti	Mi
##	Player Keyanna Harris	FG-F	GA I	FG-FGA 0-2	0-0	Off 0	Def T	ot 5	PF 1	4	A 0	TO 3	Blk 0	3	Mi 2
00	Player Keyanna Harris Emese Hof	FG-F 2-1	GA I	0-2 0-0	0-0 0-0	Off 0 3	Def T	ot 5	PF 1 4	4	A 0 2	TO 3 1	8lk 0 0	3	Mi 2 2
00 21 30	Player Keyanna Harris Emese Hof Erykah Davenport	FG-F 2-1 1-1 4-1	GA B 5 .0	0-2 0-0 0-0	0-0 0-0 4-6	Off 0 3 4	Def T 5 6 2	ot 5 9	PF 1 4 4	4 2 12	A 0 2 0	TO 3 1 0	Blk 0 0	3 1 0	Mi 2 2 2 2
00 21 30 03	Player Keyanna Harris Emese Hof Erykah Davenport Endia Banks	FG-F 2-1 1-! 4-1 2-1	GA B 5 .0	0-2 0-0 0-0 0-3	0-0 0-0 4-6 6-6	Off 0 3 4 0	Def T 5 6 2 2	ot 5 9 6 2	PF 1 4 4 1	4 2 12 10	A 0 2 0 1	TO 3 1 0 3	0 0 1	3 1 0	Mi 2 2 2 2 2
00 21 30 03	Player Keyanna Harris Emese Hof Erykah Davenport Endia Banks Mykea Gray	FG-F 2-1 1-! 4-1 2-1	GA B 5 .0 B	0-2 0-0 0-0 0-3 0-3	0-0 0-0 4-6 6-6 2-2	Off 0 3 4 0 2	5 6 2 2	ot 5 9 6 2 3	PF 1 4 4 1 1 3	4 2 12 10 4	A 0 2 0 1 2	TO 3 1 0 3 3	0 0 1 0	3 1 0 0 2	Mi 2 2 2 2 2
00 21 30 03 05 04	Player Keyanna Harris Emese Hof Erykah Davenport Endia Banks Mykea Gray Shaneese Bailey	FG-F 2-1 1-1 4-1 2-1 1-1	GA 18 5 .0 8 5 .3	0-2 0-0 0-0 0-0 0-3 0-3 1-2	0-0 0-0 4-6 6-6 2-2 5-7	Off 0 3 4 0 2	Def T 5 6 2 2 1	ot 5 9 6 2 3 1	PF 1 4 4 1 3 2	4 12 10 4 8	A 0 2 0 1 2	TO 3 1 0 3 3 3	0 0 1 0 0	3 1 0 0 2	Mi 2 2 2 2 1
00 21 30 03 05 04	Player Keyanna Harris Emese Hof Erykah Davenport Endia Banks Mykea Gray Shaneese Bailey Sarah Mortensen	FG-F 2-1 1-1 4-1 2-1 1-1 2-1	GA 1 8 5 .0 8 5 3	0-2 0-0 0-0 0-3 0-3 1-2 0-1	0-0 0-0 4-6 6-6 2-2 5-7 0-0	Off 0 3 4 0 2 1	Def T 5 6 2 2 1 0 2	ot 5 9 6 2 3 1 4	PF 1 4 4 1 3 2 3	4 2 12 10 4 8 4	A 0 2 0 1 2 0	TO 3 1 0 3 3 1 1	Blk 0 0 1 0 0 0	3 1 0 0 2 0 0	2 2 2 2 1
00 21 30 03 05 04 12	Player Keyanna Harris Emese Hof Erykah Davenport Endia Banks Mykea Gray Shanese Bailey Sarah Mortensen Taylor Mason	FG-F 2-1 1-! 4-1 2-1 1-: 2-4	GA 1 8 5 .0 8 5 3 4 3	FG-FGA 0-2 0-0 0-0 0-3 0-3 1-2 0-1 1-1	0-0 0-0 4-6 6-6 2-2 5-7 0-0	Off 0 3 4 0 2 1 2	Def T 5 6 2 2 1 0 2 2 2	ot 5 9 6 2 3 1 4 2	PF 1 4 4 1 3 2 3 1	4 2 12 10 4 8 4 3	A 0 2 0 1 2 0 0	TO 3 1 0 3 3 1 1 0	Blk 0 0 1 0 0 0	3 1 0 0 2 0 0	Mi 2 2 2 2 1
00 21 30 03 05 04 12 13	Player Keyanna Harris Emese Hof Erykah Davenport Endia Banks Mykea Gray Shaneese Bailey Sarah Mortensen Taylor Mason Neydja Petithomme	FG-F 2-4 1-1 4-1 1-1 1-1 2-4 1-1 2-4 1-1 2-4	GA 1 8 5 .0 8 5 3 4 4 3	FG-FGA 0-2 0-0 0-0 0-3 0-3 1-2 0-1 1-1 1-3	0-0 0-0 4-6 6-6 2-2 5-7 0-0 0-0 4-4	Off 0 3 4 0 2 1 2 0 1	Def T 5 6 2 2 1 0 2 2	ot 5 9 6 2 3 1 4 2 2	PF 1 4 4 1 3 2 3 1 2	4 2 12 10 4 8 4 3	A 0 2 0 1 2 0 0 1 5	TO 3 1 0 3 3 1 1 1 0 0	Blk 0 0 1 0 0 0 0	3 1 0 0 2 0 0 1	Mi 2 2 2 2 1 1
00 21 30 03 05 04 12 13 15 20	Player Keyanna Harris Emese Hof Erykah Davenport Endia Banks Mykea Gray Shaneese Bailey Sarah Mortensen Taylor Mason Neydja Petithomme Kelsey Marshall	FG-F 2-1 1-1 4-1 1-1 1-1 2-4 1-1 1-1 2-4 4-1	GA 1 8 5 .0 8 5 3 4 3 4 6	FG-FGA 0-2 0-0 0-0 0-3 0-3 1-2 0-1 1-1 1-3 3-5	0-0 0-0 4-6 6-6 2-2 5-7 0-0 0-0 4-4 0-2	Off 0 3 4 0 2 1 2 0 1 1	Def T 5 6 2 2 1 0 2 2 1 1 1	ot 5 9 6 2 3 1 4 2 2 2 2	PF 1 4 4 1 3 2 3 1 2 0	4 2 12 10 4 8 4 3 9	A 0 2 0 1 2 0 0 1 5 0	TO 3 1 0 3 3 1 1 0 0 4	Blk 0 0 1 0 0 0 0 0	3 1 0 0 2 0 0 1 0 2	Mi 2 2 2 2 1 1
00 21 30 03 05 04 12 13 15 20	Player Keyanna Harris Emese Hof Erykah Davenport Endia Banks Mykea Gray Shaneses Bailey Sarah Mortensen Taylor Mason Neydja Petithomme Kelsey Marshall Serena-Lynn Geldof	FG-F 2-4 1-1 4-1 1-1 1-1 2-4 1-1 2-4 1-1 2-4	GA 1 8 5 .0 8 5 3 4 3 4 6	FG-FGA 0-2 0-0 0-0 0-3 0-3 1-2 0-1 1-1 1-3	0-0 0-0 4-6 6-6 2-2 5-7 0-0 0-0 4-4	Off 0 3 4 0 2 1 2 0 1 1 1	Def T 5 6 2 2 1 0 2 2 1 1 0 0 0 0 0 0 0 0 0 0 0 0	ot 5 9 6 2 3 1 4 2 2 1	PF 1 4 4 1 3 2 3 1 2	4 2 12 10 4 8 4 3	A 0 2 0 1 2 0 0 1 5	TO 3 1 0 3 3 1 1 1 0 0	Blk 0 0 1 0 0 0 0	3 1 0 0 2 0 0 1	Mi 2 2 2 2 1 1
00 21 30 03 05 04 12	Player Keyann Harris Keyann Harris Ernese Hof Erykah Davenport Erykah Davenport Endia Banks Mykea Gray Sarah Mortensen Taylor Mason Neydja Petithomme Kelsey Marshall Serena-Lynn Geldof Team	FG-F 2-4 1-1 4-1 2-4 1-2 1-2 4-1 0-1	GA 1 8 5 .0 8 5 3 4 4 3 4 6	0-2 0-0 0-0 0-0 0-3 0-3 1-2 0-1 1-1 1-3 3-5 0-0	0-0 0-0 4-6 6-6 2-2 5-7 0-0 0-0 4-4 0-2 0-0	Off 0 3 4 0 2 1 2 0 1 1 1 1	Def T 5 6 2 2 1 0 2 2 1 1 0 0 0	5 9 6 2 3 1 4 2 2 1 2	PF 1 4 4 1 3 2 3 1 2 0 0	4 2 12 10 4 8 4 3 9 11 0	A 0 2 0 1 2 0 0 1 5 0 0 0	TO 3 1 0 3 3 1 1 0 0 4 0	Bik 0 0 1 1 0 0 0 0 0 0 0 0 0 0 0 0 0 0 0	3 1 0 0 2 0 0 1 0 2	Mii 2 2 2 2 2 1 1
00 21 30 03 05 04 12 13 15 20	Player Keyanna Harris Emese Hof Erykah Davenport Endia Banks Mykea Gray Shaneses Bailey Sarah Mortensen Taylor Mason Neydja Petithomme Kelsey Marshall Serena-Lynn Geldof	FG-F 2-1 1-1 4-1 1-1 1-1 2-4 1-1 1-1 2-4 4-1	GA 1 8 5 .0 8 5 3 4 4 3 4 6	FG-FGA 0-2 0-0 0-0 0-3 0-3 1-2 0-1 1-1 1-3 3-5	0-0 0-0 4-6 6-6 2-2 5-7 0-0 0-0 4-4 0-2	Off 0 3 4 0 2 1 2 0 1 1 1	Def T 5 6 2 2 1 0 2 2 1 1 0 0 0	ot 5 9 6 2 3 1 4 2 2 1	PF 1 4 4 1 3 2 3 1 2 0	4 2 12 10 4 8 4 3 9	A 0 2 0 1 2 0 0 1 5 0	TO 3 1 0 3 3 1 1 0 0 4	Blk 0 0 1 0 0 0 0 0	3 1 0 0 2 0 0 1 0 2	Mii 2 2 2 2 2 1 1
00 21 30 03 05 04 12 13 15 20 51	Player Keyanna Harris Ernese Hof Erykah Davenport Erykah Davenport Erykah Davenport Erykah Davenport Shanease Bailey Sarah Mortensen Taylor Mason Neydja Petithomme Kelsey Marshall Serena-Lynn Geldof Team Totals	FG-F 2-4 1-1 4-1 2-4 1	GA I 8 5 .0 8 8 5 3 4 4 6 1	FG-FGA 0-2 0-0 0-0 0-3 0-3 1-2 0-1 1-1 1-3 3-5 0-0 6-20	0-0 0-0 4-6 6-6 2-2 5-7 0-0 0-0 4-4 0-2 0-0	Off 0 3 4 0 2 1 2 0 1 1 1 1	Def T 5 6 2 2 1 0 2 2 1 1 0 0 2 2 3 4-9	ot 5 9 6 2 3 1 4 2 2 1 2 9	PF 1 4 4 1 3 2 3 1 1 2 0 0 0	4 2 12 10 4 8 4 3 9 11 0	A 0 2 0 0 1 2 0 0 0 1 5 0 0 0 1 1 1 1 1 1 1 20 0 0 0 1 1 1 1 1	TO 3 1 0 3 3 3 1 1 0 0 4 0 0	Bilk 0 0 0 1 1 0 0 0 0 0 0 0 0 0 0 0 1 1 15.1%	3 1 0 0 2 0 0 1 0 2 0 0	Mil 2 2 2 2 1 1 1 2 2 2 2 2 2 2 2 2 2 2 2
00 21 30 03 05 04 12 13 15 20 51	Player Keyanna Harris Emesse Hof Erykah Davenport Endia Banks Mykea Gray Shanesse Bailey Shanesse Bailey Sarah Mortensen Taylor Mason Neydia Petthormen Kelsey Marshall Kelsey Marshall Team Totals	FG-F 2-4 1-1 4-1 2-4 1-2 1-2 4-1 2-4 1-2 2-4 2-4 2-4 2-4 2-4 2-4 2-4 2-4 2-4 2	GA 8 8 5 .0 0 8 8 5 5 3 3 4 4 4 6 6 1 1	FG-FGA 0-2 0-0 0-0 0-3 0-3 1-2 0-1 1-1 1-3 3-5 0-0	0-0 0-0 4-6 6-6 2-2 5-7 0-0 0-0 4-4 0-2 0-0	Off 0 3 4 0 2 1 2 0 1 1 1 1 2	Def T 5 6 2 2 1 0 2 2 1 1 0 0 2 2 3	ot 5 9 6 2 3 1 4 2 2 1 2 9	PF 1 4 4 1 3 2 3 1 1 2 0 0 0	4 2 12 10 4 8 4 3 9 11 0	A 0 2 0 1 2 0 0 1 5 0 0	TO 3 1 0 3 3 1 1 0 0 4 0 16	Bik 0 0 1 1 0 0 0 0 0 0 0 0 0 0 0 0 0 0 0	3 1 0 0 2 0 0 1 0 2 0 0	Mii 2 2 2 2 2 1 1 1 2 2 2 2 2 2 2 2 2 2 2
00 21 30 03 05 04 12 13 15 20 51	Player Keyanna Harris Emese Hof Erykah Davenport Erykah Davenport Erykah Davenport Erykah Davenport Erykah Sarah Mortensen Taylor Mason Neydja Petthomme Kelsey Marshall Serena-Lynn Geldor Todals Tod	FG-F 2-1 1-1 4-1 1-1 2-1 1-1 2-4 1-1 2	GA 88 55 0 0 0 0 0 0 0 0	0-2 0-0 0-0 0-3 0-3 1-2 0-1 1-1 1-3 3-5 0-0	0-0 0-0 4-6 6-6 2-2 5-7 0-0 0-0 4-4 0-2 0-0	Off 0 3 4 0 2 1 2 0 1 1 1 1 2	Def T 5 6 2 2 1 0 2 1 1 0 2 2 1 4-9 2-4	ot 5 9 6 2 3 1 4 2 2 1 2 9	PF 1 4 4 1 1 3 2 2 3 1 1 2 0 0 0 21 14.4%	4 2 12 10 4 8 4 3 9 11 0	A 0 2 0 1 1 2 0 0 1 1 5 0 0 0 1 1 1 1 1 1 1 1 1 1 1 1	TO 3 1 0 3 3 1 1 0 0 4 0 16	Bik 0 0 1 1 0 0 0 0 0 0 0 0 0 0 1 1 15.1%	3 1 0 0 2 0 0 1 0 2 0	Mil 2 2 2 2 1 1 1 2 2 2 2 2 2 2 2 2 2 2 2
000 21 300 03 05 04 12 13 15 20 51	Player Keyanna Harris Emese Hof Erykah Davenport Erykah Davenport Erykah Davenport Shaneses Bailey Sarah Mortenses Taylor Mason Neydja Petthomme Neydja Petthomme Totals Serena-Lynn Geldof Team Totals Total	FG-F 2-4 1-1 4-1 1-1 2-4 1-1 2-4 1-1 2-4 1-1 2-4 0-1 20-5 37.59 16.79 100.09	GA 8 8 5 .0 8 8 5 5 3 3 4 4 6 6 1 1	FG-FGA 0-2 0-0 0-0 0-3 0-3 1-2 0-1 1-1 1-3 3-5 0-0 6-20 3rd: 4-14 2-5 7-10	0-0 0-0 4-6 6-6 2-2 5-7 0-0 0-0 4-4 0-2 0-0	Off 0 3 4 0 2 1 2 0 1 1 1 1 2	Def T 5 6 2 2 1 0 2 1 1 0 2 2 1 4-9 2-4	ot 5 9 6 2 3 1 4 2 2 1 2 9	PF 1 4 4 1 1 3 2 2 3 1 1 2 0 0 0 21 14.4%	4 2 12 10 4 8 4 3 9 11 0	A 0 2 0 1 1 2 0 0 1 1 5 0 0 0 1 1 1 1 1 1 1 1 1 1 1 1	TO 3 1 0 3 3 1 1 0 0 4 0 16	Bik 0 0 1 1 0 0 0 0 0 0 0 0 0 0 1 1 15.1%	3 1 0 0 2 0 0 1 0 2 0	Mil 2 2 2 2 1 1 1 2 2 2 2 2 2 2 2 2 2 2 2
000 21 300 03 05 04 12 13 15 20 51	Player Keyanna Harris Emese Hof Erykah Davenport Erykah Davenport Erykah Davenport Erykah Davenport Erykah Sarah Mortensen Taylor Mason Neydja Petthomme Kelsey Marshall Serena-Lynn Geldor Todals Tod	FG-F 2-4 1-1 4-1 1-1 2-4 1-1 2-4 1-1 2-4 1-1 2-4 0-1 20-5 37.59 16.79 100.09	GA 8 8 5 .0 8 8 5 5 3 3 4 4 6 6 1 1	FG-FGA 0-2 0-0 0-0 0-3 0-3 1-2 0-1 1-1 1-3 3-5 0-0 6-20 3rd: 4-14 2-5 7-10	0-0 0-0 4-6 6-6 2-2 5-7 0-0 0-0 4-4 0-2 0-0	Off 0 3 4 0 2 1 2 0 1 1 1 1 2	Def T 5 6 2 2 1 0 2 1 1 0 2 2 1 4-9 2-4	ot 5 9 6 2 3 1 4 2 2 1 2 9	PF 1 4 4 1 1 3 2 2 3 1 1 2 0 0 0 21 14.4%	4 2 12 10 4 8 4 3 9 11 0	A 0 2 0 1 1 2 0 0 1 1 5 0 0 0 1 1 1 1 1 1 1 1 1 1 1 1	TO 3 1 0 3 3 1 1 0 0 4 0 16	Bik 0 0 1 1 0 0 0 0 0 0 0 0 0 0 1 1 15.1%	3 1 0 0 2 0 0 1 0 2 0	Mi 2 2 2 2 2 1 1 1
000 21 30 03 05 04 12 13 15 20 51	Player Keyanna Harris Emese Hof Erykah Davenport Erykah Davenport Erykah Davenport Erykah Davenport Shaneses Bailey Sarah Mortenses Bailey Sarah Mortenses Bailey Sarah Mortenses Taylor Mason Neydja Petthomme Neydja Petthomme Taylor Mason Totals Serena-Lynn Geldof Team Totals Serena-Lynn Geldof Team	FG-F 2-4 1-1 2-4 1-1 2-4 1-1 2-4 1-1 2-4 1-1 2-4 1-1 2-4 0-1 37.5% 16.5% 100.0% 0, Bruce	GA 88 85 .00 88 85 .00 88 83 44 44 66 66 66 66 66 6	FG-FGA 0-2 0-0 0-0 0-3 1-2 0-1 1-1 1-3 3-5 0-0 6-20 3rd: 4-14 2-5 7-10 erris	0-0 0-0 4-6 6-6 2-2 5-7 0-0 0-0 4-4 0-2 0-0 21-27 23.6%	Off 0 3 4 0 2 1 2 0 1 1 1 1 2	Def T 5 6 2 2 1 0 2 1 1 0 2 2 1 4-9 2-4	ot 5 9 6 2 3 1 4 2 2 1 2 9	PF 1 4 4 1 1 3 2 3 1 1 2 0 0 0	4 2 12 10 4 8 4 3 9 11 0	A 0 2 0 1 2 0 0 0 1 5 0 0 0 1 1 1 1 1 2 20 6 6 21 - 21 - 21 - 21 - 21 - 21 - 21 -	TO 3 1 0 3 3 1 1 0 0 4 0	Bik 0 0 1 0 0 0 0 0 0 0 0 0 0 1 1 1 1 1 1	3 1 0 0 2 0 0 1 0 2 0	Mil 2 2 2 2 1 1 1 2 2 2 2 2 2 2 2 2 2 2 2
00 21 30 03 05 04 12 13 15 20 51	Player Keyanna Harris Ermese Hof Shanesee Bailery Shanesee Bailery Shanesee Bailery Shanesee Bailery Ermesee Neydja Petithorme Kelsey Marshall Serena-Lynn Geldof French F	FG-F 2-1 1-1 4-1 1-1 1-1 1-1 2-4 1-1 2	GA 88 5 6 6 6 6 6 6 6 6 6	FG-FGA 0-2 0-0 0-3 0-3 1-2 0-1 1-1 1-3 3-5 0-0 6-20 3rd: 4-14 2-5 7-10 erris.	0-0 0-0 4-6 6-6 2-2 5-7 0-0 0-0 4-4 0-2 0-0 21-27 28.6%	Off 0 3 4 0 2 1 2 0 1 1 1 1 2	Def T 5 6 2 2 1 0 0 2 2 1 1 0 0 0 22 3 4-9 2-4 6-8	ot 5 9 6 2 3 1 4 2 2 1 2 9	PF 1 4 4 1 1 3 2 2 3 1 1 2 0 0 0 21 14.4%	4 2 12 10 4 8 8 4 3 9 11 0	A 0 2 0 1 1 2 0 0 0 1 5 0 0 0 6-1 21-	TO 3 1 0 3 3 1 1 0 0 4 0 16	Bik 0 0 1 1 0 0 0 0 0 0 0 0 0 0 1 1 15.1%	3 1 0 0 2 0 0 1 0 2 0 0	Mil 2 2 2 2 1 1 1 2 2 2 2 2 2 2 2 2 2 2 2
00 21 30 03 05 04 12 13 15 20 51	Player Keyanna Harris Emese Hof Erykah Davenport Erykah Davenport Erykah Davenport Erykah Davenport Shanesse Bailey Sarah Mortensen Taylor Mason Neydja Petithomme Keisey Marshall Totals Total	FG-F 2-4 1-1 2-4 1-1 2-4 1-1 2-4 1-1 2-4 1-1 2-4 1-1 2-4 0-1 37.5% 16.5% 100.0% 0, Bruce	GA 88 85 .00 88 85 .00 88 83 44 44 66 66 66 66 66 6	FG-FGA 0-2 0-0 0-0 0-3 1-2 0-1 1-1 1-3 3-5 0-0 6-20 3rd: 4-14 2-5 7-10 erris	0-0 0-0 4-6 6-6 2-2 5-7 0-0 0-0 4-4 0-2 0-0 21-27 23.6%	Off 0 3 4 0 2 1 2 0 1 1 1 1 2	Def T 5 6 2 2 1 0 0 2 2 1 1 0 0 0 2 2 3 4-9 6-8	ot 5 9 6 2 3 1 4 2 2 1 2 9	PF 1 4 4 1 3 2 3 3 1 2 0 0 0 21 1.4% 2.0% 1.0%	4 2 12 10 4 8 4 3 9 11 0	A 0 2 0 1 2 0 0 1 1 5 0 0 0 1 1 1 mr 20 6 21 -	TO 3 1 0 3 3 1 1 0 0 4 0 16	Blk 0 0 1 0 0 0 0 0 0 0 0 0 0 0 0 0 0 0 0	3 1 0 0 2 0 0 1 0 2 0 0 9	Mi 2 2 2 2 2 1 1 1 2 2 2 2 2 2 2 2 2 2 2

Official Basketball Box 5	cor	o Ga	me Tot:	ale Fi	nal	Stat	icti	re						
St. John's vs Miami								-						
12/03/17 1:02 p.m. at	Wat	sco Cei	nter C	oral Ga	bles	, Fla	١.							
St. John's 74 • 5-2														
		Total	3-Ptr			ound								
## Player		FG-FGA	FG-FGA	FT-FTA	Off	Def '	Tot	PF	TP	Α	TO	Blk	Stl	Min
34 Maya Singleton	f	7-15	0-0	1-2			17	5	15	4	3	3	3	37
35 Imani Littleton	f	1-3	0-0	2-3	2	1	3	4	4	0	1	2	0	25
03 Tiana England	9	5-9	0-2	3-3	0	1	1	1	13	6	3	0	1	39
20 Akina Wellere	9	5-12	2-5	0-0	1	0	1	3	12	1	3	0	1	21
21 Qadashah Hoppie	q	6-10	4-7	0-0	0	2	2	1	16	2	3	1	2	36
01 Tamesha Alexander		0-2	0-0	0-2	0	1	1	0	0	1	1	0	1	7
11 Kayla Charles		0-1	0-0	1-2	3	3	6	3	1	0	1	0	0	7
15 Andrayah Adams		4-10	2-5	3-4	0	0	0	2	13	2	0	0	0	28
Team Totals		28-62	8-19	10-16	12	22	3 34	10	74	16	17	6	0	200
												_		
1st - FG %: 8-16 50.0% 2nd: 3FG %: 2-4 50.0%	6-18 0-4	33.3%	3rd: 8-11 5-6	72.7% 83.3%	4th:	6-17		5.3%	Game	28-	62 4	5.2%		Deadball
FT %: 2-2 100.0%	3-6	50.0%	1-2	50.0%		4-6	66	5.7%		10-	16 6	2.5%	- ^	3
Miami 64 • 5-3														
		Total	3-Ptr			ound								
## Player		FG-FGA	FG-FGA	FT-FTA	Off	Def '	Tot	PF	TP	Α	TO	Blk	Stl	Min
00 Keyanna Harris	f	4-6	1-2	0-0	0	3	3	1	9	4	2	0	1	25
21 Emese Hof	f	2-3	0-0	2-2	1	4	5	3	6	0	2	1	1	21
30 Erykah Davenport	f	2-5	0-0	3-3	2	6	8	3	7	2	3	0	1	31
03 Endia Banks	9	4-10	1-2	1-1	3	3	6	1	10	0	4	0	0	26
05 Mykea Gray	g	1-9	1-5	2-2	0	0	0	3	5	2	2	0	1	20
04 Shaneese Bailey		2-4	0-0	3-4	2	3	5	1	7	0	0	0	0	15
12 Sarah Mortensen		2-2	1-1	1-4	1	0	1	2	6	1	0	0	0	10
13 Taylor Mason		0-2	0-0	2-2	1	0	1	2	2	1	1	0	1	12
15 Neydja Petithomme		0-2	0-1	0-0	0	1	1	0	0	0	3	0	1	11
20 Kelsey Marshall		3-11	2-7	0-0	0	1	1	3	8	2	3	0	0	22
51 Serena-Lynn Geldof		1-4	0-0	2-2	4	1	5	2	4	0	3	2	0	7
Team		21-58	6-18	16-20	18	23	5 41	21	64	12	22	3	_	200
Totals		21-58	6-18	16-20	18	23	41	21	64	12	23	5	ы	200
1st - FG %: 3-11 27.3% 2nd: 3FG %: 1-4 25.0%	5-12 2-6	41.7%	3rd: 6-18 1-3	33.3%	4th:	7-17		1.2%	Game	21-	58 3	6.2%		Deadball
FT %: 9-10 90.0%	0-0	0.0%	5-5			2-5		0.0%		16-	20 8	0.0%	К	1.2
Officials: Luis Gonzalez, Norma I	lones	Timothy	Bryant											
Technical fouls: St. John's-None.			,											
Attendance: 665														
Score by periods	1st	2nd 3r		Total				In	0		2nd	Fa		
St. John's	20	15 22		74		Point: SJU	5	Paint 26	T/		hano 12	Bre		Bench 14
Miami	16	12 18	18	64		UM		30	1		11	- 4		27

#2	0/23 Kentucky 54 • 8-	3													
			Total	3-Ptr		Reb	oun	ds							
	Plaver	- II	FG-FGA	FG-FGA	FT-FTA	Off	Def	Tot	PF	TP	Α	TO	Blk	Stl	Min
14	Tatvana Wyatt	f	2-8	2-4	0-0	1	1	2	2	6	0	1	0	0	20
22	Makenzie Cann	f	0-6	0-4	1-2	2	2	4	5	1	2	2	0	1	33
45		c	4-8	0-0	3-4	4	8	12	5	11	0	2	1	0	31
04		0	7-22	2-8	2-2	2	5	7	3	18	1	4	1	2	35
24		0	3-8	1-1	1-2	1	7	8	4	8	2	- 1	0	0	34
03	Keke Mckinney	ĭ	0-1	0-0	0-0	0	1	1	0	0	0	1	0	1	4
12	Amanda Paschal	7	1-3	0-1	2-2	1	1	2	3	4	1	0	0	1	20
15	lessica Hardin		0-0	0-0	0-0	0	1	1	0	0	0	0	0	0	3
20	Dorie Harrison	7	1-3	0-0	0-0	0	0	0	3	2	0	0	0	0	5
23	Kameron Roach		2-4	0-1	0-0	0	0	0	0	4	0	4	0	0	15
23	Team	-	2"4	0-1	0.0	2	2	4	U	-4	U	4	U	U	13
	Totals	+	20-63	5-19	9-12	13	28	41	25	54	6	15	2	5	200
Mi	ami 65 • 6-3		Total	3-Ptr		Reb	oun	ds							
Mi	ami 65 • 6-3	l		3-Ptr FG-FGA	FT-FTA				PF	тр	А	то	Blk	Sti	Min
		,			FT-FTA				PF 2	TP 8	A 1	TO 1	Blk 1	Stl	Min 27
	Player Emese Hof	- 1	FG-FGA	FG-FGA		Off	Def	Tot						1	
## 21	Player Emese Hof Erykah Davenport	f	FG-FGA 3-7	FG-FGA 0-0	2-4	Off 4	Def 3	Tot 7	2	8	1	1	1	1	27
## 21 30	Player Emese Hof Erykah Davenport Endia Banks	f	7 3-7 5-7	0-0 0-0	2-4 2-4	Off 4 5	Def 3 7	Tot 7 12	2	8 12	1	1	1 3	1	27 35
## 21 30 03	Player Emese Hof Erykah Davenport Endia Banks Shaneese Bailey	f f g	FG-FGA 3-7 5-7 5-9	FG-FGA 0-0 0-0 0-1	2-4 2-4 3-6	Off 4 5 0	Def 3 7 2	Tot 7 12 2	2 2 2	8 12 13	1 3 8	1 0 4	1 3 0	1 1 2	27 35 30
## 21 30 03 04	Player Emese Hof Erykah Davenport Endia Banks Shaneese Bailey Mykea Gray	f f g	3-7 5-7 5-9 4-8	0-0 0-0 0-1 1-2	2-4 2-4 3-6 2-5	Off 4 5 0	Def 3 7 2 5	7 12 2 5	2 2 2 1	8 12 13 11	1 3 8 1	1 0 4 0	1 3 0 1	1 2 0	27 35 30 30
## 21 30 03 04 05	Player Emese Hof Erykah Davenport Endia Banks Shaneese Bailey Mykea Gray Keyanna Harris	f f g	3-7 5-7 5-9 4-8 3-12	0-0 0-0 0-1 1-2 0-4	2-4 2-4 3-6 2-5 6-8	Off 4 5 0 0	Def 3 7 2 5	Tot 7 12 2 5	2 2 2 1 3	8 12 13 11 12	1 3 8 1	1 0 4 0 3	1 3 0 1 0	1 2 0 2	27 35 30 30 34
## 21 30 03 04 05	Player Emese Hof Erykah Davenport Endia Banks Shaneese Bailey Mykea Gray Keyanna Harris Taylor Mason	f f g	FG-FGA 3-7 5-7 5-9 4-8 3-12 0-1	FG-FGA 0-0 0-0 0-1 1-2 0-4 0-0	2-4 2-4 3-6 2-5 6-8 0-0	Off 4 5 0 0 0	Def 3 7 2 5 1	7 12 2 5 1	2 2 2 1 3	8 12 13 11 12 0	1 3 8 1 1	1 0 4 0 3	1 3 0 1 0	1 1 2 0 2	27 35 30 30 34 10
21 30 03 04 05 00 13	Player Emese Hof Erykah Davenport Endia Banks Shaneese Bailey Mykea Gray Keyanna Harris	f f g	5-7 5-7 5-9 4-8 3-12 0-1 0-4	FG-FGA 0-0 0-0 0-1 1-2 0-4 0-0 0-1	2-4 2-4 3-6 2-5 6-8 0-0 0-0	Off 4 5 0 0 0 0	Def 3 7 2 5 1 1	Tot 7 12 2 5 1 1	2 2 2 1 3 3	8 12 13 11 12 0 0	1 3 8 1 1 0 0	1 0 4 0 3 0	1 3 0 1 0 1	1 2 0 2 0 1	27 35 30 30 34 10
21 30 03 04 05 00 13 15 20	Player Emese Hof Erykah Davenport Endia Banks Shaneese Bailey Mykea Gray Keyanna Harris Taylor Mason Neydja Petithomme	f f g	FG-FGA 3-7 5-7 5-9 4-8 3-12 0-1 0-4 0-1	FG-FGA 0-0 0-0 0-1 1-2 0-4 0-0 0-1 0-1	2-4 2-4 3-6 2-5 6-8 0-0 0-0	Off 4 5 0 0 0 0 0	Def 3 7 2 5 1 1 1	Tot 7 12 2 5 1 1 1	2 2 2 1 3 3 2	8 12 13 11 12 0 0	1 3 8 1 1 0 0	1 0 4 0 3 0 0	1 3 0 1 0 1 0	1 2 0 2 0 1	27 35 30 30 34 10 10 4
21 30 03 04 05 00 13 15 20	Player Emese Hof Erykah Davenport Endia Banks Shaneese Bailey Mykea Gray Keyanna Harris Taylor Mason Neydja Petithomme Kelsey Marshall	f f g	FG-FGA 3-7 5-7 5-9 4-8 3-12 0-1 0-4 0-1 4-11	FG-FGA 0-0 0-0 0-1 1-2 0-4 0-0 0-1 0-1 1-6	2-4 2-4 3-6 2-5 6-8 0-0 0-0 0-0	Off 4 5 0 0 0 0 0	Def 3 7 2 5 1 1 1 2 4	Tot 7 12 2 5 1 1 1 2 4	2 2 2 1 3 3 2 0 2	8 12 13 11 12 0 0 0	1 3 8 1 1 0 0 0	1 0 4 0 3 0 0 1 2	1 3 0 1 0 1 0 0	1 2 0 2 0 1	27 35 30 30 34 10 10 4
21 30 03 04 05 00 13 15 20	Player Emese Hof Erykah Davenport Endia Banks Shaneese Bailey Mykea Gray Keyanna Harris Taylor Mason Neydja Petithomme Kelsey Marshall Serena-Lynn Geldof	f f g g	FG-FGA 3-7 5-7 5-9 4-8 3-12 0-1 0-4 0-1 4-11	FG-FGA 0-0 0-0 0-1 1-2 0-4 0-0 0-1 0-1 1-6	2-4 2-4 3-6 2-5 6-8 0-0 0-0 0-0	Off 4 5 0 0 0 0 0 0	Def 3 7 2 5 1 1 1 2 4	Tot 7 12 2 5 1 1 1 2 4	2 2 2 1 3 3 2 0 2	8 12 13 11 12 0 0 0 9	1 3 8 1 1 0 0 0	1 0 4 0 3 0 0 1 2	1 3 0 1 0 1 0 0	1 2 0 2 0 1	27 35 30 30 34 10 10 4 18 2
## 21 30 03 04 05 00 13 15 20 51	Player Emese Hof Erykah Davenport Endia Banks Shaneese Bailey Mykea Gray Keyanna Harris Taylor Mason Neydja Petithomme Kelsey Marshall Serena-Lynn Geldof Team Totals	f f g g	FG-FGA 3-7 5-7 5-9 4-8 3-12 0-1 0-4 0-1 4-11 0-0	FG-FGA 0-0 0-0 0-1 1-2 0-4 0-0 0-1 0-1 1-6 0-0	2-4 2-4 3-6 2-5 6-8 0-0 0-0 0-1 0-0	Off 4 5 0 0 0 0 0 0 0 0 14	Def 3 7 2 5 1 1 2 4 0 3 29	Tot 7 12 2 5 1 1 1 2 4 0 8	2 2 2 1 3 3 2 0 2 0	8 12 13 11 12 0 0 0 9 0	1 3 8 1 1 0 0 0 1 0	1 0 4 0 3 0 0 1 2 0 1	1 3 0 1 0 1 0 0 0 0	1 1 2 0 2 0 1 0 1 1	27 35 30 30 34 10 10 4 18 2
## 21 30 03 04 05 00 13 15 20 51	Player Emese Hof Erykah Davenport Endia Banks Shaneese Bailey Mykea Gray Keyanna Harris Taylor Mason Neydja Petithomme Kelsey Marshall Serena-Lynn Geldof Team	f f g g g	FG-FGA 3-7 5-7 5-9 4-8 3-12 0-1 0-4 0-1 4-11 0-0	FG-FGA 0-0 0-0 0-1 1-2 0-4 0-0 0-1 0-1 1-6 0-0	2-4 2-4 3-6 2-5 6-8 0-0 0-0 0-1 0-0	Off 4 5 0 0 0 0 0 0 0 0 14	Def 3 7 2 5 1 1 2 4 0 3	Tot 7 12 2 5 1 1 1 2 4 0 8 43	2 2 2 1 3 3 2 0 2	8 12 13 11 12 0 0 0 9 0	1 3 8 1 1 0 0 0	1 0 4 0 3 0 0 1 2 0 1 1 12	1 3 0 1 0 1 0 0 0 0	1 1 2 0 2 0 1 0 1 1	27 35 30 30 34 10 10 4 18 2
21 30 03 04 05 00 13 15 20 51	Player Emese Hof Emese Hof Erykah Davenport Endie Banks Shaneese Bailey Mykea Gray Keyanna Harris Taylor Mason Nevdja Petithomme Kelsey Marshall Serena-Lynn Geldof Team Totals 150 % 6.55 % 6.00% 30.46 % 30.45 % 30.45 % 30.45 % 30.45 %	f f g g g	FG-FGA 3-7 5-7 5-9 4-8 3-12 0-1 0-4 0-1 4-11 0-0 24-60 25.0% 0.0%	FG-FGA 0-0 0-0 0-1 1-2 0-4 0-0 0-1 1-6 0-0 2-15 3rd: 11-15 1-4 5-7 Rezac	2-4 2-4 3-6 2-5 6-8 0-0 0-0 0-1 0-0 15-28	Off 4 5 0 0 0 0 0 0 0 0 14	Def 3 7 2 5 1 1 1 2 4 0 3 29	Tot 7 12 2 5 1 1 1 2 4 0 8 43	2 2 2 1 3 3 3 2 0 2 0	8 12 13 11 12 0 0 0 9 0	1 3 8 1 1 0 0 0 1 0	1 0 4 0 3 0 0 1 2 0 1 1 12	1 3 0 1 0 1 0 0 0 0 0 0	1 1 2 0 2 0 1 0 1 1	27 35 30 30 34 10 10 4 18 2
21 30 03 04 05 00 13 15 20 51	Player Emese Hof Emese Hof Erykah Davenport Endia Banks Shaneese Bailey Mykea Gray Keyanna Harris Taylor Mason Neydja Petthomme Kelsey Marshall Serena-Lynn Geldof Team Totals Totals Totals List Seria 40,0% July 10,10% July	f f g g g g	FG-FGA 3-7 5-7 5-9 4-8 3-12 0-1 0-4 0-1 4-11 0-0 24-60 25.0% 0.0%	FG-FGA 0-0 0-0 0-1 1-2 0-4 0-0 0-1 1-6 0-0 2-15 3rd: 11-15 1-4 5-7 Rezac None.	2-4 2-4 3-6 2-5 6-8 0-0 0-0 0-1 0-0 15-28	Off 4 5 0 0 0 0 0 0 0 0 14	Def 3 7 2 5 1 1 1 2 4 0 3 29	Tot 7 12 2 5 1 1 1 2 4 0 8 4 3 4 3	2 2 2 1 3 3 2 0 2 0 17 17 11.4% 8.3%	8 12 13 11 12 0 0 0 9 0	1 3 8 1 1 0 0 0 1 0 15 15: 24-2:1 15:	1 0 4 0 3 0 0 1 1 2 0 1 1 12 12 2 8 8 8 8 8 8 8 8 8 8 8 8 8 8	1 3 0 1 0 1 0 0 0 0 0 0 6	1 1 2 0 2 0 1 1 0 1 1 1	27 35 30 30 30 4 10 10 4 18 2 200 0eadbail
21 30 03 04 05 00 13 15 20 51 1st Office Atte	Player Emese Hof Ernise Hof Erylah Davenport Endia Banks Shanease Bailey Shanease Bailey Keyonna Harris Taylor Mason Neydja Petthormme Kelsey Marshall Serena-Lynn Geldof Totals	f f g g g g	FG-FGA 3-7 5-7 5-9 4-8 3-12 0-1 0-4 0-1 4-11 0-0 24-60 25.0% 0.0%	FG-FGA 0-0 0-0 0-1 1-2 0-4 0-0 0-1 1-6 0-0 2-15 3rd: 11-15 5-7 Rezac None.	2-4 2-4 3-6 2-5 6-8 0-0 0-0 0-1 0-0 15-28	Off 4 5 0 0 0 0 0 0 0 0 14	Def 3 7 2 5 1 1 1 2 4 0 3 29	Tot 7 12 2 5 1 1 1 2 4 0 8 4 3 4 3	2 2 2 2 1 3 3 2 0 2 0 17	8 12 13 11 12 0 0 0 9 0	1 3 8 1 1 0 0 0 1 1 0 1 1 5 1 1 1 1 1 1 1 1 1	1 0 4 0 3 0 0 1 1 2 0 1 12 12 15 15 15 15 15 15 15 15 15 15 15 15 15	1 3 0 1 0 1 0 0 0 0 0 0 6	1 1 2 0 2 0 1 1 1 1 1	27 35 30 30 34 10 10 4 18 2

BOX SCORES



	ami vs Sacramento S /18/17 4:30 p.m. at		en Ri				7 E								
		Cons	SEU K	ibeli Zay	as 1-1011	carre	, r	к.							
Mia	ami 82 • 8-3		Total	3-Ptr		0-1	noun								
	Pri .			A FG-FGA	l				PF	тр		то			
22	Player														
03	Endia Banks		2-6	1-3	1-2	0	10	10	1	6	5	7	0	1	25
04	Shaneese Bailey	*	5-9	0-1	3-4	1	3	4	1	13	2	5	0	1	29
05	Mykea Gray		3-9	1-5	3-5	0	3	3	2	10	4	2	0	4	
21	Emese Hof		10-13		1-1 0-1	1 0	9	10	1	21	0	1	4	0	17
30	Erykah Davenport		2-2	0-0										2	3
00	Keyanna Harris Taylor Mason		1-5 2-4	0-0	0-2	3	3	6	4	2	2	2	0	0	29
13			2-4	0-0	2-2	0	2	2	2	6	6	3	0	0	20
15				2-6	0-0	0	2		0	8	0	3	0	0	
20	Kelsey Marshall Serena-Lynn Geldof		3-7 4-6	0-0	0-0	3	5	2	5	8	0	2	3	0	21
51	Team		4=0	0-0	0-0	2	5	7	3	0	U	2	2	U	20
-	Totals	_	34-64	4 4-16	10-17			53	17	82	20	25	7	8	200
	TULdIS		34-0-	+ 4-10	110-17	10	43	22	1/	02	20	23	/	0	200
	- FG %: 6-16 37.5% 2nd: 3FG %: 1-5 20.0%	0.3	0.0%	2-4	50.0%		1-4								ebour
Sa	FT %: 5-10 50.0%	0-0 7-8	0.0%	4-6	66.7%		1-1	10	5.0% 0.0%		4-1 10-1	6 2 17 5	5.0% 8.8%	R	2
Sa	cramento State 56 •		0.0% Total	4-6		Ret		10	5.0% 3.0%		4-1	6 2	5.0% 8.8%	R	
	cramento State 56 •		Total	4-6 3-Ptr	66.7%		1-1 ooun	ds ,	0.0%	трІ	10-:	17 5	8.8%		2
	cramento State 56 •		Total	4-6	66.7%		1-1	ds ,	0.0%	TP 5	10-:	17 S	8.8%	Stl	2 Mir
\$3 03	Player Tiara Scott	2-8	Total FG-FG	3-Ptr A FG-FGA	66.7% FT-FTA	Off	1-1 ooun	ds Tot).0% PF		10-: A	17 5	8.8% Blk		Min 25
## 03	Player Tiara Scott	2-8	Total FG-FG	3-Ptr A FG-FGA 0-3 0-0	66.7% FT-FTA 3-4	Off 0	oouni Def	ds Tot 4	PF 1	5	A 4	TO 3	8.8% Blk 0	Stl 0	Min 25 18
## 03	Player Tiara Scott Dana Degraffenreid Maranne Johnson	2-8	Total FG-FG 1-8 1-7	3-Ptr A FG-FGA 0-3 0-0 3-7	66.7% FT-FTA 3-4 4-4	Off 0	Def 4	ds Tot 4	PF 1 5	5	A 4 0	TO 3	BIK 0 0	Stl 0	Mir 25 18 27
## 03 11 22	Player Tiara Scott Dana Degraffenreid Maranne Johnson	2-8	Total FG-FG 1-8 1-7 5-13	3-Ptr A FG-FGA 0-3 0-0 3-7	66.7% FT-FTA 3-4 4-4 0-2	0 0 0 3	Def 4	ds Tot 4 3	PF 1 5 4	5 6 13	A 4 0 2	TO 3 1 2	Blk 0 0 0	Stl 0 1 5	Mir 25 18 27 27
03 11 22 32	Player Tiara Scott Dana Degraffenreid Maranne Johnson Hannah Friend	2-8	Total FG-FG 1-8 1-7 5-13 4-18	3-Ptr A FG-FGA 0-3 0-0 3-7 1-9	66.7% FT-FTA 3-4 4-4 0-2 4-7	Off 0 0 3	Def 4 3 2 3	ds Tot 4 3 5	PF 1 5 4 1	5 6 13 13	A 4 0 2 0	TO 3 1 2 6	Blk 0 0 0	Stl 0 1 5	Min 25 18 27 27 31
03 11 22 32 33	Player Tiara Scott Dana Degraffenreid Maranne Johnson Hannah Friend Kennedy Nicholas	2-8	Total FG-FG 1-8 1-7 5-13 4-18 1-5	3-Ptr A FG-FGA 0-3 0-0 3-7 1-9 0-0	66.7% FT-FTA 3-4 4-4 0-2 4-7 0-0	Off 0 0 3 3	00uni Def 4 3 2 3	ds Tot 4 3 5 6	PF 1 5 4 1 5	5 6 13 13	A 4 0 2 0 1	TO 3 1 2 6 3	BIK 0 0 0 0	Stl 0 1 5 3	Mir 25 18 27 27 31 26
03 11 22 32 33 04	Player Tiara Scott Dana Degraffenreid Maranne Johnson Hannah Friend Kennedy Nicholas Justyce Dawson	2-8	Total FG-FG 1-8 1-7 5-13 4-18 1-5 4-7	3-Ptr A FG-FGA 0-3 0-0 3-7 1-9 0-0 3-4	66.7% FT-FTA 3-4 4-4 0-2 4-7 0-0 0-0	Off 0 0 3 3 3	Def 4 3 2 3 3 3 3	ds Tot 4 3 5 6 6 4 2 2	PF 1 5 4 1 5 1 1 0	5 6 13 13 2 11 0	A 4 0 2 0 1 0 0 1	TO 3 1 2 6 3 2	Blk 0 0 0 0 0	Stl 0 1 5 3 2 1 0 0	25 18 27 27 31 26 9
33 03 11 22 32 33 04 12	Player Tiara Scott Dana Degraffenreid Maranne Johnson Hannah Friend Kennedy Nicholas Justyce Dawson Anna Weibel Quayonna Harris Raegen Rohn	2-8	Total FG-FG 1-8 1-7 5-13 4-18 1-5 4-7 0-1	3-Ptr A FG-FGA 0-3 0-0 3-7 1-9 0-0 3-4 0-0	66.7% FT-FTA 3-4 4-4 0-2 4-7 0-0 0-0 0-0	Off 0 3 3 3 1 1 2 0	Def 4 3 2 3 3 3 1 0	ds Tot 4 3 5 6 6 4 2 2	PF 1 5 4 1 5 1 1 1	5 6 13 13 2 11 0	A 4 0 2 0 1 0 0 0	TO 3 1 2 6 3 2 1	Blk 0 0 0 0 0 0	Stl 0 1 5 3 2 1 0	25 18 27 27 31 26 9
88 03 11 22 32 33 04 12	Player Tiara Scott Dana Degraffenreid Maranne Johnson Hannah Friend Kennedy Nicholas Justyce Dawson Anna Weibel Quayonna Harris Raegen Rohn Team	2-8	Total FG-FG 1-8 1-7 5-13 4-18 1-5 4-7 0-1 0-6 3-9	3-Ptr A FG-FGA 0-3 0-0 3-7 1-9 0-0 3-4 0-0 0-2 0-5	66.7% FT-FTA 3-4 4-4 0-2 4-7 0-0 0-0 0-0 0-0	Off 0 3 3 3 1 1 2 0 2	Def 4 3 2 3 3 1 0 1 5	ds Tot 4 3 5 6 6 4 2 2 1 7	PF 1 5 4 1 5 1 1 0 2	5 6 13 13 2 11 0 0 6	A 4 0 2 0 1 0 0 1 0 0	TO 3 1 2 6 3 2 1 1 1 1	Blk 0 0 0 0 0 0 0	Stl 0 1 5 3 2 1 0 0 0	25 18 27 27 31 26 9
88 03 11 22 32 33 04 12	Player Tiara Scott Dana Degraffenreid Maranne Johnson Hannah Friend Kennedy Nicholas Justyce Dawson Anna Weibel Quayonna Harris Raegen Rohn	2-8	Total FG-FG 1-8 1-7 5-13 4-18 1-5 4-7 0-1 0-6	3-Ptr A FG-FGA 0-3 0-0 3-7 1-9 0-0 3-4 0-0 0-2 0-5	66.7% FT-FTA 3-4 4-4 0-2 4-7 0-0 0-0 0-0 0-0	Off 0 3 3 3 1 1 2 0	Def 4 3 2 3 3 1 0 1 5	ds Tot 4 3 5 6 6 4 2 2	PF 1 5 4 1 5 1 1 0 2	5 6 13 13 2 11 0	A 4 0 2 0 1 0 0 1 0 0	TO 3 1 2 6 3 2 1 1	BIK 0 0 0 0 0 0 0	Stl 0 1 5 3 2 1 0 0	25 18 27 27 31 26 28
88 03 11 22 32 33 04 12 14 20	Player Tiara Scott Dana Degraffenreid Maranne Johnson Hannah Friend Kennedy Nicholas Justyce Dawson Anna Weibel Quayonna Harris Raegen Rohn Team Totals	2-8	Total FG-FG 1-8 1-7 5-13 4-18 1-5 4-7 0-1 0-6 3-9	3-Ptr A FG-FGA 0-3 0-0 3-7 1-9 0-0 3-4 0-0 0-2 0-5	66.7% 3-4 4-4 0-2 4-7 0-0 0-0 0-0 0-0 11-17	Off 0 0 3 3 1 1 2 0 2	Def 4 3 2 3 3 1 0 1 5	ds Tot 4 3 5 6 6 4 2 2 1 7	PF 1 5 4 1 5 1 1 0 2	5 6 13 13 2 11 0 0 6	A 4 0 2 0 1 0 0 0 1 0 0 8	TO 3 1 2 6 3 2 1 1 1 1 20	Blk 0 0 0 0 0 0 0 0 0	Sti 0 1 5 3 2 1 0 0 0 0 12	25 18 27 27 31 26 9
98 03 11 22 32 33 04 12 14 20	Player Tiara Scott Dana Degraffenreid Maranne Johnson Hannah Friend Kennedy Nicholas Justyce Dawson Anna Weibel Quayonna Harris Raegen Roh Team Totals 105 4:19 21:15 26:5	2-8 * * * * * * * * * * * * * * * * * * *	Total FG-FG 1-8 1-7 5-13 4-18 1-5 4-7 0-1 0-6 3-9 19-74	4-6 3-Ptr A FG-FGA 0-3 0-0 3-7 1-9 0-0 3-4 0-0 0-2 0-5 4 7-30 3rd: 9-26 3-6 3-3 3-3	66.7% 3-4 4-4 0-2 4-7 0-0 0-0 0-0 0-0 11-17	Off 0 0 3 3 1 1 2 0 2	1-1 00uni Def 4 3 2 3 3 3 1 0 1 5 25	ds Tot 4 3 5 6 6 4 2 2 1 7	PF 1 5 4 1 5 1 1 0 2 2 20 20 8.85%	5 6 13 13 2 11 0 0 6	A 4 0 2 0 1 0 0 1 0 0	TO 3 1 2 6 3 2 1 1 1 1 20	Blk 0 0 0 0 0 0 0 0 0 0 0 0 0 0 0 0 0 0 0	Sti 0 1 5 3 2 1 0 0 0 0 12	25 18 27 27 31 26 9 9 28 200 Deadb
33 04 12 14 20 1st Office Tech	Player Tiara Scott Dana Degraffenreid Dana Degraffenreid Dana Degraffenreid Dana Degraffenreid Dana Degraffenreid Dana Degraffenreid Hannah Eriend Kennedy Nicholas Justyce Dawson Anna Weibel Quayonna Harris Raegen Rohn Team Totals 165 % 1459 211% 2006. 167 % 154 27 250% Lidás: Joed Ortiz, Pastor Torn Lidás: J	2-8 * * * * * * * * * * * * * * * * * *	Total FG-FG 1-8 1-7 5-13 4-18 1-5 4-7 0-1 0-6 3-9 19-74 13.3% 66.7% beert Mclento Sta	4-6 3-Ptr A FG-FGA 0-3 0-0 3-7 1-9 0-0 3-4 0-0 0-2 0-5 4 7-30 3rd: 9-26 3-6 3-3 3-3	66.7% 3-4 4-4 0-2 4-7 0-0 0-0 0-0 0-0 11-17	Off 0 0 3 3 1 1 2 0 2	1-1 Def 4 3 2 3 3 1 0 1 5 25 4-20 2-7 1-4	ds Tot 4 3 5 6 6 4 2 2 1 7 40	PF 1 5 4 1 5 1 1 1 0 2 2 20 20 0.0%	5 6 13 13 2 11 0 0 6	A 4 0 2 0 1 1 0 0 1 1 0 0 8 8 1 19-1 7-3 11-1	TO 3 1 2 6 3 2 1 1 1 1 20 20 22 22 22 22 22 22 22 22 22 22 22	Blk 0 0 0 0 0 0 3 0 0 0 0 0 0 0 7 8 5 7 8 8 8 8 8 8 8 8 8 8 8 8 8 8 8 8	Sti 0 1 5 3 2 1 0 0 0 12 R	2 Min 25 18 27 27 31 26 9 9 28 200 Deadb.ebour 3
33 04 12 14 20 1st Office Tech	Player Player Tran Scott Tran Scott Tran Bopgrafferreid Maranne Johnson Hannah Friend Kennedy Nitchloas Justyce Dawson Hannah Friend Kennedy Nitchloas Justyce Dawson Totalis Total	2-8 * * * * * * * * * * * * * * * * * *	Total FG-FG 1-8 1-7 5-13 4-18 1-5 4-7 0-1 0-6 3-9 19-74 13.3% c.0% 2nd 3 2nd 3 2nd 3 2nd 3 2nd 3 3	3-Ptr A FG-FGA 0-3 0-0 3 3-7 1-9 0-0 0-2 0-5 4 7-30 0-0 3-3-3 7-3 0-0 0-0 0-2 0-5 0-5 0-0 0-0 0-0 0-0 0-0 0-0 0-0 0-0	66.7% FT-FTA 3-4 4-4 0-2 4-7 0-0 0-0 0-0 0-0 11-17 45.0% 50.0%	Off 0 0 3 3 1 1 2 0 2	1-1 00uni Def 4 3 2 3 3 3 1 0 1 5 25	ds Tot 4 3 5 6 6 4 2 2 1 7 40	PF 1 5 4 1 5 1 1 0 2 2 20 0.0% 8.6% 0.0%	5 6 13 13 2 11 0 0 6	A 4 0 2 0 1 0 0 0 1 0 0 0 1 1 0 0 0 1 1 0 0 0 0 1 1 0	TO 3 1 2 6 3 2 1 1 1 1	Blk 0 0 0 0 0 0 3 0 0 0 0 0 0 0 7 8 5 7 8 8 8 8 8 8 8 8 8 8 8 8 8 8 8 8	Stl 0 1 5 3 2 1 0 0 0 12 R	25 18 27 27 31 26 9 9 28 200 Deadb

Soi	uthern Illinois 65 •	5-6													
			Tota	3-Ptr		Reb	ound	is							
	Player		FG-FG	A FG-FGA	FT-FTA	Off	Def 1	Tot	PF	TP	Α	TO	Blk	Sti	Min
12	Makenzie Silvev	*	2-10	0-5	0-0	1	4	5	1	4	Ω	2	Ω	0	32
23	Kristen Nelson	*	5-11	1-4	3-4	0	0	0	2	14	2	7	0	2	29
32	Kylie Giebelhausen		5-12	2-7	0-0	0	2	2	1	12	1	2	1	1	37
34	Nicole Martin	*	5-6	0-0	4-4	2	3	5	4	14	0	0	0	1	21
35	Celina VanHyfte		0-3	0-0	2-2	2	1	3	2	2	0	2	0	0	17
10	Brittney Patrick		0-2	0-0	0-0	0	1	1	2	0	2	4	0	0	13
22	Tiajaney Hawkins		0-1	0-0	0-0	1	0	1	0	0	0	0	0	0	1
25	Abby Brockmeyer		1-4	0-1	4-6	3	6	9	2	6	1	2	0	0	26
31	Lauren Hartman		1-2	0-0	0-0	2	0	2	0	2	0	0	0	0	5
33	Rachel Pudlowski		0-0	0-0	2-2	0	0	0	4	2	0	1	0	2	8
42	Ashley Hummel		3-8	1-1	2-3	2	1	3	0	9	1	2	0	0	11
	Team					13	5	5	18	65					
1st	- FG %: 6-18 33.3% 2nd	5-14	35.7%	3rd: 5-14	35.7%	410.1	6-13	46.	2%	Game			7.3%		Deadha
	3FG %: 2-6 33.3% FT %: 5-7 71.4% ami 75 ● 9-3	1-4 2-2	25.0% 100.0%	0-4 7-8	0.0% 87.5%	401.	1-4 3-4		.0%		4-1	8 2	2.2%		ebound 2
	FT %: 5-7 71.4%			7-8				75.	.0%		4-1	8 2	2.2%		
Mia	FT %: 5-7 71.4%		100.0% Tota	7-8	87.5%	Reb	3-4	75. Is .	.0%	ТР	4-1 17-3	8 2	2.2% 1.0%		
Mia	FT%: 5-7 71.4% ami 75 • 9-3		100.0% Tota	7-8	87.5%	Reb	3-4 lound	75. Is .	.0% .0%		4-1 17-3 A	8 2 !1 8	2.2% 1.0%	Sti 6	2
Mia	FT%: 5-7 71.4% ami 75 • 9-3 Player	2-2	Tota FG-FG	7-8 3-Ptr A FG-FGA	87.5% FT-FTA	Reb Off	3-4 lound Def 1	75. Is Fot	0% 0% PF	тр	4-1 17-3	8 2 1 8	2.2% 1.0% Blk	Sti	2 Min
Mia	emi 75 • 9-3 Player Keyanna Harris	2-2	Tota FG-FG	3-Ptr A FG-FGA 2-2	87.5% FT-FTA 0-0	Reb Off	3-4 lound Def 1	75.	0% 0% PF 4	TP 14	4-1 17-3 A	TO 2	2.2% 1.0% Blk	Sti 6	Min 32
## 00 03 04	FT%: 5-7 71.4% ami 75 • 9-3 Player Keyanna Harris Endia Banks Shaneese Bailey Mykea Gray	2-2	Tota FG-FG 6-8 5-9 2-6 3-9	3-Ptr A FG-FGA 2-2 0-2 0-2 0-3	87.5% FT-FTA 0-0 4-8 4-4 3-3	Ret Off 1 0 0	3-4 lound Def 1 2 6 4	75. ds Fot 3 6 4	PF 4 1 3 0	TP 14 14 8 9	A 2 5 1	TO 2 4 4 1	2.2% 1.0% Blk 0 0 0	Stl 6 3 0 0	Min 32 36 23 26
## 00 03 04 05 21	Player Keyanna Harris Endia Banks Shaneese Bailey Mykea Gray Ernese Hof	2-2	Tota FG-FG 6-8 5-9 2-6 3-9 3-7	3-Ptr A FG-FGA 2-2 0-2 0-2 0-3 0-0	87.5% FT-FTA 0-0 4-8 4-4 3-3 3-4	Ret Off 1 0 0 0	3-4 lound Def 1 2 6 4 1 4	75. fot 3 6 4 1	PF 4 1 3 0 2	TP 14 14 8 9	A 2 5 1 3 2	TO 2 4 4 1 3	Blk 0 0 0 0 2	Stl 6 3 0 0 0	Min 32 36 23 26 29
## 00 03 04 05 21	FT %: 5-7 71.4% ami 75 • 9-3 Player Keyanna Harris Endia Banks Shaneese Bailey Mykea Gray Emese Hof Taylor Mason	* * *	Tota FG-FG 6-8 5-9 2-6 3-9 3-7 1-1	3-Ptr A FG-FGA 2-2 0-2 0-2 0-3 0-0 0-0	87.5% FT-FTA 0-0 4-8 4-4 3-3 3-4 0-2	Reb Off 1 0 0 0 2	3-4 Def 1 2 6 4 1 4 2	75. ds Fot 3 6 4 1 6 2	PF 4 1 3 0 2 0	TP 14 14 8 9 9 2	A 2 5 1 3 2 0	TO 2 4 4 1 3 1	Blk 0 0 0 0 2 0	Stl 6 3 0 0 0 2	Min 32 36 23 26 29 7
## 00 03 04 05 21 13	FT %: 5-7 21.4% ami 75 • 9-3 Player Keyanna Harris Endia Banks Shaneese Bailey Mykea Gray Emese Hof Taylor Mason Neydja Petithomme	* * *	Tota FG-FG 6-8 5-9 2-6 3-9 3-7 1-1 3-5	7-8 3-Ptr A FG-FGA 2-2 0-2 0-2 0-3 0-0 1-1	87.5% FT-FTA 0-0 4-8 4-4 3-3 3-4 0-2 2-2	Ret Off 1 0 0 0 2 0	3-4 Def 1 2 6 4 1 4 2	75. ds Fot 3 6 4 1 6 2 3	PF 4 1 3 0 2 0 2	TP 14 14 8 9 9	A 2 5 1 3 2 0	TO 2 4 4 1 3 1 3	Blk 0 0 0 0 2 0	Stl 6 3 0 0 0 2 0	Min 32 36 23 26 29 7 18
## 000 03 04 05 21 13 15 20	FT %: 5-7 71.4% ami 75 • 9-3 Player Keyanna Harris Endia Banks Shaneese Bailey Mykea Gray Emese Hof Taylor Mason Neydja Petithomme Kelsey Marshall	* * *	Tota FG-FG 6-8 5-9 2-6 3-9 3-7 1-1 3-5 3-7	7-8 3-Ptr A FG-FGA 2-2 0-2 0-2 0-3 0-0 0-0 1-1 1-4	87.5% FT-FTA 0-0 4-8 4-4 3-3 3-4 0-2 2-2 3-3	Ret Off 1 0 0 0 2 0 1 2	3-4 Def 1 2 6 4 1 4 2 2	75. ds Fot 3 6 4 1 6 2 3	PF 4 1 3 0 2 0 2 2 2	TP 14 14 8 9 9 2 9	A 2 5 1 3 2 0 0 1	TO 2 4 4 1 3 1 3 1	Blk 0 0 0 0 0 0 0	Stl 6 3 0 0 0 2 0 1	Min 32 36 23 26 29 7 18 18
## 000 03 04 05 21 13 15 20	Ff%: 57 71.4% ami 75 • 9-3 Player Keyanna Harris Endia Banks Shaneese Bailey Mykea Gray Emese Hof Taylor Mason Neydja Petithomme Kelsey Marshall Serena-Lynn Geldof	* * *	Tota FG-FG 6-8 5-9 2-6 3-9 3-7 1-1 3-5	7-8 3-Ptr A FG-FGA 2-2 0-2 0-2 0-3 0-0 1-1	87.5% FT-FTA 0-0 4-8 4-4 3-3 3-4 0-2 2-2	Ret Off 1 0 0 0 2 0 1 2	3-4 Def 1 2 6 4 1 4 2 2 3	75. ds Fot 3 6 4 1 6 2 3 5	PF 4 1 3 0 2 0 2	TP 14 14 8 9 9	A 2 5 1 3 2 0	TO 2 4 4 1 3 1 3	Blk 0 0 0 0 2 0	Stl 6 3 0 0 0 2 0	Min 32 36 23 26 29 7 18
## 000 03 04 05 21 13 15 20	Ff%: 57 71.4% ami 75 • 9-3 mi	* * *	Tota FG-FG 6-8 5-9 2-6 3-9 3-7 1-1 3-5 3-7 0-2	7-8 3-Ptr A FG-FGA 2-2 0-2 0-2 0-3 0-0 1-1 1-4 0-0	87.5% FT-FTA 0-0 4-8 4-4 3-3 3-4 0-2 2-2 3-3 0-0	Reb Off 1 0 0 0 2 0 1 2 1 1	3-4 Def 1 2 6 4 1 4 2 2 3 2	75. dis Fot 3 6 4 1 6 2 3 5 3	PF 4 1 3 0 2 0 2 2 2 2 2	TP 14 14 8 9 9 2 9 10 0	A 2 5 1 3 2 0 0 1 0	TO 2 4 4 1 3 1 1 1 1	Blk 0 0 0 0 0 1	Sti 6 3 0 0 0 2 0 1 2	Min 32 36 23 26 29 7 18 18
## 00 03 04 05 21 13 15 20 51	Ff%: 57 7:4% mm 75 • 9-3 mm 75 • 9-3 Player Keyanna Harris Endia Banks Shaneese Bailey Mykea Gray Emese Hof Taylor Mason Neydja Petithomme Kelsey Marshall Serena-Lynn Geldof Team Totals	2-2 * * * * *	Tota FG-FG 6-8 5-9 2-6 3-9 3-7 1-1 3-5 3-7 0-2	7-8 3-Ptr A FG-FGA 2-2 0-2 0-2 0-3 0-0 1-1 1-4 0-0	87.5% FT-FTA 0-0 4-8 4-4 3-3 3-4 0-2 2-2 3-3 0-0 19-26	Ret Off 1 0 0 2 0 1 2 1 1 8	3-4 Def 1 2 6 4 1 4 2 2 3 2	75. dis fot 3 6 4 1 6 2 3 5 3 5 3 1 3 4 8 8 8 8 8 8 8 8 8 8 8 8 8 8 8 8 8 8	PF 4 1 3 0 2 0 2 2 2	TP 14 14 8 9 9 2 9 10 0	A 2 5 1 3 2 0 0 1 1 0 1 4 4 1	TO 2 4 4 4 1 3 1 1 1 20	Blk 0 0 0 0 1 3 8.1%	Sti 6 3 0 0 0 2 0 1 1 2 14	Min 32 36 23 26 29 7 18 18 11
## 00 03 04 05 21 13 15 20 51 1st Office Tech	File 5-7 7-2-8 min 75 • 9-3 Player Keyanna Harris Endid Banks Shaneese Balley Mykea Gray Emese Hof Taylor Mason Neydja Petithomme Kedsey Marshall Kedsey Marshall Team Totals - 10-10-10-10-10-10-10-10-10-10-10-10-10-1	2-2 * * * * * * * * * * * * *	Tota FG-FG 6-8 5-9 2-6 3-9 3-7 1-1 3-5 3-7 0-2 26-5 0.0% 100.0% res, Ca e. Miam	7-8 3-Ptr A FG-FGA 2-2 0-2 0-3 0-0 1-1 1-4 0-0 4 4-14 3rd: 4-13 2-6 rlos Alvarez i-None.	87.5% FT-FTA 0-0 4-8 4-4 3-3 0-2 2-2 3-3 0-0 19-26	Ret Off 1 0 0 2 0 1 2 1 1 8	3-4 sound Def 1 2 6 4 1 4 2 2 3 2 0 26 1 7-12 3 3 2 7-12 3 3 3 3 4 5 5 6 6 6 6 6 6 6 6 6 6 6 6 6 6 6 6 6	75. dis fot 3 6 4 1 6 2 3 5 3 5 3 1 3 4 8 8 8 8 8 8 8 8 8 8 8 8 8 8 8 8 8 8	PF 4 1 3 0 2 0 2 2 2 2 2 16 33% 7.7% 33%	TP 14 14 8 9 9 2 9 10 0 Game	A 2 5 1 3 2 0 0 1 1 0 1 4 4 1 1 1 1 1 1 1 1 1 1 1 1	TO 2 4 4 1 3 1 1 1 20 20 66 7	2.2% 1.0% Blk 0 0 0 0 0 0 1 3 8.1% 8.6%	Stl 6 3 0 0 0 2 0 1 2 14	Min 32 36 23 26 29 7 18 18 11
## 000 03 04 05 21 13 15 220 51 1st Office Feech Atter	If the 57 72-8h mil 75 9-9-3 mi	2-2 * * * * * * * * * * * * * * * * * *	Tota FG-FG 6-8 5-9 2-6 3-9 3-7 1-1 3-5 3-7 0-2 26-5 62.5% 0.0% rres, Ca	7-8 3-Ptr A FG-FGA 2-2 0-2 0-2 0-3 0-0 1-1 1-4 0-0 4 4-14 3rd: 4-11 1-5 2-6-6 rios Alvarez i-None.	87.5% FT-FTA 0-0 4-8 4-4 3-3 0-2 2-2 3-3 0-0 19-26 30.8% 30.8% 33.3%	Ret Off 1 0 0 2 0 1 2 1 1 8	3-4 sound Def 1 2 6 4 1 4 2 2 3 2 0 26 : 7-12 3 5-6	75. dis Fot 3 6 4 1 6 2 3 5 3 1 3 4 1 8 8 8 8 8 8 8 8 8 8 8 8 8 8 8 8 8 8	PF 4 1 3 0 2 2 2 2 2 16 33% 33% In	TP 14 14 8 9 9 2 2 9 10 0 75 Game	A 2 2 5 1 3 2 0 0 1 1 0 1 4 4 1 1 1 1 1 1 1 1 1 1 1 1	TO 2 4 4 1 1 3 1 1 1 20 64 4 2 266 7	2.2% 1.0% Blk 0 0 0 0 0 0 1 3 8.1% 8.6%	Stil 6 3 0 0 0 2 0 1 1 2 ER	Min 32 36 23 26 29 7 18 18 11 200 Deadbaldebound 4
## 00 00 03 04 05 21 13 15 20 51 1st Office Tech	File: 57 72-86 mil 75 9-93 Player Keyanna Harris Endia Banks Endia Banks Endia Banks Endia Banks Endia Banks Mykas Grib M	2-2 * * * * * * * * * * * * *	Tota FG-FG 6-8 5-9 2-6 3-9 3-7 1-1 3-5 3-7 0-2 26-5 62.5% 0.0% 100.0% cres, Ca e. Miarri	7-8 3-Ptr A FG-FGA 2-2 0-2 0-3 0-0 1-1 1-4 0-0 4 4-14 3rd: 4-13 2-6 rlos Alvarez i-None.	87.5% FT-FTA 0-0 4-8 4-4 3-3 0-2 2-2 3-3 0-0 19-26	Ret Off 1 0 0 2 0 1 2 1 1 8	3-4 sound Def 1 2 6 4 1 4 2 2 3 2 0 26 1 7-12 3 3 2 7-12 3 3 3 3 4 5 5 6 6 6 6 6 6 6 6 6 6 6 6 6 6 6 6 6	75. dis Fot 3 6 4 1 6 2 3 5 3 1 3 4 1 8 8 8 8 8 8 8 8 8 8 8 8 8 8 8 8 8 8	PF 4 1 3 0 2 0 2 2 2 2 2 16 33% 7.7% 33%	TP 14 14 8 9 9 2 9 10 0 Game	A 2 5 1 3 2 0 0 1 1 0 1 1 4 1 1 9 0	TO 2 4 4 1 1 3 1 1 1 20 64 4 2 266 7	2.2% 1.0% Blk 0 0 0 0 0 0 1 3 8.1% 8.6%	Stil 6 3 0 0 0 2 2 0 1 1 2 14 I R	Min 32 36 23 26 29 7 18 18 11

Bethune-Cookman vs M		e Gai	me Tota	als Fi	nal :	Stati	stics					
12/28/17 7:02 p.m. at	Wat	sco Cen	ter C	oral Ga	bles	, Fla.						
Bethune-Cookman 39	8-4											
bethane cookinan 55 -		Total	3-Ptr		Reh	ound	4					
** Player		FG-FGA	FG-FGA	FT-FTA	Off	Def T	ot PF	TP	А ТС	Blk	Stil N	Min
u Ashanti Hunt	f	2-4	1-2	2-4	1	3	4 2	7	2 7			28
12 Chasimmie Brown	r	3-9	0-0	1-2	1	2	3 4	7	0 1			22
22 Lyndsev Edwards	-	0-1	0-0	0-0	ô	1	1 0	ó	0 1		õ	8
oı Emily Williams	a	1-5	1-4	0-0	0	0	0 1	3	4 2	0	2	28
24 Angel Golden	9	2-7	1-2	2-2	0	2	2 1	7	0 4			28
03 Brianna Battle	9	0-2	0-1	0-0	0	0	0 1	Ó	1 3			16
ns Armani Walker		1-2	0-0	1-3	1	1	2 2	3	0 3			14
10 Briana Hardee		2-5	0-0	1-1	Ô	3	3 0	5	1 (12
15 Amani Ball		0-2	0-1	0-0	0	3	3 0	ő	0 0		ő	-
21 Amaya Scott		1-3	0-0	0-2	0	3	3 2	2	0 4			16
23 Kanesha Battle		1-5	1-1	0-0	0	0	0 0	3	0 1		0	q
25 Javla Powers		1-1	0-0	0-0	2	1	3 2	2	0 1		0	8
2 Chardanae Hamilton		0-1	0-0	0-0	o o	Ô	0 0	o o	0 1		0	2
Team		1.1	- 0	- 0	4	1	5	Ŭ			-	ů
Totals		14-47	4-11	7-14	9	20 2	9 15	39	8 28	0	10 2	00
Miami 85 • 10-3		Total	3-Ptr		Reb	ound:	s					
** Plaver		FG-FGA	FG-FGA	FT-FTA	off	Def T	ot PF	TP	A TO	Blk	Stil N	Min
21 Emese Hof	f	3-4	0-0	0-0	1	4	5 3	6	1 1	- 1	0	19
30 Erykah Davenport	f	6-9	0-0	0-0	3	6	9 2	12	1 5	1	2	24
3 Endia Banks	g	1-4	0-2	2-2	2	1	3 1	4	1 (0	1	19
o4 Shaneese Bailey	9	2-6	0-2	3-4	1	3	4 3	7	3 2	. 0	1	20
os Mykea Gray	9	8-12	4-6	4-4	1	3	4 1	24	3 1	. 0		
												22
00 Keyanna Harris		2-6	0-1	0-0	0	5	5 1	4	1 2	. 0	5	
13 Taylor Mason		1-5	0-2	2-2	0	3	3 0	4	3 (0	1	19
13 Taylor Mason		1-5 2-6		2-2 0-0	0	3	3 0 2 0	4	3 3	0	1 2	19 18 24
Taylor Mason Neydja Petithomme Kelsey Marshall		1-5 2-6 4-8	0-2 2-4 4-8	2-2 0-0 2-2	0 0	2	3 0 2 0 1 3	4 6 14	3 3 3 3 3	0	1 2 0	19 18 24 21
Taylor Mason Neydja Petithomme Kelsey Marshall Serena-Lynn Geldof		1-5 2-6	0-2 2-4	2-2 0-0	0 0 1	3 2 0 2	3 0 2 0 1 3 3 3	4	3 G 3 G 3 I	0 0	1 2 0	19 18 24 21
Taylor Mason Septiment Sep		1-5 2-6 4-8 2-4	0-2 2-4 4-8 0-0	2-2 0-0 2-2 0-0	0 0 1 1	3 2 0 2 1	3 0 2 0 1 3 3 3 2	4 6 14 4	3 3 3 1 0 0	0 0	1 2 0 2	19 18 24 21 14
Taylor Mason Neydja Petithomme Kelsey Marshall Serena-Lynn Geldof		1-5 2-6 4-8 2-4	0-2 2-4 4-8	2-2 0-0 2-2 0-0	0 0 1 1	3 2 0 2 1	3 0 2 0 1 3 3 3	4 6 14 4	3 G 3 G 3 I	0 0	1 2 0 2	19 18 24 21 14
13 Taylor Mason 15 Neydja Petithomme 20 Kelsey Marshall 51 Serena-Lynn Geldof Team Totals 12 F.C %: 12.17 70.6% 2nd: 13 C %: 3-6 50.0% FT %: 1 100.0%		1-5 2-6 4-8 2-4 31-64 37.5% 33.3% 100.0%	0-2 2-4 4-8 0-0 10-25 3rd: 7-17 2-7 4-4	2-2 0-0 2-2 0-0	0 0 1 1 1	3 2 0 2 1	3 0 2 0 1 3 3 3 2	4 6 14 4	3 3 3 1 0 0	0 0	1 2 0 2 17 2 Dea Rebi	19 24 21 14
13 Taylor Mason 15 Neydja Petithomme 20 Kelsey Marshall 51 Serena-Lynn Geldof Team Totals 10 - F6 % 1 21-17 70.6% 2nd: 376 % 3-6 50.0% 2nd: 57 % 1 1 100.0% 57 % 1 1 100.0% 57 % 1 1 100.0% 57 % 1 1 100.0% 57 % 1 1 100.0%	2-6 3-3 urham, nan-No	1-5 2-6 4-8 2-4 31-64 37.5% 33.3% 100.0% Jenna Scone, Miam	0-2 2-4 4-8 0-0 10-25 3rd: 7-17 2-7 4-4 chroeder i-None.	2-2 0-0 2-2 0-0 13-14 41.2% 28.6% 100.0%	0 0 1 1 1	3 2 0 2 1 30 4	3 0 2 0 1 3 3 3 2 11 17 42.9% 50.0% 83.3%	4 6 14 4	3 (3 3 1 0 (19 16 31-64 10-25 13-14	0 0 0 3 48.4% 40.0% 92.9%	1 2 0 2 17 2 Dea Rebi	19 24 21 14
13 Taylor Mason 15 Neydja Petithomme 20 Kelsey Marshall 21 Serena-Lynn Geldof Team Totals 1st -16 %: 22-12 70.6% 2nd: 376 %: 3.6 50.00% 20 John Service Servi	2-6 3-3 irham,	1-5 2-6 4-8 2-4 31-64 37.5% 33.3% 100.0% Jenna Scone, Miam	0-2 2-4 4-8 0-0 10-25 3rd: 7-17 2-7 4-4 throeder i-None.	2-2 0-0 2-2 0-0 13-14	0 0 1 1 1	3 2 0 2 1 30 4 6-14 3-6 5-6	3 0 2 0 1 3 3 3 2 1 1 17 42.9% 50.0% 83.3%	4 6 14 4 85 Game	3 0 3 1 0 0 19 16 31-64 10-25 13-14	0 0 0 1 3 48.4% 49.0% 92.9%	1 2 0 2 17 2 Dea Rebi	oun 2
13 Taylor Mason 15 Neydja Petithomme 20 Kelsey Marshall 51 Serena-Lynn Geldof Team Totals 184 - FG %: 12-17 70.6% 2nd:	2-6 3-3 urham, nan-No	1-5 2-6 4-8 2-4 31-64 37.5% 33.3% 100.0% Jenna Scone. Miam	0-2 2-4 4-8 0-0 10-25 3rd: 7-17 2-7 4-4 throeder i-None.	2-2 0-0 2-2 0-0 13-14 41.2% 28.6% 100.0%	0 0 1 1 1	3 2 0 2 1 30 4	3 0 2 0 1 3 3 3 2 1 17 42.9% 83.3%	4 6 14 4 85 Game	3 1 3 1 0 0 119 16 31-64 10-25 13-14	0 0 0 1 3 48.4% 492.9%	1 2 0 2 2 17 2 Dea Rebi	19 18 24 21 14 200 adbound 2

Official Basketball Box 5 #14/15 Duke vs Miami 12/31/17 12:32 p.m. at								cs						
					٠	٠, .								
#14/15 Duke 48 • 11-3	5, 0-	Total	3-Ptr		Dok	noun	de							
## Player			FG-FGA	ET-FTA				PF	TP	Δ	то	RIL	SH	Min
os Leaonna Odom	f	5-10	0-0	2-2	3	4	7	1	12	0	3	1	1	35
35 Frin Mathias	- 6	2-6	0-0	1-2	2	5	7	3	5	2	5	0	0	30
02 Haley Gorecki	9	7-15	2-5	0-2	0	3	3	1	16	3	2	0	1	37
04 Lexie Brown	9	3-12	1-5	3-4	0	3	3	3	10	1	9	1	8	36
23 Rebecca Greenwell	9	2-8	0-5	0-0	0	6	6	3	4	1	0	0	3	32
14 Faith Suggs	- "	0-0	0-0	0-0	1	0	1	0	0	0	1	0	0	4
21 Bego Faz Davalos		0-1	0-0	0-0	0	0	ō	2	0	1	0	0	0	8
25 Jade Williams		0-2	0-0	0-0	1	1	2	3	0	0	1	1	0	8
32 Javda Adams		0-1	0-1	1-2	0	0	0	0	1	0	0	0	0	10
Team					5	1	6				1		Ť	
Totals		19-55	3-16	7-12	12	23	35	16	48	8	22	3	13	200
1st - FG %: 7-15 46.7% 2nd: 3FG %: 0-2 0.0% FT %: 0-2 0.0% Miami 51 • 11-3, 1-0 AG	2-4 5-6	25.0% 50.0% 83.3%	3rd: 5-14 0-5 1-2	35.7% 0.0% 50.0%	4th:	4-14 1-5 1-2	20	3.6% 3.0% 3.0%	Game	3: 3: 7:	16 1	14.5% 18.8% 18.3%		Deadbal ebound 1,1
Midili 51 • 11-3, 1-0 A		Total	3-Ptr		Dok	noun	de							
## Player			FG-FGA	l				PF	TP		то	DII.	cul	Min
## Player 21 Emese Hof	f	2-3	0-0	0-0	2	4	6	4	4	0	1	1	3	23
30 Ervkah Davenport	f	5-9	0-0	3-4	3	11	14	1	13	2	1	2	0	34
ms Endia Banks		2-6	0-0	2-2	1	2	3	1	6	4	7	0	3	26
04 Shaneese Bailey	q	6-11	0-2	1-2	Ô	2	2	1	13	0	3	0	0	31
os Mykea Grav	9	2-11	1-7	2-2	1	0	1	2	7	0	2	0	2	19
00 Keyanna Harris	9	1-3	0-1	1-2	3	3	6	3	3	2	2	0	2	26
12 Sarah Mortensen		0-0	0-0	0-0	0	0	0	0	0	0	0	0	0	3
13 Taylor Mason		0-0	0-0	0-0	0	0	0	2	0	0	1	0	0	8
15 Nevdia Petithomme		2-6	1-5	0-0	0	0	0	1	5	3	3	0	1	17
20 Kelsey Marshall		0-4	0-4	0-0	0	2	2	1	0	0	0	0	Ô	13
Team					0	3	3		_	_	1	_	_	
Totals		20-53	2-19	9-12	10	27	37	16	51	11	21	3	11	200
1st - FG %: 4-16 25.0% 2nd: 3FG %: 0-7 0.0% FT %: 1-2 50.0%	7-16 1-5 0-0	43.8% 20.0% 0.0%	3rd: 6-12 1-5 2-2	50.0% 20.0% 100.0%	4th:	3-9 0-2 6-8	- 0	3.3% 3.0% 5.0%	Game	20- 2- 9-	53 3 19 1 12 7	17.7% 10.5% 15.0%		Deadbal ebound 3
Officials: Edward Sidlasky, Jeffre Fechnical fouls: #14/15 Duke-No Attendance: 878														
Score by periods		2nd 3rd		Total				In	0		2nd		st	
	14	13 11	10	48		Point	s	Paint 28	T/		hano		aak 2	Bench 1
#14/15 Duke		15 15	12	51		IIM		26	1		9	-		8
#14/15 Duke Miami	9	15 15	12	31		UM								

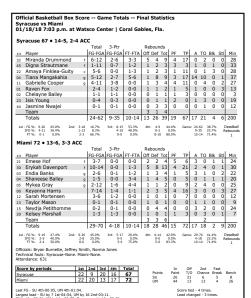
Mia	icial Basketball Box ami vs #2/2 Notre D /04/18 7:00 p.m. at	ame							cs						
Mi	ami 76 • 11-4, 1-1 A	сс													
			Total	3-Ptr			oun								
::	Player			FG-FGA			Def		PF	TP			Blk		Min
21	Emese Hof	f	6-14	0-0	2-4	1	5	6	2	14	2	5	2	3	33
30	Erykah Davenport	f	12-19	0-0	0-0	2	2	4	4	24	0	1	0	1	23
03	Endia Banks	9	4-8	0-2	0-0	1	5	6	3	13	6	6	0	2	31
04	Shaneese Bailey Mykea Gray	9	4-9 2-7	0-0	5-6 2-2	3	1	1	1	7	4	2	0	0	35 20
05	Kevanna Harris	9	1-2	0-1	0-0	0	5	5	1	2	0	2	0	0	19
13	Taylor Mason		0-0	0-1	0-0	1	0	1	0	0	0	1	0	0	6
15	Neydja Petithomme		2-5	2-4	0-0	1	2	3	1	6	0	2	0	0	18
20	Kelsev Marshall		1-4	0-1	0-0	0	3	3	1	2	2	0	0	2	15
-	Team		1	V 1		2	3	5	•	-	-	Ŭ	Ŭ	ì	- 13
_	Totals		32-68	3-11	9-12	11	31	42	18	76	16	21	2	8	200
	FG %: 10-19 52 6%. 2nd:	6:13	46.7%	3nt 9-19	47.4%	٠	7-17		2%	. '	. 32-		47 1%	- '	Deadhall
190	FG %: 10-19 52.6% 2nd: 3FG %: 0-1 0.0% FT %: 2-3 66.7%	1-3 1-1	33.3% 100.0%	3/0: 9-19 1-4 0-0	25.0% 0.0%	4th:	1-3	33	.2% .3% .0%	Gam	3-1 9-1	1 :	47.1% 27.3% 75.0%		ebounds 2
#2	2/2 Notre Dame 83 •	14-	1, 3-0 A	cc											
			Total	3-Ptr			oun								
::	Player			FG-FGA							Α				Min
23	Jessica Shepard	f					Def		PF	TP			Blk	Stl	
			4-10	0-0	4-5	1	5	6	3	12	1	4	3	0	28
33	Kathryn Westbeld	f	5-10	0-2	4-5 0-0	1	5	6	3	12 10	1	4	3	0	28 31
03	Kathryn Westbeld Marina Mabrey	f g	5-10 7-14	0-2 3-8	4-5 0-0 4-4	1 1 0	5 2 4	6 3 4	3 4 2	12 10 21	1 3 7	4 1 4	3 0 0	0 2 1	28 31 40-
03 05	Kathryn Westbeld Marina Mabrey Jackie Young	f g	5-10 7-14 5-10	0-2 3-8 0-1	4-5 0-0 4-4 1-2	1 1 0 2	5 2 4 5	6 3 4 7	3 4 2 0	12 10 21 11	1 3 7 5	4 1 4 3	3 0 0	0 2 1 3	28 31 40- 38
03 05 24	Kathryn Westbeld Marina Mabrey Jackie Young Arike Ogunbowale	f g	5-10 7-14 5-10 4-17	0-2 3-8 0-1 0-1	4-5 0-0 4-4 1-2 12-13	1 1 0 2 2	5 2 4 5 4	6 3 4 7 6	3 4 2 0 3	12 10 21 11 20	1 3 7 5 4	4 1 4 3 3	3 0 0 0	0 2 1 3 2	28 31 40- 38 37
03 05 24 02	Kathryn Westbeld Marina Mabrey Jackie Young Arike Oqunbowale Kaitlin Cole	f g	5-10 7-14 5-10 4-17 0-0	0-2 3-8 0-1 0-1 0-0	4-5 0-0 4-4 1-2 12-13 0-0	1 1 0 2 2	5 2 4 5 4 0	6 3 4 7 6 0	3 4 2 0 3 0	12 10 21 11 20 0	1 3 7 5 4 0	4 1 4 3 3 0	3 0 0 0 0	0 2 1 3 2	28 31 40- 38 37 0+
03 05 24 02 21	Kathryn Westbeld Marina Mabrey Jackie Young Arike Oqunbowale Kaitlin Cole Kristina Nelson	f g	5-10 7-14 5-10 4-17 0-0 2-4	0-2 3-8 0-1 0-1 0-0 0-0	4-5 0-0 4-4 1-2 12-13 0-0 0-0	1 1 0 2 2 0	5 2 4 5 4 0 2	6 3 4 7 6 0	3 4 2 0 3 0	12 10 21 11 20 0 4	1 3 7 5 4 0 2	4 1 4 3 3 0 1	3 0 0 0 0 0	0 2 1 3 2 0 1	28 31 40- 38 37 0+ 12
03 05 24 02	Kathryn Westbeld Marina Mabrey Jackie Young Arike Oqunbowale Kaitlin Cole Kristina Nelson Danielle Patterson	f g	5-10 7-14 5-10 4-17 0-0	0-2 3-8 0-1 0-1 0-0	4-5 0-0 4-4 1-2 12-13 0-0	1 1 0 2 2 0 1 3	5 2 4 5 4 0 2	6 3 4 7 6 0 3 5	3 4 2 0 3 0	12 10 21 11 20 0	1 3 7 5 4 0	4 1 4 3 3 0	3 0 0 0 0	0 2 1 3 2	28 31 40- 38 37 0+
03 05 24 02 21	Kathryn Westbeld Marina Mabrey Jackie Young Arike Oqunbowale Kaitlin Cole Kristina Nelson	f g	5-10 7-14 5-10 4-17 0-0 2-4	0-2 3-8 0-1 0-1 0-0 0-0	4-5 0-0 4-4 1-2 12-13 0-0 0-0	1 1 0 2 2 0	5 2 4 5 4 0 2	6 3 4 7 6 0	3 4 2 0 3 0	12 10 21 11 20 0 4	1 3 7 5 4 0 2	4 1 4 3 3 0 1	3 0 0 0 0 0	0 2 1 3 2 0 1	28 31 40- 38 37 0+ 12
03 05 24 02 21 32	Kathryn Westbeld Marina Mabrey Jackie Young Arike Ogunbowale Kaitlin Cole Kristina Nelson Danielle Patterson Team Totals	f g	5-10 7-14 5-10 4-17 0-0 2-4 2-4	0-2 3-8 0-1 0-1 0-0 0-0 0-0	4-5 0-0 4-4 1-2 12-13 0-0 0-0 1-2	1 1 0 2 2 0 1 3 2	5 2 4 5 4 0 2 2	6 3 4 7 6 0 3 5 4 38	3 4 2 0 3 0 0	12 10 21 11 20 0 4 5	1 3 7 5 4 0 2	4 1 4 3 3 0 1 0	3 0 0 0 0 0	0 2 1 3 2 0 1 0	28 31 40- 38 37 0+ 12 14
03 05 24 02 21 32 Offi Ted	Kathryn Westbeld Marina Mabrey Jackie Young Arike Oqunbowale Kaitlin Cole Kristina Nelson Danielle Patterson Team Totals 25 MB 28 MB	9-22 1-1 3-5	5-10 7-14 5-10 4-17 0-0 2-4 2-4 29-69 40.9% 60.0% s, Fatou C	0-2 3-8 0-1 0-1 0-0 0-0 0-0 3-12 3rd: 6-17 2-2 issoko-Sb	4-5 0-0 4-4 1-2 12-13 0-0 0-0 1-2 22-26 35.3% 14.3% 100.0%	1 1 0 2 2 0 1 3 2	5 2 4 5 4 0 2 2 2 2 26	6 3 4 7 6 0 3 5 4 38	3 4 2 0 3 0 0 0	12 10 21 11 20 0 4 5	1 3 7 5 4 0 2 0	4 1 4 3 3 0 1 0	3 0 0 0 0 0 0 0 0 0 3	0 2 1 3 2 0 1 0	28 31 40- 38 37 0+ 12 14 200
03 05 24 02 21 32 Officed Atte	Kathryn Westbeld Marina Mabrey Jackie Young Arike Ogunbowale Kaitlin Cole Kristina Nelson Danielle Patterson Team Totals Totals 1-6 % 5-15 33.3% 2nd: 1-7 % 7-8 2-5 % 2nd: 1-7 % 7-8 2-7 % 2nd: 1-1 % 1-1 % 1-1 % 2nd: 1-1 % 1-	9-22 1-1 3-5 Morri 2/2 No	5-10 7-14 5-10 4-17 0-0 2-4 2-4 29-69 40.9% 50.0% s, Fatou C	0-2 3-8 0-1 0-1 0-0 0-0 3-12 3rd: 6-17 1-7 2-2 issoko-St-None.	4-5 0-0 4-4 1-2 12-13 0-0 0-0 1-2 22-26 35.3% 14.3% 100.0% ephens	1 1 0 2 2 0 1 3 2	5 2 4 5 4 0 2 2 2 2 2 26	6 3 4 7 6 0 3 5 4 38	3 4 2 0 3 0 0 0 0 0	12 10 21 11 20 0 4 5	1 3 7 5 4 0 2 0	4 1 4 3 3 0 1 0 16	3 0 0 0 0 0 0 0 0 0 0 3 42.0%	0 2 1 3 2 0 1 0	28 31 40- 38 37 0+ 12 14 200 Deadball ebounds
03 05 24 02 21 32 0ffi Ted Atte	Kathryn Westbeld Marina Mabrey Jackie Young Arike Ogunbowale Kaitlin Cole Kristina Nelson Danielle Patterson Team Totals 15-15 33.3% 20d. 375 48 25.5% 20d. 375 48 25.5% 20d. 38 25.5% 2	9-22 1-1 3-5 Morri 2/2 No	5-10 7-14 5-10 4-17 0-0 2-4 2-4 29-69 40.9% 60.0% 60.0% 50.0% 100	0-2 3-8 0-1 0-1 0-0 0-0 0-0 3-12 3rd: 6-17 1-7 2-2 issoko-St -None.	4-5 0-0 4-4 1-2 12-13 0-0 0-0 1-2 22-26 35.3% 14.3% 100.0% ephens	1 1 0 2 2 0 1 3 2	5 2 4 5 4 0 2 2 2 2 2 26 9-15 0-10-1	6 3 4 7 6 0 3 5 4 38	3 4 2 0 3 0 0 0 0 0 12	12 10 21 11 20 0 4 5	1 3 7 5 4 0 2 0	4 1 4 3 3 0 1 0 16 69 226 8	3 0 0 0 0 0 0 0 0 0 0 0 0 0 0 0 0 0 0 0	0 2 1 3 2 0 1 0 9	28 31 40- 38 37 0+ 12 14 200 Deadball ebounds
03 05 24 02 21 32 Office Tedd Atte	Kathryn Westbeld Marina Mabrey Jackie Young Arike Ogunbowale Kaitlin Cole Kristina Nelson Danielle Patterson Team Totals 15-15 33.3% 20d. 375 48 25.5% 20d. 375 48 25.5% 20d. 38 25.5% 2	9-22 1-1 3-5 Morri 2/2 No	5-10 7-14 5-10 4-17 0-0 2-4 2-4 29-69 40.9% 50.0% s, Fatou C	0-2 3-8 0-1 0-1 0-0 0-0 0-0 3-12 3rd: 6-17 1-7 2-2 issoko-St -None.	4-5 0-0 4-4 1-2 12-13 0-0 0-0 1-2 22-26 35.3% 14.3% 100.0% ephens	1 1 0 2 2 0 1 3 2	5 2 4 5 4 0 2 2 2 2 2 26	6 3 4 7 6 0 3 5 4 38	3 4 2 0 3 0 0 0 0 0	12 10 21 11 20 0 4 5	1 3 7 5 4 0 2 0	4 1 4 3 3 0 1 0 16	3 0 0 0 0 0 0 0 0 0 0 0 0 0 0 0 0 0 0 0	0 2 1 3 2 0 1 0 9	28 31 40- 38 37 0+ 12 14 200 Deadball ebounds
03 05 24 02 21 32 Offi Ted Atte	Kathryn Westbeld Marrina Mabrey Jackle Young Arike Oqunbowale Kaitlin Cole Kristina Nelson Danielle Patterson Team Totals Totals 235% 235% 2465 256% 256% 256% 256% 256% 256% 256% 25	9-22 1-1 3-5 Morri 22 18	5-10 7-14 5-10 4-17 0-0 2-4 2-4 29-69 40.9% 60.0% 60.0% 50.00 tre Dame	0-2 3-8 0-1 0-1 0-0 0-0 0-0 3-12 3rd: 6-17 1-7 2-2 issoko-St-None.	4-5 0-0 4-4 1-2 12-13 0-0 0-0 1-2 22-26 35.3% 14.3% 100.0% ephens	1 1 0 2 2 0 1 3 2	5 2 4 5 4 0 2 2 2 2 2 2 0-0-10-11	6 3 4 7 6 0 3 5 4 38	3 4 2 0 3 0 0 0 0 0 12 12 10 10 10 10 10 10 10 10 10 10 10 10 10	12 10 21 11 20 0 4 5 83 Game	1 3 7 5 4 0 2 0 22 0 22 3:1 22:	4 1 4 3 3 0 1 0 16 69 12 226 8 10 12 12 12 13 14 14 15 16 16 16 16 16 16 16 16 16 16 16 16 16	3 0 0 0 0 0 0 0 0 0 0 0 0 0 0 0 0 0 0 0	0 2 1 3 2 0 1 0 9 8 8 8 8 8	28 31 40- 38 37 0+ 12 14 200 Deadball ebounds 1

	ficial Basketball Box S ike Forest vs Miami														
01	/07/18 12:02 p.m. at	Wa	tsco Ce	nter	Coral G	able	s, F	la.							
w	ake Forest 61 • 10-6,	2-1	ACC												
			Total	3-Ptr			oun								
00	Player			FG-FGA						TP					Min
02	Amber Campbell	*	8-17	0-2	6-6	7	1	8	2	22	3	2	1	7	38
14		*	3-9	1-2	2-2	3	3	6	2	9	3	5	1	1	32
25	Ariel Stephenson	*	2-8	0-3	0-0	1	1	2	4	4	3	2	0	1	23
41	Elisa Penna	*	5-16	1-8	1-2	1	6	7	1	12	3	1	0	3	38
44	Ona Udoh	*	0-1	0-0	0-0	1	1	2	1	0	0	0	0	0	5
05	Gina Conti		0-2	0-1	0-0	0	1	1	0	0	1	0	0	1	11
11	Ivana Raca		0-0	0-0	0-0	0	1	1	0	0	0	1	0	0	4
15			2-4	0-1	0-0	1	0	1	2	4	0	0	0	0	12
21	Raegyn Branch		2-6	1-2	0-2	2	3	5	0	5	1	0	0	0	24
42	Tyra Whitehead		2-5	0-0	1-2	1	1	2	2	5	0	1	2	1	13
	Team					5	1	6		_				_	
	Totals		24-68	3-19	10-14	22	19	41	14	61	14	12	4	14	200
Mi	ami 50 • 11-5, 1-2 AC	c	Total	3-Ptr		Reb	oun	ds							
	Player			FG-FGA	FT-FTA				PF	TP	А	TO	Blk	Stil	Min
03	Endia Banks	*	4-9	0-2	0-0	1	3	4	3	8	1	5	0	0	27
04	Shaneese Bailey	*	5-6	0-0	0-0	1	3	4	1	10	0	2	0	0	27
05	Mykea Gray	*	1-4	0-1	0-0	1	2	3	0	2	0	4	0	0	15
21	Emese Hof	*	7-9	0-0	0-2	0	5	5	2	14	0	3	4	1	28
		*													22
30	Erykah Davenport		2-5	0-0	2-2	2	3	5	3	6	0	2	0	0	22
	Keyanna Harris	·	2-5	1-1	0-0	2	2	3	3	5	2	4	1	1	25
30		Ť				1 0	2	3	3	5 0				1	25
30	Keyanna Harris Sarah Mortensen Taylor Mason		2-5 0-1 0-0	1-1	0-0 0-0 0-0	2 1 0 0	1 0	1 0	3 2 0	5 0 0	0	4	0 0	0 0	25 3 7
30 00 12	Keyanna Harris Sarah Mortensen Taylor Mason		2-5 0-1	1-1 0-1	0-0 0-0 0-0 0-0	1 0	2 1 0	3 1 0	3 2 0 1	5 0 0	0 1 3	4 0 0	1	0 0 2	25 3 7 18
30 00 12 13 15	Keyanna Harris Sarah Mortensen Taylor Mason		2-5 0-1 0-0	1-1 0-1 0-0	0-0 0-0 0-0	2 1 0 0 0	2 1 0 1 3	3 1 0 1 3	3 2 0 1 2	5 0 0 0 5	2 0 1 3 2	0	0 0	1 0 0 2	25 3 7 18 26
30 00 12 13 15 20	Keyanna Harris Sarah Mortensen Taylor Mason Neydja Petithomme Kelsey Marshall Serena-Lynn Geldof		2-5 0-1 0-0 0-3	1-1 0-1 0-0 0-2	0-0 0-0 0-0 0-0	2 1 0 0 0 0	2 1 0 1 3 0	3 1 0 1 3 0	3 2 0 1	5 0 0	0 1 3	4 0 0	0 0 0	0 0 2	25 3 7 18 26
30 00 12 13 15 20	Keyanna Harris Sarah Mortensen Taylor Mason Neydja Petithomme Kelsey Marshall Serena-Lynn Geldof Team	,	2-5 0-1 0-0 0-3 1-6 0-0	1-1 0-1 0-0 0-2 1-4 0-0	0-0 0-0 0-0 0-0 2-2 0-0	2 1 0 0 0 0 0	2 1 0 1 3 0 2	3 1 0 1 3 0 4	3 2 0 1 2 0	5 0 0 0 5	2 0 1 3 2 0	4 0 0 1 3 0	1 0 0 0 0	1 0 0 2 1	25 3 7 18 26 2
30 00 12 13 15	Keyanna Harris Sarah Mortensen Taylor Mason Neydja Petithomme Kelsey Marshall Serena-Lynn Geldof		2-5 0-1 0-0 0-3 1-6	1-1 0-1 0-0 0-2 1-4 0-0	0-0 0-0 0-0 0-0 2-2	2 1 0 0 0 0	2 1 0 1 3 0	3 1 0 1 3 0	3 2 0 1 2 0	5 0 0 0 5	2 0 1 3 2 0	4 0 0 1 3	1 0 0 0	1 0 0 2	25 3 7 18 26 2
30 00 12 13 15 20 51	Keyanna Harris Sarah Mortensen Taylor Mason Neydja Petithomme Kelsey Marshall Serena-Lynn Geldof Team	5-15 0-4 2-4 Spurio	2-5 0-1 0-0 0-3 1-6 0-0 22-48 33.3% 50.0%	1-1 0-1 0-0 0-2 1-4 0-0 2-11 3rd: 7-11 1-3 2-2	0-0 0-0 0-0 0-0 2-2 0-0 4-6 63.6% 33.3% 100.0%	2 1 0 0 0 0 0	2 1 0 1 3 0 2	3 1 0 1 3 0 4 33	3 2 0 1 2 0	5 0 0 5 0	2 0 1 3 2 0	4 0 0 1 3 0	1 0 0 0 0	1 0 0 2 1 0	25 3 7 18 26 2 200
30 00 12 13 15 20 51 1st Offi Tec Atte	Keyanna Harris Sarah Mortensen Taylor Mason Neydis Petithomme Kelsey Marshall Serena-Lynn Geldof Team Totals 10-10 0.0% 1	5-15 0-4 2-4 Spurlo ne. Mi	2-5 0-1 0-0 0-3 1-6 0-0 22-48 33.3% 0.0% 50.0% sck, Michaiami-None	1-1 0-1 0-0 0-2 1-4 0-0 2-11 3rd: 7-11 1-3 2-2 el Schmic	0+0 0+0 0+0 0+0 2+2 0+0 4+6 63.6% 33.3% 100.0%	2 1 0 0 0 0 0 2	2 1 0 1 3 0 2 25	3 1 0 1 3 0 4 33	3 2 0 1 2 0 17 0.0% 3.3% 0.0%	5 0 0 5 0 5 0	2 0 1 3 2 0 9 22-2 2-3-4-4	4 0 0 1 3 0	1 0 0 0 0 0 0 5 5 8.2% 6.7%	1 0 0 2 1 0	25 3 7 18 26 2 200 Deadba
30 00 12 13 15 20 51 1st Offi Tec Atte	Keyanna Harris Sarah Mortensen Taylor Mason Neydis Petithomme Kelsey Marshall Serena-Lynn Geldof Team Totals 10-10 0.0% 1	5-15 0-4 2-4 Spurlo ne. Mi	2-5 0-1 0-0 0-3 1-6 0-0 22-48 33.3% 50.0%	1-1 0-1 0-0 0-2 1-4 0-0 2-11 3rd: 7-11 1-3 2-2 el Schmic	0-0 0-0 0-0 0-0 2-2 0-0 4-6 63.6% 33.3% 100.0%	2 1 0 0 0 0 0 2	2 1 0 1 3 0 2 25	3 1 0 1 3 0 4 33 5 3	3 2 0 1 2 0	5 0 0 5 0 5 0 Game	2 0 1 3 2 0	4 0 0 1 3 0 24 48 4 1 1 1 5 6	1 0 0 0 0 0 5	1 0 0 2 1 0 5 R	25 3 7 18 26 2 200 Deadba

Miami vs #13/12 Florida 01/11/18 7:00 p.m. at T	St	ate	me Tota					cs						
01/11/16 7:00 p.m. at 1	ne	rucker	Center	- Idlid	nass	ee,	FL							
Miami 67 • 11-6, 1-3 AC	C													
		Total	3-Ptr		Ret	ound	is .							
## Player		FG-FGA	FG-FGA	FT-FTA	Off	Def '	Tot	PF	TP	Α	TO	Blk	Stl	Min
30 Erykah Davenport	f	1-7	0-0	0-2	1	2	3	2	2	1	4	0	1	23
21 Emese Hof	c	0-3	0-0	2-2	0	1	1	3	2	0	2	0	0	10
03 Endia Banks	g	6-10	1-2	1-1	2	4	6	4	14	1	3	0	1	27
04 Shaneese Bailey	a	3-6	0-0	4-4	1	2	3	2	10	0	4	0	1	29
os Mykea Gray	9	2-7	1-4	6-7	0	1	1	2	11	1	1	0	0	21
oo Kevanna Harris		2-8	0-2	1-2	2	0	2	3	5	2	3	0	2	23
12 Sarah Mortensen		2-5	1-3	2-2	1	2	3	2	7	1	1	0	2	17
13 Taylor Mason		1-5	0-2	0-2	1	0	1	1	2	1	0	0	0	18
15 Nevdia Petithomme		1-1	1-1	0-0	0	0	0	1	3	0	1	0	1	10
20 Kelsev Marshall		3-6	2-4	3-4	0	1	1	2	11	0	1	0	1	14
51 Serena-Lynn Geldof		0-2	0-0	0-0	1	2	3	1	0	0	0	1	0	- 8
Team					3	1	4	-	- 1	-	-	-	Ť	-
Totals		21-60	6-18	19-26	12	16	28	23	67	7	20	1	9	200
												_		
1st - FG %: 4-14 28.6% 2nd: (3FG %: 1-3 33.3%	6-13	46.2%	3rd: 4-15	26.7%	4th:	7-18		7.5%	Game	21-	60 3	15.0%		Deadball lebounds
FT %: 6-8 75.0%		100.0%	3-6	50.0%		7-9		7.8%			26 7			5.2
#13/12 Florida State 10		15-2	2-1 AC	-										
#15/12 Horida State 10		Total	3-Ptr	-	D - I	nound								
Die								DE	Tol		то.	DII.	CH	M-
## Player		FG-FGA	FG-FGA		Off	Def '	Tot		TP		то		Stl	
20 Shakayla Thomas	f	FG-FGA 6-9	FG-FGA 0-0	0-0	Off 5	Def '	Tot 8	3	12	1	1	0	0	17
20 Shakayla Thomas 25 Ama Degbeon	f	FG-FGA 6-9 2-2	FG-FGA 0-0 0-0	0-0 0-1	Off 5 2	Def 3	Tot 8	3 2	12	1 2	1	0	0	17 23
20 Shakayla Thomas 25 Ama Degbeon 50 Chatrice White	f c	FG-FGA 6-9 2-2 6-9	FG-FGA 0-0 0-0 1-3	0-0 0-1 1-3	Off 5 2 2	Def 3 1 6	Tot 8 3 8	3 2 3	12 4 14	1 2 1	1 3 0	0 0 1	2 2	17 23 24
20 Shakayla Thomas 25 Ama Degbeon 50 Chatrice White 04 AJ Alix	f c g	FG-FGA 6-9 2-2 6-9 3-12	FG-FGA 0-0 0-0 1-3 2-8	0-0 0-1 1-3 2-2	Off 5 2 2 0	Def 3 1 6 2	8 3 8 2	3 2 3 1	12 4 14 10	1 2 1 6	1 3 0 3	0 0 1	0 2 2 1	17 23 24 27
20 Shakayla Thomas 25 Ama Degbeon 50 Chatrice White 04 AJ Alix 32 Imani Wright	f c	6-9 2-2 6-9 3-12 6-11	FG-FGA 0-0 0-0 1-3 2-8 4-6	0-0 0-1 1-3 2-2 1-2	Off 5 2 2 0 0	Def 3 1 6 2	8 3 8 2	3 2 3 1 4	12 4 14 10 17	1 2 1 6 3	1 3 0 3 2	0 0 1 0 0	0 2 2 1	17 23 24 27 27
20 Shakayla Thomas 25 Ama Degbeon 50 Chatrice White 04 AJ Alix 32 Imani Wright 11 Iho Lopez	f c g	FG-FGA 6-9 2-2 6-9 3-12 6-11 0-2	FG-FGA 0-0 0-0 1-3 2-8 4-6 0-0	0-0 0-1 1-3 2-2 1-2 1-2	Off 5 2 2 0 0 0 2	Def '	8 3 8 2 1	3 2 3 1 4	12 4 14 10 17	1 2 1 6 3 0	1 3 0 3 2 2	0 0 1 0 0	0 2 2 1 1	17 23 24 27 24 14
20 Shakayla Thomas 25 Ama Degbeon 50 Chatrice White 64 AJ Alix 32 Imani Wright 11 Iho Lopez 12 Nicki Ekhomu	f c g	FG-FGA 6-9 2-2 6-9 3-12 6-11 0-2 5-8	FG-FGA 0-0 0-0 1-3 2-8 4-6 0-0 1-2	0-0 0-1 1-3 2-2 1-2 1-2 6-8	Off 5 2 2 0 0 0 2 2 2	Def 3 1 6 2 1 1 5	Tot 8 3 8 2 1 3 7	3 2 3 1 4 1 3	12 4 14 10 17 1	1 2 1 6 3 0 5	1 3 0 3 2 2	0 0 1 0 0 0	0 2 2 1 1 1 3	17 23 24 27 24 14 31
20 Shakayla Thomas 25 Ama Degbeon 50 Chatrice White 64 AJ Alix 32 Imani Wright 11 Iho Lopez 12 Nicki Ekhomu 13 Nausia Woolfolk	f c g	FG-FGA 6-9 2-2 6-9 3-12 6-11 0-2 5-8 9-13	FG-FGA 0-0 0-0 1-3 2-8 4-6 0-0 1-2 2-4	0-0 0-1 1-3 2-2 1-2 1-2 6-8 3-4	Off 5 2 2 0 0 2 2 1	Def 3 1 6 2 1 1 5 4	Tot 8 3 8 2 1 3 7 5	3 2 3 1 4 1 3 2	12 4 14 10 17 1 17 23	1 2 1 6 3 0 5	1 3 0 3 2 2 1 4	0 0 1 0 0 1 0	0 2 2 1 1 1 3 1	17 23 24 27 24 14 31 27
20 Shakayla Thomas 24 Ama Degbeon 50 Chatrice White 64 AJ Alix 25 Imani Wright 11 Iho Lopez 12 Nicki Ekhomu 13 Nausia Woolfolk 31 Savannah Wilkinson	f c g	FG-FGA 6-9 2-2 6-9 3-12 6-11 0-2 5-8	FG-FGA 0-0 0-0 1-3 2-8 4-6 0-0 1-2	0-0 0-1 1-3 2-2 1-2 1-2 6-8	Off 5 2 2 0 0 2 2 1 1 1	Def 3 1 6 2 1 1 5 4	Tot 8 3 8 2 1 3 7 5	3 2 3 1 4 1 3	12 4 14 10 17 1	1 2 1 6 3 0 5	1 3 0 3 2 2	0 0 1 0 0 0	0 2 2 1 1 1 3	17 23 24 27 24 14 31
20 Shakayla Thomas 25 Ama Degbeon 50 Chatrice White 64 AJ Alix 32 Imani Wright 11 Iho Lopez 12 Nicki Ekhomu 13 Nausia Woolfolk 31 Savannah Wilkinson Team	f c g	FG-FGA 6-9 2-2 6-9 3-12 6-11 0-2 5-8 9-13 2-4	FG-FGA 0-0 1-3 2-8 4-6 0-0 1-2 2-4 2-3	0-0 0-1 1-3 2-2 1-2 1-2 6-8 3-4 1-2	Off 5 2 2 0 0 2 2 2 1 1	Def 3 1 6 2 1 1 5 4 2	Tot 8 3 8 2 1 3 7 5	3 2 3 1 4 1 3 2	12 4 14 10 17 1 17 23 7	1 2 1 6 3 0 5 2	1 3 0 3 2 2 1 4	0 0 1 0 0 1 0 0	0 2 2 1 1 1 3 1 0	17 23 24 27 24 14 31 27 13
20 Shakayla Thomas 24 Ama Degbeon 50 Chatrice White 64 AJ Alix 25 Imani Wright 11 Iho Lopez 12 Nicki Ekhomu 13 Nausia Woolfolk 31 Savannah Wilkinson	f c g	FG-FGA 6-9 2-2 6-9 3-12 6-11 0-2 5-8 9-13	FG-FGA 0-0 1-3 2-8 4-6 0-0 1-2 2-4 2-3	0-0 0-1 1-3 2-2 1-2 1-2 6-8 3-4	Off 5 2 2 0 0 2 2 2 1 1	Def 3 1 6 2 1 1 5 4 2	Tot 8 3 8 2 1 3 7 5	3 2 3 1 4 1 3 2	12 4 14 10 17 1 17 23	1 2 1 6 3 0 5 2	1 3 0 3 2 2 1 4	0 0 1 0 0 1 0	0 2 2 1 1 1 3 1	17 23 24 27 24 14 31 27 13
20 Shakayla Thomas 25 Ama Degbeon 50 Chatrice White 68 AJ Alix 21 Imani Wright 11 Tho Lopez 12 Nicki Ekhomu 13 Nausia Woolfolk 13 Savannah Wilkinson Team Totals 14 F6 % 12.18 66.7% 2nd: 2	f c g	FG-FGA 6-9 2-2 6-9 3-12 6-11 0-2 5-8 9-13 2-4 39-70	FG-FGA 0-0 0-0 1-3 2-8 4-6 0-0 1-2 2-4 2-3 12-26	0-0 0-1 1-3 2-2 1-2 1-2 6-8 3-4 1-2	Off 5 2 2 0 0 2 2 1 1 1 16	Def 3 1 6 2 1 1 5 4 2 4 2 9	Tot 8 3 8 2 1 3 7 5 3 5 45	3 2 3 1 4 1 3 2 2	12 4 14 10 17 1 17 23 7	1 2 1 6 3 0 5 2	1 3 0 3 2 2 1 4 1	0 0 1 0 0 1 0 0	0 2 2 1 1 1 3 1 0	17 23 24 27 24 14 31 27 13
20 Shakayla Thomas 25 Ama Degbeon 50 Chatrice White 68 AJ Alix 21 Imani Wright 11 Tho Lopez 12 Nicki Ekhomu 13 Nausia Woolfolk 13 Savannah Wilkinson Team Totals 14 F6 % 12.18 66.7% 2nd: 2	f c g g	FG-FGA 6-9 2-2 6-9 3-12 6-11 0-2 5-8 9-13 2-4 39-70	FG-FGA 0-0 0-0 1-3 2-8 4-6 0-0 1-2 2-4 2-3 112-26 3rd: 10-22 5-10	0-0 0-1 1-3 2-2 1-2 1-2 6-8 3-4 1-2	Off 5 2 2 0 0 2 2 1 1 1 16	Def ' 3 1 6 2 1 1 5 4 2 4 29 7-13	Tot 8 3 8 2 1 3 7 5 3 5 45	3 2 3 1 4 1 3 2 2	12 4 14 10 17 1 17 23 7	1 2 1 6 3 0 5 2 0	1 3 0 3 2 2 1 4 1	0 0 1 0 0 1 0 0 0	0 2 2 1 1 1 3 1 0	17 23 24 27 24 14 31 27 13 200 Deadball lebounds
20 Shakayla Thomas 25 Ama Depbeon 50 Chatrice White 61 AJ Alix 21 Imani Wright 11 Iho Lopez 12 Nicki Ekhomu 13 Nausia Woolfolk 31 Savannah Wilkinson Team Totals 145 FG %: 12.18 66.7% 17 %: 2.3 66.7% 17 %: 2.3 66.7%	f c g g	FG-FGA 6-9 2-2 6-9 3-12 6-11 0-2 5-8 9-13 2-4 39-70 52.6% 40.0% 75.0%	FG-FGA 0-0 0-0 1-3 2-8 4-6 0-0 1-2 2-4 2-3 12-26	0-0 0-1 1-3 2-2 1-2 1-2 6-8 3-4 1-2	Off 5 2 2 0 0 2 2 1 1 1 16	Def 3 1 6 2 1 1 5 4 2 4 2 9	Tot 8 3 8 2 1 3 7 5 3 5 45	3 2 3 1 4 1 3 2 2	12 4 14 10 17 1 17 23 7	1 2 1 6 3 0 5 2 0	1 3 0 3 2 2 1 4 1	0 0 1 0 0 1 0 0 0	0 2 2 1 1 1 3 1 0	17 23 24 27 24 14 31 27 13
20	f c g g g 9 2-5 6-8 anal-1	FG-FGA 6-9 2-2 6-9 3-12 6-11 0-2 5-8 9-13 2-4 39-70 \$2,6% 40.0% deer, Marc	FG-FGA 0-0 0-0 1-3 2-8 4-6 0-0 1-2 2-4 2-3 12-26 3rd: 10-2: 3-4 Merritt	0-0 0-1 1-3 2-2 1-2 1-2 6-8 3-4 1-2 15-24	Off 5 2 2 0 0 2 2 1 1 1 16 4th:	Def ' 3 1 6 2 1 1 5 4 2 4 29 7-13	Tot 8 3 8 2 1 3 7 5 3 5 45	3 2 3 1 4 1 3 2 2	12 4 14 10 17 1 17 23 7	1 2 1 6 3 0 5 2 0	1 3 0 3 2 2 1 4 1	0 0 1 0 0 1 0 0 0	0 2 2 1 1 1 3 1 0	17 23 24 27 24 14 31 27 13 200 Deadball lebounds
20	f c g g g 9 2-5 6-8 anal-1	FG-FGA 6-9 2-2 6-9 3-12 6-11 0-2 5-8 9-13 2-4 39-70 \$2,6% 40.0% deer, Marc	FG-FGA 0-0 0-0 1-3 2-8 4-6 0-0 1-2 2-4 2-3 12-26 3rd: 10-2: 3-4 Merritt	0-0 0-1 1-3 2-2 1-2 1-2 6-8 3-4 1-2 15-24	Off 5 2 2 0 0 2 2 1 1 1 16 4th:	Def ' 3 1 6 2 1 1 5 4 2 4 29 7-13	Tot 8 3 8 2 1 3 7 5 3 5 45	3 2 3 1 4 1 3 2 2	12 4 14 10 17 1 17 23 7	1 2 1 6 3 0 5 2 0	1 3 0 3 2 2 1 4 1	0 0 1 0 0 1 0 0 0	0 2 2 1 1 1 3 1 0	17 23 24 27 24 14 31 27 13 200 Deadball lebounds
20	f c g g g 9 2-5 6-8 anal	FG-FGA 6-9 2-2 6-9 3-12 6-11 0-2 5-8 9-13 2-4 39-70 \$2,6% 40.0% 40.0% der, Marc	FG-FGA 0-0 0-0 1-3 2-8 4-6 0-0 1-2 2-4 2-3 12-26 3rd: 10-2: 3-4 Merritt	0-0 0-1 1-3 2-2 1-2 1-2 6-8 3-4 1-2 15-24	Off 5 2 2 0 0 2 2 1 1 1 16 4th:	Def ' 3 1 6 2 1 1 5 4 2 4 29 7-13	Tot 8 3 8 2 1 3 7 5 3 5 45	3 2 3 1 4 1 3 2 2	12 4 14 10 17 1 17 23 7	1 2 1 6 3 0 5 2 0	1 3 0 3 2 2 1 4 1	0 0 1 0 0 1 0 0 0	0 2 2 1 1 1 3 1 0	17 23 24 27 24 14 31 27 13 200 Deadball lebounds
20 Shakayla Thomas 22 Ama Begbeon 50 Chatrice White 61 AJ Alix 12 Imani Wright 13 In Lopez 12 Nickle Ethomu 13 Nausian Woolfolk 13 Saman Wilkinson 14 Feb. 12 H 6 Feb. 14 Feb. 15 Feb. 12 H 6 Feb. 16 Feb. 16 Feb. 17 Feb. 23 6 Feb. 18 Feb.	f c g g g	FG-FGA 6-9 2-2 6-9 3-12 6-11 0-2 5-8 9-13 2-4 39-70 \$2,6% 40.0% 40.0% der, Marc	FG-FGA 0-0 0-0 1-3 2-8 4-6 0-0 1-2 2-4 2-3 12-26 3rd: 10-2 3-4 Merritt Florida S	0-0 0-1 1-3 2-2 1-2 1-2 6-8 3-4 1-2 15-24	Off 5 2 2 0 0 2 2 1 1 1 16 4th:	Def ' 3 1 6 2 1 1 5 4 2 4 29 7-13	Tot 8 3 8 2 1 3 7 5 3 5 45	3 2 3 1 4 1 1 3 2 2 2 21 8.8%	12 4 14 10 17 1 17 23 7	1 2 1 6 3 0 5 2 0 20 20 20	1 3 0 3 2 2 1 4 1	0 0 1 0 0 1 0 0 0	0 2 2 1 1 1 3 1 0	17 23 24 27 24 14 31 27 13 200 Deadball lebounds 6
20 Shakayla Thomas 22 Ama Begbeon 50 Chatrice White 60 AJ Alix 23 Inman 23 Invaning 24 Nicki Ekhomu 13 Navasia Woolfolk 25 Savannah Wilkinson Team 7 Totals 18 15 65 79 206 1 207 7 7 7 2 3 3 45 7 7 7 7 7 7 7 7 7 7 7 7 7 7 7 7 7 7	f c g g g	FG-FGA 6-9 2-2 6-9 3-12 6-11 0-2 5-8 9-13 2-4 39-70 52.6% 40.0% 75.0% er, Marci. #13/12	FG-FGA 0-0 0-0 1-3 2-8 4-6 0-0 1-2 2-4 2-3 12-26 3rd: 10-2: 5-10 3-4 Merritt Florida S	0-0 0-1 1-3 2-2 1-2 6-8 3-4 1-2 15-24 15-24 15-24 15-24 15-24	Off 5 2 2 0 0 2 2 1 1 1 16 4th:	Def '3 1 6 2 1 1 5 4 2 4 29 7-13 2-5 4-9	Tot 8 3 8 2 1 3 7 5 3 5 45	3 2 3 1 4 1 1 3 2 2 2 21 8.8% 8.0%	12 4 14 10 17 17 23 7	1 2 1 6 3 0 5 2 0	1 3 0 3 2 2 1 4 1 1 7 7 70 9 12 14 14 14 14 14 14 14 16 16 16 16 16 16 16 16 16 16 16 16 16	0 0 1 0 0 0 1 0 0 0 0 0 2 55.7%	0 2 2 1 1 1 3 1 0 1 1 1 1 1 5	17 23 24 27 24 14 31 27 13 200 Deadball tebounds 6
20 Shakayla Thomas 22 Ama Degbeon 50 Chatrice White 60 AJ Alix 61 Alix	f c g g g 9 9 2-5 6-8 vanah larris	FG-FGA 6-9 2-2 6-9 3-12 6-11 0-2 5-8 9-13 2-4 39-70 52.6% 40.0% 75.0% 20.0% 13/12 21/13/12	FG-FGA 0-0 0-0 1-3 2-8 4-6 0-0 1-2 2-4 2-3 12-26 3rd: 10-2: 5-3: Merritt Florida S	0-0 0-1 1-3 2-2 1-2 1-2 6-8 3-4 1-2 15-24 0 50.0% 75.0% tate-AJ Al	Off 5 2 2 0 0 2 2 1 1 1 16 4th:	Def 3 1 6 2 1 1 5 4 2 9 7-13 2-5 4-9	Tot 8 3 8 2 1 3 7 5 3 5 45	3 2 3 1 4 1 1 3 2 2 2 2 2 1 1 8.8%	12 4 14 10 17 1 17 23 7	1 2 1 6 3 0 5 2 0 20 20 20 12 15	1 3 0 3 2 2 1 4 1 1 7 70 1 2 2 4 1 1 2 2 4 6 6 6 6 7 7 7 7 8 7 8 7 8 7 8 7 8 7 8 7	0 0 1 0 0 0 1 0 0 0 0 2 2 55.7% 66.2%	0 2 2 1 1 1 3 1 0 111	17 23 24 27 24 14 31 27 13 200 Deadball lebounds 6
20 Shakayla Thomas 22 Ama Degbeon 50 Chatrice White 40 AJ Alix 41 Ama Degbeon 51 Chatrice White 52 Ama Degbeon 52 Chatrice White 53 Nicki Ekhomu 53 Navannah Wilkison 54 Chatrice White 54 Chatrice White 55 Chatrice White 55 Chatrice White 56 Chatrice 56 Chatrice 56 Chatrice 56 Chatrice 57 Chatr	f c 9 9 9 100-19 2-5 6-8 ranah darris	FG-FGA 6-9 2-2 6-9 3-12 6-11 0-2 5-8 9-13 2-4 39-70 52.6% 75.0% eer, Marc #13/12	FG-FGA 0-0 0-0 1-3 2-8 4-6 0-0 1-2 2-4 2-3 12-26 3rd: 10-2: 5-3: Merritt Florida S	0-0 0-1 1-3 2-2 1-2 1-2 6-8 3-4 1-2 15-24 150.0% 50.0% 50.0%	Off 5 2 2 0 0 2 2 1 1 1 16 4th:	Def '3 1 6 2 1 1 5 4 2 4 29 7-13 2-5 4-9	Tot 8 3 8 2 1 3 7 5 3 5 45	3 2 3 1 4 1 1 3 2 2 2 21 8.8% 0.0%	12 4 14 10 17 17 23 7	1 2 1 6 3 0 5 2 0 20 20 20 12 15	1 3 0 3 2 2 1 4 1 1 7 7 70 9 12 14 14 14 14 14 14 14 16 16 16 16 16 16 16 16 16 16 16 16 16	0 0 1 0 0 0 1 0 0 0 0 0 2 55.7%	0 2 2 1 1 1 3 1 0 111	17 23 24 27 24 14 31 27 13 200 Deadball tebounds 6
20 Shakayla Thomas 22 Man Begben 50 Chatrice White 84 AJ Alix 84 AJ Alix 84 AJ Alix 85 A	f c g g g g solution of the c g g g g solution of the c g g g g solution of the c g g g g g g g g g g g g g g g g g g	FG-FGA 6-9 2-2 6-9 3-12 6-11 0-2 5-8 9-13 2-4 39-70 52.6% 40.0% 75.0% 2-4 39-70 51.6% 40.0% 75.0% 75.0	FG-FGA 0-0 0-0 1-3 2-8 4-6 0-0 1-2 2-4 2-3 12-26 3rd: 10-2: 5-3: Merritt Florida S	0-0 0-1 1-3 2-2 1-2 1-2 6-8 3-4 1-2 15-24 150.0% 50.0% 50.0%	Off 5 2 2 0 0 2 2 1 1 1 16 4th:	Def 3 1 6 2 1 1 5 4 2 9 7-13 2-5 4-9	Tot 8 3 8 2 1 3 7 5 3 5 45	3 2 3 1 4 1 3 2 2 2 21 8.8% 8.0.0% 8.4%	12 4 14 10 17 1 17 23 7	1 2 1 6 3 0 5 2 0 20 20 20 20 20 20 20 20 20 20 20 20	1 3 0 3 2 2 1 4 1 17 70 14 224 6 14 23	0 0 1 0 0 0 1 0 0 0 2 2 55.7% 66.2% 86.25%	0 2 2 1 1 1 3 1 0 0 111 F	17 23 24 27 24 14 31 27 13 200 Deadball lebounds 6

Official Basketball Box :	Scor	e Ga	ne Tota	als Fi	nal :	Staf	isti	cs						
Miami vs Clemson 01/14/18 2:00 p.m. at	C1		c (1:h		C-11		\							
Miami 72 • 12-6, 2-3 A		15011, 3	C. (LIC	iejoiiii	COII	seu	,							
Midiii 72 • 12-0, 2-3 A		Total	3-Ptr		Dah	oun	de							
* Player				FT-FTA				PF	TP	Δ	то	Blk	Stl	Min
21 Emese Hof	f	2-7	0-0	0-0	3	8	11	3	4	2	6	1	1	31
30 Ervkah Davenport	c	3-6	0-0	4-6	5	6	11	4	10	2	0	1	4	27
na Endia Banks	9	3-8	0-1	2-2	1	3	4	3	8	0	2	ô	0	20
o4 Shaneese Bailey	9	1-3	0-0	3-4	2	0	2	2	5	1	3	0	0	14
os Mykea Grav	9	5-11	2-4	2-2	0	0	0	4	14	0	4	0	1	23
oo Kevanna Harris	- 1	2-4	0-1	0-0	0	1	1	4	4	1	1	0	1	23
12 Sarah Mortensen		2-4	0-1	0-0	0	3	3	2	4	0	0	0	1	12
3 Taylor Mason		2-5	0-0	0-0	0	0	0	2	4	0	1	0	0	18
15 Neydja Petithomme		0-0	0-0	0-0	ō	0	0	0	0	0	0	0	0	5
20 Kelsey Marshall		5-7	4-5	5-6	0	3	3	2	19	4	1	0	1	25
51 Serena-Lynn Geldof		0-1	0-0	0-0	0	0	0	0	0	0	0	0	0	2
Team					1	1	2							
Totals		25-56	6-12	16-20	12	25	37	26	72	10	18	2	9	200
1st - FG %: 9-15 60.0% 2nd:	6-14	42.9%	3rd: 5-13	38.5%		5-14		7%	Game			4 6%		Deadball
3FG %: 1-1 100.0%	1-4	25.0%	2-4	50.0%	win:	2-3	66	.7%	Cuarrie	6-1	2 5	0.0%		ebounds
FT %: 4-6 66.7%	1-2	50.0%	7-8	87.5%		4-4	100	1.0%		16-	20 8	10.0%		4
uemson 60 ● 10-8, 0-5	AC													
Liemson 60 € 10-8, 0-5	AC	Total	3-Ptr		Reb	oun	ds							
	AC	Total		FT-FTA				PF	тр	А	то	Blk	StI	Min
* Player	AC	Total		FT-FTA				PF 1	TP 5	A 1	то 1	Blk 0	Stl	Min 19
Player 24 Ivy Atkism		Total FG-FGA	FG-FGA		Off	Def	Tot							
Player Vivy Atkism Vivy Atkism	f	Total FG-FGA 2-5	FG-FGA 0-0	1-4	Off	Def 2	Tot 2	1	5	1	1	0	1	19
Player 24 Ivy Atkism 44 Kobi Thornton Danielle Edwards	f	Total FG-FGA 2-5 7-9	FG-FGA 0-0 0-0	1-4 4-6	Off 0 3	Def 2 6	Tot 2 9	1	5 18	1	1 5	0	1 2	19 35
Player I vy Atkism Kobi Thornton Danielle Edwards Fran. Tagliapietra	f f g	Total FG-FGA 2-5 7-9 4-13	FG-FGA 0-0 0-0 2-6	1-4 4-6 2-2	Off 0 3 1 1	Def 2 6 0	Tot 2 9	1 1 4 2 3	5 18 12 2 2	1 4 1 2	1 5 2	0 3 1 1 0	1 2 4 0 2	19 35 34 22 27
Player Vy Atkism Kobi Thornton Danielle Edwards Fran. Tagliapietra Alexis Carter	f f g	Total FG-FGA 2-5 7-9 4-13 1-2 1-4 1-2	FG-FGA 0-0 0-0 2-6 0-0 0-1 1-1	1-4 4-6 2-2 0-0	0 3 1	Def 2 6 0 4 1	Tot 2 9 1 5 1	1 1 4 2 3 1	5 18 12 2 2 2	1 1 4 1	1 5 2 2	0 3 1 1 0 0	1 2 4 0 2	19 35 34 22 27 19
Player 24 Ivy Atkism 46 Kobi Thornton 50 Danielle Edwards 61 Fran. Tagliapietra 51 Alexis Carter 61 Destiny Thomas	f f g	Total FG-FGA 2-5 7-9 4-13 1-2 1-4	FG-FGA 0-0 0-0 2-6 0-0 0-1	1-4 4-6 2-2 0-0 0-0	Off 0 3 1 1	Def 2 6 0 4 1	Tot 2 9 1 5 1	1 1 4 2 3	5 18 12 2 2 3 0	1 4 1 2	1 5 2 2 4	0 3 1 1 0	1 2 4 0 2 1 0	19 35 34 22 27
Player Vy Atkism Kobi Thornton Danielle Edwards Fran, Tagliapietra Alexis Carter Destiny Thomas Lenise Strover Jaia Alexander	f f g	Total FG-FGA 2-5 7-9 4-13 1-2 1-4 1-2 0-0 6-14	FG-FGA 0-0 0-0 2-6 0-0 0-1 1-1 0-0 0-0	1-4 4-6 2-2 0-0 0-0 0-0 0-0 6-8	0 0 3 1 1 0 0 0 0 1 1	Def 2 6 0 4 1 1 0 4	Tot 2 9 1 5 1 1 0 5	1 1 4 2 3 1 0 4	5 18 12 2 2 3 0 18	1 4 1 2 0 0	1 5 2 2 4 1 0 4	0 3 1 1 0 0 0	1 2 4 0 2 1 0	19 35 34 22 27 19 5
Player Ivy Atkism Kobi Thornton Danielle Edwards Fran. Tagliapietra Alexis Carter Destiny Thomas Jaia Alexander Sirah Diarra	f f g	Total FG-FGA 2-5 7-9 4-13 1-2 1-4 1-2 0-0 6-14 0-1	FG-FGA 0-0 0-0 2-6 0-0 0-1 1-1 0-0 0-0 0-0	1-4 4-6 2-2 0-0 0-0 0-0 0-0 6-8 0-2	0 0 3 1 1 0 0 0 0 1 0 0	Def 2 6 0 4 1 1 0 4	Tot 2 9 1 5 1 1 0 5 0	1 1 4 2 3 1 0 4 1	5 18 12 2 2 2 3 0 18 0	1 4 1 2 0 0 1	1 5 2 2 4 1 0 4 1	0 3 1 1 0 0 0 0	1 2 4 0 2 1 0 1	19 35 34 22 27 19 5 31 2
Player I y Atkism Kobi Thornton Danielle Edwards Fran. Tagliapietra Alexis Carter Destiny Thomas Jenies Strover Jaia Alexander Sirah Diarra Kenieze Purvis	f f g	Total FG-FGA 2-5 7-9 4-13 1-2 1-4 1-2 0-0 6-14 0-1 0-0	FG-FGA 0-0 0-0 2-6 0-0 0-1 1-1 0-0 0-0 0-0 0-0	1-4 4-6 2-2 0-0 0-0 0-0 0-0 6-8 0-2 0-0	0 0 3 1 1 0 0 0 0 1 1 0 0 0 0	2 6 0 4 1 1 0 4 0	Tot 2 9 1 5 1 1 0 5 0	1 1 4 2 3 1 0 4 1 1	5 18 12 2 2 3 0 18 0	1 4 1 2 0 0 1 0	1 5 2 2 4 1 0 4 1	0 3 1 1 0 0 0 0	1 2 4 0 2 1 0 1 0	19 35 34 22 27 19 5 31 2
Player Ivy Atkism Kobi Thornton Danielle Edwards Fran. Tagliapietra Alexis Carter Destiny Thomas Jain Alexander Alexis Estrover Alexis Alexis Alexis Alexis Estrover Alexis Alexander Alexis Alexander Colorable Alexander Colorab	f f g	Total FG-FGA 2-5 7-9 4-13 1-2 1-4 1-2 0-0 6-14 0-1	FG-FGA 0-0 0-0 2-6 0-0 0-1 1-1 0-0 0-0 0-0	1-4 4-6 2-2 0-0 0-0 0-0 0-0 6-8 0-2	Off 0 3 1 1 0 0 0 0 1 0 0	Def 2 6 0 4 1 1 0 4 0 0	Tot 2 9 1 5 1 1 0 5 0 0 2	1 1 4 2 3 1 0 4 1	5 18 12 2 2 2 3 0 18 0	1 4 1 2 0 0 1	1 5 2 2 4 1 0 4 1	0 3 1 1 0 0 0 0	1 2 4 0 2 1 0 1	19 35 34 22 27 19 5 31 2
Player 24 Ivy Atkism 44 Kobi Thornton 55 Danielle Edwards 65 Fran. Tagliapietra 33 Alexis Carter 10 Destiny Thomas 22 Jenise Strover 5 Jaia Alexander 25 Kenisece Purvis 55 Tylar Bennett Team	f f g	Total FG-FGA 2-5 7-9 4-13 1-2 1-4 1-2 0-0 6-14 0-1 0-0	FG-FGA 0-0 0-0 2-6 0-0 0-1 1-1 0-0 0-0 0-0 0-0	1-4 4-6 2-2 0-0 0-0 0-0 0-0 6-8 0-2 0-0 0-2	Off 0 3 1 1 0 0 0 0 1 0 0 2 1	Def 2 6 0 4 1 1 0 4 0 0	Tot 2 9 1 5 1 1 0 5 0 0 2 2	1 1 4 2 3 1 0 4 1 1 2	5 18 12 2 2 3 0 18 0 0	1 4 1 2 0 0 1 0 0	1 5 2 2 4 1 0 4 1 0 0	0 3 1 1 0 0 0 0 0	1 2 4 0 2 1 0 1 0 0	19 35 34 22 27 19 5 31 2 0+ 6
Player Ivy Atkism Kobi Thornton Danielle Edwards Fran. Tagliapietra Alexis Carter Destiny Thomas Jain Alexander Alexis Estrover Alexis Alexis Alexis Alexis Estrover Alexis Alexander Alexis Alexander Colorable Alexander Colorab	f f g	Total FG-FGA 2-5 7-9 4-13 1-2 1-4 1-2 0-0 6-14 0-1 0-0	FG-FGA 0-0 0-0 2-6 0-0 0-1 1-1 0-0 0-0 0-0 0-0	1-4 4-6 2-2 0-0 0-0 0-0 0-0 6-8 0-2 0-0	Off 0 3 1 1 0 0 0 0 1 0 0	Def 2 6 0 4 1 1 0 4 0 0	Tot 2 9 1 5 1 1 0 5 0 0 2	1 1 4 2 3 1 0 4 1 1	5 18 12 2 2 3 0 18 0	1 4 1 2 0 0 1 0 0	1 5 2 2 4 1 0 4 1	0 3 1 1 0 0 0 0	1 2 4 0 2 1 0 1 0	19 35 34 22 27 19 5 31 2 0+ 6
Player 24 Ivy Akism 45 Kobi Thornton 55 Danielle Edwards 56 Fran, Tagliapietra 33 Alexis Carter 10 Destiny Thomas 22 Jenise Strover 51 Jalia Alexander 50 Stran Diarra 57 Korn Diarra Totals Totals Totals	f f g g g g g	Total FG-FGA 2-5 7-9 4-13 1-2 1-4 1-2 0-0 6-14 0-0 0-0 22-50	FG-FGA 0-0 0-0 2-6 0-0 0-1 1-1 0-0 0-0 0-0 0-0 0-0	1-4 4-6 2-2 0-0 0-0 0-0 6-8 0-2 0-0 0-2	Off 0 3 1 1 0 0 0 1 0 0 2 1	Def 2 6 0 4 1 1 0 4 0 0 0 1 19 5-12 0-1	Tot 2 9 1 5 1 1 0 0 5 0 0 0 2 2 2 2 8	1 1 4 2 3 1 0 4 1 1 1 2	5 18 12 2 2 3 0 18 0 0	1 1 4 1 2 0 0 0 1 0 0 0	1 5 2 2 4 1 0 4 1 0 0 0	0 3 1 1 1 0 0 0 0 0 0 0 0 0	1 2 4 0 2 1 0 1 0 0 0	19 35 34 22 27 19 5 31 2 0+ 6
Jayer Ja	f f g g g g g 8-15 2-3 0-1	Total FG-FGA 2-5 7-9 4-13 1-2 1-4 1-2 0-0 6-14 0-1 0-0 0-0 53.3% 66.7% 0.0%	FG-FGA 0-0 0-0 2-6 0-0 0-1 1-1 0-0 0-0 0-0 0-0 0-0 3-8 3rd: 6-11 1-3 3-5	1-4 4-6 2-2 0-0 0-0 0-0 0-0 6-8 0-2 0-0 0-2	Off 0 3 1 1 0 0 0 1 0 0 2 1	Def 2 6 0 4 1 1 0 0 4 0 0 0 1 1 19 5-11	Tot 2 9 1 5 1 1 0 0 5 0 0 0 2 2 2 2 8	1 1 4 2 3 1 0 4 1 1 2	5 18 12 2 2 3 0 18 0 0	1 1 4 1 2 0 0 0 1 0 0 0	1 5 2 2 4 1 0 4 1 0 0	0 3 1 1 1 0 0 0 0 0 0 0 0 0	1 2 4 0 2 1 0 1 0 0 0	19 35 34 22 27 19 5 31 2 0+ 6
Player 24 Ivy Atkism 45 Kobi Thornton 55 Danielle Edwards 56 Fran, Tagliapietra 33 Alexis Carter 30 Destiny Thomas 22 Jenies Strover 5 Jaia Alexander 50 Sirah Diarra 70 Totals Totals 17 Totals 18 Totals 18 Totals 18 Totals 18 Totals 18 Totals 18 Totals 19 Totals 19 Totals 10	f f g g g g g g g s s s s s s s s s s s	Total FG-FGA 2-5 7-9 4-13 1-2 1-4 1-2 0-0 6-14 0-1 0-0 0-0 22-50 53.3% 66.7% 0.0%	FG-FGA 0-0 0-0 2-6 0-0 0-1 1-1 0-0 0-0 0-0 0-0 0-0 3-8 3rd: 6-11 1-3 3-5	1-4 4-6 2-2 0-0 0-0 0-0 6-8 0-2 0-0 0-2	Off 0 3 1 1 0 0 0 1 0 0 2 1	Def 2 6 0 4 1 1 0 4 0 0 0 1 19 5-12 0-1	Tot 2 9 1 5 1 1 0 0 5 0 0 0 2 2 2 2 8	1 1 4 2 3 1 0 4 1 1 1 2	5 18 12 2 2 3 0 18 0 0	1 1 4 1 2 0 0 0 1 0 0 0	1 5 2 2 4 1 0 4 1 0 0 0	0 3 1 1 1 0 0 0 0 0 0 0 0 0	1 2 4 0 2 1 0 1 0 0 0	19 35 34 22 27 19 5 31 2 0+ 6
Jisyer Jisyer	f f g g g g g g g s s s s s s s s s s s	Total FG-FGA 2-5 7-9 4-13 1-2 1-4 1-2 0-0 6-14 0-1 0-0 0-0 22-50 53.3% 66.7% 0.0% Talisa Gn	FG-FGA 0-0 0-0 2-6 0-0 0-1 1-1 0-0 0-0 0-0 0-0 0-0 3-8 3rd: 6-11 1-3 3-5	1-4 4-6 2-2 0-0 0-0 0-0 6-8 0-2 0-0 0-2	Off 0 3 1 1 0 0 0 1 0 0 2 1	Def 2 6 0 4 1 1 0 4 0 0 0 1 19 5-12 0-1	Tot 2 9 1 5 1 1 0 0 5 0 0 0 2 2 2 2 8	1 1 4 2 3 1 0 4 1 1 1 2	5 18 12 2 2 3 0 18 0 0	1 1 4 1 2 0 0 0 1 0 0 0	1 5 2 2 4 1 0 4 1 0 0 0	0 3 1 1 1 0 0 0 0 0 0 0 0 0	1 2 4 0 2 1 0 1 0 0 0	19 35 34 22 27 19 5 31 2 0+ 6
Jay Player Jay Valkism Kobi Thornton Danielle Edwards Danielle Edwards Danielle Edwards Alexis Carter Alexis Carter Jess Hover Jess Hover Jess Hover Jess Hover Jess Hover Totals Jess Hover Totals Jess Hover Totals Jess Hover Totals To	f f f g g g g g g g s s s s s s s s s s	Total FG-FGA 2-5 7-9 4-13 1-2 1-4 1-2 0-0 6-14 0-1 0-0 0-0 22-50 53.3% 66.7% 0.0% Talisa Gn	FG-FGA 0-0 0-0 2-6 0-0 0-1 1-1 0-0 0-0 0-0 0-0 0-0 3-8 3-5	1-4 4-6 2-2 0-0 0-0 0-0 6-8 0-2 0-0 0-2	Off 0 3 1 1 0 0 0 1 0 0 2 1	Def 2 6 0 4 1 1 0 4 0 0 0 1 19 5-12 0-1	Tot 2 9 1 5 1 1 0 0 5 0 0 0 2 2 2 2 8	1 1 4 2 3 1 0 4 1 1 1 2	5 18 12 2 2 3 0 18 0 0	1 1 4 1 2 0 0 1 0 0 0 0	1 5 2 2 4 1 0 4 1 0 0 0	0 3 1 1 0 0 0 0 0 0 0 0 0 0 0 7.5%	1 2 4 0 2 1 0 1 0 0 0	19 35 34 22 27 19 5 31 2 0+ 6
24 Ivy Atkism 4 Kobi Thornton 05 Danielle Edwards 16 Fran. Tagliapietra 33 Alexis Carter 10 Destiny Thomas 12 Jenies Strover 15 Jaia Alexander 15 Jaia Alexander 22 Keniece Purvis 15 Tylar Bennett 16 Team 17 Totals 184 176 No. 3 311 22 39. 2 2 dd. 370 No. 3 11 22 39. 2 2 dd.	f f f g g g g g g g s s s s s s s s s s	Total FG-FGA 2-5 7-9 4-13 1-2 1-4 1-2 0-0 6-14 0-1 0-0 0-0 22-50 22-50 53.3% 65.7% 0.0% Total Formal	FG-FGA 0-0 0-0 2-6 0-0 0-1 1-1 0-0 0-0 0-0 0-0 0-0 3-8 3-6	1-4 4-6 2-2 0-0 0-0 0-0 0-0 6-8 0-2 0-0 0-2 13-24 50.0%	Off 0 3 1 1 1 0 0 0 0 1 1 0 0 2 1 1 9 4th:	Def 2 6 0 4 1 1 0 0 0 0 1 1 19 5-1: 4-8	Tot 2 9 1 5 1 1 0 0 0 0 2 2 2 2 8 1 43 6 5 6	1 1 4 2 3 1 0 4 1 1 1 2 2 20 20 In Paint	5 18 12 2 2 2 3 0 0 18 0 0 0 0 Came	1 1 4 1 2 0 0 1 0 0 0 1 0 0 0	1 5 2 2 4 1 0 0 4 1 0 0 0 20 20 20 2nd hance	0 3 1 1 0 0 0 0 0 0 0 0 0 0 0 0 0 77.5% 44.2%	1 2 4 0 0 2 1 0 0 0 0 0 111 F R	19 35 34 22 27 19 5 31 2 0+ 6 200 Deadball ebounds 5
Je Player Je Ivy Atkism Kobi Thornton Kobi Thornton Kobi Thornton Kobi Thornton Je Fran, Tagliapietra Jenies Strover Jenies Jenies Jenies Jenies Jenies Jenies Jenies Jenies Jenies Jenies Jenies Jenies Jenies Jenies Jenies Jenies Jenies Jenies Jenies Jenie	f f f g g g g g g g g g g g g g g g g g	Total FG-FGA 2-5 7-9 4-13 1-2 1-4 1-2 0-0 6-14 0-1 0-0 0-0 122-50 53.3% 66.7% 0.0% Tallisa Gn-None.	FG-FGA 0-0 0-0 2-6 0-0 0-1 1-1 0-0 0-0 0-0 0-0 3-8 3rd: 6-13 3-5 seen	1-4 4-6 2-2 0-0 0-0 0-0 0-0 6-8 0-2 0-0 0-2 13-24 50.0%	Off 0 3 1 1 0 0 0 0 1 1 0 0 0 2 1 9 4th:	Def 2 6 0 4 1 1 0 4 0 0 0 1 1 9 5-12 0-1 4-8	Tot 2 9 1 5 1 1 0 0 0 0 2 2 2 2 8 1 43 6 5 6	1 1 4 2 3 1 0 4 1 1 1 2 2 20 20	5 18 12 2 2 3 0 0 18 0 0 0 0 Garne	1 1 4 1 2 0 0 1 0 0 0 1 0 0 0	1 5 2 2 4 1 0 4 1 0 0 0 20 20 2nd	0 3 1 1 0 0 0 0 0 0 0 0 0 0 0 0 0 0 0 0	1 2 4 0 0 2 1 1 0 0 0 0 11 I FR	19 35 34 22 27 19 5 31 2 0+ 6 200 Deadball sebounds

BOX SCORES



	/21/18 1:05 pm at														
Mia	ami 65 • 14-6, 4-3	ACC	Total	3-Ptr		D - L	nun								
	Player			AFG-FGA	LET-ETA				PF	TP		то	Blk	Stil	Min
00	Kevanna Harris	f	3-9	1-2	0-0	3	6	9	0	7	3	3	0	2	26
30	Ervkah Davenport	c	4-11	0-0	2-6	5	5	10	3	10	1	2	0	2	20
03	Endia Banks	q	2-5	1-1	1-2	0	5	5	0	6	2	1	1	0	21
0.5	Shaneese Bailey	9	4-8	0-1	4-4	1	4	5	3	12	3	1	1	1	23
05	Mykea Gray	9	2-7	1-3	2-2	Ô	1	1	0	7	0	2	0	3	24
12	Sarah Mortensen	9	4-7	3-5	0-0	1	2	3	0	11	0	0	1	0	21
13	Taylor Mason		1-2	0-0	0-2	Ô	0	0	0	2	0	0	0	0	15
15	Neydja Petithomme		0-3	0-1	0-0	0	0	0	2	Õ	3	1	0	0	17
20	Kelsev Marshall		3-7	1-3	0-0	1	0	1	2	7	2	0	0	0	16
51	Serena-Lynn Geldof		1-2	0-0	1-2	0	2	2	2	3	1	1	1	2	17
	Team					3	1	4				1			
_	Totals		24-61	7-16	10-18	14	26	40	12	65	15	12	4	10	200
	3FG %: 3-6 50.0% FT %: 0-0 0.0%	d: 7-15 3-3 4-4	46.7% 100.0% 100.0%	3rd: 5-13 1-3 3-8	38.5% 33.3% 37.5%	4th:	4-14 0-4 3-6		3.6% 3.0% 3.0%	Game	7-1 10-		9.3% 3.8% 5.6%		Leboun
Во	3FG %: 3-6 50.0% FT %: 0-0 0.0% ston College 43 ● 6	3-3 4-4	100.0% 100.0%	1-3 3-8	33.3%		0-4 3-6	50	0.0%	Game	7-1	6 4	3.8%		
	FT%: 0-0 0.0% ston College 43 • 6	3-3 4-4	100.0% 100.0% I-5 AC	1-3 3-8 C 3-Ptr	33.3% 37.5%	Reb	0-4 3-6	ds .).0%).0%	TP	7-1 10-	6 4 18 5	3.8% 5.6%	R	teboun 3
	FT%: 0-0 0.0% ston College 43 ● 6 Player	3-3 4-4 i-13, 1	100.0% 100.0% I-5 AC	1-3 3-8	33.3% 37.5%	Reb	0-4 3-6 louni	ds Tot	0.0% 0.0%		7-1 10-	6 4 18 5	3.8% 5.6%		teboun 3
	FT%: 0-0 0.0% ston College 43 • 6	3-3 4-4	100.0% 100.0% -5 ACI Total FG-FG/	1-3 3-8 C 3-Ptr A FG-FGA	33.3% 37.5% FT-FTA	Reb Off	0-4 3-6	ds .).0%).0%	TP	7-1 10-	6 4 18 5	3.8% 5.6% Blk	StI	Min
## 02	ston College 43 • 6 Player Georgia Pineau	3-3 4-4 i-13, 1	-5 ACC Total FG-FG/ 6-9	3-Ptr A FG-FGA 0-0	33.3% 37.5% FT-FTA 4-5	Reb Off	0-4 3-6 iouni Def 7 5 3	ds Tot	PF 2 3 1	TP 16	7-1 10- A	TO 2 2 3	3.8% 5.6% Blk	Stl	Min 29
## 02 11	ston College 43 • 6 Player Georgia Pineau Emma Guy Andie Anastos Taylor Ortlepp	3-3 4-4 i-13, 1	100.0% 100.0% -5 ACC Total FG-FG/ 6-9 2-8 0-2 2-10	3-Ptr A FG-FGA 0-0 0-0 0-1 0-6	33.3% 37.5% FT-FTA 4-5 0-0 0-0 0-0	Ret Off 1 3 0 0	0-4 3-6 10uni Def 7 5 3	ds Tot 8 8 8	PF 2 3 1 3	TP 16 4 0 4	7-1 10- A 1 1 4	TO 2 2 3 5	3.8% 5.6% Blk 1 3 0	Stl 1 0 0 0	Min 29 28 31 26
## 02 11 03	ston College 43 • 6 Player Georgia Pineau Emma Guy Andie Anastos Taylor Ortlepp Milan Bolden-Morris	3-3 4-4 i-13, 1	-5 ACC Total FG-FG/ 6-9 2-8 0-2 2-10 4-12	3-Ptr A FG-FGA 0-0 0-0 0-1 0-6 2-8	33.3% 37.5% FT-FTA 4-5 0-0 0-0 0-0 1-2	Reb Off 1 3 0 0	0-4 3-6 00uni Def 7 5 3 2	ds Tot 8 8 3 2	PF 2 3 1 3 1	TP 16 4 0 4	7-1 10- A 1 1 4 1	TO 2 2 3 5 2	3.8% 5.6% Blk 1 3 0 0	Stl 1 0 0 0 2	Min 29 28 31 26 34
02 11 03 04 23 05	ston College 43 • 6 Player Georgia Pineau Emma Guy Andie Anastos Taylor Ortlepp Milan Bolden-Morris Rachel Gartner	3-3 4-4 i-13, 1 f f g	-5 AC Total FG-FG/ 6-9 2-8 0-2 2-10 4-12 0-0	3-Ptr A FG-FGA 0-0 0-1 0-6 2-8 0-0	33.3% 37.5% FT-FTA 4-5 0-0 0-0 1-2 0-0	Reb Off 1 3 0 0 1	0-4 3-6 10umi Def 7 5 3 2 3	ds Tot 8 8 3 2 4	PF 2 3 1 3 1 0	TP 16 4 0 4 11	7-1 10- A 1 1 4 1 1 0	TO 2 2 3 5 2 1	3.8% 5.6% Blk 1 3 0 0 0	Stl 0 0 0 2 0	Min 29 28 31 26 34 3
02 11 03 04 23 05 21	FT %: 0-0 0.0% ston College 43 • 6 Player Georgia Pineau Emma Guy Andie Anastos Taylor Ortlepp Milan Bolden-Morris Rachel Gartner Martina Mosetti	3-3 4-4 i-13, 1 f f g	-5 ACI Total FG-FG/ 6-9 2-8 0-2 2-10 4-12 0-0 1-4	3-Ptr A FG-FGA 0-0 0-1 0-6 2-8 0-0 1-2	33.3% 37.5% FT-FTA 4-5 0-0 0-0 1-2 0-0 0-0	Reb Off 1 3 0 0 1 0	0-4 3-6 00uni Def 7 5 3 2 3 1	ds Tot 8 8 3 2 4 1	PF 2 3 1 3 1 0 0 0	TP 16 4 0 4 11 0 3	7-1 10- 1 1 4 1 1 0 0	TO 2 2 3 5 2 1 1	3.8% 5.6% Blk 1 3 0 0 0 0	Stl 1 0 0 0 2 0 0 0	Min 29 28 31 26 34 3 17
02 11 03 04 23 05 21 31	ston College 43 • 6 Player Georgia Pineau Emma Guy Andie Anastos Taylor Ortlepp Milan Bolden-Morris Rachel Gartner Martina Mosetti Sydney Lowery	3-3 4-4 i-13, 1 f f g	FG-FG/ 6-9 2-8 0-2 2-10 4-12 0-0 1-4 2-5	3-Ptr A FG-FGA 0-0 0-1 0-6 2-8 0-0 1-2 1-1	33.3% 37.5% FT-FTA 4-5 0-0 0-0 1-2 0-0 0-0 0-0	Reb Off 1 3 0 0 1 0 0 2	0.4 3.6 00uni Def 7 5 3 2 3 1 1	ds Tot 8 8 3 2 4 1 1 6	PF 2 3 1 3 1 0 0 4	TP 16 4 0 4 11 0 3 5	7-1 10- 1 1 1 4 1 1 0 0	TO 2 2 3 5 2 1 1 2	3.8% 5.6% Blk 1 3 0 0 0 0	Sti 1 0 0 0 2 0 0 1 1	Min 29 28 31 26 34 3 17 28
02 11 03 04 23 05 21 31	ston College 43 • 6 Player Georgia Pineau Emma Guy Andie Anastos Taylor Ortlepp Milan Bolden-Morris Rachel Gartner Martina Mosetti Sydney Lowery Katie Quandt	3-3 4-4 i-13, 1 f f g	-5 ACI Total FG-FG/ 6-9 2-8 0-2 2-10 4-12 0-0 1-4	3-Ptr A FG-FGA 0-0 0-1 0-6 2-8 0-0 1-2	33.3% 37.5% FT-FTA 4-5 0-0 0-0 1-2 0-0 0-0	Reb Off 1 3 0 0 1 0 0 2	0-4 3-6 nouni 7 5 3 2 3 1 1 4 0	ds Tot 8 8 8 3 2 4 1 1 6 0	PF 2 3 1 3 1 0 0 0	TP 16 4 0 4 11 0 3	7-1 10- 1 1 4 1 1 0 0	TO 2 2 3 5 2 1 1 2 0	3.8% 5.6% Blk 1 3 0 0 0 0	Stl 1 0 0 0 2 0 0 0	Min 29 28 31 26 34 3 17
02 11 03 04 23 05 21 31	ston College 43 • 6 Player Georgia Pineau Emma Guy Andie Anastos Taylor Ortlepp Milan Bolden-Morris Rachel Gartner Martina Mosetti Sydney Lowery Katie Quandt Team	3-3 4-4 i-13, 1 f f g	100.0% 100.0% -5 ACI Total FG-FG/ 6-9 2-8 0-2 2-10 4-12 0-0 1-4 2-5 0-1	3-8 C 3-Ptr A FG-FGA 0-0 0-1 0-6 2-8 0-0 1-2 1-1 0-0	33.3% 37.5% FT-FTA 4-5 0-0 0-0 1-2 0-0 0-0 0-0 0-0	Reb Off 1 3 0 0 1 0 0 2 0 2	0-4 3-6 nouni Def 7 5 3 2 3 1 1 4 0 1	ds Tot 8 8 3 2 4 1 1 6 0 3	PF 2 3 1 3 1 0 0 4 0	TP 16 4 0 4 11 0 3 5	A 1 1 1 4 1 1 0 0 0	TO 2 2 3 5 2 1 1 2 0 2	Blk 1 3 0 0 0 0 0	Stl 1 0 0 0 2 0 0 1 0	Min 29 28 31 26 34 3 17 28 4
02 11 03 04 23 05 21 31	ston College 43 • 6 Player Georgia Pineau Emma Guy Andie Anastos Taylor Ortlepp Milan Bolden-Morris Rachel Gartner Martina Mosetti Sydney Lowery Katie Quandt	3-3 4-4 i-13, 1 f f g	FG-FG/ 6-9 2-8 0-2 2-10 4-12 0-0 1-4 2-5	3-8 C 3-Ptr A FG-FGA 0-0 0-1 0-6 2-8 0-0 1-2 1-1 0-0	33.3% 37.5% FT-FTA 4-5 0-0 0-0 1-2 0-0 0-0 0-0	Reb Off 1 3 0 0 1 0 0 2	0-4 3-6 nouni 7 5 3 2 3 1 1 4 0	ds Tot 8 8 8 3 2 4 1 1 6 0	PF 2 3 1 3 1 0 0 4 0	TP 16 4 0 4 11 0 3 5	A 1 1 1 4 1 1 0 0 0	TO 2 2 3 5 2 1 1 2 0	3.8% 5.6% Blk 1 3 0 0 0 0	Sti 1 0 0 0 2 0 0 1 1	Min 29 28 31 26 34 3 17 28
88 02 11 03 04 23 05 21 31 42	ston College 43 • 6 Player Georgia Pineau Emma Guy Andie Anastos Taylor Ortlepp Milan Bolden-Morris Rachel Gartner Martina Mosetti Sydney Lowery Katie Quandt Team Totals	3-3 4-4 i-13, 1 f f g g	100.0% 100.0% -5 ACI Total FG-FG/ 6-9 2-8 0-2 2-10 4-12 0-0 1-4 2-5 0-1 17-51	3-8 C 3-Ptr FG-FGA 0-0 0-0 0-1 0-6 2-8 0-0 1-2 1-1 0-0 4-18	33.3% 37.5% 4-5 0-0 0-0 1-2 0-0 0-0 0-0 0-0 5-7	Reb Off 1 3 0 0 1 0 0 2 0 2	0-4 3-6 nounn Def 7 5 3 2 3 1 1 4 0 1 27	ds Tot 8 8 3 2 4 1 1 6 0 3	PF 2 3 1 3 1 0 0 4 0 0 14 0 8%	TP 16 4 0 4 11 0 3 5 0	7-1 10- 11 1 1 4 1 1 1 0 0 0 2 2 10 10	TO 2 2 3 5 2 1 1 2 0 2 2 0 51 3	Blk 1 3 0 0 0 0 0 0 0 4 3,3%	Stl 1 0 0 0 2 0 0 0 1 0 0 4	Min 29 28 31 26 34 3 17 28 4
88 02 11 03 04 23 05 21 31 42	ston: College 43 • 6 Player Georgia Pineau Emma Guy Andie Anastos Taylor Ortlepp Milan Bolden-Morris Rachel Gartner Martina Mosetti Sydney Lowery Katie Quandt Team Totals	3.3 4.4 i-13, 1 f f g g	100.0% 100.0% -5 ACC Total FG-FG/ 6-9 2-8 0-2 2-10 4-12 0-0 1-4 2-5 0-1	3-8 C 3-Ptr A FG-FGA O-0 0-1 0-6 2-8 0-0 1-2 1-1 0-0 4-18	33.3% 37.5% FT-FTA 4-5 0-0 0-0 0-0 1-2 0-0 0-0 0-0 0-0	Reb Off 1 3 0 0 1 0 0 2 0 2	0-4 3-6 round Def 7 5 3 2 3 1 1 4 0 1 27	ds Tot 8 8 8 3 2 4 1 1 6 0 3 3 3 6	PF 2 3 1 3 1 0 0 4 0 0 14	TP 16 4 0 4 11 0 3 5 0	A 1 1 4 1 1 0 0 0 2	TO 2 2 3 5 2 1 1 2 2 0 2 2 2 0 5 1 8 8 2	Blk 1 3 0 0 0 0 0 0 4	Stl 1 0 0 0 2 0 0 0 1 0 0 4	Min 29 28 31 26 34 3 17 28 4 200 Deadba
88 02 11 03 04 23 05 21 31 42	FT %: 0-0 0.0% Ston College 43 • 6 Player Georgia Pineau Emma Guy Andie Anastos Taylor Ortlepp Milan Bolden-Morris Rachel Gartner Martina Mosetti Sydney Lowery Katie Quandt Team 10 10 10 10 10 10 10 10 10 10 10 10 10	3-3 4-4 i-13, 1 f f g g g	100.0% 100.0% 100.0% Total FG-FG/ 6-9 2-8 0-2 2-10 4-12 0-0 1-4 2-5 0-1 17-51 25.0% 75.0%	3-Ptr A FG-FGA 0-0 0-0 0-1 0-6 2-8 0-0 1-2 1-1 0-0 4-18 3rd: 5-13 0-1	33.3% 37.5% FT-FTA 4-5 0-0 0-0 1-2 0-0 0-0 0-0 0-0 5-7	Reb Off 1 3 0 0 1 0 0 2 0 2	0-4 3-6 round 7 5 3 2 3 1 1 4 0 1 27	ds Tot 8 8 8 3 2 4 1 1 6 0 3 3 3 6	PF 2 3 1 3 1 0 0 4 0 0 14 0 0 14 1.8%	TP 16 4 0 4 11 0 3 5 0	A 1 1 4 1 1 0 0 0 2	TO 2 2 3 5 2 1 1 2 2 0 2 2 2 0 5 1 8 8 2	3.8% 5.6% Blk 1 3 0 0 0 0 0 0 4	Stl 1 0 0 0 2 0 0 0 1 0 0 4	Min 29 28 31 26 34 3 17 28 4
02 11 03 04 23 05 21 31 42	Ston College 43 • 6 Player Georgia Pineau Emma Guy Andie Anastos Taylor Ortepp Milan Bolden-Morts Rachel Gartner Martina Mosetti Sydney Lowery Katie Quandt Team Totals 16 % 5 . 5 . 13 38.5% 28.76 % . 5 . 2 0.5%	3.3 4.4 i-13, 1 f f g g g	100.0% 100.0%	3-8 C 3-Ptr A FG-FGA O-0 0-0 0-1 0-6 2-8 0-0 1-2 1-1 0-0 4-18 3rd: 5-13 1-3 0-1	33.3% 37.5% FT-FTA 4-5 0-0 0-0 1-2 0-0 0-0 0-0 0-0 5-7	Reb Off 1 3 0 0 1 0 0 2 0 2	0-4 3-6 round 7 5 3 2 3 1 1 4 0 1 27	ds Tot 8 8 8 3 2 4 1 1 6 0 3 3 3 6	PF 2 3 1 3 1 0 0 4 0 0 14 0 0 14 1.8%	TP 16 4 0 4 11 0 3 5 0	A 1 1 4 1 1 0 0 0 2	TO 2 2 3 5 2 1 1 2 2 0 2 2 2 0 5 1 8 8 2	3.8% 5.6% Blk 1 3 0 0 0 0 0 0 4	Stl 1 0 0 0 2 0 0 0 1 0 0 4	Min 29 28 31 26 34 3 17 28 4 200 Deadba
98 02 11 03 04 23 05 21 31 42 1st Office Atte	FF%: 0 0 0.0% Ston College 43 • 6 Player Georgia Pineau Emma Gily Andie Anastos Taylor Ordepa Milan Bolden-Morris Rachel Gartner Martina Mosetti Sydney Lowery Katie Quandt Totals	9 9 9 4d: 3-12 1-6 3-4 Gallien Boston (100.0% 100.0%	3-8 C 3-Ptr A FG-FGA 0-0 0-1 0-6 2-8 0-0 1-2 1-1 0-0 4-18 3rd: 5-13 0-1 esch	33.3% 37.5% FT-FTA 4-5 0-0 0-0 1-2 0-0 0-0 0-0 0-0 5-7	Reb Off 1 3 0 0 1 0 0 2 0 2	0-4 3-6 round 7 5 3 2 3 1 1 4 0 1 27	ds Tot 8 8 8 3 2 4 1 1 6 0 3 3 3 6	PF 2 3 1 3 1 0 0 4 0 0 14 0 0 14 1.8%	TP 16 4 0 4 11 0 3 5 0	A 1 1 1 4 1 1 0 0 0 2 10 10 10 10 10 10 10 10 10 10 10 10 10	TO 2 2 3 5 2 1 1 2 2 0 2 2 2 0 5 1 8 8 2	3.8% 5.6% Blk 1 3 0 0 0 0 0 0 4	Sti 1 0 0 0 2 0 0 1 0 0 4	Min 29 28 31 26 34 3 17 28 4 200 Deadba
98 02 11 03 04 23 05 21 31 42 1st Office Atte	Ffs. 00 60% Player Georgia Pineau Emma Guy Andie Anastos Taylor Ortlega Martina Mosetti Sydney Lowery Katle Quant Totals Ffs. 03 60% Ffs. 05 60% All Martina Mosetti Team Totals Totals Martina Mosetti Team Totals Martina Mosetti Team Team Totals Martina Mosetti Martina Mosett	9 9 9 4d: 3-12 1-6 3-4 Gallien Boston (100.0% 100.0% 100.0% 100.0% 100.0% 100.0% 100.0% 16-9 2-8 0-2 2-10 4-12 0-0 1-4 2-5 0-1 17-51 25.0% 16.7% 75.0% Mark Recollege-N	3-8 C 3-Ptr A FG-FGA O-0 O-1 O-6 C-8 O-0 1-1 O-0 1-1 O-0 1-1 O-0 1-1 O-0 1-1 O-0 1-1 O-0 0-1 O-1 O-1 O-1 O-1 O-1 O-1 O-1 O-1 O-1 O	33.3% 37.5% FT-FTA 4-5 0-0 0-0 1-2 0-0 0-0 0-0 0-0 5-7 38.5% 0.0%	Reb Off 1 3 0 0 1 0 0 2 0 2	0-4 3-6 round 7 5 3 2 3 1 1 4 0 1 27	ds Tot 8 8 8 3 2 4 1 1 6 0 0 3 3 3 6	PF 2 3 1 3 1 0 0 4 0 0 14 0.8% 8.5% 8.5%	TP 16 4 0 4 11 0 3 5 0	A 1 1 1 4 1 1 1 0 0 0 2 10	TO 2 2 3 5 2 1 1 2 0 2 20 551 3 8 2 7 7 7	3.8% 5.6% Blk 1 3 0 0 0 0 0 0 0 0 0 0 0 0 0 0 0 0 0 0	Stl 1 0 0 0 2 0 0 1 0 8 8 8 8 8 8 8 8 8 8 8 8 8 8 8 8	Min 29 28 31 26 34 3 17 28 4

Official Basketball Box #4/4 Louisville vs Miar 01/25/18 11:02 a.m. a	ni							cs						
#4/4 Louisville 84 • 2:	1-1.	7-1 AC	:											
		Total	3-Ptr		Ret	ounc	ds							
## Plaver		FG-FGA	FG-FGA	FT-FTA	Off	Def 1	Tot	PF	TP	Α.	то в	Blk	stil	Min
02 Myisha Hines-Allen	*	11-13	1-1	3-4	2	9	11	4	26	1	2	1	1	32
03 Sam Fuehring	*	6-7	1-1	4-6	2	2	4	4	17	2	1	1	0	26
11 Arica Carter		1-4	0-1	4-4	2	2	4	3	6	7	4	0	0	33
23 Jazmine Jones	*	3-7	0-0	4-6	0	2	2	5	10	0	3	0	1	23
25 Asia Durr		1-7	0-3	5-7	0	1	1	3	7	1	3	0	2	31
01 Dana Evans		3-5	2-2	1-2	0	2	2	5	9	1	1	0	1	22
10 Sydney Zambrotta		1-2	1-2	2-2	2	ō	2	1	5	1	ô	0	ô	8
21 Kylee Shook		0-3	0-2	0-0	0	2	2	1	0	1	0	0	0	6
24 Jessica Laemmle		0-0	0-0	0-0	0	ñ	ō	î	0	Ô	1	0	0	3
33 Bionca Dunham		1-1	0-0	2-4	1	2	3	3	4	1	1	1	0	16
Team			"		3	3	6	-	-	•	2	•	~	10
Totals		27-49	5-12	25-35	12		37	30	84	15	18	3	5	200
3FG %: 0-3 0.0% FT %: 7-10 70.0%	6-13 2-3 2-4	46.2% 66.7% 50.0%	3rd: 8-10 2-2 8-10	100.0%	4th:	6-11 1-4 8-11	25	1.5% 1.0% 1.7%	Game	27-4 5-1 25-3	41	.1% 1.7% 1.4%		eadba ebouni 6,1
Miami 74 • 14-7, 4-4 A	CC		3-Ptr			nounc								
es.		Total		FT-FTA				PF	I				انت	
## Player						Def 1			TP		TO E		Stl	Min
00 Keyanna Harris		1-3	1-2	0-0	0	1	1	5	3	1	0	0	0	11
03 Endia Banks		4-6	0-1	1-2 6-9	0	2	2	3	9	0	3	0	0	25
04 Shaneese Bailey		1-6	0-1				1							
os Mykea Gray	*	4-16	1-6	4-5	0	0	0	4	13	4	3	0	0	34
30 Erykah Davenport		4-7	0-0	2-5	6	3	9	4	10	0	2	0	6	30
12 Sarah Mortensen		0-2	0-1	0-0	0	3	3	2	0	0	1	0	0	18
13 Taylor Mason		0-1	0-0	0-0	0	0	0	1	0	0	0	0	0	11
15 Neydja Petithomme		0-1	0-1	0-0	0	0	0	0	0	2	1	0	1	11
20 Kelsey Marshall		3-9	3-7	2-2	0	2	2	3	11	0	1	0	0	18
21 Emese Hof		7-9	0-0	6-6	0	2	2	1	20	1	0	0	2	21
Team Totals		24-60	5-19	21-29	11	14	5 25	76	74	9	1	0	9	200
	6-15 2-8 0-0	40.0% 25.0% 0.0%	3rd: 5-10 1-2	50.0%		7-20 1-4 8-9	35	.0% i.0% i.9%	,	24-6	0 40	1.0%	D	eadba ebouni 7
Officials: Luis Gonzalez, Angela Technical fouls: #4/4 Louisville Attendance: 2706	None.	Miami-N	one.											
Score by periods	1st	2nd 3rd		Total		Points		In Paint	Off T/C		2nd ance	Fas		Bench
#4/4 Louisville	21	16 26		84		Points	•	Paint 34	T/C	, cr	ance 9	Brea	aK i	Bench 18
Miami	16	14 21	23	74		UM		32	15		13	3		31
Last FG - UL 4th-02:36, UM 4th-00 Largest lead - UL by 16 4th-08:47, UL led for 39:03. UM led for 00:32.	UM by	1 1st-09:2 was tied f	3. or 00:24.						ore tie sad cha					

	icial Basketball Box	Score	e Gar	me Tota	als Fi	inal	Stat	isti	cs						
	mi vs Virginia Tech /28/18 2:00 p.m. at	Cacc	ell Coli	coum	Rlackeh	ura	Va								
			en co	Seum,	Diacks	Juig	, •								
Mia	ami 82 • 15-7, 5-4 A	cc	Tabal	2.04-		D = 1									
	e.		Total	3-Ptr	l		oun			-mal				ا	
00	Player	_		FG-FGA					PF	TP		TO		Stl	Min
03	Endia Banks		1-8	0-2	2-2	1	4	5	1	4	2	3	0	0	22
04	Shaneese Bailey	*	1-3	0-0	4-6	2	1	3	1	6	3	2	0	1	23
05	Mykea Gray		2-10	1-2	0-0	0	0	0	1	5	3	2	0	1	29
21	Emese Hof	*	2-3	0-0	3-4	0	4	4	4	7	0	0	2	0	16
30	Erykah Davenport		6-8	0-0	10-12	3	2	5	4	22	0	3	2	1	29
00	Keyanna Harris		4-5	1-1	4-5	2	8	10	2	13	1	3	0	0	25
12	Sarah Mortensen		3-5	2-3	0-0	1	1	2	1	8	0	1	0	1	18
13	Taylor Mason		1-3	1-1	0-0	2	0	2	0	3	0	0	0	0	7
20	Kelsey Marshall		5-10	2-7	2-2	1	2	3	3	14	1	1	0	2	28
51	Serena-Lynn Geldof		0-1	0-0	0-2	0	0	0	0	0	0	0	0	0	3
	Team					2	0	2							
	Totals		25-56	7-16	25-33	14	22	36	17	82	10	15	4	6	200
Vir	ginia Tech 78 • 14-8	8, 3-€	Total	3-Ptr		Rel	oun	ds							
	Player		FG-FGA	FG-FGA	L	100		T-4	PF	TP	Α	TO	DIL	Stl	Min
					FI-FIA	UΠ	Der	TOL		IP.			DIK	Su	PHI
01	Taylor Emery		6-12	1-4	1-2	2	6	8	1	14	1	3	1	0	36
	Taylor Emery Kendyl Brooks		6-12 1-5					8	1						36
10				1-4	1-2	2 0 5	6 0 4	8 0 9	3	14	0	3	1	0	36 23
10 11	Kendyl Brooks		1-5	1-4 1-5	1-2 0-0	2	6	8	1	14 3	1	3	1	0	36 23 34
11	Kendyl Brooks Regan Magarity	•	1-5 5-9	1-4 1-5 4-6	1-2 0-0 3-4	2 0 5	6 0 4	8 0 9 5 2	1 3 3 2 4	14 3 17 25 0	0	3 0 5	1 0 1	0 0 1 0	36
10 11 23 25	Kendyl Brooks Regan Magarity Rachel Camp		1-5 5-9 9-15	1-4 1-5 4-6 1-4	1-2 0-0 3-4 6-7	2 0 5 2	6 0 4 3	8 0 9 5 2	1 3 3 2	14 3 17 25	1 0 1 2	3 0 5	1 0 1	0 0 1 0	36 23 34 35 21
10 11 23 25 02	Kendyl Brooks Regan Magarity Rachel Camp Alexis Jean		1-5 5-9 9-15 0-5	1-4 1-5 4-6 1-4 0-1	1-2 0-0 3-4 6-7 0-0	2 0 5 2 0	6 0 4 3 2	8 0 9 5 2 1 3	1 3 3 2 4	14 3 17 25 0	1 0 1 2 2	3 0 5 1 2	1 0 1 0 0	0 0 1 0 1 0	36 23 34 35 21
10 11 23 25 02 12	Kendyl Brooks Regan Magarity Rachel Camp Alexis Jean Aisha Sheppard		1-5 5-9 9-15 0-5 2-7	1-4 1-5 4-6 1-4 0-1 1-5	1-2 0-0 3-4 6-7 0-0 1-1	2 0 5 2 0	6 0 4 3 2	8 0 9 5 2	1 3 3 2 4 2	14 3 17 25 0 6	1 0 1 2 2	3 0 5 1 2	1 0 1 0 0	0 0 1 0 1	36 23 34 35 21 15 29
10 11 23 25 02 12	Kendyl Brooks Regan Magarity Rachel Camp Alexis Jean Aisha Sheppard Chanette Hicks		1-5 5-9 9-15 0-5 2-7 4-7	1-4 1-5 4-6 1-4 0-1 1-5 0-0	1-2 0-0 3-4 6-7 0-0 1-1 5-8	2 0 5 2 0 0 2	6 0 4 3 2 1	8 0 9 5 2 1 3	1 3 3 2 4 2 5	14 3 17 25 0 6 13	1 0 1 2 2 2 1 4	3 0 5 1 2 1 2	1 0 1 0 0 1 1	0 0 1 0 1 0	36 23 34 35 21 15 29
10 11 23 25 02 12	Kendyl Brooks Regan Magarity Rachel Camp Alexis Jean Aisha Sheppard Chanette Hicks Kaela Kinder		1-5 5-9 9-15 0-5 2-7 4-7 0-0	1-4 1-5 4-6 1-4 0-1 1-5 0-0	1-2 0-0 3-4 6-7 0-0 1-1 5-8 0-0	2 0 5 2 0 0 2	6 0 4 3 2 1 1	8 0 9 5 2 1 3	1 3 3 2 4 2 5	14 3 17 25 0 6 13	1 0 1 2 2 1 4	3 0 5 1 2 1 2	1 0 1 0 0 1 1 1	0 0 1 0 1 0 1 0	36 23 34 35 21 15 29
10 11 23 25 02 12	Kendyl Brooks Regan Magarity Rachel Camp Alexis Jean Aisha Sheppard Chanette Hicks Kaela Kinder Michelle Berry		1-5 5-9 9-15 0-5 2-7 4-7 0-0	1-4 1-5 4-6 1-4 0-1 1-5 0-0	1-2 0-0 3-4 6-7 0-0 1-1 5-8 0-0	2 0 5 2 0 0 2 0	6 0 4 3 2 1 1 1	8 0 9 5 2 1 3 1	1 3 3 2 4 2 5	14 3 17 25 0 6 13	1 0 1 2 2 1 4	3 0 5 1 2 1 2	1 0 1 0 0 1 1 1	0 0 1 0 1 0 1 0	36 23 34 35 21 15 29
10 11 23 25 02 12 14 20	Kendyl Brooks Regan Magarity Rachel Camp Alexis Jean Aisha Sheppard Chanette Hicks Kaela Kinder Michelle Berry Team Totals	:	1-5 5-9 9-15 0-5 2-7 4-7 0-0 0-2	1-4 1-5 4-6 1-4 0-1 1-5 0-0 0-0 0-1	1-2 0-0 3-4 6-7 0-0 1-1 5-8 0-0 0-0	2 0 5 2 0 0 2 0 1 1	6 0 4 3 2 1 1 1 1 0	8 0 9 5 2 1 3 1 2 1	1 3 3 2 4 2 5 2 2	14 3 17 25 0 6 13 0 0	1 0 1 2 2 1 4 0 0	3 0 5 1 2 1 2 2 0	1 0 1 0 0 1 1 1 0 1	0 0 1 0 1 0 1 0	36 23 34 35 21 15 29 4
10 11 23 25 02 12 14 20	Kendyl Brooks Regan Magarity Rachel Camp Alexis Jean Aisha Sheppard Chanette Hicks Kaela Kinder Michelle Berry Team Totals		1-5 5-9 9-15 0-5 2-7 4-7 0-0 0-2	1-4 1-5 4-6 1-4 0-1 1-5 0-0 0-0	1-2 0-0 3-4 6-7 0-0 1-1 5-8 0-0 0-0	2 0 5 2 0 0 2 0 1 1	6 0 4 3 2 1 1 1	8 0 9 5 2 1 3 1 2 1 32	1 3 3 2 4 2 5 2 2	14 3 17 25 0 6 13 0	1 0 1 2 2 1 4 0 0	3 0 5 1 2 1 2 2 0	1 0 1 0 0 1 1 1 0 1	0 0 1 0 1 0 1 0 0 3	36 23 34 35 21 15 29
10 11 23 25 02 12 14 20	Keńdyl Brooks Regan Magarity Rachel Camp Alexis Jean Alsha Sheppard Chanette Hicks Kaela Kinder Michelle Berry Team Totals	5-12 1-6 5-7	1-5 5-9 9-15 0-5 2-7 4-7 0-0 0-2 27-62 41.7% 16.7% 71.4%	1-4 1-5 4-6 1-4 0-1 1-5 0-0 0-0 0-1 8-26	1-2 0-0 3-4 6-7 0-0 1-1 5-8 0-0 0-0	2 0 5 2 0 0 2 0 1 1	6 0 4 3 2 1 1 1 1 0 19	8 0 9 5 2 1 3 1 2 1 32	1 3 3 2 4 2 5 2 2 2 2	14 3 17 25 0 6 13 0 0	1 0 1 2 2 1 4 0 0	3 0 5 1 2 1 2 2 0	1 0 1 0 0 1 1 1 0 1	0 0 1 0 1 0 1 0 0 3	36 23 34 35 21 15 29 4 3 200 eadb
10 11 23 25 02 12 14 20 Office	Keńdyl Brooks Regan Magarity Rachel Camp Alexis Jean Alisha Sheppard Chanette Hicks Kaela Kinder Michelle Berry Team Totals	5-12 1-6 5-7	1-5 5-9 9-15 0-5 2-7 4-7 0-0 0-2 27-62 41.7% 71.4% h, Dawn h	1-4 1-5 4-6 1-4 0-1 1-5 0-0 0-1 8-26 3-6 6-8	1-2 0-0 3-4 6-7 0-0 1-1 5-8 0-0 0-0	2 0 5 2 0 0 2 0 1 1	6 0 4 3 2 1 1 1 1 0 19	8 0 9 5 2 1 3 1 2 1 32	1 3 3 2 4 2 5 2 2 2 2	14 3 17 25 0 6 13 0 0	1 0 1 2 2 1 4 0 0	3 0 5 1 2 1 2 2 0	1 0 1 0 0 1 1 1 0 1	0 0 1 0 1 0 1 0 0 3	36 23 34 35 21 15 29 4 3 200 eadb
10 11 23 25 02 12 14 20 1st Office Tech	Kendyl Brooks Regan Magarity Rachel Camp Alexis Jean Alsha Sheppard Chanette Hicks Kaela Kinder Michelle Berry Team Totals 1-76 % 6-17 35.3% 2nd, 376 % 2-10 20.5% 2nd 1-76 % 6-17 % 5-10 0.0% 2nd 1-76 % 6-17 % 6-17 % 5-10 0.0% 2nd 1-76 % 6-17 % 6-1	5-12 1-6 5-7	1-5 5-9 9-15 0-5 2-7 4-7 0-0 0-2 27-62 41.7% 16.7% 71.4% h, Dawn M	1-4 1-5 4-6 1-4 0-1 1-5 0-0 0-0 0-1 8-26 3-6-8 Marsh e.	1-2 0-0 3-4 6-7 0-0 1-1 5-8 0-0 0-0	2 0 5 2 0 0 2 0 1 1	6 0 4 3 2 1 1 1 1 0 19	8 0 9 5 2 1 3 1 2 1 32	1 3 3 2 4 2 5 2 2 2 2 2 2 2 2 10%	14 3 17 25 0 6 13 0 0	1 0 1 2 2 2 1 4 0 0	3 0 5 1 2 1 2 2 2 0	1 0 1 0 0 1 1 1 0 1 5 3.5% 0.8% 2.7%	0 0 1 0 1 0 0 1 0 0 0 R	36 23 34 35 21 15 29 4 3 200 eadb
10 11 23 25 02 12 14 20 Ist	Kendyl Brooks Regan Magarity Rachel Camp Alexis Jean Aisha Sheppard Chanette Hicks Kaela Kinder Michelle Berry Team Totals To	: 5-12 1-6 5-7 n Lynci	1-5 5-9 9-15 0-5 2-7 4-7 0-0 0-2 27-62 41.7% 16.7% 71.4% h, Dawn M	1-4 1-5 4-6 1-4 0-1 1-5 0-0 0-1 8-26 3-6 6-8	1-2 0-0 3-4 6-7 0-0 1-1 5-8 0-0 0-0 16-22 50.0% 50.0%	2 0 5 2 0 0 2 0 1 1	6 0 4 3 2 1 1 1 1 1 0 7-15 2-4 5-7	8 0 9 5 2 1 3 1 2 1 32	1 3 3 2 4 2 5 2 2 2 2 2 2 1 10% 1.4%	14 3 17 25 0 6 13 0 0 78 Games	1 0 1 2 2 2 1 4 0 0 0	3 0 5 1 2 1 2 2 2 0 16 62 4 66 3 7 7	1 0 1 0 0 1 1 1 0 1 5 3.5% 0.8% 22.7%	0 0 1 0 1 0 0 1 0 0 0 8	36 23 34 35 21 15 29 4 3 200 6,1
10 11 23 25 02 12 14 20 1st Office Atte	Kendyl Brooks Regan Magarity Rachel Camp Alexis Jean Aisha Sheppard Chanette Hicks Kaela Kinder Michelle Berry Team Totals To	: 5-12 1-6 5-7 n Lyncirginia	1-5 5-9 9-15 0-5 2-7 4-7 0-0 0-2 27-62 41.7% 16.7% 71.4% h, Dawn M Tech-None	1-4 1-5 4-6 1-4 0-1 1-5 0-0 0-0 0-1 8-26 3nd: 9-18 6-8 Marsh e.	1-2 0-0 3-4 6-7 0-0 1-1 5-8 0-0 0-0 16-22 50.0% 75.0%	2 0 5 2 0 0 2 0 1 1	6 0 4 3 2 1 1 1 1 0 19	8 0 9 5 2 1 3 1 2 1 32	1 3 3 2 4 2 5 2 2 2 2 2 2 2 2 10%	14 3 17 25 0 6 13 0 0	1 0 1 2 2 1 4 0 0 0	3 0 5 1 2 1 2 2 2 0	1 0 1 0 0 1 1 1 0 1 5 3.5% 0.8% 2.7%	0 0 1 0 1 0 0 1 0 0 0 8	36 23 34 35 21 15 29 4 3 200 eadb

Official Basketball Box Miami vs North Carolin 02/04/18 2:00 p.m. at	a						istics						
Miami 92 • 16-7, 6-4	ACC												
		Total	3-Ptr		Reb	ound	is						
** Player		FG-FG	FG-FGA	FT-FTA	Off	Def 1	Tot PF	TP	Α	то	Blk	stıl	Min
21 Emese Hof	f	3-6	0-0	1-2	0	5	5 3	7	3	1	1	0	18
30 Erykah Davenport	f	9-16	0-0	2-2	3	8	11 4	20	0	0	1	2	26
3 Endia Banks	g	4-7	1-1	0-0	3	5	8 2		6	2	0	0	32
04 Shaneese Bailey	a	4-6	0-0	3-4	2	2	4 1	11	1	0	0	1	23
s Mykea Grav	9	4-12	2-5	4-4	0	1	1 3	14	3	1	0	1	23
o Kevanna Harris		2-5	0-1	0-0	1	1	2 3	4	3	1	0	1	16
12 Sarah Mortensen		5-9	3-3	0-0	1	3	4 1	13	2	0	0	1	20
13 Taylor Mason		2-5	0-0	0-0	0	1	1 1	4	1	1	0	0	11
20 Kelsev Marshall		4-8	2-4	0-0	0	4	4 0	10	2	2	0	1	25
51 Serena-Lynn Geldof		0-1	0-0	0-0	1	0	1 0	0	0	0	0	0	6
Team					2	2	4						
Totals		37-75	8-14	10-12	13	32 4	45 18	92	21	8	2	7	200
3FG %: 1-3 33.3% FT %: 2-2 100.0%	1: 9-24 3-5 1-2	37.5% 60.0% 50.0%	3rd: 12-1 3-4 1-2	8 66.7% 75.0% 50.0%	4th:	6-13 1-2 6-6	46.2% 50.0% 100.0%	Game	8-1 10-1	75 4! 4 5: 12 8:	9.3% 7.1% 3.3%		ebouni 2,2
North Carolina 72 • 14	1-9, 4												
		Total	3-Ptr			ound						- 1	
** Player			FG-FGA				Tot PF			TO		StI	Min
30 Jaelynn Murray	f	1-6	0-2	0-0	1	7	8 2		1	0	4	0	25
44 Janelle Bailey	с	5-10	0-0	4-5	1	5	6 4		1	3	3	1	32
01 Taylor Koenen	9	4-13 2-11	0-5 2-7	0-2 6-6	1	5	6 1	12	5	4	0	1	32
10 Jamie Cherry	9	11-16		4-5	1	2	3 3		1	2	1	2	36
22 Paris Kea	9											0	
04 Jocelyn Jones		1-1	0-0	0-0	0	1	1 0		0	2	0		2
11 Emily Sullivan		0-0	0-0	0-0	0	0	0 0		0	0	0	0	2
14 Liz Roberts		0-0	0-0	0-0	0				0	0	0	0	1
s Olivia Smith		0-1 1-6	0-1	0-0	0	1	1 0		0	0	0	0	11
20 Leah Church 34 Naomi Van Nes		0-0	0-0	0-0	0	1	1 0		0	0	0	0	- 15
Team		0-0	0-0	0-0	1	0	1 0	- 0	U	U	U	U	5
Totals		25-64	8-25	14-18			31 13	72	14	12	11	4	200
1st - FG %: 7-16 43.8% 2nd 3FG %: 1-6 16.7% FT %: 4-5 80.0%	I: 5-14 2-6 5-5	35.7% 33.3% 100.0%	3rd: 5-17 1-4 5-6	29.4% 25.0% 83.3%	4th:	8-17 4-9 0-2	47.1% 44.4% 0.0%	Game	8-2 14-1	5 33	0.1% 2.0% 7.8%		eadba ebouni 3
Officials: Edward Sidlasky, Dar Technical fouls: Miami-None. N uttendance: 3549	outlas	w, Marc I arolina-N	Merritt ione.										
Score by periods		2nd 3		Total			I			2nd	Fas		
Miami	23	22 2		92		Points	s Pai			hance 9	Brea 8	ak I	Bench 31
North Carolina	19	17 1	6 20	72		NC NC	2			7	8 14		5
ast FG - UM 4th-02:25, NC 4th-0 argest lead - UM by 26 4th-04:13	0:19.							Score ti					

~"	icial Basketball Box				. F		C+- 1				_	_	_	_	_
	iciai Basketbali Box 3/23 NC State vs M		e Gai	ne Tota	als Fi	nai	Stat	isti	CS						
	/08/18 7:02 p.m. a		sco Cen	ter C	oral Ga	bles	, Fla	١.							
#2	3/23 NC State 48	19-6	, 8-4 A	cc											
			Total	3-Ptr		Ret	oun	ds							
**	Player		FG-FGA	FG-FGA	FT-FTA	Off	Def	Tot	PF	TP	Α	TO	Blk	Stl	Min
01	Aislinn Konig		2-13	1-9	0-0	0	4	4	1	5	2	1	0	1	38
02	Kaila Ealey		1-11	1-4	3-4	1	4	5	2	6	2	5	0	1	36
05	Chelsea Nelson		5-9	0-0	1-4	2	3	5	5	11	1	2	0	0	28
11	Kiara Leslie		3-13	0-5	5-7	1	4	5	4	11	2	4	2	4	38
32	Akela Maize		0-8	0-0	2-2	1	5	6	2	2	1	1	2	2	27
03	Kai Crutchfield Frika Cassell		0-0 5-7	0-0 1-3	0-0	0	0	11	0	11	0	0	0	0	0+ 25
24	Armani Hawkins		1-3	0-2	0-0	0	0	11	0	2	0	0	0	0	25 8
50	Armani Hawkins Team		1-3	0-2	0-0	2	4	6	U	- 2	0	0	U	0	ಕ
_	Totals		17-64	3-23	11-17	15	27	42	15	48	9	14	4	9	200
1st	- FG %: 6-20 30.0% 2n	d: 2-13	15.4%	3rd: 5-14	35.7%	4th:	4-17	2	3.5%	Game	: 17-	64 2	6.6%		Deadball
	3FG %: 1-8 12.5% FT %: 4-5 80.0%	0-4 5-6	0.0%	2-6 0-2	33.3%		0-5 2-4		0.0%		3-2		3.0%	R	ebounds
Mi	ami 52 • 17-7, 7-4														۰
			Total	3-Ptr		Ret	oun	ds							
	Plaver		FG-FGA	FG-FGA	FT-FTA	Off	Def	Tot	PF	TP	Α	то	Blk	StI	Min
03	Endia Banks		0-3	0-1	0-0	0	1	1	1	0	1	2	1	0	24
04	Shaneese Bailey		1-4	0-0	2-2	0	0	0	2	4	0	2	1	0	18
05	Mykea Gray		2-7	0-2	0-0	0	7	7	3	4	2	3	0	1	29
21	Emese Hof		5-8	0-0	3-6	0	5	5	3	13	1	5	3	0	33
30	Erykah Davenport		0-2	0-0	0-0	1	4	5	3	0	0	3	2	0	18
00	Keyanna Harris		7-11	2-3	1-3	1	6	7	1	17	1	0	0	3	31
12	Sarah Mortensen		0-2	0-1	0-0	0	2	2	1	0	0	0	0	0	12
13	Taylor Mason		0-0	0-0	0-0	0	1	1	1	0	0	0	0	0	5
20	Kelsey Marshall		5-9	2-5	2-2	0	2	2	0	14	0	1	0	2	25
51	Serena-Lynn Geldof Team		0-1	0-0	0-0	0	2	2	3	0	0	2	1	0	5
_	Totals		20-47	4-12	8-13	2	32	34	18	52	5	18	8	6	200
										,	-		-	-	
1st	3FG %: 3-5 60.0%	d: 4-15 0-5	26.7%	3rd: 5-8 1-2	62.5% 50.0%	4th:	5-10	51	0.0% 0.0%	Game	20-	47 4	2.6%		Deadball ebounds
	FT %: 4-6 66.7%	0.0	0.0%	0-0	0.0%		4-7	5	7.1%		8+1	3 6	1.5%		3
Offic	ials: Maj Forsberg, Billy S	mith, Er	ika Herrir	nan-Cama	erota										
	nnical fouls: #23/23 NC St ndance: 786	ate-Nor	e. Miami-	TEAM.											
See	re by periods	1st	2nd 3rd	4th	Total				In	Of	er .	2nd	Fa	-+	
	3/23 NC State	17	9 12		48		Point	s	Paint	T/1	o c	hance	Bre	ak	Bench
Mia		19	8 11	14	52		ST		14 28	18		11	6		13 31
_	FG - ST 4th-02:26. UM 4th-0						0.4			core ti					
Larg	est lead - ST by 7 3rd-06:08,	UM by 7								core ti ead ch					
ST le	nd for 11:44. UM led for 24:3:	L. Game	was tied f	or 03:45.							_				

#1	2/12 Florida State 91	• :	21-4, 9	-3 ACC											
			Total	3-Ptr		Reb	oun	ds							
	Plaver		FG-FGA	FG-FGA	FT-FTA	Off	Def '	Tot	PF	TP	А	то	Blk	Stl	Min
20	Shakayla Thomas	f	9-17	0-0	1-2	0	5	5	2	19	0	2	1	2	24
25	Ama Degbeon	c	4-6	0-0	1-2	2	5	7	4	9	1	1	1	1	29
50	Chatrice White		6-9	1-2	1-3	3	2	5	4	14	1	4	1	3	25
04	AJ Alix	g	2-5	1-3	0-0	0	1	1	2	5	4	2	0	1	21
32	Imani Wright		7-14	4-9	3-3	0	3	3	2	21	3	2	0	1	36
11	Iho Lopez		0-0	0-0	0-0	0	2	2	2	0	1	1	0	0	3
	Nicki Ekhomu		1-3	0-0	3-6	3	4	7	2	5	2	2	0	0	21
13	Nausia Woolfolk		5-8	0-2	8-10	2	7	9	3	18	10	5	1	4	33
31	Savannah Wilkinson		0-0	0-0	0-0	0	1	1	1	0	0	0	0	1	8
	Team					1	2	3				1			
	Totals		34-62	6-16	17-26	11	32	43	22	91	22	20	4	13	200
	ami 71 • 17-8, 7-5 AC		Total	3-Ptr		Reb	oun								
					FT-FTA					TP		то			
21	Emese Hof	f	0-2	0-0	1-2	0	0	0	3	1	0	2	0	0	18
21 30	Emese Hof Erykah Davenport	f	0-2 8-13	0-0 0-0	1-2 5-5	0	9	0 12	3	1 21	0	7	0	0	18 27
21 30 03	Emese Hof Erykah Davenport Endia Banks	f g	0-2 8-13 3-4	0-0 0-0 0-1	1-2 5-5 0-0	0 3 0	0 9 2	0 12 2	3 4 4	1 21 6	0 0 2	2 7 1	0 2 0	0 3 0	18 27 23
21 30 03 04	Emese Hof Erykah Davenport Endia Banks Shaneese Bailey	f 9	0-2 8-13 3-4 1-3	0-0 0-0 0-1 0-0	1-2 5-5 0-0 2-2	0 3 0	0 9 2 2	0 12 2 2	3 4 4 3	1 21 6 4	0 0 2 0	2 7 1 0	0 2 0 0	0 3 0 2	18 27 23 23
21 30 03 04 05	Emese Hof Erykah Davenport Endia Banks Shaneese Bailey Mykea Gray	f g	0-2 8-13 3-4 1-3 2-9	0-0 0-0 0-1 0-0 1-5	1-2 5-5 0-0 2-2 3-5	0 3 0 0	0 9 2 2	0 12 2 2	3 4 4 3 3	1 21 6 4 8	0 0 2 0 5	2 7 1 0 3	0 2 0 0	0 3 0 2 3	18 27 23 23 30
21 30 03 04 05 00	Emese Hof Erykah Davenport Endia Banks Shaneese Bailey Mykea Gray Keyanna Harris	f 9	0-2 8-13 3-4 1-3 2-9 5-12	0-0 0-0 0-1 0-0 1-5 1-1	1-2 5-5 0-0 2-2 3-5 2-4	0 3 0 0 0	0 9 2 2 1 4	0 12 2 2 1 5	3 4 4 3 3	1 21 6 4 8 13	0 2 0 5 2	2 7 1 0 3 1	0 2 0 0 0	0 3 0 2 3 2	18 27 23 23 30 28
21 30 03 04 05 00	Emese Hof Erykah Davenport Endia Banks Shaneese Bailey Mykea Gray Keyanna Harris Sarah Mortensen	f 9	0-2 8-13 3-4 1-3 2-9 5-12 0-2	0-0 0-0 0-1 0-0 1-5 1-1 0-2	1-2 5-5 0-0 2-2 3-5 2-4 0-0	0 3 0 0 0 1	0 9 2 2 1 4	0 12 2 2 1 5	3 4 4 3 3 3	1 21 6 4 8 13 0	0 0 2 0 5 2	2 7 1 0 3 1	0 2 0 0 0 0	0 3 0 2 3 2	18 27 23 23 30 28 17
21 30 03 04 05 00 12 13	Emese Hof Erykah Davenport Endia Banks Shaneese Bailey Mykea Gray Keyanna Harris Sarah Mortensen Taylor Mason	f 9	0-2 8-13 3-4 1-3 2-9 5-12 0-2 2-3	0-0 0-0 0-1 0-0 1-5 1-1 0-2 1-1	1-2 5-5 0-0 2-2 3-5 2-4 0-0 1-2	0 3 0 0 0 1	0 9 2 2 1 4 1 0	0 12 2 2 1 5	3 4 4 3 3 0 0	1 21 6 4 8 13 0 6	0 0 2 0 5 2 0	2 7 1 0 3 1 1 2	0 2 0 0 0 0	0 3 0 2 3 2 0 0	18 27 23 23 30 28 17
21 30 03 04 05 00 12 13 20	Emese Hof Erykah Davenport Endia Banks Shaneese Bailey Mykea Gray Keyanna Harris Sarah Mortensen Taylor Mason Kelsey Marshall	f 9	0-2 8-13 3-4 1-3 2-9 5-12 0-2 2-3 3-10	0-0 0-0 0-1 0-0 1-5 1-1 0-2 1-1 2-4	1-2 5-5 0-0 2-2 3-5 2-4 0-0 1-2 2-4	0 3 0 0 0 1 0 0	0 9 2 2 1 4 1 0	0 12 2 2 1 5 1 0	3 4 4 3 3 3	1 21 6 4 8 13 0 6	0 0 2 0 5 2 0 2 2	2 7 1 0 3 1 1 2 3	0 2 0 0 0 0 0	0 3 0 2 3 2 0 0	18 27 23 23 30 28 17 13
21 30 03 04 05 00 12 13 20	Emese Hof Erykah Davenport Endia Banks Shaneese Bailey Mykea Gray Keyanna Harris Sarah Mortensen Taylor Mason	f 9	0-2 8-13 3-4 1-3 2-9 5-12 0-2 2-3	0-0 0-0 0-1 0-0 1-5 1-1 0-2 1-1	1-2 5-5 0-0 2-2 3-5 2-4 0-0 1-2	0 3 0 0 0 1	0 9 2 2 1 4 1 0	0 12 2 2 1 5	3 4 4 3 3 3 0 0	1 21 6 4 8 13 0 6	0 0 2 0 5 2 0	2 7 1 0 3 1 1 2	0 2 0 0 0 0	0 3 0 2 3 2 0 0	18 27 23 23 30 28 17
21 30 03 04 05 00 12 13 20	Emese Hof Erykah Davenport Endia Banks Shaneese Bailey Mykea Gray Keyanna Harris Sarah Mortensen Taylor Mason Kelsey Marshall Serena-Lynn Geldof Team	f 9	0-2 8-13 3-4 1-3 2-9 5-12 0-2 2-3 3-10 1-1	0-0 0-0 0-1 0-0 1-5 1-1 0-2 1-1 2-4 0-0	1-2 5-5 0-0 2-2 3-5 2-4 0-0 1-2 2-4 0-0	0 3 0 0 0 1 0 0 0 0 0 3	0 9 2 2 1 4 1 0 1 0 2	0 12 2 2 1 5 1 0 1	3 4 4 3 3 3 0 0 0	1 21 6 4 8 13 0 6 10 2	0 0 2 0 5 2 0 2 2 0	2 7 1 0 3 1 1 2 3 0	0 2 0 0 0 0 0	0 3 0 2 3 2 0 0 0	18 27 23 30 28 17 13 18
21 30 03 04 05 00 12 13 20 51	Ermese Hof Erykah Davenport Endla Banks Shaneese Balley Mykea Gray Keyanna Harris Sarah Mortensen Taylor Mason Kelsey Marshall Serena-Lynn Geldof Team Totals	f g g g	0-2 8-13 3-4 1-3 2-9 5-12 0-2 2-3 3-10 1-1 25-59	0-0 0-0 0-1 0-0 1-5 1-1 0-2 1-1 2-4 0-0 5-14	1-2 5-5 0-0 2-2 3-5 2-4 0-0 1-2 2-4 0-0 16-24	0 3 0 0 0 1 0 0 0 0 0 3	0 9 2 2 1 4 1 0 1 0 2 22 6-16	0 12 2 2 1 5 1 0 1 0 5	3 4 4 3 3 3 0 0 3 0 23	1 21 6 4 8 13 0 6 10 2	0 0 2 0 5 2 0 2 2 0	2 7 1 0 3 1 1 2 3 0	0 2 0 0 0 0 0 0 0 0 0	0 3 0 2 3 2 0 0 0 0	18 27 23 30 28 17 13 18 3
21 30 03 04 05 00 12 13 20 51	Emese Hof Erykah Davenport Endia Banks Shaneese Bailey Mykea Gray Keyanna Harris Sarah Mortensen Taylor Mason Kelsey Marshall Serena-Lynn Geldof Team Totals - FG %: 5-13 38.5% 2nd:	f g g	0-2 8-13 3-4 1-3 2-9 5-12 0-2 2-3 3-10 1-1 25-59	0-0 0-0 0-1 0-0 1-5 1-1 0-2 1-1 2-4 0-0 5-14	1-2 5-5 0-0 2-2 3-5 2-4 0-0 1-2 2-4 0-0	0 3 0 0 0 1 0 0 0 0 0 3	0 9 2 2 1 4 1 0 1 0 2 22 2	0 12 2 2 1 5 1 0 1 0 5	3 4 4 3 3 3 0 0 0 3 0	1 21 6 4 8 13 0 6 10 2	0 0 2 0 5 2 0 2 2 0	2 7 1 0 3 1 1 2 3 0	0 2 0 0 0 0 0 0 0 0 0	0 3 0 2 3 2 0 0 0 0	18 27 23 23 30 28 17 13 18 3
21 30 03 04 05 00 12 13 20 51	Emese Hof Errykah Dawenport Endia Banks Shaneese Balley Mykea Gray Keyanna Harris Sarah Mortensen Taylor Mason Kelsey Marshall Serena-Lynn Geldof Team Totals 16 % 15 3 38.5% 2nd: 37 % 15 5 88.5% 2nd: 37 % 15 6 83.5% 2nd:	f 9 9 9 9 7-14 1-1 3-5 Smith	0-2 8-13 3-4 1-3 2-9 5-12 0-2 2-3 3-10 1-1 25-59 \$0.0% 60.0%	0-0 0-0 0-1 0-0 1-5 1-1 0-2 1-1 2-4 0-0 5-14 3rd: 7-16 1-3 3-5 Rezac	1-2 5-5 0-0 2-2 3-5 2-4 0-0 1-2 2-4 0-0 16-24 43.8% 60.0%	0 3 0 0 0 1 0 0 0 0 0 3	0 9 2 2 1 4 1 0 1 0 2 22 6-16	0 12 2 2 1 5 1 0 1 0 5	3 4 4 3 3 3 0 0 3 0 23	1 21 6 4 8 13 0 6 10 2	0 0 2 0 5 2 0 2 2 0	2 7 1 0 3 1 1 2 3 0	0 2 0 0 0 0 0 0 0 0 0	0 3 0 2 3 2 0 0 0 0	18 27 23 30 28 17 13 18 3 200
21 30 03 04 05 00 12 13 20 51	Emese Hof Erykah Dawenport Endia Banks Shaneese Bailey Mykea Gray Keyanna Harris Sarah Mortensen Taylor Mason Keisey Marshall Serena-Lynn Geldof Team Totals 16 % 15-13 38.5% 2md: 17% 15-6 8.5% 2md: 17% 15-6 8.33%	f 9 9 9 9 7-14 1-1 3-5 Smith	0-2 8-13 3-4 1-3 2-9 5-12 0-2 2-3 3-10 1-1 25-59 \$0.0% 60.0%	0-0 0-0 0-1 0-0 1-5 1-1 0-2 1-1 2-4 0-0 5-14 3rd: 7-16 1-3 3-5 Rezac	1-2 5-5 0-0 2-2 3-5 2-4 0-0 1-2 2-4 0-0 16-24 43.8% 60.0%	0 3 0 0 0 1 0 0 0 0 0 3	0 9 2 2 1 4 1 0 1 0 2 22 6-16	0 12 2 2 1 5 1 0 1 0 5	3 4 4 3 3 3 0 0 3 0 23	1 21 6 4 8 13 0 6 10 2	0 0 2 0 5 2 0 2 2 0	2 7 1 0 3 1 1 2 3 0	0 2 0 0 0 0 0 0 0 0 0	0 3 0 2 3 2 0 0 0 0	18 27 23 30 28 17 13 18 3 200
21 30 03 04 05 00 12 13 20 51 1st Offic Tecl	Emese Hof Errykah Dawenport Endia Banks Shaneese Balley Mykea Gray Keyanna Harris Sarah Mortensen Taylor Mason Kelsey Marshall Serena-Lynn Geldof Team Totals 16 82.5% 2015 17 % 15 6 82.5% 2015 18 10 18 18 18 18 18 18 18 18 18 18 18 18 18	f 9 9 9 9 7-14 1-1 3-5 Smith tate-	0-2 8-13 3-4 1-3 2-9 5-12 0-2 2-3 3-10 1-1 25-59 \$0.0% 60.0%	0-0 0-0 0-1 0-0 1-5 1-1 0-2 1-1 2-4 0-0 5-14 3rd: 7-16 1-3 3-5 Rezac	1-2 5-5 0-0 2-2 3-5 2-4 0-0 1-2 2-4 0-0 16-24 43.8% 60.0%	0 3 0 0 0 1 0 0 0 0 0 3 7	0 9 2 2 1 4 1 0 1 0 2 22 6-16 0-5 5-8	0 12 2 2 1 5 1 0 5 29	3 4 4 3 3 3 0 0 3 0 23 23 23 10 10 10 10 10 10 10 10 10 10 10 10 10	1 21 6 4 8 13 0 6 10 2 71 Gam	0 0 2 0 5 2 0 2 2 2 0	2 7 1 0 3 1 1 2 3 0 20 20 20	0 2 0 0 0 0 0 0 0 0 0 0 2 2 2.4% 6.5%	0 3 0 2 3 2 0 0 0 0 0	18 27 23 30 28 17 13 18 3 200 Deadba
21 30 03 04 05 00 12 13 20 51 Ust	Emese Hof Errykah Dawenport Endia Banks Shaneese Balley Mykea Gray Keyanna Harris Sarah Mortensen Taylor Mason Kelsey Marshall Serema-Lynn Geldof Totals 13 de	f 9 9 9 9 7-14 1-1 3-5 Smith tate-	0-2 8-13 3-4 1-3 2-9 5-12 0-2 2-3 3-10 1-1 25-59 50.0% 60.0%	0-0 0-0 0-1 0-0 1-5 1-1 0-2 1-1 2-4 0-0 5-14 3rd: 7-16 1-3 3-5 Rezac ami-None.	1-2 5-5 0-0 2-2 3-5 2-4 0-0 1-2 2-4 0-0 16-24 43.8% 33.3% 60.0%	0 3 0 0 0 1 0 0 0 0 0 3 7	0 9 2 2 1 4 1 0 1 0 2 22 6-16	0 12 2 2 1 5 1 0 5 29	3 4 4 3 3 3 0 0 0 3 0 0 23	1 21 6 4 8 13 0 6 10 2 71 Gam	0 0 2 0 5 2 0 2 2 2 0	2 7 1 0 3 1 1 1 2 3 0	0 2 0 0 0 0 0 0 0 0 0 0 2 2 2.4% 6.5%	0 3 0 2 3 2 0 0 0 0 0	2 Dez

02/15/18 7:02 p.m. at												
Pittsburgh 58 • 10-16,	2-11 ACC											
	Total	3-Ptr			ounds							
## Player	FG-FGA	FG-FGA	FT-FTA	Off	Def To	t PF	TP	A	TO	Blk	Stl	L
03 Jasmine Whitney	* 5-14	0-1	4-5	0	1	1 3	14	3	3	0	1	Γ
os Kauai Bradley	* 0-0	0-0	2-2	0	1	1 1	2	1	1	0	1	
12 Yacine Diop	* 3-16	0-3	1-2	1	3	4 4	7	7	4	0	0	Г
23 Alayna Gribble	* 6-8	4-5	1-2	0	1	1 1	17	0	1	0	1	ı
32 Kalista Walters	* 4-4	0-0	0-1	3	2	5 2	8	0	1	2	3	Γ
01 Danielle Garven	2-4	0-0	2-2	0	4	4 1	6	0	3	0	1	ı
10 Cassidy Walsh	0-1	0-0	0-0	0	0	0 0	0	0	0	0	0	ı
11 Cara Judkins	0-1	0-0	0-0	1	0	1 0	0	0	0	0	0	ı
13 Kyla Nelson	0-3	0-1	2-2	0	0	0 0	2	0	1	0	0	Γ
20 Pika Rodriguez	0-0	0-0	0-0	0	0	0 0	0	0	0	0	1	
22 Jaala Henry	1-4	0-0	0-0	1	1	2 1	2	0	0	0	1	Г
Team				2	3	5						ı
Totals	21-55	4-10	12-16									
1st - FG %: 8-17 47.1% 2nd: 3FG %: 3-6 50.0% FT %: 1-3 33.3% Miami 82 • 18-8, 8-5 A	6-11 54.5% 1-2 50.0% 2-3 66.7%	3rd: 4-15 0-1 5-6			3-12 0-1 4-4	4 13 25.0% 0.0% 100.0%	58 Gam	e: 21- 4-:	14 55 3 10 4 16 7	2 18.2% 10.0% 15.0%		De
3FG %: 3-6 50.0% FT %: 1-3 33.3% Miami 82 ◆ 18-8, 8-5 A	6-11 54.5% 1-2 50.0% 2-3 66.7% CC	3rd: 4-15 0-1 5-6 3-Ptr	26.7% 0.0% 83.3%	4th:	3-12 0-1 4-4	25.0% 0.0% 100.0%	Gam	e: 21- 4-: 12-	55 3 10 4 16 7	18.2% 10.0% 15.0%	R	De Re
3FG %: 3-6 50.0% FT %: 1-3 33.3% Miami 82 ● 18-8, 8-5 A	6-11 54.5% 1-2 50.0% 2-3 66.7% CC Total	3rd: 4-15 0-1 5-6 3-Ptr FG-FGA	26.7% 0.0% 83.3% FT-FTA	4th: Reb	3-12 0-1 4-4 sounds	25.0% 0.0% 100.0%	Gam	e: 21- 4-: 12-	55 3 10 4 16 7	18.2% 10.0% 15.0% Blk	Sti	De Re
364 %: 3-6 50.0% FT %: 1-3 33.3% Miami 82 • 18-8, 8-5 A	6-11 54.5% 1-2 50.0% 2-3 66.7% CCC Total FG-FGA * 5-14	3rd: 4-15 0-1 5-6 3-Ptr FG-FGA 1-4	26.7% 0.0% 83.3% FT-FTA 2-2	Reb Off	3-12 0-1 4-4 sounds Def To	25.0% 0.0% 100.0%	Gam	e: 21- 4- 12-	55 3 10 4 16 7	18.2% 10.0% 15.0% Blk	Stl 3	De Re
360 %: 3-6 50.0% Ff %: 1-3 33.3% Miami 82 ● 18-8, 8-5 A ## Player OKeyanna Harris OS Endia Banks	6-11 54.5% 1-2 50.0% 2-3 66.7% ICC Total FG-FGA * 5-14 * 2-5	3rd: 4-15 0-1 5-6 3-Ptr FG-FGA 1-4 1-2	26.7% 0.0% 83.3% FT-FTA 2-2 0-0	Reb Off	3-12 0-1 4-4 sounds Def To 3	25.0% 0.0% 100.0% 100.0%	TP 13 5	e: 21- 4-: 12- A 7	55 3 10 4 16 7	88.2% 10.0% 15.0% Blk 0	Stl 3	De Re
38'0 %: 3-6 50.0% FT%: 1-3 33.3% Miami 82 ● 18-8, 8-5 A ## Player 00 Keyanna Harris 03 Endia Banks 05 Mykea Gray	6-11 54.5% 1-2 50.0% 2-3 66.7% ACC Total FG-FGA 5-14 2-5 6-10	3rd: 4-15 0-1 5-6 3-Ptr FG-FGA 1-4 1-2 4-6	26.7% 0.0% 83.3% FT-FTA 2-2 0-0 1-2	Reb Off 3 1	3-12 0-1 4-4 sounds Def To 3 6	25.0% 0.0% 100.0% 25.0% 100.0%	TP 13 5 17	e: 21- 4- 12- A 7 4 5	55 3 10 4 16 7	Blk 0 0 0	Stl 3	De Re
36'46: 3-6 50.0% F1'6: 1-3 33.3% Miami 82 ● 18-8, 8-5 A ss Player 00 Keyanna Harris 03 Endia Banks 05 Mykea Gray 21 Emese Hof	1-2 50.0% 1-2 50.0% 2-3 66.7% ICC Total FG-FGA 5-14 2-5 6-10 5-8	3rd: 4-15 0-1 5-6 3-Ptr FG-FGA 1-4 1-2 4-6 0-0	26.7% 0.0% 83.3% FT-FTA 2-2 0-0 1-2 1-2	Reb Off 3 1 0	3-12 0-1 4-4 sounds Def To 3 6	25.0% 0.0% 100.0% 100.0%	TP 13 5 17 11	e: 21-4-12-12-13-13-13-13-13-13-13-13-13-13-13-13-13-	TO 1 2 3 0	Blk 0 0 0 2	Stl 3 1 1 1 1	Re
sed %: 3-6 50.0% FT%: 1-3 33.3% Miami 82 ◆ 18-8, 8-5 A ss Player 00 Keyanna Harris 03 Endia Banks 05 Mykea Gray 21 Ernese Hof 20 Erykah Davenport	** 6-11	3rd: 4-15 0-1 5-6 3-Ptr FG-FGA 1-4 1-2 4-6 0-0 0-0	26.7% 0.0% 83.3% FT-FTA 2-2 0-0 1-2 1-2 0-1	4th: Ret Off 3 1 0 5 2	3-12 0-1 4-4 sounds Def To 3 6 1 3	25.0% 0.0% 100.0% 101.0%	TP 13 5 17 11 20	e: 21-4-12-12-13-13-13-13-13-13-13-13-13-13-13-13-13-	TO 1 2 3 0 4	Blk 0 0 0 2 1	Sti 3 1 1 1 0	Re
#6 %: 3-6 50.0% Ff %: 1-3 33.3% Miami 82 • 18-8, 8-5 A ## Player 00 Keyanna Harris 01 Endia Banks 05 Mykea Gray 21 Emese Hof 00 Erykah Davenport 12 Sarah Mortensen	: 6-11 54.5% 1-2 50.0% 2-3 66.7% CCC Total FG-FGA * 5-14 * 2-5 * 6-10 * 5-8 * 10-12 1-4	3rd: 4-15 0-1 5-6 3-Ptr FG-FGA 1-4 1-2 4-6 0-0 0-0 0-3	26.7% 0.0% 83.3% FT-FTA 2-2 0-0 1-2 1-2 0-1 0-0	4th: Reb Off 3 1 0 5 2 0	3-12 0-1 4-4 sounds Def To 3 6 1 3 2	25.0% 0.0% 100.0% 100.0%	TP 13 5 17 11 20 2	A 7 4 5 2 4 0	TO 1 2 3 0 4 0	Blk 0 0 0 2 1	Sti 3 1 1 1 0 0	Re
## 15	* 6-11 S4.5% 1-2 S0.0% 2-3 66.7% * 5-14 * 2-5 * 6-10 * 5-8 * 10-12 1-4 1-5	3rd: 4-15 0-1 5-6 3-Ptr FG-FGA 1-4 1-2 4-6 0-0 0-3 0-1	26.7% 0.0% 83.3% FT-FTA 2-2 0-0 1-2 1-2 0-1 0-0 0-0	4th: Reb Off 3 1 0 5 2 0 2	3-12 0-1 4-4 sounds Def To 3 6 1 3 2 1 3	25.0% 0.0% 100.0% 100.0% 100.0%	TP 13 5 17 11 20 2	A 7 4 5 2 4 0 0	TO 1 2 3 0 4 0 2	Blk 0 0 0 2 1	Stil 3 1 1 1 1 0 0 1 1	De
360 % 3-6 50.0% FT % 1-3 33.3% Miami 82 • 18-8, 8-5 A ## Player ON Eveyana Harris Endia Banks Mykea Gray Emese Hof Frykah Davenport Sarah Mortensen Taylor Mason Kelsey Marshall	: 6-11 54.5% 1-2 50.0% 2-3 66.7% CCC Total FG-FGA 2-5 6-7% 5-14 2-5 6-10 5-8 10-12 1-4 1-5 2-6	3rd: 4-15 0-1 5-6 3-Ptr FG-FGA 1-4 1-2 4-6 0-0 0-3 0-1 2-5	26.7% 0.0% 83.3% FT-FTA 2-2 0-0 1-2 1-2 0-1 0-0 0-0	4th: Reti Off 3 1 0 5 2 0 2	3-12 0-1 4-4 sounds Def To 3 6 1 3 2 1 3	25.0% 0.0% 100.0% 100.0% 100.0%	TP 13 5 17 11 20 2 2	e: 21- 4- 12- A 7 4 5 2 4 0 0	TO 1 2 3 0 4 0 2 1	Blk 0 0 0 2 1 1 0	Sti 3 1 1 1 0 0 1 1 0 0	De
360 %: 346 50.0% Ff %: 13 33.3% Miami 82 • 18-8, 8-5 A ** Player O Keyanna Harris Endia Banks Mykea Gray Ernsea Hof Sernyah Davenport Sarah Mortensen Taylor Mason Kelsey Marshall Kelsey Marshall	* 6-11 S4.5% 1-2 S0.0% 2-3 66.7% * 5-14 * 2-5 * 6-10 * 5-8 * 10-12 1-4 1-5	3rd: 4-15 0-1 5-6 3-Ptr FG-FGA 1-4 1-2 4-6 0-0 0-3 0-1	26.7% 0.0% 83.3% FT-FTA 2-2 0-0 1-2 1-2 0-1 0-0 0-0	4th: Off 3 1 0 5 2 0 2 0	3-12 0-1 4-4 sounds Def To 3 6 1 3 2 1 3 3	25.0% 0.0% 100.0% 100.0% 11 4 8 1 4 3 1 1 5 0 3 2 4 3	TP 13 5 17 11 20 2	A 7 4 5 2 4 0 0	TO 1 2 3 0 4 0 2	Blk 0 0 0 2 1	Stil 3 1 1 1 1 0 0 1 1	De
360 % 3-6 50.0% Ff % 1-3 33.3% Miami 82 • 18-8, 8-5 A se Player O Keyanna Harris Endia Banks Mykea Gray Emese Hof Frykah Davenport Sarah Mortensen Taylor Mason Kelsey Marshall Serena-Lynn Geldof Team	6-11 54.5% 1-2 50.0% 50.0% 50.0% 50.0% 50.0% 66.7% 5-14 2-5 6-10 5-8 10-12 1-4 1-5 2-6 3-4	3rd: 4-15 0-1 5-6 3-Ptr FG-FGA 1-4 1-2 4-6 0-0 0-0 0-3 0-1 2-5 0-0	26.7% 0.0% 83.3% FT-FTA 2-2 0-0 1-2 1-2 0-1 0-0 0-0 0-0	8eb Off 3 1 0 5 2 0 2 0 1 4	3-12 0-1 4-4 sounds Def To 3 6 1 3 2 1 3 3 3	25.0% 0.0% 100.0% 100.0% 11 4 8 1 4 3 1 1 5 0 3 2 4 3	TP 13 5 17 11 20 2 2 6 6	e: 21- 4-: 12- 7 4 5 2 4 0 0 0 3 1	TO 1 2 3 0 4 0 2 1 1	88.2% 10.0% 15.0% 0 0 0 2 1 1 0 0 2 2 1 1 2 0 0 2 2	Stil 3 1 1 1 0 0 0 1 1 0 0 0	Re
30°C %: 1-6 50.0% Fif %: 1-3 50.0% Fif %: 1-3 51.8-5 A *** Player Ob Keyanna Harris Endía Banks Ob Mykea Gray Erykah Davenport Erykah Davenport Erykah Davenport Sersen-Lynn Geldof Team Totals Totals Totals	6-11 54.5% 1-2 50.0% CCC Total FG-FGA 5-5-14 2-5 6-10 15-8 10-12 1-4 1-5 2-6 3-4	3rd: 4-15 0-1 5-6 3-Ptr FG-FGA 1-4 1-2 4-6 0-0 0-0 0-3 0-1 2-5 0-0	26.7% 0.0% 83.3% FT-FTA 2-2 0-0 1-2 1-2 0-1 0-0 0-0 0-0 4-7	Reb Off 3 1 0 5 2 0 2 0 1 4	3-12 0-1 4-4 sounds Def To 3 6 1 3 2 1 3 3 3 2 2 1 3	25.0% 0.0% 100.0% 100.0% 100.0%	TP 13 5 17 11 20 2 2 6 6 6	e: 21- 4: 12- A 7 4 5 5 2 4 0 0 0 3 1	TO 1 2 3 0 4 0 0 2 1 1 1	88.2% 80.0% 85.0% Blk 0 0 0 2 1 1 0 0 2	Stl 3 1 1 1 1 0 0 0 1 0 0 7	De
35° 41. 14 5. 50.0% Five 1.14 5. 50.0% Five 1.15 5.	6-11 54.5% 1-2 50.0% 50.0% 66.7% Total FG-FGA * 5-14 * 2-5 * 6-10 * 5-8 * 10-12 1-4 1-5 2-6 3-4	3rd: 4-15 0-1 5-6 3-Ptr FG-FGA 1-4 1-2 4-6 0-0 0-3 0-1 2-5 0-0 8-21 3rd: 9-21	26.7% 0.0% 83.3% FT-FTA 2-2 0-0 1-2 1-2 0-1 0-0 0-0 0-0 4-7	Reb Off 3 1 0 5 2 0 2 0 1 4	3-12 0-1 4-4 sounds Def To 3 6 1 3 2 1 3 3 3 2 27 4	25.0% 0.0% 100.0% 100.0% 100.0% 100.0% 100.0%	TP 13 5 17 11 20 2 2 6 6 6	e: 21- 4- 12- 12- 12- 14- 15- 2- 4- 0- 0- 3- 1- 26- e: 35-	TO 1 2 3 0 4 0 2 1 1 1 14 68 5	BIK 0 0 0 0 2 1 1 0 0 2 2 6 6 51.5%	Stl 3 1 1 1 1 0 0 0 1 0 0 7	De
30°C %: 1-6 50.0% Fif %: 1-3 50.0% Fif %: 1-3 51.8-5 A *** Player Ob Keyanna Harris Endía Banks Ob Mykea Gray Erykah Davenport Erykah Davenport Erykah Davenport Sersen-Lynn Geldof Team Totals Totals Totals	6-11 54.5% 1-2 50.0% CCC Total FG-FGA 5.5-14 2-5 6-10 5-8 10-12 1-4 1-5 2-6 3-4	3rd: 4-15 0-1 5-6 3-Ptr FG-FGA 1-4 1-2 4-6 0-0 0-0 0-3 0-1 2-5 0-0	26.7% 0.0% 83.3% FT-FTA 2-2 0-0 1-2 1-2 0-1 0-0 0-0 0-0 4-7	Reb Off 3 1 0 5 2 0 2 0 1 4	3-12 0-1 4-4 sounds Def To 3 6 1 3 2 1 3 3 3 2 2 1 3	25.0% 0.0% 100.0% 100.0% 100.0%	TP 13 5 17 11 20 2 2 6 6 6	e: 21- 4: 12- A 7 4 5 5 2 4 0 0 0 3 1	TO 1 2 3 0 4 4 0 0 2 1 1 1 1 4 688 5 11 3 3	88.2% 80.0% 85.0% Blk 0 0 0 2 1 1 0 0 2	Stl 3 1 1 1 1 0 0 0 1 0 0 7	De
30°0 x 18	6-11 54.5% 1-2 50.0% 2-3 66.7% Total FG-FGG 5-14 2-5 6-10 5-8 10-12 1-4 1-5 2-6 3-4 35-68 10-16 62.5% 10-10 60.0%	3rd: 4-15 0-1 5-6 3-Ptr FG-FGA 1-4 1-2 4-6 0-0 0-0 0-3 0-1 2-5 0-0 8-21 3rd: 9-21 1-3 0-0	26.7% 0.0% 83.3% FT-FTA 2-2 0-0 1-2 0-1 0-0 0-0 0-0 4-7 42.9% 33.3%	Reb Off 3 1 0 5 2 0 2 0 1 4	3-12 0-1 4-4 sounds Def To 3 6 1 3 2 1 3 3 2 2 1 3 3 2 2 7 4-6	25.0% 0.0% 100.0% 100.0% 100.0% 100.0% 100.0% 100.0% 100.0% 100.0%	TP 13 5 17 11 20 2 2 6 6 6	e: 21- 4: 12- 4 7 4 5 2 4 0 0 0 3 1	TO 1 2 3 0 4 4 0 0 2 1 1 1 1 4 688 5 11 3 3	88.2% 60.0% 55.0% Blk 0 0 0 2 1 1 0 0 2 6	Stl 3 1 1 1 1 0 0 0 1 0 0 7	DAR
30°C N. 18. 50.20% Fris. 13. 50.20% Fris. 13. 50.20% Mamil 82. • 18-8, 8-5 A 24 Player Diversified Section 18. 18. 18. 18. 18. 18. 18. 18. 18. 18.	6-11 54.5% 1-2 50.0% 2-3 66.7% CCC Total FG-FGA 5-14 2-5-5 6-10 5-8 10-16 62.5% 1-9-15 2-6 3-4 10-16 62.5% 10-16 62.5% 10-16 62.5% 10-10 60.5% 10-10 60.5% 10-10 60.5%	3rd: 4-15 0-1 5-6 3-Ptr FG-FGA 1-4 1-2 4-6 0-0 0-0 0-3 0-1 2-5 0-0 8-21 3rd: 9-21 1-3 0-0	26.7% 0.0% 83.3% FT-FTA 2-2 0-0 1-2 0-1 0-0 0-0 0-0 4-7 42.9% 33.3%	Reb Off 3 1 0 5 2 0 2 0 1 4	3-12 0-1 4-4 sounds Def To 3 6 1 3 2 1 3 3 2 2 1 3 3 2 2 7 4-6	25.0% 0.0% 100.0% 100.0% 100.0% 100.0% 100.0% 100.0% 100.0% 100.0%	TP 13 5 17 11 20 2 2 6 6 6	e: 21- 4: 12- 4 7 4 5 2 4 0 0 0 3 1	TO 1 2 3 0 4 4 0 0 2 1 1 1 1 4 688 5 11 3 3	88.2% 60.0% 55.0% Blk 0 0 0 2 1 1 0 0 2 6	Stl 3 1 1 1 1 0 0 0 1 0 0 7	De
30°G x 1-6 50.20% Fris 1-3 50.20% Fris 1-3 50.20% Mamil 82 • 18-8, 8-5 A 24 Player Dispersion of Keyanna Harris 30 Endid Banks 31 Emiss Hof 30 Eryskah Davenport 25 Sarah Mortensen 31 Taylor Mason 31 Kejsey Marshall 31 Serena-Lynn Geldof Team Totals 31 Team 1-5 60.20%	6-11 54.5% 1-2 50.0% 2-3 66.7% CCC Total FG-FGA 5-14 2-5-5 6-10 5-8 10-16 62.5% 1-9-15 2-6 3-4 10-16 62.5% 10-16 62.5% 10-16 62.5% 10-10 60.5% 10-10 60.5% 10-10 60.5%	3rd: 4-15 0-1 5-6 3-Ptr FG-FGA 1-4 1-2 4-6 0-0 0-0 0-3 0-1 2-5 0-0 8-21 3rd: 9-21 1-3 0-0	26.7% 0.0% 83.3% FT-FTA 2-2 0-0 1-2 0-1 0-0 0-0 0-0 4-7 42.9% 33.3%	Reb Off 3 1 0 5 2 0 2 0 1 4	3-12 0-1 4-4 sounds Def To 3 6 1 3 2 1 3 3 2 2 1 3 3 2 2 7 4-6	25.0% 0.0% 100.0% 100.0% 100.0% 100.0% 100.0% 100.0% 100.0% 100.0%	TP 13 5 17 11 20 2 2 6 6 6	e: 21- 4: 12- 4 7 4 5 2 4 0 0 0 3 1	TO 1 2 3 0 4 4 0 0 2 1 1 1 1 4 688 5 11 3 3	88.2% 60.0% 55.0% Blk 0 0 0 2 1 1 0 0 2 6	Stl 3 1 1 1 1 0 0 0 1 0 0 7	De
30°C w. 1-6 50.2% Fif w. 1-3 50.2% Fif w. 1-3 50.2% Fig w. 1-6 50.2% Fig w	6-11 54.5% 10.2 50.0% 2.3 66.7% Total FG-FGA 4 5-14 2.5-5 6-10 5-8 10-12 1-4 1.5-5 2-6 3-4 35-68 10-16 62.5% 15-20.0% 00.00 ssch, Linda Mileale. e. Miami-None.	3rd: 4-15 0-1 0-1 5-6 3-Ptr FG-FGA 1-4 1-2 4-6 0-0 0-3 0-1 2-5 0-0 8-21 3rd: 9-21 1-3 0-0	26.7% 0.0% 83.3% 83.3% FT-FTA 2-2 0+0 1-2 1-2 0-1 0-0 0-0 0-0 4-7 42.9% 0.0%	Reb Off 3 1 0 5 2 0 2 0 1 4	3-12 0-1 4-4 sounds Def To 3 6 1 3 2 1 3 3 2 2 1 3 3 2 2 7 4-6	25.0% 0.0% 0.00% 100.0% 100.0% 11 4 3 1 1 4 3 1 1 1 1 1 1 1 1 1 1 1 1 1	TP 13 5 17 11 20 2 2 6 6 6 82 Gam	e: 21- 4- 12- 12- 12- 12- 12- 12- 12- 12- 12- 12	TO 1 2 3 0 4 4 0 2 1 1 1 4 68 5 7 7 5	BIK 0 0 0 0 2 1 1 0 0 2 6 6 15.5% 88.1% 677.1%	Stl 3 1 1 1 0 0 0 7 7	De
30°C N. 104 50.70 20 20 20 20 20 20 20 20 20 20 20 20 20	6-11 54.5% 1-2 50.0% 2-3 66.7% CCC Total FG-FGA 5-14 2-5-5 6-10 5-8 10-16 62.5% 1-9-15 2-6 3-4 10-16 62.5% 10-16 62.5% 10-16 62.5% 10-10 60.5% 10-10 60.5% 10-10 60.5%	3rd: 4-15 0-1 0-1 5-6 3-Ptr FG-FGA 1-4 1-2 4-6 0-0 0-3 0-1 2-5 0-0 8-21 3rd: 9-21 1-3 0-0 i	26.7% 0.0% 83.3% FT-FTA 2-2 0-0 1-2 0-1 0-0 0-0 0-0 4-7 42.9% 33.3%	4th: Reb Off 3 1 0 5 2 0 2 0 1 4 18	3-12 0-1 4-4 sounds Def To 3 6 1 3 2 1 3 3 2 2 1 3 3 2 2 7 4-6	25.0% 0.0% 100.0% 100.0% 100.0% 100.0% 100.0% 100.0% 100.0% 100.0%	TP 13 5 17 11 200 2 2 6 6 6 6 82 Gam	8: 21- 4- 12- 12- 12- 12- 12- 12- 12- 12- 12- 12	TO 1 2 3 0 4 0 2 1 1 1 1 4 688 5 21 3 3 7 5	88.2% 60.0% 55.0% Blk 0 0 0 2 1 1 0 0 2 6	Stil 3 1 1 1 0 0 1 1 0 0 0 7 7 1 R	De



Miami - INDIVIDUAL GAME HIGHS

	7		Keyanna Harris vs Pittsburgh (02/15/18)
Assists	8		Endia Banks vs #20/23 Kentucky (12/10/17)
	15		Erykah Davenport vs #15/15 Maryland (11/26/17)
Rebounds	19		Erykah Davenport vs New Orleans (11/21/17)
	1.000	(3-3)	Erykah Davenport vs St. John's (12/03/17)
	1.000	(3-3)	Mykea Gray vs Southern Illinois (12/20/17)
	1.000	(3-3)	Kelsey Marshall vs Southern Illinois (12/20/17)
	1.000	(4-4)	Neydja Petithomme vs Michigan State (11/30/17)
	1.000	(4-4)	Shaneese Bailey vs Southern Illinois (12/20/17)
	1.000	(4-4)	Mykea Gray vs Bethune-Cookman (12/28/17)
	1.000	(4-4)	Shaneese Bailey at #13/12 Florida State (01/11/18)
	1.000	(4-4)	Mykea Gray vs Syracuse (01/18/18)
	1.000	(4-4)	Shaneese Bailey at Boston College (01/21/18)
	1.000	(4-4)	Mykea Gray at North Carolina (02/04/18)
	1.000	(5-5)	Mykea Gray at Colorado (11/18/17)
	1.000	(5-5)	Erykah Davenport vs #12/12 Florida State (02/11/18)
3 111446)	1.000	(6-6)	Endia Banks vs Michigan State (11/30/17)
FT Pct (min 3 made)	1.000	(6-6)	Emese Hof vs #4/4 Louisville (01/25/18)
	11		Mykea Gray vs FIU (11/10/17)
Free Throw Att.	12		Erykah Davenport at Virginia Tech (01/28/18)
	8		Mykea Gray vs FIU (11/10/17)
	8		Erykah Davenport ut Virginia Tech (01/20/10) Erykah Davenport vs Maine (11/24/17)
Free Throws Made	1.000	(2 2)	Erykah Davenport at Virginia Tech (01/28/18)
z i c i c i c (iiiii z iiidac)	1.000	(2-2)	Keyanna Harris vs Southern Illinois (12/20/17)
3-Pt FG Pct (min 2 made)	1.000	(3-3)	Sarah Mortensen at North Carolina (02/04/18)
	8		Mykea Gray vs FIU (11/10/17)
	8		Mykea Gray vs Vermont (11/12/17)
	8		Kelsey Marshall vs New Orleans (11/21/17)
5 . Onic i G / teti	8		Kelsey Marshall vs Bethune-Cookman (12/28/17)
3-Point FG Att.	9		Kelsey Marshall vs #15/15 Maryland (11/26/17)
	4		Mykea Gray vs Vermont (11/12/17)
	4		Mykea Gray vs Bethune-Cookman (12/28/17)
	4		Kelsey Marshall vs Bethune-Cookman (12/28/17)
5 i ome i o riade	4		Kelsey Marshall at Clemson (01/14/18)
3-Point FG Made	.655	(3.0)	Mykea Gray vs Pittsburgh (02/15/18)
	.833	(5-6)	Shaneese Bailey vs Wake Forest (01/07/18)
13 rec (min 3 made)	.833	(10-12) $(10-12)$	Emese Hof vs Sacramento State (12/18/17)
FG Pct (min 5 made)	.833	(10-12)	Erykah Davenport vs Pittsburgh (02/15/18)
Helu Gual Att.	19		Mykea Gray vs Vermont (11/12/17)
Field Goal Att.	10 19		Emese Hof vs Sacramento State (12/18/17) Erykah Davenport at #2/2 Notre Dame (01/04/18)
	10		Erykah Davenport vs Syracuse (01/18/18) Emoso Hof vs Sacramonto Stato (12/18/17)
	10		Erykah Davenport vs Pittsburgh (02/15/18)
rieid Goals Made	12		Erykah Davenport vs. Pittshursh (02/15/18)
Field Goals Made	21		Mykea Gray vs Vermont (11/12/17) English Dayonport at #2/2 Notro Damo (01/04/18)
	21		Mykea Gray vs #15/15 Maryland (11/26/17)
	21		Emese Hof vs Sacramento State (12/18/17)
	21		Erykah Davenport vs Syracuse (01/18/18)
	21		Erykah Davenport vs #12/12 Florida State (02/11/18)
	22		Erykah Davenport at Virginia Tech (01/28/18)
	24		Mykea Gray vs Bethune-Cookman (12/28/17)
	24		Erykah Davenport at #2/2 Notre Dame (01/04/18)
Points	27		Mykea Gray vs FIU (11/10/17)

Steals	6	Erykah Davenport vs #4/4 Louisville (01/25/18)
	6	Keyanna Harris vs Southern Illinois (12/20/17)
Blocked Shots	4	Emese Hof vs Wake Forest (01/07/18)
	4	Emese Hof vs Sacramento State (12/18/17)
	4	Serena-Lynn Geldof vs Vermont (11/12/17)
Turnovers	8	Mykea Gray vs Alabama State (12/15/17)
	7	Erykah Davenport vs #12/12 Florida State (02/11/18)
	7	Endia Banks vs #14/15 Duke (12/31/17)
	7	Endia Banks vs Sacramento State (12/18/17)
Fouls	5	Keyanna Harris vs #4/4 Louisville (01/25/18)
	5	Emese Hof vs Syracuse (01/18/18)
	5	Shaneese Bailey at #2/2 Notre Dame (01/04/18)
	5	Serena-Lynn Geldof vs Sacramento State (12/18/17)
	5	Keyanna Harris at Colorado (11/18/17)
Minutes	36	Endia Banks vs Southern Illinois (12/20/17)
	35	Keyanna Harris vs Pittsburgh (02/15/18)
	35	Shaneese Bailey at #2/2 Notre Dame (01/04/18)
	35	Erykah Davenport vs #20/23 Kentucky (12/10/17)
	35	Mykea Gray vs FIU (11/10/17)

Miami Team High/Low Analysis (as of Feb 15, 2018) All games

Miami - TEAM GAME HIGHS

POINTS	92		at North Carolina (02/04/18)
	85		BETHUNE-COOKMAN (12/28/17)
	82		PITTSBURGH (02/15/18)
	82		at Virginia Tech (01/28/18)
	82		vs Sacramento State (12/18/17)
FIELD GOALS MADE	37		at North Carolina (02/04/18)
	35		PITTSBURGH (02/15/18)
FIELD GOAL ATTEMPTS	77		ALABAMA STATE (12/15/17)
,	75		at North Carolina (02/04/18)
	75		#15/15 MARYLAND (11/26/17)
FIELD GOAL PERCENTAGE	.531	(34-64)	vs Sacramento State (12/18/17)
11225 33712 1 21(32)(17)(32	.515	(35-68)	PITTSBURGH (02/15/18)
3 PT FIELD GOALS MADE	10	(33 00)	BETHUNE-COOKMAN (12/28/17)
31111223 337(2311)(32	8		PITTSBURGH (02/15/18)
	8		at North Carolina (02/04/18)
3 PT FG ATTEMPTS	25		BETHUNE-COOKMAN (12/28/17)
31113/KITEIII13	25		NEW ORLEANS (11/21/17)
3 PT FG PERCENTAGE	.571	(8-14)	at North Carolina (02/04/18)
STITOTERCENTAGE	.500	(6-12)	at Clemson (01/14/18)
FREE THROWS MADE	25	(0 12)	at Virginia Tech (01/28/18)
TREE THROWS MADE	23		NEW ORLEANS (11/21/17)
FREE THROW ATTEMPTS	37		NEW ORLEANS (11/21/17) NEW ORLEANS (11/21/17)
TREE TIROW ATTEMPTS	33		at Virginia Tech (01/28/18)
FREE THROW PERCENTAGE	.929	(13-14)	BETHUNE-COOKMAN (12/28/17)
TREE TIROW FERCENTAGE	.833	(10-12)	at North Carolina (02/04/18)
REBOUNDS	.633	(10-12)	ALABAMA STATE (12/15/17)
REDUCINDS	53		vs Sacramento State (12/18/17)
ASSISTS	26		PITTSBURGH (02/15/18)
A551515	_		
CTEALC	23		ALABAMA STATE (12/15/17)
STEALS	17		BETHUNE-COOKMAN (12/28/17)
DI OCKED CHOTC	17		ALABAMA STATE (12/15/17)
BLOCKED SHOTS	8		#23/23 NC STATE (02/08/18)
TURNOVERS	7		vs Sacramento State (12/18/17)
TURNOVERS	25		vs Sacramento State (12/18/17)
=2	24		WAKE FOREST (01/07/18)
FOULS	27		at Colorado (11/18/17)
	26		#4/4 LOUISVILLE (01/25/18)
	26		at Clemson (01/14/18)



Miami Season Schedule/Results & Leaders (as of Feb 15, 2018) All games

RECORD:	OVERALL	HOME	AWAY	NEUTRAL
ALL GAMES	18-8	12-5	4-3	2-0
CONFERENCE	8-5	4-3	4-2	0-0
NON-CONFERENCE	10-3	8-2	0-1	2-0

Date	Opponent		Score		Att.	High Points	High Rebounds
11/10/17	FIU	W	77-69		1073	(27)Mykea Gray	(9)Erykah Davenport
11/12/17	VERMONT	W	73-49		777	(21)Mykea Gray	(6)Erykah Davenport
11/18/17	at Colorado		61-67	L	1450	(11)Endia Banks	(8)Erykah Davenport
11/21/17	NEW ORLEANS	W	76-46		2005	(16)Erykah Davenport	(19)Erykah Davenport
11/24/17	^MAINE	W	80-70		713	(20)Erykah Davenport	(11)Erykah Davenport
11/26/17	^#15/15 MARYLAND		71-79	L	884	(21)Mykea Gray	(15)Erykah Davenport
11/30/17	!MICHIGAN STATE	W	67-57		1062	(12)Erykah Davenport	(9)Emese Hof
12/03/17	ST. JOHN'S		64-74	L	665	(10)Endia Banks	(8)Erykah Davenport
12/10/17	#20/23 KENTUCKY	W	65-54		868	(13)Endia Banks	(12)Erykah Davenport
12/15/17	ALABAMA STATE	W	79-31		929	(18)Mykea Gray	(10)Emese Hof
							(10)Shaneese Bailey
12/18/17	#vs Sacramento State	W	82-56		105	(21)Emese Hof	(10)Endia Banks
							(10)Emese Hof
12/20/17	#vs Southern Illinois	W	75-65		116	(14)Keyanna Harris	(6)Endia Banks
						(14)Endia Banks	(6)Emese Hof
12/28/17	BETHUNE-COOKMAN	W	85-39		793	(24)Mykea Gray	(9)Erykah Davenport
12/31/17	*#14/15 DUKE	W	51-48		878	(13)Erykah Davenport	(14)Erykah Davenport
						(13)Shaneese Bailey	
01/04/18	*at #2/2 Notre Dame		76-83	L	7828	(24)Erykah Davenport	(8)Shaneese Bailey
01/07/18	*WAKE FOREST		50-61	L	1138	(14)Emese Hof	(5)Emese Hof
							(5)Erykah Davenport
01/11/18	*at #13/12 Florida State		67-105	L		(14)Endia Banks	(6)Endia Banks
01/14/18	*at Clemson	W	72-60		830	(19)Kelsey Marshall	(11)Emese Hof
							(11)Erykah Davenport
01/18/18	*SYRACUSE	W	72-67		631	(21)Erykah Davenport	(13)Erykah Davenport
01/21/18	*at Boston College	W	65-43		1232	(12)Shaneese Bailey	(10)Erykah Davenport
01/25/18	*#4/4 LOUISVILLE		74-84	L	2706	(20)Emese Hof	(9)Erykah Davenport
01/28/18	*at Virginia Tech	W	82-78		2878	(22)Erykah Davenport	(10)Keyanna Harris
02/04/18	*at North Carolina	W	92-72		3549	(20)Erykah Davenport	(11)Erykah Davenport
02/08/18	*#23/23 NC STATE	W	52-48		786	(17)Keyanna Harris	(7)Mykea Gray
							(7)Keyanna Harris
02/11/18	*#12/12 FLORIDA STATE		71-91	L	2527	(21)Erykah Davenport	(12)Erykah Davenport
02/15/18	*PITTSBURGH	W	82-58		840	(20)Erykah Davenport	(8)Emese Hof

Attendance Summary	Games	Attend	Avg/Game
Home	17	19275	1134
Away	7	21048	3007
Neutral	2	221	110
Total	26	40544	1559

^{* =} Conference game
^ = Miami Thanksgiving Tournament (Coral Gables, Fla.)
! = Big Ten/ACC Challenge (Coral Gables, Fla.)
= Puerto Rico Classic (Trujillo Alto, P.R.)



Miami Team Game-by-Game (as of Feb 15, 2018) All games

TEAM STATISTICS

				Total		3-Point	ers	Free thr	ows		Rebou	unds								
Opponent	Date	Score		fg-fga	pct	3fg-fga	pct	ft-fta	pct	off	def	tot	avg	pf	а	t/o	blk	stl	pts	avg
FIU	11/10/17	77-69	W	28-66	.424	3-15	.200	18-30	.600	17	31	48	48.0	24	13	20	4	10	77	77.0
VERMONT	11/12/17	73-49	W	25-60	.417	7-21	.333	16-27	.593	17	26	43	45.5	19	15	23	5	15	73	75.0
at Colorado	11/18/17	61-67	L	23-67	.343	4-18	.222	11-17	.647	12	26	38	43.0	27	14	19	3	8	61	70.3
NEW ORLEANS	11/21/17	76-46	W	25-64	.391	3-25	.120	23-37	.622	19	31	50	44.8	15	16	16	4	14	76	71.8
MAINE	11/24/17	80-70	W	27-58	.466	4-19	.211	22-31	.710	13	22	35	42.8	19	14	16	0	13	80	73.4
#15/15 MARYLAND	11/26/17	71-79	L	28-75	.373	7-21	.333	8-13	.615	20	20	40	42.3	19	9	16	2	7	71	73.0
MICHIGAN STATE	11/30/17	67-57	W	20-57	.351	6-20	.300	21-27	.778	17	22	39	41.9	21	11	16	1	9	67	72.1
ST. JOHN'S	12/03/17	64-74	L	21-58	.362	6-18	.333	16-20	.800	18	23	41	41.8	21	12	23	3	6	64	71.1
#20/23 KENTUCKY	12/10/17	65-54	W	24-60	.400	2-15	.133	15-28	.536	14	29	43	41.9	17	15	12	6	9	65	70.4
ALABAMA STATE	12/15/17	79-31	W	33-77	.429	5-21	.238	8-16	.500	24	35	59	43.6	15	23	19	5	17	79	71.3
vs Sacramento State	12/18/17	82-56	W	34-64	.531	4-16	.250	10-17	.588	10	43	53	44.5	17	20	25	7	8	82	72.3
vs Southern Illinois	12/20/17	75-65	W	26-54	.481	4-14	.286	19-26	.731	8	26	34	43.6	16	14	20	3	14	75	72.5
BETHUNE-COOKMAN	12/28/17	85-39	W	31-64	.484	10-25	.400	13-14	.929	11	30	41	43.4	17	19	16	5	17	85	73.5
#14/15 DUKE	12/31/17	51-48	W	20-53	.377	2-19	.105	9-12	.750	10	27	37	42.9	16	11	21	3	11	51	71.9
at #2/2 Notre Dame	01/04/18	76-83	L	32-68	.471	3-11	.273	9-12	.750	11	31	42	42.9	18	16	21	2	8	76	72.1
WAKE FOREST	01/07/18	50-61	L	22-48	.458	2-11	.182	4-6	.667	8	25	33	42.2	17	9	24	5	5	50	70.8
at #13/12 Florida State	01/11/18	67-105	L	21-60	.350	6-18	.333	19-26	.731	12	16	28	41.4	23	7	20	1	9	67	70.5
at Clemson	01/14/18	72-60	W	25-56	.446	6-12	.500	16-20	.800	12	25	37	41.2	26	10	18	2	9	72	70.6
SYRACUSE	01/18/18	72-67	W	29-70	.414	4-18	.222	10-14	.714	18	28	46	41.4	15	17	18	2	9	72	70.7
at Boston College	01/21/18	65-43	W	24-61	.393	7-16	.438	10-18	.556	14	26	40	41.3	12	15	12	4	10	65	70.4
#4/4 LOUISVILLE	01/25/18	74-84	L	24-60	.400	5-19	.263	21-29	.724	11	14	25	40.6	26	9	12	0	9	74	70.6
at Virginia Tech	01/28/18	82-78	W	25-56	.446	7-16	.438	25-33	.758	14	22	36	40.4	17	10	15	4	6	82	71.1
at North Carolina	02/04/18	92-72	W	37-75	.493	8-14	.571	10-12	.833	13	32	45	40.6	18	21	8	2	7	92	72.0
#23/23 NC STATE	02/08/18	52-48	W	20-47	.426	4-12	.333	8-13	.615	2	32	34	40.3	18	5	18	8	6	52	71.2
#12/12 FLORIDA STATE	02/11/18	71-91	L	25-59	.424	5-14	.357	16-24	.667	7	22	29	39.8	23	13	20	2	10	71	71.2
PITTSBURGH	02/15/18	82-58	W	35-68	.515	8-21	.381	4-7	.571	18	27	45	40.0	17	26	14	6	7	82	71.6
Miami		1861		684-1605	.426	132-449	.294	361-529	.682	350	691	1041	40.0	493	364	462	89	253	1861	71.6
Opponents		1654		589-1527	.386	144-488	.295	332-489	.679	311	641	952	36.6	508	320	526	88	216	1654	63.6

Games played: 26 Points/game: 71.6 FG Pct: 42.6 3FG Pct: 29.4 FT Pct: 68.2 Rebounds/game: 40.0 Assists/game: 14.0 Turnovers/game: 17.8 Assist/turnover ratio: 0.8 Steals/game: 9.7 Blocks/game: 3.4



Miami Combined Team Statistics (as of Feb 15, 2018) Conference games only

RECORD:	OVERALL	HOME	AWAY	NEUTRAL
ALL GAMES	8-5	4-3	4-2	0-0
CONFERENCE	8-5	4-3	4-2	0-0
NON-CONFERENCE	0-0	0-0	0-0	0-0

					Tota		3-Poi	nt	F-Thro	W		Rebou	ınds									
##	Player	gp-gs	min	avg	fg-fga	fg%	3fg-fga	3fg%	ft-fta	ft%	off	def	tot	avg	pf	dq	а	to	blk	stl	pts	avg
30	Erykah Davenport	13-13	334	25.7	74-129	.574	0-0	.000	31-48	.646	41	65	106	8.2	43	0	12	33	11	21	179	13.8
05	Mykea Gray	13-13	319	24.5	36-123	.293	16-54	.296	30-35	.857	3	16	19	1.5	27	0	27	34	0	13	118	9.1
20	Kelsey Marshall	13-0	253	19.5	36-89	.404	22-56	.393	18-22	.818	3	26	29	2.2	22	0	18	17	0	11	112	8.6
21	Emese Hof	12-11	277	23.1	42-79	.532	0-0	.000	19-30	.633	13	44	57	4.8	34	1	14	25	17	12	103	8.6
04	Shaneese Bailey	12-12	287	23.9	32-70	.457	0-4	.000	37-47	.787	14	25	39	3.3	24	1	13	20	3	7	101	8.4
00	Keyanna Harris	13-3	315	24.2	42-95	.442	9-24	.375	12-19	.632	19	43	62	4.8	34	1	28	21	1	20	105	8.1
03	Endia Banks	13-13	327	25.2	37-85	.435	4-17	.235	10-13	.769	12	45	57	4.4	27	0	32	38	2	9	88	6.8
12	Sarah Mortensen	12-0	164	13.7	20-47	.426	10-25	.400	2-2	1.000	5	19	24	2.0	12	0	3	4	2	5	52	4.3
13	Taylor Mason	13-0	146	11.2	10-30	.333	2-6	.333	1-6	.167	7	5	12	0.9	8	0	6	9	0	1	23	1.8
15	Neydja Petithomme	8-0	120	15.0	5-21	.238	4-15	.267	0-0	.000	1	7	8	1.0	6	0	14	11	0	5	14	1.8
51	Serena-Lynn Geldof	9-0	58	6.4	5-13	.385	0-0	.000	1-4	.250	3	9	12	1.3	9	0	2	2	5	2	11	1.2
	Team										29	23	52					7				
	Total	13	2600		339-781	.434	67-201	.333	161-226	.712	150	327	477	36.7	246	3	169	221	41	106	906	69.7
	Opponents	13	2600		325-781	.416	71-246	.289	177-255	.694	158	313	471	36.2	233	-	183	222	54	111	898	69.1

UM	OPP
906	898
69.7	69.1
+0.6	-
339-781	325-781
.434	.416
67-201	71-246
.333	.289
5.2	5.5
161-226	177-255
.712	.694
12.4	13.6
477	471
36.7	36.2
+0.5	-
169	183
13.0	14.1
221	222
17.0	17.1
+0.1	-
0.8	0.8
106	111
8.2	8.5
41	54
3.2	4.2
9506	19598
7-1358	6-3266
-	0-0
	906 69.7 +0.6 339-781 .434 67-201 .333 5.2 161-226 .712 12.4 477 36.7 +0.5 169 13.0 221 17.0 +0.1 0.8 106 8.2 41 3.2 9506

Score by Periods	1st	2nd	3rd	4th	Totals
Miami	245	222	225	214	906
Opponents	230	219	227	222	898

	Date	Opponent		Score	Att.
*	12/31/17	#14/15 DUKE	W	51-48	878
*	01/04/18	at #2/2 Notre Dame	L	76-83	7828
*	01/07/18	WAKE FOREST	L	50-61	1138
*	01/11/18	at #13/12 Florida State	L	67-105	3281
*	01/14/18	at Clemson	W	72-60	830
*	01/18/18	SYRACUSE	W	72-67	631
*	01/21/18	at Boston College	W	65-43	1232
*	01/25/18	#4/4 LOUISVILLE	L	74-84	2706
*	01/28/18	at Virginia Tech	W	82-78	2878
*	02/04/18	at North Carolina	W	92-72	3549
*	02/08/18	#23/23 NC STATE	W	52-48	786
*	02/11/18	#12/12 FLORIDA STATE	L	71-91	2527
*	02/15/18	PITTSBURGH	W	82-58	840

^{* =} Conference game

^{^ =} Miami Thanksgiving Tournament (Coral Gables, Fla.)
! = Big Ten/ACC Challenge (Coral Gables, Fla.)
= Puerto Rico Classic (Trujillo Alto, P.R.)



Miami Combined Team Statistics (as of Feb 15, 2018) All games

RECORD:	OVERALL	HOME	AWAY	NEUTRAL
ALL GAMES	18-8	12-5	4-3	2-0
CONFERENCE	8-5	4-3	4-2	0-0
NON-CONFERENCE	10-3	8-2	0-1	2-0

					Total		3-Poir	nt	F-Thro	W		Rebou	ınds									
##	Player	gp-gs	min	avg	fg-fga	fg%	3fg-fga	3fg%	ft-fta	ft%	off	def	tot	avg	pf	dq	а	to	blk	stl	pts	avg
30	Erykah Davenport	25-25	630	25.2	122-225	.542	0-0	.000	64-100	.640	85	132	217	8.7	72	0	26	54	19	35	308	12.3
05	Mykea Gray	26-26	646	24.8	99-273	.363	38-123	.309	72-92	.783	7	36	43	1.7	57	0	63	70	0	38	308	11.8
20	Kelsey Marshall	25-0	491	19.6	67-189	.354	42-131	.321	32-44	.727	8	45	53	2.1	43	0	31	39	0	22	208	8.3
21	Emese Hof	23-19	500	21.7	78-147	.531	0-0	.000	34-52	.654	38	85	123	5.3	62	1	24	37	30	17	190	8.3
04	Shaneese Bailey	25-17	559	22.4	61-142	.430	4-23	.174	65-88	.739	35	64	99	4.0	44	1	25	43	5	16	191	7.6
03	Endia Banks	26-26	677	26.0	79-181	.436	7-38	.184	32-48	.667	31	86	117	4.5	48	0	74	75	2	27	197	7.6
00	Keyanna Harris	26-12	604	23.2	73-176	.415	12-40	.300	19-31	.613	34	82	116	4.5	67	2	57	51	4	55	177	6.8
12	Sarah Mortensen	20-5	288	14.4	33-84	.393	14-46	.304	7-11	.636	20	30	50	2.5	24	0	6	10	4	8	87	4.4
15	Neydja Petithomme	21-0	282	13.4	22-62	.355	12-36	.333	11-14	.786	4	28	32	1.5	15	0	36	28	0	12	67	3.2
51	Serena-Lynn Geldof	22-0	213	9.7	29-61	.475	0-0	.000	9-21	.429	24	31	55	2.5	36	1	4	17	25	11	67	3.0
13	Taylor Mason	26-0	310	11.9	21-65	.323	3-12	.250	16-28	.571	13	22	35	1.3	25	0	18	23	0	12	61	2.3
	Team										51	50	101					15				
	Total	26	5200		684-1605	.426	132-449	.294	361-529	.682	350	691	1041	40.0	493	5	364	462	89	253	1861	71.6
	Opponents	26	5200		589-1527	.386	144-488	.295	332-489	.679	311	641	952	36.6	508	-	320	526	88	216	1654	63.6

TEAM STATISTICS	UM	OPP
SCORING	1861	1654
Points per game	71.6	63.6
Scoring margin	+8.0	-
FIELD GOALS-ATT	684-1605	589-1527
Field goal pct	.426	.386
3 POINT FG-ATT	132-449	144-488
3-point FG pct	.294	.295
3-pt FG made per game	5.1	5.5
FREE THROWS-ATT	361-529	332-489
Free throw pct	.682	.679
F-Throws made per game	13.9	12.8
REBOUNDS	1041	952
Rebounds per game	40.0	36.6
Rebounding margin	+3.4	-
ASSISTS	364	320
Assists per game	14.0	12.3
TURNOVERS	462	526
Turnovers per game	17.8	20.2
Turnover margin	+2.5	-
Assist/turnover ratio	8.0	0.6
STEALS	253	216
Steals per game	9.7	8.3
BLOCKS	89	88
Blocks per game	3.4	3.4
ATTENDANCE	19275	21269
Home games-Avg/Game	17-1134	7-3007
Neutral site-Avg/Game	-	2-110

Score by Periods	1st	2nd	3rd	4th	Totals
Miami	480	438	491	452	1861
Opponents	418	381	454	401	1654

_	Date	Opponent		Score	Att.
	11/10/17	FIU	W	77-69	1073
	11/12/17	VERMONT	W	73-49	777
	11/18/17	at Colorado	L	61-67	1450
	11/21/17	NEW ORLEANS	W	76-46	2005
٨	11/24/17	MAINE	W	80-70	713
٨	11/26/17	#15/15 MARYLAND	L	71-79	884
!	11/30/17	MICHIGAN STATE	W	67-57	1062
	12/03/17	ST. JOHN'S	L	64-74	665
	12/10/17	#20/23 KENTUCKY	W	65-54	868
	12/15/17	ALABAMA STATE	W	79-31	929
#	12/18/17	vs Sacramento State	W	82-56	105
#	12/20/17	vs Southern Illinois	W	75-65	116
	12/28/17	BETHUNE-COOKMAN	W	85-39	793
*	12/31/17	#14/15 DUKE	W	51-48	878
*	01/04/18	at #2/2 Notre Dame	L	76-83	7828
*	01/07/18	WAKE FOREST	L	50-61	1138
*	01/11/18	at #13/12 Florida State	L	67-105	3281
*	01/14/18	at Clemson	W	72-60	830
*	01/18/18	SYRACUSE	W	72-67	631
*	01/21/18	at Boston College	W	65-43	1232
*	01/25/18	#4/4 LOUISVILLE	L	74-84	2706
*	01/28/18	at Virginia Tech	W	82-78	2878
*	02/04/18	at North Carolina	W	92-72	3549
*	02/08/18	#23/23 NC STATE	W	52-48	786
*	02/11/18	#12/12 FLORIDA STATE	L	71-91	2527
*	02/15/18	PITTSBURGH	W	82-58	840

^{* =} Conference game
^ = Miami Thanksgiving Tournament (Coral Gables, Fla.)
! = Big Ten/ACC Challenge (Coral Gables, Fla.)
= Puerto Rico Classic (Trujillo Alto, P.R.)