

# 2019 MIAMI BASEBALL GAME NOTES

Contact: David Villavicencio • Miami Athletic Communications • 5821 San Amaro Drive • Coral Gables, FL 33146

Website: HurricaneSports.com • Facebook • Twitter • Instagram: @CanesBaseball

Home to Four National Championships (1982, 1985, 1999, 2001) and 45 NCAA Postseason Appearances

### **SERIES INFORMATION**

Dates: Friday, April 12, 2019 - Sunday, April 14, 2019 Game Times (ET): 6:00 p.m. | 4:00 p.m. | 1:00 p.m. Site: Charlottesville, Va. | Davenport Field (5,074)

TV: ACC Network Extra (all home games)

Student Radio: WVUM 90.5 FM | WVUM.org (all games)

Twitter Updates: @CanesBaseball / @MiamiHurricanes

**Live Stats:** HurricaneSports.com **Postgame Recap:** HurricaneSports.com

Series History: Tied, 28-28 Coral Gables: Miami leads, 15-13 Charlottesville: Virginia leads, 13-11 Neutral Site: Series tied, 2-2

First Meeting: May 26, 1985 - Miami won, 11-6 Last Meeting: March 25, 2018 - Miami won, 8-1

Streak: Miami, three wins

### MIAMI 22-12, 7-8 ACC

**2018:** 28-26, 16-13 ACC (third place, Coastal) **Last Game:** May 24, 2018 (Durham, N.C.)

1-7 loss, Clemson

Head Coach: Gino DiMare (Miami, 1992)
Career: 22-12 (first season)
at Miami: 22-12 (first season)

**vs. UVA:** 0-0

 Friday:
 JR RHP Evan McKendry (5-1, 3.91 ERA)

 Saturday:
 SO RHP Chris McMahon (2-2, 4.53 ERA)

 Sunday:
 R-JR RHP Brian Van Belle (4-2, 3.59 ERA)

### **VIRGINIA** 21-13, 8-7 ACC

**2018:** 29-25, 12-18 ACC (5th place, Coastal) **Last Game:** May 24, 2018 (Durham, N.C.)

4-2 win, vs. NC State

 Head Coach:
 Brian O'Connor (Creighton, 1993)

 Career:
 689-277-2 (16th season)

 at UVA:
 689-277-2 (16th season)

Twitter: @UVABaseball

Friday: JR RHP Noah Murdock (2-2, 4.40 ERA)
Saturday: SO RHP Griff McGarry (2-4, 4.34 ERA)
Sunday: FR RHP Mike Vasil (1-3, 4.95 ERA)



### **GAMES 35-37**

### CHARLOTTESVILLE, Va. (Davenport Field)



### MIAMI HURRICANES (22-12, 7-8 ACC)

**Head Coach:** Gino DiMare (Miami. 1992)

Career Division | Record: 22-12 (first season) | Record at Miami: 22-12 (first season)



### VIRGINIA CAVALIERS (21-13, 8-67 ACC)

**Head Coach:** Brian O'Connor (Creighton, 1993)

Career Division | Record: 689-277-2 (16th season) | Record at UVA: 689-277-2 (16th season)


### **ACC WEEKEND STORYLINES & NEWS**

- Miami hits the road Charloteesville, Va., to face **Virginia** this weekend in the first of back-to-back ACC road trips.
- The Hurricanes and Cavaliers are tied, 28-28, in 56 all-time games, but Miami enters the series on a three-game winning streak.
- Miamii ace RHP Evan McKendry (5-1, 3.91 ERA) will oppose UVA junior RHP Noah Murdock (2-2, 4.40 ERA) on Friday.
- McKendry is tied for second in the ACC with 61 strikeouts and has 8+ Ks in six of eight starts, including the last three.
- · Sophomore Raymond Gil is third in the ACC with a .373 batting average and 16 of his 44 hits in 2019 are for extra bases.
- Miami has three of the top 10 run producers in the ACC: Adrian Del Castillo (5th, 40), Freddy Zamora (8th, 36) and Alex Toral (9th, 34)
- First baseman Alex Toral is tied for the ACC lead with 14 home runs. Miami's 45 home runs are second in the ACC.
- Freshman **Adrian Del Castillo** has reached in 31 of 34 games and began his career with a 15-game hitting streak.
- Freshman Jordan Lala is second in the ACC with 16 stolen bases and tied for second in the league with 36 runs scored.
- The Canes, who finished 28-26 a season ago, added a recruiting class ranked No. 10 nationwide by Baseball America and D1 Baseball to a group of 19 returning players from a 2018 team that finished 16-13 in ACC play.
- Miami has qualified for the College World Series 25 times the second-most of any program nationwide, trailing only Texas (36). The Hurricanes' four national championships (1982, 1985, 1999, 2001) are tied for fifth-most all-time.


### **PROJECTED STARTERS**



Game 1: RHP **Evan McKendry** 5-1, 3.91 ERA, 48.1 IP



Game 2: RHP **Chris McMahon** 2-2, 4.53 ERA, 43.2 IP



<u>Game 3:</u> RHP **Brian Van Belle** 4-2, 3.59 ERA, 42.2 IP

			POTEN	TIAL	STAR	TING	LINEU	JP			
Pos.	#	Player	AVG	AB	R	Н	2B	3B	HR	RBI	SB-SBA
C	24	Michael Amditis	.259	81	13	21	3	0	4	14	1-2
1B	30	Alex Toral	.252	119	29	30	2	0	14	35	0-0
2B	27	Anthony Vilar	.339	127	27	43	10	0	2	22	0-1
SS	16	Freddy Zamora	.331	133	34	44	10	0	6	36	8-11
3B	16	Raymond Gil	.373	118	22	44	8	0	8	21	1-1
LF	43	Gabe Rivera	.295	44	12	13	2	2	3	15	3-3
CF	28	Jordan Lala	.314	118	38	37	5	0	2	9	16-18
RF	44	Adrian Del Castillo	.317	139	27	44	11	0	4	40	1-1
DH	10	JP Gates	.420	50	8	21	6	0	11	12	0-1
INF	9	Willy Escala	.261	23	6	6	1	1	0	3	1-1
OF	4	Dylan Cloonan	.244	45	5	11	2	0	1	4	1-2
OF	35	Chad Crosbie	.162	37	4	6	0	0	0	2	3-3
OF	51	Tony Jenkins	.238	63	16	15	2	0	0	8	8-9



FEBRUAR\	′ (6-2)		
DATE	• •	OPPONENT	TIME / RESULT
FEB 9	Saturday	FanFest & Alumni Game (exh.)	W, 4-2
FEB. 15	Friday	RUTGERS%	W, 19-3
FEB. 16	Saturday	RUTGERS%	W, 7-1
FEB. 17	Sunday	RUTGERS^	W, 9-3
FEB. 20	Wednesday	FAU	W, 11-4
Feb. 22	Friday	at #4 Florida	W, 5-2
Feb. 23	Saturday	at #4 Florida	L, 3-9
Feb. 24	Sunday	at #4 Florida	L, 1-4
Feb. 27	Wednesday	at FIU#	W. 10-8
rep. 27	weunesday	dt FIO#	VV, 1U-0
MARCH (12	2-8)		
DATE		OPPONENT	TIME / RESULT
MAR. 1	Friday	UMBC%	W, 8-2
MAR. 2	Saturday	UMBC	W, 3-2
MAR. 3	Sunday	UMBC%	W, 20-1
MAR. 6	Wednesday	APPALACHIAN STATE	W, 6-1
MAR. 8	Friday	GEORGIA TECH*	L, 4-5 (10 inn.)
MAD 0	Catamilan	GEORGIA TECH*%	W. 6-5
MAR. 10	Sunday	GEORGIA TECH % GEORGIA TECH*^	w, 6-5 W, 9-6
MAD 12	Tuesday		,
MAK. IZ	ruesaay	JACKSON STATE	W, 4-3
MAR. 13	Wednesday	JACKSON STATE	W, 8-1
Mar. 15	Friday	at #8 North Carolina*	W, 6-4
Mar. 16	Saturday	at #8 North Carolina*	L, 3-9
Mar. 17	Sunday	at #8 North Carolina*	L, 5-8
MAR. 19	Tuesday	COLUMBIA	Cancelled
MAR. 20		COLUMBIA	L, 2-4
MAR. 22	Friday	NC STATE*	L, 3-6
MAR. 23	Saturday	NC STATE*	L, 6-7
MAR. 24		NC STATE*%^	L, 4-6
Mar. 27	Wednesday		W. 16-6
	vveuriesudy	at FAU	,
Mar. 29	Friday	at Pittsburgh*	W, 13-10
Mar. 30	Saturday	at Pittsburgh*	L, 10-11
Mar. 31	Sunday	at Pittsburgh*	W, 5-3
ADDII (4 S	•		
APRIL (4-) Date		OPPONENT	TIME / RESULT
APR. 3	Wednesday	FAU	L, 4-6
APR. 5	Friday	FLORIDA STATE*	W, 11-0
APR. 6	Saturday	FLORIDA STATE*%	W, 4-0
APR. 7	Sunday	FLORIDA STATE*^	L, 5-6
APR. 9	Tuesday	FGCU	W, 13-9
Apr. 10	Wednesday	at. FGCU	W, 10-1
Apr. 12	Friday	at Virginia*	6 p.m.
Apr. 13	Saturday	at Virginia*	4 p.m.
Apr. 14	Sunday	at Virginia*	1 p.m.
Apr. 16	Tuesday	FGCU	6 p.m.
Apr. 18	Thursday	at Louisville*	6 p.m.
Apr. 19	Friday	at Louisville*	6 p.m.
		at Louisville*	
Apr. 20	Saturday		1 p.m.
APR. 24	Wednesday	FIU#^	6 p.m.
APR. 26	Friday	VIRGINIA TECH*%	7 p.m.
APR. 27	Saturday	VIRGINIA TECH*%	7 p.m.
APR. 28	Sunday	VIRGINIA TECH*%^	1 p.m.
MAY (0-0)	<b>)</b>		
DATE	DAY	OPPONENT	TIME / RESULT
MAY 3	Friday	BETHUNE-COOKMAN	7 p.m.
MAY 4	Saturday	BETHUNE-COOKMAN%	7 p.m
MAY 5	Sunday	BETHUNE-COOKMAN^	7 p.m 1 p.m.
	Wednesday	UCF%	-
MAY 8		* *****	7 p.m.
May 10	Friday	at Wake Forest*	6 p.m.
	Saturday	at Wake Forest*	4 p.m.
May 11	NA	at Wake Forest*@	7 p.m.
May 11 May 13	Monday		
May 11 May 13	Monday <b>Thursday</b>	DUKE*%	7 p.m.
May 11 May 13 <b>MAY 16</b>	•	DUKE*% DUKE*%	7 p.m. 7 p.m.
May 11 May 13 <b>MAY 16</b> <b>MAY 17</b>	Thursday Friday	DUKE*%	7 p.m.
May 10 May 11 May 13 <b>MAY 16</b> <b>MAY 17</b> <b>MAY 18</b> May 21-26	Thursday Friday Saturday	DUKE*% DUKE*%^	7 p.m. 1 p.m.
May 11 May 13 <b>MAY 16</b> <b>MAY 17</b> <b>MAY 18</b> May 21-26	Thursday Friday Saturday Tuesday-Sunday	DUKE*% DUKE*%^ 2019 ACC Tournament (Durham,	7 p.m. 1 p.m.
May 11 May 13 MAY 16 MAY 17 MAY 18 May 21-26 Home game	Thursday Friday Saturday Tuesday-Sunday s in CAPS, played at Mark I	DUKE*% DUKE*%^ 2019 ACC Tournament (Durham, Light Field in Coral Gables, Fla.	7 p.m. 1 p.m.
May 11 May 13 MAY 16 MAY 17 MAY 18 May 21-26 Home game * indicates A	Thursday Friday Saturday Tuesday-Sunday s in CAPS, played at Mark I tlantic Coast Conference g	DUKE*% DUKE*%^ 2019 ACC Tournament (Durham, Light Field in Coral Gables, Fla. ame	7 p.m. 1 p.m.
May 11 May 13 MAY 16 MAY 17 MAY 18 May 21-26 Home game indicates 4 indicates 4	Thursday Friday Saturday Tuesday-Sunday s in CAPS, played at Mark I tlantic Coast Conference g game will be carried on 79	DUKE*% DUKE*%^ 2019 ACC Tournament (Durham, Light Field in Coral Gables, Fla. ame 0 The Ticket	7 p.m. 1 p.m.
May 11 May 13 MAY 16 MAY 17 MAY 18 May 21-26 Home game indicates A % indicates (a) @ indicates	Thursday Friday Saturday Tuesday-Sunday s in CAPS, played at Mark I tlantic Coast Conference g game will be carried on 79 game will be televised on I	DUKE*% DUKE*%^ 2019 ACC Tournament (Durham, Light Field in Coral Gables, Fla. ame 0 The Ticket ESPN U	7 p.m. 1 p.m.
May 11 May 13 MAY 16 MAY 17 MAY 18 May 21-26 Home game * indicates A % indicates (a) indicates (a) indicates (a)	Thursday Friday Saturday Tuesday-Sunday s in CAPS, played at Mark I tlantic Coast Conference g game will be carried on 79 game will be televised on I ame will be carried on 990	DUKE*% DUKE*%^ 2019 ACC Tournament (Durham, Light Field in Coral Gables, Fla. ame 0 The Ticket ESPN U	7 p.m. 1 p.m.
May 11 May 13 MAY 16 MAY 17 MAY 18 May 21-26 Home game indicates 4 indicates 9 indicates 9	Thursday Friday Saturday Tuesday-Sunday s in CAPS, played at Mark I tlantic Coast Conference g game will be carried on 79 game will be televised on I	DUKE*% DUKE*%^ 2019 ACC Tournament (Durham, Light Field in Coral Gables, Fla. ame 0 The Ticket ESPN U	7 p.m. 1 p.m.



Location Enrollment Founded Nickname Colors President Athletics Director Conference	Coral Gables, Fla. 17,348 1925 Hurricanes Orange (PMS 1665), Green (PMS 3435) and White Dr. Julio Frenk Blake James Atlantic Coast Conference
Stadium / Capacity	Alex Rodriguez Park at Mark Light Field / 4,999
Ticket Office Phone	305-284-2263

### **BASEBALL COACHING / SUPPORT STAFF**

Head Coach	Gino DiMare
Record at Miami	22-12 (first season)
Career Overall Record	22-12 (first season)

Associate Head Coach / Pitching	J.D. Arteaga (Miami, 2002)
Assis. Coach / Recruiting / Catchers	Norberto Lopez (Nova Southeastern, 1999)
Assistant Coach / Infielders	Bo Durkac (Virginia Tech, 1995)

Strength & Conditioning Coach	Brian Gabriel (Incarnate Word, 1996)
Athletic Trainer	H.R. Powell (Montclair State, 2013)

**Director of Baseball Operations / Camps** Robert "G.M." McDaniel (FIU, 2003)

### **PROGRAM HISTORY**

First Year of Baseball	1940
All-Time Program Record	2,621-1,094-18 (.702)
College World Series Appearances / Last	25 / 2016
College World Series Record	48-42 (.533)
NCAA Regional Appearances/ Last	45 / 2016
NCAA Regional Record	125-44 (.740)
NCAA Super Regional Appearances / Last	12 / 2016
NCAA Super Regional Record	18-11 (.621)
Last Postseason Opponent	UC Santa Barbara / 2016
	College World Series (Omaha, Neb.)
Result	Lost, 3-5

### **POSTSEASON HISTORY**

**National Championships: 4** (1982, 1985, 1999, 2001)


**College World Series Appearances: 25** (1974, 1978, 1979, 1980, 1981, 1982, 1984, 1985, 1986, 1988, 1989, 1992, 1994, 1995, 1996, 1997, 1998, 1999, 2001, 2003, 2004, 2006, 2008, 2015, 2016)

**Super Regional Appearances: 12** (1999, 2000, 2001, 2002, 2003, 2004, 2005, 2006, 2008, 2010, 2015, 2016)

**Super Regional Titles: 8** (1999, 2001, 2003, 2004, 2006, 2008, 2015, 2016)


**NCAA Regional Appearances: 45** (1971, 1973, 1974, 1975, 1976, 1977, 1978, 1979, 1980, 1981, 1982, 1983, 1984, 1985, 1986, 1987, 1988, 1989, 1990, 1991, 1992, 1993, 1994, 1995, 1996, 1997, 1998, 1999, 2000, 2001, 2002, 2003, 2004, 2005, 2006, 2007, 2008, 2009, 2010, 2011, 2012, 2013, 2014, 2015, 2016)

**NCAA Regional Titles: 29** (1974, 1978, 1979, 1980, 1981, 1982, 1984, 1985, 1986, 1988, 1989, 1992, 1994, 1995, 1996, 1997, 1998, 1999, 2001, 2002, 2003, 2004, 2005, 2006, 2008, 2010, 2015, 2016)



All home games carried on ACC Network Extra







### **2019 UNIVERSITY OF MIAMI BASEBALL ROSTER**

No.	Name	B/T	POS.	HT.	WT.	Year	Hometown / High School / Previous School
0	Gregory Veliz	RHP	L/R	6-2	200	Jr.	Key West, Fla. / North Broward Prep
2	Freddy Zamora	INF	R/R	6-1	190	So.	Miami, Fla. / Miami Killian
4	Dylan Cloonan	OF/ LHP	L/L	6-2	195	So.	Cutler Bay, Fla. / Westminster Christian
7	Christopher McMahon	RHP	RHP	6-2	205	So.	West Chester, Pa. / West Chester Bayard Rustin
9	Willy Escala	INF	R/R	5-10	185	So.	Miami, Fla. / South Dade
10	JP Gates	LHP/UT	L/L	6-1	210	Fr.	Brooksville, Fla. / Nature Coast
13	Tyler Paige	INF	R/R	5-8	180	So.	Miami, Fla. / Westminster Christian
14	Evan McKendry	RHP	R/R	6-3	200	Jr.	Pembroke Pines, Fla. / North Broward Prep
16	Raymond Gil	INF	R/R	6-0	220	So.	Miami, Fla. / Gulliver Prep
17	Joe Sparber	RHP	R/R	6-1	210	So.	Lincroft, N.J. / Christian Brothers Academy
19	Mark Mixon	RHP	R/R	6-2	180	Jr.	Ponte Vedra Fla. / South Georgia State / Ponte Vedra
21	Slade Cecconi	RHP	R/R	6-4	212	Fr.	Oviedo, Fla. / Trinity Prep
22	Albert Maury, Jr.	RHP	R/R	6-2	200	R-So.	Miami, Fla. / Belen Jesuit
24	Michael Amditis	C	R/R	5-10	190	R-So.	Boca Raton, Fla. / Boca Raton Community
27	Anthony Vilar	INF	L/R	5-10	190	Fr.	Miami, Fla. / Westminster Christian
28	Jordan Lala	OF	L/R	5-10	175	Fr.	Tampa, Fla. / Steinbrenner
30	Alejandro Toral	INF	L/L	6-1	220	So.	Davie, Fla. / Archbishop McCarthy
31	Isaac Quinones	C	R/R	5-9	195	So.	Pembroke Pines, Fla. / West Broward
32	Alex Ruiz	RHP	R/R	6-1	200	R-Fr.	Miami, Fla / Westminster Christian
34	Daniel Rivero	RHP	R/R	6-3	215	Jr.	Davie, Fla. / Pembroke Pines Charter
35	Chad Crosbie	OF	L/R	5-10	195	Jr.	Mission Viejo, Calif. / Saddleback J.C. / Trabuco Hills
36	Jeremy Cook	LHP	L/L	6-1	195	So.	Weston, Fla. / Flanagan
38	Luis Tuero	INF	L/R	5-11	180	Fr.	Hialeah, Fla. / Monsignor Pace
40	Austin Pollak	OF	R/R	5-9	185	Fr.	Miami, Fla. / Miami Country Day
41	Chet Moore	OF	R/R	5-8	180	Fr.	Hattiesburg, Miss. / Satellite Beach
43	Gabe Rivera	OF	R/R	5-11	215	So.	Miami, Fla. / Miami Killian
44	Adrian Del Castillo	C	L/R	5-11	205	Fr.	Miami, Fla. / Gulliver Prep
47	Tyler Keysor	RHP	R/R	6-5	225	Jr.	Windermere, Fla. / Eastern Florida State College / Olympia
51	Tony Jenkins	OF	R/R	6-0	190	So.	Rockledge, Fla. / Holy Trinity Episcopal
53	Brian Van Belle	RHP	R/R	6-2	180	R-Jr.	Pembroke Pines, Fla. / Broward College / Archbishop McCarthy
55	Bailey Mantilla	LHP	L/L	6-1	240	Fr.	Hialeah, Fla. / Plantation American Heritage
99	Daniel Federman	RHP	L/R	6-0	200	So.	Pembroke Pines, Fla. / Archbishop McCarthy

**Head Coach:** 6 Gino DiMare (1st season, 20th season at Miami, Miami '92)

**Associate Head Coach:** 33 J.D. Arteaga (17th season, Miami '97)

**Assistant Coaches:** 8 Norberto Lopez (4th season, Nova Southeastern '99)

49 Bo Durkac (1st season, Virginia Tech '95)

**Strength & Conditioning Coach:** Brian Gabriel, Incarnate Word (1996), sixth season **Director of Baseball Operations & Camps:** Robert McDaniel, FIU (2003), 17th season

**Athletic Trainer:** H.R. Powell, Montclair State (2013), fourth season **Communications**: David Villavicencio (1st season, Miami '09)

### **PRONUNCIATION GUIDE**

Michael Amditis am-DEE-tiss ar-tee-AH-gah J.D. Arteaga Slade **Cecconi** sih-CO-nee Adrian **Del Castillo** Del Cas-TEE-yoh Gino **DiMare** duh-MAWR-ee Bo **Durkac DURR-kack** Tyler **Keysor** KY-zor Bailey **Mantilla** man-TEE-yah Albert Maury, Jr. MAOW-reee Isaac Quinones keen-YOH-nez **Luis Tuero** loo-EESE too-EH-row Gregory **Veliz** vuh-LEEZ

Anthony Vilar







vee-LAR



### **GINO DIMARE**

### **HEAD COACH**

### THE HURRICANES' SKIPPER

UM Associate Head Coach 2011-2018 UM Assistant Head Coach 2008 UM Assistant Coach 1998-2007 UM Outfielder 1989-92



Gino DiMare became the ninth head baseball coach in University of Miami history prior to the 2019 season.

DiMare previously served as associate head coach in charge of hitting, as well as the baseball program's recruiting coordinator. Overall, 2018 marked DiMare's 19th year as a member of the Hurricanes baseball staff. DiMare rejoined the University of Miami baseball program after three years away from the program in 2011. Prior to his exit in 2008, DiMare served as the Canes recruiting coordinator and hitting coach over his final nine seasons. He held the title of assistant head coach during the 2008 season - a year the Canes won the Atlantic Coast Conference championship before advancing to the College World Series.

The Hurricanes qualified for their second straight College World Series berth and 25th in program history in 2016. Under DiMare's guidance as hitting coach, five field players (Zack Collins - first round, Willie Abreu - sixth round, Brandon Lopez - 10th round, Jacob Heyward - 18th round, Johnny Ruiz - 28th round) were selected in the 2016 MLB First-Year Player Draft. Collins was named a first-team All-American by several publications, and became Miami's first first-round draft pick since Yasmani Grandal in 2010 when he was selected by the Chicago White Sox with the No. 10 overall pick.

In 2015, DiMare guided the Hurricanes to the No. 1 national ranking in offense. Miami scored 547 runs over the season, which ranked first nationally at an average of 8.16 runs per game. Miami's offense, which ranked No. 7 nationally in batting average (.307) and No. 2 in on-base percentage (.417), led the way to the team's 24th College World Series appearance in program history and second straight ACC Coastal Division title.

DiMare's impact on the program was felt immediately upon his return in 2012, as the first recruiting class under his watch was ranked among the top 10 by two national publications. Miami's incoming 2012 freshman class was ranked No. 10 by Baseball America, its first top-10 ranking from BA since 2006, and No. 9 by Collegiate Baseball. One of those newcomers, third baseman David Thompson, earned Freshman All-America honors from Perfect Game following the conclusion of the 2013 season.

Previously, DiMare helped recruit and coach players such as Yonder Alonso, Ryan Braun, Jon Jay, Gaby Sanchez, Danny Valencia and Jemile Weeks - all of whom have reached the big leagues in recent years. DiMare's accomplishments on the recruiting scene during his nine years in the capacity of recruiting coordinator are as impressive as the Hurricanes' annual postseason results. His 2001 class was rated among the top five nationally and his 2003 class was ranked among the top 15 nationally.

UM's 2008 recruiting class, which was targeted primarily by DiMare, was ranked second by Collegiate Baseball and fifth by Baseball America prior to the 2007 season. That includes Braun, the 2005 ACC Player of the Year and Cesar Carrillo, the ACC's Pitcher of the Year that same season. Braun and Carrillo were also Miami's two first-round draft picks in 2005. DiMare has also kept Florida's top talent home, including 2006 first-round pick Chris Perez (Holmes Beach) and second-round pick Jay (Miami).

DiMare's offensive teams also proved to be some of the best in the history of the Hurricanes program. UMiami's offense ranked among the top 10 in school history in eight of DiMare's nine seasons as the club's hitting instructor. The 2005 team hit .321, the seventh-best team batting average in school history and the 2004 squad finished the season with a .330 batting average, which ranks fourth in school history. UM's .310 average in 2006 was only bested by five teams that were not under the guidance of DiMare. dating back 62 years.



The 1999 Hurricanes posted the third-best batting average in school history with a .333 mark, while the 2000 team finished with a .323 batting average that ranks sixth all time. Miami batted .315 in 2003 and .314 in 2002 (10th). The 2008 team that advanced to the College World Series and spent much of the season atop the national collegiate baseball polls finished the year hitting at a school eighth-best .320 average, while also ranking tied for second in home runs (106), fourth in slugging percentage (.541), eighth in total bases (1,202) and RBI (517), tied for ninth in doubles (135) and 10th in hits (711).

DiMare has long been associated with the Miami baseball program. First, he was a fan as a kid growing up in South Florida. Then, DiMare was a player for the Hurricanes following a stellar career at Miami Westminster Christian. He was a standout outfielder for the Canes from 1989-92, with a career batting average of .290. He currently ranks among UM's leaders in career games played (243), career stolen bases (93) and total sacrifices (36). In 1991, DiMare led the Hurricanes with a .353 batting average.

Following his career in Coral Gables, he was signed as a free agent by the Boston Red Sox. He played the 1992-93 seasons in the Red Sox minor league system in Winter Haven and Ft. Lauderdale. Upon returning to Miami, DiMare spent the 1996 season as an assistant coach at Westminster - the 1996 High School National Champions. DiMare then returned to UM in 1997 and was a volunteer coach for three seasons, in charge of outfielders and base running.

DiMare currently resides in Miami with his wife Denise and four daughters: Nicolette, Gianna, Giselle and Gina.





### **ACC WEEKEND NEWS & NOTES**

### CANES TRAVEL TO VIRGINIA TO FACE CAVS

- The University of Miami will continue its first season under the direction of head coach **Gino DiMare** with a road trip to Charlottesville, Va., to face the University of Virginia.
- The Canes and Cavaliers are tied ay 28-28 over 56 all-time meetings. Miami holds a three-game win streak after sweeping Virginia in Coral Gables in 2018
- Miami ace RHP Evan McKendry (5-1, 3.91 ERA) will oppose UVA junior RHP Noah Murdock (2-2, 4.40 ERA) on Friday.

### McKENDRY NAMED ACC PITCHER OF THE WEEK

- Evan McKendry was named ACC Pitcher of the Week after an outstanding showing in a series-opening win over Florida State last
- The junior right-hander allowed just three hits and struck out nine over seven scoreless innings to earn his fifth win of the year.
- McKendry is tied for second in the ACC with 61 strikeouts and has struck out eight-or-more batters in each of his last three starts.
- He joined SS **Freddy Zamora** (POTW, 3/11) as Hurricanes earning ACC Weekly honors in 2019.

### HURRICANES FLEXING MUSCLE AT THE PLATE

- After a three-homer game at FGCU Wednesday, the Canes have hit 45 home runs over 34 games in 2019.
- UM, who is second in the ACC with 45 homers, matched its 2018 season total of 23 home runs after just 15 games in 2019.
- 1B Alex Toral is tied for the ACC lead with a team-best 14 home runs, while 3B Raymond Gil is second on the team and tied for tenth in the ACC with eight homers.
  - Ten different Hurricanes have hit at least one home run in 2019.

### "EL CABALLO" DEL CASTILLO DELIVERING

- Freshman Adrian Del Castillo opened his career with a 15-game hit streak and has reached base in 31 of 34 games in 2019.
- Primarily a DH, Del Castillo has been entrenched in the middle of Miami's lineup, batting third twice and cleanup 32 times.
- Del Castillo's 40 RBI and 11 doubles lead the Hurricanes, while his 44 hits are tied for first with SS Freddy Zamora and 3B Raymond Gil. He has 13 multi-hit games and nine multi-RBI outings.

### PITCHERS PUNCHING OUT COMPETITION

- Four Canes entered the week ranked in the top 15 in the ACC in strikeouts: Evan McKendry (T-2nd, 61 K), Chris McMahon (11th, 49), Greg Veliz (12th, 48) and Brian Van Belle (14th, 47).
- Junior right-hander **Evan McKendry** has had eight or more strikeouts in six starts in 2019 and is averaging 11.36 K/9.
- Junior right-hander **Greg Veliz** is averaging 15.61 K/9 and leads ACC relievers with 48 strikeouts in 27.2 innings pitched.
- In Sunday's game vs. Florida State, five different Miami pitchers combined to strike out a season-high 18 Seminoles.

### **GET HOT, STAY HOT, RAYMOND GIL!**

- Sophomore 3B **Raymond Gil** leads the Canes in hitting with a .374 average that ranks third in the ACC and is 34 points higher than any other qualifying Hurricane.
- Over the last 10 games, Gil is 14-for-33 (.424) with two doubles, three home runs, nine RBI and nine runs scored.

### **USA TODAY COACHES POLL - 4/8**

- 1) UCI A
- 2) Georgia
- 3) Oregon State
- 4) NC State\*
- 5) Stanford
- 6) Mississippi State
- 7) Vanderbilt
- 8) Louisiana State
- 9) Arizona State
- 10) Arkansas
- 11) East Carolina
- 12) Texas A&M
- 13) Texas Tech
- 14) Louisville\*
- 15) Mississippi
- 16) Clemson
- 17) Texas
- 18) North Carolina\*
- 19) Auburn
- 20) UC Irvine
- 21) UC Santa Barbara
- 22) Georgia Tech\*
- Texas Christian 23)
- 24) Baylor
- 25) Coastal Carolina
  - \* indicates 2019 opponent

### LAST TEN MATCHUPS (Miami, 6-4)

3/25/18 Miami 8, UVA 1 (Coral Gables) 3/24/18 Miami 1, UVA 0 (Coral Gables) 3/23/18 Miami 3, UVA 2 [11] (Coral Gables) 5/14/17 UVA 7, Miami 4 (Charlottesville) **5/13/17** UVA 13, Miami 6 [G2](Charlottesville)

5/13/17 Miami 5, UVA 1 [G1](Charlottesville)

4/24/16 UVA 7, Miami 3 (Coral Gables) 4/23/16 Miami 9, UVA 2 (Coral Gables) 4/22/16 UVA 6, Mlami 5 (Coral Gables)

5/20/15 Miami 9, UVA 5 (Durham, N.C.)

### **2019 ACC PRESEASON POLL**

**Atlantic Division** 1. Louisville (7) - 90

2. Florida State (6) - 86

3. Clemson (1) - 71

4. NC State - 53

5. Wake Forest - 49

6. Notre Dame - 24

7. Boston College - 19

**Coastal Division** 

1. North Carolina (13) - 97 2. Virginia (1) - 64

> Duke - 64 4. MIAMI - 61

5. Georgia Tech - 59

6. Pitt - 24 7. Virginia Tech - 23

Overall Champion: Louisville

#### CanesBaseball @CanesBaseball MiamiHurricanes @GinoDiMare1

### **BASEBALL AMERICA TOP 25 - 4/8**

- LICI A 1)
- 2) 3) Stanford
- Georgia
- 4) NC State\*
- 5) Mississippi State
- 6) Vanderbilt
- 7) Oregon State
- 8) Arkansas
- 9) Texas
- 10) Fast Carolina
- 11) Texas Tech
- 12) Louisiana State
- 13) Arizona State
- 14) Texas A&M
- 15) Mississippi
- 16) **UC** Irvine
- 17) Clemson
- 18) Georgia Tech\*
- 19) UC Santa Barbara
- 20) Louisville\*
- 21) North Carolina\*
- 22) Auburn
- 23) Texas Christian
- 24) Michigan
- 25) **Baylor** 
  - \* indicates 2019 opponent

### **COLLEGIATE BASEBALL POLL - 4/8**

- UCI A
- 2) NC State\*
- 3) Stanford
- 4) Georgia
- 5) Oregon State
- Vanderbilt
- Arkansas
- 8) Louisiana State
- 9) Arizona State
- 10) Mississippi State
- 111) East Carolina
- 12) Texas A&M
- 13) Clemson
- 14) UC Santa Barbara
- 15) **UC** Irvine
- 16) Mississippi
- 17) Baylor
- Georgia Tech\*
- 18) 19) Texas Tech
- Louisville\* 20)
- 21) North Carolina\*
- 22) Texas Christian
- 23) Auburn
- 24) Florida Atlantic\*
- Coastal Carolina

\* indicates 2019 opponent



### U

### **ACC WEEKEND NEWS & NOTES**

### LALA IN THE LEADOFF SPOT

- Freshman OF **Jordan Lala** began the season as a bottom of the order spark in the Miami lineup, but moved into the leadoff spot against FIU on Feb. 27 and has excelled.
- In 25 games as a leadoff hitter, Lala is batting .323 with a .475 OBP, four doubles, two homers, 30 runs scored, 24 walks, 12 stolen bases and eight RBI.

### **AMDITIS & McKENDRY LEADING THE WAY**

• The University of Miami players and coaches combined to select junior RHP **Evan McKendry** and redshirt sophomore C **Michael Amditis** as team captains for the 2019 season.

### THREE FRESHMEN AMONG NATION'S BEST

- Baseball America rated three Miami freshmen among the Top 50 for the 2019 season: RHP **Slade Cecconi** was #12, LHP/UT **JP Gates** ranked #16 and C **Adrian Del Castillo** came in at #31.
- Cecconi, who was drafted by the Baltimore Orioles in the 38th round, is Miami's midweek starter.
- Gates is a late-inning reliever and will also get at-bats as a designated hitter and pinch hitter.
- Del Castillo, who was a 36th round pick of the White Sox, projects as a middle of the order bat that can play a variety of positions.

### **EXPERIENCED YOUTH**

- Miami's roster features 25 underclassmen, tied for most in the ACC with Notre Dame.
  - The Canes have zero seniors and seven juniors on the 2019 roster.
- Nine sophomores on the 2019 roster appeared in 20+ games in 2018, with eight on the current roster starting at least 21 games a year ago.

### **MIAMI BASEBALL ENTERS 75TH SEASON**

- The 2019 season is the 75th in Miami Hurricanes baseball history.
- The Hurricanes enter the season with a new leader, as **Gino DiMare** embarks on his first season at the helm of the Canes after

spending 20 years as a coach and four years as a player at Miami.

- DiMare, who is the ninth head coach in program history, follows the footsteps of legendary head coaches **Ron Fraser** and **Jim Morris**.
- After starting the season 12-3, DiMare has the most wins over the first 15 games by a first-year head coach in UM history.
- The Hurricanes have accomplished a lot in advance of their 75th season: national championships in 1982, 1985, 1999 and 2001, 25 trips to the College World Series, an NCAA record 44 consecutive NCAA Tournament appearances and an NCAA record 30 NCAA Regional titles.
- Miami's program has also produced 49 All-Americans, while 61 different Hurricanes have gone on to play Major League Baseball.

### **2018 RETURNING TEAM LEADERS**

### **OFFENSE**

Average: Zamora (.303) Games Played: Zamora (54) Games Started: Zamora (54) At Bats: Zamora (211)

> Runs: Zamora (32) Hits: Zamora (64) Doubles: Zamora (12)

Triples: Zamora (4)
Home Runs: Gil (3)

Runs Batted In: Zamora (28) Total Bases: Zamora (87)

Slugging: Zamora (.412) Walks: Zamora (24) On-Base: Paige (.448) Steals: Zamora (20)

### **PITCHING**

ERA: Federman (2.25)
Wins: McKendry (7)
Losses: McKendry (6)
Appearances: Federman (23)
Starts: McKendry (14)
Complete Games: Federman/McKendry (1)

Saves: --- (0)
Innings: McKendry (87.0)
Hits Allowed: McKendry (79)
Runs Allowed: McKendry (44)
Earned Runs Allowed: McKendry (34)
Walks: McKendry (33)

Walks: McKendry (33) Strikeouts: McKendry (114) Wild Pitches: McKendry (11) B/AVG: Veliz (.188)

### THE LAST TIME A HURRICANE...

Led Off Game with HR...

Back-to-Back Games with Leadoff HR...

Had Six Hits in a Game...

Five Hits...

Two Hits in One Inning...

Hit Three HRs in a Game...

Hit Two HRs in a Game...

Hit Two HRs in One Inning...

Hit Pinch Hit HR...

Hit Walk-off HR...

Hit Inside the Park HR...

Hit Grand Slam...

Hit for the Cycle...

Recorded 10 RBI in One Game...

Nine RBI... Eight RBI... Seven RBI...

Six RBI...

Threw Complete Game Shutout...
Recorded Back-to-Back CG's...
Recorded CG 1-Hit S/O...
Recorded a Perfect Game...
Recorded a No-Hitter (non-PG)...

Struck Out 10 Batters... Recorded Three-Pitch Inning... Recorded Three Pickoffs in a Game... Jordan Lala (3/27/2019 at FAU)
Charlton Jimerson (6/09/2001, 6/11/2001)
Mark Sobolewski (3/18/2008 vs. Cornell)
George Iskenderian (6/12/2015 vs. FAU)
Zack Collins (3/6/2016 vs. Manhattan)
David Thompson (5/15/2015 vs. Georgia Tech)
Raymond Gil (3/27/2019 at FAU)
Kevin Brown (3/16/1999 vs. Ohio State)
Dylan Cloonan (3/9/2019 vs. Georgia Tech)
Freddy Zamora (3/9/2019 vs. Georgia Tech)
Paco Figueroa (5/8/2005 vs. Jacksonville)
Gabe Rivera (4/10/2019 at FGCU)
Gaby Sanchez (5/2/2003 vs. Pace)

Kevin Brown (5/27/2001 vs. Stetson) David Thompson (5/15/2015 vs. Georgia Tech) Danny Valencia (4/9/2005 vs. Virginia) Michael Burns (3/12/2017 vs. Georgia Tech) Jacob Heyward (5/16/2015 vs. Georgia Tech)

Thomas Woodrey (5/14/2015 vs. Georgia Tech)
David Gil (5/12/2000, 5/27/2000)
Thomas Woodrey (5/14/2015 vs. Georgia Tech)
Javi Salas (3/4/2014 vs. Villanova)
Alex Fernandez (3/18/1989 vs. Maine)

Chris McMahon (3/2/2019 vs. UMBC) Chris Hernandez (6/2/2010 vs. Florida) Brian Walker (3/16/2001 vs. East Carolina)





### և 🚺

### **ACC WEEKEND NEWS & NOTES**

### **NEW FACES IN NEW PLACES**

- Miami has 13 newcomers on the 2019 roster, with 10 freshmen and three JUCO transfers joining the 18 letterwinners from a year ago.
- Freshmen Slade Cecconi, JP Gates, Adrian Del Castillo, Jordan Lala and Anthony Vilar have been key players early, along with JUCO transfer OF Chad Crosbie and RHP Tyler Keysor.

### THE DESTINATION IS THE SAME: OMAHA

- Miami made its second straight trip to the **College World Series** in **2016**, marking the program's 25th all-time trip to Omaha, Neb.
- Miami's 25 College World Series trips are the second-most of any program in the country. The Hurricanes have won 48 games in the College World Series, the fourth-most of any program; Miami's four national championships rank fifth-most.
- Since the NCAA began award national seeds prior to 1999, Miami has been **among the top eight seven seasons: 1999** (#1), **2001** (#2), **2003** (#8), **2004** (#3), **2008** (#1), **2015** (#5) and **2016** (#3).

### **RECRUITING CLASS AMONG NATION'S ELITE**

- The University of Miami's recruiting class was ranked among the nation's best by a number of publications heading into 2019.
- Miami's class was ranked as the No. 8 class by DI Baseball and the 10th-best group nationwide by Baseball America in their yearly rankings.

### THREE CANES PICK 'THE U' OVER 'THE SHOW'

- Freshmen Adrian Del Castillo (36th round, White Sox), Anthony Vilar (37th round, Cubs) and Slade Cecconi (38th round, Orioles) all spurned professional overtures for a career at Miami after being selected in the 2018 MLB Draft.
- Cecconi (#2), Del Castillo (#8) and Vilar (#48) were among the Top 50 Impact Freshmen in the ACC according to D1Baseball.com. Freshman LHP/UT **JP Gates** was ranked 10th among ACC freshmen.

### **MIAMI IS #MLBU**

• No school in the ACC has had **more players drafted than Miami**, which has seen **288** players picked into the professional ranks - including six in 2018. Since 1991, UM has produced **185 draft picks** - 22 more than the next-highest ACC total (163. Clemson).

### "FROM THE CORNER OF PONCE & SAN AMARO"

- For the fourth consecutive season, every single Miami Hurricanes' home baseball game at Mark Light Field will be broadcast and carried live on ACC Network Extra.
- 790 The Ticket (WAXY-AM) will be carrying 15 regular season games as well as all postseason baseball, including the ACC Championship and NCAA tournament. Joe Zagacki, the Voice of the Hurricanes, will be carrying those games on 790 The Ticket.
- WVUM 90.5 FM, the student radio station at Miami, carries every Hurricanes Baseball game, home and away. They are live on local airwaves and also at WVUM.org.
  - 990 AM ESPN Deportes will carry nine games in Spanish in 2019.

### **D1 BASEBALL TOP 25 - 4/8**

- 1) UCLA
- 2) Georgia
- NC State\*
- 4) Oregon State
- 5) Stanford
- 6) Mississippi State
- 7) Vanderbilt
- 8) East Carolina
- 9) Louisiana State
- 10) Texas A&M
- 11) Mississippi
- 12) Arkansas
- 13) Arizona State
- 14) Texas
- 15) Texas Tech
- 16) Clemson
- 17) Georgia Tech\*
- 18) UC Irvine
- 19) Texas Christian
- 20) Louisville\*
- 21) North Carolina\*
- 22) Auburn
- 23) UC Santa Barbara
- 24) Baylor
- 24) Coastal Carolina

### **ACC YEAR-BY-YEAR RECORDS**

16-13	Third Place, Coastal
16-13	Third Place, Coastal
21-7	First Place, Coastal
22-8	First Place, Coastal
24-6	First Place, Coastal
14-16	Fifth Place, Coastal
16-14	Third Place, Coastal
19-10	Fourth Place, Coastal
20-10	Third Place, Coastal
18-12	Third Place, Coastal
23-5	First Place, Coastal
17-13	Third Place, Coastal
17-13	Fourth Place, Coastal
19-10-1	Third Place, ACC*
	16-13 21-7 22-8 24-6 14-16 16-14 19-10 20-10 18-12 23-5 17-13

<sup>\*</sup> no Atlantic / Coastal division split

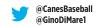
### GAME-WINNING HITS/RBI


DATE	OPP.	PLAYER	HIT / RBI	INNING
2/15	Rutgers	Zamora	2B / 1 RBI	B-1
2/16	Rutgers	Toral	HR / 2 RBI	B-4
2/17	Rutgers	Vilar	2B / 1 RBI	B-3
2/22	@Florida	Amditis	HR / 1 RBI	B-7
2/27	@FIU	Zamora	1B / 2 RBI	T-3
3/1	UMBC	Del Castillo	1B / 1 RBI	B-1
3/2	UMBC	Vilar	1B	B-8
3/3	UMBC	Toral	1B / 1 RBI	B-1
3/6	App State	Lala	HR / 1 RBI	B-1
3/9	GT	Zamora	HR / 2 RBI	B-9
3/10	GT	Gil	2B / 1 RBI	B-4
3/12	Jackson St	Del Castillo	Sac Fly / 1 RBI	B-5
3/13	Jackson St	Del Castillo	1B / 1 RBI	B-5
3/15	@UNC	Gil	2B / 1 RBI	T-4
3/27	@FAU	Lala	HR / 1 RBI	T-1
3/29	@Pitt	Rivera	BB / 1 RBI	T-2
4/5	FSU	Toral	HR / 4 RBI	B-5
4/6	FSU	Rivera	HR / Solo	B-3
4/9	FGCU	Del Castillo	2B / 3 RBI	B-2
4/10	@FGCU	Lala	1B / 1 RBI	T-3

### **HOME RUN TRACKER (45)**

DATE	OPP.	PLAYER	RUNS	INNING
2/15	Rutgers	Zamora	2-R	B-2
2/16	Rutgers	Toral	2-R	B-6
2/17	Rutgers	Toral	2-R	B-4
2/20	FAU	Toral	solo	B-6
2/20	FAU	Toral	solo	B-8
2/22	@Florida	Toral	2-R	T-2
2/22	@Florida	Amditis	solo	T-7
2/23	@Florida	Gil	3-R	T-6
2/24	@Florida	Del Castillo	solo	T-4
2/27	@FIU	Toral	solo	T-7
2/27	@FIU	Gil	solo	T-7
3/3	UMBC	Vilar	2-R	B-2
3/3	UMBC	Gil	solo	B-3
3/3	UMBC	Zamora	GS	B-4
3/3	UMBC	Gil	2-R	B-4
3/3	UMBC	Toral	3-R	B-5
3/6	App State	Lala	solo (leadoff)	B-1
3/8	GT	Gil	solo	B-4
3/9	GT	Amditis	solo	B-4
3/9	GT	Cloonan	solo (PH)	B-7
3/9	GT	Zamora	2-R (walkoff)	B-9
3/10	GT	Zamora	2-R	B-1
3/10	GT	Toral	solo	B-7
3/13	Jackson St	Toral	3-R	B-5
3/16	@UNC	Toral	2-R	T-4
3/17	@UNC	Del Castillo	3-R	T-1
3/17	@UNC	Zamora	solo	B-8
3/22	NC State	Toral	solo	B-8
3/23	NC State	Amditis	2-R	B-9
3/23	NC State	Gates	2-R (PH)	B-9
3/27	@FAU	Lala	solo (leadoff)	T-1
3/27	@FAU	Gil	2-R	T-1
3/27	@FAU	Toral Gil	solo 2-R	T-1
3/27	@FAU			T-8
3/29	@Pitt	Del Castillo	2-R	T-4
3/30 3/30	@Pitt	Del Castillo Gil	3-R	T-6 T-9
4/3	@Pitt FAU	Rivera	solo (PH) solo	1-9 B-2
4/5 4/5	FSU	Toral	GS	B-2 B-5
4/6	FSU	Rivera	solo	B-3
4/6	FSU	Amditis	2-R	B-3 B-4
4/7	FSU	Zamora	Z-R solo	B-4 B-9
4/10	@FGCU	Vilar	2-R	T-3
4/10	@FGCU	Toral	solo	T-5
4/10	@FGCU	Rivera	GS	T-7
1,, 10	e. 500			. ,







<sup>\*</sup> indicates 2019 opponent

### **2019 MIAMI HURRICANES BASEBALL**

I HP

### PITCHER PROFILES

### 36 • JEREMY COOK

- 6-1 195 SO Weston, Fla. Flanagan
- Returns as left-handed specialist out of the pen in 2019
- Pitched in 22 games as a freshman, posting 4.58 ERA in 19.2 IP
- Four-year varsity letterwinner at Flanagan, impressive HS career
- Named first-team all-county during junior year by Sun Sentinel
- Second-team all-county by Miami Herald in junior & senior year
- Finished high school career with 13-3 record and 134 strikeouts

COOK CAREER STATISTIC	
-----------------------	--

YEAR	EKA	W-L	APP	IP	н	R	ĿК	BB	SO	S۷	B/AVG	
2018	4.58	0-0	22	19.2	21	11	10	20	18	0	.280	
2018 2019												
CAREER	4.85	0-1	30	26.0	28	15	14	25	19	0	.283	

#### COOK CAREER HIGHS

Innings: 3.0, vs. Maine, 3/3/2018 **Hits**: 3, twice (last vs. FGCU, 4/9/2019) Runs: 3, vs. FGCU, 4/9/2019 Earned Runs: 3, vs. FGCU, 4/9/2019 Strikeouts: 2, five times (last vs. FIU, 4/25/2018)

### **Walks**: 3, vs. Rutgers, 2/17/2018

### COOK GAME-BY-GAME SOPHOMORE (2019)

DAIL	OPPO.	W-L	GS	IP.	Н_	R	ER	BB	50	SV	NP
3/3	UMBC			1.0	0	0	0	0	0		16
3/10	Ga Tech			1.0	2	0	0	1	0		19
3/17	@UNC			2.2	1	0	0	1	1		50
3/22	NC State			0.2	0	0	0	1	0		11
3/27	@FAU			1.0	1	0	0	0	0		9
3/29	@Pitt			0.0	0	0	0	1	0		4
3/30	@Pitt			0.0	0	1	1	1	0		6
4/9	FGCU			0.0	3	3	3	0	0		11

FRES	HMAN (20	18)									
DATE	OPPO.	W-L	GS	IP	Н	R	ER	BB	SO	SV	NP
2/17	Rutgers			1.0	1	2	2	3	1		31
2/18	Rutgers			0.2	0	0	0	2	1		15
2/21	MIzzou			0.2	0	0	0	2	0		21
2/24	Florida			0.2	0	0	0	2	0		23
2/28	@FAU			0.2	0	0	0	0	2		12
3/2	Maine			0.2	1	0	0	0	0		12
3/3	Maine			3.0	2	0	0	1	2		40
3/7	@FIU			0.1	0	0	0	0	0		2
3/17	@Duke			1.0	1	1	1	1	2		19
3/18	@Duke			0.1	1	0	0	0	1		9
3/23	Virginia			2.1	0	0	0	1	1		29
3/25	Virginia			1.1	2	0	0	1	0		21
3/30	@Ga Tech			0.2	2	1	1	0	1		16
3/31	@Ga Tech			0.0	2	1	1	1	0		7
4/6	UNC			0.2	1	0	0	0	0		22
4/7	UNC			1.0	0	0	0	0	2		11
4/21	Pitt (1)			1.1	2	1	1	0	1		24
4/25	FIU			1.1	3	1	1	0	2		27
4/28	@FSU			0.0	0	2	2	2	0		11
5/5	Bethune			0.0	0	0	0	1	0		7
5/6	Bethune			1.0	2	2	1	1	1		18
5/13	@Va Tech			1.0	1	0	0	2	1		23

#### 99 • DANIEL FEDERMAN RHP

- 6-0 200 FR Pembroke Pines, Fla. Archbishop McCarthy
- · Will be a key late inning arm for the Canes in 2019
- Named 2018 Freshman All-American by Collegiate Baseball
- Led 2018 Canes with a 2.25 ERA in 60.0 IP with 54 strikeouts
- Four-year varsity letterwinner at Archbishop McCarthy
- #348 by Perfect Game in its top-400 freshmen rankings
- Helped lead team to three state championships & national title

#### FEDERMAN CAREER STATISTICS

YEAR	ERA	W-L	APP	IΡ	Н	R	ER	BB	SO	SV	B/AVG
2018	2.25	2-4	23	60.0	45	27	15	22	54	0	.203
YEAR 2018 2019											
CAREER	2.36	3-6	42	84.0	73	39	22	31	83	5	.230

#### FEDERMAN CAREER HIGHS

Innings: 8.0, at FGCU, 3/28/2018 Hits: 6. vs. FAU. 3/21/2018

**Runs:** 4, twice (last vs. NC State, 3/24/2019) Earned Runs: 4, vs. FAU, 4/4/2018 Strikeouts: 7. at FGCU, 3/28/2018 Walks: 2, seven times (last at UNC, 3/17/2019)

#### FEDERMAN GAME-BY-GAME

#### SOPHOMORE (2019)

DATE	OPPO.	W-L	GS	ΙP	Н	R	ER	BB	SO	SV	NP
2/16	Rutgers			1.0	0	0	0	0	1		8
2/17	Rutgers			2.0	4	3	2	1	2		34
2/22	@Florida			2.0	1	0	0	1	2	1	32
2/27	@FIU			1.0	4	2	2	0	1		18
3/2	UMBC			1.0	1	0	0	1	2	2	15
3/6	App State			0.1	0	0	0	0	0	3	3
3/8	Ga Tech	L		2.0	1	1	1	0	3		30
3/10	Ga Tech			1.0	3	1	1	0	2		18
3/12	Jackson St			1.0	0	0	0	0	1	4	8
3/15	@UNC			1.0	1	0	0	0	0	5	7
3/17	@UNC			1.0	2	1	0	2	1		29
3/23	NC State			0.2	0	0	0	0	1		5
3/24	NC State	L		1.1	3	4	1	1	0		37
3/27	@FAU			1.0	0	0	0	0	1		7
3/29	@Pitt	W		1.2	1	0	0	0	2		17
3/29	@Pitt			2.0	3	0	0	1	2		44
4/6	FSU			1.0	1	0	0	0	2		18
4/7	FSU			2.0	1	0	0	1	4		27
4/9	FGCU			1.0	2	0	0	1	2		21

#### FRESHMAN (2018)

INL	71111AI1 (20	10)									
DATE	OPPO.	W-L	GS	IP	Н	R	ER	BB	SO	SV	NF
2/16	Rutgers			2.0	0	0	0	2	2		34
2/18	Rutgers			2.2	2	0	0	0	1		48
2/21	MIzzou			1.0	1	0	0	1	1		25
2/23	Florida			2.0	2	2	1	1	1		40
2/28	@FAU			1.2	0	0	0	0	2		14
3/2	Maine			0.2	0	2	0	1	1		14
3/3	Maine			2.0	2	1	1	1	2		41
3/7	@FIU	L		2.2	1	1	1	0	2		30
3/10	ND (2)			2.0	2	0	0	1	3		34
3/14	@UCF	W	*	5.0	3	3	1	2	5		76
3/21	FAU		*	6.0	6	3	2	2	5		96
3/28	@FGCU	L	*	8.0	4	1	0	0	7		93
4/4	FAU	L	*	4.0	5	4	4	2	4		68
4/7	UNC			2.2	3	2	2	1	1		44
4/14	@Clemson	(2)		2.1	2	0	0	1	2		37
4/18	FGCU			1.0	1	0	0	1	2		23
4/20	Pitt	L		2.0	1	1	1	0	3		21
4/25	FIU			1.0	0	0	0	0	2		11
4/28	@FSU			1.0	2	3	0	0	3		24
5/5	Bethune			2.2	3	2	1	1	1		44
5/6	Bethune			2.1	1	0	0	2	1		41
5/11	@Va Tech	W		2.1	1	0	0	1	0		29
5/13	@Va Tech			3.0	3	2	1	2	3		52

#### 10 · JP GATES LHP/UT

- 6-1 210 FR Brooksville, Fla. Nature Coast
- · Impressive lefty opened the season as the Hurricanes' closer
- Two-way player with a powerful lefty bat that can play 1B & DH
- Named No. 16 freshman nationally by Baseball America
- Ranked No. 10 Impact Freshman in ACC by D1 Baseball
- 2018 Perfect Game All-American
- Posted 1.05 ERA, nine wins, six CG, 135 K over 14 starts (80 IP)
- Threw a perfect game in HS in which all 15 outs were strikeouts

### GATES CAREER STATISTICS

YEAR 2019											
CAREER	6.94	0-1	13	11.2	13	10	9	15	11	0	.302

### **GATES CAREER HIGHS**

Innings: 2.1. at UNC. 3/16/19 Hits: 4. vs FGCU, 4/9/19

Runs: 3, three times (last vs FGCU, 4/9/19) Earned Runs: 3, twice (last vs FGCU, 4/9/19)

Strikeouts: 3 vs Rutgers 2/16/19 Walks: 5. at Pitt. 3/30/19

#### GATES GAME-BY-GAME

#### FRESHMAN (2019)

DATE	OPPO.	W-L	GS	IP	Н	R	ER	BB	SO	SV	NP
2/16	Rutgers			1.0	1	0	0	0	3		18
2/23	@Florida	L		0.0	2	3	3	2	0		19
3/1	UMBC			1.0	0	0	0	0	2		10
3/6	App State			1.0	0	0	0	0	0		15

### 47 • TYLER KEYSOR

RHP

18

11

38

13

8

41

38

6-5 • 225 • JR • Windermere, Fla. • Eastern Florida State College

Hard-throwing RHP will be in the mix to throw late innings

0.2

1.0

0.1 0

2.1

1.1

0.1

1.0 0 0 0

0 0 0

0

0

0

0 0

- Played two seasons at EFSC, appearing in 29 games
- Went 5-5 with a 2.32 ERA and 80 Ks over 14 outings in 2018
- Was ranked a Top 50 JUCO Prospect for the 2018 class

#### KEYSOR CAREER STATISTICS

3/9 Ga Tech

3/17

3/27

3/13 Jackson St

3/22 NC State

@UNC

@UNC

@FAU

@Pitt

YEAR	ERA	W-L	APP	IP	Н	R	ER	BB	SO	SV	B/AVG
2019	6.30	3-0	14	20.0	25	16	14	11	15	0	.301
CARFER	6 30	3-0	14	20.0	25	16	14	11	15	٥	301

#### **KEYSOR CAREER HIGHS**

Innings: 4.0, vs Jackson State, 3/12/19

Hits: 4. vs FAU. 4/3/19 Runs: 3, three times (last at Pitt, 3/30/19)

Earned Runs: 3, three times (last at Pitt, 3/30/19) Strikeouts: 3, at FIU, 2/27/19 Walks: 2, twice (last vs FGCU, 4/9/19)

#### KEYSOR GAME-BY-GAME

#### JUNIOR (2019)

JUNIO	rk (2013)										
DATE	OPPO.	W-L	GS	IP	Н	R	ER	BB	SO	SV	NP
2/17	Rutgers			1.0	2	0	0	0	1		15
2/20	FAU			1.0	1	0	0	0	0		10
2/23	@Florida			0.1	2	3	3	1	1		15
2/27	@FIU	W		2.2	3	3	3	1	3		51
3/1	UMBC			1.0	0	0	0	0	0		11
3/9	Ga Tech	W		2.0	3	1	1	1	1		32
3/12 J	ackson St			4.0	3	2	2	2	2		60
3/20	Columbia			1.0	1	0	0	0	1		9
3/22	NC State			0.1	0	0	0	1	0		8
3/23	NC State			1.0	1	1	1	0	1		12
3/29	@Pitt			0.1	2	2	0	1	1		19
3/30	@Pitt			1.1	3	3	3	1	2		28
4/3	FAU			2.0	4	1	1	1	1		33
4/9	FGCU	W		2.0	0	0	0	2	1		34

### 55 • BAILEY MANTILLA

LHP

- 6-1 240 FR Hialeah, Fla. Plantation American Heritage
- Freshman southpaw will open the season as a lefty reliever
- Made Miami debut throwing 2.0 scoreless innings vs FSU on 4/5
- Had a 2.05 ERA and 141 strikeouts over 116.1 IP in high school.

#### MANTILLA CAREER STATISTICS

2019											
CAREER	0.00	0-0	3	4.1	3	1	0	1	7	0	.176

### **MANTILLA CAREER HIGHS**

Innings: 2.0, vs. FSU, 4/5/2019 Hits: 2 vs. FGCU, 4/9/2019 Runs: 1 vs. FGCU, 4/9/2019

Earned Runs: 0, three times (last at FGCU, 4/10/2019)

Strikeouts: 3 vs. EGCLL 4/9/2019 Walks: 1 vs. FSU, 4/5/2019


#### MANTILLA GAME-BY-GAME

#### FRESHMAN (2019)

DATE	OPPO.	W-L	GS	ΙP	Н	R	ER	BB	SO	SV	NP
4/5	FSU			2.0	1	0	0	1	2		31
4/9	FGCU			1.0	2	1	0	0	3		27
4/10	@FGCU			1.1	0	0	0	0	2		17







### **PLAYER PROFILES**

### 22 • ALBERT MAURY, JR.

RHP

6-2 • 200 • R-SO • Miami, Fla. • Belen Jesuit

- · Missed first two weeks due to injury but will be key in pen
- · Missed all of 2018 season due to Tommy John surgery
- Ranked third on team in appearances with 25 in 2017
- Struck out 16 batters in 27.1 innings, played key role in first year
- Finished senior year with Wolverines with 7-3 record & 2.02 ERA

Did not play. Redshirted to preserve eligibility

MAURY, JR. CAREER STATISTICS
YEAR ERA W-L APP IP **ERA W-L APP IP H R** 3.62 3-1 25 27.1 26 12 R ER BB SO SV B/AVG 2017 3.62 11 15 16

2018 2019 3.46 1-0 12 13.0 9 9 5 5 14 0 3.57 4-1 37 40.1 35 21 16 20 30 0 .246 AREER

#### MAURY JR. CAREER HIGHS

Innings: 2.2, vs. Georgia Tech, 3/10/2017 Hits: 4, vs. Georgia Tech, 3/11/2017 **Runs:** 4, vs. Georgia Tech, 3/11/2017 Earned Runs: 4, vs. Georgia Tech, 3/11/2017 Strikeouts: 2, three times (last at NC State, 3/17/2017) Walks: 2, three times (last vs. Georgia Tech, 3/10/2019)

#### MAURY IR. GAMF-RY-GAMF

#### REDSHIRT SOPHOMORE (2019)

DATE	OPPO.	W-L	GS	ΙP	Н	R	ER	BB	SO	SV	NP
3/1	UMBC			1.0	0	0	0	0	2		10
3/3	UMBC			1.0	0	0	0	0	1		13
3/10	Ga Tech			0.1	1	3	3	2	0		15
3/12	Jackson St	W		2.0	1	1	0	0	0		24
3/16	@UNC			1.0	2	0	0	1	1		23
3/20	Columbia			1.0	1	1	1	0	1		14
3/24	NC State			1.0	0	0	0	0	1		12
3/27	@FAU			0.1	0	0	0	1	0		13
3/29	@Pitt			1.0	1	1	1	0	0		17
4/3	FAU			2.0	0	0	0	0	3		26
4/7	FSU			1.1	1	1	0	0	3		25
4/9	FGCU			1.0	1	2	0	1	2		19

SO.

#### TRUE FRESHMAN (2017) OPPO W-I

DAIL	UPPU.	W-L	65	IP		K	EK	BB	30	21	NP
2/19	Rutgers			2.1	3	0	0	0	0		25
2/24	@Florida			2.0	2	0	0	1	2		36
2/26	@Florida			1.0	1	1	1	0	0		15
3/1	@FAU			1.0	0	0	0	1	0		21
3/4 C	artmouth			2.0	0	0	0	2	2		30
3/8	@FIU			1.0	0	1	0	1	0		18
3/10	Ga Tech	W		2.2	1	0	0	0	4		35
3/11	Ga Tech			0.2	4	4	4	1	0		24
3/14	Maine			0.0	2	0	0	0	0		11
3/17	@NC ST			1.1	0	0	0	1	2		20
3/17	@NC ST			0.2	2	1	1	0	0		10
3/25	@UNC			1.0	0	0	0	0	0		12
3/31	Wake			1.0	1	0	0	1	1		23
4/1	Wake			0.2	2	1	1	2	0		19
4/5 S	t. Thomas			0.2	0	0	0	1	0		12
4/8	Duke	W		2.0	0	0	0	0	2		33
4/10	Duke			0.1	1	0	0	0	0		9
4/12	FGCU	L		0.2	1	1	1	1	0		14
4/20	FAU			1.0	0	0	0	0	0		22
4/21	FSU			1.2	1	0	0	1	2		24
4/25	@FIU			1.2	2	2	2	1	0		30
4/26	FIU			1.0	2	1	1	1	1		27
4/29	@BC			0.1	0	0	0	0	0		4
4/30	@BC			0.1	1	0	0	0	0		7
5/20	VT	W		0.1	0	0	0	0	0		5

### 19 • MARK MIXON

6-2• 180 • JR • Ponte Vedra, Fla. • South Ga. State

- Sidewinding right-hander will be late inning option in 2019
- Threw a scoreless inning vs. FAU in Hurricane debut on Feb. 20
- Went 6-1 with 3.09 ERA & 92 Ks over 75.2 IP in 2018
- Named second team all-conference as sophomore at S. Ga. St.
- Went 2-1 with 15 Ks and one save as freshman in 2017.

#### MIXON CARFER STATISTICS

YEAR	ERA	W-L	APP	IP	Н	R	ER	BB	SO	SV	B/AVG
YEAR 2019	0.69	0-0	11	13.0	8	1	1	4	15	0	.167
CAREER	0.69	0-0	11	13.0	8	1	1	4	15	0	.167

#### MIXON CAREER HIGHS

Innings: 2.1, vs FGCU, 4/9/19 Hits: 2, twice (last at Pitt, 3/30/19) Runs: 1. at Florida, 2/23/19 arned Runs: 1, at Florida, 2/23/19

#### Strikeouts: 3. vs FSU, 4/7/19 Walks: 2, vs App State, 3/6/19

#### MIXON GAME-BY-GAME

#### JUNIOR (2019)

OPPO.	W-L	GS	IP	H	R	ER	BB	SO	SV	NP.
FAU			1.0	0	0	0	1	10		16
@Florida			1.0	2	1	1	1	1		25
UMBC			1.0	1	0	0	0	1		15
App State			0.2	1	0	0	2	0		19
Jackson St			1.0	1	0	0	0	2		16
NC State			0.1	0	0	0	0	1		7
@FAU			1.0	0	0	0	0	2		15
@Pitt			2.0	2	0	0	0	1		23
FSU			1.0	0	0	0	0	3		17
FGCU			2.1	0	0	0	0	2		26
@FGCU			1.2	1	0	0	0	2		28
	FAU @Florida UMBC App State Jackson St NC State @FAU @Pitt FSU FGCU	FAU  @Florida  UMBC  App State  Jackson St  NC State  @FAU  @Pitt  FSU  FGCU	FAU @Florida UMBC App State Jackson St NC State @FAU @PItt FSU FGCU	FAU 1.0 @Florida 1.0 UMBC 1.0 App State 0.2 Jackson St 1.0 NC State 0.1 @FAU 1.0 @PHU 2.0 FSU 1.0 FGCU 2.1	FAU 1.0 0 @Florida 1.0 2 UMBC 1.0 1 App State 0.2 1 Jackson St 1.0 1 NC State 0.1 0 @FAU 1.0 0 @PAU 1.0 0 PSU 1.0 2 FSU 1.0 0 FGCU 2.1 0	FAU 1.0 0 0 @Florida 1.0 2 1 UMBC 1.0 1 0 App State 0.2 1 0 Jackson St 1.0 1 0 NC State 0.1 0 0 @FAU 1.0 0 0 @FAU 2.0 2 0 FSU 1.0 0 0 FGCU 2.1 0 0	FAU 1.0 0 0 0 @Florida 1.0 2 1 1 1 UMBC 1.0 1 0 0 App State 0.2 1 0 0 Jackson St 1.0 1 0 0 NC State 0.1 0 0 0 @FAU 1.0 0 0 0 @FIt 2.0 2 0 0 FSU 1.0 0 0 0 FGCU 2.1 0 0 0	FAU 1.0 0 0 0 1 @Florida 1.0 2 1 1 1 UMBC 1.0 1 0 0 0 App State 0.2 1 0 0 2 Jackson St 1.0 1 0 0 0 NC State 0.1 0 0 0 0 @FAU 1.0 0 0 0 0 @FAU 1.0 0 0 0 0 PSU 1.0 0 0 0 0 FSU 1.0 0 0 0 0 FGCU 2.1 0 0 0 0	FAU         1.0         0         0         0         1         10           @Florida         1.0         2         1	FAU 1.0 0 0 0 1 10  @Florida 1.0 2 1 1 1 1 1  UMBC 1.0 1 0 0 0 1  App State 0.2 1 0 0 2 0  Jackson St 1.0 1 0 0 0 2  NC State 0.1 0 0 0 0 1  @FAU 1.0 0 0 0 0 2  @Pitt 2.0 2 0 0 0 1  FSU 1.0 0 0 0 0 3  FGCU 2.1 0 0 0 0 2

### 34 • DANIEL RIVERO

RHP

- 6-3 215 JR Davie, Fla. Pembroke Pines Charter · Hard-thrower with strong stuff can be veteran arm out of pen
  - Made just one appearance in injury-plagued 2018 season
- Immaculate inning vs. St. Thomas in '17 (8th): K'd the side / 9 pitches
- 1st UM immaculate inn. since Cesar Carrillo in '05 vs. Oral Roberts Struck out 171 batters and recorded 12 career wins in HS
- All-Broward by Herald and Sun Sentinel final year: 7-3, 2.00 ERA
- Father David Rivero is Chief of Police at University of Miami

#### RIVERO CAREER STATISTICS

YEAR	ERA	W-L	APP	IΡ	Н	R	ER	BB	SO	S۷	B/AVG
2017	8.38	0-0	7	9.2	10	9	9	6	13	0	.263
2018	27.00	0-0	1	0.1	0	1	1	2	1	0	.00
CAREER	9.00	0-0	8	10.0	10	10	10	8	14	0	.256

#### RIVERO CAREER HIGHS

Innings: 2.0, three times (last at Virginia, 5/13/2017 [2])

Hits: 3, at Pittsburgh, 4/14/2017 [1] Runs: 3. twice (last vs. FAU. 3/22/2017) Earned Runs: 3, twice (last vs. FAU, 3/22/2017) Strikeouts: 2, vs. FIU, 3/7/2017

Walks: 2, three times (last vs. Mizzou, 2/21/2018) RIVERO GAME-BY-GAME

### SOPHOMORE (2018)

301110	SOI HOHOKE (ESIS)													
DATE	OPPO.	W-L	GS	ΙP	Н	R	ER	BB	SO	SV	NP			
2/21	Mizzou			0.1	0	1	1	2	1		17			

#### FRESHMAN (2017)

DATE	OPPO.	W-L	GS	IP	Н	R	ER	BB	SO	SV	NP
2/19	Rutgers			1.0	2	3	3	2	1		28
3/7	FIU			1.0	1	0	0	0	2		14
3/22	FAU			0.2	1	3	3	2	1		19
4/5 S	t. Thomas			2.0	0	0	0	0	5		19
4/10	Duke			1.0	2	1	1	0	1		17
4/14	@Pitt (1)			2.0	3	2	2	1	2		37
5/13	@UVA (2)			2.0	1	0	0	1	1		33

### 32 • ALEX RUIZ

6-1 • 200 • R-FR • Miami, Fla. • Westminster Christian

- Missed entire 2018 season due to Tommy John surgery
- Three-year varsity letterwinner at Westminster Christian
- Older brother Johnny was four-year player at Miami (2014-17)
- Helped lead team to 2015 state championship at Westminster

#### RUIZ CAREER STATISTICS

YEAR	ERA	W-L	APP	IP	Н	R	ER	BB	SO	SV	B/AVG
2019	3.38	0-0	3	2.2	4	1	1	1	2	0	.308
CAREER	3.38	0-0	3	2.2	4	1	1	1	2	0	.308

### RUIZ CAREER HIGHS

Innings: 1.0, twice (last at FGCU, 4/10/19) Hits: 2, at FGCU, 4/10/19

Runs: 1 at EGC11 4/10/19 Earned Runs: 1, at FGCU, 4/10/19 Strikeouts: 2, at FGCU, 4/10/19 Walks: 1. at FGCU, 4/10/19

#### RUIZ GAME-BY-GAME

#### DEDSHIDT EDESHMAN (2010)

OPPO.	W-L	GS	IP	Н	R	ER	BB	SO	SV	NP
UMBC			1.0	1	0	0	0	0		23
@UNC			0.2	1	0	0	0	0		12
@FGCU			1.0	2	1	1	1	2		34
	OPPO. UMBC @UNC	UMBC @UNC	OPPO. W-L GS UMBC @UNC	OPPO.         W-L         GS         IP           UMBC         1.0           @UNC         0.2	UMBC 1.0 1 @UNC 0.2 1	OPPO.         W-L         GS         IP         H         R           UMBC         1.0         1         0           @UNC         0.2         1         0	OPPO.         W-L         GS         IP         H         R         ER           UMBC         1.0         1         0         0           @UNC         0.2         1         0         0	OPPO.         W-L         GS         IP         H         R         ER         BB           UMBC         1.0         1.0         0         0         0           @UNC         0.2         1         0         0         0	OPPO.         W-L         GS         IP         H         R         ER         BB         SO           UMBC         1.0         1         0         0         0         0           @UNC         0.2         1         0         0         0         0	OPPO.         W-L         GS         IP         H         R         ER         BB         SO         SV           UMBC         1.0         1         0         0         0         0         0           @UNC         0.2         1         0         0         0         0         0

### 17 • JOE SPARBER

6-1 • 210 • SO • Lincroft, N.J. • Christian Brothers Academy

- Converted to pitching after spending 2018 season at catcher
- Struck out six hitters in 6.1 IP in So. Fla. Collegiate Baseball League
- Two-year varsity letterwinner at Christian Brothers Academy
- Helped lead team to state championship and 22-3 record in 2017
- Four-year varsity basketball letterwinner; intends to major in bio

### 0 • GREG VELIZ

RHP

**RHP** 

- 6-2 200 JR Key West, Fla. North Broward Prep
- Power right-hander who has experience starting and relieving
- High-leverage relief arm that has served as set-up man in 2019
- Four-pitch mix / arguably has the best "stuff" on the team
- Was a 2018 Cape Cod League All-Star as a reliever
- Posted consectuive seasons with BAA below .200

#### VELIZ CAREER STATISTICS

YEAR	ERA	W-L	APP	IP	Н	R	ER	BB	SO.	SV	B/AVG
2017	3.38	6-4	12	61.1	36	23	23	33	66	0	.166
2018	3.12	0-1	5	17.1	12	11	6	14	26	0	.188
2019	2.93	1-1	19	27.2	24	11	9	18	48	4	.222

CAREER 3.22 7-6 36 106.1 72 45 38 65 140 4 .185

#### **VELIZ CAREER HIGHS**

Innings: 8.0, vs Virginia Tech, 5/19/2017 Hits: 6, at Virginia, 5/13/2017 [2] **Runs:** 7, at Virginia, 5/13/2017 [2] Earned Runs: 7, at Virginia, 5/13/2017 [2] Strikeouts: 13, vs Virginia Tech, 5/19/2017 Walks: 7, vs. Wake Forest, 5/26/2017

#### VELIZ GAME-BY-GAME

#### JUNIOR (2019)

DATE OPPO.	W-L	GS	ΙP	Н	R	ER	BB	SO	SV	NP
2/16 Rutgers			3.0	1	0	0	3	3	1	51
2/20 FAU			2.0	3	1	1	1	3		38
2/24 @Florida			2.0	3	1	1	1	2		37
2/27 @FIU			1.1	1	1	1	1	1		19
3/2 UMBC	W		2.0	2	1	1	0	4		29
3/6 App State			1.0	1	0	0	1	2		22
3/8 Ga Tech			1.0	0	0	0	1	1		14
3/9 Ga Tech			1.0	2	1	1	1	1		15
3/12 Jackson St			2.0	0	0	0	0	6		26
3/15 @UNC			2.0	0	0	0	2	4		28
3/17 @UNC			1.1	0	0	0	0	2		21
3/20 Columbia			1.2	2	0	0	0	3		30
3/23 NC State			1.1	4	1	1	1	3		38
3/24 NC State			0.2	0	0	0	1	2		13
3/29 @Pitt			1.2	2	3	3	4	3	2	58
3/31 @Pitt			0.2	0	0	0	1	2	3	15
4/6 FSU			1.0	0	0	0	0	1		9
4/7 FSU	L		1.0	2	2	0	0	2		26
4/9 FGCU			1.0	1	0	0	0	3		19

### SOPHOMORE (2018)

DATE	OPPO.	W-L	GS	IP	Н	R	ER	BB	SO	SV	NP
2/17	Rutgers		*	3.0	2	2	2	5	5		84
2/24	Florida	L	*	5.1	4	4	1	3	5		102
3/3	Maine		*	4.0	3	1	1	5	8		97
3/10 N	otre Dame			4.0	3	4	2	1	8		79
5/12 @	⊚Va Tech			1.0	0	0	0	0	0		9

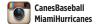
DATE OPPO. W-L GS IP H R ER BB SO SV NP

#### FRESHMAN (2017)

3/1	@FAU		*	4.0	5	2	2	2	5	79
3/7	FIU	L	*	5.1	2	3	3	3	7	83
3/15	Maine	W	*	5.0	1	0	0	4	6	99
3/22	FAU	W	*	5.2	3	1	1	2	7	91
3/29	@FGCU	L	*	6.1	3	1	1	3	4	101
4/5 St	. Thomas	W	*	5.1	5	2	2	1	6	93
4/12	FGCU		*	5.2	1	1	1	3	4	87
4/30	@BC	L	*	6.0	4	4	4	3	3	107
5/7	Bethune	W	*	6.0	2	1	1	2	6	96
5/13 @	@UVA (2)	L	*	1.2	6	7	7	3	1	52
5/19 V	a. Tech (2)	W	*	8.0	4	1	1	0	13	105
5/26	Wake	W		2.1	0	0	0	7	4	64







### **2018 MIAMI HURRICANES BASEBALL**

### HITTER PROFILES

### 24 • MICHAEL AMDITIS

5-10 • 190 • R-SO • Boca Raton, Fla.• Boca Raton

- · Team captain is the lone third-year hitter on 2019 roster
- · Played in 24 games during injury-plagued sophomore season
- Had four multi-hit games and three multi-RBI games in 2018
- Broke bone in left leg in 7th game and missed rest of fresh. year
- Ranked 1st on UM with .357 AVG, 2nd w/5 hits at time of injury
- Selected in 37th round of 2016 MLB Draft by Cleveland Indians
- Under Armour All-America Game selection during junior season

### AMDITIS CAREER STATISTICS

YEAR	AVG	GP-GS	AB	R	Н	2B	3B	HR	RBI	SB-A
2017	.357	6-5	14	1	5	1	0	0	3	0-0
2018	.225	24-21	80	9	18	5	0	0	14	0-0 1-2
2019	.259	27-24	81	13	21	3	0	4	14	1-2
CAREER	.251	57-50	175	23	44	9	0	4	31	1-2

#### AMDITIS CARFER HIGHS

At Bats: 5. twice (last at Pitt. 3/29/2019) uns: 2, at Florida, 2/22/2019 Hits: 3, three times (last at Pitt, 3/30/2019) 28: 2 at Virginia Tech 5/12/2018

RBI: 3, four times (last at Virginia Tech, 5/13/2018)

### 4 • DYLAN CLOONAN

OF/LHP

6-2 • 195 • SO • Cutler Bay, Fla. • Westminster Christian

- Hit game-tying pinch hit HR vs Georgia Tech on March 9, 2019
- Saw action in 34 games, making 24 starts as a freshman hitter
- Hit. 289 with 28 hits, four doubles, 14 RBI and slugged .402
- Four-year letterwinner at Westminster Christian, won states in '15
- Served as team captain in 2017 and won team's slugger award
- Recognized with first-team All-Dade honors senior year

#### CLOONAN CAREER STATISTICS

YEAR	AVG	GP-GS	AB	R	Н	2B	3B	HR	RBI	SB-A
2018	.289	34-24	97	11	28	9	1	0	14	1-3
YEAR 2018 2019	.244	16-11	45	5	11	2	0	1	4	1-2
CAREER	.275	53-35	142	16	39	11	1	1	18	2-5

### CLOONAN CAREER HIGHS

At Bats: 6, vs. Maine, 3/3/2018 Hits: 3, at Duke, 3/18/2018 HR: 1, vs Georgia Tech, 3/9/19

RBI: 2, three times (last at Virginia Tech. 5/12/2018) Walks: 3, twice (last at Virginia Tech, 5/13/2018) eals: 1 twice (last, vs Jackson State, 3/13/2019)

### 35 • CHAD CROSBIE

5-10 • 195 • JR • Mission Viejo, Calif. • Saddleback JC

- · Could see time both in corner outfield spots
- Hit. 277 with 7 2B, 3 HR, 37 BB and .423 OBP at Saddleback in '18
- Spent 2017 at UC San Diego, where he hit .322, 10 2B & 2 HR
- Two-vear letterwinner in HS: two-time All-CIF baseball team Also standout football player in HS, first team all-CIF
- Played RB and led team with CIF Championship in 2014

### CROSBIE CAREER STATISTICS

YEAR	AVG	GP-GS	AB	R	Н	2B	3B	HR	RBI	SB-A
2019	.162	23-8	37	4	6	0	0	0	2	3-3
YEAR 2019 Career	.162	23-8	37	4	6	0	0	0	2	3-3

### CROSBIE CAREER HIGHS

**At Bats:** 4, twice (last vs. App State, 3/6/2019) Runs: 1, twice (vs. UMBC, 3/3/2019) Hits: 1, five times (last vs Jackson State, 3/13/2019) RBI: 1, twice (last vs Jackson State, 3/13/2019)

### 44 • ADRIAN DEL CASTILLO

5-11 • 205 • FR • Miami, Fla. • Gulliver Prep

- An impact middle of the order bat that can play all over the field
- 15-game hit streak to start career tied for longest since 2013
- Was Miami's top hitter in fall; Orange & Green World Series MVP
- Rated No. 31 freshman nationally by Baseball America
- Ranked No. 8 Impact Freshman in ACC by D1 Baseball
- 36th round pick of Chicago White Sox in 2018 MLB Draft
- First team All-Dade after he hit. 530 with 15 HR and 39 RBI in '18
- Hit .435 with six home runs in '17, Hit .449 with 8 HR in '16

#### DEL CASTILLO CAREER STATISTICS

YEAR	AVG	GP-GS	AB	R	Н	2B	3B	HR	RBI	SB-A
2019	.317	34-34	139	27	44	11	0	4	40	1-1
CAREER	.317	34-34	139	27	44	11	0	4	40	1-1

#### **DEL CASTILLO CAREER HIGHS**

At Bats: 6, vs. Rutgers, 2/15/2019 **Runs:** 2, six times (last vs FGCU, 4/9/2019) Hits: 3, twice, (last vs FGCU, 4/9/2019 2B: 2, vs FGCU, 4/9/2019

HR: 1 four times (last at Pitt 3/30/2019) RBI: 4, three times (last vs FGCU, 4/9/2019)

### 9 • WILLY ESCALA

INF

5-10 • 185 • SO • Miami, Fla. • South Dade

- Was Opening Day 3B after making 53 starts at 2B in '18
- Two of three hits in 2019 are for extra bases (12B and 13B)
- Hit .280 with 6 2B, 2 HR, 11 RBI, 7 SB and 25 runs scored in '18
- Ranked third on '18 team with 51 hits, 63 total bases and 22 walks
- Four-year varsity letterwinner at South Dade Senior HS
- Batted .354 in senior year at South Dade; batted .377 as junior
- Helped lead team to state title in 2015 and three district titles
- Intends to major in business management; has three sisters

#### **ESCALA CAREER STATISTICS**

YEAR	AVG	GP-GS	AB	R	Н	2B	3B	HR	RBI	SB-A
2018	.280	54-53	182	25	51	6	0	2	11	7-14
2019	.261	17-4	23	6	6	1	1	0	3	1-1
CAREER	.278	70-57	205	31	57	7	1	2	14	8-15

#### **ESCALA CAREER HIGHS**

At Bats: 7, at Clemson, 4/13/2018 Runs: 3, vs. Bethune Cookman, 5/6/2018 Hits: 3, twice (last vs. Notre Dame, 5/22/2018) RBI: 3, vs Rutgers, 2/15/19

Walks: 2, three times (last vs. Bethune, 5/6/2018)

### 10 · JP GATES

LHP/UT

6-1 • 210 • FR • Brooksville, Fla. • Nature Coast

- Two-way player with a powerful lefty bat that can play 1B & DH
- Named No. 16 freshman nationally by Baseball America
- Ranked No. 10 Impact Freshman in ACC by D1 Baseball
- 2018 Perfect Game All-American
- Had 22 extra-base hits, 10 2B, 10 HR and 48 RBI in high school
- Father, Jonathan, played baseball at Flagler College

#### GATES CAREER STATISTICS

YEAR	AVG	GP-GS	AB	R	Н	2B	3B	HR	RBI	SB-A
2019	.420	25-12	50	8	21	6	0	1	12	0-1
CAREE	<b>R</b> .420	25-12	50	8	21	6	0	1	12	0-1

#### **GATES CAREER HIGHS**

At Bats: 5. vs FGCU. 4/9/2019 Hits: 3, vs FSU, 4/7/2019) 2B: 1, six times, (last vs FSU, 4/6/2019) HR: 1 vs NC State 3/23/2019 RBI: 2, three times, (last vs FSU, 4/5/2019)

### 16 • RAYMOND GIL

INF

6-0 • 220 • SO • Miami, Fla. • Gulliver Prep

- Powerful corner infielder who is Miami's returning HR leader
- Had two hits and made #SCTop10 catch vs. FALL on Feb. 20.
- Played in 46 games, making 34 starts as a freshman
- Hit. 234 with 6 2B, 3 HR, 19 RBI and 19 runs scored in 2018
- Selected in 37th round of 2017 MLB Draft by Oakland
- Ranked #60 by Perfect Game in its top-400 freshmen rankings
- 4-year letterwinner at Gulliver Prep: led team to 2 district titles
- Played w/Team USA 14U, 15U & 17U teams and won silver medal Recognized with Miami Herald All-Dade honors senior year
- Finished high school career with .350 average, 13 HRs & 80 RBI

#### **GIL CAREER STATISTICS**

YEAR	AVG	GP-GS	AB	R	Н	2B	3B	HR	RBI	SB-A
2018	.234	46-34	128	19	30	6	1	3	19	3-4
2019	.373	33-31	118	22	44	8	0	8	21	1-1
CARFER	301	79-65	246	41	74	14	1	11	40	4-5

#### **GIL CAREER HIGHS**

At Bats: 5, 11 times (last vs FGCU, 4/9/2019) Runs: 3. at FAU. 3/27/2019 Hits: 4, vs UMBC, 3/3/2019 HR: 2, twice, (last at FAU, 3/27/2019) RBI: 5, at FAU 3/27/2019

Walks: 2, five times (last vs FSU, 4/6/2019)

### 51 • TONY JENKINS

OF

6-0 • 190 • SO • Rockledge, Fla. • Holy Trinity Episcopa

- Opening Day CF started 2019 on four-game hit streak
- Recorded first career three-hit game vs. FAU on Feb. 20
- Played in 35 games with 25 starts as freshman in 2018
- Had four multi-hit games and three multi-RBI games in 2018
- Stole 44 bases to break county record as a HS junior in 2016 Full name is Matey Antonio Jenkins, Jr. but goes by 'Tony'

#### JENKINS CAREER STATISTICS

YEAR	AVG	GP-GS	AB	R	Н	2B	3B	HR	RBI	SB-A
2018	.218	35-25	101	19	22	3	1	2	12	4-9
2019	.238	26-18	63	16	15	2	0	0	8	8-9
CAREER	.226	61-43	164	35	37	5	1	2	20	12-18

JENKINS CAREER HIGHS At Bats: 5, four times (last at FGCU, 4/10/2019) Runs: 4. at Virginia Tech. 5/12/2018 Hits: 3, vs. FAU, 2/20/2019 HR: 2, at Virginia Tech, 5/12/2018

RBI: 4, at Virginia Tech. 5/12/2018 Walks: 3, twice (last at Virginia Tech, 5/12/2018)

### 28 • JORDAN LALA

OF

5-10 • 195 • FR • Tampa, Fla. • Steinbrenner

- · Speedy outfielder that can play all three spots
- First career HR was a leadoff shot vs. App State on 3/6/19 Missed the fall due to injury, but is ready to play on Opening Day
- Played varsity baseball all four years, hitting over. 400 in final 3 Was team captain in 2018 and team MVP in 2017 and 2018

LALA	AKEE	K SIAII	<u>311C3</u>								
YEAR	AVG	GP-GS	AB	R	Н	2B	3B	HR	RBI	SB-A	
2019	.314	33-33	118	38	37	5	0	2	9	16-18	
CAREER	.314	33-33	118	38	37	5	0	2	9	16-18	

#### LALA CAREER HIGHS

At Bats: 6, twice (last at Pitt, 3/30/2019) Runs: 3, twice (last at Pitt, 3/29/2019) Hits: 3, vs App State, 3/6/2019 2B: 1. five times (last vs FGCU, 4/9/2019) HR: 1. twice. (last at FAU. 3/27/2019) Walks: 3, vs Jackson State, 3/13/2019 SB: 3, vs NC State, 3/23/2019)







### PLAYER PROFILES

### 41 • CHET MOORE

OF

5-8 • 180 • FR • Hattiesburg, Miss. • Satellite Beach

- Versatile outfielder that can play all three spots
- Started all three games in RF vs. Rutgers on opening weekend
- One of the top hitters for the Hurricanes in the fall
- Team captain and All-Conference in 2017-2018
- Hit. 405 with 10 doubles and five homers as a senior in 2018
- Also played soccer and football at Satellite Beach

MOORE CAREER STATISTICS

YEAR	AVG	GP-GS	AB	R	Н	2B	3B	HR	RBI	SB-A	
2019	.200	13-5	20	2	4	0	0	0	1	0-0	
CAREER	.200	13-5	20	2	4	0	0	0	1	0-0	

#### **MOORE CAREER HIGHS**

At Bats: 3, four times (last vs Georgia Tech, 3/9/2019) Runs: 1. twice. (last at FAU. 3/27/2019) Hits: 1, four times (last at FGCU, 4/10/2019)

RBI: 1, vs Rutgers, 2/17/2019 Walks: 1, vs Rutgers, 2/16/2019

### 13 • TYLER PAIGE

INF

• 180 • S0 • Miami, Fla. • Westminster Christian

- Versatile infielder that can play all over the diamond
- Saw action in 17 games, making four starts as a freshman
- Reached base at a .588 clip during ACC play in 2018
- Four-year varsity letterwinner at Westminster Christian
- Batted .330 with four home runs and 25 RBI junior year
- PAIGE CAREER STATISTICS

YEAR	AVG	GP-GS	AB	R	Н	2B	3B	HR	RBI	SB-A	
2018	.111	17-4	18	4	2	0	0	0	4	1-2	
2019	.111	10-0	9	3	1	1	0	0	1	0-0	
CAREER	.111	27-4	27	7	3	1	0	0	5	1-2	

#### PAIGE CAREER HIGHS

At Bats: 4, vs. UCF, 4/11/2018 Runs: 2, at Florida State, 4/29/2018 **RBI**: 2, at Virginia Tech, 5/13/2018 Walks: 2, twice (last vs. FGCU. 4/18/2018) Steals: 1, at Virginia Tech, 5/13/2018

### 40 • AUSTIN POLLAK

INF/OF

5-9 • 185 • FR • Miami, Fla. • Miami Country Day

- Primarily a second baseman, but can also play the outfield
- Played six years of varsity baseball at MCD, four-time captain
- All-Dade honorable mention after hitting .415 with four HR in '18
- Father, Jay, played football at Northwestern

#### **POLLAK CAREER STATISTICS**

YEAR	AVG	GP-GS	AB	R	Н	2B	3B	HR	RBI	SB-A	
2019	.000	3-0	3	0	0	0	0	0	0	0-0	
CAREE	<b>R</b> .000	3-0	3	0	0	0	0	0	0	0-0	

#### POLLAK CAREER HIGHS

At Bats: 1, three times, (last at FGCU, 4/10/19)

### 31 • ISAAC QUIÑONES

5-9 • 195 • SO • Pembroke Pines, Fla. • West Broward

- Freshman All-American by Collegiate Baseball in 2018
- Hit .291 with 10 2B, 1 HR and 24 RBI while starting 44 at C
- Named 2018 Hurricanes' Rookie of the Year
- Three-year varsity letterwinner at West Broward High School
- Honorable Mention all-county Sun Sentinel & Miami Herald in '17
- Batted .293 with one home run and 19 RBI in final HS season
- Sister Rosali graduated from Miami, also has a brother, Ivan

#### QUIÑONES CAREER STATISTICS

YEAR	AVG	GP-GS	AB	R	Н	2B	3B	HR	RBI	SB-A
2018	.291	45-44	165	20	48	10	0	1	24	1-2
2019	.111	10-1	9	1	1	0	0	0	0	0-0
CAREER	.282	55-45	174	21	49	10	0	1	24	1-2

#### QUIÑONES CAREER HIGHS

At Bats: 6, three times (last vs. Bethune, 5/6/2018) Runs: 1, 20 times (last at Virginia Tech, 5/13/2018) Hits: 3, three times (last vs. Bethune, 5/6/2018) RRI: 5 at Florida State 4/29/2018

Walks: 2, three times (last at Virginia Tech, 5/11/2018)

### 43 • GABE RIVERA

0F

5-11 • 215 • SO • Miami, Fla. • Miami Killian

- · Powerful corner outfielder that can be a middle of the order bat
- Saw action in 22 games with 14 starts, hitting .224 with 5 XBH
- Had three multi-hit games and three multi-RBI games in 2018
- Three-year varsity letterwinner that led team to state title
- Named Class 9A player of the year and hitter of the year in 2017

#### RIVERA CAREER STATISTICS

YEAR	AVG	GP-GS	AB	R	Н	2B	3B	HR	RBI	SB-A	
2018	.224	22-14	58	6	13	2	1	2	9	0-1	
2019	.295	17-12	44	12	13	2	2	3	15	3-3	
CAREER	.255	39-26	102	18	26	4	3	5	24	3-4	

### RIVERA CAREER HIGHS

At Bats: 5, at FAU, 3/27/2019 Runs: 2. twice (last at FGCU, 4/10/2019)

Hits: 3, three times (last vs. Bethune, 5/6/2018) HR: 1, five times (last at FGCU, 4/10/2019) **GS**: 1, at FGCU, 4/10/19

RRI: 4 twice (last at EGCLI 4/10/19) Walks: 2, at Clemson, 4/13/2018

### **30 • ALEX TORAL**

1B

- 6-1 220 SO Davie, Fla. Archbishop McCarthy
- Powerful bat was Opening Day starter at 1B
- Hit four homers over first four games; 2 HR on Feb. 20 vs. FAU
- Saw action in 33 games with 28 starts and three multi-hit games
- First Cane since Zack Collins to homer for first NCAA hit
- Four-year varsity letterwinner at Archbishop McCarthy
- Two-time Under Armour and Perfect Game All-American pick
- $\pm 2$  overall prospect among college freshmen by Perfect Game
- Ranked No. 199 MLB Draft-eligible prospect by Baseball America
- Ranked No. 198 MLB Draft prospect by MLB Pipeline (MLB.com)
- Honor roll student all four years of high school business major

#### TORAL CAREER STATISTICS

YEAR	AVG	GP-GS	AB	R	Н	2B	3B	HR	RBI	SB-A
2018	.161	33-28	93	9	15	4	0	1	11	3-4
2019	.252	34-34	119	29	30	2	0	14	35	0-0
CAREER	.212	67-62	212	38	45	6	0	15	46	3-4

### **TORAL CAREER HIGHS**

At Bats: 7, vs. Maine, 3/3/2018 Runs: 3. vs FAU. 2/20/2019

Hits: 3, four times (last at FGCU, 4/10/2019) HR: 2. vs FAU. 2/20/2019 **RBI**: 4, three times (last vs FSU, 4/5/2019) Walks: 3, vs. FGCU, 4/9/2019

### 38 • LUIS TUERO

5-11 • 180 • FR • Hialeah, Fla. • Monsignor Pace

- Versatile athlete that can play all over the infield and outfield
- Made first career start vs. FAU on Feb. 20, playing RF
- Helped Pace win Class 5A State Championship in 2018
- Batted 468 with one homer and 14 RBI as a senior
- Named to Miami Herald All-Dade Class 6A-2A First Team in 2018

#### **TUERO CAREER STATISTICS**

YEAR	AVG	GP-GS	AB	R	Н	2B	3B	HR	RBI	SB-A
2019	.333	14-11	36	6	12	3	0	0	2	1-2
CAREER	.333	14-11	36	6	12	3	0	0	2	1-2

#### **TUERO CAREER HIGHS**

At Bats: 4, twice (last vs. Georgia Tech, 3/8/19) Runs: 1, six times (last vs. Georgia Tech. 3/8/19) Hits: 2, three times (last vs App State, 3/6/2019) Walks: 1, four times (last vs App State, 3/6/2019)

### 27 • ANTHONY VILAR

5-10 • 190 • FR • Miami, Fla. • Westminster Christian

- Opening Day starter at second base went 7-for-11 vs. Rutgers
- 37th round pick of Chicago Cubs in 2018 MLB Draft
- Team MVP and team captain as junior and senior at WCS
- Hit .457 with 12 HR as a senior and .500 with 10 HR as a junior .434 with 10 home runs, 59 RBI and 21 stolen bases in 2016
- Member of WCS state championship team in 2015
- Father, Henry, played baseball at Miami from 1990-91

#### VILAR CAREER STATISTICS

YEAR	AVG	GP-GS	AB	R	Н	2B	3B	HR	RBI	SB-A
2019	<b>.</b> 339	34-34	127	27	43	10	0	2	22	0-1
CAREER	.339	34-34	127	27	43	10	0	2	22	0-1

#### VILAR CAREER HIGHS

At Bats: 5, nine times (last vs FGCU, 4/9/2019) Runs: 4, twice (last at FAU, 3/27/2019) Hits: 4, twice (last at FAU, 3/27/2019) 2B: 2. vs Rutgers, 2/17/2019 RBI: 3, vs. Rutgers, 2/15/2019 Walks: 3, twice (last at Pitt, 3/30/2019)

### 16 • FREDDY ZAMORA

6-1 • 190 • SO • Miami, Fla. • Miami Killian Senior

- Opening Day SS with All-America potential; Five-tool player
- Named ACC Player of the Week on March 11, 2019
- Freshman All-American by Collegiate Baseball in 2018
- Named to 2018 ACC All-Freshman Team
- Started all 54 games as freshman, leading team in most categories
- Four-year varsity letterwinner at Miami Killian Senior
- Ranked #53 by Perfect Game in its top-400 freshmen rankings Helped lead team to district title and GMAC title senior year
- Earned 2017 and 2016 first-team All-Dade from Miami Herald
- Batted .430 during junior season and batted .400 senior year Father, Freddy, was a professional baseball player in Nicaragua

#### ZAMODA CADEED STATISTICS

ZAMU	KA LA	KEEK 3	AHS	11/2						
YEAR	AVG	GP-GS	AB	R	Н	2B	3B	HR	RBI	SB-A
2018	.303	54-54	211	32	64	12	4	1	28	20-24
2019	.331	34-34	133	34	44	10	0	6	36	8-11
2018	314	88-88	344	66	108	22	Δ	7	64	28-35

**ZAMORA CAREER HIGHS** At Bats: 6, four times (last at Pitt, 3/29/2019) Runs: 3. four times (last at Pitt. 3/29/2019) Hits: 4, three times (last at Pitt, 3/29/2019) 2B: 2, four times (last vs. Georgia Tech, 3/8/19) HR: 1, seven times (last vs FSU, 4/7/19) **RBI**: 5, at Pitt, 3/29/2019

Walks: 2, eight times (last at FGCU, 4/10/19)





### 14 EVAN McKENDRY

### RHP

JR

### PEMBROKE PINES, FLA.

6-3. 200 LE



2018 ALL-ACC THIRD TEAM 2018 ALL-ACC ACADEMIC

**The McKendry Profile** 

**B/T:** R/R

High School: North Broward Prep

Career Record: 16-9

Career ERA: 3.80

Favorite Pitch: Change-up

Favorite Sport (non-baseball): Football

Favorite Movie: 22 Jump Street
Favorite Actor: Kevin Hart

Favorite Band / Aritst: Drake

Favorite Athlete (non-baseball): Mike White

Favorite Baseball Player: Jose Fernandez

Major: Business / Minor: Sports Administration

Sophomore (2018): Enjoyed breakout season on mound serving as one of team's weekend starters...Recognized with third-team All-ACC recognition...Earned three ACC Pitcher of the Week honors over course of season...Posted 7-6 record with 3.52 ERA...Struck out team-high 114 batters in 87.0 innings...Allowed 34 earned runs and held opponents to .239 average...Compiled first 100-strikeout season by Miami pitcher since 2014...Struck out 10 or more batters in four of 14 starts and eight or more batters nine times...Finished 5-5 with 3.25 ERA and 82 strikeouts in 66.2 innings in ACC play...Earned first ACC Pitcher of the Week honor of career with six shutout innings and eight strikeouts vs. Florida (Feb. 25)...Struck out 10 batters and allowed just one run in win over Maine (March 4)...Improved to 3-1 with career-high 12 strikeouts across six innings in Game 1 of doubleheader vs. Notre Dame (March 10), earning ACC Pitcher of the Week honors for second time in three weeks...Tied career high with 12 strikeouts across seven shutout innings vs. Virginia (March 24) to earn fourth win, earning ACC Co-Pitcher of the Week honors...Picked up fifth win in first complete game of career in Game 1 of doubleheader at Clemson (April 14)...Allowed just one run and struck out five vs. Tigers...Struck out nine in 6.2 innings in loss vs. Pittsburgh (April 21)...Credited with sixth win with 8.0 innings at Virginia Tech (May 12) in final road start...Struck out eight Hokies...Shined in final start of season, striking out 11 – one shy of career high – and allowing zero earned runs in 6.2 innings against Boston College (May 18).

#### 2017 ALL-ACC ACADEMIC

True Freshman (2017): Made 18 appearances with seven starts in first season...Posted 4-2 record and 4.10 ERA in 63.2 innings...Compiled 64 strikeouts and held oppenents to .236 average in impressive rookie campaign...63.2 innings and 64 strikeouts were third-most on team...Made career debut with 1.2 innings of relief against Rutgers (Feb. 19)...Picked up first win of career with scoreless inning of relief at FAU (March 1)...Totaled 5.0 shutout innings with six strikeouts and no walks in first start of career at FIU (March 8)...Went 7.0 innings, struck out six batters, surrendered two runs and earned second win of career in start against Maine (March 14)...Fanned six batters in 4.1 innings of relief against Wake Forest (April 2)...Threw 6.0 innings and allowed two earned runs with six strikeouts in win over FAU (April 19)...Delivered efficient outing vs. UCF (May 10), striking out seven batters in 6.0 innings, but picked up loss...Compiled career-high 10 strikeouts over career-long-tying 7.0 shutout innings vs. FGCU (May 16) in final midweek start of season...Allowed just two hits and two walks against Eagles...Started ACC Championship opener vs. Georgia Tech (May 23) in Louisville, Ky., and surrendered five runs with four strikeouts in first start against ACC competition.

High School/Prep: Four-year varsity letterwinner...Ranked No. 236 player in high school class by Perfect Game...Finished senior season at North Broward Prep with 1.50 ERA and 74 strikeouts in 56.0 innings...Named to 2016 All-Broward First Team by Miami Herald...Recognized with first-team All-Broward 6A-2A honors by South Florida Sun Sentinel...Recorded 1.85 ERA with 66 strikeouts in 56.2 innings during junior year...2015 All-Broward second-team selection by Herald after junior season...2015 Honorable Mention All-Broward pick by Sentinel...Earned all-district recognition for final three years of high school.

**Personal:** Parents are Dan and Veronica McKendry...Has one brother, Brendan, who plays baseball at Flagler College...Intends to major in School of Business...Father Dan played collegiate soccer, mother Veronica member of college swimming & diving team

#### McKENDRY CAREER STATISTICS

YEAR	ERA	W-L	APP	IP	Н	R	ER	BB	SO	SV	B/AVG	
2017	4.10	4-2	18	63.2	57	37	29	27	64	0	.236	
2018	3.52	7-6	14	87.0	79	44	34	33	114	0	.239	
2019	3.91	5-1	8	48.1	50	25	21	13	61	0	.254	
Career	3.80	16-9	40	199.0	186	106	84	73	239	0	.242	

#### McKENDRY CAREER HIGHS

Innings: 9.0, at Clemson, 4/14/2018 Hits: 12, vs NC State, 3/22/2019


Runs: 7 (3x), last vs. North Carolina, 4/7/2018 Earned Runs: 7, vs. North Carolina, 4/7/2018 Strikeouts: 12 (2x), last vs. Virginia, 3/24/2018 Walks: 4 (2x), last vs. North Carolina, 4/7/2018

		MC	Kend	dry I	n 20	<u>)19</u>			
DATE	OPPON.	W/L	IP	н	R	ER	ВВ	K	NP
2/15	Rutgers*	W	6.0	4	3	2	1	8	83
2/22	@Florida*	W	7.0	4	2	2	1	9	91
3/1	UMBC*	W	6.0	3	2	0	2	8	85
3/8	Ga Tech*	ND	6.0	9	4	4	1	5	97
3/15	@UNC*	W	5.2	6	4	3	3	3	94
3/22	NC State	L	6.1	12	6	6	1	11	109
3/29	@Pitt	ND	4.1	9	4	4	2	8	84
4/5	Florida St.	W	7.0	3	0	0	2	9	98
* indicat	es game starte	d; others	are relie	ef appe	arance	S			





7 CHRIS McMAHON SO RHP WEST CHESTER, PA. 6-2, 205 LB.



The McMahon Profile Favorite Pitch: Fastball

**B/T:** R/R **Favorite Sport (non-baseball):** Basketball

High School: West Chester Bayard Rustin Favorite Movie: The Sandlot

Career Record: 3-3 Favorite Actor: Will Ferrell

Career ERA: 4.50 Favorite Band / Artist: Meek Mill

Favorite Athlete (non-baseball): Kobe Bryant

Favorite Baseball Player: Chase Utley

Major: Business Management

True Freshman (2018): Made six appearances and four starts in first season...Posted 4.44 ERA and 18 strikeouts in 26.1 innings...Finished 1-1 in first year...Missed first month of season due to offseason meniscus surgery...Made career debut with 2.1 innings of relief at Georgia Tech (March 31)...Collected first two strikeouts of career against Yellow Jackets...Allowed three runs in 3.0 innings vs. FAU (April 4)...Made first start of career vs. UCF (April 11), scattering four hits in 4.2 scoreless innings...Delivered best start of career vs. FGCU (April 18), tossing 8.0 dominant frames and allowing just one run to pick up first win...Struck out eight batters vs. Eagles and issued zero walks in 89-pitch outing...Struck out four in 5.1 innings in loss vs. FIU (April 25)...Made final start of season at Virginia Tech (May 13), allowing three earned runs in 3.0 innings.

High School/Prep: Selected in 33rd round of 2017 Major League Baseball First-Year Player Draft by Atlanta...Three-year letterwinner at West Chester Rustin...Helped lead team to league championships all three seasons of high school...Earned first-team all-conference recognition each year of career...Named conference's "Player of the Year" in 2017...Went 8-0 on hill and finished with 0.77 ERA senior year...Batted .437 in final year and .417 in junior year...Ranked No. 76 overall in Baseball America's list of top 500 MLB Draft prospects...Also played basketball and soccer at West Chester...First-team all-conference selection in final season playing soccer.

Personal: Parents are Jim and Jo Anne...Intends to major in finance...Honor roll student all four years of high school.

### McMAHON CAREER STATISTICS

Υ	EAR	<b>ERA</b>	W-L	APP	IP	Н	R	ER	BB	SO	SV	B/AVG
2	018	4.44	1-1	6	26.1	25	15	13	9	18	0	.248
2	019	4.53	2-2	8	43.2	37	24	22	20	49	0	<b>B/AVG</b> .248 .239
C	AREER	4.50	3-3	14	70.0	62	39	35	29	67	0	.242

### McMAHON CAREER HIGHS

Innings: 8.0, vs. FGCU, 4/18/2018
Hits: 7, twice (last vs Pitt, 3/30/19)
Runs: 6, twice (last vs Pitt, 3/30/19)
Farned Pure: 6, twice (last vs Pitt, 3/30/19)

**Earned Runs**: 6, twice (last vs Pitt, 3/30/19)

**Strikeouts**: 10, vs. UMBC, 3/2/2019 **Walks**: 5, at UNC, 3/16/2019

		Mal	MAII	ON	l 3	010			
		MC	MAH	UN	ın Z	<u>019</u>			
DATE	OPPON.	W/L	IP	Н	R	ER	BB	K	NP
2/16	Rutgers*	W	5.0	3	1	1	2	4	81
2/23	@Florida*	ND	6.2	5	2	2	2	7	97
3/2	UMBC*	ND	6.0	3	1	0	2	10	99
3/9	Ga Tech*	ND	5.1	5	3	3	2	6	94
3/16	@UNC	L	4.0	5	6	6	5	3	93
3/23	NC State	L	6.0	6	5	4	1	9	91
3/30	@Pitt	ND	3.2	7	6	6	3	1	97
4/6	Florida St.	W	7.0	3	0	0	3	9	95
* indicates game started; others are relief appearances									





Career Record: 4-2

### J,

### 53 BRIAN VAN BELLE

### R-JR RHP

### PEMBROKE PINES, FLA.

6-2, 180 LB.



The Van Belle Profile Favorite Pitch: Circle Change-Up

**B/T:** R/R **Favorite Sport (non-baseball):** Basketball

**High School:** Archbishop McCarthy **Favorite Movie:** The Benchwarmers

**Previous School:** Broward College **Favorite Actor:** Zach Galifianakis

Career ERA: 3.59 Favorite Athlete (non-baseball): Kobe Bryant

Favorite Baseball Player: Jacob DeGrom

Favorite Band / Aritst: Kodak Black

Major: Sport Admnistration / Minor: Criminology

Redshirt Junior (2019): Made collegiate debut vs. Rutgers, earning his first Division I win after scattering five hits over six shutout innings while striking out five and walking just one (Feb. 17).

**Prior to Miami:** Spent three seasons at Broward College, missing first two due to injury...Named to 2018 FCSAA All-Academic Team...Helped Seahawks win Southern Conference Championship in 2018...Made 11 starts in 2018, going 5-1 with a 4.15 ERA and striking out 48 while walking 11 over 65 innings pitched.

High School: Played for four years at Archbishop McCarthy...Earned three varsity letters...2013 & 2015 FHSAA Class 6A state champions.

Personal: Parents are Mike and Jackie Van Belle...has two sisters, Kimberly and Lindsay...intends to major in sport administration.

#### **VAN BELLE CAREER STATISTICS**

YEAR	ERA	W-L	APP	IP	Н	R	ER	BB	SO	SV	B/AVG
2019	3.59	4-2	8	42.2	44	21	17	10	47	0	<b>B/AVG</b> .263
CAREEI	<b>R</b> 3.59	4-2	8	42.2	44	21	17	10	47	0	.263

#### **VAN BELLE CAREER HIGHS**

**Innings**: 6.2, vs Georgia Tech, 3/10/2019

**Hits**: 7, three times (last vs NC State, 3/24/2019)

Runs: 7, at UNC, 3/17/2019 Earned Runs: 6, at UNC, 3/17/2019 Strikeouts: 9, vs. UMBC, 3/3/2019

Walks: 2, twice (last vs Georgia Tech, 3/10/2019)


		<u>Va</u>	n Be	lle I	n 20	) <u>19</u>			
DATE	OPPON.	W/L	IP	н	R	ER	ВВ	K	NP
2/17	Rutgers*	W	6.0	5	0	0	1	5	79
2/24	@Florida*	L	6.0	7	3	2	2	2	92
3/3	UMBC*	W	5.0	2	1	0	1	9	78
3/10	Ga Tech*	W	6.2	6	2	2	2	4	108
3/17	@UNC	L	3.0	7	7	6	0	5	56
2/24	NC State	ND	6.0	7	2	2	1	7	91
3/31	@Pitt	W	6.1	4	3	2	2	9	108

\* indicates game started; others are relief appearances





### 21 SLADE CECCONI FR RHP OVIEDO, FLA. 6-4, 212 LB.



The Cecconi Profile

**B/T:** R/R

**High School:** Trinity Prep **Career Record:** 5-2

Career ERA: 3.83

Favorite Pitch: Located Fastball

Favorite Sport (non-baseball): Football

Favorite Movie: Forrest Gump
Favorite Actor: Johnny Depp

Favorite Band/Artist: J. Cole and Drake

Favorite Athlete (non-baseball): LeBron James

Favorite Baseball Player: Max Scherzer

Major: Undeclared

True Freshman (2019): Made collegiate debut vs. Rutgers, allowing just two hits and striking out a pair over two innings of relief (Feb. 16).

High School: Selected in the 38th round of the 2018 Major League Baseball First-Year Player Draft by the Baltimore Orioles...2018 Under Amour All-American, 2018 Perfect Game All-American and 2018 Rawlings First Team All-American...Rated the No. 39 overall 2018 draft prospect by Perfect Game, No. 62 by MLB Pipeline...Five-year varsity letterman at Trinity Prep, where he was named Offensive Player of the Year in 2018 and team MVP in 2017.... Member of Team USA development program and 2018 40-man roster.

Personal: Parents are TJ and Kelly Cecconi...Has one brother, Cole...Intends to major in health sciences

### CECCONI CAREER STATISTICS

YEAR	<b>ERA</b>	W-L	APP	IP	Н	R	ER	BB	SO	SV	B/AVG
2019	3.83	5-2	9	44.2	40	21	19	15	44	0	.233
CAREER	3.83	5-2	9	44.2	40	21	19	15	44	0	.233

### **CECCONI CAREER HIGHS**

Innings: 7.0, vs. Jackson State, 3/13/2019 Hits: 7, twice (last vs. FAU, 4/3/2019)

**Runs**: 6, at FAU, 3/27/2019

**Earned Runs**: 6, at FAU, 3/27/2019 **Strikeouts**: 8, vs. App State, 3/6/2019

**Walks**: 4, at FIU, 2/27/2019

DATE	OPPON.	W/L	IP	Н	R	ER	BB	K	NP
2/16	Rutgers	ND	2.0	2	0	0	0	2	38
2/20	FAU*	W	5.0	4	3	2	0	5	74
2/27	@FIU*	ND	4.0	5	2	2	4	4	84
3/6	App State*	W	6.0	4	1	1	1	8	88
3/13	Jackson St.*	W	7.0	7	1	1	2	5	113
3/20	Columbia*	L	5.1	5	3	2	2	3	86
3/27	@FAU*	W	5.1	6	6	6	2	6	89
4/3	FAU*	L	5.0	7	5	5	0	4	98
4/10	@FGCU*	W	5.0	0	0	0	4	7	90
* indica	tes game started	d; others	are relie	f appe	arance	S			









# 2019 Miami Hurricanes Baseball Game Results for Miami (FL) (as of Apr 11, 2019) (All games)



Date	Opponent		Score	Inns	Overall	ACC	Pitcher of record	Attend	Time
Feb 15, 2019	RUTGERS	W	19-3	9	1-0-0	0-0-0	McKendry, E. (W 1-0)	2785	3:30
Feb 16, 2019	RUTGERS	W	7-1	9	2-0-0	0-0-0	McMahon, C. (W 1-0)	2902	3:21
Feb 17, 2019	RUTGERS	W	9-3	9	3-0-0	0-0-0	Van Belle, B (W 1-0)	2211	3:21
Feb 20, 2019	FAU	W	11-4	9	4-0-0	0-0-0	Cecconi, S. (W 1-0)	2141	3:16
Feb 22, 2019	at #3 Florida	W	5-2	9	5-0-0	0-0-0	McKendry, E. (W 2-0)	4775	3:04
Feb 23, 2019	at #3 Florida	L	3-9	9	5-1-0	0-0-0	Gates, J. (L 0-1)	6206	3:09
Feb 24, 2019	at #3 Florida	L	1-4	9	5-2-0	0-0-0	Van Belle, B (L 1-1)	4398	2:39
Feb 27, 2019	at FIU	W	10-8	9	6-2-0	0-0-0	Keysor, T. (W 1-0)	1923	4:02
Mar 01, 2019	UMBC	W	8-2	9	7-2-0	0-0-0	McKendry, E. (W 3-0)	2353	2:31
Mar 02, 2019	UMBC	W	3-2	9	8-2-0	0-0-0	Veliz, G. (W 1-0)	2434	3:01
Mar 03, 2019	UMBC	W	20-1	9	9-2-0	0-0-0	Van Belle, B (W 2-1)	2101	3:01
Mar 06, 2019	APPALACHIAN STATE	W	6-1	9	10-2-0	0-0-0	Cecconi, S. (W 2-0)	2023	3:12
* Mar 08, 2019	GEORGIA TECH	L	4-5	(10)	10-3-0	0-1-0	Federman, D. (L 0-1)	2729	3:06
* Mar 09, 2019	GEORGIA TECH	W	6-5	9	11-3-0	1-1-0	Keysor, T. (W 2-0)	2801	3:05
* Mar 10, 2019	GEORGIA TECH	W	9-6	9	12-3-0	2-1-0	Van Belle, B (W 3-1)	2320	3:05
Mar 12, 2019	JACKSON STATE	W	4-3	9	13-3-0	2-1-0	Maury Jr., A (W 1-0)	1950	2:33
Mar 13, 2019	JACKSON STATE	W	8-1	9	14-3-0	2-1-0	Cecconi, S. (W 3-0)	1986	2:51
* Mar 15, 2019	at #8 North Carolina	W	6-4	9	15-3-0	3-1-0	McKendry, E. (W 4-0)	1773	3:28
* Mar 16, 2019	at #8 North Carolina	L	3-9	9	15-4-0	3-2-0	McMahon, C. (L 1-1)	2480	3:00
* Mar 17, 2019	at #8 North Carolina	L	5-8	9	15-5-0	3-3-0	Van Belle, B (L 3-2)	2146	2:50
Mar 20, 2019	COLUMBIA	L	2-4	9	15-6-0	3-3-0	Cecconi, S. (L 2-1)	2130	2:54
* Mar 22, 2019	#5 NC STATE	L	3-6	9	15-7-0	3-4-0	McKendry, E. (L 4-1)	2729	3:03
* Mar 23, 2019	#5 NC STATE	L	6-7	9	15-8-0	3-5-0	McMahon, C. (L 1-2)	2868	2:51
* Mar 24, 2019	#5 NC STATE	L	4-6	9	15-9-0	3-6-0	Federman, D. (L 0-2)	2589	3:15
Mar 27, 2019	at FAU	W	16-6	9	16-9-0	3-6-0	Cecconi, S. (W 4-1)	1125	3:04
* Mar 29, 2019	at Pittsburgh	W	13-10	9	17-9-0	4-6-0	Federman, D. (W 1-2)	429	4:12
* Mar 30, 2019	at Pittsburgh	L	10-11	9	17-10-0	4-7-0	Cook, J. (L 0-1)	440	4:01
* Mar 31, 2019	at Pittsburgh	W	5-3	9	18-10-0	5-7-0	Van Belle, B (W 4-2)	201	3:26
Apr 03, 2019	FAU	L	4-6	9	18-11-0	5-7-0	Cecconi, S. (L 4-2)	2327	2:45
* Apr 05, 2019	FLORIDA STATE	W	11-0	9	19-11-0	6-7-0	McKendry, E. (W 5-1)	3227	2:52
* Apr 06, 2019	FLORIDA STATE	W	4-0	9	20-11-0	7-7-0	McMahon, C. (W 2-2)	4115	2:57
* Apr 07, 2019	FLORIDA STATE	L	5-6	9	20-12-0	7-8-0	Veliz, G. (L 1-1)	2781	3:31
Apr 09, 2019	FLORIDA GULF COAST	W	13-9	9	21-12-0	7-8-0	Keysor, T. (W 3-0)	1849	4:31
Apr 10, 2019	at Florida Gulf Coast	W	10-1	9	22-12-0	7-8-0	Cecconi, S. (W 5-2)	1488	3:31

() extra inning game









# 2019 Miami Hurricanes Baseball Overall Statistics for Miami (FL) (as of Apr 11, 2019) (All games Sorted by Batting avg)



Record: 22-12 Home: 15-7 Away: 7-5 ACC: 7-8

Player	avg	gp-gs	ab	r	h	2b	3b	hr	rbi	tb	slg%	bb	hp	so	gdp	ob%	sf	sh	sb-att	ро	а	e	fld%
16 Raymond Gil	.373	33-31	118	22	44	8	0	8	21	76	.644	14	2	39	2	.448	0	0	1-1	21	35	9	.862
27 Anthony Vilar	.339	34-34	127	27	43	10	0	2	22	59	.465	29	2	27	4	.463	2	0	0-1	52	86	3	.979
2 Freddy Zamora	.331	34-34	133	34	44	10	0	6	36	72	.541	21	4	20	4	.429	3	0	8-11	37	78	14	.891
44 Adrian Del Castillo	.317	34-34	139	27	44	11	0	4	40	67	.482	10	5	13	2	.378	2	0	1-1	100	3	0	1.000
28 Jordan Lala	.314	33-33	118	38	37	5	0	2	9	48	.407	30	5	25	3	.465	2	0	16-18	62	1	1	.984
30 Alex Toral	.252	34-34	119	29	30	2	0	14	35	74	.622	26	2	39	0	.389	2	0	0-0	253	19	3	.989
10 JP Gates	.420	15-12	50	8	21	6	0	1	12	30	.600	2	0	8	0	.426	2	0	0-1	3	3	0	1.000
38 Luis Tuero	.333	14-11	36	6	12	3	0	0	2	15	.417	4	0	4	1	.400	0	0	1-2	6	1	1	.875
43 Gabe Rivera	.295	17-12	44	12	13	2	2	3	15	28	.636	4	2	13	0	.373	1	0	3-3	20	0	2	.909
9 Willy Escala	.261	17-4	23	6	6	1	1	0	3	9	.391	3	0	9	0	.346	0	0	1-1	4	10	2	.875
24 Michael Amditis	.259	27-24	81	13	21	3	0	4	14	36	.444	14	1	11	1	.375	0	1	1-2	229	16	3	.988
4 Dylan Cloonan	.244	16-11	45	5	11	2	0	1	4	16	.356	2	0	14	1	.271	1	0	1-2	20	1	0	1.000
51 Tony Jenkins	.238	26-18	63	16	15	2	0	0	8	17	.270	9	4	9	2	.359	2	2	8-9	37	1	2	.950
41 Chet Moore	.200	13-5	20	2	4	0	0	0	1	4	.200	1	2	6	0	.304	0	0	0-0	7	1	0	1.000
35 Chad Crosbie	.162	23-8	37	4	6	0	0	0	2	6	.162	3	1	14	0	.244	0	0	3-3	16	0	0	1.000
31 Isaac Quinones	.111	10-1	9	1	1	0	0	0	0	1	.111	1	0	4	0	.200	0	0	0-0	22	0	0	1.000
13 Tyler Paige	.111	10-0	9	3	1	1	0	0	1	2	.222	1	0	5	0	.200	0	0	0-0	0	3	0	1.000
40 Austin Pollak	.000	3-0	3	0	0	0	0	0	0	0	.000	0	0	2	0	.000	0	0	0-0	0	0	0	.000
Totals	.301	34	1174	253	353	66	3	45	225	560	.477	174	30	262	20	.399	17	3	44-55	906	295	45	.964
Opponents	.250	34	1170	156	292	52	5	27	136	435	.372	127	22	343	14	.333	6	14	19-23	878	286	35	.971

LOB - Team (267), Opp (277). DPs turned - Team (21), Opp (28).

### (All games Sorted by Earned run avg)

Player	era	w-l	app gs	cg	sho	sv	ip	h	r	er	bb	so	2b	3b	hr	b/avg	wp	hp	bk s	sfa :	sha
53 Brian Van Belle	3.59	4-2	8 8	0	0/0	0	42.2	44	21	17	10	47	6	0	7	.263	2	3	0	1	0
21 Slade Cecconi	3.83	5-2	9 8	0	0/0	0	44.2	40	21	19	15	44	11	0	4	.233	1	4	0	1	1
14 Evan McKendry	3.91	5-1	8 8	0	0/1	0	48.1	50	25	21	13	61	11	1	4	.254	2	4	0	0	1
7 Chris McMahon	4.53	2-2	8 8	0	0/1	0	43.2	37	24	22	20	49	8	1	2	.239	0	4	0	1	4
55 Bailey Mantilla	0.00	0-0	3 0	0	0/1	0	4.1	3	1	0	1	7	0	0	0	.176	0	0	0	0	0
19 Mark Mixon	0.69	0-0	11 0	0	0/0	0	13.0	8	1	1	4	15	2	0	0	.167	2	2	1	0	0
99 Daniel Federman	2.62	1-2	19 0	0	0/1	5	24.0	28	12	7	9	29	4	0	1	.292	0	1	0	1	2
0 Greg Veliz	2.93	1-1	19 0	0	0/1	3	27.2	24	11	9	18	48	4	0	3	.222	3	1	0	0	1
32 Alex Ruiz	3.38	0-0	3 0	0	0/0	0	2.2	4	1	1	1	2	1	0	0	.308	0	0	0	0	0
22 Albert Maury, Jr.	3.46	1-0	12 0	0	0/0	0	13.0	9	9	5	5	14	0	0	1	.191	4	1	0	2	2
36 Jeremy Cook	5.68	0-1	8 0	0	0/0	0	6.1	7	4	4	5	1	0	0	2	.292	1	1	0	0	0
47 Tyler Keysor	6.30	3-0	14 1	0	0/0	0	20.0	25	16	14	11	15	3	0	2	.301	0	1	0	0	1
10 JP Gates	6.94	0-1	13 1	0	0/0	0	11.2	13	10	9	15	11	2	3	1	.302	2	0	0	0	2
Totals	3.84	22-12	34 34	0	2/2	8	302.0	292	156	129	127	343	52	5	27	.250	17	22	1	6	14
Opponents	6.89	12-22	34 34	0	0/0	9	292.2	353	253	224	174	262	66	3	45	.301	45	30	4	17	3

PB - Team (7), Del Castillo 4, Amditis, M. 3, Opp (3). Pickoffs - Team (3), Cecconi, S. 2, Van Belle, B 1, Opp (8).









### 2019 Miami Hurricanes Baseball Conference statistics for Miami (FL) (as of Apr 11, 2019) (ACC games only Sorted by Batting avg)



Record: 7-8 Home: 4-5 Away: 3-3 ACC: 7-8

Player	avg	gp-gs	ab	r	h	2b	3b	hr	rbi	tb	slg%	bb	hp	so (	gdp	ob%	sf	sh	sb-att	ро	а	e f	ld%
2 Freddy Zamora	.365	15-15	63	15	23	3	0	4	19	38	.603	7	2	9	3	.432	2	0	4-6	16	33	7	.875
16 Raymond Gil	.364	15-14	55	10	20	6	0	2	7	32	.582	5	0	21	0	.417	0	0	0-0	3	15	5	.783
27 Anthony Vilar	.309	15-15	55	7	17	4	0	0	10	21	.382	15	1	10	4	.465	0	0	0-0	24	45	0	1.000
28 Jordan Lala	.283	15-15	60	13	17	2	0	0	0	19	.317	11	3	12	1	.419	0	0	6-8	37	0	1	.974
24 Michael Amditis	.245	15-15	53	9	13	2	0	3	9	24	.453	6	1	7	1	.333	0	0	0-0	150	7	3	.981
44 Adrian Del Castillo	.242	15-15	62	10	15	2	0	3	16	26	.419	3	1	11	1	.284	1	0	1-1	8	0	0	1.000
30 Alex Toral	.185	15-15	54	10	10	1	0	4	10	23	.426	9	1	20	0	.313	0	0	0-0	120	8	2	.985
	ı		ı																				
31 Isaac Quinones	.500	3-0	2	0	1	0	0	0	0	1	.500	0	0	0	0	.500	0	0	0-0	2	0	0	1.000
10 JP Gates	.429	9-7	28	4	12	3	0	1	8	18	.643	2	0	5	0	.438	2	0	0-0	1	2	0	1.000
4 Dylan Cloonan	.214	9-8	28	3	6	1	0	1	4	10	.357	2	0	9	0	.258	1	0	0-0	14	1	0	1.000
43 Gabe Rivera	.208	9-7	24	5	5	2	1	1	4	12	.500	2	1	8	0	.296	0	0	0-0	7	0	0	1.000
38 Luis Tuero	.200	2-1	5	1	1	1	0	0	0	2	.400	0	0	1	0	.200	0	0	0-0	0	0	0	.000
51 Tony Jenkins	.143	9-2	7	3	1	0	0	0	0	1	.143	2	1	0	0	.400	0	0	0-0	3	0	0 :	1.000
41 Chet Moore	.125	5-2	8	1	1	0	0	0	0	1	.125	0	0	3	0	.125	0	0	0-0	1	0	0 :	1.000
35 Chad Crosbie	.000	8-3	8	1	0	0	0	0	0	0	.000	2	0	6	0	.200	0	0	0-0	3	0	0 :	1.000
9 Willy Escala	.000	5-1	5	1	0	0	0	0	0	0	.000	0	0	3	0	.000	0	0	0-0	2	2	0 :	1.000
13 Tyler Paige	.000	3-0	1	1	0	0	0	0	0	0	.000	0	0	1	0	.000	0	0	0-0	0	0	0	.000
Totals	.274	15	518	94	142	27	1	19	87	228	.440	66	11	126	10	.364	6	0	11-15	399	135	20	.964
Opponents	.276	15	529	86	146	26	0	17	76	223	.422	70	11	155	9	.372	1	9	9-10	398	129	11	.980

LOB - Team (109), Opp (135). DPs turned - Team (14), Opp (14).

### (ACC games only Sorted by Earned run avg)

Player	era	w-l	app gs	cg	sho	sv	ip	h	r	er	bb	so	2b	3b	hr	b/avg	wp	hp	bk s	sfa s	sha_
14 Evan McKendry	5.22	2-1	5 5	0	0/1	0	29.1	39	18	17	9	36	7	0	4	.310	2	4	0	0	1
53 Brian Van Belle	5.26	2-1	5 5	0	0/0	0	25.2	30	17	15	6	31	6	0	6	.283	1	3	0	0	0
7 Chris McMahon	6.58	1-2	5 5	0	0/1	0	26.0	26	20	19	14	28	5	0	2	.268	0	2	0	0	3
19 Mark Mixon	0.00	0-0	3 0	0	0/0	0	3.1	2	0	0	0	5	1	0	0	.167	1	0	1	0	0
55 Bailey Mantilla	0.00	0-0	1 0	0	0/1	0	2.0	1	0	0	1	2	0	0	0	.143	0	0	0	0	0
32 Alex Ruiz	0.00	0-0	1 0	0	0/0	0	0.2	1	0	0	0	0	0	0	0	.333	0	0	0	0	0
99 Daniel Federman	1.98	1-2	10 0	0	0/1	1	13.2	16	7	3	5	17	4	0	1	.286	0	1	0	0	1
36 Jeremy Cook	2.08	0-1	5 0	0	0/0	0	4.1	3	1	1	5	1	0	0	0	.200	1	1	0	0	0
0 Greg Veliz	3.86	0-1	10 0	0	0/1	2	11.2	10	7	5	11	21	2	0	1	.217	3	0	0	0	1
10 JP Gates	4.05	0-0	6 0	0	0/0	0	6.2	4	4	3	12	4	0	0	1	.211	0	0	0	0	2
22 Albert Maury, Jr.	7.71	0-0	5 0	0	0/0	0	4.2	5	5	4	3	5	0	0	1	.278	1	0	0	1	1
47 Tyler Keysor	9.00	1-0	5 0	0	0/0	0	5.0	9	7	5	4	5	1	0	1	.375	0	0	0	0	0
Totals	4.87	7-8	15 15	0	2/2	3	133.0	146	86	72	70	155	26	0	17	.276	9	11	1	1	9
Opponents	5.90	8-7	15 15	0	0/0	5	132.2	142	94	87	66	126	27	1	19	.274	14	11	0	6	0

PB - Team (2), Amditis, M. 2, Opp (2). Pickoffs - Team (0), Opp (4).







### 2019 Miami Hurricanes Baseball Team Game-by-Game for Miami (FL) (as of Apr 11, 2019) Batting (All games)

Date	Opponent	ab	r	h	rbi	2b	3b	hr	tb	bb	ibb	sb	cs	hbp	sac	sf	gdp	k	ро	а	е	lob	avg
Feb 15	RUTGERS	44	19	20	18	6	1	2	34	5	0	3	0	1	0	0	1	8	27	9	1	7	.455
Feb 16	RUTGERS	33	7	9	6	2	0	1	14	7	0	2	0	0	0	0	0	10	27	12	2	9	.377
Feb 17	RUTGERS	35	9	10	5	4	0	0	14	6	0	1	0	3	0	0	0	11	27	7	1	11	.348
Feb 20	FAU	33	11	12	10	2	0	2	20	5	0	2	1	2	0	2	1	7	27	6	1	7	.352
Feb 22	at Florida	39	5	13	5	1	0	2	20	3	0	0	0	0	1	0	0	7	27	12	1	11	.348
Feb 23	at Florida	30	3	6	3	1	0	1	10	4	1	2	0	3	1	0	2	6	24	4	0	8	.327
Feb 24	at Florida	33	1	8	1	0	0	1	11	2	0	0	1	0	0	0	1	10	24	8	1	7	.316
Feb 27	at FIU	33	10	11	9	1	0	2	18	7	0	2	1	1	0	2	0	9	27	4	2	6	.318
Mar 01	UMBC	32	8	10	7	3	0	0	13	6	0	2	0	0	0	0	0	3	27	10	4	6	.317
Mar 02	UMBC	34	3	10	1	3	0	0	13	6	1	3	0	1	0	0	0	7	27	6	1	14	.315
Mar 03	UMBC	45	20	19	19	5	1	5	41	6	0	1	0	1	0	0	0	7	27	8	2	8	.327
Mar 06	APPALACHIAN STATE	31	6	11	4	0	0	1	14	6	0	1	0	0	0	1	1	7	27	11	1	8	.329
*Mar 08	GEORGIA TECH	38	4	10	4	4	0	1	17	1	1	0	1	3	0	0	0	9	30	13	2	8	.324
*Mar 09	GEORGIA TECH	37	6	10	6	1	0	3	20	2	0	2	0	0	0	0	0	8	27	9	0	7	.320
*Mar 10	GEORGIA TECH	36	9	10	7	2	1	2	20	4	1	1	0	1	0	0	0	12	27	10	0	8	.317
Mar 12	JACKSON STATE	26	4	5	4	1	0	0	6	6	0	3	1	1	0	2	0	6	27	11	1	7	.311
Mar 13	JACKSON STATE	30	8	7	8	1	0	1	11	10	1	4	0	2	0	0	2	7	27	12	2	10	.307
*Mar 15	at North Carolina	33	6	10	5	1	0	0	11	6	0	0	0	0	0	2	1	9	27	13	1	8	.307
*Mar 16	at North Carolina	29	3	5	3	1	0	1	9	1	0	0	0	0	0	0	2	7	24	13	1	0	.301
*Mar 17	at North Carolina	33	5	7	5	1	0	2	14	4	0	0	0	0	0	0	2	3	24	7	2	5	.297
Mar 20	COLUMBIA	32	2	6	1	1	0	0	7	3	0	2	0	1	0	0	1	4	27	11	2	7	.292
*Mar 22	NC STATE	31	3	7	3	1	0	1	11	6	0	0	0	2	0	0	0	7	27	10	1	9	.289
*Mar 23	NC STATE	36	6	11	5	1	0	2	18	1	0	4	0	2	0	0	1	10	27	6	2	6	.290
*Mar 24	NC STATE	33	4	9	4	3	0	0	12	4	0	0	1	0	0	2	1	9	27	6	3	8	.289
Mar 27	at FAU	41	16	16	13	2	0	4	30	5	0	1	0	1	0	1	0	7	27	8	0	5	.294
*Mar 29	at Pittsburgh	38	13	14	13	1	0	1	18	13	1	1	0	0	0	1	1	8	27	6	2	12	.297
*Mar 30	at Pittsburgh	42	10	15	10	2	0	2	23	5	0	0	0	0	0	1	1	7	24	11	2	11	.300
*Mar 31	at Pittsburgh	36	5	10	3	3	0	0	13	1	0	1	1	2	0	0	1	6	27	5	1	7	.299
Apr 03	FAU	33	4	11	4	1	0	1	15	4	0	0	1	0	1	1	1	1	27	10	0	8	.300
*Apr 05	FLORIDA STATE	32	11	8	10	1	0	1	12	7	1	0	1	1	0	0	0	9	27	15	0	5	.299
*Apr 06	FLORIDA STATE	30	4	6	4	2	0	1	11	5	0	2	0	0	0	0	0	12	27	7	0	7	.296
*Apr 07	FLORIDA STATE	34	5	10	5	3	0	2	19	6	1	0	0	0	0	0	0	10	27	4	3	8	.296
Apr 09	FLORIDA GULF COAST	35	13	13	11	5	0	0	18	11	0	2	0	2	0	2	0	11	27	5	2	13	.298
Apr 10	at Florida Gulf Coast	37	10	14	9	0	0	3	23	6	0	2	2	0	0	0	0	8	27	6	1	6	.301
Totals		1174	253	353	225	66	3	45	560	174	8	44	11	30	3	17	20	262	906	295	45	267	.301





### 2019 Miami Hurricanes Baseball Team Game-by-Game for Miami (FL) (as of Apr 11, 2019) Pitching (All games)

Date	Opponent	ip	h	r	er	bb	so	2b	3b	hr	wp	bk	hbp	dp	ibb	score	w-l	sv	era
Feb 15	RUTGERS	9.0	5	3	2	4	11	2	0	0	0	0	0	0	0	19-3	1-0	1	2.00
Feb 16	RUTGERS	9.0	6	1	1	2	10	0	1	0	0	0	1	1	0	7-1	2-0	1	1.50
Feb 17	RUTGERS	9.0	11	3	2	2	8	0	0	0	0	0	0	1	0	9-3	3-0	1	1.67
Feb 20	FAU	9.0	8	4	3	2	8	4	0	0	0	0	1	0	0	11-4	4-0	1	2.00
Feb 22	at Florida	9.0	5	2	2	2	11	2	1	0	0	0	0	0	0	5-2	5-0	2	2.00
Feb 23	at Florida	8.0	11	9	9	6	9	3	2	0	3	0	1	0	0	3-9	5-1	2	3.23
Feb 24	at Florida	8.0	10	4	3	3	4	1	0	1	1	0	0	1	0	1-4	5-2	2	3.25
Feb 27	at FIU	9.0	13	8	8	6	9	1	0	3	1	0	1	0	0	10-8	6-2	2	3.86
Mar 01	UMBC	9.0	3	2	0	2	12	0	0	0	0	0	0	0	0	8-2	7-2	2	3.42
Mar 02	UMBC	9.0	6	2	1	3	16	1	0	1	0	0	0	0	0	3-2	8-2	3	3.17
Mar 03	UMBC	9.0	5	1	0	1	11	0	0	0	0	0	0	0	0	20-1	9-2	3	2.88
Mar 06	APPALACHIAN STATE	9.0	6	1	1	4	10	1	0	0	0	0	0	1	0	6-1	10-2	4	2.72
*Mar 08	GEORGIA TECH	10.0	10	5	5	4	10	1	0	3	1	0	1	2	1	4-5	10-3	4	2.87
*Mar 09	GEORGIA TECH	9.0	11	5	5	5	9	5	0	0	1	0	0	1	1	6-5	11-3	4	3.02
*Mar 10	GEORGIA TECH	9.0	12	6	6	5	6	1	0	1	1	0	1	3	0	9-6	12-3	4	3.22
Mar 12	JACKSON STATE	9.0	4	3	2	2	9	1	0	1	0	0	0	1	0	4-3	13-3	5	3.15
Mar 13	JACKSON STATE	9.0	9	1	1	2	8	2	0	0	0	0	1	0	0	8-1	14-3	5	3.02
*Mar 15	at North Carolina	9.0	7	4	3	6	7	0	0	1	1	0	1	1	0	6-4	15-3	6	3.02
*Mar 16	at North Carolina	8.0	10	9	8	9	5	0	0	1	0	0	1	3	0	3-9	15-4	6	3.30
*Mar 17	at North Carolina	8.0	10	8	6	3	9	2	0	3	1	0	1	0	2	5-8	15-5	6	3.46
Mar 20	COLUMBIA	9.0	9	4	3	2	8	2	0	0	1	0	1	0	0	2-4	15-6	6	3.44
*Mar 22	NC STATE	9.0	13	6	6	3	12	4	0	1	0	0	0	0	0	3-6	15-7	6	3.55
*Mar 23	NC STATE	9.0	11	7	6	2	14	1	0	2	0	0	0	0	0	6-7	15-8	6	3.66
*Mar 24	NC STATE	9.0	10	6	3	3	10	3	0	0	0	0	0	0	0	4-6	15-9	6	3.63
Mar 27	at FAU	9.0	8	6	6	3	9	3	0	2	0	0	1	1	0	16-6	16-9	6	3.73
*Mar 29	at Pittsburgh	9.0	15	10	8	8	14	3	0	2	2	0	1	1	0	13-10	17-9	7	3.90
*Mar 30	at Pittsburgh	8.0	12	11	11	10	5	3	0	1	1	1	1	0	0	10-11	17-10	7	4.18
*Mar 31	at Pittsburgh	9.0	7	3	2	4	13	0	0	0	1	0	3	2	0	5-3	18-10	8	4.10
Apr 03	FAU	9.0	11	6	6	1	8	1	0	0	0	0	0	0	1	4-6	18-11	8	4.17
*Apr 05	FLORIDA STATE	9.0	4	0	0	3	11	0	0	0	0	0	1	1	0	11-0	19-11	8	4.03
*Apr 06	FLORIDA STATE	9.0	4	0	0	3	12	0	0	0	0	0	0	0	0	4-0	20-11	8	3.89
*Apr 07	FLORIDA STATE	9.0	10	6	3	2	18	3	0	2	0	0	0	0	1	5-6	20-12	8	3.87
Apr 09	FLORIDA GULF COAST	9.0	13	9	6	5	14	0	1	2	2	0	3	0	0	13-9	21-12	8	3.93
Apr 10	at Florida Gulf Coast	9.0	3	1	1	5	13	2	0	0	0	0	1	1	0	10-1	22-12	8	3.84
Totals		302.0	292	156	129	127	343	52	5	27	17	1	22	21	6	253-156	22-12	8	3.84







## 2019 Miami Hurricanes Baseball Games Summary for Miami (FL) (as of Apr 11, 2019) (All games)



Score by innings	1	2	3	4	5	6	7	8	9	EX	Total
Miami (FL)	28	25	25	36	32	25	41	28	13	0	253
Opponents	14	7	14	17	26	20	20	21	16	1	156

	ı	Non-Co Hon Awa Ne Do Nig Vs Le	Over onferen onferen gam ay gam eutral s ay gam ht gam eft start	rall 2 ce ce es es ite es es	22-12 7-8 15-4 15-7 7-5 0-0 5-6 17-6			After  After	6 leadi traili ti 7 leadi traili 8 leadi traili ti	ng ed ng ng ed ng	19-2 0-9 3-1 21-0 0-9 1-3 21-1 1-10 0-1
		1-Ří 2-Rí 5+Rí	ht start un gam un gam un gam a innin	es es es gs	15-11 3-4 3-3 11-2 0-1			1 2+ h		un ns	7-2 6-6 9-4
		Scoring	Shutou 0-2 ru 3-5 ru	ns	2-0 0-2 5-8			ent 0 h 1 		un	14-4 4-4 4-4
			6-9 ru 10+ ru	ns	8-1 9-1				e 0 erro 1 err 2+ erro	or	5-2 10-3 7-7
	Oţ		: 0-2 ru : 3-5 ru : 6-9 ru :10+ ru	ns ns	10-0 7-3 4-8 1-1		-	p. made 	1 err	or	4-6 11-4 7-2
		red in 1 pp. sco So Opp. so	red in 1 cores fil	lst rst	12-3 4-4 17-5 5-7			Out-hit -hit by Hit		ent	15-1 6-7 1-4
Record Runs W-L	0 0-0	<b>team</b> 1 0-1	scores 2 0-1	3 1-3	4 2-3	5 2-2	6 3-1	7 1-0	8 2-0	9 2-0	10+ 9-1
Record Runs W-L	0 2-0	<b>oppor</b> 1 5-0	ent sc 2 3-0	ores: 3 4-0	4 2-2	5 1-1	6 2-4	7 0-1	8 1-1	9 1-2	10+ 1-1
Record Inn. W-L	1 1 10-2	2	<b>15-4</b>	4	5 20-1	6 19-2	7 21-0	8 21-1			
Record Inn. W-L	1 1 1-4	2	3	4	5 0-8	6 0-9	7 0-9	8 1-10			



Record when tied after:

2

1

Inn.



6 7

8

4

5







## 2019 Miami Hurricanes Baseball Miscellaneous Stats for Miami (FL) (as of Apr 11, 2019) (All games)



<b>Multiple Hit Games</b>	2	3	4	5+	Total
27 Anthony Vilar	10	1	2	-	13
2 Freddy Zamora	7	5	1	-	13
44 Adrian Del Castillo	11	2	-	-	13
16 Raymond Gil	5	5	1	-	11
28 Jordan Lala	8	1	-	-	9
30 Alex Toral	3	3	-	-	6
24 Michael Amditis	5	1	-	-	6
10 JP Gates	5	1	-	-	6
51 Tony Jenkins	3	1	-	-	4
38 Luis Tuero	3	-	-	-	3
43 Gabe Rivera	3	-	-	-	3
4 Dylan Cloonan	2	-	-	-	2
9 Willy Escala	2	-	-	-	2
TEAM	67	20	4	0	91

Multiple RBI Games	2	3	4	5+	Total
30 Alex Toral	7	1	3	-	11
2 Freddy Zamora	5	1	2	1	9
44 Adrian Del Castillo	3	3	3	-	9
27 Anthony Vilar	5	1	-	-	6
10 JP Gates	3	-	-	-	3
16 Raymond Gil	-	2	-	1	3
24 Michael Amditis	3	-	-	-	3
43 Gabe Rivera	-	-	2	-	2
28 Jordan Lala	1	-	-	-	1
9 Willy Escala	-	1	-	-	1
51 Tony Jenkins	1	-	-	-	1
TEAM	28	9	10	2	49

Hitting Streaks	Longest	Current
44 Adrian Del Castillo	15	-
10 JP Gates	13	13
2 Freddy Zamora	10	-
27 Anthony Vilar	7	4
28 Jordan Lala	7	7
16 Raymond Gil	6	3
4 Dylan Cloonan	5	-
51 Tony Jenkins	5	4
38 Luis Tuero	5	-
30 Alex Toral	5	1
24 Michael Amditis	3	1
43 Gabe Rivera	3	2
35 Chad Crosbie	2	-
9 Willy Escala	2	1
31 Isaac Quinones	1	-
13 Tyler Paige	1	-
41 Chet Moore	1	1

Reached Base Streaks	Longest	Current
28 Jordan Lala	25	7
44 Adrian Del Castillo	23	-
27 Anthony Vilar	21	21
2 Freddy Zamora	17	5
16 Raymond Gil	13	11
43 Gabe Rivera	13	2
10 JP Gates	13	13
30 Alex Toral	13	13
24 Michael Amditis	8	1
51 Tony Jenkins	7	7
4 Dylan Cloonan	5	-
38 Luis Tuero	5	-
35 Chad Crosbie	3	-
9 Willy Escala	3	1
41 Chet Moore	3	1
31 Isaac Quinones	1	-
13 Tyler Paige	1	-









### 2019 Miami Hurricanes Baseball Miscellaneous Stats for Miami (FL) (as of Apr 11, 2019) (All games)



# Starting Lineup By Position (Team W-L record when starter)

PITCHER:		
14 Evan McKendry	8	(6-2)
7 Chris McMahon	8	
53 Brian Van Belle	8	(4-4)
21 Slade Cecconi	8	
10 JP Gates	1	(1-0)
47 Tyler Keysor	1	(1-0)
CATCHER:	24	(14 10)
24 Michael Amditis 44 Adrian Del Castillo	24	(14-10)
31 Isaac Quinones	9 1	(7-2) (1-0)
FIRST BASE:	1	(1-0)
30 Alex Toral	34	(22-12)
SECOND BASE:	<i>J</i> 1	(22 12)
27 Anthony Vilar	34	(22-12)
THIRD BASE:	•	()
16 Raymond Gil	31	(20-11)
9 Willy Escala	3	(20-11) (2-1)
SHORTSTOP:		
2 Freddy Zamora	34	(22-12)
LEFT FIELD:	4-	(45.4)
28 Jordan Lala	17	(13-4)
28 Jordan Lala 4 Dylan Cloonan		(3-6)
28 Jordan Lala 4 Dylan Cloonan 43 Gabe Rivera	9 6	(3-6) (4-2)
28 Jordan Lala 4 Dylan Cloonan 43 Gabe Rivera 35 Chad Crosbie		(3-6)
28 Jordan Lala 4 Dylan Cloonan 43 Gabe Rivera 35 Chad Crosbie CENTER FIELD:	9 6 2	(3-6) (4-2) (2-0)
28 Jordan Lala 4 Dylan Cloonan 43 Gabe Rivera 35 Chad Crosbie CENTER FIELD: 51 Tony Jenkins	9 6 2 18	(3-6) (4-2) (2-0) (13-5)
28 Jordan Lala 4 Dylan Cloonan 43 Gabe Rivera 35 Chad Crosbie CENTER FIELD: 51 Tony Jenkins 28 Jordan Lala	9 6 2	(3-6) (4-2) (2-0) (13-5)
28 Jordan Lala 4 Dylan Cloonan 43 Gabe Rivera 35 Chad Crosbie CENTER FIELD: 51 Tony Jenkins 28 Jordan Lala RIGHT FIELD:	9 6 2 18 16	(3-6) (4-2) (2-0) (13-5) (9-7)
28 Jordan Lala 4 Dylan Cloonan 43 Gabe Rivera 35 Chad Crosbie CENTER FIELD: 51 Tony Jenkins 28 Jordan Lala RIGHT FIELD: 44 Adrian Del Castillo	9 6 2 18 16	(3-6) (4-2) (2-0) (13-5) (9-7) (5-4)
28 Jordan Lala 4 Dylan Cloonan 43 Gabe Rivera 35 Chad Crosbie CENTER FIELD: 51 Tony Jenkins 28 Jordan Lala RIGHT FIELD: 44 Adrian Del Castillo 43 Gabe Rivera	9 6 2 18 16 9 6	(3-6) (4-2) (2-0) (13-5) (9-7) (5-4) (5-1)
28 Jordan Lala 4 Dylan Cloonan 43 Gabe Rivera 35 Chad Crosbie CENTER FIELD: 51 Tony Jenkins 28 Jordan Lala RIGHT FIELD: 44 Adrian Del Castillo 43 Gabe Rivera 38 Luis Tuero	9 6 2 18 16 9 6 6	(3-6) (4-2) (2-0) (13-5) (9-7) (5-4) (5-1) (4-2)
28 Jordan Lala 4 Dylan Cloonan 43 Gabe Rivera 35 Chad Crosbie CENTER FIELD: 51 Tony Jenkins 28 Jordan Lala RIGHT FIELD: 44 Adrian Del Castillo 43 Gabe Rivera 38 Luis Tuero 35 Chad Crosbie	9 6 2 18 16 9 6 6	(3-6) (4-2) (2-0) (13-5) (9-7) (5-4) (5-1) (4-2) (4-2)
28 Jordan Lala 4 Dylan Cloonan 43 Gabe Rivera 35 Chad Crosbie CENTER FIELD: 51 Tony Jenkins 28 Jordan Lala RIGHT FIELD: 44 Adrian Del Castillo 43 Gabe Rivera 38 Luis Tuero 35 Chad Crosbie 41 Chet Moore	9 6 2 18 16 9 6 6	(3-6) (4-2) (2-0) (13-5) (9-7) (5-4) (5-1) (4-2) (4-2) (4-1)
28 Jordan Lala 4 Dylan Cloonan 43 Gabe Rivera 35 Chad Crosbie CENTER FIELD: 51 Tony Jenkins 28 Jordan Lala RIGHT FIELD: 44 Adrian Del Castillo 43 Gabe Rivera 38 Luis Tuero 35 Chad Crosbie 41 Chet Moore 4 Dylan Cloonan	9 6 2 18 16 9 6	(3-6) (4-2) (2-0) (13-5) (9-7) (5-4) (5-1) (4-2) (4-2) (4-1) (0-1)
28 Jordan Lala 4 Dylan Cloonan 43 Gabe Rivera 35 Chad Crosbie CENTER FIELD: 51 Tony Jenkins 28 Jordan Lala RIGHT FIELD: 44 Adrian Del Castillo 43 Gabe Rivera 38 Luis Tuero 35 Chad Crosbie 41 Chet Moore 4 Dylan Cloonan 9 Willy Escala DESIGNATED HITTER:	9 62 18 16 9 66 5 1	(3-6) (4-2) (2-0) (13-5) (9-7) (5-4) (5-1) (4-2) (4-2) (4-1) (0-1) (0-1)
28 Jordan Lala 4 Dylan Cloonan 43 Gabe Rivera 35 Chad Crosbie CENTER FIELD: 51 Tony Jenkins 28 Jordan Lala RIGHT FIELD: 44 Adrian Del Castillo 43 Gabe Rivera 38 Luis Tuero 35 Chad Crosbie 41 Chet Moore 4 Dylan Cloonan	9 62 18 16 9 66 65 1 1	(3-6) (4-2) (2-0) (13-5) (9-7) (5-4) (5-1) (4-2) (4-2) (4-1) (0-1) (0-1)
28 Jordan Lala 4 Dylan Cloonan 43 Gabe Rivera 35 Chad Crosbie CENTER FIELD: 51 Tony Jenkins 28 Jordan Lala RIGHT FIELD: 44 Adrian Del Castillo 43 Gabe Rivera 38 Luis Tuero 35 Chad Crosbie 41 Chet Moore 4 Dylan Cloonan 9 Willy Escala DESIGNATED HITTER: 44 Adrian Del Castillo 10 JP Gates	9 6 2 18 16 9 6 6 5 1 1 16 12	(3-6) (4-2) (2-0) (13-5) (9-7) (5-4) (5-1) (4-2) (4-2) (4-1) (0-1) (0-1) (10-6) (7-5)
28 Jordan Lala 4 Dylan Cloonan 43 Gabe Rivera 35 Chad Crosbie CENTER FIELD: 51 Tony Jenkins 28 Jordan Lala RIGHT FIELD: 44 Adrian Del Castillo 43 Gabe Rivera 38 Luis Tuero 35 Chad Crosbie 41 Chet Moore 4 Dylan Cloonan 9 Willy Escala DESIGNATED HITTER: 44 Adrian Del Castillo 10 JP Gates 38 Luis Tuero	9 6 2 18 16 9 6 6 5 1 1 16 12	(3-6) (4-2) (2-0) (13-5) (9-7) (5-4) (5-1) (4-2) (4-2) (4-1) (0-1) (0-1) (10-6) (7-5) (4-1)
28 Jordan Lala 4 Dylan Cloonan 43 Gabe Rivera 35 Chad Crosbie CENTER FIELD: 51 Tony Jenkins 28 Jordan Lala RIGHT FIELD: 44 Adrian Del Castillo 43 Gabe Rivera 38 Luis Tuero 35 Chad Crosbie 41 Chet Moore 4 Dylan Cloonan 9 Willy Escala DESIGNATED HITTER: 44 Adrian Del Castillo 10 JP Gates	9 62 18 16 9 66 65 1 1	(3-6) (4-2) (2-0) (13-5) (9-7) (5-4) (5-1) (4-2) (4-2) (4-1) (0-1) (0-1) (10-6) (7-5)

# Starting Lineup By Lineup Spot (Team W-L record when starter)

LEADOFF:		
28 Jordan Lala 51 Tony Jenkins 2ND SPOT:	25 9	(16-9) (6-3)
27 Anthony Vilar 2 Freddy Zamora 28 Jordan Lala 3RD SPOT:	31 2 1	(21-10) (0-2) (1-0)
2 Freddy Zamora 44 Adrian Del Castillo CLEANUP:	32 2	(22-10) (0-2)
44 Adrian Del Castillo 16 Raymond Gil 5TH SPOT:	32 2	(22-10) (0-2)
30 Alex Toral 16 Raymond Gil 6TH SPOT:	23 11	(13-10) (9-2)
16 Raymond Gil 10 JP Gates 30 Alex Toral 24 Michael Amditis 27 Anthony Vilar 4 Dylan Cloonan	18 6 6 2 1 1	(4-2)
7TH SPOT: 38 Luis Tuero 24 Michael Amditis 4 Dylan Cloonan 28 Jordan Lala 51 Tony Jenkins 43 Gabe Rivera 10 JP Gates	10 9 7 3 2 2	(7-3) (6-3) (3-4) (3-0) (2-0) (0-2) (1-0)
8TH SPOT: 24 Michael Amditis 30 Alex Toral 10 JP Gates 43 Gabe Rivera 35 Chad Crosbie 27 Anthony Vilar 41 Chet Moore 51 Tony Jenkins 31 Isaac Quinones 4 Dylan Cloonan 9 Willy Escala 9TH SPOT:	13 5 4 2 2 2 2 1 1 1	(6-7) (4-1) (2-2) (2-0) (2-0) (1-1) (2-0) (1-0) (1-0) (1-0) (0-1)
43 Gabe Rivera 51 Tony Jenkins 35 Chad Crosbie 28 Jordan Lala 41 Chet Moore 9 Willy Escala 4 Dylan Cloonan 10 JP Gates 38 Luis Tuero	8 6 6 4 3 2 1 1	(7-1) (4-2) (4-2) (2-2) (2-1) (2-1) (0-2) (0-1) (1-0)









# 2019 Miami Hurricanes Baseball Miscellaneous Stats for Miami (FL) (as of Apr 11, 2019) (All games)



### **STARTERS SUMMARY**

		Position										Batting Order									
Player	GS	р	С	1b	2b	3b	SS	lf	cf	rf	of	dh	1st	2nd	3rd	4th	5th	6th	7th	8th	9th
2 Freddy Zamora	34						34							2	32						
44 Adrian Del Cas	34		9							9		16			2	32					
30 Alex Toral	34			34													23	6		5	
27 Anthony Vilar	34				34								.	31				1		2	
28 Jordan Lala	33							17	16				25	1					3		4
16 Raymond Gil	31					31										2	11	18			
24 Michael Amditi	24		24															2	9	13	
51 Tony Jenkins	18								18				9						2	1	6
10 JP Gates	12	1										12						6	1	4	1
43 Gabe Rivera	12							6		6			.						2	2	8
4 Dylan Cloonan	11							9		1		1						1	7	1	2
38 Luis Tuero	11									6		5	.						10		1
35 Chad Crosbie	8							2		6										2	6
53 Brian Van Belle	8	8											.								
7 Chris McMahon	8	8											.								
21 Slade Cecconi	8	8											.								
14 Evan McKendry	8	8											.								
41 Chet Moore	5									5			.							2	3
9 Willy Escala	4					3				1			.							1	3
47 Tyler Keysor	1	1																			
31 Isaac Quinones	1		1										.							1	



