

2020 MIAMI BASEBALL GAME NOTES

Contact: David Villavicencio • Miami Athletic Communications • 5821 San Amaro Drive • Coral Gables, FL 33146

Website: HurricaneSports.com • Facebook • Twitter • Instagram: @CanesBaseball

Home to Four National Championships (1982, 1985, 1999, 2001) and 46 NCAA Postseason Appearances

SERIES INFORMATION

Dates: Friday, Mar. 6, 2020 - Sunday, Mar. 8, 2020 **Game Times (ET):** 7:00 p.m. | 7:00 p.m. | 1:00 p.m. **Site:** Coral Gables, Fla. | Mark Light Field (3,771)

TV: ACC Network (Friday)

TV: ACC Network Extra (Saturday and Sunday)

Flagship Radio: 99.9 FM WKIS HD-2 (Saturday) **Flagship Radio:** 790 The Ticket (Sunday)

Spanish Radio: 990 AM Unanimo Deportes (Sunday) **Student Radio:** WVUM 90.5 FM | WVUM.org (all games)

Twitter Updates: @CanesBaseball / @MiamiHurricanes

Live Stats: HurricaneSports.com **Postgame Recap:** HurricaneSports.com

Series History: Miami leads, 20-4 Coral Gables: Miami leads, 13-2 Pittsburgh: Miami leads, 7-2

First Meeting: March 25, 1969 - Miami won, 8-2 Last Meeting: March 21, 2019 - Miami won, 5-3

Streak: Miami, one win

#7 MIAMI 8-4, 0-0 ACC

2019: 41-20, 18-12 ACC (second place, Coastal) **Last Game:** Mar. 4, 2020 (Boca Raton, Fla.)

2-11 loss, at FAU

Head Coach: Gino DiMare (Miami, 1992)
DI Career: 49-24 (second season)
at Miami: 49-24 (second season)

vs. Pitt: 2-1

Friday: R-SR RHP Brian Van Belle (1-0, 0.00 ERA)
Saturday: JR RHP Chris McMahon (1-0, 2.25 ERA)
Sunday: SO RHP Slade Cecconi (1-1, 4.09 ERA)

PITTSBURGH

10-2, 0-0 ACC

2019: 21-34, 8-22 ACC (7th place, ACC Coastal) **Last Game:** Mar. 4, 2020 (Pittsburgh, Pa.)

5-7 loss, vs. Youngstown State

Head Coach: Mike Bell (Florida State, 1996)
Career: 31-36 (second season)
at Pitt: 31-36 (second season)

Twitter: @Pitt_BASE

 Friday:
 SO RHP Billy Corcoran (2-0, 3.12 ERA)

 Saturday:
 JR RHP Mitch Myers (2-1, 2.16 ERA)

 Sunday:
 JR RHP Matt Gilbertson (2-0, 0.00 ERA)



GAMES 13-15

CORAL GABLES, Fla. (Alex Rodriguez Park at Mark Light Field)



7 MIAMI HURRICANES (8-4, 0-0 ACC)

Head Coach: Gino DiMare (Miami, 1992)

Career Division I Record: 49-24 (second season) | **Record at Miami:** 49-24 (second season)

Ħ

PITTSBURGH PANTHERS (10-2, 0-0 ACC)


Head Coach: Mike Bell (Florida State, 1996)

Career Record: 31-36 (second season) | Record at Pitt: 31-36 (second season)


WEEKEND STORY LINES & NEWS

- Miami will host Pittsburgh in the first ACC series for either side this season. Miami took two of three games at Pitt a year ago.
- The Canes went 18-12 in ACC play a year ago, winning seven conference series and finishing 2nd in the Coastal Division.
- Miami RHP Brian Van Belle (2-0, 0.00 ERA) will take the mound Friday, opposite Pitt RHP Billy Corcoran (2-0, 3.12 ERA).
- In his last outing, Van Belle had a career-best 14 strikeouts, while holding Towson to just three hits over 7 shutout innings.
- Hurricanes starting pitchers have allowed just 15 earned runs and struck out 94 batters over 60 innings pitched.
- The Canes, who finished 41-20 a season ago, added a recruiting class ranked first in the ACC by Baseball America to a group of 22 returning players from a 2019 team that returned to the NCAA tournament for the 46th time.
- Sophomore captain Adrian Del Castillo leads all returning hitters in hits (.303), doubles (22) and runs batted in (72).
- Del Castillo is one of five Hurricanes that were named Preseason All-America in 2020. The catcher was joined by fellow team captain and RHP Brian Van Belle, 1B Alex Toral, 3B Raymond Gil and RHP Slade Cecconi as preseason honorees.
- Miami returns nine hitters who made at least 26 starts a year ago, while four returning hitters started all 61 games.
- Miami has qualified for the College World Series 25 times the second-most of any program nationwide, trailing only Texas (36). The Hurricanes' four national championships (1982, 1985, 1999, 2001) are tied for fifth-most all-time.

PROJECTED STARTERS



<u>Game 1</u>: RHP **Brian Van Belle** 2-0, 0.00 ERA, 20.0 IP



Game 2: RHP Chris McMahon 2-0, 1.45 ERA, 18.2 IP



<u>Game 3:</u> RHP **Slade Cecconi** 1-1, 4.70 ERA, 15.1 IP

POTENTIAL STARTING LINEUP												
Pos.	Pos. # Player											
С	44	Adrian Del Castillo	.400	40	10	16	1	0	2	11	1-1	
1B	30	Alex Toral	.263	38	8	10	0	0	3	10	0-0	
2B	38	Luis Tuero	.353	17	4	6	1	0	0	6	0-0	
SS	27	Anthony Vilar	.255	47	8	12	2	0	1	10	3-3	
3B	16	Raymond Gil	.195	41	7	8	2	0	2	8	0-1	
LF	28	Jordan Lala	.154	39	7	6	1	0	0	2	3-6	
CF	51	Tony Jenkins	.333	36	8	12	1	0	1	5	2-4	
RF	43	Gabe Rivera	.235	34	5	8	0	0	1	5	1-2	
DH	10	JP Gates	.250	28	4	7	0	0	1	2	0-0	
С	31	Isaac Quiñones	.222	9	1	2	0	0	0	0	0-0	
C/OF	36	Jared Thomas	.240	25	7	6	1	0	1	3	1-1	
INF	13	Tyler Paige	.120	25	1	3	0	0	0	2	0-0	



		8-4, 0-0 ACC)	
EBRUAR	` '		
DATE	DAY	OPPONENT	TIME / RESULT
EB 8	Saturday	ALUMNI GAME (EXH.)	W, 3-0
EB. 14	Friday	RUTGERS	W, 2-1
EB. 15	Saturday	RUTGERS	W, 8-2
EB. 16	Sunday	RUTGERS	W, 13-6
EB. 19	Wednesday	KENT STATE	W, 12-0
EB. 21	Friday	FLORIDA	L, 1-2 (11)
EB. 22	Saturday	FLORIDA	L, 4-7 (10)
EB. 23	Sunday	FLORIDA	L, 3-5
EB. 26	Wednesday	USF	W, 7-5
EB. 28	Friday	TOWSON	W, 2-1
EB. 29	Saturday	TOWSON	W, 8-2
MARCH (1-	1)		
ATE `		OPPONENT	TIME / RESULT
/IAR. 1	Sunday	TOWSON	W, 9-3
∕lar. 4	Wednesday	at FAU	L, 2-11
//AR. 6	Friday	PITTSBURGH*	3 p.m.
1AR. 7	Saturday	PITTSBURGH*	7 p.m.
1AR. 8	Sunday	PITTSBURGH*	1 p.m.
/lar. 11	Wednesday	at UCF	6 p.m.
/lar. 13	Friday	at Virginia Tech*	4 p.m.
/lar. 14	Saturday	at Virginia Tech*	3 p.m.
/lar. 15	Sunday	at Virginia Tech*	1 p.m.
IAR. 17	Tuesday	LAFAYETTE COLLEGE	6 p.m.
IAR. 18	Wednesday	FIU	6 p.m.
IAR. 20	Friday	VIRGINIA*	7 p.m.
IAR. 21	Saturday	VIRGINIA*	7 p.m.
IAR. 22	Sunday	VIRGINIA*	1 p.m.
IAR. 24	Tuesday	FAU	6 p.m.
1ar. 27	Friday	at Duke*	7 p.m.
1ar. 28	Saturday	at Duke*	7 p.m.
1ar. 29	Sunday	at Duke*	4 p.m.
PRIL (0-0)) DAY	OPPONENT	TIME / RESULT
pr. 1	Wednesday	at FIU	7 p.m.
vpr. 3	Friday	at Notre Dame*	7 p.m.
pr. 4	Saturday	at Notre Dame*	2 p.m.
pr. 5	Sunday	at Notre Dame*	1 p.m.
PR. 7	Tuesday	FGCU	6 p.m.
PR. 8	Wednesday	BETHUNE-COOKMAN	6 p.m.
PR. 10	Friday	NORTH CAROLINA*	7 p.m.
PR. 11	Saturday	NORTH CAROLINA*	7 p.m.
PR. 12	Sunday	NORTH CAROLINA*	1 p.m.
PR. 15	Wednesday	FAU	7 p.m.
PR. 17	Friday	LOUISVILLE*	7 p.m. 7 p.m.
NPR. 17 NPR. 18	Saturday	LOUISVILLE*	7 p.m. 7 p.m.
PR. 19	Sunday	LOUISVILLE*	
pr. 21		at FGCU	1 p.m.
	Tuesday		6 p.m.
pr. 24	Friday	at Florida State*	7 p.m.
pr. 25 pr. 26	Saturday Sunday	at Florida State* at Florida State*	8 p.m. 2:30 p.m.
			p.iii.
IAY (0-0) ATE	DAV	OPPONENT	TIME / DECULT
AY 1	DAY Friday	PRINCETON	TIME / RESULT
IAY 1	•		7 p.m.
	Saturday	PRINCETON	7 p.m
IAY 3	Sunday	PRINCETON	1 p.m.
IAY 6	Wednesday	UCF CLEMCON*	6 p.m.
IAY 8	Friday	CLEMSON*	7 p.m.
IAY 9	Saturday	CLEMSON*	7:30 p.m.
IAY 10	Sunday	CLEMSON*	4 p.m.
IAY 12	Tuesday	FGCU	7 p.m.
1ay 14	Thursday	at Georgia Tech*	4 p.m.
1ay 15	Friday	at Georgia Tech*	7 p.m.
1ay 16	Saturday	at Georgia Tech*	12 p.m.
Лау 19-24	•	ACC Tournament (Charlotte	
	in CAPS, played at Mark Li	ght Field in Coral Gables, Fla.	•
ome games			
	antic Coast Conference ga	me	
ndicates Atl	antic Coast Conference ga ame will be carried on 790		
indicates Atl indicates ga		The Ticket	
ndicates Atl indicates ga indicates g	ame will be carried on 790	The Ticket SPN U	

All games carried on WVUM 90.5 FM

All home games carried on ACC Network Extra

UNIVERSITY INFORMATION

Location Enrollment Founded	Coral Gables, Fla. 17,348 1925
Nickname	Hurricanes
Colors	Orange (PMS 1665), Green (PMS 3435) and White
President	Dr. Julio Frenk
Athletics Director	Blake James
Conference	Atlantic Coast Conference
Stadium / Capacity	Alex Rodriguez Park at Mark Light Field / 3,771
Ticket Office Phone	305-284-2263

BASEBALL COACHING / SUPPORT STAFF

Head Coach	Gino DiMare
Record at Miami	49-24 (second season)
Career Overall Record	49-24 (second season)

Associate Head Coach / Pitching J.D. Arteaga (Miami, 2002) Assis. Coach / Recruiting / Catchers Norberto Lopez (Nova Southeastern, 1999) **Assistant Coach / Infielders** Matt Cleveland (Nova Southeastern, 2001)

Strength & Conditioning Coach H.R. Powell (Montclair State, 2013) **Athletic Trainer** Brandon Platt (Franklin College, 2010) **Physical Therapist** Julian Rivera (3rd season, Ithaca College '13) **Director of Baseball Operations / Camps** Robert "G.M." McDaniel (FIU, 2003) **Director of Player Development** Jonathan Anderson (1st season, Duke, '07)

PROGRAM HISTORY

First Year of Baseball	1940
All-Time Program Record	2,649-1,106-18 (.702)
College World Series Appearances / Las	st 25 / 2016
College World Series Record	48-42 (.533)
NCAA Regional Appearances/ Last	46 / 2019
NCAA Regional Record	127-46 (.734)
NCAA Super Regional Appearances / La	12 / 2016
NCAA Super Regional Record	18-11 (.621)
Last Postseason Opponent	Mississippi State / 2019
	Starkville Regional Final (Starkville, Miss.)
Docult	Lost 2-5

POSTSEASON HISTORY

National Championships: 4 (1982, 1985, 1999, 2001)

College World Series Appearances: 25 (1974, 1978, 1979, 1980, 1981, 1982, 1984, 1985, 1986, 1988, 1989, 1992, 1994, 1995, 1996, 1997, 1998, 1999, 2001, 2003, 2004, 2006, 2008, 2015, 2016)

Super Regional Appearances: 12 (1999, 2000, 2001, 2002, 2003, 2004, 2005, 2006, 2008, 2010, 2015, 2016)


Super Regional Titles: 8 (1999, 2001, 2003, 2004, 2006, 2008, 2015, 2016)

NCAA Regional Appearances: 46 (1971, 1973, 1974, 1975, 1976, 1977, 1978, 1979, 1980, 1981, 1982, 1983, 1984, 1985, 1986, 1987, 1988, 1989, 1990, 1991, 1992, 1993, 1994, 1995, 1996, 1997, 1998, 1999, 2000, 2001, 2002, 2003, 2004, 2005, 2006, 2007, 2008, 2009, 2010, 2011, 2012, 2013, 2014, 2015, 2016, 2019)

NCAA Regional Titles: 29 (1974, 1978, 1979, 1980, 1981, 1982, 1984, 1985, 1986, 1988, 1989, 1992, 1994, 1995, 1996, 1997, 1998, 1999, 2001, 2002, 2003, 2004, 2005, 2006, 2008, 2010, 2015, 2016)









2020 UNIVERSITY OF MIAMI BASEBALL ROSTER

NO.	NAME	POS.	B/T	HT.	WT.	CL.	HOMETOWN / PREVIOUS SCHOOL
0	Mykanthony Valdez	INF/OF	R/R	6-1	226	Fr.	Davie, Fla. / Calvary Christian
2	Freddy Zamora	INF	R/R	6-1	189	Jr.	Miami, Fla. / Miami Killian
7	Christopher McMahon	RHP	RHP	6-2	217	Jr.	West Chester, Pa. / West Chester Bayard Rustin
9	Josh Lauck	INF	R/R	6-1	215	Jr.	Saratoga, Calif. / Mission College / Saint Francis
10	JP Gates	LHP/UT	L/L	6-1	222	So.	Brooksville, Fla. / Nature Coast
13	Tyler Paige	INF	R/R	5-8	179	Jr.	Miami, Fla. / Westminster Christian
14	Carson Palmquist	LHP	L/L	6-3	180	Fr.	Fort Myers, Fla. / Riverdale
16	Raymond Gil	INF	R/R	6-0	209	Jr.	Miami, Fla. / Gulliver Prep
17	Spencer Bodanza	LHP	L/L	6-1	192	Jr.	Tampa, Fla. / Hillsborough CC / Alonso
18	Alex McFarlane	RHP	R/R	6-4	186	Fr.	St. Thomas, U.S. Virgin Islands / Habersham Central
19	Alex Munroe	LHP	L/L	5-10	208	Fr.	Clermont, Fla. / Ridge Community
21	Slade Cecconi	RHP	R/R	6-4	219	So.	Oviedo, Fla. / Trinity Prep
22	Albert Maury, Jr.	RHP	R/R	6-2	192	R-Jr.	Miami, Fla. / Belen Jesuit
27	Anthony Vilar	INF	L/R	5-10	190	So.	Miami, Fla. / Westminster Christian
28	Jordan Lala	OF	L/R	5-10	174	So.	Tampa, Fla. / Steinbrenner
30	Alex Toral	INF	L/L	6-1	229	Jr.	Davie, Fla. / Archbishop McCarthy
31	Isaac Quinones	С	R/R	5-9	198	Jr.	Pembroke Pines, Fla. / West Broward
32	Alex Ruiz	RHP	R/R	6-1	208	R-So.	Miami, Fla / Westminster Christian
35	Chad Crosbie	OF	L/R	5-10	183	Sr.	Mission Viejo, Calif. / Saddleback J.C. / Trabuco Hills
36	Jared Thomas	C/OF	L/R	6-0	181	Fr.	Lakewood, Calif. / Orange Lutheran
37	Daniel Labrador	С	R/R	6-0	219	Fr.	Miami, Fla. / TERRA
38	Luis Tuero	INF	L/R	5-11	184	R-Fr.	Hialeah, Fla. / Monsignor Pace
40	Austin Pollak	INF	R/R	5-9	180	So.	Miami, Fla. / Miami Country Day
41	Chet Moore	OF	R/R	5-8	183	So.	Hattiesburg, Miss. / Satellite Beach
43	Gabe Rivera	OF	R/R	5-11	215	Jr.	Miami, Fla. / Miami Killian
44	Adrian Del Castillo	С	L/R	5-11	208	So.	Miami, Fla. / Gulliver Prep
47	Tyler Keysor	RHP	R/R	6-5	224	Sr.	Windermere, Fla. / Eastern Florida State College / Olympia
51	Tony Jenkins	OF	R/R	6-0	181	Jr.	Rockledge, Fla. / Holy Trinity Episcopal
52	Jake Garland	RHP	R/R	6-4	232	Fr.	Jupiter, Fla. / Jupiter
53	Brian Van Belle	RHP	R/R	6-2	187	R-Sr.	Pembroke Pines, Fla. / Broward College / Archbishop McCarthy
61	Yordani Carmona	LHP	L/L	6-0	207	Fr.	Hialeah, Fla. / Monsignor Pace
99	Daniel Federman	RHP	L/R	6-0	209	Jr.	Pembroke Pines, Fla. / Archbishop McCarthy

COACHING STAFF

Head Coach: 6 Gino DiMare (2nd season, 21st season at Miami, Miami '92) Associate Head Coach / Pitching: 33 J.D. Arteaga (18th season, Miami '97)

Assistant Coach / Recruiting Coordinator / Catchers / Hitters: 8 Norberto Lopez (5th season, Nova Southeastern '99)

Assistant Coach / Infielders: 39 Matt Cleveland (1st season, Nova Southeastern, '01)

SUPPORT STAFF

Director of Baseball Operations: Robert "GM" McDaniel (20th season, FIU '03) Director of Player Development: Jonathan Anderson (1st season, Duke, '07)

Athletic Trainer: H.R. Powell (5th season, Montclair State '13) Athletic Trainer: Brandon Platt (1st season, Franklin College '10) Physical Therapist: Julian Rivera (3rd season, Ithaca College '13) Athletics Communications: David Villavicencio (2nd season, Miami '09)

PRONUNCIATION GUIDE

PLAYERS

0 Mykanthony Valdez - MIKE-ANTHONY

9 Josh Lauck - Pronounced like "Loud" with a K at the end

18 Alex McFarlane - Mick-Far-Lin 21 Slade Cecconi - SIH-co-nee 22 Albert Maury, Jr. - MAOW-ree

27 Anthony Vilar - VIH-lar 28 Jordan Lala - Lah-Lah

PLAYERS

31 Isaac Quiñones - KEEN-voh-nez

32 Alex Ruiz - Roo-eez

38 Luis Tuero - TWEAR-oh

44 Adrian Del Castillo - Del Cas-TEE-yoh

47 Tyler Keysor - KY-zurr

61 Yordani Carmona - Yor-DAH-nee

COACHES

6 Gino DiMare - dih-MARR-ee 33 J.D. Arteaga - are-tee-AH-guh







GINO DIMARE

HEAD COACH

THE HURRICANES' SKIPPER

UM Associate Head Coach 2011-2018 UM Assistant Head Coach 2008 UM Assistant Coach 1998-2007 UM Outfielder 1989-92



Gino DiMare became the ninth head baseball coach in University of Miami history prior to the 2019 season.

DiMare previously served as associate head coach in charge of hitting, as well as the baseball program's recruiting coordinator. Overall, 2018 marked DiMare's 19th year as a member of the Hurricanes baseball staff. DiMare rejoined the University of Miami baseball program after three years away from the program in 2011. Prior to his exit in 2008, DiMare served as the Canes recruiting coordinator and hitting coach over his final nine seasons. He held the title of assistant head coach during the 2008 season - a year the Canes won the Atlantic Coast Conference championship before advancing to the College World Series.

Miami had an impressive first season under his tutelage, winning 41 games and returning to the NCAA postseason for the first time since 2016. The Canes earned the 46th postseason berth in program history and reached the Starkville Regional final before falling to No. 6 Mississippi State. The Hurricanes went 18-12 in ACC play in 2019, winning seven conference series and turning in their best conference record since 2016.

Four Canes were named All-ACC, as redshirt sophomore Michael Amditis, freshman Adrian Del Castillo and redshirt junior Brian Van Belle were selected to the All-ACC Second Team, while sophomore Raymond Gil was named to the All-ACC Third Team. Del Castillo was also one of 12 players picked for the 2019 ACC All-Freshman Team and earned Freshman All-America honors from Baseball America, D1 Baseball, Collegiate Baseball Newspaper and Perfect Game.

The 2019 Canes hit an ACC-best 85 home runs on the season, the most since Miami hit 106 in 2010. First baseman Alex Toral smashed a conference-leading 24 home runs on the season that ranked third in Division I and moved him into a tie with Yonder Alonso for the second-most home runs by a Hurricane in a single season.

Twelve different Hurricanes hit at least one home run in 2019, sparking an explosion of power from the Miami bats that matched the 2018 season home run total of 23 after just 15 games in 2019. The Canes' 85 homers were more than the combined team home run total of 58 from the previous two seasons (35 in 2017 and 23 in 2018).

The Hurricanes qualified for their second straight College World Series berth and 25th in program history in 2016. Under DiMare's guidance as hitting coach, five field players (Zack Collins - first round, Willie Abreu - sixth round, Brandon Lopez - 10th round, Jacob Heyward - 18th round, Johnny Ruiz - 28th round) were selected in the 2016 MLB First-Year Player Draft. Collins was named a first-team All-American by several publications, and became Miami's first first-round draft pick since Yasmani Grandal in 2010 when he was selected by the Chicago White Sox with the No. 10 overall pick.

In 2015, DiMare guided the Hurricanes to the No. 1 national ranking in offense. Miami scored 547 runs over the season, which ranked first nationally at an average of 8.16 runs per game. Miami's offense, which ranked No. 7 nationally in batting average (.307) and No. 2 in on-base percentage (.417), led the way to the team's 24th College World Series appearance in program history and second straight ACC Coastal Division title.

DiMare's impact on the program was felt immediately upon his return in 2012, as the first recruiting class under his watch was ranked among the top 10 by two national publications. Miami's incoming 2012 freshman class was ranked No. 10 by Baseball America, its first top-10 ranking from BA since 2006, and No. 9 by Collegiate Baseball. One of those newcomers, third baseman David Thompson, earned Freshman All-America honors from Perfect Game following the conclusion of the 2013 season.

Previously, DiMare helped recruit and coach players such as Yonder Alonso, Ryan Braun, Jon Jay, Gaby Sanchez, Danny Valencia and Jemile Weeks - all of whom have reached the big leagues in recent years. DiMare's accomplishments on the recruiting scene during his nine years in the capacity of recruiting coordinator are as impressive as the Hurricanes' annual postseason results. His 2001 class was rated among the top five nationally and his 2003 class was ranked among the top 15 nationally.



UM's 2008 recruiting class, which was targeted primarily by DiMare, was ranked second by Collegiate Baseball and fifth by Baseball America prior to the 2007 season. That includes Braun, the 2005 ACC Player of the Year and Cesar Carrillo, the ACC's Pitcher of the Year that same season. Braun and Carrillo were also Miami's two first-round draft picks in 2005. DiMare has also kept Florida's top talent home, including 2006 first-round pick Chris Perez (Holmes Beach) and second-round pick Jay (Miami).


DiMare's offensive teams also proved to be some of the best in the history of the Hurricanes program. UMiami's offense ranked among the top 10 in school history in eight of DiMare's nine seasons as the club's hitting instructor. The 2005 team hit .321, the seventh-best team batting average in school history and the 2004 squad finished the season with a .330 batting average, which ranks fourth in school history. UM's .310 average in 2006 was only bested by five teams that were not under the guidance of DiMare, dating back 62 years.

The 1999 Hurricanes posted the third-best batting average in school history with a .333 mark, while the 2000 team finished with a .323 batting average that ranks sixth all time. Miami batted .315 in 2003 and .314 in 2002 (10th). The 2008 team that advanced to the College World Series and spent much of the season atop the national collegiate baseball polls finished the year hitting at a school eighth-best .320 average, while also ranking tied for second in home runs (106), fourth in slugging percentage (.541), eighth in total bases (1,202) and RBI (517), tied for ninth in doubles (135) and 10th in hits (711).

DiMare has long been associated with the Miami baseball program. First, he was a fan as a kid growing up in South Florida. Then, DiMare was a player for the Hurricanes following a stellar career at Miami Westminster Christian. He was a standout outfielder for the Canes from 1989-92, with a career batting average of .290. He currently ranks among UM's leaders in career games played (243), career stolen bases (93) and total sacrifices (36). In 1991, DiMare led the Hurricanes with a .353 batting average.

Following his career in Coral Gables, he was signed as a free agent by the Boston Red Sox. He played the 1992-93 seasons in the Red Sox minor league system in Winter Haven and Ft. Lauderdale. Upon returning to Miami, DiMare spent the 1996 season as an assistant coach at Westminster - the 1996 High School National Champions. DiMare then returned to UM in 1997 and was a volunteer coach for three seasons, in charge of outfielders and base running.

DiMare currently resides in Miami with his wife Denise and four daughters: Nicolette. Gianna. Giselle and Gina.







CANES HOST PITT TO OPEN CONFERENCE PLAY

- The Hurricanes will host their ACC-opening series against Pittsburgh at Mark Light Field.
- Miami leads the all-time series, 20-4, and took two of three games at Pittsburgh a year ago.
- The Canes hold a 13-2 advantage over the Panthers in games played in Coral Gables.
- Pitt is 10-2 on the season, winning eight consecutive games before falling to Youngstown State on Wednesday, 7-5.
- Redshirt senior RHP Brian Van Belle (2-0, 0.00 ERA) will take the mound Friday, opposite Pitt RHP **Billy Corcoran** (2-0, 3.12 ERA).
- The Canes went 18-12 in ACC play a year ago, winning seven conference series and finishing 2nd in the Coastal Division.

CANES REMAIN RANKED IN TOP 15

- Miami remained in the top 15 in every major collegiate baseball poll released after the third weekend of the 2020 season.
- The Hurricanes are ranked highest by Baseball America, holding steady at No. 6 in their top 25. Miami also held its position at No. 7 in the D1 Baseball top 25 and at No. 11 in the Perfect Game poll.
- Miami made its biggest move of the week in *Collegiate* Baseball's poll, climbing up four spots to No. 9. The Hurricanes also checked in at No. 8 in the NCBWA poll and No. 9 in the USA TODAY Coaches Poll.
- The Hurricanes began the 2020 season as a consensus top 10 team, ranked as high as No. 3 by D1 Baseball.
- The Canes entered the 2020 season with multiple top-5 preseason rankings for the first time since 2007.

VAN BELLE DEALING LIKE AN ACE

- Friday night starter **Brian Van Belle** has been one of the top pitchers in the ACC over the first three weeks of the season.
- Van Belle has allowed just one unearned run on 11 hits over 20 innings pitched, striking out 33 batters while walking just two over his three starts. Opponents are batting a paltry .157 (11-for-70).
- The redshirt senior struck out a career-high with 14 Towson hitters on Feb. 28. Van Belle posted the most strikeouts by a Hurricane since Bryan Radziewski fanned 16 batters against Virginia Tech on March 23, 2013.
- Van Belle is tied for second in the ACC with 33 strikeouts and ranks second in the league with 20 innings pitched.

STRIKING OUT THE COMPETITION

- Thru March 1. Miami's pitchers are tied with Virginia for the ACC lead with 143 strikeouts.
- Miami's weekend rotation of Brian Van Belle. Chris McMahon and Slade Cecconi have combined to strike out 86 batters and walked just 12 opponents over 54 innings pitched.
- The Hurricanes had starting pitchers post 12+ strikeouts in consecutive games for the first time this century, as Van Belle (16 Ks on Feb. 28) and McMahon (12 Ks on Feb. 29) accomplished the feat vs. Towson.
- Miami pitchers have struck out at least 10 batters in 11 of 12 games in 2020, including a season-high 17 vs. Towson on Feb. 28.

2020 ACC PRESEASON POLL

Atlantic Division

1. Louisville (13) - 97 2. Florida State - 79

3. NC State - 68

T4. Clemson (1) - 52 T4. Wake Forest - 52

6. Boston College - 27

7. Notre Dame - 17

Coastal Division

1. MIAMI (12) - 93

2. North Carolina (1) - 68

3. Georgia Tech (1) - 66

4. Duke - 65

5. Virginia - 55

6. Virginia Tech – 27

7. Pitt - 18

Overall Champion:

Louisville

ACC YEAR-BY-YEAR RECORDS

2019	18-12	Second Place, Coastal
2018	16-13	Third Place, Coastal
2017	16-13	Third Place, Coastal
2016	21-7	First Place, Coastal
2015	22-8	First Place, Coastal
2014	24-6	First Place, Coastal
2013	14-16	Fifth Place, Coastal
2012	16-14	Third Place, Coastal
2011	19-10	Fourth Place, Coastal
2010	20-10	Third Place, Coastal
2009	18-12	Third Place, Coastal
2008	23-5	First Place, Coastal
2007	17-13	Third Place, Coastal
2006	17-13	Fourth Place, Coastal
2005	19-10-1	Third Place, ACC*

^{*} no Atlantic / Coastal division split

LAST TEN MATCHUPS (Miami, 6-4)

ı	
3/31/19	Miami 5, Pitt 3 (Pittsburgh
3/30/19	Pitt 11, Miami 10 (Pittsburgh
3/29/19	Miami 13, Pitt 10 (Pittsburgh
4/21/18	Miami 3, Pitt 0 [G2] (Coral Gables
4/21/18	Pitt 3, Miami 0 [GI] (Coral Gables
4/20/18	Pitt 2, Miami 1 (Coral Gables
4/15/17	Miami 5, Pitt 3 (Pittsburgh
4/14/17	Miami 1, Pitt 0 [G2] (Pittsburgh
4/14/17	Pitt 10, Miami 3 [G] (Pittsburgh
5/15/16	Miami 8. Pitt 4 (Coral Gables

HOME RUN TRACKER (12)

DATE	OPP.	PLAYER	RUNS I	NNING
2/15	Rutgers	Del Castillo	solo	B-1
2/15	Rutgers	Del Castillo	2-R	B-3
2/15	Rutgers	Rivera	GS	B-7
2/15	Rutgers	Gates	solo	B-7
2/19	Kent State	Toral	3-R	B-1
2/19	Kent State	Jenkins	3-R	B-3
2/22	Florida	Toral	solo	B-2
2/23	Florida	Gil	2-R	B-8
2/26	USF	Thomas	solo	B-5
2/26	USF	Gil	2-R (walkoff) B-9
2/29	Towson	Toral	2-R	B-1
2/29	Towson	Vilar	3-R	B-2

GAME-WINNING HIT/RBI

DATE	OPP.	PLAYER	HIT / RBI	INNING
2/15	Rutgers	Del Castillo	1B / 2 RBI	B-3
2/16	Rutgers	Del Castillo	HR/1RBI	B-1
2/17	Rutgers	Del Castillo	1B / 1 RBI	B-1
2/19	Kent State	Toral	HR / 3 RBI	B-1
2/26	USF	Gil	HR / 2 RBI	B-9
2/28	Towson	Tuero	2B / 1 RBI	B-5
2/29	Towson	Del Castillo	E3/1RBI	B-1
3/1	Towson	Jenkins	BB / 1 RBI	B-6

PRESEASON ALL-AMERICANS

Adrian Del Castillo, C

Collegiate Baseball, First Team NCBWA, First Team D1 Baseball, Third Team Perfect Game, Third Team

Alex Toral, 1B

Collegiate Baseball, Second Team Baseball America, Third Team D1 Baseball, Third Team Perfect Game. Third Team

Raymond Gil, 3B

Collegiate Baseball, Third Team

Brian Van Belle, SP

Collegiate Baseball, Second Team NCBWA, Second Team

Slade Cecconi, SP

Baseball America, Third Team

ACC AWARD WINNERS

DATE	PLAYER	AWARD
2/17	Adrian Del Castillo	Player of the Week



PITCHERS POISED FOR PRODUCTIVE 2020

- All-ACC right-hander **Brian Van Belle** leads a deep and talented pitching staff for the Hurricanes in 2020.
- A second team All-ACC pick as a redshirt junior in 2019, Van Belle led all starters with a 3.30 ERA and posted a team-high 10 wins, becoming the first Hurricane since Michael Mediavilla in 2016 to earn double-digit victories in a season.
- RHP **Chris McMahon** looks for a big junior year after leading the U.S. Collegiate National Team with 15 strikeouts in 12 innings with a 2.25 ERA and .154 batting average against over the summer.
- Sophomore RHP Slade Cecconi was named a Freshman All American in 2019 after he struck out 89 batters with 18 walks over 80 innings and posted a 5-4 record and 4.16 ERA in his debut season with the Hurricanes.
- Junior **Daniel Federman** led all Miami pitchers with 35 appearances in 2019 and tallied seven saves with a 3.51 ERA and 60 strikeouts over 48.2 innings pitched.

DEL CASTILLO BEHIND THE DISH

- Sophomore catcher **Adrian Del Castillo** enters the 2020 season as Miami's primary catcher after starting double-digit games at catcher (12), right field (31) and designated hitter (16) and making two starts at third base in 2019.
- A second team All-ACC pick as a freshman in 2019, Del Castillo led the Canes in hits (78), doubles (22) and runs batted in (72).
- Del Castillo finished 2019 batting .331 and also scored 58 runs and clubbed 12 homers, while striking out just 24 times.
- The Miami native's 72 RBI were the second-most by a UM freshman in program history, finishing just four shy of Ryan Braun's record 76, set in 2003. The 72 runs batted in were also the most by a Miami freshman since Yonder Alonso drove in 69 runs as a freshman in 2006.
- Del Castillo finished tied for 13th in the nation and second in the ACC in RBI (72) and also ranked second in the ACC in doubles (22).
- A Freshman All-American. Del Castillo earned a host of awards after his collegiate debut season, including Second Team All-ACC, ACC All-Freshman Team, ABCA All-Region and All-Starkville Regional Team honors.

EXPERIENCE ON THE MOUND AT THE U

- The Hurricanes starting rotation returns three starters who all made at least 12 starts a year ago: **Brian Van Belle**, **Chris McMahon** and Slade Cecconi.
- The Canes bring back three starters who made at least 12 starts the previous season for the first time since the 2014 season when Chris Diaz, Bryan Radziewski and Andrew Suarez returned to the rotation.
- Miami is the lone team in the ACC to return three starters who all made at least 12 starts a year ago.
- Miami is one of three teams in the top-25 to return three starters who all made at least 12 starts a year ago, joined by Oklahoma and Ohio State.

2020 RETURNING TEAM LEADERS

OFFENSE

Average: Gates (.340) **Games Played**: Three Tied (61) Games Started: Three Tied (61)

At Bats: Vilar (237) **Runs**: Lala (68) Hits: Del Castillo (78) **Doubles**: Del Castillo (22) **Triples**: Gates/Rivera (2) Home Runs: Toral (24) Runs Batted In: Del Castillo (72) Total Bases: Toral (141)

> Walks: Lala (61) **On-Base**: Lala (.446) Steals: Lala (28)

Slugging: Toral (.656)

PITCHING

ERA: Ruiz (1.04) Wins: Van Belle (10) **Losses**: Federman (5) **Appearances**: Federman (35) Starts: Van Belle (16) Complete Games: --- (0) **Saves**: Federman (7) Innings: Van Belle (95.1) Hits Allowed: Van Belle (91) Runs Allowed: Cecconi (44) Earned Runs Allowed: Cecconi (37) Walks: Van Belle (24) Strikeouts: Cecconi (89) Wild Pitches: Gates/Maury (6) **B/AVG**: Ruiz (.194)

THE LAST TIME A HURRICANE...

Led Off Game with HR... Back-to-Back Games with Leadoff HR...

Had Six Hits in a Game...

Five Hits...

Two Hits in One Inning...

Hit Three HRs in a Game...

Hit Two HRs in a Game...

Hit Two HRs in One Inning...

Hit Pinch Hit HR... Hit Walk-off HR...

Hit Inside the Park HR...

Hit Grand Slam...

Hit for the Cycle...

Recorded 10 RBI in One Game...

Nine RBI... Eight RBI... Seven RBI... Six RBI...

Threw Complete Game Shutout... Recorded Back-to-Back CG's... Recorded CG 1-Hit S/O... Recorded a Perfect Game... Recorded a No-Hitter (non-PG)...

Struck Out 10 Batters... Recorded Three-Pitch Inning... Recorded Three Pickoffs in a Game...

Jordan Lala (3/27/2019 at FAU) Charlton Jimerson (6/09/2001, 6/11/2001) Mark Sobolewski (3/18/2008 vs. Cornell) Raymond Gil (5/10/2019 at Wake Forest) Raymond Gil (4/19/2019 at Louisville) David Thompson (5/15/2015 vs. Georgia Tech) Adrian Del Castillo (2/15/2020 vs. Rutgers) Kevin Brown (3/16/1999 vs. Ohio State) Isaac Quiñones (5/8/2019 vs. UCF) Raymond Gil (2/16/2020 vs. USF) Paco Figueroa (5/8/2005 vs. Jacksonville) Gabe Rivera (2/15/2020 vs. Rutgers) Gaby Sanchez (5/2/2003 vs. Pace)

Kevin Brown (5/27/2001 vs. Stetson) David Thompson (5/15/2015 vs. Georgia Tech) Danny Valencia (4/9/2005 vs. Virginia) Michael Burns (3/12/2017 vs. Georgia Tech) Jacob Heyward (5/16/2015 vs. Georgia Tech)

Jeb Bargfeldt (5/17/2018 vs. Boston College) David Gil (5/12/2000, 5/27/2000) Thomas Woodrey (5/14/2015 vs. Georgia Tech) Javi Salas (3/4/2014 vs. Villanova) Alex Fernandez (3/18/1989 vs. Maine)

Chris McMahon (2/29/2020 vs. Towson) Chris Hernandez (6/2/2010 vs. Florida) Brian Walker (3/16/2001 vs. East Carolina)





VAN BELLE & DEL CASTILLO LEADING THE WAY

• The University of Miami players and coaches combined to select redshirt senior RHP Brian Van Belle and sophomore C Adrian **Del Castillo** as team captains for the 2020 season.

CANES NAMED PRESEASON ALL-AMERICA

- The Hurricanes had five different players selected to a Preseason All-America team in advance of the 2020 season: RHP Slade Cecconi, C Adrian Del Castillo, 3B Raymond Gil, 1B Alex Toral and RHP Brian Van Belle.
- Del Castillo and Toral led the Canes with four selections each. The complete list of 2020 Preseason All-Americans is on page 5.

TORAL A TERROR AT THE PLATE

- Alex Toral flexed his muscle at the plate in 2019, hitting an ACC leading 24 home runs that ranked third in Division I and helped propel Miami to a conference-high 85 homers on the year.
- The herculean first baseman's 24 homers moved him into a tie with **Yonder Alonso** for the second-most home runs by a Hurricane in a single season.
- In addition to his prolific power numbers. Toral hit .293 with six doubles, 47 runs scored and 67 RBI. The Davie, Fla., native's 19 multi-RBI games led the Canes and he also posted 15 multi-hit performances in 2019.
- Toral was one of the most dangerous hitters in the ACC a year ago, finishing tied for fifth in the ACC in RBI (67) and sixth in the ACC in slugging percentage (.656)
- Toral batted .412 (21-for-51) with a team-best seven homers, 19 RBI and 1.357 OPS over the final 14 games of 2019.

CANES GROW UP IN 2020

- One year after having just seven upperclassmen and zero seniors, the Canes return 22 players from the 41-win club that reached the NCAA tournament in 2019.
- 12 position players on the 2020 roster appeared in 20+ games in 2019, with nine on the current roster starting at least 26 games a
- Adrian Del Castillo, Alex Toral and Anthony Vilar, while OF Jordan Lala (60), INF Raymond Gil (56), IF Freddy Zamora (50), UT JP Gates (38), OF Gabe Rivera (29) and OF Tony Jenkins (26) each made over 25 starts in 2019.

TWO CANES ON GOLDEN SPIKES WATCH LIST

- Sophomore catcher **Adrian Del Castillo** and junior right-hander **Chris McMahon** were among the 55 players named to the preseason Golden Spikes Award watch list, as announced by USA Baseball.
- Miami is one of 12 schools with multiple student-athletes represented.

CANES LOADED WITH ALL-ACC TALENT

- Miami is one of three teams in the ACC to return three All-ACC performers from a season ago:
- -Louisville (Reid Detmers, Alex Binelas, Justin Lavey)
- -Miami (Adrian Del Castillo, Brian Van Belle, Raymond Gil)
- -Clemson (Davis Sharpe, Mat Clark, Carson Spiers)

USA TODAY COACHES - 3/2

- 1) Florida*
- 2) UCLA
- 3) Georgia
- 4) Texas Tech
- 5) Vanderbilt
- 6) Louisville*
- 7) NC State
- 8) Ole Miss
- 9) Miami
- 10) Arkansas
- Tennessee 11)
- Duke* 12)
- Arizona State 13)
- 14) Florida State*
- 15) UCF*
- 16) Oklahoma
- 17) Auburn
- 18) Texas Christian
- 19) Mississippi State
- 20) Michigan
- 21) Long Beach State
- 22) Texas
- 23) Louisiana State
- 24) Texas A&M
- 25) Alabama

* indicates 2020 opponent

COLLEGIATE BASEBALL - 3/2

1) UCI A

- 2) Florida*
- 3) Texas Tech
- 4) Georgia
- 5) Vanderbilt
- 6) Louisville*
- 7) NC State
- 8) Ole Miss

9) Miami

- Arizona State 10)
- Michigan 11)
- Mississippi State 12)
- 13) Arkansas
- 14) Florida State*
- 15) UCF*
- 16) Tennessee
- 17) Auburn
- Texas Christian 18)
- 19) Texas
- 20) Texas A&M
- 21) Long Beach State
- 22) Louisiana State
- 23) Alabama
- 24) Pepperdine
- 25) North Carolina*
 - * indicates 2020 opponent

CANES IN THE POLLS - 3/2

- USA Today Coaches Poll: #9
- Baseball America Top 25: #6
- D1Baseball Top 25: #7
- Collegiate Baseball Top 25: #9
- Perfect Game Top 25: #11
- NCBWA Top 25: #8

BASEBALL AMERICA -3/2

- 1) Florida*
- 2) Texas Tech
- 3) Vanderbilt
- 4) Georgia
- 5) UCLA

6) Miami

- Louisville* 7)
- 8) Arizona State
- 9) Ole Miss
- 10) Michigan
- 11) Oklahoma
- 12) Mississippi State
- 13) Arkansas
- 14) Florida State*
- 15) NC State
- 16) Duke*
- 17) Long Beach State
- 18) Tennessee
- 19) UCF*
- 20) Louisiana State
- 21) Dallas Baptist
- 22) Texas Christian
- 23) Clemson*
- 24) Auburn
- 25) East Carolina

* indicates 2020 opponent

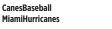
D1 BASEBALL TOP 25 - 3/2

- 1) Florida*
- 2) Vanderbilt
- 3) Louisville*
- 4) Georgia
- 5) Texas Tech
- 6) UCLA

7) Miami

- 8) NC State
- Ole Miss 9)
- 10) Arizona State
- 11) Florida State*
- 12) Duke* 13) Arkansas
- 14) UCF
- 15) Oklahoma
- 16) Michigan
- 17) Long Beach State
- 18) Mississippi State
- 19) Auburn
- 20) Tennessee
- 21) Louisiana State 22) Texas Christian
- 23) Tulane 24) Pepperdine
- 25) Dallas Baptist





NEW FACES IN NEW PLACES

- Miami has 10 newcomers on the 2020 roster, with eight freshmen and two JUCO transfers joining the 22 letterwinners from a year ago.
- Freshmen Alex McFarlane, Jared Thomas and Carson Palmquist figure to play major roles early, while JUCO transfer IF Josh Lauck and LHP Spencer Bodanza are expected to contribute from the start of the season.

THE DESTINATION IS THE SAME: OMAHA

- Miami made its second straight trip to the College World Series in 2016, marking the program's 25th all-time trip to Omaha, Neb.
- Miami's 25 College World Series trips are the second-most of any program in the country. The Hurricanes have won 48 games in the College World Series, the **fourth-most** of any program: Miami's four national championships rank fifth-most.
- Since the NCAA began awarding national seeds prior to 1999. Miami has been among the top eight seven seasons: 1999 (#1), **2001** (#2), **2003** (#8), **2004** (#3), **2008** (#1), **2015** (#5) and **2016** (#3).

CANES PICKED TO WIN THE COASTAL

- The Miami Hurricanes were picked as the preseason favorite to win the ACC Coastal Division in a poll of the league's 14 head coaches.
- Miami, which was picked by 12 of 14 coaches as the likely division winner, is looking for its first Coastal title since 2016. The Hurricanes have won the division four times since joining the ACC in 2005. Miami won its first division crown in 2008 and won three consecutive Coastal titles from 2014-16.
- The Canes finished second in the Coastal a year ago with an 18-12 ACC record.

MIAMI IS #MLBU

• No school in the ACC has had more players drafted than Miami, which has seen 293 players picked into the professional ranks - including five in 2019. Since 1991, UM has produced 190 draft picks - 22 more than the next-highest ACC total (168, Clemson).

FROM THE CORNER OF PONCE & SAN AMARO

- For the fifth consecutive season, every single one of the Miami Hurricanes' home baseball games at Mark Light Field will be broadcast and carried live on ACC Network or ACC Network Extra.
- 790 The Ticket (WAXY-AM) will be carrying 15 regular season games as well as all postseason baseball, including the ACC Championship and NCAA tournament. Joe Zagacki, the Voice of the Hurricanes, will be carrying those games on 790 The Ticket.
- WVUM 90.5 FM, the student radio station at Miami, carries every Hurricanes Baseball game, home and away. They are live on local airwaves and also at WVUM.org.
- 990 AM Unanimo Deportes will carry 10 games in Spanish in 2020.

NCBWA TOP 25 - 3/2

- 1) Florida*
- 2) Texas Tech
- 3) Georgia
- 4) Vanderbilt
- 5) UCI A
- 6) Louisville*
- 7) NC State
- 8) Miami
- 9) Arizona State
- 10) Ole Miss
- 11) Arkansas
- 12) Duke*
- Mississippi State 13)
- Florida State*
- 15) Oklahoma
- 16) Tennessee
- 17) Michigan
- 18) Auburn
- 19) UCF*
- 20) Texas Christian
- Louisiana State
- 22) East Carolina
- 23) Texas A&M
- 24) Long Beach State
- 25) Dallas Baptist
 - * indicates 2020 opponent

PERFECT GAME TOP 25 - 3/2

- 1) Florida*
- 2) Louisville*
- 3) Vanderbilt
- 4) Texas Tech
- 5) UCLA
- 6) Georgia
- 7) Arizona State
- 8) Duke*
- 9) Oklahoma
- 10) Mississippi State

11) Miami

- 12) Michigan
- 13) Auburn
- 14) Arkansas
- 15) Ole Miss
- 16) NC State
- 17) Tennessee
- 18) Florida State*
- 19) UCF*
- 20) Texas Christian
- 21) Clemson*
- 22) Long Beach State
- 23) Virginia*
- 24) Texas A&M
- 25) Texas
 - * indicates 2020 opponent

2020 ACC STANDINGS thru 3/4 Atlantic Division Overall ACC 1. NC State 12-0 0-02. Notre Dame 7-2 0-0 9-3 3. Clemson 0-0 9-3 0-0 4. Florida State 9-3 5. Louisville 0-0 8-5 0-0 6. Wake Forest 7. Boston College 5-6 0-0 **Coastal Division** Overall **ACC** 10-2 1. Duke 0-0 2. Pitt 10-2 0-03. Virginia 10-3 0-0 4. Virginia Tech 8-3 0-0

BASEBALL AMERICA TOP 150

10-4

8-4

7-4

0-0

0-0

0-0

- #22 Adrian Del Castillo, C
- #47 Chris McMahon, RHP
- #48 Freddy Zamora, SS
- #52 Alex Toral, 1B

5. North Carolina

7. Georgia Tech

6. MIAMI

- #60 Slade Cecconi, SP
- #142 Brian Van Belle, SP

D1 BASEBALL ACC PROSPECTS

2020

- #4 Chris McMahon, RHP
- #11 Slade Cecconi, SP
- #13 Freddy Zamora, SS
- #24 Alex Toral, 1B
- #31 Raymond Gil, 3B
- #142 Brian Van Belle, SP

2021

#1 - Adrian Del Castillo. C

#31 - JP Gates, LHP/UT

#37 - Jordan Lala, OF

#40 - Anthony Vilar, 2B

Impact Freshman

#5 - Alex McFarlane, RHP

#14 - Jared Thomas, C


#28 - Carson Palmquist, LHP

#45 - Jake Garland, RHP









2020 MIAMI HURRICANES BASEBALL

PITCHER PROFILES

17 • SPENCER BODANZA

6-1 • 192 • JR • Tampa, Fla. • Hillsborough CC / Alonso

- One of four new left-handers added to Miami bullpen
- Had a 3.08 ERA and 27 K in 26.1 IP in 2019 at Hillsborough
- Helped Hillsborough reach state tournament for first time since '88
- Four-year varsity letterwinner at Tampa Alonso
- Career 2.51 ERA with 67 strikeouts over 47.1 IP at Alonso

BODANZA CAREER STATISTICS

YEAR	ERA	W-L	APP	IΡ	Н	R	ER	BB	SO.	SV	B/AVG
YEAR 2020	0.00	0-0	4	4.0	2	3	2	4	6	0	.167

BODANZA CAREER HIGHS

Innings: 1.1, at FAU, 3/4/2020 Hits: 2, vs. Rutgers, 2/16/2020 Runs: 2, at FAU, 3/4/2020 Earned Runs: 2, at FAU, 3/4/2020 Strikeouts: 2, twice (last at FAU, 3/4/2020) Walks: 2, at FAU, 3/4/2020

BODANZA GAME-BY-GAME

JUNIOR (2020)

DATE	OPPO.	W-L	GS	IP	Н	R	ER	BB	SO	SV	NP
2/16	Rutgers (ent State Towson @FAU			1.0	2	1	0	0	2		15
2/19 k	Cent State			1.0	0	0	0	1	1		15
2/29	Towson			0.2	0	0	0	1	1		11
3/4	@FAU			1.1	0	2	2	2	2		25

61 • YORDANI CARMONA

- 6-0 207 FR Hialeah, Fla. Monsignor Pace One of four new left-handers added to Miami bullpen
- Four-year varsity letterwinner at Pace/Archbishop McCarthy
- Named All-American and pitcher of the year as junior and senior Went 16-1 with a 119 FRA and 195 strikeouts in 106 LIP at Pace

CARMONA CAREER STATISTICS

YEAR	ERA	W-L	APP	IP	Н	R	ER	BB	SO.	SV	B/AVG	
2020	9.00	0-0	2	2.0	4	2	2	1	1	0	.444	

CARMONA CAREER HIGHS

Innings: 1.0, twice (last vs. Towson, 2/29/2020) Hits: 4, vs. Towson, 2/29/2020

Runs: 2, vs. Towson, 2/29/2020 Earned Runs: 2, vs. Towson, 2/29/2020 Strikeouts: 1, vs. Towson, 2/29/2020 Walks: 1, vs. Kent State, 2/19/2020

ARMONA GAME-BY-GAME

FRESHMAN (2020)

DATI	OPPO.	W-L	GS	IP	Н	R	ER	BB	SO	SV	NP
2/19	Kent State			1.0	0	0	0	1	0		15
2/29	Towson			1.0	4	2	2	0	1		38

99 • DANIEL FEDERMAN

- 6-0 209 JR Pembroke Pines, Fla. Archbishop McCarthy
- Opened the season as Miami's closer after setting up in 2019
- Two-time All-ACC Academic honoree
- Named 2018 Freshman All-American by Collegiate Baseball
- Led 2018 Canes with a 2.25 ERA in 60.0 IP with 54 strikeouts
- Four-year varsity letterwinner at Archbishop McCarthy #348 by Perfect Game in its top-400 freshmen rankings
- Helped lead team to three state championships & national title

FEDERMAN CAREER STATISTICS

YEAR	ERA	W-L	APP	IP	Н	R	ER	BB	SO	SV	B/AVG		
2018	2.25	2-4	23	60.0	45	27	15	22	54	0	.203		
2019	3.51	3-5	35	48.2	45	24	19	19	60	7	.246		
YEAR 2018 2019 2020	3.38	0-1	5	5.1	6	2	2	1	6	2	.300		
CAREER	2.84	5-10	63	114.0	96	53	36	42	120	9	.226		

FEDERMAN CAREER HIGHS Innings: 8.0. at FGCU, 3/28/2018 Hits: 6, vs. FAU, 3/21/2018 Runs: 5, at Wake Forest, 5/13/2019 Earned Runs: 5. at Wake Forest, 5/13/2019 Strikeouts: 7, at FGCU, 3/28/2018

Walks: 3, vs Bethune-Cookman, 5/4/2019

DATE	OPPO.	W-L	GS	IP	Н	R	ER	BB	SO	SV	NP
2/14	Rutgers			1.1	0	0	0	1	0	1	15
2/21	Florida	L		1.1	4	1	1	0	2		28
2/22	Florida			1.1	2	1	1	0	3		21
2/28	Towson			0.1	0	0	0	0	0	2	5
3/1	Towson			1.0	0	0	0	0	1		11

EEDEDMAN GAME-RV-GAME

JUNIOR (2020)

SOPHOMORE (2019)													
	W-L	GS	IP	Н	R	ER	BB	S0	SV	NP			
2/16 Rutgers			1.0	0	0	0	0	1		8			
2/17 Rutgers			2.0	4	3	2	1	2		34			
2/22 @Florida			2.0	1	0	0	1	2	1	32			
2/27 @FIU			1.0	4	2	2	0	1		18			
3/2 UMBC			1.0	1	0	0	1	2	2	15			
3/6 App State			0.1	0	0	0	0	0	3	3			
3/8 Ga Tech	L		2.0	1	1	1	0	3		30			
3/10 Ga Tech			1.0	3	1	1	0	2		18			
3/12 Jackson St			1.0	0	0	0	0	1	4	8			
3/15 @UNC			1.0	1	0	0	0	0	5	7			
3/17 @UNC			1.0	2	1	0	2	1		29			
3/23 NC State			0.2	0	0	0	0	1		5			
3/24 NC State	L		1.1	3	4	1	1	0		37			
3/27 @FAU			1.0	0	0	0	0	1		7			
3/29 @Pitt	W		1.2	1	0	0	0	2		17			
3/29 @Pitt			2.0	3	0	0	1	2		44			
4/6 FSU			1.0	1	0	0	0	2		18			
4/7 FSU			2.0	1	0	0	1	4		27			
4/9 FGCU			1.0	2	0	0	1	2		21			
4/13 @UVA			2.2	1	0	0	0	2	6	33			
4/14 @UVA			1.0	0	0	0	0	1		8			
4/20 @Louisville	L		2.1	4	3	3	1	2		39			
4/26 VT	W		2.0	0	0	0	0	2		14			
4/28 VT			3.0	1	0	0	1	4	7	46			
5/3 Bethune			1.0	0	0	0	0	3		15			
5/4` Bethune			1.2	1	0	0	3	2		37			
5/10 @Wake			0.2	2	1	1	1	1		17			
5/11 @Wake			1.0	0	0	0	1	0		15			
5/13 @Wake	L		0.1	3	5	5	1	0		18			
5/16 Duke	W		2.0	0	0	0	0	5		27			
5/18 Duke			1.1	0	0	0	0	2		19			
5/23 Virginia			1.2	0	0	0	0	2		14			
5/24 UNC			2.0	0	0	0	0	2		28			
5/31 C. Michigan	L		2.0	3	1	1	1	3		36			
6/2 Miss. State			0.0	2	2	2	1	0		11			

FRESHMAN (2018)

DATE	OPPO.	W-L	GS	ΙP	Н	R	ER	BB	S0	SV	NP	
2/16	Rutgers			2.0	0	0	0	2	2		34	
2/18	Rutgers			2.2	2	0	0	0	1		48	
2/21	MIzzou			1.0	1	0	0	1	1		25	
2/23	Florida			2.0	2	2	1	1	1		40	
2/28	@FAU			1.2	0	0	0	0	2		14	
3/2	Maine			0.2	0	2	0	1	1		14	
3/3	Maine			2.0	2	1	1	1	2		41	
3/7	@FIU	L		2.2	1	1	1	0	2		30	
3/10	ND (2)			2.0	2	0	0	1	3		34	
3/14	@UCF	W	*	5.0	3	3	1	2	5		76	
3/21	FAU		*	6.0	6	3	2	2	5		96	
3/28	@FGCU	L	*	8.0	4	1	0	0	7		93	
4/4	FAU	L	*	4.0	5	4	4	2	4		68	
4/7	UNC			2.2	3	2	2	1	1		44	
4/14	@Clemson	(2)		2.1	2	0	0	1	2		37	
4/18	FGCU			1.0	1	0	0	1	2		23	
4/20	Pitt	L		2.0	1	1	1	0	3		21	
4/25	FIU			1.0	0	0	0	0	2		11	
4/28	@FSU			1.0	2	3	0	0	3		24	
5/5	Bethune			2.2	3	2	1	1	1		44	
5/6	Bethune			2.1	1	0	0	2	1		41	
5/11	@Va Tech	W		2.1	1	0	0	1	0		29	
5/13	@Va Tech			3.0	3	2	1	2	3		52	

52 • JAKE GARLAND RHP

6-4 • 232 • FR • Jupiter, Fla. • Jupiter

- Struck out the side in UM debut vs. Rutgers on 2/16/20
- Two-time FHSAA all-state selection
- Twice named Class 9A Player of the year
- Set school record with 222 career strikeouts
- Had a 1.49 ERA and 1.13 WHIP in four-year varsity career
- Helped lead team of first state championship in 2018

GARLAND CAREER STATISTICS

YEAR	EKA	W-L	APP	IP	н	ĸ	EK	RR	20	21	B/AVG
2020	1.93	1-0	6	9.1	7	2	2	5	12	0	.212

GARLAND CAREER HIGHS

Innings: 2.2, vs. USF, 2/26/2020 **Hits:** 2, twice (last at FAU, 3/4/2020) Runs: 1, twice (last at FAU, 3/4/2020) Earned Runs: 1, twice (last at FAU, 3/4/2020) Strikeouts: 3, vs. Rutgers, 2/16/2020 Walks: 2, twice (last vs. Towson, 3/1/2020)

GADI AND GAME-RV-GAME

FRESHMAN (2020)

DATE	OPPO.	W-L	GS	ΙP	Н	R	ER	BB	SO.	SV	NP
2/16	Rutgers			1.0	0	0	0	0	3		11
2/19	Kent State			2.0	1	0	0	0	2		30
2/23	Florida			0.2	2	1	1	0	2		23
2/26	USF			2.2	1	0	0	2	2		42
3/1	Towson	W		1.0	1	0	0	2	1		27
3/4	@FAU			2.0	2	1	1	1	2		44

10 • JP GATES

LHP/UT

6-1 • 222 • SO • Brooksville, Fla. • Nature Coast

- Late-inning power lefty in Miami's bullpen
- Two-way player with a powerful lefty bat that can play 1B & DH
- Named No. 16 freshman nationally by Baseball America
- Ranked No. 10 Impact Freshman in ACC by D1 Baseball
- 2018 Perfect Game All-American
- Posted 1.05 ERA, nine wins, six CG, 135 K over 14 starts (80 IP)
- Threw a perfect game in HS in which all 15 outs were strikeouts

GATES CAREER STATISTICS

YEAR	ERA	W-L	APP	IP	Н	R	ER	ВВ	SO	SV	B/AVG
2019	5.82	1-1	20	17.0	19	13	11	18	18	0	.292
2020	0.00	0-0	6	5.0	1	0	0	1	5	0	.059
CAREER	4.57	1-1	25	21.2	20	13	11	18	23	0	.247

GATES CAREER HIGHS

Innings: 2.1, at UNC, 3/16/19

Hits: 4, vs FGCU, 4/9/19

Runs: 3, three times (last vs FGCU. 4/9/19) Earned Runs: 3, twice (last vs FGCU, 4/9/19)

Strikeouts: 3, vs Rutgers, 2/16/19 Walks: 5 at Pitt 3/30/19

GATES GAME-BY-GAME

SOPHOMORE (2020)

DAIL	OPPO.	W-L	GS	IP.	н	R	ER	BB	50	SV	NP
2/14	Rutgers			0.1	0	0	0	0	1		4
2/19 K	ent State			1.0	0	0	0	0	1		8
2/21	Florida			2.0	0	0	0	0	2		26
2/22	Florida			0.2	0	0	0	0	1		8
3/1	Towson			0.2	1	0	0	0	0		16
3/4	@FAU			0.1	0	0	0	1	0		10

FRESHMAN (2019)

DATE	OPPO.	W-L	GS	IP	Н	R	ER	BB	SO.	SV	NP
2/16	Rutgers			1.0	1	0	0	0	3		18
2/23	@Florida	L		0.0	2	3	3	2	0		19
3/1	UMBC			1.0	0	0	0	0	2		10
3/6	App State			1.0	0	0	0	0	0		15
3/8	Ga Tech			1.0	0	0	0	2	1		24
3/9	Ga Tech			0.2	1	0	0	1	1		18
3/13 .	lackson St			1.0	1	0	0	0	1		11
3/15	@UNC			0.1	0	0	0	1	0		9
3/17	@UNC			2.1	2	3	2	3	1		38
3/22	NC State			1.1	1	0	0	0	0		13
3/27	@FAU			0.1	1	0	0	0	0		8
3/30	@Pitt			1.0	0	1	1	5	1		41
4/9	FGCU			0.2	4	3	3	1	1		38
4/16	FGCU			1.0	0	0	0	0	2		12
	@Louisville	W		1.0	0	0	0	0	2		15
4/24	FIU			1.0	3	1	0	0	2		22
4/26	VT			0.1	0	0	0	0	1		10
4/28	VT			0.2	0	0	0	0	0		5
5/5	Bethune			1.0	1	0	0	1	0		17
5/8	UCF			0.1	2	2	2	1	0		19

47 • TYLER KEYSOR

6-5 • 224 • SR • Windermere, Fla. • Eastern Florida State College

- Hard-throwing RHP will be in the mix to throw late innings
- Valuable arm as a junior, pitching in relief and starting 5 games

RHP


- Played two seasons at EFSC, appearing in 29 games
- Went 5-5 with a 2.32 ERA and 80 Ks over 14 outings in 2018
- Was ranked a Top 50 JUCO Prospect for the 2018 class

KEYSOR CAREER STATISTICS

YEAR	ERA	W-L	APP	IP	Н	R	ER	BB	SO	SV	B/AVG
2019	3.78	6-1	22	47.2	52	27	20	16	38	0	.267
2020	4.05	0-0	6	6.2	4	3	3	3	8	0	.160
CAREER	3.81	6-1	28	54.1	56	30	23	19	46	0	.255

KEYSOR CAREER HIGHS

Innings: 6.0, vs Bethune-Cookman, 5/5/19 Hits: 6 at Wake Forest 5/13/2019 Runs: 3, four times (last at Wake Forest, 5/13/2019) Earned Runs: 3, three times (last at Pitt, 3/30/19) Strikeouts: 7. twice (vs Bethune-Cookman, 5/5/19) Walks: 2, three times (last at Wake Forest, 5/13/2019







PLAYER PROFILES

KEYS	OR GAME-I	BY-GAI	ME								
	OR (2020)					_					
DATE	OPPO.	W-L	GS	IP.	<u>H</u>	<u>R</u>	ER	BB	SO_	SV	NP
2/14	Rutgers			1.1				1	3 1		23
2/21 2/22	Florida			0.2 1.0	0	0	0	0	0		13 18
2/22	Florida USF			1.0	2	2	2	1	1		31
2/28	Towson			1.0	0	0	0	0	2		15
z/z8 3/1	Towson			1.0	1	0	0	0	1		15
5/1	10₩3011			1.0			Ü	Ü			15
JUNIO Date	OR (2019)	W-L	GS	IP					so	sv	NB
<u>DATE</u> 2/17	OPPO. Rutgers	W-L	65	1.0	<u>Н</u> 2	R	ER	BB	1	51	<u>NP</u> 15
2/1/	FAU			1.0	1	0	0	0	0		10
2/23	@Florida			0.1	2	3	3	1	1		15
2/23 2/27	@FIU	W		2.2	3	3	3	1	3		51
3/1	UMBC	VV		1.0	0	0	0	0	0		11
3/9	Ga Tech	W		2.0	3	1	1	1	1		32
	lackson St	**	*	4.0	3	2	2	2	2		60
	Columbia			1.0	1	0	0	0	1		9
3/22	NC State			0.1	Ó	0	0	1	0		8
3/23	NC State			1.0	1	1	1	0	1		12
3/29	@Pitt			0.1	2	2	0	1	1		19
3/30	@Pitt			1.1	3	3	3	1	2		28
4/3	FAU			2.0	4	1	1	1	1		33
4/9	FGCU	W		2.0	0	0	0	2	1		34
4/16	FGCU	W	*	3.0	4	1	0	0	3		46
4/19	@Louisville			3.0	2	0	0	1	2		60
4/24	FIU		*	3.0	3	2	2	1	1		40
4/28	VT	W	*	4.2	3	0	0	0	7		74
5/5	Bethune	W	*	6.0	4	2	0	0	7		83
5/13	@Wake			3.1	6	3	2	2	2		79
5/18	Duke			2.2	3	1	0	0	1		53
5/24	UNC	L		2.0	2	2	2	1	0		38

6-2 • 192 • R-JR • Miami, Fla. • Belen Jesuit

- Veteran arm expected to be a factor in the late innings
- Missed all of 2018 season due to Tommy John surgery
- Ranked third on team in appearances with 25 in 2017
- Struck out 16 batters in 27.1 innings, played key role in first year
- Finished senior year with Wolverines with 7-3 record & 2.02 ERA

MAURY, JR. CAREER STATISTICS

YEAR	ERA	W-L	APP	IP	н	R	ER	BB	50	SV	B/AVG
2017	3.62	3-1	25	27.1	26	12	11	15	16	0	.274
2018		D	id not pl	lay. Red	dshirte	ed to p	preser	ve eli	gibilit	y	
2019	5.87	1-0	20	23.0	22	19	15	15	21	0	.253
2020	7.36	0-0	5	3.2	9	3	3	1	3	0	.450
CAREER	4.83	4-1	50	54.0	57	34	29	31	40	0	.282

MAURY JR. CAREER HIGHS

Innings: 3.0, vs. UCF, 5/8/2019 Hits: 6, at Louisville, 4/19/2019 Runs: 5, at Louisville, 4/19/2019 Earned Runs: 5, at Louisville, 4/19/2019 Strikeouts: 3, vs FIU, 4/24/2019

Walks: 2, six times (last at Wake Forest, 5/13/2019)

MAURY JR. GAME-BY-GAME

REDSHIRT JUNIOR (2020)

DATE	OPPO.	W-L	GS	IP	Н	R	ER	BB	SO	SV	NF
2/15	Rutgers			1.0	1	0	0	0	1		13
2/19 K	Cent State			1.0	2	0	0	0	1		19
2/22	Florida			0.2	3	2	2	0	1		24
2/29	Towson			0.2	1	0	0	1	0		14
2/29 3/4	@FAU			0.1	2	1	1	0	0		8

REDSHIRT SOPHOMORE (2019)

DATE	OPPO.	W-L	GS	IP	Н	R	ER	BB	SO.	SV	N
3/1	UMBC			1.0	0	0	0	0	2		10
3/3	UMBC			1.0	0	0	0	0	1		13
3/10	Ga Tech			0.1	1	3	3	2	0		15
3/12 .	Jackson St	W		2.0	1	1	0	0	0		2
3/16	@UNC			1.0	2	0	0	1	1		2
3/20	Columbia			1.0	1	1	1	0	1		14
3/24	NC State			1.0	0	0	0	0	1		1.
3/27	@FAU			0.1	0	0	0	1	0		1.
3/29	@Pitt			1.0	1	1	1	0	0		1.
4/3	FAU			2.0	0	0	0	0	3		2
4/7	FSU			1.1	1	1	0	0	3		2
4/9	FGCU			1.0	1	2	0	1	2		19
4/16	FGCU			1.2	3	3	3	2	0		4
4/18	@Louisville			0.2	0	1	1	2	1		19
4/19	@Louisville			2.0	6	5	5	1	0		5
4/24	FIU			2.0	0	0	0	1	3		3
5.8	UCF		*	3.0	2	0	0	0	2		4
5/11	@Wake			0.1	1	1	1	1	0		13
5/13	@Wake			0.0	0	0	0	2	0		12
5/17	Duke			0.1	1	0	0	1	1		16

TRUE EDECUMAN (2017)

TRUE FRESHMAN (2017)											
DATE	OPPO.	W-L	GS	IP	Н	R	ER	BB	SO	SV	NP
2/19	Rutgers			2.1	3	0	0	0	0		25
2/24	@Florida			2.0	2	0	0	1	2		36
2/26	@Florida			1.0	1	1	1	0	0		15
3/1	@FAU			1.0	0	0	0	1	0		21
3/4 D	artmouth			2.0	0	0	0	2	2		30
3/8	@FIU			1.0	0	1	0	1	0		18
3/10	Ga Tech	W		2.2	1	0	0	0	4		35
3/11	Ga Tech			0.2	4	4	4	1	0		24
3/14	Maine			0.0	2	0	0	0	0		11
3/17	@NC ST			1.1	0	0	0	1	2		20
3/17	@NC ST			0.2	2	1	1	0	0		10
3/25	@UNC			1.0	0	0	0	0	0		12
3/31	Wake			1.0	1	0	0	1	1		23
4/1	Wake			0.2	2	1	1	2	0		19
	t. Thomas			0.2	0	0	0	1	0		12
4/8	Duke	W		2.0	0	0	0	0	2		33
4/10	Duke			0.1	1	0	0	0	0		9
4/12	FGCU	L		0.2	1	1	1	1	0		14
4/20	FAU			1.0	0	0	0	0	0		22
4/21	FSU			1.2	1	0	0	1	2		24
4/25	@FIU			1.2	2	2	2	1	0		30
4/26	FIU			1.0	2	1	1	1	1		27
4/29	@BC			0.1	0	0	0	0	0		4
4/30	@BC			0.1	1	0	0	0	0		7
5/20	VT	W		0.1	0	0	0	0	0		5

18 • ALEX McFARLANE

6-4 • 186 • FR • St. Thomas, USVI • Habersham Central

- Struck out three over two shutout innings in Miami debut (2/15)
- Tall freshman with electric arm and a wipeout slider
- Was drafted in 25th round by St. Louis Cardinals in 2019
- Struck out 69 batters in Ione season at Habersham Central
- Hit. 479 with 33 runs scored as a senior at Habersham
- Named team MVP and best hitter after senior season

McFARLANE CAREER STATISTICS

YEAR	ERA	W-L	APP	IΡ	Н	R	ER	BB	SO.	SV	B/AVG
2020	7.56	1-2	5	8.1	11	7	7	5	11	0	.297

McFARLANE CAREER HIGHS

Innings: 2.0, four times (last at FAU, 3/4/2020) Hits: 5, vs. USF, 2/26/2020)

Runs: 3, vs. Florida, 2/22/2020 Earned Runs: 3, vs. Florida, 2/22/2020 Strikeouts: 3, three times (last vs. USF, 2/26/2020)

Walks: 2, twice (last vs. Kent State, 2/19/2020)

MCFARLANE GAME-BY-GAME

FRESHMAN (2020)

RHP

DATE	OPPO.	W-L	GS	IP	Н	R	ER	BB	SO	SV	NP.
2/15	Rutgers			2.0	0	0	0	0	3		39
2/19	Kent State	W	*	2.0	1	0	0	2	3		33
2/22	Florida	L		0.1	1	3	3	2	0		16
2/26	USF		*	2.0	5	2	2	1	3		38
2.0	@FAU		*	2.0	4	2	2	0	2		35

19 • ALEX MUNROE LHP

5-10 • 208 • FR • Clermont, Fla. • Ridge Community

- Struck out one in one shutout inning in Miami debut (2/16)
- One of four new left-handers added to Miami bullpen
- Two-year varsity letterman at Ridge Community Helped team win district championship as a senior
- Recorded a 1.27 ERA and 108 strikeouts over 60.2 innings in '19

MUNROE CAREER STATISTICS

YEAR	ERA	W-L	APP	IΡ	Н	R	ER	BB	SO	SV	B/AVG
2020	5.40	0-0	5	3.1	4	4	2	1	5	0	.267

MUNROE CAREER HIGHS

Innings: 1.0, twice (last vs. Kent State, 2/19/2020) Hits: 2, vs. USF, 2/26/2020

Runs: 3, at FAU, 3/4/2020

Earned Runs: 1, twice (last at FAU. 3/4/2020) Strikeouts: 2, vs. Kent State, 2/19/2020

Walks: 1, at FAU, 3/4/2020 MUNROE GAME-BY-GAME

FRESHMAN (2020)

IIIL		,									
DATE	OPPO.	W-L	GS	IP	Н	R	ER	BB	SO	SV	NP
2/16	Rutgers			1.0	1	0	0	0	1		13
2/19 K	ent State			1.0	0	0	0	0	2		11
2/23	Florida			0.1	0	0	0	0	1		4
2/26	USF			0.2	2	1	1	0	0		18
3/4	@FAU			0.1	1	3	1	1	1		20

14 • CARSON PALMQUIST LHP

6-3 • 180 • FR • Fort Myers, Fla. • Riverdale

- One of four new left-handers added to Miami bullpen
- Four-year varsity starter, team captain as senior
- Did not allow an earned run in junior and senior seasons
- Had 106 strikeouts as a senior at Riverdale Earned two varsity letters in basketball, averaging 10 ppg

PALMQUIST CAREER STATISTICS

YEAR	ERA	W-L	APP	ΙP	Н	R	ER	BB	SO	SV	B/AVG
2020	2.25	1-0	5	8.0	2	3	2	4	10	0	.077

PALMQUIST CAREER HIGHS

Innings: 3.0. vs. Florida, 2/23/2020 Hits: 1, twice (last vs. Towson, 2/28/2020) Runs: 2, at FAU, 3/4/2020 Earned Runs: 2, at FAU, 3/4/2020)

Strikeouts: 5, vs. Florida, 2/23/2020 Walks: 2 at FALL 3/4/2020

PALMQUIST GAME-BY-GAME

FRESHMAN (2020)

DATE	OPPO.	W-L	GS	IP	Н	R	ER	BB	SO	SV	NP
2/23	Florida			3.0	0	0	0	1	5		37
2/26	USF	W		2.0	1	0	0	1	1		37
2/28	Towson			0.2	1	1	0	0	1		13
3/1	Towson			1.0	0	0	0	0	0		8
3/4	@FAU			1.1	0	2	2	2	3		28

32 • ALEX RUIZ

RHP

6-1 • 208 • R-SO • Miami, Fla. • Westminster Christian

- Allowed just one run over eight appearances in 2019
- Missed entire 2018 season due to Tommy John surgery
- Three-year varsity letterwinner at Westminster Christian
- Older brother Johnny was four-year player at Miami (2014-17)
- Helped lead team to 2015 state championship at Westminster

RUIZ CAREER STATISTICS

YEAR	ERA	W-L	APP	IΡ	Н	R	ER	BB	SO.	SV	B/AVG
2019	1.04	0-0	8	8.2	6	1	1	3	6	0	.194
2020	81.00	0-0	2	0.1	1	4	3	1	1	0	.333
CAREER	4.00	0-0	10	9.0	9	7	5	4	7	0	.206

RUIZ CAREER HIGHS

Innings: 2.0. vs Southern, 6/1/19 Hits: 2, at FGCU, 4/10/19 Runs: 4, vs. Rutgers, 2/16/20 Earned Runs: 3, vs. Rutgers, 2/16/20 Strikeouts: 2, three times (last vs Duke, 5/17/19) Walks: 1, three times (last vs. Rutgers, 2/16/20)

RUIZ GAME-BY-GAME

REDSHIRT SOPHOMORE (2020)

DAIL	OPPO.	W-L	GS	IP.	н	R	ER	BB	SO	SV	NP
2/16	Rutgers			0.0	1	4	3	1	0		19
3/4	@FAU			0.1	0	0	0	0	1		6

REDSHIRT FRESHMAN (2019)

DATE	OPPO.	W-L	GS	IP	Н	R	ER	BB	SO	SV	NP
3/3	UMBC			1.0	1	0	0	0	0		23
3/16	@UNC			0.2	1	0	0	0	0		12
4/10	@FGCU			1.0	2	1	1	1	2		34
4/16	FGCU			1.0	1	0	0	0	2		13
5/3	Bethune			1.0	1	0	0	1	0		16
5/17	Duke			1.0	0	0	0	1	2		15
6/1	Southern			2.0	0	0	0	0	0		24
6/2 C.	Michigan			1.0	0	0	0	0	0		11





2020 MIAMI HURRICANES BASEBALL

HITTER PROFILES

35 • CHAD CROSBIE

OF

5-10 • 183 • SR • Mission Viejo, Calif. • Saddleback JC

- Could see time both in corner outfield spots
- Hit. 277 with 7 2B, 3 HR, 37 BB and .423 OBP at Saddleback in '18
- Spent 2017 at UC San Diego, where he hit .322, 10 2B & 2 HR
- Two-year letterwinner in HS: two-time All-CIF baseball team
- Also standout football player in HS, first team all-CIF
- Played RB and led team with CIF Championship in 2014

CROSBIE CAREER STATISTICS

YEAR	AVG	GP-GS	AB	R	Н	2B	3B	HR	RBI	SB-A
2019	.200	41-15	70	11	14	0	0	1	7	4-6
YEAR 2019 2020	.200	5-0	5	1	1	1	0	0	0	0-0
CAREER	.200	46-15	75	12	15	1	0	1	7	4-6

CROSBIE CAREER HIGHS

At Bats: 4, six times (last vs Duke, 5/18/2019)

Runs: 2, vs FIU, 4/24/2019

Hits: 2, twice (last at Wake Forest, 5/11/2019)

2B: 1. vs Rutgers, 2/16/2020 HR: 1, at Wake Forest, 5/11/2019 RBI: 3. at Wake Forest, 5/11/2019 BB: 2. vs Bethune-Cookman, 5/4/2019

44 • ADRIAN DEL CASTILLO

5-11 • 208 • SO • Miami, Fla. • Gulliver Prep

- Preseason All-American was consensus Freshman AA
- Named All-ACC Second Team and All-Freshman in 2019
- An impact middle of the order bat that can play all over the field
- 15-game hit streak to start career tied for longest since 2013
- Rated No. 31 freshman nationally by Baseball America
- Ranked No. 8 Impact Freshman in ACC by D1 Baseball
- 36th round pick of Chicago White Sox in 2018 MLB Draft
- First team All-Dade after he hit. 530 with 15 HR and 39 RBI in '18
- Hit .435 with six home runs in '17, Hit .449 with 8 HR in '16

DEL CASTILLO CAREER STATISTICS

YEAR	AVG	GP-GS	AB	R	Н	2B	3B	HR	RBI	SB-A	
2019	.331	61-61	236	58	78	22	0	12	72	3-3	
1										SB-A 3-3 1-1	
CAREER	.341	73-73	276	68	94	23	0	14	83	4-4	

DEL CASTILLO CAREER HIGHS

At Bats: 6, vs. Rutgers, 2/15/2019 Runs: 3, vs Rutgers, 2/15/2020 Hits: 4, vs Bethune-Cookman. 5/4/2019 2B: 2. four times (last vs Southern, 6/1/2019).

HR: 2, twice (last vs Rutgers, 2/15/2020)

RBI: 4, six times (last vs Central Michigan, 5/31/2019)

10 · JP GATES

LHP/UT

6-1 • 222 • SO • Brooksville, Fla. • Nature Coast

- · Two-way player with a powerful lefty bat that can play 1B & DH
- Led team with .340 batting average over 147 ABs in 2019
- Named to Starkville All-Regional Team in 2019
- · Named No. 16 freshman nationally by Baseball America
- Ranked No. 10 Impact Freshman in ACC by D1 Baseball
- 2018 Perfect Game All-American
- Had 22 extra-base hits, 10 2B, 10 HR and 48 RBI in high school
- Father, Jonathan, played baseball at Flagler College

GATES CAREER STATISTICS

YEAR	AVG	GP-GS	AB	R	Н	2B	3B	HR	RBI	SB-A
2019	.340	42-38	147	21	50	9	2	4	31	0-1
YEAR 2019 2020	.250	8-8	28	4	7	0	0	1	2	0-0
CAREER	.326	50-46	175	25	57	9	2	5	33	0-1

GATES CAREER HIGHS

At Bats: 5, six times (last vs Florida, 2/22/2020) tuns: 2, twice (last vs Central Michigan, 6/2/2019) Hits: 3, three times, (last vs Bethune-Cookman, 5/5/2019)

2B: 1. nine times. (last vs Duke, 5/18/2019) HR: 1, five times (last vs Rutgers, 2/14/2020) RBI: 4, vs Bethune-Cookman, 5/5/2019

CanesBaseball

MiamiHurricanes

16 • RAYMOND GIL

INF

6-0 • 209 • JR • Miami, Fla. • Gulliver Prep

- Big bat who was named third team All-ACC as sophomore
- Preseason All-American by Collegiate Baseball Newspaper
- Named to Starkville All-Regional Team in 2019
- Selected in 37th round of 2017 MLB Draft by Oakland
- 4-year letterwinner at Gulliver Prep; led team to 2 district titles
- Played w/Team USA 14U, 15U & 17U teams and won silver medal
- Finished high school career with .350 average, 13 HRs & 80 RBI

GIL CAREER STATISTICS

YEAR	AVG	GP-GS	AB	R	Н	2B	3B	HR	RBI	SB-A
2018	.234	46-34	128	19	30	6	1	3	19	3-4
2019	.318	58-56	214	39	68	14	0	13	44	1-1
2020	.195	12-12	41	7	8	2	0	2	8	0-1
CAREER	.277	116-102	383	65	106	22	1	18	71	4-6

GIL CAREER HIGHS

At Bats: 5, 17 times (last vs North Carolina, 5/24/2019) Runs: 3, twice (last at Wake Forest, 5/10/2019) Hits: 5, at Wake Forest, 5/10/2019

HR: 2, twice, (last at FAU, 3/27/2019) RBI: 5, at FAU 3/27/2019 Walks: 3, vs Virginia Tech, 4/17/2019

51 • TONY JENKINS

6-0 • 181 • JR • Rockledge, Fla. • Holy Trinity Episcopal

- Outstanding defender that can play all three OF positions
- Opening Day CF started 2019 on four-game hit streak
- Recorded first career three-hit game vs. FAU on Feb. 20
- Played in 35 games with 25 starts as freshman in 2018
- Had four multi-hit games and three multi-RBI games in 2018
- Stole 44 bases to break county record as a HS junior in 2016
- Full name is Matey Antonio Jenkins, Jr. but goes by 'Tony'

JENKINS CAREER STATISTICS

YEAR	AVG	GP-GS	AB	R	н	2B	3B	HR	KBI	SB-A	
2018	.218	35-25	101	19	22	3	1	2	12	4-9	
2019	.268	47-26	97	28	26	4	1	0	12	9-11	
2020	.333	12-12	36	8	12	1	0	1	5	2-4	
CAREER	.256	94-63	234	55	60	8	2	3	29	15-24	

IENKINS CARFER HIGHS

At Bats: 5, four times (last at FGCU, 4/10/2019)

Runs: 4, at Virginia Tech, 5/12/2018 Hits: 3, vs. FAU, 2/20/2019 HR: 2, at Virginia Tech, 5/12/2018

RBI: 4. twice (last vs. Kent State, 2/19/2020)

Walks: 3. three times (last at Louisville, 4/19/2019)

37 • DANIEL LABRADOR

6-0 • 219 • FR • Miami, Fla. • TERRA

- Reserve catcher with a powerful bat
- Four-year starter at TERRA, team captain as junior and senior
- Career .366 hitter with .478 OBP and .571 slugging at TERRA
- Hit seven homers, scored 40 runs and drove in 46 RBI in 4 years

28 • JORDAN LALA OF

5-10 • 174 • SO • Tampa, Fla. • Steinbrenner

- Speedy outfielder that can play all three spots
- Led Canes with 68 runs, 61 walks and .446 on-base percentage
- 28 SBs in '19 are most by a Cane since Zeke DeVoss (32) in 2011
- First career HR was a leadoff shot vs. App State on 3/6/19
- Played varsity baseball all four years, hitting over. 400 in final 3
- Was team captain in 2018 and team MVP in 2017 and 2018

LALA CAREER STATISTICS

YEAR	AVG	GP-GS	AB	R	Н	2B	3B	HR	RBI	SB-A	
2019	.276	60-60	210	68	58	9	1	4	18	28-33	
2020	.154	12-12	39	7	6	1	0	0	2	3-6	
CAREER	.257	72-72	249	75	64	10	1	4	20	31-39	

LALA CAREER HIGHS

At Bats: 6, twice (last at Pitt, 3/30/2019) Runs: 4, vs Bethune-Cookman, 5/5/2019 Hits: 3, vs App State, 3/6/2019 2B: 1 10 times (last vs Florida 2/21/2020) HR: 1, four times, (last vs Bethune-Cookman, 5/3/2019)

Walks: 4, vs. Kent State, 2/19/2020

SB: 3, twice (last at Virginia, 4/13/2019

@CanesBaseball

9 · JOSH LAUCK

6-1 • 215 • JR • Saratoga, Calif. • Mission College / Saint Francis

- Missed most of the fall with injury, but ready for Opening Day
- First team all-conference at Mission College
- Helped Mission College win conference championship
- Ranked third n conference with 6 HR and 49 RBI in 2019
- Career .318 hitter with .566 slugging % in two seasons
- Coached by former UM standout Bobby Hill at Mission College

LAUCK CAREER STATISTICS

LAUCK CARLLE STATISTICS												
YEAR	AVG	GP-GS	AB	R	Н	2B	3B	HR	RBI	SB-A		
2020	.000	4-0	1	0	0	0	0	0	1	0-0		
CAREER	.000	4-0	1	0	0	0	0	0	1	0-0		

I ALICK CARFER HIGHS

RBI: 1, vs Rutgers, 2/16/2020 BB: 2, vs Rutgers, 2/16/2020

41 • CHET MOORE

0F

INF

5-8 • 183 • SO • Hattiesburg, Miss. • Satellite Beach

- Versatile outfielder that can play all three spots
- Started all three games in RF on opening weekend in 2019
- Team captain and All-Conference in 2017-2018
- Hit. 405 with 10 doubles and five homers as a senior in 2018
- Also played soccer and football at Satellite Beach

MOORE CAREER STATISTICS

YEAR	AVG	GP-GS	AB	R	Н	2B	3B	HR	RBI	SB-A
2019	.185	20-5	27	2	5	0	0	0	3	0-0
2020	.167	5-0	6	0	1	0	0	0	0	0-0
CAREER	.182	25-5	33	2	6	0	0	0	3	0-0

MOORE CAREER HIGHS

At Bats: 3, four times (last vs Georgia Tech, 3/9/2019) Runs: 1, twice, (last at FAU, 3/27/2019)

Hits: 1, six times (last vs Rutgers, 2/16/2020) RBI: 2, vs FIU, 4/24/2019 Walks: 1, vs Rutgers, 2/16/2019

13 • TYLER PAIGE

INF

5-8 • 179 • JR • Miami, Fla. • Westminster Christian

- Versatile infielder that can play all over the diamond
- Limited to just 10 games as a sophomore due to injury
- Saw action in 17 games, making four starts as a freshman
- Reached base at a .588 clip during ACC play in 2018 Four-year varsity letterwinner at Westminster Christian
- Batted .330 with four home runs and 25 RBI junior year

PAIGE CAREER STATISTICS

YEAR	AVG	GP-GS	AB	R	Н	2B	3B	HR	RBI	SB-A
2018	.111	17-4	18	4	2	0	0	0	4	1-2
2019	.111	10-0	9	3	1	1	0	0	1	0-0
2020	.120	12-7	25	1	3	0	0	0	2	0-0

CAREER .115 39-11 52 8 6 1 0 0 7

PAIGE CAREER HIGHS At Bats: 4, four times (last vs. Florida, 2/22/2020)

Runs: 2. at Florida State, 4/29/2018 **RBI**: 2, at Virginia Tech, 5/13/2018 Walks: 2, twice (last vs. FGCU, 4/18/2018) Steals: 1, at Virginia Tech. 5/13/2018

40 • AUSTIN POLLAK

INF/OF

5-9 • 180 • SO • Miami, Fla. • Miami Country Day

- Versatile infielder that can play all over the diamond
- Got first career hit with pinch-hit single vs. Duke on 5/17/19
- Played six years of varsity baseball at MCD, four-time captain
- All-Dade honorable mention after hitting .415 with four HR in '18 Father, Jay, played football at Northwestern

POLLAK CAREER STATISTICS

YEAR	AVG	GP-GS	AB	R	Н	2B	3B	HR	RBI	SB-A
2019	.167	6-0	6	0	1	0	0	0	0	0-0
2020	.000	3-0	3	0	0	0	0	0	0	0-0
CAREE	R .111	9-0	9	0	1	0	0	0	0	0-0

POLLAK CAREER HIGHS

At Bats: 1, nine times (last vs Towson, 2/29/2020) Hits: 1, vs Duke, 5/17/2019

@GinoDiMare1



PLAYER PROFILES

31 • ISAAC QUIÑONES

5-9 • 198 • JR • Pembroke Pines, Fla. • West Broward

- Valuable reserve catcher and key bat off the bench
- Hit pinch-hit 2-R HR in bottom of ninth vs LICE on May 8
- Freshman All-American by Collegiate Baseball in 2018
- Named 2018 Hurricanes' Rookie of the Year
- Three-year varsity letterwinner at West Broward High School
- Honorable Mention all-county Sun Sentinel & Miami Herald in '17
- Batted 293 with one home run and 19 RBI in final HS season

QUIÑONES CAREER STATISTICS

YEAR	AVG	GP-GS	AB	R	Н	2B	3B	HR	RBI	SB-A	
2018	.291	45-44	165	20	48	10	0	1	24	1-2	
2019	.200	20-1	20	4	4	0	0	1	4	0-0	
2020	.222	9-1	9	1	2	0	0	0	0	0-0	
CAREER	.278	74-46	193	25	54	11	0	2	28	1-2	

QUIÑONES CAREER HIGHS

At Bats: 6, three times (last vs. Bethune, 5/6/2018) Runs: 1, 23 times (last vs Central Michigan, 6/2/2019) Hits: 3, three times (last vs. Bethune, 5/6/2018) HR: 1, twice (last vs. UCF, 5/8/2018)

RBI: 5, at Florida State, 4/29/2018

Walks: 2, three times (last at Virginia Tech, 5/11/2018)

43 • GABE RIVERA

OF

5-11 • 215 • JR • Miami, Fla. • Miami Killian

- Powerful corner outfielder, one of strongest players on team
- Homered in NCAA tournament debut vs. Central Michigan
- Has 10 multi-hit games and 10 multi-RBI games in career
- Three-year varsity letterwinner that led team to state title
- Named Class 9A player of the year and hitter of the year in 2017

RIVERA CAREER STATISTICS

YEAR	AVG	GP-GS	AB	R	Н	2B	3B	HR	RBI	SB-A	
2018	.224	22-14	58	6	13	2	1	2	9	0-1	
2019	.290	38-29	100	29	29	5	2	7	31	6-6	
2020	.235	12-10	34	5	8	0	0	1	5	1-2	
CAREER	.260	72-53	192	40	50	7	3	10	45	7-9	

RIVERA CAREER HIGHS

At Bats: 5, three times ((last vs Florida, 2/22/2020) Runs: 3, last vs Bethune-Cookman, 5/3/2019 Hits: 3, three times (last vs. Bethune, 5/6/2018) HR: 1, 10 times (last vs Rutgers, 2/15/2020) GS: 1, twice (last vs Rutgers, 2/15/2020) RBI: 4. three times (last vs Rutgers, 2/15/2020)

Walks: 2, at Clemson, 4/13/2018

36 • JARED THOMAS

C/OF

6-0 • 181 • FR • Lakewood, Calif. • Orange Lutheran

- Advanced young bat that can catch and play corner outfield
- Four-year varsity starter, played senior year at Orange Lutheran Two-time team captain and three-time first team all-league
- Helped team win league title in all four years of high school Led Orange Lutheran to a NHSI Championship in 2019
- Brother, Zach, played baseball at Dixie State University

THOMAS CAREER STATISTICS

YEAR	AVG	GP-GS	AB	R	Н	2B	3B	HR	RBI	SB-A	
2020	.240	8-5	25	7	6	1	0	1	3	0-0	
CAREER	.240	8-5	25	7	6	1	0	1	3	0-0	

THOMAS CAREER HIGHS

At Bats: 5, vs USF, 2/26/2020 **Runs:** 3, vs Rutgers, 2/16/2020 Hits: 2, twice (last at FAU, 3/4/2020) 2B: 1. vs Kent States, 2/19/2020 HR: 1. vs USF. 2/26/2020 RBI: 2, vs Kent States, 2/19/2020 Walks: 2, vs Rutgers, 2/16/2020

30 • ALEX TORAL

6-1 • 229 • JR • Davie, Fla. • Archbishop McCarthy

- Preseason All-American is one of top power hitters in country
- Powerful 1B led ACC and was third in D-1 with 24 HR in 2019
- His 24 HR are the second-most by a Hurricane in a season
- First Cane since Zack Collins to homer for first NCAA hit
- Four-year varsity letterwinner at Archbishop McCarthy
- Two-time Under Armour and Perfect Game All-American pick
- #2 overall prospect among college freshmen by Perfect Game
- Top 200 MLB Draft-eligible prospect out of HS
- Honor roll student all four years of high school business major

TORAL CAREER STATISTICS

YEAR	AVG	GP-GS	AB	R	Н	2B	3B	HR	RBI	SB-A
2018	.161	33-28	93	9	15	4	0	1	11	3-4
2019	.293	61-61	215	47	63	6	0	24	67	1-1
2020	.263	12-12	38	8	10	0	0	3	10	0-0
CARFFR	254	106-101	346	64	88	10	٥	28	88	4-5

TORAL CAREER HIGHS

At Bats: 7, vs. Maine, 3/3/2018 Runs: 4, vs Central Michigan, 6/2/2019 Hits: 4, vs Central Michigan, 6/2/2019

HR: 2, three times (last vs Central Michigan, 6/2/2019) RBI: 4, five times (last vs Central Michigan, 6/2/2019) Walks: 3, twice (last vs. Rutgers, 2/15/2020)

38 • LUIS TUERO

INF

1B

5-11 • 184 • R-FR • Hialeah, Fla. • Monsignor Pace

- · Versatile athlete that can play all over the infield
- Limited to 14 games due to season-ending injury
- Made first career start vs. FAU on Feb. 20, playing RF
- Helped Pace win Class 5A State Championship in 2018
- Batted .468 with one homer and 14 RBI as a senior
- Named to Miami Herald All-Dade Class 6A-2A First Team in 2018

TUERO CAREER STATISTICS

YEAR	AVG	GP-GS	AB	R	Н	2B	3B	HR	RBI	SB-A	
2019	.333	14-11	36	6	12	3	0	0	2	1-2	
2020	.353	9-5	17	4	6	1	0	0	6	0-0	
CAREER	.340	23-16	53	10	18	4	0	0	8	1-2	

TUERO CAREER HIGHS

At Bats: 4. twice (last vs. Georgia Tech. 3/8/2019) Runs: 1, 10 times (last vs. Towson, 3/1/2020) **Hits:** 2, four times (last at FAU, 3/4/2020) RBI: 3. vs USF. 2/26/2020

Walks: 1, five times (last vs Towson, 2/29/2020)

O • MYKANTHONY VALDEZ INF/OF

6-1 • 226 • FR • Davie, Fla. • Calvary Christian

- Powerful bat, learning to play corner OF after playing 3B in HS
- Four-year varsity letterman with career .350 avg and 13 HR
- Hit seven home runs as a senior at Calvary Christian
- Helped lead Calvary Christian to state championship in 2019
- First team all-county by Miami Herald and Sun Sentinei

VALDEZ CAREER STATISTICS

YEAR	AVG	GP-GS	AB	R	Н	2B	3B	HR	RBI	SB-A
2020	.000	3-0	4	0	0	0	0	0	0	0-0
CAREER	.000	3-0	4	0	0	0	0	0	0	0-0

VALDEZ CAREER HIGHS

At Bats: 2, vs. Rutgers, 2/16/2020

27 • ANTHONY VILAR

5-10 • 190 • SO • Miami, Fla. • Westminster Christian

- · High baseball IQ, good approach at plate, All-ACC Academic
- Started all 61 games, making 50 starts at 2B and 11 at SS
- 37th round pick of Chicago Cubs in 2018 MLB Draft
- Team MVP and team captain as junior and senior at WCS
- Hit .457 with 12 HR as a senior and .500 with 10 HR as a junior
- .434 with 10 home runs, 59 RBI and 21 stolen bases in 2016 Member of WCS state championship team in 2015
- Father, Henry, played baseball at Miami from 1990-91

VILAR CAREER STATISTICS

YEAR	AVG	GP-GS	AB	R	Н	2B	3B	HR	RBI	SB-A
2019	.291	61-61	237	49	69	12	1	5	39	0-2
2020	. 255	12-12	47	8	12	2	0	1	10	3-3
CAREER	.285	73-73	284	57	81	14	1	6	49	3-5

VILAR CAREER HIGHS

At Bats: 6, twice (last vs Florida, 2/22/2020) Runs: 4, twice (last at FAU, 3/27/2019) Hits: 4. twice (last at FAU. 3/27/2019) 2B: 2, vs Rutgers, 2/17/2019 HR: 2, at Wake Forest, 5/11/2019

RBI: 3, seven times (last vs. Towson, 3/1/2020) Walks: 3, three times (last vs FGCU, 4/16/2019)

2 • FREDDY ZAMORA

6-1 • 189 • JR • Miami, Fla. • Miami Killian Senior

- Five-tool player with All-America potential
- Freshman All-American by Collegiate Baseball in 2018
- Named to 2018 ACC All-Freshman Team
- Started all 54 games as freshman, leading team in most categories
- Four-year varsity letterwinner at Miami Killian Senior
- Helped lead team to district title and GMAC title senior year
- Earned 2017 and 2016 first-team All-Dade from Miami Herald
- Batted .430 during junior season and batted .400 senior year
- Father, Freddy, was a professional baseball player in Nicaragua

ZAMORA CAREER STATISTICS

YEAR	AVG	GP-GS	AB	R	Н	2B	3B	HR	RBI	SB-A
2018	.303	54-54	211	32	64	12	4	1	28	20-24
2019	.296	50-50	199	43	59	12	0	6	46	13-16
CAREER	.300	104-104	410	75	123	24	4	7	74	33-40

ZAMORA CAREER HIGHS


At Bats: 6, four times (last at Pitt, 3/29/2019) Runs: 3, four times (last at Pitt, 3/29/2019) Hits: 4 three times (last at Pitt 3/29/2019) 2B: 2, five times (last vs. UNC, 5/24/19) HR: 1, seven times (last vs FSU, 4/7/19) RRI: 5 at Pitt 3/29/2019

Walks: 2, 11 times (last vs Southern, 6/1/19)





53 BRIAN VAN BELLE R-SR RHP PEMBROKE PINES, FLA. 6-2, 187 LB.



The Van Belle Profile

B/T: R/R

High School: Archbishop McCarthy **Previous School:** Broward College

Career Record: 12-2

Career ERA: 2.73

Favorite Pitch: Circle Change-Up

Favorite Sport (non-baseball): Basketball

Favorite Movie: The Benchwarmers

Favorite Actor: Zach Galifianakis
Favorite Band / Aritst: Kodak Black

Favorite Athlete (non-baseball): Kobe Bryant

Favorite Baseball Player: Jacob DeGrom

Major: Sport Admnistration / Minor: Criminology

2019 ALL-ACC SECOND TEAM 2019 ALL-STARKVILLE REGIONAL

Redshirt Junior (2019): Made 16 starts, finishing the season as Miami's Friday night starter...Led all starters with a 3.30 ERA and posted a team-high 10 wins...Became the first Hurricane since Michael Mediavilla in 2016 to win 10 games in a season...Struck out 84 batters over a team-leading 95.1 innings pitched...Won Miami debut, tossing six scoreless innings and striking out five vs. Rutgers (Feb. 17)...Struck out a season-high nine batters in win over UMBC (Mar. 3)...Earned third win after holding Georgia Tech to two runs over 6.2 innings (Mar. 10)...Struck out seven over six innings vs. NC State (Mar. 24)...Tied season-high nine strikeouts in win at Pitt (Mar. 31)...Limited Virginia to one run over 6.2 innings in win over Cavaliers (Apr. 14)...Struck out eight over season-best 8.1 scoreless innings in win over Virginia Tech (Apr. 27)...Earned seventh win of the year after seven strong innings vs. Bethune-Cookman (May 3)...Won third consecutive start, tossing 6.2 innings at Wake Forest (May 10)...Earned a win in ACC tournament debut vs. Virginia (May 23)...Threw eight excellent innings in NCAA tournament win over Central Michigan (June 2), fanning eight Chippewas.

Prior to Miami: Spent three seasons at Broward College, missing first two due to injury...Named to 2018 FCSAA All-Academic Team...Helped Seahawks win Southern Conference Championship in 2018...Made 11 starts in 2018, going 5-1 with a 4.15 ERA and striking out 48 while walking 11 over 65 innings pitched.

High School: Played for four years at Archbishop McCarthy...Earned three varsity letters...2013 & 2015 FHSAA Class 6A state champions.

Personal: Parents are Mike and Jackie Van Belle...has two sisters, Kimberly and Lindsay...intends to major in sport administration.

VAN BELLE CAREER STATISTICS

YEAR	ERA	W-L	APP	IP	Н	R	ER	BB	SO	SV	B/AVG	
2019	3.30	10-2	16	95.1	91	41	35	24	84	0	.247	
2020	0.00	2-0	3	20.0	11	1	0	2	33	0	.157	
CAREER	2.73	12-2	19	115.1	102	42	35	26	117	0	.232	

VAN BELLE CAREER HIGHS

Innings: 8.1, vs Virginia Tech, 4/27/2019 **Hits**: 8, vs Central Michigan, 6/2/2019

Runs: 7, at UNC, 3/17/2019

Earned Runs: 6, at UNC, 3/17/2019 **Strikeouts**: 14, vs. Towson, 2/28/2020 **Walks**: 5, at Louisville, 4/20/2019

		<u>Va</u>	n Be	lle I	n 20	<u>)19</u>			
DATE	OPPON.	W/L	IP	Н	R	ER	ВВ	K	NP
2/17	Rutgers*	W	6.0	5	0	0	1	5	79
2/24	@Florida*	L	6.0	7	3	2	2	2	92
3/3	UMBC*	W	5.0	2	1	0	1	9	78
3/10	Ga Tech*	W	6.2	6	2	2	2	4	108
3/17	@UNC*	L	3.0	7	7	6	0	5	56
2/24	NC State*	ND	6.0	7	2	2	1	7	91
3/31	@Pitt*	W	6.1	4	3	2	2	9	108
4/7	Florida St.*	ND	3.2	6	3	3	1	6	79
4/14	@UVA*	W	6.2	7	1	1	1	6	78
4/20	@Louisville*	ND	4.2	5	5	5	5	0	91
4/27	Virginia Tech*	W	8.1	4	0	0	2	8	104
5/3 Be	ethune-Cookman	* W	7.0	4	3	2	0	3	84
5/10	@Wake*	W	6.2	5	2	2	3	2	99
5/16	Duke*	ND	6.0	7	3	3	1	5	96
5/23	Virginia*	W	5.1	7	3	2	1	5	90
6/2 0	Central Michigan*	W	8.0	8	3	3	1	8	115

		<u>Va</u>	n Be	lle lı	n 20	20									
DATE	OPPON.	W/L	IP	н	R	ER	ВВ	K	NP						
2/14	Rutgers*	W	6.0	4	0	0	0	10	86						
2/21	Florida*	ND	7.0	4	1	0	1	9	83						
2/28	Towson*	W	7.0	3	0	0	1	14	105						
* indica	tes game sta	rted; othe	rs are re	lief ap	oearan	ces									
	2/28 Towson* W 7.0 3 0 0 1 14 105 † indicates game started; others are relief appearances														



* indicates game started; others are relief appearances



Career ERA: 350

CHRIS McMAHON WEST CHESTER, PA. RHP JR



Favorite Pitch: Fastball The McMahon Profile

R/T-R/R Favorite Sport (non-baseball): Basketball

High School: West Chester Bayard Rustin Favorite Movie: The Sandlot Career Record: 6-3 Favorite Actor: Will Ferrell

Favorite Band / Artist: Meek Mill Favorite Athlete (non-baseball): Kobe Bryant

> Favorite Baseball Player: Chase Utley Major: Business Management

2019 ALL-ACC ACADEMIC 2019 USA BASEBALL COLLEGIATE NATIONAL TEAM

Sophomore (2019): Made 12 starts, primarily as Miami's Saturday starter...Went 3-2 with a 3.72 ERA in his 12 appearances...Struck out 67 batters and walked just 23 over 60.1 innings...Opened season with win over Rutgers, tossing 5.1 innings of three-hit, one-run ball (Feb. 16)...Struck out seven over 6.2 innings at Florida (Feb. 23)...Fanned a season-high 10 batters while allowing just one unearned run on three hits over six innings against UMBC (Mar. 2)...Racked up nine strikeouts over six innings against NC State (Mar. 23)...Allowed just three hits over seven shutout innings while striking out nine in win against Florida State (Apr. 6)...Threw 4.2 shutout innings at Virginia (Apr. 13)...Impressed in first start back from injury, tossing 2.2 innings of one-run ball at Wake Forest (May 13)...Threw five scoreless innings against Duke (May 18) in regular season finale, striking out six and allowing just one hit...Made NCAA postseason debut against Central Michigan (May 31), striking out five over 4.1 innings in Starkville Regional opener.

True Freshman (2018): Made six appearances and four starts in first season...Posted 4.44 ERA and 18 strikeouts in 26.1 innings...Finished 1-1 in first year...Missed first month of season due to offseason meniscus surgery...Made career debut with 2.1 innings of relief at Georgia Tech (March 31)...Collected first two strikeouts of career against Yellow Jackets...Allowed three runs in 3.0 innings vs. FAU (April 4)...Made first start of career vs. UCF (April 11), scattering four hits in 4.2 scoreless innings...Delivered best start of career vs. FGCU (April 18), tossing 8.0 dominant frames and allowing just one run to pick up first win...Struck out eight batters vs. Eagles and issued zero walks in 89-pitch outing...Struck out four in 5.1 innings in loss vs. FIU (April 25)...Made final start of season at Virginia Tech (May 13), allowing three earned runs in 3.0 innings.

High School/Prep: Selected in 33rd round of 2017 Major League Baseball First-Year Player Draft by Atlanta...Three-year letterwinner at West Chester Rustin...Helped lead team to league championships all three seasons of high school...Earned first-team all-conference recognition each year of career...Named conference's "Player of the Year" in 2017...Went 8-0 on hill and finished with 0.77 ERA senior year...Batted .437 in final year and .417 in junior year...Ranked No. 76 overall in Baseball America's list of top 500 MLB Draft prospects...Also played basketball and soccer at West Chester...First-team all-conference selection in final season playing soccer.

Personal: Parents are Jim and Jo Anne...Intends to major in finance...Honor roll student all four years of high school.

McMAHON CAREER STATISTICS

YEAR	ERA	W-L	APP	IP	Н	R	ER	ВВ	SO	SV	B/AVG
2018	4.44	1-1	6	26.1	25	15	13	9	18	0	.248
2019	3.73	3-2	12	60.1	50	28	25	23	67	0	.229
2020	1.45	2-0	3	18.2	14	3	3	5	30	0	.209
CAREER	3.50	6-3	21	105.1	89	46	41	37	115	0	.231

McMAHON CAREER HIGHS

Innings: 8.0, vs. FGCU, 4/18/2018

Hits: 7, three times (last vs C. Michigan, 5/31/19)

Runs: 6, twice (last vs Pitt, 3/30/19) **Earned Runs**: 6, twice (last vs Pitt, 3/30/19) Strikeouts: 12, vs. Towson, 2/29/2020

Walks: 5, at UNC, 3/16/2019

		Mc	MAH	ΟN	In 20	110									
		MC	<u>МАП</u>	UN	<u> </u>	<u> </u>									
DATE															
3/31 a	3/31 at Georgia Tech ND 2.1 1 2 2 1 2 36														
4/4	.,														
4/11	UCF*	ND	4.2	4	0	0	4	2	73						
4/18	FGCU*	W	8.0	2	1	1	0	8	89						
4/25	FIU*	L	5.1	7	5	4	2	4	103						
5/13 a	t Virginia Tech*	ND	3.0	6	4	3	2	0	69						
* indica	ates game starte	ed; othe	rs are re	lief ap	pearand	es									


		Mc	MAH	<u>ON</u>	In 20	<u> </u>			
DATE	OPPON.	W/L	IP	н	R	ER	ВВ	К	NP
2/16	Rutgers*	W	5.0	3	1	1	2	4	81
2/23	@Florida*	ND	6.2	5	2	2	2	7	97
3/2	UMBC*	ND	6.0	3	1	0	2	10	99
3/9	Ga Tech*	ND	5.1	5	3	3	2	6	94
3/16	@UNC*	L	4.0	5	6	6	5	3	93
3/23	NC State*	L	6.0	6	5	4	1	9	91
3/30	@Pitt*	ND	3.2	7	6	6	3	1	97
4/6	Florida St.*	W	7.0	3	0	0	3	9	95
4/13	@UVA*	ND	4.2	2	0	0	1	4	67
5/13	@Wake*	ND	2.2	3	1	1	1	3	42
5/18	Duke*	`W	5.0	1	0	0	0	6	60
5/31 Ce	entral Michigan*	ND	4.1	7	3	2	1	5	97
* indica	ites game starte	d; othe	rs are re	lief ap	pearand	es			

		Mcl	HAP(<u>I NC</u>	n 20	<u> </u>			
DATE	OPPON.	W/L	IP	Н	R	ER	ВВ	K	NP
2/15	Rutgers*	W	6.0	5	2	2	1	9	93
2/22	Florida*	ND	6.0	6	1	1	2	9	88
2/29	Towson*	W	6.2	3	0	0	2	12	110
* indica	tes game sta	rted; othe	rs are re	lief app	oearan	ces			





21 SLADE CECCONI SO RHP OVIEDO, FLA. 6-4, 219 LB.



The Cecconi Profile

B/T: R/R

High School: Trinity Prep Career Record: 6-5 Career ERA: 4.25 Favorite Pitch: Located Fastball

Favorite Sport (non-baseball): Football

Favorite Movie: Forrest Gump
Favorite Actor: Johnny Depp

Favorite Band/Artist: J. Cole and Drake

Favorite Athlete (non-baseball): LeBron James

Favorite Baseball Player: Max Scherzer

Major: Undeclared

2019 FRESHMAN ALL-AMERCA (COLLEGIATE BASEBALL NEWSPAPER) 2019 ALL-ACC ACADEMIC

True Freshman (2019): Made 17 appearances in debut season, including 13 starts...Went 5-4 with a 4.16 ERA...struck out 89 batters over 80.0 innings pitched...Made Miami debut throwing two scoreless innings of relief vs. Rutgers (Feb. 16)...Won first start as a Hurricane, striking out five over five innings against FAU (Feb. 20)...Had four strike-outs over four innings in no-decision at FIU (Feb. 27)...Struck out eight and held Appalachian State (Mar. 6) to one run in six innings...Threw a season-high seven innings, allowing just one run in win over Jackson State (Mar. 13)...Picked up fourth win after throwing 5.1 innings at FAU (Mar. 27)...Tossed five no-hit innings and struck out seven in win at FGCU (Apr. 10)...Made first weekend start at Louisville (Apr. 18)...Threw 3.1 innings of relief vs. Duke (May 17)...Tossed a pair of scoreless innings of relief vs. Virginia at ACC tournament (May 23)...Made NCAA tournament debut vs. Central Michigan (May 31), throwing 2.2 innings of relief...Tied season-high of seven innings, starting Starkville Regional final vs. Mississippi State (June 2).

High School: Selected in the 38th round of the 2018 Major League Baseball First-Year Player Draft by the Baltimore Orioles...2018 Under Amour All-American, 2018 Perfect Game All-American and 2018 Rawlings First Team All-American...Rated the No. 39 overall 2018 draft prospect by Perfect Game, No. 62 by MLB Pipeline...Five-year varsity letterman at Trinity Prep, where he was named Offensive Player of the Year in 2018 and team MVP in 2017.... Member of Team USA development program and 2018 40-man roster.

Personal: Parents are TJ and Kelly Cecconi...Has one brother, Cole...Intends to major in health sciences

CECCONI CAREER STATISTICS

YEAR	ERA	W-L	APP	IP	Н	R	ER	BB	SO	SV	B/AVG
2019	4.16	5-4	17	80.0	79	44	37	18	89	0	.249
2020	4.70	1-1	3	15.1	9	8	8	5	23	0	.170
CAREER	4.25	6-5	20	95.1	88	52	45	23	112	0	.238

CECCONI CAREER HIGHS

Innings: 7.0, twice (last vs. Miss. State, 6/2/2019) Hits: 8, vs. Bethune-Cookman, 5/4/2019 Runs: 6, twice (last vs. Bethune, 5/4/2019) Earned Runs: 6, at FAU, 3/27/2019

Strikeouts: 9, twice (last vs. Bethune, 5/4/2019)

Walks: 4, at FIU, 2/27/2019

		<u>C</u>	ecco	ni Ir	1 20	<u>19</u>			
DATE	OPPON.	W/L	IP	н	R	ER	ВВ	K	NP
2/16	Rutgers	ND	2.0	2	0	0	0	2	38
2/20	FAU*	W	5.0	4	3	2	0	5	74
2/27	@FIU*	ND	4.0	5	2	2	4	4	84
3/6	App State*	W	6.0	4	1	1	1	8	88
3/13	Jackson St.*	W	7.0	7	1	1	2	5	113
3/20	Columbia*	L	5.1	5	3	2	2	3	86
3/27	@FAU*	W	5.1	6	6	6	2	6	89
4/3	FAU*	L	5.0	7	5	5	0	4	98
4/10	@FGCU*	W	5.0	0	0	0	4	7	90
4/18	@Louisville*	L	4.0	7	5	5	0	4	84
4/26	Virginia Tech*	ND	5.0	4	2	2	1	9	101
5/4 Be	ethune-Cookman	*ND	5.2	8	6	1	0	9	90
5/11	@Wake*	ND	5.2	6	3	3	1	4	88
5/17	Duke	ND	3.1	4	2	2	1	5	64
5/23	Virginia	ND	2.0	1	0	0	0	4	33
5/31 (Central Michigan	ND	2.2	3	2	2	0	4	42
6/2	Miss. State*	L	7.0	6	3	3	0	6	85
* indic	ates game starte	d; othe	rs are re	lief ap	pearan	ces			

		Ce	eccoi	ni In	202	20									
DATE	OPPON.	W/L	IP	н	R	ER	ВВ	K	NP						
2/16	Rutgers*	W	6.0	2	1	1	1	8	88						
2/23	Florida*	L	5.0	4	4	4	1	7	95						
5/1	Towson*	ND	4.1	3	3	3	1	8	88						
indica	ites game star	rted; othe	rs are re	lief app	oearan	ces									
	indicates game started; others are relief appearances														
	ndicates game started; others are relief appearances														







2020 Miami Hurricanes Baseball Overall Statistics for Miami (FL) (as of Mar 04, 2020) (All games Sorted by Batting avg)



Record: 8-4 Home: 8-3 Away: 0-1 ACC: 0-0

Player	avg	gp-gs	ab	r	h	2b	3b	hr	rbi	tb	slg%	bb	hp	so g	gdp	ob%	sf	sh	sb-att	ро	а	e fld%
44 Adrian Del Castillo	.400	12-12	40	10	16	1	0	2	11	23	.575	7	2	7	0	.510	0	0	1-1	109	7	0 1.000
38 Luis Tuero	.353	9-5	17	4	6	1	0	0	6	7	.412	1	1	2	0	.421	0	0	0-0	3	8	0 1.000
51 Tony Jenkins	.333	12-12	36	8	12	1	0	1	5	16	.444	8	1	6	0	.467	0	0	2-4	25	1	1 .963
30 Alex Toral	.263	12-12	38	8	10	0	0	3	10	19	.500	11	1	7	0	.431	1	0	0-0	61	13	2 .974
27 Anthony Vilar	.255	12-12	47	8	12	2	0	1	11	17	.362	5	0	12	0	.321	1	0	3-3	11	19	1 .968
43 Gabe Rivera	.235	12-10	34	5	8	0	0	1	5	11	.324	3	1	11	1	.316	0	0	1-2	14	0	0 1.000
16 Raymond Gil	.195	12-12	41	7	8	2	0	2	8	16	.390	7	1	14	0	.308	3	0	0-1	10	12	3 .880
28 Jordan Lala	.154	12-12	39	7	6	1	0	0	2	7	.179	13	3	10	1	.400	0	0	3-6	17	0	0 1.000
13 Tyler Paige	.120	12-7	25	1	3	0	0	0	2	3	.120	2	1	7	0	.214	0	1	0-0	9	19	2 .933
			i																			
10 JP Gates	.250	8-8	28	4	7	0	0	1	2	10	.357	1	0	6	1	.276	0	0	0-0	1	1	0 1.000
36 Jared Thomas	.240	8-5	25	7	6	1	0	1	3	10	.400	3	1	5	0	.345	0	1	1-1	47	1	1 .980
31 Isaac Quinones	.222	9-1	9	1	2	0	0	0	0	2	.222	1	1	3	0	.364	0	1	0-0	7	0	0 1.000
35 Chad Crosbie	.200	5-0	5	1	1	1	0	0	0	2	.400	0	1	3	0	.333	0	0	0-0	2	1	0 1.000
41 Chet Moore	.167	5-0	6	0	1	0	0	0	0	1	.167	0	0	3	0	.167	0	0	0-0	1	0	0 1.000
0 Mykanthony Valdez	.000	3-0	4	0	0	0	0	0	0	0	.000	0	0	3	0	.000	0	0	0-0	0	0	0 .000
40 Austin Pollak	.000	3-0	3	0	0	0	0	0	0	0	.000	0	0	3	0	.000	0	0	0-0	2	1	0 1.000
61 Yordani Carmona	.000	1-0	1	0	0	0	0	0	0	0	.000	0	0	0	0	.000	0	0	0-0	0	0	0 .000
9 Josh Lauck	.000	4-0	1	0	0	0	0	0	1	0	.000	4	0	0	0	.800	0	0	0-0	0	1	1 .500
Totals	.246	12	399	71	98	10	0	12	66	144	.361	66	14	102	3	.368	5	3	11-18	330	93	11 .975
Opponents	.209	12	407	45	85	12	0	9	38	124	.305	39	8	154	7	.288	4	3	12-15	310	111	15 .966

LOB - Team (106), Opp (86). DPs turned - Team (7), Opp (3).

(All games Sorted by Earned run avg)

Player	era	w-l	app gs	cg	sho	sv	ip	h	r	er	bb	so	2b	3b	hr	b/avg	wp	hp	bk s	fa s	<u>ha</u>
53 Brian Van Belle	0.00	2-0	3 3	0	0/0	0	20.0	11	1	0	2	33	0	0	0	.157	1	0	0	0	0
7 Chris McMahon	1.45	2-0	3 3	0	0/0	0	18.2	14	3	3	5	30	2	0	0	.209	3	2	0	1	0
21 Slade Cecconi	4.70	1-1	3 3	0	0/0	o	15.1	9	8	8	5	23	2	0	2	.170	1	2	0	1	1
10 JP Gates	0.00	0-0	6 0	0	0/1	0	5.0	1	0	0	1	5	0	0	0	.059	1	0	0	0	0
52 Jake Garland	1.93	1-0	6 0	0	0/1	0	9.1	7	2	2	5	12	2	0	0	.212	1	0	0	1	0
14 Carson Palmquist	2.25	1-0	5 0	0	0/0	0	8.0	2	3	2	4	10	1	0	0	.077	0	1	0	0	0
99 Daniel Federman	3.38	0-1	5 0	0	0/0	2	5.1	6	2	2	1	6	3	0	0	.300	0	1	0	0	1
47 Tyler Keysor	4.05	0-0	6 0	0	0/0	0	6.2	4	3	3	3	8	0	0	2	.160	0	0	1	1	0
17 Spencer Bodanza	4.50	0-0	4 0	0	0/1	0	4.0	2	3	2	4	6	0	0	1	.167	0	1	0	0	1
19 Alex Munroe	5.40	0-0	5 0	0	0/1	0	3.1	4	4	2	1	5	0	0	1	.267	1	0	0	0	0
22 Albert Maury, Jr.	7.36	0-0	5 0	0	0/1	0	3.2	9	3	3	1	3	1	0	0	.450	0	0	0	0	0
18 Alex McFarlane	7.56	1-2	5 3	0	0/1	0	8.1	11	7	7	5	11	1	0	2	.297	2	0	0	0	0
61 Yordani Carmona	9.00	0-0	2 0	0	0/1	0	2.0	4	2	2	1	1	0	0	0	.444	0	0	0	0	0
32 Alex Ruiz	81.00	0-0	2 0	0	0/0	0	0.1	1	4	3	1	1	0	0	1	.333	1	1	1	0	0
Totals	3.19	8-4	12 12	0	1/1	2	110.0	85	45	39	39	154	12	0	9	.209	11	8	2	4	3
Opponents	5.40	4-8	12 12	0	0/0	2	103.1	98	71	62	66	102	10	0	12	.246	13	14	1	5	3

PB - Team (4), Del Castillo 3, Thomas, J. 1.



2019 Miami Hurricanes Baseball Conference statistics for Miami (FL) (as of May 18, 2019) (ACC games only Sorted by Batting avg)



Record: 18-12 Home: 9-6 Away: 9-6 ACC: 18-12

Player	avg	gp-gs	ab	r	h	2b	3b	hr	rbi	tb	slg%	bb	hp	so (gdp	ob%	sf	sh	sb-att	ро	а	<u>e</u>	fld%
16 Raymond Gil	.321	29-28	106	18	34	11	0	4	17	57	.538	13	0	38	1	.395	0	0	0-0	15	33	7	.873
10 JP Gates	.320	24-21	75	9	24	6	0	2	13	36	.480	7	1	23	0	.376	2	0	0-0	1	2	0	1.000
2 Freddy Zamora	.303	24-24	99	19	30	3	0	4	22	45	.455	12	2	15	3	.383	2	0	8-10	29	52	13	.862
24 Michael Amditis	.295	29-29	105	17	31	5	0	5	16	51	.486	12	1	13	4	.373	0	1	0-0	255	22	6	.979
51 Tony Jenkins	.269	23-8	26	9	7	1	1	0	2	10	.385	7	2	6	0	.457	0	0	1-2	28	0	0	1.000
44 Adrian Del Castillo	.254	30-30	114	23	29	6	0	6	28	53	.465	14	3	19	2	.343	3	0	1-1	46	3	0	1.000
28 Jordan Lala	.252	30-30	111	24	28	3	1	1	4	36	.324	28	4	23	1	.420	0	0	12-17	80	1	2	.976
27 Anthony Vilar	.248	30-30	113	15	28	5	0	2	15	39	.345	25	1	27	4	.388	0	1	0-0	37	83	2	.984
30 Alex Toral	.248	30-30	105	19	26	2	0 :	11	28	61	.581	16	1	37	0	.347	2	0	1-1	226	13	2	.992
			i														ı						
40 Austin Pollak	1.000	1-0	1	0	1	0	0	0	0	1	1.000	0	0	0	0	1.000	0	0	0-0	0	0	0	.000
43 Gabe Rivera	.227	18-13	44	9	10	2	1	1	7	17	.386	5	1	14	2	.320	0	0	1-1	23	0	0	1.000
4 Dylan Cloonan	.214	9-8	28	3	6	1	0	1	4	10	.357	2	0	9	0	.258	1	0	0-0	14	1	0	1.000
38 Luis Tuero	.200	2-1	5	1	1	1	0	0	0	2	.400	0	0	1	0	.200	0	0	0-0	0	0	0	.000
9 Willy Escala	.185	18-7	27	4	5	2	0	0	2	7	.259	2	0	8	1	.241	0	1	2-2	12	21	1	.971
35 Chad Crosbie	.167	17-8	30	4	5	0	0	1	4	8	.267	3	0	8	0	.235	1	1	1-2	10	0	0	1.000
31 Isaac Quinones	.167	7-0	6	0	1	0	0	0	1	1	.167	0	0	0	0	.167	0	0	0-0	4	0	0	1.000
41 Chet Moore	.111	7-2	9	1	1	0	0	0	0	1	.111	0	0	3	0	.111	0	0	0-0	1	0	0	1.000
13 Tyler Paige	.000	3-0	1	1	0	0	0	0	0	0	.000	0	0	1	0	.000	0	0	0-0	0	0	0	.000
7 Chris McMahon	.000	1-1	0	0	0	0	0	0	0	0	.000	0	0	0	0	.000	0	0	0-0	0	8	0	1.000
Totals	.266	30	1005	176	267	48	3	38	163	435	.433	146	16	245	18	.364	11	4	27-36	795	266	37	.966
Opponents	.263	30	1039	156	273	55	4	23	137	405	.390	122	27	279	14	.353	7	14	22-28	788	250	19	.982

LOB - Team (218), Opp (258). DPs turned - Team (19), Opp (23).

(ACC games only Sorted by Earned run avg)

Player	era	w-l	app gs	сg	sho	sv	ip	h	r	er	bb	so	2b	3b	hr	b/avg	wp	hp	bk:	sfa	sha_
99 Daniel Federman	3.60	3-4	20 0	0	0/2	3	30.0	27	16	12	10	36	5	0	3	.237	2	2	0	3	2
53 Brian Van Belle	4.03	5-1	10 10	0	0/1	0	58.0	58	28	26	18	52	14	1	7	.253	2	7	0	0	0
7 Chris McMahon	4.70	2-2	8 8	0	0/1	0	38.1	32	21	20	16	41	7	0	2	.230	0	2	0	0	3
14 Evan McKendry	5.85	3-2	8 8	0	0/1	0	40.0	53	29	26	14	42	11	0	5	.312	3	5	0	1	1
32 Alex Ruiz	0.00	0-0	2 0	0	0/0	0	1.2	1	0	0	1	2	0	0	0	.167	0	0	0	0	0
36 Jeremy Cook	1.42	0-1	8 0	0	0/0	0	6.1	3	1	1	7	2	0	0	0	.136	2	1	0	0	0
19 Mark Mixon	1.80	2-0	12 0	0	0/1	0	10.0	14	6	2	3	10	2	1	0	.341	1	0	1	0	2
0 Greg Veliz	2.57	0-1	18 0	0	0/2	8	21.0	14	8	6	14	34	3	0	1	.187	3	3	0	0	1
10 JP Gates	3.12	1-0	9 0	0	0/1	0	8.2	4	4	3	13	7	0	0	1	.160	0	0	0	0	2
47 Tyler Keysor	3.38	2-0	9 1	0	0/1	0	18.2	23	11	7	7	17	2	0	1	.280	2	3	0	0	0
21 Slade Cecconi	6.00	0-1	4 3	0	0/0	0	18.0	21	12	12	3	22	6	1	1	.280	1	2	1	2	0
55 Bailey Mantilla	11.37	0-0	8 0	0	0/1	0	6.1	10	8	8	6	7	1	0	0	.385	1	0	0	0	2
22 Albert Maury, Jr.	12.38	0-0	10 0	0	0/0	0	8.0	13	12	11	10	7	4	1	2	.371	3	2	0	1	1
Totals	4.55	18-12	30 30	0	4/4	11	265.0	273	156	134	122	279	55	4	23	.263	20	27	2	7	14
Opponents	5.62	12-18	30 30	0	0/0	8	262.2	267	176	164	146	245	48	3	38	.266	33	16	2	11	4

PB - Team (4), Amditis, M. 4, Opp (6). Pickoffs - Team (2), Van Belle, B 1, Veliz, G. 1, Opp (5).



2020 Miami Hurricanes Baseball Game Results for Miami (FL) (as of Mar 04, 2020) (All games)



Date	Opponent		Score	Inns	Overall	ACC	Pitcher of record	Attend	Time
Feb 14, 2020	RUTGERS	W	2-1	9	1-0-0	0-0-0	Van Belle, B (W 1-0)	2700	2:59
Feb 15, 2020	RUTGERS	W	8-2	9	2-0-0	0-0-0	McMahon, C. (W 1-0)	2385	3:29
Feb 16, 2020	RUTGERS	W	13-6	9	3-0-0	0-0-0	Cecconi, S. (W 1-0)	2443	3:26
Feb 19, 2020	KENT STATE	W	12-0	9	4-0-0	0-0-0	McFarlane, A (W 1-0)	2213	2:53
Feb 21, 2020	#2 FLORIDA	L	1-2	(11)	4-1-0	0-0-0	Federman, D. (L 0-1)	4046	3:20
Feb 22, 2020	#2 FLORIDA	L	4-7	(10)	4-2-0	0-0-0	McFarlane, A (L 1-1)	4172	4:00
Feb 23, 2020	#2 FLORIDA	L	3-5	9	4-3-0	0-0-0	Cecconi, S. (L 1-1)	3554	2:56
Feb 26, 2020	USF	W	7-5	9	5-3-0	0-0-0	Palmquist, C (W 1-0)	2016	3:18
Feb 28, 2020	TOWSON	W	2-1	9	6-3-0	0-0-0	Van Belle, B (W 2-0)	2431	2:44
Feb 29, 2020	TOWSON	W	8-2	9	7-3-0	0-0-0	McMahon, C. (W 2-0)	2349	3:01
Mar 01, 2020	TOWSON	W	9-3	9	8-3-0	0-0-0	Garland, J. (W 1-0)	2376	3:22
Mar 04, 2020	at Florida Atlantic	L	2-11	9	8-4-0	0-0-0	McFarlane, A (L 1-2)	1166	3:20

^{* =} Conference game

⁽⁾ extra inning game

2020 Miami Hurricanes Baseball Team Game-by-Game for Miami (FL) (as of Mar 04, 2020) Batting (All games)

Date	Opponent	ab	r	h	rbi	2b	3b	hr	tb	bb	ibb	sb	cs	hbp	sac	sf	gdp	k	ро	а	е	lob	avg
Feb 14	RUTGERS	30	2	8	2	1	0	0	9	3	1	0	3	1	0	0	0	9	27	7	0	8	.267
Feb 15	RUTGERS	34	8	11	8	1	0	4	24	7	0	0	0	0	0	0	1	7	27	10	1	9	.297
Feb 16	RUTGERS	36	13	12	9	4	0	0	16	10	0	2	2	4	1	0	0	8	27	5	1	14	.310
Feb 19	KENT STATE	34	12	11	12	1	0	2	18	8	0	1	1	2	0	1	0	8	27	13	0	9	.313
Feb 21	FLORIDA	36	1	3	1	1	0	0	4	4	1	0	0	0	0	1	0	10	33	8	2	7	.265
Feb 22	FLORIDA	39	4	11	4	0	0	1	14	7	2	2	0	0	0	1	1	12	30	10	3	13	.268
Feb 23	FLORIDA	31	3	4	3	0	0	1	7	4	0	1	0	2	0	1	0	11	27	4	0	8	.250
Feb 26	USF	35	7	12	7	1	0	2	19	4	0	0	1	1	0	0	0	9	27	9	0	8	.262
Feb 28	TOWSON	28	2	5	2	1	0	0	6	4	0	0	0	0	1	0	1	5	27	7	0	7	.254
Feb 29	TOWSON	32	8	6	8	0	0	2	12	4	0	2	0	0	0	1	0	5	27	8	0	5	.248
Mar 01	TOWSON	30	9	8	8	0	0	0	8	6	0	1	0	3	1	0	0	7	27	6	2	7	.249
Mar 04	at Florida Atlantic	34	2	7	2	0	0	0	7	5	0	2	0	1	0	0	0	11	24	6	2	11	.246
Totals		399	71	98	66	10	0	12	144	66	4	11	7	14	3	5	3	102	330	93	11	106	.246

2020 Miami Hurricanes Baseball Team Game-by-Game for Miami (FL) (as of Mar 04, 2020) Pitching (All games)

Date	Opponent	ip	h	r	er	bb	so	2b	3b	hr	wp	bk	hbp	dp	ibb	score	w-l	sv	era
Feb 14	RUTGERS	9.0	5	1	1	2	14	0	0	1	0	0	1	1	0	2-1	1-0	1	1.00
Feb 15	RUTGERS	9.0	6	2	2	1	13	1	0	0	1	0	1	1	0	8-2	2-0	1	1.50
Feb 16	RUTGERS	9.0	6	6	4	2	14	0	0	2	1	1	2	0	0	13-6	3-0	1	2.33
Feb 19	KENT STATE	9.0	4	0	0	4	10	0	0	0	0	0	1	2	0	12-0	4-0	1	1.75
Feb 21	FLORIDA	11.0	8	2	1	2	14	2	0	0	0	0	0	1	0	1-2	4-1	1	1.53
Feb 22	FLORIDA	10.0	12	7	7	4	14	2	0	1	3	0	0	1	1	4-7	4-2	1	2.37
Feb 23	FLORIDA	9.0	6	5	5	2	15	2	0	2	0	0	1	0	0	3-5	4-3	1	2.73
Feb 26	USF	9.0	11	5	5	5	7	0	0	2	0	1	0	1	0	7-5	5-3	1	3.00
Feb 28	TOWSON	9.0	4	1	0	1	17	1	0	0	1	0	1	0	0	2-1	6-3	2	2.68
Feb 29	TOWSON	9.0	8	2	2	4	14	0	0	0	0	0	1	0	0	8-2	7-3	2	2.61
Mar 01	TOWSON	9.0	6	3	3	5	11	2	0	0	0	0	0	0	0	9-3	8-3	2	2.65
Mar 04	at Florida Atlantic	8.0	9	11	9	7	11	2	0	1	5	0	0	0	0	2-11	8-4	2	3.19
Totals	•	110.0	85	45	39	39	154	12	0	9	11	2	8	7	1	71-45	8-4	2	3.19



2020 Miami Hurricanes Baseball Games Summary for Miami (FL) (as of Mar 04, 2020) (All games)



Score by inn Miami (FL) Opponents	nings	1 13 4	2 8 1	3 14 4	4 5 6 3 2 5	10	7 10 2	8 3 11	9 2 5	EX 2 6		tal 71 45
	Non-Cor Home Awa Neu Dav Nigh vs Lef	Overanterende game y game y game y game t game t starte	8-4 0-0 8-4 8-3 0-1 0-0 3-1 5-3				After	tr 7 le tr te 8 le	ailing tied ading ailing tied		8-0 0-2 0-2 7-1 0-2 1-1 7-1 0-2 1-1	
	2-Rui 5+Rui Extra	n game n game n game inning	5-2 2-1 1-1 5-1 0-2		e run: ne run: e run:	n S	4-2 0-2 4-0					
	Scoring (าร	1-0 2-2		Οį	s 1 s	5-1 1-2 2-1				
		3-5 rur 6-9 rur 0+ rur	าร	0-2 4-0 2-0		s r s	5-1 2-0 1-3					
C)pponent ((1	5-1 2-1 1-1 0-1				o. mad	le 0 e 1	error: erro	s r	2-1 3-3 3-0		
	cored in 1s Opp. score Sco Opp. sco	ed in 1 ores fin	st st	6-0 1-1 7-1 1-3		Out-hit opponent Out-hit by opponent Hits are tied						
Record whe Runs 0 W-L 0-0	n team se 1 0-1	cores: 2 2-1	3 0-1	4 0-1	5 0-0		6)-0	7 1-0	8 2-		9 1-0	10+ 2-0
Record whe Runs 0 W-L 1-0	1	ent sco 2 2-1	3	4 0-0	5 1-1		6 0	7 0-1	8 0-		9 0-0	10+ 0-1
Record whe Inn. 1 W-L 5-0	2	3 6-1	: 4 7-0	5 7-0	6 8-0		7 '-1	8 7-1				
Record whe Inn. 1 W-L 1-1	2	3	4	5 0-3	6 0-2		7)-2	8 0-2				
Record whe Inn. 1 W-L 2-3	2	er: 3 2-1	4 1-2	5 1-1	6 0-2		7 1	8 1-1				
Current losin	g streak:	1										

Longest losing streak: 1 Longest losing streak: 4 Longest losing streak: 3

Home attendance : 30685 (11 dates avg = 2789) Away attendance : 1166 (1 dates avg = 1166) Total attendance: 31851 (12 dates avg = 2654)



2020 Miami Hurricanes Baseball Miscellaneous Stats for Miami (FL) (as of Mar 04, 2020) (All games)



Multiple Hit Games	2	3	4	5+	Total
27 Anthony Vilar	4	-	-	-	4
44 Adrian Del Castillo	2	2	-	-	4
30 Alex Toral	3	-	-	-	3
51 Tony Jenkins	3	-	-	-	3
36 Jared Thomas	2	-	-	-	2
10 JP Gates	2	-	-	-	2
43 Gabe Rivera	2	-	-	-	2
28 Jordan Lala	1	-	-	-	1
38 Luis Tuero	1	-	-	-	1
TEAM	20	2	0	0	22

Multiple RBI Games	2	3	4	5+	Total
27 Anthony Vilar	-	3	-	-	3
30 Alex Toral	2	1	-	-	3
44 Adrian Del Castillo	2	1	-	-	3
16 Raymond Gil	1	1	-	-	2
51 Tony Jenkins	-	-	1	-	1
36 Jared Thomas	1	-	-	-	1
43 Gabe Rivera	-	-	1	-	1
38 Luis Tuero	-	1	-	-	1
TEAM	6	7	2	0	15

Hitting Streaks	Longest	Current
44 Adrian Del Castillo	8	2
10 JP Gates	5	-
38 Luis Tuero	5	5
27 Anthony Vilar	4	-
43 Gabe Rivera	4	-
51 Tony Jenkins	4	1
30 Alex Toral	4	-
16 Raymond Gil	3	2
28 Jordan Lala	3	-
36 Jared Thomas	2	2
13 Tyler Paige	1	-
31 Isaac Quinones	1	-
41 Chet Moore	1	-
35 Chad Crosbie	1	-

Reached Base Streaks	Longest	Current
44 Adrian Del Castillo	8	2
51 Tony Jenkins	7	7
28 Jordan Lala	6	4
27 Anthony Vilar	6	6
38 Luis Tuero	5	5
10 JP Gates	5	-
16 Raymond Gil	4	2
43 Gabe Rivera	4	-
30 Alex Toral	4	-
31 Isaac Quinones	3	-
13 Tyler Paige	2	1
36 Jared Thomas	2	2
9 Josh Lauck	2	1
35 Chad Crosbie	1	1
41 Chet Moore	1	-



2020 Miami Hurricanes Baseball Miscellaneous Stats for Miami (FL) (as of Mar 04, 2020) (All games)



Starting Lineup By Position (Team W-L record when starter)

PITCHER: 21 Slade Cecconi 18 Alex McFarlane (2-1) (2-1) 3 3 3 (2-1) 7 Chris McMahon 53 Brian Van Belle (2-1)CATCHER: 44 Adrian Del Castillo (6-3)(2-1)36 Jared Thomas FIRST BASE: (8-4)30 Alex Toral 12 SECOND BASE: 13 Tyler Paige (4-3)(4-1)38 Luis Tuero THIRD BASE: 16 Raymond Gil 12 (8-4) SHORTSTOP: 12 (8-4) 27 Anthony Vilar LEFT FIELD: 28 Jordan Lala 12 (8-4) CENTER FIELD: 51 Tony Jenkins 12 (8-4)RIGHT FÍELD: 43 Gabe Rivera (6-3)36 Jared Thomas (2-0)44 Adrian Del Castillo (0-1)**DESIGNATED HITTER:** 10 JP Gates (5-3) (2-0) 8 44 Adrian Del Castillo 2 31 Isaac Quinones 1 (1-0)43 Gabe Rivera (0-1)

Starting Lineup By Lineup Spot (Team W-L record when starter)

LEADOFF:		
28 Jordan Lala 2ND SPOT:	12	(8-4)
27 Anthony Vilar 51 Tony Jenkins 36 Jared Thomas 3RD SPOT:	6 4 2	(3-3) (3-1) (2-0)
44 Adrian Del Castillo 16 Raymond Gil CLEANUP:	10 2	(7-3) (1-1)
16 Raymond Gil 44 Adrian Del Castillo 5TH SPOT:	10 2	(7-3) (1-1)
30 Alex Toral 10 JP Gates 6TH SPOT:	10 2	(8-2) (0-2)
43 Gabe Rivera 36 Jared Thomas 10 JP Gates 31 Isaac Quinones 7TH SPOT:	8 2 1 1	(5-3) (1-1) (1-0) (1-0)
27 Anthony Vilar 30 Alex Toral 51 Tony Jenkins 10 JP Gates 36 Jared Thomas 8TH SPOT:	5 2 2 2 1	(5-0) (0-2) (1-1) (1-1) (1-0)
51 Tony Jenkins 10 JP Gates 43 Gabe Rivera 38 Luis Tuero 27 Anthony Vilar 9TH SPOT:	6 3 1 1 1	(4-2) (3-0) (1-0) (0-1) (0-1)
13 Tyler Paige 38 Luis Tuero 43 Gabe Rivera	7 4 1	(4-3) (4-0) (0-1)



2020 Miami Hurricanes Baseball Miscellaneous Stats for Miami (FL) (as of Mar 04, 2020) (All games)



STARTERS SUMMARY

		Position											Batting Order								
Player	GS	р	С	1b	2b	3b	SS	lf	cf	rf	of	dh	1st	2nd	3rd	4th	5th	6th	7th	8th	9th
51 Tony Jenkins	12								12					4					2	6	
30 Alex Toral	12			12													10		2		
28 Jordan Lala	12							12					12								
27 Anthony Vilar	12						12						١.	6					5	1	
16 Raymond Gil	12					12									2	10					
44 Adrian Del Cas	12		9							1		2	١.		10	2					
43 Gabe Rivera	10									9		1						8		1	1
10 JP Gates	8											8	١.				2	1	2	3	
13 Tyler Paige	7				7								.								7
36 Jared Thomas	5		3							2			١.	2				2	1		
38 Luis Tuero	5				5															1	4
21 Slade Cecconi	3	3											١.								
7 Chris McMahon	3	3											.								
18 Alex McFarlane	3	3											١.								
53 Brian Van Belle	3	3																			
31 Isaac Quinones	1											1						1			