

2019 MIAMI BASEBALL GAME NOTES

Contact: David Villavicencio • Miami Athletic Communications • 5821 San Amaro Drive • Coral Gables, FL 33146
Website: HurricaneSports.com • Facebook • Twitter • Instagram: @CanesBaseball
Home to Four National Championships (1982, 1985, 1999, 2001) and 45 NCAA Postseason Appearances

SERIES INFORMATION

Date: Wednesday, March 27, 2019 Game Time (ET): 6:30 p.m.

Site: Boca Raton, Fla. | FAU Baseball Stadium (1,700)

TV: FAUSports.TV

Student Radio: WVUM 90.5 FM | WVUM.org (all games)

Twitter Updates: @CanesBaseball / @MiamiHurricanes

Live Stats: HurricaneSports.com **Postgame Recap:** HurricaneSports.com

Series History: Miami leads, 62-17 Coral Gables: Miami leads, 52-13 Boca Raton: Miami leads, 9-4 Neutral Site: Miami leads, 1-0

First Meeting: March 5, 1982 - Miami won, 18-4 Last Meeting: Feb. 20, 2019 - Miami won, 11-4

Streak: Miami, one win

MIAMI 15-9, 3-6 ACC

2018: 28-26, 16-13 ACC (third place, Coastal) **Last Game:** May 24. 2018 (Durham, N.C.)

1-7 loss, Clemson

Head Coach: Gino DiMare (Miami, 1992)
DI Career: 15-9 (first season)
15-9 (first season)

vs. FAU: 1-0

Proj. Starter: FR RHP Slade Cecconi (3-1, 2.45 ERA)

FAU 16-8, 5-1 C-USA

2018: 43-19-1, 19-8-1 C-USA (3rd place, C-USA) **Last Game:** June 4, 2018 (Gainesville, Fla.)

2-5 loss, at Florida (Gainesville regional)

 Head Coach:
 John McCormack (Lynn, 1990)

 DI Career:
 376-230-2 (11th season)

 at Miami:
 376-230-2 (11th season)

Twitter: @FAU_Baseball

Proj. Starter: R-SO RHP Ryan Sandberg (0-1, 2.89 ERA)



GAME 25

BOCA RATON, Fla. (FAU Baseball Stadium)



MIAMI HURRICANES (15-9, 3-6 ACC)

Head Coach: Gino DiMare (Miami. 1992)

Career Division | Record: 15-9 (first season) | Record at Miami: 15-9 (first season)

ZAUZ COD

FLORIDA ATLANTIC OWLS (16-8, 5-1 C-USA)


Head Coach: John McCormack (Lynn, 1990)

Career Division I Record: 376-230-2 (11th season) | Record at FAU: 376-230-2 (11th season)

WEEKEND STORYLINES & NEWS

- Miami travels to **FAU** for the second of three midweek games between the the Hurricanes and Owls in the 2019 season.
- The Canes lead the all-time series, 62-17, and won the last meeting beetwen the clubs, 11-4, on February 20 in Coral Gables, Fla.
- Freshman right-hander Slade Cecconi (3-1, 2.45 ERA) will try to beat FAU again after winning his first career start on Feb. 20.
- In his last outing vs. FAU, Cecconi allowed three runs (two earned) on four hits while striking out five over five innings.
- Sophomore Raymond Gil is seventh in the ACC with a .353 batting average and 11 of his 30 hits in 2019 are for extra bases.
- Miami has two of the top 10 run producers in the ACC: Alex Toral (5th, 27) and Adrian Del Castillo (10th, 25).
- First baseman Alex Toral is second in the ACC with 11 home runs. Miami's 30 home runs are tied for second in the ACC.
- Freshman **Adrian Del Castillo** has hit safely in 23 of 24 games in 2019 and his nine doubles are tied for sixth in the ACC.
- Freshman **Jordan Lala** is tied for first in the ACC with 14 stolen bases and fourth in the league with 26 runs scored.
- The Canes, who finished 28-26 a season ago, added a recruiting class ranked No. 10 nationwide by Baseball America and D1 Baseball to a group of 19 returning players from a 2018 team that finished 16-13 in ACC play.
- Miami has qualified for the College World Series 25 times the second-most of any program nationwide, trailing only Texas (36). The Hurricanes' four national championships (1982, 1985, 1999, 2001) are tied for fifth-most all-time.

PROJECTED STARTERS



Miami: RHP **Slade Cecconi** 3-1, 2.45 ERA, 29.1 IP



<u>FAU</u>: RHP **Ryan Sandberg** 0-1, 2.89 ERA, 18.2 IP

	POTENTIAL STARTING LINEUP										
Pos.	#	Player	AVG	AB	R	Н	2B	3B	HR	RBI	SB-SBA
C	24	Michael Amditis	.288	59	9	17	1	0	3	10	1-2
1B	30	Alex Toral	.241	87	19	21	1	0	11	27	0-0
2B SS	27	Anthony Vilar	.299	87	16	26	7	0	1	13	0-0
SS	16	Freddy Zamora	.341	91	22	31	9	0	5	23	4-6
3B	16	Raymond Gil	.353	85	13	30	6	0	5	12	1-1
LF	4	Dylan Cloonan	.244	45	5	11	2	0	1	4	1-2
CF	28	Jordan Lala	.325	77	26	25	2	0	1	5	14-15
RF	41	Chet Moore	.167	18	2	3	0	0	0	1	0-0
DH	44	Adrian Del Castillo	.316	98	18	31	9	0	2	25	<u>1-1</u>
INF	9	Willy Escala	.278	18	5	5	1	1	0	3	1-1
OF	35	Chad Crosbie	.172	29	2	5	0	0	0	2	3-3
OF	51	Tony Jenkins	.173	52	12	9	1	0	0	5	8-8
UT	10	JP Gates	.556	9	1	5	1	0	1	5	0-0



DATE	′ (6-2)		
		OPPONENT	TIME / RESULT
FEB 9	Saturday	FanFest & Alumni Game (exh.)	
FEB. 15	Friday	RUTGERS%	W, 19-3
FEB. 16	Saturday	RUTGERS%	W, 7-1
FEB. 17	Sunday	RUTGERS^	W, 9-3
FEB. 20	Wednesday	FAU	W, 11-4
Feb. 22	Friday	at #4 Florida	W, 5-2
Feb. 23	Saturday	at #4 Florida	L, 3-9
Feb. 24	Sunday	at #4 Florida	L, 1-4
Feb. 27	Wednesday	at FIU#	W, 10-8
MARCH (9	-7)		
DATE		OPPONENT	TIME / RESULT
MAR. 1	Friday	UMBC%	W, 8-2
MAR. 2	Saturday	UMBC	W, 3-2
MAR. 3	Sunday	UMBC%	W, 20-1
MAR. 6	Wednesday	APPALACHIAN STATE	W, 6-1
MAR. 8	Friday	GEORGIA TECH*	L, 4-5 (10 inn.)
MADO	Caturday	GEORGIA TECH*%	W. 6-5
MAR. 10	Sunday	GEORGIA TECH 76 GEORGIA TECH*^	W, 9-6
MAR. 12	Tuesday	JACKSON STATE	W, 4-3
MAR. 12	Wednesday	JACKSON STATE JACKSON STATE	w, 4-3 W, 8-1
MAR. 13 Mar. 15	weanesaay Fridav		
		at #8 North Carolina* at #8 North Carolina*	W, 6-4
Mar. 16	Saturday		L, 3-9
Mar. 17	Sunday	at #8 North Carolina*	L, 5-8
MAR. 19	Tuesday	COLUMBIA	Cancelled
MAR. 20		COLUMBIA	L, 2-4
MAR. 22	Friday	NC STATE*	L, 3-6
MAR. 23	Saturday	NC STATE*	L, 6-7
MAR. 24	Sunday	NC STATE*%^	L, 4-6
Mar. 27	Wednesday	at FAU	6:30 p.m.
Mar. 29	Friday	at Pittsburgh*	6 p.m.
Mar. 30	Saturday	at Pittsburgh*	3 p.m.
Mar. 31	Sunday	at Pittsburgh*	1 p.m.
ADDII (O (2)		
APRIL (0-0 Date		OPPONENT	TIME / RESULT
APR. 3	Wednesday	FAU	6 p.m.
APR. 5	Friday	FLORIDA STATE*	7 p.m.
APR. 6	Saturday	FLORIDA STATE*%^	7 p.m.
APR. 7	Sunday	FLORIDA STATE*^	1 p.m.
		FGCU	6 p.m.
APR. 9	Tuesday		
APR. 9	Tuesday Wednesday	at FGCU	
APR. 9 Apr. 10	Wednesday Friday	at. FGCU	6:30 p.m.
APR. 9 Apr. 10 Apr. 12	Wednesday Friday	at Virginia*	6 p.m.
APR. 9 Apr. 10 Apr. 12 Apr. 13	Wednesday Friday Saturday	at Virginia* at Virginia*	6 p.m. 4 p.m.
APR. 9 Apr. 10 Apr. 12 Apr. 13 Apr. 14	Wednesday Friday Saturday Sunday	at Virginia* at Virginia* at Virginia*	6 p.m. 4 p.m. 1 p.m.
APR. 9 Apr. 10 Apr. 12 Apr. 13 Apr. 14 Apr. 16	Wednesday Friday Saturday Sunday Tuesday	at Virginia* at Virginia* at Virginia* FGCU	6 p.m. 4 p.m. 1 p.m. 6 p.m.
APR. 9 Apr. 10 Apr. 12 Apr. 13 Apr. 14 Apr. 16 Apr. 18	Wednesday Friday Saturday Sunday Tuesday Thursday	at Virginia* at Virginia* at Virginia* FGCU at Louisville*	6 p.m. 4 p.m. 1 p.m. 6 p.m. 6 p.m.
APR. 9 Apr. 10 Apr. 12 Apr. 13 Apr. 14 Apr. 16 Apr. 18 Apr. 19	Wednesday Friday Saturday Sunday Tuesday Thursday Friday	at Virginia* at Virginia* at Virginia* FGCU at Louisville* at Louisville*	6 p.m. 4 p.m. 1 p.m. 6 p.m. 6 p.m. 6 p.m.
APR. 9 Apr. 10 Apr. 12 Apr. 13 Apr. 14 Apr. 16 Apr. 18 Apr. 19 Apr. 20	Wednesday Friday Saturday Sunday Tuesday Thursday Friday Saturday	at Virginia* at Virginia* at Virginia* FGCU at Louisville* at Louisville* at Louisville*	6 p.m. 4 p.m. 1 p.m. 6 p.m. 6 p.m. 6 p.m. 1 p.m.
APR. 9 Apr. 10 Apr. 12 Apr. 13 Apr. 14 Apr. 16 Apr. 18 Apr. 19 Apr. 20 APR. 24	Wednesday Friday Saturday Sunday Tuesday Thursday Friday Saturday Wednesday	at Virginia* at Virginia* at Virginia* FGCU at Louisville* at Louisville* at Louisville* FIU#^	6 p.m. 4 p.m. 1 p.m. 6 p.m. 6 p.m. 6 p.m. 1 p.m. 6 p.m.
APR. 9 Apr. 10 Apr. 12 Apr. 13 Apr. 14 Apr. 16 Apr. 18 Apr. 19 Apr. 20 APR. 24 APR. 26	Wednesday Friday Saturday Sunday Tuesday Thursday Friday Saturday Wednesday Friday	at Virginia* at Virginia* at Virginia* FGCU at Louisville* at Louisville* FIU#^ VIRGINIA TECH*%	6 p.m. 4 p.m. 1 p.m. 6 p.m. 6 p.m. 6 p.m. 1 p.m. 7 p.m.
APR. 9 Apr. 10 Apr. 12 Apr. 13 Apr. 14 Apr. 16 Apr. 18 Apr. 19 Apr. 20 APR. 24 APR. 26 APR. 27	Wednesday Friday Saturday Sunday Tuesday Thursday Friday Saturday Wednesday Friday Saturday	at Virginia* at Virginia* at Virginia* FGCU at Louisville* at Louisville* at Louisville* VIRGINIA TECH*% VIRGINIA TECH*%	6 p.m. 4 p.m. 1 p.m. 6 p.m. 6 p.m. 6 p.m. 1 p.m. 6 p.m. 7 p.m.
APR. 9 Apr. 10 Apr. 12 Apr. 13 Apr. 14 Apr. 16 Apr. 18 Apr. 19 Apr. 20 APR. 24 APR. 26	Wednesday Friday Saturday Sunday Tuesday Thursday Friday Saturday Wednesday Friday	at Virginia* at Virginia* at Virginia* FGCU at Louisville* at Louisville* FIU#^ VIRGINIA TECH*%	6 p.m. 4 p.m. 1 p.m. 6 p.m. 6 p.m. 6 p.m. 1 p.m. 7 p.m.
APR. 9 Apr. 10 Apr. 12 Apr. 13 Apr. 14 Apr. 16 Apr. 18 Apr. 19 Apr. 20 APR. 24 APR. 26 APR. 27	Wednesday Friday Saturday Sunday Tuesday Thursday Friday Saturday Wednesday Friday Saturday Saturday	at Virginia* at Virginia* at Virginia* FGCU at Louisville* at Louisville* at Louisville* VIRGINIA TECH*% VIRGINIA TECH*%	6 p.m. 4 p.m. 1 p.m. 6 p.m. 6 p.m. 6 p.m. 1 p.m. 6 p.m. 7 p.m.
APR. 9 Apr. 10 Apr. 12 Apr. 13 Apr. 14 Apr. 16 Apr. 18 Apr. 19 Apr. 20 APR. 24 APR. 26 APR. 27 APR. 28	Wednesday Friday Saturday Sunday Tuesday Thursday Friday Saturday Wednesday Friday Saturday Saturday	at Virginia* at Virginia* at Virginia* FGCU at Louisville* at Louisville* at Louisville* VIRGINIA TECH*% VIRGINIA TECH*%	6 p.m. 4 p.m. 1 p.m. 6 p.m. 6 p.m. 6 p.m. 1 p.m. 6 p.m. 7 p.m.
APR. 9 Apr. 10 Apr. 12 Apr. 13 Apr. 14 Apr. 16 Apr. 18 Apr. 19 Apr. 20 APR. 24 APR. 25 APR. 27 APR. 28	Wednesday Friday Saturday Sunday Tuesday Thursday Friday Saturday Wednesday Friday Saturday Saturday Saturday	at Virginia* at Virginia* at Virginia* fGCU at Louisville* at Louisville* at Louisville* fIU#^ VIRGINIA TECH*% VIRGINIA TECH*% VIRGINIA TECH*%	6 p.m. 4 p.m. 1 p.m. 6 p.m. 6 p.m. 6 p.m. 1 p.m. 7 p.m. 7 p.m. 1 p.m.
APR. 9 Apr. 10 Apr. 12 Apr. 12 Apr. 14 Apr. 16 Apr. 18 Apr. 19 Apr. 20 APR. 24 APR. 26 APR. 27 APR. 28	Wednesday Friday Saturday Sunday Tuesday Thursday Friday Saturday Wednesday Friday Saturday Saturday Saturday Saturday Saturday	at Virginia* at Virginia* at Virginia* fGCU at Louisville* at Louisville* at Louisville* VIRGINIA TECH*% VIRGINIA TECH*% VIRGINIA TECH*% OPPONENT	6 p.m. 4 p.m. 1 p.m. 6 p.m. 6 p.m. 6 p.m. 1 p.m. 7 p.m. 7 p.m. 1 p.m.
APR. 9 Apr. 10 Apr. 12 Apr. 12 Apr. 14 Apr. 16 Apr. 18 Apr. 19 Apr. 20 APR. 24 APR. 26 APR. 27 APR. 28 MAY (0-0) DATE MAY 3	Wednesday Friday Saturday Sunday Tuesday Thursday Friday Saturday Wednesday Friday Saturday Saturday Saturday Saturday DAY Friday	at Virginia* at Virginia* at Virginia* at Virginia* FGCU at Louisville* at Louisville* at Louisville* VIRGINIA TECH*% VIRGINIA TECH*% VIRGINIA TECH*% VIRGINIA TECH*% OPPONENT BETHUNE-COOKMAN	6 p.m. 4 p.m. 1 p.m. 6 p.m. 6 p.m. 6 p.m. 7 p.m. 7 p.m. 7 p.m. 1 p.m.
APR. 9 Apr. 10 Apr. 12 Apr. 12 Apr. 14 Apr. 16 Apr. 16 Apr. 19 Apr. 20 APR. 26 APR. 27 APR. 28 MAY (0-0) DATE MAY 3 MAY 4 MAY 5	Wednesday Friday Saturday Sunday Tuesday Thursday Friday Saturday Wednesday Friday Saturday Saturday Saturday Saturday Saturday Sunday	at Virginia* at Virginia* at Virginia* at Virginia* FGCU at Louisville* at Louisville* FIU#^ VIRGINIA TECH*% VIRGINIA TECH*% VIRGINIA TECH*% OPPONENT BETHUNE-COOKMAN BETHUNE-COOKMAN BETHUNE-COOKMAN	6 p.m. 4 p.m. 1 p.m. 6 p.m. 6 p.m. 6 p.m. 7 p.m. 7 p.m. 7 p.m. 1 p.m.
APR. 9 Apr. 10 Apr. 12 Apr. 12 Apr. 14 Apr. 16 Apr. 16 Apr. 18 Apr. 20 APR. 20 APR. 24 APR. 25 APR. 27 APR. 28 MAY (0-0) DATE MAY 3 MAY 4 MAY 8	Wednesday Friday Saturday Sunday Tuesday Thursday Friday Saturday Wednesday Friday Saturday Saturday Saturday Sunday DAY Friday Saturday Sunday Wednesday	at Virginia* at Virginia* at Virginia* at Virginia* FGCU at Louisville* at Louisville* at Louisville* VIRGINIA TECH*% VIRGINIA TECH*% VIRGINIA TECH*% VIRGINIA TECH*% OPPONENT BETHUNE-COOKMAN BETHUNE-COOKMAN UCF%	6 p.m. 4 p.m. 1 p.m. 6 p.m. 6 p.m. 6 p.m. 7 p.m. 7 p.m. 7 p.m. 7 p.m. 1 p.m. 7 p.m. 7 p.m. 7 p.m.
APR. 9 Apr. 10 Apr. 12 Apr. 13 Apr. 14 Apr. 16 Apr. 18 Apr. 19 Apr. 20 APR. 24 APR. 25 APR. 27 APR. 28 MAY (0-0) DATE MAY 3 MAY 4 MAY 5 MAY 8 May 10	Wednesday Friday Saturday Sunday Tuesday Thursday Friday Saturday Wednesday Friday Saturday Saturday DAY Friday Saturday Saturday Wednesday Friday Friday Friday Saturday Friday	at Virginia* at Virginia* at Virginia* at Virginia* FGCU at Louisville* at Louisville* at Louisville* VIRGINIA TECH*% VIRGINIA TECH*% VIRGINIA TECH*% VIRGINIA TECH*% OPPONENT BETHUNE-COOKMAN BETHUNE-COOKMAN BETHUNE-COOKMAN BETHUNE-COOKMAN BETHUNE-COOKMAN BETHUNE-COOKMAN BETHUNE-COOKMAN BETHUNE-COOKMAN BETHUNE-COOKMAN BETHUNE-COOKMAN BETHUNE-COOKMAN BETHUNE-COOKMAN BETHUNE-COOKMAN BETHUNE-COOKMAN	6 p.m. 4 p.m. 1 p.m. 6 p.m. 6 p.m. 6 p.m. 7 p.m. 7 p.m. 1 p.m. 7 p.m. 1 p.m. 7 p.m. 7 p.m. 7 p.m. 7 p.m. 7 p.m. 6 p.m.
APR. 9 Apr. 10 Apr. 12 Apr. 13 Apr. 14 Apr. 16 Apr. 18 Apr. 19 Apr. 20 APR. 24 APR. 25 APR. 28 MAY (0-0) DATE MAY 3 MAY 4 MAY 5 MAY 8 May 10 May 11	Wednesday Friday Saturday Sunday Tuesday Thursday Friday Saturday Wednesday Friday Saturday Saturday DAY Friday Saturday Sunday Wednesday Friday Saturday Saturday Saturday Saturday Saturday Saturday Saturday Saturday Sunday Wednesday Friday Saturday	at Virginia* at Virginia* at Virginia* fGCU at Louisville* at Louisville* at Louisville* VIRGINIA TECH*% VIRGINIA TECH*% VIRGINIA TECH*% VIRGINIA TECH*% OPPONENT BETHUNE-COOKMAN BETHUNE-COOKMAN BETHUNE-COOKMAN BETHUNE-COOKMAN	6 p.m. 4 p.m. 1 p.m. 6 p.m. 6 p.m. 6 p.m. 7 p.m. 7 p.m. 1 p.m. 7 p.m. 7 p.m. 7 p.m. 7 p.m. 7 p.m. 6 p.m. 7 p.m. 1 p.m.
APR. 9 Apr. 10 Apr. 12 Apr. 13 Apr. 14 Apr. 16 Apr. 18 Apr. 19 Apr. 20 Apr. 20 APR. 24 APR. 25 APR. 28 MAY (0-0) DATE MAY 3 MAY 4 MAY 5 MAY 10 May 11 May 13	Wednesday Friday Saturday Sunday Tuesday Thursday Friday Saturday Wednesday Friday Saturday Saturday DAY Friday Saturday Sunday Priday Saturday Sunday Wednesday Friday Saturday Sunday Wednesday Friday Saturday Sunday Wednesday Friday Saturday Monday	at Virginia* at Virginia* at Virginia* fGCU at Louisville* at Louisville* at Louisville* fIU#^ VIRGINIA TECH*% VIRGINIA TECH*% VIRGINIA TECH*% OPPONENT BETHUNE-COOKMAN BETHUNE-COOKMAN BETHUNE-COOKMAN CUCF% at Wake Forest* at Wake Forest* at Wake Forest*	6 p.m. 4 p.m. 1 p.m. 6 p.m. 6 p.m. 6 p.m. 7 p.m. 7 p.m. 1 p.m. 7 p.m. 1 p.m. 7 p.m. 1 p.m. 6 p.m. 7 p.m. 7 p.m. 7 p.m. 7 p.m. 7 p.m. 7 p.m. 7 p.m.
APR. 9 Apr. 10 Apr. 12 Apr. 13 Apr. 14 Apr. 16 Apr. 16 Apr. 19 Apr. 20 APR. 24 APR. 24 APR. 25 APR. 28 MAY (0-0) DATE MAY 3 MAY 4 MAY 5 MAY 10 May 13 MAY 16	Wednesday Friday Saturday Tuesday Thursday Friday Saturday Wednesday Friday Saturday Saturday Saturday Sunday DAY Friday Saturday Sunday Wednesday Friday Saturday Sunday Thursday	at Virginia* at Virginia* at Virginia* at Virginia* FGCU at Louisville* at Louisville* flu#^ VIRGINIA TECH*% VIRGINIA TECH*% VIRGINIA TECH*%^ OPPONENT BETHUNE-COOKMAN BETHUNE-COOKMAN BETHUNE-COOKMAN GETHUNE-COOKMAN AUCF% at Wake Forest* at Wake Forest* at Wake Forest* at Wake Forest*@ DUKE*%	6 p.m. 4 p.m. 1 p.m. 6 p.m. 6 p.m. 6 p.m. 7 p.m. 7 p.m. 1 p.m. 7 p.m. 1 p.m. 7 p.m. 1 p.m. 7 p.m. 1 p.m. 7 p.m.
APR. 9 Apr. 10 Apr. 12 Apr. 12 Apr. 13 Apr. 14 Apr. 16 Apr. 18 Apr. 19 Apr. 20 APR. 26 APR. 27 APR. 28 MAY (0-0) DATE MAY 3 MAY 4 MAY 3 MAY 4 MAY 10 MAY 11 MAY 13 MAY 16 MAY 17	Wednesday Friday Saturday Sunday Tuesday Thursday Friday Saturday Wednesday Friday Saturday Saturday Sunday DAY Friday Saturday Sunday Wednesday Friday Saturday Sunday Thursday Friday Saturday Friday	at Virginia* at Virginia* at Virginia* at Virginia* FGCU at Louisville* At VIRGINIA TECH*% AT VIRGIN	6 p.m. 4 p.m. 1 p.m. 6 p.m. 6 p.m. 6 p.m. 7 p.m. 7 p.m. 1 p.m. 7 p.m. 1 p.m. 7 p.m. 1 p.m. 7 p.m. 6 p.m. 7 p.m.
APR. 9 Apr. 10 Apr. 12 Apr. 12 Apr. 14 Apr. 16 Apr. 16 Apr. 19 Apr. 20 APR. 20 APR. 27 APR. 28 MAY (0-0) DATE MAY 3 MAY 4 MAY 5 MAY 10 MAY 11 MAY 16 MAY 17 MAY 18	Wednesday Friday Saturday Sunday Tuesday Thursday Friday Saturday Wednesday Friday Saturday Saturday Sunday DAY Friday Saturday Sunday Wednesday Friday Saturday Saturday Thursday Friday Saturday Saturday Saturday Saturday Saturday Monday Thursday Friday Saturday Saturday Saturday	at Virginia* at Virginia* at Virginia* at Virginia* FGCU at Louisville* At VIRGINIA TECH*% AT VIRGIN	6 p.m. 4 p.m. 1 p.m. 6 p.m. 6 p.m. 6 p.m. 7 p.m. 7 p.m. 1 p.m. 6 p.m. 1
APR. 9 Apr. 10 Apr. 12 Apr. 12 Apr. 13 Apr. 14 Apr. 16 Apr. 18 Apr. 19 Apr. 20 APR. 26 APR. 27 APR. 28 MAY (0-0) DATE MAY 3 MAY 4 MAY 3 MAY 4 MAY 10 MAY 11 MAY 13 MAY 16 MAY 17	Wednesday Friday Saturday Sunday Tuesday Thursday Friday Saturday Wednesday Friday Saturday Saturday Sunday DAY Friday Saturday Sunday Wednesday Friday Saturday Sunday Thursday Friday Saturday Friday	at Virginia* at Virginia* at Virginia* at Virginia* FGCU at Louisville* At VIRGINIA TECH*% AT VIRGIN	6 p.m. 4 p.m. 1 p.m. 6 p.m. 6 p.m. 6 p.m. 7 p.m. 7 p.m. 1 p.m. 6 p.m. 1
APR. 9 Apr. 10 Apr. 12 Apr. 13 Apr. 14 Apr. 16 Apr. 16 Apr. 19 Apr. 20 APR. 24 APR. 26 APR. 27 APR. 28 MAY (0-0) DATE MAY 3 MAY 4 MAY 5 MAY 10 MAY 11 MAY 11 MAY 12 MAY 16 MAY 17 MAY 18 MAY 21-26	Wednesday Friday Saturday Sunday Tuesday Thursday Friday Saturday Wednesday Friday Saturday Saturday DAY Friday Saturday Wednesday Friday Saturday Sunday Wednesday Friday Saturday Thursday Friday Saturday Monday Thursday Friday Saturday Saturday Thursday Saturday Thursday Friday Saturday Thursday Friday Saturday Thursday Friday Saturday Tuesday-Sunday	at Virginia* at Virginia* at Virginia* at Virginia* FGCU at Louisville* At VIRGINIA TECH*% AT VIRGIN	6 p.m. 4 p.m. 1 p.m. 6 p.m. 6 p.m. 6 p.m. 7 p.m. 7 p.m. 1 p.m. 6 p.m. 1
APR. 9 Apr. 10 Apr. 12 Apr. 13 Apr. 14 Apr. 16 Apr. 18 Apr. 19 Apr. 20 APR. 24 APR. 26 APR. 27 APR. 28 MAY (0-0) DATE MAY 3 MAY 16 May 11 May 13 MAY 18 May 21-26 Home game	Wednesday Friday Saturday Sunday Tuesday Thursday Friday Saturday Wednesday Friday Saturday Saturday DAY Friday Saturday Wednesday Friday Saturday Sunday Wednesday Friday Saturday Thursday Friday Saturday Monday Thursday Friday Saturday Saturday Thursday Saturday Thursday Friday Saturday Thursday Friday Saturday Thursday Friday Saturday Tuesday-Sunday	at Virginia* at Virginia* at Virginia* fGCU at Louisville* at Louisville* at Louisville* fU#^ VIRGINIA TECH*% VIRGINIA TECH*% VIRGINIA TECH*%^ OPPONENT BETHUNE-COOKMAN BETHUNE-COOKMAN BETHUNE-COOKMAN^ UCF% at Wake Forest* at Wake Forest * at Wake F	6 p.m. 4 p.m. 1 p.m. 6 p.m. 6 p.m. 6 p.m. 7 p.m. 7 p.m. 1 p.m. 6 p.m. 1
APR. 9 Apr. 10 Apr. 12 Apr. 13 Apr. 14 Apr. 16 Apr. 16 Apr. 18 Apr. 19 Apr. 20 APR. 24 APR. 25 APR. 27 APR. 28 MAY (0-0) DATE MAY 3 MAY 4 MAY 5 MAY 8 MAY 10 MAY 11 MAY 18 MAY 18 MAY 21-26 Home game It indicates A	Wednesday Friday Saturday Sunday Tuesday Thursday Friday Saturday Wednesday Friday Saturday Saturday DAY Friday Saturday Sunday Wednesday Friday Saturday Sunday Thursday Friday Saturday Thursday Friday Tuesday-Sunday Thursday Friday Tuesday-Sunday	at Virginia* at Virginia* at Virginia* at Virginia* FGCU at Louisville* at Louisville* at Louisville* flU#^ VIRGINIA TECH*% VIRGINIA TECH*% VIRGINIA TECH*% OPPONENT BETHUNE-COOKMAN BETHUNE-COOKMAN BETHUNE-COOKMAN BETHUNE-COOKMAN AUCF% at Wake Forest* at Wake Forest * at Wak	6 p.m. 4 p.m. 1 p.m. 6 p.m. 6 p.m. 6 p.m. 7 p.m. 7 p.m. 1 p.m. 6 p.m. 1

UNIVERSITY INFORMATION

Location	Coral Gables, Fla.
Enrollment	17,348
Founded	1925
Nickname	Hurricanes
Colors	Orange (PMS 1665), Green (PMS 3435) and White
President	Dr. Julio Frenk
Athletics Director	Blake James
Conference	Atlantic Coast Conference
Stadium / Capacity	Alex Rodriguez Park at Mark Light Field / 4,999
Ticket Office Phone	305-284-2263

BASEBALL COACHING / SUPPORT STAFF

Head Coach	Gino DiMare
Record at Miami	15-9 (first season)
Career Overall Record	15-9 (first season)

Associate Head Coach / Pitching	J.D. Arteaga (Miami, 2002)
Assis. Coach / Recruiting / Catchers	Norberto Lopez (Nova Southeastern, 1999)
Assistant Coach / Infielders	Bo Durkac (Virginia Tech, 1995)

Strength & Conditioning Coach	Brian Gabriel (Incarnate Word, 1996)
Athletic Trainer	H.R. Powell (Montclair State, 2013)

Director of Baseball Operations / Camps Robert "G.M." McDaniel (FIU, 2003)

PROGRAM HISTORY

First Year of Baseball	1940
All-Time Program Record	2,614-1,091-18 (.702)
College World Series Appearances / Last	25 / 2016
College World Series Record	48-42 (.533)
NCAA Regional Appearances/ Last	45 / 2016
NCAA Regional Record	125-44 (.740)
NCAA Super Regional Appearances / Last	12 / 2016
NCAA Super Regional Record	18-11 (.621)
Last Postseason Opponent	UC Santa Barbara / 2016
	College World Series (Omaha, Neb.)
Result	Lost, 3-5

POSTSEASON HISTORY

National Championships: 4 (1982, 1985, 1999, 2001)

College World Series Appearances: 25 (1974, 1978, 1979, 1980, 1981, 1982, 1984, 1985, 1986, 1988, 1989, 1992, 1994, 1995, 1996, 1997, 1998, 1999, 2001, 2003, 2004, 2006, 2008, 2015, 2016)

Super Regional Appearances: 12 (1999, 2000, 2001, 2002, 2003, 2004, 2005, 2006, 2008, 2010, 2015, 2016)

Super Regional Titles: 8 (1999, 2001, 2003, 2004, 2006, 2008, 2015, 2016)

NCAA Regional Appearances: 45 (1971, 1973, 1974, 1975, 1976, 1977, 1978, 1979, 1980, 1981, 1982, 1983, 1984, 1985, 1986, 1987, 1988, 1989, 1990, 1991, 1992, 1993, 1994, 1995, 1996, 1997, 1998, 1999, 2000, 2001, 2002, 2003, 2004, 2005, 2006, 2007, 2008, 2009, 2010, 2011, 2012, 2013, 2014, 2015, 2016)

NCAA Regional Titles: 29 (1974, 1978, 1979, 1980, 1981, 1982, 1984, 1985, 1986, 1988, 1989, 1992, 1994, 1995, 1996, 1997, 1998, 1999, 2001, 2002, 2003, 2004, 2005, 2006, 2008, 2010, 2015, 2016)



All home games carried on ACC Network Extra







2019 UNIVERSITY OF MIAMI BASEBALL ROSTER

No.	Name	B/T	POS.	HT.	WT.	Year	Hometown / High School / Previous School
0	Gregory Veliz	RHP	L/R	6-2	200	Jr.	Key West, Fla. / North Broward Prep
2	Freddy Zamora	INF	R/R	6-1	190	So.	Miami, Fla. / Miami Killian
4	Dylan Cloonan	OF/ LHP	L/L	6-2	195	So.	Cutler Bay, Fla. / Westminster Christian
7	Christopher McMahon	RHP	RHP	6-2	205	So.	West Chester, Pa. / West Chester Bayard Rustin
9	Willy Escala	INF	R/R	5-10	185	So.	Miami, Fla. / South Dade
10	JP Gates	LHP/UT	L/L	6-1	210	Fr.	Brooksville, Fla. / Nature Coast
13	Tyler Paige	INF	R/R	5-8	180	So.	Miami, Fla. / Westminster Christian
14	Evan McKendry	RHP	R/R	6-3	200	Jr.	Pembroke Pines, Fla. / North Broward Prep
16	Raymond Gil	INF	R/R	6-0	210	So.	Miami, Fla. / Gulliver Prep
17	Joe Sparber	RHP	R/R	6-1	210	So.	Lincroft, N.J. / Christian Brothers Academy
19	Mark Mixon	RHP	R/R	6-2	180	Jr.	Ponte Vedra Fla. / South Georgia State / Ponte Vedra
21	Slade Cecconi	RHP	R/R	6-4	212	Fr.	Oviedo, Fla. / Trinity Prep
22	Albert Maury, Jr.	RHP	R/R	6-2	200	R-So.	Miami, Fla. / Belen Jesuit
24	Michael Amditis	C	R/R	5-10	190	R-So.	Boca Raton, Fla. / Boca Raton Community
27	Anthony Vilar	INF	L/R	5-10	190	Fr.	Miami, Fla. / Westminster Christian
28	Jordan Lala	OF	L/R	5-10	175	Fr.	Tampa, Fla. / Steinbrenner
30	Alejandro Toral	INF	L/L	6-1	220	So.	Davie, Fla. / Archbishop McCarthy
31	Isaac Quinones	C	R/R	5-9	195	So.	Pembroke Pines, Fla. / West Broward
32	Alex Ruiz	RHP	R/R	6-1	200	R-Fr.	Miami, Fla / Westminster Christian
34	Daniel Rivero	RHP	R/R	6-3	215	Jr.	Davie, Fla. / Pembroke Pines Charter
35	Chad Crosbie	OF	L/R	5-10	195	Jr.	Mission Viejo, Calif. / Saddleback J.C. / Trabuco Hills
36	Jeremy Cook	LHP	L/L	6-1	195	So.	Weston, Fla. / Flanagan
38	Luis Tuero	INF	L/R	5-11	180	Fr.	Hialeah, Fla. / Monsignor Pace
40	Austin Pollak	OF	R/R	5-9	185	Fr.	Miami, Fla. / Miami Country Day
41	Chet Moore	OF	R/R	5-8	180	Fr.	Hattiesburg, Miss. / Satellite Beach
43	Gabe Rivera	OF	R/R	5-11	215	So.	Miami, Fla. / Miami Killian
44	Adrian Del Castillo	C	L/R	5-11	205	Fr.	Miami, Fla. / Gulliver Prep
47	Tyler Keysor	RHP	R/R	6-5	225	Jr.	Windermere, Fla. / Eastern Florida State College / Olympia
51	Tony Jenkins	OF	R/R	6-0	190	So.	Rockledge, Fla. / Holy Trinity Episcopal
53	Brian Van Belle	RHP	R/R	6-2	180	R-Jr.	Pembroke Pines, Fla. / Broward College / Archbishop McCarthy
55	Bailey Mantilla	LHP	L/L	6-1	240	Fr.	Hialeah, Fla. / Plantation American Heritage
99	Daniel Federman	RHP	L/R	6-0	200	So.	Pembroke Pines, Fla. / Archbishop McCarthy

Head Coach: 6 Gino DiMare (1st season, 20th season at Miami, Miami '92)

Associate Head Coach: 33 J.D. Arteaga (17th season, Miami '97)

Assistant Coaches: 8 Norberto Lopez (4th season, Nova Southeastern '99)

49 Bo Durkac (1st season, Virginia Tech '95)

Strength & Conditioning Coach: Brian Gabriel, Incarnate Word (1996), sixth season **Director of Baseball Operations & Camps:** Robert McDaniel, FIU (2003), 17th season

Athletic Trainer: H.R. Powell, Montclair State (2013), fourth season **Communications**: David Villavicencio (1st season, Miami '09)

PRONUNCIATION GUIDE

Michael Amditis am-DEE-tiss ar-tee-AH-gah J.D. Arteaga Slade **Cecconi** sih-CO-nee Adrian **Del Castillo** Del Cas-TEE-yoh Gino **DiMare** duh-MAWR-ee Bo **Durkac DURR-kack** Tyler **Keysor** KY-zor Bailey **Mantilla** man-TEE-yah Albert Maury, Jr. MAOW-reee Isaac Quinones keen-YOH-nez **Luis Tuero** loo-EESE too-EH-row Gregory **Veliz** vuh-LEEZ

Anthony Vilar







vee-LAR



GINO DIMARE

HEAD COACH

THE HURRICANES' SKIPPER

UM Associate Head Coach 2011-2018 UM Assistant Head Coach 2008 UM Assistant Coach 1998-2007 UM Outfielder 1989-92



Gino DiMare became the ninth head baseball coach in University of Miami history prior to the 2019 season.

DiMare previously served as associate head coach in charge of hitting, as well as the baseball program's recruiting coordinator. Overall, 2018 marked DiMare's 19th year as a member of the Hurricanes baseball staff. DiMare rejoined the University of Miami baseball program after three years away from the program in 2011. Prior to his exit in 2008, DiMare served as the Canes recruiting coordinator and hitting coach over his final nine seasons. He held the title of assistant head coach during the 2008 season - a year the Canes won the Atlantic Coast Conference championship before advancing to the College World Series.

The Hurricanes qualified for their second straight College World Series berth and 25th in program history in 2016. Under DiMare's guidance as hitting coach, five field players (Zack Collins - first round, Willie Abreu - sixth round, Brandon Lopez - 10th round, Jacob Heyward - 18th round, Johnny Ruiz - 28th round) were selected in the 2016 MLB First-Year Player Draft. Collins was named a first-team All-American by several publications, and became Miami's first first-round draft pick since Yasmani Grandal in 2010 when he was selected by the Chicago White Sox with the No. 10 overall pick.

In 2015, DiMare guided the Hurricanes to the No. 1 national ranking in offense. Miami scored 547 runs over the season, which ranked first nationally at an average of 8.16 runs per game. Miami's offense, which ranked No. 7 nationally in batting average (.307) and No. 2 in on-base percentage (.417), led the way to the team's 24th College World Series appearance in program history and second straight ACC Coastal Division title.

DiMare's impact on the program was felt immediately upon his return in 2012, as the first recruiting class under his watch was ranked among the top 10 by two national publications. Miami's incoming 2012 freshman class was ranked No. 10 by Baseball America, its first top-10 ranking from BA since 2006, and No. 9 by Collegiate Baseball. One of those newcomers, third baseman David Thompson, earned Freshman All-America honors from Perfect Game following the conclusion of the 2013 season.

Previously, DiMare helped recruit and coach players such as Yonder Alonso, Ryan Braun, Jon Jay, Gaby Sanchez, Danny Valencia and Jemile Weeks - all of whom have reached the big leagues in recent years. DiMare's accomplishments on the recruiting scene during his nine years in the capacity of recruiting coordinator are as impressive as the Hurricanes' annual postseason results. His 2001 class was rated among the top five nationally and his 2003 class was ranked among the top 15 nationally.

UM's 2008 recruiting class, which was targeted primarily by DiMare, was ranked second by Collegiate Baseball and fifth by Baseball America prior to the 2007 season. That includes Braun, the 2005 ACC Player of the Year and Cesar Carrillo, the ACC's Pitcher of the Year that same season. Braun and Carrillo were also Miami's two first-round draft picks in 2005. DiMare has also kept Florida's top talent home, including 2006 first-round pick Chris Perez (Holmes Beach) and second-round pick Jay (Miami).

DiMare's offensive teams also proved to be some of the best in the history of the Hurricanes program. UMiami's offense ranked among the top 10 in school history in eight of DiMare's nine seasons as the club's hitting instructor. The 2005 team hit .321, the seventh-best team batting average in school history and the 2004 squad finished the season with a .330 batting average, which ranks fourth in school history. UM's .310 average in 2006 was only bested by five teams that were not under the guidance of DiMare. dating back 62 years.



The 1999 Hurricanes posted the third-best batting average in school history with a .333 mark, while the 2000 team finished with a .323 batting average that ranks sixth all time. Miami batted .315 in 2003 and .314 in 2002 (10th). The 2008 team that advanced to the College World Series and spent much of the season atop the national collegiate baseball polls finished the year hitting at a school eighth-best .320 average, while also ranking tied for second in home runs (106), fourth in slugging percentage (.541), eighth in total bases (1,202) and RBI (517), tied for ninth in doubles (135) and 10th in hits (711).

DiMare has long been associated with the Miami baseball program. First, he was a fan as a kid growing up in South Florida. Then, DiMare was a player for the Hurricanes following a stellar career at Miami Westminster Christian. He was a standout outfielder for the Canes from 1989-92, with a career batting average of .290. He currently ranks among UM's leaders in career games played (243), career stolen bases (93) and total sacrifices (36). In 1991, DiMare led the Hurricanes with a .353 batting average.

Following his career in Coral Gables, he was signed as a free agent by the Boston Red Sox. He played the 1992-93 seasons in the Red Sox minor league system in Winter Haven and Ft. Lauderdale. Upon returning to Miami, DiMare spent the 1996 season as an assistant coach at Westminster - the 1996 High School National Champions. DiMare then returned to UM in 1997 and was a volunteer coach for three seasons, in charge of outfielders and base running.

DiMare currently resides in Miami with his wife Denise and four daughters: Nicolette, Gianna, Giselle and Gina.





MIDWEEK NEWS & NOTES

CANES HEAD TO FAU FOR MIDWEEK MEETING

- The University of Miami will continue its first season under the direction of head coach **Gino DiMare** with a midweek trek to Boca Raton, Fla., for a game against Florida Atlantic.
- The Hurricanes lead the all-time series, 62-17, and won the first game between the two sides in 2019 -- an 11-4 win in Coral Gables on
- FAU (16-8, 5-1 C-USA) went 2-1 over the weekend at UAB. dropping the series finale Sunday to snap a 10-game winning streak.
- •Freshman right-hander **Slade Cecconi** (3-1, 2.45 ERA) will make his second start against the Owls and is set to oppose FAU redshirt sophomore RHP **Ryan Sandberg** (0-1, 2.89 ERA).

HURRICANES FLEXING MUSCLE AT THE PLATE

- After a three-homer series against No. 5 NC State, the Canes have hit 27 home runs over 24 games in 2019.
- UM, who is third in the ACC with 27 homers, matched its 2018 season total of 23 home runs after just 15 games in 2019.
- 1B **Alex Toral** is second in the ACC with a team-best 11 home runs, while 3B **Raymond Gil** and SS **Freddy Zamora** are tied for second on the team with five homers each.
 - Nine different Hurricanes have hit at least one home run in 2019.

"EL CABALLO" DEL CASTILLO DELIVERING

- Freshman Adrian Del Castillo opened his career with a 15-game hit streak and has hit safely in 22 of 24 games in 2019.
- Primarily a DH. Del Castillo has been entrenched in the middle of Miami's lineup, batting third twice and cleanup 22 times.
- Del Castillo is tied with Freddy Zamora for the team lead with 31 hits and nine doubles, while his 25 RBI are second to Alex Toral's 27. He has eight multi-hit games and six multi-RBI performances.

PITCHERS PUNCHING OUT COMPETITION

- Miami's pitchers have accumulated 226 strikeouts over 213.0 innings in 2019, good for sixth-most in the ACC.
- Over the weekend, Mlami's starting pitchers combined for 27 strikeouts and just three walks over 18.1 innings against No. 5 NC State. In total, Miami's pitchers had 36 strikeouts and eight walks over three games against the Wolfpack.
- Junior right-hander **Evan McKendry** is tied for third in the ACC with 44 strikeouts in 37.0 innings (10.70 K/9), while sophomore right-hander **Chris McMahon** is 10th with 39 Ks in 33.0 IP (10.64 K/9).
- Junior right-hander **Greg Veliz** is averaging 14.9 K/9 and leads ACC relievers with 37 strikeouts in 22.1 innings pitched, ranking 13th overall in the conference.

LALA IN THE LEADOFF SPOT

- Freshman OF Jordan Lala began the season as a bottom of the order spark in the Miami lineup, but moved into the leadoff spot against FIU on Feb. 27 and has excelled.
- In 15 games as a leadoff hitter, Lala is 18-for-52 (.346) with a double, a homer, 18 runs scored, 15 walks, 10 stolen bases and 4 RBI.

USA TODAY COACHES POLL - 3/25

- 1) UCI A
- 2) Mississippi State
- 3) Stanford
- 4) NC State*
- 5) Vanderbilt
- 6) Georgia
- 7) Oregon State
- 8) Arkansas
- 9) Arizona State
- 10) Louisville*
- 11) Texas A&M
- 12) Auburn
- 13) Texas Tech
- 14) Coastal Carolina
- 15) Louisiana State
- 16) Texas
- 17) North Carolina*
- 18) East Carolina
- 19) Oklahoma
- 20) Texas Christian
- 21) Florida State*
- 22) Mississippi
- 23) Tennessee
- 24) Florida*
- 25) UC Irvine
 - * indicates 2019 opponent

LAST TEN MATCHUPS (Miami, 6-4)

2/20/19	Miami 11, FAU 4 (Coral Gables)
4/4/18	FAU 7, Miami 4 (Coral Gables)
3/21/18	FAU 11, Miami 9 (Coral Gables)
2/28/18	FAU 5, Mlami 4 (Boca Raton)
4/19/17	Miami 8, FAU 2 (Coral Gables)
3/22/17	Miami 7, FAU 5 (Coral Gables)
3/1/17	Miami 5, FAU 2 (Boca Raton)
5/5/16	Miami 5, FAU 2 (Coral Gables)
4/20/16	FAU 4, Miami 3 (Coral Gables)
5/12/15	Miami 14, FAU 6 (Coral Gables)

2019 ACC PRESEASON POLL

Atlantic Division 1. Louisville (7) - 90

2. Florida State (6) - 86

3. Clemson (1) - 71

4. NC State - 53

5. Wake Forest - 49

6. Notre Dame - 24

7. Boston College - 19

Coastal Division

1. North Carolina (13) - 97

2. Virginia (1) - 64 Duke - 64

4. MIAMI - 61

5. Georgia Tech - 59

6. Pitt - 24

7. Virginia Tech - 23

Overall Champion:

Louisville

BASEBALL AMERICA TOP 25 - 3/25

- UCLA 1)
- Mississippi State
- 2) 3) Stanford
- 4) Vanderbilt
- 5) NC State*
- 6) Georgia
- 7) Texas
- 8) Oregon State
- 9) North Carolina*
- 10) Arkansas
- 11) Texas Tech
- 12) Texas A&M
- 13) East Carolina
- 14) Arizona State
- 15) Florida*
- 16) Louisville*
- 17) Louisiana State
- 18) Auburn
- 19) **UC** Irvine
- 20) Coastal Carolina
- 21) Florida State*
- 22) Mississippi
- Texas Christian 23)
- 24) Clemson
- 25) Oklahoma
 - * indicates 2019 opponent

COLLEGIATE BASEBALL POLL - 3/25

- 1) NC State*
- 2) UCLA
- 3) Arizona State
- 4) Mississippi State
- 5) Vanderbilt
- 6) Stanford
- Oregon State
- 8) Georgia
- 9) Arkansas
- 10) Coastal Carolina
- 11) Texas A&M
- 12) Louisiana State
- 13) Auburn
- 114) Texas Tech
- 15) Clemson
- 16) East Carolina
- 17) UC Santa Barbara
- 18) **UC** Irvine
- 19) Florida*
- 20) Florida State*
- 21) Louisville*
- 22) North Carolina*
- 23) Illinois
- 24) Oklahoma
- 25) **Baylor**
 - * indicates 2019 opponent





MIDWEEK NEWS & NOTES

GET HOT, STAY HOT, MICHAEL AMDITIS!

- Redshirt sophomore C Michael Amditis leads the Canes in hitting over the last 10 games, batting .333 (8-for-24) since March 10.
- Amditis has been red hot over his last five games, going 5-for-14 with a double, a home run, three RBI and two runs scored.

DIMARE OFF TO HISTORIC START AT MIAMI

- After starting the season 12-3, head coach **Gino DiMare** has the most wins over the first 15 games by a first-year head coach in UM history.
- Perry Moss ('55) and Jim Morris ('94) both won 11 of their first 15 games in their debut seasons at Miami.
- Whitey Campbell ('58) and Ron Fraser ('63) went 10-5 over the first 15 games of their first season at the helm of the program.

THREE FRESHMEN AMONG NATION'S BEST

- Baseball America rated three Miami freshmen among the Top 50 for the 2019 season: RHP **Slade Cecconi** was #12. LHP/UT **JP Gates** ranked #16 and C Adrian Del Castillo came in at #31.
- Cecconi, who was drafted by the Baltimore Orioles in the 38th round, is Miami's midweek starter.
- Gates is a late-inning reliever and will also get at-bats as a designated hitter and pinch hitter.
- Del Castillo, who was a 36th round pick of the White Sox, projects as a middle of the order bat that can play a variety of positions.

EXPERIENCED YOUTH

- Miami's roster features 25 underclassmen, tied for most in the ACC with Notre Dame.
 - The Canes have zero seniors and seven juniors on the 2019 roster.
- Nine sophomores on the 2019 roster appeared in 20+ games in 2018, with eight on the current roster starting at least 21 games a year ago.

MIAMI BASEBALL ENTERS 75TH SEASON

- The 2019 season is the 75th in Miami Hurricanes baseball history.
- The Hurricanes enter the season with a new leader, as **Gino**

DiMare embarks on his first season at the helm of the Canes after spending 20 years as a coach and four years as a player at Miami.

- DiMare, who is the ninth head coach in program history, follows the footsteps of legendary head coaches **Ron Fraser** and **Jim Morris**.
- The Hurricanes have accomplished a lot in advance of their 75th season: national championships in 1982, 1985, 1999 and 2001, 25 trips to the College World Series, an NCAA record 44 consecutive NCAA Tournament appearances and an NCAA record 30 NCAA Regional
- Miami's program has also produced 49 All-Americans, while 61 different Hurricanes have gone on to play Major League Baseball.

AMDITIS & McKENDRY LEADING THE WAY

• The University of Miami players and coaches combined to select junior RHP Evan McKendry and redshirt sophomore C Michael **Amditis** as team captains for the 2019 season.

2018 RETURNING TEAM LEADERS

OFFENSE

PITCHING

Average: Zamora (.303) Games Plaved: Zamora (54) Games Started: 7amora (54) At Bats: Zamora (211)

> Runs: Zamora (32) Hits: Zamora (64) **Doubles**: Zamora (12) Triples: Zamora (4) Home Runs: Gil (3)

Runs Batted In: Zamora (28) Total Bases: Zamora (87) Slugging: Zamora (.412) Walks: Zamora (24)

> **On-Base**: Paige (.448) Steals: Zamora (20)

ERA: Federman (2.25) Wins: McKendry (7) Losses: McKendry (6) **Appearances**: Federman (23) Starts: McKendry (14) **Complete Games**: Federman/McKendry (1) Saves: --- (0)

Innings: McKendry (87.0) Hits Allowed: McKendry (79) Runs Allowed: McKendry (44) Earned Runs Allowed: McKendry (34) Walks: McKendry (33) Strikeouts: McKendry (114)

> Wild Pitches: McKendry (11) **B/AVG**: Veliz (.188)

Carl Chester (3/21/2015 vs. Wake Forest)

THE LAST TIME A HURRICANE...

Led Off Game with HR.... Back-to-Back Games with Leadoff HR ... Charlton Jimerson (6/09/2001, 6/11/2001)

Had Six Hits in a Game...

Five Hits...

Two Hits in One Inning...

Hit Three HRs in a Game...

Two HRs...

Hit Two HRs in One Inning...

Hit Pinch Hit HR... Hit Walk-off HR...

Hit Inside the Park HR...

Hit Grand Slam... Hit for the Cycle...

Mark Sobolewski (3/18/2008 vs. Cornell) George Iskenderian (6/12/2015 vs. FAU) Zack Collins (3/6/2016 vs. Manhattan) David Thompson (5/15/2015 vs. Georgia Tech) Raymond Gil (3/3/2019 vs. UMBC) Kevin Brown (3/16/1999 vs. Ohio State) JP Gates (3/23/2019 vs. NC State) Freddy Zamora (3/9/2019 vs. Georgia Tech) Paco Figueroa (5/8/2005 vs. Jacksonville) Freddy Zamora (3/3/2019 vs. UMBC) Gaby Sanchez (5/2/2003 vs. Pace)

Recorded 10 RBI in One Game... Nine RBI... Eight RBI... Seven RBI... Six RBI...

Kevin Brown (5/27/2001 vs. Stetson) David Thompson (5/15/2015 vs. Georgia Tech) Danny Valencia (4/9/2005 vs. Virginia) Michael Burns (3/12/2017 vs. Georgia Tech) Jacob Heyward (5/16/2015 vs. Georgia Tech)

Recorded Back-to-Back CG's... Recorded CG 1-Hit S/O... Recorded a Perfect Game... Recorded a No-Hitter (non-PG)...

Threw Complete Game Shutout... Thomas Woodrey (5/14/2015 vs. Georgia Tech) David Gil (5/12/2000, 5/27/2000) Thomas Woodrey (5/14/2015 vs. Georgia Tech) Javi Salas (3/4/2014 vs. Villanova) Alex Fernandez (3/18/1989 vs. Maine)

Struck Out 10 Batters... Recorded Three-Pitch Inning... Recorded Three Pickoffs in a Game...

Chris McMahon (3/2/2019 vs. UMBC) Chris Hernandez (6/2/2010 vs. Florida) Brian Walker (3/16/2001 vs. East Carolina)







MIDWEEK NEWS & NOTES

NEW FACES IN NEW PLACES

- Miami has 13 newcomers on the 2019 roster, with 10 freshmen and three JUCO transfers joining the 18 letterwinners from a year ago.
- Freshmen Slade Cecconi, JP Gates, Adrian Del Castillo, Jordan Lala and Anthony Vilar have been key players early, along with JUCO transfer OF Chad Crosbie and RHP Tyler Keysor.

THE DESTINATION IS THE SAME: OMAHA

- Miami made its second straight trip to the **College World Series** in 2016, marking the program's 25th all-time trip to Omaha, Neb.
- Miami's 25 College World Series trips are the second-most of any program in the country. The Hurricanes have won 48 games in the College World Series, the **fourth-most** of any program; Miami's four national championships rank fifth-most.
- Since the NCAA began award national seeds prior to 1999, Miami has been among the top eight seven seasons: 1999 (#1), 2001 (#2), **2003** (#8), **2004** (#3), **2008** (#1), **2015** (#5) and **2016** (#3).

RECRUITING CLASS AMONG NATION'S ELITE

- The University of Miami's recruiting class was ranked among the nation's best by a number of publications heading into 2019.
- Miami's class was ranked as the No. 8 class by DI Baseball and the 10th-best group nationwide by Baseball America in their yearly rankings.

THREE CANES PICK 'THE U' OVER 'THE SHOW'

- Freshmen Adrian Del Castillo (36th round, White Sox), Anthony Vilar (37th round, Cubs) and Slade Cecconi (38th round, Orioles) all spurned professional overtures for a career at Miami after being selected in the 2018 MLB Draft.
- Cecconi (#2), Del Castillo (#8) and Vilar (#48) were among the Top 50 Impact Freshmen in the ACC according to D1Baseball.com. Freshman LHP/UT **JP Gates** was ranked 10th among ACC freshmen.

MIAMI IS #MLBU

• No school in the ACC has had **more players drafted than Miami**, which has seen 288 players picked into the professional ranks including six in 2018. Since 1991, UM has produced **185 draft picks** - 22 more than the next-highest ACC total (163, Clemson).

"FROM THE CORNER OF PONCE & SAN AMARO"

- For the fourth consecutive season, every single Miami Hurricanes' home baseball game at Mark Light Field will be broadcast and carried live on ACC Network Extra.
- 790 The Ticket (WAXY-AM) will be carrying 15 regular season games as well as all postseason baseball, including the ACC Championship and NCAA tournament. Joe Zagacki, the Voice of the Hurricanes, will be carrying those games on 790 The Ticket.
- WVUM 90.5 FM, the student radio station at Miami, carries every Hurricanes Baseball game, home and away. They are live on local airwaves and also at WVUM.org.
 - 990 AM ESPN Deportes will carry nine games in Spanish in 2019.

D1 BASEBALL TOP 25 - 3/25

- 1) UCI A
- 2) Mississippi State
- 3) Stanford
- 4) Georgia
- 5) NC State*
- 6) Vanderbilt
- 7) Oregon State
- 8) Arkansas
- 9) Arizona State
- 10) Texas A&M
- 11) Louisville*
- 12) Coastal Carolina
- 13) Texas
- 14) East Carolina
- 15) Auburn
- 16) North Carolina*
- 17) Louisiana State
- 18) Texas Tech
- 19) Texas Christian
- 20) Florida State*
- 21) UC Irvine
- 22) Oklahoma
- 23) Florida*
- 24) Mississippi
- 25) Illinois

ACC YEAR-BY-YEAR RECORDS

2018	16-13	Third Place, Coastal
2017	16-13	Third Place, Coastal
2016	21-7	First Place, Coastal
2015	22-8	First Place, Coastal
2014	24-6	First Place, Coastal
2013	14-16	Fifth Place, Coastal
2012	16-14	Third Place, Coastal
2011	19-10	Fourth Place, Coastal
2010	20-10	Third Place, Coastal
2009	18-12	Third Place, Coastal
2008	23-5	First Place, Coastal
2007	17-13	Third Place, Coastal
2006	17-13	Fourth Place, Coastal
2005	19-10-1	Third Place, ACC*

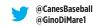
^{*} no Atlantic / Coastal division split

GAME-WINNING HITS/RR

GALIE		NG III 19/ KE	4
OPP.	PLAYER	HIT / RBI	INNING
Rutgers	Zamora	2B / 1 RBI	B-1
Rutgers	Toral	HR / 2 RBI	B-4
Rutgers	Vilar	2B / 1 RBI	B-3
@Florida	Amditis	HR / 1 RBI	B-7
@FIU	Zamora	1B / 2 RBI	T-3
UMBC	Del Castillo	1B / 1 RBI	B-1
UMBC	Vilar	1B	B-8
UMBC	Toral	1B / 1 RBI	B-1
App State	Lala	HR / 1 RBI	B-1
GT	Zamora	HR / 2 RBI	B-9
GT	Gil	2B / 1 RBI	B-4
Jackson St	Del Castillo	Sac Fly / 1 RBI	B-5
Jackson St	Del Castillo	1B / 1 RBI	B-5
@UNC	Gil	2B / 1 RBI	T-4
	Rutgers Rutgers Rutgers @Florida @FIU UMBC UMBC UMBC App State GT GT Jackson St Jackson St	P. PLAYER Rutgers Zamora Rutgers Vilar Gelforida Amditis Gelful Zamora UMBC Del Castillo UMBC Vilar UMBC Vilar UMBC Toral App State Lala GT Zamora GT GI Jackson St Del Castillo Jackson St Del Castillo	Rutgers Zamora 2B / 1 RBI Rutgers Toral HR / 2 RBI Rutgers Vilar 2B / 1 RBI @Florida Amditis HR / 1 RBI @Florida Amditis HR / 1 RBI @FlU Zamora 1B / 2 RBI UMBC Vilar 1B UMBC Toral 1B / 1 RBI App State Lala HR / 1 RBI GT Zamora HR / 2 RBI GT GB / 1 RBI 2B / 1 RBI Jackson St Del Castillo Sac Fly / 1 RBI Jackson St Del Castillo 1B / 1 RBI

HOME RUN TRACKER (30)

DATE	OPP.	PLAYER	RUNS	INNING
2/15	Rutgers	Zamora	2-R	B-2
2/16	Rutgers	Toral	2-R	B-6
2/17	Rutgers	Toral	2-R	B-4
2/20	FAU	Toral	solo	B-6
2/20	FAU	Toral	solo	B-8
2/22	@Florida	Toral	2-R	T-2
2/22	@Florida	Amditis	solo	T-7
2/23	@Florida	Gil	3-R	T-6
2/24	@Florida	Del Castillo	solo	T-4
2/27	@FIU	Toral	solo	T-7
2/27	@FIU	Gil	solo	T-7
3/3	UMBC	Vilar	2-R	B-2
3/3	UMBC	Gil	solo	B-3
3/3	UMBC	Zamora	GS	B-4
3/3	UMBC	Gil	2-R	B-4
3/3	UMBC	Toral	3-R	B-5
3/6	App State	Lala	solo	B-1
3/8	GT	Gil	solo	B-4
3/9	GT	Amditis	solo	B-4
3/9	GT	Cloonan	solo (PH)	B-7
3/9	GT	Zamora	2-R (walkoff)	B-9
3/10	GT	Zamora	2-R	B-1
3/10	GT	Toral	solo	B-7
3/13	Jackson St	Toral	3-R	B-5
3/16	@UNC	Toral	2-R	T-4
3/17	@UNC	Del Castillo	3-R	T-1
3/17	@UNC	Zamora	solo	B-8
3/22	NC State	Toral	solo	B-8
3/23	NC State	Amditis	2-R	B-9
3/23	NC State	Gates	2-R (PH)	B-9





^{*} indicates 2019 opponent

2019 MIAMI HURRICANES BASEBALL

PITCHER PROFILES

4 • DYLAN CLOONAN

- 6-2 195 SO Cutler Bay, Fla. Westminster Christian
- · Potential lefty relief option who primarily plays outfield
- Saw action in four games on the mound in 2018
- Posted 6.23 ERA over 4.1 innings pitched as a freshman
- Four-year letterwinner at Westminster Christian
- Helped lead team to 2015 state championship sophomore year
- Served as team captain and was first-team All-Dade in 2017
- Recorded 2.59 ERA with 24 strikeouts in 24.1 innings as pitcher

CLOONAN CAREER STATISTICS	CL	.00	NAN	CAREER	STATISTICS
---------------------------	----	-----	-----	--------	------------

YEAR	ERA	W-L	APP	IΡ	Н	R	ER	BB	SO	SV	B/AVG	
YEAR 2018	6.23	0-0	4	4.1	6	7	3	5	2	0	.316	
CAREER	6.23	0-0	4	4.1	6	7	3	5	2	0	316	

CLOONAN CAREER HIGHS

Innings: 6.1, vs. Georgia Tech. 5/23/2017 Hits: 4, six times (last at Virginia, 5/14/2017) Runs: 4, twice (last vs. Pittsburgh, 5/13/2016) Earned Runs: 4, twice (last vs. Pittsburgh, 5/13/2016) Strikeouts: 10, vs. Georgia Tech, 5/23/2017 Walks: 3, three times (last at Virginia, 5/10/2017-2)

CLOONAN GAME-BY-GAME

FRESHMAN (2018)

DAIL	OPPO.	W-L	GS	IP.	_ н_	R	ER	BB	50	SV	<u>NP</u>
2/21	MIzzou			0.1	0	0	0	1	0		9
2/14	Florida			1.1	2	2	2	1	0		19
3/3	Maine			2.1	3	2	1	1	1		37
2/21 2/14 3/3 4/13	@Clemsor	1		0.1	1	3	0	2	1		19

36 • JEREMY COOK LHP

- 6-1 195 SO Weston, Fla. Flanagan
- · Returns as left-handed specialist out of the pen in 2019
- Pitched in 22 games as a freshman, posting 4.58 ERA in 19.2 IP
- Four-year varsity letterwinner at Flanagan, impressive HS career
- Named first-team all-county during junior year by Sun Sentinel
- Second-team all-county by Miami Herald in junior & senior year Finished high school career with 13-3 record and 134 strikeouts

COOK CAREER STATISTICS

YEAR	ERA	W-L	APP	IP	Н	R	ER	BB	SO	SV	B/AVG
2018	4.58	0-0	22	19.2	21	11	10	20	18	0	.280
2019	0.00	0-0	4	5.1	3	0	0	3	1	0	.167
CAREER	3.60	0-0	26	25.0	24	11	10	23	19	0	.258

COOK CAREER HIGHS

Innings: 3.0, vs. Maine, 3/3/2018 Hits: 3, vs. FIU, 4/25/2018

Runs: 2, three times (last vs. Bethune, 5/6/2018) Earned Runs: 2. twice (last at FSU, 4/28/2018) Strikeouts: 2, five times (last vs. FIU, 4/25/2018)

Walks: 3, vs. Rutgers, 2/17/2018

COOK GAME-BY-GAME

SOPHOMORE (2019)

DAIL	OPPO.	W-L	65	IP.	Н_	K	EK	RR	20	21	NP
3/3	UMBC			1.0	0	0	0	0	0		16
3/10	Ga Tech			1.0	2	0	0	1	0		19
3/17	@UNC			2.2	1	0	0	1	1		50
3/22	NC State			0.2	0	0	0	1	0		11

FRESHMAN (2018)

DATE	OPPO.	W-L	GS	IP	Н	R	ER	BB	SO.	SV	NP
2/17	Rutgers			1.0	1	2	2	3	1		31
2/18	Rutgers			0.2	0	0	0	2	1		15
2/21	MIzzou			0.2	0	0	0	2	0		21
2/24	Florida			0.2	0	0	0	2	0		23
2/28	@FAU			0.2	0	0	0	0	2		12
3/2	Maine			0.2	1	0	0	0	0		12
3/3	Maine			3.0	2	0	0	1	2		40
3/7	@FIU			0.1	0	0	0	0	0		2
3/17	@Duke			1.0	1	1	1	1	2		19
3/18	@Duke			0.1	1	0	0	0	1		9
3/23	Virginia			2.1	0	0	0	1	1		29
3/25	Virginia			1.1	2	0	0	1	0		21
3/30	@Ga Tech			0.2	2	1	1	0	1		16

3,	/31 @Ga Tech	0.0	2	1	1	1	0	7
4	/6 UNC	0.2	1	0	0	0	0	22
4	/7 UNC	1.0	0	0	0	0	2	11
4	/21 Pitt (1)	1.1	2	1	1	0	1	24
4	/25 FIU	1.1	3	1	1	0	2	27
4	/28 @FSU	0.0	0	2	2	2	0	11
5	/5 Bethune	0.0	0	0	0	1	0	7
5	/6 Bethune	1.0	2	2	1	1	1	18
5	/13 @Va Tech	1.0	1	0	0	2	1	23

99 • DANIEL FEDERMAN

6-0 • 200 • FR • Pembroke Pines, Fla. • Archbishop McCarthy

- Will be a key late inning arm for the Canes in 2019
- Named 2018 Freshman All-American by Collegiate Baseball
- Led 2018 Canes with a 2.25 ERA in 60.0 IP with 54 strikeouts
- Four-year varsity letterwinner at Archbishop McCarthy
- #348 by Perfect Game in its top-400 freshmen rankings
- Helped lead team to three state championships & national title

FEDERMAN CAREER STATISTICS

YEAR	ERA	W-L	APP	IP	Н	R	ER	BB	S0	SV	B/AVG
2018	2.25	2-4	23	60.0	45	27	15	22	54	0	.203
2019	4.11	0-2	13	15.1	20	12	7	6	11	5	.308
CAREER	2.63	2-6	36	75.1	65	39	22	28	70	5	.226

FEDERMAN CAREER HIGHS

Innings: 8.0. at FGCU, 3/28/2018 Hits: 6, vs. FAU, 3/21/2018

Runs: 4, twice (last vs. NC State, 3/24/2019) Earned Runs: 4, vs. FAU, 4/4/2018 Strikeouts: 7. at FGCU, 3/28/2018 Walks: 2, seven times (last at UNC, 3/17/2019)

FEDERMAN GAME-BY-GAME

SOPHOMORE (2019)

DATE	OPPO.	W-L	GS	IP	Н	R	ER	BB	SO	SV	NP
2/16	Rutgers			1.0	0	0	0	0	1		8
2/17	Rutgers			2.0	4	3	2	1	2		34
2/22	@Florida			2.0	1	0	0	1	2	1	32
2/27	@FIU			1.0	4	2	2	0	1		18
3/2	UMBC			1.0	1	0	0	1	2	2	15
3/6	App State			0.1	0	0	0	0	0	3	3
3/8	Ga Tech	L		2.0	1	1	1	0	3		30
3/10	Ga Tech			1.0	3	1	1	0	2		18
3/12 .	Jackson St			1.0	0	0	0	0	1	4	8
3/15	@UNC			1.0	1	0	0	0	0	5	7
3/17	@UNC			1.0	2	1	0	2	1		29
3/23	NC State			0.2	0	0	0	0	1		5
3/24	NC State	L		1.1	3	4	1	1	0		37

FRESHMAN (2018)

DATE	OPPO.	W-L	GS	IP_	н_	R	ER	BB	50	SV	<u>NP</u>
2/16	Rutgers			2.0	0	0	0	2	2		34
2/18	Rutgers			2.2	2	0	0	0	1		48
2/21	MIzzou			1.0	1	0	0	1	1		25
2/23	Florida			2.0	2	2	1	1	1		40
2/28	@FAU			1.2	0	0	0	0	2		14
3/2	Maine			0.2	0	2	0	1	1		14
3/3	Maine			2.0	2	1	1	1	2		41
3/7	@FIU	L		2.2	1	1	1	0	2		30
3/10	ND (2)			2.0	2	0	0	1	3		34
3/14	@UCF	W	*	5.0	3	3	1	2	5		76
3/21	FAU		*	6.0	6	3	2	2	5		96
3/28	@FGCU	L	*	8.0	4	1	0	0	7		93
4/4	FAU	L	*	4.0	5	4	4	2	4		68
4/7	UNC			2.2	3	2	2	1	1		44
4/14	@Clemson	(2)		2.1	2	0	0	1	2		37
4/18	FGCU			1.0	1	0	0	1	2		23
4/20	Pitt	L		2.0	1	1	1	0	3		21
4/25	FIU			1.0	0	0	0	0	2		11
4/28	@FSU			1.0	2	3	0	0	3		24
5/5	Bethune			2.2	3	2	1	1	1		44
5/6	Bethune			2.1	1	0	0	2	1		41
5/11	@Va Tech	W		2.1	1	0	0	1	0		29
5/17	@Va Toch			7.0	7	2	1	2	7		52

10 · JP GATES LHP/UT

6-1 • 210 • FR • Brooksville, Fla. • Nature Coast

- Impressive lefty opened the season as the Hurricanes' closer
- Two-way player with a powerful lefty bat that can play 1B & DH
- Named No. 16 freshman nationally by Baseball America Ranked No. 10 Impact Freshman in ACC by D1 Baseball
- 2018 Perfect Game All-American
- Posted 1.05 ERA, nine wins, six CG, 135 K over 14 starts (80 IP)
- Threw a perfect game in HS in which all 15 outs were strikeouts

GATES CAREER STATISTICS

RHP

YEAR	ERA	W-L	APP	IP	Н	R	ER	BB	SO.	SV	B/AVG
2019	4.66	0-1	10	9.2	8	6	5	9	9	0	.250
	4.00				_	_	_	_	_		

GATES CAREER HIGHS

Innings: 2.1. at UNC. 3/16/19 Hits: 2, twice (last at UNC, 3/16/19) Runs: 3, twice (last at UNC, 3/16/19) Earned Runs: 3, at Florida, 2/23/19 Strikeouts: 3, vs Rutgers, 2/16/19 Walks: 3, at UNC, 3/16/19

GATES GAME-BY-GAME

FRESHMAN (2019)

DATE	OPPO.	W-L	GS	IP	Н	R	ER	BB	SO	SV	NP
2/16	Rutgers			1.0	1	0	0	0	3		18
2/23	@Florida	L		0.0	2	3	3	2	0		19
3/1	UMBC			1.0	0	0	0	0	2		10
3/6	App State			1.0	0	0	0	0	0		15
3/8	Ga Tech			1.0	0	0	0	2	1		24
3/9	Ga Tech			0.2	1	0	0	1	1		18
3/13 .	lackson St			1.0	1	0	0	0	1		11
3/15	@UNC			0.1	0	0	0	1	0		9
3/17	@UNC			2.1	2	3	2	3	1		38
3/22	NC State			1.1	1	0	0	0	0		13

47 • TYLER KEYSOR

RHP

6-5 • 225 • JR • Windermere, Fla. • Eastern Florida State College

- Hard-throwing RHP will be in the mix to throw late innings
- Has thrown two scoreless innings, allowing just three runners
- Played two seasons at EFSC, appearing in 29 games
- Went 5-5 with a 2.32 ERA and 80 Ks over 14 outings in 2018
- Was ranked a Top 50 JUCO Prospect for the 2018 class

KEYSOR CAREER STATISTICS

ILAK	ERA	AA-F	AFF	II.	- 11	r.	ER	ББ	30	34	D/AVG
2019	6.28	2-0	10	14.1	16	10	10	6	10	0	.286
CAREER	6.28	2-0	10	14.1	16	10	10	6	10	0	.286

KEYSOR CAREER HIGHS

Innings: 4.0. vs Jackson State, 3/12/19 Hits: 3, three times (last vs Jackson State, 3/12/19) Runs: 3, twice (last at FIU, 2/27/19) Earned Runs: 3, twice (last at FIU, 2/27/19)

Strikeouts: 3. at FIU. 2/27/19 Walks: 2. vs Jackson State, 3/12/19

KEYSOR GAME-BY-GAME

JUNIOR (2019)

DATE	OPPO.	W-L	GS	IP	Н	R	ER	BB	SO	SV	NP
2/17	Rutgers			1.0	2	0	0	0	1		15
2/20	FAU			1.0	1	0	0	0	0		10
2/23	@Florida			0.1	2	3	3	1	1		15
2/27	@FIU	W		2.2	3	3	3	1	3		51
3/1	UMBC			1.0	0	0	0	0	0		11
3/9	Ga Tech	W		2.0	3	1	1	1	1		32
3/12 .	lackson St			4.0	3	2	2	2	2		60
3/20	Columbia			1.0	1	0	0	0	1		9
3/22	NC State			0.1	0	0	0	1	0		8
3/23	NC State			1.0	1	1	1	0	1		12

55 • BAILEY MANTILLA

LHP

6-1 • 240 • FR • Hialeah, Fla. • Plantation American Heritage

- · Freshman southpaw will open the season as a lefty reliever
- · Had a 2.05 ERA and 141 strikeouts over 116.1 IP in high school.







PLAYER PROFILES

22 • ALBERT MAURY, JR. RHP

6-2 • 200 • R-SO • Miami, Fla. • Belen Jesuit

- · Missed first two weeks due to injury but will be key in pen
- · Missed all of 2018 season due to Tommy John surgery
- Ranked third on team in appearances with 25 in 2017
- Struck out 16 batters in 27.1 innings, played key role in first year
- 7th inning go-to pitcher in 2017, joined Miami in January '17
- Finished senior year with Wolverines with 7-3 record & 2.02 ERA
- Earned All-Dade recognition from Miami Herald in final season

MAURY, JR. CAREER STATISTICS

YEAR 2017 2018 2019	ERA	W-L	APP	IP	Н	R	ER	BB	SO	SV	B/AVG
2017	3.62	3-1	25	27.1	26	12	11	15	16	0	.274
2018		Di	d not pl	ay. Red	dshirte	ed to	oreser	ve eli	gibility	/	
2019	4.91	1-0	7	7.1	6	5	4	3	6	0	.143
1											
CAREER	3.89	4-1	32	34.2	32	17	15	18	22	0	.274

MAURY JR. CAREER HIGHS

Innings: 2.2, vs. Georgia Tech, 3/10/2017 Hits: 4, vs. Georgia Tech, 3/11/2017 Runs: 4, vs. Georgia Tech, 3/11/2017 Earned Runs: 4, vs. Georgia Tech, 3/11/2017 Strikeouts: 2, three times (last at NC State, 3/17/2017) Walks: 2, three times (last vs. Georgia Tech, 3/10/2019)

MAURY JR. GAME-BY-GAME

REDSHIRT SOPHOMORE (2019)

DATE	<u> OPPO.</u>	W-L	GS	IP	_н_	R	ER	BB	50	SV	NP.
3/1	UMBC			1.0	0	0	0	0	2		10
3/3	UMBC			1.0	0	0	0	0	1		13
3/10	Ga Tech			0.1	1	3	3	2	0		15
3/12	Jackson St	W		2.0	1	1	0	0	0		24
3/16	@UNC			1.0	2	0	0	1	1		23
3/20	Columbia			1.0	1	1	1	0	1		14
3/24	NC State			1.0	0	0	0	0	1		12

FR RR SO SV

IP

TRUE FRESHMAN (2017) DATE OPPO. W-L GS

DAIL	UFFU.	AA-F	<u>u</u>	<u>IP</u>			ER	DD	30	31	INF
2/19	Rutgers			2.1	3	0	0	0	0		25
2/24	@Florida			2.0	2	0	0	1	2		36
2/26	@Florida			1.0	1	1	1	0	0		15
3/1	@FAU			1.0	0	0	0	1	0		21
3/4 C	artmouth			2.0	0	0	0	2	2		30
3/8	@FIU			1.0	0	1	0	1	0		18
3/10	Ga Tech	W		2.2	1	0	0	0	4		35
3/11	Ga Tech			0.2	4	4	4	1	0		24
3/14	Maine			0.0	2	0	0	0	0		11
3/17	@NC ST			1.1	0	0	0	1	2		20
3/17	@NC ST			0.2	2	1	1	0	0		10
3/25	@UNC			1.0	0	0	0	0	0		12
3/31	Wake			1.0	1	0	0	1	1		23
4/1	Wake			0.2	2	1	1	2	0		19
4/5 S	t. Thomas			0.2	0	0	0	1	0		12
4/8	Duke	W		2.0	0	0	0	0	2		33
4/10	Duke			0.1	1	0	0	0	0		9
4/12	FGCU	L		0.2	1	1	1	1	0		14
4/20	FAU			1.0	0	0	0	0	0		22
4/21	FSU			1.2	1	0	0	1	2		24
4/25	@FIU			1.2	2	2	2	1	0		30
4/26	FIU			1.0	2	1	1	1	1		27
4/29	@BC			0.1	0	0	0	0	0		4
4/30	@BC			0.1	1	0	0	0	0		7
5/20	VT	W		0.1	0	0	0	0	0		5

19 • MARK MIXON

6-2• 180 • JR • Ponte Vedra, Fla. • South Ga. State

- · Sidewinding right-hander will be late inning option in 2019
- Threw a scoreless inning vs. FAU in Hurricane debut on Feb. 20
- Went 6-1 with 3.09 ERA & 92 Ks over 75.2 IP in 2018
- Named second team all-conference as sophomore at S. Ga. St.
- Went 2-1 with 15 Ks and one save as freshman in 2017.

MIXON CAREER STATISTICS

YEAR	ERA	W-L	APP	IP	Н	R	ER	BB	SO	SV	B/AVG
2019	ERA 1.80	0-0	6	5.0	5	1	1	4	5	0	.238
CAREE	R 11.80	0-0	6	5.0	5	1	1	4	5	0	.238

MIXON CAREER HIGHS

Innings: 1.0, four times (last vs Jackson State, 3/13/19)

Hits: 2, at Florida, 2/23/19 Runs: 1, at Florida, 2/23/19 Earned Runs: 1, at Florida, 2/23/19 Strikeouts: 2, vs Jackson State, 3/13/19 Walks: 2, vs App State, 3/6/19

MIXON GAME-BY-GAME

JUNIOR (2019)

DATE OPPO.	W-L	GS	IP	Н	R	ER	BB	SO	SV	NP
2/20 FAU			1.0	0	0	0	1	10		16
2/23 @Florida			1.0	2	1	1	1	1		25
3/3 UMBC			1.0	1	0	0	0	1		15
3/6 App State			0.2	1	0	0	2	0		19
3/13 Jackson St			1.0	1	0	0	0	2		16
3/22 NC State			0.1	0	0	0	0	1		7

34 • DANIEL RIVERO

RHP

6-3 • 215 • JR • Davie, Fla. • Pembroke Pines Charter

- Hard-thrower with strong stuff can be veteran arm out of pen
- Made just one appearance in injury-plagued 2018 season
- Immaculate inning vs. St. Thomas in '17 (8th): K'd the side / 9 pitches
- 1st UM immaculate inn. since Cesar Carrillo in '05 vs. Oral Roberts
- Struck out 171 batters and recorded 12 career wins in HS
- All-Broward by Herald and Sun Sentinel final year: 7-3, 2.00 ERA
- Father David Rivero is Chief of Police at University of Miami

RIVERO CAREER STATISTICS

YEAR	ERA	W-L	APP	IΡ	Н	R	ER	BB	S0	SV	B/AVG
2017	8.38	0-0	7	9.2	10	9	9	6	13	0	.263
2018	27.00	0-0	1	0.1	0	1	1	2	1	0	.00

CAREER 9.00 0-0 8 10.0 10 10 10 8 14 0 .256

RIVERO CAREER HIGHS

Innings: 2.0, three times (last at Virginia, 5/13/2017 [2])

Hits: 3, at Pittsburgh, 4/14/2017 [1] Runs: 3, twice (last vs. FAU, 3/22/2017) Earned Runs: 3, twice (last vs. FAU, 3/22/2017) Strikeouts: 2, vs. FIU, 3/7/2017 Walks: 2, three times (last vs. Mizzou, 2/21/2018)

RIVERO GAME-BY-GAME

SOPHOMORE (2018)

DATE	OPPO.	W-L	GS	IP	Н	R	ER	BB	SO	SV	NP.	
2/21	Mizzou			0.1	0	1	1	2	1		17	
FRESH	MAN (20	•	GS	ID	н	P	FR	RR	so	sv	ND	

DATE	OPPO.	W-L	GS	IP	Н	R	ER	BB	SO	SV	NP
2/19	Rutgers			1.0	2	3	3	2	1		28
3/7	FIU			1.0	1	0	0	0	2		14
3/22	FAU			0.2	1	3	3	2	1		19
4/5 St	. Thomas			2.0	0	0	0	0	5		19
4/10	Duke			1.0	2	1	1	0	1		17
4/14	@Pitt (1)			2.0	3	2	2	1	2		37
5/13 @	@UVA (2)			2.0	1	0	0	1	1		33

32 • ALEX RUIZ

6-1 · 200 · R-FR · Miami, Fla. · Westminster Christian

- · Missed entire 2018 season due to Tommy John surgery
- Three-year varsity letterwinner at Westminster Christian Older brother Johnny was four-year player at Miami (2014-17)
- Helped lead team to 2015 state championship at Westminster

DITIZ CADEED STATISTICS

NOIL CA	******	JIMII	,,,,,,								
YEAR	ERA	W-L	APP	ΙP	Н	R	ER	BB	SO	SV	B/AVG
2019	0.00	0-0	2	1.2	2	0	0	0	0	0	.250
CADEED	0.00	0-0	2	12	2	Λ	0	Λ	Λ	Λ	250

RUIZ CAREER HIGHS

Innings: 1.0, vs UMBC, 3/3/19 Hits: 1, twice (last at UNC, 3/16/19) Runs: 0, twice (last at UNC, 3/16/19) Earned Runs: 0, twice (last at UNC, 3/16/19) Strikeouts: 0, twice (last at UNC, 3/16/19) Walks: 0, twice (last at UNC, 3/16/19)

RUIZ GAME-BY-GAME

REDSHIRT FRESHMAN (2019)

DATE	OPPO.	W-L	GS	IP	Н	R	ER	BB	SO	SV	NP
3/3	UMBC			1.0	1	0	0	0	0		23
3/16	@UNC			0.2	1	0	0	0	0		12

17 • JOE SPARBER

6-1 • 210 • SO • Lincroft, N.J. • Christian Brothers Academy

- Converted to pitching after spending 2018 season at catcher
- Struck out six hitters in 6.1 IP in So. Fla. Collegiate Baseball League
- Two-year varsity letterwinner at Christian Brothers Academy
- Helped lead team to state championship and 22-3 record in 2017
- Four-year varsity basketball letterwinner; intends to major in bio

0 • GREG VELIZ

RHP

RHP

6-2 • 200 • JR • Key West, Fla. • North Broward Prep

- Power right-hander who has experience starting and relieving
- High-leverage relief arm that has served as set-up man in 2019
- Four-pitch mix / arguably has the best "stuff" on the team
- Was a 2018 Cape Cod League All-Star as a reliever
- Posted consectuive seasons with BAA below .200

VELIZ CAREER STATISTICS

YEAR	ERA	W-L	APP	IΡ	Н	R	ER	BB	SO	SV	B/AVG
2017	3.38	6-4	12	61.1	36	23	23	33	66	0	.166
2018	3.12	0-1	5	17.1	12	11	6	14	26	0	.188
2019	2.42	1-0	14	22.1	19	6	6	13	37	1	.221

CAREER 3.12 7-5 31 101.0 67 40 35 60 129 1 .183

VELIZ CAREER HIGHS

Innings: 8.0, vs Virginia Tech, 5/19/2017 Hits: 6, at Virginia, 5/13/2017 [2] **Runs:** 7, at Virginia, 5/13/2017 [2] Earned Runs: 7, at Virginia, 5/13/2017 [2] Strikeouts: 13, vs Virginia Tech, 5/19/2017 Walks: 7, vs. Wake Forest, 5/26/2017

VELIZ GAME-BY-GAME

JUNIOR (2019)

DATE 0	PPO.	W-L	GS	ΙP	Н	R	ER	BB	S0	SV	NP
2/16 Ru	tgers			3.0	1	0	0	3	3	1	51
2/20	FAU			2.0	3	1	1	1	3		38
2/24 @FI	orida			2.0	3	1	1	1	2		37
2/27	@FIU			1.1	1	1	1	1	1		19
3/2 l	JMBC	W		2.0	2	1	1	0	4		29
3/6 App	State			1.0	1	0	0	1	2		22
3/8 Ga	Tech			1.0	0	0	0	1	1		14
3/9 Ga	Tech			1.0	2	1	1	1	1		15
3/12 Jacks	on St			2.0	0	0	0	0	6		26
3/15 @	DUNC			2.0	0	0	0	2	4		28
3/17	DUNC			1.1	0	0	0	0	2		21
3/20 Colu	imbia			1.2	2	0	0	0	3		30
3/23 NC	State			1.1	4	1	1	1	3		38
3/24 NC	State			0.2	0	0	0	1	2		13

CODUCMODE (2019)

RHP

301111	JI 101(L	0.0,									
DATE	OPPO.	W-L	GS	IP	Н	R	ER	BB	SO.	SV	NP
2/17	Rutgers		*	3.0	2	2	2	5	5		84
2/24	Florida	L	*	5.1	4	4	1	3	5		102
3/3	Maine		*	4.0	3	1	1	5	8		97
3/10 N	lotre Dame			4.0	3	4	2	1	8		79
5/12 (@Va Tech			1.0	0	0	0	0	0		9

FRESHMAN (2017)

DAIL	UFFU.	AA-F	<u>u</u>	<u>IF</u>			ER	00	30	34	INF
3/1	@FAU		*	4.0	5	2	2	2	5		79
3/7	FIU	L	*	5.1	2	3	3	3	7		83
3/15	Maine	W	*	5.0	1	0	0	4	6		99
3/22	FAU	W	*	5.2	3	1	1	2	7		91
3/29	@FGCU	L	*	6.1	3	1	1	3	4		101
4/5 St	t. Thomas	W	*	5.1	5	2	2	1	6		93
4/12	FGCU		*	5.2	1	1	1	3	4		87
4/30	@BC	L	*	6.0	4	4	4	3	3		107
5/7	Bethune	W	*	6.0	2	1	1	2	6		96
5/13 (@UVA (2)	L	*	1.2	6	7	7	3	1		52
5/19 \	/a. Tech (2)	W	*	8.0	4	1	1	0	13		105
5/26	Wake	W		2.1	0	0	0	7	4		64







2018 MIAMI HURRICANES BASEBALL

HITTER PROFILES

24 • MICHAEL AMDITIS

5-10 • 190 • R-SO • Boca Raton, Fla.• Boca Raton

- · Team captain is the lone third-year hitter on 2019 roster
- · Played in 24 games during injury-plagued sophomore season
- Had four multi-hit games and three multi-RBI games in 2018
- Broke bone in left leg in 7th game and missed rest of fresh. year
- Ranked 1st on UM with .357 AVG, 2nd w/5 hits at time of injury
- Selected in 37th round of 2016 MLB Draft by Cleveland Indians
- Under Armour All-America Game selection during junior season

AMDITIS CAREER STATISTICS

YEAR	AVG	GP-GS	AB	R	Н	2B	3B	HR	RBI	SB-A
2017	.357	6-5	14	1	5	1	0	0	3	0-0
2018	.225	24-21 21-18	80	9	18	5	0	0	14	0-0
2019	.288	21-18	59	9	17	2	0	3	10	1-2
CAREER	.261	51-44	153	19	40	8	0	3	27	1-2

AMDITIS CARFER HIGHS

At Bats: 5, at Virginia Tech, 5/12/2018 uns: 2, at Florida, 2/22/2019 Hits: 3, twice (last at Virginia Tech, 5/12/2018) 2B: 2. at Virginia Tech. 5/12/2018

RBI: 3, four times (last at Virginia Tech, 5/13/2018)

4 • DYLAN CLOONAN

OF/LHP

6-2 • 195 • SO • Cutler Bay, Fla. • Westminster Christian

- Hit game-tying pinch hit HR vs Georgia Tech on March 9, 2019
- Saw action in 34 games, making 24 starts as a freshman hitter
- Hit. 289 with 28 hits, four doubles, 14 RBI and slugged .402
- Four-year letterwinner at Westminster Christian, won states in '15
- Served as team captain in 2017 and won team's slugger award
- Recognized with first-team All-Dade honors senior year

CLOONAN CAREER STATISTICS

YEAR	AVG	GP-GS	AB	R	н	2B	3B	HR	RBI	SB-A	
2018	.289	34-24	97	11	28	9	1	0	14	1-3	
2019	.244	34-24 16-11	45	5	11	2	0	1	4	1-2	
CAREER	.275	53-35	142	16	39	11	1	1	18	2-5	

CLOONAN CAREER HIGHS

At Bats: 6. vs. Maine, 3/3/2018 Hits: 3, at Duke, 3/18/2018 HR: 1, vs Georgia Tech, 3/9/19 RBI: 2, three times (last at Virginia Tech. 5/12/2018)

Walks: 3, twice (last at Virginia Tech, 5/13/2018) eals: 1 twice (last, vs Jackson State, 3/13/2019)

35 • CHAD CROSBIE

5-10 • 195 • JR • Mission Viejo, Calif. • Saddleback JC

- · Could see time both in corner outfield spots
- Hit. 277 with 7 2B, 3 HR, 37 BB and .423 OBP at Saddleback in '18
- Spent 2017 at UC San Diego, where he hit .322, 10 2B & 2 HR
- Two-year letterwinner in HS: two-time All-CIF baseball team
- Also standout football player in HS, first team all-CIF
- Played RB and led team with CIF Championship in 2014

CROSBIE CAREER STATISTICS

	KEAR AVG GP-GS AB R H 2B 3B HR RBI SB-A 1019 .172 16-7 29 2 5 0 0 0 2 3-3													
YEAR	AVG	GP-GS	AB	R	Н	2B	3B	HR	RBI	SB-A				
2019	.172	16-7	29	2	5	0	0	0	2	3-3				
CAREER	.172	16-7	29	2	5	0	0	0	2	3-3				

CROSBIE CAREER HIGHS

At Bats: 4, twice (last vs. App State, 3/6/2019) Runs: 1, twice (vs. UMBC, 3/3/2019) Hits: 1, five times (last vs Jackson State, 3/13/2019) RBI: 1, twice (last vs Jackson State, 3/13/2019)

44 • ADRIAN DEL CASTILLO

5-11 • 205 • FR • Miami, Fla. • Gulliver Prep

- An impact middle of the order bat that can play all over the field
- 15-game hit streak to start career tied for longest since 2013
- Was Miami's top hitter in fall; Orange & Green World Series MVP
- Rated No. 31 freshman nationally by Baseball America
- Ranked No. 8 Impact Freshman in ACC by D1 Baseball
- 36th round pick of Chicago White Sox in 2018 MLB Draft
- First team All-Dade after he hit. 530 with 15 HR and 39 RBI in '18
- Hit .435 with six home runs in '17, Hit .449 with 8 HR in '16

DEL CASTILLO CADEED STATISTICS

		GP-GS					3B	HR	RBI	SB-A
		24-24								1-1
CAREER	.316	24-24	98	18	31	9	0	2	25	1-1

DEL CASTILLO CAREER HIGHS

At Bats: 6, vs. Rutgers, 2/15/2019 **Runs:** 2, three times (last vs. UMBC, 3/3/2019)

Hits: 3, vs. Rutgers, 2/15/2019 2B: 1, nine times (last vs NC State, 3/22/2019)

HR: 1 twice (last at LINC 3/17/2019) RBI: 3, three times (last at UNC, 3/17/2019)

9 • WILLY ESCALA

INF

5-10 • 185 • SO • Miami, Fla. • South Dade

- Was Opening Day 3B after making 53 starts at 2B in '18
- Two of three hits in 2019 are for extra bases (12B and 13B)
- Hit .280 with 6 2B, 2 HR, 11 RBI, 7 SB and 25 runs scored in '18
- Ranked third on '18 team with 51 hits, 63 total bases and 22 walks
- Four-year varsity letterwinner at South Dade Senior HS
- Batted .354 in senior year at South Dade; batted .377 as junior
- Helped lead team to state title in 2015 and three district titles
- Intends to major in business management; has three sisters

ESCALA CAREER STATISTICS

YEAR	AVG	GP-GS	AB	R	Н	2B	3B	HR	RBI	SB-A			
2018	.280	54-53	182	25	51	6	0	2	11	7-14			
2019	.278	11-3	18	5	5	1	1	0	3	1-1			
CAREER	.280	64-56	200	30	56	7	1	2	14	8-15			

ESCALA CAREER HIGHS

At Bats: 7, at Clemson, 4/13/2018 Runs: 3, vs. Bethune Cookman, 5/6/2018 Hits: 3, twice (last vs. Notre Dame, 5/22/2018) RBI: 3, vs Rutgers, 2/15/19

Walks: 2, three times (last vs. Bethune, 5/6/2018)

10 · JP GATES

LHP/UT

6-1 • 210 • FR • Brooksville, Fla. • Nature Coast

- Two-way player with a powerful lefty bat that can play 1B & DH
- Named No. 16 freshman nationally by Baseball America
- Ranked No. 10 Impact Freshman in ACC by D1 Baseball
- 2018 Perfect Game All-American
- Had 22 extra-base hits, 10 2B, 10 HR and 48 RBI in high school
- Father, Jonathan, plaued baseball at Flagler College

GATES CAREER STATISTICS

		GP-GS			н	2R	7R	ΗD	DRI	SB-A	
2019		15-2									
CAREER	.566	15-2	9	1	5	1	0	1	5	0-0	

GATES CAREER HIGHS

At Bats: 3, vs. UMBC, 3/3/2019 Hits: 2, vs. UMBC, 3/3/2019 2B: 1, vs. UMBC, 3/3/2019 HR: 1 vs NC State 3/23/2019 RBI: 2, vs NC State, 3/23/2019

16 • RAYMOND GIL

6-0 • 220 • SO • Miami, Fla. • Gulliver Prep

- Powerful corner infielder who is Miami's returning HR leader
- Had two hits and made #SCTop10 catch vs. FAU on Feb. 20
- Played in 46 games, making 34 starts as a freshman
- Hit. 234 with 6 2B, 3 HR, 19 RBI and 19 runs scored in 2018
- Selected in 37th round of 2017 MLB Draft by Oakland
- Ranked #60 by Perfect Game in its top-400 freshmen rankings
- 4-year letterwinner at Gulliver Prep: led team to 2 district titles Played w/Team USA 14U, 15U & 17U teams and won silver medal
- Recognized with Miami Herald All-Dade honors senior year
- Finished high school career with .350 average, 13 HRs & 80 RBI

GIL CARFER STATISTICS

YEAR	AVG	GP-GS	AB	R	Н	2B	3B	HR	RBI	SB-A
2018	.234	46-34	128	19	30	6	1	3	19	3-4
2019	.353	23-22	85	13	30	6	0	5	12	1-1
CAREE	.282	69-56	213	32	60	12	1	8	31	4-5

GIL CAREER HIGHS

At Bats: 5, nine times (last vs Jackson State, 3/13/2019) Runs: 2. six times (last vs.NC State, 3/24/2019)

Hits: 4. vs UMBC, 3/3/2019 HR: 2, vs UMBC, 3/3/2019

RBI: 3, three times (last vs UMBC, 3/3/2019) Walks: 2, three times (last vs Columbia, 3/20/2019)

51 • TONY JENKINS

OF

INF

6-0 • 190 • SO • Rockledge, Fla. • Holy Trinity Episcopa

- Opening Day CF started 2019 on four-game hit streak
- Recorded first career three-hit game vs. FAU on Feb. 20
- Played in 35 games with 25 starts as freshman in 2018
- Had four multi-hit games and three multi-RBI games in 2018
- Stole 44 bases to break county record as a HS junior in 2016

II OD 7D IID DDI

Full name is Matey Antonio Jenkins, Jr. but goes by 'Tony'

JENKINS CAREER STATISTICS

TEAR	AVG	GP-G2	AB	ĸ	п	ZB	28	пк	KBI	2B-A
2018	.218	35-25	101	19	22	3	1	2	12	4-9
2019	.173	19-15	52	12	9	1	0	0	5	8-8
CADEED	207	54-40	157	71	71	1	1	2	17	12_17

JENKINS CAREER HIGHS

At Bats: 5, three times (last vs Rutgers, 2/17/2019) **Runs:** 4, at Virginia Tech, 5/12/2018

Hits: 3, vs. FAU, 2/20/2019 HR: 2, at Virginia Tech, 5/12/2018 RBI: 4, at Virginia Tech. 5/12/2018

Walks: 3, twice (last at Virginia Tech, 5/12/2018)

28 • JORDAN LALA

OF

- 5-10 195 FR Tampa, Fla. Steinbrenner
- · Speedy outfielder that can play all three spots First career HR was a leadoff shot vs. App State on 3/6/19
- Missed the fall due to injury, but is ready to play on Opening Day
- Played varsity baseball all four years, hitting over. 400 in final 3 Was team captain in 2018 and team MVP in 2017 and 2018

LALA (AREE	<u>R STATE</u>	STICS								
YEAR	AVG	GP-GS	AB	R	Н	2B	3B	HR	RBI	SB-A	
2019	.325	23-23	77	26	25	2	0	1	5	14-15	

LALA CAREER HIGHS

At Bats: 5, three times, (last vs NC State, 3/22/2019)

CAREER .325 23-23 77 26 25 2 0

Runs: 3, vs Jackson State, 3/13/2019 Hits: 3, vs App State, 3/6/2019 2B: 1, twice (last vs UMBC, 3/2/2019) HR: 1, vs App State, 3/6/2019 **Walks**: 3, vs Jackson State, 3/13/2019

SB: 3, vs NC State, 3/23/2019)







PLAYER PROFILES

41 • CHET MOORE

OF

5-8 • 180 • FR • Hattiesburg, Miss. • Satellite Beach

- Versatile outfielder that can play all three spots
- Started all three games in RF vs. Rutgers on opening weekend
- One of the top hitters for the Hurricanes in the fall
- Team captain and All-Conference in 2017-2018
- Hit. 405 with 10 doubles and five homers as a senior in 2018
- Also played soccer and football at Satellite Beach

MOORE CAREER STATISTICS

YEAR	AVG	GP-GS	AB	R	н	2B	3B	HR	RBI	SB-A	
2019	.167	9-5	18	1	3	0	0	0	1	0-0	
CAREER	.167	9-5	18	1	3	0	0	0	1	0-0	

MOORE CAREER HIGHS

At Bats: 3, four times (last vs Georgia Tech, 3/9/2019) Runs: 1, vs Rutgers, 2/15/2019 Hits: 1, three times (last vs NC State, 3/22/2019)

RBI: 1, vs Rutgers, 2/17/2019 Walks: 1, vs Rutgers, 2/16/2019

13 • TYLER PAIGE

INF

• 180 • S0 • Miami, Fla. • Westminster Christian

- Versatile infielder that can play all over the diamond
- Saw action in 17 games, making four starts as a freshman
- Reached base at a .588 clip during ACC play in 2018
- Four-year varsity letterwinner at Westminster Christian
- Batted .330 with four home runs and 25 RBI junior year

PAIGE CAREER STATISTICS

YEAR	AVG	GP-GS	AB	R	н	2B	3B	HR	RBI	SB-A	
2018	.111	17-4	18	4	2	0	0	0	4	1-2	
2019	.125	7-0	8	2	1	1	0	0	1	0-0	
CAREER	. 115	24-4	26	6	3	1	0	0	5	1-2	

PAIGE CAREER HIGHS

At Bats: 4, vs. UCF, 4/11/2018 Runs: 2, at Florida State, 4/29/2018 **RBI**: 2, at Virginia Tech, 5/13/2018 Walks: 2, twice (lastvs. FGCU. 4/18/2018) Steals: 1, at Virginia Tech, 5/13/2018

40 • AUSTIN POLLAK

INF/OF

5-9 • 185 • FR • Miami, Fla. • Miami Country Day

- Primarily a second baseman, but can also play the outfield
- Played six years of varsity baseball at MCD, four-time captain
- All-Dade honorable mention after hitting .415 with four HR in '18
- Father, Jay, played football at Northwestern

POLLAK CAREER STATISTICS

YEAR	AVG	GP-GS	AB	R	Н	2B	3B	HR	RBI	SB-A	
2019	.000	1-0	1	0	0	0	0	0	0	0-0	
CAREER	.000	1-0	1	0	0	0	0	0	0	0-0	

POLLAK CAREER HIGHS

At Bats: 1, vs UMBC, 3/3/19

31 • ISAAC QUIÑONES

5-9 • 195 • SO • Pembroke Pines, Fla. • West Broward

- Freshman All-American by Collegiate Baseball in 2018
- Hit .291 with 10 2B, 1 HR and 24 RBI while starting 44 at C
- Named 2018 Hurricanes' Rookie of the Year
- Three-year varsity letterwinner at West Broward High School
- Honorable Mention all-county Sun Sentinel & Miami Herald in '17
- Batted .293 with one home run and 19 RBI in final HS season
- Sister Rosali graduated from Miami, also has a brother, Ivan

QUIÑONES CAREER STATISTICS

YEAR	AVG	GP-GS	AB	R	Н	2B	3B	HR	RBI	SB-A
2018	.291	45-44	165	20	48	10	0	1	24	1-2
2019	.000	5-1	6	1	0	0	0	0	0	0-0
CAREE	.281	50-45	171	21	48	10	0	1	24	1-2

QUIÑONES CAREER HIGHS

At Bats: 6, three times (last vs. Bethune, 5/6/2018) Runs: 1, 20 times (last at Virginia Tech, 5/13/2018) Hits: 3, three times (last vs. Bethune, 5/6/2018) RRI: 5 at Florida State 4/29/2018

Walks: 2, three times (last at Virginia Tech, 5/11/2018)

43 • GABE RIVERA

0F

5-11 • 215 • SO • Miami, Fla. • Miami Killian

- · Powerful corner outfielder that can be a middle of the order bat
- Saw action in 22 games with 14 starts, hitting .224 with 5 XBH
- Had three multi-hit games and three multi-RBI games in 2018
- Three-year varsity letterwinner that led team to state title
- Named Class 9A player of the year and hitter of the year in 2017

RIVERA CAREER STATISTICS

YEAR	AVG	GP-GS	AB	R	Н	2B	3B	HR	RBI	SB-A
2018	.224	22-14	58	6	13	2	1	2	9	0-1
2019	.400	7-2	10	3	4	1	2	0	5	0-0
CAREE	.250	29-16	68	9	17	3	3	2	14	0-1

RIVERA CAREER HIGHS

At Bats: 4, Eight times (last at Florida State, 4/27/2018) Runs: 1, eight times (last vs Goergia Tech, 3/9/2019) Hits: 3, three times (last vs. Bethune, 5/6/2018)

RBI: 4. vs. UMBC. 3/3/2019 Walks: 2, at Clemson, 4/13/2018

30 • ALEX TORAL

6-1 • 220 • SO • Davie, Fla. • Archbishop McCarthy

- Powerful bat was Opening Day starter at 1B
- Hit four homers over first four games; 2 HR on Feb. 20 vs. FAU
- Saw action in 33 games with 28 starts and three multi-hit games
- First Cane since Zack Collins to homer for first NCAA hit
- Four-year varsity letterwinner at Archbishop McCarthy
- Two-time Under Armour and Perfect Game All-American pick
- #2 overall prospect among college freshmen by Perfect Game
- Ranked No. 199 MLB Draft-eligible prospect by Baseball America
- Ranked No. 198 MLB Draft prospect by MLB Pipeline (MLB.com)
- Honor roll student all four years of high school business major

TORAL CAREER STATISTICS

YEAR	AVG	GP-GS	AB	R	Н	2B	3B	HR	RBI	SB-A	
2018	.161	33-28	93	9	15	4	0	1	11	3-4	
2019	.241	24-24	87	19	21	1	0	11	27	0-0	
CADEED	200	57-52	180	28	76	5	٥	12	7.0	7_/	

TORAL CAREER HIGHS

At Bats: 7, vs. Maine, 3/3/2018 Runs: 3, vs FAU, 2/20/2019

Hits: 3, three times (last vs. FIU, 2/27/2019)

HR: 2. vs FAU. 2/20/2019

RBI: 4, twice (last vs Jackson State. 3/13/2019) Walks: 2. five times (last vs. UMBC, 3/2/2019)

38 • LUIS TUERO

5-11 • 180 • FR • Hialeah, Fla. • Monsignor Pace

- Versatile athlete that can play all over the infield and outfield
- Made first career start vs. FAU on Feb. 20, playing RF
- Helped Pace win Class 5A State Championship in 2018
- Batted 468 with one homer and 14 RBI as a senior
- Named to Miami Herald All-Dade Class 6A-2A First Team in 2018

TUERO CAREER STATISTICS

YEAR	AVG	GP-GS	AB	R	Н	2B	3B	HR	RBI	SB-A
2019	.333	14-11	36	6	12	3	0	0	2	1-2
CAREER	.333	14-11	36	6	12	3	0	0	2	1-2

TUERO CAREER HIGHS

At Bats: 4, twice (last vs. Georgia Tech, 3/8/19) Runs: 1, six times (last vs. Georgia Tech. 3/8/19) Hits: 2, three times (last vs App State, 3/6/2019) Walks: 1, four times (last vs App State, 3/6/2019)

27 • ANTHONY VILAR

5-10 • 190 • FR • Miami, Fla. • Westminster Christian

- Opening Day starter at second base went 7-for-11 vs. Rutgers
- 37th round pick of Chicago Cubs in 2018 MLB Draft
- Team MVP and team captain as junior and senior at WCS
- Hit .457 with 12 HR as a senior and .500 with 10 HR as a junior
- .434 with 10 home runs, 59 RBI and 21 stolen bases in 2016
- Member of WCS state championship team in 2015
- Father, Henry, played baseball at Miami from 1990-91

VILAR CAREER STATISTICS

YEAR	AVG	GP-GS	AB	R	Н	2B	3B	HR	RBI	SB-A
2019	.299	24-24	87	16	26	7	0	1	13	0-0
CAREER	.299	24-24	87	16	26	7	0	1	13	0-0

VILAR CAREER HIGHS

At Bats: 5, five times (last vs Georgia Tech, 3/8/2019)

Runs: 4, vs Rutgers, 2/17/2019 Hits: 4, vs Rutgers, 2/17/2019 2B: 2. vs Rutgers, 2/17/2019 RBI: 3, vs. Rutgers, 2/15/2019

Walks: 2, five times (last vs Jackson State, 3/13/2019)

16 • FREDDY ZAMORA

6-1 • 190 • SO • Miami, Fla. • Miami Killian Senior

- Opening Day SS with All-America potential; Five-tool player
- Named ACC Player of the Week on March 11, 2019
- Freshman All-American by Collegiate Baseball in 2018
- Named to 2018 ACC All-Freshman Team
- Started all 54 games as freshman, leading team in most categories
- Four-year varsity letterwinner at Miami Killian Senior
- Ranked #53 by Perfect Game in its top-400 freshmen rankings
- Helped lead team to district title and GMAC title senior year Earned 2017 and 2016 first-team All-Dade from Miami Herald
- Batted .430 during junior season and batted .400 senior year Father, Freddy, was a professional baseball player in Nicaragua

ZAMO	<u>RA CA</u>	REER ST	TATIST	TICS						
YEAR	AVG	GP-GS	AB	R	Н	2B	3B	HR	RBI	SB-A
2018	.303	54-54	211	32	64	12	4	1	28	20-24
2019	.347	24-24	91	22	31	9	0	5	23	4-6
2018	.315	78-78	302	54	95	21	4	6	51	24-30

ZAMORA CAREER HIGHS At Bats: 6, three times (last at Virginia Tech, 5/13/2018) Runs: 3, three times (last vs UMBC, 3/3/2019) Hits: 4, twice (last at Clemson, 4/13/2018) 2B: 2, four times (last vs. Georgia Tech, 3/8/19) HR: 1, six times (last at UNC, 3/17/19)

RBI: 4, twice (last vs. UMBC, 3/3/19) Walks: 2, six times (last vs. Jackson State, 3/13/19)





J

14 EVAN McKENDRY

RHP

JR

PEMBROKE PINES, FLA.

6-3. 200 LE



2018 TEAM CAPTAIN
2018 ALL-ACC THIRD TEAM
2018 ALL-ACC ACADEMIC

The McKendry Profile

B/T: R/R

High School: North Broward Prep

Career Record: 15-9

Career ERA: 3.84

Favorite Pitch: Change-up

Favorite Sport (non-baseball): Football

Favorite Movie: 22 Jump Street

Favorite Actor: Kevin Hart

Favorite Band / Aritst: Drake

Favorite Athlete (non-baseball): Mike White
Favorite Baseball Player: Jose Fernandez

Major: Business / Minor: Sports Administration

Sophomore (2018): Enjoyed breakout season on mound serving as one of team's weekend starters...Recognized with third-team All-ACC recognition...Earned three ACC Pitcher of the Week honors over course of season...Posted 7-6 record with 3.52 ERA...Struck out team-high 114 batters in 87.0 innings...Allowed 34 earned runs and held opponents to .239 average...Compiled first 100-strikeout season by Miami pitcher since 2014...Struck out 10 or more batters in four of 14 starts and eight or more batters nine times...Finished 5-5 with 3.25 ERA and 82 strikeouts in 66.2 innings in ACC play...Earned first ACC Pitcher of the Week honor of career with six shutout innings and eight strikeouts vs. Florida (Feb. 25)...Struck out 10 batters and allowed just one run in win over Maine (March 4)...Improved to 3-1 with career-high 12 strikeouts across six innings in Game 1 of doubleheader vs. Notre Dame (March 10), earning ACC Pitcher of the Week honors for second time in three weeks...Tied career high with 12 strikeouts across seven shutout innings vs. Virginia (March 24) to earn fourth win, earning ACC Co-Pitcher of the Week honors...Picked up fifth win in first complete game of career in Game 1 of doubleheader at Clemson (April 14)...Allowed just one run and struck out five vs. Tigers...Struck out nine in 6.2 innings in loss vs. Pittsburgh (April 21)...Credited with sixth win with 8.0 innings at Virginia Tech (May 12) in final road start...Struck out eight Hokies...Shined in final start of season, striking out 11 – one shy of career high – and allowing zero earned runs in 6.2 innings against Boston College (May 18).

2017 ALL-ACC ACADEMIC

True Freshman (2017): Made 18 appearances with seven starts in first season...Posted 4-2 record and 4.10 ERA in 63.2 innings...Compiled 64 strikeouts and held opponents to .236 average in impressive rookie campaign...63.2 innings and 64 strikeouts were third-most on team...Made career debut with 1.2 innings of relief against Rutgers (Feb. 19)...Picked up first win of career with scoreless inning of relief at FAU (March 1)...Totaled 5.0 shutout innings with six strikeouts and no walks in first start of career at FIU (March 8)...Went 7.0 innings, struck out six batters, surrendered two runs and earned second win of career in start against Maine (March 14)...Fanned six batters in 4.1 innings of relief against Wake Forest (April 2)...Threw 6.0 innings and allowed two earned runs with six strikeouts in win over FAU (April 19)...Delivered efficient outing vs. UCF (May 10), striking out seven batters in 6.0 innings, but picked up loss...Compiled career-high 10 strikeouts over career-long-tying 7.0 shutout innings vs. FGCU (May 16) in final midweek start of season...Allowed just two hits and two walks against Eagles...Started ACC Championship opener vs. Georgia Tech (May 23) in Louisville, Ky., and surrendered five runs with four strikeouts in first start against ACC competition.

High School/Prep: Four-year varsity letterwinner...Ranked No. 236 player in high school class by Perfect Game...Finished senior season at North Broward Prep with 1.50 ERA and 74 strikeouts in 56.0 innings...Named to 2016 All-Broward First Team by Miami Herald...Recognized with first-team All-Broward 6A-2A honors by South Florida Sun Sentinel...Recorded 1.85 ERA with 66 strikeouts in 56.2 innings during junior year...2015 All-Broward second-team selection by Herald after junior season...2015 Honorable Mention All-Broward pick by Sentinel...Earned all-district recognition for final three years of high school.

Personal: Parents are Dan and Veronica McKendry...Has one brother, Brendan, who plays baseball at Flagler College...Intends to major in School of Business...Father Dan played collegiate soccer, mother Veronica member of college swimming & diving team

McKENDRY CAREER STATISTICS

YEAR	ERA			IP						SV	B/AVG
2017	4.10	4-2	18	63.2	57	37	29	27	64	0	.236
2018	3.52	7-6	14	87.0	79	44	34	33	114	0	.239
2017 2018 2019	4.14	4-1	6	37.0	38	21	17	9	44	0	.252
Career	3.84	15-9	38	187.2	174	102	80	69	222	0	.240

McKENDRY CAREER HIGHS

Innings: 9.0, at Clemson, 4/14/2018 Hits: 12, vs NC State, 3/22/2019

Runs: 7 (3x), last vs. North Carolina, 4/7/2018 Earned Runs: 7, vs. North Carolina, 4/7/2018 Strikeouts: 12 (2x), last vs. Virginia, 3/24/2018 Walks: 4 (2x), last vs. North Carolina, 4/7/2018

		<u>Mc</u>	Kend	dry I	n 20	<u>019</u>			
DATE	OPPON.	W/L	IP	н	R	ER	BB	K	NP
2/15	Rutgers*	W	6.0	4	3	2	1	8	83
2/22	@Florida*	W	7.0	4	2	2	1	9	91
3/1	UMBC*	W	6.0	3	2	0	2	8	85
3/8	Ga Tech*	ND	6.0	9	4	4	1	5	97
3/15	@UNC*	W	5.2	6	4	3	3	3	94
3/22	NC State	L	6.1	12	6	6	1	11	109


* indicates game started: others are relief appearances







7 CHRIS McMAHON SO RHP WEST CHESTER, PA. 6-2, 205 LB.



The McMahon Profile Favorite Pitch: Fastball

B/T: R/R **Favorite Sport (non-baseball):** Basketball

High School: West Chester Bayard Rustin Favorite Movie: The Sandlot

Career Record: 2-3 Favorite Actor: Will Ferrell

Career ERA: 4.40 Favorite Band / Artist: Meek Mill

Favorite Athlete (non-baseball): Kobe Bryant

Favorite Baseball Player: Chase Utley

Major: Business Management

True Freshman (2018): Made six appearances and four starts in first season...Posted 4.44 ERA and 18 strikeouts in 26.1 innings...Finished 1-1 in first year...Missed first month of season due to offseason meniscus surgery...Made career debut with 2.1 innings of relief at Georgia Tech (March 31)...Collected first two strikeouts of career against Yellow Jackets...Allowed three runs in 3.0 innings vs. FAU (April 4)...Made first start of career vs. UCF (April 11), scattering four hits in 4.2 scoreless innings...Delivered best start of career vs. FGCU (April 18), tossing 8.0 dominant frames and allowing just one run to pick up first win...Struck out eight batters vs. Eagles and issued zero walks in 89-pitch outing...Struck out four in 5.1 innings in loss vs. FIU (April 25)...Made final start of season at Virginia Tech (May 13), allowing three earned runs in 3.0 innings.

High School/Prep: Selected in 33rd round of 2017 Major League Baseball First-Year Player Draft by Atlanta...Three-year letterwinner at West Chester Rustin...Helped lead team to league championships all three seasons of high school...Earned first-team all-conference recognition each year of career...Named conference's "Player of the Year" in 2017...Went 8-0 on hill and finished with 0.77 ERA senior year...Batted .437 in final year and .417 in junior year...Ranked No. 76 overall in Baseball America's list of top 500 MLB Draft prospects...Also played basketball and soccer at West Chester...First-team all-conference selection in final season playing soccer.

Personal: Parents are Jim and Jo Anne...Intends to major in finance...Honor roll student all four years of high school.

McMAHON CAREER STATISTICS

YEAR	ERA	W-L	APP	IP	Н	R	ER	BB	SO	SV	B/AVG
2018	4.44	1-1	6	26.1	25	15	13	9	18	0	.248
2019	4.36	1-2	6	33.0	27	18	16	14	39	0	B/AVG .248 .235
CAREE	R 4.40	2-3	12	59.1	52	33	29	23	57	0	.238

McMAHON CAREER HIGHS

Innings: 8.0, vs. FGCU, 4/18/2018 Hits: 7, vs FIU, 4/25/2018 Runs: 6, at UNC, 3/16/2019

Earned Runs: 6, at UNC, 3/16/2019 Strikeouts: 10, vs. UMBC, 3/2/2019 Walks: 5, at UNC, 3/16/2019

2/16		W/L	IP	Н	R	ER	BB	K	NP
	Rutgers*	W	5.0	3	1	1	2	4	81
2/23	@Florida*	ND	6.2	5	2	2	2	7	97
3/2	UMBC*	ND	6.0	3	1	0	2	10	99
3/9	Ga Tech*	ND	5.1	5	3	3	2	6	94
3/16	@UNC	L	4.0	5	6	6	5	3	93
3/23	NC State	L	6.0	6	5	4	1	9	91





J,

53 BRIAN VAN BELLE

R-JR RHP

PEMBROKE PINES, FLA.

6-2, 180 LB.



The Van Belle Profile

B/T: R/R

High School: Archbishop McCarthy

Previous School: Broward College

Career Record: 3-2

Career ERA: 3.38

Favorite Pitch: Circle Change-Up

Favorite Sport (non-baseball): Basketball

Favorite Movie: The Benchwarmers

Favorite Actor: Zach Galifianakis
Favorite Band / Aritst: Kodak Black

Favorite Athlete (non-baseball): Kobe Bryant

Favorite Baseball Player: Jacob DeGrom

Major: Sport Admnistration / Minor: Criminology

Redshirt Junior (2019): Made collegiate debut vs. Rutgers, earning his first Division I win after scattering five hits over six shutout innings while striking out five and walking just one (Feb. 17).

Prior to Miami: Spent three seasons at Broward College, missing first two due to injury...Named to 2018 FCSAA All-Academic Team...Helped Seahawks win Southern Conference Championship in 2018...Made 11 starts in 2018, going 5-1 with a 4.15 ERA and striking out 48 while walking 11 over 65 innings pitched.

High School: Played for four years at Archbishop McCarthy...Earned three varsity letters...2013 & 2015 FHSAA Class 6A state champions.

Personal: Parents are Mike and Jackie Van Belle...has two sisters, Kimberly and Lindsay...intends to major in sport administration.

VAN BELLE CAREER STATISTICS

YEAR	ERA	W-L	APP	ΙP	Н	R	ER	BB	SO	SV	B/AVG .266
2019	3.31	3-2	6	32.2	34	15	12	7	32	0	.266
CAREER	3.31	3-2	6	32.2	34	15	12	7	32	0	.266

VAN BELLE CAREER HIGHS

Innings: 6.2, vs Georgia Tech, 3/10/2019 Hits: 7, three times (last vs NC State, 3/24/2019)

Runs: 7, at UNC, 3/17/2019 Earned Runs: 6, at UNC, 3/17/2019 Strikeouts: 9, vs. UMBC, 3/3/2019

Walks: 2, twice (last vs Georgia Tech, 3/10/2019)

		<u>Va</u>	n Be	lle I	n 20	<u>19</u>				
DATE	OPPON.	W/L	IP	н	R	ER	ВВ	K	NP	
2/17	Rutgers*	W	6.0	5	0	0	1	5	79	
2/24	@Florida*	L	6.0	7	3	2	2	2	92	
3/3	UMBC*	W	5.0	2	1	0	1	9	78	
3/10	Ga Tech*	W	6.2	6	2	2	2	4	108	
3/17	@UNC	L	3.0	7	7	6	0	5	56	
2/24	NC Chaha	ND	c 0	7	2	2	1	7	01	

indicates game started; others are relief appearances





21 SLADE CECCONI FR RHP OVIEDO, FLA. 6-4, 212 LB.



The Cecconi Profile

B/T: R/R

High School: Trinity Prep **Career Record:** 3-1

Career ERA: 2.45

Favorite Pitch: Located Fastball

Favorite Sport (non-baseball): Football

Favorite Movie: Forrest Gump
Favorite Actor: Johnny Depp

Favorite Band/Artist: J. Cole and Drake

Favorite Athlete (non-baseball): LeBron James

Favorite Baseball Player: Max Scherzer

Major: Undeclared

True Freshman (2019): Made collegiate debut vs. Rutgers, allowing just two hits and striking out a pair over two innings of relief (Feb. 16).

High School: Selected in the 38th round of the 2018 Major League Baseball First-Year Player Draft by the Baltimore Orioles...2018 Under Amour All-American, 2018 Perfect Game All-American and 2018 Rawlings First Team All-American...Rated the No. 39 overall 2018 draft prospect by Perfect Game, No. 62 by MLB Pipeline...Five-year varsity letterman at Trinity Prep, where he was named Offensive Player of the Year in 2018 and team MVP in 2017.... Member of Team USA development program and 2018 40-man roster.

Personal: Parents are TJ and Kelly Cecconi...Has one brother, Cole...Intends to major in health sciences

CECCONI CAREER STATISTICS

YEAR	ERA	W-L	APP	IP	Н	R	ER	BB	SO	SV	B/AVG
2019	2.45	3-1	6	29.1	27	10	8	9	27	0	.239
CAREER	2.45	3-1	6	29.1	27	10	8	9	27	0	.239

CECCONI CAREER HIGHS

Innings: 7.0, vs. Jackson State, 3/13/2019 Hits: 7, vs. Jackson State, 3/13/2019

Runs: 3, twice (last vs. Columbia, 3/20/2019)

Earned Runs: 2, three times (last vs. Columbia, 3/20/2019)

Strikeouts: 8, vs. App State, 3/6/2019

Walks: 4, at FIU, 2/27/2019

OPPON. Rutgers FAU*	W/L ND W	IP 2.0	H	R	ER	ВВ	K	NP
FAU*		2.0	2					
	W		-	0	0	0	2	38
		5.0	4	3	2	0	5	74
@FIU*	ND	4.0	5	2	2	4	4	84
App State*	W	6.0	4	1	1	1	8	88
Jackson St.*	W	7.0	7	1	1	2	5	113
Columbia*	L	5.1	5	3	2	2	3	86
s game started	l; others	are relie	f appe	arance	s			
	App State* Jackson St.* Columbia*	App State* W Jackson St.* W Columbia* L	App State* W 6.0 Jackson St.* W 7.0 Columbia* L 5.1	App State* W 6.0 4 Jackson St.* W 7.0 7 Columbia* L 5.1 5	App State* W 6.0 4 1 Jackson St.* W 7.0 7 1 Columbia* L 5.1 5 3	App State* W 6.0 4 1 1 Jackson St.* W 7.0 7 1 1	App State* W 6.0 4 1 1 1 Jackson St.* W 7.0 7 1 1 2 Columbia* L 5.1 5 3 2 2	App State* W 6.0 4 1 1 1 8 Jackson St.* W 7.0 7 1 1 2 5 Columbia* L 5.1 5 3 2 2 3









2019 Miami Hurricanes Baseball Game Results for Miami (FL) (as of Mar 25, 2019) (All games)



Date	Opponent		Score	Inns	Overall	ACC	Pitcher of record	Attend	Time
Feb 15, 2019	RUTGERS	W	19-3	9	1-0-0	0-0-0	McKendry, E. (W 1-0)	2785	3:30
Feb 16, 2019	RUTGERS	W	7-1	9	2-0-0	0-0-0	McMahon, C. (W 1-0)	2902	3:21
Feb 17, 2019	RUTGERS	W	9-3	9	3-0-0	0-0-0	Van Belle, B (W 1-0)	2211	3:21
Feb 20, 2019	FAU	W	11-4	9	4-0-0	0-0-0	Cecconi, S. (W 1-0)	2141	3:16
Feb 22, 2019	at #3 Florida	W	5-2	9	5-0-0	0-0-0	McKendry, E. (W 2-0)	4775	3:04
Feb 23, 2019	at #3 Florida	L	3-9	9	5-1-0	0-0-0	Gates, J. (L 0-1)	6206	3:09
Feb 24, 2019	at #3 Florida	L	1-4	9	5-2-0	0-0-0	Van Belle, B (L 1-1)	4398	2:39
Feb 27, 2019	at FIU	W	10-8	9	6-2-0	0-0-0	Keysor, T. (W 1-0)	1923	4:02
Mar 01, 2019	UMBC	W	8-2	9	7-2-0	0-0-0	McKendry, E. (W 3-0)	2353	2:31
Mar 02, 2019	UMBC	W	3-2	9	8-2-0	0-0-0	Veliz, G. (W 1-0)	2434	3:01
Mar 03, 2019	UMBC	W	20-1	9	9-2-0	0-0-0	Van Belle, B (W 2-1)	2101	3:01
Mar 06, 2019	APPALACHIAN STATE	W	6-1	9	10-2-0	0-0-0	Cecconi, S. (W 2-0)	2023	3:12
* Mar 08, 2019	GEORGIA TECH	L	4-5	(10)	10-3-0	0-1-0	Federman, D. (L 0-1)	2729	3:06
* Mar 09, 2019	GEORGIA TECH	W	6-5	9	11-3-0	1-1-0	Keysor, T. (W 2-0)	2801	3:05
* Mar 10, 2019	GEORGIA TECH	W	9-6	9	12-3-0	2-1-0	Van Belle, B (W 3-1)	2320	3:05
Mar 12, 2019	JACKSON STATE	W	4-3	9	13-3-0	2-1-0	Maury, A. (W 1-0)	1950	2:33
Mar 13, 2019	JACKSON STATE	W	8-1	9	14-3-0	2-1-0	Cecconi, S. (W 3-0)	1986	2:51
* Mar 15, 2019	at #8 North Carolina	W	6-4	9	15-3-0	3-1-0	McKendry, E. (W 4-0)	1773	3:28
* Mar 16, 2019	at #8 North Carolina	L	3-9	9	15-4-0	3-2-0	McMahon, C. (L 1-1)	2480	3:00
* Mar 17, 2019	at #8 North Carolina	L	5-8	9	15-5-0	3-3-0	Van Belle, B (L 3-2)	2146	2:50
Mar 20, 2019	COLUMBIA	L	2-4	9	15-6-0	3-3-0	Cecconi, S. (L 2-1)	2130	2:54
* Mar 22, 2019	#5 NC STATE	L	3-6	9	15-7-0	3-4-0	McKendry, E. (L 4-1)	2729	3:03
* Mar 23, 2019	#5 NC STATE	L	6-7	9	15-8-0	3-5-0	McMahon, C. (L 1-2)	2868	2:51
* Mar 24, 2019	#5 NC STATE	L	4-6	9	15-9-0	3-6-0	Federman, D. (L 0-2)	2589	3:15

() extra inning game







2019 Miami Hurricanes Baseball Overall Statistics for Miami (FL) (as of Mar 25, 2019) (All games Sorted by Batting avg)



Record: 15-9 Home: 12-5 Away: 3-4 ACC: 3-6


Player	avg	gp-gs	ab	r	h	2b	3b	hr	rbi	tb	slg%	bb	hp	so	gdp	ob%	sf	sh	sb-att	ро	а	е	fld%
16 Raymond Gil	.353	23-22	85	13	30	6	0	5	12	51	.600	5	2	26	2	.402	0	0	1-1	15	30	6	.882
2 Freddy Zamora	.341	24-24	91	22	31	9	0	5	23	55	.604	13	2	12	2	.426	2	0	4-6	26	54	9	.899
28 Jordan Lala	.325	23-23	77	26	25	2	0	1	5	30	.390	21	5	14	2	.490	1	0	14-15	45	1	1	.979
44 Adrian Del Castillo	.316	24-24	98	18	31	9	0	2	25	46	.469	5	5	8	2	.376	1	0	1-1	54	3	0	1.000
27 Anthony Vilar	.299	24-24	87	16	26	7	0	1	13	36	.414	17	2	21	3	.417	2	0	0-0	37	63	3	.971
24 Michael Amditis	.288	21-18	59	9	17	2	0	3	10	28	.475	11	0	8	1	.400	0	1	1-2	160	11	3	.983
30 Alex Toral	.241	24-24	87	19	21	1	0	11	27	55	.632	15	2	31	0	.362	1	0	0-0	182	17	2	.990
51 Tony Jenkins	.173	19-15	52	12	9	1	0	0	5	10	.192	8	3	8	2	.308	2	1	8-8	31	1	2	.941
10 JP Gates	.556	5-2	9	1	5	1	0	1	5	9	1.000	1	0	2	0	.545	1	0	0-0	3	2	0	1.000
43 Gabe Rivera	.400	7-2	10	3	4	1	2	0	5	9	.900	2	1	4	0	.538	0	0	0-0	9	0	1	.900
38 Luis Tuero	.333	14-11	36	6	12	3	0	0	2	15	.417	4	0	4	1	.400	0	0	1-2	6	1	1	.875
9 Willy Escala	.278	12-3	18	5	5	1	1	0	3	8	.444	2	0	6	0	.350	0	0	1-1	2	6	2	.800
4 Dylan Cloonan	.244	16-11	45	5	11	2	0	1	4	16	.356	2	0	14	1	.271	1	0	1-2	20	1	0	1.000
35 Chad Crosbie	.172	17-7	29	2	5	0	0	0	2	5	.172	2	1	11	0	.250	0	0	3-3	13	0	0	1.000
41 Chet Moore	.167	9-5	18	2	3	0	0	0	1	3	.167	1	1	6	0	.250	0	0	0-0	7	1	0	1.000
13 Tyler Paige	.125	7-0	8	2	1	1	0	0	1	2	.250	1	0	4	0	.222	0	0	0-0	0	2	0	1.000
31 Isaac Quinones	.000	6-1	6	1	0	0	0	0	0	0	.000	1	0	4	0	.143	0	0	0-0	15	0	0	1.000
40 Austin Pollak	.000	1-0	1	0	0	0	0	0	0	0	.000	0	0	0	0	.000	0	0	0-0	0	0	0	.000
Totals	.289	24	816	162	236	46	3	30	143	378	.463	111	24	183	16	.386	11	2	35-41	639	218	34	.962
Opponents	.250	24	819	104	205	37	4	18	92	304	.371	83	11	226	10	.325	6	9	15-18	617	199	28	.967

LOB - Team (185), Opp (185). DPs turned - Team (15), Opp (21).

(All games Sorted by Earned run avg)

Player	era	w-I	app gs	cg	sho	sv	ip	h	r	er	bb	so	2b	3b	hr	b/avg	wp	hp	bk s	sfa :	sha
21 Slade Cecconi	2.45	3-1	6 5	0	0/0	0	29.1	27	10	8	9	27	7	0	2	.239	1	3	0	1	1
53 Brian Van Belle	3.31	3-2	6 6	0	0/0	0	32.2	34	15	12	7	32	4	0	5	.266	1	1	0	1	0
14 Evan McKendry	4.14	4-1	6 6	0	0/0	0	37.0	38	21	17	9	44	9	1	4	.252	1	2	0	0	1
7 Chris McMahon	4.36	1-2	6 6	0	0/0	0	33.0	27	18	16	14	39	6	1	1	.235	0	3	0	1	3
36 Jeremy Cook	0.00	0-0	4 0	0	0/0	0	5.1	3	0	0	3	1	0	0	0	.167	1	1	0	0	0
32 Alex Ruiz	0.00	0-0	2 0	0	0/0	0	1.2	2	0	0	0	0	0	0	0	.250	0	0	0	0	0
19 Mark Mixon	1.80	0-0	6 0	0	0/0	0	5.0	5	1	1	4	5	0	0	0	.238	1	1	0	0	0
0 Greg Veliz	2.42	1-0	14 0	0	0/0	1	22.1	19	6	6	13	37	4	0	2	.221	2	0	0	0	0
99 Daniel Federman	4.11	0-2	13 0	0	0/0	5	15.1	20	12	7	6	16	2	0	1	.308	0	0	0	1	0
10 JP Gates	4.66	0-1	10 0	0	0/0	0	9.2	8	6	5	9	9	2	2	1	.250	2	0	0	0	2
22 Albert Maury, Jr.	4.91	1-0	7 0	0	0/0	0	7.1	6	5	4	3	6	0	0	0	.231	2	0	0	2	1
47 Tyler Keysor	6.28	2-0	10 1	0	0/0	0	14.1	16	10	10	6	10	3	0	2	.286	0	0	0	0	1
Totals	3.63	15-9	24 24	0	0/0	6	213.0	205	104	86	83	226	37	4	18	.250	11	11	0	6	9
Opponents	6.13	9-15	24 24	0	0/0	6	205.2	236	162	140	111	183	46	3	30	.289	27	24	3	11	2

PB - Team (3), Amditis, M. 3, Opp (2). Pickoffs - Team (3), Cecconi, S. 2, Van Belle, B 1, Opp (6).









2019 Miami Hurricanes Baseball Conference statistics for Miami (FL) (as of Mar 25, 2019) (ACC games only Sorted by Batting avg)



Record: 3-6 Home: 2-4 Away: 1-2 ACC: 3-6


Player	avg	gp-gs	ab	r	h	2b	3b	hr	rbi	tb	slg%	bb	hp	so (gdp	ob%	sf	sh	sb-att	ро	а	е	fld%
28 Jordan Lala	.314	9-9	35	7	11	0	0	0	0	11	.314	6	3	4	0	.455	0	0	5-6	28	0	1	.966
16 Raymond Gil	.306	9-9	36	5	11	4	0	1	4	18	.500	1	0	14	0	.324	0	0	0-0	0	11	3	.786
2 Freddy Zamora	.297	9-9	37	6	11	2	0	3	8	22	.595	3	1	5	2	.349	2	0	1-2	11	19	3	.909
27 Anthony Vilar	.294	9-9	34	3	10	3	0	0	4	13	.382	5	1	6	3	.400	0	0	0-0	15	33	0	1.000
24 Michael Amditis	.290	9-9	31	5	9	1	0	2	5	16	.516	3	0	4	1	.353	0	0	0-0	81	2	3	.965
44 Adrian Del Castillo	.243	9-9	37	5	9	2	0	1	7	14	.378	1	1	7	1	.282	0	0	1-1	1	0	0	1.000
4 Dylan Cloonan	.214	9-8	28	3	6	1	0	1	4	10	.357	2	0	9	0	.258	1	0	0-0	14	1	0	1.000
30 Alex Toral	.182	9-9	33	5	6	0	0	3	6	15	.455	3	1	14	0	.270	0	0	0-0	74	7	1	.988
10 JP Gates	.500	3-1	4	1	2	0	0	1	3	5	1.250	1	0	1	0	.500	1	0	0-0	1	2	0	1.000
43 Gabe Rivera	.400	3-1	5	2	2	1	1	0	1	5	1.000	1	0	1	0	.500	0	0	0-0	2	0	0	1.000
38 Luis Tuero	.200	2-1	5	1	1	1	0	0	0	2	.400	0	0	1	0	.200	0	0	0-0	0	0	0	.000
41 Chet Moore	.143	3-2	7	1	1	0	0	0	0	1	.143	0	0	3	0	.143	0	0	0-0	1	0	0	1.000
35 Chad Crosbie	.000	5-3	6	0	0	0	0	0	0	0	.000	1	0	4	0	.143	0	0	0-0	2	0	0	1.000
51 Tony Jenkins	.000	5-2	6	2	0	0	0	0	0	0	.000	2	1	0	0	.333	0	0	0-0	3	0	0	1.000
9 Willy Escala	.000	3-0	1	0	0	0	0	0	0	0	.000	0	0	0	0	.000	0	0	0-0	0	0	0	.000
13 Tyler Paige	.000	1-0	1	0	0	0	0	0	0	0	.000	0	0	1	0	.000	0	0	0-0	0	0	0	.000
31 Isaac Quinones	.000	1-0	0	0	0	0	0	0	0	0	.000	0	0	0	0	.000	0	0	0-0	0	0	0	.000
Totals	.258	9	306	46	79	15	1	12	42	132	.431	29	8	74	7	.334	4	0	7-9	240	87	12	.965
Opponents	.293	9	321	56	94	17	0	12	51	147	.458	40	5	82	7	.379	1	5	5-5	242	77	6	.982

LOB - Team (59), Opp (76). DPs turned - Team (10), Opp (10).

(ACC games only Sorted by Earned run avg)


Player	era	w-l	app g	s	cg	sho	sv	ip	h	r	er	bb	so	2b	3b	hr	b/avg	wp	hp	bk s	fa s	sha_
53 Brian Van Belle	5.74	1-1	3	3	0	0/0	0	15.2	20	11	10	3	16	4	0	4	.299	0	1	0	0	0
14 Evan McKendry	6.50	1-1	3	3	0	0/0	0	18.0	27	14	13	5	19	5	0	4	.338	1	2	0	0	1
7 Chris McMahon	7.63	0-2	3	3	0	0/0	0	15.1	16	14	13	8	18	3	0	1	.281	0	1	0	0	2
	ı																					
36 Jeremy Cook	0.00	0-0	3	0	0	0/0	0	4.1	3	0	0	3	1	0	0	0	.200	1	1	0	0	0
32 Alex Ruiz	0.00	0-0	1	0	0	0/0	0	0.2	1	0	0	0	0	0	0	0	.333	0	0	0	0	0
19 Mark Mixon	0.00	0-0	1	0	0	0/0	0	0.1	0	0	0	0	1	0	0	0	.000	0	0	0	0	0
0 Greg Veliz	2.45	0-0	6	0	0	0/0	0	7.1	6	2	2	6	13	2	0	0	.214	2	0	0	0	0
10 JP Gates	3.18	0-0	5	0	0	0/0	0	5.2	4	3	2	7	3	0	0	1	.250	0	0	0	0	2
99 Daniel Federman	3.86	0-2	6	0	0	0/0	1	7.0	10	7	3	3	7	2	0	1	.313	0	0	0	0	0
47 Tyler Keysor	5.40	1-0	3	0	0	0/0	0	3.1	4	2	2	2	2	1	0	1	.308	0	0	0	0	0
22 Albert Maury, Jr.	11.57	0-0	3	0	0	0/0	0	2.1	3	3	3	3	2	0	0	0	.333	1	0	0	1_	0
Totals	5.40	3-6	9	9	0	0/0	1	80.0	94	56	48	40	82	17	0	12	.293	5	5	0	1	5
Opponents	4.91	6-3	9	9	0	0/0	3	80.2	79	46	44	29	74	15	1	12	.258	5	8	0	4	0

PB - Team (2), Amditis, M. 2, Opp (1). Pickoffs - Team (0), Opp (4).









2019 Miami Hurricanes Baseball Team Game-by-Game for Miami (FL) (as of Mar 25, 2019) Batting (All games)

Date	Opponent	ab	r	h	rbi	2b	3b	hr	tb	bb	ibb	sb	cs	hbp	sac	sf	gdp	k	ро	а	е	lob	avg
Feb 15	RUTGERS	44	19	20	18	6	1	2	34	5	0	3	0	1	0	0	1	8	27	9	1	7	.455
Feb 16	RUTGERS	33	7	9	6	2	0	1	14	7	0	2	0	0	0	0	0	10	27	12	2	9	.377
Feb 17	RUTGERS	35	9	10	5	4	0	0	14	6	0	1	0	3	0	0	0	11	27	7	1	11	.348
Feb 20	FAU	33	11	12	10	2	0	2	20	5	0	2	1	2	0	2	1	7	27	6	1	7	.352
Feb 22	at Florida	39	5	13	5	1	0	2	20	3	0	0	0	0	1	0	0	7	27	12	1	11	.348
Feb 23	at Florida	30	3	6	3	1	0	1	10	4	1	2	0	3	1	0	2	6	24	4	0	8	.327
Feb 24	at Florida	33	1	8	1	0	0	1	11	2	0	0	1	0	0	0	1	10	24	8	1	7	.316
Feb 27	at FIU	33	10	11	9	1	0	2	18	7	0	2	1	1	0	2	0	9	27	4	2	6	.318
Mar 01	UMBC	32	8	10	7	3	0	0	13	6	0	2	0	0	0	0	0	3	27	10	4	6	.317
Mar 02	UMBC	34	3	10	1	3	0	0	13	6	1	3	0	1	0	0	0	7	27	6	1	14	.315
Mar 03	UMBC	45	20	19	19	5	1	5	41	6	0	1	0	1	0	0	0	7	27	8	2	8	.327
Mar 06	APPALACHIAN STATE	31	6	11	4	0	0	1	14	6	0	1	0	0	0	1	1	7	27	11	1	8	.329
*Mar 08	GEORGIA TECH	38	4	10	4	4	0	1	17	1	1	0	1	3	0	0	0	9	30	13	2	8	.324
*Mar 09	GEORGIA TECH	37	6	10	6	1	0	3	20	2	0	2	0	0	0	0	0	8	27	9	0	7	.320
*Mar 10	GEORGIA TECH	36	9	10	7	2	1	2	20	4	1	1	0	1	0	0	0	12	27	10	0	8	.317
Mar 12	JACKSON STATE	26	4	5	4	1	0	0	6	6	0	3	1	1	0	2	0	6	27	11	1	7	.311
Mar 13	JACKSON STATE	30	8	7	8	1	0	1	11	10	1	4	0	2	0	0	2	7	27	12	2	10	.307
*Mar 15	at North Carolina	33	6	10	5	1	0	0	11	6	0	0	0	0	0	2	1	9	27	13	1	8	.307
*Mar 16	at North Carolina	29	3	5	3	1	0	1	9	1	0	0	0	0	0	0	2	7	24	13	1	0	.301
*Mar 17	at North Carolina	33	5	7	5	1	0	2	14	4	0	0	0	0	0	0	2	3	24	7	2	5	.297
Mar 20	COLUMBIA	32	2	6	1	1	0	0	7	3	0	2	0	1	0	0	1	4	27	11	2	7	.292
*Mar 22	NC STATE	31	3	7	3	1	0	1	11	6	0	0	0	2	0	0	0	7	27	10	1	9	.289
*Mar 23	NC STATE	36	6	11	5	1	0	2	18	1	0	4	0	2	0	0	1	10	27	6	2	6	.290
*Mar 24	NC STATE	33	4	9	4	3	0	0	12	4	0	0	1	0	0	2	1	9	27	6	3	8	.289
Totals		816	162	236	143	46	3	30	378	111	5	35	6	24	2	11	16	183	639	218	34	185	.289





2019 Miami Hurricanes Baseball Team Game-by-Game for Miami (FL) (as of Mar 25, 2019) Pitching (All games)

Date	Opponent	ip	h	r	er	bb	so	2b	3b	hr	wp	bk	hbp	dp	ibb	score	w-l	sv	era
Feb 15	RUTGERS	9.0	5	3	2	4	11	2	0	0	0	0	0	0	0	19-3	1-0	1	2.00
Feb 16	RUTGERS	9.0	6	1	1	2	10	0	1	0	0	0	1	1	0	7-1	2-0	1	1.50
Feb 17	RUTGERS	9.0	11	3	2	2	8	0	0	0	0	0	0	1	0	9-3	3-0	1	1.67
Feb 20	FAU	9.0	8	4	3	2	8	4	0	0	0	0	1	0	0	11-4	4-0	1	2.00
Feb 22	at Florida	9.0	5	2	2	2	11	2	1	0	0	0	0	0	0	5-2	5-0	2	2.00
Feb 23	at Florida	8.0	11	9	9	6	9	3	2	0	3	0	1	0	0	3-9	5-1	2	3.23
Feb 24	at Florida	8.0	10	4	3	3	4	1	0	1	1	0	0	1	0	1-4	5-2	2	3.25
Feb 27	at FIU	9.0	13	8	8	6	9	1	0	3	1	0	1	0	0	10-8	6-2	2	3.86
Mar 01	UMBC	9.0	3	2	0	2	12	0	0	0	0	0	0	0	0	8-2	7-2	2	3.42
Mar 02	UMBC	9.0	6	2	1	3	16	1	0	1	0	0	0	0	0	3-2	8-2	3	3.17
Mar 03	UMBC	9.0	5	1	0	1	11	0	0	0	0	0	0	0	0	20-1	9-2	3	2.88
Mar 06	APPALACHIAN STATE	9.0	6	1	1	4	10	1	0	0	0	0	0	1	0	6-1	10-2	4	2.72
*Mar 08	GEORGIA TECH	10.0	10	5	5	4	10	1	0	3	1	0	1	2	1	4-5	10-3	4	2.87
*Mar 09	GEORGIA TECH	9.0	11	5	5	5	9	5	0	0	1	0	0	1	1	6-5	11-3	4	3.02
*Mar 10	GEORGIA TECH	9.0	12	6	6	5	6	1	0	1	1	0	1	3	0	9-6	12-3	4	3.22
Mar 12	JACKSON STATE	9.0	4	3	2	2	9	1	0	1	0	0	0	1	0	4-3	13-3	5	3.15
Mar 13	JACKSON STATE	9.0	9	1	1	2	8	2	0	0	0	0	1	0	0	8-1	14-3	5	3.02
*Mar 15	at North Carolina	9.0	7	4	3	6	7	0	0	1	1	0	1	1	0	6-4	15-3	6	3.02
*Mar 16	at North Carolina	8.0	10	9	8	9	5	0	0	1	0	0	1	3	0	3-9	15-4	6	3.30
*Mar 17	at North Carolina	8.0	10	8	6	3	9	2	0	3	1	0	1	0	2	5-8	15-5	6	3.46
Mar 20	COLUMBIA	9.0	9	4	3	2	8	2	0	0	1	0	1	0	0	2-4	15-6	6	3.44
*Mar 22	NC STATE	9.0	13	6	6	3	12	4	0	1	0	0	0	0	0	3-6	15-7	6	3.55
*Mar 23	NC STATE	9.0	11	7	6	2	14	1	0	2	0	0	0	0	0	6-7	15-8	6	3.66
*Mar 24	NC STATE	9.0	10	6	3	3	10	3	0	0	0	0	0	0	0	4-6	15-9	6	3.63
Totals		213.0	205	104	86	83	226	37	4	18	11	0	11	15	4	162-104	15-9	6	3.63



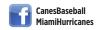




2019 Miami Hurricanes Baseball Games Summary for Miami (FL) (as of Mar 25, 2019) (All games)



Score I Miami (Oppone	FL)	ngs	1 19 10	2 13 5	3 18 10	4 27 12	5 21 13	6 20 15	7 21 13	8 17 14	9 6 11	EX 0 1	T	otal 162 104
	I	Non-Co Hom Awa Ne Da Nigl vs Le	Overa enference onference ne game ay game outral si ay game off start	all ce ce es es te es es	15- 3- 12- 12- 3- 0- 4- 11- 5-	6 3 5 4 0 4 5 0				After 	t - 7 le t - 8 le t	railir tie eadir railir tie eadir	ig ed ig ig ed ig	12-1 0-8 3-0 14-0 0-7 1-2 14-1 1-7 0-1
		1-Ri 2-Ri 5+Ri Extr	nt start in game in game in game	es es es gs	10- 3- 2- 8- 0-	2 2 2 1		0		2+ I	hon hom	ne ru e rur	in Is	5-2 3-5 7-2
		Scoring	O-2 rui 3-5 rui 6-9 rui	าร าร	0- 0- 3- 8-	2		Оp				ne ru + HF	ın Rs	10-3 4-3 1-3 2-1
	Op	ponent	3-5 rui	าร าร	7- 6-	0			Орр	 o. mac	1 2+ de 0	erro erro erro	or rs rs	8-3 5-5 1-5
		red in 1		ns ng st	2- 0- 9- 3- 11-	0 3 3			С	 Out-hit hit by	opp	erro onei onei	rs nt nt	7-3 7-1 10-0 5-7 0-2
Record Runs	when	Opp. sc	ores fir	st	4-	5	5	6	5	7	ts ar	3	eu 9	10+
W-L Record Runs W-L	when	1		3	2	-2 1 -2	1-1 5 1-1	é	-1 5 -2	7 0-1	{	-0 3 -1	2-0 9 0-2	10+
Record Inn. W-L	when	leadin 2		: 4		5	6	-	7 0	8 14-1	•	-	J 2	0 0
Record Inn. W-L	1	2	3	4	0-	5 -6	6 0-8	-	7 -7	8 1-7				
Record	when	tied af	fter:	1		=	6	-	7	Q				



Inn. 1



6 7

8

4

5

2 3







2019 Miami Hurricanes Baseball Miscellaneous Stats for Miami (FL) (as of Mar 25, 2019) (All games)



Multiple Hit Games	2	3	4	5+	Total
2 Freddy Zamora	5	4	-	-	9
27 Anthony Vilar	7	-	1	-	8
44 Adrian Del Castillo	7	1	-	-	8
16 Raymond Gil	3	3	1	-	7
28 Jordan Lala	5	1	-	-	6
30 Alex Toral	3	2	-	-	5
24 Michael Amditis	5	-	-	-	5
38 Luis Tuero	3	-	-	-	3
4 Dylan Cloonan	2	-	-	-	2
9 Willy Escala	2	-	-	-	2
51 Tony Jenkins	1	1	-	-	2
10 JP Gates	1	-	-	-	1
43 Gabe Rivera	1	-	-	-	1
TEAM	45	12	2	0	59

Multiple RBI Games	2	3	4	5+	Total
30 Alex Toral	6	1	2	-	9
2 Freddy Zamora	4	-	2	-	6
44 Adrian Del Castillo	3	3	-	-	6
27 Anthony Vilar	3	1	-	-	4
24 Michael Amditis	2	-	-	-	2
16 Raymond Gil	-	2	-	-	2
9 Willy Escala	-	1	-	-	1
28 Jordan Lala	1	-	-	-	1
43 Gabe Rivera	-	-	1	-	1
10 JP Gates	1	-	-	-	1
TEAM	20	8	5	0	33

Hitting Streaks	Longest	Current
44 Adrian Del Castillo	15	-
2 Freddy Zamora	10	-
16 Raymond Gil	6	1
38 Luis Tuero	5	-
51 Tony Jenkins	5	-
4 Dylan Cloonan	5	-
28 Jordan Lala	5	-
27 Anthony Vilar	4	2
30 Alex Toral	3	-
24 Michael Amditis	3	3
10 JP Gates	3	3
35 Chad Crosbie	2	-
43 Gabe Rivera	2	1
9 Willy Escala	2	-
13 Tyler Paige	1	-
41 Chet Moore	1	-

Reached Base Streaks	Longest	Current
28 Jordan Lala	23	23
44 Adrian Del Castillo	23	-
2 Freddy Zamora	17	5
16 Raymond Gil	13	1
27 Anthony Vilar	11	11
24 Michael Amditis	8	3
30 Alex Toral	6	3
51 Tony Jenkins	6	3
43 Gabe Rivera	6	6
4 Dylan Cloonan	5	-
38 Luis Tuero	5	-
10 JP Gates	3	3
35 Chad Crosbie	3	1
9 Willy Escala	3	-
41 Chet Moore	3	-
13 Tyler Paige	1	-
31 Isaac Quinones	1	-









2019 Miami Hurricanes Baseball Miscellaneous Stats for Miami (FL) (as of Mar 25, 2019) (All games)



Starting Lineup By Position (Team W-L record when starter)

6	(4-2)
6	(3-3)
6	(3-3)
5	(4-1)
1	(1-0)
18	(10-8)
5	(4-1)
1	(1-0)
24	(15-9)
24	(15-9)
22	(13-9)
2	(2-0)
24	(15-9)
14	(11-3)
9	(3-6)
1	(1-0)
15	(11-4)
9	(4-5)
6 5 3 2 1 1	(4-2) (4-2) (4-1) (1-2) (2-0) (0-1) (0-1)
16	(10-6)
5	(4-1)
2	(0-2)
1	(1-0)
	6 6 5 1 18 5 1 24 24 22 2 24 14 9 1 15 9 6 6 5 3 2 1 1 1

Starting Lineup By Lineup Spot (Team W-L record when starter)

LEADOFF:		
28 Jordan Lala	15	(9-6)
51 Tony Jenkins	9	(9-6) (6-3)
2ND SPOT:		
27 Anthony Vilar	21	(14-7)
2 Freddy Zamora	2	(0-2)
28 Jordan Lala	1	(1-0)
28 Jordan Lala 3RD SPOT:		
2 Freddy Zamora	22 2	(15-7)
44 Adrian Del Castillo	2	(0-2)
CLEANUP:		
44 Adrian Del Castillo	22 2	(15-7)
_16 Raymond Gil	2	(0-2)
5TH SPOT:		(40.0)
30 Alex Toral	22 2	(13-9)
16 Raymond Gil	2	(2-0)
6TH SPÓT:		
16 Raymond Gil	18	(11-7)
30 Alex Toral	2	(2-0)
24 Michael Amditis	2	(2-0)
4 Dylan Cloonan	1	(0-1)
27 Anthony Vilar 7TH SPOT:	1	(0-1)
/IH SPOT:	4.0	(T. 0)
38 Luis Tuero	10	(7-3) (3-4)
4 Dylan Cloonan	7	(3-4)
24 Michael Amditis	4	(2-2) (3-0)
28 Jordan Lala	3	(3-0)
8TH SPOT:	10	((()
24 Michael Amditis	12 2	(6-6)
27 Anthony Vilar	2	(1-1)
35 Chad Crosbie	2 2	(2-0) (2-0)
41 Chet Moore	1	(2-0)
43 Gabe Rivera	1	(1-0)
9 Willy Escala	1	(0-1)
51 Tony Jenkins	1	(1-0)
31 Isaac Quinones	1	(1-0)
4 Dylan Cloonan 10 JP Gates	1	(1-0) (0-1)
9TH SPOT:	1	(0-1)
	5	(4-1)
51 Tony Jenkins 35 Chad Crosbie	5	(3-2)
28 Jordan Lala	7	(2-2)
41 Chet Moore	ک 1	(2-1)
4 Dylan Cloonan	2	(0-2)
9 Willy Escala	2	(2-0)
43 Gabe Rivera	5 4 3 2 2 1	(1-0)
10 JP Gates	i	(0-1)
38 Luis Tuero	i	(1-0)
30 Luis Tucio	_	(10)









2019 Miami Hurricanes Baseball Miscellaneous Stats for Miami (FL) (as of Mar 25, 2019) (All games)



STARTERS SUMMARY

						Po	sitio	n		Batting Order											
Player	GS	р	С	1b	2b	3b	SS	lf	cf	rf	of	dh	1st	2nd	3rd	4th	5th	6th	7th	8th	<u>9th</u>
2 Freddy Zamora	24						24							2	22						
27 Anthony Vilar	24				24									21				1		2	
30 Alex Toral	24			24													22	2			
44 Adrian Del Cas	24		5							3		16			2	22					
28 Jordan Lala	23							14	9				15	1					3		4
16 Raymond Gil	22					22										2	2	18			
24 Michael Amditi	18		18															2	4	12	
51 Tony Jenkins	15								15				9							1	5
4 Dylan Cloonan	11							9		1		1						1	7	1	2
38 Luis Tuero	11									6		5							10		1
35 Chad Crosbie	7							1		6										2	5
7 Chris McMahon	6	6																			
14 Evan McKendry	6	6																			
53 Brian Van Belle	6	6																			
41 Chet Moore	5									5										2	3
21 Slade Cecconi	5	5																			
9 Willy Escala	3					2				1										1	2
43 Gabe Rivera	2									2										1	1
10 JP Gates	2											2								1	1
31 Isaac Quinones	1		1																	1	
47 Tyler Keysor	1	1											.								







2019 Miami Hurricanes Season Stats FAU at Miami (FL)

Feb 20, 2019 at Coral Gables, Fla. (Mark Light Field)



FAU 4 (3-1)

Miami (FL) 11 (4-0)

Player	ab	r	h	rbi	bb	so	ро	а	lob	Player	ab	r	h	rbi	bb	so	ро	а	lob
Eric Rivera cf	4	0	0	0	0	0	3	0	0	Tony Jenkins cf	4	2	3	1	0	0	2	0	0
Gunnar Lambert 1b	3	0	1	1	1	1	5	0	1	Anthony Vilar 2b	4	0	0	0	1	4	3	2	3
Pedro Pages c	4	1	0	0	0	2	6	1	1	Freddy Zamora ss	5	1	1	2	0	1	1	1	0
Nicholas Toney c	1	0	0	0	0	0	1	0	1	Adrian Del Castillo dh	5	1	1	2	0	0	0	0	2
Andru Summerall If	4	1	1	0	0	2	2	0	3	Alex Toral 1b	4	3	3	3	1	1	4	1	0
Joe Montes 3b	4	0	2	1	0	1	1	0	0	Raymond Gil 3b	3	1	2	0	0	0	2	1	0
Jared DeSantolo dh	4	0	1	1	0	0	0	0	0	Tyler Paige 3b	1	0	0	0	0	0	0	0	0
B.J. Murray 2b	3	0	0	0	0	1	3	2	1	Luis Tuero rf	3	1	1	0	1	0	2	0	2
Francisco Urbaez 2b	1	0	0	0	0	0	0	1	0	Michael Amditis c	3	0	0	1	1	1	8	1	0
Diamond Johnson rf	4	2	2	0	0	1	1	0	1	Isaac Quinones c	0	0	0	0	0	0	0	0	0
Wilfredo Alvarez ss	2	0	1	1	0	0	2	2	0	Jordan Lala lf	1	2	1	1	1	0	3	0	0
Jacob Josey ss	0	0	0	0	1	0	0	0	0	Slade Cecconi p	0	0	0	0	0	0	1	0	0
Hunter Cooley p	0	0	0	0	0	0	0	0	0	Greg Veliz p	0	0	0	0	0	0	0	0	0
Vladimir Zavala p	0	0	0	0	0	0	0	0	0	Tyler Keysor p	0	0	0	0	0	0	0	0	0
Jon Jon Kostantis p	0	0	0	0	0	0	0	0	0	Mark Mixon p	0	0	0	0	0	0	1	0	0
Dylan O'Connell p	0	0	0	0	0	0	0	0	0	Totals	33	11	12	10	5	7	27	6	7
Mitchell Hartigan p	0	0	0	0	0	0	0	0	0										
Totals	34	4	8	4	2	8	24	6	8										

Score by Innings	1	2	3	4	5	6	7	8	9	R	Н	<u>E</u>
FAU	0	0	0	2	1	0	1	0	0	4	8	1
Miami (FL)	0	0	4	2	3	1	0	1	Χ	11	12	1

E - Montes(3); Vilar, A.(1). DP - FAU 1. LOB - FAU 8; UM 7. 2B - Lambert(1); Montes(2); Johnson(1); Alvarez(1); Zamora, F.(3); Del Castillo(3). HR - Toral, A. 2(4). HBP - Rivera; Gil, R.; Lala, J.. SH - Alvarez(2). SF - Lambert(1); Jenkins, T.(1); Lala, J.(1). SB - Jenkins, T.(4); Amditis, M.(1). CS - Tuero, L.(1).

FAU	ip	h	r	er	bb	so	ab	bf	np	Miami (FL)	ip	h	r	er	bb	so	ab	bf	np
Hunter Cooley	3.2	8	6	2	1	4	19	21	74	Slade Cecconi 5	.0	4	3	2	0	5	18	21	74
Vladimir Zavala	0.1	0	3	3	3	0	1	5	19	Greg Veliz 2	.0	3	1	1	1	3	9	10	38
Jon Jon Kostantis	2.0	1	1	1	0	1	5	7	30	Tyler Keysor 1	.0	1	0	0	0	0	4	4	10
Dylan O'Connell	1.0	2	0	0	1	1	4	5	21	Mark Mixon 1	.0	0	0	0	1	0	3	4	16
Mitchell Hartigan	1.0	1	1	1	0	1	4	4	19										

Win - Cecconi, S. (1-0). Loss - Cooley (1-1). Save - None.

HBP - by Cecconi, S. (Rivera); by Cooley (Lala, J.); by Zavala (Gil, R.). Pitches/strikes: Cooley 74/51; Zavala 19/5; Kostantis 30/19; O'Connell 21/12; Hartigan 19/12; Cecconi, S. 74/47; Veliz, G. 38/25; Keysor, T. 10/8; Mixon, M. 16/8.

Umpires - HP: Manny Salazar 1B: Josh Miller 2B: Joseph Judkowitz 3B: Jeffrey Gosney

Start: 6:02 p.m Time: 3:16 Attendance: 2141

Weather: 79, Partly Cloudy, S SE 4 mph Zavala faced 4 batters in the 5th.

