

2019 MIAMI BASEBALL GAME NOTES

Contact: David Villavicencio • Miami Athletic Communications • 5821 San Amaro Drive • Coral Gables, FL 33146 Website: HurricaneSports.com • Facebook • Twitter • Instagram: @CanesBaseball Home to Four National Championships (1982, 1985, 1999, 2001) and 45 NCAA Postseason Appearances

SERIES INFORMATION

Dates: Friday, March 8, 2019 - Sunday, March 10, 2019 Game Times (ET): 7:00 p.m. | 7:00 p.m. | 1:00 p.m. Site: Coral Gables, Fla. | Mark Light Field (4,999)

TV: ACC Network Extra (all home games)

Flagship Radio: 790 The Ticket (Saturday) Spanish Radio: 990 AM ESPN Deportes (Sunday) Student Radio: WVUM 90.5 FM | WVUM.org (all games)

Twitter Updates: @CanesBaseball / @MiamiHurricanes

Live Stats: HurricaneSports.com Postgame Recap: HurricaneSports.com

Series History: Miami leads, 61-38-2 Coral Gables: Miami leads, 33-14-2 Atlanta: Miami leads, 23-20 Neutral Site: Georgia Tech leads, 6-5 First Meeting: March 21, 1958 - Miami won, 7-6 Last Meeting: April 1, 2018 - GT won, 4-1 Streak: Georgia Tech, three wins

MIAMI 10-2, 0-0 ACC

2018: 28-26, 16-13 ACC (third place, Coastal) May 24, 2018 (Durham, N.C.) Last Game:

1-7 loss, Clemson

Gino DiMare (Miami, 1992) Head Coach: 10-2 (first season) DI Career: 10-2 (first season) at Miami:

0-0 vs. GT:

JR RHP Evan McKendry (3-0, 1.89 ERA) Friday: Saturday: SO RHP Chris McMahon (1-0, 1.53 ERA) Sunday: R-JR RHP Brian Van Belle (2-1, 1.06 ERA)

GEORGIA TECH

9-4, 0-0 ACC

31-27, 14-16 ACC (8th place, ACC) 2018: Last Game: May 25, 2018 (Durham, N.C.) 0-9 loss, vs. North Carolina

Danny Hall (Ohio, 1977)

Head Coach: DI Career: 1,236-651-1 (32nd season) 1,026-531-1 (26th season) at GT:

Twitter: @GTBaseball

Friday: JR RHP Xzavion Curry (2-0, 1.80 ERA) JR LHP Connor Thomas (1-1, 3.79 ERA) Saturdav: Sunday: SO LHP Brant Hunter (0-1, 0.69 ERA)



GAMES 13-15

CORAL GABLES, Fla. (Alex Rodriguez Park at Mark Light Field)

MIAMI HURRICANES (10-2, 0-0 ACC)

Head Coach: Gino DiMare (Miami, 1992)

Career Division I Record: 10-2 (first season) | Record at Miami: 10-2 (first season)

GEORGIA TECH YELLOW JACKETS (9-4, 0-0 ACC)

Head Coach: Danny Hall (Ohio, 1977)

Career Division I Record: 1,236-651-1 (32nd season) | Record at GT: 1,026-531-1 (26th season)


WEEKEND STORYLINES & NEWS

- Miami will open ACC play with a weekend series against Georgia Tech. Miami leads the all-time series, 61-38-2.
- The Hurricanes hold a 33-14-2 advantage in Coral Gables, but the Yellow Jackets are on a three-game win streak overall.
- Friday night starter Evan McKendry (3-0, 1.89 ERA) will go for his fourth straight win, opposing GT RHP Xzavion Curry (2-0, 1.80 ERA).
- In his last start, McKendry held UMBC to a pair of unearned runs on three hits over six innings while striking out eight.
- First baseman Alex Toral is second in the ACC with seven home runs. Miami's 17 home runs are third-most in the ACC.
- Freshman Adrian Del Castillo is among the top rookie hitters in the country and has hit safely in all 12 games in 2019.
- Sophomore Freddy Zamora leads all returning hitters in average (.303), RBI (28), steals (20) and slugging % (.412).
- Head coach Gino DiMare earned his first win and first sweep at the helm of the Canes on opening weekend vs. Rutgers.
- The Canes, who finished 28-26 a season ago, added a recruiting class ranked No. 10 nationwide by Baseball America and D1 Baseball to a group of 19 returning players from a 2018 team that finished 16-13 in ACC play.
- Miami returns eight hitters who made at least 21 starts a year ago, while nine returning hitters appeared in 20+ games.
- Miami has qualified for the College World Series 25 times the second-most of any program nationwide, trailing only Texas (36). The Hurricanes' four national championships (1982, 1985, 1999, 2001) are tied for fifth-most all-time.

PROJECTED STARTERS



Game 1: RHP Evan McKendry 3-0, 1.89 ERA, 19.0 IP



Game 2: RHP Chris McMahon 1-0, 1.53 ERA, 17.2 IP



Game 3: RHP Brian Van Belle 2-1, 1,06 ERA, 17,0 IP

	POTENTIAL STARTING LINEUP												
Pos.													
C	24	Michael Amditis	.296	27	4	8	1	0	1	5	1-2		
1B	30	Alex Toral	.333	42	13	14	1	0	7	16	0-0		
2B	27	Anthony Vilar	.333	45	12	15	4	0	1	9	0-0		
SS	16	Freddy Zamora	.391	46	13	18	6	0	2	14	2-3		
3B	16	Raymond Gil	.447	38	7	17	2	0	4	8	0-0		
LF	28	Jordan Lala	.342	38	14	13	2	0	1	5	6-6		
CF	51	Tony Jenkins	.237	38	10	9	1	0	0	5	6-6		
RF	38	Luis Tuero	.393	28	5	11	2	0	0	2	1-2		
DH	44	Adrian Del Castillo	.346	52	12	18	6	0	1	14	0-0		
C	31	Isaac Quiñones	.000	6	1	0	0	0	0	0	0-0		
INF	9	Willy Escala	.385	13	4	5	1	1	0	3	1-1		
OF	35	Chad Crosbie	.211	19	2	4	0	0	0	1	2-2		



2019 SCHEDULE (10-2, 0-0 ACC) FEBRUARY (6-2) DATE DAY **OPPONENT** TIME / RESULT FEB 9 Saturday FanFest & Alumni Game (exh.) W, 4-2 FEB. 15 W. 19-3 **RUTGERS%** Friday FEB. 16 Saturday W, 7-1 **RUTGERS%** FEB. 17 Sunday **RUTGERS**^ W, 9-3 FEB. 20 Wednesday FAU W, 11-4 at #4 Florida Feb. 22 Friday W. 5-2 at #4 Florida Saturday Feb. 23 L. 3-9 Feb. 24 Sunday at #4 Florida 1.1-4 Feb. 27 Wednesday at FIU# W, 10-8 MARCH (4-0) TIME / RESULT DATE OPPONENT DAY MAR. 1 MAR. 2 MAR. 3 MAR. 6 MAR. 8 MAR. 9 MAR. 10 MAR. 12 MAR. 13 Friday **UMBC%** W. 8-2 Saturday UMBC W, 3-2 Sunday **UMBC%** W, 20-1 **APPALACHIAN STATE** Wednesday W. 6-1 **GEORGIA TECH*** 7:30 p.m. Friday **GEORGIA TECH*%** Saturday 7 p.m. **GEORGIA TECH*** Sunday 1 p.m. **JACKSON STATE** Tuesday 6 p.m. JACKSON STATE Wednesday 6 p.m. Mar. 15 Friday at North Carolina 6 p.m. Mar. 16 Saturday at North Carolina* 2 p.m. Mar. 17 **MAR. 19** at North Carolina* Sunday 1 p.m. Tuesday COLUMBIA 6 p.m. MAR. 20 MAR. 22 MAR. 23 COLUMBIA Wednesday 6 p.m. Friday NC STATE* 7 p.m. Saturday NC STATE* 7 p.m. **MAR. 24** Mar. 27 Sunday NC STATE*%^ 1 p.m. Wednesday at FAU 6:30 p.m. Mar. 29 Friday at Pittsburgh* 6 p.m. Mar. 30 Saturday at Pittsburgh* 3 p.m. Mar. 31 Sunday at Pittsburgh* 1 p.m. APRIL (0-0) OPPONENT DATE DAY TIME / RESULT APR. 3 Wednesday FAU 6 p.m. APR. 5 FLORIDA STATE* **Friday** 7 p.m. APR. 6 FLORIDA STATE*%^ Saturday 7 p.m. APR. 7 FLORIDA STATE*^ Sunday 1 p.m. APR. 9 Tuesday **FGCU** 6 p.m. Apr. 10 Wednesday at. FGCU 6:30 p.m. Apr. 12 at Virginia* Friday 6 p.m. Apr. 13 Saturday at Virginia* 4 p.m. Apr. 14 Sunday at Virginia* 1 p.m. Apr. 16 Tuesday **FGCU** 6 p.m. Apr. 18 Thursday at Louisville* 6 p.m. Apr. 19 Friday at Louisville* 6 p.m. Apr. 20 Saturday at Louisville* 1 n.m. APR. 24 Wednesday FIU# 6 p.m. APR. 26 **VIRGINIA TECH*%** Friday 7 p.m. APR. 27 **VIRGINIA TECH*%** Saturday 7 p.m. VIRGINIA TECH*% APR. 28 Sunday 1 p.m. MAY (0-0) DATE MAY 3 MAY 4 MAY 5 MAY 8 DAY OPPONENT TIME / RESULT BETHUNE-COOKMAN Friday 7 p.m. Saturday **BETHUNE-COOKMAN%** 7 p.m.. Sunday BETHUNE-COOKMAN[^] 1 p.m. Wednesday UCF% 7 p.m. at Wake Forest* May 10 Friday 6 p.m. May 11 Saturday at Wake Forest* 4 p.m. May 13 Monday at Wake Forest*@ 7 p.m. MAY 16 MAY 17 Thursday **DUKE*%** 7 p.m. Friday **DUKE*%** 7 p.m. **MAY 18** Saturday DUKE*% 1 p.m. May 21-26 Tuesday-Sunday 2019 ACC Tournament (Durham, N.C.) Home games in CAPS, played at Mark Light Field in Coral Gables, Fla. indicates Atlantic Coast Conference game % indicates game will be carried on 790 The Ticket @ indicates game will be televised on ESPN U

indicates game will be carried on 990 ESPN Deportes

All games carried on WVUM 90.5 FM

All home games carried on ACC Network Extra

UNIVERSITY INFORMATION

Location Enrollment Founded Nickname Colors President Athletics Director	Coral Gables, Fla. 17,348 1925 Hurricanes Orange (PMS 1665), Green (PMS 3435) and White Dr. Julio Frenk Blake James
Conference Stadium / Capacity	Atlantic Coast Conference Alex Rodriguez Park at Mark Light Field / 4.999
Ticket Office Phone	305-284-2263

BASEBALL COACHING / SUPPORT STAFF

Head Coach	Gino DiMare
Record at Miami	10-2 (first season)
Career Overall Record	10-2 (first season)

Associate Head Coach / Pitching J.D. Arteaga (Miami, 2002) Assis. Coach / Recruiting / Catchers Norberto Lopez (Nova Southeastern, 1999) **Assistant Coach / Infielders** Bo Durkac (Virginia Tech, 1995)

Strength & Conditioning Coach Brian Gabriel (Incarnate Word, 1996) **Athletic Trainer** H.R. Powell (Montclair State, 2013)

Director of Baseball Operations / Camps Robert "G.M." McDaniel (FIU, 2003)

PROGRAM HISTORY

First Year of Baseball	1940
All-Time Program Record	2,609-1,084-18 (.703)
College World Series Appearances / Last	25 / 2016
College World Series Record	48-42 (.533)
NCAA Regional Appearances/ Last	45 / 2016
NCAA Regional Record	125-44 (.740)
NCAA Super Regional Appearances / Last	12 / 2016
NCAA Super Regional Record	18-11 (.621)
Last Postseason Opponent	UC Santa Barbara / 2016
	College World Series (Omaha, Neb.)
Docult	Lost 3-5

POSTSEASON HISTORY

National Championships: 4 (1982, 1985, 1999, 2001)


College World Series Appearances: 25 (1974, 1978, 1979, 1980, 1981, 1982, 1984, 1985, 1986, 1988, 1989, 1992, 1994, 1995, 1996, 1997, 1998, 1999, 2001, 2003, 2004, 2006, 2008, 2015, 2016)

Super Regional Appearances: 12 (1999, 2000, 2001, 2002, 2003, 2004, 2005, 2006, 2008, 2010, 2015, 2016)

Super Regional Titles: 8 (1999, 2001, 2003, 2004, 2006, 2008, 2015, 2016)

NCAA Regional Appearances: 45 (1971, 1973, 1974, 1975, 1976, 1977, 1978, 1979, 1980, 1981, 1982, 1983, 1984, 1985, 1986, 1987, 1988, 1989, 1990, 1991, 1992, 1993, 1994, 1995, 1996, 1997, 1998, 1999, 2000, 2001, 2002, 2003, 2004, 2005, 2006, 2007, 2008, 2009, 2010, 2011, 2012, 2013, 2014, 2015, 2016)

NCAA Regional Titles: 29 (1974, 1978, 1979, 1980, 1981, 1982, 1984, 1985, 1986, 1988, 1989, 1992, 1994, 1995, 1996, 1997, 1998, 1999, 2001, 2002, 2003, 2004, 2005, 2006, 2008, 2010, 2015, 2016)









2019 UNIVERSITY OF MIAMI BASEBALL ROSTER

No.	Name	B/T	POS.	HT.	WT.	Year	Hometown / High School / Previous School
0	Gregory Veliz	RHP	L/R	6-2	200	Jr.	Key West, Fla. / North Broward Prep
2	Freddy Zamora	INF	R/R	6-1	190	So.	Miami, Fla. / Miami Killian
4	Dylan Cloonan	OF/ LHP	L/L	6-2	195	So.	Cutler Bay, Fla. / Westminster Christian
7	Christopher McMahon	RHP	RHP	6-2	205	So.	West Chester, Pa. / West Chester Bayard Rustin
9	Willy Escala	INF	R/R	5-10	185	So.	Miami, Fla. / South Dade
10	JP Gates	LHP/UT	L/L	6-1	210	Fr.	Brooksville, Fla. / Nature Coast
13	Tyler Paige	INF	R/R	5-8	180	So.	Miami, Fla. / Westminster Christian
14	Evan McKendry	RHP	R/R	6-3	200	Jr.	Pembroke Pines, Fla. / North Broward Prep
16	Raymond Gil	INF	R/R	6-0	220	So.	Miami, Fla. / Gulliver Prep
17	Joe Sparber	RHP	R/R	6-1	210	So.	Lincroft, N.J. / Christian Brothers Academy
19	Mark Mixon	RHP	R/R	6-2	180	Jr.	Ponte Vedra Fla. / South Georgia State / Ponte Vedra
21	Slade Cecconi	RHP	R/R	6-4	212	Fr.	Oviedo, Fla. / Trinity Prep
22	Albert Maury, Jr.	RHP	R/R	6-2	200	R-So.	Miami, Fla. / Belen Jesuit
24	Michael Amditis	C	R/R	5-10	190	R-So.	Boca Raton, Fla. / Boca Raton Community
27	Anthony Vilar	INF	L/R	5-10	190	Fr.	Miami, Fla. / Westminster Christian
28	Jordan Lala	OF	L/R	5-10	175	Fr.	Tampa, Fla. / Steinbrenner
30	Alejandro Toral	INF	L/L	6-1	220	So.	Davie, Fla. / Archbishop McCarthy
31	Isaac Quinones	C	R/R	5-9	195	So.	Pembroke Pines, Fla. / West Broward
32	Alex Ruiz	RHP	R/R	6-1	200	R-Fr.	Miami, Fla / Westminster Christian
34	Daniel Rivero	RHP	R/R	6-3	215	Jr.	Davie, Fla. / Pembroke Pines Charter
35	Chad Crosbie	OF	L/R	5-10	195	Jr.	Mission Viejo, Calif. / Saddleback J.C. / Trabuco Hills
36	Jeremy Cook	LHP	L/L	6-1	195	So.	Weston, Fla. / Flanagan
38	Luis Tuero	INF	L/R	5-11	180	Fr.	Hialeah, Fla. / Monsignor Pace
40	Austin Pollak	OF	R/R	5-9	185	Fr.	Miami, Fla. / Miami Country Day
41	Chet Moore	OF	R/R	5-8	180	Fr.	Hattiesburg, Miss. / Satellite Beach
43	Gabe Rivera	OF	R/R	5-11	215	So.	Miami, Fla. / Miami Killian
44	Adrian Del Castillo	C	L/R	5-11	205	Fr.	Miami, Fla. / Gulliver Prep
47	Tyler Keysor	RHP	R/R	6-5	225	Jr.	Windermere, Fla. / Eastern Florida State College / Olympia
51	Tony Jenkins	OF	R/R	6-0	190	So.	Rockledge, Fla. / Holy Trinity Episcopal
53	Brian Van Belle	RHP	R/R	6-2	180	R-Jr.	Pembroke Pines, Fla. / Broward College / Archbishop McCarthy
55	Bailey Mantilla	LHP	L/L	6-1	240	Fr.	Hialeah, Fla. / Plantation American Heritage
99	Daniel Federman	RHP	L/R	6-0	200	So.	Pembroke Pines, Fla. / Archbishop McCarthy

Head Coach: 6 Gino DiMare (1st season, 20th season at Miami, Miami '92)

Associate Head Coach: 33 J.D. Arteaga (17th season, Miami '97)

Assistant Coaches: 8 Norberto Lopez (4th season, Nova Southeastern '99)

49 Bo Durkac (1st season, Virginia Tech '95)

Strength & Conditioning Coach: Brian Gabriel, Incarnate Word (1996), sixth season **Director of Baseball Operations & Camps:** Robert McDaniel, FIU (2003), 17th season

Athletic Trainer: H.R. Powell, Montclair State (2013), fourth season **Communications**: David Villavicencio (1st season, Miami '09)

PRONUNCIATION GUIDE

Michael Amditis am-DEE-tiss ar-tee-AH-gah J.D. Arteaga Slade **Cecconi** sih-CO-nee Adrian **Del Castillo** Del Cas-TEE-yoh Gino **DiMare** duh-MAWR-ee Bo **Durkac DURR-kack** Tyler **Keysor** KY-zor Bailey **Mantilla** man-TEE-yah Albert Maury, Jr. MAOW-reee Isaac Quinones keen-YOH-nez **Luis Tuero** loo-EESE too-EH-row Gregory **Veliz** vuh-LEEZ

Anthony Vilar







vee-LAR



GINO DIMARE

HEAD COACH

THE HURRICANES' SKIPPER

UM Associate Head Coach 2011-2018 UM Assistant Head Coach 2008 UM Assistant Coach 1998-2007 UM Outfielder 1989-92



Gino DiMare became the ninth head baseball coach in University of Miami history prior to the 2019 season.

DiMare previously served as associate head coach in charge of hitting, as well as the baseball program's recruiting coordinator. Overall, 2018 marked DiMare's 19th year as a member of the Hurricanes baseball staff. DiMare rejoined the University of Miami baseball program after three years away from the program in 2011. Prior to his exit in 2008, DiMare served as the Canes recruiting coordinator and hitting coach over his final nine seasons. He held the title of assistant head coach during the 2008 season - a year the Canes won the Atlantic Coast Conference championship before advancing to the College World Series.

The Hurricanes qualified for their second straight College World Series berth and 25th in program history in 2016. Under DiMare's guidance as hitting coach, five field players (Zack Collins - first round, Willie Abreu - sixth round, Brandon Lopez - 10th round, Jacob Heyward - 18th round, Johnny Ruiz - 28th round) were selected in the 2016 MLB First-Year Player Draft. Collins was named a first-team All-American by several publications, and became Miami's first first-round draft pick since Yasmani Grandal in 2010 when he was selected by the Chicago White Sox with the No. 10 overall pick.

In 2015, DiMare guided the Hurricanes to the No. 1 national ranking in offense. Miami scored 547 runs over the season, which ranked first nationally at an average of 8.16 runs per game. Miami's offense, which ranked No. 7 nationally in batting average (.307) and No. 2 in on-base percentage (.417), led the way to the team's 24th College World Series appearance in program history and second straight ACC Coastal Division title.

DiMare's impact on the program was felt immediately upon his return in 2012, as the first recruiting class under his watch was ranked among the top 10 by two national publications. Miami's incoming 2012 freshman class was ranked No. 10 by Baseball America, its first top-10 ranking from BA since 2006, and No. 9 by Collegiate Baseball. One of those newcomers, third baseman David Thompson, earned Freshman All-America honors from Perfect Game following the conclusion of the 2013 season.

Previously, DiMare helped recruit and coach players such as Yonder Alonso, Ryan Braun, Jon Jay, Gaby Sanchez, Danny Valencia and Jemile Weeks - all of whom have reached the big leagues in recent years. DiMare's accomplishments on the recruiting scene during his nine years in the capacity of recruiting coordinator are as impressive as the Hurricanes' annual postseason results. His 2001 class was rated among the top five nationally and his 2003 class was ranked among the top 15 nationally.

UM's 2008 recruiting class, which was targeted primarily by DiMare, was ranked second by Collegiate Baseball and fifth by Baseball America prior to the 2007 season. That includes Braun, the 2005 ACC Player of the Year and Cesar Carrillo, the ACC's Pitcher of the Year that same season. Braun and Carrillo were also Miami's two first-round draft picks in 2005. DiMare has also kept Florida's top talent home, including 2006 first-round pick Chris Perez (Holmes Beach) and second-round pick Jay (Miami).

DiMare's offensive teams also proved to be some of the best in the history of the Hurricanes program. UMiami's offense ranked among the top 10 in school history in eight of DiMare's nine seasons as the club's hitting instructor. The 2005 team hit .321, the seventh-best team batting average in school history and the 2004 squad finished the season with a .330 batting average, which ranks fourth in school history. UM's .310 average in 2006 was only bested by five teams that were not under the guidance of DiMare. dating back 62 years.



The 1999 Hurricanes posted the third-best batting average in school history with a .333 mark, while the 2000 team finished with a .323 batting average that ranks sixth all time. Miami batted .315 in 2003 and .314 in 2002 (10th). The 2008 team that advanced to the College World Series and spent much of the season atop the national collegiate baseball polls finished the year hitting at a school eighth-best .320 average, while also ranking tied for second in home runs (106), fourth in slugging percentage (.541), eighth in total bases (1,202) and RBI (517), tied for ninth in doubles (135) and 10th in hits (711).

DiMare has long been associated with the Miami baseball program. First, he was a fan as a kid growing up in South Florida. Then, DiMare was a player for the Hurricanes following a stellar career at Miami Westminster Christian. He was a standout outfielder for the Canes from 1989-92, with a career batting average of .290. He currently ranks among UM's leaders in career games played (243), career stolen bases (93) and total sacrifices (36). In 1991, DiMare led the Hurricanes with a .353 batting average.

Following his career in Coral Gables, he was signed as a free agent by the Boston Red Sox. He played the 1992-93 seasons in the Red Sox minor league system in Winter Haven and Ft. Lauderdale. Upon returning to Miami, DiMare spent the 1996 season as an assistant coach at Westminster - the 1996 High School National Champions. DiMare then returned to UM in 1997 and was a volunteer coach for three seasons, in charge of outfielders and base running.

DiMare currently resides in Miami with his wife Denise and four daughters: Nicolette, Gianna, Giselle and Gina.





WEEKEND NEWS & NOTES

CANES OPEN ACC PLAY VS. GT AT THE LIGHT

- The University of Miami will continue its first season under the direction of head coach **Gino DiMare** with its ACC-opening series against Georgia Tech at Mark Light Field.
- The Hurricanes lead the all-time series, 61-38-2, but Georgia Tech currently has a three-game win streak after sweeping UM in 2018.
- Georgia Tech (9-4) took a pair of midweek games against Kennesaw State, winning 10-7 on Tuesday at KSU and 9-1 Wednesday in Atlanta.

JIM MORRIS NUMBER RETIREMENT CEREMONY

- The University of Miami will retire former head baseball coach Jim Morris' number 3 in a pregame ceremony on Friday night.
- Known as "3," Morris was one of the most successful head coaches in college baseball history with 1,594 career victories as a Division I skipper.
- In 25 seasons at Miami, Morris won 1,090 games, made the NCAA postseason in 23 straight years, reached the College World Series 13 times and won National Championships in 1999 and 2001.

HURRICANES FLEXING MUSCLE AT THE PLATE

- After Jordan Lala's leadoff homer on Wednesday, the Canes have hit 17 home runs over 12 games in 2019.
- UM, who ranks third in the ACC with 17 homers, hit 23 home runs a year ago and did not hit its 17th homer until April 29.
- 1B **Alex Toral** is second in the ACC with a team-best seven home runs, while 3B **Raymond Gil** is second on the team and tied for fifth in the conference with four homers after hitting three blasts last week.
- The Hurricanes enter the weekend with an ACC-best .329 team batting average, while Miami's 139 hits are the most in the ACC.
- Miami leads the ACC in doubles (28), is second in slugging (.526) and on-base percentage (.426) and ranks and third in runs (102).

PITCHERS POISED FOR PRODUCTIVE 2019

- Junior right-hander **Evan McKendry** leads a deep and talented group of starting pitchers that has a 1.79 ERA over 70.2 innings. The weekend rotation of McKendry, RHP Chris McMahon and RHP Brian Van Belle has combined for a 1.51 ERA over 53.2 innings.
- A third team All-ACC pick as a sophomore in 2018, McKendry is 3-0 with a 1.89 ERA and a team-best 25 strikeouts over 19.0 IP in 2019. In his last start, he held UMBC to a pair of unearned runs on three hits over six innings while striking out eight.
- McMahon looks for a big sophomore year after injury limited him to six appearances in 2018. The sophomore is 1-0 with a 1.53 ERA and 21 strikeouts over 17.2 IP. He took a no-decision in his most recent start, allowing one unearned over six innings and striking out a career-high 10 against UMBC.
- Van Belle has been strong for the Canes on Sundays, going 2-1 with a 1.06 ERA over 17 innings pitched. The redshirt junior allowed one unearned run over six innings against UMBC, while striking out a career-best nine Retrievers.
- Freshman **Slade Cecconi** is 2-0 with a 2.65 ERA after four appearances (three starts). The RHP has 19 strikeouts over 17 innings.
- Sophomore RHP Daniel Federman has three saves and eight strikeouts over six appearances (7.1 IP).

USA TODAY COACHES POLL - 3/4

- 1) Vanderbilt
- 2) Oregon State
- 3) North Carolina*
- 4) **UCLA**
- 5) Stanford
- 6) Florida*
- 7) Florida State*
- 8) Mississippi State
- 9) Louisiana State
- 10) Arkansas
- 11) Texas
- 12) Texas Tech
- 13) Mississippi
- 114) Louisville*
- 15) Georgia
- 16) Coastal Carolina
- 27) NC State*
- 18) Auburn
- 19) Michigan
- 20) Baylor
- 21) Tennessee
- 22) Texas A&M
- 23) Arizona State
- 24) South Carolina
- 25) East Carolina
 - * indicates 2019 opponent

LAST 10 GAMES (Miami leads, 6-4)

4/1/18 GT 4, Miami 1 (Atlanta) 3/31/18 GT 13, Miami 4 (Atlanta) 3/30/18 GT 6. Miami 1 (Atlanta)

5/23/17 Miami 6, GT 5 [13] (Louisville, Ky.) 3/12/17 Miami 17, GT 7 (Coral Gables)

3/11/17 GT 7, Miami 5 [11] (Coral Gables) 3/10/17 Miami 10, GT 8 (Coral Gables)

5/25/16 Miami 4, GT 0 (Durham, N.C) 5/9/16 Miami 17, GT 6 (Atlanta)

5/8/16 Miami 12, GT 2 (Atlanta)

2019 ACC PRESEASON POLL

Atlantic Division 1. Louisville (7) - 90

2. Florida State (6) - 86

3. Clemson (1) - 71

4. NC State - 53

5. Wake Forest - 49

6. Notre Dame - 24

7. Boston College - 19

Coastal Division 1. North Carolina (13) - 97

2. Virginia (1) - 64

Duke - 64

4. MIAMI - 61 5. Georgia Tech - 59 6. Pitt - 24

7. Virginia Tech - 23

Overall Champion:

Louisville

BASEBALL AMERICA TOP 25 - 3/4

- Vanderbilt 1)
- 2) 3) **UCLA**
- North Carolina*
- 4) Stanford
- 5) Florida*
- 6) Florida State*
- Oregon State
- 8) Mississippi State
- 9) Texas
- 10) Louisiana State
- 11) Texas Tech
- 12) Mississippi
- 13) Louisville*
- 14) East Carolina
- 15) Georgia
- 16) **Arkansas**
- 17) Auburn
- 18) Michigan
- 19) Coastal Carolina
- 20) South Carolina
- 21) Clemson
- 22) Duke*
- NC State*
- 23)
- 24) **UC** Irvine
- 25) **Baylor**

* indicates 2019 opponent

COLLEGIATE BASEBALL POLL - 3/4

- Florida State*
- 2) Vanderbilt
- 3) Oregon State
- 4) North Carolina*
- 5) NC State*
- 6) **UCLA**
- Texas
- 8) Mississippi State
- 9) Louisiana State
- 10) Texas Tech
- 11) Stanford
- 12) Coastal Carolina
- 13) Louisville*
- 14) Florida*
- 15) Georgia
- 16) **Arkansas**
- 17) Arizona State
- 18) Mississippi
- 19) South Carolina
- 20) Clemson
- 21) **Baylor**
- 22) Duke*

25)

- 23) Texas A&M
- 24) Tennessee
 - Oklahoma * indicates 2019 opponent







WEEKEND NEWS & NOTES

AMDITIS & McKENDRY LEADING THE WAY

• The University of Miami players and coaches combined to select junior RHP **Evan McKendry** and redshirt sophomore C **Michael Amditis** as team captains for the 2019 season.

HOT-HITTING INFIELD POWERING CANES

- Third baseman **Raymond Gil**'s two home runs led a five-homer effort by the UM starting infield on Sunday against UMBC. Anthony Vilar (3-R), Freddy Zamora (GS) and Alex Toral (3-R) each added home runs to go with Gil's solo homer and two-run shot.
- Zamora is batting .529 (9-for-17 with three doubles, a home run, eight runs scored and seven RBI over the last five games.

LALA IN THE LEADOFF SPOT

- Freshman OF **Jordan Lala** began the season as a bottom of the order spark in the Miami lineup, but moved into the leadoff spot against FIU on Feb. 27 and has excelled.
- Since moving to the top of the order, Lala is 7-for-18 with a double, a home run, eight runs scored, five walks, three stolen bases and four RBI.

THREE FRESHMEN AMONG NATION'S BEST

- Baseball America rated three Miami freshmen among the Top 50 for the 2019 season: RHP Slade Cecconi was #12, LHP/UT JP Gates ranked #16 and C Adrian Del Castillo came in at #31.
- Cecconi, who was drafted by the Baltimore Orioles in the 38th round, will open the season as Miami's midweek starter.
- Gates is penciled in as the closer and will also get at-bats as a designated hitter and pinch hitter.
- Del Castillo, who was a 36th round pick of the White Sox, projects as a middle of the order bat that can play a variety of positions.

EXPERIENCED YOUTH

- Miami's roster features 25 underclassmen, tied for most in the ACC with Notre Dame.
 - The Canes have zero seniors and seven juniors on the 2019 roster.
- Nine sophomores on the 2019 roster appeared in 20+ games in 2018, with eight on the current roster starting at least 21 games a year ago.

MIAMI BASEBALL ENTERS 75TH SEASON

- The 2019 season is the 75th in Miami Hurricanes baseball history.
- The Hurricanes enter the season with a new leader, as **Gino DiMare** embarks on his first season at the helm of the Canes after spending 20 years as a coach and four years as a player at Miami.
- DiMare, who is the ninth head coach in program history, follows the footsteps of legendary head coaches Ron Fraser and Jim Morris.
- The Hurricanes have accomplished a lot in advance of their 75th season: national championships in 1982, 1985, 1999 and 2001, 25 trips to the College World Series, an NCAA record 44 consecutive NCAA Tournament appearances and an NCAA record 30 NCAA Regional titles.
- Miami's program has also produced 49 All-Americans, while 61 different Hurricanes have gone on to play Major League Baseball.

2018 RETURNING TEAM LEADERS

OFFENSE

PITCHING ERA: Federman (2.25)

Average: Zamora (.303) Games Plaved: Zamora (54) Games Started: Zamora (54) At Bats: Zamora (211) Runs: Zamora (32) Hits: Zamora (64) **Doubles**: Zamora (12) Triples: Zamora (4) Home Runs: Gil (3) Runs Batted In: Zamora (28) Total Bases: Zamora (87)

Walks: Zamora (24) **On-Base**: Paige (.448) Steals: Zamora (20)

Runs Allowed: McKendry (44) Earned Runs Allowed: McKendry (34) Slugging: Zamora (.412)

Walks: McKendry (33) Strikeouts: McKendry (114) Wild Pitches: McKendry (11) **B/AVG**: Veliz (.188)

Wins: McKendry (7)

Losses: McKendry (6)

Appearances: Federman (23)

Starts: McKendry (14)

Complete Games: Federman/McKendry (1)

Saves: --- (0)

Innings: McKendry (87.0)

Hits Allowed: McKendry (79)

THE LAST TIME A HURRICANE...

Led Off Game with HR.... Had Six Hits in a Game... Five Hits... Two Hits in One Inning... Hit Three HRs in a Game... Two HRs... Hit Two HRs in One Inning... Hit Pinch Hit HR...

Hit Inside the Park HR... Hit Grand Slam... Hit for the Cycle...

Six RBI...

Recorded 10 RBI in One Game... Nine RBI... Eight RBI... Seven RBI...

Recorded Back-to-Back CG's... Recorded CG 1-Hit S/O... Recorded a Perfect Game... Recorded a No-Hitter (non-PG)...

Struck Out 10 Batters... Recorded Three-Pitch Inning... Recorded Three Pickoffs in a Game...

Jordan Lala (3/7/2019 vs. Appalachian State) Back-to-Back Games with Leadoff HR ... Charlton Jimerson (6/09/2001, 6/11/2001) Mark Sobolewski (3/18/2008 vs. Cornell) George Iskenderian (6/12/2015 vs. FAU) Zack Collins (3/6/2016 vs. Manhattan) David Thompson (5/15/2015 vs. Georgia Tech) Raymond Gil (3/3/2019 vs. UMBC) Kevin Brown (3/16/1999 vs. Ohio State) Johnny Ruiz (4/8/2017 vs. Duke) Paco Figueroa (5/8/2005 vs. Jacksonville) Freddy Zamora (3/3/2019 vs. UMBC) Gaby Sanchez (5/2/2003 vs. Pace)

> Kevin Brown (5/27/2001 vs. Stetson) David Thompson (5/15/2015 vs. Georgia Tech) Danny Valencia (4/9/2005 vs. Virginia) Michael Burns (3/12/2017 vs. Georgia Tech) Jacob Heyward (5/16/2015 vs. Georgia Tech)

Threw Complete Game Shutout... Thomas Woodrey (5/14/2015 vs. Georgia Tech) David Gil (5/12/2000, 5/27/2000) Thomas Woodrey (5/14/2015 vs. Georgia Tech) Javi Salas (3/4/2014 vs. Villanova) Alex Fernandez (3/18/1989 vs. Maine)

> Chris McMahon (3/2/2019 vs. UMBC) Chris Hernandez (6/2/2010 vs. Florida) Brian Walker (3/16/2001 vs. East Carolina)







WEEKEND NEWS & NOTES

NEW FACES IN NEW PLACES

- Miami has 13 newcomers on the 2019 roster, with 10 freshmen and three JUCO transfers joining the 18 letterwinners from a year ago.
- Freshmen Slade Cecconi, JP Gates, Adrian Del Castillo, Jordan Lala and Anthony Vilar have been key players early, along with JUCO transfer OF Chad Crosbie and RHP Tyler Keysor.

THE DESTINATION IS THE SAME: OMAHA

- Miami made its second straight trip to the **College World Series** in 2016, marking the program's 25th all-time trip to Omaha, Neb.
- Miami's 25 College World Series trips are the second-most of any program in the country. The Hurricanes have won 48 games in the College World Series, the **fourth-most** of any program: Miami's four national championships rank fifth-most.
- Since the NCAA began award national seeds prior to 1999, Miami has been among the top eight seven seasons: 1999 (#1), 2001 (#2). 2003 (#8), 2004 (#3), 2008 (#1), 2015 (#5) and 2016 (#3).

RECRUITING CLASS AMONG NATION'S ELITE

- The University of Miami's recruiting class was ranked among the nation's best by a number of publications heading into 2019.
- Miami's class was ranked as the No. 8 class by DI Baseball and the 10th-best group nationwide by Baseball America in their yearly rankings.

THREE CANES PICK 'THE U' OVER 'THE SHOW'

- Freshmen Adrian Del Castillo (36th round, White Sox), Anthony Vilar (37th round, Cubs) and Slade Cecconi (38th round, Orioles) all spurned professional overtures for a career at Miami after being selected in the 2018 MLB Draft.
- Cecconi (#2), Del Castillo (#8) and Vilar (#48) were among the Top 50 Impact Freshmen in the ACC according to D1Baseball.com. Freshman LHP/UT **JP Gates** was ranked 10th among ACC freshmen.

MIAMI IS #MLBU

• No school in the ACC has had more players drafted than Miami. which has seen 288 players picked into the professional ranks including six in 2018. Since 1991, UM has produced **185 draft picks** - 22 more than the next-highest ACC total (163, Clemson).

"FROM THE CORNER OF PONCE & SAN AMARO"

- For the fourth consecutive season, every single Miami Hurricanes' home baseball game at Mark Light Field will be broadcast and carried live on ACC Network Extra.
- 790 The Ticket (WAXY-AM) will be carrying 15 regular season games as well as all postseason baseball, including the ACC Championship and NCAA tournament. Joe Zagacki, the Voice of the Hurricanes, will be carrying those games on 790 The Ticket.
- WVUM 90.5 FM, the student radio station at Miami, carries every Hurricanes Baseball game, home and away. They are live on local airwaves and also at WVUM.org.
 - 990 AM ESPN Deportes will carry nine games in Spanish in 2019.

D1 BASEBALL TOP 25 - 3/4

- 1) Vanderbilt
- 2) UCI A
- 3) North Carolina*
- 4) Oregon State
- 5) Florida*
- 6) Stanford
- Mississippi State
- 8) Louisville*
- 9) Georgia
- 10) Mississippi
- 11) Florida State*
- 12) Texas
- 13) LSU
- 14) Texas Tech
- 15) Arkansas
- 16) Michigan
- 17) Coastal Carolina
- 18) East Carolina
- 19) Auburn
- 20) Texas A&M
- 21) Baylor
- 22) NC State*
- 23) Texas Christian
- 24) South Carolina
- 25) Tennessee

ACC YEAR-BY-YEAR RECORDS

16-13	Third Place, Coastal
16-13	Third Place, Coastal
21-7	First Place, Coastal
22-8	First Place, Coastal
24-6	First Place, Coastal
14-16	Fifth Place, Coastal
16-14	Third Place, Coastal
19-10	Fourth Place, Coastal
20-10	Third Place, Coastal
18-12	Third Place, Coastal
23-5	First Place, Coastal
17-13	Third Place, Coastal
17-13	Fourth Place, Coastal
19-10-1	Third Place, ACC*
	16-13 21-7 22-8 24-6 14-16 16-14 19-10 20-10 18-12 23-5 17-13 17-13

^{*} no Atlantic / Coastal division split

GAME-WINNING HITS/RBI

ATE	OPP.	PLAYER	HIT / RBI	INNING
/15	Rutgers	Zamora	2B / 1 RBI	B-1
/16	Rutgers	Toral	HR / 2 RBI	B-4
/17	Rutgers	Vilar	2B / 1 RBI	B-3
/22	@Florida	Amditis	HR / 1 RBI	B-7
/27	@FIU	Zamora	1B / 2 RBI	T-3
/1	UMBC	Del Castillo	1B / 1 RBI	B-1
/2	UMBC	Vilar	1B	B-8
/3	UMBC	Toral	1B / 1 RBI	B-1
/6	App State	Lala	HR / 1 RBI	B-1

HOME RUN TRACKER (17)

DATE	OPP.	PLAYER	RUNS	INNING
2/15	Rutgers	Zamora	2-R	B-2
2/16	Rutgers	Toral	2-R	B-6
2/17	Rutgers	Toral	2-R	B-4
2/20	FAU	Toral	solo	B-6
2/20	FAU	Toral	solo	B-8
2/22	@Florida	Toral	2-R	T-2
2/22	@Florida	Amditis	solo	T-7
2/23	@Florida	Gil	3-R	T-6
2/24	@Florida	Del Castillo	solo	T-4
2/27	@FIU	Toral	solo	T-7
2/27	@FIU	Gil	solo	T-7
3/3	UMBBC	Vilar	2-R	B-2
3/3	UMBC	Gil	solo	B-3
3/3	UMBC	Zamora	GS	B-4
3/3	UMBC	Gil	2-R	B-4
3/3	UMBC	Toral	3-R	B-5
3/6	App State	Lala	solo	B-1







^{*} indicates 2019 opponent

2019 MIAMI HURRICANES BASEBALL

PITCHER PROFILES

4 • DYLAN CLOONAN

- 6-2 195 SO Cutler Bay, Fla. Westminster Christian
- · Potential lefty relief option who primarily plays outfield
- Saw action in four games on the mound in 2018
- Posted 6.23 ERA over 4.1 innings pitched as a freshman
- Four-year letterwinner at Westminster Christian
- Helped lead team to 2015 state championship sophomore year
- Served as team captain and was first-team All-Dade in 2017
- Recorded 2.59 ERA with 24 strikeouts in 24.1 innings as pitcher

	CLO	ONAN	CAREER	STATISTICS	
--	-----	------	--------	------------	--

YEAR	ERA	W-L	APP	IP	Н	R	ER	ВВ	SO	SV	B/AVG
2018											
CAREER	6.23	0-0	4	4.1	6	7	3	5	2	0	.316

CLOONAN CAREER HIGHS

Innings: 6.1, vs. Georgia Tech. 5/23/2017 Hits: 4, six times (last at Virginia, 5/14/2017) Runs: 4, twice (last vs. Pittsburgh, 5/13/2016) Earned Runs: 4, twice (last vs. Pittsburgh, 5/13/2016) Strikeouts: 10, vs. Georgia Tech, 5/23/2017 Walks: 3, three times (last at Virginia, 5/10/2017-2)

CLOONAN GAME-BY-GAME

FRESHMAN (2018)

DAIL	OPPO.	W-L	GS	IP.	_ н_	R	ER	BB	50	SV	<u>NP</u>
2/21	MIzzou			0.1	0	0	0	1	0		9
2/14	Florida			1.1	2	2	2	1	0		19
3/3	Maine			2.1	3	2	1	1	1		37
2/14 3/3 4/13	@Clemsor	1		0.1	1	3	0	2	1		19

36 • JEREMY COOK

- 6-1 195 SO Weston, Fla. Flanagan
- · Returns as left-handed specialist out of the pen in 2019
- Pitched in 22 games as a freshman, posting 4.58 ERA in 19.2 IP
- Four-year varsity letterwinner at Flanagan, impressive HS career
- Named first-team all-county during junior year by Sun Sentinel Second-team all-county by Miami Herald in junior & senior year
- Finished high school career with 13-3 record and 134 strikeouts

COOK CAREER STATISTICS

YEAR	ERA	W-L	APP	IP	Н	R	ER	BB	SO	SV	B/AVG
2018	4.58	0-0	22	19.2	21	11	10	20	18	0	.280
YEAR 2018 2019											
CAREER	4.36	0-0	23	20.2	21	11	10	20	18	0	.269

COOK CAREER HIGHS

Innings: 3.0, vs. Maine, 3/3/2018 Hits: 3, vs. FIU, 4/25/2018

Runs: 2, three times (last vs. Bethune, 5/6/2018) Earned Runs: 2. twice (last at FSU, 4/28/2018) Strikeouts: 2, five times (last vs. FIU, 4/25/2018)

Walks: 3, vs. Rutgers, 2/17/2018

COOK GAME-BY-GAME

SOPHOMORE (2019)

OPPO.	GS	ID	н	R	FR	RR	SO	SV	NP
UMBC					0				

FRESHMAN (2018)

	11117111 (20)	,									
DATE	OPPO.	W-L	GS	IP	Н	R	ER	BB	SO	SV	NP
2/17	Rutgers			1.0	1	2	2	3	1		31
2/18	Rutgers			0.2	0	0	0	2	1		15
2/21	MIzzou			0.2	0	0	0	2	0		21
2/24	Florida			0.2	0	0	0	2	0		23
2/28	@FAU			0.2	0	0	0	0	2		12
3/2	Maine			0.2	1	0	0	0	0		12
3/3	Maine			3.0	2	0	0	1	2		40
3/7	@FIU			0.1	0	0	0	0	0		2
3/17	@Duke			1.0	1	1	1	1	2		19
3/18	@Duke			0.1	1	0	0	0	1		9
3/23	Virginia			2.1	0	0	0	1	1		29
3/25	Virginia			1.1	2	0	0	1	0		21
3/30	@Ga Tech			0.2	2	1	1	0	1		16
3/31	@Ga Tech			0.0	2	1	1	1	0		7
4/6	UNC			0.2	1	0	0	0	0		22
4/7	UNC			1.0	0	0	0	0	2		11

27 4/25 FIU 1.1 0 @FSU 4/28 0.0 0 11 Bethune 0.0 0 0 0 0 7 Bethune 1.0 18 5/13 @Va Tech

99 • DANIEL FEDERMAN

6-0 • 200 • FR • Pembroke Pines, Fla. • Archbishop McCarthy

- Will be a key late inning arm for the Canes in 2019
- Named 2018 Freshman All-American by Collegiate Baseball
- Led 2018 Canes with a 2.25 ERA in 60.0 IP with 54 strikeouts
- Four-year varsity letterwinner at Archbishop McCarthy
- #348 by Perfect Game in its top-400 freshmen rankings
- Helped lead team to three state championships & national title

FEDERMAN CAREER STATISTICS

YEAR	ERA	W-L	APP	IP	Н	R	ER	BB	S0	SV	B/AVG
2018	2.25	2-4	23	60.0	45	27	15	22	54	0	.203
2019	4.91	0-0	6	7.1	10	5	4	3	8	3	.333
CADEED	254	2.4	20	671		70	10	25	C 2	7	210

FEDERMAN CAREER HIGHS

Innings: 8.0 at EGCLL 3/28/2018 Hits: 6, vs. FAU, 3/21/2018 Runs: 4, vs. FAU, 4/4/2018 Earned Runs: 4, vs. FAU, 4/4/2018 Strikeouts: 7. at FGCU, 3/28/2018

Walks: 2, six times (last at Virginia Tech, 5/13/2018)

GS ΙP

FEDERMAN GAME-BY-GAME

SOPHOMORE (2019)

DATE	OPPO.	W-L	GS	IP	Н	R	ER	BB	SO	SV	NP
2/16	Rutgers			1.0	0	0	0	0	1		8
2/17	Rutgers			2.0	4	3	2	1	2		34
2/22	@Florida			2.0	1	0	0	1	2	1	32
2/27	@FIU			1.0	4	2	2	0	1		18
3/2	UMBC			1.0	1	0	0	1	2	2	15
3/6	App State			0.1	0	0	0	0	0	3	3

BB SO SV

FRESHMAN (2018) DATE OPPO. W-L

Rutgers			2.0	0	0	0	2	2	34
Rutgers			2.2	2	0	0	0	1	48
MIzzou			1.0	1	0	0	1	1	25
Florida			2.0	2	2	1	1	1	40
@FAU			1.2	0	0	0	0	2	14
Maine			0.2	0	2	0	1	1	14
Maine			2.0	2	1	1	1	2	4
@FIU	L		2.2	1	1	1	0	2	30
ND (2)			2.0	2	0	0	1	3	34
@UCF	W	*	5.0	3	3	1	2	5	76
FAU		*	6.0	6	3	2	2	5	90
@FGCU	L	*	8.0	4	1	0	0	7	9.
FAU	L	*	4.0	5	4	4	2	4	68
UNC			2.2	3	2	2	1	1	4
	(2)		2.1	2	0	0	1	2	37
FGCU			1.0	1	0	0	1	2	2
Pitt	L		2.0	1	1	1	0	3	2
FIU			1.0	0	0	0	0	2	11
@FSU			1.0	2	3	0	0	3	24
Bethune						1		1	4
Bethune			2.1	1	0	0		1	4
@Va Tech	W		2.1	1	0	0		0	29
@Va Tech			3.0	3	2	1	2	3	52
	Rutgers Rutgers Mizzou Florida @FAU Maine @FIU ND (2) @UCF FAU @FGCU FAU UNC @Clemson FGCU Pitt FIU @FSU Bethune Bethune @Va Tech	Rutgers Rutgers Rutgers Mizzou Florida @FAU Maine Maine @FIU ND (2) @UCF FAU @FGCU L FAU UNC @Clemson (2) FGCU Pitt FIU @FSU Bethune Bethune @Va Tech W	Rutgers Rutgers Rutgers Mizzou Florida @FAU Maine Maine @FIU L ND (2) @UCF W * FAU L * UNC @CIemson (2) FGCU Pitt L FIU @FSU Bethune Bethune @Va Tech W	Rutgers 2.0 Rutgers 2.2 Rutgers 2.2 Mizzou 2.0 GiFAU 1.2 Maine 2.0 GiFIU 2.0 GiFIU 2.0 GiFIU 2.0 GiFGCU 2.0 GiFGCU 4.0 GiFGCU 1.0 GI	Rutgers 2.0 0 Rutgers 2.2 2 Rutgers 2.2 2 Mizzou 1.0 1.0 2.0 2 @FAU 1.2 0 Maine 0.2 0 2 @FIU L 2.2 1 ND (2) 2.0 2 @UCF W 5.0 3 FAU 6.0 6 @FGCU L 8.0 4 FAU L 4.0 5 UNC 2.2 3 @Clemson (2) 2.1 2 FGCU 1.0 1 Pitt L 2.0 1 FIU 1.0 0 @FSU 1.0 2 Bethune 2.1 1 @V4 Tech W 2.1 1	Rutgers	Rutgers 2.0 0 0 0 0 Rutgers 2.2 2 0 0 0 MIzzou 1.0 1 0 0 0 FGU 2.0 2 1 1 0 0 Maine 2.0 2 1 1 1 0 0 0 0 0 0 0 0 0 0 0 0 0 0 0	Rutgers 2.0 0 0 0 0 2 Rutgers 2.2 2 0 0 0 0 Mizzou 1.0 1 0 0 0 0 Mizhou 2.0 2 2 1 1 1 @FAU 1.2 0 0 0 0 0 Maine 0.2 0 2 1 1 1 @FIU L 2.2 1 1 1 1 0 @FGU 2.0 2 0 0 1 1 @FGU 4.0 5 4 4 2 1 @FGU L *8.0 4 1 0 0 0 FAU ND (2 2 3 2 2 2 @FGCU L *8.0 4 1 0 0 0 FAU 1.2 0 0 0 0 1 FAU 1.2 0 0 0 0 0 FAU 1.2 0 0 0 0 0 FAU 2.2 1 1 0 0 0 0 FAU 1.2 0 0 0 0 1 FAU 1.2 0 0 0 0 1 FFGCU 1.0 1 0 0 0 1 FIU 1.0 0 0 0 0 0 FIU 1.0 0 0 0 0 Bethune 2.2 3 2 1 1 Bethune 2.1 1 0 0 0 2	Rutgers 2.0 0 0 0 2 2 2 Rutgers 2.2 2 0 0 0 0 1 Mizzou 1.0 1 0 0 1 1 1 1 @FAU 1.2 0 0 0 0 0 2 Maine 0.2 0 2 1 1 1 1 2 @FIU L 2.0 1 1 1 1 0 2 ND (2) 2.0 2 0 0 1 3 @UCF W * 5.0 3 3 1 2 2 5 FAU * 6.0 6 3 2 2 2 5 FAU * 6.0 6 3 2 2 2 5 FAU L * 8.0 4 1 0 0 7 FAU L * 1.0 0 0 7 FAU L * 2.2 1 1 1 0 0 7 FAU L * 2.2 1 1 1 0 0 0 7 FAU L * 2.2 1 1 1 0 0 0 7 FAU L * 2.2 1 1 1 0 0 0 1 2 @FGCU L * 8.0 4 1 0 0 7 FAU L * 2.2 3 2 2 1 1 UNC 2.2 3 2 2 1 1 @Clemson (2) 2.1 2 0 0 1 2 FGCU 1.0 1 0 0 0 1 2 FGCU 1.0 1 0 0 0 0 2 @FSU 1.0 0 0 0 0 0 2 @FSU 1.0 0 0 0 0 0 2 @FSU 1.0 0 0 0 0 0 3 Bethune 2.2 3 2 1 1 1 @Va Tech W 2.1 1 0 0 0 1 0

10 • JP GATES

LHP/UT

- 6-1 210 FR Brooksville, Fla. Nature Coast
- Impressive lefty opened the season as the Hurricanes' closer
- Two-way player with a powerful lefty bat that can play 1B & DH
- Named No. 16 freshman nationally by Baseball America Ranked No. 10 Impact Freshman in ACC by D1 Baseball
- 2018 Perfect Game All-American
- Posted 1.05 ERA, nine wins, six CG, 135 K over 14 starts (80 IP)
- Threw a perfect game in HS in which all 15 outs were strikeouts

GATES CAREER STATISTICS

RHP

YEAR	ERA	W-L	APP	IP	Н	R	ER	BB	SO	SV	B/AVG
2019	9.00	0-1	4	3.0	3	3	3	2	5	0	.250
CAREER	9.00	0-1	4	3.0	3	3	3	2	5	0	.250

GATES CAREER HIGHS

Innings: 1.0, three times (last vs App State, 3/6/19)

Hits: 2, at Florida, 2/23/19 Runs: 3, at Florida, 2/23/19 Earned Runs: 3, at Florida, 2/23/19 Strikeouts: 3, vs Rutgers, 2/16/19 Walks: 2, at Florida, 2/23/19

GATES GAME-BY-GAME

FRESHMAN (2019)

OPPO.	W-L	GS	IP	Н	R	ER	BB	SO	SV	NP
Rutgers			1.0	1	0	0	0	3		18
@Florida	L		0.0	2	3	3	2	0		19
UMBC			1.0	0	0	0	0	2		10
App State			1.0	0	0	0	0	0		15
	Rutgers @Florida UMBC	Rutgers @Florida L UMBC	Rutgers @Florida L UMBC	Rutgers 1.0 @Florida L 0.0 UMBC 1.0	Rutgers 1.0 1 @Florida L 0.0 2 UMBC 1.0 0	Rutgers 1.0 1 0 @Florida L 0.0 2 3 UMBC 1.0 0 0	Rutgers 1.0 1 0 0 @Florida L 0.0 2 3 3 UMBC 1.0 0 0	Rutgers 1.0 1 0 0 0 @Florida L 0.0 2 3 3 2 UMBC 1.0 0 0 0	Rutgers 1.0 1 0 0 0 3 @Florida L 0.0 2 3 3 2 0 UMBC 1.0 0 0 0 2	Rutgers 1.0 1 0 0 0 3 @Florida L 0.0 2 3 3 2 0 UMBC 1.0 0 0 0 2

47 • TYLER KEYSOR

RHP

6-5 • 225 • JR • Windermere, Fla. • Eastern Florida State College

- Hard-throwing RHP will be in the mix to throw late innings
- Has thrown two scoreless innings, allowing just three runners
- Played two seasons at EFSC, appearing in 29 games
- Went 5-5 with a 2.32 ERA and 80 Ks over 14 outings in 2018
- Was ranked a Top 50 JUCO Prospect for the 2018 class

KEYSOR CAREER STATISTICS APP

YEAR					Н	R	ER	ВВ	SO	SV	B/AVG		
2019	9.00	1-0	5	6.0	8	6	6	2	5	0	.308		
CAREER	9.00	1-0	5	6.0	8	6	6	2	5	0	.308		
VEVCOR	VENCOD CADEED HIGHS												

KEYSOR CAREER HIGHS

Innings: 2.2, at FIU, 2/27/19 Hits: 3, twice (last at FIU, 2/27/19) Runs: 3. twice (last at FIU. 2/27/19) Earned Runs: 3, twice (last at FIU, 2/27/19) Strikeouts: 3, at FIU, 2/27/19 Walks: 1, twice (last at FIU, 2/27/19)

KEYSOR GAME-BY-GAME


JUNIOR (2019)

DATE	OPPO.	W-L	GS	IP	Н	R	ER	BB	SO	SV	NP
2/17	Rutgers			1.0	2	0	0	0	1		15
2/20	FAU			1.0	1	0	0	0	0		10
2/23	@Florida			0.1	2	3	3	1	1		15
2/27	@FIU	W		2.2	3	3	3	1	3		51
3/1	LIMBC			10	0	0	0	0	0		11

55 • BAILEY MANTILLA

LHP

- 6-1 240 FR Hialeah, Fla. Plantation American Heritage
 - Freshman southpaw will open the season as a lefty reliever
- Had a 2.05 ERA and 141 strikeouts over 116.1 IP in high school.







PLAYER PROFILES

22 • ALBERT MAURY, JR.

6-2 • 200 • R-SO • Miami, Fla. • Belen Jesuit

- Missed first two weeks due to injury but will be key in pen
- Missed all of 2018 season due to Tommy John surgery
- Ranked third on team in appearances with 25 in 2017
- · Struck out 16 batters in 27.1 innings, played key role in first year
- 7th inning go-to pitcher in 2017, joined Miami in January '17
- Finished senior year with Wolverines with 7-3 record & 2.02 ERA
- Earned All-Dade recognition from Miami Herald in final season

MAURY, JR. CAREER STATISTICS

YEAR 2017 2018 2019	ERA	W-L	APP	IP	Н	R	ER	BB	SO	SV	B/AVG
2017	3.62	3-1	25	27.1	26	12	11	15	16	0	.274
2018		Di	d not pl	ay. Red	dshirte	ed to p	preser	ve eli	gibility	/	
2019	0.00	0-0	2	2.0	1	0	0	0	3	0	.143
ı											
CAREER	3.38	3-1	27	29.1	27	12	11	15	19	0	.274

MAURY JR. CAREER HIGHS

Innings: 2.2, vs. Georgia Tech, 3/10/2017 Hits: 4, vs. Georgia Tech, 3/11/2017 Runs: 4, vs. Georgia Tech, 3/11/2017 Earned Runs: 4, vs. Georgia Tech, 3/11/2017 Strikeouts: 2, three times (last at NC State, 3/17/2017) Walks: 2, twice (last vs. Wake Forest, 4/1/2017)

MAURY JR. GAME-BY-GAME

REDSHIRT SOPHOMORE (2019)

DAIL	UPPU.	WW-L	u ₃	II .			ER.	DD	30	34	INF
3/1 3/3	UMBC			1.0	0	0	0	0	2		10
3/3	UMBC			1.0	0	0	0	0	1		13
TRUE F	RESHMA	N (201	7)								

DATE OPPO W-I GS

DAIL	OPPO.	W-L	GS	IP	_ н_	R	ER	RR	50	SV	NP
2/19	Rutgers			2.1	3	0	0	0	0		25
2/24	@Florida			2.0	2	0	0	1	2		36
2/26	@Florida			1.0	1	1	1	0	0		15
3/1	@FAU			1.0	0	0	0	1	0		21
3/4 D	artmouth			2.0	0	0	0	2	2		30
3/8	@FIU			1.0	0	1	0	1	0		18
3/10	Ga Tech	W		2.2	1	0	0	0	4		35
3/11	Ga Tech			0.2	4	4	4	1	0		24
3/14	Maine			0.0	2	0	0	0	0		11
3/17	@NC ST			1.1	0	0	0	1	2		20
3/17	@NC ST			0.2	2	1	1	0	0		10
3/25	@UNC			1.0	0	0	0	0	0		12
3/31	Wake			1.0	1	0	0	1	1		23
4/1	Wake			0.2	2	1	1	2	0		19
	t. Thomas			0.2	0	0	0	1	0		12
4/8	Duke	W		2.0	0	0	0	0	2		33
4/10	Duke			0.1	1	0	0	0	0		9
4/12	FGCU	L		0.2	1	1	1	1	0		14
4/20	FAU			1.0	0	0	0	0	0		22
4/21	FSU			1.2	1	0	0	1	2		24
4/25	@FIU			1.2	2	2	2	1	0		30
4/26	FIU			1.0	2	1	1	1	1		27
4/29	@BC			0.1	0	0	0	0	0		4
4/30	@BC			0.1	1	0	0	0	0		7
5/20	VT	W		0.1	0	0	0	0	0		5

19 • MARK MIXON

6-2• 180 • JR • Ponte Vedra, Fla. • South Ga. State

- Sidewinding right-hander will be late inning option in 2019
- Threw a scoreless inning vs. FAU in Hurricane debut on Feb. 20
- Went 6-1 with 3.09 ERA & 92 Ks over 75.2 IP in 2018
- Named second team all-conference as sophomore at S. Ga. St.
- Went 2-1 with 15 Ks and one save as freshman in 2017.

MIXON CAREER STATISTICS

YEAR	ERA	W-L	APP	IP	Н	R	ER	BB	SO	SV	B/AVG
YEAR 2019	2.45	0-0	4	3.2	4	1	1	4	2	0	.267
CARFER	2.45	0-0	Δ	3.2	4	1	1	4	2	Λ	267

MIXON CAREER HIGHS

Innings: 1.0, three times (last vs UMBC, 3/3/19)

Hits: 2, at Florida, 2/23/19
Runs: 1, at Florida, 2/23/19
Earned Runs: 1, at Florida, 2/23/19
Strikeouts: 1, twice (last vs UMBC, 3/3/19)
Walks: 2, vs App State, 3/6/19

MIXON GAME-BY-GAME

JUNIOR (2019)

RHP

DATE OPPO.	W-L	GS	IP	Н	R	ER	BB	SO	SV	NP
2/20 FAU			1.0	0	0	0	1	10		16
2/23 @Florida			1.0	2	1	1	1	1		25
3/3 UMBC			1.0	1	0	0	0	1		15
3/6 App State			0.2	1	0	0	2	0		19

34 • DANIEL RIVERO

RHP

6-3 • 215 • JR • Davie, Fla. • Pembroke Pines Charter

- Hard-thrower with strong stuff can be veteran arm out of pen
- Made just one appearance in injury-plagued 2018 season
- Immaculate inning vs. St. Thomas in '17 (8th): K'd the side / 9 pitches
- 1st UM immaculate inn. since Cesar Carrillo in '05 vs. Oral Roberts
- Struck out 171 batters and recorded 12 career wins in HS
- All-Broward by Herald and Sun Sentinel final year: 7-3, 2.00 ERA
- Father David Rivero is Chief of Police at University of Miami

RIVERO CAREER STATISTICS

YEAR	ERA	W-L	APP	IP	Н	R	ER	BB	SO	SV	B/AVG
2017	8.38	0-0	7	9.2	10	9	9	6	13	0	.263
2018	27.00	0-0	1	0.1	0	1	1	2	1	0	.00

10.0 10 10 10 8 14 0 .256

RIVERO CAREER HIGHS Innings: 2.0. three times (last at Virginia, 5/13/2017 [21)

Hits: 3, at Pittsburgh, 4/14/2017 [1]
Runs: 3, twice (last vs. FAU, 3/22/2017)
Earned Runs: 3, twice (last vs. FAU, 3/22/2017)
Strikeouts: 2, vs. FIU, 3/7/2017

Walks: 2, three times (last vs. Mizzou, 2/21/2018)

RIVERO GAME-BY-GAME

SOPHOMORE (2018)

DATE	OPPO.	W-L	GS	IP	Н	R	ER	BB	SO	SV	NP
2/21	Mizzou			0.1	0	1	1	2	1		17

FRESHMAN (2017)

DAIL	OPPO.	W-L	65	IP.	_ н_	K	EK	RR	30	21	NP
2/19	Rutgers			1.0	2	3	3	2	1		28
3/7	FIU			1.0	1	0	0	0	2		14
3/22	FAU			0.2	1	3	3	2	1		19
4/5 St	. Thomas			2.0	0	0	0	0	5		19
4/10	Duke			1.0	2	1	1	0	1		17
4/14	@Pitt (1)			2.0	3	2	2	1	2		37
5/13 @	UVA (2)			2.0	1	0	0	1	1		33

32 • ALEX RUIZ

- 6-1• 200 R-FR Miami, Fla. Westminster Christian
- Missed entire 2018 season due to Tommy John surgery
- Three-year varsity letterwinner at Westminster Christian
 - Older brother Johnny was four-year player at Miami (2014-17)
- Helped lead team to 2015 state championship at Westminster

RUIZ CAREER STATISTICS

YEAR											
2019	0.00	0-0	1	1.0	1	0	0	0	0	0	.200
CAREER	0.00	0-0	1	1.0	1	0	0	0	0	0	.200

RUIZ CAREER HIGHS

Innings: 1.0, vs UMBC, 3/3/19 Hits: 1, vs UMBC, 3/3/19 Runs: 0, vs UMBC, 3/3/19 Earned Runs: 0, vs UMBC, 3/3/19 Strikeouts: 0, vs UMBC, 3/3/19 Walks: 0, vs UMBC, 3/3/19

RUIZ GAME-BY-GAME

REDSHIRT FRESHMAN (2019)

DATE	OPPO.	W-L	GS	IP	Н	R	ER	BB	SO	SV	NP
3/3	UMBC			1.0	1	0	0	0	0		23

17 • JOE SPARBER

6-1 • 210 • SO • Lincroft, N.J. • Christian Brothers Academy

- Converted to pitching after spending 2018 season at catcher
- Struck out six hitters in 6.1 IP in So. Fla. Collegiate Baseball League
- Two-year varsity letterwinner at Christian Brothers Academy
- · Helped lead team to state championship and 22-3 record in 2017
- · Four-year varsity basketball letterwinner; intends to major in bio

0 • GREG VELIZ

RHP

RHP

6-2 • 200 • JR • Key West, Fla. • North Broward Prep

- Power right-hander who has experience starting and relieving
- Recorded three strikeouts in each of his two outings in 2019
- Four-pitch mix / arguably has the best "stuff" on the team
- Was a 2018 Cape Cod League All-Star as a reliever
- Posted consectuive seasons with BAA below .200

VELIZ CAREER STATISTICS

YEAR	ERA	W-L	APP	IP	Н	R	ER	BB	SO	SV	B/AVG
2017	3.38	6-4	12	61.1	36	23	23	33	66	0	.166
2018	3.12	0-1	5	17.1	12	11	6	14	26	0	.188
2019	3.18	1-0	6	11.1	11	4	4	7	15	1	.244
CAREER	3.30	7-5	23	90.0	59	38	33	54	107	1	.181

VELIZ CAREER HIGHS

Hits: 6, at Virginia Fch, 5/19/2017 Hits: 6, at Virginia, 5/13/2017 [2] Runs: 7, at Virginia, 5/13/2017 [2] Earned Runs: 7, at Virginia, 5/13/2017 [2] Strikeouts: 13, vs Virginia Tech, 5/19/2017 Walks: 7, vs. Wake Forest, 5/76/2017

VELIZ GAME-BY-GAME

JUNIOR (2019)

DATE	OPPO.	W-L	GS	IP	Н	R	ER	BB	SO	SV	NP
2/16	Rutgers			3.0	1	0	0	3	3	1	51
2/20	FAU			2.0	3	1	1	1	3		38
2/24	@Florida			2.0	3	1	1	1	2		37
2/27	@FIU			1.1	1	1	1	1	1		19
3/2	UMBC	W		2.0	2	1	1	0	4		29
3/6	App State			1.0	1	0	0	1	2		22

SOPHOMORE (2018)

DATE	OPPO.	W-L	GS	IP	Н	R	ER	BB	SO.	SV	NP
2/17	Rutgers		*	3.0	2	2	2	5	5		84
2/24	Florida	L	*	5.1	4	4	1	3	5		102
3/3	Maine		*	4.0	3	1	1	5	8		97
3/10 N	lotre Dame			4.0	3	4	2	1	8		79
5/12 @	@Va Tech			1.0	0	0	0	0	0		9

ER BB SO

FRESHMAN (2017) DATE OPPO. W-L GS IP

RHP

3/1 @FAU		*	4.0	5	2	2	2	5	79
3/7 FIU	L	*	5.1	2	3	3	3	7	83
3/15 Maine	W	*	5.0	1	0	0	4	6	99
3/22 FAU	W	*	5.2	3	1	1	2	7	91
3/29 @FGCU	L	*	6.1	3	1	1	3	4	101
4/5 St. Thomas	W	*	5.1	5	2	2	1	6	93
4/12 FGCU		*	5.2	1	1	1	3	4	87
4/30 @BC	L	*	6.0	4	4	4	3	3	107
5/7 Bethune	W	*	6.0	2	1	1	2	6	96
5/13 @UVA (2)	L	*	1.2	6	7	7	3	1	52
5/19 Va. Tech (2)	W	*	8.0	4	1	1	0	13	105
5/26 Wake	W		2.1	0	0	0	7	4	64





2018 MIAMI HURRICANES BASEBALL

HITTER PROFILES

24 • MICHAEL AMDITIS

5-10 • 190 • R-SO • Boca Raton, Fla.• Boca Raton

- · Team captain is the lone third-year hitter on 2019 roster
- · Played in 24 games during injury-plagued sophomore season
- Had four multi-hit games and three multi-RBI games in 2018
- · Broke bone in left leg in 7th game and missed rest of fresh. year
- Ranked 1st on UM with .357 AVG, 2nd w/5 hits at time of injury
- Selected in 37th round of 2016 MLB Draft by Cleveland Indians
- Under Armour All-America Game selection during junior season

AMDITIS CAREER STATISTICS

YEAR	AVG	GP-GS	AB	R	Н	2B	3B	HR	RBI	SB-A
2017	.357	6-5	14	1	5	1	0	0	3	0-0
2018	.225	24-21	80	9	18	5	0	0	14	0-0
2019	.296	GP-GS 6-5 24-21 11-9	27	4	8	1	0	1	5	1-2
CAREER	.256	41-35	121	14	31	7	0	1	22	1-2

AMDITIS CARFER HIGHS

At Bats: 5, at Virginia Tech, 5/12/2018 uns: 2, at Florida, 2/22/2019 Hits: 3, twice (last at Virginia Tech, 5/12/2018) 2B: 2. at Virginia Tech. 5/12/2018

RBI: 3, four times (last at Virginia Tech, 5/13/2018)

4 • DYLAN CLOONAN

OF/LHP

6-2 • 195 • SO • Cutler Bay, Fla. • Westminster Christian

- Could see time both in outfield and on the mound in 2019
- Saw action in 34 games, making 24 starts as a freshman hitter
- Hit. 289 with 28 hits, four doubles, 14 RBI and slugged .402
- Four-year letterwinner at Westminster Christian, won states in '15 Served as team captain in 2017 and won team's slugger award
- Recognized with first-team All-Dade honors senior year

CLOONAN CAREER STATISTICS

YEAR	AVG	GP-GS	AB	ĸ	н	ZB	3B	HK	KRI	2R-Y	
2018	.289	34-24	97	11	28	9	1	0	14	1-3	
2018 2019	.143	4-0	7	1	1	1	0	0	0	0-0	
CAREER	.279	38-24	104	12	29	10	1	0	14	1-3	

CLOONAN CAREER HIGHS

At Bats: 6, vs. Maine, 3/3/2018 Hits: 3, at Duke, 3/18/2018

RBI: 2, three times (last at Virginia Tech, 5/12/2018) Walks: 3, twice (last at Virginia Tech. 5/13/2018) Steals: 1, vs. Bethune-Cookman, 5/6/2018

35 • CHAD CROSBIE

ΩF

5-10 • 195 • JR • Mission Viejo, Calif. • Saddleback JC

- · Could see time both in corner outfield spots
- Hit, 277 with 7 2B, 3 HR, 37 BB and .423 OBP at Saddleback in '18
- Spent 2017 at UC San Diego, where he hit .322, 10 2B & 2 HR
- · Two-year letterwinner in HS: two-time All-CIF baseball team
- Also standout football player in HS, first team all-CIF
- Played RB and led team with CIF Championship in 2014

CROSRIF CARFER STATISTICS

YEAR	AVG	GP-GS	AB	R	Н	2B	3B	HR	RBI	SB-A
2019	.211	10-3	19	2	4	0	0	0	1	SB-A 2-2
CAREER	.211	10-3	19	2	4	0	0	0	1	2-2

CROSBIE CAREER HIGHS

At Bats: 4, twice (last vs. App State, 3/6/2019) uns: 1, twice (vs. UMBC, 3/3/2019) Hits: 1, four times (last vs. UMBC, 3/2/2019) RBI: 1. vs. Rutgers, 2/15/2019

44 • ADRIAN DEL CASTILLO

5-11 • 205 • FR • Miami, Fla. • Gulliver Prep

- An impact middle of the order bat that can play all over the field
- Has hit safely over first 12 games in 2019
- Was Miami's top hitter in fall; Orange & Green World Series MVP
- Rated No. 31 freshman nationally by Baseball America
- Ranked No. 8 Impact Freshman in ACC by D1 Baseball
- 36th round pick of Chicago White Sox in 2018 MLB Draft
- First team All-Dade after he hit. 530 with 15 HR and 39 RBI in '18
- Hit .435 with six home runs in '17, Hit .449 with 8 HR in '16

DEL CASTILLO CADEED STATISTICS

DEL CA	JIILL	CAIL	LIV JI	<u> </u>	1165					
YEAR	AVG	GP-GS	AB	R	Н	2B	3B	HR	RBI	SB-A
2019	.346	12-12	52	12	18	6	0	1	14	0-0
CADEED	716	12 12	E2	12	10	c	0	1	1.4	0.0

DEL CASTILLO CAREER HIGHS

At Bats: 6, vs. Rutgers, 2/15/2019 **Runs:** 2, three times (last vs. UMBC, 3/3/2019)

Hits: 3, vs. Rutgers, 2/15/2019 2B: 1, six times (last vs. UMBC, 3/3/2019) HR: 1 at Florida 2/24/2019

RBI: 3, twice (last vs. Rutgers, 2/17/2019)

9 • WILLY ESCALA

INF

5-10 • 185 • SO • Miami, Fla. • South Dade

- Was Opening Day 3B after making 53 starts at 2B in '18
- Two of three hits in 2019 are for extra bases (12B and 13B)
- Hit .280 with 6 2B, 2 HR, 11 RBI, 7 SB and 25 runs scored in '18
- Ranked third on '18 team with 51 hits, 63 total bases and 22 walks
- Four-year varsity letterwinner at South Dade Senior HS
- Batted .354 in senior year at South Dade; batted .377 as junior
- Helped lead team to state title in 2015 and three district titles
- Intends to major in business management; has three sisters
- **ESCALA CAREER STATISTICS**

YEAR	AVG	GP-GS	AB	R	Н	2B	3B	HR	RBI	SB-A
2018	.280	54-53	182	25	51	6	0	2	11	7-14
2019	.385	7-2	13	4	5	1	1	0	3	1-1
CAREER	.287	60-55	195	29	56	7	1	2	14	8-15

ESCALA CAREER HIGHS

At Bats: 7, at Clemson, 4/13/2018 Runs: 3, vs. Bethune Cookman, 5/6/2018 Hits: 3, twice (last vs. Notre Dame, 5/22/2018) RBI: 3, vs Rutgers, 2/15/19

Walks: 2, three times (last vs. Bethune, 5/6/2018)

10 • JP GATES

LHP/UT

6-1 • 210 • FR • Brooksville, Fla. • Nature Coast

- · Two-way player with a powerful lefty bat that can play 1B & DH
- Named No. 16 freshman nationally by Baseball America
- Ranked No. 10 Impact Freshman in ACC by D1 Baseball
- 2018 Perfect Game All-American
- Had 22 extra-base hits, 10 2B, 10 HR and 48 RBI in high school
- Father, Jonathan, plaued baseball at Flagler College

GATES CAREER STATISTICS

		GP-GS			Н	2B	3B	HR	RBI	SB-A
2019	.667	5-0	3	0	2	1	0	0	1	0-0
CAREE	R .667	5-0	3	0	2	1	0	0	1	0-0

GATES CAREER HIGHS

At Bats: 3, vs. UMBC, 3/3/2019 Hits: 2, vs. UMBC, 3/3/2019 2B: 1, vs. UMBC, 3/3/2019

16 • RAYMOND GIL

6-0 • 220 • SO • Miami, Fla. • Gulliver Prep

- Powerful corner infielder who is Miami's returning HR leader
- Had two hits and made #SCTop10 catch vs. FALL on Feb. 20.
- Played in 46 games, making 34 starts as a freshman
- Hit. 234 with 6 2B, 3 HR, 19 RBI and 19 runs scored in 2018
- Selected in 37th round of 2017 MLB Draft by Oakland
- Ranked #60 by Perfect Game in its top-400 freshmen rankings
- 4-year letterwinner at Gulliver Prep: led team to 2 district titles Played w/Team USA 14U, 15U & 17U teams and won silver medal
- Recognized with Miami Herald All-Dade honors senior year
- Finished high school career with .350 average, 13 HRs & 80 RBI

GIL CARFER STATISTICS

YEAR	AVG	GP-GS	AB	R	Н	2B	3B	HR	RBI	SB-A
2018	.234	46-34	128	19	30	6	1	3	19	3-4
2019	.447	11-10	38	7	17	2	0	4	8	0-0
CAREE	283	57-44	166	26	47	8	1	7	27	3-4

GIL CAREER HIGHS

At Bats: 5, six times (last at Florida, 2/22/2019) Runs: 2, five times (last vs. App State, 3/6/2019) Hits: 4, vs UMBC, 3/3/2019

HR: 2, vs UMBC, 3/3/2019 RBI: 3, three times (last vs UMBC, 3/3/2019) Walks: 2, twice (last at FAU, 2/28/2018)

51 • TONY JENKINS

OF

INF

6-0 • 190 • SO • Rockledge, Fla. • Holy Trinity Episcopa

- Opening Day CF started 2019 on four-game hit streak
- Recorded first career three hit games vs. FAU on Feb. 20
- Played in 35 games with 25 starts as freshman in 2018
- Had four multi-hit games and three multi-RBI games in 2018
- Stole 44 bases to break county record as a HS junior in 2016
- Full name is Matey Antonio Jenkins, Jr. but goes by 'Tony'

JENKINS CAREER STATISTICS

YEAR	AVG	GP-GS	AB	R	Н	2B	3B	HR	RBI	SB-A	
2018	.218	35-25	101	19	22	3	1	2	12	4-9	
2019	.237	11-11	38	10	9	1	0	0	5	6-6	
CAREER	.223	46-36	139	29	31	4	1	2	17	10-15	

JENKINS CAREER HIGHS

At Bats: 5, three times (last vs Rutgers, 2/17/2019) **Runs:** 4, at Virginia Tech, 5/12/2018

Hits: 3, vs. FAU, 2/20/2019 HR: 2, at Virginia Tech, 5/12/2018 RBI: 4, at Virginia Tech. 5/12/2018

Walks: 3, twice (last at Virginia Tech, 5/12/2018)

28 • JORDAN LALA

OF

5-10 • 195 • FR • Tampa, Fla. • Steinbrenner

- · Speedy outfielder that can play all three spots
- First career HR was a leadoff shot vs. App State on 3/6/19 Missed the fall due to injury, but is ready to play on Opening Day
- Played varsity baseball all four years, hitting over. 400 in final 3 Was team captain in 2018 and team MVP in 2017 and 2018

I ALA CAPEED STATISTICS

YEAR	AVG	GP-GS	AB	R	Н	2B	3B	HR	RBI	SB-A	
2019	.342	12-12	38	14	13	2	0	1	5	6-6	
CAREER	.342	12-12	38	14	13	2	0	1	5	6-6	

LALA CAREER HIGHS At Bats: 5, vs App State, 3/6/2019 Runs: 2, five times, (last vs UMBC, 3/3/2019) Hits: 3, vs App State, 3/6/2019 2B: 1, twice (last vs UMBC, 3/2/2019)

HR: 1, vs App State, 3/6/2019 **Walks**: 2, twice (last vs UMBC, 3/2/2019) SB: 2, vs. UMBC, 3/2/2019







PLAYER PROFILES

41 • CHET MOORE

OF

5-8 • 180 • FR • Hattiesburg, Miss. • Satellite Beach

- Versatile outfielder that can play all three spots
- Started all three games in RF vs. Rutgers on opening weekend
- One of the top hitters for the Hurricanes in the fall
- Team captain and All-Conference in 2017-2018
- Hit. 405 with 10 doubles and five homers as a senior in 2018
- Also played soccer and football at Satellite Beach

MOORE CAREER STATISTICS

YEAR	AVG	GP-GS	AB	R	Н	2B	3B	HR	RBI	SB-A	
2019	.182	6-3	11	1	2	0	0	0	1	0-0	
CAREER	.182	6-3	11	1	2	0	0	0	1	0-0	

MOORE CAREER HIGHS

At Bats: 3, twice (last vs Rutgers, 2/17/2019) Runs: 1, vs Rutgers, 2/15/2019 Hits: 1, twice (last vs Rutgers, 2/17/2019) RBI: 1, vs Rutgers, 2/17/2019 Walks: 1. vs Rutgers, 2/16/2019

13 • TYLER PAIGE

5-8 • 180 • S0 • Miami, Fla. • Westminster Christian

- Versatile infielder that can play all over the diamond
- Saw action in 17 games, making four starts as a freshman
- Reached base at a .588 clip during ACC play in 2018
- Four-year varsity letterwinner at Westminster Christian
- Batted .330 with four home runs and 25 RBI junior year

PAIGE CAREER STATISTICS

YEAR	AVG	GP-GS	AB	R	н	2B	3B	HR	RBI	SB-A	
2018	.111	17-4	18	4	2	0	0	0	4	1-2	
2019	.000	4-0	5	2	0	0	0	0	0	0-0	
CAREE	.087	21-4	23	6	2	0	0	0	4	1-2	

PAIGE CAREER HIGHS

At Bats: 4, vs. UCF, 4/11/2018 Runs: 2 at Florida State 4/29/2018 **RBI**: 2, at Virginia Tech, 5/13/2018 Walks: 2, twice (lastvs. FGCU, 4/18/2018) Steals: 1, at Virginia Tech, 5/13/2018

40 • AUSTIN POLLAK

INF/OF

5-9 • 185 • FR • Miami, Fla. • Miami Country Day

- Primarily a second baseman, but can also play the outfield
- Played six years of varsity baseball at MCD, four-time captain
- All-Dade honorable mention after hitting .415 with four HR in '18
- Father, Jay, played football at Northwestern

POLLAK CAREER STATISTICS

		GP-GS 1-0									
CAREER	.000	1-0	1	0	0	0	0	0	0	0-0	

POLLAK CAREER HIGHS

At Bats: 1. vs UMBC, 3/3/19

31 • ISAAC QUIÑONES

5-9 • 195 • SO • Pembroke Pines, Fla. • West Broward

- Freshman All-American by Collegiate Baseball in 2018
- Hit .291 with 10 2B, 1 HR and 24 RBI while starting 44 at C
- Named 2018 Hurricanes' Rookie of the Year
- Three-year varsity letterwinner at West Broward High School
- Honorable Mention all-county Sun Sentinel & Miami Herald in '17
- Batted .293 with one home run and 19 RBI in final HS season
- Sister Rosali graduated from Miami, also has a brother, Ivan

QUIÑONES CAREER STATISTICS

YEAR	AVG	GP-GS	AB	R	Н	2B	3B	HR	RBI	SB-A
2018	.291	45-44	165	20	48	10	0	1	24	1-2
2019	.000	5-1	6	1	0	0	0	0	0	0-0
CAREE	R .281	50-45	171	21	48	10	0	1	24	1-2

QUIÑONES CAREER HIGHS

At Bats: 6. three times (last vs. Bethune, 5/6/2018) Runs: 1, 20 times (last at Virginia Tech, 5/13/2018) Hits: 3, three times (last vs. Bethune, 5/6/2018) RRI: 5 at Florida State 4/29/2018

Walks: 2, three times (last at Virginia Tech, 5/11/2018)

43 • GABE RIVERA

OF

5-11 • 215 • SO • Miami, Fla. • Miami Killian

- · Powerful corner outfielder that can be a middle of the order bat
- Saw action in 22 games with 14 starts, hitting .224 with 5 XBH
- Had three multi-hit games and three multi-RBI games in 2018
- Three-year varsity letterwinner that led team to state title
- Named Class 9A player of the year and hitter of the year in 2017

RIVERA CAREER STATISTICS

YEAR	AVG	GP-GS	AB	ĸ	н	2B	3B	HR	KBI	SB-A	
2018	.224	22-14	58	6	13	2	1	2	9	0-1	
2019	.667	3-0	3	1	2	0	1	0	4	0-0	
CAREER	.246	25-14	61	7	15	2	2	2	13	0-1	

RIVERA CAREER HIGHS

At Bats: 4, Eight times (last at Florida State, 4/27/2018) Runs: 1, six times (last at Clemson, 4/14/2018 [1]) Hits: 3. three times (last vs. Bethune, 5/6/2018) RBI: 4. vs. UMBC. 3/3/2019

Walks: 2, at Clemson, 4/13/2018

30 • ALEX TORAL

6-1 • 220 • SO • Davie, Fla. • Archbishop McCarthy

- Powerful bat was Opening Day starter at 1B
- Hit four homers over first four games; 2 HR on Feb. 20 vs. FAU
- Saw action in 33 games with 28 starts and three multi-hit games
- First Cane since Zack Collins to homer for first NCAA hit
- Four-year varsity letterwinner at Archbishop McCarthy
- Two-time Under Armour and Perfect Game All-American pick
- #2 overall prospect among college freshmen by Perfect Game
- Ranked No. 199 MLB Draft-eligible prospect by Baseball America
- Ranked No. 198 MLB Draft prospect by MLB Pipeline (MLB.com)
- Honor roll student all four years of high school business major

TORAL CAREER STATISTICS

YEAR	AVG	GP-GS	AB	R	Н	2B	3B	HR	RBI	SB-A	
2018	.161	33-28	93	9	15	4	0	1	11	3-4	
2019	. 333	12-12	42	13	14	1	0	7	16	0-0	
CAREER	. 215	45-40	135	22	29	5	0	8	27	3-4	

TORAL CAREER HIGHS

RBI: 4. vs. UMBC. 3/3/2019

At Bats: 7, vs. Maine, 3/3/2018 Runs: 3, vs FAU, 2/20/2019

Hits: 3, three times (last vs. FIU, 2/27/2019) HR: 2, vs FAU, 2/20/2019

Walks: 2. five times (last vs. UMBC, 3/2/2019)

38 · LUIS TUERO

5-11 • 180 • FR • Hialeah, Fla. • Monsignor Pace

- Versatile athlete that can play all over the infield and outfield
- Made first career start vs. FAU on Feb. 20, playing RF
- Helped Pace win Class 5A State Championship in 2018
- Batted 468 with one homer and 14 RBI as a senior
- Named to Miami Herald All-Dade Class 6A-2A First Team in 2018

THEDO CADEED STATISTICS

YEAR	AVG	GP-GS	AB	R	Н	2B	3B	HR	RBI	SB-A
2019	.393	11-9	28	5	11	2	0	0	2	1-2
CAREER	.393	11-9	28	5	11	2	0	0	2	1-2

TUERO CAREER HIGHS

At Bats: 4, vs. UMBC, 3/2/19

Runs: 1, five times (last vs App State, 3/6/2019) Hits: 2, three times (last vs App State, 3/6/2019) Walks: 1, four times (last vs App State, 3/6/2019)

27 • ANTHONY VILAR

5-10 • 190 • FR • Miami, Fla. • Westminster Christian

- Opening Day starter at second base went 7-for-11 vs. Rutgers
- 37th round pick of Chicago Cubs in 2018 MLB Draft
- Team MVP and team captain as junior and senior at WCS
- Hit .457 with 12 HR as a senior and .500 with 10 HR as a junior
- .434 with 10 home runs, 59 RBI and 21 stolen bases in 2016
- Member of WCS state championship team in 2015 Father, Henry, played baseball at Miami from 1990-91

VILAR CAREER STATISTICS

YEAR	AVG	GP-GS	AB	R	Н	2B	3B	HR	RBI	SB-A
2019	. 333	12-12	45	12	15	4	0	1	9	0-0
CAREER	.333	12-12	45	12	15	4	0	1	9	0-0

VILAR CAREER HIGHS

At Bats: 5, four times (last vs UMBC, 3/2/2019) Runs: 4, vs Rutgers, 2/17/2019

Hits: 4, vs Rutgers, 2/17/2019 2B: 2. vs Rutgers, 2/17/2019 RBI: 3, vs. Rutgers, 2/15/2019 Walks: 2, twice (last vs UMBC, 3/3/2019)

16 • FREDDY ZAMORA

6-1 • 190 • SO • Miami, Fla. • Miami Killian Senior

- Opening Day SS with All-America potential; Five-tool player
- Freshman All-American by Collegiate Baseball in 2018
- Named to 2018 ACC All-Freshman Team
- Started all 54 games as freshman, leading team in most categories
- Four-year varsity letterwinner at Miami Killian Senior Ranked #53 by Perfect Game in its top-400 freshmen rankings
- Helped lead team to district title and GMAC title senior year
- Earned 2017 and 2016 first-team All-Dade from Miami Herald
- Batted .430 during junior season and batted .400 senior year Father, Freddy, was a professional baseball player in Nicaragua

7AMODA CADEED STATISTICS

ZAPIO	<u>ra ca</u>	KEEK SI	AIIS	1163						
YEAR	AVG	GP-GS	AB	R	Н	2B	3B	HR	RBI	SB-A
2018	.303	54-54	211	32	64	12	4	1	28	20-24
2019	.391	12-12	46	13	18	6	0	2	14	2-3
2018	.319	66-66	257	45	82	18	4	3	42	22-27

ZAMORA CAREER HIGHS At Bats: 6. three times (last at Virginia Tech. 5/13/2018) Runs: 3, three times (last vs UMBC, 3/3/2019) Hits: 4, twice (last at Clemson, 4/13/2018) 2B: 2, three times (last vs. Rutgers, 2/15/19) HR: 1, three times (last vs. UMBC, 3/3/19)

RBI: 4, twice (last vs. UMBC, 3/3/19) Walks: 2, five times (last vs. App State, 3/6/19)





14 EVAN McKENDRY

RHP

JR

PEMBROKE PINES, FLA.

6-3. 200 LB.



2018 TEAM CAPTAIN
2018 ALL-ACC THIRD TEAM
2018 ALL-ACC ACADEMIC

The McKendry Profile

B/T: R/R

High School: North Broward Prep

Career Record: 14-8

Career ERA: 3.55

Favorite Pitch: Change-up

Favorite Sport (non-baseball): Football

Favorite Movie: 22 Jump Street

Favorite Actor: Kevin Hart
Favorite Band / Aritst: Drake

Favorite Athlete (non-baseball): Mike White

Favorite Baseball Player: Jose Fernandez

Major: Business / Minor: Sports Administration

Sophomore (2018): Enjoyed breakout season on mound serving as one of team's weekend starters...Recognized with third-team All-ACC recognition...Earned three ACC Pitcher of the Week honors over course of season...Posted 7-6 record with 3.52 ERA.....Struck out team-high 114 batters in 87.0 innings...Allowed 34 earned runs and held opponents to .239 average...Compiled first 100-strikeout season by Miami pitcher since 2014...Struck out 10 or more batters in four of 14 starts and eight or more batters nine times...Finished 5-5 with 3.25 ERA and 82 strikeouts in 66.2 innings in ACC play...Earned first ACC Pitcher of the Week honor of career with six shutout innings and eight strikeouts vs. Florida (Feb. 25)...Struck out 10 batters and allowed just one run in win over Maine (March 4)...Improved to 3-1 with career-high 12 strikeouts across six innings in Game 1 of doubleheader vs. Notre Dame (March 10), earning ACC Pitcher of the Week honors for second time in three weeks...Tied career high with 12 strikeouts across seven shutout innings vs. Virginia (March 24) to earn fourth win, earning ACC Co-Pitcher of the Week honors...Picked up fifth win in first complete game of career in Game 1 of doubleheader at Clemson (April 14)...Allowed just one run and struck out five vs. Tigers...Struck out nine in 6.2 innings in loss vs. Pittsburgh (April 21)...Credited with sixth win with 8.0 innings at Virginia Tech (May 12) in final road start...Struck out eight Hokies...Shined in final start of season, striking out 11 – one shy of career high – and allowing zero earned runs in 6.2 innings against Boston College (May 18).

2017 ALL-ACC ACADEMIC

True Freshman (2017): Made 18 appearances with seven starts in first season...Posted 4-2 record and 4.10 ERA in 63.2 innings...Compiled 64 strikeouts and held opponents to .236 average in impressive rookie campaign...63.2 innings and 64 strikeouts were third-most on team...Made career debut with 1.2 innings of relief against Rutgers (Feb. 19)...Picked up first win of career with scoreless inning of relief at FAU (March 1)...Totaled 5.0 shutout innings with six strikeouts and no walks in first start of career at FIU (March 8)...Went 7.0 innings, struck out six batters, surrendered two runs and earned second win of career in start against Maine (March 14)...Fanned six batters in 4.1 innings of relief against Wake Forest (April 2)...Threw 6.0 innings and allowed two earned runs with six strikeouts in win over FAU (April 19)...Delivered efficient outing vs. UCF (May 10), striking out seven batters in 6.0 innings, but picked up loss...Compiled career-high 10 strikeouts over career-long-tying 7.0 shutout innings vs. FGCU (May 16) in final midweek start of season...Allowed just two hits and two walks against Eagles...Started ACC Championship opener vs. Georgia Tech (May 23) in Louisville, Ky., and surrendered five runs with four strikeouts in first start against ACC competition.

High School/Prep: Four-year varsity letterwinner...Ranked No. 236 player in high school class by Perfect Game...Finished senior season at North Broward Prep with 1.50 ERA and 74 strikeouts in 56.0 innings...Named to 2016 All-Broward First Team by Miami Herald...Recognized with first-team All-Broward 6A-2A honors by South Florida Sun Sentinel...Recorded 1.85 ERA with 66 strikeouts in 56.2 innings during junior year...2015 All-Broward second-team selection by Herald after junior season...2015 Honorable Mention All-Broward pick by Sentinel...Earned all-district recognition for final three years of high school.

Personal: Parents are Dan and Veronica McKendry...Has one brother, Brendan, who plays baseball at Flagler College...Intends to major in School of Business...Father Dan played collegiate soccer, mother Veronica member of college swimming & diving team

McKENDRY CAREER STATISTICS

YEAR	ERA	W-L	APP	ΙP	Н	R	ER	BB	SO	SV	B/AVG
2017	4.10	4-2	18	63.2	57	37	29	27	64	0	.236
2018	3.52	7-6	14	87.0	79	44	34	33	114	0	.239
2019	1.89	3-0	3	19.0	11	7	4	4	25	0	B/AVG .236 .239 .155
Career	3.55	14-8	35	169.2	147	88	67	64	203	0	.228

McKENDRY CAREER HIGHS

Innings: 9.0, at Clemson, 4/14/2018

Hits: 9, (2x), last at Virginia Tech, 5/12/2018

Runs: 7 (3x), last vs. North Carolina, 4/7/2018

Earned Runs: 7, vs. North Carolina, 4/7/2018

Strikeouts: 12 (2x), last vs. Virginia, 3/24/2018


Walks: 4 (2x), last vs. North Carolina, 4/7/2018

DATE	OPPON.	W/L	IP	Н	R	ER	BB	K	NF
2/15	Rutgers*	W	6.0	4	3	2	1	8	83
2/22	@Florida*	W	7.0	4	2	2	1	9	91
3/1	UMBC*	W	6.0	3	2	0	2	8	85





7 CHRIS McMAHON SO RHP WEST CHESTER, PA. 6-2, 205 LB.



The McMahon Profile Favorite Pitch: Fastball

B/T: R/R **Favorite Sport (non-baseball):** Basketball

High School: West Chester Bayard Rustin Favorite Movie: The Sandlot

Career Record: 2-1 Favorite Actor: Will Ferrell

Career ERA: 3.27 Favorite Band / Artist: Meek Mill

Favorite Athlete (non-baseball): Kobe Bryant

Favorite Baseball Player: Chase Utley
Major: Business Management

True Freshman (2018): Made six appearances and four starts in first season...Posted 4.44 ERA and 18 strikeouts in 26.1 innings...Finished 1-1 in first year...Missed first month of season due to offseason meniscus surgery...Made career debut with 2.1 innings of relief at Georgia Tech (March 31)...Collected first two strikeouts of career against Yellow Jackets...Allowed three runs in 3.0 innings vs. FAU (April 4)...Made first start of career vs. UCF (April 11), scattering four hits in 4.2 scoreless innings...Delivered best start of career vs. FGCU (April 18), tossing 8.0 dominant frames and allowing just one run to pick up first win...Struck out eight batters vs. Eagles and issued zero walks in 89-pitch outing...Struck out four in 5.1 innings in loss vs. FIU (April 25)...Made final start of season at Virginia Tech (May 13), allowing three earned runs in 3.0 innings.

High School/Prep: Selected in 33rd round of 2017 Major League Baseball First-Year Player Draft by Atlanta...Three-year letterwinner at West Chester Rustin...Helped lead team to league championships all three seasons of high school...Earned first-team all-conference recognition each year of career...Named conference's "Player of the Year" in 2017...Went 8-0 on hill and finished with 0.77 ERA senior year...Batted .437 in final year and .417 in junior year...Ranked No. 76 overall in Baseball America's list of top 500 MLB Draft prospects...Also played basketball and soccer at West Chester...First-team all-conference selection in final season playing soccer.

Personal: Parents are Jim and Jo Anne...Intends to major in finance...Honor roll student all four years of high school.

McMAHON CAREER STATISTICS

YEAR	ERA	W-L	APP	IP	Н	R	ER	BB	SO	SV	B/AVG
2018	4.44	1-1	6	26.1	25	15	13	9	18	0	.248 .190
2019	1.53	1-0	3	17.2	11	4	3	6	21	0	.190
CAREEI	R 3.27	2-1	9	44.0	36	19	16	15	39	0	.226

McMAHON CAREER HIGHS

Innings: 8.0, vs. FGCU, 4/18/2018 Hits: 7, vs FIU, 4/25/2018 Runs: 5, vs FIU, 4/25/2018

Earned Runs: 4, vs FIU, 4/25/2018 Strikeouts: 10, vs. UMBC, 3/2/2019 Walks: 4, vs. UCF, 4/11/2018

ATE	OPPON.	W/L	IP	н	R	ER	ВВ	K	NP
2/16	Rutgers*	W	5.0	3	1	1	2	4	81
2/23	@Florida*	ND	6.2	5	2	2	2	7	97
5/2	UMBC*	ND	6.0	3	1	0	2	10	99





J,

53 BRIAN VAN BELLE

R-JR RHP

PEMBROKE PINES, FLA.

6-2, 180 LB.



The Van Belle Profile Favorite Pitch: Circle Change-Up

B/T: R/R **Favorite Sport (non-baseball):** Basketball

 High School: Archbishop McCarthy
 Favorite Movie: The Benchwarmers

 Previous School: Broward College
 Favorite Actor: Zach Galifianakis

Career Record: 2-1 Favorite Band / Aritst: Kodak Black

Career ERA: 1.06 Favorite Athlete (non-baseball): Kobe Bryant

Favorite Baseball Player: Jacob DeGrom

Major: Sport Admnistration / Minor: Criminology

Redshirt Junior (2019): Made collegiate debut vs. Rutgers, earning his first Division I win after scattering five hits over six shutout innings while striking out five and walking just one (Feb. 17).

Prior to Miami: Spent three seasons at Broward College, missing first two due to injury...Named to 2018 FCSAA All-Academic Team...Helped Seahawks win Southern Conference Championship in 2018...Made 11 starts in 2018, going 5-1 with a 4.15 ERA and striking out 48 while walking 11 over 65 innings pitched.

High School: Played for four years at Archbishop McCarthy...Earned three varsity letters...2013 & 2015 FHSAA Class 6A state champions.

Personal: Parents are Mike and Jackie Van Belle...has two sisters, Kimberly and Lindsay...intends to major in sport administration.

VAN BELLE CAREER STATISTICS

YEAR	ERA	W-L	APP	IP	Н	R	ER	BB	SO	SV	B/AVG
2019	1.06	2-1	3	17.0	14	4	2	4	16	0	B/AVG .230
CAREER	1.06	2-1	3	17.0	14	4	2	4	16	0	.230

VAN BELLE CAREER HIGHS

Innings: 6.0, twice (last at Florida, 2/24/2019)

Hits: 7, at Florida, 2/24/2019 Runs: 3, at Florida, 2/24/2019 Earned Runs: 2, at Florida, 2/24/2019 Strikeouts: 9, vs. UMBC, 3/3/2019 Walks: 2, at Florida, 2/24/2019

		<u>Va</u>	n Be	lle I	n 20) <u>19</u>			
DATE	OPPON.	W/L	IP	н	R	ER	ВВ	K	NP
2/17	Rutgers*	W	6.0	5	0	0	1	5	79
2/24	@Florida*	L	6.0	7	3	2	2	2	92
3/3	UMBC*	W	5.0	2	1	0	1	9	78

indicates game started; others are relief appearances





21 SLADE CECCONI FR RHP OVIEDO, FLA. 6-4, 212 LB.



The Cecconi Profile

B/T: R/R

High School: Trinity Prep **Career Record:** 2-0

Career ERA: 2.65

Favorite Pitch: Located Fastball

Favorite Sport (non-baseball): Football

Favorite Movie: Forrest Gump
Favorite Actor: Johnny Depp

Favorite Band/Artist: J. Cole and Drake

Favorite Athlete (non-baseball): LeBron James

Favorite Baseball Player: Max Scherzer

Major: Undeclared

True Freshman (2019): Made collegiate debut vs. Rutgers, allowing just two hits and striking out a pair over two innings of relief (Feb. 16).

High School: Selected in the 38th round of the 2018 Major League Baseball First-Year Player Draft by the Baltimore Orioles...2018 Under Amour All-American, 2018 Perfect Game All-American and 2018 Rawlings First Team All-American...Rated the No. 39 overall 2018 draft prospect by Perfect Game, No. 62 by MLB Pipeline...Five-year varsity letterman at Trinity Prep, where he was named Offensive Player of the Year in 2018 and team MVP in 2017.... Member of Team USA development program and 2018 40-man roster.

Personal: Parents are TJ and Kelly Cecconi...Has one brother, Cole...Intends to major in health sciences

CECCONI CAREER STATISTICS

											B/AVG
2019	2.65	2-0	4	17.0	15	6	5	5	19	0	.231
CAREER	2.65	2-0	4	17.0	15	6	5	5	19	0	.231

CECCONI CAREER HIGHS

Innings: 6.0, vs. App State, 3/6/2019

Hits: 5, at FIU, 2/27/2019 **Runs**: 3, vs. FAU, 2/20/2019

Earned Runs: 2, twice (last at FIU, 2/27/2019) **Strikeouts**: 8, vs. App State, 3/6/2019

Walks: 4, at FIU, 2/27/2019

		<u>C</u>	ecco	nı in	20	<u>19</u>			
DATE	OPPON.	W/L	IP	н	R	ER	BB	K	NP
2/16	Rutgers	ND	2.0	2	0	0	0	2	38
2/20	FAU*	W	5.0	4	3	2	0	5	74
2/27	@FIU*	ND	4.0	5	2	2	4	4	84
3/6	App State*	W	6.0	4	1	1	1	8	88









2019 Miami Hurricanes Season Stats Game Results for Miami (FL) (as of Mar 07, 2019) (All games)



 Date	Opponent		Score	Inns	Overall		Pitcher of record	Attend	Time
Feb 15, 2019	RUTGERS	W	19-3	9	1-0-0	0-0-0	McKendry, E. (W 1-0)	2785	3:30
Feb 16, 2019	RUTGERS	W	7-1	9	2-0-0	0-0-0	McMahon, C. (W 1-0)	2902	3:21
Feb 17, 2019	RUTGERS	W	9-3	9	3-0-0	0-0-0	Van Belle, B (W 1-0)	2211	3:21
Feb 20, 2019	FAU	W	11-4	9	4-0-0	0-0-0	Cecconi, S. (W 1-0)	2141	3:16
Feb 22, 2019	at #3 Florida	W	5-2	9	5-0-0	0-0-0	McKendry, E. (W 2-0)	4775	3:04
Feb 23, 2019	at #3 Florida	L	3-9	9	5-1-0	0-0-0	Gates, J. (L 0-1)	6206	3:09
Feb 24, 2019	at #3 Florida	L	1-4	9	5-2-0	0-0-0	Van Belle, B (L 1-1)	4398	2:39
Feb 27, 2019	at FIU	W	10-8	9	6-2-0	0-0-0	Keysor, T. (W 1-0)	1923	4:02
Mar 01, 2019	UMBC	W	8-2	9	7-2-0	0-0-0	McKendry, E. (W 3-0)	2353	2:31
Mar 02, 2019	UMBC	W	3-2	9	8-2-0	0-0-0	Veliz, G. (W 1-0)	2434	3:01
Mar 03, 2019	UMBC	W	20-1	9	9-2-0	0-0-0	Van Belle, B (W 2-1)	2101	3:01
Mar 06, 2019	APPALACHIAN STATE	W	6-1	9	10-2-0	0-0-0	Cecconi, S. (W 2-0)	2023	3:12

() extra inning game







2019 Miami Hurricanes Season Stats Overall Statistics for Miami (FL) (as of Mar 06, 2019) (All games Sorted by Batting avg)



Record: 10-2 Home: 8-0 Away: 2-2 : 0-0

Player	avg	gp-gs	ab	r	h	2b	3b	hr	rbi	tb	slg%	bb	hp	so g	ıdp	ob%	sf	sh	sb-att	ро	а	e fld%
16 Raymond Gil	.447	11-10	38	7	17	2	0	4	8	31	.816	2	2	8	1	.500	0	0	0-0	11	17	3 .903
38 Luis Tuero	.393	11-9	28	5	11	2	0	0	2	13	.464	4	0	3	1	.469	0	0	1-2	6	1	1 .875
2 Freddy Zamora	.391	12-12	46	13	18	6	0	2	14	30	.652	6	1	6	0	.472	0	0	2-3	9	22	3 .912
9 Willy Escala	.385	7-2	13	4	5	1	1	0	3	8	.615	1	0	5	0	.429	0	0	1-1	1	6	2 .778
44 Adrian Del Castillo	.346	12-12	52	12	18	6	0	1	14	27	.519	1	4	1	1	.404	0	0	0-0	28	2	0 1.000
28 Jordan Lala	.342	12-12	38	14	13	2	0	1	5	18	.474	11	1	10	2	.490	1	0	6-6	17	1	0 1.000
27 Anthony Vilar	.333	12-12	45	12	15	4	0	1	9	22	.489	8	1	15	0	.429	2	0	0-0	17	22	2 .951
30 Alex Toral	.333	12-12	42	13	14	1	0	7	16	36	.857	12	1	12	0	.491	0	0	0-0	81	7	1 .989
24 Michael Amditis	.296	11-9	27	4	8	1	0	1	5	12	.444	8	0	4	0	.457	0	1	1-2	79	9	0 1.000
51 Tony Jenkins	.237	11-11	38	10	9	1	0	0	5	10	.263	5	1	6	1	.326	2	1	6-6	23	1	2 .923
35 Chad Crosbie	.211	10-3	19	2	4	0	0	0	1	4	.211	1	0	7	0	.250	0	0	2-2	8	0	0 1.000
41 Chet Moore	.182	6-3	11	1	2	0	0	0	1	2	.182	1	1	3	0	.308	0	0	0-0	6	1	0 1.000
31 Isaac Quinones	.000	5-1	6	1	0	0	0	0	0	0	.000	1	0	4	0	.143	0	0	0-0	15	0	0 1.000
43 Gabe Rivera	.667	3-0	3	1	2	0	1	0	4	4	1.333	1	0	1	0	.750	0	0	0-0	5	0	1 .833
10 JP Gates	.667	1-0	3	0	2	1	0	0	1	3	1.000	0	0	1	0	.667	0	0	0-0	2	0	0 1.000
4 Dylan Cloonan	.143	4-0	7	1	1	1	0	0	0	2	.286	0	0	4	0	.143	0	0	0-0	5	0	0 1.000
13 Tyler Paige	.000	4-0	5	2	0	0	0	0	0	0	.000	1	0	2	0	.167	0	0	0-0	0	2	0 1.000
40 Austin Pollak	.000	1-0	1	0	0	0	0	0	0	0	.000	0	0	0	0	.000	0	0	0-0	0	0	0 .000
Totals	.329	12	422	102	139	28	2	17	88	222	.526	63	12	92	6	.426	5	2	19-22	318	97	17 .961
Opponents	.224	12	398	40	89	15	4	5	36	127	.319	37	4	119	2	.293	4	2	7-9	300	91	17 .958


LOB - Team (102), Opp (87). DPs turned - Team (4), Opp (8).

(All games Sorted by Earned run avg)

Player	era	w-l	app gs	cg	sho	sv	ip	h	r	er	bb	so	2b	3b	hr	b/avg	wp	hp	bk s	sfa s	sha
53 Brian Van Belle	1.06	2-1	3 3	0	0/0	0	17.0	14	4	2	4	16	0	0	1	.230	1	0	0	1	0
7 Chris McMahon	1.53	1-0	3 3	0	0/0	0	17.2	11	4	3	6	21	3	1	0	.190	0	2	0	1	1
14 Evan McKendry	1.89	3-0	3 3	0	0/0	0	19.0	11	7	4	4	25	4	1	0	.155	0	0	0	0	0
21 Slade Cecconi	2.65	2-0	4 3	0	0/0	0	17.0	15	6	5	5	19	4	0	2	.231	1	2	0	1	1
22 Albert Maury, Jr.	0.00	0-0	2 0	0	0/0	0	2.0	1	0	0	0	3	0	0	0	.143	0	0	0	0	0
32 Alex Ruiz	0.00	0-0	1 0	0	0/0	0	1.0	1	0	0	0	0	0	0	0	.200	0	0	0	0	0
36 Jeremy Cook	0.00	0-0	1 0	0	0/0	0	1.0	0	0	0	0	0	0	0	0	.000	0	0	0	0	0
19 Mark Mixon	2.45	0-0	4 0	0	0/0	0	3.2	4	1	1	4	2	0	0	0	.267	1	0	0	0	0
0 Greg Veliz	3.18	1-0	6 0	0	0/0	1	11.1	11	4	4	7	15	2	0	2	.244	0	0	0	0	0
99 Daniel Federman	4.91	0-0	6 0	0	0/0	3	7.1	10	5	4	3	8	0	0	0	.333	0	0	0	1	0
47 Tyler Keysor	9.00	1-0	5 0	0	0/0	0	6.0	8	6	6	2	5	1	0	0	.308	0	0	0	0	0
10 JP Gates	9.00	0-1	4 0	0	0/0	0	3.0	3	3	3	2	5	1	2	0	.250	2	0	0	0	0
Totals	2.72	10-2	12 12	0	0/0	4	106.0	89	40	32	37	119	15	4	5	.224	5	4	0	4	2
Opponents	7.47	2-10	12 12	0	0/0	2	100.0	139	102	83	63	92	28	2	17	.329	18	12	3	5	2

PB - Team (1), Amditis, M. 1, Opp (1). Pickoffs - Team (1), Van Belle, B 1, Opp (2).









2019 Miami Hurricanes Season Stats Overall Statistics for Miami (FL) (as of Mar 06, 2019) (All games Sorted by Fielding pct)



Player	С	ро	а	е	fld%	dp	sba	csb	sba%	pb	ci
24 Michael Amditis	88	79	9	0	1.000	0	3	2	.600	1	0
44 Adrian Del Castillo	30	28	2	0	1.000	0	0	0		0	0
28 Jordan Lala	18	17	1	0	1.000	0	0	0		0	0
31 Isaac Quinones	15	15	0	0	1.000	0	0	0		0	0
35 Chad Crosbie	8	8	0	0	1.000	0	0	0		0	0
41 Chet Moore	7	6	1	0	1.000	1	0	0		0	0
4 Dylan Cloonan	5	5	0	0	1.000	0	0	0		0	0
7 Chris McMahon	4	1	3	0	1.000	0	1	1	.500	0	0
21 Slade Cecconi	2	2	0	0	1.000	0	0	0		0	0
13 Tyler Paige	2	0	2	0	1.000	0	0	0		0	0
10 JP Gates	2	2	0	0	1.000	0	0	0		0	0
0 Greg Veliz	2	1	1	0	1.000	0	1	0	1.000	0	0
14 Evan McKendry	1	0	1	0	1.000	0	0	0		0	0
19 Mark Mixon	1	1	0	0	1.000	0	0	0		0	0
30 Alex Toral	89	81	7	1	.989	3	0	0		0	0
27 Anthony Vilar	41	17	22	2	.951	2	0	0		0	0
51 Tony Jenkins	26	23	1	2	.923	0	0	0		0	0
2 Freddy Zamora	34	9	22	3	.912	2	0	0		0	0
16 Raymond Gil	31	11	17	3	.903	1	0	0		0	0
38 Luis Tuero	8	6	1	1	.875	0	0	0		0	0
43 Gabe Rivera	6	5	0	1	.833	0	0	0		0	0
9 Willy Escala	9	1	6	2	.778	0	0	0		0	0
53 Brian Van Belle	2	0	1	1	.500	0	1	0	1.000	0	0
99 Daniel Federman	1	0	0	1	.000	0	0	1	.000	0	0
36 Jeremy Cook	0	0	0	0	.000	0	0	0		0	0
22 Albert Maury, Jr.	0	0	0	0	.000	0	0	0		0	0
47 Tyler Keysor	0	0	0	0	.000	0	0	0		0	0
40 Austin Pollak	0	0	0	0	.000	0	0	0		0	0
32 Alex Ruiz	0	0	0	0	.000	0	0	0		0	0
Totals	432	318	97	17	.961	4	7	2	.778	1	0
Opponents	408	300	91	17	.958	8	19	3	.864	1	0

Hitting minimums - 5 Games 3 AB
Pitching minimums - 1 Games 1.0 IP/Game







2019 Miami Hurricanes Season Stats Team Game-by-Game for Miami (FL) (as of Mar 07, 2019) Batting (All games)

Date	Opponent	ab	r	h	rbi	2b	3b	hr	tb	bb	ibb	sb	cs	hbp	sac	sf	gdp	k	ро	а	е	lob	avg
Feb 15	RUTGERS	44	19	20	18	6	1	2	34	5	0	3	0	1	0	0	1	8	27	9	1	7	.455
Feb 16	RUTGERS	33	7	9	6	2	0	1	14	7	0	2	0	0	0	0	0	10	27	12	2	9	.377
Feb 17	RUTGERS	35	9	10	5	4	0	0	14	6	0	1	0	3	0	0	0	11	27	7	1	11	.348
Feb 20	FAU	33	11	12	10	2	0	2	20	5	0	2	1	2	0	2	1	7	27	6	1	7	.352
Feb 22	at Florida	39	5	13	5	1	0	2	20	3	0	0	0	0	1	0	0	7	27	12	1	11	.348
Feb 23	at Florida	30	3	6	3	1	0	1	10	4	1	2	0	3	1	0	2	6	24	4	0	8	.327
Feb 24	at Florida	33	1	8	1	0	0	1	11	2	0	0	1	0	0	0	1	10	24	8	1	7	.316
Feb 27	at FIU	33	10	11	9	1	0	2	18	7	0	2	1	1	0	2	0	9	27	4	2	6	.318
Mar 01	UMBC	32	8	10	7	3	0	0	13	6	0	2	0	0	0	0	0	3	27	10	4	6	.317
Mar 02	UMBC	34	3	10	1	3	0	0	13	6	1	3	0	1	0	0	0	7	27	6	1	14	.315
Mar 03	UMBC	45	20	19	19	5	1	5	41	6	0	1	0	1	0	0	0	7	27	8	2	8	.327
Mar 06	APPALACHIAN STATE	31	6	11	4	0	0	1	14	6	0	1	0	0	0	1	1	7	27	11	1	8	.329
Totals		422	102	139	88	28	2	17	222	63	2	19	3	12	2	5	6	92	318	97	17	102	.329

2019 Miami Hurricanes Season Stats Team Game-by-Game for Miami (FL) (as of Mar 07, 2019) Pitching (All games)

Date	Opponent	qi	h	r	er	bb	so	2b	3b	hr	wp	bk	adh	dp	ibb	score	w-l	sv	era
Feb 15	RUTGERS	9.0	5	3	2	4	11	2	0	0	0	0	0	0	0	19-3	1-0	1	2.00
Feb 16	RUTGERS	9.0	6	1	1	2	10	0	1	0	0	0	1	1	0	7-1	2-0	1	1.50
Feb 17	RUTGERS	9.0	11	3	2	2	8	0	0	0	0	0	0	1	0	9-3	3-0	1	1.67
Feb 20	FAU	9.0	8	4	3	2	8	4	0	0	0	0	1	0	0	11-4	4-0	1	2.00
Feb 22	at Florida	9.0	5	2	2	2	11	2	1	0	0	0	0	0	0	5-2	5-0	2	2.00
Feb 23	at Florida	8.0	11	9	9	6	9	3	2	0	3	0	1	0	0	3-9	5-1	2	3.23
Feb 24	at Florida	8.0	10	4	3	3	4	1	0	1	1	0	0	1	0	1-4	5-2	2	3.25
Feb 27	at FIU	9.0	13	8	8	6	9	1	0	3	1	0	1	0	0	10-8	6-2	2	3.86
Mar 01	UMBC	9.0	3	2	0	2	12	0	0	0	0	0	0	0	0	8-2	7-2	2	3.42
Mar 02	UMBC	9.0	6	2	1	3	16	1	0	1	0	0	0	0	0	3-2	8-2	3	3.17
Mar 03	UMBC	9.0	5	1	0	1	11	0	0	0	0	0	0	0	0	20-1	9-2	3	2.88
Mar 06	APPALACHIAN STATE	9.0	6	1	1	4	10	1	0	0	0	0	0	1	0	6-1	10-2	4	2.72
Totals		106.0	89	40	32	37	119	15	4	5	5	0	4	4	0	102-40	10-2	4	2.72







2019 Miami Hurricanes Season Stats Games Summary for Miami (FL) (as of Mar 07, 2019) (All games)



Score by innings	1	2	3	4	5	6	7	8	9	Total
Miami (FL)	9	11	17	16	12	10	16	11	0	102
Opponènts	3	3	1	6	3	4	10	8	2	40

ſ	Co Non-Co Hon Awa Ne Da Nig Vs Le	Over onferen onferen e gam eutral si ay gam ht gam ett start	all ce ce es es es es er	10-2 0-0 10-2 8-0 2-2 0-0 2-1 8-1 3-0 7-2			After 	traili ti 7 leadi traili ti 8 leadi traili	ng ed ng ng ed ng	8-1 0-1 2-0 10-0 0-2 0-0 10-0 0-2 0-0
	1-Ri 2-Ri 5+Ri	ın gam ın gam ın gam	es es es	1-0 1-0 7-1 0-0			1	home r	un	3-0 2-2 5-0
	Scoring	Shutou 0-2 ru 3-5 ru	its ns ns	0-0 0-1 2-1			1	home r	un	8-1 1-1 1-0
Or		10+ ru	ns	4-0 4-0 6-0				1 err	or	0-1 6-1 4-0
о _г		3-5 ru 6-9 ru	ns ns	3-1 1-1 0-0		Op		1 err	or	0-1 5-1 5-0
Sco O	pp. sco Sc	red in 1 cores fir	st st	5-0 2-1 7-1 3-1		Out	-hit by	oppone	ent	8-0 2-2 0-0
0 0-0	team : 0-1	scores 2 0-0	: 3 1-1	4 0-0	5 1-0	6 1-0	7 1-0	8 1-0	9 1-0	10+ 4-0
0 0-0	oppo n 1 3-0	2 3-0	ores: 3 2-0	4 1-1	5 0-0	6 0-0	7 0-0	8 1-0	9 0-1	10+ 0-0
1	2	3	4	5 9-0	6 8-1	7 10-0	8 10-0			
1 0-1	2	3	4	5 0-1	6 0-1	7 0-2	8 0-2			
1	2		4 1-1	5 1-1	6 2-0	7 0-0	8 0-0			
	Sco O I when 0 0-0 I when 1 5-0 I when 1 0-1 I when 1	Scored in 1 Opponent	Overa Conference Non-Conference Non-Conference Home game Away game Neutral si Day game Night game vs Left start vs Right start 1-Run game 2-Run game 2-Run game 5+Run game Extra innine Shutou Scoring 0-2 run 3-5 run 6-9 run 10+ run	0-0 0-1 0-0 1-1 I when opponent scores: 0 1 2 3 0-0 3-0 3-0 2-0 I when leading after: 1 2 3 4 5-0 5-0 8-0 9-0 I when trailing after: 1 2 3 4 0-1 1-1 1-1 0-1 I when tied after: 1 2 3 4	Overall 10-2 Conference 0-0 Non-Conference 10-2 Home games 8-0 Away games 2-2 Neutral site 0-0 Day games 2-1 Night games 8-1 Vs Left starter 3-0 vs Right starter 7-2 1-Run games 1-0 2-Run games 1-0 2-Run games 1-0 2-Run games 1-0 2-Run games 1-0 5+Run games 7-1 Extra innings 0-0 Shutouts 0-0 Scoring 0-2 runs 0-1 6-9 runs 4-0 6-9 runs 4-0 6-9 runs 4-0 10+ runs 0-0 Scored in 1st inning 0-0 Scored in 1st inning 0-0 Opp. scored in 1st 2-1 Scores first 7-1 Opp. scores first 3-1 Scores firs	Overall 10-2 Conference 0-0 Non-Conference 10-2 Home games 8-0 Away games 2-2 Neutral site 0-0 Day games 2-1 Night games 8-1 vs Left starter 3-0 vs Right starter 7-2 1-Run games 1-0 2-Run games 1-0 2-Run games 7-1 Extra innings 0-0 Shutouts 0-0 Scoring 0-2 runs 0-1 3-5 runs 2-1 6-9 runs 4-0 10+ runs 4-0 Opponent 0-2 runs 6-0 3-5 runs 3-1 6-9 runs 1-1 10+ runs 0-0 Scored in 1st inning 5-0 Opp. scored in 1st 2-1 Scores first 7-1 Opp. scores first 3-1 I when team scores: 0 1 2 3 4 5 0-0 0-1 0-0 1-1 0-0 1-0 I when leading after: 1 2 3 4 5 5-0 5-0 8-0 9-0 9-0 8-1 I when trailing after: 1 2 3 4 5 0-1 1-1 1-1 0-1 0-1 I when tied after: 1 2 3 4 5 0-1 1-1 1-1 0-1 0-1	Overall	Overall 10-2	Overall 10-2	Overall 10-2 Conference 0-0 Conference 0-0 Conference 10-2 Conferenc

Current winning streak: 5 Longest winning streak: 5 Longest losing streak: 2









2019 Miami Hurricanes Season Stats Miscellaneous Stats for Miami (FL) (as of Mar 07, 2019) (All games)



Multiple Hit Games	2	3	4	5+	Total
2 Freddy Zamora	4	2	-	-	6
27 Anthony Vilar	4	-	1	-	5
44 Adrian Del Castillo	4	1	-	-	5
16 Raymond Gil	3	1	1	-	5
30 Alex Toral	2	2	-	-	4
28 Jordan Lala	2	1	-	-	3
38 Luis Tuero	3	-	-	-	3
51 Tony Jenkins	1	1	-	-	2
9 Willy Escala	2	-	-	-	2
24 Michael Amditis	2	-	-	-	2
10 JP Gates	1	-	-	-	1
43 Gabe Rivera	1	-	-	-	1
TEAM	29	8	2	0	39

Multiple RBI Games	2	3	4	5+	Total
30 Alex Toral	4	1	1	-	6
2 Freddy Zamora	2	-	2	-	4
44 Adrian Del Castillo	1	2	-	-	3
27 Anthony Vilar	2	1	-	-	3
16 Raymond Gil	-	2	-	-	2
24 Michael Amditis	1	-	-	-	1
9 Willy Escala	-	1	-	-	1
28 Jordan Lala	1	-	-	-	1
43 Gabe Rivera	-	-	1	-	1
TEAM	11	7	4	0	22

Hitting Streaks	Longest	Current
44 Adrian Del Castillo	12	12
2 Freddy Zamora	6	6
16 Raymond Gil	6	2
51 Tony Jenkins	5	-
27 Anthony Vilar	4	4
28 Jordan Lala	4	1
38 Luis Tuero	4	4
24 Michael Amditis	3	2
30 Alex Toral	3	-
9 Willy Escala	2	1
35 Chad Crosbie	2	-
41 Chet Moore	1	-
10 JP Gates	1	1
4 Dylan Cloonan	1	1
43 Gabe Rivera	1	1

Reached Base Streaks	Longest	Current
44 Adrian Del Castillo	12	12
2 Freddy Zamora	12	12
28 Jordan Lala	12	12
16 Raymond Gil	9	9
24 Michael Amditis	8	8
51 Tony Jenkins	6	-
27 Anthony Vilar	6	5
30 Alex Toral	6	5
38 Luis Tuero	4	4
9 Willy Escala	3	1
41 Chet Moore	3	-
35 Chad Crosbie	3	-
43 Gabe Rivera	2	2
13 Tyler Paige	1	-
4 Dylan Cloonan	1	1
10 JP Gates	1	1
31 Isaac Quinones	1	-









2019 Miami Hurricanes Season Stats Miscellaneous Stats for Miami (FL) (as of Mar 07, 2019) (All games)



Starting Lineup By Position (Team W-L record when starter)


DITCHED.		
PITCHER: 21 Slade Cecconi 7 Chris McMahon 14 Evan McKendry 53 Brian Van Belle	3 3 3	(3-0) (2-1) (3-0) (2-1)
CATCHER:	3	(2-1)
24 Michael Amditis 44 Adrian Del Castillo 31 Isaac Quinones FIRST BASE:	9 2 1	(7-2) (2-0) (1-0)
30 Alex Toral	12	(10-2)
SECOND BASE: 27 Anthony Vilar	12	
THIRD BASE: 16 Raymond Gil 9 Willy Escala	10 2	(8-2) (2-0)
SHORTSTOP: 2 Freddy Zamora LEFT FIELD:	12	(10-2)
28 Jordan Lala 35 Chad Crosbie	11 1	(9-2) (1-0)
CENTER FIELD: 51 Tony Jenkins 28 Jordan Lala	11 1	(9-2) (1-0)
RIGHT FIELD: 38 Luis Tuero 41 Chet Moore 35 Chad Crosbie	6 3 2 1	(4-2) (3-0) (2-0) (1-0)
44 Adrian Del Castillo DESIGNATED HITTER: 44 Adrian Del Castillo 38 Luis Tuero	9	(7-2) (3-0)
	-	()

Starting Lineup By Lineup Spot (Team W-L record when starter)

LEADOFF:		
51 Tony Jenkins 28 Jordan Lala	7 5	(5-2) (5-0)
2ND SPOT: 27 Anthony Vilar	12	(10-2
3RD SPOT: 2 Freddy Zamora CLEANUP:	12	(10-2
44 Adrian Del Castillo 5TH SPOT:	12	(10-2
30 Alex Toral 6TH SPOT:	12	(10-2
16 Raymond Gil 24 Michael Amditis 7TH SPOT:	10 2	(8-2) (2-0)
38 Luis Tuero 28 Jordan Lala 8TH SPOT:	9 3	(7-2) (3-0)
24 Michael Amditis 41 Chet Moore 35 Chad Crosbie 31 Isaac Quinones 9TH SPOT:	7 2 2 1	(5-2) (2-0) (2-0) (1-0)
51 Tony Jenkins 28 Jordan Lala 9 Willy Escala 41 Chet Moore 35 Chad Crosbie	4 4 2 1 1	(4-0) (2-2) (2-0) (1-0) (1-0)









2019 Miami Hurricanes Season Stats Miscellaneous Stats for Miami (FL) (as of Mar 07, 2019) (All games)



STARTERS SUMMARY

		Position										Batting Order									
Player	GS	р	С	1b	2b	3b	SS	lf	cf	rf	of	dh	1st	2nd	3rd	4th	5th	6th	7th	8th	<u>9th</u>
44 Adrian Del Cas	12		2							1		9				12					
27 Anthony Vilar	12				12								.	12							
28 Jordan Lala	12							11	1				5						3		4
2 Freddy Zamora	12						12						.		12						
30 Alex Toral	12			12													12				
51 Tony Jenkins	11								11				7								4
16 Raymond Gil	10					10												10			
38 Luis Tuero	9									6		3	.						9		
24 Michael Amditi	9		9															2		7	
41 Chet Moore	3									3										2	1
7 Chris McMahon	3	3																			
35 Chad Crosbie	3							1		2										2	1
53 Brian Van Belle	3	3																			
14 Evan McKendry	3	3											.								
21 Slade Cecconi	3	3																			
9 Willy Escala	2					2															2
31 Isaac Quinones	1		1										.							1	









2018 Miami Hurricanes Baseball Overall Statistics for Miami (FL) (as of Mar 07, 2019) (2018 vs. Georgia Tech Sorted by Batting avg)



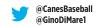
Record: 0-3 Home: 0-0 Away: 0-3 ACC: 0-3

Player	avg	gp-gs	ab	r	h	2b	3b	hr	rbi	tb	slg%	bb	hp	so g	jdp	ob%	sf	sh	sb-att	ро	а	e fld%
			_													_						
Willy Escala	.545	3-3	11	1	6	1	0	0	0	7	.636	0	1	5	0	.583	0	0	0-0	4	11	0 1.000
Isaac Quinones	.333	3-3	12	1	4	1	0	0	2	5	.417	0	0	7	1	.333	0	0	0-0	15	2	0 1.000
Michael Perez	.333	3-2	9	0	3	0	0	0	1	3	.333	0	0	2	1	.333	0	0	0-0	0	0	0 .000
Michael Amditis	.333	1-1	3	1	1	0	0	0	0	1	.333	1	0	0	0	.500	0	0	0-0	6	0	0 1.000
Michael Burns	.200	3-3	10	0	2	0	0	0	0	2	.200	0	0	2	0	.200	0	0	0-0	6	0	0 1.000
Gabe Rivera	.200	2-1	5	1	1	0	0	1	2	4	.800	0	0	2	0	.200	0	0	0-0	4	0	1 .800
Freddy Zamora	.111	3-3	9	0	1	0	0	0	0	1	.111	0	0	2	0	.111	0	1	0-0	2	8	0 1.000
Romy Gonzalez	.091	3-3	11	1	1	0	0	1	1	4	.364	0	0	2	0	.091	0	0	0-0	1	4	1 .833
Tony Jenkins	.000	2-2	8	0	0	0	0	0	0	0	.000	0	0	3	0	.000	0	0	0-0	5	0	0 1.000
Hunter Tackett	.000	2-2	5	0	0	0	0	0	0	0	.000	1	0	2	0	.167	0	0	0-0	1	0	0 1.000
Dylan Cloonan	.000	2-1	5	0	0	0	0	0	0	0	.000	0	0	1	0	.000	0	0	0-0	1	0	0 1.000
Alex Toral	.000	2-2	4	1	0	0	0	0	0	0	.000	3	0	4	0	.429	0	0	0-0	13	2	0 1.000
Raymond Gil	.000	2-1	3	0	0	0	0	0	0	0	.000	0	0	2	0	.000	0	0	0-0	12	0	0 1.000
Tyler Paige	.000	1-0	1	0	0	0	0	0	0	0	.000	1	0	1	0	.500	0	0	0-0	1	2	0 1.000
Kam Lane	.000	2-0	1	0	0	0	0	0	0	0	.000	0	0	0	0	.000	0	0	0-0	0	0	0 .000
Totals	.196	3	97	6	19	2	0	2	6	27	.278	6	1	35	2	.250	0	1	0-0	72	30	3 .971
Opponents	.362	3	105	23	38	6	1	2	18	52	.495	11	3	23	3	.433	1	2	3-4	81	26	0 1.000

LOB - Team (18), Opp (27). DPs turned - Team (4), Opp (2).

(2018 vs. Georgia Tech Sorted by Earned run avg)

Player	era	w-l	app gs	cg	sho	sv	ip	h	r	er	bb	so	2b	3b	hr	b/avg	wp	hp	bk s	sfa s	sha_
Andrew Cabezas	4.70	0-1	1 1	0	0/0	0	7.2	8	4	4	3	11	3	0	0	.267	2	0	0	1	0
Jeb Bargfeldt	9.00	0-1	1 1	0	0/0	0	5.0	10	5	5	1	3	3	1	1	.435	0	0	0	0	1
Evan McKendry	10.80	0-1	1 1	0	0/0	0	5.0	9	7	6	3	4	0	0	0	.391	1	1	0	0	1
Michael Mediavilla	0.00	0-0	1 0	0	0/0	0	1.2	3	0	0	1	1	0	0	0	.429	0	0	0	0	0
Cooper Hammond	0.00	0-0	1 0	0	0/0	0	0.2	0	0	0	0	0	0	0	0	.000	0	0	0	0	0
Daniel Epstein	0.00	0-0	1 0	0	0/0	0	0.1	0	0	0	0	0	0	0	0	.000	0	0	0	0	0
Chris McMahon	7.71	0-0	1 0	0	0/0	0	2.1	1	2	2	1	2	0	0	0	.125	2	0	0	0	0
Jeremy Cook	27.00	0-0	2 0	0	0/0	0	0.2	4	2	2	1	1	0	0	0	.667	1	2	0	0	0
Frankie Bartow	40.50	0-0	2 0	0	0/0	0	0.2	3	3	3	1	1	0	0	1	.600	1	0	0	0	0
Totals	8.25	0-3	3 3	0	0/0	0	24.0	38	23	22	11	23	6	1	2	.362	7	3	0	1	2
Opponents	2.00	3-0	3 3	0	0/0	1	27.0	19	6	6	6	35	2	0	2	.196	0	1	0	0	1





JBaseBall

2019 University of Miami Baseball Roster

No.	Name	Pos.	B/T	Ht.	Wt.	CI.	Hometown / Previous School
0	Gregory Veliz	RHP	L/R	6-2	200	Jr.	Key West, Fla. / North Broward Prep
2	Freddy Zamora	INF	R/R	6-1	190	So.	Miami, Fla. / Miami Killian
4	Dylan Cloonan	OF/ LHP	L/L	6-2	195	So.	Cutler Bay, Fla. / Westminster Christian
7	Christopher McMahon	RHP	RHP	6-2	205	So.	West Chester, Pa. / West Chester Bayard Rustin
9	Willy Escala	INF	R/R	5-10	185	So.	Miami, Fla. / South Dade
10	JP Gates	LHP/UT	L/L	6-1	210	Fr.	Brooksville, Fla. / Nature Coast
13	Tyler Paige	INF	R/R	5-8	180	So.	Miami, Fla. / Westminster Christian
14	Evan McKendry	RHP	R/R	6-3	200	Jr.	Pembroke Pines, Fla. / North Broward Prep
16	Raymond Gil	INF	R/R	6-0	220	So.	Miami, Fla. / Gulliver Prep
17	Joe Sparber	RHP	R/R	6-1	210	So.	Lincroft, N.J. / Christian Brothers Academy
19	Mark Mixon	RHP	R/R	6-2	180	Jr.	Ponte Vedra Fla. / South Georgia State / Ponte Vedra
21	Slade Cecconi	RHP	R/R	6-4	212	Fr.	Oviedo, Fla. / Trinity Prep
22	Albert Maury, Jr.	RHP	R/R	6-2	200	R-So.	Miami, Fla. / Belen Jesuit
24	Michael Amditis	С	R/R	5-10	190	R-So.	Boca Raton, Fla. / Boca Raton Community
27	Anthony Vilar	INF	L/R	5-10	190	Fr.	Miami, Fla. / Westminster Christian
28	Jordan Lala	OF	L/R	5-10	175	Fr.	Tampa, Fla. / Steinbrenner
30	Alejandro Toral	INF	L/L	6-1	220	So.	Davie, Fla. / Archbishop McCarthy
31	Isaac Quinones	С	R/R	5-9	195	So.	Pembroke Pines, Fla. / West Broward
32	Alex Ruiz	RHP	R/R	6-1	200	R-Fr.	Miami, Fla / Westminster Christian
34	Daniel Rivero	RHP	R/R	6-3	215	Jr.	Davie, Fla. / Pembroke Pines Charter
35	Chad Crosbie	OF	L/R	5-10	195	Jr.	Mission Viejo, Calif. / Saddleback J.C. / Trabuco Hills
36	Jeremy Cook	LHP	L/L	6-1	195	So.	Weston, Fla. / Flanagan
38	Luis Tuero	OF/INF	L/R	5-11	180	Fr.	Hialeah, Fla. / Monsignor Pace
40	Austin Pollak	INF/OF	R/R	5-9	185	Fr.	Miami, Fla. / Miami Country Day
41	Chet Moore	OF	R/R	5-8	180	Fr.	Hattiesburg, Miss. / Satellite Beach
43	Gabe Rivera	OF	R/R	5-11	215	So.	Miami, Fla. / Miami Killian
44	Adrian Del Castillo	С	L/R	5-11	205	Fr.	Miami, Fla. / Gulliver Prep
47	Tyler Keysor	RHP	R/R	6-5	225	Jr.	Windermere, Fla. / Eastern Florida State College / Olympia
51	Tony Jenkins	OF	R/R	6-0	190	So.	Rockledge, Fla. / Holy Trinity Episcopal
53	Brian Van Belle	RHP	R/R	6-2	180	R-Jr.	Pembroke Pines, Fla. / Broward College / Archbishop McCarthy
55	Bailey Mantilla	LHP	L/L	6-1	240	Fr.	Hialeah, Fla. / Plantation American Heritage
99	Daniel Federman	RHP	L/R	6-0	200	So.	Pembroke Pines, Fla. / Archbishop McCarthy

Coaching Staff

Head Coach: 6 Gino DiMare (1st season, 20th season at Miami, Miami '92)

Associate Head Coach / Pitching: 33 J.D. Arteaga (17th season, Miami '97)

Assistant Coach / Recruiting Coordinator / Catchers / Hitters: 8 Norberto Lopez (4th season, Nova Southeastern '99)

Assistant Coach / Infielders: 49 Bo Durkac (1st season, Virginia Tech '95)

Strength & Conditioning Coach: Brian Gabriel (6th Season, Incarnate Word '96)

Support Staff

Athletic Trainer: H.R. Powell (4th season, Montclair State '13)

Director of Baseball Operations: Robert "GM" McDaniel (19th season, FIU '03) Athletics Communications: David Villavicencio (1st season, Miami '09)



