

### 2019 MIAMI BASEBALL GAME NOTES

Contact: David Villavicencio • Miami Athletic Communications • 5821 San Amaro Drive • Coral Gables, FL 33146
Website: HurricaneSports.com • Facebook • Twitter • Instagram: @CanesBaseball
Home to Four National Championships (1982, 1985, 1999, 2001) and 45 NCAA Postseason Appearances

#### **SERIES INFORMATION**

**Dates:** Friday, March 1, 2019 - Sunday, March 3, 2019 **Game Times (ET):** 7:00 p.m. | 7:00 p.m. | 1:00 p.m. **Site:** Coral Gables, Fla. | Mark Light Field (4,999)

TV: ACC Network Extra (all home games)

Flagship Radio: 790 The Ticket (Friday, Sunday) Student Radio: WVUM 90.5 FM | WVUM.org (all games)

Twitter Updates: @CanesBaseball / @MiamiHurricanes

**Live Stats:** HurricaneSports.com **Postgame Recap:** HurricaneSports.com

Series History: Miami leads, 2-0 Coral Gables: Miami leads, 2-0

First Meeting: May 22, 1992 - Miami won, 3-1 Last Meeting: March 18, 2009 - Miami won, 11-1

Streak: Miami, two wins

#### MIAMI 6-2, 0-0 ACC

**2018:** 28-26, 16-13 ACC (third place, Coastal) **Last Game:** May 24, 2018 (Durham, N.C.)

1-7 loss, Clemson

Head Coach: Gino DiMare (Miami, 1992)
DI Career: 6-2 (first season)
at Miami: 6-2 (first season)

**vs. UMBC:** 0-0

Friday: JR RHP Evan McKendry (2-0, 2.77 ERA)
Saturday: SO RHP Chris McMahon (1-0, 2.31 ERA)
Sunday: R-JR RHP Brian Van Belle (1-1, 1.50 ERA)

#### UMBC 2-1. 0-0 AE

**2018:** 22-29, 12-11 America East (3rd place, AE) **Last Game:** May 23, 2018 (Orono, Maine)

4-9 loss, vs. Maine

 Head Coach:
 Bob Mumma (UMBC, 1994)

 DI Career:
 154-199 (8th season)

 at UMBC:
 154-199 (8th season)

**Twitter:** @UMBCAthletics

 Friday:
 JR RHP Frank Fraschetti (0-0, 0.00 ERA)

 Saturday:
 SO RHP Aaron Husson (0-1, 9.00 ERA)

 Sunday:
 SO RHP Nick Trabacchi (1-0, 0.00 ERA)



#### **GAMES 9-11**

#### CORAL GABLES, Fla. (Alex Rodriguez Park at Mark Light Field)



### MIAMI HURRICANES (6-2, 0-0 ACC)

**Head Coach:** Gino DiMare (Miami. 1992)

Career Division I Record: 6-2 (first season) | Record at Miami: 6-2 (first season)



#### **UMBC** RETRIEVERS (2-1, 0-0 America East)

Head Coach: Bob Mumma (UMBC, 1994)

Career Division I Record: 154-199 (8th season) | Record at UMBC: 154-199 (8th season)


#### **WEEKEND STORYLINES & NEWS**

- Miami will host **UMBC** in the first weekend series between the two programs. Miami leads the all-time series, 2-0.
- The Hurricanes last played the Retrievers in a midweek matchup in 2009, winning 11-1 on March 18 in Coral Gables, Fla.
- Friday night starter **Evan McKendry** will go for his third straight win, opposing UMBC RHP **Frank Fraschetti.**
- In his last start, McKendry held then-No. 4 Florida to 2 runs on 4 hits over 7.0 innings while striking out 9 to earn his 2nd win.
- First baseman Alex Toral leads the ACC with six home runs. Miamis 11 home runs are tied for third in the ACC.
- Freshman **Adrian Del Castillo** is among the top rookie hitters in the country: .361, 13 H, 4 2B, 1 HR and 11 RBI.
- Sophomore Freddy Zamora leads all returning hitters in average (.303), RBI (28), steals (20) and slugging % (.412).
   Head coach Gino DiMare earned his first win and first sweep at the helm of the Canes on opening weekend vs. Rutgers.
- The Canes, who finished 28-26 a season ago, added a recruiting class ranked No. 10 nationwide by Baseball America and D1 Baseball to a group of 19 returning players from a 2018 team that finished 16-13 in ACC play.
- Miami returns eight hitters who made at least 21 starts a year ago, while nine returning hitters appeared in 20+ games.
- Miami has qualified for the College World Series 25 times the second-most of any program nationwide, trailing only Texas (36). The Hurricanes' four national championships (1982, 1985, 1999, 2001) are tied for fifth-most all-time.


#### PROJECTED STARTERS



Game 1: RHP **Evan McKendry** 2-0, 2.77 ERA



Game 2: RHP Chris McMahon 1-0, 2.31 ERA



<u>Game 3:</u> RHP **Brian Van Belle** 1-1, 1.50 ERA

			POTEN	TIAL	STAR	TING	LINEL	JP							
Pos.															
C	24	Michael Amditis	.286	21	4	6	0	0	1	4	1-2				
1B	30	Alex Toral	.367	30	10	11	1	0	6	11	0-0				
2B	27	Anthony Vilar	.321	28	8	9	4	0	0	6	0-0				
SS	S 16 <b>Freddy Zamora</b> .333 33 6 11 3 0 1 9 0-1														
3B	16	Raymond Gil	.458	24	3	11	2	0	2	5	0-0				
LF	28	Jordan Lala	.304	23	8	7	1	0	0	2	4-4				
CF	51	Tony Jenkins	.300	30	9	9	1	0	0	4	5-5				
RF	38	Luis Tuero	.333	15	3	5	0	0	0	0	1-2				
DH															
C	31	Isaac Quiñones	.000	4	1	0	0	0	0	0	0-0				
INF	9	Willy Escala	.273	11	2	3	1	1	0	3	1-1				
OF	41	Chet Moore	.222	9	1	2	0	0	0	1	0-0				
OF	35	Chad Crosbie	.250	8	0	2	0	0	0	1	0-0				



	′ (6-2)		
DATE	DAY	OPPONENT	TIME / RESULT
EB 9	Saturday	FanFest & Alumni Game	(exh.) W, 4-2
EB. 15	Friday	RUTGERS%	W, 19-3
FEB. 16	Saturday	RUTGERS%	Ŵ, 7-1
FEB. 17	Sunday	RUTGERS^	W, 9-3
EB. 20	Wednesday	FAU	W, 11-4
eb. 22	Friday	at #4 Florida	W, 5-2
eb. 23	Saturday	at #4 Florida	L, 3-9
eb. 24	Sunday	at #4 Florida	L. 1-4
eb. 27	Wednesday	at FIU#	W, 10-8
AADCII (O	0)		
1ARCH (0- )ATE	-U) DAY	OPPONENT	TIME / RESULT
MAR. 1	Friday	UMBC%	7 p.m.
MAR. 2	Saturday	UMBC	7 p.m.
MAR. 3	Sunday	UMBC%	1 p.m.
MAR. 6	Wednesday	APPALACHIAN STATE	6 p.m.
MAR. 8	•		•
	Friday	GEORGIA TECH*	7:30 p.m.
MAR. 9	Saturday	GEORGIA TECH*%	7 p.m.
MAR. 10	Sunday	GEORGIA TECH*^	1 p.m.
MAR. 12	Tuesday	JACKSON STATE	6 p.m.
MAR. 13	Wednesday	JACKSON STATE	6 p.m.
Mar. 15	Friday	at North Carolina*	6 p.m.
Mar. 16	Saturday	at North Carolina*	2 p.m.
Mar. 17	Sunday	at North Carolina*	1 p.m.
MAR. 19	Tuesday	COLUMBIA	6 p.m.
MAR. 20	Wednesday	COLUMBIA	6 p.m.
MAR. 22	Friday	NC STATE*	7 p.m.
MAR. 23	Saturday	NC STATE*	7 p.m.
MAR. 23	Sunday	NC STATE*%^	•
			1 p.m.
Mar. 27	Wednesday	at FAU	6:30 p.m.
Mar. 29	Friday	at Pittsburgh*	6 p.m.
Mar. 30	Saturday	at Pittsburgh*	3 p.m.
4ar. 31	Sunday	at Pittsburgh*	1 p.m.
APRIL (0-0 Date	DAY		TIME / RESULT
APR. 3	Wednesday	FAU	6 p.m.
APR. 5	Friday	FLORIDA STATE*	7 p.m.
APR. 6	Saturday	FLORIDA STATE*%^	7 p.m.
APR. 7	Sunday	FLORIDA STATE*^	1 p.m.
APR. 9	Tuesday	FGCU	6 p.m.
Apr. 10	Wednesday	at. FGCU	6:30 p.m.
Apr. 12	Friday	at Virginia*	6 p.m.
Apr. 13	Saturday	at Virginia*	4 p.m.
Apr. 14	Sunday	at Virginia*	1 p.m.
Apr. 16	Tuesday	FGCU	6 p.m.
Apr. 18	Thursday	at Louisville*	6 p.m.
Apr. 19	Friday	at Louisville*	
ημι. 13 Δης 20			6 p.m.
Apr. 20	Saturday	at Louisville*	1 p.m.
APR. 24	Wednesday	FIU#^	6 p.m.
APR. 26	Friday	VIRGINIA TECH*	7 p.m.
APR. 27	Saturday	VIRGINIA TECH*	7 p.m.
APR. 28	Sunday	VIRGINIA TECH*^	1 p.m.
MAY (0-0)			
DATE	DAY	OPPONENT	TIME / RESULT
MAY 3	Friday	BETHUNE-COOKMAN	7 p.m.
MAY 4	Saturday	BETHUNE-COOKMAN	7 p.m
MAY 5	Sunday	BETHUNE-COOKMAN^	1 p.m.
MAY 8	Wednesday	UCF	7 p.m.
May 10	Friday	at Wake Forest*	6 p.m.
May 11	Saturday	at Wake Forest*	4 p.m.
May 13	Monday	at Wake Forest*@	7 p.m.
MAY 16	Thursday	DUKE*	7 p.m.
MAY 17	Friday	DUKE*	7 p.m.
MAY 18	Saturday	DUKE*^	1 p.m.
May 21-26	Tuesday-Sunday	2019 ACC Tournament (	Durham, N.C.)
	s in CAPS, played at Mark l tlantic Coast Conference g game will be carried on 790		



Location Enrollment Founded	Coral Gables, Fla. 17,348 1925
Nickname	Hurricanes
Colors	Orange (PMS 1665), Green (PMS 3435) and White
President	Dr. Julio Frenk
Athletics Director	Blake James
Conference	Atlantic Coast Conference
Stadium / Capacity	Alex Rodriguez Park at Mark Light Field / 4,999
Ticket Office Phone	305-284-2263

#### **BASEBALL COACHING / SUPPORT STAFF**

Head Coach	Gino DiMare
Record at Miami	6-2 (first season)
Career Overall Record	6-2 (first season)

Associate Head Coach / Pitching

Assis. Coach / Recruiting / Catchers

Assistant Coach / Infielders

J.D. Arteaga (Miami, 2002)

Norberto Lopez (Nova Southeastern, 1999)

Bo Durkac (Virginia Tech, 1995)

Strength & Conditioning CoachBrian Gabriel (Incarnate Word, 1996)Athletic TrainerH.R. Powell (Montclair State, 2013)

**Director of Baseball Operations / Camps** Robert "G.M." McDaniel (FIU, 2003)

#### **PROGRAM HISTORY**

First Year of Baseball	1940
All-Time Program Record	2,605-1,084-18 (.703)
College World Series Appearances / Last	25 / 2016
College World Series Record	48-42 (.533)
NCAA Regional Appearances/ Last	45 / 2016
NCAA Regional Record	125-44 (.740)
NCAA Super Regional Appearances / Last	12 / 2016
NCAA Super Regional Record	18-11 (.621)
Last Postseason Opponent	UC Santa Barbara / 2016
	College World Series (Omaha, Neb.)
Result	Lost, 3-5

#### **POSTSEASON HISTORY**

**National Championships: 4** (1982, 1985, 1999, 2001)

**College World Series Appearances: 25** (1974, 1978, 1979, 1980, 1981, 1982, 1984, 1985, 1986, 1988, 1989, 1992, 1994, 1995, 1996, 1997, 1998, 1999, 2001, 2003, 2004, 2006, 2008, 2015, 2016)

**Super Regional Appearances: 12** (1999, 2000, 2001, 2002, 2003, 2004, 2005, 2006, 2008, 2010, 2015, 2016)

**Super Regional Titles: 8** (1999, 2001, 2003, 2004, 2006, 2008, 2015, 2016)

**NCAA Regional Appearances: 45** (1971, 1973, 1974, 1975, 1976, 1977, 1978, 1979, 1980, 1981, 1982, 1983, 1984, 1985, 1986, 1987, 1988, 1989, 1990, 1991, 1992, 1993, 1994, 1995, 1996, 1997, 1998, 1999, 2000, 2001, 2002, 2003, 2004, 2005, 2006, 2007, 2008, 2009, 2010, 2011, 2012, 2013, 2014, 2015, 2016)

**NCAA Regional Titles: 29** (1974, 1978, 1979, 1980, 1981, 1982, 1984, 1985, 1986, 1988, 1989, 1992, 1994, 1995, 1996, 1997, 1998, 1999, 2001, 2002, 2003, 2004, 2005, 2006, 2008, 2010, 2015, 2016)



All games carried on WVUM 90.5 FM

All home games carried on ACC Network Extra







#### **2019 UNIVERSITY OF MIAMI BASEBALL ROSTER**

No.	Name	B/T	POS.	HT.	WT.	Year	Hometown / High School / Previous School
0	Gregory Veliz	RHP	L/R	6-2	200	Jr.	Key West, Fla. / North Broward Prep
2	Freddy Zamora	INF	R/R	6-1	190	So.	Miami, Fla. / Miami Killian
4	Dylan Cloonan	OF/ LHP	L/L	6-2	195	So.	Cutler Bay, Fla. / Westminster Christian
7	Christopher McMahon	RHP	RHP	6-2	205	So.	West Chester, Pa. / West Chester Bayard Rustin
9	Willy Escala	INF	R/R	5-10	185	So.	Miami, Fla. / South Dade
10	JP Gates	LHP/UT	L/L	6-1	210	Fr.	Brooksville, Fla. / Nature Coast
13	Tyler Paige	INF	R/R	5-8	180	So.	Miami, Fla. / Westminster Christian
14	Evan McKendry	RHP	R/R	6-3	200	Jr.	Pembroke Pines, Fla. / North Broward Prep
16	Raymond Gil	INF	R/R	6-0	220	So.	Miami, Fla. / Gulliver Prep
17	Joe Sparber	RHP	R/R	6-1	210	So.	Lincroft, N.J. / Christian Brothers Academy
19	Mark Mixon	RHP	R/R	6-2	180	Jr.	Ponte Vedra Fla. / South Georgia State / Ponte Vedra
21	Slade Cecconi	RHP	R/R	6-4	212	Fr.	Oviedo, Fla. / Trinity Prep
22	Albert Maury, Jr.	RHP	R/R	6-2	200	R-So.	Miami, Fla. / Belen Jesuit
24	Michael Amditis	C	R/R	5-10	190	R-So.	Boca Raton, Fla. / Boca Raton Community
27	Anthony Vilar	INF	L/R	5-10	190	Fr.	Miami, Fla. / Westminster Christian
28	Jordan Lala	OF	L/R	5-10	175	Fr.	Tampa, Fla. / Steinbrenner
30	Alejandro Toral	INF	L/L	6-1	220	So.	Davie, Fla. / Archbishop McCarthy
31	Isaac Quinones	C	R/R	5-9	195	So.	Pembroke Pines, Fla. / West Broward
32	Alex Ruiz	RHP	R/R	6-1	200	R-Fr.	Miami, Fla / Westminster Christian
34	Daniel Rivero	RHP	R/R	6-3	215	Jr.	Davie, Fla. / Pembroke Pines Charter
35	Chad Crosbie	OF	L/R	5-10	195	Jr.	Mission Viejo, Calif. / Saddleback J.C. / Trabuco Hills
36	Jeremy Cook	LHP	L/L	6-1	195	So.	Weston, Fla. / Flanagan
38	Luis Tuero	INF	L/R	5-11	180	Fr.	Hialeah, Fla. / Monsignor Pace
40	Austin Pollak	OF	R/R	5-9	185	Fr.	Miami, Fla. / Miami Country Day
41	Chet Moore	OF	R/R	5-8	180	Fr.	Hattiesburg, Miss. / Satellite Beach
43	Gabe Rivera	OF	R/R	5-11	215	So.	Miami, Fla. / Miami Killian
44	Adrian Del Castillo	C	L/R	5-11	205	Fr.	Miami, Fla. / Gulliver Prep
47	Tyler Keysor	RHP	R/R	6-5	225	Jr.	Windermere, Fla. / Eastern Florida State College / Olympia
51	Tony Jenkins	OF	R/R	6-0	190	So.	Rockledge, Fla. / Holy Trinity Episcopal
53	Brian Van Belle	RHP	R/R	6-2	180	R-Jr.	Pembroke Pines, Fla. / Broward College / Archbishop McCarthy
55	Bailey Mantilla	LHP	L/L	6-1	240	Fr.	Hialeah, Fla. / Plantation American Heritage
99	Daniel Federman	RHP	L/R	6-0	200	So.	Pembroke Pines, Fla. / Archbishop McCarthy

**Head Coach:** 6 Gino DiMare (1st season, 20th season at Miami, Miami '92)

**Associate Head Coach:** 33 J.D. Arteaga (17th season, Miami '97)

**Assistant Coaches:** 8 Norberto Lopez (4th season, Nova Southeastern '99)

49 Bo Durkac (1st season, Virginia Tech '95)

**Strength & Conditioning Coach:** Brian Gabriel, Incarnate Word (1996), sixth season **Director of Baseball Operations & Camps:** Robert McDaniel, FIU (2003), 17th season

**Athletic Trainer:** H.R. Powell, Montclair State (2013), fourth season **Communications**: David Villavicencio (1st season, Miami '09)

#### **PRONUNCIATION GUIDE**

Michael Amditis am-DEE-tiss ar-tee-AH-gah J.D. Arteaga Slade **Cecconi** sih-CO-nee Adrian **Del Castillo** Del Cas-TEE-yoh Gino **DiMare** duh-MAWR-ee Bo **Durkac DURR-kack** Tyler **Keysor** KY-zor Bailey **Mantilla** man-TEE-yah Albert Maury, Jr. MAOW-reee Isaac Quinones keen-YOH-nez **Luis Tuero** loo-EESE too-EH-row Gregory **Veliz** vuh-LEEZ

Anthony Vilar







vee-LAR



#### **GINO DIMARE**

#### **HEAD COACH**

#### THE HURRICANES' SKIPPER

UM Associate Head Coach 2011-2018 UM Assistant Head Coach 2008 UM Assistant Coach 1998-2007 UM Outfielder 1989-92



Gino DiMare became the ninth head baseball coach in University of Miami history prior to the 2019 season.

DiMare previously served as associate head coach in charge of hitting, as well as the baseball program's recruiting coordinator. Overall, 2018 marked DiMare's 19th year as a member of the Hurricanes baseball staff. DiMare rejoined the University of Miami baseball program after three years away from the program in 2011. Prior to his exit in 2008, DiMare served as the Canes recruiting coordinator and hitting coach over his final nine seasons. He held the title of assistant head coach during the 2008 season - a year the Canes won the Atlantic Coast Conference championship before advancing to the College World Series.

The Hurricanes qualified for their second straight College World Series berth and 25th in program history in 2016. Under DiMare's guidance as hitting coach, five field players (Zack Collins - first round, Willie Abreu - sixth round, Brandon Lopez - 10th round, Jacob Heyward - 18th round, Johnny Ruiz - 28th round) were selected in the 2016 MLB First-Year Player Draft. Collins was named a first-team All-American by several publications, and became Miami's first first-round draft pick since Yasmani Grandal in 2010 when he was selected by the Chicago White Sox with the No. 10 overall pick.

In 2015, DiMare guided the Hurricanes to the No. 1 national ranking in offense. Miami scored 547 runs over the season, which ranked first nationally at an average of 8.16 runs per game. Miami's offense, which ranked No. 7 nationally in batting average (.307) and No. 2 in on-base percentage (.417), led the way to the team's 24th College World Series appearance in program history and second straight ACC Coastal Division title.

DiMare's impact on the program was felt immediately upon his return in 2012, as the first recruiting class under his watch was ranked among the top 10 by two national publications. Miami's incoming 2012 freshman class was ranked No. 10 by Baseball America, its first top-10 ranking from BA since 2006, and No. 9 by Collegiate Baseball. One of those newcomers, third baseman David Thompson, earned Freshman All-America honors from Perfect Game following the conclusion of the 2013 season.

Previously, DiMare helped recruit and coach players such as Yonder Alonso, Ryan Braun, Jon Jay, Gaby Sanchez, Danny Valencia and Jemile Weeks - all of whom have reached the big leagues in recent years. DiMare's accomplishments on the recruiting scene during his nine years in the capacity of recruiting coordinator are as impressive as the Hurricanes' annual postseason results. His 2001 class was rated among the top five nationally and his 2003 class was ranked among the top 15 nationally.

UM's 2008 recruiting class, which was targeted primarily by DiMare, was ranked second by Collegiate Baseball and fifth by Baseball America prior to the 2007 season. That includes Braun, the 2005 ACC Player of the Year and Cesar Carrillo, the ACC's Pitcher of the Year that same season. Braun and Carrillo were also Miami's two first-round draft picks in 2005. DiMare has also kept Florida's top talent home, including 2006 first-round pick Chris Perez (Holmes Beach) and second-round pick Jay (Miami).

DiMare's offensive teams also proved to be some of the best in the history of the Hurricanes program. UMiami's offense ranked among the top 10 in school history in eight of DiMare's nine seasons as the club's hitting instructor. The 2005 team hit .321, the seventh-best team batting average in school history and the 2004 squad finished the season with a .330 batting average, which ranks fourth in school history. UM's .310 average in 2006 was only bested by five teams that were not under the guidance of DiMare. dating back 62 years.



The 1999 Hurricanes posted the third-best batting average in school history with a .333 mark, while the 2000 team finished with a .323 batting average that ranks sixth all time. Miami batted .315 in 2003 and .314 in 2002 (10th). The 2008 team that advanced to the College World Series and spent much of the season atop the national collegiate baseball polls finished the year hitting at a school eighth-best .320 average, while also ranking tied for second in home runs (106), fourth in slugging percentage (.541), eighth in total bases (1,202) and RBI (517), tied for ninth in doubles (135) and 10th in hits (711).

DiMare has long been associated with the Miami baseball program. First, he was a fan as a kid growing up in South Florida. Then, DiMare was a player for the Hurricanes following a stellar career at Miami Westminster Christian. He was a standout outfielder for the Canes from 1989-92, with a career batting average of .290. He currently ranks among UM's leaders in career games played (243), career stolen bases (93) and total sacrifices (36). In 1991, DiMare led the Hurricanes with a .353 batting average.

Following his career in Coral Gables, he was signed as a free agent by the Boston Red Sox. He played the 1992-93 seasons in the Red Sox minor league system in Winter Haven and Ft. Lauderdale. Upon returning to Miami, DiMare spent the 1996 season as an assistant coach at Westminster - the 1996 High School National Champions. DiMare then returned to UM in 1997 and was a volunteer coach for three seasons, in charge of outfielders and base running.

DiMare currently resides in Miami with his wife Denise and four daughters: Nicolette, Gianna, Giselle and Gina.





#### **WEEKEND NEWS & NOTES**

#### CANES HOST RETRIEVERS AT THE LIGHT

- The University of Miami will continue its first season under the direction of head coach Gino DiMare with a weekend series against visiting UMBC at Mark Light Field.
- The Hurricanes lead the all-time series, 2-0, beating UMBC in the 1992 Coral Gables Regional and in a midweek game in 2009.
- UMBC (2-1) won its only series of the season to date, taking two of three from UNC Asheville from Feb 22-24.
- •Junior right-handed pitcher **Evan McKendry** will go for his third straight win, opposing UMBC RHP Frank Fraschetti. In his last start. McKendry held then-No. 4 Florida to 2 runs on 4 hits over 7.0 innings while striking out 9 to earn his 2nd win.

#### **HURRICANES FLEXING MUSCLE AT THE PLATE**

- After a four-homer weekend at Florida and a pair of roundtrippers on Wednesday at FIU, the Canes have hit 11 home runs over eight games in 2019.
- UM, who ranks third in the ACC with 11 homers, did not hit its 11th home run of the 2018 season until April 7.
  - 1B **Alex Toral** leads the ACC with a team-leading six home runs.
- The Hurricanes enter the weekend with an ACC-best .316 team batting average, while Miami's 89 hits are the most in the ACC.
- Miami ranks second in the ACC in doubles (17), third in slugging (.504) and on-base percentage (.414) and RBI (57).

#### PITCHERS POISED FOR PRODUCTIVE 2019

- Junior right-hander **Evan McKendry** leads a deep and talented pitching staff for the Hurricanes in 2019.
- A third team All-ACC pick as a sophomore in 2018, McKendry is 2-0 with a 2.77 ERA and a team-best 17 strikeouts over 13.0 IP in 2019
- RHP **Chris McMahon** looks for a big sophomore year after injury limited him to six appearances in 2018. The sophomore is 1-0 with a 2.31 ERA and 11 strikeouts over 11.2 IP. He took a no-decision in his most recent start, allowing two runs over 6.2 innings at #4
- Redshirt junior **Brian Van Belle** has been solid for the Hurricanes on Sundays, going 1-1 with a 1.50 ERA over 12 innings pitched. Van Belle held #4 Florida to three runs (2 ER) over six innings on Feb 24.
- Freshman **Slade Cecconi** earned his first collegiate win last Wednesday against FAU. The right-hander took a no-decision after allowing two runs on five hits over four innings at FIU on Feb. 27.

#### **GIL. AMDITIS GET HOT AGAINST THE GATORS**

- Sophomores Raymond Gil and Michael Amditis each had 5+ hits against No. 4 Florida over the weekend, heating up after slow starts.
- Amditis, who was 1-for-10 over Miami's first four games of the season, went 5-for-10 with two runs scored and a game-winning home run on Friday night. The homer was his first as a Hurricane.
- Gil led the Hurricanes with six hits and three RBI during the Florida series. The third basemanmwas 6-for-13 with a double and a three-run homer against the Gators.

#### **USA TODAY PRESEASON POLL**

- 1) Louisiana State
- 2) Vanderbilt
- 3) Florida\*
- 4) Texas Tech
- 5) Oregon State
- 6) North Carolina\*
- 7) UCI A
- 8) Louisville\*
- 9) Stanford
- 10) Mississippi
- 11) Florida State\*
- 12) Arkansas
- 13) Georgia
- 14) East Carolina
- 15) Mississippi State
- 16) Texas
- 17) Texas Christian
- 18) Baylor
- 19) Clemson
- 20) Auburn
- Oklahoma State 21)
- 22) Coastal Carolina
- 23) NC State\*
- 24) Cal State Fullerton
- 25) Michigan
  - \* indicates 2019 opponent

#### **SERIES HISTORY VS. UMBC**

5/22/92+ Miami 3, UMBC 1 (Coral Gables) 3/18/09 Miami 11, UMBC 1 (Coral Gables)

#### Miami leads, 2-0

Coral Gables: Miami leads, 2-0 indicates postseason game

#### 2019 ACC PRESEASON POLL

**Atlantic Division** 

1. Louisville (7) - 90

2. Florida State (6) - 86

3. Clemson (1) - 71

4. NC State - 53 5. Wake Forest - 49

6. Notre Dame - 24

7. Boston College - 19

**Coastal Division** 1. North Carolina (13) - 97

2. Virginia (1) - 64

Duke - 64

4. MIAMI - 61

5. Georgia Tech - 59 6. Pitt - 24

7. Virginia Tech - 23

#### **Overall Champion:**

Louisville

#### **BASEBALL AMERICA TOP 25 - 2/25**

- Vanderbilt
- 2) 3) Louisiana State
  - UCI A
- 4) North Carolina\*
- 5) Florida\*
- 6) Florida State\*
- Stanford
- 8) Texas Tech
- 9) Mississippi State
- 10) Oregon State
- 11) East Carolina
- 12) Louisville\*
- 13) Mississippi
- 14) Clemson
- 15) Georgia
- 16)
- Baylor
- 17) Arkansas
- 18) Auburn
- 19) **Texas**
- 20) Michigan
- 21) Coastal Carolina
- 22) Duke\*
- 23) Southern Mississippi
- 24) Texas Christian
- 25) **UC Irvine** 
  - \* indicates 2019 opponent

#### **COLLEGIATE BASEBALL POLL - 2/25**

- Louisiana State
- 2) Vanderbilt
- 3) UCI A
- 4) Texas Tech
- 5) Oregon State
- 6) North Carolina\*
- 7) Florida State\*
- 8) Stanford
- 9) Georgia
- 20) NC State\*
- 12) Coastal Carolina
- 12) Louisville\*
- 13) Florida\*
- 14) Baylor
- 15) Clemson
- 16) Mississippi State
- 17) Mississippi
- 18) **Texas**
- 19) Texas Christian
- 20) Cal State Fullerton
- 21) Duke\*

25)

- 22) Arkansas
- 23) Texas A&M
- 24) Arizona State Michigan
  - \* indicates 2019 opponent





#### **WEEKEND NEWS & NOTES**

#### THREE FRESHMEN AMONG NATION'S BEST

- Baseball America rated three Miami freshmen among the Top 50 for the 2019 season: RHP **Slade Cecconi** was #12, LHP/UT **JP Gates** ranked #16 and C Adrian Del Castillo came in at #31.
- Cecconi, who was drafted by the Baltimore Orioles in the 38th round, will open the season as Miami's midweek starter.
- Gates is penciled in as the closer and will also get at-bats as a designated hitter and pinch hitter.
- Del Castillo, who was a 36th round pick of the White Sox, projects as a middle of the order bat that can play a variety of positions.

#### **EXPERIENCED YOUTH**

- Miami's roster features 25 underclassmen, tied for most in the ACC with Notre Dame.
  - The Canes have zero seniors and seven juniors on the 2019 roster.
- Nine sophomores on the 2019 roster appeared in 20+ games in 2018, with eight on the current roster starting at least 21 games a
- Shortstop Freddy Zamora started all 54 games, while INF Willy Escala (53), C Isaac Quiñones (44), INF Raymond Gil (34), OF Tony Jenkins (35), INF Alex Toral (28), OF Dylan Cloonan (24) and C Michael Amditis (21) each made over 20 starts in 2018.

#### "EL CABALLO" DEL CASTILLO EMERGES

- Adrian Del Castillo is one of the top hitters in the country, hitting .361 with four doubles, one home run and 11 RBI.
- The freshman has hit safely in all eight games the Hurricanes have played in 2019 and leads the Canes in hits (13), doubles (4) and RBI (11). Del Castillo's first career homer cleared the scoreboard beyond the right field fence at McKethan Stadium in Gainesville, Fla.

#### **MIAMI BASEBALL ENTERS 75TH SEASON**

- The 2019 season is the 75th in Miami Hurricanes baseball history.
- The Hurricanes enter the season with a new leader, as **Gino DiMare** embarks on his first season at the helm of the Canes after. spending 20 years as a coach and four years as a player in Coral Gables.
- DiMare, who is the ninth head coach in program history, follows the footsteps of legendary head coaches Ron Fraser and Jim Morris.
- The Hurricanes have accomplished a lot in advance of their 75th season: national championships in 1982, 1985, 1999 and 2001, 25 trips to the College World Series, an NCAA record 44 consecutive NCAA Tournament appearances and an NCAA record 30 NCAA Regional titles.
- Miami's program has also produced 49 All-Americans, while 61 different Hurricanes have gone on to play Major League Baseball.

#### **NEW FACES IN NEW PLACES**

- Miami has 13 newcomers on the 2019 roster, with 10 freshmen and three JUCO transfers joining the 18 letterwinners from a year ago.
- Freshmen Slade Cecconi, JP Gates, Adrian Del Castillo and Anthony Vilar figure to play major roles early, while JUCO transfer OF **Chad Crosbie** and RHP **Tyler Keysor** are early contributors.

#### **2018 RETURNING TEAM LEADERS**

#### **OFFENSE**

**PITCHING** 

ERA: Federman (2.25)

Average: Zamora (.303) Games Plaved: Zamora (54) Games Started: Zamora (54) At Bats: Zamora (211) Runs: Zamora (32) Hits: Zamora (64) Doubles: Zamora (12) Triples: Zamora (4) Home Runs: Gil (3) Runs Batted In: Zamora (28) Total Bases: Zamora (87) Slugging: Zamora (.412) Walks: Zamora (24) **On-Base**: Paige (.448)

Steals: Zamora (20)

Wins: McKendry (7) Losses: McKendry (6) **Appearances**: Federman (23) **Starts:** McKendry (14) **Complete Games**: Federman/McKendry (1) Saves: --- (0) **Innings**: McKendry (87.0) Hits Allowed: McKendry (79) Runs Allowed: McKendry (44) Earned Runs Allowed: McKendry (34) Walks: McKendry (33) Strikeouts: McKendry (114) Wild Pitches: McKendry (11)

**B/AVG**: Veliz (.188)

#### THE LAST TIME A HURRICANE...

Led Off Game with HR.... Had Six Hits in a Game... Five Hits... Two Hits in One Inning... Hit Three HR's in a Game... Two HR's... Hit Two HR's in One Inning... Hit Pinch Hit HR... Hit Inside the Park HR... Hit Grand Slam...

Carl Chester (3/21/2015 vs. Wake Forest) Back-to-Back Games with Leadoff HR ... Charlton Jimerson (6/09/2001, 6/11/2001) Mark Sobolewski (3/18/2008 vs. Cornell) George Iskenderian (6/12/2015 vs. FAU) Zack Collins (3/6/2016 vs. Manhattan) David Thompson (5/15/2015 vs. Georgia Tech) Alex Toral (2/20/2019 vs. FAU) Kevin Brown (3/16/1999 vs. Ohio State) Johnny Ruiz (4/8/2017 vs. Duke) Paco Figueroa (5/8/2005 vs. Jacksonville) Michael Burns (4/22/2017 vs. Florida State) Gaby Sanchez (5/2/2003 vs. Pace)

Recorded 10 RBI in One Game... Nine RBI... Eight RBI... Seven RBI... Six RBI...

Hit for the Cycle...

Kevin Brown (5/27/2001 vs. Stetson) David Thompson (5/15/2015 vs. Georgia Tech) Danny Valencia (4/9/2005 vs. Virginia) Michael Burns (3/12/2017 vs. Georgia Tech) Jacob Heyward (5/16/2015 vs. Georgia Tech)

Recorded Back-to-Back CG's... Recorded CG 1-Hit S/O... Recorded a Perfect Game... Recorded a No-Hitter (non-PG)...

Threw Complete Game Shutout... Thomas Woodrey (5/14/2015 vs. Georgia Tech) David Gil (5/12/2000, 5/27/2000) Thomas Woodrey (5/14/2015 vs. Georgia Tech) Javi Salas (3/4/2014 vs. Villanova) Alex Fernandez (3/18/1989 vs. Maine)

Struck Out 10 Batters... Recorded Three-Pitch Inning... Recorded Three Pickoffs in a Game...

Evan McKendry (5/16/2017 vs. FGCU) Chris Hernandez (6/2/2010 vs. Florida) Brian Walker (3/16/2001 vs. East Carolina)









#### **WEEKEND NEWS & NOTES**

#### THE DESTINATION IS THE SAME: OMAHA

- Miami made its second straight trip to the **College World Series** in 2016, marking the program's 25th all-time trip to Omaha, Neb.
- Miami's 25 College World Series trips are the second-most of any program in the country. The Hurricanes have won 48 games in the College World Series, the **fourth-most** of any program; Miami's four national championships rank fifth-most.
- Since the NCAA began award national seeds prior to 1999. Miami has been among the top eight seven seasons: 1999 (#1), 2001 (#2), **2003** (#8), **2004** (#3), **2008** (#1), **2015** (#5) and **2016** (#3).

#### RECRUITING CLASS AMONG NATION'S ELITE

- The University of Miami's recruiting class was ranked among the nation's best by a number of publications heading into 2019.
  - Miami's class was ranked as the No. 8 class by DI Baseball and

10th-best group nationwide by Baseball America in their yearly rankings.

#### AMDITIS & McKENDRY LEADING THE WAY

 The University of Miami players and coaches combined to select junior RHP Evan McKendry and redshirt sophomore C Michael **Amditis** as team captains for the 2019 season.

#### THREE CANES PICK 'THE U' OVER 'THE SHOW'

- Freshmen Adrian Del Castillo (36th round, White Sox), Anthony Vilar (37th round, Cubs) and Slade Cecconi (38th round, Orioles) all spurned professional overtures for a career at Miami after being selected in the 2018 MLB Draft.
- Cecconi (#2), Del Castillo (#8) and Vilar (#48) were among the Top 50 Impact Freshmen in the ACC according to D1Baseball.com. Freshman LHP/UT **JP Gates** was ranked 10th among ACC freshmen.

#### **MIAMI IS #MLBU**

• No school in the ACC has had more players drafted than Miami, which has seen 288 players picked into the professional ranks including six in 2018. Since 1991, UM has produced **185 draft picks** - 22 more than the next-highest ACC total (163, Clemson).

#### "FROM THE CORNER OF PONCE & SAN AMARO"

- For the fourth consecutive season, every single one of the Miami Hurricanes' home baseball games at Mark Light Field will be broadcast and carried live on ACC Network Extra.
- 790 The Ticket (WAXY-AM) and 560 WQAM will be carrying 15 regular season games as well as all postseason baseball, including the ACC Championship and NCAA tournament. Joe Zagacki, the Voice of the Hurricanes, will be carrying those games on 790 The Ticket and 560 WQAM.
- WVUM 90.5 FM, the student radio station at Miami, carries every Hurricanes Baseball game, home and away. They are live on local airwayes and also at WVUM.org.
  - 990 AM ESPN Deportes will carry nine games in Spanish in 2019.

#### **D1 BASEBALL TOP 25 - 2/25**

- 1) Vanderbilt
- 2) LSU
- 3) Texas Tech
- 4) UCI A
- 5) North Carolina\*
- 6) Oregon State
- 7) Florida\*
- 8) Louisville\*
- 9) Georgia
- 10) Mississippi
- 11) Stanford
- 12) Mississippi State
- 13) Florida State\*
- 14) East Carolina
- 15) Baylor
- 16) Arkansas
- 17) Michigan
- 18) Texas Christian
- 19) Oklahoma State
- 20) Coastal Carolina
- 21) Auburn
- 22) Texas
- 23) Clemson
- 24) Cal State Fullerton
- 25) Illinois

#### **ACC YEAR-BY-YEAR RECORDS**

2018	16-13	Third Place, Coastal
2017	16-13	Third Place, Coastal
2016	21-7	First Place, Coastal
2015	22-8	First Place, Coastal
2014	24-6	First Place, Coastal
2013	14-16	Fifth Place, Coastal
2012	16-14	Third Place, Coastal
2011	19-10	Fourth Place, Coastal
2010	20-10	Third Place, Coastal
2009	18-12	Third Place, Coastal
2008	23-5	First Place, Coastal
2007	17-13	Third Place, Coastal
2006	17-13	Fourth Place, Coastal
2005	19-10-1	Third Place, ACC*

<sup>\*</sup> no Atlantic / Coastal division split

### CAME\_WINNING LITE/DD

١ ١	GAME	WINNI	MA U119/K	DI
DATE	OPP.	PLAYER	HIT / RBI	INNING
2/15	Rutgers	Zamora	2B / 1 RBI	B-1
2/16	Rutgers	Toral	HR / 2 RBI	B-4
2/17	Rutgers	Vilar	2B / 1 RBI	B-3
2/22	@Florida	Amditis	HR/1RBI	B-7
2/27	@FIU	Zamora	1B/2 RBI	T-3

#### **HOME RUN TRACKER (11)**

DATE	OPP.	PLAYER	RUNS	INNING
2/15	Rutgers	Zamora	2	B-2
2/16	Rutgers	Toral	2	B-6
2/17	Rutgers	Toral	2	B-4
2/20	FAU	Toral	1	B-6
2/20	FAU	Toral	1	B-8
2/22	@Florida	Toral	2	T-2
2/22	@Florida	Amditis	1	T-7
2/23	@Florida	Gil	3	T-6
2/24	@Florida	Del Castillo	1	T-4
2/27	@FIU	Toral	1	T-7
2/27	@FIII	Gil	1	T-7







<sup>\*</sup> indicates 2019 opponent





### 2019 Miami Hurricanes Season Stats Game Results for Miami (FL) (as of Feb 28, 2019) (All games)



Date	Opponent		Score	Inns	Overall		Pitcher of record	Attend	Time
Feb 15, 201	19 RUTGERS	W	19-3	9	1-0-0	0-0-0	McKendry, E. (W 1-0)	2785	3:30
Feb 16, 201	19 RUTGERS	W	7-1	9	2-0-0	0-0-0	McMahon, C. (W 1-0)	2902	3:21
Feb 17, 201	19 RUTGERS	W	9-3	9	3-0-0	0-0-0	Van Belle, B (W 1-0)	2211	3:21
Feb 20, 201	L9 FAU	W	11-4	9	4-0-0	0-0-0	Cecconi, S. (W 1-0)	2141	3:16
Feb 22, 201	19 at #3 Florida	W	5-2	9	5-0-0	0-0-0	McKendry, E. (W 2-0)	4775	3:04
Feb 23, 201	19 at #3 Florida	L	3-9	9	5-1-0	0-0-0	Gates, J. (L 0-1)	6206	3:09
Feb 24, 201	19 at #3 Florida	L	1-4	9	5-2-0	0-0-0	Van Belle, B (L 1-1)	4398	2:39
Feb 27, 201	l9 at FIU	W	10-8	9	6-2-0	0-0-0	Keysor, T. (W 1-0)	1923	4:02

() extra inning game







## 2019 Miami Hurricanes Season Stats Overall Statistics for Miami (FL) (as of Feb 28, 2019) (All games Sorted by Batting avg)



Record: 6-2 Home: 4-0 Away: 2-2 : 0-0

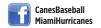
Player	avg	gp-gs	ab	r	h	2b	3b	hr	rbi	tb	slg%	bb	hp	so g	gdp	ob%	sf	sh	sb-att	ро	а	e	fld%
16 Raymond Gil	.458	7-6	24	3	11	2	0	2	5	19	.792	1	1	6	1	.500	0	0	0-0	7	11	2	.900
30 Alex Toral	.367	8-8	30	10	11	1	0	6	11	30	1.000	7	1	10	0	.500	0	0	0-0	58	3	0	1.000
44 Adrian Del Castillo	.361	8-8	36	9	13	4	0	1	11	20	.556	0	3	1	0	.410	0	0	0-0	0	0	0	.000
2 Freddy Zamora	.333	8-8	33	6	11	3	0	1	9	17	.515	2	1	5	0	.389	0	0	0-1	7	14	2	.913
38 Luis Tuero	.333	7-5	15	3	5	0	0	0	0	5	.333	3	0	2	1	.444	0	0	1-2	6	0	0	1.000
27 Anthony Vilar	.321	8-8	28	8	9	4	0	0	6	13	.464	5	1	13	0	.417	2	0	0-0	12	15	1	.964
28 Jordan Lala	.304	8-8	23	8	7	1	0	0	2	8	.348	7	1	6	2	.469	1	0	4-4	14	1	0	1.000
51 Tony Jenkins	.300	8-8	30	9	9	1	0	0	4	10	.333	3	1	3	1	.371	1	1	5-5	18	1	1	.950
24 Michael Amditis	.286	8-7	21	4	6	0	0	1	4	9	.429	6	0	3	0	.444	0	1	1-2	55	7	0	1.000
9 Willy Escala	.273	5-2	11	2	3	1	1	0	3	6	.545	1	0	5	0	.333	0	0	1-1	1	3	1	.800
35 Chad Crosbie	.250	6-0	8	0	2	0	0	0	1	2	.250	0	0	3	0	.250	0	0	0-0	2	0	0	1.000
41 Chet Moore	.222	5-3	9	1	2	0	0	0	1	2	.222	1	1	3	0	.364	0	0	0-0	6	1	0	1.000
31 Isaac Quinones	.000	4-1	4	1	0	0	0	0	0	0	.000	1	0	3	0	.200	0	0	0-0	13	0	0	1.000
4 Dylan Cloonan	.000	2-0	4	0	0	0	0	0	0	0	.000	0	0	3	0	.000	0	0	0-0	3	0	0	1.000
13 Tyler Paige	.000	3-0	3	1	0	0	0	0	0	0	.000	1	0	1	0	.250	0	0	0-0	0	0	0	.000
43 Gabe Rivera	.000	2-0	1	0	0	0	0	0	0	0	.000	1	0	1	0	.500	0	0	0-0	5	0	1	.833
Totals	.318	8	280	65	89	17	1	11	57	141	.504	39	10	68	5	.414	4	2	12-15	210	62	9	.968
Opponents	.257	8	269	34	69	13	4	4	31	102	.379	27	4	70	1	.330	3	2	4-5	204	61	10	.964

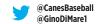
LOB - Team (66), Opp (61). DPs turned - Team (3), Opp (7).

#### (All games Sorted by Earned run avg)

Player	era	w-I	app g	s	cg	sho	sv	ip	h	r	er	bb	so	2b	3b	hr	b/avg	wp	hp	bk s	sfa :	sha
53 Brian Van Belle	1.50	1-1	2	2	0	0/0	0	12.0	12	3	2	3	7	0	0	1	.267	1	0	0	0	0
7 Chris McMahon	2.31	1-0	2	2	0	0/0	0	11.2	8	3	3	4	11	2	1	0	.216	0	2	0	1	1
14 Evan McKendry	2.77	2-0	2	2	0	0/0	0	13.0	8	5	4	2	17	4	1	0	.167	0	0	0	0	0
0 Greg Veliz	3.24	0-0	4	0	0	0/0	1	8.1	8	3	3	6	9	2	0	1	.242	0	0	0	0	0
21 Slade Cecconi	3.27	1-0	3	2	0	0/0	0	11.0	11	5	4	4	11	3	0	2	.256	1	2	0	1	1
19 Mark Mixon	4.50	0-0	2	0	0	0/0	0	2.0	2	1	1	2	1	0	0	0	.250	1	0	0	0	0
99 Daniel Federman	6.00	0-0	4	0	0	0/0	1	6.0	9	5	4	2	6	0	0	0	.346	0	0	0	1	0
47 Tyler Keysor	10.80	1-0	4	0	0	0/0	0	5.0	8	6	6	2	5	1	0	0	.348	0	0	0	0	0
10 JP Gates	27.00	0-1	2	0	0	0/0	0	1.0	3	3	3	2	3	1	2	0	.500	2	0	0	0	0
Totals	3.86	6-2	8	8	0	0/0	2	70.0	69	34	30	27	70	13	4	4	.257	5	4	0	3	2
Opponents	7.01	2-6	8	8	0	0/0	2	68.0	89	65	53	39	68	17	1	11	.318	12	10	2	4	2

PB - Team (0), Opp (1). Pickoffs - Team (1), Van Belle, B 1, Opp (1).









## 2019 Miami Hurricanes Season Stats Overall Statistics for Miami (FL) (as of Feb 28, 2019) (All games Sorted by Fielding pct)



Player	С с	ро	а	е	fld%	dp	sba	csb	sba%	pb	ci
24 Michael Amditis	62	55	7	0	1.000	0	3	1	.750	0	0
30 Alex Toral	61	58	3	0	1.000	2	0	0		0	0
28 Jordan Lala	15	14	1	0	1.000	0	0	0		0	0
31 Isaac Quinones	13	13	0	0	1.000	0	0	0		0	0
41 Chet Moore	7	6	1	0	1.000	1	0	0		0	0
38 Luis Tuero	6	6	0	0	1.000	0	0	0		0	0
7 Chris McMahon	4	1	3	0	1.000	0	1	1	.500	0	0
4 Dylan Cloonan	3	3	0	0	1.000	0	0	0		0	0
35 Chad Crosbie	2	2	0	0	1.000	0	0	0		0	0
19 Mark Mixon	1	1	0	0	1.000	0	0	0		0	0
0 Greg Veliz	1	0	1	0	1.000	0	1	0	1.000	0	0
21 Slade Cecconi	1	1	0	0	1.000	0	0	0		0	0
14 Evan McKendry	1	0	1	0	1.000	0	0	0		0	0
53 Brian Van Belle	1	0	1	0	1.000	0	1	0	1.000	0	0
27 Anthony Vilar	28	12	15	1	.964	1	0	0		0	0
51 Tony Jenkins	20	18	1	1	.950	0	0	0		0	0
2 Freddy Zamora	23	7	14	2	.913	1	0	0		0	0
16 Raymond Gil	20	7	11	2	.900	1	0	0		0	0
43 Gabe Rivera	6	5	0	1	.833	0	0	0		0	0
9 Willy Escala	5	1	3	1	.800	0	0	0		0	0
99 Daniel Federman	1	0	0	1	.000	0	0	0		0	0
44 Adrian Del Castillo	0	0	0	0	.000	0	0	0		0	0
10 JP Gates	0	0	0	0	.000	0	0	0		0	0
13 Tyler Paige	0	0	0	0	.000	0	0	0		0	0
47 Tyler Keysor	0	0	0	0	.000	0	0	0		0	0
Totals	281	210	62	9	.968	3	4	1	.800	0	0
Opponents	275	204	61	10	.964	7	12	3	.800	1	0

Hitting minimums - 4 Games 3 AB
Pitching minimums - 1 Games 1.0 IP/Game







#### 2019 Miami Hurricanes Season Stats Team Game-by-Game for Miami (FL) (as of Feb 28, 2019) Batting (All games)

Date	Opponent	ab	r	h	rbi	2b	3b	hr	tb	bb	ibb	sb	cs	hbp	sac	sf	gdp	k	ро	а	е	lob	avg
Feb 15	RUTGERS	44	19	20	18	6	1	2	34	5	0	3	0	1	0	0	1	8	27	9	1	7	.455
Feb 16	RUTGERS	33	7	9	6	2	0	1	14	7	0	2	0	0	0	0	0	10	27	12	2	9	.377
Feb 17	RUTGERS	35	9	10	5	4	0	0	14	6	0	1	0	3	0	0	0	11	27	7	1	11	.348
Feb 20	FAU	33	11	12	10	2	0	2	20	5	0	2	1	2	0	2	1	7	27	6	1	7	.352
Feb 22	at Florida	39	5	13	5	1	0	2	20	3	0	0	0	0	1	0	0	7	27	12	1	11	.348
Feb 23	at Florida	30	3	6	3	1	0	1	10	4	1	2	0	3	1	0	2	6	24	4	0	8	.327
Feb 24	at Florida	33	1	8	1	0	0	1	11	2	0	0	1	0	0	0	1	10	24	8	1	7	.316
Feb 27	at FIU	33	10	11	9	1	0	2	18	7	0	2	1	1	0	2	0	9	27	4	2	6	.318
Totals		280	65	89	57	17	1	11	141	39	1	12	3	10	2	4	5	68	210	62	9	66	.318

## 2019 Miami Hurricanes Season Stats Team Game-by-Game for Miami (FL) (as of Feb 28, 2019) Pitching (All games)

Date	Opponent	ip	h	r	er	bb	so	2b	3b	hr	wp	bk	hbp	dp	ibb	score	w-l	sv	era
Feb 15	RUTGERS	9.0	5	3	2	4	11	2	0	0	0	0	0	0	0	19-3	1-0	1	2.00
Feb 16	RUTGERS	9.0	6	1	1	2	10	0	1	0	0	0	1	1	0	7-1	2-0	1	1.50
Feb 17	RUTGERS	9.0	11	3	2	2	8	0	0	0	0	0	0	1	0	9-3	3-0	1	1.67
Feb 20	FAU	9.0	8	4	3	2	8	4	0	0	0	0	1	0	0	11-4	4-0	1	2.00
Feb 22	at Florida	9.0	5	2	2	2	11	2	1	0	0	0	0	0	0	5-2	5-0	2	2.00
Feb 23	at Florida	8.0	11	9	9	6	9	3	2	0	3	0	1	0	0	3-9	5-1	2	3.23
Feb 24	at Florida	8.0	10	4	3	3	4	1	0	1	1	0	0	1	0	1-4	5-2	2	3.25
Feb 27	at FIU	9.0	13	8	8	6	9	1	0	3	1	0	1	0	0	10-8	6-2	2	3.86
Totals		70.0	69	34	30	27	70	13	4	4	5	0	4	3	0	65-34	6-2	2	3.86







#### 2019 Miami Hurricanes Season Stats Games Summary for Miami (FL) (as of Feb 28, 2019) (All games)



Score I Miami ( Oppone	FL)	ngs	<b>1</b> 1 1		<b>2</b> 8 1	<b>3</b> 15 1	<b>4</b> 8 6	<b>5</b> 9 3	<b>6</b> 8 3	<b>7</b> 10 10	<b>8</b> 6 7	<b>9</b> 0 2	<b>Total</b> 65 34	
	F	Non-Co Hom Awa Ne Da Nig vs Le	Overa onference onference ne game ay game outral si ay game off start	all ce ce es es te es es		6-2 0-0 6-2 4-0 2-2 0-0 1-1 5-1					After	6 lead trai 7 lead trai 8 lead trai	ling tied ling ling tied ling ling	5-1 0-1 1-0 6-0 0-2 0-0 6-0 0-2 0-0
		1-Ri 2-Ri 5+Ri	ht start in game in game in game a inning	es es es gs		3-2 0-0 1-0 4-1 0-0					1 2+ ł	nome r home nome r	run uns	1-0 1-2 4-0
	:	Scoring	Shutou 0-2 rui 3-5 rui	าร		0-0 0-1 1-1			Op		1	nome r home 2+ l	run	5-1 0-1 1-0
			6-9 rui 10+ rui	าร		2-0 3-0						le 0 erı 1 e 2+ erı	rror	0-1 4-1 2-0
	Ор		0-2 rui 3-5 rui 6-9 rui 10+ rui	าร าร		2-0 3-1 1-1 0-0						le 0 erı 1 e 2+ erı	rror	0-1 4-1 2-0
	0	red in 1 pp. scoi Sc Opp. sc	red in 1 cores fir	st st		1-0 0-1 5-1 1-1			1	O Out-	hit by	oppon oppon ts are	ent	4-0 2-2 0-0
Record Runs W-L	0 0-0	team s 1 0-1	2 0-0		3 -1	4 0-0	)	5 1-0	6 0-	5 -0	7 1-0	8 0-0	9 1-0	10+ 3-0
Record Runs W-L	0 0-0	1	2		3	4 1-1	Ĺ	5 0-0	6 0-	_	7 0-0	8 1-0	9 0-1	10+ 0-0
Record Inn. W-L	1 1 1-0	leadin 2 2-0	<b>g afte</b> r 3 5-0	4	4 -0	5 6-0		6 5-1	6-	7 -0	8 6-0			
Record Inn. W-L	when 1 0-1	trailin 2 1-1	<b>g afte</b> r 3 1-1	4	4 -1	5 0-1		6 0-1	7 0-	7 ·2	8 0-2			
Record Inn. W-L	1 5-1	tied at 2 3-1	f <b>ter:</b> 3 0-1		4 -1	5 0-1		6 1-0	7 0-	7 ·0	8 0-0			

Current winning streak: 1 Longest winning streak: 5 Longest losing streak: 2









#### 2019 Miami Hurricanes Season Stats Miscellaneous Stats for Miami (FL) (as of Feb 28, 2019) (All games)



<b>Multiple Hit Games</b>	2	3	4	5+	Total
2 Freddy Zamora	3	1	-	-	4
16 Raymond Gil	3	1	-	-	4
44 Adrian Del Castillo	3	1	-	-	4
30 Alex Toral	1	2	-	-	3
27 Anthony Vilar	2	-	1	-	3
24 Michael Amditis	2	-	-	-	2
51 Tony Jenkins	1	1	-	-	2
28 Jordan Lala	1	-	-	-	1
38 Luis Tuero	1	-	-	-	1
9 Willy Escala	1	-	-	-	1
TEAM	18	6	1	0	25

<b>Multiple RBI Games</b>	2	3	4	5+	Total
30 Alex Toral	4	1	-	-	5
2 Freddy Zamora	2	-	1	-	3
44 Adrian Del Castillo	1	2	-	-	3
27 Anthony Vilar	1	1	-	-	2
24 Michael Amditis	1	-	-	-	1
16 Raymond Gil	-	1	-	-	1
9 Willy Escala	-	1	-	-	1
TEAM	9	6	1	0	16

Hitting Streaks	Longest	Current
44 Adrian Del Castillo	8	8
51 Tony Jenkins	5	1
16 Raymond Gil	5	5
28 Jordan Lala	4	1
30 Alex Toral	3	1
24 Michael Amditis	3	-
27 Anthony Vilar	3	-
9 Willy Escala	2	-
2 Freddy Zamora	2	2
38 Luis Tuero	2	-
35 Chad Crosbie	1	-
41 Chet Moore	1	-

<b>Reached Base Streaks</b>	Longest	Current
28 Jordan Lala	8	8
2 Freddy Zamora	8	8
44 Adrian Del Castillo	8	8
27 Anthony Vilar	6	1
51 Tony Jenkins	6	1
30 Alex Toral	6	1
16 Raymond Gil	5	5
24 Michael Amditis	5	5
9 Willy Escala	3	-
41 Chet Moore	3	-
38 Luis Tuero	3	-
13 Tyler Paige	1	-
31 Isaac Quinones	1	-
35 Chad Crosbie	1	-
43 Gabe Rivera	1	1









#### 2019 Miami Hurricanes Season Stats Miscellaneous Stats for Miami (FL) (as of Feb 28, 2019) (All games)



## Starting Lineup By Position (Team W-L record when starter)

PITCHER:		
21 Slade Cecconi	2	(2-0)
14 Evan McKendry 53 Brian Van Belle	2 2 2	(2-0) $(1-1)$
7 Chris McMahon	2	(1-1)
CATCHER:	_	(1 1)
24 Michael Amditis	7	(5-2)
31 Isaac Quinones	1	(1-0)
FIRST BASE:	_	()
30 Alex Toral	8	(6-2)
SECOND BASE:		,
27 Anthony Vilar	8	(6-2)
THIRD BASÉ:		
16 Raymond Gil	6	(4-2) (2-0)
9 Willy Escala	2	(2-0)
SHORTSTOP:		
2 Freddy Zamora	8	(6-2)
LEFT FIELD:	_	
28 Jordan Lala	8	(6-2)
CENTER FIELD:	_	(6.5)
51 Tony Jenkins	8	(6-2)
RIGHT FÍELD:	_	(2.2)
38 Luis Tuero	5 3	(3-2)
41 Chet Moore	3	(3-0)
DESIGNATED HITTER:	8	(6.2)
44 Adrian Del Castillo	Ö	(6-2)

## Starting Lineup By Lineup Spot (Team W-L record when starter)

LEADOFF:		
51 Tony Jenkins 28 Jordan Lala	7 1	(5-2) (1-0)
2ND SPOT: 27 Anthony Vilar 3RD SPOT:	8	(6-2)
2 Freddy Zamora CLEANUP:	8	(6-2)
44 Adrian Del Castillo 5TH SPOT:	8	(6-2)
30 Alex Toral 6TH SPOT:	8	(6-2)
16 Raymond Gil 24 Michael Amditis 7TH SPOT:	6 2	(4-2) (2-0)
38 Luis Tuero 28 Jordan Lala 8TH SPOT:	5 3	(3-2) (3-0)
24 Michael Amditis 41 Chet Moore 31 Isaac Quinones 9TH SPOT:	5 2 1	(3-2) (2-0) (1-0)
28 Jordan Lala 9 Willy Escala 51 Tony Jenkins 41 Chet Moore	4 2 1 1	(2-2) (2-0) (1-0) (1-0)









#### 2019 Miami Hurricanes Season Stats Miscellaneous Stats for Miami (FL) (as of Feb 28, 2019) (All games)



#### **STARTERS SUMMARY**

						Po	sitior	1							1	Batti	ng O	rder			
Player	GS	р	С	1b	2b	3b	SS	lf	cf	rf	of	dh	1st	2nd	3rd	4th	5th	6th	7th	8th	9th
28 Jordan Lala	8							8					1						3		4
30 Alex Toral	8			8									.				8				
51 Tony Jenkins	8								8				7								1
44 Adrian Del Cas	8											8	.			8					
2 Freddy Zamora	8						8						.		8						
27 Anthony Vilar	8				8								.	8							
24 Michael Amditi	7		7										.					2		5	
16 Raymond Gil	6					6							.					6			
38 Luis Tuero	5									5			.						5		
41 Chet Moore	3									3			.							2	1
14 Evan McKendry	2	2											.								
7 Chris McMahon	2	2											.								
53 Brian Van Belle	2	2											.								
21 Slade Cecconi	2	2											.								
9 Willy Escala	2					2							.								2
31 Isaac Quinones	1		1																	1	





# JBaseBall

#### 2019 University of Miami Baseball Roster

No.	Name	Pos.	B/T	Ht.	Wt.	CI.	Hometown / Previous School
0	Gregory Veliz	RHP	L/R	6-2	200	Jr.	Key West, Fla. / North Broward Prep
2	Freddy Zamora	INF	R/R	6-1	190	So.	Miami, Fla. / Miami Killian
4	Dylan Cloonan	OF/ LHP	L/L	6-2	195	So.	Cutler Bay, Fla. / Westminster Christian
7	Christopher McMahon	RHP	RHP	6-2	205	So.	West Chester, Pa. / West Chester Bayard Rustin
9	Willy Escala	INF	R/R	5-10	185	So.	Miami, Fla. / South Dade
10	JP Gates	LHP/UT	L/L	6-1	210	Fr.	Brooksville, Fla. / Nature Coast
13	Tyler Paige	INF	R/R	5-8	180	So.	Miami, Fla. / Westminster Christian
14	Evan McKendry	RHP	R/R	6-3	200	Jr.	Pembroke Pines, Fla. / North Broward Prep
16	Raymond Gil	INF	R/R	6-0	220	So.	Miami, Fla. / Gulliver Prep
17	Joe Sparber	RHP	R/R	6-1	210	So.	Lincroft, N.J. / Christian Brothers Academy
19	Mark Mixon	RHP	R/R	6-2	180	Jr.	Ponte Vedra Fla. / South Georgia State / Ponte Vedra
21	Slade Cecconi	RHP	R/R	6-4	212	Fr.	Oviedo, Fla. / Trinity Prep
22	Albert Maury, Jr.	RHP	R/R	6-2	200	R-So.	Miami, Fla. / Belen Jesuit
24	Michael Amditis	С	R/R	5-10	190	R-So.	Boca Raton, Fla. / Boca Raton Community
27	Anthony Vilar	INF	L/R	5-10	190	Fr.	Miami, Fla. / Westminster Christian
28	Jordan Lala	OF	L/R	5-10	175	Fr.	Tampa, Fla. / Steinbrenner
30	Alejandro Toral	INF	L/L	6-1	220	So.	Davie, Fla. / Archbishop McCarthy
31	Isaac Quinones	С	R/R	5-9	195	So.	Pembroke Pines, Fla. / West Broward
32	Alex Ruiz	RHP	R/R	6-1	200	R-Fr.	Miami, Fla / Westminster Christian
34	Daniel Rivero	RHP	R/R	6-3	215	Jr.	Davie, Fla. / Pembroke Pines Charter
35	Chad Crosbie	OF	L/R	5-10	195	Jr.	Mission Viejo, Calif. / Saddleback J.C. / Trabuco Hills
36	Jeremy Cook	LHP	L/L	6-1	195	So.	Weston, Fla. / Flanagan
38	Luis Tuero	OF/INF	L/R	5-11	180	Fr.	Hialeah, Fla. / Monsignor Pace
40	Austin Pollak	INF/OF	R/R	5-9	185	Fr.	Miami, Fla. / Miami Country Day
41	Chet Moore	OF	R/R	5-8	180	Fr.	Hattiesburg, Miss. / Satellite Beach
43	Gabe Rivera	OF	R/R	5-11	215	So.	Miami, Fla. / Miami Killian
44	Adrian Del Castillo	С	L/R	5-11	205	Fr.	Miami, Fla. / Gulliver Prep
47	Tyler Keysor	RHP	R/R	6-5	225	Jr.	Windermere, Fla. / Eastern Florida State College / Olympia
51	Tony Jenkins	OF	R/R	6-0	190	So.	Rockledge, Fla. / Holy Trinity Episcopal
53	Brian Van Belle	RHP	R/R	6-2	180	R-Jr.	Pembroke Pines, Fla. / Broward College / Archbishop McCarthy
55	Bailey Mantilla	LHP	L/L	6-1	240	Fr.	Hialeah, Fla. / Plantation American Heritage
99	Daniel Federman	RHP	L/R	6-0	200	So.	Pembroke Pines, Fla. / Archbishop McCarthy

#### **Coaching Staff**

Head Coach: 6 Gino DiMare (1st season, 20th season at Miami, Miami '92) Associate Head Coach / Pitching: 33 J.D. Arteaga (17th season, Miami '97)

Assistant Coach / Recruiting Coordinator / Catchers / Hitters: 8 Norberto Lopez (4<sup>th</sup> season, Nova Southeastern '99)

Assistant Coach / Infielders: 49 Bo Durkac (1<sup>st</sup> season, Virginia Tech '95)

Strength & Conditioning Coach: Brian Gabriel (6th Season, Incarnate Word '96)

#### **Support Staff**

Athletic Trainer: H.R. Powell (4th season, Montclair State '13)

**Director of Baseball Operations:** Robert "GM" McDaniel (19th season, FIU '03) **Athletics Communications:** David Villavicencio (1st season, Miami '09)





