

# 2019 MIAMI BASEBALL GAME NOTES

Contact: David Villavicencio • Miami Athletic Communications • 5821 San Amaro Drive • Coral Gables, FL 33146
Website: HurricaneSports.com • Facebook • Twitter • Instagram: @CanesBaseball
Home to Four National Championships (1982, 1985, 1999, 2001) and 45 NCAA Postseason Appearances

## **SERIES INFORMATION**

Dates: Friday, February 22, 2019 - Sunday, February 24, 2019 Game Times (ET): 6:30 p.m. | 6:30 p.m. | 12:00 p.m. Site: Gainesville, Fla. | McKethan Stadium (5,500)

TV: SEC Network+ (all three games)

Student Radio: WVUM 90.5 FM | WVUM.org (all games)

Twitter Updates: @CanesBaseball / @MiamiHurricanes

**Live Stats:** HurricaneSports.com **Postgame Recap:** HurricaneSports.com

Series History: Miami leads, 129-121-1 Coral Gables: Miami leads, 82-45 Gaineville: Florida leads, 73-47-1 Neutral Site: Florida leads, 2-1

First Meeting: April 9, 1940 - Florida won, 18-13 Last Meeting: February 25, 2018 - Miami won, 2-0

Streak: Miami,, one win

# MIAMI 4-0, 0-0 ACC

**2018:** 28-26, 16-13 ACC (third place, Coastal) **Last Game:** May 24, 2018 (Durham, N.C.)

1-7 loss, Clemson

Head Coach: Gino DiMare (Miami, 1992)
DI Career: 4-0 (first season)
at Miami: 4-0 (first season)

vs. Florida: 0-0

 Friday:
 JR RHP Evan Mckendry (1-0, 3.00 ERA)

 Saturday:
 SO RHP Chris McMahon (1-0, 1.80 ERA)

 Sunday:
 R-JR RHP Brian Van Belle (1-0, 0.00 ERA)

### #4 FLORIDA

## 4-1, 0-0 SEC

**2018:** 49-21, 20-10 SEC (1st place, SEC) **Last Game:** June 22, 2018 (Omaha, Neb.)

2-5 loss, vs. Arkansas

**Head Coach:** Kevin O'Sullivan (Virginia, 1991) **DI Career:** 500-231 (12th season)

at Rutgers: 500-231 (12th season)

Twitter: @GatorsBB

Friday: JR RHP Tyler Dyson (0-0, 2.70 ERA)
Saturday: SO RHP Tommy Mace (1-0, 2.57 ERA)
Sunday: SO RHP Jack Leftwich (1-0, 1.50 ERA)





### **GAMES 5-7**

## GAINESVILLE, Fla. (Alfred A. McKethan Stadium)



# MIAMI HURRICANES (4-0, 0-0 ACC)

Head Coach: Gino DiMare (Miami, 1992)

Career Division I Record: 4-0 (first season) | Record at Miami: 4-0 (first season)



# #4 **FLORIDA** GATORS (3-2, 0-0 SEC)

**Head Coach:** Kevin O'Sullivan (Virginia, 1991)

Career Division | Record: 500-231 (12th season) | Record at Florida: 500-231(12th season)


### **RIVALRY WEEKEND STORY LINES & NEWS**

- Miami will face Florida in an annual rivalry weekend series that will also be the first road trip of the 2019 season.
- Head coach **Gino DiMare** earned his first win and first sweep at the helm of the Canes last weekened against Rutgers.
- The Hurricanes lead the all-time series vs. Florida, 129-121-1 and took the 2018 series finale, 2-0, in Coral Gables.
- The Canes, who finished 28-26 a season ago, added a recruiting class ranked No. 10 nationwide by Baseball America and D1 Baseball to a group of 19 returning players from a 2018 team that finished 16-13 in ACC play.
- Junior right-hander Evan McKendry (1-0, 3,00 ERA) will open the series opposite Florida junior RHP Tyler Dyson (0-0, 2,70 ERA).
- · McKendry threw six shutout innings a year ago against Florida, tallying eight strikeouts in a victory over the Gators.
- Sophomore **Freddy Zamora** leads all returning hitters in average (.303), RBI (28), steals (20) and slugging % (.412).
- Zamora is one of three Hurricanes that were named Freshman All-America a year ago by Collegiate Baseball Newspaper.
   The shortstop was joined by RHP Daniel Federman (2.25 ERA in 60 IP) and C Isaac Quiñones (.291, 10 doubles, 24 RBI).
- Miami returns eight hitters who made at least 21 starts a year ago, while nine returning hitters appeared in 20+ games.
- Miami has qualified for the College World Series **25 times** the second-most of any program nationwide, trailing only Texas (36). The Hurricanes' **four national championships** (1982, 1985, 1999, 2001) are tied for fifth-most all-time.

### **PROJECTED STARTERS**



Game 1: RHP **Evan Mckendry** 1-0, 3.00 ERA



Game 2: RHP Chris McMahon 1-0, 1.80 ERA



Game 3: RHP **Brian Van Belle** 1-0, 0.00 ERA

POTENTIAL STARTING LINEUP													
Pos.	#	Player	AVG	AB	R	Н	2B	3B	HR	RBI	SB-SBA		
C	24	Michael Amditis	.100	10	1	1	0	0	0	3	1-1		
1B	30	Alex Toral	.375	16	7	6	0	0	4	7	0-0		
2B	27	Anthony Vilar	.467	15	8	7	4	0	0	4	0-0		
SS	16	Freddy Zamora	.353	17	5	6	3	0	1	6	0-0		
3B	9	Willy Escala	.333	9	2	3	1	1	0	3	1-1		
LF	28	Jordan Lala	.364	11	5	4	1	0	0	1	2-2		
CF	51	Tony Jenkins	.375	16	6	6	1	0	0	3	4-4		
RF	41	Chet Moore	.286	7	1	2	0	0	0	1	0-0		
DH	44	Adrian Del Castillo	.400	20	5	8	3	0	0	9	0-0		
C	31	Isaac Quiñones	.000	3	1	0	0	0	0	0	0-0		
INF	16	Raymond Gil	.429	7	1	3	1	0	0	1	0-0		
OF	35	Chad Crosbie	.500	4	0	2	0	0	0	1	0-0		
OF/INF	38	Luis Tuero	.600	5	3	3	0	0	0	0	0-1		



### 2019 SCHEDULE (4-0, 0-0 ACC) FEBRUARY (4-0) DATE DAY **OPPONENT** TIME / RESULT FEB 9 Saturday FanFest & Alumni Game (exh.) W, 4-2 FEB. 15 W. 19-3 **RUTGERS%** Friday FEB. 16 Saturday W, 7-1 **RUTGERS%** FEB. 17 Sunday **RUTGERS**^ W, 9-3 FEB. 20 Wednesday FAU W, 11-4 at Florida Feb. 22 Friday 6:30 p.m. at Florida Feb. 23 Saturday 6:30 p.m. Feb. 24 Sunday at Florida 1 p.m. Feb. 27 Wednesday at FIU# 7 p.m. MARCH (0-0) DATE DAY OPPONENT TIME / RESULT MAR. 1 MAR. 2 MAR. 3 MAR. 6 MAR. 8 MAR. 9 MAR. 10 MAR. 12 MAR. 13 Friday **UMBC%** 7 p.m. Saturday UMBC 7 p.m. Sunday **UMBC%** 1 p.m. **APPALACHIAN STATE** Wednesday 6 p.m. **GEORGIA TECH\*** Friday 7:30 p.m. **GEORGIA TECH\*%** 7 p.m. Saturday **GEORGIA TECH\*** Sunday 1 p.m. **JACKSON STATE** Tuesday 6 p.m. Wednesday JACKSON STATE 6 p.m. Mar. 15 Friday at North Carolina 6 p.m. Mar. 16 Saturday at North Carolina\* 2 p.m. Mar. 17 **MAR. 19** at North Carolina\* Sunday 1 p.m. Tuesday COLUMBIA 6 p.m. MAR. 20 MAR. 22 MAR. 23 Wednesday **COLUMBIA** 6 p.m. Friday NC STATE\* 7 p.m. Saturday NC STATE\* 7 p.m. MAR. 24 Sunday NC STATE\*%^ 1 p.m. Wednesday Mar. 27 at FAU 6:30 p.m. Mar. 29 Friday at Pittsburgh\* 6 p.m. Mar. 30 Saturday at Pittsburgh\* 3 p.m. Mar. 31 Sunday at Pittsburgh\* 1 p.m. APRIL (0-0) DATE DAY OPPONENT TIME / RESULT APR. 3 Wednesday FAU 6 p.m. APR. 5 FLORIDA STATE\* **Friday** 7 p.m. APR. 6 FLORIDA STATE\*%^ Saturday 7 p.m. APR. 7 FLORIDA STATE\*^ Sunday 1 p.m. APR. 9 Tuesday **FGCU** 6 p.m. Apr. 10 Wednesday at. FGCU 6:30 p.m. Apr. 12 at Virginia\* Friday 6 p.m. Apr. 13 Saturday at Virginia\* 4 p.m. Apr. 14 Sunday at Virginia\* 1 p.m. Apr. 16 Tuesday **FGCU** 6 p.m. Apr. 18 Thursday at Louisville\* 6 p.m. Apr. 19 Friday at Louisville\* 6 p.m. Apr. 20 Saturday at Louisville\* 1 n.m. APR. 24 Wednesday FIU# 6 p.m. APR. 26 **VIRGINIA TECH\*** Friday 7 p.m. APR. 27 **VIRGINIA TECH\*** Saturday 7 p.m. **VIRGINIA TECH\*** APR. 28 Sunday 1 p.m. MAY (0-0) DATE MAY 3 MAY 4 MAY 5 MAY 8 DAY OPPONENT TIME / RESULT **BETHUNE-COOKMAN** Friday 7 p.m. Saturday **BETHUNE-COOKMAN** 7 p.m.. Sunday BETHUNE-COOKMAN' 1 p.m. Wednesday UCF 7 p.m. at Wake Forest\* Mav 10 Friday 6 p.m. May 11 Saturday at Wake Forest' 4 p.m. May 13 Monday at Wake Forest\*@ 7 p.m. MAY 16 MAY 17 Thursday **DUKE\*** 7 p.m. **DUKE\*** Friday 7 p.m. **MAY 18** Saturday **DUKE\*** 1 p.m. May 21-26 Tuesday-Sunday 2019 ACC Tournament (Durham, N.C.) Home games in CAPS, played at Mark Light Field in Coral Gables, Fla. indicates Atlantic Coast Conference game % indicates game will be carried on 790 The Ticket @ indicates game will be televised on ESPN U indicates game will be carried on 990 ESPN Deportes

# **UNIVERSITY INFORMATION**

Location	Coral Gables, Fla.
Enrollment	17,348
Founded	1925
Nickname	Hurricanes
Colors	Orange (PMS 1665), Green (PMS 3435) and White
President	Dr. Julio Frenk
Athletics Director	Blake James
Conference	Atlantic Coast Conference
Stadium / Capacity	Alex Rodriguez Park at Mark Light Field / 4,999
Ticket Office Phone	305-284-2263

# **BASEBALL COACHING / SUPPORT STAFF**

Head Coach	Gino DiMare
Record at Miami	4-0 (first season)
Career Overall Record	4-0 (first season

Associate Head Coach / Pitching

Assis. Coach / Recruiting / Catchers

Assistant Coach / Infielders

J.D. Arteaga (Miami, 2002)

Norberto Lopez (Nova Southeastern, 1999)

Bo Durkac (Virginia Tech, 1995)

Strength & Conditioning CoachBrian Gabriel (Incarnate Word, 1996)Athletic TrainerH.R. Powell (Montclair State, 2013)

**Director of Baseball Operations / Camps** Robert "G.M." McDaniel (FIU, 2003)

## PROGRAM HISTORY

First Year of Baseball	1940
All-Time Program Record	2,603-1,082-18 (.703)
College World Series Appearances / Last	25 / 2016
College World Series Record	48-42 (.533)
NCAA Regional Appearances/ Last	45 / 2016
NCAA Regional Record	125-44 (.740)
NCAA Super Regional Appearances / Last	12 / 2016
NCAA Super Regional Record	18-11 (.621)
Last Postseason Opponent	UC Santa Barbara / 2016
	College World Series (Omaha, Neb.)
Result	Lost, 3-5

## **POSTSEASON HISTORY**

National Championships: 4 (1982, 1985, 1999, 2001)

**College World Series Appearances: 25** (1974, 1978, 1979, 1980, 1981, 1982, 1984, 1985, 1986, 1988, 1989, 1992, 1994, 1995, 1996, 1997, 1998, 1999, 2001, 2003, 2004, 2006, 2008, 2015, 2016)

**Super Regional Appearances: 12** (1999, 2000, 2001, 2002, 2003, 2004, 2005, 2006, 2008, 2010, 2015, 2016)

Super Regional Titles: 8 (1999, 2001, 2003, 2004, 2006, 2008, 2015, 2016)

**NCAA Regional Appearances: 45** (1971, 1973, 1974, 1975, 1976, 1977, 1978, 1979, 1980, 1981, 1982, 1983, 1984, 1985, 1986, 1987, 1988, 1989, 1990, 1991, 1992, 1993, 1994, 1995, 1996, 1997, 1998, 1999, 2000, 2001, 2002, 2003, 2004, 2005, 2006, 2007, 2008, 2009, 2010, 2011, 2012, 2013, 2014, 2015, 2016)

**NCAA Regional Titles: 29** (1974, 1978, 1979, 1980, 1981, 1982, 1984, 1985, 1986, 1988, 1989, 1992, 1994, 1995, 1996, 1997, 1998, 1999, 2001, 2002, 2003, 2004, 2005, 2006, 2008, 2010, 2015, 2016)



All games carried on WVUM 90.5 FM All home games carried on ACC Network Extra







# **2019 UNIVERSITY OF MIAMI BASEBALL ROSTER**

No.	Name	B/T	POS.	HT.	WT.	Year	Hometown / High School / Previous School
0	Gregory Veliz	RHP	L/R	6-2	200	Jr.	Key West, Fla. / North Broward Prep
2	Freddy Zamora	INF	R/R	6-1	190	So.	Miami, Fla. / Miami Killian
4	Dylan Cloonan	OF/ LHP	L/L	6-2	195	So.	Cutler Bay, Fla. / Westminster Christian
7	Christopher McMahon	RHP	RHP	6-2	205	So.	West Chester, Pa. / West Chester Bayard Rustin
9	Willy Escala	INF	R/R	5-10	185	So.	Miami, Fla. / South Dade
10	JP Gates	LHP/UT	L/L	6-1	210	Fr.	Brooksville, Fla. / Nature Coast
13	Tyler Paige	INF	R/R	5-8	180	So.	Miami, Fla. / Westminster Christian
14	Evan McKendry	RHP	R/R	6-3	200	Jr.	Pembroke Pines, Fla. / North Broward Prep
16	Raymond Gil	INF	R/R	6-0	220	So.	Miami, Fla. / Gulliver Prep
17	Joe Sparber	RHP	R/R	6-1	210	So.	Lincroft, N.J. / Christian Brothers Academy
19	Mark Mixon	RHP	R/R	6-2	180	Jr.	Ponte Vedra Fla. / South Georgia State / Ponte Vedra
21	Slade Cecconi	RHP	R/R	6-4	212	Fr.	Oviedo, Fla. / Trinity Prep
22	Albert Maury, Jr.	RHP	R/R	6-2	200	R-So.	Miami, Fla. / Belen Jesuit
24	Michael Amditis	C	R/R	5-10	190	R-So.	Boca Raton, Fla. / Boca Raton Community
27	Anthony Vilar	INF	L/R	5-10	190	Fr.	Miami, Fla. / Westminster Christian
28	Jordan Lala	OF	L/R	5-10	175	Fr.	Tampa, Fla. / Steinbrenner
30	Alejandro Toral	INF	L/L	6-1	220	So.	Davie, Fla. / Archbishop McCarthy
31	Isaac Quinones	C	R/R	5-9	195	So.	Pembroke Pines, Fla. / West Broward
32	Alex Ruiz	RHP	R/R	6-1	200	R-Fr.	Miami, Fla / Westminster Christian
34	Daniel Rivero	RHP	R/R	6-3	215	Jr.	Davie, Fla. / Pembroke Pines Charter
35	Chad Crosbie	OF	L/R	5-10	195	Jr.	Mission Viejo, Calif. / Saddleback J.C. / Trabuco Hills
36	Jeremy Cook	LHP	L/L	6-1	195	So.	Weston, Fla. / Flanagan
38	Luis Tuero	INF	L/R	5-11	180	Fr.	Hialeah, Fla. / Monsignor Pace
40	Austin Pollak	OF	R/R	5-9	185	Fr.	Miami, Fla. / Miami Country Day
41	Chet Moore	OF	R/R	5-8	180	Fr.	Hattiesburg, Miss. / Satellite Beach
43	Gabe Rivera	OF	R/R	5-11	215	So.	Miami, Fla. / Miami Killian
44	Adrian Del Castillo	C	L/R	5-11	205	Fr.	Miami, Fla. / Gulliver Prep
47	Tyler Keysor	RHP	R/R	6-5	225	Jr.	Windermere, Fla. / Eastern Florida State College / Olympia
51	Tony Jenkins	OF	R/R	6-0	190	So.	Rockledge, Fla. / Holy Trinity Episcopal
53	Brian Van Belle	RHP	R/R	6-2	180	R-Jr.	Pembroke Pines, Fla. / Broward College / Archbishop McCarthy
55	Bailey Mantilla	LHP	L/L	6-1	240	Fr.	Hialeah, Fla. / Plantation American Heritage
99	Daniel Federman	RHP	L/R	6-0	200	So.	Pembroke Pines, Fla. / Archbishop McCarthy

**Head Coach:** 6 Gino DiMare (1st season, 20th season at Miami, Miami '92)

**Associate Head Coach:** 33 J.D. Arteaga (17th season, Miami '97)

**Assistant Coaches:** 8 Norberto Lopez (4th season, Nova Southeastern '99)

49 Bo Durkac (1st season, Virginia Tech '95)

**Strength & Conditioning Coach:** Brian Gabriel, Incarnate Word (1996), sixth season **Director of Baseball Operations & Camps:** Robert McDaniel, FIU (2003), 17th season

**Athletic Trainer:** H.R. Powell, Montclair State (2013), fourth season **Communications**: David Villavicencio (1st season, Miami '09)

# **PRONUNCIATION GUIDE**

Michael Amditis am-DEE-tiss ar-tee-AH-gah J.D. Arteaga Slade **Cecconi** sih-CO-nee Adrian **Del Castillo** Del Cas-TEE-yoh Gino **DiMare** duh-MAWR-ee Bo **Durkac DURR-kack** Tyler **Keysor** KY-zor Bailey **Mantilla** man-TEE-yah Albert Maury, Jr. MAOW-reee Isaac Quinones keen-YOH-nez **Luis Tuero** loo-EESE too-EH-row Gregory **Veliz** vuh-LEEZ

Anthony Vilar







vee-LAR



## **GINO DIMARE**

## **HEAD COACH**

### THE HURRICANES' SKIPPER

UM Associate Head Coach 2011-2018 UM Assistant Head Coach 2008 UM Assistant Coach 1998-2007 UM Outfielder 1989-92



Gino DiMare became the ninth head baseball coach in University of Miami history prior to the 2019 season.

DiMare previously served as associate head coach in charge of hitting, as well as the baseball program's recruiting coordinator. Overall, 2018 marked DiMare's 19th year as a member of the Hurricanes baseball staff. DiMare rejoined the University of Miami baseball program after three years away from the program in 2011. Prior to his exit in 2008, DiMare served as the Canes recruiting coordinator and hitting coach over his final nine seasons. He held the title of assistant head coach during the 2008 season - a year the Canes won the Atlantic Coast Conference championship before advancing to the College World Series.

The Hurricanes qualified for their second straight College World Series berth and 25th in program history in 2016. Under DiMare's guidance as hitting coach, five field players (Zack Collins - first round, Willie Abreu - sixth round, Brandon Lopez - 10th round, Jacob Heyward - 18th round, Johnny Ruiz - 28th round) were selected in the 2016 MLB First-Year Player Draft. Collins was named a first-team All-American by several publications, and became Miami's first first-round draft pick since Yasmani Grandal in 2010 when he was selected by the Chicago White Sox with the No. 10 overall pick.

In 2015, DiMare guided the Hurricanes to the No. 1 national ranking in offense. Miami scored 547 runs over the season, which ranked first nationally at an average of 8.16 runs per game. Miami's offense, which ranked No. 7 nationally in batting average (.307) and No. 2 in on-base percentage (.417), led the way to the team's 24th College World Series appearance in program history and second straight ACC Coastal Division title.

DiMare's impact on the program was felt immediately upon his return in 2012, as the first recruiting class under his watch was ranked among the top 10 by two national publications. Miami's incoming 2012 freshman class was ranked No. 10 by Baseball America, its first top-10 ranking from BA since 2006, and No. 9 by Collegiate Baseball. One of those newcomers, third baseman David Thompson, earned Freshman All-America honors from Perfect Game following the conclusion of the 2013 season.

Previously, DiMare helped recruit and coach players such as Yonder Alonso, Ryan Braun, Jon Jay, Gaby Sanchez, Danny Valencia and Jemile Weeks - all of whom have reached the big leagues in recent years. DiMare's accomplishments on the recruiting scene during his nine years in the capacity of recruiting coordinator are as impressive as the Hurricanes' annual postseason results. His 2001 class was rated among the top five nationally and his 2003 class was ranked among the top 15 nationally.

UM's 2008 recruiting class, which was targeted primarily by DiMare, was ranked second by Collegiate Baseball and fifth by Baseball America prior to the 2007 season. That includes Braun, the 2005 ACC Player of the Year and Cesar Carrillo, the ACC's Pitcher of the Year that same season. Braun and Carrillo were also Miami's two first-round draft picks in 2005. DiMare has also kept Florida's top talent home, including 2006 first-round pick Chris Perez (Holmes Beach) and second-round pick Jay (Miami).

DiMare's offensive teams also proved to be some of the best in the history of the Hurricanes program. UMiami's offense ranked among the top 10 in school history in eight of DiMare's nine seasons as the club's hitting instructor. The 2005 team hit .321, the seventh-best team batting average in school history and the 2004 squad finished the season with a .330 batting average, which ranks fourth in school history. UM's .310 average in 2006 was only bested by five teams that were not under the guidance of DiMare. dating back 62 years.



The 1999 Hurricanes posted the third-best batting average in school history with a .333 mark, while the 2000 team finished with a .323 batting average that ranks sixth all time. Miami batted .315 in 2003 and .314 in 2002 (10th). The 2008 team that advanced to the College World Series and spent much of the season atop the national collegiate baseball polls finished the year hitting at a school eighth-best .320 average, while also ranking tied for second in home runs (106), fourth in slugging percentage (.541), eighth in total bases (1,202) and RBI (517), tied for ninth in doubles (135) and 10th in hits (711).

DiMare has long been associated with the Miami baseball program. First, he was a fan as a kid growing up in South Florida. Then, DiMare was a player for the Hurricanes following a stellar career at Miami Westminster Christian. He was a standout outfielder for the Canes from 1989-92, with a career batting average of .290. He currently ranks among UM's leaders in career games played (243), career stolen bases (93) and total sacrifices (36). In 1991, DiMare led the Hurricanes with a .353 batting average.

Following his career in Coral Gables, he was signed as a free agent by the Boston Red Sox. He played the 1992-93 seasons in the Red Sox minor league system in Winter Haven and Ft. Lauderdale. Upon returning to Miami, DiMare spent the 1996 season as an assistant coach at Westminster - the 1996 High School National Champions. DiMare then returned to UM in 1997 and was a volunteer coach for three seasons, in charge of outfielders and base running.

DiMare currently resides in Miami with his wife Denise and four daughters: Nicolette, Gianna, Giselle and Gina.





## **RIVALRY WEEKEND NEWS & NOTES**

### CANES TRAVEL TO UF FOR RIVARY WEEKEND

- The University of Miami will continue its first season under the direction of head coach **Gino DiMare** with a rivalry road trip at #4 Florida from Feb. 22-24 at Alfred A. McKethan Stadium
- The Hurricanes lead the all-time series, 129-121-1, and took the series finale a year ago, 2-0.
- Florida (3-2) opened its 2019 season at home with a sweep of Long Beach State and dropped both of its midweek games this week, falling Tuesday at USF (6-1) and at home to North Florida Wednesday (7-1).
- •Junior right-hander **Evan McKendry** (1-0, 3.00 ERA), who threw six shutout innings in a victory over the Gators in 2018, will open the series opposite Florida junior RHP Tyler Dyson (0-0, 2.70 ERA). First pitch is set for 6:30 p.m.

## **MIAMI BASEBALL ENTERS 75TH SEASON**

- The 2019 season is the 75th in Miami Hurricanes baseball history.
- The Hurricanes enter the season with a new leader, as **Gino DiMare** embarks on his first season at the helm of the Canes after spending 20 years as a coach and four years as a player in Coral Gables.
- DiMare, who is the ninth head coach in program history, follows the footsteps of legendary head coaches Ron Fraser and Jim Morris.
- The Hurricanes have accomplished a lot in advance of their 75th season: national championships in 1982, 1985, 1999 and 2001, 25 trips to the College World Series, an NCAA record 44 consecutive NCAA Tournament appearances and an NCAA record 30 NCAA Regional titles.
- Miami's program has also produced 49 All-Americans, while 61 different Hurricanes have gone on to play Major League Baseball.

### **UM SWEEPS TO OPEN 1ST YEAR UNDER DIMARE**

- The University of Miami began its first season under the direction of head coach **Gino DiMare** with a three-game sweep of Rutgers at Mark Light Field from Feb 15-17. DiMare secured his first win as a head coach with a 19-3 Opening Night victory on Feb. 15, 2019.
- Miami is 26-4 on Opening Day since 1990 and has won 12 consecutive Opening Day contests, including five straight against Rutgers. The Hurricanes opened the season against the Scarlet Knights for the fifth straight year and 10th time overall.
  - UM has not lost on Opening Day since 2007, a 6-5 loss to Mercer.

### PITCHERS POISED FOR PRODUCTIVE 2019

- All-ACC right-hander **Evan McKendry** leads a deep and talented pitching staff for the Hurricanes in 2019.
- A third team All-ACC pick as a sophomore in 2018, McKendry led the Canes in wins and strikeouts with his seven wins ranking 10th in the ACC and 114 strikeouts ranking third.
- RHP **Chris McMahon** looks for a big sophomore year after injury limited him to six appearances in 2018. McMahon was ranked No. 76 overall in Baseball America's list of the top 500 MLB Draft-eligible prospects in 2017.
  - Sophomore Daniel Federman's team-leading 2.25 ERA.ranked ninth in the ACC among pitchers with 20.0+ innings.

## **USA TODAY PRESEASON POLL**

- 1) Louisiana State
- 2) Vanderbilt
- 3) Florida\*
- 4) Texas Tech
- 5) Oregon State
- 6) North Carolina\*
- 7) UCI A
- 8) Louisville\*
- 9) Stanford
- 10) Mississippi
- 11) Florida State\*
- 12) Arkansas
- 13) Georgia
- 14) East Carolina
- 15) Mississippi State
- 16) Texas
- 17) Texas Christian
- 18) Baylor
- 19) Clemson
- 20) Auburn
- Oklahoma State 21)
- 22) Coastal Carolina
- 23) NC State\*
- 24) Cal State Fullerton
- 25) Michigan
  - \* indicates 2019 opponent

## LAST TEN MATCHUPS (Florida, 8-2)

2/25/18 Miami 2, Florida 0 (Coral Gables) 2/24/18 Florida 8, Miami 2 (Coral Gables) 2/23/18 Florida 7. Miami 3 (Coral Gables) 2/26/17 Florida 6, Miami 2 (Gainesville) 2/25/17 Florida, 2, Miami 0 (Gainesville) Florida 1, Miami 0 (Gainesville) 2/24/17 2/28/16 Florida 7, Miami 2 (Coral Gables)

2/27/16 Miami 5, Florida 3 (Coral Gables) 2/25/16 Florida 5, Miami 0 (Coral Gables) **6/17/15** Florida 10, Miami 2 (Omaha, Neb.)

### **2019 ACC PRESEASON POLL**

**Atlantic Division** 1. Louisville (7) - 90

2. Florida State (6) - 86

3. Clemson (1) - 71

4. NC State - 53

5. Wake Forest - 49

6. Notre Dame - 24

7. Boston College - 19

**Coastal Division** 1. North Carolina (13) - 97

2. Virginia (1) - 64 Duke - 64

4. MIAMI - 61

5. Georgia Tech - 59

6. Pitt - 24 7. Virginia Tech - 23

### Overall Champion:

Louisville

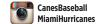
### BASEBALL AMERICA TOP 25 - Wk 1

- Vanderbilt
- Louisiana State
- 2) 3) **UCLA**
- 4) Florida\*
- 5) North Carolina\*
- 6) Florida State\*
- Stanford
- 8) Texas Tech
- 9) Mississippi State
- 10) Oregon State
- 11) East Carolina
- 12) Louisville\*
- 13) Mississippi
- 14) Clemson
- 15) Georgia
- 16) **Baylor**
- 17) Arkansas
- 18) Auburn
- 19) **Texas**
- 20) Michigan
- 21) Southern Mississippi
- 22) Duke\*
- 23) Coastal Carolina
- 24) Texas Christian
- 25) **UC** Irvine
  - \* indicates 2019 opponent

### **COLLEGIATE BASEBALL POLL - Wk 1**

- Louisiana State
- 2) Vanderbilt
- 3) UCI A
- 4) Texas Tech
- 5) Stanford
- 6) Florida\*
- Oregon State
- 8) North Carolina\*
- 9) Florida State\*
- 10) Coastal Carolina
- 11) Georgia
- 12) Louisville\*
- 13) Mississippi
- 14) Texas
- 15) Clemson
- 16) Texas Christian
- 17) Cal State Fullerton
- 18) Oklahoma State
- 19) Georgia Tech\*
- 20) Duke\* 21) **Baylor**
- 22) NC State\*
- 23) Arkansas 24) Arizona
- 25) Mississippi State
  - \* indicates 2019 opponent





## **RIVALRY WEEKEND NEWS & NOTES**

## THREE FRESHMEN AMONG NATION'S BEST

- Baseball America rated three Miami freshmen among the Top 50 for the 2019 season: RHP Slade Cecconi was #12, LHP/UT JP Gates ranked #16 and C Adrian Del Castillo came in at #31.
- Cecconi, who was drafted by the Baltimore Orioles in the 38th round, will open the season as Miami's midweek starter.
- Gates is penciled in as the closer and will also get at-bats as a designated hitter and pinch hitter.
- Del Castillo, who was a 36th round pick of the White Sox, projects as a middle of the order bat that can play a variety of positions.

### **EXPERIENCED YOUTH**

- Miami's roster features 25 underclassmen, tied for most in the ACC with Notre Dame.
  - The Canes have zero seniors and seven juniors on the 2019 roster.
- Nine sophomores on the 2019 roster appeared in 20+ games in 2018, with eight on the current roster starting at least 21 games a vear ago.
- Shortstop Freddy Zamora started all 54 games, while INF Willy Escala (53), C Isaac Quiñones (44), INF Raymond Gil (34), OF Tony Jenkins (35), INF Alex Toral (28), OF Dylan Cloonan (24) and C Michael Amditis (21) each made over 20 starts in 2018.

### FRESHMEN FEAST ON OPENING WEEKEND

- Freshmen Anthony Vilar and Adrian Del Castillo emerged as key hitters for the Hurricanes on opening weekend against Rutgers.
- Vilar started all three games at second base and went 7-for-11 on the weekend, tying with Del Castillo for the team lead in hits. The left-handed hitting infielder led the team with four doubles and had four RBI, while scoring eight runs and drawing a pair of walks.
- Del Castillo served as Miami's DH and was the cleanup hitter in all three games. The lefty tallied seven hits, a pair of doubles, scored four runs and racked up a team-high seven RBI.
- Freshmen outfielders **Jordan Lala** and **Chet Moore** started all three games against Rutgers, while fellow freshmen **Slade Cecconi**, JP Gates and Luis Tuero also made their UM debuts.

### ZAMORA LOOKING FOR BIG SECOND YEAR

- Freddy Zamora started hot, going 3-for-4 with two doubles, a home run and four RBI on opening weekend.
- A Freshman All-American and ACC All-Freshman team selection in 2018, Zamora leads all returning hitters in nearly every offensive category, including average (.303), at bats (211), runs (32), hits (64), doubles (12), triples (4), RBI (28), total bases (87), slugging percentage (.412), walks (24) and steals (20).

### **NEW FACES IN NEW PLACES**

- Miami has 13 newcomers on the 2019 roster, with 10 freshmen and three JUCO transfers joining the 18 letterwinners from a year ago.
- Freshmen Slade Cecconi, JP Gates, Adrian Del Castillo and **Anthony Vilar** figure to play major roles early, while JUCO transfer OF Chad Crosbie and RHPs Tyler Keysor and Mark Mixon are expected to contribute from the start of the season.

## **2018 RETURNING TEAM LEADERS**

## **OFFENSE**

**PITCHING** 

Average: Zamora (.303) Games Plaved: Zamora (54) Games Started: Zamora (54) At Bats: Zamora (211) Runs: Zamora (32) Hits: Zamora (64) Doubles: Zamora (12) Triples: Zamora (4) Home Runs: Gil (3) Total Bases: Zamora (87) Slugging: Zamora (.412)

Runs Batted In: Zamora (28)

Walks: Zamora (24) **On-Base**: Paige (.448) Steals: Zamora (20)

ERA: Federman (2.25) Wins: McKendry (7) Losses: McKendry (6) **Appearances**: Federman (23) **Starts:** McKendry (14) **Complete Games**: Federman/McKendry (1) Saves: --- (0) **Innings**: McKendry (87.0)

Runs Allowed: McKendry (44) Earned Runs Allowed: McKendry (34) Walks: McKendry (33) Strikeouts: McKendry (114) Wild Pitches: McKendry (11) **B/AVG**: Veliz (.188)

Hits Allowed: McKendry (79)

### THE LAST TIME A HURRICANE...

Had Six Hits in a Game...

Five Hits...

Two Hits in One Inning...

Led Off Game with HR....

Hit Three HR's in a Game... Two HR's...

Hit Two HR's in One Inning...

Hit Pinch Hit HR...

Hit Inside the Park HR... Hit Grand Slam...

Hit for the Cycle...

Recorded 10 RBI in One Game...

Nine RBI... Eight RBI... Seven RBI... Six RBI...

Carl Chester (3/21/2015 vs. Wake Forest) **Back-to-Back Games with Leadoff HR...** Charlton Jimerson (6/09/2001, 6/11/2001) Mark Sobolewski (3/18/2008 vs. Cornell) George Iskenderian (6/12/2015 vs. FAU) Zack Collins (3/6/2016 vs. Manhattan) David Thompson (5/15/2015 vs. Georgia Tech) Romy Gonzalez (5/5/2017 vs. Bethune-Cookman) Kevin Brown (3/16/1999 vs. Ohio State) Johnny Ruiz (4/8/2017 vs. Duke) Paco Figueroa (5/8/2005 vs. Jacksonville) Michael Burns (4/22/2017 vs. Florida State) Gaby Sanchez (5/2/2003 vs. Pace)

> Kevin Brown (5/27/2001 vs. Stetson) David Thompson (5/15/2015 vs. Georgia Tech) Danny Valencia (4/9/2005 vs. Virginia) Michael Burns (3/12/2017 vs. Georgia Tech) Jacob Heyward (5/16/2015 vs. Georgia Tech)

Threw Complete Game Shutout... Thomas Woodrey (5/14/2015 vs. Georgia Tech) Recorded Back-to-Back CG's... David Gil (5/12/2000, 5/27/2000) Recorded CG 1-Hit S/O... Thomas Woodrey (5/14/2015 vs. Georgia Tech) Recorded a Perfect Game... Javi Salas (3/4/2014 vs. Villanova) Recorded a No-Hitter (non-PG)... Alex Fernandez (3/18/1989 vs. Maine)

Struck Out 10 Batters... Evan McKendry (5/16/2017 vs. FGCU) Recorded Three-Pitch Inning... Chris Hernandez (6/2/2010 vs. Florida) Recorded Three Pickoffs in a Game... Brian Walker (3/16/2001 vs. East Carolina)







## **RIVALRY WEEKEND NEWS & NOTES**

## THE DESTINATION IS THE SAME: OMAHA

- Miami made its second straight trip to the **College World Series** in **2016**, marking the program's 25th all-time trip to Omaha, Neb.
- Miami's 25 College World Series trips are the second-most of any program in the country. The Hurricanes have won 48 games in the College World Series, the fourth-most of any program; Miami's four national championships rank fifth-most.
- Since the NCAA began award national seeds prior to 1999, Miami has been **among the top eight seven seasons: 1999** (#1), **2001** (#2), **2003** (#8), **2004** (#3), **2008** (#1), **2015** (#5) and **2016** (#3).

### **RECRUITING CLASS AMONG NATION'S ELITE**

- The University of Miami's recruiting class was ranked among the nation's best by a number of publications heading into 2019.
  - Miami's class was ranked as the No. 8 class by DI Baseball and the

10th-best group nationwide by Baseball America in their yearly rankings.

## AMDITIS & McKENDRY LEADING THE WAY

• The University of Miami players and coaches combined to select junior RHP **Evan McKendry** and redshirt sophomore C **Michael Amditis** as team captains for the 2019 season.

## THREE CANES PICK 'THE U' OVER 'THE SHOW'

- Freshmen **Adrian Del Castillo** (36th round, White Sox), **Anthony Vilar** (37th round, Cubs) and **Slade Cecconi** (38th round, Orioles) all spurned professional overtures for a career at Miami after being selected in the 2018 MLB Draft.
- Cecconi (#2), Del Castillo (#8) and Vilar (#48) were among the Top 50 Impact Freshmen in the ACC according to D1Baseball.com. Freshman LHP/UT **JP Gates** was ranked 10th among ACC freshmen.

## **MIAMI IS #MLBU**

No school in the ACC has had more players drafted than Miami, which has seen 288 players picked into the professional ranks - including six in 2018. Since 1991, UM has produced 185 draft picks - 22 more than the next-highest ACC total (163, Clemson).

## "FROM THE CORNER OF PONCE & SAN AMARO"

- For the fourth consecutive season, every single one of the Miami Hurricanes' home baseball games at Mark Light Field will be broadcast and carried live on ACC Network Extra.
- 790 The Ticket (WAXY-AM) and 560 WQAM will be carrying 15 regular season games as well as all postseason baseball, including the ACC Championship and NCAA tournament. Joe Zagacki, the Voice of the Hurricanes, will be carrying those games on 790 The Ticket and 560 WQAM.
- WVUM 90.5 FM, the student radio station at Miami, carries every Hurricanes Baseball game, home and away. They are live on local airwaves and also at WVUM.org.
  - 990 AM ESPN Deportes will carry nine games in Spanish in 2019.

## **D1 BASEBALL TOP 25**

- 1) Vanderbilt
- 2) LSU
- 3) Texas Tech
- 4) UCLA
- 5) Florida\*
- 6) North Carolina\*
- 7) Oregon State
- 8) Louisville\*
- 9) Georgia
- iqqississim (01
- 11) East Carolina
- 12) Stanford
- 13) Florida State\*
- 14) Mississippi State
- 15) Baylor
- 16) Arkansas
- 17) Michigan
- 18) Texas Christian
- 19) Oklahoma State
- 20) Wake Forest\*
- 21) Coastal Carolina
- 22) Auburn
- 23) Texas
- 24) Clemson
- 25) Cal State Fullerton

### **ACC YEAR-BY-YEAR RECORDS**

2018	16-13	Third Place, Coastal
2017	16-13	Third Place, Coastal
2016	21-7	First Place, Coastal
2015	22-8	First Place, Coastal
2014	24-6	First Place, Coastal
2013	14-16	Fifth Place, Coastal
2012	16-14	Third Place, Coastal
2011	19-10	Fourth Place, Coastal
2010	20-10	Third Place, Coastal
2009	18-12	Third Place, Coastal
2008	23-5	First Place, Coastal
2007	17-13	Third Place, Coastal
2006	17-13	Fourth Place, Coastal
2005	19-10-1	Third Place, ACC*

<sup>\*</sup> no Atlantic / Coastal division split

# **GAME-WINNING HITS/RBI**

DATE	OPP.	PLAYER	HIT / RBI	INNING			
2/15	Rutgers	Zamora	2B / 1 RBI	B-1			
2/16	Rutgers	Toral	HR / 2 RBI	B-4			
2/17	Rutgers	Vilar	2B / 1 RBI	B-3			

# **HOME RUN TRACKER (5)**

DATE	OPP.	PLAYER	RUNS	INNING
2/15	Rutgers	Zamora	2	B-2
2/16	Rutgers	Toral	2	B-6
2/17	Rutgers	Toral	2	B-4
2/20	FAU	Toral	1	B-6
2/15 2/16 2/17 2/20 2/20	FAU	Toral	1	B-8





<sup>\*</sup> indicates 2019 opponent

# **2019 MIAMI HURRICANES BASEBALL**

# **PITCHER PROFILES**

## 4 • DYLAN CLOONAN

- 6-2 195 SO Cutler Bay, Fla. Westminster Christian
- · Potential lefty relief option who primarily plays outfield
- Saw action in four games on the mound in 2018
- Posted 6.23 ERA over 4.1 innings pitched as a freshman
- Four-year letterwinner at Westminster Christian
- Helped lead team to 2015 state championship sophomore year
- Served as team captain and was first-team All-Dade in 2017
- Recorded 2.59 ERA with 24 strikeouts in 24.1 innings as pitcher

CLOONAN CAREER STATISTICS

YEAR	ERA	W-L	APP	IP	Н	R	ER	BB	SO	SV	B/AVG
2018	6.23	0-0	4	4.1	6	7	3	5	2	0	.316
CAREER	6.23	0-0	4	4.1	6	7	3	5	2	0	.316

### CLOONAN CAREER HIGHS

Innings: 6.1, vs. Georgia Tech. 5/23/2017 Hits: 4, six times (last at Virginia, 5/14/2017) Runs: 4, twice (last vs. Pittsburgh, 5/13/2016) Earned Runs: 4, twice (last vs. Pittsburgh, 5/13/2016) Strikeouts: 10, vs. Georgia Tech, 5/23/2017 Walks: 3, three times (last at Virginia, 5/10/2017-2)

### CLOONAN GAME-BY-GAME

### FRESHMAN (2018)

DAIL	OPPO.	W-L	GS	IP.	_ н_	R	ER	BB	50	SV	<u>NP</u>
2/21	MIzzou			0.1	0	0	0	1	0		9
2/14	Florida			1.1	2	2	2	1	0		19
3/3	Maine			2.1	3	2	1	1	1		37
2/21 2/14 3/3 4/13	@Clemsor	1		0.1	1	3	0	2	1		19

### 36 • JEREMY COOK LHP

- 6-1 195 SO Weston, Fla. Flanagan
- · Returns as left-handed specialist out of the pen in 2019
- Pitched in 22 games as a freshman, posting 4.58 ERA in 19.2 IP
- Four-year varsity letterwinner at Flanagan, impressive HS career
- Named first-team all-county during junior year by Sun Sentinel
- Second-team all-county by Miami Herald in junior & senior year
- Finished high school career with 13-3 record and 134 strikeouts

### COOK CAREER HIGHS

Innings: 3.0, vs. Maine, 3/3/2018 Hits: 3. vs. FIU. 4/25/2018

Runs: 2, three times (last vs. Bethune, 5/6/2018) Earned Runs: 2, twice (last at FSU, 4/28/2018) Strikeouts: 2. five times (last vs. FIU. 4/25/2018)

Walks: 3. vs. Rutgers, 2/17/2018

### COOK GAME-BY-GAME

### FRESHMAN (2018)

DATE	OPPO.	W-L	GS	IP	Н	R	ER	BB	SO	SV	NP
2/17	Rutgers			1.0	1	2	2	3	1		31
2/18	Rutgers			0.2	0	0	0	2	1		15
2/21	MIzzou			0.2	0	0	0	2	0		21
2/24	Florida			0.2	0	0	0	2	0		23
2/28	@FAU			0.2	0	0	0	0	2		12
3/2	Maine			0.2	1	0	0	0	0		12
3/3	Maine			3.0	2	0	0	1	2		40
3/7	@FIU			0.1	0	0	0	0	0		2
3/17	@Duke			1.0	1	1	1	1	2		19
3/18	@Duke			0.1	1	0	0	0	1		9
3/23	Virginia			2.1	0	0	0	1	1		29
3/25	Virginia			1.1	2	0	0	1	0		21
3/30	@Ga Tech			0.2	2	1	1	0	1		16
3/31	@Ga Tech			0.0	2	1	1	1	0		7
4/6	UNC			0.2	1	0	0	0	0		22
4/7	UNC			1.0	0	0	0	0	2		11
4/21	Pitt (1)			1.1	2	1	1	0	1		24
4/25	FIU			1.1	3	1	1	0	2		27
4/28	@FSU			0.0	0	2	2	2	0		11
5/5	Bethune			0.0	0	0	0	1	0		7
5/6	Bethune			1.0	2	2	1	1	1		18
5/13	@Va Tech			1.0	1	0	0	2	1		23

### 99 • DANIEL FEDERMAN

6-0 • 200 • FR • Pembroke Pines, Fla. • Archbishop McCarthy

- Will be a key late inning arm for the Canes in 2019
- Named 2018 Freshman All-American by Collegiate Baseball
- Led 2018 Canes with a 2.25 ERA in 60.0 IP with 54 strikeouts
- Four-year varsity letterwinner at Archbishop McCarthy #348 by Perfect Game in its top-400 freshmen rankings
- Helped lead team to three state championships & national title

### FEDERMAN CAREER STATISTICS

YEAR	ERA	W-L	APP	IP	Н	R	ER	BB	SO	SV	B/AVG
2018	2.25	2-4	23	60.0	45	27	15	22	54	0	.203
2019	6.00	0-0	2	3.0	4	3	2	1	3	0	.308
CAREER	2.43	2-4	25	63.0	49	30	17	23	57	0	.209

### **FEDERMAN CAREER HIGHS**

Innings: 8.0, at FGCU, 3/28/2018 Hits: 6, vs. FAU, 3/21/2018 Runs: 4, vs. FAU, 4/4/2018 Earned Runs: 4, vs. FAU, 4/4/2018 Strikeouts: 7, at FGCU, 3/28/2018

Walks: 2, six times (last at Virginia Tech, 5/13/2018)

### FEDERMAN GAME-BY-GAME

### SOPHOMORE (2019)

DATE	OPPO.	W-L	GS	IP	Н	R	ER	BB	SO	SV	NP
2/16	Rutgers			1.0	0	0	0	0	1	0	8
2/17	Rutgers			2.0	4	3	2	1	2	0	34

### FRESHMAN (2018)

DATE	OPPO.	W-L	GS	IP	Н	R	ER	BB	S0	SV	NP
2/16	Rutgers			2.0	0	0	0	2	2		34
2/18	Rutgers			2.2	2	0	0	0	1		48
2/21	MIzzou			1.0	1	0	0	1	1		25
2/23	Florida			2.0	2	2	1	1	1		40
2/28	@FAU			1.2	0	0	0	0	2		14
3/2	Maine			0.2	0	2	0	1	1		14
3/3	Maine			2.0	2	1	1	1	2		41
3/7	@FIU	L		2.2	1	1	1	0	2		30
3/10	ND (2)			2.0	2	0	0	1	3		34
3/14	@UCF	W	*	5.0	3	3	1	2	5		76
3/21	FAU		*	6.0	6	3	2	2	5		96
3/28	@FGCU	L	*	8.0	4	1	0	0	7		93
4/4	FAU	L	*	4.0	5	4	4	2	4		68
4/7	UNC			2.2	3	2	2	1	1		44
4/14	@Clemson	(2)		2.1	2	0	0	1	2		37
4/18	FGCU			1.0	1	0	0	1	2		23
4/20	Pitt	L		2.0	1	1	1	0	3		21
4/25	FIU			1.0	0	0	0	0	2		11
4/28	@FSU			1.0	2	3	0	0	3		24
5/5	Bethune			2.2	3	2	1	1	1		44
5/6	Bethune			2.1	1	0	0	2	1		41
5/11	@Va Tech	W		2.1	1	0	0	1	0		29
5/13	@Va Tech			3.0	3	2	1	2	3		52

### 10 · JP GATES

RHP

LHP/UT

- 6-1 210 FR Brooksville, Fla. Nature Coast
- Impressive lefty opened the season as the Hurricanes' closer
- Two-way player with a powerful lefty bat that can play 1B & DH
- Named No. 16 freshman nationally by Baseball America
- Ranked No. 10 Impact Freshman in ACC by D1 Baseball
- 2018 Perfect Game All-American
- Posted 1.05 ERA, nine wins, six CG, 135 K over 14 starts (80 IP)
- Threw a perfect game in HS in which all 15 outs were strikeouts

### **GATES CAREER STATISTICS**

YEAR	ERA	W-L	APP	IP	Н	R	ER	BB	SO	SV	B/AV0
2019	0.00	0-0	1	1.0	1	0	0	0	3	0	.250
CAREER	0.00	0-0	1	1.0	1	0	0	0	3	0	.250

### GATES CAREER HIGHS

Innings: 1.0. vs Rutgers, 2/16/19 Hits: 1, vs Rutgers, 2/16/19 Runs: 0, vs Rutgers, 2/16/19 Earned Runs: 0, vs Rutgers, 2/16/19 Strikeouts: 3, vs Rutgers, 2/16/19 Walks: 0, vs Rutgers, 2/16/19

### GATES GAME-BY-GAME

### SOPHOMORE (2019)

DATE	OPPO.	W-L	GS	IP	Н	R	ER	BB	SO	SV	NP
2/16	Rutgers			1.0	1	0	0	0	3	0	18

# 47 • TYLER KEYSOR

6-5 • 225 • JR • Windermere, Fla. • Eastern Florida State College

RHP

**IHP** 

- · Hard-throwing RHP will be in the mix to throw late innings
- Has thrown two scoreless innings, allowing just three runners
- Played two seasons at EFSC, appearing in 29 games
- Went 5-5 with a 2.32 ERA and 80 Ks over 14 outings in 2018
- Was ranked a Top 50 JUCO Prospect for the 2018 class

### KEYSOR CAREER STATISTICS ERA W-L APP IP H R ER BB SO SV B/AVG

CAREER	0.00	0-0	2	2.0	3	0	0	0	1	0	.333
2019	0.00	0-0	2	2.0	3	0	0	0	1	0	.333

### KEYSOR CAREER HIGHS

Innings: 1.0, twice (last vs FAU, 2/20/19) Hits: 2. vs Rutgers, 2/16/19 Runs: 0. twice (last vs FAU, 2/20/19) Earned Runs: 0, twice (last vs FAU, 2/20/19) Strikeouts: 1, vs Rutgers, 2/16/19 Walks: 0. twice (last vs FAU, 2/20/19)

### KEYSOR GAME-BY-GAME

### JUNIOR (2019)

DATE	OPPO.	W-L	GS	IP	Н	R	ER	BB	SO	SV	NP
2/17	Rutgers			1.0	2	0	0	0	1	0	15
2/20	FAU			1.0	1	0	0	0	0	0	10

### 55 • BAILEY MANTILLA

6-1 • 240 • FR • Hialeah, Fla. • Plantation American Heritage

- Freshman southpaw will open the season as a lefty reliever
- Had a 2.05 ERA and 141 strikeouts over 116.1 IP in high school.







**RHP** 

# **PLAYER PROFILES**

## 22 • ALBERT MAURY, JR.

### RHP

### 6-2 • 200 • R-SO • Miami, Fla. • Belen Jesuit

- Will miss first two weeks due to injury but will be key in pen
- · Missed all of 2018 season due to Tommy John surgery
- Ranked third on team in appearances with 25 in 2017
- Struck out 16 batters in 27.1 innings, played key role in first year
- 7th inning go-to pitcher in 2017, joined Miami in January '17
  Finished senior year with Wolverines with 7-3 record & 2.02 ERA
- Earned All-Dade recognition from *Miami Herald* in final season

## MAURY, JR. CAREER STATISTICS

YEAR	ERA	W-L	APP	IΡ	Н	R	ER	BB	SO	SV	B/AVG	
YEAR 2017	3.62	3-1	25	27.1	26	12	11	15	16	0	.274	

### MAURY JR. CAREER HIGHS

Innings: 2.2, vs. Georgia Tech, 3/10/2017 Hits: 4, vs. Georgia Tech, 3/11/2017 Runs: 4, vs. Georgia Tech, 3/11/2017 Earned Runs: 4, vs. Georgia Tech, 3/11/2017 Strikeouts: 2, three times (last at NC State, 3/17/2017) Walks: 2, twice (last vs. Wake Forest, 4/1/2017)

### MAURY JR. GAME-BY-GAME

### TRUE FRESHMAN (2017)

DATE	OPPO.	W-L	GS	IP	Н	R	ER	BB	SO	SV	NP
2/19	Rutgers			2.1	3	0	0	0	0		25
2/24	@Florida			2.0	2	0	0	1	2		36
2/26	@Florida			1.0	1	1	1	0	0		15
3/1	@FAU			1.0	0	0	0	1	0		21
	artmouth			2.0	0	0	0	2	2		30
3/8	@FIU			1.0	0	1	0	1	0		18
3/10	Ga Tech	W		2.2	1	0	0	0	4		35
3/11	Ga Tech			0.2	4	4	4	1	0		24
3/14	Maine			0.0	2	0	0	0	0		11
3/17	@NC ST			1.1	0	0	0	1	2		20
3/17	@NC ST			0.2	2	1	1	0	0		10
3/25	@UNC			1.0	0	0	0	0	0		12
3/31	Wake			1.0	1	0	0	1	1		23
4/1	Wake			0.2	2	1	1	2	0		19
4/5 S	t. Thomas			0.2	0	0	0	1	0		12
4/8	Duke	W		2.0	0	0	0	0	2		33
4/10	Duke			0.1	1	0	0	0	0		9
4/12	FGCU	L		0.2	1	1	1	1	0		14
4/20	FAU			1.0	0	0	0	0	0		22
4/21	FSU			1.2	1	0	0	1	2		24
4/25	@FIU			1.2	2	2	2	1	0		30
4/26	FIU			1.0	2	1	1	1	1		27
4/29	@BC			0.1	0	0	0	0	0		4
4/30	@BC			0.1	1	0	0	0	0		7
5/20	VT	W		0.1	0	0	0	0	0		5

## 19 • MARK MIXON

### RHP

- 6-2• 180 JR Ponte Vedra, Fla. South Ga. State
- Sidewinding right-hander will be late inning option in 2019
- Threw a scoreless inning vs. FAU in Hurricane debut on Feb. 20
- Went 6-1 with 3.09 ERA & 92 Ks over 75.2 IP in 2018
- Named second team all-conference as sophomore at S. Ga. St.
- Went 2-1 with 15 Ks and one save as freshman in 2017.

### MIXON CAREER STATISTICS

YEAR											
2019	0.00	0-0	1	1.0	0	0	0	1	0	0	.000
CAREER	0.00	0-0	1	1.0	0	0	0	1	0	0	.000

### MIXON CAREER HIGHS

MIXUN CAREER HIGHS
Innings: 1.0, vs FAU, 2/20/19
Hits: 0, vs FAU, 2/20/19
Runs: 0, vs FAU, 2/20/19
Earned Runs: 0, vs FAU, 2/20/19
Strikeouts: 0, vs FAU, 2/20/19
Walks: 1, vs FAU, 2/20/19

### MIXON GAME-BY-GAME

### JUNIOR (2019)

DATE	OPPO.	W-L	GS	IP	Н	R	ER	BB	SO	SV	NP	
2/20	FAU			1.0	0	0	0	1	10	0	16	

## 34 • DANIEL RIVERO

## RHP

### 6-3 • 215 • JR • Davie, Fla. • Pembroke Pines Charter

- Hard-thrower with strong stuff can be veteran arm out of pen
- Made just one appearance in injury-plagued 2018 season
- Immaculate inning vs. St. Thomas in '17 (8th): K'd the side / 9 pitches
- 1st UM immaculate inn. since Cesar Carrillo in '05 vs. Oral Roberts
- Struck out 171 batters and recorded 12 career wins in HS
- All-Broward by *Herald* and *Sun Sentinel* final year: 7-3, 2.00 ERA
   Father David Rivero is Chief of Police at University of Miami

### RIVERO CAREER STATISTICS

YEAR	ERA	W-L	APP	IP	Н	R	ER	BB	SO	SV	B/AVG
2017	8.38	0-0	7	9.2	10	9	9	6	13	0	.263
2018	27.00	0-0	1	0.1	0	1	1	2	1	0	.00
								_		_	

### RIVERO CAREER HIGHS

Innings: 2.0, three times (last at Virginia, 5/13/2017 [2])

Hits: 3, at Pittsburgh, 4/14/2017 [1]
Runs: 3, twice (last vs. FAU, 3/22/2017)
Earned Runs: 3, twice (last vs. FAU, 3/22/2017)
Strikeouts: 2, vs. FIU, 3/7/2017

Walks: 2, three times (last vs. Mizzou, 2/21/2018)

### RIVERO GAME-BY-GAME

### SOPHOMORE (2018)

DATE	OPPO.	W-L	GS	IP	Н	R	ER	BB	SO	SV	NP
2/21	Mizzou			0.1	0	1	1	2	1		17

### FRESHMAN (2017)

DATE	OPPO.	W-L	GS	IP	Н	R	ER	BB	SO	SV	NP
2/19	Rutgers			1.0	2	3	3	2	1		28
3/7	FIU			1.0	1	0	0	0	2		14
3/22	FAU			0.2	1	3	3	2	1		19
4/5 St	. Thomas			2.0	0	0	0	0	5		19
4/10	Duke			1.0	2	1	1	0	1		17
4/14	@Pitt (1)			2.0	3	2	2	1	2		37
5/13 @	0UVA (2)			2.0	1	0	0	1	1		33

# 32 • ALEX RUIZ

6-1• 200 • R-FR • Miami, Fla. • Westminster Christian

- Missed entire 2018 season due to Tommy John surgery
- Three-year varsity letterwinner at Westminster Christian
- Older brother Johnny was four-year player at Miami (2014-17)
- Helped lead team to 2015 state championship at Westminster

# 17 • JOE SPARBER RHP

6-1• 210 • SO • Lincroft, N.J. • Christian Brothers Academy

- Converted to pitching after spending 2018 season at catcher
- · Struck out six hitters in 6.1 IP in So. Fla. Collegiate Baseball League
- Two-year varsity letterwinner at Christian Brothers Academy
- Helped lead team to state championship and 22-3 record in 2017
- Four-year varsity basketball letterwinner; intends to major in bio

## 0 • GREG VELIZ

6-2 • 200 • JR • Key West, Fla. • North Broward Prep

- Power right-hander who has experience starting and relieving
- Recorded three strikeouts in each of his two outings in 2019
- Four-pitch mix / arguably has the best "stuff" on the team
- Was a 2018 Cape Cod League All-Star as a reliever
- Posted consectuive seasons with BAA below .200

### **VELIZ CAREER STATISTICS**

YEAR	ERA	W-L	APP	IP	Н	R	ER	BB	SO	SV	B/AVG
2017	3.38	6-4	12	61.1	36	23	23	33	66	0	.166
2018	3.12	0-1	5	17.1	12	11	6	14	26	0	.188
2019	1.80	0-0	2	5.0	4	1	1	4	6	1	.211
CAREER	3.23	6-5	19	83.2	52	35	30	51	98	1	.173

Innings: 8.0, vs Virginia Tech, 5/19/2017 Hits: 6, at Virginia, 5/13/2017 [2] Runs: 7, at Virginia, 5/13/2017 [2] Earned Runs: 7, at Virginia, 5/13/2017 [2] Strikeouts: 13, vs Virginia Tech, 5/19/2017 Walks: 7, vs. Wake Forest, 5/26/2017

### VELIZ GAME-BY-GAME

**VELIZ CAREER HIGHS** 

### JUNIOR (2019)

D. I	ED	DD.		~ .	
DATE OPPO. W-L GS IP H R	ER	BB	30	SV	NF
2/16 Rutgers 3.0 1 0	0	3	3	1	51
2/20 FAU 2.0 3 1	1	1	3	0	38

### SOPHOMORE (2018)

DATE	OPPO.	W-L	GS	IP	Н	R	ER	BB	SO	SV	NP
2/17	Rutgers		*	3.0	2	2	2	5	5		84
2/24	Florida	L	*	5.1	4	4	1	3	5		102
3/3	Maine		*	4.0	3	1	1	5	8		97
3/10 N	lotre Dame			4.0	3	4	2	1	8		79
5/12 (	@Va Tech			1.0	0	0	0	0	0		9

### FRESHMAN (2017)

DATE	OPPO.	W-L	GS	IP	Н	R	ER	BB	SO	SV	NP
3/1	@FAU		*	4.0	5	2	2	2	5		79
3/7	FIU	L	*	5.1	2	3	3	3	7		83
3/15	Maine	W	*	5.0	1	0	0	4	6		99
3/22	FAU	W	*	5.2	3	1	1	2	7		91
3/29	@FGCU	L		6.1	3	1	1	3	4		101
4/5 St	. Thomas	W	*	5.1	5	2	2	1	6		93
4/12	FGCU		*	5.2	1	1	1	3	4		87
4/30	@BC	L	*	6.0	4	4	4	3	3		107
5/7	Bethune	W	*	6.0	2	1	1	2	6		96
5/13 @	DUVA (2)	L	*	1.2	6	7	7	3	1		52
5/19 V	a. Tech (2)	W		8.0	4	1	1	0	13		105
5/26	Wake	W		2.1	0	0	0	7	4		64





# **2018 MIAMI HURRICANES BASEBALL**

# HITTER PROFILES

## 24 • MICHAEL AMDITIS

5-10 • 190 • R-SO • Boca Raton, Fla.• Boca Raton

- · Team captain is the lone third-year hitter on 2019 roster
- · Played in 24 games during injury-plagued sophomore season
- Had four multi-hit games and three multi-RBI games in 2018
- Broke bone in left leg in 7th game and missed rest of fresh. year
- Ranked 1st on UM with .357 AVG, 2nd w/5 hits at time of injury
- Selected in 37th round of 2016 MLB Draft by Cleveland Indians
- Under Armour All-America Game selection during junior season

IAMDITIS	CAREER	STAT	ISTICS

YEAR	AVG	GP-GS	AB	R	Н	2B	3B	HR	RBI	SB-A
2017 2018 2019	.357	6-5	14	1	5	1	0	0	3	0-0
2018	.225	24-21	80	9	18	5	0	0	14	0-0
2019	.100	4-3	10	1	1	0	0	0	3	1-1
CAREER	.231	34-29	104	11	24	6	0	0	20	1-1

### AMDITIS CARFER HIGHS

At Bats: 5, at Virginia Tech, 5/12/2018 uns: 1, 10 times (last vs Rutgers, 2/16/2019) Hits: 3, twice (last at Virginia Tech, 5/12/2018) 2B: 2. at Virginia Tech. 5/12/2018

RBI: 3, four times (last at Virginia Tech, 5/13/2018)

## 4 • DYLAN CLOONAN

OF/LHP

6-2 • 195 • SO • Cutler Bay, Fla. • Westminster Christian

- Could see time both in outfield and on the mound in 2019
- Saw action in 34 games, making 24 starts as a freshman hitter
- Hit. 289 with 28 hits, four doubles, 14 RBI and slugged .402
- Four-year letterwinner at Westminster Christian, won states in '15 Served as team captain in 2017 and won team's slugger award
- Recognized with first-team All-Dade honors senior year

### CLOONAN CAREER STATISTICS

YEAR	AVG	GP-GS	AB	R	Н	2B	3B	HR	RBI	SB-A
2018	.289	34-24	97	11	28	9	1	0	14	1-3
2019	.000	<b>GP-GS</b> 34-24 1-0	2	0	0	0	0	0	0	0-3
CAREER	.283	35-24	99	11	28	9	1	0	14	1-3

### CLOONAN CAREER HIGHS

At Bats: 6, vs. Maine, 3/3/2018 Hits: 3, at Duke, 3/18/2018

RBI: 2, three times (last at Virginia Tech, 5/12/2018) Walks: 3, twice (last at Virginia Tech. 5/13/2018) Steals: 1. vs. Bethune-Cookman, 5/6/2018

### 35 • CHAD CROSBIE

OF

5-10 • 195 • JR • Mission Viejo, Calif. • Saddleback JC

- · Could see time both in corner outfield spots
- · Has a hit in two of his three games as a reserve
- Hit. 277 with 7 2B, 3 HR, 37 BB and .423 OBP at Saddleback in '18
- Spent 2017 at UC San Diego, where he hit .322, 10 2B & 2 HR
- Two-year letterwinner in HS: two-time All-CIF baseball team
- Also standout football player in HS, first team all-CIF
- Played RB and led team with CIF Championship in 2014

### CROSBIE CAREER STATISTICS

YEAR	AVG	GP-GS	AB	R	Н	2B	3B	HR	RBI	SB-A	
YEAR 2019	.500	3-0	4	0	2	0	0	0	1	0-0	
CAREER	.500	3-0	4	0	2	0	0	0	1	0-0	

### CROSBIE CAREER HIGHS

At Bats: 2, vs. Rutgers, 2/16/2019 Hits: 1, (twice (last vs. Rutgers, 2/17/2019) RBI: 1, vs. Rutgers, 2/15/2019

## 44 · ADRIAN DEL CASTILLO

5-11 • 205 • FR • Miami, Fla. • Gulliver Prep

- An impact middle of the order bat that can play all over the field
- Leads team in RBI and has hit safely over first four games in '19 Was Miami's top hitter in fall; Orange & Green World Series MVP
- Rated No. 31 freshman nationally by Baseball America
- Ranked No. 8 Impact Freshman in ACC by D1 Baseball
- 36th round pick of Chicago White Sox in 2018 MLB Draft
- First team All-Dade after he hit. 530 with 15 HR and 39 RBI in '18
- Hit .435 with six home runs in '17, Hit .449 with 8 HR in '16

### DEL CASTILLO CADEED STATISTICS

		GP-GS					3B	HR	RBI	SB-A
		4-4								0-0
CARFFI	<b>a</b> 400	4-4	20	5	8	3	Ο	٥	q	0-0

### **DEL CASTILLO CAREER HIGHS**

At Bats: 6, vs. Rutgers, 2/15/2019 Runs: 2, twice (last vs. Rutgers, 2/16/2019) Hits: 3, vs. Rutgers, 2/15/2019 2B: 1, three times (last vs. FAU, 2/20/2019)

RBI: 3, twice (last vs. Rutgers, 2/17/2019)

### 9 • WILLY ESCALA

INF

5-10 • 185 • SO • Miami, Fla. • South Dade

- Was Opening Day 3B after making 53 starts at 2B in '18
- Two of three hits in 2019 are for extra bases (12B and 13B)
- Hit .280 with 6 2B, 2 HR, 11 RBI, 7 SB and 25 runs scored in '18
- Ranked third on '18 team with 51 hits 63 total bases and 22 walks
- Four-year varsity letterwinner at South Dade Senior HS
- Batted .354 in senior year at South Dade; batted .377 as junior
- Helped lead team to state title in 2015 and three district titles
- Intends to major in business management; has three sisters

### **ESCALA CAREER STATISTICS**

YEAR	AVG	GP-GS	AB	R	Н	2B	3B	HR	RBI	SB-A	
2018	.280	54-53	182	25	51	6	0	2	11	7-14	
2019	.333	3-2	9	2	3	1	1	0	3	1-1	
CAREER	.283	56-55	191	27	54	7	1	2	14	8-15	

### **ESCALA CAREER HIGHS**

At Bats: 7, at Clemson, 4/13/2018 Runs: 3, vs. Bethune Cookman, 5/6/2018 Hits: 3, twice (last vs. Notre Dame, 5/22/2018) RBI: 3, vs Rutgers, 2/15/19

Walks: 2, three times (last vs. Bethune, 5/6/2018)

### 10 · JP GATES LHP/UT

6-1 • 210 • FR • Brooksville, Fla. • Nature Coast

- Two-way player with a powerful lefty bat that can play 1B & DH
- Named No. 16 freshman nationally by Baseball America
- Ranked No. 10 Impact Freshman in ACC by D1 Baseball
- 2018 Perfect Game All-American
- Had 22 extra-base hits, 10 2B, 10 HR and 48 RBI in high school
- Father, Jonathan, plaued baseball at Flagler College

## 16 • RAYMOND GIL

6-0 • 220 • SO • Miami, Fla. • Gulliver Prep

- Powerful corner infielder who is Miami's returning HR leader
- Had two hits and made #SCTop10 catch vs. FAU on Feb. 20
- Played in 46 games, making 34 starts as a freshman
- Hit. 234 with 6 2B, 3 HR, 19 RBI and 19 runs scored in 2018
- Selected in 37th round of 2017 MLB Draft by Oakland
- Ranked #60 by Perfect Game in its top-400 freshmen rankings
- 4-year letterwinner at Gulliver Prep: led team to 2 district titles
- Played w/Team USA 14U, 15U & 17U teams and won silver medal Recognized with Miami Herald All-Dade honors senior year
- Finished high school career with .350 average, 13 HRs & 80 RBI

### **GIL CAREER STATISTICS**

YEAR	AVG	GP-GS	AB	R	Н	2B	3B	HR	RBI	SB-A
2018	.234	46-34	128	19	30	6	1	3	19	3-4
2019	.429	3-2	7	1	3	1	0	0	1	0-0
CADEED		40.76	175	20	77	7	,	7	20	7.4

### **GIL CAREER HIGHS**

At Bats: 5, five times (last at Virginia Tech, 5/13/2018) Runs: 2. three times (last vs. Notre Dame, 5/22/2018) Hits: 3, three (last at Virginia Tech, 5/13/2018) RBI: 3, twice (last at at Virginia Tech, 5/13/2018) Walks: 2, twice (last at FAU, 2/28/2018)

### 51 • TONY JENKINS

OF

INF

6-0 • 190 • SO • Rockledge, Fla. • Holy Trinity Episcopa

- Opening Day CF started 2019 on four-game hit streak
- Recorded first career three hit games vs. FAU on Feb. 20
- Played in 35 games with 25 starts as freshman in 2018
- Had four multi-hit games and three multi-RBI games in 2018
- Stole 44 bases to break county record as a HS junior in 2016
- Full name is Matey Antonio Jenkins, Jr. but goes by 'Tony'

### JENKINS CAREER STATISTICS

VEAD	AVG	GP-GS	ΛD	D	ш	2D	ZD	ШΒ	DDI	CD_A
2018	.218	35-25	101	19	22	3	1	2	12	4-9
2019	.375	4-4	16	6	6	1	0	0	3	4-4
CADEED	270	70_20	117	25	28	1	1	2	11	8_17

### JENKINS CAREER HIGHS

At Bats: 5, three times (last vs Rutgers, 2/17/2019) Runs: 4, at Virginia Tech, 5/12/2018 Hits: 3, vs. FAU, 2/20/2019 HR: 2, at Virginia Tech, 5/12/2018 **RBI:** 4, at Virginia Tech, 5/12/2018 Walks: 3, twice (last at Virginia Tech, 5/12/2018)

### 28 • JORDAN LALA

0F

5-10 • 195 • FR • Tampa, Fla. • Steinbrenner

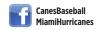
- · Speedy outfielder that can play all three spots
  - Started first four games of 2019 in LF; 2 SB vs. FAU on Feb. 20
- Missed the fall due to injury, but is ready to play on Opening Day
- Played varsity baseball all four years, hitting over. 400 in final 3 Was team captain in 2018 and team MVP in 2017 and 2018

### I ALA CADEED STATISTICS

YEAR		GP-GS		R	Н	2B	3B	HR	RBI	SB-A
2019	.364	4-4	11	5	4	1	0	0	1	2-2
CAREER	.364	4-4	11	5	4	1	0	0	1	2-2

## **LALA CAREER HIGHS**

At Bats: 4, twice (last vs Rutgers, 2/17/2019) Runs: 2, twice, (last vs FAU, 2/20/2019) Hits: 2, vs Rutgers, 2/15/2019 2B: 1, vs Rutgers, 2/15/2019 Walks: 2, vs Rutgers, 2/16/2019 SB: 2. vs. FAU. 2/20/2019







# PLAYER PROFILES

## 41 • CHET MOORE

OF

5-8 • 180 • FR • Hattiesburg, Miss. • Satellite Beach

- Versatile outfielder that can play all three spots
- Started all three games in RF vs. Rutgers on opening weekend
- One of the top hitters for the Hurricanes in the fall
- Team captain and All-Conference in 2017-2018
- Hit. 405 with 10 doubles and five homers as a senior in 2018
- Also played soccer and football at Satellite Beach

MOORE CAREER STATISTICS

YEAR	AVG	GP-GS	AB	R	Н	2B	3B	HR	RBI	SB-A	
2019	.286	3-3	7	1	2	0	0	0	1	0-0	
CADEED	286	7.7	7	1	2	Λ	Λ	Λ	1	0-0	

### MOORE CAREER HIGHS

At Bats: 3, twice (last vs Rutgers, 2/17/2019) Runs: 1, vs Rutgers, 2/15/2019 Hits: 1, twice (last vs Rutgers, 2/17/2019) RBI: 1, vs Rutgers, 2/17/2019 Walks: 1, vs Rutgers, 2/16/2019

### 13 • TYLER PAIGE

INF

5-8 • 180 • S0 • Miami, Fla. • Westminster Christian

- Versatile infielder that can play all over the diamond
- Saw action in 17 games, making four starts as a freshman Reached base at a .588 clip during ACC play in 2018
- Four-year varsity letterwinner at Westminster Christian
- Batted .330 with four home runs and 25 RBI junior year

PAIGE CAREER STATISTICS

YEAR	AVG	GP-GS	AB	R	Н	2B	3B	HR	RBI	SB-A	
2018	.111	17-4	18	4	2	0	0	0	4	1-2	
2019	.000	2-0	2	1	0	0	0	0	0	0-0	
CAREER	.100	19-4	20	5	2	0	0	0	4	1-2	

### PAIGE CAREER HIGHS

At Bats: 4, vs. UCF, 4/11/2018 Runs: 2 at Florida State 4/29/2018 RBI: 2, at Virginia Tech, 5/13/2018 Walks: 2, twice (lastvs. FGCU, 4/18/2018) Steals: 1, at Virginia Tech. 5/13/2018

### 40 • AUSTIN POLLAK INF/OF

5-9 • 185 • FR • Miami, Fla. • Miami Country Day

- Primarily a second baseman, but can also play the outfield
- Played six years of varsity baseball at MCD, four-time captain
- All-Dade honorable mention after hitting .415 with four HR in '18
- Father, Jay, played football at Northwestern

## 31 • ISAAC QUIÑONES

5-9 • 195 • SO • Pembroke Pines, Fla. • West Broward

- · Freshman All-American by Collegiate Baseball in 2018
- Hit .291 with 10 2B, 1 HR and 24 RBI while starting 44 at C
- Named 2018 Hurricanes' Rookie of the Year
- Three-year varsity letterwinner at West Broward High School
- Honorable Mention all-county Sun Sentinel & Miami Herald in '17
- Batted .293 with one home run and 19 RBI in final HS season
- Sister Rosali graduated from Miami, also has a brother, Ivan

QUIÑONES CAREER STATISTICS

YEAR	AVG	GP-GS	AB	R	Н	2B	3B	HR	RBI	SB-A
2018	.291	45-44	165	20	48	10	0	1	24	1-2
2019	.000	3-1	3	1	0	0	0	0	0	0-0
CAREER	.286	48-45	168	21	48	10	0	1	24	1-2

### **QUIÑONES CAREER HIGHS**

At Bats: 6, three times (last vs. Bethune, 5/6/2018) Runs: 1, 20 times (last at Virginia Tech, 5/13/2018) Hits: 3, three times (last vs. Bethune, 5/6/2018) RBI: 5. at Florida State, 4/29/2018 Walks: 2, three times (last at Virginia Tech, 5/11/2018)

### 43 • GABE RIVERA

5-11 • 215 • SO • Miami, Fla. • Miami Killian

- Powerful corner outfielder that can be a middle of the order bat
- Saw action in 22 games with 14 starts, hitting .224 with 5 XBH
- Had three multi-hit games and three multi-RBI games in 2018
- Three-year varsity letterwinner that led team to state title
- Named Class 9A player of the year and hitter of the year in 2017

RIVERA CAREER STATISTICS

YEAR	AVG	GP-GS	AB	R	Н	2B	3B	HR	RBI	SB-A
2018	.224	22-14	58	6	13	2	1	2	9	0-1
2019	.000	1-0	1	0	0	0	0	0	0	0-0
CAREE	.220	23-14	59	6	13	2	1	2	9	0-1

RIVERA CAREER HIGHS At Bats: 4, Eight times (last at Florida State, 4/27/2018)

Runs: 1, six times (last at Clemson, 4/14/2018 [1]) Hits: 3, three times (last vs. Bethune, 5/6/2018) RBI: 3. vs. North Carolina, 4/7/2018 Walks: 2. at Clemson, 4/13/2018

### 30 • ALEX TORAL

1B

OF

6-1 • 220 • SO • Davie, Fla. • Archbishop McCarthy

- Powerful bat was Opening Day starter at 1B
- Hit four homers over first four games; 2 HR on Feb. 20 vs. FAU
- Saw action in 33 games with 28 starts and three multi-hit games
- First Cane since Zack Collins to homer for first NCAA hit
- Four-year varsity letterwinner at Archbishop McCarthy
- Two-time Under Armour and Perfect Game All-American pick
- #2 overall prospect among college freshmen by Perfect Game
- Ranked No. 199 MLB Draft-eligible prospect by Baseball America
- Ranked No. 198 MLB Draft prospect by MLB Pipeline (MLB.com)
- Honor roll student all four years of high school business major

TORAL CAREER STATISTICS

YEAR	AVG	GP-GS	AB	R	Н	2B	3B	HR	RBI	SB-A
2018	.161	33-28	93	9	15	4	0	1	11	3-4
2019	<b>.</b> 375	4-4	16	7	6	0	0	4	7	0-0
CAREER	.193	37-32	109	16	21	4	0	5	18	3-4

### **TORAL CAREER HIGHS**

At Bats: 7, vs. Maine, 3/3/2018 Runs: 3. vs FAU. 2/20/2019 Hits: 3. twice (last vs. FAU. 2/20/2019) HR: 2, vs FAU, 2/20/2019 RBI: 3, twice (last vs. FAU, 2/20/2019)

# 38 • LUIS TUERO

Walks: 2, twice (last vs. Notre Dame, 3/10/2018)

OF/INF

5-11 • 180 • FR • Hialeah, Fla. • Monsignor Pace

- Versatile athlete that can play all over the infield and outfield
- Made first career start vs. FAU on Feb. 20, playing RF
- Helped Pace win Class 5A State Championship in 2018
- Batted .468 with one homer and 14 RBI as a senior
- Named to Miami Herald All-Dade Class 6A-2A First Team in 2018

TUERO CAREER STATISTICS

IULKU	CALL	TL SIV	113110							
YEAR	AVG	GP-GS	AB	R	Н	2B	3B	HR	RBI	SB-A
2019	.600	3-1	5	3	3	0	0	0	0	0-1
CAREER	.600	3-1	5	3	3	0	0	0	0	0-1

### **TUERO CAREER HIGHS**

At Bats: 3, vs. FAU, 2/20/19 Runs: 1, three times (last vs FAU, 2/20/2019) Hits: 2. vs. Rutgers, 2/15/19 Walks: 1, twice (last vs FAU, 2/20/2019)

# 27 • ANTHONY VILAR

INF

5-10 • 190 • FR • Miami, Fla. • Westminster Christian

- Opening Day starter at second base went 7-for-11 vs. Rutgers
- Leads team with four doubles and eight runs scored
- 37th round pick of Chicago Cubs in 2018 MLB Draft
- Team MVP and team captain as junior and senior at WCS
- Hit 457 with 12 HR as a senior and 500 with 10 HR as a junior
- .434 with 10 home runs, 59 RBI and 21 stolen bases in 2016
- Member of WCS state championship team in 2015
- Father, Henry, played baseball at Miami from 1990-91

**VILAR CAREER STATISTICS** 

YEAR	AVG	GP-GS	AB	R	Н	2B	3B	HR	RBI	SB-A
2019	.467	4-4	15	8	7	4	0	0	4	0-0
CARFFI	<b>R</b> .467	4-4	15	8	7	4	0	0	4	0-0

### **VILAR CAREER HIGHS**

At Bats: 5, vs Rutgers, 2/16/2019 Runs: 4, vs Rutgers, 2/17/2019 Hits: 4. vs Rutgers, 2/17/2019 2B: 2, vs Rutgers, 2/17/2019 RBI: 3, vs. Rutgers, 2/15/2019 Walks: 2, vs Rutgers, 2/15/2019

### 16 • FREDDY ZAMORA

6-1 • 190 • SO • Miami, Fla. • Miami Killian Senior

- Opening Day SS with All-America potential; Five-tool player
- Opened season with two 2B, a HR and 4 RBI vs. Rutgers (Feb. 15)
- Freshman All-American by Collegiate Baseball in 2018
- Named to 2018 ACC All-Freshman Team
- Started all 54 games as freshman, leading team in most categories
- Four-year varsity letterwinner at Miami Killian Senior
- Ranked #53 by Perfect Game in its top-400 freshmen rankings
- Helped lead team to district title and GMAC title senior year
- Earned 2017 and 2016 first-team All-Dade from Miami Herald
- Batted .430 during junior season and batted .400 senior year Father, Freddy, was a professional baseball player in Nicaragua

TAMODA CADEED STATISTICS

LANO	<u> </u>	IVEEIV 21	INI IV	1165						
YEAR	AVG	GP-GS	AB	R	Н	2B	3B	HR	RBI	SB-A
2018	.303	54-54	211	32	64	12	4	1	28	20-24
2019	.353	4-4	17	5	6	3	0	1	6	0-0
2010	707	FO FO	220	77	70	15		2	7.4	20.24

### ZAMORA CAREER HIGHS

At Bats: 6, three times (last at Virginia Tech. 5/13/2018) Runs: 3, twice (last at Virginia Tech, 5/12/2018) Hits: 4, twice (last at Clemson, 4/13/2018) 2B: 2, three times (last vs. Rutgers, 2/15/19) HR: 1, twice (last vs. Rutgers, 2/15/19) RBI: 4, vs. Rutgers, 2/15/19

Walks: 2, four times (last vs. Rutgers, 2/17/19)







# **U**

# 14 EVAN McKENDRY

## RHP

JR

## PEMBROKE PINES, FLA.

6-3. 200 LB.



2018 TEAM CAPTAIN
2018 ALL-ACC THIRD TEAM
2018 ALL-ACC ACADEMIC

**The McKendry Profile** 

**B/T:** R/R

High School: North Broward Prep

Career Record: 11-8

Career ERA: 3.76

Favorite Pitch: Slider

Favorite Sport (non-baseball): Football

Favorite Movie: 22 Jump Street
Favorite Actor: Kevin Hart

Favorite Band / Aritst: Drake

dvorite ballu / Aritst. Drake

Favorite Athlete (non-baseball): Mike White
Favorite Baseball Player: Jose Fernandez
Major: Business / Minor: Sports Administration

Sophomore (2018): Enjoyed breakout season on mound serving as one of team's weekend starters...Recognized with third-team All-ACC recognition...Earned three ACC Pitcher of the Week honors over course of season...Posted 7-6 record with 3.52 ERA.....Struck out team-high 114 batters in 87.0 innings...Allowed 34 earned runs and held opponents to .239 average...Compiled first 100-strikeout season by Miami pitcher since 2014...Struck out 10 or more batters in four of 14 starts and eight or more batters nine times...Finished 5-5 with 3.25 ERA and 82 strikeouts in 66.2 innings in ACC play...Earned first ACC Pitcher of the Week honor of career with six shutout innings and eight strikeouts vs. Florida (Feb. 25)...Struck out 10 batters and allowed just one run in win over Maine (March 4)...Improved to 3-1 with career-high 12 strikeouts across six innings in Game 1 of doubleheader vs. Notre Dame (March 10), earning ACC Pitcher of the Week honors for second time in three weeks...Tied career high with 12 strikeouts across seven shutout innings vs. Virginia (March 24) to earn fourth win, earning ACC Co-Pitcher of the Week honors...Picked up fifth win in first complete game of career in Game 1 of doubleheader at Clemson (April 14)...Allowed just one run and struck out five vs. Tigers...Struck out nine in 6.2 innings in loss vs. Pittsburgh (April 21)...Credited with sixth win with 8.0 innings at Virginia Tech (May 12) in final road start...Struck out eight Hokies...Shined in final start of season, striking out 11 – one shy of career high – and allowing zero earned runs in 6.2 innings against Boston College (May 18).

### 2017 ALL-ACC ACADEMIC

True Freshman (2017): Made 18 appearances with seven starts in first season...Posted 4-2 record and 4.10 ERA in 63.2 innings...Compiled 64 strikeouts and held opponents to .236 average in impressive rookie campaign...63.2 innings and 64 strikeouts were third-most on team...Made career debut with 1.2 innings of relief against Rutgers (Feb. 19)...Picked up first win of career with scoreless inning of relief at FAU (March 1)...Totaled 5.0 shutout innings with six strikeouts and no walks in first start of career at FIU (March 8)...Went 7.0 innings, struck out six batters, surrendered two runs and earned second win of career in start against Maine (March 14)...Fanned six batters in 4.1 innings of relief against Wake Forest (April 2)...Threw 6.0 innings and allowed two earned runs with six strikeouts in win over FAU (April 19)...Delivered efficient outing vs. UCF (May 10), striking out seven batters in 6.0 innings, but picked up loss...Compiled career-high 10 strikeouts over career-long-tying 7.0 shutout innings vs. FGCU (May 16) in final midweek start of season...Allowed just two hits and two walks against Eagles...Started ACC Championship opener vs. Georgia Tech (May 23) in Louisville, Ky., and surrendered five runs with four strikeouts in first start against ACC competition.

High School/Prep: Four-year varsity letterwinner...Ranked No. 236 player in high school class by Perfect Game...Finished senior season at North Broward Prep with 1.50 ERA and 74 strikeouts in 56.0 innings...Named to 2016 All-Broward First Team by Miami Herald...Recognized with first-team All-Broward 6A-2A honors by South Florida Sun Sentinel...Recorded 1.85 ERA with 66 strikeouts in 56.2 innings during junior year...2015 All-Broward second-team selection by Herald after junior season...2015 Honorable Mention All-Broward pick by Sentinel...Earned all-district recognition for final three years of high school.

**Personal:** Parents are Dan and Veronica McKendry...Has one brother, Brendan, who plays baseball at Flagler College...Intends to major in School of Business...Father Dan played collegiate soccer, mother Veronica member of college swimming & diving team.

### McKENDRY CAREER STATISTICS

YEAR				IP						SV	B/AVG
2017 2018 2019	4.10	4-2	18	63.2	57	37	29	27	64	0	.236
2018	3.52	7-6	14	87.0	79	44	34	33	114	0	.239
2019	3.00	1-0	1	6.0	4	3	2	1	8	0	.174
Career	3.73	12-8	33	156.2	140	84	65	61	186	0	.235

### McKENDRY CAREER HIGHS

Innings: 9.0, at Clemson, 4/14/2018

Hits: 9, (2x), last at Virginia Tech, 5/12/2018

Runs: 7 (3x), last vs. North Carolina, 4/7/2018

Earned Runs: 7, vs. North Carolina, 4/7/2018

Strikeouts: 12 (2x), last vs. Virginia, 3/24/2018

Walks: 4 (2x), last vs. North Carolina, 4/7/2018


DATE	OPPON.	W/L	IP	н	R	ER	BB	K	NP
2/18	Rutgers	1	3.1	4	7	4	2	8	67
	_	_						-	
2/25	Florida	W	6.0	2	0	0	2	8	87
3/4	Maine	W	6.0	5	1	1	3	10	105
3/10	Notre Dame (1)	W	6.0	2	0	0	2	12	105
3/17	@Duke	L	7.0	7	3	3	0	5	92
3/24	Virginia	W	7.0	3	0	0	3	12	114
3/31	@Georgia Tech	L	5.0	9	7	6	3	4	93
4/7	North Carolina	L	5.1	8	7	7	4	7	108
4/14	@Clemson (1)	W	9.0	6	1	1	2	5	121
4/21	Pitt (1)	L	6.2	3	2	2	2	9	107
4/28	@Florida State	L	6.0	6	4	2	3	9	105
5/5	Bethune-Cookma	n ND	5.0	8	5	5	2	6	84
5/12	@Virginia Tech	W	8.0	9	4	3	2	8	101
5/18	Boston College	W	6.2	7	3	0	3	11	122







7 CHRIS McMAHON SO RHP WEST CHESTER, PA. 6-2, 205 LB.



The McMahon Profile Favorite Pitch: Fastball

**B/T:** R/R **Favorite Sport (non-baseball):** Basketball

High School: West Chester Bayard Rustin Favorite Movie: The Sandlot

Career Record: 4-4 Favorite Actor: Will Ferrell

Career ERA: 3.38 Favorite Band / Artist: Meek Mill

Favorite Athlete (non-baseball): Kobe Bryant

Favorite Baseball Player: Chase Utley
Major: Business Management

True Freshman (2018): Made six appearances and four starts in first season...Posted 4.44 ERA and 18 strikeouts in 26.1 innings...Finished 1-1 in first year...Missed first month of season due to offseason meniscus surgery...Made career debut with 2.1 innings of relief at Georgia Tech (March 31)...Collected first two strikeouts of career against Yellow Jackets...Allowed three runs in 3.0 innings vs. FAU (April 4)...Made first start of career vs. UCF (April 11), scattering four hits in 4.2 scoreless innings...Delivered best start of career vs. FGCU (April 18), tossing 8.0 dominant frames and allowing just one run to pick up first win...Struck out eight batters vs. Eagles and issued zero walks in 89-pitch outing...Struck out four in 5.1 innings in loss vs. FIU (April 25)...Made final start of season at Virginia Tech (May 13), allowing three earned runs in 3.0 innings.

**High School/Prep:** Selected in 33rd round of 2017 Major League Baseball First-Year Player Draft by Atlanta...Three-year letterwinner at West Chester Rustin...Helped lead team to league championships all three seasons of high school...Earned first-team all-conference recognition each year of career...Named conference's "Player of the Year" in 2017...Went 8-0 on hill and finished with 0.77 ERA senior year...Batted .437 in final year and .417 in junior year...Ranked No. 76 overall in Baseball America's list of top 500 MLB Draft prospects...Also played basketball and soccer at West Chester...First-team all-conference selection in final season playing soccer.

Personal: Parents are Jim and Jo Anne...Intends to major in finance...Honor roll student all four years of high school.

### McMAHON CAREER STATISTICS

YEAR	<b>ERA</b>	W-L	APP	IP	Н	R	ER	BB	SO	SV	B/AVG
2018	4.44	1-1	6	26.1	25	15	13	9	18	0	.248
2019	1.80	1-0	1	5.0	3	1	1	2	4	0	<b>B/AVG</b> .248 .200
CAREER	4.02	2-1	7	31.1	28	16	14	11	22	0	.241

### McMAHON CAREER HIGHS

Innings: 8.0, vs. FGCU, 4/18/2018 Hits: 7, vs FIU, 4/25/2018 Runs: 5, vs FIU, 4/25/2018

Earned Runs: 4, vs FIU, 4/25/2018 Strikeouts: 8, vs. FGCU, 4/18/2018 Walks: 4, vs. UCF, 4/11/2018

	at Georgia Tech		IP	Н	R	ER	BB	K	NP		
1/4		ND	2.1	1	2	2	1	2	36		
", "	FAU	ND	5	3	3	0	2	51			
4/11	4	2	73								
4/18											
4/25	FIU*	L	5.1	7	5	4	2	4	103		
5/13	at Virginia Tech*	ND	3.0	6	4	3	2	0	69		





# **L**J

# 53 BRIAN VAN BELLE

## R-JR RHP

# PEMBROKE PINES, FLA.

6-2, 180 LB



The Van Belle Profile

**B/T:** R/R

High School: Archbishop McCarthy

Previous School: Broward College

Career Record: 0-0

Career ERA: N/A

Favorite Pitch: Circle Change-Up

Favorite Sport (non-baseball): Basketball

Favorite Movie: The Benchwarmers

Favorite Actor: Zach Galifianakis
Favorite Band / Aritst: Kodak Black

Favorite Athlete (non-baseball): Kobe Bryant

Favorite Baseball Player: Jacob DeGrom

Major: Sport Admnistration / Minor: Criminology

**Redshirt Junior (2019):** Made collegiate debut vs. Rutgers, earning his first Division I win after scattering five hits over six shutout innings while striking out five and walking just one (Feb. 17).

**Prior to Miami:** Spent three seasons at Broward College, missing first two due to injury...Named to 2018 FCSAA All-Academic Team...Helped Seahawks win Southern Conference Championship in 2018...Made 11 starts in 2018, going 5-1 with a 4.15 ERA and striking out 48 while walking 11 over 65 innings pitched.

High School: Played for four years at Archbishop McCarthy...Earned three varsity letters...2013 & 2015 FHSAA Class 6A state champions.

**Personal:** Parents are Mike and Jackie Van Belle...has two sisters, Kimberly and Lindsay...intends to major in sport administration.

### VAN BELLE CAREER STATISTICS

YEAR	<b>ERA</b>	W-L	APP	ΙP	Н	R	ER	BB	SO	SV	B/AVG
2019	0.00	1-0	1	6.0	5	0	0	1	5	0	.238
CAREER	0.00	1-0	1	6.0	5	0	0	1	5	0	.238

### **VAN BELLE CAREER HIGHS**

Innings: 6.0, vs. Rutgers, 2/16/2019 Hits: 5, vs. Rutgers, 2/16/2019 Runs: 0, vs. Rutgers, 2/16/2019 Earned Runs: 0, vs. Rutgers, 2/16/2019

**Strikeouts**: 5, vs. Rutgers, 2/16/2019 **Walks**: 1, vs. Rutgers, 2/16/2019

<u>Van</u>	Belle	In	2019

DATE	OPPON.	W/L	IP	Н	R	ER	BB	K	NP
2/17	Rutgers*	W	6.0	5	0	0	1	5	79

\* indicates game started; others are relief appearances





# 21 SLADE CECCONI FR RHP OVIEDO, FLA. 6-4, 212 LB.

Favorite Pitch: Located Fastball



The Cecconi Profile

**B/T:** R/R **Favorite Sport (non-baseball):** Football

 High School: Trinity Prep
 Favorite Movie: Forrest Gump

 Career Record: 0-0
 Favorite Actor: Johnny Depp

Career ERA: 0.00 Favorite Band/Artist: J. Cole and Drake

Favorite Athlete (non-baseball): LeBron James

Favorite Baseball Player: Max Scherzer

Major: Undeclared

True Freshman (2019): Made collegiate debut vs. Rutgers, allowing just two hits and striking out a pair over two innings of relief (Feb. 16).

High School: Selected in the 38th round of the 2018 Major League Baseball First-Year Player Draft by the Baltimore Orioles...2018 Under Amour All-American, 2018 Perfect Game All-American and 2018 Rawlings First Team All-American...Rated the No. 39 overall 2018 draft prospect by Perfect Game, No. 62 by MLB Pipeline...Five-year varsity letterman at Trinity Prep, where he was named Offensive Player of the Year in 2018 and team MVP in 2017.... Member of Team USA development program and 2018 40-man roster.

Personal: Parents are TJ and Kelly Cecconi...Has one brother, Cole...Intends to major in health sciences

### **CECCONI CAREER STATISTICS**

YEAR	<b>ERA</b>	W-L	APP	IP	Н	R	ER	BB	SO	SV	B/AVG
2019	2.57	1-0	1	7.0	6	3	2	0	7	0	.231
CAREER	2.57	1-0	1	7.0	6	3	2	0	7	0	.231

### **CECCONI CAREER HIGHS**

Innings: 5.0, vs. FAU, 2/20/2019 Hits: 4, vs. FAU, 2/20/2019 Runs: 3, vs. FAU, 2/20/2019

Earned Runs: 2, vs. FAU, 2/20/2019 Strikeouts: 5, vs. FAU, 2/20/2019 Walks: 0, twice (last vs. FAU, 2/20/2019)

Cecconi	In	20	19
			_

DATE	OPPON.	W/L	IP	н	R	ER	BB	K	NP
2/16	Rutgers	ND	2.0	2	0	0	0	2	38
2/20	FAU*	W	5.0	4	3	2	0	5	74

\* indicates game started; others are relief appearances









## 2019 Miami Hurricanes Season Stats Overall Statistics for Miami (FL) (as of Feb 20, 2019) (All games Sorted by Batting avg)



Record: 4-0 Home: 4-0 Away: 0-0 : 0-0

Player	***	gp-g+	•		h	20	*		194	₩	dot	bb			•	***	#	•	00-0H	po	٠	• 1	-
27 Anthony Vilor	.467	44	15	8	7	4	Û	٥	4	11	.733	3	1	6	ø	.679	٥	Ò	⊶	6	7		.929
44 Adrian Del Castillo	.400	4-4	20	5	8	3	0	0	9	11	.550	0	1	1	0	.429	0	0	0-0	0	0	0	.000
61 Tony Jenkine	.375	4-4	16	6	6	1	ø	٥	3	7	,438	2	ø	1	ø	.421	1	ø	4-4	10	1	1	917
30 Alex Toral	.375	4-4	16	7	6	0	0	4	7	18	1.125	3	1	5	0	.500	0	0	0-0	31	2	0 :	1.000
26 Jordan Lolo	.364	4-4	11	5	4	1	ø	٥	1	5	,455	4	1	3	1	.629	1	ø	2-2	7	0	0 :	1.000
2 Freddy Zamora	.353	4-4	17	5	6	3	0	1	6	12	.706	2	0	2	0	.421	0	0	0-0	4	8	1	.923
24 Michael Amditis	.100	4-3	10	1	1	٥	ø	٥	3	1	.100	3	ø	1	ø	.808	٥	ø	1-1	24	5	0 :	1.000
38 Luis Tuero	.600	3-1	5	3	3	٥	ø	۰	۰	3	.600	2	ø	ø	1	.714	۰	ø	0-1	3	0	0 :	1.000
35 Chad Crosbie	.500	3-0	4	0	2	0	0	0	1	2	.500	0	0	1	0	.500	0	0	0-0	0	0	0	.000
16 Raymond GII	.429	3-2	7	1	3	1	ø	٥	1	4	.571	۰	1	1	ø	.600	٥	ø	0-0	2	5	0 :	1.000
9 Willy Escala	.333	3-2	9	2	3	1	1	0	3	6	.667	1	0	5	0	.400	0	0	1-1	1	3	1	.800
41 Chet Hoore	.286	3-3	7	1	2	۰	ø	٥	1	2	.286	1	1	3	ø	.444	٥	ø	0-0	5	1	0 :	1.000
31 Isaac Quinones	.000	3-1	3	1	0	0	0	0	0	0	.000	1	0	3	0	.250	0	0	0-0	10	0	0 :	1.000
4 Dylan Cloonen	.000	1-0	2	۰	۰	۰	ø	٥	۰	۰	.000	۰	ø	2	ø	.000	٥	ø	0-0	0	0	0	.000
13 Tyler Paige	.000	2-0	2	1	0	0	0	0	0	0	.000	1	0	1	0	.333	0	0	0-0	0	0	0	.000
48 Gobe Rivera	.000	1-0	1	۰	۰	۰	ø	٥	۰	۰	.000	۰	ø	1	ø	.000	٥	ø	0-0	3	0	0 :	1.000
Totals	.352	4	145	46	51	14	1	5	39	82	.566	23	6	36	2	.455	2	0	8-9	108	34	5	.966
Opponents	.226	4	133	11	30	6	1	0	10	38	.286	10	2	37	1	.288	1	1	1-2	96	26	6	.953

LOB - Team (34), Opp (28). DPs turned - Team (2), Opp (8).

## (All games Sorted by Earned run avg)

Player	47	₩-1	ерр	<b>9</b>	9	aho	•	<b>I</b> p			46	bb	•	20	80	-	b/awg	wp		bic e		
68 Brian Von Belle	0.00	1-0	1	1	ø	0/0	٥	6.0	ş	۰	ø	1	8	•	۰	۰	,238	0	ø	٥	¢	ø
7 Chris McMahon	1.80	1-0	1	1	0	0/0	0	5.0	3	1	1	2	4	0	0	0	.200	0	1	0	0	0
0 Greg Veliz	1.80	0-0	2	ø	ø	0/0	1	5.0	4	1	1	4	6	1	۰	۰	.211	۰	ø	٥	ø	ø
21 Slade Cecconi	2.57	1-0	2	1	0	0/0	0	7.0	6	3	2	0	7	3	0	0	.231	0	1	0	1	1
14 Even McKendry	8.00	1-0	1	1	0	0/0	٥	6.0	4	3	2	1	8	2	۰	۰	.174	٥	ø	٥	ø	0
47 Tyler Keyeor	0.00	⊶	2	ø	ø	0/0	어	2.0	3	۰	0	۰	1	۰	٠	٥	.333	۰	ø	۰	ø	ø
10 JP Gates	0.00	0-0	1	0	0	0/0	0	1.0	1	0	0	0	3	0	1	0	.250	0	0	0	0	0
19 Mark Mixon	0.00	0-0	1	ø	ø	0,40	٥	1.0	ø	۰	ø	1	0	۰	٥	۰	.000	۰	ø	٥	ø	ø
99 Daniel Federman	6.00	0-0	2	0	0	0/0	0	3.0	4	3	2	1	3	0	0	0	.308	0	0	0	0	0
Totals	2.00	4-0	4	4	0	0/0	1	36.0	30	11	8	10	37	6	1	0	.226	0	2	0	1	1
Opponents	9.84	0-4	4	4	0	0/0	0	32.0	51	46	35	23	36	14	1	5	.352	7	6	0	2	0

PB - Teom (0), Opp (1). Pickaffs - Teom (1), Van Belle, B 1, Opp (1).









## 2016 Miami Hurricanes Baseball Overall Statistics for Miami (FL) (as of May 31, 2018) (All games Sorted by Batting avg)



Record: 28-26 Home: 19-14 Away: 8-11 Neutral: 1-1 ACC: 16-13

Player	-	OD-04	•		h	20	*	N	194	₩	dgte	bb			•	***	#	•	eb-ett	po	٠	٠	-
Dunny Reyes	.321	27-27	106	18	34	9	ø	5	19	58	.547	3	_	27	1	.845	2	¢	2-2	16	0		1.000
Freddy Zamora	.303	54-54	211	32	64	12	4	1	28	87	.412	24	6	18	3	.388	1	5	20-24	74	123	17	.921
Leone Quinomes	.291	45-44	165	20	48	10	ø	1	24	61	.370	17	8	49	7	.800	2	ø	1-2	291	23	1	,997
Dylan Cloonan	.289	34-24	97	11	28	9	1	0	14	39	.402	19	2	32	2	.415	0	2	1-3	38	1	2	.951
Willy Escolo	,280	53-53	182	25	51	6	ø	2	11	63	,346	22	8	64	1	.873	٥	8	7-14	183	151		,964
Romy Gonzalez	.273	52-52	198	35	54	8	2	4	30	78	.394	21	6	60	3	.358	1	2	22-26	49	63	5	.957
Michael Burns	.263	51-51	186	27	49		Ż	٥	21	61	,328	24	s	37	2	.863	٥	ø	6-9	96	5	2	,981
Raymond Gil	.234	46-34	128	19	30	6	1	3	19	47	.367	14	2	48	1	.317	1	3	3-4	217	35	8	.969
Tony Jenkine	.218	35-25	101	19	22	3	1	2	12	33	,327	21	3	36	3	.860	٥	1	4-9	43	0	1	.977
Hunter Tackett	.216	39-33	111	15	24	2	1	0	15	28	.252	15	4	41	1	.321	4	3	1-3	56	1	1	.983
Michael Perez	.197	26-21	76		15	1	Ż	2	9	26	.342	13	Ż	24	3	.826	1	ø	1-1	1	10	3	.706
Alex Toral	.161	33-28	93	9	15	4	0	1	11	22	.237	20	3	40	0	.322	2	0	3-4	226	13	3	.988
Kam Lane	.250	18-0	4	2	1	0	0	0	0	1	.250	0	0	1	0	.250	0	0	1-1	1	0	0	1.000
Michael Araditie	.225	24-21	80	9	18	5	ø	٥	14	23	,288	5	1	18	1	.273	2	Ż	0-0	100	13	5	.975
Gabe Rivera	.224	22-14	58	6	13	2	1	2	9	23	.397	5	4	19	1	.324	1	0	0-1	24	2	3	.897
Tyler Palge	.111	17-4	18	4	2	۰	ø	٥	4	2	.111	10	1	9	ø	.448	٥	1	1-2	16	15	1	,964
Connor Allen	.000	4-1	6	0	0	0	0	0	0	0	.000	0	1	5	0	.143	0	0	0-0	8	0	0	1.000
Joe Sperber	.000	4-0	1	۰	۰	۰	ø	٥	۰	۰	.000	۰	ø	1	ø	.000	٥	ø	0-0	2	1	0	1.000
Totals	.257	54	1821	259	468	85	15	23	240	652	.358	233	55	529	29	.356	17	24	73-105	1467	545	78	.963
Opponents	.239	54	1840	259	439	68	15	32	227	633	.344	212	41	472	31	.328	16	24	33-50	1448	495	53	.973


LOB - Team (448), Opp (407). DPs turned - Team (42), Opp (40).

### (All games Sorted by Earned run avg)

Pleyer	-	w-l	epp p	*	90	aho	•	No.			*	bb	•	20	*	No.	b/awa	WP		<b>b</b> k:		
Duniel Federmon	2.25	2-4	23	4	1	0/0	٥	60.0	45	27	15	22	54	5	1	4	.203		ø	٥	4	3
Jeb Bargfeldt	3.38	4-5	15 1	5	2	1/1	0	101.1	83	38	38	30	76	13	3	8	.224	2	7	1	1	3
Evan McKeadry	8.52	7-6	14 1	14	1	0/3	٥	87.0	79	44	34	33	114	12	5	2	.239	11	7	٥	2	4
Andrew Cabezas	3.96	6-4	19 1	.0	2	1/1	2	75.0	53	37	33	43	79	11	1	1	.198	10	8	1	2	4
Cooper Hammond	2.36	2-2	27	0	0	0/1	4	26.2	36	16	7	4	20	6	0	3	.333	0	2	0	2	2
Greg Veliz	8.12	0-1	5	4	ø	0/0	٥	17.1	12	11	6	14	26	۰	1	1	.188	4	3	1	1	1
Frankie Bartow	3.12	5-0	23	0	0	0/2	4	40.1	36	15	14	14	32	1	0	3	.242	4	3	0	0	3
Chris McNahon	4.44	1-1	6	4	ø	0/0	٥	26.1	25	15	13	9	18	7	2	2	.248	3	1	۰	ø	Ż
Jeremy Cook	4.58	0-0	22	0	0	0/0	0	19.2	21	11	10	20	18	2	1	2	.280	4	7	0	3	0
Dylux Cloonen	6.23	0-0	4	ø	ø	0/0	٥	4.1	6	7	3	5	2	1	۰	۰	.316	۰	ø	٥	ø	ø
Michael Mediavilla	7.52	0-3	16	3	0	0/0	0	26.1	35	30	22	15	31	6	1	5	.315	5	1	0	1	2
Duniel Epetein	14.54	1-0	7	ø	ø	0/0	٥	4.1		7	7	1	1	4	۰	1	.400	2	1	٥	ø	ø
Daniel Rivero	27.00	0-0	1	0	0	0/0	0	0.1	0	1	1	2	1	0	0	0	.000	0	1	0	0	0
Totals	3.74	28-26	54 5	54	6	6/4	10	489.0	439	259	203	212	472	68	15	32	.239	48	41	3	16	24
Opponents	4.06	26-28	54 5	54	0	5/5	13	482.2	468	259	218	233	529	85	15	23	.257	46	55	4	17	24

PB - Team (16), Anditie, M. 8, Quinones, I. 7, Opp (9), Pickoffe - Team (11), McKendry, E. 4, Bergfeldt, J 4, Federman, D. 1, Veliz, G. 1, Hammond, C. 1, Opp (9).











## 2018 Miami Hurricanes Baseball Conference statistics for Miami (FL) (as of May 18, 2018) (ACC games only Sorted by Batting avg)



Record: 16-18 Home: 9-5 Away: 7-8 ACC: 16-13

Player	-	gp-g+	•		h	20	*		194	₩	40%	bb			•	***	#	•	10-ett	po	٠	٠	-
Leone Quinomes	.306		111	14	34	6	Û	1	12	43	.387	8	6	34	6	.881	1	ø	1-2	179	14	0	1.000
Freddy Zamora	.302	29-29	116	16	35	5	2	1	15	47	.405	16	2	10	1	.396	0	2	12-15	44	65	6	.948
Willy Escolo	.299	29-29	107	15	32	4	ø	2	4	42	.393	7	3	32	1	.859	٥	4	2-7	40	81	4	.970
Hunter Tackett	.289	25-22	76	12	22	2	1	0	13	26	.342	8	3	26	0	.367	3	2	1-3	36	1	0	1.000
Michael Burns	,289	26-26	97	12	28	3	Ż	٥	11	35	.361	11	ø	16	2	.861	٥	ø	4-5	49	3	1	,981
Romy Gonzalez	.274	28-28	106	18	29	4	2	2	15	43	.406	9	4	29	2	.350	1	1	9-12	23	45	4	.944
Reymond Gill	.219	23-17	64	11	14	4	ø	1	10	21	.328	5	1	22	ø	.296	٥	3	2-2	132	14	3	,980
Dylux Cloonen	.313	17-12	48	6	15	6	ø	۰		21	.438	10	1	14	2	.441	۰	1	0-1	19	0	0	1.000
Danny Reyes	.271	12-12	48	7	13	1	0	2	8	20	.417	0	1	17	0	.280	1	0	2-2	8	0	0	1.000
Kom Lone	.250	13-0	4	1	1	۰	ø	٥	۰	1	,250	۰	ø	1	ø	,290	٥	ø	1-1	0	0	0	,000
Tony Jenkins	.224	17-13	49	12	11	2	0	2	9	19	.388	14	0	17	3	.397	0	0	3-4	23	0	1	.958
Tyler Palge	,222	11-2	9	3	2	۰	ø	٥	3	2	,222	7	1	4	ø	.688	٥	1	1-1	9	10	0	1.000
Michael Amditis	.216	12-9	37	3	8	3	0	0	7	11	.297	3	0	9	1	.268	1	1	0-0	72	6	3	.963
Alex Torol	,205	16-12	39	4		2	ø	٥	4	10	.256	10	1	14	ø	.873	1	ø	0-0	100	4	0	1.000
Gabe Rivera	.182	16-11	44	5	8	2	0	2	8	16	.364	4	3	15	1	.288	1	0	0-0	20	2	3	.880
Michael Perez	.121	14-9	33	2	4	1	ø	٥	2	5	.152	6	ø	13	2	.256	۰	ø	0-0	0	2	2	,500
Connor Allen	.000	2-1	5	0	0	0	0	0	0	0	.000	0	0	4	0	.000	0	0	0-0	8	0	0	1.000
Joe Sperber	.000	3-6	1	۰	۰	۰	ø	٥	۰	۰	.000	۰	ø	1	ø	.000	۰	ø	0-0	2	1	0	1.000
Totals	.266	29	994	141	264	45	7	13	129	362	.364	118	26	278	21	.356	9	15	38-55	786	289	37	
Opponents	.231	29	973	128	225	41	4	17	111	325	.334	104	29	254	18	.322	6	11	19-28	786	284	30	.973

LOB - Team (236), Opp (209). OPs turned - Team (26), Opp (26).

## (ACC games only Sorted by Earned run avg)

Player	-	₩-1	ерр	<b>D</b>	90	aho	•	No.	h		46	bb	•	20	*		b/awa	WP		bk e	M .	Me
Jeb Bergfekit	8.23	2-3	10	10	Ž	1/1	٥	69.2	48	25	25	22	51	10	2	5	.193	1	7	1	ø	Ž
Evan McKendry	3.24	5-5	10	10	1	0/2	0	66.2	60	31	24	24	82	10	1	2	.238	8	5	0	2	3
Andrew Cabezas	4.14	6-3		7	Ż	1,0	٥	50.0	35	25	23	23	54	9	٥	1	.199	7	7	1	Ż	1
Duniel Epetein	0.00	⊶	3	ø	ø	0/0	d	1.1	2	۰	ø	۰	o	1	۰	۰	,400	۰	ø	۰	ø	ø
Dylan Cloonan	0.00	0-0	1	0	0	0/0	0	0.1	1	3	0	2	1	0	0	0	.500	0	0	0	0	0
Duniel Federmon	2.35	1-1	7	ø	0	0,00	٥	15.1	14		4	6	15	3	۰	2	.241	1	ø	٥	1	ø
Frankie Bartow	2.88	3-0	14	0	0	0/2	3	25.0	24	8	8	12	19	1	0	1	.261	4	3	0	0	3
Greg Veliz	8.60	0-0	2	1	0	0,00	٥	5.0	3	4	2	1	8	۰	۰	1	.167	۰	1	٥	1	ø
Cooper Hammond	3.68	0-0	10	0	0	0/1	3	7.1	10	5	3	1	5	2	0	2	.313	0	1	0	0	1
Jeremy Cook	6.89	0-0	11	ø	0	0/0	٥	9.2	12	6	6		9	2	۰	1	.316	2	8	٥	ø	ø
Chris McMahon	8.44	0-0	2	1	0	0/0	0	5.1	7	6	5	3	2	2	0	1	.292	3	0	0	0	0
Michael Mediovillo	6.53	0-1	5	ø	ø	0/0	٥	6.1	9	7	6	2	8	1	1	1	.333	1	ø	٥	ø	1
Totals	3.64	16-13	29	29	5	5/3	6	262.0	225	128	106	104	254	41	4	17	.231	27	29	2	6	11
Opponents	3.88	13-16	29	29	0	2/2	6	262.0	264	141	113	118	278	45	7	13	.266	21	26	2	9	15

PB - Team (4), Anditie, M. 3, Quinones, L. 1, Opp (5). Pickoffs - Team (7), Bargfeldt, J 8, McKendry, E. 8, Federman, D. 1, Opp (6).











## 2019 Miami Hurricanes Season Stats Came Results for Miami (FL) (as of Feb 21, 2019) (All games)



Date	Capcacit		Goore	1mms	Overed		Pitcher of record	Attend	Time
Feb 15, 2019	RUTGERS	w	19-3	9	1-0-0	0-0-0	McKendry, E. (W 1-0)	2785	3:30
Feb 16, 2019	RUTGERS	त्त	7-1	9	2-0-0	0-0-0	McMehon, C. (W 1-0)	2902	3:21
Feb 17, 2019	RUTGERS	w	9-3	9	3-0-0	0-0-0	Van Belle, B (W 1-0)	2211	3:21
Feb 20, 2019	FAU	₹	11-4	9	4-0-0	0-0-0	Cecconi, S. (W 1-0)	2141	3:16

() extre inning gome







## 2019 Miami Hurricanes Season Stats Games Summary for Miami (FL) (as of Feb 21, 2019) (All games)



Score   Miami   Oppone	(FĽ.)	ings	1 1 D		2 6 1	3 11 D	4 4 3	5 9 3	6 4 D	7 6 2	<b>8</b> 5 2	<b>9</b> D	Total 46 11	
орран	185				•		•	•		-	-		11	
	- 1	Record	when											
		_	Over			4-0						6 lea		4-0
			ouţeren			a-o					••••	ba		<b>0</b> −0
			onferen			4-0					a6			0-0
			ne gam			4-0 0-0						7 lea		4-0 0-0
			ay gam subral si			0-0						ba		άÖ
			ay gam			1-0					After	8 lea		4-0
			ht gam			3-0						ba		ά-ō
			eft start			3-0	1							0-0
		vs Rig	ht start	æ		1-0	ı							
		1-R	un gam	Œ		0-0	ı					KOTTHE		1-0
			un gam			0-0						hame		1-0
			un gam			4-0				••	. 2+ 1	<b>TOT</b> TIE	runs	2-0
		Ext	ra imnin			0-0								
			Shubou			0-0			OP			iorne L		4-0
		Cracina	0-2 ru	_		0-0						hame 2+		0–0
		accoming	3-5 ru			a-o						2Т		4-0
			6-9 ru			2-0					May	le D e	TIVE	0-0
			10+ ru			Ž-0						1 4		3-0
										2+ e		1-0		
	Op	sponeni	: (1–2 ru	<b>T</b> 5		1-0	ı							
	_		. 3-5 ru			3-0				Орр	. mak	le D e	TDFS	0−0
			6-9 ru			0-0						1 +		3-0
		•••••	10+ ru	-		<b>a</b> −o	ı			•		2+ e	TOFS	1-0
	_									_				
			1st inni: red in 1			1-0 0-0			,			appo		3-0 1-0
	·		cores fir			3-0			•	AUL T		oppo Is are		άŌ
			oxes fir			1-0					• • • •	13 ale		
		- C-												
Record	l when	team	scores											
Runs	0	1	2		3	4		5	6		7	В	9	10+
W-L	a-a	a-a	a-a	Ø	Ha	a-c	3	a-a	<b>Q</b> ⊢	0	1-0	0-0	1-a	<b>2-</b> 0
m														
			ास्त्रों sc								-			401
Runs W-L	o a–a	1 1-0	2 0–0		3	4 1-(	7	5 0–0	6 0⊣		7 0–0	B 0-0	9 0+0 I	10+ 0-0
M-L	v-u	1-0	u-u	-		17		u-u	<b>u</b> -	u	u-u	4-0	1 V-U	4-4
Record	l whee	leadir	w after	_										
Inn.	1	2	3 3		4	5		6	7		В			
W-L	1 <del>-</del> 0			4	ŀα	4-(		<b>4</b> -0	4-		<b>4</b> -0			
Record														
Irın.	_1_	.2	.3		4_	_5		_6_	_7		В.			
W-L	<b>a</b> -a	1-0	1 <b>-</b> 0	Ð	на	<b>a</b> ⊢	1	<b>a</b> ⊢a	<b>a</b> ⊢	u	<b>a</b> −a			
Record		. Hand —												
Inn.	1 <b>wases</b> 1	2	пе <del>г.</del> З		4	5		6	7		В			
W-L	D-E	2 <del>-</del> 0	a⊸a		∓a	ă		ď	g-		ď			
				_	-		_			_				

Current winning streak: 4 Longest winning streak: 4 Longest kising streak: 0









# 2019 Miami Hurricanes Season Stats Miscellaneous Stats for Miami (FL) (as of Feb 21, 2019) (All games)



Multiple Hit Cames	2	3	4	5+	Total
44 Adrian Del Castillo	2	1	-	-	3
27 Anthony Vilar	1	-	1	-	2
2 Freddy Zamora	1	1	-	-	2
30 Alex Toral	1	1	-	-	2
38 Luis Tuero	1	-	-	-	1
16 Raymond Gil	1	-	-	-	1
51 Tany Jenkins	-	1	-	-	1
28 Jordan Lala	1	-	-	-	1
9 Willy Escala	1	-	-	-	1
TEAM	9	4	1	0	14

Multiple RBI Cames	2	3	4	5+	Total
44 Adrian Del Castillo	1	2	-	-	3
30 Alex Toral	2	1	-	-	3
2 Freddy Zamora	1	-	1	-	2
9 Willy Escala	-	1	-	-	1
27 Anthony Vilar	-	1	-	-	1
24 Michael Amditis	1	-	-	-	1
TEAM	5	5	1	Ð	11

Hitting Streaks	Largest	Correct
51 Tany Jenkins	4	4
44 Adrian Del Castillo	4	4
27 Anthony Vilar	3	-
9 Willy Escala	2	-
28 Jordan Lala	2	2
2 Freddy Zamora	2	1
30 Alex Toral	2	1
38 Luis Tuero	2	2
41 Chet Moore	1	1
24 Michael Amditis	1	-
35 Chad Crosbie	1	1
16 Raymond Gil	1	1

Reached Base Streaks	Longest	CUSTREET
44 Adrian Del Castillo	4	4
51 Torry Jenkins	4	4
28 Jordan Lala	4	4
2 Freddy Zamora	4	4
27 Anthony Vilar	4	4
30 Alex Toral	4	4
38 Luis Tuero	3	3
41 Chet Moore	3	3
9 Willy Escala	3	3
24 Michael Arnditis	2	1
13 Tyler Paige	1	-
16 Raymond Gil	1	1
31 Isaac Quinones	1	-
35 Chad Cresbie	1	1





# 2019 Miami Hurricanes Season Stats Team Game by-Game for Miami (FL) (as of Feb 21, 2019) Batting (All games)

Date	Company of the Control of the Contro	<b>±</b>	г	_ b	-	24	1		-	<u> </u>	4	4	<b>.</b>		=	ď	<b>+</b>	k		3	e	<u> </u>	200
Feb 15	RL/TGERES	44	15	20	15	6	1	Z	34	5	D	3	D	1	D	a	1	•	Z	•	1	7	455
Feb 16	RUTGER5	33	7	g	6	2	0	1	14	7	0	2	0	0	0	0	0	10	27	12	2	9	.377
Feb 17	RL/TGERES	35	•	10	5	4	D	a	14	6	D	1	D	3	D	a	D	11	Z	7	1	11	.348
Feb 20	FAU	33	11	12	10	2	0	2	20	5	0	2	1	2	0	2	1	7	27	6	1	7	.352
Telak		145	-	51	-	14	1	5	D	73	В	-	1	6	В	,	7	-	115	ч	5.	-	957

# 2019 Minni Hanisana Stano Sido

Team Cases by Cases for Microl (FL) (as of Feb 21, 2015) Filtring (All games)

Date	C <sub>pressort</sub>	· ·	h	r	•	<b>L</b>	_	2	3	-	7	L.	4	+	*		뻐	27	-
Feb 15	RUTGEES	11	5	3	Z	4	11	2	•	0	•	a	D	a	D	15-3	1-0	1	200
Feb 16	RUTGER5	9.0	6	1	1	2	10	0	1	0	0	0	1	- 1	0	7-1	2-0	- 1	1.50
Feb 17	RUTGEES	93	11	3	Z	Z		D		0		a	D	1	D	53	3-0	1	1.67
Feb 20	FAU	9.0	8	4	3	2	8	4	0	0	0	0	1	0	0	11-4	4-0	1	2.00
Tiplials		351	:90	11	-	10	17	6	1	n		- 0	7	7	Б	45-11	44	1	700





# 2018 Miami Hurricanes Baseball #1 Florida at #24 Miami (FL)

# Feb 23, 2018 at Coral Gables, Fla. (Alex Rodriguez Park)

### Florida 7 (6-0)

## Miami (FL) 3 (2-3)

Pleyer	•	*		4	*	*	DĐ	1	140
Austin Langworthy If	4	0	D	0	1	D	4	0	1
Nelson Maldonado dh	5	0	1	0	0	D	0	0	O
JJ Schwerz c	5	2	3	1	0	D	7	0	1
Wil Dolton of	4	0	D	0	0	1	5	0	2
Jonathan India 3b	2	1	D	0	2	D	1	3	O
Keenon Bell 15	4	2	3	0	0	D	В	1	Ð
Blake Rosse 2b	4	1	2	2	0	D	1	2	Ð
Nick Horveth of	4	1	2	4	0	0	0	0	1
Brady McConnell es	4	0	D	0	0	3	0	2	Ð
Brady Singer p	0	0	D	0	0	D	1	1	O
Tommy Mace p	0	0	D	0	0	D	0	0	O
Totala	36	7	11	7	3	4	27	9	

Pleaser	*	*	h	M	bb	80	*	٠	lob
Michael Burns If	5	1	2	D	0	1	3	0	1
Michael Perez 35	4	1	2	2	1	1	O	2	1
Romy Gonzalez rf	5	0	0	D	0	1	4	0	2
Dunny Reyes dh	4	1	2	D	0	0	0	0	0
Alex Torol 1b	4	0	1	D	0	1	5	1	0
Michael Araditie c	4	0	1	1	0	0	4	0	1
Tony Junidae of	4	0	1	D	0	0	6	0	1
Freddy Zamora es	3	0	0	D	0	0	3	1	2
Dylen Cloonus pk	1	0	0	D	0	0	0	0	1
Tyler Poige 2b	O	0	0	D	0	0	O	0	0
Willy Eucolo 2b/se	3	0	0	D	0	2	2	1	0
Raymond Gil pla	1	0	0	D	0	1	O	0	0
Jeb Boryfeldt p	Ð	0	0	0	0	0	O	1	0
Confel Federman p	O	0	0	D	0	0	0	0	0
Andrew Cobezes p	O	0	0	D	0	0	O	0	0
Totals	38	3	9	3	1	7	27	6	9

Score by Innings	1	3		4	ł	•	7		•	R	H	Æ
Florido	0	2	ø	Ż	1	0	0	2	۰	7	11	*
Mismit (A.)	3	٥	Ò	Ó	a	Ď	D	a	٥	3		1

E - India(1); McConnell 2(3); Zumoru, F.(1). OP - Miami (FL) 1. LOB - UF 5; Miami (FL) 9. 2B - Resse(5); Horveth(8); Burne, M.(1); Reyes, D.(5). HR - Schwarz(3); Horveth(1); Perez, M.(1). CS - India(1).

Merkie	le in rerbbeenb by ne	Manual (PL)	to its review eo alle bit me
Brady Singer	5.0 9 3 3 0 4 24 24 95	Job Borgfeldt	6.0 9 5 5 1 3 25 26 100
Torsiny Mace	4.0 0 0 0 1 3 14 15 59	Duniel Federmon	20221118940
		Andrew Caherna	1.0 0 0 0 1 0 3 4 13

Win - Singer (2-0), Loss - Barpfeldt, J (1-1). Save - Moce (1).

Pitches/strikes: Singer 95/66; Mace 53/35; Bargfeldt, J 100/64; Federmon, D. 40/29; Cobezos, A. 13/6.

Umphres - HP: Scott Kennedy 1B: Berry Chembers 28: Ray Gregeon 38: Chuck Pack

Start: 7:02 p.m Time: 2:48 Attendence: 8696











# 2018 Miami Hurricanes Baseball #1 Florida at #24 Miami (FL) Feb 24, 2018 at Coral Galdes, Fla. (Alex Rodriguez Park)



### Florida 8 (7-0)

### Miami (FL) 2 (2-4)

Player	•	*		4		*	p+		100
Austin Longworthy If	4	0	D	0	0	1	2	0	
Nelson Maklosado dh	5	1	2	0	0	D	0	0	3
JJ Schwerz c	3	2	D	0	2	1	9	0	1
Wil Delton of	4	1	D	0	1	1	1	0	O
Jonathan Indio su	4	2	2	2	1	1	3	2	O
Keenon Bell 15	4	1	1	0	1	2	6	1	O
Blake Reese 2b	4	1	2	3	0	D	2	1	1
Nick Horveth of	4	0	0	1	1	1	3	0	4
Brady Smith 3b	3	0	0	1	0	D	0	2	O
Jackson Kower p	0	0	0	0	0	D	1	1	O
Jack Leftwich p	0	0	0	0	0	D	0	1	O
Totale	35	Ĥ	7	7	6	7	27	Ĥ	9

Player	*		h	rei	bb	80	*	٠	юb
Hicknel Burns If	3	0	0	1	0	1	3	0	0
Michael Perez 35	3	0	0	D	1	1	O	0	2
Romy Gonzalez rf	4	0	1	1	0	2	5	0	0
Dunny Reyes dh	4	0	0	D	0	0	O	0	0
Alex Torol 1b	2	0	0	D	1	1	7	0	2
Michael Araditie c	4	0	1	D	0	1	7	0	1
Tony Jenkine of	4	1	1	D	0	1	2	0	0
Preddy Zamora se	4	0	1	D	0	0	O	2	2
Willy Escale 2b	2	1	1	D	1	1	3	0	0
Hunter Tackett ph	1	0	0	D	0	1	O	0	0
Greg Veltz p	a	0	0	D	0	0	O	1	0
Cooper Hammond p	a	0	0	D	0	0	O	2	0
Jeremy Cook p	O	0	0	D	0	0	O	0	0
Dylen Cloones p	O	0	0	D	0	0	O	1	0
Totals	31	2	8	2	3	9	27	6	7

Score by Innings	1	3		4	÷	•	7		•	ĸ	H	ŧ
Floride	2	٥	¢	¢	0	2	0	2	2		7	•
Mismi (A.)	đ	٥	1	1	0	Ď	Ď	0	٥	2		3

E - Perez, M.(1); Escolo, W.(1); Veltz, G.(1). DP - UF 1. LOB - UF 9; Minmi (FL) 7. 2B - India(1). 88 - Reese(2). HSP - Longworthy; Reese; Sums, M.; Toral, A.. SF - Smith(1). SB - Ceiton(3).

Merida	- 10	h	*	*	bb	*		M	**
Jackson Kower	6.0	5	2	2	3	3	22	27	*
Jack Leftwich	3.0	0	0	D	0	6	9	9	32

Manual (FL)	Np.	h	r	*			*	ы	**
Greg Veltz	5.1	4	4	1	3	5	21	25	102
Cooper Hernmand	1.2	1	2	0	D	2	7	7	24
Jeremy Cook	0.2	Ð	D	0	2	0	1	5	23
Dylan Cloonen	1.1	Z	2	2	1	0	6	7	19

Win - Kowar (2-0). Loss - Veliz, G. (0-1). Sove - Laftwich (1).
WP - Veliz, G.(3). HBP - by Veliz, G. (Reese); by Kowar (Burns, M.); by Kowar (Toral, A.); by Cook, J.
(Langworthy). PB - Amditis, M.(3). Pitches/strikes: Kowar 96/69; Laftwich 82/22; Veliz, G. 102/61; Hammond, C.
24/16; Cook, J. 23/10; Cleanen, D. 19/9.

Umphres - HP: Barry Chambers 1B: Ray Gregoon 2B: Chuck Pack 3B: Scott Kennedy

Start: 7:02 p.m Time: 2:66 Attendence: 4156

Horamond, C. foced 2 betters in the 8th.









# 2018 Miami Hurricanes Baseball #1 Florida at #24 Miami (FL) Feb 25, 2018 at Coral Gables, Fla. (Alex Rodriguez Park)



### Florida 0 (7-1)

### Miami (FL) 2 (3-4)

Player	•			4		*	p+		100	Player	*		h	rN	bb	80	*	٠	lob
Austin Longworthy If	4	0	1	0	0	D	1	0	3	Hicknel Burns If	4			2	0	1	1	0	0
Nelson Maldonado dh	4	0	D	0	0	1	0	0	O	Michael Perez 35	3	0	1	D	0	1	O	2	1
JJ Schwerz c	3	0	D	0	1	3	12	0	O	Raymond GII 8b	1	0	0	D	0	1	O	0	0
WII Dokun rf	3	0	D	0	1	1	2	0	2	Romy Gonzalez of	4	0	1	D	0	1	1	0	2
Jonathan Indio su/3b	4	0	1	0	0	D	0	1	1	Dunny Reyes dh	3	0	0	D	0	1	O	0	1
Keenon Bell 15	4	0	1	0	0	2	5	1	O	Dylon Cloonen ph	1	0	0	D	0	0	O	0	0
Blake Reese 2b	3	0	D	0	1	1	1	1	1	Michael Araditie c	4	0	0	D	0	2	13	0	1
Nick Horveth of	3	0	D	0	1	3	2	0	1	Alex Torol 1b	3	0	0	D	0	3	7	0	0
Brady Smith 3b	2	0	D	0	0	1	0	2	O	Tony Junking of	3	0	0	D	0	1	2	0	0
Jordan Butler ph	0	0	D	0	1	D	0	0	O	Preddy Zamora se	2	1	1	D	0	0	1	3	0
Brady McConnell pr/es	1	0	D	0	0	1	0	1	1	Willy Escale 2b	2	1	2	D	1	0	2	2	0
Tyler Oyeon p	0	0	D	0	0	D	1	1	O	Even McKendry p	O	0	0	D	0	0	O	0	0
Andrew Beker p	0	0	D	0	0	0	0	0	O	Andrew Cobezoe p	O	0	0	D	0	0	O	0	0
Hunter McMullen p	0	0	D	0	0	D	0	1	O	Totals	30	2	7	2	1	11	27	7	-6
Michael Byrne p	0	0	D	0	0	D	0	0	O										
Totale	31	¢	3	D	ş	13	24	0	9										

E - Zamora, F.(2). LOB - UF 9; Marril (FL) 6. 28 - India(2); Burns, M.(2); Secala, W.(1). HSP - Zamora, F., SB - Longworthy(1); Dolton(4); Perez, M.(1); Genzalez, R.(2). CS - Escalo, W.(1).

Fleride	· ·	h	*	*	bb	*		M	*	2	Manuf (FL)	No.	h	r	•	×		*	ы	**
Tyler Dyeon	6.0	4	1	1	0	8	22	23	87	ï	Even McKendry	6.0	Z	D	0	2	8	20	22	87
Andrew Baker	0.2	1	1	1	1	Z	3	4	23	•	Andrew Cabezos	3.0	1	D	0	3	5	11	14	64
Hunter McMullen	0.2	2	0	D	0	1	3	3	23	•										
Michael Byrms	0.2	0	0	D	0	O	2	2	7	,										

Win - McKendry, E. (1-1). Loss - Dyson (1-1). Save - Cobezne, A. (2).
WP - Cabezne, A.(1). HBP - by Dyson (Zemoro, F.). Pitches/strikes: Dyson 87/63; Boker 23/12; H. HcMullen 23/13;
Byrne 7/5; NcKendry, E. 87/56; Cobezne, A. 64/34.

Umpires - HP: Ray Gregoon 1B: Chuck Pack 2B: Scott Kennedy 3B: Borry Chembers

Start: 12:02 pm Time: 2:48 Attendance: 3388











## 2016 Miami Hurricanes Baseball Overall Statistics for Miami (FL) (as of Feb 21, 2019) (2018 Florida Series Sorted by Batting avg)



Record: 1-2 Home: 1-2 Away: 0-0 ACC: 0-0

Plewer	***	gp-g*	•		b	20	*	-	194	*	digita	bb			*	***	#	•	00-0H	ро	٠	•	-
Willy Escala	.429	3-3	7	2	3	1	0	0	0	4	.571	2	0	3	0	.556	0	0	0-1	7	3	1	.909
Michael Burns	.333	3-3	12	1	4	2	ø	٥	3	6	,500	۰	1	3	ø	.885	٥	ø	0-0	7	0	0	1.000
Michael Perez	.300	3-3	10	1	3	0	0	1	2	6	.600	2	0	3	1	.417	0	0	1-1	0	4	1	.800
Preddy Zemora	,222	3-3	9	1	2	۰	ø	٥	۰	2	,222	۰	1	ø	ø	.800	٥	ø	0-0	4	6	2	.633
Tony Jenkins	.182	3-3	11	1	2	0	0	0	0	2	.182	0	0	2	0	.182	0	0	0-0	10	0	0	1.000
Dunny Reyes	.182	3-3	11	1	2	1	ø	٥	۰	3	.273	۰	ø	1	ø	.182	٥	ø	0-0	0	0	0	,000
Michael Amditis	.167	3-3	12	0	2	0	0	0	1	2	.167	0	0	3	0	.167	0	0	0-0	24	0	0	1.000
Romy Gonzalez	.154	3-3	13	۰	2	۰	ø	٥	1	2	.154	۰	ø	4	ø	.154	٥	ø	1-1	10	0	0	1.000
Alex Toral	.111	3-3	9	0	1	0	0	0	0	1	.111	1	1	5	0	.273	0	0	0-0	19	1	0	1.000
Dylas Cloonen	.000	2-8	2	۰	۰	۰	ø	٥	۰	٥	.000	۰	ø	ø	ø	.000	٥	ø	0-0	0	1	0	1.000
Raymond Gil	.000	2-0	2	0	0	0	0	0	0	0	.000	0	0	2	0	.000	0	0	0-0	0	0	0	.000
Hunter Tackett	.000	1-0	1	۰	۰	۰	ø	٥	۰	۰	.000	۰	ø	1	ø	.000	٥	ø	0-0	0	0	0	,000
Tyler Paige	.000	1-0	0	0	0	0	0	0	0	0	.000	0	0	0	0	.000	0	0	0-0	0	0	0	.000
Totals	.212	3	99	7	21	4	0	1	7	28	.283	5	3	27	1	.271	0	0	2-3	81	19	5	.952
Opponents	.206	3	102	15	21	4	1	2	14	33	.324	14	2	24	1	.311	1	0	3-4	78	25	3	.972

## LOB - Team (22), Opp (23), DPs turned - Team (1), Opp (1).

## (2018 Florida Series Sorted by Earned run avg)

Player	-	₩4	ерр	90	ø	aho	*	Np.			47	bb	•	20	80		b/ave	WP	•	<b>I</b>		
Evan McKeadry	0.00	1-0	1	1	ø	0/1	٥	6.0	Ż	•	ø	2	8	1	٥	۰	,100	•	ø	۰	ø	ø
Andrew Cabezas	0.00	0-0	2	0	0	0/1	1	4.0	1	0	0	4	5	0	0	0	.071	1	0	0	0	0
Greg Veliz	1.69	0-1	1	1	ø	0,40	٥	5.1	4	4	1	3	s	۰	1	۰	.190	1	1	٥	ø	ø
Jeb Bargfeldt	7.50	0-1	1	1	0	0/0	0	6.0	9	5	5	1	3	2	0	2	.360	0	0	0	0	0
Cooper Hammond	0.00	0-0	1	0	0	0/0	0	1.2	1	2	0	0	2	0	0	0	.143	0	0	0	0	0
Jeremy Cook	0.00	0-0	1	ø	ø	0/0	٥	0.2	ø	۰	ø	2	0	۰	٥	۰	.000	۰	1	٥	1	ø
Daniel Federman	4.50	0-0	1	0	0	0/0	0	2.0	2	2	1	1	1	0	0	0	.250	0	0	0	0	0
Dylux Cloonen	13.50	0-0	1	ø	ø	0/0	٥	1,1	Ż	2	Ż	1	0	1	٥	۰	.333	۰	ø	٥	ø	ø
Totals	3.00	1-2	3	3	0	1/1	1	27.0	21	15	9	14	24	4	1	2	.206	2	2	0	1	0
Opponents	2.42	2-1	3	3	0	0/0	2	26.0	21	7	7	5	27	4	0	1	.212	0	3	0	0	0

PB - Teom (1), Amditte, M. 1.







# 2019 Miami Hurricanes Baseball Rutgers at Miami (FL) Feb 15, 2019 at Coral Gables, Fla. (Nack Light Field)



### Rutgers 3 (0-1)

### Miami (FL) 19 (1-0)

Player	•	*		4	*	*	p+	8	140	Player	*		h	rN	bb	80	*	٠	lob
Nylestor, Hilto of	4	0	D	0	0	1	3	0	a	Tony Jenkine of	4	2	1	1	0	0	O	0	0
Helland, Adem of	1	0	D	0	0	1	0	0	1	Dylen Cloones of	2	0	0	D	0	2	O	0	2
Welch, Kevin 2b	2	1	1	1	2	D	2	3	O	Anthony War 2b	2	3	2	3	2	0	O	0	0
Bowerbank, Luke W	4	0	D	0	0	1	0	0	4	Lale Tuero 26	2	1	2	D	0	0	1	0	0
Brito, Chris 1b	4	0	1	1	0	2	В	0	O	Preddy Zamora se	4	2	3	4	0	0	O	3	1
Schrieni, Cormen Sb	2	0	D	0	0	1	0	0	Ð	Tyler Polge as	1	1	0	D	1	1	O	0	0
Prenck, Garrett 3b	2	0	D	0	0	1	0	0	O	Adrian Del Caetillo dis	6	2	3	3	0	0	O	0	0
Dezzi, Tim dh	4	0	D	0	0	2	0	0	2	Alex Torol 1b	6	2	2	2	0	0	9	0	3
McNamara, Tyler c	2	0	D	0	1	1	4	1	Ð	Hicknel Araditis c	3	0	0	D	1	0	7	1	0
Serruto, Peter c	1	0	1	0	0	D	4	0	O	Israc Quinones c	Ð	1	0	D	1	0	3	0	0
Soto, Devid es	2	1	1	0	1	D	1	1	O	Jordan Lulu If	4	2	2	D	0	1	2	0	0
Volderrame, Victor ph	1	0	D	0	0	D	0	0	Ð	Chad Croeble If	1	0	1	1	0	0	O	0	0
Blara, Keyla rf	2	1	1	1	0	D	2	0	O	Chet Moore of	3	1	1	D	0	1	2	0	0
Rueso, Alex plu/rf	2	0	D	0	0	1	0	0	O	Gobe Rivers of	1	0	0	D	0	1	3	0	0
Brito, Serafino p	0	0	D	0	0	D	0	0	O	Willy Escale Sb	4	2	2	3	0	2	O	2	1
Muller, Kyle p	0	0	D	0	0	D	0	4	O	Raymond GII 8b	1	0	1	1	0	0	O	3	0
Pitzpetrick, Brien p	0	0	0	0	0	0	0	0	Ð	Even McKendry p	O	0	0	0	0	0	O	0	0
Acceta, Steven p	0	0	D	0	0	D	0	0	O	Greg Veltz p	O	0	0	D	0	0	O	0	0
Totale	33	3	5	8	4	11	24	9	7	Totals	44	19	20	18	5	Ĥ	27	9	7

Score by Innings	1	3		4	ł	•	7		•	R	H	ŧ
Ratgers	0	٥	¢	1	2	0	0	0	٥	*		*
Minmi (FL)	1	6	8	0	0	2	6	0	х	19	20	1

E - Sciefuni 2; Soto; Zumeru, F., DP - RU 1, LOS - RU 7; UM 7, 2B - Weish; Slum; Vitor, A.; Zumeru, F. 2; Del Castillo; Lelo, J.; Gil, R., 3B - Escalu, W., HR - Zemore, F.; Torel, A., HSP - Neone, C., SS - Soto; Jenkins, T. 2; Escale, W.,


Rubgere		h	*	*	bb	*		M	*	Hami (FL)	lip.	h	r	-	×		*	ы	**
Brito, Serafino	2.0	7	7	7	1	Ð	12	14	67	Even McKendry	6.0	4	3	2	1	8	23	24	83
Maller, Kyle	3.0	6	5	1	1	1	15	16	62	Greg Veltz	3.0	1	D	0	3	3	10	13	51
Fitzpetrick, Brian	1.1	4	7	5	3	4	9	12	61										
Accests, Steven	1.2	3	0	D	0	3		•	32										

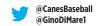
Win - McKendry, E. (1-0). Lose - Brito, S. (0-1). Seve - Veliz, G. (1).
WP - Accets 2. HBP - by Brito, S. (Noore, C.). PB - McHemere. Phthes/strikes: Brito, S. 67/86; Muller 62/39; Fitzpetrick 61/34; Accets 82/21; McKendry, E. 68/58; Veliz, G. 51/31.

Umphres - HP: Jeffrey Gosney 1B: Derek Mollico 2B: Luke Hamilton 3B: Josh Esteros

Start: 7:05 p.m. Time: 3:80 Attendence: 2785

Weather: 74, partly cloudy, W SE 1 MPH











# 2019 Miami Hurricanes Season Stats Rutgers at Miami (FL) Feb 16, 2019 at Coral Gables, Fla. (Mark Light Field)



## Rulgers 1 (0-2)

## Miami (FL) 7 (2-0)

Player	•	r	h	иN	×		*	٠	*	****	Player	•	*	h	M	*	*	80	2	lob	279
Nylestor, Hilto of							_			.000	Tony Juniting of	3	0	1	1	2	1	1	1	3	,300
Welsh, Kevin 2b	4	Ø	0	0	0	1	1	1	0	.100	Anthony War 2b	5	1	1	0	0	2	1	4	2	,333
Bowerbank, Luke W	3	Ø	1	0	D	0	4	0	0	.200	Preddy Zamora es	5	1	Z	0	0	D	2	3	1	,500
Serruto, Peter ph	1	Ð	0	0	0	1	O	0	0	.333	Adrian Del Caetillo dis	5	2	2	1	0	D	0	O	1	,430
Brito, Chris 1b	3	1	2	0	1	0	7	0	1	.500	Alex Torol 1b	3	2	1	2	1	1	10	O	0	,333
Schrinni, Cormon Sb	4	Ø	0	0	0	3	1	3	0	.000	Michael Analitie c	3	1	1	2	1	0	9	2	1	.222
McNamara, Tyler c	3	Ø	0	0	0	2	10	0	1	.000	Jordan Luis If	2	0	Ð	0	2	1	1	O	0	,250
Dezzi, Tim dh	3	Ø	2	0	D	0	O	0	0	400	Chet Moore of	1	0	Ð	0	1	1	2	1	1	,200
Reseo, Alex of	2	Ø	1	0	1	0	O	0	1	.333	Chad Croeble ph	2	0	Ð	0	0	1	0	O	0	,200
Soto, David es	3	Ø	0	0	0	2	O	1	2	.125	Willy Escale Sb	4	0	1	0	0	3	1	O	0	,333
Ratioweki, Herry p	0	O	0	0	0	0	0	0	0		Chris McMahon p	0	0	Ø	0	0	0	0	1	0	-
Reardon, Eric p	0	Ø	0	0	0	0	O	0	0		Stade Coccont p	D	0	Ð	0	0	0	0	O	0	-
French, Garrett p	0	O	0	0	0	0	O	0	0	.000	Deniel Federman p	D	0	Ð	0	0	0	0	O	0	-
Gerece, Kyle p	0	O	0	0	0	0	O	0	0	•	3P Getes p	D	0	Ð	0	0	0	0	O	0	-
Totale	30	1	6	Ó	2	10	24	5	8		Totals	33	7	9	6	7	10	27	12	9	

Score by Innings	1	3		4	ł	•	7		•	ĸ	H	ŧ
Ratgers	0	1	¢	¢	0	0	0	0	٠	1	•	1
Minmi/(A.)	0	٥	ń	•	5	n	n	Λ	٥	7	•	•

E - Soto(2); Jenkine, T.(1); Escolo, W.(1). OP - RU 1; UM 1. LOB - RU 5; UM 9. 2B - Vilor, A.(2); Escolo, W.(1). 88 - Brito, C.(1). HR - Toral, A.(2). HBP - Hollamoro. 8B - Jeakine, T.(3); Lala, J.(1). C8 - Brito, C.(1).

Natigore	ip is rerbb ee ab bif mp ema Manul (FL)	ip is rerble so see by may see
Ratioweki, Herry	4.0 6 5 5 4 6 18 22 91 11.25 Chris McNahon	5.0 3 1 1 2 4 15 18 41 1.00
Reerdon, Eric	0.0 1 2 2 1 0 1 2 9 99.00 Slede Ceccan)	20 2 0 0 0 2 8 8 36 0,00
French, Gerrett	1.0 0 0 0 2 2 3 5 27 0.00 Duniel Federmon	1.0 0 0 0 0 1 3 3 8 0.00
Geroce, Kyle	3.0 2 0 D 0 2 11 11 34 0.00 JP Gettee	1.0 1 1 0 1 3 4 4 18 0.00

Win - McMohon, C. (1-0). Loss - Rationesid (0-1). Sevs - None.
WP - Rationesid; Presch(1). HBP - by McMohon, C. (McNamara). Pitches/strikes: Rutkowski 91/56; Reordon 9/5; Presch
27/16; Gerace 84/26; McMohon, C. 81/55; Ceccan), S. 88/24; Federmon, D. 8/7; Gotes, J. 18/11.

Umpires - HP: Derek Mailto 18: Jase Esteros 28: Luke Hamilton 38: Jeffrey Gomey

Start: 7:02 p.m Time: 3:21 Attendence: 2902

Weather: 75, clear sides, W E SE 2 MPH









# 2019 Miami Hurricanes Season Stats Rutgers at Miami (FL) Feb 17, 2019 at Coral Gables, Fla. Mark Light Field



### Rutgers 3 (0-3)

### Miami (FL) 9 (3-0)

Player	•			44		*	pe-		100	Player	*		h	rN	bb	80	*	٠	lob
Hylestor, Hilto of	5	1	3	0	0	D	2	0	1	Tony Jeskine of	5	2	1	D	0	0	7	0	1
Welch, Kevin 2b	4	1	1	0	1	D	2	0	3	Anthony War 2b	4	4	4	1	0	0	2	1	0
Brito, Chris 1b	4	0	1	1	0	1	6	0	O	Preddy Zamora se	3	1	0	D	2	1	1	1	0
Dezzi, Tim dh	3	0	1	0	1	1	0	0	O	Adrian Del Caetillo dia	4	0	2	3	0	1	O	0	2
Bowerbank, Luke W	4	0	1	1	0	D	1	0	O	Alex Torol 1b	3	0	0	D	1	3	8	1	2
Schrient, Cormon Sb	4	1	1	0	0	1	1	2	2	Raymond GII 3b	3	0	0	D	0	1	O	1	0
Soto, Devid es	4	0	D	0	0	2	1	2	1	Willy Eachin 35	1	0	0	D	1	0	O	1	0
Serruto, Peter c	4	0	2	1	0	2	10	1	O	Jordan Lala If	4	1	1	D	1	1	1	0	2
Reseo, Alex of	3	0	D	0	0	1	1	0	1	Issuc Quinanes c	3	0	0	D	0	3	7	0	1
HcKemera, Tyler ph	1	0	1	0	0	D	0	0	O	Late Tuero ph	Ð	1	0	D	1	0	O	0	0
Marray, Tevia p	0	0	D	0	0	D	0	1	O	Michael Aunditie ph/c	1	0	0	D	0	0	O	1	3
French, Garrett p	0	0	D	0	0	D	0	0	Ð	Chet Moore if	3	0	1	1	0	1	1	0	0
Bellissimo, Jared p	0	0	D	0	0	D	0	0	O	Ched Croeble ph/rf	1	0	1	D	0	0	O	0	0
Gennario, Toramy p	0	0	D	0	0	D	0	0	O	Bring Van Belle p	O	0	0	D	0	0	O	1	0
Scott, Perker p	0	0	D	0	0	D	0	0	O	Doniel Federman p	O	0	0	D	0	0	O	0	0
Reardon, Eric p	0	0	D	0	0	D	0	0	O	Tyler Keyeor p	Ð	0	0	D	0	0	O	0	0
Acceta, Steven p	0	0	0	0	0	0	0	0	O	Totals	35	9	10	5	6	11	27	7	11
Totale	36	3	11	8	Ż	8	24	6	8					_					

Score by Innings	1	3		4	ł	•	7		•	R	H	ŧ
Ratgers	0	٥	ø	¢	0	0	1	2	۰	*	11	1
Miami (R.)	0	۰	2	ø	1	1	1	4	Х		10	1

E - Sciofuni(3); Federmon, O.(1), OP - UM 1, LOB - RU 8; UM 11, 28 - Junidas, T.(1); Vilor, A. 2(4); Del Castillo; Toral, A., SB - Lelo, J.(2).

Retgere	þ	h	*	4	bb		<b>eb</b>	M	**	2	Mawii (FL) ip	ı	h	r	*	D	80	-	М	*
Marray, Tevia	4.2	3	3	2	1	7	18	22		6	Bring Van Belle 6.0		5	D	0	1	5	21	22	79
French, Gerrett	0.2	0	0	D	0	1	2	2	•	•	Duniel Federmon 2.0		4	3	2	1	2	10	11	34
Belilesimo, Jored	0.2	3	2	2	0	1	5	8	23	,	Tyler Keyeor 1.0		Z	D	0	D	1		5	15
Genueria, Tommy	1.1	2	2	2	2	1	6	8	25	•										
Scott, Parker	0.0	2	2	2	1	O	2	3	11	ı										
Reardon, Eric	0.1	0	0	D	2	1	1	3	1	5										
Accests, Steven	0.1	0	0	D	0	Ø	1	1	;	,										

Win - Van Belle, B (1-0). Lase - Murray (0-1). Save - None.

WP - Murray; French(2); Reordon(1). HBP - by Murray (Vilar, A.); by Murray (Torol, A.); by Murray (Del Costillo). Pitchee/strikes: Murray 86/53; French 9/6; Bellissimo 28/13; Genuario 29/17; Scott 11/7; Reordon 15/6; Acosta 3/2; Van Belle, B 79/68; Federman, D. 84/28; Keysor, T. 16/11.

Umpires - HP: Jose Esteros 18: Lake Hersilton 28: Jeffrey Goeney 88: Derek Melika

Start: 12:01 pm Time: 3:21 Attendance: 2211

Weather: 80, partly cloudy, W W 3 MPH Belliesimo faced 1 botter in the 7th. Scott faced 3 botters in the 8th.











# 2019 Miami Hurricanes Season Stats FAU at Miami (FL) Feb 20, 2019 at Coral Gables, Fla. Okas Light Field)



### FAU 4 (3-1)

### Miami (FL) 11 (4-0)

Player	•			4	*	*	p+		140	Player	*		h	M	bb	80	*	٠	lob
Eric Rivera cf	4	0	D	0	0	D	3	0	Ð	Tony Jeskine of	4	2	3	1	0	0	7	0	0
Gunner Lembert 1b	3	0	1	1	1	1	5	0	1	Anthony War 2b	4	0	0	D	1	4	3	2	3
Pedro Pages c	4	1	D	0	0	2	6	1	1	Preddy Zamora es	5	1	1	2	0	1	1	1	0
Micholae Toney c	1	0	D	0	0	D	1	0	1	Adrian Del Castillo dis	5	1	1	2	0	0	O	0	2
Andru Summerell If	4	1	1	0	0	2	2	0	3	Alex Torel 1b	4	3	3	3	1	1	4	1	0
Joe Montee 8b	4	0	2	1	0	1	1	0	Ø	Raymond GII 3b	3	1	2	D	0	0	2	1	0
Jarred DeSentolo dh	4	0	1	1	0	D	0	0	O	Tyler Polge 8b	1	0	0	D	0	0	O	0	0
B.J. Marray 2b	3	0	D	0	0	1	3	2	1	Luis Tuero rf	3	1	1	D	1	0	2	0	2
Prancisco Urbaez 2b	1	0	D	0	0	D	0	1	Ð	Michael Anditie c	3	0	0	1	1	1	8	1	0
Diamond Johnson of	4	2	2	0	0	1	1	0	1	Israc Quinones c	Ð	0	0	D	0	0	O	0	0
Wiffredo Alvarez es	2	0	1	1	0	D	2	2	Ð	Jordan Lala If	1	2	1	1	1	0	3	0	0
Josep Seesy ea	0	0	D	0	1	D	0	0	Ð	Siede Ceccon) p	Ð	0	0	D	0	0	1	0	0
Hunter Cooley p	0	0	D	0	0	D	0	0	Ð	Greg Veltz p	Ð	0	0	D	0	0	O	0	0
Vledimir Zevala p	0	0	D	0	0	D	0	0	Ð	Tyler Keyear p	Ð	0	0	D	0	0	O	0	0
Jon Jon Kostentis p	0	0	D	0	0	D	0	0	Ø	Mork Mison p	Ð	0	0	D	0	0	1	0	0
Dylan O'Connell p	0	0	D	0	0	D	0	0	O	Totals	33	11	12	10	5	7	27	6	7
Mitchell Hortigan p	0	0	D	0	0	O	0	0	Ð										
Totale	34	4	8	4	Ż	8	24	6	8										

Score by Innings	1	3		4	ł	•	7		•	R	H	ŧ
FAU				2								
Miami (R.)	0	۰	4	2	3	1	0	1	х	11	12	1

E - Montes(8); Vilor, A.(1). DP - FAU 1. LOB - FAU 8; UM 7. 28 - Lembert(1); Montes(2); Johnson(1); Alverez(1); Zemore, F.(3); Del Cestillo(3). HR - Torol, A. 2(4). HSP - Rivere; Gil, R.; Leiu, J., SH - Alverez(2). SF - Lembert(1); Jeakine, T.(1); Leiu, J.(1). SB - Jeakine, T.(4); Analitie, M.(1). CS - Tuere, L.(1).

PAU		h	*	*	bb	•		M	**	Hami (FL)	Np.	h	r	*		80	*	ы	*
Hunter Cooley	3.2	В	6	2	1	4	19	24	74	Siede Ceccon)	5.0	4	3	2	D	5	18	21	74
Viedimir Zovolo	0.1	0	3	3	3	Ð	1	s	19	Greg Veltz	2.0	3	1	1	1	3	9	10	36
Jon Jon Koetentie	2.0	1	1	1	0	1	5	7	34	Tyler Keyeor	1.0	1	D	0	D	0	4	4	10
Dylon O'Connell	1.0	2	0	D	1	1	4	5	21	. Hark Mixon	1.0	0	D	0	1	0	3	4	16
Mitchell Hertises	1.0	1	1	1	0	1	4	4	11	1									

Win - Cecconi, S. (1-0). Lose - Cooley (1-1). Seve - None.

HBP - by Cecconi, S. (Rivera); by Cooley (Lole, J.); by Zavele (Gil, R.). Pitchee/strikes: Cooley 74/51; Zevele

19/6; Kostentis 30/19; O'Connell 21/12; Hertigan 19/12; Cecconi, S. 74/47; Veliz, G. 38/25; Keyeor, T. 10/8; Mixen, M. 16/8.

Umpires - HP: Manny Salazon 18; Josh Miller 28; Joseph Judkowitz 88; Jeffrey Gosney

Start: 6:02 p.m Time: 3:16 Attendence: 2141

Weather: 79, Portly Cloudy, 8 SE 4 mpk Zovolo faced 4 botters in the 6th.





