





























# TABLE OF CONTENTS

#### INTRODUCTION

- 1 Table of Contents
- 2 2020-21 Schedule
- 3 Quick Facts
- 4 Athletics Communications, Creative & Marketing
- Media Policies 5
- 6 Facilities
- 7 University Administration
- 8-12 Athletics Administration
- 13-14 ACC Quick Facts

#### **COACHES & STAFF**

- 16-18 Head Coach Katie Meier
- Assistant Coach Octavia Blue 19
- 21 Assistant Coach Fitzroy Anthony
- 22 Assistant Coach Kelley Gibson
- 22-24 Basketball Staff
- 24 Support Staff

#### HURRICANES

- 28-56 Student-Athlete Bios
- 57-58 Roster Breakdowns

#### 2019-20 REVIEW

60	Season	in	Review

- 61-68 Box Scores
- 69 Season Statistics
- 70 **Conference Statistics**
- 71 Non-Conference Statistics
- 72 Win Statistics
- 73 Loss Statistics 74 Home Statistics
- 75
- Away Statistics
- Neutral Site Statistics 76 77
- Team Game-by-Game Comparison
- 78 Team Game-by-Game 79
- Opponent Game-by-Game
- 80 Team Game Highs
- 81 Team Game Lows
- 82 **Opponent Game Highs**
- 83 Opponent Game Lows
- 84-85 Player Game-by-Game Highs
- 85 Double-Doubles
- 86 Player Game Highs
- **Opponent Player Game Highs** 87

@CANESWBB | HURRICANESPORTS.COM

- 88-89 Category Leaders
- 90 Player Game-by-Game Points-Rebounds-Assists

#### RECORDS

92-93	Team Game Records
93	Team ACC Game Records
94	Team Season Records
95-96	Individual Game Records
96	Individual ACC Game Records
97-98	Individual Season Records
99-100	Individual Career Records
101-104	NCAA Tournament Records
105-108	WNIT Records
109-112	ACC Tournament Records
113	Watsco Center Records
114	Miscellaneous Records
115	Overtime Games
116	100-Point Games
117-118	Halftime Comebacks
119	Last Time It Happened
120-122	Yearly Leaders
123-126	1,000 Points Club

127-128 Year-By-Year Stats

#### HISTORY

- 130 Year-By-Year Records 131-145 All-Time Results 146-148 Series Records 149-166 Series Results 167-168 History vs. Conferences
- ACC/Big 10 Challenge History 169
- 170-171 Conference History
- NCAA Tournament History 172
- WNIT & AIAW History 173
- 174-178 NCAA Tournament Teams
- 179-180 WNIT Teams
- 181-182 Hurricanes in the Polls
- 183-186 Hurricane Honors
- 187 UM Sports Hall of Fame, ACC Legends & Pro Canes 188 Past Coaches
- 189-191 Hurricane Letter Winners
- 192-194 Hurricane Jersey Numbers
- 195-198 Retired/Honored Jerseys

#### CREDITS

Compilation: Megan Barnes, previous Miami athletics communications staff members

Editors: Megan Barnes, Alex Schwartz, Camron Ghorbi, David Villavicencio, previous Miami athletics communications staff members

Photography: JC Ridley, Mason Kelley, Issac Baldizon, Zach Beeker

Printing: Thomas Printworks (Coral Gables, Fla.)

#### UNIVERSITY OF MIAMI MISSION STATEMENT

The University of Miami's mission is to educate and nurture students, to create knowledge, and to provide service to our community and beyond. Committed to excellence and proud of the diversity of our University family, we strive to develop future leaders of our nation and the world.

1

# 2020-21 SCHEDULE

# **QUICK FACTS**

UNIVERSITY INFORMATION			
	Coral Gables, Fla.		
	17,840		
	1925		
	Hurricanes		
Orange (PN	IS 1665), Green (PMS 3435) and White		
	Dr. Julio Frenk		
	Blake James		
sentative	Dr. Marvin Dawkins		
	Atlantic Coast Conference		
	Watsco Center / 7,972		
	305-284-2111		
	1-800-GO-CANES		
	HurricaneSports.com		
5821 Sa	n Amaro Drive, Coral Gables, FL 33146		
	Orange (PN sentative		

#### ATHLETICS ADMINISTRATION

Director of Athletics	Blake James
Deputy AD / COO / SWA	Jennifer Strawley
Deputy AD / CFO	Jason Layton
Sr. Associate AD / Academic Services	David Wyman
Sr. Associate AD / Administration	Renae Myles Payne
Sr. Associate AD / Communications & Digital Strategy	Carter Toole
Sr. Associate AD / Compliance	Craig Anderson
Sr. Associate AD / Facilities & Event Operations	Tim Wise
Sr. Associate AD / Performance, Health & Wellness	Luis Feigenbaum
Sr. Associate AD / Student-Athlete Development	Shirelle Jackson
Associate AD / Alumni Programs	Rick Remmert
Associate AD / Facilities & Operations	Tom Ponietowicz
Associate AD / Athletic Training	Vinny Scavo
Associate AD / Business Operations	Matthew Smale
Associate AD / Development	Chris Cohen
Associate AD / Internal Operations	David Case
Associate AD / Premium Seating & Corp. Development	Ben Creed
Associate AD / Sales & Service	Dan Boyd
Assistant AD / Academic Services	Demetreus Darden
Assistant AD / Business Operations	Julia Kincade
Assistant AD / Business Analytics	Alfred Vaca
Assistant AD / Communications	Camron Ghorbi
Assistant AD / Compliance & Eligibility	Dan Raben
Assistant AD / Development	Alfonso Restrepo
Assistant AD / Digital Strategy	Tim Brogdon
Assistant AD / Events & Community Engagement	Emily Panasowich
Assistant AD / Marketing & Event Experience	Conrad Bradburn
Assistant AD / Production Services	Drew Thomas
Assistant AD / Ticket Operations	Holdyn Halperin
Assistant AD / Ticket Sales	Mackie Feierstein
Assistant AD / Video & Game Production	Kaylie Shannon
Assistant AD / Video & Game Production Assistant AD / Video Services	

#### COACHES & STAFF

Katie Meier (Duke, 19	989 [B.A.] & 1990 [M.A.])
	292-187 (16th season)
	368-232 (20th season)
Oc	tavia Blue (Miami, 1998)
1	Tia Jackson (Iowa, 1995)
Fitzroy Anthony (Pa	Im Beach Atlantic, 2008)
linator of Recruiting	Lonnette Hall
Director of WBB Ops & Special Projects	
Ops. Assistant / Analytics & Player Development	
Video Coordinator	
	Natalie Fontela
ich	Phil Baier
	Oc T Fitzroy Anthony (Pa linator of Recruiting ial Projects Player Development

#### PROGRAM HISTORY

First Year of Basketball	1972-73 (49th season)
All-Time Record	798-561 (.587)
All-Time ACC Record	121-124 (.494)
NCAA Tournament Appearances	14
(1989, '92, '93, '98, 2003, '04, '11	, '12, '13, '15, '16, '17, '18, '19)
All-Time NCAA Tournament Record	7-14
Last NCAA Tournament Opponent	Arizona State (2019)
	L 57-55 Second Round

#### TEAM INFORMATION

2019-20 Overall Record	15-15
Home/Away/Neutral	12-6 / 2-8 / 1-1
2019-20 ACC Record / Finish	7-11 / T-11th
Letter Winners Returning / Lost	11/2
Starters Returning / Lost	4 / 1
Newcomers	4

#### 2020-21 HURRICANES

	20-21 HURRICANES	POS		01		TOWA
				CL.		TOWN
0	Kenza Salgues	G	5-9	So.	Montpellier,	
1	Moulayna Johnson Sidi Baba		6-0	So.	Årsta, S	
3	Destiny Harden	F	6-0	R-Jr.	Chicago, III.	
4	Endia Banks	G	5-9	Sr.		uth, Ga.
5	Mykea Gray	G	5-4	Sr.	Upper Marlboro, Md.	
13	Taylor Mason	G	5-9	Sr.		tur, Ga.
14	Nyayongah Gony	F/G	6-3	Fr.		n, Neb.
15	Jamir Huston	F	6-0	Jr.	Clevelan	
20	Kelsey Marshall	G	5-9	Sr.		/ie, Fla.
21	Brianna Jackson	F	6-3	So.	Virginia Bea	
23	Paula Fraile Ruiz	F	6-4		esa de Montserra	
25	Karla Erjavec	G F	5-10	Jr.	Zagreb,	
35	35 Naomi Mbandu		6-2	Jr.	Tarbes, Frances	
44	44 Sydnee Roby		6-3	So.	Milwaukee, Wis.	
RE	T. STARTERS CL		POS	PPG		APG
Myk	kea Gray Sr.		G	12.7	2.5	3.0
Kels	sey Marshall Sr.		G	11.4	2.3	2.4
End	lia Banks Sr.		G	7.1	3.8	3.2
Brianna Jackson So.			С	4.9	4.5	0.3
KEY LOSSES (5.0+ PPG)			POS	PPG	RPG	APG
Beatrice Mompremier (graduation			F	16.8	9.8	0.6
_						
RETURNING NUMBERS			AVG/N	IUM	PCT	
Points			53.9		.840	
POI	105		00.0			
	nts pounds (includes team rebour	ids)	31.8		.838	
	ounds (includes team rebour	ids)			.838 .961	
Reb	oounds (includes team rebour ists	ids)	31.8			
Reb	oounds (includes team rebour ists cks	ids)	31.8 12.3		.961	
Reb Ass Bloo	oounds (includes team rebour ists cks als	ids)	31.8 12.3 3.0	50	.961 .788	

NEWCOMERS	POS	нт	CL
Paula Fraile Ruiz	F	6-4	Fr.
Nyayongah Gony	F/G	6-3	Fr.
Karla Erjavec	G	5-10	Jr.
Naomi Mbandu	F	6-1	Jr.

#### COMMUNICATIONS

Associate Director / Communications (WBB) Megan Barne			
Cell: 630-651-8801 Email: meganbarnes@miami.e			
Sr. Associate AD / Communications & Digital Strategy Carter Toole			
Cell: 615-598-8540 Email: carter.toole@miami			
Assistant AD / Communications Camron Gho			
Cell: 786-877-7329	Email: c.g	horbi@miami.edu	
Associate Director / Communications Alex Schwa			
Cell: 609-802-3674 Email: alexschwartz@miami.			
Associate Director / Communications David Villa		David Villavicencio	
Cell: 786-999-3739	Email: d	avidv@miami.edu	
Assistant Director / Communications Kevin Ivan			
Cell: 305-389-6612	Email	ksi9@miami.edu	
Assistant Director / Communicat	ions	Ashleigh Young	
Cell: 786-423-1320	Email: ashleigh.y	oung@miami.edu	

#### SOCIAL MEDIA ACCOUNTS

Official Women's Basketball	Twitter: @CanesWBB
	Facebook: /CanesWBB
	Instagram: @CanesWBB
Official Athletics	Twitter: @MiamiHurricanes
	Facebook: /MiamiHurricanes
	Instagram: @MiamiHurricanes
Katie Meier	Twitter: @CoachKatieMeier
Blake James	Twitter: @CanesAllAccess
Sebastian the Ibis	Twitter: @UM_Sebastian
	Instagram: @UM Sebastian

# **ATHLETICS COMM., CREATIVE & MARKETING**

## SENIOR STAFF

#### JASON LAYTON

DEPUTY AD / CFO	
Alma Mater: St. Leo, 1999	Twitter: @laytonjason
Office: 305-284-3231	Cell: 786-570-2637
E-mail: jlayton@miami.edu	

#### CARTER TOOLE

#### SENIOR ASSOCIATE AD / COMM. & DIGITAL STRATEGY

Alma Mater: North Carolina, 1995	Twitter: @CanesCarter
Office: 305-284-3245	Cell: 615-598-8540
E-mail: carter.toole@miami.edu	

### COMMUNICATIONS STAFF

#### **CAMRON GHORBI**

#### ASSISTANT AD / COMMUNICATIONS

FOOTBALL <sup>1</sup> , SWIMMING & DIVING	
Alma Mater: Miami, 2011	Twitter: @CamronGhorbi
Office: 305-284-3230	Cell: 786-877-7329
E-mail: c.ghorbi@miami.edu	

#### ALEX SCHWARTZ

#### ASSOCIATE DIRECTOR / COMMUNICATIONS

MEN'S BASKETBALL, WOMEN'S TENNIS	
Alma Mater: Miami, 2013	Twitter: @AlexJSchwartz
Office: 305-284-3249	Cell: 609-802-3674
E-mail: alexschwartz@miami.edu	

### DAVID VILLAVICENCIO

#### ASSOCIATE DIRECTOR / COMMUNICATIONS

BASEBALL, FOOTBALL <sup>4</sup>	
Alma Mater: Miami, 2009	Twitter: @dvillavicencio6
Office: 305-284-3244	Cell: 786-999-3739
E-mail: davidv@miami.edu	

#### **MEGAN BARNES**

#### ASSOCIATE DIRECTOR / COMMUNICATIONS

WOMEN'S BASKETBALL, ROWING	
Alma Mater: Missouri, 2017	Twitter: @megbarnes3
Office: 305-284-6797	Cell: 630-651-8801
E-mail: meganbarnes@miami.edu	

#### **KEVIN IVANY**

#### ASSISTANT DIRECTOR / COMMUNICATIONS

GOLF, SOCCER, MEN'S TENNIS	
Alma Mater: Ithaca, 2016	
Office: 305-284-2972	Cell: 305-389-6612
E-mail: ksi9@miami.edu	

#### ASHLEIGH YOUNG

#### ASSISTANT DIRECTOR / COMMUNICATIONS CROSS COUNTRY, TRACK & FIELD, VOLLEYBALL

Alma Mater: Oklahoma State, 2016 Twitter: @ashleighyoungg

E-mail: ashleigh.young@miami.edu Cell: 786-423-1320

#### CHRISTY CABRERA CHIRINOS SENIOR EDITOR

Alma Mater: Miami

Twitter: @ChristyChirinos E-mail: cchirinos@miami.edu

### CREATIVE SERVICES STAFF

#### TIM BROGDON

#### ASSISTANT AD / DIGITAL STRATEGY

Alma Mater: Colorado State, 2012	Twitter: @timdanbrog
Office: 305-284-1736	E-mail: tbrogdon@miami.edu

#### LEO RAMOS

DIRECTOR / BRAND MARKETING	
Alma Mater: Miami, 2012	
Office: 305-284-3238	E-mail: I.ramos1@miami.edu

#### **AUSTIN SAPIN**

ASSOCIATE DIRECTOR / DIGITAL STRATEGY Alma Mater: Miami, 2017 Twitter: @AustinSapin E-mail: a.sapin@umiami.edu

#### TESSA MORTENSEN

#### ASSISTANT DIRECTOR / DIGITAL STRATEGY Alma Mater: FGCU, 2016 Twitter: @tessamort

Aina Mater. 1 000, 2010	Twitten. (@tessamon
	E-mail: tmortensen@miami.edu

#### **KEVIN ORTIZ**

SENIOR GRAPHIC DESIGNER Alma Mater: Puerto Rico-Carolina, 2015

Twitter: @openartz E-mail: kevin.ortiz@miami.edu

#### **KYLE STOPPERAN**

GRAPHIC DESIGNER	
Alma Mater: Colorado State,	2001

2001 Twitter: @KyleStopperan E-mail: kstopperan@miami.edu

#### JAMES KARNIB

A

GRAPHIC DESIGNER	
Ama Mater: FIU, 2019	Twitter: @jamesckamib
	E-mail: jck129@miami.edu

#### JIMMIE NELSON

ATHLETICS VIDEO PRODUCER Alma Mater: USF, 2013 Twitter: @KingNelsonIV Office: 305-284-9816 E-mail: jnelson4@miami.edu

#### DAVID PAULA

#### ATHLETICS VIDEO PRODUCER

Alma Mater: Florida, 2016	Twitter: @D_Paula12
Office: 305-284-9816	E-mail: dpaula@miami.edu

#### BRADLEY AMUS

ATHLETICS VIDEO PRODUCER Alma Mater: TCU, 2017

Twitter: @Bradley\_Amus E-mail: b.amus@miami.edu

#### DEVONTE GRAY

ATHLETICS VIDEO PRODUCER Alma Mater: Art Institute of Washington, 2017 Twitter: @DevonteGray E-mail: dxg985@miami.edu

### MARKETING & PRODUCTION SERVICES STAFF

#### **CONRAD BRADBURN**

ASSISTANT AD / MARKETING & EVENT EXPERIENCE Alma Mater: Florida State, 2003

Office: 305-284-2678	E-mail: cbradburn@miami.edu

#### **KAYLIE SHANNON**

ASSISTANT AD / VIDEO &	GAME PRODUCTION
Alma Mater: Marquette, 2007	
Office: 305-284-3087	E-mail: kshannon@miami.edu

#### JASON FRANKO

Alma Mater: Villanova, 2007	Twitter: @JasonFrankoUM
Office: 305-284-9484	E-mail: j.franko@miami.edu

#### ALEJANDRO RENGIFO

ASSOCIATE DIRECTOR /	MARKETING
Alma Mater: Miami, 2012	Twitter: @a_rengifo1
Office: 305-284-3242	E-mail: a.rengifo@miami.edu

#### DANIELLE WHITE

ASSOCIATE DIRECTOR / MA	RKETING
Alma Mater: UCF, 2014	Twitter:@danielle_whitee
Office: 305-284-3382	E-mail: dnwhite@miami.edu

INTRODUCTION

# **MEDIA POLICIES**

#### **COVERING THE HURRICANES**

Interview requests for women's basketball student-athletes and coaches must be submitted to associate director of athletic communications Megan Barnes (meganbarnes@miami. edu) in all instances. Barnes and the Miami communications staff will make every effort to schedule a time to accommodate those requests, based on time constraints and academic/meeting obligations.

#### LIVE BROADCASTS

It is not permissible for any non-rights holder to broadcast over the air, stream over the internet (audio or video), or transmit in any other way, any live event without the consent of the University of Miami athletics department. Live events include varsity contests, press conferences (including but not limited to weekly scheduled and postgame press conferences) and any other group media availability. Exceptions may be made for any major news-breaking event. Failure to follow this policy will result in having credentials revoked.

#### ARCHIVING OF EVENT AUDIO/VIDEO

It is not permissible for any non-rights holder to post, place, broadcast, or make available in any other way, audio or video event content that exceeds three (3) minutes in length. Events are defined as varsity contests, press conferences and any other group media availability. Archiving may not begin until the conclusion of the entire event. It is not permissible to reuse or post any video produced and/or owned by the University of Miami athletics department without the consent of the university.

#### PHOTOGRAPHY

Miami follows NCAA and ACC rules regarding media representatives photographing games. Only properly credentialed photographers will be allowed in the designated photo areas of the Watsco Center as specified by the NCAA and ACC.

NO photographers will be permitted to shoot

from the sidelines. All photographers must remain in the Watsco Center's designated photo areas along the baselines. Photo credentials are subject to revocation by the Miami athletics communications office at any time.

#### MEDIA CREDENTIALS

Requests for working media and photo credentials should be submitted to Megan Barnes at meganbarnes@miami.edu by sports editors or sports directors of accredited media outlets. Requests should be made as early as possible and should be limited to working media only. Requests made within two days of the game may not be considered.

#### UNAUTHORIZED CREDENTIAL USE

Credentials will be issued to working media only. Media credentials are not transferable and use by anyone other than members of the working media is unauthorized. Media credentials used in an unauthorized manner will be revoked immediately. News organizations allowing unauthorized individuals to use credentials will have their credentials revoked for the remainder of the year.

#### **QUESTIONS?**

Please contact Megan Barnes via email at meganbarnes@miami.edu or by phone at 305-284-6797 (office) or 630-651-8801 (cell) with any questions about the University of Miami women's basketball team.

# FACILITIES



#### Watsco Center

The Watsco Center is the 200,000-square foot, 7,972-seat arena that is home to the University of Miami men's and women's basketball teams. The Hurricanes played their first game in the arena Jan. 15, 2003 against Boston College. Since then, Miami has defeated seven top-10 and four top-five teams in the building and hosted postseason games in both the NCAA Tournament and the WNIT. The arena was called the BankUnited Center until October 2016.

Watsco, Inc., based in Miami, is traded on the New York Stock Exchange and is the largest distributor of air conditioning, heating and refrigeration products with annual sales of more than \$4 billion, 5,000 employees and 563 locations throughout North America. Watsco has provided funding to the University since the 1990s through its "Watsco's Kids" program, providing children in the community free access to performance arts, sports and other events at the University.

Since its opening, the Watsco Center has hosted a number of memorable events and sold-out shows, including Green Day, Coldplay, John Mayer, Drake and Lil Baby, as well as being the setting for televised events and award shows such as the 2004 Presidential Debates, Premio Lo Nuestro, Premios Juventud, Billboard's Latin Music Awards and, most recently, The X Factor. The venue has also welcomed world-renowned figures and politicians, including His Holiness the Dalai Lama, former Presidents Bill Clinton and Barack Obama, former Secretary of State Hillary Clinton and Senator John McCain.



#### Fieldhouse

The 29,000-square foot on-campus practice facility that is conveniently located adjacent to the Watsco Center opened in March of 2009. The facility houses a pair of full-sized basketball courts with 14 baskets, as well as a multi-purpose room to host a variety of events. Miami basketball players have access to the secure facility 24 hours per day, allowing the Hurricanes court time at any time all year.

The Hurricanes use the facility for both conditioning and practice sessions, as well as for individual workouts and pick-up games. The Fieldhouse was also honored for its sustainability components, earning the LEED Gold designation, established by the U.S. Green Building Council & verified by the Green Building Certification Institute.

# UNIVERSITY ADMINISTRATION



#### **DR. JULIO FRENK**

UNIVERSITY PRESIDENT UNIVERSIDAD NACIONAL AUTÓNOMA DE MÉXICO, 1979

Dr. Julio Frenk, a noted leader in global public health and a renowned scholar and academic, was named the sixth president of the University of Miami in April 2015. He assumed his leadership post on August 16, 2015.

Prior to joining the University of Miami, Dr. Frenk was Dean of the Faculty at the Harvard T.H. Chan School of Public Health since January 2009. While at Harvard, he was also the T & G Angelopoulos Professor of Public Health and International Development, a joint appointment with the Harvard Kennedy School of Government.

Dr. Frenk served as the Minister of Health of Mexico from 2000 to 2006. He pursued an ambitious agenda to reform the nation's health system and introduced a program of comprehensive universal health insurance, known as Seguro Popular, which expanded access to health care for tens of millions of uninsured Mexicans.

Dr. Frenk was the founding director-general of the National Institute of Public Health in Mexico, one of the leading institutions of health education and research in the developing world. In 1998 Dr. Frenk joined the World Health Organization (WHO) as executive director in charge of Evidence and Information for Policy, WHO's first-ever unit explicitly charged with developing a scientific foundation for health policy to achieve better outcomes.

He also served as a senior fellow in the global health program of the Bill & Melinda Gates Foundation and as president of the Carso Health Institute in Mexico City. He is the founding chair of the board of the Institute for Health Metrics and Evaluation at the University of Washington. He also co-chaired the Commission on the Education of Health Professionals for the 21st Century, which published its influential report in the leading journal The Lancet in 2010, triggering a large number of follow-up initiatives throughout the world.

Dr. Frenk holds a medical degree from the National Autonomous University of Mexico, as well as a master of public health and a joint doctorate in Medical Care Organization and in Sociology from the University of Michigan, Ann Arbor. He has been awarded honorary doctorates from several institutions of higher learning. In September of 2008, Dr. Frenk received the Clinton Global Citizen Award for changing "the way practitioners and policy makers across the world think about health."

He is a member of the U.S. Institute of Medicine, American Academy of Arts and Sciences, and National Academy of Medicine of Mexico.

In addition to his scholarly works, which include more than 140 articles in academic journals, as well as many books and book chapters, he has written two best-selling novels for youngsters explaining the functions of the human body.



#### **DR. MARVIN DAWKINS**

FACULTY REPRESENTATIVE EDWARD WATERS COLLEGE, 1970

Dr. Marvin Dawkins, a distinguished professor in the Department of Sociology at the University of Miami, is in his fifth year as the Faculty Athletics Representative. He was named to the post in April 2012, replacing Clyde McCoy after his 17 years of service in that role.

In his FAR post, Dawkins is responsible for ensuring the academic integrity of students participating in University athletic programs and helping to oversee institutional control of the Department of Athletics. The Faculty Athletics Representative serves as a liaison between the University and the athletic department. This individual is the University's voting delegate to the ACC and represents UM with the NCAA and ACC.

Dawkins received his doctorate from Florida State and completed his postdoctoral research fellowships at Howard University and The Johns Hopkins University. He previously served on the faculties of the University of Maryland, Old Dominion University and the University of Wisconsin-Parkside.

His research focuses on issues of race and social equity in such areas as education, career aspirations and mobility, substance abuse prevention, and sports. He has published widely in these areas, including his most recent article titled "Race and Pathways to Power in the National Football League" (with Jomills H. Braddock and Erica Smith), which appears in American Behavioral Scientist (2012). His research on golf includes book chapters, scholarly articles, and the book African American Golfers During the Jim Crow Era (Praeger 2000), coauthored with Graham C. Kinloch. Dawkins was recently appointed to the United States Golf Association Museum Committee and is currently completing a study on the media treatment of black golfers from the Jim Crow era to the present.

### **BLAKE JAMES**

DIRECTOR OF ATHLETICS MINNESOTA STATE-MANKATO, 1992

Since taking over as the University of Miami's Director of Athletics in 2013, Blake James has transformed Miami Athletics, spearheading improvement in all aspects of the department, including postseason appearances, studentathlete support, facility upgrades, ticket sales and academic achievement.

Miami's recent success has garnered James and UM national recognition. In March 2017, James was selected as one of four Division I recipients of the 2016-17 Under Armour Athletic Director of the Year award, an honor given by the National Association of Collegiate Directors of Athletics (NACDA). From 2017-19, James served a two-year term as Chair of the NCAA Division I Council, the group responsible for the day-to-day decision-making for all of Division I.

James has placed a strong emphasis on academics during his four-plus years at Miami. In the most recent Graduation Success Rate figures released by the NCAA, Miami studentathletes posted a GSR mark of 90%. Ten Hurricane teams posted perfect 2015-16 scores on the latest Academic Progress Report (APR). In addition, Miami's football program received the 2016 AFCA Academic Achievement Award. In 2016, Hurricane student-athletes also ranked among the nation's best in time committed towards community service.

In the department's continuing efforts to better support student-athletes and coaches, the Hurricane Club -- the fundraising arm of Miami Athletics -- completed a recordsetting year in 2016-17. The Hurricane Club raised \$49 million, an all-time record and an increase of more than 80 percent from the previous record of \$26.5 million, set in 2010-11. The Hurricane Club's membership of more than 11,000 members represents an over 100-percent jump from its membership of 5,140 in 2010.

Prior to the 2016 football season, James led the university's football coaching search which resulted in the hiring of Hurricane alum Mark Richt as the football program's new head coach. Richt paid immediate dividends in 2016 as the Hurricanes posted a 9-4 record, won their first bowl game in 10 years and finished ranked #20 in the final Associated Press poll, their first season-ending ranking since 2009.

During the 2015-16 academic year, Miami was the only school in NCAA Division I to have its football team play in a bowl game, its men's and women's basketball teams advance to the NCAA Tournament and its baseball team advance to the College World Series. Overall, Miami had 10 sports programs advance to postseason competition to secure its highest finish in the Learfield Directors' Cup standings in 13 years, an indication of broad-based athletic department success.

During James' tenure, Miami has completed several facility enhancements, including the opening of the Schwartz Center for Athletic Excellence; the completion of the student-athlete training table, fueling station and dining hall; new artificial and natural playing surfaces and lights on the Greentree Practice Fields' and a center-hung scoreboard inside the Watsco Center.

James has also led multiple, multi-million dollar capital

renovation projects, including renovations of the Hecht Center and the men's and women's basketball offices. Over the past year, Miami Athletics has secured six leadership gifts of seven figures-or-more, including the largest donation in department history – a \$14 million gift from the Soffer Family, which will serve as the lead gift for the Hurricanes' \$34 million Carol Soffer Football Indoor Practice Facility, which broke ground this year.

Ticket sales are also at an all-time high. In 2016, Miami sold a school-record 42,000 football season tickets and ranked first among Power 5 programs in attendance percentage increase (23 percent) over 2015 attendance. The Hurricanes have also sold out their men's basketball season tickets in back-to-back seasons for the first time ever.

In addition, Miami has transformed its broadcast, communications and marketing departments into one of the nation's leaders in digital media and video production. In 2016, Miami aired more live events on ESPN3 than any other ACC institution. James was also instrumental in helping Miami strike one of the largest apparel deals in the country with adidas.

Prior to being named AD, James served Miami Athletics in the roles of Interim AD and Senior Associate AD for Development and Ticket Operations, where he oversaw the day-to-day operations of development, ticket sales and ticket operations. He also was a member of the Hurricanes' senior staff and provided sport supervision.

James came to UM after spending seven years at the University of Maine, where he first served as Senior Associate Athletic Director before serving as Director of Athletics from 2005 to 2010. During his tenure at Maine, athletics experienced tremendous success, including three trips to the Frozen Four for the men's ice hockey program and NCAA playoff berths for football, baseball (two), women's basketball and softball. James implemented a comprehensive \$17 million facility improvement plan at Maine, which included an indoor practice facility and numerous other facility upgrades and renovations. Academically, the program flourished, earning the conference academic cup twice and student-athletes maintaining a 3.0 GPA or above.

Prior to his stint at Maine, James worked in athletic development at Providence College, where he established the "Friars Forever" campaign and the Friar Athletic Fund.

James is no stranger to South Florida, beginning his athletic career with the University of Miami, working in ticket sales, corporate sales and athletic development. In 1995, he was hired as Miami's Director of Ticket Sales, serving in that capacity until 1997, when he was named an athletic development officer at the University of Nebraska. He returned to Miami in 1998 as the Director of Major Gifts and Corporate Sales and was promoted to the Director of Athletic Development at Miami in 2000 before moving on to Providence in 2002.

James graduated from Minnesota State University -Mankato with a Bachelor's degree in Marketing in 1992 and later received his Master's degree in Sports Administration from St. Thomas University in 1994. He and his wife, Kelly, have two children: daughter, Haley, and son, Ryan.



#### **JENNIFER STRAWLEY**

#### DEPUTY AD COO / SWA PENNSYLVANIA, 1998

Jennifer Strawley joined the University of Miami on June 18, 2012 and currently serves as Deputy Director of Athletics and Chief Operating Officer. She also serves as the departments Senior Woman Administrator.

Serving as the second-in-command, Strawley provides strategic direction for the department and assists the Director of Athletics with the day-to-day operations. She is the sport administrator for football, women's basketball and women's tennis. Strawley leads the department's strategic planning initiatives, policy development and implementation, coordination of department and coaches meetings and gender equity and inclusion initiatives. She oversees the areas of human resources, sports medicine, academic services, equipment / Adidas, video services and student-athlete development, as well as serves as a liaison to various campus groups, the ACC and the NCAA.

Strawley played a key role in the hiring of head football coach Manny Diaz, serving on the selection committee. In addition, she was instrumental in the development of Miami's annual Celebration of Women's Athletics recognizing the achievements of Miami's female student-athletes while raising money to support women's athletics.

Actively engaged in intercollegiate athletics nationally, Strawley has served on various committees within the NCAA and the ACC. She currently serves on the ACC Women's Basketball foresight committee, the ACC Equity Committee, the ACC Infractions and Sportsmanship Review Committee, the ACC Football Schedulers Group, and the NCAA Division I Women's Basketball Oversight Committee. She also serves on the board of directors for Women's Leaders in College Sports and the Women's Basketball Coaches Association.

Prior to UM, Strawley concluded her second tour with the NCAA as the Director of Academic and Membership Affairs. In this role, Strawley was instrumental in providing leadership in the areas of academic governance and development of academic policy.

Strawley rejoined the NCAA after serving as the Associate Athletics Director for Intercollegiate Sport Programs and Senior Woman Administrator at Columbia University form 2007-10. While at Columbia, she oversaw numerous varsity sport programs including football and was the athletics program liaison for gender equity and diversity initiatives.

Prior to her tenure at Columbia, Strawley was the Director of Membership Services and Student-Athlete Reinstatement at the NCAA. In this role, she provided oversight of the student-athlete reinstatement process and was instrumental in the implementation of the student-first philosophy.

Strawley first joined the NCAA in 1998 as an enforcement services intern. She is a 1998 graduate of the University of Pennsylvania where she earned her Bachelor of Arts degree in history. During her time at Penn, she was a twoyear captain for the softball team. Strawley was inducted into the William Tennent High School Hall of Fame in 2014.



**JASON LAYTON** 

DEPUTY AD CFO ST. LEO, 1999

Jason Layton serves as the University of Miami Deputy Director of Athletics and Chief Financial Officer, a position he took over in August 2017. He initially joined Miami in December 2014 as the Senior Associate Athletics Director for Communications and Sales.

In his current position, Layton is responsible for managing the department's business office, marketing, digital strategies, communications, ticket sales, ticket operations, client experience, video production and broadcast departments.

Additionally, Layton has oversight of all departmental licensing matters, Hurricane Sports Properties, serves as the department ACC Network liaison and is the sport administrator for men's basketball.

Since his arrival, Miami has seen exceptional growth in ticket sales and video production services in both content and broadcast with ESPN and the newly formed ACC Network.

Under his watch, Miami has seen an increased level of season ticket sales in football and men's basketball. Under Layton's guidance, Miami saw an unprecedented growth in football attendance during the 2016 season, as the Hurricanes totaled 42,000 season ticket holders and averaged 58,572 fans per game – the 27th-highest total in the nation and leader among all Power Five schools in percentage increase on a year-to-year basis (23 percent).

In addition, Miami sold out its entire 2015-16 and 2016-17 men's basketball season ticket allotment, marking the first time in Hurricane Athletics history that a team has sold out its entire season ticket allotment in back-to-back seasons.

Layton also serves as the primary contact for ESPN with the recent launch of the ACC Network, first in digital format in August 2016 and building to the linear network in fall of 2019.

Layton, a Florida native, arrived in Miami after spending the 2013 and 2014 seasons at Colorado State University where he served as the department's Senior Associate Athletics Director for Sales and Marketing. During his time in Fort Collins, Colo., Layton's ticket sales plans drove doubledigit increases in football, volleyball, men's basketball and women's basketball revenue and tickets sold.

Before his arrival at Colorado State, Layton spent 13 years with the Tampa Bay Buccaneers. In his 13 years with the club, he handled a variety of responsibilities from sales, marketing, ticketing and luxury suite operations to advertising, accounting, finance and purchasing. Layton began his career with the Buccaneers as a customer service representative in 1999 before elevating to the role of Senior Director of Business Administration in 2011. Layton received his bachelor's and master's degrees from Saint Leo University in Saint Leo, Fla.

INTRODUCTION

#### DAVID WYMAN

SR. ASSOCIATE AD ACADEMIC SERVICES FLORIDA A&M, 1984

"When you do the right things, the right things happen."

David Wyman has empowered over 2,000 studentathletes with his signature creed. Now in his 25th year, Wyman has advised and mentored a diverse population of student-athletes to become skilled professionals in many different careers.

Wyman is the Senior Associate Athletic Director for Academic Services at the University of Miami, a position he was promoted to in August 2017. Wyman is also the sport administrator for Miami's volleyball program.

He began his own career as an intern, and was quickly promoted to the full-time staff after working just two months in the academic services division. Wyman became the assistant director two years later, supervising the tutorial program and advising both the football and men's basketball teams. He was then promoted to associate director, taking on the responsibility of coordinating the NCAA eligibility certification for all 400-plus student-athletes.

Since 2004, Wyman has managed the Division of Athletic Academic Services, currently leading a staff of eight full-time professionals. Under his leadership, the department and sport programs have gained national recognition and honors for continued growth in both academic progress rates (APR) and graduation success.

A 2016 inductee to the Iron Arrow Society, Wyman has helped guide the football team to a pair AFCA Academic Achievement Awards for graduating 100 percent of studentathletes in the freshman classes of 2002 and 2009.

Wyman is a 1994 graduate of Florida A&M with a bachelor's degree in accounting. He earned a master's degree in sports administration from St. Thomas University in 1995. Born in Staten Island, N.Y., he is married to Jewyll, and the couple has three daughters: Rebecca, Dominique and Sarah. Wyman has been a Big Brother in the Miami-Dade Big Brother/Big Sister Organization and is also a member of Omicron Delta Kappa, The National Leadership Honor Society and the National Association of Academic Advisors for Athletics.



### **RENAE MYLES PAYNE**

SR. ASSOCIATE AD ADMINISTRATION SOUTHERN MISS, 1997

Renae Myles Payne joined Miami Athletics on Oct. 9, 2019 as the department's Senior Associate Athletic Director, Administration.

Myles Payne, who reports to the Deputy Athletic Director/ Chief Operating Officer, is responsible for the direct oversight, policy development, budget and personnel management of video services, equipment, swimming and diving and golf. She will also provide oversight and leadership to all aspects of sports administration within the department including game contracts, budgets, scheduling, team rules.

In addition, Myles Payne is responsible for oversight and development of department policies and procedures. She will provide leadership for development and implementation of the strategic plan, as well as leadership and management of inclusion and diversity initiatives.

Myles Payne, who boasts 20 years of experience in college athletics, arrived in Coral Gables from Winthrop University, where she served as Senior Associate AD for Internal Operations and Senior Woman Administrator for three years. Prior to her stint at Winthrop, she worked at the University of Connecticut, University of Pittsburgh, San Jose State, Delaware State, Southwest Baptist and Alabama A&M.

This past July, Myles Payne received the NCAA Division I 2019 Administrator of the Year Award from Women Leaders in College Sports. She was recently a member of the NCAA Committee on Academics and served on the Data Review Subcommittee. She is on the Board of Directors of the Minority Opportunities Athletic Association (MOAA) and is the chair of the Symposium Committee. Myles Payne is a regular presenter at MOAA and the College Athletics Business Management Association (CABMA) at the National Association of Collegiate Directors of Athletics (NACDA) conventions. She is a member of Women Leaders in College Sports and a proud member of Sigma Gamma Rho Sorority, Inc.

Myles Payne completed the NCAA Leadership Institute for Ethnic Minority Males & Females and the Women Leaders in College Sports Mentoring Institute in 2009, NACDA Mentoring Institute (2009 and 2014), Sport Management Institute (2011), the 1A Athletic Directors' Association Institute (2011, 2012, 2013), Executive PREP Advisory Program (2012), Collegiate Athletics Leadership Symposium (2012 and 2013) and Leadership Huntsville (2015). She is also a certified facilitator of True Colors Personal Success Assessments.

Myles Payne, a native of Clarksdale, Miss., graduated from the University of Southern Mississippi in 1997, where she also competed in track and field. She received her M.Ed. in Sports Administration in 2000 from Northwestern State and her Ed.D. in Higher Education Administration from Pittsburgh in 2005.



### **CARTER TOOLE**

SR. ASSOCIATE AD COMMUNICATIONS & DIGITAL STRATEGY NORTH CAROLINA, 1995

Carter Toole serves as the Senior Associate Athletic Director for Communications and Digital Strategy at the University of Miami. He joined the Hurricanes as an associate AD in November 2016 and was promoted to his current role in August 2017.

Toole oversees the communications, digital departments and video departments, as well as assists with publicity for the football program and head football coach Manny Diaz.

Toole previously co-owned a Nashville-based marketing agency, Wheelhouse Marketing Advisors, which was acquired by a local technology firm (Atiba) at the end of 2015. Before launching Wheelhouse he served as Vice President, Digital, at another Nashville firm, January & Associates.

Prior to entering the agency business, Toole worked in the National Football League for nine seasons with four teams. After public relations stints with the Green Bay Packers, Tennessee Titans and Tampa Bay Buccaneers, he joined the Houston Texans as the club's first director of internet services & publications.

He was part of the Texans' communications staff that won the Pete Rozelle Award in 2004 as voted on by the Pro Football Writers Association of America. Toole has also worked eight Super Bowls as a member of the NFL's media relations staff.

Toole started his sports communications career in the media relations offices at Arizona State University and the University of North Carolina at Chapel Hill, where he earned his bachelor's degree.

A native of Alexandria, Va., Toole and his wife, Barbara, have two daughters.



### CRAIG ANDERSON

SR. ASSOCIATE AD COMPLIANCE PITTSBURGH, 2005

Craig Anderson arrived at the University of Miami in March 2013 and was elevated to the role of Senior Associate Athletic Director for Compliance and appointed to the department's executive senior staff in July 2015.

Anderson is responsible for managing all aspects of the University's compliance program, including educating coaches, student-athletes, boosters, athletic department staff and other University officials about NCAA and Atlantic Coast Conference rules and regulations.

Anderson is also responsible for overseeing all compliance

processes and procedures dealing with the University's monitoring of recruiting, eligibility, financial and certification. Anderson is a member of the National Association of Athletics Compliance Coordinators (NAAC) and is the sport administrator for the Miami baseball program.

Prior to his position at the University of Miami he held positions in Compliance at NC State, University of Virginia, UNLV and Marshall University.

Anderson graduated from the University of Pittsburgh in 2005 with a bachelor's degree in political science and a year later, he graduated from Marshall University with a master's degree in athletic administration.



#### TIM WISE

#### SR. ASSOCIATE AD FACILITIES & EVENT OPERATIONS SOUTH CAROLINA, 1996

Tim Wise is in his ninth year as the Senior Associate Athletic Director for Facilities and Event Operations at the University of Miami. Wise joined the UM staff in June 2012.

Wise has oversight of numerous areas within the department: facilities and maintenance services, capital projects/construction, facilities master planning, event management and guest services, camps/clinics, risk management, information technology, strength & conditioning and nutrition. He is also the liaison to the Watsco Center and Hard Rock Stadium, as well as serves as the sport administrator for Miami's soccer and rowing teams.

Wise, who has more than 20 years of experience in college athletics as an event manager, facilities director and administrator, was hired by the University of Wisconsin Athletic Department as assistant athletic director for events and facilities in August, 2008. In January 2012, he was named interim associate athletic director and elevated to the senior management team with additional oversight of the University Ridge Golf Course and \$125 million in capital projects.

Wise also had supervisory oversight of the UW Athletics event management, facilities, food and beverage and guest services units and oversaw an annual budget of approximately \$15 million. He also served in a lead role in administrative coordination of UW Athletics concerts, summer camps and event parking.

Wise served as the director of facility maintenance at the University of Connecticut from August 2005 to August 2008. He oversaw daily operations of athletic facilities, projects and event operations as the assistant athletics director for facilities and operations at Eastern Michigan University from November 2003 to June 2005.

Wise was hired as the athletics event manager at the University of Denver in August 2000 and promoted to the director of athletics events in August 2001 and served in that role until October 2003. Prior to his time at Denver, Wise was the event services manager at The Ohio State University's Schottenstein Center.

INTRODUCTION



#### **LUIS FEIGENBAUM**

SR. ASSOCIATE AD PERFORMANCE, HEALTH & WELLNESS MIAMI, 1998, 2000

Luis Feigenbaum was named Senior Associate Athletics Director for Performance, Health and Wellness in August 2018. He was promoted after serving as the UHealth Chief of Sports Physical Therapy. He is also the program director for the University of Miami Sports Physical Therapy Residency and a clinical assistant professor in the Department of Physical Therapy at the Miller School of Medicine.

Luis is a Board Certified Sports Clinical Specialist (2008) through the American Board of Physical Therapy Specialties, Certified and Licensed Athletic Trainer (2003) by National Athletic Trainers Association, and a Certified Strength and Conditioning Specialist (2000) by the National Strength and Conditioning Association, a Certified Blood Flow Restriction Therapy (2016) provider, and has completed a FIFA Diploma in Sports Medicine (2017).

He is a two-time graduate of the University of Miami, in 1998 earning his B.S. in Health Science and 2000 with a master's degree in Physical Therapy. He earned his Doctor of Physical Therapy in 2011 from Temple University.

A native of Miami, Feigenbaum and his wife, Jessica, also a two-time alumna of the University of Miami, have two daughters, Siena and Presley.



### SHIRELLE JACKSON

#### SR. ASSOCIATE AD STUDENT-ATHLETE DEVELOPMENT BOWLING GREEN, 1994

Shirelle Jackson is the Senior Associate Athletic Director of Student-Athlete Development at the University of Miami. Jackson initially joined Miami as the director of student-athlete development in March 2014 and was promoted to assistant AD in July 2016.

Elevated to her current title in August 2017, Jackson also oversees the Hurricanes' track and field programs.

Prior to joining the athletics department, Jackson spent the previous five years in various capacities in the College of Arts and Sciences at UM. Her initial position was a new role intended to enhance the athletic department's efforts to develop programming that will enhance the total development of our student-athletes.

Prior to arriving at UM, Shirelle was the director of athletic academic support services from 2005-08 at FIU, where she oversaw the management and operation of the school's academic support program for its 400 student-athletes. She also coordinated the academic and personal advising, class registration, tutors, study hall and study skills workshops. During her tenure at FIU, she saw her full-time staff increase to six and the student-athlete graduation rate improved by 16 percent.

She was the assistant director for student-athlete services for 11 months at Bowling Green State University in Bowling Green, Ohio. Her first athletics position was as assistant AD for student development from August 2002-July 2004 at Eastern Connecticut State.

Jackson was a four-year letter winner for the women's track and field team at Bowling Green. She received her bachelor's degree from Bowling Green in 1994 and her master's degree in counseling from Central Connecticut State in 1998. She is currently a doctoral candidate in higher education leadership at Nova Southeastern in Davie.

She is married to Jason Jackson, who is the television host and courtside reporter for Miami HEAT telecasts on Sun Sports. The couple has two children – Justin and Jordan.

# ACC QUICK FACTS

#### BOSTON COLLEGE EAGLES

Location: Chestnut Hill. Ma Colors: Maroon and Gold Arena: Conte Forum Capacity: 8,606 Conference: ACC Head Coach: Joanna Bernabei-McNamee Postseason: N/A Career Record/Yrs: 160-93/8 Record at School: 34-28/2

SID: Stephanie Tunnera Phone: 617-552-0524 Email: tunnera@bc.edu 2019-20 Record: 20-12 Conf. Record/Finish: 11-7/T-4th Series Record: 28-18, UM Last Meeting: 75-64, BC (2/23/20)



Location: Clemson, S.C. Colors: Orange and Regalia Arena: Littlejohn Coliseum Capacity: 9,000 Conference: ACC Head Coach: Amanda Butler Career Record/Yrs: 258-195/14 Record at School: 28-36/2

SID: Chandler Simpson Phone: 864-918-9843 Email: mcsimp2@clemson.edu 2019-20 Record: 8-23 Conf. Record/Finish: 3-15/14th Postseason: N/A Series Record: 13-8. UM Last Meeting: 71-56, CU (3/4/20)

#### DUKE BLUE DEVILS

Location: Durham, N.C. Colors: Blue and White Arena: Cameron Indoor Stadium Email: lindy.brown@duke.edu Capacity: 9,314 Conference: ACC Head Coach: Joanne P. McCallie Postseason: N/A Career Record/Yrs: 646-255/28 Series Record: 15-4, DU Record at School: 330-107/13

SID: Lindy Brown Phone: 919-684-2664 2019-20 Record: 18-12 Conf. Record/Finish: 12-6/3rd Last Meeting: 74-55, DU (2/9/20)

#### FLORIDA STATE SEMINOLES

Location: Tallahassee, Fla. Colors: Gamet and Gold Arena: Donald L. Tucker Center Capacity: 11,500 Conference: ACC Head Coach: Sue Semrau Career Record/Yrs: 475-247/23 Series Record: 47-14, FSU Record at School: 475-247/23



Phone: 404-894-5445

2019-20 Record: 20-11

Postseason: N/A

SID: Nick Evans

Postseason: N/A

Phone: 502-852-3085

2019-20 Record: 27-4

Series Record: 5-2, UL

Email: Iryan@athletics.gatech.edu

Last Meeting: 54-49, UM (1/30/20)

Email: nick.evans@louisville.edu

Conf. Record/Finish: 16-2/1st

Last Meeting: 87-41, UL (1/9/20)

Conf. Record/Finish: 10-8/7th

Series Record: 17-15, UM

#### GEORGIA TECH YELLOW JACKETS SID: Liz Ryan

Location: Atlanta, Ga. Colors: Old Gold and White Arena: McCamish Pavilion Capacity: 8,600 Conference: ACC Head Coach: Nell Fortner Career Record/Yrs: 182-128/10 Record at School: 20-11/1

#### LOUISVILLE CARDINALS

Location: Louisville, Ky. Colors: Red and Black Arena: KFC Yum! Center Capacity: 22,000 Conference: ACC Head Coach: Jeff Walz Career Record/Yrs: 258-104/13 Record at School: 258-104/13

#### MIAMI HURRICANES

Location: Coral Gables, Fla. Colors: Orange and Green Arena: Watsco Center Capacity: 7,972 Conference: ACC Head Coach: Katie Meier Career Record/Yrs: 368-232/19 Record at School: 292-187/15

SID: Megan Barnes Phone: 630-651-8801 Email: meganbarnes@miami.edu 2019-20 Record: 15-15 Conf. Record/Finish: 17-11/T-11th Postseason: N/A Series Record: N/A Last Meeting: N/A

#### NORTH CAROLINA TAR HEELS

Location: Chapel Hill, N.C. Colors: Carolina Blue and White Arena: Carmichael Arena Capacity: 6,822 Conference: ACC Head Coach: Courtney Banghart Postseason: N/A Career Record/Yrs: 270-117/13 Series Record: 14-10, UNC Record at School: 16-14/1

SID: Dana Gelin Phone: 919-962-0083

Email: dgelin@unc.edu 2019-20 Record: 16-14 Conf. Record/Finish: 7-11/T-11th Last Meeting: 78-58, UNC (1/16/20)

#### NC STATE WOLFPACK

Location: Raleigh, N.C. Colors: Red and White Arena: Revnolds Coliseum Capacity: 5,500 Conference: ACC Head Coach: Wes Moore Career Record/Yrs: 726-231/30 Record at School: 168-62/7



NOTRE DAME FIGHTING IRISH

Location: Notre Dame, Ind. Colors: Gold and Blue Arena: Purcell Pavilion Capacity: 9,149 Conference: ACC Head Coach: Muffet McGraw Career Record/Yrs: 848-252/33 Record at School: 936-293/38

SID: Josh Bates Phone: 574-631-6453 Email: jbates2@nd.edu 2019-20 Record: 13-18 Conf. Record/Finish: 8-10/T-9th Postseason: N/A Series Record: 20-5, ND Last Meeting: 76-53, ND (2/19/20)

#### PITTSBURGH PANTHERS

Location: Pittsburgh, Pa. Colors: Blue and Vegas Gold Arena: Petersen Events Center Capacity: 12,508 Conference: ACC Head Coach: Lance White Career Record/Yrs: 16-46/2 Record at School: 16-46/2

#### Phone: 412-648-7774 Email: lspina@athletics.pitt.edu 2019-20 Record: 5-26 Conf. Record/Finish: 1-17/15th Postseason: N/A Series Record: 23-9, UM Last Meeting: 73-54, UM (3/1/20)

#### SYRACUSE ORANGE

Location: Syracuse, N.Y. Colors: Orange Arena: Carrier Dome Capacity: 35,121 Conference: ACC Head Coach: Quentin Hillsman Career Record/Yrs: 304-159/14 Record at School: 304-159/14

#### VIRGINIA CAVALIERS

Location: Charlottesville, Va Colors: Navy and Orange Arena: John Paul Jones Arena Capacity: 14,593 Conference: ACC Head Coach: Tina Thompson Career Record/Yrs: 25-36/2 Record at School: 25-36/2

#### VIRGINIA TECH HOKIES

Location: Blacksburg, Va. Colors: Maroon and Burnt Orange Arena: Cassell Coliseum Capacity: 10,000 Conference: ACC Head Coach: Kenny Brooks Career Record/Yrs: 423-171/17 Record at School: 86-49/4

SID: Melissa Dudek Phone: 434-982-5500 Email: dudek@virginia.edu 2019-20 Record: 13-17 Conf. Record/Finish: 8-10/T-8th Postseason: N/A Series Record: 10-10, tied

Last Meeting: 69-64, UVA (2/13/20)

SID: Carter Brown Phone: 540-231-6892

Email: cart315@vt.edu 2019-20 Record: 21-9 Conf. Record/Finish: 11-7/T-4th Postseason: N/A Series Record: 21-8, UM Last Meeting: 69-45, VT (2/2/20)





SID: Olivia Coiro

Postseason: N/A

Phone: 315-443-2608

Email: oacoiro@syr.edu

2019-20 Record: 16-14

Series Record: 21-10. UM

Conf. Record/Finish: 9-9/T-8th

Last Meeting: 77-62, UM (1/12/20)

@CANESWBB | HURRICANESPORTS.COM



# **ACC QUICK FACTS**

#### WAKE FOREST DEMON DEACONS



Location: Winston-Salem, N.C. SID: Andrew Kovar Colors: Old Gold and Black Phone: 336-758-1880 Arena: LVJM Coliseum Capacity: 14,665 Conference: ACC Head Coach: Jen Hoover Career Record/Yrs: 120-136/8 Series Record: 14-9, UM

Email: kovara@wfu.edu 2019-20 Record: 16-16 Conf. Record/Finish: 7-11/T-11th Postseason: N/A Record at School: 100-123/7 Last Meeting: 79-63, UM (2/27/20)



# **COACHES & STAFF**

Head Coach Katie Meier	16-18
Associate Head Coach Octavia Blue	
Assistant Coach Fitzroy Anthony	
Assistant Coach Kelley Gibson	
Basketball Staff	
Support Staff	



# KATIE MEIER

#### 16TH SEASON AT MIAMI, 292-187 | 20TH SEASON OVERALL, 368-232

#### **MEIER'S CAREER**

ASSISTANT COACH 1993-94 UNC Asheville 1994-99 Tulane ASSOCIATE HEAD COACH

#### 1999-2001 Tulane

IEAD COACH 2001-05 Charlotte 2005-pres. Miami

#### EDUCATION

Wheaton Central High School, 1985 Duke University, 1989 B.A. English (Literature) Duke University, 1990 M.A. English (Teaching English)

#### NCAA APPEARANCES

2003 - Charlotte - First Round
2011 - Miami - Second Round
2012 - Miami - Second Round
2013 - Miami - First Round
2015 - Miami - Second Round
2016 - Miami - First Round
2017 - Miami - Second Round
2018 - Miami - First Round
2019 - Miami - Second Round

#### WNIT APPEARANCES

2004 - Charlotte - Second Round 2005 - Charlotte - First Round 2006 - Miami - Second Round 2010 - Miami - Finals 2014 - Miami - First Round

#### **PLAYING CAREER**

Wheaton Central High School, 1981-85 Duke University, 1985-88; 1989-90 BBC Mini-Flat Waregem (Belgium), 1990-93

#### AWARDS/MISCELLANEOUS

ACC Rookie of the Year, 1986 GTE Academic All-American, 1988 First Team All-ACC, 1990 Duke University Hall of Honor Inductee, 2002 ACC 50th Anniversary Team, 2002 C-USA Coach of the Year, 2003 WBCA Region 4 Coach of the Year, 2003 ACC Legend, 2006 Wheaton Central High School Hall of Fame Inductee, 2009 ACC Coach of the Year, 2011 Russell Athletic/WBCA Region 2 Coach of the Year, 2011 AP National Coach of the Year, 2013 USA Basketball Coach of the Year, 2013 Uinversity of Miami Sports Hall of Fame Inductee, 2017

#### PERSONAL

Hometown: Wheaton, III.

Katie Meier completed her 15th season at the helm of the Hurricanes' women's basketball program in 2019-20. A well-known and respected figure in women's basketball with 19 years of head coaching experience, Meier has worked tirelessly to put her mark on Miami's program and to build a winning tradition.

In her 15 seasons leading the Canes, Meier has amassed nine 20-win seasons and coached the team to 11 postseason appearances, including 10 straight from 2009-2019. Meier is the all-time winningest head coach of Miami women's basketball by percentage (.617) and the Canes have not finished below .500 since the 2008-09 seasons.

Through the 2019-20 campaign, Meier boasts a career record of 353-217 and holds a 277-172 mark during her time heading up the Miami program.

#### Honors and Accolades

Meier has been recognized for her coaching success numerous times throughout her career. From being named a co-recipient of the 2013 USA Basketball National Coach of the Year award following a 9-0 record and gold medal at the 2013 FIBA U19 World Championship, to being inducted into the University of Miami Sports Hall of Fame in 2017, Meier's name has become synonymous with elite basketball.

One of the most prestigious honors bestowed on Meier came at the conclusion of the 2010-11 season when she was named the Associated Press National Coach of the Year - sharing the award with Connecticut's Geno Auriemma and Stanford's Tara VanDerveer. That season, Meier led the Hurricanes into the NCAA tournament for the first time since 2004 and coached the Canes to their first NCAA Tournament win since 1993.

The Canes entered the 2010-11 season with high internal expectations, but were picked eighth in the Preseason ACC Poll. Miami exceeded all outside expectations posting a perfect 20-0 record inside BankUnited Center and finished conference play with a 12-2 record, earning their first regular season conference title since joining the league in 2004. As a result, Meier was named the ACC Coach of the Year and later would be selected as the WBCA/RUSSELL ATHLETIC Region 2 Coach of the Year, as voted on by her peers.

During the 2011-12 season, Meier coached the Canes to their highest ranking in program history at No. 5. Miami went undefeated at home for the second consecutive season, pushing the home win streak to 40 games.

Five coaches who have been assistants for Meier during her head coaching career have gone on to earn Division I head coaching positions: Lynn Bria (Stetson), Amanda Butler (Florida and Clemson), Darrick Gibbs (North Florida), Carolyn Kieger (Marquette) and Stephanie McCormick (Western Carolina). Additionally, 25 of Meier's players at Miami have gone on to play professionally after their college careers.

# HEAD COACH KATIE MEIER

MEIER'S YEAR-BY-YEAR RECORDS					
		OVERALL	CONF.		
YEAR	SCHOOL	W-L	W-L	FINISH	POSTSEASON
2001-02	Charlotte	16-13	7-7	t-7	
2002-03	Charlotte	21-9	12-2	1	NCAA 0-1
2003-04	Charlotte	17-14	8-6	7	WNIT 1-1
2004-05	Charlotte	22-9	9-5	t-5	WNIT 0-1
2005-06	Miami	17-13	6-8	6	WNIT 1-1
2006-07	Miami	11-19	2-12	11	
2007-08	Miami	9-21	2-12	12	
2008-09	Miami	13-17	2-12	t-10	
2009-10	Miami	22-14	4-10	t-10	WNIT 5-1
2010-11	Miami	28-5	12-2	t-1	NCAA 1-1
2011-12	Miami	26-6	14-2	2	NCAA 1-1
2012-13	Miami	21-11	11-7	t-4	NCAA 0-1
2013-14	Miami	16-15	8-8	8	WNIT 0-1
2014-15	Miami	20-13	8-8	8	NCAA 1-1
2015-16	Miami	24-9	10-6	t-5	NCAA 0-1
2016-17	Miami	24-9	10-6	7	NCAA 1-1
2017-18	Miami	21-11	10-6	t-6	NCAA 0-1
2018-19	Miami	25-9	12-4	4	NCAA 1-1
2019-20	Miami	15-15	7-11	t-11	N/A
	Overall	368-232	154-1	34	12-14

#### All About the Players

Meier has developed Miami into a program committed to its players and said players have flourished over the last 15 years.

Five All-Americans have emerged under Meier's tutelage: Tamara James (2006), Shenise Johnson (2011, 2012), Riquna Williams (2011, 2012), Adrienne Motley (2016) and Beatrice Mompremier (2019, 2020).

All five of those players were drafted into the WNBA following their time at Miami, most recently being Mompremier who was selected 20th overall by the Los Angeles Sparks in the 2020 WNBA Draft. In total, Meier has coached 24 players that have gone on to play professionally, whether that is in the WNBA or overseas.

Under Meier's direction, 12 players have earned All-ACC Team postseason accolades, including Shenise Johnson who earned ACC Player of the Year (2011). Five Canes have been tabbed to the ACC All-Defensive Team, while four rookies have made an appearance on the ACC All-Freshman Team. Emese Hof ('18), earned the first ACC Most Improved Player for Miami in program history.

Meier's players have also excelled in the classroom as 12 players have earned a spot on the ACC All-Academic team, with four players earning multi-year bids. Additionally, Miami has placed someone on the ACC Honor Roll in 15 of Meier's 15 seasons.

#### A New Era

Hired April 19, 2005, Meier was appointed by then-Miami AD Paul Dee in front of national and local media, fans, alumni and support staff, signifying the beginning of a new era.

Following an unprecedented career as one of the greatest athletes to ever play in the Atlantic Coast Conference, Meier quickly established herself in the coaching ranks. Following an impressive four-year tenure as the head coach at Charlotte where she helped bring the 49er program into national prominence, Meier made it clear that her goal was to make Miami one of the premier women's basketball programs in the country.

#### Creating a Winning Program

In her first season, Meier wasted little time in making the first steps towards those goals. After receiving little attention in the ACC preseason polls, the Hurricanes posted an impressive overall record of 17-13. Under Meier, Miami earned a berth into the second round of the 2006 Women's National Invitation Tournament and standout Tamara James produced one of the greatest seasons ever seen by a UM player, becoming Miami's alltime leading scorer. James was selected with the eighth overall pick in the 2006 WNBA Draft by the Washington Mystics.

Over the next two years, the Hurricanes continued to develop under Meier's direction. Miami's Renee Taylor emerged as the ACC's leading scorer in 2006-07, while Maurita Reid finished the 2007-08 campaign with 110 steals, good for second in the ACC and fifth in the NCAA.

With the No. 21-ranked incoming recruiting class, Meier and the Hurricanes saw significant improvement during the 2008-09 season. The freshman class was highlighted by McDonald's All-American Shenise Johnson of Henrietta, N.Y., and Riquna Williams from nearby Pahokee, Fla. Under Meier's guidance, Johnson was named the ACC Rookie of the Week on three occasions and was named to the ACC All-Freshmen team as well as ACC Honorable Mention. The versatile guard/forward also led the U19 USA team to a gold medal finish in the 2009 World Championships in Bangkok, Thailand.

The 2009-10 season was one of the most successful in program history. Under Meier's vision, the Hurricanes advanced to the WNIT Championship game. Miami posted a 22-14 overall record - the first 20-win campaign since the 2002-03 season and just the eighth all-time in history. In her sophomore season, Johnson was named first team All-ACC, while a healthy Riquna Williams garnered secondteam honors. The tandem led Miami to a 5-1 WNIT record the deepest postseason run in team history, with both earning all-tournament honors along the way.

Following the success of the 2009-10 campaign, Meier signed a contract extension through 2015 and the Hurricanes continued their rise in the ACC. Miami earned a conference regular season title in 2010-11 and returned to the NCAA Tournament for the first time in seven seasons. Johnson was named to four different All-America squads and became the second player in program history to be named the conference player of the year (Frances Savage - BIG EAST - 1992). Williams, along with Johnson, was named First Team All-ACC and was the conference scoring leader, posting 21.7 points per game.

Miami's dominance continued into the 2011-12 season. The Canes finished second in the conference standings with a record of 14-2 and were 26-6 overall, earning a No. 3 seed in the NCAA Tournament.. UM also defeated the eventual conference tournament champion, Maryland, both times they played in the regular season.

Seniors Shenise Johnson and Riquna Williams continued to shine in the ACC as the duo were second and third in the league in scoring and each were again named First Team All-ACC. Johnson was also named to the All-ACC Defensive Team for the third consecutive season and earned a place on five different All-America teams, including the WBCA squad for the second straight year. Williams earned AP All-America third team recognition in

# HEAD COACH KATIE MEIER

MEIER'S CAREER RECORDS				
SCHOOL	YEARS	OVERALL	CONF.	
Charlotte	2001-05	76-45	36-20	
Miami	2005-pres.	292-187	118-114	
Overall	18 seasons	368-232	154-134	

her final collegiate campaign as well.

The Hurricanes went to a school record third straight NCAA Tournament in 2012-13, earning a No. 8 seed. Meier's Hurricanes defeated two top-10 opponents during the season, besting No. 6/7 Penn State and knocking off No. 5/4 Duke on senior day, marking the first win over a team in the top four of either poll in program history and the school's first win over the Blue Devils, who went 20-1 against ACC opponents that

season, including winning the ACC Tournament.

After reaching the WNIT in 2014, Meier guided the Hurricanes back to the NCAA Tournament in 2015 and the 11th-seeded Hurricanes defeated No. 6 seed Washington in the first round, before dropping their second round matchup against third-seeded lowa, the host school.

Earlier in the 2014-15 season, Meier also led the Hurricanes to the program's first win over a team in the top four of the AP Poll. They defeated No. 4/4 Notre Dame, 78-63, the Fighting Irish's only loss in their first two years in the ACC. Sophomore guard Adrienne Motley went on to be named a consensus First Team All-ACC pick after averaging 16.9 points on 49.2 percent shooting. Meier also earned her 250th career win during the season.

In 2015-16, Meier led Miami to a 24-9 record to tie for the fifth-most wins in a season in program history. Miami received a No. 5 seed the NCAA Tournament and made its fifth appearance in the field in the past six years. The 2015-16 campaign also saw the Hurricanes beat both Duke and North Carolina in the same year for the first time. The victory at North Carolina was good for the 200th of Meier's tenure at Miami. Adrienne Motley was also tabbed as a consensus First Team AlI-ACC honoree for the second straight year, in addition to garnering WBCA AlI-America Team Honorable Mention recognition.

In 2016-17, Meier guided the Hurricanes to a second straight 24-9 record. In the quarterfinals of the ACC Tournament, Miami again defeated a Florida State team ranked in the top 10, downing the No. 8/12 Seminoles, 56-54, to earn back-to-back semifinal appearances for the first time. The Hurricanes beat four top-25 teams, defeating three ranked teams – two of which were in the top 10 – away from home for the first time in the ACC era. Miami earned a No. 4 seed in the NCAA Tournament, hosting the first two rounds of play, and reached the second round for the fourth time in seven years.

Adrienne Motley and Jessica Thomas were both Second Team All-ACC picks in 2016-17, with Motley becoming Miami's fifth WNBA Draft pick. In addition, Motley, Thomas and Keyona Hayes formed the second Miami teammate trio to all reach 1,000 points and each signed a WNBA contract, the first time three Hurricanes in the same class did so.

Despite losing many talented players to graduation and injuries, Meier led the Hurricanes to a 21-11 finish in 2017-18 and surpassed 250 wins in her tenure with the program. Erykah Davenport, a Second Team All-ACC honoree, and Keyanna Harris became the first Miami seniors to make four straight NCAA Tournaments. Miami had two freshman all-league honorees for the first time since 1992-93 in the BIG EAST, as Mykea Gray and Kelsey Marshall both made the cut.

In 2018-19, Meier guided her team to a 10th consecutive postseason appearance, including an eighth trip to the NCAA Tournament in the last nine years and fifth straight NCAA Tournament bid. Miami also reached 20-plus wins for the ninth time in 10 years and double-digit ACC victories for the seventh time in nine years.

#### Establishing Her Legacy as a Player

Meier's success as a coach is a direct reflection of her playing career as a standout at Duke University. A four-year letter winner for the Blue Devils under head coach Debbie Leonard from 1986-90, Meier's name is scattered throughout the Duke record books.

She currently ranks among the school's all-time career leaders in scoring average (16.2 points per game), steals (232), free throws made (447) and free throws attempted (624). She is also listed among Duke's leaders in career points (1,761), field goals made (653), field goals attempted (1,283), assists (409) and rebounding average (6.1 rebounds per game).

Meier wasted no time making her mark at Duke, earning ACC Rookie of the Year and Basketball Yearbook Freshman All-America honors in 1986. Meier injured her knee in 1988 during her junior season and ultimately missed the entire 1988-89 campaign while recovering.

Meier returned to Duke for her senior season in 1990 without missing a beat, earning Kodak/WBCA District 2 All-America and All-ACC first team accolades while being named the Blue Devils' most valuable player.

In 2002, Meier was honored by Duke for her efforts as a player when she was named to the inaugural induction class in the Blue Devils' Hall of Honor. That same year, Meier was named to the ACC's 50th Anniversary Team. In 2006, she was once again honored by the conference when she was named an ACC Legend at the 2006 ACC Women's Basketball Tournament.

Meier's success on the court was only outdone by her accomplishments in the classroom. She was named to the Dean's List from 1986-88. In 1988 she also earned GTE Academic All-America Second Team honors.

After receiving a bachelor's degree in English literature with cum laude honors in 1989, Meier went on to earn a master's degree in teaching English from Duke in 1990.

Following her career at Duke, Meier moved overseas to play three seasons with BBC Mini-Flat Waregem in Belgium from 1990-93. There, she helped lead her team to three First Division regular season titles and one Belgian Cup Championship. While in Belgium, Meier also spent time teaching classes of conversational English while coaching teams of 15- to 17-year-olds.

A native of Wheaton, Ill., Meier graduated from Wheaton Central High School in 1985 and in October 2009 was inducted into her high school's athletic hall of fame.



PERSONAL

Hometown: Deerfield Beach, Fla. Education: Miami, 1998

#### **COACHING EXPERIENCE**

ST. JOHN'S Assistant Coach, 2008-09

GEORGIA TECH Assistant Coach, 2009-12

#### MIAMI

Assistant Coach, 2012-2020 Associate Head Coach, 2020-pres.

#### **NCAA APPEARANCES**

2010 - Georgia Tech - First Round 2011 - Georgia Tech - Second Round 2012 - Georgia Tech - Round of 16 2013 - Miami - First Round 2015 - Miami - Second Round 2017 - Miami - First Round 2018 - Miami - First Round 2019 - Miami - Second Round

#### WNIT APPEARANCES

2009 - St. John's - Round of 16 2014 - Miami - First Round

#### PLAYING EXPERIENCE

COLLEGE Miami, 1994-98

#### **WNBA**

Los Angeles Sparks, 1998 Minnesota Lynx, 1999 Miami Sol, 2001 Houston Comets, 2003-05

#### INTERNATIONAL

Botasspor (Turkey), 1999-2000 Galil Eliyon (Israel), 2000-01 Panathanaikos (Greece), 2001-02 Holon (Israel), 2002 Tel Kabir (Israel), 2005-06 Villenueve D'Ascq (France), 2006 Pabianice (Poland), 2006

# **OCTAVIA BLUE**

ASSOCIATE HEAD COACH NINTH SEASON AT MIAMI (13TH OVERALL) | MIAMI, 1998

Octavia Blue joined the University of Miami women's basketball staff as an assistant coach on May 2, 2012. A familiar face in Coral Gables, Blue played for the Hurricanes from 1994-98. The Miami alum begins her ninth season with the Canes in 2019-20 and her 13th season as a college coach.

Working primarily with the post players, Blue has coached eight players to 10 total AlI-ACC recognition in her eight seasons at Miami, including six first-team accolades and two AlI-ACC Defensive Team honors.

In August 2020, Blue was promoted to associate head coach.

#### **Coaching the Canes**

Over the last two seasons, the Miami alum worked closely with 2020 graduate Beatrice Mompremier, who earned AP and WBCA All-America recognition in back-to-back seasons. Mompremier was a finalist for the Lisa Leslie Center of the Year Award in both 2019 and 2020 and was tabbed ACC Preseason Player of the Year ahead of the 2019-20 campaign.

During Blue's eight-year stint at Miami, five players have signed WNBA contracts, including Mompremier, who was selected 20th overall in the 2020 WNBA Draft by the Los Angeles Sparks. In total, 14 Hurricanes who have benefited from Blue's tutelage have gone on to play professionally.

Along with Blue's presence on the recruiting trail and her development of post players, she has coached the Hurricanes to a postseason berth each year—the NCAA Tournament in 2013, 2015, 2016, 2017, 2018 and 2019, as well as the WNIT in 2014 (there was no postseason in 2020 due to COVID-19).

#### Always Improving

Forever a student of the game, Blue has continued to expand upon her basketball knowledge through a variety of symposiums and workshops. In 2019, Blue participated in the Women Leaders in College Sports/ Next Up Program at the WBCA Convention and was also a member of the Next Chair Symposium.

In addition to her participation in numerous WBCA events, Blue served as an assistant coaches board member for the Kay Yow Cancer Fund in 2017. That year, she also attended the Indiana Fever training camp.

#### **Previous Stops**

Prior to her return to Miami, Blue spent three seasons as an assistant coach and recruiting coordinator at Georgia Tech. During her time in Atlanta, the Yellow Jackets posted three 20-plus win seasons, made three NCAA tournament appearances and reeled in two top-25 recruiting classes (No. 24 in 2011 and No. 13 in 2012).

Also developing post players at Georgia Tech, Blue coached three All-ACC players and three WNBA Draft picks. Brigitte Ardossi was drafted by the Atlanta Dream in the second round in 2010, Alex Montgomery was taken in the first round by the New York Liberty in 2011 and Sasha Goodlett was picked in the first round in 2012 by the Indiana Fever.

Blue's first season as an assistant coach was in 2008-09 at St. John's, where she helped the Red Storm advance to the WNIT. Under the guidance of Blue, post player Dashena Stevens was named the 2008-09 BIG EAST Rookie of the Year.

#### The Playing Days

From 1994-98, Blue amassed 1,724 points as a Hurricane, then placing her fourth in program history and still good for eighth. She shot a school record 45.3 percent from 3-point range as a senior in 1997-98 before going on to play a nine-year professional basketball career.

After her collegiate career, Blue was selected No. 15 overall in 1998 by the Los Angeles Sparks, becoming Miami's first WNBA Draft pick.

She had a lengthy professional career that lasted from 1998-2006, which included playing in the WNBA and for international clubs in Greece, Israel, France, Turkey and Poland.

#### Personal

Blue returned to Miami to complete her degree in sociology and sport management in 2007 and, in 2008, was inducted into the UM Sports Hall of Fame and named an ACC Women's Basketball Legend.

On Feb. 21, 2016, Blue's No. 10 jersey became the fourth in program history raised to the rafters in Coral Gables, Fla.

COACHES & STAFF



Hometown: Boca Raton, Fla. Education: Palm Beach Atlantic, 2008

#### **COACHING EXPERIENCE**

CORAL SPRINGS CHARTER SCHOOL Head Coach, 2010-12

FLORIDA ATLANTIC Assistant Coach, 2012-15

#### MIAMI

Assistant Coach, 2015-pres.

#### **NCAA APPEARANCES**

2016 - Miami - First Round 2017 - Miami - Second Round 2018 - Miami - First Round 2019 - Miami - Second Round

# FITZROY ANTHONY

#### ASSISTANT COACH

SIXTH SEASON AT MIAMI (NINTH OVERALL) | PALM BEACH ATLANTIC, 2008

Fitzroy Anthony was named an assistant coach for the University of Miami women's basketball program on May 18, 2015.

The Hurricanes have reached the NCAA Tournament in four of the five years that Anthony has been on staff, including two Round of 32 berths on their home court (2017 and 2019). There was no NCAA Tournament in 2019-20 due to the novel coronavirus pandemic. Miami holds a 109-53 record during Anthony's tenure as an assistant coach for the Canes.

Anthony has worked with five All-ACC performers in forward/ centers Erykah Davenport, Beatrice Mompremier and Emese Hof, and guards Adrienne Motley and Jessica Thomas.

Motley and Mompremier both earned WBCA All-America Honorable Mention accolades and became the fifth (2017) and sixth (2020) WNBA draft picks in program history, respectively.

Anthony has also helped guide two guards, Endia Banks and Kelsey Marshall, to ACC All-Freshman Team recognition.

Prior to joining the Hurricanes, Anthony was an assistant coach at Florida Atlantic University for three seasons and helped the Owls make the move from the Sun Belt to Conference USA in his second year with the program.

During his three years at FAU, Anthony primarily worked with the team's guards, and did so with great success. In his final season there, the Owls had one backcourt player named First Team All-Conference USA and another selected to the league's allfreshman team.

Anthony played a key part in the Owls' scouting, defensive game planning and academic mentoring, while also handling all of the team's scheduling.

A stellar recruiter, Anthony helped FAU sign the second-ranked recruiting class in the conference in 2014, according to Collegiate Girls Basketball Report.

In Anthony's second season in Boca Raton, Fla., he aided in guiding the Owls to their second winning season since 2005-06 and their second-most wins during that stretch.

Well-connected in South Florida, Anthony was the head coach at Coral Springs Charter School for two years, prior to making the move to FAU in August 2012. He led the Panthers to 20-wins seasons both years and was named the Broward County Athletic Association Coach of the Year in 2012.

Anthony directed the Panthers to their first regional and district championships in 2012, as well as their first berth in the Final Four of the state tournament. Four players he coached at Coral Springs Charter School went on to play Division I basketball.

Additionally, Anthony has experience coaching AAU basketball in South Florida and won over 80 percent of his games on the sidelines. Seven of his players proceeded to play collegiately in the ACC, SEC or Big 12.

Born in Antigua, Anthony moved to Boca Raton at age 12. He played basketball at Olympic Heights High School and then at Palm Beach Atlantic University, where he graduated in 2008 with a bachelor's dearee in education.



PERSONAL Hometown: Easton, Md. Education: Maryland, 1999

#### COACHING EXPERIENCE AMERICAN Graduate Assistant, 2005-06

UMBC Assistant Coach. 2006-07

MAINE Assistant Coach, 2007-09

USC Assistant Coach, 2009-10

SYRACUSE Assistant Coach, 2010-15

RUTGERS Assistant Coach, 2015-2019

MIAMI Assistant Coach, 2020-pres.

#### NCAA APPEARANCES

2007 - UMBC - First Round 2013 - Syracuse - First Round 2014 - Syracuse - Second Round 2015 - Syracuse - Second Round 2019 - Rutgers - First Round

#### WNIT APPEARANCES

2011 - Syracuse - Quarterfinals 2012 - Syracuse - Semifinals 2016 - Rutgers - Second Round

#### PLAYING EXPERIENCE COLLEGE Maryland, 1994-99

Ivialylanu, 1994-99

WNBA Houston Comets, 2000-04

#### INTERNATIONAL

Club Dynamo (Russia), 2001 Club Bney Yehuda (Israel), 2003-04

#### 2013 and the No. 21 class in 2015. During her tenure, Gibson

helped to mentor a quartet of WNBA draft selections including first round selections Kayla Alexander (2013) and Brittney Sykes (2017), and second round picks Brianna Butler (2016) and Alexis Peterson (2017).

#### Previous Stops

KELLEY GIBSON

Kelley Gibson made her return to

the ACC on July 31, 2020 when she

was named an assistant coach by

Miami head women's basketball coach

Katie Meier. An exceptional recruiter with proven success, Gibson brings

knowledge and experience to The U.

building the Sure Basketball Academy

in her hometown of Easton, Md.

The SBA experience is designed

to shape a generation of leaders

through basketball and character development curriculum. Programs

include individual and group training.

SBA AAU teams, SBA leagues, camps,

In her last coaching stint, Gibson

spent four seasons as an assistant

coach for the Rutgers women's

basketball team. While with the Scarlet

Knights, Gibson was involved in player

development, recruiting, scouting and

the Scarlet Knights held a 66-62

overall record, including a pair of 20-

win seasons in 2017-18 and 2018-19.

In the latter season, Gibson helped

coach the Scarlet Knights to their first

NCAA Tournament appearance since

2015, boasting a 22-10 overall record

trio of WNBA draft picks in Kahleah

Copper (2016), Rachel Hollivay

(2016) and Tyler Scaife (2018). Under

Gibson's coaching, Scaife and Copper

both earned Big Ten Second Team

honors in 2016, while Rachel Hollivay

was named to the 2016 Big Ten All-

Gibson spent five seasons at

Syracuse University, where she served

as an assistant coach and recruiting

coordinator. She helped the Orange to

postseason play each year, including

appearances, and a 116-53 overall

coordinator, Gibson helped put

together the No. 6 class in the country

in 2012, including a trio of McDonald's

All-Americans, the No. 10 class in

team's

record across those five seasons.

Tournament

recruitina

Defensive Team.

Coaching at 'Cuse

three-straight NCAA

As the

As a coach, Gibson mentored a

and a program-best 13 BIG 10 wins.

During her four years at Rutgers,

clinics, and tournaments.

**BIG EAST Basketball** 

academics.

Gibson has spent the past year

Prior to joining the Syracuse staff, Gibson had stints at USC, Maine and UMBC. The 2010 class she helped bring in for the Trojans placed seventh nationally according to espnW HoopGurtz. During her time at UMBC, the Retrievers captured their first NCAA Tournament berth as the America East Tournament champions.

Gibson entered the coaching ranks serving as a graduate assistant coach at American University.

#### **Professional Career**

Following her collegiate career, Gibson had a successful WNBA career with the Houston Comets, helping the team to a 2000 WNBA Championship. A Comet from 2000-04, Gibson ranks in the top 10 on Houston's all-time games played chart and played with the likes of Sheryl Swoopes, Tina Thompson, Cynthia Cooper and current UM coach Octavia Blue.

In 2003, Gibson was awarded the WNBA's Off-Season Community Assist Award.

In addition to her time in the WNBA, Gibson also played internationally in Russia and Israel.

#### Maryland Standout

Gibson was an all-conference player at Maryland from 1995-99. Despite enduring three ACL injuries in her career, she earned ACC honorable mention in 1999 and was on the 1996 ACC All-Rookie Team. She remains among the school's leaders in 3-pointers, assists, steals and blocks.

Gibson graduated from Maryland in 1999 with a degree in kinesiology.

#### Personal

Gibson is a native of Maryland and has her high school jersey retired at Easton High School, where she won two state titles, set a school record with 2,220 career points. Along with her jersey having been retried, she has a street named after her in Easton.

Gibson is a member of the WBCA and the Black Coaches Association.



University of Miami head coach Katie Meier announced in May 2012 that Lonnette Hall had been added to her staff as the director of women's basketball operations. Hall served as an assistant coach with the Hurricanes from 2007-10 and was a driving force behind the 2008 recruiting class that included Shenise Johnson, Riquna Williams and Sylvia Bullock.

The same position was held by Hall during the 2006-07 season, before she moved into her coaching role. Hall acts as the team's liaison between the coaching staff and the academics, compliance and housing

# LONNETTE HALL

DIRECTOR OF BASKETBALL OPS. / COORDINATOR OF RECRUITING 14TH SEASON | CAL STATE NORTHRIDGE, 1994

departments. Among some of her other duties are season ticket holder relations.

Hall came to Miami following a one-year stint as the head girl's basketball coach at R.L. Paschal High School in Fort Worth, Texas, in 2004-05. In addition to the dayto-day coaching duties, Hall also managed the program's budget and marketing activities, and oversaw the team's booster club. She also organized HOOP Group, a youth basketball program in the Fort Worth area.

Hall spent six years at Texas Christian University, serving as an assistant coach with the Lady Frogs from 1999-2003 and as the Director of Basketball Operations during the 2003-04 season. As an assistant coach with the Lady Frogs, Hall helped guide TCU to three consecutive NCAA Tournaments while coaching notable players such as Fort Lauderdale native and former All-American Sandora Irvin, who was later selected as the third overall pick in the 2005 WNBA Draft. Along with coaching, Hall's responsibilities included recruiting, practice and game preparation efforts, in addition to preparing the team's travel arrangements.

A native of Öxnard, Calif., Hall served in the United States Navy from 1986-88. She earned an associate's degree in art from Ventura Junior College in 1991 and went on to earn a bachelor's degree in kinesiology from California State University, Northridge in 1994. Hall added a master's degree in sports administration from the University of Wisconsin-La Crosse in 1996.



Head women's basketball coach Katie Meier announced the hiring of Margie Gill, the program's director of women's basketball operations & special projects, in July 2014. MARGIE GILL

DIRECTOR OF BASKETBALL OPS. & SPECIAL PROJECTS SEVENTH SEASON | FLORIDA, 2003

Gill has over 15 years of women's basketball operations experience, including seven years at both the University of Hississippi and the University of Florida. Gill has also spent time on campus away from athletics, having served in an administrative capacity at Chowan University for three years.

A graduate of the University of Florida, Gill earned a degree in exercise science with an emphasis in sport management. She served as team manager at Florida under former Rebel coach Carol Ross for four years and was head manager her final two seasons. Upon completion of her classes, Gill moved into the director of basketball operations job at her alma mater and stayed with Ross and the Gators for seven more years.

A native of McKees Rocks, Pa., Gill is married to Steven Gill. The couple has one son, Riley.



Josh Wathen joined the University of Miami women's basketball staff in September 2019. The Indiana native most recently served as a graduate manager for the

# **JOSH WATHEN**

OPERATIONS ASSISTANT / ANALYTICS & PLAYER DEVELOPMENT SECOND SEASON | NORTH FLORIDA, 2018

University of North Florida men's basketball team. Wathen began his time with the Ospreys as a manager in August 2017 before being elevated to a graduate manager in December 2018.

As a manager, Wathen assisted in the day-to-day basketball operations such as recording live stats, doing equipment inventory, preparing facilities for practice and gameday, traveling with the team and more.

Prior to his time at North

Florida, Wathen served in the United States armed forces for 10 years. As a member of the Army Reserve, Wathen was deployed three times, most recently to Kyrgyzstan in 2010-11. He is a Purple Heart and Bronze Star with "V" device recipient for actions in support of his fellow Soldiers and against the energy in Afghanistan.

Wathen is a 2018 graduate of the University of North Florida with a Bachelor of Science in Sport Management.



Noelle Cobb joined the University of Miami women's basketball staff in June 2019 as the video coordinator. Cobb came to Coral Gables after two years at UNC Greensboro, where she

# **NOELLE COBB**

#### VIDEO COORDINATOR SECOND SEASON | LA VERNE, 2017

served as a graduate assistant. Prior to joining the Spartans, Cobb took part in the WBCA's "So You Want To Be A Coach" program in March 2017. The three-day workshop in Dallas featured instruction on recruiting, administration, skill development, game rules, work-life balance, etc.

Cobb, who has worked both Byron Scott and Doug Bruno's basketball camps, started 41 contests in two seasons at the University of La Verne. She averaged 12.0 points and 5.0 rebounds per game, while shooting 48.0 percent.

Before matriculating to La Verne, Cobb was a two-year captain at Fullerton Junior College, earning first team all-conference honors as a sophomore.

Cobb graduated from La Verne in 2017 with a bachelor's degree in educational studies and later received a master's degree in applied arts & sciences from UNCG in 2019.



Abbey Misenheimer joined the Miami Hurricanes athletic department in May 2019 as

# **ABBEY MISENHEIMER**

#### ATHLETIC TRAINER FIRST SEASON | NORTH CAROLINA, 2016

a Physial Resident, primarily working with the football and men's tennis teams. In August 2020, she made the transition to working full-time with the women's basketball program.

Misenheimer graduated with a Bachelor of Arts from North Carolina in 2016, serving as a student athletic trainer during her junior and senior years, working with teams including soccer, football and volleyball.

She earned her doctorate degree in physical therapy from Emory University, graduating in 2019.

Misenheimer is certified as an athletic trainer by the National Athletic Trainers' Association and holds AED and First Aid certification from the American Red Cross.



Phil Baier came to the University of Miami as an assistant strength coach in September 2019. He serves as the strength & conditioning coach for the Hurricanes' men's and women's basketball teams.

Baier joined the Hurricanes after two years at the University of North Texas, where he worked with the school's men's basketball and women's volleyball teams.

The Mean Green reached the 20-win mark in both of Baier's seasons with basketball, notching 41 total victories and claiming the 2018 CBI championship. He also aided the volleyball program to 48 triumphs in two years, including

# PHIL BAIER

#### **STRENGTH & CONDITIONING COACH** FIRST SEASON | SPRINGFIELD COLLEGE, 2013

a 29-4 campaign in 2017 that featured a C-USA regular season title.

Prior to his time in Denton, Texas, Baier spent two years at Arkansas State. There, he primarily worked with men's basketball. men's track and field, women's track and field, cheerleading and dance, while helping with football. The Red Wolves won two Sun Belt titles in football and one in men's outdoor track and field while Baier was there

Baier did his graduate studies at Southeast Missouri State University, pursuing a master's degree in higher education administration with an emphasis in athletic administration. While there, he worked with men's basketball, women's basketball, football and women's tennis.

In addition, Baier was a strength & conditioning intern at the University of Southern California in the spring of 2013, primarily working with women's crew, while aiding with 10 additional programs, includina baseball and women's basketball.

The prior summer, Baier interned at Harvard University, helping with eight sports, including men's basketball, football and men's ice hockey.

A 2013 graduate of Springfield received his College, Baier bachelor's degree in applied exercise science with a minor in coaching. He earned four varsity letters as a wide receiver and garnered all-conference honorable mention as a senior.

Baier, a native of Braintree, Mass., holds certifications from both the Collegiate Strength and Conditioning Coaches Association and the American Red Cross.

### SUPPORT STAFF



**MEGAN BARNES** COMMUNICATIONS



**IVA EARLEY** NT DIRECTOR FACILITIES



DR. ERIC GOLDSTEIN MICHELE GASTON SPORTS PSYCHOLOGIST



ACADEMIC SUPPORT



**RAY LOPEZ** IT



**TESSA MORTENSEN** DIGITAL STRATEGY



ERIKA REBULL SPORTS NUTRITION



JASON WEINZIRL CIATE DIRECTOR TICKET OPERATIONS



DANIELLE WHITE ASSOCIATE DIRECTOR MARKETING

# HURRICANES

Photo Roster	
Kenza Salgues	
Moulayna Johnson Sidi Baba	
Destiny Harden	
Endia Banks	34-36
Mykea Gray	
Taylor Mason	
Nyayongah Gony Jamir Huston	
Jamir Huston	
Kelsey Marshall	
Brianna Jackson	
Paula Fraile Ruiz	51
Karla Erjavec	
Naomi Mbandu	
Sydnee Roby	
Roster Breakdowns	





 $\Box$ 

**KENZA SALGUES** So. | G | 5-9 MONTPELLIER, FRANCE (INSEP)



MOULAYNA JOHNSON SIDI BABA So. | G/F | 6-0 ÅRSTÅ, SWEDEN (Solna Gymnasium)



**DESTINY HARDEN** R-Jr. | F | 6-0 CHICAGO, ILL. (Morgan Park)



ENDIA BANKS Sr. | G | 5-9 DULUTH, GA. (Duluth)



**MYKEA GRAY** Sr. | G | 5-4 UPPER MARLBORO, MD. (National Christian Academy)



TAYLOR MASON Sr. | G | 5-9 DECATUR, GA (Norcross)



NYAYONGAH GONY Fr. | F/G | 6-2 LINCOLN, NEB. (Lincoln High)



JAMIR HUSTON Jr. | F | 6-0 CLEVELAND. OHIO (John Hay)



KELSEY MARSHALL Sr. | G | 5-9 DAVIE, FLA. (Miami Country Day)



**BRIANNA JACKSON** So. | F | 6-3 VIRGINIA BEACH, VA. (Princess Anne)



PAULA FRAILE RUIZ Fr. | F | 6-4 OLESA DE MONTSERRAT, SPAIN (Segle XXI)



KARLA ERJAVEC Jr. | G | 5-10 ZAGREB, CROATIA (Sport Gymnasium)



(Marcelin Berthelot)



SYDNEE ROBY So. | C | 6-3 MILWAUKEE, WIS. (Rufus King)

# **PHOTO ROSTER**



KATIE MEIER HEAD COACH 16TH SEASON



OCTAVIA BLUE ASSOCIATE HEAD COACH NINTH SEASON



FITZROY ANTHONY ASSISTANT COACH SIXTH SEASON



U

KELLEY GIBSON ASSISTANT COACH FIRST SEASON



MARGIE GILL DIRECTOR OF BASKETBALL OPS. & SPECIAL PROJECTS SEVENTH SEASON



LONNETTE HALL DIRECTOR OF BASKETBALL OPS./ COORDINATOR OF RECRUITING 14TH SEASON



JOSH WATHEN OPS. ASSISTANT / ANALYTICS & PLAYER DEVELOPMENT SECOND SEASON



NOELLE COBB VIDEO COORDINATOR SECOND SEASON



ABBEY MISENHEIMER ATHLETIC TRAINER FIRST SEASON



PHIL BAIER STRENGTH & CONDITIONING COACH FIRST SEASON

HURRICANES



KENZA SALGUESGUARD0

**SOPHOMORE • 5-9** MONTPELLIER, FRANCE • INSEP

As a Freshman (2019-20): Appeared in 25 games for the Canes, including playing a season-high 24 minutes against Florida State (1/5)...Recorded a bucket in eight games, with a trio of two-field goal games...Led all freshman in 3-point field goals made at 11 on the year...Scored a career-high seven points against UNC Asheville (12/20)...Poured in two 3-pointers in three games this season, including a 2-of-3 effort in 13 minutes of action at Virginia (2/13).

**High School:** Graduate of the National Institute of Sport, Expertise and Performance in Paris... Ranked the No. 20 international player in the 2018 class by ProspectsNations.com...Four-star prospect and second-best player from France...Represented France at the FIBA U18 Women's European Championship – Division A, helping her country to a seventh-place finish in Udine, Italy... Averaged 8.1 points, 2.0 rebounds and 1.7 assists in seven games...Also played for France in the FIBA U16 Women's European Championship in 2016...Tallied 8.4 points and 2.4 rebounds in seven games with three double-figure outings...INSEP is a French training institute for the nation's elite athletes between 15-18...Notable alumni include Clint Capela, Boris Diaw, Tony Parker and Johan Petro...Is the first Frenchwoman to play under Katie Meier.

Personal: Born May 18, 2000...Last name is pronounced SALGH.

# KENZA SALGUES

# **BY THE NUMBERS**

Miscellaneous	2019-20	ACC	Career
Double-Digits	-	-	-
20+ Points	-	-	-
10+ Rebounds	-	-	-
Double Doubles	-	-	-

# **CAREER HIGHS**

Category	ACC	Career
Points	6*, at Virginia (2/13/20)	7, vs. UNCA (12/20/19)
Rebounds	2*, vs. Florida State (1/5/20)	2*, vs. Florida State (1/5/20)
Assists	2, vs. Florida State (1/5/20)	2, vs. UNCA (12/20/19)
Steals	N/A	N/A
Blocks	N/A	N/A
Field Goals Made	2*, at Virginia (2/13/20)	2*, at Virginia (2/13/20)
Field Goal Attempts	7*, vs. Florida State (1/5/20)	7*, vs. Florida State (1/5/20)
Free Throws Made	1, at Clemson (2/16/20)	2, vs. Binghamton (12/17/19)
Free Throw Attempts	2, at Clemson (2/16/20)	2*, at Clemson (2/16/20)
3-Point FGM	2*, at Virginia (2/13/20)	2*, at Virginia (2/13/20)
3-Point FGA	7, vs. Florida State (1/5/20)	7*, vs. Florida State (1/5/20)
Minutes	24, vs. Florida State (1/5/20)	24, vs. Florida State (1/5/20)

\*Recorded more than once with most recent listed

# 2019-20 GAME-BY-GAME

Date	Opponent	GS	MIN	FG-A	3FG-A	FT-A	O-D-T	Α	в	s	PTS
11/10	JACKSON ST		3	0-0	0-0	0-0	0-0-0	0	0	0	0
11/13	NORTH FLORIDA		5	0-0	0-0	0-0	0-0-0	1	0	0	0
11/17	IUPUI		0	0-0	0-0	0-0	0-0-0	0	0	0	0
11/22	vs. NC A&T		-	-	-	-	-	-	-	-	-
11/23	at #19/20 DePaul		-	-	-	-	-	-	-	-	-
11/29	#7/5 OREGON ST		6	0-1	0-1	0-0	0-0-0	0	0	0	0
11/30	MIAMI (OH)		12	1-2	1-2	0-0	0-2-2	0	0	0	3
12/04	#14/16 INDIANA		5	0-1	0-1	0-0	0-0-0	0	0	0	0
12/17			6	0-3	0-2	2-2	0-0-0	1	0	0	2
	UNC ASHEVILLE		19	2-7	2-7	1-2	0-2-2	2	0	0	7
	WASHINGTON ST		2	0-0	0-0	0-0	0-0-0	0	0	0	0
	WAKE FOREST		5	0-0	0-0	0-0	0-0-0	0	0	0	0
01/02			0	0-0	0-0	0-0	0-0-0	0	0	0	0
01/05		E	24	2-7	2-7	0-0	1-0-1	2	0	0	6
01/09	#7 LOUISVILLE		19	0-3	0-3	0-0	0-1-1	0	0	0	0
	SYRACUSE		-	-	-	-	-	-	-	-	-
01/16	at North Carolina		12	1-1	1-1	0-0	0-2-2	0	0	0	3
01/19	at Notre Dame		12	0-5	0-5	0-0	0-1-1	1	0	0	0
	CLEMSON		10	1-2	1-1	0-0	0-0-0	1	0	0	3
	at #14 Florida St.		8	0-1	0-1	0-0	0-0-0	0	0	0	0
01/30	GEORGIA TECH		4	0-0	0-0	0-0	0-0-0	0	0	0	0
02/02			12	1-3	1-3	0-0	0-1-1	0	0	0	3
02/09	DUKE		5	0-2	0-2	0-0	0-0-0	0	0	0	0
02/13	at Virginia		13	2-3	2-3	0-0	0-1-1	1	0	0	6
	at Clemson		7	0-1	0-1	1-2	0-1-1	0	0	0	1
02/20	#10 NC STATE		-	-	-	-	-	-	-	-	-
02/23			7	1-1	1-1	0-0	0-1-1	0	0	0	3
	at Wake Forest		1	0-0	0-0	0-0	0-0-0	0	0	0	0
03/01	PITTSBURGH		10	0-6	0-5	0-0	0-0-0	0	0	0	0
03/04	vs. Clemson		-	-	-	-	-	-	-	-	-

SALGUE	SALGUES CAREER STATISTICS 3-P Season GP GS Min. Avg. FG FGA Pct FG						3-Point Free Throws						Rebounds									Scoring			
Season	GP	GS	Min.	Avg.	FG	FGA	Pct	FG	FGA	Pct	FT	FTA	Pct	Off	Def	Tot	Avg	PF	FO	Ast	то	Blk	Stl	Pts	Avg
2019-20	25	0	207	8.3	11	49	.224	11	46	.239	4	6	.667	1	12	13	0.5	10	0	9	18	0	0	37	1.5
TOTAL	25	0	207	8.3	11	49	.224	11	46	.239	4	6	.667	1	12	13	0.5	10	0	9	18	0	0	37	1.5



# MOULAYNA JOHNSON SIDI BABA GUARD/FORWARD 1

SOPHOMORE • 6-0 ÅRSTA, SWEDEN • SOLNA GYMNASIUM

As a Freshman (2019-20): Played in 25 games for the Canes, earning three starts...One of two freshman to average 15-plus minutes per game...Fifth on the Canes in assists (20)...Poured in a bucket in eight straight games (11/22-12/29)...Recorded the first double-digit outing her career at DePaul (11/23) with 10 points in 33 minutes of action...Tallied career highs in rebounds (six) and assists (four) at DePaul.

**High School:** Four-star international prospect according to Keil Moore Basketball...Represented Sweden in August 2018 at the FIBA U18 Women's European Championship in Udine, Italy...Made three appearances in the tournament, posting 10.7 points and 14.7 rebounds per game...Logged a double-double in all three outings, highlighted by a 12-point, 18-rebound performance against Ireland...Played for Sweden in the FIBA U16 Women's European Championship – Division A... Averaged 10.9 points and 5.4 rebounds in seven outings for Sweden...Becomes the second Swedish player to sign with Miami during Katie Meier's tenure.

**Personal:** Born Feb. 8, 2000...Committed to Miami over offers from Baylor, California, Kansas, Marquette and San Francisco...Full name is pronounced moo-LAY-nuh Johnson see-dee bah-bah.

# **1** MOULAYNA JOHNSON SIDI BABA

# **BY THE NUMBERS**

Miscellaneous	2019-20	ACC	Career
Double-Digits	1	-	1, at DePaul (11/23/19)
20+ Points	-	-	-
10+ Rebounds	-	-	-
Double Doubles	-	-	-

# **CAREER HIGHS**

Category	ACC	Career^
Points	6, vs. NC State (2/20/20)	10, at DePaul (11/23/19)
Rebounds	4*, at Notre Dame (1/19/20)	6*, at DePaul (11/23/19)
Assists	3, at Wake Forest (2/27/20)	4, at DePaul (11/23/19)
Steals	1*, vs. Clemson (3/4/20)	2*, vs. NC A&T (11/22/19)
Blocks	N/A	1, vs. Jackson State (11/10/19)
Field Goals Made	2*, vs. NC State (2/20/20)	3*, at DePaul (11/23/19)
Field Goal Attempts	6, vs. Wake Forest (12/29/19)	9, at DePaul (11/23/19)
Free Throws Made	1, at Virginia (2/13/20)	2*, vs. Washington State (12/21/19)
Free Throw Attempts	3, vs. Wake Forest (12/29/19)	4, at DePaul (11/23/19)
3-Point FGM	2, vs. NC State (2/20/20)	2*, vs. NC State (2/20/20)
3-Point FGA	3, vs. Clemson (1/23/20)	4*, at DePaul (11/23/19)
Minutes	24, at Notre Dame (1/19/20)	33, vs. DePaul (11/23/19)

\*Recorded more than once with most recent listed

# 2019-20 GAME-BY-GAME

Date	Opponent	GS	MIN	FG-A	3FG-A	FT-A	O-D-T	Α	в	s	PTS
11/10	JACKSON ST.		19	1-3	1-3	0-0	1-1-2	3	1	2	3
11/13	NORTH FLORIDA		20	3-5	1-3	0-2	1-1-2	1	0	0	7
11/17	IUPUI		27	0-3	0-1	0-0	0-1-1	1	0	0	0
11/22	vs N.C. A&T	*	25	1-6	1-4	2-2	3-3-6	0	0	2	5
11/23	at #19/20 DePaul	*	33	3-9	2-4	2-4	3-3-6	4	0	0	10
11/29	#7/5 OREGON ST	*	24	1-4	0-2	1-2	0-2-2	1	0	0	3
11/30	MIAMI (OH)		21	1-5	1-3	0-0	1-2-3	2	0	0	3
12/04	#14/16 INDIANA		23	1-5	1-3	0-0	1-4-5	1	0	0	3
12/17	BINGHAMTON		16	1-3	0-1	0-0	1-2-3	0	0	1	2
12/20	UNC ASHEVILLE		-	-	-	-	-	-	-	-	-
12/21	WASHINGTON ST		11	1-2	0-0	2-2	1-1-2	0	0	0	4
12/29	WAKE FOREST		21	2-6	1-3	0-3	1-3-4	1	0	0	5
01/02	at Georgia Tech		10	0-1	0-1	0-0	2-1-3	0	0	0	0
01/05	#8 FLORIDA ST		-	-	-	-	-	-	-	-	-
	#7 LOUISVILLE		-	-	-	-	-	-	-	-	-
01/12	SYRACUSE		-	-	-	-	-	-	-	-	-
01/16	at North Carolina		3	0-0	0-0	0-0	0-0-0	0	0	0	0
01/19			24	2-5	0-3	0-0	0-4-4	0	0	1	4
01/23	CLEMSON		12	0-4	0-3	0-0	0-1-1	0	0	0	0
01/26	at #14 Florida St.		8	0-2	0-2	0-0	0-2-2	0	0	0	0
01/30	GEORGIA TECH		3	0-0	0-0	0-0	0-0-0	0	0	0	0
02/02	at Virginia Tech		-	-	-	-	-	-	-	-	-
02/09	DUKE		9	0-1	0-1	0-0	0-0-0	0	0	1	0
02/13	at Virginia		13	1-3	0-1	1-1	0-2-2	0	0	0	3
02/16	at Clemson		19	0-3	0-2	0-0	0-0-0	0	0	1	0
02/20	#10 NC STATE		10	2-2	2-2	0-0	3-0-3	0	0	0	6
02/23	at Boston College		8	0-1	0-0	0-0	1-1-2	0	0	0	0
02/27	at Wake Forest		18	0-2	0-0	0-0	0-1-1	3	0	0	0
03/01	PITTSBURGH		14	0-1	0-1	0-0	1-1-2	2	0	0	0
03/04	vs Clemson		7	0-1	0-1	0-0	2-0-2	1	0	1	0

JOHNS	ON S	IDI B	ABA (	CAREE	R ST/	TISTI	cs		3-Poi	int	Fre	e Thro	ows		Rebo	ound	5							Scor	ing
Season	GP	GS	Min.	Avg.	FG	FGA	Pct	FG	FGA	Pct	FT	FTA	Pct	Off	Def	Tot	Avg	PF	FO	Ast	то	Blk	Stl	Pts	Avg
2019-20	25	0	207	8.3	11	49	.224	11	46	.239	4	6	.667	1	12	13	0.5	10	0	9	18	0	0	37	1.5
TOTAL	25		207	8.3		49	.224		46	.239		6	.667		12	13	0.5	10		9	18				1.5



DESTINY HARDEN

REDSHIRT JUNIOR • 6-0 CHICAGO, ILL. • WEST VIRGINIA • MORGAN PARK

**As a Redshirt Sophomore (2019-20):** Started 15 of 25 games played...Earned her first-career start against Syracuse (1/12)...Ranked fourth on the team in rebounding at 3.9 boards/game...Totaled four double-digit outings, the only four of her career...Poured in a career-high 15 points against NC State (2/20), 10 of which came in the third quarter alone...Knocked down a career-high three 3-pointers at Virginia Tech (2/2), shooting 3-of-4 from beyond the arc...Tallied the first double-digit game of her career at UNC (1/16), totaling 12 points on 5-of-10 shooting...In games that she started, averaged 7.1 points and 5.4 rebounds per contest...Recorded back-to-back double-digit games at Virginia Tech (2/2) and against Duke (2/9).

#### As a Sophomore (2018-19): redshirt season

As a Freshman at West Virginia (2017-18): Played in 35 of 37 games...Averaged 2.5 points and 1.5 rebounds in 8.2 minutes per game, shooting 44.3 percent from the floor as a freshman...Made her collegiate debut against Central Connecticut State (11/10), notching seven points and a season-high four steals in 18 minutes...Played in her final game as a Mountaineer against Virginia Tech (3/28) in the WNIT semifinals.

**High School:** Graduated from Morgan Park High School...Listed by ProspectsNation.com as a four-star recruit...Ranked by espnW HoopGurlz as a three-star prospect and the No. 19 wing player in the class...McDonald's All-American Game nominee...Averaged 18.0 points, 8.0 rebounds and 4.0 assists as a senior, leading her team to a regional title...Finished No. 11 in Illinois Ms. Basketball voting...Earned Champaign-Urbana News-Gazette First Team All-State, Chicago Tribune Second Team All-State and USA TODAY All-USA Illinois Second Team honors...Also garnered IBCA 3A/4A Third Team All-State and Daily Southtown First Team All-Area distinction...Played varsity all four years of high school, including at Christ the King Jesuit College Prep as a freshman...Played on the Nike EYBL circuit with the Mac Irvin Fire...Multiple NFL and MLB players also attended Morgan Park, as did Mae Jemison, the first African-American woman to go to space, and musician Jeremih.

**Personal:** Full name is Destiny Lorraine Harden...Nickname is Des...Born Sept. 24, 1998...Parents are Lamar Harden and Tyesa Chambers...Has an older sister (Daija), an older brother (Daijon), two younger sisters (Dovion and Demaria) and a younger brother (Darius)...Favorite athlete is Dwyane Wade...Best sports memory is scoring a game-winning basket in overtime of an AAU game in North Carolina in 2016 with Katie Meier watching...Chose Miami because the coaches made her feel comfortable and she felt it would help her go far as a basketball player...Committed to Miami over Marquette, among many others.

# 3 **DESTINY HARDEN**

# **BY THE NUMBERS**

Miscellaneous	2019-20	ACC	Career
Double-Digits	-	-	-
20+ Points	-	-	-
10+ Rebounds	-	-	-
Double Doubles	-	-	-

# **CAREER HIGHS**

Category	ACC	Career^
Points	15, vs. NC State (2/20/20)	15, vs. NC State (2/20/20)
Rebounds	8*, vs. Clemson (3/4/20)	8*, vs. Clemson (3/4/20)
Assists	3, at Wake Forest (2/2/7/20)	3*, vs. Clemson (3/4/20)
Steals	3*, at Notre Dame (1/1/9/20)	4*, vs. Bucknell (3/15/18)
Blocks	2*, vs. Georgia Tech (1/30/20)	2*, vs. Georgia Tech (1/30/20)
Field Goals Made	5*, vs. NC State (2/20/20)	5*, vs. NC State (2/20/20)
Field Goal Attempts	11*, vs. NC State (2/20/20)	11*, vs. NC State (2/20/20)
Free Throws Made	5, vs. Clemson (1/23/20)	5, vs. Clemson (1/23/20)
Free Throw Attempts	6*, at Virginia Tech (2/2/20)	9, vs. Kansas (2/4/18)
3-Point FGM	3*, vs. NC State (2/20/20)	3*, vs. NC State (2/20/20)
3-Point FGA	7, vs. NC State (2/20/20)	7, vs. NC State (2/20/20)
Minutes	36, vs. Georgia Tech (1/30/20)	36, vs. Georgia Tech (1/30/20)

\*Recorded more than once with most recent listed

^ career highs include games at West Virginia

## 2017-18 GAME-BY-GAME\*

Date	Opponent 0	SS	MIN	FG-A	3FG-A	FT-A	O-D-T	А	в	s	PTS
11/10	CCSU		18	3-4	0-0	1-3	1-2-3	0	1	4	7
11/14	SACRAMENTO ST		18	2-2	0-0	4-6	2-4-6	0	2	0	8
11/19	NORTH FLORIDA		15	3-3	0-0	0-2	3-3-6	0	2	2	6
11/23	vs Butler		1	0-0	0-0	0-2	0-0-0	0	0	0	0
11/24	vs Drexel		11	1-1	0-0	0-0	0-1-1	0	0	0	2
11/25	vs Virginia Tech		4	0-1	0-0	0-0	0-2-2	0	1	0	0
12/3	at Texas A&M		3	0-0	0-0	0-0	0-0-0	0	0	0	0
12/7	PITTSBURGH		5	1-1	0-0	0-0	0-0-0	0	0	0	2
12/10	COPPIN STATE		20	3-6	0-0	0-2	0-2-2	1	0	2	6
12/16			18	2-5	0-0	4-4	1-1-2	2	0	1	8
12/18	MORGAN STATE		18	2-6	0-0	0-2	3-0-3	3	1	0	4
12/21	MOREHEAD STATE		13	1-3	0-0	0-1	1-2-3	2	2	0	2
12/28	at TCU		9	1-4	0-0	0-0	3-0-3	0	0	0	2
12/31	at Texas		8	3-3	0-0	0-1	0-0-0	0	0	2	6
1/3	KANSAS STATE		12	0-2	0-0	2-4	0-3-3	1	0	1	2
01/07	IOWA STATE		1	0-0	0-0	0-0	0-0-0	0	0	0	0
01/10	at Kansas		1	0-1	0-0	0-0	0-0-0	0	0	0	0
01/13	TCU		0	0-0	0-0	0-0	0-0-0	0	0	0	0
01/17	at Oklahoma St		4	0-1	0-0	2-2	1-0-1	0	0	0	2
01/24	TEXAS TECH		12	0-4	0-0	0-2	1-0-1	1	0	0	0
01/28	BAYLOR		1	0-0	0-0	0-0	0-0-0	1	0	0	0
02/03	at Oklahoma		7	2-4	0-0	1-1	0-1-1	1	0	1	5
02/05	TEXAS		6	0-4	0-0	0-0	2-0-2	0	0	0	0
02/10	at Texas Tech		2	0-0	0-0	0-0	0-0-0	0	0	0	0
02/14	KANSAS		14	1-3	0-0	4-9	3-0-3	0	0	0	6
02/17	OKLAHOMA		6	1-1	0-0	0-0	0-1-1	0	0	1	2
02/20	at Kansas St		2	0-1	0-0	0-0	0-0-0	0	0	0	0
02/24	OKLAHOMA STATE		8	0-0	0-0	0-0	0-0-0	0	0	0	0
02/26	at Baylor		1	0-0	0-0	0-0	0-0-0	0	0	0	0
03/04	vs Texas		6	0-1	0-0	0-0	2-1-3	0	0	1	0
03/15	BUCKNELL		14	4-7	0-0	0-0	0-2-2	0	1	4	8
03/18			13	4-5	0-0	0-0	2-0-2	0	0	0	8
03/23	JAMES MADISON		5	1-3	0-0	0-0	0-1-1	0	0	0	2
03/25			9	0-2	0-0	0-0	0-0-0	0	0	0	0
3/28	VIRGINIA TECH		1	0-1	0-0	0-0	0-0-0	0	0	0	0

# 2019-20 GAME-BY-GAME

Date	Opponent	GS	MIN	FG-A	3FG-A	FT-A	O-D-T	Α	в	s	PTS
11/10	JACKSON ST.		8	0-0	0-0	0-0	0-1-1	0	0	1	0
11/13	NORTH FLORIDA		4	0-1	0-0	0-0	0-0-0	0	0	0	0
11/17	IUPUI		-	-	-	-	-	-	-	-	-
11/22	vs N.C. A&T		3	0-0	0-0	0-0	0-0-0	0	0	0	0
11/23	at #19/20 DePaul		-	-	-	-	-	-	-	-	-
11/29	#7/5 OREGON ST		2	0-1	0-1	0-0	1-0-1	0	0	0	0
11/30	MIAMI (OH)		5	1-1	0-0	0-2	1-0-1	0	0	1	2
12/17	BINGHAMTON		6	1-1	0-0	0-0	0-4-4	0	0	0	2
12/20	UNC ASHEVILLE		9	0-5	0-0	2-2	1-0-1	0	0	3	2
12/21	WASHINGTON ST		-	-	-	-	-	-	-	-	-
01/02	at Georgia Tech		4	0-1	0-0	0-0	0-0-0	0	0	0	0
01/05	#8 FLORIDA ST		11	3-7	1-1	0-0	2-3-5	0	0	0	7
01/09	#7 LOUISVILLE		20	1-5	1-5	0-0	1-3-4	0	1	0	3
01/12	SYRACUSE	*	22	3-7	0-2	0-0	0-6-6	1	1	3	6
01/16	at North Carolina	*	28	5-10	2-4	0-0	4-2-6	0	0	1	12
01/19	at Notre Dame	*	24	3-14	0-2	1-1	4-4-8	1	2	3	7
01/23	CLEMSON	*	25	2-6	0-3	5-6	1-6-7	2	2	1	9
01/26	at #14 Florida St	*	26	2-7	0-2	0-0	1-5-6	2	0	1	4
01/30	GEORGIA TECH	*	36	3-7	1-2	0-0	0-5-5	1	2	2	7
02/02	at Virginia Tech	*	26	4-8	3-4	2-6	4-1-5	0	0	1	13
02/09		*	29	5-11	1-3	2-3	2-3-5	0	0	1	13
02/13		*	15	2-3	0-1	1-1	0-4-4	0	0	0	5
02/16	at Clemson	*	9	0-2	0-0	0-0	1-0-1	0	0	0	0
02/20	#10 NC STATE	*	25	5-11	3-7	2-2	2-5-7	1	0	1	15
02/23		*	16	1-5	0-0	2-4	4-2-6	0	0	0	4
02/27		*	19	2-4	0-0	0-0	0-3-3	3	0	0	4
03/01	PITTSBURGH	*	16	1-3	0-2	0-1	2-2-4	1	1	1	2
03/04	vs Clemson	*	23	2-7	0-2	1-3	4-4-8	3	0	2	5

\* - at West Virginia

						Scoring
n. Avg. FG FG	A Pct FG FG	Pct FT FTA	Pct Off Def	Tot Avg PF	FO Ast TO	Blk Stl Pts Avg
6 8.2 35 79	.443 0 0	.000 18 41	.439 25 26	51 1.5 34	1 12 23	10 19 88 2.5
6 8.2 35 79	.443 0 0	.000 18 41	.439 25 26	51 1.5 34	1 12 23	10 19 88 2.5
	6 8.2 35 79	6         8.2         35         79         .443         0         0           6         8.2         35         79         .443         0         0	6         8.2         35         79         .443         0         0         .000         18         41           6         8.2         35         79         .443         0         0         .000         18         41	6 8.2 35 79 .443 0 0 .000 18 41 .439 25 26 5 8.2 35 79 .443 0 0 .000 18 41 .439 25 26	6         8.2         35         79         .443         0         0         .000         18         41         .439         25         26         51         1.5         34           5         8.2         35         79         .443         0         0         .000         18         41         .439         25         26         51         1.5         34           6         8.2         35         79         .443         0         0         .000         18         41         .439         25         26         51         1.5         34	n.         Avg.         FG         FGA         Pct         FT         FTA         Pct         Off         Def         Tot         Avg         PF         FO         Ast         TO           5         8.2         35         79         .443         0         0         .000         18         41         .439         25         26         51         1.5         34         1         12         23           5         8.2         35         79         .443         0         0         .000         18         41         .439         25         26         51         1.5         34         1         12         23           6         8.2         35         79         .443         0         0         .000         18         41         .439         25         26         51         1.5         34         1         12         23





DULUTH, GA. · DULUTH HIGH

As a Junior (2019-20): Started all 30 games for the Canes...Led the team in minutes, averaging 29.5 minutes per game...Doubled her scoring from a season ago, averaging 7.1 points per game in 2019-20, good for fourth on the team...Led all guards in rebounding at 3.8 boards per contest... Paced the team in total assists (97) and assists per game (3.2)...Ranked 13th in the ACC in assists (3.2) and 12th in assist/turnover ratio (1.35)...One of four Canes to record a 20-point outing this season, pouring in a career-high 23 points against IUPUI (11/17)...Set a new career high in field goals made, going 9-of-13 against IUPUI...Totaled eight double-digit games...Recorded a bucket in 14 straight games to start the season...The only Cane to tally five or more assists in five-plus games this season (seven)...Hit the game-tying jumper in regulation in Miami's OT win over Georgia Tech (1/30), while playing a career-high 42 minutes for the Canes.

As a Sophomore (2018-19): Played in all 34 games and started each of the final 14...Scored in double figures twice, logged seven-plus rebounds five times and posted five assists in three outings... Finished third among Hurricanes in rebounding (3.5), offensive rebounding (0.8) and assists (2.2)... Led or co-led Miami in steals seven times and assists four times...Tied for the fourth-most 3-pointers (three) in an NCAA Tournament game in program history.

As a Freshman (2017-18): Tabbed to the All-ACC Academic Team...One of four Hurricanes to play in all 32 games, one of two to start all of them...Registered double-digits on 10 occasions...Grabbed 5-plus rebounds in 11 games and 5-plus assists in nine games...Paced the Hurricanes in assists (2.7) and minutes (26.4)...Finished third on the team in rebounding (4.4) and field goal percentage (44.6)...Posted the fourth-best field goal percentage (70.0, 7-of-10) in an NCAA Tournament game in program history...Ranked third among ACC freshmen in assists, fourth in field goal percentage (min. 2 FGM per game) and fifth in steals (min. 15 GP)...Joined classmate Mykea Gray as the first Miami freshmen to start every game since Shenise Johnson in 2008-09...One of three freshmen to earn All-ACC Academic Team recognition...Totaled a season-high 15 points on 7-of-13 shooting to go along with eight rebounds and four assists in her first collegiate game against FIU (11/10)...Earned her first double-double with 15 points (15) and 10 rebounds in the first round of NCAA Tournament against Quinnipiac (3/17).

**High School:** Graduated from Duluth High School...Listed by ProspectsNation.com as a four-star recruit and the No. 53 player in the country, including the No. 13 guard and the eighth-best player in Georgia...McDonald's All-American Game nominee...As a senior, named the Region 6-7A Player of the Year by the league's coaches and a Gwinnett Daily Post Super Six selection...Helped lead her team to the state Sweet 16 while serving as a captain...Tabbed as a Second Team All- Region 7-6A pick as a sophomore and a junior...Notable Duluth alumni include: George Rogers, the 1980 Heisman Trophy winner, Brian McCann (Houston Astros) and former MLB player Nick Green.

**Personal:** Full name is Endia Nakyra Banks...First name is pronounced IN-Dee-Uh, like the country ...Born Feb. 9, 1999 in Starkville, Miss...Parents are Dewitt Banks and Yalunda Winters...Has two younger sisters, Olivia and London...Majoring in sport administration...Enjoys playing the piano and

## **4** ENDIA BANKS

drawing...Favorite athlete is LeBron James because he is a champion and it is so rare to find a player with his size and athleticism...Best sports memory is defeating her top rival, Norcross High School, as a freshman...Chose Miami because of the way the coaches treated her and the familyoriented nature of the program...Committed to Miami over Auburn, Cincinnati and Georgia Tech.

## **BY THE NUMBERS**

Miscellaneous	2019-20	ACC	Career
Double-Digits	8	4	20, last at Clemson (2/16/20)
20+ Points	1	-	1, last vs. IUPUI (11/17/19)
10+ Rebounds	-	-	2, last vs. Quinnipiac (3/17/18)
Double Doubles	-	-	1, vs. Quinnipiac (3/17/18)

## CAREER HIGHS

Category	ACC	Career
Points	14, at Florida State (1/1/18)	23, vs. IUPUI (11/17/19)
Rebounds	8*, vs. Clemson (3/4/20)	10*, vs. Quinnipiac (3/17/18)
Assists	6*, vs. Clemson (1/23/20)	8, vs. Kentucky (12/10/17)
Steals	3*, at Clemson (2/16/20)	5, vs. IUPUI (11/17/19)
Blocks	1*, vs. NC State (2/20/20)	1*, vs. NC State (2/20/20)
Field Goals Made	6, at Florida State (1/11/18)	9, vs. IUPUI (11/17/19)
Field Goal Attempts	10, at Florida State (1/11/18)	14, vs. Indiana (12/4/19)
Free Throws Made	5, vs. Georgia Tech (1/30/20)	6, vs. Michigan St. (11/30/17)
Free Throw Attempts	6, vs. Georgia Tech (1/30/20)	8, vs. S. Illinois (12/20/17)
3-Point FGM	3, at Clemson (2/16/20)	3*, at Clemson (2/16/20)
3-Point FGA	4*, vs. Clemson (3/4/20)	6, vs. Indiana (12/4/19)
Minutes	42, vs. Georgia Tech (1/30/20)	42, vs. Georgia Tech (1/30/20)

\*Recorded more than once with most recent listed

## 4 ENDIA BANKS

#### 2017-18 GAME-BY-GAME

Date	Opponent	GS	MIN	FG-A	3FG-A	FT-A	O-D-T	А	в	s	PTS
11/10	FIU	*	34	7-13	0-1	1-3	3-5-8	4	0	1	15
11/12	VERMONT	*	28	1-2	0-0	1-2	0-4-4	5	0	1	3
11/18	at Colorado	*	25	4-11	0-2	3-4	3-1-4	5	0	2	11
11/21	NEW ORLEANS	*	22	1-5	0-2	0-1	1-2-3	2	0	1	2
11/24	MAINE	*	21	2-3	0-0	0-0	1-2-3	2	0	0	4
11/26	MARYLAND	*	30	5-8	0-1	0-0	2-1-3	1	0	3	10
11/30	MICHIGAN ST	*	28	2-8	0-3	6-6	0-2-2	1	0	0	10
12/03	ST. JOHN'S	*	26	4-10	1-2	1-1	3-3-6	0	0	0	10
12/10		*	30	5-9	0-1	3-6	0-2-2	8	0	2	13
12/15	ALABAMA STATE	*	26	3-8	1-2	0-0	4-2-6	3	0	3	7
12/18	vs Sacramento St	*	25	2-6	1-3	1-2	0-10-10	5	0	1	6
12/20	vs Southern Illinois	.*	36	5-9	0-2	4-8	0-6-6	5	0	3	14
12/28	BETHUNE	*	19	1-4	0-2	2-2	2-1-3	1	0	1	4
12/31	DUKE	*	26	2-6	0-0	2-2	1-2-3	4	0	3	6
01/04	at ND	*	31	4-8	0-2	0-0	1-5-6	6	0	2	8
01/07	WAKE FOREST	*	27	4-9	0-2	0-0	1-3-4	1	0	0	8
01/11	at Florida State	*	27	6-10	1-2	1-1	2-4-6	1	0	1	14
01/14	at Clemson	*	20	3-8	0-1	2-2	1-3-4	0	0	0	8
01/18	SYRACUSE	*	22	2-6	0-1	1-2	1-3-4	3	0	2	5
01/21	at Boston College	*	21	2-5	1-1	1-2	0-5-5	2	1	0	6
01/25		*	25	4-6	0-1	1-2	0-2-2	0	0	0	9
01/28		*	22	1-8	0-2	2-2	1-4-5	2	0	0	4
02/04	at UNC	*	32	4-7	1-1	0-0	3-5-8	6	0	0	9
02/08	NC STATE	*	24	0-3	0-1	0-0	0-1-1	1	1	0	0
02/11	FLORIDA STATE	*	23	3-4	0-1	0-0	0-2-2	2	0	0	6
02/15		*	27	2-5	1-2	0-0	1-6-7	4	0	1	5
02/18		*	28	2-5	1-2	1-1	0-5-5	1	0	0	6
02/22		*	27	0-2	0-1	2-4	1-3-4	6	0	1	2
02/25	VIRGINIA TECH	*	22	5-7	2-2	0-0	0-0-0	1	0	3	12
03/01	vs. Wake Forest	*	24	3-8	0-2	2-2	2-1-3	0	0	1	8
	vs. Florida St	*	34	3-9	1-1	0-0	1-1-2	5	0	2	7
03/17	vs. Quinnipiac	*	33	7-10	1-2	0-0	1-9-10	0	1	0	15

#### 2018-19 GAME-BY-GAME

Date	Opponent	GS	MIN	FG-A	3FG-A	FT-A	O-D-T	А	в	s	PTS
11/06	at FIU	00	30	3-7	0-1	0-0	3-1-4	5	0	0	6
11/09	STEPHEN F. AUST	ΓIN	12	1-1	1-1	0-0	0-1-1	2	õ	õ	3
11/11	HARTFORD		20	4-5	0-0	3-4	1-6-7	5	õ	1	11
11/15	MARQUETTE		23	1-5	1-2	0-0	1-4-5	3	õ	0	3
11/18	at Iowa State		22	3-7	0-3	0-2	0-3-3	2	õ	1	6
11/23	NEBRASKA		22	3-7	0-2	0-0	2-0-2	4	õ	0	6
11/25	TEMPLE		14	2-6	1-3	0-3	0-3-3	1	õ	2	5
11/29	at Purdue		16	0-0	0-0	0-0	0-0-0	1	0	1	0
12/02	COLORADO		25	2-5	2-3	2-2	0-4-4	1	1	3	8
12/09	NEW ORLEANS		22	0-3	0-1	0-0	2-1-3	3	0	1	0
12/16	UMES		24	3-7	1-2	0-1	0-2-2	3	1	2	7
12/20	vs Vanderbilt		25	1-4	0-2	0-0	0-2-2	5	0	0	2
12/21	vs Alabama		21	1-1	1-1	0-0	0-3-3	3	Ō	1	3
12/28	FLORIDA A&M		21	0-2	0-1	1-2	0-5-5	2	1	0	1
12/30	CENTRAL MICHIG	AN	17	1-2	0-1	0-0	0-2-2	1	0	0	2
01/03	VIRGINIA TECH		17	0-3	0-1	0-0	1-1-2	0	0	0	0
01/06	at Wake Forest		8	0-2	0-0	0-0	1-1-2	0	0	0	0
01/10	CLEMSON		25	2-6	0-1	0-0	1-3-4	2	0	1	4
01/17	at Duke		23	2-5	0-1	0-0	2-3-5	1	0	1	4
01/20	NORTH CAROLINA		18	1-5	0-1	0-0	3-3-6	2	0	0	2
01/23	at Syracuse	*	16	1-1	1-1	2-2	0-3-3	2	0	0	5
01/27	BOSTON COLLEGE	*	24	2-7	0-0	1-1	3-5-8	3	0	1	5
01/31	at Florida St	*	23	1-7	0-1	0-0	2-1-3	2	0	0	2
02/03	VIRGINIA	*	28	1-4	0-0	0-0	0-2-2	2	0	0	2
02/07	NOTRE DAME	*	24	1-3	0-2	0-0	2-1-3	2	0	0	2
02/10	at Pittsburgh	*	27	0-5	0-1	2-2	1-7-8	4	0	0	2
02/17	at Louisville	*	22	3-3	1-1	0-0	0-2-2	1	0	0	7
02/21	at Virginia Tech	*	26	0-4	0-1	0-0	0-4-4	1	0	0	0
02/24	FLORIDA STATE	*	12	0-2	0-1	0-0	0-1-1	0	0	1	0
02/28	GEORGIA TECH	*	30	3-8	2-4	0-0	1-6-7	1	0	0	8
03/03	at NC State	*	29	0-1	0-0	0-0	0-3-3	4	0	1	0
03/08	vs. Syracuse	*	13	1-2	0-0	0-0	0-1-1	1	0	0	2
	FGCU	*	32	4-8	3-5	3-4	1-6-7	4	0	1	14
03/24	ARIZONA STATE	*	29	4-6	0-2	0-0	0-3-3	1	0	0	8

#### 2019-20 GAME-BY-GAME

Date	Opponent	GS	MIN	FG-A	3FG-A	FT-A	O-D-T	Α	В	s	PTS
11/10	JACKSON ST.	*	33	4-10	1-4	2-6	2-1-3	6	0	3	11
11/13	NORTH FLORIDA	*	29	3-6	0-3	0-0	2-3-5	5	0	0	6
11/17	IUPUI	*	36	9-13	1-3	4-4	0-3-3	4	0	5	23
11/22	vs N.C. A&T	*	24	2-4	1-1	2-3	0-2-2	6	1	1	7
11/23	at #19/20 DePaul	*	36	2-5	1-2	4-6	0-6-6	3	0	3	9
11/29	#7/5 OREGON STATE	*	26	5-8	1-1	1-3	0-4-4	1	0	1	12
11/30	MIAMI (OH)	*	24	2-3	1-2	0-0	0-3-3	4	0	1	5
12/04	#14/16 INDIANA	*	30	3-14	2-6	5-6	3-2-5	0	0	1	13
12/17	BINGHAMTON	*	32	6-13	0-1	0-1	2-3-5	4	0	0	12
12/20	UNC ASHEVILLE	*	21	3-5	2-3	0-0	2-2-4	3	0	0	8
12/21	WASHINGTON ST	*	35	6-9	0-2	2-2	1-2-3	1	0	0	14
12/29	WAKE FOREST	*	29	3-7	0-1	1-2	0-3-3	3	0	0	7
01/02	at Georgia Tech	*	31	2-8	1-3	0-0	0-3-3	2	0	0	5
01/05		E *	27	1-8	0-2	0-2	1-3-4	4	0	1	2
01/09		*	23	0-7	0-2	0-0	1-1-2	2	0	0	0
01/12		*	27	3-5	0-0	0-0	1-1-2	4	0	3	6
01/16	at North Carolina	*	25	0-2	0-1	0-0	0-2-2	2	0	1	0
01/19	at Notre Dame	*	22	3-5	0-1	0-0	1-2-3	2	0	0	6
01/23	CLEMSON	*	27	1-7	0-2	0-1	1-3-4	6	0	2	2
01/26	at #14 Florida St.	*	37	4-8	0-1	2-3	0-0-0	4	0	1	10
01/30	GEORGIA TECH	*	42	2-9	0-2	5-6	1-6-7	2	0	1	9
02/02	at Virginia Tech	*	28	1-6	0-1	0-0	0-3-3	1	0	0	2
02/09	DUKE	*	30	1-2	1-1	1-2	3-0-3	4	0	0	4
02/13	at Virginia	*	28	1-4	0-0	2-2	0-2-2	3	0	2	4
02/16	at Clemson	*	24	4-8	3-4	0-0	1-4-5	2	0	3	11
02/20	#10 NC STATE	*	36	0-9	0-3	2-4	1-5-6	5	1	1	2
02/23	at Boston College	*	35	2-7	1-3	1-2	1-4-5	3	1	0	6
02/27	at Wake Forest	*	30	3-5	1-2	0-0	1-4-5	5	0	2	7
03/01	PITTSBURGH	*	27	1-4	0-1	0-0	0-4-4	5	0	1	2
03/04	vs Clemson	*	31	3-6	2-4	0-0	2-6-8	1	0	0	8

BANKS	CAR	EER	STAT	ISTICS				3-P	oint		Fre	e Thro	ows	Reb	ounds	5								Scor	ing
Season	GP	GS	Min.	Avg.	FG	FGA	Pct	FG	FGA	Pct	FT	FTA	Pct	Off	Def	Tot	Avg	PF	FO	Ast	то	Blk	Stl	Pts	Avg
2017-18	32	32	845	26.4	99	222	.446		48	.250		55	.673	36	105	141	4.4	55		87	90		34	247	7.7
2018-19	34		730			143	.350		46	.304			.609	26	94	120					48			128	3.8
2019-20			885	29.5	80	207	.386			.306	34		.618			114	3.8							213	7.1
TOTAL	96	76	2460	25.6	229	572	.400	45	156	.288	85	133	.639	89	286	375	3.9	139	0	258	210	9	85	588	6.1

## 2020-21 MEDIA GUIDE

37

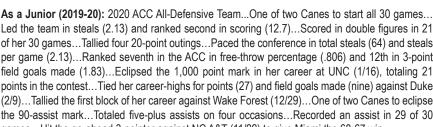
High School: Graduated from SHABACH! Christian Academy Homeschool and played basketball for National Christian Academy...Listed by ProspectsNation.com as a four-star recruit, the No. 60 overall player and the No. 16 point guard...Ranked as a four-star prospect and the No. 69 prospect in the country by espnW HoopGurlz, as well as the No. 14 point guard and third-best player in Maryland...Two-time Washington Post First Team All-Met selection and a McDonald's All-American

Miami freshmen to start every game since Shenise Johnson in 2008-09 ... Second player in program history to earn multiple ACC Freshman of the Week awards, along with Johnson ... Joined classmate Kelsey Marshall as the third and fourth ACC All-Freshman Team honorees in program history.

As a Freshman (2017-18): Blue Ribbon Panel All-Freshman Team & ACC Coaches ACC All-Freshman Team...Two-time ACC Rookie of the Week (11/13, 11/27)...Miami Thanksgiving Tournament All-Tournament Team...One of four Hurricanes to play in all 32 games and one of two to start all of them...Scored in double figures 18 times, including each of her first six outings, with 15-plus 10 times and 20-plus four times...Dished out five assists on four occasions...Paced Miami in free throw percentage (min. 1 FTM per game, 74.8)...Ranked second on the team in scoring (11.7), made field goals (121), made 3-pointers (48), 3-point percentage (min. 1 3FG per game, 31.6), made free throws (83), free-throw attempts (111), steals (1.4) and minutes (25.9)...Placed No. 26 in the ACC in scoring...Among ACC freshmen, tied for first in made free throws, ranked second in steals, free throw percentage (min. 1 FTM per game) and free-throw attempts, as well as third in scoring, and fourth in made field goals and 3-pointers... Joined classmate Endia Banks as the first

As a Sophomore (2018-19): Florida Sunshine Classic All-Tournament Team...One of three Miami players to start all 34 contests...Scored double-digit points 22 times, including in 20 of the last 24 games with nine in a row, and tallied 15-plus 13 times, with 20-plus on six occasions...Paced Miami in steals (1.2), while ranking second in assists (2.2), made 3-pointers (61), made free throws (98) and free throw percentage (77.8)...Finished third in scoring (12.6) and made field goals (135), as well as fourth in minutes (28.0)...Led or co-led the Hurricanes in steals 12 times, scoring eight times, minutes eight times and assists five times...Tied for the second-highest single-game made 3-pointer (six) and free throw (10, twice) totals by a Hurricane...Tied for the fifth-most made free throws (seven) in an NCAA Tournament game in program history, as well as placed fifth in percentage (87.5)...Placed No. 28 in the ACC in scoring.

Led the team in steals (2.13) and ranked second in scoring (12.7)...Scored in double figures in 21 of her 30 games...Tallied four 20-point outings...Paced the conference in total steals (64) and steals per game (2.13)...Ranked seventh in the ACC in free-throw percentage (.806) and 12th in 3-point field goals made (1.83)...Eclipsed the 1,000 point mark in her career at UNC (1/16), totaling 21 points in the contest...Tied her career-highs for points (27) and field goals made (nine) against Duke (2/9)...Tallied the first block of her career against Wake Forest (12/29)...One of two Canes to eclipse the 90-assist mark...Totaled five-plus assists on four occasions...Recorded an assist in 29 of 30 games...Hit the go-ahead 3-pointer against NC A&T (11/22) to give Miami the 68-67 win.











Game nominee...Averaged 18.9 points per game as a senior, helping her team to a 25-7 record and a No. 3 finish in the Washington Post's area rankings...Tabbed as the Maryland Gatorade Player of the Year and a USA TODAY First Team All-State pick as a junior...Logged 18.1 points, 4.2 rebounds and 2.9 assists, as her team finished a perfect 30-0...Attended Capital Christian Academy as a freshman...Member of the honor society...Played on the AAU circuit with the Fairfax Stars and won the Nike EYBL championship in 2015...Dante Taylor, a 2013 McDonald's All-American, also played for National Christian Academy, as did Kevin Durant for his first two years of high school.

**Personal:** Full name is Mykea Denise Gray...First name is pronounced My-KEY-Uh...Born May 19, 1998...Parents are Michael II and Nakia Gray...Father is a realtor and mother is a lawyer... Has a younger brother, Michael III...Majoring in criminology...Career goal is to be an FBI agent... Enjoys dancing and listening to music...Favorite athlete is Kyrie Irving because of how difficult he is to guard...Best sports memory is hitting a game-winning shot at the buzzer in seventh grade and hugging her dad afterwards...Chose Miami because it was the best school she visited in terms of the combination of academics and basketball...Committed to Miami over DePaul, George Washington, Georgia, Penn State, Rhode Island, Seton Hall, USF and Temple.

#### **BY THE NUMBERS**

Miscellaneous	2019-20	ACC	Career
Double-Digits	21	27	61, last vs. Arizona St. (3/24/19)
20+ Points	4	8	14, last at Virginia Tech (2/21/19)
10+ Rebounds	-	-	-
Double Doubles	-	-	-

#### **CAREER HIGHS**

Category	ACC	Career
Points	27, vs. Duke (2/9/20)	27*, vs. Duke (2/9/20)
Rebounds	7, vs. NC State (2/8/18)	7, vs. NC State (2/8/18)
Assists	6*, vs. Clemson (1/23/20)	6*, vs. Clemson (3/4/20)
Steals	6, at Florida State (1/26/20)	6, at Florida State (1/26/20)
Blocks	1, vs. Wake Forest (12/29/19)	1, vs. Wake Forest (12/29/19)
Field Goals Made	9, vs. Duke (2/9/20)	9, vs. Duke (2/9/20)
Field Goal Attempts	21, vs. Duke (2/9/20)	21, vs. Duke (2/9/20)
Free Throws Made	10*, vs. Boston College (1/27/19)	10*, vs. Boston College (1/27/19)
Free Throw Attempts	11*, vs. Boston College (1/27/19)	11*, vs. Boston College (1/27/19)
3-Point FGM	6, at Virginia Tech (2/21/19)	6, at Virginia Tech (2/21/19)
3-Point FGA	12, vs. Duke (2/9/20)	12, vs. Duke (2/9/20)
Minutes	37*, at Florida State (1/31/19)	37*, at Florida State (1/31/19)

\*Recorded more than once with most recent listed

## 5 MYKEA GRAY

#### 2017-18 GAME-BY-GAME

Date	Opponent	GS	MIN	FG-A	3FG-A	FT-A	O-D-T	Α	в	s	PTS
11/10	FIU	*	35	8-16	3-8	8-11	0-3-3	5	0	3	27
11/12	VERMONT	*	25	8-17	4-8	1-2	0-1-1	0	0	1	21
11/18	at Colorado	*	21	2-11	1-7	5-5	0-2-2	3	0	2	10
11/21	NEW ORLEANS	*	26	4-11	0-4	5-8	1-1-2	4	0	2	13
11/24	MAINE	*	28	6-11	3-6	1-3	0-1-1	4	0	2	16
11/26	MARYLAND	*	24	8-15	3-4	2-4	0-0-0	0	0	1	21
11/30	MICHIGAN STATE	*	17	1-5	0-3	2-2	2-1-3	2	0	2	4
12/3	ST. JOHN'S	*	20	1-9	1-5	2-2	0-0-0	2	0	1	5
	KENTUCKY	*	34	3-12	0-4	6-8	0-1-1	1	0	2	12
12/15	ALABAMA STATE	*	26	8-13	2-6	0-0	0-3-3	5	0	2	18
12/18	vs. Sacramento State	*	23	3-9	1-5	3-5	0-3-3	4	0	4	10
12/20	vs. Southern Illinois	5 *	26	3-9	0-3	3-3	0-1-1	3	0	0	9
12/28	BETHUNE	*	22	8-12	4-6	4-4	1-3-4	3	0	3	24
12/31	DUKE	*	19	2-11	1-7	2-2	1-0-1	0	0	2	7
01/04	NOTRE DAME	*	20	2-7	1-3	2-2	0-1-1	2	0	0	7
01/07	WAKE FOREST	*	15	1-4	0-1	0-0	1-2-3	0	0	0	2
01/11	at Florida State	*	21	2-7	1-4	6-7	0-1-1	1	0	0	11
01/14		*	23	5-11	2-4	2-2	0-0-0	0	0	1	14
	SYRACUSE	*	25	2-12	1-6	4-4	1-1-2	2	0	0	9
01/21	at Boston College	*	24	2-7	1-3	2-2	0-1-1	0	0	3	7
01/25	LOUISVILLE	*	34	4-16	1-6	4-5	0-0-0	4	0	0	13
01/28	at Virginia Tech	*	29	2-10	1-2	0-0	0-0-0	3	0	1	5
02/04		*	23	4-12	2-5	4-4	0-1-1	3	0	1	14
02/08	NC STATE	*	29	2-7	0-2	0-0	0-7-7	2	0	1	4
02/11	FLORIDA STATE	*	30	2-9	1-5	3-5	0-1-1	5	0	3	8
	PITTSBURGH	*	27	6-10	4-6	1-2	0-1-1	5	0	1	17
	at Virginia	*	28	3-9	1-5	1-3	0-2-2	2	0	0	8
	at Georgia Tech	*	33	6-16	4-7	2-2	0-1-1	0	0	3	18
02/25		*	26	2-5	1-4	0-2	1-1-2	2	0	1	5
03/01	vs. Wake Forest	*	34	3-8	2-5	1-2	0-2-2	2	0	0	9
	vs. Florida State	*	35	6-14	1-5	2-2	0-0-0	3	0	2	15
03/17	vs. Quinnipiac	*	28	2-10	1-3	5-8	0-2-2	2	0	1	10

#### 2018-19 GAME-BY-GAME

Date	Opponent	66	MIN	EG.A	3FG-A	FT-A	O-D-T	А	в	s	PTS
11/6	at FIU	*	28	5-12	3-8	2-2	0-0-0	4	0	0	15
11/9	STEPHEN E AUSTIN	*	29	9-15	5-8	2-2	0-3-3	3	0	õ	25
11/11	HARTFORD	*	20	0-4	0-2	0-0	0-0-0	4	ñ	1	0
11/15	MARQUETTE	*	21	2-6	1-3	0-0	0-0-0	2	õ	0	5
11/18	at Iowa State	*	19	2-7	1-5	0-0	2-1-3	1	õ	õ	5
11/23	NEBRASKA	*	19	2-7	0-3	0-0	0-0-0	0	õ	3	4
11/25	TEMPLE	*	29	1-7	1-4	2-2	1-2-3	3	õ	õ	5
11/29	at Purdue	*	11	3-5	2-3	0-0	0-0-1	1	0	0	8
12/2	COLORADO	*	32	3-5	1-2	1-2	0-1-1	2	0	2	8
12/9	NEW ORLEANS	*	26	3-8	0-4	3-3	0-2-2	4	0	0	9
12/16	UMES	*	31	5-12	1-8	1-4	0-3-3	1	0	0	12
12/20	vs. Vanderbilt	*	22	7-9	2-4	2-2	0-2-2	4	0	3	18
12/21	vs. Alabama	*	25	7-14	5-7	2-2	0-6-6	1	0	0	21
12/28	FLORIDA A&M	*	21	2-8	0-3	3-3	0-0-0	6	0	3	7
12/30	CENTRAL MICH.	*	33	6-14	3-6	2-3	0-2-2	2	0	2	17
01/03	VIRGINIA TECH	*	32	2-10	2-6	7-9	0-4-4	4	0	1	13
01/06	at Wake Forest	*	37	6-18	0-5	8-11	0-3-3	5	0	4	20
01/10	CLEMSON	*	35	6-14	2-7	10-11	1-4-5	2	0	4	24
01/17	at Duke	*	33	4-9	2-5	2-6	0-2-2	2	0	2	12
01/20	NORTH CAROLINA	* ۱	35	5-11	3-7	4-4	0-4-4	6	0	2	17
01/23	at Syracuse	*	34	6-12	2-5	3-4	0-3-3	2	0	2	17
01/27	BOSTON COLLEGE	*	29	4-10	3-6	10-11	1-1-2	0	0	2	21
01/31	at Florida State	*	37	5-18	4-11	0-0	0-2-2	2	0	1	14
02/03		*	25	2-7	0-4	3-3	0-0-0	2	0	0	7
02/07	NOTRE DAME	*	25	2-8	1-5	5-6	0-0-0	1	0	0	10
02/10	at Pittsburgh	*	25	3-9	2-6	0-0	0-0-0	1	0	1	8
02/17	at Louisville	*	28	3-5	1-1	3-5	0-5-5	0	0	2	10
02/21	at Virginia Tech	*	30	7-15	6-10	0-1	0-1-1	1	0	0	20
02/24		*	32	5-10	2-4	7-9	1-1-2	4	0	4	19
02/28	GEORGIA TECH	*	30	7-9	3-4	1-4	0-3-3	0	0	0	18
03/03	at NC State	*	22	2-12	0-5	0-0	0-1-1	0	0	0	4
03/08	vs. Syracuse	*	33	4-12	0-5	5-6	1-2-3	2	0	0	13
	FGCU	*	36	1-4	1-2	7-8	0-2-2	2	1	2	10
03/24	ARIZONA STATE	*	33	4-12	2-8	3-3	0-3-3	2	0	0	13

#### 2019-20 GAME-BY-GAME

Date	Opponent	GS	MIN	FG-A	3FG-A	FT-A	O-D-T	А	в	s	PTS
11/10	JACKSON ST.	*	25	4-8	3-5	1-2	1-1-2	4	0	2	12
11/13	NORTH FLORIDA	*	22	3-8	2-6	0-0	0-2-2	3	0	1	8
11/17	IUPUI	*	23	4-10	1-4	7-8	0-2-2	2	0	1	16
11/22	vs. N.C. A&T	*	32	7-19	3-8	2-3	1-1-2	1	0	5	19
11/23	at #19/20 DePaul	*	21	0-5	0-3	0-2	1-3-4	3	0	0	0
11/29	#7/5 OREGON STATE	*	17	1-5	0-3	4-4	0-1-1	2	0	0	6
11/30	MIAMI (OH)	*	26	4-11	2-4	0-0	0-3-3	4	0	0	10
12/04	#14/16 INDIANA	*	26	3-14	1-5	0-0	0-2-2	0	0	1	7
12/17	BINGHAMTON	*	28	5-16	1-6	4-4	2-0-2	5	0	3	15
12/20	UNC ASHEVILLE	*	20	4-9	1-4	4-4	0-2-2	2	0	0	13
12/21	WASHINGTON ST.	. *	32	4-10	0-1	7-9	1-0-1	2	0	2	15
12/29	WAKE FOREST	*	35	7-12	3-5	0-0	0-2-2	4	1	3	17
01/02	at Georgia Tech	*	36	2-10	2-7	4-6	1-2-3	4	0	4	10
01/05	#8 FLORIDA STATE	*	32	7-11	4-5	3-5	1-1-2	3	0	2	21
01/09	#7 LOUISVILLE	*	23	0-6	0-3	3-4	0-1-1	1	0	1	3
01/12	SYRACUSE	*	35	6-14	4-9	3-4	0-2-2	3	0	4	20
01/16	at North Carolina	*	36	6-14	2-8	7-8	0-6-6	5	0	0	21
01/19	at Notre Dame	*	34	6-13	2-5	2-2	1-4-5	1	0	4	16
01/23		*	34	4-13	2-7	6-6	0-1-1	6	0	3	16
01/26	at #14 Florida State	е *	34	4-15	1-7	3-5	1-3-4	3	0	6	12
01/30	GEORGIA TECH	*	35	4-15	1-5	7-8	0-2-2	2	0	5	16
02/02	at Virginia Tech	*	19	0-9	0-5	0-0	1-1-2	1	0	2	0
02/09	DUKE	*	34	9-21	5-12	4-5	1-3-4	2	0	5	27
02/13	at Virginia	*	30	5-12	4-10	0-0	0-2-2	4	0	1	14
02/16	at Clemson	*	35	5-14	3-9	4-5	0-5-5	4	0	1	17
02/20	#10 NC STATE	*	31	4-14	1-5	2-2	0-3-3	3	0	3	11
02/23	at Boston College	*	29	2-6	0-2	0-0	1-2-3	2	0	1	4
02/27	at Wake Forest	*	24	2-4	1-1	3-4	0-1-1	4	0	2	8
03/01	PITTSBURGH	*	26	5-12	4-7	5-6	0-3-3	4	0	2	19
03/04	vs. Clemson	*	33	3-13	1-7	2-2	0-1-1	6	0	0	9

GRAY C	ARE	ER	TATIS	TICS				3-P	oint		Fre	e Thro	ows	Reb	ounds	3								Scor	ing
Season	GP	GS	Min.	Avg.	FG	FGA	Pct	FG	FGA	Pct	FT	FTA	Pct	Off	Def	Tot	Avg	PF	FO	Ast	то	Blk	Stl	Pts	Avg
2017-18	32	32	830	25.9	121	335	.361	48	152	.316	83	111	.748	8	44	52	1.6	74	0	74	86	0	45	373	11.7
2018-19			953	28.0	135	337	.401		176	.347	98	126	.778				2.1							429	12.6
2019-20	30	30	867	28.9	120	343	.350	55	168	.327	87	108	.806	13	62	75	2.5	53	0	90	88	1	64	382	12.7
TOTAL	96	96	2650	27.6	376	1015	.370	164	496	.331	268	345	.777	28	169	197	2.1	198	0	240	271	2	150	1184	12.3

Γ



TAYLOR MASONGUARD13

SENIOR • 5-9 DECATUR, GA. • NORCROSS

As a Junior (2019-20): Led all Miami reserve players in minutes played (18.9), 3-pointers made (14), free-throw percentage (.705) and total assists (30)...Appeared in 28 games for the Canes...Earned the first start of her career against Pittsburgh (3/1)...Finished the season averaging 4.8 points and 2.0 rebounds per game...Totaled three double-digit outings this season, including a 15-point effort at Boston College (2/23)...Recorded a bucket in 23 of 28 games played...Tallied a career-high three steals against Washington State (12/21)...Went a perfect 4-of-4 at Clemson (2/16), setting a new career-high in 3-pointers made...One of 10 ACC players to shoot 100 percent from 3-point range in a game (one of three to go 4-of-4)...Recorded the first three blocks of her career.

As a Sophomore (2018-19): One of seven Hurricanes to play in all 34 games ... Averaged 3.1 points, 2.0 rebounds and 1.2 assists in 16.0 minutes per contest ... Finished with double-digit points twice and also posted five assists twice ... Placed third on the team in free throw percentage (75.6)... Began the season on an eight-game scoring streak...Eclipsed the double-digit mark for the first time as a Hurricane with 10 points against Wake Forest (1/6)...Set a new-career high at 13 points after shooting 4-of-6 (2-of-3 from 3-point range) against Notre Dame (2/7).

As a Freshman (2017-18): One of four Hurricanes to play in all 32 games...Averaged 2.4 points and 1.4 rebounds in 12.4 minutes per outing...Made her collegiate debut with one assist versus FIU (11/10)...Posted a pair of five-game scoring streaks throughout the season...Tallied a steal in six straight games (11/24-12/15)...Eclipsed the 4-rebound mark in four games during the season.

**High School:** Graduated from Norcross High School...Tabbed by espnW HoopGurlz as a four-star prospect and the nation's No. 66 recruit, including No. 21 among guards and sixth in Georgia ... Ranked as a four-star player by ProspectsNation.com, which ranks her No. 82 overall and No. 18 at the guard position...McDonald's All-American Game nominee... Aided her team to the region title every year and earned all-county honors three times...As a senior, selected as a 7A North All-State pick and First Team All-Region 7-7A choice by the coaches...Also tabbed as a Gwinnett Daily Post First Team All-County and Super Six honoree...Served as a captain and helped her team to the 7A state championship game, while finishing 29-3...Posted 17 points and eight rebounds in the state final...As a junior, chosen as a Gwinnett Daily Post Second Team All-County pick, as well as a The Atlanta Journal Constitution Class 6A all-state honorable mention...Gwinnett Daily Post Third Team All-County choice as a sophomore...Teammate of Diamond DeShields as a freshman...Won the 2016 Nike EYBL title with Team Elite...NBA players Al-Farouq Aminu, Jeremy Lamb, Gani Lawal and Jodie Meeks also attended Norcross, as did NFL players Jeff Backus, Brice Butler, Geremy Davis, Max Garcia, Larry Grant and Alvin Kamara.

**Personal:** Full name is Taylor Symone Mason...Nickname is Taymay...Born Sept. 8, 1998 in Baltimore...Parents are Nate and LaTonya Mason...Father is a car dealer and mother is a letter carrier...Has an older brother, Nate, who played basketball at Minnesota and was a First Team All-Big Ten pick in 2016-17...Intends to major in human development ...Career goal is play basketball and be an entrepreneur...Enjoys running, writing poetry, meditating and listening to music...Favorite

## 13 TAYLOR MASON

athlete is Maya Moore because she is an all-around player who never quits or shows weakness... Chose Miami because of the coaching staff, the genuine love the school is filled with and the family feeling of the basketball program...Committed to Miami over Auburn, Georgia, Ole Miss and Virginia.

## **BY THE NUMBERS**

Miscellaneous	2019-20	ACC	Career
Double-Digits	3	4	16, last vs. Notre Dame (2/7/19)
20+ Points	-	-	-
10+ Rebounds	-	-	-
Double Doubles	-	-	-

## **CAREER HIGHS**

Category	ACC	Career
Points	15, at Boston College (2/23/20)	15, at Boston College (2/23/20)
Rebounds	7, at Georgia Tech (2/22/18)	7, at Georgia Tech (2/22/18)
Assists	3*, at Clemson (2/16/20)	5*, vs. Florida A&M (12/28/18)
Steals	1*, vs. Pittsburgh (3/1/20)	3, vs. Washington St. (12/21/19)
Blocks	1*, at Boston College (2/23/20)	1*, at Boston College (2/23/20)
Field Goals Made	4*, at Boston College (2/23/20)	4*, at Boston College (2/23/20)
Field Goal Attempts	14, at Virginia Tech (2/2/20)	14, at Virginia Tech (2/2/20)
Free Throws Made	5*, at Boston College (2/23/20)	6, vs. Miami (OH) (11/30/19)
Free Throw Attempts	7, at Boston College (2/23/20)	7*, at Boston College (2/23/20)
3-Point FGM	4, at Clemson (2/16/20)	4, at Clemson (2/16/20)
3-Point FGA	7, at Virginia Tech (2/2/20)	7, at Virginia Tech (2/2/20)
Minutes	28, at Virginia Tech (2/2/20)	28*, at Virginia Tech (2/2/20)

\*Recorded more than once with most recent listed

HURRICANES

## 13 TAYLOR MASON

#### 2017-18 GAME-BY-GAME

Date	Opponent	GS	MIN	FG-A	3FG-A	FT-A	O-D-T	Α	в	s	PTS
11/10	FIU		13	0-4	0-1	0-0	0-1-1	1	0	0	0
11/12	VERMONT		14	1-2	0-1	4-6	3-1-4	1	0	1	6
11/18	at Colorado		14	0-2	0-0	0-2	0-2-2	1	0	0	0
11/21	NEW ORLEANS		16	3-3	0-0	3-4	0-1-1	0	0	0	9
11/24	MAINE		10	1-1	0-0	2-2	0-1-1	1	0	2	4
11/26	MARYLAND		12	1-2	0-0	2-2	1-0-1	1	0	1	4
11/30	MICHIGAN STATE		9	1-3	1-1	0-0	0-2-2	1	0	1	3
12/03	ST. JOHN'S		12	0-2	0-0	2-2	1-0-1	1	0	1	2
12/10	KENTUCKY		10	0-4	0-1	0-0	0-1-1	0	0	1	0
12/15	ALABAMA STATE		16	0-2	0-0	0-0	1-3-4	2	0	1	0
	vs. Sacramento Sta		13	2-4	0-0	0-0	0-0-0	0	0	0	4
12/20	vs. Southern Illinois		7	1-1	0-0	0-2	0-2-2	0	0	2	2
12/28	BETHUNE		18	1-5	0-2	2-2	0-3-3	3	0	1	4
12/31	DUKE		8	0-0	0-0	0-0	0-0-0	0	0	0	0
	at Notre Dame		6	0-0	0-0	0-0	1-0-1	0	0	0	0
	WAKE FOREST		7	0-0	0-0	0-0	0-0-0	1	0	0	0
01/11	at Florida State		18	1-5	0-2	0-2	1-0-1	1	0	0	2
01/14	at Clemson		18	2-5	0-0	0-0	0-0-0	0	0	0	4
	SYRACUSE		9	0-1	0-1	0-0	1-0-1	1	0	0	0
01/21			15	1-2	0-0	0-2	0-0-0	0	0	0	2
	LOUISVILLE		11	0-1	0-0	0-0	0-0-0	0	0	0	0
01/28	at Virginia Tech		7	1-3	1-1	0-0	2-0-2	0	0	0	3
02/04			11	2-5	0-0	0-0	0-1-1	1	0	0	4
02/08	NC STATE		5	0-0	0-0	0-0	0-1-1	0	0	0	0
02/11			13	2-3	1-1	1-2	0-0-0	2	0	0	6
02/15			18	1-5	0-1	0-0	2-3-5	0	0	1	2
02/18			17	1-2	0-1	5-6	0-1-1	1	0	0	7
	at Georgia Tech		25	3-5	0-0	1-3	2-5-7	1	0	0	7
	VIRGINIA TECH		16	1-4	1-2	0-0	0-0-0	3	0	0	3
03/01			10	0-0	0-0	0-0	0-1-1	0	0	1	0
	vs. Florida State		6	0-0	0-0	0-0	0-0-0	0	0	0	0
03/17	vs. Quinnipiac		14	0-3	0-0	0-0	1-1-2	0	0	0	0

#### 2018-19 GAME-BY-GAME

Date	Opponent	GS	MIN	FG-A	3FG-A	FT-A	O-D-T	А	в	s	PTS
11/06	at FIU		18	2-4	1-3	0-0	0-1-1	5	0	1	5
11/09	STEPHEN F. AUST	ΊN	28	2-4	0-1	3-5	2-3-5	2	0	2	7
11/11	HARTFORD		23	3-5	0-0	2-2	1-2-3	0	0	1	8
11/15	MARQUETTE		13	1-5	0-1	1-1	0-1-1	1	0	0	3
11/18	at Iowa State		26	3-10	1-4	2-2	0-2-2	1	0	1	9
11/23	NEBRASKA		19	2-5	1-3	0-0	2-3-5	0	0	0	5
11/25	TEMPLE		12	2-3	0-0	3-4	1-2-3	1	0	0	7
11/29	at Purdue		26	0-3	0-0	4-4	2-3-5	0	0	0	4
12/02	COLORADO		15	0-1	0-1	0-0	0-0-0	2	0	0	0
12/09	NEW ORLEANS		20	0-5	0-2	2-2	0-3-3	2	0	1	2
12/16	UMES		16	0-3	0-3	2-2	1-0-1	0	0	0	2
12/20	vs. Vanderbilt		25	1-2	0-1	0-1	0-0-0	1	0	1	2
12/21	vs. Alabama		20	2-5	0-1	0-0	2-2-4	3	0	0	4
12/28	FLORIDA A&M		24	0-5	0-2	1-2	1-1-2	5	0	1	1
12/30	CENTRAL MICH.		9	0-0	0-0	0-0	0-2-2	1	0	1	0
01/03	VIRGINIA TECH		10	0-1	0-1	0-0	1-1-2	2	0	0	0
01/06	at Wake Forest		20	3-5	1-1	3-5	1-2-3	1	0	0	10
01/10	CLEMSON		13	0-1	0-0	0-0	0-1-1	0	0	0	0
01/17	at Duke		10	0-1	0-0	0-0	1-1-2	0	0	0	0
01/20	NORTH CAROLIN	Ą	14	0-1	0-0	2-2	1-0-1	1	0	0	2
01/23	at Syracuse		11	0-0	0-0	0-0	0-2-2	2	0	1	0
01/27	BOSTON COLLEG	E	11	0-1	0-0	1-2	1-0-1	0	0	0	1
01/31	at Florida State		13	0-1	0-0	2-2	0-3-3	0	0	0	2
02/03			10	0-0	0-0	0-0	0-0-0	3	0	0	0
02/07			20	4-6	2-3	3-4	1-1-2	0	0	0	13
02/10	at Pittsburgh		21	0-3	0-2	0-0	1-1-2	1	0	0	0
02/17	at Louisville		14	0-1	0-0	2-2	0-1-1	0	0	1	2
02/21	at Virginia Tech		17	1-3	0-0	0-0	0-1-1	3	0	0	2
	FLORIDA STATE		11	0-1	0-0	0-0	0-1-1	1	0	0	0
02/28			12	1-5	0-2	0-2	1-0-1	1	1	0	2
03/03	at NC State		13	1-2	0-1	1-1	1-1-2	1	0	0	3
03/08			14	1-3	1-1	0-0	1-2-3	1	0	0	3
	FGCU		6	1-2	1-2	0-0	0-2-2	0	0	0	3
03/24	ARIZONA STATE		10	1-3	0-1	0-0	0-1-1	0	0	0	2

#### 2019-20 GAME-BY-GAME

Date	Opponent (	SS N	IIN	FG-A	3FG-A	FT-A	O-D-T	Α	в	s	PTS
11/10	JACKSON ST.		-	-	-	-	-	-	-	-	-
11/13	NORTH FLORIDA	1	19	4-8	0-1	0-1	0-1-1	2	0	0	8
11/17	IUPUI	1	19	1-2	0-1	2-2	0-1-1	1	0	2	4
11/22	vs N.C. A&T	2	20	1-4	0-0	2-2	0-0-0	1	0	1	4
11/23	at #19/20 DePaul	1	16	1-3	0-0	1-2	0-0-0	0	0	0	3
11/29	#7/5 OREGON STA	TE 1	16	3-4	2-2	1-2	0-1-1	1	0	2	9
11/30	MIAMI (OH)	2	20	2-5	0-2	6-7	1-3-4	3	1	0	10
12/04	#14/16 INDIANA	2	26	3-10	0-1	0-0	1-3-4	0	0	1	6
12/17	BINGHAMTON	1	17	2-5	1-2	0-0	0-2-2	0	0	0	5
12/20	UNC ASHEVILLE	1	17	1-3	0-1	0-0	0-2-2	2	0	0	2
12/21	WASHINGTON ST.		22	0-3	0-0	0-0	0-2-2	2	0	3	0
	WAKE FOREST		11	1-2	0-1	0-0	0-0-0	0	0	1	2
01/02			18	3-6	1-3	0-0	0-4-4	2	0	0	7
	#8 FLORIDA STATE		21	1-6	0-2	0-0	1-1-2	0	0	0	2
01/09	#7 LOUISVILLE		21	1-8	0-2	1-2	0-5-5	0	0	0	3
01/12	SYRACUSE		25	2-5	1-3	0-0	1-3-4	3	0	1	5
01/16	at North Carolina		14	1-6	0-3	1-2	1-0-1	0	0	1	3
01/19	at Notre Dame		24	1-5	0-2	2-2	1-1-2	1	1	0	4
	CLEMSON		10	0-3	0-2	0-0	0-0-0	1	0	0	0
01/26	at #14 Florida St.		4	0-0	0-0	0-0	0-1-1	0	0	0	0
01/30	GEORGIA TECH		12	1-1	0-0	3-4	0-0-0	1	0	0	5
02/02			28	2-14	2-7	2-2	1-0-1	2	0	0	8
02/09	DUKE		9	0-2	0-2	0-0	0-0-0	0	0	0	0
02/16	at Clemson		23	4-5	4-4	0-0	0-1-1	3	0	1	12
02/20	#10 NC STATE		25	0-4	0-2	1-2	1-2-3	0	0	1	1
02/23			24	4-8	2-4	5-7	0-1-1	0	1	1	15
02/27			25	3-10	0-3	1-4	1-3-4	2	0	1	7
03/01	PITTSBURGH		20	1-3	1-1	2-2	2-3-5	2	0	1	5
03/04	vs Clemson	2	22	1-7	0-2	1-1	2-2-4	1	0	0	3

MASON	CAF	REER	R STAT	ISTICS			3-Poi	nt		Free 1	hrow	s	Rebo	unds									Sco	ring	
Season	GP	GS	Min.	Avg.	FG	FGA	Pct	FG	FGA	Pct	FT	FTA	Pct	Off	Def	Tot	Avg	PF	FO	Ast	то	Blk	Stl	Pts	Avg
2017-18	32	0	398	12.4	26	79	.329	4	15	.267	22	37	.595	16	30	46	1.4	34	0	23	26	0	13	78	2.4
2018-19	34		544	16.0		100	.310		36	.222	34		.756				2.0							104	
2019-20	28	1	528	18.9	44	141	.312	14	53	.264	31	44	.705	13	42	55	2.0	33	0	30	34	3	17	133	4.8
TOTAL	94		1470	15.6	101	320	.316	26	104	.250	87	126	.690	51	117	168	1.8	112	0	94	92	4	41	315	3.4



**High School:** A four-star prospect according to both espnW HoopGurlz and ProspectsNation. com...Ranked the No. 56 overall player in class of 2020 by espnW HoopGurlz...Named the No. 124 prospect by ProspectsNation.com...The No. 13 and No. 30 player at her position (forward) by HoopGurlz and ProspectsNation.com, respectively...Top recruit in the state of Nebraska...Earned a 2020 Nebraska Class A All-State Honorable Mention...Helped her team to a 17-7 record as a senior.

**Personal:** Sister, Nyagoa, plays basketball for Purdue (junior)...Chose Miami over offers from Louisville, Florida State, Nebraska and Purdue.



# JAMIR HUSTON

JUNIOR • 6-0 CLEVELAND, OHIO • JOHN HAY

As a Sophomore (2019-20): Started 10 of 30 games played, including seven straight starts from 12/17 to 1/9...Earned her first-career start in the season opener against Jackson State (11/10)... Averaged 2.7 points and 4.0 rebounds in 15.3 minutes per game...Paced the Canes in total offensive rebounds (57)...Led all Miami reserves in rebounding (4.0), while ranking third on the team overall... Tallied a pair of double-digit rebounding games...Hauled in a career-high 13 rebounds against Miami (OH) (11/30)...Set a new career high for steals with four at Virginia Tech (2/2)...Played a career-high 35 minutes against Georgia Tech (1/30), recording three assists and four made field goals...Knocked down the first three of her career against Binghamton (12/17).

**As a Freshman (2018-19):** Played in 24 games, including each of the first 14...Averaged 1.8 points and 1.9 rebounds in 7.3 minutes per contest ... Logged multiple steals four times and grabbed fiveplus rebounds in three outings...Pulled down a season-high nine rebounds in 17 minutes at FIU (11/6) in her first collegiate appearance...Set her career-high for points with 10 against Florida A&M (12/28).

**High School**: Graduated from John Hay High School...Tabbed as a three-star recruit and the No. 14 wing prospect in the nation by espnW HoopGurlz...One of just 11 McDonald's All-American Game nominees from Ohio...Averaged 20.4 points, 11.5 rebounds, 2.2 assists and 4.1 steals as a senior... Won league MVP, as well as earned Cleveland.com First Team All-Star, OPSWA DI First Team All-District and OPSWA Second Team All-Ohio accolades...Aided her team to an 18-3 record and a conference championship, district semifinal berth and its first city title... Attended Shaker Heights High School her first three years at the prep level...Averaged 13.8 points and 12.7 rebounds as a junior, serving as team captain and garnering team MVP distinction...Helped lead her AAU team, Sports City U, to the championship game of the U.S. Junior Nationals U17 National Championship in National Harbor, Md., in July 2018...Served as the NAACP treasurer at Shaker Heights, where she was also a MAC Sister Scholar and mentored local youth through the Student Group on Race Relations...Four-year honor roll student...Charles Oakley and Ruben Patterson also attended John Hay, as did multiple ex-NFL players, including Wesley Carroll, a two-time national champion at Miami, and College Football Hall of Famer, John Hicks.

**Personal:** Full name is Jamir Carolyn Huston...First name is pronounced Juh-MEER and last name is pronounced HUE-Stin, like the city...Born Feb. 16, 2000...Parents are Monté Driscal and Jacquelyn Huston...Father is a correctional officer and mother is self-employed...Has two older brothers, Jacqueri and Jalen, as well as a younger brother, Mason...Intends to major in business... Cousin, Denzel Ward, plays for the Cleveland Browns and was the fourth pick in the 2018 NFL Draft...Has two cousins who are current college athletes; Mike Davis plays basketball at Alderson Broaddus and Asim Rose plays football at Kentucky...Favorite athlete and role model is LeBron James...Best sports memory is making a game-winning shot in the district playoffs as a senior... Committed to Miami over Florida State, Michigan, Michigan State and Purdue.

## 15 JAMIR HUSTON

#### **BY THE NUMBERS**

Miscellaneous	2019-20	ACC	Career
Double-Digits	-	-	1, last vs. Florida A&M (12/28/18)
20+ Points	-	-	-
10+ Rebounds	2	1	2, last vs. Georgia Tech (1/30/20)
Double Doubles	-	-	-

## **CAREER HIGHS**

Category	ACC	Career
Points	8*, vs. Georgia Tech (1/30/20)	10, vs. Florida A&M (12/28/18)
Rebounds	10, vs. Georgia Tech (1/30/20)	13, vs. Miami (OH) (11/30/19)
Assists	3, vs. Georgia Tech (1/30/20)	4, vs. Alabama (12/21/18)
Steals	4, at Virginia Tech (2/2/20)	4, at Virginia Tech (2/2/20)
Blocks	1*, at Virginia (2/13/20)	3, vs. MdEastern Shore (12/16/18)
Field Goals Made	4, vs. Georgia Tech (1/30/20)	4*, vs. Georgia Tech (1/30/20)
Field Goal Attempts	8*, vs. Georgia Tech (1/30/20)	8*, vs. Georgia Tech (1/30/20)
Free Throws Made	2*, vs. Syracuse (1/12/20)	4*, vs. Indiana (12/4/19)
Free Throw Attempts	4, vs. Syracuse (1/12/20)	6*, vs. Indiana (12/4/19)
3-Point FGM	N/A	1, vs. Binghamton (12/17/19)
3-Point FGA	1, vs. Clemson (1/23/20)	1*, vs. Clemson (1/23/20)
Minutes	35, vs. Georgia Tech (1/30/20)	35, vs. Georgia Tech (1/30/20)

\*Recorded more than once with most recent listed

#### 2018-19 GAME-BY-GAME

Date	Opponent GS	S MIN	FG-A	3FG-A	FT-A	O-D-T	А	в	s	PTS
11/06	at FIU	27	1-6	0-0	0-1	3-6-9	1	1	0	2
11/09	STEPHEN F. AUSTIN	8	1-2	0-0	1-2	0-0-0	1	0	2	3
11/11	HARTFORD	2	0-1	0-0	1-2	2-0-2	0	0	0	1
11/15	MARQUETTE	3	0-0	0-0	0-0	0-0-0	0	0	0	0
11/18	at Iowa State	15	1-4	0-0	1-4	2-1-3	0	1	2	3
11/23	NEBRASKA	5	0-0	0-0	0-0	1-2-3	0	0	0	0
11/25	TEMPLE	8	0-1	0-0	0-0	0-1-1	0	0	1	0
11/29	at Purdue	3	0-0	0-0	0-0	0-0-0	0	0	0	0
12/02	COLORADO	5	0-1	0-0	0-0	0-1-1	0	0	0	0
12/09	NEW ORLEANS	19	2-3	0-0	3-6	3-3-6	0	0	1	7
12/16	UMES	13	0-1	0-0	0-0	1-4-5	2	3	2	0
12/20	vs. Vanderbilt	13	3-4	0-0	0-0	1-0-1	0	0	1	6
12/21	vs. Alabama	19	4-5	0-0	0-0	0-1-1	4	0	1	8
12/28	FLORIDA A&M	14	3-4	0-0	4-6	2-2-4	0	2	3	10
12/30	CENTRAL MICH.	-	-	-	-	-	-	-	-	-
01/03	VIRGINIA TECH	3	0-0	0-0	0-0	0-1-1	0	0	0	0
01/06	at Wake Forest	9	0-2	0-0	0-0	2-2-4	1	0	0	0
01/10	CLEMSON	5	0-1	0-0	0-0	0-0-0	0	0	0	0
01/17	at Duke	-	-	-	-	-	-	-	-	-
01/20	NORTH CAROLINA	1	0-0	0-0	0-0	0-0-0	0	0	0	0
	at Syracuse	-	-	-	-	-	-	-	-	-
	BOSTON COLLEGE	4	0-1	0-0	0-0	1-0-1	0	0	0	0
01/31	at Florida State	-	-	-	-	-	-	-	-	-
	VIRGINIA	2	0-0	0-0	0-2	0-1-1	0	0	0	0
02/07	NOTRE DAME	-	-	-	-	-	-	-	-	-
02/10	at Pittsburgh	7	0-1	0-0	2-2	2-0-2	0	0	0	2
02/17	at Louisville	-	-	-	-	-	-	-	-	-
02/21	at Virginia Tech	-	-	-	-	-	-	-	-	-
	GEORGIA TECH	-	-	-	-	-	-	-	-	-
	at NC State	1	0-0	0-0	0-0	0-0-0	0	0	0	0
	vs. Syracuse	-	-	-	-	-	-	-	-	-
	FGCU	-	-	-	-	-	-	-	-	-
3/24	ARIZONA STATE	-	-	-	-	-	-	-	-	-

#### 2019-20 GAME-BY-GAME

Date	Opponent	GS	MIN	FG-A	3FG-A	FT-A	O-D-T	Α	в	s	PTS
11/10	JACKSON ST.	*	9	3-4	0-0	0-1	3-2-5	0	0	0	6
11/13	NORTH FLORIDA	*	14	0-4	0-0	0-0	2-2-4	1	0	1	0
11/17	IUPUI	*	13	0-1	0-0	0-0	1-1-2	0	0	0	0
11/22	vs. N.C. A&T		11	0-1	0-1	0-0	2-0-2	0	2	0	0
11/23	at #19/20 DePaul		11	2-3	0-0	0-0	3-2-5	0	0	0	4
11/29		ATE	18	0-0	0-0	1-2	3-1-4	0	0	0	1
11/30	MIAMI (OH)		17	2-3	0-0	0-2	2-11-13	1	0	0	4
12/04	#14/16 INDIANA		14	0-1	0-0	4-6	5-3-8	1	0	1	4
12/17	BINGHAMTON	*	18	3-5	1-1	0-0	3-6-9	1	0	3	7
12/20	UNC ASHEVILLE	*	18	1-1	0-0	0-0	3-2-5	2	1	1	2
12/21	WASHINGTON ST		25	3-6	0-0	2-5	3-2-5	0	0	1	8
	WAKE FOREST	*	18	0-4	0-0	1-2	1-4-5	2	0	2	1
	at Georgia Tech	*	23	2-5	0-0	0-0	1-5-6	0	0	0	4
01/05	#8 FLORIDA STATE		12	3-4	0-0	1-2	1-0-1	0	0	1	7
	#7 LOUISVILLE	*	11	0-1	0-0	0-2	2-0-2	0	0	0	0
01/12			17	3-3	0-0	2-4	2-0-2	0	1	1	8
01/16	at North Carolina		3	0-2	0-0	0-0	1-2-3	0	0	0	0
01/19	at Notre Dame		17	1-5	0-0	0-0	2-1-3	0	0	0	2
	CLEMSON		21	3-8	0-1	0-0	3-1-4	0	1	0	6
01/26	at #14 Florida St.		12	1-3	0-0	0-0	0-0-0	0	0	0	2
01/30	GEORGIA TECH		35	4-8	0-0	0-2	6-4-10	3	0	3	8
	at Virginia Tech		21	1-5	0-0	1-2	3-4-7	2	0	4	3
02/09	DUKE		25	1-4	0-0	0-0	0-4-4	1	0	1	2
02/13	at Virginia		13	0-1	0-0	0-0	0-0-0	1	1	0	0
02/16	at Clemson		21	1-3	0-0	0-2	2-1-3	0	0	1	2
02/20	#10 NC STATE		10	0-0	0-0	0-0	0-0-0	0	0	0	0
02/23			11	0-0	0-0	0-2	0-4-4	0	0	1	0
	at Wake Forest		6	0-0	0-0	0-0	0-0-0	0	0	1	0
03/01	PITTSBURGH		10	0-1	0-0	0-2	2-2-4	0	0	0	0
03/04	vs. Clemson		4	0-0	0-0	0-0	1-0-1	0	0	0	0

HUSTO		REE	R STA	TISTICS	5		3-Poi	nt		Free	Throw	s	Rebo	unds									Sco	ring	
Season	GP	GS	Min.	Avg.	FG	FGA	Pct	FG	FGA	Pct	FT	FTA	Pct	Off	Def	Tot	Avg	PF	FO	Ast	то	Blk	Stl	Pts	Avg
2018-19	24	0	176	7.3	15	37	.405	0	0	.000	12	25	.480	20	25	45	1.9	30	0	9	15	7	13	42	1.8
2019-20	30	10	458	15.3	34	86	.395	1	3	.333	12	36	.333	57	64	121	4.0	64	0	15	33	6	22	81	2.7
TOTAL	54	10	634	11.7	49	123	.398		3	.333	24	61	.393	77	89	166	3.1	94	0	24	48	13	35	123	2.3

HURRICANES



KELSEY MARSHALLGUARD20

SENIOR • 5-9 DAVIE, FLA. • MIAMI COUNTRY DAY SCHOOL

As a Junior (2019-20): Maggie Dixon Classic All-Tournament Team...Miami Holiday Classic All-Tournament Team...Started 29 of 30 games played...Ranked third on the team in scoring (11.4) and second in free-throw percentage (.721)...Finished the season fourth in the ACC in 3-point percentage (.359) and sixth in 3-pointers made (2.47)...Totaled 74 threes in 2019-20, ranking fifth in program history for 3-pointers in a season...Eclipsed the double-digit scoring mark 18 times...Paced the Canes in 20-point efforts with five in 2019-20...Shot 50 percent from 3-point range at Virginia (2/13), knocking down 7-of-14 3-point attempts...Her seven threes at Virginia placed her tied for fourth for single-game 3-pointers made in program history...Set a new career high in scoring with 25 points at Virginia...Shot a perfect 7-of-7 from the charity stripe at DePaul (11/23), marking new career highs in both free throws made and free throws attempted.

As a Sophomore (2018-19): Played in all 34 games, starting each of the first 20...Scored in double figures on eight occasions, including seven times in the first 15 contests...Paced the Hurricanes in made 3-pointers (67), while finishing third in 3-point percentage (37.4)...Placed fifth on the team in both scoring (7.8) and assists (1.8)...Led or co-led Miami in steals seven times, assists four times and minutes twice...Lone Hurricane on the season to connect on three-plus 3-pointers in a game without a miss, posting a 5-of-5 outing that tied for third-best in program history...Tied for eighth on Miami's single-season made 3-pointers list and placed No. 10 in attempts (179)...Earned her first collegiate start in the season opener at FIU (11/6), tallying 13 points on 5-of-10 shooting, including a 3-of-6 mark from deep, in a team-best 26 minutes.

As a Freshman (2017-18): Blue Ribbon Panel ACC All-Freshman Team...All-ACC Academic Team... Played in 31 of 32 games, missing only the opener due to a family matter...Scored double-digit points 10 times, with nine in a span of 13 ACC games and five coming consecutively, reaching 14 in five outings and 17-plus twice...Paced Miami in made 3-pointers (51) and 3-point percentage (min. 1 3PM per game, 32.9)...Finished third among Hurricanes in free throw percentage (74.0), as well as fourth in scoring (8.0) and fifth in assists (1.3)...Led or co-led the team in assists three times and in scoring twice...Had the most 3-point attempts (nine) in a game by a Hurricane on the season... Finished second among ACC freshmen in made 3-pointers, third in free throw percentage (min. 1 FTM per game) and fifth in 3-point percentage (min. 1 3PM per game), plus sixth in scoring...In ACConly action, ranked first among conference freshmen in free throw percentage (min. 1 FTM per game, 82.1), second in 3-point percentage (min. 1 3PM per game, 39.4), third in made 3-pointers (28), fourth in made free throws (23) and fifth in both scoring (8.9) and field goal percentage (min. 2 FGM per game, 41.4)...Joined classmate Mykea Gray as the third and fourth ACC All-Freshman Team honorees in program history...One of three freshmen to earn All-ACC Academic Team recognition.

**High School:** Graduated from Miami Country Day School...Listed by espnW HoopGurlz as a five-star prospect and the No. 44 player in the nation, including the No. 13 guard and third-best Floridian...Considered a four-star recruit by ProspectsNation.com, which ranked her No. 90 overall, No. 20 among guards and eighth in the state...Four-year starter, three-time Miami Herald First Team All-Dade selection and a McDonald's All-American Game nominee...Aided her team to four state titles and the DICK's Nationals crown as both a senior and sophomore...Served as a captain as a senior and averaged 18.5 points, 7.5 rebounds and 4.5 assists...Led her team to a 29-1 and No. 1

## 20 KELSEY MARSHALL

national ranking in the USA TODAY Super 25 Expert Rankings in 2016-17...Posted 17.5 points, 6.2 rebounds and 4.7 assists per outing during a 21-6 junior year...Member of the honor roll her senior year...Manny Diaz, the head coach of the Miami football team, also attended MCDS, as did singer Emily Estefan and actresses Zoë Kravitz and Navi Rawat.

**Personal:** Full name is Kelsey Allysandra Marshall...Nickname is Kels...Born Feb. 26, 1999... Parents are Joseph and Myrline Marshall...Father is a teacher chief and mother is the head manager of a hospital...Has two older brothers, Khyle and Brandon...Khyle, a professional basketball in France, was a three-year starter at Butler and played in the 2011 national title game...Majoring in sport administration ...Enjoys listening to music...Favorite athlete is LeBron James because he is so versatile and is a hard worker...Best sports memory is winning the DICK's Nationals title at Madison Square Garden in 2015...Chose Miami because of how much she liked the coaches and players when she visited...Committed to Miami over Illinois and USF.

Miscellaneous	2019-20	ACC	Career					
Double-Digits	18	32	47, last vs. Pittsburgh (3/1/20)					
20+ Points	5	4	5, last vs. Pittsburgh (3/1/20)					
10+ Rebounds	-	-	-					
Double Doubles	-	-	-					

## **BY THE NUMBERS**

## **CAREER HIGHS**

Category	ACC	Career
Points	25, at Virginia (2/13/20)	25, at Virginia (2/13/20)
Rebounds	8, vs. Virginia Tech (2/25/18)	8*, vs. Marquette (11/15/19)
Assists	6, vs. Virginia Tech (2/25/18)	6, vs. Virginia Tech (2/25/18)
Steals	4, at Wake Forest (1/6/19)	4*, at Wake Forest (1/6/19)
Blocks	2*, vs. Pittsburgh (3/1/20)	2*, vs. Pittsburgh (3/1/20)
Field Goals Made	8*, vs. Pittsburgh (3/1/20)	8*, vs. Pittsburgh (3/1/20)
Field Goal Attempts	18, at Florida State (1/26/20)	18, at Florida State (1/26/20)
Free Throws Made	5, at Clemson (1/14/18)	7, vs. DePaul (11/23/19)
Free Throw Attempts	6, at Clemson (1/14/18)	7, vs. DePaul (11/23/19)
3-Point FGM	7, at Virginia (2/13/20)	7, at Virginia (2/13/20)
3-Point FGA	14, at Virginia (2/13/20)	14, at Virginia (2/13/20)
Minutes	39, at Virginia (2/13/20)	39, at Virginia (2/13/20)

\*Recorded more than once with most recent listed

## 20 KELSEY MARSHALL

## 2017-18 GAME-BY-GAME

				3FG-A		O-D-T		в	~	DTO
Date 11/12	Opponent GS VERMONT	20	1-9	1-5	FT-A 2-2	1-1-2	A 3	0	<u>S</u>	PTS 5
11/12	at Colorado	17	1-7	0-4	1-2	0-2-2	2	0	0	3
11/21	NEW ORLEANS	24	1-8	1-8	4-6	0-0-0	1	0	3	7
11/24	MAINE	15	1-7	1-7	2-4	0-0-0	0	0	0	5
11/24	MARYLAND	22	4-11	3-9	0-0	0-2-2	0	0	0	11
11/30	MICHIGAN STATE	22	4-6	3-5	0-0	1-1-2	0	0	2	11
12/03	ST. JOHN'S	22	3-11	2-7	0-2	0-1-1	2	0	0	8
12/10	KENTUCKY	18	4-11	1-6	0-1	0-4-4	1	0	1	9
12/15	ALABAMA STATE	18	2-8	1-6	0-0	0-2-2	0	0	0	5
12/18			3-7	2-6	0-0	0-2-2	0	0	ñ	8
12/20	vs. Southern Illinois	18	3-7	1-4	3-3	2-3-5	1	0	1	10
12/28	BETHUNE	21	4-8	4-8	2-2	1-0-1	3	0	0	14
12/31	DUKE	13	0-4	0-4	0-0	0-2-2	Ő	Ő	ň	0
01/04	at Notre Dame	15	1-4	0-1	0-0	0-3-3	2	Ő	2	2
01/07	WAKE FOREST	26	1-6	1-4	2-2	0-3-3	2	ñ	1	5
01/11	at Florida State	14	3-6	2-4	3-4	0-1-1	0	ñ	1	11
01/14	at Clemson	25	5-7	4-5	5-6	0-3-3	4	Ő	1	19
01/18	SYRACUSE	7	1-3	1-3	0-0	1-0-1	0	0	1	3
01/21	at Boston College	16	3-7	1-3	0-0	1-0-1	2	0	0	7
01/25	LOUISVILLE	18	3-9	3-7	2-2	0-2-2	0	0	0	11
01/28	at Virginia Tech	28	5-10	2-7	2-2	1-2-3	1	Ō	2	14
02/04	at UNC	25	4-8	2-4	0-0	0-4-4	2	0	1	10
02/08	NC STATE	25	5-9	2-5	2-2	0-2-2	0	0	2	14
02/11	Florida State	18	3-10	2-4	2-4	0-1-1	2	0	0	10
02/15	PITTSBURGH	23	2-6	2-5	0-0	0-3-3	3	0	0	6
02/18	at Virginia	18	3-8	3-6	3-4	0-1-1	0	0	1	12
02/22	at Georgia Tech	19	1-4	0-2	0-0	0-3-3	0	1	0	2
02/25	VIRGINIA TECH	25	6-10	3-7	2-2	1-7-8	6	0	2	17
03/01	vs. Wake Forest	17	1-2	1-2	0-0	0-1-1	0	0	0	3
03/02	vs. Florida State	16	2-5	2-5	0-0	1-0-1	2	Ō	Ō	6
03/17	vs. Quinnipiac	13	0-3	0-2	0-0	1-0-1	0	0	Ō	Ō
	1									

#### 2018-19 GAME-BY-GAME

Date	Opponent	GS	MIN	FG-A	3FG-A	FT-A	O-D-T	А	в	s	PTS
11/06	at FIU	*	30	5-10	3-6	0-0	0-3-3	2	0	2	13
11/09	STEPHEN F. AUSTIN	*	27	3-6	2-4	0-0	1-3-4	3	0	2	8
11/11	HARTFORD	*	26	1-6	1-5	0-0	0-2-2	2	0	0	3
11/15	MARQUETTE	*	30	3-11	2-7	0-0	1-7-8	3	0	0	8
11/18	at Iowa State	*	27	2-10	0-4	2-2	0-4-4	0	0	0	6
11/23	NEBRASKA	*	30	6-14	4-10	0-0	0-1-1	1	0	1	16
11/25	TEMPLE	*	31	6-9	4-6	1-2	1-0-1	3	0	1	17
11/29	at Purdue	*	29	3-9	0-6	0-0	0-2-2	4	0	1	6
12/02	COLORADO	*	24	4-8	1-4	0-2	0-4-4	2	0	1	9
12/09	NEW ORLEANS	*	23	5-10	4-9	0-0	0-2-2	4	0	0	14
	UMES	*	17	1-5	1-5	0-0	0-1-1	4	0	0	3
	vs. Vanderbilt	*	20	3-6	1-3	0-0	0-1-1	2	0	0	7
	vs. Alabama	*	23	5-11	3-5	0-0	1-2-3	5	1	1	13
	FLORIDA A&M	*	22	6-11	4-8	1-1	0-2-2	0	0	3	17
	CENTRAL MICH.	*	26	4-9	4-8	0-0	0-4-4	1	0	1	12
	VIRGINIA TECH	*	34	2-5	2-4	1-2	1-2-3	3	2	1	7
	at Wake Forest	*	20	1-6	1-4	3-4	0-0-0	0	0	4	6
	CLEMSON	*	31	3-7	3-5	0-0	0-5-5	2	0	1	9
	at Duke	*	18	0-6	0-4	0-0	0-1-1	2	0	1	0
	NORTH CAROLINA	*	23	2-5	2-5	0-0	0-2-2	2	0	0	6
	at Syracuse		24	3-7	3-5	0-0	0-2-2	0	0	0	9
	BOSTON COLLEG	θE	19	1-7	0-5	1-1	0-3-3	0	0	0	3
01/31			22	2-9	2-7	0-0	0-2-2	2	0	2	6
	VIRGINIA		26	5-5	5-5	2-2	0-1-1	2	1	0	17
02/07			13	0-2	0-1	0-2	0-1-1	1	0	0	0
02/10	at Pittsburgh		16	3-7	2-5	0-0	0-0-0	1	0	1	8
02/17			22	3-5	2-4	0-0	0-5-5	0	0	0	8
02/21			19	1-5	1-4	0-0	0-0-0	0	0	0	3
	FLORIDA STATE		28	1-7	1-5	0-0	0-1-1	3	1	3	3
	GEORGIA TECH		16	3-6	3-6	0-0	0-1-1	0	0	0	9
	at NC State		30	3-10	3-7	0-0	2-1-3	2	0	0	9
	vs. Syracuse		22	2-8	2-8	0-0	0-3-3	2	0	0	6
	FGCU		9	0-2	0-2	0-0	0-2-2	1	0	0	0
03/24	ARIZONA STATE		14	2-4	1-3	0-0	0-1-1	1	0	0	5

#### 2019-20 GAME-BY-GAME

Date	Opponent	GS	MIN	FG-A	3FG-A	FT-A	O-D-T	А	В	s	PTS
11/10	JACKSON ST.	*	31	6-11	4-7	2-2	1-3-4	4	1	1	18
11/13	NORTH FLORIDA	*	27	6-11	4-9	0-2	0-4-4	1	0	2	16
11/17	IUPUI	*	32	3-9	2-5	0-0	0-5-5	4	0	1	8
11/22	vs N.C. A&T	*	25	4-13	2-9	0-1	1-1-2	3	1	2	10
11/23	at #19/20 DePaul	*	38	6-13	3-8	7-7	0-5-5	2	0	0	22
11/29	#7/5 OREGON STATE	*	32	1-8	0-5	1-1	1-1-2	2	0	1	3
11/30	MIAMI (OH)	*	21	1-7	1-6	0-0	1-2-3	5	0	0	3
12/04	#14/16 INDIANA	*	22	0-2	0-2	0-0	0-2-2	1	0	0	0
12/17	BINGHAMTON	*	23	4-9	3-8	0-0	0-2-2	3	0	0	11
12/20	UNC ASHEVILLE	*	21	3-5	3-5	2-2	0-1-1	2	0	0	11
12/21	WASHINGTON ST	. *	29	6-14	4-8	2-2	0-3-3	2	0	0	18
12/29	WAKE FOREST	*	20	5-11	2-6	0-0	0-5-5	3	2	0	12
01/02		*	32	6-12	2-7	0-0	0-0-0	2	0	2	14
01/05		*	20	1-5	0-3	1-2	0-0-0	2	0	3	3
01/09		*	12	1-7	1-5	0-0	0-1-1	2	1	1	3
01/12	SYRACUSE	*	34	7-14	2-6	3-4	0-3-3	4	0	2	19
01/16	at North Carolina	*	32	2-10	1-8	0-0	0-1-1	2	0	2	5
01/19	at Notre Dame	*	24	4-10	2-5	0-0	0-0-0	3	0	0	10
	CLEMSON	*	35	8-12	5-8	1-3	0-1-1	2	0	2	22
01/26		*	31	8-18	5-11	0-2	1-1-2	3	0	1	21
01/30	GEORGIA TECH	*	33	3-10	1-5	0-0	0-4-4	3	0	1	7
02/02		*	10	0-4	0-3	0-0	0-1-1	0	0	0	0
02/09	DUKE	*	28	1-5	0-2	3-3	0-4-4	2	0	0	5
02/13	at Virginia	*	39	7-15	7-14	4-5	0-3-3	4	1	1	25
02/16		*	26	4-9	3-7	2-3	0-1-1	1	0	0	13
02/20	#10 NC STATE	*	28	2-9	2-6	1-2	0-2-2	3	0	1	7
02/23	at Boston College	*	37	4-12	3-9	2-2	0-2-2	2	0	2	13
02/27		*	34	6-12	6-11	0-0	1-1-2	1	0	0	18
03/01	PITTSBURGH		25	8-12	5-9	0-0	0-2-2	1	2	0	21
03/04	vs Clemson	*	32	1-10	1-9	0-0	0-1-1	3	0	2	3

MARSH	ALL	CAR	EERS	TATIS	rics			3-P	oint		Fre	e Thro	ows	Reb	ound	3								Scor	ing
Season	GP	GS	Min.	Avg.	FG	FGA	Pct	FG	FGA	Pct	FT	FTA	Pct	Off	Def	Tot	Avg	PF	FO	Ast	то	Blk	Stl	Pts	Avg
2017-18	31	0	599	19.3	80	221	.362	51	155	.329	37	50	.740	11	57	68	2.2	49	0	39	49	1	25	248	8.0
2018-19			788	23.2	95	248	.383			.379							2.3	66						268	
2019-20	30	29	833	27.8	118	299	.395	74	206	.359	31	43	.721	6	62	68	2.3	61	2	72	59	8	27	341	11.4
TOTAL	95		2220	23.4	293	768	.382	192	538	.357			.712		190	215	2.3	176		170				857	9.0



As a Freshman (2019-20): Logged 16 starts in 30 games played...Led all Miami freshmen in scoring (4.9), rebounding (4.5), minutes per game (16.8), field goal percentage (.500) and total steals (30)... Paced the Canes in blocks per game (1.3), while ranking sixth in the conference...One of three freshmen to earn a start and the only freshman to start more than 10 games... Led the Canes in rebounding in nine games...Ranked second on the team in field goal percentage (.500/min. 100 attempts)...Tallied six double-digit games...Posted double-figures in back-to-back games three times...Recorded a career-high five blocks at Florida State (1/26)...Tallied the first double-double of her career against Florida State (1/5), posting 14 points and 10 rebounds.

**High School:** A four-star prospect as ranked by espnW HoopGurlz and ProspectsNation.com... Checks in as the No. 92 prospect in the nation according to HoopGurlz, No. 17 among posts and fourth in Virginia...Named the Virginia Class 5 State Player of the Year...Helped Princess Anne to the Class 5A State Championship title...Recorded 23 points, 16 rebounds and five blocks in the championship game...Jackson won the state title all four years of high school...Averaged 13.2 points, 10.1 rebounds and 2.8 blocks as a senior...As a junior, was USA TODAY First Team All-Virginia, as well as Class 5 Player of the Year and The Virginian-Pilot's All-Tidewater Player of the Year...Logged 12.4 points and 10.1 rebounds per game in 2017-18...Tallied three double-doubles in the state tournament and averaged 19.3 points and 15.7 rebounds to lead her team to a fifth straight state title...Finished 2017-18 with a record of 26-1.

**Personal:** Full name is Brianna Monet Jackson...Nickname is Bri...Born Oct. 25, 2000...Parents are Christina and Brian Jackson...Father played semi-pro basketball...Has a brother, Brian III, and two sisters, Jada and Destinee...Intends to major in business with goal of owning her own gym...Enjoys reading and watching anime outside of basketball...Chose Miami because of the coaching staff, the team and the support from fans...Committed to Miami over Virginia Tech, Florida, and DePaul.

## 21 BRIANNA JACKSON

#### **BY THE NUMBERS**

Miscellaneous	2019-20	ACC	Career
Double-Digits	6	6	6, last vs. Pittsburgh (3/1/20)
20+ Points	-	-	-
10+ Rebounds	1	1	1, vs. Florida State (1/5/20)
Double Doubles	1	1	1, vs. Florida State (1/5/20)

#### **CAREER HIGHS**

Category	ACC	Career
Points	14, vs. Florida State (1/5/20)	14, vs. Florida State (1/5/20)
Rebounds	10, vs. Florida State (1/5/20)	10, vs. Florida State (1/5/20)
Assists	2, at Clemson (2/16/20)	2*, at Clemson (2/16/20)
Steals	4, vs. NC State (2/20/20)	4, vs. NC State (2/20/20)
Blocks	5, at Florida State (1/26/20)	5, at Florida State (1/26/20)
Field Goals Made	6, at Wake Forest (2/27/20)	6*, at Wake Forest (2/27/20)
Field Goal Attempts	13, vs. Florida State (1/5/20)	13, vs. Florida State (1/5/20)
Free Throws Made	5, vs. Louisville (1/9/20)	5, vs. Louisville (1/9/20)
Free Throw Attempts	7, vs. Louisville (1/9/20)	7, vs. Louisville (1/9/20)
3-Point FGM	N/A	1, vs. Jackson State (11/10/19)
3-Point FGA	1*, at Florida State (1/26/20)	1*, at Florida State (1/26/20)
Minutes	32, at Florida State (1/26/20)	32, at Florida State (1/26/20)

\*Recorded more than once with most recent listed

#### 2019-20 GAME-BY-GAME

Date	Opponent	GS	MIN	FG-A	3FG-A	FT-A	O-D-T	А	в	s	PTS
11/10	JACKSON ST.		14	2-3	1-2	1-3	0-4-4	0	4	2	6
11/13	NORTH FLORIDA		15	2-2	0-0	0-0	2-4-6	1	2	2	4
11/17	IUPUI		7	0-0	0-0	0-0	1-2-3	0	0	1	0
11/22	vs N.C. A&T		16	1-1	0-0	0-0	1-2-3	2	0	0	2
11/23	at #19/20 DePaul		9	1-1	0-0	2-2	0-0-0	0	1	1	4
11/29	#7/5 OREGON ST	ATE	14	2-3	0-1	2-2	1-2-3	0	0	2	6
11/30	MIAMI (OH)	*	11	4-5	0-0	1-1	2-2-4	0	0	1	9
12/04	#14/16 INDIANA	*	12	0-0	0-0	0-0	1-4-5	0	1	0	0
12/17	BINGHAMTON		9	0-1	0-0	0-0	1-3-4	1	0	1	0
12/20	UNC ASHEVILLE		12	2-4	0-0	0-0	1-1-2	0	0	0	4
	WASHINGTON ST		12	0-0	0-0	0-0	1-2-3	0	0	0	0
	WAKE FOREST		12	0-1	0-0	0-0	1-0-1	1	1	0	0
01/02	at Georgia Tech		12	1-2	0-1	1-1	0-1-1	0	1	1	3
	#8 FLORIDA STAT		27	6-13	0-0	2-6	6-4-10	0	0	3	14
	#7 LOUISVILLE	*	28	4-7	0-1	5-7	5-1-6	0	4	0	13
	SYRACUSE	*	16	1-1	0-0	2-2	2-2-4	0	3	1	4
	at North Carolina	*	17	1-2	0-0	2-3	0-6-6	0	2	0	4
01/19	at Notre Dame	*	7	0-0	0-0	0-0	0-0-0	1	1	0	0
01/23	CLEMSON	*	21	5-6	0-0	0-2	3-2-5	0	1	1	10
01/26	at #14 Florida St.	*	32	5-10	0-1	2-4	0-5-5	0	5	1	12
01/30	GEORGIA TECH	*	18	0-2	0-0	2-2	0-5-5	0	3	0	2
02/02		*	22	1-4	0-0	2-4	5-4-9	1	2	0	4
02/09		*	17	2-5	0-0	0-0	1-2-3	1	0	0	4
	at Virginia	*	28	0-2	0-0	0-0	0-5-5	0	1	3	0
02/16	at Clemson	*	24	1-5	0-0	1-2	1-6-7	2	2	3	3
02/20	#10 NC STATE	*	31	3-5	0-0	0-0	0-7-7	0	3	4	6
02/23	at Boston College	*	10	2-6	0-0	0-0	2-4-6	0	0	0	4
02/27		*	18	6-10	0-0	0-1	3-3-6	0	1	0	12
03/01	PITTSBURGH		16	3-5	0-0	5-6	3-4-7	0	0	2	11
03/04	vs Clemson		16	1-5	0-0	3-4	3-3-6	0	1	1	5

JACKS	JACKSON CAREER STATISTICS 3-Point Season GP GS Min. Avg. FG FGA Pct FG FG							oint		Free Throws Rebounds									Scoring						
Season	GP	GS	Min.	Avg.	FG	FGA	Pct	FG	FGA	Pct	FT	FTA	Pct	Off	Def	Tot	Avg	PF	FO	Ast	то	Blk	Stl	Pts	Avg
2019-20	30	16	503	16.8	56	112	.500	1	6	.167	33	52	.635	46	90	136	4.5	83	4	10	27	39	30	146	4.9
TOTAL	30	16	503	16.8	56	112	.500			.167			.635	46	90	136	4.5	83				39	30	146	4.9



**High School:** Spent four season competing for Segle XXI Bercelona in the LF2 basketball league in Spain...Averaged 5.0 points and 5.4 points in 23.1 minutes of action per game in 2019-20... Totaled three double-digit outings, including a double-double (12 points, 10 rebounds) on Nov. 17... Competed at the FIBA U18 Women's European Championships – Division B in Sarajevo, Bosnia... Averaged 5.0 points and 3.8 rebounds throughout the tournament, helping Spain to a fifth-place showing...Represented Spain at the 2016 FIBA U16 Women's European Championship – Division B, taking home the bronze...Participated in the 2020 Basketball Without Borders Global Camp held in Chicago as part of NBA All-Star Weekend.

**Personal:** Born March 12, 2002....Enjoys painting, reading and drawing...First Spaniard to play during the Katie Meier era.



KARLA ERJAVECGUARD25

JUNIOR • 5-10 ZAGREB, CROATIA • SPORT GYMNASIUM

**As a Sophomore at Wyoming (2019-2020):** Started 18 of 20 games played...Averaged 6.4 points, 3.3 rebounds and 3.3 assists per game...Totaled three double-digit outings and tallied three-plus assists in 14 of 20 games played...Finished the season ranked fifth in the Mountain West in assist-to-turnover ratio (1.59) and 11th in assists per game (3.3).

As a Freshman at Wyoming (2018-19): Named to the Mountain West All-Freshman Team in 2018-19...Started all 33 games played as a freshman...Helped the Cowgirls to the WNIT Quarterfinals, posting 10.0 points and 2.8 assists per game in the tournament...Set the Wyoming freshman record for assists in a single season (124)...Recorded 13 double-digit outings...Averaged 9.0 points and 3.7 assists per game...Tallied her first-career double-double against San Jose State with 10 points and 10 assists (3/4).

**High School:** Member of the U18 and U20 National Team in Croatia...Represented home country at FIBA U20 Women's European Championship in 2018, averaging 5.7 points and 3.4 assists during the tournament...Led the U19 Croatian team to a championship and was the top scorer... In 2017, averaged 15.1 points, three rebounds and 1.6 assists in the U18 FIBA Women's European Championships...Helped her U18 team to four gold medals in the U18 State Championships and was a finalist in the U16 Championships three times.

**Personal:** Born June 17, 1999 in Zagreb, Croatia...Parents are Mlhaden and Ivana Erjavec...Both parents played basketball professionally...Father served as an assistant coach for the Croatian national team from 2009-11 and again in 2013...One sibling, David...Plans to major in kinesiology and health promotion.

## 25 KARLA ERJAVEC

#### **BY THE NUMBERS**

Miscellaneous	2019-20^	ACC	Career <sup>^</sup>
Double-Digits	3	-	16, last at New Mexico (12/7/19)
20+ Points	-	-	-
10+ Rebounds	-	-	2, last vs. Georgia Tech (1/30/20)
Double Doubles	-	-	1, last vs. San Jose State (3/4/19)

## **CAREER HIGHS**

Category	ACC	Career^
Points	N/A	19, vs. South Alabama (3/24/19)
Rebounds	N/A	8, at New Mexico (12/7/19)
Assists	N/A	10*, vs. San Jose State (3/4/19)
Steals	N/A	6, vs. Chadron State (11/8/18)
Blocks	N/A	1*, vs. Boise State (1/1/20)
Field Goals Made	N/A	7*, at New Mexico (12/7/19)
Field Goal Attempts	N/A	16, vs. San Diego State (1/9/19)
Free Throws Made	N/A	6, vs. Colorado (11/1719)
Free Throw Attempts	N/A	7, vs. Colorado (11/17/19)
3-Point FGM	N/A	3*, vs. New Mexico (12/7/19)
3-Point FGA	N/A	7, vs. South Alabama (3/24/19)
Minutes	N/A	42, at San Diego State (1/20/20)

\*Recorded more than once with most recent listed

^ Includes games at Wyoming

#### 2018-19 GAME-BY-GAME\*

Date	Opponent	GS	MIN	FG-A	3FG-A	FT-A	O-D-T	Α	в	s	PTS
11/8	CHADRON STATE	*	18	3-6	1-3	0-0	0-2-2	2	0	6	7
11/9	at Saint Mary's (CA	) *	33	5-14	3-7	0-0	0-2-2	3	1	1	13
11/13	UCCS	*	20	2-6	0-1	0-0	0-2-2	4	0	2	4
	vs North Texas	*	37	3-8	2-3	0-0	1-2-3	4	0	2	8
11/24	at Pacific	*	25	2-6	0-4	0-0	0-1-1	2	0	1	4
11/27	MONTANA STATE	*	20	0-5	0-1	0-0	0-3-3	2	0	1	0
12/4	DENVER	*	34	7-12	3-4	1-1	0-4-4	2	0	2	18
12/8	IDAHO	*	34	2-7	0-1	1-2	0-1-1	1	0	0	5
12/20	SOUTH DAKOTA S	Τ*	25	2-6	0-2	0-0	0-3-3	1	0	0	4
01/2	at Boise St.	*	36	5-13	0-2	0-0	1-2-3	4	0	1	10
01/5	UNLV	*	26	5-7	2-3	2-2	0-1-1	4	0	0	14
01/9	SAN DIEGO STATI	*	26	7-16	3-6	0-0	0-3-3	4	1	1	17
01/12		*	36	6-9	1-4	1-2	0-0-0	4	0	1	14
01/19		*	34	5-8	1-2	3-4	0-5-5	7	0	1	14
	at San Jose St.	*	38	6-11	0-1	1-2	2-3-5	7	0	1	13
	BOISE STATE	*	33	3-7	2-2	2-2	0-3-3	2	0	2	10
	at Fresno State	*	36	1-5	1-4	1-2	1-1-2	4	1	1	4
02/6	AIR FORCE	*	35	3-6	0-1	0-0	0-4-4	10	0	1	6
02/9	at Colorado State	*	38	4-10	0-2	1-2	0-4-4	6	0	0	9
	UTAH STATE	*	30	1-7	0-0	5-6	0-2-2	6	0	0	7
02/16	at Nevada	*	39	4-10	1-3	0-0	1-4-5	4	0	1	9
02/20	at UNLV	*	31	4-10	1-4	0-0	0-4-4	2	0	1	9
02/23		Ε*	21	3-10	1-4	0-0	0-2-2	1	1	0	7
	FRESNO STATE	*	33	2-8	1-5	0-0	0-3-3	1	0	0	5
03/2	at Air Force	*	39	0-5	0-2	1-2	0-4-4	3	0	1	1
03/4	SAN JOSE STATE		30	4-10	2-7	0-0	0-2-2	10	1	0	10
03/7	at New Mexico	*	26	3-11	0-2	0-0	0-0-0	1	0	0	6
	vs Utah State	*	33	4-9	2-3	0-0	0-5-5	6	0	0	10
	vs San Diego State		35	5-12	2-5	4-4	0-4-4	4	1	0	16
	vs Boise State	*	33	3-7	1-1	1-2	0-2-2	2	0	0	8
03/21	N. COLORADO	*	31	2-8	0-2	4-4	1-0-1	5	0	0	8
03/24	SOUTH ALABAMA		36	7-15	2-7	3-3	0-3-3	2	0	0	19
03/28	PEPPERDINE	*	35	3-7	1-1	1-2	0-1-1	3	0	0	8
3/31	at Arizona	*	38	1-6	0-0	3-4	0-0-0	1	0	1	5

## 2019-20 GAME-BY-GAME\*

Date	Opponent	GS	MIN	FG-A	3FG-A	FT-A	O-D-T	Α	в	s	PTS
11/6	COL. CHRISTIAN	*	28	6-10	2-4	0-0	0-4-4	3	0	0	14
11/10	SAINT MARY'S	*	34	0-5	0-0	2-2	0-3-3	2	1	1	2
11/14	at Denver	*	26	1-8	0-3	0-0	1-2-3	2	0	2	2
11/17	COLORADO	*	28	1-5	0-2	6-7	0-1-1	3	0	2	8
11/23	at South Dakota St	.*	36	3-6	0-1	0-0	0-2-2	4	0	0	6
11/25	at North Dakota St	. * .	37	2-5	1-4	2-2	0-7-7	7	0	0	7
12/4	at Air Force	*	36	6-10	2-3	1-1	0-6-6	2	0	1	15
12/7	at New Mexico	*	37	7-15	3-6	0-0	2-6-8	6	1	0	17
12/12	MISS. VALLEY	*	15	1-3	1-2	0-0	0-2-2	5	0	1	3
12/15	N. COLORADO	*	32	2-11	0-6	0-2	0-5-5	4	0	0	4
12/17	GONZAGA	*	35	2-12	1-3	0-0	0-4-4	3	0	1	5
01/1	BOISE STATE	*	26	3-10	0-1	3-3	0-4-4	4	1	1	9
01/4	COLORADO ST.	*	37	2-10	1-4	2-2	0-2-2	4	0	0	7
01/8	at San Diego State	*	42	2-7	1-5	2-4	0-2-2	6	0	0	7
01/11	at UNLV	*	28	1-4	0-1	0-0	0-5-5	3	0	0	2
01/15	NEVADA	*	20	3-6	2-2	0-0	0-2-2	1	0	0	8
01/18	at Fresno State	*	27	1-5	1-2	0-0	1-1-2	3	0	0	3
01/22	SAN DIEGO STATE	*	22	1-2	1-1	0-0	0-2-2	1	0	0	3
02/24	at Nevada		12	2-4	1-2	1-1	0-0-0	1	0	0	6
02/27	FRESNO STATE		8	0-3	0-2	0-0	0-1-1	1	0	0	0
03/2	vs Utah St.		10	0-2	0-1	2-2	0-1-1	1	0	0	2
03/3	vs Boise St.		17	3-5	0-0	2-2	0-1-1	4	0	0	8

\* at Wyoming

ERJAVE	C C/	AREI	ER ST/	ATISTIC	s			3-Po	oint		Free	e Thro	ows	Reb	ounds	3								Scor	ing
Season	GP	GS	Min.	Avg.	FG	FGA	Pct	FG	FGA	Pct	FT	FTA	Pct	Off	Def	Tot	Avg	PF	FO	Ast	то	Blk	Stl	Pts	Avg
2018-19	33	33	1036	31.4	116	291	.399	33	99	.333	32	42	.762	7	82	89	2.7	56	0	123	88	6	27	297	9.0
2019-20	20	18	566	28.3	46	141	.326	17	54	.315	19	24	.792	4	61	65	3.3	30	0	65	41	3	9	128	6.4
Total	53	51	1602	30.2	162	432	.375	50	153	.327	51	66	.773	11	143	154	2.9	86	0	188	129	9	36	425	8.0



FORWARD 35

JUNIOR • 6-2 TARBES, FRANCE • GULF COAST STATE • INSEP

As a Sophomore at Gulf Coast State College (2019-20): Considered the No. 2 junior college prospect in the nation by ASGR Basketball...Started all 28 games played, the only Commodore to do so...Averaged 14.6 points, 5.9 rebounds and 1.4 assists per game...Ranked third on the team in both scoring (14.6) and rebounding (5.9)...Paced the Commodores in minutes per game (32.8)...Helped Gulf Coast State to a 23-5 record...Helped team finish fourth at the NJCAA Division I Women's Basketball National Championship.

As a Freshman at Gulf Coast State College (2018-19): Averaged 8.5 points, 3.3 rebounds and 2.2 assists...Won the NJCAA Division I national title, the sixth in program history and third in four year... Totaled 12 points, four rebounds, five assists and four steals in Commodores' 68-62 victory over New Mexico in the national championship game.

**Prior to Gulf Coast State:** Represented her country at the 2019 FIBA U20 Women's European Championship in August...Averaged 2.9 points and 2.0 rebounds in tournament, helping France to a third-place finish...Member of Le Centre Fédéral de Basketball (Federal Basketball Center), a club that brings together players of INSEP...Competes in Ligue2...Former teammate of current Cane, Kenza Salgues, at FBC.

**Personal:** Born Jan. 19, 1999...Enjoys shopping and traveling...Aspires to play professional basketball upon graduation.





As a Freshman (2019-20): Appeared in 29 games for the Canes, making two starts...One of three freshmen to earn a start...Averaged 2.7 points and 1.6 rebounds in 8.8 minute of action per game... Totaled two double-digit outings...Posted multiple blocks on five occasions...Tallied a career-high five rebounds against Duke (2/9)...Shot 100 percent from the field (min. 4 attempts) twice in 2019-20...Earned her first-career start against Binghamton (12/17)...Notched the first double-digit game of her career with 11 points against Miami (OH) (11/30).

**High School:** Checked in among the Top 65 nationally according to ASGR Basketball, ProspectsNation.com and espnW HoopGurlz...Two-time AP First Team All-State honoree...USA Basketball U17 invitee...2018-19 USA Today ALL-USA Wisconsin Girls Basketball Team...Was just shy of averaging a double-double as a senior, posting 14.9 points and 9.1 rebounds per outing in 2018-19...Led her team to a 26-4 record as a senior, making an Elite Eight appearance in the WIAA-WI Division I Girls Basketball State Championships... AP First Team All-State in 2019...2017-18 Wisconsin Gatorade State Player of the Year...Unanimous 2017-18 AP State Player of the Year... Finished her junior campaign averaging 17.0 points, 11.0 rebounds and 2.7 blocks per game, while shooting 61.2 percent from the floor...Tallied 14 double-doubles in 2017-18.

**Personal:** Born Feb. 6, 2001...Mother, Essie Washington, played basketball at Grambling State and Howard University...Played professional basketball for the Virginia Wave of the WABA...Cousin, Ericka Haney, started on Notre Dame's 2001 national championship team...Grew up playing tennis and volleyball...Enjoys playing piano and singing...Committed to Miami after considering California, Notre Dame, Louisville and Michigan State.

## 44 SYDNEE ROBY

### **BY THE NUMBERS**

Miscellaneous	2019-20	ACC	Career
Double-Digits	2	1	2, last at Virginia Tech (2/2/20)
20+ Points	-	-	-
10+ Rebounds	-	-	-
Double Doubles	-	-	-

#### **CAREER HIGHS**

Category	ACC	Career
Points	11, at Virginia Tech (2/2/20)	11*, at Virginia Tech (2/2/20)
Rebounds	5, vs. Duke (2/9/20)	5, vs. Duke (2/9/20)
Assists	1, at Georgia Tech (1/2/20)	1*, at Georgia Tech (1/2/20)
Steals	1, vs. Syracuse (1/12/20)	1, vs. Syracuse (1/12/20)
Blocks	3, vs. Wake Forest (12/29/19)	3*, vs. Wake Forest (12/29/19)
Field Goals Made	4, at Virginia Tech (2/2/20)	5, vs. Miami (OH) (11/30/19)
Field Goal Attempts	5, at North Carolina (1/16/20)	5*, at North Carolina (1/16/20)
Free Throws Made	4, at North Carolina (1/16/20)	4*, at North Carolina (1/16/20)
Free Throw Attempts	7, at Virginia Tech (2/2/20)	7*, at Virginia Tech (2/2/20)
3-Point FGM	N/A	N/A
3-Point FGA	N/A	N/A
Minutes	17, at North Carolina (1/16/20)	17*, at North Carolina (1/16/20)

\*Recorded more than once with most recent listed

#### 2019-20 GAME-BY-GAME

Date	Opponent	GS	MIN	FG-A	3FG-A	FT-A	O-D-T	Α	в	s	PTS
11/10	JACKSON ST.		17	2-3	0-0	4-7	0-2-2	0	2	0	8
11/13	NORTH FLORIDA		11	2-3	0-0	2-3	1-2-3	0	1	0	6
11/17	IUPUI		5	1-2	0-0	1-1	0-0-0	0	0	1	3
11/22	vs N.C. A&T		9	0-1	0-0	3-6	2-2-4	0	1	0	3
11/23	at #19/20 DePaul		7	0-0	0-0	0-0	0-2-2	1	0	0	0
11/29	#7/5 OREGON STA	ΛΤΕ	8	0-1	0-0	0-0	0-0-0	0	0	0	0
11/30	MIAMI (OH)		15	5-5-	0-0	1-1	1-1-2	0	0	0	11
12/04	#14/16 INDIANA		8	0-2	0-0	1-2	2-0-2	0	0	0	1
12/17	BINGHAMTON	*	11	2-3	0-0	1-2	2-1-3	1	0	0	5
12/20	UNC ASHEVILLE		17	2-3	0-0	2-4	3-1-4	1	3	0	6
12/21	WASHINGTON ST.		1	0-0	0-0	0-0	0-0-0	0	0	0	0
12/29	WAKE FOREST		9	0-0	0-0	0-0	0-1-1	0	3	0	0
01/02	at Georgia Tech		6	0-1	0-0	2-2	0-0-0	1	0	0	2
01/05	#8 FLORIDA STATE	E*	12	0-2	0-0	0-0	0-1-1	0	1	1	0
01/09	#7 LOUISVILLE		9	0-2	0-0	0-0	1-0-1	0	0	0	0
01/12	SYRACUSE		7	0-0	0-0	3-4	0-0-0	0	1	1	3
01/16	at North Carolina		17	2-5	0-0	4-5	2-0-2	0	2	0	8
01/19	at Notre Dame		10	2-3	0-0	0-0	2-1-3	0	0	0	4
01/23	CLEMSON		5	0-0	0-0	0-0	0-0-0	0	0	0	0
01/26	at #14 Florida St.		1	0-1	0-0	0-0	0-0-0	0	0	0	0
01/30	GEORGIA TECH		3	0-0	0-0	0-0	0-0-0	0	0	0	0
02/02	at Virginia Tech		13	4-4	0-0	3-7	3-1-4	0	0	0	11
	DUKE		14	0-2	0-0	0-2	1-4-5	0	0	0	0
02/13	at Virginia		12	1-3	0-0	1-4	1-3-4	0	1	0	3
02/16	at Clemson		10	1-1	0-0	2-4	3-0-3	0	1	0	4
02/20	#10 NC STATE		4	0-1	0-0	0-0	0-0-0	0	0	0	0
02/23	at Boston College		6	0-0	0-0	0-0	0-1-1	0	0	0	0
02/27			1	0-0	0-0	0-0	0-0-0	0	0	0	0
	PITTSBURGH		7	0-1	0-0	0-0	0-0-0	0	2	1	0
03/04	vs. Clemson		-	-	-	-	-	-	-	-	-

ROBY C	ARE	ER S	TATIS	TICS				3-P	oint		Fre	e Thro	ows	Reb	ound	5								Scor	ing
Season	GP	GS	Min.	Avg.	FG	FGA	Pct	FG	FGA	Pct	FT	FTA	Pct	Off	Def	Tot	Avg	PF	FO	Ast	то	Blk	Stl	Pts	Avg
2019-20	29	2	255	8.8	24	49	.490	0	0	.000	30	54	.556	24	23	47	1.6	59	1	4	19	18	4	78	2.7
TOTAL	29	2	255	8.8	24	49	.490	0	0	.000	30	54	.556	24	23	47	1.6	59	1	4	19	18	4	78	2.7

## **HURRICANE ROSTERS**

#### NUMERICAL ROSTER

NO.	NAME	POS.	HT.	CL.	HOMETOWN / HIGH SCHOOL / LAST SCHOOL
0	Kenza Salgues	G	5-9	So.	Montpellier, France / National Institute of SE&P
1	Moulayna Johnson Sidi Baba	G/F	6-0	So.	Årsta, Sweden / Solna Gymnasium
3	Destiny Harden	F	6-0	R-Jr.	Chicago, III. // West Virginia
4	Endia Banks	G	5-9	Sr.	Duluth, Ga. / Duluth
5	Mykea Gray	G	5-4	Sr.	Upper Marlboro, Md. / National Christian Academy
13	Taylor Mason	G	5-9	Sr.	Decatur, Ga. / Norcross
14	Nyayongah Gony	F/G	6-2	Fr.	Lincoln, Neb. / Lincoln High
15	Jamir Huston	F	6-0	Jr.	Cleveland, Ohio / John Hay
20	Kelsey Marshall	G	5-9	Sr.	Davie, Fla. / Miami Country Day School
21	Brianna Jackson	F	6-3	So.	Virginia Beach, Va. / Princess Anne
23	Paula Fraile Ruiz	F	6-4	Fr.	Olesa de Montserrat, Spain / Segle XXI
25	Karla Erjavec	G	5-10	Jr.	Zagreb, Croatia // Wyoming
35	Naomi Mbandu	F	6-2	Jr.	Tarbes, Frances // Gulf Coast State College
44	Sydnee Roby	С	6-3	So.	Milwaukee, Wis. / Rufus King

#### ALPHABETICAL ROSTER

NO.	NAME	POS.	HT.	CL.	HOMETOWN / HIGH SCHOOL / LAST SCHOOL
4	Endia Banks	G	5-9	Sr.	Duluth, Ga. / Duluth
25	Karla Erjavec	G	5-10	Jr.	Zagreb, Croatia // Wyoming
23	Paula Fraile Ruiz	F	6-4	Fr.	Olesa de Montserrat, Spain / Segle XXI
14	Nyayongah Gony	F/G	6-2	Fr.	Lincoln, Neb. / Lincoln High
5	Mykea Gray	G	5-4	Sr.	Upper Marlboro, Md. / National Christian Academy
3	Destiny Harden	F	6-0	R-Jr.	Chicago, III. // West Virginia
15	Jamir Huston	F	6-0	Jr.	Cleveland, Ohio / John Hay
21	Brianna Jackson	F	6-3	So.	Virginia Beach, Va. / Princess Anne
1	Moulayna Johnson Sidi Baba	G/F	6-0	So.	Årsta, Sweden / Solna Gymnasium
20	Kelsey Marshall	G	5-9	Sr.	Davie, Fla. / Miami Country Day School
13	Taylor Mason	G	5-9	Sr.	Decatur, Ga. / Norcross
35	Naomi Mbandu	F	6-2	Jr.	Tarbes, Frances // Gulf Coast State College
44	Sydnee Roby	С	6-3	So.	Milwaukee, Wis. / Rufus King
0	Kenza Salgues	G	5-9	So.	Montpellier, France / National Institute of SE&P

#### COACHING STAFF

Head Coach: Katie Meier (Duke '89 [B.A] & '90 [M.A.], 16th season) Assistant Coach: Octavia Blue (Miami '98, ninth season) Assistant Coach: Fitzroy Anthony (Palm Beach Atlantic '08, sixth season) Assistant Coach: Kelley Gibson (Maryland '99, first season) Director of Basketball Ops. & Special Projects: Margie Gill (Florida '03, sixth season) Director of Basketball Ops. / Coordinator of Recruiting: Lonnette Hall (CSU-Northridge '94, 13th season) Operations Asst. / Analytics & Player Development: Josh Wathen (UNF '18, second season) Video Coordinator: Noelle Cobb (La Verne '17, second season) Athletic Trainer: Abbey Misenheimer (North Carolina '16, first season)

## **ROSTER BREAKDOWNS**

#### ROSTER BY CLASS

Freshmen (2) Nyayongah Gony Paula Fraile Ruiz Sophomores (5) Brianna Jackson Moulayna Johnson Sidi Baba Sydnee Roby Kenza Salgues

Juniors (4) Karla Erjavec Destiny Harden Jamir Huston Naomi Mbandu Seniors (4) Endia Banks Mykea Gray Taylor Mason Kelsey Marshall

#### **GEOGRAPHIC BREAKDOWN**

Croatia (1) Karla Erjavec

**Georgia (2)** Endia Banks Taylor Mason

Nebraska (1) Nyayongah Gony

Sweden (1) Moulayna Johnson Sidi Baba Florida (1) Kelsey Marshall

Illinois (1) Destiny Harden

Ohio (1) Jamir Huston

Virginia (1) Sydnee Roby France (2) Naomi Mbandu Kenza Salgues

Maryland (1) Mykea Gray

Spain (1) Paula Fraile Ruiz

Wisconsin (1) Sydnee Roby

#### PRONUNCIATION GUIDE

HC Katie Meier No 0 Kenza Salgues No. 1 Moulayna Šidi Baba No. 4 Endia Banks No. 5 Mykea Gray Nyayongah Gony No. 14 Jamir Huston No. 15 No. 21 Brianna Jackson No 25 Karla Eriavec No. 23 Paula Fraile Ruiz No. 35 Naomi Mbandu

SAHL-GH moo-LAY-nuh See-dee Bah-bah IN-Dee-Uh (like the country) My-KEY-Uh nye-YOHN-guh Juh-MEER HUE-stin Bree-AHN-uh AIR-yeh-vets Fry-leh Roo-ees em-BAHN-do

MY-Urr

## 2019-20 REVIEW

Concep In Deview
Season In Review
Box Scores61-68
Season Statistics
Conference Statistics
Non-Conference Statistics71
Win Statistics72
Loss Statistics73
Home Statistics74
Away Statistics75
Neutral Site Statistics76
Team Game-by-Game Comparison77
Team Game-by-Game78
Opponent Game-by-Game79
Team Game Highs
Team Game Lows
Opponent Game Highs
Opponent Game Lows
Player Game-by-Game Highs
Double-Doubles
Player Game Highs
Opponent Player Game Highs
Category Leaders
Player Game-by-Game Points-Rebounds-Assists 90

## **SEASON IN REVIEW**



The 2019-20 Miami women's basketball team at practice prior to facing Clemson at the 2019 ACC Tournament.

#### Overview

In its 48th season, the Miami women's basketball team posted a 15-15 record, marking the 34th time, and 11th straight season, that the Canes have finished with a record of .500 or better.

The season was highlighted by the recognition of a pair of 1,000 point scorers, Beatrice Mompremier and Mykea Gray, and an ACC All-Defensive team nod (Gray).

The Canes won 12-plus games at home for the sixth straight season and finished second in the ACC in steals per game (8.70).

#### Sharp Shooters

The Canes thrived from 3-point range, ranking fourth in the ACC in makes per game at 6.77. Five Canes shot better than 30 percent from beyond the arc, led by junior Kelsey Marshall (.359).

Miami was one of just two ACC teams to have two players rank in the top 10 for 3-point field goal percentage (minimum 1.8 3FG/game), alongside the Virginia Tech. Marshall ranked fourth (.359), while fellow junior Mykea Gray sat 10th (.327).

#### #QueenBea

One of the most decorated players to come through the Miami program graduated after the 2019-20

season. Beatrice Mompremier left UM the all-time leader in single-season rebounding average (12.2) and placed second in single-season rebounds (401).

Mompremier was a two-time AP/WBCA All-America Honorable Mention honoree and was tabbed the ACC Preseason Player of the Year in 2019-20. The Miami native eclipsed both the 1,000 point and 1,000 point mark during her redshirt senior season at UM.

All of her hard work culminated in being drafted 20th overall by the Los Angeles Sparks in the 2020 WNBA Draft. She became the sixth Cane to be drafted and the fifth under head coach Katie Meier.

#### Freshman Five

Miami welcomed five new faces to the squad in 2019-20 with the addition of the freshman five.

The freshmen combined for 21 starts, led by Brianna Jackson, who started 16 of 30 appearances. The class accounted for 18 percent of scoring, including 23 percent of scoring in paint. Jackson paced the freshmen in both scoring and rebounding, averaging 4.9 and 4.5 per game, respectively.

#### A Season Cut Short

While the Canes were eligible for postseason play, both the NCAA Tournament and the WNIT were cancelled due to the COVID-19 pandemic.

#### GAME ONE

#### #18/19 Miami vs. Jackson State

			vov. 10,	2019	Colari	Jaules, I	na.							
#2	25/24 Miami 94 • 1-0													
			Total	3-Ptr		Rebound								
	Player		FG-FGA	FG-FGA	FT-FTA	Off Def	Tot	PF	TP	Α	то	Blk	Stl	Min
01	Laura Cornelius		1-3	0-2	3-4	1 3	4	0	5	1	2	0	2	21
05	Mykea Gray		5-12	3-8	2-2	0 0	0	3	15	4	1	0	0	24
20	Kelsev Marshall		5-10	3-6	0-0	0 3	3	1	13	2	2	0	2	26
21	Emese Hof		3-4	0-0	1-2	2 5	7	2	7	2	1	0	1	22
32	Beatrice Mompremier	•	7-13	0-0	0-2	1 11	12	1	14	1	0	1	1	24
03	Endia Banks		3-7	0-1	0-0	3 1	4	3	6	5	0	0	0	19
12	Sarah Mortensen		8-10	8-9	0-0	1 1	2	2	24	1	0	0	0	19
13	Taylor Mason		2-4	1-3	0-0	0 1	1	1	5	5	1	0	1	18
15	Jamir Huston		1-6	0-0	0-1	3 6	9	3	2	1	0	1	0	17
23	Rebecca Ripley		1-4	1-3	0-0	0 1	1	1	3	1	1	0	0	10
	Team					2 5	7							
	Totals		36-73	16-32	6-11	13 37	50	17	94	23	8	2	7	200
141	t-75%; 8-18 44.4% 2nd;	7-17	41.2%	3rd: 12-20	0 60.0%	4th: 9-18	50.	0%	Game	: 36-	73 4	19.3%		Seadba
	3FG %: 2-6 33.3% FT %: 1-4 25.0%	1-6	16.7%	6-9	66.7%	7-11		676		16-	32 :	0.0%		eboun
		***	100.0%	0-0	0.0%	1-3	33.	274		0-1		4.5%		2
FI	U 43 • 0-1													
			Total	3-Ptr		Rebound								
••	Player		FG-FGA	FG-FGA	FT-FTA	Off Def	Tot	PF	TP	Α	то	Blk	Stl	Min
00	Tamiracle Taylor	•	1-5	1-2	0-0	04	4	1	3	1	1	0	4	22
10	Paul Orenes Sanchez		1-9	0-3	1-1	0 3	3	0	3	5	3	0	0	25
12	Kylee O'Hara		0-8	0-4	4-5	1 4	5	2	- 4	1	2	1	0	28
14	Chelsea Guimaraes		3-13	2-7	3-4	1 0	1	3	11	0	1	1	0	25
15	Ieva Spigule	•	2-3	2-2	0-0	0 1	1	1	6	0	0	0	0	18
02	Cabria Lee		1-4	1-1	0-0	1 3	- 4	0	3	0	0	0	1	13
21	Ce'Nara Skanes		1-3	0-0	2-2	3 1	-4	1	- 4	0	2	0	0	18
23	Bre'Osha Scott		0-2	0-0	2-2	0 2	2	1	2	2	3	0	0	18
24	Paris Netherly		2-3	1-2	2-4	0 3	3	2	7	0	0	0	0	15
34	Shante Walker		0-3	0-1	0-0	0 2	2	4	0	0	3	0	0	18
	Team					1 4	5							
	Totals		11-53	7-22	14-18	7 27	34	15	43	9	15	2	5	200
	. FG %- 1,12 25 0% 2wt		25.0%	Terl: 2,18	. 11.1%	485 3.11	27			e 11.		0.6%		Seartha
1.4														about
lst	3FG %: 2-6 33.3%	2-4	50.0%	2-0	25.0%	1-4	25.	0%	Gaine	7-3	2	1.5%	R	
	3FG %: 2-6 33.3% FT %: 0-0 0.0%	2-4 2-3	50.0% 66.7%	2-8 2-2	25.0% 100.0%	1-4 10-1		0%	Garri	7-3	2		R	2
om	3FG %: 2-6 33.3% FT %: 0-0 0.0% cials: Angelica Suffren, Mead	2-4 2-3 ow O	50.0% 66.7% verstreet,	2-8 2-2 Jody Can	25.0% 100.0%	1-4 10-1:	25.	0%	Garry	7-3	2	1.5%	R	
offi Tec	3FG %: 2-6 33.3% FT %: 0-0 0.0%	2-4 2-3 ow O	50.0% 66.7% verstreet,	2-8 2-2 Jody Can	25.0% 100.0%	1-4 10-1:	25.	0%	CARTS	7-3	2	1.5%	R	
Dffi Fec Atte	3PG %: 2-6 33.3% PT %: 0-0 0.0% cials: Angelica Suffren, Mead hnical fouls: #25/24 Miami-N andance: 687	2-4 2-3 ow O lone.	so.oni 66.7% verstreet, FIU-None	2-6 2-2 Jody Can	25.0% 100.0%	1-4 10-1	25.	9%		14-	18	7.8%		
Offi Tec Atta	sing wie: 2-8 33.3% PT %: 0-0 0.0% cials: Angelica Suffren, Mead hnical fouls: #25/24 Miami-N andance: 687 ore by periods	2-4 2-3 ow O lone.	50.0% 66.7% verstreet, FIU-None 2nd 3re	2-6 2-2 Jody Can	25.0% 100.0% strell Total	10-13	25. 3 76.	In	0	14-	2 18 2nd	11.8% 7.8%	st	2
Offi Tec Atto	siro %: 2-6 33.3% PT %: 0-0 6.0% icials: Angelica Suffren, Mead hincial fouls: #25/24 Miami-N andance: 687 pre by periods 5/24 Miami	2-4 2-3 ow O lone.	so.oni 66.7% verstreet, FIU-None	2-6 2-2 Jody Can	25.0% 100.0%	1-4 10-1: Point	25. 3 76.	9%		14- If C	18	11.8% 7.8%	st iak	

## **GAME TWO**

#17/19 Miami vs. North Florida Nov. 13, 2019 || Coral Gables, Fla.

	rth Florida 55 • 1-2, 0-0 ASI	UN													
	-		Total FG-FGA	3-Ptr			boun			TP					
H	Player						Def						Blk	St	Min
11	Jazz Bond	. 1	3-11	0-5	2-2	4	4	8	3	8	1	2	2	2	29
44	Dasha Eremeeva	- f	3-8	0-1	2-2	0	4	4	3	8	0	1	0	1	30
03	Tiffany Tolbert	9	1-9	1-5	2-2	0	1	- 1	2	5	2	6	0	0	28
04	Adrienne Jackson	9	3-10	1-5	0-0	0	4	4	3	7	3	3	0	0	31
24	Janesha Green	9	3-8	1-2	3-3	2	2	4	2	10	2	- 4	0	1	28
05	Alexis Gordon		5-8	3-6	0-0	0	2	2	1	13	2	0	0	0	16
12	Ariel Scott		0-0	0-0	2-2	0	3	3	2	2	3	0	0	1	9
13	Rhetta Moore		0-0	0-0	0-0	0	0	0	0	0	0	0	0	0	2
30	Victoria Patrick		0-2	0-2	0-0	0	1	1	2	0	0	1	0	0	22
40	Emma Broermann		1-1	0-0	0-0	0	0	0	1	2	0	0	0	1	5
	Team					2	2	4				1			
	Totals		19-57	6-26	11-11	8	23	31	19	55	13	18	2	6	200
	3FG %: 1-4 25.0% 2	-17 -10 0-0	29.4% 20.0% 0.0%	3rd: 5-12 1-5 0-0	41.7% 20.0% 0.0%	401	5-17 2-7 6-6	- 2	9.4% 9.0% 0.0%	Gam	6 13- 6-1 11-	6	23.3% 23.1% 00.0%		Deadb Rebour 2
	//19 miailii (PL) /8 - 2-0, 0-0		Total	3-Ptr		0.0	hours								
	Player		EG-EGA		ET-ETA		Def		PF	тр	Α	то	Blk	81	Min
15	Jamir Huston	1	0-4	0-0	0-0	2	2	4	2	0	1	1	0	1	14
12	Beatrice Momoremier		5-9	2.3	4-5		1		3	16	÷	÷	1	3	24
	Beatrice Mompremier Endia Banks		5-9 3-6	2-3	4-5	2	1	3		16	1	1	1	3	
32 04	Endia Banks	9					1	3	3	16 6	1	1 2	1	0	29
04	Endia Banks Mykea Gray	9	3-6 3-8	0-3 2-6	0-0	2 2 0	1 3 2	3 5 2	3 1 1	16 6 8	1 5 3	1 2 2	1 0 0	0	29
04 05 20	Endia Banks Mykea Gray Kelsey Marshall	9	3-6 3-8 6-11	0-3 2-6 4-9	0-0 0-0 0-2	2 2 0 0	1 3 2 4	3 5 2 4	3 1 1 3	16 6 8 16	1 5 3	1 2 2 2	1 0 0	0 1 2	29 22 27
04 05 20 00	Endia Banks Mykea Gray Kelsey Marshall Kenza Salgues	9	3-6 3-8 6-11 0-0	0-3 2-6 4-9 0-0	0-0 0-0 0-2 0-0	2 2 0 0 0	1 3 2 4 0	3 5 2 4 0	3 1 1 3 0	16 6 8 16 0	1 5 3 1	1 2 2 2 0	1 0 0 0	0120	29 22 27 5
04 05 20 00 01	Endia Banks Mykea Gray Kelsey Marshall Kenza Salgues Moulayna Johnson Sid	9	3-6 3-8 6-11 0-0 3-5	0-3 2-6 4-9 0-0 1-3	0-0 0-0 0-2 0-0 0-2	2 2 0 0 1	1 3 2 4 0 1	3 5 2 4 0 2	3 1 3 0 0	16 6 8 16 0 7	1 5 3 1 1	1 2 2 2 0 0	1 0 0 0 0	0 1 2 0 0	29 22 27 5 20
04 05 20 00 01 03	Endia Banks Mykea Gray Kelsey Marshall Kenza Salgues Moulayna Johnson Sid Destiny Harden	9	3-6 3-8 6-11 0-0 3-5 0-1	0-3 2-6 4-9 0-0 1-3 0-0	0-0 0-0 0-2 0-0 0-2 0-0	2 2 0 0 0 1 0	1 3 2 4 0 1	3 5 2 4 0 2 0	3 1 3 0 0	16 6 8 16 0 7 0	1 5 3 1 1 1 0	1 2 2 2 0 0	1 0 0 0 0 0	0 1 2 0 0 0 0	29 22 27 5 20 4
04 05 20 00 01 03 13	Endia Banks Mykea Gray Kelsey Marshall Kenza Salgues Moulayna Johnson Sid Destiny Harden Taylor Mason	9	3-6 3-8 6-11 0-0 3-5 0-1 4-7	0-3 2-6 4-9 0-0 1-3 0-0 0-1	0-0 0-0 0-2 0-0 0-2 0-0 0-0 0-1	2 2 0 0 1 0 0	1 3 2 4 0 1 0	3 5 2 4 0 2 0 1	3 1 3 0 1 1	16 6 8 16 0 7 0 8	1 5 3 1 1 1 0 2	1 2 2 2 0 0 1	1 0 0 0 0 0 0 0	0 1 2 0 0 0 0 0 0	29 22 27 5 20 4 19
04 05 20 00 01 03 13 21	Endia Banks Mykee Gray Kelsey Marshall Kenza Salgues Moulayna Johnson Sid Destiny Harden Taylor Mason Brianna Jackson	9	3-6 3-8 6-11 0-0 3-5 0-1 4-7 2-2	0-3 2-6 4-9 0-0 1-3 0-0 0-1 0-0	0-0 0-0 0-2 0-0 0-2 0-0 0-1 0-0	2 2 0 0 1 0 2	1 3 2 4 0 1 0 1 4	3 5 2 4 0 2 0 1 6	3 1 3 0 1 1 3	16 6 16 0 7 0 8 4	1 5 3 1 1 1 0 2	1 2 2 2 0 0 1 1 0	1 0 0 0 0 0 0 0 2	0 1 2 0 0 0 0 2	29 22 27 5 20 4 19 15
04 05 20 00 01 03 13 21 22	Endia Banks Mykea Gray Kelsey Marshall Kenza Salgues Moulayna Johnson Sid Destiny Harden Taylor Mason Brianna Jackson Yasmeen Chang	9	3-6 3-8 6-11 0-0 3-5 0-1 4-7 2-2 2-5	0-3 2-6 4-9 0-0 1-3 0-0 0-1 0-0 0-0 0-0	0-0 0-0 0-2 0-0 0-2 0-0 0-1 0-0 3-4	2 2 0 0 0 1 0 2 0	1 3 2 4 0 1 0 1 4 3	3 5 2 4 0 2 0 1 6 3	3 1 3 0 1 1 3 0	16 6 8 16 0 7 0 8 4 7	1 5 3 1 1 1 0 2 1 0	1 2 2 2 0 0 1 1 0 1	1 0 0 0 0 0 0 0 2 0	0 1 2 0 0 0 0 2 2	29 22 27 5 20 4 19 15 10
24 25 20 20 21 23 21 22 22	Endia Banks Mykea Gray Kelsey Marshall Kenza Salgues Moulayna Johnson Sid Destiny Harden Taylor Mason Brianna Jackson Yasmeen Chang Sydnee Roby	9	3-6 3-8 6-11 0-0 3-5 0-1 4-7 2-2	0-3 2-6 4-9 0-0 1-3 0-0 0-1 0-0	0-0 0-0 0-2 0-0 0-2 0-0 0-1 0-0	2 2 0 0 0 1 0 2 0 1	1 2 4 0 1 0 1 4 3 2	3 5 2 4 0 2 0 1 6 3 3	3 1 3 0 1 1 3	16 6 16 0 7 0 8 4	1 5 3 1 1 1 0 2	1 2 2 2 0 0 1 1 0	1 0 0 0 0 0 0 0 2	0 1 2 0 0 0 0 2	29 22 27 5 20 4 19 15 10
04	Endia Banks Mykea Gray Kelsey Marshall Kenza Salgues Moulayna Johnson Sid Destiny Harden Taylor Mason Brianna Jackson Yasmeen Chang	9	3-6 3-8 6-11 0-0 3-5 0-1 4-7 2-2 2-5	0-3 2-6 4-9 0-0 1-3 0-0 0-1 0-0 0-0 0-0	0-0 0-0 0-2 0-0 0-2 0-0 0-1 0-0 3-4	2 2 0 0 0 1 0 2 0	1 3 2 4 0 1 0 1 4 3	3 5 2 4 0 2 0 1 6 3	3 1 3 0 1 1 3 0	16 6 8 16 0 7 0 8 4 7	1 5 3 1 1 1 0 2 1 0	1 2 2 2 0 0 1 1 0 1	1 0 0 0 0 0 0 0 2 0	0 1 2 0 0 0 0 2 2	21 21 21 21 21 21 21 21 21 21 21 21 21 2
04 05 20 00 01 03 13 21 22 44	Endia Banka Mykea Gray Kelsey Marshall Kenza Salgues Moulayna Johnson Sid Destiny Harden Taylor Mason Brianna Jackson Yasmeen Chang Sydnee Roby Team Totals	9 9 9 9	3-6 3-8 6-11 0-0 3-5 0-1 4-7 2-2 2-5 2-3 30-61 1225 605 2235 605	0-3 2-6 4-9 0-0 1-3 0-0 0-1 0-0 0-0 0-0 9-25 3-4 4-5 4-5 4-5 4-5 4-5 4-5 4-5 4-5 4-5 4	0-0 0-2 0-0 0-2 0-0 0-2 0-0 0-1 0-0 3-4 2-3	22000102012	1 2 4 0 1 0 1 4 3 2 5 28	3 5 2 4 0 2 0 1 6 3 3 7 40	3 1 3 0 1 1 3 0 1	16 6 8 16 0 7 0 8 4 7 6 78	1 5 3 1 1 1 0 2 1 0 0	1 2 2 2 0 0 1 1 0 1 0 1 1 0	1 0 0 0 0 0 0 0 2 0 1	0 1 2 0 0 0 2 2 0 11	299 222 27 5 200 4 199 15 100 11 2000
04 05 20 00 01 03 13 21 22 44	Endia Banka Mykea Gray Kelasy Marshall Kenza Salgues Moulayna Johnson Sid Destiny Harten Taylor Mason Brianna Jackson Yasmeen Chang Systhee Poby Team Totals Into Salas, Jackson Totals Into Salas, Jackson Totals	9 9 9 9	3-6 3-8 6-11 0-0 3-5 0-1 4-7 2-2 2-5 2-3 30-61 1225 605 2235 605	0-3 2-6 4-9 0-0 1-3 0-0 0-1 0-0 0-0 0-0 9-25 3ct 8-15 2-6 4-5 2-6 4-5 2-6 0-0 0-0 0-0 0-0 0-0 0-0 0-0 0-0 0-0 0	0-0 0-0 0-2 0-0 0-1 0-0 0-1 0-0 3-4 2-3 9-17	2 2 0 0 0 1 0 0 2 0 1 2 12	1 3 2 4 0 1 0 1 4 3 2 5 28 13 3	3 5 2 4 0 2 0 1 6 3 3 7 40	3 1 3 0 1 1 3 0 1 1 3 0 1 1 1 6	16 6 8 16 0 7 0 8 4 7 6 78 6 78 6 0 78 0 0	1531111021000 1600	1 2 2 2 0 0 1 1 0 1 0 1 1 0	1 0 0 0 0 0 0 0 0 0 0 0 0 0 0 0 0 0 0 0	0120000220	299 222 27 5 200 4 199 155 100 11 2000 0eadda 3abourt
04 05 20 00 01 03 13 21 22 44 7 0 7 0 7 0 7 0 0 0 0 0 0 0 0 0 0 0	Endia Banka Mykea Gray Kelesy Marzhall Kenza Salgues Moulsyna Johnson Sid Destiny Harden Taylor Mason Bestiny Harden Taylor Mason Totals 1 <sup>10</sup> State Control Control 1 <sup>10</sup> State Control State Networks and State	9 9 9 9 117 10 10 10 17/1	3-6 3-8 6-11 0-0 3-5 0-1 4-7 2-2 2-5 2-3 30-61 225% 60% 225% 60% 225% 60% 74% 74% 74% 74% 74% 74% 74% 74% 74% 74	0-3 2-6 4-9 0-0 1-3 0-0 0-1 0-0 0-0 0-0 9-25 3ct 8-15 2-6 4-5 2-6 4-5 2-6 0-0 0-0 0-0 0-0 0-0 0-0 0-0 0-0 0-0 0	0-0 0-0 0-2 0-0 0-2 0-0 0-1 0-0 3-4 2-3 9-17 53.2%	2 2 0 0 0 1 0 0 2 0 1 2 12	1 3 2 4 0 1 0 1 4 3 2 5 28 13 3	3 5 2 4 0 2 0 1 6 3 3 7 40 40	3 1 3 0 1 1 3 0 1 1 3 0 1 1 1 6 005	16 6 8 16 0 7 0 8 4 7 6 78 6 78 6	1531110211000 116	1 2 2 2 2 0 0 1 1 1 0 1 0 1 1	1 0 0 0 0 0 0 0 0 0 0 0 0 0 0 0 0 0 0 0	0 1 2 0 0 0 2 2 0 11 F	24 29 22 27 5 20 4 19 15 10 11 200 Desetha 4 Bench 17

Score tied - 2 times. Lead changed - 3 times.

Last FG - UNF 4th-00.02, UM 4th-01.54. Lacgest Intid - UNF by 2 1st-00.13, UM by 33 4th-02-48. UNF led for 00.23. UM led for 37:23. Game was tied for 02:14.

## **GAME THREE**

Last FG - UM 4th-00:56, FIU 4th-00:33. Largest lead - UM by 55 4th-00:56, FIU None. UM led for 39:41. FIU led for 00:00. Game was tied for 00:19.

Score tied - 0 times. Lead changed - 0 times.

#### #17/19 Miami vs. IUPUI Nov. 17, 2019 || Coral Gables, Fla.

IUF	PUI 65 • 2-1, 0-0 Horizon														
			Total	3-Ptr			ound	İs							
	Player		FG-FGA	FG-FGA	FT-FTA	Off	Def	Tot	PF	TP	Α	то	Blk	St	Min
30	Morgan Allen	1	0-0	0-0	2-2	0	1	1	4	2	0	3	0	0	15
50	Macee Williams	1	7-11	0-0	3-3	1	3	4	4	17	2	3	0	1	32
04	Holly Hoopingarner	9	6-8	2-3	0-0	0	1	1	3	14	4	5	0	4	36
14	Rachel McLimore	9	3-10	1-3	0-1	3	3	6	4	7	3	2	0	0	37
15	Sydney Roule	9	0-3	0-3	0-0	0	2	2	1	0	0	1	0	0	14
01	Destiny Perkins		2-5	2-3	0-0	0	1	1	3	6	2	4	0	0	14
02	Taylor Ramey		0-0	0-0	0-0	0	0	0	1	0	0	0	0	0	6
10	Ali Berg		1-1	0-0	0-0	0	0	0	1	2	0	0	0	0	4
20	Agatha Beier		0-0	0-0	0-0	0	1	1	1	0	1	0	0	0	5
24	Natalie Andersen		6-10	3-7	0-0	0	4	4	1	15	1	3	0	0	26
34	Katelyn O'Reilly		1-4	0-0	0-0	0	0	0	1	2	2	1	0	0	11
	Team					2	4	6				1			
_	Totals		26-52	8-19	5-6	6	20	26	24	65	15	23	0	5	200
	11-FG/5: 4-14 28.05 2nd:	6-11	\$4.5%	and: 10-14	7145	40.	6-12		6.25	Gam	× 25	5.0	50.0%		leadaal
	3FG %: 2-5 40.0%	1-0	23.3%	4-7	57.1%		1-4		15.0%		P.	19	42.1%		abounda
				0-1	0.0%		3-3	10	0.0%		5	6	83.3%		0
#17	7/19 Miami (FL) 74 · 3-0, 0	-0 AI	CC												
			Total	3-Ptr			ound								
	Player			FG-FGA	FT-FTA	Off	Def		PF	TP	Α	TO	Blk	St	Min
15	Jamir Huston	f.	0-1	0-0	0-0	1	1	2	0	0	0	2	0	0	13
32	Beatrice Mompremier	- f	7-15	1-1	5-7	6	5	11	2	20	2	5	2	4	34
04	Endia Banks	9	9-13	1-3	4-4	0	3	3	0	23	- 4	2	0	5	36
05	Mykea Gray	9	4-10	1-4	7-8	0	2	2	3	16	2	2	0	1	23
20	Kelsey Marshall	9	3-9	2-5	0-0	0	5	5	3	8	- 4	1	0	1	32
00	Kenza Salgues		0-0	0-0	0-0	0	0	0	0	0	0	0	0	0	0+
01	Moulayna Johnson Sid		0-3	0-1	0-0	0	1	1	3	0	1	1	0	0	27
13	Taylor Mason		1-2	0-1	2-2	0	1	1	1	4	1	2	0	2	19
21	Brianna Jackson		0-0	0-0	0-0	1	2	3	1	0	0	0	0	1	7
22	Yasmeen Chang		0-1	0-0	0-0	0	0	0	1	0	0	0	0	0	4
44	Sydnee Roby		1-2	0-0	1-1	0	0	0	2	3	0	3	0	1	5
_	Team					3	1	- 4		_					
	Totals		25-56	5-15	19-22	11	21	32	16	74	14	18	2	15	200
	al - FG %: 6-17 35.3% 2nd	0-13	61.5%	3rd: 4-15	26.7%	481	7-11		3.0%	Gam	e 25	56	44.0%		Indone
	3FG %: 3-7 42.9% ET %: 0-0 0.0%	1-2	50.0%	0-5	0.0%		1-1		0.0%		5-02		23.2%	F	abounds
							14714		10.716			~~			3
	ials: Mark McClenney,Fatou Cist Inical fouls: IUPUI-None. #17/19				nch										
	nical touis: IUPUI-None. #17/19 ndance: 863	man	I (PL)-NONE												
		1st	2nd 3rd		Total				In	0		2nd	Fi		
JUP		10	15 24		65		Points		Paint 34	12		2hano 8		iak i	Bench 25
\$17	/19 Miami (FL)	15	22 9	28	74		UM		38	3	3	8			7

Score tied - 5 times. Lead changed - 10 times.

Last FG - IUPUI 4th-00.22, UM 4th-01.29. Largest lead - IUPUI by 3 3rd-00.02, UM by 13 4th-01.29. IUPUI led for 03:34. UM led for 32:30. Gene was led for 03:46. GAME FOUR #16/17 Miami vs. NC A&T

Nov. 22, 2019 || Chicago, III.

_
~
- 0
<u> </u>
ഗ
~
- 54
ш
S
•••
0
- <b>H</b>
N.
- ÷
റ
0
~

N.C	. A&T 67 • 2-3. 0-0 MEA	r.		2, 201			, 								
			Total	3-Ptr		Rel	hound	ls.							
	Player		FG-FGA	FG-FGA	FT-FTA	Off	Def '	Tot	PF	TP	A	то	Blk	sı	Min
22	Le'On Hill	1	2-4	0-0	0-0	1	0	1	5	4	3	2	1	1	29
15	Alexus Lessears	c	2-4	0-0	1-2	1	5	6	4	5	1	2	2	1	26
13	Cinia McCray	9	2-7	0-3	1-1	1	1	2	3	5	0	1	0	0	22
26	Mikaya Wilson	9	5-8	0-1	1-2	0	0	0	4	11	3	2	0	1	22
13	Deja Winters	9	4-10	2-6	11-14	1	3	- 4	0	21	2	5	0	1	32
10	Jasmen Walton		0-3	0-0	0-0	0	2	2	0	0	0	1	0	1	7
22	Shantell Bostick		1-4	0-0	4-6	0	5	5	2	6	2	6	0	1	19
12	C'Coriea Foy		4-8	0-1	0-0	1	1	2	2	8	3	3	0	0	30
31	Jayla Jones-Pack		3-6	0-0	1-1	4	2	6	3	7	0	1	0	0	13
	Team					4	3	7		_				_	
	Totals		23-54	2-11	19-26	13	22	35	23	67	14	23	3	6	200
1	t-FG%: 7-16 43.8% 2nd		22.2%	3rd: 9-16	56.2%	481			0.5%	Gam	e: 23-		42.0%		Deadbal
	3FG %: 0-3 0.0% FT %: 4-6 66.7%	0-2 3-4	25.0%	1-0	23.2% 100.0%		1-0		6.7%		2-1		18.2%	F	lebound 5
															2
NO.	16/17 Miami 68 · 4-0, 0-	U ACC	Total	3-Ptr			hound								
	Player			S-Ptr	er er i		Def 1		PF	TP		то	Blk	81	Min
	Beatrice Mompremier	1	7-11	0-1	4-5	3	5	8	4	18	0	5	<u>BIK</u>	1	28
12	Moulavna Johnson Sid		1-6	1-4	2-2	3	3	6	0	5	0	0	0	2	25
4	Endia Banks	9	2-4	1-1	2.3	0	2	2	4	7	6	4	1	1	24
2	Mykea Gray	8	7-19	3-8	2.3	1	1	2	4	19	1	2	0	5	32
20	Kelsev Marshall	9	4-13	2-9	0-1	1	1	2	4	10	3	3	1	2	25
13	Destiny Harden		0-0	0-0	0-0	0	ò	0	ó	0	ō	1	ò	0	3
13	Taylor Mason		1-4	0-0	2-2	ō	ō	ō	2	4	1	4	ō	1	20
15	Jamir Huston		0-1	0-1	0-0	2	0	2	2	0	0	2	2	0	11
1	Brianna Jackson		1-1	0-0	0-0	1	2	3	3	2	2	0	0	0	16
12	Yasmeen Chang		0-2	0-0	0-0	1	1	2	0	0	1	0	1	3	7
44	Sydnee Roby		0-1	0-0	3-6	2	2	4	4	3	0	1	1	0	9
	Team					6	3	9				2			
	Totals		23-62	7-24	15-22	20	20	40	27	68	14	24	10	15	200
	- EG %: 0.46 12.5% 0wd	7.43	53.0%	341 6.15	40.0%	400	0.10		445	Gam	w 21.	62	17.1%		Dearthal
	3FG %: 2-5 40.0% FT %: 4-6 66.7%	1-4 0-1	25.0%	14	16.7%		3-9 5-7	-	0.9%		74	14	29.2%	F	lebound
fect	als: Ashley Goode,Kevin Dillar nical fouls: N.C. A&T-None. No dance: 3062	d, Tom	Danaher		7204		21	,				**			4
Sco	re by periods	1at	2nd 3rd	4th	Total				ln.	c	e	2nd	E	nt	
	A&T	18	7 23		67		Points		Paint	T)	0 0	hano	e Bre	uik –	Bench
No.	16/17 Miami	10	15 19	24	68		NCAS UM	1	34 30	2		9 14	1		21
	FG - NCAST 4th-02.22, UM 4th-00 at lead - NCAST by 11 4th-05:07, I T led for 25:21. UM led for 11:10.	UM by 4		13 29.					Se	cone tie	, ad - 6 t anged	irrea.		-	2

#### GAME FIVE

#### #16/17 Miami at #19/20 DePaul Nov. 23, 2019 || Chicago, III.

			Total	3-Ptr			bound								
•	Player		FG-FGA	FG-FGA	FT-FTA	Off	Def	Tot	PF	TP	Α	TO	Blk	St	Min
91	Moulayna Johnson Sid	f	3-9	2-4	2-4	3	3	6	3	10	4	2	0	0	33
12	Beatrice Mompremier	. f	12-17	0-0	7-10	6	12	18	2	31	1	6	0	0	29
24	Endia Banks	9	2-5	1-2	4-6	0	6	6	3	9	3	- 4	0	3	36
26	Mykea Gray	9	0-5	0-3	0-2	1	3	- 4	2	0	3	2	0	0	21
10	Kelsey Marshall	9	6-13	3-8	7-7	0	5	5	2	22	2	- 4	0	0	38
13	Taylor Mason		1-3	0-0	1-2	0	0	0	0	3	0	3	0	0	16
15	Jamir Huston		2-3	0-0	0-0	3	2	5	3	4	0	0	0	0	11
21	Brianna Jackson		1-1	0-0	2-2	0	0	0	3	- 4	0	0	1	1	9
44	Sydnee Roby		0-0	0-0	0-0	0	2	2	1	0	1	0	0	0	7
	Team					2	2	4				2			
	Totals		27-56	6-17	23-33	15	35	50	19	83	14	23	1	- 4	200
	11-FG %: 5-8 62.5% 2nd: 1		64.3%	341 6.15	40.0%		7.19		4.0%	Gam	e 22.	56	49.9%		
	3FG %: 1-4 25.0%	2.0	66.7%	26	23.2%	-	1-4	- 3	5.0%	CARE	6-	17	25.3%		abound
	FIN. FIL BLAN	-	2003	~	44.0%		10.14		w.7.w						7
1	9/20 DePaul 89 · 4-1, 0-0 Bl	GE													
		GE	Total	3-Ptr FG-FGA	FT-FTA		bound Def		PF	тр	А	то	Blk	St	Min
	Player Chante Stonewall	GE	Total		FT-FTA				PF 2	TP 27	A 4	<u>то</u> 2	Blk 2	Stl 3	Min 40
¥	Player	1	Total FG-FGA	FG-FGA		Off	Def	Tot							
¥	Player Chante Stonewall	f	Total FG-FGA 9-24	FG-FGA 5-9	4-4	Off 4	Def 3 2 1	Tot 7	2	27	4	2	2	3	40
9 12 13	Player Chante Stonewall Deja Church	1 9 9	Total FG-FGA 9-24 1-4	FG-FGA 5-9 1-3	4-4 4-4	Off 4 0	Def 3 2 1 2	Tot 7 2	2	27 7	4	2	2 0	3 1	40 12
#11 22 03 10 11	Player Chante Stonewall Deja Church Lexi Held	f	Total FG-FGA 9-24 1-4 5-11	FG-FGA 5-9 1-3 4-10	4-4 4-4 2-2	0ff 4 0 2	Def 3 2 1 2 2	Tot 7 2 3	2 5 3	27 7 16	4 2 2	2 1 1	2 0 0	3 1 0	40 12 26
22 13 10 11	Player Chante Stonewall Deja Church Lexi Held Sonya Morris	1 9 9	Total FG-FGA 9-24 1-4 5-11 3-14	FG-FGA 5-9 1-3 4-10 2-9	4-4 4-4 2-2 0-0	0ff 4 0 2 2	Def 3 2 1 2	Tot 7 2 3 4 4 2	2 5 3 4	27 7 16 8	4 2 2 1	2 1 1 0	2 0 0	3 1 0	40 12 26 29
12 13 10 11 10	Player Chante Stonewall Deja Church Lexi Held Sonya Morris Kelly Campbell	1 9 9	Total FG-FGA 9-24 1-4 5-11 3-14 2-7	FG-FGA 5-9 1-3 4-10 2-9 1-5	4-4 4-4 2-2 0-0 6-6	0ff 4 2 2 2	Def 3 2 1 2 2	7 2 3 4 4	2 5 3 4 4	27 7 16 8 11	4 2 1 7	2 1 1 0	2 0 0 0 0	3 1 0 4	40 12 26 29 36
22 23 10	Player Chante Stonewall Deja Church Lexi Held Sonya Morris Kelly Campbell Maya Stovall	1 9 9	Total FG-FGA 9-24 1-4 5-11 3-14 2-7 0-2	FG-FGA 5-9 1-3 4-10 2-9 1-5 0-2	4-4 4-4 2-2 0-0 6-6 0-0	Off 4 0 2 2 2 0	Def 3 2 1 2 2 2 2	Tot 7 2 3 4 4 2	2 5 3 4 4 4	27 7 16 8 11 0	4 2 2 1 7	2 1 1 0 1 4	2 0 0 0 0 0	3 1 0 4 1	40 12 26 29 36 16
10 11 12 12 12 15	Player Chante Stonewall Deja Church Lexi Held Sonya Morris Kelly Campbell Maya Stovall Jolene Daninger	1 9 9	Total FG-FGA 9-24 1-4 5-11 3-14 2-7 0-2 3-5	FG-FGA 5-9 1-3 4-10 2-9 1-5 0-2 3-5	4-4 4-4 2-2 0-0 6-6 0-0 0-1	Off 4 0 2 2 2 0 2	Def 3 2 1 2 2 2 2 0	Tot 2 3 4 2 2	2 5 3 4 4 4 2	27 7 16 8 11 0 9	4 2 1 7 1	2 1 1 0 1 4 0	2 0 0 0 0 0 0	3 1 0 4 1 2	40 12 26 29 36 16 16
10 11 12 12 12 15	Player Chante Stonewall Deja Church Lexi Held Sonya Morris Kelly Campbell Maya Stovall Jolene Daninger Dee Bekeja	1 9 9	Total FG-FGA 9-24 1-4 5-11 3-14 2-7 0-2 3-5	FG-FGA 5-9 1-3 4-10 2-9 1-5 0-2 3-5	4-4 4-4 2-2 0-0 6-6 0-0 0-1	Off 4 2 2 2 0 2 1	Def 3 2 1 2 2 2 2 0 2	Tot 7 2 3 4 4 2 2 3	2 5 3 4 4 4 2	27 7 16 8 11 0 9	4 2 1 7 1 2	2 1 1 0 1 4 0	2 0 0 0 0 0 0	3 1 0 4 1 2	40 12 26 29 36 16 16
22 03 10 11 20 15 23	Player Chante Stonewall Deja Church Lexi Held Sonya Morris Kelly Campbell Maya Stovall Jolene Daninger Dee Bekelja Team Totals	1 9 9 9	Total FG-FGA 9-24 1-4 5-11 3-14 2-7 0-2 3-5 5-10	FG-FGA 5-9 1-3 4-10 2-9 1-5 0-2 3-5 1-5	4-4 4-4 2-2 0-0 6-6 0-0 0-1 0-0 16-17	Off 4 0 2 2 2 2 0 2 1 2	Def 3 2 1 2 2 2 2 0 2 3 17	Tot 7 3 4 4 2 3 5 32	2 5 3 4 4 4 2 0 24	27 7 16 8 11 0 9 11 89	4 2 1 7 1 2 20	2 1 0 1 4 0 1	2 0 0 0 0 0 0 0 0	3 1 0 4 1 2 0 11	40 12 26 29 36 16 16 25 200
22 03 10 11 20 15 23	Player Chante Stonewall Deja Church Lexi Held Sonya Morris Kelly Campbell Maya Stovall Jolene Daninger Dee Bekelja Team Totals	f 9 9 9 9	Total FG-FGA 9-24 1-4 5-11 3-14 2-7 0-2 3-5 5-10 28-77 28-75 28-75	FG-FGA 5-9 1-3 4-10 2-9 1-5 0-2 3-5 1-5 1-5 17-48 att 8-18 5-11	4-4 4-4 2-2 0-0 6-6 0-0 0-1 0-0 16-17 4445 4525	Off 4 0 2 2 2 2 0 2 1 2 15	Def 3 2 1 2 2 2 0 2 3 17 4-14 3-9	Tot 7 2 3 4 4 2 2 3 5 32	2 5 3 4 4 4 2 0 24	27 7 16 8 11 0 9 11 89	4 2 1 7 1 1 2 20 * 20	2 1 1 0 1 4 0 1 10	2 0 0 0 0 0 0 0 0 0 0 0 0 0 0 0 0 0 0 0	3 1 0 4 1 2 0 11	40 12 26 29 36 16 16 25 200 200
12 13 10 11 15 13	Player Chante Stonewall Deja Church Lexi Held Sonya Morris Kelly Campbell Maya Stovall Jolene Daninger Dee Bekelja Team Totals	f 9 9 9	Total FG-FGA 9-24 1-4 5-11 3-14 2-7 0-2 3-5 5-10 28-77 28.15	FG-FGA 5-9 1-3 4-10 2-9 1-5 0-2 3-5 1-5 1-5 17-48	4-4 4-4 2-2 0-0 6-6 0-0 0-1 0-0 16-17 4445	Off 4 0 2 2 2 2 0 2 1 2 15	Def 3 2 1 2 2 2 2 0 2 3 17	Tot 7 2 3 4 4 2 2 3 5 32	2 5 3 4 4 2 0 24	27 7 16 8 11 0 9 11 89	4 2 1 7 1 1 2 20	2 1 1 0 1 4 0 1 10	2 0 0 0 0 0 0 0 0 0 0 0 0 0 0 0 0 0 0 0	3 1 0 4 1 2 0 11	40 12 26 29 36 16 16 25 200
22 03 10 11 20 12 15 23	Player           Chante Stonewall           Deja Church           Lexi Held           Sonya Morris           Kelly Campbell           Maya Stovall           Johen Daninger           Dee Bekeija           Team           Total           3rdx - E4         323%           3rdx - E4         329           3rdx - 64         30%	1 9 9 9 9 9 9 9 9 1112 00	Total FG-FGA 9-24 1-4 5-11 3-14 2-7 0-2 3-5 5-10 28-77 28-75 2005	FG-FGA 5-9 1-3 4-10 2-9 1-5 0-2 3-5 1-5 1-5 17-48 att 8-18 5-11	4-4 4-4 2-2 0-0 6-6 0-0 0-1 0-0 16-17 4445 4525	Off 4 0 2 2 2 2 0 2 1 2 15	Def 3 2 1 2 2 2 0 2 3 17 4-14 3-9	Tot 7 2 3 4 4 2 2 3 5 32	2 5 3 4 4 4 2 0 24	27 7 16 8 11 0 9 11 89	4 2 1 7 1 1 2 20 * 20	2 1 1 0 1 4 0 1 10	2 0 0 0 0 0 0 0 0 0 0 0 0 0 0 0 0 0 0 0	3 1 0 4 1 2 0 11	40 12 26 29 36 16 16 25 200
2 3 0 1 0 2 5 3	Player Chante Stonewall Deja Church Lexi Held Sonya Morris Kelly Campbell Maya Stovall Jolene Daninger Dee Bekelja Team Totals	f 9 9 9 9 9 9 9 9 9 9 9 9 9 9 9 9 9 9 9	Total FG-FGA 9-24 1-4 5-11 3-14 2-7 0-2 3-5 5-10 28-77 28-77 28-77 28-77 20-1 20-1 3-5 5-10	FG-FGA 5-9 1-3 4-10 2-9 1-5 0-2 3-5 1-5 1-5 17-48 and 0-18 5-11 4-4	4-4 4-4 2-2 0-0 6-6 0-0 0-1 0-0 16-17 16-17	Off 4 0 2 2 2 2 0 2 1 2 15	Def 3 2 1 2 2 2 0 2 3 17 4-14 3-9	Tot 7 2 3 4 4 2 2 3 5 32	2 5 3 4 4 4 2 0 24	27 7 16 8 11 0 9 11 89	4 2 1 7 1 1 2 20 * 20	2 1 1 0 1 4 0 1 10	2 0 0 0 0 0 0 0 0 0 0 0 0 0 0 0 0 0 0 0	3 1 0 4 1 2 0 11	40 12 26 29 36 16 16 25 200

Score by periods	1#1	2nd	3ed	4th	Total		ln .	Off	2nd	Fast	
#16/17 Miami (FL)	20	21	19	23	83	Points	Paint	T/O	Chance	Break	Bench
#19/20 DePaul	21	20	25	23	89	UM DEPAUL	40	23	14	16	20
Last FG - UM 4th-00:22, DEPAUL 4th-0 Largest lead - UM by 3 1st-09:55, DEPA UM led for 07:56. DEPAUL led for 25:27	UL by			6:37.					- 12 times. ped - 21 tim	145	

#### E SIX GAM

#### #19/18 Miami vs. #7/5 Oregon State Nov. 29, 2019 || Coral Gables, Fla.

	Player		EG-EGA	3-Ptr FG-FGA	CT.CTA	0#	Def	Tot	PF	TP	А	то	Blk	St	Min
	Kennedy Brown		1-9	1-7	1-4	3	Let 4	7	2	4	1	4	2	0	36
42	Kennedy Brown Taylor Jones	1	1-9	0-0	0-1	3	2	3	4	6	0	4	0	0	22
44		f	3-4	1-3	0-1 4-4	1	6	3	4		6	3	0	0	22
00	Mikayla Pivec	8					4	- 4	3	21	7	1		1	34
01	Aleah Goodman	9	3-8	3-8	0-0	0		6	1	9	4		0		32
24	Destiny Slocum	8	7-11	4-8	2-2	1	5			20		1	0	0	32
03	Maddie Washington		3-6	0-0	0-0	2	2	- 4	2	6	0	2	0	0	
22	Kat Tudor		3-7	3-7	0-0	0	1	-1	3	9	1	3	0	0	22
43	Jasmine Simmons		0-0	0-0	0-0	0	0	0	1	0	0	0	0	0	3
	Team					0	- 4	4		_				_	
	Totals		28-57	12-33	7-11	8	28	36	17	75	19	16	2	2	200
1	st-FG16: 8-19 42.1% 2nd: 7		63.6%	3rd: 8-14	\$7.1%	481			0.5%	Game			49.1%		Deadb
		H6 1-0	66.7%	5-9	55.0%		1-7		4.2%		12-		25.4%		Rebour
					100.018										4,1
#11	9/18 Miami 53 · 4-2, 0-0 ACO														
			Total	3-Ptr			boun								
"	Player			FG-FGA			Def			TP	Α	TO	Blk	St	Mir
32	Beatrice Mompremier	÷	6-16	0-3	1-1	2	5	7	1	13	1	2	1	0	25
51	Moulayna Johnson Sid	9	1-4	0-2	1-2	0	2	2	0	3	1	1	0	0	24
04	Endia Banks	9	5-8	1-1	1-3	0	- 4	- 4	2	12	1	3	0	1	26
05	Mykea Gray	9	1-5	0-3	4-4	0	1	- 1	1	6	2	2	0	0	17
20	Kelsey Marshall	9	1-8	0-5	1-1	1	1	2	0	3	2	1	0	1	32
00	Kenza Salgues		0-1	0-1	0-0	0	0	0	1	0	0	0	0	0	6
03	Destiny Harden		0-1	0-1	0-0	1	0	- 1	1	0	0	1	0	0	2
13	Taylor Mason		3-4	2-2	1-2	0	1	- 1	1	9	1	2	0	2	16
15	Jamir Huston		0-0	0-0	1-2	3	1	- 4	1	1	0	0	0	0	18
21	Brianna Jackson		2-3	0-1	2-2	1	2	3	5	6	0	0	0	2	14
22	Yasmeen Chang		0-3	0-1	0-0	0	0	0	2	0	1	1	0	1	8
44	Sydnee Roby		0-1	0-0	0-0	0	0	0	3	0	0	2	0	0	8
	Team					1	4	5				1			
	Totals		19-54	3-20	12-17	9	21	30	18	53	9	16	1	7	200
	et. EG. 5: 5-14 95.7% 2nd 7	.12	58.3%	341 3-13	22.1%		4.15		6.7%	Game	- +2.		35.9%		Dearth
		14	20.0%	04	0.0%		1-5		5.0%		24	20	15.0%		Rebourn
				74	ev.9%		3-4		2.018		4		~~~		2
Offic	ials: Salf Esho,Pualani Spurlock,Jo	sep	h Vaszily												
l eci Atte	nnical fouls: #7/5 Oregon State-Nor ndance: 1336	10.1	F19/18 Mia	mi-None.											
					Total				le.	0#		201			
	ore by periods 1 Oregon State 1		2nd 3rd 18 23		75		Point		Paint	TIC		2nd hann	Fi Bri		Barri
	/18 Miami 1		17 13		53		OSU		26	21		2		2	15
\$19	/18 Miami 1	1	17 13	12	53		UM		20	15		7		8	16

Last FG - OSU 4th-04:02, UM 4th-01:51. Largest lead - OSU by 25 4th-08:02, UM by 2 1at-02:04. OSU led for 37:45. UM led for 00:38. Game was tied for 01:37.

#### SE GAME = N

#### #19/18 Miami vs. Miami (OH) Nov. 30, 2019 || Coral Gables, Fla.

			01.00,	2010	00101 0	500100, 110.						
Mia	ami (OH) 62 · 4-4, 0-0 MJ	AC										
			Total	3-Ptr		Rebounds						
	Player		FG-FGA	FG-FGA			PF	TP	Α ΤΟ	Blk	St	Min
32	Savannah Kluesner		3-16	0-1	4-4	0 6 6	2	10	1 1	3	0	33
54	Kelly McLaughlin		4-11	0-0	2-3	1 1 2	4	10	0 1	1	1	24
04	Vannessa Garrelts	9	1-3	0-0	0-0	0 2 2	4	2	3 1	0	1	14
24	Bree Paulson	9	4-6	4-6	0-0	1 0 1	3	12	0 0	0	1	21
25	Peyton Scott	9	7-14	0-1	4-4	1 1 2	4	18	4 0	0	1	30
00	Monique Esbrand		1-5	0-3	0-0	2 2 4	1	2	0 0	0	0	17
11	Kennedy Taylor		0-1	0-1	0-0	0 0 0	1	0	1 0	0	0	3
13	Lauren Dickerson		1-12	0-6	4-4	1 0 1	0	6	55	0	6	24
23	Kenzie Schmitz		0-2	0-0	0-0	2 1 3	0	0	0 0	0	0	13
35	Abbey Hoff		1-2	0-1	0-0	1 1 2	2	2	1 1	0	2	15
45	Tihanna Fulton		0-0	0-0	0-0	0 1 1	0	0	0 1	0	0	6
_	Team					2 3 5						
	Totals		22-72	4-19	14-15	11 18 29	21	62	15 10	4	12	200
1	st - FG %: 7-20 35.0% 2%		25.0%	3rd: 3-17			2.1%	Game	22-72	20.0%	D	Ischar
	3FG %: 0-5 0.0% FT %: 2-3 66.7%	1-5	20.0%	16	20.0%	2-4	0.0%		4-19	21.1%	Re	bounds
			100.0%	44	100.0%	6-6 1	0.0%		14-15	80.3%		1
#15	9/18 Miami 80 • 5-2, 0-0 /	ACC										
			Total	3-Ptr		Rebounds						
"	Player			FG-FGA	FT-FTA	Off Def Tot		TP	A TO	Blk	St	Min
21	Brianna Jackson	1	4-5	0-0	1-1	2 2 4	5	9	0 2	0	1	11
32	Beatrice Mompremier		6-9	0-0	1-3	1 3 4	4	13	0 3	0	2	15
04	Endia Banks	9	2-3	1-2	0-0	0 3 3	1	5	4 3		1	24
05	Mykea Gray	9	4-11	2-4	0-0	0 3 3	0	10	4 4	0	0	26
20	Kelsey Marshall	9	1-7	1-6	0-0	1 2 3	0	3	5 2	0	0	21
00	Kenza Salgues		1-2	1-2	0-0	0 2 2	0	3	0 1	0	0	12
01	Moulayna Johnson Sid		1-5	1-3	0-0	1 2 3	0	3	2 2	0	0	21
03	Destiny Harden		1-1	0-0	0-2	1 0 1	2	2	0 0	0	1	5
13	Taylor Mason		2-5	0-2	6-7	1 3 4	1	10	3 3	1	0	20
15	Jamir Huston		2-3	0-0	0-2	2 11 13	0	4	1 2	0	0	17
22	Yasmeen Chang		3-4	0-0	1-1	0 1 1	0	7	1 1	0	0	13
44	Sydnee Roby		5-5	0-0	1-1	1 1 2	2	11	0 0	0	0	15
	Team					3 6 9			1			
_	Totals		32-60	6-19	10-17	13 39 52	15	80	20 24	1	5	200
	at FG %: 11-16 68.8% 2m	+ 7.48	18.95	341 7.14	50.0%	40: 7-12	a 95		12.60	53.9%		Inches
	3FG %: 2-4 50.0%	2.9	22.2%	1-0	23.2%	1-0	13.3%	CARLING	6-19	31.6%		bounds
	FT %: 34 75.0%	0-2	0.0%	2-3	66.7%	5-0	12.5%		92-17	58.8%		4
Offic	ials: Linda Miles, Ron Ledingto	n, Puala	ni Spurlock									
	nnical fouls: Miami (OH)-None. ndance: 823	#19/18	Miami-Bria	inna Jacks	ion.							
_												
	re by periods	1st	2nd Sro		Total		In	Of		Fa		
	mi (OH)	16	11 11		62	Points MICH	Paint	18	Chance 2	e Bre		Bench 10
\$19	/18 Miami	27	16 17	20	80	UM	50	22	15	12		40

Score tied - 3 times. Lead changed - 2 times.

Last FG - MOH 4th-00:53, UM 4th-01:02. Largest lead - MIOH by 2 1st-08:54, UM by 26 4th-08:00. MIOH lead for 01:24. UM led for 38:59. Game was tied for 01:37.

GAME

#### #21/22 Miami vs. #14/16 Indiana Dec. 4, 2019 || Coral Gables, Fla.

ΗТ

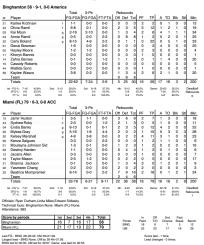
EIG

ayer enna Wise ackenzie Holmes annel Wilson ehynn Penn i Patberg yanna Warthen eksa Gulbe rie Allen am tals 2%: 64 . 00% . 2nd	1 1 8 8 8	3-9 3-6 1-6 4-10 6-10 0-2 3-11 1-2	FG-FGA 2-6 0-0 0-1 2-4 0-0 0-1 1-4 0-1	FT-FTA 0-0 1-2 0-0 7-8 0-0 0-0 3-4 0-0	Off 1 1 1 0 0 3 1	3 2 4 5 1 5	8 2 3 2 3 4 5 3 5 1 1 1 8 3	TP 8 7 2 17 12 0 10	A 1 1 1 6 2	3 0 2 4 4 0 0	Blk 1 1 0 1 1 2	032102	Min 34 22 28 28 40 11
ackenzie Holmes anel Wilson elynn Penn Patberg syanna Warthen eksa Gulbe rie Allen am tals 1%: 64. 400% 2nd 1%: 04. 00%	9	3-6 1-6 4-10 6-10 0-2 3-11 1-2	0-0 0-1 2-4 0-0 0-1 1-4	1-2 0-0 7-8 0-0 0-0 3-4	0 1 1 0 0 3	3 2 4 5 1 5	3 2 3 4 5 3 5 1 1 1 8 3	7 2 17 12 0	1 1 6 2	0 2 4 4 0	1 1 0 1	3 2 1 1 0	22 28 28 40
tanel Wilson elynn Penn i Patberg ywania Warthen eksa Gulbe rie Allen sam itals 2%: 645 400% 2md	9	1-6 4-10 6-10 0-2 3-11 1-2	0-1 2-4 0-0 0-1 1-4	0-0 7-8 0-0 0-0 3-4	1 1 0 3	2 4 5 1 5	3 4 5 3 5 1 1 1 8 3	2 17 12 0	1 1 6 2	2 4 4 0	1 0 1	2 1 1 0	28 28 40
elynn Penn I Patberg yanna Warthen eksa Gulbe ric Allen sam tals 2%: 6-15 40.0% 2nd 2%: 04 00%	9	4-10 6-10 0-2 3-11 1-2	2-4 0-0 0-1 1-4	7-8 0-0 0-0 3-4	1 0 0 3	4 5 1 5	5 3 5 1 1 1 8 3	17 12 0	1 6 2	4 4 0	0 1 1	1 1 0	28 40
i Patberg syanna Warthen eksa Gulbe rie Allen sam talls 1%: 6-15 40.0% 2mb		6-10 0-2 3-11 1-2	0-0 0-1 1-4	0-0 0-0 3-4	0 0 3	5 1 5	5 1 1 1 8 3	12 0	6	4	1	1	40
eyanna Warthen eksa Gulbe rie Allen sam itals 5 1: 6-15 40.0% 2nd 2% 0-4 9.0%	9	0-2 3-11 1-2	0-1 1-4	0-0 3-4	03	1	1 1 8 3	0	2	0	1	0	
eksa Gulbe rie Allen am itals 1%: 6-15 40.0% 2mt		3-11 1-2	1-4	3-4	3	5	8 3						11
rie Allen sam ttals 3%: 6-15 40.0% 2m2		1-2						10					
tam tals 2%: 6-15 40.0% 2nd 2%: 0-4 0.0%			0-1	0-0									22
itals 21: 6-15 42.0% 2nd 21: 0-4 0.0%							4 2	2	0	0	0	0	15
2%: 6-15 40.0% 2nd 2%: 0-4 0.0%					1		2	_				_	
3%: 04 0.0%		21-56	5-17	11-14	8	31 3	9 18	58	13	13	7	9	200
		35.3%	3rd: 7-13	53.8%	481		10.2%	Game	× 21-1		37.5%		Deadball
	24	50.0% 75.0%	1-0	33.3%		24	33.3%		5-1	7	29.4%	F	lebound
				0.0%			100.018						3
Miami (FL) 45 · 5-3,0	-0 AC												
		Total											
1yor		FG-FGA	FG-FGA	FT-FTA	Off	Def To	ot PF		Α	TO	Blk	St	Min
ianna Jackson	1	0-0	0-0	0-0	1	4	5 2	0	0	1	1	0	12
satrice Mompremier		3-11	0-0	5-8	3			11	1	6	3	0	31
idia Banks	9	3-14	2-6	5-6	3	2		13	0	3	0	1	30
ykea Gray	9	3-14											26
elsey Marshall	9			0-0									22
													5
													23
													26
													14
													3
		0-2	0-0	1-2				1	0	1	0	0	8
								_				_	
itals		13-60	4-18	15-22	19	27 4	6 19	45	4	18	4	5	200
		26.7%	3rd: 3-13	23.1%	481		5.9%	Game					Deadball
	2-5 4-6	40.0%	0-3	0.0%		1-9			44				lebound
	tyer ianna Jackson atrice Mompremier kea Gray teay Marshall mza Salgues ulayna Johnson Sid ylor Mason mir Huston smeen Chang dhee Roby an tals w. Er5 a22% and	yer anna Jackson er atrice Mongremier i dia Banks en kesa Crazy e kesa Varazy e kesa Varaz	per         FG-FGA           arma Jackson         I         0-0           atrice Mompremier         I         3-11           dis Banks         3-14         4           dea Garya         9         3-14           dea Garya         9         3-14           dea Garya         9         3-14           dea Johnson Sid         0         0-1           asmeen Chang         0-0         0-0           drine Roby         0-2         -2           am         13-60         13-60	Total         3-Pr           per         F0:F6:16/F6:76         F0:F6:16/F6:76           http://discounter.com/second         5-11         6-0           http://discounter.com/second         5-11         5-11           http://discounter.com/second         5-11         2-5           http://discounter.com/second         5-1         1-3           http://discounter.com/second         5-0         0-0           not         0-0         0-0         0-0           not         0-0         0-0         0-0           not         1-3-0         1-3-0         0-0           not         1-3-0         1-3-0         0-0           not         1-3-0         1-3-0         0-0           not         1-3-0         1-3-0         0-0           not         1-3-0	Total         9-Per (PGFA)[FGFA][FFFA]           mama: Jackson         (         0-Q         0-Q <td< td=""><td>Total         3-Pr           regrad         Forday         Forday</td><td>Total         3Pp         Rebounds           refraction         Fordrail/Fordrail/Frink         Off ball         Fordrail/Fordrail/Frink         Off ball           armaniadeson         6.00         0-9         0-6         1         4           attrice Mompement         5-11         0.6         0-8         3         1         0           attrice Mompement         5-11         0.6         0-8         3         2         0         0         2           attrice Mompement         0-1         0-1         0-6         0</td><td>Total         3Pr         Rebounds           per         TG476A1767641         FF174         On total         1         5         1         6         1         4         5         2         4         1         5         1         6         5         3         3         4         4         5         4         3         5         4         4         5         5         6         3         3         4         4         5         5         6         3         3         4         4         5         5         6         3         2         2         1         1         1         0         0         0         1         1         1         0         0         0         1         1         1         0         0         0         1         1         1         0         0         0         1         1         0         0         0         1         1         0         0         0         1         1         0         0         0         1         0         0         0         0         0         0         0         0         0         0         0         0         0</td><td>Total         3-Pir         Rebords           per discon         6-G-6A (FGA) (FTA)         0 + G&lt;</td><td>Total         3-Pr         Technol.         Rebunds           market Mode         10-01         0-0</td><td>Total         3-PF         Rebords         Total         A         TO           arred: Model         1         6-00         0-61         1         4         5         2         0         1           arred: Model         1         0         0         0         0         1         4         5         2         0         1           diabanic         0         0         0         0         0         1         4         5         2         0         1         0         1         0         1         0         1         0         1         0         1         0         1         0         0         1         0         0         1         0         0         1         0         0         1         0         0         1         0</td><td>Total         3-Ptr         Technolis         Periodic France           amma         0-0         0-0         1-4         5         2         0         1         1           amma         0-0         0-0         1-4         5         2         0         1         1           amma         0-0         0-0         1-4         5         2         0         1         1           amma         0-0         0-0         0-4         1         4         5         2         0         1         1         1         0         1         1         0         1         1         0         1         0         1         0         1         0         1         0         1         0</td><td>Total         3-Pr         Rebords         Total         A         TO         Bit         Set           anna         Mode         0-0         0-0         0-0         1         6         0         1         0         0         1         0         0         1         0         0         1         0         0         1         0         0         1         0         0         1         0         0         1         0         0         1         0         0         1         0         0         1         0         0         1         0         0         1         1         0         0         1         1         0         0         1         1         0         0         1         0         0         1         0         0         1         0</td></td<>	Total         3-Pr           regrad         Forday         Forday	Total         3Pp         Rebounds           refraction         Fordrail/Fordrail/Frink         Off ball         Fordrail/Fordrail/Frink         Off ball           armaniadeson         6.00         0-9         0-6         1         4           attrice Mompement         5-11         0.6         0-8         3         1         0           attrice Mompement         5-11         0.6         0-8         3         2         0         0         2           attrice Mompement         0-1         0-1         0-6         0	Total         3Pr         Rebounds           per         TG476A1767641         FF174         On total         1         5         1         6         1         4         5         2         4         1         5         1         6         5         3         3         4         4         5         4         3         5         4         4         5         5         6         3         3         4         4         5         5         6         3         3         4         4         5         5         6         3         2         2         1         1         1         0         0         0         1         1         1         0         0         0         1         1         1         0         0         0         1         1         1         0         0         0         1         1         0         0         0         1         1         0         0         0         1         1         0         0         0         1         0         0         0         0         0         0         0         0         0         0         0         0         0	Total         3-Pir         Rebords           per discon         6-G-6A (FGA) (FTA)         0 + G<	Total         3-Pr         Technol.         Rebunds           market Mode         10-01         0-0	Total         3-PF         Rebords         Total         A         TO           arred: Model         1         6-00         0-61         1         4         5         2         0         1           arred: Model         1         0         0         0         0         1         4         5         2         0         1           diabanic         0         0         0         0         0         1         4         5         2         0         1         0         1         0         1         0         1         0         1         0         1         0         1         0         0         1         0         0         1         0         0         1         0         0         1         0         0         1         0	Total         3-Ptr         Technolis         Periodic France           amma         0-0         0-0         1-4         5         2         0         1         1           amma         0-0         0-0         1-4         5         2         0         1         1           amma         0-0         0-0         1-4         5         2         0         1         1           amma         0-0         0-0         0-4         1         4         5         2         0         1         1         1         0         1         1         0         1         1         0         1         0         1         0         1         0         1         0         1         0	Total         3-Pr         Rebords         Total         A         TO         Bit         Set           anna         Mode         0-0         0-0         0-0         1         6         0         1         0         0         1         0         0         1         0         0         1         0         0         1         0         0         1         0         0         1         0         0         1         0         0         1         0         0         1         0         0         1         0         0         1         0         0         1         1         0         0         1         1         0         0         1         1         0         0         1         0         0         1         0         0         1         0

Langest Hard - IND by 14 3nd-4419, UM by 5 2nd-05:05. IND led for 29:09. UM led for 06:55. Game was tied for 03:56.

## GAME NINE





## GAME TEN

Miami vs. UNC Asheville Dec. 20, 2019 || Coral Gables, Fla.

			Total	3-Ptr			boun								
**	Player			FG-FGA			Def			TP			Blk	St	Min
14	Brooke Jordan-Brown	с	0-2	0-0	0-0	3	2	5	2	0	0	0	1	1	24
20	Nadiria Evans	g	5-14	0-0	2-4	1	2	3	2	12	2	4	0	0	25
51	Amaryah Corpening	g	2-6	2-4	0-0	0	0	0	2	6	1	4	0	0	28
23	Zip Scott	ġ	0-7	0-3	0-0	0	3	3	2	0	0	2	0	1	25
15	Sonora Dengokl	g	2-11	0-0	5-8	0	1	1	2	9	1	1	0	0	21
22	Tamiah Lewis		1-4	1-4	2-2	0	0	0	0	5	0	0	0	1	13
24	Evonna McGill		0-1	0-0	2-2	1	3	4	2	2	0	0	0	0	13
10	Skye Green		0-0	0-0	0-0	0	2	2	1	0	1	1	0	0	1
11	Jimeshia Lawson		1-4	0-0	0-1	5	2	7	2	2	0	0	0	1	17
20	Nia Washington		0-1	0-1	1-2	2	0	2	0	1	0	0	0	0	1
23	Faith Adams		2-3	0-1	2-3	0	0	0	2	6	0	0	0	0	
24	Kai Carter		1-2	1-2	0-0	0	1	1	1	3	0	0	0	0	
	Team					6	5	11				1			
	Totals		14-55	4-15	14-22	18	21	39	18	46	5	13	1	4	20
1	II-FG%: 3-11 27.3% 2nd: 0- 3FG%: 0-2 0.0% 0- FT%: 3-6 50.0% 0-	5	00% 00% 00%	3rd: 2-14 0-3 6-0	14.2% 0.0% 75.0%	40	9-13 4-7 5-7		0.0% 17.1% 11.4%	Gam	K 14 4- 14	15	25.5% 26.7% 63.6%		abou 4
Mia	ami 75 · 7-3, 0-0 ACC														
			Total	3-Ptr			boun								
	Player		FG-FGA	FG-FGA	FT-FTA	Off	Def	Tot	PF	TP	Α	TO	Blk	St	Mi
15	Jamir Huston	ŧ	1-1	0-0	0-0	3	2	5	2	2	2	0	1	1	1
32	Beatrice Mompremier	ŧ	8-11	0-1	1-1	1	11	12	1	17	1	1	2	0	2
24	Endia Banks	g	3-5	2-3	0-0	2	2	- 4	1	8	3	0	0	0	2
05	Mykea Gray	ġ.	4-9	1-4	4-4	0	2	2	1	13	2	0	0	0	2
20	Kelsey Marshall	g	3-5	3-5	2-2	0	1	1	2	11	2	1	0	0	2
20	Kenza Salgues		2-7	2.7	1-2	0	2	2	2	7	2	2	0	0	1
03	Destiny Harden		0-5	0-0	2-2	1	0	1	2	2	0	1	0	3	
12	Jacaira Allen		1-3	0-0	1-2	1	1	2	1	3	3	1	0	1	1
13	Taylor Mason		1-3	0-1	0-0	0	2	2	1	2	2	0	0	0	1
21	Brianna Jackson		2-4	0-0	0-0	1	1	2	5	4	0	0	0	0	1
22	Yasmeen Chang		0-2	0-1	0-0	0	1	1	2	0	0	0	0	2	1
44	Sydnee Roby		2-3	0-0	2-4	3	1	4	5	6	1	1	3	0	1
	Team					0	1	1							
-	Totals		27-58	8-22	13-17	12	27	39	25	75	18	7	6	7	20
offic	III - FG %: 7-13 53.8% 2nd: 9- 3FG %: 3-6 33.2% 3- FT %: 7-9 77.8% 5- ials: Krystle Apellaniz,Nic Cappel M nical fouls: UNC Asheville-None. M	aj i		3nt 7-16 1-6 2-2	43.8% 16.7% 100.0%	40	4-13 2-6 3-4		16.7% 13.3% 15.0%	Gan	8 27 8- 13	22	40.0% 30.4% 70.5%		abos 2
Atte	ndance: 733														
	re by periods 1s		2nd 3nd	4th	Total				le.	0		201	E.		
Sec															
	C Ashevile 9 mi 22		0 10	27	46		Point		Paint 14	D 4	5 d	2hano	e Bri		Bend 10

Score by periods	1st	2nd	Sed	4th	Total		ln l	Off	2nd	
UNC Asheville	9	0	10	27	46	Points	Paint	T/O	Chance	В
Mami	23	22	17	13	75	UNC-A UM	14 28	- 4	9 12	
Last FG - UNC-A 4th-00.09. UM -			-			U.M.		re tied -		

G #24/rv

Dec.

#### GAME EI VFN F

#### Miami vs. Washington State Dec. 21, 2019 || Coral Gables, Fla.

			Total	3-Ptr		Ret	oun	ds							
	Player		FG-FGA	FG-FGA	FT-FTA	Off	Def	Tot	PF	TP	А	то	Blk	St	Min
3	Shir Levy	1	0-1	0-0	0-0	0	0	0	2	0	0	0	0	1	9
5	Ula Motuga	1	4-6	2.2	1-1	1	2	3	4	11	4	1	0	0	37
5	Borislava Hristova		7-21	2-5	0-0	2	4	6	2	16	2	5	0	2	40
5	Bella Murekatete	c	0-4	0-0	0-0	0	0	0	2	0	0	2	0	0	11
	Chanelle Molina	9	7-15	1-6	2-2	4	9	13	4	17	2	1	1	2	40
8	Emma Nankervis		1-1	0-0	0-2	0	1	1	1	2	0	0	1	0	7
5	Johanna Muzet		3-6	2-5	1-2	0	2	2	3	9	3	3	0	1	28
2	Celena Molina		0-0	0-0	0-0	0	0	0	0	0	0	0	0	0	01
5	Cherilyn Molina		0-1	0-0	0-0	0	1	1	1	0	1	0	0	0	6
1	Jovana Subasic		6-9	1-2	0-0	0	1	1	2	13	2	1	1	0	22
	Team					1	3	4							
	Totals		28-64	8-20	4-7	8	23	31	21	68	14	13	3	6	200
	t-FG%; 0-17 47.1% 2nd	7-17	4125	312 6-14	42.0%		7.46		0.0%	Game	21-		415		Dearth.
ĩ	3FG %: 3-5 60.0%	0.2	0.0%	24	50.0%		3-9		12.2%		84	20	40.0%	F	lebour
	FT %: 0-0 0.0%	2-2	100.0%	1-0	23.3%		1-2	-	10.0%		- 4-	7	\$7.1%		1
ii:	imi (FL) 74 · 8-3,0-0 ACC														
			Total	3-Ptr		Ret	oun	ds							
	Player		FG-FGA	FG-FGA	ET-ETA	Off	Def	Tot	PF	TP	А	то	Blk	St	Mit
	Jamir Huston	1	3-6	0-0	2-5	3	2	5	3	8	0	1	0	1	2
	Endia Banks		6-9	0.2	2-2	1	2	- 3	1	14	1	1	0	0	- 31
	Endia Banks Mykea Gray	9	6-9 4-10	0-2	2-2 7-9	1	2	3	1	14 15	1	1	0	0	
5		9													33
5	Mykea Gray	9	4-10	0-1	7-9	1	0	1	Ó	15	2	3	0	2	32
5	Mykea Gray Kelsey Marshall	8	4-10 6-14	0-1 4-8	7-9 2-2	1	0 3	1 3	0	15 18	2	3	0	2 0	32 29 31
5	Mykea Gray Kelsey Marshall Beatrice Mompremier	8	4-10 6-14 6-17	0-1 4-8 0-1	7-9 2-2 3-5	1 0 4	0 3 15	1 3 19	0 1 2	15 18 15	2 2 1	3 0 3	0 0 5	2 0 2	31 21 3
5	Mykea Gray Kelsey Marshall Beatrice Mompremier Kenza Salgues	8	4-10 6-14 6-17 0-0	0-1 4-8 0-1 0-0	7-9 2-2 3-5 0-0	1 0 4 0	0 3 15 0	1 3 19 0	0 1 2 0	15 18 15 0	2 1 0	3 0 3 0	0 0 5 0	2 0 2 0	31 21 31 1
5	Mykea Gray Kelsey Marshall Beatrice Mompremier Kenza Salgues Moulayna Johnson Sid Taylor Mason	8	4-10 6-14 6-17 0-0 1-2	0-1 4-8 0-1 0-0 0-0	7-9 2-2 3-5 0-0 2-2	1 0 4 0 1	0 3 15 0	1 3 19 0 2 2	0 1 2 0 0	15 18 15 0 4	2 2 1 0 0	3 0 3 0	00500	2 0 2 0 0	31 21 3 1 1 21
5	Mykea Gray Kelsey Marshall Beatrice Mompremier Kenza Salgues Moulayna Johnson Sid Taylor Mason Brianna Jackson	8	4-10 6-14 6-17 0-0 1-2 0-3	0-1 4-8 0-1 0-0 0-0 0-0	7-9 2-2 3-5 0-0 2-2 0-0	1 0 4 0 1 0	0 3 15 0 1 2	1 3 19 0 2	0 1 2 0 2 2	15 18 15 0 4 0	2 2 1 0 2 2	3 0 3 0 1 0	005000	2 0 2 0 3	31 21 31 11 21 11
	Mykea Gray Kelsey Marshall Beatrice Mompremier Kenza Salgues Moulayna Johnson Sid Taylor Mason Brianna Jackson Sydnee Roby	8	4-10 6-14 6-17 0-0 1-2 0-3 0-0	0-1 4-8 0-1 0-0 0-0 0-0 0-0 0-0	7-9 2-2 3-5 0-0 2-2 0-0 0-0	1 0 4 0 1 0	0 3 15 0 1 2 2	1 19 0 2 2 3	0 1 2 0 0 2 0	15 18 15 0 4 0	2 2 1 0 2 0	3 0 3 0 1 0	0 0 5 0 0 0 0 0	2020030	31 21 31 11 21 11
	Mykea Gray Kelsey Marshall Beatrice Mompremier Kenza Salgues Moulayna Johnson Sid Taylor Mason Brianna Jackson	8	4-10 6-14 6-17 0-0 1-2 0-3 0-0	0-1 4-8 0-1 0-0 0-0 0-0 0-0 0-0	7-9 2-2 3-5 0-0 2-2 0-0 0-0	1 0 4 0 1 0 1 0	0 3 15 0 1 2 2 0	1 3 19 0 2 2 3 0	0 1 2 0 2 0 1	15 18 15 0 4 0	2 2 1 0 2 0	3 0 3 0 1 0 1 0	0 0 5 0 0 0 0 0	2020030	32 29 31 2 11 22 12 12
5	Mykea Gray Kelsey Marshall Beatrice Mompremier Kenza Salgues Moulayna Johnson Sid Taylor Mason Brianna Jackson Sydnee Roby Team Totals	8 8	4-10 6-14 6-17 0-0 1-2 0-3 0-0 0-0 26-61	0-1 4-8 0-1 0-0 0-0 0-0 0-0 0-0 0-0 4-12	7-9 2-2 3-5 0-0 2-2 0-0 0-0 0-0 0-0 18-25	1 0 4 0 1 0 1 0 2 13	0 3 15 0 1 2 2 0 3 0 30	1 19 0 2 2 3 0 5 43	0 1 2 0 2 0 1	15 18 15 0 4 0 0 0 74	2 2 1 0 2 0 2 0 8	3 0 3 0 1 0 1 2 12	0 5 0 0 0 0 5	20200300	32 29 31 22 11 22 12 12 12 12 12
5	Mykea Gray Kelsey Marshall Beatrice Mompremier Kenza Salgues Moulayna Johnson Sid Taylor Mason Brianna Jackson Sydnee Roby Team Totals an Totals 2005, 518 5005, 2005	9 9 9 9	4-10 6-14 6-17 0-0 1-2 0-3 0-0 0-0 26-61 214%	0-1 4-8 0-1 0-0 0-0 0-0 0-0 0-0 0-0 0-0 0-0 0-0	7-9 2-2 3-5 0-0 2-2 0-0 0-0 0-0 0-0 18-25	1 0 4 0 1 0 1 0 2	0 3 15 0 1 2 2 0 3 0 30 6-14	1 19 0 2 2 3 0 5 43	0 1 2 0 0 2 0 1 1 10 10 10 10 10 10 10 10 10 10 10	15 18 15 0 4 0 0 0 74	2 2 1 0 0 2 0 0 8 24	3 0 3 0 1 0 1 2 12	0 0 5 0 0 0 0 0 0 0 0 0 0	20200300	35 32 29 31 22 11 22 12 12 12 200 Deadb
5	Mykea Gray Kelsey Marshall Beatrice Mompremier Kenza Salgues Moulayna Johnson Sid Taylor Mason Brianna Jackson Sydnee Roby <u>Team</u> Totals	9 9 9	4-10 6-14 6-17 0-0 1-2 0-3 0-0 0-0 26-61 2145	0-1 4-8 0-1 0-0 0-0 0-0 0-0 0-0 0-0 0-0 0-0 4-12 art: 0-15	7-9 2-2 3-5 0-0 2-2 0-0 0-0 0-0 0-0 18-25 53.25	1 0 4 0 1 0 1 0 2 13	0 3 15 0 1 2 2 0 3 0 30	1 19 0 2 2 3 0 5 43	0 1 2 0 0 2 0 1 1 10 10 1295	15 18 15 0 4 0 0 0 74	2 2 1 0 2 0 0 8 2	3 0 3 0 1 0 1 2 12	005000000	20200300	31 21 31 21 21 11 21 11 20
5 2 2 3 1 5 1 5 1 5 1 5 1 5 1 5 1 5 1 5 1 5 1	Mykea Gray Kelsey Marshall Beatrice Mompremier Kenza Salgues Moulsyna Johnson Sid Taylor Mason Brianna Jackson Sydnee Roby <u>Team</u> Totals artistic Hall Solot, 2nd 175%: 1-8 300% 2015 2015	9 9 9 9 9	4-10 6-14 6-17 0-0 1-2 0-3 0-0 0-0 28-61 21-4% 0-0 28-61 21-4% 0-0 28-61	0-1 4-8 0-1 0-0 0-0 0-0 0-0 0-0 0-0 0-0 0-0 0-0	7-9 2-2 3-5 0-0 2-2 0-0 0-0 0-0 0-0 18-25	1 0 4 0 1 0 1 0 2 13	0 3 15 0 1 2 2 0 3 0 30 6-14	1 19 0 2 2 3 0 5 43	0 1 2 0 0 2 0 1 1 10 10 10 10 10 10 10 10 10 10 10	15 18 15 0 4 0 0 0 74	2 2 1 0 0 2 0 0 8 24	3 0 3 0 1 0 1 2 12	0 0 5 0 0 0 0 0 0 0 0 0 0 0	20200300	32 29 31 2 11 22 12 12 12 12 12 12 12 12 12 12
5 2 3 5 5 5 5 5 5 5 5 5 5 5 5 5 5 5 5 5	Nykes Gray Kelsay Marshall Beatrice Mompremier Kenza Saigues Moulayna Johnson Sid Taylor Mason Brianna Jackson Sydnee Roby Team Totals Arton 1-4 500, 200 200, 200,	9 9 9 9 9	4-10 6-14 6-17 0-0 1-2 0-3 0-0 0-0 28-61 21-4% 0-0 28-61 21-4% 0-0 28-61	0-1 4-8 0-1 0-0 0-0 0-0 0-0 0-0 0-0 0-0 0-0 0-0	7-9 2-2 3-5 0-0 2-2 0-0 0-0 0-0 0-0 18-25	1 0 4 0 1 0 1 0 2 13	0 3 15 0 1 2 2 0 3 0 30 6-14	1 19 0 2 2 3 0 5 43	0 1 2 0 0 2 0 1 1 10 10 10 10 10 10 10 10 10 10 10	15 18 15 0 4 0 0 0 74	2 2 1 0 0 2 0 0 8 24	3 0 3 0 1 0 1 2 12	0 0 5 0 0 0 0 0 0 0 0 0 0 0	20200300	32 29 31 2 11 22 12 12 12 12 12 12 12 12 12 12
5 2 3 5 5 5 5 5 5 5 5 5 5 5 5 5 5 5 5 5	Mykea Gray         Kelsay Marshall           Beatrice Mompremier         Renza Salgues           Moulayna, Johnson Sid         Braydor Masson           Sydnee Roby         Team           Totals         Totals           Brinning Kryster, Stanger Stanger, Stanger St	9 9 9 9 10 03 60 111,Der 10, Mia	4-10 6-14 6-17 0-0 1-2 0-3 0-0 0-0 28-61 21.45 25.65 x	0-1 4-8 0-1 0-0 0-0 0-0 0-0 0-0 0-0 0-0 4-12 24 4-6 ne.	7-9 2-2 3-5 0-0 2-2 0-0 0-0 0-0 18-25	1 0 4 0 1 0 1 0 2 13 40:	0 3 15 0 1 2 2 0 3 0 30 6-14	1 19 0 2 2 3 0 5 43	0 1 2 0 0 2 0 1 1 10 10 10 10 10 10 10 10 10 10 10	15 18 15 0 4 0 0 0 74	2 2 1 0 0 2 0 0 8	3 0 3 0 1 0 1 2 12	0 0 5 0 0 0 0 0 0 0 0 0 0 0	20200300	32 29 31 2 11 22 12 12 12 12 12 12 12 12 12 12
5 2 3 5 5 5 5 5 5 5 5 5 5 5 5 5 5 5 5 5	Nykes Gray Kelsay Marshall Beatrice Mompremier Kenza Saigues Moulayna Johnson Sid Taylor Mason Brianna Jackson Sydnee Roby Team Totals Arton 1-4 500, 200 200, 200,	9 9 9 9 10 03 60 111,Der 10, Mia	4-10 6-14 6-17 0-0 1-2 0-3 0-0 0-0 28-61 21.45 25.65 x	0-1 4-8 0-1 0-0 0-0 0-0 0-0 0-0 0-0 0-0 4-12 24 4-6 ne.	7-9 2-2 3-5 0-0 2-2 0-0 0-0 0-0 18-25	1 0 4 0 1 0 1 0 2 13 40:	0 3 15 0 1 2 2 0 3 0 30 6-14	1 19 0 2 2 3 0 5 43	0 1 2 0 0 2 0 1 1 10 10 10 10 10 10 10 10 10 10 10	15 18 15 0 4 0 0 0 74	2 2 1 0 0 2 0 0 8	3 0 3 0 1 0 1 2 12	0 0 5 0 0 0 0 0 0 0 0 0 0 0	20200300	32 29 31 2 11 22 12 12 12 12 12 12 12 12 12 12
ffic ach ter	Mykea Gray         Kelsay Marshall           Beatrice Mompremier         Renza Salgues           Moulayna, Johnson Sid         Braydor Masson           Sydnee Roby         Team           Totals         Totals           Brinning Kryster, Stanger Stanger, Stanger St	9 9 9 9 10 03 60 111,Der 10, Mia	4-10 6-14 6-17 0-0 1-2 0-3 0-0 0-0 28-61 21.45 25.65 x	0-1 4-8 0-1 0-0 0-0 0-0 0-0 0-0 0-0 0-0 0-0 0-0	7-9 2-2 3-5 0-0 2-2 0-0 0-0 0-0 18-25	1 0 4 0 1 0 1 0 2 1 3 4h:	0 3 15 0 1 2 2 0 3 30 6-14 1-0 7-0	1 19 0 2 2 3 0 5 43	0 1 2 0 2 0 1 10 10 12.9%	15 18 15 0 4 0 0 0 74 Gam	2 2 1 0 0 2 0 0 8 24-4 19	3 0 3 0 1 0 0 1 2 12 12 25	0 0 5 0 0 0 0 0 0 0 0 0 0 0 0 0 0 0 0 0	20200300 8	32 25 31 22 11 22 12 12 12 12 12 12 12 12 12 12
	Nykee Gray Kelesy Marshall Beatrice Mompremier Kenza Salgues Moulayna Johnson Sid Taylor Mason Brianna Jackson Sydnee Roby Team Totals I Team Totals I Team Totals I Team I Totals I Team I Totals I Team I Totals I Team I Totals I Subscription St. Ao Carolina St. I Subscription I Team I Tea	9 9 9 9 111,Der 10. Mia d: 0. M	4-10 6-14 6-17 0-0 1-2 0-3 0-0 0-0 21-45 005 75.05 mi (FL)-No iami (FL)-No iami (FL)-Vo	0-1 4-8 0-1 0-0 0-0 0-0 0-0 0-0 0-0 0-0 0-0 0-0	7-9 2-2 3-5 0-0 2-2 0-0 0-0 0-0 18-25 50.0% 66.7%	1 0 4 0 1 0 1 0 2 13 4h:	0 3 15 0 1 2 2 0 3 0 30 6-14	1 19 0 2 2 3 0 5 43	0 1 2 0 0 2 0 1 10 10 10 17.55	15 18 15 0 4 0 0 0 0 74 Gam	22100200	3 0 3 0 1 0 0 1 2 12	0 0 5 0 0 0 0 0 0 0 0 0 0 0 0 0 0 0 0 0	20200300 8 · · ·	32 29 31 2 11 22 12 12 12 12 12 12 12 12 12 12

IE TWELVE	
Miami vs. Wake Forest 29, 2019    Coral Gables, Fla.	

	-		Total	3-Ptr FG-FGA			boun	Tot		тр				- 1	
N	Player	_									Α	TO	Blk	St	Min
11	Ivana Raca	ŧ.	3-15	1-4	7-9	3	2	5	2	14	2	2	1	1	37
23	Christina Morra	f	4-7	0-0	0-2	1	2	3	2	8	0	1	0	2	29
05	Gina Conti	8	5-11	0-3	2-2	0	3	3	2	12	7	4	0	0	33
14		8	6-13	1-2	0-0	3	6	9	1	13	0	1	0	2	39
32		9	3-8	1-4	0-0	2	3	5	4	7	0	1	0	1	34
00	Maya Banks		1-3	0-0	0-0	3	2	5	3	2	0	0	0	1	8
02	Kaia Harrison		0-2	0-2	0-0	0	0	0	0	0	0	1	0	0	12
10	Ellen Hahne		0-0	0-0	0-0	0	0	0	1	0	0	0	0	0	0+
21	Raegyn Branch		0-3	0-1	0-0	0	0	0	0	0	0	1	0	0	8
	Team					2	3	5				3			
	Totals		22-62	3-16	9-13	14	21	35	15	56	9	14	1	7	200
	# FG %: 6-14 42.9% 2nd 2-1		22.1%	312 9-16	56.25	401	41		1.1%	Game	22-	62	25.5%		Deadball
	3FG %: 1-2 50.0% 04		0.0%	1-6	25.0%		1-5	- 2	0.0%		2-1		18.8%	F	labound
	FT %: 3-5 60.0% 0-1		0.0%	34	75.0%		2-4		5.0%		9-1	13	69.2%		3
#24	Vrv Miami (FL) 59 · 9-3, 1-0	۱0	C												
			Total	3-Ptr		Rel	boun	ds							
	Player		FG-FGA	FG-FGA	FT-FTA	Off	Def	Tot	PF	TP	Α	то	Blk	SI	Min
15	Jamir Huston	6	0-4	0-0	1-2	1	4	5	3	1	2	0	0	2	18
32	Beatrice Mompremier	ĩ	7-15	0-0	1-2	6	6	12	1	15	1	4	1	ō	35
04	Endia Banks	9	3-7	0-1	1-2	ō	3	3	1	7	3	4	ó	ō	29
05	Mykea Gray	è.	7-12	3-5	0-0	0	2	2	1	17	4	6	1	3	35
20	Kelsey Marshall	ġ.	5-11	2-6	0-0	0	5	5	1	12	3	0	2	0	20
-	Kenza Salgues	1	0-0	0-0	0-0	0	0	0	0	0	Ó.	0	0	0	5
01	Moulavna Johnson Sid		2-6	1-3	0-3	1	3	4	0	5	1	0	0	0	21
12	Jacaira Allen		0-0	0-0	0-0	ó	ō	ó	1	ō	ò	ō	ō	ō	5
13	Taylor Mason		1-2	0-1	0-0	ō	õ	ō	1	2	ō	2	õ	1	11
21	Brianna Jackson		0-1	0-0	0-0	1	õ	1	3	0	1	1	1	0	12
44	Sydnee Roby		0-0	0-0	0-0	ó	1	- il	2	ō	ò	ó	3	ō	9
	Team					5	3	8	-	-	-	-			
	Totals	-	25-58	6-16	3-9	14	27	41	14	59	15	17	8	6	200
1	at-FG/N: 5-14 057% 2nd: 8-1 0FG/N: 1-4 050% 15		61.5% 50.0%	3rd: 4-15	26.7%	401	0-10		0.0%	Game	25-		43.1%		Deadbal lebound
	FT%: 0-0 0.0% 0-1		00%	1-2	50.0%		2.7		9.0%		- 3-		20.2%		4
-	sals: Tiara Cruse Carla Fountain Br		Brunette												
	nnical fouls: Wake Forest-None. #24			-None.											
v.te	ndance: 988														
907	re by periods 1st	-	2nd 3rd	4th	Total				le.	01		201	F.		
	ie Forest 16		2nd 3rd 6 22	4th 12	56		Point	*	Paint	TX	i c	hano	Bre		Bench
		4					WF		22	16		3	4		2
-	(ry Miami (FL) 11		17 10	21	59		LIM.		24	18		÷.			7

Last FG - WF 4th-00:23, UM 4th-02:58. Largest lead - WF by 7 2nd-08:33, UM by 7 4th-06:27. WF led for 19:45. UM led for 17:53. Game was ted for 02:12.

Score tied - 3 times. Lead changed - 8 times.

## **GAME THIRTEEN**

#### #23/rv Miami at Georgia Tech

Jan. 2, 2020	Atlanta, Ga.	

	Player		FG-FGA	EG.EGA	CT.CTA	0#	Def	Tot	PE	TP	Α	TO	Blk	St	Min
15	Jamir Huston		2-5	0-0	0-0	1	5	6	2	4	0	0	0	0	23
32	Beatrice Momoremier		3-6	0-0	3-4	ò	8	8	4	9	ŏ	5	1	1	23
04 04	Endia Banks		2-8	1-3	0-0	ŏ	3	3	1	5	2	4	ò	ò	31
04 05	Mykea Grav	9	2-10	2.7	4-6	1	2	3	2	10	4	2	0	4	36
20	Kelsev Marshall		6-12	2.7	0-0	0	0	0	4	14	2	3	0	2	32
20	Kenza Salgues	9	0-12	0-0	0-0	0	0	0	0	10	0	0	0	0	0+
00	Moulavna Johnson Sid		0-0	0-0	0-0	2	1	3	0	ŏ	ŏ	1	0	0	10
01	Destiny Harden		0-1	0-0	0-0	0	0	0	0	ő	0	0	0	ő	4
	Taylor Mason		3-6	1-3	0-0	0	4	4	0	7	2	2	0	ŏ	18
13 21	Brianna Jackson		3-0	0-1	1-1	0	1	- 4	2	3	0	1	1	1	12
			0-1	0-0	2.2	0	0	ò	1	2	1		0	0	6
44	Sydnee Roby		0-1	0-0	2-2	3	1	4	1	2	1	0	0	0	6
	Team Totals		19-52	6-23	10-13	3	25	32	16	54	11	18	2	8	200
	Totals		10-02	0-23	1 10-13	1.1	20	32	1.0	04		10	2	8	200
10	t-FG%: 9-15 60.0% 2nd	3-13	22.1%	3rd: 4-14	28.0%	481	3-10		10.0%	Game	K 19-		35.5%		leadbal
	3FG %: 3-7 42.9% FT %: 2-2 100.0%	1-6	16.7%	1-5 1-1	20.0%		1-5		10.0%		6-0 10-	3	25.1%	F	abound 1.1
Sec	orgia Tech 61 · 11-2, 2-0	ACC	Total	3-Ptr			bound								
	Player		FG-FGA	FG-FGA		Off	Def	Tot		TP	А		Blk	St	Min
13	Player Lorela Cubaj	1	FG-FGA 4-10	FG-FGA 0-1	2-4	Off 3	Def 7	Tot 10	2	10	0	0	0	0	38
13	Player Lorela Cubaj Nerea Hermosa	f	FG-FGA 4-10 3-8	FG-FGA 0-1 0-0	2-4 1-2	0ff 3 3	Def 7 4	Tot 10 7	2 2	10 7	0	0	0	0	38 19
13	Player Lorela Cubaj Nerea Hermosa Lotta-Maj Lahtinen	1	FG-FGA 4-10 3-8 7-11	FG-FGA 0-1 0-0 0-1	2-4 1-2 1-2	Off 3 3 2	Def 7 4 3	Tot 10 7 5	2 2 0	10 7 15	0 1 3	0 1 4	0 1 0	0 0 4	38 19 40
13 20 31 33	Player Lorela Cubaj Nerea Hermosa Lotta-Maj Lahtinen Francesca Pan	f	FG-FGA 4-10 3-8 7-11 3-12	FG-FGA 0-1 0-0 0-1 0-3	2-4 1-2 1-2 0-0	Off 3 3 2 0	Def 7 4 3 3	Tot 10 7 5 3	2 2 0 1	10 7 15 6	0 1 3 3	0 1 4 2	0 1 0	0 4 1	38 19 40 35
13 20 31	Player Lorela Cubaj Nerea Hermosa Lotta-Maj Lahtinen Francesca Pan Kierra Fletcher	1 c g	FG-FGA 4-10 3-8 7-11 3-12 3-7	FG-FGA 0-1 0-0 0-1 0-3 0-1	2-4 1-2 1-2 0-0 2-4	Off 3 2 0 3	Def 7 4 3 3 7	Tot 10 7 5 3 10	2 2 0 1 3	10 7 15 6 8	0 1 3 2	0 1 4 2 3	0 1 0 0	0 4 1 1	38 19 40 35 39
13 20 31 33	Player Lorela Cubaj Nerea Hermosa Lotta-Maj Lahtinen Francesca Pan Kierra Fletcher Dajah Jefferson	1 c 9 9	FG-FGA 4-10 3-8 7-11 3-12 3-7 0-1	FG-FGA 0-1 0-0 0-1 0-3 0-1 0-1	2-4 1-2 1-2 0-0 2-4 0-0	Off 3 2 0 3 0 3 0	Def 7 4 3 3 7 1	Tot 10 7 5 3 10 1	2 2 0 1 3 0	10 7 15 6 8 0	0 1 3 2 0	0 1 4 2 3 0	0 1 0 0 0	0 0 4 1 1 0	38 19 40 35 39 1
## 13 20 31 33 41	Player Loreta Cubaj Nerea Hermosa Lotta-Maj Lahtinen Francesca Pan Kierra Fielcher Daijah Jefferson Jasmine Carson	1 c 9 9	FG-FGA 4-10 3-8 7-11 3-12 3-7 0-1 3-6	FG-FGA 0-1 0-0 0-1 0-3 0-1 0-1 2-4	2-4 1-2 1-2 0-0 2-4 0-0 7-8	0ff 3 2 0 3 0 0	Def 7 4 3 7 1 1	Tot 10 7 5 3 10 1	2 2 0 1 3 0 2	10 7 15 6 8 0 15	0 1 3 2 0 2	0 1 4 2 3 0 2	0 1 0 0 0 0 0	0 0 4 1 1 0 2	38 19 40 35 39 1 24
44 13 20 31 33 41 00	Player Lorela Cubaj Nerea Hermosa Lotta-Maj Lahtinen Francesca Pan Kierra Fletcher Daijah Jefferson Jasmine Carson Sarah Bates	1 c 9 9	FG-FGA 4-10 3-8 7-11 3-12 3-7 0-1 3-6 0-1	FG-FGA 0-1 0-0 0-1 0-3 0-1 0-1 2-4 0-1	2-4 1-2 1-2 0-0 2-4 0-0 7-8 0-0	Off 3 2 0 3 0 0 0 0	Def 7 4 3 7 1 1 0	Tot 10 7 5 3 10 1 1 0	2 2 0 1 3 0 2 1	10 7 15 6 8 0 15 0	0 1 3 2 0 2 0	0 1 4 2 3 0 2 0	0 1 0 0 0 0 0 0	0 0 4 1 1 0 2 0	38 19 40 35 39 1 24 1
13 20 31 33 41 00 02	Player Loreta Cubaj Nerea Hermosa Lotta-Maj Lahtinen Francesca Pan Kierra Fletcher Dajah Jefferson Jasmine Carson Sarah Bates Anne Francoise Diouf	1 c 9 9	FG-FGA 4-10 3-8 7-11 3-12 3-7 0-1 3-6	FG-FGA 0-1 0-0 0-1 0-3 0-1 0-1 2-4	2-4 1-2 1-2 0-0 2-4 0-0 7-8	Off 3 2 0 3 0 0 0 0 0 0	Def 7 4 3 7 1 1 0 1	Tot 10 7 5 3 10 1	2 2 0 1 3 0 2	10 7 15 6 8 0 15	0 1 3 2 0 2	0 1 4 2 3 0 2	0 1 0 0 0 0 0	0 0 4 1 1 0 2	38 19 40 35 39 1 24
13 20 31 33 41 00 02 03	Player Lorela Cubaj Nerea Hermosa Lotta-Mej Lahinen Francesca Pan Kierra Fietcher Daijah Jefferson Jasmine Carson Sarah Bates Anne Francoise Diouf Team	1 c 9 9	FG-FGA 4-10 3-8 7-11 3-12 3-7 0-1 3-6 0-1 0-0	FG-FGA 0-1 0-0 0-1 0-3 0-1 0-1 2-4 0-1 0-0	2-4 1-2 1-2 0-0 2-4 0-0 7-8 0-0 0-0 0-0	Off 3 2 0 3 0 0 0 0 0 1	Def 7 4 3 7 1 1 0 1 0	Tot 10 7 5 3 10 1 1 0 1	2 2 0 1 3 0 2 1 0	10 7 15 8 0 15 0 0	0 1 3 2 0 2 0 0 0	0 1 4 2 3 0 2 0 1	0 1 0 0 0 0 0 0	0 4 1 1 0 2 0 0	38 19 40 35 39 1 24 1 3
13 20 31 33 41 00 02 03	Player Loreta Cubaj Nerea Hermosa Lotta-Maj Lahtinen Francesca Pan Kierra Fletcher Dajah Jefferson Jasmine Carson Sarah Bates Anne Francoise Diouf	1 c 9 9	FG-FGA 4-10 3-8 7-11 3-12 3-7 0-1 3-6 0-1	FG-FGA 0-1 0-0 0-1 0-3 0-1 0-1 2-4 0-1	2-4 1-2 1-2 0-0 2-4 0-0 7-8 0-0	Off 3 2 0 3 0 0 0 0 0 0	Def 7 4 3 7 1 1 0 1	Tot 10 7 5 3 10 1 1 0	2 2 0 1 3 0 2 1	10 7 15 6 8 0 15 0	0 1 3 2 0 2 0	0 1 4 2 3 0 2 0	0 1 0 0 0 0 0 0	0 0 4 1 1 0 2 0	38 19 40 35 39 1 24 1
## 13 20 31 33 41 00 02 03 04	Player Lorela Cubaj Nerea Hermosa Lotta-Maj Lehinen Francesca Pan Kierra Fielcher Daijah Jelferson Jasmine Carson Sarah Bates Anne Francoise Dioul Team Totals	1 c 9 9 9 9	FG-FGA 4-10 3-8 7-11 3-12 3-7 0-1 3-6 0-1 0-0 23-56 23-56	FG-FGA 0-1 0-1 0-3 0-1 0-1 2-4 0-1 0-0 2-12 2-12	2-4 1-2 0-0 2-4 0-0 7-8 0-0 0-0 13-20	Off 3 2 0 3 0 0 0 0 0 1 12	Def 7 4 3 7 1 1 0 1 0 27 12-14	Tot 10 7 5 3 10 1 1 0 1 1 39	2 2 0 1 3 0 2 1 0 11	10 7 15 8 0 15 0 0 61	0 1 3 2 0 2 0 1 1 1 2 2 0 1 1 1 2 2 1 1 1 2 1 1 1 2 1 1 1 2 1 1 1 1 2 1	0 1 4 2 3 0 2 0 1 1 3 3 6	0 1 0 0 0 0 0 0 0 0 1 1 1 1 1 1 1 1 1 1	0 0 4 1 1 0 2 0 0 8	38 19 40 35 39 1 24 1 3 200
## 13 20 31 33 41 00 02 03 04	Player Lorela Cubaj Nerea Hermosa Lotta-Mej Lahinen Francesca Pan Kierra Fletcher Dajah Jefferson Jasmine Carson Sarah Bates Sarah Bates Totals	1 c 9 9	FG-FGA 4-10 3-8 7-11 3-12 3-7 0-1 3-6 0-1 0-0 23-56	FG-FGA 0-1 0-0 0-1 0-3 0-1 0-1 2-4 0-1 0-0 2-12	2-4 1-2 0-0 2-4 0-0 7-8 0-0 0-0 13-20	Off 3 2 0 3 0 0 0 0 0 1 12	Def 7 4 3 7 1 1 0 1 0 27	Tot 10 7 5 3 10 1 1 1 0 1 1 39	2 2 0 1 3 0 2 1 0	10 7 15 8 0 15 0 0 61	0 1 3 2 0 2 0 0 1 1	0 1 4 2 3 0 2 0 1 1 3 3 3 3 3 3 3 3	0 1 0 0 0 0 0 0 1	0 0 4 1 1 0 2 0 0 8	38 19 40 35 39 1 24 1 3 200 200
## 13 20 31 33 41 00 02 03 04	Player Lorela Cubaj Nerea Hermosa Lotta-Maj Lehtinen Francesca Pan Kierra Fielcher Daijah Jefferson Jasmine Carson Sarah Bates Anne Francoise Diouf Team Totals Totals	1 9 9 9 9 9	FG-FGA 4-10 3-8 7-11 3-12 3-7 0-1 3-6 0-1 0-0 23-56 23-56 23-56	FG-FGA 0-1 0-0 0-1 0-3 0-1 0-1 2-4 0-1 0-0 2-12 2-12 3et 4-14	2-4 1-2 1-2 0-0 2-4 0-0 7-8 0-0 0-0 13-20 28.05	Off 3 2 0 3 0 0 0 0 0 1 12	Def 7 4 3 7 1 1 0 1 0 27	Tot 10 7 5 3 10 1 1 1 0 1 1 39	2 2 0 1 3 0 2 1 0 1 1 0	10 7 15 8 0 15 0 0 61	0 1 3 2 0 2 0 2 0 1 1 2 0 2 0 0	0 1 4 2 3 0 2 0 1 1 3 3 3 3 3 3 3 3	0 1 0 0 0 0 0 0 0 1 41.1%	0 0 4 1 1 0 2 0 0 8	38 19 40 35 39 1 24 1 3 200
113 200 311 333 411 000 002 003 004 110 004	Player Lorela Cubaj Lorela Cubaj Lotta-Maj Lahinen Francesca Pan Kierra Fickher Daijah Jefferson Jasmine Carson Sarah Bates Anne Francoise Diouf Team Anne Francoise Diouf Team Totals	f c 9 9 9 9 9 9 9	FG-FGA 4-10 3-8 7-11 3-12 3-7 0-1 3-6 0-1 0-0 23-56 23-56 313% 500% Smith	FG-FGA 0-1 0-0 0-1 0-3 0-1 0-1 0-1 0-1 0-1 0-1 0-0 2-12 3-6	2-4 1-2 1-2 0-0 2-4 0-0 7-8 0-0 0-0 13-20 28.05	Off 3 2 0 3 0 0 0 0 0 1 12	Def 7 4 3 7 1 1 0 1 0 27	Tot 10 7 5 3 10 1 1 1 0 1 1 39	2 2 0 1 3 0 2 1 0 1 1 0	10 7 15 8 0 15 0 0 61	0 1 3 2 0 2 0 2 0 1 1 2 0 2 0 0	0 1 4 2 3 0 2 0 1 1 3 3 3 3 3 3 3 3	0 1 0 0 0 0 0 0 0 1 41.1%	0 0 4 1 1 0 2 0 0 8	38 19 40 35 39 1 24 1 3 200 200
## 13 20 31 33 41 00 02 03 04 1s Diffici Fech	Player Lorela Cubaj Nerea Hermosa Lotta-Maj Lehtinen Francesca Pan Kierra Fielcher Daijah Jefferson Jasmine Carson Sarah Bates Anne Francoise Diouf Team Totals Totals	f c 9 9 9 9 9 9 9	FG-FGA 4-10 3-8 7-11 3-12 3-7 0-1 3-6 0-1 0-0 23-56 23-56 313% 500% Smith	FG-FGA 0-1 0-0 0-1 0-3 0-1 0-1 0-1 0-1 0-1 0-1 0-0 2-12 3-6	2-4 1-2 1-2 0-0 2-4 0-0 7-8 0-0 0-0 13-20 28.05	Off 3 2 0 3 0 0 0 0 0 1 12	Def 7 4 3 7 1 1 0 1 0 27	Tot 10 7 5 3 10 1 1 1 0 1 1 39	2 2 0 1 3 0 2 1 0 1 1 0	10 7 15 8 0 15 0 0 61	0 1 3 2 0 2 0 2 0 1 1 2 0 2 0 0	0 1 4 2 3 0 2 0 1 1 3 3 3 3 3 3 3 3	0 1 0 0 0 0 0 0 0 1 41.1%	0 0 4 1 1 0 2 0 0 8	38 19 40 35 39 1 24 1 3 200 200
## 13 20 31 33 41 00 02 03 04 1 1 20 02 03 04	Player Loreis Cubai Norres Hermotia Lotta-Maj Lahfinen Francesca Pen Kierra Fleicher Daijah Jefferson Jasmine Carson Sanh Babe Anne Franceise Diout Team Totals Totals 1771 44 6877 Birth State Back	f c 9 9 9 9 9 9 9 9 9 9 9 9 9 9 9 9 9 9 9	FG-FGA 4-10 3-8 7-11 3-12 3-7 0-1 3-6 0-1 0-0 23-56 23-56 313% 500% Smith	FG-FGA 0-1 0-0 0-1 0-1 0-1 0-1 2-4 0-1 0-0 2-12 3-6 2-12 3-6	2-4 1-2 1-2 0-0 2-4 0-0 7-8 0-0 0-0 13-20 28.05	Off 3 2 0 3 0 0 0 0 0 1 12	Def 7 4 3 3 7 1 1 1 0 1 0 27 27	Tot 10 7 5 3 10 1 1 0 1 1 39	2 2 0 1 3 0 2 1 0 11 15 55 55 10 10 11 15 15 55 10 10 10 10 10 10 10 10 10 10 10 10 10	10 7 15 8 0 15 0 0 8 15 0 0 8 15 0 0 8 15 0 0 0 8 10 0 0 0 0 0 0 0 0 0 0 0 0 0 0	0 1 3 2 0 2 0 2 0 0 1 1 1 1 1 1 1 1	0 1 4 2 3 0 2 0 1 1 3 3 0 2 0 1 1 3 2 2 0 2 0 1 2 0 2 0 2 0 2 0 2 0 1 2 0 2 0	0 1 0 0 0 0 0 0 0 0 0 0 1 1 45555 5555	0 0 4 1 1 0 2 0 0 8 F	38 19 40 35 39 1 24 1 3 200 200 200
## 13 20 31 33 41 00 02 03 04 14 15 04 500 500	Player Lorela Cubaj Nerea Hermosa Lotta-Maj Lahtinen Francesca Pan Kierra Fleicher Dajah Jefferson Jasmine Carson Sarah Bate Annan Francoise Diouf Dajah Jefferson Jasmine Carson Sarah Bate Annan Francoise Diouf Trits 46 857% art Risk Kate Liakon, Jase Galai Inicia Lota #23/v Marri (FL)-6 dince: 1236	f c 9 9 9 9 9 9 9 9 9 9 9 9 9 9 9 9 9 9	FG-FGA 4-10 3-8 7-11 3-8 7-11 3-6 0-1 3-6 0-1 0-0 23-56 31.3% 800% 500% 500% 500% 500%	FG-FGA 0-1 0-0 0-1 0-3 0-1 0-1 2-4 0-1 0-0 2-12 3-6 3-6 3-6 0-1 0-0 0-1 0-0 0-1 0-1 0-3 0-1 0-3 0-1 0-3 0-1 0-3 0-1 0-3 0-1 0-3 0-1 0-3 0-1 0-1 0-3 0-1 0-1 0-3 0-1 0-1 0-3 0-1 0-1 0-3 0-1 0-1 0-3 0-1 0-1 0-3 0-1 0-1 0-3 0-1 0-1 0-3 0-1 0-1 0-1 0-3 0-1 0-1 0-1 0-3 0-1 0-1 0-1 0-1 0-3 0-1 0-1 0-1 0-1 0-1 0-1 0-1 0-1 0-1 0-1	2-4 1-2 1-2 0-0 2-4 0-0 7-8 0-0 0-0 13-20 13-20	Off 3 2 0 3 0 0 0 0 0 1 12	Def 7 4 3 7 1 1 0 1 0 27	Tot 10 7 5 3 10 1 1 0 1 1 39	2 0 1 3 0 2 1 0 11 575 500 55	10 7 15 8 0 15 0 0 0 61 61	0 1 3 2 0 2 0 0 1 1 1 2 2 0 0 0 1 1 1 2 2 2 0 0 0 1 1 1 2 2 2 0 0 0 1 1 1 2 2 2 0 0 0 1 1 1 2 2 2 0 0 0 1 1 1 2 2 2 0 0 0 1 1 1 1	0 1 4 2 3 0 2 0 1 1 3 3 5 2 20	0 1 0 0 0 0 0 0 0 0 0 0 1 1 45555 5555	004110200 8 ***	38 19 40 35 39 1 24 1 3 200 200

Largest lead - UM by 16 1at-00-40, GT by 10 4th-02:16. UM led for 31:32; GT led for 06:55. Game was tied for 01:33.

#### GAME FOURTEEN

#### #23/rv Miami vs. #8/8 Florida State Jan. 5, 2020 || Coral Gables, Fla.

			Total	3-Ptr			boun								
"	Player			FG-FGA				Tot		TP	Α	TO	Blk	St	Min
15	Kiah Gillespie		8-11	4-6	1-1	1	4	5	4	21	0	2	0	0	31
32	Valencia Myers		2-3	0-0	1-2	0	3	3	2	5	1	- 4	1	0	14
12	Nicki Ekhomu	9	4-6	2-2	5-6	0	1	- 1	2	15	6	2	0	0	- 33
13	Nausia Woolfolk	9	3-10	1-1	4-6	3	5	8	4	11	5	3	1	3	35
24	Mo. Jones	9	5-7	0-0	6-8	1	3	- 4	0	16	0	3	0	2	30
01	River Baldwin		0-1	0-0	2-4	0	2	2	1	2	0	1	0	0	14
02	Sammie Puisis		0-2	0-2	0-0	0	5	5	0	0	2	0	0	- 4	28
04	Amaya Brown		0-0	0-0	0-0	0	0	0	0	0	0	1	0	0	1
10	Kourtney Weber		0-3	0-1	1-2	0	1	- 1	0	1	0	- 4	0	1	12
34	London Clarkson		1-1	0-0	0-0	0	0	0	0	2	0	1	0	0	2
	Team					2	2	4							
	Totals		23-44	7-12	20-29	7	26	33	13	73	14	21	2	10	200
1		s: 0-11	72.7%	and: +11	26.4%	401	4.9		145	Game	« 23	44	52.2%		Deads
	3FG %: 2-4 50.0% FT %: 2-4 50.0%	34	75.0%	2-3	66.7%		0-1		0.0%		7-	12	58.3%		lebour 7
	PT 92 - 24 - 24 - 24 - 24 - 24 - 24 - 24 -		44.7 14	~	42.2%						~	~*			7
#23	3/- Miami 62 · 9-5, 1-2 A	CC													
			Total	3-Ptr			boun								
	Player		FG-FGA	FG-FGA	FT-FTA	Off	Def	Tot	PF	TP	A	то	Blk	St	Mir
15	Jamir Huston	1	3-4	0-0	1-2	1	0	1	4	7	0	0	0	1	12
44	Sydnee Roby	c	0-2	0-0	0-0	Ó	1	- il	3	ó	ō	1	1	1	12
64	Endia Banks	9	1-8	0-2	0.2	1	3	4	1	2	4	5	ò	1	27
05	Mykea Gray	9	7-11	4-5	3-5	1	1	2	2	21	3	3	ō	2	32
20	Kelsev Marshall	9	1-5	0-3	1-2	ò	ò	ō	1	3	2	3	ō	3	20
00	Kenza Salgues		2-7	2.7	0-0	1	ō	1	2	6	2	2	ō	õ	24
03	Destiny Harden		3-7	1-1	0-0	2	3	5	3	7	0	1	ō	ō	11
12	Jacaira Allen		0-1	0-0	0-0	2	2	4	2	ó	ō	2	ō	2	11
13	Taylor Mason		1-6	0-2	0-0	1	1	2	2	2	õ	1	ō	ō	21
21	Brianna Jackson		6-13	0-0	2-6	6	4	10	4	14	ő	1	ő	3	27
22	Yasmeen Chang		0-0	0-0	0-0	ő	ō	0	ō	0	ő	1	ő	ő	
	Team					5	1	6		ĭ		1		Ŭ	
-	Totals		24-64	7-20	7-17	20	16	36	24	62	11	21	1	13	200
															hearth
1	3FG %: 1-4 25.0%	d: 5-11 2-6	45.5%	3nd: 7-22 1-4	31.8% 25.0%	401	3-6		12.1%	Gam	к 24 7.	20	37.5% 35.0%		
1						481				Gam		20			
Offic	3FG %: 1-4 250% FT %: 3-5 620% ials: Maggie Tieman, Thomas	2-6 2-4 Danaher	Joseph Va	14 25 szily	25.0%	401	3-6		0.0%	Gam	7.	20	25.0%		labour
Offic	3FG %: 1-4 250% FT %: 3-5 630% sals: Maggie Tieman, Thomas mical fouls: #8 Florida State-N	2-6 2-4 Danaher	Joseph Va	14 25 szily	25.0%	40:	3-6		0.0%	Gam	7.	20	25.0%		labour
Offic	3FG %: 1-4 250% FT %: 3-5 620% ials: Maggie Tieman, Thomas	2-6 2-4 Danaher	Joseph Va	14 25 szily	25.0%	40.	3-6		0.0%	Gam	7.	20	25.0%		labour
Offic Tech Atter	3FG %: 1-4 250% FT %: 3-5 630% sals: Maggie Tieman, Thomas mical fouls: #8 Florida State-N	2-6 2-4 Danaher	Joseph Va	14 25 sziły one.	25.0%	485	3-6		0.0%	Gam	7.	20	25.0%	F	labour
Offic Tech Atter Sco	3FD %: 1-4 250% FT %: 3-5 600% iails: Maggie Tiernan, Thomas nnical fouls: #8 Florida State-M ndance: 1984	2-6 2-4 Danaher Ione. #25	333% 500% Joseph Va 3/- Miami-N	14 25 sziły one.	25.0% 40.0%	40.	3-6	-	0.0%		7. 7.	20	25.0% 41.2%	F	labouri

Last FG - FSU 4th-02-43, UM 4th-00-24. Largest Isad - FSU by 18 3rd-09-21, UM None. FSU led for 38:57. UM led for 00:00. Game was tied for 01:03.

#### EN GAME FIF

#### Miami vs. #7/7 Louisville

			lan. 9, 2												
87	Louisville 87 • 15-1, 4-0	ACC													
			Total	3-Ptr			boun	ds							
	Player		FG-FGA	FG-FGA	FT-FTA	Off	Def	Tot	PF	TP	А	то	Blk	St	Min
21	Kylee Shook		6-11	1-3	1-1	1	7	8	0	14	2	2	3	1	23
33	Bionca Dunham	1	2-3	0-0	0-0	1	1	2	2	- 4	1	1	0	0	16
51	Dana Evans	g	4-9	2-5	6-7	2	3	5	1	16	3	2	0	0	26
64	Elizabeth Balogun		0-2	0-0	0-0	0	3	3	4	o	1	1	2	0	12
23	Jazmine Jones	9	5-9	0-2	0-0	1	3	4	0	10	2	0	0	1	26
22	Yacine Diop		7-9	1-2	0-0	0	4	4	1	15	4	1	0	1	23
26	Mykasa Robinson		1-2	0-0	2-2	1	4	5	2	4	7	2	0	3	16
11	Norika Konno		4-7	1-3	0-0	0	1	1	2	9	3	0	0	1	15
12	Lindsey Duvall		2-3	2-3	0-0	0	1	1	0	6	Ó.	0	0	0	7
22	Elizabeth Dixon		4-5	0-0	1-2	2	3	5	3	9	õ	1	1	ō	24
4	Jessica Laemmle		0-2	0-0	0-0	0	2	2	1	ō	1	ó	ò	ō	6
30	Molly Lockhart		0-1	0-0	0-0	ō	2	2	1	ō	1	1	ō	ō	6
	Team					4	3	7		- 1			-	-	-
_	Totals		35-63	7-18	10-12	12	37	49	17	87	25	11	6	7	200
	st-FG%: 7-17 41.2% 2n	c 0-12	46.7%	312 9-16	56.25	-401	11-1		1.1%	Game	× 25-	60	55.0%		Deadball
	3FG %: 0-2 0.0%	24	50.0%	2-6	22.2%	-	3-6	5	0.0%	CARETO	7-1	10	38.9%		labound
	FT %: 1-1 100.0%	44	100.0%	45	80.0%		1-2	5	0.0%		93-	12	83.3%		1
Mia	ami (FL) 41 • 9-6, 1-3 AC	:C													
Mia		c	Total	3-Ptr			boun								
	Player		FG-FGA	FG-FGA		Off	Def	Tot		TP	А	то	Blk	St	Min
15	Player Jamir Huston	1	FG-FGA 0-1	FG-FGA 0-0	0-2	Off 2	Def 0	Tot 2	2	0	0	2	0	0	11
15	Player Jamir Huston Brianna Jackson		FG-FGA 0-1 4-7	FG-FGA 0-0 0-1	0-2 5-7	Off 2 5	Def 0 1	Tot 2 6	2 0	0	0	2	0	0	11 28
N/ 15 21	Player Jamir Huston	1	FG-FGA 0-1 4-7 0-7	FG-FGA 0-0 0-1 0-2	0-2 5-7 0-0	0ff 2 5 1	0 1	Tot 2 6 2	2 0 0	0 13 0	0 2	2 1 1	0 4 0	0	11 28 23
9 15 11	Player Jamir Huston Brianna Jackson Endia Banks Mykea Gray	1	FG-FGA 0-1 4-7 0-7 0-6	FG-FGA 0-0 0-1 0-2 0-3	0-2 5-7 0-0 3-4	0ff 2 5 1 0	Def 0 1 1	Tot 2 6 2	2 0 2	0 13 0 3	0 2 1	2 1 1 1	0 4 0 0	0 0 1	11 28 23 23
15 21 24	Player Jamir Huston Brianna Jackson Endia Banks Mykea Gray Kelsey Marshall	f f 9	FG-FGA 0-1 4-7 0-7 0-6 1-7	FG-FGA 0-0 0-1 0-2 0-3 1-5	0-2 5-7 0-0 3-4 0-0	0ff 2 5 1 0 0	Def 0 1 1 1	Tot 2 6 2 1	2 0 2 2	0 13 0 3 3	0 2 1 2	2 1 1 1	0 4 0 0	0 0 1 1	11 28 23 23 12
15 11 14 15	Player Jamir Huston Brianna Jackson Endia Banks Mykea Gray	1	FG-FGA 0-1 4-7 0-7 0-6	FG-FGA 0-0 0-1 0-2 0-3	0-2 5-7 0-0 3-4	0ff 2 5 1 0	Def 0 1 1	Tot 2 6 2	2 0 2	0 13 0 3	0 2 1	2 1 1 1	0 4 0 0	0 0 1	11 28 23 23
w 15 15 15 15 15 15 15 15	Player Jamir Huston Brianna Jackson Endia Banks Mykea Gray Kelsey Marshall	1	FG-FGA 0-1 4-7 0-7 0-6 1-7	FG-FGA 0-0 0-1 0-2 0-3 1-5	0-2 5-7 0-0 3-4 0-0	0ff 2 5 1 0 0	Def 0 1 1 1 1 1 3	Tot 2 6 2 1 1 4	2 0 2 2	0 13 0 3 0 3 0 3	0 2 1 2	2 1 1 1	0 4 0 0	0 0 1 1	11 28 23 23 12
15 21 25 20 20 20	Player Jamir Huston Brianna Jackson Endia Banks Mykea Gray Kelsey Marshall Kenza Salgues	1	FG-FGA 0-1 4-7 0-7 0-6 1-7 0-3	FG-FGA 0-0 0-1 0-2 0-3 1-5 0-3	0-2 5-7 0-0 3-4 0-0 0-0	0ff 2 5 1 0 0	Def 0 1 1 1 1 1	Tot 2 6 2 1 1	2 0 2 2 1	0 13 0 3 3 0	0 2 1 2 0	2 1 1 1 1 0	0 4 0 0 1 0	0 0 1 1 0	11 28 23 23 12 19
15 15 15 15 15 15 15 15 15 15 15 15 15 1	Player Jamir Huston Brianna Jackson Endia Banks Mykea Gray Kelsey Marshall Kenza Salgues Destiny Harden	1	FG-FGA 0-1 4-7 0-7 0-6 1-7 0-3 1-5	FG-FGA 0-0 0-1 0-2 0-3 1-5 0-3 1-5	0-2 5-7 0-0 3-4 0-0 0-0 0-0	Off 2 5 1 0 0 1	Def 0 1 1 1 1 1 3	Tot 2 6 2 1 1 4	2 0 2 2 1 3	0 13 0 3 0 3 9 3	0 2 1 2 0 0	2 1 1 1 1 1 1 1	0 4 0 1 1 0	0 0 0 1 1 0 0	11 28 23 23 12 19 20
15 21 24 25 20 20 20 20 20 21 21 21 21 21 21 21 21 21 21 21 21 21	Player Jamir Huston Brianna Jackson Endia Banks Mykea Gray Kelsay Marshall Kenza Salgues Destiny Harden Jacaira Allen	1	FG-FGA 0-1 4-7 0-7 0-6 1-7 0-3 1-5 4-9	FG-FGA 0-0 0-1 0-2 0-3 1-5 0-3 1-5 1-3	0-2 5-7 0-0 3-4 0-0 0-0 0-0 0-0 0-2	Off 2 5 1 0 0 1 3	Def 0 1 1 1 1 1 3 2	Tot 2 6 2 1 1 1 4 5	2 0 2 2 1 3	0 13 0 3 3 0 3 9	0 2 1 2 0 0 0	2 1 1 1 1 1 1 2	0 4 0 1 0 1 0	0 0 1 1 0 0 1	11 28 23 23 12 19 20 20
15 21 24 25 20 20 23 22 23 22	Player Jamir Huston Brianna Jackson Endia Banks Mykea Gray Kelsey Marshall Kenza Salgues Destiny Harden Jacaira Allen Taylor Mason	1	FG-FGA 0-1 4-7 0-7 0-6 1-7 0-3 1-5 4-9 1-8	FG-FGA 0-0 0-1 0-2 0-3 1-5 0-3 1-5 1-5 1-3 0-2	0-2 5-7 0-0 3-4 0-0 0-0 0-0 0-0 0-2 1-2	Off 2 5 1 0 0 1 3 0	Def 0 1 1 1 1 1 3 2 5	Tot 2 6 2 1 1 4 5 5	2 0 2 2 1 3 1	0 13 0 3 0 3 9 3	0 2 1 2 0 0 0 0 0	2 1 1 1 1 1 2 0	0 4 0 1 0 1 0	0 0 0 1 1 0 0 1 0	11 28 23 12 19 20 20 21
9 15 15 15 15 15 15 15 15 15 15 15 15 15	Player Jamir Huston Endina Banks Mykea Gray Kelsey Marshall Kenza Salgues Destiny Harden Jacaira Allen Taylor Mason Yasmeen Chang	1	FG-FGA 0-1 4-7 0-7 0-6 1-7 0-3 1-5 4-9 1-8 2-9	FG-FGA 0-0 0-1 0-2 0-3 1-5 0-3 1-5 1-3 0-2 1-3	0-2 5-7 0-0 3-4 0-0 0-0 0-0 0-0 0-2 1-2 2-2	Off 2 5 1 0 0 1 3 0 0	Def 0 1 1 1 1 1 3 2 5 0	Tot 2 6 2 1 1 4 5 0	2 0 2 2 1 3 1 3	0 13 0 3 0 3 9 3 7	0 0 2 1 2 0 0 0 0 0 0 0	2 1 1 1 1 0 1 2 0 0	0 4 0 1 0 1 0 0 0	0 0 0 1 1 0 0 1 0 0	11 28 23 23 12 19 20 20 21 14
15 21 24 25 20 20 23 22 23 22	Player Jamir Huston Brianna Jackson Endis Banks Mykea Gray Kelasy Marshall Kenza Salgues Destiny Harden Jacaira Allen Taylor Mason Yasmeen Chang Sydnee Roby	1	FG-FGA 0-1 4-7 0-7 0-6 1-7 0-3 1-5 4-9 1-8 2-9	FG-FGA 0-0 0-1 0-2 0-3 1-5 0-3 1-5 1-3 0-2 1-3	0-2 5-7 0-0 3-4 0-0 0-0 0-0 0-0 0-2 1-2 2-2	Off 2 5 1 0 0 0 1 3 0 0 1	Def 0 1 1 1 1 1 3 2 5 0 0	Tot 2 6 2 1 1 4 5 5 0 1	2 0 2 2 1 3 1 3	0 13 0 3 0 3 9 3 7	0 0 2 1 2 0 0 0 0 0 0 0	2 1 1 1 1 0 1 2 0 0 1	0 4 0 1 0 1 0 0 0	0 0 0 1 1 0 0 1 0 0	11 28 23 23 12 19 20 20 21 14
15 21 25 20 20 20 20 20 20 20 20 20 20 20 20 20	Player Jamir Huston Brianna Jackson Endia Banks Mykea Gray Kelsey Marshall Kenza Salgues Destiny Harden Jacaira Alten Taylor Mason Jacaira Alten Taylor Mason Yasmeen Chang Sydnee Roby Team Totals	1	FG-FGA 0-1 4-7 0-7 0-6 1-7 0-3 1-5 4-9 1-8 2-9 0-2 13-84	FG-FGA 0-0 0-1 0-2 0-3 1-5 0-3 1-5 1-5 1-3 0-2 1-3 0-0 4-27	0-2 5-7 0-0 3-4 0-0 0-0 0-0 0-2 1-2 2-2 2-2 0-0 11-19	Off 2 5 1 0 0 1 3 0 0 1 3 16	Def 0 1 1 1 1 1 1 3 2 5 0 0 2 17	Tot 2 6 2 1 1 1 4 5 5 0 1 5 33	2 0 2 1 3 1 1 3 1 1 3 1	0 13 0 3 0 3 9 3 7 0 41	002120000000000000000000000000000000000	2 1 1 1 1 1 1 2 0 0 1 1 1 1 1	0 4 0 1 0 1 0 0 0 0 0 0	0001110000	11 28 23 23 12 19 20 20 21 14 9 200
15 21 25 20 20 20 20 20 20 20 20 20 20 20 20 20	Player Jamir Huston Brianna Jackson Endia Banks Mykea Gray Kelsey Marshall Kenza Salgues Destiny Harden Jacaira Alten Taylor Mason Jacaira Alten Taylor Mason Yasmeen Chang Sydnee Roby Team Totals	1	FG-FGA 0-1 4-7 0-7 0-6 1-7 0-3 1-5 4-9 1-8 2-9 0-2	FG-FGA 0-0 0-1 0-2 0-3 1-5 0-3 1-5 1-3 0-2 1-3 0-0	0-2 5-7 0-0 3-4 0-0 0-0 0-0 0-2 1-2 2-2 0-0	Off 2 5 1 0 0 0 1 3 0 0 1 3	Def 0 1 1 1 1 1 1 3 2 5 0 0 2 17	Tot 2 6 2 1 1 1 4 5 5 0 1 5 33	2 0 2 2 1 3 1 3 1	0 13 0 3 0 3 9 3 7 0	002120000000000000000000000000000000000	2 1 1 1 1 1 0 1 2 0 0 1 1 1 1 1 1 1 1 1	0 4 0 1 0 1 0 0 0 0	00011000	11 28 23 12 19 20 20 21 14 9 200 210
44 15 15 15 15 15 15 15 15 15 15 15 15 15	Jamir Huston Brianra Jackson Endia Banks Mykas Gray Keisay Marshali Kenza Salgues Destiny Harden Jacaira Allen Taylor Mason Jacaira Allen Taylor Mason Yasmeen Chang Sydnee Roby Team Totals	1 9 9 9 9	FG-FGA 0-1 4-7 0-7 0-6 1-7 0-3 1-5 4-9 1-8 2-9 0-2 13-64 250% 333% 1000%	FG-FGA 0-0 0-1 0-2 0-3 1-5 1-3 0-2 1-3 0-2 1-3 0-0 4-27 atr 622 29	0-2 5-7 0-0 3-4 0-0 0-0 0-0 0-2 1-2 2-2 0-0 11-19 <sup>27,295</sup> <sup>22,295</sup>	Off 2 5 1 0 0 1 3 0 0 1 3 16	Def 0 1 1 1 1 1 1 1 1 1 1 1 1 1	Tot 2 6 2 1 1 1 4 5 5 0 1 5 3 3	2 0 2 2 1 3 1 1 3 1 1 3 1 1 6 0.055	0 13 0 3 0 3 9 3 7 0 41	0 2 1 2 0 0 0 0 0 0 0 0 0 0 0 0 0 0 0 0	2 1 1 1 1 1 0 1 2 0 0 1 1 1 1 1 1 1 1 1	0 4 0 1 0 1 0 0 0 0 0 0 0 0 0 0 0 0	00011000	11 28 23 12 19 20 20 21 14 9 200 21 14 9 200
15 21 25 20 20 20 20 20 20 20 20 20 20 20 20 20	Jamir Huston Brianna Jackson Endia Banks Mykea Gray Kelsay Marshall Kenza Saigues Destiny Harden Jacaira Allen Taylor Mason Yasmeen Chang Sydhee Roby Team Totals Totals Totals Totals Totals Totals Totals Totals Totals Totals Totals Totals	1 9 9 9 9 9 4 102,043	FG-FGA 0-1 4-7 0-7 0-8 1-7 0-3 1-5 4-9 1-8 2-9 1-8 2-9 0-2 13-64 25.0% 23.3% 5005 25.0%	FG-FGA 0-0 0-1 0-2 0-3 1-5 0-3 1-5 1-3 0-2 1-3 0-0 4-27 3et 6-22 39 0-4	0-2 5-7 0-0 3-4 0-0 0-0 0-0 0-2 1-2 2-2 0-0 11-19 <sup>27,295</sup> <sup>22,295</sup>	Off 2 5 1 0 0 1 3 0 0 1 3 16	Def 0 1 1 1 1 1 1 1 1 1 1 1 1 1	Tot 2 6 2 1 1 1 4 5 5 0 1 5 3 3	2 0 2 2 1 3 1 1 3 1 1 3 1 1 6 0.055	0 13 0 3 0 3 9 3 7 0 41	0 2 1 2 0 0 0 0 0 0 0 0 0 0 0 0 0 0 0 0	2 1 1 1 1 1 0 1 2 0 0 1 1 1 1 1 1 1 1 1	0 4 0 1 0 1 0 0 0 0 0 0 0 0 0 0 0 0	00011000	11 28 23 12 19 20 20 21 14 9 200 21 14 9 200
15 21 25 20 20 20 20 20 20 20 20 20 20 20 20 20	Jamir Huston Brianra Jackson Endia Banks Mykas Gray Keisay Marshali Kenza Salgues Destiny Harden Jacaira Allen Taylor Mason Jacaira Allen Taylor Mason Yasmeen Chang Sydnee Roby Team Totals	1 9 9 9 9 9 4 102,043	FG-FGA 0-1 4-7 0-7 0-8 1-7 0-3 1-5 4-9 1-8 2-9 1-8 2-9 0-2 13-64 25.0% 23.3% 5005 25.0%	FG-FGA 0-0 0-1 0-2 0-3 1-5 0-3 1-5 1-3 0-2 1-3 0-0 4-27 3et 6-22 39 0-4	0-2 5-7 0-0 3-4 0-0 0-0 0-0 0-2 1-2 2-2 0-0 11-19 <sup>27,295</sup> <sup>22,295</sup>	Off 2 5 1 0 0 1 3 0 0 1 3 16	Def 0 1 1 1 1 1 1 1 1 1 1 1 1 1	Tot 2 6 2 1 1 1 4 5 5 0 1 5 3 3	2 0 2 2 1 3 1 1 3 1 1 3 1 1 6 0.055	0 13 0 3 0 3 9 3 7 0 41	0 2 1 2 0 0 0 0 0 0 0 0 0 0 0 0 0 0 0 0	2 1 1 1 1 1 0 1 2 0 0 1 1 1 1 1 1 1 1 1	0 4 0 1 0 1 0 0 0 0 0 0 0 0 0 0 0 0	00011000	11 28 23 12 19 20 20 21 14 9 200 21 14 9 200
## 15 21 04 05 20 03 12 13 22 44 1 15 12 13 22 13 22 14 15 15 12 15 12 12 13 12 15 12 12 13 12 13 12 13 12 13 12 13 12 14 15 15 15 15 15 15 15 15 15 15	Pager Jamir Huston Brianna Jackson Erdia Banks Mykea Gray Kelesy Marshall Kenza Salgues Destiny Harden Jacatra Allen Taylor Marcon Totals Totals Totals Totals Totals Totals Sydnee Roby Totals Totals Totals Section Bank State States Allen Totals	f f g g g g g g g g g g g g g g g g g g	FG-FGA 0-1 4-7 0-6 1-7 0-6 1-7 0-3 1-5 4-9 1-8 2-9 0-2 13-64 250% 333% 500% Forsberg (FL)-None.	FG-FGA 0-0 0-1 0-2 0-3 1-5 0-3 1-5 1-3 0-2 1-3 0-2 1-3 0-2 1-3 0-0 4-27 20 0-4	0-2 5-7 0-0 3-4 0-0 0-0 0-0 0-2 2-2 2-2 0-0 11-19 22.2% 0-0 11-19	Off 2 5 1 0 0 1 3 0 0 1 3 16	Def 0 1 1 1 1 1 1 1 1 1 1 1 1 1 1 1 1 1 1	Tot 2 6 2 1 1 1 4 5 5 0 1 5 3 3 3	2 0 2 2 1 3 1 1 3 1 1 3 1 1 3 1 1 1 3 1 1 1 50% 50%	0 13 0 3 3 0 3 3 0 3 9 3 7 0 41 6am	0 0 2 1 2 0 0 0 0 0 0 0 0 0 0 0 0 0 0 0	2 1 1 1 1 1 2 0 0 1 1 1 1 1 1 1 1 2 0 0 1 1 1 1	0 4 0 0 1 0 1 0 0 0 0 0 0 0 0 0 0 0 0 0	000110003	11 28 23 12 19 20 21 14 9 200 21 14 9 200 21 14 9 200 21 14 9
15 21 04 05 20 00 03 12 13 22 44 1 13 22 44	Payer Jamir Huston Brianna Jackson Endia Bankis Mykea Gray Kelesy Marshail Kenza Salgues Destiny Handen Jacasira Allen Taylor MacToning Jacasira Allen Taylor MacToning Jacasira Allen Taylor MacToning Jacasira Allen Taylor MacToning Taylor MacTo	1 9 9 9 9 9 9 9 9 9 9 9 9 9 9 9 9 9 9 9	FG-FGA 0-1 4-7 0-6 1-7 0-3 1-5 4-9 0-2 13-64 250% 333% 333% 5078 5078 5078 5078 5078 5078 5078 5078	FG-FGA 0-0 0-1 0-2 0-3 1-5 0-3 1-5 1-3 0-2 1-3 0-2 1-3 0-2 1-3 0-0 4-27 20 0-4	0-2 5-7 0-0 3-4 0-0 0-0 0-2 1-2 2-2 0-0 11-19 22.2% 0.0%	Off 2 5 1 0 0 1 3 0 0 1 3 16	Def 0 1 1 1 1 1 1 1 1 1 1 1 1 1	Tot 2 6 2 1 1 1 4 5 5 0 1 5 3 3 3	2 0 2 1 3 1 1 3 1 1 3 1 1 3 1 1 6 00%	0 13 0 3 3 0 3 9 3 7 0 41 6am	0 0 2 1 2 0 0 0 0 0 0 0 0 0 0 0 0 0 0 0	2 1 1 1 1 1 0 1 2 0 0 1 1 1 1 1 1 1 1 1	0 4 0 0 1 0 1 0 0 0 0 0 0 0 0 0 0 0 0 0	0001100003	11 28 23 12 19 20 20 21 14 9 200 21 14 9 200 200 21

Score tied - 0 times. Lead changed - 0 times.

#### GAME SIX EEN Miami vs. Syracuse Jan. 12, 2020 || Coral Gables, Fla.

sy	racuse 62 · 8-7, 2-2 ACC														
			Total	3-Ptr			boun								
	Player		FG-FGA	FG-FGA	FT-FTA	Off	Def	Tot	PF	TP	Α	TO	Blk	St	Min
45	Digna Strautmane	. f	2-8	1-4	0-0	0	0	0	3	5	1	0	0	0	17
22	Amaya Finklea-Guity	с	0-5	0-0	0-0	1	1	2	2	0	0	1	0	0	18
11	Gabrielle Cooper	9	3-9	0-4	1-2	1	4	5	4	7	0	1	1	3	39
21	Emily Engstler	9	5-7	1-1	0-1	3	2	5	1	11	1	6	0	1	21
23	Kiara Lewis	9	5-11	0-2	5-8	1	6	7	3	15	4	9	1	0	40
00	Elemy Colome		1-3	0-1	2-2	1	0	- 1	0	- 4	1	0	0	1	11
51	Taleah Washington		2-4	1-2	0-0	0	1	- 1	0	5	1	0	0	1	12
33	Maeva Djaldi-Tabdi		0-3	0-0	0-2	3	1	4	1	0	0	0	2	0	17
05	Teisha Hyman		6-10	3-5	0-0	1	0	1	3	15	0	1	0	1	25
	Team					7	1	8				2			
	Totals		24-60	6-19	8-15	18	16	34	17	62	8	20	4	7	200
1		7-10	28.9%	3rd: 4-10	40.0%	40	7-14		0.0%	Gam	e: 24		40.0%		Deadba
	3FG %: 2-5 40.0% FT %: 0-0 0.0%	2-9	22.2%	1-2 7-11	\$0.0% \$3.6%		1-0		0.0%		6		31.6%	F	lebours
		1.4		1411	62.0%		~~		0.018						4
Mia	ami 77 • 10-6, 2-3 ACC														
			Total	3-Ptr			boun								
	Player		FG-FGA	FG-FGA	FT-FTA	Off	Def	Tot	PF	TP	Α	TO	Blk	St	Min
33	Destiny Harden	1	3-7	0-2	0-0	0	6	6	1	6	1	1	1	3	22
21	Brianna Jackson	1	1-1	0-0	2-2	2	2	4	3	4	0	1	3	1	16
24	Endia Banks	9	3-5	0-0	0-0	1	1	2	0	6	4	1	0	3	27
25	Mykea Gray	9	6-14	5-9	3-4	0	2	2	2	20	3	7	0	4	35
20	Kelsey Marshall	9	7-14	2-6	3-4	0	3	3	1	19	4	2	0	2	34
12	Jacaira Allen		1-1	0-0	2-2	1	1	2	1	4	1	1	0	0	11
13	Taylor Mason		2-5	1-3	0-0	1	3	4	2	5	3	0	0	1	25
15	Jamir Huston		3-3	0-0	2-4	2	0	2	3	8	0	2	1	1	17
22	Yasmeen Chang		1-2	0-0	0-0	1	0	1	2	2	0	1	0	0	6
44	Sydnee Roby		0-0	0-0	3-4	0	0	Ó	1	3	ō	ō	1	1	7
44			0-0				0	7	1					1	7
44	Sydnee Roby					0	ō		1			Ó		1	7 200
	Sydnee Roby Team Totals		0-0 27-52	0-0 8-20	3-4 15-20	0 4 12	0 3 21	7 33	1	3	0	0 2 18	1	16	200
	Sydnee Roby Team Totals #-FG%: 6-11 545% 2m 2FG%: 47 57.1%	: 5-11 2-3	0-0 27-52 455% 667%	0-0 8-20 24: 9-14	3-4 15-20 64.25 66.75	0	0 3 21 7-46 0-7	33	1	3	0 16 * 27	0 2 18 52 20	1 6 51.9%	16	200 Deadba
44	Sydnee Roby Team Totals #-FG/5: 6-11 545% 2m		0-0 27-52 4555	0-0 8-20	3-4 15-20 64.25	0 4 12	0 3 21 7-16	33	1	3	0	0 2 18 52 20	1 6	16	200 Deadba
1	Sydnee Roby Team Totals #-FG%: 6-11 545% 2m 2FG%: 47 57.1%	2-3 5-6	0-0 27-52 455% 652% 833%	0-0 8-20 24: 9-14	3-4 15-20 64.25 66.75	0 4 12	0 3 21 7-46 0-7	33	1	3	0 16 * 27	0 2 18 52 20	1 6 51.9%	16	200 Deadbai
1 Diffic	Sydnee Roby           Team           Totals           #* F5%: 6+1           #5%: 6+7           #7%: 2           \$17%: 2           \$160%: Roc Cappel,Mark Resch, D           mical fouls: Syracuse-None. M	2-3 5-6 ee Karr	0-0 27-52 45.5% 85.2% 85.2%	0-0 8-20 24: 9-14	3-4 15-20 64.25 66.75	0 4 12	0 3 21 7-46 0-7	33	1	3	0 16 * 27	0 2 18 52 20	1 6 51.9%	16	200 Deadbai
1 Diffic	Sydnee Roby Team Totals #1-FG %: 6-11 54.5% 2m 3FG %: 6-7 57.1% FT %: 3-2 930.0% cials: Nic Cappel,Mark Resch,D	2-3 5-6 ee Karr	0-0 27-52 45.5% 85.2% 85.2%	0-0 8-20 24: 9-14	3-4 15-20 64.25 66.75	0 4 12	0 3 21 7-46 0-7	33	1	3	0 16 * 27	0 2 18 52 20	1 6 51.9%	16	200 Deadbai
1 Diffic Fect	Sydnee Roby           Team           Totals           #* F5%: 6+1           #5%: 6+7           #7%: 2           \$17%: 2           \$160%: Roc Cappel,Mark Resch, D           mical fouls: Syracuse-None. M	2-3 5-6 ee Kan iami-No 1st	0-0 27-52 45.5% 83.3% for no. 2nd 3rd	0-0 8-20 3nt 9-14 33 34	3-4 15-20 64.2% 66.7% 75.0%	0 4 12	0 3 21 746 0-7 5-0	7	1 16 0.0% 0.0%	3 77 Gam	0	0 2 18 52 20 20 2nd	1 6 51.95 75.05	16 F	200 Deadbai Isbouric 2
1 Diffic Tech Atte	Sydnee Roby <u>Team</u> Totals ar-76 %: 6-11 54.5%. 2m 97 %: 6-27 52.1%. 97 %: 8-2 590.0%. brical touls: Syracuse-None. M ndance: 951	2-3 5-6 ee Kan iami-No	0-0 27-52 453% 667% 833% Ner ne.	0-0 8-20 3nt 9-14 33 34 4th 15	3-4 15-20 64.2% 66.7% 75.0%	0 4 12	0 3 21 7-46 0-7	7	1	3 77 Gam	0 16 # 27 15	0 2 18 62 20 20	1 6 51.95 75.05	16 F	200 Deadbal

Last FG - SU 4th-00:33, UM 4th-03:43. Largest lead - SU by 2 1st-08:13, UM by 19 4th-06:03. SU led for 00:19. UM led for 36:10. Game was tied for 03:31.

Least FG - UL 4th-01:49, UM 4th-02:36. Largest lead - UL by 47 4th-03:24, UM None. UL led for 32+43. UM led for 00:00. Game was tied for 00:17.

## GAME SEVENTEEN

Miami at North Carolina Jan. 16, 2020 || Chapel Hill, N.C.

		Total	3-Ptr		Del	hours								
Player			G-FGA	ET-ETA		Def		PE	TP	٨	то	Blk	St	Min
3 Destiny Harden	1	5-10	2-4	0-0	4	2	6	4	12	0	4	0	1	28
Brianna Jackson	1	1-2	0-0	2.3	0	6	6	5	4	õ	ó	2	0	17
Endia Banks	9	0-2	0-1	0-0	ō	2	2	2	ó	2	1	ō	1	25
5 Mykea Grav	9	6-14	2-8	7-8	ō	6	6	3	21	5	4	ō	ó	36
Kelsev Marshall	9	2-10	1-8	0-0	ō	1	1	3	5	2	2	õ	2	32
Kenza Salgues		1-1	1-1	0-0	ŏ	2	2	0	3	ō	1	ŏ	ō	12
Moulavna Johnson Sid		0-0	0-0	0-0	ŏ	õ	õ	1	ŏ	ő	ò	ő	ŏ	3
Jacaira Allen		1-4	0-1	0-0	1	ő	1	2	2	ő	2	ŏ	ŏ	12
Taylor Mason		1-6	0-3	1-2	1	ŏ	÷	0	3	ő	5	ő	1	14
		0-2	0-0	0-0	i i	2	3	2	0	0	ő	ő	ò	3
Jamir Huston Yasmeen Chang		0-2	0-0	0-0	0	0	0	0	0	0	2	0	0	1
Sydnee Roby		2-5	0-0	4-5	2	0	2	0	ä	0	1	2	0	17
Team		2-0	0-0	4-0	3	1	4	0	°	0		2		
Totals		19-56	6-26	14-18	12	22	34	22	58	9	19	4	5	200
1st - FG %: 8-14 57.1% 2m 3FG %: 2-5 40.0% FT %: 4-4 100.0%	6-16 2-0 2-4	37.5% 25.0% 50.0%	3nd: 2-13 1-7 5-6	15.4% 14.2% 83.2%	401	3-13 1-6 3-4		2.1% 6.7% 5.0%	Gam	13- 6-1 14-	6	23.9% 23.1% 77.8%		eador aboun
orth Carolina 78 · 13-4, 4-	2 AC0													
		Total	3-Ptr		Rel	boun	ds							
Player		FG-FGA	FG-FGA	FT-FTA	Off	Def	Tot	PF	TP	Α	то	Blk	St	Min
Malu Tshitenge	1	3-4	0-0	2-2	3	2	5	2	8	1	1	0	1	24
Janelle Bailey	c	9-19	0-0	10-11	5	10	15	2	28	1	4	1	ó	37
Taylor Koenen	9	6-14	1-4	3-4	1	6	7	3	16	5	2	ó	5	37
Madinah Muhammad	9	2-9	1-6	0-0	0	4	4	0	5	2	1	ō	õ	28
Shavla Bennett	9	3-10	1-2	3-4	1	1	2	3	10	7	ò	ō	2	38
Kennady Tucker		0-0	0-0	3-5	ò	ò	õ	2	3	ó	2	ő	2	14
Liz Boberts		0-0	0-0	0-0	ŏ	ŏ	ŏ	0	ŏ	ő	ō	ő	õ	1
Liz Hoberts		2-2	2.2	2-2	0	2	2	1	ă	2	0	0	0	18
		0-0	0-0	0-0	0	0	2	0	0	0	0	0	0	2
Nia Daniel		0-0	0-0	0-0	ő	0	ő	0	ő	0	0	0	0	1
Team		0-0	0-0	0.0	1	1	2	0	"	0	0	0		
Totals		25-58	5-14	23-28	11	26	37	13	78	18	10	1	10	200
1st-FG %: 6-19 21.0% 2m	8.45	53.3%	and: 5-12	4175		6.13		0.0%			~	43.15		
3FG %: 1-4 25.0% FT %: 3-3 102.0%	24 34	50.0% 75.0%	0-0 3-4	0.0%	-	2-3	- 1	6.7% 2.4%		2	14	25.7% 82.1%		abours 5,1
ficials: Brandon Enterline, Jennife			ch											
chnical fouls: Miami-None. North tendance: 1535	Carolin	a-None.												
core by periods	1st	2nd 3rd	4th	Total				In	0		2nd	E		
lami	22	16 10	10	58		Point		Paint	TR	0 0	hano			Bench
lorth Carolina	16	21 13	28	78		UM		20 34	5		5 10			16 11
													-	
it FG - UM 4th-00:00, UNC 4th-00:16														

## GAME EIGHTEEN

Miami at Notre Dame Jan. 19, 2020 || South Bend, Ind.

21 Brian 04 Endia 05 Myke 20 Kelse 00 Kenz 01 Mouli 13 Taylo	r ny Harden na Jackson I Banks a Gray ry Marshall a Salgues avna Johnson Sid	1 9 9	Total FG-FGA 3-14 0-0	3-Ptr FG-FGA	CT CTA	Rel	bound								
os Desti 21 Brian 04 Endiz 05 Myke 20 Kelse 00 Kenz 01 Moult 13 Taylo	ny Harden na Jackson t Banks a Gray ny Marshall a Salgues	9	3-14												
21 Brian 04 Endia 05 Myke 20 Kelse 00 Kenz 01 Mouli 13 Taylo	na Jackson I Banks a Gray ry Marshall a Salgues	9						Tot		TP			Blk	St	Min
os Myke 20 Kelse 20 Kelse 20 Kenz 21 Moula 13 Taylo	a Banks a Gray ry Marshall a Salgues	9		0-2	1-1	4	4	8	3	7	1	1	2	3	24
os Myke 20 Kelse 20 Kenz 21 Moula 13 Taylo	a Gray ny Marshall a Salgues	9		0-0	0-0	0	0	0	2	0	1	1	1	0	7
20 Kelse 00 Kenz 01 Mouli 13 Taylo	ry Marshall a Salgues		3-5	0-1	0-0	1	2	3	3	6	2	2	0	0	22
00 Kenz 01 Moula 13 Taylo	a Salgues		6-13	2-5	2-2	1	4	5	2	16	1	3	0	- 4	34
on Moula na Taylo		9	4-10	2-5	0-0	0	0	0	1	10	3	1	0	0	24
13 Taylo	wna Johnson Sid		0-5	0-5	0-0	0	1	- 1	1	0	1	1	0	0	12
			2-5	0-3	0-0	0	- 4	- 4	2	- 4	0	3	0	1	24
	r Mason		1-5	0-2	2-2	1	1	2	1	- 4	1	0	1	0	24
	Huston		1-5	0-0	0-0	2	1	3	1	2	0	3	0	0	17
	een Chang		0-1	0-0	0-0	0	0	0	0	0	0	0	0	0	2
	ee Roby		2-3	0-0	0-0	2	1	3	0	- 4	0	0	0	0	10
Team	(					2	2	- 4				1			
Total	ڈ		22-66	4-23	5-5	13	20	33	16	53	10	16	4	8	200
tat - FG %:		6-13	46.2%	3rd: 2-15	13.2%	481			2.9%	Game	× 22-	66	23.2%		Deadba
SFG %:	2-5 40.0%	1-3	22.2%	1-10	10.0%		0.5		0.0%		- 64		17.4%	F	lebouri 0
Notre Da	me 76 • 7-12, 2-5 A	CC	Total	3-Ptr		Del									
-														- 1	
Playe				FG-FGA			Def			TP	Α		Blk	St	Min
	Brunelle	. f	11-18	3-5	0-0	1	3	- 4	1	25	0	3	0	2	36
	/la Vaughn	c	7-8	0-0	2-2	4	4	8	4	16	3	4	1	0	24
	n Gilbert	9	5-14	0-0	2-3	0	4	4	0	12	7	1	0	2	33
	sniezek	9	0-1	0-0	0-0	0	7	7	1	0	8	3	0	1	36
	nee Walker	9	6-11	4-5	5-6	3	4	7	2	21	2	2	0	1	38
	n Cole		1-4	0-0	0-0	0	4	- 4	2	2	3	1	0	1	23
	aret Murdock		0-0	0-0	0-0	0	0	0	0	0	0	0	0	0	2
	erine Murdock		0-2	0-0	0-0	1	0	- 1	0	0	0	0	0	0	2
20 Nicol	e Benz		0-0	0-0	0-0	0	1	- 1	0	0	0	0	0	0	2
			0-2	0-0	0-0	1	1	2	0	ol	0	1	1	0	2
	elle Cosgrove														
40 Kathi	een Keyes		0-0	0-0	0-0	Ó	1	1	ŏ	ŏ	ŏ	0	ò	0	2
40 Kathi Team	een Keyes 1		0-0		0-0	0	1	1 3	õ	0	õ	1		-	2
40 Kathi	een Keyes 1			0-0 7-10		Ó	1	1					0	0	_
40 Kathi Team Total	een Keyes 1 5 7-19 43,8% 2m	4-11	0-0 30-60	7-10	0-0 9-11 75.0%	0	1 2 31 747	1 3 42	0	0 76	23	1 16	2	7	200 Deadba
40 Kathi Team Totai	een Keyes 1 5	4-11 2-3 2-2	0-0 30-60	7-10	0-0 9-11	0 1 11	1 2 31	1 3 42	0	0 76	0 23	16	2	7	200 Deadba
40 Kathi Team Total 141 - FG % 3FG % FT %	een Keyes 5 7-16 43.8% 2nd 24 520% 2nd 00 0.0%	2-3 2-2	0-0 30-60 36.4% 66.7% 100.0%	7-10 and: 12-16 0-0	0-0 9-11	0 1 11	1 2 31	1 3 42	10	0 76	0 23 × 20- 7-	16	2	7	200 Deadba lebourn 1
40 Kathi Team Total 1st - FG %: 3FG %: FT %: Officials: Ka	een Keyes 1 5 7-16 43.8% 2nd 24 50.0%	2-3 2-2 ato,Den	0-0 30-60 36.4% 66.7% 100.0%	7-10 and: 12-16 0-0	0-0 9-11	0 1 11	1 2 31	1 3 42	10	0 76	0 23 × 20- 7-	16	2	7	200 Deadba
40 Kathi Team Total 141 - FG %: 3FG %: FT %: Officials: Kat Fechnical fo	een Keyes 5 7-16 43.8% 2nd 2-4 52.0% 0-0 0.0% 6-0 0.0% 7-16 43.8% 1-0 0.0% 1-0	2-3 2-2 ato,Den	0-0 30-60 36.4% 66.7% 100.0%	7-10 and: 12-16 0-0	0-0 9-11	0 1 11	1 2 31	1 3 42	10	0 76	0 23 × 20- 7-	16	2	7	200 Deadba
40 Kathi Team Total 1st - FG %: 3FG %: FT %: Officials: Ka	een Keyes 5 7-15 43.8% 2nd 2-4 52.0% 0-0 20% 5e Lukanich,Karen Pres ufs: Miami-None. Notre 8059	2-3 2-2 ato,Den	0-0 30-60 36.4% 66.7% 100.0%	7-10 3rd: 12-16 0-0 0-1	0-0 9-11	0 1 11	1 2 31 7-47 2-0 7-4	1 3 42	0 10 12% 02% 7.5%	0 76 Gam	0 23 * 30- 7-: 9-	16	2 50.0% 70.0% 81.8%	7	200 Deadba
40 Kathi Team Total 141 - FG %: 3FG %: FT %: Officials: Kat Technical to Attendance:	een Keyes 5 7-15 43.8% 2nd 2-4 52.0% 0-0 20% 5e Lukanich,Karen Pres ufs: Miami-None. Notre 8059	2-3 2-2 ato, Den Dame-I	0-0 30-60 36-75 100.0% ise Brooks None.	7-10 3rd: 12-16 0-0 0-1	0-0 9-11 75.0% 0.0%	0 1 11	1 2 31	1 3 42	0 10 125 255	0 76 Gam	23	16	2 50.0% 81.8% Fa	7	200 Deadba

Last FG - UM 4th-02:00, ND 4th-01:42. Largest lead - UM by 3 1st-09:00, ND by 25 4th-04:13. UM led for 01:39. ND led for 38:44. Game was tied for 01:37.

Miami 61 - 11-9 3-6 ACC

# 2019-20 SEASON

#### GAME NINET EN

#### Miami vs. Clemson Jan. 23, 2020 || Coral Gables, Fla.

and Rubinson         5-10         0-3         0-3         5         1         6         1	
and matrix Backingon         i         5-10         0-30         0-30         0-10         5-11         6-10         5-10         5-10         1-10 <td></td>	
44         Kois Tomoton         i         3-13         0-0         1         4         4         6         0         7         1	3d Min
$\begin{array}{c c c c c c c c c c c c c c c c c c c $	0 32
$ \begin{array}{c c c c c c c c c c c c c c c c c c c $	0 27
$ \begin{array}{ c c c c c c c c c c c c c c c c c c c$	3 30
Style Bischedoc         Col         O <tho< th="">         O         O</tho<>	0 21
220 Discuss Methelini         1-3         0-0         1-1         1         0         1         1         1         0         0         1         1         1         0         0         1         1         1         0         0         1         1         1         1         0         0         1<	1 39
$ \begin{array}{c c c c c c c c c c c c c c c c c c c $	0 1
31         Share Reference         1-2         0-0         4-5         0         2         1         0         0         1         0         0         1         0         0         0         1         0	0 7
Note Observed         3-3         0-0         1-2         1-4         5-4         7         0-1         0         0         1         1           Total Bernett         6-1         0-0         0         1         0         0         1         1         0         0         1         1           Total Bernett         6-1         0-0         0         1         1         0         0         1         1         0         0         1         1         0         0         1         1         0         0         1         1         0         0         1         1         0         0         1         1         0         0         1         1         0         0         1         1         0         0         1         1         0         0         1         1         0         0         1         1         0         0         1         0         0         1         1         0         0         1         0         0         1         1         1         1         1         1         1         1         1         1         1         1         1         1         1	0 3
$ \begin{array}{c c c c c c c c c c c c c c c c c c c $	0 21
Team         1         2         1         7         4         1         1           Totals         22-59         25-10         13-19         22-49         24-11         15-10         31         86           WTS: 14         Bry         16-10         15-10         25-20         15-10         31         86         86         30         87         87         31         86         86         30         87         87         31         86         86         30         87         87         31         86         86         87         31         86         87         30         86         87         30         86         86         30         87         76         31         86         86         30         87         76         31         86         86         30         16         30         86         12	0 13
Total         2-59         5-10         13-19         12         22         47         16         41         15         33         35           WITS 14         16	0 6
Bit He all         Bit He	
IPA         64         IPA         14         RA         15         RA         15         RA         16         RA         16         RA           Manne (FL) 64         11.1.3.5.40C         Tatal         3-Pre         Rebornds         Rebornds <td>4 200</td>	4 200
$\begin{array}{c c c c c c c c c c c c c c c c c c c $	Deadball
Mami (PL) 84 - 114.35 ACC         Total         3-Proper         Rebords           #         Proper         FOEGA (FEAGA (FEA) (Art Det Tel)         PF         A TO Bits           0         Destiny Hudino         1         24         0         3         1         1         A TO Bits           0         Destiny Hudino         1         24         0         0         3         1         1         2         2         3         2         1         1         1         2         2         3         2         1         0         2         1         0         2         1         2         0         3         1         2         2         2         3         4         2         6         4         1         2         0         1         1         1         2         0         0         1         1         1         2         0	Rebound
Total         3-Pr         Reboxeds           m         Pager         FG60 (2004) FF170, AUT of pr         TP         A TO BB 1           m         Delative fraction         2.6         0.3         5.6         1         6.7         3         9.2         1.2           m         Delative fraction         2.6         0.3         5.6         1         6.7         3         9.2         1.2           m         Delative fraction         2.6         0.3         1.6         7         4.9         2.1         2.0           m         Description         0.2         0.1         1.1         1.1         1.6         2.1         0.0           More Scature         6.1-1         2.7         6.6         0.1         1         1.2         2.0         0.0         0.0         1.0         1.2         2.0         0.0	3
m page         ForeAd(r5r24A) FTR1 (0 m bet 7e)         FT         A TO BAS           a Destry Hutdow         1 24 0         5 4         0.0         5 4         0 2         1 2         2           areastry Hutdow         1 24 0         0.0         5 4         0.0         5 4         0.0         2         1 2         2         1 2         2         2         1 4         2         2         1 4         2         2         2         3 4         2         2         2         3         4         2         2         2         3         4         4         2         2         3         3         4         2         2         3         3         4         2         2         3         3         4         3         4         2         2         3         3         4         3         3         4         3         2         2         3         3         4         4         2         2         3         3         3         4         2         2         3         3         4         3         3         3         3         3         3         3         3         3         3         3         3	
Desire Plancin         r         24         0.3         56         1         0         7         3         9         1         2         1           Telamina Jakoba         i         54         0.3         56         1         0         7         3         9         2         1         2         1         2         1         2         1         2         1         2         1         2         1         2         1         2         1         3         1         1         0         1         1         1         1         1         2         2         1         3         1         1         1         1         2         2         0         0         1         1         1         1         2         2         0         0         0         1	
Image: Section of the sectio	3d Min
se Ends Bunks         9         1-77         0-2         0-1         1         3         4         4         2         6         0         1         1         0         16         6         1         0         3         6         1         0         16         1         0         16         6         1         0         16         6         1         0         16         6         1         0         16         1         0         16         6         1         0         16         1         0         16         6         1         0         0         0         1         1         1         0         0         0         1         1         0	1 25
Images Gary         et -13         2-7         6-8         0         1         1         0	1 21
Size Kelsov Mustralat         8-12         5-54         1.5         0         1         1         2         2         2         0         0         1         1         1         2         2         2         0         0         1         1         1         2         2         2         0         0         0         1         0         0         0         1         0	2 27
Sterztz Skigues         1-2         1-1         0-0         0         0         1         1         0         0         0         1         1         0         0         0         0         1         1         0         0         0         0         0         1         1         0         0         0         0         0         1         1         0         0         0         0         1         1         0	3 34
mtodigena_bhrean Sid         0-4         0-3         0-0         0         1         1         0 </td <td>2 35</td>	2 35
13:         Taylor Mason         0.3         0.2         0.2         0.0         0	0 10
$ \begin{array}{c ccccccccccccccccccccccccccccccccccc$	0 12
44         Sydnee Roby         0-0         0-0         0-0         0-0         0         0         2         0	0 10
Team         6         2         8         1           Totals         24-61         8-27         12-18         14         7         31         18         68         18         10         4           Usr-DN:         5-19         32/5         2xc. 9-11         81.85         0-16         32/9         4t:         415         32/5         Game 344         32/3	0 21
Totals         24-61         8-27         12-18         14         17         31         18         68         18         10         4           tet-FG.tc:         5-19         262%         2nci:         6-16         37.5%         4h:         4-15         26.7%         Game:         24-61         32.3%	0 5
1et-FG/%: 5-19 262% 2m2: 9-11 81.8% 2m2: 6-16 27.5% 48: 4-15 26.7% Game: 24-61 29.2%	9 200
	9 200
	Deadball
2FG %: 2-11 182% 2-3 667% 3-6 37.5% 1-5 20.0% 8-27 29.8% FT %: 2-2 193.0% 4-6 667% 5-7 71.4% 1-3 23.2% 12-18 66.7%	Rebound 3
Officials: Maggie Tiernan, Billy Smith, Eric Brewton Tachricali Toula: Clerator-None. Mami (FL)-None. Atandance: 1316	
2019-20 Women's Basketball. Round: 0. Clemson vs Miami (FL). Played at Watsco	
Score by periods 1st 2nd 3rd 4th Total In Off 2nd Fast	
Ctorreson 9 15 18 22 64 Points Paint T/O Chance Break	
Miami (FL) 14 24 20 10 68 UM 28 20 8 9	Bench 16

Score tied - 4 times. Lead changed - 3 times.

Last FG - Clem 4th-01:19, UM 4th-00:52. Largest lead - Clem by 3 1st-05:56, UM by 22 3rd-01:54. Clem led for 01:54. UM led for 33:00. Game was tied for 05:06.

#### GAME T Miami at #14/14 Florida State Jan. 26, 2020 || Tallahassee, Fla.

Mia	ami 61 • 11-9, 3-6 ACC														
			Total	3-Ptr			boun								
"	Player		FG-FGA	FG-FGA	FT-FTA	Off	Def	Tot	PF	TP	Α	TO	Blk	St	Min
03	Destiny Harden	f.	2-7	0-2	0-0	1	5	6	4	4	2	1	0	1	26
21	Brianna Jackson	1	5-10	0-1	2-4	0	5	5	4	12	0	1	5	1	32
04	Endia Banks	9	4-8	0-1	2-3	0	0	0	0	10	- 4	0	0	1	37
05	Mykea Gray	9	4-15	1-7	3-5	1	3	- 4	3	12	3	- 4	0	6	34
20	Kelsey Marshall	9	8-18	5-11	0-2	1	1	2	5	21	3	1	0	1	31
00	Kenza Salgues		0-1	0-1	0-0	0	0	0	0	0	0	0	0	0	8
01	Moulayna Johnson Sid		0-2	0-2	0-0	0	2	2	2	0	0	2	0	0	8
12	Jacaira Allen		0-0	0-0	0-0	2	0	2	3	0	0	1	0	0	7
13	Taylor Mason		0-0	0-0	0-0	0	1	1	2	0	0	0	0	0	4
15	Jamir Huston		1-3	0-0	0-0	0	0	0	2	2	0	0	0	0	12
44	Sydnee Roby		0-1	0-0	0-0	0	0	0	2	0	0	0	0	0	1
	Team					4	1	5							
	Totals		24-65	6-25	7-14	9	18	27	27	61	12	10	5	10	200
1	et-FG/%: 4-15 26.7% 2nd: 6		37.5%	3nt: 7-15	46.75	40			6.0%	Gam	e 24		35.9%		Deadball
		2-7 2-4	28.6%	1-0	23.2%		1-7		4.2%		6- 7-		24.0%	F	Rebounds
				1.4											5
#14	4 Florida St. 79 • 17-3, 6-3 A	ACC	;												
			Total	3-Ptr			boun								
	Player		FG-FGA	FG-FGA	FT-FTA	Off	Def	Tot	PF	TP	A	то	Blk	St	Min
15	Kiah Gillespie	f	8-9	1-2	1-1	2	8	10	1	18	2	8	0	1	37
10	Kourtney Weber	9	2-4	1-3	2-2	1	1	2	2	7	2	1	0	1	21
12	Nicki Ekhomu	9	5-11	2-5	7-8	0	1	1	3	19	4	1	0	1	36
13	Nausia Woolfolk	9	5-10	1-3	4-6	1	4	5	1	15	5	2	0	0	33
24	Mo. Jones	9	1-1	0-0	0-0	0	6	6	2	2	0	2	1	1	15
01	River Baldwin		1-3	0-0	3-6	0	2	2	3	5	2	0	0	0	19
02	Sammie Puisis		2-6	2-6	0-0	0	1	1	2	6	0	0	0	0	19
32	Valencia Myers		0-1	0-0	7-8	0	4	4	2	7	2	3	1	0	20
	Team					2	6	8							
	Totals		24-45	7-19	24-31	6	33	39	16	79	17	17	2	4	200
1	et - FG %: 6-15 40.0% 2nd	6-9	6675	and: 6-11	54.55	40	6-10		0.0%	Gam	e 24	45	53.2%		Deadball
		4-6 5-10	66.7% 60.0%	1-2	50.0%		0-1 (F-11		0.0%		7-		26.8% 77.4%	F	Rebounds
					100.0%		8-11		2.0		- 20	an	//.4%		4,1
	ials: John Capolino,Pualani Spurio			ette											
	nnical fouls: Miami-None. #14 Flori ndance: 4569	ida S	itNone.												
NUM!	idance. 4009														
		st	2nd 3rd		Total				_in	0		2nd	, Fr		
Mia		10	16 16		61		Point	3	Paint 26	12		Chano 5		uak -	Bench 2
\$14	Florida St. 1	18	22 19	20	79		FS		18	12		2	- 3		18
	FG - UM 4th-00:50, FS 4th-00:31. est lead - UM None, FS by 18 3td-07:1	0								core tie ad che					
-	the second country of the advert										a iyeu		-		

Last FG - UM 4th-00:50, FS 4th-00:31. Largest lead - UM None, FS by 18 3rd-07:19. UM led for 00:00. FS led for 35:42. Game was tied for 04:18.

## GAME TWENTY-ONE

Miami vs. Georgia Tech Jan. 30, 2020 || Coral Gables, Fla.

14 13 13 13 13 13 14 14 12	Player Anne Francoise Diouf Lorela Cubaj Lotta-Maj Lahtinen Francesca Pan	:	FG-FGA 1-2	FG-FGA				Tot	PE	TP		TO	Blk	St	Min
13 51 53 51 53 51 51 53 51 51 51 51 51 51 51 51 51 51 51 51 51	Lorela Cubaj Lotta-Maj Lahtinen														
13 13 11	Lotta-Maj Lahtinen			0-0	0-0	2	3	5	1	2	0	0	0	0	16
13 11 12			3-8	1-2	0-0	0	7	7	4	7	1	3	0	0	35
11		9	0-7	0-3	0-0	0	0	0	1	0	3	5	0	0	26
12		9	3-15	1-10	3-3	1	6	7	4	10	5	5	0	2	40
	Kierra Fletcher	9	4-13	0-1	2-3	- 4	4	8	1	10	3	2	0	2	44
10	Jasmine Carson		5-14	2-4	0-0	1	2	3	1	12	0	5	0	1	27
	Nerea Hermosa		4-7	0-0	0-0	6	2	8	5	8	1	3	1	0	37
	Team					5	4	9		_					
	Totals		20-66	4-20	5-6	19	28	47	17	49	13	23	1	5	225
141	- FG %: 5-18 27.8% 2nd	8-19	42.1%	3rd: 2-13		40			7.2%	Gam	e: 20-		20.2%		Deadball
	3FG %: 2-5 40.0% FT %: 2-2 100.0%	2-5	40.0%	0-4	0.0%		2-0		0.0%		44		20.0%	F	lebound
		0-0	00%	0-0	0.0%		2.3		6.7%			•	83.3%		1
Miar	mi 54 · 12-9, 4-6ACC														
			Total	3-Ptr			bound								
٠	Player		FG-FGA	FG-FGA	FT-FTA	Off	Def	Tot	PF	TP	Α	TO	Blk	St	Min
13	Destiny Harden	f	3-7	1-2	0-0	0	5	5	2	7	1	2	2	2	36
	Brianna Jackson	1	0-2	0-0	2-2	0	5	5	2	2	0	2	3	0	18
14	Endia Banks	9	2-9	0-2	5-6	1	6	7	0	9	2	3	0	1	42
15	Mykea Gray	9	4-15	1-5	7-8	0	2	2	1	16	2	3	0	5	35
	Kelsey Marshall	9	3-10	1-5	0-0	0	4	- 4	2	7	3	2	0	1	33
10	Kenza Salgues		0-0	0-0	0-0	0	0	0	0	0	0	2	0	0	4
11	Moulayna Johnson Sid		0-0	0-0	0-0	0	0	0	0	0	0	1	0	0	3
12	Jacaira Allen		0-0	0-0	0-0	0	0	0	0	0	0	0	0	0	1
13	Taylor Mason		1-1	0-0	3-4	0	0	0	0	5	1	1	0	0	12
	Jamir Huston		4-8	0-0	0-2	6	4	10	2	8	3	2	0	3	35
12	Yasmeen Chang		0-0	0-0	0-0	0	0	0	0	0	0	0	0	0	3
14	Sydnee Roby		0-0	0-0	0-0	0	0	0	1	0	0	0	0	0	3
	Team					2	1	3				1			
	Totals		17-52	3-14	17-22	9	27	36	10	54	12	19	5	12	225
	- FG %: 2-10 20.0% 2nd	0.11	18.2%	341 5.13	10.5%		6.15		0.0%	Gam	w 17.		22.7%		Dearthall
	3FG %: 0-2 0.0%	0.0	0.0%	24	50.0%	-	1-4	- 2	5.0%	CARE	- 2-	54	21.4%		labound
	FT %: 2-3 66.7%	2-2	100.0%	2-3	66.7%		2-4	2	5.0%		17-	-22	77.2%		3
	als: Mark Hardcastle, Angelica I			ky											
	nical fouls: Georgia Tech-None dance: 847	Marr	i-None.												
	dance. Off														
Bcor	e by periods	1st	2nd Sro		OT Tot				In	0		2nd	E		
	gia Tech	14	18 4		5 49		Points		Paint 24	1		Chano 15	B B N		Bench 20
har	4	8	6 14	16	10 54	- 1	UM		22	13		6	÷		13
_	G - GT OT-03:49. UM OT-01:12.									core tie					

#### TWENTY-TWO GAME

Miami at Virginia Tech Feb. 2, 2020 || Blacksburg, Va.

	imi (FL) 45 · 12-10,4-1														
			Total	3-Ptr			ound								
	Player		FG-FGA	FG-FGA	FT-FTA	Off	Def	Tot	PF	TP	А	то	Blk	St	Min
03	Destiny Harden	1	4-8	3-4	2-6	4	1	5	4	13	0	2	0	1	26
21	Brianna Jackson	1	1-4	0-0	2-4	5	4	9	2	4	1	1	2	0	22
04	Endia Banks	9	1-6	0-1	0-0	0	3	3	1	2	1	4	0	0	28
05	Mykea Grav		0-9	0-5	0-0	1	1	2	3	0	1	1	0	2	19
20	Kelsey Marshall	9	0-4	0-3	0-0	0	1	1	2	0	0	2	0	0	10
00	Kenza Salgues		1-3	1-3	0-0	ō	1	1	ō	3	ō	1	ō	ō	12
12	Jacaira Allen		0-2	0-0	1-2	1	1	2	2	- 1	0	2	0	2	10
13	Taylor Mason		2-14	2.7	2.2	1	ò	1	2	8	2	4	ō	0	28
15	Jamir Huston		1-5	0-0	1-2	3	4	7	1	3	2	3	ō	4	21
22	Yasmeen Chang		0-2	0-0	0-0	ő	2	2	2	ō	3	ő	ō	o	11
44	Sydnee Roby		4-4	0-0	3-7	3	1	4	4	11	ō	1	ō	õ	13
	Team					4	1	5			-		-	-	
-	Totals		14-61	6-23	11-23	22	20	42	23	45	10	21	2	9	200
	d - FG %: 2-16 18.8%	2nd: 2-12	23.1%	and: 1-12		- 40:	7-00		15.0%	Game	. 14-		23.0%		Deadba
	3FG %: 2-5 40.0%	24	50.0%	0.7	0.0%	405	2.7	- 1	9.0%	Califie	6-0	2	25.1%		lebourn
	FT %: 0-2 0.0%	0-0	0.0%	4-0	50.0%		7-13	-	3.8%		11-	23	47.8%		8,1
Virg	ginia Tech 69 · 16-5,6	5-4 ACC													
			Total	3-Ptr			ound	İs							
	Player		FG-FGA	FG-FGA	FT-FTA	Off	Def	Tot	PF	TP	А	то	Blk	St	Min
21	Lydia Rivers	1	2-4	0-0	1-2	3	4	7	3	5	1	2	0	0	18
	Elizabeth Kitley		3-4												17
33		c		0-0	2-2	3	3	6	5	8	0	5	0	0	
	Aisha Sheopard		3-4 4-10	1-3	2-2	3	3	6	5	8 14	2	5	0	0	36
33 02 04		9													
02	Aisha Sheppard	9	4-10	1-3	5-7	3	1	4	1	14	2	2	0	3	36
02 04 05	Aisha Sheppard Dara Mabrey	9	4-10 4-11	1-3 3-7	5-7 0-0	3	1 3	4	1	14 11	2 1	2 5	0	3	36 33
02 04 05 00	Aisha Sheppard Dara Mabrey Taja Cole	9	4-10 4-11 1-7	1-3 3-7 0-2	5-7 0-0 6-6	3 1 0	1 3 1	441	1 0 3	14 11 8	2 1 9	2 5 3	0	3 3 1	36 33 30
02 04	Aisha Sheppard Dara Mabrey Taja Cole Trinity Baptiste Chloe Brooks	9	4-10 4-11 1-7 5-8	1-3 3-7 0-2 2-3	5-7 0-0 6-6 5-6	3 1 0 0	1 3 1 8	4 4 1 8	1 0 3 3	14 11 8 17	2 1 9 0	2 5 3 2	0 0 0	3 3 1	36 33 30 24
02 04 05 00 03	Aisha Sheppard Dara Mabrey Taja Cole Trinity Baptiste	9	4-10 4-11 1-7 5-8 1-1	1-3 3-7 0-2 2-3 1-1	5-7 0-0 6-6 5-6 0-0	3 1 0 0	1 3 1 8 0	4 4 1 8 0	1 0 3 3 0	14 11 8 17 3	2 1 9 0	2 5 3 2 0	00000	3 1 1 0	36 33 30 24 2
02 04 05 00 03 15	Aisha Sheppard Dara Mabrey Taja Cole Trinity Baptiste Chloe Brooks Makayla Ennis Cayla King	9	4-10 4-11 1-7 5-8 1-1 0-0	1-3 3-7 0-2 2-3 1-1 0-0	5-7 0-0 6-6 5-6 0-0 0-0	3 1 0 0 0	1 3 1 8 0 0	4 4 1 8 0 0	1 0 3 0 1	14 11 8 17 3 0	2 1 9 0 0	2 5 3 2 0 0		3 1 1 0	36 33 30 24 2 4
02 04 05 00 03 15 22	Aisha Sheppard Dara Mabrey Taja Cole Trinity Baptiste Chloe Brooks Makayla Ennis	9	4-10 4-11 1-7 5-8 1-1 0-0 1-4	1-3 3-7 0-2 2-3 1-1 0-0 1-4	5-7 0-0 6-6 5-6 0-0 0-0 0-0	3 1 0 0 0 0 0	1 3 1 8 0 0 0	4 4 1 8 0 0 0	1 3 3 0 1 2	14 11 8 17 3 0 3	2 1 9 0 0 0 0	2 5 3 2 0 0	000000	3 1 1 0 0	36 33 30 24 2 4 15
02 04 05 00 03 15 22	Aisha Sheppard Dara Mabrey Taja Cole Trinity Baptiste Chloe Brooks Makayla Ennis Cayla King Alex Obouh Fegue	9	4-10 4-11 1-7 5-8 1-1 0-0 1-4	1-3 3-7 0-2 2-3 1-1 0-0 1-4	5-7 0-0 6-6 5-6 0-0 0-0 0-0	3 1 0 0 0 0 0	1 3 1 8 0 0 0 4	44180004	1 3 3 0 1 2	14 11 8 17 3 0 3	2 1 9 0 0 0 0	2 5 3 2 0 0	000000	3 1 1 0 0	36 33 30 24 2 4 15
02 04 05 00 03 15 22 40	Aisha Sheppard Dara Mabrey Taja Cole Trinity Baptiste Chloe Brooks Makayla Ennis Cayla King Alex Obouh Fegue Team Totals	999	4-10 4-11 1-7 5-8 1-1 0-0 1-4 0-2 21-51	1-3 3-7 0-2 2-3 1-1 0-0 1-4 0-0 8-20	5-7 0-0 6-6 5-6 0-0 0-0 0-0 0-0 0-0 19-23	3 1 0 0 0 0 0 0 0 0 10	1 3 1 8 0 0 0 4 4 28	4 4 1 8 0 0 0 4 4 38	1 0 3 0 1 2 2 20	14 11 8 17 3 0 3 0 69	2 9 0 0 0 0 0 13	2 5 2 0 0 1 20	00000002	3 1 1 0 0 2	36 33 30 24 2 4 15 21 200
02 04 05 00 03 15 22 40	Aisha Sheppard Dara Mabrey Taja Cole Trinity Baptiste Chice Brooks Makayte Ennis Cayla King Alex Obouh Fegue Team Totals	9 9 9 2nd: 2-15 2-7	4-10 4-11 1-7 5-8 1-1 0-0 1-4 0-2 21-51 1335	1-3 3-7 0-2 2-3 1-1 0-0 1-4 0-0 8-20 art 0-13 24	5-7 0-0 6-6 5-6 0-0 0-0 0-0 0-0 0-0 19-23	3 1 0 0 0 0 0 0 0 0 10	1 3 1 8 0 0 4 4 28 5-11 27	4 4 1 8 0 0 0 4 4 38	1 0 3 0 1 2 2 20	14 11 8 17 3 0 3 0 69	2 9 0 0 0 0 13	2 5 2 0 0 1 20	00000002	3 1 1 0 0 2 10	36 33 30 24 2 4 15 21 200
02 04 05 00 03 15 22 40	Aisha Sheppard Dara Mabrey Taja Cole Trinity Baptiste Chice Brooks Makayla Ennis Cayla King Alex Obouh Fegue Team Totals	9 9 9 2nd: 2-15 2-7 4-6	4-10 4-11 1-7 5-8 1-1 0-0 1-4 0-2 21-51 120% 68.7%	1-3 3-7 0-2 2-3 1-1 0-0 1-4 0-0 8-20 8-20	5-7 0-0 6-6 5-6 0-0 0-0 0-0 0-0 0-0 19-23	3 1 0 0 0 0 0 0 0 0 10	1 3 1 8 0 0 0 4 4 28 511	4 4 1 8 0 0 0 4 4 38	1 0 3 0 1 2 2 20	14 11 8 17 3 0 3 0 69	2 9 0 0 0 0 0 13	2 5 2 0 0 1 20	00000002	3 1 1 0 0 2 10	36 33 30 24 2 4 15 21 200
02 04 05 00 03 15 22 40	Aisha Sheppard Dara Mabrey Taja Cole Trinity Baptiste Chloe Brooks Makayle Ennis Cayla Kinq Alex Obouh Fegue Team Totals	9 9 9 2nd: 2-15 2-7 4-6 3allien,Rod	4-10 4-11 1-7 5-8 1-1 0-0 1-4 0-2 21-51 13.0% 66.7% Creech	1-3 3-7 0-2 2-3 1-1 0-0 1-4 0-0 8-20 8-20 8-20	5-7 0-0 6-6 5-6 0-0 0-0 0-0 0-0 0-0 19-23	3 1 0 0 0 0 0 0 0 0 10	1 3 1 8 0 0 4 4 28 5-11 27	4 4 1 8 0 0 0 4 4 38	1 0 3 0 1 2 2 20	14 11 8 17 3 0 3 0 69	2 9 0 0 0 0 13	2 5 2 0 0 1 20	00000002	3 1 1 0 0 2 10	36 33 30 24 2 4 15 21 200
02 04 05 00 03 15 22 40 16 Diffici Tech	Aisha Sheppard Dara Mabrey Taja Cole Trinity Baptiste Chice Brooks Makayla Ennis Cayla King Alex Obouh Fegue Team Totals # FGS: 6-13 500% 3FG % 0.2 60% 3FG % 0.2 60% art to 10 000% art t	9 9 9 2nd: 2-15 2-7 4-6 3allien,Rod	4-10 4-11 1-7 5-8 1-1 0-0 1-4 0-2 21-51 13.0% 66.7% Creech	1-3 3-7 0-2 2-3 1-1 0-0 1-4 0-0 8-20 8-20 8-20	5-7 0-0 6-6 5-6 0-0 0-0 0-0 0-0 0-0 19-23	3 1 0 0 0 0 0 0 0 0 10	1 3 1 8 0 0 4 4 28 5-11 27	4 4 1 8 0 0 0 4 4 38	1 0 3 0 1 2 2 20	14 11 8 17 3 0 3 0 69	2 9 0 0 0 0 13	2 5 2 0 0 1 20	00000002	3 1 1 0 0 2 10	36 33 30 24 2 4 15 21 200
02 04 05 00 03 15 22 40 15 15 22 40	Aisha Sheppard Dara Mabrey Taja Cole Trinity Baptiste Chloe Brooks Makayle Ennis Cayla Kinq Alex Obouh Fegue Team Totals	9 9 9 9 9 87 46 3allien,Rod	4-10 4-11 1-7 5-8 1-1 0-0 1-4 0-2 21-51 122% 2255 2255 Creech drginia Te	1-3 3-7 0-2 2-3 1-1 0-0 1-4 0-0 8-20 8-20 201 8-13 44 46	5-7 0-0 6-6 5-6 0-0 0-0 0-0 0-0 0-0 19-23 61.55 72.05 80.05	3 1 0 0 0 0 0 0 0 0 0 0 0 0 0 0 0 0 0 0	1 3 1 8 0 0 4 4 28 5-11 27	4 4 1 8 0 0 0 4 4 38	1 0 3 0 1 2 2 20	14 11 8 17 3 0 3 0 69	2 9 0 0 0 0 13	2 5 2 0 0 1 20	00000002	3 1 1 0 0 2 10	36 33 30 24 2 4 15 21 200
02 04 05 00 03 15 22 40 5 7 7 7 7 7 7 7 7 7 7 7 7 7 7 7 7 7 7	Aisha Sheppard Dara Mabrey Taja Cole Tinih Raptiste Chice Brooks Makayla Ernis Cayla King Alex Obouh Fegue Team Totals 175 - 62 - 600 177 - 52 - 600 ala: Kate Lukanich, Autes C Mate Lukanich, Autes C	9 9 9 9 9 9 9 9 9 9 9 9 9 9 9 9 9 9 9	4-10 4-11 1-7 5-8 1-1 0-0 1-4 0-2 21-51 133% 282% 682% Creech Arginia Te iami (FL) v	1-3 3-7 0-2 2-3 1-1 0-0 1-4 0-0 8-20 art 8-13 3-4 4-6 ch-None. a Virginia 1	5-7 0-0 6-6 5-6 0-0 0-0 0-0 0-0 19-23 ************************************	3 1 0 0 0 0 0 0 0 0 0 0 0 0 0 0 0 0 0 0	1 3 1 8 0 0 4 4 28 5-11 27	4 4 1 8 0 0 0 4 4 38	1 0 3 0 1 2 2 20 55%	14 11 8 17 3 0 3 0 69 69	2 1 9 0 0 0 0 0 0 13	2 5 3 2 0 0 0 1 20 51 20 51 20	0 0 0 0 0 0 0 0 0 0 0 0 0 0 0 0 0 0 0	3 1 1 0 0 2 10	36 33 30 24 2 4 15 21 200
02 04 05 00 03 15 22 40 1s 1s 22 40 0ffici Tech Atter 2019 <b>Sco</b>	Aisha Sheppard Dara Mabrey Taja Cole Trinity Baptiste Chice Brooks Makaya Ennis Cayla King Alex Obouh Fegue Team Totals "75% 2000 "75% 2000 "75% 2000 alex Cole Lakarch Ade of dance 1629 "20 Women's Basketbat Sete Darb Market	9 9 9 2nd: 2-15 27 47 33allien, Rod nir Huston. Round: 0. M	4-10 4-11 1-7 5-8 1-1 0-0 1-4 0-2 21-51 1325 6675 Creech drginia Te iami (FL) v 2nd 3re	1-3 3-7 0-2 2-3 1-1 0-0 1-4 0-0 8-20 8-20 arc: 8-13 4-5 ch-None. s Virginia 1 4th	5-7 0-0 8-6 5-6 0-0 0-0 0-0 0-0 19-23 41.5% 35.0	3 1 0 0 0 0 0 0 0 0 0 0 0 0 0 0 0 0 0 0	1 3 1 8 0 0 4 4 28 5-11 27	4 4 1 8 0 0 0 4 4 38 38	1 0 3 0 1 2 2 20	14 11 8 17 3 0 3 0 69	2 9 0 0 0 0 0 13	2 5 3 2 0 0 0 1 20 51 20 51 20 20 20	0 0 0 0 0 0 0 0 0 0 0 0 0 0 0 0 0 0 0	3 3 1 1 0 0 0 2 10 F	36 33 30 24 2 4 15 21 200 0eedba labourc 3,1
02 04 05 00 03 15 22 40 15 15 22 40 15 15 22 40 15 15 22 40 0 15 15 22 40 0 15 15 22 40 0 15 15 22 40 0 15 15 22 40 15 15 15 15 15 15 15 15 15 15 15 15 15	Aisha Sheppard Dara Mabrey Taja Cole Tinih Raptiste Chice Brooks Makayla Ernis Cayla King Alex Obouh Fegue Team Totals 175 - 62 - 600 177 - 52 - 600 ala: Kate Lukanich, Autes C Mate Lukanich, Autes C	9 9 9 9 9 9 9 9 9 9 9 9 9 9 9 9 9 9 9	4-10 4-11 1-7 5-8 1-1 0-0 1-4 0-2 21-51 133% 282% 682% Creech Arginia Te iami (FL) v	1-3 3-7 0-2 2-3 1-1 0-0 1-4 0-0 8-20 art 8-13 3-4 4-6 ch-None. a Virginia 1 44b	5-7 0-0 6-6 5-6 0-0 0-0 0-0 0-0 19-23 ************************************	3 1 0 0 0 0 0 0 0 0 0 0 0 0 0 0 0 0 0 0	1 3 1 8 0 0 0 4 4 28 5-11 3-7 9-10	4 4 1 8 0 0 0 4 4 38 38	1 0 3 0 1 2 2 20 55% 55% 55% 55%	14 11 8 17 3 0 3 0 69 Game	2 9 0 0 0 0 0 0 13	2 5 3 2 0 0 0 1 20 51 20 51 20	0 0 0 0 0 0 0 0 0 0 0 0 0 0 0 0 0 0 0	3 3 1 1 0 0 0 2 10 1 5 1 1 1 1 1 1 1 1 1 1 1 1 1 1 1 1	36 33 30 24 2 4 15 21 200 Deatha

Last FG - UM 4th-01:55, VT 4th-01:22. Largest lead - UM by 2 2nd-04:02, VT by 27 4th-08:07. UM led for 01:38. VT led for 37:17. Game was tied for 01:05.

GAME TWENTY-THREE
Miami vs. Duke
Feb. 9, 2020    Coral Gables, Fla.

3-4 1-2 6-7 1-1 0-0 0-0 0-0 0-0 0-0 0-0 0-0 0-0

3rd: 4-14 28.0% 1-7 14.2% 5-7 71.4%

T-FTA Off Def Tot

3 1 0 1 0 0 1 1 0 0 0 0 0 0 4 1 2 9 6 1 0 0 1 4 0 0 722106111400 3 2 1 2 1 1 1 0 2 1 0 0 002200001000

0 2 2

48: 8-13 61.5% 1-2 50.0% 0-0 0.0%

TP

74 21

4b: 4-17 23.5% Game 19-55 54.5% Deadball 2-4 25.0% 7-20 20.4% Rebounds 2-5 40.0% 10-15 66.7% 1

In OH 2nd Faat Points Paint T/O Chance Break Bench Duke 24 19 2 13 20 UM 20 11 2 15 2

Score tied - 1 time. Lead changed - 1 time

A TO BIK

18

5 9 200

Game: 27-54 50.0% Deadball 8-00 40.0% Rebounds 12-16 75.0% 2.1

28 1

8 200

10232010000

 Total
 3-Ptr

 FG-FGA
 FG-FGA

 4-7
 0-0

 1-2
 0-0

 7-10
 1-2

 3-10
 1-8

 4-10
 2-5

 1-2
 0-1

 0-3
 0-1

 0-1
 0-0

 1-1
 1-1

 6-8
 3-4

 0-0
 0-0

27-54 8,20 12,16

> Total 3-Pt

 Int FG %:
 5-12
 41.7%
 2nd:
 5-13
 38.5%
 3nd:
 5-13
 38.5%

 3FG %:
 5-15
 320.5%
 1-5
 320.5%
 3-5
 60.0%

 3FG %:
 5-3
 300.5%
 1-6
 200.5%
 3-6
 60.0%

 3FG %:
 3-3
 300.0%
 4-6
 80.0%
 1-2
 50.0%

PT:s: 33 930% 46 805% 12 550% 2 Officies Kwinh Diad Carlar Found Luids Gonzalez Technical Ioufs: Duke-None. Mami (FL)-None. Allandaroc: 1455 2019-20 Women's Baskeball. Round: 0. Duke vs Miami (FL). Played at Watsco Cen 
 1st
 2nd
 3rd
 4th
 Total

 21
 22
 14
 17
 74

 14
 15
 14
 12
 55

#### **GAME TWENT** Y-FOUR Miami at Virginia

#### Feb. 13, 2020 || Charlottesville, Va.

		To		3-Ptr			boun								
	Player	FG-F	GA	FG-FGA	FT-FTA	Off	Def	Tot		TP	Α	TO	Blk	St	Min
03		1 2-		0-1	1-1	0	4	4	5	5	0	3	0	0	15
21		1 0-		0-0	0-0	0	5	5	1	0	0	1	1	3	28
04		g 1-		0-0	2-2	0	2	2	4	4	3	3	0	2	28
05		g 5-'		4-10	0-0	0	2	2	2	14	4	8	0	1	30
20		9 7-1		7-14	4-5	0	3	3	5	25	4	3	1	1	39
00	Kenza Salgues	2-		2-3	0-0	0	1	1	0	6	1	0	0	0	13
01	Moulayna Johnson Sid	1-		0-1	1-1	0	2	2	0	3	0	0	0	0	13
12	Jacaira Allen	2-		0-0	0-0	0	0	0	1	4	1	1	0	0	5
15	Jamir Huston	0-		0-0	0-0	0	0	0	2	0	1	2	1	0	13
44	Sydnee Roby	1-	3	0-0	1-4	1	3	4	2	3	0	1	1	0	12
	Team		_			3	1	4		_		2		_	
	Totals	21-	49	13-29	9-13	4	23	27	22	64	14	24	4	7	200
10	tt-FG.%: 8-14 57.1% 2nd: 6-5			3rd: 4-9	44.4%	40			5.0%	Gam	e: 25		42.9%		Deadb
	3FG %: 4-9 44.4% 5-1 FT %: 5-5 100.0% 0-3			3-5 1-1	60.0% 100.0%		1-5		0.0%		13		44.0%		Rebour 5
								Tot	PE	TP	A				
		To		3-Ptr	FT-FTA		boun					то	Blk	St	
	Player														Min
	Corolo Millor	2	7												
01		2-		0-0	1-2	1	4	5	4	5	2	2	0	0	26
01	Dominique Toussaint	7.	12	0-0	1-2	1					2				26 35
01 04	Dominique Toussaint Jocelyn Willoughby	7.	12	0-0 1-1	1-2 1-2	1 0	4	5	4	5 16	2 1	2 3	0	0	21 33 33
01 04 13	Dominique Toussaint Jocelyn Willoughby Lisa Jablonowski	7.	12 11 5	0-0 1-1 1-1	1-2 1-2 10-10	1 0 1	4 2 5	5 2 6	4 2 2	5 16 25	2 1 2	2 3 3	0	0 0 2	21 33 33 23
01 04 13 14	Dominique Toussaint Jocelyn Willoughby Lisa Jablonowski	7.	12 11 5 4	0-0 1-1 1-1 0-0	1-2 1-2 10-10 4-4	1 0 1 3	4 2 5	5264	4 2 2 4	5 16 25 8	2 1 2 0	2 3 3 0	0 0 0	0 0 2 1	21 33 33 21 14
01 04 13 14 23	Dominique Toussaint Jocelyn Willoughby Lisa Jablonowski Amandine Toi	7. 7. 2. 0.	12 11 5 4 2	0-0 1-1 1-1 0-0 0-2	1-2 1-2 10-10 4-4 0-0	1 0 1 3 0	4 2 5 1 0	52640	4 2 4 0	5 16 25 8 0	2 1 2 0	2 3 3 0 2	0 0 1	0 2 1 0	26 35 33 27 14
01 04 13 14 23 05	Dominique Toussaint Jocelyn Willoughby Lisa Jablonowski Amandine Toi Tihana Stojsavljevic	7- 7- 2- 0- 0-	12 11 5 4 2 8	0-0 1-1 1-1 0-0 0-2 0-0	1-2 1-2 10-10 4-4 0-0 0-0	1 0 1 3 0 0	4 2 5 1 0 0	526400	4 2 4 0	5 16 25 8 0	2 1 2 0 0	2 3 0 2 0	0 0 1 1 0	0 0 2 1 0 0 0	26 35 33 27 14 3 23
01 04 13 14 23 05 10	Dominique Toussaint Jocelyn Willoughby Lisa Jablonowski Amandine Toi Tihana Stojsavljevic Shemera Williams	7- 7- 2- 8 2- 0- 0- 3-	12 11 5 4 2 8 0	0-0 1-1 1-1 0-0 0-2 0-0 1-3	1-2 1-2 10-10 4-4 0-0 0-0 4-4	1 0 1 3 0 0 0	4 2 5 1 0 2	526400208	4 2 4 0 1 3	5 16 25 8 0 0 11	2 1 2 0 0 0	2 3 0 2 0 3	0 0 1 1 0	0 2 1 0 0	26
01 04 13 14 23 05 10 12	Dominique Toussaint Jocelyn Willoughby Lisa Jablonowski Amandine Toi Tihana Stojsavljevic Shemera Williams Meg Jefferson	7- 7- 2- 0- 3- 0- 3-	12 5 4 2 8 0 4	0-0 1-1 1-1 0-0 0-2 0-0 1-3 0-0	1-2 1-2 10-10 4-4 0-0 0-0 4-4 0-0	1 0 1 3 0 0 0 0	4 2 5 1 0 2 0	52640020	4 2 4 0 1 3 0	5 16 25 8 0 11 0	2 1 2 0 0 0 1	2 3 0 2 0 3 1	0 0 1 1 0 1 0	0 2 1 0 0 1	21 33 31 21 14 31 21 31 31 31 31 31 31 31 31 31 31 31 31 31
01 04 13 14 23 05 10 12 15	Dominique Toussaint Jocehn Willoughby Liss Jablonowski Amandine Toi Tihana Stojsawljevic Shemera Williams Meg Jefferson Kylie Kornegay-Lucas Dani Lawson Team	9 7. 9 7. 9 2. 9 0. 3 0. 3 0. 1. 0	12 5 4 2 8 0 4 2	0-0 1-1 1-1 0-0 0-2 0-0 1-3 0-0 0-1 0-0	1-2 1-2 10-10 4-4 0-0 0-0 4-4 0-0 2-2 0-0	1 0 1 3 0 0 0 0 1 0 4	4 2 5 1 0 2 0 7 0 2	52640020806	4 2 4 0 1 3 0	5 16 25 8 0 11 0 4 0	2 1 2 0 0 0 1 3	2 3 0 2 0 3 1 2 0 1	0 0 1 1 0 1 0 1	0 2 1 0 1 1 4 0	26 35 33 27 14 3 23 23 8 23 8
01 04 13 14 23 05 10 12 15	Dominique Toussaint Jocehyn Willoughby Lisa Jablonowski Amandine Toi Tihana Stojsavljevic Shemera Williams Meg Jetferson Kylie Kornegay-Lucas Dani Lawson	7	12 5 4 2 8 0 4 2	0-0 1-1 1-1 0-0 0-2 0-0 1-3 0-0 0-1	1-2 1-2 10-10 4-4 0-0 0-0 4-4 0-0 2-2	1 0 1 3 0 0 0 0 0 1 0	4 2 5 1 0 2 0 7 0	5264002080	4 2 4 0 1 3 0	5 16 25 8 0 0 11 4	2 1 2 0 0 0 1 3	2 3 0 2 0 3 1 2 0	0 0 1 1 0 1 0 1	0 2 1 0 1 1 4	20 33 21 21 21 21 21 21 21 21 21 21 21 21 21
01 04 13 14 23 05 10 12 15 21	Dominique Toussaint Jocehn Willoughby Liss Jablonowski Amandine Toi Tihana Stojsawljevic Shemera Williams Meg Jefferson Kylie Kornegay-Lucas Dani Lawson Team	8 7 8 7 8 0- 0- 3- 0- 1- 0- 22- 22-	12 5 4 2 8 0 4 2 55	0-0 1-1 1-1 0-0 0-2 0-0 1-3 0-0 0-1 0-0	1-2 1-2 10-10 4-4 0-0 0-0 4-4 0-0 2-2 0-0	1 0 1 3 0 0 0 0 1 0 4	4 2 5 1 0 2 0 7 0 2 3	5 2 6 4 0 2 0 8 0 6 33	4 2 4 0 1 3 0 1 0	5 16 25 8 0 0 11 0 4 0 69	2 1 2 0 0 0 1 0 3 0	2 3 0 2 0 3 1 2 0 1 17	0 0 1 1 0 1 0 1 0	0 2 1 0 0 1 1 4 0 9	20 33 21 21 21 21 21 21 21 21 21 21 21 21 21
01 04 13 14 23 05 10 12 15 21	Dominique Toussaint Joceyn Wiloughby Liss Jablonowski Amandine Toi Tihana Stojsavljevic Shemera Williams Meg Jefferson Kylie Kornegay-Lucas Dani Lawson Team Totals Prota 44 200 201 41	7	12 11 5 4 2 8 0 4 2 55	0-0 1-1 1-1 0-0 0-2 0-0 1-3 0-0 0-1 0-0 0-1 0-0 3-8 3-8 3-8	1-2 1-2 10-10 4-4 0-0 0-0 4-4 0-0 2-2 0-0 22-24 430 500	1 0 1 3 0 0 0 0 0 1 0 4 10	4 2 5 1 0 2 0 7 0 2 3 2 3 2 3 2 3 3 3 3 3 3 3 3 3 3 3 3 3	52640020806333	4 2 4 0 1 3 0 1 0 1 7	5 16 25 8 0 0 11 0 4 0 69	2 1 2 0 0 0 1 0 3 0 9 * 22	2 3 0 2 0 3 1 2 0 1 17	0 0 1 1 0 1 0 1 0 4 0 0 4	0 2 1 0 0 1 1 4 0	2) 33 22 1- 22 20 20 0eadt
01 04 13 14 23 05 10 12 15 21	Dominique Toussaint           Joceyn Willoughby           Lisa Jablonowski           Amandine Toi           Tihana Stojsavljevic           Shemera Williams           Meg Jefferson           Kylie Kornegay-Lucas           Dani Lawson           Team           Totals           arGs: +13         325           Trix +23         325	7	12 11 5 4 2 8 0 4 2 5 5 5 5 5 5 5 5 5 5	0-0 1-1 1-1 0-0 0-2 0-0 1-3 0-0 0-1 0-0 3-8 3et 7-46	1-2 1-2 10-10 4-4 0-0 0-0 4-4 0-0 2-2 0-0 22-24 430 500	1 0 1 3 0 0 0 0 0 1 0 4 10	4 2 5 1 0 2 0 7 0 2 23 745	52640020806333	4 2 4 0 1 3 0 1 0 1 7	5 16 25 8 0 0 11 0 4 0 69	2 1 2 0 0 0 1 0 3 0 9 8 22	2 3 0 2 0 3 1 2 0 1 17	0 0 1 1 0 1 0 1 0 4	0 2 1 0 0 1 1 4 0	20 31 32 14 21 21 21 21 21 21 21 20 20
01 04 13 14 23 05 10 12 15 21	Dominique Toussaint Joceyn Wiloughby Liss Jablonowski Amardine Toi Tihana Stojsavljevic Shemera Williams Meg Jefferson Kylle Kornegay-Lucas Dani Lawson Teäm Totals	7	12 11 5 4 2 8 0 4 2 55 5 5 5 5 5	0-0 1-1 1-1 0-0 0-2 0-0 1-3 0-0 0-1 0-0 3-8 ant 7-16 00 10-10 0-1 0-0	1-2 1-2 10-10 4-4 0-0 0-0 4-4 0-0 2-2 0-0 22-24 430 500	1 0 1 3 0 0 0 0 0 1 0 4 10	4 2 5 1 0 2 0 7 0 2 3 2 3 2 3 2 3 3 3 3 3 3 3 3 3 3 3 3 3	52640020806333	4 2 4 0 1 3 0 1 0 1 7	5 16 25 8 0 0 11 0 4 0 69	2 1 2 0 0 0 1 0 3 0 9 * 22	2 3 0 2 0 3 1 2 0 1 17	0 0 1 1 0 1 0 1 0 4 0 0 4	0 2 1 0 0 1 1 4 0	20 31 32 14 21 14 1 14 1 14 1 14 14 1 14 1 14 1 14 14
01 04 13 14 23 05 10 12 15 21 15 21	Dominique Toussaint           Joceyn Willoughby           Lisa Jablonowski           Amandine Toi           Tihana Stojsavljevic           Shemera Williams           Meg Jefferson           Kylie Kornegay-Lucas           Dani Lawson           Team           Totals           arGs: +13         325           Trix +23         325	7	12 11 5 4 2 8 0 4 2 55 5 5 5 5 5	0-0 1-1 1-1 0-0 0-2 0-0 1-3 0-0 0-1 0-0 3-8 ant 7-16 00 10-10 0-1 0-0	1-2 1-2 10-10 4-4 0-0 0-0 4-4 0-0 2-2 0-0 22-24 430 500	1 0 1 3 0 0 0 0 0 1 0 4 10	4 2 5 1 0 2 0 7 0 2 3 2 3 2 3 2 3 3 3 3 3 3 3 3 3 3 3 3 3	52640020806333	4 2 4 0 1 3 0 1 0 1 7	5 16 25 8 0 0 11 0 4 0 69	2 1 2 0 0 0 1 0 3 0 9 * 22	2 3 0 2 0 3 1 2 0 1 17	0 0 1 1 0 1 0 1 0 4 0 0 4	0 2 1 0 0 1 1 4 0	20 31 32 14 21 14 1 14 1 14 1 14 14 1 14 1 14 1 14 14
01 04 13 14 23 05 10 12 15 21 15 21 0ffici Tech Atter	Dominique Toussaint Jocohn Willoughby Lisa Jabionovski Amandine Tol Thana Sidjaavljevic Shemera Williams Meg Jablerson Meg Jablerson Meg Jablerson Meg Jablerson Team Team Team teat Jable Safet Ages Levis, Eric Totals un Jos 4 Jablerson Ages Levis, Eric roto Jabler Jablerson Hence 285	9 7-9 9 7-9 9 0- 0- 3- 0- 1- 0- 1- 0- 22- 1 20- 1 40- 2 br>40- 2 40- 2 40- 2 40- 2 40- 2 40- 2 40- 2 40- 2 40- 2 40- 2 40- 2 40- 2 40- 2 40- 2 40- 2 40- 40- 40- 40- 40- 40- 40- 40- 40- 40-	12 11 5 4 2 8 0 4 2 55 55 55 None	0-0 1-1 1-1 0-0 0-2 0-0 1-3 0-0 0-1 0-0 3-8 3-8 3-8 3-8	1-2 1-2 10-10 4-4 0-0 2-2 0-0 22-24 43.8% 0.0%	1 0 1 3 0 0 0 0 0 1 0 4 10	4 2 5 1 0 2 0 7 0 2 3 2 3 2 3 2 3 3 3 3 3 3 3 3 3 3 3 3 3	52640020806333	4 2 4 0 1 3 0 1 0 1 0 1 7 7	5 16 25 8 0 0 11 0 4 0 89 69	2 1 2 0 0 1 0 3 0 9 * 22 20	23302 02031201 17	0 0 1 1 0 1 0 1 0 1 0 1 0 1 0 1 0 1 0 1	0 0 2 1 0 0 0 1 1 4 0 9	20 31 32 14 21 14 1 14 1 14 1 14 14 1 14 1 14 1 14 14
01 04 13 14 23 05 10 12 15 21 15 21 0ffici Tech Atter	Dominique Toussaint           Jocchyn Willoughty           Lisa Jabionowski           Amandre Tol           Thana Sitylawijfwick           Mog Jelferson           Kyle Kornegsy-Lucas           Dani Lawson           Team           Totals           1*75-143         250, 244, 245, 245, 245, 245, 245, 245, 245	7	12 11 5 4 2 8 0 4 2 55 5 5 5 5 5	0-0 1-1 1-1 0-0 0-2 0-0 1-3 0-0 0-1 0-0 3-8 3-8 3-8 3-8 3-8 3-8 3-8 3-8	1-2 1-2 10-10 4-4 0-0 0-0 4-4 0-0 2-2 0-0 22-24 4305	1 0 1 3 0 0 0 0 0 1 0 4 10	4 2 5 1 0 2 0 7 0 2 3 2 3 2 3 2 3 3 3 3 3 3 3 3 3 3 3 3 3	5264002080633	4 2 4 0 1 3 0 1 0 1 7	5 16 25 8 0 0 11 0 4 0 69	2120001030 9 9 20 320 # 0000	2 3 0 2 0 3 1 2 0 1 17	0 0 1 1 0 1 0 1 0 1 0 1 0 1 0 1 0 1 0 1	0 2 1 0 0 1 1 4 0 9 9	20 31 32 14 21 14 1 14 1 14 1 14 14 1 14 1 14 1 14 1 14 1 14 1 14 1 14 1 14 1 14 1 14 1 14 1 14 1

	ginia 69 • 11-14, 6-8 A												
			Total	3-Ptr			boun						
"	Player		FG-FGA	FG-FGA	FT-FTA	Off	Def	Tot	PF	TP	Α	TO	BI
01	Carole Miller	9	2-7	0-0	1-2	1	4	5	4	5	2	2	0
04	Dominique Toussaint	9	7-12	1-1	1-2	0	2	2	2	16	1	3	0
13	Jocelyn Willoughby	9	7-11	1-1	10-10	1	5	6	2	25	2	3	0
14	Lisa Jablonowski	9	2-5	0-0	4-4	3	1	4	4	8	0	0	1
23	Amandine Toi	9	0-4	0-2	0-0	0	0	0	0	0	0	2	1
05	Tihana Stoisavlievic		0-2	0-0	0-0	0	0	0	1	ol	0	0	0
10	Shemera Williams		3-8	1-3	4-4	0	2	2	3	11	1	3	1
12	Meg Jefferson		0-0	0-0	0-0	0	0	0	0	0	0	1	0
15	Kylie Kornegay-Lucas		1-4	0-1	2-2	1	7	8	1	4	3	2	1
21	Dani Lawson		0-2	0-0	0-0	0	0	0	0	0	0	0	0
	Team					4	2	6				1	
_	Totals		22-55	3-8	22-24	10	23	33	17	69	9	17	4
1		2nd: 4-13	20.8%	3rd: 7-16	43.0%	40			0.0%	Game			40.0
	3FG %: 1-3 23.3% ET %: 3-3 66.2%	0-3	0.0%	0-0	0.0%		2-2		0.0%		3-		37.5
	ials: Jules Gallien, Angela Lo Inical fouls: Miami-Kelsey M	wis,Eric B	rewton		100.01		~		~~~			-	
	ndance: 2351												
	re by periods		2nd 3rd		Total				le.	01		201	

		17			64	Points UM	Paint 12	T/O 16	Chance	Break 10	
	11	13	24	21	69	UVA	32	26	12	22	
23, UVA 4th-01:27. 22 2nd-05:27, UVA (A last for 01:46, Ga	by 64								0 times. ed - 1 time		

Largest lead - UM by 22 2nd-05:27, UVA by 6 4th-00:31. UM led for 37:10. UVA led for 01:46. Game was tied for 01:0-

2019-20 SEASON

Duke 74 • 13-10,7-5 ACC

es

 Int - FG %:
 0-14
 57.1%
 2nd:
 7-13
 53.0%

 3FG %:
 3-4
 75.0%
 3-7
 42.9%

 FT %:
 3-2
 903.0%
 5-7
 71.4%

Miami (FL) 55 · 12-11,4-8 ACC

Player
 Player
 Destiny Harden
 Briann Jackson
 Endia Banks
 Mokea Gray
 Keleye Marshall
 Kerza Salgues
 Moulayna Johnson Sid
 Taylor Mason
 Jamir Huston
 Sydnee Roby
 Team
 Totals

Score by periods

Duke Miami (FL)

"

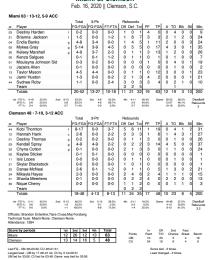
\_

Player Leaonna Odom O. Akinbode-Jam Jade Williams Haley Gorecki Kyra Lambert Jaida Patrick Miela Goodchild Jada Claude Azana Baines Mikayla Boykin Uchenna Nwoke Emily Schubert Team Totals

Last FG - Duke 4th-01:42, UM 4th-01:11. Langest lead - Duke by 22 4th-01:42, UM by 2 1st-08:23. Duke led for 36:36. UM led for 00:39. Game was tied for 02:16

#### GAME TWENTY-FIVE

Miami at Clemson



#### E TWENTY-SIX G

Miami vs. #10 NC State Feb. 20, 2020 || Coral Gables, Fla.

#10	0 NC State 50 · 23-3, 12-3	ACC													
			Total	3-Ptr			boun								
	Player		FG-FGA	FG-FGA	FT-FTA	Off	Def	Tot	PF	TP	Α	TO	Blk	St	Min
25	Kayla Jones	f	1-8	0-1	0-0	2	8	10	1	2	5	4	0	0	31
33	Elissa Cunane	c	4-12	0-3	7-10	1	6	7	2	15	2	4	1	0	32
01	Aislinn Konig	9	3-8	0-4	1-2	2	2	4	0	7	3	1	0	2	38
03	Kai Crutchfield	9	0-5	0-3	0-0	2	3	5	1	0	2	2	1	0	21
11	Jakia Brown-Turner	9	7-11	4-6	0-0	2	4	6	3	18	1	3	1	2	29
02	Kaila Ealey		0-2	0-1	0-0	2	1	3	1	0	1	2	0	0	14
05	Jada Boyd		3-5	0-0	0-1	0	5	5	3	6	0	2	0	0	20
23	Grace Hunter		1-2	0-0	0-0	0	0	0	0	2	0	1	0	0	7
41	Camile Hobby		0-2	0-1	0-0	0	1	1	1	0	0	1	0	0	8
	Team					2	2	- 4							
	Totals		19-55	4-19	8-13	13	32	45	12	50	14	20	3	4	200
		5-13	38.5%	312 413	20.8%	481	7-15		6.7%	Gam	e: 19	65	34.5%		Deadball
	3FG %: 3-8 37.5% ET %: 3-8 900.0%	0-3	0.0%	1-5	20.0%		0-0		0.0%		4		21.1%	F	Rebound
		1.4		14	20.0%										3
Mia	ami 48 · 13-13, 5-10 ACC														
			Total	3-Ptr			boun								
**	Player			FG-FGA			Def			TP		TO	Blk	St	
03	Destiny Harden	- f	5-11	3-7	2-2	2	5	7	0	15	1	1	0	1	25
21	Brianna Jackson	- f	3-5	0-0	0-0	0	7	7	3	6	0	- 4	3	4	31
04	Endia Banks	9	0-9	0-3	2-4	1	5	6	0	2	5	1	1	1	36
05	Mykea Gray	9	4-14	1-5	2-2	0	3	3	4	11	3	3	0	3	31
20	Kelsey Marshall	9	2-9	2-6	1-2	0	2	2	1	7	3	1	0	1	28
01	Moulayna Johnson Sid		2-2	2-2	0-0	3	0	3	1	6	0	1	0	0	10
13	Taylor Mason		0-4	0-2	1-2	1	2	3	3	1	0	0	0	1	25
15	Jamir Huston		0-0	0-0	0-0	0	0	0	2	0	0	0	0	0	10
44	Sydnee Roby		0-1	0-0	0-0	0	0	0	1	0	0	1	0	0	4
	Team					1	1	2		_		1			
	Totals		16-55	8-25	8-12	8	25	33	15	48	12	13	4	11	200
	st-FG%: 4-15 26.7% 2nd:	4-14	19.4%	341 6.15	40.0%	40.	0.11		0.0%	Gam			29.1%		Dearthal
	3FG %: 3-8 37.5% ET %: 0-0 0.0%	2-6	33.3%	2-6	33.2%		1-5		10.0%		- D-	25	22.0%	F	Rebound
					50.0%		4-4	- 10	0.0%			12	00.7%		з
	ials: Mark Resch, Thomas Dana														
	nnical fouls: #10 NC State-None. ndance: 1402	Miam	⊩мукеа Gr	ray.											
	idente. 1904														
									le.	0		2nd	F.		
	re by periods	1at	2nd 3rd		Total										
	NC State	1st 11	2nd 3rd 11 10 11 17	) 18	50 48		Point NCSI	*	Paint 22	TJ	0 0	2nd Chano		uk	Bench

Score tied - 5 times. Lead changed - 5 times.

Y-EIGHT

Last FG - NCSU 4th-00.02, UM 4th-00.22. Largest lead - NCSU by 5 2nd-07.02, UM by 8 2nd-02:37. NCSU last for 14:18 UM last for 21.04. Gama was fast for 04:18.

#10 NC Plate E0 - 22 2 12 2 ACC

#### WEN<sup>1</sup> GAME -SEVEN

#### Miami at Boston College

			L 00 0	000 11 0	hasta	4 1.00	Ma								
		re	b. 23, 2	020    0	nestnu	IT HIII	i, ma:	SS.							
Mia	ami (FL) 64 · 13-14,5-1	1 ACC													
			Total	3-Ptr			ounds								
	Player		FG-FGA	FG-FGA	FT-FTA	Off	Def T	ot PF	TP	A TO	Blk	St	Min		
03	Destiny Harden	1	1-5	0-0	2-4	4		6 3	4	0 2	0	0	16		
21	Brianna Jackson	. f	2-6	0-0	0-0	2		6 4	4	0 1	0	0	10		
04	Endia Banks	9	2-7	1-3	1-2	1		5 3	6	3 4	1	0	35		
	os         Mykea Gray         g         2-6         0-2         0-0         1         2         3         2         4         2         5         0         1         29           zo         Kelsey Marshall         g         4-12         3-9         2-2         0         2         2         2         13         2         3         0         2         2           oo         Kenzs Salques         1-1         1-1         0-0         0         1         0         0         0         0         7														
	oo         Kenza Salgues         1-1         1-1         0-0         0         1         1         0         3         0         0         0         7           o1         Moulayna Johnson Sid         0-1         0-0         0-0         1         1         2         3         0         0         0         0         8														
	13 Taylor Mason 4-8 2-4 5-7 0 1 1 3 15 0 1 1 1 24														
	13 Taylor Mason 4-8 2-4 5-7 0 1 1 3 15 0 1 1 1 24 15 Jamir Huston 0-0 0-0 0-2 0 4 4 4 0 0 2 0 1 11														
	15         Jamir Huston         0-0         0-0         0-2         0         4         4         0         0         2         0         1         11           32         Beatrice Mompremier         4-8         0-0         7-8         0         6         6         4         15         0         3         0         0         17														
	32         Beatrice Mompremier         4-8         0-0         7-8         0         6         6         4         15         0         3         0         0         17           44         Sydnee Roby         0-0         0-0         0-0         0         1         1         3         0         0         1         0         6														
44 Sydnee Roby 0-0 0-0 0-0 0 1 1 3 0 0 1 0 0 6 Team															
_															
	Totais 20-54 7-19 17-25 12 29 41 31 64 7 22 2 5 200														
1et-FG11: 4-17 23.5% 2nd: 5-12 41.7% 2nd: 6-14 42.9% 4th: 5-11 45.5% Game: 20-54 37.0% Deadball 3FG11: 24 33.2% 1-4 35.5% 3-6 55.0% 1-3 32.5% 7-19 34.1% Rebounds															
Bo	ston College 75 · 17-1	0,10-6 A	cc												
			Total	3-Ptr		Reb	ounds								
	Player		FG-FGA	FG-FGA	FT-FTA	Off	Def To	ot PF	TP	A TO	Blk	St	Min		
05	Georgia Pineau	f (	8-15	0-0	4-4	6		8 4	20	4 1	0	1	29		
11	Emma Guy	1	6-13	0-0	5-8	3		4 4	17	1 2	0	1	25		
04	Taylor Ortlepp	9	0-3	0-3	0-0	1		4 2	0	0 1	0	0	17		
10	Makayla Dickens	9	1-8	0-5	6-6	1		6 4	8	5 3	0	0	34		
14	Marnelle Garraud	8	1-9 2-9	0-6	1-2	1		6 0 5 1	3	1 3	0	1	38		
01	Cameron Swartz			1-5	2-2	1		5 1 2 3	7	3 2	1	3	28		
03	Jaelyn Batts Tavlor Soule		1-2 6-7	0-0	4-7	1		5 5	16	1 0	0	0	15		
13	Milan Bolden-Morris		0-0	0-0	4-7	0			0	0 0	0	0	15		
31	Sydney Lowery		0-0	0-0	0-0	0		0 0	ő	0 0	ő	ŏ	1		
32	Clara Ford		0-0	0-0	0-0	ŏ		1 0	ŏ	0 0	ő	0	i.		
	Team		00			1		3	ĭ	0 0		Ŭ			
_	Totals		25-67	1-19	24-32	16	28 4	4 23	75	15 13	1	6	200		
	#-FG%: 5-16 21.2%	2nd: 5-19	26.25	341 7.46	41.05		8-16	50.0%		25-67	17.3%		learthall		
	3FG %: 0-4 0.0%	0.5	0.0%	0.5	0.0%	401	1-5	20.0%	Calama	1-19	5.2%		abounda		
	FT %: 0-1 0.0%	7-9	77.8%	8-12	66.7%		9-10	90.0%		24-32	75.0%		5		
Offic	ials: Angel Stanton, Talisa G	Breen, Mark	Hardcastk	2											
	nnical fouls: Miami (FL)-Non ndance: 1356	e. Boston (	College-Nor	10.											
	-20 Women's Basketball. F	ound: 0. Br	ston Colle	oe vs Mier	ni (FL), Pla	ved at									
-			_												
	re by periods	1st	2nd 3rd		Total		Points	In Paint	Ot		Fat Bre		Barch		
	mi (FL)	10	17 20	26	64 75		UM	20	12	6	5		33		
Bos	ton College	10	1/ 22	120	10		BC	42	28	16	2		27		

Score tied - 6 times. Lead changed - 7 times.

Last FG - UM 4th-00:51, BC 4th-02:47. Largest lead - UM by 6 1st-06:55, BC by 14 4th-00:59. UM led for 10:45, BC led for 25:00. Game was tied for 04:15.

#### Miami at Wake Forest Feb. 27, 2020 || Winston-Salem, N.C.

GAME TWEN1

			Total	3-Ptr		Rebounds						
	Player		FG-FG/	FG-FGA	FT-FTA	Off Def T	ot PF	TP J	а то	Blk	St	Min
03	Destiny Harden	1	2-4	0-0	0-0	0 3	3 2	4 :	32	0	0	19
21	Brianna Jackson	1	6-10	0.0	0-1	3 3	6 2	12 1	0 1	1	0	18
04	Endia Banks	9	3-5	1.2	0-0	1 4	5 1	7 1	5 3	0	2	30
05	Mykea Gray	9	2-4	1-1	3-4	0 1	1 0	8 .	4 1	0	2	24
20	Kelsey Marshall		6-12	6-11	0-0	1 1	2 2	18	1 3	0	0	34
00	Kenza Salques		0-0	0-0	0-0	0 0	0 0	0 1	0 0	0	0	1
01	Moulayna Johnson Sid		0.2	0-0	0-0	0 1	1 0	0 :	3 0	0	0	18
13	Taylor Mason		3-10	0.3	1-4	1 3	4 2	7	2 0	0	1	25
15	Jamir Huston		0-0	0.0	0-0	0 0	0 0		0 1	0	1	6
22	Yasmeen Chang		0-0	0-0	0-0	0 0	0 0	0	0 0	ō	0	1
32	Beatrice Mompremier		8-10	0.0	7.9		10 2		0 3	0	2	23
44	Sydnee Roby		0-0	0.0	0-0	0 0	0 0	0	0 0	0	0	1
	Team		0.0	00	0.0	3 2	5	۳ i				
-	Totals	_	30-57	8-17	11-18		37 11	79 1	8 14	1	8	200
1	d - FG %: 9-13 69.2% 2nd 3FG %: 3-3 100.0%	25	357%	3rd: 10-10 1-0	3 62.5%	40: 6-14 2-5	42.9%	Game: 1	90-57 8-17	52.6%		Deadball
	FT %: 14 25.0%	20	005	55	100.0%	5-9	55.0%		8-1/ 11-18	47.1%		febound 5.1
wa	ke Forest 63 · 14-15, 7-1	1 ACI										
			Total	3-Ptr		Rebounds	÷					
	Player		FG-FG/	FG-FGA	FT-FTA	Off Def T	ot PF	TP /	A TO	Blk	St	Min
21	Baegyn Branch	1	0-0	0-0	0-0	0 0	0 0	0 1	0 0	0	0	2
44	Ona Udoh	1	3-5	0.0	0-0	1 0	1 2		1 0	1	ō	13
66	Gina Conti	9	1-6	1.3	0-0	0 0	0 2		2 1	0	ō	34
14	Alex Sharp	g	4-11	2.5	2.2	0 5	5 3		3 0	ŏ	1	36
32	Alexandria Scrugos	9	1-4	1.3	0.0	0 1	1 1		0 1	0	ò	10
00	Mava Banks		0.0	0-0	0-0	0 0	0 1		0 1	0	ŏ	3
01	Anaia Hoard		0-4	0.2	0-0	0 1	1 1		0 0	0	0	7
no -	Kaja Harrison		3.7	1.2	0-0	0 1	1 5		4 3	0	1	30
02	Mckenzie Maier		0.0	0.0	0-0	1 0	1 0		• •	0	ò	1
10	Filen Habne		0.0	0.0	0-0	1 0	1 0		0 0	0	0	1
11	baga Baga		7:15	1.3	4-4	4 4	8 0		3 3	1	3	38
20	Olivia Summiel		0.0	0-0	0-0	0 1	1 0		0 0	0	0	1
20	Christina Morra		6-8	0.0	1-1	1 2	3 3		0 1	1	0	24
23	Team		0.0	00		0 1	1 3	13	1		0	24
-	Totals	_	25-60	6-18	7.7		24 18	63 1		3	5	200
1	1-FG%: 7-19 35.8% 2nd 3EG%: 3.5 40.0%	2-3	69.2%	312 4-13	20.8%	40: 5-15	22.2%	Game: 2	25-60 6-18	41.7%		Deadball
	FT %: 0-0 0.0%	1-1	100.0%	2-2	100.0%	10	100.0%			100.0%		Rebound 1.1
	ials: Linda Miles, Jeffery Smith, Inical fouls: Miami-None, Wake											
	inical touis: Miami-None, Wake vfance: 833	rulest	-NUTR.									
~	1081108.000											
Sco	re by periods	1st	2nd 3r	d 4th	Total		In	Off	2nd	Ea	tet.	
Mia	ni	22	12 2	3 19	79	Points	Paint	T/O	Chano			Bench
14/10	e Forest	16	21 1		63	UM	38	14 12	10 12	2		30 39
11.0							20	14				

Largest lead - UM by 16 4th-03.25, WF by 8 2nd-00-42. UM led for 29.49, WF led for 08.11, Game was ted for 01.25.

## **GAME TWENTY-NINE**

Miami vs. Pittsburgh March 1, 2020 || Coral Gables, Fla.

Total 3-Ptr Rebounds																
	Player			FG-FGA	FG-FGA	ET-ETA	Off	Def '	Tot	PF	TP	А	то	Blk	St	Min
	Rita labokwe		1	0-3	0-0	0-0	2	4	6	5	0	2	2	3	0	21
	Davshanette Harris		9	7-15	2-4	6-9	1	4	5	3	22	1	4	0	1	29
	Emy Haylord		9	1-8	1-4	2-2	1	3	4	3	5	1	3	1	2	20
	Amber Brown		9	6-12	0-0	2-2	3	2	5	1	14	0	3	0	1	35
	Gabbie Green		9	1-11	1-8	1-2	1	0	-1	2	4	1	0	0	0	30
	Jahsyni Knight			0-1	0-0	0-0	2	4	6	0	0	2	1	0	1	18
	Ismini Prapa			1-3	1-2	0-0	0	2	2	1	3	2	3	0	0	21
	Cara Judkins			1-3	0-0	0-0	1	3	4	1	2	0	1	1	0	18
	Marcella Lamark			1-1	1-1	1-2	0	1	1	2	4	0	0	0	0	8
	Team						2	3	5							
	Totals			18-57	6-19	12-17	13	26	39	18	54	9	17	5	5	200
1	1-FG%: 2-14 14.2%	2nd:	5-14	35.7%	3rd: 5-12	41.75	481	6-17		5.2%	Game	c 18-	57	31.0%		leador
	3FG %: 1-6 16.7% FT %: 3-4 75.0%		2.5	40.0%	1-0	23.2%		2-5		0.0%		6-1 12-		21.6%	R	abours 1
iz	ımi 73 • 15-14, 7-11 A	сс		Total	3-Ptr			ound								
	Player				FG-FGA	FT-FTA		Def '	Tot	PF	TP	Α	TO	Blk	St	Min
	Destiny Harden		- f	1-3	0-2	0-1	2	2	4	1	2	1	1	1	1	16
	Beatrice Mompremier		- f	5-15	0-1	3-3	4		10	1	13	0	1	1	0	19
	Endia Banks		9	1-4	0-1	0-0	0	4	4	2	2	5	1	0	1	27
	Mykea Gray		9	5-12	4-7	5-6	0	3	3	1	19	4	2	0	2	26
	Taylor Mason		9	1-3	1-1	2-2	2	3	5	2	5	2	2	0	1	20
	Kenza Salgues			0-6	0-5	0-0	0	0	0	0	0	0	1	0	0	10
	Moulayna Johnson S	id		0-1	0-1	0-0	1	1	2	0	0	2	0	0	0	14
	Jamir Huston			0-1	0-0	0-2	2	2	4	0	0	0	0	0	0	10
	Kelsey Marshall			8-12	5-9	0-0	0	2	2	1	21	1	2	2	0	25
	Brianna Jackson			3-6	0-0	5-6	3	4	7	1	11	0	1	0	2	16
	Yasmeen Chang			0-4	0-0	0-0	0	1	1	3	0	0	0	0	0	10
	Sydnee Roby Team			0-1	0-0	0-0	0	2	07	3	0	0	0	2	1	7
	Totals	_		24-68	10-27	15-20	19		49	15	73	15	11	6	8	200
1	8-FG/% 5-17 23.4% 3FG/% 3-8 37.5% FT % 5-7 71.4%	2nd	7-16 3-9 2-4	43.8% 33.3% 50.0%	3nt 9-00 4-7 3-3	45.0% 57.1% 100.0%	40:	3-15 0-3 5-6		0.0%	Gam	x 24- 10- 15-	27	25.2% 27.0% 75.0%		Neadba Nebourn 4
	re by periods		1st	2nd 3rd		Total				In	0		2nd	E		
	burgh		8	13 15		54		Points UP		Paint 22	T.0		2	<ul> <li>Bn</li> <li>1</li> </ul>		Bench 9
2	ni		18	19 25	11	73		UM		26	23		ŝ	- 1		32
	FG - UP 4th-02-49, UM 4th-06										core tie					

## **GAME THIRTY**

Miami vs. Clemson March 4, 2020 || Greensboro, N.C.

	emson 71 · 8-22, 3-15 A		Total	3-Ptr		0.0									
	Player			FG-FGA	ET-ETA		Def		PF	TP		то	Blk	St	Min
05	Amari Robinson	1	5-9	2-5	4-4	0	3	3	4	16	2	3	Ō	1	29
44	Kobi Thornton	1	12-16	1-1	2.2	ō	7	7	1	27	2	1	ō	ò	35
12	Hannah Hank		2-5	0-0	0-0	1	ò	- 1	5	4	0	1	õ	ō	15
01	Destiny Thomas	9	1-3	0-1	0-0	0	2	2	ő	2	1	1	ō	ō	19
03	Kendall Sprav	9	3-7	3-6	0-0	ō	3	3	õ	9	4	2	õ	ō	37
22	Danae McNeal		0-1	0-0	0-0	ō	ō	ō	1	ō	ó	0	ő	ō	1
24	Mikavla Haves		0-2	0-1	0-0	1	1	2	3	ō	ō	2	õ	ō	8
31	Shania Meertens		1-4	0-1	3-5	0	4	- 4	1	5	2	5	ő	ō	27
32	Chyna Cotton		1-2	1-1	0-0	ō	ó	ó	ò	3	0	1	õ	ō	4
35	Nique Cherry		1-3	0-0	1-2	1	3	4	2	3	1	1	ō	ō	9
46	Tvlar Bennett		1-1	0-0	0-0	3	2	5	5	2	1	1	1	õ	16
	Team					1	3	4	-	-				-	
	Totals		27-53	7-16	10-13	7	28	35	22	71	13	18	1	1	200
1		d: 4-11	25.4%	3rd: 0-14	57.1% 50.0%	401			5.5%	Game	27	63	50.9%		Deadba
	3FG %: 3-5 60.0% FT %: 2-2 100.0%	1-5 3-5	20.0% 60.0%	1-2	50.0%		2-4		0.0%		7-	95 •12	43.8%	F	0.2
Mia	ami 56 • 15-15, 7-11 ACC	;	Total	3.Ptr											
	Player			FG-FGA	CT CTA			Tot	PF	TP	А	то	Blk	St	Min
03	Destiny Harden	1	2-7	0-2	1-3	4	4	8	4	5	3	4	0	2	23
32	Beatrice Mompremier		9-14	0-2	5-10	2	4	6	3	23	0	4	1	2	32
32 04	Endia Banks		3-6	2-4	0-0	2	6	8	1	8	1	ő	ò	0	31
04 05	Mykea Grav	9	3-13	1.7	2-2	0	1	1	2	9	6	0	0	0	33
20	Kelsev Marshall		1-10	1-9	0-0	0	÷	-il	1	3	3	2	0	2	32
20	Moulavna Johnson Sid	9	0-1	0-1	0-0	2	0	2	÷	ő	1	1	0	1	7
18	Taylor Mason		1-7	0-2	1-1	2	2	4	ò	3	÷	2	0	0	22
15	Jamir Huston		0-0	0-0	0-0	1	õ	- 1	2	ŏ	ò	1	ő	ő	4
21	Brianna Jackson		1-5	0-0	3-4	3	3	6	4	5	0	ó	1	1	16
	Team			00	0.4	1	ő	1	-	1					10
-	Totals		20-63	4-25	12-20	17	21	38	18	56	15	14	2	8	200
	# - FG %: 6-16 27.5% 2n	d: 6-17	25.2%	ard: 414	28.0%		416	- 2	5.0%	Game		60	21.7%		
	3FG %: 1-5 20.0% FT %: 2-3 66.7%	2-6	22.2%	0-6	0.0%		14		2.5%		4.12	25	15.0%	F	A 1
				20	-20%										- 1
	sials: Ed Sidlasky,Bruce Morris														
	ndance: 2795	ami-No	ne.												
	re by periods	1st	2nd 3re	i 4th	Total				In	Of		2nd	Fr		
Sec	11500	25	12 18	16	71		Points CU		Paint	7.0		Chanc	e Bri		Bench 13
		15	18 11	12	56		UM		14 26	14		3 16			8
Cle			18 11	12	56				28			16			

Largest lead - CU by 15 4th-04:24, UM by 2 3rd-04:52. CU led for 35:38. UM led for 00:59. Game was ted for 03:23.

## SEASON STATISTICS

RECORD:	OVERALL	HOME	AWAY	NEUTRAL
ALL GAMES	15-15	12-6	2-8	1-1
CONFERENCE	7-11	5-4	2-7	0-0
NON-CONFERENCE	8-4	7-2	0-1	1-1

					Total		3-Poir	nt	F-Thro	w		Rebou	inds									
##	Player	gp-gs	min	avg	fg-fga	fg%	3fg-fga	3fg%	ft-fta	ft%	off	def	tot	avg	pf	dq	а	to	blk	stl	pts	avg
32	Beatrice Mompremier	17-14	444	26.1	110-211	.521	4-13	.308	62-88	.705	54	113	167	9.8	44	0	10	57	24	18	286	16.8
05	Mykea Gray	30-30	867	28.9	120-343	.350	55-168	.327	87-108	.806	13	62	75	2.5	53	0	90	88	1	64	382	12.7
20	Kelsey Marshall	30-29	833	27.8	118-299	.395	74-206	.359	31-43	.721	6	62	68	2.3	61	2	72	59	8	27	341	11.4
04	Endia Banks	30-30	885	29.5	80-207	.386	19-62	.306	34-55	.618	27	87	114	3.8	41	0	97	72	3	33	213	7.1
03	Destiny Harden	25-15	411	16.4	46-127	.362	12-41	.293	18-31	.581	35	63	98	3.9	58	1	15	39	9	22	122	4.9
21	Brianna Jackson	30-16	503	16.8	56-112	.500	1-6	.167	33-52	.635	46	90	136	4.5	83	4	10	27	39	30	146	4.9
13	Taylor Mason	28-1	528	18.9	44-141	.312	14-53	.264	31-44	.705	13	42	55	2.0	33	0	30	34	3	17	133	4.8
15	Jamir Huston	30-10	458	15.3	34-86	.395	1-3	.333	12-36	.333	57	64	121	4.0	64	0	15	33	6	22	81	2.7
44	Sydnee Roby	29-2	255	8.8	24-49	.490	0-0	.000	30-54	.556	24	23	47	1.6	59	1	4	19	18	4	78	2.7
01	Moulayna Johnson Sid	25-3	398	15.9	20-77	.260	10-44	.227	8-16	.500	22	36	58	2.3	19	0	20	24	1	9	58	2.3
12	Jacaira Allen	12-0	109	9.1	9-27	.333	1-4	.250	4-8	.500	11	7	18	1.5	15	0	5	13	0	6	23	1.9
00	Kenza Salgues	25-0	207	8.3	11-49	.224	11-46	.239	4-6	.667	1	12	13	0.5	10	0	9	18	0	0	37	1.5
22	Yasmeen Chang	18-0	127	7.1	9-40	.225	1-7	.143	7-11	.636	5	11	16	0.9	19	0	7	12	1	9	26	1.4
	Team										88	66	154					19				
	Total	30	6025		681-1768	.385	203-653	.311	361-552	.654	402	738	1140	38.0	559	8	384	514	113	261	1926	64.2
	Opponents	30	6025		707-1752	.404	175-556	.315	378-504	.750	351	753	1104	36.8	534	-	427	497	84	195	1967	65.6

TEAM STATISTICS	UM	OPP		Date	Opponent		Score	Att.
SCORING	1926	1967	_	11/10/19	JACKSON ST.	W	83-68	917
Points per game	64.2	65.6		11/13/19	NORTH FLORIDA	W	78-55	4017
Scoring margin	-1.4	-		11/17/19	IUPUI	W	74-65	863
FIELD GOALS-ATT	681-1768	707-1752	#	11/22/19	vs N.C. A&T	W	68-67	3062
Field goal pct	.385	.404	#	11/23/19	at #19/20 DePaul	L	83-89	1608
3 POINT FG-ATT	203-653	175-556	٨	11/29/19	#7/5 OREGON STATE	L	53-75	1336
3-point FG pct	.311	.315	٨	11/30/19	MIAMI (OH)	W	80-62	823
3-pt FG made per game	6.8	5.8		12/04/19	#14/16 INDÍANA	L	45-58	848
FREE THROWS-ATT	361-552	378-504		12/17/19	BINGHAMTON	W	79-56	983
Free throw pct	.654	.750	8	12/20/19	UNC ASHEVILLE	W	75-46	733
F-Throws made per game	12.0	12.6		12/21/19	WASHINGTON ST.	W	74-68	782
REBOUNDS	1140	1104	•	12/29/19	WAKE FOREST	W	59-56	988
Rebounds per game	38.0	36.8		01/02/20	at Georgia Tech	L	54-61	1235
Rebounding margin	+1.2	-	•	01/05/20	#8 FLOŘIDA STATE	L	62-73	1984
ASSISTS	384	427	•	01/09/20	#7 LOUISVILLE	L	41-87	930
Assists per game	12.8	14.2	•	01/12/20	SYRACUSE	W	77-62	951
TURNOVERS	514	497	•	01/16/20	at North Carolina	L	58-78	1535
Turnovers per game	17.1	16.6	•	01/19/20	at Notre Dame	L	53-76	8059
Turnover margin	-0.6	-	•	01/23/20	CLEMSON	W	68-64	1316
Assist/turnover ratio	0.7	0.9	•	01/26/20	at #14 Florida St.	L	61-79	4569
STEALS	261	195	•	01/30/20	GEORGIA TECH	Wot	54-49	847
Steals per game	8.7	6.5	•	02/02/20	at Virginia Tech	L	45-69	1629
BLOCKS	113	84	•	02/09/20	DUKĚ	L	55-74	1435
Blocks per game	3.8	2.8		02/13/20	at Virginia	L	64-69	2351
ATTENDANCE	22369	30416	•	02/16/20	at Clemson	W	63-48	1384
Home games-Avg/Game	18-1243	10-2456	•	02/20/20	#10 NC STATE	L	48-50	1402
Neutral site-Avg/Game	-	2-2928		02/23/20	at Boston College	L	64-75	1356
			•	02/27/20	at Wake Forest	W	79-63	833
Score by Periods 1st			•	03/01/20	PITTSBURGH	W	73-54	1214
Miami (FL) 476			\$	03/04/20	vs Clemson	L	56-71	2795
Opponents 439	9 434 514 57	5 5 1967						

\* = Conference game

## **CONFERENCE STATISTICS**

RECORD:	OVERALL	HOME	AWAY	NEUTRAL
ALL GAMES	7-11	5-4	2-7	0-0
CONFERENCE	7-11	5-4	2-7	0-0
NON-CONFERENCE	0-0	0-0	0-0	0-0

					Total		3-Poir	nt	F-Throw		Rebounds											
##	Player	gp-gs	min	avg	fg-fga	fg%	3fg-fga	3fg%	ft-fta	ft%	off	def	tot	avg	pf	dq	а	to	blk	stl	pts	avg
32	Beatrice Mompremier	5-3	122	24.4	27-54	.500	0-2	.000	21-26	.808	13	33	46	9.2	12	0	1	16	3	3	75	15.0
05	Mykea Gray	18-18	562	31.2	78-215	.363	40-112	.357	56-70	.800	7	44	51	2.8	34	0	56	64	1	49	252	14.0
20	Kelsey Marshall	18-17	500	27.8	77-187	.412	47-125	.376	17-26	.654	2	32	34	1.9	39	2	40	36	6	18	218	12.1
03	Destiny Harden	17-14	351	20.6	42-111	.378	12-38	.316	15-24	.625	28	54	82	4.8	45	1	12	29	9	15	111	6.5
21	Brianna Jackson	18-14	356	19.8	41-87	.471	0-3	.000	24-40	.600	32	61	93	5.2	47	1	6	21	30	19	106	5.9
04	Endia Banks	18-18	528	29.3	32-111	.288	7-30	.233	14-24	.583	13	50	63	3.5	27	0	59	42	2	18	85	4.7
13	Taylor Mason	17-1	314	18.5	25-88	.284	11-41	.268	18-27	.667	9	25	34	2.0	21	0	17	17	2	8	79	4.6
15	Jamir Huston	18-4	286	15.9	20-57	.351	0-1	.000	5-20	.250	26	32	58	3.2	39	0	9	19	3	15	45	2.5
12	Jacaira Allen	10-0	88	8.8	8-21	.381	1-4	.250	3-6	.500	10	6	16	1.6	13	0	2	12	0	5	20	2.0
44	Sydnee Roby	18-1	146	8.1	10-26	.385	0-0	.000	15-28	.536	13	12	25	1.4	33	0	1	10	11	3	35	1.9
00	Kenza Salgues	16-0	149	9.3	8-35	.229	8-33	.242	1-2	.500	1	8	9	0.6	5	0	5	11	0	0	25	1.6
01	Moulayna Johnson Sid	14-0	172	12.3	7-31	.226	3-19	.158	1-4	.250	8	16	24	1.7	10	0	6	12	0	3	18	1.3
22	Yasmeen Chang	9-0	51	5.7	3-18	.167	1-3	.333	2-2	1.000	1	3	4	0.4	10	0	3	4	0	0	9	1.0
	Team										60	29	89					11				
	Total	18	3625		378-1041	.363	130-411	.316	192-299	.642	223	405	628	34.9	335	4	217	304	67	156	1078	59.9
	Opponents	18	3625		424-1020	.416	93-295	.315	246-329	.748	220	477	697	38.7	286	-	257	302	52	122	1187	65.9

TEAM STATISTICS	UM	OPP		Date	Opponent		Score	Att.
SCORING	1078	1187	•	12/29/19	WAKE FOREST	W	59-56	988
Points per game	59.9	65.9	•	01/02/20	at Georgia Tech	L	54-61	1235
Scoring margin	-6.1	-	•	01/05/20	#8 FLORIDA STATE	L	62-73	1984
FIELD GOALS-ATT	378-1041	424-1020	•	01/09/20	#7 LOUISVILLE	L	41-87	930
Field goal pct	.363	.416	•	01/12/20	SYRACUSE	W	77-62	951
3 POINT FG-ATT	130-411	93-295	•	01/16/20	at North Carolina	L	58-78	1535
3-point FG pct	.316	.315	•	01/19/20	at Notre Dame	L	53-76	8059
3-pt FG made per game	7.2	5.2	•	01/23/20	CLEMSON	W	68-64	1316
FREE THROWS-ATT	192-299	246-329	•	01/26/20	at #14 Florida St.	L	61-79	4569
Free throw pct	.642	.748		01/30/20	GEORGIA TECH	Wot	54-49	847
F-Throws made per game	10.7	13.7	•	02/02/20	at Virginia Tech	L	45-69	1629
REBOUNDS	628	697	•	02/09/20	DUKĚ	L	55-74	1435
Rebounds per game	34.9	38.7		02/13/20	at Virginia	L	64-69	2351
Rebounding margin	-3.8	-			at Clemson	Ŵ	63-48	1384
ASSISTS	217	257			#10 NC STATE	Ľ	48-50	1402
Assists per game	12.1	14.3	•		at Boston College	1	64-75	1356
TURNOVERŠ	304	302	•	02/27/20	at Wake Forest	Ŵ	79-63	833
Turnovers per game	16.9	16.8	•	03/01/20	PITTSBURGH	w	73-54	1214
Turnover margin	-0.1	-		00/01/20				
Assist/turnover ratio	0.7	0.9	*	= Conference	ame			
STEALS	156	122		00.1010100	. J			
Steals per game	8.7	6.8						
	-							

BLOCKS

Blocks per game

Home games-Avg/Game Neutral site-Avg/Game

ATTENDANCE

Score by Periods

Miami (FL) Opponents

2019-20 SEASON

67

3.7

- 0-0 1st 2nd 3rd 4th OT Totals

11067

9-1230

254 271 273 270 10

249 286 301 346

52 2.9

22951

9-2550 0-0

1078

5 1187

# **NON-CONFERENCE STATISTICS**

RECORD:	OVERALL	HOME	AWAY	NEUTRAL
ALL GAMES	8-4	7-2	0-1	1-1
CONFERENCE	0-0	0-0	0-0	0-0
NON-CONFERENCE	8-4	7-2	0-1	1-1

					Total		3-Poir	nt	F-Thro	w		Rebou	unds									
##	Player	gp-gs	min	avg	fg-fga	fg%	3fg-fga	3fg%	ft-fta	ft%	off	def	tot	avg	pf	dq	а	to	blk	stl	pts	avg
32	Beatrice Mompremier	12-11	322	26.8	83-157	.529	4-11	.364	41-62	.661	41	80	121	10.1	32	0	9	41	21	15	211	17.6
05	Mykea Gray	12-12	305	25.4	42-128	.328	15-56	.268	31-38	.816	6	18	24	2.0	19	0	34	24	0	15	130	10.8
04	Endia Banks	12-12	357	29.8	48-96	.500	12-32	.375	20-31	.645	14	37	51	4.3	14	0	38	30	1	15	128	10.7
20	Kelsey Marshall	12-12	333	27.8	41-112	.366	27-81	.333	14-17	.824	4	30	34	2.8	22	0	32	23	2	9	123	10.3
13	Taylor Mason	11-0	214	19.5	19-53	.358	3-12	.250	13-17	.765	4	17	21	1.9	12	0	13	17	1	9	54	4.9
44	Sydnee Roby	11-1	109	9.9	14-23	.609	0-0	.000	15-26	.577	11	11	22	2.0	26	1	3	9	7	1	43	3.9
01	Moulayna Johnson Sid	11-3	226	20.5	13-46	.283	7-25	.280	7-12	.583	14	20	34	3.1	9	0	14	12	1	6	40	3.6
21	Brianna Jackson	12-2	147	12.3	15-25	.600	1-3	.333	9-12	.750	14	29	43	3.6	36	3	4	6	9	11	40	3.3
15	Jamir Huston	12-6	172	14.3	14-29	.483	1-2	.500	7-16	.438	31	32	63	5.3	25	0	6	14	3	7	36	3.0
22	Yasmeen Chang	9-0	76	8.4	6-22	.273	0-4	.000	5-9	.556	4	8	12	1.3	9	0	4	8	1	9	17	1.9
12	Jacaira Allen	2-0	21	10.5	1-6	.167	0-0	.000	1-2	.500	1	1	2	1.0	2	0	3	1	0	1	3	1.5
03	Destiny Harden	8-1	60	7.5	4-16	.250	0-3	.000	3-7	.429	7	9	16	2.0	13	0	3	10	0	7	11	1.4
00	Kenza Salgues	9-0	58	6.4	3-14	.214	3-13	.231	3-4	.750	0	4	4	0.4	5	0	4	7	0	0	12	1.3
	Team										28	37	65					8				
	Total	12	2400		303-727	.417	73-242	.302	169-253	.668	179	333	512	42.7	224	4	167	210	46	105	848	70.7
	Opponents	12	2400		283-732	.387	82-261	.314	132-175	.754	131	276	407	33.9	248	-	170	195	32	73	780	65.0

TEAM STATISTICS	UM	OPP		Date	Opponent		Score	Att.
SCORING	848	780	-	11/10/19	JACKSON ST.	W	83-68	917
Points per game	70.7	65.0		11/13/19	NORTH FLORIDA	W	78-55	4017
Scoring margin	+5.7	-		11/17/19	IUPUI	W	74-65	863
FIELD GOALS-ATT	303-727	283-732	#	11/22/19	vs N.C. A&T	W	68-67	3062
Field goal pct	.417	.387	#	11/23/19	at #19/20 DePaul	L	83-89	1608
3 POINT FG-ATT	73-242	82-261	٨	11/29/19	#7/5 OREGON STATE	L	53-75	1336
3-point FG pct	.302	.314	٨	11/30/19	MIAMI (OH)	W	80-62	823
3-pt FG made per game	6.1	6.8		12/04/19	#14/16 INDIANA	L	45-58	848
FREE THROWS-ATT	169-253	132-175		12/17/19	BINGHAMTON	W	79-56	983
Free throw pct	.668	.754	8	12/20/19	UNC ASHEVILLE	W	75-46	733
F-Throws made per game	14.1	11.0		12/21/19	WASHINGTON ST.	W	74-68	782
REBOUNDS	512	407	s	03/04/20	vs Clemson	L	56-71	2795
Rebounds per game	42.7	33.9						
Rebounding margin	+8.8	-	*	= Conference	e qame			
ASSISTS	167	170			•			
Assists per game	13.9	14.2						
TURNOVERS	210	195						
Turnovers per game	17.5	16.3						
Turnover margin	-1.2	-						
Assist/turnover ratio	0.8	0.9						
STEALS	105	73						
Steals per game	8.8	6.1						
BLOCKS	46	32						

Blocks per game

Home games-Avg/Game

Neutral site-Avg/Game

ATTENDANCE

Score by Periods

Miami (FL)

Opponents

3.8

-

11302

9-1256

1st 2nd 3rd 4th Totals

222 201 198 227

190 148 213 229

2.7

7465

1-1608

2-2928

848

780

2019-20 SEASON

# WIN STATISTICS

RECORD:	OVERALL	HOME	AWAY	NEUTRAL
ALL GAMES	15-0	12-0	2-0	1-0
CONFERENCE	7-0	5-0	2-0	0-0
NON-CONFERENCE	8-0	7-0	0-0	1-0

					Total		3-Poir	nt	F-Thro	w		Rebou	inds									
##	Player	gp-gs	min	avg	fg-fga	fg%	3fg-fga	3fg%	ft-fta	ft%	off	def	tot	avg	pf	dq	а	to	blk	stl	pts	avg
32	Beatrice Mompremier	11-9	278	25.3	73-139	.525	4-9	.444	34-47	.723	41	75	116	10.5	26	0	7	31	18	15	184	16.7
05	Mykea Gray	15-15	432	28.8	68-175	.389	32-81	.395	53-63	.841	5	27	32	2.1	18	0	50	41	1	34	221	14.7
20	Kelsey Marshall	15-14	416	27.7	74-159	.465	47-109	.431	12-19	.632	4	38	42	2.8	29	0	39	27	6	11	207	13.8
04	Endia Banks	15-15	440	29.3	52-108	.481	10-31	.323	16-25	.640	14	44	58	3.9	17	0	60	34	1	22	130	8.7
13	Taylor Mason	14-1	260	18.6	23-58	.397	7-21	.333	16-22	.727	5	21	26	1.9	15	0	23	15	1	11	69	4.9
21	Brianna Jackson	15-6	221	14.7	27-47	.574	1-2	.500	12-19	.632	22	42	64	4.3	40	2	7	14	17	14	67	4.5
15	Jamir Huston	15-7	253	16.9	23-52	.442	1-3	.333	5-20	.250	35	38	73	4.9	30	0	10	17	5	14	52	3.5
44	Sydnee Roby	15-1	128	8.5	15-22	.682	0-0	.000	19-32	.594	12	10	22	1.5	31	1	2	8	14	3	49	3.3
03	Destiny Harden	12-6	162	13.5	13-37	.351	1-9	.111	7-11	.636	6	27	33	2.8	21	0	8	16	6	12	34	2.8
01	Moulayna Johnson Sid	13-1	226	17.4	10-43	.233	5-24	.208	4-9	.444	10	17	27	2.1	6	0	13	12	1	6	29	2.2
22	Yasmeen Chang	11-0	85	7.7	7-25	.280	0-3	.000	5-9	.556	5	9	14	1.3	12	0	3	8	1	7	19	1.7
00	Kenza Salgues	13-0	84	6.5	4-21	.190	4-18	.222	4-6	.667	0	5	5	0.4	4	0	5	11	0	0	16	1.2
12	Jacaira Allen	6-0	40	6.7	2-8	.250	0-0	.000	3-4	.750	2	2	4	0.7	4	0	4	3	0	1	7	1.2
	Team										49	42	91					10				
	Total	15	3025		391-894	.437	112-310	.361	190-286	.664	210	397	607	40.5	253	3	231	247	71	150	1084	72.3
	Opponents	15	3025		329-901	.365	75-271	.277	150-210	.714	198	328	526	35.1	287	-	182	264	43	88	883	58.9

TEAM STATISTICS	UM	OPP	_	Date	Opponent		Score	Att.
SCORING	1084	883		11/10/19	JACKSON ST.	W	83-68	917
Points per game	72.3	58.9		11/13/19	NORTH FLORIDA	W	78-55	4017
Scoring margin	+13.4			11/17/19	IUPUI	W	74-65	863
FIELD GOALS-ATT	391-894	329-901	#	11/22/19	vs N.C. A&T	W	68-67	3062
Field goal pct	.437	.365	٨	11/30/19	MIAMI (OH)	W	80-62	823
3 POINT FG-ATT	112-310	75-271		12/17/19	BINGHAMTON	W	79-56	983
3-point FG pct	.361	.277	8	12/20/19	UNC ASHEVILLE	W	75-46	733
3-pt FG made per game	7.5	5.0		12/21/19	WASHINGTON ST.	W	74-68	782
FREE THROWS-ATT	190-286	150-210	*	12/29/19	WAKE FOREST	W	59-56	988
Free throw pct	.664	.714	*	01/12/20	SYRACUSE	W	77-62	951
F-Throws made per game	12.7	10.0		01/23/20	CLEMSON	W	68-64	1316
REBOUNDS	607	526	*	01/30/20	GEORGIA TECH	Wot	54-49	847
Rebounds per game	40.5	35.1	*	02/16/20	at Clemson	W	63-48	1384
Rebounding margin	+5.4		*	02/27/20	at Wake Forest	W	79-63	833
ASSISTS	231	182	*	03/01/20	PITTSBURGH	W	73-54	1214
Assists per game	15.4	12.1						
TURNOVERS	247	264	*	= Conference	qame			
Turnovers per game	16.5	17.6			0			
Turnover margin	+1.1	-						
Assist/turnover ratio	0.9	0.7						
STEALS	150	88						
Steals per game	10.0	5.9						
BLOCKS	71	43						
Blocks per game	4.7	2.9						
ATTENDANCE	14434	5279						
Home games-Avg/Game	12-1203	2-1108						
Neutral site-Avg/Game	-	1-3062						

Score by Periods	1st	2nd	3rd	4th	OT	Totals
Miami (FL)	268	252	275	279	10	1084
Opponents	202	185	234	257	5	883

2019-20 SEASON

# LOSS STATISTICS

RECORD:	OVERALL	HOME	AWAY	NEUTRAL
ALL GAMES	0-15	0-6	0-8	0-1
CONFERENCE	0-11	0-4	0-7	0-0
NON-CONFERENCE	0-4	0-2	0-1	0-1

					Total		3-Poir	ıt	F-Thro	w		Rebou	nds									
##	Player	gp-gs	min	avg	fg-fga	fg%	3fg-fga	3fg%	ft-fta	ft%	off	def	tot	avg	pf	dq	а	to	blk	stl	pts	avg
32	Beatrice Mompremier	6-5	166	27.7	37-72	.514	0-4	.000	28-41	.683	13	38	51	8.5	18	0	3	26	6	3	102	17.0
05	Mykea Gray	15-15	435	29.0	52-168	.310	23-87	.264	34-45	.756	8	35	43	2.9	35	0	40	47	0	30	161	10.7
20	Kelsey Marshall	15-15	417	27.8	44-140	.314	27-97	.278	19-24	.792	2	24	26	1.7	32	2	33	32	2	16	134	8.9
03	Destiny Harden	13-9	249	19.2	33-90	.367	11-32	.344	11-20	.550	29	36	65	5.0	37	1	7	23	3	10	88	6.8
04	Endia Banks	15-15	445	29.7	28-99	.283	9-31	.290	18-30	.600	13	43	56	3.7	24	0	37	38	2	11	83	5.5
21	Brianna Jackson	15-10	282	18.8	29-65	.446	0-4	.000	21-33	.636	24	48	72	4.8	43	2	3	13	22	16	79	5.3
13	Taylor Mason	14-0	268	19.1	21-83	.253	7-32	.219	15-22	.682	8	21	29	2.1	18	0	7	19	2	6	64	4.6
12	Jacaira Allen	6-0	69	11.5	7-19	.368	1-4	.250	1-4	.250	9	5	14	2.3	11	0	1	10	0	5	16	2.7
01	Moulayna Johnson Sid	12-2	172	14.3	10-34	.294	5-20	.250	4-7	.571	12	19	31	2.6	13	0	7	12	0	3	29	2.4
44	Sydnee Roby	14-1	127	9.1	9-27	.333	0-0	.000	11-22	.500	12	13	25	1.8	28	0	2	11	4	1	29	2.1
15	Jamir Huston	15-3	205	13.7	11-34	.324	0-0	.000	7-16	.438	22	26	48	3.2	34	0	5	16	1	8	29	1.9
00	Kenza Salgues	12-0	123	10.3	7-28	.250	7-28	.250	0-0	.000	1	7	8	0.7	6	0	4	7	0	0	21	1.8
22	Yasmeen Chang	7-0	42	6.0	2-15	.133	1-4	.250	2-2	1.000	0	2	2	0.3	7	0	4	4	0	2	7	1.0
	Team										39	24	63					9				
	Total	15	3000		290-874	.332	91-343	.265	171-266	.643	192	341	533	35.5	306	5	153	267	42	111	842	56.1
	Opponents	15	3000		378-851	.444	100-285	.351	228-294	.776	153	425	578	38.5	247	-	245	233	41	107	1084	72.3

TEAM STATISTICS	UM	OPP	_	Date	Opponent		Score	Att.
SCORING	842	1084	#	11/23/19	at #19/20 DePaul	L	83-89	1608
Points per game	56.1	72.3	٨	11/29/19	#7/5 OREGON STATE	L	53-75	1336
Scoring margin	-16.1	-		12/04/19	#14/16 INDIANA	L	45-58	848
FIELD GOALS-ATT	290-874	378-851	•	01/02/20	at Georgia Tech	L	54-61	1235
Field goal pct	.332	.444		01/05/20	#8 FLORIDA STATE	L	62-73	1984
3 POINT FG-ATT	91-343	100-285		01/09/20	#7 LOUISVILLE	L	41-87	930
3-point FG pct	.265	.351	•	01/16/20	at North Carolina	L	58-78	1535
3-pt FG made per game	6.1	6.7	•	01/19/20	at Notre Dame	L	53-76	8059
FREE THROWS-ATT	171-266	228-294	•	01/26/20	at #14 Florida St.	L	61-79	4569
Free throw pct	.643	.776	•	02/02/20	at Virginia Tech	L	45-69	1629
F-Throws made per game	11.4	15.2		02/09/20	DUKĚ	L	55-74	1435
REBOUNDS	533	578		02/13/20	at Virginia	L	64-69	2351
Rebounds per game	35.5	38.5		02/20/20	#10 NC STATE	L	48-50	1402
Rebounding margin	-3.0	-		02/23/20	at Boston College	L	64-75	1356
ASSISTS	153	245	ş	03/04/20	vs Clemson	L	56-71	2795
Assists per game	10.2	16.3						
TURNOVERS	267	233	*	= Conference	aame			
Turnovers per game	17.8	15.5			<b>5</b>			
Turnover margin	-2.3	-						
Assist/turnover ratio	0.6	1.1						
STEALS	111	107						
Steals per game	7.4	7.1						
BLOCKS	42	41						
Blocks per game	2.8	2.7						
ATTENDANČE	7935	25137						
Home games-Avg/Game	6-1322	8-2793						
Neutral site-Avg/Game	-	1-2795						

Score by Periods	1st	2nd	3rd	4th	Totals
Miami (FL)	208	220	196	218	842
Opponents	237	249	280	318	1084

 $\bigcup$ 

# HOME STATISTICS

RECORD:	OVERALL	HOME	AWAY	NEUTRAL
ALL GAMES	12-6	12-6	0-0	0-0
CONFERENCE	5-4	5-4	0-0	0-0
NON-CONFERENCE	7-2	7-2	0-0	0-0

					Total		3-Poir	nt	F-Thro	w		Rebou	unds									
##	Player	gp-gs	min	avg	fg-fga	fg%	3fg-fga	3fg%	ft-fta	ft%	off	def	tot	avg	pf	dq	а	to	blk	stl	pts	avg
32	Beatrice Mompremier	11-10	287	26.1	67-145	.462	4-11	.364	29-42	.690	40	71	111	10.1	25	0	9	31	18	12	167	15.2
05	Mykea Gray	18-18	504	28.0	78-209	.373	36-96	.375	60-71	.845	6	31	37	2.1	28	0	52	53	1	38	252	14.0
20	Kelsey Marshall	18-17	473	26.3	66-161	.410	39-105	.371	16-23	.696	3	45	48	2.7	27	0	46	30	6	15	187	10.4
04	Endia Banks	18-18	534	29.7	53-139	.381	9-39	.231	23-39	.590	21	49	70	3.9	17	0	63	43	1	20	138	7.7
21	Brianna Jackson	18-8	292	16.2	36-64	.563	1-4	.250	20-31	.645	31	51	82	4.6	48	3	4	19	22	20	93	5.2
03	Destiny Harden	14-6	218	15.6	25-66	.379	7-26	.269	11-16	.688	13	38	51	3.6	25	0	6	15	7	14	68	4.9
13	Taylor Mason	17-1	310	18.2	23-73	.315	5-25	.200	16-22	.727	7	29	36	2.1	21	0	18	16	1	12	67	3.9
15	Jamir Huston	18-9	305	16.9	26-58	.448	1-2	.500	11-30	.367	42	45	87	4.8	39	0	12	19	3	15	64	3.6
01	Moulayna Johnson Sid	14-1	230	16.4	13-44	.295	7-26	.269	3-9	.333	11	19	30	2.1	6	0	12	11	1	4	36	2.6
44	Sydnee Roby	18-2	163	9.1	14-30	.467	0-0	.000	15-26	.577	11	13	24	1.3	39	1	2	12	13	4	43	2.4
12	Jacaira Allen	7-0	69	9.9	6-17	.353	1-3	.333	3-6	.500	7	6	13	1.9	7	0	4	6	0	4	16	2.3
22	Yasmeen Chang	13-0	105	8.1	9-35	.257	1-7	.143	7-11	.636	4	8	12	0.9	17	0	3	10	0	6	26	2.0
00	Kenza Salgues	16-0	135	8.4	6-34	.176	6-31	.194	3-4	.750	1	5	6	0.4	9	0	7	14	0	0	21	1.3
	Team										51	49	100					11				
	Total	18	3625		422-1075	.393	117-375	.312	217-330	.658	248	459	707	39.3	308	4	238	290	73	164	1178	65.4
	Opponents	18	3625		416-1068	.390	106-348	.305	184-259	.710	221	450	671	37.3	320		251	306	56	113	1122	62.3

TEAM STATISTICS	UM	OPP		Date	Opponent		Score	Att.
SCORING	1178	1122		11/10/19	JACKSON ST.	W	83-68	917
Points per game	65.4	62.3		11/13/19	NORTH FLORIDA	W	78-55	4017
Scoring margin	+3.1			11/17/19	IUPUI	W	74-65	863
FIELD GOALS-ATT	422-1075	416-1068	٨	11/29/19	#7/5 OREGON STATE	L	53-75	1336
Field goal pct	.393	.390	٨	11/30/19	MIAMI (OH)	W	80-62	823
3 POINT FG-ATT	117-375	106-348		12/04/19	#14/16 INDÍANA	L	45-58	848
3-point FG pct	.312	.305		12/17/19	BINGHAMTON	W	79-56	983
3-pt FG made per game	6.5	5.9	&	12/20/19	UNC ASHEVILLE	W	75-46	733
FREE THROWS-ATT	217-330	184-259		12/21/19	WASHINGTON ST.	W	74-68	782
Free throw pct	.658	.710	•	12/29/19	WAKE FOREST	W	59-56	988
F-Throws made per game	12.1	10.2	•	01/05/20	#8 FLORIDA STATE	L	62-73	1984
REBOUNDS	707	671	•	01/09/20	#7 LOUISVILLE	L	41-87	930
Rebounds per game	39.3	37.3	•	01/12/20	SYRACUSE	W	77-62	951
Rebounding margin	+2.0	-	•	01/23/20	CLEMSON	W	68-64	1316
ASSISTS	238	251	•	01/30/20	GEORGIA TECH	Wot	54-49	847
Assists per game	13.2	13.9	•	02/09/20	DUKE	L	55-74	1435
TURNOVERS	290	306	•	02/20/20	#10 NC STATE	L	48-50	1402
Turnovers per game	16.1	17.0	•	03/01/20	PITTSBURGH	W	73-54	1214
Turnover margin	+0.9	-						
Assist/turnover ratio	0.8	0.8	*	= Conference	e dame			
STEALS	164	113			- <b>U</b>			
Steals per game	9.1	6.3						
BLOCKS	73	56						
Blocks per game	4.1	3.1						
		•						

ATTENDANCE

Score by Periods

Miami (FL)

Opponents

Home games-Avg/Game

Neutral site-Avg/Game

22369

-

1st 2nd 3rd 4th OT Totals 287 282 303 296 10 1178

18-1243

252 254 285 326

0

0-0

0-0

5 1122

# **AWAY STATISTICS**

RECORD:	OVERALL	HOME	AWAY	NEUTRAL
ALL GAMES	2-8	0-0	2-8	0-0
CONFERENCE	2-7	0-0	2-7	0-0
NON-CONFERENCE	0-1	0-0	0-1	0-0

					Total		3-Poir	nt	F-Thro	w		Rebou	nds									
##	Player	gp-gs	min	avg	fg-fga	fg%	3fg-fga	3fg%	ft-fta	ft%	off	def	tot	avg	pf	dq	а	to	blk	stl	pts	avg
32	Beatrice Mompremier	4-2	97	24.3	27-41	.659	0-1	.000	24-31	.774	9	33	42	10.5	12	0	1	17	1	3	78	19.5
20	Kelsey Marshall	10-10	303	30.3	47-115	.409	32-83	.386	15-19	.789	2	15	17	1.7	29	2	20	24	1	8	141	14.1
05	Mykea Gray	10-10	298	29.8	32-102	.314	15-57	.263	23-32	.719	6	29	35	3.5	19	0	31	33	0	21	102	10.2
13	Taylor Mason	9-0	176	19.6	19-57	.333	9-26	.346	12-19	.632	4	11	15	1.7	10	0	10	12	2	4	59	6.6
04	Endia Banks	10-10	296	29.6	22-58	.379	7-18	.389	9-13	.692	4	30	34	3.4	19	0	27	25	1	12	60	6.0
03	Destiny Harden	9-8	167	18.6	19-54	.352	5-13	.385	6-12	.500	18	21	39	4.3	29	1	6	19	2	6	49	5.4
21	Brianna Jackson	10-8	179	17.9	18-42	.429	0-2	.000	10-17	.588	11	34	45	4.5	28	1	4	8	16	9	46	4.6
44	Sydnee Roby	10-0	83	8.3	10-18	.556	0-0	.000	12-22	.545	11	8	19	1.9	16	0	2	6	4	0	32	3.2
01	Moulayna Johnson Sid	9-1	136	15.1	6-26	.231	2-13	.154	3-5	.600	6	14	20	2.2	12	0	7	12	0	2	17	1.9
00	Kenza Salgues	9-0	72	8.0	5-15	.333	5-15	.333	1-2	.500	0	7	7	0.8	1	0	2	4	0	0	16	1.8
15	Jamir Huston	10-1	138	13.8	8-27	.296	0-0	.000	1-6	.167	12	19	31	3.1	21	0	3	11	1	7	17	1.7
12	Jacaira Allen	5-0	40	8.0	3-10	.300	0-1	.000	1-2	.500	4	1	5	1.0	8	0	1	7	0	2	7	1.4
22	Yasmeen Chang	4-0	15	3.8	0-3	.000	0-0	.000	0-0	.000	0	2	2	0.5	2	0	3	2	0	0	0	0.0
	Team										30	14	44					6				
	Total	10	2000		216-568	.380	75-229	.328	117-180	.650	117	238	355	35.5	206	4	117	186	28	74	624	62.4
	Opponents	10	2000		241-577	.418	60-181	.331	165-206	.801	110	253	363	36.3	169	-	149	150	24	75	707	70.7

TEAM STATISTICS	UM	OPP	_	Date	Opponent		Score	Att.
SCORING	624	707	#	11/23/19	at #19/20 DePaul	L	83-89	1608
Points per game	62.4	70.7	•	01/02/20	at Georgia Tech	L	54-61	1235
Scoring margin	-8.3	-	•	01/16/20	at North Carolina	L	58-78	1535
FIELD GOALS-ATT	216-568	241-577	•	01/19/20	at Notre Dame	L	53-76	8059
Field goal pct	.380	.418	•	01/26/20	at #14 Florida St.	L	61-79	4569
3 POINT FG-ATT	75-229	60-181	•	02/02/20	at Virginia Tech	L	45-69	1629
3-point FG pct	.328	.331	•	02/13/20	at Virginia	L	64-69	2351
3-pt FG made per game	7.5	6.0	•	02/16/20	at Clemson	W	63-48	1384
FREE THROWS-ATT	117-180	165-206	•	02/23/20	at Boston College	L	64-75	1356
Free throw pct	.650	.801	•	02/27/20	at Wake Forest	W	79-63	833
F-Throws made per game	11.7	16.5						
REBOUNDS	355	363	*	= Conference	e qame			
Rebounds per game	35.5	36.3			•			
Rebounding margin	-0.8							
ASSISTS	117	149						
Assists per game	11.7	14.9						
TURNOVERS	186	150						
Turnovers per game	18.6	15.0						
Turnover margin	-3.6	-						
Assist/turnover ratio	0.6	1.0						
STEALS	74	75						
Steals per game	7.4	7.5						
BLOCKS	28	24						
Blocks per game	2.8	2.4						
ATTENDANCE	0	24559						
Home games-Avg/Game	0-0	10-2456						
Neutral site-Avg/Game	-	0-0						

Score by Periods	1st	2nd	3rd	4th	Totals
Miami (FL)	164	157	138	165	624
Opponents	144	161	188	214	707

U

# **NEUTRAL SITE STATISTICS**

RECORD:	OVERALL	HOME	AWAY	NEUTRAL
ALL GAMES	1-1	0-0	0-0	1-1
CONFERENCE	0-0	0-0	0-0	0-0
NON-CONFERENCE	1-1	0-0	0-0	1-1

					Total		3-Poi	nt	F-Thr	w		Rebou	nds									
##	Player	gp-gs	min	avg	fg-fga	fg%	3fg-fga	3fg%	ft-fta	ft%	off	def	tot	avg	pf	dq	а	to	blk	stl	pts	avg
32	Beatrice Mompremier	2-2	60	30.0	16-25	.640	0-1	.000	9-15	.600	5	9	14	7.0	7	0	0	9	5	3	41	20.5
05	Mykea Gray	2-2	65	32.5	10-32	.313	4-15	.267	4-5	.800	1	2	3	1.5	6	0	7	2	0	5	28	14.0
04	Endia Banks	2-2	55	27.5	5-10	.500	3-5	.600	2-3	.667	2	8	10	5.0	5	0	7	4	1	1	15	7.5
20	Kelsey Marshall	2-2	57	28.5	5-23	.217	3-18	.167	0-1	.000	1	2	3	1.5	5	0	6	5	1	4	13	6.5
13	Taylor Mason	2-0	42	21.0	2-11	.182	0-2	.000	3-3	1.000	2	2	4	2.0	2	0	2	6	0	1	7	3.5
21	Brianna Jackson	2-0	32	16.0	2-6	.333	0-0	.000	3-4	.750	4	5	9	4.5	7	0	2	0	1	1	7	3.5
44	Sydnee Roby	1-0	9	9.0	0-1	.000	0-0	.000	3-6	.500	2	2	4	4.0	4	0	0	1	1	0	3	3.0
03	Destiny Harden	2-1	26	13.0	2-7	.286	0-2	.000	1-3	.333	4	4	8	4.0	4	0	3	5	0	2	5	2.5
01	Moulayna Johnson Sid	2-1	32	16.0	1-7	.143	1-5	.200	2-2	1.000	5	3	8	4.0	1	0	1	1	0	3	5	2.5
15	Jamir Huston	2-0	15	7.5	0-1	.000	0-1	.000	0-0	.000	3	0	3	1.5	4	0	0	3	2	0	0	0.0
22	Yasmeen Chang	1-0	7	7.0	0-2	.000	0-0	.000	0-0	.000	1	1	2	2.0	0	0	1	0	1	3	0	0.0
	Team										7	3	10					2				
	Total	2	400		43-125	.344	11-49	.224	27-42	.643	37	41	78	39.0	45	0	29	38	12	23	124	62.0
	Opponents	2	400		50-107	.467	9-27	.333	29-39	.744	20	50	70	35.0	45		27	41	4	7	138	69.0

TEAM STATISTICS			U	M	OPP
SCORING			12	4	138
Points per game			62.	0	69.0
Scoring margin			-7.	0	-
FIELD GOALS-ATT			43-12	5	50-107
Field goal pct			.34	4	.467
3 POINT FG-ATT			11-4	9	9-27
3-point FG pct			.22	4	.333
3-pt FG made per game	9		5.	5	4.5
FREE THROWS-ATT			27-4	2	29-39
Free throw pct			.64	3	.744
F-Throws made per gar	ne		13.	5	14.5
REBOUNDS			7	8	70
Rebounds per game			39.	0	35.0
Rebounding margin			+4.	0	-
ASSISTS			2	9	27
Assists per game			14.	5	13.5
TURNOVERS			3	8	41
Turnovers per game			19.	0	20.5
Turnover margin			+1.	5	-
Assist/turnover ratio			0.	8	0.7
STEALS			2	-	7
Steals per game			11.	5	3.5
BLOCKS			1	2	4
Blocks per game			6.	0	2.0
ATTENDANCE				0	5857
Home games-Avg/Gam	е		0-	0	0-0
Neutral site-Avg/Game				•	2-2928
Score by Periods	1st			4th	Totals
Miami (FL)	25	33	30	36	124
Opponents	43	19	41	35	138

_	Date	Opponent		Score	Att.
#	11/22/19	vs N.C. A&T	W	68-67	3062
\$	03/04/20	vs Clemson	L	56-71	2795

\* = Conference game

# **TEAM GAME-BY-GAME COMPARISON**

Opponent	1st	2nd	Score	Mar	Total FG	FG Pct	3-Pointers	3FG Pct	Free Throws	FT Pct	Rebounds	spur	Assist	T/Over	Block	Steal	Fouls
JACKSON ST.	42/23	41/45	83-68	+15	29-58/25-73	.500/.342	11-24/2-13	.458/.154	14-30/16-27	.467/.593	44/44	•	19/12	27/22	8/4	11/9	23/25
NORTH FLORIDA	34/26	44/29	78-55	+23	30-61/19-57	.492/.333	9-25/6-26	.360/.231	9-17/11-11	.529/1000	40/31	6+	16/13	11/18	4/2	11/6	16/19
IUPUI	37/25	37/40	74-65	6+	25-56/26-52	.446/.500	5-15/8-19	.333/.421	19-22/5-6	.864/.833	32/26	φ	14/15	18/23	2/0	15/5	16/24
N.C. A&T	25/25	43/42	68-67	Ŧ	23-62/23-54	.371/.426	7-24/2-11	.292/.182	15-22/19-26	.682/.731	40/35	÷	14/14	24/23	10/3	15/6	27/23
#19/20 DePaul	41/41	42/48	83-89	(9)	27-56/28-77	.482/.364	6-17/17-48	.353/.354	23-33/16-17	.697/.941	50/32	<del>1</del> 8	14/20	23/10	1/2	4/11	19/24
#7/5 OREGON STATE	28/36	25/39	53-75	(22)	19-54/28-57	.352/.491	3-20/12-33	.150/.364	12-17/7-11	.706/.636	30/36	(9)	9/19	16/16	1/2	7/2	18/17
(OH) (MIAMI	43/27	37/35	80-62	+18	32-60/22-72	.533/.306	6-19/4-19	.316/.211	10-17/14-15	.588/.933	52/29	+23	20/15	24/10	1/4	5/12	15/21
#14/16 INDIANA	25/31	20/27	45-58	(13)	13-60/21-56	.217/.375	4-18/5-17	.222/.294	15-22/11-14	.682/.786	46/39	2+	4/13	18/13	4/7	5/9	19/18
BINGHAMTON	38/23	41/33	79-56	+23	32-78/22-62	.410/.355	6-21/7-24	.286/.292	9-11/5-6	.818/.833	58/30	+28	16/17	16/16	2/3	9/2	18/16
UNC ASHEVILLE	45/9	30/37	75-46	+29	27-58/14-55	.466/.255	8-22/4-15	.364/.267	13-17/14-22	.765/.636	39/39		18/5	7/13	6/1	7/4	25/18
WASHINGTON ST.	32/35	42/33	74-68	9+	26-61/28-64	.426/.438	4-12/8-20	.333/.400	18-25/4-7	.720/.571	43/31	+12	8/14	12/13	5/3	8/6	10/21
WAKE FOREST	28/22	31/34	59-56	۴÷	25-58/22-62	.431/.355	6-16/3-16	.375/.188	3-9/9-13	.333/.692	41/35	9 <del>1</del>	15/9	17/14	8/1	6/7	14/15
Georgia Tech	32/20	22/41	54-61	(2)	19-52/23-56	.365/.411	6-23/2-12	.261/.167	10-13/13-20	.769/.650	32/39	Ē	11/11	18/13	2/1	8/8	16/11
#8 FLORIDA STATE	26/39	36/34	62-73	(11)	24-64/23-44	.375/.523	7-20/7-12	.350/.583	7-17/20-29	.412/.690	36/33	ę	11/14	21/21	1/2	13/10	24/13
#7 LOUISVILLE	16/37	25/50	41-87	(46)	13-64/35-63	.203/.556	4-27/7-18	.148/.389	11-19/10-12	.579/.833	33/49	(16)	5/25	11/11	9/9	3/7	16/17
SYRACUSE	35/31	42/31	77-62	+15	27-52/24-60	.519/.400	8-20/6-19	.400/.316	15-20/8-15	.750/.533	33/34	Ē	16/8	18/20	6/4	16/7	16/17
North Carolina	38/37	20/41	58-78	(20)	19-56/25-58	.339/.431	6-26/5-14	.2311.357	14-18/23-28	.778/.821	34/37	(3)	9/18	19/10	4/1	5/10	22/13
Notre Dame	27/28	26/48	53-76	(23)	22-66/30-60	.333/.500	4-23/7-10	.174/.700	5-5/9-11	1000/.818	33/42	(6)	10/23	16/16	4/2	8/7	16/10
CLEMSON	38/24	30/40	68-64	+4	24-61/23-59	.393/.390	8-27/5-19	.296/.263	12-18/13-19	.667/.684	31/47	(16)	18/15	10/18	4/3	9/4	18/18
#14 Florida St.	26/40	35/39	61-79	(18)	24-65/24-45	.369/.533	6-25/7-19	.240/.368	7-14/24-31	.500/.774	27/39	(12)	12/17	10/17	5/2	10/4	27/16
GEORGIA TECH	14/32	30/12	54-49	45	17-52/20-66	.327/.303	3-14/4-20	.214/.200	17-22/5-6	.773/.833	36/47	(1	12/13	19/23	5/1	12/5	10/17
Virginia Tech	16/24	29/45	45-69	(24)	14-61/21-51	.230/.412	6-23/8-20	.261/.400	11-23/19-23	.478/.826	42/38	4	10/13	21/20	2/2	9/10	23/20
DUKE	29/43	26/31	55-74	(19)	19-55/27-54	.345/.500	7-23/8-20	.304/.400	10-15/12-16	.667/.750	31/37	(9)	10/21	21/18	0/5	8/9	20/14
Virginia	42/24	22/45	64-69	(2)	21-49/22-55	.429/.400	13-29/3-8	.448/.375	9-13/22-24	.692/.917	27/33	(9)	14/9	24/17	4/4	6/2	22/17
Clemson	38/27	25/21	63-48	+15	20-52/18-48	.385/.375	13-27/4-13	.481/.308	10-18/8-13	.556/.615	32/35	(3)	12/10	19/23	3/6	10/5	19/17
#10 NC STATE	22/22	26/28	48-50	(2)	16-55/19-55	.291/.345	8-25/4-19	.320/.211	8-12/8-13	.667/.615	33/45	(12)	12/14	13/20	4/3	11/4	15/12
Boston College	27/27	37/48	64-75	(11)	20-54/25-67	.370/.373	7-19/1-19	.368/.053	17-25/24-32	.680/.750	41/44	(3)	7/15	22/13	2/1	5/6	31/23
Wake Forest	34/37	45/26	79-63	+16	30-57/25-60	.526/.417	8-17/6-18	.471/.333	11-18/7-7	.611/1000	37/24	+13	18/13	14/11	1/3	8/5	11/18
PITTSBURGH	37/21	36/33	73-54	+19	24-68/18-57	.353/.316	10-27/6-19	.370/.316	15-20/12-17	.750/.706	49/39	+ 10	15/9	11/17	6/5	8/5	15/18
Clemson	33/37	23/34	56-71	(15)	20-63/27-53	.317/.509	4-25/7-16	.160/.438	12-20/10-13	.600/.769	38/35	÷3	15/13	14/18	2/1	8/1	18/22

Note: Game totals are displayed in the format TEAM/OPPONENT for each category

# **TEAM GAME-BY-GAME**

				1																
				Total		3-Point	ers	Free th	rows		Rebo	unds								
Opponent	Date	Score		fg-fga	pct	3fg-fga	pct	ft-fta	pct	off	def	tot	avg	pf	a	t/o	blk	st	pts	avg
JACKSON ST.	11/10/19	83-68	W	29-58	.500	11-24	.458	14-30	.467	16	28	44	44.0	23	19	27	8	11	83	83.0
NORTH FLORIDA	11/13/19	78-55	W	30-61	.492	9-25	.360	9-17	.529	12	28	40	42.0	16	16	11	4	11	78	80.5
IUPUI	11/17/19	74-65	W	25-56	.446	5-15	.333	19-22	.864	11	21	32	38.7	16	14	18	2	15	74	78.3
vs N.C. A&T	11/22/19	68-67	W	23-62	.371	7-24	.292	15-22	.682	20	20	40	39.0	27	14	24	10	15	68	75.8
at #19/20 DePaul	11/23/19	83-89	L	27-56	.482	6-17	.353	23-33	.697	15	35	50	41.2	19	14	23	1	4	83	77.2
#7/5 OREGON STATE	11/29/19	53-75	L	19-54	.352	3-20	.150	12-17	.706	9	21	30	39.3	18	9	16	1	7	53	73.2
MIAMI (OH)	11/30/19	80-62	W	32-60	.533	6-19	.316	10-17	.588	13	39	52	41.1	15	20	24	1	5	80	74.1
#14/16 INDIANA	12/04/19	45-58	L	13-60	.217	4-18	.222	15-22	.682	19	27	46	41.8	19	4	18	4	5	45	70.5
BINGHAMTON	12/17/19	79-56	W	32-78	.410	6-21	.286	9-11	.818	22	36	58	43.6	18	16	16	2	9	79	71.4
UNC ASHEVILLE	12/20/19	75-46	W	27-58	.466	8-22	.364	13-17	.765	12	27	39	43.1	25	18	7	6	7	75	71.8
WASHINGTON ST.	12/21/19	74-68	W	26-61	.426	4-12	.333	18-25	.720	13	30	43	43.1	10	8	12	5	8	74	72.0
WAKE FOREST	12/29/19	59-56	W	25-58	.431	6-16	.375	3-9	.333	14	27	41	42.9	14	15	17	8	6	59	70.9
at Georgia Tech	01/02/20	54-61	L	19-52	.365	6-23	.261	10-13	.769	7	25	32	42.1	16	11	18	2	8	54	69.6
#8 FLORIDA STATE	01/05/20	62-73	L	24-64	.375	7-20	.350	7-17	.412	20	16	36	41.6	24	11	21	1	13	62	69.1
#7 LOUISVILLE	01/09/20	41-87	L	13-64	.203	4-27	.148	11-19	.579	16	17	33	41.1	16	5	11	6	3	41	67.2
SYRACUSE	01/12/20	77-62	W	27-52	.519	8-20	.400	15-20	.750	12	21	33	40.6	16	16	18	6	16	77	67.8
at North Carolina	01/16/20	58-78	L	19-56	.339	6-26	.231	14-18	.778	12	22	34	40.2	22	9	19	4	5	58	67.2
at Notre Dame	01/19/20	53-76	L	22-66	.333	4-23	.174	5-5	1.000	13	20	33	39.8	16	10	16	4	8	53	66.4
CLEMSON	01/23/20	68-64	W	24-61	.393	8-27	.296	12-18	.667	14	17	31	39.3	18	18	10	4	9	68	66.5
at #14 Florida St.	01/26/20	61-79	L	24-65	.369	6-25	.240	7-14	.500	9	18	27	38.7	27	12	10	5	10	61	66.2
GEORGIA TECH	01/30/20	54-49	Wot	17-52	.327	3-14	.214	17-22	.773	9	27	36	38.6	10	12	19	5	12	54	65.7
at Virginia Tech	02/02/20	45-69	L	14-61	.230	6-23	.261	11-23	.478	22	20	42	38.7	23	10	21	2	9	45	64.7
DUKE	02/09/20	55-74	L	19-55	.345	7-23	.304	10-15	.667	9	22	31	38.4	20	10	21	0	8	55	64.3
at Virginia	02/13/20	64-69	L	21-49	.429	13-29	.448	9-13	.692	4	23	27	37.9	22	14	24	4	7	64	64.3
at Clemson	02/16/20	63-48	W	20-52	.385	13-27	.481	10-18	.556	11	21	32	37.7	19	12	19	3	10	63	64.2
#10 NC STATE	02/20/20	48-50	L	16-55	.291	8-25	.320	8-12	.667	8	25	33	37.5	15	12	13	4	11	48	63.6
at Boston College	02/23/20	64-75	L	20-54	.370	7-19	.368	17-25	.680	12	29	41	37.6	31	7	22	2	5	64	63.6
at Wake Forest	02/27/20	79-63	W	30-57	.526	8-17	.471	11-18	.611	12	25	37	37.6	11	18	14	1	8	79	64.2
PITTSBURGH	03/01/20	73-54	W	24-68	.353	10-27	.370	15-20	.750	19	30	49	38.0	15	15	11	6	8	73	64.5
vs Clemson	03/04/20	56-71	L	20-63	.317	4-25	.160	12-20	.600	17	21	38	38.0	18	15	14	2	8	56	64.2
Miami (FL)		1926		681-1768	.385	203-653	.311	361-552	.654	402	738	1140	38.0	559	384	514	113	261	1926	64.2
Opponents		1967		707-1752	.404	175-556	.315	378-504	.750	351	753	1104	36.8	534	427	497	84	195	1967	65.6

Games played: 30 Points/game: 64.2 FG Pct: 38.5 3FG Pct: 31.1 FT Pct: 65.4 Rebounds/game: 38.0 Assists/game: 12.8 Turnovers/game: 17.1 Assist/turnover ratio: 0.7 Steals/game: 8.7 Blocks/game: 3.8

## **OPPONENT GAME-BY-GAME**

Opponent         Date         Score         fg-fga         pcd         if-fa         pcd         off         def         ot         avg         pf         a         to         bl         st         pl         avg         pf         a         to         bl         st         pl         avg         pl         a         to         bl         st         pl         a         to         bl         st         a         to         st         a         to         bl         st         a         to         bl         st         a         st         a <th< th=""></th<>
NORTH FLORIDA       11/13/19       78-55       W       19-57       .333       6-26       .231       11-11       1.000       8       23       31       37.5       9       13       18       2       6       55       61.5         IUPUI       11/17/19       74.65       W       26.52       .500       8-19       .421       .56       .833       .6       20       26       3.7       24       15       23       .6       .6       56       52.7         vs N.C. A&T       11/22/19       68.67       W       23.54       .420       2.11       .182       19-26       .731       13       22       35       .40       17       19       16       2       2       11       .89       68.8       at#19/20 DePaul       11/23/19       33-75       L       28-57       .491       12.33       .364       7.11       .636       8       28       36       34.0       17       19       16       2       2       75       69.8         MIAMI (OH)       11/30/19       80-62       W       22-72       .306       .419       211       14-15       .933       .11       18       13       3       7       9
IUPUI       11/17/19       74-65       W       26-52       .500       8-19       .421       5-6       .833       6       20       26       3.7       24       15       23       0       5       65       62.7         vs N.C. A&T       11/22/19       66-67       W       23-54       .426       2-11       .182       19-26       .731       13       22       35       3.0       23       14       23       3       6       67       63.8         at#1920 DePaul       11/23/19       83-89       L       28-57       .491       12.33       .364       7-11       .636       8       28       36       3.0       17       19       16       2       2       75       69.8         MIAM (OH)       11/30/19       80-62       W       22-57       .306       4.19       .211       14-15       .933       11       18       29       3.3       21       15       10       4       12       62       68.7         #14/16 INDIANA       12/0/19       75-66       W       22-55       .415       267       14-22       .636       18       21       39       34.1       18       5       33
vs N.C. A&T       11/22/19       68-67       W       23-54       .426       2.11       .182       19-26       .731       13       22       35       34.0       23       14       23       3       6       67       63.8         at#19120 DePaul       11/23/19       83-89       L       28-77       .364       17-48       .354       16-17       .941       15       17       32       3.6       24       20       10       2       11       89       68.8         MIAM (OH)       11/30/19       80-62       W       22-72       .306       4-19       .211       14-15       .933       11       18       29       3.3       21       15       10       4       12       62       68.7         #14/16 INDIANA       12/04/19       45-58       L       21-56       .375       5-17       294       11-14       .766       8       31       39       34.0       18       13       13       7       9       58       67.4         UNC ASHEVILLE       12/20/19       75-66       W       22-55       4-15       267       14-22       636       18       21       39       34.1       18       5
at#f920DePaul       11/23/19       83.89       L       28.77       .364       17.48       .354       16-17       .941       15       17       32       33.6       24       20       10       2       11       89       68.8         #7/5 OREGON STATE       11/29/19       53.75       L       28.57       .491       12.33       .364       7.11       .636       8       28       36       34.0       17       19       16       2       2       75       69.8         MIAMI (OH)       11/30/19       80-62       W       22-72       .306       4.19       .211       14-15       .933       11       18       29       33.3       21       15       10       4       12       62       68.7         #14/16 INDIANA       12/0/19       75-66       W       22-62       .355       7-74       .292       5-6       .833       5       25       30       33.6       16       17       16       3       2       56       66.1         UNCASHEVILLE       12/20/19       75-6       W       22-62       .355       3-16       .188       9.13       .692       14       21       3       33.1       1
#7/5 OREGON STATE       11/29/19       53.75       L       28.57       .491       12.33       .364       7.11       .636       8       28       36       34.0       17       19       16       2       2       75       69.8         MIAMI (OH)       11/30/19       80-62       W       22.72       .306       4.19       .211       14.15       .933       11       18       29       33.3       21       15       10       4       12       62       68.7         #14/16 INDIANA       12/04/19       45.58       L       21.56       .375       5.77       .294       11.14       .786       8       31       39       34.0       18       13       13       7       9       58       67.4         BINGHAMTON       12/17/19       79-56       W       22-62       .355       7.24       .292       5-6       .833       5       25       30       33.6       16       17       16       3       2       56       66.1         UNC ASHEVILLE       12/21/19       74-68       W       28-64       .438       8-20       .400       4-7       571       8       23       31       31       1
MIAMI (OH)       11/30/19       80-62       W       22-72       306       4.19       211       14-15       933       11       18       29       33.3       21       15       10       4       12       62       68.7         #14/16 INDIANA       12/04/19       45-58       L       21-56       375       5-17       294       11-14       .786       8       31       39       34.0       18       13       7       9       58       67.4         BINGHAMTON       12/17/19       79-56       W       22-52       .355       7-24       .292       5-6       .833       5       25       30       33.6       16       17       16       3       2       56       66.1         UNC ASHEVILLE       12/21/19       74-68       W       28-56       .415       .267       14-22       .636       18       21       39       34.1       18       5       13       1       4       46       64.1         WASHINGTON ST.       12/21/19       74-68       W       28-56       .411       2.12       .167       13-20       .650       12       27       39       34.3       11       1       3 <td< td=""></td<>
#14/16 INDIANA       12/04/19       45-58       L       21-56       .375       5-17       .294       11-14       .786       8       31       39       34.0       18       13       7       9       58       67.4         BINGHAMTON       12/17/19       79-56       W       22-62       .355       7-24       .292       5-6       .833       5       25       30       33.6       16       17       16       3       2       56       66.1         UNC ASHEVILLE       12/20/19       75-46       W       14-55       .255       4-15       .267       14-22       .636       18       21       39       34.1       18       5       13       1       4       46       64.1         WASHINGTON ST.       12/21/19       74-68       W       28-64       .438       8-20       .400       4-7       .571       8       23       31       33.8       21       14       13       3       6       68       64.5         WAKE FOREST       12/29/19       59-56       W       22-62       .355       .712       .583       20-29       .690       7       26       33       .42       14       1
BINGHAMITON       12/17/19       79-56       W       22-62       .355       7-24       .292       5-6       .833       5       25       30       33.6       16       17       16       3       2       56       66.1         UNC ASHEVILLE       12/20/19       75-46       W       14-55       .255       4-15       .267       14-22       .636       18       21       39       34.1       18       5       13       1       4       46       64.1         WASHINGTON ST.       12/21/19       74-68       W       28-64       .438       8-20       .400       4-7       .571       8       23       31       33.8       21       14       13       3       6       68       64.5         WAKE FOREST       12/29/19       59-56       W       22-62       .355       3-16       .188       9-13       .690       14       21       35       3.41       1       1       3       6       68       64.5         WAKE FOREST       12/29/19       59-56       W       22-62       .556       7-18       .389       10-12       .833       12       27       39       34.3       11       1 <t< td=""></t<>
UNC ASHEVILLE       12/20/19       75-46       W       14-55       2.55       4.15       2.67       14-22       6.36       18       21       39       34.1       18       5       13       1       4       46       64.1         WASHINGTON ST.       12/21/19       74-68       W       28-64       .438       8-20       .400       4-7       .571       8       23       31       33.8       21       14       13       3       6       68       64.5         WAKE FOREST       12/29/19       59-56       W       22-62       .355       3-16       .188       9-13       .692       14       21       35       3.9       15       9       14       1       7       56       63.8         at Georgia Tech       01/02/20       54-61       L       23-56       .411       2-12       .167       13-20       .650       12       27       39       3.4.3       11       1.4       8       61       63.5         #7 LOUISVILLE       01/09/20       41-87       L       35-63       .556       .718       .389       10-12       .833       12       37       49       35.1       17       8       20 </td
WASHINGTON ST.       12/21/19       74-68       W       28-64       .438       8-20       .400       4-7       .571       8       23       31       33.8       21       14       13       3       6       68       64.5         WAKE FOREST       12/29/19       59-56       W       22-62       .355       3.16       .188       9-13       .692       14       21       .35       .33.9       15       9       14       1       7       .56       6.3.8         at Georgia Tech       01/02/20       54-61       L       23-56       .411       2-12       .167       13-20       .650       12       27       .39       .34.2       13       1       8       .61       .63.5         #8 FLORIDA STATE       01/05/20       62-73       L       23-44       .523       .712       .583       .02-29       .690       .7       26       .33       .42.1       .1       .62       .65.7         SYRACUSE       01/10/20       74-62       W       24-60       .400       .619       .316       .815       .533       .18       .16       .34       .51.1       .7       .82       .4       .62       .55.5       .
WAKE FOREST       12/29/19       59-56       W       22-62       355       3-16       .188       9-13       .692       14       21       35       33.9       15       9       14       1       7       56       63.8         at Georgia Tech       01/02/20       54-61       L       23-56       .411       2-12       .167       13-20       .660       12       27       39       34.3       11       1       1       8       61       63.5         #8 FLORIDA STATE       01/05/20       62-73       L       23-44       .523       7-12       .583       20-29       .690       7       26       33       34.2       13       1       1       7       7       64.2         #7 LOUISVILLE       01/09/20       41-87       L       35-63       .556       7-18       .389       10-12       .833       12       37       49       35.2       17       2       10       73       64.2         SYRACUSE       01/12/20       77-62       W       24-60       .400       6-19       .316       8-15       .533       18       16       34       .51       18       10       1       10       78
at Georgia Tech       01/02/20       54-61       L       23-56       .411       2-12       .167       13-20       .650       12       27       39       34.3       11       11       13       1       8       61       63.5         #8 FLORIDA STATE       01/05/20       62-73       L       23-44       .523       7-12       .583       20-29       .690       7       26       33       34.2       13       14       21       2       10       73       64.2         #7LOUISVILLE       01/09/20       41-87       L       35-63       .566       7-18       .389       10-12       .833       12       37       49       35.2       17       25       16       6       7       87       65.7         SYRACUSE       01/12/20       77-62       W       24-60       .400       6-19       .316       8-15       .533       18       16       34       35.1       17       8       20       4       7       62       65.5         at North Carolina       01/16/20       58-78       L       25-58       .431       5.14       .357       23-28       .821       11       26       37       35.2 <td< td=""></td<>
#8 FLORIDA STATE       01/05/20       62-73       L       23-44       .523       7.12       .583       20-29       .690       7       26       33       34.2       13       14       21       2       10       73       64.2         #7 LOUISVILLE       01/09/20       41-87       L       35-63       .566       7.18       .389       10-12       .833       12       37       49       35.2       17       25       11       6       7       8/2       65.7         SYRACUSE       01/12/20       77-62       W       24-60       .400       6-19       .316       8-15       .533       18       16       34       35.1       17       8       20       4       7       62       65.5         at North Carolina       01/16/20       58-78       L       25-58       .431       5.14       .357       23-28       .821       11       26       37       35.2       18       10       1       10       78       66.2         at North Carolina       01/19/20       53-76       L       30-60       .500       7.10       .700       9.11       .818       11       31       42       35       3 <t< td=""></t<>
#7 LOUISVILLE       01/09/20       41-87       L       35-63       .566       7-18       .389       10-12       .833       12       37       49       35.2       17       25       11       6       7       87       65.7         SYRACUSE       01/12/20       77-62       W       24-60       .400       6-19       .316       8-15       .533       18       16       34       35.1       17       8       20       4       7       62       65.5         at North Carolina       01/16/20       58-78       L       25-58       .431       5.14       .357       23-28       .821       11       26       37       35.2       13       16       2       7       76       66.8         CLEMSON       01/19/20       53-76       L       30-60       .500       7.10       .700       9.11       .818       11       31       42       35.6       10       23       16       2       7       76       66.8         CLEMSON       01/23/20       68-64       W       23-59       .990       5.19       .263       13.19       .684       22       25       47       36.1       17       7 <td< td=""></td<>
SYRACUSE       01/12/20       77-62       W       24-60       400       6-19       .316       8-15       .533       18       16       34       35.1       17       8       20       4       7       62       65.5         at North Carolina       01/16/20       58-78       L       25-58       .431       5-14       .357       23-28       .821       11       26       37       35.2       13       18       10       1       10       78       62.2       65.5         at Notre Dame       01/19/20       53-76       L       30-60       .500       7-10       .700       9-11       .818       11       31       42       35.6       10       23       16       2       7       76       66.8         CLEMSON       01/23/20       68-64       W       23-59       .990       5-19       .263       13-19       .684       22       25       47       36.2       18       1       71       7       7       66.68         CLEMSON       01/26/20       61-79       L       24-45       .533       7.19       .368       24-31       .774       6       33       39       6.3       16 <t< td=""></t<>
at North Carolina       01/16/20       58-78       L       25-58       .431       5-14       .357       23-28       .821       11       26       37       35.2       13       18       10       1       10       78       66.2         at North Carolina       01/16/20       58-78       L       25-58       .431       5-14       .357       23-28       .821       11       26       37       35.2       13       18       10       1       10       78       66.2         at Notre Dame       01/19/20       53-76       L       30-60       .500       7-10       .700       9-11       .818       11       31       42       35.6       10       23       16       2       7       76       66.8         CLEMSON       01/23/20       68-64       W       23-59       .390       5-19       .263       13-19       .684       22       25       47       36.2       18       17       7       7       76       66.8         at #14 Florida St       01/26/20       61-79       L       24-45       .533       7.19       .368       24-31       .774       6       33       39       6.3       16
at Notre Dame       01/19/20       53-76       L       30-60       .500       7-10       .700       9-11       .818       11       31       42       35.6       10       23       16       2       7       76       66.8         CLEMSON       01/23/20       68-64       W       23-59       .390       5-19       .263       13-19       .684       22       25       47       36.2       18       1       3       4       64       66.6         at#14 Florida St.       01/26/20       61-79       L       24-45       .533       7-19       .368       24-31       .774       6       33       39       36.3       16       17       17       2       4       79       67.2         GEORGIA TECH       01/30/20       54-94       Wot       20-66       .303       4.20       200       5-6       .833       19       28       47       36.9       17       13       23       1       5       49       66.4         virginia Tech       02/02/20       45-69       L       21-51       .412       8-20       .400       19-23       .826       10       28       36.9       20       13       20
CLEMSON       01/23/20       68-64       W       23-59       .390       5-19       .263       13-19       .684       22       25       47       36.2       18       15       18       3       4       64       66.6         at#14 Florida St.       01/26/20       61-79       L       24-45       .533       7-19       .368       24-31       .774       6       33       39       36.3       16       17       7       2       4       79       67.2         GEORGIA TECH       01/30/20       54-94       Wot       20-66       .303       4.20       200       5-6       .833       19       28       47       36.9       1       1       3       4       64       66.6         at Virginia Tech       02/02/20       45-69       L       21-51       .412       8-20       .400       19-23       .826       10       28       38       36.9       20       13       20       2       10       69       66.5         DUKE       02/09/20       55-74       L       27-54       .500       8-20       .400       12-16       .750       7       30       37       36.9       14       21
at#14 Florida St.       01/26/20       61-79       L       24-45       .533       7-19       .368       24-31       .774       6       33       39       36.3       16       17       17       2       4       79       67.2         GEORGIA TECH       01/30/20       54-49       Wot       20-66       .303       4-20       .200       5-6       .833       19       28       47       36.9       17       13       23       1       5       49       66.4         at Virginia Tech       02/02/20       45-69       L       21-51       .412       8-20       .400       19-23       .826       10       28       38       36.9       20       13       20       2       10       69       66.5         DUKE       02/09/20       55-74       L       27-54       .500       8-20       .400       12-16       .750       7       30       37       36.9       14       21       18       5       9       74       66.8
GEORGIATECH         01/30/20         54-49         Wot         20-66         .303         4-20         .200         5-6         .833         19         28         47         36.9         17         13         23         1         5         49         66.4           at Virginia Tech         02/02/20         45-69         L         21-51         .412         8-20         .400         19-23         .826         10         28         38         36.9         20         13         20         2         10         69         66.5           DUKE         02/09/20         55-74         L         27-54         .500         8-20         .400         12-16         .750         7         30         37         6.9         14         21         8         66.8
at Virginia Tech       02/02/20       45-69       L       21-51       .412       8-20       .400       19-23       .826       10       28       38       36.9       20       13       20       2       10       69       66.5         DUKE       02/09/20       55-74       L       27-54       .500       8-20       .400       12-16       .750       7       30       37       36.9       14       21       18       5       9       74       66.8
DUKE 02/09/20 55-74 L 27-54 .500 8-20 .400 12-16 .750 7 30 37 36.9 14 21 18 5 9 74 66.8
at Virginia 02/13/20 64-69 L 22-55 .400 3-8 .375 22-24 .917 10 23 33 36.8 17 9 17 4 9 69 66.9
v
at Clemson 02/16/20 63-48 W 18-48 .375 4-13 .308 8-13 .615 11 24 35 36.7 17 10 23 6 5 48 66.2
#10 NC STATE 02/20/20 48-50 L 19-55 .345 4-19 .211 8-13 .615 13 32 45 37.0 12 14 20 3 4 50 65.5
at Boston College 02/23/20 64-75 L 25-67 .373 1-19 .053 24-32 .750 16 28 44 37.3 23 15 13 1 6 75 65.9
at Wake Forest 02/27/20 79-63 W 25-60 .417 6-18 .333 7-7 1.000 8 16 24 36.8 18 13 11 3 5 63 65.8
PITTSBURGH 03/01/20 73-54 W 18-57 .316 6-19 .316 12-17 .706 13 26 39 36.9 18 9 17 5 5 54 65.4
vs Clemson 03/04/20 56-71 L 27-53 .509 7-16 .438 10-13 .769 7 28 35 36.8 22 13 18 1 1 71 65.6
Opponents 1967 707-1752 .404 175-556 .315 378-504 .750 351 753 1104 36.8 534 427 497 84 195 1967 65.6
Miami (FL) 1926 681-1768 .385 203-653 .311 361-552 .654 402 738 1140 38.0 559 384 514 113 261 1926 64.2

Games played: 30 Points/game: 65.6 FG Pct: 40.4 3FG Pct: 31.5 FT Pct: 75.0 Rebounds/game: 36.8 Assists/game: 14.2 Turnovers/game: 16.6 Assist/turnover ratio: 0.9 Steals/game: 6.5 Blocks/game: 2.8

# **TEAM GAME HIGHS**

POINTS	83		at #19/20 DePaul (11/23/19)
	83		JACKSON ST. (11/10/19)
	80		MIAMI (OH) (11/30/19)
	79		at Wake Forest (02/27/20)
	79		BINGHAMTON (12/17/19)
FIELD GOALS MADE	32		BINGHAMTON (12/17/19)
	32		MIAMI (OH) (11/30/19)
FIELD GOAL ATTEMPTS	78		BINGHAMTON (12/17/19)
	68		PITTSBURGH (03/01/20)
FIELD GOAL PERCENTAGE	.533	(32-60)	MIAMI (OH) (11/30/19)
	.526	(30-57)	at Wake Forest (02/27/20)
3 PT FIELD GOALS MADE	13	( )	at Clemson (02/16/20)
	13		at Virginia (02/13/20)
3 PT FG ATTEMPTS	29		at Virginia (02/13/20)
	27		PITTŠBURGH (03/01/20)
	27		at Clemson (02/16/20)
	27		CLEMSON (01/23/20)
	27		#7 LOUISVILLE (01/09/20)
3 PT FG PERCENTAGE	.481	(13-27)	at Clemson (02/16/20)
	.471	(8-17)	at Wake Forest (02/27/20)
FREE THROWS MADE	23	( )	at #19/20 DePaul (11/23/19)
	19		IUPUI (11/17/19)
FREE THROW ATTEMPTS	33		at #19/20 DePaul (11/23/19)
	30		JACKSON ST. (11/10/19)
FREE THROW PERCENTAGE	1.000	(5-5)	at Notre Dame (01/19/20)
	.864	(19-22)	IUPUI (11/17/19)
REBOUNDS	58		BINGHAMTON (12/17/19)
	52		MIAMI (OH) (11/30/19)
ASSISTS	20		MIAMI (OH) (11/30/19)
	19		JACKSON ST. (11/10/19)
STEALS	16		SYRACUSE (01/12/20)
	15		vs N.C. A&T (11/22/19)
	15		IUPUI (11/17/19)
BLOCKED SHOTS	10		vs N.C. A&T (11/22/19)
	8		WAKE FOREST (12/29/19)
	8		JACKSON ST. (11/10/19)
TURNOVERS	27		JACKSON ST. (11/10/19)
	24		at Virginia (02/13/20)
	24		MIAMI (OH) (11/30/19)
	24		vs N.C. A&T (11/22/19)
FOULS	31		at Boston College (02/23/20)
	27		at #14 Florida St. (01/26/20)
	27		vs N.C. A&T (11/22/19)

# **TEAM GAME LOWS**

POINTS	41		#7 LOUISVILLE (01/09/20)
	45		#14/16 INDIANA (12/04/19)
	45		at Virginia Tech (02/02/20)
	48		#10 NC STATE (02/20/20)
	53		#7/5 OREGON STATE (11/29/19)
	53		at Notre Dame (01/19/20)
FIELD GOALS MADE	13		#14/16 INDIANA (12/04/19)
TIELD GOALS MADE	13		#7 LOUISVILLE (01/09/20)
FIELD GOAL ATTEMPTS	49		at Virginia (02/13/20)
	52		at Georgia Tech (01/02/20)
	52		SYRACUSE (01/12/20)
	52		GEORGIA TECH (01/30/20)
	52		at Clemson (02/16/20)
FIELD GOAL PERCENTAGE	.203	(13-64)	#7 LOUISVILLE (01/09/20)
HEED GOVET ENGENTINGE	.217	(13-60)	#14/16 INDIANA (12/04/19)
3 PT FIELD GOALS MADE	.217	(10-00)	#7/5 OREGON STATE (11/29/19)
	3		GEORGIA TECH (01/30/20)
3 PT FG ATTEMPTS	12		WASHINGTON ST. (12/21/19)
JTTTU ATTLINITU	14		GEORGIA TECH (01/30/20)
3 PT FG PERCENTAGE	.148	(4-27)	#7 LOUISVILLE (01/09/20)
JTTTUTLIGLITAGE	.140	(3-20)	#7/5 OREGON STATE (11/29/19)
FREE THROWS MADE	.150	(3-20)	WAKE FOREST (12/29/19)
	5		at Notre Dame (01/19/20)
FREE THROW ATTEMPTS	5		at Notre Dame (01/19/20)
	9		WAKE FOREST (12/29/19)
FREE THROW PERCENTAGE	.333	(3-9)	WAKE FOREST (12/29/19)
	.412	(7-17)	#8 FLORIDA STATE (01/05/20)
REBOUNDS	.412	(/-1/)	at #14 Florida St. (01/26/20)
HEBOONDS	27		at Virginia (02/13/20)
ASSISTS	4		#14/16 INDIANA (12/04/19)
A001010	5		#7 LOUISVILLE (01/09/20)
STEALS	3		#7 LOUISVILLE (01/09/20)
STERES	4		at #19/20 DePaul (11/23/20)
BLOCKED SHOTS	0		DUKE (02/09/20)
DECORED ONO 10	1		at #19/20 DePaul (11/23/19)
	1		#7/5 OREGON STATE (11/29/19)
	1		MIAMI (OH) (11/30/19)
	1		#8 FLORIDA STATE (01/05/20)
	1		at Wake Forest (02/27/20)
TURNOVERS	7		UNC ASHEVILLE (12/20/19)
TOTINOVENO	10		CLEMSON (01/23/20)
	10		at #14 Florida St. (01/26/20)
FOULS	10		WASHINGTON ST. (12/21/19)
	10		GEORGIA TECH (01/30/20)
	10		

# **OPPONENT GAME HIGHS**

POINTS	89		at #19/20 DePaul (11/23/19)
	87		#7 LOUISVILLE (01/09/20)
	79		at #14 Florida St. (01/26/20)
	78		at North Carolina (01/16/20)
	76		at Notre Dame (01/19/20)
FIELD GOALS MADE	35		#7 LOUISVILLE (01/09/20)
	30		at Notre Dame (01/19/20)
FIELD GOAL ATTEMPTS	77		at #19/20 DePaul (11/23/19)
	73		JACKSON ST. (11/10/19)
FIELD GOAL PERCENTAGE	.556	(35-63)	#7 LOUISVILLE (01/09/20)
	.533	(24-45)	at #14 Florida St. (01/26/20)
3 PT FIELD GOALS MADE	17	(= : :•)	at #19/20 DePaul (11/23/19)
	12		#7/5 OREGON STATE (11/29/19)
3 PT FG ATTEMPTS	48		at #19/20 DePaul (11/23/19)
	33		#7/5 OREGON STATE (11/29/19)
3 PT FG PERCENTAGE	.700	(7-10)	at Notre Dame (01/19/20)
	.583	(7-12)	#8 FLORIDA STATE (01/05/20)
FREE THROWS MADE	24	(=)	at Boston College (02/23/20)
	24		at #14 Florida St. (01/26/20)
FREE THROW ATTEMPTS	32		at Boston College (02/23/20)
	31		at #14 Florida St. (01/26/20)
FREE THROW PERCENTAGE	1.000	(11-11)	NORTH FLORIDA (11/13/19)
	1.000	(7-7)	at Wake Forest (02/27/20)
REBOUNDS	49	( )	#7 LOUISVILLE (01/09/20)
	47		GEORGIA TECH (01/30/20)
	47		CLEMSON (01/23/20)
ASSISTS	25		#7 LOUISVILLE (01/09/20)
	23		at Notre Dame (01/19/20)
STEALS	12		MIAMI (OH) (11/30/19)
	11		at #19/20 DePaul (11/23/19)
BLOCKED SHOTS	7		#14/16 INDIANA (12/04/19)
	6		at Clemson (02/16/20)
	6		#7 LOUISVILLE (01/09/20)
TURNOVERS	23		at Clemson (02/16/20)
TOTINO VENO	23		GEORGIA TECH (01/30/20)
	23		vs N.C. A&T (11/22/19)
	23		IUPUI (11/17/19)
FOULS	25		JACKSON ST. (11/10/19)
	24		at #19/20 DePaul (11/23/19)
	24		IUPUI (11/17/19)
	27		

# **OPPONENT GAME LOWS**

48         at Clemson (02/16/20)           50         #10 NC STATE (220/20)           54         PITTSBURGH (03/01/20)           55         PITTSBURGH (03/01/20)           56         at #14 Florida SI. (01/26/20)           57         ELD GOAL ATTEMPTS           45         at #14 Florida SI. (01/26/20)           58         (20-66)           59 TFIELD GOALS MADE         1           303         (20-66)           60 ECORGIA TECH (01/30/20)           3 PT FIELD GOALS MADE         1           2         VS N.C. A&T (11/22/19)           2         VS N.C. A&T (11/22/19)           3 PT FG ATTEMPTS         8         at Virginia (02/13/20)           3 PT FG ATTEMPTS         1         at Boston College (02/23/20)           3 PT FG ATTEMPTS         1         at Georgia Tech (01/30/20)           3 PT FG PERCENTAGE         0.53         (1-19)           3 PT FG PERCENTAGE         0.53         (1-19)           45         BINGHAMTON 12/17/19)           5         GEORGIA	POINTS	46		UNC ASHEVILLE (12/20/19)
49         GEORGIA TECH (01/50/20)           50         #10 NC STATE (02/20/20)           54         PITTSBURGH (02/06/20)           FIELD GOALS MADE         14         UNC ASHEVILLE (12/20/19)           18         PITTSBURGH (03/06/20)           FIELD GOAL ATTEMPTS         44         #8 FLORIDA STATE (01/05/20)           45         at#14 Florida SL (01/26/20)           FIELD GOAL PERCENTAGE         255         (14-55)           303         (20-66)         GEORGIA TECH (01/30/20)           3 PT FIELD GOALS MADE         1         at Boston College (02/23/20)           3 PT FG ATTEMPTS         8         at Virginia (02/13/20)           2         JACKSON ST. (11/10/19)         2           3 PT FG PERCENTAGE         .053         (1-19)           3 PT FG PERCENTAGE         .053         (1-19)           3 PT FG PERCENTAGE         .053         (1-19)           3 PT FG PERCENTAGE         .053         (1/17/19)           5         GEORGIA TECH (01/30/20)         1           6         BINGHAMTON (12/17/19)           7         6         BINGHAMTON (12/17/19)           7         6         BINGHAMTON (12/17/19)           8         SYRACUSE (01/12/20)         1 <td></td> <td></td> <td></td> <td></td>				
50         #10 NC STATE (02/20/20)           FIELD GOALS MADE         14         UNC ASHEVILLE (12/20/19)           18         at Clemson (02/16/20)           19         45         at #14 Florida St. (01/26/20)           10         45         at #14 Florida St. (01/26/20)           10         303         (20-66)         GEORGIA TECH (01/30/20)           2         JACKSON ST. (11/10/19)         2         vs. N.C. A&IT (11/22/19)           2         at Boston College (02/23/20)         2         at Gorogia Tech (01/02/20)           3 PT FG ATTEMPTS         8         at Virginia (02/13/20)         1           10         at Boston College (02/23/20)         1         1           13 PT FG PERCENTAGE         0.53         (1-19)         at Boston College (02/23/20)           154         (2-13)         JACKSON ST. (11/10/19)         1           157         10         at Norte Dame (01/19/20)         1           158         IUPUI (11/17/19)         1         1           1571         (2-13)         JACKSON ST				( )
54         PITTSBURGH (03/01/20)           FIELD GOALS MADE         14         UNC ASHEVILLE (12/20/19)           18         at Clemson (02/16/20)           18         PITTSBURGH (03/01/20)           FIELD GOAL ATTEMPTS         44           45         at#14 Florida SI. (01/26/20)           FIELD GOAL PERCENTAGE         255           303         (20-66)           GEORGIA TECH (01/30/20)         at Boston College (02/23/20)           3 PT FIELD GOALS MADE         1           1         at Boston College (02/23/20)           2         JACKSON ST. (11/10/19)           2         vs N.C. A&T (11/22/19)           2         at Virginia (02/13/20)           3 PT FG ATTEMPTS         8         at Virginia (02/13/20)           3 PT FG PERCENTAGE         .053         (1-19)         at Boston College (02/23/20)           .154         (2-13)         JACKSON ST. (11/10/19)         E           5         BINGHAMTON (12/17/19)         E         E           6         IUPUI (11/17/19)         E         E           7         (4-7)         WASHINGTON ST. (12/21/19)         E           6         BINGHAMTON (12/17/19)         E         E           7         (4-				( )
FIELD GOALS MADE         14         UNC ASHEVILLE (12/20/19)           18         at Clemson (02/16/20)           18         PITTSBURGH (03/01/20)           FIELD GOAL ATTEMPTS         44         #8 FLORIDA STATE (01/05/20)           45         at #14 Florida St. (01/26/20)           FIELD GOAL PERCENTAGE         255         (14-55)           303         (20-66)         GEORGIA TECH (01/30/20)           3 PT FIELD GOALS MADE         1         at Boston College (02/23/20)           2         vs NC. A&T (11/12/219)         2           2         vs NC. A&T (11/12/219)         2           3 PT FG ATTEMPTS         8         at Virgina (02/13/20)           3 PT FG PERCENTAGE         .053         (1-19)           10         at Notre Dame (01/19/20)         3           3 PT FG PERCENTAGE         .053         (1-19)           154         (2-13)         JACKSON ST. (11/10/19)           5         BINGHAMTON (12/17/19)         5           5         BINGHAMTON (12/17/19)           6         GEORGIA TECH (01/30/20)           7         16/-71         SYRACUSE (01/12/20)           5.71         (4-7)         WASHINGTON ST. (12/21/19)           6         BINGHAMTON (12/17/19) <td></td> <td></td> <td></td> <td>· · · · · ·</td>				· · · · · ·
18         at Clemson (02/16/20)           18         PITTSBURGH (03/01/20)           18         PITTSBURGH (03/01/20)           41         ##14 Florida St. (01/26/20)           14         ##14 Florida St. (01/26/20)           15         at#14 Florida St. (01/26/20)           16         at Boston College (02/23/20)           2         Vs N.C. A&T (11/22/19)           3 PT FG ATTEMPTS         8         at Virginia (02/13/20)           3 PT FG PERCENTAGE         .053         (1-19)           10         at Notre Dame (01/19/20)           3 PT FG PERCENTAGE         .053         (1-19)           15         GEORGIA TECH (01/30/20)           FREE THROWS MADE         4         WASHINGTON ST. (12/21/19)           5         GEORGIA TECH (01/30/20)           FREE THROW ATTEMPTS         6         BINGHAMTON (12/17/19)           6         BINGHAMTON (12/17/19)           7         (4-7)         WASHINGTON ST. (12/21/19)           7         (4-7)         WASHINGTON ST. (12/21/19)           8         SYFACUSE (01/12/20)				
18         PITTSBURGH (03/01/20)           FIELD GOAL ATTEMPTS         44         #8 FLORIDA STATE (01/05/20)           45         at #14 Florida St. (01/26/20)           FIELD GOAL PERCENTAGE         255         (14-55)           303         (20-66)         GEORGIA TECH (01/30/20)           3 PT FIELD GOALS MADE         1         at Boston College (02/23/20)           2         vs N.C. A&T (11/22/19)         2           2         at Georgia Tech (01/02/20)         3           3 PT FG ATTEMPTS         8         at Virgina (02/13/20)           3 PT FG PERCENTAGE         .053         (1-19)           10         at Notre Dame (01/19/20)         3           3 PT FG PERCENTAGE         .053         (1-19)           154         (2-13)         JACKSON ST. (11/10/19)           5         BINGHAMTON (12/17/19)           5         GEORGIA TECH (01/30/20)           FREE THROW SMADE         4         WASHINGTON ST. (12/21/19)           5         BINGHAMTON (12/17/19)           6         BINGHAMTON (12/17/19)           7         (4-7)         WASHINGTON ST. (12/21/19)           7         (4-7)         WASHINGTON ST. (12/21/19)           8         SYRACUSE (01/12/20)	TIEED GOALS WADE			
FIELD GOAL ATTEMPTS         44         #8 FLORIDA STATE (01/05/20)           45         at #14 Florida St. (01/26/20)           FIELD GOAL PERCENTAGE         .255         (14-55)         UNC ASHEVILLE (12/20/19)           .303         (20-66)         GEORGIA TECH (01/30/20)           3 PT FIELD GOALS MADE         1         at Boston College (02/23/20)           .2         VS N.C. A&T (11/10/19)           .2         vs N.C. A&T (11/22/19)           .2         vs N.C. A&T (11/22/19)           .2         vs N.C. A&T (11/22/19)           .2         vs N.C. A&T (11/10/19)           .3 PT FG ATTEMPTS         8         at Virginia (02/13/20)           .3 PT FG PERCENTAGE         .154         (2-13)           .154         (2-13)         JACKSON ST. (11/10/19)           FREE THROWS MADE         4         WASHINGTON ST. (12/21/19)           .55         IUPUI (11/17/19)         5           .56         GEORGIA TECH (01/30/20)           FREE THROW ATTEMPTS         6         IUPUI (11/17/19)           .571         (4-7)         WASHINGTON ST. (12/21/19)           .571         (4-7)         WASHINGTON ST. (12/21/19)           .571         (4-7)         WASHINGTON ST. (12/21/19)           .571<				. ,
45         at #14 Florida St. (01/26/20)           FIELD GOAL PERCENTAGE         .255         (14-55)         UNC ASHEVILLE (12/20/19)           3 PT FIELD GOALS MADE         1         at Boston College (02/23/20)           2         JACKSON ST. (11/10/19)         2           2         vs NC. A&T (11/22/19)           3 PT FG ATTEMPTS         8         at Virginia (02/13/20)           3 PT FG PERCENTAGE         .053         (1-19)         at Boston College (02/23/20)           3 PT FG PERCENTAGE         .053         (1-19)         at Boston College (02/23/20)           3 PT FG PERCENTAGE         .053         (1-19)         at Boston College (02/23/20)           3 PT FG PERCENTAGE         .053         (1-19)         at Boston College (02/23/20)           3 PT FG PERCENTAGE         .053         (1-19)         at Boston College (02/23/20)           5         UDPUI (11/17/19)         5         IUPUI (11/17/19)           6         IUPUI (11/17/19)         5         BINGHAMTON (12/17/19)           7         6         IUPUI (11/17/19)         6         GEORGIA TECH (01/30/20)           7         FREE THROW ATTEMPTS         6         IUPUI (11/17/19)         6           6         BINGHAMTON (12/17/19)         6         IUPUI (11/17/19)				( )
FIELD GOAL PERCENTAGE         .255         (14-55)         UNC ASHEVILLE (12/20/19)           303         (20-66)         GEORGIA TECH (01/30/20)           3 PT FIELD GOALS MADE         1         at Boston College (02/23/20)           2         JACKSON ST. (11/10/19)         2           2         vs N.C. A&T (11/22/19)         2           3 PT FG ATTEMPTS         8         at Virginia (02/13/20)           3 PT FG PERCENTAGE         .053         (1-19)           .154         (2-13)         JACKSON ST. (11/10/19)           FREE THROWS MADE         4         WASHINGTON ST. (12/21/19)           5         BINGHAMTON (12/17/19)         5           5         GEORGIA TECH (01/30/20)           FREE THROW ATTEMPTS         6         IUPUI (11/17/19)           6         GEORGIA TECH (01/30/20)           FREE THROW PERCENTAGE         .533         (8-15)           .571         (4-7)         WASHINGTON ST. (12/21/19)           6         BINGHAMTON (12/17/19)         6           7         UPUI (11/17/19)         10           7         (4-7)         WASHINGTON ST. (12/21/19)           8         SYRACUSE (01/12/20)         10           8         SYRACUSE (01/12/20) <t< td=""><td>TIEED GOAL ATTENIT 13</td><td></td><td></td><td>· · · · ·</td></t<>	TIEED GOAL ATTENIT 13			· · · · ·
303         (20-66)         GEORGIA TECH (01/30/20)           3 PT FIELD GOALS MADE         1         at Boston College (02/23/20)           2         JACKSON ST. (11/10/19)         2           3 PT FG ATTEMPTS         8         at Virginia (02/13/20)           3 PT FG ATTEMPTS         8         at Virginia (02/13/20)           3 PT FG PERCENTAGE         .053         (1-19)           10         at Notre Dame (01/19/20)           3 PT FG PERCENTAGE         .053         (1-19)           154         (2-13)         JACKSON ST. (11/10/19)           FREE THROWS MADE         4         WASHINGTON ST. (12/21/19)           5         BINGHAMTON (12/17/19)         5           6         BEORGIA TECH (01/30/20)           FREE THROW ATTEMPTS         6         IUPUI (11/17/19)           6         GEORGIA TECH (01/30/20)           FREE THROW PERCENTAGE         .533         (8-15)           5.71         (4-7)         WASHINGTON ST. (12/21/19)           REBOUNDS         24         at Wake Forest (02/27/20)           26         IUPUI (11/17/19)         2           8         SYRACUSE (01/12/20)           5         UNC ASHEVILLE (12/20/19)           8         SYRACUSE (01/12/20) <td></td> <td></td> <td>(14-55)</td> <td></td>			(14-55)	
3 PT FIELD GOALS MADE       1       at Boston College (02/23/20)         2       JACKSON ST. (11/10/19)         2       vs N.C. A&T (11/22/19)         2       at Georgia Tech (01/02/20)         3 PT FG ATTEMPTS       8       at Virginia (02/13/20)         3 PT FG PERCENTAGE       .053       (1-19)       at Boston College (02/23/20)         .154       (2-13)       JACKSON ST. (11/10/19)         FREE THROWS MADE       4       WASHINGTON ST. (12/21/19)         5       BINGHAMTON (12/17/19)         5       GEORGIA TECH (01/30/20)         FREE THROW ATTEMPTS       6       IUPUI (11/17/19)         6       GEORGIA TECH (01/30/20)         FREE THROW PERCENTAGE       .533       (8-15)         .571       (4-7)       WASHINGTON ST. (12/21/19)         REBOUNDS       .24       at Wake Forest (02/27/20)         .571       (4-7)       WASHINGTON ST. (12/21/19)         REBOUNDS       .24       at Wake Forest (02/27/20)         .571       (4-7)       WASHINGTON ST. (12/21/19)         ASSISTS       .5       UNC ASHEVILLE (12/20/19)         .2       #7/5 OREGON STATE (11/29/19)         .2       #7/5 OREGON STATE (11/29/19)         .2       BINGHA	HEED GOALT ENGENTAGE		. ,	,
2         JACKSON ST. (11/10/19)           2         vs N.C. A&T (11/22/19)           3 PT FG ATTEMPTS         8           3 PT FG ATTEMPTS         8           10         at Notre Dame (01/19/20)           3 PT FG PERCENTAGE         .053           .154         (2-13)           JACKSON ST. (11/10/19)           FREE THROWS MADE         4           WASHINGTON ST. (12/21/19)           5         BINGHAMTON (12/17/19)           5         GEORGIA TECH (01/30/20)           FREE THROW ATTEMPTS         6           6         BINGHAMTON (12/17/19)           6         GEORGIA TECH (01/30/20)           FREE THROW ATTEMPTS         6           6         BINGHAMTON (12/17/19)           6         GEORGIA TECH (01/30/20)           FREE THROW PERCENTAGE         .533           6         BINGHAMTON (12/17/19)           REBOUNDS         24         at Wake Forest (02/27/20)           5         UNC ASHEVILLE (12/20/19)           8         SYRACUSE (01/12/20)           5         UNC ASHEVILLE (12/20/19)           8         SYRACUSE (01/12/20)           5         UNC ASHEVILLE (12/20/19)           8         SYRACUSE (01/12	3 PT FIFLD GOALS MADE		(20-00)	
2         vs N.C. A&T (11/22/19)           2         at Georgia Tech (01/02/20)           3 PT FG ATTEMPTS         8           10         at Notre Dame (01/19/20)           3 PT FG PERCENTAGE         .053           .154         (2-13)           JACKSON ST. (11/10/19)           FREE THROWS MADE         4           WASHINGTON ST. (12/21/19)           5         BINGHAMTON (12/17/19)           5         GEORGIA TECH (01/30/20)           FREE THROW ATTEMPTS         6           6         BINGHAMTON (12/17/19)           6         GEORGIA TECH (01/30/20)           FREE THROW PERCENTAGE         .53           .53         (8-15)           .54         UPUI (11/17/19)           6         BINGHAMTON (12/17/19)           7         6           .571         (4-7)           WASHINGTON ST. (12/21/19)           7         BINGHAMTON (12/17/19)           8         SYRACUSE (01/12/20)           .571         (4-7)           .651         UPUI (11/17/19)           ASSISTS         5         UNC ASHEVILLE (12/20/19)           .26         IUPUI (11/17/19)           .2         BINGHAMTON (12/17/19) </td <td>ST THEED GOALS MADE</td> <td></td> <td></td> <td>5 ( )</td>	ST THEED GOALS MADE			5 ( )
2         at Georgia Tech (01/02/20)           3 PT FG ATTEMPTS         8         at Virginia (02/13/20)           3 PT FG PERCENTAGE         .053         (1-19)         at Boston College (02/23/20)           .154         (2-13)         JACKSON ST. (11/10/19)           FREE THROWS MADE         4         WASHINGTON ST. (12/21/19)           5         BINGHAMTON (12/17/19)         5           5         GEORGIA TECH (01/30/20)           FREE THROW ATTEMPTS         6         IUPUI (11/17/19)           6         GEORGIA TECH (01/30/20)           FREE THROW PERCENTAGE         .533         (8-15)           .571         (4-7)         WASHINGTON ST. (12/21/19)           REBOUNDS         24         at Wake Forest (02/27/20)           .571         (4-7)         WASHINGTON ST. (12/20/19)           ASSISTS         5         UNC ASHEVILLE (12/20/19)           8         SYRACUSE (01/12/20)         2           STEALS         1         vs Clemson (03/04/20)           2         #7/5 OREGON STATE (11/29/19)           3         2         #7/5 OREGON STATE (11/29/19)           4         at Georgia Tech (01/02/20)         1           1         UNC ASHEVILLE (12/20/19)           2 <td></td> <td></td> <td></td> <td></td>				
3 PT FG ATTEMPTS         8         at Virginia (02/13/20)           3 PT FG PERCENTAGE         .053         (1-19)         at Boston College (02/23/20)           .154         (2-13)         JACKSON ST. (11/10/19)           FREE THROWS MADE         4         WASHINGTON ST. (12/21/19)           5         BINGHAMTON (12/17/19)         5           6         BINGHAMTON (12/17/19)           7         6         IUPUI (11/17/19)           6         GEORGIA TECH (01/30/20)           7         FREE THROW ATTEMPTS         6           6         BINGHAMTON (12/17/19)           6         GEORGIA TECH (01/30/20)           7         FREE THROW PERCENTAGE         .533           .571         (4-7)         WASHINGTON ST. (12/21/19)           7         (4-7)         WASHINGTON ST. (12/21/19)           7         (4-7)         WASHINGTON ST. (12/21/19)           8         SYRACUSE (01/12/20)           8         SYRACUSE (01/12/20)           8         SYRACUSE (01/12/20)           9         1         vs Clemson (03/04/20)           10         VS Clemson (03/04/20)           2         #7/5 OREGON STATE (11/29/19)           11         UNC ASHEVILLE (12/20/19)				
10         at Notre Dame (01/19/20)           3 PT FG PERCENTAGE         .053         (1-19)         at Boston College (02/23/20)           .154         (2-13)         JACKSON ST. (11/10/19)           FREE THROWS MADE         4         WASHINGTON ST. (12/21/19)           .5         IUPUI (11/17/19)         5           .5         BINGHAMTON (12/17/19)           .6         GEORGIA TECH (01/30/20)           FREE THROW ATTEMPTS         6           .6         BINGHAMTON (12/17/19)           .6         GEORGIA TECH (01/30/20)           FREE THROW PERCENTAGE         .533           .6         SYRACUSE (01/12/20)           .7         (4-7)         WASHINGTON ST. (12/21/19)           REBOUNDS         .24         at Wake Forest (02/27/20)           .8         SYRACUSE (01/12/20)           STEALS         1         vs Clemson (03/04/20)           STEALS         1         vs Clemson (03/04/20)           .2         #1/5 OREGON STATE (11/29/19)           .2         BINGHAMTON (12/17/19)           .2         BINGHAMTON (12/17/19)           .2         BINGHAMTON (12/17/19)           .2         BINGHAMTON (12/10)           .2         #1/5 OREGON STATE (11/29/19) </td <td>3 PT EG ATTEMPTS</td> <td></td> <td></td> <td></td>	3 PT EG ATTEMPTS			
3 PT FG PERCENTAGE         .053         (1-19)         at Boston College (02/23/20)           FREE THROWS MADE         4         WASHINGTON ST. (12/21/19)           FREE THROWS MADE         4         WASHINGTON ST. (12/21/19)           5         BINGHAMTON (12/17/19)         5           5         GEORGIA TECH (01/30/20)         6           FREE THROW ATTEMPTS         6         IUPUI (11/17/19)           6         GEORGIA TECH (01/30/20)         6           FREE THROW PERCENTAGE         .533         (8-15)           .571         (4-7)         WASHINGTON ST. (12/21/19)           REBOUNDS         24         at Wake Forest (02/27/20)           ASSISTS         5         UNC ASHEVILLE (12/20/19)           ASSISTS         5         UNC ASHEVILLE (12/20/19)           26         UPU UI (11/17/19)           ASSISTS         5         UNC ASHEVILLE (12/20/19)           2         #7/5 OREGON STATE (11/29/19)           2         BINGHAMTON (12/17/19)           2         BINGHAMTON (12/17/19)           3         4         vs Clemson (03/04/20)           4         vs Clemson (03/04/20)         1           4         Vs Clemson (03/04/20)         1           4	3FTFG ATTEMPTS			
.154       (2-13)       JACKSON ST. (11/10/19)         FREE THROWS MADE       4       WASHINGTON ST. (12/21/19)         5       IUPUI (11/17/19)       5         5       BINGHAMTON (12/17/19)         6       GEORGIA TECH (01/30/20)         FREE THROW ATTEMPTS       6       IUPUI (11/17/19)         6       BINGHAMTON (12/17/19)         6       BINGHAMTON (12/17/19)         7       GEORGIA TECH (01/30/20)         FREE THROW PERCENTAGE       533         6       SYRACUSE (01/12/20)         571       (4-7)         7       WASHINGTON ST. (12/21/19)         REBOUNDS       24       at Wake Forest (02/27/20)         26       IUPUI (11/17/19)         ASSISTS       5       UNC ASHEVILLE (12/20/19)         8       SYRACUSE (01/12/20)         STEALS       1       vs Clemson (03/04/20)         2       #7/5 OREGON STATE (11/29/19)         2       BINGHAMTON (12/17/19)         BLOCKED SHOTS       0       IUPUI (11/17/19)         1       UNC ASHEVILLE (12/20/19)         1       at Roorth Carolina (01/16/20)         1       at Georgia Tech (01/02/20)         1       at Roorth Carolina (01/16/20)<			(1.10)	( )
FREE THROWS MADE       4       WASHINGTON ST. (12/21/19)         5       IUPUI (11/17/19)         5       BINGHAMTON (12/17/19)         6       GEORGIA TECH (01/30/20)         FREE THROW ATTEMPTS       6         6       BINGHAMTON (12/17/19)         6       BINGHAMTON (12/17/19)         6       BINGHAMTON (12/17/19)         6       GEORGIA TECH (01/30/20)         FREE THROW PERCENTAGE       533         5.71       (4-7)         WASHINGTON ST. (12/21/19)         REBOUNDS       24         26       IUPUI (11/17/19)         ASSISTS       5         26       IUPUI (11/17/19)         ASSISTS       5         8       SYRACUSE (01/12/20)         STEALS       1       vs Clemson (03/04/20)         2       #7/5 OREGON STATE (11/29/19)         2       BINGHAMTON (12/17/19)         BLOCKED SHOTS       0       IUPUI (11/17/19)         1       UNC ASHEVILLE (12/20/19)         1       WAKE FOREST (12/29/19)         1       UNC ASHEVILLE (12/20/19)         1       at Georgia Tech (01/02/20)         1       at Roston College (02/23/20)         1	3 FT FG FERCENTAGE		( )	5 ( )
5         IUPUI (11/17/19)           5         BINGHAMTON (12/17/19)           5         GEORGIA TECH (01/30/20)           FREE THROW ATTEMPTS         6           IUPUI (11/17/19)           6         BINGHAMTON (12/17/19)           6         BINGHAMTON (12/17/19)           6         GEORGIA TECH (01/30/20)           FREE THROW PERCENTAGE         .533         (8-15)           .571         (4-7)         WASHINGTON ST. (12/21/19)           REBOUNDS         24         at Wake Forest (02/27/20)           .571         (4-7)         WASHINGTON ST. (12/20/19)           ASSISTS         26         IUPUI (11/17/19)           ASSISTS         5         UNC ASHEVILLE (12/20/19)           STEALS         1         vs Clemson (03/04/20)           2         #7/5 OREGON STATE (11/29/19)           2         BINGHAMTON (12/17/19)           BLOCKED SHOTS         0         IUPUI (11/17/19)           1         UNC ASHEVILLE (12/20/19)           2         BINGHAMTON (12/17/19)           1         UNC ASHEVILLE (12/20/19)           1         at Georgia Tech (01/02/20)           1         at Georgia Tech (01/02/20)           1         at Roston College (0			(2-13)	
5         BINGHAMTON (12/17/19)           FREE THROW ATTEMPTS         6           6         BINGHAMTON (12/17/19)           6         BINGHAMTON (12/17/19)           6         BINGHAMTON (12/17/19)           6         GEORGIA TECH (01/30/20)           FREE THROW PERCENTAGE         .533         (8-15)           .571         (4-7)         WASHINGTON ST. (12/21/19)           REBOUNDS         24         at Wake Forest (02/27/20)           ASSISTS         25         UNC ASHEVILLE (12/20/19)           ASSISTS         5         UNC ASHEVILLE (12/20/19)           8         SYRACUSE (01/12/20)         STEALS           1         vs Clemson (03/04/20)           2         #7/5 OREGON STATE (11/29/19)           2         BINGHAMTON (12/17/19)           BLOCKED SHOTS         0         IUPUI (11/17/19)           1         UNC ASHEVILLE (12/20/19)           1         WAKE FOREST (12/29/19)           1         at Georgia Tech (01/02/20)           1         at Georgia Tech (01/02/20)           1         at North Carolina (01/16/20)           1         at Soston College (02/23/20)           1         at Boston College (02/23/20)           1 <t< td=""><td>FREE THROWS MADE</td><td></td><td></td><td></td></t<>	FREE THROWS MADE			
5         GEORGIA TECH (01/30/20)           FREE THROW ATTEMPTS         6         IUPUI (11/17/19)           6         BINGHAMTON (12/17/19)         6           6         GEORGIA TECH (01/30/20)           FREE THROW PERCENTAGE         533         (8-15)           .571         (4-7)         WASHINGTON ST. (12/21/19)           REBOUNDS         24         at Wake Forest (02/27/20)           ASSISTS         26         IUPUI (11/17/19)           ASSISTS         5         UNC ASHEVILLE (12/20/19)           8         SYRACUSE (01/12/20)           STEALS         1         vs Clemson (03/04/20)           2         #7/5 OREGON STATE (11/29/19)           2         BINGHAMTON (12/17/19)           BLOCKED SHOTS         0         IUPUI (11/17/19)           1         UNC ASHEVILLE (12/20/19)           2         BINGHAMTON (12/17/19)           BLOCKED SHOTS         0         IUPUI (11/17/19)           1         WAKE FOREST (12/29/19)         1           1         at Georgia Tech (01/02/20)         1           1         at Georgia Tech (01/02/20)         1           1         at Roston Collage (02/23/20)         1           1         at Boston Collage				
FREE THROW ATTEMPTS         6         IUPUI (11/17/19)           6         BINGHAMTON (12/17/19)         6           6         GEORGIA TECH (01/30/20)           FREE THROW PERCENTAGE         .533         (8-15)         SYRACUSE (01/12/20)           .571         (4-7)         WASHINGTON ST. (12/21/19)           REBOUNDS         24         at Wake Forest (02/27/20)           .26         IUPUI (11/17/19)           ASSISTS         5         UNC ASHEVILLE (12/20/19)           .26         IUPUI (11/17/19)           ASSISTS         5         UNC ASHEVILLE (12/20/19)           .27         #7/5 OREGON STATE (11/29/19)           .2         #7/5 OREGON STATE (11/29/19)           .2         BINGHAMTON (12/17/19)           BLOCKED SHOTS         0         IUPUI (11/17/19)           .2         BINGHAMTON (12/17/19)           .3         UNC ASHEVILLE (12/20/19)           .1         UNC ASHEVILLE (10/20/19) </td <td></td> <td></td> <td></td> <td>1 1</td>				1 1
6         BINGHAMTON (12/17/19)           6         GEORGIA TECH (01/30/20)           FREE THROW PERCENTAGE         .533         (8-15)         SYRACUSE (01/12/20)           .571         (4-7)         WASHINGTON ST. (12/21/19)           REBOUNDS         24         at Wake Forest (02/27/20)           .571         (4-7)         WASHINGTON ST. (12/21/19)           ASSISTS         26         IUPUI (11/17/19)           ASSISTS         5         UNC ASHEVILLE (12/20/19)           STEALS         1         vs Clemson (03/04/20)           2         #7/5 OREGON STATE (11/29/19)           2         BINGHAMTON (12/17/19)           BLOCKED SHOTS         0         IUPUI (11/17/19)           BLOCKED SHOTS         0         IUPUI (11/17/19)           1         UNC ASHEVILLE (12/20/19)         1           1         at Booton College (02/23/20)         1           1         at Boston College				
6         GEORGIA TECH (01/30/20)           FREE THROW PERCENTAGE         .533         (8-15)         SYRACUSE (01/12/20)           .571         (4-7)         WASHINGTON ST. (12/21/19)           REBOUNDS         24         at Wake Forest (02/27/20)           ASSISTS         26         IUPUI (11/17/19)           ASSISTS         5         UNC ASHEVILLE (12/20/19)           STEALS         1         vs Clemson (03/04/20)           2         #7/5 OREGON STATE (11/29/19)           2         BINGHAMTON (12/17/19)           BLOCKED SHOTS         0         IUPUI (11/17/19)           1         UNC ASHEVILLE (12/20/19)           1         UNC ASHEVILLE (12/20/19)           2         BINGHAMTON (12/17/19)           BLOCKED SHOTS         0         IUPUI (11/17/19)           1         UNC ASHEVILLE (12/20/19)         1           1         WAKE FOREST (12/29/19)         1           1         UNC ASHEVILLE (10/100/20)         1           1         at Booston College (02/23/20)         1           1         at Boston College (02/23/20)         1           1         vs Clemson (03/04/20)         1           1         Vs Clemson (03/04/20)         1 <t< td=""><td>FREE THROW ATTEMPTS</td><td></td><td></td><td></td></t<>	FREE THROW ATTEMPTS			
FREE THROW PERCENTAGE         .533         (8-15)         SYRACUSE (01/12/20)           .571         (4-7)         WASHINGTON ST. (12/21/19)           REBOUNDS         24         at Wake Forest (02/27/20)           .26         IUPUI (11/17/19)           ASSISTS         5         UNC ASHEVILLE (12/20/19)           STEALS         1         vs Clemson (03/04/20)           2         #7/5 OREGON STATE (11/29/19)           BLOCKED SHOTS         0         IUPUI (11/17/19)           BLOCKED SHOTS         0         IUPUI (11/17/19)           1         UNC ASHEVILLE (12/20/19)         1           2         #7/5 OREGON STATE (11/29/19)         1           2         BINGHAMTON (12/17/19)         1           BLOCKED SHOTS         0         IUPUI (11/17/19)           1         UNC ASHEVILLE (12/20/19)         1           1         WAKE FOREST (12/29/19)         1           1         WAKE FOREST (12/29/19)         1           1         at Booston College (02/23/20)         1           1         at Boston College (02/23/20)         1           1         vs Clemson (03/04/20)         1           1         vs Clemson (03/04/20)         1           1 <td></td> <td></td> <td></td> <td></td>				
.571         (4-7)         WASHINGTON ST. (12/21/19)           REBOUNDS         24         at Wake Forest (02/27/20)           26         IUPUI (11/17/19)           ASSISTS         5         UNC ASHEVILLE (12/20/19)           8         SYRACUSE (01/12/20)           STEALS         1         vs Clemson (03/04/20)           2         #7/5 OREGON STATE (11/29/19)           2         BINGHAMTON (12/17/19)           BLOCKED SHOTS         0         IUPUI (11/17/19)           1         UNC ASHEVILLE (12/20/19)           1         UNC ASHEVILLE (12/20/19)           1         UNC ASHEVILLE (12/20/19)           1         UNC ASHEVILLE (12/20/19)           1         WAKE FOREST (12/29/19)           1         at Georgia Tech (01/02/20)           1         at North Carolina (01/16/20)           1         at Boston College (02/23/20)           1         vs Clemson (03/04/20)           1         vs Clemson (03/04/20)           1         MIAMI (OH) (11/23/19)           10         MIAMI (OH) (11/23/19)			(0.45)	· · · ·
REBOUNDS         24         at Wake Forest (02/27/20)           26         IUPUI (11/17/19)           ASSISTS         5         UNC ASHEVILLE (12/20/19)           8         SYRACUSE (01/12/20)           STEALS         1         vs Clemson (03/04/20)           2         #7/5 OREGON STATE (11/29/19)           2         BINGHAMTON (12/17/19)           BLOCKED SHOTS         0         IUPUI (11/17/19)           1         UNC ASHEVILLE (12/20/19)           1         UNC ASHEVILLE (12/20/19)           1         UNC ASHEVILLE (12/20/19)           1         UNC ASHEVILLE (12/20/19)           1         WAKE FOREST (12/29/19)           1         at Georgia Tech (01/02/20)           1         at Georgia Tech (01/02/20)           1         at Boston College (02/23/20)           1         vs Clemson (03/04/20)           1         vs Clemson (03/04/20)           1         at #19/20 DePaul (11/23/19)           10         MIAMI (OH) (11/30/19)	FREE THROW PERCENTAGE		( )	
26         IUPUI (11/17/19)           ASSISTS         5         UNC ASHEVILLE (12/20/19)           8         SYRACUSE (01/12/20)           STEALS         1         vs Clemson (03/04/20)           2         #7/5 OREGON STATE (11/29/19)           2         BINGHAMTON (12/17/19)           BLOCKED SHOTS         0         IUPUI (11/17/19)           1         UNC ASHEVILLE (12/20/19)           1         UNC ASHEVILLE (12/20/19)           1         WAKE FOREST (12/29/19)           1         at Georgia Tech (01/02/20)           1         at Georgia Tech (01/02/20)           1         at Boston College (02/23/20)           1         vs Clemson (03/04/20)           1         Vs Clemson (03/04/20)           1         at Boston College (02/23/20)           1         vs Clemson (03/04/20)           1         MIAMI (OH) (11/23/19)           10         MIAMI (OH) (11/20/19)	DEDOLINDO		(4-7)	
ASSISTS         5         UNC ASHEVILLE (12/20/19)           8         SYRACUSE (01/12/20)           STEALS         1         vs Clemson (03/04/20)           2         #7/5 OREGON STATE (11/29/19)           2         BINGHAMTON (12/17/19)           2         BINGHAMTON (12/17/19)           BLOCKED SHOTS         0         IUPUI (11/17/19)           1         UNC ASHEVILLE (12/20/19)           1         WAKE FOREST (12/29/19)           1         at Georgia Tech (01/02/20)           1         at North Carolina (01/16/20)           1         GEORGIA TECH (01/30/20)           1         at Boston College (02/23/20)           1         vs Clemson (03/04/20)           TURNOVERS         10         at #19/20 DePaul (11/23/19)           10         MIAMI (OH) (11/30/19)	REBOUNDS			
8         SYRACUSE (01/12/20)           STEALS         1         vs Clemson (03/04/20)           2         #7/5 OREGON STATE (11/29/19)           2         BINGHAMTON (12/17/19)           2         BINGHAMTON (12/17/19)           BLOCKED SHOTS         0         IUPUI (11/17/19)           1         UNC ASHEVILLE (12/20/19)           1         WAKE FOREST (12/29/19)           1         at Georgia Tech (01/02/20)           1         at North Carolina (01/16/20)           1         GEORGIA TECH (01/30/20)           1         at Boston College (02/23/20)           1         vs Clemson (03/04/20)           TURNOVERS         10         at #19/20 DePaul (11/23/19)           10         MIAMI (OH) (11/30/19)	4001070			
STEALS         1         vs Clemson (03/04/20)           2         #7/5 OREGON STATE (11/29/19)         2           2         BINGHAMTON (12/17/19)           2         BINGHAMTON (12/17/19)           BLOCKED SHOTS         0         IUPUI (11/17/19)           1         UNC ASHEVILLE (12/20/19)           1         WAKE FOREST (12/29/19)           1         at Georgia Tech (01/02/20)           1         at North Carolina (01/16/20)           1         GEORGIA TECH (01/30/20)           1         at Boston College (02/23/20)           1         vs Clemson (03/04/20)           TURNOVERS         10         at #19/20 DePaul (11/23/19)           10         MIAMI (OH) (11/30/19)	ASSISTS			
2 #7/5 OREGON STATE (11/29/19) 2 BINGHAMTON (12/17/19) BLOCKED SHOTS 0 IUPUI (11/17/19) 1 UNC ASHEVILLE (12/20/19) 1 WAKE FOREST (12/29/19) 1 at Georgia Tech (01/02/20) 1 at North Carolina (01/16/20) 1 GEORGIA TECH (01/30/20) 1 at Boston College (02/23/20) 1 vs Clemson (03/04/20) TURNOVERS 10 at #19/20 DePaul (11/23/19) 10 MIAMI (OH) (11/30/19)				
2         BINGHAMTON (12/17/19)           BLOCKED SHOTS         0         IUPUI (11/17/19)           1         UNC ASHEVILLE (12/20/19)           1         WAKE FOREST (12/29/19)           1         at Georgia Tech (01/02/20)           1         at Orth Carolina (01/16/20)           1         GEORGIA TECH (01/30/20)           1         at Boston College (02/23/20)           1         vs Clemson (03/04/20)           10         MIAMI (OH) (11/23/19)	STEALS			
BLOCKED SHOTS         0         IUPUI (11/17/19)           1         UNC ASHEVILLE (12/20/19)           1         WAKE FOREST (12/29/19)           1         at Georgia Tech (01/02/20)           1         at Orth Carolina (01/16/20)           1         GEORGIA TECH (01/30/20)           1         at Boston College (02/23/20)           1         vs Clemson (03/04/20)           10         MIAMI (OH) (11/23/19)				
1         UNC ASHEVILLE (12/20/19)           1         WAKE FOREST (12/29/19)           1         at Georgia Tech (01/02/20)           1         at North Carolina (01/16/20)           1         GEORGIA TECH (01/30/20)           1         at Boston College (02/23/20)           1         vs Clemson (03/04/20)           10         at #19/20 DePaul (11/23/19)           10         MIAMI (OH) (11/30/19)				( )
1         WAKE FOREST (12/29/19)           1         at Georgia Tech (01/02/20)           1         at North Carolina (01/16/20)           1         GEORGIA TECH (01/30/20)           1         at Boston College (02/23/20)           1         vs Clemson (03/04/20)           1         at #19/20 DePaul (11/23/19)           10         MIAMI (OH) (11/30/19)	BLOCKED SHOTS			
1         at Georgia Tech (01/02/20)           1         at North Carolina (01/16/20)           1         GEORGIA TECH (01/30/20)           1         at Boston College (02/23/20)           1         vs Clemson (03/04/20)           10         at #19/20 DePaul (11/23/19)           10         MIAMI (OH) (11/30/19)				
1         at North Carolina (01/16/20)           1         GEORGIA TECH (01/30/20)           1         at Boston College (02/23/20)           1         vs Clemson (03/04/20)           1         at #19/20 DePaul (11/23/19)           10         MIAMI (OH) (11/30/19)				
1         GEORGIA TECH (01/30/20)           1         at Boston College (02/23/20)           1         vs Clemson (03/04/20)           TURNOVERS         10         at #19/20 DePaul (11/23/19)           10         MIAMI (OH) (11/30/19)				
1         at Boston College (02/23/20)           1         vs Clemson (03/04/20)           TURNOVERS         10         at #19/20 DePaul (11/23/19)           10         MIAMI (OH) (11/30/19)				
1         vs Clemson (03/04/20)           TURNOVERS         10         at #19/20 DePaul (11/23/19)           10         MIAMI (OH) (11/30/19)				( )
TURNOVERS         10         at #19/20 DePaul (11/23/19)           10         MIAMI (OH) (11/30/19)				
10 MIAMI (OH) (11/30/19)				
	IURNOVERS			· · · · ·
10 at North Carolina (01/16/20)				
		10		
FOULS 10 at Notre Dame (01/19/20)	FOULS			( )
11 at Georgia Tech (01/02/20)		11		at Georgia Tech (01/02/20)

U

# **PLAYER GAME-BY-GAME HIGHS**

Opponent	Date		Points	Rebounds	Assists	Steals	Blocked shots
JACKSON ST.	11/10/19	83-68	18-Kelsey Marshall	11-Beatrice Momprem	6-Endia Banks	3-Endia Banks	4-Brianna Jackson
NORTH FLORIDA	11/13/19	78-55	16-Kelsey Marshall Beatrice Mompremie	6-Brianna Jackson	5-Endia Banks	3-Beatrice Mompremi	2-Brianna Jackson
IUPUI	11/17/19	74-65	23-Endia Banks	11-Beatrice Momprem	4-Endia Banks Kelsey Marshall	5-Endia Banks	2-Beatrice Mompremi
vs N.C. A&T	11/22/19	68-67	19-Mykea Gray	8-Beatrice Mompremi	6-Endia Banks	5-Mykea Gray	4-Beatrice Mompremi
at #19/20 DePaul	11/23/19	83-89	31-Beatrice Momprem	18-Beatrice Momprem	4-Moulayna Johnson	3-Endia Banks	1-Brianna Jackson
#7/5 OREGON STATE	11/29/19	53-75	13-Beatrice Momprem	7-Beatrice Mompremi	2-Kelsey Marshall Mykea Gray	2-Taylor Mason Brianna Jackson	1-Beatrice Mompremi
MIAMI (OH)	11/30/19	80-62	13-Beatrice Momprem	13-Jamir Huston	5-Kelsey Marshall	2-Beatrice Mompremi	1-Taylor Mason
#14/16 INDIANA	12/04/19	45-58	13-Endia Banks	8-Jamir Huston	1-Beatrice Mompremi Jamir Huston Kelsey Marshall Moulayna Johnson	1-Jamir Huston Taylor Mason Endia Banks Mykea Gray Yasmeen Chang	3-Beatrice Mompremi
BINGHAMTON	12/17/19	79-56	18-Beatrice Momprem	16-Beatrice Momprem	5-Mykea Gray	3-Jamir Huston Mykea Gray	2-Beatrice Mompremi
UNC ASHEVILLE	12/20/19	75-46	17-Beatrice Momprem	12-Beatrice Momprem	3-Endia Banks Jacaira Allen	3-Destiny Harden	3-Sydnee Roby
WASHINGTON ST.	12/21/19	74-68	18-Kelsey Marshall	19-Beatrice Momprem	2-Kelsey Marshall Mykea Gray Taylor Mason	3-Taylor Mason	5-Beatrice Mompremi
WAKE FOREST	12/29/19	59-56	17-Mykea Gray	12-Beatrice Momprem	4-Mykea Gray	3-Mykea Gray	3-Sydnee Roby
at Georgia Tech	01/02/20	54-61	14-Kelsey Marshall	8-Beatrice Mompremi	4-Mykea Gray	4-Mykea Gray	1-Brianna Jackson Beatrice Mompremie
#8 FLORIDA STATE	01/05/20	62-73	21-Mykea Gray	10-Brianna Jackson	4-Endia Banks	3-Brianna Jackson Kelsey Marshall	1-Sydnee Roby
#7 LOUISVILLE	01/09/20	41-87	13-Brianna Jackson	6-Brianna Jackson	2-Kelsey Marshall Endia Banks	1-Kelsey Marshall Mykea Gray Jacaira Allen	4-Brianna Jackson
SYRACUSE	01/12/20	77-62	20-Mykea Gray	6-Destiny Harden	4-Kelsey Marshall Endia Banks	4-Mykea Gray	3-Brianna Jackson
at North Carolina	01/16/20	58-78	21-Mykea Gray	6-Destiny Harden Mykea Gray Brianna Jackson	5-Mykea Gray	2-Kelsey Marshall	2-Sydnee Roby Brianna Jackson
at Notre Dame	01/19/20	53-76	16-Mykea Gray	8-Destiny Harden	3-Kelsey Marshall	4-Mykea Gray	2-Destiny Harden
CLEMSON	01/23/20	68-64	22-Kelsey Marshall	7-Destiny Harden	6-Endia Banks Mykea Gray	3-Mykea Gray	2-Destiny Harden
at #14 Florida St.	01/26/20	61-79	21-Kelsey Marshall	6-Destiny Harden	4-Endia Banks	6-Mykea Gray	5-Brianna Jackson
GEORGIA TECH	01/30/20	54-49	16-Mykea Gray	10-Jamir Huston	3-Kelsey Marshall Jamir Huston	5-Mykea Gray	3-Brianna Jackson
at Virginia Tech	02/02/20	45-69	13-Destiny Harden	9-Brianna Jackson	3-Yasmeen Chang	4-Jamir Huston	2-Brianna Jackson
DUKE	02/09/20	55-74	27-Mykea Gray	5-Sydnee Roby Destiny Harden	4-Endia Banks	5-Mykea Gray	None
at Virginia	02/13/20	64-69	25-Kelsey Marshall	5-Brianna Jackson	4-Mykea Gray Kelsey Marshall	3-Brianna Jackson	1-Kelsey Marshall Jamir Huston Sydnee Roby Brianna Jackson
at Clemson	02/16/20	63-48	17-Mykea Gray	7-Brianna Jackson	4-Mykea Gray	3-Endia Banks Brianna Jackson	2-Brianna Jackson
#10 NC STATE	02/20/20	48-50	15-Destiny Harden	7-Brianna Jackson Destiny Harden	5-Endia Banks	4-Brianna Jackson	3-Brianna Jackson
at Boston College	02/23/20	64-75	15-Taylor Mason	6-Beatrice Mompremi	3-Endia Banks	2-Kelsey Marshall	1-Taylor Mason

# **PLAYER GAME-BY-GAME HIGHS**

Opponent	Date	Score	Points	Rebounds	Assists	Steals	Blocked shots
			Beatrice Mompremie	Brianna Jackson Destiny Harden			Endia Banks
at Wake Forest	02/27/20	79-63	23-Beatrice Momprem	10-Beatrice Momprem	5-Endia Banks	2-Beatrice Mompremi Mykea Gray Endia Banks	1-Brianna Jackson
PITTSBURGH	03/01/20	73-54	21-Kelsey Marshall	10-Beatrice Momprem	5-Endia Banks	2-Brianna Jackson Mykea Gray	2-Kelsey Marshall Sydnee Roby
vs Clemson	03/04/20	56-71	23-Beatrice Momprem	8-Endia Banks Destiny Harden	6-Mykea Gray	2-Destiny Harden Beatrice Mompremie Kelsey Marshall	1-Brianna Jackson Beatrice Mompremie

## **DOUBLE-DOUBLES**

14 pts, 10 reb; #8 FLORIDA STATE, 01/05/20
16 pts, 11 reb; JACKSON ST., 11/10/19
20 pts, 11 reb; IUPUI, 11/17/19
31 pts, 18 reb; at #19/20 DePaul, 11/23/19
18 pts, 16 reb; BINGHAMTON, 12/17/19
17 pts, 12 reb; UNC ASHEVILLE, 12/20/19
15 pts, 19 reb; WASHINGTON ST., 12/21/19
15 pts, 12 reb; WAKE FOREST, 12/29/19
23 pts, 10 reb; at Wake Forest, 02/27/20
13 pts, 10 reb; PITTSBURGH, 03/01/20

# **MIAMI PLAYER GAME HIGHS**

Points	31		Beatrice Mompremier at #19/20 DePaul (11/23/19)
	27		Mykea Gray vs Duke (02/09/20)
	25		Kelsey Marshall at Virginia (02/13/20)
	23		Beatrice Mompremier vs Clemson (03/04/20)
	23		Beatrice Mompremier at Wake Forest (02/27/20)
	23		Endia Banks vs IUPUI (11/17/19)
Field Goals Made	12		Beatrice Mompremier at #19/20 DePaul (11/23/19)
	9		Beatrice Mompremier vs Clemson (03/04/20)
	9		Mykea Gray vs Duke (02/09/20)
	9		Endia Banks vs IUPUI (11/17/19)
Field Goal Att.	21		Mykea Gray vs Duke (02/09/20)
Tield Godi Au.	19		Mykea Gray vs Duke (02/03/20) Mykea Gray vs N.C. A&T (11/22/19)
FG Pct (min 5 made)	1.000	(5-5)	Sydnee Roby vs Miami (OH) (11/30/19)
r a r a (min s made)	.833	(5-6)	Brianna Jackson vs Clemson (01/23/20)
3-Point FG Made	.000	(0-0)	Kelsey Marshall at Virginia (02/13/20)
5-1 UIIILI O Made	6		Kelsey Marshall at Wake Forest (02/27/20)
3-Point FG Att.	14		Kelsey Marshall at Virginia (02/13/20)
3-FUITILFG All.			
2 Dt EC Dat (min 2 made)	12	(4.4)	Mykea Gray vs Duke (02/09/20)
3-Pt FG Pct (min 2 made)	1.000	(4-4)	Taylor Mason at Clemson (02/16/20)
	1.000	(2-2)	Moulayna Johnson Sid vs #10 NC State (02/20/20)
Free Therein M. 1	1.000	(2-2)	Taylor Mason vs #7/5 Oregon State (11/29/19)
Free Throws Made	7		Beatrice Mompremier at Wake Forest (02/27/20)
	7		Beatrice Mompremier at Boston College (02/23/20)
	7		Mykea Gray vs Georgia Tech (01/30/20)
	7		Mykea Gray at North Carolina (01/16/20)
	7		Mykea Gray vs Washington St. (12/21/19)
	7		Beatrice Mompremier at #19/20 DePaul (11/23/19)
	7		Kelsey Marshall at #19/20 DePaul (11/23/19)
	7		Mykea Gray vs IUPUI (11/17/19)
Free Throw Att.	10		Beatrice Mompremier vs Clemson (03/04/20)
	10		Beatrice Mompremier at #19/20 DePaul (11/23/19)
FT Pct (min 3 made)	1.000	(7-7)	Kelsey Marshall at #19/20 DePaul (11/23/19)
	1.000	(6-6)	Mykea Gray vs Clemson (01/23/20)
	1.000	(4-4)	Mykea Gray vs UNC Asheville (12/20/19)
	1.000	(4-4)	Mykea Gray vs Binghamton (12/17/19)
	1.000	(4-4)	Mykea Gray vs #7/5 Oregon State (11/29/19)
	1.000	(4-4)	Endia Banks vs IUPUI (11/17/19)
	1.000	(3-3)	Beatrice Mompremier vs Pittsburgh (03/01/20)
	1.000	(3-3)	Kelsey Marshall vs Duke (02/09/20)
Rebounds	1.000	(0 0)	Beatrice Mompremier vs Washington St. (12/21/19)
riebourius	18		Beatrice Mompremier at #19/20 DePaul (11/23/19)
Assists			
ASSISIS	6		Mykea Gray vs Clemson (03/04/20)
	6		Endia Banks vs Clemson (01/23/20)
	6		Mykea Gray vs Clemson (01/23/20)
	6		Endia Banks vs N.C. A&T (11/22/19)
Oterala	6		Endia Banks vs Jackson St. (11/10/19)
Steals	6		Mykea Gray at #14 Florida St. (01/26/20)
	5		Mykea Gray vs Duke (02/09/20)
	5		Mykea Gray vs Georgia Tech (01/30/20)
	5		Mykea Gray vs N.C. A&T (11/22/19)
	5		Endia Banks vs IUPUI (11/17/19)
Blocked Shots	5		Brianna Jackson at #14 Florida St. (01/26/20)
	5		Beatrice Mompremier vs Washington St. (12/21/19)
Turnovers	8		Mykea Gray at Virginia (02/13/20)
	7		Mykea Gray vs Duke (02/09/20)
	7		Mykea Gray vs Syracuse (01/12/20)
Fouls	5		Destiny Harden at Virginia (02/13/20)
	5		Kelsey Marshall at Virginia (02/13/20)
	5		Kelsey Marshall at #14 Florida St. (01/26/20)
	5		Brianna Jackson at North Carolina (01/16/20)
	5		Sydnee Roby vs UNC Asheville (12/20/19)
	5		Brianna Jackson vs UNC Asheville (12/20/19)
	5		
	5		Brianna Jackson vs Miami (OH) (11/30/19) Brianna Jackson vs #7/5 Oregon State (11/20/10)
Minutos	5 42		Brianna Jackson vs #7/5 Oregon State (11/29/19)
Minutes			Endia Banks vs Georgia Tech (01/30/20)
	39		Kelsey Marshall at Virginia (02/13/20)

# **OPPONENT PLAYER GAME HIGHS**

Points	28		Janelle Bailey at North Carolina (01/16/20)
	27		Kobi Thornton vs Clemson (03/04/20)
	27		Chante Stonewall at #19/20 DePaul (11/23/19)
	25		Jocelyn Willoughby at Virginia (02/13/20)
	25		Sam Brunelle at Notre Dame (01/19/20)
Field Goals Made	12		Kobi Thornton vs Clemson (03/04/20)
E 110 14	11		Sam Brunelle at Notre Dame (01/19/20)
Field Goal Att.	24		Chante Stonewall at #19/20 DePaul (11/23/19)
EC Det (min E mode)	21 .889	(0, 0)	Borislava Hristova vs Washington St. (12/21/19)
FG Pct (min 5 made)	.875	(8-9) (7-8)	Kiah Gillespie at #14 Florida St. (01/26/20) Mikayla Vaughn at Notre Dame (01/19/20)
3-Point FG Made	.075	(7-0)	Chante Stonewall at #19/20 DePaul (11/23/19)
	4		Jakia Brown-Turner vs #10 NC State (02/20/20)
	4		Kendall Spray at Clemson (02/16/20)
	4		Kendall Spray vs Clemson (01/23/20)
	4		Destinee Walker at Notre Dame (01/19/20)
	4		Kiah Gillespie vs #8 Florida State (01/05/20)
	4		Carly Boland vs Binghamton (12/17/19)
	4		Bree Paulson vs Miami (OH) (11/30/19)
	4		Destiny Slocum vs #7/5 Oregon State (11/29/19)
	4		Lexi Held at #19/20 DePaul (11/23/19)
3-Point FG Att.	10		Francesca Pan vs Georgia Tech (01/30/20)
	10		Kendall Spray vs Clemson (01/23/20)
	10		Kai Moon vs Binghamton (12/17/19)
0 Dt EO Dat (min 0 marks)	10	(0,0)	Lexi Held at #19/20 DePaul (11/23/19)
3-Pt FG Pct (min 2 made)	1.000	(2-2)	Leah Church at North Carolina (01/16/20)
	1.000	(2-2)	Nicki Ekhomu vs #8 Florida State (01/05/20) Ula Motuga vs Washington St. (12/21/19)
Free Throws Made	1.000	(2-2)	Deja Winters vs N.C. A&T (11/22/19)
Tiee Thiows Made	10		Jocelyn Willoughby at Virginia (02/13/20)
	10		Janelle Bailey at North Carolina (01/16/20)
Free Throw Att.	14		Deja Winters vs N.C. A&T (11/22/19)
	11		Janelle Bailey at North Carolina (01/16/20)
FT Pct (min 3 made)	1.000	(10-10)	Jocelyn Willoughby at Virginia (02/13/20)
	1.000	(6-6)	Makayla Dickens at Boston College (02/23/20)
	1.000	(6-6)	Taja Cole at Virginia Tech (02/02/20)
	1.000	(6-6)	Kelly Campbell at #19/20 DePaul (11/23/19)
	1.000	(4-4)	Amari Robinson vs Clemson (03/04/20)
	1.000	(4-4)	Ivana Raca at Wake Forest (02/27/20)
	1.000	(4-4)	Georgia Pineau at Boston College (02/23/20)
	1.000	(4-4)	Shemera Williams at Virginia (02/13/20)
	1.000	(4-4)	Lisa Jablonowski at Virginia (02/13/20)
	1.000	(4-4)	Lauren Dickerson vs Miami (OH) (11/30/19)
	1.000	(4-4) (4-4)	Peyton Scott vs Miami (OH) (11/30/19)
	1.000	(4-4)	Savannah Kluesner vs Miami (OH) (11/30/19) Mikayla Pivec vs #7/5 Oregon State (11/29/19)
	1.000	(4-4)	Chante Stonewall at #19/20 DePaul (11/23/19)
	1.000	(4-4)	Deja Church at #19/20 DePaul (11/23/19)
	1.000	(4-4)	Jniya Tallie vs Jackson St. (11/10/19)
	1.000	(3-3)	Francesca Pan vs Georgia Tech (01/30/20)
	1.000	(3-3)	Macee Williams vs IUPUI (11/17/19)
	1.000	(3-3)	Janesha Green vs North Florida (11/13/19)
Rebounds	15		Janelle Bailey at North Carolina (01/16/20)
	13		Chanelle Molina vs Washington St. (12/21/19)
Assists	9		Taja Cole at Virginia Tech (02/02/20)
	8		Marta Sniezek at Notre Dame (01/19/20)
Steals	6		Lauren Dickerson vs Miami (OH) (11/30/19)
Disalvad Chata	5		Taylor Koenen at North Carolina (01/16/20)
Blocked Shots	3		Rita Igbokwe vs Pittsburgh (03/01/20)
	3		Hannah Hank at Clemson (02/16/20) Kylee Shook vs #7 Louisville (01/09/20)
	3		Savannah Kluesner vs Miami (OH) (11/30/19)
Turnovers	9		Kiara Lewis vs Syracuse (01/12/20)
	8		Kiah Gillespie at #14 Florida St. (01/26/20)
Fouls	5		Tylar Bennett vs Clemson (03/04/20)
	5		Hannah Hank vs Clemson (03/04/20)
	5		Rita Igbokwe vs Pittsburgh (03/01/20)

ПЛ

# **CATEGORY LEADERS**

Points	G	Pts	Pts/G
Mykea Gray	30	382	12.7
Kelsey Marshall	30	341	11.4
Beatrice Mompremier	17	286	16.8
Endia Banks	30	213	7.1
Brianna Jackson	30	146	4.9
Taylor Mason	28	133	4.8
Destiny Harden	25	122	4.9
Jamir Huston	30	81	2.7
Sydnee Roby	29	78	2.7
Moulayna Johnson Sid	25	58	2.3
Kenza Salgues	25	37	1.5
Yasmeen Chang	18	26	1.4
raomoon onang		20	
FG Percentage	FG	Att	Pct
Beatrice Mompremier	110	211	.521
Brianna Jackson	56	112	.500
Sydnee Roby	24	49	.490
Jamir Huston	34	86	.395
Kelsey Marshall	118	299	.395
Endia Banks	80	207	.386
Destiny Harden	46	127	.362
Mykea Gray	120	343	.350
Jacaira Allen	9	27	.333
Taylor Mason	44	141	.312
Moulayna Johnson Sid	20	77	.260
Yasmeen Chang	9	40	.225
Ũ	Ū		.220
3-Point Percentage	3FG	Att	Pct
Kelsey Marshall	74	206	.359
Kelsey Marshall Jamir Huston	74 1	206 3	.359 .333
Kelsey Marshall Jamir Huston Mykea Gray	74 1 55	206 3 168	.359 .333 .327
Kelsey Marshall Jamir Huston Mykea Gray Beatrice Mompremier	74 1 55 4	206 3 168 13	.359 .333 .327 .308
Kelsey Marshall Jamir Huston Mykea Gray Beatrice Mompremier Endia Banks	74 1 55 4 19	206 3 168 13 62	.359 .333 .327 .308 .306
Kelsey Marshall Jamir Huston Mykea Gray Beatrice Mompremier Endia Banks Destiny Harden	74 1 55 4 19 12	206 3 168 13 62 41	.359 .333 .327 .308 .306 .293
Kelsey Marshall Jamir Huston Mykea Gray Beatrice Mompremier Endia Banks Destiny Harden Taylor Mason	74 1 55 4 19 12 14	206 3 168 13 62 41 53	.359 .333 .327 .308 .306 .293 .264
Kelsey Marshall Jamir Huston Mykea Gray Beatrice Mompremier Endia Banks Destiny Harden Taylor Mason Jacaira Allen	74 1 55 4 19 12 14 1	206 3 168 13 62 41 53 4	.359 .333 .327 .308 .306 .293 .264 .250
Kelsey Marshall Jamir Huston Mykea Gray Beatrice Mompremier Endia Banks Destiny Harden Taylor Mason Jacaira Allen Kenza Salgues	74 1 55 4 19 12 14 1 11	206 3 168 13 62 41 53 4 46	.359 .333 .327 .308 .306 .293 .264 .250 .239
Kelsey Marshall Jamir Huston Mykea Gray Beatrice Mompremier Endia Banks Destiny Harden Taylor Mason Jacaira Allen	74 1 55 4 19 12 14 1	206 3 168 13 62 41 53 4	.359 .333 .327 .308 .306 .293 .264 .250
Kelsey Marshall Jamir Huston Mykea Gray Beatrice Mompremier Endia Banks Destiny Harden Taylor Mason Jacaira Allen Kenza Salgues Moulayna Johnson Sid Brianna Jackson	74 1 55 4 19 12 14 1 11 10 1	206 3 168 13 62 41 53 4 46 44 6	.359 .333 .327 .308 .306 .293 .264 .250 .239 .227 .167
Kelsey Marshall Jamir Huston Mykea Gray Beatrice Mompremier Endia Banks Destiny Harden Taylor Mason Jacaira Allen Kenza Salgues Moulayna Johnson Sid	74 1 55 4 19 12 14 1 11 10	206 3 168 13 62 41 53 4 46 44	.359 .333 .327 .308 .306 .293 .264 .250 .239 .227
Kelsey Marshall Jamir Huston Mykea Gray Beatrice Mompremier Endia Banks Destiny Harden Taylor Mason Jacaira Allen Kenza Salgues Moulayna Johnson Sid Brianna Jackson Yasmeen Chang	74 1 55 4 19 12 14 1 11 10 1 1	206 3 168 13 62 41 53 4 46 44 6 7	.359 .333 .327 .308 .306 .293 .264 .250 .239 .227 .167 .143
Kelsey Marshall Jamir Huston Mykea Gray Beatrice Mompremier Endia Banks Destiny Harden Taylor Mason Jacaira Allen Kenza Salgues Moulayna Johnson Sid Brianna Jackson Yasmeen Chang Free Throw Percent	74 1 55 4 19 12 14 1 11 10 1 1 <b>FG</b>	206 3 168 13 62 41 53 4 46 44 6 7 <b>Att</b>	.359 .333 .327 .308 .306 .293 .264 .250 .239 .227 .167 .143 <b>Pct</b>
Kelsey Marshall Jamir Huston Mykea Gray Beatrice Mompremier Endia Banks Destiny Harden Taylor Mason Jacaira Allen Kenza Salgues Moulayna Johnson Sid Brianna Jackson Yasmeen Chang Free Throw Percent Mykea Gray	74 1 55 4 19 12 14 1 1 10 1 1 5 <b>FG</b> 87	206 3 168 13 62 41 53 4 46 44 6 7 <b>Att</b> 108	.359 .333 .327 .308 .306 .293 .264 .250 .239 .227 .167 .143 <b>Pct</b> .806
Kelsey Marshall Jamir Huston Mykea Gray Beatrice Mompremier Endia Banks Destiny Harden Taylor Mason Jacaira Allen Kenza Salgues Moulayna Johnson Sid Brianna Jackson Yasmeen Chang Free Throw Percent Mykea Gray Kelsey Marshall	74 1 55 4 19 12 14 1 1 1 1 1 5 5 6 7 31	206 3 168 13 62 41 53 4 46 44 6 7 <b>Att</b> 108 43	.359 .333 .327 .308 .306 .293 .264 .250 .239 .227 .167 .143 <b>Pct</b> .806 .721
Kelsey Marshall Jamir Huston Mykea Gray Beatrice Mompremier Endia Banks Destiny Harden Taylor Mason Jacaira Allen Kenza Salgues Moulayna Johnson Sid Brianna Jackson Yasmeen Chang Free Throw Percent Mykea Gray Kelsey Marshall Taylor Mason	74 1 55 4 19 12 14 1 1 10 1 1 5 <b>FG</b> 87 31 31	206 3 168 13 62 41 53 4 46 44 6 7 Att 108 43 44	.359 .333 .327 .308 .306 .293 .264 .250 .239 .227 .167 .143 <b>Pct</b> .806 .721 .705
Kelsey Marshall Jamir Huston Mykea Gray Beatrice Mompremier Endia Banks Destiny Harden Taylor Mason Jacaira Allen Kenza Salgues Moulayna Johnson Sid Brianna Jackson Yasmeen Chang <b>Free Throw Percent</b> Mykea Gray Kelsey Marshall Taylor Mason Beatrice Mompremier	74 1 55 4 19 12 14 1 1 1 1 1 5 5 62	206 3 168 13 62 41 53 4 46 44 6 7 <b>Att</b> 108 43 44 88	.359 .333 .327 .308 .306 .293 .264 .250 .239 .227 .167 .143 <b>Pct</b> .806 .721 .705 .705
Kelsey Marshall Jamir Huston Mykea Gray Beatrice Mompremier Endia Banks Destiny Harden Taylor Mason Jacaira Allen Kenza Salgues Moulayna Johnson Sid Brianna Jackson Yasmeen Chang Free Throw Percent Mykea Gray Kelsey Marshall Taylor Mason Beatrice Mompremier Kenza Salgues	74 1 55 4 19 12 14 1 1 10 1 1 1 <b>FG</b> 87 31 31 62 4	206 3 168 13 62 41 53 4 46 44 6 7 <b>Att</b> 108 43 44 88 6	.359 .333 .327 .308 .306 .293 .264 .250 .239 .227 .163 .227 .143 <b>Pct</b> .705 .705 .667
Kelsey Marshall Jamir Huston Mykea Gray Beatrice Mompremier Endia Banks Destiny Harden Taylor Mason Jacaira Allen Kenza Salgues Moulayna Johnson Sid Brianna Jackson Yasmeen Chang <b>Free Throw Percent</b> Mykea Gray Kelsey Marshall Taylor Mason Beatrice Mompremier Kenza Salgues Yasmeen Chang	74 1 55 4 19 12 14 1 1 10 1 1 1 <b>FG</b> 87 31 31 62 4 7	206 3 168 13 62 41 53 4 46 44 6 7 <b>Att</b> 108 43 44 88 6 11	.359 .333 .327 .308 .306 .293 .264 .250 .239 .227 .167 .143 <b>Pct</b> .806 .721 .705 .705 .705 .667 .636
Kelsey Marshall Jamir Huston Mykea Gray Beatrice Mompremier Endia Banks Destiny Harden Taylor Mason Jacaira Allen Kenza Salgues Moulayna Johnson Sid Brianna Jackson Yasmeen Chang Free Throw Percent Mykea Gray Kelsey Marshall Taylor Mason Beatrice Mompremier Kenza Salgues Yasmeen Chang Brianna Jackson	74 1 55 4 19 12 14 1 1 1 1 1 5 <b>FG</b> 87 31 31 31 62 4 7 33	206 3 168 13 62 41 53 4 46 44 6 7 <b>Att</b> 108 43 44 88 6 11 52	.359 .333 .327 .308 .306 .293 .264 .250 .239 .227 .167 .143 .227 .167 .143 .205 .705 .705 .705 .667 .636 .635
Kelsey Marshall Jamir Huston Mykea Gray Beatrice Mompremier Endia Banks Destiny Harden Taylor Mason Jacaira Allen Kenza Salgues Moulayna Johnson Sid Brianna Jackson Yasmeen Chang <b>Free Throw Percent</b> Mykea Gray Kelsey Marshall Taylor Mason Beatrice Mompremier Kenza Salgues Yasmeen Chang Brianna Jackson Endia Banks	74 1 55 4 19 12 14 1 11 10 1 1 1 1 1 5 5 87 31 31 62 4 7 33 334	206 3 168 13 62 41 53 4 46 44 6 7 Att 108 43 44 88 6 11 52 55	.359 .333 .327 .308 .306 .293 .264 .250 .239 .227 .167 .143 <b>Pct</b> .806 .721 .705 .605 .635 .618
Kelsey Marshall Jamir Huston Mykea Gray Beatrice Mompremier Endia Banks Destiny Harden Taylor Mason Jacaira Allen Kenza Salgues Moulayna Johnson Sid Brianna Jackson Yasmeen Chang Free Throw Percent Mykea Gray Kelsey Marshall Taylor Mason Beatrice Mompremier Kenza Salgues Yasmeen Chang Brianna Jackson Endia Banks Destiny Harden	74 1 55 4 19 12 14 1 1 1 1 1 1 1 1 1 1 1 5 5 5 4 1 1 1 1	206 3 168 13 62 41 53 4 46 44 6 7 Att 108 43 44 88 6 11 52 55 31	.359 .333 .327 .308 .206 .239 .227 .167 .143 <b>Pct</b> .806 .721 .705 .705 .667 .605 .618 .581
Kelsey Marshall Jamir Huston Mykea Gray Beatrice Mompremier Endia Banks Destiny Harden Taylor Mason Jacaira Allen Kenza Salgues Moulayna Johnson Sid Brianna Jackson Yasmeen Chang <b>Free Throw Percent</b> Mykea Gray Kelsey Marshall Taylor Mason Beatrice Mompremier Kenza Salgues Yasmeen Chang Brianna Jackson Endia Banks Destiny Harden Sydnee Roby	74 1 55 4 19 12 14 1 1 1 1 1 1 1 1 1 5 <b>FG</b> 87 31 1 62 4 7 33 4 18 30	206 3 168 13 62 41 53 4 46 44 6 7 <b>Att</b> 108 43 44 88 6 11 52 55 31 54	.359 .333 .327 .308 .203 .264 .239 .264 .239 .227 .167 .143 <b>Pct</b> .705 .705 .667 .636 .635 .615 .556
Kelsey Marshall Jamir Huston Mykea Gray Beatrice Mompremier Endia Banks Destiny Harden Taylor Mason Jacaira Allen Kenza Salgues Moulayna Johnson Sid Brianna Jackson Yasmeen Chang Free Throw Percent Mykea Gray Kelsey Marshall Taylor Mason Beatrice Mompremier Kenza Salgues Yasmeen Chang Brianna Jackson Endia Banks Destiny Harden	74 1 55 4 19 12 14 1 1 1 1 1 1 1 1 1 1 1 5 5 5 4 1 1 1 1	206 3 168 13 62 41 53 4 46 44 6 7 Att 108 43 44 88 6 11 52 55 31	.359 .333 .327 .308 .206 .239 .227 .167 .143 <b>Pct</b> .806 .721 .705 .705 .667 .605 .618 .581

Coordina Arrange	~	Dia	A
Scoring Average	G	Pts	Avg/G
Beatrice Mompremier	17	286	16.8
Mykea Gray	30	382	12.7
Kelsey Marshall	30	341	11.4
Endia Banks	30	213	7.1
Destiny Harden	25	122	4.9
Brianna Jackson	30	146	4.9
Taylor Mason	28	133	4.8
Jamir Huston	30	81	2.7
Sydnee Roby	29	78	2.7
Moulayna Johnson Sid	25	58	2.3
Jacaira Allen	12	23	1.9
Kenza Salgues	25	37	1.5
Field Goal Attempts	G	Att	Att/G
Mykea Gray	30	343	11.4
Kelsey Marshall	30	299	10.0
Beatrice Mompremier	17	211	12.4
Endia Banks	30	207	6.9
Taylor Mason	28	141	5.0
Taylor Mason	20	141	5.0
Field Goals Made	G	Made	Made/G
Mykea Gray	30	120	4.0
Kelsey Marshall	30	118	3.9
Beatrice Mompremier	17	110	6.5
Endia Banks	30	80	2.7
Brianna Jackson	30	56	1.9
3-Point FG Attempts	G	Att	Att/G
3-Point FG Attempts Kelsev Marshall	<b>G</b> 30	<b>Att</b> 206	Att/G
Kelsey Marshall	30	206	6.9
Kelsey Marshall Mykea Gray	30 30	206 168	6.9 5.6
Kelsey Marshall Mykea Gray Endia Banks	30 30 30	206 168 62	6.9 5.6 2.1
Kelsey Marshall Mykea Gray	30 30	206 168	6.9 5.6
Kelsey Marshall Mykea Gray Endia Banks Taylor Mason Kenza Salgues	30 30 30 28 25	206 168 62 53 46	6.9 5.6 2.1 1.9 1.8
Kelsey Marshall Mykea Gray Endia Banks Taylor Mason Kenza Salgues <b>3-Point FG Made</b>	30 30 30 28 25 <b>G</b>	206 168 62 53 46 <b>Made</b>	6.9 5.6 2.1 1.9 1.8 Made/G
Kelsey Marshall Mykea Gray Endia Banks Taylor Mason Kenza Salgues <b>3-Point FG Made</b> Kelsey Marshall	30 30 28 25 <b>G</b> 30	206 168 62 53 46 <b>Made</b> 74	6.9 5.6 2.1 1.9 1.8 <b>Made/G</b> 2.5
Kelsey Marshall Mykea Gray Endia Banks Taylor Mason Kenza Salgues <b>3-Point FG Made</b> Kelsey Marshall Mykea Gray	30 30 28 25 <b>G</b> 30 30	206 168 62 53 46 <b>Made</b> 74 55	6.9 5.6 2.1 1.9 1.8 <b>Made/G</b> 2.5 1.8
Kelsey Marshall Mykea Gray Endia Banks Taylor Mason Kenza Salgues <b>3-Point FG Made</b> Kelsey Marshall Mykea Gray Endia Banks	30 30 28 25 <b>G</b> 30 30 30	206 168 62 53 46 <b>Made</b> 74 55 19	6.9 5.6 2.1 1.9 1.8 <b>Made/G</b> 2.5 1.8 0.6
Kelsey Marshall Mykea Gray Endia Banks Taylor Mason Kenza Salgues 3-Point FG Made Kelsey Marshall Mykea Gray Endia Banks Taylor Mason	30 30 28 25 <b>G</b> 30 30 30 30 28	206 168 62 53 46 <b>Made</b> 74 55 19 14	6.9 5.6 2.1 1.9 1.8 <b>Made/G</b> 2.5 1.8 0.6 0.5
Kelsey Marshall Mykea Gray Endia Banks Taylor Mason Kenza Salgues <b>3-Point FG Made</b> Kelsey Marshall Mykea Gray Endia Banks	30 30 28 25 <b>G</b> 30 30 30	206 168 62 53 46 <b>Made</b> 74 55 19	6.9 5.6 2.1 1.9 1.8 <b>Made/G</b> 2.5 1.8 0.6
Kelsey Marshall Mykea Gray Endia Banks Taylor Mason Kenza Salgues 3-Point FG Made Kelsey Marshall Mykea Gray Endia Banks Taylor Mason	30 30 28 25 <b>G</b> 30 30 30 30 28	206 168 62 53 46 <b>Made</b> 74 55 19 14	6.9 5.6 2.1 1.9 1.8 <b>Made/G</b> 2.5 1.8 0.6 0.5
Kelsey Marshall Mykea Gray Endia Banks Taylor Mason Kenza Salgues 3-Point FG Made Kelsey Marshall Mykea Gray Endia Banks Taylor Mason Destiny Harden	30 30 28 25 <b>G</b> 30 30 30 28 25	206 168 62 53 46 <b>Made</b> 74 55 19 14 12	6.9 5.6 2.1 1.9 1.8 <b>Made/G</b> 2.5 1.8 0.6 0.5 0.5
Kelsey Marshall Mykea Gray Endia Banks Taylor Mason Kenza Salgues 3-Point FG Made Kelsey Marshall Mykea Gray Endia Banks Taylor Mason Destiny Harden Free Throw Attempts	30 30 28 25 <b>G</b> 30 30 30 28 25 <b>G</b>	206 168 62 53 46 <b>Made</b> 74 55 19 14 12 <b>Att</b>	6.9 5.6 2.1 1.9 1.8 <b>Made/G</b> 2.5 1.8 0.6 0.5 0.5 0.5 <b>Att/G</b>
Kelsey Marshall Mykea Gray Endia Banks Taylor Mason Kenza Salgues 3-Point FG Made Kelsey Marshall Mykea Gray Endia Banks Taylor Mason Destiny Harden Free Throw Attempts Mykea Gray	30 30 28 25 <b>G</b> 30 30 30 28 25 <b>G</b> 30	206 168 62 53 46 74 55 19 14 12 <b>Att</b> 108	6.9 5.6 2.1 1.9 1.8 <b>Made/G</b> 2.5 1.8 0.6 0.5 0.5 0.5 <b>Att/G</b> 3.6
Kelsey Marshall Mykea Gray Endia Banks Taylor Mason Kenza Salgues 3-Point FG Made Kelsey Marshall Mykea Gray Endia Banks Taylor Mason Destiny Harden Free Throw Attempts Mykea Gray Beatrice Mompremier Endia Banks	30 30 28 25 <b>G</b> 30 30 30 30 28 25 <b>G</b> 30 17	206 168 62 53 46 74 55 19 14 12 <b>Att</b> 108 88	6.9 5.6 2.1 1.9 1.8 <b>Made/G</b> 2.5 1.8 0.6 0.5 0.5 0.5 <b>Att/G</b> 3.6 5.2
Kelsey Marshall Mykea Gray Endia Banks Taylor Mason Kenza Salgues 3-Point FG Made Kelsey Marshall Mykea Gray Endia Banks Taylor Mason Destiny Harden Free Throw Attempts Mykea Gray Beatrice Mompremier	30 30 28 25 <b>G</b> 30 30 30 28 25 <b>G</b> 30 17 30	206 168 62 53 46 74 55 19 14 12 <b>Att</b> 108 88 55	6.9 5.6 2.1 1.9 1.8 <b>Made/G</b> 2.5 1.8 0.6 0.5 0.5 0.5 <b>Att/G</b> 3.6 5.2 1.8
Kelsey Marshall Mykea Gray Endia Banks Taylor Mason Kenza Salgues 3-Point FG Made Kelsey Marshall Mykea Gray Endia Banks Taylor Mason Destiny Harden Free Throw Attempts Mykea Gray Beatrice Mompremier Endia Banks Sydnee Roby Brianna Jackson	30 30 28 25 <b>G</b> 30 30 30 30 28 25 <b>G</b> 30 17 30 29 30	206 168 62 53 46 74 55 19 14 12 <b>Made</b> 74 55 19 14 12 <b>Att</b> 108 88 55 54 52	6.9 5.6 2.1 1.9 1.8 <b>Made/G</b> 2.5 1.8 0.6 0.5 0.5 0.5 <b>Att/G</b> 3.6 5.2 1.8 1.9 1.7
Kelsey Marshall Mykea Gray Endia Banks Taylor Mason Kenza Salgues 3-Point FG Made Kelsey Marshall Mykea Gray Endia Banks Taylor Mason Destiny Harden Free Throw Attempts Mykea Gray Beatrice Mompremier Endia Banks Sydnee Roby Brianna Jackson Free Throws Made	30 30 28 25 <b>G</b> 30 30 30 28 25 <b>G</b> 30 30 7 7 30 29 30 <b>G</b>	206 168 62 53 46 74 55 19 14 12 <b>Att</b> 108 88 55 54 22 <b>Made</b>	6.9 5.6 2.1 1.9 1.8 <b>Made/G</b> 2.5 1.8 0.6 0.5 0.5 <b>Att/G</b> 3.6 5.2 1.8 1.9 1.7 <b>Made/G</b>
Kelsey Marshall Mykea Gray Endia Banks Taylor Mason Kenza Salgues 3-Point FG Made Kelsey Marshall Mykea Gray Endia Banks Taylor Mason Destiny Harden Free Throw Attempts Mykea Gray Beatrice Mompremier Endia Banks Sydnee Roby Brianna Jackson Free Throws Made Mykea Gray	30 30 28 25 <b>G</b> 30 30 30 28 25 <b>G</b> 30 17 30 29 30 30 <b>G</b> 30	206 168 62 53 46 74 55 19 14 12 <b>Att</b> 108 88 55 54 52 <b>Made</b> 87	6.9 5.6 2.1 1.9 1.8 <b>Made/G</b> 2.5 1.8 0.6 0.5 0.5 0.5 0.5 <b>Att/G</b> 3.6 5.2 1.8 1.9 1.7 <b>Made/G</b> 2.9
Kelsey Marshall Mykea Gray Endia Banks Taylor Mason Kenza Salgues 3-Point FG Made Kelsey Marshall Mykea Gray Endia Banks Taylor Mason Destiny Harden Free Throw Attempts Mykea Gray Beatrice Mompremier Endia Banks Sydnee Roby Brianna Jackson Free Throws Made Mykea Gray Beatrice Mompremier	30 30 28 25 <b>G</b> 30 30 30 28 25 <b>G</b> 30 17 30 29 30 <b>G</b> 30 17	206 168 62 53 46 74 55 19 14 12 <b>Att</b> 108 88 55 54 52 <b>Made</b> 87 62	6.9 5.6 2.1 1.9 1.8 <b>Made/G</b> 2.5 1.8 0.6 0.5 0.5 0.5 0.5 0.5 0.5 0.5 0.5 1.8 1.9 1.7 <b>Made/G</b> 2.9 3.6
Kelsey Marshall Mykea Gray Endia Banks Taylor Mason Kenza Salgues 3-Point FG Made Kelsey Marshall Mykea Gray Endia Banks Taylor Mason Destiny Harden Free Throw Attempts Mykea Gray Beatrice Mompremier Endia Banks Sydnee Roby Brianna Jackson Free Throws Made Mykea Gray Beatrice Mompremier Endia Banks	30 30 28 25 <b>G</b> 30 30 30 28 25 <b>G</b> 30 17 30 29 30 <b>G</b> 30 17 30 30 17 30	206 168 62 53 46 74 55 19 14 12 12 <b>Att</b> 108 85 54 52 <b>Made</b> 87 62 34	6.9 5.6 2.1 1.9 1.8 <b>Made/G</b> 2.5 1.8 0.5 0.5 0.5 0.5 0.5 0.5 0.5 0.5 0.5 0.5
Kelsey Marshall Mykea Gray Endia Banks Taylor Mason Kenza Salgues 3-Point FG Made Kelsey Marshall Mykea Gray Endia Banks Taylor Mason Destiny Harden Free Throw Attempts Mykea Gray Beatrice Mompremier Endia Banks Sydnee Roby Brianna Jackson Free Throws Made Mykea Gray Beatrice Mompremier Endia Banks Brianna Jackson	30 30 28 25 <b>G</b> 30 30 28 25 <b>G</b> 30 17 30 29 30 <b>G</b> 30 <b>G</b> 30 30 30 30 30 30 30 30 30 30 30 30 30	206 168 62 53 46 74 55 19 14 12 108 88 85 54 52 <b>Made</b> 87 62 34 33	6.9 5.6 2.1 1.9 1.8 <b>Made/G</b> 2.5 1.8 0.5 0.5 0.5 0.5 0.5 0.5 0.5 0.5 0.5 0.5
Kelsey Marshall Mykea Gray Endia Banks Taylor Mason Kenza Salgues 3-Point FG Made Kelsey Marshall Mykea Gray Endia Banks Taylor Mason Destiny Harden Free Throw Attempts Mykea Gray Beatrice Mompremier Endia Banks Sydnee Roby Brianna Jackson Free Throws Made Mykea Gray Beatrice Mompremier Endia Banks	30 30 28 25 <b>G</b> 30 30 30 28 25 <b>G</b> 30 17 30 29 30 <b>G</b> 30 17 30 30 17 30	206 168 62 53 46 74 55 19 14 12 12 <b>Att</b> 108 85 54 52 <b>Made</b> 87 62 34	6.9 5.6 2.1 1.9 1.8 <b>Made/G</b> 2.5 1.8 0.5 0.5 0.5 0.5 0.5 0.5 0.5 0.5 0.5 0.5

# **CATEGORY LEADERS**

Rebounds	G	Reb	Reb/G
Beatrice Mompremier	17	167	9.8
Brianna Jackson	30	136	4.5
Jamir Huston	30	121	4.0
Endia Banks	30	114	3.8
Destiny Harden	25	98	3.9
Rebound Average	G	Reb	Avg/G
Beatrice Mompremier	17	167	9.8
Brianna Jackson	30	136	4.5
Jamir Huston	30	121	4.0
Destiny Harden	25	98	3.9
Endia Banks	30	114	3.8
Offensive Rebounds	G	No.	Avg/G
Jamir Huston	30	57	1.9
Beatrice Mompremier	17	54	3.2
Brianna Jackson	30	46	1.5
Destiny Harden	25	35	1.4
Endia Banks	30	27	0.9
Defensive Rebounds	G	No.	Avg/G
Beatrice Mompremier	17	113	6.6
Brianna Jackson	30	90	3.0
Endia Banks	30	87	2.9
Jamir Huston	30	64	2.1
Destiny Harden	25	63	2.5
Fouls	G	No.	Per/G
Brianna Jackson	30	83	2.8
Jamir Huston	30	64	2.0
Kelsey Marshall	30	61	2.1
Sydnee Roby	29	59	2.0
Destiny Harden	29 25	59 58	2.0
Desuny harden	25	56	2.3
Foulouts	G	No.	
Brianna Jackson	30	4	
Kelsey Marshall	30	2	
Destiny Harden	25	1	
Sydnee Roby	29	1	

Assists	G	No.	Ast/G
Endia Banks	30	97	3.2
Mykea Gray	30	90	3.0
Kelsey Marshall	30	72	2.4
Taylor Mason	28	30	1.1
Moulayna Johnson Sid	25	20	0.8
Steals	G	No.	Stl/G
Mykea Gray	30	64	2.1
Endia Banks	30	33	1.1
Brianna Jackson	30	30	1.0
Kelsey Marshall	30	27	0.9
Destiny Harden	25	22	0.9
Jamir Huston	30	22	0.7
Blocked Shots	G	No.	Blk/G
Brianna Jackson	30	39	1.3
Beatrice Mompremier	17	24	1.4
Sydnee Roby	29	18	0.6
Destiny Harden	25	9	0.4
Kelsey Marshall	30	8	0.3
Minutes	G	No.	Min/G
Endia Banks	30	885	29.5
Mykea Gray	30	867	28.9
Kelsey Marshall	30	833	27.8
Tavlor Mason	28	528	18.9
Brianna Jackson	30	503	16.8
Turnovers	G	No.	TO/G
Mykea Gray	30	88	2.9
Endia Banks	30	72	2.4
Kelsey Marshall	30	59	2.0
Beatrice Mompremier	17	57	3.4
Destiny Harden	25	39	1.6

# **PLAYER GAME-BY-GAME PTS-REB-AST**

				00	01	03	04	05	12	13
Opponent	Date	Score		SALGUES,KE	SID,MOULAY	HARDEN, DES	BANKS,ENDI	GRAY, MYKEA	ALLEN, JACA	MASON, TAYL
JACKSON ST.	11/10/19	83-68	W	0-0-0	3-2-3	0-1-0	11-3-6	12-2-4	DNP	DNP
NORTH FLORIDA	11/13/19	78-55	W	0-0-1	7-2-1	0-0-0	6-5-5	8-2-3	DNP	8-1-2
IUPUI	11/17/19	74-65	W	0-0-0	0-1-1	DNP	23-3-4	16-2-2	DNP	4-1-1
vs N.C. A&T	11/22/19	68-67	W	DNP	5-6-0	0-0-0	7-2-6	19-2-1	DNP	4-0-1
at #19/20 DePaul	11/23/19	83-89	L	DNP	10-6-4	DNP	9-6-3	0-4-3	DNP	3-0-0
#7/5 OREGON STATE	11/29/19	53-75	L	0-0-0	3-2-1	0-1-0	12-4-1	6-1-2	DNP	9-1-1
MIAMI (OH)	11/30/19	80-62	Ŵ	3-2-0	3-3-2	2-1-0	5-3-4	10-3-4	DNP	10-4-3
#14/16 INDIANA	12/04/19	45-58	L	0-0-0	3-5-1	DNP	13-5-0	7-2-0	DNP	6-4-0
BINGHAMTON	12/17/19	79-56	Ŵ	2-0-1	2-3-0	2-4-0	12-5-4	15-2-5	0-0-0	5-2-0
UNC ASHEVILLE	12/20/19	75-46	W	7-2-2	DNP	2-1-0	8-4-3	13-2-2	3-2-3	2-2-2
WASHINGTON ST.	12/21/19	74-68	w	0-0-0	4-2-0	DNP	14-3-1	15-1-2	DNP	0-2-2
WAKE FOREST	12/29/19	59-56	w	0-0-0	5-4-1	DNP	7-3-3	17-2-4	0-0-0	2-0-0
at Georgia Tech	01/02/20	54-61	ī.	0-0-0	0-3-0	0-0-0	5-3-2	10-3-4	DNP	7-4-2
#8 FLORIDA STATE	01/05/20	62-73	L	6-1-2	DNP	7-5-0	2-4-4	21-2-3	0-4-0	2-2-0
#7 LOUISVILLE	01/09/20	41-87	L	0-1-0	DNP	3-4-0	0-2-2	3-1-1	9-5-0	3-5-0
SYRACUSE	01/12/20	77-62	W	DNP	DNP	6-6-1	6-2-4	20-2-3	4-2-1	5-4-3
at North Carolina	01/16/20	58-78	L	3-2-0	0-0-0	12-6-0	0-2-4	21-6-5	2-1-0	3-1-0
at Notre Dame	01/19/20	53-76		0-1-1	4-4-0	7-8-1	6-3-2	16-5-1	DNP	4-2-1
CLEMSON	01/19/20	68-64	W	3-0-1	0-1-0	9-7-2	2-4-6	16-1-6	DNP	0-0-1
	01/25/20	61-79		0-0-0	0-1-0	4-6-2	2-4-0	12-4-3	0-2-0	0-0-1
at #14 Florida St.		54-49	L	0-0-0	0-2-0	4-0-2 7-5-1	9-7-2		0-2-0	5-0-1
GEORGIA TECH	01/30/20		W					16-2-2		
at Virginia Tech	02/02/20	45-69	L	3-1-0	DNP	13-5-0	2-3-1	0-2-1	1-2-0	8-1-2
DUKE	02/09/20	55-74	L	0-0-0	0-0-0	13-5-0	4-3-4	27-4-2	DNP	0-0-0
at Virginia	02/13/20	64-69	L	6-1-1	3-2-0	5-4-0	4-2-3	14-2-4	4-0-1	DNP
at Clemson	02/16/20	63-48	W	1-1-0	0-0-0	0-1-0	11-5-2	17-5-4	0-0-0	12-1-3
#10 NC STATE	02/20/20	48-50	L	DNP	6-3-0	15-7-1	2-6-5	11-3-3	DNP	1-3-0
at Boston College	02/23/20	64-75	L	3-1-0	0-2-0	4-6-0	6-5-3	4-3-2	DNP	15-1-0
at Wake Forest	02/27/20	79-63	W	0-0-0	0-1-3	4-3-3	7-5-5	8-1-4	DNP	7-4-2
PITTSBURGH	03/01/20	73-54	W	0-0-0	0-2-2	2-4-1	2-4-5	19-3-4	DNP	5-5-2
vs Clemson	03/04/20	56-71	L	DNP	0-2-1	5-8-3	8-8-1	9-1-6	DNP	3-4-1
				15	20	21	22	32	44	
Opponent	Date	Score		HUSTON, JAM	MARSHALL,K	JACKSON, BR	CHANG, YASM	MOMPREMIER	ROBY,SYDNE	
JACKSON ST.	11/10/19	83-68	W	HUSTON,JAM 6-5-0	MARSHALL,K 18-4-4	JACKSON,BR 6-4-0	CHANG,YASM 3-3-1	MOMPREMIER 16-11-1	ROBY,SYDNE 8-2-0	
	11/10/19 11/13/19	83-68 78-55	W	HUSTON,JAM 6-5-0 0-4-1	MARSHALL,K 18-4-4 16-4-1	JACKSON,BR 6-4-0 4-6-1	CHANG,YASM 3-3-1 7-3-0	MOMPREMIER 16-11-1 16-3-1	ROBY,SYDNE 8-2-0 6-3-0	
JACKSON ST. NORTH FLORIDA IUPUI	11/10/19 11/13/19 11/17/19	83-68 78-55 74-65	W	HUSTON,JAM 6-5-0 0-4-1 0-2-0	MARSHALL,K 18-4-4 16-4-1 8-5-4	JACKSON,BR 6-4-0 4-6-1 0-3-0	CHANG,YASM 3-3-1 7-3-0 0-0-0	MOMPREMIER 16-11-1 16-3-1 20-11-2	ROBY,SYDNE 8-2-0 6-3-0 3-0-0	-
JACKSON ST. NORTH FLORIDA IUPUI vs N.C. A&T	11/10/19 11/13/19 11/17/19 11/22/19	83-68 78-55 74-65 68-67	W	HUSTON,JAM 6-5-0 0-4-1 0-2-0 0-2-0	MARSHALL,K 18-4-4 16-4-1 8-5-4 10-2-3	JACKSON,BR 6-4-0 4-6-1 0-3-0 2-3-2	CHANG,YASM 3-3-1 7-3-0 0-0-0 0-2-1	MOMPREMIER 16-11-1 16-3-1 20-11-2 18-8-0	ROBY,SYDNE 8-2-0 6-3-0 3-0-0 3-4-0	-
JACKSON ST. NORTH FLORIDA IUPUI vs N.C. A&T at #19/20 DePaul	11/10/19 11/13/19 11/17/19 11/22/19 11/23/19	83-68 78-55 74-65 68-67 83-89	W	HUSTON,JAM 6-5-0 0-4-1 0-2-0 0-2-0 4-5-0	MARSHALL,K 18-4-4 16-4-1 8-5-4 10-2-3 22-5-2	JACKSON,BR 6-4-0 4-6-1 0-3-0 2-3-2 4-0-0	CHANG,YASM 3-3-1 7-3-0 0-0-0 0-2-1 DNP	MOMPREMIER 16-11-1 16-3-1 20-11-2 18-8-0 31-18-1	ROBY,SYDNE 8-2-0 6-3-0 3-0-0 3-4-0 0-2-1	
JACKSON ST. NORTH FLORIDA IUPUI vs N.C. A&T at #19/20 DePaul #7/5 OREGON STATE	11/10/19 11/13/19 11/17/19 11/22/19 11/23/19 11/29/19	83-68 78-55 74-65 68-67 83-89 53-75	W W W	HUSTON, JAM 6-5-0 0-4-1 0-2-0 0-2-0 4-5-0 1-4-0	MARSHALL,K 18-4-4 16-4-1 8-5-4 10-2-3 22-5-2 3-2-2	JACKSON,BR 6-4-0 4-6-1 0-3-0 2-3-2 4-0-0 6-3-0	CHANG,YASM 3-3-1 7-3-0 0-0-0 0-2-1 DNP 0-0-1	MOMPREMIER 16-11-1 16-3-1 20-11-2 18-8-0 31-18-1 13-7-1	ROBY,SYDNE 8-2-0 6-3-0 3-0-0 3-4-0 0-2-1 0-0-0	
JACKSON ST. NORTH FLORIDA IUPUI vs N.C. A&T at #19/20 DePaul	11/10/19 11/13/19 11/17/19 11/22/19 11/23/19	83-68 78-55 74-65 68-67 83-89 53-75 80-62	W W W	HUSTON,JAM 6-5-0 0-4-1 0-2-0 0-2-0 4-5-0 1-4-0 4-13-1	MARSHALL,K 18-4-4 16-4-1 8-5-4 10-2-3 22-5-2 3-2-2 3-3-5	JACKSON,BR 6-4-0 4-6-1 0-3-0 2-3-2 4-0-0 6-3-0 9-4-0	CHANG,YASM 3-3-1 7-3-0 0-0-0 0-2-1 DNP 0-0-1 7-1-1	MOMPREMIER 16-11-1 16-3-1 20-11-2 18-8-0 31-18-1 13-7-1 13-4-0	ROBY,SYDNE 8-2-0 6-3-0 3-0-0 3-4-0 0-2-1 0-0-0 11-2-0	
JACKSON ST. NORTH FLORIDA IUPUI vs N.C. A&T at #19/20 DePaul #7/5 OREGON STATE	11/10/19 11/13/19 11/17/19 11/22/19 11/23/19 11/29/19	83-68 78-55 74-65 68-67 83-89 53-75	W W L L	HUSTON, JAM 6-5-0 0-4-1 0-2-0 0-2-0 4-5-0 1-4-0 4-13-1 4-8-1	MARSHALL,K 18-4-4 16-4-1 8-5-4 10-2-3 22-5-2 3-2-2 3-3-5 0-2-1	JACKSON,BR 6-4-0 4-6-1 0-3-0 2-3-2 4-0-0 6-3-0 9-4-0 0-5-0	CHANG,YASM 3-3-1 7-3-0 0-0-0 0-2-1 DNP 0-0-1 7-1-1 0-0-0	MOMPREMIER 16-11-1 16-3-1 20-11-2 18-8-0 31-18-1 13-7-1	ROBY,SYDNE 8-2-0 6-3-0 3-0-0 3-4-0 0-2-1 0-0-0 11-2-0 1-2-0	
JACKSON ST. NORTH FLORIDA IUPUI vs N.C. A&T at #19/20 DePaul #7/5 OREGON STATE MIAMI (OH)	11/10/19 11/13/19 11/17/19 11/22/19 11/23/19 11/29/19 11/29/19 11/30/19	83-68 78-55 74-65 68-67 83-89 53-75 80-62	W W L L W	HUSTON, JAM 6-5-0 0-4-1 0-2-0 0-2-0 4-5-0 1-4-0 4-13-1 4-8-1 7-9-1	MARSHALL,K 18-4-4 16-4-1 8-5-4 10-2-3 22-5-2 3-2-2 3-3-5 0-2-1 11-2-3	JACKSON,BR 6-4-0 4-6-1 0-3-0 2-3-2 4-0-0 6-3-0 9-4-0 0-5-0 0-4-1	CHANG,YASM 3-3-1 7-3-0 0-0-0 0-2-1 DNP 0-0-1 7-1-1 0-0-0 0-2-0	MOMPREMIER 16-11-1 16-3-1 20-11-2 18-8-0 31-18-1 13-7-1 13-4-0	ROBY,SYDNE 8-2-0 6-3-0 3-0-0 3-4-0 0-2-1 0-0-0 11-2-0 1-2-0 5-3-1	
JACKSON ST. NORTH FLORIDA IUPUI vs N.C. A&T at #19/20 DePaul #7/5 OREGON STATE MIAMI (OH) #14/16 INDIANA	11/10/19 11/13/19 11/17/19 11/22/19 11/23/19 11/29/19 11/29/19 11/30/19 12/04/19	83-68 78-55 74-65 68-67 83-89 53-75 80-62 45-58	W W L L W	HUSTON, JAM 6-5-0 0-4-1 0-2-0 0-2-0 4-5-0 1-4-0 4-13-1 4-8-1	MARSHALL,K 18-4-4 16-4-1 8-5-4 10-2-3 22-5-2 3-2-2 3-3-5 0-2-1	JACKSON,BR 6-4-0 4-6-1 0-3-0 2-3-2 4-0-0 6-3-0 9-4-0 0-5-0	CHANG,YASM 3-3-1 7-3-0 0-0-0 0-2-1 DNP 0-0-1 7-1-1 0-0-0	MOMPREMIER 16-11-1 16-3-1 20-11-2 18-8-0 31-18-1 13-7-1 13-4-0 11-6-1	ROBY,SYDNE 8-2-0 6-3-0 3-0-0 3-4-0 0-2-1 0-0-0 11-2-0 1-2-0	-
JACKSON ST. NORTH FLORIDA IUPUI vs N.C. A&T at #19/20 DePaul #7/5 OREGON STATE MIAMI (OH) #14/16 INDIANA BINGHAMTON	11/10/19 11/13/19 11/17/19 11/22/19 11/23/19 11/29/19 11/30/19 12/04/19 12/17/19 12/20/19 12/21/19	83-68 78-55 74-65 68-67 83-89 53-75 80-62 45-58 79-56 75-46 74-68	W W L L W L W	HUSTON, JAM 6-5-0 0-4-1 0-2-0 0-2-0 4-5-0 1-4-0 4-13-1 4-8-1 7-9-1 2-5-2 8-5-0	MARSHALL,K 18-4-4 16-4-1 8-5-4 10-2-3 22-5-2 3-2-5 3-2-2 3-3-5 0-2-1 11-2-3 11-1-2 18-3-2	JACKSON,BR 6-4-0 4-6-1 0-3-0 2-3-2 4-0-0 6-3-0 9-4-0 0-5-0 0-4-1	CHANG,YASM 3-3-1 7-3-0 0-0-0 0-2-1 DNP 0-0-1 7-1-1 0-0-0 0-2-0	MOMPREMIER 16-11-1 16-3-1 20-11-2 18-8-0 31-18-1 13-7-1 13-4-0 11-6-1 18-16-0	ROBY,SYDNE 8-2-0 6-3-0 3-0-0 3-4-0 0-2-1 0-0-0 11-2-0 1-2-0 5-3-1	
JACKSON ST. NORTH FLORIDA IUPUI vs N.C. A&T at#19/20 DePaul #7/5 OREGON STATE MIAMI (OH) #14/16 INDIANA BINGHAMTON UNC ASHEVILLE	11/10/19 11/13/19 11/17/19 11/22/19 11/23/19 11/29/19 11/29/19 12/04/19 12/17/19 12/20/19	83-68 78-55 74-65 68-67 83-89 53-75 80-62 45-58 79-56 75-46	W W L W L W W	HUSTON, JAM 6-5-0 0-4-1 0-2-0 0-2-0 4-5-0 1-4-0 4-13-1 4-8-1 7-9-1 2-5-2	MARSHALL,K 18-4-4 16-4-1 8-5-4 10-2-3 22-5-2 3-2-2 3-2-2 3-3-5 0-2-1 11-2-3 11-1-2	JACKSON,BR 6-4-0 4-6-1 0-3-0 2-3-2 4-0-0 6-3-0 9-4-0 0-5-0 0-4-1 4-2-0	CHANG,YASM 3-3-1 7-3-0 0-0-0 0-2-1 DNP 0-0-1 7-1-1 0-0-0 0-2-0 0-1-0	MOMPREMIER 16-11-1 16-3-1 20-11-2 18-8-0 31-18-1 13-7-1 13-4-0 13-4-0 13-6-0 17-12-1	ROBY,SYDNE 8-2-0 6-3-0 3-0-0 3-4-0 0-2-1 0-0-0 11-2-0 1-2-0 5-3-1 6-4-1	
JACKSON ST. NORTH FLORIDA IUPUI vs N.C. A&T at #19/20 DePaul #7/5 OREGON STATE MIAMI (OH) #1/416 INDIANA BINGHANTON UNC ASHEVILLE WASHINGTON ST. WAKE FOREST	11/10/19 11/13/19 11/17/19 11/22/19 11/23/19 11/29/19 11/30/19 12/04/19 12/17/19 12/20/19 12/21/19	83-68 78-55 74-65 68-67 83-89 53-75 80-62 45-58 79-56 75-46 74-68	W W L L W L W W W	HUSTON, JAM 6-5-0 0-4-1 0-2-0 0-2-0 4-5-0 1-4-0 4-13-1 4-8-1 7-9-1 2-5-2 8-5-0	MARSHALL,K 18-4-4 16-4-1 8-5-4 10-2-3 22-5-2 3-2-5 3-2-2 3-3-5 0-2-1 11-2-3 11-1-2 18-3-2	JACKSON,BR 6-4-0 4-6-1 0-3-0 2-3-2 4-0-0 6-3-0 9-4-0 0-5-0 0-4-1 4-2-0 0-3-0	CHANG,YASM 3-3-1 7-3-0 0-0-0 0-2-1 DNP 0-0-1 7-1-1 0-0-0 0-2-0 0-1-0 DNP	MOMPREMIER           16-11-1           16-3-1           20-11-2           18-8-0           31-18-1           13-7-1           13-4-0           11-6-1           18-16-0           17-12-1           15-19-1	ROBY,SYDNE 8-2-0 6-3-0 3-0-0 3-4-0 0-2-1 0-0-0 11-2-0 1-2-0 5-3-1 6-4-1 0-0-0	
JACKSON ST. NORTH FLORIDA IUPUI vs N.C. A&T at#19/20 DePaul #17/5 OREGON STATE MIAMI (OH) #14/16 INDIANA BINGHAMTON UNC ASHEVILLE WASHINGTON ST.	11/10/19 11/13/19 11/17/19 11/22/19 11/23/19 11/29/19 11/30/19 12/04/19 12/04/19 12/20/19 12/20/19 12/21/19 12/29/19	83-68 78-55 74-65 68-67 83-89 53-75 80-62 45-58 79-56 75-46 75-46 74-68 59-56	W W L L W L W W W W	HUSTON,JAM 6-5-0 0-4-1 0-2-0 0-2-0 4-5-0 1-4-0 4-13-1 4-8-1 7-9-1 2-5-2 8-5-0 1-5-2	MARSHALL,K 18-4-4 16-4-1 8-5-4 10-2-3 22-5-2 3-2-2 3-3-5 0-2-1 11-2-3 11-1-2 18-3-2 12-5-3	JACKSON,BR 6-4-0 4-6-1 0-3-0 2-3-2 4-0-0 6-3-0 9-4-0 0-5-0 0-4-1 4-2-0 0-3-0 0-1-1	CHANG,YASM 3-3-1 7-3-0 0-0-0 0-2-1 DNP 0-0-1 7-1-1 0-0-0 0-2-0 0-1-0 DNP DNP	MOMPREMIER           16-11-1           16-3-1           20-11-2           18-8-0           31-18-1           13-7-1           13-4-0           11-6-1           18-16-0           17-12-1           15-12-1	ROBY,SYDNE 8-2-0 6-3-0 3-0-0 3-4-0 3-4-0 1-2-1 0-0-0 11-2-0 1-2-0 5-3-1 6-4-1 0-0-0 0-1-0	
JACKSON ST. NORTH FLORIDA IUPUI vs N.C. A&T at #19/20 DePaul #17/5 OREGON STATE MIAMI (OH) #14/16 INDIANA BINGHAMTON UNC ASHEVILLE WASHINGTON ST. WAKE FOREST at Georgia Tech #8 FLORIDA STATE	11/10/19 11/13/19 11/12/19 11/22/19 11/23/19 11/29/19 12/20/19 12/20/19 12/20/19 12/20/19 12/20/19 12/29/19 01/02/20	83-68 78-55 74-65 68-67 83-89 53-75 80-62 45-58 79-56 75-46 75-46 74-68 59-56 54-61	W W L W W W W W U L L	HUSTON, JAM 6-5-0 0-4-1 0-2-0 0-2-0 4-5-0 1-4-0 4-13-1 4-8-1 7-9-1 2-5-2 8-5-0 1-5-2 4-6-0 7-1-0	MARSHALL,K 18-4-4 16-4-1 8-5-4 10-2-3 22-5-2 3-3-2 3-3-5 0-2-1 12-2-3 11-1-2 18-3-2 12-5-3 14-0-2 3-0-2	JACKSON,BR 6-4-0 4-6-1 0-3-0 2-3-2 4-0-0 6-3-0 9-4-0 0-5-0 0-4-1 4-2-0 0-3-0 0-4-1 4-2-0 0-3-0 0-1-1 3-1-0 14-10-0	CHANG,YASM 3-3-1 7-3-0 0-0-0 0-2-1 DNP 0-0-1 7-1-1 0-0-0 0-2-0 0-1-0 DNP DNP DNP DNP	MOMPREMIER           16-11-1           16-3-1           20-11-2           18-8-0           31-18-1           13-7-1           13-4-0           11-6-1           18-16-0           17-12-1           15-19-1           9-8-0           DNP	ROBY,SYDNE 8-2-0 6-3-0 3-0-0 3-4-0 0-2-1 0-0-0 11-2-0 1-2-0 5-3-1 6-4-1 0-0-0 0-1-0 2-0-1	
JACKSON ST. NORTH FLORIDA IUPUI ws N.C. A&T at #19/20 DePaul #7/5 OREGON STATE MIAMI (OH) BINGHANTON UNC ASHEVILLE WASHINGTON ST. WAKE FOREST at Georgia Tech #8 FLORIDA STATE #7 LOUISVILLE	11/10/19 11/13/19 11/12/19 11/22/19 11/23/19 11/23/19 11/20/19 12/20/19 12/20/19 12/20/19 12/21/19 12/29/19 01/02/20 01/05/20	83-68 78-65 74-65 68-67 83-89 53-75 80-62 45-58 79-56 75-46 75-46 74-68 59-56 54-61 62-73 41-87	W W L W U W W W W U	HUSTON, JAM 6-5-0 0-4-1 0-2-0 0-2-0 4-5-0 1-4-0 4-13-1 4-8-1 2-5-2 8-5-0 1-5-2 8-5-0 1-5-2 4-5-0 1-5-2 4-5-0 1-5-2 4-5-0 7-1-0 0-2-0	MARSHALL,K 18-4-4 16-4-1 8-5-4 10-2-3 22-5-2 3-3-5 0-2-1 11-2-3 11-1-2 18-3-2 12-5-3 14-0-2	JACKSON,BR           6-4-0           4-6-1           0-3-0           2-3-2           4-0-0           6-3-0           9-4-0           0-5-0           0-4-1           4-2-0           0-3-0           0-4-1           4-2-0           0-3-0           0-1-1           3-1-0	CHANG,YASM 3-3-1 7-3-0 0-0-0 0-2-1 DNP 0-0-1 7-1-1 0-0-0 0-2-0 0-1-0 DNP DNP DNP DNP 0-0-0	MOMPREMIER           16-11-1           16-3-1           20-11-2           18-8-0           31-18-1           13-7-1           13-4-0           11-6-1           18-16-0           17-12-1           15-19-1           15-12-1           9-8-0	ROBY,SYDNE           8-2-0           6-3-0           3-0-0           3-4-0           0-2-1           0-0-0           11-2-0           1-2-0           5-3-1           6-4-1           0-0-0           0-1-0           2-0-1           0-1-0	
JACKSON ST. NORTH FLORIDA IUPUI vs N.C. A&T at #1920 DePaul #7/5 OREGON STATE MIAMI (OH) #14/16 INDIANA BINGHAMTON UNC ASHEVILLE WASHINGTON ST. WAKE FOREST at Georgia Tech #8 FLORIDA STATE #7 LOUISVILLE SVRACUSE	11/10/19 11/13/19 11/17/19 11/22/19 11/23/19 11/23/19 11/29/19 12/04/19 12/20/19 12/20/19 12/20/19 12/29/19 01/02/20 01/05/20 01/09/20	83-68 78-65 74-65 68-67 83-89 53-75 80-62 45-58 79-56 75-46 74-68 59-56 54-61 62-73	W W L W W W W U L L L	HUSTON, JAM 6-5-0 0-4-1 0-2-0 0-2-0 4-5-0 1-4-0 4-13-1 4-8-1 7-9-1 2-5-2 8-5-0 1-5-2 4-6-0 7-1-0	MARSHALL,K           18-4-4           16-4-1           8-5-4           10-2-3           22-5-2           3-2-2           3-35           0-2-1           11-2-3           11-1-2           18-3-2           12-5-3           14-0-2           3-0-2           3-1-2	JACKSON,BR           6-4-0           4-6-1           0-3-0           2-3-2           4-0-0           6-3-0           9-4-0           0-5-0           0-4-1           4-2-0           0-3-0           0-1-1           3-1-0           14-10-0           13-6-0           4-4-0	CHANG,YASM 3-3-1 7-3-0 0-0-0 0-2-1 DNP 0-0-1 7-1-1 0-0-0 0-2-0 0-1-0 DNP DNP DNP DNP DNP 0-0-0 7-0-0	MOMPREMIER           16-11-1           16-3-1           20-11-2           18-80           31-18-1           13-7-1           13-40           13-61           18-16-1           18-16-1           18-16-1           18-16-1           18-16-1           15-12-1           9-8-0           DNP           DNP	ROBY,SYDNE           8-2-0           6-3-0           3-0-0           3-0-0           -0-2-1           0-0-0           11-2-0           5-3-1           6-4-1           0-0-0           0-1-0           2-0-1           0-1-0           3-0-0	
JACKSON ST. NORTH FLORIDA IUPUI vs N.C. A&T vs N.C. A&T ws N.C. AAT #//5 OREGON STATE MIAMI (OH) #14/16 INDIANA BINGHAMTON UNC ASHEVILLE WASHINGTON ST. WAKE FOREST uNC ASHEVILLE WASHINGTON ST. WAKE FOREST at Georgia Tech #8 FLORIDA STATE #7 LOUISVILLE SYRACUSE at North Carolina	11/10/19 11/13/19 11/17/19 11/22/19 11/22/19 11/20/19 12/04/19 12/04/19 12/20/19 12/20/19 12/20/19 12/20/19 12/20/19 12/20/19 01/05/20 01/05/20 01/16/20	83-68 78-55 74-65 68-67 83-89 53-75 80-62 45-58 79-56 75-46 75-46 74-68 59-56 54-61 62-73 41-87 77-62 58-78	W W U L U W U U U U U U U U U U U U U U	HUSTON,JAM 6-5-0 0-4-1 0-2-0 4-5-0 4-13-1 4-13-1 4-13-1 4-13-1 4-13-1 4-13-1 4-8-1 7-9-1 2-8-2 8-5-0 1-5-2 8-5-0 1-5-2 8-5-0 7-1-0 0-2-0 0-2-0 0-3-0 0-3-0	MARSHALLK 18-44 16-41 8-54 10-2-3 22-5-2 3-2-2 3-2-5 3-2-1 11-2-3 1-	JACKSON,BR 64-0 4-6-1 0-3-0 2-3-2 4-0-0 6-3-0 9-4-0 9-4-0 9-4-0 0-5-0 0-4-1 4-10-0 1-1-0 1-1-0 1-1-0 1-1-0 1-1-0 1-1-0 1-1-0 1-1-0 1-1-0 1-1-0 1-0	CHANG,YASM 3.3-1 7.3.0 0.0.0 0.2-1 DNP 0.0-1 7.1-1 0.0-0 0.2-0 0.1-0 DNP DNP DNP DNP DNP DNP DNP DNP	MOMPREMIER 16-11-1 16-31-2 18-8-0 31-18-1 13-7-1 13-4-0 11-6-1 13-4-0 17-12-1 15-19-1 15-12-1 9-8-0 DNP DNP DNP DNP	ROBY,SYDNE           8-2-0           6-3-0           3-0-0           3-4-0           0-2-1           0-0-0           11-2-0           5-3-1           6-4-1           0-0-0           0-1-0           2-0-1           0-1-0           0-1-0           0-1-0           8-2-0	
JACKSON ST. NORTH FLORIDA IUPUI vs N.C. A&T at #1920 DePaul #16/16 IDIDANA #16/16 IDIDANA #16/16 IDIDANA BINGHAMTON UNC ASHEVILLE WASHINGTON ST. WAKE FOREST at Georgia Tech #8 FLORIDA STATE #7 LOUISVILLE SVRACUSE at North Carolina at Notre Dame	11/10/19 11/13/19 11/17/19 11/22/19 11/23/19 11/29/19 12/04/19 12/04/19 12/04/19 12/20/19 12/20/19 12/20/19 12/29/19 01/05/20 01/16/20	83-68 78-55 74-65 68-67 83-89 53-75 80-62 45-58 79-56 75-46 75-46 75-46 75-46 59-56 54-61 62-73 41-87 77-68 58-78 58-78 53-76	W W U L L W U W W W L L L W L L U W L L U W U U U U	HUSTON,JAW 6-5-0 0-4-1 0-2-0 4-5-0 1-4-0 4-13-1 4-8-1 7-9-1 4-8-1 7-9-1 8-5-0 1-5-2 4-6-0 7-1-0 7-4-0 7-4-0 8-2-0 8-2-0 8-2-0 0-3-0 2-3-0	MARSHALLK           1844           164-1           854           10-23           2252           3-25           0-2-1           11-12           18-32           11-12           18-32           11-12           18-32           12-53           14-02           30-2           19-34           5-12           10-03	JACKSON,BR 640 4-61 0-2-3-2 4-00 6-3-0 9-40 0-5-0 9-40 0-5-0 0-4-1 4-2-0 0-4-1 4-2-0 0-1-1 3-100 1-1-1 3-100 1-1-1 3-6-0 4-4-0 4-6-0 0-0-1	CHANG,YASM 3-3-1 7-3-0 0-0-0 0-2-1 DNP DNP 0-0-1 0-1-0 DNP DNP DNP DNP DNP 0-0-0 0-1-0 DNP 0-0-0 0-1-0 DNP 0-0-0 0-1-0 DNP 0-0-0 0-0-1 0-1-0 DNP 0-0-1 0-1-0 DNP 0-0-1 0-0-0 0-0-1 0-0-1 0-0-0 0-0-1 0-0-1 0-0-1 0-0-0 0-0-1 0-0-1 0-0-0 0-0-1 0-0-0 0-0-1 0-0-0 0-0-1 0-0-0 0-0-1 0-0-0 0-0-1 0-0-0 0-0-0 0-0-1 0-0-0 0-0-1 0-0-0	MOMPREMIER 16-11-1 16-31-1 20-11-2 18-8-0 31-18-1 13-7-1 13-4-0 11-6-1 13-7-1 18-16-0 17-12-1 18-16-0 17-12-1 18-16-0 17-12-1 18-10 13-7-1 18-10 13-7-1 13-40 13-7-1 13-	ROBY,SYDNE           8-2:0           6:3:0           3:4:0           0:2:1           0:4:0           1:2:0           1:2:0           1:2:0           6:4:1           0:0:0           0:1:0           2:0:1           0:1:0           2:0:1           0:1:0           2:0:1           0:1:0           3:0:0           8:2:0	
JACKSON ST. NORTH FLORIDA IUPUI vs N.C. A&T at#1920 DePaul #7/5 OREGON STATE MIAMI (OH) #14/16 INDIANA BINGHAMTON UNC ASHEVILLE WASHINGTON ST. UNC ASHEVILLE WASHINGTON ST. AG Georgia Tech #0 FLORIDA STATE #7 LOUISVILLE \$7/RACUSE at North Carolina at Notre Dame CLEMSON	11/10/19 11/13/19 11/17/19 11/22/19 11/23/19 11/23/19 12/04/19 12/04/19 12/20/19 12/20/19 12/20/10 01/05/20 01/16/20 01/16/20 01/12/20	83-68 78-55 74-65 68-67 83-89 53-75 80-62 45-58 79-56 75-46 75-46 75-46 59-56 54-61 62-73 41-87 77-62 58-78 53-76 68-64	W W L L W L W W W L L L W L L W	HUSTON,JAW 6-5-0 0-4-1 0-2-0 4-5-0 1-4-0 4-13-1 4-8-1 7-9-1 2-5-2 8-5-0 7-1-0 0-2-0 8-2-0 0-3-0 2-3-0 6-4-0	MARSHALLK 18-44 16-4-1 8-5-4 10-2-3 22-5-2 3-2-2 3-3-5 0-2-1 11-2-3 11-1-2 18-3-2 12-5-3 14-0-2 3-0-2 3-1-2 19-3-4 5-1-2 19-3-4 5-1-2 10-2-3 19-3-4 5-1-2 10-2-3 22-1-2 10-2-3 10-2-	JACKSON,BR 64-0 4-6-1 0-30 2-3-2 4-0-0 6-30 9-4-0 9-4-0 0-5-1 0-5-1 4-2-0 0-30-1 1-1 3-1-0 1-3	CHANG,YASM           3.3-1           7.3-0           0-0-0           0-2-1           DNP           0-0-1           7.1-1           0-0-0           0-1-0           DNP           DNP           DNP           DNP           0-0-0           2-1-1           0-0-0           2-1-0           0-0-0           DNP           0-0-0           D-0-0	MOMPREMIER           16-11-1           16-31-1           16-31-1           16-31-1           16-31-1           18-80           31-18-1           13-40           13-40           11-61-1           18-60           17-12-1           15-12-1           15-12-1           9-8-0           DNP	ROBY,SYDNE           8-2-0           6-3-0           3-0           3-4-0           0-2-1           0-0-0           11-2-0           1-2-0           5-3-1           6-4-1           0-0-0           0-1-0           2-0-1           0-1-0           3-0-0           8-2-0           4-3-0           0-0-0	
JACKSON ST. NORTH FLORIDA IUPUI vs N.C. A&T at #1920 DePaul #7/5 OREGON STATE MIAMI (OH) #14/16 INDIANA BINGHAMTON UNC ASHEVILLE WASHINGTON ST. WAKE FOREST uNC ASHEVILLE WASHINGTON ST. WAKE FOREST at Georgia Tech #8 FLORIDA STATE #7 LOUISVILLE SYRACUSE at North Carolina at North Carolina at North Carolina at North Carolina at Morth Carolina at Morth Carolina at Morth Carolina	11/10/19 11/13/19 11/17/19 11/22/19 11/23/19 11/20/19 12/04/19 12/04/19 12/21/19 12/21/19 12/29/19 01/05/20 01/09/20 01/16/20 01/12/20	83-68 78-55 74-65 68-67 83-89 53-75 80-62 45-58 79-56 75-46 74-68 59-56 54-61 62-73 41-87 77-62 58-78 53-76 68-64 68-64 61-79	W W L L W L W W W L L L W L L W L L W L	HUSTON,JAW 6-5-0 0-4-1 0-2-0 4-5-0 4-5-0 4-13-1 4-13-1 4-8-1 7-9-1 2-5-2 8-5-0 1-5-2 8-5-0 1-5-2 8-5-0 1-5-2 8-5-0 1-5-2 8-5-0 0-2-0 0-2-0 0-3-0 0-3-0 0-3-0 0-3-0 0-3-0 2-3-0	MARSHALLK 18-44 16-41 8-54 10-23 22-5-2 3-22 3-25 0-2-1 11-23 11-1-2 18-3-2 12-5-3 14-0-2 3-0-2 3-1-2 19-34 5-1-2 10-0-3 22-1-2 10-0-3 22-1-2 21-2-3	JACKSON,BR 64-0 4-6-1 0-3-0 2-3-2 4-0-0 6-3-0 9-4-0 0-5-0 0-5-0 0-5-0 0-5-0 0-3-1 0-3-1-0 1-3-10 1-3-10 1-3-10 1-3-60 4-4-0 4-6-0 4-6-0 0-5-0 12-5-0	CHANG,YASM 3.3-1 7.3.0 0.0.0 0.2-1 DNP 0.0-1 7.1-1 0.0-0 0.2-0 0.2-0 0.2-0 DNP DNP DNP DNP DNP DNP DNP DNP	MOMPREMIER 16-11-1 16-31-1 20-11-2 18-8-0 31-18-1 13-7-1 13-4-0 11-6-1 13-4-0 11-6-1 13-4-0 17-12-1 15-12-1 9-8-0 DNP DNP DNP DNP DNP DNP DNP DNP	ROBY,SYDNE           8-2-0           6-3-0           3-0-0           3-4-0           0-2-1           1-2-0           1-2-0           1-2-0           5-3-1           0-0-0           0-1-0           0-1-0           0-1-0           0-1-0           0-1-0           0-1-0           0-1-0           0-0-0           0-0-0	
JACKSON ST. NORTH FLORIDA IUPUI vs N.C. A&T at #1920 DePaul #16 OREGON STATE MIAMI (OH) #16 (16 IDIONAN #16 (16 IDIONAN BINGHAMTON UNC ASHEVILLE BINGHAMTON UNC ASHEVILLE WASHINGTON ST. WAKE FOREST at Georgia Tech #8 FLORIDA STATE #7 LOUISVILLE SVRACUSE at North Carolina at Notre Dame CLEMSON at #14 Florida St. GEORGIA TECH	11/10/19 11/13/19 11/17/19 11/27/19 11/23/19 11/20/19 12/04/19 12/04/19 12/20/19 12/20/19 12/20/19 12/20/19 01/05/20 01/19/20 01/19/20 01/23/20	83-68 78-55 74-65 68-67 83-89 53-75 80-62 45-58 79-56 75-66 59-56 54-61 62-73 41-87 77-62 58-78 53-76 68-64 61-79 54-49	W W L L W L W W W L L L W L W L W W	HUSTON,JAW 6-5-0 0-4-1 0-2-0 4-5-0 1-4-0 4-13-1 4-8-1 7-9-1 2-5-2 8-5-0 7-1-0 0-2-0 8-2-0 0-3-0 2-3-0 6-4-0	MARSHALLK 18-44 16-4-1 8-5-4 10-2-3 22-5-2 3-2-2 3-3-5 0-2-1 11-2-3 11-1-2 18-3-2 12-5-3 14-0-2 3-0-2 3-1-2 19-3-4 5-1-2 19-3-4 5-1-2 10-2-3 19-3-4 5-1-2 10-2-3 10-2-	JACKSON,BR 640 4-61 0-2-3-2 4-00 6-30 9-40 0-5-0 9-40 0-5-1 4-2-0 0-4-1 4-2-0 0-4-1 4-2-0 0-4-1 1-1 3-10 1-4-10-0 1-1-1 3-10-0 1-3-60 4-4-0 4-60 0-0-1 10-5-0 12-5-0 2-5-0	CHANG, YASM 3-3-1 7-3-0 0-0-0 0-2-1 DNP 0-0-1 7-1-1 0-0-0 0-1-0 DNP DNP DNP DNP DNP 0-0-0 2-1-0 DNP DNP 0-0-0 DNP DNP DNP DNP DNP DNP DNP DNP	MOMPREMIER 16-11-1 16-31-1 20-11-2 18-8-0 31-18-1 13-7-1 13-4-0 11-6-1 13-4-0 11-6-1 13-4-0 11-6-1 13-4-0 11-6-1 13-4-0 DNP DNP DNP DNP DNP DNP DNP DNP DNP DNP	ROBY,SYDNE           8-2:0           6-3:0           3:4:0           0:2:1           0:4:0           1:2:0           1:2:0           1:2:0           1:2:0           0:0:0           0:10           2:0:1           0:10           2:0:1           0:10           2:0:1           0:10           2:0:1           0:10           2:0:1           0:10           2:0:1           0:10           0:0:0           0:0:0	
JACKSON ST. NORTH FLORIDA IUPUI vs N.C. A&T at#1920 DePaul #7/5 OREGON STATE MIAMI (OH) #14/16 INDIANA BINGHAMTOON UNC ASHEVILLE WASHINGTON ST. UNC ASHEVILLE WASHINGTON ST. WAKE FOREST at Georgia Tech #0 FLORIDA STATE #7 LOUISVILLE SYRACUSE at Notre Dame CLEMSON at#14 Florida St. GEORGIA TECH at Virginia Tech	11/10/19 11/13/19 11/17/19 11/22/19 11/23/19 11/23/19 12/24/19 12/24/19 12/20/19 12/21/19 12/20/19 12/20/19 01/02/20 01/16/20 01/16/20 01/23/20 01/26/20 01/26/20 01/26/20	83-68 78-55 74-65 68-67 83-89 53-75 80-62 45-58 79-56 75-46 74-68 59-56 54-61 62-73 41-87 77-62 58-78 53-76 68-64 61-79 54-69	W W U L W W W W U L U W U U W U U U W U U U W U U U U	HUSTON,JAW 6-5-0 0-4-1 0-2-0 4-5-0 4-5-0 4-1-3-1 4-0 4-13-1 4-8-1 7-9-1 2-5-2 8-5-0 7-1-0 0-2-0 8-2-0 7-1-0 0-2-0 0-3-0 2-3-0 2-3-0 6-4-0 2-0-0 8-10-3 8-10-3 2-3-0 2-5-2 8-5-2 2-5-2 8-5-0 2-5-0 8-5-0 8-5-0 8-5-	MARSHALLK           18-44           16-41           85-41           10-23           22-52           3-25           0-2-1           112-23           112-23           14-0-2           3-0-2           19-34           5-12           10-3           22-5-2           3-0-2           14-0-2           3-0-2           19-34           5-12           21-23           74-33           0-10	JACKSON,BR 64-0 4-6-1 0-30 2-3-2 4-0-0 6-3-0 9-4-0 9-4-0 0-5-0 1-1 3-1-0 1-4-10-0 1-3-6-0 1-1 3-1-0 1-4-0 4-4-0 4-4-0 4-4-0 1-2-5-0 2-5-0	CHANG,YASM 3.3-1 7.3.0 0-0.0 0-2-1 DNP 0-0-1 7.1-1 0-0.0 0-1.0 DNP DNP DNP DNP DNP DNP DNP DNP	MOMPREMIER           16-11-1           16-31-1           16-31-1           16-31-1           16-31-1           16-31-1           18-80           31-18-1           13-40           13-41           13-40           11-8-16-0           17-12-1           15-19-1           DNP           DNP <td>ROBY,SYDNE           8-2-0           6-3-0           3-0           3-4-0           0-2-1           0-0-0           11-2-0           1-2-0           5-3-1           6-4-1           0-0-0           2-0-1           0-1-0           2-0-1           0-1-0           3-0-0           8-2-0           0-0-0           0-0-0           0-0-0           0-0-0           0-0-0           0-0-0           0-0-0           0-0-0</td> <td></td>	ROBY,SYDNE           8-2-0           6-3-0           3-0           3-4-0           0-2-1           0-0-0           11-2-0           1-2-0           5-3-1           6-4-1           0-0-0           2-0-1           0-1-0           2-0-1           0-1-0           3-0-0           8-2-0           0-0-0           0-0-0           0-0-0           0-0-0           0-0-0           0-0-0           0-0-0           0-0-0	
JACKSON ST. NORTH FLORIDA IUPUI vs N.C. A&T vs N.C. A&T at #1920 DePaul #7/5 OREGON STATE MIAMI (OH) #14/16 INDIANA BINGHAMTON UNC ASHEVILLE WASHINGTON ST. WAKE FOREST WAKE FOREST at Georgia Tech #8 FLORIDA STATE #7 LOUISVILLE SYRACUSE at North Carolina at Norte Dame CLEMSON at #14 Florida St. GEORGIA TECH at Virginia Tech DUKE	11/10/19 11//3/19 11//7/19 11/22/19 11/22/19 11/23/19 11/20/19 12/04/19 12/04/19 12/20/19 12/20/19 12/20/19 01/05/20 01/05/20 01/16/20 01/16/20 01/26/20 01/26/20 02/09/20	83-68 78-55 74-65 68-67 83-89 53-75 80-62 45-58 75-46 75-46 75-46 75-46 75-46 75-46 74-68 59-56 54-61 62-73 41-87 77-62 58-78 68-64 61-79 54-49 45-69 55-74	W W W L L W W W W W L L L W L U W L L W L L W L L W L L W L U W L U W L U W L U W L U W L U W L U W L U W U U U W U U W U U U W U U U W U U U W U U U W U U U U U W U U U U U W U U U U U W U U U U U U W U	HUSTON,JAM 6-5-0 0-4-1 0-2-0 4-5-0 4-5-0 4-13-1 4-13-1 4-13-1 4-8-1 7-9-1 2-5-2 8-5-0 1-5-2 8-5-0 1-5-2 8-5-0 1-5-2 8-5-0 7-1-0 0-2-0 0-3-	MARSHALLK           1844           1641           854           1023           2252           325           325           021           11-22           18-32           11-12           18-32           14-02           3-02           3-12           19-34           5-12           10-03           22-12           21-23           74-3           0-10           5-42	JACKSON,BR 64-0 4,6-1 0,3-0 2,3-2 4,0-0 6,3-0 9,4-0 0,5-0 0,4-1 0,5-0 0,4-1 1,4-0-0 1,3-1-0 1,3-1-0 1,3-1-0 1,3-1-0 1,3-5-0 2,5-0 2,5-0 4,9-1 4,3-1	CHANG, YASM 3.3-1 7.3-0 0-0-0 0-2-1 DNP 0-1-1 DNP DNP DNP DNP DNP 0-0-0 7-0-0 2-1-0 DNP DNP 0-0-0 0-0-0 0-0-0 DNP 0-0-0 DNP 0-0-0 DNP 0-0-0 DNP 0-0-0 DNP 0-0-0 DNP 0-0-0 DNP 0-0-0 DNP 0-0-0 DNP 0-0-0 DNP 0-0-0 DNP 0-0-0 DNP 0-0-0 DNP 0-0-0 DNP DNP DNP 0-0-0 DNP DNP DNP DNP DNP DNP DNP DNP	MOMPREMIER 16-11-1 16-31-1 20-11-2 18-8-0 31-18-1 13-7-1 13-4-0 11-6-1 13-4-0 11-6-1 13-4-0 17-12-1 15-19-1 15-19-1 15-19-1 DNP DNP DNP DNP DNP DNP DNP DNP	ROBY,SYDNE           8-2-0           6-3-0           3-0-0           3-4-0           0-2-1           1-2-0           1-2-0           1-2-0           5-3-1           6-4-1           0-0-0           0-1-0           0-1-0           0-1-0           0-1-0           0-1-0           0-1-0           0-1-0           0-1-0           0-1-0           0-0-0      >         0-0-0	
JACKSON ST. NORTH FLORIDA IUPUI vs N.C. A&T at #19/20 DePaul #16/0 REGON STATE MIAMI (OH) #14/16 INDIANA BINGHAMTON UNC ASHEVILLE WASHINGTON ST. WAKE FOREST at Georgia Tech #3 FLORIDA STATE #1 LOUISVILLE SYRACUSE at Notro Lame CLEMSON at #14 Florida St. GEORGIA TECH at Virginia Tech DUKE at Virginia	11/10/19 11/13/19 11/17/19 11/22/19 11/23/19 11/29/19 12/20/19 12/20/19 12/20/19 12/20/19 12/21/19 12/20/19 12/21/19 12/20/19 01/02/20 01/16/20 01/12/20 01/12/20 01/12/20 01/23/20 02/02/20 02/03/20	83-68 78-55 74-65 68-67 83-89 53-75 80-62 45-58 79-56 75-46 75-46 75-46 59-56 62-73 41-87 77-62 58-78 53-76 68-64 61-79 54-49 55-74 64-69	W W W L L W W W W W L L L W L W L L U W L L U W L L U W L U W L U W L U W L U W L U U U U	HUSTON,JAW 6-5-0 0-4-1 0-2-0 4-5-0 4-5-0 4-13-1 4-8-1 7-1-1 2-5-2 8-5-0 1-5-2 4-6-0 7-1-0 2-2-0 8-2-0 8-2-0 2-3-0 6-4-0 2-3-0 2-3-0 6-4-0 2-3-0 8-2-0 8-2-0 8-2-0 2-2-0 8-2-0	MARSHALLK           1844           1641           854           10-23           2252           3-25           0-21           11-12           18-32           11-12           18-35           14-02           30-2           12-53           14-02           30-12           19-34           5-12           10-03           22-12           21-23           7-43           0-10           5-42           25-34	JACKSON,BR 640 4-61 0-2-3-2 4-0-0 6-3-0 9-4-0 0-3-2 4-0-0 0-4-1 4-2-0 0-4-1 4-2-0 0-4-1 4-2-0 0-4-1 1-4-10-0 1-4-10-0 1-3-6-0 4-9-1 10-5-0 12-5-0 4-9-1 4-3-1 0-5-0	CHANG, YASM 3.3-1 7.3-0 0-0-1 0-2-1 DNP 0-0-1 7-1-1 0-0-0 0-1-0 DNP DNP DNP DNP DNP DNP DNP DNP	MOMPREMIER 16-11-1 16-31-1 20-11-2 20-11-2 18-8-0 31-18-1 13-7-1 13-4-0 11-6-1 13-4-0 11-6-1 13-4-0 11-6-1 13-4-0 11-7-1 13-4-0 11-7-1 13-4-0 11-7-1 13-4-0 11-7-1 13-4-0 11-7-1 13-4-0 13-7-1 13-4-0 13-7-1 13-4-0 13-7-1 13-4-0 13-7-1 13-4-0 13-7-1 13-4-0 13-7-1 13-4-0 13-7-1 13-4-0 13-7-1 13-4-0 13-7-1 13-4-0 13-7-1 13-4-0 13-7-1 13-4-0 13-7-1 13-4-0 13-7-1 13-4-0 13-7-1 13-4-0 13-7-1 13-7-1 13-4-0 13-7-1 13-7-1 13-7-1 13-7-1 13-7-1 13-7-1 13-7-1 13-7-1 13-7-2 13-7-1 13-7-2 13-7-1 13-7-2 13-7-	ROBY,SYDNE           8-2:0           6-3:0           3:4:0           0:2:1           1:2:0           1:2:0           1:2:0           6:4:1           0:0:0           0:1:0           2:0:1           6:4:1           0:0:0           0:1:0           2:0:1           0:1:0           2:0:1           0:0:0           0:0:0           0:0:0           0:0:0           11:4:0           0:0:0           11:4:0	
JACKSON ST. NORTH FLORIDA IUPUI vs N.C. A&T at#1920 DePaul #7/5 OREGON STATE MIAMI (OH) #14/16 INDIANA BINGHAMTON UNC ASHEVILLE WASHINGTON ST. UNC ASHEVILLE WASHINGTON ST. WAKE FOREST at Georgia Tech #0 FLORIDA STATE #7 LOUISVILLE SYRACUSE at Notre Dame CLEMSON at #14 Florida St. GEORGIA TECH at Virginia at Clemson	11/10/19 11/13/19 11/17/19 11/22/19 11/23/19 11/29/19 12/24/19 12/24/19 12/20/19 12/21/19 12/20/19 12/20/19 01/05/20 01/05/20 01/16/20 01/16/20 01/23/20 02/05/20 02/16/20	83-68 774-65 68-67 83-89 53-75 80-62 75-46 59-56 59-56 59-56 53-76 41-87 77-62 53-78 53-76 40-79 55-74 63-64 61-79 55-74 45-69 55-74 45-69 55-74 45-69 55-74 45-69 55-74 45-69 55-74 45-69 55-74 45-69 55-74 45-69 55-74 45-69 55-74 45-69 55-74 45-69 55-74 45-69 55-74 45-75 55-76 55-76 55-76 55-76 55-75 57-75 56-77 56-76 57-75 56-77 56-77 57-76 56-77 57-75 56-77 57-75 56-77 57-76 56-77 56-77 56-77 56-77 56-77 56-77 56-77 56-77 56-77 56-77 56-77 56-77 56-77 56-77 56-78 57-75 56-78 57-76 57-76 57-76 57-76 57-76 57-76 57-76 57-76 57-76 57-76 57-76 57-77 56-78 57-76 57-78 55-78 57-78 55-78 57-78 55-78 57-78 555-78 55-7	W W W L L W W W W W L L W L W L L W U W U	HUSTON,JAW 6-5-0 0-4-1 0-2-0 4-5-0 1-4-0 4-13-1 4-8-1 7-9-1 2-5-2 8-5-0 1-5-2 4-6-0 7-1-0 8-2-0 0-3-0 2-3-0 6-4-0 2-3-0 8-10-3 3-7-2 2-4-1 0-0-1 2-3-0	MARSHALLK           1844           164-1           854           10-23           22-52           3-25           0-21           112-23           112-23           140-2           3-02           140-2           3-02           140-2           3-02           19-34           5-12           21-23           74-3           0-10           5-42           25-34           0-10           5-42           25-31	JACKSON,BR 64-0 4-6-1 0-30 2-3-2 4-0-0 6-30 9-4-0 9-4-0 9-4-0 9-4-0 9-4-0 0-5-0 1-1 3-1-0 13-6-0 12-5-0 2-5-	CHANG, YASM 3.3-1 7.3-0 0-0-1 0-2-1 DNP 0-0-1 0-2-1 0-0-0 0-1-0 DNP DNP DNP DNP DNP 0-0-0 7-0-0 2-1-0 0-0-0 0-0-0 DNP DNP DNP DNP 0-0-0 0-0-0 DNP DNP DNP DNP DNP DNP DNP DNP	MOMPREMIER           16-11-1           16-31-1           16-31-1           16-31-1           16-31-1           16-31-1           18-80           31-18-1           13-40           13-41           13-40           11-61           18-60           17-12-1           15-12-1           9-8-0           DNP	ROBY,SYDNE           8-2-0           6-3-0           3-0           3-4-0           0-2-1           0-0-0           11-2-0           1-2-0           1-2-0           0-0-0           0-10           2-0-1           0-1-0           3-0-0           8-2-0           0-0-0           0-1-0           3-0-0           8-2-0           0-0-	
JACKSON ST. NORTH FLORIDA IUPUI vs NC. A&T at #1920 DePaul #7/5 OREGON STATE MIAMI (OH) #14/16 INDIANA BINGHAMTON UNC ASHEVILLE WASHINGTON ST. WAKE FOREST UNC ASHEVILLE WASHINGTON ST. WAKE FOREST at Action at A the A #8 FLORIDA STATE #7 LOUISVILLE SYRACUSE at North Carolina at Carolina at Carolina St. GEORGIA TECH at Carolina at North Carolina at North Carolina at North Carolina at Carolina at North Carolina at North Carolina at Car	11/10/19 11/13/19 11/17/19 11/22/19 11/23/19 11/29/19 12/04/19 12/04/19 12/20/19 12/20/19 12/20/19 12/20/19 12/20/19 01/05/20 01/05/20 01/16/20 02/02/20 02/13/20 02/13/20	83-68 78-55 74-65 88-67 79-56 80-62 75-46 45-58 79-56 59-56 59-56 59-56 54-61 1-79 55-78 53-76 53-76 44-59 55-74 63-48 63-48 64-59	W W W L L W W W W W L L L W L W L U W L L W L U W U W	HUSTON,JAW 6-5-0 0-4-1 0-2-0 4-5-0 4-5-0 4-1-3-1 4-1-3-1 4-1-3-1 4-1-3-1 4-5-2 8-5-0 1-5-2 8-5-0 1-5-2 8-5-0 1-5-2 8-5-0 1-5-2 4-6-0 7-1-0 0-2-0 0-3-0 2-3-0	MARSHALLK           1844           1641           854           1023           2252           335           021           11-23           11-21           18-32           12-13           14-02           3-02           3-12           19-34           5-12           100-03           221-2           21-23           7-43           0-10           5-42           25-34           13-11           7-23	JACKSON,BR 64-0 4,6-1 0,3-0 2,3-2 4,0-0 6,3-0 9,4-0 0,5-0 0,4-1 1,4-0-0 1,3-6-0 0,4-1 1,3-1-0 1,3-1-0 1,3-6-0 4,4-0 4,4-0 4,4-0 0,0-1 1,2-5-0 1,2-5-0 2,5-0 4,3-1 0,5-0 4,3-1 0,5-0 4,3-1 0,5-0 4,3-1 0,5-0 2,5-0 4,3-1 0,5-0 2,5-0,	CHANG, YASM 3.3-1 7.3-0 0-0-1 DNP 0-1-1 DNP DNP DNP DNP 0-0-0 7-0-0 2-1-0 DNP DNP 0-0-0 7-0-0 2-1-0 DNP DNP 0-0-0 0-0-0 DNP DNP 0-0-0 DNP DNP DNP DNP DNP DNP DNP DNP	MOMPREMIER 16-11-1 16-31-1 20-11-2 18-8-0 31-18-1 13-7-1 13-4-0 11-6-1 13-4-0 11-6-1 13-4-0 17-12-1 15-19-1 15-19-1 15-19-1 15-19-1 DNP DNP DNP DNP DNP DNP DNP DNP	ROBY,SYDNE           8-2-0           6-3-0           3-0-0           3-4-0           0-2-1           1-2-0           1-2-0           1-2-0           5-3-1           6-4-1           0-0-0           0-1-0           0-1-0           0-1-0           0-1-0           0-1-0           0-1-0           0-1-0           0-1-0           0-1-0           0-1-0           0-1-0           0-1-0           0-1-0           0-1-0           0-1-0           0-1-0           0-1-0           0-0-0           0-0-0           0-0-0           0-0-0           0-0-0           0-0-0           0-0-0           0-0-0           3-4.0           0-0-0	
JACKSON ST. NORTH FLORIDA IUPUI vs N.C. A&T at #1920 DePaul #1/3/16 DREGON STATE MIAMI (OH) #1/3/16 INDIANA BINGHANTON UNC ASHEVILLE WASHINGTON ST. WAKE FOREST at Georgia Tech #3 FLORIDA STATE #1 COUISVILLE SYRACUSE at Notre Dame CLEMSON at #14 Florida St. GEORGIA TECH at Virginia at Virginia at Virginia at Clemson #10 NC STATE at Boston College	11/10/19 11/13/19 11/17/19 11/22/19 11/23/19 11/23/19 12/20/19 12/20/19 12/20/19 12/21/19 12/20/19 12/21/19 12/21/19 12/21/19 12/21/19 12/21/19 01/02/20 01/16/20 01/12/20 01/12/20 01/12/20 01/12/20 01/12/20 02/02/20 02/13/20 02/13/20 02/23/20	83-68 74-65 68-67 83-89 953-75 80-62 80-60	W W W L L W L W W W W W L L L W L W L U U U U	HUSTON,JAW 6-5-0 0-4-1 0-2-0 4-5-0 4-5-0 4-13-1 4-8-1 2-5-2 4-5-2 4-5-2 4-5-2 4-5-2 4-5-2 4-5-2 4-5-2 4-5-2 4-5-0 8-2-0 2-3-0-	MARSHALLK           1844           1641           854           1023           2252           325           021           11-12           1835           11-12           1832           1253           14-02           30-2           30-2           19-34           51-2           10-03           22-12           21-23           21-24           0-10           54-25           30-10           54-34           13-11           7-232	JACKSON,BR 640 4,61 0,232 4,00 6,30 9,40 0,52 4,00 0,541 4,20 0,541 4,20 0,541 4,20 0,541 4,20 0,541 4,20 0,541 4,20 0,541 4,540 1,250 4,50 4,941 1,050 1,250 4,941 1,050 1,250 4,941 1,050 3,72 6,70 6,70 4,60	CHANG, YASM 3-3-1 7-3-0 0-0-1 0-2-1 DNP 0-0-1 0-1 0-1 0-1 0-1 0-1 0-1 0	MOMPREMIER 16-11-1 16-31-1 20-11-2 20-11-2 18-8-0 31-18-1 13-4-0 11-6-1 13-4-0 11-6-1 13-4-0 17-12-1 13-4-0 17-12-1 13-4-0 17-12-1 13-4-0 17-12-1 13-4-0 DNP DNP DNP DNP DNP DNP DNP DNP	ROBY,SYDNE           8:2:0           6:3:0           3:0:0           3:4:0           0:2:1           0:2:0           1:2:0           1:2:0           1:2:0           1:2:0           2:4:1           0:0:0           0:10           2:0:1           0:10           2:0:1           0:0:0           0:0:0           0:0:0           0:0:0           11:4:0           0:0:0           11:4:0           0:0:0           0:0:0           11:4:0           0:0:0           0:0:0           11:4:0           0:0:0           0:1:0	
JACKSON ST. NORTH FLORIDA IUPUI vs N.C. A&T at #1920 DePaul #7/5 OREGON STATE MAMI (OH) #14/16 INDIANA BINGHAMTON UNC ASHEVILLE WASHINGTON ST. UNC ASHEVILLE WASHINGTON ST. WAKE FOREST at Georgia Tech #7 LOUISVILLE SYRACUSE at Notre Dame CLEMSON at #14 Florida St. GEORGIA TECH at Virginia at Clemson #10 NC STATE at Boston College at Wake Forest	11/10/19 11/13/19 11/17/19 11/22/19 11/22/19 11/23/19 12/24/19 12/24/19 12/24/19 12/24/19 12/24/19 12/24/19 12/24/19 12/24/19 12/24/19 12/24/19 12/24/19 12/24/19 01/05/20 01/16/20 01/16/20 01/16/20 01/16/20 01/23/20 02/26/20 02/24/20 02/27/20	83-68 78-55 74-65 80-62 75-68 80-62 80-62 80-62 75-46 80-62 75-46 85-95-56 62-73 41.87 77-62 58-78 68-64 41-87 95-574 68-64 45-59 55-74 66-64 75-55 55-74 66-64 61-79 55-74 66-64 77-62 55-74 68-64 61-79-63 77-62 55-74 63-88 64-75 55-74 64-69 55-74 64-69 77-62 55-74 68-64 77-62 58-78 77-62 58-78 77-62 58-78 77-62 58-78 77-62 58-78 77-62 58-78 77-62 58-78 77-62 58-78 77-62 58-78 77-62 58-78 77-62 58-78 77-62 58-78 77-62 58-78 77-62 58-78 77-62 58-78 77-62 58-78 77-62 58-78 77-62 58-78 77-62 58-78 77-76 77-62 77-76 80-62 77-76 77-62 77-76 80-62 77-76 80-62 77-76 80-62 77-76 80-62 77-76 80-62 77-76 80-62 77-76 80-62 77-76 80-62 77-76 80-62 77-76 80-62 77-76 80-62 77-76 80-62 77-76 80-62 77-76 80-62 77-76 77-62 77-76 80-62 77-77 77-62 77-76 80-62 77-77 77-62 77-77 77-62 77-77 77-62 77-77 77-62 77-77 777-77 77-777 77-777 77-7777 77-777777	W W W L L W L W W W W W L L L W L W L L U W L L W U U W W W W	HUSTON,JAW 6-5-0 0-4-1 0-2-0 4-5-0 1-4-0 4-13-1 4-8-1 7-9-1 2-5-2 8-5-0 1-5-2 4-5-0 7-1-0 0-2-0 8-2-0 0-3-0 2-3-0 0-2-0 8-10-3 3-7-2 2-4-1 0-0-1 0-0-0	MARSHALLK           1844           1641           8541           82252           3252           3252           021           1123           11123           11423           1402           302           1253           1402           302           1934           512           21-23           743           0-10           542           2534           131-1           723           132-1           723           132-1           723           132-1           723           132-1           723           132-1           723           132-1           723           132-2           182-1	JACKSON,BR 64-0 4-6-1 0-30 2-3-2 4-0-0 6-30 9-4-0 9-4-0 9-4-0 9-4-0 9-4-0 0-5-0 1-1 3-1-0 1-4-0 1-1 3-1-0 1-3-6-0 12-5-0 4-5-1 4-5-1 0-5-1 2-5-0 4-5-1 4-5-1 0-5-1 2-5-0 4-5-1 4-5-1 0-5-1 12-5-0 4-5-1 12-5-0 4-5-0 4-5-1 12-5-0 12-5-0 4-5-1 12-5-0 12-5-	CHANG, YASM 3.3-1 7.3.0 0.0.0 0.2-1 DNP 0.0-1 7.1-1 0.0.0 0.1-0 DNP DNP DNP DNP 0.0.0 2.1-0 0.0.0 0.0.0 DNP DNP DNP DNP DNP DNP DNP DNP	MOMPREMIER           16-11-1           16-31-1           16-31-1           16-31-1           16-31-1           16-31-1           16-31-1           18-80           31-18-1           13-40           11-61-1           13-40           11-61-1           18-16-0           17-12-1           15-12-1           15-12-1           9-8-0           DNP	ROBY,SYDNE           8-2-0           6-3-0           3-0           3-4-0           0-2-1           1-2-0           1-2-0           1-2-0           1-2-0           0-0-0           0-10           2-0-1           0-10           2-0-1           0-10           3-0-0           8-2-0           0-0-0           0-10           3-0-0           8-2-0           0-0-0           0-0-0           0-0-0           0-0-0           0-0-0           0-0-0	
JACKSON ST. NORTH FLORIDA IUPUI vs N.C. A&T at #1920 DePaul #1/476 OREGON STATE MIAMI (OH) #1/476 INDIANA BINGHANTON UNC ASHEVILLE WASHINGTON ST. WAKE FOREST at Georgia Tech #3 FLORIDA STATE #7 LOUISVILLE SYRACUSE at Notre Dame CLEMSON at #14 Florida St. GEORGIA TECH at Virginia at Clemson #10 NC STATE at Boston College	11/10/19 11/13/19 11/17/19 11/22/19 11/23/19 11/23/19 12/20/19 12/20/19 12/20/19 12/21/19 12/20/19 12/21/19 12/21/19 12/21/19 12/21/19 12/21/19 01/02/20 01/16/20 01/12/20 01/12/20 01/12/20 01/12/20 01/12/20 02/02/20 02/13/20 02/13/20 02/23/20	83-68 74-65 68-67 83-89 953-75 80-62 80-60	W W W L L W L W W W W W L L L W L W L U U U U	HUSTON,JAW 6-5-0 0-4-1 0-2-0 4-5-0 4-5-0 4-13-1 4-8-1 2-5-2 4-5-2 4-5-2 4-5-2 4-5-2 4-5-2 4-5-2 4-5-2 4-5-2 4-5-0 8-2-0 2-3-0-	MARSHALLK           1844           1641           854           1023           2252           325           021           11-12           1835           11-12           1832           1253           14-02           30-2           30-2           19-34           51-2           10-03           22-12           21-23           21-24           0-10           54-25           30-10           54-34           13-11           7-232	JACKSON,BR 640 4,61 0,232 4,00 6,30 9,40 0,52 4,00 0,541 4,20 0,541 4,20 0,541 4,20 0,541 4,20 0,541 4,20 0,541 4,20 0,541 4,540 1,250 4,50 4,941 1,050 1,250 4,941 1,050 1,250 4,941 1,050 3,72 6,70 6,70 4,60	CHANG, YASM 3-3-1 7-3-0 0-0-1 0-2-1 DNP 0-0-1 0-1 0-1 0-1 0-1 0-1 0-1 0	MOMPREMIER 16-11-1 16-31-1 20-11-2 20-11-2 18-8-0 31-18-1 13-4-0 11-6-1 13-4-0 11-6-1 13-4-0 17-12-1 13-4-0 17-12-1 13-4-0 17-12-1 13-4-0 17-12-1 13-4-0 DNP DNP DNP DNP DNP DNP DNP DNP	ROBY,SYDNE           8:2:0           6:3:0           3:0:0           3:4:0           0:2:1           0:2:0           1:2:0           1:2:0           1:2:0           1:2:0           2:4:1           0:0:0           0:10           2:0:1           0:10           2:0:1           0:0:0           0:0:0           0:0:0           0:0:0           11:4:0           0:0:0           11:4:0           0:0:0           0:0:0           11:4:0           0:0:0           0:0:0           11:4:0           0:0:0           0:1:0	

# **HURRICANE RECORDS**

Team Game Records	02 07
Team ACC Game Records	
Team Season Records	94
Individual Game Records	
Individual ACC Game Records	
Individual Season Records	
Individual Career Records	
NCAA Tournament Records	
WNIT Records	105-108
ACC Tournament Records	
Watsco Center Records	
Miscellaneous Records	114
Overtime Games	
100-Point Games	
Halftime Comebacks	117-118
Last Time It Happened Yearly Leaders	119
Yearly Leaders	
1,000 Points Club	
Year-By-Year Stats	127-128

# **TEAM GAME RECORDS**

### **Margin of Victory**

 $\bigcup$ 

Category	Points	Opponent	Date
Largest Margin of Victory	81	Prairie View A&M (UM, 107-26)	1/17/11
Largest Margin of Defeat	69	at Texas (UT, 112-43)	2/17/86
Largest Margin of Victory at Home	81	Prairie View A&M (UM, 107-26)	1/17/11
Largest Margin of Defeat at Home	58	Maryland (MD, 111-53)	1/10/07
Largest Margin of Victory on Road	63	at Miami-Dade New World (UM, 98-35)	12/10/79
		at Broward Central (UM, 101-38)	11/28/79
Largest Margin of Defeat on Road	69	at Texas (UT, 112-43)	2/17/86

### Largest Margin of Defeat on Road

#### **Points**

Category	Points	Opponent	Date
Most Points	112	Stetson	1/12/91
Fewest Points	21	Miami-Dade North	1/9/73
Most Points Allowed	112	at Texas	2/17/86
Fewest Points Allowed	19	Miami-Dade New World	2/14/80
Most Points in an ACC Game	100	North Carolina	1/26/17
Most Points at Home	112	Stetson	1/12/91
Most Points on Road	111	at CSU Bakersfield	11/15/09
Most Points Neutral	98	vs. Stetson&	3/7/91
Most Points in a Loss	93	Duke (2OT)	2/19/06
Most Points Combined	204	at CSU Bakersfield (UM, 111-93)	11/15/09

#### Points in a Quarter^

i onico ni a qual col			
Category	Points	Opponent	Date
Most Points in a Quarter	33	Alabama (2nd)	12/21/18
Fewest Points in a Quarter	1	at Colorado (1st)	11/18/17
Most Points Allowed in a Quarter	33	vs. Quinnipiac (4th)!	3/17/18
Fewest Points Allowed in a Quarter	0	vs. UNC Asheville (2nd)	12/20/19
Most Points Combined in a Quarter	52	North Carolina (UM, 27-25, 4th)	1/26/17
Fewest Points Combined in a Quarter	8	at Colorado (CU, 7-1, 1st)	11/18/17
Largest Positive Margin in a Quarter	+22	vs. UNC Asheville (UM, 22-0, 2nd)	12/20/19
		at Clemson (UM, 26-4, 1st)	1/10/16
		Milwaukee (UM, 26-4, 4th)	11/27/15
Largest Negative Margin in a Quarter	-19	at Virginia (VA, 28-9, 2nd)	1/3/16
Most Points in a Quarter at Home	31	North Carolina (3rd)	1/26/17
Most Points Allowed in a Quarter at Home	28	Florida State (1st)	2/11/18
		Florida State (3rd)	12/29/16
Most Points in a Quarter on the Road	29	at Notre Dame (4th)	2/14/16
Most Points Allowed in a Quarter on the Road	20	at Georgia Tech (4th)	1/2/20
		at Ohio State (3rd)	12/1/16
Most Points in a Quarter at Neutral Site	30	vs. Indiana (3rd)	12/20/15
Most Points Allowed in a Quarter at Neutral Site	29	vs. Baylor (2nd)	12/19/15

^ - NCAA switched to the quarter system in advance of the 2015-16 season

#### **Field Goals**

Category	FG	Opponent	Date
Most Field Goal Attempts	102	FIU	1/15/80
Fewest Field Goal Attempts	41	Rutgers	2/6/97
Most Field Goals Made	51	FIU	1/27/81
Fewest Field Goals Made	9	Rutgers	12/16/12
Highest Field Goal Percentage	.661 (39-59)	Bethune-Cookman	12/1/87
Lowest Field Goal Percentage	.191 (9-47)	Rutgers	12/16/12
Free Throws			
Category	FT	Opponent	Date
Most Free Throw Attempts	56	Homestead AFB	1/14/76
Fewest Free Throw Attempts	2	Illinois-Chicago	12/16/89
Most Free Throws Made	35*	Pittsburgh	1/21/99
Fewest Free Throws Made	1	at West Virginia	1/8/02
Highest Free Throw Percentage (min. 10 att)	1.000 (12-12)*	Jacksonville	11/13/07
Lowest Free Throw Percentage	.143 (1-7)	at West Virginia	1/8/02

# $\bigcup$

# **TEAM GAME RECORDS**

Rebounds			
Category	Reb	Opponent	Date
Most Rebounds	72	Stetson@	3/4/82
Fewest Rebounds	18	Stetson	2/13/89
Assists			
Category	Ast	Opponent	Date
Most Assists	32*	North Carolina A&T	12/28/05
Fewest Assists	0	Illinois	12/14/85
Blocked Shots			
Category	Blk	Opponent	Date
Most Blocked Shots	12	FIU	2/21/81
Fewest Blocked Shots	0*	Duke	2/9/20
Steals			
Category	Stl	Opponent	Date
Most Steals	38	Broward Central	2/12/80
Fewest Steals	1*	Villanova&	3/10/03
Turnovers			
Category	ТО	Opponent	Date
Most Turnovers	50	Florida	1/12/80
Fewest Turnovers	3	Boston College	2/1/92
Personal Fouls			
Category	PF	Opponent	Date
Fewest Personal Fouls	5	Seton Hall	1/5/92

\* - recorded more than once with most recent listed

vs. - neutral site game

\$ - NSWAC Tournament game

! - NCAA Tournament game

@ - FAIAW State Championship Tournament game

& - BIG EAST Tournament game

# **TEAM ACC GAME RECORDS**

Category Scoring FGM FGA FG% 3FGM 3FGM 3FGM 3FGM (min. 5 FGM) FTM FTA FT% (min. 10 att) Assists Rebounds Off. Rebounds Def. Rebounds	<b>Stat</b> 100 38 82 .638 13 37 .643 34 49 .941 26 57 24 36	Dpponent North Carolina North Carolina Georgia Tech Clemson Duke Georgia Tech Boston College Boston College North Carolina Pittsburgh Virginia Tech Virginia Tech	Date 1/26/17 2/21/08 2/26/17 2/16/20 1/18/15 1/13/08 1/27/19 1/27/19 1/27/19 1/26/17 2/15/18 2/23/17 1/24/10 2/23/17
	36 22 10	0	2/23/17 2/8/12 1/8/15

# **TEAM SEASON RECORDS**

Points				
Category	G	Pts	PPG	Year
Most Points	36	2,693	74.8	2009-10
Fewest Points	8	283	35.4	1972-73
Highest Scoring Average	33	2,636	79.9	2010-11
		,		
Lowest Scoring Average#	30	1,810	60.3	2007-08
Field Goals				
Category	G	FG		Year
Most FG Attempts	38	2,638		1980-81
Fewest FG Attempts#	29	1,164		1989-90
	38			1980-90
Most FG Made		1,096		
Fewest FG Made#	27	631		1993-94
Highest FG Percentage	28	.485 (85		1984-85
Lowest FG Percentage#	27	.354 (63	1-1,780)	1993-94
Free Throws				
Category	G	FT		Year
	39	774		1980-81
Most FT Attempts				
Fewest FT Attempts#	30	411		2007-08
Most FT Made	36	521		2009-10
Fewest FT Made#	30	250		2007-08
Highest FT Percentage	30	.750 (43	37-583)	2005-06
Lowest FT Percentage#	27	.531 (28	2-531)	1982-83
			,	
Rebounds				
Category	G	Reb	RPG	Year
Most Rebounds	39	1,733	44.4	1980-81
Fewest Rebounds#	27	883	32.7	1985-86
Highest Rebounding Avg.	29	1,376	47.4	1980-81
Lowest Rebounding Avg.#	30	921	30.7	1986-87
201100(110000110111971191/		021		
Assists				
Category	G	Ast		Year
Most Assists	32	559		1991-92
Fewest Assists#	27	255		1994-95
Blocked Shots	_			
Category	G	Blk		Year
Most Blocked Shots	34	156		1979-80
Fewest Blocked Shots#	30	16		1986-87
Steals Category	G	Stl		Year
Most Steals	34	582		1979-80
Fewest Steals#	29	242		1996-97
Turnovers				
Category	G	то		Year
Most Turnovers	38	931		1980-81
Fewest Turnovers#				1991-92
rewest runnovers#	30	395		1991-92
Personal Fouls				
Category	G	PF/FO		Year
Most Personal Fouls	39	768		1980-81
Fewest Personal Fouls#	30	405		1991-92
Fewest Disgualifications#	32	2		2012-13
i ewest Disqualitications#	32	2		2012-13

\* - recorded more than once with most recent listed

# - statistic first recorded in 1979

#### Wins and Losses

Category	W/L	Record	Year
Most Wins	30	30-2	1991-92
Fewest Wins	2	2-6	1972-73
Most Losses	21	9-21	2007-08
Fewest Losses	2	30-2	1991-92

#### Winning Percentage

Category	W-L	Pct.	Year
Best Winning Percentage	30-2	.938	1991-92
Worst Winning Percentage	2-6	.250	1972-73

#### Games Played

Category	G	Record	Year
Most Games Played	39	24-15	1980-81
Fewest Games Played	8	2-6	1972-73

# **INDIVIDUAL GAME RECORDS**

### SCORING

### SINGLE-GAME SCORING

Na	me	Opponent (date)	Pts
1.	Renee Taylor	at Houston (12/19/06)	42
2.	Frances Savage	vs. Providence (3/8/92)	41
	Maria Rivera	vs. UCF (2/25/88)	41
4.	Octavia Blue	vs. Florida Atlantic (11/25/97)	40
	Frances Savage	vs. FIU (2/24/89)	40
	Maria Rivera	vs. Illinois (12/30/87)	40
	Wendy Foote	vs. Miami-Dade NW (1978)	40
8.	Tamara James	vs. Fairfield (12/28/04)	39
9.	Maria Rivera	vs. Monmouth (11/28/86)	38
10.	Tamara James	vs. Georgia Tech (2/26/06)	37
	Tamara James	vs. Eastern Kentucky (11/23/03)	37
	Frances Savage	vs. Stetson (1/13/90)	37
	Joani Bowles	vs. Temple (1/13/84)	37

### FIELD GOALS

#### SINGLE-GAME FIELD GOALS MADE

Na	me	Opponent (date)	FGM
1.	Tamara James	vs. Fairfield (12/28/04)	17
	Joani Bowles	vs. Temple (1/13/84)	17
	Wendy Foote	vs. Miami-Dade NW (1978)	17
4.	Octavia Blue	vs. Florida Atlantic (11/25/97)	16
	Frances Savage	vs. Villanova (3/1/92)	16
6.	Tamara James	vs. Quinnipiac (11/29/02)	15
	Chanivia Broussard	vs. Richmond (12/21/03)	15
	Maria Rivera	vs. UCF (2/25/88)	15
	Sylvia Wilson	vs. FIU (1/26/82)	15
10.	13 different times a	player has recorded	14

#### SINGLE-GAME FIELD GOAL ATTEMPTS

Na	me	Opponent (date)	FGA
1.	Maria Rivera	vs. LSU (1/10/86)	34
2.	Joani Bowles	vs. Temple (1/13/84)	31
	Riquna Williams	vs. North Carolina (2/13/11)	31
4.	Tamara James	vs. Virginia Tech (2/6/05)	29
	Frances Savage	vs. Rutgers (1/28/89)	29
	Maria Rivera	vs. North Carolina (12/29/86)	29
	Riquna Williams	vs. Boston College (1/16/11)	29
8.	Octavia Blue	vs. Georgetown (2/14/96)	28
	Riquna Williams	vs. Tennessee (11/15/11)	28
10.	Eight different times	a player has recorded	27

#### SINGLE-GAME FIELD GOAL PCT. (10 FGA MIN.)

31	NOLE-OAIVIE FIE	LD.	GUAL	гы	. (TO FOA IVITIN.)
Na	me	FG	FGA	Pct	Opponent (date)
1.	Jill Poorman	11	12	.917	vs. Flagler (2/16/80)
2.	Jennifer Jordan	10	11	.909	vs. Syracuse (1/20/96)
	Maria Rivera	10	11	.909	vs. Lamar (1/11/85)
4.	Tamara James	12	14	.857	vs. NC A&T (12/28/05)
5.	Frances Savage	11	13	.846	vs. SW Mo St. (11/25/88)
6.	Emese Hof	10	12	.833	vs. Florida A&M (12/18/18)
	Emese Hof	10	12	.833	vs. Hartford (11/11/18)
	Erykah Davenport	10	12	.833	vs. Pittsburgh (2/15/18)
	Emese Hof	10	12	.833	vs. Sac. St. (12/18/17)
	Melissa Knight	10	12	.833	vs. Maryland (12/29/02)
	Della Wilson	10	12	.833	vs. UConn (2/14/93)
	Frances Savage	10	12	.833	vs. Arizona (12/2/89)
	LaToya Drake	10	12	.833	vs. Norfolk St. (11/14/08)

## **3-POINT FIELD GOALS**

SI	NGLE-GAME 3-PC	INT FG MADE	
Na	me	Opponent (date)	3PM
1.	Sarah Mortensen	at FIU (11/6/18)	8
	Riquna Williams	at CSU Bakersfield (11/15/09)	8
	Riquna Williams	vs. Maryland (1/12/12)	8
4.	Kelsey Marshall	at Virginia (2/13/20)	7
	Renee Taylor	at Houston (12/19/06)	7
	Maria Rivera	vs. UCF (2/25/88)	7
	Riquna Williams	at Michigan (3/31/10)	7
8.	15 times a player ha	as recorded	6
	(Most recent: Kelse	y Marshall, at Wake Forest, 2/2	7/20)
SI	NGLE-GAME 3-PC	DINT FG ATTEMPTS	
Na	me	Opponent (date)	3PA
1.	Riquna Williams	at Michigan (3/31/10)	15
2.	Kelsey Marshall	at Virginia (2/13/20)	14
	Shannon Drury	vs. Tulane (11/22/98)	14
	Riquna Williams	at CSU Bakersfield (11/15/10)	14
	Riquna Williams	vs. Maryland (1/12/12)	14
6	Mourito Doid	va Elarida Atlantia (11/0/07)	12

2.	Kelsey Marshall	at Virginia (2/13/20)	14
	Shannon Drury	vs. Tulane (11/22/98)	14
	Riquna Williams	at CSU Bakersfield (11/15/10)	14
	Riquna Williams	vs. Maryland (1/12/12)	14
6.	Maurita Reid	vs. Florida Atlantic (11/9/07)	13
	Maurita Reid	at North Carolina (2/18/07)	13
	Maria Rivera	vs. UCF (2/25/88)	13
	Riquna Williams	at Cornell (12/21/09)	13
	Riguna Williams	vs. Boston College (1/16/11)	13
	Krystal Saunders	at Duke (1/31/13)	13

#### SINGLE-GAME 3-POINT FG PCT. (4 3PA MIN.)

Name	3PM	3PA	Pct	Opponent (date)
1. Laura Cornelius	6	6	1.000	at Pittsburgh (1/2/17)
Laura Cornelius	6	6	1.000	vs. NC State (12/30/15)
3. Kelsey Marshall	5	5	1.000	vs. Virginia (2/3/19)
Shenise Johnson	n 5	5	1.000	vs. PV A&M (11/17/11)
<ol><li>Taylor Mason</li></ol>	4	4	1.000	vs. Clemson (2/16/20)
Maria Rivera	4	4	1.000	vs. Beth-Cook (12/1/87)
Shenise Johnson	n 4	4	1.000	at Providence (3/28/10)
Adrienne Motley	/ 4	4	1.000	vs. Pittsburgh (1/7/16)
8. Sarah Mortenser	n 8	9	.888.	at FIU (12/6/18)
9. Renee Taylor	5	6	.833	vs. UCF (12/20/05)
Melissa Knight	5	6	.833	vs. Clemson (1/12/06)
Renee Taylor	5	6	.833	vs. NC State (1/26/06)
Maurita Reid	5	6	.833	at Virginia Tech (1/25/07)

#### **FREE THROWS**

#### SINGLE-GAME FREE THROWS MADE

.01	NOLL OAML THEL		
Na	me	Opponent (date)	FTM
1.	Desma Thomas	vs. St. John's (2/3/96)	18
	Desma Thomas	vs. Georgetown (2/25/97)	16
3.	Frances Savage	vs. Purdue (11/25/90)	15
	Maria Rivera	vs. UCF (1/20/88)	15
	Maria Rivera	vs. Florida A&M (1/11/88)	15
6.	Tamara James	vs. FIU (3/18/06)	14
7.	Jessica Thomas	at St. John's (11/20/16)	13
	Michelle Woods	at Syracuse (2/12/15)	13
	Tamara James	vs. Duke (2/29/06)	13
10.	Tamara James	vs. Rutgers (3/9/03)	12
	Octavia Blue	vs. Providence (2/20/98)	12
	Jeannie Hebert	vs. FIU (2/23/90)	12
	Frances Savage	vs. FIU (2/24/89)	12

# **INDIVIDUAL GAME RECORDS**

### SINGLE-GAME FREE THROW ATTEMPTS

Name		Opponent (date)	FTA
1.	Desma Thomas	vs. St. John's (2/3/96)	22
2.	Frances Savage	vs. Purdue (11/25/90)	20
3.	Desma Thomas	vs. Georgetown (2/25/97)	19
	Maria Rivera	vs. UCF (1/20/88)	19
	Maria Rivera	vs. Florida A&M (1/11/88)	19
6.	Frances Savage	vs. Providence (3/8/92)	17
7.	Tamara James	vs. FIU (3/18/06)	16

8. Seven different times a player has recorded 15 (Most recent: Jessica Thomas, at St. John's, 11/20/16)

#### SINGLE-GAME FREE-THROW PCT. (8 FTA MIN.)

Na	me F	TΜ	FTA	Pct	Opponent (date)
1.	Emese Hof	11	11	1.000	at Syracuse (1/23/19)
	Tamara James	11	11	1.000	vs. FDU (12/2/05)
	Frances Savage	e 11	11	1.000	vs. Pittsburgh (1/11/92)
	Frances Savage	e 11	11	1.000	vs. Rutgers (12/8/91)
5.	Renee Taylor	10	10	1.000	vs. Virginia (1/22/06)
	Kym Hope	10	10	1.000	vs. Boston Coll. (1/16/99)
	Jeannie Hebert	10	10	1.000	vs. Boston Coll. (1/3/92)
	Maria Rivera	10	10	1.000	vs. Boston Coll. (1/3/92)
9.	Renee Taylor	9	9	1.000	at Houston (12/19/06)
	Renee Taylor	9	9	1.000	at St. Mary's (11/17/06)

### ASSISTS

#### SINGLE-GAME ASSISTS

Na	me	Opponent (date)	Ast
1.	Robin Harmony	vs. FIU (12/4/82)	14
2.	Gina Graziani	vs. Providence (12/6/97)	13
	Gina Graziani	vs. West Virginia (1/22/97)	13
	Jeannie Hebert	vs. Syracuse (12/27/90)	13
5.	10 different times a	player has recorded	12

### REBOUNDS

#### SINGLE-GAME REBOUNDS

Name		Opponent (date)	Reb
1.	Cordelia Fulmore	vs. Georgia State (2/24/84)	25
2.	Donna Mapp	vs. Stetson (2/5/83)	24
3.	Beatrice Mompremier	vs. Arizona State (3/24/19)	22
	Sylvia Wilson	vs. USF (2/20/80)	22
5.	Beatrice Mompremier	vs. Marquette (11/15/18)	21
	Tamara James	vs. USF (11/22/02)	21
7.	Frances Savage	vs. Florida State (12/11/80)	20
	Cordelia Fulmore	vs. Florida Memorial (2/14/84)	20
	Sylvia Wilson	vs. UCF (2/6/81)	20
	Sylvia Wilson	vs. Miami-Dade South (2/3/81)	20

### STEALS

#### SINGLE-GAME STEALS

Na	me	Opponent (date)	Stl
1.	Maurita Reid	vs. Wake Forest (2/8/07)	10
	Maria Rivera	vs. Minnesota (12/22/86)	10
	Pat Bentoski	vs. Stetson (2/3/80)	10
4.	Maria Rivera	vs. Stetson (1/21/87)	9
	Cordelia Fulmore	vs. Purdue (12/31/84)	9
	Robin Harmony	vs. USF (1/16/82)	9
	Dottie Richardson	vs. Broward (2/13/81)	9
	Loretta Harvey	vs. USF (1/9/81)	9
	Debra Jackson	vs. Florida Southern (1/18/80)	9
	Shenise Johnson	vs. Boston College (1/16/11)	9
	Riquna Williams	vs. Morgan State (12/30/10)	9

### **BLOCKED SHOTS**

#### SINGLE-GAME BLOCKED SHOTS

Name		Opponent (date)	Blk
1.	Jassany Williams	vs. Notre Dame (1/8/15)	9
2.	Jassany Williams	at Virginia Tech (1/11/15)	8
	Sylvia Bullock	vs. Houston (11/24/09)	8
4.	Joani Bowles	vs. USF (1/20/84)	7
4.	Sylvia Wilson	vs. Oral Roberts (12/17/79)	7
6.	10 different times a	player has recorded	6

# **INDIVIDUAL ACC GAME RECORDS**

Category	Stat	Individual	Opponent	Date
Scoring	37	Tamara James	Georgia Tech	2/26/06
FGM*	13	Adrienne Motley	Notre Dame	1/8/15
FGA	31	Riquna Williams	North Carolina	2/13/11
FG% (min. 8 attempts)	1.000 (8-8)	Laura Cornelius	Pittsburgh	1/2/17
3FGM	8	Riquna Williams	Maryland	1/12/12
3FGA*	14	Kelsey Marshall	Virginia	2/13/20
3FG% (min. 5 attempts)	1.000 (6-6)	Laura Cornelius	Pittsburgh	1/2/17
FTM	13	Michelle Woods	Syracuse	2/12/15
FTA	15	Michelle Woods	Syracuse	2/12/15
FT% (min. 8 attempts)	1.000 (11-11)	Emese Hof	Syracuse	1/23/19
Assists	11	Albrey Grimsley	Florida State	1/24/08
Rebounds	17	Beatrice Mompremier	NC State	3/3/19
Off. Rebounds*	7	Beatrice Mompremier	NC State	3/3/19
Def. Rebounds	13	Morgan Stroman	Clemson	2/7/13
Steals	10	Maurita Reid	Wake Forest	2/8/07
Blocked Shots	9	Jassany Williams	Notre Dame	1/8/15

\* - recorded more than once with most recent listed

# $\bigcup$

# **INDIVIDUAL SEASON RECORDS**

### SCORING

#### SINGLE-SEASON SCORING

OTHOLE OFFOOR DOOUTHO			
Name (season)	G	Pts	Avg
1. Frances Savage (1991-92)	32	742	23.2
2. Frances Savage (1989-90)	31	733	23.6
3. Riquna Williams (2010-11)	33	717	21.7
4. Riguna Williams (2009-10)	36	707	19.6
5. Shenise Johnson (2009-10)	36	685	19.0
6. Sylvia Wilson (1980-81)	38	670	17.6
7. Tamara James (2002-03)	31	650	21.0
8. Frances Savage (1988-89)	29	649	22.4
9. Tamara James (2004-05)	29	647	22.3
10. Shenise Johnson (2009-10)	33	648	19.6

#### SINGLE-SEASON SCORING AVERAGE

Na	me (season)	G	Pts	Avg
1.	Wendy Foote (1977-78)	16	403	25.2
2.	Frances Savage (1989-90)	31	733	23.6
3.	Maria Rivera (1987-88)	27	628	23.3
4.	Frances Savage (1991-92)	32	742	23.2
5.	Frances Savage (1988-89)	29	649	22.4
6.	Tamara James (2004-05)	29	647	22.3
7.	Riquna Williams (2010-11)	33	717	21.7
8.	Tamara James (2005-06)	30	645	21.5
9.	Maria Rivera (1985-86)	27	579	21.4
10.	Tamara James (2002-03)	31	650	21.0

### FIELD GOALS

#### SINGLE-SEASON FIELD GOALS MADE

Na	me (season)	G	FGM
1.	Frances Savage (1989-90)	31	284
2.	Frances Savage (1991-92)	32	271
3.	Sylvia Wilson (1980-81)	38	268
4.	Cordelia Fulmore (1983-84)	31	258
5	Frances Savage (1988-89)	29	256
6.	Riquna Williams (2009-10)	36	253
7.	Maria Rivera (1986-87)	30	251
	Shenise Johnson (2009-10)	36	251
	Riquna Williams (2010-11)	33	251
10.	Tamara James (2004-05)	29	242

#### SINGLE-SEASON FIELD GOAL ATTEMPTS

Name	(season)	G	FGA
1. Ri	quna Williams (2010-11)	33	632
2. Ri	quna Williams (2009-10)	36	628
3. Sy	/Ivia Wilson (1980-81)	38	568
4. Fr	ances Savage (1991-92)	32	557
5. M	aria Rivera (1986-87)	30	545
6. Ma	aria Rivera (1985-86)	27	533
7. Fr	ances Savage (1989-90)	31	526
8. Sł	nenise Johnson (2009-10)	36	506
9. Ta	imara James (2004-05)	29	504
10. Sy	/Ivia Wilson (1981-82)	28	503

#### SINGLE-SEASON FIELD GOAL PCT. (200 FGA MIN.)

Na	me (season)	G	FGM	FGA	Pct
1.	Emese Hof (2018-19)	34	197	336	.586
2.	Erykah Davenport (2017-18)	31	152	277	.5487
3.	Frances Savage (1988-89)	29	256	467	.5482
4.	Cordelia Fulmore (1984-85)	28	228	416	.5481
5.	Diane Barnes (2009-10)	35	126	231	.545
6.	Emese Hof (2015-16)	33	117	216	.542
7.	Keyona Hayes (2016-17)	33	135	250	.540

8.	Frances Savage (1989-90)	31	284	526	.5399
9.	Kym Hope (1996-97)	29	143	265	.5396
10	Vicki Plowden (1990-91)	28	194	360	.5389

### **3-POINT FIELD GOALS**

#### SINGLE-SEASON 3-POINT FG MADE

Na	me (season)	G	3PM
1.	Riquna Williams (2009-10)	36	106
2.	Desma Thomas (1996-97)	29	81
3.	Maurita Reid (2007-08)	30	76
4.	Riquna Williams (2010-11)	33	75
5.	Kelsey Marshall (2019-20)	30	74
6.	Krystal Saunders (2010-14)	31	70
7.	Renee Taylor (2006-07)	30	69
8.	Stefanie Yderstrom (2011-12)	32	68
9.	Kelsey Marshall (2018-19)	34	67
	Riquna Williams (2011-12)	30	67

#### SINGLE-SEASON 3-POINT FG ATTEMPTS

Na	me (season)	G	3PA
1.	Riquna Williams (2009-10)	36	294
2.	Riquna Williams (2010-11)	33	252
3.	Renee Taylor (2006-07)	30	227
4.	Maurita Reid (2007-08)	30	219
5.	Krystal Saunders (2013-14)	31	218
6.	Desma Thomas (1996-97)	29	216
7.	Kelsey Marshall (2019-20)	30	206
8.	Stefanie Yderstrom (2011-12)	32	195
9.	Riquna Williams (2011-12)	30	182
10	Jessica Thomas (2015-16)	33	181

#### SINGLE-SEASON 3-POINT FG PCT. (50 3PA MIN.)

Name (season)	G	3PM	3PA	Pct
1. Octavia Blue (1997-98)	29	24	53	.453
2. Elaine Harlow (1988-89)	29	40	94	.426
3. Laura Cornelius (2015-16)	33	47	111	.423
4. Sarah Mortensen (2018-19)	34	39	29	.403
5. Melissa Knight (2005-06)	30	53	132	.402
6. Shenise Johnson (2009-10)	36	50	127	.394
7. Maurita Reid (2006-07)	30	66	170	.388
8. Tamara James (2005-06)	30	53	137	.387
9. Laura Cornelius (2018-19)	34	52	137	.380
10. Tamara James (2003-04)	28	39	103	.379

### FREE THROWS

#### SINGLE-SEASON FREE THROWS MADE

Name (season)	G	FTM
1. Frances Savage (1991-92)	32	181
2. Tamara James (2005-06)	30	156
3. Tamara James (2002-03)	31	155
4. Frances Savage (1989-90)	31	147
5. Maria Rivera (1987-88)	27	144
6. Sylvia Wilson (1986-87)	38	134
7. Shenise Johnson (2009-10)	36	133
8. Kym Hope (1998-99)	29	132
8. Shenise Johnson (2010-11)	33	132
10. Frances Savage (1988-89)	29	131

#### SINGLE-SEASON FREE THROW ATTEMPTS

Na	me (season)	G	FTA
1.	Frances Savage (1991-92)	32	222
	Sylvia Wilson (1980-81)	38	222

# **INDIVIDUAL SEASON RECORDS**

3.	Tamara James (2002-03)	31	204
4.	Tamara James (2005-06)	30	188
5.	Frances Savage (1989-90)	31	187
	Morgan Stroman (2012-13)	32	183
7.	Beatrice Mompremier (2018-19)	33	178
8.	Maria Rivera (1987-88)	27	174
9.	Morgan Stroman (2010-11)	31	173
10.	Shenise Johnson (2009-10)	36	172

#### SINGLE-SEASON FREE-THROW PCT. (70 FTA MIN.)

Nar	ne (season)	G	FTM	FTA	Pct
1.	Stefanie Yderstrom (2012-13)	32	68	77	.883
2.	Shenise Johnson (2011-12)	32	107	122	.877
3.	Holly Rilinger (1992-93)	28	90	105	.857
4.	Laura Cornelius (2018-19)	34	75	88	.852
5.	Shenise Johnson (2010-11)	33	132	156	.846
6.	Renee Taylor (2006-07)	30	129	153	.843
7.	Renee Taylor (2005-06)	30	112	156	.836
8.	Jeannie Hebert (1991-92)	32	116	139	.835
9.	Tamara James (2005-06)	30	156	188	.830
10.	Maria Rivera (1987-88)	27	144	174	.828

### REBOUNDS

#### SINGLE-SEASON REBOUNDS

Name (season)	G	Reb	Avg
1. Sylvia Wilson (1980-81)	38	449	11.8
2. Beatrice Mompremier (2018-19)	33	401	12.2
3. Cordelia Fulmore (1983-84)	31	359	11.6
4. Sylvia Wilson (1979-80)	33	344	10.4
5. Frances Savage (1991-92)	32	339	10.6
6. Sylvia Wilson (1981-82)	28	322	11.5
7. Vicki Plowden (1992-93)	31	311	10.0
8. Donna Mapp (1982-83)	27	310	11.5
9. Kym Hope (1997-98)	29	306	10.6
10. Frances Savage (1989-90)	31	293	9.5

#### SINGLE-SEASON REBOUNDING AVERAGE

STRUCE SEASON REDOONDING	AVEI	HOL	
Name (season)	G	Reb	Avg
1. Beatrice Mompremier (2018-19)	33	401	12.2
<ol><li>Sylvia Wilson (1980-81)</li></ol>	38	449	11.8
3. Cordelia Fulmore (1983-84)	31	359	11.6
4. Sylvia Wilson (1981-82)	28	322	11.5
5. Donna Mapp (1982-83)	27	310	11.48
6. Frances Savage (1991-92)	32	339	10.59
7. Kym Hope (1997-98)	29	306	10.55
8. Sylvia Wilson (1979-80)	33	344	10.4
9. Vicki Plowden (1992-93)	31	311	10.0
Vicki Plowden (1990-91)	28	281	10.0
ASSISTS SINGLE-SEASON ASSISTS			
Name (season)	G	Ast	Avg
<ol> <li>Jeannie Hebert (1991-92)</li> </ol>	32	221	6.9
<ol><li>Gina Graziani (1997-98)</li></ol>	29	210	7.2
<ol><li>Gina Graziani (1996-97)</li></ol>	29	198	6.8
<ol><li>Jeannie Hebert (1996-97)</li></ol>	28	189	6.8
<ol><li>Yalonda McCormick (2002-03)</li></ol>	31	185	6.0
<ol><li>Gina Graziani (1999-00)</li></ol>	29	182	6.3
7. Loretta Harvey (1981-82)	29	168	5.8
8. Yalonda McCormick (2004-05)	28	167	6.0
9. Shenise Johnson (2009-10)	36	166	4.6
10. Yalonda McCormick (2003-04)	29	157	5.4

### STEALS

#### SINGLE-SEASON STEALS

Na	me (season)	G	Stl	Avg
1.	Meghan Saake (2001-02)	31	121	3.9
2.	Meghan Saake (2002-03)	31	114	3.7
3.	Shenise Johnson (2009-10)	36	111	3.1
4.	Maurita Reid (2007-08)	30	110	3.7
5.	Morgan Stroman (2010-11)	33	109	3.3
6.	Shenise Johnson (2011-12)	32	108	3.4
7.	Maria Rivera (1986-87)	30	106	3.5
8.	Loretta Harvey (1980-81)	37	105	2.8
8.	Dottie Richardson (1980-81)	38	105	2.8
10.	Shenise Johnson (2010-11)	33	104	3.2

### **BLOCKED SHOTS**

#### SINGLE-SEASON BLOCKED SHOTS

Name (season)	G	Blk	Avg
1. Sylvia Wilson (1979-80)	33	80	2.4
2. Jassany Williams (2014-15)	33	76	2.3
3. Emese Hof (2018-19)	34	69	2.0
4. Kym Hope (1998-99)	29	62	2.1
5. Sylvia Wilson (1980-81)	28	61	2.2
6. Sylvia Wilson (1981-82)	28	57	2.0
7. Jassany Williams (2013-14)	31	57	1.8
8. Kym Hope (1996-97)	29	53	1.8
9. Joani Bowles (1983-84)	31	45	1.5
10. Sylvia Bullock (2011-12)	32	44	1.4

# **INDIVIDUAL CAREER RECORDS**

### SCORING

### CAREER SCORING

Name (years)	G	Pts	Avg
1. Tamara James (2002-06)	118	2.406	20.4
( )		,	
<ol><li>Maria Rivera (1984-88)</li></ol>	112	2,358	21.1
<ol><li>Shenise Johnson (2008-12)</li></ol>	131	2,262	17.3
4. Frances Savage (1988-92)	94	2,184	23.2
<ol><li>Riquna Williams (2008-12)</li></ol>	125	2,148	17.2
6. Adrienne Motley (2013-17)	129	1,844	14.3
7. Jeannie Hebert (1988-92)	119	1,766	14.8
8. Octavia Blue (1994-98)	109	1,724	15.8
9. Sylvia Wilson (1979-82)	99	1,713	17.3
10. Chanivia Broussard (2000-04)	114	1,482	13.0
CAREER SCORING AVERAGE			
Name (years)	G	Pts	Avg
1. Frances Savage (1988-92)	94	2,184	23.2

2.	Maria Rivera (1984-88)	112	2,358	21.1
3.	Tamara James (2002-06)	118	2,406	20.4
4.	Cordelia Fulmore (1983-85)	59	1,142	19.4
5.	Wendy Foote (1974-78)	62	1,174	18.9
6.	Sylvia Wilson (1979-82)	99	1,713	17.3
7.	Shenise Johnson (2008-12)	131	2,262	17.3
8.	Riquna Williams (2008-12)	125	2,148	17.2
9.	Renee Taylor (2005-07)	60	1,025	17.1
10	Octavia Blue (1994-98)	109	1,724	15.8

### FIELD GOALS

#### CAREER FIELD GOALS MADE

Na	me (years)	G	FGM
1.	Maria Rivera (1984-88)	112	891
2.	Tamara James (2002-06)	118	868
3.	Frances Savage (1988-92)	94	830
3.	Shenise Johnson (2008-12)	131	830
5.	Riquna Williams (2008-12)	125	760
6.	Sylvia Wilson (1979-82)	99	721
7.	Adrienne Motley (2013-17)	129	689
8.	Octavia Blue (1994-98)	109	671
9.	Jeannie Hebert (1988-92)	119	652
10	Chanivia Broussard (2000-04)	114	621

#### **CAREER FIELD GOAL ATTEMPTS**

Name (years)		G	FGA
1.	Riquna Williams (2008-12)	125	1,969
2.	Maria Rivera (1984-88)	112	1,931
3.	Shenise Johnson (2008-12)	99	1,803
4.	Tamara James (2002-06)	118	1,754
5.	Frances Savage (1988-92)	94	1,593
6.	Adrienne Motley (2013-16)	129	1,537
7.	Octavia Blue (1994-98)	109	1,524
8.	Sylvia Wilson (1979-82)	99	1,509
9.	Jeannie Hebert (1989-92)	119	1,492
10.	Chanivia Broussard (2000-04)	114	1,398

#### CAREER FIELD GOAL PERCENTAGE (500 FGA MIN.)

Na	me (years)	G	FGM	FGA	Pct
1.	Emese Hof (2015-19)	127	507	923	.549
2.	Cordelia Fulmore (1983-85)	59	486	895	.543
3.	Erykah Davenport (2014-18)	130	380	721	.527
4.	Kym Hope (1995-99)	113	362	691	.526
5.	Frances Savage (1998-92)	94	830	1,590	.521
6.	Shaquana Wilkins (2000-04)	116	384	743	.517
7.	Keyona Hayes (2012-17)	129	459	898	.511

8.	Joani Bowles (1983-85)	48	274	539 .508
9.	Jennifer Jordan (1994-99)	109	365	722 .506
10	Vicki Plowden (1990-93)	91	579	1,155 .501

### **3-POINT FIELD GOALS**

CAREER 3-POINT FG MADE

Name (years)	G	3PM
1. Riquna Williams (2008-12)	125	272
2. Stefanie Yderstrom (2009-13)	127	228
<ol><li>Kelsey Marshall (2017-pres.)</li></ol>	95	192
4. Jessica Thomas (2013-17)	130	179
<ol><li>Adrienne Motley (2013-17)</li></ol>	129	169
6. Desma Thomas (1992-94; 1995-97)	111	152
7. Tamara James (2002-06)	118	150
<ol><li>Shenise Johnson (2008-12)</li></ol>	131	148
9. Laura Cornelius (2015-19)	98	143
10. Maurita Reid (2006-08)	60	142

#### CAREER 3-POINT FG ATTEMPTS

Nai	me (years)	G	3PA
1.	Riquna Williams (2008-12)	125	839
2.	Stefanie Yderstrom (2009-13)	127	690
3.	Jessica Thomas (2013-17)	130	586
4.	Krystal Saunders (2010-2014)	119	490
5.	Adrienne Motley (2013-17)	129	477
6.	LaToya Cunningham (2005-09)	119	473
7.	Desma Thomas (1992-94; 1995-97)	111	463
8.	Shenise Johnson (2008-12)	131	429
9.	Shelia James (1998-02)	100	427
10.	Tamara James (2002-06)	118	417

#### CAREER 3-POINT FG PERCENTAGE (100 3PA MIN.)

Na	me (years)	G	3PM	3PA	Pct
1.	Laura Cornelius (2015-19)	98	143	366	.391
2.	Elaine Harlow (1987-90)	115	92	243	.379
3.	Frances Savage (1988-92)	94	43	114	.377
4.	Maria Rivera (1984-88)	112	66	177	.373
5.	Holly Rilinger (1992-93)	28	52	140	.371
6.	Sarah Mortensen (2016-19)	90	60	163	.368
7.	Maurita Reid (2006-08)	60	142	389	.365
8.	Tamara James (2002-06)	118	150	471	.360
9.	Adrienne Motley (2013-17)	129	169	477	.354
	Melissa Knight (2001-06)	107	103	291	.354

### FREE THROWS

#### CAREER FREE THROWS MADE

Name (years)	G	FTM
1. Tamara James (2002-06)	118	520
2. Maria Rivera (1984-88)	112	508
3. Frances Savage (1988-92)	94	481
4. Shenise Johnson (2008-12)	131	454
5. Jeannie Hebert (1988-92)	119	437
6. Morgan Stroman (2009-13)	120	403
7. Kym Hope (1995-99)	113	369
8. Octavia Blue (1994-98)	109	358
9. Riquna Williams (2008-12)	125	356
10. Desma Thomas (1992-94; 1995-97)	111	330

#### CAREER FREE THROW ATTEMPTS

Na	me (years)	G	FTA
1.	Tamara James (2002-06)	118	664
2.	Maria Rivera (1984-88)	112	651
3.	Frances Savage (1988-92)	94	603

# INDIVIDUAL CAREER RECORDS

4.	Morgan Stroman (2009-13)	120	585
5.	Jeannie Hebert (1988-92)	119	583
6.	Shenise Johnson (2008-12)	131	550
7.	Octavia Blue (1994-98)	109	549
8.	Kym Hope (1995-99)	113	498
9.	Desma Thomas (1992-97)	111	475
10	Jennifer Jordan (1994-99)	109	465

#### CAREER FREE-THROW PCT. (150 FTA MIN.)

Name (years)	G	FTM	FTA	Pct
1. Stefanie Yderstrom (2009-13)	127	181	211	.860
2. Renee Taylor (2005-07)	60	241	287	.840
3. Shenise Johnson (2008-12)	131	454	550	.825
4. Frances Savage (1988-92)	94	481	603	.798
5. Tamara James (2002-06)	118	520	664	.783
6. Maria Rivera (1984-88)	112	508	651	.780
7. Shawnice Wilson (2011-13)	64	125	162	.772
8. Riquna Williams (2008-12)	125	356	463	.769
9. Elaine Harlow (1986-90)	115	213	280	.761
10. Adrienne Motley (2013-17)	129	297	396	.750
Jeannie Hebert (1988-92)	119	437	583	.750

Note: Mykea Gray's .777 mark (268-of-345) would rank seventh if her career were complete

### REBOUNDS

#### CAREER REBOUNDS

Name (years)	G	Reb	Avg
1. Sylvia Wilson (1979-82)	99	1,115	11.3
2. Shenise Johnson (2008-12)	131	1,020	7.8
3. Frances Savage (1988-92)	94	919	9.8
4. Kym Hope (1995-99)	113	888	7.9
5. Morgan Stroman (2009-13)	120	886	7.4
6. Vicki Plowden (1990-93)	91	857	9.4
7. Tamara James (2002-06)	118	805	6.8
8. Robin Harmony (1980-84)	125	760	6.1
9. Keyona Hayes (2012-14; 15-17)	129	754	5.8
10. Emese Hof (2015-19)	127	748	5.9
	-		

#### CAREER REBOUNDING AVERAGE

me (years)	G	Reb	Avg
Sylvia Wilson (1979-82)	99	1,115	11.3
Cordelia Fulmore (1983-85)	59	690	10.3
Frances Savage (1988-92)	94	919	9.8
Vicki Plowden (1990-93)	91	857	9.4
Donna Mapp (1981-83)	54	489	9.1
Kym Hope (1995-99)	113	888	7.9
Shenise Johnson (2008-12)	131	1,020	7.8
Joani Bowles (1983-85)	48	356	7.4
Morgan Stroman (2009-13)	120	886	7.4
. Shawnice Wilson (2011-13)	64	459	7.2
	Sylvia Wilson (1979-82) Cordelia Fulmore (1983-85) Frances Savage (1988-92) Vicki Plowden (1990-93) Donna Mapp (1981-83) Kym Hope (1995-99) Shenise Johnson (2008-12) Joani Bowles (1983-85)	Sylvia         Wilson (1979-82)         99           Cordelia         Fulmore (1983-85)         59           Frances         Savage (1988-92)         94           Vicki Plowden (1990-93)         91           Donna         Mapp (1981-83)         54           Kym Hope (1995-99)         113           Shenise Johnson (2008-12)         131           Joani Bowles (1983-85)         48           Morgan Stroman (2009-13)         120	Sylvia Wilson (1979-82)         99         1,115           Cordelia Fulmore (1983-85)         59         690           Frances Savage (1988-92)         94         919           Vicki Plowden (1990-93)         91         857           Donna Mapp (1981-83)         54         489           Kym Hope (1995-99)         113         888           Shenise Johnson (2008-12)         131         1,020           Joani Bowles (1983-85)         48         356           Morgan Stroman (2009-13)         120         886

#### ASSISTS

#### CAREER ASSISTS Name (years) G Ast 1. Gina Graziani (1996-00) 111 743 2. Jeannie Hebert (1988-92) 119 694 3. Loretta Harvey (1981-84) 122 588 4. Shenise Johnson (2008-12) 131 556 5. Yalonda McCormick (2001-05) 105 539 6. Maria Rivera (1984-88) 112 487 7. Robin Harmony (1980-84) 125 445

9.	Meghan Saake (1	1999-03)	118	403	3.4
10.	Jessica Thomas	(2013-17)	130	374	2.9

### STEALS

CAREER STEALS

Name (years)	G	Stl	Avg
1. Shenise Johnson (2008-12)	131	401	3.1
2. Maria Rivera (1984-88)	112	382	3.4
3. Meghan Saake (1999-02)	118	358	3.0
4. Loretta Harvey (1981-84)	122	357	2.9
5. Robin Harmony (1980-84)	125	314	2.5
6. Yalonda McCormick (2001-05)	105	280	2.7
7. Tamara James (2002-06)	118	279	2.4
8. Morgan Stroman (2009-13)	120	272	2.3
9. Jeannie Hebert (1988-92)	119	237	2.0
10. Ronnie McGarry (1990-94)	117	224	1.9

#### **BLOCKED SHOTS**

#### CAREER BLOCKED SHOTS

Nar	me (years)	G	Blk	Avg
1.	Sylvia Wilson (1979-82)	99	198	2.0
2.	Emese Hof (2015-19)	127	182	1.4
3.	Kym Hope (1995-99)	113	164	1.5
4.	Jassany Williams (2013-15)	64	133	2.1
5.	Chanivia Broussard (2000-04)	114	132	1.2
6.	Sylvia Bullock (2008-12)	129	120	0.9
7.	Emese Hof (2015-19)	93	113	1.2
8.	Vicki Plowden (1990-93)	91	108	1.2
9.	Morgan Stroman (2009-13)	120	100	0.8
10.	Shaquana Wilkins (2000-04)	116	95	0.8
	Meghan Saake (1999-03)	118	95	0.8

#### PARTICIPATION

#### CAREER GAMES PLAYED

Na	me (years)	G
1.	Shenise Johnson (2008-12)	131
2.	Erykah Davenport (2014-18)	130
	Jessica Thomas (2013-17)	130
4.	Keyona Hayes (2012-14; 15-17)	129
	Adrienne Motley (2013-17)	129
	Sylvia Bullock (2008-12)	129
7.	Michelle Woods (2011-13, 14-16)	128
	Maria Brown (2010-14)	128
9.	Emese Hof (2015-19)	127
	Suriya McGuire (2011-15)	127
	Stefanie Yderstrom (2009-13)	127

#### **CAREER GAMES STARTED**

Avg

6.7

5.8

4.8 4.2

5.1

4.3

3.6

3.8

115 432

Name (years)		G	GS
1.	Shenise Johnson (2008-12)	131	131
2.	Adrienne Motley (2013-17)	129	126
3.	Loretta Harvey (1980-84)	122	120
4.	Jeannie Hebert (1988-92)	119	119
5.	Meghan Saake (1999-03)	118	118
5.	Robin Harmony (1980-84)	125	118
7.	Tamara James (2002-06)	118	117
8.	Stefanie Yderstrom (2009-13)	127	114
9.	Ronnie McGarry (1990-94)	117	112
	Maria Rivera (1984-88)	112	112

8. Elaine Harlow (1986-90)

# $\bigcup$

# **NCAA TOURNAMENT - TEAM RECORDS**

### Margin of Victory

Margin of Victory			
Category	Points	Opponent	Date
Largest Margin of Victory	29	vs. Idaho State (UM, 70-41)	3/17/12
Largest Margin of Defeat	24	at Oklahoma State (OSU, 93-69)	3/15/89
Points			
Category	Points	Opponent	Date
Most Points	86	vs. Washington	3/20/15
		North Carolina	3/21/92
Fewest Points	49	vs. Clemson	3/14/98
Most Points Allowed	93	at Oklahoma State	3/15/89
Fewest Points Allowed	41	vs. Idaho State	3/17/12
Most Points in a Loss	85	vs. Maryland	3/21/04
	85	at New Mexico (OT)	3/22/03
Most Points Combined	176	at New Mexico (UNM, 91-85, OT)	3/22/03
Points in a Quarter^			
Category	Points	Opponent	Date
Most Points in a Quarter	23	Quinnipiac (4th)	3/20/17
		vs. South Dakota State (4th)	3/19/16
Fewest Points in a Quarter	9	vs. South Dakota State (3rd)	3/19/16
Most Points Allowed in a Quarter	33	vs. Quinnipiac (4th)	3/17/18
Fewest Points Allowed in a Quarter	9	FGCU (2nd)	3/18/17
Most Points Combined in a Quarter	51	vs. Quinnipiac (QU, 33-18, 4th)	3/17/18
Fewest Points Combined in a Quarter	23	FGCU (UM, 14-9, 2nd)	3/18/17
Largest Positive Margin in a Quarter	+7	FGCU (UM, 21-14, 4th)	3/22/19
Largest Negative Margin in a Quarter	-15	vs. Quinnipiac (QU, 33-18, 4th)	3/17/18
Largest Negative Margin in a Quarter	10	v3. @diffipide (@0, 00 10, 40)	0/11/10

^ - NCAA switched to the quarter system in advance of the 2015-16 season

#### **Field Goals**

Date 3/22/03 3/21/92 3/22/03 3/14/98 3/21/92
3/21/92 3/22/03 3/14/98
3/22/03 3/14/98
3/14/98
3/21/92
3/14/98
Date
3/22/11
3/21/92
3/22/03
3/22/11
3/17/93
3/21/92
3/20/15
3/17/93
Date
3/20/15
3/19/12
3/22/03
3/21/92
3/22/15
3/19/12
3/22/03
3/24/13

# **NCAA TOURNAMENT - TEAM RECORDS**

### Rebounds

Rebounds			
Category	Reb	Opponent	Date
Most Rebounds	53	at Iowa	3/24/13
Fewest Rebounds	26	North Carolina	3/21/92
Most Offensive Rebounds	25	at Iowa	3/24/13
Fewest Offensive Rebounds	6	North Carolina	3/21/92
Most Defensive Rebounds	37	vs. FGCU	3/22/19
Fewest Defensive Rebounds	18	at Western Kentucky	3/20/93
		St. Peter's	3/17/93
Assists			
Category	Ast	Opponent	Date
Most Assists	24	at New Mexico (OT)	3/22/03
Fewest Assists	7	at Gonzaga	3/19/12
Blocked Shots			
Category	Blk	Opponent	Date
Most Blocked Shots	8	vs. Gardner-Webb	3/20/11
Fewest Blocked Shots	0	at Western Kentucky	3/20/93
Steals			
Category	Stl	Opponent	Date
Most Steals	14	vs. South Dakota State	3/19/16
Fewest Steals	4	vs. Washington	3/20/15
Turnovers			
Category	TO	Opponent	Date
Most Turnovers	27	at Oklahoma State	3/15/89
Fewest Turnovers	4	vs. Washington	3/20/15
Personal Fouls			
Category	PF	Opponent	Date
Most Personal Fouls	25	vs. Quinnipiac	3/17/18
Fewest Personal Fouls	12		



7

7

# NCAA TOURNAMENT - INDIVIDUAL RECORDS

### SCORING

### NCAA SINGLE-GAME SCORING

Na	me	Opponent (date)	Pts
1.	Adrienne Motley	vs. Washington (3/20/15)	30
2.	Riguna Williams	vs. Gardner-Webb (3/20/11)	28
	Vicki Plowden	vs. Vanderbilt (3/26/92)	28
4.	Jeannie Hebert	North Carolina (3/21/92)	26
	Jessica Thomas	Quinnipiac (3/20/17)	25
	Shenise Johnson	vs. Oklahoma (3/22/11)	25
7.	Frances Savage	North Carolina (3/21/92)	25

### **FIELD GOALS**

#### NCAA SINGLE-GAME FIELD GOALS MADE

Na	me	Opponent (date)	FGM
1.	Vicki Plowden	vs. Vanderbilt (3/26/92)	12
2.	Adrienne Motley	vs. Washington (3/20/15)	10
	Shenise Johnson	at Gonzaga (3/19/12)	10
	Shenise Johnson	vs. Oklahoma (3/22/11)	10
	Tamara James	at New Mexico (3/22/03)	10
	Frances Savage	North Carolina (3/21/92)	10
	Frances Savage	at Oklahoma State (3/15/89)	10

#### NCAA SINGLE-GAME FIELD GOAL ATTEMPTS

Na	me	Opponent (date)	FGA
1.	Frances Savage	at Oklahoma State (3/15/89)	24
2.	Vicki Plowden	vs. Vanderbilt (3/26/92)	23
	Shenise Johnson	at Gonzaga (3/19/12)	23
4.	Jessica Thomas	at Iowa (3/22/15)	22
	Frances Savage	vs. Vanderbilt (3/26/92)	22

#### NCAA SINGLE-GAME FIELD GOAL PCT. (10 FGA MIN.)

Na	me	FG	FGA	Pct	Opponent (date)
1.	Erykah Davenport	8	10	.800	vs. Quinnipiac (3/17/18)
	Shaquana Wilkins	8	10	.800	vs. Maryland (3/21/04)
3.	Frances Savage	10	14	.714	N. Carolina (3/21/92)
4.	Endia Banks	7	10	.700	vs. Quinnipiac (3/17/18)
5.	Keyona Hayes	8	12	.667	Quinnipiac (3/20/17)

## **3-POINT FIELD GOALS**

#### NCAA SINGLE-GAME 3-POINT FG MADE

Na	me	Opponent (date)	3PM
1.	Laura Cornelius	vs. South Dakota St. (3/19/1	6) 4
	Stefanie Yderstrom	vs. Oklahoma (3/22/11)	4
	Yalonda McCormick	vs. Maryland (3/21/04)	4
4.	Endia Banks	vs. FGCU (3/22/19)	3
	Jessica Thomas	Quinnipiac (3/20/17)	3
	Jessica Thomas	at Iowa (3/22/15)	3
	Stefanie Yderstrom	vs. Gardner-Webb (3/20/11	) 3
	Yalonda McCormick	at New Mexico (3/22/03)	3
	Tamara James	at New Mexico (3/22/03)	3
	Shannon Drury	vs. Clemson (3/14/98)	3
	Holly Rilinger	at W. Kentucky (3/20/93)	3

#### NCAA SINGLE-GAME 3-POINT FG ATTEMPTS

Name		Opponent (date)	3PA
1.	Jessica Thomas	at Iowa (3/22/15)	11
2.	Stefanie Yderstrom	vs. Oklahoma (3/22/11)	9
3.	Mykea Gray	vs. Arizona State (3/24/19)	8
	Riquna Williams	vs. Gardner-Webb (3/20/11	) 8
	Yalonda McCormick	vs. Maryland (3/21/04)	8
6.	Krystal Saunders	at Iowa (3/24/13)	7
	Riquna Williams	vs. Oklahoma (3/22/11)	7
	Stefanie Yderstrom	vs. Gardner-Webb (3/20/11	) 7

Holly Rilinger	at Western KY (3/20/93)
Elaine Harlow	at Oklahoma St. (3/15/89)

#### NCAA SINGLE-GAME 3-POINT FG PCT. (2 3PM MIN.)

Nai	me 3P	М	3PA	Pct	Opponent (date)
1.	Tamara James	3	3	1.000	at New Mexico (3/22/03)
2.	Keyanna Harris	2	2	1.000	Quinnipiac (3/20/17)
	Adrienne Motley	2	2	1.000	vs. Washington (3/20/15)
	Necole Sterling	2	2	1.000	vs. Washington (3/20/15)
5.	Jessica Thomas	3	4	.750	Quinnipiac (3/20/17)
	Yalonda McCormick	3	4	.750	at New Mexico (3/22/03)
	Shannon Drury	3	4	.750	vs. Clemson (3/14/98)

### **FREE THROWS**

#### NCAA SINGLE-GAME FREE THROWS MADE

Na	me	Opponent (date)	FTM	
1.	Riquna Williams	vs. Gardner-Webb (3/20/11)	10	
2.	Adrienne Motley	vs. Washington (3/20/15)	8	
	Chanivia Broussard	vs. Maryland (3/21/04)	8	
	Jeannie Hebert	North Carolina (3/21/92)	8	
5.	Mykea Gray	vs. FGCU (3/22/19)	7	
	Michelle Woods	vs. Washington (3/20/15)	7	
	Shawnice Wilson	at Iowa (3/24/13)	7	
	Morgan Stroman	vs. Gardner-Webb (3/20/11)	7	
	Della Wilson	St. Peter's (3/17/93)	7	

#### NCAA SINGLE-GAME FREE THROW ATTEMPTS

Name		Opponent (date)	FTA
1.	Chanivia Broussard	vs. Maryland (3/21/04)	14
2.	Michelle Woods	vs. Washington (3/20/15)	11
	Morgan Stroman	vs. Gardner-Webb (3/20/11)	11
	Riquna Williams	vs. Gardner-Webb (3/20/11)	11
5.	Adrienne Motley	vs. Washington (3/20/15)	10
	Jessica Thomas	vs. Washington (3/20/15)	10
	Shawnice Wilson	at Iowa (3/24/13)	10

### NCAA SINGLE-GAME FREE-THROW PCT. (5 FTA MIN.)

Na	me FT	M	FTA	Pct	Opponent (date)
1.	Jeannie Hebert	8	8	1.000	vs. Maryland (3/21/04)
2.	Della Wilson	7	7	1.000	St. Peter's (3/17/93)
3.	Carla Harris	6	6	1.000	N. Carolina (3/21/92)
4.	Riquna Williams	9	11	.909	vs. Gard-Webb (3/20/11)
5.	Mykea Gray	7	8	.875	vs. FGCU (3/22/19)
6.	Keyona Hayes	5	6	.833	Quinnipiac (3/20/17)
	Michelle Woods	5	6	.833	vs. Idaho State (3/17/12)
	Riquna Williams	5	6	.833	vs. Oklahoma (3/22/11)
	Frances Savage	5	6	.833	N. Carolina (3/21/92)
	Vicki Plowden	5	6	.833	N. Carolina (3/21/92)

### REBOUNDS

#### NCAA SINGLE-GAME REBOUNDS

Name		Opponent (date)	Reb
1.	Beatrice Mompremie	r vs. Arizona State (3/24/19)	22
2.	Shawnice Wilson	at lowa (3/24/13)	18
	Shenise Johnson	vs. Gardner-Webb (3/20/11)	18
3.	Frances Savage	vs. Vanderbilt (3/26/92)	16
4.	Kym Hope	vs. Clemson (3/14/98)	15
5.	Shawnice Wilson	vs. Idaho State (3/17/12)	14
	Morgan Stroman	vs. Oklahoma (3/22/11)	14

# **NCAA TOURNAMENT - INDIVIDUAL RECORDS**

### NCAA SINGLE-GAME OFFENSIVE REBOUNDS

Name		Opponent (date)	Reb
1.	Vicki Plowden	vs. Vanderbilt (3/26/92)	9
	Shenise Johnson	vs. Gardner-Webb (3/20/11)	9
3.	Erykah Davenport	vs. Quinnipiac (3/17/18)	7
	Frances Savage	vs. Vanderbilt (3/26/92)	7
	Shawnice Wilson	at Iowa (3/24/13)	7

#### NCAA SINGLE-GAME DEFENSIVE REBOUNDS

Na	ame	Opponent (date)	Reb
1.	Beatrice Mompremier	vs. Arizona State (3/24/19)	16
2.	Shawnice Wilson	at Iowa (3/24/13)	11
	Kym Hope	vs. Clemson (3/14/98)	11
	Shawnice Wilson	at Iowa (3/24/13)	11
5.	Emese Hof	vs. FGCU (3/22/19)	10
6.	Beatrice Mompremier	vs. FGCU (3/22/19)	9
	Frances Savage	vs. Vanderbilt (3/26/92)	9
	Shenise Johnson	vs. Gardner-Webb (3/20/11)	9
	Shawnice Wilson	vs. Idaho State (3/17/12)	9

### ASSISTS

#### NCAA SINGLE-GAME ASSISTS

Name		Opponent (date)	Ast
1.	Jeannie Hebert	vs. Vanderbilt (3/26/92)	8
2.	Meghan Saake	at New Mexico (3/22/03)	7
3.	Keyanna Harris	vs. Quinnipiac (3/17/18)	6
	Shenise Johnson	vs. Oklahoma (3/22/11)	6
	Shenise Johnson	vs. Gardner-Webb (3/20/11)	6
	Yolanda McCormick	at New Mexico (3/22/03)	6
	Della Wilson	at Western Kentucky (3/20/93)	6
	Frances Savage	North Carolina (3/21/92)	6
	Jeannie Hebert	North Carolina (3/21/92)	6

### STEALS

### NCAA SINGLE-GAME STEALS

Name		Opponent (date)	Stl
1.	Yalonda McCormick	vs. Maryland (3/21/04)	5
	Carla Harris	St. Peter's (3/17/93)	5
	Jeannie Hebert	at Oklahoma State (3/15/89)	5
4.	Shenise Johnson	vs. Idaho State (3/17/12)	4
	Riquna Williams	vs. Gardner-Webb (3/20/11)	4
	Morgan Stroman	vs. Gardner-Webb (3/20/11)	4
	Vicki Plowden	vs. Vanderbilt (3/26/92)	4
	Jeannie Hebert	North Carolina (3/21/92)	4

### **BLOCKED SHOTS**

### NCAA SINGLE-GAME BLOCKED SHOTS

Na	me	Opponent (date)	Blk
1.	Emese Hof	vs. South Dakota State (3/19/16)	4
	Sylvia Bullock	vs. Gardner-Webb (3/20/11)	4
3.	Beatrice Mompremier	vs. FGCU (3/22/19)	3
	Ronnie McGarry	North Carolina (3/21/92)	3
	Kym Hope	vs. Clemson (3/14/98)	3
6.	Adrienne Motley	Quinnipiac (3/20/17)	2
	Jassany Williams	at Iowa (3/22/15)	2
	Jassany Williams	vs. Washington (3/20/15)	2
	Shawnice Wilson	at Gonzaga (3/19/12)	2
	Shawnice Wilson	vs. Idaho State (3/17/12)	2

# **WNIT - TEAM RECORDS**

Margin of Victory			
Category	Points	Opponent	Date
Largest Margin of Victory	17	at Michigan (UM, 76-59)	3/31/10
Largest Margin of Defeat	12	at California (Cal, 73-61)	4/3/10
		vs. Kentucky (UK, 80-68)	3/23/90

Points			
Category	Points	Opponent	Date
Most Points	95	FIU	3/18/06
Fewest Points	58	at Rice	3/12/99
Most Points Allowed	83	FIU	3/18/06
		at Houston	3/16/02
		vs. Illinois State	3/22/90
Fewest Points Allowed	57	FGCU	3/18/10
Most Points in a Loss	80	vs. Charlotte	3/24/90
Most Points Combined	178	FIU (UM, 95-83)	3/18/06

\*Miami has not played a game in the WNIT since the NCAA switched to the quarter system in advance of the 2015-16 season

Category         FG         Opponent         Date           Most Field Goal Attempts         78         at Houston         3/16/02           Fewest Field Goal Attempts         49         Providence         3/28/10           Most Field Goal Attempts         31         at Houston         3/16/02           Fewest Field Goal Percentage         .520 (26-50)         at Rice         3/12/19           Lowest Field Goal Percentage         .288 (21-73)         Stetson         3/20/14           S-Point Field Goals	Field Goals			
Fewest Field Goal Attempts         49         Providence         3/28/10           Most Field Goals Made         31         at Houston         3/16/02           Fewest Field Goals Made         21         Stetson         3/20/14           Highest Field Goal Percentage         .520 (26-50)         at Rice         3/12/99           Lowest Field Goal Percentage         .288 (21-73)         Stetson         3/20/14 <b>3-Point Field Goals</b> Category         3FG         Opponent         Date           Most 3-Point Attempts         26         Stetson         3/20/14         1/18/06           Fewest 3-Point Attempts         7         at Rice         3/18/06         3/18/06           Fewest 3-Point Attempts         7         at Rice         3/12/99         vs. Kentucky         3/23/90           Most 3-Pointers Made         14         FIU         3/18/06         at Rice         3/12/99           Vis. Kentucky         3/23/90         vs. Kentucky         3/23/90         vs. Kentucky         3/23/90           Highest 3-Point Percentage         .556 (10-18)         North Carolina A&T         3/25/10         Lowest 3-Point Percentage         .556 (10-18)         North Carolina A&T         3/25/10           Lowest Free Throw Attempts         1	Category	FG	Opponent	Date
Most Field Goals Made         31         at Houston         3/16/02           Fewest Field Goals Made         21         Stetson         3/20/14           Highest Field Goal Percentage         .520 (26-50)         at Rice         3/20/14           Juncest Field Goal Percentage         .288 (21-73)         Stetson         3/20/14 <b>3-Point Field Goals</b>	Most Field Goal Attempts	78	at Houston	3/16/02
Fewest Field Goals Made         21         Stetson         3/20/14           Highest Field Goal Percentage         520 (26-50)         at Rice         3/12/99           Lowest Field Goal Percentage         288 (21-73)         Stetson         3/20/14           S-Point Field Goals          Deponent         Date           Most 3-Point Attempts         26         Stetson         3/20/14           Flu         3/18/06         Flu         3/18/06           Fewest 3-Point Attempts         7         at Rice         3/18/06           Fewest 3-Point Attempts         7         at Rice         3/18/06           Fewest 3-Pointers Made         14         FlU         3/18/06           Fewest 3-Pointers Made         3         FGCU         3/18/10           at Rice         3/12/99         vs. Kentucky         3/23/90           Highest 3-Point Percentage         .556 (10-18)         North Carolina A&T         3/25/10           Lowest 3-Point Percentage         .256 (10-18)         North Carolina A&T         3/28/10           Most Free Throws         Z         Z         at Providence         3/28/10           Most Free Throw Attempts         11         at Rice         3/12/99           Most Free Throw Made	Fewest Field Goal Attempts	49	Providence	3/28/10
Highest Field Goal Percentage       520 (26-50)       at Rice       3/12/99         Lowest Field Goal Percentage       288 (21-73)       Stetson       3/20/14 <b>3-Point Field Goals</b> 288 (21-73)       Stetson       3/20/14 <b>Gategory</b> 3FG       Opponent       Date         Most 3-Point Attempts       26       Stetson       3/20/14         Fewest 3-Point Attempts       7       at Rice       3/12/99         Most 3-Pointers Made       14       FIU       3/18/06         Fewest 3-Point Parcentage       3       FGCU       3/18/10         at Rice       3/12/99       vs. Kentucky       3/23/90         Highest 3-Point Percentage       556 (10-18)       North Carolina A&T       3/25/10         Lowest 3-Point Percentage       231 (3-13)       FGCU       3/18/10         Free Throws       27       at Providence       3/28/10         Most Free Throw Attempts       27       at Providence       3/28/10         North Carolina A&T       3/25/10       22/90       9/28/10         Most Free Throw Made       3       at Rice       3/12/99         Most Free Throw Made       3       at Rice       3/28/10         Users Free Throw Made       3	Most Field Goals Made	31	at Houston	3/16/02
Lowest Field Goal Percentage     .288 (21-73)     Stetson     3/20/14       S-Point Field Goals     Category     3FG     Opponent     Date       Most 3-Point Attempts     26     Stetson     3/20/14       Fewest 3-Point Attempts     7     at Rice     3/12/99       Most 3-Point Attempts     7     at Rice     3/12/99       Most 3-Point Attempts     7     at Rice     3/12/99       Most 3-Point Attempts     7     at Rice     3/12/99       Wost 3-Point Percentage     356 (10-18)     North Carolina A&T     3/25/10       Lowest 3-Point Percentage     .556 (10-18)     North Carolina A&T     3/26/10       Lowest 3-Point Percentage     .556 (10-18)     North Carolina A&T     3/28/10       Lowest 3-Point Percentage     .231 (3-13)     FGCU     3/18/10       Free Throws       Category     FT     Opponent     Date       Most Free Throw Attempts     11     at Rice     3/22/10       North Carolina A&T     3/22/10     North Carolina A&T     3/22/10       Fewest Free Throw Made     21     at Providence     3/22/10       Vs. Illinois State     3/22/90     Y12/99     Y12/99       Highest Free-Throw Made     3     at Rice     3/12/99       Highest Free-Thr	Fewest Field Goals Made	21	Stetson	3/20/14
Lowest Field Goal Percentage     .288 (21-73)     Stetson     3/20/14       S-Point Field Goals     Category     3FG     Opponent     Date       Most 3-Point Attempts     26     Stetson     3/20/14       Fewest 3-Point Attempts     7     at Rice     3/12/99       Most 3-Point Attempts     7     at Rice     3/12/99       Most 3-Point Attempts     7     at Rice     3/12/99       Most 3-Point Attempts     7     at Rice     3/12/99       Wost 3-Point Percentage     356 (10-18)     North Carolina A&T     3/25/10       Lowest 3-Point Percentage     .556 (10-18)     North Carolina A&T     3/26/10       Lowest 3-Point Percentage     .556 (10-18)     North Carolina A&T     3/28/10       Lowest 3-Point Percentage     .231 (3-13)     FGCU     3/18/10       Free Throws       Category     FT     Opponent     Date       Most Free Throw Attempts     11     at Rice     3/22/10       North Carolina A&T     3/22/10     North Carolina A&T     3/22/10       Fewest Free Throw Made     21     at Providence     3/22/10       Vs. Illinois State     3/22/90     Y12/99     Y12/99       Highest Free-Throw Made     3     at Rice     3/12/99       Highest Free-Thr	Highest Field Goal Percentage	.520 (26-50)	at Rice	3/12/99
Category3FGOpponentDateMost 3-Point Attempts26Stetson3/20/14Filu3/18/06Fewest 3-Point Attempts7at Rice3/12/99Most 3-Pointers Made14Filu3/18/06Fewest 3-Pointers Made3FGCU3/18/10at Rice3/12/99ys. Kentucky3/23/90Highest 3-Point Percentage.556 (10-18)North Carolina A&T3/25/10Lowest 3-Point Percentage.231 (3-13)FGCU3/18/10Free Throws27at Providence3/28/10CategoryFTOpponentDateMost Free Throw Attempts11at Rice3/12/99Most Free Throw Made21at Rice3/28/10North Carolina A&T3/25/10syz2/10yz2/10Fewest Free Throw Made21at Rice3/12/99Highest Free Throw Made23at Rice3/22/10Wost Free Throw Made3at Rice3/22/10Vorth Carolina A&T3/25/10yz2/90yz2/90Fewest Free Throw Made3at Rice3/12/99Highest Free-Throw Percentage.826 (19-23)FIU3/18/06Lowest Free-Throw Percentage.273 (3-11)at Rice3/12/99Highest Free-Throw Percentage.273 (3-11)at Rice3/12/99Highest Free-Throw Percentage.273 (3-11)at Rice3/12/14Most Rebounds59Stetson3/20/14Fewest Rebounds30at Georgia Tech <td></td> <td></td> <td>Stetson</td> <td>3/20/14</td>			Stetson	3/20/14
Most 3-Point Attempts         26         Stetson         3/20/14           Fewest 3-Point Attempts         7         at Rice         3/12/99           Most 3-Point Attempts         7         at Rice         3/12/99           Most 3-Pointers Made         14         FIU         3/18/06           Fewest 3-Pointers Made         14         FIU         3/18/10           at Rice         3/12/99         vs. Kentucky         3/23/90           Highest 3-Point Percentage         .556 (10-18)         North Carolina A&T         3/25/10           Lowest 3-Point Percentage         .231 (3-13)         FGCU         3/18/10           Free Throws         Category         FT         Opponent         Date           Most Free Throw Attempts         27         at Providence         3/28/10           North Carolina A&T         3/25/10         North Carolina A&T         3/25/10           Fewest Free Throw Attempts         11         at Rice         3/12/99           Most Free Throws Made         21         at Providence         3/28/10           vs. Illinois State         3/22/90         Fewest Free-Throw Percentage         .826 (19-23)         FIU         3/18/06           Lowest Free-Throw Percentage         .273 (3-11)         at Rice <td>3-Point Field Goals</td> <td></td> <td></td> <td></td>	3-Point Field Goals			
Most 3-Point Attempts         26         Stetson         3/20/14           Fewest 3-Point Attempts         7         at Rice         3/12/99           Most 3-Point Attempts         7         at Rice         3/12/99           Most 3-Pointers Made         14         FIU         3/18/06           Fewest 3-Pointers Made         14         FIU         3/18/10           at Rice         3/12/99         vs. Kentucky         3/23/90           Highest 3-Point Percentage         .556 (10-18)         North Carolina A&T         3/25/10           Lowest 3-Point Percentage         .231 (3-13)         FGCU         3/18/10           Free Throws         Category         FT         Opponent         Date           Most Free Throw Attempts         27         at Providence         3/28/10           North Carolina A&T         3/25/10         North Carolina A&T         3/25/10           Fewest Free Throw Attempts         11         at Rice         3/12/99           Most Free Throws Made         21         at Providence         3/28/10           vs. Illinois State         3/22/90         Fewest Free-Throw Percentage         .826 (19-23)         FIU         3/18/06           Lowest Free-Throw Percentage         .273 (3-11)         at Rice <td>Category</td> <td>3FG</td> <td>Opponent</td> <td>Date</td>	Category	3FG	Opponent	Date
Fewest 3-Point Attempts         7         at Rice         3/18/06           Most 3-Pointers Made         14         FIU         3/18/06           Fewest 3-Pointers Made         14         FIU         3/18/06           Fewest 3-Pointers Made         3         FGCU         3/18/10           at Rice         3/18/10         at Rice         3/18/10           at Rice         3/18/10         at Rice         3/21/299           vs. Kentucky         3/23/90         vs. Kentucky         3/23/90           Highest 3-Point Percentage         .556 (10-18)         North Carolina A&T         3/25/10           Lowest 3-Point Percentage         .231 (3-13)         FGCU         3/18/10           Free Throws          Zategory         FT         Opponent         Date           Most Free Throw Attempts         11         at Rice         3/28/10         North Carolina A&T         3/28/10           Most Free Throw Made         21         at Rice         3/12/99         Most Free Throws Made         3         at Rice         3/12/99           Fewest Free Throw Made         3         at Rice         3/12/99         Most Free-Throw Percentage         .273 (3-11)         at Rice         3/12/99           Highest Free-Throw Perc				
Fewest 3-Point Attempts         7         at Rice         3/12/99           Most 3-Pointers Made         14         FIU         3/18/06           Fewest 3-Pointers Made         3         FGCU         3/18/10           at Rice         3/12/99         y/18/10         at Rice         3/12/99           Highest 3-Pointers Made         3         FGCU         3/18/10           Highest 3-Point Percentage         .556 (10-18)         North Carolina A&T         3/25/10           Lowest 3-Point Percentage         .231 (3-13)         FGCU         3/18/10           Free Throws          Zategory         FT         Opponent         Date           Most Free Throw Attempts         27         at Providence         3/28/10         North Carolina A&T         3/25/10           Fewest Free Throw Attempts         11         at Rice         3/12/99         Most Free Throws Made         21         at Providence         3/28/10         y/28/10         <	···· · · · · · · · · · · · · ·		FIU	3/18/06
Most 3-Pointers Made         14         FIU         3/18/06           Fewest 3-Pointers Made         3         FGCU         3/18/10           at Rice         3/12/99         vs. Kentucky         3/23/90           Highest 3-Point Percentage         .556 (10-18)         North Carolina A&T         3/25/10           Lowest 3-Point Percentage         .231 (3-13)         FGCU         3/18/10           Free Throws         Etc         Date         Date           Most Free Throw Attempts         27         at Providence         3/25/10           Fewest Free Throw Attempts         11         at Rice         3/12/99           Most Free Throw Made         21         at Providence         3/28/10           Most Free Throw Made         21         at Rice         3/12/99           Most Free Throw Percentage         .826 (19-23)         FIU         3/18/06           Lowest Free Throw Percentage         .826 (19-23)         FIU         3/12/99           Febounds         30         at Rice         3/12/99           Rebounds         59         Stetson         3/20/14           Fewest Rebounds         59         Stetson         3/20/14           Fewest Rebounds         21         Stetson         3/20/1	Fewest 3-Point Attempts	7	at Rice	
Fewest 3-Pointers Made         3         FGCU         3/18/10           at Rice         3/12/99         vs. Kentucky         3/23/90           Highest 3-Point Percentage         .556 (10-18)         North Carolina A&T         3/25/10           Lowest 3-Point Percentage         .231 (3-13)         FGCU         3/18/10           Free Throws          2/2         3/18/10           Category         FT         Opponent         Date           Most Free Throw Attempts         27         at Providence         3/25/10           Fewest Free Throw Attempts         11         at Rice         3/12/99           Most Free Throw Made         21         at Providence         3/25/10           Fewest Free Throw Made         21         at Rice         3/22/90           Fewest Free Throw Made         3         at Rice         3/12/99           Highest Free-Throw Percentage         .826 (19-23)         FIU         3/18/06           Lowest Free-Throw Percentage         .273 (3-11)         at Rice         3/12/99           Highest Free-Throw Percentage         .273 (3-11)         at Rice         3/12/99           Rebounds         59         Stetson         3/20/14           Fewest Rebounds         59 <t< td=""><td>•</td><td>14</td><td>FIU</td><td></td></t<>	•	14	FIU	
at Rice         3/12/99           Highest 3-Point Percentage         .556 (10-18)         North Carolina A&T         3/25/10           Lowest 3-Point Percentage         .231 (3-13)         FGCU         3/18/10           Free Throws           Category         FT         Opponent         Date           Most Free Throw Attempts         27         at Providence         3/28/10           North Carolina A&T         3/25/10         North Carolina A&T         3/25/10           Fewest Free Throw Attempts         11         at Rice         3/12/99           Most Free Throw Made         21         at Providence         3/28/10           vs. Illinois State         3/22/90         3/12/99         3/12/99           Fewest Free Throw Made         3         at Rice         3/12/99           Highest Free-Throw Percentage         .826 (19-23)         FIU         3/18/06           Lowest Free-Throw Percentage         .273 (3-11)         at Rice         3/12/99           Highest Free-Throw Percentage         .273 (3-11)         at Rice         3/12/99           Rebounds         59         Stetson         3/20/14           Fewest Rebounds         59         Stetson         3/20/14           Fewest	Fewest 3-Pointers Made	3	FGCU	
Highest 3-Point Percentage.556 (10-18)North Carolina A&T.3/25/10Lowest 3-Point Percentage.231 (3-13)FGCU.3/18/10Free ThrowsCategoryFTOpponentDateMost Free Throw Attempts27at Providence North Carolina A&T.3/28/10 North Carolina A&TFewest Free Throw Attempts11at Rice.3/12/99Most Free Throws Made21at Providence vs. Illinois State.3/22/10 .3/28/10 vs. Illinois State.3/22/90Fewest Free Throw Percentage.826 (19-23)FIU.3/18/06 .3/12/99.3/18/06Lowest Free-Throw Percentage.273 (3-11)at Rice.3/12/99Highest Free-Throw Percentage.273 (3-11)at Rice.3/12/99Rebounds59Stetson.3/20/14Fewest Rebounds59Stetson.3/20/14Fewest Offensive Rebounds21Stetson.3/20/14Fewest Offensive Rebounds21Stetson.3/20/14Most Defensive Rebounds8FIU.3/18/06Most Defensive Rebounds38Stetson.3/20/14		-	at Rice	
Highest 3-Point Percentage.556 (10-18)North Carolina A&T3/25/10Lowest 3-Point Percentage.231 (3-13)FGCU3/18/10Free ThrowsCategoryFTOpponentDateMost Free Throw Attempts27at Providence3/28/10North Carolina A&T3/25/10North Carolina A&T3/25/10Fewest Free Throw Attempts11at Rice3/12/99Most Free Throws Made21at Providence3/28/10vs. Illinois State3/22/90state3/22/90Fewest Free Throw Percentage.826 (19-23)FIU3/18/06Lowest Free-Throw Percentage.826 (19-23)FIU3/18/06Lowest Free-Throw Percentage.273 (3-11)at Rice3/12/99ReboundsCategoryRebOpponentDateMost Rebounds59Stetson3/20/14Fewest Rebounds21Stetson3/20/14Fewest Rebounds21Stetson3/20/14Fewest Rebounds8FIU3/18/06Most Defensive Rebounds8FIU3/18/06Most Defensive Rebounds38Stetson3/20/14				
Lowest 3-Point Percentage       .231 (3-13)       FGCU       3/18/10         Free Throws         Category       FT       Opponent       Date         Most Free Throw Attempts       27       at Providence       3/28/10         North Carolina A&T       3/25/10       3/12/99         Most Free Throw Attempts       11       at Rice       3/12/99         Most Free Throws Made       21       at Providence       3/28/10         vs. Illinois State       3/22/90       3/12/99         Fewest Free Throws Made       3       at Rice       3/12/99         Highest Free-Throw Percentage       .826 (19-23)       FIU       3/18/06         Lowest Free-Throw Percentage       .273 (3-11)       at Rice       3/12/99         Rebounds       273 (3-11)       at Rice       3/12/99         Rebounds       59       Stefson       3/20/14         Fewest Rebounds       59       Stefson       3/20/14         Fewest Rebounds       21       Stefson       3/20/14         Fewest Rebounds       21       Stefson       3/20/14         Most Offensive Rebounds       8       FIU       3/18/06         Most Defensive Rebounds       38       Stefson	Highest 3-Point Percentage	556 (10-18)		
CategoryFTOpponentDateMost Free Throw Attempts27at Providence3/28/10North Carolina A&T3/25/10Fewest Free Throw Attempts11at Rice3/12/99Most Free Throws Made21at Providence3/28/10vs. Illinois State3/22/90Fewest Free Throw Percentage.826 (19-23)FIU3/18/06Lowest Free-Throw Percentage.273 (3-11)at Rice3/12/99Rebounds59Stetson3/20/14Fewest Rebounds59Stetson3/20/14Fewest Rebounds21Stetson3/20/14Fewest Offensive Rebounds21Stetson3/20/14Most Defensive Rebounds8FIU3/18/06Most Defensive Rebounds38Stetson3/20/14				
CategoryFTOpponentDateMost Free Throw Attempts27at Providence3/28/10North Carolina A&T3/25/10Fewest Free Throw Attempts11at Rice3/12/99Most Free Throws Made21at Providence3/28/10vs. Illinois State3/22/90Fewest Free Throw Percentage.826 (19-23)FIU3/18/06Lowest Free-Throw Percentage.273 (3-11)at Rice3/12/99Rebounds59Stetson3/20/14Fewest Rebounds59Stetson3/20/14Fewest Rebounds21Stetson3/20/14Fewest Offensive Rebounds21Stetson3/20/14Most Defensive Rebounds8FIU3/18/06Most Defensive Rebounds38Stetson3/20/14				
Most Free Throw Attempts27at Providence3/28/10North Carolina A&T3/25/10Fewest Free Throw Attempts11at Rice3/12/99Most Free Throws Made21at Providence3/28/10Vest Free Throws Made21at Rice3/28/10Fewest Free Throws Made3at Rice3/28/10Fewest Free Throws Made3at Rice3/28/10Fewest Free Throw Percentage.826 (19-23)FIU3/18/06Lowest Free-Throw Percentage.273 (3-11)at Rice3/12/99ReboundsCategoryRebOpponentDateMost Rebounds59Stetson3/20/14Fewest Rebounds21Stetson3/20/14Fewest Offensive Rebounds8FIU3/18/06Most Defensive Rebounds38Stetson3/20/14				
North Carolina A&T3/25/10Fewest Free Throw Attempts11at Rice3/12/99Most Free Throws Made21at Providence3/28/10vs. Illinois State3/22/90Fewest Free Throw Percentage.826 (19-23)FIU3/18/06Lowest Free-Throw Percentage.826 (19-23)FIU3/18/06Lowest Free-Throw Percentage.273 (3-11)at Rice3/12/99ReboundsCategoryRebOpponentDateMost Rebounds59Stetson3/20/14Fewest Rebounds21Stetson3/20/14Fewest Rebounds8FIU3/18/06Most Diffensive Rebounds8FIU3/18/06Most Defensive Rebounds38Stetson3/20/14				
Fewest Free Throw Attempts11at Rice3/12/99Most Free Throws Made21at Providence3/28/10vs. Illinois State3/22/90Fewest Free Throw SMade3at Rice3/12/99Highest Free-Throw Percentage.826 (19-23)FIU3/18/06Lowest Free-Throw Percentage.273 (3-11)at Rice3/12/99ReboundsCategoryRebOpponentDateMost Rebounds59Stetson3/20/14Fewest Rebounds30at Georgia Tech3/13/02Most Offensive Rebounds21Stetson3/20/14Fewest Offensive Rebounds8FIU3/18/06Most Defensive Rebounds38Stetson3/20/14	Most Free Throw Attempts	27		
Most Free Throws Made21at Providence3/28/10vs. Illinois State3/22/90Fewest Free Throw Made3at Rice3/12/99Highest Free-Throw Percentage.826 (19-23)FIU3/18/06Lowest Free-Throw Percentage.273 (3-11)at Rice3/12/99ReboundsCategoryRebOpponentDateMost Rebounds59Stetson3/20/14Fewest Rebounds21Stetson3/20/14Fewest Rebounds21Stetson3/20/14Most Offensive Rebounds8FIU3/18/06Most Defensive Rebounds38Stetson3/20/14				
vs. Illinois State         3/22/90           Fewest Free Throw Made         3         at Rice         3/12/99           Highest Free-Throw Percentage         .826 (19-23)         FIU         3/18/06           Lowest Free-Throw Percentage         .273 (3-11)         at Rice         3/12/99           Rebounds         .299         Stetson         3/20/14           Fewest Rebounds         .200         at Georgia Tech         3/13/02           Most Offensive Rebounds         .21         Stetson         3/20/14           Most Defensive Rebounds         .28         .210         3/18/06           Most Defensive Rebounds         .28         .201/14         .201/14				
Fewest Free Throws Made     3     at Rice     3/12/99       Highest Free-Throw Percentage     .826 (19-23)     FIU     3/18/06       Lowest Free-Throw Percentage     .273 (3-11)     at Rice     3/12/99       Rebounds       Category     Reb     Opponent     Date       Most Rebounds     59     Stetson     3/20/14       Fewest Rebounds     30     at Georgia Tech     3/13/02       Most Offensive Rebounds     21     Stetson     3/20/14       Fewest Offensive Rebounds     8     FIU     3/18/06       Most Defensive Rebounds     38     Stetson     3/20/14	Most Free Throws Made	21		
Highest Free-Throw Percentage     .826 (19-23)     FIU     3/18/06       Lowest Free-Throw Percentage     .273 (3-11)     at Rice     3/12/99       Rebounds       Category     Reb     Opponent     Date       Most Rebounds     59     Stetson     3/20/14       Fewest Rebounds     30     at Georgia Tech     3/13/02       Most Offensive Rebounds     21     Stetson     3/20/14       Fewest Offensive Rebounds     8     FIU     3/18/06       Most Defensive Rebounds     38     Stetson     3/20/14				
Lowest Free-Throw Percentage.273 (3-11)at Rice3/12/99ReboundsCategoryRebOpponentDateMost Rebounds59Stetson3/20/14Fewest Rebounds30at Georgia Tech3/13/02Most Offensive Rebounds21Stetson3/20/14Fewest Offensive Rebounds8FIU3/18/06Most Defensive Rebounds38Stetson3/20/14		-		
Rebounds     Reb     Opponent     Date       Most Rebounds     59     Stetson     3/20/14       Fewest Rebounds     30     at Georgia Tech     3/13/02       Most Offensive Rebounds     21     Stetson     3/20/14       Fewest Offensive Rebounds     8     FIU     3/18/06       Most Defensive Rebounds     38     Stetson     3/20/14	Highest Free-Throw Percentage	.826 (19-23)		
CategoryRebOpponentDateMost Rebounds59Stetson3/20/14Fewest Rebounds30at Georgia Tech3/13/02Most Offensive Rebounds21Stetson3/20/14Fewest Offensive Rebounds8FIU3/18/06Most Defensive Rebounds38Stetson3/20/14	Lowest Free-Throw Percentage	.273 (3-11)	at Rice	3/12/99
Most Rebounds59Stetson3/20/14Fewest Rebounds30at Georgia Tech3/13/02Most Offensive Rebounds21Stetson3/20/14Fewest Offensive Rebounds8FIU3/18/06Most Defensive Rebounds38Stetson3/20/14	Rebounds			
Fewest Rebounds         30         at Georgia Tech         3/13/02           Most Offensive Rebounds         21         Stetson         3/20/14           Fewest Offensive Rebounds         8         FIU         3/18/06           Most Defensive Rebounds         38         Stetson         3/20/14	Category	Reb	Opponent	Date
Most Offensive Rebounds21Stetson3/20/14Fewest Offensive Rebounds8FIU3/18/06Most Defensive Rebounds38Stetson3/20/14	Most Rebounds	59	Stetson	3/20/14
Fewest Offensive Rebounds         8         FIU         3/18/06           Most Defensive Rebounds         38         Stetson         3/20/14	Fewest Rebounds	30	at Georgia Tech	3/13/02
Most Defensive Rebounds 38 Stetson 3/20/14	Most Offensive Rebounds	21	Stetson	3/20/14
	Fewest Offensive Rebounds	8	FIU	3/18/06
Fewest Defensive Rebounds 15+ vs. Charlotte 3/24/90	Most Defensive Rebounds	38	Stetson	3/20/14
	Fewest Defensive Rehounds	15+	vs. Charlotte	3/24/90

+ - Miami had one team rebound in the game not designated as offensive or defensive in the official statistics

 $\Box$ 

# **WNIT - TEAM RECORDS**

Assists			
Category	Ast	Opponent	Date
Most Assists	21	North Carolina	3/25/10
Fewest Assists	6	at Providence	3/28/10
Blocked Shots			
	DI		
Category	Blk	Opponent	Date
Most Blocked Shots	9	at Houston	3/16/02
Fewest Blocked Shots	0	at Michigan	3/31/10
		at Providence	3/28/10
Steals			
Category	Stl	Opponent	Date
Most Steals	15	FIU	3/18/06
Fewest Steals	3	vs. Illinois State	3/22/90
Turnovers			
Category	ТО	Opponent	Date
Most Turnovers	23	at Virginia	3/22/06
Fewest Turnovers	8	vs. Illinois State	3/22/90
Personal Fouls			
Category	PF	Opponent	Date
Most Personal Fouls	21	Stetson	3/20/14
WUST FEISUNAI FOUIS	21		
		at Virginia	3/22/06
Fewest Personal Fouls	12	vs. Illinois State	3/22/90

# WNIT - INDIVIDUAL RECORDS

# SCORING

# WNIT SINGLE-GAME SCORING

Name		Opponent (date)	Pts
1.	Frances Savage	vs. Charlotte (3/24/90)	36
2.	Shenise Johnson	at Providence (3/28/10)	33
3.	Tamara James	FIU (3/18/06)	32
4.	Tamara James	at Virginia (3/22/06)	31
5.	Elaine Harlow	vs. Illinois State (3/22/90)	27

### FIELD GOALS

### WNIT SINGLE-GAME FIELD GOALS MADE

Name		Opponent (date)	FGM
1.	Frances Savage	vs. Charlotte (3/24/90)	14
2.	Shenise Johnson	at Providence (3/28/10)	11
	Kym Hope	at Rice (3/12/99)	11
	Frances Savage	vs. Kentucky (3/23/90)	11
5.	Tamara James	at Virginia (3/22/06)	10
	Elaine Harlow	vs. Illinois State (3/22/90)	10
	Frances Savage	vs. Illinois State (3/22/90)	10

#### WNIT SINGLE-GAME FIELD GOAL ATTEMPTS

Name		Opponent (date)	FGA
1.	Chanivia Broussard	at Houston (3/16/02)	23
2.	Tamara James	FIU (3/18/06)	22
	Frances Savage	vs. Kentucky (3/23/90)	22
4.	Tamara James	at Virginia (3/22/06)	21
	Frances Savage	vs. Charlotte (3/24/90)	21
	Frances Savage	vs. Illinois State (3/22/90)	21

#### WNIT SINGLE-GAME FIELD GOAL PCT. (10 FGA MIN.)

Name		FG	FGA	Pct	Opponent (date)
1.	Shenise Johnson	n 11	14	.786	at Providence (3/28/10)
2.	Cassaundra Wime	es 7	10	.700	at Rice (3/12/99)
3.	Frances Savage	e 14	21	.667	vs. Charlotte (3/24/90)
4.	Martha Bodley	8	12	.667	at Houston (3/16/02)
5.	Kym Hope	11	17	.647	at Rice (3/12/99)

# **3-POINT FIELD GOALS**

#### WNIT SINGLE-GAME 3-POINT FG MADE

Name		Opponent (date)	3PM
1	Riquna Williams	at Michigan (3/31/10)	7
2.	Krystal Saunders	Stetson (3/20/14)	5
	Riquna Williams	North Carolina A&T (3/25/10)	5
4.	Shenise Johnson	at Providence (3/28/10	4
	Riquna Williams	at Providence (3/28/10	4
	Tamara James	FIU (3/18/06)	4
	Melissa Knight	FIU (3/18/06)	4
	Sheila James	at Houston (3/16/02)	4

#### WNIT SINGLE-GAME 3-POINT FG ATTEMPTS

Na	me	Opponent (date)	3PA
1.	Riquna Williams	at Michigan (3/31/10)	15
2.	Krystal Saunders	Stetson (3/20/14)	13
3.	Elaine Harlow	vs. Kentucky (3/23/90)	10
4.	Tamara James	FIU (3/18/06)	9
	Sheila James	at Houston (3/16/02)	9
	Elaine Harlow	vs. Illinois State (3/22/90)	9

#### WNIT SINGLE-GAME 3-POINT FG PCT. (2 3PM MIN.)

Name 3PM 3PA Pct Opponent (date)

1.	Shenise Johnson	4	4	1.000	at Providence (3/28/10)
2.	Katie Hayek	2	2	1.000	FIU (3/18/06)
3.	Melissa Knight	4	5	.800	FIU (3/18/06)

4.	Shenise Johnson	3	5	.600	at Michigan (3/31/10)
	Melissa Knight	3	5	.600	at Virginia (3/22/06)
	Cassaundra Wimes	3	5	.600	at Rice (3/12/99)

# **FREE THROWS**

#### WNIT SINGLE-GAME FREE THROWS MADE

Name	Opponent (date)	FTM
1. Tamara James	FIU (3/18/06)	14
2. Tamara James	at Virginia (3/22/06)	10
3. Jeannie Hebert	vs. Charlotte (3/24/90)	8
4. Shenise Johnson	at Providence (3/28/10)	7
5. Charmaine Clark	Florida (3/21/10)	6

#### WNIT SINGLE-GAME FREE THROW ATTEMPTS

Na	me	Opponent (date)	FTA
1.	Tamara James	FIU (3/18/06)	16
2.	Tamara James	at Virginia (3/22/06)	14
3.	Jeannie Hebert	vs. Charlotte (3/24/90)	13
4.	Shenise Johnson	at Providence (3/28/10)	8
	Shenise Johnson	North Carolina A&T (3/25/10)	8
	Charmaine Clark	Florida (3/21/10)	8

#### WNIT SINGLE-GAME FREE-THROW PCT. (5 FTA MIN.)

Na	me F	ТМ	FTA	Pct	Opponent (date)
1.	Renee Taylor	5	5	1.000	FIU (3/18/06)
2.	Tamara James	14	16	.875	FIU (3/18/06)
3.	Shenise Johnson	n 7	8	.875 at P	rovidence (3/28/10)
4.	Adrienne Motley	5	6	.833	Stetson (3/20/14)
	Diane Barnes	5	6	.833 at P	rovidence (3/28/10)
	Frances Savage	5	6	.833 vs.	Charlotte (3/24/90)
	Frances Savage	5	6	.833 vs.	Illinois St. (3/22/90)

# REBOUNDS

#### WNIT SINGLE-GAME REBOUNDS

Name		Opponent (date)	Reb
1	Keyona Hayes	Stetson (3/20/14)	15
2.	Frances Savage	vs. Kentucky (3/23/90)	12
3.	Diane Barnes	FGCU (3/18/10)	11
	Frances Savage	vs. Charlotte (3/24/90)	11
	Frances Savage	vs. Illinois State (3/22/90)	11

#### WNIT SINGLE-GAME OFFENSIVE REBOUNDS

Name		Opponent (date)	Reb	
1.	Frances Savage	vs. Charlotte (3/24/90)	8	
2.	Martha Bodley	at Houston (3/16/02)	6	
	Frances Savage	vs. Kentucky (3/23/90)	6	
4.	Keyona Hayes	Stetson (3/20/14)	5	
	Morgan Stroman	at Michigan (3/31/10)	5	
	Shenise Johnson	Florida (3/21/10)	5	
	Tamara James	at Virginia (3/22/06)	5	
	Frances Savage	vs. Illinois State (3/22/90)	5	

#### WNIT SINGLE-GAME DEFENSIVE REBOUNDS

Name		Opponent (date)	Reb
1.	Keyona Hayes	Stetson (3/20/14)	10
2.	Charmaine Clark	at Michigan (3/31/10)	8
	Diane Barnes	FGCU (3/18/10)	8
	Tamara James	FIU (3/18/06)	8
	Martha Bodley	at Georgia Tech (3/13/02)	8

# **WNIT - INDIVIDUAL RECORDS**

# ASSISTS

# WNIT SINGLE-GAME ASSISTS

Name		Opponent (date)	Ast
1.	Renee Taylor	FIU (3/18/06)	10
2.	Shenise Johnson	Florida (3/21/10)	8
	Renee Taylor	at Virginia (3/22/06)	8
4.	Shenise Johnson	at Michigan (3/31/10)	7
	Charmaine Clark	North Carolina A&T (3/25/10)	7
	Shenise Johnson	FGCU (3/18/10)	7
	Elaine Harlow	vs. Charlotte (3/24/90)	7

### STEALS

### WNIT SINGLE-GAME STEALS

Name		Opponent (date)	Stl
1.	Tamara James	FIU (3/18/06)	5
2.	Shenise Johnson	at Michigan (3/31/10)	4
	Morgan Stroman	North Carolina A&T (3/25/10)	4
	Melissa Knight	FIU (3/18/06)	4
	Renee Taylor	FIU (3/18/06)	4
	Meghan Saake	at Georgia Tech (3/13/02)	4
	Elaine Harlow	vs. Charlotte (3/24/90)	4
	Lisa Jones	vs. Charlotte (3/24/90)	4
	Nanci Clayton	vs. Kentucky (3/23/90)	4

# **BLOCKED SHOTS**

### WNIT SINGLE-GAME BLOCKED SHOTS

Name		Opponent (date)	Blk
1.	Jassany Williams	Stetson (3/20/14)	3
	Martha Bodley	at Houston (3/16/02)	3
	Chanivia Broussard	at Houston (3/16/02)	3
	Kym Hope	at Rice (3/12/99)	3
5.	Sylvia Bullock	North Carolina A&T (3/25/10)	2
	Diane Barnes	FGCU (3/18/10)	2
	Meghan Saake	at Houston (3/16/02)	2
	Belinda Kunczt	vs. Kentucky (3/23/90)	2
	Frances Savage	vs. Kentucky (3/23/90)	2

# **ACC TOURNAMENT - TEAM RECORDS**

# Margin of Victory

warym of victory			
Category	Points	Opponent	Date
Largest Margin of Victory	22	vs. Pittsburgh (UM, 77-55)	3/3/16
Largest Margin of Defeat	27	vs. Georgia Tech (GT, 76-49)	3/6/08
Points			
Category	Points	Opponent	Date
Most Points	93	vs. NC State	3/4/11
Fewest Points	45	vs. Virginia Tech	3/7/13
Most Points Allowed	92	vs. Syracuse	3/8/19
Fewest Points Allowed	39	vs. Virginia Tech	3/7/13
Most Points in a Loss	85	vs. Syracuse	3/8/19
Most Points Combined	178	vs. NC State (UM, 93-85)	3/4/11
Points in a Quarter^			
Category	Points	Opponent	Date
Most Points in a Quarter	28	vs. Georgia Tech (2nd)	3/2/17
Fewest Points in a Quarter	8	vs. Florida State (4th)	3/3/17
Most Points Allowed in a Quarter	31	vs. Syracuse (2nd)	3/8/19
Fewest Points Allowed in a Quarter	8	vs. Georgia Tech (1st)	3/2/17
		vs. Florida State (3rd)	3/4/16
Most Points Combined in a Quarter	48	vs. Syracuse (SU, 25-23, 4th)	3/8/19
Fewest Points Combined in a Quarter	19	vs. Duke (DU, 10-9, 1st)	3/4/17
Largest Positive Margin in a Quarter	+11	vs. Georgia Tech (UM, 28-17, 2nd)	3/2/17
- 0		vs. Georgia Tech (UM, 19-8, 1st)	3/2/17
		vs. Florida State (UM, 22-11, 4th)	3/4/16
		vs. Pittsburgh (UM, 20-9, 2nd)	3/3/16
Largest Negative Margin in a Quarter	-15	vs. Syracuse (SU, 31-16, 2nd)	3/8/19
5 5 0			

^ - NCAA switched to the quarter system in advance of the 2015-16 season

#### **Field Goals** Category FG Opponent Date vs. NC State Most Field Goal Attempts 70 3/4/11 Fewest Field Goal Attempts 49 vs. Virginia Tech 3/7/13 vs. Georgia Tech 3/1/07 vs. Georgia Tech 3/4/05 Most Field Goals Made 37 vs. Georgia Tech 3/2/17 Fewest Field Goals Made 14 vs. Virginia Tech 3/7/13 Highest Field Goal Percentage .638 (37-58) vs. Georgia Tech 3/2/17 Lowest Field Goal Percentage .286 (14-49) vs. Virginia Tech 3/7/13 **3-Point Field Goals** Category 3FG Opponent Date Most 3-Point Attempts 25 vs. Clemson 3/4/20 vs. North Carolina 3/5/11 Fewest 3-Point Attempts 6 vs. Georgia Tech 3/2/17 Most 3-Pointers Made 9 vs. Georgia Tech 3/2/06 Fewest 3-Pointers Made vs. Virginia Tech 3/7/13 1 3/3/17 vs. Florida State .533 (8-15) Highest 3-Point Percentage vs. Florida State 3/4/16 Lowest 3-Point Percentage vs. Florida State 3/3/17 .091 (1-11) Free Throws Date Category FT Opponent Most Free Throw Attempts 28 vs. NC State 3/4/11 Fewest Free Throw Attempts 5 vs. Georgia Tech 3/1/07 Most Free Throws Made 19 vs. NC State 3/4/11 Fewest Free Throws Made 4 vs. Georgia Tech 3/1/07 Highest Free-Throw Percentage .889 (8-9) vs. Notre Dame 3/5/16 3/3/16 Lowest Free-Throw Percentage .417 (5-12) vs. Pittsburgh

# **ACC TOURNAMENT - TEAM RECORDS**

Category         Reb         Opponent         Date           Most Rebounds         48         vs. Florida State         3/8/13           Fewest Rebounds         20         vs. Georgia Tech         3/1/07           Most Offensive Rebounds         18         vs. Boston College         3/5/09           Fewest Rebounds         5         vs. Pittsburgh         3/3/16           Most Defensive Rebounds         34         vs. Florida State         3/1/17           Most Defensive Rebounds         14         vs. Boston College         3/5/09           Assists         21         vs. Florida State         3/7/13           Fewest Assists         21         vs. Notre Dame         3/6/15           Most Assists         21         vs. Notre Dame         3/6/15           vs. Virginia Tech         3/7/13         vs. Wirginia Tech         3/7/13           vs. Wake Forest (OT)         3/4/16         5         vs. Virginia Tech         3/7/13           Vs. Boston College         3/5/09         vs. Wake Forest (OT)         3/4/16           Fewest Assists         1         vs. Boston College         3/6/15           Vs. Rocked Shots         1         vs. Boston College         3/2/06           vs. Notre Dame <t< th=""><th>Rebounds</th><th></th><th></th><th></th></t<>	Rebounds			
Fewest Rebounds     20     vs. Georgia Tech     3/1/07       Most Offensive Rebounds     18     vs. Boston College     3/5/09       Fewest Offensive Rebounds     5     vs. Pittsburgh     3/3/16       vs. Georgia Tech     3/1/07       Most Defensive Rebounds     34     vs. Florida State     3/1/07       Most Defensive Rebounds     14     vs. Boston College     3/5/09       Assists     21     vs. Florida State     3/3/16       Category     Ast     Opponent     Date       Most Assists     21     vs. Pittsburgh     3/3/16       Fewest Assists     6     vs. Notre Dame     3/6/15       vs. Virginia Tech     3/7/13     vs. Wake Forest (OT)     3/4/10       Blocked Shots     7     vs. Florida State     3/4/16       Fewest Blocked Shots     1     vs. Boston College     3/5/09       vs. Georgia Tech     3/2/06     ys. North Carolina     3/3/05       Steals     2     0     ys. Florida State     3/4/16       Fewest Blocked Shots     1     vs. Boston College     3/5/09       vs. Georgia Tech     3/2/06     ys. North Carolina     3/3/05       Steals     0     vs. Florida State     3/4/16       Fewest Blocked Shots     1     vs. Florid	Category	Reb	Opponent	Date
Most Offensive Rebounds     18     vs. Boston College     3/5/09       Fewest Offensive Rebounds     5     vs. Pittsburgh     3/3/16       Most Defensive Rebounds     34     vs. Florida State     3/1/107       Most Defensive Rebounds     14     vs Boston College     3/5/09       Assists       Category     Ast     Opponent     Date       Most Assists     21     vs. Pittsburgh     3/3/16       Fewest Assists     6     vs. Notre Dame     3/6/15       Vest Virginia Tech     3/1/10     3/4/10     3/4/10       Blocked Shots     7     vs. Florida State     3/4/10       Category     Blk     Opponent     Date       Most Blocked Shots     7     vs. Florida State     3/4/16       Fewest Blocked Shots     1     vs. Boston College     3/5/09       vs. Rorida State     3/4/16     3/2/06     vs. North Carolina     3/3/05       Steals     0     vs. Florida State     3/4/16     state       Fewest Steals     0     vs. Florida State     3/4/16       Fewest Steals     0     vs. Florida State     3/4/16       Fewest Steals     0     vs. Florida State     3/4/16       Fewest Steals     0     vs. Florida State     3/4/16 </td <td>Most Rebounds</td> <td>48</td> <td>vs. Florida State</td> <td>3/8/13</td>	Most Rebounds	48	vs. Florida State	3/8/13
Fewest Offensive Rebounds     5     vs. Pittsburgh     3/3/16       Most Defensive Rebounds     34     vs. Florida State     3/1/07       Most Defensive Rebounds     14     vs. Boston College     3/5/09       Assists     14     vs. Boston College     3/3/16       Category     Ast     Opponent     Date       Most Assists     21     vs. Pittsburgh     3/3/16       Fewest Assists     6     vs. Notre Dame     3/6/15       vs. Virginia Tech     3/7/13     vs. Wake Forest (OT)     3/4/10       Blocked Shots     6     vs. Notre Dame     3/6/15       Category     Bik     Opponent     Date       Most Blocked Shots     7     vs. Florida State     3/4/16       Fewest Blocked Shots     7     vs. Florida State     3/4/16       Fewest Blocked Shots     1     vs. Boston College     3/5/09       vs. Georgia Tech     3/2/06     vs. North Carolina     3/3/05       Steals     26     vs. Florida State     3/4/16       Fewest Steals     0     vs. Syracuse     3/8/19       Turnovers     23     vs. Florida State     3/6/14       Most Turnovers     23     vs. Florida State     3/6/15       Versenal Fouls     23     vs. Roida State	Fewest Rebounds	20	vs. Georgia Tech	3/1/07
West Defensive Rebounds     34     vs. Georgia Tech     3/1/07       Most Defensive Rebounds     14     vs. Florida State     3/7/13       Fewest Defensive Rebounds     14     vs. Boston College     3/5/09       Assists     2     vs. Pittsburgh     3/3/16       Category     Ast     Opponent     Date       Most Assists     21     vs. Pittsburgh     3/3/16       Fewest Assists     6     vs. Notre Dame     3/6/15       vs. Virginia Tech     3/7/13     vs. Wake Forest (OT)     3/4/10       Blocked Shots     7     vs. Florida State     3/4/16       Fewest Blocked Shots     7     vs. Florida State     3/2/06       vs. Georgia Tech     3/2/06     vs. Georgia Tech     3/2/06       vs. Rotro Dame     3/3/05     Vs. Georgia Tech     3/2/06       Vs. North Carolina     3/3/05     Vs. North Carolina     3/3/05       Steals     0     vs. Syracuse     3/8/19       Turnovers     26     vs. Florida State     3/8/19       Turnovers     23     vs. Florida State     3/8/13       Fewest Turnovers     9     vs. Florida State     3/8/13       Fewest Turnovers     9     vs. Florida State     3/8/13       Fewest Turnovers     9     vs.	Most Offensive Rebounds	18	vs. Boston College	3/5/09
Most Defensive Rebounds     34     vs. Florida State     3/7/13       Fewest Defensive Rebounds     14     vs Boston College     3/5/09       Assists     Category     Ast     Opponent     Date       Most Assists     21     vs. Pittsburgh     3/3/16       Fewest Assists     6     vs. Notre Dame     3/6/15       vs. Virginia Tech     3/7/13     vs. Virginia Tech     3/7/13       vs. Wake Forest (OT)     3/4/10     3/4/10     Vs. Wake Forest (OT)       Blocked Shots     7     vs. Florida State     3/4/16       Fewest Blocked Shots     7     vs. Boston College     3/5/09       vs. Georgia Tech     3/2/06     3/2/06     vs. North Carolina     3/3/05       Steals     26     vs. Florida State     3/4/16       Fewest Steals     0     vs. Syracuse     3/8/19       Turnovers     23     vs. Florida State     3/6/14       Vs. Florida State     3/6/14     vs. Silo114     3/8/13       Fewest Turnovers     9     vs. Notre Dame     3/6/15       Personal Fouls     25     vs. Georgia Tech     3/2/06	Fewest Offensive Rebounds	5	vs. Pittsburgh	3/3/16
Fewest Defensive Rebounds     14     vs Boston College     3/5/09       Assists     Category     Ast     Opponent     Date       Most Assists     21     vs. Pittsburgh     3/3/16       Fewest Assists     6     vs. Notre Dame     3/6/15       vs. Virginia Tech     3/7/13     vs. Virginia Tech     3/4/10       Blocked Shots     7     vs. Florida State     3/4/16       Fewest Blocked Shots     7     vs. Florida State     3/4/16       Fewest Blocked Shots     1     vs. Boston College     3/5/09       Wost Blocked Shots     1     vs. Boston College     3/5/09       Vis. Blocked Shots     1     vs. Boston College     3/3/05       Steals     1     vs. Boston College     3/3/05       Steals     0     vs. Boston College     3/3/16       Fewest Blocked Shots     1     vs. Boston College     3/3/16       Fewest Blocked Shots     1     vs. Boston College     3/3/16       Steals     0     vs. Boston College     3/3/16       Category     Stil     Opponent     Date       Most Steals     0     vs. Florida State     3/4/16       Fewest Steals     0     vs. Syracuse     3/8/19       Turnovers     23     vs. Florida State			vs. Georgia Tech	3/1/07
Assists       Opponent       Date         Most Assists       21       vs. Pittsburgh       3/3/16         Fewest Assists       6       vs. Notre Dame       3/6/15         Vis Assists       6       vs. Notre Dame       3/6/15         Vis Assists       6       vs. Notre Dame       3/6/15         Vis Virginia Tech       3/7/13       vs. Wake Forest (OT)       3/4/10         Blik       Opponent       Date         Most Blocked Shots       7       vs. Florida State       3/4/16         Fewest Blocked Shots       1       vs. Boston College       3/5/09         vs. Boston College       3/3/05       3/3/05       3/3/05         Steals         Category       St       Opponent       Date         Most Steals       26       vs. Florida State       3/4/16         Fewest Steals       0       vs. Syracuse       3/8/19         Turnovers       23       vs. Florida State       3/6/14         vs. Florida State       3/6/14       vs. Florida State       3/6/14         vs. Florida State       3/6/15       3/6/15       3/6/15         Personal Fouls         Category       PF       Oppone	Most Defensive Rebounds	34	vs. Florida State	3/7/13
CategoryAstOpponentDateMost Assists21vs. Pittsburgh3/3/16Fewest Assists6vs. Notre Dame3/6/15vs. Virginia Tech3/7/13vs. Virginia Tech3/7/13vs. Wake Forest (OT)3/4/103/4/10Blocked ShotsCategoryBlkOpponentDateMost Blocked Shots7vs. Florida State3/2/06Fewest Blocked Shots1vs. Boston College3/5/09vs. Boston College3/2/06vs. North Carolina3/3/05StealsCategoryStiOpponentDateMost Steals26vs. Florida State3/4/16Fewest Steals0vs. Syracuse3/8/19TurnoversCategoryTOOpponentDateMost Turnovers23vs. Florida State3/6/14vs. Florida State3/8/137vs. Florida StateCategoryTOOpponentDateMost Turnovers9vs. Notre Dame3/6/15Personal Fouls23vs. Florida State3/8/13Fewest Turnovers9vs. Notre Dame3/6/15Personal Fouls25vs. Georgia Tech3/2/06	Fewest Defensive Rebounds	14	vs Boston College	3/5/09
Most Assists21vs. Pittsburgh3/3/16Fewest Assists6vs. Notre Dame3/6/15vs. Virginia Tech3/7/13vs. Virginia Tech3/7/13vs. Wake Forest (OT)3/4/103/4/10Blocked ShotsCategoryBlkOpponentDateMost Blocked Shots7vs. Florida State3/6/15Fewest Blocked Shots1vs. Boston College3/2/06vs. Boston College3/2/06vs. North Carolina3/3/05StealsCategoryStiOpponentDateMost Steals26vs. Florida State3/4/16Fewest Steals0vs. Syracuse3/8/19TurnoversCategoryTOOpponentDateMost Turnovers23vs. Florida State3/6/14vs. Florida State3/8/13state3/6/15Personal Fouls25vs. Georgia Tech3/2/06	Assists			
Fewest Assists6vs. Notre Dame3/6/15Blocked Shots6vs. Virginia Tech3/7/13CategoryBlkOpponentDateMost Blocked Shots7vs. Florida State3/4/16Fewest Blocked Shots1vs. Boston College3/5/09vs. Georgia Tech3/2/063/3/05StealsCategoryStlOpponentDateMost Steals26vs. Florida State3/4/16Fewest Steals0vs. Secretare3/3/05StealsCategoryStlOpponentDateMost Steals26vs. Florida State3/4/16Fewest Steals0vs. Syracuse3/8/19Turnovers23vs. Florida State3/6/14Most Turnovers23vs. Florida State3/6/14vs. Florida State3/6/14vs. Florida State3/6/15Personal Fouls25vs. Georgia Tech3/2/06	Category	Ast	Opponent	Date
vs. Virginia Tech 3/7/13 vs. Wake Forest (OT) 3/4/10 Blocked Shots Category Blk Opponent Date Most Blocked Shots 7 vs. Florida State 3/4/16 Fewest Blocked Shots 1 vs. Boston College 3/5/09 vs. Georgia Tech 3/2/06 vs. North Carolina 3/3/05 Steals Category Stl Opponent Date Most Steals 26 vs. Florida State 3/4/16 Fewest Steals 0 vs. Syracuse 3/8/19 Turnovers Category TO Opponent Date Most Turnovers 23 vs. Florida State 3/6/14 vs. Florida State 3/6/14 vs. Florida State 3/8/13 Fewest Turnovers 9 vs. Notre Dame 3/6/15 Personal Fouls Category PF Opponent Date Most Personal Fouls 25 vs. Georgia Tech 3/2/06	Most Assists	21	vs. Pittsburgh	3/3/16
vs. Wake Forest (OT)3/4/10Blocked ShotsCategoryBlkOpponentDateMost Blocked Shots7vs. Florida State3/4/16Fewest Blocked Shots1vs. Boston College3/5/09vs. Georgia Tech3/2/06vs. North Carolina3/3/05StealsCategoryStiOpponentDateMost Steals26vs. Florida State3/4/16Fewest Steals0vs. Syracuse3/8/19TurnoversCategoryTOOpponentDateMost Turnovers23vs. Florida State3/6/14vs. Florida State3/6/14vs. Florida State3/8/13Fewest Turnovers9vs. Notre Dame3/6/15Personal FoulsCategoryPFOpponentDateMost Personal Fouls25vs. Georgia Tech3/2/06	Fewest Assists	6	vs. Notre Dame	3/6/15
Blocked Shots     Blk     Opponent     Date       Most Blocked Shots     7     vs. Florida State     3/4/16       Fewest Blocked Shots     1     vs. Boston College     3/5/09       vs. Georgia Tech     3/2/06     vs. North Carolina     3/3/05       Steals       Category     Stl     Opponent     Date       Most Steals     26     vs. Florida State     3/4/16       Fewest Steals     0     vs. Seorgia Tech     3/3/05       Steals       Category     Sti     Opponent     Date       Most Steals     26     vs. Florida State     3/4/16       Fewest Steals     0     vs. Syracuse     3/8/19       Turnovers       Category     TO     Opponent     Date       Most Turnovers     23     vs. Florida State     3/6/14       vs. Florida State     3/8/13     5/13     5/13       Fewest Turnovers     9     vs. Notre Dame     3/6/15       Personal Fouls       Category     PF     Opponent     Date       Most Personal Fouls     25     vs. Georgia Tech     3/2/06			vs. Virginia Tech	3/7/13
Category     Bik     Opponent     Date       Most Blocked Shots     7     vs. Florida State     3/4/16       Fewest Blocked Shots     1     vs. Boston College     3/5/09       vs. Georgia Tech     3/2/06       vs. North Carolina     3/3/05       Steals       Category     Stl     Opponent     Date       Most Steals     26     vs. Florida State     3/4/16       Fewest Steals     0     vs. Syracuse     3/8/19       Turnovers       Category     TO     Opponent     Date       Most Turnovers     23     vs. Florida State     3/6/14       vs. Florida State     3/8/13     3/8/13     3/6/15       Personal Fouls       Category     PF     Opponent     Date       Most Turnovers     23     vs. Florida State     3/6/14       vs. Florida State     3/8/13     3/6/15       Personal Fouls     25     vs. Georgia Tech     3/2/06			vs. Wake Forest (OT)	3/4/10
Most Blocked Shots     7     vs. Florida State     3/4/16       Fewest Blocked Shots     1     vs. Boston College     3/5/09       vs. Georgia Tech     3/2/06       vs. North Carolina     3/3/05         Steals     Dete       Category     Stl     Opponent       Most Steals     26     vs. Florida State     3/4/16       Fewest Steals     0     vs. Florida State     3/4/16       Fewest Steals     0     vs. Florida State     3/8/19       Turnovers     23     vs. Florida State     3/6/14       Most Turnovers     23     vs. Florida State     3/6/14       Fewest Turnovers     9     vs. Notre Dame     3/6/15       Personal Fouls     Category     PF     Opponent     Date       Most Personal Fouls     25     vs. Georgia Tech     3/2/06	Blocked Shots			
Fewest Blocked Shots1vs. Boston College vs. Georgia Tech vs. North Carolina3/5/09 3/2/06 3/3/05StealsCategoryStlOpponentDateMost Steals26vs. Florida State3/4/16Fewest Steals0vs. Syracuse3/8/19Turnovers CategoryCategoryTOOpponentDateMost Turnovers23vs. Florida State3/6/14Most Turnovers23vs. Florida State3/8/13Fewest Turnovers9vs. Notre Dame3/6/15Personal FoulsCategoryPFOpponentDateMost Personal Fouls25vs. Georgia Tech3/2/06	Category	Blk	Opponent	Date
Steals     3/2/06       Category     St       Opponent     Date       Most Steals     26       Vs. Sergia Tech     3/3/05       Steals     0       Fewest Steals     0       Vs. Syracuse     3/8/19       Turnovers     3/8/19       Category     TO       Most Turnovers     23       Vs. Florida State     3/6/14       vs. Florida State     3/8/13       Fewest Turnovers     9       Vs. Notre Dame     3/6/15       Personal Fouls     25       Category     PF       Opponent     Date	Most Blocked Shots	7	vs. Florida State	3/4/16
vs. North Carolina 3/3/05           Steals         Date           Category         Sti         Opponent         Date           Most Steals         26         vs. Florida State         3/4/16           Fewest Steals         0         vs. Syracuse         3/8/19           Turnovers         Category         TO         Opponent         Date           Most Turnovers         23         vs. Florida State         3/6/14           Fewest Turnovers         9         vs. Notre Dame         3/6/15           Personal Fouls         Category         PF         Opponent         Date           Most Personal Fouls         25         vs. Georgia Tech         3/2/06	Fewest Blocked Shots	1	vs. Boston College	3/5/09
Steals     Date       Category     St     Opponent     Date       Most Steals     26     vs. Florida State     3/4/16       Fewest Steals     0     vs. Syracuse     3/8/19       Turnovers     Category     TO     Opponent     Date       Most Turnovers     23     vs. Florida State     3/6/14       vs. Florida State     3/8/13     3/8/13       Fewest Turnovers     9     vs. Notre Dame     3/6/15       Personal Fouls       Category     PF     Opponent     Date       Most Personal Fouls     25     vs. Georgia Tech     3/2/06			vs. Georgia Tech	3/2/06
Category     Stl     Opponent     Date       Most Steals     26     vs. Florida State     3/4/16       Fewest Steals     0     vs. Syracuse     3/8/19       Turnovers     Category     TO     Opponent     Date       Most Turnovers     23     vs. Florida State     3/6/14       Vost Turnovers     23     vs. Florida State     3/6/14       Fewest Turnovers     9     vs. Notre Dame     3/6/15       Personal Fouls       Category     PF     Opponent     Date       Most Personal Fouls     25     vs. Georgia Tech     3/2/06			vs. North Carolina	3/3/05
Most Steals     26     vs. Florida State     3/4/16       Fewest Steals     0     vs. Syracuse     3/8/19       Turnovers     Category     TO     Opponent     Date       Most Turnovers     23     vs. Florida State     3/6/14       vs. Florida State     3/8/13     3/8/13       Fewest Turnovers     9     vs. Notre Dame     3/6/15       Personal Fouls       Category     PF     Opponent     Date       Most Personal Fouls     25     vs. Georgia Tech     3/2/06	Steals			
Fewest Steals     0     vs. Syracuse     3/8/19       Turnovers       Category     TO     Opponent     Date       Most Turnovers     23     vs. Florida State     3/6/14       vs. Florida State     3/8/13     3/8/13       Fewest Turnovers     9     vs. Notre Dame     3/6/15       Personal Fouls       Category     PF     Opponent     Date       Most Personal Fouls     25     vs. Georgia Tech     3/2/06	Category	Stl	Opponent	Date
Turnovers     Date       Category     TO       Most Turnovers     23       vs. Florida State     3/6/14       vs. Florida State     3/8/13       Fewest Turnovers     9     vs. Notre Dame       76     Opponent     23/6/15       Personal Fouls     25     vs. Georgia Tech       25     vs. Georgia Tech     3/2/06	Most Steals	26	vs. Florida State	3/4/16
Category         TO         Opponent         Date           Most Turnovers         23         vs. Florida State         3/6/14           vs. Florida State         3/8/13         3/8/13           Fewest Turnovers         9         vs. Notre Dame         3/6/15           Personal Fouls         Category         PF         Opponent         Date           Most Personal Fouls         25         vs. Georgia Tech         3/2/06	Fewest Steals	0	vs. Syracuse	3/8/19
Most Turnovers     23     vs. Florida State     3/6/14       vs. Florida State     3/8/13       Fewest Turnovers     9     vs. Notre Dame     3/6/15       Personal Fouls       Category     PF     Opponent     Date       Most Personal Fouls     25     vs. Georgia Tech     3/2/06	Turnovers			
vs. Florida State 3/8/13 Fewest Turnovers 9 vs. Notre Dame 3/6/15 Personal Fouls Category PF Opponent Date Most Personal Fouls 25 vs. Georgia Tech 3/2/06	Category	ТО	Opponent	Date
Fewest Turnovers     9     vs. Notre Dame     3/6/15       Personal Fouls     Zategory     PF     Opponent     Date       Most Personal Fouls     25     vs. Georgia Tech     3/2/06	Most Turnovers	23	vs. Florida State	3/6/14
Personal Fouls         Date           Category         PF         Opponent         Date           Most Personal Fouls         25         vs. Georgia Tech         3/2/06			vs. Florida State	3/8/13
Category         PF         Opponent         Date           Most Personal Fouls         25         vs. Georgia Tech         3/2/06	Fewest Turnovers	9	vs. Notre Dame	3/6/15
Most Personal Fouls 25 vs. Georgia Tech 3/2/06	Personal Fouls			
	Category	PF	Opponent	Date
	Most Personal Fouls	25	vs. Georgia Tech	3/2/06
	Fewest Personal Fouls	8	vs. Boston College	3/5/09

# ACC TOURNAMENT - INDIVIDUAL RECORDS

# SCORING

Α	CC TOURN. SINGLI	E-GAME SCORING		
Ν	Name Opponent (date)			
1	Riquna Williams	vs. Wake Forest (3/4/10)	28	
2	Beatrice Mompremier	vs. Syracuse (3/8/19)	27	
3	Emese Hof	vs. Syracuse (3/8/19)	25	
	Shenise Johnson	vs. NC State (3/4/11)	25	
	Jessica Thomas	vs. Notre Dame (3/6/15)	24	
6	Beatrice Mompremier	vs. Clemson (3/4/20)	23	
7	Riguna Williams	vs. Wake Forest (3/2/12)	22	
	Riguna Williams	vs. NC State (3/4/11)	22	

# **FIELD GOALS**

#### ACC TOURN. SINGLE-GAME FIELD GOALS MADE

Nai	ne	Opponent (date)	FGM
1.	Beatrice Mompremier	vs. Syracuse (3/8/19)	11
2.	Emese Hof	vs. Syracuse (3/8/19)	10
	Shenise Johnson	vs. NC State (3/4/11)	10
	Riquna Williams	vs. Wake Forest (3/4/10)	10
5.	Beatrice Mompremier	vs. Clemson (3/4/20)	9
	Emese Hof	vs. Florida State (3/2/18)	9
	Keyona Hayes	vs. Pittsburgh (3/3/16)	9
	Jessica Thomas	vs. Notre Dame (3/6/15)	9
	Riguna Williams	vs. Wake Forest (3/2/12)	9

#### ACC TOURN. SINGLE-GAME FIELD GOAL ATTEMPTS

Name		Opponent (date)	FGA
1.	Riquna Williams	vs. Wake Forest (3/4/10)	25
2.	Riquna Williams	vs. North Carolina (3/5/11)	24
3.	Riguna Williams	vs. Wake Forest (3/2/12)	21
4.	Shenise Johnson	vs. North Carolina (3/4/11)	20
	Shenise Johnson	vs. NC State (3/4/11)	20

#### ACC TOURN. SINGLE-GAME FG PCT. (10 FGA MIN.)

Name	FG	FGA	Pct	Opponent (date)
1. Keyona Hayes	8	11	.727	vs. Georgia Tech (3/2/17)
2. Emese Hof	7	10	.700	vs. Florida St. (3/4/16)
3. Beatrice Mompremier	11	16	.688	vs. Syracuse (3/9/19)
4. Emese Hof	10	15	.667	vs. Syracuse (3/9/19)
5. Beatrice Mompremier	9	14	.643	vs. Clemson (3/4/20)
Jessica Thomas	9	14	.643	vs. Notre Dame (3/5/15)
<ol><li>Keyona Hayes</li></ol>	7	11	.636	vs. Duke (3/4/17)
Emese Hof	7	11	.636	vs. Georgia Tech (3/2/17)

Note: Keyona Hayes has the record for most field goals made without a miss (9-of-9, vs. Pittsburgh, 3/3/16)

# **3-POINT FIELD GOALS**

### ACC TOURN. SINGLE-GAME 3-POINT FG MADE

Name		Opponent (date)	3PM
1.	Jessica Thomas vs. Notre Dame (3/5/16)		5
	Jessica Thomas	vs. Florida State (3/4/16)	5
3.	Krystal Saunders	vs. Florida State (3/6/14)	4
	Riquna Williams	vs. Wake Forest (3/2/12)	4
	Riquna Williams	vs. North Carolina (3/5/11)	4
	Shenise Johnson	vs. NC State (3/4/11)	4

#### ACC TOURN. SINGLE-GAME 3-POINT FG ATTEMPTS

Name		Opponent (date)	3PA
1.	Riquna Williams	vs. North Carolina (3/5/11)	11
2.	Stefanie Yderstrom	vs. NC State (3/4/11)	10
3.	Kelsey Marshall	vs. Clemson (3/4/20)	9
	Jessica Thomas	vs. Notre Dame (3/5/16)	9

Stefanie Yderstrom	vs. Florida State (3/8/13)	9
Riquna Williams	vs. NC State (3/4/11)	9
Riquna Williams	vs. Wake Forest (3/4/10)	9

#### ACC TOURN. SINGLE-GAME 3-POINT FG PCT. (2 3PM MIN.)

Nai	me 3P	M	3PA	Pct	Opponent (date)
1.	Jessica Thomas	5	6	.833	vs. Florida State (3/4/16)
2.	Shenise Johnson	4	5	.800	vs. NC State (3/4/11)
3.	Maurita Reid	2	3	.667	vs. Georgia Tech (3/1/07)
4.	Jessica Thomas	3	5	.600	vs. Notre Dame (3/6/15)
	Necole Sterling	3	5	.600	vs. Virginia (3/5/15)

# **FREE THROWS**

#### ACC TOURN. SINGLE-GAME FREE THROWS MADE

Name		Opponent (date)	FTM
1.	Morgan Stroman	vs. Florida State (3/8/13)	8
	Fallon Phanord	vs. North Carolina (3/5/05)	8
3.	Keyanna Harris	vs. Wake Forest (3/1/18)	7
	Shawnice Wilson	vs. Virginia Tech (3/7/13)	7
	Riquna Williams	vs. NC State (3/4/11)	7

#### ACC TOURN. SINGLE-GAME FREE THROW ATTEMPTS

Name		Opponent (date)	FTA
1.	Beatrice Mompremier	vs. Clemson (3/4/20)	10
	Morgan Stroman	vs. Florida State (3/8/13)	10
	Riquna Williams	vs. NC State (3/4/11)	10
3.	Riquna Williams	vs. Wake Forest (3/4/10)	9
4.	Keyanna Harris	vs. Wake Forest (3/1/18)	8
	Morgan Stroman	vs. Virginia Tech (3/7/13)	8
	Shawnice Wilson	vs. Virginia Tech (3/7/13)	8
	Morgan Stroman	vs. NC State (3/4/11)	8
	Fallon Phanord	vs. North Carolina (3/5/05)	8

#### ACC TOURN. SINGLE-GAME FREE-THROW PCT. (5 FTA MIN.)

Na	me	FTM	FTA	Pct	Opponent (date)
1.	Fallon Phanord	8	8	1.000	vs. N. Carolina (3/5/05)
2.	Keyanna Harris	7	8	.875	vs. Wake Forest (3/1/18)
	Shawnice Wilso	n 7	8	.875	vs. Virginia Tech (3/7/13)
4.	Shenise Johnso	n 5	6	.833	vs. N. Carolina (3/5/05)
	Lamese James	5	6	.833	vs. Florida St. (3/5/09)

# REBOUNDS

#### ACC TOURN. SINGLE-GAME REBOUNDS

Name		Opponent (date)	Reb
1.	Shawnice Wilson	vs. Florida State (3/8/13)	18
2.	Shenise Johnson	vs. North Carolina (3/5/11)	14
	Tamara James	vs. North Carolina (3/5/05)	14
4.	Morgan Stroman	vs. Virginia Tech (3/7/13)	13
	Shawnice Wilson	vs. Wake Forest (3/2/12)	13
	Shenise Johnson	vs. NC State (3/4/11)	13

#### ACC TOURN. SINGLE-GAME OFFENSIVE REBOUNDS

Reb
6
6
5
5
5
5
5

# **ACC TOURNAMENT - INDIVIDUAL RECORDS**

ACC TOURN. SINGLE-GAME DEFENSIVE REBOUNDS

Name		Opponent (date)	Reb
1.	Shawnice Wilson	vs. Florida State (3/8/13)	13
2.	Morgan Stroman	vs. Virginia Tech (3/7/13)	12
3.	Tamara James	vs. North Carolina (3/5/05)	10
4.	Beatrice Mompremier	vs. Syracuse (3/9/19)	9
	Shenise Johnson	vs. North Carolina (3/5/11)	9
	Shenise Johnson	vs. NC State (3/4/11)	9

# ASSISTS

# ACC TOURN. SINGLE-GAME ASSISTS

Name		Opponent (date)	Ast
1.	Keyanna Harris	vs. Wake Forest (3/1/18)	8
2.	Mykea Gray	vs. Clemson (3/4/20)	6
	Michelle Woods	vs. Florida State (3/4/16)	6
	Shenise Johnson	vs. Wake Forest (3/2/12)	6
	Riquna Williams	vs. NC State (3/4/11)	6
	LaToya Cunningham	vs. Boston College (3/5/09)	6
	Yalonda McCormick	vs. North Carolina (3/5/05)	6

# STEALS

### ACC TOURN. SINGLE-GAME STEALS

Na	me	Opponent (date)	Stl
1.	Yalonda McCormick	vs. North Carolina (3/5/05)	6
2.	Erykah Davenport	vs. Wake Forest (3/1/18)	5
	Adrienne Motley	vs. Florida State (3/4/16)	5
	Morgan Stroman	vs. NC State (3/4/11)	5
	Renee Taylor	vs. Georgia Tech (3/2/06)	5
	Tamara James	vs. Georgia Tech (3/4/05)	5

# **BLOCKED SHOTS**

#### ACC TOURN. SINGLE-GAME BLOCKED SHOTS

Name		Opponent (date)	Blk
1.	Jassany Williams	vs. Virginia (3/5/15)	5
2.	Emese Hof	vs. Syracuse (3/9/19)	3
	Emese Hof	vs. Georgia Tech (3/2/17)	3
	Emese Hof	vs. Pittsburgh (3/3/16)	3
	Morgan Stroman	vs. Florida State (3/8/13)	3
	Sylvia Bullock	vs. Wake Forest (3/2/12)	3

# WATSCO CENTER RECORDS

Beginning Jan. 15, 2003, all home games played at BankUnited Center (name changed to Watsco Center prior to 2016-17)

### SINGLE-GAME INDIVIDUAL RECORDS

Category	Stat	Individual	Opponent	Date
Scoring	39	Tamara James	Fairfield	12/28/04
FGM	17	Tamara James	Fairfield	12/28/04
FGA	31	Riquna Williams	North Carolina	2/13/11
FG% (min. 10 attempts)	.857 (12-14)	Tamara James	NC A&T	12/28/05
3FGM	8	Riquna Williams	Maryland	1/12/12
3FGA	14	Riquna Williams	Maryland	1/12/12
3FG% (min. 5 made)	1.000 (6-6)	Laura Cornelius	NC State	12/30/15
FTM	14	Tamara James	FIU	3/18/06
FTA	16	Tamara James	FIU	3/18/06
FT% (min. 8 attempts)	1.000 (11-11)	Tamara James	FDU	12/2/05
Assists*	11	Albrey Grimsley	Florida State	1/24/08
Rebounds	22	Beatrice Mompremier	Arizona State	3/24/19
Steals	10	Maurita Reid	Wake Forest	2/8/07
Blocked Shots	9	Jassany Williams	Notre Dame	1/8/15

\* - recorded more than once with most recent listed

### SINGLE-GAME TEAM RECORDS

Category	Points	Opponent	Date
Scoring	07	Prairie View A&M	11/17/11
FGM	42	Prairie View A&M	11/17/11
FGA	86	Quinnipiac	12/28/09
FG%	.621 (41-66)	NC A&T	12/29/05
3FGM*	14	FIU	3/18/06
3FGA	35	North Carolina	2/21/08
3FG% (min. 5 made)	.769 (10-13)	Coppin State	1/2/05
FTM	34	Boston College	1/27/19
FTA	49	Boston College	1/27/19
FT% (min. 10 attempts)*	1.000 (12-12)	Jacksonville	11/13/07
Assists*	32	NC A&T	12/28/05
Rebounds	70	Quinnipiac	12/28/09
Steals	29	Prairie View A&M	11/17/11
Blocked Shots*	11	Brown	12/29/08
Points in a Quarter	33	Alabama	12/21/18
Fewest Points Allowed (Q)	0	UNC Asheville	12/20/19

\* - recorded more than once with most recent listed

 $\square$ 

# **MISCELLANEOUS RECORDS**

# WATSCO CENTER ATTENDANCE RECORDS

			_
Date	Opponent	Result	Att.
12/6/16	Loyola Chicago	W, 81-43	4,989
2/19/03	Connecticut	L, 81-60	4,973
11/13/15	Wright State*	W, 80-67	4,034
11/13/19	North Florida*	W, 78-55	4,017
11/29/08	Santa Clara@	W, 60-44	3,777
12/30/10	Morgan State%	W, 74-47	3,683
11/9/12	North Florida*	W, 77-24	3,160
11/9/18	Stephen F. Austin	W, 81-60	3,079
2/19/12	Florida State	W, 67-60	3,016
3/22/19	FGCU!	W, 69-62	3,003

#### LARGEST CROWDS TO SEE THE CANES\*

Date	Opponent	Result	Att.
1/12/02	at Connecticut	L, 96-50	16,294
2/16/97	at Connecticut	L, 86-59	16,294
3/22/03	vs. New Mexico!	L, 91-85	16,151
2/17/19	at Louisville	W, 79-73	12,193
11/15/11	at Tennessee	L, 92-76	12,151
3/7/13	vs. Virginia Tech	W, 45-39	11,359
3/4/10	vs. Wake Forest <sup>^</sup>	L, 66-65	11,445
2/12/12	at Maryland	W, 76-74	11,008
3/7/04	vs. Boston College\$	L, 65-53	10,833
2/8/04	at Connecticut	L, 83-65	10,167
3/6/08	vs. Georgia Tech <sup>^</sup>	L, 76-49	10,158

#### HOME ATTENDANCE RECORDS\*

Date	Opponent	Result	Att.
1/29/00	Connecticut	L, 84-36	9,276
1/19/02	Seton Hall	W, 56-54	5,620
12/6/16	Loyola Chicago	W, 81-43	4,989
2/19/03	Connecticut	L, 81-60	4,973
11/13/15	Wright State#	W, 80-67	4,034
11/13/19	North Florida#	W, 78-55	4,017
11/29/08	Santa Clara@	W, 60-44	3,777
12/30/10	Morgan State%	W, 74-47	3,683
11/9/12	North Florida#	W, 77-24	3,160
11/9/18	Stephen F. Austin	W, 81-60	3,079

# - Education Day Game

- @ Miami Thanksgiving Classic
- % Miami Holiday Classic
- ^ ACC Tournament
- \$ Big East Tournament
- ! NCAA Tournament

\* - since 1991-92

#### ALL-TIME RECORDS BY MONTH\*

Month	Home	Away	Neutral	Totals
Nov	78-12	25-25	14-10	117-47
Dec	158-58	23-29	16-11	197-98
Jan	119-69	83-97	9-12	211-178
Feb	118-47	71-96	13-23	202-166
March	23-12	8-15	25-32	56-59
April	-	0-1	-	0-1
Totals	502-201	216-268	80-92	798-561

### ALL-TIME RECORDS BY DAY\*

Day	Record	Pct.
Monday	76-51	.598
Tuesday	80-57	.630
Wednesday	80-63	.559
Thursday	125-91	.579
Friday	108-63	.632
Saturday	172-118	.593
Sunday	142-104	.577
Totals	798-561	.587

\* - 29 games missing during the 1974-75, 1978-79 seasons

#### ALL-TIME RECORDS IN 1-5 POINT DECISIONS

Point Differential	Record	Pct.
1 Point	16-28	.364
2 Points	27-31	.466
3 Points	33-21	.611
4 Points	27-19	.587
5 Points	21-30	.412
Totals	124-129	.490

#### SPECIFIC GAMES

Day	Record	Pct.
Season Opener	38-9	.809
(at home)	26-2	.929
(on the road)	9-3	.750
(neutral site)	3-4	.429
(under Katie Meier)	13-1	.929
ACC Opener	9-6	.600
(at home)	6-3	.667
(on the road)	3-3	.500
First Home Game	44-3	.936
First Road Game	22-25	.468

#### WINNING STREAKS

Category	Games	Dates
Overall	30	12/1/91-3/21/92
Regular Season	30	12/1/91-3/21/92
Home	41	2/28/10-11/18/12
Home Regular Season	37	2/28/10-11/18/12
Away	13	12/8/91-3/9/92
Away Regular Season	13	12/9/91-3/9/92

#### LOSING STREAKS

Category	G	Dates
Overall	8	1/10/86-2/10/86
Regular Season	8	1/10/86-2/10/86

# **OVERTIME GAMES**

Season	Date	Opponent	H/A/N	W/L	ОТ	Score	Margin
1982-83	12/31/82	Pittsburgh	H	W	20T	79-75	+4
1982-83	2/18/83	Florida A&M	Н	L	OT	80-78	-2
1983-84	3/1/84	FIU	A	Ĺ	20T	83-81	-2
1988-89	12/2/88	Houston	A	Ĺ	OT	81-76	-5
1990-91	1/26/91	Mercer#	Н	Ĺ	OT	86-83	-3
1991-92	11/23/91	Florida State	A	Ĺ	OT	71-69	-2
1992-93	12/30/92	Texas Tech	Н	Ĺ	OT	75-74	-1
1992-93	2/9/93	Georgetown&	A	Ĺ	3OT	90-88	-2
1993-94	1/15/94	St. John's&	A	W	OT	80-72	+8
1993-94	1/19/94	Syracuse&	Н	W	20T	62-59	+3
1997-98	12/31/97	West Virginia&	Н	W	OT	74-72	+2
1997-98	1/14/98	Villanova&	А	L	OT	68-67	-1
1998-99	12/30/98	St. John's&	A	L	OT	76-72	-4
2000-01	1/21/01	Western Kentucky	Н	L	OT	82-75	-7
2001-02	1/16/02	Syracuse&	Н	W	OT	75-71	+4
2002-03	1/28/03	Virginia Tech&	Н	W	OT	67-66	+1
2002-03	2/26/03	Seton Hall&	A	L	OT	78-71	-7
2003-04	1/14/04	Georgetown&	Н	W	OT	57-55	+2
2005-06	2/19/06	No. 1 Duke*	Н	L	2OT	99-93	-6
2005-06	2/26/06	Georgia Tech*	Н	W	2OT	90-85	+5
2007-08	11/28/07	Milwaukee	A	W	OT	73-70	+3
2007-08	1/24/08	Florida State*	Н	L	OT	75-70	-5
2007-08	2/11/08	Virginia Tech*	Н	L	OT	81-73	-8
2008-09	2/19/09	No. 23 Virginia*	A	L	OT	84-75	-9
2009-10	1/27/10	No. 25 Georgia Tech*	A	L	OT	80-73	-7
2009-10	2/11/10	No. 21 Virginia*	Н	L	OT	69-63	-6
2009-10	2/18/10	Clemson*	A	L	OT	73-72	-1
2009-10	2/28/10	Boston College*	Н	W	OT	76-68	+8
2009-10	3/4/10	Wake Forest%	Ν	L	OT	61-60	-1
2010-11	12/7/10	No. 12 Georgetown	Н	W	OT	81-72	+9
2010-11	1/30/11	No. 25 Georgia Tech*	Н	W	OT	84-74	+10
2011-12	12/5/11	No. 11 Rutgers	Н	W	20T	92-81	+11
2013-14	3/6/14	Florida State%	Ν	L	OT	72-67	-5
2015-16	2/21/16	Virginia Tech*	Н	W	OT	67-56	+11
2016-17	12/1/16	No. 9/10 Ohio State	A	W	OT	94-89	+5
2019-20	1/30/20	Georgia Tech*	Н	W	OT	54-49	+5

#### **OVERTIME RECORDS**

All	16-20
2OT	4-2
3OT	0-1
Conference	10-11 (2-1 2OT, 0-1 3OT)
ACC	4-6 (1-1 2OT)
ACC Tournament	0-2
Home	13-8
Away	3-10
Neutral	0-2
Under Katie Meier	9-9

\* Atlantic Coast Conference game & BIG EAST Conference game # New South Women's Athletic Conference game % ACC Tournament game

# **100-POINT GAMES**

#### MIAMI 100-POINT GAMES

Season	Date	Opponent	H/A/N	W/L	UM	Орр	Margin
1975-76	1/14/76	Homestead AFB	Н	W	100	20	+80
1979-80	11/28/79	Broward Central	A	W	101	38	+63
1979-80	2/12/80	Broward Central	Н	W	104	35	+69
1980-81	1/27/81	FIU	Н	W	109	56	+53
1981-82	1/28/82	Florida Memorial	Н	W	100	54	+46
1987-88	1/11/88	Florida A&M	Н	W	104	86	+18
1987-88	2/25/88	UCF	Н	W	103	87	+16
1988-89	12/19/88	Florida A&M	Н	W	103	64	+39
1988-89	2/24/89	FIU	A	W	100	85	+15
1997-98	11/25/97	Florida Atlantic	A	W	105	84	+21
1997-98	12/27/97	Delaware State	Н	W	105	62	+43
2002-03	11/25/02	Morris Brown	Н	W	111	44	+67
2005-06	12/2/05	Farleigh Dickinson	Н	W	100	62	+38
2005-06	12/28/05	North Carolina A&T	Н	W	104	65	+39
2009-10	11/13/09	CSU Bakersfield	A	W	111	93	+18
2009-10	12/21/09	Cornell	A	W	101	62	+39
2011-12	11/17/11	Prairie View A&M	Н	W	107	26	+81
2011-12	12/16/11	Louisiana-Monroe	Н	W	103	39	+64
2016-17	1/26/17	North Carolina*	Н	W	100	88	+12
2018-19	12/21/18	Alabama	Ν	W	101	74	+27
2018-19	12/28/18	Florida A&M	Н	W	103	54	+49

# MIAMI 100-POINT RECORDS

Total	21
Home	15
Away	5
ACC	1
Under Katie Meier	9

#### **OPPONENT 100-POINT GAMES**

Season	Date	Opponent	H/A/N	W/L	UM	Opp	Margin
1975-76	2/9/76	Florida	Α	L	53	103	-50
1976-77	1/24/76	Miami-Dade North	Α	L	69	106	-37
1979-80	12/31/79	Kansas	Н	L	62	101	-39
1980-81	12/28/80	Drake	Н	L	63	101	-38
1985-86	2/8/86	Kentucky	Α	L	53	108	-55
1985-86	2/17/86	No. 1 Texas	A	L	43	112	-69
2002-03	2/15/03	West Virginia&	A	L	84	100	-16
2004-05	12/6/04	No. 12 Texas Tech	A	L	49	109	-60
2006-07	1/10/07	No. 1 Maryland*	Н	L	53	111	-58
2017-18	1/11/18	No. 13/12 Florida State*	A	L	67	105	-38

### **OPPONENT 100-POINT RECORDS**

Total	10
Home	3
Away	7
Under Katie Meier	2

\* Atlantic Coast Conference game & BIG EAST Conference game

# HALFTIME COMEBACKS

Since 1995

Date	Opponent	Site	Half	Result	Margin
1/11/95	Georgetown&	A	36-34	W, 72-66	-2
1/21/95	Providence&	Н	41-33	W, 80-78	-8
2/1/95	Pittsburgh&	Н	29-25	W, 54-50	-4
2/18/95	Syracuse&	H	39-38	W, 67-65	-1
1/31/96	Providence&	Н	42-34	W, 74-73	-8
2/8/96	West Virginia&	A	36-32	W, 88-69	-4
2/25/97	Georgetown&	Ĥ	25-22	W, 62-58	-4
3/2/97		N	23-22		-5
	Boston College@	A		W, 63-48	-3
11/20/97	South Florida		24-22	W, 55-52	
12/28/97	Maine	н	41-35	W, 91-78	-6
12/31/97	West Virginia&	н	35-31	W, 74-72 (OT)	-4
1/31/98	Georgetown&	A	35-34	W, 81-74	-1
2/3/98	Notre Dame&	Н	34-30	W, 77-76	-4
12/5/98	Boston College&	Н	30-27	W, 65-57	-3
1/2/99	Pittsburgh&	Н	36-29	W, 75-60	-7
12/15/01	FAU	A	40-38	W, 92-77	-2
1/5/02	Rutgers&	A	25-23	W, 67-53	-2
2/20/02	Virginia Tech&	Н	26-20	W, 55-53	-6
3/2/02	Georgetown@	N	31-30	W, 69-52	-1
3/13/02	Georgia Tech%	А	45-36	W, 73-64	-9
12/21/02	Eastern Michigan	Н	33-28	W, 85-66	-5
3/4/03	Georgetown&	Н	30-29	W, 73-71	-1
11/25/03	USF	A	32-26	W, 62-55	-6
1/10/04	Boston College&	A	29-27	W, 70-66	-2
11/19/04	Gardner Webb	Н	30-26	W, 65-47	-4
12/29/04	Loyola Marymount	H	38-31	W, 78-67	-7
1/27/05	Florida State*	Н	31-28	W, 62-57	-7 -3
1/12/05	Clemson*	п А	27-26		-3 -1
				W, 74-52	-1 -4
11/15/06	Santa Clara	A	45-41	W, 85-83	
11/28/07	UW-Milwaukee	A	33-31	W, 73-70 (OT)	-2
12/18/07	Southern Miss	N	34-22	W, 66-63	-12
12/18/08	UCF	A	36-30	W, 66-59	-6
2/12/09	Virginia Tech*	A	31-27	W, 59-56	-4
12/24/09	Houston	Н	29-26	W, 68-54	-3
1/21/10	Maryland*	A	32-31	W, 80-77	-1
3/18/10	FGCU%	Н	35-27	W, 70-57	-8
1/16/11	Boston College*	Н	30-27	W, 65-53	-3
1/30/11	Georgia Tech*	Н	38-31	W, 84-74 (OT)	-7
2/7/11	Boston College*	А	49-41	W, 90-80	-8
12/5/11	Rutgers	Н	31-22	W, 92-81	-9
1/12/12	Maryland*	Н	27-25	W, 75-63	-2
1/19/12	Virginia*	А	33-29	W, 56-53	-4
2/12/12	Maryland*	А	38-33	W, 76-74	-5
1/17/13	Georgia Tech*	H	31-30	W, 71-65	-1
3/3/13	Virginia Tech*	A	23-19	W. 64-46	-4
11/30/13	Missouri	Н	35-32	W, 74-68	-3
1/12/14	Virginia Tech*	A	31-25	W, 64-62	-6
2/24/14	Wake Forest*	H	36-32	W, 72-64	-4
		A		· · · · · · · · · · · · · · · · · · ·	-4 -4
2/27/14	Virginia*		36-32	W, 83-63	-4 -2
1/21/15	Virginia*	Н	27-25	W, 67-58	
11/15/15	Bethune-Cookman	н	21-19	W, 55-47	-2
11/23/15	Charlotte	A	39-35	W, 77-70	-4
12/2/15	Illinois+	Н	35-28	W, 73-64	-7
12/20/15	Indiana	N	40-39	W, 89-75	-1
2/4/16	Boston College*	A	29-27	W, 67-62	-2
12/4/16	Old Dominion	Н	25-23	W, 66-56	-2
12/10/17	Kentucky	Н	30-23	W, 65-54	-7
12/31/17	Duke*	Н	27-24	W, 51-48	-3
1/6/19	Wake Forest*	А	31-27	W, 72-57	-4
1/27/19	Boston College*	Н	44-42	W, 76-73	-2
	5			, .	



# HALFTIME COMEBACKS

Since 1995

2/17/19	Louisville*	A	37-29	W, 79-73	-8
12/21/20	Washington St.	Н	35-32	W, 74-68	-3
1/30/20	Georgia Tech*	Н	32-14	W, 54-49 (OT)	-18
2/27/20	Wake Forest*	Н	37-34	W, 79-63	-3

\* Atlantic Coast Conference game + ACC/Big 10 Challenge & BIG EAST Conference game @ BIG EAST Tournament % WNIT

#### Largest halftime comeback since 1995

Largest margin of victory following a halftime comeback since 1995

#### BY THE NUMBERS (SINCE 1995)

Total halftime comebacks	65
Total in ACC play	21
Total in Big East play	16
Total by site at home on road neutral site	35 25 4
Total by month January February March November December	20 14 6 8 16
Most in a Season	5 (3x; 1997, 2002, 2015)

# LAST TIME IT HAPPENED

# MIAMI INDIVIDUAL

MIAMI INDIVIDUAL	
Scored 20-29 points	Kelsey Marshall (21) vs. Pittsburgh (3/1/20)
Scored 30-39 points	Beatrice Mompremier (31) at [19/20] DePaul (11/23/19)
Scored 40+ points	Renee Taylor (42) at Houston (12/19/05)
Consecutive 20-point games	Kelsey Marshall (22 vs. Clemson, 21 at Florida State) (1/23-1/26)
Made 10-14 field goals	Beatrice Mompremier (12) at [19/20] DePaul (11/23/19)
Made 15+ field goals	
Made six 3-point field goals	
	Kelsey Marshall (7) at Virginia (2/13/20)
	Emese Hof (11) at [13/14] Syracuse (1/23/19)
	Desma Thomas (16) vs. Georgetown (2/25/97)
	Beatrice Mompremier (18) at [19/20] DePaul (11/23/19)
	Beatrice Mompremier (22) vs. [22/20] Arizona State (3/24/19)
Had 10+ assists	Laura Cornelius (10) at [13/14] Syracuse (1/23/19)
Had 5-9 steals	Mykea Gray (5) vs. Georgia Tech (1/30/20)
	Brianna Jackson (5) at [14/14] Florida State (1/26/20)
	Beatrice Mompremier (13 pts, 10 reb) vs. Pittsburgh (3/1/20)
20 points and 20 rebounds Be	eatrice Mompremier (24 pts, 21 reb) vs. [11/11] Marquette (11/15/18)

#### MIAMI TEAM

Scored 80-89 points	
Scored 90-99 points	
Scored 100+ points	
Scored 100+ points in a conference game	
Had 50-59 rebounds	
Made 30-34 field goals	
Made 35-39 field goals	
Made 40+ field goals	
Made 10-14 3-point field goals	
Made 15+ 3-point field goals	
Made 20-29 free throws	
Made 30 free throws	
Dished 20-25 assists	
Dished 25-29 assists	
Dished 30+ assists	
Recorded 15-19 steals	
Recorded 20+ steals	
Posted 10+ blocks	
Four players with 10+ points Marshall (21), Gray (19), Mompre	
Five players with 10+ points Hof (22), Mompremier (17), Marshall (17	
Two players with 20+ points Endia Banks (23), Beatric	ce Mompremier (20) vs. IUPUI (11/17/19)
Two players with double-figure rebounds Emese Hof (12),	Beatrice Mompremier (10) vs. FGCU (3/22/19)
Two players with double-doublesMompremier (21 pts, 10 r	
Won by 30-39 points	
Won by 40-49 points	
Won by 50+ points	
Won in overtime	
Lost in overtime	
Defeated a ranked opponent	
Lost to a ranked opponent	
Defeated a top 6-10 opponent	
Lost to a top 6-10 opponent	
Defeated a top-5 opponent	
Lost to a top-5 opponent	75-53 vs. [7/5] Oregon State (11/29/19)

#### MIAMI OPPONENT

Scored 80-89 points	
Scored 90-99 points	
Scored 100+ points	
Won by 30-39 points	
Won by 40-49 points	
Won by 50+ points	
Individual scored 30-39 points	
Individual scored 40+ points	
Individual had 15-19 rebounds	Janelle Bailey (15) at North Carolina (1/16/20)
Individual had 20+ rebounds	Crystal Langhorne (22) vs. Maryland (2/17/05)
Individual had 10+ assists	
Individual had 5+ steals	
Individual had 5+ blocks	Brianna Turner (5) vs. Notre Dame (2/7/19)

# **YEARLY LEADERS**

SCORING	G AVERAGE		1998-1999	Kym Hope	8.7
1979-1980	Sylvia Wilson	15.8	1999-2000	Alicia Hartlaub	7.3
1980-1981	Sylvia Wilson	17.6	2000-2001	Dalia Clarke	6.4
1981-1982	Sylvia Wilson	18.7	2001-2002	Shaquana Wilkins	6.0
1982-1983	Donna Mapp	17.1	2002-2003	Tamara James	7.9
1983-1984	Cardelia Fulmore	19.5	2003-2004	Shaquana Wilkins	8.5
1984-1985	Cardelia Fulmore	19.1	2004-2005	Tamara James	6.9
1985-1986	Maria Rivera	21.4	2005-2006	Tamara James	7.8
1986-1987	Maria Rivera	20.9	2006-2007	Brittany Denson	6.9
1987-1988	Maria Rivera	23.3	2007-2008	Maurita Reid	5.6
1988-1989	Frances Savage	22.4	2008-2009	Shenise Johnson	7.1
1989-1990	Frances Savage	23.6	2009-2010	Shenise Johnson	7.7 8.3
1990-1991	Jeannie Hebert	16.9	2010-2011 2011-2012	Shenise Johnson Shenise Johnson	o.s 8.0
1991-1992	Frances Savage	23.2	2011-2012	Morgan Stroman	8.8
1992-1993	Holly Rilinger	15.8	2012-2013	Keyona Hayes	6.5
1993-1994	Desma Thomas Octavia Blue	14.0	2014-2015	Jassany Williams	6.0
1994-1995 1995-1996	Octavia Blue	14.5 16.0	2015-2016	Keyona Hayes & Emese Hof	5.5
1996-1997	Desma Thomas	15.4	2016-2017	Keyona Hayes	6.1
1997-1998	Octavia Blue	19.2	2017-2018	Erykah Davenport	8.6
1998-1999	Kym Hope	17.2	2018-2019	Beatrice Mompremier	12.
1999-2000	Shelia James	15.2	2019-2020	Beatrice Mompremier	9.8
2000-2001	Chanivia Broussard	13.2			
2001-2002	Chanivia Broussard	14.2	FIELD GO	AL PCT. (200 FGA M)	[N.]
2002-2003	Tamara James	21.0	1979-1980	Sylvia Wilson	.53
2003-2004	Tamara James	16.6	1980-1981	Dottie Richardson	.51
2004-2005	Tamara James	22.3	1981-1982	Sylvia Wilson	.43
2005-2006	Tamara James	21.5	1982-1983	Donna Mapp	.49
2006-2007	Renee Taylor	18.6	1983-1984	Cardelia Fulmore	.53
2007-2008	Maurita Reid	15.3	1984-1985	Cardelia Fulmore	.54
2008-2009	Shenise Johnson	12.8	1985-1986	Hope Butler	.46
2009-2010	Riquna Williams	19.6	1986-1987	Hope Butler	.50
2010-2011	Riquna Williams	21.7	1987-1988	Hope Butler	.53
2011-2012	Shenise Johnson	17.0	1988-1989	Frances Savage	.54
2012-2013	Morgan Stroman Adrienne Motley	12.9 11.1	1989-1990	Frances Savage	.54
2013-2014 2014-2015	Adrienne Motley	16.9	1990-1991 1991-1992	Vicki Plowden Vicki Plowden	.53 .51
2014-2015	Adrienne Motley	15.7	1991-1992	Vicki Plowden	.45
2016-2017	Adrienne Motley	13.3	1993-1994	Nickki Mitchell	.40
2017-2018	Erykah Davenport	12.5	1994-1995	Sheron Murray	.39
2018-2019	Beatrice Mompremier	16.7	1995-1996	Octavia Blue	.48
2019-2020	Beatrice Mompremier	16.8	1996-1997	Kym Hope	.54
			1997-1998	Kym Hope	.53
REBOUNI	DING AVERAGE		1998-1999	Kym Hope	.52
1979-1980	Sylvia Wilson	10.4	1999-2000	Alicia Hartlaub	.43
1980-1981	Sylvia Wilson	11.8	2000-2001	Dalia Clarke	.45
1981-1982	Sylvia Wilson	11.5	2001-2002	Shaquana Wilkins	.48
1982-1983	Donna Mapp	11.5	2002-2003	Tamara James	.51
1983-1984	Cardelia Fulmore	11.6	2003-2004	Shaquana Wilkins	.52
1984-1985	Cardelia Fulmore	8.9	2004-2005	Tamara James	.48
1985-1986	Hope Butler	5.5	2005-2006	Melissa Knight Albrey Grimsley	.49 .46
1986-1987	Hope Butler	8.9	2006-2007 2007-2008	Albrey Grimsley	.40
1987-1988	Hope Butler	8.0	2007-2008	Shenise Johnson	.40
1988-1989	Frances Savage	9.2	2009-2010	Diane Barnes	.54
1989-1990	Frances Savage Vicki Plowden	9.5 10.0	2010-2011	Morgan Stroman	.51
1990-1991 1991-1992	Frances Savage	10.0	2011-2012	Shenise Johnson	.45
1991-1992	Vicki Plowden	10.6	2012-2013	Shawnice Wilson	.51
1992-1993	Tanya Young	9.9	2013-2014	Keyona Hayes	.50
1994-1995	Octavia Blue	7.2	2014-2015	Adrienne Motley	.49
1995-1996	Jennifer Jordon	6.7	2015-2016	Emese Hof	.54
1996-1997	Kym Hope	8.1	2016-2017	Keyona Hayes	.54
1997-1998	Kym Hope	10.6	2017-2018	Erykah Davenport	.54
			I		

8.7 7.3 6.4 6.0 7.9 8.5 6.9 7.8 6.9 5.6 7.1 7.7 8.3 8.0 8.8 6.5 6.0 5.5 6.1 8.6 12.2 9.8

.530 .514 .439 .492 .539 .548 .467 .501 .531 .548 .540 .539 .515 .457 .394 .398 .488 .540

.534 .529 .436 .452 .482 .516 .520 .480 .498 .463 .408 .385 .545 .519 .452 .519 .506 .492 .542 .540 .549

72

198

210

153

94

99 125

185

157

167

115

82

93

122

166

127

141

75 82

74

120

130

87

141

100

84

64

98

100

77

106

99 56

71

71

76

93

49

49

60

60

56

54

26

74

121 114

93

78

93

95

110

78

111 109

108

57

43

47

96

# **YEARLY LEADERS**

Desma Thomas

Gina Graziani

Gina Graziani

Gina Graziani

Gina Graziani

Meghan Saake

Meghan Saake Yalonda McCormick

Renee Taylor

Albrey Grimsley

Albrey Grimsley

Shenise Johnson

Shenise Johnson

Shenise Johnson

Shenise Johnson

Adrienne Motley Jessica Thomas

Jessica Thomas

Jessica Thomas

Laura Cornelius

Dottie Richardson

Loretta Harvey

Robin Harmony

Gwen Harris

Maria Rivera

Maria Rivera

Maria Rivera

Frances Savage

Jeannie Hebert

Ronnie McGarry

Desma Thomas

Desma Thomas

Kym Hope

Kym Hope

Shelia James

Meghan Saake

Meghan Saake

Meghan Saake Yalonda McCormick

Tamara James

Maurita Reid

Maurita Reid

Shenise Johnson

Shenise Johnson

Morgan Stroman

Shenise Johnson Morgan Stroman

Suriya McGuire

Adrienne Motley

Yalonda McCormick

Maureen Faulkner

Vicki Plowden

Della Wilson

Dottie Richardson & Loretta Harvey 105

Cardelia Fulmore & Maria Rivera

Frances Savage & Elaine Harlow

Endia Banks

Endia Banks

Stefanie Yderstrom

Yalonda McCormick

Yalonda McCormick

2018-2019 2019-2020	Emese Hof Beatrice Mompremier	.586 .521	1995-1996 1996-1997
	W PCT. (70 FTA MIN	,	1997-1998 1998-1999
1979-1980	Sandra Wells & Pat Bentoski	.673	1999-2000
1980-1981	Gwen Harris	.779	2000-2001
1981-1982	Sylvia Wilson	.618	2001-2002
1982-1983	Dana Hunter	.675	2002-2003
1983-1984	Robin Harmony	.657	2003-2004
1984-1985	Maria Rivera	.729	2004-2005
1985-1986	Maria Rivera	.730	2005-2006
1986-1987	Maria Rivera	.791	2006-2007
1987-1988	Maria Rivera	.828	2007-2008
1988-1989	Elaine Harlow	.796	2008-2009 2009-2010
1989-1990	Frances Savage	.786	2010-2011
1990-1991	Jeannie Hebert	.758	2010-2011
1991-1992	Jeannie Hebert	.835	2012-2013
1992-1993	Holly Rilinger	.857	2012-2010
1993-1994	Desma Thomas Rinat Zaltz	.679 .734	2014-2015
1994-1995 1995-1996	Cassaundra Wimes	.734	2015-2016
1996-1997	Desma Thomas	.800	2016-2017
1997-1998	Kym Hope	.771	2017-2018
1998-1999	Kym Hope	.810	2018-2019
1999-2000	Gina Graziani	.714	2019-2020
2000-2001	Meghan Saake	.629	
2001-2002	Shaquana Wilkins	.711	STEALS
2002-2003	Tamara James	.760	1979-1980
2003-2004	Tamara James	.766	1980-1981
2004-2005	Tamara James	.770	1981-1982
2005-2006	Renee Taylor	.836	1982-1983
2006-2007	Renee Taylor	.843	1983-1984
2007-2008	Maurita Reid	.651	1984-1985
2008-2009	Shenise Johnson	.820	1985-1986
2009-2010	Shenise Johnson	.773	1986-1987
2010-2011 2011-2012	Shenise Johnson Shenise Johnson	.846 .877	1987-1988 1988-1989
2011-2012	Stefanie Yderstrom	.883	1989-1999
2012-2013	Krystal Saunders	.005	1990-1991
2014-2015	Adrienne Motley	.764	1991-1992
2015-2016	Adrienne Motley	.767	1992-1993
2016-2017	Jessica Thomas	.781	1993-1994
2017-2018	Mykea Gray	.748	1994-1995
2018-2019	Laura Cornelius	.852	1995-1996
2019-2020	Mykea Gray	.806	1996-1997
			1997-1998
ASSISTS			1998-1999
1979-1980	Pat Bentoski	130	1999-2000
1980-1981	Loretta Harvey	156	2000-2001
1981-1982	Loretta Harvey	168	2001-2002 2002-2003
1982-1983	Loretta Harvey	120	2002-2003
1983-1984	Loretta Harvey	144	2003-2004
1984-1985	Maria Rivera	149	2004-2005
1985-1986	Maria Rivera	89	2006-2007
1986-1987 1987-1988	Maria Rivera	141	2007-2008
1988-1989	Maria Rivera Jeannie Hebert	108 147	2008-2009
1989-1990	Jeannie Hebert	137	2009-2010
1990-1991	Jeannie Hebert	189	2010-2011
1991-1992	Jeannie Hebert	221	2011-2012
1992-1993	Della Wilson	134	2012-2013
1993-1994	Nickki Mitchell	65	2013-2014
1994-1995	Maureen Faulkner	71	2014-2015

DS
RECRO

# **YEARLY LEADERS**

	ILAR	LT
2015-2016	Adrienne Motley	53
2016-2017	Jessica Thomas	52
2017-2018	Keyanna Harris	66
2018-2019	Mykea Gray	41
2019-2020	Mykea Gray	63
<b>BLOCKED S</b>	HUTS	
1979-1980	Sylvia Wilson	80
1980-1981	Sylvia Wilson	61
1981-1982	Sylvia Wilson	57
1982-1983	Donna Mapp	15
1983-1984	Joani Bowles	45
1984-1985	Cardelia Fulmore	25
1985-1986	Julie Colville	8
1986-1987	Regina Brant	5
1987-1988	Ruth Smith	12
1988-1989	Frances Savage	17
1989-1990	Belinda Kunczt	35
1990-1991	Vicki Plowden	27
1991-1992	Vicki Plowden	35
1992-1993	Vicki Plowden	40
1993-1994	Tanya Young	23
1994-1995	Octavia Blue	20
1995-1996	Desma Thomas	21
1996-1997	Kym Hope	53
1997-1998	Kym Hope	33
1998-1999	Kym Hope	62
1999-2000	Alicia Hartlaub	11
2000-2001	Chanivia Broussard	32
2001-2002	Chanivia Broussard & Martha Bodle	v35
2002-2003	Meghan Saake	36
	5	37
2003-2004	Shaquana Wilkins	
2004-2005	Imani Dhahabu	24
2005-2006	Brittany Denson	30
2006-2007	Brittany Denson	17
2007-2008	Charmaine Clark	18
2008-2009	Shenise Johnson	29
2009-2010	Sylvia Bullock	35
2010-2011	Morgan Stroman & Sylvia Bullock	
2011-2012	Sylvia Bullock	44
2012-2013	Morgan Stroman	39
2013-2014	Jassany Williams	57
2014-2015	Jassany Williams	74
2015-2016	Emese Hof	42
2016-2017	Emese Hof	31
2017-2018	Emese Hof	40
2018-2019	Emese Hof	69
2019-2020	Brianna Jackson	39
MINUTES P		
1985-1986	Maria Rivera	37.7
1986-1987	Maria Rivera	37.0
1987-1988	Maria Rivera	36.3
1988-1989	Jeannie Hebert	34.8
		34.1
1989-1990	Frances Savage	
1990-1991	Jeannie Hebert	35.9
1991-1992	Jeannie Hebert	34.4
1992-1993	Della Wilson	35.7
1993-1994	Nickki Mitchell	33.6
1994-1995	Octavia Blue	29.8
1995-1996	Desma Thomas	32.1
1996-1997	Desma Thomas	35.8
1997-1998	Gina Graziani	36.3

All categories for the program's first seven seasons (1972-79) are unavailable, with minutes leaders unavailable through 1984-85

NAME (YEAR)	POINTS	NAME (YEAR)	POINTS
1. Tamara Jones (2002-06)	2,406	15. Desma Thomas (1992-94; 95-97)	1,284
2. Maria Rivera (1984-88)	2,358	16. Jessica Thomas (2013-17)	1,281
3. Shenise Johnson (2008-12)	2,262	17. Emese Hof (2015-19)	1,229
4. Frances Savage (1988-92)	2,184	18. Stefanie Yderstrom (2009-13)	1,203
5. Riquna Williams (2008-12)	2,148	19. Mykea Gray (2017-pres.)	1,184
6. Adrienne Motley (2013-17)	1,844	20. Wendy Foote (1974-78)	1,174
7. Jeannie Hebert (1988-92)	1,766	21. Hope Butler (1984-88)	1,157
8. Octavia Blue (1994-98)	1,724	22. Cordelia Fulmore (1983-85)	1,142
9. Sylvia Wilson (1979-82)	1,713	23. Keyona Hayes (2012-14; 15-17)	1,141
10. Chanivia Broussard (2000-04)	1,482	24. Yalonda McCormick (2001-05)	1,072
11. Kym Hope (1995-99)	1,462	25. Jennifer Jordan (1994-96; 97-99)	1,050
12. Vicki Plowden (1990-93)	1,404	26. Cassaundra Wimes (1994-96; 97-99)	1,034
13. Morgan Stroman (2009-13)	1,371	27. Meghan Saake (1999-03)	1,030
14. Robin Harmony (1980-84)	1,308	28. Renee Taylor (2005-07)	1,025

#### 1. TAMARA JAMES (2002-06) - 2,406

SEASON GP-GS	FGM-FGA PCT	3PM-3PA PCT	FTM-FTA PCT	REB-AVG AST	BLK	STL	PTS-AVG
2002-03 31-31	238-461 .516	19-58 .328	155-204 .760	244-7.9 49	14	56	650-21.0
2003-04 28-26	170-340 .500	39-103 .379	85-111 .766	129-4.6 72	18	55	464-16.6
2004-05 29-29	242-504 .480	19-119 .328	124-161 .770	199-6.9 57	13	75	647-22.3
2005-06 30-30	218-449 .486	53-137 .387	156-188 .830	233-7.8 70	11	93	645-21.5
TOTAL 118-116	868-1754 .495	150-417 .360	520-664 .783	805-6.8 248	56	279	2,406-20.4

#### 2. MARIA RIVERA (1984-88) - 2,358

SEASON GP-GS	FGM-FGA	PCT	3PM-3PA	PCT	FTM-FTA	PCT	REB-AVG	AST	BLK	STL	PTS-AVG
1984-85 28-28	202-380	.531	_	_	120-156	.769	93-3.3	149	4	100	524-18.7
1985-86 27-27	230-533	.432	_	_	119-163	.730	118-4.4	89	2	77	579-21.4
1986-87 30-30	251-545	.461	-	_	125-158	.791	97-3.2	141	3	106	627-20.9
1987-88 27-27	209-473	.442	66-177	.373	144-174	.828	102-3.8	108	3	99	628-23.3
TOTAL 112-112	892-1931	.462	66-177	.373	508-651	.780	410-3.7	487	12	382	2,358-21.1

### 3. SHENISE JOHNSON (2008-12) - 2,262

SEAS	ON GP-GS	FGM-FGA	A PCT	3PM-3PA	PCT	FTM-FTA	PCT	REB-AVG	AST	BLK	STL	PTS-AVG
2008-0	9 30-30	141-366	.385	20-62	.323	82-100	.820	213-7.1	122	29	78	384-12.8
2009-1	0 36-36	251-506	.496	50-127	.394	133-172	.773	276-7.7	166	21	111	685-19.0
2010-1	1 33-33	236-484	.488	44-126	.349	132-156	.846	275-8.3	127	26	104	648-19.6
<u>2011-1</u>	2 32-32	202-447	.452	34-114	.298	107-122	.877	256-8.0	141	14	108	545-17.0
TOTAL	. 131-131	830-18-3	.460	148-429	.345	3454-550	.825	1020-7.8	556	90	4-1	2,262-17.3

#### 4. FRANCES SAVAGE (1988-92) - 2,184

SEASON GP-GS	FGM-FGA PCT	3PM-3PA PCT	FTM-FTA PCT	REB-AVG AST	BLK	STL	PTS-AVG
1988-89 29-29	256-467 .548	6-23 .261	131-166 .789	268-9.2 66	17	56	649-22.4
1989-90 31-31	284-526 .540	18-43 .419	147-187 .786	293-9.5 76	17	71	733-23.6
1990-91 2-2	19-43 .442	0-2 .000	22-28 .786	20-10.0 7	0	4	60-30.0
<u>1991-92 32-32</u>	271-557 .487	19-46 .413	181-222 .815	339-10.6 77	10	71	742-23.2
TOTAL 94-94	830-1593 .521	43-114 .377	481-603 .798	920-9.8 226	44	202	2,184-23.2

### 5. RIQUNA WILLIAMS (2008-12) - 2,148

SEASON GP-GS	FGM-FGA PCT	3PM-3PA PCT	FTM-FTA PCT	REB-AVG AST	BLK	STL	PTS-AVG
2008-09 26-6	78-261 .299	24-111 .216	47-61 .770	51-2.0 19	11	44	227-8.7
2009-10 36-25	253-628 .403	106-294 .361	95-129 .736	152-4.2 62	17	64	707-19.6
2010-11 33-33	251-632 .397	75-252 .298	140-181 .773	176-5.3 93	16	91	717-21.7
<u>2011-12 30-27</u>	178-448 .397	67-182 .368	74-92 .804	103-3.4 77	20	71	497-16.6
TOTAL 125-91	760-1969 .386	272-839 .324	356-463 .769	482-3.9 251	64	270	2,148-17.2

### 6. ADRIENNE MOTLEY (2013-17) - 1,844

SEASON GP-GS	FGM-FGA PCT	3PM-3PA PCT	FTM-FTA PCT	REB-AVG AST	BLK	STL	PTS-AVG
2013-14 31-28	128-288 .444	21-70 .300	66-91 .725	122-3.9 82	5	39	343-11.1
2014-15 33-33	214-435 .492	35-99 .354	94-123 .764	139-4.2 68	3	47	557-16.9
2015-16 33-33	191-440 .529	58-159 .365	79-103 .767	119-3.6 84	2	53	519-15.7
<u>2016-17 32-32</u>	156-374 .417	55-149 .359	58-79 .734	93-2.9 86	12	34	425-13.3
TOTAL 129-126	689-1537 .448	169-477 .354	297-396 .750	473-3.7 320	22	173	1,844-14.3

7. JEAN	NIE HEI	35 BERT (19	88-92	) – 1,766								
SEASON	GP-GS	FGM-FGA	PCT	3PM-3PA	PCT	FTM-FTA	PCT	REB-AVG	AST	BLK	STL	PTS-AVG
1988-89	29-29	147-367	.401	3-35	.086	104-159	.654	92-3.2	147	10	44	401-13.8
1989-90	30-30	145-340	.426	3-9	.333	117-153	.765	72-2.4	137	12	49	410-13.7
1990-91	28-28	179-406	.441	14-42	.333	100-132	.758	109-3.9	189	6	71	472-16.9
1991-92	32-32	181-379	.478	5-16	.313	116-139	.835	70-2.2	221	7	73	483-15.1
TOTAL	129-126	652-1492	.437	25-102	.245	437-583	.750	343-2.9	694	35	237	1,766-14.8
		UE (1994		1,724								
SEASON	I GP-GS	FGM-FGA	PCT	3PM-3PA	PCT	FTM-FTA	PCT	REB-AVG	AST	BLK	STL	PTS-AVG
1994-95	24-23	127-329	.386	0-2	.000	94-144	.653	172-7.2	14	20	32	348-14.5
1995-96	27-27	178-365	.488	0-0	.000	76-134	.567	174-6.4	26	5	35	432-16.0
1996-97	29-28	161-382	.421	0-1	.000	66-102	.647	162-5.6	15	5	37	388-13.4
1997-98	29-29	205-448	.458	24-53	.453	122-169	.722	164-5.7	23	8	35	556-19.2
TOTAL	109-107	671-1524	.440	24-56	.429	358-549	.652	672-6.2	78	38	139	1,724-15.8
9. SYLV	IA WIL	SON (197	9-82)	- 1,713								
SEASON	GP-GS	FGM-FGA	PCT	3PM-3PA	PCT	FTM-FTA	PCT	REB-AVG	AST	BLK	STL	PTS-AVG
1979-80	33-30	232-438	.530	_	_	56-103	.544	344-10.4	24	80	56	520-15.8
1980-81	38-37	268-568	.472	_	_	134-222	.604	449-11.8	17	61	53	670-17.6
1981-82	28-27	221-503	.439	_	_	81-131	.618	322-11.5	21	57	45	523-18.7
TOTAL	99-94	721-1509	.478	-	_	271-456	.594	1115-11.3	62	198	154	1,713-17.3
10. CH/	ANIVIA	BROUSS	ARD (2	000-04)	- 1,48	12						
SEASON	I GP-GS	FGM-FGA	PCT	3PM-3PA	PCT	FTM-FTA	PCT	REB-AVG	AST	BLK	STL	PTS-AVG
2000-01	27-22	158-369	.428	4-15	.267	36-74	.486	152-25.6	22	32	46	356-13.2
2001-02	29-20	173-407	.425	13-51	.255	54-85	.635	124-4.3	27	35	57	413-14.2
2002-03	29-5	115-263	.437	8-31	.258	35-69	.507	126-4.3	31	32	35	273-9.4
2003-04	29-28	175-359	.487	3-15	.200	87-127	.685	181-6.2	48	33	64	440-15.2
TOTAL	114-75	621-1398		28-112	.250	212-355	.597	583-5.1	128	132	202	1,482-13.0
11. KYN	И НОРЕ	(1995-99	9) - 1,4	162								
SEASON	I GP-GS	FGM-FGA	PCT	3PM-3PA	PCT	FTM-FTA	PCT	REB-AVG	AST	BLK	STL	PTS-AVG
1995-96	26-0	28-68	.412	0-0	.000	28-52	.538	95-3.7	11	16	17	84-3.2
1996-97	29-29	143-265	.540	0-2	.000	81-117	.692	234-8.1	33	53	45	367-12.7
1997-98		191-358	.534	1-1	1.000	128-166	771	306-10.6	53	33	56	511-17.6
1998-99		184-348	.529	0-3	.000	132-163	.810	253-8.7	52	62	54	500-17.2
TOTAL	113-87	546-1039		0-3	.000	369-498	.741	888-7.9	149	164	172	1,462-12.
12. VIC	KI PLO\	NDEN (19	90-93	3) - 1,404	ŧ							
SEASON	I GP-GS	FGM-FGA	PCT	3PM-3PA	PCT	FTM-FTA	PCT	REB-AVG	AST	BLK	STL	PTS-AVG
1990-91		194-360	.539	0-0	.000	67-108	.620	281-10.0	18	27	53	455-16.3
1991-92		194-377	.515	1-2	.500	87-144	.604	265-8.3	17	41	35	476-14.9
1992-93		191-418	.457	2-5	.400	89-143	.622	311-10.0	44	40	64	473-15.3
TOTAL		579-1155		3-7	.429	243-395	.615	857-9.4	79	108	152	1,404-15.4
13. MO	RGAN S	TROMAN	(2009	<b>3-13) -</b> 1.:	371							
		FGM-FGA				FTM-FTA	PCT	REB-AVG	AST	BLK	STL	PTS-AVG
											-	

SEASON GP-GS	FGM-FGA	PCT	3PM-3PA	PCT	FTM-FTA	PCT	REB-AVG	AST	BLK	STL	PTS-AVG
2009-10 36-21	83-201	.413	0-1	.000	97-136	.713	211-5.9	38	24	64	263- 7.3
2010-11 33-33	164-316	.519	1-6	.167	121-187	.647	270-8.2	69	29	109	450-13.6
2011-12 19-19	93-168	.554	1-2	.500	58-79	.734	124-6.5	25	8	42	245-12.9
2012-13 32-32	143-301	.475	0-7	.000	127-183	.694	281-8.8	65	39	57	413-12.9
TOTAL 120-105	483-986	.490	2-15	.133	403-585	.688	886-7.4	197	100	272	1,371-11.4

#### 14. ROBIN HARMONY (1980-84) - 1,308

SEASON GP-GS	FGM-FGA	PCT	3PM-3PA	PCT	FTM-FTA	PCT	REB-AVG	AST	BLK	STL	PTS-AVG
1980-81 38-31	159-404	.394	_	_	48-76	.632	174-4.6	139	16	100	366-9.6
1981-82 29-29	133-325	.409	_	_	29-44	.659	193-6.7	127	13	56	295-10.2
1982-83 27-27	120-264	.455	_	_	35-57	.614	218-8.1	67	11	60	275-10.2
<u>1983-84 31-31</u>	163-385	.423	_	_	46-70	.657	175-5.6	115	18	98	372-12.0
TOTAL 125-118	575-1378	.417	_	_	158-247	.640	760-6.1	448	58	314	1,308-10.5

 $\bigcup$ 

15. DESMA TH	OMAS (199)	2-94; 1995-9	97) – 1	,284						
SEASON GP-GS	FGM-FGA PC	CT 3PM-3PA	PCT	FTM-FTA	PCT	REB-AVG	AST	BLK	STL	PTS-AVG
1992-93 30-6	36-107 .33	36 0-4	.000	36-65	.554	87-2.9	13	8	20	108-3.6
1993-94 25-24	110-351 .3 <sup>-</sup>	13 25-88	.288	106-156	.679	195-7.8	47	20	37	351-14.0
1994-95 DNP										
1995-96 27-27	120-339 .3	54 46-155	.297	92-134	.687	134-5.0	72	21	60	378-14.0
<u>1996-97 29-29</u>	135-355 .38	80 81-216	.375	96-120	.800	136-4.7	64	9	60	447-15.4
TOTAL 111-86	401-1152 .34	48 152-463	.328	330-475	.695	552-5.0	196	58	177	1,284-11.6

#### 16. JESSICA THOMAS (2013-17) - 1,281

SEASON GP-GS	FGM-FGA	PCT	3PM-3PA	PCT	FTM-FTA	PCT	REB-AVG	AST	BLK	STL	PTS-AVG
2013-14 31-2	52-152	.342	24-92	.261	30-41	.732	58-1.9	50	3	27	158-5.1
2014-15 33-32	106-309	.343	45-155	.290	50-68	.735	88-2.7	74	2	41	307-9.3
2015-16 33-33	139-363	.383	64-181	.354	45-73	.616	122-3.7	120	6	50	387-11.7
2016-17 33-33	138-374	.369	46-158	.291	107-137	.781	79-2.4	130	2	52	429-13.0
TOTAL 130-100	435-1198	.363	179-586	.305	232-319	.727	347-2.7	374	13	170	1,281-9.9

### 17. EMESE HOF (2015-19) - 1,229

SEASON GP-GS	FGM-FGA PCT	3PM-3PA	PCT	FTM-FTA	PCT	REB-AVG	AST	BLK	STL	PTS-AVG
2015-16 33-12	117-216 .542	0-1	.000	50-81	.617	180-5.5	24	42	25	284-8.6
2016-17 31-3	87-169 .515	0-1	.000	27-45	.600	128-4.1	26	31	15	201-6.5
2017-18 29-25	106-202 .525	0-1	.000	49-72	.681	158-5.4	30	40	23	261-9.0
2018-19 34-34	197-336 .586	0-0	.000	89-129	.690	282-8.3	64	69	25	483-14.2
TOTAL 127-74	507-923 .549	0-3	.000	215-327	.657	748-5.9	144	182	88	1,229-9.7

## 18. STEFANIE YDERSTROM (2009-13) - 1,203

SEASON GP-GS	FGM-FGA PC	Г 3PM-3PA	PCT	FTM-FTA	PCT	REB-AVC	S AST	BLK	STL	PTS-AVG
2009-10 30-17	78-245 .31	3 47-159	.296	22-26	.846	44-1.5	64	10	26	225-7.5
2010-11 33-33	83-255 .32	5 53-172	.308	45-54	.833	75-2.3	88	7	44	264-8.0
2011-12 32-32	113-299 .37	8 68-195	.349	46-54	.852	49-1.5	54	5	36	340-10.6
<u>2012-13 32-32</u>	123-362 .34	0 60-164	.366	68-77	.883	43-1.3	75	2	41	374-11.7
TOTAL 127-114	397-1161 .34	2 228-690	.330	181-211	.860	211-1.7	281	24	147	1.203-9.5

#### 19. MYKEA GRAY (2017-PRES.) - 1,184

SEASON GP-GS	FGM-FGA PCT	3PM-3PA PCT	FTM-FTA PCT	REB-AVG AST	BLK	STL	PTS-AVG
2017-18 32-32	121-335 .361	48-152 .316	83-111 .748	52 -1.6 74	0	45	373-11.7
2018-19 34-34	135-337 .401	61-176 .347	98-126 .778	70 -2.1 76	1	41	429-12.6
<u>2019-20 30-30</u>	120-343 .350	55-168 .327	87-108 .806	75 -2.5 90	1	64	382-12.7
TOTAL 96-96	376-1015 .370	164-496 .331	268-345 .777	197 -2.1 240	2	150	1184-12.3

#### 20. WENDY FOOTE (1974-78) - 1,174

SEASON GP-GS	FGM-FGA PCT	3PM-3PA PC1	FTM-FTA PCT	REB-AVG AST	BLK	STL	PTS-AVG
1974-75 13	102 —		36-72 .500		_	_	240-18.5
1975-76 15	103 —		30-59 .508		_	_	236-15.7
1976-77 18	115 —		45-68 .662		—	_	295-16.4
1977-78 16	160 —		83-119 .697		—	_	403-25.2
TOTAL 62	480 —		194-318 .610		_	_	1,174-18.9

#### 21. HOPE BUTLER (1984-88) - 1,157

SEASON GP-GS	FGM-FGA PCT	3PM-3F	A PCT	FTM-FTA	PCT	REB-AVG	AST	BLK	STL	PTS-AVG
1984-85 17-0	19-40 .475	_	_	22-35	.629	64-3.8	9	1	14	60-3.5
1985-86 27-24	106-227 .467	_	_	27-48	.563	148-5.5	30	4	43	239-8.9
1986-87 30-30	211-421 .501	_	_	77-125	.616	266-8.9	36	2	82	499-16.6
1987-88 27-25	145-273 .531	0-1	.000	69-98	.704	216-8.0	49	2	51	359-13.3
TOTAL 101-79	481-961 .501	0-1	.000	195-306	.637	694-6.9	124	9	190	1,157-11.5

#### 22. CORDELIA FULMORE (1983-85) – 1,142

SEASON GP-GS	FGM-FGA P	PCT 3	PM-3PA F	PCT	FTM-FTA	PCT	REB-AVG	AST	BLK	STL	PTS-AVG
1983-84 31-31	258-479 .5	539 -		_	90-141	.638	359-11.6	46	17	88	606-19.5
<u>1984-85 28-28</u>	228-417 .5	548 -		_	80-123	.650	250-8.9	73	25	100	536-19.1
TOTAL 59-59	486-896 .5	542 -		_	170-264	.644	609-10.3	119	42	188	1,142-19.4

Γ

23. KE\	/ONA H/	AYES (20	1 <mark>2-14</mark> ; i	2015-17)	- 1,141	L						
SEASON	GP-GS	FGM-FGA	PCT	3PM-3PA	PCT	FTM-FTA	PCT	<b>REB-AVG</b>	AST	BLK	STL	PTS-AVG
2012-13	32-0	67-154	.435	0-1	.000	40-59	.678	166-5.2	12	18	25	174-5.4
2013-14	31-23	127-251	.506	3-11	.273	70-104	.673	203-6.5	34	18	39	327-10.5
2014-15	DNP											
2015-16	33-31	130-243	.535	6-18	.333	35-52	.673	183-5.5	51	10	42	301-9.1
2016-17	33-32	135-250	.540	6-18	.333	63-99	.636	202-6.1	40	22	28	339-10.3
TOTAL	129-86	459-898	.511	15-48	.313	208-314	.662	754-5.8	137	68	134	1,141-8.8

#### 24. YALONDA McCORMICK (2001-05) - 1,072

SEASON GP-GS	FGM-FGA PCT	3PM-3PA PCT	FTM-FTA PCT	REB-AVG AST	BLK	STL	PTS-AVG
2001-02 17-0	21-72 .292	1-9 .111	7-11 .636	22-1.3 30	0	9	50-2.9
2002-03 31-31	125-300 .417	17-52 .327	49-69 .710	98-3.2 185	7	100	316-10.2
2003-04 29-29	126-333 .378	52-145 .359	50-65 .769	114-3.9 157	11	93	354-12.2
2004-05 28-27	139-369 .377	40-136 .294	34-53 .642	117-4.2 167	7	78	352-12.6
TOTAL 105-87	411-1074 .383	110-342 .322	140-198 .707	351-3.3 539	25	280	1,072-10.2

#### 25. JENNIFER JORDAN (1994-96; 1997-99) - 1,050

SEASON GP-GS	FGM-FGA	PCT	3PM-3PA	PCT	FTM-FTA	PCT	REB-AVG	S AST	BLK	STL	PTS-AVG
1994-95 26-7	51-113	.451	0-0	.000	69-99	.697	122-4.7	6	3	26	171-6.6
1995-96 26-23	110-195	.564	0-0	.000	84-126	.667	173-6.7	13	7	34	304-11.7
1996-97 DNP											
1997-98 28-4	65-131	.496	0-0	.000	55-83	.663	85-3.0	7	1	18	185-6.6
1998-99 29-29	139-283	.491	0-0	.000	112-157	.713	200-6.9	15	6	31	390-13.4
TOTAL 109-63	365-722	.506	0-0	.000	320-465	.688	580-5.3	41	17	109	1,050-9.6

#### 26. CASSAUNDRA WIMES (1994-96; 1997-99) - 1,034

SEASON GP-GS	FGM-FGA P	PCT 3PM-3PA	PCT	FTM-FTA	PCT	REB-AVG	AST	BLK	STL	PTS-AVG
1994-95 26-7	51-113 .4	451 0-0	.000	69-99	.697	122-4.7	6	3	26	171-6.6
1995-96 26-23	110-195 .5	564 0-0	.000	84-126	.667	173-6.7	13	7	34	304-11.7
1996-97 DNP										
1997-98 24-13	82-202 .4	406 21-62	.339	37-47	.787	67-2.8	23	5	36	222-9.3
<u>1998-99 29-29</u>	128-336 .3	381 23-80	.288	58-82	.707	106-3.7	51	8	47	337-11.6
TOTAL 105-72	371-846 .4	439 44-142	.310	248-354	.701	468-4.5	93	23	143	1,034-9.8

#### 27. MEGHAN SAAKE (1999-03) - 1,030

SEASON GP-GS	FG-FGA	PCT	3PM-3PA	PCT	FTM-FTA	PCT	REB-AVG	G AST	BLK	STL	PTS-AVG
1999-00 29-29	85-250	.340	2-19	.105	22-55	.400	115-4.0	71	18	49	194-6.7
2000-01 27-27	62-186	.343	5-28	.179	44-70	.618	120-4.5	99	16	74	173-6.6
2001-02 31-31	139-348	.401	30-94	.322	38-50	.760	152-4.9	125	25	121	346-11.2
2002-03 31-31	118-299	.395	30-94	.319	51-67	.761	120-3.9	108	36	114	317-10.2
TOTAL 118-118	404-1083	.373	67-243	.275	160-242	.661	507-4.3	403	95	358	1,030-8.7

### 28. RENEE TAYLOR (2005-07) - 1,025

SEASON GP-GS	FG-FGA	PCT	3PM-3PA	PCT	FTM-FTA	PCT	REB-AVG	AST	BLK	STL	PTS-AVG
2005-06 30-29	153-387	.298	49-150	.327	112-134	.836	77-2.6	115	0	71	467-15.6
2006-07 30-29	180-468	.385	69-227	.304	129-153	.843	79-2.6	63	1	63	558-18.6
TOTAL 60-58	333-852	.391	118-377	.313	241-287	.840	156-2.6	178	1	134	1,025-17.1

# YEAR-BY-YEAR TEAM STATS

						Si	nce 1980									
<u>Year</u> 1980-81	Miami Opp.	<b>G</b> 38 38	<b>FG-FGA</b> 1096-2638 1022-2463	.415	3FG-FGA N/A N/A	Pct N/A N/A	<b>FT-FTA</b> 473-774 480-764	.611 .628	<b>Reb</b> 1733 1593	<b>Avg</b> 45.6 41.9	<b>A</b> 521 387	<b>TO</b> 931 971	<b>Blk</b> 133 118	<b>Stl</b> 534 431	Pts 2665 2546	<b>Avg</b> 70.1 67.0
1981-82	Miami Opp.	29 29	858-2048 778-1978		N/A N/A	N/A N/A	347-607 321-512	.572 .627	1376 1321	47.4 45.6		518 610	107 65	354 251	2063 1877	71.1 64.7
1982-83	Miami Opp.	27 27	829-2002 744-1795		N/A N/A	N/A N/A	282-531 342-558	.531 .613	1279 1294	47.4 47.9	403 326	530 715	52 70	369 203	1940 1830	71.9 67.8
1983-84	Miami Opp.	31 31	961-2065 799-1860		N/A N/A	N/A N/A	342-560 442-681	.611 .649	1211 1232	39.0 39.7	460 344	671 811	99 98	462 284	2264 2040	73.0 65.2
1984-85	Miami Opp.	28 28	859-1772 743-1702		N/A N/A	N/A N/A	358-554 367-554	.646 .662	1005 1137	35.9 40.6	443 332		70 20	421 308	2076 1853	74.1 66.2
1985-86	Miami Opp.	27 27	678-1697 782-1575	.400 .497	N/A N/A	N/A N/A	281-441 414-634	.637 .653	883 1177	32.7 43.6	319 418		36 97	284 304	1637 1978	60.6 73.3
1986-87	Miami Opp.	30 30	865-1944 939-1862		N/A N/A	N/A N/A	397-560 273-433	.709 .630	921 1278	30.7 42.6	416 437	569 774	16 102	383 298	2127 2151	70.9 71.7
1987-88	Miami Opp.	27 27	809-1773 824-1865		79-219 34-128	.361 .266	414-587 370-569	.705 .650	1106 1138	41.0 42.1	442 433	634 583	42 51	330 306	2111 2052	78.2 76.0
1988-89	Miami Opp.	29 29	845-1805 857-1977	.468 .433	50-159 65-209	.314 .311	494-748 287-447	.660 .642	1161 1153	40.0 39.8	442 482	571 595	65 78	266 255	2234 2066	77.0 71.2
1989-90	Miami Opp.	-	-	-	-	-	-	-	-	-	-	-	-	-	-	-
1990-91	Miami Opp.	-	-	-	-	-	-	-	-	-	-	-	-	-	-	-
1991-92	Miami Opp.	-	-	-	-	-	-	-	-	-	-	-	-	-	-	-
1992-93	Miami Opp.	31 31		.407 .407	99-272 128-390	.364 .328	480-724 345-579	.663 .596	1321 1183	42.6 38.2	419 424	86 107	470 695	387 220	2223 1827	71.0 58.9
1993-94	Miami Opp.	-	-	-	-	-	-	-	-	-	-	-	-	-	-	-
1994-95	Miami Opp.	27 27	652-1726 702-1671		53-218 121-387	.243 .313	374-603 393-660	.620 .595	1208 1167	44.7 43.2	255 419	601 580	63 80	286 304	1731 1919	64.1 71.0
1995-96	Miami Opp.	27 27	670-1635 619-1530		73-281 87-323	.260 .269	402-624 427-627	.644 .681	1068 1072	39.6 39.7	342 389	551 619	63 55	307 272	1815 1752	67.2 64.9
1996-97	Total Opp.	29 29	645 -1611 680-1681		123-395 129-410	.311 .315	367-545 294-445	.673 .661	1013 1152	34.9 39.7	416 454	495 539	96 59	243 251	1780 1783	61.4 61.5
1997-98	Miami Opp.	29 29	749-1738 760-1781		110-331 153-476	.332 .321	520-721 367-547	.721 .671	1098 1141	37.9 39.3	428 469	72 61	553 617	268 265	2128 2040	73.4 70.3
1998-99	Miami Opp.	29 29	715-1664 710-1783	.430 .398	84-285 125-409	.29195 .306	489-687 380-564	.712 .674	1085 1157	37.4 39.9	419 410	526 568	97 77	252 273	2003 1925	69.1 66.4
1999-00	Miami Opp.	29 29	730-1844 705-1702		92-318 123-404	.289 .304	330-516 361-552	.640 .654	1126 1197	38.8 41.3	483 413	470 575	79 66	289 245	1882 1894	64.9 65.3

# YEAR-BY-YEAR TEAM STATS

						Si	nce 1980	)								
Year		G	FG-FGA	Pct	3FG-FGA	Pct	FT-FTA	Pct	Reb	Avg	Α	то	Blk	Stl	Pts	Avg
2000-01	Miami Opp.	28 28	704-1776 643-1600		76-270 123-435	.281 .283	290-491 337-532	.591 .633	1131 1143	40.4 40.8	461 416	544 660	103 78	367 303	1774 1746	63.4 62.4
2001-02	Total Opp.	31 31	800-1975 701-1741	.405 .403	106-377 158-491	.281 .322	344-541 407-625	.636 .651	1212 1255	39.1 40.5	496 448	606 741	153 94	432 358	2050 1967	66.1 63.5
2002-03	Miami Opp.	31 31	896-2031 769-1867	.441 .412	115-366 166-482	.314 .344	408-591 423-647	.690 .654	1254 1223	40.5 39.5	554 493	639 737	143 104	441 334	2315 2127	74.7 68.6
2003-04	Miami Opp.	29 29	800-1761 677-1696	.454 .399	130-389 141-470	.334 .300	409-563 390-531	.726 .734	1112 1034	38.3 35.7	529 415		121 104	349 282	2139 1885	73.8 65.0
2004-05	Miami Opp	29 29	702-1739 708-1721		135-456 159-466	.296 .341	317-450 424-601	.704 .705	1042 1178	35.9 40.6	456 425	541 555	84 93	306 298	1856 1999	64.0 68.9
2005-06	Miami Opp.	30 30	808-1841 773-1825	.439 .424	221-652 164-484	.339 .339	437-583 442-643	.750 .687	1079 1213	36.0 40.4	437 418	577 645	95 87	344 293	2274 2152	75.8 71.7
2006-07	Miami Opp.	30 30	740-1851 775-1861	.400 .416	189-607 153-466	.311 .328	330-477 418-593	.692 .705	1097 1281	36.6 42.7	359 449	535 554	86 100	293 258	1999 2121	66.6 70.7
2007-08	Miami Opp.	30 30	691-1838 692-1645	.376 .421	178-609 172-509	.292 .338	250-411 357-507	.608 .704	1096 1163	36.5 38.8	387 426	510 587	85 83	319 232	1810 1913	60.3 63.8
2008-09	Miami Opp.	30 30	756-1901 704-1786	.398 .394	134-484 144-454	.277 .317	323-505 377-549	.640 .687	1129 1279	37.6 42.6	451 411	496 619	137 102	329 257	1969 1929	65.6 64.3
2009-10	Miami Opp.	36 36	972-2349 859-2196		228-669 202-640	.341 .316	521-767 462-669	.679 .691	1523 1451	42.3 40.3	506 484	601 736	147 109	398 276	2693 2382	74.8 66.2
2010-11	Miami Opp.	33 33	934-2182 756-1960	.428 .386	201-662 162-547	.304 .296	567-825 396-565	.687 .701	1354 1314	41.0 39.8	496 402	547 810	136 91	452 263	2636 2070	79.9 62.7
2011-12	Total Opp.	32 32	887-2135 687-1870		199-625 110-416	.318 .264	457-646 347-504	.707 .688	1386 1217	43.3 38.0	481 357			414 241	2430 1831	75.9 57.2
2012-13	Miami Opp.	32 32	751-1943 703-1945	.387 .361	134-483 121-427	.277 .283	445-639 369-563	.696 .655	1399 1245	43.7 38.9	412 384	604 604	135 98	297 310	2081 1896	65.0 59.2
2013-14	Miami Opp.	31 31	794-1968 714-1875	.403 .381	176-582 166-534	.302 .311	395-597 422-660	.662 .639	1254 1310	40.5 42.3	393 391	470 546	135 93	267 214	2159 2016	69.6 65.0
2014-15	Miami Opp.	33 33	796-2026 718-1834				419-626 415-618			39.0 38.8	353 365	472 605	138 98	302 214	2227 2011	67.5 60.9
2015-16	Miami Opp.	33 33	890-2067 734-1910	.431 .384	217-644 159-503	.337 .316	337-530 376-572	.636 .657	1310 1235	39.7 37.4	514 381	514 624	114 110	321 239	2334 2003	70.7 60.7
2016-17	Miami Opp.	33 33	889-2013 760-1908		200-593 178-599	.337 .297	401-594 387-607	.675 .638	1257 1159	38.1 35.1	464 381	524 582		307 228	2379 2085	72.1 63.2
2017-18	Miami Opp.	32 32	835-1944 730-1890		162-535 183-619	.303 .296	442-648 408-589	.682 .693	1260 1167	39.4 36.5	441 398	558 624	110 109	308 267	2274 2051	71.1 64.1
2018-19	Miami Opp.	34 34	907-2016 773-2137		236-659 248-807	. 358 .307	451-662 366-516	.681 .709	1440 1190	42.4 35.0		536 455	132 104	222 241	2501 2160	73.6 63.5
2019-20	Miami Opp.	30 30	681-1768 707-1753		203-652 175-556	.311 .315	361-552 378-504	.654 .750	1141 1104	38.0 36.8	384 427	514 496	113 84	260 195	1926 1967	64.2 65.6

# HURRICANE HISTORY

Year-By-Year Records	130
All-Time Results	
Series Records	
Series Results	149-166
History vs. Conferences	
ACC/Big 10 Challenge History	
Conference Tournament History	
NCAA Tournament History	
WNIT & AIAW Tournament History	
NCAA Tournament Teams	
WNIT Teams	
Hurricanes in the Polls	
Hurricane Honors	
UM Sports HOF, ACC Legends & Pro Canes	
Past Coaches	
Hurricane Letter Winners	
Hurricane Jersey Numbers	
Retired/Honored Jerseys	

# **YEAR-BY-YEAR RECORDS**

•	0					The second			N	Dutuu
Season	Coach	Overall	Non-Con.		Record		Home	Away	Neutral	Postseason
1972-73	Barry Schimer	2-6	N/A	FAIAW	N/A	5th*	1-1	1-3	0-2	
1973-74	Barry Schimer	6-3	N/A	FAIAW	N/A	5th*	2-0	4-1	0-2	
1974-75	Barry Schimer	8-6	N/A	FAIAW	N/A	2nd*	3-0	3-2	2-4	
Schimer's	s lotais	16-15	_	_	_	_	6-1	8-6	2-8	_
1975-76	Shula Feuer	7-13	N/A	FAIAW	N/A	5th*	3-4	2-4	2-5	
1975-76	Shula Feuer	9-11	N/A N/A	FAIAW	N/A N/A	T-3rd*	8-3	1-6	0-2	
Feuer's T		16-24	IN/A	FAIAW	IN/A	1-31u	11-7	3-10	2-7	
reuer s r	Oldis	10-24				_	11-7	3-10	2-1	
1977-78	Isabella Hutchinson	8-8	N/A	FAIAW	N/A	5th*	3-2	3-3	2-3	_
	on's Totals	8-8	-	174/741	11//1		3-2	3-3	2-3	
materinis		0-0					5-2	0-0	2-5	
1978-79	Lin Dunn	10-13	N/A	FAIAW	N/A	5th*	5-3	4-5	1-5	_
1979-80	Lin Dunn	18-16	N/A	FAIAW	N/A	T-3rd*	9-7	7-6	2-3	_
1980-81	Lin Dunn	24-15	N/A	FAIAW	N/A	1st*	17-6	4-7	3-2	AIAW First Round
1981-82	Lin Dunn	19-10	N/A	FAIAW	N/A	T-3rd*	11-3	5-4	3-3	AIAW First Round
1982-83	Lin Dunn	14-13		_			8-5	3-5	3-3	_
1983-84	Lin Dunn	19-12		_			11-3	6-5	2-4	_
1984-85	Lin Dunn	21-7		_			16-1	4-4	1-2	_
1985-86	Lin Dunn	9-18		_			6-7	1-8	2-3	_
1986-87	Lin Dunn	15-15		_			9-6	3-4	3-5	_
Dunn's To		149-119	_	_	_	_	92-41	37-48	20-30	_
1987-88	Ken Patrick	14-13		_			7-6	5-7	3-0	_
Patrick's	Totals	14-13	_	_	_	_	7-6	5-7	3-0	_
-										
1988-89	Ferne Labati	21-8		_			11-1	7-7	3-0	NCAA First Round
1989-90	Ferne Labati	25-6		_			13-1	8-1	4-4	WNIT First Round
1990-91	Ferne Labati	20-10	8-7	NSWAC	9-3	1st^	9-6	5-4	6-0	_
1991-92	Ferne Labati	30-2	8-1	<b>BIG EAST</b>	18-0	1st	17-0	11-1	2-1	NCAA Sweet 16
1992-93	Ferne Labati	24-7	5-3	<b>BIG EAST</b>	15-3	T-1st	13-3	9-4	2-0	NCAA Second Round
1993-94	Ferne Labati	10-17	3-5	BIG EAST	7-11	T-6th	7-5	2-8	1-4	_
1994-95	Ferne Labati	11-16	3-5	BIG EAST	8-10	6th	6-7	5-7	0-2	_
1995-96	Ferne Labati	14-13	5-3	BIG EAST	9-9	T-4th	10-6	4-6	0-1	_
1996-97	Ferne Labati	15-14	5-3	BIG EAST	8-10	T-6th	8-5	5-8	2-1	_
1997-98	Ferne Labati	19-10	5-3	BIG EAST	13-5	3rd	12-1	5-8	2-1	NCAA First Round
1998-99	Ferne Labati	15-14	5-3	BIG EAST	9-9	T-6th	10-4	4-10	1-0	WNIT First Round
1999-00	Ferne Labati	14-15	6-5	BIG EAST	7-9	T-6th	9-8	4-6	1-1	_
2000-01	Ferne Labati	13-15	7-4	BIG EAST	6-10	T-8th	11-6	2-8	0-1	
2001-02	Ferne Labati	19-12	7-4	BIG EAST	10-6	5th	12-3	5-8	2-1	WNIT First Round
2002-03	Ferne Labati	18-13	8-3	BIG EAST	8-8	7th	11-4	5-7	2-2	NCAA First Round
2003-04	Ferne Labati	22-7	11-0	BIG EAST	11-5	T-4th	12-2	7-3	3-2	NCAA First Round
2004-05	Ferne Labati	13-16	8-5	ACC	4-10	9th	9-5	2-9	2-2	
Labati's 1	fotals	303-195	94-54	-	186-122	-	180-67	90-105	33-23	_
0005.00	Katha Mata a	47.40	40.0	100	0.0	011	40.5	4.0	0.0	
2005-06	Katie Meier	17-13	10-3	ACC	6-8	6th	13-5	4-6	0-2	WNIT Second Round
2006-07	Katie Meier	11-19	9-6	ACC	2-12	11th	9-6	2-13	0-0	
2007-08	Katie Meier	9-21	7-8	ACC	2-12	T-10th	6-13	2-6	1-2	
2008-09	Katie Meier	13-17	11-4	ACC	2-12	T-10th	9-9	4-7	0-1	\
2009-10	Katie Meier	22-14	13-2	ACC	4-10 12-2	T-10th T-1st	13-6	9-7	0-1	WNIT Finals
2010-11 2011-12	Katie Meier Katie Meier	28-5 26-6	14-1 11-2	ACC ACC	12-2	2nd	<u>20-0</u> 16-0	<u>6-3</u> 9-5	<u>2-2</u> 1-1	NCAA Second Round
2011-12	Katie Meier	20-0	9-2	ACC	14-2	Zna T-4th	15-3	9-5 5-7	0-2	NCAA Second Round
2012-13	Katie Meier	16-15	<u>9-2</u> 8-5	ACC	8-8	1-4th 8th	10-3	<u>5-7</u> 6-5	0-2	WNIT First Round
2013-14	Katie Meier	20-13	10-3	ACC	8-8	8th	15-3	2-9	3-1	NCAA Second Round
2014-15	Katie Meier	20-13	10-3	ACC	10-6	T-5th	13-3	8-3	3-1	NCAA Second Round NCAA First Round
2015-16	Katie Meier	24-9	11-1	ACC	10-6	7th	13-3	7-5	3-3	NCAA First Round
2010-17	Katie Meier	24-9	10-3	ACC	10-6	T-6th	13-5	5-4	2-3	NCAA Second Round
2017-18	Katie Meier	25-9	12-3	ACC	10-6	4th	17-3	6-5	2-3	NCAA Second Round
2018-19	Katie Meier	15-15	8-3	ACC	7-11	T-11th	17-5	2-8	1-1	N/A Second Round N/A #
Meier's To		292-187	155-47	AUU	118-114	1-1101	12-0	77-93	18-23	IN/A#
	otals (48 seasons)		209-101	-	260-222	-		223-272		22 Postseasons (15-23)
	31013 (40 30030113)	130-301	203-101	1	122-124 AC	(C)		at Watsco		22 1 03130830113 (10-23)
				(	122-124 AU	0)	(212-02)	at FrdiSCC	· )	

 Finish based off postseason conference tournament
 \* Watsco Center record is from Jan. 15, 2003 to present except for a game on Dec. 1, 2006 played at the Knight Sports Complex # In 2019-20, all postseason play was cancelled due to the novel coronavirus (COVID-19)

# 1972-73

### Record: 2-6 (1-1 H, 1-3 A, 0-2 N)

110001	a. E 0 (1	11,107,011,0	
Head	Coach: E	Barry Schimer	
Date	W/L	Opponent	Score
J9	L	MIAMI-DADE NORTH	37-21
J12	W	at Broward Central	36-26
F8	L	at Miami-Dade South	56-26
F13	W	BROWARD CENTRAL	41-25
F15	L	at Barry College	51-45
F22	L	at Miami-Dade North	47-36
F26	L	vs. Florida Tech=	38-31
F27	L	vs. Florida A&M=	55-47

= FAIAW State Championship Tournament (Miami, Fla.)

#### 1973-74

#### Record: 6-3 (2-0 H, 4-1 A, 0-2 N) Head Coach: Barry Schimer

	0000111 2		
Date	W/L	Opponent	Score
J30	W	at Broward Central	43-27
F1	W	at Barry College	44-41
F12	W	at Miami-Dade South	48-47
F13	W	at Miami-Dade North	29-23
F18	L	at Miami-Dade North	38-36
F19	W	BARRY COLLEGE	41-33
F21	W	BROWARD CENTRAL	44-28
F26	L	vs. Flagler=	74-38
F27	L	vs. Florida Tech=	41-36
<b>E</b> 4 / 4 / 4		· · · · · · · · · · · · · · · · · · ·	

= FAIAW State Championship Tournament (Miami, Fla.)

#### 1974-75

#### Record: 8-6 (3-0 H, 3-2 A, 2-4 N)

Head Coach: Barry Schimer

Date	W/L	Opponent	Score
NA	W	at Miami-Dade Downtown	65-21
NA	W	MIAMI-DADE DOWNTOWN	58-26
NA	L	at Flagler^	62-49
NA	L	vs. Florida <sup>^</sup>	58-45
NA	L	vs. Miami-Dade North^	65-49
NA	W	MIAMI-DADE NORTH	44-38
NA	W	at Broward Central	49-19
NA	W	BROWARD CENTRAL	61-26
NA	W	at Miami-Dade South	60-52
NA	L	at Miami-Dade North	54-46
NA	L	vs. Florida=	67-32
NA	W	vs. Florida A&M=	59-38
NA	W	vs. Florida Tech=	53-32
NA	L	vs. Florida State=	59-45
^ Flagler	Invitational	(St Augustine Fla.)	

Flagler Invitational (St. Augustine, Fla.)

= FAIAW State Championship Tournament (Lake City, Fla.)

#### 1975-76

# Record: 7-13 (3-4 H, 2-4 A, 2-5 N)

Head Coach: Shula Feuer

Date	W/L	Opponent	Score
J3	L	MARYMACK (MO)	63-53
J14	W	HOMESTEAD AFB	100-20
J17	L	FLORIDA TECH	60-57
J20	L	at Miami-Dade South	49-40
J22	W	at Miami-Dade Downtown	74-54
J27	L	MIAMI-DADE NORTH	80-58

J29	W	FIU	56-38
F2	L	at Broward Central	69-65
F3	W	MIAMI-DADE DOWNTOWN	71-38
F6	W	vs. USF <sup>^</sup>	59-52
F7	L	vs. Miami-Dade South <sup>^</sup>	62-60
F7	W	vs. Florida Tech <sup>^</sup>	60-55
F9	L	at Florida	103-53
F11	L	at Miami-Dade North	64-49
F17	L	FIU	57-50
F20	L	vs. Florida&	83-41
F21	L	vs. Broward Central&	91-65
F23	W	at Homestead AFB	63-50
F26	L	vs. FIU=	59-57
F27	L	vs. USF=	71-46
^ Flager I	nvitation	al (St. Augustine, Fla.)	

& Miami-Dade North CC Invitational (Miami, Fla.) = FAIAW State Championship Tournament (Lake City, Fla.)

#### 1976-77

#### Record: 9-11 (8-3 H, 1-6 A, 0-2 N)

Head Coach: Shula Feuer

Date	W/L	Opponent	Score	
J9	W	MANHATTANVILLE	48-46	
J13	W	at Miami-Dade Downtown	75-56	
J24	L	at Miami-Dade North	106-69	
J26	W	MIAMI-DADE SOUTH	42-39	
J28	L	at USF	59-46	
J29	L	at Tampa	50-45	
F1	L	at FIU	57-49	
F4	L	at Broward Central	69-59	
F6	W	STETSON	74-59	
F7	L	at Miami-Dade South	56-50	
F8	L	FLORIDA	75-28	
F10	W	MIAMI-DADE DOWNTOWN	67-45	
F14	W	FIU	73-65	
F16	W	BROWARD CENTRAL	75-64	
F18	L	vs. Broward Central&	72-65	
F19	L	vs. FIU&	52-48	
F22	W	MIAMI-DADE NORTH	75-68	
F24	W	FIU=	64-51	
F25	L	FLORIDA=	73-41	
F26	L	FIU=	66-58	
& Miami-Dade North CC Invitational (Miami, Fla.)				

= FAIAW State Championship Tournament (Coral Gables, Fla.)

# 1977-78

### Record: 8-8 (3-2 H, 3-3 A, 2-3 N)

#### Head Coach: Isabella Hutchinson

Date	W/L	Opponent	Score
J16	W	at Miami-Dade New World	63-57
J20	W	MIAMI-DADE SOUTH	73-69
J23	W	FIU	71-42
J25	W	at Miami-Dade North	88-34
J27	L	USF	71-65
J28	L	at Florida	84-47
F1	L	at Broward Central	59-47
F7	L	at Miami-Dade South	53-46
F8	W	at FIU	54-50
F13	W	MIA-DADE NEW WORLD	67-41
F17	W	vs. Miami-Dade New World&	54-41
F18	W	vs. FIU&	50-43
F18	L	vs. Miami-Dade South&	69-59

F21	L	BROWARD CENTRAL	70-62	
F23	L	vs. Florida=	76-55	
F24	L	vs. Florida State=	66-56	
& Miami-Dade North CC Invitational (Miami, Fla.)				
= FAIAW State Championship Tournament (Tampa, Fla.)				

#### 1978-79

# Record: 10-13 (5-3 H, 4-5 A, 1-5 N)

н	lea	d C	loa	ch	n: L	in I	Dı	un	n

Date	W/L	Opponent	Score
NA	L	at Broward Central	77-61
NA	L	at Florida State	79-53
NA	L	at Florida A&M	67-37
NA	W	MIAMI-DADE NEW WORLD	52-35
NA	W	at Tampa	56-49
NA	L	at USF	72-33
NA	W	MIAMI-DADE NORTH	74-42
NA	L	vs. UCF <sup>^</sup>	69-51
NA	L	vs. Stetson <sup>^</sup>	66-57
NA	L	BROWARD CENTRAL	93-82
NA	W	MIAMI-DADE SOUTH	66-60
NA	L	FLORIDA STATE	74-64
NA	W	FIU	74-44
NA	L	FLORIDA A&M	90-58
NA	L	at Stetson	60-44
NA	W	FIU	86-58
NA	W	at Miami-Dade North	97-61
NA	L	vs. Broward Central&	81-58
NA	W	vs. Miami-Dade New World&	79-54
NA	W	at Miami-Dade North&	86-44
NA	W	at Miami-Dade New World	81-63
NA	L	vs. Florida State=	73-57
NA	L	vs. USF=	85-45
^ Flagler Ir	vitational (S	t Augustine, Fla.)	

<sup>^</sup> Flagler Invitational (St. Augustine, Fla.)
 & Miami-Dade North CC Invitational (Miami, Fla.)

= FAIAW State Championship Tournament (Orlando, Fla.)

#### 1979-80

# Record: 18-16 (9-7 H, 7-6 A, 2-3 N)

Head Coach: Lin Dunn				
Date	W/L	Opponent	Score	
N28	W	at Broward Central	101-38	
D1	W	MIAMI-DADE NORTH	77-56	
D8	W	at Miami-Dade North	90-66	
D10	W	at Miami-Dade New World	98-35	
D11	W	MIAMI-DADE SOUTH	84-71	
D14	L	FLORIDA STATE	82-64	
D17	L	ORAL ROBERTS	68-58	
D31	L	KANSAS	101-62	
J1	L	LAMAR	78-56	
J2	L	EDINBORO STATE	70-62	
J4	L	ALABAMA	73-61	
J6	W	UPPER IOWA	70-39	
J7	W	ARMY WEST POINT	73-62	
J10	W	MIAMI-DADE NEW WORLD	89-54	
J12	L	FLORIDA	80-71	
J15	W	FIU	98-41	
J18	L	at Florida Southern	71-69	
J19	W	at USF	84-72	
J22	L	at Florida State	93-74	
J26	L	vs. USF <sup>^</sup>	81-76	
J27	W	at Flagler^	74-73	
F2	W	USF	72-55	

F5	W	FIU	83-35
F8	L	at Stetson	72-50
F9	L	at UCF	57-56
F12	W	BROWARD CENTRAL	104-35
F14	W	vs. Miami-Dade New World&	85-19
F15	W	at Miami-Dade North&	55-52
F16	W	vs. Flagler&	64-62
F18	L	at Florida	77-66
F20	L	vs. Florida=	81-66
F21	W	at USF=	84-77
F22	L	vs. Florida State=	72-61
F28	L	at Miami-Dade South	60-57
^ Flagle	r Invitationa	al (St. Augustine, Fla.)	

& Miami-Dade North CC Invitational (Miami, Fla.)

= FAIAW State Championship Tournament (Tampa, Fla.)

#### 1980-81

#### Record: 24-15 (17-6 H, 4-7 A, 3-2 N) Head Coach: Lin Dunn

neuu oc		Dunn		
Date	W/L	Opponent	Score	
N17	W	BROWARD CENTRAL	87-49	
N21	L	at UAB&	79-63	
N22	L	vs. South Alabama&	74-51	
N24	W	USF	78-60	
D2	W	MIAMI-DADE SOUTH	75-51	
D6	L	at Florida State	87-73	
D7	L	at Florida A&M	72-50	
D10	W	MIAMI-DADE NEW WORLD	82-55	
D15	W	GEORGIA TECH	86-80	
D28	W	WEST VIRGINIA% (OT	) 89-87	
D29	L	JACKSON STATE%	71-45	
D30	W	MIDDLE TENNESSEE%	80-74	
J1	W	WEST KENTUCKY\$	76-65	
J2	L	DRAKE\$	101-63	
J4	L	ST. JOSEPH'S\$	73-52	
J5	L	AUBURN	78-72	
J9	W	at USF	59-41	
J10	L	at Florida	84-55	
J16	Ĺ	at NC State	97-50	
J17	Ĺ	vs. North Carolina+	75-61	
J20	W	BETHUNE-COOKMAN (forfeit)	2-0	
J22	W	MIAMI-DADE NORTH	80-60	
J23	L	UAB	83-71	
J27	Ŵ	FIU	109-56	
J31	L	FLORIDA STATE	62-55	
F3	L	at Miami-Dade South	63-60	
F6	W	UCF	86-75	
F7	W	FLORIDA	75-64	
F10	W	at Miami-Dade New World	72-57	
F13	W	at Broward Central	69-50	
F14	W	STETSON	70-58	
F15	W	DAYTON	62-58	
F20	W	FLORIDA A&M	79-47	
F21	W	FIU	84-56	
F23	W	at Miami-Dade North	58-48	
F26	W	vs. USF=	69-47	
F27	W	vs. Florida State=	79-70	
F28	W	vs. Florida=	65-59	
M5	L	at Southern Miss@	80-75	
	-	hingham, Ala.)	0010	
% Hurricane Christmas Classic (Coral Gables, Fla.)				
		Classic (Coral Gables, Fla.)		
	ite (Raleigh,			
		nip Tournament (Daytona Beach, Fla.)		

@ AIAW Region III Championships (Hattiesburg, Miss.)

#### 1981-82

# Record: 19-10 (11-3 H, 5-4 A, 3-3 N)

10001	a. 10 10			
Head (	Coach: L	in Dunn		
Date	W/L	Opponent	Score	
N23	W	USF	87-52	
N27	W	at Florida Memorial	75-47	
D5	W	FLORIDA	87-85	
D12	L	FLORIDA STATE	77-74	
D15	W	vs. UCF#	66-63	
D17	W	vs. Carson-Newman#	88-73	
D19	L	vs. Clemson#	74-59	
D29	L	GEORGIA STATE%	63-60	
D30	W	MERCER%	68-67	
J2	W	EAST CAROLINA\$	60-56	
J4	W	AUSTIN PEAY\$	74-52	
J5	L	EAST TENNESSEE\$	70-44	
J9	W	HOUSTON	64-47	
J11	W	at FIU	78-59	
J15	W	at Stetson	95-65	
J16	W	at USF	60-48	
J20	L	at Florida	80-73	
J26	W	FIU	69-66	
J28	W	FLORIDA MEMORIAL	100-54	
J30	W	TAMPA	81-33	
F1	W	FLORIDA A&M	66-62	
F6	W	STETSON	75-67	
F13	L	at Florida State	66-52	
F15	L	at Florida A&M	69-64	
F20	L	at Georgia	91-51	
F22	W	at Georgia State	72-66	
M4	W	vs. Stetson=	75-60	
M5	L	vs. Florida State=	84-80	
M7	L	vs. Delta State@	81-66	
^ South Florida Invitational (Tampa, Fla.)				

^ South Florida Invitational (Tampa, Fla.)

% Hurricane Christmas Classic (Coral Gables, Fla.)

\$ Hurricane New Year's Classic (Coral Gables, Fla.)

= FAIAW State Championship Tournament (Daytona Beach, Fla.)

@ AIAW Region III Championships (Tallahassee, Fla.)

### 1982-83

# Record: 14-13 (8-5 H, 3-6 A, 3-2 N)

Head Coach: Lin Dunn

Date	W/L	Opponent	Score
N19	W	FLORIDA MEMORIAL	88-40
D4	L	at FIU	89-73
D11	W	at USF	75-63
D14	W	LAWRENCE	74-34
D15	L	vs. UT Martin+	85-81
D17	L	vs. Ohio State#	91-63
D18	W	vs. Tampa#	77-68
D19	L	vs. Georgia State#	83-69
D28	L	FAIRFIELD%	76-71
D30	L	NEBRASKA%	76-74
D31	W	PITTSBURGH%	(2OT) 79-75
J2	W	MILLIKIN\$	66-62
J3	W	ROBERT MORRIS\$	56-45
J4	W	WESTERN ILLINOIS\$	80-63
J7	W	vs. Georgia State <sup>^</sup>	71-66
J8	W	vs. Wake Forest <sup>^</sup>	81-65
J14	W	at Stetson	77-64
J17	W	at Florida Memorial	89-71
J22	L	at Florida A&M	65-58
J24	L	at UCF	70-60

J28	W	RICE	87-57	
F5	W	STETSON	83-61	
F12	L	at USF	64-63	
F14	L	at Florida	78-64	
F18	L	FLORIDA A&M	(OT) 80-78	
F28	L	SOUTH CAROLINA	66-56	
M2	L	FIU	63-53	
+ at Stetson (DeLand, Fla.)				

# South Florida Invitational (Tampa, Fla.)

% Hurricane Christmas Classic (Coral Gables, Fla.) \$ Hurricane New Year's Classic (Coral Gables, Fla.)

^ Stetson Hatter Classic (DeLand, Fla.)

# 1983-84

## Record: 19-12 (11-3 H, 6-5 A, 2-4 N)

Head Coach: Lin Dunn

Date	W/L	Opponent	Score	
N18	W	FLORIDA MEMORIAL	76-56	
N25	L	vs. North Carolina+	77-65	
N26	L	at NC State	60-54	
D2	W	LAMAR	71-62	
D3	L	SOUTH CAROLINA STATE	73-69	
D7	W	USF	81-64	
D11	L	at Florida	78-58	
D17	W	TAMPA	82-57	
D28	L	PROVIDENCE#	70-60	
D29	W	AUGUSTANA#	77-50	
D31	W	TOLEDO#	88-77	
J1	W	NORTH DAKOTA STATE@	64-61	
J2	W	WESTERN KENTUCKY@	65-58	
J4	W	MEMPHIS STATE@	76-73	
J6	W	vs. SW Louisiana <sup>^</sup>	84-78	
J7	W	at Stetson^	89-54	
J13	L	at Florida State%	76-64	
J14	L	vs. Temple%	87-69	
J20	W	at USF	88-68	
J24	W	FIU	82-64	
J28	W	STETSON	79-52	
F2	L	at St. John's	79-69	
F4	W	at Rutgers	63-58	
F6	L	FLORIDA	55-53	
F10	W	at Tampa	73-64	
F11	W	at Stetson	80-62	
F14	W	at Florida Memorial	75-43	
F22	L	vs. Idaho\$	68-66	
F24	L	vs. Georgia State\$	88-79	
F26	W	vs. Pepperdine\$	67-43	
M3	L	at FIU	(2OT) 83-81	
+ at NC State (Raleigh, N.C.)				
		sic (Coral Gables, Fla.)		

^ Stetson Hatter Classic (DeLand, Fla.)

% Florida State Invitational (Tallahassee, Fla.)

\$ Alaska Northern Lights Invitational (Anchorage, Alaska)

#### 1984-85

#### Record: 21-7 (16-1 H, 4-4 A, 1-2 N) Head Coach: Lin Dunn

nouu o	ouon. L	in Dann	
Date	W/L	Opponent	Score
N23	L	vs. Arkansas#	79-58
N24	L	vs. Eastern Kentucky#	81-74
N26	W	vs. New Orleans&	77-57
N27	L	at Memphis State&	91-74
D7	W	at USF	68-62

D15	W	FLORIDA STATE	79-65
D20	W	DARTMOUTH	62-52
D27	W	CLEVELAND STATE%	95-48
D28	W	ST. JOHN'S%	73-59
D30	W	MICHIGAN STATE%	78-68
D31	W	PURDUE%	69-64
J2	W	ST. JOSEPH'S\$	68-65
J4	W	MURRAY STATE\$	73-62
J5	W	MISSOURI\$	82-81
J8	W	FORDHAM	92-73
J11	W	LAMAR	89-54
J14	L	at Florida	85-68
J16	L	LOUISIANA STATE	67-62
J21	W	at Stetson	68-58
J25	W	USF	91-65
F7	L	at FIU	73-72
F9	W	at Texas A&M	75-62
F11	L	at Houston	83-68
F16	W	STETSON	77-46
F18	W	FLORIDA	68-53
F25	W	at Florida State	74-67
F26	W	EVANSVILLE	61-60
M4	W	FIU	81-73
# Sunshine	State Classi	ic (Orlando, Fla.)	
0 Mamphia	Classis (Ma	mahia Tana I	

& Memphis Classic (Memphis, Tenn.)

% Women's Court Christmas Classic (Coral Gables, Fla.) \$ Women's Court New Year's Classic (Coral Gables, Fla.)

1985-86

#### Record: 9-18 (6-7 H, 1-8 A, 2-3 N)

Head Coach: Lin Dunn

Head Coach: Lin Dunn					
Date	W/L	Opponent	Score		
N29	L	vs. Iowa&	83-63		
N30	W	vs. Baylor&	64-55		
D4	W	UCF	62-61		
D6	L	GRAMBLING STATE	81-75		
D13	W	vs. BYU#	78-74		
D14	L	at Illinois#	73-47		
D17	W	MERCER	71-57		
D19	L	EAST CAROLINA	58-43		
D29	W	SAN DIEGO STATE@	88-51		
D30	L	NE LOUISIANA@	88-62		
D31	L	MISSISSIPPI@	79-61		
J3	L	FAIRFIELD%	71-68		
J4	W	DAYTON%	76-62		
J5	L	NOTRE DAME%	59-53		
J10	L	vs. Louisiana State\$	94-54		
J11	L	vs. Rhode Island\$	66-65		
J13	L	at Old Dominion	86-64		
J15	L	at Florida	79-58		
J25	L	at Louisiana Tech	81-40		
J27	L	at Auburn	92-46		
F8	L	at Kentucky	108-53		
F10	L	at Iowa	75-46		
F15	W	at USF	82-59		
F17	L	at #1 Texas	112-43		
F24	W	FLORIDA	70-45		
M1	W	USF	53-48		
M4	L	FIU	81-52		
		sic (Baton Rouge, La.)			
	sic (Champa				
		Bowl Invitational (Coral Gables, Fla.) (Coral Gables, Fla.)			
\$ Lady Pirate Classic (Greenville, N.C.)					

#### 1986-87

#### Record: 15-15 (9-6 H, 3-4 A, 3-5 N) Head Coach: Lin Dunn

Head Coach: Lin Dunn					
Date	W/L	Opponent	Score		
N28	W	vs. Monmouth <sup>^</sup>	82-73		
N29	L	vs. Purdue^	69-68		
D4	W	GRAMBLING STATE	67-65		
D6	L	KENTUCKY	71-55		
D13	L	at Florida	81-73		
D15	L	FLORIDA STATE	75-74		
D19	L	at Michigan State#	63-52		
D20	L	vs. BYU#	82-80		
D22	W	MINNESOTA	77-64		
D27	L	OHIO STATE@	79-75		
D28	W	TEMPLE@	77-70		
D29	L	NORTH CAROLINA@	89-71		
J2	W	vs. Holy Cross%	83-76		
J3	L	vs. Auburn%	98-55		
J4	L	vs. Maryland%	84-64		
J14	W	UMES	82-61		
J17	L	at USF	84-62		
J21	W	STETSON	77-65		
J29	W	at Florida State	80-73		
F7	W	at Notre Dame	62-61		
F9	L	at Northern Illinois	77-72		
F14	W	USF	80-61		
F18	L	FIU	78-71		
F22	W	FLORIDA	78-66		
F27	L	vs. Mississippi State\$	81-67		
F28	W	vs. Gonzaga\$	79-52		
M1	W	at Alaska-Anchorage\$	71-62		
M5	L	LOUISIANA TECH	76-58		
M7	W	TULANE	76-72		
M9	W	FLORIDA ATLANTIC	59-43		
^ FIU Th	anksgiving (	Classic (Miami, Fla.)			

^ FIU Thanksgiving Classic (Miami, Fla.)

# Michigan State Christmas Tournament (East Lansing, Mich.)
 @ Burger King/Orange Bowl Invitational (Coral Gables, Fla.)
 % Miami Burger King Classic (Miami, Fla.)

\$ Northern Lights Invitational (Anchorage, Alaska)

#### 1987-88

#### Record: 14-13 (7-6 H, 5-7 A, 2-0 N)

#### Head Coach: Ken Patrick

Date	W/L	Opponent	Score
N27	W	vs. Howard\$	81-58
N28	L	at Minnesota\$	76-72
D1	W	BETHUNE-COOKMAN	90-55
D12	W	at Florida	69-68
D19	W	FLORIDA	84-75
D21	W	vs. Mercer+	93-62
D28	L	VIRGINIA@	78-69
D29	L	AUBURN@	96-48
D30	L	ILLINOIS@	85-83
J7	L	NOTRE DAME	83-68
J9	L	OLD DOMINION	93-79
J11	W	FLORIDA A&M	104-86
J13	L	at Maine	76-56
J20	W	at UCF	93-82
J27	L	at Arizona	78-71
J28	L	at Arizona State	78-74
J31	W	USF	82-71
F4	L	at Florida A&M	89-88
F6	W	NORTHERN ILLINOIS	88-80

F8	W	at Stetson	67-63
F13	L	FIU	79-69
F15	W	FLORIDA ATLANTIC	87-66
F20	L	at Bethune-Cookman	80-72
F23	L	at FIU	79-70
F25	W	UCF	103-87
F29	W	at North Carolina	75-69
M6	W	at USF	76-60
§ Minnor	ota Dial C	assic (Minnoanolis, Minn.)	

linnesota Dial Classic (Minneapolis, Minn.)

+ at Coral Springs, Fla.

@ Burger King/Orange Bowl Invitational (Coral Gables, Fla.)

#### 1988-89

# Record: 21-8 (11-1 H, 7-7 A, 3-0 N)

Head Coach: Ferne Labati

Date	W/L	Opponent	Score
N25	W	vs. SW Missouri State#	90-71
N26	W	vs. Florida State#	96-85
D2	L	at Houston&	(OT) 81-76
D3	W	vs. Northwestern State&	92-89
D6	W	at Bethune-Cookman	77-65
D11	W	FLORIDA STATE	88-79
D19	W	FLORIDA A&M	103-64
D29	W	OKLAHOMA%	69-66
D30	L	SYRACUSE%	78-62
J4	L	at Purdue	79-65
J8	W	at Detroit	74-61
J9	W	at Toledo	66-52
J11	W	at Louisville	59-58
J14	W	USF	77-74
J16	L	at Florida	75-61
J21	W	at Florida A&M	73-66
J24	W	FLORIDA+	75-67
J28	L	at Rutgers	97-64
J31	W	FIU	83-76
F2	W	at Mercer	75-47
F4	L	at Auburn	73-44
F6	W	BARRY	85-36
F11	W	UCF	94-69
F13	W	STETSON	69-63
F18	W	FLORIDA ATLANTIC	94-77
F22	W	BETHUNE-COOKMAN	72-55
F24	W	at FIU	100-85
M4	L	at USF	85-82
M15	L	at Oklahoma State!	93-69
		urnament (Lake Mary, Fla.)	
		sic (Houston, Texas) si Classic (Coral Gables, Fla.)	
	mi Arena (N		
		(Stillwater, Okla.)	

#### 1989-90

#### Record: 25-6 (13-1 H, 8-1 A, 4-4 N)

Head Coach: Ferne Labati					
Date	W/L	Opponent	Score		
N29	W	FLORIDA	76-61		
D1	W	NIAGARA\$	88-52		
D2	W	ARIZONA\$	85-65		
D6	W	at Florida A&M	77-70		
D8	W	vs. Temple#	79-73		
D9	L	vs. Kentucky#	80-71		
D16	W	ILLINOIS-CHICAGO	70-41		
D27	W	CLEVELAND STATE%	81-53		

D28	W	MICHIGAN%	72-64
D20 D29	L	WASHINGTON%	85-68
J3	W	vs. Dist. of Columbia <sup>^</sup>	79-47
J4	W	vs. James Madison <sup>^</sup>	72-53
J5	L	vs. Stephen F. Austin <sup>^</sup>	69-62
J9	W	at Massachusetts	76-58
J11	W	at Boston University	87-69
J13	W	at Stetson	88-69
J16	W	at Florida	85-73
J18	W	at USF	89-72
J22	W	FLORIDA A&M	90-56
J25	W	at Bethune-Cookman	76-26
F1	W	FIU	71-64
F5	W	BETHUNE-COOKMAN	76-43
F9	W	UMKC	70-58
F10	W	UCF	96-74
F17	L	at Florida State	95-66
F19	W	MERCER	84-62
F23	W	at FIU	94-76
M3	W	USF	72-59
M22	W	vs. Illinois State!	85-83
M23	L	vs. Kentucky!	80-68
M24	L	vs. Charlotte!	82-80
\$ Hurrican	e Tip-Off Cla	ssic (Coral Gables, Fla.)	
# Felpaus	ch/MSU Holid	day Classic (East Lansing, Mich.)	
0/ D	VI	(Ormal Orbier Els.)	

% Burger King Classic (Coral Gables, Fla.)

^ FIU Sun and Fun Classic (Miami, Fla.)

# 1990-91

#### Record: 20-10 (9-6 H, 5-4 A, 6-0 N) NSWAC: 9-3 (Tournament Champs) Head Coach: Ferne Labati

Date	W/L	Opponent	Score
N23	W	at Western Michigan	94-72
N25	L	at Purdue	86-56
D4	W	at Georgia State*	85-60
D8	L	RUTGERS	67-57
D14	W	TEXAS SOUTHERN	73-65
D15	L	TOLEDO	59-58
D19	L	FLORIDA STATE	76-62
D27	W	SYRACUSE%	68-53
D28	L	KANSAS%	76-48
D29	L	MICHIGAN STATE%	79-73
J2	W	vs. Oklahoma State <sup>^</sup>	74-71
J3	W	vs. Mississippi <sup>^</sup>	66-64
J4	W	vs. Murray State <sup>^</sup>	82-60
J9	L	at UMKC	53-44
J12	W	STETSON*	112-74
J17	L	at Florida A&M*	73-65
J19	W	at Georgia Southern*	86-79
J24	W	GEORGIA STATE*	68-49
J26	L	MERCER*	(OT) 86-83
J31	W	GEORGIA SOUTHERN*	89-66
F2	W	FLORIDA A&M*	78-71
F5	W	at FIU*	74-64
F9	W	HOWARD	78-58
F14	L	at Mercer*	80-71
F16	W	PORTLAND STATE	84-63
F20	W	at Stetson*	77-63
M2	W	FIU*	79-54
M7	W	vs. Stetson=	98-77
M8	W	vs. FIU=	75-55

<sup>!</sup> National Women's Invitational Tourn. (WNIT) (Amarillo, Texas)

MQ

W/

# ALL-TIME RESULTS

M9	W	vs. Florida A&M=	73-44
		en's Athletic Conference game	
		ent (Tallahassee, Fla.)	
		Ioliday Classic (Coral Gables, Fla.)	
" FIU SUN	and Fun	Classic (Miami, Fla.)	
1991-9		(	
		(17-0 H, 11-1 A, 2-1 N)	
		(Regular Season & Tourname	nt ChampsJ
		Ferne Labati	
Date	W/L		Score
N23	L	at Florida State	(OT) 71-69
D1	W	FLORIDA	95-75
D8	W	at Rutgers	72-53
D13	W	TEXAS SOUTHERN	85-48
D19	W	No. 10 PURDUE	65-63
D22	W	HARVARD	87-62
D28	W	Cleveland State%	91-59
D29	W	FIU%	78-53
D30	W	Georgia Tech%	78-63
J3	W	at Boston College*	78-59
J5	W	at Seton Hall*	76-54
J8	W	GEORGETOWN*	89-51
J11	W	at Pittsburgh*	73-54
J13	W	at Providence*	87-83
J17	W	No. 22 CONNECTICUT*	70-66
J21	W	SYRACUSE*	74-52
J23	W	at St. John's*	58-57
J26	W	at Villanova*	75-50
F1	Ŵ	BOSTON COLLEGE*	79-60
F5	Ŵ	SETON HALL*	68-46
F8	Ŵ	at Georgetown*	83-76
F11	W	PITTSBURGH*	79-64
F16	W	PROVIDENCE*	95-69
F21	W	at Connecticut*	75-59
F21			
	W	at Syracuse*	79-66
F26	W	ST. JOHN'S*	85-63
M1	W	VILLANOVA*	84-67
M7	W	vs. Seton Hall&	76-62
M8	W	vs. Providence&	82-70
M9	W	at Connecticut&	56-47
M21	W	NORTH CAROLINA!	86-72
M26	L	vs. Vanderbilt!!	77-67
		ence game	
		Holiday Classic (Coral Gables, Fla.)	
		ament (Storrs, Conn.) t (Coral Gables, Fla.)	
		t (Charlottesville, Va.)	

### 1992-93

Record: 24-7 (13-3 H, 8-4 A, 2-0 N)
BIG EAST: 15-3 (Co-Regular Season & Tournament Champs)
Head Coach: Ferne Labati

пеац с			
Date	W/L	Opponent	Score
D6	W	FLORIDA ATLANTIC	94-37
D13	W	at FIU	80-58
D18	W	TEXAS SOUTHERN	98-41
D19	L	FLORIDA STATE	64-61
D28	W	BUCKNELL%	74-54
D29	W	APPALACHIAN STATE%	80-63
D30	L	TEXAS TECH%	(OT) 75-74
J3	L	at Seton Hall*	73-59
J5	W	at Providence*	64-52

J9	W	GEORGETOWN*	62-55		
J15	W	at Connecticut*	69-66		
J17	W	at Syracuse*	65-53		
J21	W	VILLANOVA*	64-53		
J24	L	ST. JOHN'S*	65-59		
J29	W	at Pittsburgh*	55-50		
J31	W	at Boston College*	80-67		
F3	W	SYRACUSE*	60-40		
F6	W	PROVIDENCE*	85-65		
F9	L	at Georgetown*	(3OT) 90-88		
F11	L	at Maryland	67-57		
F14	W	CONNECTICUT*	69-51		
F16	W	BOSTON COLLEGE*	84-55		
F20	W	at Villanova*	57-52		
F22	W	at St. John's*	84-68		
F27	W	SETON HALL*	72-60		
M1	W	PITTSBURGH*	77-65		
M6	W	vs. St. John's&	84-61		
M7	W	vs. Villanova&	67-49		
M8	W	at Providence&	76-55		
M17	W	ST. PETER'S!	61-44		
M20	L	at Western Kentucky!!	78-63		
* BIG EAST Conference game					
% Church's Holiday Classic (Coral Gables, Fla.)					
& BIG EAST Tournament (Providence, R.I.)					
INCAA Tournament (Corol Cables, Ela.)					

! NCAA Tournament (Coral Gables, Fla.)

!! NCAA Tournament (Bowling Green, Ky.)

#### 1993-94

### Record: 10-17 (7-5 H, 2-8 A, 1-4 N) BIG EAST: 7-11 (T-6th)

# Head Coach: Ferne Labati

Date	W/L	Opponent	Score			
N27	L	vs. Wake Forest\$	74-65			
N28	L	vs. South Carolina\$	71-68			
D3	W	vs. Dayton^	67-53			
D4	L	vs. Rhode Island <sup>^</sup>	56-54			
D11	W	GEORGETOWN*	67-59			
D18	W	VALPARAISO	77-59			
D28	W	FLORIDA ATLANTIC%	90-69			
D30	L	FIU%	75-56			
J3	L	at Providence*	78-62			
J6	W	VILLANOVA*	64-40			
J9	L	at Pittsburgh*	71-66			
J13	L	at Seton Hall*	93-50			
J15	W	at St. John's*	(OT) 80-72			
J19	W	SYRACUSE*	(2OT) 62-59			
J23	L	at Connecticut*	87-46			
J25	L	at Boston College*	80-71			
J27	L	at Florida	59-50			
J30	L	ST. JOHN'S*	68-67			
F2	L	PITTSBURGH*	59-53			
F6	W	at Villanova*	64-60			
F10	L	SETON HALL*	82-46			
F13	L	CONNECTICUT*	60-48			
F17	L	at Georgetown*	81-60			
F20	L	at Syracuse*	58-41			
F23	W	PROVIDENCE*	65-63			
F26	W	BOSTON COLLEGE*	75-72			
M5	L	vs. Pittsburgh&	70-60			
		rence game				
COLL Dog	Cold Deminian/Dial Classic (Newfolk, Va.)					

\$ Old Dominion/Dial Classic (Norfolk, Va.)

^ Florida State/Dial Classic (Tallahassee, Fla.)

% Church's Holiday Classic (Coral Gables, Fla.)

& BIG EAST Tournament (Storrs, Conn.)

HISTORY

### 1994-95

### Record: 11-16 (6-7 H, 5-7 A, 0-2 N) BIG EAST: 8-10 (6th)

#### Head Coach: Ferne Labati

пеац с	Juach: r	erne Labati	
Date	W/L	Opponent	Score
N27	W	FAIRFIELD	81-71
N29	W	at Florida Atlantic	90-81
D2	L	vs. Florida <sup>^</sup>	84-63
D3	L	vs. USF <sup>^</sup>	74-65
D6	L	at FIU	77-62
D17	W	LIU BROOKLYN	74-59
D22	L	at Seton Hall*	72-44
D28	L	GRAMBLING STATE%	98-75
D29	L	AUBURN%	73-43
J2	W	BOSTON COLLEGE*	80-45
J4	L	at Villanova*	64-51
J7	L	at Pittsburgh*	73-61
J11	W	at Georgetown*	72-66
J14	L	ST. JOHN'S*	73-63
J18	W	at Syracuse*	65-54
J21	W	PROVIDENCE*	80-78
J24	L	No. 1 CONNECTICUT*	92-51
J28	W	at Boston College*	73-67
F1	W	PITTSBURGH*	54-50
F5	L	VILLANOVA*	72-59
F9	L	at #1 Connecticut*	85-48
F11	W	at St. John's*	60-56
F15	L	GEORGETOWN*	65-63
F18	W	SYRACUSE*	67-65
F21	L	SETON HALL*	82-65
F25	L	at Providence*	76-72
M4	L	at Seton Hall&	66-50
* BIG EAST Conference game			

^ Florida Four Challenge (Tallahassee, Fla.)

% Church's Chicken Holiday Classic (Coral Gables, Fla.)

& BIG EAST Tournament (South Orange, N.J.)

### 1995-96

### Record: 14-13 (10-6 H, 4-6 A, 0-1 N) BIG EAST: 9-9 (T-1st BE 7)

Head Coach: Ferne Labati W/L Opponent Score Date N24 W MANHATTAN+ 74-66 80-72 N28 L at Houston D1 W USF<sup>^</sup> 73-68 D2 L FLORIDA<sup>^</sup> 71-70 D16 W FIU 71-49 D20 W SOUTHERN ILLINOIS 70-61 D22 W at Pittsburgh\* 72-44 D28 DETROIT% 78-77 L D30 W FLORIDA ATLANTIC% 93-54 81-60 J4 L at Providence\* J7 L VILLANOVA\* 59-53 CONNECTICUT\* 79-52 J10 L J13 L at Seton Hall\* 69-62 J17 W RUTGERS\* 58-45 J20 L at Syracuse\* 69-60 J22 W at Boston College\* 60-59 J25 W WEST VIRGINIA\* 77-58 J27 NOTRE DAME\* 67-50 L J31 W PROVIDENCE\* 74-73 F3 62-54 W at St. John's\* F8 W at West Virginia\* 88-69

F10	L	at Villanova*	51-47			
F14	L	GEORGETOWN*	71-69			
F17	W	SYRACUSE*	84-60			
F20	L	at Notre Dame*	86-70			
F27	W	SETON HALL*	67-60			
M2	L	vs. Pittsburgh&	52-49			
* BIG E	* BIG EAST Conference game					
+ at Miami Arena (Miami, Fla.)						
A Florida Four Challenge (Coral Gables, Fla.)						

^ Florida Four Challenge (Coral Gables, Fla.)

% Church's Chicken Holiday Classic (Coral Gables, Fla.)

& BIG EAST Tournament (Storrs, Conn.)

# 1996-97

#### Record: 15-14 (8-5 H, 5-8 A, 2-1 N) BIG EAST: 8-10 (T-2nd BE 7) Head Coach: Ferne Labati

Date	W/L	Opponent	Score	
N22	L	vs. Florida <sup>^</sup>	65-58	
N23	W	at USF^	58-30	
N26	W	<b>FLORIDA ATLANTIC</b>	74-53	
D1	L	at Old Dominion	94-55	
D4	L	at St. John's*	61-44	
D8	L	RUTGERS*	57-44	
D14	W	at FIU	55-49	
D19	W	ORAL ROBERTS	69-49	
D27	W	BUTLER%	70-55	
D29	L	ALABAMA%	73-43	
J2	L	BOSTON COLLEGE*	66-48	
J6	L	at Pittsburgh*	64-59	
J9	L	CONNECTICUT*	69-51	
J12	W	at Providence*	60-56	
J15	L	Georgetown*	62-55	
J19	W	SETON HALL*	79-67	
J22	L	at West Virginia*	75-70	
J25	W	ST. JOHN'S*	71-48	
J29	L	NOTRE DAME*	72-71	
F2	W	VILLANOVA*	71-56	
F5	W	at Rutgers*	49-41	
F12	W	PITTSBURGH*	89-61	
F16	L	at Connecticut*	86-59	
F19	L	at Boston College*	67-55	
F22	W	at Syracuse*	64-53	
F25	W	GEORGETOWN*	62-58	
M1	W	vs. Pittsburgh&	64-50	
M2	W	vs. Boston College&	63-48	
M3	L	at Connecticut&	98-71	
		ence game		
	assic (Tam			
% UM Holiday Classic (Coral Gables, Fla.)				

& BIG EAST Tournament (Storrs, Conn.)

# 1997-98

#### Record: 19-10 (12-1 H, 5-8 A, 2-1 N) BIG EAST: 13-5 (2nd BE 7)

#### Head Coach: Ferne Labati

неас	Head Coach: Ferne Labati				
Date	W/L	Opponent	Score		
N16	W	FAIRFIELD	87-66		
N20	W	USF <sup>^</sup>	55-52		
N21	L	at Florida <sup>^</sup>	70-51		
N25	W	at Florida Atlantic	105-84		
D6	W	PROVIDENCE*	97-70		
D14	L	FIU	81-60		
D20	L	at Oklahoma	67-62		

D27	W	DELAWARE STATE%	105-62		
D28	W	MAINE%	91-78		
D31	W	WEST VIRGINIA*	(OT) 74-72		
J3	W	at Seton Hall*	70-66		
J6	L	at Syracuse*	87-75		
J8	L	at Notre Dame*	75-47		
J10	W	BOSTON COLLEGE*	85-79		
J14	L	at Villanova*	(OT) 68-67		
J17	W	ST. JOHN'S*	72-60		
J24	W	PITTSBURGH*	72-55		
J28	L	at Rutgers*	77-65		
J31	W	at Georgetown*	81-74		
F3	W	NOTRE DAME*	77-76		
F7	W	SYRACUSE*	58-56		
F10	W	at Providence*	90-79		
F13	L	at Connecticut*	80-60		
F18	W	SETON HALL*	73-66		
F21	W	VILLANOVA*	67-64		
F24	W	at West Virginia*	90-69		
M1	W	vs. Georgetown&	81-66		
M2	L	at Rutgers&	81-62		
M14	L	vs. Clemson!	60-49		
	T Conferen				
		Four Challenge (Gainesville, Fla.)			
% IIM Hol	% UM Holiday Classic (Coral Gables, Ela.)				

% UM Holiday Classic (Coral Gables, Fla.) & BIG EAST Tournament (Piscataway, N.J.)

! NCAA Tournament (Ruston, La.)

### 1998-99

#### Record: 15-14 (10-4 H, 4-10 A, 1-0 N) BIG EAST: 9-9 (T-6th)

Head Coach: Ferne Labati

Head	Joach:	Ferne Labati		
Date	W/L	Opponent	Score	
N18	W	at FIU	67-65	
N22	L	at Tulane	63-56	
N24	L	at Florida	85-69	
D1	W	COPPIN STATE	97-68	
D5	W	BOSTON COLLEGE*	65-57	
D8	W	SYRACUSE *	68-52	
D12	W	HAMPTON	84-52	
D16	W	FLORIDA ATLANTIC	91-57	
D19	W	OKLAHOMA	62-60	
D30	L	at St. John's*	(OT) 76-72	
J2	W	PITTSBURGH*	75-60	
J5	L	at Rutgers*	68-54	
J7	L	WESTERN KENTUCKY	75-61	
J10	L	at Pittsburgh*	63-61	
J13	W	PROVIDENCE*	85-63	
J16	W	No. 21 Boston College*	66-53	
J20	L	at Connecticut*	89-55	
J23	L	at Villanova*	56-54	
J26	L	GEORGETOWN*	69-51	
F3	W	WEST VIRGINIA*	98-73	
F6	L	CONNECTICUT*	88-66	
F10	L	RUTGERS*	66-57	
F13	W	at Georgetown*	81-62	
F17	W	at Seton Hall*	66-52	
F20	W	ST. JOHN'S*	83-51	
F23	L	at Notre Dame*	89-62	
F27	W	vs. West Virginia&	86-69	
F28	L	at Rutgers&	79-53	
M12	L	at Rice!	65-58	
		ence game		
		rence Tournament (Piscataway, N.J.)		
! WNIT (Houston, Texas)				

# 1999-00

Record: 14-15 (9-8 H, 4-6 A, 1-1 N)
BIG EAST: 7-9 (T-6th)

## Head Coach: Ferne Labati

Date	W/L	Opponent	Score	
N21	W	FURMAN	88-46	
N24	W	EASTERN KENTUCKY	83-66	
N28	L	TULANE	75-66	
D1	L	FLORIDA	85-77	
D4	W	FIU	76-61	
D11	W	at Florida Atlantic	89-73	
D19	L	NC STATE@	80-60	
D28	W	BROWN%	79-62	
D29	L	SMU%	76-55	
J2	W	TEMPLE	64-44	
J5	L	at Rutgers*	65-45	
J8	W	at St. John's*	68-47	
J11	L	at Western Kentucky	75-68	
J15	W	SETON HALL*	64-60	
J19	L	GEORGETOWN*	63-61	
J22	L	NOTRE DAME*	76-54	
J26	L	at Villanova*	44-34	
J29	L	CONNECTICUT*	84-36	
F2	L	BOSTON COLLEGE*	66-55	
F5	W	at West Virginia*	70-50	
F8	L	at Connecticut*	93-46	
F12	W	at Providence*	71-66	
F15	W	WEST VIRGINIA*	77-55	
F19	L	at Georgetown*	66-61	
F22	L	at Notre Dame*	83-68	
F26	W	SYRACUSE*	66-64	
F29	W	PITTSBURGH*	80-60	
M4	W	vs. Seton Hall&	69-42	
M5	L	vs. Notre Dame&	67-52	
	T Conferenc			
	@ Orange Bowl Classic (Miami, Fla.)			
% Hurricane Holiday Classic (Coral Gables, Fla.)				

& BIG EAST Tournament (Storrs, Conn.)

### 2000-01

#### Record: 13-15 (11-6 H, 2-8 A, 0-1 N) BIG EAST: 6-10 (T-8th)

Head Coach: Ferne Labati

Date	W/L	Opponent	Score
N20	W	FLORIDA ATLANTIC	87-50
N24	L	at Northwestern	56-48
D2	W	ST. BONAVENTURE	71-51
D5	L	CONNECTICUT*	77-53
D9	L	at FIU	78-48
D16	W	USF	73-51
D19	W	KENTUCKY	74-59
D22	L	FAIRFIELD	67-55
D28	W	NEW HAMPSHIRE%	70-61
D29	W	WESTERN MICHIGAN%	64-51
J2	W	RADFORD	83-48
J7	L	at Virginia Tech*	64-51
J10	W	at Boston College*	65-59
J13	W	at St. John's*	67-51
J17	L	PROVIDENCE*	77-60
J21	L	WESTERN KENTUCKY	(OT) 82-75
J23	L	at Connecticut*	81-45
J27	L	RUTGERS*	39-37
J30	L	at Pittsburgh*	84-74

F3	W	GEORGETOWN*	52-46	
F7	W	WEST VIRGINIA*	84-68	
F10	L	at Seton Hall*	69-61	
F14	W	ST. JOHN'S*	80-43	
F17	W	PITTSBURGH*	96-69	
F20	L	at Notre Dame*	81-54	
F24	L	at Syracuse*	62-61	
F27	L	VILLANOVA*	60-59	
M3	L	vs. Boston College&	62-49	
* BIG EAST Conference game				
% Hurricane Holiday Classic (Coral Gables, Fla.)				

% & BIG EAST Tournament (Storrs, Conn.)

#### 2001-02

#### Record: 19-12 (12-3 H, 5-8 A, 2-1 N) BIG EAST: 10-6 (5th) Head Coach: Ferne Labati

Head Coach: Ferne Labati				
Date	W/L	Opponent	Score	
N18	W	IONA	71-52	
N21	W	NORTHWESTERN	86-69	
N23	W	IUPUI	72-58	
N27	L	at USF	76-68	
D1	L	at Kentucky	60-57	
D4	W	WEST VIRGINIA*	69-53	
D9	W	vs. No. 17 Texas@	57-55	
D15	W	at Florida Atlantic	92-77	
D27	W	LEHIGH%	76-49	
D28	W	YALE%	75-46	
D30	L	MINNESOTA	80-65	
J2	L	NOTRE DAME*	69-65	
J5	W	at Rutgers*	67-53	
J8	L	at West Virginia*	57-52	
J12	L	at No. 1 Connecticut*	96-50	
J16	W	SYRACUSE* (OT	) 75-71	
J19	W	SETON HALL*	56-54	
J23	W	at St. John's	68-51	
J26	W	RUTGERS*	65-55	
J29	L	at Villanova*	80-52	
F2	W	PITTSBURGH*	77-61	
F5	L	at Virginia Tech*	72-60	
F13	W	at Georgetown*	64-56	
F16	L	FIU	71-65	
F20	W	No. 24 VIRGINIA TECH*	55-53	
F23	L	at Providence*	69-64	
F26	W	No. 18 BOSTON COLLEGE*	60-57	
M2	W	vs. Georgetown&	69-52	
M3	L	vs. Villanova&	68-49	
M13	W	at Georgia Tech!	73-64	
M16	L	at Houston!!	83-76	
	T Conference			
@ Orange Bowl Fab Four Classic (Miami, Fla.)				
% Hurricane Holiday Classic (Coral Gables, Fla.)				

& BIG EAST Tournament (Piscataway, N.J.)

! WNIT (Atlanta, Ga.)

!! WNIT (Houston, Texas)

#### 2002-03

#### Record: 18-13 (11-4 H, 5-7 A, 2-2 N) BIG EAST: 8-8 (7th)

#### Head Coach: Ferne Labati

Date	W/L	Opponent	Score		
N22	W	USF	60-49		
N25	W	MORRIS BROWN	111-44		
N29	W	vs. Quinnipiac <sup>^</sup>	87-56		
N30	L	at Green Bay^	83-72		
D2	L	at Florida	76-67		
D14	L	at FIU	81-70		
D16	W	FLORIDA ATLANTIC	86-61		
D19	W	TEXAS A&M	84-58		
D21	W	EASTERN MICHIGAN	85-66		
D28	W	WILLIAM & MARY%	85-57		
D29	W	MARYLAND%	97-66		
J4	W	at Georgetown*	60-57		
J8	W	at Syracuse*	85-68		
J11	W	at No. 16 Notre Dame*	80-70		
J15	L	No. 24 BOSTON COLLEGE	* 79-61		
J22	W	at Pittsburgh*	79-76		
J25	L	SYRACUSE*	62-59		
J28	W	VIRGINIA TECH*	(OT) 67-66		
F1	L	No. 20 VILLANOVA*	61-55		
F4	L	at Rutgers*	65-56		
F8	W	ST. JOHN'S*	69-54		
F15	L	at West Virginia*	100-84		
F19	L	No. 1 CONNECTICUT*	81-60		
F22	W	PROVIDENCE*	77-64		
F26	L	at Seton Hall*	(OT) 78-71		
M1	L	at No. 23 Boston College*	84-77		
M4	W	GEORGETOWN*	73-71		
M8	W	vs. Syracuse&	77-64		
M9	W	at No. 18 Rutgers&	77-74		
M10	L	vs. No. 18 Villanova&	65-59		
M22	L	vs. New Mexico!	(OT) 91-85		
	T Conference				
^ Wisconsi	^ Wisconsin-Green Bay Tournament (Green Bay, Wis.)				

Wisconsin-Green Bay Tournament (Green Bay, Wis.) % Hurricane Holiday Classic (Coral Gables, Fla.)

& BIG EAST Tournament (Piscataway, N.J.)

! NCAA Tournament (Albuqerque, N.M.)

Beginning Jan. 15, 2003, all home games played at BankUnited Center (name changed to Watsco Center prior to 2016-17)

#### 2003-04

#### Record: 22-7 (12-2 H, 7-3 A, 3-2 N) BIG EAST: 11-5 (T-4th) Head Coach: Ferne Labati

неаа	Coach:	Ferne	Lapat

Date	W/L	Opponent	Score
N22	W	at Morehead State#	93-54
N23	W	vs. Eastern Kentucky#	90-81
N25	W	at USF	62-55
N28	W	vs. Weber State\$	82-60
N29	W	vs. Bradley\$	70-52
D2	W	FIU	78-58
D12	W	FLORIDA	80-75
D16	W	DARTMOUTH	74-53
D21	W	RICHMOND	80-73
D28	W	TOLEDO%	68-57
D29	W	No. 24 VANDERBILT%	79-57
J3	W	at St. John's*	79-60
J7	L	at Villanova*	58-55

J10	W	at No. 20 Boston College*	70-66	
J14	W	GEORGETOWN*	(OT) 57-55	
J17	W	PITTSBURGH*	77-68	
J20	W	at Providence*	86-67	
J28	L	NOTRE DAME*	59-50	
J31	L	RUTGERS*	76-69	
F8	L	at No. 4 Connecticut*	83-65	
F10	W	ST. JOHN'S*	85-74	
F14	W	at No. 21 Virginia Tech*	65-56	
F18	W	at Syracuse*	85-65	
F21	W	SETON HALL*	81-43	
F25	L	at Notre Dame*	93-58	
F28	W	WEST VIRGINIA*	82-74	
M2	W	PROVIDENCE*	81-62	
M7	L	vs. Boston College&	65-53	
M21	L	vs. Maryland!	86-85	
		ference game		
		te Tournament (Morehead, Ky.)		
\$ Saint Mary's Thanksgiving Classic (Moraga, Calif.)				
% Hurricane Holiday Classic (Coral Gables, Fla.)				
& BIG EAST Tournament (Hartford, Conn.)				
! NCAA Tournament (Baton Rouge, La.)				

#### 2004-05

#### Record: 13-16 (9-5 H, 2-9 A, 2-2 N) Atlantic Coast: 4-10 (T-8th) Head Coach: Ferne Labati

Date	W/L	Opponent	Score		
N19	W	GARDNER-WEBB <sup>^</sup>	65-47		
N21	W	TCU <sup>^</sup>	68-57		
N23	L	at Hartford	63-53		
N26	L	vs. Oregon\$	79-73		
N27	W	vs. UMES\$	88-64		
N30	L	at George Mason	60-35		
D4	L	at FIU	67-62		
D6	L	at No. 12 Texas Tech	109-49		
D13	W	UCF	69-50		
D20	W	MONTANA	55-49		
D28	W	FAIRFIELD%	84-70		
D29	W	LOYOLA MARYMOUNT%	78-67		
J2	W	COPPIN STATE	93-83		
J9	L	at Florida State*	65-56		
J13	L	WAKE FOREST*	78-63		
J17	L	at No. 8 North Carolina*	83-52		
J20	L	at NC State*	73-59		
J23	L	GEORGIA TECH*	62-46		
J27	W	No. 21 FLORIDA STATE*	62-57		
J31	W	at Clemson*	83-69		
F3	L	No. 3 DUKE*	72-63		
F6	W	VIRGINIA TECH*	78-67		
F10	W	at Virginia*	66-60		
F14	L	No. 21 NC STATE*	71-68		
F17	L	No. 20 MARYLAND*	70-65		
F24	L	at No. 2 Duke*	95-61		
F27	L	at Virginia Tech*	90-45		
M4	W	vs. Georgia Tech <sup>^</sup>	60-58		
M5	L	vs. North Carolina^	64-57		
	oast Confer				
^ The Miami Jam (Coral Gables, Fla.)					
\$ LIU Turkey Classic (Brooklyn, N.Y.)					
% Miami Holiday Classic (Coral Gables, Fla.) ^ ACC Tournament (Greensboro, N.C.)					
Not fournament (offensorio, N.C.)					

### 2005-06

Record: 17-13 (13-5 H, 4-6 A, 0-2 N)
Atlantic Coast: 6-8 (6th)
Head Coach: Katie Meier

#### Score Date W/L Opponent N18 W SAMFORD 72-51 N25 W BRADLEY# 73-61 N26 W OAKLAND# 78-65 N30 L GEORGE MASON 68-61 D2 W FAIRLEIGH DICKINSON 100-62 D3 W SIENA 76-47 W D6 FIU 75-63 D10 W HARTFORD 82-62 D16 83-74 L at Montana at UCF 82-72 D20 W D28 W NORTH CAROLINA A&T% 104-65 D29 W No. 25 MISSISSIPPI% 79-70 J5 W at Georgia Tech\* 75-63 .19 No. 4 NORTH CAROLINA\* 90-57 L J12 W at Clemson\* 74-52 J15 L vs. No. 13 Georgia+ 74-59 J19 W No. 21 BOSTON COLLEGE\* 82-68 J22 L VIRGINIA\* 77-65 J26 L at NC State\* 83-77 J29 W No. 25 VIRGINIA TECH\* 77-62 F1 at No. 6 Maryland\* 88-77 L F5 W at Wake Forest\* 79-71 F9 FLORIDA STATE\* 79-54 L F12 L at No. 21 Boston College\* 79-69 F17 68-61 L at Florida State\* F19 No. 1 DUKE\* (2OT) 99-93 F26 W **GEORGIA TECH\*** (20T) 90-85 M2 L vs. Georgia Tech^ 79-62 M18 W FIU! 95-83 M22 L at Virginia!! 83-72 \* Atlantic Coast Conference game # UM Thanksgiving Tournament (Coral Gables, Fla.)

% Hurricane Holiday Classic (Coral Gables, Fla.)

+ ACC/SEC Russell Athletic Shootout (Duluth, Ga.)

^ ACC Tournament (Greensboro, N.C.)

! WNIT (Coral Gables, Fla.)

!! WNIT (Charlottesville, Va.)

### 2006-07

#### Record: 11-19 (9-6 H, 2-13 A, 0-1 N) Atlantic Coast: 2-12 (11th) Head Coach: Katie Meier

Head Coach: Katle Meler				
Date	W/L	Opponent	Score	
N10	W	GEORGIA STATE	68-60	
N13	W	MILWAUKEE	78-71	
N15	W	at Santa Clara	78-65	
N17	L	at St. Mary's	69-68	
N19	W	at San Francisco	69-59	
N24	W	NICHOLLS STATE#	85-42	
N25	W	INDIANA#	79-70	
D1	W	JACKSON STATE+	77-50	
D3	L	at Michigan	60-55	
D5	L	at FIU	83-78	
D16	W	TEXAS STATE	92-67	
D19	L	at Houston	82-73	
D21	L	at Mississippi	82-64	
D28	W	COPPIN STATE%	60-54	

<b>D</b> 00			70.04	
D29	L	AUBURN%	79-61	
J3	L	at No. 3 Duke*	72-42	
J7	L	at Florida State*	71-62	
J10	L	No. 1 MARYLAND*	111-53	
J15	L	at Georgia Tech*	52-37	
J18	W	BOSTON COLLEGE*	83-68	
J25	L	at Virginia Tech*	78-71	
J28	L	CLEMSON*	79-69	
F1	L	FLORIDA STATE*	75-68	
F4	L	at Virginia*	73-60	
F8	W	WAKE FOREST*	77-51	
F11	L	at Boston College*	78-65	
F15	L	GEORGIA TECH*	66-45	
F18	L	at No. 2 North Carolina*	93-70	
F24	L	NC STATE*	77-53	
M1	L	vs. Georgia Tech^	66-52	
* Atlantic Coast Conference game				
# Miami	Thanksgiv	ing Tournament (Coral Gables, Fla.)		

+ Played at the Knight Sports Complex (Coral Gables, Fla.)

% Miami Holiday Tournament (Coral Gables, Fla.)

^ ACC Tournament (Greensboro N.C.)

#### 2007-08

### Record: 9-21 (6-13 H, 2-6 A, 1-1 N) Atlantic Coast: 2-12 (12th)

Head Coach: Katie Meier

Head l		latie Meier	
Date	W/L	Opponent	Score
N9	W	FLORIDA ATLANTIC	64-45
N13	L	JACKSONVILLE	72-64
N19	L	MICHIGAN+	65-50
N23	W	FORDHAM#	57-40
N24	L	BUTLER#	62-59
N28	W	at Milwaukee	(OT) 73-70
D2	W	UCF	64-56
D4	L	FIU	60-58
D8	L	HOUSTON	63-62
D15	L	MISSISSIPPI	65-52
D18	W	vs. Southern Mississippi\$	63-56
D19	L	No. 8 LSU\$	63-52
D29	L	MAINE%	54-53
D30	W	CENTRAL ARKANSAS%	90-57
J2	W	CHARLESTON SOUTHERN	
J5	L	No. 12 DUKE*	84-72
J10	W	at Clemson*	66-61
J13	L	at Georgia Tech*	68-65
J21	L	VIRGINIA	79-68
J24	L	FLORIDA STATE*	(OT) 75-70
J31	L	at No. 5 Maryland*	90-50
F3	L	at Boston College*	70-42
F7	W	GEORGIA TECH*	54-52
F11	L	VIRGINIA TECH*	(OT) 81-73
F14	L	at NC State*	51-45
F21	L	No. 2 NORTH CAROLINA*	79-61
F24	L	at Wake Forest*	50-45
F28	L	at Florida State*	50-49
M3	L	BOSTON COLLEGE*	63-52
M6	L	vs. Georgia Tech <sup>^</sup>	76-49
		ference game	
	ig Ten Chall Thanksgivin	g Tournament (Coral Gables, Fla.)	
		(Cancun, Mexico)	
		Irnament (Coral Gables, Fla.)	
^ ACC To	urnament (	Greensboro, N.C.)	

#### 2008-09

Record: 13-17 (9-9 H, 4-7 A, 0-1 N) Atlantic Coast: 2-12 (T-10th)

#### Head Coach: Katie Meier

Date	W/L	Opponent	Score	
N14	W	NORFOLK STATE	91-42	
N16	L	GREEN BAY	63-61	
N21	L	at Houston	70-64	
N25	W	at FIU	66-49	
N28	W	AUSTIN PEAY#	64-51	
N29	W	SANTA CLARA#	60-44	
D1	W	FLORIDA A&M	83-69	
D5	L	INDIANA+	69-54	
D13	W	BINGHAMTON	72-37	
D18	W	at UCF	66-59	
D21	W	GRAMBLING STATE	83-65	
D29	W	BROWN%	81-41	
D30	L	No. 9 AUBURN%	68-53	
J2	W	CORNELL	61-47	
J5	L	CLEMSON*	74-68	
J9	L	at No. 5 Duke*	73-58	
J12	L	No. 24 GEORGIA TECH*	68-50	
J18	L	at Boston College*	62-54	
J22	W	NC STATE*	72-60	
J29	L	at Georgia Tech*	68-42	
F1	L	WAKE FOREST*	78-69	
F4	W	at SIU-Edwardsville	83-72	
F8	L	No. 15 FLORIDA STATE*	75-59	
F12	W	at Virginia Tech*	59-56	
F16	L	BOSTON COLLEGE*	71-64	
F19	L	at No. 23 Virginia*	(OT) 84-75	
F22	L	at No. 11 Florida State*	59-58	
F26	L	at No. 9 North Carolina*	90-76	
M1	L	No. 5 MARYLAND*	89-64	
M5	L	vs. Boston College <sup>^</sup>	76-59	
*Atlantic Coast Conference game				

\* Atlantic Coast Conference game

# Miami Thanksgiving Tournament (Coral Gables, Fla.)

+ ACC/Big Ten Challenge

% Miami Holiday Tournament (Coral Gables, Fla.)

^ ACC Tournament (Greensboro, N.C.)

### 2009-10

#### Record: 22-14 (13-6 H, 9-7 A, 0-1 N) Atlantic Coast: 4-10 (T-10th) Head Coach: Katie Meier

Date W/L Opponent Score N13 W at UC Riverside 86-63 W 111-93 N13 at CSU Bakersfield N18 W **BETHUNE-COOKMAN** 88-46 N21 W at UAB 70-56 N24 W HOUSTON 68-54 N27 W LONG BEACH STATE# 83-66 N28 W MASSACHUSETTS# 63-57 76-71 D5 L NEBRASKA D19 W 68-52 at Binghamton D21 W at Cornell 101-62 D28 W QUINNIPIAC% 93-48 D29 L No. 17/22 TEXAS% 76-65 D31 W NORTH FLORIDA 80-36 J3 W at Miami (OH) 75-61 J10 W No. 13/11 FLORIDA STATE\* 78-71 J14 No. 7 DUKE\* 69-62 L J17 L at Wake Forest\* 67-64

J21	W	at Maryland*	80-77	
J24	L	VIRGINIA TECH*	73-69	
J27	L	at No. 25 Georgia Tech*	(OT) 80-73	
J31	L	at Boston College*	72-64	
F4	W	No. 9 NORTH CAROLINA*	80-69	
F7	W	SIU-EDWARDSVILLE	85-60	
F11	L	No. 21 VIRGINIA*	(OT) 69-63	
F14	L	at NC State*	66-64	
F18	L	at Clemson*	(OT) 73-72	
F21	L	No. 19 GEORGIA TECH*	77-73	
F25	L	at No. 9 Florida State*	87-62	
F28	W	BOSTON COLLEGE*	(OT) 76-68	
M4	L	vs. Wake Forest <sup>^</sup>	(OT) 61-60	
M18	W	FGCU!	70-57	
M21	W	FLORIDA!	77-64	
M25	W	NORTH CAROLINA A&T!	84-77	
M28	W	at Providence!!	73-65	
M31	W	at Michigan!!!	76-59	
A3	L	at California!!!!!	73-61	
* Atlantic Coast Conference game				
# Wyndham Miami Thanksgiving Tournament (Coral Gables, Fla.)				
% Wyndham Miami Holiday Tournament (Coral Gables, Fla.)				

% Wyndham Miami Holiday Tournament (Coral Gables, Fla.) ^ ACC Tournament (Greensboro, N.C.) ! WNIT (Coral Gables, Fla.) !! WNIT (Providence, R.I.) !!! WNIT (Horken, R.I.) !!! WNIT (Berkeley, Calif.)

#### 2010-11

#### Record: 28-5 (20-0 H, 6-3 A, 2-2 N) Atlantic Coast: 12-2 (Regular Season Co-Champs) Head Coach: Katie Meier

fiead coach. Racie Melei						
Date	W/L	Opponent	Score			
N12	W	KENNESAW STATE	93-39			
N17	L	at No. 21 Nebraska	99-85			
N20	W	MIAMI (OH)	96-64			
N22	W	UAB	68-52			
N26	W	FLORIDA ATLANTIC#	89-48			
N27	W	UNCG#	78-60			
N29	W	SOUTHERN	85-36			
D5	W	CSU BAKERSFIELD	88-61			
D7	W	No. 12 GEORGETOWN	(OT) 81-72			
D11	W	ALCORN STATE	94-32			
D18	W	UC RIVERSIDE	81-59			
D21	W	at Mississippi	82-46			
D28	W	GEORGE WASHINGTON%	83-62			
D30	W	MORGAN STATE%	74-47			
J1	W	LIPSCOMB	91-52			
J6	W	at Virginia*	82-73			
J9	W	at Virginia Tech*	69-56			
J14	W	CLEMSON*	77-48			
J16	W	BOSTON COLLEGE*	65-53			
J24	L	at No. 21 Florida State*	66-59			
J27	W	NC STATE*	84-77			
J30	W	No. 25 GEORGIA TECH*	(OT) 84-74			
F3	L	at No. 3 Duke*	82-58			
F10	W	No. 11 MARYLAND*	83-75			
F13	W	at No. 10 North Carolina*	78-66			
F17	W	at Boston College*	90-80			
F21	W	WAKE FOREST*	74-46			
F24	W	No. 12 FLORIDA STATE*	84-68			
F27	W	at Georgia Tech*	70-59			
M4	W	vs. NC State <sup>^</sup>	93-85			
M5	L	vs. North Carolina <sup>^</sup>	83-57			

M20	W	Gardner-Webb!	80-62		
M22	L	Oklahoma!	88-83		
* Atlantic	* Atlantic Coast Conference game				
# Miami	Thanksgiv	ing Tournament (Coral Gables, Fla.)			
% Miam	i Holiday Te	ournament (Coral Gables, Fla.)			
^ ACC Tournament (Greensboro, N.C.)					
! NCAA Tournament (Charlottesville, Va.)					

#### 2011-12

#### Record: 26-6 (16-0 H, 9-5 A, 1-1 N) Atlantic Coast: 14-2 (2nd)

Head Coach: Katie Meier

Date	W/L	Opponent	Score
N11	W	TEXAS-PAN AMERICAN	83-37
N15	L	at No. 3 Tennessee	92-76
N17	W	PRAIRIE VIEW A&M	107-26
N23	W	at Alaska Anchorage\$	72-55
N25	W	vs. USF\$	92-72
N27	W	LONGWOOD	92-43
D1	W	at Michigan State+	76-60
D5	W	No. 11 RUTGERS	(2OT) 92-81
D10	W	MISSISSIPPI	76-48
D16	W	LOUISIANA-MONROE	103-39
D21	L	at No. 17 Georgetown	71-46
D28	W	HOLY CROSS%	89-49
D29	W	VCU%	91-61
J2	L	at No. 23 North Carolina*	65-63
J5	W	NC STATE*	78-68
J9	W	at Georgia Tech*	77-65
J12	W	No. 5 MARYLAND*	75-63
J15	W	at Florida State*	60-57
J19	W	at Virginia*	56-53
J23	W	VIRGINIA TECH*	79-48
J26	W	WAKE FOREST*	64-39
J29	W	at Boston College*	88-57
F5	W	CLEMSON*	68-47
F8	W	No. 22 NORTH CAROLINA	
F12	W	at No. 8 Maryland*	76-74
F16	W	at NC State*	73-61
F19	W	FLORIDA STATE*	67-60
F24	L	at No. 7 Duke*	74-64
F26	W	BOSTON COLLEGE*	88-42
M2	L	vs. Wake Forest <sup>^</sup>	81-74
M17	W	Idaho State!	70-41
M19	L	No. 24 Gonzaga!	65-54
		nference game	
	Alaska Sho	otout (Anchorage, Alaska)	

+ ACC/Big Ten Challenge

% Miami Holiday Tournament (Coral Gables, Fla.)

^ ACC Tournament (Greensboro, N.C.)

! NCAA Tournament (Spokane, Wash.)

#### 2012-13

### Record: 21-11 (15-3 H, 5-6 A, 0-0 N) Atlantic Coast: 11-7 (T-4th)

Head Coach: Katie Meier

Date	W/L	Opponent	Score
N9	W	NORTH FLORIDA	77-24
N12	W	at Richmond	69-63
N18	L	No. 24/20 TENNESSEE	79-67
N23	W	FLORIDA ATLANTIC#	76-61
N24	W	RADFORD#	75-58
N29	W	No. 6/7 PENN STATE+	69-65

### **ALL-TIME RESULTS**

D3	W	ALCORN STATE	68-53		
D8	W	DAVIDSON	67-35		
D16	L	at Rutgers	42-34		
D20	W	NC STATE *	79-53		
D28	W	CENTRAL CONN. STATE%	64-43		
D29	W	WISCONSIN%	67-44		
J3	W	CLEMSON*	78-56		
J6	W	VIRGINIA*	58-52		
J10	L	at No. 10/10 Maryland*	84-62		
J13	L	at No. 18/22 Florida State*	86-65		
J17	W	GEORGIA TECH*	71-65		
J20	L	at Virginia *	62-52		
J24	W	at Wake Forest*	79-78		
J27	L	No. 11/16 NORTH CAROLINA*	64-62		
J31	L	at No. 5/4 Duke*	82-43		
F3	W	VIRGINIA TECH*	68-42		
F7	W	at Clemson*	62-46		
F10	L	No. 19/20 FLORIDA STATE*	93-78		
F17	W	BOSTON COLLEGE*	79-54		
F21	W	at NC State*	59-55		
F24	L	at Georgia Tech*	68-64		
F28	W	No. 5/4 DUKE*	69-65		
M3	W	VIRGINIA TECH*	64-46		
M7	W	vs. Virginia Tech^	45-39		
M8	L	vs. No. 23/23 Florida State <sup>^</sup>	70-58		
M24	L	at lowa!	69-53		
	*Atlantic Coast Conference game				
# Miami Thanksgiving Tournament (Coral Gables, Fla.)					
+ ACC/Big Ten Challenge % Miami Holiday Tournament (Coral Gables, Fla.)					
	^ ACC Tournament (Greensboro, N.C.)				
I NCAA Tournament (lowa City Jowa)					

! NCAA Tournament (Iowa City, Iowa)

#### 2013-14

#### Record: 16-15 (10-9 H, 6-5 A, 0-1 N) Atlantic Coast: 8-8 (8th)

#### Head Coach: Katie Meier

Head Coach: Katle Meler				
Date	W/L	Opponent	Score	
N8	W	NORTH FLORIDA	79-39	
N10	L	RICHMOND	57-50	
N15	L	MIDDLE TENNESSEE	61-55	
N19	W	at Oakland	86-68	
N25	W	YALE	91-67	
N29	W	ST. FRANCIS BROOKLYN#	78-56	
N30	W	MISSOURI#	74-68	
D5	L	at Minnesota+	74-67	
D15	W	COPPIN STATE	63-58	
D21	L	at Arizona State	75-73	
D28	W	MORGAN STATE%	80-42	
D29	W	NEW MEXICO%	67-50	
J1	L	PENN	67-66	
J4	W	at Wake Forest*	84-53	
J9	L	No. 18/17 FLORIDA STATE*	68-63	
J12	W	at Virginia Tech*	64-62	
J16	L	at Boston College*	63-62	
J19	W	No. 20/21 NC STATE*	80-71	
J23	L	at No. 2/2 Notre Dame*	79-52	
J26	L	at Clemson*	60-52	
J30	L	No. 3/3 DUKE*	76-75	
F2	W	at No. 6/6 North Carolina*	83-80	
F9	L	GEORGIA TECH*	89-87	
F13	L	No. 9/9 MARYLAND*	67-52	
F16	W	at RV/RV Florida State*	76-73	

	F20	L	SYRACUSE*	69-48		
	F23	W	WAKE FOREST*	72-64		
	F27	W	at Virginia*	83-63		
	M2	W	PITTSBURGH*	67-54		
	M6	L	vs. Florida State <sup>^</sup>	(OT) 72-67		
	M29	L	STETSON!	70-63		
	* Atlantic Coast Conference game					
# Miami Thanksgiving Tournament (Coral Gables, Fla.)						
	+ ACC/Big Ten Challenge					
	% Miami Holiday Tournament (Coral Gables Ela.)					

6 Miami Holiday Tournament (Coral Gables, Fla.) ^ ACC Tournament (Greensboro, N.C.)

! WNIT (Coral Gables, Fla.)

#### 2014-15

#### Record: 20-13 (15-3 H, 2-9 A, 3-1 N) Atlantic Coast: 8-8 (8th)

Head Coach: Katie Meier

Date	W/L	Opponent	Score		
N14	W	OAKLAND	66-53		
N17	L	at Middle Tennessee	53-48		
N21	W	NORTH FLORIDA	81-53		
N25	L	RV/RV ARIZONA STATE	65-61		
N28	W	ILLINOIS STATE#	95-44		
N29	W	TULSA#	69-57		
D4	W	WISCONSIN+	66-54		
D6	W	JACKSONVILLE	65-36		
D13	W	COPPIN STATE	70-54		
D18	W	vs. UCLA&	74-67		
D19	L	vs. Tulane&	70-65		
D28	W	FLORIDA A&M%	83-47		
D29	W	LSU%	76-71		
J4	W	BOSTON COLLEGE*	74-53		
J8	W	No. 4/4 NOTRE DAME*	78-63		
J11	W	at Virginia Tech*	62-45		
J15	W	CLEMSON*	79-42		
J18	L	at No. 16/14 Duke*	68-53		
J21	W	VIRGINIA*	67-58		
J25	L	at No. 4/4 Louisville*	68-55		
F1	L	at Pittsburgh*	81-66		
F5	W	VIRGINIA TECH*	42-39		
F8	L	at No. 9/8 Florida State*	80-60		
F12	W	at No. 23/22 Syracuse*	85-71		
F15	W	GEORGIA TECH*	64-59		
F19	L	at NC State*	68-65		
F22	L	No. 17/14 NORTH CAROLINA*	66-65		
F26	L	at Wake Forest*	60-59		
M1	L	No. 9/8 FLORIDA STATE*	69-55		
M5	W	vs. Virginia^	62-52		
M6	L	vs. No. 2/2 Notre Dame^	77-61		
M20	W	vs. Washington!	86-80		
M22	L	at No. 18/15 Iowa!	88-70		
*Atlantic Coast Conference game					
# Miami	Thanksgivi	ng Tournament (Coral Gables, Fla.)			
+ ACC/Big Ten Challenge					

+ ACC/Big Ten Challenge

% Miami Holiday Tournament (Coral Gables, Fla.)

& Tulane/DoubleTree Classic (New Orleans, La.)

^ ACC Tournament (Greensboro, N.C.)

! NCAA Tournament (Iowa City, Iowa)

### **ALL-TIME RESULTS**

2015-1	16	<i>/</i>				
Record	Record: 24-9 (13-3 H, 8-3 A, 3-3 N)					
	Atlantic Coast: 10-6 (T-5th)					
		Katie Meier				
Date	W/L		Score			
N13	W		80-67			
N15	Ŵ	BETHUNE-COOKMAN	55-47			
N17	Ŵ		61-35			
N21	Ŵ	at Lovola Chicago	77-50			
N23	Ŵ	at Charlotte	77-70			
N27	Ŵ	MILWAUKEE#	77-38			
N29	Ŵ		86-58			
D2	Ŵ	ILLINOIS+	73-64			
D2	Ŵ	COPPIN STATE	78-59			
D4 D6	W	UMASS LOWELL	84-53			
D19	L	vs. No. 4/4 Baylor&	88-81			
D19 D20	W	vs. Indiana&	89-75			
D20 D22	W	FIU	83-55			
D22 D30	W	NC STATE*	73-44			
J3	L	at Virginia*	76-56			
J7	W	PITTSBURGH*	79-55			
J10	Ŵ	at Clemson*	83-49			
J14	W	WAKE FOREST*	71-60			
J17	W	at North Carolina*	76-61			
J24	I		69-58			
J24 J28	W	at Virginia Tech*	57-45			
520 F1	L	SYRACUSE*	57-51			
F4	W	at Boston College*	67-62			
F7	W		61-53			
F7 F11	W	at Georgia Tech*	58-55			
F11 F14	L	at No. 3/3 Notre Dame*	90-69			
F21	W		67-56			
F21 F25	L	(*)	79-51			
F23 F28	L	at No. 12/12 Florida State*	79-51			
г20 M3	W	vs. Pittsburgh <sup>^</sup>	70-07			
M4	W	vs. No. 14/10 Florida State <sup>^</sup>	74-56			
M5			78-67			
M19	L		74-71			
	-	onference game	/4-/1			
		ring Classic (Coral Gables, Fla.)				
+ ACC/Bi						
& Florida	Sunshine	e Classic (Winter Park, Fla.)				
		t (Greensboro, N.C.)				
! NCAA Tournament (Stanford, Calif.)						

#### 2016-17

### Record: 24-9 (14-2 H, 7-5 A, 3-2 N)

Atlantic Coast: 10-6 (7th) Head Coach: Katie Meier

Head Coach: Katle Meler				
Date	W/L	Opponent	Score	
N11	L	at No. 19/19 Kentucky&	68-62	
N13	W	vs. Albany&	77-53	
N16	W	CHARLOTTE	80-46	
N20	W	at St. John's	62-50	
N25	W	GRAMBLING STATE#	89-61	
N27	W	TEXAS TECH#	74-56	
D1	W	at No. 9/10 Ohio State+	(OT) 94-89	
D4	W	OLD DOMINION	66-56	
D6	W	LOYOLA CHICAGO	81-43	
D16	W	at FIU	69-49	
D19	W	COPPIN STATE%	75-35	
D20	W	MAINE%	76-51	
D29	L	No. 7/7 FLORIDA STATE*	81-66	
	W L			

J2	W	at Pittsburgh*	82-50		
J5	W	at RV/No. 23 NC State*	67-64		
J8	L	No. 7/6 NOTRE DAME*	67-55		
J11	W	No. 15/16 VIRGINIA TECH*	82-75		
J15	L	at No. 9/8 Louisville*	63-59		
J22	L	at RV/No. 24 Syracuse*	81-48		
J26	W	NORTH CAROLINA*	100-88		
J29	W	BOSTON COLLEGE*	58-51		
F2	W	at Wake Forest*	79-56		
F6	L	at No. 5/5 Florida State*	80-71		
F9	W	VIRGINIA*	63-52		
F12	W	CLEMSON*	81-57		
F19	L	at No. 13/14 Duke*	83-70		
F23	W	at Virginia Tech*	79-69		
F26	W	GEORGIA TECH*	75-70		
M2	W	vs. Georgia Tech <sup>^</sup>	87-71		
M3	W	vs. No. 8/12 Florida State^	56-54		
M4	L	vs. No. 13/11 Duke^	57-52		
M18	W	FGCU!	62-60		
M20	L	QUINNIPIAC!	85-78		
*Atlantic Coast Conference game					
& Kentud	& Kentucky Classic (Lexington, Ky.)				

& Kentucky Classic (Lexington, Ky.)

# Miami Thanksgiving Tournament (Coral Gables, Fla.)

+ ACC/Big Ten Challenge

% Miami Holiday Tournament (Coral Gables, Fla.)

^ ACC Tournament (Conway, S.C.)

! NCAA Tournament (Coral Gables, Fla.)

#### 2017-18

#### Record: 21-11 (13-5 H, 5-4 A, 3-2 N) Atlantic Coast: 10-6 (T-6th) Head Coach: Katie Meier

Head Coach: Katle Meler				
W/L	Opponent	Score		
W	FIU	77-69		
W	VERMONT	73-49		
L	at Colorado	67-61		
W	NEW ORLEANS	76-46		
W	MAINE#	80-70		
L	No. 15/15 MARYLAND#	79-71		
W	MICHIGAN STATE+	67-57		
L	ST. JOHN'S	74-64		
W	No. 20/23 KENTUCKY	65-54		
W	ALABAMA STATE	79-31		
W	vs. Sacramento State&	82-56		
W	vs. Southern Illinois&	75-65		
W	BETHUNE-COOKMAN	85-39		
W	No. 14/15 DUKE*	51-48		
L	at No. 2/2 Notre Dame*	83-76		
L		61-50		
L	at No. 13/12 Florida State*	105-67		
	at Clemson*	72-60		
W	SYRACUSE*	72-67		
W	at Boston College*	65-43		
L	No. 4/4 LOUISVILLE*	84-74		
W	at Virginia Tech*	82-78		
		92-72		
W	No. 23/23 NC STATE*	52-48		
L	No. 12/12 FLORIDA STATE*	91-71		
W	PITTSBURGH*	82-58		
W	at Virginia*	77-62		
L	at Georgia Tech*	70-51		
W	VIRGINIA TECH*	76-46		
W	vs. Wake Forest <sup>^</sup>	68-60		
L	vs. Florida State <sup>^</sup>	73-69		
	W/L W W L W W W W W L W W W L W W L W W L W W W W W W W W W W W W W W W W W W L W W L W W L W W L W W L W W L W W L W W L W W L W W W W W L W W W L W	W/L         Opponent           W         FIU           W         VERMONT           L         at Colorado           W         NEW ORLEANS           W         MAINE#           L         No. 15/15 MARYLAND#           W         MICHIGAN STATE+           L         ST. JOHN'S           W         No. 20/23 KENTUCKY           W         ALABAMA STATE           W         vs. Southern Illinois&           W         No. 20/23 KENTUCKY           W         ALABAMA STATE           W         vs. Southern Illinois&           W         vs. Southern Illinois&           W         No. 14/15 DUKE*           L         at No. 13/12 Florida State*           W         No. 13/12 Florida State*           W         at Clemson*           W         SYRACUSE*           W         at North Carolina*           W         No. 23/23 NC STATE*           L         No. 12/12 FLORIDA STATE*           W         NO. 23/23 NC STATE*           L         No. 12/12 FLORIDA STATE*           W         NO. 23/23 NC STATE*           L         No. 12/12 FLORIDA STATE*           W<		

### **ALL-TIME RESULTS**

		vs. Quinnipiac! ference game	86-72			
	# Miami Thanksgiving Tournament (Coral Gables, Fla.) + ACC/Big Ten Challenge					
		ic (Trujillo Alto, P.R.)				
		Greensboro, N.C.)				
! NCAA	Tournament	(Storrs, Conn.)				
2018	-19					
Recor	d: 25-9 (	17-3 H, 6-5 A, 2-1 N)				
Atlant	ic Coast	:: 12-4 (4th)				
Head	Coach: K	atie Meier				
		Opponent	Score			
N6	W	at FIU	94-43			
N9	W	STEPHEN F. AUSTIN	81-60			
N11	W	HARTFORD	75-62			
N15	W	No. 19/19 MARQUETTE	63-55			
N18	L	at Iowa State	75-52			
N23	W	NEBRASKA#	82-68			
N25	W	TEMPLE#	73-61			
N29	L	at Purdue+	74-63			
D2	W	COLORADO	73-58			
D9	W	NEW ORLEANS	78-38			
D16	W	MARYLAND EASTERN SHORE				
D20	W	vs. Vanderbilt&	90-65			
D21	W	vs. Alabama&	101-74			
D28	W	FLORIDA A&M%	103-54			
D30	L	CENTRAL MICHIGAN%	90-80			
J3	W	rv/25 VIRGINIA TECH*	68-61			
J6	W	at Wake Forest*	72-57			
J10	L	CLEMSON*	76-67			
J17	W	at Duke*	58-50			
J20	W	NORTH CAROLINA*	76-68			
J23	W	at No. 13/14 Syracuse*	84-71			
J27	W	BOSTON COLLEGE*	76-73			
J31	L	at No. 24/21 Florida State*	62-58			
F3 F7	W	VIRGINIA*	72-59			
F7 F10	W	NO. 4/4 NOTRE DAME* at Pittsburgh*	72-65 65-51			
F10 F17	W	at No. 2/2 Louisville*	79-73			
F17	L	at Virginia Tech*	73-65			
F24	Ŵ	NO. 22/20 FLORIDA STATE*	64-54			
F28	Ŵ	GEORGIA TECH*	69-56			
M3	L	at No. 10/10 NC State*	70-68			
M8	L	vs. No. 18/16 Syracuse <sup>A</sup>	92-85			
M22	Ŵ	FGCU!	92-85 69-62			
M24	L	NO. 22/20 ARIZONA STATE!	57-55			
	-	ference game	51-55			
# Miami Thanksgiving Tournament (Coral Gables, Fla.)						
	ia Ten Chall					

+ ACC/Big Ten Challenge

& Florida Sunshine Classic (Orlando, Fla.)

% Miami Holiday Classic

^ ACC Tournament (Greensboro, N.C.)

! NCAA Tournament (Storrs, Conn.)

#### 2019-20

#### Record: 15-15 (17-3 H, 6-5 A, 2-1 N) Atlantic Coast: 7-11 (11th) Head Coast: Katia Meier

Head Coach: Katie Meier				
ore				
68				
55				

	ULI			
N17	W	IUPUI	74-65	
N22	W	vs. NC A&T&	68-67	
N23	L	vs. No. 19/20 DePaul&	89-83	
N29	L	No. 7/5 OREGON STATE#	75-53	
N30	W	MIAMI (OH)#	80-62	
D4	L	No. 14/16 INDIANA+	58-45	
D17	W	BINGHAMTON	79-56	
D20	W	UNC ASHEVILLE%	75-46	
D21	W	WASHINGTON STATE%	74-86	
D29	W	WAKE FOREST*	59-56	
J2	L	at Georgia Tech*	61-54	
J5	L	No. 8/8 FLORIDA STATE*	73-62	
J9	L	No. 7/7 LOUISVILLE*	87-41	
J12	W	SYRACUSE*	77-62	
J16	L	at North Carolina*	78-58	
J19	L	at Notre Dame*	76-53	
J23	W	CLEMSON*	68-64	
J26	L	at No. 14/14 Florida State*	69-61	
J30	W	GEORGIA TECH*	(OT) 54-49	
F2	L	at Virginia Tech*	69-45	
F9	L	DUKE	74-55	
F13	L	at Virginia*	69-64	
F16	W	at Clemson*	63-48	
F20	L	No. 10/10 NC State*	50-48	
F23	L	at Boston College*	75-64	
F27	W	at Wake Forest*	79-63	
M1	W	PITTSBURGH*	73-54	
M4	L	vs. Clemson <sup>^</sup>	71-56	
*Atlantic Coast Conference game				
& Maggie Dixon Classic (Chicago, III.) # Miami Thanksgiving Tournament (Coral Gables, Fla.)				
+ ACC/Big Ten Challenge				

% Miami Holiday Classic

^ ACC Tournament (Greensboro, N.C.)

Due to the COVID-19 outbreak, the 2020 NCAA Women's Basketball Tournament and the 2020 Women's National Invitational Tournament were cancelled.  $\square$ 

Α	
Alabama	1-2
UAB	2-2
Alabama State	1-0
Alaska Anchorage	2-0
Albany	1-0
Alcorn State	2-0
Appalachian State	1-0
Arizona	1-1
Arizona State	0-4
Arkansas	0-1
Army West Point	1-0
Auburn	0-8
Augustana	1-0
Austin Peay	2-0

D	
Barry	3-1
Baylor	1-1
Bethune-Cookman	9-1
Binghamton	4-0
Boston College	28-18
Boston University	1-0
Bradley	2-0
BYU	1-1
Broward Central	11-9
Brown	2-0
Bucknell	1-0
Butler	1-1

C	
California	0-1
UC Riverside	2-0
Cal State Bakersfield	2-0
Carson-Newman	1-0
Central Arkansas	1-0
Central Connecticut State	1-0
UCF	11-3
Central Michigan	0-1
Charleston Southern	1-0
Charlotte	2-1
Clemson	13-8
Cleveland State	3-0
Colorado	1-1
Connecticut	5-18
Coppin State	4-0
Cornell	2-0

D	
Dartmouth	2-0
Davidson	1-0
Dayton	3-0
Delaware State	1-0
Delta State	0-1
DePaul	0-1
Detroit	1-1
District of Columbia	1-0
Drake	0-1
Duke	4-15

E	
East Carolina	1-1
East Tennessee State	0-1

Eastern Kentucky	2-1
Eastern Michigan	1-0
Edinboro State	0-1
Evansville	1-0

F	
Fairfield	3-3
Farleigh Dickinson	1-0
Flagler	2-2
Florida	14-28
Florida A&M	13-9
Florida Atlantic	17-0
FGCU	3-0
FIU	37-22
Florida Memorial	6-0
Florida Southern	0-1
Florida State	15-47
Florida Tech	2-3
Fordham	2-0
Furman	1-0

G	
Gardner-Webb	2-0
Georgetown	16-9
George Mason	0-2
George Washington	1-0
Georgia	0-2
Georgia Southern	2-0
Georgia State	5-3
Georgia Tech	17-15
Gonzaga	1-1
Grambling State	3-2
Green Bay	1-1

H	
Hampton	1-0
Hartford	2-1
Harvard	1-0
Holy Cross	2-0
Homestead AFB	2-0
Houston	2-7
Howard	2-0

Idaho	0-1
Idaho State	1-0
Illinois	1-2
Illinois-Chicago	1-0
Illinois State	2-0
Indiana	2-2
IUPUI	2-0
lona	1-0
lowa	0-4
Iowa State	0-1

Jackson State	2-1
Jacksonville	1-1
James Madison	1-0

## SERIES RECORDS

K	
Kansas	0-2
Kennesaw State	1-0
Kentucky	2-6
Kentucky	2-6

L	
La Salle	1-0
Lamar	2-1
Lawrence	1-0
Lehigh	1-0
Lipscomb	1-0
Long Beach State	1-0
LIU Brooklyn	1-0
Longwood	1-0
LSU	1-3
Louisiana	1-0
Louisiana-Monroe	1-0
Louisiana Tech	0-2
Louisville	2-5
Loyola Chicago	2-0
Loyola Marymount	1-0

М	
Maine	3-2
Manhattan	1-0
Manhattanville	1-0
Marquette	1-0
Maryland	5-11
Maryland-Eastern Shore	3-0
UMass Lowell	1-0
Marymack (MO)	0-1
Massachusetts	2-0
Memphis	1-1
Mercer	5-2
Miami-Dade Downtown	6-0
Miami-Dade New World	11-0
Miami-Dade North	12-8
Miami-Dade South	7-8
Miami (OH)	3-0
Michigan	2-2
Michigan State	3-2
Middle Tennessee	1-2
Millikin	1-0
Milwaukee	3-0
Minnesota	1-3
Mississippi	4-3
Mississippi State	0-1
Missouri Missouri Stata	2-0 1-0
Missouri State	
UMKC Monmouth	1-1 1-0
Montana Morehead State	1-1 1-0
	1-0 2-0
Morgan State Morris Brown	2-0 1-0
	1-0 2-0
Murray State	Z-0

N	
Nebraska	1-3
New Hampshire	1-0
New Mexico	1-1
New Orleans	3-0
Niagara	1-0

Nicholls State	1-0
Norfolk State	1-0
North Carolina	10-14
North Carolina A&T	3-0
UNC Asheville	1-0
UNC Greensboro	1-0
NC State	11-12
North Florida	5-0
North Dakota State	1-0
Northern Illinois	1-1
Northwestern	1-1
Northwestern State	1-0
Notre Dame	5-20

0	
Oakland	3-0
Ohio State	1-2
Oklahoma	2-2
Oklahoma State	1-1
Old Dominion	2-3
Oral Roberts	1-1
Oregon	0-1
Oregon State	0-1

Р	
Penn	0-1
Penn State	1-0
Pepperdine	1-0
Pittsburgh	23-9
Prairie View A&M	1-0
Portland State	1-0
Providence	18-6
Purdue	2-4

Q	
Quinnipiac	2-2

R	
Radford	2-0
Rhode Island	0-2
Rice	1-1
Richmond	2-1
Robert Morris	1-0
Rutgers	8-13

<b>.</b>	
Sacramento State	1-0
St. Bonaventure	1-0
St. Francis Brooklyn	1-0
St. John's	19-7
St. Joseph's	1-1
St. Mary's	0-1
St. Peter's	1-0
Samford	1-0
San Diego State	1-0
San Francisco	1-0
Santa Clara	2-0
Siena	1-0
Seton Hall	13-9
South Alabama	0-1
South Carolina	0-2
South Carolina State	0-1
South Dakota State	0-1

### **SERIES RECORDS**

USF	29-11
Southern	1-0
Southern Illinois	2-0
SIU-Edwardsville	2-0
SMU	0-1
Southern Miss	1-1
Stephen F. Austin	1-1
Stetson	19-4
Syracuse	21-10

Т	
Tampa	5-1
Temple	4-1
Tennessee	0-2
UT Martin	0-1
Texas	1-2
Texas A&M	2-0
TCU	1-0
UT Rio Grande Valley	1-0
Texas State	1-0
Texas Southern	3-0
Texas Tech	1-2
Toledo	3-1
Tulane	1-3
Tulsa	1-0

U	
UCLA	1-0
Upper Iowa	1-0

V	
Valparaiso	1-0
Vanderbilt	2-1
Vermont	1-0
Villanova	9-13
Virginia	10-10
VCU	1-0
Virginia Tech	21-8

W	
Wake Forest	14-9
Washington	1-1
Washington State	1-0
Weber State	1-0
West Virginia	12-3
Western Illinois	1-0
Western Kentucky	2-4
Western Michigan	2-0
William & Mary	1-0
Wisconsin	2-0
Wright State	1-0

HISTORY

2-0

Alabama (1- (H: 1-1; N: 0-1			
12/21/18	W	101-74	(n)
12/29/96	L	73-43	(h)
1/4/80	L	73-61	(h)
UAB (2-2)	N 0 0		
(H: 1-1; A: 1-1	, ,		
11/22/10	W	68-52	(h)
11/21/09	W	70-54	(a)
11/21/80	L	79-63	(a)
1/23/80	L	83-71	(h)
Alabama Sta (H: 1-0)	ate (1-0)		
12/15/17	W	79-31	(h)
Alaska Anch (A: 2-0)	orage (2-0)		
11/23/11	W	72-55	(a)
3/1/87	W	71-62	(a)
Albany (1-0)			(4)
<u>(N: 1-0)</u>			
11/13/16	W	77-53	(n)
Alcorn State (H: 2-0)	e (2-0)		
12/3/12	W	68-53	(h)
12/11/10	Ŵ	94-32	(h)
12/11/10	**	34-32	(1)
Appalachiar (H: 1-0)	n State (1-0)		
12/29/92	W	80-63	(h)
12/20/02		00 00	(1)
Arizona (1-1)			
(H: 1-0; A: 0-1	)		
12/2/89	W	85-65	(h)
1/27/88	L	78-71	(a)
			(4)
Arizona Sta			
<u>(H: 0-1; A: 0-2</u>	; N: 0-1)		
3/24/19!	L	57-55	(n)
11/25/14	L	65-61	(h)
12/21/13	L	75-73	(a)
1/28/88	L	78-74	(a)
! NCAA Tourna	ment		
Arkansas (C (A: 0-1)	-1)		
11/23/84	L	79-58	(a)
Army West I	Point (1-0)		
(H: 1-0)		70.00	
1/7/80	W	73-62	(h)
Auburn (0-8 (H: 0-5: A: 0-3			
12/30/08	,L	68 52	(h)
		68-53	(h)
12/29/06	L	79-61	(h)
12/29/94	L	73-43	(h)
2/4/89	L	73-44	(a)
12/29/87	L	96-48	(h)
1/3/87	L	98-55	(a)

	COULI 3			
Т	1/27/86	L	92-46	(a)
	1/5/81	L	78-72	(u) (h)
	1/5/01	L	10-12	(1)
	Augustana (1-0)	J		
	<u>(H: 1-0)</u>			
	12/29/84	W	77-50	(h)
	Austin Peay (2-	0)		
	<u>(H: 2-0)</u>			
	11/28/08	W	64-51	(h)
	1/4/82	W	74-52	(h)
				( )
	Barry (3-1)			
	(H: 2-0: A: 1-1)			
	2/6/89	W	85-36	(h)
	2/19/74	W	41-33	(h)
	2/1/74	Ŵ	44-41	(n) (a)
	2/15/73	L	51-45	
	2/13/73	L	51-45	(a)
	Decideor (1, 1)			
	Baylor (1-1)			
	<u>(N: 1-1)</u>			
	12/19/15	L	88-81	(n)
	11/30/85	W	64-55	(n)
	Bethune-Cookn	nan <b>(9-1)</b>		
	(H: 7-0; A: 2-1)			
	12/28/17	W	85-39	(h)
	11/15/15	W	55-47	(h)
	11/18/09	W	88-46	(h)
	2/5/90	W	76-43	(h)
	1/25/90	Ŵ	76-26	(n) (a)
	2/22/89	Ŵ	72-55	(h)
	12/6/88	W	72-55	
				(a)
	2/20/88	L	80-72	(a)
	12/1/87	W	90-55	(h)
	1/20/81	W	2-0—forfeit	(h)
	Binghamton (4-	0)		
	<u>(H: 3-0; A: 1-0)</u>			
	12/17/19	W	79-56	(h)
	12/19/09	W	68-52	(a)
	12/13/08	W	72-37	(h)
	11/30/85	W	64-55	(n)
	<b>Boston College</b>	(28-18)		
	(H: 16-5; A: 11-10;			
	2/23/20	L	75-64	(a)
	1/27/19	W	76-73	(h)
	1/21/18	W	65-43	(a)
	1/29/17	Ŵ	58-51	(u) (h)
	2/4/16	Ŵ	67-62	(n) (a)
	1/4/15	Ŵ	74-53	
				(h)
	1/16/14	L	63-62	(a)
	2/17/13	W	79-54	(h)
	2/26/12	W	88-42	(h)
	2/5/12	W	88-57	(a)
	2/17/11	W	90-80	(a)
	1/16/11	W	65-53	(h)
	2/28/10	W	76-68	(h)
	1/31/10	L	72-64	(a)
-	3/5/09*	L	76-59	(n)
	3/3/09			
	2/16/09	L	71-64	(h)
			71-64 62-54	(h) (a)
	2/16/09	L		(h) (a) (h)

HISTORY

		ULI	
2/3/08	1	70-42	(a)
	L		(a)
2/11/07	L	78-65	(a)
1/18/07	W	83-68	
			(h)
2/12/06	L	79-69	(a)
1/19/06	W	82-68	(h)
3/7/04#	L	65-53	(n)
1/10/04	W	70-66	(a)
3/1/03	L	84-77	(a)
1/15/03	L	79-61	(h)
2/26/02	W	60-57	(h)
3/3/01#	L	62-49	(n)
1/10/01	W	65-59	
	VV		(a)
2/2/00	L	66-55	(h)
1/16/99	W	66-53	
			(a)
12/5/98	W	65-57	(h)
1/10/98	W	85-79	(h)
3/2/97#	W	63-48	(n)
2/19/97	L	67-55	(a)
1/2/97	L	66-48	(h)
1/22/96	W	60-59	(a)
	W		
1/22/95		73-67	(a)
1/2/95	W	80-45	(h)
2/26/94	W	75-72	
			(h)
1/25/94	L	80-71	(a)
2/16/93	W	84-55	(h)
1/31/93	W	80-67	(a)
2/1/92	W	79-60	(h)
1/3/92	W	78-59	(a)
* ACC Tournam	nent		
# BIG EAST To	ournament		
Boston Univ	ersity (1-0)		
	ersity (1-0)		
<u>(A: 1-0)</u>		07.00	(-)
	versity (1-0) W	87-69	(a)
<u>(A: 1-0)</u>		87-69	(a)
<u>(<b>A: 1-0)</b></u> 1/11/90	W	87-69	(a)
<u>(A: 1-0)</u>	W	87-69	(a)
( <b>A: 1-0)</b> 1/11/90 Bradley (2-0	W ]]	87-69	(a)
( <u>A: 1-0)</u> 1/11/90 Bradley (2-0 ( <u>H: 1-0; N: 1-0</u> ,	W )		
(A: 1-0) 1/11/90 Bradley (2-0 (H: 1-0; N: 1-0, 11/25/05	W ) W	73-61	(h)
( <u>A: 1-0)</u> 1/11/90 Bradley (2-0 ( <u>H: 1-0; N: 1-0</u> ,	W )		(h)
(A: 1-0) 1/11/90 Bradley (2-0 (H: 1-0; N: 1-0, 11/25/05	W ) W	73-61	
( <u>A: 1-0)</u> 1/11/90 Bradley (2-0 ( <u>H: 1-0; N: 1-0,</u> 11/25/05 11/29/03	W ) W	73-61	(h)
(A: 1-0) 1/11/90 Bradley (2-0 (H: 1-0; N: 1-0, 11/25/05	W ) W	73-61	(h)
( <u>A: 1-0)</u> 1/11/90 Bradley (2-0 ( <u>H: 1-0; N: 1-0</u> , 11/25/05 11/29/03 BYU (1-1)	W ) W	73-61	(h)
( <u>A: 1-0)</u> 1/11/90 Bradley (2-0 ( <u>H: 1-0; N: 1-0</u> , 11/25/05 11/29/03 BYU (1-1) (N: 1-1)	W ) W W	73-61 70-52	(h) (n)
(A: 1-0) 1/11/90 Bradley (2-0 (H: 1-0; N: 1-0, 11/25/05 11/29/03 BYU (1-1) (N: 1-1) 12/20/86	W ) W W	73-61 70-52 82-80	(h) (n) (n)
( <u>A: 1-0)</u> 1/11/90 Bradley (2-0 ( <u>H: 1-0; N: 1-0</u> , 11/25/05 11/29/03 BYU (1-1) (N: 1-1)	W ) W W	73-61 70-52	(h) (n)
(A: 1-0) 1/11/90 Bradley (2-0 (H: 1-0; N: 1-0, 11/25/05 11/29/03 BYU (1-1) (N: 1-1) 12/20/86	W ) W W	73-61 70-52 82-80	(h) (n) (n)
(A: 1-0) 1/11/90 Bradley (2-0 (H: 1-0; N: 1-0, 11/25/05 11/29/03 BYU (1-1) (N: 1-1) 12/20/86 12/13/85	W ) W W W	73-61 70-52 82-80	(h) (n) (n)
(A: 1-0) 1/11/90 Bradley (2-0 (H: 1-0; N: 1-0, 11/25/05 11/29/03 BYU (1-1) (N: 1-1) 12/20/86 12/13/85 Broward Cer	W ) W W W	73-61 70-52 82-80	(h) (n) (n)
(A: 1-0) 1/11/90 Bradley (2-0 (H: 1-0; N: 1-0, 11/25/05 11/29/03 BYU (1-1) (N: 1-1) 12/20/86 12/13/85 Broward Cei (H: 6-1; A: 5-4,	W ) W W W intral (11-9) ; N: 0-4)	73-61 70-52 82-80 78-74	(h) (n) (n)
(A: 1-0) 1/11/90 Bradley (2-0 (H: 1-0; N: 1-0, 11/25/05 11/29/03 BYU (1-1) (N: 1-1) 12/20/86 12/13/85 Broward Cei (H: 6-1; A: 5-4,	W ) W W W	73-61 70-52 82-80	(h) (n) (n)
(A: 1-0) 1/11/90 Bradley (2-C (H: 1-0; N: 1-0, 11/25/05 11/29/03 BYU (1-1) (N: 1-1) 12/20/86 12/13/85 Broward Cer (H: 6-1; A: 5-4, 2/13/81	W )) W W W W , , , , , , , , , , , , , ,	73-61 70-52 82-80 78-74 69-50	(h) (n) (n) (n) (a)
(A: 1-0) 1/11/90 Bradley (2-0 (H: 1-0; N: 1-0, 11/25/05 11/29/03 BYU (1-1) (N: 1-1) 12/20/86 12/13/85 Broward Cei (H: 6-1; A: 5-4, 2/13/81 11/17/80	W )) W W W V (11-9) ; <i>N: 0-4</i> ) W W	73-61 70-52 82-80 78-74 69-50 87-49	(h) (n) (n)
(A: 1-0) 1/11/90 Bradley (2-C (H: 1-0; N: 1-0, 11/25/05 11/29/03 BYU (1-1) (N: 1-1) 12/20/86 12/13/85 Broward Cer (H: 6-1; A: 5-4, 2/13/81	W )) W W W W , , , , , , , , , , , , , ,	73-61 70-52 82-80 78-74 69-50	(h) (n) (n) (n) (n) (a) (h)
(A: 1-0) 1/11/90 Bradley (2-0 (H: 1-0; N: 1-0, 11/25/05 11/29/03 BYU (1-1) (N: 1-1) 12/20/86 12/13/85 Broward Cee (H: 6-1; A: 5-4, 2/13/81 11/17/80 2/12/80	W ) W W W U U V V V V V W W W W	73-61 70-52 82-80 78-74 69-50 87-49 104-35	(h) (n) (n) (n) (n) (h) (h)
(A: 1-0) 1/11/90 Bradley (2-0 (H: 1-0; N: 1-0, 11/25/05 11/29/03 BYU (1-1) (N: 1-1) 12/20/86 12/13/85 Broward Cee (H: 6-1; A: 5-4, 2/13/81 11/17/80 2/12/80 11/28/79	W ) W W W W w w W W W W W W W	73-61 70-52 82-80 78-74 69-50 87-49 104-35 101-38	(h) (n) (n) (n) (n) (a) (h)
(A: 1-0) 1/11/90 Bradley (2-0 (H: 1-0; N: 1-0, 11/25/05 11/29/03 BYU (1-1) (N: 1-1) 12/20/86 12/13/85 Broward Cee (H: 6-1; A: 5-4, 2/13/81 11/17/80 2/12/80	W ) W W W U U V V V V V W W W W	73-61 70-52 82-80 78-74 69-50 87-49 104-35	(h) (n) (n) (n) (n) (h) (h)
(A: 1-0) 1/11/90 Bradley (2-0 (H: 1-0; N: 1-0, 11/25/05 11/29/03 BYU (1-1) (N: 1-1) 12/20/86 12/13/85 Broward Cer (H: 6-1; A: 5-4, 2/13/81 11/17/80 2/12/80 11/28/79 1978-79	W ) W W W W (11-9) (N: 0-4) W W W W W U L	73-61 70-52 82-80 78-74 69-50 87-49 104-35 101-38 81-58	(h) (n) (n) (n) (a) (b) (b) (b) (a) (a) (n)
(A: 1-0) 1/11/90 Bradley (2-0 (H: 1-0; N: 1-0, 11/25/05 11/29/03 BYU (1-1) (N: 1-1) 12/20/86 12/13/85 Broward Cer (H: 6-1; A: 5-4, 2/13/81 11/17/80 2/12/80 11/28/79 1978-79 1978-79	W ) W W W W (11-9) (11-9) (11-9) W W W W W W U L L	73-61 70-52 82-80 78-74 69-50 87-49 104-35 101-38 81-58 93-82	(h) (n) (n) (n) (h) (h) (h) (h) (h) (h)
(A: 1-0) 1/11/90 Bradley (2-0 (H: 1-0; N: 1-0, 11/25/05 11/29/03 BYU (1-1) (N: 1-1) 12/20/86 12/13/85 Broward Cer (H: 6-1; A: 5-4, 2/13/81 11/17/80 2/12/80 11/28/79 1978-79	W ) W W W W (11-9) (N: 0-4) W W W W W U L	73-61 70-52 82-80 78-74 69-50 87-49 104-35 101-38 81-58	(h) (n) (n) (n) (a) (b) (b) (a) (a) (n)
(A: 1-0) 1/11/90 Bradley (2-C (H: 1-c; N: 1-0) 11/25/05 11/29/03 BYU (1-1) (N: 1-1) 12/20/86 12/13/85 Broward Cei (H: 6-1; A: 5-4, 2/13/81 11/17/80 2/12/80 11/28/79 1978-79 1978-79 1978-79	W W W W W w w w W W W W W W W W U L L L L	73-61 70-52 82-80 78-74 69-50 87-49 104-35 101-38 81-58 93-82 77-61	(h) (n) (n) (n) (h) (h) (h) (a) (n) (h) (a)
(A: 1-0) 1/11/90 Bradley (2-0 (H: 1-0; N: 1-0, 11/25/05 11/29/03 BYU (1-1) (N: 1-1) 12/20/86 12/13/85 Broward Cei (H: 6-1; A: 5-4, 2/13/81 11/17/80 2/12/80 11/28/79 1978-79 1978-79 1978-79 1978-79 2/21/78	W W W W W N: 0-4) W W W W W W U L L L L L	73-61 70-52 82-80 78-74 69-50 87-49 104-35 101-38 81-58 93-82 77-61 70-62	(h) (n) (n) (n) (h) (h) (h) (a) (n) (h) (a) (n)
(A: 1-0) 1/11/90 Bradley (2-C (H: 1-c; N: 1-0) 11/25/05 11/29/03 BYU (1-1) (N: 1-1) 12/20/86 12/13/85 Broward Cei (H: 6-1; A: 5-4, 2/13/81 11/17/80 2/12/80 11/28/79 1978-79 1978-79 1978-79	W W W W W w w w W W W W W W W W U L L L L	73-61 70-52 82-80 78-74 69-50 87-49 104-35 101-38 81-58 93-82 77-61	(h) (n) (n) (n) (h) (h) (h) (a) (n) (h) (a)
(A: 1-0) 1/11/90 Bradley (2-0 (H: 1-0; N: 1-0, 11/25/05 11/29/03 BYU (1-1) (N: 1-1) 12/20/86 12/13/85 Broward Cei (H: 6-1; A: 5-4, 2/13/81 11/17/80 2/12/80 11/28/79 1978-79 1978-79 1978-79 2/21/78	W ) W W W (11-9) (11-9) (11-9) W W W W W U L L L L L L L	73-61 70-52 82-80 78-74 69-50 87-49 104-35 101-38 81-58 93-82 77-61 70-62 59-47	(h) (n) (n) (n) (h) (h) (a) (n) (h) (a) (n) (a)
(A: 1-0) 1/11/90 Bradley (2-0 (H: 1-0; N: 1-0, 11/25/05 11/29/03 BYU (1-1) (N: 1-1) 12/20/86 12/13/85 Broward Cee (H: 6-1; A: 5-4, 2/13/81 11/17/80 2/12/80 11/28/79 1978-79 1978-79 1978-79 1978-79 1978-79 1978-79 12/21/78 1/21/78 2/18/77	W ) W W W w ntral (11-9) : N: 0-4) W W W W W U L L L L L L L L L	73-61 70-52 82-80 78-74 69-50 87-49 104-35 101-38 81-58 93-82 77-61 70-62 59-47 72-65	(h) (n) (n) (n) (h) (h) (a) (n) (h) (a) (n) (a) (n)
(A: 1-0) 1/11/90 Bradley (2-0 (H: 1-0; N: 1-0, 11/25/05 11/29/03 BYU (1-1) (N: 1-1) 12/20/86 12/13/85 Broward Cei (H: 6-1; A: 5-4, 2/13/81 11/17/80 2/12/80 11/28/79 1978-79 1978-79 1978-79 2/21/78	W ) W W W (11-9) (11-9) (11-9) W W W W W U L L L L L L L	73-61 70-52 82-80 78-74 69-50 87-49 104-35 101-38 81-58 93-82 77-61 70-62 59-47	(h) (n) (n) (n) (h) (h) (a) (n) (h) (a) (n) (a)
(A: 1-0) 1/11/90 Bradley (2-0 (H: 1-0; N: 1-0, 11/25/05 11/29/03 BYU (1-1) (N: 1-1) 12/20/86 12/13/85 Broward Cer (H: 6-1; A: 5-4, 2/13/81 11/17/80 21/12/79 1978-79 1978-79 1978-79 1978-79 1978-79 1978-79 1978-79 1978-79 2/21/78 2/18/77 2/16/77	W W W W W W w w W W W W W W W W U L L L L L L W	73-61 70-52 82-80 78-74 69-50 87-49 104-35 101-38 81-58 93-82 77-61 70-62 59-47 72-65 75-64	(h) (n) (n) (n) (n) (h) (h) (h) (h) (h) (h) (a) (n) (a) (n) (a) (n) (b)
(A: 1-0) 1/11/90 Bradley (2-C (H: 1-0; N: 1-0) 11/25/05 11/29/03 BYU (1-1) (N: 1-1) 12/20/86 12/13/85 Broward Cei (H: 6-1; A: 5-4, 2/13/81 11/17/80 2/12/80 11/28/79 1978-79 1978-79 1978-79 1978-79 1978-79 1978-79 2/21/78 2/18/77 2/16/77 2/4/77	W W W W W W W W W W W W W W	73-61 70-52 82-80 78-74 69-50 87-49 104-35 101-38 81-58 93-82 77-61 70-62 59-47 72-65 75-64 69-59	(h) (n) (n) (n) (h) (h) (h) (h) (a) (n) (h) (a) (h) (a) (a)
(A: 1-0) 1/11/90 Bradley (2-0 (H: 1-0; N: 1-0, 11/25/05 11/29/03 BYU (1-1) (N: 1-1) 12/20/86 12/13/85 Broward Cei (H: 6-1; A: 5-4, 2/13/81 11/17/80 2/12/80 11/28/79 1978-79 1978-79 1978-79 1978-79 1978-79 1978-79 1978-79 1978-79 1978-79 1978-79 2/21/78 1/278 2/18/77 2/16/77 2/21/76	W W W W W W (11-9) (N: 0-4) W W W W W U L L L L L L L L L L L L L	73-61 70-52 82-80 78-74 69-50 87-49 104-35 101-38 81-58 93-82 77-61 70-62 59-47 72-65 75-64 69-59 91-65	(h) (n) (n) (n) (n) (h) (h) (h) (h) (h) (h) (a) (n) (a) (n) (a) (n) (b)
(A: 1-0) 1/11/90 Bradley (2-C (H: 1-0; N: 1-0) 11/25/05 11/29/03 BYU (1-1) (N: 1-1) 12/20/86 12/13/85 Broward Cei (H: 6-1; A: 5-4, 2/13/81 11/17/80 2/12/80 11/28/79 1978-79 1978-79 1978-79 1978-79 1978-79 1978-79 2/21/78 2/18/77 2/16/77 2/4/77	W W W W W W W W W W W W W W	73-61 70-52 82-80 78-74 69-50 87-49 104-35 101-38 81-58 93-82 77-61 70-62 59-47 72-65 75-64 69-59	(h) (n) (n) (n) (n) (h) (h) (a) (n) (h) (a) (n) (h) (a) (n) (h) (a) (n) (h) (a) (n)
(A: 1-0) 1/11/90 Bradley (2-0 (H: 1-0; N: 1-0, 11/25/05 11/29/03 BYU (1-1) (N: 1-1) 12/20/86 12/13/85 Broward Cee (H: 6-1; A: 5-4, 2/13/81 11/17/80 2/12/80 11/28/79 1978-79 1978-79 1978-79 1978-79 1978-79 2/21/78 1/2/78 2/13/77 2/16/77 2/21/76 2/2/76	W ) W W W W (11-9) (11-9) (11-9) W W W W W W U L L L L L L L L L L L L L	73-61 70-52 82-80 78-74 69-50 87-49 104-35 101-38 81-58 93-82 77-61 70-62 59-47 72-65 75-64 69-59 91-65 69-65	(h) (n) (n) (n) (h) (h) (a) (n) (h) (a) (n) (h) (a) (n) (h) (a) (n) (h) (a) (n) (a) (a)
(A: 1-0) 1/11/90 Bradley (2-0 (H: 1-0; N: 1-0, 11/25/05 11/29/03 BYU (1-1) (N: 1-1) 12/20/86 12/13/85 Broward Cei (H: 6-1; A: 5-4, 2/13/81 11/17/80 2/12/80 11/28/79 1978-79 1978-79 1978-79 1978-79 1978-79 1978-79 12/21/78 2/12/78 2/12/78 2/12/78 2/12/76 1974-75	W W W W W w w W W W W W W W U L L L L W U L L L W W W W W W W W W W W W W	73-61 70-52 82-80 78-74 69-50 87-49 104-35 101-38 81-58 93-82 77-61 70-62 59-47 72-65 75-64 69-59 91-65 69-65 61-26	(h) (n) (n) (n) (n) (n) (n) (n) (n) (n) (n
(A: 1-0) 1/11/90 Bradley (2-0 (H: 1-0; N: 1-0, 11/25/05 11/29/03 BYU (1-1) (N: 1-1) 12/20/86 12/13/85 Broward Cee (H: 6-1; A: 5-4, 2/13/81 11/17/80 2/12/80 11/28/79 1978-79 1978-79 1978-79 1978-79 1978-79 2/21/78 1/2/78 2/13/77 2/16/77 2/21/76 2/2/76	W ) W W W W (11-9) (11-9) (11-9) W W W W W W U L L L L L L L L L L L L L	73-61 70-52 82-80 78-74 69-50 87-49 104-35 101-38 81-58 93-82 77-61 70-62 59-47 72-65 75-64 69-59 91-65 69-65	(h) (n) (n) (n) (h) (h) (a) (n) (h) (a) (n) (h) (a) (n) (h) (a) (n) (h) (a) (n) (a) (a)
(A: 1-0) 1/11/90 Bradley (2-C (H: 1-0; N: 1-0, 11/25/05 11/29/03 BYU (1-1) (N: 1-1) 12/20/86 12/13/85 Broward Cer (H: 6-1; A: 5-4, 2/13/81 11/17/80 2/12/80 11/28/79 1978-79 1978-79 1978-79 1978-79 1978-79 1978-79 1978-79 1978-79 1978-79 1978-79 1978-79 1978-79 1978-79 1978-79 1978-79 1978-75 1974-75 1974-75	W W W W W W W W W W W W W W	73-61 70-52 82-80 78-74 87-49 104-35 101-38 81-58 93-82 77-61 70-62 59-47 72-65 75-64 69-59 91-65 69-65 61-26 49-19	(h) (n) (n) (n) (a) (h) (h) (a) (n) (b) (a) (c) (c) (c) (c) (c) (c) (c) (c) (c) (c
(A: 1-0) 1/11/90 Bradley (2-0 (H: 1-0; N: 1-0, 11/25/05 11/29/03 BYU (1-1) (N: 1-1) 12/20/86 12/13/85 Broward Cei (H: 6-1; A: 5-4, 2/13/81 11/17/80 2/12/80 11/28/79 1978-79 1978-79 1978-79 1978-79 1978-79 1978-79 12/21/78 2/12/78 2/12/78 2/12/78 2/12/76 1974-75	W W W W W w w W W W W W W W U L L L L W U L L L W W W W W W W W W W W W W	73-61 70-52 82-80 78-74 69-50 87-49 104-35 101-38 81-58 93-82 77-61 70-62 59-47 72-65 75-64 69-59 91-65 69-65 61-26	(h) (n) (n) (n) (n) (n) (n) (n) (n) (n) (n

RESULT	<b>IS</b>		
2/21/74	W	44-28	(h)
1/12/73	Ŵ	36-26	(a)
2/13/73	W	41-25	(h)
			( )
Brown (2-0)			
<u>(H: 2-0)</u>			
12/29/08	W	81-41	(h)
12/29/99	W	79-62	(h)
Bucknell (1-0	ור		
(H: 1-0)	1)		
12/28/92	W	74-54	(h)
12/20/02			()
Butler (1-1)			
<u>(H: 1-1)</u>			
11/24/07	L	62-59	(h)
12/27/96	W	70-55	(h)
California (O			
(A: 0-1)	-1)		
4/3/10^	L	73-61	(a)
^ WNIT	-		(4)
UC Riverside			
<u>(H: 1-0; A: 1-0)</u>			
12/18/10	W	81-59	(h)
11/13/09	W	88-73	(a)
Cal State Ba	kersfield (	י-ח	
(H: 1-0; A: 1-0)		- 0)	
12/5/10	W	86-61	(h)
11/15/09	W	111-93	(a)
Carson-New	man (1-0)		
<u>(N: 1-0)</u> 12/17/81	W	86-63	(n)
12/17/01	VV	00-03	(n)
Central Arka	insas (1-0)		
<u>(H: 1-0)</u>			
12/30/07	W	90-57	(h)
Central Con		ate (1-0)	
(H: 1-0) 12/28/12	W	64-43	(h)
12/20/12	VV	04-43	(h)
Central Mich	nigan (0-1)		
(H: 1-0)			
12/20/18	L	90-80	(h)
UCF (11-3)			
( <u>H: 7-0; A: 3-2;</u>		00.50	( )
12/18/08	W	66-59	(a)
12/2/07 12/20/05	W	64-56 82-72	(h)
12/20/03	Ŵ	60-50	(a) (h)
2/10/90	W	96-74	(h)
2/11/89	Ŵ	94-69	(h)
2/25/88	Ŵ	103-87	(h)
1/20/88	Ŵ	93-82	(a)
12/04/85	W	62-61	(h)
1/24/83	L	70-60	(a)
12/15/81	W	66-63	(n)
2/06/81	W	86-75	(h)
2/19/80	L	57-56	(a)
1978-79	L	69-51	(n)

(h)

Charleston Southern	(1-0)
(H· 1-0)	

<u>µn. 1-0/</u>			
12/2/07	W	64-56	
Charlotte (2 (H: 1-0: A: 1-0	-		
11. 1-0, A. 1-0	<u>, N. 0-1)</u>		
11/16/16	Ŵ	80-46	

11/16/16	W	80-46	(h)
11/23/15	W	77-70	(a)
3/24/90^	L	82-80	(n)
^ WNIT			

#### Clemson (13-8)

0101110011 (10	0,		
<u>(H: 6-3; A: 7-2;</u>	N: 0-3)		
3/4/20*	L	71-56	(n)
2/16/20	W	63-48	(a)
1/23/20	W	68-64	(h)
1/10/19	L	76-67	(h)
1/14/18	W	72-60	(a)
2/12/17	W	81-57	(h)
1/10/16	W	83-49	(a)
1/15/15	W	79-42	(h)
1/26/14	L	60-52	(a)
2/7/13	W	62-46	(a)
1/3/13	W	78-56	(h)
2/5/12	W	68-47	(h)
1/14/11	W	77-48	(h)
2/18/10	L	73-72	(a)
1/5/09	L	74-68	(h)
1/10/08	W	66-61	(a)
1/28/07	L	79-69	(h)
1/12/06	W	74-52	(a)
1/31/05	W	83-69	(a)
3/14/98!	L	60-49	(n)
12/19/81	L	74-59	(n)
* ACC Tourname	ent		
! NCAA Tournan	nent		

### **Cleveland State (3-0)**

<u>(H: 3-0)</u>			
2/28/91	W	91-59	(h)
12/27/89	W	81-53	(h)
12/27/84	W	95-48	(h)

#### Colorado (1-1)

(H: 1-0; A: 0-1)			
12/2/18	W	73-58	(h)
11/18/17	L	67-61	(a)

### Connecticut (5-18)

(H: 2-8; A: 3-10)			
2/8/04	L	83-65	(a)
2/19/03	L	81-60	(h)
1/12/02	L	96-50	(a)
1/23/01	L	81-45	(a)
12/5/00	L	77-53	(h)
1/29/00	L	84-36	(h)
2/8/00	L	93-46	(a)
2/6/99	L	88-66	(h)
1/20/99	L	89-55	(a)
2/13/98	L	80-60	(a)
3/3/97#	L	98-71	(a)
2/16/97	L	86-59	(a)
1/9/97	L	69-51	(h)
1/10/96	L	79-52	(h)

I

LEJULI	3		
2/9/95	L	85-48	(a)
1/24/95	L	92-51	(h)
2/13/94	L	60-48	(h)
1/23/94	L	87-46	(a)
2/14/93	W	69-51	(h)
1/15/93	W	69-66	(a)
3/9/92#	Ŵ	56-47	(a)
2/21/92	Ŵ	75-59	(a)
1/17/92	Ŵ	70-66	(a) (h)
# BIG EAST Tou		10-00	(1)
Coppin State	(4-0)		
<u>(H: 4-0)</u>			
12/19/16	W	75-35	(h)
12/4/15	W	78-59	(h)
12/13/14	W	70-54	(h)
12/15/13	W	63-58	(h)
Cornell (2-0)			
<u>(H: 1-0; A: 1-0)</u>			
12/21/09	W	101-62	(a)
1/2/09	W	61-47	(h)
Dartmouth (a	2-0)		
<u>(H: 2-0)</u>			
12/16/03	W	74-53	(h)
12/20/84	W	62-52	(h)
Davidson (1-0	))		
<u>(H: 1-0)</u>			
12/8/12	W	67-35	(h)
Dayton (3-0)			
<u>(H: 2-0; N: 1-0)</u>			
12/3/94	W	67-53	(n)
1/4/86	W	76-62	(h)
2/15/81	W	62-58	(h)
Delaware Sta	te (1-0)		
<u>(H: 1-0)</u>		105.00	
12/27/97	W	105-62	(h)
Delta State (	D-1)		
<u>(N: 0-1)</u>		04.00	( )
3/7/82+ + AIAW Tournan	L nent	81-66	(n)
DePaul (0-1)			
<u>(A: 0-1)</u>		00.00	( )
11/23/19	L	89-83	(a)
Detroit (1-1)			
<u>(H: 0-1; A: 1-0)</u>			
12/28/95	L	78-77	(h)
1/8/89	W	74-61	(a)
District of Co	lumbia (1-	0)	
<u>(N: 1-0)</u>			
1/3/90	W	79-47	(n)
Drake (0-1)			
<u>(H: 0-1)</u>			
1/2/81	L	101-63	(h)

Duke (4-15)			
<u>(H: 3-5; A: 1-9; N</u>	: 0-1)		
2/9/20	L	74-55	(a)
1/17/19	W	58-50	(a)
12/31/17	W	51-48	(h)
3/4/17*	L	57-52	(n)
2/19/17	L	83-70	(a)
2/7/16	W	61-53	(h)
1/18/15	L	68-53	(a)
1/30/14	L	76-75	(h)
2/28/13	W	69-65	(h)
1/31/13	L	82-43	(a)
2/24/12	L	74-64	(a)
2/3/11	L	82-58	(a)
1/14/10	L	69-62	(u) (h)
1/9/09	L	73-58	
1/5/08	L	84-72	(a) (b)
1/3/07	L	72-42	(h) (a)
	L		(a)
2/19/06		99-93	(h)
2/24/05	L	95-61	(a)
2/3/05	Ĺ	72-63	(h)
*ACC Tournamen	t		
East Carolina I	[1-1]		
<u>(H: 1-0; A: 0-1)</u>			
12/19/85	L	58-43	(a)
1/2/82	W	60-56	(h)
East Tennesse	e State (	0-1)	
<u>(H: 0-1)</u>			
1/5/82	L	70-44	(h)
Eastern Kentu	cky (2-1)		
	-		
<u>(<b>H: 1-0; N: 1-1)</b></u> 11/23/03	W	90-81	(n)
<u>(H: 1-0; N: 1-1)</u>	W	90-81 83-66	(n) (h)
<u>(<b>H: 1-0; N: 1-1)</b></u> 11/23/03			(h)
( <b>H: 1-0; N: 1-1)</b> 11/23/03 11/24/99	W	83-66	
(H: 1-0; N: 1-1) 11/23/03 11/24/99 11/24/94	W	83-66	(h)
(H: 1-0; N: 1-1) 11/23/03 11/24/99 11/24/94 Eastern Michig	W	83-66	(h)
( <u>H: 1-0; N: 1-1)</u> 11/23/03 11/24/99 11/24/94 Eastern Michig ( <u>H: 1-0)</u>	W L gan (1-0)	83-66 81-74	(h) (n)
(H: 1-0; N: 1-1) 11/23/03 11/24/99 11/24/94 Eastern Michig	W	83-66	(h)
(H: 1-0; N: 1-1) 11/23/03 11/24/99 11/24/94 Eastern Michie (H: 1-0) 12/21/02	W L gan (1-0) W	83-66 81-74	(h) (n)
(H: 1-0; N: 1-1) 11/23/03 11/24/99 11/24/94 Eastern Michie (H: 1-0) 12/21/02 Edinboro State	W L gan (1-0) W	83-66 81-74	(h) (n)
(H: 1-0; N: 1-1) 11/23/03 11/24/99 11/24/94 Eastern Michie (H: 1-0) 12/21/02 Edinboro State (H: 0-1)	W L gan (1-0) W e (0-1)	83-66 81-74 85-66	(h) (n) (h)
(H: 1-0; N: 1-1) 11/23/03 11/24/99 11/24/94 Eastern Michie (H: 1-0) 12/21/02 Edinboro State	W L gan (1-0) W	83-66 81-74	(h) (n)
(H: 1-0; N: 1-1) 11/23/03 11/24/99 11/24/94 Eastern Michig (H: 1-0) 12/21/02 Edinboro State (H: 0-1) 1/2/80	W L gan (1-0) W e (0-1) L	83-66 81-74 85-66	(h) (n) (h)
(H: 1-0; N: 1-1) 11/23/03 11/24/99 11/24/94 Eastern Michig (H: 1-0) 12/21/02 Edinboro State (H: 0-1) 1/2/80 Evansville (1-0	W L gan (1-0) W e (0-1) L	83-66 81-74 85-66	(h) (n) (h)
(H: 1-0; N: 1-1) 11/23/03 11/24/99 11/24/94 Eastern Michig (H: 1-0) 12/21/02 Edinboro State (H: 0-1) 1/2/80 Evansville (1-0 (H: 1-0)	W L gan (1-0) W e (0-1) L	83-66 81-74 85-66 70-62	(h) (n) (h)
(H: 1-0; N: 1-1) 11/23/03 11/24/99 11/24/94 Eastern Michig (H: 1-0) 12/21/02 Edinboro State (H: 0-1) 1/2/80 Evansville (1-0	W L gan (1-0) W e (0-1) L	83-66 81-74 85-66	(h) (n) (h)
(H: 1-0; N: 1-1) 11/23/03 11/24/99 11/24/94 Eastern Michie (H: 1-0) 12/21/02 Edinboro State (H: 0-1) 1/2/80 Evansville (1-0 (H: 1-0) 2/26/85	W L gan (1-0) W e (0-1) L	83-66 81-74 85-66 70-62	(h) (n) (h)
(H: 1-0; N: 1-1) 11/23/03 11/24/99 11/24/94 Eastern Michig (H: 1-0) 12/21/02 Edinboro State (H: 0-1) 1/2/80 Evansville (1-0) (H: 1-0) 2/26/85 Fairfield (3-3)	W L gan (1-0) W e (0-1) L	83-66 81-74 85-66 70-62	(h) (n) (h)
(H: 1-0; N: 1-1) 11/23/03 11/24/99 11/24/94 Eastern Michig (H: 1-0) 12/21/02 Edinboro State (H: 0-1) 1/2/80 Evansville (1-0) (H: 1-0) 2/26/85 Fairfield (3-3) (H: 3-3)	W L gan (1-0) W a (0-1) L ) W	83-66 81-74 85-66 70-62 61-60	(h) (n) (h) (h)
(H: 1-0; N: 1-1) 11/23/03 11/24/99 11/24/94 Eastern Michig (H: 1-0) 12/21/02 Edinboro State (H: 0-1) 1/2/80 Evansville (1-0) 2/26/85 Fairfield (3-3) (H: 3-3) 11/28/04	W L gan (1-0) W a (0-1) L ) W	83-66 81-74 85-66 70-62 61-60 84-70	(h) (n) (h) (h) (h)
(H: 1-0; N: 1-1) 11/23/03 11/24/99 11/24/99 11/24/94 Eastern Michig (H: 1-0) 12/21/02 Edinboro State (H: 0-1) 1/2/80 Evansville (1-0 (H: 1-0) 2/26/85 Fairfield (3-3) (H: 3-3) 11/28/04 12/22/00	W L gan (1-0) W c (0-1) L ) W W L	83-66 81-74 85-66 70-62 61-60 84-70 67-55	(h) (n) (h) (h) (h) (h) (h)
(H: 1-0; N: 1-1) 11/23/03 11/24/99 11/24/99 11/24/94 Eastern Michig (H: 1-0) 12/21/02 Edinboro State (H: 0-1) 1/2/80 Evansville (1-0) (H: 1-0) 2/26/85 Fairfield (3-3) (H: 3-3) 11/28/04 12/22/00 11/16/97	W L gan (1-0) W c (0-1) L ) W W L W	83-66 81-74 85-66 70-62 61-60 84-70 67-55 87-66	(h) (n) (h) (h) (h) (h) (h) (h)
(H: 1-0; N: 1-1) 11/23/03 11/24/99 11/24/99 11/24/94 Eastern Michig (H: 1-0) 12/21/02 Edinboro State (H: 0-1) 1/2/80 Evansville (1-0 (H: 1-0) 2/26/85 Fairfield (3-3) (H: 3-3) 11/28/04 12/22/00	W L gan (1-0) W c (0-1) L ) W W L	83-66 81-74 85-66 70-62 61-60 84-70 67-55	(h) (n) (h) (h) (h) (h) (h)
(H: 1-0; N: 1-1) 11/23/03 11/24/99 11/24/94 Eastern Michig (H: 1-0) 12/21/02 Edinboro State (H: 0-1) 1/2/80 Evansville (1-0) (H: 1-0) 2/26/85 Fairfield (3-3) (H: 3-3) 11/28/04 12/22/00 11/12/94 11/27/94 1/3/86	W L gan (1-0) W c (0-1) L ) W W L W	83-66 81-74 85-66 70-62 61-60 84-70 67-55 87-66 81-71 71-68	(h) (n) (h) (h) (h) (h) (h) (h)
(H: 1-0; N: 1-1) 11/23/03 11/24/99 11/24/94 Eastern Michie (H: 1-0) 12/21/02 Edinboro State (H: 0-1) 1/2/80 Evansville (1-0) (H: 1-0) 2/26/85 Fairfield (3-3) (H: 3-3) 11/28/04 12/22/00 11/16/97 11/27/94	W L gan (1-0) W t U W W W W W W W	83-66 81-74 85-66 70-62 61-60 84-70 67-55 87-66 81-71	(h) (n) (h) (h) (h) (h) (h) (h) (h)
(H: 1-0; N: 1-1) 11/23/03 11/24/99 11/24/94 Eastern Michig (H: 1-0) 12/21/02 Edinboro State (H: 0-1) 1/2/80 Evansville (1-0) (H: 1-0) 2/26/85 Fairfield (3-3) (H: 3-3) 11/28/04 12/22/00 11/12/94 11/27/94 1/3/86	W L gan (1-0) W e (0-1) L J W W L W W L W W L W W L	83-66 81-74 85-66 70-62 61-60 84-70 67-55 87-66 81-71 71-68	(h) (n) (h) (h) (h) (h) (h) (h) (h) (h)
(H: 1-0; N: 1-1) 11/23/03 11/24/99 11/24/94 Eastern Michig (H: 1-0) 12/21/02 Edinboro State (H: 0-1) 1/2/80 Evansville (1-0) (H: 1-0) 2/26/85 Fairfield (3-3) (H: 3-3) 11/28/04 12/22/00 11/12/94 11/27/94 1/3/86	W L gan (1-0) W c (0-1) L ) W W U L W U L U U U	83-66 81-74 85-66 70-62 61-60 84-70 67-55 87-66 81-71 71-68 76-71	(h) (n) (h) (h) (h) (h) (h) (h) (h) (h)
(H: 1-0; N: 1-1) 11/23/03 11/24/99 11/24/99 11/24/94 Eastern Michig (H: 1-0) 12/21/02 Edinboro State (H: 0-1) 1/2/80 Evansville (1-0 (H: 1-0) 2/26/85 Fairfield (3-3) (H: 3-3) 11/28/04 12/22/00 11/16/97 11/27/94 1/3/86 12/28/82	W L gan (1-0) W c (0-1) L ) W W U L W U L U U U	83-66 81-74 85-66 70-62 61-60 84-70 67-55 87-66 81-71 71-68 76-71	(h) (n) (h) (h) (h) (h) (h) (h) (h) (h)
(H: 1-0; N: 1-1) 11/23/03 11/24/99 11/24/99 11/24/94 Eastern Michig (H: 1-0) 12/21/02 Edinboro State (H: 0-1) 1/2/80 Evansville (1-0) 2/26/85 Fairfield (3-3) (H: 3-3) 11/28/04 12/22/00 11/16/97 11/27/94 1/3/86 12/28/82 Fairleigh Dicki	W L gan (1-0) W c (0-1) L ) W W U L W U L U U U	83-66 81-74 85-66 70-62 61-60 84-70 67-55 87-66 81-71 71-68 76-71	(h) (n) (h) (h) (h) (h) (h) (h) (h) (h)

Flagler (2-2)			
<u>(A: 1-1; N: 1-1)</u>			
2/16/80	W	64-62	(n)
1/27/80	W	74-73	(a)
1974-75	L	62-49	(a)
2/26/74	Ĺ	74-38	(n)
2,20,1 1	-		()
Florida (14-28)			
(H: 11-6: A: 2-15: N	: 1-7)		
3/21/10^	W	77-64	(h)
12/12/03	W	80-75	(h)
12/2/02	L	76-67	(a)
12/1/99	L	85-77	(h)
11/24/98	L	85-69	(a)
11/21/97	Ĺ	70-51	(a)
11/22/96	Ĺ	65-58	(n)
12/2/95	L	71-70	(h)
12/2/94	Ĺ	84-63	(n)
1/27/94	Ĺ	59-50	(a)
12/1/91	Ŵ	95-75	(u) (h)
1/16/90	Ŵ	85-73	(ii) (a)
11/29/89	Ŵ	76-61	(u) (h)
1/24/89	Ŵ	75-67	(h)
1/16/89	L	75-61	(ii) (a)
12/19/87	W	84-75	(a) (h)
12/12/87	W	69-68	(ii) (a)
2/22/87	Ŵ	78-66	(a) (h)
12/13/86	L	81-73	(ii) (a)
2/24/86	W	70-45	(a) (h)
1/15/86	L	79-58	(ii) (a)
2/18/85	W	68-53	(a) (h)
1/14/85	L	85-68	• •
2/06/85	L	55-53	(a)
12/11/83	L	78-58	(h)
2/14/83	L	78-64	(a)
1/20/82	L	80-73	(a)
	W		(a)
12/05/81	W	87-85	(h)
2/28/81	W	65-59	(n)
2/7/81		75-64	(h)
1/10/81	L	84-55	(a)
2/20/80	L	81-66	(n)
2/18/80	L	77-66	(a)
1/12/80	L	80-71	(h)
2/23/78	L	76-55	(n)
1/28/78	L	84-47	(a)
2/25/77	L	73-41	(h)
2/8/77	L	75-28	(h)
2/20/76	L	83-41	(n)
2/9/76	L	103-53	(a)
1974-75	L	58-45	(n)
1974-75	L	67-32	(n)
^ WNIT			

### Florida A&M (13-9)

(H: 9-2: A: 2-6	: N: 2-1)		
12/28/18	Ŵ	103-54	(h)
12/29/14	W	83-47	(h)
12/1/09	W	83-69	(h)
3/9/91@	W	73-44	(n)
2/2/91	W	78-71	(h)
1/17/91	L	73-65	(a)
1/22/90	W	90-56	(h)
12/6/89	W	77-70	(a)
1/21/89	W	73-66	(a)

(a) (h) (a) (h)

(n) (h) (a) (h) (a) (h) (h)

(a) (h) (h) (h)

(h) (a) (a) (h) (h)

(a) (h)

(a) (h) (h) (h) (h) (h) (h) (n)

(a) (h) (h)

(h) (n) (h) (a)

(n) (h) (h)

(a) (h) (a) (h) (h)

(a)

(a)

(a) (h) (h) (a)

(n) (h)

### **SERIES RESULTS**

		JER	TED I	KEJULI	3	
12/19/88	W	103-64	(h)	12/6/94	L	77-62
2/4/88	Ľ	89-88	(n) (a)	12/30/93	Ĺ	75-56
1/11/88	Ŵ	104-86	(u) (h)	12/13/92	Ŵ	80-53
2/18/83	L	80-78		12/29/91	W	78-53
			(h)			
1/22/83	L	65-58	(a)	3/8/91@	W	75-55
2/15/82	L	69-64	(a)	3/2/91	W	79-54
2/1/82	W	66-62	(h)	2/5/91	W	74-64
2/20/81	W	79-47	(h)	2/23/90	W	94-76
12/7/80	L	72-50	(a)	2/1/90	W	71-64
1978-79	L	90-58	(h)	2/24/89	W	100-85
1978-79	L	67-37	(a)	1/31/89	W	83-76
1974-75	W	59-38	(n)	2/23/88	L	79-70
2/27/73	L	55-47	(n)	2/13/88	Ĺ	79-69
@ NWSAC Tour		00 11	(11)	2/18/87	Ĺ	78-71
WINISAC IOUN	lament			3/4/86	L	81-52
Elevide Atlend	- (17.0)				W	
Florida Atlant	IC (17-U)			3/4/85		81-73
<u>(H: 13-0; 4-0)</u>				2/7/85	L	73-72
11/23/12	W	76-61	(h)	3/3/84	L	83-81
11/26/10	W	89-48	(h)	1/24/84	W	82-64
11/9/07	W	64-45	(h)	3/2/83	L	63-53
12/16/02	W	86-61	(h)	12/4/82	L	89-73
12/15/01	W	92-77	(a)	1/26/82	W	69-66
11/20/00	W	87-50	(h)	1/11/82	W	78-59
12/11/99	Ŵ	89-73	(a)	2/21/81	W	84-56
12/16/98	Ŵ	91-57	(u) (h)	1/27/81	Ŵ	109-56
11/25/97	Ŵ	105-84	(n) (a)	2/15/80	Ŵ	83-35
	Ŵ	74-53		1/15/81	Ŵ	
11/26/96			(h)			98-41
12/30/95	W	93-54	(h)	2/6/79	W	86-58
11/29/94	W	90-81	(a)	2/12/79	W	74-44
12/28/93	W	90-69	(h)	2/18/78	W	50-43
12/6/92	W	94-37	(h)	2/8/78	W	54-50
2/18/89	W	72-55	(h)	1/23/78	W	71-42
2/15/88	W	87-66	(h)	2/26/77	L	66-58
3/9/87	W	59-43	(h)	2/24/77	W	64-51
			( )	2/19/77	L	52-48
FGCU (3-0)				2/14/77	W	73-65
(H: 3-0)				2/1/77	L	57-49
3/22/19!	W	69-62	(h)	2/26/76	L	59-57
3/18/17!	W	62-60		2/17/76	L	
	W		(h)		W	57-50
3/18/10^		70-57	(h)	1/29/76	VV	56-38
! NCAA Tournam	ent			^ WNIT		
^ WNIT				@ NWSAC Tour	ament	
FIU (37-22)				Florida Men		
<u>(H: 24-10; A: 11</u>	- <u>10; N: 2-2)</u>			<u>(H: 3-0; A: 3-0</u>		
11/6/18	W	94-43	(a)	2/14/84	W	75-43
11/10/17	W	77-69	(h)	11/18/83	W	76-56
12/16/16	W	69-49	(a)	1/17/83	W	89-71
12/22/15	W	83-55	(h)	11/19/82	W	88-40
11/25/08	Ŵ	66-49	(a)	11/28/82	Ŵ	100-54
12/4/07	Ľ	60-58	(u) (h)	11/27/81	Ŵ	75-47
12/5/06	L	83-78	. ,	11/2//01	**	15-41
			(a)	Elevisie Reve	L	
3/18/06^	W	95-83	(h)	Florida Sout	hern (U-1)	
12/6/05	W	75-63	(h)	<u>(A: 0-1)</u>		- / 44
12/4/04	L	67-62	(a)	1/18/80	L	71-69
12/2/03	W	78-58	(h)			
12/14/02	L	81-70	(a)	Florida Stat	e (15-47)	
2/16/02	L	71-65	(h)	<u>(H: 7-18; A: 4-</u>	21; N: 4-8)	
12/9/00	L	78-48	(a)	1/26/20	Ĺ	79-61
12/4/99	W	76-61	(h)	1/5/20	L	73-62
11/18/98	Ŵ	67-65	(a)	2/24/19	Ŵ	64-54
12/14/97	L	81-60	(h)	1/31/19	L	62-58
	-					
12/17/06	\M/	55-10	(2)			
12/14/96 12/16/95	W	55-49 71-49	(a) (h)	3/2/18* 2/11/18	L	73-69 91-71

			_
1/11/18	L	105-67	(a)
			• •
3/3/17*	W	56-54	(n)
2/6/17	L	80-71	(a)
12/29/16	Ĺ	81-66	• •
			(h)
3/4/16*	W	74-56	(n)
2/28/16	L	70-67	(a)
			• •
1/24/16	L	69-58	(h)
3/1/15	L	69-55	(h)
2/8/15	L	80-60	(a)
3/6/14*	L	72-67 (OT)	(n)
2/16/14	W	76-73	(a)
1/09/14	L	68-63	(h)
			1.1
3/8/13*	L	70-58	(n)
2/10/13	L	93-78	(h)
1/13/13	L	86-65	(a)
2/19/12	W	67-60	(h)
1/15/12	W	60-57	(a)
2/24/11	Ŵ	84-68	• •
			(h)
1/24/11	L	66-59	(a)
2/25/10	L	87-62	(a)
1/10/10	W	78-70	(h)
2/22/09	L	59-58	(a)
2/8/09	L	75-59	(h)
2/28/08	L	50-49	(a)
1/24/08	L	75-70	
			(h)
2/1/07	L	75-68	(h)
1/7/07	L	71-62	(a)
2/17/06	L	68-61	(a)
			1. 1
2/9/06	L	79-54	(h)
1/27/05	W	62-57	(h)
1/9/05	L	65-56	(a)
12/19/92	Ĺ	64-61	1. 1
			(h)
1/23/91	L	71-69	(a)
12/19/91	L	76-62	(h)
2/17/90	L	95-66	(a)
			• •
12/11/88	W	88-79	(h)
11/26/88	W	96-85	(n)
1/29/87	W	80-73	(a)
12/15/86	Ľ	75-74	• •
			(h)
2/25/85	W	74-67	(a)
12/15/84	W	79-65	(h)
1/13/84	L	76-64	(a)
3/5/82	L	84-80	(n)
2/13/82	L	66-52	(a)
12/12/81	L	77-74	(h)
2/27/81	W	79-70	
			(n)
1/13/81	L	62-55	(h)
12/6/80	L	87-73	(a)
2/22/80	L	72-61	(n)
			1.1
1/22/80	L	93-74	(a)
12/14/79	L	82-64	(h)
1978-79	L	73-57	(n)
1978-79	L	74-64	
			(h)
1978-79	L	79-53	(a)
2/24/78	L	66-56	(n)
1974-75	L	59-45	(n)
*ACC Tournament	-		('')
AUU IUUIIIdIIIEIIL			

### Florida Tech (2-3)

<u>(H: 0-1; N: 2-2</u>	)		
2/7/76	W	60-55	(n)
1/17/76	L	60-57	(h)
1974-75	W	53-32	(n)
2/27/74	L	36-41	(n)

(ESUL	5		
2/26/73	L	38-31	(n)
LILOITO	-	00 01	(1)
Fordham (2-	ึก		
(H: 2-0)	-,		
11/23/07	W	57-40	(h)
1/8/85	W	92-73	(h)
			( )
Furman (1-0	)		
<u>(H: 1-0)</u>			
11/21/99	W	88-46	(h)
Gardner-We			
(H: 1-0; N: 1-0			( )
3/20/11!	W	80-62	(n)
11/19/04	W	65-47	(h)
! NCAA Tourna	ment		
Georgetowr	(16-0)		
(H: 9-4; A: 6-5			
12/21/11	L	71-46	(a)
12/7/10	Ŵ	81-72	(u) (h)
1/4/04	W	57-55	(h)
3/4/03	W	73-71	(h)
1/4/03	W	60-57	(a)
3/2/02	W	69-52	(n)
2/13/02	W	64-56	(a)
2/3/01	W	52-46	(h)
1/19/00	L	63-61	(h)
2/19/00	L	66-61	(a)
2/13/99	W	81-62	(a)
1/26/99	L	69-51	(h)
3/1/98#	W	81-66	(h)
1/31/98	W	81-74	(a)
2/25/97	W	62-58	(h)
1/15/97	L	62-55	(a)
2/14/96	L	71-69	(h)
2/15/95	L	65-63	(h)
1/11/95	W	72-66	(a)
2/17/94	L	81-60	(a)
2/11/93	W	67-59	(h)
2/9/93	L	90-88	(a)
1/9/93	W	62-55	(h)
2/8/92	W	83-76	(a)
1/8/92 # BIG EAST To		89-51	(h)
# BIG EAST IC	umament		
George Mas	on (0-2)		
(H: 0-1; A: 0-1			
11/30/05	L	68-61	(h)
11/30/04	Ĺ	60-35	(ii) (a)
11/00/04	L	00 00	(u)
George Was	hinaton (1-(	וכ	
(H: 1-0)			
12/28/10	W	83-62	(h)
			( )
Georgia (O-a	2)		
(A: 0-1; N: 0-1			
1/15/06	L	74-59	(n)
2/20/82	L	91-51	(a)
Georgia Sou			
<u>(H: 1-0; A: 1-0</u>			
1/31/91	W	89-66	(h)
1/19/91	W	86-79	(a)

Georgia State (5 (H: 2-1: A: 2-0: N: 1			
11/10/06	Ŵ	68-60	(h)
1/24/91	W	68-49	(h)
12/4/90	Ŵ	85-60	(ii) (a)
2/24/84	L	88-79	(a) (n)
1/7/83	W	71-66	1.1
			(n)
12/19/82	L	83-69	(n)
2/22/82	W	72-66	(a)
12/29/81	L	63-60	(h)
Georgia Tech (17 (H: 10-5; A: 5-7; N:			
1/30/20	W	54.40 (OT)	(h)
1/2/20	L	54-49 (OT) 61-54	(h)
			(a)
2/28/19	W	69-56	(h)
2/22/18	L	70-51	(a)
3/2/17*	W	87-71	(n)
2/26/17	W	75-70	(h)
2/11/16	W	58-55	(a)
2/15/15	W	64-59	(h)
2/9/14	L	89-87	(h)
2/24/13	L	68-64	(a)
1/17/13	W	71-65	(h)
1/9/12	W	77-65	(a)
2/27/11	W	70-59	(a)
1/30/11	W	84-74	(h)
2/21/10	L	77-73	(h)
1/27/10	L	80-73	(a)
1/29/09	L	68-42	(a)
1/12/09	L	60-50	(h)
3/6/08*	L	76-49	(n)
2/7/08	W	54-52	(h)
1/13/08	L	68-65	(a)
3/1/07*	Ē.	66-52	(n)
2/15/07	Ē.	66-45	(h)
1/15/07	L	52-37	(a)
3/2/06*	Ĺ	79-62	(m)
2/26/06	W	90-85	(h)
1/5/06	Ŵ	75-63	(a)
3/4/05*	Ŵ	60-58	(a) (n)
1/23/05	Ľ	62-46	(h)
3/13/02^	W	73-64	(ii) (a)
12/30/91	W	78-63	• /
12/15/80	W	86-80	(h)
*ACC Tournament	vv	00-00	(h)
^ WNIT			
Gonzaga (1-1)			
(A: 0-1; N: 1-0)			
3/19/11!	L	65-54	(a)
2/28/86	W	79-52	(n)
! NCAA Tournament	**	13 32	(1)
Grambling State	(3-2)		
(H: 3-2)			
11/25/16	W	89-61	(h)
12/21/08	Ŵ	83-65	(h)
12/28/94	Ľ	98-75	(h)
12/20/54	W	67-65	(h)
12/6/85	L	81-75	(h)
/0/00	-	0.10	('')

Green Bay (0-2)			
(H: 0-1; A: 0-1)			
11/16/08	L	63-61	(h)
11/30/02	L	83-72	(a)
11100/02	-	00.12	(0)
Hampton (1-0)			
<u>(H: 1-0)</u>			
12/12/98	W	84-52	(h)
Hartford (2-1)			
<u>(H: 2-0; A: 0-1)</u>			
11/11/19	W	75-62	(h)
12/10/05	W	82-62	(h)
11/23/04	L	63-53	(a)
Harvard (1-0)			
(H: 1-0)			
12/22/91	W	87-62	(h)
12/22/51	**	07 02	(11)
Holy Cross (2-0	)		
(H: 1-0; N: 1-0)	-		
12/28/11	W	89-49	(h)
1/2/87	W	83-76	(n)
Homestead AFE	3 (2-0)		
<u>(H: 1-0; A: 1-0)</u>			
2/23/76	W	63-50	(a)
1/14/76	W	100-20	(h)
Houston (2-7)			
(H: 2-1; A: 0-6)	W	60 FA	(h)
11/24/09 11/21/08	L	68-54 70-64	(h)
	L		(a)
12/8/07 12/19/06	L	63-62 82-73	(h)
3/16/02^	L	83-76	(a)
11/28/95	L	80-72	(a)
12/2/89	L	81-76	(a)
2/11/85	L	83-68	(a)
2/11/05 1/9/82	W	64-47	(a)
^WNIT	vv	04-47	(h)
**!*!!			
Howard (2-0)			
(H: 1-0: N: 1-0)			
2/9/91	W	78-58	(h)
11/27/87	W	81-58	(n)
Idaho (0-1)			
<u>(N: 0-1)</u>			
2/22/84	L	68-66	(n)
Talaha Otata (2.4	-1		
Idaho State (1-0	11		
<u>(N: 1-0)</u>	W	70.44	(m)
3/17/11! ! NCAA Tournamen		70-41	(n)
: NGAA IUUIIIdIIIEII	ι		
Illinois (1-2)			
(H: 1-1; N: 0-1)			
12/2/15	W	73-64	(h)
12/30/87	L	85-83	(h)
12/14/85	Ĺ	73-47	(n)
		-	()

		JEI	ILEO
Illinois-Chic	ago (1-0)		
<u>(H: 1-0)</u>			
12/16/89	W	70-41	(h)
Illinois Stat			
(H: 1-0; N: 1-0		05.44	(1)
11/28/14	W	95-44	(h)
3/22/90^	W	85-83	(n)
^ WNIT			
Indiana (2-a			
(H: 1-2; N: 1-0	)		
12/4/19	L	58-45	(h)
12/20/15	W	89-75	(n)
12/5/08	L	69-54	(h)
11/25/06	W	79-70	(h)
IUPUI (2-0)			
(H: 2-0)			
11/17/19	W	74-65	(h)
11/23/01	W	74-03	(h)
11/20/01	vv	12-50	(1)
Iona (1-0)			
<u>(H: 1-0)</u>			
11/18/01	W	71-52	(h)
Iowa (0-4)			
(A: 0-3; N: 0-1	)		
3/22/15!	L	88-70	(a)
3/24/13!	Ē	69-53	(a)
2/10/86	Ĺ	75-46	(a)
11/29/85	L	83-63	(u) (n)
! NCAA Tourna	-	00 00	(1)
Iowa State	(0-1)		
(A: 0-1)	(01)		
11/18/18	L	75-62	(a)
Jackson Sta (H: 2-1)	ite (2-1)		
11/10/19	W	83-68	(h)
12/1/06	Ŵ	77-50	(h)
12/1/00	L	71-45	(h)
12/23/01	L	0 I-1 I	(11)
Jacksonville	e (1-1)		
(H: 1-1)	14/	65.26	/h)
12/6/14	W	65-36	(h)
11/13/07	L	72-64	(h)
James Madi	ison (1-0)		
<u>(N: 1-0)</u>	144	70.50	
1/4/90	W	72-53	(n)
Kansas (0-2	9		
<u>(H: 0-2)</u>			
12/28/90	L	76-48	(h)
12/31/79	L	101-62	(h)
			. /
Kennesaw S	State (1-0)		
(H: 1-0) 11/12/10	W	02.20	/h\
11/12/10	VV	93-39	(h)

Kentucky (2	-61		
(H: 2-1; A: 0-3,			
12/10/17	Ŵ	65-54	(h)
11/11/16	L	82-66	(a)
12/1/01	L	60-57	(a)
12/19/00	Ŵ	74-59	(h)
3/23/90^	L	80-68	
12/9/89	L	80-71	(n)
	-		(n)
12/6/86	L	71-55	(h)
2/8/86	L	108-53	(a)
^ WNIT			
La Salle (1-0	)		
<u>(H: 1-0)</u>			
11/29/15	W	86-58	(h)
Lamar (2-1)			
(H: 2-1)			
1/11/85	W	89-54	(h)
12/2/83	W	71-62	(h)
1/1/80	L	78-56	(h)
Lawrence (1	-0)		
<u>(H: 1-0)</u>	14/	74.04	(1.)
12/14/82	W	74-34	(h)
Lehigh (1-0)			
(H: 1-0)			
12/27/01	W	76-49	(h)
Lipscomb (1			
<u>(H: 1-0)</u>			
1/1/11	W	91-52	(h)
Long Beach	State (1-0)		
(H: 1-0)	otato (1 0)		
11/27/09	W	83-66	(h)
LIU Brookly			
(H: 1-0) 1/17/95	W	74-59	(h)
1/1//00		14 00	(1)
Longwood (	L-O)		
<u>(H: 1-0)</u>			
11/27/11	W	92-43	(h)
LSU (1-3)			
(H: 1-1; N: 0-2	1		
12/29/14	W	76-71	(h)
12/29/14	L	63-52	(h) (n)
1/10/86	L	54-94	
			(n)
1/16/85	L	62-67	(h)
Louisiana (1	-0)		
(N: 1-0)			
1/6/84	W	84-78	(n)
Louisiana-M	onroe (1-1)		
(H: 1-1)	W	102.20	/L-)
12/16/11		103-39	(h)
12/30/85	L	88-62	(h)

 $\bigcup$ 

#### Louisiana Tech (0-2)

(H: 0-1; A: 0-1)			
3/5/87	L	76-58	(h)
1/25/86	L	81-40	(a)
Louisville (2-	5)		

<u>(H: 0-3: A: 2-2)</u>			
1/9/20	L	87-41	(h)
2/17/19	W	79-73	(a)
1/25/18	L	84-74	(h)
1/15/17	L	63-59	(a)
2/25/16	L	79-51	(h)
1/25/15	L	68-55	(a)
1/11/89	W	59-58	(a)

#### Lovola Chicago (2-0)

Loyola office			
(H: 1-0; A: 1-0)			
12/6/16	W	81-43	(h)
11/21/15	W	77-50	(a)
Loyola Mary (H: 1-0)	mount (1-0)		
12/29/04	W	78-67	(h)

#### 12/29/04 W

Ma		(3·	-2	)

(H: 3-1; A: 0-1			
11/24/17	W	80-70	(h)
12/20/16	W	76-51	(h)
12/29/07	L	54-53	(h)
12/28/97	W	91-78	(h)
1/13/88	L	76-56	(a)
Manhattan I (H: 1-0)	[1-0]		
11/24/95	W	74-66	(h)
Manhattanv (H: 1-0)	ille (1-0)		
1/9/77	W	48-46	(h)
Marquette ( (H: 1-0)	1-0)		
11/15/19	W	63-55	(h)

### Maryland (5-11)

(H: 3-5; 2-4; N:	0-2)		
11/26/17	L	79-71	(h)
2/13/14	L	67-52	(h)
1/10/13	L	84-62	(a)
2/12/12	W	76-74	(a)
1/12/12	W	75-63	(h)
2/10/11	W	83-75	(h)
1/21/10	W	80-77	(a)
3/1/09	L	89-65	(h)
1/31/08	L	90-50	(a)
1/10/07	L	111-53	(h)
2/1/06	L	88-77	(a)
2/17/05	L	70-65	(h)
3/21/04!	L	86-85	(n)
12/29/02	W	97-66	(h)
2/11/93	L	67-57	(a)
1/4/87	L	84-64	(n)
! NCAA Tournan	nent		

2/15/80

12/8/79

12/1/79

W

W

W

UMES (3-0)			
(H: 2-0; N: 1-0	)		
12/16/19	W	71-53	(h)
11/27/04	W	88-64	(n)
1/14/87	Ŵ	82-61	(h)
1/1 1/01		02 01	(1)
Marymack (	MU) (U-1)		
(H: 1-0)			
1/3/76	L	63-53	(b)
1/3/10	L	03-33	(h)
Maaaabua			
Massachus			
<u>(H: 1-0; A: 1-0</u> )			
11/28/09	W	63-57	(h)
1/9/90	W	76-58	(a)
UMass Lowe	ell (1-0)		
<u>(H: 1-0)</u>			
12/6/15	W	84-53	(h)
Memphis (1-	1)		
(H: 1-0; A: 0-1)			
11/27/84	L	91-74	(a)
1/4/84	Ŵ	76-73	(h)
			()
Mercer (5-2	1		
(H: 4-1; A: 1-1)			
2/14/91	L	80-71	(a)
1/26/91			
	L	86-83	(h)
2/19/90	W	84-62	(h)
2/2/89	W	75-47	(a)
12/21/88	W	93-62	(h)
12/17/85	W	71-57	(h)
12/30/81	W	68-67	(h)
Miami-Dade		(6-0)	
<u>(H: 3-0; A: 3-0</u>	)		
2/10/77	W	67-45	(h)
1/13/77	W	75-56	(a)
2/3/76	W	71-38	(h)
1/22/76	W	74-54	(a)
1974-75	W	58-26	(h)
1974-75	W	65-21	(a)
			()
Miami-Dade	New World	(11-0)	
(H: 4-0; A: 4-0		()	
2/10/81	Ŵ	72-57	(a)
12/10/80	Ŵ	82-55	(u) (h)
2/14/80	Ŵ	85-19	
			(n)
1/10/80	W	89-54	(h)
12/10/79	W	98-35	(a)
1978-79	W	81-63	(a)
1978-79	W	79-54	(n)
1978-79	W	52-35	(h)
2/17/78	W	54-41	(n)
2/13/78	W	67-41	(h)
1/16/78	W	63-57	(a)
			. ,
Miami-Dade	North (12-8	3)	
(H: 6-2: 6-5: N		-	
2/23/81	W	58-48	(a)
1/22/81	Ŵ	80-60	(u) (h)
2/15/80	Ŵ	55-52	(ii) (a)

(a)

(a)

(h)

55-52

90-66

77-56

1978-79	W	86-44	(a)
1978-79	W	97-61	(a)
1978-79	W	74-42	(h)
1/25/78	W	88-34	(a)
2/22/77	W	75-68	(h)
1/24/77	L	106-69	(a)
2/11/76	L	64-49	(a)
1/27/76	L	80-58	(h)
1974-75	L	54-46	(a)
1974-75	W	44-38	(h)
1974-75	L	65-49	(n)
2/18/74	L	38-36	(a)
2/13/74	W	29-23	(h)
2/22/73	L	47-36	(a)
1/9/73	L	37-21	(h)

#### Miami-Dade South (7-8)

(H: 5-0: A: 2-6: N: 0-2)				
2/3/81	Ĺ	63-60	(a)	
12/2/80	W	75-51	(h)	
2/28/80	L	60-57	(a)	
12/11/79	W	84-71	(h)	
1978-79	W	66-60	(h)	
2/18/78	L	69-59	(n)	
2/7/78	L	53-46	(a)	
1/20/78	W	73-69	(h)	
2/7/77	L	56-50	(a)	
1/26/77	W	42-39	(h)	
2/7/76	L	62-60	(n)	
1/20/76	L	49-40	(a)	
1974-75	W	60-52	(a)	
2/12/74	W	48-47	(a)	
2/8/73	L	56-26	(a)	

#### Miami (OH) (3-0)

<u>(H: 2-0: A: 1-0</u>			
11/30/19	W	80-62	(h)
11/20/10	W	96-64	(h)
1/3/10	W	75-61	(a)

#### Michigan (2-2)

<u>(H: 1-1; 1-1)</u>			
3/31/10^	W	76-59	(a)
11/19/07	L	65-50	(h)
12/3/06	L	60-55	(a)
12/28/89 ^ WNIT	W	72-64	(h)

#### Michigan State (3-2)

(H: 2-1; A: 1-1)			
11/30/17	W	67-57	(h)
12/1/11	W	76-60	(a)
12/29/90	L	79-73	(h)
12/19/86	L	63-52	(a)
12/30/84	W	78-68	(h)

#### Middle Tennessee (1-2)

(H: 1-1; A: 0-1)			
11/17/14	L	53-48	(a)
11/15/13	L	61-55	(h)
12/30/80	W	80-74	(h)

Millikin (1-0) (H: 1-0)			
1/2/83	W	66-62	(h)
Milwaukee (	3-0)		
(H: 2-0; A: 1-0)	14/	77.00	(1-)
11/27/15	W	77-38	(h)
11/28/07	W	73-70 (OT)	(a)
11/13/06	W	78-71	(h)
Minnesota (1			
(H: 1-1; A: 0-2)		74.07	(-)
12/05/13	L	74-67	(a)
12/30/01	L	80-65	(h)
11/28/87	L	76-72	(a)
12/22/86	W	77-64	(h)
Mississippi ( (H: 2-2; A: 1-1;			
12/10/11	W. 1-0) W	76-48	(b)
12/21/10	Ŵ	82-46	(h)
			(a)
12/15/07	L	65-52	(h)
12/21/06	L	82-64	(a)
12/29/05	W	79-70	(h)
1/3/91	W	66-64	(n)
12/31/85	L	79-61	(h)
Mississippi §	State (0-1)		
<u>(N: 0-1)</u>	1	04.07	()
2/27/87	L	81-67	(n)
Missouri (2-0 (H: 1-0; N: 1-0)			
11/30/13	W	74-68	(h)
1/5/85	W	82-81	(h) (n)
Missouri Sta	te (1-0)		
(N: 1-0) 11/25/88	W	90-71	(n)
	**	3071	(11)
UMKC (1-1)			
<u>(H: 1-0; A: 0-1)</u>			
1/9/91	L	53-44	(a)
2/9/90	W	70-58	(h)
Monmouth (	1-0)		
(N: 1-0)	W	82-73	(2)
11/28/86	VV	02-73	(n)
Montana (1-)	D)		
<u>(H: 1-0; A: 0-1)</u>			
12/16/05	L	83-74	(a)
12/20/04	W	55-49	(h)
Morehead St	tate (1-0)		
<u>(A: 1-0)</u>		00 E /	
11/22/03	W	93-54	(a)
Morgan Stat (H: 2-0)	e (2-0)		
12/28/13	W	80-42	(h)
12/20/10	Ŵ	74-47	
12/00/10	v V	1	(h)

(a)

# SERIES RESULTS

Morris Brov	vn (1-0)		
<u>(H: 1-0)</u>			
11/25/02	W	111-44	(h)
Murray Stat	te (2-0)		
<u>(H: 1-0; N: 1-0</u>			
1/4/91	W	82-60	(n)
1/4/85	W	73-62	(h)
Nebraska (1	-3)		
<u>(H: 1-2; A: 0-1</u>	)		
11/23/18	W	82-68	(h)
11/17/10	L	99-85	(a)
12/5/09	L	76-71	(h)
12/30/82	Ē	76-74	(h)
12/00/02	-		()
New Hamps	bire (1-0)		
(H: 1-0)			
12/28/00	W	70-61	(h)
12/20/00	**	70-01	(1)
New Mexico	. (1-1)		
(H: 1-0: N: 0-1			
12/29/13	W	67-50	(h)
3/22/03!	Ĺ	91-85	(n)
! NCAA Tourna	ament		
	(2.2)		
New Orlean			
<u>(H: 2-0; N: 1-0</u>			
12/9/18	W	78-38	(h)
11/21/17	W	76-46	(h)
11/26/84	W	77-57	(n)
Niagara (1-C	)]		
(H: 1-0)			
12/1/89	W	88-52	(h)
			. ,
Nicholls Sta	ate (1-0)		
<u>(H: 1-0)</u>			
11/24/06	W	85-42	(h)
		00 12	()
Norfolk Stat	te (1-0)		
(H: 1-0)			
11/14/08	W	91-42	(h)
		01.12	()
North Carol	ina (10-14)		
(H: 6-5; A: 4-5			
1/16/20	L	78-58	(2)
1/20/19	W		(a) (b)
		76-68	(h)
2/4/18	W	92-72	(a)
1/26/17	W	100-88	(h)
1/17/16	W	76-61	(a)
2/22/15	L	66-65	(h)
2/2/14	W	83-80	(a)
1/27/13	L	64-62	(h)
2/8/12	W	61-37	(h)
1/2/12	L	65-63	(a)
3/5/11*	L	83-57	(n)
2/13/11	Ŵ	78-66	(ii) (a)
2/4/10	Ŵ	80-69	(a) (h)
2/29/09	L	90-76	(a)
2/21/08	L	79-61	(h)
2/18/07	L	93-70	(a)
1/9/06	L	90-57	(h)
3/5/05*	L	64-57	(n)

3/21/92!	Ŵ	86-72	(u) (h)
2/29/88	Ŵ	75-69	(n) (a)
1/29/87	Ĺ	89-71	(th)
11/25/83	Ē	77-65	(n)
1/17/81	Ĺ	75-61	(n)
*ACC Tournam	-		()
! NCAA Tourna			
		_	
North Caroli		]	
(H: 2-0; N: 1-0) 11/22/19	W	68-67	(n)
3/25/10^	W	84-77	(n)
12/28/05	W	104-65	(h)
12/20/05 ^ WNIT	vv	104-05	(h)
UNC Ashevil	le (1-0)		
(H: 1-0) 12/20/19	W	75 46	(h)
12/20/19	VV	75-46	(h)
UNC Greens	boro (1-0)		
<u>(H: 1-0)</u>			
11/27/10	W	78-60	(h)
NC State (11	-10)		
(H: 7-4; A: 3-8;	-		
2/20/20	Ĺ	50-48	(h)
3/3/19	L	70-68	(n) (a)
2/8/18	Ŵ	52-48	(u) (h)
1/5/17	Ŵ	67-64	(a)
12/30/15	Ŵ	73-44	(h)
2/19/15	L	68-65	(a)
1/19/14	W	80-71	(h)
2/21/13	Ŵ	59-55	(a)
12/20/12	Ŵ	79-53	(h)
2/16/12	W	73-61	(a)
1/5/12	W	78-68	(h)
3/4/11*	W	93-85	(n)
1/27/11	W	84-77	(h)
2/14/10	L	66-64	(a)
1/22/09	W	72-60	(h)
2/14/08	L	51-45	(a)
2/24/07	L	77-53	(h)
1/26/06	L	83-77	(a)
2/14/05	L	71-68	(h)
1/20/05	L	73-59	(a)
12/19/99	L	80-60	(h)
11/26/83	L	60-54	(a)
1/16/81	L	97-50	(a)
*ACC Tournam	ient		
Marsha Marsha	- (E. 0)		
North Florid (H: 5-0)	a (5-U)		
11/13/19	W	78-55	(h)
11/21/14	Ŵ	81-53	(h)
11/8/13	Ŵ	79-39	(h)
11/9/12	Ŵ	77-24	(h)
12/31/09	Ŵ	80-36	(h)
			(-7
and the second second			

83-52

### North Dakota State (1-0)

<u>(H: 1-0)</u>			
1/1/84	W	64-61	(h)

Neutleaux Tillineis	. (1.1)		
Northern Illinois	5 (1-1)		
<u>(<b>H: 1-0; A: 0-1</b>)</u> 2/6/88	W	88-80	(h)
2/9/87			(h)
2/9/07	L	77-72	(a)
Northwestern (1	-11		
(H: 1-0; A: 0-1)	,		
11/21/01	W	86-69	(h)
11/24/00	L	56-48	(a)
			(-)
Northwestern S	tate (1-0)		
<u>(N: 1-0)</u>			
12/3/88	W	92-89	(n)
	201		
Notre Dame (5-6 (H: 3-8: A: 2-10: N:			
1/19/20	<u> </u>	76-53	(2)
2/7/19	W	72-65	(a) (h)
1/4/18	L	83-76	(ii) (a)
1/8/17	L	67-55	(h)
3/5/16*	L	78-67	(n)
2/14/16	L	90-69	(n) (a)
3/6/15*	L	77-61	(a) (n)
1/8/15	Ŵ	78-63	(h)
1/23/14	L	79-52	(a)
2/25/04	Ē	93-58	(a)
1/28/04	L	59-50	(h)
1/11/03	W	80-70	(a)
1/2/02	L	69-65	(h)
2/20/01	L	81-54	(a)
1/22/00	L	76-54	(h)
3/5/00#	L	67-52	(a)
2/23/99	L	89-62	(a)
2/3/98	W	77-76	(h)
1/8/98	L	75-47	(a)
1/29/97	L	72-71	(h)
2/20/96	L	86-70	(a)
1/27/96	L	67-50	(h)
1/7/88	L	83-68	(h)
2/7/87	W	62-61	(a)
1/5/86	L	59-53	(h)
* ACC Tournament # BIG EAST Tourna	mont		
# DIG LAST TOUTTA	ment		
Oakland (3-0)			
(H: 2-0: A: 1-0)			
11/14/14	W	66-53	(h)
11/19/13	W	86-68	(a)
11/26/05	W	78-65	(h)
Ohio State (1-2)			
<u>(H: 0-2; A: 1-0)</u>			
12/1/16	W	94-89 (OT)	(a)
12/27/86	L	79-75	(h)
12/17/82	L	91-63	(n)
0			
Oklahoma (2-2)	( )		
<u>(H: 1-0: A: 0-1: N: 1</u>	,	00.02	(m)
3/22/11!	L	88-83 67 62	(n)
12/20/97 1/2/91	L W	67-62 74-71	(a) (n)
12/29/88	W	69-66	(n) (h)
! NCAA Tournament		00 00	(1)
. Nonn Ioumaniem			

#### Oklahoma State (1-1) (H: 1-0: A: 0-1) 12/19/98 W 62-60 (h) 3/15/89! L 93-69 (a) ! NCAA Tournament Old Dominion (2-3) (H: 1-1; A: 1-2) 12/4/16 W 66-56 (h) 61-35 11/17/15 W (a) 12/1/96 L 94-55 (a) 1/9/88 93-79 (h) L 1/13/86 86-64 L (a) Oral Roberts (1-1) (H: 1-1) 12/19/96 W 69-49 (h) 12/17/79 L 68-58 (h) Oregon (O-1) (N: 0-1) 11/26/04 L 79-73 (n) Oregon State (0-1) (H: 0-1) 11/29/19 L 75-53 (h) Penn (0-1) (H: 0-1) 1/01/14 L 67-66 (h) Penn State (1-0) (H: 1-0) 11/29/12 W 69-65 (h) Pepperdine (1-0) (N: 1-0) 2/26/84 W 67-43 (n) Pittsburgh (23-9) (H: 15-1; A: 6-6; N: 2-2) 3/1/20 W 73-54 (h) 2/10/19 W 65-51 (a) 2/15/18 W 82-58 (h) 1/2/17 W 82-50 (a) 3/3/16\* W 77-55 (n) 1/7/16 W 79-55 (h) 2/1/15 L 81-66 (a) 3/2/14 W 67-54 (h) 1/17/04 W 77-68 (h) 1/22/03 W 79-76 (a) 2/2/02 W 77-61 (h) 2/17/01 W 96-69 (h) 1/30/01 84-74 L (a) 2/29/00 W 80-60 (h) 1/10/99 L 63-61 (a) W 1/2/99 75-60 (h) 1/24/98 W 72-55 (h) 3/1/97# W 64-50 (n) 2/12/97 89-61 W (h) 1/6/97 L 64-59 (a)

ПЛ

52-49

73-63

54-50

(n)

(a)

(h)

3/2/96#

2/1/95

12/22/95

L

W

W

		<b>JEKTE</b>	ЭГ
1/7/95	L	73-61	(a)
3/5/94#	Ĺ	70-60	(m)
2/2/94	L	59-53	(h)
1/9/94	L	71-66	- 1 C - 1
	W		(a)
3/1/93		77-65	(h)
1/29/93	W	55-50	(a)
2/11/92	W	79-64	(h)
1/11/92	W	73-54	(a)
12/31/82	W	79-75	(h)
# BIG EAST Tourna	ment		I
			I
Prairie View A&N	/ (1-0)		I
(H: 1-0)			
11/17/11	W	107-26	(h)
Portland State (	1-0)		I
<u>(H: 1-0)</u>			
2/16/91	W	84-63	(h)
Providence (18-	6)		I
(H: 9-2: A: 8-4: N: 1			I
3/28/10^	Ŵ	73-65	(a)
3/2/04	W	81-62	(m) (h)
1/20/04	W	86-67	(ii) (a)
2/22/03	Ŵ	77-64	(h)
	L		- 1 C - 1
2/23/02	-	69-64	(a)
1/17/01	L	77-60	(h)
2/12/00	W	71-66	(a)
1/13/99	W	85-63	(h)
2/10/98	W	90-79	(a)
12/6/97	W	97-70	(h)
1/12/97	W	60-56	(a)
1/31/96	W	74-73	(h)
1/4/96	L	81-60	(a)
2/25/95	L	76-72	(a)
1/21/95	W	80-78	(h)
2/23/95	Ĺ	78-62	(a)
1/3/94	w	65-63	(h)
3/8/93#	Ŵ	76-55	(a)
2/6/93	Ŵ	85-65	(h)
1/5/93	Ŵ	64-52	- 1 C - 1
3/8/92#	W	82-70	(a)
	W		(n)
2/16/92		95-69	(h)
11/13/92	W	87-83	(a)
12/28/83	L	70-60	(h)
^ WNIT			I
#BIG EAST Tournamen	t		I
Purdue (2-4)			I
<u>(H: 2-0; A: 0-3; N: (</u>	,		— I
11/29/18	L	74-63	(a)
12/19/91	W	65-63	(h)
11/25/90	L	86-56	(a)
1/4/89	L	79-65	(a)
11/29/86	L	69-68	(n)
12/31/84	W	69-64	(h)
Quinnipiac (2-2)			I
(H: 2-1; N: 0-1)			I
3/17/18!	L	86-72	(n)
3/20/17!	L	85-78	(h)
12/28/09	W	93-48	(h)
11/29/02	W	87-56	
! NCAA Tournament		01-00	(n)
			1

Radford (2-0	))		
<u>(H: 2-0)</u>			
11/24/12	W	75-58	(h)
1/2/01	W	83-48	(h)
			()
Rhode Islan	id (0-5)		
(N: 0-2)	(0 L)		
1/4/94	L	56-54	(n)
			(n)
1/11/86	L	66-65	(n)
Rice (1-1)			
<u>(H: 1-0; A: 0-1</u>	)		
3/12/99^	L	65-58	(a)
1/28/83	W	87-57	(n)
^ WNIT			. ,
Richmond (a	2-11		
(H: 1-1; A: 1-0			
		F7 F0	(1-)
11/10/13	L	57-50	(h)
11/12/12	W	69-63	(a)
12/2/03	W	80-73	(h)
Robert Mori	ris (1-0)		
<u>(H: 1-0)</u>			
1/3/83	W	56-45	(h)
			( )
Rutgers (8-)	(3)		
<b>U</b>			
( <u>H: 3-5; A: 5-8</u> )		40.04	(-)
12/16/12	L	42-34	(a)
12/5/11	W	92-81 (2OT)	(h)
1/31/04	L	76-69	(h)
3/9/03#	W	77-74	(a)
2/4/03	L	65-56	(a)
1/26/02	W	65-55	(h)
1/5/02	W	67-53	(a)
1/27/01	Ľ	39-37	(u) (h)
	L		
1/5/00		65-45	(a)
2/28/99#	L	79-53	(a)
2/10/99	L	66-57	(h)
1/5/99	L	68-54	(a)
3/2/98#	L	81-62	(a)
1/8/98	L	77-65	(a)
2/5/97	W	49-41	(a)
12/8/96	L	57-44	(u) (h)
1/17/96	Ŵ	58-45	
	W		(h)
12/8/91		72-53	(a)
12/8/90	L	67-57	(h)
1/28/89	L	97-64	(a)
2/4/84	W	63-58	(a)
# BIG EAST To	ournament		. ,
Sacramento	State (1-0)		
(N: 1-0)			
12/18/17	W	82-56	(n)
12/10/17	VV	02-30	(1)
St. Bonaven	ture (1-U)		
<u>(H: 1-0)</u>			
12/2/00	W	71-51	(h)
St. Francis E	Brooklyn (1-	0)	
(H: 1-0)			
11/29/13	W	78-57	(h)
			(1)

St. John's (1			
<u>(H: 8-4; A: 10-</u>			
12/3/17	L	74-64	(h)
11/20/16	W	62-50	(a)
2/10/04	W	85-74	(h)
1/3/04	W	79-60	(a)
2/8/03	W	69-54	(h)
1/23/02	W	68-51	(a)
2/14/01	W	80-43	(h)
1/13/01	W	67-51	(a)
1/8/00	W	68-47	(a)
2/20/99	W	83-51	(h)
12/30/98	L	76-72	(a)
1/17/98	W	72-60	(h)
1/25/97	Ŵ	71-48	(h)
12/4/96	L	61-44	(n) (a)
2/3/96	Ŵ	62-54	(a)
2/11/95	Ŵ	60-56	(a)
1/14/95	L	73-63	(a) (h)
1/30/94	L	68-67	
	L W		(h) (a)
1/15/94		80-72	(a)
3/6/93#	W	84-61	(n)
2/3/93	W	84-68	(a)
1/17/93	L	65-59	(h)
2/26/92	W	85-63	(h)
1/23/92	W	58-57	(a)
12/28/84	W	73-59	(h)
2/2/84	L	79-69	(a)
# BIG EAST To	ournament		
( <b>H: 1-0; A: 0-1</b> ) 1/2/85 1/4/81	) W L	68-65 73-52	(h) (a)
St. Mary's ((	0-1)		
(A: 0-1)		00.00	(a)
11/17/06	L	69-68	(a)
St. Peter's (	ח-ר)		
<u>(H: 1-0)</u>	1-0)		
3/17/93!	W	61-44	(h)
! NCAA Tourna		01-4-4	(1)
Samford (1-			
	U		
(H: 1-0)	10/	70.51	(b)
11/18/05	W	72-51	(h)
San Diego S	itate (1-0)		
(H: 1-0)	W	00 51	(b)
12/29/85	VV	88-51	(h)
San Francis	co (1-0)		
(A: 1-0)	00 (2 0)		
11/19/06	W	69-59	(a)
11/13/00	۷v	03-03	(a)
Santa Clara			
(H: 1-0; A: 1-0		CO 14	(h)
11/29/08	W	60-44	(h)
11/15/06	W	85-83	(a)
Cione (1-0)			
Siena (1-0) (H: 1-0)			
12/3/05	10/	76.47	(b)

Seton Hall ( ( <u>H: 8-2; A: 3-</u> 7			
2/21/04	Ŵ	81-43	(h)
2/26/03	L	78-71	(a)
1/19/02	W	56-54	(h)
2/10/01	L	69-61	(a)
3/4/00#	W	64-60	(h)
1/15/00	W	69-42	(a)
2/17/99	W	66-52	(a)
2/18/98	W	73-66	(h)
1/3/98	W	70-66	(a)
1/19/97	W	79-67	(h)
2/27/96	Ŵ	67-60	(h)
1/13/96	L	69-62	(a)
3/4/95#	Ĺ	66-50	(a)
2/21/95	L	82-65	(u) (h)
12/22/94	L	72-44	
2/10/94	L	82-46	(a)
1/13/94	L	93-50	(h)
	W		(a)
2/27/93		72-60	(h)
1/3/93	L W	73-59	(a)
3/7/92#		76-62	(n)
2/5/92	W	68-46	(h)
1/5/92	W	76-54	(a)
# BIG EAST T			
South Alaba (N: 0-1)	ama (0-1)		
11/22/80	L	74-51	(n)
South Caro	lina (0-2)		
(H: 0-1; N: 0-1			
11/28/93	Ĺ	71-68	(n)
2/28/83	Ĺ	66-56	(h)
2,20,00	-	00.00	()
South Caro	lina State (C	-1)	
(H: 0-1)			
12/3/83	L	73-69	(h)
			()
South Dako <u>(N: 0-1)</u>	ta State (O-	IJ	
3/19/16!	L	74-71	(n)
! NCAA Tourna	ament		
USF (29-11)	4 C. N. A A		
(H: 14-1; A: 1 11/25/11		00.70	(*)
11/25/11	W	92-72	(n)
11/25/03	W	62-55	(a)
11/22/02	W	60-49	(h)
11/27/01	L	76-68	(a)
12/16/00	W	73-51	(h)
11/20/97	W	55-52	(n)
11/23/96	W	58-30	(a)
12/1/95	W	73-68	(h)
12/3/94	L	74-65	(n)
3/3/90	W	72-59	(h)
1/18/90	W	89-72	(a)
3/4/89	L	85-82	(a)
1/14/89	W	77-74	(h)
3/6/88	W	76-60	(a)
1/31/87	W	82-71	(h)
2/14/87	W	80-61	(h)

W

76-47

80-61

84-62

53-48

(h)

(a)

(h)

W

L

W

2/14/87

1/17/87

3/1/86

(h)

U

2/15/86			
	W	82-59	(a)
1/25/85	W	91-65	(h)
12/7/84	W	68-62	(a)
			1.1
1/20/84	W	88-68	(a)
12/7/83	W	81-64	(h)
			1.1
2/12/83	L	64-63	(a)
12/11/82	W	75-63	(h)
1/16/82	W	60-48	1.1
			(a)
11/23/81	W	87-52	(h)
2/26/81	W	69-47	(n)
			1.1
1/9/81	W	59-41	(a)
11/24/80	W	78-60	(h)
			1.1
2/21/80	W	84-77	(a)
2/2/80	W	72-55	(h)
1/26/80	L	81-76	
			(n)
1/19/80	W	84-72	(a)
1/20/79	L	72-33	(a)
			1.1
2/22/79	L	85-45	(n)
1/27/78	L	84-47	(h)
1/28/77	L	59-46	(a)
2/27/76	L	71-46	(n)
2/6/76	W	59-52	1.1
2/0/70	vv	J9-JZ	(n)
Southern (1-0)			
(H: 1-0)			
1 /	14/	05.00	(1-)
11/29/10	W	85-36	(h)
Southern Illinois	s <b>(2-0)</b>		
(H: 1-0; N: 1-0)			
	14/	75.05	()
12/20/17	W	75-65	(n)
12/20/95	W	70-61	(h)
			()
	(0.0)		
SIU-Edwardsvill	2 (2-0)		
	8 (270)		
<u>(H: 1-0; A: 1-0)</u>		05.00	(1-)
<u>(<b>H: 1-0; A: 1-0)</b></u> 2/7/10	W	85-60	(h)
<u>(H: 1-0; A: 1-0)</u>		85-60 83-72	• •
<u>(<b>H: 1-0; A: 1-0)</b></u> 2/7/10	W		(h) (a)
<u>(H: 1-0; A: 1-0)</u> 2/7/10 2/4/09	W		• •
(H: 1-0; A: 1-0) 2/7/10 2/4/09 SMU (0-1)	W		• •
<u>(H: 1-0; A: 1-0)</u> 2/7/10 2/4/09	W		• •
(H: 1-0; A: 1-0) 2/7/10 2/4/09 SMU (D-1) (H: 0-1)	W W	83-72	(a)
(H: 1-0; A: 1-0) 2/7/10 2/4/09 SMU (0-1)	W		• •
(H: 1-0; A: 1-0) 2/7/10 2/4/09 SMU (D-1) (H: 0-1) 12/29/99	W W L	83-72	(a)
(H: 1-0; A: 1-0) 2/7/10 2/4/09 SMU (D-1) (H: 0-1)	W W L	83-72	(a)
(H: 1-0; A: 1-0) 2/7/10 2/4/09 SMU (0-1) (H: 0-1) 12/29/99 Southern Miss (	W W L	83-72	(a)
(H: 1-0; A: 1-0) 2/7/10 2/4/09 SMU (D-1) (H: 0-1) 12/29/99 Southern Miss ( (A: 0-1; N: 1-0)	W W L 1-1)	83-72 76-55	(a) (h)
(H: 1-0; A: 1-0) 2/7/10 2/4/09 SMU (0-1) (H: 0-1) 12/29/99 Southern Miss ( (A: 0-1; N: 1-0) 12/18/07	W W L L-1) W	83-72 76-55 63-56	(a) (h)
(H: 1-0; A: 1-0) 2/7/10 2/4/09 SMU (D-1) (H: 0-1) 12/29/99 Southern Miss ( (A: 0-1; N: 1-0)	W W L 1-1)	83-72 76-55	(a) (h)
(H: 1-0; A: 1-0) 2/7/10 2/4/09 SMU (0-1) (H: 0-1) 12/29/99 Southern Miss ( (A: 0-1; N: 1-0) 12/18/07 3/5/81+	W W L 1-1) W L	83-72 76-55 63-56	(a) (h)
(H: 1-0; A: 1-0) 2/7/10 2/4/09 SMU (0-1) (H: 0-1) 12/29/99 Southern Miss ( (A: 0-1; N: 1-0) 12/18/07	W W L 1-1) W L	83-72 76-55 63-56	(a) (h)
(H: 1-0; A: 1-0) 2/7/10 2/4/09 SMU (0-1) (H: 0-1) 12/29/99 Southern Miss ( (A: 0-1; N: 1-0) 12/18/07 3/5/81+ + AIAW Tournament	W W L L-1) W L	83-72 76-55 63-56	(a) (h)
(H: 1-0; A: 1-0) 2/7/10 2/4/09 SMU (0-1) (H: 0-1) 12/29/99 Southern Miss ( (A: 0-1; N: 1-0) 12/18/07 3/5/81+	W W L L-1) W L	83-72 76-55 63-56	(a) (h)
(H: 1-0; A: 1-0) 2/7/10 2/4/09 SMU (0-1) (H: 0-1) 12/29/99 Southern Miss ( (A: 0-1; N: 1-0) 12/18/07 3/5/81+ + AIAW Tournament Stephen F. Aust	W W L L-1) W L	83-72 76-55 63-56	(a) (h)
(H: 1-0; A: 1-0) 2/7/10 2/4/09 SMU (0-1) (H: 0-1) 12/29/99 Southern Miss ( (A: 0-1; N: 1-0) 12/18/07 3/5/81+ + AIAW Tournament Stephen F. Aust (H: 1-0; N: 0-1)	W W L 1-1) W L in (1-1)	83-72 76-55 63-56 80-75	(a) (h) (a)
(H: 1-0; A: 1-0) 2/7/10 2/4/09 SMU (0-1) (H: 0-1) 12/29/99 Southern Miss ( (A: 0-1; N: 1-0) 12/18/07 3/5/81+ + A/AW Tournament Stephen F. Aust (H: 1-0; N: 0-1) 11/9/18	W W L 1-1) W L w W	83-72 76-55 63-56 80-75 81-60	(a) (h)
(H: 1-0; A: 1-0) 2/7/10 2/4/09 SMU (0-1) (H: 0-1) 12/29/99 Southern Miss ( (A: 0-1; N: 1-0) 12/18/07 3/5/81+ + AIAW Tournament Stephen F. Aust (H: 1-0; N: 0-1)	W W L 1-1) W L in (1-1)	83-72 76-55 63-56 80-75	(a) (h) (a)
(H: 1-0; A: 1-0) 2/7/10 2/4/09 SMU (0-1) (H: 0-1) 12/29/99 Southern Miss ( (A: 0-1; N: 1-0) 12/18/07 3/5/81+ + A/AW Tournament Stephen F. Aust (H: 1-0; N: 0-1) 11/9/18	W W L 1-1) W L w W	83-72 76-55 63-56 80-75 81-60	(a) (h) (a) (h)
(H: 1-0; A: 1-0) 2/7/10 2/4/09 SMU (0-1) (H: 0-1) 12/29/99 Southern Miss ( (A: 0-1; N: 1-0) 12/18/07 3/5/81+ + AIAW Tournament Stephen F. Aust (H: 1-0; N: 0-1) 11/9/18 1/5/90	W W L 1-1) W L w W	83-72 76-55 63-56 80-75 81-60	(a) (h) (a) (h)
(H: 1-0; A: 1-0) 2/7/10 2/4/09 SMU (0-1) (H: 0-1) 12/29/99 Southern Miss ( (A: 0-1; N: 1-0) 12/18/07 3/5/81+ + A/AW Tournament Stephen F. Aust (H: 1-0; N: 0-1) 11/9/18 1/5/90 Stetson (19-4)	W W L L-1) W L W L W L	83-72 76-55 63-56 80-75 81-60	(a) (h) (a) (h)
(H: 1-0; A: 1-0) 2/7/10 2/4/09 SMU (0-1) (H: 0-1) 12/29/99 Southern Miss ( (A: 0-1; N: 1-0) 12/18/07 3/5/81+ + A/AW Tournament Stephen F. Aust (H: 1-0; N: 0-1) 11/9/18 1/5/90 Stetson (19-4) (H: 9-1; A: 8-2; N: 2	W W L L-1) W L W L W L	83-72 76-55 63-56 80-75 81-60	(a) (h) (a) (h)
(H: 1-0; A: 1-0) 2/7/10 2/4/09 SMU (0-1) (H: 0-1) 12/29/99 Southern Miss ( (A: 0-1; N: 1-0) 12/18/07 3/5/81+ + A/AW Tournament Stephen F. Aust (H: 1-0; N: 0-1) 11/9/18 1/5/90 Stetson (19-4) (H: 9-1; A: 8-2; N: 2	W W U L L-1) W L W L -1)	83-72 76-55 63-56 80-75 81-60 69-62	(h) (h) (h) (h) (n)
(H: 1-0; A: 1-0) 2/7/10 2/4/09 SMU (0-1) (H: 0-1) 12/29/99 Southern Miss ( (A: 0-1; N: 1-0) 12/18/07 3/5/81+ + A/AW Tournament Stephen F. Aust (H: 1-0; N: 0-1) 11/9/18 1/5/90 Stetson (19-4) (H: 9-1; A: 8-2; N: 2 3/20/14^	W W L 1-1) W L W L L	83-72 76-55 63-56 80-75 81-60 69-62 70-63	(a) (h) (n) (a) (h) (h)
(H: 1-0; A: 1-0) 2/7/10 2/4/09 SMU (0-1) (H: 0-1) 12/29/99 Southern Miss ( (A: 0-1; N: 1-0) 12/18/07 3/5/81+ + AIAW Tournament Stephen F. Aust (H: 1-0; N: 0-1) 11/9/18 1/5/90 Stetson (19-4) (H: 9-1; A: 8-2; N: 2 3/20/14^ 3/7/91	W W U L L L L U L W L W L W	83-72 76-55 63-56 80-75 81-60 69-62 70-63 98-77	(h) (h) (h) (h) (n)
(H: 1-0; A: 1-0) 2/7/10 2/4/09 SMU (0-1) (H: 0-1) 12/29/99 Southern Miss ( (A: 0-1; N: 1-0) 12/18/07 3/5/81+ + A/AW Tournament Stephen F. Aust (H: 1-0; N: 0-1) 11/9/18 1/5/90 Stetson (19-4) (H: 9-1; A: 8-2; N: 2 3/20/14^	W W L 1-1) W L W L L	83-72 76-55 63-56 80-75 81-60 69-62 70-63	(a) (h) (n) (a) (h) (n) (h)
(H: 1-0; A: 1-0) 2/7/10 2/4/09 SMU (0-1) (H: 0-1) 12/29/99 Southern Miss ( (A: 0-1; N: 1-0) 12/18/07 3/5/81+ + AIAW Tournament Stephen F. Aust (H: 1-0; N: 0-1) 11/9/18 1/5/90 Stetson (19-4) (H: 9-1; A: 8-2; N: 2 3/20/14^ 3/7/91 2/20/91	W W U L L L L V L W L W W W	83-72 76-55 63-56 80-75 81-60 69-62 70-63 98-77 77-63	(a) (h) (n) (a) (h) (n) (a)
(H: 1-0; A: 1-0) 2/7/10 2/4/09 SMU (0-1) (H: 0-1) 12/29/99 Southern Miss ( (A: 0-1; N: 1-0) 12/18/07 3/5/81+ + AIAW Tournament Stephen F. Aust (H: 1-0; N: 0-1) 11/9/18 1/5/90 Stetson (19-4) (H: 9-1; A: 8-2; N: 2 3/20/14^ 3/7/91 2/20/91 1/12/91@	W W U L L L L U W L L U W W W W W	83-72 76-55 63-56 80-75 81-60 69-62 70-63 98-77 77-63 112-74	(a) (h) (n) (a) (h) (n) (a) (h)
(H: 1-0; A: 1-0) 2/7/10 2/4/09 SMU (0-1) (H: 0-1) 12/29/99 Southern Miss ( (A: 0-1; N: 1-0) 12/18/07 3/5/81+ + AIAW Tournament Stephen F. Aust (H: 1-0; N: 0-1) 11/9/18 1/5/90 Stetson (19-4) (H: 9-1; A: 8-2; N: 2 3/20/14^ 3/7/91 2/20/91	W W U L L L L V L W L W W W	83-72 76-55 63-56 80-75 81-60 69-62 70-63 98-77 77-63	(a) (h) (n) (a) (h) (n) (a)
(H: 1-0; A: 1-0) 2/7/10 2/4/09 SMU (0-1) (H: 0-1) 12/29/99 Southern Miss ( (A: 0-1; N: 1-0) 12/18/07 3/5/81+ + A/AW Tournament Stephen F. Aust (H: 1-0; N: 0-1) 11/9/18 1/5/90 Stetson (19-4) (H: 9-1; A: 8-2; N: 2 3/20/14^ 3/7/91 2/20/91 1/12/91@ 1/13/90	W W U L L L L L L U W L U W L U W U W W W W	83-72 76-55 63-56 80-75 81-60 69-62 70-63 98-77 77-63 112-74 88-69	(a) (h) (n) (a) (h) (n) (a) (h) (a)
(H: 1-0; A: 1-0) 2/7/10 2/4/09 SMU (0-1) (H: 0-1) 12/29/99 Southern Miss ( (A: 0-1; N: 1-0) 12/18/07 3/5/81+ + A/AW Tournament Stephen F. Aust (H: 1-0; N: 0-1) 11/9/18 1/5/90 Stetson (19-4) (H: 9-1; A: 8-2; N: 2 3/20/14^ 3/7/91 2/20/91 1/12/91@ 1/13/90 2/13/89	W W W L L L L U U U U W L U W L U W U U W W W W	83-72 76-55 63-56 80-75 81-60 69-62 70-63 98-77 77-63 112-74 88-69 69-63	(a) (h) (n) (a) (h) (n) (a) (h) (a) (h) (a) (h)
(H: 1-0; A: 1-0) 2/7/10 2/4/09 SMU (0-1) (H: 0-1) 12/29/99 Southern Miss ( (A: 0-1; N: 1-0) 12/18/07 3/5/81+ + A/AW Tournament Stephen F. Aust (H: 1-0; N: 0-1) 11/9/18 1/5/90 Stetson (19-4) (H: 9-1; A: 8-2; N: 2 3/20/14^ 3/7/91 2/20/91 1/12/91@ 1/13/90	W W U L L L L L L U W L U W L U W U W W W W	83-72 76-55 63-56 80-75 81-60 69-62 70-63 98-77 77-63 112-74 88-69	(a) (h) (n) (a) (h) (n) (a) (h) (a)
(H: 1-0; A: 1-0) 2/7/10 2/4/09 SMU (0-1) (H: 0-1) 12/29/99 Southern Miss ( (A: 0-1; N: 1-0) 12/18/07 3/5/81+ + A/AW Tournament Stephen F. Aust (H: 1-0; N: 0-1) 11/9/18 1/5/90 Stetson (19-4) (H: 9-1; A: 8-2; N: 2 3/20/14^ 3/7/91 2/20/91 1/12/91@ 1/13/90 2/13/89	W W U L L L L V L V L V L V V V W W W W W W W	83-72 76-55 63-56 80-75 81-60 69-62 70-63 98-77 77-63 112-74 88-69 69-63 67-63	(a) (h) (n) (a) (h) (n) (a) (h) (a) (h) (a)
(H: 1-0; A: 1-0) 2/7/10 2/4/09 SMU (0-1) (H: 0-1) 12/29/99 Southern Miss ( (A: 0-1; N: 1-0) 12/18/07 3/5/81+ + AIAW Tournament Stephen F. Aust (H: 1-0; N: 0-1) 11/9/18 1/5/90 Stetson (19-4) (H: 9-1; A: 8-2; N: 2 3/20/14^ 3/7/91 2/20/91 1/12/91@ 1/13/90 2/13/89 2/8/88 1/21/87	W W W L 1-1) W L L W U L W W W W W W W W W W W W W W	83-72 76-55 63-56 80-75 81-60 69-62 70-63 98-77 77-63 112-74 88-69 69-63 69-63 69-63 67-63 77-65	(a) (h) (n) (a) (h) (n) (a) (h) (a) (h) (h) (h) (h) (h) (h) (h) (h) (h) (h
(H: 1-0; A: 1-0) 2/7/10 2/4/09 SMU (0-1) (H: 0-1) 12/29/99 Southern Miss ( (A: 0-1; N: 1-0) 12/18/07 3/5/81+ + AIAW Tournament Stephen F. Aust (H: 1-0; N: 0-1) 11/9/18 1/5/90 Stetson (19-4) (H: 9-1; A: 8-2; N: 2 3/20/14^ 3/7/91 2/20/91 1/12/91@ 1/13/90 2/13/89 2/8/88 1/21/87 2/16/85	W W W L 1-1) W L L W U L W W W W W W W W W W W W W W	83-72 76-55 63-56 80-75 81-60 69-62 70-63 98-77 77-63 112-74 88-69 69-63 67-63 77-65 77-46	(a) (h) (n) (a) (h) (n) (h) (n) (h) (a) (h) (a) (h) (h)
(H: 1-0; A: 1-0) 2/7/10 2/4/09 SMU (0-1) (H: 0-1) 12/29/99 Southern Miss ( (A: 0-1; N: 1-0) 12/18/07 3/5/81+ + AIAW Tournament Stephen F. Aust (H: 1-0; N: 0-1) 11/9/18 1/5/90 Stetson (19-4) (H: 9-1; A: 8-2; N: 2 3/20/14^ 3/7/91 2/20/91 1/12/91@ 1/13/90 2/13/89 2/8/88 1/21/87	W W W L 1-1) W L L W U L W W W W W W W W W W W W W W	83-72 76-55 63-56 80-75 81-60 69-62 70-63 98-77 77-63 112-74 88-69 69-63 69-63 69-63 67-63 77-65	(a) (h) (n) (a) (h) (n) (a) (h) (a) (h) (h) (h) (h) (h) (h) (h) (h) (h) (h

2/11/84	W	80-62	(a)
1/28/84	W	79-52	(h)
1/7/84	W	89-54	(a)
2/5/83	W	83-61	(h)
1/14/83	W	77-64	(a)
3/4/82	W	75-60	(n)
2/6/82	W	75-67	(h)
1/15/82	W	95-65	(a)
2/14/81	W	70-58	(h)
2/8/80	L	72-50	(a)
1978-79	L	60-44	(a)
1978-79	L	66-57	(n)
2/6/77	W	74-59	(h)
^ WNIT			. ,
@ NWSAC Tourn	ament		

#### Syracuse (21-10)

<u>Syracuse (2</u> (H: 12-4; A: 8-			
1/12/20	W	77-62	(h)
3/8/19*	L	92-85	(n)
1/23/19	W	84-71	(a)
1/18/18	W	72-60	(h)
1/22/17	L	81-48	(a)
2/1/16	L	57-51	(h)
2/12/15	W	85-71	(a)
2/20/14	L	69-48	(h)
2/18/04	W	85-65	(a)
3/8/03#	W	77-64	(n)
1/25/03	L	62-59	(h)
1/8/03	W	85-68	(a)
1/16/02	W	75-71	(h)
2/24/01	L	62-61	(a)
2/26/00	W	66-64	(h)
12/8/98	W	68-52	(h)
2/7/98	W	58-56	(h)
1/6/98	L	87-75	(a)
2/22/97	W	64-53	(a)
2/17/96	W	84-60	(h)
1/20/96	L	69-60	(a)
2/18/95	W	67-65	(h)
1/18/95	W	65-54	(a)
2/20/94	L	58-41	(a)
1/19/94	W	59-62	(h)
2/3/93	W	60-40	(h)
1/17/93	W	65-53	(a)
2/23/92	W	79-66	(a)
1/21/92	W	74-52	(h)
12/27/90	W	68-53	(h)
12/30/88	L	78-62	(h)
*ACC Tournan			
# BIG EAST To	ournament		
Tompo (E-1)			

Tampa (5-1)					
(H: 2-0: A: 2-1: N: 1-0)					
2/10/84	Ŵ	73-64	(a)		
12/17/83	W	82-57	(h)		
12/18/82	W	77-68	(n)		
1/30/82	W	81-33	(h)		
1978-79	W	56-49	(a)		
1/29/77	L	50-45	(a)		

3/5/15\*

(a)

Temple (3-1)			
(H: 3-0; N: 1-1			
11/25/18	W	73-61	(h)
1/2/00	W	64-44	(h)
12/8/89	W	79-73	(n)
12/28/86	W	77-70	(h)
1/14/84	L	87-69	(n)
Tennessee (	0-2)		
(H: 0-1; A: 0-1			
11/18/12	L	79-67	(h)
11/15/11	L	92-76	(a)
UT Martin ((	1.11		
(N: 0-1)	1-11		
12/15/82	L	85-81	(n)
12/15/02	L	00-01	(n)
Texas (1-2)			
(H: 0-1; A: 0-1	: N: 1-0)		
12/29/09	Ĺ	76-65	(h)
12/9/01	W	57-55	(n)
2/17/86	L	112-43	(a)
			( )
Texas A&M			
<u>(H: 1-0; A: 1-0</u>			
12/19/02	W	84-58	(h)
2/9/85	W	75-62	(a)
TOU (1.0)			
TCU (1-0)			
(H: 1-0)	W	60 E7	(b)
11/21/04	VV	68-57	(h)
UT Rio Gran	de Vallev (1-	01	
(H: 1-0)	······································	-	
11/11/11	W	83-37	(h)
			( )
Texas State	(1-0)		
<u>(H: 1-0)</u>			
2/16/06	W	92-67	(h)
Taura Cauth	(D. D)		
Texas South (H: 3-0)	iern (a-u)		
12/18/92	W	98-41	(h)
12/31/91	Ŵ	85-48	(h)
12/14/90	Ŵ	73-65	(h)
			()
Texas Tech	(1-2)		
(H: 1-1; A: 0-1			
11/27/16	W	74-56	(h)
12/6/04	L	109-49	(a)
12/30/92	L	75-74	(h)
-			
Toledo (3-1)			
<u>(H: 2-1; A: 1-0</u>			
12/28/03	W	68-57	(h)
12/15/90	L	59-58	(h)
1/9/89	W	66-52	(a)
12/31/83		88-77	(h)
12/31/03	W	00-11	(h)
	W	00-77	(1)
Tulane (1-3)		00-77	(1)
Tulane (1-3) (H: 1-1; A: 0-2)	)	70-65	(ii) (a) (h)

LOOL			
3/7/87	W	76-72	(h)
Tulsa (1-0)			
<u>(H: 1-0)</u>			
11/29/14	W	69-57	(h)
UCLA (1-0)			
<u>(N: 1-0)</u>		- /	( )
12/18/14	W	74-67	(n)
	(1-0)		
Upper Iowa (H: 1-0)	(1-0)		
1/6/80	W	70-39	(h)
1/0/00	**	10 00	(1)
Valparaiso I	[1-0]		
<u>(H: 1-0)</u>			
12/18/93	W	77-59	(h)
Vanderbilt (	2-1)		
<u>(H: 1-0; N: 1-1</u>			
12/20/18	W	90-65	(n)
12/29/03	W	79-57	(h)
3/26/92!	L	77-67	(n)
! NCAA Tourna	ament		
Vermont (1-	0)		
(H: 1-0)	UJ		
11/12/17	W	73-49	(h)
11/12/11	**	10 40	(1)
Villanova (1	0-12)		
(H: 4-4: A: 5-6	i: N: 1-2)		
1/7/04	Ŵ	58-55	(a)
3/10/03#	L	65-59	(n)
2/1/03	L	61-55	(h)
3/3/02#	L	68-49	(n)
1/29/02	L	80-52	(a)
2/27/01	L	60-59	(h)
1/26/00	L	44-34	(a)
1/23/99	L	56-54	(a)
2/21/98	W	67-64	(h)
1/14/98	L	68-67	(a)
2/2/96	W	70-56	(h)
2/10/96 1/7/96	L	51-47	(a)
2/5/95	L	59-53 72-59	(h)
1/4/95	L	64-51	(h) (a)
2/6/94	Ŵ	64-60	(a)
1/6/94	Ŵ	64-40	(u) (h)
3/7/93#	Ŵ	67-49	(n)
2/20/93	W	57-52	(a)
1/21/93	W	64-53	(a)
3/1/92	W	84-67	(h)
1/26/92	W	75-50	(a)
# BIG EAST T	burnament		
Virginia (10			
(H: 4-4; A: 5-6			
2/13/20	L	69-64	(a)
2/3/19	W	72-59	(h)
2/18/18 2/9/17	W	77-62 63-52	(a)
2/9/17 1/3/16	VV L	76-56	(h) (a)
3/5/15*	W	62-52	(a) (n)
			(11)

 $\bigcup$ 

L

63-56

11/22/98

(n)

1/21/15	W	67-58	(h)
			. ,
2/27/14	W	83-63	(a)
1/20/13	L	62-52	(a)
1/6/13	W	58-52	(h)
1/19/12	W	56-53	(a)
1/6/11	W	82-73	(a)
2/11/10	L	69-63	(h)
2/19/09	L	84-75	(a)
1/21/08	L	79-68	(h)
2/4/07	L	73-60	(a)
3/22/06^	L	83-72	(a)
1/22/06	L	77-68	(h)
2/10/05	W	66-60	(a)
12/28/87	L	78-69	(h)
* ACC Tournament			
^ WNIT			

#### VCU (1-0)

<u>(H: 1-0)</u>			
12/29/11	W	91-61	(h)

#### Virginia Tech (21-8)

(H: 11-2; A: 9-6; N:	1-0)		
2/2/20	L	69-45	(a)
2/21/19	L	73-65	(a)
1/3/19	W	68-61	(h)
2/25/18	W	76-46	(h)
1/28/18	W	82-78	(a)
2/23/17	W	79-68	(a)
1/11/17	W	82-75	(h)
2/21/16	W	67-56 (OT)	(h)
1/28/16	W	57-45	(a)
2/5/15	W	42-39	(h)
1/11/15	W	62-45	(a)
1/12/14	W	64-62	(a)
3/7/13*	W	45-39	(n)
3/3/13	W	64-46	(a)
2/3/13	W	68-42	(h)
1/23/12	W	79-48	(h)
1/9/11	W	69-56	(a)
1/24/10	L	73-69	(h)
2/12/09	W	59-56	(a)
2/11/08	L	81-73	(h)
1/25/07	L	78-71	(a)
1/29/06	W	77-62	(h)
2/27/05	L	90-45	(a)
2/6/05	W	78-67	(h)
2/14/04	W	65-56	(a)
1/28/03	W	67-66	(h)
2/20/02	W	55-53	(h)
2/5/02	L	72-60	(a)
1/7/01	L	64-51	(a)
*ACC Tournament			

#### Wake Forest (14-9)

(H: 6-3; A: 6-3	: N: 2-3)		
2/27/20	Ŵ	79-63	(a)
12/29/19	W	59-56	(h)
1/6/19	W	72-57	(a)
3/1/18*	W	68-60	(n)
1/7/18	L	61-50	(h)
2/2/17	W	79-56	(a)
1/14/16	W	71-60	(h)

2/26/15 2/23/14 1/4/14 1/24/13 3/2/12* 1/26/11 2/21/11 3/4/10* 1/17/10 2/1/09 2/24/08 2/8/07 1/5/06 1/9/05	L W W L U L L L L L L L	60-59 72-64 84-53 79-78 81-74 64-39 74-46 66-65 67-64 78-69 50-45 77-51 79-71 78-63	(a) (h) (a) (a) (h) (h) (h) (a) (h) (a) (h)
1/9/05	L	78-63	(h)
11/27/93 1/8/83 * ACC Tournament	L W	74-65 81-65	(n) (n)

#### Washington (1-1)

(H: 0-1; N: 1-0)					
3/20/15!	W	86-80	(n)		
12/29/89	L	85-68	(h)		
! NCAA Tournal	ment				

#### Washington State (1-0)

(H: 1-0)					
12/21/19	W	74-68	(h)		
	. (1, 0)				

#### Weber State (1-0)

(N: 1-0)			
11/28/03	W	82-60	(n)
West Virgin	ia (12-3)		
(H: 8-0; A: 3-3	; N: 1-0)		
0100104	14/	00.74	(1-)

2/28/04	W	82-74	(h)
2/15/03	L	100-84	(a)
1/8/02	L	57-52	(a)
12/4/01	W	69-53	(h)
2/7/01	W	84-68	(h)
2/15/00	W	77-55	(h)
2/5/00	W	70-50	(a)
2/27/99#	W	86-69	(n)
2/3/99	W	98-73	(h)
2/24/98	W	90-69	(a)
12/31/97	W	74-72	(h)
1/22/97	L	75-70	(a)
2/8/96	W	88-69	(a)
1/25/96	W	77-58	(h)
12/28/80	W	89-87	(h)
# BIG EAST Tou	ırnament		

#### Western Illinois (1-0)

<u>(H: 1-0)</u>			
1/4/83	W	80-63	

#### Western Kentucky (2-4)

(H: 2-2; A: 0-2)				
1/21/01	L	82-75	(h)	
1/11/00	L	75-68	(a)	
1/7/99	L	75-61	(h)	
3/20/93!	L	78-63	(a)	
1/2/84	W	65-58	(h)	
1/1/81	W	76-65	(h)	
INCAA T			. ,	

! NCAA Tournament

(h)

Western Mi	<b>U</b>		
(H: 1-0; A: 1-0		CA 54	(1-)
12/29/00	W	64-51	(h)
11/23/90	W	94-72	(a)
William & M	ary (1-0)		
(H: 1-0)	-		
12/28/02	W	85-57	(h)
Wisconsin (	2-0)		
(H: 2-0)	-		
12/4/14	W	66-54	(h)
12/29/12	W	67-44	(h)
Wright Stat	e (1-0)		
<u>(H: 1-0)</u>			
11/13/16	W	80-67	(h)
Yale (2-0)			
(H: 2-0)			
11/25/13	W	91-67	(h)
12/28/01	W	75-46	(h)

U

## **HISTORY VS. CONFERENCES**

Conference	W	L
America East!	13	3
American Athletic	2	1
Atlantic 10	15	6
Atlantic Coast&	142	156
Atlantic Sun*	59	11
Big 10	17	23
Big 12	7	11
Big East	152	113
Big Sky	4	2
Big South	5	0
Big West	3	0
Colonial Athletic	5	4
Conference USA	21	9
Horizon League	9	6
Independent	6	0
Ivy League	9	1
Metro Atlantic	10	5
Mid-American	10	3
Mid-Eastern	28	5
Missouri Valley	6	0
Mountain West	1	1
Northeast	8	0
Ohio Valley	11	1
Pac 12	5	10
Patriot League	3	0
Southeastern	25	49
Southern	4	0
Southland	10	5
Southwestern	16	4
Summit League <sup>^</sup>	12	1
Sun Belt	21	16
Western Athletic	2	3
West Coast#	6	2

\* - includes records from NSWAC/TAAC

^ - includes records from Mid-Continent/ North Star

! - includes records from ECAC/NAC

# - includes records from WCAC

 $\ensuremath{\&}$  - includes ACCT and conference games

#### NCAA DIVISION I

Conference America East	W 13	L 3
Albany	1	0
Binghamton	3	0
Boston University	1	0
Hartford	2	1
Maine	3	2
New Hampshire	1	0
UMass-Lowell	1	0
Vermont	1	0
American Athletic	2	1
Temple	1	0
Tulane	0	1
Tulsa	1	0
Atlantic 10	15	6
Fordham	1	0
George Washington	1	9

VJ. UUI		
La Salle	1	0
Massachusetts	2	0
Rhode Island	0	2
Richmond	2	1
Rutgers	2	2
St. Bonaventure	1	0
St. Joseph's	1	0
	3	1
Temple Weat Virginia	1	0
West Virginia	I	0
Atlantic Coast	142	156
Boston College	13	10
Clemson	13	8
Duke	4	15
Florida State	9	30
Georgia Tech	17	15
Louisville	1	5
	7	10
Maryland		
NC State	11	12
North Carolina	12	14
Notre Dame	2	7
Pittsburgh	7	1
Syracuse	4	4
Virginia	11	11
Virginia Tech	17	5
Wake Forest	14	9
Atlantic Sun	50	11
FGCU	<u>59</u> 3	0
FIU	11	
		5
Florida A&M	6	2
Florida Atlantic	9	0
Gardner-Webb	1	0
Georgia Southern	2	0
Georgia State	2	0
Jacksonsville	1	1
Kennesaw State	1	0
Lipscomb	1	0
Mercer	4	2
North Florida	5	0
Stetson	7	1
UCF	6	0
D: 40	47	
Big 10 Illinois	<u>17</u>	<u>23</u> 2
Indiana	2	2
	0	4
lowa		
Maryland	0	1
Michigan	2	2
Michigan State	3	2
Minnesota	1	3
Nebraska	1	0
Northwestern	1	1
Ohio State	1	2
Penn State	1	0
Purdue	2	4
Wisconsin	2	0
Rig 12	7	11_
Big 12 Baylor	0	1
		1
Iowa State	0	
Kansas	0	1
Missouri	1	0
Nebraska	0	3

ues -		
Oklahoma	2	2
Oklahoma State	1	1
Texas	1	1
Texas A&M	1	0
Texas Tech	1	1
	·	
Big East	152	113
Boston College	15	8
Connecticut	5	18
DePaul	0	1
Georgetown	16	9
Marquette	1	0
Notre Dame	2	12
Pittsburgh	16	8
Providence	18	6
Rutgers	6	11
Seton Hall	13	9
St. John's	19	7
Syracuse	17	6
USF	1	0
Villanova	9	13
Virginia	1	0
Virginia Tech	2	2
West Virginia	11	3
Big Sky	4	2
Idaho	0	1
Idaho State	1	0
Montana	1 1	1
Sacramento State	1	0
Weber State	1	0
Big South	5	0
Charleston Southern	1	0
Gardner-Webb	1	0
Radford	2	0
UNC Asheville	1	0
Big West	3	
Long Beach State	1	0
UC Riverside	2	0
Colonial Athletic	5	4
East Carolina	1	1
George Mason	0	2
Georgia State	1	0
James Madison	1	0
Old Dominion	0	1
VCU	1	0
William & Mary	1	0
Conference USA		9
Alabama-Birmingham	2	0 0
Charlotte FIU	2 4	0
	4	4
Houston Middle Tennessee	0	4
Old Dominion	2	2
	2	
TCU	1	0
TCU Tulane	1	0
Tulane	0	2

# **HISTORY VS. CONFERENCES**

	-	
Horizon League	9	6
Butler	1	1
	•	
Detroit	0	1
Evansville	1	0
Green Bay	0	2
	-	
IUPUI	1	0
Milwaukee	3	0
Notre Dame	0	2
	-	0
Oakland	2	-
Wright State	1	0
hay Looguo	9	1
Ivy League		
Brown	2	0
Cornell	2	0
Dartmouth	2	0
Harvard	1	0
Penn	0	1
Yale	2	0
luio	-	Ũ
Matus Atlantia	40	-
Metro Atlantic	10	5
Fairfield	3	3
Fordham	1	0
	1	Õ
Holy Cross		-
lona	1	0
Manhattan	1	0
Niagara	1	0
Quinnipiac	0	2
Siena	1	0
St. Peter's	1	0
01.1 0101 0		•
		•
Mid-American	10	3
Central Michigan	0	1
Eastern Michigan	1	0
Miami (OH)	3	Õ
		-
Northern Illinois	1	1
Toledo	3	1
Western Michigan	2	0
Wootonn mionigan	-	•
	~~	-
Mid-Eastern	28	
Bethune-Cookman	7	1
Coppin State	7	0
Delaware State	1	0
Florida A&M	6	4
Hampton	1	0
Howard	1	0
UMES	1	0
Morgan State	1	0
Norfolk State	1	0
		-
North Carolina A&T	1	0
Missouri Valley	6	0
Bradley	2	0
,		
Illinois State	2	0
Loyola Chicago	2	0
Mountain West	1	1
	1	1
New Mexico	I	I
Northeast	8	0
Central Conn. State	1	0
Fairleigh Dickinson	1	0
LIU-Brooklyn	1	0
Monmouth	1	0
Quinnipiac	2	Õ
Quininpiac	2	U

Robert Morris St. Francis Brooklyn	1 1	0 0
Ohio Valley	11	1
Austin Peay	2	0
Eastern Kentucky	2	1
Middle Tennessee	1	0
Morehead State	1	0
Murray State	2	0
Samford	1	0
SIU-Edwardsville	2	0
SIO-Euwarusville	Z	0
Pac 12	4	6
Arizona State	0	3
California	0	1
Colorado	1	1
Oregon State	0	1
UCLA	1	0
Washington	1	0
Washington State	1	0
Patriot	3	0
Bucknell	1	0
Holy Cross	1	0
Lehigh	1	0
Southeastern	25	49
Alabama	1	2
Auburn	0	8
Florida	14	20
Georgia	0	2
Kentucky	2	6
LSU	1	3
Mississippi	4	3
Mississippi State	0	1
Missouri	1	0
South Carolina	0	1
Tennessee	0	2
Vanderbilt	2	1
Southern	4	0
Appalachian State	1	0
Davidson	1	0
Furman	1	0
UNC Greensboro	1	0
Southland	10	5
Central Arkansas	1	0
Lamar	2	1
Louisiana Tech	0	2
NE Louisiana (ULM)	0	1
New Orleans	2	0
Nicholls State	1	0
Northwestern State	1	Õ
Stephen F. Austin	1	1
SW Louisiana (Lafayette)		0
Texas State	1	Ő
Couthurstow	46	
Southwestern	16 1	4
Alabama State		0
Alcorn State	2 3	0 2
Grambling State	3 2	2
Jackson State	2	0
Prairie View A&M	I	U

CES		
Southern	4	1
Texas Southern	3	0
Summit League	12	1
Cleveland State	3	0
Dayton	1	Õ
Illinois Chicago	1	Õ
IUPUI	1	0
Notre Dame	1	0
Oakland	1	0
Oral Roberts	1	0
South Dakota State	0	1
SW Missouri State	1	0
Valparaiso	1	0
Western Illinois	1	0
Sun Belt	21	16
Charlotte	0	1
FIU	6	6
Florida Atlantic	3	0
Louisiana-Monroe	1	0
Old Dominion	0	2
South Alabama	0	1
USF	10	2
Western Kentucky	1	4
Western Athletic	2	3
BYU	1	1
Rice	0	1
San Diego State	1	0
SMU	0	1
West Coast	6	2
Gonzaga	1	1
Loyola Marymount	1	0
Pepperdine	1	0
Saint Mary's	0	1
San Francisco	1	0
Santa Clara	2	0
NCAA DIVISION II, M Discontinued Leagu		nd
Totals	157	110
NOTE		

NOTE: records against teams are determined by what conference the team was in at the time of the game

# **ACC/BIG TEN CHALLENGE HISTORY**

### ACC/BIG TEN CHALLENGE RESULTS (6-5)

Date	UM Rank	Opponent	Location	Result
11/19/07	-	Michigan	Coral Gables, Fla.	L, 65-50
12/5/08	-	Indiana	Coral Gables, Fla.	L, 69-54
12/1/11	-	at Michigan State	East Lansing, Mich.	W, 76-60
11/29/12	-	#6/7 Penn State	Coral Gables, Fla.	W, 69-65
12/5/13	-	at Minnesota	Minneapolis, Minn.	L, 74-67
12/4/14	-	Wisconsin	Coral Gables, Fla.	W, 66-54
12/2/15	-	Illinois	Coral Gables, Fla.	W, 73-64
12/1/16	#18/16	at #9/10 Ohio State	Columbus, Ohio	(OT) W, 94-89
11/30/17	-	Michigan State	Coral Gables, Fla.	W, 67-57
11/29/18	#21/20	at Purdue	West Lafayette, Ind.	L, 74-63
12/4/19	#21/22	#14/16 Indiana	Coral Gables, Fla.	L, 58-45

### ACC/BIG TEN CHALLENGE RECORDS

Overall	6-5
<b>Site</b> Home Away	4-3 2-2
<i>Month</i> November December	2-2 4-3
<i>Day</i> Monday Wednesday Thursday Friday	0-1 1-1 5-2 0-1
Overtime	1-0

### ACC IN THE CHALLENGE

Overall Record	94-70
Series Record	9-1-3

2007: ACC 8, Big Ten 3
2008: ACC 7, Big Ten 4
2009: ACC 7, Big Ten 4
2010: ACC 6, Big Ten 5
2011: ACC 6, Big Ten 6
2012: ACC 7, Big Ten 5
2013: ACC 7, Big Ten 5
2014: ACC 7, Big Ten 7
2015: ACC 7, Big Ten 7
2016: ACC 9, Big Ten 5
2017: ACC 10, Big Ten 4
2018: ACC 8, Big Ten 6
2019: Big Ten 9, ACC 5

 $\Box$ 

# ACC TOURNAMENT HISTORY

### ACC TOURNAMENT RESULTS (9-16)

0004.05	(N= 0.0 ====1)				
<u>2004-05</u> 3/4/05	(No. 9 Seed) vs. No. 8 Georgia Tech	First Round	W	60-58	Greensboro, N.C.
3/5/05	vs. No. 1 North Carolina	Quarterfinals	L	64-57	Greensboro, N.C.
2005-06	(No. 6 seed)				
3/2/06	vs. No. 11 Georgia Tech	First Round	L	79-62	Greensboro, N.C.
2006-07	(No. 11 seed)				
3/1/07	vs. No. 6 Georgia Tech	First Round	L	66-52	Greensboro, N.C.
<u>2007-08</u>	(No. 12 seed)				
3/6/08	vs. No. 5 Georgia Tech	First Round	L	76-49	Greensboro, N.C.
2008-09	(No. 10 seed)				
3/5/09	vs. No. 7 Boston College	First Round	L	76-59	Greensboro, N.C.
<u>2009-10</u>	(No. 12 seed)				
3/4/10	vs. No. 7 Wake Forest	First Round	L	61-60 (OT)	Greensboro, N.C.
<u>2010-11</u>	(No. 2 seed)				
3/4/11	vs. No. 10 NC State	Quarterfinals	W	93-85	Greensboro, N.C.
3/5/11	vs. No. 6 North Carolina	Semifinals	L	83-57	Greensboro, N.C.
<u>2011-12</u>	(No. 2 seed)				
3/2/12	vs. No. 7 Wake Forest	Quarterfinals	L	81-74	Greensboro, N.C.
<u>2012-13</u>	(No. 5 seed)				
3/7/13	vs. No. 12 Virginia Tech	First Round	W	45-39	Greensboro, N.C.
3/8/13	vs. No. 4 Florida State	Quarterfinals	L	70-58	Greensboro, N.C.
<u>2013-14</u>	(No. 8 seed)				
3/6/14	vs. No. 9 Florida State	First Round	L	72-67 (OT)	Greensboro, N.C.
<u>2014-15</u>	(No. 8 seed)				
3/5/15	vs. No. 9 Virginia	First Round	W	62-52	Greensboro, N.C.
3/6/15	vs. No. 1 Notre Dame	Second Round	L	77-61	Greensboro, N.C.
<u>2015-16</u>	(No. 5 seed)				
3/3/16	vs. No. 12 Pittsburgh	First Round	W	77-55	Greensboro, N.C.
3/4/16 3/5/16	vs. No. 4 Florida State vs. No. 1 Notre Dame	Second Round Quarterfinals	W	74-56 78-67	Greensboro, N.C. Greensboro, N.C.
		Qualterninais	L	10-01	Greensbord, N.C.
2016-17	(No. 7 seed)			07.74	
3/2/17 3/3/17	vs. No. 10 Georgia Tech vs. No. 2 Florida State	Second Round Quarterfinals	W	87-71 56-54	Conway, S.C.
3/3/17 3/4/17	vs. No. 2 Fiorida State	Semifinals	L	50-54 57-52	Conway, S.C. Conway, S.C.
		Germinais	L	51-52	0011way, 0.0.
2017-18	(No. 6 seed)		14/	00.00	
3/1/18 3/2/18	vs. No. 11 Wake Forest vs. No. 3 Florida State	Second Round Quarterfinals	W	68-60 73-69	Greensboro, N.C.
		Quarterninais	L	19-09	Greensboro, N.C.
2018-19	(No. 4 seed)	Casand David		00.95	Oreenshere NO
3/8/19	vs. No. 5 Syracuse	Second Round	L	92-85	Greensboro, N.C.
2019-20	(No. 11 seed)			74.50	0 1 110
3/4/20	vs. No. 14 Clemson	First Round	L	71-56	Greensboro, N.C.

### ACC TOURNAMENT RECORD

9-16 overall record, 2 Semifinals appearances

<b>Record by Round</b> First Round	4-7	Record by Seed Second	1-2	Eighth Ninth	1-2 1-1	Record by Location Conway, S.C.	2-1
Second Round	3-2	Fourth	0-1	Tenth	0-1	Greensboro, N.C.	7-15
Quarterfinals	2-5	Fifth	3-2	Eleventh	0-2	Overall	9-16
Semifinals	0-2	Sixth	1-2	Twelfth	0-2		
Overall	9-16	Seventh	2-1	Overall	9-16		



# **BIG EAST TOURNAMENT HISTORY**

### **BIG EAST TOURNAMENT RESULTS (14-11)**

1991-92	(No. 1 seed) — Tournament Cha	ampions			
3/7/92	vs. No. 9 Seton Hall	Quarterfinals	W	76-62	Storrs, Conn.
3/8/92	vs. No. 4 Providence	Semifinals	W	82-70	Storrs, Conn.
3/9/92	vs. No. 2 Connecticut	Finals	W	56-47	Storrs, Conn.
1992-93	(No. 1 seed) — Tournament Ch	ampions			
3/6/93	vs. No. 8 St. John's	Quarterfinals	W	84-61	Providence, R.I.
3/7/93	vs. No. 5 Villanova	Semifinals	Ŵ	67-49	Providence, R.I.
3/8/93	vs. No. 7 Providence	Finals	Ŵ	76-55	Providence, R.I.
4000.04					
<u>1993-94</u>	(No. 6 seed)	Our sets of a site		70.00	04
3/5/94	vs. No. 3 Pittsburgh	Quarterfinals	L	70-60	Storrs, Conn.
1994-95	(No. 6 seed)				
3/4/95	vs. No. 3 Seton Hall	Quarterfinals	L	52-49	South Orange, N.J.
1995-96	(No. 4 seed)				
3/1/97	vs. No. 13 Pittsburgh	First Round	L	52-49	Storrs, Conn.
1996-97	(No. 4 seed)				
3/1/97	vs. No. 13 Pittsburgh	First Round	W	64-50	Storrs, Conn.
3/2/97	vs. No. 5 Boston College	Quarterfinals	Ŵ	63-48	Storrs, Conn.
3/3/97	vs. No. 1 Connecticut	Semifinals	i	98-71	Storrs, Conn.
0/0/01	V3. NO. 1 CONNECTICAL	oomininais	-	5071	otorio, oorin.
<u>1997-98</u>	(No. 3 seed)				
3/1/98	vs. No. 11 Georgetown	Quarterfinals	W	81-66	Piscataway, N.J.
3/2/98	vs. No. 2 Rutgers	Semifinals	L	79-53	Piscataway, N.J.
1998-99	(No. 7 seed)				
2/27/99	vs. No. 10 West Virginia	First Round	W	86-69	Piscataway, N.J.
2/28/99	vs. No. 2 Rutgers	Quarterfinals	L	79-53	Piscataway, N.J.
1000.00	(N = 7 = = = 1)				
<u>1999-00</u> 3/4/00	(No. 7 seed) vs. No. 10 Seton Hall	First Round	W	69-42	Storrs, Conn.
3/5/00	vs. No. 2 Notre Dame	Quarterfinals	L	67-52	Storrs, Conn.
5/5/00	V3. NO. 2 NOLE Dame	Quarterninais	L	07-52	010113, 00111.
<u>2000-01</u>	(No. 10 seed)				
3/3/01	vs. No. 7 Boston College	First Round	L	62-49	Storrs, Conn.
2001-02	(No. 5 seed)				
3/2/02	vs. No. 12 Georgetown	First Round	W	69-52	Piscataway, N.J.
3/3/02	vs. No. 4 Villanova	Quarterfinals	L	68-49	Piscataway, N.J.
2002-03	(No. 7 seed)				
3/8/03	vs. No. 10 Syracuse	First Round	W	77-64	Piscataway, N.J.
3/9/03	at No. 2 Rutgers	Quarterfinals	Ŵ	77-74	Piscataway, N.J.
3/10/03	vs. No. 3 Villanova	Semifinals	L	65-59	Piscataway, N.J.
0/10/00	10.110.0 Villanova	Communa	-	00 00	1 100ataway, 14.0.
2003-04	(No. 4 seed)				
3/7/04	vs. No. 5 Boston College	Quarterfinals	L	65-53	Hartford, Conn.

### **BIG EAST TOURNAMENT RECORD**

14-11 overall record, 2 Championships

Record by Round		Record by Seed		Record by Location	1
First Round	5-2	First	6-0	Hartford, Conn.	0-1
Quarterfinals	5-6	Third	1-1	Piscataway, N.J.	5-4
Semifinals	2-3	Fourth	2-3	Providence, R.I.	3-0
Finals	2-0	Fifth	1-1	South Orange, N.J	0-1
Overall	14-11	Sixth	0-2	Storrs, Conn.	6-5
		Seventh	4-3	Overall	14-11
		Tenth	0-1		
		Overall	14-11		

# NCAA TOURNAMENT HISTORY

### NCAA TOURNAMENT RESULTS (7-14)

1988-89	(No. 8 seed — Midwest Region)				
3/15/89	at No. 9 Oklahoma State	First Round	L	93-69	Stillwater, Okla.
<u>1991-92</u>	(No. 2 seed — East Region)				
3/21/92	No. 7 North Carolina	Second Round	W	86-72	Coral Gables, Fla.
3/26/92	vs. No. 3 Vanderbilt	Sweet Sixteen	L	77-67	Charlottesville, Va.
1992-93	(No. 5 seed — East Region)				
3/17/93	No. 12 St. Peter's	First Round	W	61-44	Coral Gables, Fla.
3/20/93	at No. 4 Western Kentucky	Second Round	L	73-63	Bowling Green, Ky.
<u>1997-98</u>	(No. 11 seed — Midwest Region)				
3/14/98	vs. No. 6 Clemson	First Round	L	60-49	Ruston, La.
2002-03	(No. 11 seed — Midwest Region)				
3/22/03	at No. 6 New Mexico	First Round	L	91-85 (OT)	Albuquerque, N.M.
2003-04	(No. 5 seed — West Region)				
3/21/04	vs. No. 12 Maryland	First Round	L	86-85	Baton Rouge, La.
2010-11	(No. 3 seed — Dayton Region)				
3/20/11	vs. No. 14 Gardner-Webb	First Round	W	80-62	Charlottesville, Va.
3/22/11	vs. No. 6 Oklahoma	Second Round	L	88-83	Charlottesville, Va.
<u>2011-12</u>	(No. 3 seed — Kingston Region)				
3/17/12	vs. No. 14 Idaho State	First Round	W	70-41	Spokane, Wash.
3/19/12	at No. 11 Gonzaga	Second Round	L	65-54	Spokane, Wash.
<u>2012-13</u>	(No. 8 seed — Norfolk Region)				
3/24/13	at No. 9 Iowa	First Round	L	69-53	Iowa City, Iowa
2014-15	(No. 11 seed — Oklahoma City Reg	lion)			
3/22/15	vs. No. 6 Washington	First Round	W	86-80	Iowa City, Iowa
3/24/15	at No. 3 Iowa	Second Round	L	88-70	Iowa City, Iowa
2015-16	(No. 5 seed — Lexington Region)				
3/19/16	vs. No. 12 South Dakota State	First Round	L	74-71	Stanford, Calif.
<u>2016-17</u>	(No. 4 seed — Stockton Region)				
3/18/17	vs. No. 13 FGCU	First Round	W	62-60	Coral Gables, Fla.
3/20/17	vs. No. 12 Quinnipiac	Second Round	L	85-78	Coral Gables, Fla.
<u>2017-18</u>	(No. 8 seed — Albany Region)				
3/17/18	vs. No. 9 Quinnipiac	First Round	L	82-76	Storrs, Conn.
<u>2018-19</u>	(No. 4 seed — Portland Region)				
3/22/19	vs. No. 13 FGCU	First Round	W	69-62	Coral Gables, Fla.
3/24/19	vs. No. 5 Arizona State	Second Round	L	55-57	Coral Gables, Fla.

### NCAA TOURNAMENT RECORD

14 NCAA appearances, 7-14 overall record, 1 Sweet Sixteen

Record by Round		Record by Seed		Record by Location		Record by Location	n (cont.)
First Round	6-7	Second	1-1	Albuquerque, N.M.	0-1	Ruston, La.	0-1
Second Round	1-6	Third	2-2	Baton Rogue, La.	0-1	Spokane, Wash.	1-1
Sweet Sixteen	0-1	Fourth	2-2	Bowling Green, Ky.	0-1	Stanford, Calif.	0-1
Overall	7-14	Fifth	1-3	Charlottesville, Va.	1-2	Stillwater, Ok.	0-1
		Eighth	0-3	Coral Gables, Fla.	4-2	Storrs, Conn.	0-1
		Eleventh	1-3	Iowa City, Iowa	1-2	Overall	7-14
		Overall	7-14				

# **WNIT & AIAW HISTORY**

### WNIT RESULTS (8-7)

1989-90*					
3/22/90	vs. Illinois State	First Round	W	85-83	Amarillo, Texas
3/23/90	vs. Kentucky	Second Round	L	80-68	Amarillo, Texas
3/24/90	vs. Charlotte	Quarterfinals	L	82-80	Amarillo, Texas
1998-99					
3/12/99	at Rice	First Round	L	65-58	Houston, Texas
2001-02					
3/13/02	at Georgia Tech	First Round	W	73-64	Atlanta, Ga.
3/16/02	at Houston	Second Round	L	83-76	Houston, Texas
0005.00					
2005-06 3/18/06	FIU	First Round	W	95-83	Carol Cables Els
3/10/06		Second Round	vv	95-63 82-73	Coral Gables, Fla.
3/22/00	at Virginia	Second Round	L	02-13	Charlottesville, Va.
<u>2009-10</u>					
3/18/10	FGCU	First Round	W	70-57	Coral Gables, Fla.
3/21/10	Florida	Second Round	W	77-64	Coral Gables, Fla.
3/25/10	North Carolina A&T	Third Round	W	84-77	Coral Gables, Fla.
3/28/10	at Providence	Quarterfinals	W	73-65	Providence, R.I.
3/31/10	at Michigan	Semifinals	W	76-59	Ann Arbor, Mich.
4/3/10	at California	Finals	L	73-61	Berkeley, Calif.
2013-14					
3/20/14	Stetson	First Round	L	70-63	Coral Gables, Fla.

\* Then called the National Women's Invitational Tournament

### WNIT TOURNAMENT RECORD

6 NCAA appearances, 8-7 overall record, 1 Finals

Overall

Record by Round		Record by Location
First Round	4-2	Ann Arbor, Mich.
Second Round	1-3	Amarillo, Texas
Third Round	1-0	Atlanta, Ga.
Quarterfinals	1-1	Berkeley, Calif.
Semifinals	1-0	Charlotesville, Va.
Finals	0-1	Coral Gables, Fla.
Overall	8-7	Houston, Texas
		Providence, R.I.

1980-81				
3/5/81	at Southern Miss	L	80-75	Hattiesburg, Miss.
1981-82				
3/7/82	vs. Delta State	L	81-66	Tallahassee, Fla.

### AIAW TOURNAMENT RESULTS (0-2) NWSAC TOURNAMENT RESULTS (3-0)

1-0 1-2

1-0

0-1

0-1

4-1

0-2

1-0

8-7

1990-91	Tournament chan	npions	S	
3/7/91	vs. Stetson	W	98-77	Tallahassee, Fla.
3/8/91	vs. FIU	W	75-55	Tallahassee, Fla.
3/9/91	vs. Florida A&M	W	73-44	Tallahassee, Fla.

1988-89 Record: 21-8 (11-1 H, 7-7 A, 3-0 N) Head Coach: Ferne Labati Assistant Coaches: Robin Harmony, Carlos Aldave

3	Lisa Jones	F	5-9	JR	Miami, Fla. (Florida JC)
12	Elaine Harlow	G	5-5	JR	Cocoa Beach, Fla. (Cocoa Beach)
15	Julie Feicht	G	5-7	FR	East Liverpool, Ohio (Wellsville)
22	Merren Armour	G	5-9	FR	Annville, Pa. (Annville)
23	Tanya Wood	F	5-9	SO	Jersey City, N.J. (St. Peter's College)
24	Frances Savage	F	5-9	SO	Ft. Lauderdale, Fla. (Piper)
25	Melissa Edwards	С	6-0	JR	Morrow, Ga. (Morrow)
33	Vicki Bowers	F	5-10	FR	Nevada, Ohio (Upper Sandusky)
34	Chountelle Bullock	F	5-10	JR	Bradenton, Fla. (USF)
41	Sherri Eyer	F	5-10	FR	Hershey, Penn. (Hershey)
42	Jeannie Hebert	G	5-8	FR	North Pole, Alaska (Monroe Catholic)
43	Nanci Clayton	С	6-0	JR	Los Angeles, Calif. (Locke)

### 1991-92 Record: 30-2 (17-0 H, 11-1 A, 2-1 N) BIG EAST: 18-0 (Regular Season & Tournament Champions) Head Coach: Ferne Labati Assistant Coaches: Robin Harmony, Dan Olson, Toni Smiley

14	Mary Tantillo	G	5-5	SO	North Beach, N.J. (Southern Regional)
15	Dellareese Wilson	G	5-9	JR	Miami, Fla. (Norland)
20	Tanya Young	F	5-11	FR	Miami, Fla. (South Miami)
22	Merren Armour	G	5-9	SR	Canberra, Australia (Annville, Pa.)
23	Ronnie McGarry	F	5-11	SO	W. Swanzey, N.H. (Monadnock Regional)
24	Frances Savage	F	5-9	SR	Ft. Lauderdale, Fla. (Piper)
25	Vicki Plowden	С	6-0	JR	Miami, Fla. (South Miami)
33	Vicki Bowers	F	5-10	SR	Nevada, Ohio (Upper Sandusky)
40	Carla Harris	G	5-9	JR	Miami, Fla. (Norland)
41	Sherri Eyer	F	5-10	SR	Hershey, Pa. (Hershey)
42	Jeannie Hebert	G	5-8	SR	North Pole, Alaska (Monroe Catholic)
43	Galia Maik	F	6-0	SO	Petah-Tikva, Israel (Tel Aviv University)
44	Cami Young	F	6-0	JR	Orlando, Fla. (Valencia CC)

#### 1992-93 Record: 24-7 (13-3 H, 8-4 A, 2-0 N) BIG EAST: 15-3 (Co-Regular Season & Tournament Champions) Head Coach: Ferne Labati Assistant Coaches: Robin Harmony, Toni Smiley Grad. Asst: Jeannie Hebert

3	Nickki Mitchell	G	5-6	JR	St. Petersburg, Fla. (Miami-Dade CC South)
12	Holly Rilinger	G	5-4	FR	Waynesboro, Va. (Waynesboro)
14	Mary Tantillo	G	5-6	SR	North Beach, N.J. (Southern Regional)
15	Dellareese Wilson	G	5-9	SR	Miami, Fla. (Norland)
20	Tanya Young	F	5-11	SO	Miami, Fla. (South Miami)
21	Desma Thomas	F	5-11	FR	Miami, Fla. (American)
22	Christine Olson	С	6-4	FR	Seminole, Fla. (Seminole)
23	Ronnie McGarry	F	5-11	JR	W. Swanzey, N.H. (Monadnock Regional)
25	Vicki Plowden	С	6-0	SR	Miami, Fla. (South Miami)
30	Nina Wagner	G	5-5	SO	Horsham, Pa. (Archbishop Wood)
32	Veronica Watson	С	6-3	FR	Pigeon Forge, Tenn. (Sevier County)
33	Mionsha Jones	F	5-11	FR	Miami, Fla. (American)
41	Carla Harris	G	5-9	SR	Miami, Fla. (Norland)
43	Galia Maik	F	6-0	JR	Petah-Tikva, Israel (Tel-Aviv University)
44	Cami Young	F	6-0	JR	Orlando, Fla. (Valencia CC)

1997-98 Record: 19-10 (12-1 H, 5-8 A, 2-1 N) BIG EAST: 13-5 Head Coach: Ferne Labati Associate Head Coach: Robin Harmony Assistant Coaches: Toni Smiley, Nina Wagner

3	MeChelle Murray	G	5-11	SR	Hollywood, Fla. (Norland)
10	Octavia Blue	F	6-1	SR	Deerfield Beach, Fla. (Davie Nova)
13	Gina Graziani	G	5-8	SO	Pembroke Pines, Fla. (Cooper City)
14	Tessa lacoboni	G	5-5	SR	Hollidaysburg, Pa. (Hollidaysburg Senior)
20	Shannon Drury	G	5-8	SO	Virginia Beach, Va. (Frank W. Cox)
23	Kym Hope	F/C	6-2	JR	Hollywood, Fla. (McArthur)
24	Dona Nando	G	5-6	FR	Flushing, N.Y. (Cardozo)
31	Cassaundra Wimes	G	5-10	JR	Miami, Fla. (Central)
34	Beth Barnhart	G	5-9	JR	Hodgen, Okla. (Moss School)
41	Camilla Östh	F/C	6-2	FR	Sodertalje, Sweden (Sodertalje BBK)
42	Jennifer Jordan	С	6-0	JR	Miami, Fla. (Norland)
53	Saritta Hines	F	5-11	FR	Detroit, Mich. (Martin Luther King)

#### 2002-03 Record: 18-11 (11-4 H, 5-7 A, 2-2 N) BIG EAST: 8-8 Head Coach: Ferne Labati Associate Head Coach: Robin Harmony Assistant Coaches: Geneva Morgan, Nina Wagner

1	Tatjana Marincic	G/F	6-2
2	Tamara James	G/F	5-9
3	Melissa Knight	F	5-11
10	Yalonda McCormick	G	5-8
15	Vera Arsova	F	6-1
22	Fallon Phanord	G	5-9
23	Shaquana Wilkins	F	6-2
25	Meghan Saake	G	5-10
30	Hutashi Wilson	G	5-6
34	Alicia Hartlaub	F	6-2
40	Katie Hayek	G	5-9
53	Chanivia Broussard	F	6-0

FR FR SO SO JR SO JR SR JR SR JR SR	Mississauga, Ontario (T.L. Kennedy) Dania, Fla. (South Broward) Philadelphia, Pa. (William Penn Charter) Miarni, Fla. (Monsignor Pace) STIP, Macedonia (Slavco Stojmenski) Miami, Fla. (Dr. Michael M. Krop) Plymouth, Fla. (Winter Park) Wellington, Fla. (Wellington) Toronto, Canada (Michael Power) Schaefferstown, Pa. (Elco)
SR	Schaefferstown, Pa. (Elco)
FR	Lancaster, Pa. (Lancaster Catholic)
JR	Miami, Fla. (Northwestern)

### 2003-04 Record: 22-7 (12-2 H, 7-3 A, 3-2 N) BIG EAST: 11-5 Head Coach: Ferne Labati Associate Head Coach: Robin Harmony Assistant Coaches: Meghan Burke, Jackie Moore

00	Amv Audibert	F/C	6-3	FR	Niagara Falls, Ontario (A.N. Myer)
00	,				
1	Tatjana Marincic	G/F	6-2	SO	Mississauga, Ontario (T.L. Kennedy)
2	Tamara James	G/F	5-9	SO	Dania, Fla. (South Broward)
3	Melissa Knight	F	5-11	JR	Philadelphia, Pa. (William Penn Charter)
5	Imani Dhahabu	F/C	6-1	FR	Vallejo, Calif. (Salesian)
10	Yalonda McCormick	G	5-8	JR	Miami, Fla. (Monsignor Pace)
15	Vera Arsova	F	6-1	SR	STIP, Macedonia (Slavco Stojmenski)
21	Sandra Jansson	G	5-6	FR	Sodertalje, Sweden (Vastergards)
22	Fallon Phanord	G	5-9	JR	Miami, Fla. (Dr. Michael M. Krop)
23	Shaquana Wilkins	F	6-2	SR	Plymouth, Fla. (Winter Park)
30	Hutashi Wilson	G	5-6	SR	Toronto, Canada (Michael Power)
40	Katie Hayek	G	5-9	SO	Lancaster, Pa. (Lancaster Catholic)
53	Chanivia Broussard	F	6-0	SR	Miami, Fla. (Northwestern)

2010-11 Record: 28-5 (20-0 H, 6-3 A, 2-2 N) ACC: 12-2 (Regular Season Co-Champions) Head Coach: Katie Meier Assistant Coaches: Darrick Gibbs, Carolyn Kieger, Vernette Skeete

1	Riquna Williams	G	5-6	JR	Pahokee, Fla. (Pahokee)
3	Stefanie Yderstrom	G	5-8	SO	Ostertalje, Sweden (Igelstaviken)
12	Krystal Saunders	G	5-8	FR	West Park, Fla. (South Broward)
21	Stephanie Gardner	G	5-7	FR	Glassboro, N.J. (Glassboro)
23	Shanel Williams	G	5-8	SO	Chesapeake, Va. (Indian River)
32	Morgan Stroman	F	6-1	SO	Hopkins, S.C. (Lower Richland)
34	Sylvia Bullock	F	6-2	JR	Anchorage, Alaska (South Anchorage)
42	Shenise Johnson	G	5-11	JR	Henrietta, N.Y. (Rush-Henrietta)
50	Maria Brown	F	6-1	FR	Monroe, La. (Ouchita Parish)
54	Selina Archer	С	6-4	FR	Clermont, Fla. (East Ridge)

#### 2011-12 Record: 26-6 (16-0 H, 9-5 A, 1-1 N)

ACC: 14-2

Head Coach: Katie Meier

#### Assistant Coaches: Darrick Gibbs, Carolyn Kieger, Vernette Skeete

1	Riguna Williams	G	5-6	SR	Pahokee, Fla. (Pahokee)
3	Stefanie Yderstrom	G	5-8	JR	Ostertalje, Sweden (Igelstaviken)
10	Michelle Woods	G	5-8	FR	Naples, Fla. (Community)
12	Krystal Saunders	G	5-8	SO	West Park, Fla. (South Broward)
15	Tyler Hobgood	F	6-1	FR	Oxford, N.C. (J.F. Webb)
23	Shanel Williams	G	5-8	JR	Chesapeake, Va. (Indian River)
24	Jessica Capers	F	6-2	JR	Gastonia, N.C. (Indian River CC)
32	Morgan Stroman	F	6-1	JR	Hopkins, S.C. (Lower Richland)
33	Suriya McGuire	G	5-11	FR	Minneapolis, Minn. (Roosevelt)
34	Sylvia Bullock	F	6-2	SR	Anchorage, Alaska (South Anchorage)
40	Shawnice Wilson	С	6-6	JR	Pittsburgh, Pa. (Pittsburgh)
42	Shenise Johnson	G	5-11	SR	Henrietta, N.Y. (Rush-Henrietta)
50	Maria Brown	F	6-1	SO	Monroe, La. (Ouchita Parish)
54	Selina Archer	С	6-4	SO	Clermont, Fla. (East Ridge)

#### 2012-13 Record: 21-11 (15-3 H, 5-7 A, 1-1 N) ACC: 11-7 Head Coach: Katie Meier Assistant Coaches: Darrick Gibbs, Carolyn Kieger, Octavia Blue

#### Caprice Dennis G 5-9 FR Detroit, Mich. (Pershing) 1 3 Stefanie Yderstrom G 5-8 SR Ostertalje, Sweden (Igelstaviken) 10 Michelle Woods G 5-8 SO Naples, Fla. (Community) 12 Krystal Saunders G 5-8 SO West Park, Fla. (South Broward) 20 F FR Keyona Hayes 6-1 Marietta, Ga. (St. Francis) F 21 Jassany Williams 6-2 JR Davie, Fla. (Auburn) F 32 Morgan Stroman 6-1 SR Hopkins, S.C. (Lower Richland) 33 Suriya McGuire G 5-11 SO Minneapolis, Minn. (Roosevelt) 40 Shawnice Wilson С SR 6-6 Pittsburgh, Pa. (Pittsburgh) F 50 Maria Brown 6-1 JR Monroe, La. (Ouchita Parish)

2014-15 Record: 20-13 (15-3 H, 2-9 A, 3-1 N) ACC: 8-8

Head Coach: Katie Meier

#### Assistant Coaches: Darrick Gibbs, Octavia Blue, Zach Kancher

0	Keyanna Harris	F	6-0	FR	Riveria Beach, Fla. (William T. Dwyer)
3	Jessica Thomas	G	5-6	SO	Gainesville, Fla. (Buchholz)
5	Nigia Greene	G	5-10	SO	Atlanta, Ga. (St. Francis)
10	Michelle Woods	G	5-8	R-JR	Naples, Fla. (Community)
14	Aisha Edwards	G	5-8	FR	Boca Raton, Fla. (West Boca Raton)
15	Necole Sterling	F	5-10	SR	Los Angeles, Calif. (Gulf Coast State College)
20	Keyona Hayes	F	6-1	JR	Marietta, Ga. (St. Francis)
21	Jassany Williams	F	6-2	R-SR	Davie, Fla. (Auburn)
23	Adrienne Motley	G	5-9	SO	Newport News, Va. (Woodside)
25	Khaila Prather	F	6-1	FR	Upper Marlboro, Md. (Riverdale Baptist)
30	Erykah Davenport	F	6-2	FR	Decatur, Ga. (Tucker)
33	Suriya McGuire	G	5-11	SR	Minneapolis, Minn. (Roosevelt)

#### 2015-16 Record: 24-9 (13-3 H, 8-3 A, 3-3 N) ACC: 10-6

Head Coach: Katie Meier

### Assistant Coaches: Octavia Blue, Tia Jackson, Fitzroy Anthony

0	Keyanna Harris	F	6-0	SO	Riveria Beach, Fla. (William T. Dwyer)
1	Laura Cornelius	G	5-8	FR	Groningen, Netherlands (Caland Lyceum)
3	Jessica Thomas	G	5-6	JR	Gainesville, Fla. (Buchholz)
5	Nigia Greene	G	5-10	JR	Atlanta, Ga. (St. Francis)
10	Michelle Woods	G	5-8	R-SR	Naples, Fla. (Community)
20	Keyona Hayes	F	6-1	R-JR	Marietta, Ga. (St. Francis)
21	Emese Hof	F/C	6-3	FR	Utrecht, Netherlands (Caland Lyceum)
22	Zada Williams	F/C	6-2	FR	Babson Park, Fla. (Lake Wales)
23	Adrienne Motley	G	5-9	JR	Newport News, Va. (Woodside)
25	Khaila Prather	F	6-1	SO	Upper Marlboro, Md. (Riverdale Baptist)
30	Erykah Davenport	F/C	6-2	SO	Decatur, Ga. (Tucker)

#### 2016-17 Record: 24-9 (14-2 H, 7-5 A, 3-2 N) ACC: 10-6

Head Coach: Katie Meier

#### Assistant Coaches: Octavia Blue, Tia Jackson, Fitzroy Anthony

0	Keyanna Harris	F	6-0	JR	Riveria Beach, Fla. (William T. Dwyer)
1	Laura Cornelius	G	5-8	SO	Groningen, Netherlands (Caland Lyceum)
3	Jessica Thomas	G	5-6	SR	Gainesville, Fla. (Buchholz)
4	Shaneese Bailey	G/F	5-9	R-JR	Callahan, Fla. (Florida Atlantic)
5	Nigia Greene	G	5-10	SR	Atlanta, Ga. (St. Francis)
12	Sarah Mortensen	G/F	6-1	FR	Copenhagen, Denmark (Long Island Lutheran [N.Y.])
15	Neydja Petithomme	G	5-8	JR	Boca Raton, Fla. (Auburn)
20	Keyona Hayes	F	6-1	R-SR	Marietta, Ga. (St. Francis)
21	Emese Hof	F/C	6-3	SO	Utrecht, Netherlands (Caland Lyceum)
22	Zada Williams	F/C	6-2	SO	Babson Park, Fla. (Lake Wales)
23	Adrienne Motley	G	5-9	SR	Newport News, Va. (Woodside)
25	Khaila Prather	F	6-1	JR	Upper Marlboro, Md. (Riverdale Baptist)
30	Erykah Davenport	F/C	6-2	JR	Decatur, Ga. (Tucker)
51	Serena-Lynn Geldof	С	6-6	FR	Ostend, Belgium (KA Redingenhof Leuven)

Л

2017-18 Record: 21-11 (13-5 H, 5-4 A, 3-2 N)

ACC: 10-6

Head Coach: Katie Meier

### Assistant Coaches: Octavia Blue, Tia Jackson, Fitzroy Anthony

0	Keyanna Harris	F	6-0	SR	Riveria Beach, Fla. (William T. Dwyer)
1	Laura Cornelius	G	5-8	JR	Groningen, Netherlands (Caland Lyceum)
3	Endia Banks	G	5-9	FR	Duluth, Ga. (Duluth)
4	Shaneese Bailey	G/F	5-9	R-SR	Callahan, Fla. (Florida Atlantic)
5	Mykea Gray	G	5-4	FR	Upper Marlboro, Md. (National Christian Academy)
12	Sarah Mortensen	G/F	6-1	SO	Copenhagen, Denmark (Long Island Lutheran [N.Y.])
13	Taylor Mason	G	5-9	FR	Decatur, Ga. (Norcross)
15	Neydja Petithomme	G	5-8	SR	Boca Raton, Fla. (Auburn)
20	Kelsey Marshall	G	5-9	FR	Davie, Fla. (Miami Country Day School)
21	Emese Hof	F/C	6-3	JR	Utrecht, Netherlands (Caland Lyceum)
23	Rebecca Ripley	G/F	6-0	FR	Stratham, N.H. (New Hampton School)
25	Khaila Prather	F	6-1	SR	Upper Marlboro, Md. (Riverdale Baptist)
30	Erykah Davenport	F/C	6-2	SR	Decatur, Ga. (Tucker)
32	Beatrice Mompremier	F	6-4	JR	Miami, Fla. (Baylor)
51	Serena-Lynn Geldof	С	6-6	SO	Ostend, Belgium (KA Redingenhof Leuven)

#### 2018-19 Record: 25-9 (17-3 H, 6-5 A, 2-1 N)

### ACC: 12-4

### Head Coach: Katie Meier

### Assistant Coaches: Octavia Blue, Tia Jackson, Fitzroy Anthony

1	Laura Cornelius	G	5-8	JR	Groningen, Netherlands (Caland Lyceum)
3	Endia Banks	G	5-9	FR	Duluth, Ga. (Duluth)
5	Mykea Gray	G	5-4	FR	Upper Marlboro, Md. (National Christian Academy)
12	Sarah Mortensen	G/F	6-1	SO	Copenhagen, Denmark (Long Island Lutheran [N.Y.])
13	Taylor Mason	G	5-9	FR	Decatur, Ga. (Norcross)
15	Jamir Huston	F	6-0	FR	Cleveland, Ohio (John Hay)
20	Kelsey Marshall	G	5-9	FR	Davie, Fla. (Miami Country Day School)
21	Emese Hof	F/C	6-3	JR	Utrecht, Netherlands (Caland Lyceum)
23	Rebecca Ripley	G/F	6-0	FR	Stratham, N.H. (New Hampton School)
25	Khaila Prather	F	6-1	SR	Upper Marlboro, Md. (Riverdale Baptist)
32	Beatrice Mompremier	F	6-4	JR	Miami, Fla. (Baylor)
33	Destiny Harden	F	6-0	SO	Chicago, III. (West Virginia)

## WNIT TEAMS

#### 1989-90 Record: 25-6 (13-1 H, 8-1 A, 4-4 N) Head Coach: Ferne Labati Assistant Coaches: Robin Harmony, Tim Rapant, Toni Smiley

3	Lisa Jones	F	5-9	SR	Miami, Fla. (Florida JC)
12	Elaine Harlow	G	5-5	SR	Cocoa Beach, Fla. (Cocoa Beach)
14	Christi Johnson	G	5-5	SO	Chattanooga, Tenn. (Southridge [Fla.])
22	Merren Armour	G	5-9	SO	Annville, Pa. (Annville)
23	Tanya Wood	F	5-9	JR	Jersey City, N.J. (St. Peter's College)
24	Frances Savage	F	5-9	JR	Ft. Lauderdale, Fla. (Piper)
32	Margaret Farley	G/F	5-10	FR	Belle Glade, Fla. (Glades Central Community)
33	Vicki Bowers	F	5-10	SO	Nevada, Ohio (Upper Sandusky)
35	Belinda Kunczt	С	6-4	FR	Peru, Ind. (Maconaquah)
41	Sherri Eyer	F	5-10	SO	Hershey, Penn. (Hershey)
42	Jeannie Hebert	G	5-8	SO	North Pole, Alaska (Monroe Catholic)
43	Nanci Clayton	С	6-0	SR	Los Angeles, Calif. (Locke)

#### 1998-99 Record: 15-14 (10-4 H, 4-10 A, 1-0 N) BIG EAST: 9-9 Head Coach: Ferne Labati Assistant Coaches: Robin Harmony, Dan Olson, Toni Smiley

4	Rachel Oates	G	5-4	SO	Plantation, Fla. (Dade Christian)
5	Sheila James	G	5-3	FR	Rubonia, Fla. (Palmetto)
10	Bianca Rosales	G	5-9	SO	Miami, Fla. (Holy Cross)
13	Gina Graziani	G	5-8	JR	Pembroke Pines, Fla. (Cooper City)
20	Shannon Drury	G	5-8	JR	Virginia Beach, Va. (Frank W. Cox)
23	Kym Hope	F/C	6-2	SR	Hollywood, Fla. (McArthur)
24	Dona Nando	G	5-6	SO	Flushing, N.Y. (Cardozo)
30	Toni Williams	F/C	6-4	FR	LaBelle, Fla. (LaBelle)
31	Cassaundra Wimes	G	5-10	SR	Miami, Fla. (Central)
33	Kathryn Fowler	F	6-0	FR	New York, N.Y. (Christ the King)
34	Beth Barnhart	G	5-9	SR	Hodgen, Okla. (Moss School)
41	Camilla Östh	F/C	6-2	SO	Sodertalje, Sweden (Sodertalje BBK)
42	Jennifer Jordan	С	6-0	SR	Miami, Fla. (Norland)
45	Martha Bodley	С	6-3	FR	St. Croix, U.S.V.I. (St. Croix Educational)
52	Christal White	F	5-11	FR	Pittsburgh, Pa. (Mt. Alvernia)

#### 2001-02 Record: 19-12 (12-3 H, 5-8 A, 2-1 N) BIG EAST: 10-6 Head Coach: Ferne Labati Associate Head Coach: Robin Harmony Assistant Coaches: Geneva Morgan, Nina Wagner

3	Melissa Knight	F	5-11	FR	Philadelphia, Pa. (William Penn Charter)
5	Sheila James	G	5-5	SR	Orlando, Fla. (Palmetto)
10	Yalonda McCormick	G	5-8	FR	Miami, Fla. (Monsignor Pace)
14	Yolanda Whigham	G	5-8	FR	Plant City, Fla. (Plant City)
15	Vera Arsova	F	6-1	FR	STIP, Macedonia (Slavco Stojmenski)
21	Amanda Papuga	G	5-10	JR	Oak Brook, III. (Lyons Township)
22	Fallon Phanord	G	5-9	FR	Miami, Fla. (Dr. Michael M. Krop)
23	Shaquana Wilkins	F	6-2	SO	Plymouth, Fla. (Winter Park)
25	Meghan Saake	G	5-10	JR	Wellington, Fla. (Wellington)
30	Hutashi Wilson	G	5-6	SO	Toronto, Canada (Michael Power)
33	Kathryn Fowler	F	6-0	SR	New York, N.Y. (Christ the King)
34	Alicia Hartlaub	F	6-2	JR	Schaefferstown, Pa. (Elco)
45	Martha Bodley	С	6-3	SR	St. Croix, U.S.V.I. (St. Croix Educational)
53	Chanivia Broussard	F	6-0	SO	Miami, Fla. (Northwestern)

## WNIT TEAMS

2005-06 Record: 17-13 (13-5 H, 4-6 A, 0-2 N) ACC: 6-8 Head Coach: Katie Meier Assistant Coaches: Darrick Gibbs, Angie Hembree, Tombi Bell

00	Amy Audibert	F/C	6-3	JR	Niagara Falls, Ont,, Canada (A.N. Myer)
1	Tatjana Marincic	G/F	6-1	SR	Mississauga, Ont., Canada (T.L. Kennedy)
2	Tamara James	G/F	5-9	SR	Dania, Fla. (South Broward)
3	Melissa Knight	F	5-11	SR	Philadelphia, Pa. (William Penn Charter)
4	Lamese James	G/F	6-0	SO	Hollywood, Fla. (South Broward)
5	Imani Dhahabu	F/C	6-1	JR	Vallejo, Calif. (Salesian)
20	Albrey Grimsley	G	5-9	SO	Fort Pierce, Fla. (Centennial)
21	Renee Taylor	G	5-2	JR	Harlem, N.Y. (Monroe CC)
23	LaToya Cunningham	G	5-6	FR	Vallejo, Calif. (La Jolla Country Day)
30	Selena Eskinazi-Budge	G	5-9	SO	Beachwood, Ohio (Beachwood)
32	Brittany Denson	С	6-3	FR	Winter Haven, Fla. (Winter Haven)
33	Marianne Curtis	G	5-8	SO	Miami, Fla. (Palmetto)
40	Katie Hayek	G	5-9	SR	Lancaster, Pa. (Lancaster Catholic)

#### 2009-10 Record: 22-14 (13-6 H, 9-7 A, 0-1 N) ACC: 4-10 Head Coach: Katie Meier Assistant Coaches: Darrick Gibbs, Carolyn Kieger, Lonnette Hall

1	Riquna Williams	G	5-6	SO	Pahokee, Fla. (Pahokee)
3	Stefanie Yderstrom	G	5-8	FR	Ostertalje, Sweden (Igelstaviken)
13	Hannah Shaw	С	6-4	FR	Nottingham, England (Beckett School)
14	Charmaine Clark	G/F	5-11	SR	Hinesville, Ga. (Bradwell Institute)
23	Shanel Williams	G	5-8	FR	Chesapeake, Va. (Indian River)
31	Lee Anna Osei	G	5-3	FR	Toronto, Ont., Canada (Commerce)
32	Morgan Stroman	F	6-1	FR	Hopkins, S.C. (Lower Richland)
33	Diane Barnes	F	6-2	SR	Lakeland, Fla. (Trinity Valley CC)
34	Sylvia Bullock	F	6-2	SO	Anchorage, Alaska (South Anchorage)
42	Shenise Johnson	G	5-11	SO	Henrietta, N.Y. (Rush-Henrietta)

#### 2013-14 Record: 16-15 (10-9 H, 6-5 A, 0-1 N) ACC: 8-8 Head Coach: Katie Meier

#### Assistant Coaches: Darrick Gibbs, Carolyn Kieger, Octavia Blue

1	Caprice Dennis	G	5-9	SO	Detroit, Mich. (Pershing)
3	Jessica Thomas	G	5-6	FR	Gainesville, Fla. (Buchholz)
5	Nigia Greene	G	5-10	FR	Atlanta, Ga. (St. Francis)
10	Michelle Woods	G	5-8	JR	Naples, Fla. (Community)
13	Tara Scwhitter	G	5-7	SR	Oradell, N.J. (Immaculate Heart Academy)
12	Krystal Saunders	G	5-8	SR	West Park, Fla. (South Broward)
15	Necole Sterling	F	5-10	JR	Los Angeles, Calif. (Gulf Coast State College)
20	Keyona Hayes	F	6-1	SO	Marietta, Ga. (St. Francis)
21	Jassany Williams	F	6-2	R-JR	Davie, Fla. (Auburn)
33	Suriya McGuire	G	5-11	JR	Minneapolis, Minn. (Roosevelt)
23	Adrienne Motley	G	5-9	FR	Newport News, Va. (Woodside)
50	Maria Brown	F	6-1	SR	Monroe, La. (Ouachita Parish)

## **HURRICANES IN THE POLLS**

		1984-85		Dec. 26	12	10	9-2
Date	AP	USA Today	Record	Jan. 2	12	13	11-2
Jan. 6	20		11-3	Jan. 9	13	11	12-3
Jan. 13	20		13-3	Jan. 16	11	10	15-3
0411. 10	20		10 0	Jan. 23	10	8	16-3
		1001.00		Jan. 30	7	7	19-3
		1991-92		Feb. 6	6	6	20-3
Date	AP	USA Today	Record	Feb. 13	6	6	20-3
Dec. 22	25		5-1	Feb. 13	5	5	22-3
Jan. 5	25		9-1	Feb. 20 Feb. 27	7	7	24-3
Jan. 12	19		12-1				
Jan. 19	14		14-1	Mar. 5	8	9	25-5
Jan. 26	12		16-1	Mar. 12	8	9	25-5
Feb. 2	9		18-1	Final		11	26-6
Feb. 9	8		20-1				
Feb. 16	8		21-1			2012-13	
Feb. 23	8		23-1	Date	AP	USA Today	Record
Mar. 1	7		25-1	Oct. 24	24		0-0
Mar. 8	6		27-1	Nov. 12	23		1-0
Mar. 15	6		30-2	Dec. 3	23		5-1
Ividi. 15	0		50-2	Dec. 10	21		7-1
		1000 00		Jan. 7	24		12-2
		1992-93		Jan. 14	25		12-4
Date	AP	USA Today	Record	Jan. 21	23		13-5
Nov. 24*	20		0-0	Jan. 21	23		10-0
Dec. 8	18		1-0			0045 40	
Dec. 15	16		2-0	_		2015-16	
Dec. 22	20		3-1	Date	AP	USA Today	Record
Dec. 29	22		5-1	Dec. 8		22	10-0
Mar. 9	24		23-6	Dec. 15	23	21	10-0
Mar. 16	20		23-6	Dec. 22	23	20	11-1
				Dec. 28	22	20	12-1
		2003-04		Jan. 11	21	20	15-2
Date	AP	USA Today	Record	Jan. 18	16	16	17-2
Jan. 5	25		12-0	Jan. 25	17	17	17-3
Jan. 12	21		13-1	Feb. 1	16	20	18-3
Jan. 19	18		16-1	Feb. 8	19	17	20-4
Jan. 26	17		17-1	Feb. 15	18	17	21-5
Feb. 2	22		17-4	Feb. 22	17	17	22-5
Feb. 16	22		19-4	Feb. 29	21	21	22-7
Feb. 23	21		21-4	Mar. 7	20	19	24-8
160.20	21		21-4	Mar. 14	19	192	24-8
		2040 44		Final		24	24-9
		2010-11					
Date	AP	USA Today	Record			2016-17	
Jan. 12	22	25	16-1	Date	AP	USA Today	Record
Jan. 17	17	22	18-1	Nov. 4	14	20	0-0
Jan. 24	16	22	18-1	Nov. 14	22	22	1-1
Jan. 31	18	21	20-2	Nov. 21	21	22	3-1
Feb. 7	20	21	20-3	Nov. 28	18	16	5-1
Feb. 14	13	16	22-3	Dec. 5	14	13	7-1
Feb. 21	12	14	23-3	Dec. 12	13	12	8-1
Feb. 28	10	10	26-3	Dec. 19	10	11	9-1
Mar. 7	11	10	27-4	Dec. 26	11	11	11-1
Final		16	28-5	Jan. 2	14	14	11-2
				Jan. 9	14	14	13-3
		2011-12		Jan. 16	14	14	14-4
Date	AP	USA Today	Record	Jan. 23	14	17	14-4
Oct. 29	7	7	0-0	Jan. 30	16	16	14-5
Nov. 14	7	7	1-0	Feb. 6	16	17	17-5
Nov. 21	9	9	2-1	Feb. 0 Feb. 13	16	17	19-6
Nov. 28	9	9	5-1	Feb. 13 Feb. 20	17	17	19-0
Dec. 5	9	9	7-1	Feb. 20 Feb. 27	16	16	21-7
Dec. 12	7	8	8-1	Mar. 6	16	16	21-7
Dec. 19	7	7	9-1	Mar. 13	16	16	23-8
				iviai. 13	10	10	23-0

# U

## **HURRICANES IN THE POLLS**

Final		19	24-9
		2017-18	
Date	AP	USA Today	Record
Oct. 26		24	0-0
		2018-19	
Date	AP	USA Today	Record
Oct. 31	25	24	0-0
Nov. 12	24		3-0
Nov. 19	24	22	4-1
Nov. 26	21	20	6-1
Dec. 3	25	23	7-2
Dec. 10	24	22	8-2
Dec. 17	24	23	9-2
Dec. 24	24	23	11-2
Jan. 7		23	14-3
Jan. 21		23	16-4
Jan. 28		23	18-4
Feb. 4	25	25	19-5
Feb. 11	20	20	21-5
Feb. 18	14	14	22-5
Feb. 25	15	16	23-6
Mar. 4	16	15	24-7
Mar. 11	19	16	24-8
Mar. 18	19	15	24-8
Final		20	25-9
		0040.00	
		2019-20	
Date	AP	USA Today	Record
Oct. 30	18	19	0-0
Nov. 11	17	-	1-0
Nov. 18	16	17	3-0
Nov. 25	19	18	4-1
Dec. 2	21	22	5-2
Dec. 23	24	-	8-3

### National Accolades

#### National Player of the Year

Name	Organiz	ation Y	'ear
Frances Savage			991-92
i lancee carage	operior	idea date d	00102
All-Americans			
Name	Organization	Team	Year
Maria Rivera	Kodak/WBCA	Hon. Mention	1987-88
Frances Savage	Kodak/WBCA	Hon. Mention	1990-91
Frances Savage	AP	Second	1990-91
Jeannie Hebert	WBBY	Hon. Mention	1991-92
Vicki Plowden	WBBY	Hon. Mention	1991-92
Frances Savage	Kodak/WBCA	First	1991-92
Vicki Plowden	Kodak/WBCA	Hon. Mention	1992-93
Octavia Blue	Kodak/WBCA	Hon. Mention	1997-98
Octavia Blue	WBNS	Third	1997-98
Tamara James	Kodak/WBCA	Hon. Mention	2002-03
Tamara James	AP	Hon. Mention	2002-03
Tamara James	Full Court Press	Hon. Mention	2003-04
Tamara James	Kodak/WBCA	Hon. Mention	2004-05
Tamara James	AP	Hon. Mention	2004-05
Tamara James	WBNS	Second	2005-06
Tamara James	Full Court Press	Third	2005-06
Tamara James	AP	Hon. Mention	2005-06
Tamara James	Kodak/WBCA	Hon. Mention	2005-06
Shenise Johnson	State Farm/WBCA		2010-11
Shenise Johnson	USBWA	First	2010-11
Shenise Johnson	Full Court Press	Second	2010-11
Shenise Johnson	AP	Third	2010-11
Riquna Williams	AP	Hon. Mention	2010-11
Shenise Johnson	WBCA	First	2011-12
Shenise Johnson	USBWA	First	2011-12
Shenise Johnson	NetScouts	First	2011-12
Shenise Johnson	CSM	First	2011-12
Shenise Johnson	AP	Second	2011-12
Riquna Williams	AP	Third	2011-12
Adrienne Motley	WBCA	Hon. Mention	2015-16
Beatrice Mompremie		Hon. Mention	2018-19
Beatrice Mompremie	rAP/WBCA	Hon. Mention	2019-20

AP—Associated Press CSM—College Sports Madness S&S—Street & Smith's WBBY—Women's Basketball Yearbook WBCA—Women's Basketball Coaches Association WBNS—Women's Basketball News Service USBWA—United States Basketball Writers Association

#### Preseason All-Americans

Name	Org.	Team	Year
Frances Savage	S&S	Hon. Mention	1989-90
Jeannie Hebert	S&S	Hon. Mention	1991-92
Frances Savage	WBBY	Hon. Mention	1991-92
Tamara James	S&S	Hon. Mention	2003-04
Shenise Johnson	AP	First	2011-12
Adrienne Motley	CSM	Fourth	2016-17
Beatrice Mompremier	AP	First	2019-20

#### Freshman All-Americans

Name	Org.	Year
Maria Rivera	WBBY	1983-84
Joani Bowles	WBBY	1989-90
Jeannie Hebert	WBBY	1988-89
Ronnie McGary	WBBY	1990-91
acaneswbb	HURRICANESPORTS.COM	

## **ACC Awards**

Player of the Year	
Name	Year
Shenise Johnson	2010-11
Preseason Player of the Year	
Name	Year
Shenise Johnson	2011-12
Beatrice Mompremier	2019-20
Most Improved Player	
Name	Year
Emese Hof	2018-19

### **BIG EAST Conference Awards**

#### **Player of the Year** Name Year 1991-92 Frances Savage **Preseason Player of the Year** Name Year 1992-93 Vicki Plowden **Defensive Player of the Year** Year Name 2001-02 Meghan Saake Freshman of the Year Name Year Holly Rilinger 1992-93 Most Improved Player Year Name Frances Savage 1991-92 Kym Hope 1997-98

### All-ACC Teams

#### AII-ACC

Name	Team	Year
Tamara James	First	2004-05
Tamara James	First	2005-06
Renee Taylor	Hon. Mention	2005-06
Renee Taylor	Second	2006-07
Maurita Reid	Hon. Mention	2007-08
Shenise Johnson	Hon. Mention	2008-09
Shenise Johnson	First	2009-10
Riquna Williams	Second	2009-10
Shenise Johnson	First	2010-11
Riquna Williams	First	2010-11
Morgan Stroman	Third	2010-11
Shenise Johnson	First	2011-12
Riquna Williams	First	2011-12
Stefanie Yderstrom	Third	2011-12
Morgan Stroman	First (BRP, HC)	2012-13
Stefanie Yderstrom	First (HC)	2012-13
Adrienne Motley	First (BRP, HC)	2014-15
Adrienne Motley	First (BRP, HC)	2015-16
Adrienne Motley	Second (BRP, HC)	2016-17
Jessica Thomas	Second (BRP, HC)	2016-17

Erykah Davenport	Second (BRP, HC)	2017-18
Emese Hof	First (BRP, HC)	2018-19
Beatrice Mompremier	First (BRP, HC)	2018-19

The Blue Ribbon Panel (BRP) and ACC Coaches (HC) began selecting separate teams in 2012-13

#### Preseason All-ACC

Name	Year
Tamara James	2004-05
Tamara James	2005-06
Shenise Johnson	2010-11
Shenise Johnson	2011-12
Riquna Williams	2011-12
Stefanie Yderstrom (BRP, HC)	2012-13
Adrienne Motley (BRP, HC)	2015-16
Adrienne Motley (BRP, HC)	2016-17
Beatrice Mompremier (BRP, HC)	2019-20

#### All-ACC Defensive Team

Name	Year	
Maurita Reid	2007-08	
Shenise Johnson	2009-10	
Shenise Johnson	2010-11	
Shenise Johnson	2011-12	
Morgan Stroman	2012-13	
Emese Hof	2018-19	
Mykea Gray	2019-20	

#### ACC All-Freshman Team

Name	Team	Year
Shenise Johnson	First	2008-09
Adrienne Motley	First (BRP, HC)	2013-14
Mykea Gray	First (BRP, HC)	2017-18
Kelsey Marshall	First (BRP)	2017-18

### **Past All-Conference Teams**

#### Past All-Conference

Fast All-Collielence			
Name	Conference	Team	Year
Jill Poorman	FSAC	First	1979-80
Sylvia Wilson	FSAC	First	1979-80
Dottie Richardson	FSAC	First	1980-81
Sylvia Wilson	FSAC	First	1980-81
Joani Bowles	FSAC	Second	1983-84
Cordelia Fulmore	FSAC	First	1983-84
Vicki Plowden	NSWAC	First	1990-91
Jeannie Hebert	NSWAC	Second	1990-91
Jeannie Hebert	BIG EAST	Second	1991-92
Frances Savage	BIG EAST	First	1991-92
Vicki Plowden	BIG EAST	First	1991-92
Vicki Plowden	BIG EAST	First	1992-93
Holly Ringer	BIG EAST	Third	1992-93
Della Wilson	BIG EAST	Second	1992-93
Desma Thomas	BIG EAST	Third	1993-94
Octavia Blue	BIG EAST	Third	1995-96
Octavia Blue	BIG EAST	Third	1996-97
Desma Thomas	BIG EAST	Third	1996-97
Octavia Blue	BIG EAST	First	1997-98
Kym Hope	BIG EAST	First	1997-98
Kym Hope	BIG EAST	First	1998-99
Jennifer Jordan	BIG EAST	Third	1998-99
Chanivia Broussard	BIG EAST	Second	2001-02
Meghan Saake	BIG EAST	HM	2001-02

Tamara James	BIG EAST	Second	2002-03
Chanivia Broussard	BIG EAST	Third	2003-04
Tamara James	BIG EAST	First	2003-04
Yalonda McCormick	BIG EAST	HM	2003-04

FSAC—Florida State Athletic Conference (AIAW) NSWAC—New South Women's Athletic Conference

#### Past Preseason All-Conference

Name	Conference	Team	Year
Frances Savage	BIG EAST	First	1991-92
Vicki Plowden	BIG EAST	First	1992-93
Desma Thomas	BIG EAST	Second	1994-95
Octavia Blue	BIG EAST	Second	1995-96
Octavia Blue	BIG EAST	Second	1996-97
Octavia Blue	BIG EAST	First	1997-98
Kym Hope	BIG EAST	First	1997-98
Chanivia Broussard	BIG EAST	First	2002-03
Tamara James	BIG EAST	First	2003-04

#### Past Preseason Conference All-Freshman Team

Name	Conference	Team	Year
Holly Rilinger	BIG EAST	Second	1992-93
Veronica Watson	BIG EAST	First	1992-93
Jill Henne	BIG EAST	Second	1993-94
Octavia Blue	BIG EAST	First	1994-95
Chanivia Broussard	BIG EAST	First	2000-01
Tamara James	BIG EAST	First	2002-03

### **Conference Leaders**

#### ACC

Name	Category	Year
Tamara James	Scoring	2004-05
Tamara James	Scoring	2005-06
Renee Taylor	Scoring	2006-07
Riquna Williams	Scoring	2010-11

#### **BIG EAST**

Name	Category	Year
Frances Savage	Rebounding	1991-92
Jeannie Hebert	Assists	1991-92
Gina Graziani	Assists	1996-97
Desma Thomas	3-Pointers	1996-97
Gina Graziani	Assists	1997-98
Kym Hope	Rebounding	1997-98
Gina Graziani	Assists	1999-00
Tamara James	Scoring	2002-03

### Atlantic Coast Conference Academic Honors

#### All-ACC Academic Team

-05
-06
-07
-08
-10
-11
-12
-13

Adrienne Motley Jassany Williams Emese Hof Jessica Thomas Laura Cornelius Emese Hof Jessica Thomas Endia Banks Emese Hof Kelsey Marshall Emese Hof	2013-14 2014-15 2015-16 2015-16 2016-17 2016-17 2016-17 2016-17 2017-18 2017-18 2017-18 2017-18
Emese Hof Laura Cornelius	2018-19 2018-19

#### ACC Honor Roll

Name	Year
Amy Audibert	2004-05
Marianne Curtis	2004-05
Selena Eskinazi	2004-05
Tatjana Marincic	2004-05
Marianne Curtis	2005-06
Amy Audibert	2006-07
Marianne Curtis	2006-07
Briyana Blair	2007-08
LaToya Drake	2007-08
Damisha Moore	2007-08
Vitalia Vasciunaite	2007-08
Epiphany Woodson	2007-08
LaToya Cunningham	2008-09
LaToya Drake	2008-09
Sylvia Bullock	2010-11
Stefanie Yderstrom	2010-11
Stefanie Yderstrom	2011-12
Morgan Stroman	2012-13
Jassany Williams	2012-13
Stefanie Yderstrom	2012-13
Shawnice Wilson	2012-13
Krystal Saunders	2013-14
Jessica Thomas	2013-14
Jassany Williams	2013-14
Keyona Hayes	2014-15
Jassany Williams	2014-15
Laura Cornelius	2015-16
Erykah Davenport	2015-16
Emese Hof	2015-16
Khaila Prather	2015-16
Laura Cornelius	2016-17
Serena Lynn-Geldof	2016-17
Keyanna Harris	2016-17
Keyona Hayes	2016-17
Emese Hof	2016-17
Sarah Mortensen	2016-17
Adrienne Motley	2016-17
Jessica Thomas	2016-17
Shaneese Bailey	2017-18
Endia Banks	2017-18
Laura Cornelius	2017-18
Keyanna Harris	2017-18
Emese Hof	2017-18
Kelsey Marshall	2017-18
Sarah Mortensen	2017-18
Khaila Prather	2017-18
Laura Cornelius	2018-19
Emese Hof	2018-19
Kelsey Marshall	2018-19

Sarah Mortensen	2018-19
Khaila Prather	2018-19

### **All-Tournament Teams**

#### **NCAA** Tournament

Name	Region	Year
Vicki Plowden	East	1991-92

#### WNIT

Name	Year
Frances Savage	1989-90
Shenise Johnson	2009-10
Riquna Williams	2009-10

#### ACC Tournament

Name	Team	Year
Tamara James	Second	2004-05
Shenise Johnson	First	2010-11
Riquna Williams	Second	2010-11
Shawnice Wilson	Second	2011-12
Jessica Thomas	Second	2015-16
Keyona Hayes	Second	2016-17

#### **BIG EAST Tournament**

Name	Year
Jeannie Hebert	1991-92
Vicki Plowden	1991-92
Frances Savage (MVP)	1991-92
Carla Harris	1992-93
Vicki Plowden	1992-93
Holly Rilinger	1992-93
Desma Thomas	1996-97
Kym Hope	1997-98
Tamara James	2002-03

#### NSWAC Tournament

Name	Year
Jeannie Hebert (MVP)	1990-91
Vicki Plowden	1990-91

### **ACC Weekly Awards**

#### **Player of the Week**

Flayer of the week		
Name	Date	Year
Tamara James	1/3	2004-05
Tamara James	2/7	2004-05
Tamara James	2/14	2004-05
Tamara James	12/5	2005-06
Renee Taylor	11/20	2006-07
Riquna Williams	11/16	2009-10
Riquna Williams	1/11	2009-10
Shenise Johnson	2/8	2009-10
Riquna Williams	12/13	2010-11
Riquna Williams	12/27	2010-11
Shenise Johnson	1/3	2010-11
Riquna Williams	1/17	2010-11
Riquna Williams	1/31	2010-11
Shenise Johnson	2/14	2010-11
Shenise Johnson	2/21	2010-11
Shenise Johnson	11/28	2011-12
Riquna Williams	12/12	2011-12
Morgan Stroman	2/11	2012-13

Shawnice Wilson Adrienne Motley Beatrice Mompremier Beatrice Mompremier Beatrice Mompremier Beatrice Mompremier Beatrice Mompremier Beatrice Mompremier	3/4 1/12 1/7 1/21 2/11 2/18 11/25 12/23	2012-13 2014-15 2018-19 2018-19 2018-19 2018-19 2019-20 2019-20
Riquna Williams	7x	
Shenise Johnson	5x	
Beatrice Mompremier	5x	
Tamara James	4x	
Emese Hof	1x	
Adrienne Motley	1x	
Morgan Stroman	1x	
Renee Taylor	1x	
Shawnice Wilson	1x	

#### **Rookie of the Week**

Name	Date	Year
Brittany Denson	1/9	2005-06
Shenise Johnson	12/1	2008-09
Shenise Johnson	1/5	2008-09
Shenise Johnson	2/23	2008-09
Morgan Stroman	1/11	2009-10
Keyona Hayes	2/11	2012-13
Adrienne Motley	2/3	2013-14
Mykea Gray	11/13	2017-18
Mykea Gray	11/27	2017-18
Shenise Johnson	Зx	
Mykea Gray	2x	
Brittany Denson	1x	
Keyona Hayes	1x	
Adrienne Motley	1x	
Morgan Stroman	1x	

### **BIG EAST Weekly Awards**

#### Player of the Week

Player of the Week		
Name	Date	Year
Vicki Plowden	12/23	1991-92
Frances Savage	12/30	1991-92
Frances Savage	1/19	1991-92
Frances Savage	2/9	1991-92
Frances Savage	2/16	1991-92
Frances Savage	3/2	1991-92
Vicki Plowden	1/10	1992-93
Vicki Plowden	2/21	1992-93
Octavia Blue	12/27	1995-96
Jennifer Jordan	1/29	1995-96
Octavia Blue	12/7	1997-98
Octavia Blue	12/12	1997-98
Kym Hope	1/4	1997-98
Kym Hope	2/8	1997-98
Octavia Blue	2/12	1997-98
Jennifer Jordan	1/18	1998-99
Kym Hope	2/22	1998-99
Dalia Clarke	1/15	2000-01
Chanivia Broussard	12/10	2001-02
Meghan Saake	12/17	2001-02
Shaquana Wilkins	1/21	2001-02

Tamara James	11/23	2003-04
Tamara James	2/23	2003-04
Frances Savage	5x	
Octavia Blue	4x	
Kym Hope	Зx	
Vicki Plowden	Зx	
Tamara James	2x	
Jennifer Jordan	2x	
Chanivia Broussard	1x	
Dalia Clarke	1x	
Meghan Saake	1x	
Shaquana Wilkins	1x	

#### Freshman of the Week

Name	Date	Year
Holly Rilinger	1/4	1992-93
Holly Rilinger	1/17	1992-93
Holly Rilinger	2/1	1992-93
Holly Rilinger	2/15	1992-93
Sheron Murray	12/13	1993-94
MeChelle Murray	12/19	1994-95
Octavia Blue	1/23	1994-95
Amanda Papuga	11/22	1999-00
Alicia Hartlaub	1/17	1999-00
Chanivia Broussard	1/15	2000-01
Tamara James	11/25	2002-03
Tamara James	12/2	2002-03
Tamara James	12/23	2002-03
Tamara James	1/6	2002-03
Tamara James	1/13	2002-03
	-	
Tamara James	5x	
Holly Rilinger	4x	
Octavia Blue	1x	
Chanivia Broussard	1x	
Alicia Hartlaub	1x	
MeChelle Murray	1x	
Sheron Murray	1x	
Amanda Papuga	1x	

## UM SPORTS HOF, ACC LEGENDS & PRO CANES

## UNIVERSITY OF MIAMI SPORTS HALL OF FAMERS

#### PLAYERS

Name	Played	Inducted
Robin Harmony	1980-84	1997
Maria Rivera	1984-88	1998
Frances Savage	1988-92	2002
Jeannie Hebert	1988-92	2003
Vicki Plowden	1990-93	2007
Octavia Blue	1994-98	2008
Desma Thomas	1992-94; 1995-97	2012
Kym Hope	1995-99	2015
Tamara James	2002-06	2016
Chanivia Broussard	2000-04	2018

#### COACHES

Name	Coached	Inducted
Lin Dunn	1978-87	1995
Ferne Labati	1988-2005	2004
Katie Meier	2005-pres.	2017

### ACC WOMEN'S BASKETBALL LEGENDS

#### **PLAYERS**

Name	Played	Honored
Frances Savage	1988-92	2005
Vicki Plowden	1990-93	2006
Jeannie Hebert	1988-92	2007
Octavia Blue	1994-98	2008
Kym Hope	1995-99	2009
Meghan Saake	1999-03	2010
Chanivia Broussard	2000-04	2011
Tamara James	2002-06	2012
Robin Harmony	1980-84	2013
Sylvia Wilson	1979-82	2016

#### COACHES

Name	Coached	Honored
Lin Dunn	1978-87	2014
Ferne Labati	1988-2005	2015
Katie Meier^	2005-pres.	2006

^ - Honored by Duke as a former player

No ACC Legends were named in 2017 or 2018

### **PROFESSIONAL PLAYERS**

### KATIE MEIER ERA (25)

Name	Played
Diane Barnes	2007-10
Maria Brown	2010-14
Charmaine Clark	2006-10
Laura Cornelius	2015-19
LaToya Drake	2007-09
Serena-Lynn Geldof	2016-18

Keyona Hayes Emese Hof Tamara James Shenise Johnson Suriya McGuire Beatrice Mompremier Adrienne Motley Laura Quevedo Maurita Reid Hannah Shaw Necole Sterling Morgan Stroman Renee Taylor Jessica Thomas Carla Williams Jassany Williams Shawnice Wilson	2012-14; 2015-17 2015-19 2002-06 2008-12 2011-15 2016-20 2013-17 2014-15 2006-08 2009-10 2013-15 2009-13 2005-07 2013-17 2006-08 2013-15 2008-12 2008-12 2011-13
Shawnice Wilson Stefanie Yderstrom	2011-13 2009-13

### PRE-MEIER ERA (13)

Name	Played
Octavia Blue	1994-98
Martha Bodley	1998-02
Wendy Foote*	1974-78
Robin Harmony	1980-84
Kym Hope	1995-99
Galia Maik	1991-94
MeChelle Murray	1994-98
Vicki Plowden*	1990-93
Dottie Richardson	1976-77; 1978-81
Maria Rivera	1984-88
Frances Savage	1988-92
Desma Thomas	1992-94; 1995-97
Shaquana Wilkins	2000-04

\* - Played in the United States prior to the WNBA era

### **WNBA HISTORY**

#### **DRAFTED (5)**

Name	Rd.	Pick	Team	Active
Octavia Blue	2	15	Sparks	1998; 2003-04
Tamara James	1	8	Mystics	2006-07
Shenise Johnson	1	5	Silver Stars	2012-pres.
Beatrice Mompremier	2	20	Sparks	??
Adrienne Motley	3	32	Fever	_
Riquna Williams	2	17	Shock	2012-15; 2017-pres.

### UNDRAFTED (6)

Name	Team	Active
Martha Bodley	Sol	_
Keyona Hayes	Lynx	_
Kym Hope	Starzz	2000
Desma Thomas	Mercury	_
Jessica Thomas	Stars	_
Shawnice Wilson	Lynx	_

### **Barry Schimer**

### 1972-75

Barry Schimer served as the first head coach of the Miami women's basketball team, starting in 1972. Schimer coached the Hurricanes for three seasons (1972-1975), posting a 16-15 record, with back-to-back winning seasons his last two years.

In his final season, Schimer led the Canes to a second-place finish in the FAIAW with a record of 8-6. Miami was a perfect 3-0 at home that season.

### **Shula Feuer** 1975-77

Shula Feuer took over the head coaching job at Miami prior to the 1975-76 season. In two years with the Canes, Feuer posted a 16-24 mark with a third-place finish in the FAIAW in 1976-77.

In 2018, Feuer was honored with the Women's Basketball Hall of Fame Trailblazer Award for her commitment to women's basketball. Feuer was recognized as one of the founding members of the Women's Basketball League, the predecessor to the current WNBA.

### Isabella Hutchinson 1977-78

Isabella Hutchison could easily be called the founder of the University of Miami women's athletics program. She came to the University of Miami in 1965 with the mandate of beginning a women's intramural sports program. From that beginning, Hutchison went on to coach numerous sports, including the Miami women's basketball team in 1977-78.

Outside of Miami, Hutchison is well known in the cause of furthering women's athletics. She was not only President of the Florida Association of Women's Intercollegiate Athletics from 1977-79, but also Chairperson of many AIAW and NCAA committees such as awards and officiating.

Following her time at Miami, Hutchison went on to serve as Associate Athletic Director for Women's Sports at Indiana University until her retirement from collegiate athletics in 2000.

## Lin Dunn 1978-87

Lin Dunn served as head coach of the Women's Basketball program from 1978-87, accumulating a 149-119 record with the Hurricanes.

During her nine seasons in Coral Gables, Dunn guided the Hurricanes to their first-ever ranking in the Associated Press Top 20 in 1985 and to their first Florida State Championship in 1981. She was the 1981 Florida Coach of the Year and served with the 1986 United States Women's Basketball Team in 1986.

Her first year saw UM finish 10-13 and place fifth in the state. The team rebounded largely in her second season, posting an 18-16 record. Dunn's impact became apparent in her third season with Miami (1980-81), as the Hurricanes

forged a 24-15 record.

From there, the record-setting team made its first postseason appearance in the AIAW Region III Championship. Her 1981-82 squad followed up on its previous seasons' success with a 19-10 record, and another berth into the AIAW postseason tournament. Dunn's seventh season resulted in her top win percentage (.750) 21-7.

Dunn served as President of the Women's Basketball Coaches Association in 1984-85. She was inducted into the Women's Basketball Hall of Fame in 2014.

### Ken Patrick 1987-88

Ken Patrick was named the interim head coach for the 1987-88 season. Patrick served as an assistant coach during the prior year under Lin Dunn.

Under Patrick's direction, the Canes went 14-13.

## Ferne Labati 1988-05

Ferne Labati became the head coach of Woman's basketball at the University of Miami in 1988. She has the most wins of any UM women's basketball coach and took her 2003-2004 team to the NCAA Tournament.

Highlighting her 15 seasons are nine berths in postseason play, six in the NCAA tournament and three in the WNIT. The Canes won back-to-back BIG EAST regular season and Tournament titles in 1992 and 1993, while finishing as high as No. 6 nationally. Her 1996 squad earned a share of the BIG EAST 7 division title. Labati herself was named WBCA/ Converse Coach of the Year in 1992.

Labati's record at Miami stands at 290-179 (.618) while her overall record in 26 seasons as a head coach is 426-301 (.586). Though her success on the court is impressive, what she has accomplished off the court might serve as her legacy at the University of Miami: In her 16 seasons, 40 of the 41 student-athletes that completed their eligibility at Miami have graduated.

#### COACHING AWARDS

Lin Dunn	1980-81	NSWAC Coach of the Year
Ferne Labati	1991-92	BIG EAST Coach of the Year
Ferne Labati	1991-92	Kodak/WBCA National Coach of the Year
Katie Meier	2010-11	ACC Coach of the Year
Katie Meier	2010-11	Russell Athletic/WBCA Region 2 Coach of the Year
Katie Meier	2010-11	Associated Press National Coach of the Year
Katie Meier	2013	USA Basketball National Coach of the Year

#### ALL-TIME COACHING RECORDS (by wins)

Name	Year(s)	Season(s)	Record	Pct.
Ferne Labati	1988-05	17	303-195	.608
Katie Meier	2005-pres.	15	292-187	.610
Lin Dunn	1978-87	9	149-119	.556
Barry Schimer	1972-75	3	16-15	.516
Shula Feuer	1975-77	2	16-24	.400
Ken Patrick	1987-88	1	14-13	.519
Isabella Hutchinson	1977-78	1	8-8	.500

## **HURRICANE LETTER WINNERS**

	-A-
Anderson, Sandra	-A- 1978-79
Archer, Selina	2010-11
Armour, Merren	1988-92
Audibert, Amy	2003-07
Arsova, Vera	2001-03
Athanas, Marecion	1972-73
Deiley, Changese	-B-
Bailey, Shaneese Baker, Debbie	2016-18 1976-77
Banks, Endia	2017-pres.
Barnes, Diane	2007-10
Barnhart, Beth	1995-99
Barnhart, Kathy	1974-75
Bell, Marci	1975-77
Bentoski, Pat	1979-80
Bjork, Sharon	1975-76
Blair, Briyana	2007-09
Blount, Gailyn	1972-75
Blue, Octavia	1994-98
Bodley, Martha	1998-02
Bolton, Wendy	1972-73
Bowers, Vicki	1988-92
Bowie, Pat	1978-79
Bowles, Joani	1983-85
Brant, Regina	1985-87
Broussard, Chanivia	2000-04
Brown, Maria	2010-14
Bullock, Chountelle	1986-89
Bullock, Sylvia	2008-12
Butler, Hope	1984-88
Butler, Hope	1984-88 - <b>C</b> -
	-C-
Butler, Hope Caffey, Chandra Capers, Jessica	
Caffey, Chandra	- <b>C</b> - 1976-78
Caffey, Chandra Capers, Jessica	- <b>C-</b> 1976-78 2011-13
Caffey, Chandra Capers, Jessica Castaneda, Jessie	-C- 1976-78 2011-13 1993-94
Caffey, Chandra Capers, Jessica Castaneda, Jessie Castineira, Barbara	-C- 1976-78 2011-13 1993-94 1976-80
Caffey, Chandra Capers, Jessica Castaneda, Jessie Castineira, Barbara <b>Chang, Yasmeen</b> Chiarelli, Ann Clark, Charmaine	-C- 1976-78 2011-13 1993-94 1976-80 <b>2019-pres.</b> 1972-73 2006-10
Caffey, Chandra Capers, Jessica Castaneda, Jessie Castineira, Barbara <b>Chang, Yasmeen</b> Chiarelli, Ann Clark, Charmaine Clark, Dalia	-C- 1976-78 2011-13 1993-94 1976-80 <b>2019-pres.</b> 1972-73 2006-10 1999-01
Caffey, Chandra Capers, Jessica Castaneda, Jessie Castineira, Barbara <b>Chang, Yasmeen</b> Chiarelli, Ann Clark, Charmaine Clark, Dalia Clayton, Nanci	-C- 1976-78 2011-13 1993-94 1976-80 2019-pres. 1972-73 2006-10 1999-01 1985-90
Caffey, Chandra Capers, Jessica Castaneda, Jessie Castineira, Barbara <b>Chang, Yasmeen</b> Chiarelli, Ann Clark, Charmaine Clark, Dalia Clayton, Nanci Clement, Jeannine	-C- 1976-78 2011-13 1993-94 1976-80 <b>2019-pres.</b> 1972-73 2006-10 1999-01 1985-90 1973-74
Caffey, Chandra Capers, Jessica Castaneda, Jessie Castineira, Barbara <b>Chang, Yasmeen</b> Chiarelli, Ann Clark, Charmaine Clark, Dalia Clayton, Nanci Clement, Jeannine Collinson, Carly	-C- 1976-78 2011-13 1993-94 1976-80 <b>2019-pres.</b> 1972-73 2006-10 1999-01 1985-90 1973-74 1996-97
Caffey, Chandra Capers, Jessica Castaneda, Jessie Castineira, Barbara <b>Chang, Yasmeen</b> Chiarelli, Ann Clark, Charmaine Clark, Charmaine Clark, Dalia Clayton, Nanci Clement, Jeannine Collinson, Carly Colville, Julie	-C- 1976-78 2011-13 1993-94 1976-80 2019-pres. 1972-73 2006-10 1999-01 1985-90 1973-74 1996-97 1985-86
Caffey, Chandra Capers, Jessica Castaneda, Jessie Castineira, Barbara <b>Chang, Yasmeen</b> Chiarelli, Ann Clark, Charmaine Clark, Charmaine Clark, Dalia Clayton, Nanci Clement, Jeannine Collinson, Carly Colville, Julie Cornelius, Laura	-C- 1976-78 2011-13 1993-94 1976-80 <b>2019-pres.</b> 1972-73 2006-10 1999-01 1985-90 1973-74 1996-97 1985-86 2015-17; 2018-19
Caffey, Chandra Capers, Jessica Castaneda, Jessie Castineira, Barbara <b>Chang, Yasmeen</b> Chiarelli, Ann Clark, Charmaine Clark, Dalia Clayton, Nanci Clement, Jeannine Collinson, Carly Colville, Julie Comelius, Laura Cunningham, LaToya	-C- 1976-78 2011-13 1993-94 1976-80 2019-pres. 1972-73 2006-10 1999-01 1985-90 1973-74 1996-97 1985-86 2015-17; 2018-19 2005-09
Caffey, Chandra Capers, Jessica Castaneda, Jessie Castineira, Barbara <b>Chang, Yasmeen</b> Chiarelli, Ann Clark, Charmaine Clark, Charmaine Clark, Dalia Clayton, Nanci Clement, Jeannine Collinson, Carly Colville, Julie Cornelius, Laura	-C- 1976-78 2011-13 1993-94 1976-80 <b>2019-pres.</b> 1972-73 2006-10 1999-01 1985-90 1973-74 1996-97 1985-86 2015-17; 2018-19
Caffey, Chandra Capers, Jessica Castaneda, Jessie Castineira, Barbara <b>Chang, Yasmeen</b> Chiarelli, Ann Clark, Charmaine Clark, Dalia Clayton, Nanci Clement, Jeannine Collinson, Carly Colville, Julie Comelius, Laura Cunningham, LaToya	-C- 1976-78 2011-13 1993-94 1976-80 2019-pres. 1972-73 2006-10 1999-01 1985-90 1973-74 1996-97 1985-86 2015-17; 2018-19 2005-09
Caffey, Chandra Capers, Jessica Castaneda, Jessie Castineira, Barbara <b>Chang, Yasmeen</b> Chiarelli, Ann Clark, Charmaine Clark, Charmaine Clark, Dalia Clayton, Nanci Clement, Jeannine Collinson, Carly Colville, Julie Cornelius, Laura Cunningham, LaToya Curtis, Marianne	-C- 1976-78 2011-13 1993-94 1976-80 2019-pres. 1972-73 2006-10 1999-01 1985-90 1973-74 1996-97 1985-86 2015-17; 2018-19 2005-09 2004-06 -D- 2014-18
Caffey, Chandra Capers, Jessica Castaneda, Jessie Castineira, Barbara <b>Chang, Yasmeen</b> Chiarelli, Ann Clark, Charmaine Clark, Charmaine Clark, Charmaine Clark, Charmaine Clark, Dalia Clayton, Nanci Clement, Jeannine Collinson, Carly Colville, Julie Cornelius, Laura Cunningham, LaToya Curtis, Marianne	-C- 1976-78 2011-13 1993-94 1976-80 2019-pres. 1972-73 2006-10 1999-01 1985-90 1973-74 1996-97 1985-86 2015-17; 2018-19 2005-09 2004-06 -D- 2014-18 1983-84
Caffey, Chandra Capers, Jessica Castaneda, Jessie Castineira, Barbara <b>Chang, Yasmeen</b> Chiarelli, Ann Clark, Charmaine Clark, Charmaine Clark, Dalia Clayton, Nanci Clement, Jeannine Collinson, Carly Colville, Julie Cornelius, Laura Cunningham, LaToya Curtis, Marianne	-C- 1976-78 2011-13 1993-94 1976-80 <b>2019-pres.</b> 1972-73 2006-10 1999-01 1985-90 1973-74 1985-86 2015-17; 2018-19 2005-09 2004-06 -D- 2014-18 1983-84 2012-14
Caffey, Chandra Capers, Jessica Castaneda, Jessie Castineira, Barbara <b>Chang, Yasmeen</b> Chiarelli, Ann Clark, Charmaine Clark, Dalia Clayton, Nanci Clement, Jeannine Collinson, Carly Colville, Julie Cornelius, Laura Cunningham, LaToya Curtis, Marianne	-C- 1976-78 2011-13 1993-94 1976-80 2019-pres. 1972-73 2006-10 1999-01 1985-90 1973-74 1986-97 1985-86 2015-17; 2018-19 2005-09 2004-06 -D- 2014-18 1983-84 2012-14 2005-07
Caffey, Chandra Capers, Jessica Castaneda, Jessie Castineira, Barbara Chang, Yasmeen Chiarelli, Ann Clark, Charmaine Clark, Dalia Clayton, Nanci Clement, Jeannine Collinson, Carly Colville, Julie Cornelius, Laura Cunningham, LaToya Curtis, Marianne Davenport, Erykah DelPrincipe, Laura Dennis, Caprice Denson, Brittany Dhahabu, Imani	-C- 1976-78 2011-13 1993-94 1976-80 2019-pres. 1972-73 2006-10 1999-01 1985-90 1973-74 1996-97 1985-86 2015-17; 2018-19 2005-09 2004-06 -D- 2014-18 1988-84 2012-14 2005-07 2003-05
Caffey, Chandra Capers, Jessica Castaneda, Jessie Castineira, Barbara <b>Chang, Yasmeen</b> Chiarelli, Ann Clark, Charmaine Clark, Dalia Clayton, Nanci Clement, Jeannine Collinson, Carly Colville, Julie Cornellus, Laura Cunningham, LaToya Curtis, Marianne Davenport, Erykah DelPrincipe, Laura Dennis, Caprice Denson, Brittany Dhahabu, Imani Dourney, Sue	-C- 1976-78 2011-13 1993-94 1976-80 2019-pres. 1972-73 2006-10 1999-01 1985-90 1973-74 1996-97 1985-86 2015-17; 2018-19 2005-09 2004-06 -D- 2014-18 1983-84 2012-14 2005-07 2003-05 1972-73
Caffey, Chandra Capers, Jessica Castaneda, Jessie Castineira, Barbara <b>Chang, Yasmeen</b> Chiarelli, Ann Clark, Charmaine Clark, Charmaine Clark, Dalia Clayton, Nanci Clement, Jeannine Collinson, Carly Collinson, Carly Collinson, Carly Collinson, Carly Collinson, Carly Collinson, Carly Collinson, Carly Cornelius, Laura Cunningham, LaToya Curtis, Marianne Davenport, Erykah DelPrincipe, Laura Dennis, Caprice Denson, Brittany Dhahabu, Imani Dourney, Sue Drake, LaToya	-C- 1976-78 2011-13 1993-94 1976-80 2019-pres. 1972-73 2006-10 1999-01 1985-90 1973-74 1996-97 1985-86 2015-17; 2018-19 2005-09 2004-06 -D- 2014-18 1983-84 2012-14 2005-07 2003-05 1972-73 2007-09
Caffey, Chandra Capers, Jessica Castaneda, Jessie Castineira, Barbara <b>Chang, Yasmeen</b> Chiarelli, Ann Clark, Charmaine Clark, Dalia Clayton, Nanci Clement, Jeannine Collinson, Carly Colville, Julie Cornellus, Laura Cunningham, LaToya Curtis, Marianne Davenport, Erykah DelPrincipe, Laura Dennis, Caprice Denson, Brittany Dhahabu, Imani Dourney, Sue	-C- 1976-78 2011-13 1993-94 1976-80 2019-pres. 1972-73 2006-10 1999-01 1985-90 1973-74 1996-97 1985-86 2015-17; 2018-19 2005-09 2004-06 -D- 2014-18 1983-84 2012-14 2005-07 2003-05 1972-73
Caffey, Chandra Capers, Jessica Castaneda, Jessie Castineira, Barbara <b>Chang, Yasmeen</b> Chiarelli, Ann Clark, Charmaine Clark, Charmaine Clark, Dalia Clayton, Nanci Clement, Jeannine Collinson, Carly Collinson, Carly Collinson, Carly Collinson, Carly Collinson, Carly Collinson, Carly Collinson, Carly Cornelius, Laura Cunningham, LaToya Curtis, Marianne Davenport, Erykah DelPrincipe, Laura Dennis, Caprice Denson, Brittany Dhahabu, Imani Dourney, Sue Drake, LaToya	-C- 1976-78 2011-13 1993-94 1976-80 2019-pres. 1972-73 2006-10 1999-01 1985-90 1973-74 1996-97 1985-86 2015-17; 2018-19 2005-09 2004-06 -D- 2014-18 1983-84 2012-14 2005-07 2003-05 1972-73 2007-09
Caffey, Chandra Capers, Jessica Castaneda, Jessie Castineira, Barbara <b>Chang, Yasmeen</b> Chiarelli, Ann Clark, Charmaine Clark, Charmaine Clark, Dalia Clayton, Nanci Clement, Jeannine Collinson, Carly Collinson, Carly Collinson, Carly Collinson, Carly Collinson, Carly Collinson, Carly Collinson, Carly Cornelius, Laura Cunningham, LaToya Curtis, Marianne Davenport, Erykah DelPrincipe, Laura Dennis, Caprice Denson, Brittany Dhahabu, Imani Dourney, Sue Drake, LaToya	-C- 1976-78 2011-13 1993-94 1976-80 <b>2019-pres.</b> 1972-73 2006-10 1999-01 1985-90 1973-74 1985-86 2015-17; 2018-19 2005-09 2004-06 -D- 2014-18 1983-84 2012-14 2005-07 2003-05 1972-73 2007-09 1996-99
Caffey, Chandra Capers, Jessica Castaneda, Jessie Castineira, Barbara <b>Chang, Yasmeen</b> Chiarelli, Ann Clark, Charmaine Clark, Dalia Clayton, Nanci Clement, Jeannine Collinson, Carly Colville, Julie Cornelius, Laura Cunningham, LaToya Curtis, Marianne Davenport, Erykah DelPrincipe, Laura Dennis, Caprice Denson, Brittany Dhahabu, Imani Dourney, Sue Drake, LaToya Drury, Shannon	-C- 1976-78 2011-13 1993-94 1976-80 2019-pres. 1972-73 2006-10 1999-01 1985-90 1973-74 1996-97 1985-86 2015-17; 2018-19 2004-06 -D- 2014-18 1983-84 2012-14 2005-07 2003-05 1972-73 2007-09 1996-99 -E-

Erman, Lisa	1981-83
Eskinazi-Budge, Selena	2004-06
Ever, Sherri	1988-92
Eyel, olient	1300 32
	-F-
Farber, Sue	1975-76
· ·	1989-90
Farley, Margaret	
Faulkner, Maureen	1993-96
Feicht, Julie	1988-89
Fistel, Naomi	1973-74
Foote, Wendy	1974-78
Fowler, Kathryn	1998-02
Fuentes, Ana	1978-79
Fulmore, Cordelia	1983-85
	-G-
Gardner, Stephanie	2010-11
Gatlin, Rikiah	2008-09
Geldof, Serena-Lynn	2016-18
Gering, Marjorie	1978-79
Grafentin, Debbie	1977-79
Gray, Mykea	2017-pres.
Graziani, Gina	1996-00
Greene, Nigia	2014-17
Grimsley, Albrey	2014-17
Gillisley, Abrey	2004-00
	-H-
Haight, Sue	1973-75
Hamilton, Sandra	1985-86
Harden, Destiny	2018-pres.
Harlow, Elaine	1986-90
	1300-30
	1000 01
Harmony, Robin	1980-84
Hartlaub, Alicia	1999-03
Hartlaub, Alicia Harris, Carla	1999-03 1990-93
Hartlaub, Alicia Harris, Carla Harris, Gwen	1999-03 1990-93 1980-84
Hartlaub, Alicia Harris, Carla Harris, Gwen Harris, Keyanna	1999-03 1990-93 1980-84 2014-18
Hartlaub, Alicia Harris, Carla Harris, Gwen Harris, Keyanna Hartman, Sue	1999-03 1990-93 1980-84 2014-18 1976-80
Hartlaub, Alicia Harris, Carla Harris, Gwen Harris, Keyanna	1999-03 1990-93 1980-84 2014-18
Hartlaub, Alicia Harris, Carla Harris, Gwen Harris, Keyanna Hartman, Sue	1999-03 1990-93 1980-84 2014-18 1976-80
Hartlaub, Alicia Harris, Carla Harris, Gwen Harris, Keyanna Hartman, Sue Hartman, Sue	1999-03 1990-93 1980-84 2014-18 1976-80 1980-84
Hartlaub, Alicia Harris, Carla Harris, Gwen Harris, Keyanna Hartman, Sue Harvey, Loretta Hayek, Katie	1999-03 1990-93 1980-84 2014-18 1976-80 1980-84 2002-06
Hartlaub, Alicia Harris, Carla Harris, Gwen Harris, Keyanna Hartman, Sue Harvey, Loretta Hayek, Katie Hayes, Keyona	1999-03 1990-93 1980-84 2014-18 1976-80 1980-84 2002-06 2012-14; 2015-17
Hartlaub, Alicia Harris, Carla Harris, Gwen Harris, Keyanna Hartman, Sue Harvey, Loretta Hayek, Katie Hayes, Keyona Hebert, Jeannie Henne, Jill	1999-03 1990-93 1980-84 2014-18 1976-80 1980-84 2002-06 2012-14; 2015-17 1988-92
Hartlaub, Alicia Harris, Carla Harris, Gwen Harris, Keyanna Hartman, Sue Harvey, Loretta Hayek, Katie Hayes, Keyona Hebert, Jeannie Henne, Jill Hester, Kathryn	1999-03 1990-93 1980-84 2014-18 1976-80 1980-84 2002-06 2012-14; 2015-17 1988-92 1993-97 2006-08
Hartlaub, Alicia Harris, Carla Harris, Gwen Harris, Keyanna Hartman, Sue Harvey, Loretta Hayek, Katie Hayes, Keyona Hebert, Jeannie Henne, Jill Hester, Kathryn Hines, Saritta	1999-03 1990-93 1980-84 2014-18 1976-80 1980-84 2002-06 2012-14; 2015-17 1988-92 1993-97 2006-08 1997-98
Hartlaub, Alicia Harris, Carla Harris, Gwen Harris, Keyanna Hartman, Sue Harvey, Loretta Hayek, Katie Hayes, Keyona Hebert, Jeannie Henne, Jill Hester, Kathryn Hines, Saritta Hobgood, Tyler	1999-03 1990-93 1980-84 2014-18 1976-80 1980-84 2002-06 2012-14; 2015-17 1988-92 1993-97 2006-08 1997-98 2011-13
Hartlaub, Alicia Harris, Carla Harris, Gwen Harris, Keyanna Hartman, Sue Harvey, Loretta Hayek, Katie Hayes, Keyona Hebert, Jeannie Henne, Jill Hester, Kathryn Hines, Saritta Hobgood, Tyler Hof, Emese	1999-03 1990-93 1980-84 2014-18 1976-80 1980-84 2002-06 2012-14; 2015-17 1988-92 1993-97 2006-08 1997-98 2011-13 2015-19
Hartlaub, Alicia Harris, Carla Harris, Gwen Harris, Keyanna Hartman, Sue Harvey, Loretta Hayek, Katie Hayes, Keyona Hebert, Jeannie Henne, Jill Hester, Kathryn Hines, Saritta Hobgood, Tyler Hof, Emese Holland, Allison	1999-03 1990-93 1980-84 2014-18 1976-80 2002-06 2012-14; 2015-17 1988-92 1993-97 2006-08 1997-98 2011-13 2015-19 1977-79
Hartlaub, Alicia Harris, Carla Harris, Gwen Harris, Keyanna Hartman, Sue Harvey, Loretta Hayek, Katie Hayes, Keyona Hebert, Jeannie Henne, Jill Hester, Kathryn Hines, Saritta Hobgood, Tyler Hofr, Emese Holland, Allison Holmes, Jacquelyn	1999-03 1990-93 1980-84 2014-18 1976-80 1980-84 2002-06 2012-14; 2015-17 1988-92 1993-97 2006-08 1997-98 2011-13 2015-19 1977-79 1972-74
Hartlaub, Alicia Harris, Carla Harris, Gwen Harris, Keyanna Hartman, Sue Harvey, Loretta Hayek, Katie Hayes, Keyona Hebert, Jeannie Henne, Jill Hester, Kathryn Hines, Saritta Hobgood, Tyler Hof, Emese Holland, Allison Holmes, Jacquelyn Hope, Kym	1999-03 1990-93 1980-84 2014-18 1976-80 1980-84 2002-06 2012-14; 2015-17 1988-92 1993-97 2006-08 1997-98 2011-13 2015-19 1977-79 1977-79 1977-74 1995-99
Hartlaub, Alicia Harris, Carla Harris, Gwen Harris, Keyanna Hartman, Sue Harvey, Loretta Hayes, Keyona Hebert, Jeannie Henne, Jill Hester, Kathryn Hines, Saritta Hobgood, Tyler Hof, Emese Holland, Allison Holmes, Jacquelyn Hope, Kym Hotchkiss, Mandy	1999-03 1990-93 1980-84 2014-18 1976-80 2002-06 2012-14; 2015-17 1988-92 1993-97 2006-08 1997-98 2011-13 2015-19 1977-79 1972-74 1995-99 1976-77
Hartlaub, Alicia Harris, Carla Harris, Gwen Harris, Keyanna Hartman, Sue Harvey, Loretta Hayek, Katie Hayes, Keyona Hebert, Jeannie Henne, Jill Hester, Kathryn Hines, Saritta Hobgood, Tyler Hof, Emese Holland, Allison Holmes, Jacquelyn Hote, Kym Hotchkiss, Mandy Hunter, Dana	1999-03 1990-93 1980-84 2014-18 1976-80 1980-84 2002-06 2012-14; 2015-17 1988-92 1993-97 2006-08 1997-98 2011-13 2015-19 1977-79 1972-74 1995-99 1976-77 1979-83
Hartlaub, Alicia Harris, Carla Harris, Gwen Harris, Keyanna Hartman, Sue Harvey, Loretta Hayes, Keyona Hebert, Jeannie Henne, Jill Hester, Kathryn Hines, Saritta Hobgood, Tyler Hof, Emese Holland, Allison Holmes, Jacquelyn Hope, Kym Hotchkiss, Mandy	1999-03 1990-93 1980-84 2014-18 1976-80 2002-06 2012-14; 2015-17 1988-92 1993-97 2006-08 1997-98 2011-13 2015-19 1977-79 1972-74 1995-99 1976-77
Hartlaub, Alicia Harris, Carla Harris, Gwen Harris, Keyanna Hartman, Sue Harvey, Loretta Hayek, Katie Hayes, Keyona Hebert, Jeannie Henne, Jill Hester, Kathryn Hines, Saritta Hobgood, Tyler Hof, Emese Holland, Allison Holmes, Jacquelyn Hote, Kym Hotchkiss, Mandy Hunter, Dana	1999-03 1990-93 1980-84 2014-18 1976-80 1980-84 2002-06 2012-14; 2015-17 1988-92 1993-97 2006-08 1997-98 2011-13 2015-19 1977-79 1972-74 1995-99 1976-77 1979-83 <b>2018-pres.</b>
Hartlaub, Alicia Harris, Carla Harris, Gwen Harris, Keyanna Hartman, Sue Harvey, Loretta Hayek, Katie Hayes, Keyona Hebert, Jeannie Henne, Jill Hester, Kathryn Hines, Saritta Hobgood, Tyler Hof, Emese Holland, Allison Holmes, Jacquelyn Hope, Kym Hotchkiss, Mandy Hunter, Dana <b>Huston, Jamir</b>	1999-03 1990-93 1980-84 2014-18 1976-80 1980-84 2002-06 2012-14; 2015-17 1988-92 1993-97 2006-08 1997-98 2011-13 2015-19 1977-79 1977-74 1995-99 1976-77 1979-83 <b>2018-pres.</b>
Hartlaub, Alicia Harris, Carla Harris, Gwen Harris, Keyanna Hartman, Sue Harvey, Loretta Hayek, Katie Hayes, Keyona Hebert, Jeannie Henne, Jill Hester, Kathryn Hines, Saritta Hobgood, Tyler Hof, Emese Holland, Allison Holmes, Jacquelyn Hote, Kym Hotchkiss, Mandy Hunter, Dana	1999-03 1990-93 1980-84 2014-18 1976-80 1980-84 2002-06 2012-14; 2015-17 1988-92 1993-97 2006-08 1997-98 2011-13 2015-19 1977-79 1972-74 1995-99 1976-77 1979-83 <b>2018-pres.</b>
Hartlaub, Alicia Harris, Carla Harris, Gwen Harris, Keyanna Hartman, Sue Harvey, Loretta Hayek, Katie Hayes, Keyona Hebert, Jeannie Henne, Jill Hester, Kathryn Hines, Saritta Hobgood, Tyler Hof, Emese Holland, Allison Holmes, Jacquelyn Hope, Kym Hotchkiss, Mandy Hunter, Dana <b>Huston, Jamir</b>	1999-03 1990-93 1980-84 2014-18 1976-80 1980-84 2002-06 2012-14; 2015-17 1988-92 1993-97 2006-08 1997-98 2011-13 2015-19 1977-79 1977-74 1995-99 1976-77 1979-83 <b>2018-pres.</b>
Hartlaub, Alicia Harris, Carla Harris, Gwen Harris, Keyanna Hartman, Sue Harvey, Loretta Hayek, Katie Hayes, Keyona Hebert, Jeannie Henne, Jill Hester, Kathryn Hines, Saritta Hobgood, Tyler Hof, Emese Holland, Allison Holmes, Jacquelyn Hope, Kym Hotchkiss, Mandy Hunter, Dana <b>Huston, Jamir</b>	1999-03 1990-93 1980-84 2014-18 1976-80 1980-84 2002-06 2012-14; 2015-17 1988-92 1993-97 2006-08 1997-98 2011-13 2015-19 1977-79 1972-74 1995-99 1976-77 1979-83 <b>2018-pres.</b>
Hartlaub, Alicia Harris, Carla Harris, Gwen Harris, Keyanna Hartman, Sue Harvey, Loretta Hayek, Katie Hayes, Keyona Hebert, Jeannie Henne, Jill Hester, Kathryn Hines, Saritta Hobgood, Tyler Hof, Emese Holland, Allison Holmes, Jacquelyn Hotchkiss, Mandy Hunter, Dana <b>Huston, Jamir</b>	1999-03 1990-93 1980-84 2014-18 1976-80 1980-84 2002-06 2012-14; 2015-17 1988-92 1993-97 2006-08 1997-98 2011-13 2015-19 1977-79 1972-74 1995-98 <b>2018-pres.</b> <b>-J</b>
Hartlaub, Alicia Harris, Carla Harris, Carla Harris, Keyanna Hartman, Sue Harvey, Loretta Hayek, Katie Hayes, Keyona Hebert, Jeannie Henne, Jill Hester, Kathryn Hines, Saritta Hobgood, Tyler Hof, Emese Holland, Allison Holmes, Jacquelyn Hope, Kym Hotchkiss, Mandy Hunter, Dana <b>Huston, Jamir</b>	1999-03 1990-93 1980-84 2014-18 1976-80 1980-84 2002-06 2012-14; 2015-17 1988-92 1993-97 2006-08 1997-98 2011-13 2015-19 1977-79 1972-74 1995-98 2018-pres. 1979-80
Hartlaub, Alicia Harris, Carla Harris, Carla Harris, Keyanna Hartman, Sue Harvey, Loretta Hayek, Katie Hayes, Keyona Hebert, Jeannie Henne, Jill Hester, Kathryn Hines, Saritta Hobgood, Tyler Hof, Emese Holland, Allison Holmes, Jacquelyn Hotchkiss, Mandy Hunter, Dana Huston, Jamir	1999-03 1990-93 1980-84 2014-18 1976-80 1980-84 2002-06 2012-14; 2015-17 1988-92 1993-97 2006-08 1997-98 2011-13 2015-19 1977-79 1977-79 1977-79 1977-74 1995-99 1976-77 1979-83 <b>2018-pres.</b> 1979-80 2004-06; 2007-09
Hartlaub, Alicia Harris, Carla Harris, Carla Harris, Keyanna Hartman, Sue Harvey, Loretta Hayek, Katie Hayes, Keyona Hebert, Jeannie Henne, Jill Hester, Kathryn Hines, Saritta Hobgood, Tyler Hof, Emese Holland, Allison Holmes, Jacquelyn Hotchkiss, Mandy Hunter, Dana Huston, Jamir Jackson, Brianna Jackson, Deborah James, Lamese James, Sheila	1999-03 1990-93 1980-84 2014-18 1976-80 1980-84 2002-06 2012-14; 2015-17 1988-92 1993-97 2006-08 1997-98 2011-13 2015-19 1977-79 1977-79 1972-74 1995-98 <b>2018-pres.</b> 1979-80 2004-06; 2007-09 1998-02
Hartlaub, Alicia Harris, Carla Harris, Carla Harris, Keyanna Hartman, Sue Harvey, Loretta Hayek, Katie Hayes, Keyona Hebert, Jeannie Henne, Jill Hester, Kathryn Hines, Saritta Hobgood, Tyler Hof, Emese Holland, Allison Holmes, Jacquelyn Hotchkiss, Mandy Hunter, Dana Huston, Jamir	1999-03 1990-93 1980-84 2014-18 1976-80 1980-84 2002-06 2012-14; 2015-17 1988-92 1993-97 2006-08 1997-98 2011-13 2015-19 1977-79 1977-79 1977-79 1977-74 1995-99 1976-77 1979-83 <b>2018-pres.</b> 1979-80 2004-06; 2007-09

## **HURRICANE LETTER WINNERS**

	1972-74 2004-05 1988-90 1992-93; 1994-96 1994-96; 1997-99 K-
Knight, Melissa Kunczt, Belinda	2001-06 1989-91
Lavrinovich, Ann Lewman, Lori Lichtenwalner, Kristin Lusinski, Kim	L- 1980-81 1983-85 1981-85 1975-77
-	M-
Maggs, Marguerite Maik, Galia Mapp, Donna Marincic, Tatjana Marshall, Debbie Marshall, Kelsey Martin, Tania Mason, Taylor McCarthy, Carolyn McCarthy, Carolyn McCardhy, Carolyn McCardhy, Valonda McCray, Johonna McCray, Johonna McCray, Johonna McCray, Johonna McCray, Johonna McGarry, Ronnie McGarry, Ronnie McGaraw, Toni McGaire, Suriya Melendez, Lisa Mendoza, Yasmin Metealfe, Lauve Miller, Lynn Mitchell, Kathy Mitchell, Nickki Mompremier, Beatrice Moore, Damisha Mortensen, Sarah Moss, Rochelle Mounts, Lorrraine Mulkewicz, Nancy Mullin, Annette Murray, MeChelle Murray, Sheron	1978-79 1991-94 1981-83 2002-06 1980-85 <b>2017-pres.</b> 1985-87 <b>2017-pres.</b> 1981-83 2001-05 1980-81; 1982-83 1976-79 1990-94 1987-88 2011-15 1991-92 1992-94 1972-73 1972-73 1972-73 1972-73 1972-73 1972-73 1972-73 1972-73 1972-73 1972-73 1972-73 1972-73 1973-75 2013-17 1973-75 2013-17 1973-74 1987-88 1994-98 1993-96
Nagel, Bobbi Nando, Dona Nelson, Lori	N- 1975-76 1997-01 1979-81 O-
Oates, Rachel Östh, Camilla Olson, Christine Osei, Lee Anna	1997-98 1997-01 1992-96 2009-10
- Papuga, Amanda	P- 1999-02

	:NJ
Petithomme, Neydja	2016-18
Phanord, Fallon	2001-05
Pier, Juli	1980-81; 1982-85
,	
Plowden, Vicki	1990-93
Poorman, Jill	1979-82
Poulin, Michelle	1974-75
Prather, Khaila	2014-17; 2018-19
Presswood, Shannon	2000-01
	-Q-
Quevedo, Laura	2014-15
	-R-
Rayam, Linda	1974-75
Reid, Maurita	2006-08
Richardson, Dottie	1976-77; 1978-81
Rilinger, Holly	1992-93
Rivera, Maria	1984-88
Robinson, Heather	1994-95
Roby, Sydnee	2019-pres.
Roos, Asa	1987-88
Roper, Nancy	1972-73
Rosales, Bianca	1997-98
Rubin, Barb	1974-77
Ruddell, Colleen	1984-88
	-S-
Saake, Meghan	1999-03
Sadler, Eboni	2006-07
Salgues, Kenza	
Sanderson, Anita	2019-pres.
	1973-74
Sands, Kim	1974-75
Sands, Kim Santiago, Lynda	1974-75 1974-76
Sands, Kim Santiago, Lynda Saunders, Krystal	1974-75 1974-76 2010-14
Sands, Kim Santiago, Lynda	1974-75 1974-76
Sands, Kim Santiago, Lynda Saunders, Krystal	1974-75 1974-76 2010-14
Sands, Kim Santiago, Lynda Saunders, Krystal Savage, Frances Schmid, Kate	1974-75 1974-76 2010-14 1988-92
Sands, Kim Santiago, Lynda Saunders, Krystal Savage, Frances Schmid, Kate Schwitter, Tara	1974-75 1974-76 2010-14 1988-92 1994-95 2013-14
Sands, Kim Santiago, Lynda Saunders, Krystal Savage, Frances Schmid, Kate Schwitter, Tara Segall, Nancy	1974-75 1974-76 2010-14 1988-92 1994-95 2013-14 1976-78
Sands, Kim Santiago, Lynda Saunders, Krystal Savage, Frances Schmid, Kate Schwitter, Tara Segall, Nancy Serra, Sue	1974-75 1974-76 2010-14 1988-92 1994-95 2013-14 1976-78 1975-76
Sands, Kim Santiago, Lynda Saunders, Krystal Savage, Frances Schmid, Kate Schwitter, Tara Segall, Nancy Serra, Sue Shaw, Hannah	1974-75 1974-76 2010-14 1988-92 1994-95 2013-14 1976-78 1975-76 2009-10
Sands, Kim Santiago, Lynda Saunders, Krystal Savage, Frances Schmid, Kate Schwitter, Tara Segall, Nancy Serra, Sue Shaw, Hannah Simcox, Tina	1974-75 1974-76 2010-14 1988-92 1994-95 2013-14 1976-78 1975-76 2009-10 1975-76
Sands, Kim Santiago, Lynda Saunders, Krystal Savage, Frances Schmid, Kate Schwitter, Tara Segall, Nancy Serra, Sue Shaw, Hannah Simcox, Tina Slover, Melinda	1974-75 1974-76 2010-14 1988-92 1994-95 2013-14 1976-78 1975-76 2009-10 1975-76 1973-74
Sands, Kim Santiago, Lynda Saunders, Krystal Savage, Frances Schmid, Kate Schwitter, Tara Segall, Nancy Serra, Sue Shaw, Hannah Simcox, Tina Slover, Melinda Smiley, Toni	1974-75 1974-76 2010-14 1988-92 1994-95 2013-14 1976-78 1975-76 2009-10 1975-76 1973-74 1984-88
Sands, Kim Santiago, Lynda Saunders, Krystal Savage, Frances Schmid, Kate Schwitter, Tara Segall, Nancy Serra, Sue Shaw, Hannah Simcox, Tina Slover, Melinda Smiley, Toni Smith, Iris	1974-75 1974-76 2010-14 1988-92 1994-95 2013-14 1976-78 1975-76 2009-10 1975-76 1973-74
Sands, Kim Santiago, Lynda Saunders, Krystal Savage, Frances Schmid, Kate Schwitter, Tara Segall, Nancy Serra, Sue Shaw, Hannah Simcox, Tina Slover, Melinda Smiley, Toni	1974-75 1974-76 2010-14 1988-92 1994-95 2013-14 1976-78 1975-76 2009-10 1975-76 1973-74 1984-88
Sands, Kim Santiago, Lynda Saunders, Krystal Savage, Frances Schmid, Kate Schwitter, Tara Segall, Nancy Serra, Sue Shaw, Hannah Simcox, Tina Slover, Melinda Smiley, Toni Smith, Iris	1974-75 1974-76 2010-14 1988-92 1994-95 2013-14 1976-78 1975-76 2009-10 1975-76 1973-74 1984-88 1984-86
Sands, Kim Santiago, Lynda Saunders, Krystal Savage, Frances Schmid, Kate Schwitter, Tara Segall, Nancy Serra, Sue Shaw, Hannah Simcox, Tina Slover, Melinda Smiley, Toni Smith, Iris Smith, Ruth	1974-75 1974-76 2010-14 1988-92 1994-95 2013-14 1976-78 1975-76 2009-10 1975-76 1973-74 1984-88 1984-86 1987-88
Sands, Kim Santiago, Lynda Saunders, Krystal Savage, Frances Schmid, Kate Schwitter, Tara Segall, Nancy Serra, Sue Shaw, Hannah Simcox, Tina Slover, Melinda Smiley, Toni Smith, Inis Smith, Ruth Smith, Tracey Sos, Marcella	1974-75 1974-76 2010-14 1988-92 1994-95 2013-14 1976-78 1975-76 2009-10 1975-76 1973-74 1984-88 1984-86 1987-88 1987-88 1987-78 1977-78
Sands, Kim Santiago, Lynda Saunders, Krystal Savage, Frances Schmid, Kate Schwitter, Tara Segall, Nancy Serra, Sue Shaw, Hannah Simcox, Tina Slover, Melinda Smiley, Toni Smith, Iris Smith, Iris Smith, Tracey Sos, Marcella Sours, Ashley	1974-75 1974-76 2010-14 1988-92 1994-95 2013-14 1975-76 2009-10 1975-76 1975-76 1973-74 1984-88 1984-86 1987-88 1987-88 1977-78 1974-75 2008-09
Sands, Kim Santiago, Lynda Saunders, Krystal Savage, Frances Schmid, Kate Schwitter, Tara Segall, Nancy Serra, Sue Shaw, Hannah Simcox, Tina Slover, Melinda Smiley, Toni Smith, Iris Smith, Ruth Smith, Tracey Sos, Marcella Sours, Ashley Sterling, Necole	1974-75 1974-76 2010-14 1988-92 1994-95 2013-14 1976-78 1975-76 2009-10 1975-76 1973-74 1984-88 1984-88 1984-88 1984-88 1987-88 1977-78 1977-75 2008-09 2013-15
Sands, Kim Santiago, Lynda Saunders, Krystal Savage, Frances Schmid, Kate Schwitter, Tara Segall, Nancy Serra, Sue Shaw, Hannah Simcox, Tina Slover, Melinda Smiley, Toni Smith, Iris Smith, Ruth Smith, Ruth Smith, Ruth Smith, Tracey Sos, Marcella Sours, Ashley Sterling, Necole Stroman, Morgan	1974-75 1974-76 2010-14 1988-92 1994-95 2013-14 1976-78 1975-76 2009-10 1975-76 1973-74 1984-88 1984-88 1984-88 1987-88 1987-78 1974-75 2008-09 2013-15 2009-13
Sands, Kim Santiago, Lynda Saunders, Krystal Savage, Frances Schmid, Kate Schwitter, Tara Segall, Nancy Serra, Sue Shaw, Hannah Simcox, Tina Slover, Melinda Smiley, Toni Smith, Iris Smith, Ruth Smith, Tracey Sos, Marcella Sours, Ashley Sterling, Necole	1974-75 1974-76 2010-14 1988-92 1994-95 2013-14 1976-78 1975-76 2009-10 1975-76 1973-74 1984-88 1984-88 1984-88 1984-88 1987-88 1977-78 1977-75 2008-09 2013-15
Sands, Kim Santiago, Lynda Saunders, Krystal Savage, Frances Schmid, Kate Schwitter, Tara Segall, Nancy Serra, Sue Shaw, Hannah Simcox, Tina Slover, Melinda Smiley, Toni Smith, Iris Smith, Ruth Smith, Ruth Smith, Ruth Smith, Tracey Sos, Marcella Sours, Ashley Sterling, Necole Stroman, Morgan	1974-75 1974-76 2010-14 1988-92 1994-95 2013-14 1976-78 1975-76 2009-10 1975-76 1973-74 1984-88 1984-88 1984-88 1987-88 1987-78 1974-75 2008-09 2013-15 2009-13
Sands, Kim Santiago, Lynda Saunders, Krystal Savage, Frances Schmid, Kate Schwitter, Tara Segall, Nancy Serra, Sue Shaw, Hannah Simcox, Tina Slover, Melinda Smiley, Toni Smith, Iris Smith, Ruth Smith, Tracey Sos, Marcella Sours, Ashley Sterling, Necole Stroman, Morgan Surowich, Liz	1974-75 1974-76 2010-14 1988-92 1994-95 2013-14 1975-76 2009-10 1975-76 1975-76 1973-74 1984-88 1984-86 1987-88 1987-78 1977-78 1974-75 2008-09 2013-15 2009-13 1976-77
Sands, Kim Santiago, Lynda Saunders, Krystal Savage, Frances Schmid, Kate Schwitter, Tara Segall, Nancy Serra, Sue Shaw, Hannah Simcox, Tina Slover, Melinda Smiley, Toni Smith, Iris Smith, Ruth Smith, Ruth Smith, Tracey Sos, Marcella Sours, Ashley Sterling, Necole Stroman, Morgan Surowich, Liz	1974-75 1974-76 2010-14 1988-92 1994-95 2013-14 1975-76 2009-10 1975-76 1973-74 1984-88 1984-86 1987-88 1987-88 1977-78 1974-75 2008-09 2013-15 2009-13 1976-77 <b>T-</b>
Sands, Kim Santiago, Lynda Saunders, Krystal Savage, Frances Schmid, Kate Schwitter, Tara Segall, Nancy Serra, Sue Shaw, Hannah Simcox, Tina Slover, Melinda Smiley, Toni Smith, Iris Smith, Iris Smith, Ruth Smith, Tracey Sos, Marcella Sours, Ashley Sterling, Necole Stroman, Morgan Surowich, Liz	1974-75 1974-76 2010-14 1988-92 1994-95 2013-14 1975-76 2009-10 1975-76 1975-76 1973-74 1984-88 1984-88 1984-88 1987-88 1977-78 1977-75 2008-09 2013-15 2009-13 1976-77 <b>Т</b> -
Sands, Kim Santiago, Lynda Saunders, Krystal Savage, Frances Schmid, Kate Schwitter, Tara Segall, Nancy Serra, Sue Shaw, Hannah Simcox, Tina Slover, Melinda Smiley, Toni Smith, Iris Smith, Iris Smith, Ruth Smith, Tracey Sos, Marcella Sours, Ashley Sterling, Necole Stroman, Morgan Surowich, Liz	1974-75 1974-76 2010-14 1988-92 1994-95 2013-14 1975-76 2009-10 1975-76 1973-74 1984-88 1984-88 1987-88 1987-88 1987-88 1977-78 1974-75 2008-09 2013-15 2008-09 2013-15 2008-09 2013-15 2008-09 2013-15 2009-13 1976-77 <b>-T-</b>
Sands, Kim Santiago, Lynda Saunders, Krystal Savage, Frances Schmid, Kate Schwitter, Tara Segall, Nancy Serra, Sue Shaw, Hannah Simcox, Tina Slover, Melinda Smiley, Toni Smith, Inis Smith, Ruth Smith, Tracey Sos, Marcella Sours, Ashley Sterling, Necole Stroman, Morgan Surowich, Liz	1974-75 1974-76 2010-14 1988-92 1994-95 2013-14 1975-76 2009-10 1975-76 1973-74 1984-88 1984-88 1984-86 1987-88 1987-78 1974-75 2008-09 2013-15 2008-09 2013-15 2009-13 1976-77 <b>-T-</b> <b>-T-</b> <b>1</b> 972-75 1990-93 1979-82 2005-07
Sands, Kim Santiago, Lynda Saunders, Krystal Savage, Frances Schmid, Kate Schwitter, Tara Segall, Nancy Serra, Sue Shaw, Hannah Simcox, Tina Slover, Melinda Smiley, Toni Smith, Iris Smith, Iris Smith, Ruth Smith, Tracey Sos, Marcella Sours, Ashley Sterling, Necole Stroman, Morgan Surowich, Liz	1974-75 1974-76 2010-14 1988-92 1994-95 2013-14 1975-76 2009-10 1975-76 1973-74 1984-88 1984-88 1984-88 1987-88 1987-88 1977-78 1974-75 2008-09 2013-15 2008-09 2013-15 2008-09 2013-15 2008-09 2013-15 2009-13 1976-77 <b>-T-</b>
Sands, Kim Santiago, Lynda Saunders, Krystal Savage, Frances Schmid, Kate Schwitter, Tara Segall, Nancy Serra, Sue Shaw, Hannah Simcox, Tina Slover, Melinda Smiley, Toni Smith, Inis Smith, Ruth Smith, Tracey Sos, Marcella Sours, Ashley Sterling, Necole Stroman, Morgan Surowich, Liz	1974-75 1974-76 2010-14 1988-92 1994-95 2013-14 1975-76 2009-10 1975-76 1973-74 1984-88 1984-88 1984-86 1987-88 1987-78 1974-75 2008-09 2013-15 2008-09 2013-15 2009-13 1976-77 <b>-T-</b> <b>-T-</b> <b>1</b> 972-75 1990-93 1979-82 2005-07
Sands, Kim Santiago, Lynda Saunders, Krystal Savage, Frances Schmid, Kate Schwitter, Tara Segall, Nancy Serra, Sue Shaw, Hannah Simcox, Tina Slover, Melinda Smiley, Toni Smith, Iris Smith, Ruth Smith, Tracey Sos, Marcella Sours, Ashley Sterling, Necole Stroman, Morgan Surowich, Liz	1974-75 1974-76 2010-14 1988-92 1994-95 2013-14 1975-76 2009-10 1975-76 1973-74 1984-88 1984-86 1987-88 1987-88 1977-78 1974-75 2008-09 2013-15 2009-13 1976-77 <b>-T-</b> 1972-75 1990-93 1979-82 2005-07 1992-94; 1995-97
Sands, Kim Santiago, Lynda Saunders, Krystal Savage, Frances Schmid, Kate Schwitter, Tara Segall, Nancy Serra, Sue Shaw, Hannah Simcox, Tina Slover, Melinda Smiley, Toni Smith, Iris Smith, Ruth Smith, Tracey Sos, Marcella Sours, Ashley Sterling, Necole Stroman, Morgan Surowich, Liz	1974-75 1974-76 2010-14 1988-92 1994-95 2013-14 1975-76 2009-10 1975-76 1973-74 1984-88 1984-86 1987-88 1987-88 1977-78 1974-75 2008-09 2013-15 2009-13 1976-77 <b>T</b> - <b>T</b> - <b>1</b> 972-75 1990-93 1979-82 2005-07 1992-94; 1995-97 2013-17
Sands, Kim Santiago, Lynda Saunders, Krystal Savage, Frances Schmid, Kate Schwitter, Tara Segall, Nancy Serra, Sue Shaw, Hannah Simcox, Tina Slover, Melinda Smiley, Toni Smith, Iris Smith, Ruth Smith, Tracey Sos, Marcella Sours, Ashley Sterling, Necole Stroman, Morgan Surowich, Liz Taft, Laurie Tantillo, Mary Taylor, Joyce Taylor, Renee Thomas, Desma Thomas, Sue Thomas, Sue	1974-75 1974-76 2010-14 1988-92 1994-95 2013-14 1975-76 2009-10 1975-76 1973-74 1984-88 1984-88 1984-86 1987-88 1987-88 1977-78 1974-75 2008-09 2013-15 2008-09 2013-15 2008-09 2013-15 2008-09 2013-15 2008-09 2013-15 2008-07 1997-93 1979-82 2005-07 1992-94; 1995-97 2013-17 1973-76 1985-87
Sands, Kim Santiago, Lynda Saunders, Krystal Savage, Frances Schmid, Kate Schwitter, Tara Segall, Nancy Serra, Sue Shaw, Hannah Simcox, Tina Slover, Melinda Smiley, Toni Smith, Iris Smith, Ruth Smith, Tracey Sos, Marcella Sours, Ashley Sterling, Necole Stroman, Morgan Surowich, Liz	1974-75 1974-76 2010-14 1988-92 1994-95 2013-14 1975-76 2009-10 1975-76 1975-76 1975-76 1975-76 1975-76 1977-74 1984-88 1984-88 1984-88 1987-88 1977-78 1974-75 2008-09 2013-15 2009-13 1976-77 <b>T</b> - <b>T</b> - <b>T</b> - <b>1</b> 972-75 1990-93 1979-82 2005-07 1992-94; 1995-97 2013-17 1973-76 1985-87 1994-97
Sands, Kim Santiago, Lynda Saunders, Krystal Savage, Frances Schmid, Kate Schwitter, Tara Segall, Nancy Serra, Sue Shaw, Hannah Simcox, Tina Slover, Melinda Smiley, Toni Smith, Iris Smith, Ruth Smith, Tracey Sos, Marcella Sours, Ashley Sterling, Necole Stroman, Morgan Surowich, Liz Taft, Laurie Tantillo, Mary Taylor, Joyce Taylor, Renee Thomas, Desma Thomas, Sue Thomas, Sue	1974-75 1974-76 2010-14 1988-92 1994-95 2013-14 1975-76 2009-10 1975-76 1973-74 1984-88 1984-88 1984-86 1987-88 1987-88 1977-78 1974-75 2008-09 2013-15 2008-09 2013-15 2008-09 2013-15 2008-09 2013-15 2008-09 2013-15 2008-07 1997-93 1979-82 2005-07 1992-94; 1995-97 2013-17 1973-76 1985-87

# 

## **HURRICANE LETTER WINNERS**

	-V-
Vasciunaite, Vitalija	2007-2009
	-W-
Wade, Chris	1986-87
Wade, Linda	1983-84
Wagner, Nina	1991-95
Watson, Veronica	1992-94
Wells, Sandra	1979-80
Werb, Sue	1984-85
Whigham, Yolanda	2001-02
White, Betsy	1978-80
White, Christal	1998-00
Wilkins, Shaquana	2000-04
Willey, Jean	1982-83
Williams, Carla	2006-08
Williams, Jassany	2013-15
Williams, Riquna	2008-12
Williams, Robin	1985-87
Williams, Shanel	2009-12
Williams, Zada	2015-17
Wilson, Della	1990-93
Wilson, Hutashi	2000-04
Wilson, Shawnice	2011-13
Wilson, Sylvia	1979-82
Wimes, Cassaundra	1994-96; 1997-99
Wood, Tanya	1988-90
Woods, Michelle	2011-13; 2014-16
Woodson, Epiphany	2007-09
Wygal, Wynn	1972-73
	-Y-
Yderstrom, Stefanie	2009-13
Young, Cami	1992-94
Young, Tanya	1991-95
	- <u>Z</u> -
Zaltz, Rinat	1994-95

## **HURRICANE JERSEY NUMBERS**

Since 1980

	)
Salgues, Kenza Harris, Keyanna Moore, Damisha Audibert, Amy Toomer, Tarla	<b>2019-pres.</b> 2014-18 2007-09 2003-07 1994-97
Johnson Sidi Baba, Moulayna Cornelius, Laura Dennis, Caprice Williams, Riquna Marincic, Tatjana Clark, Dalia	2019-pres. 2015-17; 2018-19 2012-14 2008-12 2002-06 2000-01
James, Tamara*	2002-06
* - jersey retired/honored	2002 00
Harden, Destiny Banks, Endia Thomas, Jessica Yderstrom, Stefanie Taylor, Renee Knight, Melissa Murray, MeChelle Mitchell, Nickki Jones, Lisa	2019-pres. 2017-19 2013-17 2009-13 2006-07 2001-06 1994-98 1992-94 1988-90
Banks, Endia Bailey, Shaneese James, Lamese Oates, Rachel	<b>2019-pres.</b> 2016-18 2004-06; 2007-09 1998-99
Banks, Endia Bailey, Shaneese James, Lamese	<b>2019-pres.</b> 2016-18 2004-06; 2007-09
Banks, Endia Bailey, Shaneese James, Lamese	<b>2019-pres.</b> 2016-18 2004-06; 2007-09
Banks, Endia Bailey, Shaneese James, Lamese Oates, Rachel Gray, Mykea Greene, Nigia Drake, LaToya Dhahabu, Imani James, Sheila Oates, Rachel	2019-pres. 2016-18 2004-06; 2007-09 1998-99 2017-pres. 2014-17 2007-09 2003-05 1998-02
Banks, Endia Bailey, Shaneese James, Lamese Oates, Rachel Gray, Mykea Greene, Nigia Drake, LaToya Dhahabu, Imani James, Sheila Oates, Rachel	2019-pres. 2016-18 2004-06; 2007-09 1998-99 2017-pres. 2014-17 2007-09 2003-05 1998-02 1997-98
Banks, Endia Bailey, Shaneese James, Lamese Oates, Rachel Gray, Mykea Greene, Nigia Drake, LaToya Dhahabu, Imani James, Sheila Oates, Rachel Woods, Michelle Reid, Maurita McCormick, Yalonda Blue, Octavia* Castaneda, Jessie	2019-pres. 2016-18 2004-06; 2007-09 1998-99 2017-pres. 2014-17 2007-09 2003-05 1998-02 1997-98 0 2011-13; 2014-16 2006-08 2001-05 <i>1994-98</i> 1993-94
Banks, Endia Bailey, Shaneese James, Lamese Oates, Rachel Gray, Mykea Greene, Nigia Drake, LaToya Dhahabu, Imani James, Sheila Oates, Rachel Woods, Michelle Reid, Maurita McCormick, Yalonda <i>Blue, Octavia</i> * Castaneda, Jessie Ruddell, Colleen * - jersey retired/honored	2019-pres. 2016-18 2004-06; 2007-09 1998-99 2017-pres. 2014-17 2007-09 2003-05 1998-02 1997-98 0 2011-13; 2014-16 2006-08 2001-05 1994-98 1993-94 1984-88
Banks, Endia Bailey, Shaneese James, Lamese Oates, Rachel Gray, Mykea Greene, Nigia Drake, LaToya Dhahabu, Imani James, Sheila Oates, Rachel Woods, Michelle Reid, Maurita McCormick, Yalonda <i>Blue, Octavia*</i> Castaneda, Jessie Ruddell, Colleen	2019-pres. 2016-18 2004-06; 2007-09 1998-99 2017-pres. 2014-17 2007-09 2003-05 1998-02 1997-98 0 2011-13; 2014-16 2006-08 2001-05 1994-98 1993-94 1984-88

1980	
	12
Allen, Iggy Mortensen, Sarah Quevedo, Laura Saunders, Krystal Robinson, Heather Rilinger, Holly Harlow, Elaine	2019-20 2016-19 2014-15 2010-14 1994-95 1992-93 1986-90
McCarthy, Carolyn	1981-83
	13
Mason, Taylor	2017-pres.
Schwitter, Tara	2013-14
Shaw, hannah Graziani, Gina	2009-10 1996-00
	14
Edwards, Aisha Clark, Charmaine Whigham, Yolanda Iacoboni, Tessa Tantillo, Mary Johnson, Christi Wade, Chris	2014-15 2006-10 2001-02 1995-98 1990-93 1989-90 1986-87
	15
Huston, Jamir Petithomme, Neydja Sterling, Nicole Hobgood, Tyler Arsova, Vera Clark, Dalia Murray, Sheron Wilson, Della Feicht, Julie	2018-pres. 2016-18 2013-15 2011-13 2001-03 1999-00 1993-96 1990-93 1988-89
	20
Marshall, Kelsey Hayes, Keyona Grimsley, Albrey Drury, Shannon Young, Tanya Hamilton, Sandra Pier, Juli	2017-pres. 2012-14; 2015-17 2004-08 1996-99 1991-95 1985-86 1980-81; 1982-85
	21
Jackson, Brianna Hof, Emese Williams, Jassany Gardner, Stephanie Blair, Briyana Taylor, Renee Jansson, Sandra Papuga, Amanda Thomas, Desma McGraw, Toni Clayton, Nanci Bowles, Joani Taylor, Joyce	2019-pres. 2015-19 2013-15 2010-11 2007-09 2005-06 2004-05 1999-02 1992-94; 1995-97 1987-88 1985-86 1983-85 1979-82

# 

## **HURRICANE JERSEY NUMBERS**

Since 1980

	22
Chang, Yasmeen	2019-pres.
Williams, Zada	2015-17
Sours, Ashley	2008-09
Phanord, Fallon	2001-05
Olson, Christine	1992-96
Armour, Merren	1988-92
Martin, Tania	1985-87
Harmony, Robin	1980-84
	23
Ripley, Rebecca	2018-19
Motley, Adrienne	2013-17
Williams, Shanel	2009-12
Cunningham, LaToya	2005-09
Wilkins, Shaquana	2000-04
Hope, Kym	1995-99
McGarry, Ronnie	1990-94
Wood, Tanya	1988-90
Smith, Iris	1984-86
Harris, Gwen	1980-84
	24
Capers, Jessica	2011-12
Nando, Dona	1997-01
Savage, Frances*	1988-92
Mullin, Annette	1987-88
Williams, Robin	1985-87
Lewman, Lori	1983-85
Hunter, Dana	1979-83
nunter, Duna	1979-03
* - jersey retired/honored	1979-05
* - jersey retired/honored	
* - jersey retired/honored	25
* - jersey retired/honored Prather, Khaila	<b>25</b> 2014-17; 2018-19
* - jersey retired/honored Prather, Khaila Capers, Jessica	<b>25</b> 2014-17; 2018-19 2012-13
* - jersey retired/honored Prather, Khaila Capers, Jessica Sadler, Eboni	25 2014-17; 2018-19 2012-13 2006-07
* - jersey retired/honored Prather, Khaila Capers, Jessica Sadler, Eboni Saake, Meghan	25 2014-17; 2018-19 2012-13 2006-07 1999-03
* - jersey retired/honored Prather, Khaila Capers, Jessica Sadler, Eboni Saake, Meghan Zaltz, Rinat	25 2014-17; 2018-19 2012-13 2006-07 1999-03 1994-95
* - jersey retired/honored Prather, Khaila Capers, Jessica Sadler, Eboni Saake, Meghan Zaltz, Rinat Plowden, Vicki	25 2014-17; 2018-19 2012-13 2006-07 1999-03 1994-95 1990-93
* - jersey retired/honored Prather, Khaila Capers, Jessica Sadler, Eboni Saake, Meghan Zaltz, Rinat	25 2014-17; 2018-19 2012-13 2006-07 1999-03 1994-95
* - jersey retired/honored Prather, Khaila Capers, Jessica Sadler, Eboni Saake, Meghan Zaltz, Rinat Plowden, Vicki Edwards, Melissa	25 2014-17; 2018-19 2012-13 2006-07 1999-03 1994-95 1990-93 1985-89 1983-85
* - jersey retired/honored Prather, Khaila Capers, Jessica Sadler, Eboni Saake, Meghan Zaltz, Rinat Plowden, Vicki Edwards, Melissa Fulmore, Cordelia	25 2014-17; 2018-19 2012-13 2006-07 1999-03 1994-95 1990-93 1985-89 1983-85 30
* - jersey retired/honored Prather, Khaila Capers, Jessica Sadler, Eboni Saake, Meghan Zaltz, Rinat Plowden, Vicki Edwards, Melissa Fulmore, Cordelia Davenport, Erykah	25 2014-17; 2018-19 2012-13 2006-07 1999-03 1994-95 1990-93 1985-89 1983-85 30 2014-18
* - jersey retired/honored Prather, Khaila Capers, Jessica Sadler, Eboni Saake, Meghan Zaltz, Rinat Plowden, Vicki Edwards, Melissa Fulmore, Cordelia Davenport, Erykah Vasciunaite, Vitalija	25 2014-17; 2018-19 2012-13 2006-07 1999-03 1994-95 1990-93 1985-89 1983-85 30 2014-18 2007-09
* - jersey retired/honored Prather, Khaila Capers, Jessica Sadler, Eboni Saake, Meghan Zaltz, Rinat Plowden, Vicki Edwards, Melissa Fulmore, Cordelia	25 2014-17; 2018-19 2012-13 2006-07 1999-03 1994-95 1990-93 1985-89 1983-85 30 2014-18 2007-09 2004-06
* - jersey retired/honored Prather, Khaila Capers, Jessica Sadler, Eboni Saake, Meghan Zaltz, Rinat Plowden, Vicki Edwards, Melissa Fulmore, Cordelia Davenport, Erykah Vasciunaite, Vitalija Eskinazi-Budge, Selena Wilson, Hutashi	25 2014-17; 2018-19 2012-13 2006-07 1999-03 1994-95 1990-93 1995-89 1983-85 30 2014-18 2007-09 2004-06 2000-04
* - jersey retired/honored Prather, Khaila Capers, Jessica Sadler, Eboni Saake, Meghan Zaltz, Rinat Plowden, Vicki Edwards, Melissa Fulmore, Cordelia Davenport, Erykah Vasciunaite, Vitalija Eskinazi-Budge, Selena Wilson, Hutashi Williams, Toni	25 2014-17; 2018-19 2012-13 2006-07 1999-03 1994-95 1990-93 1985-89 1983-85 30 2014-18 2007-09 2004-06 2000-04 1998-99
* - jersey retired/honored Prather, Khaila Capers, Jessica Sadler, Eboni Saake, Meghan Zaltz, Rinat Plowden, Vicki Edwards, Melissa Fulmore, Cordelia Davenport, Erykah Vasciunaite, Vitalija Eskinazi-Budge, Selena Wilson, Hutashi Williams, Toni Wagner, Nina	25 2014-17; 2018-19 2012-13 2006-07 1999-03 1994-95 1990-93 1985-89 1983-85 30 2014-18 2007-09 2004-06 2000-04 1998-99 1991-95
* - jersey retired/honored Prather, Khaila Capers, Jessica Sadler, Eboni Saake, Meghan Zaltz, Rinat Plowden, Vicki Edwards, Melissa Fulmore, Cordelia Davenport, Erykah Vasciunaite, Vitalija Eskinazi-Budge, Selena Wilson, Hutashi Williams, Toni Wagner, Nina Bullock, Chountelle	25 2014-17; 2018-19 2012-13 2006-07 1999-03 1994-95 1990-93 1985-89 1983-85 30 2014-18 2007-09 2004-06 2000-04 1998-99 1991-95 1986-87
* - jersey retired/honored Prather, Khaila Capers, Jessica Sadler, Eboni Saake, Meghan Zaltz, Rinat Plowden, Vicki Edwards, Melissa Fulmore, Cordelia Davenport, Erykah Vasciunaite, Vitalija Eskinazi-Budge, Selena Wilson, Hutashi Williams, Toni Wagner, Nina Bullock, Chountelle Colville, Julie	<b>25</b> 2014-17; 2018-19 2012-13 2006-07 1999-03 1994-95 1990-93 1985-89 1983-85 <b>30</b> 2014-18 2007-09 2004-06 2000-04 1998-99 1991-95 1986-87 1985-86
* - jersey retired/honored Prather, Khaila Capers, Jessica Sadler, Eboni Saake, Meghan Zaltz, Rinat Plowden, Vicki Edwards, Melissa Fulmore, Cordelia Davenport, Erykah Vasciunaite, Vitalija Eskinazi-Budge, Selena Wilson, Hutashi Williams, Toni Wagner, Nina Bullock, Chountelle	25 2014-17; 2018-19 2012-13 2006-07 1999-03 1994-95 1990-93 1985-89 1983-85 30 2014-18 2007-09 2004-06 2000-04 1998-99 1991-95 1986-87
* - jersey retired/honored Prather, Khaila Capers, Jessica Sadler, Eboni Saake, Meghan Zaltz, Rinat Plowden, Vicki Edwards, Melissa Fulmore, Cordelia Davenport, Erykah Vasciunaite, Vitalija Eskinazi-Budge, Selena Wilson, Hutashi Williams, Toni Wagner, Nina Bullock, Chountelle Colville, Julie	25 2014-17; 2018-19 2012-13 2006-07 1999-03 1994-95 1990-93 1985-89 1983-85 30 2014-18 2007-09 2004-06 2000-04 1998-99 1991-95 1986-87 1985-86
* - jersey retired/honored Prather, Khaila Capers, Jessica Sadler, Eboni Saake, Meghan Zaltz, Rinat Plowden, Vicki Edwards, Melissa Fulmore, Cordelia Davenport, Erykah Vasciunaite, Vitalija Eskinazi-Budge, Selena Wilson, Hutashi Williams, Toni Wagner, Nina Bullock, Chountelle Colville, Julie Lichtenwalner, Kristin Keen, Macy	25 2014-17; 2018-19 2012-13 2006-07 1999-03 1994-95 1990-93 1985-89 1983-85 30 2014-18 2007-09 2004-06 2000-04 1998-99 1991-95 1986-87 1985-86 1981-85 31 2013-14
* - jersey retired/honored Prather, Khaila Capers, Jessica Sadler, Eboni Saake, Meghan Zaltz, Rinat Plowden, Vicki Edwards, Melissa Fulmore, Cordelia Davenport, Erykah Vasciunaite, Vitalija Eskinazi-Budge, Selena Wilson, Hutashi Williams, Toni Wagner, Nina Bullock, Chountelle Colville, Julie Lichtenwalner, Kristin	25 2014-17; 2018-19 2012-13 2006-07 1999-03 1994-95 1990-93 1985-89 1983-85 30 2014-18 2007-09 2004-06 2000-04 1998-99 1991-95 1986-87 1985-86 1981-85 31 2013-14 2009-10
* - jersey retired/honored Prather, Khaila Capers, Jessica Sadler, Eboni Saake, Meghan Zaltz, Rinat Plowden, Vicki Edwards, Melissa Fulmore, Cordelia Davenport, Erykah Vasciunaite, Vitalija Eskinazi-Budge, Selena Wilson, Hutashi Williams, Toni Wagner, Nina Bullock, Chountelle Colville, Julie Lichtenwalner, Kristin Keen, Macy Osei, Lee Anna Wimes, Cassaundra	25 2014-17; 2018-19 2012-13 2006-07 1999-03 1994-95 1990-93 1985-89 1983-85 30 2014-18 2007-09 2004-06 2000-04 1998-99 1991-95 1986-87 1985-86 1981-85 31 2013-14 2009-10 1994-96; 1997-99
* - jersey retired/honored Prather, Khaila Capers, Jessica Sadler, Eboni Saake, Meghan Zaltz, Rinat Plowden, Vicki Edwards, Melissa Fulmore, Cordelia Davenport, Erykah Vasciunaite, Vitalija Eskinazi-Budge, Selena Wilson, Hutashi Williams, Toni Wagner, Nina Bullock, Chountelle Colville, Julie Lichtenwalner, Kristin Keen, Macy Osei, Lee Anna Wimes, Cassaundra Thomasson, Erin	25 2014-17; 2018-19 2012-13 2006-07 1999-03 1994-95 1990-93 1985-89 1983-85 30 2014-18 2007-09 2004-06 2007-09 2004-06 2000-04 1998-99 1991-95 1986-87 1985-86 1981-85 31 2013-14 2009-10 1994-96; 1997-99 1985-87
* - jersey retired/honored Prather, Khaila Capers, Jessica Sadler, Eboni Saake, Meghan Zaltz, Rinat Plowden, Vicki Edwards, Melissa Fulmore, Cordelia Davenport, Erykah Vasciunaite, Vitalija Eskinazi-Budge, Selena Wilson, Hutashi Williams, Toni Wagner, Nina Bullock, Chountelle Colville, Julie Lichtenwalner, Kristin Keen, Macy Osei, Lee Anna Wimes, Cassaundra	25 2014-17; 2018-19 2012-13 2006-07 1999-03 1994-95 1990-93 1985-89 1983-85 30 2014-18 2007-09 2004-06 2000-04 1998-99 1991-95 1986-87 1985-86 1981-85 31 2013-14 2009-10 1994-96; 1997-99

Mompremier, Beatrice Stroman, Morgan Woodson, Epiphany Denson, Brittany Watson, Veronica Farley, Margaret Bullock, Chountelle Brant, Regina Werb, Sue Erman, Lisa	32 2017-20 2009-13 2007-09 2005-07 1992-94 1989-90 1987-88 1985-87 1984-85 1981-83
	33
Harden, Destiny McGuire, Suriya Barnes, Diane Curtis, Marianne Fowler, Kathryn Jones, Shay Bowers, Vicki Smiley, Toni Mapp, Donna	2018-19 2011-15 2007-10 2004-06 1998-02 1992-93; 1994-96 1988-92 1984-88 1981-83
	34
Bullock, Sylvia Hartlaub, Alicia Barnhart, Beth Mendoza, Yasmin Bullock, Chountelle Butler, Hope Poorman, Jill	2008-12 1999-03 1995-99 1992-94 1888-89 1984-88 1979-82
	35
Moncaleri, Chrissi Faulkner, Maureen Kunczt, Belinda	1999-00 1993-96 1989-91
	40
Wilson, Shawnice Hayek, Katie Harris, Carla Roos, Asa Wilson, Sylvia	2011-13 2002-06 1991-92 1987-88 1979-82
	41
Osth, Camilla Johnson, Cheryl Harris, Carla Eyer, Sherri	1997-01 1993-94 1992-93 1988-92
	42
Johnson, Shenise Williams, Carla Jordan, Jennifer Hebert, Jeannie Smith, Ruth	2008-12 2006-08 1994-96; 1997-99 1988-92 1987-88
	43
Maik, Galia Clayton, Nanci	1991-94 1988-89

### HURRICANE JERSEY NUMBERS Since 1980

	Sinc
	44
Roby, Sydnee Hester, Kathryn Lilley, Jamie Young, Cami Clayton, Nanci	<b>2019-pres.</b> 2006-08 1996-97 1992-94 1989-90
	45
Gatlin, Rikiah Bodley, Martha	2008-09 1998-02
	50
Brown, Maria Jones, JoJuana Presswood, Shannon Schmid, Kate	2010-14 2004-05 2000-01 1994-95
	51
Geldof, Serena-Lynn	2016-18
White, Christal	<b>52</b> 1998-00
White, Ohlistal	
Broussard, Chanivia Hines, Saritta Henne, Jill	53 2000-04 1997-98 1993-97
	54
Archer, Selina Collinson, Carly	2010-11 1996-97

HISTORY

## RETIRED/HONORED JERSEYS #2 TAMARA JAMES (2002-06)

2003 Kodak/WBCA & AP Honorable Mention All-American 2003 Second Team All-BIG EAST 2003 BIG EAST All-Tournament Team 2004 Full Court Press Honorable Mention All-American 2004 First Team All-BIG EAST 2005 Kodak/WBCA & AP Honorable Mention All-American 2005 First Team All-ACC 2005 ACC All-Tournament Second Team 2006 WBNS Second Team All-American 2006 Full Court Press Third Team All-American 2006 First Team All-ACC University of Miami Sports Hall of Fame ACC Women's Basketball Legend Three-time conference scoring champion Miami's all-time leading scorer Seventh in rebounding and steals at Miami



From day one at the University of Miami, Tamara James made her mark as one of the top basketball players in program history. One of the country's

most prolific players in her four collegiate seasons, James averaged 20.4 points per game and finished her career as Miami's all-time leading scorer with 2,406 points.

A standout guard at South Broward High School, James was ranked No. 14 in the nation by All-Star Girls Report in her senior season, during which she averaged 21.0 points and 11.0 rebounds per game. She was named the Florida State Player of the Year in 2002.

James was a McDonald's All-American, Fourth Team Parade All-American and Nike All-American in high school before choosing to attend the University of Miami, where she helped turn the program into one of the nation's best. She recorded one of the best freshman seasons in UM history, becoming the first freshman to lead the BIG EAST in scoring, with an average of 21.0 points per game. This total ranked her No. 12 nationally and was fourth-best in Miami history at the time. She scored double figures in 30 of 31 games played in the 2002-03 season.

Selected to the All-BIG EAST Preseason First Team, James' sophomore season continued in much the same fashion. She became the 17th Hurricane to reach 1,000 points, finishing the season ranked No. 14 in program history with 1,114. She scored a career-high 37 points in a win against Eastern Kentucky, and 22 points in 25 minutes in a win against Seton Hall. She earned All-BIG EAST First Team honors and was named BIG EAST Player of the Week twice on the season.

With Miami's move to the ACC in time for the 2004-2005 season, James became the second player in NCAA history to lead two major conferences in scoring. She led the Hurricanes in nearly every statistical category during her junior season, including field goals made (242), 3-point percentage (.328), rebounding (6.9 rpg) and minutes played (36.1 mpg), helping the Hurricanes to an NCAA Tournament berth.

In her senior season, James led the ACC in scoring with an average of 21.5 points per game and helped earn Miami a place in the 2006 WNIT. She passed UM Hall of Famer Maria Rivera's all-time scoring record when she netted 32 points against FIU. During James' career, the Hurricanes posted a 70-47 record.

James not only left UM with the most points in program history, but also as the leader in free throws made and free throws attempted, in addition to ranking in the top three all-time in nine different categories. She was the first-round draft pick of the WNBA's Washington Mystics in 2006 and has since played overseas for teams in Israel, Turkey and Spain. She was chosen as a member of the ACC Women's Basketball Legends Class of 2012. RETIRED/HONORED JERSEYS #10 OCTAVIA BLUE (1994-98)

1995 BIG EAST All-Freshman Team 1996 Second Team All-BIG EAST 1997 Second Team All-BIG EAST 1998 WBNS Third Team All-American 1998 Kodak/WBCA Honorable Mention All-American 1998 First Team All-BIG EAST University of Miami Sports Hall of Fame ACC Women's Basketball Legend Miami's single-season 3-point percentage leader Eighth in scoring at Miami

The first player in University of Miami program history to be drafted by a WNBA team, Octavia Blue had an illustrious career as a Hurricane. She ended her tenure at UM ranking in the top six of numerous career statistical categories, including fourth in scoring with 1,724 points, a number that still ranks eighth all-time.



A native of Deerfield Beach, Fla., Blue matriculated to Miami after a stellar prep career at nearby Nova High School, where she was a two-time team

captain. She averaged double figures all four seasons, including posting 28.2 points and 15.0 rebounds per game during a dominant senior season. That year, she received first team all-state and player of the year recognition from both the Miami Herald and the Sun Sentinel. Both papers named Blue, who notched 46 points in one high school game, second team all-state after a junior season in which she logged 26.4 points and 13.0 rebounds per game.

Blue made an impact right away at Miami, leading the Hurricanes in scoring (14.5 ppg), rebounding (7.2 rpg), minutes (29.8 mpg) and blocks (20) during her freshman campaign in 1994-95. In the first game of her career, Blue notched 24 points and nine rebounds against Fairfield. She followed that with a 28-point outing versus Florida Atlantic in her second-career contest. Following the season, Blue was selected to the BIG EAST All-Freshman Team.

In 1995-96, as a sophomore, Blue garnered the first of three straight All-BIG EAST honors. Starting all 27 contests, Blue scored in double figures 24 times and led Miami in scoring (16.0 ppg) for the second straight year. She also tallied a team-best five doubledoubles and paced UM in field goal percentage (.488). Blue earned the first of four career BIG EAST Player of the Week honors during a season in which Miami tied for first in the BIG EAST 7 Division.

Blue was named a Third Team All-BIG EAST selection for the second season in a row as a junior in 1996-97. The skilled forward posted 13.4 points and 5.6 rebounds per contest and totaled a career-best 37 steals during the campaign.

Saving her best for last, Blue was dominant during her senior season in 1997-98. She became the second player in program history to garner first, second or third team All-America honors, earning WBNS Third Team All-America status. A Second Team All-BIG EAST pick and a Kodak/WBCA Honorable Mention All-American, Blue led Miami in scoring for the third time (19.2 ppg) and helped the Hurricanes to their fourth NCAA Tournament appearance. Her 40 points and 16 made field goals against Florida Atlantic were then the third-highest single-game marks by a UM player and it still stands tied for fourth. After attempting just three 3-pointers in her first three seasons, Blue posted the best single-season mark in program history (.453) in her last year.

Blue started 107 of 112 games during her career and three of contests she did not start were games she missed with an ankle injury as a freshman. Entering 2017-18, she has still has six career records in the top 10 on Miami's all-time list. In 2008, Blue was both inducted into the UM Sports Hall of Fame and tabbed as an ACC Women's Basketball Legend.

## RETIRED/HONORED JERSEYS #11 MARIA RIVERA (1984-88)

1984 WBBY Freshman All-American 1988 Kodak/WBCA Honorable Mention All-American University of Miami Sports Hall of Fame Miami's all-time leader in field goals made Second in scoring and steals, sixth in assists at Miami Only Hurricane to score 40-plus points in a game multiple times

As one of the most electric scorers ever to step on the court and play at the University of Miami, Maria Rivera left her mark as a four-year standout with the Hurricanes. During her playing career from 1984-88, Rivera reached a level never before achieved at Miami and departed as the Hurricanes' record holder in several categories, including career points with 2,358.

Rivera came to Miami by way of Canovana, Puerto Rico, where, at just the age of 14, she was named the 1978 Player of the Year by the Puerto Rican Olympic Committee before going on to star on the Puerto Rican 1979 and 1983 Pan American Teams.



From day one she showed an unprecedented desire to achieve at UM. Speaking only Spanish, Rivera borrowed \$2,000 dollars from a bank to enroll in an intense fast-paced English program to pass an English equivalency exam required to enroll at Miami, and just three months later she was on campus and playing for the Hurricanes.

Rivera averaged 18.7 points and 5.3 assists, leading the Hurricanes in scoring in 13-of-28 games in 1984-85, her first season at Miami. That season she showed what lay ahead on several occasions, including a school-record-setting performance against Lamar during which she hit 10-of-11 shots from the field and a 33-point outing against Florida. Following the conclusion of the regular season, she was named to the *Women's Basketball Yearbook* Freshman All-America Team.

The following season she stepped up her game, averaging 21.4 points, 4.4 rebounds and 3.3 assists. Her 21.4 points per game was the second-highest single-season average in UM history and her 579 points was the third-highest ever at Miami.

Rivera's junior season was highlighted by yet another impressive scoring output, averaging 20.9 points, which ranked third alltime at UM just behind her previous season's mark. That year was full of memorable achievements, including a then-career-high 38-point game in UM's opener against Monmouth, but none were more exciting than when she surpassed former Hurricane Sylvia Wilson to become Miami's all-time leading scorer.

In her senior campaign at Miami, Rivera turned in another memorable season. Needing 29 points to break former men's basketball legend Rick Barry's UM basketball record of 2,298 points, Rivera scored 30 points in the first half of a Feb. 25 contest with UCF en route to a then-school-record 41 points to become Miami's all-time leading scorer in both men's and women's basketball.

Upon finishing her career with the Hurricanes, Rivera left as the school record-holder in 16 separate categories—including points (2,358), scoring average (21.1 ppg), steals (382) and field goals made (891) and attempted (1,931) to firmly ensure her place as one of the greatest basketball players to ever play at Miami.

## RETIRED/HONORED JERSEYS #24 FRANCES SAVAGE (1988-92)

1990 WNIT All-Tournament Team 1991 AP Second Team All-American 1991 Kodak/WBCA Honorable Mention All-American 1992 Sports Illustrated Player of the Year 1992 Kodak/WBCA First Team All-American 1992 BIG EAST Player of the Year 1992 BIG EAST Tournament MVP 1992 First Team All-BIG EAST 1992 BIG EAST Most Improved Player University of Miami Sports Hall of Fame ACC Women's Basketball Legend Iron Arrow Society Third in rebounding, fourth in scoring at Miami



Frances Savage is one of the best players to ever don a uniform at the University of Miami. During her four-year career from 1988-91 Savage etched her name throughout the UM record books. She left as the school's second alltime leading scorer with 2,184 points and still ranks first all-time with a career 2.2. scoring average—despite missing all but two games of the 1990-91 season.

The 12th child of a household of 13 children, the Fort Lauderdale, Fla., native averaged greater than 30 points per game during her senior season at Sunrise Piper High School and was named the Miami Herald's Broward Player of the Year in 1985 and 1987.

After drawing All-America honors as a high school standout, Savage chose to attend the University of Miami, but was forced to sit out her freshman season in 1987 while fulfilling academic requirements. Once her opportunity arose in 1988, Savage burst onto the scene, scoring 32 points in her collegiate debut versus Southwest Missouri State—the most points scored by a Miami player in her opening game. She would go on to start and score double figures in all 29 games of the 1988 season, averaging 22.4 points and 9.2 rebounds per game.

As a preseason All-America candidate, Savage's junior season picked up where the 1988 season left off, scoring double figures in all 31 games that season while leading the team in scoring (23.6 ppg), rebounding (9.5 rpg), steals (71), free throw percentage (.786) and field goal percentage (.540). In 1990, Savage opened her senior season with back-to-back 30-point outings, but was lost for the year with a torn ACL suffered in just the second game of the season.

Granted a fifth year of eligibility, in 1991, Savage returned to score 31 points in her first start against in-state rival Florida. She tied the then-school record with 41 points in Miami's win over Providence during the course of the Hurricanes' 30-game win streak.

Averaging 23.3 points and 10.6 rebounds per game, Savage helped lead the Hurricanes to the BIG EAST Championship title in only their first season in the conference and was named both the BIG EAST and Sports Illustrated Player of the Year, in addition to gamering Kodak/WBCA All-America honors.

At the end of her illustrious career, Savage ranked No. 10 in Division I history in scoring average (minimum 1,500 points) and her 23.2 mark stands at No. 20 all-time entering 2016-17.

Savage left Miami as one of the most decorated athletes in school history, holding nine Hurricane records, as well as finishing as the school's second all-time leading scorer. She has since been inducted into the UM Sports Hall of Fame and to UM's Iron Arrow Society—the highest honor bestowed on an individual by the university. Savage was Miami's inaugural ACC Women's Basketball Legend, earning the distinction in 2005.

