## HURRICANES VOLLEYBALL

## **2020 MEDIA GUIDE**



## UNIVERSITY OF MIAMI DEPARTMENT OF ATHLETICS

5821 San Amaro Drive Coral Gables, FL 33146 305-284-3244

www.HurricaneSports.com Twitter: @CanesVB Facebook: /CanesVB Instagram: @CanesVB

## **CREDITS**

## **EDITORS**

Ashleigh Young, David Villavicencio, previous Miami communications staff members

## COMPILATION

Ashleigh Young, David Villavicencio, previous Miami communications staff members

## **PHOTOGRAPHY**

JC Ridley

## UNIVERSITY OF MIAMI MISSION STATEMENT

The University of Miami's mission is to educate and nurture students, to create knowledge, and to provide service to our community and beyond. Committed to excellence and proud of the diversity of our University family, we strive to develop future leaders of our nation and the world.

## TABLE OF CONTENTS

MEDIA INFORMATION
MEDIA INFORMATION 2020 ScheduleAthletic Communications Staff
Athletic Communications Staff
Huick Facts
University Administration
Athletics Administration
Roster Breakdowns
Pronunciation Guide
HURRICANES
HURRICANES Photo Roster
Student-Athlete Bios
OTUUOIII ATIIIOTO DIOS
COACHING STAFF
Head Coach Jose "Keno" Gandara
Assistant Coaches
Support Staff
0010 PEVIEW
2019 REVIEW Overall Statistics
UVERALI STATISTICS
ACC Statistics
Box Scores
HISTORY & RECORDS
Year-By-Year Coaching Records
Individual Match Records
Individual Season Records
Individual Career Records
Team Match Records

## **2020 FALL SCHEDULE**

## **SEPTEMBER**

Thurs. 24	Georgia Tech	Coral Gables, Fla.	6 p.m.
Fri. 25	Georgia Tech	Coral Gables, Fla.	6 p.m.

## **OCTOBER**

Fri. 2	at Wake Forest	Winston-Salem, N.C.	12 p.m.
Sat. 3	at Wake Forest	Winston-Salem, N.C.	12 p.m.
Thurs. 8	at Clemson	Clemson, S.C.	4 p.m.
Fri. 9	at Clemson	Clemson, S.C.	4 p.m.
Thurs. 15	Florida State	Coral Gables, Fla.	6 p.m.
Fri. 16	Florida State	Coral Gables, Fla.	3 p.m.

ACC / BOLD





## ATHLETIC COMMUNICATIONS STAFF

## **SENIOR STAFF**

## JASON LAYTON Deputy AD / Chief Financial Officer

Alma Mater: St. Leo, 1999 Twitter: @laytonjason Office: 305-284-3231 E-mail: jlayton@miami.edu

CARTER TOOLE Sr. Associate AD / Communications & Digital Strategy

Alma Mater: North Carolina, 1995

Twitter: @CanesCarter Office: 305-284-3245

E-mail: carter.toole@miami.edu

## **COMMUNICATIONS STAFF**

## CAMRON GHORBI Associate Director / Communications

Responsibilities: Football<sup>1</sup>, Swimming & Diving

Alma Mater: Miami, 2011 Twitter: @CamronGhorbi Office: 305-284-3230 E-mail: c.ghorbi@miami.edu

ALEX SCHWARTZ Associate Director / Communications

Responsibilities: Men's Basketball, Women's Tennis, Football<sup>4</sup>

Alma Mater: Miami, 2013 Twitter: @AlexJSchwartz Office: 305-284-3249

E-mail: alexschwartz@miami.edu

## DAVID VILLAVICENCIO Associate Director/Communications

Responsibilities: Baseball, Football<sup>2,</sup>

Alma Mater: Miami, 2009 Twitter: @dvillavicencio6 Office: 305-284-3244 E-mail: davidv@miami.edu

## MEGAN BARNES Associate Director / Communications

Responsibilities: Women's Basketball, Rowing

Alma Mater: Missouri, 2017 Twitter: @megbarnes3 Office: 305-284-2972

E-mail: meganbarnes@miami.edu

## **KEVIN IVANY Assistant Director / Communications**

Responsibilities: Soccer, Men's Tennis, Golf

Alma Mater: Ithica College, 2016

Office: 305-284-2972 E-mail: ksi9@miami.edu

## ASHLEIGH YOUNG Assistant Director/Communications

Responsibilities: Volleyball, Track & Field, XC

Alma Mater: Oklahoma State, 2016

Twitter: @ashleighyoungg Cell: 714-721-6816

E-mail: ashleigh.young@miami.edu

## CHRISTY CABRERA CHIRINOS Senior Editor

Alma Mater: Miami, 2016 Twitter: @ChristyChirinos E-mail: cchirinos@miami.edu

#### MARKETING STAFF

## CONRAD BRADBURN Assistant AD/Marketing & Event

Experience

Alma Mater: FSU, 2003 E-mail: cbradburn@miami.edu

## ALEJANDRO RENGIFO Associate Director of Marketing

Alma Mater: Miami, 2012 Twitter: @a\_rengifo1 E-mail: a.rengifo@miami.edu

## **DANIELLE WHITE Associate Director of Marketing**

Alma Mater: UCF, 2014 Twitter: @danielle\_whitee E-Mail: dnwhite@miami.edu

## **CREATIVE SERVICES STAFF**

#### TIM BROGDON Director of Digital Strategy

Alma Mater: Colorado State, 2012 Twitter:@timdanbrog E-Mail:tbrogdon@miami.edu

## LEO RAMOS Director / Brand Marketing

Alma Mater: Miami, 2012 E-Mail:l.ramos1@miami.edu

## AUSTIN SAPIN Assistant Director of Digital Strategy

Alma Mater: Miami, 2017 Twitter:@AustinSapin

E-Mail:a.sapin@miami.edu

## TESSA MORTENSEN Assistant Director of Digital Strategy

Alma Mater: FGCU, 2016 Twitter:@tessamort

E-Mail:tmortensen@miami.edu

## **KEVIN ORTIZ SENIOR GRAPHIC DESIGNER**

Alma Mater: Puerto Rico-Carolina, 201 Twitter:@openartz E-Mail:kevin.ortiz@miami.edu

## **VIDEO PRODUCTION**

## JIMMIE NELSON Video Production Specialist

Alma Mater: USF, 2013 Twitter:@KingNeslonIV E-Mail: jnelson4@miami.edu



## **2020 QUICK FACTS**

## **UNIVERSITY**

## ATHLETICS ADMINISTRATION

Location:	Coral Gables, Fla./33146
Founded:	1925
Enrollment:	17,021
Nickname:	Hurricanes
Facility:	. James L. Knight Sports Complex
Capacity:	1,200
Colors:	Orange, Green and White
Conference:	Atlantic Coast Conference
President:	Dr. Julio Frenk
Director of Athletics:	Blake James

Director of Athletics:	Blake James
Deputy Director of Athletics / COO:	Jennifer Strawley
Deputy Director of Athletics / CFO:	Jason Layton
Sr. Associate AD / Compliance:	Craig Anderson
Sr. Associate AD / Performance, Health & Wellness	Luis Feigenbaum
Sr. Associate AD / Student-Athlete Development:	Shirelle Jackson
Sr. Associate AD / Communications & Digital Strateg	gy: Carter Toole
Sr. Associate AD / Facilities and Event Operations:	Tim Wise
Sr. Associate AD / Academic Services:	David Wyman
Administrative Support:	Debbie Gentile
Administrative Assistant:	Latrice Hunter

## **COACHING STAFF**

	Jose "Keno" Gandara
Alma Mater:	UC Santa Barbara, 1990
Record at UM:	122-82 (8th Season)
Career Record:	Same
Assistant Coach:	Kasey Crider (6th Season)
Alma Mater:	Pepperdine, 2011
Assistant Coach:	Jillian Hadder (5th Season)
Alma Mater:	UMass Lowell, 2011
Volunteer Assistant Coach:	Lucas Yanez (3rd Season)
Alma Mater:	Lewis University, 2015
Director of Operations:	.Gaby Huaroto-Luque (2nd Season)

## INFO & SOCIAL MEDIA

Hecht Athletic Center 5821 San Amaro Drive | Coral Gables, FL 33146 Phone: 305-284-3244 | Fax: 305-284-2807 www.HurricaneSports.com

Official Social Media Accounts
Twitter: @CanesVB | @MiamiHurricanes
Facebook: /CanesVB | /MiamiHurricanes

Instagram: @Canes\_VB | @MiamiHurricanes

Website: hurricanesports.com

## **TEAM INFORMATION**

2019 Record:	10-16
ACC Record:	6-12
	(Tied 9th)
Lettterwinners Returning/Lost:	7/7
Newcomers:	2

## **RETURNING STATISTICAL LEADERS**

<u>Kills</u>	<u>Assists</u>
Janet Kalaniuvalu, 312	Savannah Vach, 1028
Kennedy Prince, 303	Amanda Falck, 51

<u>Digs</u> <u>Blocks</u>
Amanda Falck, 312 Janice Leao, 84
Priscilla Hernandez, 206 Madison Dill, 78

## **ATHLETIC COMMUNICATIONS**

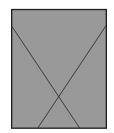
Volleyball Contact:	Ashleigh Young
Cell Phone:	(714)721-6816
E-Mail:	ashleigh.young@miami.edu
Website:	www.hurricanesports.com

## **MAILING ADDRESS**

Miami Athletic Communications Hecht Athletic Center 5821 San Amaro Drive Coral Gables, FL 33146



## **UNIVERSITY ADMINISTRATION**



# DR. JULIO FRENK UNIVERSITY PRESIDENT UNIVERSIDAD NACIONAL AUTÓNOMA DE MÉXICO, 1979

A fourth-gevvneration physician whose paternal grandparents fled Germany in the early 1930s to build a new life in Mexico, Julio Frenk catalyzed his deep gratitude for the kindness of strangers into a lifelong mission to improve the health, education, and well-being of people around the world.

Dr. Frenk became the sixth president of the University of Miami in August of 2015. He also holds academic appointments as Professor of Public Health Sciences at the Leonard M. Miller School of Medicine and as Professor of Health Sector Management and Policy at the School of Business Administration.

Prior to joining the University of Miami, he was the dean of the Harvard T.H. Chan School of Public Health and the T & G Angelopoulos Professor of Public Health and International Development, a joint appointment with the Harvard Kennedy School of Government.

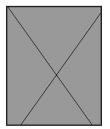
Julio Frenk served as the Minister of Health of Mexico from 2000 to 2006. There he pursued an ambitious agenda to reform the nation's health system and introduced a program of comprehensive universal coverage, known as Seguro Popular, which expanded access to health care for more than 55 million previously uninsured Mexicans.

He was the founding director-general of the National Institute of Public Health in Mexico, one of the leading institutions of its kind in the developing world. He also served as executive director in charge of Evidence and Information for Policy at the World Health Organization and as senior fellow in the global health program of the Bill & Melinda Gates Foundation, among other leadership positions.

Dr. Frenk holds a medical degree from the National University of Mexico, as well as a master of public health and a joint Ph.D. in Medical Care Organization and in Sociology from the University of Michigan. He has received honorary degrees from seven universities.

His scholarly production, which includes over 160 articles in academic journals, as well as many books and book chapters, has been cited more than 15,000 times. In addition, he has written three best-selling novels for youngsters explaining the functions of the human body.

He is a member of the American Academy of Arts and Sciences, the U.S. National Academy of Medicine, and the National Academy of Medicine of Mexico. He serves on the boards of the United Nations Foundation and the Robert Wood Johnson Foundation. He has received numerous recognitions, including the Clinton Global Citizen Award for changing the way practitioners and policy makers across the world think about health, the Bouchet Medal for Outstanding Leadership presented by Yale University for promoting diversity in graduate education, and the Welch-Rose Award for Distinguished Service from the Association of Schools and Programs of Public Health.



## **DR. MARVIN DAWKINS FACULTY REPRESENTATIVE**EDWARD WATERS, 1970

Dr. Marvin Dawkins, a distinguished professor in the Department of Sociology at the University of Miami, is in his seventh year as the Faculty Athletics Representative. He was named to the post in April 2012, replacing Clyde McCoy after his 17 years of service in that role.

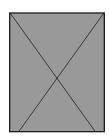
In his FAR post, Dawkins is responsible for ensuring the academic integrity of students participating in University athletic programs and helping to oversee institutional control of the Department of Athletics. The Faculty Athletics Representative serves as a liaison between the University and the athletic department. This individual is the University's voting delegate to the ACC and represents UM with the NCAA and ACC.

Dawkins received his doctorate from Florida State and completed his postdoctoral research fellowships at Howard University and The Johns Hopkins University. He previously served on the faculties of the University of Maryland, Old Dominion University and the University of Wisconsin-Parkside.

His research focuses on issues of race and social equity in such areas as education, career aspirations and mobility, substance abuse prevention, and sports. He has published widely in these areas, including his most recent article titled "Race and Pathways to Power in the National Football League" (with Jomills H. Braddock and Erica Smith), which appears in American Behavioral Scientist (2012).

His research on golf includes book chapters, scholarly articles, and the book African American Golfers During the Jim Crow Era (Praeger 2000), coauthored with Graham C. Kinloch. Dawkins was recently appointed to the United States Golf Association Museum Committee and is currently completing a study on the media treatment of black golfers from the Jim Crow era to the present.





# **BLAKE JAMES DIRECTOR OF ATHLETICS**MINNESOTA STATE MANKATO, 1992

Since taking over as the University of Miami's Director of Athletics in 2013, Blake James has transformed Miami Athletics, spearheading improvement in all aspects of the department, including postseason appearances, student-athlete support, facility upgrades, ticket sales and academic achievement.

Miami's recent success has garnered James and UM national recognition. In March 2017, James was selected as one of four Division I recipients of the 2016-17 Under Armour Athletic Director of the Year award, an honor given by the National Association of Collegiate Directors of Athletics (NACDA). In June 2017, James began a two-year term as Chair of the NCAA Division I Council, the group responsible for the day-to-day decision-making for all of Division I.

James has placed a strong emphasis on academics during his fourplus years at Miami. In the most recent Graduation Success Rate figures released by the NCAA, Miami student-athletes posted a GSR mark of 90%. Ten Hurricane teams posted perfect 2015-16 scores on the latest Academic Progress Report (APR). In addition, Miami's football program received the 2016 AFCA Academic Achievement Award. In 2016, Hurricane studentathletes also ranked among the nation's best in time committed towards community service.

In the department's continuing efforts to better support student-athletes and coaches, the Hurricane Club -- the fundraising arm of Miami Athletics -- completed a record-setting year in 2016-17. The Hurricane Club raised \$49 million, an all-time record and an increase of more than 80 percent from the previous record of \$26.5 million, set in 2010-11. The Hurricane Club's membership of more than 11,000 members represents an over 100-percent jump from its membership of 5,140 in 2010.

Prior to the 2016 football season, James led the university's football coaching search which resulted in the hiring of Hurricane alum Mark Richt as the football program's new head coach. Richt paid immediate dividends in 2016 as the Hurricanes posted a 9-4 record, won their first bowl game in 10 years and finished ranked #20 in the final Associated Press poll, their first season-ending ranking since 2009.

During the 2015-16 academic year, Miami was the only school in NCAA Division I to have its football team play in a bowl game, its men's and women's basketball teams advance to the NCAA Tournament and its baseball team advance to the College World Series. Overall, Miami had 10 sports programs advance to postseason competition to secure its highest finish in the Learfield Directors' Cup standings in 13 years, an indication of broad-based athletic department success.

During James' tenure, Miami has completed several facility enhancements, including the opening of the Schwartz Center for Athletic Excellence; the completion of the student-athlete training table, fueling station and dining hall; new artificial and natural playing surfaces and lights on the Greentree Practice Fields' and a center-hung scoreboard inside the Watsco Center.

James has also led multiple, multi-million dollar capital renovation projects, including renovations of the Hecht Center and the men's and women's basketball offices. Over the past year, Miami Athletics has secured six leadership gifts of seven figures-or-more, including the largest donation

in department history – a \$14 million gift from the Soffer Family, which will serve as the lead gift for the Hurricanes' \$34 million Carol Soffer Football Indoor Practice Facility, which broke ground this year.

Ticket sales are also at an all-time high. In 2016, Miami sold a school-record 42,000 football season tickets and ranked first among Power 5 programs in attendance percentage increase (23 percent) over 2015 attendance. The Hurricanes have also sold out their men's basketball season tickets in back-to-back seasons for the first time ever.

In addition, Miami has transformed its broadcast, communications and marketing departments into one of the nation's leaders in digital media and video production. In 2016, Miami aired more live events on ESPN3 than any other ACC institution. James was also instrumental in helping Miami strike one of the largest apparel deals in the country with adidas.

Prior to being named AD, James served Miami Athletics in the roles of Interim AD and Senior Associate AD for Development and Ticket Operations, where he oversaw the day-to-day operations of development, ticket sales and ticket operations. He also was a member of the Hurricanes' senior staff and provided sport supervision.


James came to UM after spending seven years at the University of Maine, where he first served as Senior Associate Athletic Director before serving as Director of Athletics from 2005 to 2010. During his tenure at Maine, athletics experienced tremendous success, including three trips to the Frozen Four for the men's ice hockey program and NCAA playoff berths for football, baseball (two), women's basketball and softball. James implemented a comprehensive \$17 million facility improvement plan at Maine, which included an indoor practice facility and numerous other facility upgrades and renovations. Academically, the program flourished, earning the conference academic cup twice and student-athletes maintaining a 3.0 GPA or above.

Prior to his stint at Maine, James worked in athletic development at Providence College, where he established the "Friars Forever" campaign and the Friar Athletic Fund.

James is no stranger to South Florida, beginning his athletic career with the University of Miami, working in ticket sales, corporate sales and athletic development. In 1995, he was hired as Miami's Director of Ticket Sales, serving in that capacity until 1997, when he was named an athletic development officer at the University of Nebraska. He returned to Miami in 1998 as the Director of Major Gifts and Corporate Sales and was promoted to the Director of Athletic Development at Miami in 2000 before moving on to Providence in 2002.

James graduated from Minnesota State University - Mankato with a Bachelor's degree in Marketing in 1992 and later received his Master's degree in Sports Administration from St. Thomas University in 1994. He and his wife, Kelly, have two children: daughter, Haley, and son, Ryan.





# JENNIFER STRAWLEY DEPUTY AD / CHIEF OPERATING OFFICER PENNSYLVANIA, 1998

Jennifer Strawley joined the University of Miami on June 18, 2012 and currently serves as Deputy Director of Athletics and Senior Women's Administrator.

As a member of the department's executive leadership team, Strawley provides strategic direction for the department and assists the Athletic Director with the day-to-day operations. She is the sport administrator for football, women's basketball and women's tennis. She leads the department's strategic planning initiatives, policy development and implementation, coordination of department and coaches meetings and gender equity and inclusion initiatives. Strawley oversees the areas of sports medicine, student-athlete drug testing, academic services, compliance, student-athlete development, and serves as a liaison to various campus groups, as well as to the ACC and the NCAA.

Strawley played a key role in the hiring of head football coach Mark Richt, serving on the selection committee. In addition, she was instrumental in the development of Miami's Celebration of Women's Athletics and spearheaded the Department's "It's on Us Campaign."

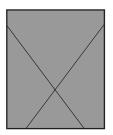
Actively engaged in intercollegiate athletics nationally, Strawley has served on various committees within the NCAA and the ACC. Strawley currently serves on the ACC Television Committee, the ACC Women's Basketball foresight committee, the ACC Equity Committee, the ACC Women's Tennis Committee, the ACC Infractions and Sportsmanship Review Committee, the ACC Football Schedulers Group, the NCAA Division I Council Football Recruiting Ad Hoc Working Group and the NCAA Division I Women's Basketball Oversight Advancement Committee.

Prior to UM, Strawley concluded her second tour with the NCAA as the Director of Academic and Membership Affairs. In this role, Strawley was instrumental in providing leadership in the areas of academic governance and development of academic policy. She was the staff liaison to the NCAA Division I Committee on Academic Performance and the NCAA Division I Academic Cabinet. Strawley served on the senior management team and was involved in a variety of other internal operations, including coordinating the internal operations for the department's senior management team.

Strawley rejoined the NCAA after serving as the Associate Athletics Director for Intercollegiate Sport Programs and Senior Woman Administrator at Columbia University from 2007-10. While at Columbia, she oversaw numerous varsity sport programs including football and was the athletics program liaison for gender equity and diversity initiatives. Strawley was a member of the department's Executive Management Team.

Prior to her tenure at Columbia, Strawley was the Director of Membership Services and Student-Athlete Reinstatement at the NCAA. In this role, she provided oversight of the student-athlete reinstatement process and was instrumental in the implementation of the student first philosophy. Strawley served as a liaison to numerous NCAA committees and task forces, including the NCAA Divisions I, II and III Student-Athlete Reinstatement Committees, the NCAA Olympic Sports Liaison Committee, and the working group appointed to review trends in initial eligibility.

Strawley first joined the NCAA in 1998 as an enforcement services intern. She is a 1998 graduate of the University of Pennsylvania where she earned her Bachelor of Arts degree in history. During her time at Pennsylvania, she was a two-year captain for the Quakers' softball team. Strawley was inducted into the William Tennent High School Athletics Hall of Fame in January of 2014.



# JASON LAYTON DEPUTY AD / CHIEF FINANCIAL OFFICER SAINT LEO, 1999

Jason Layton serves as the University of Miami Deputy Director of Athletics and Chief Financial Officer, a position he took over in August 2017. He initially joined Miami in December 2014 as the Senior Associate Athletics Director for Communications and Sales.

In his current position, Layton is responsible for managing the department's business office, marketing, digital strategies, communications, ticket sales, ticket operations, client experience, video production and broadcast departments.

Additionally, Layton has oversight of all departmental licensing matters, Hurricane Sports Properties, serves as the department ACC Network liaison and is the sport administrator for men's basketball.

Since his arrival, Miami has seen exceptional growth in ticket sales and video production services in both content and broadcast with ESPN and the newly formed ACC Network.

Under his watch, Miami has seen an increased level of season ticket sales in football and men's basketball. Under Layton's guidance, Miami saw an unprecedented growth in football attendance during the 2016 season, as the Hurricanes totaled 42,000 season ticket holders and averaged 58,572 fans per game – the 27th-highest total in the nation and leader among all Power Five schools in percentage increase on a year-to-year basis (23 percent).

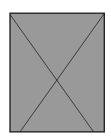
In addition, Miami sold out its entire 2015-16 and 2016-17 men's basketball season ticket allotment, marking the first time in Hurricane Athletics history that a team has sold out its entire season ticket allotment in back-to-back seasons.

Layton also serves as the primary contact for ESPN with the recent launch of the ACC Network, first in digital format in August 2016 and building to the linear network in fall of 2019. Since 2015, Miami has produced over 200 live events on ESPN3/ACC Network Extra – a figure that ranks near the top of all ACC schools.

Layton, a Florida native, arrived in Miami after spending the 2013 and 2014 seasons at Colorado State University where he served as the department's Senior Associate Athletics Director for Sales and Marketing. During his time in Fort Collins, Colo., Layton's ticket sales plans drove double-digit increases in football, volleyball, men's basketball and women's basketball revenue and tickets sold.

Before his arrival at Colorado State, Layton spent 13 years with the Tampa Bay Buccaneers. In his 13 years with the club, he handled a variety of responsibilities from sales, marketing, ticketing and luxury suite operations to advertising, accounting, finance and purchasing. Layton began his career with the Buccaneers as a customer service representative in 1999 before elevating to the role of Senior Director of Business Administration in 2011. Layton received his bachelor's and master's degrees from Saint Leo University in Saint Leo, Fla.





# DAVID WYMAN SENIOR ASSOCIATE AD ACADEMIC SERVICES FLORIDA A&M, 1994

"When you do the right things, the right things happen."

David Wyman has empowered over 2,000 student-athletes with his signature creed. Now in his 23rd year, Wyman has advised and mentored a diverse population of student-athletes to become skilled professionals in many different careers.

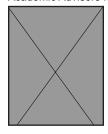
Wyman is the Senior Associate Athletic Director for Academic Services at the University of Miami, a position he was promoted to in August 2017. Wyman is also the sport administrator for Miami's volleyball program.

He began his own career as an intern, and was quickly promoted to the full-time staff after working just two months in the academic services division. Wyman became the assistant director two years later, supervising the tutorial program and advising both the football and men's basketball teams. He was then promoted to associate director, taking on the responsibility of coordinating the NCAA eligibility certification for all 400 student-athletes.

Since 2004, Wyman has managed the Division of Athletic Academic Services, currently leading a staff of eight full-time professionals. Under his leadership, the department and sport programs have gained national recognition and honors for continued growth in both academic progress rates (APR) and graduation success.

A 2016 inductee to the Iron Arrow Society, Wyman has helped guide the football team to a pair AFCA Academic Achievement Awards for graduating 100 percent of student-athletes in the freshman classes of 2002 and 2009.

Wyman is a 1994 graduate of Florida A&M with a bachelor's degree in accounting. He earned a master's degree in sports administration from St. Thomas University in 1995. Born in Staten Island, N.Y., he is married to Jewyll, and the couple has three daughters: Rebecca, Dominique and Sarah. Wyman has been a Big Brother in the Miami-Dade Big Brother/ Big Sister Organization and is also a member of Omicron Delta Kappa, The National Leadership Honor Society and the National Association of Academic Advisors for Athletics.



## CARTER TOOLE SENIOR ASSOCIATE AD COMMUNICATIONS & DIGITAL STRATEGY NORTH CAROLINA, 1995

Carter Toole serves as the Senior Associate Athletic Director for Communications and Digital Strategy at the University of Miami. He joined the Hurricanes as an associate AD in November 2016 and was promoted to his current role in August 2017.

Toole oversees the communications, digital departments and video departments, as well as assists with publicity for the football program and head football coach Mark Richt.

Toole previously co-owned a Nashville-based marketing agency, Wheelhouse Marketing Advisors, which was acquired by a local technology firm (Atiba) at the end of 2015. Before launching Wheelhouse he served as Vice President, Digital, at another Nashville firm, January & Associates.

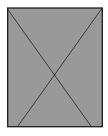
Prior to entering the agency business, Toole worked in the National Football League for nine seasons with four teams. After public relations stints with the Green Bay Packers, Tennessee Titans and Tampa Bay Buccaneers, he joined the Houston Texans as the club's first director of

internet services & publications.

He was part of the Texans' communications staff that won the Pete Rozelle Award in 2004 as voted on by the Pro Football Writers Association of America. Toole has also worked eight Super Bowls as a member of the NFL's media relations staff.

Toole started his sports communications career in the media relations offices at Arizona State University and the University of North Carolina at Chapel Hill, where he earned his bachelor's degree.

A native of Alexandria, Va., Toole and his wife, Barbara, have two daughters.



# CRAIG ANDERSON SENIOR ASSOCIATE AD COMPLIANCE PITTSBURGH, 2005

Craig Anderson arrived at the University of Miami in March 2013 and was elevated to the role of Senior Associate Athletic Director for Compliance and appointed to the department's executive senior staff in July 2015.

Anderson is responsible for managing all aspects of the University's compliance program, including educating coaches, student-athletes, boosters, athletic department staff and other University officials about NCAA and Atlantic Coast Conference rules and regulations.

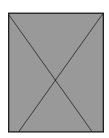
Anderson is also responsible for overseeing all compliance processes and procedures dealing with the University's monitoring of recruiting, eligibility, financial and certification. Anderson is a member of the National Association of Athletics Compliance Coordinators (NAAC) and is the sport administrator for the Miami baseball program.

Prior to his position at the University of Miami he held positions in Compliance at NC State, University of Virginia, UNLV and Marshall University.

Anderson graduated from the University of Pittsburgh in 2005 with a bachelor's degree in political science and a year later, he graduated from Marshall University with a master's degree in athletic administration.

9





# TIM WISE SENIOR ASSOCIATE AD FACILITIES & EVENT OPERATIONS SOUTH CAROLINA, 1996

Tim Wise is in his eighth year as the Senior Associate Athletic Director for Facilities and Event Operations at the University of Miami. Wise joined the UM staff in June 2012.

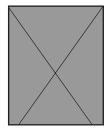
Wise has oversight of numerous areas within the department: facilities and maintenance services, capital projects/construction, facilities master planning, event management and guest services, camps/clinics, risk management, information technology, strength & conditioning and nutrition. He is also the liaison to the Watsco Center and Hard Rock Stadium, as well as serves as the sport administrator for Miami's soccer and rowing teams.

Wise, who has more than 20 years of experience in college athletics as an event manager, facilities director and administrator, was hired by the University of Wisconsin Athletic Department as assistant athletic director for events and facilities in August, 2008. In January 2012, he was named interim associate athletic director and elevated to the senior management team with additional oversight of the University Ridge Golf Course and \$125 million in capital projects.

Wise also had supervisory oversight of the UW Athletics event management, facilities, food and beverage and guest services units and oversaw an annual budget of approximately \$15 million. He also served in a lead role in administrative coordination of UW Athletics concerts, summer camps and event parking.

Wise served as the director of facility maintenance at the University of Connecticut from August 2005 to August 2008. He oversaw daily operations of athletic facilities, projects and event operations as the assistant athletics director for facilities and operations at Eastern Michigan University from November 2003 to June 2005.

Wise was hired as the athletics event manager at the University of Denver in August 2000 and promoted to the director of athletics events in August 2001 and served in that role until October 2003. Prior to his time at Denver, Wise was the event services manager at The Ohio State University's Schottenstein Center.



# SHIRELLE JACKSON SENIOR ASSOCIATE AD STUDENT-ATHLETE DEVELOPMENT BOWLING GREEN, 1994

Shirelle Jackson is the Senior Associate Athletic Director of Student-Athlete Development at the University of Miami. Jackson initially joined Miami as the director of student-athlete development in March 2014 and was promoted to assistant AD in July 2016.

Elevated to her current title in August 2017, Jackson also oversees the Hurricanes' track and field programs.

Prior to joining the athletics department, Jackson spent the previous five years in various capacities in the College of Arts and Sciences at UM. Her initial position was a new role intended to enhance the athletic department's efforts to develop programming that will enhance the total development of our student-athletes.

Prior to arriving at UM, Shirelle was the director of athletic academic support services from 2005-08 at FIU, where she oversaw the management and operation of the school's academic support program for its 400 student-athletes. She also coordinated the academic and personal advising, class registration, tutors, study hall and study skills workshops. During her tenure at FIU, she saw her full-time staff increase to six and the student-athlete graduation rate improved by 16 percent.

She was the assistant director for student-athlete services for 11 months at Bowling Green State University in Bowling Green, Ohio. Her first athletics position was as assistant AD for student development from August 2002–July 2004 at Eastern Connecticut State.

Jackson was a four-year letter winner for the women's track and field team at Bowling Green. She received her bachelor's degree from Bowling Green in 1994 and her master's degree in counseling from Central Connecticut State in 1998. She is currently a doctoral candidate in higher education leadership at Nova Southeastern in Davie.

She is married to Jason Jackson, who is the television host and courtside reporter for Miami HEAT telecasts on Sun Sports. The couple has two children – Justin and Jordan.





## **2020 ROSTER**

2020 Roster BreakdownsPhoto Roster	
Student-Athlete Profile	15 - 23



## **ROSTER BREAKDOWNS**

NUMERIC/	AL ROSTER				
NO.	NAME	CL	POS	HT	HOMETOWN/LAST SCHOOL
1	Savannah Vach	So.	S	5-10	Winter Springs, Fla./Oviedo
2	Amanda Falck	So.	DS	5-7	Alachua, Fla./Santa Fe
3	Noelle Piatas	Fr.	OH	6-1	Plano, Texas/Plano West
4	Lauren Tarnoff	Fr.	MB	6-1	Huntington, Calif./Mater Dei
5	Kennedy Prince	So.	OH	6-0	Sugar Land, Texas/George Ranch
6	Janet Kalaniuvalu	Sr.	OH	6-2	Orem, Utah/Southern Utah
7	Madison Dill	RSr.	MB	6-3	Fleming Island, Fla./St. John's Country Day
8	Michalina Rola	roi. Fr.	OH	5-11	Jastkow, Poland/SMS PZPS Szczyrku
	Michania nua Elizaveta Lukianova	rı. RSr.		6-6	
9			OH		Omsk, Russia/Omsk Gymnasium 146
10	Priscilla Hernandez	Jr.	DS	5-8	Miami, Fla./ Westminster Christian
11	Daphne Mall	Fr.	S	5-4	San Gabriel, Calif./Gabrielino
12	Taylor Burrell	RSo.	OH	6-0	Boca Raton, Fla./West Boca
13	Grace Thayer	Fr.	MB	5-11	Palo Alto, Calif./Palo Alto
14	Angela Grieve	RFr.	OH	6-0	Jupiter, Fla./South Fork
15	Emily Damon	Jr.	DS	5-8	Naples, Fla./Gulf Coast
17	Janice Leao	So.	MB	6-3	New Bedford, Mass./New Bedford
<u> AI PHARFT</u>	TICAL ROSTER				
NO.	NAME	CL	POS	HT	HOMETOWN/LAST SCHOOL
12	Taylor Burrell	Jr.	OH	6-0	Boca Raton, Fla./West Boca Raton Community
15	Emily Damon	Jr.	DS	5-8	Naples, Fla./Gulf Coast
13 7	Madison Dill	RSr.	MB	6-3	• •
				5-7	Fleming Island, Fla./St. John's Country Day
2	Amanda Falck	So.	DS		Alachua, Fla./Santa Fe
14	Angela Grieve	So.	OH	6-0	Jupiter, Fla./South Fork
10	Priscilla Hernandez	Jr.	DS	5-8	Miami, Fla./ Westminster Christian
6	Janet Kalaniuvalu	Sr.	OH	6-2	Orem, Utah/Southern Utah
17	Janice Leao	So.	MB	6-3	New Bedford, Mass./New Bedford
9	Elizaveta Lukianova	RJS.	OH	6-6	Omsk, Russia/Omsk Gymnasium 146
11	Dpahne Mall	Fr.	S	5-4	San Gabriel, Calif./Gabrielino
3	Noelle Piatas	Fr.	OH	6-1	Plano, Texas/West Plano
5	Kennedy Prince	So.	OH	6-0	Sugar Land, Texas/George Ranch
8	Michalina Rola	Fr.	OH	5-11	Jastkow, Poland/SMS PZPS Szczyrku
4	Lauren Tarnoff	Fr.	MB	6-1	Huntington, Calif./Mater Dei
11	Savannah Vach	So.	S	5-10	Winter Springs, Fla./Oviedo
13	Grace Thayer	Fr.	MB	5-11	Palo Alto, Calif./Palo Alto
1	Savannah Vach	So.	S	5-10	Winter Springs, Fla./Oviedo
CUVGHIN	NG STAFF				
					122-82 (8th Season)
Career F	?ecord:				Same
Anninte	nt Cooch:				Vacan Pridar (Eth Passan)
					Kasey Crider (5th Season)
Alma Ma	arer:				
Assista	nt Coach:				
					Gaby Huaroto-Luque( First Season)
Alma Ma	ater:				Seton Hall, 2013



## **ROSTER BREAKDOWNS**

## **CANES BY CLASS**

Dilll, Kalaniuvalu, Lukianova
Damon, Hernandez
Burrell, Falck, Grieve, Leao, Prince, Vach
Mall, Piatas. Rola, Tarnoff, Thayer

## **CANES BY STATE/COUNTRY**

Florida (7):	Burrell, Damon, Dill, Falck, Grieve,
	Hernandez, Vach
	Mall, Tarnoff, Thayer
Massachusetts (1):	Leao
Texas (2):	Piatas, Prince
Utah (1):	Kalaniuvalu
	Rola

## **PRONUNCIATION GUIDE**

	1
SAVANNAH VACH:	VOCK
AMANDA FALCK:	FALL-K
NOELLE PIATAS:	PEE-AW-TIS
JANET KALANIUVALU :	GALL-UH-KNEE-00-VOL-00
MICHALINA ROLA:	MEESH-UH-LEEN-UH
	EL-EE-ZUH-VETA LOO-KEE-UH-NOVA
	TH-AY-UR
	LEE-OW



## **2020 HURRICANES - PHOTO GALLERY**





SAVANNAH VACH - #1 SO. - S - 5'10 Winter Springs, Fla.

Finished the eight-match season with 378 assists, five aces, 19 total blocks and eight kills. Still ranks No. 6 on Career Assists in Miami history with 1,406.

Sophomore (2020): Started in the five-set opening win of the season against Georgia Tech, finishing with 56 assists, 11 digs, two aces, one block and one kill (9/24)... Set a new career high with 59 assists, which ranks tied for ninth for most assists in a match, and finished with two blocks and 10 digs in the second match against Georgia Tech (9/25)... Recorded another double-double with 39 assists, 10 digs and one block in the 3-1 win against Wake Forest on the road (10/2)... Finished with a season-high four kills, 38 assists, four blocks and eight digs in the 3-1 win over Wake (10/3)... Recorded her fourth double-double of the season with 51 assists, 10 digs and one ace in a 3-2 loss at Clemson (10/8)... Helped No. 12 Miami sweep Clemson on the road with 38 assists, three digs and three blocks (10/9)... Led the No. 11 Hurricanes with 55 assists, 11 digs and one ace against FSU (10/16)... Helped No. 11 Miami finish the fall 2020 season with a 3-0 sweep against FSU with 42 assists, nine digs and two blocks to finish the season 5-3 (10/17).

2019 ACC All-Freshman Team ACC Freshman of the Week – 9/30/19 Sunshine State Challenge All-Tournament Team

Freshman (2019): Started in 15 of Miami's 16 matches... Recorded the sixth most assists in Miami history with 1,028 and led the team with eight double-doubles in her opening campaign with Miami... Started her first match with the Canes at the Hurricane Invitational, tallying 52 assists and an ace against GW and added 41 assists and an ace against USF... At the Add-Ran Cup against TCU and Auburn, finished with 27 assists against the Horned Frogs and 41 assists and a career-high 13 digs for her first double-double of the season against the Tigers (Sept. 14)... Finished with 28 assists against FGCU, 45 against FAU and set a career high with 58 against UCF at the Sunshine State Challenge... In her first ACC match, she finished with 35 assists and one block at Wake Forest (Sept. 27)... Went to Duke and registered 48 assists, one ace and three blocks (Sept. 29)... Earned one kill, 34 assists, and two blocks against then-No. 4 Pittsburgh (Oct. 4)... Tallied 46 assists, two aces and two blocks against Virginia (Oct. 6)... Traveled to North Carolina and added 35 assists against UNC and 32 against NC State... Faced Syracuse and recorded 47 assists and one ace (Oct. 18)... Against Boston College (Oct. 20) broke the 50 mark and registered 51 assists, set a career high with four aces and 12 digs, for her second double-double of the season... At Clemson added 29 assists and three blocks (Oct. 25)... At Georgia Tech added 29 more assists and 11 digs for her third double-double... Competed in her first rivalry match against FSU and boasted 45 assists, two aces, 12 digs and a career-high four blocks, registering her first back-to-back double-double of the season (Oct. 30)... Faced the Hokies and took down Virginia Tech with 56 assists, 11 digs and three blocks (Nov. 3)... Tied a career-high with three kills at home against Note Dame, added 52 assists and 11 digs (Nov. 10)... In the second match against NC State, tied her career-high with 58 assists, and 10 digs (Nov. 15)... In the final road match of the season (Nov. 27)... End

## **CAREER STATS**

SEASON	SP K	K/S	E	TA	PCT	Α	A/S	SA	SA/S	SE DIG D/S	RE	BS	BA	TB	B/S	BE	BHE	PTS
2019	95 24	0.253	12	83	0.145	987	10.389	22	0.232	22 167 1.758	1	2.0	42	44	0.021	3	29	69
2020	33 8	0.242	1	27	0.259	378	11.455	5	0.152	6 72 2.182	0	1.0	13	14	0.03	2	9	21





AMANDA FALCK - #2 SO. - DS - 5'7 ALACHUA, FLA.

Sophomore (2020): Did not compete in the 2020 fall season.

## Sunshine State Challenge All-Tournament Team

Freshman (2019): Played in 90 of Miami's 102 sets this season and led the Canes with 313 digs... In her opening match of the season at TCU (Sept. 13), Falck recorded 10 digs... She registered her first collegiate ace against Auburn (Sept. 14) and added a team-high 16 digs... At the Sunshine State Challenge, Falck tallied nine digs and one ace against FGCU (Sept. 20), a then season-high 20 digs versus FAU and her first multi-ace match with two, and finished the tournament with a win against UCF and 19 digs and a team and career-high three aces... In the opening weekend of ACC play, Miami swept the weekend and Falck recorded five digs at Wake Forest (Sept. 27) and 18 digs and one assist at Duke (Sept. 29)... Registered 11 digs and two assists against ACC Champions Pittsburgh (Oct. 4), while adding 16 digs, two aces and one assist in the Canes' first home ACC win against Virginia (Oct. 6)... Boasted a career-high 21 digs, two assists and an ace at North Carolina (Oct. 11) and then pitched 10 digs and two assists at NC State (Oct. 13)... Recorded back-to-back double-digit digs against Syracuse (10) and Boston College (19)... In her first rivalry match, Falck finished with a team-high 16 digs and four assists against FSU (Oct. 30).... Followed with 17 digs at Virginia Tech (Nov. 3)... Led the Canes in four striaght matches in digs starting against Lousiville (16), Notre Dame (18), NC State (16) and at Louisville with nine... She finished her freshman season with 16 digs against FSU, including one ace and two assists (Nov. 27) and added eight more digs, one ace and assists against Georgia Tech (Nov. 29).

## **CAREER STATS**

SEASON 2020	SP	K	K/S	E	TA	PCT	A	A/S	SA	SA/S	SE	DIG	D/S	RE	BS	BA	TB	B/S	BE	BHE	PTS	_
2019	90	N	N	1	13	-0.077	51	0.567	22	0.244	18	313	3,478	20	N	N	N	N	N	N	22	



NOELLE PIATAS - #3 FR. - OH - 6'1 PLANO. TEXAS

Freshman (2020): Did not compete in the 2020 fall season.





LAUREN TARNOF - #4 FR. - MB - 6'1 HUNTINGTON, CALIF.

## Tallied 64 kills, nine digs and 16 total blocks after eight matches.

**2020 (Freshman):** Debuted for the Canes as the starting middle blocker and recorded 11 kills and a .364 attack percentage, three blocks and one dig in Miami's 3-2 win over Georgia Tech (9/24)... Finished with eight kills, two blocks and one dig in the second match of the season against Georgia Tech (9/25)... Competed in her first road match as a Cane at Wake Forest, helping Miami defeat the Deacon 3-1 with 10 kills and two digs, while boasting a .429 attack percentage (10/2)... Concluded the weekend at Wake Forest with seven more kills and three blocks in another 3-1 win (10/3)... Traveled to Clemson on 10/8 and registered five kills and two blocks in the 3-2 loss... Returned to record a career-high 12 kills and career-high four blocks in the 3-0 sweep over the Tigers (10/3)... Helped Miami climb to No. 11 in the polls... Finished with seven kills and one block in her first match against FSU (10/15)... Helped the No. 11 Canes sweep Florida State to close out the 2020 fall season with four kills (10/16).

## **CAREER STATS**

SEASON	SP	K	K/S	Ε	TA	PCT	Α	A/S	SA	SA/S	SE	DIG	D/S	RE	BS	BA	TB	B/S	BE	BHE	PTS
2020	31	64	2.065	20	129	0.341	1	0.032	0	0	0	9	0.290	0	1	15	16	0.032	3	0	73

KENNEDY PRINCE - #5 SO. - OH - 6'0 SUGARLAND, TEXAS



2020 (Sophomore): Did not compete in the 2020 fall season.

2019 (Freshman): Finished with the second most kills on the team (302) and recorded the second most kills by a freshman in Miami history since Lane Carico finished with 369 in 2008 her freshman season... Prince started and played in all 26 matches for Miami... In her debut match, Prince led the team with 15 kills against Missouri (Aug. 30) and boasted a team-leading and career-high three aces... Recorded 23 kills over the weekend at the Hurricane Invitational and added two aces and 12 digs... In her first road match, she led the Canes with 14 kills, seven digs and one block against TCU (Sept. 13)... Registered a career high 18 kills against Auburn (Sept. 14) and 12 digs, tallying her first of six double-doubles of the season... At the Sunshine State Challenge, Prince finished with double digit kills against all three opponents, FGCU (11), FAU (11) and UCF (15), while recording 10 digs against FAU and 12 against UCF to add two more double-doubles to her name... In the opening ACC weekend, Prince tallied 11 kills,11 digs and two aces at Duke and 10 kills and six digs at Wake Forest... Added nine kills in her first ACC home match against then-No. 4 Pittsburgh (Oct. 4)... Added 12 kills and nine digs in the 3-2 win against Virginia (Oct. 6)... Was one kill away from yet another double-double against UNC after adding 10 digs, then traveled to NC State and recorded 13 kills and eight digs (Oct .13)... Registered 16 kills in the win against Syracuse and eight and three aces against Boston College (Oct. 20)... Went to FSU (Oct. 30) and finished with 11 kills and five digs... At Virginia Tech she notched 12 kills 15 digs, her final double-double of the season (Nov. 3)... Co-led the team with 14 kills against Louisville at home and an ace (Nov. 8)... Hosted Notre Dame with seven kills and five digs, followed by a 12-kill and two aces match against NC State (Nov. 15)... In her last ACC road match, Prince had a tying team-high 11 kills at Louisville (Nov. 24)... Added 15 kills and 12 aces during the final weekend of ACC pl

## **CAREER STATS**

SEASON	SP	K	K/S	E	TA	PCT	A	A/S	SA	SA/S	SE	DIG	D/S	RE BS	BA	TB	B/S	BE	BHE	PTS
2019	99	287	2,899	175	835	N.134	11	N.111	23	N 232	45	189	1,90,9	43 1	22	23	N N1N	1	2	322





JANET KALANIUVALU - #6 Jr. - OH - 6'2 OREM, UTAH / SOUTHERN UTAH

Finished the eight-match season with 62 kills, three aces, 58 digs and 11 total blocks.

**2020 (Senior)**: Opened the 2020 season recording a double-double with 13 kills and 11 digs and registered two aces and one block in the 3-2 win over Georgia Tech (9/24)... Finished with three kills, 12 digs and one block against Georgia Tech (9/25)... Tallied 12 kills, seven digs, three blocks and one ace over the two-match series at Wake Forest where Miami defeated the Demon Deacons 3-1, twice (10/2 & 10/3)... Registered four kills, seven digs and two blocks in the 3-2 loss at Clemson (10/8)... Helped the No. 12 Hurricanes sweep Clemson with two kills, 11 digs and three blocks on Oct. 9... Registered a season-high 19 kills in the No. 11 Hurricanes 3-1 loss to FSU... (10/15)... Helped the Canes to a 3-0 sweep of FSU on Senior Day with nine kills and four digs (10/16).

2019 (Junior): In her first season with the Canes, Kalaniuvalu led the team in both kills (312) and aces (32), while finishing eighth in the conference with 0.31 aces per set...

She also played in all 102 sets for Miami... In her first match in the orange and green, Kalaniuvalu recorded 13 kills, one ace and two digs against RV Missouri (Aug. 30)...

Tallied her only double-double of the season against George Washington (Sept. 6) with 14 kills and 10 digs... Registered nine kills and eight digs against USF (Sept. 7)...

At the Ad-Ran Cup, she tallied 20 kills over three matches, two aces and fives digs (TCU & Auburn)... Shined at the Sunshine State Challenge, posting eight kills against tournament winners FGCU, 17 kills and eight digs against UCF (Sept. 21) and 17 kills and three digs against FAU... Recorded 10 kills, one ace and one dig in her first ACC match against Wake Forest (Sept. 27)... Notched 16 kills, two aces and three digs at Duke (Sept. 29)... Against ACC Champions Pittsburgh, finished with eight kills, an ace, three digs and two blocks (Oct. 4)... Led Miami in kills against Virginia (Oct. 6) with 15 and a season-high five blocks... Again led the Canes in kills with 13 at UNC (Oct. 11) and four blocks... Tallied a team-high 17 kills against Syracuse with a season-high four aces (Oct. 18)... Finished with 15 kills and six digs over two matches at Clemson and Georgia Tech... Faced Florida State for the first time and led the team with 17 kills, an ace and five digs (Oct. 30)... Led Miami with 22 kills, eight digs and two blocks against Virginia Tech (Nov. 3)... Added 13 kills and three aces in the first match up against Louisville (Nov. 8)... Recorded 18 kills, four digs and three blocks in the lone match against Notre

Dame (Nov. 10)... Battled against NC State at home with 22 kills, two aces, four digs and blocks (Nov. 15)... In the last away match of the season, finished with 11 kills, an ace and four blocks at Louisville (Nov. 24)... Finished the season with 15 kills, two aces and four blocks ov

#### **CAREER STATS**

SEASON	SP K K/	S E	TA	PCT A	A/S SA	SA/S	SE	DIG D/S RE	BS	BA	TB	B/S	BE	BHE
2017	91 239 2.	63 143	869	.110 5	0.05 9	0.10	31	121 1.33 27	0	35	35	0.38	3	0
2018	112 451 4.	03 179	1,464	.186 24	1 0.21 22	0.20	64	276 2.46 59	3	41	44	0.39	4	1
2019	99 303 3.	.06 130	945	.183 2	0.02 32	0.32	56	77 0.78 14	6	35	41	0.06	2	0
2020	33 62 1.8	87 35	215	.126 2	0.06 3	0.09	23	58 1.76 3	0	11	11	0.0	3	1
TOTAL	335 1,055 3.	15 487	3,493	.163 33	0.10 66	0.20	174	532 1.59 103	9	122	131	0.39	10	2







**2020 (Redshirt Senior)**: Saw action in two matches during the eight-match season... Recorded one kill and one block against Clemson (10/8) and appeared for two serves on Senior Day against Florida State (10/16) to help No. 11 Miami sweep the Noles.

2019 (RJunior): Played in 96 of Miami's 102 sets... Finished second on the team with 78 total blocks... At the Hurricane Invitational, Dill finished with eight kills and a block over two matches... Traveled to TCU for the Add-Ran Cup and finished with nine kills and five blocks against TCU and Auburn... At the Sunshine State Challenge, recorded four kills and two blocks against FGCU (Sept. 20), five kills, three aces and three blocks against FAU (Sept. 20) and 11 kills, two aces and four blocks against UCF (Sept. 21)... Hit a career-high four aces at Wake Forest and added nine kills and three blocks... At Duke, tallied eight kills, three aces and four blocks (Sept. 29)... Finished with four kills, one ace and four blocks against ACC Champions Pittsburgh (Oct. 4)... Hit double-digit kills against Virginia with 11, two aces and four blocks... Traveled to UNC and NC State and combined for 13 kills and five blocks (Oct. 11/13)... Hosted Syracuse and Boston College and registered 12 kills, one ace and four blocks over the weekend (Oct. 18/20)... Recorded three kills and four blocks at Clemson and four kills and three blocks at Georgia Tech... Faced FSU and notched six kills and four blocks (Oct. 30)... Hit a career-high eight blocks against Louisville and added seven kills... Finished with nine kills, one ace and four blocks against Notre Dame (Nov. 10)... Registered 15 kills and three blocks in the second match against NC State... In the final road trip at Louisville, finished with nine kills and three blocks (Nov. 24)... Ended the season at home against FSU and Georgia Tech and notched 14 kills and six blocks over the weekend.

#### **CAREER STATS**

SEASON	SP	K	K/S E	TA	PCT	Α	A/S	SA	SA/S	SE	DIG	D/S	RE	BS	BA	TB	B/S	BE	BHE	PTS
2016	52	72	1.38 25	169	.278	0	0.00	4	0.08	15	9	0.17	0	5	38	43	0.83	0	0	100
2017	68	89	1.31 31	203	.286	7	0.10	0	0.00	0	12	0.17	1	6	49	565	0.88	_1_	0	120
2019	93	172	1.85 78	383	.245	4	0.43	17	0.18	37	15	0.16	1_	4	73	77	0.04	2	_1_	230
2020	3	_1_	0.33 0	6	.167	0	0.00	0	0.00	2	0	0.00	0	0	_1_	_1_	0.00	0	0	2
ΤΠΤΔΙ	216	334	1.55 134	761	263	11	0.51	21	.10	54	36	N 17	2	15	161	176	N N7	3	1	451

MICHALINA ROLA - #8 FR. - OH - 5'11 Jastkow, Poland



**2020** (Freshman): Debuted for the Canes appearing in 5 of Miami's opening 10 sets of the season against Georgia Tech (9/24, 9/25)... Appeared in the match at Wake Forest (10/2)... Recorded her first career kill against Clemson and tallied a career-high three digs (10/8)... Played in four of the seven sets against FSU over two matches, finishing with two digs (10/15, 10/16).





ELIZAVETA LUKIANOVA - #9 RSR. - OH - 6'6 OMSK, RUSSIA

## CO-ACC Player of the Week – 9/29/20

Finished the eight-match season with 149 kills, eight aces, a season-high 41 digs, and 21 blocks.

2020 (Redshirt Senior): In the opening match of the season, led the match with 23 kills, three kills and two digs against Georgia Tech (9/24)... Recorded a career-high 28 kills, which ranks tied for seventh in Miami history for most kills in a single match, while adding eight digs and six blocks against Georgia Tech (9/25)... Recorded nine kills, a career-high four aces, and two digs against Wake Forest (10/2)... Added 13 kills, three aces, and two blocks against Wake Forest on 10/3 in Miami's second 3-1 win against the Deacons... Recorded a NCAA-leading and career-high 30 kills and attack percentage of .440 for the No. 12 Hurricanes, along with six digs and one block (10/8)... Helped Miami sweep the Tigers the following day with 13 kills, five digs and three blocks in Miami's first win over Clemson since 2017... Added 19 kills, four digs and three blocks in the 3-1 loss to Florida State (10/15)... Closed out senior day with a team-leading 14 kills and first double-double of the season with 11 digs and three blocks in No. 11 Miami's sweep over FSU (10/16).

## **CAREER STATS**

SEASON	SP	K	K/S	E	TA	PCT	A_	A/S	SA	SA/S	SE	[	DIG	D/S	RE	BS	BA	TB	B/S	BE	BHE	PTS
2017	70	154	2.20	57	329	.295	4	0.06	1	0.01	11	2	24	0.34	1	2	34	36	0.51	1	1	174
2018	94	304	3.23	99	676	.303	1	0.01	0	0.00	0	2	27	0.29	1	10	47	57	0.61	1	0	338
2019	96	284	2.96	106	677	.263	3	0.03	0	0.00	0	3	39	0.41	0	3	66	69	0.03	3	1	320
2020	33	149	4.51	50	332	.298	1	0.03	8	0.24	7	4	11	1.24	1	6	15	21	0.18	1	2	171
TOTAL	293	891	3.04	312	2.014	.287	9	0.03	9	0.03	8	1:	31	0.45	3	21	162	183	0.07	К	4	1.002





PRISCILLA HERNANDEZ - #10 Jr. - DS - 5'8 MIAMI, FLA.

Finished the eight-match season leading the Canes with 134 digs, 15 aces, and 24 assists.

**2020** (Junior): Opened her junior season with career-highs in digs (23) and assists (5) in the opening win of the season against Georgia Tech (9/24)... Registered an ace, 16 digs and and two assists in the five-set loss to Georgia Tech (9/25)... Finished with 12 digs and four assists in Miami's first 3-1 win over Wake Forest (10/2)... Added 15 digs, three assists and three aces in the final 3-1 win over Wake Forest (10/3)... Recorded a career-high six aces, which ranks as the most aces in a five-set match in Miami history against Clemson (10/8) and also added 15 digs... Finished with 15 more digs, three assists and one ace in the 3-0 sweep over Clemson (10/9)... Led Miami with 20 digs, one ace and four assists in the 3-1 loss to FSU (10/15)... Helped the No. 11 Hurricanes sweep FSU with 18 digs and three aces (10/16).

## **CAREER STATS**

SEASON	SP	K	K/S	E	TA	PCT	A	A/S	SA SA/S	SE	DII	i D/8	S RE	BS	BA	TB	B/S	BE	BHE	PTS
2018	64	0	00	_1_	3	-0.333	11_	0.17	8 0.13	21	108	1.6	9 2	0	0	0	0	0	0	8
2019	93	11	0.01	2	13	-0.077	10	0.11	17 0.18	24	20	2.17	14	0	0	0	0	0	0	18
2020	33	0	0	0	3	0	24	0.73	15 0.46	10	134	4.10	9	0	0	0	0	0	0	15
TOTAL	190	1	0.00	3	19	-0.105	45	0.24	40 0.21	55	44	2.3	4 25	0	0	0	0	0	0	41



DAPHNE MALL - #11 FR. - S - 5'4 SAN GABRIEL, CALIF.

2020 (Freshman): Did not compete in the 2020 fall season.





TAYLOR BURRELL - #12 RSO. - OH - 6'0 BOCA RATON, FLA.

**2020 (Redshirt Sophomore):** Competed in two sets against Wake Forest (10/2) and recorded one kill, one dig and three blocks in Miami's 3-1 win... Competed for the No. 12 Hurricanes in the 3-1 loss to FSU and registered two blocks (10/15).

**2019 (Redshirt Freshman):** Redshirted due to injury.

**2018** (**Freshman**): Appeared in her first match as a Cane and recorded two digs against TAMUCC (Sept. 7) and finished with one kill, one assist, one ace and five digs against Texas Southern (Sept. 8)... Recorded one kill and one block assist against No. 8 Pitt (Sept. 28)... Saw action against Clemson, recording two digs (Oct. 19)... Saw playing time on the road at Wake Forest (Nov. 9).



GRACE THAYER - #13 FR. - MB - 5'11 PALO ALTO, CALIF.

2020 (Freshman): Did not compete in the fall 2020 season.



ANGELA GRIEVE - #14 RFR. - OH - 6'0 JUPITER, FLA.

**2020** ( **Redshirt Freshman**): Debuted for Miami recording 14 kills, two assists, two aces, eight digs and five blocks in the five-set win against Georgia Tech (9/24)... Finished with 15 kills, eights digs and one block against Georgia Tech (9/25)... Recorded 12 kills and an attack percentage of .333 and two aces and three blocks in the first 3-1 win over Wake Forest (10/2)... Added 10 kills, four digs, three blocks and one ace in the second 3-1 win against Wake Forest (10/3)... Added eight kills, eight digs and four blocks on the road at Clemson (10/8)... Helped No. 12 Miami defeat Clemson with seven kills, six digs and one block on 10/9... Registered eight kills and 10 digs in her first match against FSU (10/15)... Added eight more kills, 10 digs, one assist and ace in the 3-0 sweep over FSU (10/16).

2019 (Freshman): Redshirted due to injury.





EMILY DAMON - #15 SO. - DS - 5'8 Naples, Fla.

**2020** (Junior): Opened the season with four assists and three digs against Georgia Tech (9/24)... Started against Georgia Tech and finished with two assists and 12 digs (9/25)...Added 10 digs over two matches against Wake Forest (10/2, 10/3)... Tallied seven digs in the Clemson series on the road (10/8, 10/9)... Competed against FSU at home and finished with eight digs (10/15).

## **CAREER STATS**

SEASON	SP	K	K/S	E	TA	PCT	A	A/S	SA	SA/S	SE	DIG	D/S	RE	BS	BA	TB	B/S	BE	BHE	PTS	
2018	94	1	0.01	0	1	1.00	69	0.734	21	0.223	42	308	3.277	31	0	0	0	0	0	1	22	
2019	99	0	0.00	1	2	-0.500	14	0.141	1	0.010	6	164	1.657	28	0	0	0	0	1	0	11	
2020	30	0	0	1	1	-1.00	6	0.200	0	0.00	0	40	1.333	4	0	0	0	0	0	1	0	
TOTAL	223	1	0.004	2	4	-0.250	89	0.399	22	0.099	48	512	2.296	63	0	O	0	0	1	2	23	

JANICE LEAO - #17 FR. - MB - 6'23 NEW BEDFORD, MASS.



**2020 (Sophomore):** Opened the season with eight kills and four blocks in the five-set win against Georgia Tech (9/24)...Matched her career high in kills with 12 and registered four more blocks against the Yellow Jackets (9/25)... Tied Miami's second-best attack percentage in Miami history at .650 with 13 kills and added two aces and four assists in a 3-1 win over Wake Forest (10/2)... Added nine kills, seven blocks and two aces in a 3-1 win over Wake (10/3)... Hit above .600 in both matches against Clemson, totaling 19 kills, four aces and eight blocks in No. 12 Miami's weekend against Clemson (10/8, 10/9)... Recorded nine kills, two assists and three blocks in No. 11 Miami's 3-1 loss to FSU (10/15)... Helped Miami sweep FSU with 11 kills, two aces and six blocks (10/16).

**2019** (Freshman): Led the Canes with 84 total blocks... Took over the starting MB position and appeared in 89 of Miami's 102 sets played this season... Hit a career-high .364 against FGCU at the Hurricane Invitational (Sept. 20)... Recorded a season-high 12 kills against Syracuse (Oct. 18)... Boasted a season-high eight blocks at UNC, tying for the fifth-most in Miami history in four sets... Sank three aces against Louisville at home on Nov. 8, adding three kills and on block... Ended the season with 10 kills against Georgia Tech and four blocks (Nov. 29).

## **CAREER STATS**

SEASON	SP	K	K/S	Ε	TA	PCT	Α	A/S	SA	SA/S	SE	DIG	D/S	RE	BS	BA	TB	B/S	BE	BHE	PTS	
2019	90	94	1.044	44	231	0.216	3	.033	6	0.067	15	16	0.178	0	2	82	84	0.022	2	1	143	
2020	33	81	2.455	11	148	0.473	3	.091	10	0.303	9	9	0.273	0	1	35	36	0.030	0	0	110	
TOTAL	123	175	1.423	55	379	0.317	6	.049	16	0.130	24	25	0.203	0	3	117	120	0.024	2	1	253	



## **COACHES & STAFF**

Head Coach Jose "Keno" Gandara	25-26
Assistant Coaches	27-29
Support Staff	30



JOSE "KENO" GANDARA **HEAD COACH - 8TH SEASON** UC SANTA BARBARA, 1990

Jose "Keno" Gandara accepted the position of head volleyball coach at the University of Miami on March 20, 2013, becoming the second head coach since the program returned in 2001.

The Hurricanes returned the NCAA Championship in 2017 for the fourth time in five seasons under Gandara's leadership. Miami won its first postseason match since 2014, defeating the College of Charleston in the opening round of the tournament in a Gainesville, Fla. The Canes fell to No. 2 Florida in four sets in an exciting second round matchup to close the season 22-6 and finish with their best winning percentage since 2012.

Senior outside hitter Olga Strantzali was named ACC Player of the Year and AVCA East Coast Region Player of the Year. Strantzali was joined by redshirt junior setter Haley Templeton on the All-ACC First Team and AVCA All-East Coast Region team. Strantzali and Templeton topped off a memorable season with AVCA All-America Honorable Mention recognition. The Canes both started and finished the campaign strong, winning the first nine matches and the seven contests prior to falling to second-seeded Florida. Miami topped the ACC in service aces with 1.71 per set and finished the season in the top three of two additional categories – hitting percentage (second with .246) and kills (tied for third with 13.64 per set).

In 2016, Gandara led a resilient Miami squad that proved to rise to the occasion when it stepped into an opponent's gym. The 2016 Hurricanes won 11 matches away from Coral Gables, picking up big road wins at Notre Dame and Louisville. Junior outside hitter Olga Strantzali developed into one of the best players in the country, receiving AVCA All-America honorable mention and earned AVCA All-East Coast Region and First Team All-ACC honors. Strantzali and freshman setter Hannah Sorensen were named to the All-ACC Academic Team in recognition of their success on the court and in the classroom.

Gandara led the Hurricanes to three straight NCAA Tournaments in his first three seasons at the helm of the Miami volleyball program. The Canes were selected to the 2015 NCAA Tournament, where they faced lowa State in a first round match in Madison, Wis. The Canes finished the season 21-10 and 14-6 in the ACC, while Miami's 21 wins marked the second consecutive 20-win season under Gandara's leadership. The Hurricanes saw seniors Alexis Mourning and Taylor Scott, as well as sophomores Olga Strantzali and Haley Templeton, named to the 2015 All-ACC Second Team with Strantzali and Templeton also earning AVCA All-East Coast Region Honorable Mention.

Miami reached the NCAA Tournament for the sixth consecutive season in 2014 and seventh time in program history. The Hurricanes, who finished the season 22-9, defeated UCF in five sets in the first round of the NCAA Tournament. The victory was Gandara's first NCAA Tournament win as a head coach. Miami's 22 wins also gave Gandara his first 20-win season at the helm of the program.

The Canes reached the second round of the NCAA Tournament before falling to No. 8 Florida in four sets. But Gandara helped develop several players to reach unprecedented levels of success.

Senior outside hitter Savanah Leaf was named 2014 ACC Player of the Year and a second team AVCA All-American, while freshman Haley Templeton earned ACC Freshman of the Year honors. Leaf was joined by senior middle blocker Emani Sims on the All-ACC First Team, while Templeton was picked for the All-ACC Second Team and the All-ACC Freshman Team. The accolades continued for the trio as Leaf and Sims were named AVCA East Coast All-Region selections and Templeton was tabbed as the AVCA East Coast Region Freshman of the Year.

The 2013 season was filled with firsts for Gandara. He secured his first win as a NCAA head coach on Aug. 30, when Miami defeated Austin Peay, 3-1. Gandara collected his first home win when Miami beat LSU in five sets on Sept. 14. The first-year

**PERSONAL** 

San Juan, Puerto Rico

B.A. Geography

UC Santa Barbara, 1990

head coach tallied his first ACC win when the Canes defeated Boston College in five sets on Sept. 28. Gandara also guided the Canes to Hometown Education their fifth straight NCAA Tournament appearance and first under his tutelage. Academia Santa Teresita, 1985 Family Wife: Stephanie Son: Lucas

The Hurricanes dropped their first round match against Oregon in **COACHING EXPERIENCE** three sets, but 2013 was still a successful first season under Gan-2013-present Head Coach, Miami 2005-2012 Assistant Coach, Washington dara. Miami had four players earn All-ACC distinction, including 2004-2005 Assistant Coach, UNLV Savanah Leaf and Emani Sims (first team), Alexis Mourning (second 1999-2004 Assistant Coach, UC Santa Barbara (Men's) team) and Ryan Shaffer (third team). The Canes defeated No. 12 1995 Player/Coach, San Juan V.B. Club (Puerto Rico) North Carolina at home and earned one of the coveted 64 spots in the 1994 Assistant Coach, UC Santa Barbara (Women's) Player/Coach, Cisneros V.B. (Spain) 1993 NCAA Tournament. 1992-1993 Assistant Coach, UC Santa Barbara (Men's)

**PLAYING CAREER** Gandara came to Miami after spending eight years as an assistant at INTERNATIONAL the University of Washington. He previously served as an assistant at 1995-1998 Puerto Rico National Team UNLV and his alma mater, UC Santa Barbara. 1990-1992 **USA National Team PROFESSIONAL** 1995-2003 Puerto Rico Professional League Gandara is a highly-respected teacher who has played and coached 1997-1998 French Professional League (D-1) at the top levels of college and professional volleyball. Keno assisted 1995-1996 Brazilian Professional League (D-1) 1993-1994 Spanish Professional League former Washington head coach Jim McLaughlin with all aspects of **C**OLLEGIATE coaching, including opponent scouting and contributing to the Hus-1986-1989 UC Santa Barbara kies' defensive package. PRO BEACH VOLLEYBALL 1995-1997 Bud Light Four Person Tour

Gandara began his coaching career at UCSB in 1992 as an assistant with the men's team and was an assistant with the women's team in 1994. He also spent one season as a head coach/player with the San Juan Volleyball club in the Puerto Rico Professional League.

A San Juan, Puerto Rico, native, Gandara graduated from UC Santa Barbara in 1990 after a successful volleyball career with the Gauchos as a middle blocker. Gandara was a first team All-America selection in 1989 and second team selection in 1988 after leading UCSB to the national title match. He was also a two-time all-conference honoree. Gandara has also been inducted into the UCSB Hall of Fame. He also represented both the United States and Puerto Rico in international competition as a member of their respective national volleyball teams.

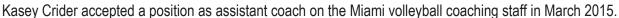
Gandara is married to Stephanie Cox who was a standout setter at UCSB and played on the AVP Tour. The couple welcomed their first child, a son named Lucas, in April 2011.





ASSOCIATE HEAD COACH - 6TH SEASON

UC SANTA BARBARA, 1990



The Hurricanes returned the NCAA Championship in 2017 for the ninth time in program history. Miami won its first postseason match since 2014, defeating the College of Charleston in the opening round of the tournament in a Gainesville, Fla. The Canes fell to No. 2 Florida in four sets in an exciting second round matchup to close the season 22-6 and finish with their best winning percentage since 2012.

Senior outside hitter Olga Strantzali was named ACC Player of the Year and AVCA East Coast Region Player of the Year. Strantzali was joined by redshirt junior setter Haley Templeton on the All-ACC First Team and AVCA All-East Coast Region team. Strantzali and Templeton topped off a memorable season with AVCA All-America Honorable Mention recognition. The Canes both started and finished the campaign strong, winning the first nine matches and the seven contests prior to falling to second-seeded Florida. Miami topped the ACC in service aces with 1.71 per set and finished the season in the top three of two additional categories – hitting percentage (second with .246) and kills (tied for third with 13.64 per set).

In 2016, the Hurricanes won 11 matches away from Coral Gables, picking up big road wins at Notre Dame and Louisville. Junior outside hitter Olga Strantzali developed into one of the best players in the country, receiving AVCA All-America honorable mention and earned AVCA All-East Coast Region and First Team All-ACC honors. Strantzali and freshman setter Hannah Sorensen were named to the All-ACC Academic Team in recognition of their success on the court and in the classroom.

In his first season at Miami, Crider helped the Hurricanes reach the NCAA Tournament for the seventh consecutive season. The Canes, who finished 21-10 and 14-6 in the ACC, faced lowa State in a first round match in Madison, Wis. Miami reached 20 wins for the second straight season and the Hurricanes had seniors Alexis Mourning and Taylor Scott, as well as sophomores Olga Strantzali and Haley Templeton, named to the 2015 All-ACC Second Team with Strantzali and Templeton also earning AVCA All-East Coast Region Honorable Mention.

Following the 2015 season, Crider was honored as an AVCA Thirty Under 30 Award recipient. The award was created in 2009 to honor up-and-coming coaching talent at all levels of the sport.

"Kasey is a young coach with a great desire to learn, improve and become a great coach," Gandara said. "He has been involved in really good programs, as a player at Pepperdine and then working with the Pepperdine men and Stanford women. He understands the setter position from a technical standpoint; not just in the way he played it, but also as a teacher."

Crider comes to Miami after spending two seasons as a volunteer assistant with the Stanford women's volleyball program. In 2014, Crider helped the Cardinal win the Pac-12 Championships and earn the No. 1 overall seed in the 2014 NCAA Tournament. Stanford went 33-2 that season, reaching the semifinals of the 2014 NCAA Tournament before falling to eventual national champion Penn State.

"First, I think it's important to acknowledge where I came from," Crider said. "Many thanks to John Dunning and the Stanford women's volleyball program. I'll always cherish my time there; it's a wonderful place. But I am equally as appreciative and excited for my opportunity here at 'The U.' Keno, Sanja and the rest of the community couldn't have been more welcoming. It feels like something special is happening here and I'm fired up to be a part of it. There is work to be done and I am looking forward to doing it the best I can."

27



Prior to his time at Stanford, Crider spent the 2012-13 season as a volunteer assistant coach for the men's volleyball team at Pepperdine. Crider played for the Waves from 2008-11 and was a two-time All-American, ending his career ranked second in program history in assists (3,989).

"His background as a setter compliments us really well," Gandara said. "He was a good player at a good program. He played at a high level, both in college and professionally. He understands the position. He will get familiar with our system and combine his knowledge with my philosophy and really be able to help our setters. He will be kind of like an offensive coordinator, working with the setters and helping me run the offense and keeping track of our offensive output."

Following his collegiate career, Crider played professionally overseas during the 2011-12 season for Boldklubben Marienlyst, located in Denmark. There he led the squad to first-place finishes in both the Nordic Cup and Danish Pokal Cup Championships. He was named the Danish Super League Player of the Year, while also earning the Best Setter Award and was picked as MVP of the Danish Pokal Cup Championship. **PERSONAL** 

"Kasey and I will work closely on offense. Our offense is a big part of our identity, so we will have two coaches on offense."

In addition to being an asset coaching the current crop of Hurricanes, Gandara believes Crider will be an asset in recruiting.

"We will definitely take advantage of his knowledge and ability to evaluate talent," Gandara said. "Once he understands the way we want to play, he will be able to find the players we want to bring into our program."

A native of Granite Bay, Calif., Crider graduated from Pepperdine with a degree in journalism in 2011.

Hometown

Granite Bay, Calif.

Education

Pepperdine, 2011 (Journalism)

#### **COACHING EXPERIENCE**

2015-Present - Assistant Coach Women's Team, University of Miami 2013-14 - Volunteer Assistant Coach Women's Team, Stanford 2012-13 - Volunteer Assistant Coach Men's Team, Pepperdine

#### PLAYING EXPERIENCE **PROFESSIONAL**

2011-12 Boldklubben Marienlyst (Denmark) COLLEGIATE 2008-11 Pepperdine

"He came very highly recommended by everyone he worked for," Gandara said. "He has strong character and is confident, but also has a desire to learn. He is also very familiar with a lot of the technology that is popular in coaching and teaching volleyball and that is an asset to us. I think his personality really fits in well with our staff and our program and we are very excited to have him here."

> JILLIAN HADDER SSISTANT HEAD COACH - 5th SEASON UMASS LOWELL, 2011

Jillian Hadder accepted the position of assistant coach on the Miami volleyball coaching staff in May 2016.

The Hurricanes returned the NCAA Championship in 2017 for the ninth time in program history. Miami won its first postseason match since 2014, defeating the College of Charleston in the opening round of the tournament in a Gainesville, Fla. The Canes fell to No. 2 Florida in four sets in an exciting second round matchup to close the season 22-6 and finish with their best winning percentage since 2012.

Senior outside hitter Olga Strantzali was named ACC Player of the Year and AVCA East Coast Region Player of the Year.



Strantzali was joined by redshirt junior setter Haley Templeton on the All-ACC First Team and AVCA All-East Coast Region team. Strantzali and Templeton topped off a memorable season with AVCA All-America Honorable Mention recognition. The Canes both started and finished the campaign strong, winning the first nine matches and the seven contests prior to falling to second-seeded Florida. Miami topped the ACC in service aces with 1.71 per set and finished the season in the top three of two additional categories – hitting percentage (second with .246) and kills (tied for third with 13.64 per set).

In 2016, the Hurricanes won 11 matches away from Coral Gables, picking up big road wins at Notre Dame and Louisville. Junior outside hitter Olga Strantzali developed into one of the best players in the country, receiving AVCA All-America honorable mention and earned AVCA All-East Coast Region and First Team All-ACC honors. Strantzali and freshman setter Hannah Sorensen were named to the All-ACC Academic Team in recognition of their success on the court and in the classroom. Hadder came to Miami after coaching indoor and beach volleyball at Mercer University, where she helped in recruiting, player management, practice coordination and in-match strategy while also assisting in day-to-day operation of the program.

"There is an undeniable momentum and energy built within the University of Miami's athletic department and I'm ecstatic to be a part of it," Hadder said. "From the moment I met Keno Gandara and Kasey Crider, I knew I wanted to learn and work with two coaches whom I admire. Together, with our student athletes, I'm confident we will hone a volleyball community that collectively exemplifies strength, unity, and passion. With that said, Go Canes!"

In 2015, Hadder helped the Bears become one of the top serving teams in the NCAA. Mercer ranked 12th in the country, averaging 2.7 aces-per-set, and was 19th in the NCAA with 188 service aces as a team. She also helped freshman Paige Alsten earn All-SoCon Freshman Team honors after breaking the school record for total blocks in a season.

Mercer's progress as a program began shortly after Hadder arrived, as the Bears improved from a 1-27 record in 2013 to an 11-20 record in 2014. Hadder, who was responsible for coaching and developing Mercer's outside hitters, helped Molly Locke earn So-Con All-Conference second team honors following the 2014 season.

PERSONAL
Hometown
Yucaipa, Calif.
Education
UMass Lowell, 2011 (Psychology)

#### **COACHING EXPERIENCE**

2016-Present - Assistant Coach, Miami 2014-15 - Assistant Coach, Mercer 2013 - Assistant Coach, UMass Lowell

## **PLAYING CAREER**

2011-12 - LYNGBY VOLLEYBALL CLUB (DENMARK) 2012-13- FORTUNA ODENSE (DENMARK)

Hadder also made an impact on the Mercer beach volleyball program, helping the Bears reach the Atlantic Sun Conference final for the first time in school history. Emily Brett and Emily Krogman earned first team all-conference honors, with Krogman being named freshman of the year. Sophie Peel also earned all-freshman team honors while working under Hadder.

Prior to arriving at Mercer, Hadder spent the 2013 season as an assistant coach for her alma mater, UMass Lowell. Hadder, who graduated from UMass Lowell in 2011 with a degree in psychology, is one of the most prolific River Hawks in program history.

She tallied over 1,000 kills and 1,000 digs over four seasons at UMass Lowell, qualifying her as one of just five players in program history to reach both of those benchmarks. Hadder's teams enjoyed considerable success, racking up a 37-22 record in her final two seasons, including the Northeast-10 Conference Championship in 2009.

As a senior in 2010, Hadder was named to the NE-10 All-Conference second team as she was among conference leaders with 2.79 kills-per-set and 2.07 digs-per-set. She also earned a handful of academic honors, including a spot on the ESPN District 1 All-Academic third team and five appearances on the NE-10 Commissioner's Honor Roll.

Following her collegiate career, Hadder spent two years as a professional player/coach in Denmark with Lyngby Volleyball Club in 2011-12 and Fortuna Odense in 2012-13. She also gained coaching experience working with Stanford University's summer volleyball camps from 2012-14.



## SUPPORT STAFF



STRENGTH & CONDITIONING COACH





Simona Latino is currently an assistant athletic trainer with the UM athletic department. She joined the Hurricane family in October of 2015 and primarily works with the Miami volleyball team.

Before coming to The U, Latino worked as a graduate assistant athletic trainer at the University of Oklahoma (2013-2015). She also spent time at the ESPN Wide World of Sport Complex in Orlando, Fla., serving as an intern athletic trainer in the fall and winter of 2013.

Latino earned her undergraduate degree in athletic training from Kean University (N.J.) in 2012. She later went on to receive her master's degree in intercollegiate athletics administration from the University of Oklahoma.



## **2019 YEAR IN REVIEW**

2019 Overall Stats	32
2019 ACC Stats	33
2019 Box Scores	34-26



## **2019 OVERALL STATS**

## 2019 Miami Hurricanes Volleyball Miami (FL) Combined Team Statistics (as of Nov 29, 2019) All matches

Overall record: 10-16 Conf: 6-12 Home: 5-7 Away: 4-7 Neutral: 1-2

					Attack			, s	et ,		Serve			, D	ig ,		E	Blocking				
##	Player	sp	k	k/s	е	ta	pct	a	a/s	sa	se	sa/s	re	dig	dig/s	bs	ba	total	blk/s	be	bhe	points
6	Janet Kalaniuvalu	102	312	3.06	133	967	.185	2	0.02	32	57	0.31	14	85	0.83	6	36	42	0.41	2	0	-
9	Elizaveta Lukianova	102	302	2.96	110	704	.273	3	0.03	0	0	0.00	0	42	0.41	4	67	71	0.70	3	1	-
5	Kennedy Prince	102	302	2.96	182	867	.138	11	0.11	24	47	0.24	43	193	1.89	1	22	23	0.23	1	2	-
7	Madison Dill	96	176	1.83	78	389	.252	4	0.04	17	37	0.18	1	15	0.16	4	74	78	0.81	2	1	-
17	Janice Leao	89	94	1.06	45	231	.212	3	0.03	6	15	0.07	0	16	0.18	2	82	84	0.94	2	1	-
11	Savannah Vach	98	24	0.24	12	87	.138	1027	10.48	23	23	0.23	1	174	1.78	2	42	44	0.45	4	31	-
16	Cameron Dobbs	12	12	1.00	5	28	.250	1	0.08	5	6	0.42	0	3	0.25	0	6	6	0.50	1	0	-
8	Bridget Wallenberger	7	11	1.57	1	19	.526	0	0.00	0	0	0.00	0	0	0.00	0	3	3	0.43	1	0	-
4	Sequoia Wattles	5	1	0.20	1	5	.000	41	8.20	0	2	0.00	1	4	0.80	0	2	2	0.40	0	1	-
10	Priscilla Hernandez	98	1	0.01	2	13	077	12	0.12	17	24	0.17	14	206	2.10	0	0	0	0.00	0	2	-
3	Sorensen, Hannah	1	0	0.00	0	0	.000	1	1.00	0	0	0.00	0	0	0.00	0	0	0	0.00	0	0	-
2	Amanda Falck	90	0	0.00	1	13	077	51	0.57	22	18	0.24	20	312	3.47	0	0	0	0.00	0	0	-
15	Emily Damon	102	0	0.00	1	2	500	18	0.18	2	6	0.02	34	172	1.69	0	0	0	0.00	1	0	-
1	Sara Duque	3	0	0.00	0	0	.000	0	0.00	0	1	0.00	1	2	0.67	0	0	0	0.00	0	0	-
	MIAMI (FL)	102	1236	12.12	571	3326	.200	1177	11.54	148	236	1.45	157	1225	12.01	19	334	186.0	1.82	17	39	-
	Opponents	102	1261	12.36	515	3225	.231	1180	11.57	157	183	1.54	148	1261	12.36	37	434	254.0	2.49	53	47	-

Team Statistics	UM	OPP
ATTACK		
Kills	1236	1261
Errors	571	515
Total Attacks	3326	3225
Attack Pct	.200	.231
Kills/Set	12.1	12.4
SET		
Assists	1177	1180
Assists/Set	11.5	11.6
SERVE		
Aces	148	157
Errors	236	183
Aces/Set	1.5	1.5
SERVE RECEPTIONS		
Errors	157	148
Errors/Set	1.5	1.5
Attempts	2070	1897
Reception Pct	.924	.922
DEFENSE		
Digs	1225	1261
Digs/Set	12.0	12.4
BLOCKING		
Block Solo	19	37
Block Assist	334	434
Total Blocks	186.0	254.0
Blocks/Set	1.8	2.5
Block Errors	17	53
Ball handling errors	39	47
ATTENDANCE		
Total	5194	8621
Dates/Avg Per Date	12/433	11/784
Neutral site #/Avg	3/77	
Current win streak	0	-
Home win streak	0	-

D-4-	0		C	Coord housest	A44
Date	Opponent		Score		Att.
8/30/19	MISSOURI	L	1-3	25-13,20-25,18-25,17-25	191
09/06/19	GEORGE WASHINGTON	W	3-2	25-19,21-25,25-22,18-25,15-13	415
09/07/19	SOUTH FLA.	W	3-0	25-19,28-26,23-19	435
Sep 13	at TCU	L	0-3	15-25,17-25,21-25	1340
Sep 14	vs Auburn	L	1-3	22-25,23-25,26-24,18-25	158
09/20/19	vs FGCU	L	0-3	13-25,17-24,23-25	73
09/20/19	vs Fla. Atlantic	W	3-2	25-15,25-15,25-27,12-25,16-14	0
09/21/19	at UCF	W	3-2	25-22,25-18,18-25,23-25,16-10	1159
*Sep 28	at Wake Forest	W	3-0	25-17,25-21,25-21	379
*09/29/19	at Duke	W	3-1	25-21,25-19,20-25,25-21	510
*10/04/19	PITTSBURGH	L	0-3	24-26,23-25,17-25	592
*10/06/19	VIRGINIA	W	3-2	25-18,20-25,24-21,21-25,15-11	470
*10/11/19	at North Carolina	L	1-3	14-25,25-22,15-25,23-25	482
*10/13/19	at NC State	L	0-3	17-25,23-25,23-25	875
*10/18/19	SYRACUSE	W	3-1	18-25,25-12,32-30,25-19	430
*10/20/19	BOSTON COLLEGE	L	2-3	16-25,25-19,25-23,26-28,8-15	401
*Oct 25	at Clemson	L	0-3	18-25,23-25,15-25	1351
*10/27/19	at Georgia Tech	L	0-3	11-26,18-25,21-25	453
*Oct 30	at Florida State	L	1-3	21-25,25-21,27-29,21-25	715
*11/03/19	at Virginia Tech	W	3-1	23-25,25-15,25-15,25-23	387
*11/08/19	LOUIŠVILLE	L	2-3	16-25,27-25,21-25,25-22,15-17	530
*11/10/19	NOTRE DAME	W	3-2	26-24,23-25,25-20,24-26,15-11	502
*11/15/19	NC STATE	L	2-3	20-25,23-25,25-23,28-26,14-16	325
*11/24/19	at Louisville	L	0-3	19-25,21-25,19-25	970
*11/27/19	FLORIDA ST.	L	1-3	16-25,11-25,25-15,14-25	548
*11/29/19	GEORGIA TECH	L	0-3	21-25,19-25,18-25	355

Record in 3-set matches:2-8 • Record in 4-set matches:3-5 • Record in 5-set matches:5-3



## **2019 ACC STATS**

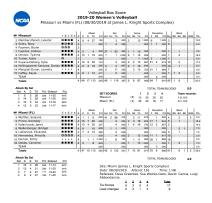
## 2019 Miami Hurricanes Volleyball Miami (FL) Combined Team Statistics (as of Nov 29, 2019) Conference matches

RECORD:	OVERALL	HOME	AWAY	NEUTRAL
ALL GAMES	6-12	3-6	3-6	0-0
CONFERENCE	6-12	3-6	3-6	0-0
NON-CONFERENCE	0-0	0-0	0-0	0-0

					Attack			S	et		Serve			D	ig			Blocking				
##	Player	sp	k	k/s	е	ta	pct	а	a/s	sa	se	sa/s	re	dig	dig/s	bs	ba	total	blk/s	be	bhe	points
6	Janet Kalaniuvalu	70	226	3.23	92	693	.193	2	0.03	25	43	0.36	7	49	0.70	5	30	35	0.50	2	0	-
9	Elizaveta Lukianova	70	206	2.94	74	499	.265	3	0.04	0	0	0.00	0	30	0.43	3	47	50	0.71	2	0	-
5	Kennedy Prince	70	186	2.66	118	544	.125	10	0.14	18	33	0.26	34	132	1.89	1	14	15	0.21	0	1	-
7	Madison Dill	70	139	1.99	60	302	.262	3	0.04	12	30	0.17	1	9	0.13	3	60	63	0.90	1	1	-
17	Janice Leao	70	76	1.09	42	195	.174	2	0.03	6	15	0.09	0	14	0.20	2	65	67	0.96	1	1	-
11	Savannah Vach	70	18	0.26	7	61	.180	736	10.51	17	16	0.24	1	127	1.81	1	35	36	0.51	2	15	-
4	Sequoia Wattles	1	0	0.00	0	0	.000	0	0.00	0	0	0.00	0	0	0.00	0	0	0	0.00	0	0	-
1	Sara Duque	3	0	0.00	0	0	.000	0	0.00	0	1	0.00	1	2	0.67	0	0	0	0.00	0	0	-
15	Emily Damon	70	0	0.00	1	2	500	7	0.10	1	4	0.01	19	105	1.50	0	0	0	0.00	1	0	-
10	Priscilla Hernandez	66	0	0.00	1	10	100	6	0.09	10	20	0.15	9	134	2.03	0	0	0	0.00	0	2	-
2	Amanda Falck	70	0	0.00	0	9	.000	42	0.60	15	15	0.21	16	238	3.40	0	0	0	0.00	0	0	-
	TEAM	-	-	-	-	-	-	-	-	-	-	-	19	-	-	-	-	-	-	-	-	-
	MIAMI (FL)	70	851	12.16	395	2315	.197	811	11.59	104	177	1.49	107	840	12.00	15	251	140.5	2.01	9	20	-
	Opponents	70	877	12.53	364	2247	.228	816	11.66	107	116	1.53	104	895	12.79	29	310	184.0	2.63	34	35	-

Team Statistics	UM	OPP	Date	Opponent		Score	Score by set	Att.
ATTACK			*Sep 28	at Wake Forest	W	3-0	25-17,25-21,25-21	379
Kills	851	877	*09/29/19	at Duke	W	3-1	25-21,25-19,20-25,25-21	510
Errors	395	364	*10/04/19	PITTSBURGH	L	0-3	24-26,23-25,17-25	592
Total Attacks	2315	2247	*10/06/19	VIRGINIA	W	3-2	25-18,20-25,24-21,21-25,15-11	470
Attack Pct	.197	.228	*10/11/19	at North Carolina	L	1-3	14-25,25-22,15-25,23-25	482
Kills/Set	12.2	12.5	*10/13/19	at NC State	L	0-3	17-25,23-25,23-25	875
SET			*10/18/19	SYRACUSE	W	3-1	18-25,25-12,32-30,25-19	430
Assists	811	816	*10/20/19	BOSTON COLLEGE	L	2-3	16-25,25-19,25-23,26-28,8-15	401
Assists/Set	11.6	11.7	*Oct 25	at Clemson	L	0-3	18-25,23-25,15-25	1351
SERVE			*10/27/19	at Georgia Tech	L	0-3	11-26,18-25,21-25	453
Aces	104	107	*Oct 30	at Florida State	L	1-3	21-25,25-21,27-29,21-25	715
Errors	177	116	*11/03/19	at Virginia Tech	W	3-1	23-25,25-15,25-15,25-23	387
Aces/Set	1.5	1.5	*11/08/19	LOUISVILLE	L	2-3	16-25,27-25,21-25,25-22,15-17	530
SERVE RECEPTIONS			*11/10/19	NOTRE DAME	W	3-2	26-24,23-25,25-20,24-26,15-11	502
Errors	107	104	*11/15/19	NC STATE	L	2-3	20-25,23-25,25-23,28-26,14-16	325
Errors/Set	1.5	1.5	*11/24/19	at Louisville	L	0-3	19-25,21-25,19-25	970
Attempts	1444	1297	*11/27/19	FLORIDA ST.	L	1-3	16-25,11-25,25-15,14-25	548
Reception Pct	.926	.920	*11/29/19	GEORGIA TECH	L	0-3	21-25,19-25,18-25	355
DEFENSE								
Digs	840	895	Record in 3-s	et matches: 1-6				
Nine/Sat	12 በ	12 ጸ	Record in 1-c	at matchae· 2_2				

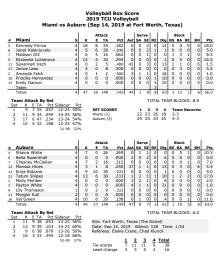
## **2019 BOX SCORES**



10101	5 5 2	8 5	7A 20	Pct	Ast	SA S	E RE	Dia	R4	BA	BE	BHE	Pt
	5	8 5											
::	2			.150			. 1	7		1	1		8.
	2			.000	1		. 1	9					0.
00000		2 .	4	.500				1		2	1		3.
00000		19 9	55	.182		2 3	3 .	8		1			21
	5			.000	2		. 1	5					0
		7 2	17	294		. 1		3		5	1		2
	5			.000	2	1 1	1	5					1.
		8 1	16	.438						3	1		2.
					45				1		1		4.
	5	6 3	18			3 6		2		6			12
	4							-	-			-	0.
	5   :	51 20	137	.226	50	7 1	4   5	46	1	20	5		63
							TOTAL	TEAM	BLOC	KS	1	1.0	
		SETS	CORES				2 3			т.	-	*ron	
		Georg	e Wash	ingtor	1 (2	10	25 22	25	13	0.	1 00		
		Miami	(FL)		(3)	25	21 25	18	15				
									BS		BE		
					1					1		1	18.
				.216									
								10					
			6	.500							i		4.
•••		5 1	9	.444						1	-		4.
00000	5	5 1 18 6		.444						1 3	1		4. 5. 19
	5	5 1 18 6	9 37	.444 .324 .000	1			13			1		4. 5. 19
	5	5 1 18 6	9	.444 .324 .000 .167	52	1 .	1	13 8			1		43 12 03 43
	5 5 5	5 1 18 6  3 2	9 37 6	.444 .324 .000 .167	52	1 .	2 1	13 8 20		3	1		41 53 12 01 41
	5 5 5	5 1 18 6	9 37	.444 .324 .000 .167	52	1 .	2 1	13 8			1		16. 43. 53. 19. 03. 43. 03. 63.
		0:0:0 s 5 5	5 6 3 5 51 20 5 ETS Georg Miami  0:0:0 S K E  1 1 1 5 14 6	5 6 3 18 5 5 1 20 137  SET SCORES George Wash Mami (f1)  Attack  O : O : O : S K E TA  BERRY 5 7 11 51	5 6 3 18 167	S 6 3 18 167	S 6 3 18 187 3 3 3 5 5 5 5 5 5 5 5 5 5 5 5 5 5 5 5	5 6 5 18 187 2 3 6 1 1 1 2 1 1 1 1 1 1 1 1 1 1 1 1 1 1 1	5 6 3 18 197 3 8 6 2 2 5 5 5 20 137 228 50 7 14 5 86 2 2 5 5 5 20 137 228 50 7 14 5 86 2 2 5 5 5 20 137 228 50 7 14 5 86 2 5 5 5 5 20 137 228 50 7 14 5 86 2 5 5 5 5 5 20 137 228 50 7 14 5 86 2 5 5 5 5 5 5 5 5 5 5 5 5 5 5 5 5 5 5	5 6 3 16 167 3 6 1 2 2 1 5 5 5 5 20 137 20 50 7 14 5 1 6 1 1 1 1 1 1 1 1 1 1 1 1 1 1 1 1 1	5 8 3 18 167 3 6 12 6 5 5 5 20 137 220 10 7 14 5 48 1 20 10 7 14 5 14 1 1 20 10 10 10 10 10 10 10 10 10 10 10 10 10	\$ 8 2 15 167   2 8 2 8 10 10 10 10 10 10 10 10 10 10 10 10 10	1

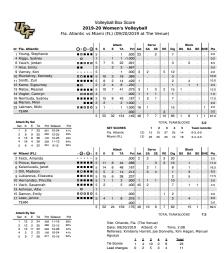
				Attack			Sec		1			Block		ı	1
er South Fla.	0:0::	s	к	E T		Ast	SA	SE	RE		BS	DA	BE	SHE	
1 Clausen, CC	1.1.1	3			.000		1	2	1	15					1
2 Barnhart, Ally		3	1	1 5	.000			1				3			3
8 Thompson, Peyton	000	3	2	. 5	.400		5			1 3		2			å
9 LaBeck, Lauren 11 Walker, lac'cara	•••	3	4	4 2	.250	18		1	1	5		1		1	
13 Musemuna, Nvemba		3	2	2 8	.000			2	2	5		2		i.	Ŀ
14 Biegelmever, Rafaela	000	3	~	2 6	000					1		~		1	ľ
14 Biegelmeyer, Kataela 19 Pliapol, Lindsev		3	12	2 2			1		1	2			1		ľ
21 St. Cin. lac	- :::	3	8	3 1		-	-	1		1		2	- 1		ľ
21 Sc Ciri, Jac 23 Valley, Iordan		1	۰	3 11	.312		-		-	÷	-	-		Ė	ľ
ZS Valley, jordan	u				.000	-	-		2	-	-				ı
IDON		3	30	12 8		20	7	7	6	28	÷	10	1	2	H
		3	30	12 0	214	129	'								17
Attack By Set								- 3	OTAL	TEAM	BLOG	cics		5.0	
Set K E TA Pct Sideout Pct			9	ET SCOR	s		1	2	3				eam r	econ	źz
2 12 4 28 957 18 28 64%				outh Fla.		(0		26	19			2	3,04		
2 13 4 35 267 18-28 64%				outh Fla. iami (FL)		(3		26					43, 04 41, 04		
								28					1,04		
3 9 3 22 279 13-24 54%		.		iami (FL)	Pet		25	28		Dio		2	1,04		
		<b>s</b>	М	iami (FL) Attack		(3	) 25   See	28 W	25	Dig 5		2 Block	1,04		
3 9 3 22 272 13-24 541 W Miami (FL)	10141		K	Attack	.250	(3	See SA	Ve SE	25			2 Block	1,04	вне	
5 9 5 22 373 13-24 541 # Miami (FL) 5 Prince, Kennedy	10141	3	K 15	Attack E To	.250	(3	See SA	ve SE 2	25	5	BS	Block BA	1,04	вне	11
3 9 3 22 373 15-24 544 FF Miami (FL) 5 Prince, Kennedy 6 Kalaniuvalu, Janet 7 Dill, Madison	10343	3	K 15	Attack E To 7 3 3 2	.250 .261 .667	Aut	See SA	ve SE 2	25	5	BS	Block BA	1,04	вне	1
9 3 22 279 13-24 54%  FF Miami (PL) 5 Prince, Kennedy 6 Kalaniuvalu, Janet 7 Dill, Madison 9 Lukianova, Elizaveta	1 🗇 3 4 8	3 3	K 15 9 4	Attack E To 7 3 3 2 . 6	.250 .261 .667	Aut	See SA	ve SE 2	25	5	1	Block BA 1	1,04	вив	1 11 1
# Miami (PL) 5 Prince, Kennedy 6 Kalaniuvalu, Janet 7 Dill, Madison 9 Luklanova, Elizaveta 10 Hernandez, Priscilla	10343	3 3 3	K 15 9 4	Attack E To 7 3 3 2 . 6	.250 .261 .667	Ast	See SA	ve SE 2	25	5 8	1	Block BA 1	BE	вне	1 2
sy Miami (FL) 5 Prince, Kennedy 6 Kalaniuvalu; Janet 7 Dill, Madison 9 Lukianova, Elizaveta 10 Hernandez, Priscilla 11 Vach, Savannah	10345	3 3 3 3	K 15 9 4	Attack E To 7 3 2 . 6 4 2	.250 .261 .667 .556	Ast	See SA 1	28 SE 2 1	25	5 8 . 3 4	1	Block BA 1	BE	вне	1 1 2 0
# Miami (FL)  # Miami (FL)  5 Prince, Kannedy  6 Kalaniuvalu, Janet  7 Dill, Madison  9 Lukianova, Elizaveta  10 Hennandez, Priscilla  11 Vakch, Savannah  15 Damon, Emily	10343	3 3 3 3 3	K 15 9 4	Attack E To 7 3 2 . 6 4 2	. 250 .261 .667 .556 .000 .000	(3 Aut	See SA 1	28 SE 2 1	RE	5 8 3 4 7	1	Block BA 1	BE	1 3	1 2 0
# Miami (FL)  # Miami (FL)  5 Prince, Kannedy  6 Kalaniuvalu, Janet  7 Dill, Madison  9 Lukianova, Elizaveta  10 Hennandez, Priscilla  11 Vakch, Savannah  15 Damon, Emily	1 0 2 4 8	3 3 3 3 3 3	15 9 4 19	Attack E To 7 3 2 2 4 2	. 250 .261 .667 .556 .000 .000	(3 Aut	Ser SA 1	20 SE 2 1	RE	5 8 3 4 7	1	Block BA 1 1 1	BE	1 3	1 2 0 1 1
5 9 3 22 273 13-24 549.  5 Prince, Kennedy 6 Kalaniusku, Janet 7 Dill, Madison 9 Liklianova, Elizaveta 10 Hernandez, Priscilla 11 Vach, Savannah 15 Damon, Emily 16 Dobbs, Cameron	1 0 2 4 8	3 3 3 3 3 3	15 9 4 19	Attack E To 7 3 2 2 4 2	.250 .261 .667 .556 .000 .000 .000		Ser SA 1	20 SE 2 1	25 RE	5 8 3 4 7	1	Block BA 1 1 1	BE	1 3	1 2 0 1 1 0
s of 3 22 279 (5.54 64).  ## Mismi (FL)  # Rismi (FL)  # R	1 0 2 4 8	3 3 3 3 3 3 3	15 9 4 19	Attack E To 7 3 3 2	.250 .261 .667 .556 .000 .000 .000		Ser SA 1	20 Yes 2 1	25 RE 	5 8 3 4 7 8	1 1	2 Block BA 1 1 1 1 1	BE	1 3	1 2 0 1 1 0
5 9 3 22 273 13-24 549.  5 Prince, Kennedy 6 Kalaniusku, Janet 7 Dill, Madison 9 Liklianova, Elizaveta 10 Hernandez, Priscilla 11 Vach, Savannah 15 Damon, Emily 16 Dobbs, Cameron	10241	3 3 3 3 3 3 3	15 9 4 19	Attack E To 7 3 3 2	.250 .261 .667 .556 .000 .000 .000		Ser SA 1	20 Yes 2 1	25 RE 	5 8 3 4 7 8	1 1	2 Block BA 1 1 1 1 1	BE	1 3	1 1 1
s 7 s 22 279 13-304 64%  W Milmin (FL)  S Prince, Kennedy  B Kalaninushi, Janet  7 DRI, Maddon  10 Hernandez, Priccilla  11 Vach, Savannah  15 Damon, Emily  16 Dobbs, Cameron  TEMM  Allock By Set  Set 8 1 A. Pet Sidens  Pet 1 15 5 32 36 10-22	1000	3 3 3 3 3 3 3	15 9 4 19 	Attack E To 7 33 2 2 6 4 2 2 4 2 1 7 10 17 10	250 261 667 556 .000 .000 .000 .000 .000	(3 Aut	See SA 1	28 SE 2 1	25 RE 	5 8 3 4 7 8	1 1	2 Block BA 1 1 1 1 1	BE	1 3	1 1 1
3   22   275   15-26	100	3 3 3 3 3 3 3	15 9 4 19 	Attack E To 7 3 2 3 2 6 4 2 4 2 17 10 17 1	250 261 .667 .556 .000 .000 .000 .000	Ast	See   SA   1	28 se	25 RE	5 8 3 4 7 8	1 1 1 2 ELOX	BIOCK BA 1 1 1 1 1 1 1 1 1 4	BE	1 3	1 1 1
5 7 3 22 279 13-304 64%  W Milmid (FL)  5 Prince, Kennedy  8 Kalaniuvahi, Janet  7 011, Maddion  7 011, Maddion  10 Hernandez, Priccilla  11 Vach, Savannah  15 Damon, Emily  16 Dobbic, Cameron  TEAM  Albord Sp Set  Set 8 1 74. Pc Sident Pc  Set 8 2 3 16 10 22 64  1 15 5 2 3 26 10 22 62	100	3 3 3 3 3 3 3	K 15 9 4 19	Attack E. T. 7 3 3 2 - 6 4 2 - 4 3 1 1 7 10 ite: Mian atte: 09	250 261 .667 .556 .000 .000 .000 .000 .000 .000	(3 Aut 	25   See   SA   1	28 SE 2 1	25 RE	5 8 3 4 7 8	1 1 1 2 1 BLOO	2 Block BA	BE 1 1 2 2	1	1 2
3   22   275   15-26	100	3 3 3 3 3 3 3	K 15 9 4 19	Attack E To 7 3 2 3 2 6 4 2 4 2 17 10 17 1	250 261 .667 .556 .000 .000 .000 .000 .000 .000	(3 Aut 	25   See   SA   1	28 SE 2 1	25 RE	5 8 3 4 7 8	1 1 1 2 1 BLOO	2 Block BA	BE 1 1 2 2	1	1 2
3   22   275   15-26	100	3 3 3 3 3 3 3	K 15 9 4 19	Attack E T. 7 3 3 2 . 6 4 2	250 261 667 556 000 000 000 000 3 320 Timoth	(3 Aut 	See SA 1	28 SE 2 1	25 RE	5 8 3 4 7 8 35 TEAM ompl Tim Krzyz	1 1 1 2 1 BLOO	2 Block BA	BE 1 1 2 2	1	1 2
3   22   275   15-26	100	3 3 3 3 3 3 3	15 9 4 19	Attack E T. 7 3 3 2 . 6 4 2	250 261 667 556 000 000 000 000 3 320 Timoth	3 1 1 47 47 April 2 5 ki	See SA 1 1 1 1 3	28 SE 2 1	25 RE	5 8 3 4 7 8 35 TEAM ompl Tim Krzyz	BS 1 1 1 1 1 1 1 1 1 1 1 1 1 1 1 1 1 1 1	2 Block BA	BE 1 1 2 2	1	1 2 0 0

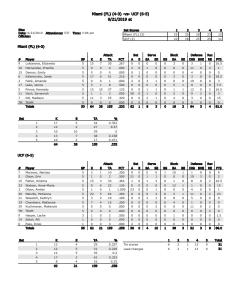
### 2019 TCU Volleyball   Miami vs TCU (Sep 13, 2019 at Fort Worth, Texas)    Miami vs TCU (Sep 13, 2019 at Fort Worth, Texas)   Miami vs TCU (Sep 13, 2019 at Fort Worth, Texas)   Miami vs TCU (Sep 13, 2019 at Fort Worth, Texas (Piami Sep 14, 2019)   Miami vs TCU (Sep 13, 2019 at Fort Worth, Texas (Piami Sep 14, 2019)   Miami vs TCU (Sep 14, 2019)   Miami vs TCU (							I BOX										
		Miami	vs TCl							Vo	rth,	Te	kas	)			
					•									-			
Secondary Prince   3   4   6   32   250   0   0   1   0   7   0   1   0   1   0   4.6			- 1														
3   3   3   3   3   3   3   3   3   3																	
2			3							1							
9 Elizaveta Lucianova 3 6 4 18 111 0 0 0 0 0 0 0 0 0 0 0 0 0 0 0 0																	
11 Savannah Vach 3 0 0 1 .000 27 0 2 0 0 2 0 0 2 0 0 2 0 0 0 0 0 0			3							1							
27   3   27   27   27   27   27   27																	
2 Annanda Fack			3							2							
10 Priscilla Hernandez   3																	
15 Emily Damen																	
Teste   Test																	
Total Team Attack By Set   Set   E   Total Team Attack By Set										- 1							
Team Attack By Set   ToTAL TEAM BLOCKS: 1.0	_		3	29	17	90	.133	28	2	7	3	34	0	2	0	2	32.0
Set   K   E TA   Pt   Sideout   Pt																	
1	Ţ	eam Attack By Set								T	OTA	L TE/	AM E	LOC	KS:	1.0	
2 9 6 33 091 15-25 60% TCU (1) 15 17 21 2-2 3 3 1 26 5 14-25 59% TCU (1) 15 17 21 2-2 3 3 1 26 5 14-25 59% TCU (1) 15 17 21 2-2 3 3 1 26 5 14-25 59% TCU (1) 15 17 21 2-2 5 25 25 25 25 25 25 25 25 25 25 25 25										_	_	_		_			
3 14 5 34 265 14-27 59%   TCU(3)   25 25 25 4-3     TCU														кес	ora	51	
## TCU   S   K   Attack   P   Attack   R   A																	
### TCU    S   K   E   TA   Pc  Art SA   SE   RE   Dig   S   SA   BE   BR   Pc					100	(3)			23	23	23	-	-3				
x TCU         S         E         TA         PCI         3x1 SA x SR to Rel         Og 18 SA ax E         8m²         Pe           3         Sarah Lange         3         7         1         3 de 0         0         1         2         0		4.	1-73 301														
x TCU         S         E         TA         PCI         3x1 SA x SR to Rel         Og 18 SA ax E         8m²         Pe           3         Sarah Lange         3         7         1         3 de 0         0         1         2         0																	
x TCU         S         E         TA         PCI         3x1 SA x SR to Rel         Og 18 SA ax E         8m²         Pe           3         Sarah Lange         3         7         1         3 de 0         0         1         2         0																	
3 Sarah Langs																	
7 Dani Demisson 1 0 0 0 0 000 0 0 0 2 0 1 0 10 0 0 0 0			1		Att	tack			Ser	ve		ı	l e	Bloc	k		
14 McKeuze Nichols   3		тси	s	к			Pct	Ast			RE	Dia				вн	Pts
15 Audrey Natis   3   8   3   3   167   0   1   1   2   4   4   0   5   0   1   1.22					E	TA			SA	SE			BS	ВА	BE		
22 Ashleri, Waogle   3   8   0   11   7272   0   0   0   0   1   0   1   0   1   0   1	3	Sarah Langs	3	7	E 1	TA 13	.462	0	SA 1	<b>SE</b>	0	0	BS 0	<b>BA</b>	<b>BE</b>	0	11.0
34 Sarah Swemion 3 10 0 11 .999 0 0 2 0 1 0 1 0 4 3 0 12.24   1 Irem Utzar 3 0 1 1 -1.000 16 0 2 0 5 0 0 0 0 0 0 1.00   10 Berkile Baker 3 0 0 0 .000 4 1 1 0 7 0 0 0 0 0 1.00   1 Kalle Baker 3 0 0 0 .000 4 1 1 0 7 0 0 0 0 0 1.00   1 Kalle Sarah S	3 7	Sarah Langs Dani Dennison	3 3 3	7	1 0	13 0	.462	0	1 0	2 2 1	0	10	0 0	6 0 0	0 0	0	11.0
4 Irem User 3 0 1 1 1-1.000 16 0 2 0 5 0 0 0 0 0 0 0 0 0 0 0 0 0 0 0 0	3 7 14	Sarah Langs Dani Dennison McKenzie Nichols	3 3 3	7 0 0	1 0 1	13 0 2	.462 .000 500	0 0 22	1 0 0	2 2 1	0	0 10 8	0 0 0	6 0 0	0 0 0	0	11.0 0.0 0.0
10 Berkile Baker   3   0   0   0.000   4   1   1   0   7   0   0   0   1.5     11 Katie Clark   3   8   2   15   400   1   0   0   1   0   0   0   1.5     12 Julia Adame	3 7 14 15	Sarah Langs Dani Dennison McKenzie Nichols Audrey Nalls	3 3 3	7 0 0 8 8	1 0 1 3 0	TA 13 0 2 30 11	.462 .000 500 .167 .727	0 0 22 0 0	1 0 0 1 0	2 2 1 1	0 0 0 2 0	0 10 8 4	0 0 0 0	6 0 0 5	0 0 0 0	0 0	11.0 0.0 0.0 11.5 8.5
11 Katler Clark     3     8     2     15     .400     1     0     0     1     0     0     0     1     0	3 7 14 15 22	Sarah Langs Dani Dennison McKenzie Nichols Audrey Nalls Ashley Waqqle Sarah Swanson	3 3 3 3 3	7 0 0 8 8	1 0 1 3 0	TA 13 0 2 30 11 11	.462 .000 500 .167 .727 .909	0 22 0 0	1 0 0 1 0 0	2 2 1 1 0 2	0 0 2 0	0 10 8 4 1	0 0 0 0 0	6 0 0 5 1 4	0 0 0 0 0 3	0 0 0	11.0 0.0 0.0 11.5 8.5 12.0
12 Julia Adems	3 7 14 15 22 34 4	Sarah Langs Dani Dennison McKenzie Nichols Audrey Nalls Ashley Waggle Sarah Swanson Irem Ucar	3 3 3 3 3 3	7 0 0 8 8 10 0	1 0 1 3 0 0	13 0 2 30 11 11	.462 .000 500 .167 .727 .909 -1.000	0 22 0 0 0 16	1 0 0 1 0 0 0	2 2 1 1 0 2	0 0 0 2 0 0	0 10 8 4 1 1 5	0 0 0 0 0 0	6 0 0 5 1 4	0 0 0 0 0 0 3	0 0 0	11.0 0.0 0.0 11.5 8.5 12.0
Total   Team Attack By Set   Set   Total Team Attack By Set   Total Team	3 7 14 15 22 34 4 10	Sarah Langs Dani Dennison McKenzie Nichols Audrey Nalls Ashley Waggle Sarah Swanson Irem Ucar Berklie Baker	3 3 3 3 3 3 3 3	7 0 0 8 8 10 0	1 0 1 3 0 0 1	TA 13 0 2 30 11 11 1 0	.462 .000 500 .167 .727 .909 -1.000	0 22 0 0 0 0 16 4	1 0 0 1 0 0 0	2 2 1 1 0 2 1	0 0 0 2 0 0 0	0 10 8 4 1 1 5 7	0 0 0 0 0 0 0	6 0 0 5 1 4 0	0 0 0 0 0 3 0	0 0 0 0	11.0 0.0 11.5 8.5 12.0 0.0
Team Attack By Set   Set   K = TA   Pt Sideout   Pct   Set   K = TA   Pt Sideout   Pct   Set   K = TA   Pt Sideout   Pct   Set   Set   Pct   Set   S	3 7 14 15 22 34 4 10	Sarah Langs Dani Dennison McKenzie Nichols Audrey Nalls Ashley Waggle Sarah Swanson Irem Ucar Berklie Baker Katie Clark	3 3 3 3 3 3 3 3 3	7 0 0 8 8 10 0 0 8	1 0 1 3 0 0 1 0 2	TA 13 0 2 30 11 11 1 0 15	.462 .000 500 .167 .727 .909 -1.000 .000	0 0 22 0 0 0 16 4	1 0 0 1 0 0 0 1 0	2 2 1 1 0 2 2 1	0 0 0 2 0 0 0	0 10 8 4 1 1 5 7	0 0 0 0 0 0 0 0	6 0 0 5 1 4 0 0 3	0 0 0 0 0 3 0 0	0 0 0 0 0 0	11.0 0.0 0.0 11.5 8.5 12.0 0.0 1.0 9.5
Set         K: ETA         PR: Sideous Pct         1         1         5 29: 310 13-16 81%         Site: Fort Worth, Texas (The Rickel)           2         14: 2 26: 462 15-12 88%         3 17: 3 41: 341 15-22 68%         3 16: 32 15-32 88%         3 16: 32 15-32 88%           3         3 0 3 10: 32 15-32 88%         3 16: 32 15-32 88%         3 16: 32 15-32 88%           3         1 2 3 20 20 13         3 12 31         3 12 31	3 7 14 15 22 34 4 10	Sarah Langs Dani Dennison McKenzie Nichols Audrey Nalls Ashley Wagqle Sarah Swanson Irem Ucar Berklie Baker Katie Clark Julia Adams	3 3 3 3 3 3 3 3 3 3	7 0 0 8 8 8 10 0 0 8	1 0 1 3 0 0 1 0 2 2	TA 13 0 2 30 11 11 1 0 15	.462 .000 500 .167 .727 .909 -1.000 .000 .400	0 0 22 0 0 0 16 4 1	1 0 0 1 0 0 0 1 0 0	2 2 1 0 2 2 1 0 0	0 0 2 0 0 0 0	0 10 8 4 1 1 5 7	0 0 0 0 0 0 0 0	6 0 0 5 1 4 0 0 3 1	0 0 0 0 0 3 0 0 0	0 0 0 0 0 0 0	11.0 0.0 0.0 11.5 8.5 12.0 0.0 1.0 9.5 4.5
1 14 5 29 310 13-16 81% Sile: Fort Worth, Texas (The Ricket) 2 14 2 26 462 15-17 88 Dete: Sep 13, 2019 Attend 1340 Time: 1:35 81 7 3 41 341 15-22 68% A3-55 78% 1 2 3 Total 1 15 16 scores 0 1 12 13	3 7 14 15 22 34 4 10	Sarah Langs Dani Dennison McKenzie Nichols Audrey Nalls Ashley Wagqle Sarah Swanson Irem Ucar Berklie Baker Katie Clark Julia Adams	3 3 3 3 3 3 3 3 3 3	7 0 0 8 8 8 10 0 0 8	1 0 1 3 0 0 1 0 2 2	TA 13 0 2 30 11 11 1 0 15	.462 .000 500 .167 .727 .909 -1.000 .000 .400	0 0 22 0 0 0 16 4 1	1 0 0 1 0 0 0 1 0 0	2 2 1 0 2 2 1 0 0	0 0 2 0 0 0 0	0 10 8 4 1 1 5 7	0 0 0 0 0 0 0 0	6 0 0 5 1 4 0 0 3 1	0 0 0 0 0 3 0 0 0	0 0 0 0 0 0 0	11.0 0.0 0.0 11.5 8.5 12.0 0.0 1.0 9.5 4.5
2 14 2 26 .462 15-17 88% Date: Sep 13, 2019 Attend: 1340 Time: 1:35 3 17 3 41 .341 1.52 2 68% Referees: Michael Denardo, los uizama 43-55 78% Tie scores 0 1 12 3 Total Tie scores 0 1 12 13	3 7 14 15 22 34 4 10 11	Sarah Langs Dani Dennison McKenzie Nichols Audrey Nalls Audrey Nalls Ashley Waggle Sarah Swanson Irem Ucar Berkile Baker Katie Clark Julia Adams Totals eam Attack By Set	3 3 3 3 3 3 3 3 3 3 3 3 3 3 3 3 3 3 3	7 0 0 8 8 8 10 0 0 8	1 0 1 3 0 0 1 0 2 2	TA 13 0 2 30 11 11 1 0 15	.462 .000 500 .167 .727 .909 -1.000 .000 .400	0 0 22 0 0 0 16 4 1	1 0 0 1 0 0 0 1 0 0	2 2 1 0 2 2 1 0 0 1	0 0 0 2 0 0 0 0 0	0 10 8 4 1 1 5 7 1 0	0 0 0 0 0 0 0 0 0	8A 6 0 0 5 1 4 0 0 3 1 20	0 0 0 0 0 3 0 0 0 0 3	0 0 0 0 0 0 0	11.0 0.0 0.0 11.5 8.5 12.0 0.0 1.0 9.5 4.5
3 17 3 41 .341 15-22 68% Referees: Michael Denardo, Joe Lizama 43-55 78%  1 2 3 Total Tie scores 0 1 12 13	3 7 14 15 22 34 4 10 11 12	Sarah Langs Dani Dennison McKenzie Nichols Audrey Nalls Ashley Waqqle Sarah Swanson Irem Ucar Berklie Baker Katie Clark Julia Adams Totals eam Attack By Set et K E TA Pct Side	3 3 3 3 3 3 3 3 3	7 0 0 8 8 8 10 0 0 8 4 45	1 0 1 3 0 0 1 0 2 2	TA 13 0 2 30 11 11 1 0 15 13	.462 .000 500 .167 .727 .909 -1.000 .000 .400 .154	0 0 22 0 0 0 16 4 1 0 43	5A 1 0 0 1 0 0 0 1 0 0 3	2 2 1 1 0 2 2 1 0 0 0 1 1	0 0 0 0 0 0 0 0 0	0 10 8 4 1 5 7 1 0 37	0 0 0 0 0 0 0 0 0	8A 6 0 0 5 1 4 0 0 3 1 20	0 0 0 0 0 3 0 0 0 0 3	0 0 0 0 0 0 0	11.0 0.0 0.0 11.5 8.5 12.0 0.0 1.0 9.5 4.5
43-55 78% 1 2 3 Total Tie scores 0 1 12 13	3 7 14 15 22 34 4 10 11 12	Sarah Langs Dani Dennison McKenzie Nichols Audrey Nalls Audrey Nalls Ashley Waggle Sarah Swanson Irem Ucar Berkile Baker Katie Clark Julia Adams Totals  eam Attack By Set et K E TA Pct Side L 14 5 29 .310 13	3 3 3 3 3 3 3 3 3 3 3 3 3 3 3 3 3 3 3	7 0 0 8 8 10 0 0 8 4 45	1 0 1 3 0 0 1 0 2 2 10	13 0 2 30 11 11 1 0 15 13 96	.462 .000 500 .167 .727 .909 -1.000 .000 .400 .154 .365	0 0 22 0 0 0 16 4 1 0 43	5A 1 0 0 1 0 0 0 1 0 0 0 1 0 0 3 3 3 3 3 3 3 3 3 3 3 3 3	2 2 1 1 0 2 2 1 0 0 11 To The	0 0 0 0 0 0 0 0 0 2 OTA	0 10 8 4 1 5 7 1 0 37 L TE/	0 0 0 0 0 0 0 0 0 0 0 0 0 0 0 0 0 0 0	BA 6 0 0 5 1 4 0 0 3 1 20	0 0 0 0 0 0 0 0 0 0 0 3 0 0 0 0 0 0 0 0	0 0 0 0 0 0 0	11.0 0.0 0.0 11.5 8.5 12.0 0.0 1.0 9.5 4.5
Tie scores 1 2 3 Total 13	3 7 14 15 22 34 4 10 11 12	Sarah Langs Dani Dennison McKenzie Nichols Audrey Nalls Andrey Nalls Ashley Waoque Sarah Swanson Irem Ucar Berklie Baker Katie Clark Julia Adams Totals  1 4 5 29 310 13 14 2 26 462 15 14 2 462 15	3 3 3 3 3 3 3 3 3 3 3 3 3 3 3 3 3 3 3	7 0 0 8 8 10 0 0 8 4 45	1 0 1 3 0 0 1 0 2 2 10 Site:	13 0 2 30 11 11 1 0 15 13 96	.462 .000 500 .167 .727 .909 -1.000 .000 .400 .154 .365	0 0 22 0 0 16 4 1 0 43	5A 1 0 0 0 1 0 0 0 1 0 0 3 ss (T	2 2 1 1 0 2 2 1 1 0 0 11 The Ind:	0 0 0 0 0 0 0 0 0 0 0 7 0 0 0 0 0 0 0 0	0 10 8 4 1 1 5 7 1 0 37 L TE/	0 0 0 0 0 0 0 0 0 0 0 0 0 0 0 0 0 0 0	BA 6 0 0 5 1 4 0 0 3 1 20	0 0 0 0 0 0 0 0 0 0 0 3 0 0 0 0 0 0 0 0	0 0 0 0 0 0 0	11.0 0.0 0.0 11.5 8.5 12.0 0.0 1.0 9.5 4.5
	3 7 14 15 22 34 4 10 11 12	Sarah Langs Dani Dennison McKenzie Nichols Audrey Nalls Ashley Waqqie Sarah Swanson Irem Ucar Berklie Baker Katie Clark Julia Adams Totals  2014 14 5 29 310 13 2 14 2 26 .462 15 17 3 41 341 1341 15 17 3 17 3 41 341 15	3 3 3 3 3 3 3 3 3 3 3 3 3 3 3 3 3 3 3	7 0 0 8 8 10 0 0 8 4 45	1 0 1 3 0 0 1 0 2 2 10 Site:	13 0 2 30 11 11 1 0 15 13 96	.462 .000 500 .167 .727 .909 -1.000 .000 .400 .154 .365	0 0 22 0 0 16 4 1 0 43	5A 1 0 0 0 1 0 0 0 1 0 0 3 ss (T	2 2 1 1 0 2 2 1 1 0 0 11 The Ind:	0 0 0 0 0 0 0 0 0 0 0 7 0 0 0 0 0 0 0 0	0 10 8 4 1 1 5 7 1 0 37 L TE/	0 0 0 0 0 0 0 0 0 0 0 0 0 0 0 0 0 0 0	BA 6 0 0 5 1 4 0 0 3 1 20	0 0 0 0 0 0 0 0 0 0 0 3 0 0 0 0 0 0 0 0	0 0 0 0 0 0 0	11.0 0.0 0.0 11.5 8.5 12.0 0.0 1.0 9.5 4.5
	3 7 14 15 22 34 4 10 11 12	Sarah Langs Dani Dennison McKenzie Nichols Audrey Nalls Ashley Waqqie Sarah Swanson Irem Ucar Berklie Baker Katie Clark Julia Adams Totals  2014 14 5 29 310 13 2 14 2 26 .462 15 17 3 41 341 1341 15 17 3 17 3 41 341 15	3 3 3 3 3 3 3 3 3 3 3 3 3 3 3 3 3 3 3	7 0 0 8 8 10 0 0 8 4 45	1 0 1 3 0 0 1 0 2 2 10 Site:	13 0 2 30 11 11 1 0 15 13 96	.462 .000 500 .167 .727 .909 -1.000 .000 .400 .154 .365	0 0 22 0 0 0 16 4 1 0 43	1 0 0 1 0 0 0 1 0 0 3 3 as (T Atte	SE 2 2 1 1 0 0 2 2 1 1 0 0 11 To the ind: o, Jo	0 0 0 0 0 0 0 0 0 0 0 0 0 0 0 0 0 0 0	0 10 8 4 1 1 5 7 1 0 37 L TE/	0 0 0 0 0 0 0 0 0 0 0 0 0 0 0 0 0 0 0	BA 6 0 0 5 1 4 0 0 3 1 20	0 0 0 0 0 0 0 0 0 0 0 3 0 0 0 0 0 0 0 0	0 0 0 0 0 0 0	11.0 0.0 0.0 11.5 8.5 12.0 0.0 1.0 9.5 4.5
	3 7 14 15 22 34 4 10 11 12	Sarah Langs Dani Dennison McKenzie Nichols Audrey Nalls Ashley Waqqie Sarah Swanson Irem Ucar Berklie Baker Katie Clark Julia Adams Totals  2014 14 5 29 310 13 2 14 2 26 .462 15 17 3 41 341 1341 15 17 3 17 3 41 341 15	3 3 3 3 3 3 3 3 3 3 3 3 3 3 3 3 3 3 3	7 0 0 8 8 10 0 0 8 4 45	1 0 1 3 0 0 1 0 2 2 10 Site: Date Refe	13 0 2 30 11 11 1 0 15 13 96	.462 .000 500 .167 .727 .909 -1.000 .000 .400 .154 .365 Worth,	0 0 22 0 0 0 16 4 1 0 43	1 0 0 1 0 0 0 1 0 0 3 3 as (T Atte	SE 2 2 1 1 0 0 2 2 1 1 0 0 11 To the ind: o, Jo	0 0 0 0 0 0 0 0 0 0 0 0 0 0 0 0 0 0 0	0 10 8 4 1 1 5 7 1 0 37 L TE/	0 0 0 0 0 0 0 0 0 0 0 0 0 0 0 0 0 0 0	BA 6 0 0 5 1 4 0 0 3 1 20	0 0 0 0 0 0 0 0 0 0 0 3 0 0 0 0 0 0 0 0	0 0 0 0 0 0 0	11.0 0.0 0.0 11.5 8.5 12.0 0.0 1.0 9.5 4.5
Lead Cridinge U 1 4 5	3 7 14 15 22 34 4 10 11 12	Sarah Langs Dani Dennison McKenzie Nichols Audrey Nalls Ashley Waqqie Sarah Swanson Irem Ucar Berklie Baker Katie Clark Julia Adams Totals  2014 14 5 29 310 13 2 14 2 26 .462 15 17 3 41 341 1341 15 17 3 17 3 41 341 15	3 3 3 3 3 3 3 3 3 3 3 3 3 3 3 3 3 3 3	7 0 0 8 8 10 0 0 8 4 45	1 0 1 3 0 0 1 0 2 2 10 Site: Date Refe	13 0 2 30 11 11 1 0 15 13 96 : Forte	.462 .000 -500 .167 .727 .909 -1.000 .000 .400 .154 .365 Worth,	0 0 0 22 0 0 0 16 4 1 1 0 0 19 0 19 0 19 0 19 0 19 0 19 0	1 0 0 0 1 0 0 0 3 3 is (T Atte	SE 2 2 1 1 0 0 2 2 1 1 0 0 11 To The I nd: o, Jo	0 0 0 0 0 0 0 0 0 0 2 OTA Rick 134 oe L	0 10 8 4 1 1 5 7 1 0 37 L TE/ ell) 0 Tizzama	0 0 0 0 0 0 0 0 0 0 0 0 0 0 0 0 0 0 0	BA 6 0 0 5 1 4 0 0 3 1 20	0 0 0 0 0 0 0 0 0 0 0 3 0 0 0 0 0 0 0 0	0 0 0 0 0 0 0	11.0 0.0 0.0 11.5 8.5 12.0 0.0 1.0 9.5 4.5
	3 7 14 15 22 34 4 10 11 12	Sarah Langs Dani Dennison McKenzie Nichols Audrey Nalls Ashley Waqqie Sarah Swanson Irem Ucar Berklie Baker Katie Clark Julia Adams Totals  2014 14 5 29 310 13 2 14 2 26 .462 15 17 3 41 341 1341 15 17 3 17 3 41 341 15	3 3 3 3 3 3 3 3 3 3 3 3 3 3 3 3 3 3 3	7 0 0 8 8 10 0 0 8 4 45	1 0 1 3 0 0 1 0 2 2 10 Site: Date Refe	13 0 2 30 11 11 1 0 15 13 96	.462 .000 500 .167 .727 .909 -1.000 .000 .400 .154 .365 Worth,	0 0 22 0 0 0 16 4 1 0 43	1 0 0 1 0 0 0 1 0 0 3 3 as (T Atte	SE 2 2 1 1 0 0 2 2 1 1 0 0 11 To the ind: o, Jo	0 0 0 0 0 0 0 0 0 0 0 0 0 0 0 0 0 0 0	0 10 8 4 1 1 5 7 1 0 37 L TE/	0 0 0 0 0 0 0 0 0 0 0 0 0 0 0 0 0 0 0	BA 6 0 0 5 1 4 0 0 3 1 20	0 0 0 0 0 0 0 0 0 0 0 3 0 0 0 0 0 0 0 0	0 0 0 0 0 0 0	11.0 0.0 0.0 11.5 8.5 12.0 0.0 1.0 9.5 4.5

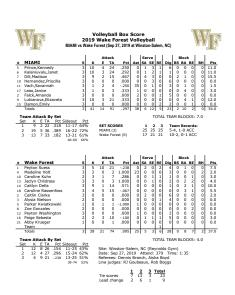


## Miami (FL)	0:0:1	s	к	Att	tack TA	D-1	Ast		SE	ne.	Dia	BS.	Block RA		вне	PI
2 Falck, Amanda	LLL	3		_	1	000		1		1	9				-	1
5 Prince, Kennedy		3	11	7	32	125				3	4	-	3			12
6 Kalaniuvalu. lanet		3	8	7	26	038		1			-	-	1			2
7 Dill Madison		3	4	3	10	100				-	1	-	2		i i	5
9 Lukianova, Elizaveta		3	3	3	8	.000		-		-		-	2		-	4.
10 Hernandez Priscilla	000	3				000		2		-	7	-	•		ù	2
11 Vach, Savannah		3	-	- 1	2	000		1	1	_	1		3		2	2
15 Damon, Emily	000	3			-	000	-0		-	1	4	i i	3		-	0.
17 Leao, lanice		3	5	- 1	11	.364				-	1	1	5			7.
TEAM		3	3	-	- 41	000				1	1	i i	3			0
		3	31	21	90	.111	31	5	1	5	26	-	16	-	2	44
Attack By Set		-	31		30			, ,			TEAM				80	
Set K E TA Pct Sideout Po											TEAN	BLO				
1 5 9 25 -190 6-24 29				SET SO				. 1							ecore	ta:
2 9 7 25 .090 10-25 40				PGC11	(FL)		(0							3,04		
3 17 5 40 300 13-24 54	4			rgcu			(3	0 25	25	25			7	2,04	,	
		1 1		Att	teck			Se	rve				Block		1 1	
## FGCU	10245	s	K	E	TA	Pct	Ast	SA	SE	RE	Dig	BS	BA	BE	BHE	Pt
1 Jones, Aja		1														
3 Serrano, Daniele		3	6		9	.667					1	1	4	1		2.
		3				000									.	0.
4 Beisner, Shelby	000											2	1			14
4 Beisner, Shelby 6 Shomaker, Erin		3	12	3	22	.409					1					
4 Beisner, Shelby 6 Shomaker, Erin 7 Axner, Dana		3			22	.000	3	2	1	1	10	-				2.
4 Beisner, Shelby 6 Shomaker, Erin 7 Axner, Dana 8 Burnam, Snowy		3	9	3	22	.000	3		i		10		1			2.
4 Beisner, Shelby 6 Shomaker, Erin 7 Axner, Dana 8 Burnam, Snowy 10 Lockey, Chelsey		3 3 3			22	.000 .250 1.000	3 1 40		1	1	10			-		3.
4 Beisner, Shelby 6 Shomaker, Erin 7 Axner, Dana 8 Burnam, Snowy 10 Lockey, Chelsey 11 Ryan, Alayna		3 3 3 2	9 2	4	20 2	.000 .250 1.000 .000	3 1 40		i	1	10 6 6		1 2	-		3.
4 Beisner, Shelby 6 Shomaker, Erin 7 Axner, Dana 8 Burnam, Snowy 10 Lockey, Chelsey 11 Ryan, Alayna 12 VanLiew, Cortney	0 0	3 3 3 2 3	9 2		20 20 2	.000 .250 1.000 .000 .417	3 1 40	2		1	10 6 6		1	-		9. 3. 0. 12
4 Beisner, Shelby 6 Shomaker, Erin 7 Axner, Dana 8 Burnam, Snowy 10 Lockey, Chelsey 11 Ryan, Alayna 12 VanLiew, Cortney 14 Carroll, Amanda		3 3 3 3 3 3	9 2 12 1	4	22 20 2	.000 .250 1.000 .000 .417 .500	3 1 40		i	1	10 6 6		1 2			9. 3. 0. 12 4.
4 Beisner, Shelby 6 Shomaker, Erin 7 Axner, Dana 8 Burnam, Snowy 10 Lockey, Chelsey 11 Ryan, Alayna 12 VanLiew, Cortney 14 Carroll, Amanda 22 Morris, Tori	0 0	3 3 3 2 3	9 2	4	20 20 2	.000 .250 1.000 .000 .417 .500	3 1 40	2	i	2	10 6 6		1 2			9. 3. 0. 12 4. 2.
4 Beisner, Shelby 6 Shomaker, Erin 7 Axner, Dana 8 Burnam, Snowy 10 Lockey, Chelsey 11 Ryan, Alayna 12 VanLiew, Cortney 14 Carroll, Amanda		3 3 3 3 3 3	9 2 12 1	4	22 20 2 24 2 6	.000 .250 1.000 .000 .417 .500 .000	3 1 40	3	i	1	10 6 6 6 2		1 2			9. 3. 0. 12 4. 2. 0.
4 Belener, Shelby 6 Shomaker, Erin 7 Axner, Dana 8 Burnam, Snony 10 Lockey, Chelsey 11 Ryan, Alayma 12 VanLew, Cottney 14 Carroll, Amanda 22 Mortis, Tori TEAM		3 3 3 3 3 3	9 2 12 1	4	22 20 2	.000 .250 1.000 .000 .417 .500	3 1 40	2	i	2	10 6 6		1 2	1		9. 3. 0. 12 4. 2. 0.
4 Besiner, Shelby 6 Shomaker, Erin 7 Azner, Dana 8 Burnam, Snowy 10 Lockey, Chelsey 11 Ryan, Alayna 12 Vanliew, Cortney 14 Carroll, Amanda 22 Monris, Tori TEAM Attack By Set		3 3 3 3 3 3	9 2 12 1 2	2	22 20 2 24 2 6	.000 .250 1.000 .000 .417 .500 .000	3 1 40	3	2	1	10 6 6 6 2	3	1 2	1		9. 3. 0. 12 4. 2.
4 Belsner, Shelby 6 Shomaker, Erin 7 Auner, Dana 8 Burnam, Snoney 10 Lockey, Chelsey 11 Lockey, Chelsey 12 Worlds, Mayma 12 Worlds, Mayma 12 Worlds, Manda 12 Worlds, Tord 15 Harck By Set Set K E TA Pet Steesus P		3 3 3 3 3 3	9 2 12 1 2	2 2	22 20 2 24 2 6	.000 .250 1.000 .000 .417 .500 .000 .000	3 1 40	3	4	1	10 6 6 2	3	1 2	1		9. 3. 0. 12 4. 2. 0.
4 Bediner, Shelby 6 Shomaker, Erin 7 Azner, Dana 8 Burnam, Snoney 10 Lockey, Chelkey 11 Ryan, Alayna 12 Vanilaew, Contney 14 Carroll, Amanda 22 Morris, Tori TEAM Attack By Set Set K. E. TA. Pct Sideau 1 13 4 22 391 7-14 9		3 3 3 3 3 3	9 2 12 1 2	2 2 11	22 20 2 2 4 2 6	.000 250 1.000 .000 .417 .500 .000 .000 .384	3 1 40	3 	1	1	10 6 6 2	3	1 2	1		9. 3. 0. 12 4. 2. 0.
4 Belsner, Shelby 6 Shomaker, Erin 7 Auner, Dana 8 Burnam, Snoney 10 Lockey, Chelsey 11 Lockey, Chelsey 12 Worlds, Mayma 12 Worlds, Mayma 12 Worlds, Manda 12 Worlds, Tord 15 Harck By Set Set K E TA Pet Steesus P		3 3 3 3 3 3	9 2 12 1 2	2 2 11 Site: (	22 20 2 24 2 6 86	.000 250 1.000 .000 .417 .500 .000 .000 .384	3 1 40	2	4 1 2 4 1 1 1 1 1 1 1 1 1	1	10 6 6 2	3 BLO	1 2		8.0	9. 3. 0. 12 4. 2. 0.
4 Belsner, Shelby 6 Shomaker, Erin 7 Azner, Chana 8 Burnam, Snoney 10 Lockey, Chelisey 11 Ryan, Alayna 12 Vanilew, Cortney 22 Montris, Toni TEAN Attack By Sat Dai V. E. Zh. Prd Sistens 1 A 22 381 7244 507 2 14 3 22 440 1016 82		3 3 3 3 3 3	9 2 12 1 2	4	22 . 20 . 24 . 2 6 . 86 Orland 09/20 ses: [6	.000 250 1.000 .000 .417 .500 .000 .000 .384	3 1 40	2	4 1 2 4 1 1 1 1 1 1 1 1 1	1	10 6 6 2	3 BLO	1 2		8.0	9. 3. 0. 12 4. 2. 0.
4 Belsner, Shelby 6 Shomaker, Erin 7 Azner, Chana 8 Burnam, Snoney 10 Lockey, Chelisey 11 Ryan, Alayna 12 Vanilew, Cortney 22 Montris, Toni TEAN Attack By Sat Dai V. E. Zh. Prd Sistens 1 A 22 381 7244 507 2 14 3 22 440 1016 82		3 3 3 3 3 3	9 2 12 1 2	2 2 11 Site: (	22 . 20 . 24 . 2 6 . 86 Orland 09/20 ses: [6	.000 250 1.000 .000 .417 .500 .000 .384 lo (Th	3 1 40 44 e Ver	2 3 5 nue a	4 1 2 4 1 1: 72 vid C	1	10 6 6 2	3 BLO	1 2		8.0	9. 3. 0. 12 4. 2. 0.
4 Belsner, Shelby 6 Shomaker, Erin 7 Azner, Chana 8 Burnam, Snoney 10 Lockey, Chelisey 11 Ryan, Alayna 12 Vanilew, Cortney 22 Montris, Toni TEAN Attack By Sat Dai V. E. Zh. Prd Sistens 1 A 22 381 7244 507 2 14 3 22 440 1016 82		3 3 3 3 3 3	9 2 12 1 2	4	22 20 2 24 2 6 86 Oriano 09/20 aes: Jo	.000 .250 1.000 .000 .417 .500 .000 .000 .384	3 1 40 44 e Ver	3 3 5 nue a	1	1	10 6 6 2	3 BLO	1 2		8.0	9. 3. 0. 12 4. 2. 0.

.... LIVESTATS









## **2019 BOX SCORES**

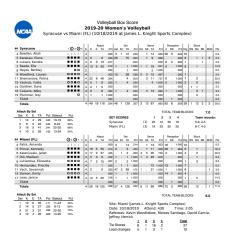
		٠,														
_	Miami (FL)	5	к		tack TA	Pct	Δet	Sei			Dia		lock		ВН	Pts
2	Amanda Falck	4	0	0	0	000	ASI 1	0	3	1	18	0	0	0	0	PG
5		4	11	6	37	.135	Ô	2	3	0	11	0	1	0	0	
6	lanet Kalaniuvalu	4	16	6	49	.204	o	2	1	0	3	0	0	0	0	
7		4	8	6	20	.100	0	3	4	0	2	0	4	0	o	
9	Elizaveta Lukianova	4	17	4	30	.433	0	0	0	0	4	0	1	0	ō	
10	Priscilla Hernandez	4	0	0	1	.000	0	2	1	0	4	0	0	0	0	
	Savannah Vach	4	1	2	3	333	48		2	0	3	0	3	0	3	
15	Emily Damon	4	0	0	0	.000	0		0	0	7	0	0	0	0	
17	Janice Leao	4	1	0	6	.167	0	0	0	0	0	1	1	0	0	
	Totals	4	54	24	146	.205	49	10	14	1	52	1	10	0	3	
1	Feam Attack By Set Set K E TA Pct								Т	OTA	L TEA	им в	LOC	KS:	6.0	
_	1 16 6 37 .270			SET	SCO	RES		1	2					Rec	ords:	
	2 10 6 32 .125				mi (FL	) (3)					25	6-				
	3 12 4 25 .320			Duk	e(1)			21	19	25	21	5-	7			
	4 16 8 52 .154															
		1		At	tack		ı	Sei					lock			ı
		s	к	At E	TA	Pct		SA	SE		Dig	BS	ВА	BE		Pts
1	Nazor, Camille	4	0	E 1	TA 3	333	16	SA 0	<b>SE</b>	0	8	<b>BS</b>	0	<b>BE</b>	2	Pts
1 4	Nazor, Camille Cooper, Lily	4	0	1 2	3 11	333 .273	16 0	0 0	0 0	0	8	0 0	0 4	0	2	-
1 4 5	Nazor, Camille Cooper, Lily Cole, Mackenzie	4 4	0 5 1	1 2 0	3 11 1	333 .273 1.000	16 0 3	0 0 0	0 0 1	0 0	8 1 17	0 0 0	0 4 0	0 0	0 0	
1 4 5 7	Nazor, Camille Cooper, Lily Cole, Mackenzie Johnson, Gracie	4 4 4	0 5 1 8	1 2 0 2	7A 3 11 1 27	333 .273 1.000 .222	16 0 3 0	0 0 0 0	0 0 1	0 0 4	8 1 17 14	0 0 0 0	0 4 0 3	0 0 0	2 0 0	Pts
1 4 5 7	Nazor, Camille Cooper, Lily Cole, Mackenzie Johnson, Gracie Owokoniran, Ade	4 4 4 4	0 5 1 8	1 2 0 2 7	3 11 1 27 36	333 .273 1.000 .222 .083	16 0 3 0 0	0 0 0 0	0 0 1 0 2	0 0 4 2	8 1 17 14 3	0 0 0 0	0 4 0 3 2	0 0 0 0	0 0 0	
1 4 5 7 8	Nazor, Camille Cooper, Lily Cole, Mackenzie Johnson, Gracie Owokoniran, Ade Cline, Lauren	4 4 4 4 4	0 5 1 8 10 3	1 2 0 2 7	3 11 1 27 36 12	333 .273 1.000 .222 .083 083	16 0 3 0 0	0 0 0 0 0	0 0 1 0 2 0	0 0 4 2	8 1 17 14 3	0 0 0 0 0	0 4 0 3 2 4	0 0 0 0 0	0 0 0	
1 4 5 7 8 9	Nazor, Camille Cooper, Lily Cole, Mackenzie Johnson, Gracie Owokoniran, Ade Cline, Lauren Springate, Alex	4 4 4 4 4 2	0 5 1 8 10 3 0	1 2 0 2 7 4	3 11 1 27 36 12 0	333 .273 1.000 .222 .083 083	16 0 3 0 0 0	0 0 0 0 0	0 0 1 0 2 0	0 0 0 4 2 0	8 1 17 14 3 1	0 0 0 0 0	0 4 0 3 2 4 0	0 0 0 0 0 0	0 0 0 0 0	
1 4 5 7 8 9 10	Nazor, Camille Cooper, Lilly Cole, Mackenzie Johnson, Gracie Owokoniran, Ade Cline, Lauren Springate, Alex Schwantz, Payton	4 4 4 4 4 2	0 5 1 8 10 3 0	1 2 0 2 7 4 0	3 11 1 27 36 12 0	333 .273 1.000 .222 .083 083 .000	16 0 3 0 0 0 3	0 0 0 0 0 0	0 0 1 0 2 0 1	0 0 0 4 2 0 1 2	8 1 17 14 3 1 4	0 0 0 0 0 0	0 4 0 3 2 4 0	0 0 0 0 0 0	0 0 0 0 0 1	
1 4 5 7 8 9 10 11	Nazor, Camille Cooper, Lily Cole, Mackenzie Johnson, Gracie Owokoniran, Ade Cline, Lauren Springate, Alex Schwantz, Payton Nelson, Sarah	4 4 4 4 4 4 2 4	0 5 1 8 10 3 0 0	1 2 0 2 7 4 0	3 11 1 27 36 12 0 1	333 .273 1.000 .222 .083 083 .000 -1.000	16 0 3 0 0 0 3 0 0 15	0 0 0 0 0 0 0	0 0 1 0 2 0 1 0 0	0 0 0 4 2 0 1 2	8 1 17 14 3 1 4 2	0 0 0 0 0 0 0	0 4 0 3 2 4 0 0	0 0 0 0 0 0 0	2 0 0 0 0 0 1	
1 4 5 7 8 9 10 11 13	Nazor, Camille Cooper, Lily Cole, Mackenzie Johnson, Gracie Owokoniran, Ade Cline, Lauren Springate, Alex Schwantz, Payton Nelson, Sarah Smith, Kincey	4 4 4 4 4 2 4 2	0 5 1 8 10 3 0 0	1 2 0 2 7 4 0 1	3 11 1 27 36 12 0 1 1 0	333 .273 1.000 .222 .083 083 .000 -1.000 .000	16 0 3 0 0 0 3 0 3 0 15	0 0 0 0 0 0 0	0 0 1 0 2 0 1 0 0 0	0 0 4 2 0 1 2 0	8 1 17 14 3 1 4 2 3	0 0 0 0 0 0 0	0 4 0 3 2 4 0 0 0	0 0 0 0 0 0 0	2 0 0 0 0 0 1 0 0	
1 4 5 7 8 9 10 11 13 15	Nazor, Camille Cooper, Lily Cole, Mackenzie Johnson, Gracie Owokoniran, Ade Cline, Lauren Springate, Alex Schwantz, Payton Nelson, Sarah Smith, Kincey Fleming, Lizzie	4 4 4 4 4 2 4 2 3	0 5 1 8 10 3 0 0 0	1 2 0 2 7 4 0 1 0 0 3	7A 3 11 1 27 36 12 0 1 1 1 0	333 .273 1.000 .222 .083 083 .000 -1.000 .000	16 0 3 0 0 0 3 0 3 0 15 0	0 0 0 0 0 0 0 0 0	0 0 1 0 2 0 1 0 0 0 0	0 0 4 2 0 1 2 0 0	8 1 17 14 3 1 4 2 3 4	0 0 0 0 0 0 0 0 0	0 4 0 3 2 4 0 0 0 7	0 0 0 0 0 0 0 0 0	2 0 0 0 0 0 1 0 0	
1 4 5 7 8 9 10 11 13 15	Nazor, Camille Cooper, Lily Cole, Mackenzie Johnson, Gracie Owokoniran, Ade Cline, Lauren Springate, Alex Schwantz, Payton Nelson, Sarah Smith, Kincey Fleming, Lizzie Amos, Samantha	4 4 4 4 4 2 4 2	0 5 1 8 10 3 0 0	1 2 0 2 7 4 0 1	3 11 1 27 36 12 0 1 1 0	333 .273 1.000 .222 .083 083 .000 -1.000 .000	16 0 3 0 0 0 3 0 3 0 15	0 0 0 0 0 0 0	0 0 1 0 2 0 1 0 0 0	0 0 0 4 2 0 1 2 0 0	8 1 17 14 3 1 4 2 3	0 0 0 0 0 0 0	0 4 0 3 2 4 0 0 0	0 0 0 0 0 0 0	2 0 0 0 0 0 1 0 0	
1 4 5 7 8 9 10 11 13 15	Nazor, Camille Cooper, Lilly Cole, Mackenzie Johnson, Gracie Owokoniran, Ade Clime, Lauren Springate, Alex Schwantz, Payton Nelson, Sarah Smith, Kincey Fleming, Lizzie Amos, Samantha Team	4 4 4 4 4 4 2 3 4 4	0 5 1 8 10 3 0 0 0 0 7	1 2 0 2 7 4 0 1 0 0 3	TA 3 11 1 27 36 12 0 1 1 0 16 13	333 .273 1.000 .222 .083 083 .000 -1.000 .000 .375 .462	16 0 3 0 0 0 3 0 15 0 0	0 0 0 0 0 0 0 0 0	0 0 1 0 2 0 1 0 0 0 0 0 0 0 0 0 0 0 0 0	0 0 0 4 2 0 1 2 0 0 0 0	8 1 17 14 3 1 4 2 3 4 1 1	0 0 0 0 0 0 0 0 0 0	0 4 0 3 2 4 0 0 0 7 2	0 0 0 0 0 0 0 0 0 0	2 0 0 0 0 0 1 0 0 0	-
1 4 5 7 8 9 10 11 13 15 16	Nazor, Camille Cooper, Lily Cole, Mackenzie Johnson, Gracie Johnson, Gracie Owokoniran, Ade Cline, Lauren Springate, Alex Schwantz, Payton Nelson, Sarah Smith, Kincey Fleming, Lizzie Amos, Samantha Team Totals	4 4 4 4 4 2 4 2 3	0 5 1 8 10 3 0 0 0 0 7	1 2 0 2 7 4 0 1 0 0 3	7A 3 11 1 27 36 12 0 1 1 1 0	333 .273 1.000 .222 .083 083 .000 -1.000 .000	16 0 3 0 0 0 3 0 15 0 0	0 0 0 0 0 0 0 0 0	0 0 1 0 2 0 1 0 0 0 0 0 0 4	0 0 4 2 0 1 2 0 0 0 0 0 1 1 10	8 1 17 14 3 1 4 2 3 4 1 1	0 0 0 0 0 0 0 0 0 0 0 0 0 0 0 0 0 0 0	BA 0 4 0 3 2 4 0 0 0 0 7 2	0 0 0 0 0 0 0 0 0 0 0	2 0 0 0 0 1 0 0 0 0	-
1 4 5 7 8 9 10 11 13 15 16 17	Nazor, Camille Cooper, Lily Cole, Mackenzie Johnson, Gracie Owokoniran, Ade Cline, Lauren Springate, Alex Schwantz, Payton Nelson, Sarah Smith, Kincey Fleming, Lizzie Amos, Samantha Team Totals Team	4 4 4 4 4 4 2 3 4 4	0 5 1 8 10 3 0 0 0 0 7	1 2 0 2 7 4 0 1 0 0 3	TA 3 11 1 27 36 12 0 1 1 0 16 13	333 .273 1.000 .222 .083 083 .000 -1.000 .000 .375 .462	16 0 3 0 0 0 3 0 15 0 0	0 0 0 0 0 0 0 0 0	0 0 1 0 2 0 1 0 0 0 0 0 0 4	0 0 4 2 0 1 2 0 0 0 0 0 1 1 10	8 1 17 14 3 1 4 2 3 4 1 1	0 0 0 0 0 0 0 0 0 0 0 0 0 0 0 0 0 0 0	BA 0 4 0 3 2 4 0 0 0 0 7 2	0 0 0 0 0 0 0 0 0 0 0	2 0 0 0 0 1 0 0 0 0	-
1 4 5 7 8 9 10 11 13 15 16 17	Nazor, Camille Cooper, Lilly Cole, Mackenzie Johnson, Gracie Owokoniran, Ade Cline, Lauren Springate, Alex Schwantz, Payton Nelson, Sarah Smith, Kincey Fleming, Lizzie Amos, Samantha Team Totali Team Attack By Set ett K E TA Pct	4 4 4 4 4 4 2 3 4 4	0 5 1 8 10 3 0 0 0 0 7	1 2 0 2 7 4 0 1 0 0 3 1	TA 3 11 17 36 12 0 1 1 1 1 1 1 1 1 1 1 1 1 1 1 1 1 1	333 .273 1.000 .222 .083 083 .000 -1.000 .000 .000 .375 .462	16 0 3 0 0 0 3 0 15 0 15	SA 0 0 0 0 0 0 0 0 0 0 1 0 0 1	0 0 1 0 2 0 0 0 0 0 0 0 0 T	0 0 0 4 2 0 1 2 0 0 0 0 1 1 0 0 0 0 0 0 0 0 0 0	8 1 17 14 3 1 4 2 3 4 1 1 59	0 0 0 0 0 0 0 0 0 0 0 0 0 0 0 0 0 0 0	BA 0 4 0 3 2 4 0 0 0 0 7 2	0 0 0 0 0 0 0 0 0 0 0	2 0 0 0 0 1 0 0 0 0	-
1 4 5 7 8 9 10 11 13 15 16 17	Nazor, Camille Cooper, Lily Cole, Mackenzie Coper, Lily Cole, Mackenzie Johnson, Gracie Owakoniran, Ade Cline, Lauren Springate, Alex Granten Springate, Alex	4 4 4 4 4 4 2 3 4 4	0 5 1 8 10 3 0 0 0 0 7	E 1 2 0 2 7 4 0 1 0 0 3 1	TA 3 11 1 27 36 12 0 1 1 1 1 27 36 12 0 1 1 1 1 1 1 1 1 1 1 1 1 1 1 1 1 1	333 .273 1.000 .222 .083 .000 -1.000 .000 .375 .462	16 0 3 0 0 0 3 0 15 0 0 15	SA 0 0 0 0 0 0 0 0 0 0 1 0 0 1 1 0 0 0 0	0 0 1 0 2 0 1 1 0 0 0 0 0 0 0 0 0 T Indi	0 0 0 4 2 0 1 2 0 0 0 0 0 1 1 0 0 0 0 0 0 0 0 0	8 1 17 14 3 1 4 2 3 4 1 1 1 59 L TE	0 0 0 0 0 0 0 0 0 0 0 0 0 0 0 0 0 0 0	BA 0 4 0 3 2 4 0 0 0 7 2 22 LOC	0 0 0 0 0 0 0 0 0 0 0	2 0 0 0 0 1 0 0 0 0	-
1 4 5 7 8 9 10 11 13 15 16 17	Nazor, Camille Cooper, Lily Cole, Mackenzie Cole, Mackenzie Dohnson, Gracie Owokoniran, Ade Owokoniran, Ade Schwantz, Payton Nelson, Sarah Smith, Kincey Fleming, Lizzie Alex Samantha Lesm Totals  Lesm Attack By Set Lett K E TA Pet L 7 5 21 095 L 7 8 33 2 7 8 33 30 3 30 3 2 7 8 33 30 3 30 3 30 3 30 3 30 3 30 3 30 3 30 3 3 3 30 3 3 3 3 3 3 3 3 3 3 3 3 3 3 3 3 3 3	4 4 4 4 4 4 2 3 4 4	0 5 1 8 10 3 0 0 0 0 7	E 1 2 0 0 2 7 4 0 0 1 0 0 3 1 1 Site Date	TA 3 11 1 27 36 12 0 1 1 1 0 0 16 13 121 :: Unker: 09j	333 .273 1.000 .222 .083 083 .000 -1.000 .000 .375 .462	16 0 3 0 0 0 3 0 15 0 0 15	SA 0 0 0 0 0 0 0 0 0 0 1 0 0 1 1 0 0 0 0	0 0 1 0 2 0 1 1 0 0 0 0 0 0 0 0 0 T Indi	0 0 0 4 2 0 1 2 0 0 0 0 0 1 1 0 0 0 0 0 0 0 0 0	8 1 17 14 3 1 4 2 3 4 1 1 59	0 0 0 0 0 0 0 0 0 0 0 0 0 0 0 0 0 0 0	BA 0 4 0 3 2 4 0 0 0 7 2 22 LOC	0 0 0 0 0 0 0 0 0 0 0	2 0 0 0 0 1 0 0 0 0	-
5 7 8 9 10 11 13 15 16 17	Nazor, Camille Cooper, Lily Cole, Mackenzie Coper, Lily Cole, Mackenzie Johnson, Gracie Owakoniran, Ade Cline, Lauren Springate, Alex Granten Springate, Alex	4 4 4 4 4 4 2 3 4 4	0 5 1 8 10 3 0 0 0 0 7	E 1 2 0 0 2 7 4 0 0 1 0 0 3 1 1 Site Date	TA 3 11 1 27 36 12 0 1 1 1 1 27 36 12 0 1 1 1 1 1 1 1 1 1 1 1 1 1 1 1 1 1	333 .273 1.000 .222 .083 083 .000 -1.000 .000 .375 .462	16 0 3 0 0 0 3 0 15 0 0 15	SA 0 0 0 0 0 0 0 0 0 0 1 0 0 1 1 0 0 0 0	0 0 1 0 2 0 1 1 0 0 0 0 0 0 0 0 0 T Indi	0 0 0 4 2 0 1 2 0 0 0 0 0 1 1 0 0 0 0 0 0 0 0 0	8 1 17 14 3 1 4 2 3 4 1 1 1 59 L TE	0 0 0 0 0 0 0 0 0 0 0 0 0 0 0 0 0 0 0	BA 0 4 0 3 2 4 0 0 0 7 2 22 LOC	0 0 0 0 0 0 0 0 0 0 0	2 0 0 0 0 1 0 0 0 0	-

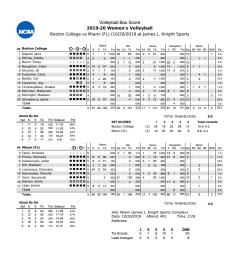
NCAA					20								t Sp	ort	s c	.om	ple	X)				
Pittsburgh	vs Miami	ı (F	L)			1/20	198	-	mes	_												
## Pittsburgh	10111		×	A	tack TA		l	Set or TA		١	SE	rve	Pct		ecepi pc		Dio		Block		D-6	ı
1 Aken Levis		3	-	2			29	. 69	420	2			1,000	0	His	000	7	1	EM.	Etc.	Die.	ł
s Ndee, Chinaza			1	2		.270	29		.000	×		19	.000			.000						
		3	12					. 1									1		4	- 1		ŧ
7 Van Buskirk, Layne 10 Faki 7ni	000	3	8		12	.500			.000		2		.000			.000			3			
10 Faki, Zoi 11 Starks, Sabrina	000	3	6	2	9	.000		. 1	.000		2	8	.750			.000			3	-		ŧ
11 Stants, Saorina 12 Perosa, Avery			0	×	9	.000		. 1	.000				1,000			.000			3			
		1	1			.000			.000				.867			.714				- 1		f
13 Williams, Stephanie		3	2		21	-222	4	. 11	364	1	2	15		5	2	.714	2		1			
16 Hillegas, Hali 17 Markovic Nika	000	3	1		2	.000	3		250		1	10	900	39	1	.975	3			-	1	Ŧ
17 Markovic, Nika 20 Nwokolo, Chiamaka	000	3	1	4		-1.000	3	. 5	.000		1	11	.000			.000	3					
20 Nwokoto, Chiamaka 29 Lund, Kavia	000	3				-1.000	2		.000				322			1,000			1			ŧ
ZS LUIIO, Kayla TEAM		13	8	4	25	.000	2	. 4	.000		1	14	.000	10		.000	7			1	1	
Totals		Ļ	-	-	100	.000	-	. 22	404	3	7	74	305		3	.947		1	12	1	2	ł
Totals		3	143	15	100	.290	40	. 20	.404	1 3	,	/4	300	54	3	.947	35		12	. 1	1 2	ı
													- 1			AM E	LOC					
Set K E TA Pct Sideout 1 17 2 32 499 19-25	70%						T SC				31	1	2		3	EAM E	LOC			ım re	ecore	is
						Pitt	T SCO tsbur ami (I	gh			3)	1 26 24			3	EAME	LOC			ım re		i
1 17 2 32 499 19-25 2 12 8 35 .114 15-23 3 14 5 33 273 12-18	70% 65%	ı	ĸ		tack TA	Pitt Mis	tsbur ami (I	gh	Pict		0)	26 24	25	2 1	3	ion			15- 6-6, Nock	1, 44 2-2		
1 17 2 32 469 19-25 2 12 8 35 .114 15-23	76% 65% 66%	3	к			Pitt Mis	tsbur ami (I	gh FL) Set	Pct 250		0) Se	26 24 nve TA	25 25 23	2 1 R	3 5 7	ion	Dig		15- 6-6, Nock	1, 44 2-2	0	
1 17 2 32 .409 19-25 2 12 8 35 .114 15-23 3 14 5 33 .273 12-18 ## Miami (FL) 2 Falck, Amanda 5 Prince, Kennedy	78% 62% 68%	3	2	9	TA	Pot Mis Pot .000	tsbur ami (I Ant E	gh FL) Set Set TA	.000		0) SE	26 24 nve TA	25 23 23 Pct 1,000 .778	2 1 R	3 5 7 ecept RE 1	Son Pct .941	Dig 11		15- 6-6, Nock	1, 44 2-2	0	
1 17 2 32 469 19-25 2 12 8 35 .114 15-23 3 14 5 33 .273 12-18 Miami (FL) 2 Falck, Amanda 5 Prince, Kennedy 6 Kalanirurah, Janet	78% 62% 68% 1. L. L.	3		9 6	TA 34 30	Pit Mis Pct	tsbur ami (I Ant E	gh FL) Set is: TA	.250		0) SE	26 24 rve TA 7	25 23 Pct	2 1 0	3 5 7 ecept RE 1	tion Pct	Dig 11		15- 6-6, Block BA	1, 44 2-2	DIE.	
1 17 2 32 469 19-25 2 12 8 35 -114 15-23 3 14 5 33 -273 12-18 ### Miami (FL) 2 Falck, Amanda 5 Prince, Kennedy 6 Kalaniuvahu, Jamet 7 Dill, Madison	70% 60% 66%	3 3	2 8 4	9 6	TA	Pot Mis Pot .000	tsbur ami (I Ant E	gh FL) Set Sr TA . 8	.000	SA .	0) SE	26 24 rve TA 7 9	25 23 23 Pct 1,000 .778	16 16	3 5 7 ecept RE 1	Son Pct .941	Dig 11 3	BS .	15- 6-6, Block BA .	1, 44 , 2-2	DIE.	
1 17 2 32 499 19-25 2 12 8 35 -154 15-23 3 14 5 33 -272 12-18 ## Miami (FL) 2 Falck, Amanda 5 Prince, Kennedy 6 Kalanizvaha, Janet 7 Dill, Madison 9 Lukianova, Bizaveta	78% 62% 68% 1. L. L.	3 3 3	2 8 4	9 6	TA 34 30	Pd: Mi. Pd: .000 .007	tsbur ami (I Ant E	gh FL) Set Sr TA . 8	.000 .000	SA .	0) SE	26 24 TA 7 9 16	25 23 23 Pct 1,000 ,778 ,875	16 16	3 5 7 ecept RE 1	941 1.000	Dig 11 3	BS .	15- 6-6, BA	1, 44 , 2-2	DIE.	
1 17 2 32 499 19-23 2 12 8 35 114 15-23 3 14 5 33 373 12-18 4 5 33 373 12-18 4 Milami (FL) 2 Falck, Amanda 5 Prince, Kennedy 6 Kalanisvahu, Janet 7 Dill, Madison 9 Lukianova, Elizavota 10 Hernandez, Priscilla	78% 65% 65% 65% 1 L L L L	3 3	2 8 4	9 6	TA 34 30 7	Pit Mis Pit .000 .000 .007	tsbur ami (I Ant E	gh FL) Set Sr TA . 8	.000 .000	SA .	0) SE 2 2	26 24 TA 7 9 16	2 25 23 Pct 1,000 .778 .875 .923	16 16 17 6	3 5 7 ecept RE 1	941 1.000 1.000	Dig 11 3 3	BS .	15- 6-6, Block BA	1, 44 , 2-2	DIE.	
1 17 2 32 469 19-25 2 12 8 35 144 15-23 3 14 5 33 273 12-18 46 Milami (FL) 2 Falck, Amanda 5 Prince, Kiennedy 6 Kallaniurahu, Janet 7 Dill, Madison 9 Lukianova, Elizaveta 10 Hernandez, Priscilla 11 Vach, Savannah	78% 65% 65% 65% 65% 65% 65% 65% 65% 65% 65	3 3 3 3 3	2 8 4	9 6	TA 34 30 7	Pitt Mis Pitt .000 .007 .571 .611	tsbur ami (I Ant E	gh FL) Set := TA . 8 . 4 . 1 	250 .000 .000 .000	SA I	0) SE 2 2 1	26 24 TA 7 9 16 13	25 23 23 1,000 278 875 923 ,000 909 700	16 17 6	3 5 7 ecept RE 1	941 1.000 1.000 .000 .000	Dig 11 3 3 1	BS .	15- 6-6, Block BA	1, 44 , 2-2	DIE.	
1 17 2 32 469 19-25 2 12 8 35 .141 15-23 3 14 5 33 273 12-18 46 Milami (FL) 2 Falck, Amanda 5 Prince, Kennedy 6 Kalaniuvalu, Janet 7 Dil, Hadisonva, Elizaveta 9 Lukikanova, Elizaveta 11 Wach, Savannah 15 Damon, Emily	70% 65% 65% 65% 65% 65% 65% 65% 65% 65% 65	3 3 3 3 3 3	9 8 4 13	9 6	TA 34 30 7 18	Pitt Mis Pitt 000 .000 .007 .571 .511 .000	Ast E	9h Set := TA : 8 : 4 : 1	.000 .000 .000 .000	SA I	0) SE 2 2 1	26 24 7 7 9 16 13	25 23 23 Pct 1,000 .778 .875 .923 .000 .909	16 17 6	3 5 7 ecept RE 1	Sen Pct	Dig 11 3 3 1	BS .	15- 6-6, BA	1, 4-1 2-2 DE	DIE.	
1 17 2 32 469 19-25 2 12 8 35 .144 15-23 3 14 5 33 .273 12-18 96 Miami (FL) 2 Falci, Amanda 5 Princo, Konnedy 6 Kallenirvalo, Jamet 7 Dili, Madison 9 Uskianova, Elizaveta 10 Hermandez, Priścilla 11 Vach, Savannah 15 Damon, Emily	78% 65% 65% 65% 65% 65% 65% 65% 65% 65% 65	3 3 3 3 3	9 8 4 13	9 6	TA 34 30 7 18	Pit Mis .000 .000 .007 .571 .611 .000 .500	Ast E	gh FL) Set := TA . 8 . 4 . 1 	250 000 000 000 000 000 382	SA I	0) SE 2 2 1	26 24 7 7 9 16 13	25 23 23 1,000 278 875 923 ,000 909 700	16 17 6	3 5 7 ecept RE 1	941 1.000 1.000 .000 .000	Dig 11 3 3 1	BS .	15- 6-6, BA	1, 4-1 2-2 DE	BHE	
1 17 2 32 469 19-25 2 12 8 35 .141 15-25 3 14 5 33 273 12-18 9 Miami (FL) 2 Faick, Amanda 5 Princo, Kennedy 6 Kalaniuvahu, Janet 7 Dil, Madisonva, Elizaveta 9 Lukikanova, Elizaveta 10 Hemandez, Pisicalla 11 Vach, Savannah	70% 65% 65% 65% 65% 65% 65% 65% 65% 65% 65	3 3 3 3 3 3	9 8 4 13	9 6 . 2	TA 34 30 7 18	Pit Mis .000 .000 .007 .571 .611 .000 .500	Ast E	gh FL) Set ::: TA . 8 . 4 . 1 	250 000 000 000 000 000 382	SA I	0) SE 2 2 1	26 24 7 7 9 16 13	25 23 23 1 000 278 875 923 000 309 700	16 17 6 	3 5 7 ecept RE 1	941 1.000 1.000 .000 .000 .929 .000	Dig 11 3 3 1	BS .	15- 6-6, BA	1, 4-1 2-2 DE	BHE	
1 17 2 32 469 19-25 2 12 8 35 .144 15-23 3 14 5 33 .273 12-18 96 Miami (FL) 2 Falci, Amanda 5 Princo, Konnedy 6 Kallenirvalo, Jamet 7 Dili, Madison 9 Uskianova, Elizaveta 10 Hermandez, Priścilla 11 Vach, Savannah 15 Damon, Emily	70% 65% 65% 65% 65% 65% 65% 65% 65% 65% 65	3 3 3 3 3 3	9 8 4 13	9 6 . 2	TA 34 30 7 18 2 8	Pits Mis- 000 .000 .007 .571 .611 .000 .500 .000	Ant E	gh FL) Set ::: TA . 8 . 4 . 1 	250 000 000 000 000 382 000 000	5A	0) SE 2 2 1	26 24 7 7 9 16 13 11	25 23 23 1000 778 875 923 000 909 700 000	16 17 6 	3 5 7 ecepp RE 1	941 1.000 1.000 .000 .000 .000 .000 .000	Dig 11 3 3 1 . 5 5 6	1	15- 6-6, BA	1, 4-1 2-2 DE	BHE	
1 17 2 32 489 1925 2 12 8 35 141 1523 3 14 5 33 272 12:18 39 Milami (FL).  2 Plaint, Kennedy Spring, Kennedy S	70% 65% 65% 65% 65% 65% 65% 65% 65% 65% 65	3 3 3 3 3 3	9 8 4 13 1	9 6 . 2	TA 34 30 7 18 2 8	Pit Mis 000 .000 .007 .571 .611 .000 .000 .125	Ant E	gh FL) Set ::: TA : 8 : 4 : 1 :	250 000 000 000 000 382 000 000	5A	0) Se SE 2 2 1	26 24 7 7 9 16 13 11	25 23 23 1 000 .778 .875 .923 .000 .909 .700 .000 .000	16 17 6 	3 5 7 ecepp RE 1	941 1.000 1.000 .000 .000 .000 .000	Dig 11 3 3 1 . 5 5 6	1	15-6-6, Block BA	EE	BHE	
1 17 2 52 489 1925 2 12 8 55 141 1523 3 14 5 33 272 12:18 9 7 141 1523 3 14 5 33 272 12:18 9 7 141 152 152 152 152 152 152 152 152 152 15	70% 60% 60% 00 2 0 4 5 L L L	3 3 3 3 3 3	9 8 4 13 1	9 6 . 2	TA 34 30 7 18 2 8	Pit Mis 000 .000 .007 .571 .611 .000 .000 .125	Ant E	gh FL) Set ::: TA : 8 : 4 : 1 :	250 000 000 000 000 382 000 000	5A	0) Se SE 2 2 1	26 24 7 7 9 16 13 11	25 23 23 1000 778 875 922 000 909 700 000 000 864	16 16 17 6 	3 5 7 7 80 80 1 1 	941 1.000 1.000 .000 .000 .000 .000	Dig 11 3 3 1 5 6	1	15-6-6, Block BA	1, 44 1, 2-2 105 2	BHE	
1 17 2 32 489 1925 2 12 8 35 14 1523 3 14 5 33 279 1218 8 37 1218 8 37 1218 18	78% 65% 65% 65% 65% 65% 65% 65% 65% 65% 65	3 3 3 3 3 3	9 8 4 13 1	9 6 . 2	TA 34 30 7 18 2 8	Pit Mis 000 .000 .007 .571 .611 .000 .000 .125	Ant E	gh FL) Set ::: TA : 8 : 4 : 1 :	250 000 000 000 000 382 000 000	5A	0) Se SE 2 2 1	26 24 7 7 9 16 13 11	25 23 23 1000 778 875 922 000 909 700 000 000 864	16 16 17 6 	3 5 7 7 80 80 1 1 	941 941 1,000 0,000 929 1,000 0,000 0,000 955	Dig 11 3 3 1 5 6	1	15-6-6, Block BA	1, 44 1, 2-2 105 2	B)E	
1 17 2 32 489 1925 2 12 8 30 14 1523 3 14 5 5 33 379 1218 8 2 12 8 8 30 179 1218 8 2 18 18 18 18 18 18 18 18 18 18 18 18 18	78% 60% 60% 60% 60% 60% 60% 60% 60% 60% 60	3 3 3 3 3 3	9 8 4 13 1	9 6 . 2	TA 34 30 7 18 2 8	Pd: Mi. Pd:	tsbur ami (I Aut E 2	9h Set 1 Set	250 000 000 000 000 382 000 000 343	5A	56 52 2 1 1 3	26 24 7 9 16 13 11 10	2 25 23 11,000 778 875 923 000 000 000 864	2 1 0 16 17 6	3 5 7 7 ecopy RE 1	941 1000 1000 000 000 000 000 000 929 000 000 925	Dig 11 3 3 1 5 5 6	1	15-6-6, Block BA	1, 44 1, 2-2 105 2	B)E	
1 17 2 32 489 1925 2 12 8 35 141 1523 3 14 5 33 273 1218 84 Milami (FL) 2 Falcic, Ameninda 5 Princis, Keeneday 5 Princis, Keeneday 5 Princis, Keeneday 1 10 Milami (FL) 10	78% 60% 60% 60% 60% 60% 60% 60% 60% 60% 60	3 3 3 3 3 3	9 8 4 13 1	9 6 . 2	TA 34 30 7 18 2 8	Pd: Mi. Pd: 000 000 000 000 571 611 000 125 000 125 500 125 500 500 500 500 500 500 500 500 500 5	tsbur ami (I 2 2 34 35	gh FL) Set ::: TA : 8 : 4 : 1 :	250 000 000 000 000 382 000 000 343	SA	0) Se SE 2 2 1	26 24 7 7 9 16 13 11 10	2 25 23 11,000 778 875 923 000 000 000 864 T	2 1 1 1 1 1 1 1 1 1 1 1 1 1 1 1 1 1 1 1	S 5 7 PE 1 1 1 3 S L TE Cor	941 1000 1000 000 000 000 000 000 929 000 000 925	Dig 11 3 3 1 5 5 6	1	15-6-6, Block BA	1, 44 1, 42 105 105 1	B)E	
1 17 2 32 489 1925 2 12 8 30 14 1523 3 14 5 5 33 379 1218 8 2 12 8 8 30 179 1218 8 2 18 18 18 18 18 18 18 18 18 18 18 18 18	78% 60% 60% 60% 60% 60% 60% 60% 60% 60% 60	3 3 3 3 3 3	9 8 4 13 1	9 6 . 2	TA 34 30 7 18 2 8	Pct Ni. Pcd	tsbur ami (I 2 2 34 35 36 ce: M	Set (ar TA 8 4 1 1 1 1 1 1 1 1 1 1 1 1 1 1 1 1 1 1	290 000 000 000 382 000 000 343	SA	0) Se SE	26 24 7 9 16 13 11 10	2 25 23 1000 778 875 923 000 909 700 000 864 T	2 1 1 1 1 1 1 1 1 1 1 1 1 1 1 1 1 1 1 1	S 5 7 RE 1 1 3 RL TE Cor	50n Pct 941 1,000 000 000 929 000 1,000 955 EAM E	Dig 11 3 3 1 5 5 6  34 RLOX	1 :: : : : : : : : : : : : : : : : : :	15-6-6, Block BA	1, 4-1, 2-2 EE	3 3 9.0	
1 17 2 32 489 1925 2 12 8 35 141 1523 3 14 5 33 273 1218 84 Milami (FL) 2 Falcic, Ameninda 5 Princis, Keeneday 5 Princis, Keeneday 5 Princis, Keeneday 1 10 Milami (FL) 10	78% 60% 60% 60% 60% 60% 60% 60% 60% 60% 60	3 3 3 3 3 3	9 8 4 13 1	9 6 . 2	TA 34 30 7 18 2 8	Pct Ni. Pcd	tsbur ami (I 2 2 34 35 36 ce: M	9h Set (in TA 8	290 000 000 000 382 000 000 343	SA	0) Se SE	26 24 7 9 16 13 11 10	2 25 23 1000 778 875 923 000 909 700 000 864 T	2 1 1 1 1 1 1 1 1 1 1 1 1 1 1 1 1 1 1 1	S 5 7 RE 1 1 3 RL TE Cor	50n Pct 941 1,000 000 000 929 000 1,000 955 EAM E	Dig 11 3 3 1 5 5 6  34 RLOX	1 :: : : : : : : : : : : : : : : : : :	15-6-6, Block BA	1, 4-1, 2-2 EE	3 3 9.0	
1 17 2 32 489 1925 2 12 8 35 141 1523 3 14 5 33 273 1218 84 Milami (FL) 2 Falcic, Ameninda 5 Princis, Keeneday 5 Princis, Keeneday 5 Princis, Keeneday 1 10 Milami (FL) 10	78% 60% 60% 60% 60% 60% 60% 60% 60% 60% 60	3 3 3 3 3 3	9 8 4 13 1	9 6 . 2	TA 34 30 7 18 2 8	Pct Ni. Pcd	tsbur ami (i 2 2 3 3 3 3 3 5 ce: M ite: 1 ferere	Set (ar TA 8 4 1 1 1 1 1 1 1 1 1 1 1 1 1 1 1 1 1 1	250 000 000 000 000 382 000 000 343 343	5A	Se SE 2 2 1	26 24 7 9 16 13 11 10 	2 25 23 1000 778 875 923 000 909 700 000 864 T	2 1 1 1 1 1 1 1 1 1 1 1 1 1 1 1 1 1 1 1	S 5 7 RE 1 1 3 RL TE Cor	941 1.000 1.000 .000 .000 .000 .000 .000	Dig 11 3 3 1 5 5 6  34 RLOX	1 :: : : : : : : : : : : : : : : : : :	15-6-6, Block BA	1, 4-1, 2-2 EE	3 3 9.0	
1 17 2 32 489 1925 2 12 8 35 141 1523 3 14 5 33 273 1218 84 Milami (FL) 2 Falcic, Ameninda 5 Princis, Keeneday 5 Princis, Keeneday 5 Princis, Keeneday 1 10 Milami (FL) 10	78% 60% 60% 60% 60% 60% 60% 60% 60% 60% 60	3 3 3 3 3 3	9 8 4 13 1	9 6 . 2	TA 34 30 7 18 2 8	Pct	tsbur ami (i 2 2 3 3 3 3 3 5 ce: M ite: 1 ferere	9h (FL) Set (FT TA A 8 8 8 8 8 8 8 8 8 8 8 8 8 8 8 8 8	290 000 000 000 382 000 000 343	SA	0) Se SE	26 24 7 9 16 13 11 10	2 25 23 1000 778 875 923 000 909 700 000 864 T	2 1 1 1 1 1 1 1 1 1 1 1 1 1 1 1 1 1 1 1	S 5 7 RE 1 1 3 RL TE Cor	941 1.000 1.000 .000 .000 .000 .000 .000	Dig 11 3 3 1 5 5 6	1 :: : : : : : : : : : : : : : : : : :	15-6-6, Block BA	1, 4-1, 2-2 EE	3 3 9.0	

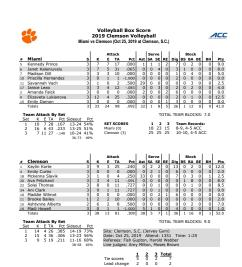
∉ Virginia		Attack	Set	- 1		eve.	- 1	Reces		- 1	Bloc		1 1	1
		TA.	Pot Aut Err TA	Pct S	A SE			0 RE	Pct		DS DA	DE.		P
2 Spencer, Alexandra	LLLLL 5		.000 3 . 12	250				22 3	.880				1 1	0.
4 Jarman, Christine			.003	.000				16 1	.941		. 4			5.
6 Wilson, Megan			.000 29 1 63	.460 1			233		.000					1.
7 Novakovic, Jelena	5 12 8		.130 1 . 2	.500 2			900		.000		. 2		1	15
g Francis, Jayna	5 13 4		265 . 1 7	.000	. 2			14 .	1.000				1	13
0 Boylston, Maddie	000005 . 1		-250 18 . 57	.316			000		.000					0.
1 Ciprian, Milla	5 7 .		.583 1	.000 2	4					5	. 5			11
3 Matthews, Mattison	5 3 3		.000 5	.000				2 .	1.000		2 2			6.
n Billiard, Sarah	000005 17 8		.191	.000			000		.000	-	. 1			17
2 Leland, Kristen		- 1	.000 2 . 5	400	- 1			28 3	.903	111				0.
3 Dominique, Simone	0 1			.000			000		.000	-				0.
TEAM			.000	.000			000	. 3	.000				-	0.
Totals	5 55 21	6 147	.197 53 2 152	349 5	12	101	001 2	32 10	.891	64	2 14	1	3	60
Attack By Set							то	TAL T	EAM B	LOC	KS		9.0	
Set K E TA Pct Sideout	Pct		SET SCORES			1	2	3	4	5	Te	am r	ecord	h:
1 9 4 28 .179 12-25	40%		Virginia		(2)	18	25	21	25	11	9.	8 1.3		
2 13 7 31 .194 16-20	80%		Miami (FL)		(3)	25	20	25	21	15		5.3-1		
3 11 7 33 .121 14-25 4 14 5 38 917 11-21	50%		remains (1 m)		(3)	25	20	25	21	15	7-	5, 3-1		
4 14 5 38 .237 11-21 5 8 3 17 .294 8-14	52%													
5 8 3 17 204 8-14														
≠ Miami (FL)		Attack	Pot Ast Err TA	Pol S		TA	Pat	Recep 0 RE	otion Pct	Dia I	Disco DS DA		ана	l p
2 Falck, Amanda		. 1	.000 1 7	.142 5	. 1			14	1,000	16		_	П	2
5 Prince, Kennedy			.150 1 . 3	222	2		857 5	12 1	.975	2	. 2			12
6 Kalaniuvalu, lanet		49	204	.000 2	3	15 .	900	4 .	1.000	2	1 4			20
7 Dill. Madison	BBBBB 5 11 5	21	206 1 4	250 2	2	17 /	002		.000	1	- 4			15
9 Lukianova, Elizaveta	00008585	22	.126 . 1 1	.000			000		.000	. 1	. 2			9
0 Hernandez, Priscilla			.000 1 . 4	250 2	4	22 1	919	6 1	.857	12				2
1 Vach, Savannah	5 2 .	- 4	500 46 1 134	343 2	1	21 4	952		.000	6	. 2			5.
5 Damon, Emily	000005		.000	.000			000 2	21 1	355	8				0
7 Leao, Janice	5 5 4	14	.071	.000			000		.000	. ]	. 6	- 1		0
TEAM			.000	.000			000	. 2	.000					0.
Totals	5 53 25	5 151	.185 50 2 153	.327 1	0 13	105	876 8	34 5	.944	54	1 20	1		74
Attack By Set							TO	TAL T	FAM R		v0		10	
Set K E TA Pct Sideout	Pct						10							
1 15 4 27 .407 12-18	66%		Site: Miami (I	amer	ı ve	laht 9	Enor	tr Co	mnles					
2 10 7 35 099 16-25	64%		Date: Marri (			end: 4			Time		00			
3 9 5 27 .148 13-21	61%		Referees: Mic									Sten	inn	
4 10 7 43 .070 11-25	44%		Dalton	-mare	Care	. ********	1	w-iyu	o, na	,	usai,	2.60	rest!	
5 9 2 19 368 8-12	66%		Danoil	1	2	3	4	5	To					
			Tie Scores	3	4	8	1	3		19				


	Miami vs No		19 N	orti	h Ca	l Box rolina D/11/	Vol	lley			l Hil	I, N	.c.	)		
					tack				rve	Ė			lloci			
	Miami	s	ĸ	At F	таск	Pct	Ast			RE	Dia		BA		вн	Pts
5	Kennedy Prince	4	9	11	32	062	2	2	2	1	10	0	1	0	0	11.5
6	lanet Kalaniuvalu	4	13	11	45	.044	0	0	1	1	3	1	3	0	0	15.5
7	Madison Dill	4	6	1	14	357	0	0	4	0	1	0	3	0	0	7.5
	Priscilla Hernandez	4	0	0	0	.000	0	0	1	1	6	0	0	0	0	0.0
11	Savannah Vach	4	2	0	2	1.000	35	1	1	ô	6	0	2	o o	2	4.0
17	Janice Leao	4	2	0	4	.500	0	0	0	0	0	0	8	0	0	6.0
2	Amanda Falck	4	0	0	0	.000	2	1	0	0	21	0	0	0	0	1.0
4	Seguoja Wattles	1	0	0	0	.000	0	0	0	0	0	0	0	0	0	0.0
9	Elizaveta Lukianova	4	8	6	30	.067	0	0	ō	0	2	1	5	ō	ō	11.5
15	Emily Damon	4	0	0	0	.000	0	0	0	2	3	0	0	0	0	0.0
	Totals	4	40	29	127	.087	39	4	9	5	52	2	22	0	2	57.0
	eam Attack By Set								т	ОТА	L TE	AM B	LOC	KS:	13.0	
	et K E TA Pct Sideout															
	7 9 31065 8-24				SCO	RES		1			23				ords:	
	2 12 6 33 .182 12-23				mi (1)						23		6, 3			
	9 6 25 .120 11-24 1 12 8 38 .105 12-25			Non	tn Car	olina (3)		25	22	25	25	0-	9, 3	1-21	u.c.	
	1 12 8 38 .105 12-25 43-96															
	43-96	441	76													
				At	tack		1	Se	rve		1	l e	loci			
	North Carolina	s	к	At E	tack TA	Pct	Ast			RE	Dig		lloci BA		вн	Pts
# 1	North Carolina Destiny Cox	4	5	E 6	TA 18	056	0	SA 0	SE 0	0	1	<b>BS</b>	<b>BA</b>	<b>BE</b>	0	Pts 9.0
		4	5	6 1	18 9		0	<b>SA</b> 0 3	0 2	0	1 0	0	ва	1 1	0	
1	Destiny Cox Aristea Tontai Skyy Howard	4 4	5 4 9	6 1 3	18 9 22	056 .333 .273	0 1 0	0 3 0	0 2 0	0 0	1 0 1	0 0 2	8 8 11	1 1 1	0	9.0 11.0 16.5
1 3 8 10	Destiny Cox Aristea Tontai Skyy Howard Hunter Atherton	4 4 4	5 4 9 0	6 1 3 0	TA 18 9 22 0	056 .333 .273 .000	0 1 0 20	0 3 0 2	0 2 0 1	0 0 0	1 0 1 7	0 0 2 0	8 8 11 1	1 1 1 0	0 0	9.0 11.0 16.5 2.5
1 3 8 10 21	Destiny Cox Aristea Tontai Skyy Howard Hunter Atherton Karenna Wurl	4 4 4	5 4 9 0	6 1 3 0	TA 18 9 22 0	056 .333 .273 .000 .000	0 1 0 20	0 3 0 2 0	0 2 0 1	0 0 0 0	1 0 1 7 5	0 0 2 0	8 8 11 1 0	1 1 1 0 0	0 0 0	9.0 11.0 16.5 2.5 0.0
1 3 8 10 21 23	Destiny Cox Aristea Tontai Skyy Howard Hunter Atherton Karenna Wurl Parker Austin	4 4 4 4	5 4 9 0 0	6 1 3 0 0 5	18 9 22 0 0 47	056 .333 .273 .000 .000	0 1 0 20 1	0 3 0 2 0	0 2 0 1 0 4	0 0 0 0 2	1 0 1 7 5	0 0 2 0 0 0	8 8 11 1 0 6	1 1 1 0 0	0 0 0	9.0 11.0 16.5 2.5 0.0 20.0
1 3 8 10 21 23 2	Destiny Cox Aristea Tontai Skyy Howard Hunter Atherton Karenna Wurl Parker Austin Carly Peck	4 4 4 4	5 4 9 0 0 17 3	6 1 3 0 0 5 3	18 9 22 0 0 47 12	056 .333 .273 .000 .000 .255 .000	0 1 0 20 1 0	5A 0 3 0 2 0 0 0	0 2 0 1 0 4	0 0 0 0 2 0	1 0 1 7 5 5	0 0 2 0 0 0	8 8 8 11 1 0 6 7	1 1 1 0 0 1	0 0 0	9.0 11.0 16.5 2.5 0.0 20.0 6.5
1 3 8 10 21 23 2 5	Destiny Cox Aristea Tontai Skyy Howard Hunter Atherton Karenna Wurl Parker Austin Carly Peck Annabelle Archer	4 4 4 4 4 4	5 4 9 0 0 17 3	6 1 3 0 0 5 3	18 9 22 0 0 47 12 0	056 .333 .273 .000 .000 .255 .000	0 1 0 20 1 0 0 18	5A 0 3 0 2 0 0 0	0 2 0 1 0 4 0	0 0 0 0 0 2 0 0	1 0 1 7 5 2	0 0 2 0 0 0 0	8 8 8 11 1 0 6 7	1 1 1 0 0 1 0	0 0 0 0 0 0	9.0 11.0 16.5 2.5 0.0 20.0 6.5 0.0
1 3 8 10 21 23 2 5	Destiny Cox Aristea Tontai Skyy Howard Hunter Atherton Karenna Wurl Parker Austin Carly Peck Annabelle Archer Greer Moseman	4 4 4 4 4 4 4 2	5 4 9 0 0 17 3 0	6 1 3 0 0 5 3 0	TA 18 9 22 0 0 47 12 0 0	056 .333 .273 .000 .000 .255 .000 .000	0 1 0 20 1 0 0 18 0	5A 0 3 0 2 0 0 0 0	0 2 0 1 0 4 0 1	0 0 0 0 2 0 0 0	1 0 1 7 5 5 2	0 0 2 0 0 0 0 0	8 8 8 11 1 0 6 7 0	1 1 0 0 1 0 0	0 0 0 0 0 0 0 0 0	9.0 11.0 16.5 2.5 0.0 20.0 6.5 0.0
1 3 8 10 21 23 2 5 9	Destiny Cox Aristea Tontai Skyy Howard Hunter Atherton Karenna Wurl Parker Austin Carly Peck Annabelle Archer Greer Moseman Mia Fradenburg	4 4 4 4 4 4 4 4 4 4	5 4 9 0 0 17 3 0 0	6 1 3 0 0 5 3 0 0	TA 18 9 22 0 0 47 12 0 0	056 .333 .273 .000 .000 .255 .000 .000	0 1 0 20 1 0 0 18 0 6	5A 0 3 0 2 0 0 0 0 0	0 2 0 1 0 4 0 1 1	0 0 0 0 0 0 0 0 0 0 0 0 0	1 0 1 7 5 2 5 2 20	0 0 2 0 0 0 0 0	8 8 11 1 0 6 7 0 0	1 1 0 0 1 0 0 0 0	0 0 0 0 0 0 0 0 0 0	9.0 11.0 16.5 2.5 0.0 20.0 6.5 0.0 0.0
1 3 8 10 21 23 2 5 9	Destiny Cox Aristea Tontai Skyy Howard Hunter Atherton Karenna Wurl Parker Austin Carly Peck Annabelle Archer Greer Moseman Mia Fradenburg Lauren Harrison	4 4 4 4 4 4 4 2	5 4 9 0 0 17 3 0	6 1 3 0 0 5 3 0	TA 18 9 22 0 0 47 12 0 0	056 .333 .273 .000 .000 .255 .000 .000	0 1 0 20 1 0 0 18 0	5A 0 3 0 2 0 0 0 0	0 2 0 1 0 4 0 1	0 0 0 0 0 2 0 0 0 0	1 0 1 7 5 5 2	0 0 2 0 0 0 0 0	8 8 8 11 1 0 6 7 0	1 1 0 0 1 0 0	0 0 0 0 0 0 0 0 0	9.0 11.0 16.5 2.5 0.0 20.0 6.5 0.0
1 3 8 10 21 23 2 5 9	Destiny Cox Aristea Tontai Skyy Howard Hunter Atherton Karenna Wurl Parker Austin Carly Peck Annabelle Archer Greer Moseman Mia Fradenburg Lauren Harrison Team	4 4 4 4 4 4 4 4 4 4 4 4 4	5 4 9 0 0 17 3 0 0 0	6 1 3 0 0 5 3 0 0 5 5 3	TA 18 9 22 0 0 47 12 0 0 0 30	056 .333 .273 .000 .000 .255 .000 .000 .000	0 1 0 20 1 0 0 18 0 6	0 3 0 2 0 0 0 0 0	0 2 0 1 0 4 0 1 1 0	0 0 0 0 0 2 0 0 0 0	1 0 1 7 5 5 2 5 2 20 1	0 0 2 0 0 0 0 0 0	8 8 11 1 0 6 7 0 0 0 3	1 1 0 0 1 0 0 0 0 0	0 0 0 0 0 0 0 0 0 0 0 0 0 0 0 0 0 0 0 0	9.0 11.0 16.5 2.5 0.0 20.0 6.5 0.0 0.0 14.5
1 3 8 10 21 23 2 5 9	Destiny Cox Aristea Tontai Skyy Howard Hunter Atherton Karenna Wurl Parker Austin Carly Peck Annabelle Archer Greer Moseman Mia Fradenburg Lauren Harrison	4 4 4 4 4 4 4 4 4 4	5 4 9 0 0 17 3 0 0 0	6 1 3 0 0 5 3 0 0	TA 18 9 22 0 0 47 12 0 0	056 .333 .273 .000 .000 .255 .000 .000	0 1 0 20 1 0 0 18 0 6	0 3 0 2 0 0 0 0 0	0 2 0 1 0 4 0 1 1	0 0 0 0 0 2 0 0 0 0	1 0 1 7 5 2 5 2 20	0 0 2 0 0 0 0 0 0	8 8 11 1 0 6 7 0 0	1 1 0 0 1 0 0 0 0	0 0 0 0 0 0 0 0 0 0	9.0 11.0 16.5 2.5 0.0 20.0 6.5 0.0 0.0
1 3 8 10 21 23 2 5 9 13 25	Destiny Cox Aristee Tontai Skyy Howard Hunter Atherton Karenna Wurl Parker Austin Carly Peck Annabelle Archer Greer Moseman Mia Fradenburg Lauren Harrison Team Totals	4 4 4 4 4 4 4 4 4 4 4 4 4	5 4 9 0 0 17 3 0 0 0	6 1 3 0 0 5 3 0 0 5 5 3	TA 18 9 22 0 0 47 12 0 0 0 30	056 .333 .273 .000 .000 .255 .000 .000 .000	0 1 0 20 1 0 0 18 0 6	0 3 0 2 0 0 0 0 0	0 2 0 1 0 4 0 1 1 1 0 0	0 0 0 0 0 2 0 0 0 0 1 1	1 0 1 7 5 5 2 5 2 20 1	0 0 2 0 0 0 0 0 0 0	8 8 8 11 1 0 6 7 0 0 0 3 3	8E 1 1 1 0 0 0 1 0 0 0 0 0 0 0 0 0 0 0 0	0 0 0 0 0 0 0 0 0 0 0 0 0 0 0 0 0 0 0 0	9.0 11.0 16.5 2.5 0.0 20.0 6.5 0.0 0.0 14.5
1 3 8 10 21 23 2 5 9 13 25	Destiny Cox Aristea Tontai Skyy Howard Hunter Atherton Karenna Wurf Parker Austin Carly Peck Annabelle Archer Greer Moseman Mia Fradenburg Lauren Harrison Tasin Totals	4 4 4 4 4 4 4 4 4 4	5 4 9 0 0 17 3 0 0 0 13	6 1 3 0 0 5 3 0 0 5 5 3	TA 18 9 22 0 0 47 12 0 0 0 30	056 .333 .273 .000 .000 .255 .000 .000 .000	0 1 0 20 1 0 0 18 0 6	0 3 0 2 0 0 0 0 0	0 2 0 1 0 4 0 1 1 1 0 0	0 0 0 0 0 2 0 0 0 0 1 1	1 0 1 7 5 5 2 5 2 20 1	0 0 2 0 0 0 0 0 0 0	8 8 8 11 1 0 6 7 0 0 0 3 3	8E 1 1 1 0 0 0 1 0 0 0 0 0 0 0 0 0 0 0 0	0 0 0 0 0 0 0	9.0 11.0 16.5 2.5 0.0 20.0 6.5 0.0 0.0 14.5
1 3 8 10 21 23 2 5 9 13 25	Destiny Cox Aristea Tontai Skyy Howard Hunter Atherton Karenna Wurl Periker Austin Annabelle Archer Greer Moseman Mia Fradenburg Lauren Harrison Team Totals eam Attack By Set et K E TA Pct Sideout	4 4 4 4 4 4 4 4 4 4	5 4 9 0 0 17 3 0 0 0 13	6 1 3 0 0 5 3 0 0 0 5 3 2 0	TA 18 9 22 0 47 12 0 0 30	056 .333 .273 .000 .000 .255 .000 .000 .000 .267	0 1 0 20 1 0 0 18 0 6 0	SA 0 3 0 0 0 0 0 0 0 0 0 0 5	9 T	0 0 0 0 0 0 0 0 0 0 1 1 4	1 0 1 7 5 2 5 2 20 1 49	0 0 0 0 0 0 0 0 0 0 0 0 0 0 0 0 0 0 0	8 8 8 11 1 0 6 7 0 0 0 3 3	8E 1 1 1 0 0 0 1 0 0 0 0 0 0 0 0 0 0 0 0	0 0 0 0 0 0 0	9.0 11.0 16.5 2.5 0.0 20.0 6.5 0.0 0.0 14.5
1 3 8 10 21 23 2 5 9 13 25	Destiny Cox Aristea Tontai Skyy Howard Hunter Atherton Karenna Wurf Periker Austin Annabelle Archer Greer Moseman Mia Fradenburg Lauren Harrison Team Totals eam Attack By Set et K E TA Pct Sideout	4 4 4 4 4 4 4 4 4 4 4 4 4 4 4 4 4 4 4	5 4 9 0 0 17 3 0 0 0 13	6 1 3 0 0 5 3 0 0 0 5 3 2 3	TA  18  9  22  0  47  12  0  0  30  138	056 .333 .273 .000 .000 .255 .000 .000 .000	0 1 0 20 1 0 0 18 0 6 0	SA 0 3 0 0 0 0 0 0 0 0 0 0 5 5	9 T	0 0 0 0 0 0 0 0 0 0 1 1 4	1 0 1 7 5 2 5 2 20 1 49	0 0 0 2 0 0 0 0 0 0 0 0 0 0 0 0 0 0 0 0	88 88 11 1 0 6 7 0 0 0 0 3	8E 1 1 1 0 0 0 1 0 0 0 0 0 0 0 0 0 0 0 0	0 0 0 0 0 0 0	9.0 11.0 16.5 2.5 0.0 20.0 6.5 0.0 0.0 14.5
1 3 8 10 21 23 2 5 9 13 25	Destiny Cox Aristee Tontai Skyy Howard Hunter Atherton Karenna Wurf Parker Austin Carly Peck Annabelle Archer Greer Moseman Mia Fradenburg Lauren Harrison Team Totals Team Attack By Set et K E TA Pet Sideout 10 4 29 207 9-15	4 4 4 4 4 4 4 4 4 4 4 7 609 459	5 4 9 0 0 17 3 0 0 0 13	6 1 3 0 0 5 3 0 0 0 5 3 0 0 0 5 2 3	TA  18 9 22 0 0 47 12 0 0 30 138	056 .333 .273 .000 .000 .255 .000 .000 .000 .267	0 1 0 20 1 0 0 18 0 6 0	0 3 0 0 0 0 0 0 0 0 0 0 0 0 0 0 0 0 0 0	9 T	0 0 0 0 0 0 0 0 0 0 1 1 4 OTA	1 0 1 7 5 5 2 2 2 0 1 4 9 L TE	0 0 0 0 0 0 0 0 0 0 0 0 0 0 0 0 0 0 0	88 88 11 1 0 6 7 0 0 0 0 3	8E 1 1 1 0 0 0 1 0 0 0 0 0 0 0 0 0 0 0 0	0 0 0 0 0 0 0	9.0 11.0 16.5 2.5 0.0 20.0 6.5 0.0 0.0 14.5
1 3 8 10 21 23 2 5 9 13 25	Destiny Cox Arristea Tontai Skey Howard Hunter Atherton Karenna Wurl Parfer Austin Carly Peck Carly Peck Carly Reck Archer Group Moseman Mia Fradenburg Lauren Harrison Team Totals  eam Attack By Set  t  1 10 4 29 207 9-15  1 4 8 44 136 11-24	4 4 4 4 4 4 4 4 4 4 4 4 7 7 7 7 9	5 4 9 0 0 17 3 0 0 0 13	6 1 3 0 0 5 3 0 0 0 5 3 23	18 9 22 0 0 47 12 0 0 0 30 138	056 .333 .273 .000 .000 .255 .000 .000 .000 .267 .203	0 1 0 20 1 0 0 18 0 6 0 46	SA 0 3 0 0 0 0 0 0 0 0 0 0 0 0 0 0 0 0 0	9 T	0 0 0 0 0 0 0 0 0 1 1 1 4 OTA	1 0 0 1 1 7 7 5 5 2 2 5 2 2 0 1 1 4 9 L TE/L Time rater	85 0 0 2 0 0 0 0 0 0 0 0 0 0 0 0 0 0 0 0	88 88 11 1 0 6 7 0 0 0 0 3	8E 1 1 1 0 0 0 1 0 0 0 0 0 0 0 0 0 0 0 0	0 0 0 0 0 0 0	9.0 11.0 16.5 2.5 0.0 20.0 6.5 0.0 0.0 14.5
1 3 8 10 21 23 2 5 9 13 25	Destiny Cox Arristea Tontai Skey Howard Hunter Atherton Karenna Wurl Karenna Wurl Karenna Wurl Karenna Munt Karenna Munt Karenna Min Fradenburg Lauren Harrison Totals  Totals  Ed 13. Pet Sildeout Lauren Harrison Totals  14. 8 4 4 1.36 11.24	4 4 4 4 4 4 4 4 4 4 4 4 4 7 5 7 5 9 5 7 5 9	5 4 9 0 0 17 3 0 0 13	6 1 3 0 0 5 3 0 0 0 5 3 23	18 9 22 0 0 47 12 0 0 0 30 138	056 .333 .273 .000 .000 .255 .000 .000 .000 .267 .203	0 1 0 20 1 0 0 18 0 6 0 46	SA 0 3 0 0 0 0 0 0 0 0 0 0 0 0 0 0 0 0 0	9 T	0 0 0 0 0 0 0 0 0 1 1 1 4 OTA	1 0 0 1 1 7 7 5 5 2 2 5 2 2 0 1 1 4 9 L TE/L Time rater	85 0 0 2 0 0 0 0 0 0 0 0 0 0 0 0 0 0 0 0	88 88 11 1 0 6 7 0 0 0 0 3	1 1 1 0 0 0 1 0 0 0 0 0 0 0 0 0 0 0 0 0	0 0 0 0 0 0 0	9.0 11.0 16.5 2.5 0.0 20.0 6.5 0.0 0.0 14.5
1 3 8 10 21 23 2 5 9 13 25	Destiny Cox Aristea Tontal Skyy Howard Hunter Alberton Hunter Alberton Parker Austin Carrly Peck Annabelle Archer Annabelle Archer Harrison Team Totals  Ed. (20, 20, 20, 20, 20, 20, 20, 20, 20, 20,	4 4 4 4 4 4 4 4 4 4 4 4 4 7 5 7 5 9 5 7 5 9	5 4 9 0 0 17 3 0 0 13	E 6 1 3 0 0 0 5 3 0 0 0 5 5 23 Site Date Reference	TA 18 9 22 0 0 47 12 0 0 0 30 138 :: Cha e: 10, ereess : judg	056 .333 .273 .000 .255 .000 .000 .000 .267 .203 pel Hill, '11/19 Mara V	0 1 0 0 20 1 0 0 0 0 1 8 0 0 6 0 0 0 0 0 0 0 0 0 0 0 0 0 0 0 0	5A 0 3 0 0 0 0 0 0 0 0 0 0 0 0 0 0 0 0 0	9 T armii d: 4 iche	0 0 0 0 0 0 0 0 0 1 1 1 4 OTA chaet 182 lile Pake	1 0 0 1 7 7 5 5 2 2 5 2 2 0 0 1 1 49 L TE	85 0 0 2 0 0 0 0 0 0 0 0 0 0 0 0 0 0 0 0	88 88 11 1 0 6 7 0 0 0 0 3	1 1 1 0 0 0 1 0 0 0 0 0 0 0 0 0 0 0 0 0	0 0 0 0 0 0 0	9.0 11.0 16.5 2.5 0.0 20.0 6.5 0.0 0.0 14.5
1 3 8 10 21 23 2 5 9 13 25	Destiny Cox Aristea Tontal Skyy Howard Hunter Alberton Hunter Alberton Parker Austin Carrly Peck Annabelle Archer Annabelle Archer Harrison Team Totals  Ed. (20, 20, 20, 20, 20, 20, 20, 20, 20, 20,	4 4 4 4 4 4 4 4 4 4 4 4 4 7 5 7 5 9 5 7 5 9	5 4 9 0 0 17 3 0 0 13	E 6 1 3 0 0 0 5 5 3 0 0 0 5 5 23 Site Date Refe Line	TA 18 9 22 0 0 0 47 12 0 0 0 30 138 :: Cha e: 10, errees: judg score	056 .333 .273 .000 .255 .000 .000 .000 .267 .203	0 1 0 0 20 1 1 0 0 0 0 0 0 0 0 0 0 0 0 0	SA 0 3 0 2 0 0 0 0 0 0 0 0 0 0 0 0 0 0 0 0 0 0	9 T armii dd: 4 ichee ir, 3	0 0 0 0 0 0 0 0 0 0 1 1 1 4 0 0 TA chae 182 lie P ake	1 0 0 1 7 7 5 5 2 2 5 5 2 2 2 0 1 1 49 L TE/ Time rater Patrie Tota 2 2 2 2 2 2 2 2 2 2 2 2 2 2 2 2 2 2 2	85 0 0 2 0 0 0 0 0 0 0 0 0 0 0 0 0 0 0 0	88 88 11 1 0 6 7 0 0 0 0 3	1 1 1 0 0 0 1 0 0 0 0 0 0 0 0 0 0 0 0 0	0 0 0 0 0 0 0	9.0 11.0 16.5 2.5 0.0 20.0 6.5 0.0 0.0 14.5
1 3 8 10 21 23 2 5 9 13 25	Destiny Cox Aristea Tontal Skyy Howard Hunter Alberton Hunter Alberton Parker Austin Carrly Peck Annabelle Archer Annabelle Archer Harrison Team Totals  Ed. (20, 20, 20, 20, 20, 20, 20, 20, 20, 20,	4 4 4 4 4 4 4 4 4 4 4 4 4 7 5 7 5 9 5 7 5 9	5 4 9 0 0 17 3 0 0 13	E 6 1 3 0 0 0 5 5 3 0 0 0 5 5 23 Site Date Refe Line	TA 18 9 22 0 0 47 12 0 0 0 30 138 :: Cha e: 10, ereess : judg	056 .333 .273 .000 .255 .000 .000 .000 .267 .203	0 1 0 0 20 1 1 0 0 0 0 0 0 0 0 0 0 0 0 0	5A 0 3 0 0 0 0 0 0 0 0 0 0 0 0 0 0 0 0 0	9 T armii d: 4 iche	0 0 0 0 0 0 0 0 0 1 1 1 4 OTA chaet 182 lile Pake	1 0 0 1 7 7 5 5 2 2 5 2 2 0 0 1 1 49 L TE	85 0 0 2 0 0 0 0 0 0 0 0 0 0 0 0 0 0 0 0	88 88 11 1 0 6 7 0 0 0 0 3	1 1 1 0 0 0 1 0 0 0 0 0 0 0 0 0 0 0 0 0	0 0 0 0 0 0 0	9.0 11.0 16.5 2.5 0.0 20.0 6.5 0.0 0.0 14.5

					lley															
		4:-		he A									٠.							
	. '	ııa		(FL)	V5 I	<b>v</b> C.	SLA	ıe	( +	υ,	13/	19	al,	,						
			ATTAC			SET				RVE			CEIV				оск			
rr Miami (FL)			E TA		Ast	TA	Pct		SE	TA	Pct	0		Pct	Dig				BHE	Pol
2 Amanda Falck			0 0		2	9	.222	0	0	11	1000	9		1000	10	0		0	0	
Kennedy Prince	3 1		6 2		0	2		1	1	8	.875	26		.929	8			0	0	
5 Janet Kalaniuvalu			6 26		0	2	.000	0	1	11	.909	0		.000	1	0	2	0	0	
Madison Dill			1 19		1		1000	0	2	8	.750	0		.000	0	0		0	0	
Elizaveta Lukianova			1 19		0	1	.000	0	0	0	.000	0		.000	2	0	2	0	0	
o Priscilla Hernandez			0 0		2		1000	0	2	13	.846	17		1000	4	0		0	0	
1 Savannah Vach			0 6		32	93	.344	0	0		1000	0		.000	4	0	1	0	0	
5 Emily Damon			0 0		0	0	.000	0	0	0	.000	12		.923	4	0		0	0	
17 Janice Leao			2 4		0	0	.000	0	0	0	.000	_1		1000	0	0	3	0	0	_
Totals	3 3	8 1	6 10:	.218	37	110	.336	1	6	65	.908	65	3	.956	33	0	11	0	0	
Team Attack By Set												TO	AL	TEA	МВ	LO	CKS	5: 5	5.5	
Set K E TA Pct																				
1 11 5 33 .182						sco					1	2	3		am					
					Mian		.) (0)				17	23 :	3 23 25	7-	7,2 11,	-4 A	CC			
1 11 5 33 .182 2 12 7 40 .125	1		ATTAC		Mian	ni (FL	.) (0)		st	RVE	17	23 :	23	7-	7,2	2-4	CC	c	1	
1 11 5 33 .182 2 12 7 40 .125 3 15 4 28 .393	s	к.	ATTAC E T/	ĸ	Mian	ni (FL tate	.) (0)	SA	SE SE		17	23 : 25 :	23	7-	7,2	-4 A 2-4	AC	c	вне	Po
1 11 5 33 .182 2 12 7 40 .125 3 15 4 28 .393	5	ĸ		K A Pot	Mian	i (FL tate	) (0) (3)	SA 1	SE SE 0	RVE TA	17 25	23 : 25 :	23 25 CEIV	7- 7-	7,2	-4 A 2-4	AC AC	c	1	Po
1 11 5 33 .182 2 12 7 40 .125 3 15 4 28 .393 * NC State Frazier, Kaylee		K 0	E 7/	K A Pd 0 .000	Miarr NC S	set	.) (0) (3) Pst	<u>SA</u> 1	SE	RVE TA	17 25	23 : 25 :	CEIV	7- 7-	7,2 11,	8L BS 0	OCK	c	вне	Po
1 11 5 33 .182 2 12 7 40 .125 3 15 4 28 .393 * NC State - Frazier, Kaylee - Irvin, Grace	3 1	0	0 0	K A Pd 0 .000 L .000	Miam NC S	set	.) (0) (3) Pst	<u>SA</u> 1	12	TA 19	17 25	23 25 RE 0	CEIV	7- 7- re Put 1000	7,2 11, Dig 12	8L BS 0	OCK	C	0 0 0	Po
1 11 5 33 .182 2 12 7 40 .125 3 15 4 28 .393 * NC State Frazier, Kaylee Izvin, Grace Evans, Melissa	3 1	0 0 3	0 0	K A Pd 0 .000 1 .000 7 .189	Miam NC S	ser TA 10 3	Pct .300	5A 1 1	0	TA 19 9	17 25 Pct 1000	23 25 Rz 0 24	CEIV	7- 7- 7- 1000	7,2 11, Dig 12 8	8L 85 0	OCK	C	3HB 0 0	Po
1 11 5 33 .182 2 12 7 40 .125 3 15 4 28 .393 **NC State* Frazier, Kaylee* Irvin, Grace* Evans, Melissa* McDaniel, Kristen*	3 3 1 3	0 0 3 0	0 0 0 : 6 3	K A Pd 0 .000 1 .000 7 .189 1 .000	Miam NC S	ser TA 10 3 2	Pct .300 .000	5A 1 1	0 1 1	TA 19 9	17 25 Pot 1000 .889	23 25 Rz 0 24 10	0 0 0 0	7- 7- 7- 1000 1000	7,2 11, 12, 8, 3	8L 8S 0 0	OCK	C 0 0	0 0 0 0	Po
1 11 5 33 .182 2 12 7 40 .125 3 15 4 28 .393 * NC State Frazier, Kaylee Irvin, Grace Evans, Melissa McDaniel, Kristen	3 3 1 3	0 0 3 0 2	0 0 0 : 6 3: 0 :	X Pat 0 .000 1 .000 7 .189 1 .000 3 .667	Miam NC S	ser TA 10 3 2 6	Put .300 .000 .000	5A 1 1 0 0	0 1 1 0	TA 19 9 11	Pct 1000 .889 .909 1000	23 25 25 24 10 0	23 25 25 0 0 0 0	7- 7- 1000 1000 .000	7,2 11, 12 8 3	8L 8S 0 0 0	OCK BA 0 0 5 0 4	0 0 0	0 0 0 0	Po
1 11 5 33 .182 2 12 7 40 .125 3 15 4 28 .393 ** NC State  Frazier, Kaylee Irvin, Grace Evans, Melissa McChaniel, Kristen Chukwujekwu, Pam Byyant, Savannah	3 3 1 3 1 3	0 0 3 0 2	0 0 0 : 6 3: 0 :	K 2 Pd 0 .000 1 .000 1 .000 1 .000 1 .000 3 .667 0 .000	Aut. 3 0 0 4 0	SET TA 10 3 2 6 0	Pot .300 .000 .000 .667	\$A 1 0 0	0 1 1 0 0	TA 19 9 11 1	Pct 1000 .889 .909 1000	23 25 25 24 10 0	23 25 25 0 0 0 0	7- 7- 1000 1000 .000	7,2 11, 12 8 3 0 0 4	8L 8S 0 0 0	OCK BA 0 0 5 0 4	C 0 0 0 0	0 0 0 0 0	Po
1 11 5 33 182 2 12 7 40 .125 3 15 4 28 .393 **NC State**  Frazier, Kaylee  Irvie, Grace  Evans, Melissa  McChaniel, Kristen  Chulkrulyeknu, Pam  0 Bynarr, Savannah  5 Parchment, Savannah	3 3 1 3 1 3	0 0 3 0 2 0	0 0 0 : 6 3: 0 : 0 :	K N. P. C.	Aut. 3 0 0 4 0	SET TA 10 3 2 6 0 0	Pst .300 .000 .000 .667 .000	5A 1 1 0 0 0	0 1 1 0 0	TA 19 9 11 1 0	Pct 1000 .889 .909 1000 .000	23 25 24 10 0 1	23 25 25 0 0 0 0 0	7- 7- 7- 1000 1000 .000 .000	7,2 11, 12 8 3 0 0 4 5	BL BS 0 0 0 0 0 0	OCX 00 0 0 0 0 0 0 0 0 0 0 0 0 0 0 0 0 0	0 0 0 0 0	0 0 0 0	Po
1 11 5 33 182 2 12 7 40 .125 3 15 4 28 .393 15 4 28 .393 15 4 28 .393 15 4 28 .393 17 17 17 17 17 17 17 17 17 17 17 17 17	3 1 1 3 1 3 1 3 1	0 0 3 0 2 0 2 3	0 0 0 0 0 0 0 0 0 0 0 0 0 0 0 0 0 0 0	K Pat .000 .000 .189 1 .000 .3 .667 .000 .500 .500 .500	Aut. 3 0 0 4 0 0 2	SET TA 10 3 2 6 0 0 6	Pot .300 .000 .667 .000 .000	5A 1 0 0 0 0	0 1 1 0 0 0	TA 19 9 11 1 0 0	Pct 1000 .889 .909 1000 .000	23 25 25 24 10 0 1 0 23	23 25 25 25 0 0 0 0 0	7- 7- 7- 1000 1000 .000 .000 .000	7,2 11, 12, 8, 3, 0, 0, 4, 5, 7	BL BS 0 0 0 0 0 0 0	OCX 00 0 0 0 0 0 0 0 0 0 0 0 0 0 0 0 0 0	000000	8HE 0 0 0 0 0 0 0 0 0 1	Po
1 11 5 33 .182 2 12 7 40 .125 3 15 4 28 .393 15 4 28 .393 15 4 28 .393 17 M. State Frazier, Kaylee Irves, Groscos I McDaniel, Kristen Chukowlękow, Pam 10 Bryant, Savannah 15 Parchment, Jade 17 Kemp, Jesseka 57 Kemp, Jesseka 58 Sharyton, Nina	3 1 3 1 3 1 3 1 3 1	0 0 3 0 2 0 2 3 0	0 0 0 0 0 0 0 0 0 0 0 0 0 0 0 0 0 0 0	K Pd 0 .000 1 .000 7 .189 1 .000 1 .000 2 .409 2 .000	Aut. 3 0 0 4 0 0 2 0	SET TA 10 3 2 6 0 6 2	Pet .300 .000 .000 .000 .000 .000	5A 1 1 0 0 0 0 0 0 0 0	0 1 1 0 0 0 2	TA 19 9 11 1 0 0 13 10	Pct 1000 .889 .909 1000 .000 .000	23 : 25 : 25 : 24 : 10 : 0 : 0 : 1 : 0 : 0 : 23 : 0 : 0 : 0 : 23 : 0 : 0 : 0 : 23 : 0 : 0 : 0 : 0 : 0 : 0 : 0 : 0 : 0 :	23 25 25 0 0 0 0 0 0 0	7- 7- 7- 1000 1000 .000 .000 .000 .000	7,2 11, 12 8 3 0 0 4 5	BL BS 0 0 0 0 0 0 1	OCK BA 0 0 5 0 4 0 0 5 2	00000000	8HE 0 0 0 0 0 0 0 0 0 0 0	Po
1 11 5 33 182 2 12 7 40 .125 3 15 4 28 .393 15 4 28 .393 15 4 28 .393 174, Karley E. Frazier, Kaylee Evans, Melicas Evans, Mel	3 1 3 1 3 1 3 1 3 3	0 0 3 0 2 0 2 3 0 8	0 0 0 0 0 0 0 0 0 0 0 0 0 0 0 0 0 0 0	K Pd 0 .000 1 .000 7 .189 1 .000 3 .607 0 .500 2 .409 2 .000 3 .217	Ast 3 0 0 4 4 0 0 2 0 35	SET TA 10 3 2 6 0 0 6 2 88	.) (0) (3) .300 .000 .667 .000 .333 .000	5A 1 1 0 0 0 0 0 0	0 1 0 0 0 2 1	19 9 11 1 0 0 13 10	Pct 1000 .889 .000 .000 .846 .900 1000	RE 0 0 0 0 1 0 0 0 0 0 0 0 0 0 0 0 0 0 0	23 25 25 0 0 0 0 0 0 0	7- 7- 7- 1000 1000 .000 .000 .000 .000 .000	7,2 11, 12, 8, 3, 0, 0, 4, 5, 7	BL BS 0 0 0 0 0 1	OCK BA 0 0 5 0 4 0 0 5 2	000000000	8HE 0 0 0 0 0 0 0 0 0 1	Po
1 11 5 33 .182 2 12 7 40 .125 3 15 4 28 .393 15 4 28 .393 15 4 28 .393 15 4 28 .393 15 4 28 .393 16 .70 16	3 1 3 1 3 1 3 1 3 3	0 0 3 0 2 0 2 3 0 8	0 0 0 0 0 0 0 0 0 0 0 0 0 0 0 0 0 0 0	X A Pat 0 .000 1 .000 7 .189 1 .000 3 .667 0 .000 0 .500 2 .409 2 .409 2 .000 3 .217 0 .000	Aut 3 0 0 4 0 0 2 0 35 0 0	SET TA 10 3 2 6 0 0 6 2 88 2 0	Ptt .300 .000 .000 .333 .000 .396 .000	5A 1 1 0 0 0 0 0 0 0	0 1 0 0 0 2 1 0	TA 19 9 11 1 0 0 13 10 0	Pct 1000 .889 1000 .000 .846 .900 1000 .000 .000	23 : 25 : 22	23 25 25 25 0 0 0 0 0 0 0 0	7- 7- 1000 1000 .000 .000 .000 .000 .000 .00	7,2 11, 12, 8,3 0,0 0,4 5,7	BE 0 0 0 0 0 1 0 0 0 0	OCK BA 0 0 5 0 4 0 0 5 2 0 2	0000000000	8HE 0 0 0 0 0 0 0 0 0	Po
1 1 1 5 33 .182 2 12 7 40 .183 .182 2 12 7 40 .183 .183 .183 .183 .184 .28 .393 .15 4 28 .393 .15 4 28 .393 .15 4 28 .393 .15 .184 .184 .184 .184 .184 .184 .184 .184	3 1 3 1 3 1 3 1 3 1	0 0 3 0 2 0 2 3 0 8	0 0 0 0 0 0 0 0 0 0 0 0 0 0 0 0 0 0 0	X A Pat 0 .000 1 .000 7 .189 1 .000 3 .667 0 .000 0 .500 2 .409 2 .409 2 .000 3 .217 0 .000	Aut 3 0 0 4 0 0 2 0 35 0 0	SET TA 10 3 2 6 0 0 6 2 88 2 0	Pst .300 .000 .000 .000 .333 .000 .398 .000 .000 .000	5A 1 1 0 0 0 0 0 0 0	0 1 1 0 0 0 2 1 0 0	TA 19 9 11 1 0 0 13 10 0 0	Pct 1000 .889 .909 1000 .000 .000 .000 .000 .000 .00	23 : 25 : 22	23 25 25 0 0 0 0 0 0 0 0	7- 7- 1000 1000 .000 .000 .000 .000 .000 .00	7,2 11, 12, 8,3 0,0 4,5 7,2 0,41	BL BS 0 0 0 0 0 1 0 0 0 1	OCK BA 0 0 5 0 4 0 0 5 2 0 2 18	0 0000000000	BHE 0 0 0 0 0 0 0 1 1 1 0 2	
1 1 1 5 33 .182 2 12 7 40 .25 3 15 4 28 .393 15 4 28 .393 15 4 28 .393 15 4 28 .393 15 4 28 .393 15 4 28 .393 15 4 28 .393 15 4 28 .393 15 .4 28 .3 28	3 1 3 1 3 1 3 1 3 1	0 0 3 0 2 0 2 3 0 8	0 0 0 0 0 0 0 0 0 0 0 0 0 0 0 0 0 0 0	R Pat 1 .000 1 .	Ast 3 0 0 4 4 0 0 2 2 0 3 3 5 0 0 4 4 4 4 4 4 4 4 4 4 4 4 4 4 4 4 4	SET TA 10 3 2 6 0 0 6 2 88 2 0 1119	Ptt .300 .000 .000 .333 .000 .000 .000 .370	5A 1 1 0 0 0 0 0 0 0 0 0 3	5E 0 1 1 0 0 0 2 1 0 0 0 5	TA 19 9 11 1 0 0 13 10 0 0 73	Pct 1000 889 909 1000 .000 .000 .000 .000 .000 .000	23 : 25 : 22	23 25 25 0 0 0 0 0 0 0 0	7-7-7-7-7-7-7-7-7-7-7-7-7-7-7-7-7-7-7-	7,2 11, 12, 8,3 0,0 4,5 7,2 0,41	BL BS 0 0 0 0 0 1 0 0 0 1	OCK BA 0 0 5 0 4 0 0 5 2 0 2 18	0 0000000000	BHE 0 0 0 0 0 0 0 1 1 1 0 2	
1 11 5 33 .182 2 2 12 7 40 .233 3 15 4 28 .393 3 15 4 28 .393 15 4 28 .393 15 4 28 .393 15 4 28 .393 15 4 28 .393 15 4 28 .393 15 4 28 .393 15 4 28 .393 15 4 28 .393 15 4 28 .393 15 16 .203 15 16 .203 15 16 .203 15 16 .203 15 16 .203 15 16 .203 15 16 .203 15 16 .203 15 16 .203 15 16 .203 15 16 .203 15 16 .203 15 16 .203 15 16 .203 15 16 .203 15 16 .203 15 16 .203 15 16 .203 15 16 .203 15 .203 15 16 .203 15 .203	3 1 3 1 3 1 3 1 3 1	0 0 3 0 2 0 2 3 0 8	0 0 0 0 0 0 0 0 0 0 0 0 0 0 0 0 0 0 0	X Pd 0 .000 1 .000 7 .189 1 .000 3 .667 0 .500 2 .409 2 .000 3 .217 0 .000 9 .303	Aut. 3 0 0 0 4 4 0 0 0 2 2 0 0 35 0 0 4 4 4 4 5 ite:	SET TA 10 3 2 6 0 0 6 2 88 2 0 1119 (Re	Pst 300 .000 .000 .333 .000 .370 .370	5A 1 1 0 0 0 0 0 0 0 0 3	5E 0 1 1 0 0 0 2 1 0 0 0 5	19 9 11 1 0 0 13 10 10 0 73 iset	Pct 1000 .889 .909 1000 .000 .000 .000 .000 .000 .00	23 25 25 24 10 0 0 1 0 23 0 0 0 0 0 5 8 TO	23 25 25 25 0 0 0 0 0 0 0 0 0	7-7-7-7-7-7-7-7-7-7-7-7-7-7-7-7-7-7-7-	7,2 11, 12 8 3 0 0 4 5 7 2 0 41	BL DO	OCK BA 0 0 5 0 4 0 0 5 2 0 2 18	0 0000000000	BHE 0 0 0 0 0 0 0 1 1 1 0 2	Pol
1 11 5 33 .182 2 12 7 40 .233 3 15 4 28 .393 15 4 28 .393 15 4 28 .393 1 10 .000 1 10	3 1 3 1 3 1 3 1 3 1	0 0 3 0 2 0 2 3 0 8	0 0 0 0 0 0 0 0 0 0 0 0 0 0 0 0 0 0 0	K A Pd 0.000 0 0 0 0 0 0 0 0 0 0 0 0 0 0 0 0	Aut. 3 0 0 4 4 0 0 2 0 35 0 0 4 4 4 Site:	SET TA 10 3 2 6 0 0 6 2 88 2 0 1119 (Re	Pct 300 .000 .000 .333 .000 .370 .370 .370	5A 1 1 0 0 0 0 0 0 0 0 3	5E 0 1 1 0 0 0 2 1 0 0 0 5	19 9 11 1 0 0 13 10 10 0 73 iset	Pct 1000 889 909 1000 .000 .000 .000 .000 .000 .000	23 25 25 24 10 0 0 1 0 23 0 0 0 0 0 5 8 TO	23 25 25 25 0 0 0 0 0 0 0 0 0	7-7-7-7-7-7-7-7-7-7-7-7-7-7-7-7-7-7-7-	7,2 11, 12 8 3 0 0 4 5 7 2 0 41	BL DO	OCK BA 0 0 5 0 4 0 0 5 2 0 2 18	0 0000000000	BHE 0 0 0 0 0 0 0 1 1 1 0 2	











## Volleyball Box Score The Automated ScoreBook Miami vs Florida State (Oct 30, 2019 at Tallahassee, Fla.)

		- 1		At	tack				ve				lock	: [		
	Miami	s	K	E	TA						Dig	BS	В	BE	вн	Pt:
5	Kennedy Prince	4	11	9	29	.069	0	0	2	3	5	0	0	0	0	
6	Janet Kalaniuvalu	4	17	3	40	.350	0	1	2	1	5	0	1	0	0	
7	Madison Dill	4	6	2	12	.333	0	0	0	0	0	0	4	0	0	
9	Elizaveta Lukianova	4	15	7	49	.163	1	0	0	0	3	0	4	0	0	
11	Savannah Vach	4	0	0	4	.000	45	2	1	0	12	0	4	0	1	
17	Janice Leao	4	7	3	20	.200	0	2	2	0	1	0	5	0	0	
2	Amanda Falck	4	0	0	0	.000	3	2	1	0	16	0	0	0	0	
10		4	0	0	1	.000	2	0	3	0	9	0	0	0	0	
15	Emily Damon	4	0	0	0	.000	2	0	0	0	5	0	0	0	0	
	Team									1						
	Totals	4	56	24	155	.206	53	7	11	5	56	0	18	0	1	
	eam Attack By Set								T	ATC	L TEA	м в	LOC	KS:	9.0	
	et K E TA Pct 1 13 5 30 267				sco			1	2	3	4	_		_	ords:	
	1 13 5 30 .267 2 17 7 39 .256				mi (1)						21				ACC	
						ate (3)					25				ACC	
	3 15 6 47 .191 4 11 6 39 .128			FIOI	iua St	ate (3)		23	21	25	23	14	٠٠,	0-3	ACC	
	- 11 0 33 .110															
		ı		At	tack	1		Ser				В	lock			
	Florida State	s	к	Е	TA	Pct	Ast			RE	Dig			BE	вн	Pt
v		4	<u>к</u> 8	<b>E</b>		Pct .100	Ast 0			RE	Dig 13				<b>BH</b>	
<b>#</b>	Florida State			Е	TA			SA	SE			BS	В	BE		
3	Florida State Morgan Chacon Jasmyn Martin Lily Tessier	4 4 4	9	5 5 0	30 28 1	.100 .143 .000	0 0 26	1 0 2	1 0 1	1 0 0	13 2 11	1 0 0	1 3 0	0 0 0	0 0 1	
3 4 7	Florida State Morgan Chacon Jasmyn Martin	4 4 4	8	5 5	30 28	.100	0	1 0 2 0	1 0	1 0 0	13 2	1 0	1 3 0 8	0	0	
3 4 7 13	Florida State Morgan Chacon Jasmyn Martin Lily Tessier Taryn Knuth Payton Caffrey	4 4 4 4	8 9 0 8 21	5 5 0 1 7	30 28 1 15 44	.100 .143 .000 .467 .318	0 0 26 1 0	1 0 2 0 0	1 0 1 0	1 0 0 0 2	13 2 11 0 15	1 0 0 0 0	1 3 0 8 2	0 0 0 1	0 0 1 0	
3 4 7 13	Florida State Morgan Chacon Jasmyn Martin Lily Tessier Taryn Knuth	4 4 4	8 9 0 8	5 5 0	30 28 1 15	.100 .143 .000 .467	0 0 26 1	1 0 2 0	1 0 1 0	1 0 0	13 2 11 0	1 0 0 0	1 3 0 8	0 0 0 1	0 0 1	
3 1 1 1 1 1 1 1 1 1 1	Florida State Morgan Chacon Jasmyn Martin Lily Tessier Taryn Knuth Payton Caffrey	4 4 4 4 4	8 9 0 8 21 9	5 5 0 1 7 3	30 28 1 15 44 19 0	.100 .143 .000 .467 .318 .316	0 0 26 1 0 0	1 0 2 0 0 0	1 0 1 0 1 0 1	1 0 0 0 2 0 4	13 2 11 0 15 2	1 0 0 0 0 0	1 3 0 8 2 3 0	0 0 0 1 0 0	0 0 1 0 0 0	
# 3 4 7 13 15 16	Florida State Morgan Chacon Jasmyn Martin Lily Tessier Taryn Knuth Payton Caffrey Emma Clothier	4 4 4 4 4	8 9 0 8 21 9	5 5 0 1 7	30 28 1 15 44 19	.100 .143 .000 .467 .318	0 0 26 1 0	1 0 2 0 0	1 0 1 0 1 0	1 0 0 0 2 0	13 2 11 0 15 2	1 0 0 0 0	1 3 0 8 2 3	0 0 0 1 0	0 0 1 0 0	
3 4 7 13 15 16 1	Florida State Morgan Chacon Jasmyn Martin Lily Tessier Taryn Knuth Payton Caffrey Emma Clothier Taylor Roberts	4 4 4 4 4 4 4 2	8 9 0 8 21 9 0 0	5 5 0 1 7 3 0 0	30 28 1 15 44 19 0	.100 .143 .000 .467 .318 .316 .000 .000	0 0 26 1 0 0 0	1 0 2 0 0 0 0 0	1 0 1 0 1 0 1 0 1	1 0 0 0 2 0 4 0	13 2 11 0 15 2 11 3	0 0 0 0 0 0 0 0	1 3 0 8 2 3 0 0 2	0 0 0 1 0 0 0 0	0 0 1 0 0 0 0	
# 3 4 7 13 15 16 1	Florida State  Morgan Chacon Jasmyn Martin Lily Tessier Taryn Knuth Payton Caffrey Emma Clothier Taylor Roberts Madison Sullivan Marissa Stockman Adrian Ell	4 4 4 4 4 4 4 4 2	8 9 0 8 21 9 0 0 0	5 5 0 1 7 3 0 0 1	7A 30 28 1 15 44 19 0	.100 .143 .000 .467 .318 .316 .000 .000	0 0 26 1 0 0 0 1 0 23	1 0 2 0 0 0 0 0 0	1 0 1 0 1 0 1 0 1 0	1 0 0 0 2 0 4 0 0	13 2 11 0 15 2 11 3 1	1 0 0 0 0 0 0	1 3 0 8 2 3 0 0 2 0	0 0 0 1 0 0 0 0 0	0 0 1 0 0 0 0	
# 3 4 7 13 15 16 1 9 11	Florida State Morgan Chacon Jasmyn Martin Lily Tessier Taryn Knuth Payton Caffrey Emma Clothier Taylor Roberts Madison Sullivan Marissa Stockman	4 4 4 4 4 4 4 2	8 9 0 8 21 9 0 0	5 5 0 1 7 3 0 0 1 0 2	7A 30 28 1 15 44 19 0 0	.100 .143 .000 .467 .318 .316 .000 .000	0 0 26 1 0 0 0	1 0 2 0 0 0 0 0	1 0 1 0 1 0 1 0 1	1 0 0 0 2 0 4 0	13 2 11 0 15 2 11 3	0 0 0 0 0 0 0 0	1 3 0 8 2 3 0 0 2	0 0 0 1 0 0 0 0	0 0 1 0 0 0 0	
# 3 4 7 13 15 16 1 9 11	Florida State  Morgan Chacon Jasmyn Martin Lily Tessier Taryn Knuth Payton Caffrey Emma Clothier Taylor Roberts Madison Sullivan Marissa Stockman Adrian Ell	4 4 4 4 4 4 4 4 2	8 9 0 8 21 9 0 0 0	5 5 0 1 7 3 0 0 1	TA 30 28 1 15 44 19 0 0 1	.100 .143 .000 .467 .318 .316 .000 .000	0 0 26 1 0 0 0 1 0 23 0	1 0 2 0 0 0 0 0 0 0 2	1 0 1 0 1 0 1 0 1 0	1 0 0 0 2 0 4 0 0 0	13 2 11 0 15 2 11 3 1	0 0 0 0 0 0 0 0 0	1 3 0 8 2 3 0 0 2 0	0 0 0 1 0 0 0 0 0	0 0 1 0 0 0 0	
# 3 4 7 13 15 16 1 9 11 17 47	Florida State Morgan Chacon Jasmyn Martin Lily Tessier Taryn Knuth Payton Caffrey Emma Clothler Taylor Roberts Madison Sullivan Marisas Stockman Adrian Ell Deja Williams Totals	4 4 4 4 4 4 4 2 1	8 9 0 8 21 9 0 0 0 0	5 5 0 1 7 3 0 0 1 0 2	TA 30 28 1 15 44 19 0 0 1 0 7	.100 .143 .000 .467 .318 .316 .000 .000	0 0 26 1 0 0 0 1 0 23 0	1 0 2 0 0 0 0 0 0 0 2	1 0 1 0 1 0 1 0 1 0 0 5	1 0 0 0 2 0 4 0 0 0	13 2 11 0 15 2 11 3 1 5 0 63	0 0 0 0 0 0 0 0 0 1	1 3 0 8 2 3 0 0 2 0 3	0 0 0 1 0 0 0 0 0 0	0 0 1 0 0 0 0 0 0 0	
3 4 7 13 15 16 1 9 11 17 47	Florida State  Morgan Chacon Jasmyn Martin Lily Tessier Tayrn Knod Tayrn Knod Tayrn Knod Tayrn Knod Tayrn Knod Taylor Roberts Madison Sullivan Marissa Stockman Adrian Ell Degia Williams Totals Totals Totals	4 4 4 4 4 4 4 2 1	8 9 0 8 21 9 0 0 0 0	5 5 0 1 7 3 0 0 1 0 2	TA 30 28 1 15 44 19 0 0 1 0 7	.100 .143 .000 .467 .318 .316 .000 .000	0 0 26 1 0 0 0 1 0 23 0	1 0 2 0 0 0 0 0 0 0 2	1 0 1 0 1 0 1 0 1 0 0 5	1 0 0 0 2 0 4 0 0 0	13 2 11 0 15 2 11 3 1 5 0 63	0 0 0 0 0 0 0 0 0 1	1 3 0 8 2 3 0 0 2 0 3	0 0 0 1 0 0 0 0 0 0	0 0 1 0 0 0 0 0	Pt
3 4 7 13 15 16 1 19 11 17 47	Florida State  Morgan Chacon  John Chacon  John Chacon  John Chach  John Chach	4 4 4 4 4 4 4 2 1	8 9 0 8 21 9 0 0 0 0	5 5 0 1 7 3 0 0 1 0 2 24	TA 30 28 1 15 44 19 0 0 1 0 7	.100 .143 .000 .467 .318 .316 .000 .000 -1.000 .000	0 0 26 1 0 0 0 1 0 23 0	\$\begin{array}{c} 1 & 0 & 2 & 0 & 0 & 0 & 0 & 0 & 0 & 0 & 0	5E 1 0 1 0 1 0 1 1 0 0 1 1 0 0 0 0 0 0 0	1 0 0 0 0 2 0 4 0 0 0 0 7	13 2 11 0 15 2 11 3 1 5 0 63	0 0 0 0 0 0 0 0 0 1	1 3 0 8 2 3 0 0 2 0 3	0 0 0 1 0 0 0 0 0 0	0 0 1 0 0 0 0 0 0 0	
3 4 7 13 15 16 1 9 11 17 47	Florida State  Morgan Chacon Jasmyn Martin Lily Tessier Tayrn Knuth Payna Gothler Taylor Roberts Madison Sullivan Marrissa Stockman Adrian Ell Deja Williams Totals  ceam Attack By Set ekt K E TA Pet 1 12 4 25 320	4 4 4 4 4 4 4 2 1	8 9 0 8 21 9 0 0 0 0	5 5 0 1 7 3 0 0 1 0 2 24	TA 30 28 1 15 44 19 0 0 1 0 7 145	.100 .143 .000 .467 .318 .316 .000 .000 -1.000 .000 .228	0 0 26 1 0 0 0 1 0 23 0 51	\$\begin{array}{cccccccccccccccccccccccccccccccccccc	5E 1 0 1 1 0 1 1 1 0 0 0 5 TO 1 1 1 1 1 1 1 1 1 1 1 1 1 1 1 1 1 1	1 0 0 0 0 2 0 4 0 0 0 7 OTA	13 2 11 0 15 2 11 3 1 5 0 63 L TEA	85 1 0 0 0 0 0 0 0 0 0 0 0 0 1 0 0 0 1 0 0 0 1 0 1 0 1 0 1	8 2 3 0 0 2 0 2 0 3 22 LOC	0 0 0 0 0 0 0 0 0 1 1 KS:	0 0 1 0 0 0 0 0 0 0	
3 4 7 13 15 16 1 1 17 47	Florida State  Morgan Chacon  John Chacon  John Chacon  John Chach  John Chach	4 4 4 4 4 4 4 2 1	8 9 0 8 21 9 0 0 0 0	5 5 0 1 7 7 3 0 0 0 1 0 2 24	TA 30 28 1 15 44 19 0 0 1 1 0 7 145 : Talli e: Oc	.100 .143 .000 .467 .318 .316 .000 .000 -1.000 .000	0 0 26 1 0 0 0 1 0 23 0 51	5A 1 0 2 0 0 0 0 0 0 0 0 0 0 5 5 . (To Atte	5E 1 0 1 0 1 0 1 0 0 1 1 0 0 0 0 0 0 0 0	1 0 0 0 0 2 0 4 0 0 0 0 7 OTA	13 2 11 0 15 2 11 3 1 5 0 63 L TEA	85 1 0 0 0 0 0 0 0 0 0 0 0 0 0 0 0 0 0 0	8 2 3 0 0 2 0 2 0 3 22 LOC	0 0 0 0 0 0 0 0 0 1 1 KS:	0 0 1 0 0 0 0 0 0 0	

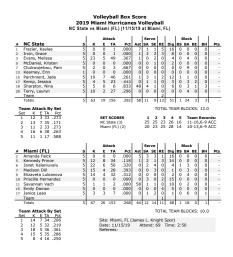
## **2019 BOX SCORES**

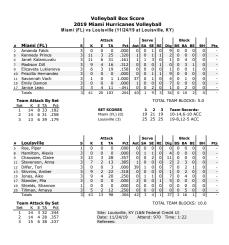
		_				eyb Wo																	
Miam	ni (FL) vs													II Co	olis	eu	m)						
gg Miami (FL)	0:04		l <sub>K</sub>		ttack TA	Pd	Ass		Set TA	Pot	SA		TA	Pal		ecep RE		Dia.		Block		0-6	l p
2 Falck, Amanda		4			2	000	1		12	053	1		17	1.000	22		1,000	17					1.
5 Prince, Kennedy		4	12	8	28	.221	ı.	1	5	.000	1	4	18	.779		1	.964			1		Ė	12
s Kalaniuvalu, lanet		12			51	.202	1		7	.000	1	2	10			1	900			2		-	24
7 Dill Martison		4	15	4	23	471	÷		1	000				000			000	1		4		i.	17
9 Lukiannya Flizaveta	0000	14	7	- 5	21	095	1		2	000				.000			000	1		2		_	Ta
11 Vach, Savannah		4	i.		6	000	150		112	500			17	1.000			000	111		3		i i	13
15 Damon, Emily		14	1			.000	l"		-	.000	,	1	25	.960		1	900	13					L
17 Leap, lanice		4	4	3	13	.077	i.		1	.000		2	10	.000	1	ń	000			4		Ė	
TEAM		T	r.	-		000	ľ		-	.000				.000		1	000			-			12
Totals		4	60	23	142		57	1	147	300	4	9	97	.907		4		65	Ė	16	÷	Ė	77
Attack By Set														T	OTA	LΤ	EAM E	LO	жs			8.0	
Set K E TA Pct Sideout	Pct						TΑ	-00	-				1	2		3	4			T		icore	
1 14 8 39 .154 14-24	58%						ami					31	23	25		3	25				1.5		und:
2 16 3 33 -294 13-16	81%											1)	25	15		5	23				1, 3- 6 2.		
3 13 1 24 500 13-15	80%					w	rgini	ia I	ech		(	1)	25	15	3	0	23			9-3	0, 2-	10	
4 17 11 46 -130 15-24	62%																						
## Virginia Tech	9:0		k	A	ttack TA	Pd	Ast		Set TA	Pct	SA		TA	Pa		RE RE		CNg		Block BA		D-C	
1 Smith, Kaity		4	10	11	39	026	1	-	7	.143		1	12	.917	15	_	1.000	8					11
2 Zier, Anabel		4	4	4	12	.000	ŧά		1	.000				.000			.000	i	1	2		i.	1
3 Powell Cera		4	8	4	29	.126	I.		2	.000		1	8	.075			.000	7					П
4 Mosley, Logan	LLLL	4	i.		1	.000	2		2	222			15	1.000	43	2	.956	16					1
6 Robinson, Angel	0 0	2	4	1	8	.375	1			.000				.000			.000	1.	1	1			1
10 Thomas, Kylie	0000	4				.000	tu.		2	.000			14	1.000	15		1.000	7					13
11 Lynch, Sarah Jane		2	Ľ.			.000	14		48	292	2			1.000	_		.000	3		2			L
16 Williams, Jennifer	0000	4	i.		1	.000	i.			.000				.000			.000	ñ				i.	li
19 Cerchio, Marisa		4	13	8	30	.167	Ŧ.		3	.000				.000			.000		1	1		1	L
on McKinzie, Abby		4	1.0			.000	Ė		2	.000	1		11	1.000	11	1	.917						li.
22 Young, Kai	000	3	I.	3	11	- 273			î	.000	1		-	.000			.000		1		1	Ι.	T,
23 Jackson, Talvn		3	2		8		21		63	309	1		10	1.000			.000	3				1	l a
TEAM		T	Tî.		7	.000				.000	T.			.000		1	.000					Ľ	Ta
Totals		4	41	31	146		38	÷	143	266	4	2	79	.975				52	4	6	1	1	5
														т	OTA	и т	EAM 6	a ox	ws.			7.0	
Attack By Set																- "							
Attack By Set Set K E TA Pct Sideout	Pct													ell Co	i.								
Set K E TA Pct Sideout 1 13 8 41 .122 15-24	62%					c	to:																
Set K E TA Pct Sideout  1 13 8 41 .122 15-24 2 8 7 30 .003 12-24	62% 50%																						
Set K E TA Pct Sideout  1 13 8 41 122 15-24 2 8 7 30 003 12-24 3 10 9 36 028 13-25	60% 50% 50%					D	ate:	11	/03/	2019		Att	end	: 387			Time			***		con	
Set K E TA Pct Sideout  1 13 8 41 .122 15-24 2 8 7 30 .003 12-24	62% 50%					Di Ri	ate:	11	/03/	2019		Att	end				Time tin, J	ame		ato	in, S	cott	
Set K E TA Pct Sideout  1 13 8 41 122 15-24 2 8 7 30 003 12-24 3 10 9 36 028 13-25	60% 50% 50%					Ri W	ate: efer olk	11 ees	/03/. : Mi	2019 chae	100	Att Cor	end	: 387 , Ter			Time tin, J	ame		ato	ın, S	cott	
Set K E TA Pct Sideout  1 13 8 41 122 15-24 2 8 7 30 003 12-24 3 10 9 36 028 13-25	60% 50% 50%					Di Ri W	ate: efer olk	11 ees	/03/. : Mi	2019 chae	lo	Att	end	: 387 , Ter			Time tin, J	ame		ato	in, S	cott	

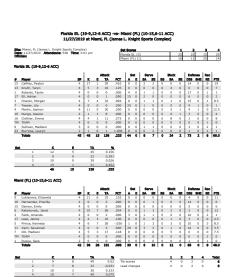
## 

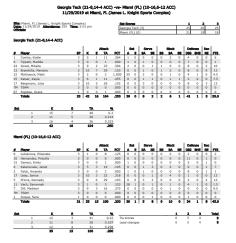
#### IHOKIE SPORTS.COM













## HISTORY & RECORDS

Year-By-Year Coaching Records	38
Individual Match Records	39-44
Individual Season Records	45-48
Individual Career Records	49-51
Team Match Records	



#### **YEAR-BY-YEAR COACHING RECORDS**

<b>SEASON</b>	COACH	<b>OVERALL</b>	CONFERENCE	<b>RECORD</b>	<b>POSTSEASON</b>	
1973	Chris Bell	9-6	_	_	_	
1974	Chris Bell	8-11	_	_	_	
1975	Carol Smith	12-15	_	_	_	
1976	Sue Uscier	8-13	_	_	_	
1977	Sue Uscier	22-17	_	_	_	
1978	Cheryl Holt	17-16	_	_	_	
1979	Cheryl Holt	33-14	_	_	_	
1980	Cheryl Holt	49-14-1	_	_	_	
1981	Cheryl Holt	17-17	_	_	_	

#### NO VOLLEYBALL PROGRAM FROM 1982-2000

28 Seasons		540-325-1		(72-115 ACC)	Eight Postseasons (5-9)
2019	Jose "Keno" Gandara	10-16	ACC	6-12	
2018	Jose "Keno" Gandara	13-12	ACC	9-9	
2017	Jose "Keno" Gandara	22-6	ACC	15-5	NCAA Second Round
2016	Jose "Keno" Gandara	15-17	ACC	9-11	_
2015	Jose "Keno" Gandara	21-10	ACC	14-6	NCAA First Round
2014	Jose "Keno" Gandara	22-9	ACC	14-4	NCAA Second Round
2013	Jose "Keno" Gandara	19-12	ACC	12-8	NCAA First Round
2012	Nicole Lantagne-Welch	25-6	ACC	17-3	NCAA First Round
2011	Nicole Lantagne-Welch	26-5	ACC	16-4	NCAA Second Round
2010	Nicole Lantagne-Welch	23-9	ACC	13-7	NCAA First Round
2009	Nicole Lantagne-Welch	18-13	ACC	11-9	NCAA First Round
2008	Nicole Lantagne-Welch	26-6	ACC	14-6	_
2007	Nicole Lantagne-Welch	14-17	ACC	8-14	_
2006	Nicole Lantagne-Welch	12-19	ACC	9-13	_
2005	Nicole Lantagne-Welch	16-14	ACC	11-11	_
2004	Nicole Lantagne-Welch	17-9	ACC	11-5	_
2003	Nicole Lantagne-Welch	22-9	BIG EAST	9-3	_
2002	Nicole Lantagne-Welch	27-6	BIG EAST	10-3	NCAA Regional Semifinal
2001	Nicole Lantagne-Welch	17-7	_	_	<del>_</del>

(19-6 BIG EAST)

#### **COACHING RECORDS ALL-TIME COACHING RECORDS (BY WINS)**

Name	Years	Seasons	Record	Pct.
Nicole Lantagne-Welch	2001-12	12	243-120	.669
Cheryl Holt	1978-81	4	116-61-1	.652
Jose "Keno" Gandara	2013-present	7	122-82	.598
Sue Uscier	1976-77	2	30-30	.500
Chris Bell	1973-74	2	17-17	.500
Carol Smith	1975	1	12-15	.444

#### **KILLS**

1.	33	Olga Strantzali	Louisville	Oct 20, 2017
2.	31	Savanah Leaf	vs UCF	Dec 05, 2014
	•			•
3.	30	Karla Johnson	at Houston	Sep 3, 2005
	30	Olga Strantzali	at Louisville	Oct 30, 2016
	30	Savanah Leaf	Florida State	Oct 05, 2014
6.	29	Olga Strantzali	at DUKE	Nov 20, 2016
7.	28	Karla Johnson	vs Arkansas Sta	teSept 2, 2005
	28	Olga Strantzali	at Notre Dame	Oct 28, 2016
9.	27	Elizabeth Tyson	vs Florida State	Sept 13, 2002
10.	25	Olga Strantzali	at Notre Dame	Sept 29, 2017
	25	Olga Strantzali	North Carolina	Nov 04, 2016
	25	Olga Strantzali	Syracuse	Oct 02, 2016
	25	Savanah Leaf	North Carolina	Nov 03, 2013
	25	Savanah Leaf	at Syracuse	Oct 10, 2014
	25	Valeria Tipiana	vs San Diego State	Sept 05, 2003
	25	Valeria Tipiana	vs Cincinnati	Sept 11, 2004

#### **ATTACK ATTEMPTS**

			_	
1.	86	Savanah Leaf	Florida State	Oct 05, 2014
2.	79	Olga Strantzali	at Notre Dame	Oct 28, 2016
3.	77	Olga Strantzali	at DUKE	Nov 20, 2016
4.	74	Olga Strantzali	at Notre Dame	Sept 29, 2017
5.	72	Karla Johnson	at Houston	Sept 3, 2005
6.	70	Olga Strantzali	at NC State	Oct 07, 2016
7.	69	Olga Strantzali	at Louisville	Oct 30, 2016
8.	65	Olga Strantzali	GT	Nov 23, 2016
	65	Olga Strantzali	Syracuse	Oct 02, 2016
10.	63	Olga Strantzali	Louisville	Oct 20, 2017
	63	Savanah Leaf	LSU	Sept 14, 2013

# ATTACK PERCENTAGE (20 ATTEMPTS)

$\overline{}$	IIA	RPLRCLINI	AGE (20 ATTE	IVIP I 3)
1.	.667	Christine Williamson	FAU - 2010	(16-2-21)
2.	.650	Francheska Savage	vs UW-MIL - 2004	(14-1-20)
3.	.625	Kolby Bird	vs UTSA - 2016	(16-1-24)
4.	.619	Karla Johnson	Howard - 2002	(15-2-21)
5.	.607	Valeria Tipiana	Kent State - 2003	(18-1-28)
6.	.600	Emani Sims	at Virginia Tech- 20	13 (13-1-20)
	.600	Taylor Scott	Syracuse- 2015	(19-1-30)
8.	.591	Francheska Savage	Jacksonville State- 20	005(14-1-22)
9.	<b>.</b> 571	Bridget Wallenberger	at Virginia - 2018	(13-1-21)
	.571	Elizaveta Lukianova	at Notre Dame - 2019	(21-1-35)

.571 Marcela Gamarra Fordham - 2002 (14-2-21)

#### **ASSISTS**

4	72	Maraia Vauna	va Florida Ctata	Can 12 2002
١.	73	Margie Young	vs Florida State	Sep 13, 2002
2.	64	Caitilin Donahoe	VS Long Beach State	eSep 07, 2013
	64	Hannah Sorensen	at Notre Dame	Oct 28, 2016
4.	63	Mallorey James	at Boston College	Sep 28, 2002
	63	Nrithya Sundararama	nvs UT-Arlington	Aug 27, 2010
6.	61	Haley Templeton	at Duke	Oct 13, 2017
	61	Hannah Sorensen	at Louisville	Oct 30, 2016
8.	60	Hannah Sorensen	at DUKE	Nov 20, 2016
9.	59	Haley Templeton	at Duke	Nov 23, 2018
	59	Jamie Grass	at Davidson College	Aug 31, 2001

SE	RVIC	CE ACES		
1.	11	Katie Gallagher	Jacksonville	Aug 25, 2007
2.	8	Haley Templeton	at Virginia Tech	Nov 19, 2017
3.	7	Maria Andersson	Prairie View A&M	Aug 29, 2009
4.	6	Haley Templeton	at FIU	Aug 27, 2016
	6	Olga Strantzali	Wake Forest	Nov 22, 2015
	6	Ryan Shaffer	Florida A&M	Sep 08, 2011
7.	5	Alex Johnson	Rutgers	Aug 25, 2012
	5	Alexis Mourning	at Wake Forest	Oct 09, 2015
	5	Cassie Loessberg	at Marquette	Aug 31, 2007
	5	Haley Templeton	at Georgia Tech	Nov 22, 2017
	5	Haley Templeton	VT	Oct 26, 2018
	5	Kelsie Groot	at Syracuse	Oct 10, 2014
	5	Olga Strantzali	Illinois State	Aug 28, 2015
	5	Olga Strantzali	Florida State	Nov 04, 2015
	5	Olga Strantzali	Syracuse	Oct 02, 2016
	5	Olga Strantzali	vs Mississippi State	Sep 10, 2016
	5	Olga Strantzali	vs Duquesne	Sep 17, 2016
	5	Valeria Tipiana	Indiana	Aug 30, 2003
	5	Valeria Tipiana	at FAU	Sep 01, 2004
	5	Valeria Tipiana	VS Washington State	Sep 11, 2004
	5	Valeria Tipiana	vs UW-MIL	Sep 18, 2004

### **DIGS**

1.	49	Cassie Loessberg	VS Texas-Arlington	Sep 01, 2007
2.	39	Cassie Loessberg	vs North Dakota State	Sep 05, 2009
3.	36	Ryan Shaffer	LSU	Sep 14, 2013
4.	31	Sylvia Hernandez	at Notre Dame	Oct 28, 2016
5.	30	Cassie Loessberg	vs Eastern Michigan	Sep 04, 2009
	30	Ryan Shaffer	at LSU	Aug 27, 2011



	30	Ryan Shaffer	vs Long Beach Stat	eSep 07, 2013	8	Lucia Pampana	vs Mississippi State	o San 10 2016
8.	28	Ryan Shaffer	vs Oregon State	Aug 31, 2012	<b>o</b>	Madison Dill	vs FAU	Sep 01, 2017
9.	27	Kalysta White	Georgia Tech	Oct 02, 2015	0			
	27	Kalysta White	at Duke	Oct 11, 2015	8	Misty Ma'A	at Boston College	Sep 28, 2013
	27	Ryan Shaffer	Clemson	Nov 29, 2013	8	Sakile Simmons	Florida State	Oct 05, 2014
	27	Sylvia Hernandez	vs FAU	Sep 01, 2017	TOTA	L BLOCKS		

#### **SOLO BLOCKS**

1.	4	Ali Becker	vs Southern Mis	sSep 04, 2010
	4	Bridget Wallenberge	ervs TOWSON	Aug 31, 2018
	4	Ciara Michel	Butler	Aug 25, 2007
	4	Emani Sims	LSU	Sep 13, 2013
	4	Francheska Savage	vs LSU	Sep 17, 2004
	4	Lici McGee	at Middle Tennesse	e Sep 05, 2010
7.	3	Alexis Mourning	Florida State	Nov 04, 2015
	3	Alexis Mourning	Virginia	Nov 06, 2015
	3	Alexis Mourning	LSU	Sep 13, 2013
	3	Bridget Wallenberge	erat TA&M Corpus Chris	ti Sep 07, 2018
	3	Ciara Michel	Hofstra	Aug 24, 2007
	3	Ciara Michel	Florida State	Sep 24, 2004
	3	Emani Sims	at LSU	Aug 27, 2011
	3	Emani Sims	Clemson	Oct 03, 2014
	3	Francheska Sava	ge Xavier	Sept 10,2005
	3	Karla Johnson	Xavier	Sept 10,2005
	3	Savanah Leaf	Clemson	Oct 03, 2014

#### **ASSIST BLOCKS**

1.	17	Alexis Mourning	at Boston College	Sep 28, 2013
2.	12	Emani Sims	Boston College	Nov 23, 2014
3.	9	Emani Sims	at Clemson	Oct 04, 2013
	9	Emani Sims	at Notre Dame	Oct 18, 2013
	9	Robin Lewullis	at Boston College	Sep 28, 2002
	9	Savanah Leaf	at TCU	Sep 05, 2014
	9	Savanah Leaf	at Boston College	Sep 28, 2013
8.	8	Alex Johnson	vs Long Beach State	Sep 07, 2013
	8	Alexis Mourning	at Notre Dame	Oct 18, 2013
	8	Ali Becker	USF	Aug 29, 2009
	8	Bridget Wallenberger	r Duke	Sep 23, 2018
	8	Ciara Michel	vs Cincinnati	Sep 11, 2004
	8	Ciara Michel	at Houston	Sep 3, 2005
	8	Emani Sims	at TCU	Sep 05, 2014
	8	Emani Sims	vs Tulsa	Sep 21, 2013
	8	Janice Leao	at North Carolin	a Oct 11, 2019
	8	Karla Johnson	at Wichita State	Aug 31, 2002

1.	17	Alexis Mourning	at Boston College	Sep 28, 2013
-		•	ŭ	•
2.	12	Emani Sims	Boston College	Nov 23, 2014
3.	11	Robin Lewullis	at Boston College	Sep 28, 2002
4.	10	Francheska Savage	evs LSU	Sep 17, 2004
5.	9	Ciara Michel	vs Cincinnati	Sep 11, 2004
	9	Emani Sims	at LSU	Aug 27, 2011
	9	Emani Sims	at Clemson	Oct 04, 2013
	9	Emani Sims	at Notre Dame	Oct 18, 2013
	9	Lici McGee	vs North Dakota Sta	teSep 05, 2009
	9	Savanah Leaf	at TCU	Sep 05, 2014
	9	Savanah Leaf	at Boston College	Sep 28, 2013

#### **POINTS**

1.	35.0	Olga Strantzali	Louisville	Oct 20, 2017
2.	34.5	Karla Johnson	at Houston	Sep 3, 2005
	34.5	Olga Strantzali	at Louisville	Oct 30, 2016
4.	32.5	Savanah Leaf	vs UCF	Dec 05, 2014
	32.5	Savanah Leaf	Florida State	Oct 05, 2014
6.	32.0	Olga Strantzali	at DUKE	Nov 20, 2016
7.	31.0	Elizabeth Tyson	vs Florida State	Sep 13, 2002
8.	30.5	Olga Strantzali	Syracuse	Oct 02, 2016
	30.5	Valeria Tipiana	vs Washington State	Sep 11, 2004
10.	30.0	Valeria Tipiana	vs Cincinnati	Sep 11, 2004

# KILLS (3 SETS)

1.	22	Valeria Tipiana	Florida State	Sep 24, 2004
2.	21	Olga Strantzali	at FGCU	Sep 02, 2017
	21	Olga Strantzali	Florida State	Nov. 1, 2017
4.	20	Olga Strantzali	vs Nicholls	Aug 26, 2017
	20	Olga Strantzali	NC State	Oct 27, 2017
	20	Savanah Leaf	SHU	Aug 29, 2014
7.	19	Marcela Gamarra	vs Coastal Carolina	Sep 01, 2001
	19	Savanah Leaf	at Oklahoma	Sep 20, 2013
	19	Taylor Scott	Syracuse	Oct 25, 2015
	19	Valeria Tipiana	at SMU	Sep 17, 2004



K	ILLS	(4 SETS)		
1.	33	Olga Strantzali	Louisville	Oct 20, 2017
2.	28	Karla Johnson	vs Arkansas Sta	te Sep 2, 2005
3.	25	Olga Strantzali	at Notre Dame	Sep, 29,2017

Olga Strantzali North Carolina Nov 04, 2016
 Olga Strantzali Syracuse Oct 02, 2016

25 Savanah Leaf at Syracuse Oct 10, 2014

Valeria Tipiana vs San Diego State Sep 05, 2003
Valeria Tipiana vs Cincinnati Sep 11, 2004

9. 24 Olga Strantzali North Carolina Nov 04, 2016

10. 23 Marcela Gamarra at Boston CollegeSep 28, 200223 Olga Strantzali at Syracuse Nov 11, 2016

23 Olga Strantzali Clemson Nov 25, 2016

# **KILLS (5 SETS)**

9.	24	Elizaveta Lukiano	vaBoston Colleg	e Oct 20, 2019
8.	25	Savanah Leaf	North Carolina	Nov 03, 2013
7.	27	Elizabeth Tyson	vs Florida State	Sep 13, 2002
6.	28	Olga Strantzali	at Notre Dame	Oct 28, 2016
5.	29	Olga Strantzali	at DUKE	Nov 20, 2016
	30	Savanah Leaf	Florida State	Oct 05, 2014
	30	Olga Strantzali	at Louisville	Oct 30, 2016
2.	30	Karla Johnson	at Houston	Sep 3, 2005
1.	31	Savanah Leaf	vs UCF	Dec 05, 2014

Elizaveta LukianovaFlorida State

Olga Strantzali vs Marquette

# **ATTEMPTS (3 SETS)**

24

24

		-	-	
1.	53	Karla Johnson	Sacramento State	Sept.16,2005
2.	52	Olga Strantzali	at North Carolina	Oct 09, 2016
3.	46	Kolby Bird	NC State	Oct 27, 2017
4.	45	Savanah Leaf	at Oklahoma	Sep 20, 2013
5.	44	Marcela Gamarra	at FAU	Sep 14, 2002
	44	Valeria Tipiana	Florida State	Sep 24, 2004
7.	43	Karla Johnson	Jacksonville State	e Sept 9,2005
	43	Olga Strantzali	at FGCU	Sep 02,2017
	43	Savanah Leaf	Duke	Nov 22, 2013
10.	42	Olga Strantzali	Virginia Tech	Oct 16, 2016

# **ATTEMPTS (4 SETS)**

1.	74	Olga Strantzali	at Notre Dame	Sep 29, 2017
2.	70	Olga Strantzali	at NC State	Oct 07, 2016
3.	65	Olga Strantzali	Syracuse	Oct 02, 2016
4.	63	Olga Strantzali	Louisville	Oct 20, 2017

5.	59	Kolby Bird	at Notre Dame	Sep 29, 2017
	59	Lane Carico	Oklahoma	Sep 10, 2011
7.	58	Savanah Leaf	at USF	Aug 30, 2013
	58	Savanah Leaf	at Syracuse	Oct 10, 2014
9.	56	Janet Kalaniuval	uFlorida State	Nov 27, 2019
10.	<b>55</b>	Kennedy Prince	Auburn	Sept 15, 2019
	55	Lane Carico	at Oklahoma	Aug 28, 2010
	55	Olga Strantzali	North Carolina	Nov 04, 2016
	55	Taylor Hollins	vs Oregon State	A 04 0040

#### **ATTEMPTS (5 SETS)**

1.	86	Savanah Leaf	Florida State	Oct 05, 2014
2.	79	Olga Strantzali	at Notre Dame	Oct 28, 2016
3.	77	Olga Strantzali	at DUKE	Nov 20, 2016
4.	72	Karla Johnson	at Houston	Sep 3, 2005
5.	69	Olga Strantzali	at Louisville	Oct 30, 2016
6.	65	Olga Strantzali	GT	Nov 23, 2016
7.	63	Savanah Leaf	LSU	Sep 14, 2013
8.	62	Marcela Gamarra	vs Florida State	Sep 13, 2002
	62	Taylor Hollins	Ole Miss	Aug 24, 2012
10.	60	Olga Strantzali	vs Marquette	Sep 05, 2015
	60	Savanah Leaf	LSU	Sep 13, 2013

# **ACES (3 SETS)**

1.	8	Haley Templeton	at Virginia Tech	Nov 19, 2017
2.	7	Maria Andersson	Prairie View A&M	Aug 29, 2009
3.	6	Haley Templeton	at FIU	Aug 27, 2016
	6	Olga Strantzali	Wake Forest	Nov 22, 2015
	6	Ryan Shaffer	Florida A&M	Sep 08, 2011
6.	5	Alex Johnson	Rutgers	Aug 25, 2012
	5	Haley Templeton	VT	Oct 26, 2018
	5	Olga Strantzali	Illinois State	Aug 28, 2015
	5	Valeria Tipiana	at FAU	Sep 01, 2004
	5	Valeria Tipiana	vs UW-MIL	Sep 18, 2004

# **ACES (4 SETS)**

1.	11	Katie Gallagher	Jacksonville	Aug 25, 2007
2.	5	Alexis Mourning	at Wake Forest	Oct 09, 2015
	5	Kelsie Groot	at Syracuse	Oct 10, 2014
	5	Olga Strantzali	Florida State	Nov 04, 2015
	5	Olga Strantzali	Syracuse	Oct 02, 2016
	5	Olga Strantzali	vs Mississippi State	Sep 10, 2016
	5	Olga Strantzali	vs Duquesne	Sep 17, 2016
	5	Valeria Tipiana	Indiana	Aug 30, 2003

Oct 24, 2018

09-05-15



4 Mallorey James vs New Mexico Aug 30, 2002 4 Olga Strantzali at Syracuse Nov 11, 2016 4 Savanah Leaf Florida State Nov 13, 2013 51 Katie Gallagher at Pepperdine Sep 0 51 Mallorey James vs New Mexico Aug 3 51 Nrithya Sundararaman vs Middle TennesseeSep 1
--

### **ACES (5 SETS)**

5	Cassie Loessberg	at Marquette	Aug 31, 2007
5	Haley Templeton	at Georgia Tech	Nov 22, 2017
5	Valeria Tipiana	vs Washington State	eSep 11, 2004
4	Alex Johnson	North Carolina	Nov 03, 2013
4	Cameron Dobbs	Virginia	Sep 24, 2017
4	Cassie Loessberg	Hofstra	Aug 24, 2007
4	Haley Templeton	at Wake Forest	Nov 09, 2018
4	Hannah Sorensen	at Southern Miss	Aug 25, 2017
4	Katie Gallagher	Hofstra	Aug 24, 2007
4	Olga Strantzali	at Southern Miss	Aug 25, 2017
4	Savannah Vach	<b>Boston College</b>	Oct 20, 2019
4	Sylvia Hernandez	at Georgia Tech	Nov 22, 2017
	5 5 4 4 4 4 4 4 4 4 4	<ul> <li>Haley Templeton</li> <li>Valeria Tipiana</li> <li>Alex Johnson</li> <li>Cameron Dobbs</li> <li>Cassie Loessberg</li> <li>Haley Templeton</li> <li>Hannah Sorensen</li> <li>Katie Gallagher</li> <li>Olga Strantzali</li> <li>Savannah Vach</li> </ul>	Haley Templeton at Georgia Tech Valeria Tipiana vs Washington State Alex Johnson North Carolina Cameron Dobbs Virginia Cassie Loessberg Hofstra Haley Templeton at Wake Forest Hannah Sorensen at Southern Miss Katie Gallagher Hofstra Olga Strantzali at Southern Miss Savannah Vach Boston College

### **ASSISTS (5 SETS)**

		- ( /				
1.	73	Margie Young	vs Florida State	Sep	13,	2002
2.	64	Caitilin Donahoe	vs Long Beach State	Sep	07,	2013
	64	Hannah Sorensen	at Notre Dame	Oct	28,	2016
4.	63	Nrithya Sundararaman	vs UT-Arlington	Aug	27,	2010
5.	61	Haley Templeton	at Duke	Oct	13,	2017
	61	Hannah Sorensen	at Louisville	Oct	30,	2016
7.	60	Hannah Sorensen	at DUKE	Nov	20,	2016
8.	59	Haley Templeton	at Duke	Nov	23,	2018
	59	Jamie Grass	at Davidson College	Aug	31,	2001
10.	58	Jill Robinson	vs Washington State	Sep	11,	2004
	58	Savannah Vach	NC State	Nov	15,	2019

# **ASSISTS (3 SETS)**

1.	53	Jill Robinson	Florida State	Sep 24, 2004
2.	52	Jill Robinson	at SMU	Sep 17, 2004
3.	48	Jill Robinson	vs UW-MIL	Sep 18, 2004
4.	46	Margie Young	Howard	Sep 06, 2002
5.	44	Katie Gallagher	vs Eastern Michigan	Sep 04, 2009
	44	Margie Young	at FAU	Sep 14, 2002
	44	Margie Young	Florida Atlantic	Sep 20, 2002
8.	43	Haley Templeton	at Clemson	Nov 25, 2015
9.	42	Blair Fuentez	Notre Dame	Nov 15, 2013
	42	Haley Templeton	Florida State	Nov. 1, 2017
	42	Margie Young	vs IUPUI	Sep 13, 2002

### DIGS (3 SETS)

וט	<b>U</b> 3 (	3 3E 13)		
1.	30	Cassie Loessberg	vs Eastern Michigan	Sep 04, 2009
2.	22	Cassie Loessberg	Florida Gulf Coast	Aug 28, 2009
	22	Elizabeth Tyson	vs Coastal Carolina	Sep 01, 2001
	22	Jamie Grass	Florida State	Sep 24, 2004
	22	Ryan Shaffer	Duke	Nov 22, 2013
6.	21	Jamie Grass	at FIU	Sep 14, 2002
	21	Kalysta White	SHU	Aug 29, 2014
8.	20	Ann Gallo	Sacramento State	Sept.16,2005
9.	19	Cassie Loessberg	vs Sacramento State	Aug 29, 2008
	19	Jamie Grass	vs Coastal Carolina	Sep 01, 2001
	19	Jamie Grass	at SMU	Sep 17, 2004
	19	Kalysta White	Duke	Nov 20, 2015
	19	Ryan Shaffer	NC State	Nov 01, 2013
	19	Ryan Shaffer	Auburn	Sep 09, 2011
	19	Sylvia Hernandez	vs UCF	Sep 02, 2017
	19	Sylvia Hernandez	NC State	Oct 27, 2017

# **ASSISTS (4 SETS)**

		- (		
1.	63	Mallorey James	at Boston College	Sep 28, 2002
2.	57	Mallorey James	vs Stephen F. Austin	Aug 31, 2002
3.	56	Savannah Vach	at Virginia Tech	2019, Nov 3
4.	55	Hannah Sorenser	Clemson	Nov 25, 2016
			vs Southern Miss	0 04 0040



			IN	DTATD	UAL N	/ΙΑ	ICH	KELUKUS		
D	IGS	(4 SETS)					8	Bridget Wallenberger	at LOUISVILLE	Nov 02, 2018
1.	28	Ryan Shaffer	vs Oregon State	Aug 31, 2	2012		8	Bridget Wallenberger	Duke	Sep 23, 2018
2.	27	Kalysta White	Georgia Tech	Oct 02, 2	2015		8	Ciara Michel	Butler	Aug 25, 2007
	27	Ryan Shaffer	Clemson	Nov 29, 2	2013		8	Janice Leao	at North Carolin	•
4.	26	Ryan Shaffer	at Pepperdine	Sep 03, 2	2011		8	Lici McGee	at Middle Tennessee	•
5.	25	Ann Gallo	vs Kansas	Aug 26, 2	2006		8	Lucia Pampana	at Boston College	•
	25	Jamie Grass	vs Stephen F. Austin	Aug 31, 2	2002		8	Lucia Pampana	vs Mississippi Stat	,
	25	Ryan Shaffer	at USF	Aug 30, 2			U	Lucia i ampana	vs iviississippi Stat	eoep 10, 2010
8.	24	Kalysta White	Notre Dame	Nov 15, 2		BI	OC	KS (5 SETS)		
	24	Ryan Shaffer	Florida State	Nov 13, 2		1.	17	Alexis Mourning	at Boston College	eSen 28 2013
10.	23	Ryan Shaffer	vs UNLV	Sep 14, 2		2.	10	Francheska Sava	•	Sep 17, 2004
		(5 SETS)		,		3.	9	Emani Sims	at LSU	Aug 27, 2011
1.	39	Cassie Loessberg	vs North Dakota State	Sen 05.3	2009	0.				
2.	36	Ryan Shaffer	LSU	Sep 14, 2			9	Lici McGee	vs North Dakota Stat	•
3.	31	Sylvia Hernandez		Oct 28, 2			9	Savanah Leaf	at TCU	Sep 05, 2014
4.	30	Ryan Shaffer	at LSU	Aug 27, 2		_	9	Savanah Leaf	at Boston College	•
٠.	30	Ryan Shaffer	vs Long Beach State	•		7.	8	Alex Johnson	vs Long Beach Stat	
6.	27	Kalysta White	at Duke	Oct 11, 2			8	Ciara Michel	at Houston	Sep 3, 2005
٥.	27	Sylvia Hernandez		Sep 01, 2			8	Emani Sims	North Carolina	Nov 03, 2013
8.	26	Ryan Shaffer	Ole Miss	Aug 24, 2			8	Emani Sims	at TCU	Sep 05, 2014
0.	26	Ryan Shaffer	LSU	Sep 13, 2			8	Karla Johnson	vs Santa Clara	Sep 06, 2003
10	25	Kelsie Groot	Florida State	Oct 05, 2			8	Lucia Pampana	vs Marquette	09-05-15
10.	20	TOISIO GIOCE	Tiorida Otato	O 0 0 0 0 7	2014		8	Madison Dill	vs FAU	Sep 01, 2017
BI	OC	KS (3 SETS)					8	Madison Dill	Louisville	Nov 8, 2019
1.	12	Emani Sims	Boston College	Nov 23, 2	2014		8	Misty Ma'A	at Boston College	Sep 28, 2013
2.	8	Emani Sims	vs Tulsa	Sep 21, 2			8	Sakile Simmons	Kansas State	Aug 29, 2015
	8	Karla Johnson		Aug 31, 2			8	Sakile Simmons	Florida State	Oct 05, 2014
	8	Lucia Pampana	Virginia Tech	Oct 16, 2			NINI-	TC /7 CETC\		
5.	7	Alexis Mourning	Boston College	Oct 23, 2				rs (3 SETS)	EL : 1 O. 1	0 04 0004
٥.	7	Brooke McDermo	· ·	Oct 27, 2		1.		Valeria Tipiana	Florida State	Sep 24, 2004
	7	Emani Sims	Wake Forest	Nov 24, 2		2.	24.5		at SMU	Sep 17, 2004
	7	Jill Robinson	at FIU	Sep 01, 2		3.	23.5	Olga Strantzali	Florida State	Nov. 1, 2017
	7	Lucia Pampana	FAMU	Aug 26, 2		4.	22.5	Olga Strantzali	vs Nicholls	Aug 26, 2017
	7	Sakile Simmons	at Wake Forest	Oct 15, 2		5.	22.0	Olga Strantzali	NC State	Oct 27, 2017
	7	Sakile Simmons	Georgia Tech	Oct 19, 2		6.	21.5	Olga Strantzali	at FGCU	Sep 01, 2017
	7	Sakile Simmons	Boston College	Sep 30, 2		•	21.5	Savanah Leaf	at Oklahoma	Sep 20, 2013
	•		Booton Conogo	COP CO, 1	2010	8.	21.0	Savanah Leaf	SHU	Aug 29, 2014
BI	OC	KS (4 SETS)	1			9.	20.5	Marcela Gamarra		Sep 13, 2002
1.	11	Robin Lewullis	at Boston College	Sen 28 3	2002		20.5	Olga Strantzali	Virginia Tech	Oct 16, 2016
2.	9	Ciara Michel	vs Cincinnati	Sep 11, 2			20.5	Savanah Leaf	Notre Dame	Sep 26, 2014
۷.	9	Emani Sims	at Clemson	Oct 04, 2		<b>D</b>		TC (/ CETC)		
	9	Emani Sims	at Notre Dame	Oct 18, 2				rs (4 SETS)	1	0-1-00-0017
5.	8	Alexis Mourning	at Notre Dame	Oct 18, 2		1.		Olga Strantzali	Louisville	Oct 20, 2017
o.	8	Ali Becker	USF	Aug 29, 2		2.	30.5	Olga Strantzali	Syracuse	Oct 02, 2016
		NESVB   MIAMIHUR		, lug 20, 2	_000				2020 MEDIA	GUIDE 43



3.	30.0	Valeria Tipiana	vs Cincinnati	Sep 11, 2004
4.	28.5	Karla Johnson	vs Arkansas State	Sep 2, 2005
	28.5	Olga Strantzali	at Syracuse	Nov 11, 2016
	28.5	Valeria Tipiana	vs San Diego State	Sep 05, 2003
7.	28.0	Savanah Leaf	at Syracuse	Oct 10, 2014
8.	27.0	Olga Strantzali	vs Duquesne	Sep 17, 2016
9.	26.5	Olga Strantzali	at NC State	Oct 07, 2016
10.	26.0	Marcela Gamarra	at Boston College	Sep 28, 2002



# **INDIVIDUAL SEASON RECORDS**

1/11 1	_	INDI	.VIDUA			KECURUS	
KILI				ASS	SISTS	(SEASON)	
1.	616	Karla Johnson (.232)	2005				
2.	586	Olga Strantzali (.233)	2016	ASS	SISTS		
3.	506	Lane Carico (.257)	2009	1.	1507	Jill Robinson (121 sets)	2005
4.	502	Savanah Leaf (.312)	2014	2.	1261	Haley Templeton (118 sets)	2015
5.	499	Olga Strantzali (.282)	2017	3.	1244	Jill Robinson (93 sets)	2004
6.	483	Francheska Savage (.307)	2005	4.	1243	Katie Gallagher (113 sets)	2007
7.	477	Marcela Gamarra (.272)	2002	5.	1222	Jill Robinson (117 sets)	2006
8.	471	Lane Carico (.228)	2010	6.	1218	Katie Gallagher (109 sets)	2011
9.	462	Valeria Tipiana (.303)	2002	0.	1218	Mallorey James (95 sets)	2002
10.	442	Savanah Leaf (.218)	2013	8.	1211	Katie Gallagher (113 sets)	2010
		, ,		9.	1202	Katie Gallagher (114 sets)	2008
KILI	S PE	R SET		10.	1201	Nrithya Sundararaman (112 sets)	2012
1.	5.09	Karla Johnson (121 sets)	2005	10.	1201	Trittiya Gariaararariari (112 3013)	2012
2.	4.76	Olga Strantzali (123 sets)	2016	۸۵۵	CICTC	PER SET	
3.	4.65	Savanah Leaf (108 sets)	2014	1.	13.38	Jill Robinson (93 sets)	2004
4.	4.54	Marcela Gamarra (81 sets)	2001	1. 2.	12.82	,	2004
5.	4.54	Olga Strantzali (110 sets)	2017	2. 3.		Mallorey James (95 sets)	
6.	4.52	Elizaveta Lukianova (33 sets)	2019		12.45	Jill Robinson (121 sets)	2005
7.	4.44	Valeria Tipiana (95 sets)	2004	4.	11.17	Katie Gallagher (109 sets)	2011
8.	4.36	Lane Carico (116 sets)	2009	5.	11.00	Katie Gallagher (113 sets)	2007
9.	4.04	Marcela Gamarra (118 sets)	2002	6.	10.99	Haley Templeton (104 sets)	2014
10.	3.99	Francheska Savage (121 sets)	2002	7.	10.88	Hannah Sorensen (90 sets)	2016
10.	0.00	Trancheska Savage (121 Sets)	2003	8.	10.86	Caitilin Donahoe (37 sets)	2013
ATT	ACK	ATTEMPTS		9.	10.75	Haley Templeton (109 sets)	2017
		ATTEMPTS	0005	10.	10.72	Nrithya Sundararaman (112 sets)	2012
1.	1542	Karla Johnson (616-259-1542)	2005				
2.	1455	Olga Strantzali (586-247-1455)	2016		SIST P		
3.	1404	Lane Carico (471-151-1404)	2010	1.	5.625	Jamie Grass (450/80 assists)	2001
4.	1320	Lane Carico (506-167-1320)	2009	2.	2.250	Mallorey James (513/228 assists)	2001
5.	1268	Savanah Leaf (442-166-1268)	2013	3.	2.000	Valeria Tipiana (68/34 assists)	2001
6.	1240	Genny Mayhew (428-215-1240)		4.	1.333	Elizabeth Tyson (8/6 assists)	2001
7.	1209	Marcela Gamarra (477-148-120	,	5.	1.133	Kristi Sprinkel (17/15 assists)	2001
8.	1188	Olga Strantzali (499-164-1188)	2017	6.	1.115	Marcela Gamarra (29/26 assists)	2001
9.	1179	Savanah Leaf (502-134-1179)	2014	7.	1.000	Carly Davey (3/3 assists)	2016
10.	1148	Lane Carico (403-96-1148)	2011		1.000	Griffin Udelson (1/1 assists)	2007
					1.000	Mariel Schofield (1/1 assists	2010
ATT	ACK	PCT. (MINIMUM 100 AT	TEMPTS	5)	1.000	Christina Hernandez (1/1 assists)	2002
1.	.391	Ali Becker (325-59-680)	2011				
2.	.372	Emani Sims (226-52-468)	2014	SEF	<b>RVES (</b>	SEASON)	
3.	.357	Marcela Gamarra (368-88-784)	2001			•	
4.	.356	Valeria Tipiana (192-43-419)	2001	SFF	VICE	ACES	
5.	.350	Angelica Ellis (232-63-483)	2008	1.	67	Katie Gallagher (113 sets)	2007
6.	.345	Emani Sims (259-68-553)	2013	2.	60	Cassie Loessberg (113 sets)	2007
7.	.344	Alexis Mourning (250-66-535)	2013	3.	51	Olga Strantzali (115 sets)	2015
8.	.343	Alexis Mourning (246-74-502)	2015	4.	48	Olga Strantzali (113 sets)	2016
9.	.332	Ali Becker (228-59-509)	2010	→.	48	Valeria Tipiana (95 sets)	2010
10.	.328	Emani Sims (285-71-653)	2012	6.	44	Alex Johnson (115 sets)	2004
		,		0. 7.	43	Olga Strantzali (110 sets)	2012
				1.	40	Oiga Strantzall (110 Sets)	2017



<u> </u>	INDIVIDUAL SEASON RECORDS											
8.	41	Ley Santaella Sante	(109 sets)		2003		1.000	Eryn Croft	(3 serv	es) 20	012	
9.	40	Karla Johnson (121	,		2005			•	•	,		
10.	39	Hannah Sorensen (1	,		2017	DIGS	SISE	ASON)				
	39	Elizabeth Tyson (117	,		2002		(0 = 2	10011,				
	39	Kristi Sprinkel (84 se	,		2001	DIGS						
			/			1.	584	Cassie Loessb	era (116 s	sets)		2009
SFR	VICE	<b>ACES PER SE</b>	Т			2.	558	Ryan Shaffer (	• (	5010)		2013
1.	0.89	Haley Templeton	(9 sets	)	2016		554	Cassie Loessb		sets)		2008
2.	0.59	Katie Gallagher	(113 se	,	2007		552	Cassie Loessb	<b>O</b> (	,		2007
3.	0.53	Cassie Loessberg	(113 s	,	2007		539	Ryan Shaffer (		50(3)		2012
4.	0.51	Valeria Tipiana	(95 se	,	2004	0.	539	Ryan Shaffer (				2010
5.	0.47	Kelsey Ream	(19 se	,	2006	7	499	Jamie Grass (1	,			2002
6.	0.47	Marcela Gamarra	(81 se	,	2001		484	Ryan Shaffer (				2011
7.	0.46	Kristi Sprinkel	(84 set	,	2001	9.	454	Lane Carico (1				2010
8.	0.44	Olga Strantzali	(115 s	,	2015		453	Kalysta White				2015
9.	0.39	Haley Templeton	(94 set	,	2018	10.	453	Ann Gallo (120	. ,			2005
10.	0.39	Olga Strantzali	(110 s	,	2017		100	74111 Gallo (120	, 0010)			2000
	0.00	o.ga o.a.n.zan	(1100	J. (3)		DIGS	PER	SFT				
SER	VICE	ATTEMPTS				1.	5.03	Cassie Loessb	era	(116 sets	)	2009
1.	570	Jill Robinson (121 se	ets)	2005		2.	4.88	Cassie Loessb	•	(113 sets)	,	2007
2.	533	Katie Gallagher (113	,	2007		3.	4.81	Ryan Shaffer	0.9	(116 sets)		2013
3.	528	Ann Gallo (120 sets)	•	2005		4.	4.78	Cassie Loessb	era	(116 sets)		2008
4.	527	Cassie Loessberg (1		2007		5.	4.69	Ryan Shaffer	0.9	(115 sets)	,	2012
5.	516	Karla Johnson (121	•	2005		6.	4.53	Ryan Shaffer		(119 sets)	,	2010
6.	515	Francheska Savage	•	2005		7.	4.47	Jamie Grass		(97 sets)	,	2004
7.	502	Cassie Loessberg (1	,	2008		8.	4.36	Ryan Shaffer		(111 sets)	١	2011
8.	490	Savanah Leaf (116 s		2013		9.	4.23	Jamie Grass		(118 sets)		2002
9.	478	Elizabeth Tyson (108	,	2003		10.	4.03	Lane Carico		(110 sets)	•	2011
10.	476	Alex Johnson (115 s	,	2012						(110000)	/	
		,	,			RFC	FPTI(	ON PCT.				
SER	VE P	CT.				1.	1.000	Angelica Ellis		(7 reception	nns)	2005
1.	1.000	Elizaveta Lukianova	(3 serves)	2018		••	1.000	Julia Giampaol	0	(1 recepti	,	2010
	1.000	Lucia Pampana (13	,	2017			1.000	Misty Ma'a		(42 recep	,	
	1.000	Julia Giampaolo (1 s	,	2010			1.000	Sakile Simmon	ıs	(18 recep	,	
	1.000	Caitilin Donahoe (6 s	,	2012			1.000	Nrithya Sundar		(1 recepti	,	2012
	1.000	,	serves)	2006			1.000	Haley Templeto		(2 recepti	,	2015
	1.000	`	serves)	2008			1.000	Griffin Udelson		(2 recepti	,	2007
	1.000	Sakile Simmons (1 s	,	2016			1.000	Karla Johnson		(1 recepti	,	2003
	1.000	Sakile Simmons (1 s	,	2015			1.000	Ciara Michel		(2 recepti	,	2004
	1.000	•	serves)	2005			1.000	Michelle Bruin		(3 recepti	,	2004
	1.000	`	serves)	2004			1.000	Jennifer Vance	!	(1 recepti	,	2003
	1.000	Julia Giampaolo (2 s	,	2011			1.000	Sakile Simmon		(5 recepti	,	2016
	1.000	. ,	serves)	2005			1.000	Alexis Mournin		(2 recepti	,	2011
	1.000	,	serves)	2003			1.000	Ariell Cooke	•	(18 recep	,	
	1.000	`	serves)	2015			1.000	Awele Nwaeze	!	(2 recepti	,	2012
	1.000		serves)	2014			1.000	Taylor Burrell		(8 recepti	,	2018
	1.000	•	serves)	2007			1.000	Eryn Croft		(1 recepti	•	2013
	1.000	•	serves)	2006			1.000	Caitilin Donaho	е	(2 reception	,	2013
		•	,				1.000	Madison Dill		(13 recept	,	
46	2020	MEDIA CIUDE						@CANECY	D. I. MALANAI	LILIDDICANI		4



#### **INDIVIDUAL SEASON RECORDS**

		TIADTAT	DUAL JE	NUCA	REGL	פטאנ		
1.000	Lici McGee	(3 receptions)	2010	BLO	CK AS	SSISTS		
1.000	Caitilin Donahoe	(1 receptions)	2015	1.	140	Robin Lewullis (	118 sets)	2002
1.000	Nrithya Sundararamar	(14 receptions)	2010		140	'	(115 sets)	2012
1.000	Lucia Pampana	(21 receptions)	2015	3.	138		(116 sets)	2013
1.000	Emani Sims	(4 receptions)	2011	4.	129		(119 sets)	2006
1.000	Emani Sims	(1 receptions)	2012		129	Alexis Mourning	'	2012
1.000	Ali Becker	(7 receptions)	2011	6.	119	•	(109 sets)	2014
1.000	Lucia Pampana	(1 receptions)	2017	7.	114	Alexis Mourning	'	2013
1.000	Ashley Woods	(13 receptions)	2008	8.	110	Alexis Mourning		2015
1.000	Hannah Sorense	n (1 receptions)	2017	9.	109	•	(91 sets)	2004
1.000	Christine Williamsor	(5 receptions)	2008	10.	107		(113 sets)	2007
1.000	Julia Giampaolo	(2 receptions)	2012				(****	
1.000	Ali Becker	(2 receptions)	2010	TOTA	AI BI	OCKS		
1.000	Katie Gallagher	(2 receptions)	2010	1.	168	Ciara Michel	(119 sets)	2006
1.000	Jill Robinson	(2 receptions)	2005	2.	160	Emani Sims	(115 sets)	2012
1.000	Hannah Colema	n (1 receptions)	2010	3.	153	Emani Sims	(116 sets)	2013
1.000	Lici McGee	(14 receptions)	2009	J.	153		(118 sets)	2002
1.000	Michele Marenus	' '	2014	5.	140	Ciara Michel	(113 sets)	2007
1.000	Mariel Schofield	(5 receptions)	2010	6.	139	Alexis Mourning	'	2012
1.000	Ashley Woods	(15 receptions)	2007	7.	136	•	(110 sets)	2014
1.000	Lucia Pampana	(18 receptions)	2016	8.	133	Ciara Michel	(103 sets)	2005
1.000	Angelica Ellis	(7 receptions)	2006	9.	132	Ciara Michel	(91 sets)	2003
1.000	Haley Templeton	(7 receptions)	2017	10.	127	Alexis Mourning	,	2015
1.000	Alexis Mourning	(11 receptions)	2012	10.	121	Alexis Woulfiling	(113 3613)	2013
1.000	Ariell Cooke	(6 receptions)	2009	DI O	CVC I	PER SET		
1.000	Emani Sims	(9 receptions)	2014				(01 acts)	2004
1.000	Alexis Mourning	(23 receptions)	2013	1.	1.45	Ciara Michel	(91 sets)	2004
1.000	Angelica Ellis	(8 receptions)	2007	2.	1.41	Ciara Michel	(119 sets)	2006
1.000	Carly Davey	(5 receptions)	2017	3.	1.39	Emani Sims Emani Sims	(115 sets)	2012 2013
1.000	Jill Robinson	(3 receptions)	2006	4. 5.	1.32 1.30		(116 sets)	2013
1.000	Lici McGee	(1 receptions)	2006			Robin Lewullis	(118 sets)	
1.000	Blair Fuentez	\	2012	6. 7.	1.25	Emani Sims	(109 sets)	2014
1.000	Jill Robinson	(1 receptions)	2004	7. 8.	1.24 1.24	Ciara Michel Ciara Michel	(107 sets)	2005 2007
				o. 9.	1.24	Alexis Mourning	(113 sets)	2007
CKS (	SEASON)			9. <b>10.</b>	1.23 <b>1.21</b>	•	,	
				10.	1.21	Bridget Wallenk	Jerger (34 SetS)	2010

# BLO

### **BLOCK SOLOS**

1.	39	Ciara Michel	(119 sets)	2006
2.	33	Ciara Michel	(113 sets)	2007
3.	27	Ciara Michel	(107 sets)	2005
	27	Karla Johnson	(121 sets)	2005
5.	25	Francheska Sa	vage (121 sets)	2005
6.	23	Karla Johnson	(91 sets)	2003
	23	Ciara Michel	(91 sets)	2004
8.	21	Karla Johnson	(118 sets)	2002
	21	Lici McGee	(112 sets)	2009
10.	20	Emani Sims	(115 sets)	2012

# **POINTS (SEASON)**

#### **POINTS**

1.	711.5	Karla Johnson	(616k 40a 27-57b)	2005
2.	660.5	Olga Strantzali	(586k 48a 4-45b)	2016
3.	575.5	Savanah Leaf	(502k 27a 10-73b)	2014
4.	574.5	Francheska Sav	/age(483k 29a 25-75b)	2005
5.	569.0	Olga Strantzali	(499k 43a 8-38b)	2017
6.	552.0	Lane Carico	(506k 21a 9-32b)	2009
7.	543.0	Valeria Tipiana	(462k 27a 5-98b)	2002
8.	536.0	Marcela Gamari	ra(477k 22a 10-54b)	2002



#### **INDIVIDUAL SEASON RECORDS**

9.	535.5	Lane Carico	(471k 38a 9-35b)	2010
10.	524.0	Savanah Leaf	(442k 38a 7-74b)	2013

#### **POINTS PER SET**

1.	5.88	Karla Johnson (121 sets)	2005
2.	5.37	Olga Strantzali (123 sets)	2016
3.	5.37	Valeria Tipiana (95 sets)	2004
4.	5.33	Savanah Leaf (108 sets)	2014
5.	5.30	Marcela Gamarra (81 sets)	2001
6.	5.17	Olga Strantzali (110 sets)	2017
7.	4.76	Lane Carico (116 sets)	2009
8.	4.75	Francheska Savage (121 sets)	2005
9.	4.64	Valeria Tipiana (117 sets)	2002
10.	4.57	Ley Santaella Sante (109 sets)	2003

#### **SETS PLAYED**

1.	123	Sylvia Hernandez	2016
	123	Anna Haak	2016
	123	Lane Carico	2010
	123	Olga Strantzali	2016
5.	122	Christine Williamson	2010
6.	121	Jill Robinson	2005
	121	Francheska Savage	2005
	121	Karla Johnson	2005
9.	120	Ann Gallo	2005
	120	Alex Johnson	2010
	120	Lucia Pampana	2016

	120	Lucia Pampana	2016			
MA	MATCHES PLAYED					
1.	33	Jamie Grass	2002			
	33	Robin Lewullis	2002			
	33	Elizabeth Tyson	2002			
	33	Marcela Gamarra	2002			
	33	Karla Johnson	2002			
	33	Valeria Tipiana	2002			
7.	32	Lane Carico	2008			
	32	Cassie Loessberg	2008			
	32	Olga Strantzali	2016			
	32	Ali Becker	2010			
	32	Christine Williamson	2010			
	32	Sylvia Hernandez	2016			
	32	Ariell Cooke	2010			
	32	Lane Carico	2010			
	32	Katie Gallagher	2008			
	32	Genny Mayhew	2008			
	32	Anna Haak	2016			
	32	Lizzie Hale	2010			
	32	Angelica Ellis	2008			
	32	Alex Johnson	2010			

#### **CAREER RECORDS**

#### **INDIVIDUAL CAREER RECORDS**

# **ATTACK (CAREER)**

#### **KILLS**

1.	1749	Lane Carico (.242)	2008-11
2.	1484	Karla Johnson (.253)	2002-05
3.	1448	Olga Strantzali (.253)	2015-17
4.	1411	Valeria Tipiana (.315)	2001-04
5.	1325	Francheska Savage (.263)	2002-06
6.	1194	Savanah Leaf (.245)	2012-14
7.	1066	Alex Johnson (.219)	2010-13
8.	1018	Genny Mayhew (.175)	2006-09
9.	1002	Elizabeth Tyson (.205)	2001-04
10.	985	Emani Sims (.339)	2010-14

#### **KILLS PER SET**

1.	4.25	Marcela Gamarra	(199 sets)	2001-02
2.	4.16	Olga Strantzali	(348 sets)	2015-17
3.	3.97	Ley Santaella Sante	(109 sets)	2003
4.	3.76	Lane Carico	(465 sets)	2008-11
5.	3.73	Savanah Leaf	(320 sets)	2012-14
6.	3.70	Valeria Tipiana	(381 sets)	2001-04
7.	3.48	Karla Johnson	(427 sets)	2002-05
8.	3.14	Francheska Savage	(422 sets)	2002-06
9.	2.86	Anna Haak	(168 sets)	2015-16
10.	2.81	Taylor Scott	(204 sets)	2014-15

#### **ATTACK ATTEMPTS**

1.	4947	Lane Carico (1749-550-4947)	2008-11
2.	3619	Karla Johnson (1484-568-3619)	2002-05
3.	3511	Olga Strantzali (1448-560-3511)	2015-17
4.	3199	Savanah Leaf (1194-411-3199)	2012-14
5.	3142	Francheska Savage (1325-498-3142)	2002-06
6.	3131	Valeria Tipiana (1411-426-3131)	2001-04
7.	3130	Alex Johnson (1066-382-3130)	2010-13
8.	3122	Genny Mayhew (1018-472-3122)	2006-09
9.	2825	Elizabeth Tyson (1002-423-2825)	2001-04
10.	2318	Kolby Bird (825-369-2318)	2015-18

#### **ATTACK PCT. (MINIMUM 100 ATTEMPTS)**

1.	.339	Emani Sims	(985-250-2168) 2010-14
2.	.338	Ali Becker	(839-210-1862) 2008-11
3.	.324	Bridget Wallenberg	ger (191-57-414) 2018
4.	.322	Alexis Mourning	(825-263-1746) 2011-15
5.	.315	Valeria Tipiana	(1411-426-3131) 2001-04
6.	.306	Marcela Gamarra	(845-236-1993) 2001-02

7.	.300	Elizaveta Lukianova (458-156-1005) 2016-18
8.	.300	Katie Gallagher (465-106-1197) 2007-11
9.	.286	Lucia Pampana (379-120-907) 2015-18
10.	.278	Haley Templeton (347-116-831) 2014-18

### **ASSISTS (CAREER)**

#### **ASSISTS**

	_		
1.	5173	Katie Gallagher (478 sets)	2007-11
2.	4937	Jill Robinson (428 sets)	2003-06
3.	4632	Haley Templeton (434 sets)	2014-18
4.	2358	Nrithya Sundararaman (290 sets)	2009-12
5.	2025	Mallorey James (200 sets)	2001-04
6.	1005	Hannah Sorensen (216 sets)	2016-18
7.	949	Blair Fuentez (221 sets)	2011-14
8.	634	Margie Young (85 sets)	2002-03
9.	554	Jamie Grass (410 sets)	2001-04
10.	549	Caitilin Donahoe (99 sets)	2012-15

#### **ASSISTS PER SET**

<i>/</i> 1001	9.9.		
1.	11.54	Jill Robinson (428 sets)	2003-06
2.	10.82	Katie Gallagher (478 sets)	2007-11
3.	10.67	Haley Templeton(434 sets)	2014-18
4.	10.12	Mallorey James (200 sets)	2001-04
5.	9.04	Alyssa Basdavanos(25 sets)	2016-17
6.	8.13	Nrithya Sundararaman(290 sets)	2009-12
7.	7.46	Margie Young (85 sets)	2002-03
8.	5.55	Caitilin Donahoe(99 sets)	2012-15
9.	5.08	Hannah Sorensen(198 sets)	2016-17
10.	4.29	Blair Fuentez (221 sets)	2011-14

# **SERVES (CAREER)**

#### **SERVICE ACES**

1.	142	Olga Strantzali (348 sets)	2015-17
2.	135	Haley Templeton (434 sets)	2014-18
3.	133	Cassie Loessberg (453 sets)	2006-09
4.	131	Valeria Tipiana (381 sets)	2001-04
5.	127	Katie Gallagher (478 sets)	2007-11
6.	125	Alex Johnson (463 sets)	2010-13
7.	124	Lane Carico (465 sets)	2008-11
8.	99	Elizabeth Tyson (370 sets)	2001-04
9.	95	Karla Johnson (427 sets)	2002-05
10.	88	Ryan Shaffer (461 sets)	2010-13



**50** 2020 MEDIA GUIDE

#### **INDIVIDUAL CAREER RECORDS**

SER'	VICE	ACES PER SET							
1.	0.47	Kelsey Ream (19 se		006	D. 6	01/6	(CADEED)		
2.	0.46	Kristi Sprinkel (84 se	,	001	BLC	CKS	(CAREER)		
3.	0.41	Olga Strantzali (348 s	,	015-17					
4.	0.38	Ley Santaella Sante(109 s	,	003	BLC		OLOS		
5.	0.34	Valeria Tipiana (381 s	•	001-04	1.	122	Ciara Michel	(430 sets)	2003-07
6.	0.31	Haley Templeton(434 s	,	001-0 <del>4</del> 014-18	2.	75	Karla Johnson	(427 sets)	2002-05
7.	0.30	Marcela Gamarra(199	,	001-02	3.	71	Francheska Savage	(422 sets)	2002-06
8.	0.30	Cassie Loessberg(453	,	006-09	4.	63	Emani Sims	(447 sets)	2010-14
9.	0.28	Hannah Sorensen (216	,	016-18	5.	48	Lici McGee	(258 sets)	2006-10
9. 10.	0.27	Maria Andersson (307)	,	007-09	6.	38	Jill Robinson	(428 sets)	2003-06
10.	0.27	Ivialia Aliuei 55011 (507	3013) Zi	007-03		38	Ali Becker	(390 sets)	2008-11
					8.	37	Angelica Ellis	(318 sets)	2005-08
		ATTEMPTS	(4=0 ( )			37	Alexis Mourning	(367 sets)	2011-15
1.	1879	Cassie Loessberg	(453 sets)		10.	29	Ashley Woods	(367 sets)	2004-08
2.	1809	Ryan Shaffer	(461 sets)			29	Lane Carico	(465 sets)	2008-11
3.	1793	Katie Gallagher	(478 sets)						
4.	1769	Lane Carico	(465 sets)		BLC	OCK A	SSISTS		
5.	1752	Jill Robinson	(428 sets)		1.	491	Emani Sims	(447 sets)	2010-14
6.	1649	Alex Johnson	(463 sets)		2.	451	Ciara Michel	(430 sets)	2003-07
7.	1640	Haley Templeton	(434 sets)		3.	361	Alexis Mourning	,	2011-15
8.	1508	Karla Johnson	(427 sets)		4.	283	Karla Johnson	,	2002-05
9.	1337	Olga Strantzali	(348 sets)		5.	281	Alex Johnson	(463 sets)	2010-13
10.	1312	Valeria Tipiana	(381 sets)	2001-04	6.	277		(390 sets)	2008-11
						277	Francheska Sava	,	2002-06
DIG	S (CA	REER)			8.	276	Valeria Tipiana		2001-04
DIG		-			9.	262	Sakile Simmons	,	2014-17
1.	2120	Ryan Shaffer	(461 sets)	2010-13	10.	232		(428 sets)	2003-06
2.	2008	Cassie Loessberg	(453 sets)					,	
3.	1715	Lane Carico	(465 sets)		TOT	AL BI	LOCKS		
4.	1621	Jamie Grass	(410 sets)			573	Ciara Michel	(430 sets)	2003-07
5.	1221	Katie Gallagher	(478 sets)			554	Emani Sims	(447 sets)	2010-14
6.	1204	Alex Johnson	(463 sets)			398	Alexis Mourning	'	2011-15
7.	1047	Sylvia Hernandez	(354 sets)			358	Karla Johnson	(427 sets)	2002-05
8.	1001	Jill Robinson	(428 sets)		5.	348	Francheska Sava	,	2002-06
9.	968	Valeria Tipiana	(381 sets)			315	Ali Becker	(390 sets)	2008-11
10.	879	Taylor Hollins	(319 sets)			299	Valeria Tipiana	(381 sets)	2001-04
		,	,		8.	296	Alex Johnson	(463 sets)	2010-13
DIG	S PER	SET			9.	279	Sakile Simmons	,	2014-17
1.	4.60	Ryan Shaffer	(461 sets	2010-13	10.	270	Jill Robinson	(428 sets)	2003-06
2.	4.43	Cassie Loessberg	(453 sets	•				,	
3.	3.95	Jamie Grass	(410 sets	,	BLC	CKS	PER SET		
4.	3.69	Lane Carico	(465 sets	,		1.33	Ciara Michel	(430 sets)	2003-07
5.	3.47	Kalysta White	(200 sets	•		1.24	Emani Sims	(447 sets)	2010-14
6.	3.28	Emily Damon	(94 sets)	2018	3.	1.21	Bridget Wallenk	` '	
7.	2.96	Sylvia Hernandez	(354 sets)			1.17	Robin Lewullis	(217 sets)	2002-03
8.	2.76	Taylor Hollins	(319 sets)			1.08	Alexis Mourning	'	2011-15
9.	2.74	Ann Gallo	(321 sets			1.05	Kristi Sprinkel	(84 sets)	2001
10.	2.73	Marcela Gamarra	(199 sets)	•		0.95	Kelsey Ream	(19 sets)	2006
		MEDIA GUIDE	(100 3013)	2001 02	٠.	0.55	CANESVE I M	,	

@CANESVB | MIAMIHURRICANES.COM

#### **INDIVIDUAL CAREER RECORDS**

8.	0.91	Lici McGee	(258 sets)	2006-10	7.	121	Ali Becker	2008-11
9.	0.90	Sakile Simmons	(311 sets)	2014-17	8.	119	Karla Johnson	2002-05
10.	0.86	Lucia Pampana	(280 sets)	2015-18	9.	118	Haley Templeton	2014-18
		•	,		10.	117	Francheska Savage	2002-06
POINTS (CAREER)						117	Ashley Woods	2004-08

#### **POINTS (CAREER) POINTS**

1.	1973.5	Lane Carico	(1749k 124a 29-143b)	2008-11
2.	1795.5	Karla Johnson	(1484k 95a 75-283b)	2002-05
3.	1703.0	Valeria Tipiana	(1411k 131a 23-276b)	2001-04
4.	1675.5	Olga Strantzali	(1448k 142a 15-141b)	2015-17
5.	1591.5	Francheska Savage	e (1325k 57a 71-277b)	2002-06
6.	1401.5	Savanah Leaf	(1194k 87a 23-195b)	2012-14
7.	1346.5	Alex Johnson	(1066k 125a 15-281b)	2010-13
8.	1316.5	Ciara Michel	(962k 7a 122-451b)	2003-07
9.	1309.5	Emani Sims	(985k 16a 63-491b)	2010-14
10.	1183.5	Elizabeth Tyson	(1002k 99a 19-127b)	2001-04

#### **POINTS PER SET**

1.	4.85	Marcela Gamar	ra (199 sets)	2001-02
2.	4.81	Olga Strantzali	(348 sets)	2015-17
3.	4.57	Ley Santaella Sant	e (109 sets)	2003
4.	4.47	Valeria Tipiana	(381 sets)	2001-04
5.	4.38	Savanah Leaf	(320 sets)	2012-14
6.	4.24	Lane Carico	(465 sets)	2008-11
7.	4.20	Karla Johnson	(427 sets)	2002-05
8.	3.77	Francheska Savag	e (422 sets)	2002-06
9.	3.33	Sandra Totten	(84 sets)	2001
10.	3.27	Chloe Brown	(93 sets)	2018

#### **SETS PLAYED**

1.	478	Katie Gallagher	2007-11
2.	465	Lane Carico	2008-11
3.	463	Alex Johnson	2010-13
4.	461	Ryan Shaffer	2010-13
5.	453	Cassie Loessberg	2006-09
6.	447	Emani Sims	2010-14
7.	434	Haley Templeton	2014-18
8.	430	Ciara Michel	2003-07
9.	428	Jill Robinson	2003-06
10.	427	Karla Johnson	2002-05

### **MATCHES PLAYED**

1.	131	Katie Gallagher	2007-11
2.	126	Lane Carico	2008-11
3.	125	Alex Johnson	2010-13
4.	124	Ryan Shaffer	2010-13
	124	Emani Sims	2010-14
6.	123	Cassie Loessberg	2006-09



#### **TEAM MATCH RECORDS**

			I EAIVI IVI	AIGH			
KIL	LS				67	vs San Diego State	Sept. 05, 2003
1.	84	vs Florida State	Sept. 13, 2002		67	vs LSU	Sept. 17, 2004
2.	79	vs Santa Clara	Sept. 06, 2003		67	at Houston	Sept. 3, 2005
3.	77	at Houston	Sept. 3, 2005				
4.	76	vs UT-Arlington	Aug. 27, 2010	SER	VICE A	ACES	
5.	75	at Virginia	Nov. 17, 2017	1.	16	Jacksonville	Aug. 25, 2007
6.	74	at Davidson College	Aug. 31, 2001		16	at Georgia Tech	Nov. 22, 2017
0.	74	Florida State	Oct. 24, 2018	3.	14	Hofstra	Aug. 24, 2007
8.	73	at Duke	Nov. 23, 2018		14	vs Washington State	Sept. 11, 2004
0.	73	at Duke	Oct. 13, 2017		14	Wake Forest	Sept. 21, 2018
	73	at Notre Dame	Oct. 28, 2016	6.	12	Butler	Aug. 25, 2007
	73	vs San Diego State	Sept. 05, 2003		12	Prairie View A&M	Aug. 29, 2009
	13	vs san Diego state	Sept. 05, 2005		12	vs Louisiana-Monroe	Aug. 30, 2008
^ <b>T</b> T		TTEMPTC			12	Syracuse	Nov. 12, 2017
		TTEMPTS	C==+ 06 2002		12	vs Prairie View A&M	Sept. 06, 2014
1.	216	vs Santa Clara	Sept. 06, 2003		12	vs Mississippi State	Sept. 10, 2016
2.	202	GT	Nov. 23, 2016			vo miodiodippi otato	00pt. 10, 2010
3.	201	vs Florida State	Sept. 13, 2002	DIG	S		
4.	199	vs Oregon State	Aug. 31, 2012	1.	113	vs North Dakota State	Sept. 05, 2009
5.	198	Hofstra	Aug. 24, 2007	2.	100	at Notre Dame	Sept. 29, 2017
	198	at LSU	Aug. 27, 2011	3.	97	at LSU	Aug. 27, 2011
	198	Florida State	Oct. 24, 2018	3. 4.	96	at Pepperdine	Sept. 03, 2011
	198	LSU	Sept. 13, 2013	5.	93	Ole Miss	•
9.	197	at Houston	Sept. 3, 2005		92		Aug. 24, 2012
10.	195	at Marquette	Aug. 31, 2007	6. 7		vs Oregon State	Aug. 31, 2012
				7.	91	at Notre Dame	Oct. 28, 2016
ATT		ERCENTAGE (10 A	<del>_</del>	0	91	LSU	Sept. 14, 2013
1.	.467	Virginia Tech	Oct. 26, 2018	9.	90	Butler	Aug. 25, 2007
2.	.462	Wofford	Aug. 24, 2012		90	GT	Nov. 23, 2016
3.	.460	Florida Atlantic	Aug. 31, 2010		90	Oklahoma	Sept. 10, 2011
4.	.440	FGCU	Aug. 30, 2014			21/2	
5.	.431	vs UW-MIL	Sept. 18, 2004		O BLC		0 1 10 0010
6.	.421	Prairie View A&M	Aug. 29, 2009	1.	9	LSU	Sept. 13, 2013
7.	.415	Manhattan	Aug. 29, 2003	2.	9	Towson	Aug. 31, 2018
8.	.407	at Georgia Tech	Nov. 27, 2015	3.	7	Clemson	Oct. 03, 2014
9.	.403	Texas Southern	Sept. 8, 2018		7	vs Washington State	Sept. 11, 2004
10.	.397	vs Louisiana-Monroe	Aug. 30, 2008	5.	6	Hofstra	Aug. 24, 2007
			<b>.</b>		6	Louisville	Nov. 13, 2015
ASS	ISTS				6	at Middle Tennessee	Sept. 05, 2010
1.	79	vs Florida State	Sept. 13, 2002		6	Xavier	Sept. 10,2005
2.	74	vs Santa Clara	Sept. 06, 2003		6	Jacksonville State	Sept. 9,2005
3.	72	at Virginia	Nov. 17, 2017	10.	5	Butler	Aug. 25, 2007
•	72	at Duke	Oct. 13, 2017		5	NC State	Nov. 01, 2013
5.	70	vs UT-Arlington	Aug. 27, 2010		5	Virginia Tech	Oct. 16, 2016
٠.	70	at Notre Dame	Oct. 28, 2016		5	at Illinois State	Sept. 01, 2012
7.	68	at Davidson College	Aug. 31, 2001		5	vs LSU	Sept. 17, 2004
1.	68	Florida State	Oct. 24, 2018				-
	68	at Louisville	Oct. 30, 2016	ASS	IST BL	OCKS	
	UU	at Louisville	·		46	at Boston College	Sept. 28, 2013
10	67	ve FAII	Sant 01 2017	1.	40	at Doston Conege	OCPL 20, 2010
10.	67	vs FAU	Sept. 01, 2017	1. 2.	34	at Notre Dame	Oct. 18, 2013



#### **TEAM MATCH RECORDS**

TEAM MATCH RECORDS							
3.	30	Boston College	Nov. 23, 2014				
4.	29	vs Loyola	Sept. 09, 2016	KILL	.S (5 S	ETS)	
	29	vs Cincinnati	Sept. 11, 2004	1.	84	vs Florida State	Sept. 13, 2002
6.	28	at Wichita State	Aug. 31, 2002	2.	79	vs Santa Clara	Sept. 06, 2003
	28	at Boston College	Nov. 13, 2016	3.	77	at Houston	Sept. 3, 2005
	28	vs Long Beach State	Sept. 07, 2013	4.	76	vs UT-Arlington	Aug. 27, 2010
9.	26	North Carolina	Nov. 03, 2013	5.	75	at Virginia	Nov. 17, 2017
0.	26	vs Santa Clara	Sept. 06, 2003	6.	74	at Davidson College	Aug. 31, 2001
	20	vo odina olara	Oopt. 00, 2000		74	Florida State	Oct. 24, 2018
TOT	AL BL	OCKS		8.	73	at Duke	Oct. 23, 2018
1.	23.0	at Boston College	Sept. 28, 2013	0.	73	at Duke	Oct. 13, 2017
2.	17.0	at Notre Dame	Oct. 18, 2013		73	at Notre Dame	Oct. 28, 2016
۷.	17.0	vs Santa Clara	Sept. 06, 2003		. •		3 3 1 2 1 3
4.	16.5	vs Loyola	Sept. 09, 2016	ΔΤΤΙ	FMPT	S (3 SETS)	
4. 5.	16.0	Louisville	Nov. 13, 2015	1.	168	Oregon	Sept. 06, 2002
				2.	148	vs Coastal Carolina	Sept. 01, 2001
6.	15.5	vs Cincinnati	Sept. 11, 2004	3.	137	Florida State	Sept. 24, 2004
7.	15.0	North Carolina	Nov. 03, 2013	J.	137	Sacramento State	•
	15.0	at Boston College	Nov. 13, 2016	5	136	at Fla. International	Sept.16,2005
	15.0	Boston College	Nov. 23, 2014	5.			Sept. 14, 2002
	15.0	vs UNLV	Sept. 14, 2012	6.	131	at SMU Mustangs	Sept. 17, 2004
	- 1			0	131	Jacksonville State	Sept. 9,2005
	.S (3 S			8.	129	Duke	Nov. 20, 2015
1.	61	at SMU Mustangs	Sept. 17, 2004	9.	127	Duke	Nov. 22, 2013
2.	59	vs UW-MIL	Sept. 18, 2004	10.	125	SHU	Aug. 29, 2014
	59	Florida State	Sept. 24, 2004		125	vs UC Santa Barbara	Sept. 02, 2011
4.	57	Oregon	Sept. 06, 2002			- ( )	
	57	Stetson	Sept. 25, 2002			S (4 SETS)	
6.	56	Jacksonville State	Sept. 9,2005	1.	199	vs Oregon State	Aug. 31, 2012
7.	55	vs Coastal Carolina	Sept. 01, 2001	2.	191	at Notre Dame	Sept. 29, 2017
8.	54	Kent State	Aug. 30, 2003	3.	186	Butler	Aug. 25, 2007
	54	Fordham	Sept. 07, 2002		186	at Pepperdine	Sept. 03, 2011
10.	53	at FGCU	Sept. 01, 2017		186	vs UNLV	Sept. 14, 2012
	53	Manhattan	Aug. 29, 2003	6.	180	at Virginia	Nov. 09, 2013
	53	Florida State	Nov. 1, 2017	7.	178	vs Kansas	Aug. 26, 2006
	53	Howard	Sept. 06, 2002		178	at USF	Aug. 30, 2013
	53	Long Island	Sept. 07, 2001	9.	174	vs Stephen F. Austin	Aug. 31, 2002
		·		10.	171	Jacksonville	Aug. 25, 2007
KILL	S (4 S	ETS)					
1.	73	vs San Diego State	Sept. 05, 2003	ATTI	EMPTS	S (5 SETS)	
2.	72	vs Stephen F. Austin	Aug. 31, 2002	1.	216	vs Santa Clara	Sept. 06, 2003
3.	67	vs Rhode Island	Sept. 04, 2003	2.	202	GT	Nov. 23, 2016
4.	66	vs Georgia Southern	Sept. 04, 2010	3.	201	vs Florida State	Sept. 13, 2002
	66	vs Middle Tennessee	Sept. 15, 2012	4.	198	Hofstra	Aug. 24, 2007
6.	65	vs New Mexico	Aug. 30, 2002		198	at LSU	Aug. 27, 2011
0.	65	at Georgia Tech	Nov. 27, 2015		198	Florida State	Oct. 24, 2018
	65	Missouri	Sept. 20, 2014		198	LSU	Sept. 13, 2013
9.	63	Syracuse	Oct. 02, 2016	8.	197	at Houston	Sept. 3, 2005
J.	63	vs Cincinnati	Sept. 11, 2004	9.	195	at Marquette	Aug. 31, 2007
	63	at Syracuse	Sept. 11, 2004 Sept. 29, 2013	10.	194	vs Marquette	Sept. 05, 2015
	00	at Oyracus <del>c</del>	οσμι. 23, 2013	10.		. 5 11101 900110	30pt. 30, 2010



#### **TEAM MATCH RECORDS** 10. 49 at FGCU Sept. 02, 2017 **ACES (3 SETS)** 49 Oct. 04, 2015 Clemson Wake Forest Sept. 21, 2018 1. 14 2. 12 Aug. 29, 2009 Prairie View A&M ASSISTS (4 SETS) 12 Aug. 30, 2008 vs Louisiana-Monroe vs San Diego State Sept. 05, 2003 1. 67 12 vs Prairie View A&M Sept. 06, 2014 2. 66 vs Stephen F. Austin Aug. 31, 2002 5. 11 at Virginia Tech Nov. 19, 2017 3. 61 at Georgia Tech Nov. 27, 2015 11 at Fla. International Sept. 01, 2004 61 vs Georgia Southern Sept. 04, 2010 7. 10 at FIU Aug. 27, 2016 vs Southern Miss 61 Sept. 04, 2010 10 Howard Sept. 06, 2002 61 vs Cincinnati Sept. 11, 2004 10 Sept. 07, 2001 Long Island Sept. 14, 2012 61 vs UNLV 10 Notre Dame Sept. 26, 2014 61 vs Middle Tennessee Sept. 15, 2012 9. 60 Clemson Nov. 25, 2016 **ACES (4 SETS)** 60 Oklahoma Sept. 10, 2011 16 Jacksonville Aug. 25, 2007 1. 2. 12 Butler Aug. 25, 2007 **ASSISTS (5 SETS)** 12 Nov. 12, 2017 Svracuse vs Florida State 79 Sept. 13, 2002 1. 12 Sept. 10, 2016 vs Mississippi State 2. 74 vs Santa Clara Sept. 06, 2003 5. Aug. 30, 2003 10 Indiana 3. 72 at Virginia Nov. 17, 2017 10 at Syracuse Nov. 11, 2016 72 at Duke Oct. 13, 2017 10 vs Coll. of Charleston Nov. 30, 2017 70 vs UT-Arlington Aug. 27, 2010 5. 10 at Wake Forest Oct. 09, 2015 70 Oct. 28, 2016 at Notre Dame 10 vs Duquesne Sept. 17, 2016 7. 68 at Davidson College Aug. 31, 2001 10 Duke Sept. 23, 2018 68 Oct. 24, 2018 Florida State 68 at Louisville Oct. 30, 2016 **ACES (5 SETS)** 10. 67 vs FAU Sept. 01, 2017 1. 16 at Georgia Tech Nov. 22, 2017 67 Sept. 17, 2004 vs LSU 2. 14 Hofstra Aug. 24, 2007 67 at Houston Sept. 3, 2005 14 vs Washington State Sept. 11, 2004 4. 11 at Southern Miss Aug. 25, 2017 DIGS (3 SETS) 5. 10 at Wake Forest Nov. 9, 2018 1. 81 vs Coastal Carolina Sept. 01, 2001 10 Virginia Sept. 24, 2017 2. 75 Oregon Sept. 06, 2002 7. 8 at Missouri State Sept. 04, 2015 3. 63 vs Presbyterian Sept. 01, 2012 8 at Marquette Aug. 31, 2007 4. 61 NC State Oct. 27, 2017 8 North Carolina Nov. 03, 2013 vs UC Santa Barbara 61 Sept. 02, 2011 8 **Boston College** Nov. 9, 2017 61 Auburn Sept. 09, 2011 8 vs UTSA Sept. 02, 2016 7. 60 Aug. 25, 2012 Rutgers 8 LSU Sept. 13, 2013 60 vs Nebraska-Omaha Sept. 20, 2013 9. 59 vs Sacramento State Aug. 29, 2008 **ASSISTS (3 SETS)** 59 SHU Aug. 29, 2014 1. 59 at SMU Mustangs Sept. 17, 2004 2. 56 Sept. 24, 2004 Florida State DIGS (4 SETS) 3. 54 vs UW-MIL Sept. 18, 2004 100 at Notre Dame Sept. 29, 2017 1. 4. 51 Notre Dame Nov. 15, 2013 2. 96 at Pepperdine Sept. 03, 2011 51 Long Island Sept. 07, 2001 3. 92 vs Oregon State Aug. 31, 2012 51 Stetson Sept. 25, 2002 90 Butler 4. Aug. 25, 2007 7. 50 Florida State Nov. 1, 2017

90

83

82

6.

7.

Sept. 06, 2002

Sept. 9,2005

Oklahoma

Clemson

vs Stephen F. Austin

Oregon

Jacksonville State

50

50

Sept. 10, 2011

Aug. 31, 2002

Nov. 29, 2013



Aug. 27, 2011

#### **TEAM MATCH RECORDS**

8. 9. 10.	81 80 78	at USF at Virginia Jacksonville	Aug. 30, 2013 Nov. 09, 2013 Aug. 25, 2007	2. 3. 4.	17.0 16.5 15.0	vs Santa Clara vs Loyola North Carolina	Sept. 06, 2003 Sept. 09, 2016 Nov. 03, 2013
10.	78	vs Kansas	Aug. 26, 2007 Aug. 26, 2006	5.	14.0	vs Long Beach State	Sept. 07, 2013
	. •		, .a.gc, _ccc		14.0	vs Washington State	Sept. 11, 2004
DIG:	S (5 SE	ETS)			14.0	LSU	Sept. 14, 2013
1.	113	vs North Dakota State	Sept. 05, 2009		14.0	vs LSU	Sept. 17, 2004
2.	97	at LSU	Aug. 27, 2011		14.0	at Houston	Sept. 3, 2005
3.	93	Ole Miss	Aug. 24, 2012	10.	13.5	vs Marquette	Sept. 05, 2015

13.5

at LSU

Oct. 28, 2016

Sept. 14, 2013 Nov. 23, 2016

Aug. 31, 2001

Oct. 11, 2015

Sept. 06, 2003

Sept. 05, 2015

#### **BLOCKS (3 SETS)**

91

91

90

89

89

84

81

6.

7.

9.

10.

BLU	CNS	) JE 1 3 j	
1.	15.0	Boston College	Nov. 23, 2014
2.	14.0	at Wichita State	Aug. 31, 2002
	14.0	Virginia Tech	Oct. 16, 2016
4.	12.0	vs Alabama A&M	Aug. 26, 2006
	12.0	Wake Forest	Nov. 24, 2013
	12.0	NC State	Oct. 27, 2017
	12.0	Boston College	Sept. 30, 2016
	12.0	Jacksonville State	Sept. 9,2005
9.	11.5	FAMU	Aug. 26, 2016
10.	11.0	FGCU	Aug. 30, 2014
	11.0	at BC	Oct. 12, 2014
	11.0	Georgia Tech	Oct. 19, 2014
	11.0	Boston College	Oct. 23, 2015

at Notre Dame

vs Santa Clara

vs Marquette

at Davidson College

LSU

GT

at Duke

#### **BLOCKS (4 SETS)**

1.	17.0	at Notre Dame	Oct. 18, 2013
2.	16.0	Louisville	Nov. 13, 2015
3.	15.5	vs Cincinnati	Sept. 11, 2004
4.	15.0	at Boston College	Nov. 13, 2016
	15.0	vs UNLV	Sept. 14, 2012
6.	14.5	at Clemson	Oct. 04, 2013
	14.5	at Wake Forest	Oct. 09, 2015
8.	14.0	NC State	Oct. 07, 2018
9.	13.5	vs Middle Tennessee	Sept. 15, 2012
10.	13.0	vs Kansas	Aug. 26, 2006
	13.0	at Virginia	Nov. 09, 2013
	13.0	at Illinois State	Sept. 01, 2012
	13.0	at Middle Tennessee	Sept. 05, 2010

# **BLOCKS (5 SETS)**

Sept. 28, 2013 at Boston College 23.0