

FIVE NATIONAL CHAMPIONSHIPS • 64 FIRST-ROUND DRAFT PICKS • 35 CONSENSUS ALL-AMERICANS • IT'S ALL ABOUT THE U



Saturday, December 12, 2020 3:30 p.m. ET | ABC Miami Gardens, Fla. Hard Rock Stadium (64,767)

# **SCHEDULES**

# **MIAMI (8-1)**

### SEPTEMBER (3-0)

S 10	UAB	Hard Rock Stadium	W, 31-14
S 19	at #18/#16 Louisville*	Louisville, Ky.	W, 47-34
S 26	Florida State*	Hard Rock Stadium	W, 52-10

### OCTOBER (2-1)

0 10	at #1/#1 Clemson*	Clemson, S.C.	L, 42-17
0 17	Pittsburgh*	Hard Rock Stadium	W, 31-19
0 24	Virginia*	Hard Rock Stadium	W. 19-14

### NOVEMBER (2-0)

N O	at NC State	Raieigii, N.C.	VV, 44-41
N 14	at Virginia Tech*	Blacksburg, Va.	W, 25-24

### DECEMBER (1-0)

D 5	at Duke*	Durham, N.C.	W, 48-0
D 12	North Carolina*	Hard Rock Stadium	3:30 p.m.
D 19	Georgia Tech*	Hard Rock Stadium	TBA

# **NORTH CAROLINA (7-3)**

### SEPTEMBER (1-0) S 12 Syracuse\*

OCTOBER (3-2)				
03	at Boston College*	Chestnut Hill, Mass.	W, 26-22	
0 10	#19 Virginia Tech*	Chapel Hill, N.C.	W, 56-45	
0 17	at Florida State*	Tallahassee, Fla.	L, 28-31	
0 24	#23 NC State*	Chapel Hill, N.C.	W, 48-21	
0 31	at Virginia*	Charlottesville, Va.	L, 41-44	

Chapel Hill, N.C.

W. 31-6

### NOVEMBER (2-1)

N 7	at Duke*	Durham, N.C.	W, 56-24
N 14	Wake Forest	Chapel Hill, N.C.	W, 59-53
N 27	#2 Notre Dame*	Chapel Hill, N.C.	L, 17-31

### DECEMBER (1-0)

D 5	Western Carolina	Chapel Hill, N.C.	W, 49-9
D 12	at Miami*	Hard Rock Stadium	3:30 p.m.

# aırwaves



### Television (ABC)

- Chris Fowler (play by play)
- Kirk Herbstreit (color)
- Maria Taylor (sidelines)



### Flagship Radio (560 WQAM)

- Joe Zagacki (play-by-play)
- Don Bailey, Jr. (color) Josh Darrow (sidelines)
- UNANIMO

### Spanish Radio (Unanimo Deportes)

- Alfredo Alvarez (play-by-play)
- Jose Martinez (color)

# game ten



# **#8/#9** MIAMI **HURRICANES** (8-1, 7-1 ACC)

HEAD COACH: Manny Diaz (Florida State, 1995) | CAREER: 14-8 (second season) | AT MIAMI: 14-8 (second)



# #20/#20 NORTH CAROLINA TAR HEELS (7-3, 6-3 ACC)

**HEAD COACH:** Mack Brown (Florida State, 1974) | **CAREER**: 258-131-1 (32nd season) | **AT UNC**: 83-55-1 (12th)

### THE GAME

- Coming off a 48-0 win on the road at Duke on Dec. 5, the #8/#9 Miami Hurricanes continue their second season under head coach Manny Diaz with a matchup against #20/#20 North Carolina on Dec. 12. Kickoff for the contest is set for 3:30 p.m. from Hard Rock Stadium in Miami Gardens, Fla.
- The matchup will be broadcast on ABC with Chris Fowler (pxp), Kirk Herbstreit (color) and Maria Taylor (sidelines) on the call. Joe Zagacki (pxp) and Don Bailey, Jr. (color) are in the 560 WQAM radio booth for their 19th season together and will carry the game live. In addition to the broadcast on 560 WQAM, Alfredo Alvarez (pxp) and Joe Martinez (color) will carry the game live on Unanimo Deportes 990AM from Hard Rock Stadium.
- In a decision made in conjunction with the Miami Dolphins, all football games at Hard Rock Stadium will have a maximum of 13,000 fans this year.

### THE SEDIES

- North Carolina leads the all-time series by a narrow 12-11 margin; the two schools have met every single year since UM joined the ACC prior to 2004.
- The Hurricanes have won two of the last three matchups against North Carolina, but the Tar Heels won, 28-25, last year in Chapel Hill, N.C.
- . Miami leads the series 8-6 all-time in games played at home versus the Tar Heels, including a 47-10 win at Hard Rock Stadium back in 2018.

### THE HURRICANES

- The University of Miami had five football student-athletes named semifinalists for major college football awards on Dec. 7; S Bubba Bolden was select for the Paycom Jim Thorpe Award, K Jose Borregales for the Lou Groza Award, P Lou Hedley for the Ray Guy Award, QB D'Eriq King for the Maxwell Award and Davey O'Brien and DE Jaelan Phillips for the Bednarik Award. King was also named for the Johnny Unitas Golden Arm Award.
- UM was ranked #8 in the latest Amway Coaches' Poll and #9 in the Associated Press top 25, released Dec. 6 a hold from its previous ranking of #9 by AP and a one-spot rise in the coaches' poll. Miami's #7/#7 rankings from Oct. 4 marked the Hurricanes' highest poll position since Nov. 26, 2017.
- Miami was ranked #10 in the most recent College Football Playoff rankings on Dec. 1; it was UM's second straight week at #10 in the CFP rankings.
- QB D'Eriq King, who was named ACC Quarterback of the Week after putting together one of the best performances in Miami history in the win at NC State, enjoyed another strong outing at Duke; King threw for 248 yards and three touchdown passes and added another rushing touchdown.
- King has picked up ACC Quarterback of the Week three times this year, including on Nov. 9; he has thrown for 2,334 yards and 20 touchdowns while adding 467 rushing vards and four rushing scores. One of the nation's most electrifying players. King is a Heisman Trophy candidate at The U.
- Miami became the first school to participate in the game selected for the site of ESPN College GameDay three times in the first five weeks of the year in the show's history; UM, who is 15-9 in games selected for GameDay site, was picked for games versus Louisville, Florida State & Clemson this fall.
- On July 27, Diaz named King Miami's starting quarterback for the season. King, who announced his decision to transfer to Miami in January 2020, compiled 82 total touchdowns, 4,925 passing yards and 1,421 rushing yards during his 22 starts at Houston. He has 9,148 career yards of total offense. 11 starters and 39 letterwinners return from a team that finished in the 2019 Walk-On's Independence Bowl in Manny Diaz's first year as head coach.
- Diaz, who was the defensive coordinator for the Hurricanes from 2016-2018, retooled Miami's offensive staff this past offseason, hiring Rhett Lashlee as offensive coordinator from Southern Methodist. He also added wide receivers coach Rob Likens, who spent 2019 as offensive coordinator at Arizona State, and offensive line coach **Garin Justice**, who was offensive coordinator at UNIV. Diaz also added UM legend **Ed Reed** as Chief of Staff.

# **QUICH HITS**

### **UM LOOKING FOR SIXTH STRAIGHT WIN**

- Coming off a dominant 48-0 win over Duke last time out, #8/#9 Miami is looking for its sixth straight win Saturday at home versus North Carolina. The matchup is slated for 3:30 p.m. on ABC - only Miami's third non-primetime game of the season.
- Miami's 48-point margin of victory vs. Duke on Dec. 5 was its largest ever in an ACC game, trumping the previous high (45) It was UM's first road shutout since 2000.
- . With its win over Duke, the 2020 Hurricanes became the second Miami team to win seven ACC games (7-1) since joining the conference - both teams came with Manny Diaz on staff (2017, 2020).

### A NEW 'KING' IN CORAL GABLES: D'ERIQ

- Redshirt senior D'Eriq King is slated for the 10th start of his Miami career on Saturday against North Carolina; he was named Miami's starting guarterback by head coach Manny Diaz in late July.
- . In his ninth start on Dec. 5 at Duke, King threw for 248 yards with three passing TDs and one rushing TD. He hit Michael Harley on an 89-yard touchdown vs. Duke - the fourth-longest pass play in UM history.
- . King spent the first four seasons of his career at Houston; the Manvel, Texas native was selected to the watch lists for the Davey O'Brien Award and the Maxwell Award this preseason.

### **UM #10 IN FIRST CFP RANKINGS OF 2020**

- . The Miami Hurricanes football team checked in at No. 10 in the first College Football Playoff rankings of the fall released on Nov. 24 and held on to that spot Dec. 1.
- Miami's appearance at No. 10 on Dec. 1 marked the eighth time inside the top 10 of the CFP rankings; when it cracked the top-10 of the first CFP rankings released on Nov. 24. it was the first such occasion since the final rankings of 2017 (Dec. 3, 2017).
- . The Hurricanes, who checked in at No. 9 in the Associated Press top 25 this week, will be assured of a spot in the AP top 10 at the latest point in the calendar year since the 2005 season.

	TENTATIVE MIAMI MEDIA WEEKIS SCHEDULE					
SUNDAY	MONDAY	TUESDAY	WEDNESDAY	THURSDAY	FRIDAY	SATURDAY
No designated period of access or availability	7 a.m.: Manny Diaz on WQAM's "The Joe Rose Show"  2 p.m head coach Manny Diaz press conference  2:30 p.m offensive coordinator Rhett Lashlee press conference  2:45 p.m defensive coordinator Blake Baker press conference	12:30 p.m: Student- athletes post-practice	12:30 p.m: Student- athletes & head coach Manny Diaz post-practice	No designated period of access or availability	No designated period of access or availability	Miami vs. North Carolina - 3:30 p.m ABC, 560 WQAM, Unanimo Deportes

# athletics communications

### MIAMI ATHLETICS COMMUNICATIONS STAFF

Carter Toole (senior associate AD)

Cell: 615-598-8540

Email: carter.toole@miami.edu

Twitter: @CanesCarter

Camron Ghorbi (primary media relations contact)

Cell: 786-877-7329Email: c.ghorbi@miami.eduTwitter: @CamronGhorbi

David Villavicencio (secondary contact / credentials)

Cell: 786-999-3739

Email: davidv@miami.edu

Twitter: @dvillavicencio6



Website: www.MiamiHurricanes.com

Twitter: @MiamiHurricanes | @CanesFootball

Mailing Address: 5821 San Amaro Drive, Coral Gables, FL
33146

# Game day media experience



- All media credential requests should be made through David Villavicencio, associate director of communications.
  - Written media attending games at Hard Rock Stadium should take the press elevator to the "2M" level.
    - All media interviews will be conducted via Zoom until further notice.
- The University of Miami athletics communications staff reserves the right to revoke any and all media credentials.

# QUICHFacts

Location Coral Gables, Fla. **Enrollment** 17,021 **Founded** 1925 First Year of Football 1926 Nickname Hurricanes Colors Orange (PMS 1665), Green (PMS 3435) and White President Dr. Julio Frenk **Director of Athletics** Blake James **Faculty Athletics Representative** Dr. Marvin Dawkins Conference / Division Atlantic Coast Conference / Coastal Stadium / Capacity Hard Rock Stadium / 64,767 **Ticket Office Phone** 1-800-GO-CANES

# **COACHING STAFF**

**Head Coach** Manny Diaz Record at Miami 14-8 (second season) **Career Record** 14-8 (second season) Offensive Coordinator / Quarterbacks Rhett Lashlee **Defensive Coordinator / Inside Linebackers** Blake Baker Co-Defensive Coordinator / Safeties Ephraim Banda Assistant Coach / Offensive Line Garin Justice Special Teams Coordinator / Strikers Jonathan Patke Assistant Head Coach / Defensive Line Todd Stroud Assistant Coach / Cornerbacks Mike Rumph Assistant Coach / Running Backs Eric Hickson Assistant Coach / Tight Ends Stephen Field Assistant Coach / Wide Receivers Rob Likens **Graduate Assistant / Defense** Michael Forman Graduate Assistant / Defensive Line Jake Swalley **Graduate Assistant / Offense** Benedick Hyppolite **Graduate Assistant / Offensive Line** Steve Hashemi Senior Quality Control Analyst / Offense Jonathan Brewer Senior Quality Control Analyst / Offense Telly Lockette Senior Quality Control Analyst / Defense Michael Zuckerman Quality Control Analyst / Defense Jesse Byrd **Quality Control Analyst / Offense** Kyle Cooper Quality Control Analyst / Offense Jesse Stone **Quality Control Analyst / Special Teams** Danny Kalter

# FIELD Manny Diaz

# PCESS BOH

Mike Rumph

Rhett Lashlee Blake Baker Ephraim Banda Jonathan Patke Todd Stroud Stephen Field Garin Justice Eric Hickson Rob Likens



# **B4THE NUMBERS**

# 1

D'Eriq King became the first quarterback in Miami history to rush for more than 100 yards in a game when he totaled 105 in a comefrom-behind win at NC State.

# 3

The Hurricanes became just the second FBS team (South Alabama) in history to block three field goals in a single game on Oct. 10, managing the feat at No. 1 Clemson.

# 5

Miami was one of five teams to have a player named semfinalist for the Lou Groza Award (top place kicker - Jose Borregales) and Ray Guy Award (top punter - Lou Hedley).

# 9.0

The Hurricanes, who ranked No. 4 in FBS and led the ACC with an average of 8.3 tackles for loss per game last year (108 total), are one of only five teams in FBS averaging 9.0 tackles for loss or more (9.0) this year.

# 30.0

No active player in FBS has more career sacks than DE Quincy Roche, who has totaled 30.0 during his playing career at Temple and Miami.

# 31

Miami led all ACC programs with 31 former players on active NFL 53-man rosters entering Week 1 of the 2020 NFL season.

# 89

D'Eriq King's 89-yard touchdown pass to Mike Harley was the fourth-longest pass play in Miami history and longest since 2007, when Kyle Wright connected with Darnell Jenkins on a 97-yard pass at North Carolina.

# #8/#9 MIAMI HOSTING TAR HEELS, LOOKING FOR SIXTH STRAIGHT WIN

- Winners of five straight, #8/#9 Miami (8-1, 7-1 ACC) will return home for the first time since October when it hosts #20#20 North Carolina on Dec. 12. Kickoff is set for 3:30 p.m. from Hard Rock Stadium.
- The Heels have a slight 12-11 all-time lead in the series, but UM leads, 8-6, in games played at home.
- 48 days will have elapsed between home game days for Miami when it hits the field on Dec. 12.
- Miami is 4-0 at Hard Rock Stadium in 2020, with its last win coming on Oct. 24, 19-14, over Virginia.
- With an adjusted 2020 slate due to COVID-19, Miami played just one nonconference game and has 10 ACC games scheduled; after its game vs. UNC, UM has a home game versus Georgia Tech on Dec. 19.
- For the season, it was determined that the two teams with the best ACC record of the 15 members for 2020 will play in the ACC Championship Game; there is no Atlantic or Coastal Division for this fall.
- Saturday's game will be broadcast live by 560 WQAM "The Joe" and Unanimo Deportes 990 AM.

# A LOOK BACK: UM ROUTS DUKE, POSTS FIRST ROAD SHUTOUT SINCE '00

- Last time out, Miami maintained its winning ways with its most dominant win of the season a 48-0 romp of Duke at Wallace Wade Stadium on Dec. 5. The Hurricanes posted their first road shutout since 2000 (versus Syracuse) and their first shutout of a Power-5 opponent also vs. Syracuse since 2001.
- Miami's 48-point margin of victory was its largest ever in an ACC game, besting the previous high of 45, which had been done twice ever against Wake Forest in 2004 (52-7) and Duke in 2005 (52-7).
- QB D'Eriq King had another strong outing for the Hurricanes, finishing with 248 yards with three
  passing touchdowns and one rushing score. He linked up with WR Michael Harley on a 89-yard
  touchdown in the win the fourth-longest pass play in Miami history and the longest since 2007.
- TE **Brevin Jordan** had four receptions for 75 yards and a touchdown, RB **Donald Chaney, Jr.**, added four receptions for 81 yards and WR **Dee Wiggins** had a touchdown. Harley had 105 yards in the win.
- RB Cam'Ron Harris rushed for 96 yards and two touchdowns while King added an 11-yard TD rush.
- Miami forced five turnovers and held the Blue Devils to a paltry 177 total yards of offense. Miami's elite tandem of DE Jaelan Phillips and DE Quincy Roche combined for four sacks and 6.5 tackles for loss.
- Roche, CB Marcus Clarke, LB Corey Flagg, TE Dom Mammarelli and S Amari Carter each wore the turnover chain. Clarke recorded his first interception while the others recorded fumble recoveries.

## NEW KING IN CORAL GABLES: D'ERIQ A HEISMAN CANDIDATE AT THE U

- QB **D'Eriq King** was announced as Miami's starting quarterback by head coach **Manny Diaz** on July 27.
- King, who totaled 6,346 yards of offense at UH, entered 2020 with an FBS record of 15 straight games with at least one passing and one rushing TD; he broke Tim Tebow's record (14) at Houston.
- Though his FBS record streak came to an end at 16 games in UM's win over Louisville, King has 2,334
  passing yards and 467 rushing yards in nine starts; he has 24 total touchdowns with 20 passing TDs.
- King became the first Miami QB in history to rush for 100 yards in a game in Miami's win at NC State.
- Last time out, he connected on an 89-yard touchdown pass to WR Michael Harley at Duke the fourth-longest passing play in UM history. King has not thrown an interception in his last 143 attempts.
- King was named ACC Quarterback of the Week, a Manning Award Star of the Week, Maxwell Award
  Offensive Player of the Week and Earl Campbell Tyler Rose Award Player of the Week after Miami's
  win against Louisville. He was named ACC Quarterback of the Week after the win over Florida State.
- King had a prolific career with the Cougars, totaling 82 total touchdowns (50 passing, 28 rushing, three receiving, one kickoff return), 4,925 passing yards and 1,421 rushing yards in just 22 starts.
- King became the first player in Houston history to throw a touchdown, catch a touchdown and return a kickoff for a touchdown in the same game when he managed the feat for Houston at Texas State.

## D'Eriq King in 2020:

Opponent	Pass Comp.	Pass Att.	Pass Yards	Pass TDs	INTs	Rush Att.	Rush Yards	Rush TDs	Total Yards
UAB	16	24	144	1	0	12	83	1	227
at Louisville	18	30	325	3	0	8	9	0	334
Florida State	29	40	267	2	0	8	65	0	332
at Clemson	12	28	121	0	2	14	84	1	205
Pittsburgh	16	31	222	4	2	11	32	0	254
Virginia	21	30	322	1	0	14	28	0	350
at NC State	31	41	430	5	0	15	105	0	535
at Va Tech	24	38	255	1	0	18	15	1	270
at Duke	16	24	248	3	0	11	46	1	294



# "BREAK OUT THE CHAIN AGAIN!" TURNOVER CHAIN IS BACK FOR 2020

- When CB **Al Blades, Jr.**, intercepted a pass in the second quarter of a road win over Louisville on Sept. 19, fans across the country awaited the unveil of the newest turnover chain version 4.0 for 2020.
- The chain, which previously featured a charm in the shape of the iconic 'U' (2017), Sebastian the Ibis (2018), and the notorious '305' Miami area code (2019), showcases a charm with the famous school logo inside the state of Florida. The charm weights 300 grams while the chain is 30 inches in length. The chain took three months to complete, and was designed by famed jeweler Anthony "AJ the Jeweler" Machado he designed the first three versions of the Turnover Chain and Touchdown Rings.
- Inspired by legendary coach Howard Schnellenberger's 'State of Miami' recruiting plan, the only three counties in the state featuring Miami colors are Dade County, Broward County & Palm Beach County.
- After the unveiling of Miami's now infamous turnover chain in 2017, Miami led all of Power-5 with an
  average of 1.95 turnovers forced per game from 2017-2019. The Hurricanes were tied with Wisconsin for
  No. 1 among all Power-5 teams with 76 turnovers forced over the span, including 20 last season.

### Turnover Chain 4.0: Who Wore It, Where, When and Why? A Breakdown of Miami's Turnovers in 2020

Date	Player	Opponent	Turnover	Quarter (Time Left)
Dec. 5	Marcus Clarke	at Duke	interception	4th (3:32)
Dec. 5	Amari Carter	at Duke	fumble recovery	4th (10:44)
Dec. 5	Dominic Mammarelli	at Duke	fumble recovery	3rd (04:38)
Dec. 5	Corey Flagg	at Duke	fumble recovery	3rd (10:58)
Dec. 5	Quincy Roche	at Duke	fumble recovery	2nd (04:01)
Nov. 14	Te'Cory Couch	at Virginia Tech	interception	4th (5:52)
Nov. 6	DJ Ivey	at NC State	interception	4th (2:36)
Oct. 24	Quincy Roche	Virginia	fumble recovery	4th (0:00)
Oct. 17	Quincy Roche	Pittsburgh	fumble recovery	3rd (6:21)
Oct. 10	Gilbert Frierson	at Clemson	fumble recovery	3rd (12:34)
Sept. 26	Bubba Bolden	Florida State	interception	4th (14:13)
Sept. 26	Al Blades, Jr.	Florida State	interception	3rd (5:36)
Sept. 26	Jaelan Phillips	Florida State	interception	2nd (11:21)
Sept. 19	Zach McCloud	at Louisville	fumble recovery	4th (1:01)
Sept. 19	Amari Carter	at Louisville	fumble recovery	2nd (0:00)
Sept. 19	Al Blades, Jr.	at Louisville	interception	2nd (1:36)

### Turnover Chain 3(05): Who Wore It, Where, When and Why? A Breakdown of Miami's Turnovers in 2019

Date	Player	Opponent	Turnover	Quarter (Time Left)
Dec. 27	Gilbert Frierson	Louisiana Tech	interception	4th (12:15)
Nov. 30	Nesta Jade Silvera	at Duke	fumble recovery	3rd (1:59)
Nov. 9	Al Blades, Jr.	Louisville	interception	4th (13:02)
Nov. 9	Jimmy Murphy	Louisville	fumble recovery	3rd (7:56)
Nov. 9	DJ Ivey	Louisville	interception	2nd (0:43)
Nov. 2	Gurvan Hall, Jr.	at FSU	interception	4th (3:16)
Nov. 2	Bubba Bolden	at FSU	interception	3rd (13:29)
Oct. 26	DJ Ivey	at Pittsburgh	interception	2nd (14:09)
Oct. 26	Gurvan Hall, Jr.	at Pittsburgh	fumble recovery	1st (1:18)
Oct. 26	DJ Ivey	at Pittsburgh	interception	1st (8:31)
Oct. 19	Shaq Quarterman	Georgia Tech	fumble recovery	4th (8:46)
Oct. 11	Trajan Bandy	Virginia	fumble recovery	3rd (6:28)
Sept. 21	Al Blades, Jr.	Central Michigan	interception	4th (0:06)
Sept. 21	Pat Bethel	Central Michigan	fumble recovery	2nd (6:22)
Sept. 21	Greg Rousseau	Central Michigan	fumble recovery	1st (1:02)
Sept. 14	Rob Knowles	Bethune-Cookman	fumble recovery	2nd (0:16)
Aug. 24	Romeo Finley	Florida	interception	4th (4:20)
Aug. 24	Amari Carter	Florida	interception	4th (13:19)
Aug. 24	Shaq Quarterman	Florida	fumble recovery	2nd (11:41)
Aug. 24	Scott Patchan	Florida	fumble recovery	2nd (13:18)

## From 2017 (the first year of the Turnover Chain) through Week 14 of 2020:

Turnovers Forced by Power 5 Teams (Overall)	Turnovers Per Game Forced by Power 5 Teams (Per Game)
1) Clemson - 96	1) Iowa - 1.96
T-2) Miami - 92	2) Miami - 1.92
T-2) Syracuse - 92	3) Syracuse - 1.92
4) Iowa - 90	4) Illinois - 1.86
5) Boston College - 89	T-5) Wisconsin - 1.82
	T-5) Boston College - 1.82

# LIFEINTHEACC

### **2020 STANDINGS**

Team	Co	onf.	Ov	erall
Notre Dame	9-0	1.000	10-0	1.000
Clemson	8-1	.889	9-1	.900
Miami	7-1	.875	8-1	.889
NC State	7-3	.700	8-3	.727
North Carolina	6-3	.667	7-3	.700
Boston College	5-5	.500	6-5	.545
Virginia	4-4	.500	5-4	.556
Wake Forest	3-3	.500	4-3	.571
Pittsburgh	4-5	.444	5-5	.500
Virginia Tech	4-5	.444	4-6	.400
Georgia Tech	3-5	.375	3-6	.333
Louisville	2-7	.222	3-7	.300
Florida State	1-6	.143	2-6	.250
Duke	1-8	.111	2-8	.200
Syracuse	1-9	.100	1-10	.091

### **2020 ACC PRESEASON POLL**

### (First place votes in parenthesis)

- 1. Clemson (132) 2008
- 2. Notre Dame (2) 1824
- 3. North Carolina 1682
- 4. Louisville 1434
- 5. Virginia Tech 1318
- 6. **Miami 1280**
- 7. Florida State 1177
- 8. Pittsburgh 1132
- 9. Virginia 994
- 10. Wake Forest 659
- 11. NC State 634
- 12. Duke 618
- 13. Boston College 532
- 14. Syracuse 449
- 15. Georgia Tech 339



## 2020 SCOLIUG DLINES

Opponent	Plays	Yards	Time	Result
UAB	4	75	1:36	TD
UAB	6	64	2:16	TD
UAB	11	66	4:45	FG
UAB	7	71	2:17	TD
UAB	7	75	2:42	TD
at Louisville	5	75	1:51	TD
at Louisville	11	86^	3:39	TD
at Louisville	6	34	0:59	FG
at Louisville	7	21	2:08	FG
at Louisville	1	75	0:13	TD
at Louisville	1	75	0:11	TD
at Louisville	8	37	2:50	FG
at Louisville	9	38	2:58	FG
at Louisville	3	45	1:44	TD
Florida State	13	75	5:07	TD
Florida State	15	79	4:53	TD
Florida State	3	57	0:59	TD
Florida State	3	52	1:04	TD
Florida State	11	70	4:49	TD
Florida State	8	38	0:44	FG
Florida State	12	80	5:39	TD
			4:33	
Florida State	<u>9</u> 7	67		TD FG
at Clemson		55 71	3:07	
at Clemson	9	71	4:18	TD
Pittsburgh	3	45	0:55	TD
Pittsburgh	11	45	3:35	TD
Pittsburgh	6	75 70	1:47	TD
Pittsburgh	2	38	0:41	TD
<u>Pittsburgh</u>	14	65	7:11!	<u>FG</u>
Virginia	2	75	0:28	TD
Virginia	10	65	2:07	FG
Virginia	16 %	88	6:10	FG
Virginia	12	80	4:05	TD
at NC State	9	75	3:23	TD
at NC State	10	86	3:10	TD
at NC State	7	65	2:01	TD
at NC State	9	59	3:29	FG
at NC State	6	85	2:09	TD
at NC State	11	54	3:51	FG
at NC State	8	60	3:19	FG
at NC State	5	84	1:08	<u>TD</u>
at Virginia Tech	13	50	5:24	FG
at Virginia Tech	10	84	3:30	TD
at Virginia Tech	11	45	3:33	FG
at Virginia Tech	13	75	4:47	TD
at Virginia Tech	10	82	3:39	TD
at Duke	12	88	3:39	TD
at Duke	6	80	1:47	TD
at Duke	5	56	1:34	TD
at Duke	9	62	2:43	TD
at Duke	2	91 ^	0:42	TD
at Duke	7	27	2:35	TD
at Duke	5	48	2:35	FG
at Duke	5	16	2:05	FG

% - Most Plays | ^ - Most Yards | ! - Most Time

# HARLEY EMERGING AS FORCE AT WIDE RECEIVER IN SENIOR SEASON

- WR **Michael Harley** was named ACC Receiver of the Week after a standout performance against Virginia on Oct. 24; Harley hauled in a career-high 10 passes for a career-high 170 yards with one touchdown.
- The senior doubled down with another dominant game versus NC State; Harley had eight catches totaling 153 yards including two touchdowns to capture his second straight ACC Receiver of the Week honor.
- In Miami's last game at Duke (Dec. 5), he posted another 100-yard outing (105) including an 89-yard touchdown reception that now stands as the fourth-longest passing play in Miami football history.
- Harley leads the Hurricanes in receptions (43) and receiving yards (653) and has added five touchdowns.
- The Fort Lauderdale native has 111 catches totaling 1,469 yards and eight touchdowns for his career.
- Through nine games, Harley has already eclipsed his entire 2019 output (38 catches, 487 yards, 3 TDs).
- Harley became the third Hurricane with back-to-back 150-yard receiving games, joining Phillip Dorsett
  and Andre Johnson. He became just the sixth Hurricane to record multiple 150-yard receiving games ever.
- Harley's 170 yards vs. UVA were the most versus an ACC team since Allen Hurns had 173 vs. Pitt in 2013.
- Harley's 10 vs. UVA catches were tied for the second-most by a Miami player since Miami joined the ACC and came two short of tying the program record; it marked the most catches by a Hurricane since 2017.
- The 170 yards were the most by a Hurricane since Phil Dorsett had 201 versus Arkansas State in 2014.
- Harley's 10 catches tied TE Christopher Herndon (10 versus Syracuse in 2017) and were two shy of tying Dorsett (12 versus USF in 2012) for the most by a Hurricane player since Miami joined the ACC in 2004.

# **BOLDEN BREAKING OUT IN SECONDARY, THORPE AWARD SEMIFINALIST**

- One of Miami's top defenders this season has been S **Bubba Bolden**, who has has started six of nine games and who leads the Hurricanes with 52 tackles this season. He has also added four tackles for loss.
- On Dec. 7, Bolden was announced as one of just 12 semifinalists for the Jim Thorpe Award honoring the
  nation's top defensive back back. Bolden was the lone Thorpe Award semifinalist from the conference.
- Bolden, who had 11 total tackes in an injury-shortened 2019 season, was named ACC Defensive Back of the Week and Jim Thorpe Award Player of the Week after a standout game against Louisville on Sept. 19.
- Bolden matched his entire 2019 year tackle total with a career-high 11 vs. UofL and added a forced fumble.
- In Miami's game at #1 Clemson (Oct. 10), Bolden totaled 10 tackles, two blocked field goals and a forced fumble. He won his second ACC Defensive Back of the Week Award for his performance against the Tigers.
- Bolden, a high school teammate of Miami TE Brevin Jordan at national power Bishop Gorman in Las
   Vegas, spent his freshman year of 2017 at Southern Cal before transferring to UM prior to the 2019 season.

# ROCHE, PHILLIPS WREAKING HAVOC, AMONG TOP FBS D-END PAIRINGS

- Despite the decision of Gregory Rousseau to opt out of 2020, the Hurricanes have a pair of superstar book ends on the defensive line in redshirt junior Jaelan Phillips and redshirt senior Quincy Roche.
- Thanks largely to the work of Phillips and Roche both playing in their first seasons with the Hurricanes -Miami is one of just five teams in all of FBS averaging 9.0 tackles for loss or more per game (9.0) in 2020.
- Roche and Phillips are two of just 10 players in FBS with 14 or more tackles for loss this season, while
   Roche ranks first in active career sacks in FBS with 30.0 and first in active career tackles for loss with 53.5
- Roche ranks first among active FBS players in tackle for loss yards (249) & solo sacks per game (0.63).
- Over his last three games, Phillips has 22 tackles, 9.5 tackles for loss and 6.0 sacks in three straight wins.
- After an eight-tackle game that included 4.5 tackles for loss and 2.5 sacks at Virginia Tech on Nov. 14,
   Phillips was named ACC Defensive Lineman of the Week and Chuck Bednarik National Player of the Week.
- Though both ends had never suited up for Miami, Phillips was previously ranked the No. 1 recruit in the
  country out of high school and spent the first two years of his career at UCLA. He redshirted 2019 while
  recovering from multiple ankle injuries and a wrist injury suffered during a car accident on his scooter.

### Career Tackles for Loss (Active FBS Players) **Career Sacks (Active FBS Players)** 1) Quincy Roche (Miami) - 53.5 1) Quincy Roche (Miami) - 30.0 2) Colin Schooler (Texas Tech) - 51.0 2) Tarron Jackson (Coastal Carolina) - 26.5 3) JaQuan Bailey (Iowa State) - 44.5 3) JaQuan Bailey (Iowa State) - 25.5 4) Tarron Jackson (Coastal Carolina) - 43.0 4) DeAngelo Malone (Western Kentucky) - 25.0 5) DeAngelo Malone (Western Kentucky) - 42.5 5) Patrick Johnson (Tulane) - 24.5 6) Patrick Johnson (Tulane) - 40.0 6) Justus Reed (Virginia Tech) - 24.0 7) Brian Cavicante (Marshall) - 38.0 7) Patrick Jones II (Pittsburgh) - 21.5 8) Ali Fayad (Western Michigan) - 37.5 8) Victor Dimukeje (Duke) - 21.5 9) Jabril Cox (LSU) - 36.5 9) Shaka Toney (Penn State) - 20.5 10) Carlos Basham, Jr. (Wake Forest) - 36.5 10) Carlos Basham, Jr. (Wake Forest) - 20.5



# HEDLEY. BORREGALES MAKE UP TOP SPECIAL TEAMS DUO IN NATION

- Miami has been bolstered this season by arguably the best punter / kicker combination in the country: P
   Lou Hedley, in his second season with the Hurricanes, and K Jose Borregales, in his first year at The U.
- The Hurricanes were one of just five teams with a player who was named a semfinalist for the Ray Guy Award (top punter) and a semifinalist for the Lou Groza Award (top place kicker), as announced Dec. 7.
- Thanks to the work of Hedley, Miami ranks No. 2 in FBS in net punting, averaging a whopping 44.51 net yards per punt. Hedley has won ACC Specialist of the Week twice this year and ranks No. 5 in FBS punting.
- Borregales, who is ranked among the ACC leaders with 85 points (17 field goals, 34 XPs), is 17-for-19 on field goal attempts this year and was named ACC Specialist of the Week after a standout performance against Louisville where he tied the Hurricanes record with a 58-yard field goal and went 4-for-4 on FGs.
- Hedley ranked No. 26 in FBS in punting in his first year at The U (2019), averaging 43.9 yards per punt.
- Borregales ranks No. 2 in FBS in career field goals made with 67, trailing only Jake Verity of ECU (74).

## D'ERIQ KING A TRUE DUAL THREAT QUARTERBACK FOR HURRICANES

• QB **D'Eriq King** has posted three of the top five rushing games by a QB since UM joined the ACC:

### Most Rushing Yards By a Hurricanes QB Since Miami Joined ACC in 2004:

Yardage	Quarterback	Opponent at NC State	Date	Final Score
1) 105	D'Eriq King		11/6/2020	Miami 44, NC State 41
2) 90	Malik Rosier	Wisconsin	12/30/2018	Wisconsin 35, Miami 3
T-3) 84	Malik Rosier	Virginia Tech	11/4/2017	Miami 28, Va Tech 10
T-3) 84	D'Eriq King	at Clemson	10/10/2020	Clemson 42, Miami 17
5) 83	D'Eriq King	UAB	9/10/2020	Miami 31, UAB 14

### HURRICANES WIDEOUTS PUTTING TOGETHER IMPRESSIVE '100' STREAK

- Miami's pass-catching contingent, thanks largely to a surge by WR **Mike Harley**, have enjoyed a streak of four consecutive games with at least one player posting a 100-yard receiving game dating back to Oct. 24.
- Harley, enjoying a career year, is responsible for three of those games; WR **Dee Wiggins** has the other.
- The Hurricanes' current four-game streak of 100-yard receiving games is the fourth time since 1992 when UM had Heisman Trophy winner **Gino Torretta** at quarterback that Miami has managed the feat.
- 1992 (five straight): Coleman Bell / Coleman Bell / Lamar Thomas / Horace Copeland / Horace Copeland & Lamar Thomas
- 2020 (four) Mike Harley (Virginia) / Mike Harley (NC State) / Dee Wiggins (Virginia Tech) / Mike Harley (Duke)
- 2016 (four): Ahmmon Richards / Ahmmon Richards / Ahmmon Richards / Stacy Coley & David Njoku
- 2013 (four): Allen Hurns / Herb Waters & Allen Hurns / Allen Hurns / Allen Hurns

### STARTING TO CLICK: 10 80-YARD SCORING DRIVES IN LAST FOUR GAMES

- After posting just two scoring drives of 80-or-more yards in its first five games, the Miami offense has posted 10 such scoring drives in its last four games including three last time out at Duke (Dec. 5).
- Miami's final touchdown drive versus Duke of 91 yards was its longest scoring drive of the season.
- Miami had just six scoring drives of 80 yards or more in all of 2019 and none in its final three games.

Opponent	Plays	Yards	Time	Result
at Louisville	11	86	3:39	TD
Florida State	12	80	5:39	TD
Virginia	16	88	6:10	FG
Virginia	12	80	4:05	TD
at NC State	10	86	3:10	TD
at NC State	6	85	2:09	TD
at NC State	5	84	1:08	TD
at Virginia Tech	10	84	3:30	TD
at Virginia Tech	10	82	3:39	TD
at Duke	12	88	3:39	TD
at Duke	6	80	1:47	TD
at Duke	2	91 ^	0:42	TD

## **SECIES HISTOCY**

### **NORTH CAROLINA LEADS, 12-11**

YEAR	UM	OPP	SITE	W/L	SCORE
1946	_	_	Miami	L	0-21
1952	_	_	Miami	L	7-34
1957	_	18	Miami	L	13-20
1959	_	_	Miami	W	14-7
1960	_	_	Miami	W	29-12
1961	_	_	Miami	W	10-0
1963	_	_	Chapel Hill, N.C.	L	16-27
2004	4	_	Chapel Hill, N.C.	L	28-31
2005	6	_	Miami	W	34-16
2006	_	_	Miami	W	27-7
2007	_	_	Chapel Hill, N.C.	L	27-33
2008	_	_	Miami	L	24-28
2009	_	_	Chapel Hill, N.C.	L	24-33
2010	25	_	Miami	W	33-10
2011	_	_	Chapel Hill, N.C.	W	30-24
2012	-	-	Miami Gardens, Fla.	L	14-18
2013	10	-	Chapel Hill, N.C.	W	27-23
2014	_	_	Miami Gardens, Fla.	W	47-20
2015	_	_	Chapel Hill, N.C.	L	21-59
2016	16	_	Miami Gardens, Fla.	L	13-20
2017	8	_	Chapel Hill, N.C.	W	24-19
2018	16	_	Miami Gardens, Fla.	W	47-10
2019	_	_	Chapel Hill, N.C.	L	24-27

Miami: Miami leads, 8-6

Chapel Hill: North Carolina leads, 6-3

## **TEAM CAPTAINS**

### 2020 Season Captains:

S Amari Carter C Corey Gaynor QB D'Eriq King LB Zach McCloud



- Since Manny Diaz's arrival as defensive coordinator in 2016, Miami has had 24 individual performances of 3.0 tackles for loss in a game; DL **Quincy Roche** and DL **Jaelan Phillips** did it last time out at Duke.
- Phillips also posted a career-high 4.5 tackles for loss in Miami's win versus Virginia Tech (Nov. 14).
- The Canes have ranked in the top five in the country in tackles for loss in all five of Diaz's years at UM.
- Miami ranked No. 4 in FBS in 2019 averaging 8.3 tackles for loss per game; the Hurricanes currently are one of just five teams in the country averaging 9.0 tackles for loss or more in 2020 (9.0 this season).
- UM led FBS in tackles for loss in 2018, averaging 10.5 per game in Diaz's final year as coordinator.
- The Hurricanes ranked No. 4 in tackles for loss in 2017 (8.5 per game) and No. 5 in 2016 (8.3).

### Performances Of At Least 3.0 TFLs Since Arrival of Manny Diaz as Defensive Coordinator (2016)

Date	Player	Opponent	Location	TFLs
Dec. 5, 2020	Jaelan Phillips	Duke	Durham, N.C.	3.5
Dec. 5, 2020	Quincy Roche	Duke	Durham, N.C.	3.0
Nov. 14, 2020	Jaelan Phillips	Virginia Tech	Blacksburg, Va.	4.5
Oct. 17, 2020	Quincy Roche	Pittsburgh	Miami Gardens, Fla.	4.0
Oct. 10, 2020	Gilbert Frierson	Clemson	Clemson, S.C.	3.0
Nov. 30, 2019	Jonathan Garvin	Duke	Durham, N.C.	3.5
Nov. 9, 2019	Shaq Quarterman	Louisville	Miami Gardens, Fla.	4.0
Nov. 9, 2019	Michael Pinckney	Louisville	Miami Gardens, Fla.	3.0
Nov. 2, 2019	Gregory Rousseau	Florida State	Tallahassee, Fla.	5.0
Nov. 2, 2019	Shaq Quarterman	Florida State	Tallahassee, Fla.	3.5
Oct. 26, 2019	Gregory Rousseau	Pittsburgh	Pittsburgh, Pa.	3.0
Oct. 5, 2019	Michael Pinckney	Virginia Tech	Miami Gardens, Fla.	3.0
Sept. 27, 2018	Shaq Quarterman	North Carolina	Miami Gardens, Fla.	3.0
Sept. 22, 2018	Gerald Willis III	FIU	Miami Gardens, Fla.	3.0
Sept. 15, 2018	Gerald Willis III	Toledo	Toledo, Ohio	3.0
Sept, 8, 2018	Jonathan Garvin	Savannah State	Miami Gardens, Fla.	3.0
Sept. 2, 2018	Gerald Willis III	LSU	Arlington, Texas	4.0
Sept. 2, 2018	Jonathan Garvin	LSU	Arlington, Texas	3.0
Nov. 18, 2017	RJ McIntosh	Virginia	Miami Gardens, Fla.	3.0
Oct. 21, 2017	Michael Pinckney	Syracuse	Miami Gardens, Fla.	3.5
Oct. 1, 2016	Trent Harris	at Georgia Tech	Atlanta, Ga.	3.0
Sept. 17, 2016	Chad Thomas	at Appalachian State	Boone, N.C.	3.0
Sept. 3, 2016	Demetrius Jackson	Florida A&M	Miami Gardens, Fla.	3.0
Sept. 3, 2016	Courtel Jenkins	Florida A&M	Miami Gardens, Fla.	3.0

### MIAMI RANKS SECOND IN CONFERENCE WINS SINCE 2015 SEASON

• Since the beginning of 2015, the Hurricanes trail only Clemson's 46 wins in conference play:

### **ACC Wins Since Beginning of 2015 Season**

1) Clemson: 46

2) Miami: 32

T-3) Virginia Tech: 28

T-3) Pitt: 28

5) North Carolina: 25

6) NC State: 25

7) Louisville: 23

8) Florida State: 22

9) Virginia: 21

T-10) Boston College: 19

T-10) Georgia Tech: 19

12) Wake Forest: 18

T-13) Syracuse: 15

# **MIAMION COLLEGE**

DATE	SITE (OPPONENT)	W/L	SCORE
10/10/2020	Clemson, S.C. (Clemson)	L	42-17
9/26/2020	Miami Gardens, Fla. (Florida State)	W	52-10
9/19/2020	Louisville, Ky. (Louisville)	W	47-34
8/24/2019	Orlando, Fla. (Florida)	L	20-24
12/2/2017	Charlotte, N.C. (Clemson)	L	3-38
11/11/2017	Coral Gables, Fla. (Notre Dame)	W	41-8
11/2/2013	Tallahassee, Fla. (Florida State)	L	14-41
9/6/2008	Gainesville, Fla. (Florida)	L	3-26
9/4/2006	Miami, Fla. (Florida State)	L	10-13
11/5/2005	Blacksburg, Va. (Virginia Tech)	W	27-7
10/23/2004	Raleigh, N.C. (NC State)	W	45-31
10/11/2003	Tallahassee, Fla. (Florida State)	W	22-14
1/3/2003	Tempe, Ariz. (Ohio State)	L	24-31
11/9/2002	Knoxville, Tenn. (Tennessee)	W	26-3
9/7/2002	Gainesville, Fla. (Florida)	W	41-16
1/3/2002	Pasadena, Calif. (Nebraska)	W	37-14
11/17/2001	Miami, Fla. (Syracuse)	W	59-0
10/13/2001	Tallahassee, Fla. (Florida State)	W	49-27
11/4/2000	Miami, Fla. (Virginia Tech)	W	41-21
10/7/2000	Miami, Fla. (Florida State)	W	27-24
11/13/1999	Blacksburg, Va. (Virginia Tech)	L	10-43
12/5/1998	Miami, Fla. (UCLA)	W	49-45
10/7/1995	Tallahassee, Fla. (Florida State)	L	17-41
10/8/1994	Miami, Fla. (Florida State)	W	34-20

Miami / Coral Gables: 7-1 record

Away: 7-4 record Neutral Site: 1-3 record

T-13) Duke: 15



### SOUTHRIDGE TRIO PLAYING KEY ROLES IN JUNIOR SEASONS FOR MIAMI

- Junior trio WR **Mark Pope**, OL **DJ Scaife** and WR **Dee Wiggins** are all playing important roles for the Hurricanes in 2020. The trio played together in high school, spending 2017 at Miami Southridge High.
- Scaife, last year's offensive team MVP, has started every game this year at right guard for Miami.
- Pope has had a breakout year, totaling 29 catches and 383 yards across his eight starts this fall.
- Wiggins has also started every game this year and ranks third in both catches (30) and in yards (351).

# TOUCHDOWN RINGS ARE BACK, HAVE COME OUT OFTEN THIS SEASON

- When RB **Cam'Ron Harris** took a 4th-and-1 carry 66 yards in the first quarter of Miami's win over UAB, a familiar jewelry made its season debut on the Miami sidelines: the Touchdown Rings, version 2.0.
- Also designed by famous Miami-based jeweler Anthony Machado, the Touchdown Rings are made of orange and green sapphires and contain 829 stones. The rings weigh 100 grams combined.
- The rings, which took roughly three months to complete, spell out the words "THE CRIB" when held together - an homage to a quote from Broward County-born DL Nesta Jade Silvera, who, on National Signing Day 2018, asked, "Why not make the crib great?" in announcing his decision to sign with the Hurricanes. Miami's coaching and recruiting staffs rallied behind Silvera's proclamation on NSD '18.

SOUTH FLORIDA SUN SENTINEL (Feb. 16, 2018) — On National Signing Day, Nesta Silvera walked onto the stage at American Heritage in Plantation with a handful of his teammates, three of whom — like him — were among the most highly recruited high school football prospects in the nation.

And on that stage, in the spotlight cast by ESPN, Silvera smiled and uttered a phrase that thrilled the Miami coaching staff and immediately endeared him to the Hurricanes fan base.

"Why not make the crib great?" Silvera responded when asked why he'd just signed with Miami while three of his Heritage teammates had chosen to attend Florida, Alabama and Georgia. "I could go to Tuscaloosa, I could go to Gainesville, I could go to Tallahassee and make those schools great. Why not make the crib great?"

In Coral Gables, Hurricanes coaches cheered his words — and shared that celebratory video on social media. Across South Florida, Miami fans latched on to a new rallying cry and Silvera, almost immediately, became the bright spot on a day when the Hurricanes weren't able to sway a few of their late recruiting targets.

## MALLORY CARRYING ON FOOTBALL FAMILY, TIGHT END U LEGACIES

- Though he returned at Virginia Tech, UM had missed All-ACC TE Brevin Jordan for the prior three games.
- In Miami's three games without Jordan, TE **Will Mallory** has totaled 10 catches, 187 yards and three TDs.
- Mallory had just three catches totaling 32 yards with one touchdown through the first four games in 2020.
- The junior is on pace to best his sophomore numbers, when he had 16 catches, 293 yards and two TDs.
- A football legacy, Mallory's grandfather Bill Mallory is the winningest coach in Indiana University history. His father, Mike, is currently the assistant special teams coordinator of the Jacksonville Jaguars.

## HARRIS HAS HELPED CARRY MIAMI OFFENSE IN FIRST YEAR AS STARTER

- Making the fifth start of his career and his second as full-time starting running back, RB **Cam'Ron Harris** delivered a 134-yard performance in the Hurricanes' 47-34 on the road at Louisville on Sept. 19.
- Harris had a career-long 75-yard touchdown run in the win Miami's longest rush since DeeJay Dallas had an 83-yard touchdown versus Duke in 2018. Harris has started eight of nine games at running back for UM.
- Harris had a 134-yard, two-touchdown performance in Miami's 31-14 win over UAB in UM's season opener.
- A consensus four-star prospect by every major scouting service, Harris who went by Cam'Ron Davis in 2018 but changed his last name to match his father's last name prior to the 2019 season - was ranked as the No. 9 running back in his high school class and No. 167 overall prospect in the 2018 class by ESPN.
- Harris played behind Travis Homer (2018) & DeeJay Dallas (2019), who are both with the Seattle Seahawks.

### Best Single-Game Rushing Outputs by Cam'Ron Harris:

Opponent	Date	Rushing TDs (Yards):
Georgia Tech	10/19/2019	0
UAB	9/10/2020	2 (66, 4)
Louisville	9/19/2020	1 (75)
at Duke	12/5/2020	2 (34, 1)
at FIU	11/23/2019	1 (14)
	Georgia Tech UAB Louisville at Duke	Georgia Tech 10/19/2019 UAB 9/10/2020 Louisville 9/19/2020 at Duke 12/5/2020

## **SECIES HISTOCY**

## **NORTH CAROLINA LEADS, 12-11**

YEAR	UM	OPP	SITE	W/L	SCORE
1946	_	_	Miami	L	0-21
1952	_	_	Miami	L	7-34
1957	_	18	Miami	L	13-20
1959	_	_	Miami	W	14-7
1960	_	_	Miami	W	29-12
1961	_	_	Miami	W	10-0
1963	_	_	Chapel Hill, N.C.	L	16-27
2004	4	_	Chapel Hill, N.C.	L	28-31
2005	6	_	Miami	W	34-16
2006	_	_	Miami	W	27-7
2007	_	_	Chapel Hill, N.C.	L	27-33
2008	_	_	Miami	L	24-28
2009	_	_	Chapel Hill, N.C.	L	24-33
2010	25	_	Miami	W	33-10
2011	_	_	Chapel Hill, N.C.	W	30-24
2012	-	-	Miami Gardens, Fla.	L	14-18
2013	10	-	Chapel Hill, N.C.	W	27-23
2014	_	_	Miami Gardens, Fla.	W	47-20
2015	_	_	Chapel Hill, N.C.	L	21-59
2016	16	_	Miami Gardens, Fla.	L	13-20
2017	8	_	Chapel Hill, N.C.	W	24-19
2018	16	_	Miami Gardens, Fla.	W	47-10
2019	_	_	Chapel Hill, N.C.	L	24-27

Miami: Miami leads, 8-6

Chapel Hill: North Carolina leads, 6-3



### TWO-HEADED TIGHT END MONSTER HAS DELIVERED FOR HURRICANES 'O'

- Miami boasts one of the nation's top tight end tandems in juniors **Brevin Jordan** and **Will Mallory**, who have been listed as co-starters on the offensive depth chart and who both started last time out at Duke (Dec. 5).
- Jordan, who missed three games in the middle of the year but returned in a win at Virginia Tech (Nov. 14), put
  on a show versus Louisville (Sept. 19), finishing with seven catches for 120 yards and a 47-yard touchdown.
- Mallory opened Miami's scoring with a 17-yard touchdown reception in the first quarter of the win at Louisville.
   He had the first multi-touchdown game of his career in a win over Pittsburgh (Oct. 17). Both have four TDs.
- Jordan, who was the only Hurricane selected to the All-ACC Preseason Team, was a Mackey Award finalist last year and was selected to the 2019 All-ACC First Team. The duo has combined for 590 yards and 8 TDs in 2020.

# **BORREGALES, ROCHE & WILLIAMS MAKING TRANSFER PORTAL IMPACT**

- It wasn't just QB D'Eriq King who elected to spend 2020 at The U; DE Quincy Roche (Temple), K Jose Borregales (FIU) and OL Jarrid Williams (Houston) decided to enjoy their final years at The U.
- Roche delivered a dominant career at Temple, totaling 137 tackles, 39.5 tackles for loss and 26.0 sacks in three
  seasons. He was named American Athletic Conference Defensive Player of the Year in 2019, ranking No. 5 in
  FBS with 13 sacks and No. 11 in FBS with 19.0 tackles for loss with the Owls.
- Roche is tied for second in the ACC with 14.0 tackles for loss this season and has 53.5 career TFLs.
- Borregales, the all-time leading scorer at crosstown FIU, finished his Panthers career with 281 career points. A
  Lou Groza Award finalist as a top kicker in 2018, he was named a Groza semifinalist on Dec. 7.
- The ACC Specialist of the Week for his game vs. Louisville, Borregales had a career-long 57-yard field goal and went 4-for-4 on field goals. He is the nation's second active leader in career field goals made.
- Williams, who has started eight games at right tackle for UM, started all 13 games at the spot for the Cougars in 2018. He saw action in four games last year before suffering a season-ending injury.

# 15 NEW HURRICANES, 11 FRESHMEN MAKE DEBUTS IN GAME VS. BLAZERS

- Among the 15 Hurricanes to make their debuts against the Blazers on Sept. 10, 11 were either true freshmen or redshirt freshmen. True freshmen with the most snaps in Week 1 included RB Jaylan Knighton and RB Donald Chaney, Jr. The redshirt freshman with the most snaps against UAB was WR Jeremiah Payton.
- Seven players made the first starts of their UM careers vs. UAB: QB D'Eriq King, OL Jarrid Williams, OL
  Ousman Traore, DE Jaelan Phillips and DE Quincy Roche, DT Nesta Jade Silvera and LB Bradley Jennings,
  Jr. King (Houston), Phillips (UCLA) and Williams (Houston) had all started at previous schools before Miami.

### FOUR MORE PROCANES SELECTED in 2020 NFL DRAFT #NFLU

- Four Hurricanes were selected in the 2019 NFL Draft: Shaq Quarterman (fourth round, Jacksonville), DeeJay Dallas (fourth round, Seattle), K.J. Osborn (fifth round, Minnesota) and Jonathan Garvin (seventh round, Green Bay). As of Sept. 7, 2020, all had secured spots on those teams' 53-man rosters.
- For 46 consecutive years, Miami has had at least one player selected in the NFL Draft; the University of Miami leads all programs in the ACC in draft picks since 2000 (119).
- No program in the ACC had more alumni on NFL 53-man rosters than the Hurricanes did entering Week 1 of the NFL season, when Miami boasted 31 former players and more who were on practice squads.
- Just this season, Frank Gore set the NFL record for most NFL games played by a running back, while #TightEndU veterans David Njoku, Greg Olsen and Jimmy Graham all scored TDs in Week 1 action.

### CAROL SOFFER INDOOR PRACTICE FACILITY OPEN FOR BUSINESS

- On August 17, 2018, history was made at the University of Miami, as the Hurricanes practiced inside the Carol Soffer Indoor Practice Facility. The \$34 million project changed the complexion of Miami Football.
- In September 2016, Miami announced the largest donation in the history of the athletics department as the lead gift for a state-of-the-art football indoor practice facility. In honor of their mother Carol, Jeffrey Soffer and Carol's other children made a \$14 million commitment to Miami.
- Former coach Mark Richt pledged \$1 million towards the facility and football alumnus and linebacker great
  Jon Beason was among those alumni to donate. Beason's gift was \$250,000, as Miami alumni and former
  players teamed up to contribute more than \$2 million for the project.
- The 81,800-square-foot facility features two field-turf fields one 90 yards long and an additional 40-yard field directly connecting to the Squillante Strength and Conditioning Center.

### **ZAGACKI AND BAILEY RETURN TO THE BOOTH FOR YEAR 19**

• "Voice of the Hurricanes" Joe Zagacki and color commentator Don Bailey, Jr. are together for their 19th year on the radio - a streak of 273 straight games

## activeprocanes

### Atlanta Falcons:

DL Allen Bailey LB Jamal Carter

### **Baltimore Ravens:**

DL Calais Campbell

### **Buffalo Bills:**

S Jaguan Johnson

### **Carolina Panthers:**

CB Corn Elder

### **Chicago Bears:**

S Deon Bush TE Jimmy Graham P Pat O Donnell

### **Cleveland Browns:**

DE Joe Jackson TE David Njoku S Sheldrick Redwine DE Olivier Vernon

### **Denver Broncos:**

LB Anthony Chickillo

### **Green Bay Packers:**

LB Jonathan Garvin

### **Houston Texans:**

RB Duke Johnson

### **Indianapolis Colts:**

DE Al-Quadin Muhammad

### Jacksonville Jaguars:

OL Brandon Linder LB Shaquille Quarterman

### Los Angeles Chargers:

K Michael Badgley S Rayshawn Jenkins LB Denzel Perryman OL Tyree St. Louis

### Miami Dolphins:

**OL Ereck Flowers** 

### Minnesota VIkings:

WR K.J. Osborn

### **New York Giants:**

S Adrian Colbert DL Trent Harris DL RJ McIntosh

### New York Jets:

WR Braxton Berrios RB Frank Gore TE Chris Herndon

### Seattle Seahawks:

RB DeeJay Dallas WR Phillip Dorsett RB Travis Homer TE Greg Olsen

# **OFFENSIVE RETURNERS - CAREER STARTS (AT LEAST FIVE STARTS ENTERING 2020)**

### **OFFENSE**

Pos.	Name	2016	2017	<u> 2018 </u>	2019	2020	<u>Career</u>
OL	Navaughn Donaldson, Sr.	-	10	12	12	0	35
OL	DJ Scaife, Jr., Jr.	-	-	7	13	9	29
TE	Brevin Jordan, Jr.	-	-	12	10	6	28
OL	Corey Gaynor, R-Jr.	-	1	0	13	9	23
OL	Jakai Clark, So.	-	-	-	12	7	19
WR	Mike Harley, Sr.	-	5	4	4	6	19
OL	Zion Nelson, So.	-	-	-	13	5	18
WR	Dee Wiggins, Jr.	-	-	3	5	9	17
TE	Will Mallory, Jr.	-	-	1	8	6	15
QB	N'Kosi Perry, R-Jr.	-	0	6	3	0	9

# **DEFENSIVE RETURNERS - CAREER STARTS (AT LEAST FIVE STARTS ENTERING 2020)**

DEFENSE
---------

Pos.	Name	2016	2017	2018	2019	2020	Career
LB	Zach McCloud, R-Sr.	11	11	9	1	7	39
DL	Jonathan Ford, Sr.	-	-	-	13	7	20
S	Amari Carter, Sr.	-	-	2	5	9	16
CB	Al Blades, Jr.	-	-	-	7	7	14
CB	DJ Ivey, Jr.	-	-	-	6	9	15
S	Gurvan Hall, Jr.	-	-	-	11	4	15

# **GAME-BY-GAME STARTERS ON OFFENSE: 2020**

Opponent	LT	LG	C	RG	RT	QB	RB	WR/TE/RB	WR	WR	TE
UAB	Campbell	Traore	Gaynor	Scaife	Williams	King	Harris	Harley	Pope	Wiggins	Jordan
at Louisville	Campbell	Clark	Gaynor	Scaife	Williams	King	Harris	Harley	Pope	Wiggins	Jordan
Florida State	Nelson	Clark	Gaynor	Scaife	Williams	King	Harris	Mallory	Pope	Wiggins	Jordan
at Clemson	Campbell	Clark	Gaynor	Scaife	Williams	King	Harris	Mallory	Pope	Wiggins	Jordan
Pittsburgh	Campbell	Clark	Gaynor	Scaife	Nelson	King	Harris	Knighton	Pope	Wiggins	Mallory
Virginia	Nelson	Clark	Gaynor	Scaife	Williams	King	Harris	Harley	Pope	Wiggins	Mallory
at NC State	Nelson	Clark	Gaynor	Scafe	Williams	King	Harris	Harley	Pope	Wiggins	Mallory
at Virginia Tech	Nelson	Traore	Gaynor	Scaife	Williams	King	Harris	Harley	Pope	Wiggins	Jordan
at Duke	Nelson	Clark	Gaynor	Scaife	Williams	King	Knighton	Mallory	Harley	Wiggins	Jordan

# **GAME-BY-GAME STARTERS ON DEFENSE: 2020**

Opponent	DE	DT	DT	DE	STRIKER	MLB	WLB	CB	S	S	CB
UAB	Phillips	Ford	Silvera	Roche	Frierson	Jennings	McCloud	Ivey	Hall, Jr.	Carter	Blades, Jr.
at Louisville	Phillips	Ford	Silvera	Roche	Frierson	Jennings	McCloud	Ivey	Hall, Jr.	Carter	Blades, Jr.
Florida State	Phillips	Ford	Silvera	Roche	Frierson	Jennings	McCloud	Ivey	Bolden	Carter	Blades, Jr.
at Clemson	Phillips	Ford	Silvera	Roche	Frierson	Jennings	McCloud	Ivey	Bolden	Carter	Blades, Jr.
Pittsburgh	Phillips	Ford	Silvera	Roche	Frierson	Jennings	McCloud	Ivey	Hall, Jr.	Carter	Blades, Jr.
Virginia	Phillips	Ford	Miller	Roche	Frierson	Jennings	McCloud	Ivey	Bolden	Carter	Blades, Jr.
at NC State	Phillips	Harrison-Hunte	Silvera	Roche	Frierson	Jennings	McCloud	Ivey	Bolden	Carter	Blades, Jr.
at Virginia Tech	Phillips	Ford	Silvera	Roche	Frierson	Jennings	Brooks	Ivey	Hall, Jr.	Carter	Couch
at Duke	Phillips	Miller	Silvera	Roche	Frierson	Jennings	Steed	lvey	Bolden	Carter	Couch



# **GAME 8: UM COMES BACK AGAIN TO TOP HOKIES, 25-24 IN BLACKSBURG**

- Last time out, Miami maintained its winning ways with a come-from-behind 25-24 victory at Virginia Tech on Nov. 14. Trailing for most of the game, Miami held on after going ahead with 5:59 remaining.
- QB D'Eriq King had another strong outing for the Hurricanes, finishing with 255 yards on 24-for-38 passing and one touchdown. He added a 10-yard rushing touchdown his third rushing score of 2020.
- WR Dee Wiggins was King's favorite target in the win against the Hokies; Wiggins finished with a
  career-high eight catches for a career-best 106 yards. It was his first career 100-yard game at Miami.
- RB Cam'Ron Harris rushed for a score, while WR Mark Pope had the go-ahead touchdown catch.
- A week after being named ACC Defensive Lineman of the Week, Jaelan Phillips put together another
  dominant game; Phillips had eight tackles and career-high totals of 4.5 tackles for loss and 2.5 sacks.
- STRK Gilbert Frierson (eight tackles, two sacks) and CB Te'Cory Couch (first interception of career)
  also shined for the Hurricanes defense, which totaled 11 tackles for loss and six sacks in the victory.
- Phillips (Defensive Lineman of the Week) and P Lou Hedley (Specialist) were honored by the ACC.

# GAME 7: MIAMI FIGHTS BACK TO TOP NC STATE, 44-41, IN ROAD THRILLER

- Last time out, Miami maintained its winning ways with a come-from-behind 44-41 victory at NC State
  on Nov. 6. The Canes were trailing by 10 points in the fourth quarter but emerged with a road win.
- QB D'Eriq King had one of the best performances ever by a Miami quarterback in the win; King became
  just the third ACC quarterback in history to throw for more than 400 yards (430) and rush for 100 yards
  (105). He added five touchdown passes one short of the Miami single-game standard (6).
- King's 430 passing yards were the seventh most by a Miami QB in a single game in program history.
- The two ACC QBs to record 400/100 games were Louisville's Lamar Jackson and Clemson's Tajh Boyd.
- King was named ACC Quarterback of the Week and Walter Camp National Off. Player of the Week.
- WR Michael Harley finished with eight catches and 153 yards, as well as two touchdowns in the win.
- DL Jaelan Phillips led Miami with a career-high 10 total tackles while CB DJ Ivey had an interception.
- •Harley was named ACC Receiver of the Week while Phillips was ACC Defensive Lineman of the Week.

# GAME 6: HARLEY LEADS MIAMI TO 'W' VS. UVA, MIAMI IMPROVES TO 5-1

- The Hurricanes, who had an open date the weekend of Oct. 31, saw QB D'Eriq King throw for 322 yards
  in the victory. It was the eighth 300-yard passing game of his career and second at Miami.
- WR **Michael Harley** was named ACC Receiver of the Week after a standout performance against the Cavaliers; Harley hauled in a career-high 10 passes for a career-high 170 yards with one touchdown.
- Harley's 170 yards were the most versus an ACC opponent since Allen Hurns had 173 vs. Pitt in 2013.
- Miami's offense got off to a hot start, needing two offensive plays before scoring in 28 seconds King hit TE **Will Mallory** for a 32-yard gain on the first play before a touchdown connection with Harley.
- DL Jaelan Phillips led Miami with seven total tackles while LB Bradley Jennings, Jr. added a sack...

# **GAME 5: MIAMI TOPS PITTSBURGH FOR THIRD STRAIGHT YEAR, 31-19**

- Miami got back to its winning ways with a 31-19 home victory over Pittsburgh on Oct. 17.
- QB D'Eriq King threw four touchdown passes in the victory, including two to TE Will Mallory. He threw
  for 222 yards and completed 16 of 31 passes on the day with two interceptions.
- UM's defense held Pittsburgh to just 22 total rushing yards and 300 yards of total offense in the win.
- DE **Quincy Roche** was among Miami's top defensive performers in the win, finishing with a season-best seven tackles including a game-high four tackles for loss. He also forced and recovered a fumble.
- P Lou Hedley had one of his most outstanding performances, averaging 51.7 yards on six punts
- Roche (Defensive Lineman of the Week) & Hedley (Specialist of the Week) were honored by the ACC.

## **GAME 4: HURRICANES FALL SHORT VS. #1 TIGERS IN DEATH VALLEY**

- The Miami Hurricanes lost to top-ranked Clemson in a top-10 showdown in Death Valley, falling 42-17.
- The loss was Miami's first in Death Valley; the Hurricanes had entered the game a perfect 2-0 all time at the stadium. The matchup versus Clemson was UM's first since the 2017 ACC Championship Game.
- The Hurricanes became only the second team in FBS history to block three field goals in a game in the
  loss to Clemson; S Bubba Bolden blocked two kicks while DL Jared Harrison-Hunte blocked one field
  goal that was returned by CB DJ Ivey for a touchdown with no time remaining in the first half.

### accplauer of the week Honorees

### Game 1: UAB

Offensive Lineman: Corey Gaynor

### Game 2: Louisville

Quarterback: D'Eriq King Defensive Back: Bubba Bolden Specialist: Jose Borregales

### Game 3: Florida State

Quarterback: D'Eriq King

### Game 4: Clemson

Defensive Back: Bubba Bolden

### Game 5: Pitt

Defensive Lineman: Quincy Roche Specialist: Lou Hedley

### Game 6: Virginia

Receiver: Mike Harley

### Game 7: NC State

Quarterback: D'Eriq King Receiver: Mike Harley Defensive Lineman: Jaelan Phillips

### Game 8: Virginia Tech

Defensive Lineman: Jaelan Phillips Specialist: Lou Hedley

### Game 9: Duke

Defensive Lineman: Quincy Roche



### GAME 3: MIAMI DOMINATES FLORIDA STATE IN HISTORIC 52-10 W

- Miami continued its undefeated start to the 2020 season with a 52-10 thumping of rival Florida State on Sept. 26; the 52 points were the most ever scored by Miami against the Seminoles in the series history.
- Miami scored 38 points in the first half of the game the most ever by either team in one half in the
  rivalry's history. The 35-point deficit was Florida State's second biggest ever halftime deficit in program
  history, while the 50-point performance was the first by either team in the rivalry's history
- QB D'Eriq King threw for 267 yards and two touchdown passes in the win, while Miami's rushing attack totaled 200 yards and four touchdowns - including a pair by freshman RB Donald Chaney, Jr.
- Miami's defense total 13 tackles for loss and six sacks and also forced three turnovers in the win; junior CB Al Blades, Jr., S Bubba Bolden and DE Jaelan Phillips all recorded interceptions vs. FSU.

# GAME 2: MIAMI WINS TOP-20 SHOOTOUT, 47-34, AT LOUISVILLE

- Miami earned its first road win over a top-20 opponent since 2009 when it toppled the host #18/#16 Louisville Cardinals, 47-34, at Cardinal Stadium on Sept. 19. The win improved Miami to 2-0 overall.
- QB D'Eriq King threw for 325 yards and three touchdown passes in the win, while TE Brevin Jordan
  recorded seven receptions for 120 yards with one touchdown. RB Cam'Ron Harris (134 yards, 75-yard
  rushing touchdown) and RB Jaylan Knighton (two total touchdowns) helped lead the offense.
- Miami's defense total 10 tackles for loss and forced three turnovers, with CB **Al Blades, Jr.**, becoming the first Hurricane to rock the new Turnover Chain (v 4.0) after a second-quarter interception.
- One of Miami's most impactful performers was K **Jose Borregales**, who tied the Miami record with a 57-yard field goal. Borregales went 4-for-4 on field goals and totaled 17 points against Louisville.

# **GAME 1: MIAMI RUNS ROUGHSHOD IN SEASON OPENER, TOPS UAB 31-14**

- In his first game as a Hurricane, QB D'Eriq King finished 16-for-24 for 144 passing yards and one
  touchdown. He rushed for 83 yards and another score, extending his own FBS record to 16 games with
  at least one rushing TD and one passing TD this time a four-yard strike to TE Brevin Jordan.
- RB **Cam'Ron Harris** rushed for 134 yards on 17 carries with two touchdowns he was one carry shy of tying a career high (18) and two yards shy of tying a career mark (136). He scored on a 66-yard rush in the game's first quarter, and keyed a running attack that totaled 337 yards the second-most rush yards versus an FBS opponent since the Hurricanes joined the ACC in 2004 and most since 2014.
- The active FBS sacks leader, DE Quincy Roche recorded his 27th career sack and first as a Hurricane.

## **SCOUT TEAMPOW**

### Game 1: UAB

Offensive: QB Peyton Matocha Defensive: DL Elijah Roberts Special Teams: WR Elias Lugo-Fagundo

### Game 2: Louisville

Offensive: OL Gavin Adams & WR Xavier Restrepo Defensive: LB Tirek Austin-Cave Special Teams: RB Isaiah Cashwell

### Game 3: Florida State

Offensive: OL Sam Fishman Defensive: DL Elijah Roberts Special Teams: S Gannon Feldmann

### Game 4: Clemson

Offensive: WR Dante Johnson Defensive: DL Josh Neely Special Teams: TE Will Huggins

### Game 5: Pitt

Offensive: WR Elias Lugo-Fagundo Defensive: CB Luis Gutierrez Special Teams: LB Zac Smith

### Game 6: Virginia

Offensive: QB Peyton Matocha Defensive: LB Shane Sawyer & LB Zac Smith Special Teams: LB Shane Sawyer

### Game 7: NC State

Offense: WR Daz Worsham Defensive: team GAs & QCs Special Teams: LB Shane Sawyer

### Game 8: Virginia Tech

Offensive: TE Robbie Prosek Defensive: LB Jake Hoffman Special Teams: OL Sam Fishman

### Game 9: Duke

Offensive: OL Jared Moose Griffith & OL Gavin Adams
Defensive: S Keshawn Washington
Special Teams: WR Dazalin Worsham



# MANNY DIAZ

HEAD COACH | SECOND SEASON AT MIAMI (SECOND OVERALL) | 14-8 (.636)

Manny Diaz, who has deep roots in the Miami community and catapulted the Hurricane's defense to elite status during his three years as the team's defensive coordinator from 2016-2018, was announced as the 25th head coach of the University of Miami football program on Sun., Dec. 30.

"Manny is one of the nation's elite coaches and the Canes Family has already embraced him and his incredible work ethic over the past three years," said UM Director of Athletics Blake James upon his hiring. "He is absolutely the passionate and innovative leader that our program needs, and we will work together to build an incredible staff to move our program back into championship contention."

The Hurricanes accepted a bid to the 2019 Walk-On's Independence Bowl in Diaz's first year at the helm in Coral Gables. The Hurricanes, who finished 4-4 in ACC play, saw three players selected to the All-ACC First Team in tight end Brevin Jordan, linebacker Shaquille Quarterman and defensive end Gregory Rousseau - who was also named ACC Defensive Rookie of the Year and a second-team All-American by the Football Writers Association of America (FWAA).

Diaz, who has an impressive resume during nearly two decades as a defensive specialist coaching several collegiate programs, accepted his dream job of leading a Hurricanes team he believes is destined to return to the top echelon of collegiate football in the years to come.

During his 19-year coaching career, Diaz, the son of a former Miami mayor, also named Manny Diaz, has coached in 18 bowl games, amassing a 13-5 record in bowls, and has coached numerous all-conference and NFL players at six collegiate institutions.

THE DIAZ FILE

Hometown: Miami, Fla.

College: Florida State University, 1995

Birthdate: March 13, 1974

Wife: Stephanie

Children: Colin, Gavin, Manny

### COACHING CAREER

Florida State (Graduate Assistant), 1998-1999 North Carolina State (Graduate Assistant), 2000-01

North Carolina State (Linebackers), 2002-2003

North Carolina State (Safeties/Special Teams), 2004-05

Middle Tennessee State (Defensive Coordinator/Safeties), 2006-07

Middle Tennessee State (Defensive Coordinator/LBs), 2008-09

Mississippi State (Defensive Coordinator/LBs), 2010

Texas (Defensive Coordinator/LBs), 2011-13

Louisiana Tech (Defensive Coordinator / LBs) - 2014

Mississippi State (Defensive Coordinator) - 2015

Miami (Defensive Coordinator / LBs) - 2016-2018

Miami (Head Coach) - 2019 -

Miami delivered another stellar season on defense in 2018. The Hurricanes ranked No. 4 in the nation in total defense and ranked No. 1 in several categories, including tackles for loss, third down conversion percentage and passing yards allowed. Defensive tackle Gerald Willis earned All-American honors from several outlets while linebacker Shaq Quarterman was named to the All-ACC First Team - one of eight all-conference picks.

Continuing the impressive trends from Diaz's first year running the defense, the Hurricanes ranked among the nation's leaders in several defensive categories in 2017, including first nationally in team sacks, third nationally in tackles for loss and ninth nationally in opponent yards per play. Five Hurricanes on the defensive side of the ball earned 2017 All-ACC honors while another three picked up Honorable Mention recognition. Thanks in large part to his dominating unit, Miami also ranked No. 5 nationally in turnover margin, No. 8 nationally in fumbles recovered and No. 15 nationally in passes intercepted.

Miami's defense enjoyed vast improvements under Diaz' watch and served as one of the top units both in the ACC and nationally in his first season in 2016. At the conclusion of the 2016 season, Miami was ranked No. 20 nationally in total defense (up from No. 69 the previous season), No. 9 in yards per play (No. 86 in 2015), No. 12 in scoring defense (No. 77 in 2015), No. 5 in tackles for loss (No. 105 in 2015), No. 22 in team sacks (No. 70 in 2015) and tied for No. 8 in defensive touchdowns allowed (No. 61 in 2015).

Miami was the only team in the country to start three true freshmen linebackers, and the Hurricanes' trio of Zach McCloud, Michael Pinckney and Shaquille Quarterman helped anchor the unit. Three defensive players earned ACSMA All-ACC honors - senior defensive backs Corn Elder (second team) and Rayshawn Jenkins (honorable mention) and Quarterman at linebacker (honorable mention).

In 2015, Diaz's defensive unit helped Mississippi State to a 9-4 record and a victory over NC State in the Belk Bowl. His defensive unit held opponents to just





23.2 points per game and ranked in the nation's top 10 in red zone defense and tackles for loss.

Diaz spent one season, 2014, at Louisiana Tech and his impact was felt in a big way. The Bulldogs led the nation in turnovers gained (42) with 16 fumble recoveries and 26 interceptions. Before his stop at Louisiana Tech, Diaz coached three seasons at Texas (2011-13). His 2011 defensive unit ranked ninth in total yards per play.

In 2010, during his first stint at Mississippi State, Diaz guided a defense that ranked No. 22 in the nation in scoring defense (19.9 ppg), No. 17 in rushing defense (214.9 ypg) and No. 17 in tackles for loss (7.0 pg). MSU also finished ranked No. 13 in red-zone defense (.730) and No. 22 in turnovers forced (28) nationally in 2010.

Before his first stop at Mississippi State, Diaz spent four seasons as defensive coordinator at Middle Tennessee State. Diaz coached linebackers for two years after mentoring the safeties during his first two years.

Diaz spent the 2000 and 2001 seasons at NCSU as a graduate assistant working primarily with the linebackers. During that time, the Wolfpack went to two bowl games and became the first ACC team to beat Florida State in Tallahassee.

Diaz began his coaching career at Florida State in 1998. In his two years as a graduate assistant, he was on the same coaching staff as former Miami head coach Mark Richt and was part of the Seminoles' national title-winning coaching staff in 1999.

Diaz and his wife Stephanie have three sons: Colin, Gavin and Manny.



# THE LAST TIME...

### **TEAM**

Score 40-50 Points: 48 at Duke, 12/5/20, UM 48-0
Score 50-60 Points: 52 vs. Florida State, 9/26/20, UM 52-10
Score 60-70 Points: 63 vs. Bethune-Cookman, 9/14/19, UM 63-0
Score 70-80 Points: 77 vs. Savannah State, 9/8/18, UM 77-0
200+ Rushing Yards: 220 at Duke, 12/5/20, UM 48-0
400+ Passing Yards: 430 at NC State, 11/6/20, UM 44-41
500+ Total Yards: 524 at Duke, 12/5/20, UM 48-0
Force Five Turnovers: at Duke, 12/5/20, UM 48-0 (5)
Force Three Lost Fumbles: vs. North Carolina, 9/27/18, UM 47-10
Force Four Lost Fumbles: at Duke, 12/5/20, UM 48-0 (5)

Hold Opponent Under 100 Yards Rushing: 22 vs. Pittsburgh, 10/17/20, UM 31-19 Hold Opponent Under 100 Yards Passing: 73 at Georgia Tech, 11/10/18, GT 27-21 Hold Opponent Under 100 Total Yards: 78 vs. Savannah State, 9/8/18, UM 77-0

**Play An Overtime Game**: vs. Georgia Tech, 10/19/19, GT 28-21 (1 OT) **Win On Final Play Of Game**: at Duke, 10/31/15, UM 30-27

### SPECIAL TEAMS

Kickoff Return For TD By Hurricane: Corn Elder at Duke, 10/31/15, 91 yards, eight laterals, UM 30-27

By Opponent: Zonovan Knight, at NC State, 11/6/20, 100 yards, UM 44-41

Punt Return For TD By Hurricane: DeeJay Dallas, Pittsburgh, 11/24/18, 65 yards, UM 24-3

By Opponent: DJ Matthews, Florida State, 10/6/18, 74 yards, UM 28-27

Missed Extra Point By Hurricane: Bubba Baxa, vs. Virginia Tech, 10/5/19, VT 42-35

By Opponent: Greg Huegel, Clemson, 10/24/15, CU 58-0

Blocked Punt Return For TD By Hurricane: Scott Patchan vs. Savannah State, 9/8/18, UM 77-0, recovered and returned 10 yards, blocked by Nesta Jade Silvera

**By Opponent:** Bill Schautz, Virginia, 11/07/09, 20-yard return, blocked by Trey Womack, UM 52-17 **Blocked Field Goal By Hurricane**: Bubba Bolden (twice), at Clemson, 10/10/20, Clemson 42-17

By Opponent: D'Angelo Amos, Virginia, 10/24/20, UM 19-14

Blocked Punt By Hurricane: Nesta Jade Silvera vs. Savannah State, 9/8/18, UM 77-0

By Opponent: Charles Snowden, vs. Virginia, 11/18/17, UM 44-28

**60+ Yard Punt By Hurricane**: Lou Hedley vs. Pittsburgh, 10/17/20, 60 yards, UM 31-19 **By Opponent**: Pressley Harvin III vs. Georgia Tech, 10/14/17, 62 yards, UM 25-24 **70+Yard Punt By Hurricane**: Justin Vogel vs. Clemson, 10/24/15, 73 yards, CU 58-0

By Opponent: Ben Arndt, Georgia Tech, 11/19/05, 78 yards, GT 14-10

50+Yard Field Goal By Hurricane: Jose Borregales, at Louisville, 9/19/20, 57 yards, UM 47-34

**By Opponent**: Christopher Dunn, at NC State, 11/6/20, 53 yards, UM 44-41

Four Field Goals-Game By Hurricane: Jose Borregales, at Louisville, 9/19/20, (48, 57, 22, 40), UM 47-34

**By Opponent**: Alex Kessman, at Pittsburgh, 10/26/19, (54, 24, 29, 29), UM 16-12

Five Field Goals-Game By Hurricane: Michael Badgley at Pittsburgh, 11/27/15, (33, 48, 23, 45, 29), UM 29-24

**By Opponent**: Devin Barclay, Ohio State, 9/11/10, (24, 41, 21, 24, 24), OS 36-24

### DEFENSE

Interception Return For TD By Hurricane: Romeo Finley vs. North Carolina, 9/27/18, 83 yards, UM 47-10

By Opponent: Jacob Phillips, LSU, 9/2/18, 45 yards, LSU 33-17

Fumble Return For TD By Hurricane: Jon Garvin vs. North Carolina, 9/27/18, 9 yards, UM 47-10

By Opponent: Cayson Collins, North Carolina, 11/1/14, 39 yards, UM 47-20 Safety Recorded By Hurricanes: vs. North Carolina, 11/11/14, UM 47-20

By Opponent: vs. Central Michigan, 9/21/19, UM 17-12

**Shutout at Home By Hurricanes**: vs. Bethune-Cookman, 9/14/19, UM 63-0

**By Opponent**: vs. Clemson, 10/24/15, CU 58-0

Shutout On Road By Hurricanes: at Duke, 12/5/20, UM 48-0

By Opponent: at Florida State, 10/4/97, FSU 47-0

### OFFENSE

100-Yard Rushing-Game By Hurricane: D'Eriq King (105 yards, 15 carries), at NC State, 11/6/20, UM 44-41

By Opponent: Travis Etienne (149 yards, 17 carries), at Clemson, 10/10/20, Clemson 42-17

200-Yard Rushing-Game By Hurricane: Mark Walton (204, 11 carries), vs. Toledo, 9/23/17, UM 52-30

By Opponent: Dalvin Cook, Florida State, 10/10/15, 228 yards, 22 carries, FS 29-24

**300-Yard Passing-Game By Hurricane**: D'Eriq King at Louisville, 9/19/20, 325 yards, 18-of-30, UM 47-34

**By Opponent**: Malik Cunningham, 9/26/20, 307 yards, 26-of-36, UM 47-34

400-Yard Passing-Game By Hurricane: D'Eriq King at NC State, 11/6/20, 430 yards, 31-of-41, UM 44-41

By Opponent: Teddy Bridgewater, Louisville, 12/28/13 (Russell Athletic Bowl in Orlando, Fla.), 447 yards, 35-of-45, UL 36-9

500-Yard Passing-Game By Hurricane: Stephen Morris vs. NC State, 9/29/12, 26-of-49, UM 44-37

**By Opponent**: Cade McNown, UCLA, 12/5/98, 513 yards, 26-of-35, UM 49-45

**100-Yard Receiving-Game By Hurricane**: Mike Harley (12/5/20 at Duke), 2 catches, 105 yards, UM 48-0

By Opponent: Jordan Addison (10/17/20 vs. Pittsburgh), 8 catches, 147 yards, UM 31-19

200-Yard Receiving-Game By Hurricane: Phillip Dorsett vs. Arkansas State, 9/13/14, 201 yards, 4 receptions, UM 41-20

By Opponent: Jamison Crowder, Duke, 11/24/12, 203 yards, 8 receptions, UM 52-45

Three Rushing TDs - Game By Hurricane: DeeJay Dallas vs. Bethune-Cookman (1, 51, 1), 9/14/19, UM 63-0

By Opponent: (4) Brandon Connette, Duke, 11/16/13, (2, 3, 1, 4), DU 48-30 (Last with Exactly Three: Tevin Washington, Georgia Tech, 9/22/12, [2, 2, 3, 4, 4, 4, 5])

10, 2], UM 42-36 [OT])

Four Rushing TDs-Game By Hurricane: Mark Walton vs Florida Atlantic, 9/10/16, (7, 3, 16, 30), UM 38-10

**By Opponent**: Brandon Connette, Duke, 11/16/13, (2, 3, 1, 4), DU 48-30

Four Passing TDs-Game By Hurricane: N'Kosi Perry vs. Virginia Tech, 10/5/19 (38, 6, 13, 25), VT 42-35

By Opponent: (4) Alex Hornibrook vs. Wisconsin, 12/30/18, (20, 16, 5, 6), UW 34-24

Five Passing TDs-Game By Hurricane: D'Eriq King at NC State, 11/6/20 (3, 39, 20, 17, 54), UM 44-41

**By Opponent:** Sam Bradford, Oklahoma, 9/8/07, (23, 24, 6, 30, 9), OU 51-13

Six Passing TDs-Game By Hurricane: Jarren Williams vs. Louisville, 11/9/19, (67, 14, 10, 17, 31, 28), UM 52-27 Three Receiving TDs-Game By Hurricane: Leonard Hankerson at Clemson, 10/2/10, (22, 65, 7), UM 30-21

**By Opponent**: Dalton Keene, Virginia Tech, 10/5/19, (20, 17, 5), VT 42-35

Date	Opponent		Score	Overall	Conference	Time	Attend
Sep 10, 2020	UAB	W	31-14	1-0	0-0	3:21	8153
*Sep 19, 2020	at #18 Louisville	W	47-34	2-0	1-0	3:38	12120
*Sep 26, 2020	FLORIDA ST.	W	52-10	3-0	2-0	3:36	12806
*Oct 10, 2020	at #1 Clemson	L	17-42	3-1	2-1	3:35	18885
*Oct 17, 2020	PITTSBURGH	W	31-19	4-1	3-1	3:16	9000
* Oct 24, 2020	VIRGINIA	W	19-14	5-1	4-1	3:20	9940
* Nov 06, 2020	at NC State	W	44-41	6-1	5-1	3:40	4032
*Nov 14, 2020	at Virginia Tech	W	25-24	7-1	6-1	3:25	1000
* Dec 05, 2020	at Duke	W	48-0	8-1	7-1	3:01	

Team Statistics	UM	OPP
SCORING	314	198
Points Per Game	34.9	22.0
Points Off Turnovers	38	24
FIRST DOWNS	210	198
Rushing	87	74
Passing	99	100
Penalty	24	24
RUSHING YARDAGE	1557	1252
Yards gained rushing	1833	1589
Yards lost rushing	276	337
Rushing Attempts	365	324
Average Per Rush	4.3	3.9
Average Per Game	173.0	139.1
TDs Rushing	16	9
PASSING YARDAGE	2455	2044
Comp-Att-Int	191-301-5	199-321-7
Average Per Pass	8.2	6.4
Average Per Catch	12.9	10.3
Average Per Game	272.8	227.1
TDs Passing	21	14
TOTAL OFFENSE	4012	3296
Total Plays	666	645
Average Per Play	6.0	5.1
Average Per Game	445.8	366.2
KICK RETURNS: #-Yards	14-276	15-364
PUNT RETURNS: #-Yards	14-50	6-57
INT RETURNS: #-Yards	7-11 19.7	5-76 24.3
KICK RETURN AVERAGE PUNT RETURN AVERAGE	3.6	9.5
INT RETURN AVERAGE	1.6	15.2
FUMBLES-LOST	12-4	14-9
PENALTIES-Yards	71-650	70-623
Average Per Game	71-030	69.2
PUNTS-Yards	41-1922	49-2125
Average Per Punt	46.9	43.4
Net punt average	44.5	41.1
KICKOFFS-Yards	61-3851	41-2578
Average Per Kick	63.1	62.9
Net kick average	40.0	40.9
TIME OF POSSESSION/Game	28:57	31:03
3RD-DOWN Conversions	57/134	50/136
3rd-Down Pct	43%	37%
4TH-DOWN Conversions	10/13	7/15
4th-Down Pct	77%	47%
SACKS BY-Yards	27-197	26-162
MISC YARDS	69	0
TOUCHDOWNS SCORED	38	24
FIELD GOALS-ATTEMPTS	17-19	10-15
ON-SIDE KICKS	1-1	1-2
RED-ZONE SCORES	(33-37) 89%	(26-32) 81%
RED-ZONE TOUCHDOWNS	(21-37) 57%	(17-32) 53%
PAT-ATTEMPTS	(35-35) 100%	(24-24) 100%
ATTENDANCE	` ´ 39899	36037
Games/Avg Per Game	4/9975	5/7207
Neutral Site Games		0/0

Score by Quarters	1st	2nd	3rd	4th	ОТ	Total
Miami (FL)	80	81	88	65	0	314
Opponents	48	40	79	31	0	198

Sep 10, 2020 UAB * Sep 19, 2020 at #1 * Sep 26, 2020 FLO * Oct 10, 2020 at #1 * Oct 17, 2020 PITT * Oct 24, 2020 VIRC * Nov 06, 2020 at N	8 Louisville RIDA ST. Clemson SBURGH GINIA C State rginia Tech	W 31- W 47- W 52- L 17- W 31- W 19- W 44- W 25- W 48-	14 8153 34 12120 10 12806 42 18885 19 9000 14 9940 41 4032 24 1000
Rushing Cam'Ron Harris D'Eriq King Donald Chaney, Jr. Jaylan Knighton Robert Burns Peyton Matocha Jose Borregales Total Opponents	9 110 621 54 9 111 641 174 9 58 272 5 9 52 210 1 7 16 65 2 1 2 5 0 9 1 1 0 9 365 1833 276 9 324 1589 337	567 5.2 467 4.2 267 4.6 209 4.0 63 3.9 5 2.5 1 1.0 1557 4.3	td lg avg/g 8 75 63.0 4 56 51.9 3 33 29.7 1 25 23.2 1 25 23.2 0 13 9.0 0 4 5.0 0 1 0.1 16 75 173.0 9 72 139.1
Passing D'Eriq King N'Kosi Perry TEAM Larry Hodges Total Opponents	9 152.82 183-286 4 141.38 7-13-1 8 0.00 0-1-0 6 108.40 1-1-0 9 151.67 191-301 9 125.51 199-321	6-4 64.0 233 53.8 12 0.0 100.0 -5 63.5 245	20 1 56 30.0 0 0 0 0.0 1 0 1 0.2 55 21 89 272.8
Receiving Michael Harley Dee Wiggins Mark Pope Brevin Jordan Will Mallory Cam'Ron Harris Jaylan Knighton Donald Chaney, Jr. Jeremiah Payton Keyshawn Smith Robert Burns Michael Redding III Marshall Few Xavier Restrepo D'Eriq King Total Opponents	99 NO. yds average yds are yds	2 5 89 7 3 40 2 2 39 2 4 47 6 4 45 3 1 35 3 1 75 4 0 56 0 0 13 0 0 42 0 0 18 5 1 7 0 0 6 0 0 12 0 0 12 9 21 89 2	avg/g 72.6 39.0 42.6 56.7 27.8 10.4 15.0 9.7 3.7 2.6 1.5 2.0 0.1 172.8
Field Goals Jose Borregales	fg pct. 01-19 17-19 <b>89.5 0-0</b>		0-49 50-99 lg blk 5-7 <b>2-2 57</b> 1
Scoring Jose Borregales Cam'Ron Harris Michael Harley D'Eriq King Brevin Jordan Will Mallory Dee Wiggins Donald Chaney, Jr. Mark Pope Jaylan Knighton DJ Ivey Michael Redding III Camden Price Total Opponents	td fg kick - 17-19 34-34 9	PAT rush rcv par	85 34 30 2 24 24 18 18 12 12 12 16 6 6 1 2 - 314
Score by Quarters Miami (FL) Opponents	1st 2nd 3rd 80 81 88 48 40 79	65 0	Total 314 198

Record: All games Conference Non-Conference	Overa 8-1 7-1 1-0	3	ome 1-0 3-0 1-0	Aw. 4- 4- 0-	1 1 1	Neutral 0-0 0-0 0-0
Team Statistics FIRST DOWNS Rushing Passing Penalty RUSHING YARDA Rushing Attempts Average Per Gam TDs Rushing PASSING YARDA( Comp-Att-Int Average Per Pass Average Per Catc Average Per Gam TDs Passing TOTAL OFFENSE Average Per Pass Average Per Pass Average Per Bam KICK RETURNS: # PUNT RETURNS: # FUMBLES-LOST PENALTIES-Yards PUNTS-AVG TIME OF POSSES 3RD-DOWN Conve	e e -Yards #-Yards /ards	ne	7 4	UM 210 87 99 1557 1365 4.3 173.0 2455 301-5 8.2 272.8 272.8 44-50 445.8 14-276 14-50 7-11 12-4 71-650 146.9 28:57 10/13	1	OPP 198 74 100 24 1252 324 3.9 139.1 9 2044 199-321-7 14 3296 6-57 5-76 14-9 70-623 49-43.4 31:03 50/136 7/15
Interceptions Al Blades, Jr. DJ Ivey Marcus Clarke Te'Cory Couch Jaelan Phillips Bubba Bolden		yds 2 0 1 6 1 -3 1 0 1 8	0.0 6.0 -3.0 0.0 0.0	td 0 0 0 0 0	lg 0 6 0 0 0	
Punting Lou Hedley Matias Gasc	no. 40 1	yds a 1886 47 36 36	avg lg 7.2 60 6.0 36	2 2	fc i20 22 12 0 1	50+ blk 15 0 0 0
Punt Returns Mark Pope Gurvan Hall, Jr. Xavier Restrepo Michael Harley Total Opponents	1	o. yds 6 32 3 -4 3 9 2 13 4 50 6 57	5.3 -1.3 3.0 6.5 3.6	0 2 0 0 0 1 0 2	lg 20 1 8 17 20 21	
Kick Returns Jaylan Knighton Mark Pope Michael Harley Gurvan Hall, Jr. Total Opponents	1	yds 6 118 5 111 2 37 1 10 4 276 5 364	19.7 22.2 18.5 10.0 19.7	0 2 0 3 0 2 0 1 0 3	lg 27 31 25 10 31	
All Purpose Michael Harley Cam'Ron Harris Mark Pope D'Eriq King Jaylan Knighton Total Opponents	g rush 9 0 9 567 9 0 9 467 9 209 9 1557 9 1252	653 94 383 1 135 2455 2044	0 0 50 2		0 7 0 6 0 5 0 4	
Total Offense D'Eriq King Cam'Ron Harris Donald Chaney, Jr. Jaylan Knighton N'Kosi Perry Total	9 9 9 9 9 4	913ys 397 110 58 52 19 666	rush 467 567 267 209 -6 1557	pass 2334 0 0 0 120 2455	2801 567 267 209 114 4012	avg/g 311.2 63.0 29.7 23.2 28.5 445.8

Rushing	gp	att	gain	loss	net	avg	td	lg	avg	1/g
Cam'Ron Harris	9	110	621	54	567	5.2	8	75	63	
D'Eriq King	9	111	641	174	467	4.2	4	56	51	.9
Donald Chaney, Jr.	9	58	272	5	267	4.6	3	33	29	).7
Jaylan Knighton	9	52	210	1	209	4.0	1	25	23	3.2
Robert Burns	7	16	65	2	63	3.9	0	13	9	0.0
Peyton Matocha	1	2	5	0	5	2.5	0	4	5	5.0
Jose Borregales	9	1	1	0	1	1.0	0	1	0	).1
N'Kosi Perry	4	6	18	24	-6	-1.0	0	12	-1	.5
TEAM	8	9	0	16	-16	-1.8	0	0	-2	2.0
Total	9	365	1833	276	1557	4.3	16	75	173	5.0
Opponents	9	324	1589	337	1252	3.9	9	72	139	1.1
Passing	gp	effi	c com				yds	td	lg	avg/g
D'Eriq King	9	152.8		3-286-4			334	20	89	259.3
N'Kosi Perry	4	141.3		-13-1	53.		120	1	56	30.0
TEAM	8	0.0	0 (	)-1-0	0.	.0	0	0	0	0.0
Larry Hodges	6	108.4		1-1-0	100		1	0	1	0.2
Total	9	151.6	7 191	1-301-	5 63.	.5 2	455	21	89	272.8
Opponents	9	125.5	1 199	9-321-7	7 62	.0 2	044	14	55	227.1
Receiving	gp	no.	yds	avg		lg	avg			
Michael Harley	9	43	653	15.2		89	72			
Dee Wiggins	9	30	351	11.7		40	39			
Mark Pope	9	29	383	13.2		39	42			
Brevin Jordan	6	24	340	14.2		47	56			
Will Mallory	9	16	250	15.6		45	27			
Cam'Ron Harris	9	15	94	6.3		35	10			
Jaylan Knighton	9	11	135	12.3		75	15			
Donald Chaney, Jr.	9	7	94	13.4		56	10			
Jeremiah Payton	7	5	35	7.0	0	13	5	.0		
Keyshawn Smith	6	2	58	29.0	0	42	9	.7		
Robert Burns	7	2	26	13.0	0	18	3	.7		
Michael Redding III	5	2	13	6.5	1	7	2	.6		
Marshall Few	8	2	12	6.0	0	6	1	.5		
Xavier Restrepo	6	1	12	12.0	0	12	2	.0		
D'Eriq King	9	1	1	1.0	0	1	0	.1		
Larry Hodges	6	1	-2	-2.0	0	0	-0	.3		
Total	9	191	2455	12.9	21	89	272	.8		
Opponents	9	199	2044	10.3	14	55	227	.1		

Punt Returns	no.	yds	avg	td	lg
Mark Pope	6	32	5.3	0	20
Xavier Restrepo	3	9	3.0	0	8
Gurvan Hall, Jr.	3	-4	-1.3	0	1
Michael Harley	2	13	6.5	0	17
Total	14	50	3.6	0	20
Opponents	6	57	9.5	0	21
Interceptions	no.	yds	avg	td	lg
Al Blades, Jr.	2	0	0.0	0	0
DJ Ivey	1	6	6.0	0	6
Te'Cory Couch	1	0	0.0	0	0
Marcus Clarke	1	-3	-3.0	0	0
Bubba Bolden	1	8	8.0	0	8
Jaelan Phillips	1	0	0.0	0	0
Total	7	11	1.6	0	8
Opponents	5	76	15.2	0	34
Kick Returns	no.	yds	avg	td	lg
Jaylan Knighton	6	118	19.7	0	27
Mark Pope	5	111	22.2	0	31
Michael Harley	2	37	18.5	0	25
Gurvan Hall, Jr.	1	10	10.0	0	10
Total	14	276	19.7	0	31
Opponents	15	364	24.3	1	100
Fumble Returns	no.	yds	avg	td	<u>lg</u>
Amari Carter	1	-8	-8.0	0	0
DJ Ivey	0	0	0.0	1	0
Total	1	-8	-8.0	1	0
Opponents	0	0	0.0	0	0

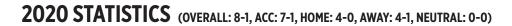
				PAT				
Scoring	td	fg	kick	rush	rcv pass	dxp	saf	pts
Jose Borregales	-	17-19	34-34	-		-	-	85
Cam'Ron Harris	9	-	-	-		-	-	54
Michael Harley	5	-	-	-		-	-	30
D'Eriq King	4	-	-	0-1	- 0-2	-	-	24
Brevin Jordan	4	-	-	-		-	-	24
Will Mallory	4	-	-	-		-	-	24
Dee Wiggins	3	-	-	-		-	-	18
Donald Chaney, Jr.	3	-	-	-		-	-	18
Jaylan Knighton	2	-	-	-		-	-	12
Mark Pope	2	-	-	-		-	-	12
DJ Ivey	1	-	-	-		-	-	6
Michael Redding III	1	-	-	-		-	-	6
Camden Price	-	-	1-1	-		-	-	1
Total	38	17-19	35-35	0-1	- 0-2	-	-	314
Opponents	24	10-15	24-24	-		-	-	198

Total Offense	α	plays	rush	pass	total	avg/g
D'Eriq King	9	397	467	2334	2801	311.2
Cam'Ron Harris	9	110	567	0	567	63.0
Donald Chaney, Jr.	9	58	267	0	267	29.7
Jaylan Knighton	9	52	209	0	209	23.2
N'Kosi Perry	4	19	-6	120	114	28.5
Robert Burns	7	16	63	0	63	9.0
Peyton Matocha	1	2	5	0	5	5.0
Larry Hodges	6	1	0	1	1	0.2
Jose Borregales	9	1	1	0	1	0.1
TEAM	8	10	-16	0	-16	-2.0
Total	9	666	1557	2455	4012	445.8
Opponents	9	645	1252	2044	3296	366.2

Field Goals	fg	pct.	01-19	20-29	30-39	40-49	50-99	lg	blk	
Jose Borregales	17-19	89.5	0-0	4-4	6-6	5-7	2-2	57	1	
FC C	N 4!! /	EL \			0					
FG Sequence	Miami (	FL)			Oppor	ients				
UAB	(25)				-					
Louisville	(48),(57	(40),(22)								
Florida St.	(30)				(26)					
Clemson	(42)				37,61,33					
Pittsburgh	(37)				(33),(24),(36),(30)					
Virginia	42,(32)	,(20)			36					
NC State	(36),(38),(22)				(42),(53)					
Virginia Tech	(42),(40	0)			54,(38	3)				
Duke	43,(52)	,(32)			-					

Punting	no.	yas	avg	- Ig	UJ	IC	120 3	HUC	DIK
Lou Hedley	40	1886	47.2	60	2	22	12	15	0
Matias Gasc	1	36	36.0	36	0	0	1	0	0
Total	41	1922	46.9	60	2	22	13	15	0
Opponents	49	2125	43.4	59	3	18	19	16	0
Kickoffs	no.	yds	avg	tb	ob	retn	n	et y	/dln
Jose Borregales	61	3851	63.1	42	1				
Total	61	3851	63.1	42	1	24.3	40	.0	25
•	4.4	0570	~~ ~	$^{\circ}$	4	10.7	40	^	0.4
Opponents	41	25/8	62.9	25	- 1	19.7	40	.9	24

Numbers in (parentheses) indicate field goal was made.



All Purpose	g	rush	rcv	pr	kr	ir	total	avg/g
Michael Harley	9	0	653	13	37	0	703	78.1
Cam'Ron Harris	9	567	94	0	0	0	661	73.4
Mark Pope	9	0	383	32	111	0	526	58.4
D'Eriq King	9	467	1	0	0	0	468	52.0
Jaylan Knighton	9	209	135	0	118	0	462	51.3
Donald Chaney,	9	267	94	0	0	0	361	40.1
Dee Wiggins	9	0	351	0	0	0	351	39.0
Brevin Jordan	6	0	340	0	0	0	340	56.7
Will Mallory	9	0	250	0	0	0	250	27.8
Robert Burns	7	63	26	0	0	0	89	12.7
Keyshawn Smith	6	0	58	0	0	0	58	9.7
Jeremiah Payton	7	0	35	0	0	0	35	5.0
Xavier Restrepo	6	0	12	9	0	0	21	3.5
Michael Redding	5	0	13	0	0	0	13	2.6
Marshall Few	8	0	12	0	0	0	12	1.5
Bubba Bolden	9	0	0	0	0	8	8	0.9
DJ Ivey	9	0	0	0	0	6	6	0.7
Gurvan Hall, Jr.	9	0	0	-4	10	0	6	0.7
Peyton Matocha	1	5	0	0	0	0	5	5.0
Jose Borregales	9	1	0	0	0	0	1	0.1
Larry Hodges	6	0	-2	0	0	0	-2	-0.3
Marcus Clarke	4	0	0	0	0	-3	-3	-0.8
N'Kosi Perry	4	-6	0	0	0	0	-6	-1.5
TEAM	8	-16	0	0	0	0	-16	-2.0
Total	9	1557	2455	50	276	11	4349	483.2
Opponents	9	1252	2044	57	364	76	3793	421.4

		Tackles		Sacks	Pass d	Fumbles		blkd				
# Defensive Leaders	gp	ua	а	tot	tfl/yds	no-yds	int-yds	brup qbh	rcv-yds	ff	kick	saf
21 Bubba Bolden	9	37	15	52	4.0-15	1.0-5	1-8	3 .		4	2	
5C Amari Carter	9	32	15	47				1 .	28			
3F Gilbert Frierson	9	24	20	44	9.0-28	2.0-13		3.	1-0			
15 Jaelan Phillips	9	19	22	41	14.0-65	7.5-35	1-0	3 5				
2R Quincy Roche	9	26	15	41	14.0-53	4.0-25		1 5	3-0	2		
26 Gurvan Hall, Jr.	9	18	16	34	1.5-3			2 1				
44 Bradley Jennings, Jr	9	17	16	33	6.5-23	2.0-16		1 .				
1S Nesta Jade Silvera	9	13	17	30	6.0-24	1.0-14		1 5		1		
7B Al Blades, Jr.	8	19	10	29			2-0	7.				
6B Sam Brooks, Jr.	8	11	16	27	1.5-6	1.0-6		2 .				
8I DJ Ivey	9	20	7	27			1-6	2.				
3M Zach McCloud	7	13	9	22	2.0-23	2.0-23		1 .	1-0	1		
3C Te'Cory Couch	9	17	4	21	1.5-8	1.5-8	1-0	4 2		1		
4S Keontra Smith	9	12	6	18	2.0-6			1 2				
1H Jared Harrison-Hunte	7	9	7	16	5.5-35	3.0-33		. 1		1	1	
96 Jonathan Ford	8	7	9	16	0.5-0			. 1				
4R Ryan Ragone	9	5	9	14	3.0-10	1.0-7						
2H Jahfari Harvey	8	8	4	12	3.5-14	0.5-6		. 5				
7S Waynmon Steed	5	4	7	11	2.5-10							
11 Corey Flagg, Jr.	6	1	9	10					1-0			
7L Brian Balom	8	6	3	9								
91 Jordan Miller	9	2	4	6	0.5-6	0.5-6		. 2				
8A Tirek Austin-Cave	7	1	5	6	0.5 0	0.5 0	•		•	- 1	•	
29 Isaiah Dunson	7	5	1	6		·					•	
2 Cam Williams	8	2	3	5	0.5-1		•	. 1	•	- 1	•	
28 Marcus Clarke	4	1	4	5	0.5-0	•	13			i		
92 Jason Blissett, Jr.	8	3	2	5	0.5 0	•	1 3		•	-1	•	•
23 Cam'Ron Harris	9	2	1	3	•	•	•			i		
22 Robert Burns	7	2	1	3	•	•	•	•	•	1	•	•
98 Jalar Holley	6		3	3	•	•	•			i	•	
9H Avery Huff	7	•	3	3	•	•	•		•	-1	•	•
1 D'Eriq King	9	2	,	2	•	•						
TM TEAM	8	2	•	2	2.0-8		•			•	•	
41 Michael Parrott	8	1	1	2	2.0 0	•						
90 Quentin Williams	3		2	2	0.5-1		•			•	•	
58 Clay James	9	1		1	0.5-1	•	•			-1		
24 Christian Williams	1	1	•	1	•		•			•	•	
27 Marshall Few	8		1	1	•	•	•			-1	•	
99 Elijah Roberts	3	1	1	1	•	•	•			1	•	•
7 Xavier Restrepo	6	1	•	1	•	•	•			-	•	
20 Jalen Harrell	4	1	•	1	•	•	•		•	•	•	•
2 Donald Chaney, Jr.	9	1	•	1						- 1		•
8 Dee Wiggins	9	1	•	1				. 1	•	٠	•	•
	9	1	•	1	•					•		
30 Jose Borregales 33 Chantz Williams		1	1	1				1 1	•	•		•
62 Jarrid Williams	3 8	1	1	1	•			1 1		٠		•
81 Larry Hodges	6 6	1		1	•					•		•
AT TALLY DOUGES	nl	ı	-	ı	- 1	-1	-			- 1	-	-

#1 King, D	Comp	Att	Int	Pct	Yards	TD	Long	Sacked	Effic
UAB	16	24	0	66.7	144	1	25	2-14	130.82
Louisville	18	30	0	60.0	325	3	75	1-2	184.00
Florida St.	29	40	0	72.5	267	2	40	0-0	145.07
Clemson	12	28	2	42.9	121	0	42	4-27	64.87
Pittsburgh	16	31	2	51.6	222	4	45	4-19	141.45
Virginia	21	30	0	70.0	322	1	43	5-26	171.16
NC State	31	41	0	75.6	430	5	54	2-12	203.95
Virginia Tech	24	38	0	63.2	255	1	36	6-46	128.21
Duke	16	24	0	66.7	248	3	89	0-0	194.72
TOTALS	183	286	4	64.0	2334	20	89	24-146	152.82
#5 Perry, N	Comp	Att	Int	Pct	Yards	TD	Long	Sacked	Effic
UAB	2	3	0	66.7	14	0	8	0-0	105.87
Florida St.	4	7	0	57.1	50	1	18	0-0	164.29
Clemson	0	1	1	0.0	0	0	0	1-6	-200.00
Duke	1	2	0	50.0	56	0	56	1-10	285.20
TOTALS	7	13	1	53.8	120	1	56	2-16	141.38
#81 Hodges, L	Comp	Att	Int	Pct	Yards	TD	Long	Sacked	Effic
NC State	1	1	0	100.0	1	0	1	0-0	108.40
TOTALS	1	1	0	100.0	1	0	1	0-0	108.40
#TM TEAM	Comp	Att	Int	Pct	Yards	TD	Long	Sacked	Effic
Florida St.	0	1	0	0.0	0	0	0	0-0	0.00
TOTALS	0	1	0	0.0	0	0	0	0-0	0.00

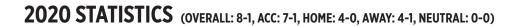
RUSHING	No-Yds/TD	UAB	LOU	FS	CU	UP	VA	ST	VT	DU
Harris, C RB	110-567/8	17-134/2	9-134/1	12-43/2	8-3/0	12-24/0	8-8/0	15-62/0	14-63/1	15-96/2
King, D QB	111-467/4	12-83/1	8-9/0	8-65/0	14-84/1	11-32/0	14-28/0	15-105/0	18-15/1	11-46/1
Chaney, D RB	58-267/3	8-52/0	7-10/0	7-35/2	1-8/0	5-18/0	10-43/1	3-14/0	8-25/0	9-62/0
Knighton, J RB	52-209/1	9-59/0	4-9/1	5-28/0	1-0/0	7-25/0	12-37/0	5-13/0	7-27/0	2-11/0
Burns, R RB	16-63/0	4-12/0	1-1/0	4-28/0	-	4-15/0	3-7/0	-	DNP	DNP
Matocha, P QB	2-5/0	DNP	DNP	DNP	DNP	DNP	DNP	DNP	DNP	2-5/0
Borregales, J K	1-1/0	-	-	-	-	-	-	-	1-1/0	-
Perry, N QB	66/0	23/0	DNP	1-1/0	16/0	DNP	DNP	DNP	DNP	2-2/0
TEAM	916/0	-	13/0	-	DNP	35/0	11/0	35/0	-	12/0
RECEIVING	No-Yds/TD	UAB	LOU	FS	CU	UP	VA	ST	VT	DU
Harley, M WR	43-653/5	3-27/0	2-30/0	7-53/0	3-17/0	2-47/1	10-170/1	8-153/2	6-51/0	2-105/1
Pope, M WR	29-383/2	2-18/0	4-64/0	5-60/0	-	5-46/0	3-48/0	6-97/1	4-50/1	-
Wiggins, D WR	30-351/3	3-25/0	2-15/0	3-54/1	1-24/0	-	3-36/0	7-77/1	8-106/0	3-14/1
Jordan, B TE	24-340/4	3-51/1	7-120/1	5-41/1	3-31/0	DNP	DNP	DNP	2-22/0	4-75/1
Mallory, W TE	16-250/4	-	1-17/1	1-10/0	1-5/0	2-51/2	2-58/0	6-78/1	2-21/0	1-10/0
Knighton, J RB	11-135/1	-	1-75/1	3-35/0	11/0	5-27/0	11/0	-	-	-
Chaney, D RB	7-94/0	-	-	1-15/0	13/0	-	-	1-1/0	-	4-81/0
Harris, C RB	15-94/1	4-10/0	1-4/0	4-20/0	1-6/0	1-35/1	-	2-12/0	-	2-7/0
Smith, Key WR	2-58/0	-	DNP	-	1-42/0	1-16/0	-	DNP	DNP	-
Payton, J WR	5-35/0	1-13/0	DNP	-	-	-	1-5/0	1-12/0	2-5/0	DNP
Burns, R RB	2-26/0	1-8/0	-	1-18/0	-	-	-	-	DNP	DNP
Redding, M WR	2-13/1	-	-	2-13/1	-	-	DNP	DNP	DNP	DNP
Few, M WR	2-12/0	1-6/0	-	-	-	-	1-6/0	DNP	-	-
Restrepo, X WR	1-12/0	-	DNP	-	-	-	DNP	DNP	-	1-12/0
King, D QB	1-1/0	-	-	-	-	-	-	1-1/0	-	-
Hodges, LTE	12/0	-	DNP	12/0	-	-	-	-	DNP	DNP

PUNT RETURNS	No-Yds	UAB	LOU	FS	CU	UP	VA	ST	VT	DU
Pope, M	6-32	3-20	1-10	2-2	-	-	-	-	-	-
Harley, M	2-13	-	-	-	-	-	-	-	-	2-13
Restrepo, X	3-9	-	DNP	1-8	-	1-0	DNP	DNP	1-1	-
Hall, G	34	-	-	-	-	-	-	24	-	1-0
KICK RETURNS	No-Yds	UAB	LOU	FS	CU	UP	VA	ST	VT	DU
Knighton, J	6-118	-	-	-	-	-	1-16	4-87	1-15	-
Pope, M	5-111	2-41	-	2-52	1-18	-	-	-	-	-
Harley, M	2-37	-	-	-	-	-	-	2-37	-	-
Hall, G	1-10	-	-	-	-	-	1-10	-	-	-
INT. RETURNS	No-Yds	UAB	LOU	FS	CU	UP	VA	ST	VT	DU
Blades, A	2-0	-	1-0	1-0	-	-	-	-	-	DNP
Bolden, B	1-8	-	-	1-8	-	-	-	-	-	-
Couch, T	1-0	-	-	-	-	-	-	-	1-0	-
Phillips, J	1-0	-	-	1-0	-	-	-	-	-	-
Clarke, M	13	DNP	-	-	DNP	-	DNP	DNP	DNP	13
Ivey, D	1-6	-	-	-	-	-	-	1-6	-	-
FUMBLE RETURNS	No-Yds	UAB	LOU	FS	CU	UP	VA	ST	VT	DU
Carter, A	18	-	18	-	-	-	-	-	-	-

ALL-PURPOSE YARDS	Total	UAB	LOU	FS	CU	UP	VA	ST	VT	DU
Harley, M	703	27	30	53	17	47	170	190	51	118
Harris, C	661	144	138	63	9	59	8	74	63	103
Pope, M	526	79	74	114	18	46	48	97	50	-
King, D	468	83	9	65	84	32	28	106	15	46
Knighton, J	462	59	84	63	-1	52	52	100	42	11
Chaney, D	361	52	10	50	5	18	43	15	25	143
Wiggins, D	351	25	15	54	24	-	36	77	106	14
Jordan, B	340	51	120	41	31	DNP	DNP	DNP	22	75
Mallory, W	250	-	17	10	5	51	58	78	21	10
Burns, R	89	20	1	46	-	15	7	-	DNP	DNP
Smith, Key	58	-	DNP	-	42	16	-	DNP	DNP	-
Payton, J	35	13	DNP	-	-	-	5	12	5	DNP
Restrepo, X	21	-	DNP	8	-	-	DNP	DNP	1	12
Redding, M	13	-	-	13	-	-	DNP	DNP	DNP	DNP
Few, M	12	6	-	-	-	-	6	DNP	-	-
Bolden, B	8	-	-	8	-	-	-	-	-	-
Hall, G	6	-	-	-	-	-	10	-4	-	-
Ivey, D	6	-	-	-	-	-	-	6	-	-
Matocha, P	5	DNP	5							
Borregales, J	1	-	-	-	-	-	-	-	1	-
Hodges, L	-2	-	DNP	-2	-	-	-	-	DNP	DNP
Clarke, M	-3	DNP	-	-	DNP	-	DNP	DNP	DNP	-3
Perry, N	-6	-3	DNP	1	-6	DNP	DNP	DNP	DNP	2
TEAM	-16	-	-3	-	-	-5	-1	-5	-	-2

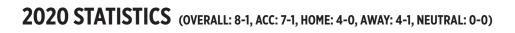
Total Tackles	UA-A	Total	UAB	LOU	FS	CU	UP	VA	ST	VT	DU
Bolden, B DB	37-15	52	1-1	9-2	4-0	8-2	4-2	4-1	1-1	1-2	5-4
Carter, A DB	32-15	47	4-1	8-0	5-1	1-0	4-2	-	3-4	4-3	3-4
Frierson, G DB	24-20	44	2-1	2-2	2-3	5-1	0-2	2-4	3-3	6-2	2-2
Roche, Q DL	26-15	41	3-1	2-1	3-0	3-1	4-3	3-1	2-4	2-2	4-2
Phillips, J DL	19-22	41	0-2	2-1	2-1	1-0	1-2	3-4	3-7	4-4	3-1
Hall, G DB	18-16	34	1-2	4-0	0-2	1-1	5-3	2-0	0-2	2-5	3-1
Jennings, B LB	17-16	33	2-4	1-0	0-1	5-2	2-1	2-1	1-3	2-2	2-2
Silvera, N DL	13-17	30	1-4	2-2	2-1	3-1	0-1	0-2	2-3	1-3	2-0
Blades, A DB	19-10	29	2-1	5-1	1-0	4-0	0-1	2-3	3-2	2-2	DNP
Brooks, S LB	11-16	27	0-3	4-2	0-1	1-1	2-1	0-1	1-3	3-4	DNP
Ivey, D DB	20-7	27	2-1	1-1	4-0	2-0	3-1	3-0	1-0	1-4	3-0
McCloud, Z LB	13-9	22	2-0	6-3	2-3	1-0	1-1	1-0	0-2	DNP	-
Couch, T DB	17-4	21	1-0	5-1	2-0	2-0	1-0	1-1	1-0	3-2	1-0
Smith, Keo DB	12-6	18	0-1	3-0		2-1		1-1	1-1	1-0	4-2
Harrison-Hunte DL	9-7	16	0-2	2-0	1-0	1-0	3-1	1-0	1-4	DNP	DNP
Ford, J DL	7-9	16	0-2		0-1	0-1	0-2	2-0	2-0	3-3	DNP
Ragone, R LB	5-9	14	0-1	1-0	2-4	1-0	-	0-1		1-0	0-3
Harvey, J DL	8-4	12	-	1-0	1-0	2-1	0-2	2-1	-	DNP	2-0
Steed, W LB	4-7	11	0-1	1-0	0-1	DNP	DNP	2-1	DNP	DNP	1-4
Flagg, C LB	1-9	10	-	DNP	0-1	0-1	0-2	DNP	DNP	0-1	1-4
Balom, B DB	6-3	9	-	1-0	2-1	3-2	-	DNP		-	DNP
Miller, J DL	2-4	6	-	-		-	1-1	0-2	_	0-1	1-0
Austin-Cave, T LB	1-5	6	-	DNP	0-2	-	0-1	-	-	DNP	1-2
Dunson, I DB	5-1	6	DNP	1-0	1-1	_	1-0	-	_	DNP	2-0
Williams, C DL	2-3	5	DNP	1-0	0-2	1-0	-	-	-	-	0-1
Clarke, M DB	1-4	5	DNP	0-1	0-1	DNP	_	DNP	DNP	DNP	1-2
Blissett, J DL	3-2	5	-	-	0-1	3-0	_	-	-	DNP	0-1
Burns, R	2-1	3	-	_	-	1-0	_	0-1	1-0	DNP	DNP
Harris, C	2-1	3	-	-	-	-	_	-	2-1	-	-
Huff, A LB	0-3	3	-	0-1	0-1	DNP	0-1	_		_	DNP
Holley, J DL	0-3	3	-	-	0-2	-	-	DNP	DNP	DNP	0-1
Parrott, M	1-1	2	-	1-0	-	-	-	0-1	-	-	DNP
TEAM	2-0	2	2-0	-	-	-	_	-	_	-	-
King, D	2-0	2		_	_	_	2-0	_	_	-	_
Williams, Q DL	0-2	2	DNP	DNP	0-2	DNP	DNP	DNP	DNP	-	-
Williams, J	1-0	1		-	-	1-0	DNP	-		_	_
Washington, K DB	1-0	1	DNP	DNP	-	DNP	DNP	DNP	DNP	DNP	1-0
James, C	1-0	1		-	_	1-0		-		-	-
Roberts, E DL	1-0	1	DNP	DNP	-	DNP	DNP	DNP	DNP	-	1-0
Chaney, D	1-0	1	-	-	-	1-0	-	-	-	-	-
Restrepo, X	1-0	1	-	DNP	1-0	-	_	DNP	DNP	-	-
Wiggins, D	1-0	1	_	-	-	1-0	_	-	-	_	_
Hodges, L	1-0	i	-	DNP	_	1-0	-	_	-	DNP	DNP
Few, M	0-1	i	-	-	-	0-1	-	-	DNP	-	-
Williams, Chr DB	1-0	i	1-0	DNP							
Harrell, J DB	1-0	1	DNP	DNP	1-0	DNP	DNP	-	-	-	DNP
Williams, Cha DL	0-1	i	-	DNP	0-1	DNP	DNP	DNP	DNP	DNP	-
Timariis, Ona DE	V- I	'	-	DIN	0-1	DIN	DIN	DIN	DIN	DIN	•

TACKLES FOR LOSS	UA-A	Tota	I UAB	LC	DU	FS	CU	UP	VA	ST	VT	DU
Roche, Q DL	11-6	14.0	1.0-5	2.5	5-7 2	2.0-12	-	4.0-14	-	0.5-0	1.0-2	3.0-13
Phillips, J DL	10-8	14.0	0.5-1	1.0	)-2	1.0-4	1.0-3	1.0-4	-	1.5-7	4.5-24	3.5-20
Frierson, G DB	9-0	9.0	1.0-1		-	2.0-3	3.0-9	-	-	1.0-2	2.0-13	-
Jennings, B LB	5-3	6.5	2.0-2		)-4	0.5-1	1.0-1	-	1.0-12	0.5-1	0.5-2	-
Silvera, N DL	5-2	6.0	1.0-2	!	- '	1.0-14	1.0-1	-	-	1.0-5	1.0-1	1.0-1
Harrison-Hunte DL	5-1	5.5	-			1.0-10	-	2.0-11	-	0.5-0	DNP	DNP
Bolden, B DB	4-0	4.0	-	1.0	)-2	2.0-6	-	1.0-7	-	-	-	-
Harvey, J DL	3-1	3.5	-		-	-	2.0-7	0.5-6	-	-	DNP	1.0-1
Ragone, R LB	2-2	3.0	-			1.5-7	1.0-2	-	-	-	-	0.5-1
Steed, W LB	2-1	2.5	0.5-1	1.0	)-1	-	DNP	DNP	1.0-8	DNP	DNP	-
Smith, Keo DB	1-2	2.0	-		-	-	-	-	-	-	-	2.0-6
McCloud, Z LB	2-0	2.0	-		-14	1.0-9	-	-	-	-	DNP	-
TEAM	2-0	2.0	2.0-8	1	-	-	-	-	-	-	-	-
Couch, T DB	1-1	1.5	-		-	-	-	-	-	1.0-5	0.5-3	-
Brooks, S LB	0-3	1.5	-	0.5	5-0	-	-	-	-	-	1.0-6	DNP
Hall, G DB	1-1	1.5	-		-	-	-	-	-	-	0.5-2	1.0-1
Williams, Q DL	0-1	0.5	DNP	DI		0.5-1	DNP	DNP	DNP	DNP	-	-
Ford, J DL	0-1	0.5	-		-	0.5-0	-	-	-	-	-	DNP
Clarke, M DB	0-1	0.5	DNP		-	-	DNP	-	DNP	DNP	DNP	0.5-0
Miller, J DL	0-1	0.5	-		-	-	-	0.5-6	-	-	-	-
Williams, C DL	0-1	0.5	DNP		-	-	-	-	-	-	-	0.5-1
SACKS	UA-A	Total	UAB	LOU	FS	CU	UP	VA	ST	VT	DU	
Phillips, J DL	6-3	7.5	-	-	-	1.0-3	0.5-2		1.0-6	2.5-15	2.5-9	-
Roche, Q DL	3-2	4.0	1.0-5	-	1.0-7	-	0.5-3	-	-	-	1.5-10	
Harrison-Hunte DL	3-0	3.0	-	1.0-13	1.0-10	-	1.0-10	) -	-	DNP	DNP	
McCloud, Z LB	2-0	2.0	-	1.0-14	1.0-9	-	-	-	-	DNP	DNP	
Frierson, G DB	2-0	2.0	-	-	_	-	-	-	-	2.0-13	-	
Jennings, B LB	2-0	2.0	-	1.0-4	-	-	-	1.0-12	-	-	-	
Couch, T DB	1-1	1.5	-	-	_	-	-	-	1.0-5	0.5-3	-	
Silvera, N DL	1-0	1.0	-	-	1.0-14		-	-	-	-	-	
Brooks, S LB	0-2	1.0	-	-	-	-	-	-	-	1.0-6	DNP	
Ragone, R LB	1-0	1.0	-	-	1.0-7	-	-	-	-	-	-	
Bolden, B DB	1-0	1.0	-	-	1.0-5	-	_	-	-	-	-	
Miller, J DL	0-1	0.5	-	-	-	-	0.5-6	-	-	=	-	
Harvey, J DL	0-1	0.5	-	-	-	-	0.5-6		-	DNP	-	



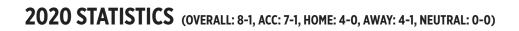
### **INDIVIDUAL GAME HIGHS**

Rushes	18	D'Eriq King at Virginia Tech (Nov 14, 2020)
Yards Rushing	134	Cam'Ron Harris vs UAB (Sep 10, 2020)
	134	Cam'Ron Harris at Louisville (Sep 19, 2020)
TD Rushes	2	Cam'Ron Harris vs UAB (Sep 10, 2020)
	2	Cam'Ron Harris vs Florida St. (Sep 26, 2020)
	2	Donald Chaney, Jr. vs Florida St. (Sep 26, 2020)
	2	Cam'Ron Harris at Duke (Dec 05, 2020)
Long Rush	75	Cam'Ron Harris at Louisville (Sep 19, 2020)
Pass attempts	41	D'Eriq King at NC State (Nov 06, 2020)
Pass completions	31	D'Erig King at NC State (Nov 06, 2020)
Yards Passing	430	D'Erig King at NC State (Nov 06, 2020)
TD Passes	5	D'Eriq King at NC State (Nov 06, 2020)
Long Pass	89	D'Eriq King at Duke (Dec 05, 2020)
Receptions	10	Michael Harley vs Virginia (Oct 24, 2020)
Yards Receiving	170	Michael Harley vs Virginia (Oct 24, 2020)
TD Receptions	2	Will Mallory vs Pittsburgh (Oct 17, 2020)
	2	Michael Harley at NC State (Nov 06, 2020)
Long Reception	89	Michael Harley at Duke (Dec 05, 2020)
Field Goals	4	Jose Borregales at Louisville (Sep 19, 2020)
Long Field Goal	57	Jose Borregales at Louisville (Sep 19, 2020)
Punts	7	Lou Hedley at Clemson (Oct 10, 2020)
	7	Lou Hedley at Virginia Tech (Nov 14, 2020)
Punting Avg	52.4	Lou Hedley at Virginia Tech (Nov 14, 2020)
Long Punt	60	Lou Hedley vs Pittsburgh (Oct 17, 2020)
Punts inside 20	3	Lou Hedley at Virginia Tech (Nov 14, 2020)
Long Punt Return	20	Mark Pope vs UAB (Sep 10, 2020)
Long Kickoff Return	31	Mark Pope vs Florida St. (Sep 26, 2020)
Tackles	11	Bubba Bolden at Louisville (Sep 19, 2020)
Sacks	2.5	Jaelan Phillips at Virginia Tech (Nov 14, 2020)
Tackles For Loss	4.5	Jaelan Phillips at Virginia Tech (Nov 14, 2020)
Interceptions	1	Al Blades, Jr. at Louisville (Sep 19, 2020)
	1	Bubba Bolden vs Florida St. (Sep 26, 2020)
	1	Jaelan Phillips vs Florida St. (Sep 26, 2020)
	1	Al Blades, Jr. vs Florida St. (Sep 26, 2020)
	1	DJ Ivey at NC State (Nov 06, 2020)
	1	Te'Cory Couch at Virginia Tech (Nov 14, 2020)
	1	Marcus Clarke at Duke (Dec 05, 2020)



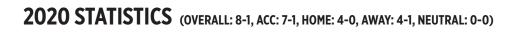
### **TEAM GAME HIGHS**

Rushes	52	vs UAB (Sep 10, 2020)
Yards Rushing	337	vs UAB (Sep 10, 2020)
Yards Per Rush	6.5	vs UAB (Sep 10, 2020)
TD Rushes	4	vs Florida St. (Sep 26, 2020)
Pass attempts	48	vs Florida St. (Sep 26, 2020)
Pass completions	33	vs Florida St. (Sep 26, 2020)
Yards Passing	431	at NC State (Nov 06, 2020)
Yards Per Pass	10.8	at Louisville (Sep 19, 2020)
TD Passes	5	at NC State (Nov 06, 2020)
Total Plays	86	at Virginia Tech (Nov 14, 2020)
Total Offense	620	at NC State (Nov 06, 2020)
Yards Per Play	8.1	at Louisville (Sep 19, 2020)
Points	52	vs Florida St. (Sep 26, 2020)
Sacks By	6	vs Florida St. (Sep 26, 2020)
	6	at Virginia Tech (Nov 14, 2020)
First Downs	33	vs Florida St. (Sep 26, 2020)
Penalties	15	at Clemson (Oct 10, 2020)
Penalty Yards	135	at Clemson (Oct 10, 2020)
Turnovers	3	at Clemson (Oct 10, 2020)
Interceptions By	3	vs Florida St. (Sep 26, 2020)
Punts	7	at Clemson (Oct 10, 2020)
	7	at Virginia Tech (Nov 14, 2020)
Punting Avg	52.4	at Virginia Tech (Nov 14, 2020)
Long Punt	60	vs Pittsburgh (Oct 17, 2020)
Punts inside 20	3	at Virginia Tech (Nov 14, 2020)
Long Punt Return	20	vs UAB (Sep 10, 2020)



### **OPPONENT INDIVIDUAL GAME HIGHS**

Rushes	27	Hawkins, J., at Louisville (Sep 19, 2020)
Yards Rushing	164	Hawkins, J., at Louisville (Sep 19, 2020)
TD Rushes	2	ETIENNE, at Clemson (Oct 10, 2020)
	2	Holston, J, at Virginia Tech (Nov 14, 2020)
Long Rush	72	ETIENNE, at Clemson (Oct 10, 2020)
Pass attempts	46	Yellen, J, vs Pittsburgh (Oct 17, 2020)
Pass completions	29	LAWRENCE, at Clemson (Oct 10, 2020)
Yards Passing	307	Cunningham, M., at Louisville (Sep 19, 2020)
TD Passes	3	Cunningham, M., at Louisville (Sep 19, 2020)
	3	LAWRENCE, at Clemson (Oct 10, 2020)
Long Pass	55	Yellen, J, vs Pittsburgh (Oct 17, 2020)
Receptions	8	MITCHELL, Myron, vs UAB (Sep 10, 2020)
•	8	Atwell, T., at Louisville (Sep 19, 2020)
	8	ETIENNE, at Clemson (Oct 10, 2020)
	8	Addison, J, vs Pittsburgh (Oct 17, 2020)
Yards Receiving	147	Addison, J, vs Pittsburgh (Oct 17, 2020)
TD Receptions	2	Atwell, T., at Louisville (Sep 19, 2020)
	2	GALLOWAY, at Clemson (Oct 10, 2020)
Long Reception	55	Addison, J, vs Pittsburgh (Oct 17, 2020)
Field Goals	4	Kessman, A, vs Pittsburgh (Oct 17, 2020)
Long Field Goal	53	Dunn, C., at NC State (Nov 06, 2020)
Punts	11	GREENWELL, Kyle, vs UAB (Sep 10, 2020)
Punting Avg	52.7	SPIERS, at Clemson (Oct 10, 2020)
Long Punt	59	GREENWELL, Kyle, vs UAB (Sep 10, 2020)
Punts inside 20	4	Christodoulou, vs Pittsburgh (Oct 17, 2020)
Long Punt Return	21	Blackshear, R, at Virginia Tech (Nov 14, 2020)
Long Kickoff Return	100	Knight, Z., at NC State (Nov 06, 2020)
Tackles	16	Jackson, N, vs Virginia (Oct 24, 2020)
Sacks	2.5	Hewitt, J, at Virginia Tech (Nov 14, 2020)
Tackles For Loss	3.5	Snowden, C, vs Virginia (Oct 24, 2020)
Interceptions	1	PATTERSON, at Clemson (Oct 10, 2020)
	1	KENDRICK, at Clemson (Oct 10, 2020)
	1	S. JONES, at Clemson (Oct 10, 2020)
	1	Ford, P, vs Pittsburgh (Oct 17, 2020)
	1	Williams, M, vs Pittsburgh (Oct 17, 2020)



### **OPPONENT TEAM GAME HIGHS**

Rushes	49	at Louisville (Sep 19, 2020)
Yards Rushing	258	at Clemson (Oct 10, 2020)
Yards Per Rush	5.9	at Clemson (Oct 10, 2020)
TD Rushes	3	at Clemson (Oct 10, 2020)
	3	at Virginia Tech (Nov 14, 2020)
Pass attempts	47	vs Pittsburgh (Oct 17, 2020)
Pass completions	29	at Clemson (Oct 10, 2020)
Yards Passing	307	at Louisville (Sep 19, 2020)
Yards Per Pass	9.6	at NC State (Nov 06, 2020)
TD Passes	3	at Louisville (Sep 19, 2020)
	3	at Clemson (Oct 10, 2020)
	3	at NC State (Nov 06, 2020)
Total Plays	88	at Clemson (Oct 10, 2020)
Total Offense	550	at Clemson (Oct 10, 2020)
Yards Per Play	6.5	at NC State (Nov 06, 2020)
Points	42	at Clemson (Oct 10, 2020)
Sacks By	6	at Virginia Tech (Nov 14, 2020)
First Downs	34	at Clemson (Oct 10, 2020)
Penalties	12	vs Florida St. (Sep 26, 2020)
Penalty Yards	113	vs Florida St. (Sep 26, 2020)
Turnovers	3	at Louisville (Sep 19, 2020)
	3	vs Florida St. (Sep 26, 2020)
Interceptions By	3	at Clemson (Oct 10, 2020)
Punts	11	vs UAB (Sep 10, 2020)
Punting Avg	52.7	at Clemson (Oct 10, 2020)
Long Punt	59	vs UAB (Sep 10, 2020)
Punts inside 20	4	vs Pittsburgh (Oct 17, 2020)
Long Punt Return	21	at Virginia Tech (Nov 14, 2020)



### #1 D'ERIQ KING

Pass Completions: 31 at NC State (Nov. 6, 2020)
Pass Attempts: 41 at NC State (Nov. 6, 2020)
Passing Yards: 430 at NC State (Nov. 6, 2020)
Long Pass: 75T at Louisville (Sept. 19, 2020)
Passing TDs: 5 at NC State (Nov. 6, 2020)
Interceptions: 2 at Clemson (Oct. 10, 2020)
Carries: 18 at Virginia Tech (Nov. 14, 2020)
Rushing Yards: 105 at NC State (Nov. 6, 2020)
Long Rush: 56 at Clemson (Oct. 10, 2020)
Rushing TDs: 1 (2x), last at Clemson (Oct. 10, 2020)

### **#1 NESTA JADE SILVERA**

Solo Tackles: 4 at Florida State (Nov. 2, 2019) Asst Tackles: 4 vs. Savannah State (Sept. 8, 2018) Total Tackles: 6 at Florida State (Nov. 2, 2019) TFL: 1 at Florida State (Nov. 2, 2019) Sacks: 1 at Florida State (Nov. 2, 2019)

### #2 DONALD CHANEY, JR.

Carries: 8 vs. UAB (Sept. 10, 2020)
Rushing Yards: 62 at Duke (Dec. 5, 2020)
Long Rush: 33 vs. UAB (Sept. 10, 2020)
Rushing TDs: 2 vs. Florida St. (Sept. 26, 2020)
Receptions: 4 at Duke (Dec. 5, 2020)
Receiving Yards: 81 at Duke (Dec. 5, 2020)

### **#2 QUINCY ROCHE**

Solo Tackles: 4 (2x), last at Duke (Dec. 5, 2020) Asst Tackles: 3 vs. Pittsburgh (Oct. 17, 2020) Total Tackles: 7 vs. Pittsburgh (Oct. 17, 2020) TFL: 4.0 vs. Pittsburgh (Oct. 17, 2020) Sacks: 1.5 at Duke (Dec. 5, 2020)

### **#3 GILBERT FRIERSON**

Solo Tackles: 6 at Virginia Tech (Nov. 14, 2020) Asst Tackles: 4 vs. Virginia (Oct. 24, 2020) Total Tackles: 8 at Virginia Tech (Nov. 14, 2020)

**TFL**: 3.0 at Clemson (Oct. 10, 2020)

**Interceptions**: 1 (2x), last at Clemson (Oct. 10, 2020)

### **#3 MIKE HARLEY**

Receptions: 10 vs. Virginia (Oct. 24, 2020) Receiving Yards: 170 vs. Virginia (Oct. 24, 2020) Touchdowns: 2 (2x), last at NC State (Nov. 6, 2020) Long Reception: 89T at Duke (Dec. 5, 2020)

### **#4 JAYLAN KNIGHTON**

Carries: 9 vs. UAB (Sept. 10, 2020) Rushing Yards: 59 vs. UAB (Sept. 10, 2020) Long Rush: 25 vs. UAB (Sept. 10, 2020) Touchdowns: 1 at Louisville (Sept. 19, 2020)

### **#5 AMARI CARTER**

**Solo Tackles**: 5 (2x), last vs. Florida St. (Sept. 26,

Asst Tackles: 4 vs. Florida (Aug. 24, 2019) Total Tackles: 7 (3x), last at Duke (Dec. 5, 2020) Forced Fumbles: 1 vs. Bethune-Cookman (Sept. 2, 2017) Interceptions: 1 vs. Florida (Aug. 24, 2019) TFLs: 2.0 vs. Savannah State (Sept. 8, 2018) Sacks: 1.0 (2x), last vs. Savannah State (Sept. 8, 2018)

### **#5 N'KOSI PERRY**

Pass Completions: 28 vs. Virginia Tech (Oct. 5, 2019)
Pass Attempts: 47 vs. Virginia Tech (Oct. 5, 2019)
Passing Yards: 422 vs. Virginia Tech (Oct. 5, 2019)
Long Pass: 51 vs. Virginia Tech (Oct. 5, 2019)
Passing TDs: 4(2x), last vs. Virginia Tech (Oct. 5, 2019)
Interceptions: 2 at Virginia (Oct. 13, 2018)

### **#6 MARK POPE**

Receptions: 6 at NC State (Nov. 6, 2020) Receiving Yards: 97 at NC State (Nov. 6, 2020) Long Reception: 54 vs. B-Cookman (Sept. 14, 2019) Receiving Touchdowns: 1 (several), last at Virginia Tech (Nov. 6, 2020)

### #6 SAM BROOKS, JR.

Solo Tackles: 6 vs. La Tech (Dec. 27, 2019) Asst. Tackles: 6 vs. La Tech (Dec. 27, 2019) Total Tackles: 12 vs. La Tech (Dec. 27, 2019) TFL: 0.5 vs. La Tech (Dec. 27, 2019)

### #7 AL BLADES, JR.

Solo Tackles: 6 vs. Louisiana Tech (Dec. 27, 2019) Asst Tackles: 4 vs. Bethune-Cookman (Sept. 14, 2019) Total Tackles: 8 vs. Louisiana Tech (Dec. 27, 2019) Interceptions: 1 (4x), last vs. Florida St. (Sept. 26, 2020)

### **#8 DEE WIGGINS**

Receptions: 8 at Virginia Tech (Nov. 14, 2020) Receiving Yards: 106 at Virginia Tech (Nov. 14, 2020) Long Reception: 67T vs. Louisville (Nov. 9, 2019) Receiving Touchdowns: 2 vs. Louisville (Nov. 9, 2019)

### **#9 BREVIN JORDAN**

Receptions: 8 at Boston College (Oct. 26, 2018) Receiving Yards: 136 vs. Virginia Tech (Oct. 5, 2019) Long Reception: 51 vs. Virginia Tech (Oct. 5, 2019) Receiving Touchdowns: 2 vs. Savannah State (Sept. 8, 2018)

### **#15 JAELAN PHILLIPS**

**Total Tackles**: 10 at NC State (Nov. 6, 2020) **TFLs**: 4.5 at Virginia Tech (Nov. 14, 2020) **Sacks**: 2.5 (2x), last at Duke (Dec. 5, 2020) **PBUs**: 2 vs. UAB (Sept. 10, 2020)

Interceptions: 1 vs. Florida St. (Sept. 26, 2020)

### **#21 BUBBA BOLDEN**

**Solo Tackles**: 9 at Louisville (Sept. 19, 2020) **Total Tackles**: 11 at Louisville (Sept. 19, 2020) **Interceptions**: 1 (2x), last vs. Florida St. (Sept. 26, 2020)

### #23 TE'CORY COUCH

Solo Tackles: 5 at Louisville (Sept. 19, 2020) Asst Tackles: 2 at Virginia Tech (Nov. 14, 2020) Total Tackles: 6 at Louisville (Sept. 19, 2020) PBUs: 3 vs. Pittsburgh (Oct. 17, 2020) Interceptions: 1 at NC State (Nov. 14, 2020)

### **#23 CAM'RON HARRIS**

Carries: 18 vs. Georgia Tech (Oct. 19, 2019) Rushing Yards: 136 vs. Georgia Tech (Oct. 19, 2019) Long Rush: 75T at Louisville (Sept. 19, 2020) Rushing TDs: 2 (3x), last at Duke (Dec. 5, 2020) Receptions: 4 (2x), last vs. Florida St. (Sept. 26, 2020)

**Receiving Yards**: 31 vs. Georgia Tech (Oct. 19, 2019) **Receiving TDs**: 1 (2x), last vs. Georgia Tech (Oct. 19, 2019)

### #26 GURVAN HALL, JR.

Solo Tackles: 5 (2x), last vs. Pittsburgh (Oct. 17, 2020) Asst. Tackles: 6 vs. Central Michigan (Sept. 21, 2019) Total Tackles: 10 vs. Central Michigan (Sept. 21, 2019) Sacks: 1 vs. Bethune-Cookman (Sept. 14, 2019)

### #44 BRADLEY JENNINGS, JR.

**Solo Tackles:** 5 at Clemson (Oct. 10, 2020) **Asst. Tackles:** 4 vs. UAB (Sept. 10, 2020) **Total Tackles:** 7 at Clemson (Oct. 10, 2020) **TFLs:** 2.0 vs. UAB (Sept. 10, 2020)

### **#53 ZACH McCLOUD**

Solo Tackles: 8 at Pitt (Nov. 24, 2017) Asst. Tackles: 5 vs. West Virginia (Dec. 28, 2016) Total Tackles: 10 at Pitt (Nov. 24, 2017)

Sacks: 1 (several), last at Louisville (Sept. 19, 2020)

**TFL**: 2.0 vs. FSU (Oct. 6, 2018)

### **#85 WILL MALLORY**

Receptions: 6 at NC State (Nov. 6, 2020) Receiving Yards: 93 vs. Duke (Nov. 30, 2019) Long Reception: 38 vs. Central Michigan (Sept. 21, 2019) Receiving Touchdowns: 2 vs. Pittsburgh (Oct. 17, 2020)

### **#91 JORDAN MILLER**

**Total Tackles**: 3 at North Carolina (Sept. 7, 2019) **TFLs**: 1.0 (2x), last vs. Florida State (Nov. 2, 2019)

### **#96 JONATHAN FORD**

**Total Tackles**: 4 vs. Virginia (Oct. 11, 2019) **TFLs**: 1.0 (3x), last vs. Virginia (Oct. 11, 2019) **Sacks**: 1.0 vs. Virginia (Oct. 11, 2019)

# 2020 RECAPS: GAME-BY-GAME

### GAME 1 | SEPT. 10 | MIAMI GARDENS, FLA.

UAB	14
MIAMI	31

Score by Quarters	1	2	3	4	Score
UAB (1-1)	7	0	7	0	14
Miami (1-0)	7	7	17	0	31

Scori	na Sumn	narv	
1st	02:30	UAB	Watkins 16 pass from Johnson III (Quinn kick)
			2-17 0:44; UAB 7 - UM 0
	01:04	UM	Harris 66 run (Borregales kick)
			4-76 1:36; UAB 7 - UM 7
2nd	10:04	UM	King 12 run (Borregales kick)
			6-64 2:16; UAB 7 - UM 14
3rd	10:15	UM	Borregales 25 field goal
			11-66 4:45; UAB 7 - UM 17
	06:19	UAB	Brown 6 run (Quinn kick)
			9-75 3:56; UAB 14 - UM 17
	04:02	UM	Harris 4 run (Borregales kick)
			7-71 2:17; UAB 14 - UM 24
	00:00	UM	Jordan 4 pass from King (Borregales kick)
			7-75 2:42; UAB 14 - UM 31

	UAB	UM
FIRST DOWNS	14	25
RUSHES-YARDS (NET)	26-80	52-337
PASSING YDS (NET)	205	158
Passes Comp-Att-Int	19-35-0	18-27-0
TOTAL OFFENSE PLAYS-YARDS	61-285	79-495
Fumbles: Number-Lost	2-0	1-1
Punt Returns-Yards-TDs	0-0-0	3-20-0
Kickoff Returns-Yards-TDs	0-0-0	2-41-0
Interception Returns-Yards-TDs	0-0-0	0-0-0
Punts (Number-Avg)	11-42.0	6-47.5
Penalties-Yards	11-75	3-30
Possession Time	29:04	30:56
Third-Down Conversions	3 of 15	7 of 17
Fourth-Down Conversions	0 of 0	2 of 2
Red-Zone Scores-Chances	2-2	4-4
Sacks By: Number-Yards	2-14	1-5

**RUSHING:** UAB: Brown, Sp. 16-74/1; Brown, Jer. 8-13; TM 1--2; Johnston III 1--5; UM: Harris 17-134/2; King 12-83/1; Knighton 9-59; Chaney, Jr. 8-52; Burns 4-12; Perry 2--3

**PASSING**: UAB: Johnston III 15-23-0-150; Lucero 4-12-0-55; UM: King 16-24-0-144; Perry 2-3-0-14

**RECEIVING:** UAB: Mitchell 8-117; Watkins 3-32/1; Brown 2-8; Shropshire 1-4; Brown, Sp. 1-10; Pittman 1-10; Johnson 1-6; Stanley 1-4; Rudolph 1-4; UM: Harris 4-10; Jordan 3-51/1; Harley 3-27; Wiggins 3-25; Pope 2-18; Payton 1-13; Burns 1-8; Few 1-6

### GAME 2 | SEPT. 19 | LOUISVILLE, KY.

#17/#18 MIAMI	47
#18/#16 LOUISVILLE	34

Score by Quarters	1	2	3	4	Score
Miami (2-0, 1-0)	14	6	17	10	47
Louisville (1-1, 0-1)	3	3	14	14	34

Scori	ng Sumn	nary	
1st	09:02	LOU	Turner 40 field goal
			9-58 3:22; UM 0 - LOU 3
	07:11	UM	Mallory 17 pass from King (Borregales kick)
			5-75 1:51; UM 7 - LOU 3
	01:41	UM	Knighton 3 run (Borregales kick)
			11-86 3:39; UM 14 - LOU 3
2nd	11:06	LOU	
	40.07		12-71 5:35; UM 14 - LOU 6
	10:07	UM	Borregales 48 field goal
	05.40		6-34 0:59; UM 17 - LOU 6
	05:49	UM	Borregales 57 field goal
3rd	11:28	1011	7-21 2:08; UM 20 - LOU 6
510	11.28	LOU	
	11:15	UM	7-75 3:32; UM 20 - LOU 13
	11.15	UIM	Harris 75 run (Borregales kick) 1-75 0:13; UM 27 - LOU 13
	05:13	LOU	Atwell 6 pass from Cunningham (Turner kick)
	03.13	LOU	11-74 6:02: UM 27 - LOU 20
	05:02	UM	Knighton 75 pass from King (Borregales kick)
	03.02	011	1-75 0:11: UM 34 - LOU 20
	00:40	UM	Borregales 22 field goal
	001.10	0	8-37 2:50: UM 37 - LOU 20
4th	10:58	UM	Borregales 40 field goal
			9-38 2:58: UM 40 - LOU 20
	07:04	LOU	Ford 4 pass from Cunningham (Turner kick)
			8-75 3:54; UM 40 - LOU 27
	05:20	UM	Jordan 47 pass from King (Borregales kick)
			3-45 1:44; UM 47 - LOU 27
	02:06	LOU	Atwell 19 pass from Cunningham (Turner kick)
			8-87 3:14; UM 47 - LOU 34

	UM	LOU
FIRST DOWNS	19	29
RUSHES-YARDS (NET)	30-160	49-209
PASSING YDS (NET)	325	307
Passes Comp-Att-Int	18-30-0	26-36-1
TOTAL OFFENSE PLAYS-YARDS	60-485	85-516
Fumbles: Number-Lost	0-0	2-2
Punt Returns-Yards-TDs	1-10-0	0-0-0
Kickoff Returns-Yards-TDs	0-0-0	4-67-0
Interception Returns-Yards-TDs	1-0-0	0-0-0
Punts (Number-Avg)	3-42.3	4-36.8
Penalties-Yards	11-89	7-70
Possession Time	21:59	38:01
Third-Down Conversions	6 of 13	4 of 14
Fourth-Down Conversions	0 of 0	3 of 4
Red-Zone Scores-Chances	3-3	6-6
Sacks By: Number-Yards	3-31	1-2

**RUSHING:** UM: Harris 9-134/1; Chaney, Jr., 7-10; King 8-9; Knighton 4-9/1; Burns 1-1; TM 1--3; LOU: Hawkins 27-164/1; Hall 9-37; Cunningham 10-7; Robbins 2-6; Burkley 1--5

**PASSING**: UM: King 18-30-0-325; LOU: Cunningham: 26-36-1-307

**RECEIVING:** UM: Jordan 7-120/1; Pope 4-64; Harley 2-30; Wiggins 2-15; Knighton 1-75/1; Mallory 1-17/1; Harris 1-4; LOU: Atwell 8-114/2; Fitzpatrick 7-74; Ford 3-14; Marshall 2-34; Hall 2-0; Smith 1-36; Pfeifer 1-20; Hawkins 1-12; Watkins 1-3

### GAME 3 | SEPT. 26 | MIAMI GARDENS, FLA.

FLORIDA STATE	10
#12/#14 MIAMI	52

Score by Quarters	1	2	3	4	Score
Florida State (0-2, 0-2)	3	0	7	0	10
Miami (3-0, 2-0)	14	24	0	14	52

1st	09:53	UM	Jordan 24 pass from King (Borregales kick)
			13-75 5:07; FSU 0 - UM 7
	05:12	FSU	Fitzgerald 26 field goal
			14-68 4:41; FSU 3 - UM 7
	00:19	UM	Harris 3 run (Borregales kick)
			15-79 4:53; FSU 3 - UM 14
2nd	12:36	UM	Harris 12 run (Borregales kick)
			3-57 0:59; FSU 3 - UM 21
	10:17	UM	Wiggins 40 pass from King (Borregales kick)
			3-52 1:04; FSU 3 - UM 28
	03:37	UM	Chaney 2 run (Borregales kick)
			11-70 4:49; FSU 3 - UM 35
	00:00	UM	Borregales 30 field goal
			8-38 0:44; FSU 3 - UM 38
3rd	10:57	FS	McDonald 12 pass from Blackman (Fitzgerald
			kick); 12-79 4:03; FSU 10 - UM 38
4th	14:57	UM	Chaney 5 run (Borregales kick)
			12-80 5:39; FSU 10 - UM 45
	06:30	UM	Redding III 7 pass from Perry (Price kick)
			9-67 4:33: FSU 10 - UM 52

	FSU	UM
FIRST DOWNS	23	33
RUSHES-YARDS (NET)	36-151	37-200
PASSING YDS (NET)	179	317
Passes Comp-Att-Int	22-37-3	33-48-0
TOTAL OFFENSE PLAYS-YARDS	73-330	85-517
Fumbles: Number-Lost	1-0	4-2
Punt Returns-Yards-TDs	0-0-0	3-10-0
Kickoff Returns-Yards-TDs	1-21-0	2-52-0
Interception Returns-Yards-TDs	0-0-0	3-8-0
Punts (Number-Avg)	4-39.8	1-36.0
Penalties-Yards	12-113	8-80
Possession Time	28:05	31:55
Third-Down Conversions	6 of 14	11 of 16
Fourth-Down Conversions	0 of 2	3 of 4
Red-Zone Scores-Chances	2-4	6-6
Sacks By: Number-Yards	0-0	6-52

**RUSHING:** FSU: Toafili 8-64; Travis 7-52; Corbin 6-43; Wilson 1-11; Douglas 3-5; Terry 1--4; Rodemaker 3--5; Blackman 7--15; UM: King 8-65; Harris 12-43/2; Chaney 7-35/2; Burns 4-28; Knighton 5-28; Perry 1-1

**PASSING**: FSU: Blackman 16-26-1-120; Rodemaker 5-9-1-47; Travis 1-2-1-12; UM: King 29-40-0-267; Perry 4-7-0-50

**RECEIVING:** FSU: McDonald 6-58/1; Corbin 3-15; Wilson 3-14; Toafili 2-35; Poitier 2-22; Williamson 2-15; Douglas 2-13; Travis 1-5; Helton 1-2; UM: Harley 7-53; Pope 5-60; Jordan 5-41/1; Harris 4-20; Wiggins 3-54/1; Knighton 3-35; Redding III 2-13/1; Burns 1-18; Chaney 1-15; Mallory 1-10; Hodges 1--2

# 2020 RECAPS: GAME-BY-GAME

### **GAME 4 | OCT. 10 | CLEMSON, S.C.**

#7/#7 MIAMI	17
#1/#1 CLEMSON	42

Score by Quarters	1	2	3	4	Score
Miami (3-1, 2-1)	0	10	0	7	17
Clemson (4-0, 3-0)	7	14	14	7	42

Scori	ng Sumn	nary	
1st	09:50	ĊU	Galloway 24 pass from Lawrence (Potter kick)
			10-75 5:10; UM 0 - CU 7
2nd	14:54	CU	Etienne 2 run (Potter kick)
			16-89 7:27; UM 0 - CU 14
	03:43	UM	Borregales 42 field goal
			7-55 3:07; UM 3 - CU 14
	01:14	CU	Galloway 11 pass from Lawrence (Potter kick)
			6-70 2:39; UM 3 - CU 21
	00:00	UM	Ivey 48 blocked feld goal return (Borregales
			kick); UM 10 - CU 21
3rd	07:56	CU	Etienne 72 run (Potter kick)
			1-72 0:12; UM 10 - CU 28
	02:31	CU	Lawrence 3 run (Potter kick)
			6-60 2:32; UM 10 - CU 35
4th	08:31	UM	King 7 run (Borregales kick)
			9-71 4:18; UM 17 - CU 35
	04:32	CU	Allen 22 pass from Lawrence (Potter kick)
			7-65 3:59; UM 17 - CU 42

	UM	CU
FIRST DOWNS	9	34
RUSHES-YARDS (NET)	25-89	44-258
PASSING YDS (NET)	121	292
Passes Comp-Att-Int	12-29-3	29-44-0
TOTAL OFFENSE PLAYS-YARDS	54-210	88-550
Fumbles: Number-Lost	1-0	1-1
Punt Returns-Yards-TDs	0-0-0	1-1-0
Kickoff Returns-Yards-TDs	1-18-0	0-0-0
Interception Returns-Yards-TDs	0-0-0	3-8-0
Punts (Number-Avg)	7-46.4	3-52.7
Penalties-Yards	15-135	8-85
Possession Time	21:37	38:23
Third-Down Conversions	4 of 15	8 of 17
Fourth-Down Conversions	1 of 2	1 of 1
Red-Zone Scores-Chances	1-1	3-6
Sacks By: Number-Yards	1-3	5-33

**RUSHING:** UM: King 14-84/1; Chaney 1-8; Harris 8-3; Knighton 1-0; Perry 1--6; CU: Etienne 17-149/2; Lawrence 8-34/1; Uiagalelei 2-17; Dukes 3-16; Mellusi 2-13; Dixon 5-12; Pace 2-9; Rencher 3-5; Phommachanh 2-3

**PASSING**: UM: King 12-28-2-121; Perry 0-1-1-0; CU: Lawrence 29-41-0-292; TM 0-1-0; Phommachanh 0-1-0-0; Uiagalelei 0-1-0-0

**RECEIVING:** UM: Jordan 3-31; Harley 3-17; Smith 1-42; Wiggins 1-24; Harris 1-6; Mallory 1-5; Knighton 1--1; Chaney 1--3; CU: Etienne 8-73; Rodgers 7-62; Galloway 4-74/2; Ladson 3-43; Spector 3-10; Powell 2-12; Allen 1-22; Williams 1--4

### GAME 5 | OCT. 17 | MIAMI GARDENS, FLA.

PITTSBURGH	19
#12/#13 MIAMI	31

Score by Quarters	1	2	3	4	Score
Pittsburgh (3-3, 2-3)	0	6	13	0	19
Miami (4-1, 3-1)	7	7	14	3	31

Scori	ng Sumn	narv	
1st	05:48	UM	Harris 35 pass from King (Borregales kick) 3-45 0:55: UP 0 - UM 7
2nd	06:44	UM	Mallory 6 pass from King (Borregales kick) 11-45 3:35; UP 0 - UM 14
	02:43	UP	Kessman 33 field goal 9-60 4:01: UP 3 - UM 14
	80:00	UP	Kessman 24 field goal 4-6 2:02: UP 6 - UM 14
3rd	13:13	UM	Harley 38 pass from King (Borregales kick) 6-75 1:47: UP 6 - UM 21
	11:20	UP	Kessman 36 field goal 6-58 1:53: UP 9 - UM 21
	09:20	UP	Moraga 1 pass from Yellen (Kessman kick) 1-1 0:05: UP 16 - UM 21
	05:40	UM	Mallory 45 pass from King (Borregales kick) 2-38 0:41: UP 16 - UM 28
	00:31	UP	Kessman 30 field goal 10-74 5:09: UP 19 - UM 28
4th	04:13	UM	Borregales 37 field goal 14-65 7:11; UP 19 - UM 31

	UP	UM
FIRST DOWNS	19	21
RUSHES-YARDS (NET)	26-22	42-109
PASSING YDS (NET)	278	222
Passes Comp-Att-Int	23-47-0	16-31-2
TOTAL OFFENSE PLAYS-YARDS	73-300	73-331
Fumbles: Number-Lost	2-1	0-0
Punt Returns-Yards-TDs	2-16-0	1-0-0
Kickoff Returns-Yards-TDs	1-14-0	0-0-0
Interception Returns-Yards-TDs	2-68-0	0-0-0
Punts (Number-Avg)	6-47.0	6-51.7
Penalties-Yards	10-89	5-55
Possession Time	30:33	29:27
Third-Down Conversions	3 of 17	4 of 13
Fourth-Down Conversions	0 of 2	0 of 0
Red-Zone Scores-Chances	5-5	2-3
Sacks By: Number-Yards	4-19	3-27

**RUSHING:** UP: Sibley 4-23; Davis 7-21; Hill 1-3; Turner 2-3; Davis 9-0; Yellen 3--28; UM: King 11-32; Knighton 7-25; Harris 12-24; Chaney 5-18; Burns 4-15; TM 3--5

**PASSING**: UP: Yellen 22-46-0-277; Beville: 1-1-0-0; UM: King 16-31-2-222

**RECEIVING:** UP: Addison 8-147; Jacques-Louis 5-40; Moraga 2-24/1; Mack 2-17; Davis 2-9; Wayne 1-26; Davis 1-7; Sibley 1-7; Turner 1-1; UM: Pope 5-46; Knighton 5-27; Mallory 2-51/2; Harley 2-47/1; Harris 1-35/1; Smith 1-16

### GAME 6 | OCT. 24 | MIAMI GARDENS, FLA.

VIRGINIA	14
#11/#11 MIAMI	19

Score by Quarters	1	2	3	4	Score
Virginia (1-4, 1-4)	7	0	0	7	14
Miami (5-1, 4-1)	7	3	3	6	19

Scori	ng Sumn	nary	
1st	14:32	ÚM	Harley 43 pass from King (Borregales kick) 2-75 0:28; VA 0 - UM 7
	10:06	VA	Poljan 2 pass from Armstrong (Delaney kick) 11-64 4:26; VA 7 - UM 7
2nd	01:02	UM	Borregales 32 field goal 10-65 2:07; VA 7 - UM 10
3rd	03:47	UM	Borregales 20 field goal 16-88 6:10; VA 7 - UM 13
4th	12:04	UM	Chaney 1 yd run (King rush failed) 12-80 4:05: VA 7 - UM 19
	05:27	VA	Henry 35 pass from Armstrong (Delaney kick) 6-94 2:10; VA 14 - UM 19

	VA	UM
FIRST DOWNS	18	23
RUSHES-YARDS (NET)	35-185	48-122
PASSING YDS (NET)	181	322
Passes Comp-Att-Int	16-32-0	21-30-0
TOTAL OFFENSE PLAYS-YARDS	67-366	78-444
Fumbles: Number-Lost	1-1	1-0
Punt Returns-Yards-TDs	1-19-0	0-0-0
Kickoff Returns-Yards-TDs	3-76-0	2-26-0
Interception Returns-Yards-TDs	0-0-0	0-0-0
Punts (Number-Avg)	5-46.2	5-43.2
Penalties-Yards	6-48	6-38
Possession Time	28:32	31:28
Third-Down Conversions	7 of 16	8 of 17
Fourth-Down Conversions	2 of 3	1 of 1
Red-Zone Scores-Chances	1-2	3-4
Sacks By: Number-Yards	5-26	1-12

**RUSHING:** VA: Armstrong 16-91; Taulapapa 10-56; Thompson 6-25; Armstead 4-22; Kelly 1--8; UM: Chaney 10-43/1; Knighton 12-37; King 14-28; Harris 8-8; Burns 3-7; TM 1--1

**PASSING**: VA: Armstrong 17-30-0-181; Thompson 0-1-0-0; UM: King 21-30-0-322

**RECEIVING:** VA: Kemp 5-49; Poljan 4-26/1; Jana 3-60; Thompson 2-11; Henry 1-35; Simpson 1-2; UM: Harley 10-170/1; Pope 3-48; Wiggins 3-36; Mallory 2-58; Few 1-6; Payton 1-5; Knighton 1--1

# **2020 RECAPS: GAME-BY-GAME**

### GAME 7 | NOV. 6 | RALEIGH, N.C.

#10/#11 MIAMI	44
NC STATE	41

Score by Quarters	1	2	3	4	Score
Miami (6-1, 5-1)	14	7	10	13	44
NC State (4-3, 4-3)	14	10	14	3	41

Scori	ng Sumn	narv	
1st	12:44	ST	Hockman 31 pass from Thomas (Dunn kick)
	09:21	UM	6-89 2:16; UM 0 - ST 7 Mallory 3 pass from King (Borregales kick)
	09.21	UII	9-75 3:23: UM 7 - ST 7
	06:31	ST	Carter 11 pass from Hockman (Dunn kick)
			8-75 2:50; UM 7 - ST 14
	03:14	UM	Wiggins 39 pass from King (Borregales kick) 10-86 3:10: UM 14 - ST 14
2nd	13:34	UM	Harley 20 pass from King (Borregales kick)
ZIIU	15.54	OIT	7-65 2:01: UM 21 - ST 14
	09:35	ST	Dunn 42 field goal
			10-50 3:59; UM 21 - ST 17
	02:49	ST	Angeline 9 pass from Hockman (Dunn kick)
	** 0.0		7-80 3:44; UM 21 - ST 24
3rd	11:26	UM	Borregales 36 field goal 9-59 3:29: UM 24 - ST 24
	07:17	ST	5-59 5.29, 011 24 - 51 24 Knight 1 run (Dunn kick)
	07.17	JI	9-75 4:09; UM 24 - ST 31
	05:00	UM	Pope 17 pass from King (Borregales kick)
			6-85 2:09; UM 31 - ST 31
	04:45	ST	Knight 100 kickoff return (Dunn kick)
411	14.55	CT	UM 31 - ST 38
4th	14:55	ST	Dunn 53 field goal 8-37 2:30: UM 31 - ST 41
	11:04	UM	Borregales 38 field goal
	11.04	Ol·l	11-54 3:51: UM 34 - ST 41
	06:12	UM	Borregales 22 field goal
			8-60 3:19; UM 37 - ST 41
	02:43	UM	Harley 54 pass from King (Borregales kick)
			5-84 1:08; UM 44 - ST 41

	UM	ST
FIRST DOWNS	30	24
RUSHES-YARDS (NET)	41-189	34-131
PASSING YDS (NET)	431	279
Passes Comp-Att-Int	32-42-0	20-29-1
TOTAL OFFENSE: PLAYS-YARDS	83-620	63-410
Fumbles: Number-Lost	1-0	1-0
Punt Returns-Yards-TDs	24-0	0-0-0
Kickoff Returns-Yards-TDs	6-124-0	2-105-1
Interception Returns-Yards-TDs	1-6-0	0-0-0
Punts (Number-Avg)	4-43.2	3-46.7
Penalties-Yards	12-101	8-78
Possession Time	33:00	27:00
Third-Down Conversions	7 of 16	7 of 12
Fourth-Down Conversions	1 of 1	0 of 0
Red-Zone Scores-Chances	6-7	4-4
Sacks By: Number-Yards	2-11	2-12

**RUSHING:** UM: King 15-105; Harris 15-62; Chaeny 3-14; Knighton 5-13; TM 3--5; ST: Person 12-79; Knight 13-45/1; Hockman 7-7; Houston 2-0

**PASSING**: UM: King 31-41-0-430; Hodges 1-1-0-1; ST: Hockman 19-28-1-248; Thomas 1-1-0-31

**RECEIVING:** UM: Harley 8-153/2; Wiggins 7-77/1; Pope 6-97/1; Mallory 6-78/1; Harris 2-12; Payton 1-12; King 1-1; Chaney 1-1; ST: Emezie 4-95; Angeline 4-54/1; Rooks 3-37; Carter 3-30; Person 2-10; Hockman 1-31/1; Thomas 1-9; Riley 1-8; Knight 1-5

### GAME 8 | NOV. 14 | BLACKSBURG, VA.

#9/#9 MIAMI	25
VIRGINIA TECH	24

Score by Quarters	1	2	3	4	Score
Miami (7-1, 6-1)	3	10	6	6	25
Virginia Tech (4-4, 4-3)	7	7	10	0	24

lst	06:01	VT	Hooker 53 run (Johnson kick)
			3-87 1:03; UM 0 - VT 7
	00:37	UM	Borregales 42 field goal
			13-50 5:24; UM 3 - VT 7
2nd	08:47	VT	Holston 8 run (Johnson kick)
			7-80 2:30; UM 3 - VT 14
	05:11	UM	King 10 run (Borregales kick)
			10-84 3:30; UM 10 - VT 14
	00:04	UM	Borregales 40 field goal
			11-45 3:33; UM 13 - VT 14
3rd	09:29	VT	Holston 1 run (Johnson kick)
			11-74 3:49; UM 13 - VT 21
	06:14	VT	Johnson 38 field goal
			6-28 2:13; UM 13 - VT 24
	01:27	UM	Harris 6 run (King pass failed)
			13-74 4:47; UM 19 - VT 24
4th	05:59	UM	Pope 36 pass from King (King pass failed)
			10-82 3:39; UM 25 - VT 24

	UM	VT
FIRST DOWNS	26	23
RUSHES-YARDS (NET)	48-131	41-160
PASSING YDS (NET)	255	202
Passes Comp-Att-Int	24-38-0	19-30-1
TOTAL OFFENSE: PLAYS-YARDS	86-386	71-362
Fumbles: Number-Lost	1-0	0-0
Punt Returns-Yards-TDs	1-1-0	2-21-0
Kickoff Returns-Yards-TDs	1-15-0	1-13-0
Interception Returns-Yards-TDs	1-0-0	0-0-0
Punts (Number-Avg)	7-52.4	6-39.0
Penalties-Yards	8-77	2-10
Possession Time	32:36	27:24
Third-Down Conversions	6 of 17	7 of 16
Fourth-Down Conversions	1 of 2	0 of 1
Red-Zone Scores-Chances	4-4	3-3
Sacks By: Number-Yards	6-37	6-46

**RUSHING:** UM: Harris 14-63/1; Knighton 7-27; Chaney 8-25; King 18-15/1; Borregales 1-1; VT: Hooker 21-59/1; Herbert 8-49; Holston 4-36/2; Patterson 1-9; Robinson 1-5; Blackshear 6-2

**PASSING**: UM: King 24-38-0-255; VT: Hooker 19-29-1-202

**RECEIVING:** UM: Wiggins 8-106; Harley 6-51; Pope 4-50/1; Jordan 2-22; Mallory 2-21; Payton 2-5; VT: Turner 5-86; Robinson 5-42; Blackshear 2-16; Holston 2-11; Deluiis 2-11; Smith 1-30; Herbert 1-7; Gallo 1-3

### GAME 9 | DEC. 5 | DURHAM, N.C.

#8/#9 MIAMI	48
DUKE	0

Score by Quarters	1	2	3	4	Score
Miami (8-1, 7-1)	14	7	21	6	48
Duke (2-8, 1-7)	0	0	0	0	0

Scori	ng Sumn	nary	
1st	06:01	UM	Jordan 24 pass from King (Borregales kick) 12-88 3:39: UM 7 - DU 0
	01:15	UM	Harris 34 run (Borregales kick) 6-80 1:47: UM 14 - DU 0
2nd	09:07	UM	King 11 run (Borregales kick)
3rd	08:15	UM	5-56 1:34; UM 21 - DU 0 Wiggins 2 pass from King (Borregales kick) 9-62 2:43: UM 28 - DU 0
	04:48	UM	Harley 89 pass from King (Borregales kick) 2-91 0:42: UM 28 - DU 0
	02:03	UM	Harris 1 run (Borregales kick) 7-27 2:35: UM 35 - DU 0
4th	10:50	UM	Borregales 52 field goal 5-48 2:35: UM 45 - DU 0
	08:39	UM	Borregales 32 field goal 5-16 2:05; UM 48 - DU 0

	UM	DU
FIRST DOWNS	24	14
RUSHES-YARDS (NET)	42-220	33-56
PASSING YDS (NET)	304	121
Passes Comp-Att-Int	17-26-0	25-31-1
TOTAL OFFENSE: PLAYS-YARDS	68-524	64-177
Fumbles: Number-Lost	3-1	4-4
Punt Returns-Yards-TDs	3-13-0	0-0-0
Kickoff Returns-Yards-TDs	0-0-0	3-68-0
Interception Returns-Yards-TDs	13-0	0-0-0
Punts (Number-Avg)	2-41.5	7-44.6
Penalties-Yards	3-45	6-55
Possession Time	27:38	32:22
Third-Down Conversions	4 of 10	5 of 15
Fourth-Down Conversions	1 of 1	1 of 2
Red-Zone Scores-Chances	4-5	0-0
Sacks By: Number-Yards	3-18	1-10

**RUSHING:** UM: Harris 15-96/2; Chaney 9-62; King 11-46; Knighton 2-11; Matocha 2-5; Pery 2-2; TM 1--2; DU: Durant 10-48; Jackson 9-14; Holmberg 2-7; Brice 9-0; Waters 2--2; Pancol 1--11

**PASSING**: UM: King 16-24-0-248; Perry 1-2-0-56; DU: Brice 20-25-0-94; Holmberg 5-6-1-27

**RECEIVING:** UM: Chaney 4-81; Jordan 4-75/1; Wiggins 3-14; Harley 2-105/1; Harris 2-7; Restrepo 1-12; Mallory 1-10; DU: Calhoun 6-21; Bobo 5-36; Pancol 5-22; Durant 3-0; Marwede 2-14; Robetson 2-8; Dalmolin 1-13; Birmingham 1-7

# 2020 MIAMI HURRICANES - NUMERICAL ROSTER

NO	NAME	POS	нт	WT	CL.	HOMETOWN (PREVIOUS SCHOOL) (HIGH SCHOOL)
1	D'Eriq King	QB	5-11	202	R-Sr.	Manvel, Texas (Houston) (Manvel)
1	Nesta Jade Silvera	DL	6-2	305	Jr.	Pembroke Pines, Fla. (Plantation American Heritage)
2	Donald Chaney, Jr.	RB	5-10	210	Fr.	Homestead, Fla. (Belen Jesuit)
2	Quincy Roche	DL	6-4	245	R-Sr.	Randallstown, Md. (Temple) (New Town)
3	Gilbert Frierson	STRK	6-1	205	R-So.	Coral Gables, Fla. (Coral Gables Senior)
3	Michael Harley	WR	5-9	180	Sr.	Fort Lauderdale, Fla. (St. Thomas Aquinas)
4	Jaylan Knighton	RB	5-10	190	Fr.	Lauderhill, Fla. (Deerfield Beach)
4	Keontra Smith	STRK	5-11	215	So.	West Park, Fla. (Chaminade-Madonna)
5	Amari Carter	S	6-0	200	Sr.	Palm Beach Gardens, Fla. (Palm Beach Gardens)
5	N'Kosi Perry	QB	6-4	190	R-Jr.	Ocala, Fla. (Vanguard)
6	Sam Brooks, Jr.	LB	6-2	220	So.	Miami Gardens, Fla. (Miami Northwestern)
6	Mark Pope	WR	6-0	180	Jr.	Miami, Fla. (Southridge)
7	Al Blades, Jr.	СВ	6-1	192	Jr.	Fort Lauderdale, Fla. (St. Thomas Aquinas)
7	Xavier Restrepo	WR	5-10	196	Fr.	Coconut Creek, Fla. (Deerfield Beach)
8	DJ Ivey	СВ	6-1	195	Jr.	Florida City, Fla. (South Dade)
8	Dee Wiggins	WR	6-3	195	Jr.	Miami, Fla. (Southridge)
9	Avery Huff	LB	6-3	215	R-Fr.	Hollywood, Fla. (St. Thomas Aquinas)
9	Brevin Jordan	TE	6-3	245	Jr.	Las Vegas, Nev. (Bishop Gorman)
11	Corey Flagg, Jr.	LB	5-11	228	Fr.	Houston, Texas (North Shore)
12	Jahfari Harvey	DL	6-4	245	R-Fr.	Port St. Lucie, Fla. (Vero Beach)
12	Jeremiah Payton	WR	6-1	195	R-Fr.	Neptune Beach, Fla. (Fletcher)
15	Jaelan Phillips	LB	6-5	266	R-Jr.	Redlands, Calif. (UCLA) (Redlands East Valley)
16	Ryan Rizk	QB	6-1	195	R-So.	Boynton Beach, Fla. (American Heritage Delray)
17	Peyton Matocha	QB	6-4	204	R-Fr.	Houston, Texas (St. Thomas)
17	Waynmon Steed	LB	5-11	222	R-Jr.	Miami, Fla. (Central)
18	Tirek Austin-Cave	LB	6-1	220	Fr.	Pennsauken, N.J. (Camden)
19	Tyler Van Dyke	QB	6-4	220	Fr.	Glastonbury, Conn. (Suffield Academy)
20	Jalen Harrell	S	6-2	200	Fr.	Hollywood, Fla. (Champagnat Catholic)
21	Bubba Bolden	S	6-3	200	R-Jr.	Las Vegas, Nev. (USC) (Bishop Gorman)
22	Robert Burns	RB	5-11	225	R-Jr.	Miami, Fla. (Gulliver Prep)
22	Cameron Williams	DL	6-4	240	R-Fr.	Hollywood, Fla. (Chaminade-Madonna)
23	Te'Cory Couch	CB	5-10	172	So.	Fort Lauderdale, Fla. (Chaminade-Madonna)
23	Cam'Ron Harris	RB	5-10	210	Jr.	Opa Locka, Fla. (Carol City)
25	Keshawn Washington	S	6-1	190	Fr.	Homestead, Fla. (South Dade)
26	Gurvan Hall, Jr.	S	6-0	194	Jr.	West Palm Beach, Fla. (Palm Beach Gardens)
27	Brian Balom	S	6-0	190	Fr.	Miramar, Fla. (Miramar)
27	Marshall Few	WR	5-11	190	R-Jr.	Ponte Vedra Beach, Fla. (Ponte Vedra)
28	Marcus Clarke	СВ	5-10	190	Fr.	Winter Park, Fla. (Winter Park)
29	Isaiah Dunson	СВ	6-1	184	Fr.	Tucker, Ga. (Tucker)
30	Jose Borregales	PK	5-10	205	R-Sr.	Miami, Fla. (FIU) (Booker T. Washington)
31	Connor Byrne	WR	6-2	195	R-Jr.	Fairfield, Conn. (Rochester) (Fairfield College Prep)
31	Jarius Howard	WR	5-10	167	R-Fr.	Portsmouth, Va. (Oscar Frammel Smith)
31	Avantae Williams	S	6-0	180	Fr.	DeLand, Fla. (DeLand)
33	Chantz Williams	DE	6-4	255	Fr.	Jacksonville, Fla. (Oakleaf)
34	Elias Lugo-Fagundo	WR	6-0	198	R-Jr.	Cabo Rojo, Puerto Rico (IMG Academy)
34	Ryan Ragone	LB	5-11	215	R-So.	Houston, Texas (Arkansas St.) (Pasadena Memorial)
35	Zac Smith	LB	6-2	243	R-Fr.	Bradenton, Fla. (Braden River)
36	Andrew Barnes	DB	6-0	195	R-Fr.	Silver Springs, Md. (Walter Johnson)
37	Colvin Alford	LB	6-0	220	R-Jr.	Miami, Fla. (Coral Reef Senior)
38	Shane Sawyer	LB	6-3	245	R-Fr.	Jupiter, Fla. (Jupiter Christian)
39	Gannon Feldmann	S	5-10	198	R-Fr.	Danville, Pa. (IMG Academy)
39	Dante Johnson	WR	6-2	208	R-Jr.	Covington, Ga. (Newton)
40	Luis Gutierrez, Jr.	CB	5-9	156	R-Fr.	Key Biscayne, Fla. (IMG Academy)
40	Will Huggins	WR	6-2	218	R-So.	Richland, Wash. (IMG Academy)
41	Michael Parrott	FB	5-11	235	R-Jr.	Canton, N.C. (Alabama) (Pisgah)
					•	,, , , ,

# 2020 MIAMI HURRICANES - NUMERICAL ROSTER

NO	NAME	POS	нт	WT	CL.	HOMETOWN (PREVIOUS SCHOOL) (HIGH SCHOOL)
43	Isaiah Cashwell	RB	5-8	214	R-So.	Mineola, N.Y. (Chaminade)
44	Bradley Jennings, Jr.	LB	6-1	225	R-Jr.	Jacksonville, Fla. (Sandalwood)
45	Bryan Levine	DL	6-3	230	R-Fr.	Los Angeles, Calif. (Brentwood School)
45	Camden Price	K	6-1	175	R-So.	Severn, Md. (Archbishop Spalding)
46	Suleman Burrows	CB	5-9	179	R-So.	St. Louis, Mo. (John Burroughs School)
47	Turner Davidson	K	5-9	160	R-Jr.	San Antonio, Texas (Ronald Reagan)
47	Mykel Tubbs	WR	6-3	190	R-Fr.	Atlanta, Ga. (Holy Innocents Episcopal)
48	Jake Hoffman	LB	6-1	210	R-Fr.	Hollywood, Fla. (Chaminade-Madonna)
48	Robert Prosek	TE	6-4	235	R-Fr.	Key Largo, Fla. (Coral Shores)
49	Mason Napper	LS	6-2	225	R-Fr.	Marietta, Ga. (Lassiter)
51	Graden Feldmann	LB	5-11	225	Fr.	Danville, Pa. (Lewisburg Area)
51	DJ Scaife, Jr.	OL	6-3	314	Jr.	Miami, Fla. (Southridge)
52	Patrick Joyner, Jr.	LB	6-2	225	R-So.	Homestead, Fla. (South Dade)
52	Cleveland Reed, Jr.	OL	6-3	320	R-So.	Fort Meade, Fla. (Fort Meade)
53	Jakai Clark	OL	6-3	320	So.	Loganville, Ga. (Grayson)
53	Zach McCloud	LB	6-2	235	R-Sr.	Lantana, Fla. (Santaluces)
54	Issiah Walker, Jr.	OL	6-5	290	Fr.	Miami, Fla. (Florida) (Miami Norland)
55	Navaughn Donaldson	OL	6-6	350	Sr.	Miami, Fla. (Miami Central)
58	Clay James	LS	5-9	196	R-So.	Cocoa, Fla. (Cocoa)
59	Alan Nadelsticher	LS	6-0	185	R-Fr.	Mexico City, Mexico (IMG Academy)
60	Zion Nelson	OL	6-5	312	So.	Sumter, S.C. (Sumter)
62	Jarrid Williams	OL	6-6	308	R-Sr.	Cedar Hill, Texas (Cedar Hill) (Houston)
64	Jalen Rivers	OL	6-5	325	Fr.	Jacksonville, Fla. (Oakleaf)
65	Corey Gaynor	OL	6-4	300	R-Jr.	Parkland, Fla. (Douglas)
67	Gavin Adams	OL	6-2	270	Fr.	Derry, Pa. (Derry Area)
68	Michael Scibelli	DL	6-1	305	R-So.	Oceanside, N.Y. (Oceanside)
69	Sam Fishman	DL	6-3	215	Fr.	Highland Park, Ill. (Highland Park)
70	Earnest Carter, Jr.	DL	6-2	280	R-Jr.	Valdosta, Ga. (Jacksonville) (Valwood)
71	Jared "Moose" Griffith	OL	6-3	320	R-So.	Sarasota, Fla. (Riverview)
72	Chris Washington	OL	6-7	300	Fr.	Nashville, Tenn. (John Overton)
74	John Campbell, Jr.	OL	6-5	310	R-So.	Orlando, Fla. (Dr. Phillips)
76	Ousman Traore	OL	6-3	310	R-So.	College Park, Ga. (Hutchinson CC) (Hapeville Charter)
77	Adam ElGammal	OL	6-4	310	R-Fr.	Middle Village, N.Y. (Christ The King)
81	Jared Harrison-Hunte	DL	6-4	285	R-Fr.	Middle Village, N.Y. (Christ The King)
81	Larry Hodges	TE	6-2	230	R-Fr.	Tampa, Fla. (Jesuit)
83	Michael Redding III	WR	6-1	202	Fr.	Pensacola, Fla. (IMG Academy)
84	Josh Neely	DL	6-3	258	R-Fr.	Miami, Fla. (Miami Senior)
84	Dazalin Worsham	WR	6-1	175	Fr.	Birmingham, Ala. (Hewitt-Trussville)
85	Will Mallory	TE	6-5	245	Jr.	Jacksonville, Fla. (Providence School)
85	Sebastian Przytula	P/PK	6-1	185	Fr.	Largo, Fla. (Clearwater Central Catholic)
86	Dominic Mammarelli	TE	6-4	235	Fr.	Naples, Fla. (Naples)
86	Fred Potter	Р	5-11	183	Fr.	London, United Kingdom (Gulliver Prep)
87	Matias Gasc	Р	5-10	180	R-Sr.	Coral Springs, Fla. (Stetson) (Coral Springs Charter)
88	Keyshawn Smith	WR	6-0	182	Fr.	San Diego, Calif. (Lincoln)
90	Quentin Williams	DE	6-3	260	Fr.	Charlotte, N.C. (Mallard Creek)
91	Jordan Miller	DL	6-4	325	R-So.	Jacksonville, Fla. (Sandalwood)
92	Jason Blissett, Jr.	DL	6-4	262	R-Fr.	Queens, N.Y. (Poly Prep)
94	Louis Hedley	Р	6-4	220	R-Jr.	Mandurah, Australia (City College of San Francisco)
96	Jonathan Ford	DL	6-5	318	Sr.	Ft. Lauderdale, Fla. (Dillard)
98	Jalar Holley	DL	6-2	285	R-Fr.	Queens, N.Y. (Buford)
99	Elijah Roberts	DE	6-4	275	Fr.	Miami, Fla. (Christopher Columbus)



### **OFFENSE**

### QUARTERBACK

1 **D'Eriq King (5-11, 202, R-Sr.)** 5 N'Kosi Perry (6-4, 190, R-Jr.) 19 Tyler Van Dyke (6-4, 220, Fr.)

### **RUNNING BACK**

Cam'Ron Harris (5-10, 210, Jr.)
 Donald Chaney, Jr. (5-10, 210, Fr.) -OR Jaylan Knighton (5-10, 190, Fr.)
 Robert Burns (5-11, 225, R-Jr.)

### **WIDE RECEIVER**

8 Dee Wiggins (6-3, 195, Jr.) - OR-83 Michael Redding III (6-2, 202, Fr.) - OR-88 Keyshawn Smith (6-1, 182, Fr.)

### **WIDE RECEIVER**

6 Mark Pope (6-0, 172, Jr.) -OR-12 Jeremiah Payton (6-1, 195, R-Fr.) -OR-84 Dazalin Worsham (6-1, 175, Fr.)

### **WIDE RECEIVER**

Mike Harley (5-10, 180, Sr.) -OR Marshall Few (5-11, 190, R-Jr.) -OR Xavier Restrepo (5-10, 196, Fr.)

### **TIGHT END**

9 Brevin Jordan (6-3, 245, Jr.) - OR-85 Will Mallory (6-5, 245, Jr.) 81 Larry Hodges (6-2, 230, R-Fr.) 86 Dominic Mammarelli (6-4, 235, Fr.)

## LEFT TACKLE

**Zion Nelson (6-5, 312, So.)**74 John Campbell, Jr. (6-5, 310, R-So.)

### **LEFT GUARD**

**Jakai Clark (6-3, 320, So.)**66 Ousman Traore (6-3, 310, R-So.)

### CENTER

**Corey Gaynor (6-4, 300, R-Jr.)**Cleveland Reed, Jr. (6-3, 320, R-So.)

### **RIGHT GUARD**

51 **DJ Scaife, Jr. (6-3, 314, Jr.)** 55 Navaughn Donaldson (6-6, 350, Sr.)

### **RIGHT TACKLE**

**G2** Jarrid Williams (6-6, 308, R-Sr.)
Jalen Rivers (6-5, 325, Fr.)

### **DEFENSE**

### **DEFENSIVE END**

Jaelan Phillips (6-5, 266, R-Jr.)
 Jahfari Harvey (6-4, 245, R-Fr.)
 Patrick Joyner, Jr. (6-2, 225, R-So.)
 Quentin Williams (6-3, 260, Fr.)

### **DEFENSIVE TACKLE**

96 Jonathan Ford (6-5, 318, Sr.) - OR-81 Jared Harrison-Hunte (6-4, 285, R-Fr.) 98 Jalar Holley (6-2, 285, R-Fr.)

### **DEFENSIVE TACKLE**

1 Nesta Jade Silvera (6-2, 305, Jr.)
91 Jordan Miller (6-4, 325, R-So.)
92 Jason Blissett, Jr. (6-4, 262, R-Fr.)
99 Elijah Roberts (6-4, 275, Fr.)

### **DEFENSIVE END**

2 Quincy Roche (6-4, 245, R-Sr.) 22 Cam Williams (6-4, 240, R-Fr.) 33 Chantz Williams (6-4, 255, Fr.)

### **STRIKER**

Gilbert Frierson (6-1, 205, R-So.) - OR Keontra Smith (5-11, 215, So.)
 Ryan Ragone (5-11, 215, R-So.)

### MIDDLE LINEBACKER

44 Bradley Jennings, Jr. (6-1, 225, R-Jr.) 6 Sam Brooks, Jr. (6-2, 220, So.) 11 Corey Flagg, Jr. (5-11, 228, Fr.)

### **WEAKSIDE LINEBACKER**

Zach McCloud (6-2, 235, R-Sr.)
 Waynmon Steed (6-0, 222, R-Jr.)
 Avery Huff (6-3, 215, Fr.)
 Tirek Austin-Cave (6-1, 220, Fr.)

### **CORNERBACK**

**8**DJ Ivey (6-1, 195, Jr.)
129
Isaiah Dunson (6-1, 184, Fr.)
28
Marcus Clarke (5-10, 190, Fr.)

### **SAFETY**

5 Amari Carter (6-0, 200, Sr.) - OR-21 Bubba Bolden (6-3, 200, R-Jr.) 27 Brian Balom (6-0, 190, Fr.)

### **SAFETY**

26 Gurvan Hall, Jr. (6-0, 194, Jr.) - OR-21 Bubba Bolden (6-3, 200, R-Jr.) 25 Keshawn Washington (6-2, 190, Fr.) 20 Jalen Harrell (6-2, 200, Fr.)

### CORNERBACK

**Te'Cory Couch (5-10, 172, So.)**Al Blades, Jr. (6-1, 192, Jr.)

## **SPECIAL TEAMS**

### **KICKOFFS/FIELD GOALS**

**Jose Borregales (5-10, 205, R-Sr.)**45 Camden Price (6-1, 175, R-So.)

### **PUNTER**

94 Lou Hedley (6-4, 220, R-Jr.) 87 Matias Gasc (5-10, 180, R-Sr.)

### **LONG SNAPPER**

**Clay James (5-9, 196, R-So.)**49 Mason Napper (6-2, 225, R-Fr.)

### **HOLDER**

**94 Lou Hedley (6-4, 220, R-Jr.)** 87 Matias Gasc (5-10, 180, R-Sr.)

### **PUNT RETURNER**

**Mike Harley (5-10, 180, Sr.)**46 Gurvan Hall, Jr. (6-0, 194, Jr.)
7 Xavier Restrepo (5-10, 196, Fr.)

### **KICK RETURNER**

#37

**Mike Harley (5-10, 180, Sr.)**6 Mark Pope (6-0, 172, Jr.)

Donald Chaney, Jr. (5-10, 210, Fr.)Xavier Restrepo (5-10, 196, Fr.)

## PRONUNCIATION GUIDE

Colvin Alford

#18 Tirek Austin-Cave tye-REEK #27 Brian Balom BAY-lum #92 Jason Blissett, Jr. blis-SET bor-reh-GAWL-es #30 Jose Borregales #46 Suleman Burrows soo-leh-MAWN #55 Navaughn Donaldson nuh-VONN Adam ElGammal #77 el guh-MAWL FRY-er-son #3 Gilbert Frierson #87 Matias Gasc muh-TEE-iss #26 Gurvan Hall, Jr. GUR-vin #12 Jahfari Harvey juh-FAR-eye #1 D'Eriq King dee-ERICK muh-TOE-kuh #17 Peyton Matocha #5 N'Kosi Perry nuh-KOH-see #2 Quincy Roche row-SHAY #34 Ryan Ragone ruh-GO-nee #4 Keontra Smith kee-ON-tray #66 Ousman Traore OOZ-min TRAY-or duh-ZAY-linn WER-shum #84 Dazalin Worsham

CALL-vin