

# MI HURRICANES

## **GAME INFO**

Date: Thursday, Jan. 21, 2021

Time: 6 p.m. EST Location: Pittsburgh, Pa. Arena: Petersen Events Center

Live Stats: MiamiHurricanes.com/wbbgameday

Television: ACC Network Radio: WVUM 90.5 Series: 23-9, UM at Miami: 15-1 at Pittsburgh: 6-6 Neutral: 2-2

Last Meeting: 73-54, UM (3/1/20)

## **SCHEDULE** (H: 5-2, A: 1-3, N: N-N)

	OPPONENT		ME/RESULT
	mber	IV III	WE/RESULI
25	JACKSONVILLE	ACCNX	W, 74-58
28	NORTH FLORIDA	ACCNX	W, 74-36 W. 81-39
20	NORTH FLORIDA	ACCNX	W, 01-39
Dece	mber		
3	FAU	ACCNX	W, 73-61
10	#20/18 SYRACUSE*	ACCN	L, 69-58
14	<b>NORTH CAROLINA*</b>	ACCN	W, 67-63
20	at #4/3 NC State	ACCNX	L, 78-47
31	NOTRE DAME*	ACCN	L, 71-60
Janu	an.		
3	CLEMSON*	ACCN	W, 80-71
7	at Wake Forest*	ACCN	L. 63-60
10	at North Carolina*	RSN	W, 69-59
17	at #24/21 Syracuse*	RSN	L. 99-64
21	at Pittsburgh*	ACCN	6 p.m.
26	at Louisville*	RSN	4 p.m.
28	GEORGIA TECH*	ACCNX	7 p.m.
31	BOSTON COLLEGE*	RSN	1 p.m.
91	DOOTON COLLEGE	NON	ı p.iii.
Febru	uary		
7	FLORIDA STATE*	<b>ESPNU</b>	12 p.m.
11	<b>VIRGINIA TECH*</b>	ACCN	6 p.m.
14	at Florida State*	ACCNX	2 p.m.
16	at Georgia Tech*	ACCNX	12 p.m.
25	WAKE FOREST*	ACCNX	7 p.m.
28	at Clemson*	ACCNX	2 p.m.

BOLD CAPS - home game

- ACC game

All times Eastern and subject to change

## ATHLETIC COMMUNICAT

WBB Contact: Megan Barnes Email: meganbarnes@miami.edu Office Phone: 305-284-6797 Cell Phone: 630-651-8801

## THE MATCHUP

## Miami (6-5, 3-5 ACC)

Head Coach: Katie Meier (Duke '89, '90)

Record at UM: 298-192 Career Record: 374-237 Record vs. UP: 7-1



## **Pittsburgh (3-3, 1-2 ACC)**

Head Coach: Lance White (Texas Tech '96)

Record at UP: 19-49 Career Record: Same Record vs. UM: 0-2

## **OUICK HITS**

### THE FUTURE IS BRIGHT

Freshman Nyayongah Gony showed incredible promise on Sunday, recording a career-high 13 points at Syracuse to lead all Miami players. The forward/guard shot 80 percent from the field (4-of-5) and was a perfect 4-of-4 from the charity stripe, in addition to hauling in three rebounds and tallying an assist and a steal.

### TIME TO BOUNCE BACK

Coming off a loss to Syracuse, Miami is looking to bounce back on Thursday at Pittsburgh. The Canes have been relatively strong in games following a loss, posting a 3-1 record. The only back-to-back losses Miami has faced this season came with an 11-day break for the holidays in between them (Dec. 20 - NC State, and Dec. 31 - Notre Dame).

### ON THE ROAD (STILL)

The Canes remain on the road on Thursday to face Pittsburgh. Miami holds a 217-271 all-time record in away games and is 51-77 in ACC road contests. The Canes are looking to get back in the win column on the road after facing a road loss at Syracuse on Sunday.

### PENNSYLVANIA PLAY

When playing teams from the state of Pennsylvania, Miami holds a 41-26 all-time record. A majority (44 of 67) of the games came when the Canes were a member of the BIG EAST. When playing in the state of Pennsylvania, Miami's record drops to 9-13. The Canes have won eight straight contests against teams from Pennsylvania.

- Head coach Katie Meier is two wins away from 300 wins as the head coach of the Hurricanes.
- The Canes are in the midst of a 5 5-game road stand, having posted a 1-2 record so far on the swing.
- Miami is one of just three ACC 8 teams to have played eight conference games this season.
- Senior Endia Banks ranks 11th 11 in the ACC in assists per game
- The Canes have shot better than 40 40 percent in three of their last four games.

## HEAD-TO-HEAD

D:44

N4:---:

wiami		PITT
66.6	Points/Game	71.0
37.5	Field-Goal %	41.4
28.7	3-Point %	33.9
65.9	Free-Throw %	69.3
39.5	Rebounds/Game	43.8
12.6	Assists/Game	13.0
1.4	Blocks/Game	4.2
7.7	Steals/Game	6.8
66.5	Scoring Defense	71.0
41.0	FG% Defense	36.0
27.8	3FG% Defense	31.2
-2.2	Rebound Margin	+5.3
0.9	AST-TO Ratio	0.6

## PROBABLE STARTERS (FROM LAST GAME)

### Miami Hurricanes

No.	Player	Pos.	Yr.	Ht.	Hometown	PPG	RPG	APG	FG%	3FG%	FT%
3	Destiny Harden	F	R-Jr.	6-0	Chicago, III.	8.8	4.8	1.5	.421	.345	.639
4	Endia Banks	G	Sr.	5-9	Duluth, Ga.	10.0	3.7	3.6	.455	.313	.471
13	Taylor Mason	G	Sr.	5-9	Norcross, Ga.	8.4	5.8	2.4	.304	.261	.600
20	Kelsey Marshall	G	Sr.	5-9	Davie, Fla.	13.5	3.3	1.2	.345	.290	.733
35	Naomi Mbandu	F	Jr.	6-2	Tarbes, France	6.3	4.0	1.6	.436	.267	.739

### Pittsburgh Panthers

No.	Player	Pos.	Yr.	Ht.	Hometown	PPG	RPG	APG	FG%	3FG%	FT%
1	Dayshanette Harris	G	So.	5-7	Youngstown, Ohio	16.0	5.8	5.3	.413	.143	.643
5	Amber Brown	F	So.	6-0	Monroe, La.	7.0	6.8	2.0	.520	.000	.615
12	Gabbie Green	G	Sr.	5-7	Bellville, Texas	6.2	2.2	0.5	.350	.333	.000
14	Cynthia Ezeja	F	R-Fr.	6-3	Athens, Greece	3.4	6.6	0.4	.500	.000	.167
20	Jayla Everett	G	Jr.	5-10	St. Louis, Mo.	17.7	3.0	2.3	.381	.479	.950

## **OUICK FACTS**

### UNIVERSITY INFORMATION

0 1011 5
Coral Gables, Fla.
17,809
1925
Hurricanes
Orange, Green and White
Dr. Julio Frenk
Blake James
Dr. Marvin Dawkins
Atlantic Coast Conference
Watsco Center / 7,972
1-800-GO-CANES
305-284-2111
MiamiHurricanes.com
821 San Amaro Drive, Coral Gables, FL 33146

### **COACHING STAFF**

Head Coach	Katie Meier (Duke, '89 [B.A.], '90 [M.A.])
Record at Miami	298-191 (16th season)
Career Record	374-236 (20th season)
Assistant Coach	Octavia Blue (Miami '98)
Assistant Coach	Fitzroy Anthony (Palm Beach Atlantic '08)
Director of Ops / Coord. of Recruiting	Lonnette Hall (CSU-Northridge '94)
Director of Ops & Special Projects	Margie Gill (Florida '03)
Assistant Director of Ops	Morgan Stroman (Miami '13)
Video Coordinator	Noelle Cobb (La Verne '16)

## PROGRAM INFORMATION

### PROGRAM HISTORY

First Year of Basketball	1972-73
All-Time Record	804-564 (.589)
All-Time ACC Record	124-128 (.494)
NCAA Tournament Apps.	14 (last, 2019)
Last NCAAT Opponent	Arizona St., 2019 (L, 57-55, 2nd Round)
WNIT Appearances	Six (last, 2014)
Last WNIT Opponent	Stetson, 2014 (L, 70-63, First Round)

### TEAM INFORMATION

2019-20 Overall Record	15-15 (12-6 H, 2-8 A, 1-1 N)
ACC Record / Finish	7-11 / T-11th
Letter Winners Returning / Lost	10 / 3
Starters Returning / Lost	4/1
Newcomers	4

RETURNING STARTERS	POS	PPG	RPG	APG
Mykea Gray	G	12.6	2.1	2.2
Kelsey Marshall	G	7.8	2.3	1.8
Endia Banks	G	7.1	3.8	3.2
Brianna Jackson	F	4.9	4.5	0.3

KEY LOSSES (5.0+ PPG)	POS	PPG	RPG	APG
Beatrice Mompremier	F	16.8	9.8	0.6
RETURNING NUMBERS		AVG		PCT
Points		53.9		.840
Rebounds (includes team rebour	nds)	31.8		.838
Assists		12.3		.961
Blocks		3.0		.788
Steals		7.9		.908
Ctorto		136 of 150		007

## **10 STRAIGHT POSTSEASONS**

Miami has made 10 straight postseason appearances under Katie Meier.

\*Note: the 2019-20 postseason was cancelled due to the novel coronavirus.

2009-10: WNIT Finals (22-14, 4-10 ACC)

**2010-11:** NCAA Tournament Second Round (28-5, 12-2 ACC)

2011-12: NCAA Tournament Second Round (26-6, 14-2 ACC)

2012-13: NCAA Tournament First Round (21-11, 11-7 ACC)

**2013-14:** WNIT First Round (16-15, 8-8 ACC)

2014-15: NCAA Tournament Second Round (20-13, 8-8 ACC)

**2015-16:** NCAA Tournament First Round (24-9, 10-6 ACC)

2016-17: NCAA Tournament Second Round (24-9, 10-6 ACC)

**2017-18:** NCAA Tournament First Round (21-11, 10-6 ACC)

2018-19: NCAA Tournament Second Round (25-9, 12-4 ACC)

### the matchur

- Miami continues its road stand on Thursday when it heads north to take on the Pittsburgh Panthers at 6 p.m. The game will air on ACC Network with Pam Ward and LaChina Robinson on the call. Fans can also listen to the game on WVUM 90.5.
- This will be the 33rd overall meeting between the Canes and the Panthers, but just the eighth time meeting as conference foes as Pittsburgh did not join the ACC until 2013. Miami holds the 23-9 advantage in the all-time series and is 6-6 when playing in Pittsburgh.
- The Canes posted a decisive 73-54 victory in the 2019-20 regular season finale against the Panthers. Then-junior Kelsey Marshall paced the Canes in scoring, pouring in 21 points on 8-of-12 shooting, including five 3-pointers.

### last time out

- The Canes faced a 99-64 setback at Syracuse on Sunday, despite three Miami players scoring in double-figures. Syracuse knocked down 17 threes in the contest and shot 64 percent from the field to take a 35-point victory.
- Freshman Nyayongah Gony led the Canes scoring efforts, tallying a career-high 13 points in the contest. Senior Taylor Mason recorded five boards to pace Miami in rebounding for the sixth time this season.

### scouting the panthers

- The Panthers sit at 3-3 overall this season with a 1-2 mark in conference play. Pittsburgh has not played a game since Dec. 20 because of postponements/cancellations due to the COVID-19 pandemic.
- Two Panthers account for 47 percent of Pittsburgh's scoring this season Jayla Everett (17.7 points per game) and Dayshanette Harris (16.0 points per game). As a team, the Panthers are averaging 71.0 points per contest.

### road trippin'

- The Canes are currently in the midst of a five-game road trip, the result of schedule changes due to the COVID-19 pandemic. This will be the longest road trip for Miami since the 1989-90 season when the Canes played five consecutive games away from the then-BankUnited Center. Miami posted a perfect 5-0 record on that road trip, which lasted from Jan. 9-18.
- Miami has only completed a 5-plus day road trip three times before in program history: five games in 1973-74 (4-1 record), eight games in 1985-86 (1-7 record) and the aforementioned five games in 1989-90 (5-0 record).

## HURRICANE LEADERS

Led Team in Points	Season	Career
Mykea Gray Kelsey Marshall Endia Banks Destiny Harden Naomi Mbandu Moulayna Johnson Sidi Baba Nyayongah Gony Brianna Jackson Taylor Mason	5 2 2 1 1	25 15 9 4 1 1 1
Led Team in Rebounds		
Destiny Harden Brianna Jackson	Season 2	Career 10 9
Taylor Mason Jamir Huston	6	9 7 3 2 2 1
Endia Banks Moulayna Johnson Sidi Baba Mykea Gray	2	3 2 2
Naomi Mbandu Kelsey Marshall	1	1
Double-Figure Scoring Games		
Mykea Gray	Season	<i>Career</i> 61
Kelsey Marshall Endia Banks	8 5	55 24
Destiny Harden Taylor Mason	8 5 4 5 2 1	8
Bríanna Jackson	2	10 7 3 2
Sydnee Roby Moulayna Johnson Sidi Baba	1	2

IL LLADENO		
Naomi Mbandu Jamir Huston Nyayongah Gony	1 1 1	1 2 1
Consecutive Games in Doul		
Mykea Gray Kelsey Marshall Endia Banks Taylor Mason Brianna Jackson Destiny Harden	Season 3 2 3 2	Career 9 5 4 3 2 2
20-Point Games		
Mykea Gray Kelsey Marshall Destiny Harden Endia Banks	Season 2 1 1	Career 14 7 1 2
Double-Figure Rebounding		
Destiny Harden Jamir Huston Taylor Mason Brianna Jackson Endia Banks	Season 2 1	Career 2 2 1 1 1
Double-Doubles		
Destiny Harden Taylor Mason Brianna Jackson Endia Banks	Season 2 1	Career 2 1 1 1



- With four assists against Syracuse, senior Endia Banks is that much closer to the 300-assist mark in her career. The guard currently sits at 298 total assists in four seasons with the Canes.
- Banks ranks T-14th in program history for career assists and, upon reaching the 300-mark, will become one of 14 Canes to record 300 assists in their careers.

No.	Player	Years	<u>Assists</u>
12	Adrienne Motley	2013-17	320
13	Laura Cornelius	2015-19	313
14	Stefanie Yderstrom	2009-13	298
	Endia Banks	2017-pres.	298

### huston has a day

- Junior Jamir Huston posted a career outing at Syracuse on Sunday, setting new career highs in scoring (12) and made field goals (five).
- The forward also played a season-high 26 minutes and tallied two rebounds, an assist and a steal.

### moving on up

- Kelsey Marshall currently sits in third in program history for career 3-pointers made at 219. She is 10 away from moving into second, which is presently occupied by Stefanie Yderstrom (228).
- Riquna Williams is Miami's all-time 3-point leader having knocked down 272 in her career as a Cane.
- Marshall also sits in third for career 3-point field goal attempts with 630.

### in acc play

• Since joining the ACC ahead of the 2004-05 season, Miami holds a 123-129 overall record against conference teams. When playing on the road, the Canes are 50-77 against ACC opponents.

### jammin' in january

- Since the Canes' inaugural season in 1972-73, Miami boasts a 213-180 record (.542) when playing in the month of January.
- However, the Canes have struggled somewhat on the road during the month of January, posting a 84-99 record away from Coral Gables, Fla.

### super starters

- Both Naomi Mbandu and Endia Banks earned their first starts of the season against Notre Dame and have started each of the last five games. Mbandu has been critical on offense an defense for Miami, tallying 8.6 points and 5.0 rebounds over the five games.
- Banks has scored in double-digits in four of the five games, averaging 13.6 points per game and shooting 51 percent from the field. Additionally, Banks and Mbandu have led the Canes in assists over those four games, totaling 23 and 13 dishes, respectively.

### 1K kelsey

• Senior Kelsey Marshall reached a major milestone this season, eclipsing the 1,000-point mark in her career at Miami. She poured in 19 points at North Carolina to hit the 1,000-point mark. Marshall is the 29th Hurricane to join the 1,000-point club.

### bleed orange and green

- There are currently three Canes greats on the Miami women's basketball staff: Octavia Blue (associate head coach), Morgan Stroman (asst. director of ops.) and Shenise Johnson (coordinator, player development).
- All three staff members played professional basketball either in the WNBA and overseas and two of the three (Blue and Johnson) were All-Americans.

### international talent

- The 2020-21 Miami roster is extremely diverse, with five international players hailing from four different countries--Naomi Mbandu and Kenza Salgues (France), Moulayna Johnson Sidi Baba (Sweden), Paula Fraile Ruiz (Spain) and Karla Erjavec (Croatia).
- All five players have represented their respective countries at various FIBA U16, U18 and U20 events over the years.

### canes in the pros

• The Canes currently have nine alumni playing professional basketball overseas. Laura Cornelius, Serena Geldof, Emese Hof and Laura Quevedo are all playing in Spain, while Jessica Thomas (Latvia), Adrienne Motley (Greece), Keyona Hayes (Hungary), Riquna Williams (Turkey) and Beatrice Mompremier (Hungary) are all across Europe.

### ACC Rec. ACC Pct. Overall Rec. Overall Pct. Win Streak <u>Team</u> Louisville 1.000 1 5-0 12-0 1.000 W12 2. NC State 5-0 1.000 10-0 1.000 W10 3. Syracuse 4-1 .800 7-1 .875 W3 4. Georgia Tech 4-2 .667 6-3 .667 W2 5. Notre Dame 5-3 .625 7-5 .583 W2 Florida State 3-2 4-2 .600 .667 L1 7. Wake Forest 4-3 .571 7-4 W1 .636 3-4 .429 8-4 L3 Clemson .667 3-5 6-5 Miami .375 .545 L1 10. Pittsburgh 1-2 .333 3-3 .500 L1 11. North Carolina 2-5 .286 7-5 .583 L3 .286 Virginia Tech 2-5 7-5 .583 L1 L3 13. Boston College 1-7 .125 5-7 .417 0-1 .000 3-1 .750 14. Duke 11 15. Virginia .000 .000 L5

## THE POLLS

### Associated Press

Rk.	Team (No. 1 votes)	Rec.	Pts.
1	Louisville (20)	12-0	710
2	North Carolina State (5)	10-0	680
3	Connecticut (1)	7-0	659
4	South Carolina (2)	9-1	650
5	Stanford (1)	11-1	632
6	UCLA	8-2	545
7	Maryland	11-1	533
8	Texas A&M	13-1	515
9	Baylor	8-2	499
10	Arizona	10-2	474
11	Michigan	10-0	443
12	Kentucky	10-3	420
13	Oregon	9-3	378
14	South Florida	10-1	310
15	Arkansas	11-4	266
16	Indiana	8-3	226
17	Ohio State	7-1	218
18	DePaul	8-3	217
19	Mississippi State	8-4	198
20	Gonzaga	12-2	162
21	Northwestern	7-2	115
22	Georgia	12-1	113
23	Syracuse	6-1	111
24	Iowa State	9-4	65
25	Tennessee	9-2	61

Others receiving votes: South Dakota State 52, Texas 49, Missouri State 43, West Virginia 34, Washington State 14, Alabama 10, Nebraska 9, Rice 6, Arizona State 6, IUPUI 2

### **USA Today Coaches Poll**

OUA	Today Coaches i	OII	
Rk.	Team (No. 1 votes)	Rec.	Pts.
1	Louisville (30)	12-0	798
2	NC State (1)	10-0	749
2	South Carolina	10-1	721
4	Stanford (1)	11-1	710
5	Connecticut	7-0	697
6	UCLA	8-2	596
7	Maryland	11-1	595
8	Texas A&M	13-1	570
9	Baylor	8-2	541
10	Arizona	10-2	499
11	Michigan	10-0	477
12	Kentucky	10-3	474
13	Oregon	9-3	405
14	South Florida	10-1	306
15	Indiana	8-3	301
16	Ohio St.	7-1	291
17	Arkansas	11-5	286
18	Gonzaga	12-2	227
19	Mississippi State	8-4	211
20	Syracuse	6-1	195
21	DePaul	8-3	166
22	Northwestern	7-2	145
23	Georgia	12-1	109
24	Texas	9-3	82
25	Missouri St.	6-2	69

Others receiving votes: Tennessee 46, South Dakota State 41, Iowa 24, West Virginia 21, Iowa State 9, Virginia Tech 7, Michigan St 6, Florida Gulf Coast 6, Colorado 5, Washington St. 4, Nebraska 4, IUPUI 2, Delaware 2, Dayton 2, Arizona State 1

\*updated 1/19/21

# U

## NCAA STATS

Team Category (Value)	NCAAACC
Assist Turnover Ratio (0.86)	130 8
Assists (139)	132 8
Assists Per Game (12.6)	
Blocked Shots (15)	289 13
Blocked Shots Per Game (1.4)	
Fewest Fouls (177)	176 8
Fewest Turnovers (161)	17011
Field-Goal Percentage (37.5)	256 14
Field-Goal Percentage Defense (41)	19911
Free Throw Attempts (220)	3
Free Throws Made (145)	99 6
Free-Throw Percentage (65.9)	239 13
Personal Fouls Per Game (16.1)	91 6
Rebound Margin (-2.2)	227 14
Rebounds (435)	7
Rebounds Per Game (39.55)	115 10
Scoring Defense (66.5)	
Scoring Margin (0.2)	163 13
Scoring Offense (66.6)	165 14
Steals (85)	113 5
Steals Per Game (7.7)	167 7
3-Point FG Defense (27.8)	74 4
3-Point Field Goals Attempted (258)	58 3
3-Point Field Goals Made (74)	87 4
3-Point Field Goals Per Game (6.7)	110 8
3-Point Field-Goal Percentage (28.7)	226 14
Turnover Margin (2.36)	904
Turnovers Forced (17)	140 6
Turnovers Per Game (14.6)	786
Won-Lost Percentage (54.5)	152 12
Individual (Top-75 Nationally) Category (Value)	NCAAACC
3-Point FG Attempted Kelsey Marshall (93)	
3-Point FG Made	

\*updated 1/19/21

3-Point FG Per Game

### croatian sensation

- Karla Erjavec may have had to sit out for the beginning of the 2020-21 season, but that doesn't mean that the ball stopped dribbling. Erjavec represented her home country of Croatia at the 2021 FIBA Women's EuroBasket Qualifiers in November.
- The guard earned a pair of starts in the competition and tallied four assists and three steals in Croatia's 80-62 victory over North Macedonia. The final round of the qualifiers will take place Feb. 4-6, 2021.

### family tradition

- Siblings: Three Hurricanes have siblings who play(ed) college basketball. Kelsey Marshall's brother, Khyle, was a three-year starter at Butler and made the 2011 NCAA title game. Taylor Mason's brother, Nate, was a First Team All-Big Ten pick at Minnesota in 2016-17. Nyayongah Gony's sister, Nyagoa, is a junior on the Purdue women's basketball team.
- Parents: Three other Miami players have relatives who play(ed) basketball. Both Karla Erjavec's mother and father played professional basketball in Croatia. Brianna Jackson's father played semi-pro basketball, while Sydnee Roby's mother played collegiate ball at Grambling State and Howard University. Roby's mom, Essie Washington, also played professional basketball for the Virginia Wave of the WABA.
- Cousins: Sydnee Roby's cousin, Ericka Haney, started on Notre Dame's 2001 national championship team.

## VS. 2020-21 OPPONENTS

OPPONENT	REC.	STRK	LAST MEETING
Boston College	28-18	L1	L, 75-64 (2/23/20)
Clemson	13-8	L1	L, 71-56 (3/4/20)
Duke	4-15	L1	L, 74-55 (2/9/20)
FAU	17-0	W17	W, 76-61 (11/23/12)
Florida State	15-47	L2	L, 79-61 (1/26/20)
Georgia Tech	17-15	W1	W, 54-49 (1/30/20)
Jacksonville	1-1	W1	W, 65-36 (12/6/14)
Louisville	2-5	L1	L, 87-41 (1/9/20)
North Carolina	10-14	L1	L, 78-58 (1/16/20)
NC State	11-12	L2	L, 50-48 (2/20/20)
North Florida	5-0	W5	W, 78-55 (11/13/19)
Notre Dame	5-20	L1	L, 76-53 (1/19/20)
Pittsburgh	23-9	W6	W, 73-54 (3/1/20)
Stetson	19-4	L1	L, 70-63 (3/20/14)
Syracuse	21-10	W1	W, 77-62 (1/12/20)
Virginia	10-10	L1	L, 69-64 (2/13/20)
Virginia Tech	21-8	L2	L, 69-45 (2/2/20)
Wake Forest	14-9	W4	W, 79-63 (2/27/20)

\*All information is as of the start of the 2020-21 season

### #21SQUAD

- The 2021 signing class features a group of immense talent in Jasmyne Roberts, Lashae Dwyer, Ja'Leah Williams and Chisomaga Okafor. The quartet is made up of a pair of Florida natives (Roberts and Williams), a top-80 recruit (Dwyer) and an international standout (Okafor).
- Roberts is the reigning Florida Times-Union All-First Coast Player of the Year, while Dwyer was named a BioSteel All Canadian Basketball Games nominee in 2020.
- Williams helped her team to its first state championship since 1992 and Okafor represented Spain at the 2019 FIBA U16 Women's European Championship in Skopje, Macedonia.

## **GAME-BY-GAME BREAKDOWN**

Opponent	Site	Time	TV	Jersey	Tip-off	Attend.	Result
Jacksonville	Coral Gables, Fla.	1 p.m.	ACCNX	White	JU	-	W, 74-58
North Florida	Coral Gables, Fla.	3 p.m.	ACCNX	White	UNF	-	W, 81-39
FAU	Coral Gables, Fla.	7:30 p.m.	ACCNX	White	UM	-	W, 73-61
Syracuse*	Coral Gables, Fla.	8 p.m.	ACCN	White	SU	-	L, 69-58
Duke*	Coral Gables, Fla.	3 p.m.	RSN	PPD	PDD	PPD	PPD
North Carolina*	Coral Gables, Fla.	2 p.m.	ACCN	White	UM	-	W, 67-63
at Georgia Tech*	Atlanta, Fla.	7 p.m.	ACCNX	PPD	PPD	PPD	PPD
at Louisville*	Louisville, Ky.	1 p.m.	RSN	PPD	PPD	PPD	PPD
at NC State*	Raleigh, N.C.	12 p.m.	ACCNX	Orange	NCST	25	L, 78-47
Notre Dame*	Coral Gables, Fla.	1 p.m.	ACCN	White	ND	-	L, 71-60
Clemson*	Coral Gables, Fla.	12 p.m.	ACCN	White	CU	-	W, 80-71
at Wake Forest*	Winston-Salem, N.C.	6 p.m.	ACCN	Black	WF	-	L, 63-60
North Carolina*	Coral Gables, Fla.	1 p.m.	RSN	Black	UNC	-	W, 69-59
at Syracuse*	Syracuse, N.Y.	12 p.m.	RSN	Black	SU	-	L, 99-64
at Pittsburgh*	Pittsburgh, Pa.	6 p.m.	ACCN				
at Louisville*	Louisville, Ky.	4 p.m.	RSN				
Georgia Tech*	Coral Gables, Fla.	7 pm.	ACCNX				
Boston College*	Coral Gables, Fla.	1 p.m.	RSN				
Florida State*	Coral Gables, Fla.	12 p.m.	ESPNU				
Virginia Tech*	Coral Gables, Fla.	6 p.m.	ACCN				
at Florida State*	Tallahassee, Fla.	2 p.m.	ACCNX				
at Georgia Tech*	Atlanta, Ga.	12 p.m.	ACCNX				
Virginia*	Coral Gables, Fla.	4 p.m.	ACCN				
Wake Forest*	Coral Gables, Fla.	7 p.m.	ACCNX				
at Clemson*	Clemson, S.C.	2 p.m.	ACCNX				
ACC Tournament	Greensboro, N.C.						
	Jacksonville North Florida FAU Syracuse* Duke* North Carolina* at Georgia Tech* at Louisville* at NC State* North Carolina* at Wake Forest* North Carolina* at Syracuse* at Pittsburgh* at Louisville* Georgia Tech* Boston College* Florida State* virginia Tech* at Florida State* at Georgia Tech* Virginia Tech* Virginia Tech* Virginia* Wake Forest* at Clemson*	Jacksonville North Florida FAU Coral Gables, Fla. Coral Gables, Fla. Syracuse* Coral Gables, Fla. Coral Gables, Fla. Syracuse* Coral Gables, Fla. North Carolina* at Georgia Tech* at Louisville* At NC State* North Carolina* at Wake Forest* North Carolina* at Syracuse* at Syracuse* at Syracuse* at Louisville* Coral Gables, Fla. Coral Gables, Fla. Coral Gables, Fla. Coral Gables, Fla. At Winston-Salem, N.C. Coral Gables, Fla. At Syracuse* at Syracuse* syracuse, N.Y. at Pittsburgh* at Louisville, Ky. Georgia Tech* Coral Gables, Fla. Coral Gables, Fla. Coral Gables, Fla. Coral Gables, Fla. Torida State* Coral Gables, Fla. At Florida State* at Georgia Tech* Coral Gables, Fla.	Jacksonville Coral Gables, Fla. 1 p.m. North Florida Coral Gables, Fla. 3 p.m. FAU Coral Gables, Fla. 7:30 p.m. Syracuse* Coral Gables, Fla. 8 p.m. Duke* Coral Gables, Fla. 3 p.m. North Carolina* Coral Gables, Fla. 3 p.m. North Carolina* Coral Gables, Fla. 2 p.m. at Georgia Tech* Atlanta, Fla. 7 p.m. at NC State* Raleigh, N.C. 12 p.m. Notre Dame* Coral Gables, Fla. 1 p.m. Clemson* Coral Gables, Fla. 12 p.m. At Wake Forest* Winston-Salem, N.C. 6 p.m. North Carolina* Syracuse* Syracuse, N.Y. 12 p.m. at Syracuse* Syracuse, N.Y. 12 p.m. at Louisville* Louisville, Ky. 4 p.m. Georgia Tech* Coral Gables, Fla. 1 p.m. Georgia Tech* Coral Gables, Fla. 1 p.m. Florida State* Coral Gables, Fla. 1 p.m. Virginia Tech* Coral Gables, Fla. 1 p.m. At Florida State* Coral Gables, Fla. 1 p.m. At Florida State* Tallahassee, Fla. 1 p.m. At Georgia Tech* Coral Gables, Fla. 1 p.m. At Georgia Tech* Coral Gables, Fla. 1 p.m. At Florida State* Tallahassee, Fla. 1 p.m. At Georgia Tech* Coral Gables, Fla. 1 p.m. At Georgia Tech* Coral Gables, Fla. 1 p.m. At Goorgia Tech* Coral Gables, Fla. 1 p.m.	Jacksonville         Coral Gables, Fla.         1 p.m.         ACCNX           North Florida         Coral Gables, Fla.         3 p.m.         ACCNX           FAU         Coral Gables, Fla.         7:30 p.m.         ACCNX           Syracuse*         Coral Gables, Fla.         8 p.m.         ACCN           Duke*         Coral Gables, Fla.         3 p.m.         RSN           North Carolina*         Coral Gables, Fla.         2 p.m.         ACCN           at Georgia Tech*         Atlanta, Fla.         7 p.m.         ACCNX           at Louisville*         Louisville, Ky.         1 p.m.         ACCNX           at NC State*         Raleigh, N.C.         12 p.m.         ACCNX           Notre Dame*         Coral Gables, Fla.         1 p.m.         ACCN           Clemson*         Coral Gables, Fla.         1 p.m.         ACCN           North Carolina*         Coral Gables, Fla.         1 p.m.         ACCN           North Carolina*         Coral Gables, Fla.         1 p.m.         RSN           at Syracuse*         Syracuse, N.Y.         12 p.m.         RSN           at Pittsburgh*         Pittsburgh, Pa.         6 p.m.         ACCN           Georgia Tech*         Coral Gables, Fla.         7 p.m. <td>Jacksonville Coral Gables, Fla. 1 p.m. ACCNX White North Florida Coral Gables, Fla. 3 p.m. ACCNX White FAU Coral Gables, Fla. 7:30 p.m. ACCNX White Syracuse* Coral Gables, Fla. 8 p.m. ACCN White Duke* Coral Gables, Fla. 3 p.m. ACCN White Duke* Coral Gables, Fla. 3 p.m. ACCN White At Georgia Tech* Atlanta, Fla. 7 p.m. ACCN PPD At North Carolina* Louisville, Ky. 1 p.m. RSN PPD At NC State* Raleigh, N.C. 12 p.m. ACCNX Orange Notre Dame* Coral Gables, Fla. 1 p.m. ACCN White At Wake Forest* Winston-Salem, N.C. 6 p.m. ACCN White At Syracuse* Syracuse, N.Y. 12 p.m. RSN Black At Pittsburgh* Pittsburgh, Pa. 6 p.m. ACCN ACCNX At Louisville* Louisville, Ky. 4 p.m. RSN Black At Louisville* Coral Gables, Fla. 1 p.m. ACCN Black At Pittsburgh* Pittsburgh, Pa. 6 p.m. ACCN Black At Pittsburgh* Coral Gables, Fla. 1 p.m. RSN Black At Louisville* Coral Gables, Fla. 1 p.m. RSN Black At Louisville* Coral Gables, Fla. 1 p.m. RSN Black At Louisville* Coral Gables, Fla. 1 p.m. RSN Black At Louisville* Coral Gables, Fla. 1 p.m. RSN Black At Louisville* Coral Gables, Fla. 1 p.m. RSN Black At Louisville* Coral Gables, Fla. 1 p.m. RSN Black At Louisville* Coral Gables, Fla. 1 p.m. RSN Black At Florida State* Coral Gables, Fla. 1 p.m. ACCNX Boston College* Coral Gables, Fla. 1 p.m. ACCNX Atlanta, Ga. 12 p.m. ACCNX Atlanta, Ga</td> <td>Jacksonville Coral Gables, Fla. 1 p.m. ACCNX White JU North Florida Coral Gables, Fla. 3 p.m. ACCNX White UNF FAU Coral Gables, Fla. 7:30 p.m. ACCNX White UM Syracuse* Coral Gables, Fla. 8 p.m. ACCN White SU Duke* Coral Gables, Fla. 3 p.m. ACCN White SU Duke* Coral Gables, Fla. 2 p.m. ACCN White SU North Carolina* Coral Gables, Fla. 2 p.m. ACCN White SU At Georgia Tech* Atlanta, Fla. 7 p.m. ACCNX PPD PPD at NC State* Raleigh, N.C. 12 p.m. ACCNX Orange NCST Notre Dame* Coral Gables, Fla. 1 p.m. ACCN White ND Clemson* Coral Gables, Fla. 12 p.m. ACCN White CU at Wake Forest* Winston-Salem, N.C. 6 p.m. ACCN White CU at Syracuse* Syracuse, N.Y. 12 p.m. RSN Black WF North Carolina* Coral Gables, Fla. 1 p.m. RSN Black UNC at Pittsburgh* Pittsburgh, Pa. 6 p.m. ACCN at Louisville* Louisville, Ky. 4 p.m. RSN Georgia Tech* Coral Gables, Fla. 1 p.m. RSN Black SU  Toral Gables, Fla. 1 p.m. ACCN ACCN Black WF Syracuse* Syracuse, N.Y. 12 p.m. RSN Black SU At Pittsburgh* Pittsburgh, Pa. 6 p.m. ACCN at Louisville* Coral Gables, Fla. 1 p.m. RSN Florida State* Coral Gables, Fla. 1 p.m. RSN Florida State* Coral Gables, Fla. 1 p.m. ACCNX Atlanta, Ga. 12 p.m. ACCNX Virginia Tech* Coral Gables, Fla. 12 p.m. ACCNX Virginia* Coral Gables, Fla. 7 p.m. ACCNX</td> <td>Jacksonville Coral Gables, Fla. 1 p.m. ACCNX White JU - North Florida Coral Gables, Fla. 3 p.m. ACCNX White UNF - FAU Coral Gables, Fla. 7:30 p.m. ACCNX White UM - Syracuse* Coral Gables, Fla. 8 p.m. ACCN White UM - Duke* Coral Gables, Fla. 3 p.m. RSN PPD PDD PPD North Carolina* Coral Gables, Fla. 2 p.m. ACCN White UM - at Georgia Tech* Atlanta, Fla. 7 p.m. ACCNX PPD PPD PPD at NC State* Raleigh, N.C. 12 p.m. ACCNX Orange NCST 25 Notre Dame* Coral Gables, Fla. 12 p.m. ACCN White ND - Clemson* Coral Gables, Fla. 12 p.m. ACCN White ND - Clemson* Coral Gables, Fla. 12 p.m. ACCN White CU - at Wake Forest* Winston-Salem, N.C. 6 p.m. ACCN White CU - at Syracuse* Syracuse, N.Y. 12 p.m. RSN Black UNC - at Syracuse* Syracuse, N.Y. 12 p.m. RSN Black UNC - at Pittsburgh* Pittsburgh, Pa. 6 p.m. ACCN at Louisville* Coral Gables, Fla. 1 p.m. RSN Black UNC - at University Ry. 4 p.m. RSN Black UNC - at Louisville* Coral Gables, Fla. 1 p.m. RSN Black UNC - at Coral Gables, Fla. 1 p.m. RSN Black UNC - at Pittsburgh* Pittsburgh, Pa. 6 p.m. ACCN at Louisville* Coral Gables, Fla. 1 p.m. RSN Black UNC - at Louisville* Coral Gables, Fla. 1 p.m. RSN Black UNC - at Louisville* Coral Gables, Fla. 1 p.m. RSN Black UNC - at Louisville* Coral Gables, Fla. 1 p.m. RSN Black UNC - at Florida State* Coral Gables, Fla. 1 p.m. ACCNX Boston College* Coral Gables, Fla. 1 p.m. ACCNX Boston College* Coral Gables, Fla. 1 p.m. ACCNX Atlanta, Ga. 12 p.m. ACCNX Virginia Tech* Coral Gables, Fla. 12 p.m. ACCNX Virginia* Coral Gables, Fla. 4 p.m. ACCNX Virginia* Coral Gables, Fla. 7 p.m. ACCNX Wake Forest* Coral Gables, Fla. 7 p.m. ACCNX Atlanta, Ga. 12 p.m. ACCNX</td>	Jacksonville Coral Gables, Fla. 1 p.m. ACCNX White North Florida Coral Gables, Fla. 3 p.m. ACCNX White FAU Coral Gables, Fla. 7:30 p.m. ACCNX White Syracuse* Coral Gables, Fla. 8 p.m. ACCN White Duke* Coral Gables, Fla. 3 p.m. ACCN White Duke* Coral Gables, Fla. 3 p.m. ACCN White At Georgia Tech* Atlanta, Fla. 7 p.m. ACCN PPD At North Carolina* Louisville, Ky. 1 p.m. RSN PPD At NC State* Raleigh, N.C. 12 p.m. ACCNX Orange Notre Dame* Coral Gables, Fla. 1 p.m. ACCN White At Wake Forest* Winston-Salem, N.C. 6 p.m. ACCN White At Syracuse* Syracuse, N.Y. 12 p.m. RSN Black At Pittsburgh* Pittsburgh, Pa. 6 p.m. ACCN ACCNX At Louisville* Louisville, Ky. 4 p.m. RSN Black At Louisville* Coral Gables, Fla. 1 p.m. ACCN Black At Pittsburgh* Pittsburgh, Pa. 6 p.m. ACCN Black At Pittsburgh* Coral Gables, Fla. 1 p.m. RSN Black At Louisville* Coral Gables, Fla. 1 p.m. RSN Black At Louisville* Coral Gables, Fla. 1 p.m. RSN Black At Louisville* Coral Gables, Fla. 1 p.m. RSN Black At Louisville* Coral Gables, Fla. 1 p.m. RSN Black At Louisville* Coral Gables, Fla. 1 p.m. RSN Black At Louisville* Coral Gables, Fla. 1 p.m. RSN Black At Louisville* Coral Gables, Fla. 1 p.m. RSN Black At Florida State* Coral Gables, Fla. 1 p.m. ACCNX Boston College* Coral Gables, Fla. 1 p.m. ACCNX Atlanta, Ga. 12 p.m. ACCNX Atlanta, Ga	Jacksonville Coral Gables, Fla. 1 p.m. ACCNX White JU North Florida Coral Gables, Fla. 3 p.m. ACCNX White UNF FAU Coral Gables, Fla. 7:30 p.m. ACCNX White UM Syracuse* Coral Gables, Fla. 8 p.m. ACCN White SU Duke* Coral Gables, Fla. 3 p.m. ACCN White SU Duke* Coral Gables, Fla. 2 p.m. ACCN White SU North Carolina* Coral Gables, Fla. 2 p.m. ACCN White SU At Georgia Tech* Atlanta, Fla. 7 p.m. ACCNX PPD PPD at NC State* Raleigh, N.C. 12 p.m. ACCNX Orange NCST Notre Dame* Coral Gables, Fla. 1 p.m. ACCN White ND Clemson* Coral Gables, Fla. 12 p.m. ACCN White CU at Wake Forest* Winston-Salem, N.C. 6 p.m. ACCN White CU at Syracuse* Syracuse, N.Y. 12 p.m. RSN Black WF North Carolina* Coral Gables, Fla. 1 p.m. RSN Black UNC at Pittsburgh* Pittsburgh, Pa. 6 p.m. ACCN at Louisville* Louisville, Ky. 4 p.m. RSN Georgia Tech* Coral Gables, Fla. 1 p.m. RSN Black SU  Toral Gables, Fla. 1 p.m. ACCN ACCN Black WF Syracuse* Syracuse, N.Y. 12 p.m. RSN Black SU At Pittsburgh* Pittsburgh, Pa. 6 p.m. ACCN at Louisville* Coral Gables, Fla. 1 p.m. RSN Florida State* Coral Gables, Fla. 1 p.m. RSN Florida State* Coral Gables, Fla. 1 p.m. ACCNX Atlanta, Ga. 12 p.m. ACCNX Virginia Tech* Coral Gables, Fla. 12 p.m. ACCNX Virginia* Coral Gables, Fla. 7 p.m. ACCNX	Jacksonville Coral Gables, Fla. 1 p.m. ACCNX White JU - North Florida Coral Gables, Fla. 3 p.m. ACCNX White UNF - FAU Coral Gables, Fla. 7:30 p.m. ACCNX White UM - Syracuse* Coral Gables, Fla. 8 p.m. ACCN White UM - Duke* Coral Gables, Fla. 3 p.m. RSN PPD PDD PPD North Carolina* Coral Gables, Fla. 2 p.m. ACCN White UM - at Georgia Tech* Atlanta, Fla. 7 p.m. ACCNX PPD PPD PPD at NC State* Raleigh, N.C. 12 p.m. ACCNX Orange NCST 25 Notre Dame* Coral Gables, Fla. 12 p.m. ACCN White ND - Clemson* Coral Gables, Fla. 12 p.m. ACCN White ND - Clemson* Coral Gables, Fla. 12 p.m. ACCN White CU - at Wake Forest* Winston-Salem, N.C. 6 p.m. ACCN White CU - at Syracuse* Syracuse, N.Y. 12 p.m. RSN Black UNC - at Syracuse* Syracuse, N.Y. 12 p.m. RSN Black UNC - at Pittsburgh* Pittsburgh, Pa. 6 p.m. ACCN at Louisville* Coral Gables, Fla. 1 p.m. RSN Black UNC - at University Ry. 4 p.m. RSN Black UNC - at Louisville* Coral Gables, Fla. 1 p.m. RSN Black UNC - at Coral Gables, Fla. 1 p.m. RSN Black UNC - at Pittsburgh* Pittsburgh, Pa. 6 p.m. ACCN at Louisville* Coral Gables, Fla. 1 p.m. RSN Black UNC - at Louisville* Coral Gables, Fla. 1 p.m. RSN Black UNC - at Louisville* Coral Gables, Fla. 1 p.m. RSN Black UNC - at Louisville* Coral Gables, Fla. 1 p.m. RSN Black UNC - at Florida State* Coral Gables, Fla. 1 p.m. ACCNX Boston College* Coral Gables, Fla. 1 p.m. ACCNX Boston College* Coral Gables, Fla. 1 p.m. ACCNX Atlanta, Ga. 12 p.m. ACCNX Virginia Tech* Coral Gables, Fla. 12 p.m. ACCNX Virginia* Coral Gables, Fla. 4 p.m. ACCNX Virginia* Coral Gables, Fla. 7 p.m. ACCNX Wake Forest* Coral Gables, Fla. 7 p.m. ACCNX Atlanta, Ga. 12 p.m. ACCNX

## MIAMI HURRICANES ROSTER

	- Humencai				
NO.	NAME	POS.	HT.	CL.	HOMETOWN / HIGH SCHOOL / LAST SCHOOL
0	Kenza Salgues	G	5-9	So.	Montpellier, France / INSEP
1	Moulayna Johnson Sidi Baba	G/F	6-0	So.	Stockholm, Sweden / Solna Gymnasium
3	Destiny Harden	F	6-0	R-Jr.	Chicago, III. // West Virginia
4	Endia Banks	G	5-9	Sr.	Duluth, Ga. / Duluth
5	Mykea Gray	G	5-4	Sr.	Upper Marlboro, Md. / N'tl Christian Academy
13	Taylor Mason	G	5-9	Sr.	Decatur, Ga. / Norcross
14	Nyayongah Gony	F/G	6-3	Fr.	Lincoln, Neb. / Lincoln High
15	Jamir Huston	F	6-0	Jr.	Cleveland, Ohio / John Hay
20	Kelsey Marshall	G	5-9	Sr.	Davie, Fla. / Miami Country Day School
21	Brianna Jackson	F	6-3	So.	Virginia Beach, Va. / Princess Anne
23	Paula Fraile Ruiz	F	6-4	Fr.	Barcelona, Spain / Institut Joaquim Blume
25	Karla Erjavec	G	5-10	Jr.	Zagreb, Croatia // Wyoming
35	Naomi Mbandu	F	6-2	Jr.	Tarbes, Frances // Gulf Coast State College
44	Sydnee Roby	С	6-3	So.	Milwaukee, Wis. / Rufus King

$\sim$	h	ha	ha	tica
- 71	ווו	пн	пе	11(::::::::::::::::::::::::::::::::::::

numerical

NO.	NAME	POS.	HT.	CL.	HOMETOWN / HIGH SCHOOL / LAST SCHOOL
4	Endia Banks	G	5-9	Sr.	Duluth, Ga. / Duluth
25	Karla Erjavec	G	5-10	Jr.	Zagreb, Croatia // Wyoming
23	Paula Fraile Ruiz	F	6-4	Fr.	Barcelona, Spain / Institut Joaquim Blume
14	Nyayongah Gony	F/G	6-3	Fr.	Lincoln, Neb. / Lincoln High
5	Mykea Gray	G	5-4	Sr.	Upper Marlboro, Md. / N'tl Christian Academy
3	Destiny Harden	F	6-0	R-Jr.	Chicago, III. // West Virginia
15	Jamir Huston	F	6-0	Jr.	Cleveland, Ohio / John Hay
21	Brianna Jackson	F	6-3	So.	Virginia Beach, Va. / Princess Anne
1	Moulayna Johnson Sidi Baba	G/F	6-0	So.	Stockholm, Sweden / Solna Gymnasium
20	Kelsey Marshall	G	5-9	Sr.	Davie, Fla. / Miami Country Day School
13	Taylor Mason	G	5-9	Sr.	Decatur, Ga. / Norcross
35	Naomi Mbandu	F	6-2	Jr.	Tarbes, Frances // Gulf Coast State College
44	Sydnee Roby	С	6-3	So.	Milwaukee, Wis. / Rufus King
0	Kenza Salgues	G	5-9	So.	Montpellier, France / INSEP

### basketball staff -

**Head Coach:** Katie Meier (Duke '89 [B.A] & '90 [M.A.], 16th season) **Associate Head Coach:** Octavia Blue (Miami '98, ninth season) **Assistant Coach:** Fitzroy Anthony (Palm Beach Atlantic '08, sixth season)

Director of Operations / Recruiting: Lonnette Hall (CSU-Northridge '94, 14th season)
Director of Operations / Special Projects: Margie Gill (Florida '03, seventh season)
Assistant Director of Operations: Morgan Stroman (Miami '13, second season)

Video Coordinator: Noelle Cobb (La Verne '17, second season)

Strength and Conditioning Coach: Brandon Kuhn (Angelo State '07, first season)

Athletic Trainer: Abbey Misenheimer (North Carolina '16, first season)

### pronunciation guide

NAME	FIRST	LAST	HOMETOWN	
Endia Banks	IN-dee-uh			
Karla Erjavec	CAR-luh	AIR-yeh-vets	Zagreb	ZAH-greb
Paula Fraile Ruiz	PAWL-uh	FRY-lay Roo-eez		
Nyayongah Gony	nye-YUN-guh	GO-nee		
Mykea Gray	My-KEY-uh			
Jamir Huston	Juh-Meer	Hue-ston		
Brianna Jackson	Bree-AHN-uh			
Moulayna Johnson Sidi Baba	Moo-LAY-nah	See-dee Bah-bah		
Naomi Mbandu	nye-OH-mee	em-bahn-DOO	Tarbes	TAR-buh
Katie Meier		MY-urr		
Sydnee Roby		ROW-bee		
Kenza Salgues		SAHL-guh	Montpellier	MOHN-pill-ee-AY

## **CLASS BREAKDOWN**

Freshmen	2
Paula Fraile Ruiz	
Nyayongah Gony	
Sophomores	Δ
Brianna Jackson	
Sydnee Roby	
, ,	
Kenza Salgues	
Moulayna Johnson Sidi Baba	
Juniors	4
Karla Erjavec	
Destiny Harden	
Jamir Huston	
Naomi Mbandu	
Naomi Wbandu	
Seniors	4
Endia Banks	
Mykea Gray	
Kelsey Marshall	
Taylor Mason	
13,101 1130011	

## **GEOGRAPHIC BREAKDOWN**

OFOOHALIIIO DUFAVDOMU	
Croatia	1
Karla Erjavec	
Florida	1
Kelsey Marshall	
France	1
Naomi Mbandu Kenza Salgues	
Coordia	1
Georgia Endia Banks	
Taylor Mason	
Maryland	1
Mykea Gray	
Illinois	1
Destiny Harden	
<u>Nebraska</u>	1
Nyayongah Gony	
Ohio Jamir Huston	1
Jamir Huston	
Spain Paula Fraile Ruiz	1
r adia i rane i diz	
Sweden Moulayna Johnson Sidi Baba	_1_
<u>Virginia</u> Brianna Jackson	1_

Wisconsin Sydnee Roby

# **RECORD WHEN**

NEGOND MUEN
At home5-2
On the road1-3
Neutral site0-0
Scoring 90-plus points0-0
Scoring 80-plus points2-0
Scoring 70-plus points4-0
Scoring 60-plus points6-3 Scoring under 60 points0-2
Allowing under 60 points
Allowing under 50 points1-0
Allowing under 40 points1-0
Leading at halftime5-1
Trailing at halftime0-4
Tied at halftime1-0
Outrebounding opponent4-0
Outrebounded by opponent2-5
Rebounds tied0-0 Higher field goal percentage4-0
Lower field goal percentage2-5
Field goal percentage tied0-0
Fewer turnovers
More turnovers
Turnovers tied0-0
40-plus field goal percentage3-1
Under 40 field goal percentage3-4
30-plus 3-point field goal percentage3-1
Under 30 3-point field goal percentage3-4
90-plus free throw percentage0-0
80-plus free throw percentage2-1 70-plus free throw percentage3-3
Under 70 free throw percentage
20-plus 3-point attempts6-3
Under 20 3-point attempts0-2
More free throw attempts5-3
Fewer free throw attempts1-0
Free throw attempts tied0-2
More made free throws5-3
Fewer made free throws1-2
Made free throws tied0-0
40-plus free throw attempts
20-plus free throw attempts
Under 20 free throw attempts
20-plus turnovers forced1-1
15-plus turnovers forced4-4
10-plus turnovers forced4-4
Under 10 turnovers forced0-0
15-plus turnovers4-1
Under 15 turnovers2-4
20-plus assists0-0 15-plus assists4-0
Under 15 assists 2-5
More 3-pointers made5-0
Fewer 3-pointers made1-4
3-pointers made tied0-1
One possession games0-1
Final margin 10 or more points4-4
Final margin fewer than 10 points2-1
Final margin fewer than 5 points1-1
Overtime game0-0
With a 30-point scorer0-0
With a 20-point scorer4-0 With a 10-plus rebounder3-0
Versus ranked opponents0-3
Wearing white jerseys5-2
Wearing orange jerseys0-1
Wearing green jerseys0-0
Wearing black jerseys1-2
Wearing pink jerseys0-0
On Sundays2-2
On Mondays1-0
On Tuesdays0-0 On Wednesdays1-0
On Thursdays1-3
On Fridays0-0
On Saturdays1-0
Day games5-3
Night games1-2
I .

1 0	10, at North Carolina (1/20/21)
Made 15+ 3-point field goals	16 vs. Alabama (12/21/18)
	28, vs. FAU (12/3/20)
Made 30 free throws	
Dished 20-25 assists	24 vs. Vanderbilt (12/20/18)
Dished 25-29 assists	26 vs. Alabama (12/21/18)
Dished 30+ assists	30 vs. Prairie View A&M (11/17/11)
Recorded 15-19 steals	16 vs. Syracuse (1/12/19)
Recorded 20+ steals	
Posted 10+ blocks	10 vs. NC A&T (11/22/19)
Four players with 10+ points Sidi Baba (17), Marshal	l (13), Harden (12), Mason (10) vs. North Florida (11/28/20)
	, Marshall (17), Comelius (11), Huston (10) vs. Florida A&M (12/28/18)
	iks (23), Beatrice Mompremier (20) vs. IUPUI (11/17/19)
	Hof (12), Beatrice Mompremier (10) vs. FGCU (3/22/19)
Two players with double-doublesMompremier (	21 pts, 10 reb), Hof (10 pts, 12 reb) vs. FGCU (3/22/19)
	42 vs. North Florida (11/28/20)
Won by 50+ points	51 at FIÙ (11/6/18)
	54-49 (OT) vs. Georgia Tech (1/30/20)
	72-67 (ÓT) vs. Florida State (3/6/14)
	79-73 át [2/2] Louisville (2/17/19)
	99-64 at [24/21] Syracuse (1/17/21)
Defeated a top 6-10 opponent	56-54 vs. [8/12] Florida State (3/3/17)
	50-48 vs. [10/10] NC State (2/20/20)
	79-73 at [2/2] Louisville (2/17/19)
	78-47 at [4/3] NC State (12/20/20)

### **MIAMI OPPONENT**

Scored 80-89 points	87 vs. [7/7] Louisville (1/9/20)
	99 at [24/21] Syracuse (1/17/21)
	35 at [24/21] Syracuse (1/17/21)
Won by 40-49 points	46 vs. [7/7] Louisville (1/9/20)
Won by 50+ points	58 vs. [1/1] Maryland (1/10/07)
Individual scored 30-39 points	
Individual scored 40+ points	
Individual had 15-19 rebounds	Janelle Bailey (15) at North Carolina (1/16/20)
Individual had 20+ rebounds	
Individual had 10+ assists	Tiana Mangakahia (10) at Syracuse (1/17/21)
Individual had 5+ steals	Taylor Koenen (5) at North Carolina (1/16/20)
	Brianna Turner (5) vs. Notre Dame (2/7/19)



# **HEAD COACH KATIE MEIER**

16TH SEASON | DUKE, 1989 (B.A.) | DUKE, 1990 (M.A.)

Career Record: 374-237 | UM Record: 298-192 | ACC Record: 121-119

### **MEIER'S CAREER**

Assistant Coach

1993-94 UNC Asheville 1994-99 Tulane

Associate Head Coach

1999-2001 Tulane

Head Coach

2001-05 Charlotte 2005-pres. Miami

### **EDUCATION**

Wheaton Central High School, 1985 Duke University, 1989 B.A. English (Literature) Duke University, 1990 M.A. English (Teaching English)

### **NCAA APPEARANCES**

2003 - Charlotte - First Round 2011 - Miami - Second Round 2012 - Miami - Second Round 2013 - Miami - First Round 2015 - Miami - Second Round 2016 - Miami - First Round 2017 - Miami - Second Round 2018 - Miami - First Round

### WNIT APPEARANCES

2004 - Charlotte - Second Round 2005 - Charlotte - First Round 2006 - Miami - Second Round 2010 - Miami - Finals 2014 - Miami - First Round

### **PLAYING CAREER**

Wheaton Central High School, 1981-85 Duke University, 1985-90 BBC Mini-Flat Waregem (Belgium), 1990-93

### **MISCELLANEOUS**

ACC Rookie of the Year, 1986
GTE Academic All-American, 1988
First Team All-ACC, 1990
Kodak/WBCA District All-American, 1990
Duke Hall of Honor Inductee, 2002
ACC 50th Anniversary Team, 2002
C-USA Coach of the Year, 2003
WBCA Regional Coach of the Year, 2003
ACC Legend, 2006
Wheaton Central HS HOF Inductee, 2009
ACC Coach of the Year, 2011
WBCA Region 2 Coach of the Year, 2011
AP National Coach of the Year, 2011
USA Basketball Coach of the Year, 2013
UM Sports HOF Inductee, 2017

Katie Meier completed her 15th season at the helm of the Hurricanes' women's basketball program in 2019-20. A well-known and respected figure in women's basketball with 19 years of head coaching experience, Meier has worked tirelessly to put her mark on Miami's program and to build a winning tradition.

In her 15 seasons leading the Canes, Meier has amassed nine 20-win seasons and coached the team to 11 postseason appearances, including 10 straight from 2009-2019. Meier is the all-time winningest head coach of Miami women's basketball by percentage (.617) and the Canes have not finished below .500 since 2009.

Through the 2019-20 campaign, Meier boasts a career record of 368-232 and holds a 292-187 mark during her time heading up the Miami program.

### **Honors and Accolades**

Meier has been recognized for her coaching success numerous times throughout her career. From being named a co-recipient of the 2013 USA Basketball National Coach of the Year award following a 9-0 record and gold medal at the 2013 FIBA U19 World Championship, to being inducted into the University of Miami Sports Hall of Fame in 2017, Meier's name has become synonymous with elite basketball.

One of the most prestigious honors bestowed on Meier came at the conclusion of the 2010-11 season when she was named the Associated Press National Coach of the Year - sharing the award with Connecticut's Geno Auriemma and Stanford's Tara VanDerveer. That season, Meier led the Hurricanes into the NCAA tournament for the first time since 2004 and coached the Canes to their first NCAA Tournament win since 1993.

The Canes entered the 2010-11 season with high internal expectations, but were picked eighth in the Preseason ACC Poll. Miami exceeded all outside expectations posting a perfect 20-0 record inside BankUnited Center and finished conference play with a 12-2 record, earning their first regular season conference title since joining the league in 2004. As a result, Meier was named the ACC Coach of the Year and later would be selected as the WBCA/ RUSSELL ATHLETIC Region 2 Coach of the Year, as voted on by her peers.

During the 2011-12 season, Meier coached the Canes to their highest ranking in program history at No. 5. Miami went undefeated at home for the second consecutive season, pushing the home win streak to 40 games.

Five coaches who have been assistants for Meier during her head coaching career have gone on to earn Division I head coaching positions: Lynn Bria (Stetson), Amanda Butler (Florida and Clemson), Darrick Gibbs (North Florida), Carolyn Kieger (Marquette) and Stephanie McCormick (Western Carolina).

### All About the Players

Meier has developed Miami into a program committed to its players and said players have flourished over the last 15 years.

Five All-Americans have emerged under Meier's tutelage: Tamara James (2006), Shenise Johnson (2011, 2012), Riquna Williams (2011, 2012), Adrienne Motley (2016) and Beatrice Mompremier (2019, 2020).

All five of those players were drafted into the WNBA following their time at Miami, most recently being Mompremier who was selected 20th overall by the Los Angeles Sparks in the 2020 WNBA Draft. In total, Meier has coached 24 players that have gone on to play professionally, whether that is in the WNBA or overseas.

Under Meier's direction, 12 players have earned All-ACC Team postseason accolades, including Shenise Johnson who earned ACC Player of the Year (2011). Five Canes have been tabbed to the ACC All-Defensive Team, while four rookies have made an appearance on the ACC All-Freshman Team. Emese Hof (18), earned the first ACC Most Improved Player for Miami in program history.

Meier's players have also excelled in the classroom as 12 players have earned a spot on the ACC All-Academic team, with four players earning multi-year bids. Additionally, Miami has placed someone on the ACC Honor Roll in 15 of Meier's 15 seasons.

### A New Era

Hired April 19, 2005, Meier was appointed by then-Miami AD Paul Dee in front of national and local media, fans, alumni and support staff, signifying the beginning of a new era.

Following an unprecedented career as one of the greatest athletes to ever play in the Atlantic Coast Conference, Meier quickly established herself in the coaching ranks. Following an impressive four-year tenure as the head coach at Charlotte where she helped bring the 49er program into national prominence, Meier made it clear that her goal was to make Miami one of the premier women's basketball programs in the country.

### Creating a Winning Program

In her first season, Meier wasted little time in making the first steps towards those goals. The Hurricanes posted an impressive overall record of 17-13 and earned a berth into the second round of the 2006 WNIT. Standout Tamara James produced one of the greatest seasons ever seen by a UM player, becoming Miami's all-time leading scorer.

James was selected with the eighth overall pick in the 2006 WNBA Draft by the Washington Mystics.

Over the next two years, the Hurricanes continued to develop under Meier's direction. Miami's Renee Taylor emerged as the ACC's leading scorer in 2006-07, while Maurita Reid finished the 2007-08 campaign with 110 steals (second in the ACC and fifth in the NCAA).

With the No. 21-ranked incoming recruiting class, Meier and the Hurricanes saw significant improvement during the 2008-09 season. The freshman class was highlighted by McDonald's All-American Shenise Johnson of Henrietta, N.Y., and Riquna Williams from nearby Pahokee, Fla. Under Meier's guidance, Johnson was named the ACC Rookie of the Week on three occasions and was named to the ACC All-Freshmen team as well as ACC Honorable Mention. The versatile guard/forward also led the U19 USA team to a gold medal finish in the 2009 World Championships in Bangkok, Thailand.

The 2009-10 season was one of the most successful in program history. Under Meier's vision, the Hurricanes advanced to the WNIT Championship game. Miami posted a 22-14 overall record - the first 20-win campaign since the 2002-03 season and just the eighth all-time in history. In her sophomore season, Johnson was named first team All-ACC, while a healthy Riquna Williams garnered second-team honors. The tandem led Miami to a 5-1 WNIT record - the deepest postseason run in team history, with both earning all-tournament honors along the way.

Following the success of the 2009-10 campaign, Meier signed a contract extension through 2015 and the Hurricanes continued their rise in the ACC. Miami earned a conference regular season title in 2010-11 and returned to the NCAA Tournament for the first time in seven seasons. Johnson was named to four different All-America squads and became the second player in program history to be named the conference player of the year (Frances Savage - BIG EAST - 1992). Williams, along with Johnson, was named First Team All-ACC and was the conference scoring leader, posting 21.7 points per game.

Miami's dominance continued into the 2011-12 season. The Canes finished second in the conference standings with a record of 14-2 and were 26-6 overall, earning a No. 3 seed in the NCAA Tournament.

Seniors Shenise Johnson and Riquna Williams continued to shine in the ACC as the duo were second and third in the league in scoring and each were again named First Team All-ACC. Johnson was also named to the All-ACC Defensive Team for the third consecutive season and earned a place on five different All-America teams, including the WBCA squad for the second straight year. Williams earned AP All-America third team recognition in her final collegiate campaign as well.

MEIER YEAR-BY-YEAR								
		Overall	Conf.	Post-				
Year	School	W-L	W-L Finish	Season				
2001-02	Charlotte	16-13	7-7 t-7					
2002-03	Charlotte	21-9	12-2 1	NCAA 0-1				
2003-04	Charlotte	17-14	8-6 7	WNIT 1-1				
2004-05	Charlotte	22-9	9-5 t-5	WNIT 0-1				
2005-06	Miami	17-13	6-8 6	WNIT 1-1				
2006-07	Miami	11-19	2-12 11					
2007-08	Miami	9-21	2-12 12					
2008-09	Miami	13-17	2-12 t-10					
2009-10	Miami	22-14	4-10 t-10	WNIT 5-1				
2010-11	Miami	28-5	12-2 t-1	NCAA 1-1				
2011-12	Miami	26-6	14-2 2	NCAA 1-1				
2012-13	Miami	21-11	11-7 t-4	NCAA 0-1				
2013-14	Miami	16-15	8-8 8	WNIT 0-1				
2014-15	Miami	20-13	8-8 8	NCAA 1-1				
2015-16	Miami	24-9	10-6 t-5	NCAA 0-1				
2016-17	Miami	24-9	10-6 7	NCAA 1-1				
2017-18	Miami	21-11	10-6 t-6	NCAA 0-1				
2018-19	Miami	25-9	12-4 4	NCAA 1-1				
2019-20	Miami	15-15	7-11 t-11	-				
2020-21	Miami	6-5	3-5 -	-				
	Overall	374-237	157-139	12-14				

After reaching the WNIT in 2014, Meier guided the Hurricanes back to the NCAA Tournament in 2015 and the 11th-seeded Hurricanes defeated No. 6 seed Washington in the first round, before dropping their second round matchup against third-seeded lowa, the host school.

Earlier in the 2014-15 season, Meier also led the Hurricanes to the program's first win over a team in the top four of the AP Poll. They defeated No. 4/4 Notre Dame, 78-63, the Fighting Irish's only loss in their first two years in the ACC. Sophomore guard Adrienne Motley went on to be named a consensus First Team All-ACC pick after averaging 16.9 points on 49.2 percent shooting. Meier also earned her 250th career win during the season.

In 2015-16, Meier led Miami to a 24-9 record to tie for the fifth-most wins in a season in program history. Miami received a No. 5 seed the NCAA Tournament and made its fifth appearance in the field in the past six years. The 2015-16 campaign also saw the Hurricanes beat both Duke and North Carolina in the same year for the first time. The victory at North Carolina was good for the 200th of Meier's tenure at Miami. Adrienne Motley was also tabbed as a consensus First Team All-ACC honoree for the second straight year, in addition to garnering WBCA All-America Team Honorable Mention recognition.

In 2016-17, Meier guided the Hurricanes to a second straight 24-9 record. In the quarterfinals of the ACC Tournament, Miami again defeated a Florida State team ranked in the top 10, downing the No. 8/12 Seminoles, 56-54, to earn back-to-back semifinal appearances for the first time. The Hurricanes beat four top-25 teams, defeating three ranked teams – two of which were in the top 10 – away from home for the first time in the ACC era. Miami earned a No. 4 seed in the NCAA Tournament, hosting the first two rounds of play, and reached the second round for the fourth time in seven years.

Adrienne Motley and Jessica Thomas were both Second Team All-ACC picks in 2016-17, with Motley becoming Miami's fifth WNBA Draft pick. In addition, Motley, Thomas and Keyona Hayes formed the second Miami teammate trio to all reach 1,000 points and each signed a WNBA contract, the first time three Hurricanes in the same class did so.

Despite losing many talented players to graduation and injuries, Meier led the Hurricanes to a 21-11 finish in 2017-18 and surpassed 250 wins in her tenure with the program. Erykah Davenport, a Second Team All-ACC honoree, and Keyanna Harris became the first Miami seniors to make four straight NCAA Tournaments. Miami had two freshman all-league honorees for the first time since 1992-93 in the BIG EAST, as Mykea Gray and Kelsey Marshall both made the cut.

In 2018-19, Meier guided her team to a 10th consecutive postseason appearance, including an eighth trip to the NCAA Tournament in the last nine years and fifth straight NCAA Tournament bid. Miami also reached 20-plus wins for the ninth time in 10 years and double-digit ACC victories for the seventh time in nine years.

### Establishing Her Legacy as a Player

Meier's success as a coach is a direct reflection of her playing career as a standout at Duke University. A four-year letter winner for the Blue Devils under head coach Debbie Leonard from 1986-90, Meier's name is scattered throughout the Duke record books.

She currently ranks among the school's all-time career leaders in scoring average (16.2 points per game), steals (232), free throws made (447) and free throws attempted (624). She is also listed among Duke's leaders in career points (1,761), field goals made (653), field goals attempted (1,283), assists (409) and rebounding average (6.1 rebounds per game).

Meier wasted no time making her mark at Duke, earning ACC Rookie of the Year and Basketball Yearbook Freshman All-America honors in 1986. Meier injured her knee in 1988 during her junior season and ultimately missed the entire 1988-89 campaign while recovering.

Meier returned to Duke for her senior season in 1990 without missing a beat, earning Kodak/WBCA District 2 All-America and All-ACC first team accolades while being named the Blue Devils' most valuable player.

In 2002, Meier was honored by Duke for her efforts as a player when she was named to the inaugural induction class in the Blue Devils' Hall of Honor. That same year, Meier was named to the ACC's 50th Anniversary Team. In 2006, she was once again honored by the conference when she was named an ACC Legend at the 2006 ACC Women's Basketball Tournament.

Meier's success on the court was only outdone by her accomplishments in the classroom. She was named to the Dean's List from 1986-88. In 1988 she also earned GTE Academic All-America Second Team honors.

After receiving a bachelor's degree in English with cum laude honors in 1989, Meier went on to earn a master's degree in teaching English from Duke in 1990.

Following her career at Duke, Meier moved overseas to play three seasons with BBC Mini-Flat Waregem in Belgium from 1990-93. There, she helped lead her team to three First Division regular season titles and one Belgian Cup Championship. While in Belgium, Meier also spent time teaching classes of conversational English while coaching teams of 15- to 17-year-olds.

A native of Wheaton, Ill., Meier graduated from Wheaton Central High School in 1985 and in October 2009 was inducted into her high school's athletic hall of fame.





So. • 5-9 • Montpellier, France

- Appeared in 25 games for the Canes in 2019-20
- Led all freshmen in 3-pointers made with 11 last season
- Ranked the No. 20 international player in the 2018 class by ProspectsNations.com
- Has represented France at multiple FIBA events, including the U18 Women's European Championship (Division A) in Udine, Italy
- Graduated from INSEP, a French training institute for the nation's elite athletes between 15-18 (alums include Tony Parker and Clint Capela)
- Is the first Frenchwoman to player under Katie Meier



# PIAYFR HIGHS — 2020-21 game-by-game

— PLAYEK MIUNƏ —
Minutes 20-21 Career24, vs. Florida State (1/5/20)
Points           20-21
Field Goals Made 20-21
Field Goals Attempted 20-21
3-Point Field Goals Made 20-21
3-Point Field Goals Attempted 20-21
Free Throws Made 20-21
Free Throws Attempted 20-21
<b>Rebounds</b> 20-21
Assists 20-21
<b>Blocks</b> 20-21
Steals           20-21           Career
Double-Doubles 20-21 Career
Double-Digit Game 20-21

## CARFFR STATS

ONIIEE II O IN IO																				
		Field Goals 3-Point		int	F-Throws		Rebounds						Scoring							
	SEASON 7	TEAM	GP-GS	MIN/AVG	FG-FGA	FG%	3FG-FG/	A 3FG%	FT-FTA	FT%	OFF	DEF	TOT	AVG	PF-FO	AST TO	) BLK	STL	PTS	AVG
	2019-20 I	Miami	25-0	205/8.2	11-49	.224	11-46	.239	4-6	.667	1	12	13	0.5	10-0	9 18	0	0	37	1.5
	TOTA	'L	25-0	205/8.2	11-49	.224	11-46	.239	4-6	.667	1	12	13	0.5	10-0	9 18	0	0	37	1.5





So. • 6-0 • Stockholm, Sweden

 Led all Miami players with 17 points against North Florida (11/28), a new career-high in scoring Johnson Sidi Baba

- Made the fourth start of her career against Jacksonville (11/25), recording career-highs in rebounds (seven) and free throws made (four)
- One of two freshman to average 15-plus minutes per game in 2019-20
- Poured in a bucket in eight straight games last season
- Four-star international prospect according to Keil Moore Basketball
- Represented Sweden in August 2018 at the FIBA U18 Women's European Championship in Udine, Italy
- The second Swedish player to sign with Miami during Katie Meier's tenure



## PLAYER HIGHS

winutes	
20-21	29, vs. Jacksonville (11/25/20)
Career	33, vs. DePaul (11/23/19)

Points
20-21 17, vs. North Florida (11/28/20)
Career 17, vs. North Florida (11/28/20)

Rebounds			
20-21	9,	VS.	FAU (12/3/20)
Career			FΔII (12/3/20)

Assists	
20-21	2, vs. UNC (12/14/20)
	4. vs. DePaul (11/23/19)

# **Steals** 20-21 .......1, 2x, last at Syracuse (1/17/21) Career..... 2, 2x, last vs. NC A&T (11/22/19)

### 

### 

# Career..........6, vs. North Florida (11/28/20) Field Goals Attempted

20-21	13,	VS.	North	Florida	(11/28/20)	)
Career	13,	VS.	North	Florida	(11/28/20)	)

## **3-Point Field Goals Made** 20-21 ...............3, vs. North Florida (11/28/20)

20-21	٧J.	NOILII	i lonua	(11/20/20)
Career3,	VS.	North	Florida	(11/28/20)

# **3-Point Field Goals Attempted** 20-21 ...........5, vs. North Florida (11/28/20) Career........5, vs. North Florida (11/28/20)

### Free Throws Made 20-21 .... 4, 2x, last at Wake Forest (1/7/21)

## Career... 4, 2x, last at Wake Forest (1/7/21)

# Free Throws Attempted 20-21 .... 5, 2x, last at Wake Forest (1/7/21) Career... 5, 2x, last at Wake Forest (1/7/21)

Double-Do	ubles
20-21	
_	

20-21	
Career	

Double-Digit Game	
20-21	1
Caraar	2

### 2020-21 game-by-game

				Tota	al	3-Pointe	ers	Free ti	rows	ı	Rebo	unds	5							
Opponent	Date	GS	MIN	FG-FGA	PCT	3FG-3FGA	PCT	FT-FTA	PCT	OFF	DEF	тот	AVG	PF	A	T/O	BLK	STL	PTS	AVG
Jacksonville	11/25/2020	*	29:41	1-6	.167	0-1	.000	4-5	.800	1	6	7	7.0	1	0	1	1	0	6	6.0
North Florida	11/28/2020	*	24:55	6-13	.462	3-5	.600	2-2	1.000	1	3	4	5.5	0	0	0	0	0	17	11.5
Fla. Atlantic	12/03/2020	*	28:20	1-8	.125	0-4	.000	1-2	.500	3	6	9	6.7	1	0	3	0	0	3	8.7
Syracuse	12/10/2020	*	18:02	0-2	.000	0-1	.000	0-0	.000	2	4	6	6.5	1	1	2	0	0	0	6.5
North Carolina	12/14/2020	*	15:53	0-2	.000	0-2	.000	0-0	.000	1	3	4	6.0	3	2	0	0	0	0	5.2
at NC State	12/20/2020	*	14:43	0-2	.000	0-1	.000	0-0	.000	0	0	0	5.0	0	0	0	0	0	0	4.3
Notre Dame	12/31/2020		03:48	0-0	.000	0-0	.000	0-0	.000	0	0	0	4.3	0	0	0	0	0	0	3.7
Clemson	01/03/2021		14:59	0-2	.000	0-2	.000	0-0	.000	0	1	1	3.9	1	1	1	0	0	0	3.3
at Wake Forest	01/07/2021		21:58	2-5	.400	0-2	.000	4-5	.800	1	5	6	4.1	1	0	1	0	1	8	3.8
at North Carolina	01/10/2021		11:28	0-2	.000	0-2	.000	0-0	.000	0	0	0	3.7	0	1	0	0	0	0	3.4
at Syracuse	01/17/2021		22:57	2-7	.286	0-2	.000	2-2	1.000	0	1	1	3.5	1	1	0	0	1	6	3.6
Totals		6	206:44	12-49	.245	3-22	.136	13-16	.813	9	29	38	3.5	9	6	8	1	2	40	3.6


### **Player Averages**

Games Played	Minutes/ game	Points/ game	FG Pct	3FG Pct	FT Pct	Rebounds/ game	Assists/ game	Turnovers/ game	Assist/Turnover ratio	Steals/ game	Blocks/ game
11	18.8	3.6	24.5	13.6	81.3	3.5	0.5	0.7	0.8	0.2	0.1

## **CAREER STATS**

			Field G	oals	3-Po	int	F-Thr	ows		Rebo	unds	5						Sco	ring
SEASON TEAM	1 GP-GS	MIN/AVG	FG-FGA	FG%	3FG-FGA	3FG%	FT-FTA	FT%	OFF	DEF	тот	AVG	PF-FO	AST	то	BLK	STL	PTS	AVG
2019-20 Miam	i 25-3	396/15.8	20-77	.260	10-44	.227	8-16	.500	22	36	58	2.3	19-0	20	24	1	9	58	2.3
2020-21 Miam	i 11-6	207/18.8	12-49	.245	3-22	.136	13-16	.813	9	29	38	3.5	9-0	6	8	1	2	40	3.6
TOTAL	TOTAL 36-9 603/16.			.254	13-66	.197	21-32	.656	31	65	96	2.7	28-0	26	32	2	11	98	2.7





G • Destiny Harden R-Jr. • 6-0 • Chicago, III.

- · Leads the team in double-doubles with two so far
- Has scored in double-figures in four of 11 games this season
- Set a new career-high in scoring with 20 points against UNC (12/14)
- · Had a career-game against Jacksonville (11/25), recording her first ever double-double (16 points, 13 rebounds)
- Sat out the 2018-19 season due to NCAA transfer rules
- Listed as a four-star recruit by ProspectsNation.com and a three-star prospect by espnW HoopGurlz
- Earned Chicago Tribune Second Team All-State and USA TODAY All-USA Illinois Second Team honors

### Minutes

20-21 ......... 29, 2x, last vs. UNC (12/14/20) Career....... 36, vs. Georgia Tech (1/30/20)

20-21 ......20, vs. UNC (12/14/20) Career......20, vs. UNC (12/14/20)

### Rebounds

20-21 ........... 13, vs. Jacksonville (11/25/20) Career......... 13, vs. Jacksonville (11/25/20)

### Steals

..... 3, vs. FAU (12/3/20) 20-21 ..... Career...... 4, 2x, last vs. Bucknell (3/15/18)

### Blocks

20-21 .......... 1, 2x, last vs. Clemson (1/3/21) Career..... 2, 5x, last at Florida St. (1/26/20)

### **Field Goals Made**

20-21 ........... 6, 2x, last vs. UNC (12/14/20) Career........ 6, 2x, last vs. UNC (12/14/20)

**Field Goals Attempted** 20-21......12, vs. UNC (12/14/20) Career.....12, vs. UNC (12/14/20)

### 3-Point Field Goals Made

20-21 ......3, vs. UNC (12/14/20) Career......3, 3x, last vs. UNC (12/14/20)

### 3-Point Field Goals Attempted

### Free Throws Made

20-21 .......... 5, 2x, last vs. UNC (12/14/20) Career....... 5, 3x, last vs. UNC (12/14/20)

Free Throws Attempted 20-21 ............ 9, 2x, last vs. UNC (12/14/20) Career........ 9, 3x, last vs. UNC (12/14/20)

### **Double-Doubles**

### **Double-Digit Game**

20-21 ......4

### 2020-21 game-by-game

				Tota	al	3-Point	ers	Free tl	nrows		Rebo	und	S							
Opponent	Date	GS	MIN	FG-FGA	PCT	3FG-3FGA	PCT	FT-FTA	PCT	OFF	DEF	тот	AVG	PF	Α	T/O	BLK	STL	PTS	AVG
Jacksonville	11/25/2020	*	29:18	5-9	.556	2-4	.500	4-4	1.000	1	12	13	13.0	0	4	2	0	2	16	16.0
North Florida	11/28/2020	*	19:40	6-9	.667	0-1	.000	0-0	.000	0	1	1	7.0	1	0	1	0	1	12	14.0
Fla. Atlantic	12/03/2020	*	26:31	1-7	.143	0-2	.000	5-9	.556	5	2	7	7.0	4	4	3	1	3	7	11.7
Syracuse	12/10/2020	*	17:37	3-8	.375	2-2	1.000	3-6	.500	1	0	1	5.5	4	0	1	0	2	11	11.5
North Carolina	12/14/2020	*	29:09	6-12	.500	3-8	.375	5-9	.556	5	7	12	6.8	2	1	1	0	2	20	13.2
at NC State	12/20/2020	*	17:13	1-6	.167	1-3	.333	0-0	.000	1	4	5	6.5	2	0	3	0	0	3	11.5
Notre Dame	12/31/2020	*	25:33	4-11	.364	1-5	.200	0-0	.000	1	5	6	6.4	4	2	2	0	1	9	11.1
Clemson	01/03/2021	*	21:24	3-7	.429	0-3	.000	3-4	.750	0	3	3	6.0	2	3	3	1	1	9	10.9
at Wake Forest	01/07/2021	*	07:23	0-1	.000	0-0	.000	0-0	.000	0	0	0	5.3	1	0	0	0	0	0	9.7
at North Carolina	01/10/2021	*	26:25	3-5	.600	1-1	1.000	1-2	.500	1	4	5	5.3	1	2	2	0	1	8	9.5
at Syracuse	01/17/2021	*	10:06	0-1	.000	0-0	.000	2-2	1.000	0	0	0	4.8	1	1	0	0	0	2	8.8
Totals		11	230:18	32-76	.421	10-29	.345	23-36	.639	15	38	53	4.8	22	17	18	2	13	97	8.8


### **Player Averages**

Games Played	Minutes/ game	Points/ game	FG Pct	3FG Pct	FT Pct	Rebounds/ game	Assists/ game	Turnovers/ game	Assist/Turnover ratio	Steals/ game	Blocks/ game
11	20.9	8.8	42.1	34.5	63.9	4.8	1.5	1.6	0.9	1.2	0.2

## CARFFR STATS

				Field G	oals	3-Poi	nt	F-Thre	ows		Rebo	unds							Scor	ring
SEASON	TEAM	GP-GS	MIN/AVG	FG-FGA	FG%	3FG-FGA	3FG%	FT-FTA	FT%	OFF	DEF	TOT	AVG	PF-FO	AST	то	BLK	STL	PTS	AVG
2017-18	WVU	35-0	286/8.2	35-79	.443	0-0	.000	18-41	.439	25	26	51	1.5	34-1	12	23	10	19	88	2.5
2019-20	Miami	25-15	415/16.6	46-127	.362	12-41	.293	18-31	.581	35	63	98	3.9	58-1	15	39	9	22	122	4.9
2020-21	Miami	11-11	230/20.9	32-76	.421	10-29	.345	23-36	.639	15	38	53	4.8	22-0	17	18	2	13	97	8.8
TOTAL FO	R Miami	36-26	646/17.9	78-203	.384	22-70	.314	41-67	.612	50	101	151	4.2	80-1	32	57	11	35	219	6.1
тот	AL	71-26	932/13.1	113-282	.401	22-70	.314	59-108	.546	75	127	202	2.8	114-2	44	80	21	54	307	4.3





Sr. • 5-9 • Duluth, Ga

- · Has scored in double-digits in four of the last five games
- Recorded the second 20-point outing of her career, pouring in 20 points on Sunday against Clemson on 9-of-13 shooting
- Ranks fifth in the ACC in assist to turnover ratio (1.74) and leads Miami in assists per game (3.6)
- Paced the Canes in scoring (18), assists (five) and steals (three) against Notre Dame, setting a new season-high in all three categories
- Totaled eight double-digit outings in 2019-20
- The only Cane with five-plus assists in more than five games in 2019-20 (seven)
- Tabbed to the All-ACC Academic Team as a freshman
- Listed by ProspectsNation.com as a four-star recruit and the No. 53 player in the country

				Tota	al	3-Point	ers	Free ti	nrows		Rebo	unds	5							
Opponent	Date	GS	MIN	FG-FGA	PCT	3FG-3FGA	PCT	FT-FTA	PCT	OFF	DEF	тот	AVG	PF	Α	T/O	BLK	STL	PTS	AVG
Jacksonville	11/25/2020		27:26	4-8	.500	1-2	.500	1-2	.500	2	3	5	5.0	2	3	5	0	0	10	10.0
North Florida	11/28/2020		24:13	2-7	.286	1-2	.500	1-2	.500	1	1	2	3.5	1	4	1	0	0	6	8.0
Fla. Atlantic	12/03/2020		19:58	4-7	.571	0-2	.000	1-1	1.000	1	4	5	4.0	2	1	2	0	0	9	8.3
Syracuse	12/10/2020		30:20	3-9	.333	1-4	.250	1-2	.500	0	3	3	3.8	0	3	4	0	1	8	8.3
North Carolina	12/14/2020		28:40	2-5	.400	0-1	.000	0-2	.000	1	7	8	4.6	1	4	1	0	1	4	7.4
at NC State	12/20/2020		29:19	2-8	.250	0-2	.000	1-2	.500	0	2	2	4.2	1	2	0	0	0	5	7.0
Notre Dame	12/31/2020	*	34:11	7-18	.389	3-8	.375	1-3	.333	0	2	2	3.9	1	5	3	0	3	18	8.6
Clemson	01/03/2021	*	33:52	9-13	.692	2-3	.667	0-0	.000	2	4	6	4.1	4	3	3	0	0	20	10.0
at Wake Forest	01/07/2021	*	31:56	2-8	.250	0-2	.000	0-0	.000	4	2	6	4.3	3	3	1	0	3	4	9.3
at North Carolina	01/10/2021	*	31:29	6-10	.600	1-3	.333	1-2	.500	0	1	1	4.0	2	8	2	0	1	14	9.8
at Syracuse	01/17/2021	*	28:01	5-8	.625	1-3	.333	1-1	1.000	0	1	1	3.7	1	4	1	0	0	12	10.0
Totals		5	319:26	46-101	.455	10-32	.313	8-17	.471	11	30	41	3.7	18	40	23	0	9	110	10.0

### **Player Averages**

<b>,</b>											
Games Played	Minutes/ game	Points/ game	FG Pct	3FG Pct	FT Pct	Rebounds/ game	Assists/ game	Turnovers/ game	Assist/Turnover ratio	Steals/ game	Blocks/ game
11	29.0	10.0	45.5	31.3	47.1	3.7	3.6	2.1	1.7	0.8	0.0

## **PLAYER HIGHS**

Militates	
20-2134, 2x, last vs. Clemson (1/3/21)	)
Career 42, vs. Georgia Tech (1/30/20)	)

Points				
20-21	20,	VS.	Clemso	n (1/3/21)
Career	. 23,	VS.	IUPUI	(11/17/19)

	- ,				`	- /
Rebounds						
20.21	2	VC	- 11	NIC	(12/	1//201

Career10, 2x,	vs. Quinnipiac (3/17/18)
Acciete	

20-21	8, a	t UNC (1/10/21)
Career8,	2x, last a	t UNC (1/10/21)

### Steals 3 2v Jast at Wake Forest (1/7/21)

Career	0, vo. 101	01 (11/17/10)
Blocks		

ZU-Z I		
Career 1	1, 8x, last vs.	NC State (2/20/20

rieia Go	iais iviaue	
20-21	9, vs. Clem	son (1/3/21)
Caroor	0 2x last vs Clam	con (1/3/21)

### **Field Goals Attempted** 20-21 .......... 18, vs. Notre Dame (12/31/20)

C	are	er.	 	18	3,	VS.	Not	re	Dame	(12/31/20)
	_	_				_	_			

## 3-Point Field Goals Made 20-21 .....3, vs. Notre Dame (12/31/20) Career..3, 3x, last vs. Notre Dame (12/31/20)

## 3-Point Field Goals Attempted

# 

## **Free Throws Made** 20-21 ...... 1, 7x, last at UNC (1/10/21) Career......6, vs. Michigan State (11/30/17)

### Free Throws Attempted 20-21 ...... 2, 5x, last vs. NC State (12/20/20) Career..... 8, vs. Southern Illinois (12/20/17)

## **Double-Doubles**

20-21	 
Career	 1
Double Digit Come	

Double-Digit Game	
20-21	5
Career	4

## **CARFER STATS**

				Field Goals		3-Poi	3-Point I		F-Throws Rebounds					Sco	ring					
SEASON	TEAM	GP-GS	MIN/AVG	FG-FGA	FG%	3FG-FGA	3FG%	FT-FTA	FT%	OFF	DEF	TOT	AVG	PF-FO	AST	то	BLK	STL	PTS	AVG
2017-18	Miami	32-32	845/26.4	99-222	.446	12-48	.250	37-55	.673	36	105	141	4.4	55-0	87	90	3	34	247	7.7
2018-19	Miami	34-14	727/21.4	51-144	.354	14-46	.304	14-23	.609	27	93	120	3.5	43-0	74	47	3	18	130	3.8
2019-20	Miami	30-30	880/29.3	80-207	.386	19-62	.306	34-55	.618	27	87	114	3.8	41-0	97	72	3	33	213	7.1
2020-21	Miami	11-5	319/29.0	46-101	.455	10-32	.313	8-17	.471	11	30	41	3.7	18-0	40	23	0	9	110	10.0
тот	AL	107-81	2772/25.9	276-674	.409	55-188	.293	93-150	.620	101	315	416	3.9	157-0	298	232	9	94	700	6.5





- · Will miss the 2020-21 season due to an ACL injury
- Ranked in the top 15 in the ACC in three statistical categories last season:
  - Steals 1st (2.13 spg)
  - Free Throw Percentage 7th (.806)
  - 3-Pointers Made 11th (1.83/game)
- One of two Canes to start all 30 games played in 2019-20
- Tied her career-high with 27 points against Duke, accounting for almost half of Miami's 55 points
- Totaled 21 double-digit outings last season with 61 in her career
- Eclipsed the 1,000-career point mark at UNC (1/16) with 21 points
- Ranks 19th in Miami program history for career scoring (1,184)
- · Leads all Canes in career 20-point games with 14

## **PLAYER HIGHS**

**Minutes** Career... 37, 2x, last at Florida St. (1/31/19) Rebounds 20-21 ......7, vs. NC State (2/8/18) Career......6, 4x, last vs. Clemson (3/4/20) **Field Goals Made** Field Goals Attempted 3-Point Field Goals Made 3-Point Field Goals Attempted Free Throws Made Career.. 10, 2x, last vs. Boston College (1/27/19) Free Throws Attempted Career..11, 3x, last vs. Boston College (1/27/19) **Double-Doubles** Career.....N/A

**CAREER STATS** 

**Double-Digit Game** 

				Field Go	als	3-Poi	nt	F-Thro	ws		Rebo	unds							Scoi	ring
SEASON	TEAM	GP-GS	MIN/AVG	FG-FGA	FG%	3FG-FGA	3FG%	FT-FTA	FT%	OFF	DEF	TOT	AVG	PF-FO	AST	то	BLK	STL	PTS	AVG
2017-18	Miami	32-32	830/25.9	121-335	.361	48-152	.316	83-111	.748	8	44	52	1.6	74-0	74	86	0	45	373	11.7
2018-19	Miami	34-34	952/28.0	135-338	.399	61-176	.347	98-126	.778	7	63	70	2.1	71-0	76	98	1	41	429	12.6
2019-20	Miami	30-30	873/29.1	120-343	.350	55-168	.327	87-108	.806	13	62	75	2.5	53-0	90	88	1	64	382	12.7
TOTA	AL	96-96	2655/27.7	376-1016	.370	164-496	.331	268-345	.777	28	169	197	2.1	198-0	240	272	2	150	1184	12.3

Career......61





G • Taylor Mason Sr. • 5-9 • Decatur, Ga

- · Has started all 11 games for Miami this season and ranks fourth on the team in scoring at 8.4 points per game
- · Has led the Canes in rebounding in six of 11 games this season and currently paces the team with 5.8 boards per game
- Played a career-high 36 minutes against FAU, posting 14 points in the contest
- Had a career-night against North Florida (11/28), posting 10 points and 10 rebounds for her first-career double-double
- · Led all Miami bench players in minutes played (18.9), free throw percentage (.705) and total assists (30) in 2019-20
- Teammate of Diamond DeShields as a freshman
- · Older brother, Nate, played basketball at Minnesota and was a First Team All-Big Ten pick in 2016-17

				Tota	al	3-Pointe	ers	Free t	hrows		Rebo	und	5							
Opponent	Date	GS	MIN	FG-FGA	PCT	3FG-3FGA	PCT	FT-FTA	PCT	OFF	DEF	тот	AVG	PF	Α	T/O	BLK	STL	PTS	AVG
Jacksonville	11/25/2020	*	30:49	2-11	.182	0-2	.000	2-2	1.000	2	2	4	4.0	1	4	2	0	0	6	6.0
North Florida	11/28/2020	*	24:52	4-9	.444	1-2	.500	1-1	1.000	1	9	10	7.0	1	5	0	0	4	10	8.0
Fla. Atlantic	12/03/2020	*	36:30	4-8	.500	0-1	.000	6-10	.600	0	5	5	6.3	1	3	5	0	0	14	10.0
Syracuse	12/10/2020	*	34:41	2-7	.286	1-2	.500	0-0	.000	0	4	4	5.8	3	3	5	0	3	5	8.8
North Carolina	12/14/2020	*	25:09	3-12	.250	1-3	.333	4-8	.500	2	2	4	5.4	4	2	2	0	0	11	9.2
at NC State	12/20/2020	*	28:08	3-9	.333	1-4	.250	3-6	.500	1	7	8	5.8	1	3	0	0	3	10	9.3
Notre Dame	12/31/2020	*	34:26	3-9	.333	0-2	.000	5-8	.625	4	3	7	6.0	1	0	3	0	1	11	9.6
Clemson	01/03/2021	*	34:31	4-13	.308	0-2	.000	0-0	.000	3	5	8	6.3	3	2	3	0	2	8	9.4
at Wake Forest	01/07/2021	*	33:13	2-10	.200	0-0	.000	2-3	.667	1	6	7	6.3	0	4	1	0	1	6	9.0
at North Carolina	01/10/2021	*	22:54	2-5	.400	1-3	.333	1-2	.500	0	2	2	5.9	0	0	5	0	1	6	8.7
at Syracuse	01/17/2021	*	27:15	2-9	.222	1-2	.500	0-0	.000	2	3	5	5.8	2	0	2	0	2	5	8.4
Totals		11	332:28	31-102	.304	6-23	.261	24-40	.600	16	48	64	5.8	17	26	28	0	17	92	8.4

### **Player Averages**

Games Played	Minutes/ game	Points/ game	FG Pct	3FG Pct	FT Pct	Rebounds/ game	Assists/ game	Turnovers/ game	Assist/Turnover ratio	Steals/ game	Blocks/ game
11	30.2	8.4	30.4	26.1	60.0	5.8	2.4	2.5	0.9	1.5	0.0

## **PLAYER HIGHS**

Minutes 20-21
<b>Points</b> 20-21
<b>Rebounds</b> 20-2110, vs. North Florida (11/28/20) Career10, vs. North Florida (11/28/20)
Assists 20-215, vs. North Florida (11/28/20) Career5, 3x, last vs. North Florida (11/28/20)

Steals 20-21 .......4, vs. North Florida (11/28/20) Career........4, vs. North Florida (11/28/20)

**Blocks** 

Career.. 1, 3x, last at Boston College (2/23/20)

Field Goals Made

20-21 ........4, 3x, last vs. Clemson (1/3/21) Career......4, 7x, last vs. Clemson (1/3/21)

3-Point Field Goals Made

20-21 ......1, 4x, last at Syracuse (1/17/21) Career.....4, at Clemson (2/16/20)

3-Point Field Goals Attempted

20-21 ......4, vs. NC State (12/20/20) Career.....7, at Virginia Tech (2/2/20)

Free Throws Made 20-21 ...... 6, vs. FAU (12/3/20) 

Free Throws Attempted

**Double-Doubles** 

**Double-Digit Game** 

20-21 ..... 

CVDEED GAVE

UANL	<u>.LN u</u>																			
				Field G	oals	3-Poi	int	F-Thro	ws		Rebo	unds							Sco	ring
SEASON	TEAM	GP-GS	MIN/AVG	FG-FGA	FG%	3FG-FGA	3FG%	FT-FTA	FT%	OFF	DEF	TOT	AVG	PF-FO	AST	то	BLK	STL	PTS	AVG
2017-18	Miami	32-0	398/12.4	26-79	.329	4-15	.267	22-37	.595	16	30	46	1.4	34-0	23	26	0	13	78	2.4
2018-19	Miami	34-0	541/15.9	31-100	.310	8-36	.222	34-45	.756	22	46	68	2.0	45-0	41	33	1	11	104	3.1
2019-20	Miami	28-1	529/18.9	44-141	.312	14-53	.264	31-44	.705	13	42	55	2.0	33-0	30	34	3	17	133	4.8
2020-21	Miami	11-11	332/30.2	31-102	.304	6-23	.261	24-40	.600	16	48	64	5.8	17-0	26	28	0	17	92	8.4
тот	AL	105-12	1800/17.1	132-422	.313	32-127	.252	111-166	.669	67	166	233	2.2	129-0	120	121	4	58	407	3.9





F • Nyayongah Gony Fr. • 6-3 • Lincoln, Neb.

- Set new career-highs in scoring at Syracuse (1/17) with 13 points
- A four-star prospect according to espnW HoopGurlz and ProspectsNaton.com
- Ranked the No. 56 overall player in the class of 2020 by espnW HoopGurlz
- Named the No. 13 and No. 30 player at her position by espnW HoopGurlz and ProspectsNation.com, respectively
- · Top recruit in the state of Nebraska
- Earned 2020 Nebraska Class A All-State Honorable Mention
- · Sister, Nyagoa, plays basketball for Purdue



## DI AVED IIICHO

— PLAYEK HIGHS —
I LAI LII IIIUIIU
Minutes           20-21         22, at Syracuse (1/17/21)           Career         22, at Syracuse (1/17/21)
Points           20-21         13, at Syracuse (1/17/21)           Career         13, at Syracuse (1/17/21)
Rebounds           20-21         3, vs. Syracuse (12/10/20)           Career         3, vs. Syracuse (12/10/20)
Assists           20-21         2, vs. Syracuse (12/10/20)           Career         2, vs. Syracuse (12/10/20)
<b>Steals</b> 20-212, vs. North Florida (11/28/20) Career2, vs. North Florida (11/28/20)
<b>Blocks</b> 20-21 Career
<b>Field Goals Made</b> 20-21
Field Goals Attempted 20-21

3-Point Field Goals Made

Free Throws Made

**Double-Doubles** 

**Double-Digit Game** 

Free Throws Attempted

20-21 ..... 2, 3x, last vs. NC State (12/20/20) Career.... 2, 3x, last vs. NC State (12/20/20) 3-Point Field Goals Attempted 20-21 ........... 5, 2x, last vs. UNC (12/14/20) Career........ 5, 2x, last vs. UNC (12/14/20)

20-21 ......4, at Syracuse (1/17/21) Career.....4, at Syracuse (1/17/21)

20-21 ..... Career.....

### 2020-21 game-by-game

				Tota	al	3-Point	ers	Free ti	nrows	ı	Rebo	unds	5							
Opponent	Date	GS	MIN	FG-FGA	PCT	3FG-3FGA	PCT	FT-FTA	PCT	OFF	DEF	тот	AVG	PF	A	T/O	BLK	STL	PTS	AVG
Jacksonville	11/25/2020		07:39	0-1	.000	0-1	.000	0-0	.000	1	0	1	1.0	1	0	0	0	1	0	0.0
North Florida	11/28/2020		13:33	2-4	.500	1-3	.333	0-0	.000	0	0	0	0.5	2	0	2	0	2	5	2.5
Fla. Atlantic	12/03/2020		08:51	0-2	.000	0-1	.000	2-2	1.000	0	1	1	0.7	0	0	1	0	0	2	2.3
Syracuse	12/10/2020		21:01	3-7	.429	2-5	.400	0-0	.000	2	1	3	1.3	1	2	5	0	0	8	3.8
North Carolina	12/14/2020		14:16	2-5	.400	2-5	.400	0-0	.000	0	0	0	1.0	3	0	1	0	0	6	4.2
at NC State	12/20/2020		12:30	2-4	.500	2-4	.500	0-0	.000	1	1	2	1.2	2	0	1	0	1	6	4.5
Notre Dame	12/31/2020		12:21	2-6	.333	1-3	.333	0-2	.000	3	2	5	1.7	1	0	1	0	0	5	4.6
Clemson	01/03/2021		04:17	0-1	.000	0-1	.000	2-2	1.000	0	0	0	1.5	0	0	0	0	0	2	4.3
at Wake Forest	01/07/2021		08:56	2-4	.500	1-3	.333	0-0	.000	1	1	2	1.6	0	0	1	0	0	5	4.3
at North Carolina	01/10/2021		03:02	0-1	.000	0-1	.000	0-0	.000	0	0	0	1.4	0	0	1	0	0	0	3.9
at Syracuse	01/17/2021		21:55	4-5	.800	1-1	1.000	4-4	1.000	1	2	3	1.5	2	1	0	0	1	13	4.7
Totals		0	128:21	17-40	.425	10-28	.357	8-10	.800	9	8	17	1.5	12	3	13	0	5	52	4.7

### Player Averages

,											
Games Played	Minutes/ game	Points/ game	FG Pct	3FG Pct	FT Pct	Rebounds/ game	Assists/ game	Turnovers/ game	Assist/Turnover ratio	Steals/ game	Blocks/ game
11	11.7	4.7	42.5	35.7	80.0	1.5	0.3	1.2	0.2	0.5	0.0

## **CARFFR STATS**

			Field G	ioals	3-Poi	nt	F-Thr	ows	ı	Rebo	unds	5						Sco	ring
<b>SEASON TEAM</b>	GP-GS	MIN/AVG	FG-FGA	FG%	3FG-FGA	3FG%	FT-FTA	FT%	OFF	DEF	тот	AVG	PF-FO	AST	то	BLK	STL	PTS	AVG
2020-21 Miami	11-0	128/11.7	17-40	.425	10-28	.357	8-10	.800	9	8	17	1.5	12-0	3	13	0	5	52	4.7
TOTAL	11-0	128/11.7	17-40	.425	10-28	.357	8-10	.800	9	8	17	1.5	12-0	3	13	0	5	52	4.7





Jr. • 6-0 • Cleveland, Ohio

- Set new career highs in scoring (12) and made field goals (five) at Syracuse
- · Paced the Canes in total offensive rebounds (57) last season
- Led all Miami reserves in rebounding (4.0) in 2019-20, while ranking third on the team
- Helped lead her AAU team, Sports City U, to the championship game of the U.S. Junior Nationals U17 National Championship in July 2018
- Cousin, Denzel Ward, plays for the Cleveland Browns and was the fourth pick in the 2018 NFL Draft



## **PLAYER HIGHS**

Points	

**Rebounds** 20-21 .............6, vs. North Florida (11/28/20) Career........... 13, vs. Miami (OH) (11/30/19)

20-21 ......1, 4x, last at Syracuse (1/17/21) Career......4, vs. Alabama (12/21/18)

**Steals** 20-21 .......1, 4x, last at Syracuse (1/17/21) Career.....3, at Georgia Tech (2/2/20)

**Blocks** 20-21 ......1, vs. UNC (12/14/20) Career.....3, vs. UMES (12/16/18)

3-Point Field Goals Made

Free Throws Made 20-21 ......2, 2x, last at Syracuse (1/17/21) Career......4, 2x, last vs. Indiana (12/4/19)

Free Throws Attempted 20-21 .......3, 2x, last at Syracuse (1/17/21)

Career....... 6, 3x, last vs. Indiana (12/4/19) **Double-Doubles** 

 Double-Digit Game

 20-21
 1

 Career
 2

### 2020-21 game-by-game

				Tot	al	3-Pointe	ers	Free ti	nrows		Rebo	unds	5							
Opponent	Date	GS	MIN	FG-FGA	PCT	3FG-3FGA	PCT	FT-FTA	PCT	OFF	DEF	тот	AVG	PF	A	T/O	BLK	STL	PTS	AVG
Jacksonville	11/25/2020		08:58	0-1	.000	0-0	.000	0-0	.000	0	0	0	0.0	1	0	1	0	0	0	0.0
North Florida	11/28/2020		22:38	4-9	.444	0-0	.000	0-0	.000	5	1	6	3.0	2	0	1	0	1	8	4.0
Fla. Atlantic	12/03/2020		01:59	0-0	.000	0-0	.000	0-0	.000	0	0	0	2.0	3	1	1	0	0	0	2.7
Syracuse	12/10/2020		10:51	1-4	.250	0-0	.000	1-1	1.000	1	1	2	2.0	1	0	0	0	0	3	2.8
North Carolina	12/14/2020		23:07	2-9	.222	0-0	.000	2-3	.667	1	2	3	2.2	3	1	0	1	1	6	3.4
at NC State	12/20/2020	*	13:37	0-2	.000	0-0	.000	0-0	.000	1	0	1	2.0	2	0	2	0	0	0	2.8
Notre Dame	12/31/2020		11:19	1-2	.500	0-0	.000	1-1	1.000	1	0	1	1.9	1	0	0	0	0	3	2.9
Clemson	01/03/2021		07:48	1-2	.500	0-0	.000	0-0	.000	3	2	5	2.3	2	0	1	0	0	2	2.8
at Wake Forest	01/07/2021		10:07	2-2	1.000	0-0	.000	1-1	1.000	0	1	1	2.1	0	0	0	0	1	5	3.0
at North Carolina	01/10/2021		14:17	3-6	.500	0-0	.000	1-6	.167	5	0	5	2.4	1	1	0	0	0	7	3.4
at Syracuse	01/17/2021		26:10	5-12	.417	0-0	.000	2-3	.667	0	2	2	2.4	2	1	2	0	1	12	4.2
Totals		1	150:52	19-49	.388	0-0	.000	8-15	.533	17	9	26	2.4	18	4	8	1	4	46	4.2

### **Player Averages**

Games Played	Minutes/ game	Points/ game	FG Pct	3FG Pct	FT Pct	Rebounds/ game	Assists/ game	Turnovers/ game	Assist/Turnover ratio	Steals/ game	Blocks/ game
11	13.7	4.2	38.8	0.0	53.3	2.4	0.4	0.7	0.5	0.4	0.1

## **CAREER STATS**

SEASON	TEAM	GP-GS	MIN/AVG	FG-FGA	FG%	3FG-FGA	3FG%	FT-FTA	FT%	OFF	DEF	TOT	AVG	PF-FO	AST	то	BLK	STL	PTS	AVG
2018-19	Miami	24-0	177/7.4	15-37	.405	0-0	.000	12-25	.480	20	25	45	1.9	30-0	9	15	7	13	42	1.8
2019-20	Miami	30-10	461/15.4	34-86	.395	1-3	.333	12-36	.333	57	64	121	4.0	64-0	15	33	6	22	81	2.7
2020-21	Miami	11-1	151/13.7	19-49	.388	0-0	.000	8-15	.533	17	9	26	2.4	18-0	4	8	1	4	46	4.2
TOT	AL	65-11	788/12.1	68-172	.395	1-3	.333	32-76	.421	94	98	192	3.0	112-0	28	56	14	39	169	2.6





G • Kelsey Marshall Sr. • 5-9 • Davie, Fla.

- Eclipsed the 1,000-point mark in her career with 19 points at UNC (1/10), becoming the 29th player in Miami history to join the 1,000-point club
- Has tallied two 20-point outings this season and is at eight in her career
- Ranks third in Miami program history for career 3-pointers (219) and is nine away from moving into second place all-time
- Totaled 74 threes in 2019-20, ranking fifth in program history for 3-pointers
- Knocked down a career-best seven 3-pointers at Virginia (2/13), sitting tied for fourth in Miami program history for most threes in a game
- Recorded five 20-point outings in 2019-20, the most on the team
- Named to the Maggie Dixon Classic and Miami Holiday Classic All-Tournament Teams
- Head football coach Manny Diaz also attended Miami Country Day School

				Tota	al	3-Point	ers	Free tl	nrows	ı	Rebo	unds	5							
Opponent	Date	GS	MIN	FG-FGA	PCT	3FG-3FGA	PCT	FT-FTA	PCT	OFF	DEF	тот	AVG	PF	Α	T/O	BLK	STL	PTS	AVG
Jacksonville	11/25/2020	*	29:17	5-12	.417	3-10	.300	9-11	.818	0	3	3	3.0	3	4	4	0	0	22	22.0
North Florida	11/28/2020	*	27:13	5-9	.556	2-4	.500	1-2	.500	0	3	3	3.0	2	3	1	0	0	13	17.5
Fla. Atlantic	12/03/2020	*	34:23	6-15	.400	5-12	.417	4-4	1.000	2	4	6	4.0	1	1	3	0	5	21	18.7
Syracuse	12/10/2020	*	25:45	2-14	.143	2-11	.182	0-0	.000	1	2	3	3.8	3	0	1	0	2	6	15.5
North Carolina	12/14/2020	*	32:20	4-13	.308	2-8	.250	1-2	.500	0	4	4	3.8	1	1	2	0	0	11	14.6
at NC State	12/20/2020	*	25:51	6-19	.316	2-11	.182	0-1	.000	2	0	2	3.5	1	0	2	0	2	14	14.5
Notre Dame	12/31/2020	*	20:34	3-10	.300	2-7	.286	0-0	.000	1	4	5	3.7	1	0	2	0	1	8	13.6
Clemson	01/03/2021	*	30:02	8-17	.471	3-9	.333	0-1	.000	1	1	2	3.5	2	2	2	1	0	19	14.3
at Wake Forest	01/07/2021	*	31:36	6-19	.316	2-9	.222	2-2	1.000	0	3	3	3.4	1	0	0	1	1	16	14.4
at North Carolina	01/10/2021	*	30:25	5-13	.385	4-9	.444	5-7	.714	0	5	5	3.6	3	2	1	0	0	19	14.9
at Syracuse	01/17/2021	*	14:50	0-4	.000	0-3	.000	0-0	.000	0	0	0	3.3	2	0	2	0	1	0	13.5
Totals		11	302:17	50-145	.345	27-93	.290	22-30	.733	7	29	36	3.3	20	13	20	2	12	149	13.5

### **Player Averages**

i layel F	werages										
Games Played	Minutes/ game	Points/ game	FG Pct	3FG Pct	FT Pct	Rebounds/ game	Assists/ game	Turnovers/ game	Assist/Turnover ratio	Steals/ game	Blocks/ game
11	27.5	13.5	34.5	29.0	73.3	3.3	1.2	1.8	0.7	1.1	0.2

## PLAYER HIGHS -

PLAYEN NIUNO
<b>Minutes</b> 20-21 34, vs. FAU (12/3/20) Career 39, at Virginia (2/13/20)
<b>Points</b> 20-21 22, vs. Jacksonville (11/25/20) Career 25, at Virginia (2/13/20)
<b>Rebounds</b> 20-21
Assists 20-21
Steals         20-21         5, vs. FAU (12/3/20)           Career         5, vs. FAU (12/3/20)
<b>Blocks</b> 20-21 1, 2x, last at Wake Forest (1/7/21) Career
Field Goals Made 20-21
Field Goals Attempted 20-2119, 2x, last at Wake Forest (1/7/21) Career19, 2x, last at Wake Forest (1/7/21)
<b>3-Point Field Goals Made</b> 20-21
<b>3-Point Field Goals Attempted</b> 20-21
Free Throws Made 20-21
Free Throws Attempted 20-21
Double-Doubles 20-21 Career
Double-Digit Game         8           20-21         8           Career         55

## **CARFFR STATS**

		Iniq	,																	
				Field G	oals	3-Poi	nt	F-Thro	ws		Rebo	unds							Scor	ing
SEASO	N TEAM	GP-GS	MIN/AVG	FG-FGA	FG%	3FG-FGA	3FG%	FT-FTA	FT%	OFF	DEF	TOT	AVG	PF-FO	AST	то	BLK	STL	PTS	AVG
2017-1	8 Miami	31-0	599/19.3	80-221	.362	51-155	.329	37-50	.740	11	57	68	2.2	49-0	39	49	1	25	248	8.0
2018-1	9 Miami	34-20	792/23.3	94-248	.379	67-179	.374	11-18	.611	7	71	78	2.3	66-0	60	50	5	26	266	7.8
2019-2	) Miami	30-29	831/27.7	118-299	.395	74-206	.359	31-43	.721	6	62	68	2.3	61-2	72	59	8	27	341	11.4
2020-2	1 Miami	11-11	302/27.5	50-145	.345	27-93	.290	22-30	.733	7	29	36	3.3	20-0	13	20	2	12	149	13.5
то	TAL	106-60	2524/23.8	342-913	.375	219-633	.346	101-141	.716	31	219	250	2.4	196-2	184	178	16	90	1004	9.5





F • Brianna Jackson So. • 6-3 • Virginia Beach, Va.

- Started 16 games as a freshman, stepping up after Beatrice Mompremier missed time due to injury
- Ranked sixth in the ACC in blocked shots (1.30 per game) in 2019-20, a number that increased to 1.75 (third in ACC) in conference games only
- One of three freshman to earn a start and the only freshman to start more than 10 games
- Totaled six double-digit scoring games in 2019-20
- · Named the Virginia Class 5 State Player of the Year as a senior
- · Won the state title all four years of high school



## **PLAYER HIGHS**

Minutes	
20-21	21, 2x, last vs. FAU (12/3/20)
Career	32 at Florida St (1/26/20)

# **Points** 20-21 ........... 14, vs. Jacksonville (11/25/20) Career.. 14, 2x, last vs. Jacksonville (11/25/20)

				`	,
Rebound	s				

20-21	9, vs. Jacksonville (11/25/20)
Career	. 10, vs. Florida State (1/5/20)

Assists
20-21
Career2, 3x, last vs. North Florida (11/28/20)

Stears	
20-211	3x, last vs. Syracuse (12/10/20)
Career	4. vs. NC State (2/20/20)

Stoolo

# **Blocks** 20-21......1, 4x, last vs. NC State (12/20/20)

## Career......5, at Florida St (1/26/20)

### Field Goals Made 20-21 .......... 5, vs. Jacksonville (11/25/20) Career. 6, 2x. Jast at Wake Forest (2/27/20)

oa. oo o, 2/1,	idot di Trano i	0.000 (2.220)
Field Goals	Attempted	

20-21	7, vs. FAU (12/3/20)
Career13, vs	. Florida State (1/5/20)

3-Point Field Goals Made
20-21
Career 1, vs. Jackson St. (11/10/19)

## 

20-21	1, 2x, Iast vs.	FAU (12/3/20)
Career2	2, vs. Jacksor	n St. (11/10/19)

# 

### 

Career 6, 2x	last vs. FAU (12/3/20)
Double-Doubles	

20-21	
Career	

Double-Digit Game	
20-21	2
•	_

### 2020-21 game-by-game

				Tota	al	3-Pointe	ers	Free ti	nrows	ı	Rebo	unds	5							
Opponent	Date	GS	MIN	FG-FGA	PCT	3FG-3FGA	PCT	FT-FTA	PCT	OFF	DEF	тот	AVG	PF	A	T/O	BLK	STL	PTS	AVG
Jacksonville	11/25/2020	*	21:30	5-6	.833	0-1	.000	4-5	.800	3	6	9	9.0	4	0	1	1	1	14	14.0
North Florida	11/28/2020	*	16:48	1-4	.250	0-0	.000	1-1	1.000	3	5	8	8.5	1	2	1	1	1	3	8.5
Fla. Atlantic	12/03/2020	*	21:03	3-7	.429	0-1	.000	6-6	1.000	3	4	7	8.0	3	0	2	1	0	12	9.7
Syracuse	12/10/2020	*	07:48	1-3	.333	0-0	.000	2-2	1.000	1	0	1	6.3	1	0	0	0	1	4	8.3
North Carolina	12/14/2020		01:51	0-0	.000	0-0	.000	0-0	.000	0	0	0	5.0	2	0	0	0	0	0	6.6
at NC State	12/20/2020		04:42	0-2	.000	0-1	.000	0-0	.000	0	0	0	4.2	0	0	1	1	0	0	5.5
Clemson	01/03/2021		02:28	0-0	.000	0-0	.000	0-0	.000	0	0	0	3.6	1	0	0	0	0	0	4.7
at North Carolina	01/10/2021		03:42	0-1	.000	0-0	.000	0-0	.000	0	0	0	3.1	1	0	0	0	0	0	4.1
at Syracuse	01/17/2021		01:35	0-0	.000	0-0	.000	0-0	.000	0	1	1	2.9	0	0	0	0	0	0	3.7
Totals		4	81:27	10-23	.435	0-3	.000	13-14	.929	10	16	26	2.9	13	2	5	4	3	33	3.7

### Player Averages

i luyel r	verages										
Games Played	Minutes/ game	Points/ game	FG Pct	3FG Pct	FT Pct	Rebounds/ game	Assists/ game	Turnovers/ game	Assist/Turnover ratio	Steals/ game	Blocks/ game
9	9.1	3.7	43.5	0.0	92.9	2.9	0.2	0.6	0.4	0.3	0.4

## **CAREER STATS**

				Field G	oals	3-Poi	nt	F-Thr	ows		Rebo	unds							Sco	ring
SEASON	TEAM	GP-GS	MIN/AVG	FG-FGA	FG%	3FG-FGA	3FG%	FT-FTA	FT%	OFF	DEF	TOT	AVG	PF-FO	AST	то	BLK	STL	PTS	AVG
2019-20	Miami	30-16	507/16.9	56-112	.500	1-6	.167	33-52	.635	46	90	136	4.5	83-4	10	27	39	30	146	4.9
2020-21	Miami	9-4	81/9.1	10-23	.435	0-3	.000	13-14	.929	10	16	26	2.9	13-0	2	5	4	3	33	3.7
тот	AL	39-20	589/15.1	66-135	.489	1-9	.111	46-66	.697	56	106	162	4.2	96-4	12	32	43	33	179	4.6





F • Paula Fraile Ruiz Fr. • 6-4 • Olsea de Serat, Span

- Spent four seasons competing for Segle XXI Barcelona in the LF2 basketball league in Spain
- · Averaged 5.0 points and 5.4 rebounds in 2019-20
- Competed at the FIBA U18 Women's European Championships Division B, helping Spain to a fifth-place showing
- Took home the bronze at the 2016 FIBA U16 Women's European Championship - Division B games
- Participated in the 2020 Basketball Without Borders Global Camp held in Chicago as part of NBA All-Star Weekend

## **PLAYER HIGHS**

**Minutes** Career..... **Points** 20-21 ..... Career..... Rebounds 20-21 ..... **Assists** Career..... Steals 20-21 ..... Career..... **Blocks** 20-21 ..... Career..... Field Goals Made 20-21 ..... Career..... Field Goals Attempted 20-21 ..... Career..... 3-Point Field Goals Made 20-21 ..... 3-Point Field Goals Attempted 20-21 ..... Career..... Free Throws Made 20-21 ..... Career..... Free Throws Attempted 20-21 ..... Career..... **Double-Doubles** 20-21 ..... Career..... **Double-Digit Game** 20-21 ..... Career.....

2020-21 game-by-game

## **CAREER STATS**



Jr. • 5-10 • Zagreb, Croatia

- Tallied a season-high six points on 2-of-3 shooting at UNC (1/10)
- Played 24 minutes in her Miami debut at NC State tallying three points and two assists
- Was granted immediate eligibility on Dec. 16 by the NCAA's blanket waiver
- Represented Croatia at the FIBA Women's Eurobasket Qualifiers in Nov. 2020

			Tot	al	3-Point	ers	Free th	rows	ı	Rebo	unds	5							
Date	GS	MIN	FG-FGA	PCT	3FG-3FGA	PCT	FT-FTA	PCT	OFF	DEF	тот	AVG	PF	A	T/O	BLK	STL	PTS	AVG
12/20/2020		24:18	1-8	.125	1-4	.250	0-0	.000	0	0	0	0.0	0	2	1	0	1	3	3.0
12/31/2020		19:21	1-5	.200	0-3	.000	0-0	.000	1	1	2	1.0	0	2	1	0	1	2	2.5
01/03/2021		12:42	1-3	.333	1-3	.333	0-0	.000	0	1	1	1.0	2	1	0	0	1	3	2.7
01/07/2021		15:13	0-2	.000	0-0	.000	0-0	.000	0	0	0	0.8	1	1	2	0	0	0	2.0
01/10/2021		18:50	2-3	.667	2-3	.667	0-0	.000	0	2	2	1.0	1	2	2	0	0	6	2.8
01/17/2021		14:34	1-1	1.000	0-0	.000	0-0	.000	0	0	0	0.8	3	0	4	0	1	2	2.7
	0	104:58	6-22	.273	4-13	.308	0-0	.000	1	4	5	0.8	7	8	10	0	4	16	2.7
	12/20/2020 12/31/2020 01/03/2021 01/07/2021 01/10/2021	12/20/2020 12/31/2020 01/03/2021 01/07/2021 01/10/2021 01/17/2021	12/20/2020     24:18       12/31/2020     19:21       01/03/2021     12:42       01/07/2021     15:13       01/10/2021     18:50	Date         GS         MIN         FG-FGA           12/20/2020         24:18         1-8           12/31/2020         19:21         1-5           01/03/2021         12:42         1-3           01/07/2021         15:13         0-2           01/10/2021         18:50         2-3           01/17/2021         14:34         1-1	12/20/2020         24:18         1-8         .125           12/31/2020         19:21         1-5         .200           01/03/2021         12:42         1-3         .333           01/07/2021         15:13         0-2         .000           01/10/2021         18:50         2-3         .667           01/17/2021         14:34         1-1         1.000	Date         GS         MIN         FG-FGA         PCT         3FG-3FGA           12/20/2020         24:18         1-8         .125         1-4           12/31/2020         19:21         1-5         .200         0-3           01/03/2021         12:42         1-3         .333         1-3           01/07/2021         15:13         0-2         .000         0-0           01/10/2021         18:50         2-3         .667         2-3           01/17/2021         14:34         1-1         1.000         0-0	Date         GS         MIN         FG-FGA         PCT         3FG-3FGA         PCT           12/20/2020         24:18         1-8         .125         1-4         .250           12/31/2020         19:21         1-5         .200         0-3         .000           01/03/2021         12:42         1-3         .333         1-3         .333           01/07/2021         15:13         0-2         .000         0-0         .000           01/10/2021         18:50         2-3         .667         2-3         .667           01/17/2021         14:34         1-1         1.000         0-0         .000	Date         GS         MIN         FG-FGA         PCT         3FG-3FGA         PCT         FT-FTA           12/20/2020         24:18         1-8         1.25         1-4         .250         0-0           12/31/2020         19:21         1-5         .200         0-3         .000         0-0           01/03/2021         12:42         1-3         .333         1-3         .333         0-0           01/07/2021         15:13         0-2         .000         0-0         .000         0-0           01/10/2021         18:50         2-3         .667         2-3         .667         0-0           01/17/2021         14:34         1-1         1.000         0-0         .000         0-0	Date         GS         MIN         FG-FGA         PCT         3FG-3FGA         PCT         FT-FTA         PCT           12/20/2020         24:18         1-8         .125         1-4         .250         0-0         .000           12/31/2020         19:21         1-5         .200         0-3         .000         0-0         .000           01/03/2021         12:42         1-3         .333         1-3         .333         0-0         .000           01/07/2021         15:13         0-2         .000         0-0         .000         0-0         .000           01/10/2021         18:50         2-3         .667         2-3         .667         0-0         .000           01/17/2021         14:34         1-1         1.000         0-0         .000         0-0         .000	Date         GS         MIN         FG-FGA         PCT         3FG-3FGA         PCT         FT-FTA         PCT         0FF           12/20/2020         24:18         1-8         1.25         1-4         .250         0-0         .000         0           12/31/2020         19:21         1-5         .200         0-3         .000         0-0         .000         1           01/03/2021         12:42         1-3         .333         1-3         .333         0-0         .000         0           01/07/2021         15:13         0-2         .000         0-0         .000         0-0         .000         0           01/10/2021         18:50         2-3         .667         2-3         .667         0-0         .000         0           01/17/2021         14:34         1-1         1.000         0-0         .000         0-0         .000         0	Date         GS         MIN         FG-FGA         PCT         3FG-3FGA         PCT FT-FTA         PCT OFF         DEF           12/20/2020         24:18         1-8         .125         1-4         .250         0-0         .000         0         0           12/31/2020         19:21         1-5         .200         0-3         .000         0-0         .000         1         1         1           01/03/2021         12:42         1-3         .333         1-3         .333         0-0         .000         0         1           01/07/2021         15:13         0-2         .000         0-0         .000         0-0         .000         0         0           01/10/2021         18:50         2-3         .667         2-3         .667         0-0         .000         0         0           01/17/2021         14:34         1-1         1.000         0-0         .000         0-0         .000         0         0         0	Date         GS         MIN         FG-FGA         PCT         3FG-3FGA         PCT         FT-FTA         PCT         0FF         DEF         TOT           12/20/2020         24:18         1-8         .125         1-4         .250         0-0         .000         0 </td <td>Date         GS         MIN         FG-FGA         PCT         3FG-3FGA         PCT         FT-FTA         PCT         OFF         DEF         TOT         AVG           12/20/2020         24:18         1-8         .125         1-4         .250         0-0         .000         0</td> <td>Date         GS         MIN         FG-FGA         PCT         3FG-3FGA         PCT         FT-FTA         PCT         OFF         DEF         TOT         AVG         PF           12/20/2020         24:18         1-8         .125         1-4         .250         0-0         .000         0</td> <td>Date         GS         MIN         FG-FGA         PCT         3FG-3FGA         PCT FT-FTA         PCT OFF         DEF TOT AVG         PF         A           12/20/2020         24:18         1-8         .125         1-4         .250         0-0         .000         0</td> <td>Date         GS         MIN         FG-FGA         PCT         3FG-3FGA         PCT FT-FTA         PCT OFF DEF TOT AVG         PF         A T/O           12/20/2020         24:18         1-8         .125         1-4         .250         0-0         .000         2         1         1         1         0         0         2         1         1         0         2         1         1         0         0         0         0         0         0         0         0         0         0         0         0         0         0<td>Date         GS         MIN         FG-FGA         PCT         3FG-3FGA         PCT         FT-FTA         PCT         OFF         DEF         TOT         AVG         PF         A         7/0 BLK           12/20/20200         24:18         1-8         .125         1-4         .250         0-0         .000         0</td><td>Date         GS         MIN         FG-FGA         PCT         3FG-3FGA         PCT FT-FTA         PCT OFF         DEF TOT         AVG PF         A         T/0 BLK STL           12/20/2020         24:18         1-8         .125         1-4         .250         0-0         .000         0         0         0         0         0         2         1         0         1           12/31/2020         19:21         1-5         .200         0-3         .000         0-0         .000         1         1         2         1.0         0         2         1         0         1           01/03/2021         12:42         1-3         .333         1-3         .333         0-0         .000         0         0         0         0         2         1         0         0         1           01/07/2021         15:13         0-2         .000         0-0         .000         0-0         .000         0         0         0         0         8         1         1         2         0         0           01/10/2021         18:50         2-3         .667         2-3         .667         0-0         .000         0         0         0</td><td>Date         GS         MIN         FG-FGA         PCT         3FG-3FGA         PCT         FI-FTA         PCT         OFF         DEF         TOT         AVG         PF         A         T/O         BLK         STL         PTS           12/20/2020         24:18         1-8         .125         1-4         .250         0-0         .000         0         0         0         0         0         2         1         0         1         3           12/31/2020         19:21         1-5         .200         0-3         .000         0-0         .000         1         1         2         1.0         0         2         1         0         1         2           01/03/2021         12:42         1-3         .333         1-3         .333         0-0         .000         0         0         0         0         2         1         0         0         1         3           01/07/2021         15:13         0-2         .000         0-0         .000         0-0         .000         0         0         0         0         0         0         0         0         0         0         0         0         0         0</td></td>	Date         GS         MIN         FG-FGA         PCT         3FG-3FGA         PCT         FT-FTA         PCT         OFF         DEF         TOT         AVG           12/20/2020         24:18         1-8         .125         1-4         .250         0-0         .000         0	Date         GS         MIN         FG-FGA         PCT         3FG-3FGA         PCT         FT-FTA         PCT         OFF         DEF         TOT         AVG         PF           12/20/2020         24:18         1-8         .125         1-4         .250         0-0         .000         0	Date         GS         MIN         FG-FGA         PCT         3FG-3FGA         PCT FT-FTA         PCT OFF         DEF TOT AVG         PF         A           12/20/2020         24:18         1-8         .125         1-4         .250         0-0         .000         0	Date         GS         MIN         FG-FGA         PCT         3FG-3FGA         PCT FT-FTA         PCT OFF DEF TOT AVG         PF         A T/O           12/20/2020         24:18         1-8         .125         1-4         .250         0-0         .000         2         1         1         1         0         0         2         1         1         0         2         1         1         0         0         0         0         0         0         0         0         0         0         0         0         0         0 <td>Date         GS         MIN         FG-FGA         PCT         3FG-3FGA         PCT         FT-FTA         PCT         OFF         DEF         TOT         AVG         PF         A         7/0 BLK           12/20/20200         24:18         1-8         .125         1-4         .250         0-0         .000         0</td> <td>Date         GS         MIN         FG-FGA         PCT         3FG-3FGA         PCT FT-FTA         PCT OFF         DEF TOT         AVG PF         A         T/0 BLK STL           12/20/2020         24:18         1-8         .125         1-4         .250         0-0         .000         0         0         0         0         0         2         1         0         1           12/31/2020         19:21         1-5         .200         0-3         .000         0-0         .000         1         1         2         1.0         0         2         1         0         1           01/03/2021         12:42         1-3         .333         1-3         .333         0-0         .000         0         0         0         0         2         1         0         0         1           01/07/2021         15:13         0-2         .000         0-0         .000         0-0         .000         0         0         0         0         8         1         1         2         0         0           01/10/2021         18:50         2-3         .667         2-3         .667         0-0         .000         0         0         0</td> <td>Date         GS         MIN         FG-FGA         PCT         3FG-3FGA         PCT         FI-FTA         PCT         OFF         DEF         TOT         AVG         PF         A         T/O         BLK         STL         PTS           12/20/2020         24:18         1-8         .125         1-4         .250         0-0         .000         0         0         0         0         0         2         1         0         1         3           12/31/2020         19:21         1-5         .200         0-3         .000         0-0         .000         1         1         2         1.0         0         2         1         0         1         2           01/03/2021         12:42         1-3         .333         1-3         .333         0-0         .000         0         0         0         0         2         1         0         0         1         3           01/07/2021         15:13         0-2         .000         0-0         .000         0-0         .000         0         0         0         0         0         0         0         0         0         0         0         0         0         0</td>	Date         GS         MIN         FG-FGA         PCT         3FG-3FGA         PCT         FT-FTA         PCT         OFF         DEF         TOT         AVG         PF         A         7/0 BLK           12/20/20200         24:18         1-8         .125         1-4         .250         0-0         .000         0	Date         GS         MIN         FG-FGA         PCT         3FG-3FGA         PCT FT-FTA         PCT OFF         DEF TOT         AVG PF         A         T/0 BLK STL           12/20/2020         24:18         1-8         .125         1-4         .250         0-0         .000         0         0         0         0         0         2         1         0         1           12/31/2020         19:21         1-5         .200         0-3         .000         0-0         .000         1         1         2         1.0         0         2         1         0         1           01/03/2021         12:42         1-3         .333         1-3         .333         0-0         .000         0         0         0         0         2         1         0         0         1           01/07/2021         15:13         0-2         .000         0-0         .000         0-0         .000         0         0         0         0         8         1         1         2         0         0           01/10/2021         18:50         2-3         .667         2-3         .667         0-0         .000         0         0         0	Date         GS         MIN         FG-FGA         PCT         3FG-3FGA         PCT         FI-FTA         PCT         OFF         DEF         TOT         AVG         PF         A         T/O         BLK         STL         PTS           12/20/2020         24:18         1-8         .125         1-4         .250         0-0         .000         0         0         0         0         0         2         1         0         1         3           12/31/2020         19:21         1-5         .200         0-3         .000         0-0         .000         1         1         2         1.0         0         2         1         0         1         2           01/03/2021         12:42         1-3         .333         1-3         .333         0-0         .000         0         0         0         0         2         1         0         0         1         3           01/07/2021         15:13         0-2         .000         0-0         .000         0-0         .000         0         0         0         0         0         0         0         0         0         0         0         0         0         0

### Player Averages

Games Played	Minutes/ game	Points/ game	FG Pct	3FG Pct	FT Pct	Rebounds/ game	Assists/ game	Turnovers/ game	Assist/Turnover ratio	Steals/ game	Blocks/ game
6	17.5	2.7	27.3	30.8	0.0	8.0	1.3	1.7	0.8	0.7	0.0

winutes	
20-21	24, vs. NC State (12/20/20)
Career	42, at San Diego State (1/8/20)*

### **Points**

......6, at UNC (1/10/21) Career.....19, vs. South Alabama (3/24/19)\*

### Rebounds

### Assists

....2, 3x, last at UNC (1/10/21) 20-21 ..... Career......10, vs. San Jose State (3/4/19)\*

### Steals

20-21 ......1, 2x, last at Syracuse (1/17/21) Career.......6, vs. Chadron State (11/8/18)\*

### **Blocks**

Career.....1, vs. San Diego State (3/12/19)\*

**Field Goals Made** 20-21 ......2, at UNC (1/10/21) Career..7, 2x, last at New Mexico (12/7/19)\*

**Field Goals Attempted** 20-21 ......8, vs. NC State (12/20/20) Career.....16, vs. San Diego State (1/9/19)\*

### 3-Point Field Goals Made

20-21 ......2, at UNC (1/10/21) Career..3, 2x, last at New Mexico (12/7/19)\*

### 3-Point Field Goals Attempted

### **Free Throws Made** 20-21 .....

Career......6, vs. Colorado (11/17/19)\*

### Free Throws Attempted

Career.....7, vs. Colorado (11/17/19)\*

### **Double-Doubles**

20-21 ..... Career...... 1

## **Double-Digit Game**

20-21 .....

## CARFFR STATS

				Field G	oals	3-Poi	int	F-Thr	ows		Rebo	unds							Sco	ring
SEASON	TEAM	GP-GS	MIN/AVG	FG-FGA	FG%	3FG-FGA	3FG%	FT-FTA	FT%	OFF	DEF	TOT	AVG	PF-FO	AST	то	BLK	STL	PTS	AVG
2018-19	UW	34-34	1073/31.5	117-297	.394	33-99	.333	35-46	.761	7	82	89	2.6	58-0	124	90	6	28	302	8.9
2019-20	UW	22-18	592/26.9	49-148	.331	17-55	.309	23-28	.821	4	63	67	3.0	31-0	70	44	3	9	138	6.3
2020-21	Miami	6-0	105/17.5	6-22	.273	4-13	.308	0-0	.000	1	4	5	0.8	7-0	8	10	0	4	16	2.7
TOTAL FO	R Miami	6-0	105/17.5	6-22	.273	4-13	.308	0-0	.000	1	4	5	0.8	7-0	8	10	0	4	16	2.7
тот	AL	62-52	1769/28.5	172-467	.368	54-167	.323	58-74	.784	12	149	161	2.6	96-0	202	144	9	41	456	7.4



• Transferred to Miami in 2020 after playing two seasons at Wyoming

Started 51 of 53 games played for the Cowgirls, averaging 30.2 minutes/game

• Named to the Mountain West All-Freshman Team in 2018-19

Member of the U18 and U20 National Women's Team in Croatia

• Both parents, Mlhaden and Ivana, played basketball professionally and father served an assistant coach for the Croatian national team from 2009-11; 2013.





Jr. • 6-2 • Tarbes, France

- Recorded her first double-digit game at Miami with 16 points at Wake Forest along with three rebounds and two assists
- Earned her first career start as a Cane against Notre Dame (12/31)
- Considered the No. 2 junior college prospect by ASGR Basketball
- Spent two seasons at Gulf Coast State College, helping the Commodores to the NJCAA Division I Women's Basketball national championship title in 2019
- Averaged 14.6 points and 5.9 rebounds in 2019-20, starting all 28 games
- Started all 28 games played last season, the only Commodore to do so
- Represented France at the 2019 FIBA U20 Women's European Championship, helping the team to a third-place finish
- Former teammate of current Miami player, Kenza Salgues, at Le Centre Fédéral de Basketball in Paris, France

### — 2020-21 game-by-game

				Tot	al	3-Point	ers	Free ti	irows	1	Rebo	und	5							
Opponent	Date	GS	MIN	FG-FGA	PCT	3FG-3FGA	PCT	FT-FTA	PCT	OFF	DEF	тот	AVG	PF	Α	T/O	BLK	STL	PTS	AVG
Jacksonville	11/25/2020		15:22	0-2	.000	0-2	.000	0-0	.000	1	1	2	2.0	1	1	2	0	2	0	0.0
North Florida	11/28/2020		18:23	3-8	.375	0-4	.000	0-0	.000	0	1	1	1.5	1	1	0	0	1	6	3.0
Fla. Atlantic	12/03/2020		14:38	1-1	1.000	0-0	.000	1-2	.500	1	3	4	2.3	2	0	2	0	0	3	3.0
Syracuse	12/10/2020		21:44	2-7	.286	0-0	.000	2-2	1.000	0	5	5	3.0	2	1	2	0	1	6	3.8
North Carolina	12/14/2020		23:15	1-4	.250	1-3	.333	4-4	1.000	1	2	3	3.0	0	1	1	0	2	7	4.4
at NC State	12/20/2020		26:53	1-1	1.000	1-1	1.000	1-2	.500	2	2	4	3.2	2	1	2	0	0	4	4.3
Notre Dame	12/31/2020	*	27:31	2-4	.500	0-0	.000	0-0	.000	1	2	3	3.1	2	2	2	0	2	4	4.3
Clemson	01/03/2021	*	23:42	3-8	.375	0-1	.000	1-1	1.000	1	6	7	3.6	3	4	3	0	1	7	4.6
at Wake Forest	01/07/2021	*	28:46	6-11	.545	1-2	.500	3-4	.750	2	1	3	3.6	3	2	0	0	0	16	5.9
at North Carolina	01/10/2021	*	29:26	3-5	.600	1-2	.500	0-0	.000	0	8	8	4.0	2	3	2	1	1	7	6.0
at Syracuse	01/17/2021	*	22:45	2-4	.500	0-0	.000	5-8	.625	2	2	4	4.0	3	2	1	0	1	9	6.3
Totals		5	252:25	24-55	.436	4-15	.267	17-23	.739	11	33	44	4.0	21	18	17	1	11	69	6.3

### **Player Averages**

Games Played	Minutes/ game	Points/ game	FG Pct	3FG Pct	FT Pct	Rebounds/ game	Assists/ game	Turnovers/ game	Assist/Turnover ratio	Steals/ game	Blocks/ game
11	22.9	6.3	43.6	26.7	73.9	4.0	1.6	1.5	1.1	1.0	0.1


## **PLAYER HIGHS**

I LAILII IIIUIIU
Minutes 20-2128, at Wake Forest (1/7/21) Career28, at Wake Forest (1/7/21)
<b>Points</b> 20-2116, at Wake Forest (1/7/21) Career16, at Wake Forest (1/7/21)
Rebounds           20-21         8, at UNC (1/20/21)           Career         8, at UNC (1/20/21)
<b>Assists</b> 20-21
<b>Steals</b> 20-212, 3x, last vs. Notre Dame (12/31/20) Career 2, 3x, last vs. Notre Dame (12/31/20)
<b>Blocks</b> 20-21
Field Goals Made 20-21
Field Goals Attempted 20-21
3-Point Field Goals Made 20-21 1, 3x, last at Wake Forest (1/7/21) Career 1, 3x, last at Wake Forest (1/7/21)
3-Point Field Goals Attempted 20-214, vs. North Florida (11/28/20) Career4, vs. North Florida (11/28/20)
<b>Free Throws Made</b> 20-21
Free Throws Attempted 20-21
Double-Doubles 20-21
Double-Digit Game 20-21

## **CAREER STATS**

		Field Goals		3-Point		F-Throws		Rebounds								Scoring		
SEASON TEAM	GP-GS	MIN/AVG	FG-FGA	FG%	3FG-FGA	3FG%	FT-FTA	FT%	OFF	DEF	тот	AVG	PF-FO	AST	TO	BLK S	TL	PTS AVG
2020-21 Miami	11-5	252/22.9	24-55	.436	4-15	.267	17-23	.739	11	33	44	4.0	21-0	18	17	1	11	69 6.3
TOTAL	11-5	252/22.9	24-55	.436	4-15	.267	17-23	.739	11	33	44	4.0	21-0	18	17	1	11	69 6.3





C • Sydnee Roby So. • 6-3 • Milwaukee, Wis

- Recorded her best game of the season against Clemson, tallying 10 points on 4-of-5 shooting for her third career double-digit game
- Earned her first start of the season against North Carolina (12/14)
- Totaled a season-high seven points and five rebound against Syracuse (12/10)
- Posted two-plus blocks on five separate occasions last season
- Shot 100 percent from the field (min. four attempts) twice in 2019-20
- Checked in among the Top 65 nationally in the Class of 2019 according to ASGR Basketball, ProspectsNation.com and espnW HoopGurlz
- Unanimous 2017-18 AP State Player of the Year, averaging 17.0 points, 11.0 rebounds and 2.7 blocks per game
- Mother, Essie Washington, played basketball at Grambling State and Howard University before playing professionally for the Virginia Wave of the WABA
- Cousin, Ericka Haney, started on Notre Dame's 2001 national championship team

## PI AYFR HIGHS

I EALEII IIIOIIO
<b>Minutes</b> 20-21
<b>Points</b> 20-21
<b>Rebounds</b> 20-215, 2x, last vs. Clemson (1/3/21) Career5, 3x, last vs. Clemson (1/3/21)
<b>Assists</b> 20-21 1, 2x, last vs. Syracuse (12/10/20) Career 1, 6x, last vs. Syracuse (12/10/20)
Steals         20-21         2, vs. Syracuse (12/10/20)           Career         2, vs. Syracuse (12/10/20)

Steals				
20-21	2,	VS.	Syracuse	(12/10/20)
Career	2,	VS.	Syracuse	(12/10/20)

### **Blocks** 20-21 ...........2, vs. North Florida (11/28/20) Career...3, 2x, last vs. Wake Forest (12/29/19)

rielu Goals	Made
20-21	4, vs. Clemson (1/3/21)
Career	5, vs. Miami (OH) (11/30/19)

Field Goals Attem	
20-21 5,	vs. Clemson (1/3/21)

3-Point Field Goals Made
3-Fullit Field Goals Made

Career	N/A
3-Point Field Goals Attempted	

20-21	 	 	 	 	 	 	
Career.	 	 	 	 	 	 	N/A

Free Throws Made
20-21 3, vs. Syracuse (12/10/20)
Career4, 2x, last at UNC (1/16/20)

Free Inro	ws Attempted	
20-21 4,	3x, last vs. Šyracuse (12/10/20)	)
Caroor	7 vs. lackson St (11/10/10)	ĺ

Double-Doubles	
20-21	
CareerN/A	

Double-Digit Game	
Career	.N/A
20-21	

Double-Digit Game	
20-21	1
Career	3

### 2020-21 game-by-game

				Tot	al	3-Pointe	ers	Free th	irows	ı	Rebo	unds	5							
Opponent	Date	GS	MIN	FG-FGA	PCT	3FG-3FGA	PCT	FT-FTA	PCT	OFF	DEF	тот	AVG	PF	Α	T/O	BLK	STL	PTS	AVG
North Florida	11/28/2020		07:45	0-0	.000	0-0	.000	1-4	.250	1	0	1	1.0	1	0	1	2	0	1	1.0
Fla. Atlantic	12/03/2020		07:47	0-1	.000	0-0	.000	2-4	.500	1	1	2	1.5	2	1	1	0	0	2	1.5
Syracuse	12/10/2020		12:10	2-4	.500	0-0	.000	3-4	.750	4	1	5	2.7	4	1	0	1	2	7	3.3
North Carolina	12/14/2020	*	06:20	1-4	.250	0-0	.000	0-0	.000	1	0	1	2.3	4	0	3	0	1	2	3.0
at NC State	12/20/2020		02:46	1-1	1.000	0-0	.000	0-2	.000	1	1	2	2.2	2	0	0	0	0	2	2.8
Notre Dame	12/31/2020		10:56	0-2	.000	0-0	.000	0-0	.000	1	1	2	2.2	2	0	0	0	0	0	2.3
Clemson	01/03/2021		14:15	4-5	.800	0-0	.000	2-2	1.000	1	4	5	2.6	1	0	0	1	1	10	3.4
at Wake Forest	01/07/2021		10:51	0-0	.000	0-0	.000	0-0	.000	1	1	2	2.5	3	0	1	0	0	0	3.0
at North Carolina	01/10/2021		08:02	1-4	.250	0-0	.000	0-0	.000	1	3	4	2.7	1	0	1	0	1	2	2.9
at Syracuse	01/17/2021		09:52	1-3	.333	0-0	.000	1-3	.333	1	2	3	2.7	0	0	0	0	0	3	2.9
Totals		1	90:44	10-24	.417	0-0	.000	9-19	.474	13	14	27	2.7	20	2	7	4	5	29	2.9

### **Player Averages**

Games Played	Minutes/ game	Points/ game	FG Pct	3FG Pct	FT Pct	Rebounds/ game	Assists/ game	Turnovers/ game	Assist/Turnover ratio	Steals/ game	Blocks/ game
10	9.1	2.9	41.7	0.0	47.4	2.7	0.2	0.7	0.3	0.5	0.4

## **CAREER STATS**

			Field G	oals	3-Poi	int	F-Thr	ows		Rebo	und	5						Sco	ring
<b>SEASON TEA</b>	1 GP-GS	MIN/AVG	FG-FGA	FG%	3FG-FGA	3FG%	FT-FTA	FT%	OFF	DEF	тот	AVG	PF-FO	AST	то	BLK	STL	PTS	AVG
2019-20 Miam	i 29-2	252/8.7	24-49	.490	0-0	.000	30-54	.556	24	23	47	1.6	59-1	4	19	18	4	78	2.7
2020-21 Miam	i 10-1	91/9.1	10-24	.417	0-0	.000	9-19	.474	13	14	27	2.7	20-0	2	7	4	5	29	2.9
TOTAL	39-3	343/8.8	34-73	.466	0-0	.000	39-73	.534	37	37	74	1.9	79-1	6	26	22	9	107	2.7

## - **2020-21 STATS**

Game Records

Cume receires				
Record	Overall	Home	Away	Neutral
ALL GAMES	6-5	5-2	1-3	0-0
CONFERENCE	3-5	2-2	1-3	0-0
NON-CONFERENCE	3-0	3-0	0-0	0-0

Score by Periods

ocore by rerious						
Team	1st	2nd	3rd	4th	ОТ	TOT
Miami (FL)	172	174	201	186	0	733
Opponents	197	156	202	176	0	731

**Team Box Score** 

	DI				Tota	ı	3-Poi	nt	F-Thro	ow		Rebo	unds	3								
NO.	Player	GP-GS	MIN	AVG	FG-FGA	FG%	3FG-FGA	3FG%	FT-FTA	FT%	OFF	DEF	TOT	AVG	PF	DQ	Α	то	BLK	STL	PTS	AVG
20	MARSHALL, Kelsey	11-11	302:17	27.5	50-145	.345	27-93	.290	22-30	.733	7	29	36	3.3	20	0	13	20	2	12	149	13.5
4	BANKS, Endia	11-5	319:26	29.0	46-101	.455	10-32	.313	8-17	.471	11	30	41	3.7	18	0	40	23	0	9	110	10.0
3	HARDEN, Destiny	11-11	230:18	20.9	32-76	.421	10-29	.345	23-36	.639	15	38	53	4.8	22	0	17	18	2	13	97	8.8
13	MASON, Taylor	11-11	332:28	30.2	31-102	.304	6-23	.261	24-40	.600	16	48	64	5.8	17	0	26	28	0	17	92	8.4
35	MBANDU, Naomi	11-5	252:25	22.9	24-55	.436	4-15	.267	17-23	.739	11	33	44	4.0	21	0	18	17	1	11	69	6.3
14	GONY, Nyayongah	11-0	128:21	11.7	17-40	.425	10-28	.357	8-10	.800	9	8	17	1.5	12	0	3	13	0	5	52	4.7
15	HUSTON, Jamir	11-1	150:52	13.7	19-49	.388	0-0	.000	8-15	.533	17	9	26	2.4	18	0	4	8	1	4	46	4.2
21	JACKSON, Brianna	9-4	81:27	9.1	10-23	.435	0-3	.000	13-14	.929	10	16	26	2.9	13	0	2	5	4	3	33	3.7
1	SIDI BABA, Moulayna Johnson	11-6	206:44	18.8	12-49	.245	3-22	.136	13-16	.813	9	29	38	3.5	9	0	6	8	1	2	40	3.6
44	ROBY, Sydnee	10-1	90:44	9.1	10-24	.417	0-0	.000	9-19	.474	13	14	27	2.7	20	0	2	7	4	5	29	2.9
25	ERJAVEC, Karla	6-0	104:58	17.5	6-22	.273	4-13	.308	0-0	.000	1	4	5	0.8	7	0	8	10	0	4	16	2.7
Tea	im										28	30	58					4				
Tot	tal	11	2200		257-686	.375	74-258	.287	145-220	.659	147	288	435	39.5	177	0	139	161	15	85	733	66.6
Op	ponents	11	2200		283-690	.410	74-266	.278	91-149	.611	146	313	459	41.7	196	4	149	187	39	71	731	66.5

### **Team Statistics**

	MIAMI	OPI
Scoring	733	731
Points per game	66.6	66.5
Scoring margin	+0.2	
Field goals-att	257-686	283-690
Field goal pct	.375	.410
3 point fg-att	74-258	74-266
3-point FG pct	.287	.278
3-pt FG made per game	6.7	6.7
Free throws-att	145-220	91-149
Free throw pct	.659	.611
F-Throws made per game	13.2	8.3
Rebounds	435	459
Rebounds per game	39.5	41.7
Rebounding margin	-2.2	
Assists	139	149
Assists per game	12.6	13.5
Turnovers	161	187
Turnovers per game	14.6	17.0
Turnover margin	+2.4	
Assist/turnover ratio	0.9	0.8
Steals	85	71
Steals per game	7.7	6.5
Blocks	15	39
Blocks per game	1.4	3.5
Winning streak	0	
Home win streak	1	
Attendance	0	25
Home games-Avg/Game	7-0	4-6
Neutral site-Avg/Game	-	0-0

### **Team Results**

Date	Opponent		Score	Att.
11/25/2020	Jacksonville	W	74-58	0
11/28/2020	North Florida	W	81-39	0
12/03/2020	Fla. Atlantic	w	73-61	0
12/10/2020	Syracuse	L	58-69	0
12/14/2020	North Carolina	W	67-63	0
12/20/2020	at NC State	L	47-78	25
12/31/2020	Notre Dame	L	60-71	0
01/03/2021	Clemson	W	80-71	0
01/07/2021	at Wake Forest	L	60-63	0
01/10/2021	at North Carolina	w	69-59	0
01/17/2021	at Syracuse	L	64-99	0

## **2020-21 ACC STATS**

**Game Records** 

Record	Overall	Home	Away	Neutral
ALL GAMES	3-5	2-2	1-3	0-0
CONFERENCE	3-5	2-2	1-3	0-0
NON-CONFERENCE	0-0	0-0	0-0	0-0

Score by Periods

ocoic by i cilous						
Team	1st	2nd	3rd	4th	ОТ	тот
Miami (FL)	115	121	132	137	0	505
Opponents	152	126	151	144	0	573

**Team Box Score** 

	BOX SCOLE				Tota		3-Poi	nt	F-Thi	row.		Pohr	ounds									
No.	Player	CD CC		****															B1 1/		D=0	41/0
	_	GP-GS	MIN	AVG	FG-FGA	FG%	3FG-FGA	3FG%	FI-FIA	FT%	OFF	DEF	101	AVG	PF	DQ	Α	то	RLK	SIL	PIS	AVG
20	MARSHALL, Kelsey	8-8	211:23	26.4	34-109	.312	17-67	.254	8-13	.615	5	19	24	3.0	14	0	5	12	2	7	93	11.6
4	BANKS, Endia	8-5	247:49	31.0	36-79	.456	8-26	.308	5-12	.417	7	22	29	3.6	13	0	32	15	0	9	85	10.6
13	MASON, Taylor	8-8	240:17	30.0	21-74	.284	5-18	.278	15-27	.556	13	32	45	5.6	14	0	14	21	0	13	62	7.8
3	HARDEN, Destiny	8-8	154:49	19.4	20-51	.392	8-22	.364	14-23	.609	9	23	32	4.0	17	0	9	12	1	7	62	7.8
35	MBANDU, Naomi	8-5	204:02	25.5	20-44	.455	4-9	.444	16-21	.762	9	28	37	4.6	17	0	16	13	1	8	60	7.5
14	GONY, Nyayongah	8-0	98:18	12.3	15-33	.455	9-23	.391	6-8	.750	8	7	15	1.9	9	0	3	10	0	2	45	5.6
15	HUSTON, Jamir	8-1	117:17	14.7	15-39	.385	0-0	.000	8-15	.533	12	8	20	2.5	12	0	3	5	1	3	38	4.8
44	ROBY, Sydnee	8-1	75:12	9.4	10-23	.435	0-0	.000	6-11	.545	11	13	24	3.0	17	0	1	5	2	5	26	3.3
25	ERJAVEC, Karla	6-0	104:58	17.5	6-22	.273	4-13	.308	0-0	.000	1	4	5	0.8	7	0	8	10	0	4	16	2.7
1	SIDI BABA, Moulayna Johnson	8-3	123:48	15.5	4-22	.182	0-12	.000	6-7	.857	4	14	18	2.3	7	0	6	4	0	2	14	1.8
21	JACKSON, Brianna	6-1	22:06	3.7	1-6	.167	0-1	.000	2-2	1.000	1	1	2	0.3	5	0	0	1	1	1	4	0.7
Tea	im										18	21	39					4				
Tot	tal	8	1600		182-502	.363	55-191	.288	86-139	.619	98	192	290	36.3	132	0	97	112	8	61	505	63.1
Ор	ponents	8	1600		220-508	.433	58-189	.307	75-120	.625	115	245	360	45.0	135	2	119	133	27	50	573	71.6

### **Team Statistics**

	MIAMI	OPI
Scoring	505	573
Points per game	63.1	71.6
Scoring margin	-8.5	
Field goals-att	182-502	220-508
Field goal pct	.363	.433
3 point fg-att	55-191	58-189
3-point FG pct	.288	.307
3-pt FG made per game	6.9	7.3
Free throws-att	86-139	75-120
Free throw pct	.619	.625
F-Throws made per game	10.8	9.4
Rebounds	290	360
Rebounds per game	36.3	45.0
Rebounding margin	-8.8	
Assists	97	119
Assists per game	12.1	14.9
Turnovers	112	133
Turnovers per game	14.0	16.6
Turnover margin	+2.6	
Assist/turnover ratio	0.9	0.9
Steals	61	50
Steals per game	7.6	6.3
Blocks	8	27
Blocks per game	1.0	3.4
Winning streak	0	
Home win streak	1	
Attendance	0	25
Home games-Avg/Game	4-0	4-6
Neutral site-Avg/Game	-	0-0

### **Team Results**

Date	Opponent		Score	Att.
12/10/2020	Syracuse	L	58-69	0
12/14/2020	North Carolina	W	67-63	0
12/20/2020	at NC State	L	47-78	25
12/31/2020	Notre Dame	L	60-71	0
01/03/2021	Clemson	W	80-71	0
01/07/2021	at Wake Forest	L	60-63	0
01/10/2021	at North Carolina	W	69-59	0
01/17/2021	at Syracuse	L	64-99	0

## --- MIAMI GAME-BY-GAME

			Tota	I	3-Point	ers	Free thr	ows		Rebo	unds								
Opponent	Date	Score	FG-FGA	PCT	3FG-FGA	PCT	FT-FTA	PCT	OFF	DEF	TOT	AVG	PF	Α	то	BLK	STL	PTS	AVG
Jacksonville	11/25/2020	74-58 W	22-56	.393	6-23	.261	24-29	.828	14	37	51	51.0	14	16	18	2	6	74	74.0
North Florida	11/28/2020	81-39 W	33-72	.458	8-21	.381	7-12	.583	18	27	45	48.0	12	15	8	3	10	81	77.5
Fla. Atlantic	12/03/2020	73-61 W	20-56	.357	5-23	.217	28-40	.700	17	32	49	48.3	19	11	23	2	8	73	76.0
Syracuse	12/10/2020	58-69 L	19-65	.292	8-25	.320	12-17	.706	16	26	42	46.8	20	11	20	1	12	58	71.5
North Carolina	12/14/2020	67-63 W	21-66	.318	9-30	.300	16-28	.571	14	32	46	46.6	23	12	11	1	7	67	70.6
at NC State	12/20/2020	47-78 L	17-62	.274	8-31	.258	5-13	.385	11	18	29	43.7	13	8	12	1	7	47	66.7
Notre Dame	12/31/2020	60-71 L	23-67	.343	7-28	.250	7-14	.500	16	22	38	42.9	13	11	14	0	9	60	65.7
Clemson	01/03/2021	80-71 W	33-71	.465	6-24	.250	8-10	.800	16	29	45	43.1	21	16	17	3	6	80	67.5
at Wake Forest	01/07/2021	60-63 L	22-62	.355	4-18	.222	12-15	.800	11	22	33	42.0	13	10	9	1	7	60	66.7
at North Carolina	01/10/2021	69-59 W	25-55	.455	10-24	.417	9-19	.474	7	28	35	41.3	12	19	17	1	5	69	66.9
at Syracuse	01/17/2021	64-99 L	22-54	.407	3-11	.273	17-23	.739	7	15	22	39.5	17	10	12	0	8	64	66.6
Total		733	257-686	.375	74-258	.287	145-220	.659	147	288	435	39.5	177	139	161	15	85	733	66.6
Opponents		731	283-690	.410	74-266	.278	91-149	.611	146	313	459	41.7	196	149	187	39	71	731	66.5

### Miami (FL) Averages

Games Played	Points/ game	FG Pct	3FG Pct	FT Pct	Rebounds/ game	Assists/ game	Turnovers/ game	Assist/Turnover ratio	Steals/ game	Blocks/ game
11	66.6	37.5	28.7	65.9	39.5	12.6	14.6	0.9	7.7	1.4

## — OPPONENT GAME-BY-GAME ————

				Tota	I	3-Point	ers	Free th	rows		Rebo	unds								
Opponent	Date	Score		FG-FGA	PCT	3FG-FGA	PCT	FT-FTA	PCT	OFF	DEF	TOT	AVG	PF	Α	то	BLK	STL	PTS	AVG
Jacksonville	11/25/2020	74-58	W	25-68	.368	3-24	.125	5-12	.417	12	24	36	36.0	21	6	11	4	10	58	58.0
North Florida	11/28/2020	81-39	W	16-53	.302	6-27	.222	1-1	1.000	10	21	31	33.5	13	15	24	4	2	39	48.5
Fla. Atlantic	12/03/2020	73-61	W	22-61	.361	7-26	.269	10-16	.625	9	23	32	33.0	27	9	19	4	9	61	52.7
Syracuse	12/10/2020	58-69	L	26-69	.377	8-26	.308	9-17	.529	19	31	50	37.3	14	15	21	5	9	69	56.8
North Carolina	12/14/2020	67-63	W	25-69	.362	3-19	.158	10-22	.455	18	39	57	41.2	20	11	15	5	6	63	58.0
at NC State	12/20/2020	47-78	L	30-56	.536	10-25	.400	8-9	.889	9	39	48	42.3	17	15	18	3	5	78	61.3
Notre Dame	12/31/2020	60-71	L	27-60	.450	8-17	.471	9-14	.643	13	31	44	42.6	16	11	17	3	9	71	62.7
Clemson	01/03/2021	80-71	W	26-61	.426	1-21	.048	18-27	.667	9	23	32	41.3	15	14	12	2	9	71	63.8
at Wake Forest	01/07/2021	60-63	L	24-58	.414	5-17	.294	10-11	.909	12	29	41	41.2	15	10	14	1	2	63	63.7
at North Carolina	01/10/2021	69-59	W	24-76	.316	6-34	.176	5-10	.500	25	25	50	42.1	19	15	18	4	4	59	63.2
at Syracuse	01/17/2021	64-99	L	38-59	.644	17-30	.567	6-10	.600	10	28	38	41.7	19	28	18	4	6	99	66.5
Total		731		283-690	.410	74-266	.278	91-149	.611	146	313	459	41.7	196	149	187	39	71	731	66.5
Miami (FL)		733		257-686	.375	74-258	.287	145-220	.659	147	288	435	39.5	177	139	161	15	85	733	66.6

### **Opponents Averages**

	Games Played	Points/ game	FG Pct	3FG Pct	FT Pct	Rebounds/ game	Assists/ game	Turnovers/ game	Assist/Turnover ratio	Steals/ game	Blocks/ game
ĺ	11	66.5	41.0	27.8	61.1	41.7	13.5	17.0	0.8	6.5	3.5

## - INDIVIDUAL GAME HIGHS

Miami (FL) - Individual Game Highs POINTS	22		Kolcov Marchall vs. lacksonvillo (11/25/2020)
POINTS			Kelsey Marshall vs Jacksonville (11/25/2020)
	21		Kelsey Marshall vs Fla. Atlantic (12/03/2020)
	20		Endia Banks vs Clemson (01/03/2021)
	20		Destiny Harden vs North Carolina (12/14/2020)
	19		Kelsey Marshall at North Carolina (01/10/2021)
	19		Kelsey Marshall vs Clemson (01/03/2021)
FIELD GOALS MADE	9		Endia Banks vs Clemson (01/03/2021)
	8		Kelsey Marshall vs Clemson (01/03/2021)
FIELD GOAL ATTEMPTS	19		Kelsey Marshall at Wake Forest (01/07/2021)
	19		Kelsey Marshall at NC State (12/20/2020)
FIELD GOAL PERCENTAGE (min 5 made)	.833	(5-6)	Brianna Jackson vs Jacksonville (11/25/2020)
	.692	(9-13)	Endia Banks vs Clemson (01/03/2021)
3 PT FG MADE	5		Kelsey Marshall vs Fla. Atlantic (12/03/2020)
	4		Kelsey Marshall at North Carolina (01/10/2021)
PT FG ATTEMPTS	12		Kelsey Marshall vs Fla. Atlantic (12/03/2020)
	11		Kelsey Marshall at NC State (12/20/2020)
	11		Kelsey Marshall vs Syracuse (12/10/2020)
PT FG PERCENTAGE (min 2 made)	1.000	(2-2)	Destiny Harden vs Syracuse (12/10/2020)
	.667	(2-3)	Karla Erjavec at North Carolina (01/10/2021)
	.667	(2-3)	Endia Banks vs Clemson (01/03/2021)
REE THROWS MADE	9	/	Kelsey Marshall vs Jacksonville (11/25/2020)
	6		Taylor Mason vs Fla. Atlantic (12/03/2020)
	6		Brianna Jackson vs Fla. Atlantic (12/03/2020)
REE THROW ATTEMPTS	11		Kelsey Marshall vs Jacksonville (11/25/2020)
REE THROW ATTEMPTS	10		Taylor Mason vs Fla. Atlantic (12/03/2020)
REE THROW PERCENTAGE (min 3 made)	1.000	(6-6)	Brianna Jackson vs Fla. Atlantic (12/03/2020)
THE THROW PERCENTAGE (IIIII 3 IIIaue)	1.000	(4-4)	Nyayongah Gony at Syracuse (01/17/2021)
	1.000	(4-4)	Naomi Mbandu vs North Carolina (12/14/2020)
	1.000	(4-4)	Kelsey Marshall vs Fla. Atlantic (12/03/2020)
	1.000	(4-4)	
REBOUNDS	1.000	(4-4)	Destiny Harden vs Jacksonville (11/25/2020)
REBOUNDS	1 1		Destiny Harden vs Jacksonville (11/25/2020)
	12		Destiny Harden vs North Carolina (12/14/2020)
ASSISTS	8		Endia Banks at North Carolina (01/10/2021)
	5		Endia Banks vs Notre Dame (12/31/2020)
	5		Taylor Mason vs North Florida (11/28/2020)
STEALS	5		Kelsey Marshall vs Fla. Atlantic (12/03/2020)
	4		Taylor Mason vs North Florida (11/28/2020)
BLOCKED SHOTS	2		Sydnee Roby vs North Florida (11/28/2020)
	1		Naomi Mbandu at North Carolina (01/10/2021)
	1		Kelsey Marshall at Wake Forest (01/07/2021)
	1		Sydnee Roby vs Clemson (01/03/2021)
	1		Kelsey Marshall vs Clemson (01/03/2021)
	1		Destiny Harden vs Clemson (01/03/2021)
	1		Brianna Jackson at NC State (12/20/2020)
	1		Jamir Huston vs North Carolina (12/14/2020)
	1		Sydnee Roby vs Syracuse (12/10/2020)
	1		Destiny Harden vs Fla. Atlantic (12/03/2020)
	1		Brianna Jackson vs Fla. Atlantic (12/03/2020)
	1		Brianna Jackson vs North Florida (11/28/2020)
	1		Brianna Jackson vs Jacksonville (11/25/2020)
	1		Moulayna Johnson Sidi Baba vs Jacksonville (11/25/2020)
			,, .,
URNOVERS	5		Taylor Mason at North Carolina (01/10/2021)
	5		Taylor Mason vs Syracuse (12/10/2020)
	5		Nyayongah Gony vs Syracuse (12/10/2020)
	5		Taylor Mason vs Fla. Atlantic (12/03/2020)
	5		Endia Banks vs Jacksonville (11/25/2020)
			Endia Banks vs Jacksonville (11/23/2020)  Endia Banks vs Clemson (01/03/2021)
EQUIL C			Destiny Harden vs Notre Dame (12/31/2020)
OULS	4		
FOULS	4		
OULS	4 4		Sydnee Roby vs North Carolina (12/14/2020)
FOULS	4 4 4		Sydnee Roby vs North Carolina (12/14/2020) Taylor Mason vs North Carolina (12/14/2020)
OULS	4 4 4		Sydnee Roby vs North Carolina (12/14/2020) Taylor Mason vs North Carolina (12/14/2020) Sydnee Roby vs Syracuse (12/10/2020)
FOULS	4 4 4 4		Sydnee Roby vs North Carolina (12/14/2020) Taylor Mason vs North Carolina (12/14/2020) Sydnee Roby vs Syracuse (12/10/2020) Destiny Harden vs Syracuse (12/10/2020)
FOULS	4 4 4		Sydnee Roby vs North Carolina (12/14/2020) Taylor Mason vs North Carolina (12/14/2020) Sydnee Roby vs Syracuse (12/10/2020)

POINTS	26		Priscilla Williams at Syracuse (01/17/2021)
	23		Iggy Allen vs Fla. Atlantic (12/03/2020)
	22		Ivana Raca at Wake Forest (01/07/2021)
	22		Delicia Washington vs Clemson (01/03/2021)
	19		Christina Morra at Wake Forest (01/07/2021)
FIELD GOALS MADE	9		Priscilla Williams at Syracuse (01/17/2021)
	9		Christina Morra at Wake Forest (01/07/2021)
	9		Iggy Allen vs Fla. Atlantic (12/03/2020)
FIELD GOAL ATTEMPTS	21		Deja Kelly vs North Carolina (12/14/2020)
	20		Janelle Bailey at North Carolina (01/10/2021)
	20		Ivana Raca at Wake Forest (01/07/2021)
FIELD GOAL PERCENTAGE (min 5 made)	1.000	(9-9)	Priscilla Williams at Syracuse (01/17/2021)
	.889	(8-9)	Kamilla Cardoso at Syracuse (01/17/2021)
3 PT FG MADE	6		Priscilla Williams at Syracuse (01/17/2021)
	5		Iggy Allen vs Fla. Atlantic (12/03/2020)
3 PT FG ATTEMPTS	9		Digna Strautmane at Syracuse (01/17/2021)
	9		Iggy Allen vs Fla. Atlantic (12/03/2020)
3 PT FG PERCENTAGE (min 2 made)	1.000	(6-6)	Priscilla Williams at Syracuse (01/17/2021)
	1.000	(2-2)	Kiara Fisher at Syracuse (01/17/2021)
FREE THROWS MADE	8		Delicia Washington vs Clemson (01/03/2021)
	7		Destinee Walker vs Notre Dame (12/31/2020)
FREE THROW ATTEMPTS	10		Delicia Washington vs Clemson (01/03/2021)
	8		Destinee Walker vs Notre Dame (12/31/2020)
FREE THROW PERCENTAGE (min 3 made)	1.000	(5-5)	Ivana Raca at Wake Forest (01/07/2021)
	1.000	(4-4)	Jada Boyd at NC State (12/20/2020)
REBOUNDS	15		Janelle Bailey at North Carolina (01/10/2021)
	14		Ivana Raca at Wake Forest (01/07/2021)
ASSISTS	10		Tiana Mangakahia at Syracuse (01/17/2021)
	7		Tiana Mangakahia vs Syracuse (12/10/2020)
STEALS	4		Alyssa Ustby vs North Carolina (12/14/2020)
	4		Jada Perry vs Jacksonville (11/25/2020)
BLOCKED SHOTS	3		Janelle Bailey vs North Carolina (12/14/2020)
	3		Jada Perry vs Jacksonville (11/25/2020)
TURNOVERS	9		Tiana Mangakahia at Syracuse (01/17/2021)
	9		Tiana Mangakahia vs Syracuse (12/10/2020)
FOULS	5		Deja Kelly at North Carolina (01/10/2021)
	5		Ivana Raca at Wake Forest (01/07/2021)
	5		Janeta Rozentale vs Fla. Atlantic (12/03/2020)
	5		Tamia Stallings vs Jacksonville (11/25/2020)

## — TEAM GAME HIGHS/LOWS

Miami (FL) - Game Highs			
POINTS	81		North Florida (11/28/2020)
	80		Clemson (01/03/2021)
	74		Jacksonville (11/25/2020)
	73		Fla. Atlantic (12/03/2020)
	69		at North Carolina (01/10/2021)
FIELD GOALS MADE	33		Clemson (01/03/2021)
	33		North Florida (11/28/2020)
FIELD GOAL ATTEMPTS	72		North Florida (11/28/2020)
	71		Clemson (01/03/2021)
FIELD GOAL PERCENTAGE	.465	(33-71)	Clemson (01/03/2021)
	.458	(33-72)	North Florida (11/28/2020)
3 PT FG MADE	10		at North Carolina (01/10/2021)
	9		North Carolina (12/14/2020)
3 PT FG ATTEMPTS	31		at NC State (12/20/2020)
	30		North Carolina (12/14/2020)
3 PT FG PERCENTAGE	.417	(10-24)	at North Carolina (01/10/2021)
	.381	(8-21)	North Florida (11/28/2020)
FREE THROWS MADE	28		Fla. Atlantic (12/03/2020)
	24		Jacksonville (11/25/2020)
FREE THROW ATTEMPTS	40		Fla. Atlantic (12/03/2020)
	29		Jacksonville (11/25/2020)
FREE THROW PERCENTAGE	.828	(24-29)	Jacksonville (11/25/2020)
	.800	(12-15)	at Wake Forest (01/07/2021)
	.800	(8-10)	Clemson (01/03/2021)
REBOUNDS	51		Jacksonville (11/25/2020)
	49		Fla. Atlantic (12/03/2020)
ASSISTS	19		at North Carolina (01/10/2021)
	16		Clemson (01/03/2021)
	16		Jacksonville (11/25/2020)
STEALS	12		Syracuse (12/10/2020)
	10		North Florida (11/28/2020)
BLOCKED SHOTS	3		Clemson (01/03/2021)
	3		North Florida (11/28/2020)
TURNOVERS	23		Fla. Atlantic (12/03/2020)
	20		Syracuse (12/10/2020)
FOULS	23		North Carolina (12/14/2020)
	21		Clemson (01/03/2021)

POINTS	Miami (FL) - Game Lows			
A	POINTS	47		at NC State (12/20/2020)
FIELD GOALS MADE		58		Syracuse (12/10/2020)
FIELD GOALS MADE		60		at Wake Forest (01/07/2021)
FIELD GOALS MADE		60		Notre Dame (12/31/2020)
19   Syracuse (12/10/2020)		64		at Syracuse (01/17/2021)
FIELD GOAL ATTEMPTS	FIELD GOALS MADE	17		at NC State (12/20/2020)
S5		19		Syracuse (12/10/2020)
FIELD GOAL PERCENTAGE	FIELD GOAL ATTEMPTS	54		at Syracuse (01/17/2021)
3 PT FG MADE		55		at North Carolina (01/10/2021)
3 PT FG MADE	FIELD GOAL PERCENTAGE	.274	(17-62)	at NC State (12/20/2020)
A		.292	(19-65)	Syracuse (12/10/2020)
3 PT FG ATTEMPTS	3 PT FG MADE	3		at Syracuse (01/17/2021)
18		4		at Wake Forest (01/07/2021)
3 PT FG PERCENTAGE	3 PT FG ATTEMPTS	11		at Syracuse (01/17/2021)
Company   Comp		18		at Wake Forest (01/07/2021)
STEALS   State   12/20/2020   At NC State   (12/20/2020   Notre Dame   (12/31/2020)	3 PT FG PERCENTAGE	.217	(5-23)	Fla. Atlantic (12/03/2020)
7		.222	(4-18)	at Wake Forest (01/07/2021)
Telephone	FREE THROWS MADE	5		at NC State (12/20/2020)
TREE THROW ATTEMPTS   10   Clemson (01/03/2021)   12   North Florida (11/28/2020)   12   North Florida (11/28/2020)   12   North Florida (11/28/2020)   13   NO STATE (12/20/2020)   13   NO STATE (12/20/2020)   14   North Carolina (01/10/2021)   15   North Carolina (01/10/2021)   15   North Carolina (01/10/2021)   16   North Carolina (01/10/2020)   16   North Carolina (01/10/2020)   17   North Carolina (01/10/2021)   17   North Carolina (01/10/2021)   18   North Carolina (01/10/2021)   18   North Carolina (01/10/2021)   19   North Carolina (01/10/10/2021)   19   North Carolina (01/10/2021)   19   North Carolina (01/10/2021)   19   North Carolina (01/10/2021)   19   North		7		Notre Dame (12/31/2020)
12   North Florida (11/28/2020)		7		North Florida (11/28/2020)
STEALS   S	FREE THROW ATTEMPTS	10		Clemson (01/03/2021)
A74   (9-19)   at North Carolina (01/10/2021)		12		North Florida (11/28/2020)
REBOUNDS   22   at Syracuse (01/17/2021)   29   at NC State (12/20/2020)	FREE THROW PERCENTAGE	.385	(5-13)	at NC State (12/20/2020)
29   at NC State (12/20/2020)		.474	(9-19)	at North Carolina (01/10/2021)
ASSISTS   8   at NC State (12/20/2020)   10   at Syracuse (01/17/2021)   10   at Syracuse (01/17/2021)   10   at Wake Forest (01/07/2021)   10   at Wake Forest (01/07/2021)   10   10   10   10   10   10   10	REBOUNDS	22		at Syracuse (01/17/2021)
10   at Syracuse (01/17/2021)		29		at NC State (12/20/2020)
10   at Wake Forest (01/07/2021)	ASSISTS	8		at NC State (12/20/2020)
STEALS   5   at North Carolina (01/10/2021)     6   Clemson (01/03/2021)     6   Clemson (01/03/2021)     6   Jacksonville (11/25/2020)     8   BLOCKED SHOTS   0   at Syracuse (01/17/2021)     0   Notre Dame (12/31/2020)		10		at Syracuse (01/17/2021)
6   Clemson (01/03/2021)   6   jacksonville (11/25/2020)     BLOCKED SHOTS		10		at Wake Forest (01/07/2021)
6 Jacksonville (11/25/2020)  BLOCKED SHOTS 0 at Syracuse (01/17/2021) 0 Notre Dame (12/31/2020)	STEALS	5		at North Carolina (01/10/2021)
BLOCKED SHOTS 0 at Syracuse (01/17/2021) 0 Notre Dame (12/31/2020)		6		Clemson (01/03/2021)
0 Notre Dame (12/31/2020)		6		Jacksonville (11/25/2020)
	BLOCKED SHOTS	0		at Syracuse (01/17/2021)
<b>TURNOVERS</b> 8 North Florida (11/28/2020)		0		Notre Dame (12/31/2020)
	TURNOVERS	8		North Florida (11/28/2020)
9 at Wake Forest (01/07/2021)		9		at Wake Forest (01/07/2021)
FOULS 12 at North Carolina (01/10/2021)	FOULS	12		at North Carolina (01/10/2021)
12 North Florida (11/28/2020)		12		North Florida (11/28/2020)

POINTS	99		at Syracuse (01/17/2021)
	78		at NC State (12/20/2020)
	71		Clemson (01/03/2021)
	71		Notre Dame (12/31/2020)
	69		Syracuse (12/10/2020)
FIELD GOALS MADE	38		at Syracuse (01/17/2021)
	30		at NC State (12/20/2020)
FIELD GOAL ATTEMPTS	76		at North Carolina (01/10/2021)
	69		North Carolina (12/14/2020)
	69		Syracuse (12/10/2020)
FIELD GOAL PERCENTAGE	.644	(38-59)	at Syracuse (01/17/2021)
	.536	(30-56)	at NC State (12/20/2020)
3 PT FG MADE	17		at Syracuse (01/17/2021)
	10		at NC State (12/20/2020)
PT FG ATTEMPTS	34		at North Carolina (01/10/2021)
	30		at Syracuse (01/17/2021)
3 PT FG PERCENTAGE	.567	(17-30)	at Syracuse (01/17/2021)
	.471	(8-17)	Notre Dame (12/31/2020)
FREE THROWS MADE	18		Clemson (01/03/2021)
	10		at Wake Forest (01/07/2021)
	10		North Carolina (12/14/2020)
	10		Fla. Atlantic (12/03/2020)
FREE THROW ATTEMPTS	27		Clemson (01/03/2021)
	22		North Carolina (12/14/2020)
FREE THROW PERCENTAGE	1.000	(1-1)	North Florida (11/28/2020)
	.909	(10-11)	at Wake Forest (01/07/2021)
REBOUNDS	57		North Carolina (12/14/2020)
	50		at North Carolina (01/10/2021)
	50		Syracuse (12/10/2020)
ASSISTS	28		at Syracuse (01/17/2021)
	15		at North Carolina (01/10/2021)
	15		at NC State (12/20/2020)
	15		Syracuse (12/10/2020)
	15		North Florida (11/28/2020)
STEALS	10		Jacksonville (11/25/2020)
	9		Clemson (01/03/2021)
	9		Notre Dame (12/31/2020)
	9		Syracuse (12/10/2020)
	9		Fla. Atlantic (12/03/2020)
BLOCKED SHOTS	5		North Carolina (12/14/2020)
	5		Syracuse (12/10/2020)
TURNOVERS	24		North Florida (11/28/2020)
	21		Syracuse (12/10/2020)
FOULS	27		Fla. Atlantic (12/03/2020)
	21		Jacksonville (11/25/2020)

Opponent - Game Lows			
POINTS	39		North Florida (11/28/2020)
	58		Jacksonville (11/25/2020)
	59		at North Carolina (01/10/2021)
	61		Fla. Atlantic (12/03/2020)
	63		at Wake Forest (01/07/2021)
	63		North Carolina (12/14/2020)
FIELD GOALS MADE	16		North Florida (11/28/2020)
	22		Fla. Atlantic (12/03/2020)
FIELD GOAL ATTEMPTS	53		North Florida (11/28/2020)
	56		at NC State (12/20/2020)
FIELD GOAL PERCENTAGE	.302	(16-53)	North Florida (11/28/2020)
	.316	(24-76)	at North Carolina (01/10/2021)
3 PT FG MADE	1		Clemson (01/03/2021)
	3		North Carolina (12/14/2020)
	3		Jacksonville (11/25/2020)
3 PT FG ATTEMPTS	17		at Wake Forest (01/07/2021)
	17		Notre Dame (12/31/2020)
3 PT FG PERCENTAGE	.048	(1-21)	Clemson (01/03/2021)
	.125	(3-24)	Jacksonville (11/25/2020)
FREE THROWS MADE	1		North Florida (11/28/2020)
	5		at North Carolina (01/10/2021)
	5		Jacksonville (11/25/2020)
FREE THROW ATTEMPTS	1		North Florida (11/28/2020)
	9		at NC State (12/20/2020)
FREE THROW PERCENTAGE	.417	(5-12)	Jacksonville (11/25/2020)
	.455	(10-22)	North Carolina (12/14/2020)
REBOUNDS	31		North Florida (11/28/2020)
	32		Clemson (01/03/2021)
	32		Fla. Atlantic (12/03/2020)
ASSISTS	6		Jacksonville (11/25/2020)
	9		Fla. Atlantic (12/03/2020)
STEALS	2		at Wake Forest (01/07/2021)
	2		North Florida (11/28/2020)
BLOCKED SHOTS	1		at Wake Forest (01/07/2021)
	2		Clemson (01/03/2021)
TURNOVERS	11		Jacksonville (11/25/2020)
	12		Clemson (01/03/2021)
FOULS	13		North Florida (11/28/2020)
	14		Syracuse (12/10/2020)

## POINTS-REBOUNDS-ASSISTS

0	D-4-	C		1	3	4	13	14	15	20	21	25	35	44
Opponent	Date	Score		SIDI BABA,	HARDEN,DES	BANKS,ENDI	MASON, TAYL	GONY,NYAYO	HUSTON,JAM	MARSHALL,K	JACKSON,BR	ERJAVEC,KA	MBANDU,NAO	ROBY,SYDNE
JVille	11/25/2020	74-58	W	6-7-0	16-13-4	10-5-3	6-4-4	0-1-0	0-0-0	22-3-4	14-9-0	DNP	0-2-1	DNP
UNF	11/28/2020	81-39	W	17-4-0	12-1-0	6-2-4	10-10-5	5-0-0	8-6-0	13-3-3	3-8-2	DNP	6-1-1	1-1-0
FAU	12/03/2020	73-61	W	3-9-0	7-7-4	9-5-1	14-5-3	2-1-0	0-0-1	21-6-1	12-7-0	DNP	3-4-0	2-2-1
Syr	12/10/2020	58-69	L	0-6-1	11-1-0	8-3-3	5-4-3	8-3-2	3-2-0	6-3-0	4-1-0	DNP	6-5-1	7-5-1
UNC	12/14/2020	67-63	W	0-4-2	20-12-1	4-8-4	11-4-2	6-0-0	6-3-1	11-4-1	0-0-0	DNP	7-3-1	2-1-0
at NCSU	12/20/2020	47-78	L	0-0-0	3-5-0	5-2-2	10-8-3	6-2-0	0-1-0	14-2-0	0-0-0	3-0-2	4-4-1	2-2-0
ND	12/31/2020	60-71	L	0-0-0	9-6-2	18-2-5	11-7-0	5-5-0	3-1-0	8-5-0	DNP	2-2-2	4-3-2	0-2-0
Clem	01/03/2021	80-71	W	0-1-1	9-3-3	20-6-3	8-8-2	2-0-0	2-5-0	19-2-2	0-0-0	3-1-1	7-7-4	10-5-0
at Wake	01/07/2021	60-63	L	8-6-0	0-0-0	4-6-3	6-7-4	5-2-0	5-1-0	16-3-0	DNP	0-0-1	16-3-2	0-2-0
at UNC	01/10/2021	69-59	W	0-0-1	8-5-2	14-1-8	6-2-0	0-0-0	7-5-1	19-5-2	0-0-0	6-2-2	7-8-3	2-4-0
at Syr	01/17/2021	64-99	L	6-1-1	2-0-1	12-1-4	5-5-0	13-3-1	12-2-1	0-0-0	0-1-0	2-0-0	9-4-2	3-3-0

## **2020-21 BOX SCORES**

Jacksonville at Miami (FL)

Game Time: 1:00 PM Game Duration: 1:59

North Florida - 39

NO. Name

11 Jazz Bond
14 Erin Jones
40 Emma Broermann
3 Tiffany Tolbert
4 Marissa Mackins
13 Rhetta Moore

Nubia Bendedith 0 Elise Harden 23 Summah Evans 15 Tia Robinson 10 Sara Idris

NO. Name

North Florida at Miami (FL) 11/28/20 Watsco Center, Coral Gables

16-53 6-27 1-1 10 21 31 13 12 39 15 24 2 4 3 -42

0

M-A M-A OR DR TOT

2-4 1-1 0 4 4

0-2 0-0 1 4 5

M-A

5-8 0-4 1-4 2-8 4-9 1-6 0-3 1-2 1-5 0-1 1-3

Min

F 21:16 F 31:25 F 13:12 G 29:21 G 28:47 18:23 16:16 15:37 14:03 07:00 04:40

Fouls PF FD TP AS TO ST

BS BA

-12 -32 -23 -26 -34 -22 -16 -20 -17 -5 -3

5-12 3-7 0-0 3-13

5-14 3-9 0-0 3-14 0-7 0-0 16-53 6-27 35.7% 33.3% 0% 21.4% 0.0% 0% 30.2% 22.2% 100.0%

3PT% FT% 0-4 1-1 0.0%

FT% FT%

3PT% FT%

41.7% 42.9% 0% 23.1%

Jacks	onville - 58		Re	cord: 0	-1																	
				FG	3P	FT	Re	bou	ınds	Fo	uls	TD	40	то	ет	Blo	cks	.,		Shootin	ng By P	eriod
NO.	Name		Min	M-A	M-A	M-A	OR	DR	TOT	PF	FD	IP	AS	10	51	BS	BA	+/-	1 <sup>st</sup>	FG%	6-15	40.0
5	Shekinah Rachel	F	29:28	1-3	0-2	0-2	2	1	3	2	2	2	1	0	0	0	0	-10		3PT%	0-4	0.0
20	Makayla Edwards	F	23:17	2-8	0-4	0-0	0	3	3	3	3	4	0	4	1	0	0	0		FT%	0-2	C
21	Jada Perry	F	33:20	2-10	0-2	1-3	2	8	10	4	2	5	1	2	4	3	1	1	2 <sup>nc</sup>	FG%	6-16	37.5
1	DeShari Graham	G	39:10	7-18	0-4	0-0	5	3	8	2	0	14	1	2	2	0	1	-16		3PT%	1-5	20.0
4	Alexis Pierce	G	32:58	6-11	1-5	1-3	0	3	3	3	4	14	3	1	0	1	0	-15		FT%	1-2	50
12	Tamia Stallings		08:41	0-3	0-0	0-0	1	0	1	5	0	0	0	0	0	0	0	-19	3rd	FG%	7-20	35.0
11	Ashley Malone		19:23	6-13	2-7	3-4	0	1	1	2	1	17	0	1	2	0	0	0		3PT%	0-8	0.0
10	Kassidy Ingram		09:57	1-1	0-0	0-0	1	2	3	0	2	2	0	1	0	0	0	-13		FT%	1-2	50
23	Khalela Haves		03:46	0-1	0-0	0-0	0	0	0	0	0	0	0	0	1	0	0	-8	4 <sup>th</sup>		6-17	35.3
Tear	n						1	3	4			0		0						3PT%	2-7	28.6
Tota				25-68	2.24	5-12	12	24	36	21	1/1	58	6	11	10	4	2	-16		FT%	3-6	50
100	iio			20-00	J-24	J-12	12	-4	30	-1	14	50						IONE	GN	3PT%	25-68 3-24	36.8 12.5

M-A OR DR TOT

29:41 1-6 0-1 4-5

G 30:49 G 29:17 15:22 27:26 08:58 07:39

2-11 5-12 0-2 4-8 0-1 0-1 0-2 3-10 0-2 1-2 0-0 0-1 2-2 9-11 0-0 1-2 0-0 0-0

	ng By Pe	eriod
1st FG%	6-15	40.0%
3PT%	0-4	0.0%
FT%	0-2	0%
2 <sup>nd</sup> FG%	6-16	37.5%
3PT%	1-5	20.0%
FT%	1-2	50%
3rd FG%	7-20	35.0%
3PT%	0-8	0.0%
FT%	1-2	50%
4 <sup>th</sup> FG%	6-17	35.3%
3PT%	2-7	28.6%
FT%	3-6	50%
GM FG%	25-68	36.8%
	3-24	12.5%
FT%	5-12	41.7%

Officials: Edward Sidlasky, John Capolino, Alexis Perez

						Dead	Ball Rebo	ounds: 1, 0				
)	ST	Blo	cks	+/-			ng By Po	ng By Period				
•	31	BS	BA	+/-	1 <sup>st</sup>	FG%	5-17	29.4%				
	2	0	0	24		3PT%	3-10	30.0%				
	1	1	0	20		FT%	2-2	100%				
	0	1	1	7	2 <sup>nc</sup>	FG%	5-14	35.7%				
	U					3PT%	1-4	25.0%				
	0	0	2	29		FT%	6-8	75%				
	0	0	0	18	3rd	FG%	7-15	46.7%				
	2	0	0	1		3PT%	1-4	25.0%				
	0	0	1	7		FT%	3-3	100%				
	0	0	0	-14	4 <sup>th</sup>	FG%	5-10	50.0%				
	1	0	0	-12		3PT%	1-5	20.0%				
						FT%	13-16	81.3%				
;	6	2	4	16	GN	IFG%	22-56	39.3%				
٠,	nical	Fou	ıle: N	ONE		3PT%	6-23	26.1%				
•1	ııcaı	. 00	no. IV	ONE		FT%	24-29	82.8%				

	JAX	MIA
Biggest lead	2 (1 <sup>st</sup> 1:26)	23 (4 <sup>th</sup> 2:49)
Best Scoring Run	7 (2 <sup>nd</sup> 1:18)	8 (2 <sup>nd</sup> 8:28)
Lead Changes		2
Times Tied		3
Time with Lead	00:31	34:41

Miami (FL) - 74

NO. Name

3 Destiny Harden 21 Brianna Jackson 1 Moulayna Johnson Sidi Baba

13 Taylor Mason
20 Kelsey Marshall
35 Naomi Mbandu
4 Endia Banks
15 Jamir Huston
14 Nyayongah Gony

Points from	JAX	MIA	li	Peri	od l	ov Pe	erioc	Sc	oring	
Turnovers	24	14	ı						TOT	
Paint	40	30	Ī						58	
Second Chance	5	11	ŀ	JAX	12	14	15	1/	58	
Fast Breaks	16	7	Ī	MIA	45	17	40	0.4	74	
Bench	19	10	Ľ	IVIIA	15	17	0	24	74	

TP AS TO ST

FG M-A 6-9 1-4 3 Destiny Harden 21 Brianna Jackson 19:40 16:48 0-1 0-0 0-0 1-1 27 21 0 1 1 3 5 8 1 0 21 Brianna Jackson

1 Moulayru Johnson Sidi
Baba
13 Taylor Mason
20 Ketsey Marshall
4 Endia Banks
15 Jamir Huston
35 Naomi Mbandu
14 Nyayongah Gony
44 Sydnee Roby
Team 24:55 6-13 3-5 3 0 G 24:52 G 27:13 24:13 22:38 18:23 13:33 4-9 5-9 2-7 4-9 3-8 2-4 1-2 2-4 1-2 0-0 0-4 1-3 1-1 1-2 1-2 0-0 0-0 0-0 1-4 10 3 2 6 1 0 1 0 1 1 1 0 2 4 0 0 0 0 0 0 0 33 39 17 19 16 0 0 0 2 33-72 8-21 7-12 18 27 45 12 13 81 15 8 10 3 4 42

3PT% FT% 3-8 1-2 37.59 35.7% 50.0% 80% 70.0% d FG% 5-14 3PT% FT% FG% 3-6 4-5 14-20 3PT% FT% 2-4 1-1 50.0% 100% th FG% 3PT% FT% M FG% 3PT% FT% 31.3% 0.0% 25% 45.8% 38.1% 58.3% 5-16 0-3 1-4 33-72 8-21 7-12

	UNF	MIA	Point
Biggest lead	3 (1 <sup>st</sup> 9:45)	42 (4th 0:03)	Turno
Best Scoring Run	5(3 <sup>rd</sup> 1:41)	11(3 <sup>rd</sup> 8:10)	Paint
Lead Changes		1	Seco
Times Tied		0	Fast I
Time with Lead	01:39	38:06	Benc
	•	•	

its from	UNF	MIA	Perio	Period by Period Scoring						
novers	10	27		1st	2nd	3rd	4th	TOT		
ıt	16	34	UNF	4	-	,		39		
ond Chance	3	14	UNF	13	/	13	О	39		
Breaks	8	15	MIA	~~	47	~-				
ch	9	26	MIA	22	17	31	111	01		

Official Basketball Box Score - Final Fla. Atlantic at Miami (FL)

Official Basketball Box Score - Fina Syracuse at Miami (FL)

Fla. A	Atlantic - 61		Re	cord: 1-	1																
				FG	3P	FT	Re	bou	nds	Fo	uls	TP	•	то	~=	Blo	cks		Shoo	ing By P	eriod
NO.	Name		Min	M-A	M-A	M-A	OR	DR	TOT	PF	FD	IP	AS	10	51	BS	ВА	+/-	1st FG%	8-16	50.09
00	Astou Gaye	F	12:27	0-3	0-1	0-0	0	0	0	4	0	0	0	0	0	1	0	-4	3PT%	3-8	37.59
2	Iggy Allen	G	30:59	9-16	5-9	0-0	0	8	8	4	3	23	1	4	3	0	-1	3	FT%	1-4	259
3	Lotta Vehka-Aho	G	27:12	1-8	1-7	0-2	0	0	0	2	2	3	0	2	0	0	0	-13	2nd FG%	2-9	22.29
12	Allie Tylka	G	13:47	0-2	0-1	2-2	0	0	0	4	1	2	1	1	0	0	0	-20	3PT%	0-3	0.09
34	Alexa Zaph	G	33:36	4-10	0-2	5-6	0	5	5	2	3	13	3	2	2	0	1	-7	FT%	5-8	62.59
23	Tanyia Gordon		17:57	3-8	0-1	0-0	0	3	3	2	0	6	1	2	2	1	0	-3	3rd FG%	8-18	44.49
30	Janeta Rozentale		23:56	3-3	0-0	3-4	2	3	5	5	4	9	1	3	0	2	0	1	3PT%	3-9	33.39
15	Sofia Galeron		18:16	1-7	1-4	0-0	1	2	3	0	3	3	2	1	2	0	0	1	FT%	4-4	1009
4	Bre Beck		12:22	0-1	0-1	0-2	0	1	1	1	2	0	0	2	0	0	0	-12	4th FG%	4-18	22.29
32	Amber Gaston		09:28	1-3	0-0	0-0	2	0	2	3	1	2	0	2	0	0	0	-6	3PT%		16.79
Tear	n						4	1	5			0		0					FT%	0-0	09
Tota	ıls			22-61	7-26	10-16	9	23	32	27	19	61	9	19	9	4	2	-12	GM FG%	22-61	36.19
										_			T	echn	ical	Fou	le::N	ONE	3PT%		26.99
															·oai	. 50		U.4L	ETW/	10.10	CO E0

				FG	3P	FT	De	bou	nde	Εo	uls					Blo	cks			Shootii	ng By Pe	riod
	Name		Min	M-A	M-A	M-A		DR		PF		TP	AS	то	ST	BS	BA	+/-		FG%	3-12	25.0%
									101		Fυ					ВЪ	ВА		1=1			
3	Destiny Harden		26:31	1-7	0-2	5-9	5	2	7	4	7	7	4	3	3	1	1	1		3PT%	1-5	20.0%
21	Brianna Jackson	F	21:03	3-7	0-1	6-6	3	4	7	3	5	12	0	2	0	1	1	5		FT%	13-16	81.3%
1	Moulayna Johnson Sidi Baba	G	28:20	1-8	0-4	1-2	3	6	9	1	2	3	0	3	0	0	1	13	15	FG%	4-9	44.4%
13	Taylor Mason	G	36:30	4-8	0-1	6-10	0	5	5	1	5	14	3	5	0	0	1	7		3PT% FT%	1-3 10-17	33.3% 58.8%
20	Kelsey Marshall	G	34:23	6-15	5-12	4-4	2	4	6	1	3	21	1	3	5	0	0	17			8-20	
4	Endia Banks		19:58	4-7	0-2	1-1	1	4	5	2	1	9	1	2	0	0	0	0	314	FG%		40.0%
15	Jamir Huston		01:59	0-0	0-0	0-0	0	0	0	3	0	0	1	1	0	0	0	4		3PT%	3-10	30.0%
35	Naomi Mbandu		14:38	1-1	0-0	1-2	1	3	4	2	1	3	0	2	0	0	0	6		FT%	1-1	100%
44	Sydnee Roby		07:47	0-1	0-0	2-4	1	1	2	2	2	2	1	1	0	0	0	-12	4 <sup>th</sup>	FG%	5-15	33.3%
	Nyayongah Gony		08:51	0-2	0-0	2-2	0	1	1	0	1	2	0	1	0	0	0	19		3PT%	0-5	0.0%
Tear			00.51	0-2	0-1	2-2	4	2	3	U	_	0	٥	0	U	U	-	13		FT%	4-6	66.7%
							'		-					-					GM	FG%	20-56	35.7%
Tota	ls			20-56	5-23	28-40	17	32	49	19	27	73	11	23	8	2	4	12		зрт%	5-23	21.7%
													T	echn	ical	Fou	ls::N	ONE		FT%	28-40	70.0%

	FAU	MIA									
			Points from	FAU	MIA	Peri	nd b	v Pe	riod	Sco	orina
Biggest lead	1 (2 <sup>nd</sup> 7:04)	16 (4 <sup>th</sup> 6:04)	Turnovers	24	17						TOT
Best Scoring Run	7(1st 0:14)	12(4 <sup>th</sup> 7:20)	Paint	22	20						
Lead Changes		4	Second Chance	10	12	FAU	20	9	23	9	61
Times Tied		5	Fast Breaks	10	10	MIA	00	19	20		73
Time with Lead	00:44	36:02	Bench	20	16	WIA	20	19	20	14	13

Syrac	use - 69		Red	cord: 4-0	(1-0)																	
				FG	3P	FT	Re	ebou	ınds	Fo	uls	тр	AS	то	ст	Blo	cks	+/-		Shootii	ng By Pe	riod
NO.	Name		Min	M-A	M-A	M-A	OR	DR	TOT	PF	FD	IP	AS	10	31	BS	BA	+/-	1 <sup>st</sup>	FG%	8-19	42.1%
45	Digna Strautmane	F	31:14	3-9	3-6	0-0	6	5	11	3	1	9	0	3	2	0	0	10		3PT%	3-7	42.9%
14	Kamilla Cardoso	С	12:32	5-9	0-0	4-6	4	4	8	3	4	14	0	1	2	1	0	6		FT%	4-5	80%
2	Priscilla Williams	G	17:37	3-6	2-5	0-0	0	2	2	2	1	8	0	0	0	0	0	13	2 <sup>nd</sup>	FG%	8-16	50.0%
4	Tiana Mangakahia	G	24:32	5-12	1-4	3-4	1	1	2	2	7	14	7	9	3	0	1	8		3PT%	3-6	50.0%
23	Kiara Lewis	G	39:21	3-18	0-5	1-3	1	5	6	1	2	7	6	2	2	0	0	11		FT%	0-2	0%
21	Emily Engstler		28:01	3-6	1-2	0-0	3	6	9	0	2	7	2	3	0	2	0	-6	3 <sup>rd</sup>	FG%	5-17	29.4%
22	Amaya Finklea-Guity		17:12	3-4	0-0	0-2	0	3	3	0	1	6	0	2	0	2	0	3	Г	3PT%	1-6	16.7%
15	Kiara Fisher		00:40	0-0	0-0	0-0	0	0	0	1	0	0	0	0	0	0	0	0		FT%	1-3	33.3%
1	Taleah Washington		15:27	1-3	1-3	0-0	1	0	1	1	0	3	0	0	0	0	0	3	⊿th	FG%	5-17	29.4%
3	Maeva Djaldi-Tabdi		13:24	0-2	0-1	1-2	1	2	3	1	2	1	0	0	0	0	0	7		3PT%	1-7	14.3%
Tear	n						2	3	5			0		1						FT%	4-7	57.1%
Tota	ls			26-69	8-26	9-17	19	31	50	14	20	69	15	21	9	5	1	11	GM	FG%	26-69	37.7%
					•								T	echr	ical	Fou	ls::N	ONE		3PT%	8-26	30.8%
																				FT%	9-17	52.9%
																				Dead	Ball Rebo	unds: 6, 1

				FG	3P	FT	Re	bou	nds	Fo	uls	f	AS		~=	Blo	cks		Shooti	ng By Pe	eriod
NO.	Name		Min	M-A	M-A	M-A	OR	DR	тот	PF	FD	IP	AS	10	51	BS	ВА	+/-	1st FG%	6-17	35.3%
3	Destiny Harden	F	17:37	3-8	2-2	3-6	1	0	1	4	4	11	0	1	2	0	0	-6	3PT%	2-6	33.3%
21	Brianna Jackson	F	07:48	1-3	0-0	2-2	1	0	1	1	1	4	0	0	1	0	0	-14	FT%	5-8	62.5%
1	Moulayna Johnson Sidi Baba	G	18:02	0-2	0-1	0-0	2	4	6	1	0	0	1	2	0	0	0	-5	2 <sup>nd</sup> FG%	5-18	27.8%
13	Taylor Mason	G	34:41	2-7	1-2	0-0	0	4	4	3	2	5	3	5	3	0	0	-6	3PT% FT%	2-6 3-3	33.3%
20	Kelsey Marshall	G	25:45	2-14	2-11	0-0	1	2	3	3	1	6	0	1	2	0	1	-19			
4	Endia Banks		30:20	3-9	1-4	1-2	0	3	3	0	1	8	3	4	1	0	0	-5	3 <sup>rd</sup> FG%	4-21	19.0%
44	Sydnee Roby		12:10	2-4	0-0	3-4	4	1	5	4	3	7	1	0	2	1	1	-4	3PT%	1-9	11.1%
35	Naomi Mbandu		21:44	2-7	0-0	2-2	0	5	5	2	1	6	1	2	1	0	2	1	FT%	2-2	100%
15	Jamir Huston		10:52	1-4	0-0	1-1	1	1	2	1	1	3	0	0	0	0	0	5	4th FG%	4-9	44.4%
14	Nyayongah Gony		21:01	3-7	2-5	0-0	2	1	3	1	0	8	2	5	0	0	1	-2	3PT%	3-4	75.0%
Tear							4	5	9	Ė	_	0		0		-		_	FT%	2-4	50%
Tota				10 CE	0.05	12-17	16	26	42	20	14	58	11	20	12	1	5	-11	GM FG%	19-65	29.2%
TULA	15	12-17	10	20	42	20	14	36		-					3PT%	8-25	32.0%				
													Te	echr	ical	Fou	ls::N	ONE	FT%	12-17	70.6%

	SYR	MIA	Points from	SYR	MALA	_				_	
Biggest lead	17 (4 <sup>th</sup> 7:01)	1 (1st 2:42)	Turnovers	-		Peri					oring
Best Scoring Run	,	. ,	Turriovers	19	20		1st	2nd	3rd	4th	TOT
	10(210 6:40)	/(15°6:49)	Paint	34	16	SYR	23	10	12	15	69
Lead Changes	2		Second Chance	18	16	5111	20	13	12	13	03
Times Tied	2		Fast Breaks	18	2	MIA	40	45		10	58
Time with Lead	38:46	00:32	Bench	17	32	MIA	19	15	11	13	56

**30** 

PITTSBURGH • GAME 12

## 2020-21 BOX SCORES

NO.

Miami (FL) at NC State 12/20/20 Reynolds Coliseum, Raleigh 2020-21 NCAA Women's Basketball

North	Carolina	at Mian	ni (FL)
12/14/2	0 Watsco Cen	ter, Coral (	Sables

h Carolina - 63		Red	cord: 5-	2 (0-2)																
			FG	3P	FT	Re	bou	nds	Fo	uls	ΤP	AS	то	ςт	Blo	cks	+/-	Shootii	ng By P	eriod
. Name		Min	M-A	M-A	M-A	OR	DR	TOT	PF	FD	11-	AS	10	31	BS	BA	+/-	1 <sup>st</sup> FG%	5-18	27.8%
Anya Poole	F	20:15	1-4	0-0	2-4	3	7	10	2	4	4	1	0	0	1	1	-7	3PT%	0-5	0.0%
Janelle Bailey	С	29:05	6-10	0-2	2-4	1	12	13	4	5	14	1	1	0	3	0	0	FT%	1-2	50%
Petra Holesínská	G	26:12	2-8	0-4	1-4	0	2	2	1	3	5	2	4	0	0	0	-2	2 <sup>nd</sup> FG%	4-11	36.4%
Stephanie Watts	G	19:41	0-6	0-5	0-0	0	4	4	1	0	0	0	3	0	0	0	1	3PT%	1-2	50.0%
Deja Kelly	G	33:48	6-21	3-6	1-1	1	1	2	3	4	16	2	1	1	0	0	-8	FT%	3-8	37.5%
Kennedy Todd-Williams		25:22	2-6	0-0	1-2	5	3	8	4	2	5	2	2	1	1	0	-7	3rd FG%	9-18	50.0%
Alyssa Ustby		28:51	7-10	0-1	3-7	4	4	8	3	5	17	3	2	4	0	0	-1	3PT%	0-6	0.0%
Ariel Young		03:49	0-2	0-1	0-0	0	0	0	0	0	0	0	1	0	0	0	-4	FT%	4-8	50%
Kennady Tucker		09:51	1-1	0-0	0-0	1	0	1	1	0	2	0	1	0	0	0	8	4 <sup>th</sup> FG%	7-22	31.8%
Malu Tshitenge		01:49	0-0	0-0	0-0	0	0	0	1	0	0	0	0	0	0	0	-2	3PT%	2-6	33.3%
Alexandra Zelaya		01:17	0-1	0-0	0-0	0	1	1	0	0	0	0	0	0	0	0	2	FT%	2-4	50%

4 <sup>th</sup> FG%	7-22	31.8%
3PT%	2-6	33.3%
FT%	2-4	50%
GM FG%	25-69	36.2%
3PT%	3-19	15.8%

Miam	i (FL) - 47		Red	cord: 4-	2 (1-2)																	
				FG	3P	FT	Re	bou	nds	Fo	uls	тп	۸.	то	ст	Blo	cks	+/-	Sh	ootir	ng By Pe	riod
NO.	Name		Min	M-A	M-A	M-A	OR	DR	TOT	PF	FD	IP	AS	10	31	BS	BA	+/-	1 <sup>st</sup> FG	i%	4-15	26.7%
3	Destiny Harden	F	17:13	1-6	1-3	0-0	1	4	5	2	0	3	0	3	0	0	0	-18	3P	T%	3-9	33.3%
15	Jamir Huston	F	13:37	0-2	0-0	0-0	1	0	1	2	0	0	0	2	0	0	0	-19	FT	%	0-0	0%
1	Moulayna Johnson Sidi Baba	G	14:43	0-2	0-1	0-0	0	0	0	0	0	0	0	0	0	0	0	-19	2 <sup>nd</sup> FG	i% T%	2-14 1-9	14.3% 11.1%
13	Taylor Mason	G	28:08	3-9	1-4	3-6	1	7	8	1	4	10	3	0	3	0	1	-6	FT		0-2	0%
20	Kelsey Marshall	G	25:51	6-19	2-11	0-1	2	0	2	1	1	14	0	2	2	0	1	-28	3rd FG		5-15	33.3%
4	Endia Banks		29:19	2-8	0-2	1-2	0	2	2	1	1	5	2	0	0	0	0	-13		176 T%	0-15	0.0%
25	Karla Erjavec		24:18	1-8	1-4	0-0	0	0	0	0	1	3	2	1	1	0	0	-21	SP FT		3-6	50%
35	Naomi Mbandu		26:53	1-1	1-1	1-2	2	2	4	2	9	4	1	2	0	0	0	-22				
44	Sydnee Roby		02:46	1-1	0-0	0-2	1	1	2	2	1	2	0	0	0	0	0	3			6-18	33.3%
21	Brianna Jackson		04:42	0-2	0-1	0-0	0	0	0	0	0	0	0	1	0	1	1	-12		T%	4-10	40.0%
14	Nyayongah Gony		12:30	2-4	2-4	0-0	1	1	2	2	0	6	0	1	1	0	0	0	FT		2-5	40%
Tea	n ,						2	1	3			0		0					GM FG		17-62	27.4%
Tota	ls			17-62	8-31	5-13	11	18	29	13	17	47	8	12	7	1	3	-31		T%	8-31	25.8%
. 544				OL		- 10			0		.,					F	_	_	FT	-	5-13	38.5%
													١.	ecni	nicai	Fou	IIS::IN	ONE		ead l	3all Rebo	ounds:3,0
NC S	ate - 78		Red	cord: 8-	0 (3-0)																	

NC SI	ate - 78		Res	ord: 8-0	(3-0)											. ou	ls::N	0.12		Dead	Ball Hebo	ounds:3,0
	uic 70			FG	3P	FT	Re	bou	nds	Fo	uls					Blo	cks			Shootir	ng By Pe	eriod
NO.	Name		Min	M-A	M-A	M-A	OR	DR	тот	PF	FD	TP	AS	то	ST	BS	BA	+/-	1 <sup>st</sup>	FG%	12-21	57.1%
25	Kayla Jones	F	24:05	4-7	1-2	1-1	0	3	3	1	1	10	0	0	0	0	0	34		3PT%	7-10	70.0%
33	Elissa Cunane	С	22:53	7-11	3-5	1-1	3	4	7	3	4	18	0	2	0	1	1	24	- 1	FT%	0-0	0%
2	Raina Perez	G	22:10	2-5	0-3	0-0	1	2	3	1	0	4	6	2	0	0	0	27	2 <sup>nd</sup>	FG%	6-12	50.0%
3	Kai Crutchfield	G	27:43	5-8	3-4	1-1	2	3	5	0	1	14	3	0	2	0	0	33		3PT%	1-5	20.0%
11	Jakia Brown-Turner	G	27:38	4-9	2-5	0-0	1	3	4	2	4	10	2	1	1	0	0	30		FT%	4-4	100%
5	Jada Boyd		12:16	1-3	0-1	4-4	0	9	9	1	2	6	0	4	0	0	0	16	3 <sup>rd</sup>	FG%	7-13	53.8%
41	Camille Hobby		10:26	2-4	0-1	0-0	1	2	3	4	0	4	0	1	0	0	0	8		3PT%	2-6	33.3%
-1	Genesis Bryant		12:49	0-1	0-1	0-0	0	2	2	1	0	0	4	3	1	0	0	1	- 1	FT%	3-3	100%
0	Rebecca Demeke		10:16	1-2	1-2	1-2	0	4	4	0	1	4	0	0	0	0	0	-4	4th	FG%	5-10	50.0%
24	Dontavia Waggoner		11:07	0-1	0-1	0-0	0	1	1	1	0	0	0	1	1	1	0	-4		3PT%	0-4	0.0%
31	Jada Rice		06:41	2-2	0-0	0-0	0	0	0	3	0	4	0	2	0	0	0	-1		FT%	1-2	50%
20	Elle Sutphin		08:39	1-2	0-0	0-0	0	3	3	0	0	2	0	2	0	1	0	-7	GM		30-56	53.6%
15	Kendal Moore		03:17	1-1	0-0	0-0	0	1	1	0	0	2	0	0	0	0	0	-2		3PT%	10-25	40.0%
Tear	n				•		1	2	3			0		0						FT%	8-9	88.9%
Tota	ls			30-56	10-25	8-9	9	39	48	17	13	78	15	18	5	3	1	31	_	Dead I	Ball Rebo	ounds: 0, 0
													T	echn	ical	Fou	ls::N	ONE				

Totals		30-56	10-25	8-9	9	39	48	17	13	78	15	18	5	3	1	31	
												T	echr	ical	Fou	ls::N	ON
	MIA	NCSL	F	Points f	rom		MIA	NC	SU		lorio	d by	Per	ind	Can	ina	1
Biggest lead	0 (1st 10:00)	41 (4 <sup>th</sup> 6:	400	Turnove			10	_	8	F	eno					TOT	
Best Scoring Run	7(4 <sup>th</sup> 3:15)	14(3 <sup>rd</sup> 8:	06) <b>F</b>	Paint			14	3	0	H.							
Lead Changes		Ö		Second	Cha	nce	9	1	7	,	ΠA	11	5	13	18	47	
Times Tied		0	F	ast Bre	aks		3	1	3	NI	csu	21	17	19	11	78	
Time with Lead	00:00	38:22		Bench			20	2	2	IN	J3U	31	17	19	11	70	

Totals   25-69   3-19   10-22   18 39 57   20 23   63   11   15   6   5   1   -4   3PT%   3-19	5-17 29.4	t FG%	151	+/-	ВА	BS	51	10	AS	IP	FD	PF	тот	DR	OR	M-A	M-A	M-A	Min		NO. Name	NO.
2 Petra Holesínská   G   26:12   2-8   0-4   1-4   0   2   2   1   3   5   2   4   0   0   0   0   2   2   2   2   6   65%   4:11   5   5   5   5   5   5   5   6   5   6   6	g By Period	Shootin	Г		cks	Blo	СТ	Τ0	40	Τ.	uls	Fo	nds	bou	Re	FT	3P	FG				
2 Petra Holesínská   G   26:12   2-8   0-4   1-4   0 2   2   1   3   5   2   4   0   0   0   -2   2 <sup>nd</sup> F@%   4-11   5   5 Stephanie Watts   G   19:41   0-6   0-5   0-0   0   4   4   1   0   0   0   0   3   0   0   0   1     3   7   1-2   2   2   3   3   0   0   0   0   1     3   7   1-2   2   3   3   0   0   0   0   0   0   1     3   7   1-2   3   3   3   0   0   0   0   0   0   0	all Neodullos.	Deau															1 (1-1)	cord: 4-	Re		liami (FL) - 67	Miam
2   Petra Holesínská   G   26:12   2-8   0-4   1-4   0   2   2   1   3   5   2   4   0   0   0   0   2   2   2   2   6   61   5   2   2   2   2   3   3   5   2   4   0   0   0   0   2   2   2   2   6   61   2   2   2   2   3   3   6   2   2   2   3   3   0   0   0   0   1   3   3   3   3   3   3   3   3   3			_	J. 4L		· cui	-Cui	· · · · ·														
2 Petra Holesínská G 26:12 2-8 0-4 1.4 0 2 2 1 3 5 5 2 4 0 0 0 -2 2 2 <sup>nd</sup> FG% 4:11 5 Stephanie Watts G 19:41 0-6 0-5 0-0 0 4 4 1 0 0 0 0 0 2 1 2 2 5 Deja Kelly G 33:48 6-21 3-6 1.1 1 1 2 3 4 1 6 2 1 1 1 0 0 -8 5 3 6 8 3 Kennedy Todd-Williams 25:22 2-6 0-0 1:2 5 3 8 4 2 5 5 2 2 1 1 1 0 -7 3 6 7 6 7 6 7 6 7 6 7 6 7 6 7 6 7 6 7	10-22 45.5		1	ONE	··N	Foul	ical	chn				_			_							
2 Petra Holesínská G 26:12 2-8 0-4 1.4 0 2 2 1 3 3 5 2 4 0 0 0 0 -2 2 2 <sup>nd</sup> FG% 4:11 5 5 5 bejá kelly Walts G 19:41 0-6 0-5 0-0 0 4 4 1 0 0 0 0 1 0 1 5 3 5 7 8 1 2 5 5 5 0 6 2 6 1 1 1 1 1 2 3 4 1 6 2 1 1 0 0 0 8 1 5 7 8 3 8 3 Kennedy Todd-Williams 25:22 2-6 0-0 1:2 5 3 8 4 2 5 5 2 2 1 1 0 0 7 7 8 1 8 1 8 1 8 1 8 1 8 1 8 1 8 1 8 1			1	-4	1	5	6	15	11	63	23	20	57	39	18	10-22	3-19	25-69			Fotals .	Tota
2 Potra Holesínská G 26:12 2-8 0-4 1.4 0 2 2 1 3 3 5 2 4 0 0 0 0 -2 2 <sup>nd</sup> FG% 4:11 5 Stephanie Watts G 19:41 0-6 0-5 0-0 0 0 4 4 1 0 0 0 0 0 0 1 2 25 Deja Kelly G 33:48 6-21 3-6 1.1 1 1 2 3 4 16 2 1 1 0 0 0 0 0 1 FT% 3-8 3 Kennedy Todd-Williams 25:22 2-6 0-0 1:2 5 3 8 4 2 5 2 2 1 1 1 0 0 7 3 3 4 0 0 0 1 1 3 7 4 1 1 1 1 1 1 1 1 1 1 1 1 1 1 1 1 1 1	25-69 36.2	I FG%	GN					0		0			8	5	3						Геаm	Tea
2 Petra Holesínská G 26:12 2-8 0-4 1-4 0 2 2 1 3 5 5 2 4 0 0 0 0 -2 2 2 Me FG% 4-11 5 Stephanie Watts G 19:41 0-6 0-5 0-0 0 4 4 1 0 0 0 0 3 0 0 0 1 1 3 3 0 0 0 0 1 1 3 3 0 0 0 0	2-4 50	FT%		2	0	0	0	0	0	0	0	0	1	1	0	0-0	0-0	0-1	01:17		Alexandra Zelaya	0
2 Petra Holesínská G 26:12 2-8 0-4 1.4 0 2 2 1 3 3 5 2 4 0 0 0 0 -2 2 2 <sup>nd</sup> FG% 4:11 25 5 10-ja Kelly Matts G 19:41 0-6 0-5 0-0 0 4 4 1 1 0 0 0 0 1 1 30 0 0 0 1 2 2 2 1 1 1 1 1 1 1 1 1 1 1 1	2-6 33.3	3PT%	1	-2	0	0	0	0	0	0	0	1	0	0	0	0-0	0-0	0-0	01:49		21 Malu Tshitenge	21
2 Petra Holesínská G 26:12 2-8 0-4 1-14 0 2 2 1 1 3 5 2 4 0 0 0 0 2 2 2 2 4 0 0 0 0 5 2 5 5 5 5 5 5 5 5 5 5 5 5 5 5	7-22 31.8	FG%	4th	8	0	0	0	1	0	2	0	1	1	0	1	0-0	0-0	1-1	09:51		4 Kennady Tucker	4
2 Petra Holesínská G 26:12 2-8 0-4 1-4 0 2 2 1 3 5 2 4 0 0 0 0 -2 2 <sup>nd</sup> FG% 4-11 5 Stephanie Watts G 19:41 0-6 0-5 0-0 0 4 4 1 0 0 0 3 0 3 0 0 0 1 1 397% 3-25 Deja Kelly G 33-48 6-21 3-6 1-1 1 2 3 4 1 2 5 2 2 1 1 0 0 -8 5 1 3 Kennedy Todd-Williams 25:22 2-66 0-0 1-2 5 3 8 4 2 5 5 2 2 1 1 0 0 -7 3 <sup>nd</sup> FG% 9-18	4-8 50	FT%		-4	0	0	0	1	0	0	0	0	0	0	0	0-0	0-1	0-2	03:49		11 Ariel Young	11
2 Petra Holesinská G 26:12 2-8 0-4 1-4 0 2 2 1 3 5 2 4 0 0 0 -2 2 <sup>nd</sup> FG% 4:11 5 Stephanie Watts G 19:41 0-6 0-5 0-0 0 4 4 1 0 0 0 0 3 0 0 1 3 spr1s -2 25 Dejá Kelly G 33:48 6-21 3-6 1-1 1 1 2 3 4 16 2 1 1 0 0 -8 FT% 3-8 FT% 3-8	0-6 0.0	3PT%	ľ	-1	0	0	4	2	3	17	5	3	8	4	4	3-7	0-1	7-10	28:51		1 Alyssa Ustby	1
2 Petra Holesíńská G 26:12 2-8 0-4 1-4 0 2 2 1 3 5 2 4 0 0 0 0 -2 2 <sup>nd</sup> FG% 4-11 5 Stephanie Watts G 19:41 0-6 0-5 0-0 0 4 4 1 0 0 0 0 3 0 0 0 1 3PT% 1-2	9-18 50.0	f FG%	3rd	-7	0	1	1	2	2	5	2	4	8	3	5	1-2	0-0	2-6	25:22		3 Kennedy Todd-Williams	3
2 Petra Holesínská G 26:12 2-8 0-4 1-4 0 2 2 1 3 5 2 4 0 0 0 -2 2nd FG% 4-11	3-8 37.5	FT%		-8	0	0	1	1	2	16	4	3	2	1	1	1-1	3-6	6-21	33:48	G	25 Deja Kelly	25
	1-2 50.0	3PT%		1	0	0	0	3	0	0	0	1	4	4	0	0-0	0-5	0-6	19:41	G	5 Stephanie Watts	5
44 Janelle Bailey C 29:05 6-10 0-2 2-4 1 12 13 4 5 14 1 1 0 3 0 0 FT% 1-2	4-11 36.4	d FG%	2 <sup>n</sup>	-2	0	0	0	4	2	5	3	1	2	2	0	1-4	0-4	2-8	26:12	G	2 Petra Holesínská	2
	1-2 50	FT%		0	0	3	0	1	1	14	5	4	13	12	1	2-4	0-2	6-10	29:05	С	44 Janelle Bailey	44

Miam	i (FL) - 67		Re	cord: 4-	1 (1-1)																	
				FG	3P	FT	Re	bou	ınds	Fo	uls	ΤP	AS	τ0	СТ	Blo	cks	+/-		Shooti	ng By Pe	eriod
NO.	Name		Min	M-A	M-A	M-A	OR	DR	TOT	PF	FD	IP	AS	10	51	BS	BA	+/-	12	st FG%	5-17	29.49
3	Destiny Harden	F	29:09	6-12	3-8	5-9	5	7	12	2	6	20	1	1	2	0	1	5		3PT%	3-12	25.09
44	Sydnee Roby	C	06:20	1-4	0-0	0-0	1	0	-1	4	0	2	0	3	1	0	1	-2		FT%	0-0	04
1	Moulayna Johnson Sidi Baba	G	15:53	0-2	0-2	0-0	1	3	4	3	0	0	2	0	0	0	0	7	2	nd FG% 3PT%	6-18 3-8	33.3° 37.5°
13	Taylor Mason	G	25:09	3-12	1-3	4-8	2	2	4	4	4	11	2	2	0	0	1	3		FT%	5-7	71.49
20	Kelsey Marshall	G	32:20	4-13	2-8	1-2	0	4	4	1	1	11	1	2	0	0	1	5		rd FG%	6-20	30.09
4	Endia Banks		28:40	2-5	0-1	0-2	1	7	8	1	2	4	4	1	1	0	0	2	3	3PT%	3-7	42.99
15	Jamir Huston		23:07	2-9	0-0	2-3	1	2	3	3	3	6	1	0	1	1	1	2		SP1% FT%	3-7	42.9°
14	Nyayongah Gony		14:16	2-5	2-5	0-0	0	0	0	3	0	6	0	1	0	0	0	-2	Н.			
35	Naomi Mbandu		23:15	1-4	1-3	4-4	1	2	3	0	4	7	1	1	2	0	0	-2	4	th FG%	4-11	36.49
21	Brianna Jackson		01:51	0-0	0-0	0-0	0	0	0	2	0	0	0	0	0	0	0	2		3PT%	0-3	0.09
Tear	n		-				2	5	7	Н		0		0	Ė			_		FT%	8-17	47.19
Tota				21 66	0.30	16-28		_	46	22	20		12	11	7	1	5	4	G	M FG%	21-66	31.89
TOLE	li5			21.00	5.30	10-20	14	32	40	23	20	07					-		ш	3PT%	9-30	30.09
													Te	chn	ical	Foul	s::N	ONE		FT%	16-28	57.19
																			_	Dead	Rall Rahr	ounde: 4

	UNC	MIA	Points from	UNC	MIA	-		_		_	_
Biggest lead	4 (1 <sup>st</sup> 6:47)	13 (3 <sup>rd</sup> 5:50)	Turnovers	6	17	Perio					TOT
Best Scoring Run	5(3 <sup>rd</sup> 3:40)	8(1 <sup>st</sup> 2:25)	Paint	38	20		ısı	Zna	3ra	4tn	101
Lead Changes	0(0 00)	1	Second Chance		13	UNC	11	12	22	18	63
Times Tied		1	Fast Breaks	1	3	MIA					67
Time with Lead	03:27	34:02	Bench	24	23	MIA	13	20	18	16	6/

NO. Name

34 Maddy Westbeld
30 Mikayla Vaughn
1 Dara Mabrey
12 Abby Prohaska
21 Anaya Peoples
24 Destinee Walker
5 Alasia Hayes
33 Sam Brunelle
Team

Official Basketball Box Score - Final Notre Dame at Miami (FL)

Official Basketball Box Score - Fina Clemson at Miami (FL)

8-19 2-4 2-2 9-16 0-6 3-3 7-18 2-7 1-2 9-18 2-7 2-3 33-71 6-24 8-10 56.3% 0.0% 100% 38.9% 28.6% 50.0% 28.6% 66.7% 46.5% 25.0% 80.0%

Record: 8-2 (3-2)

FG 3P FT Rebounds Fouls Blocks Shooting By Period 46.2% 25.0% 50% 41.2% 50.0% 100% 43.8% 25.0% 66.7% 50.0% 71.4% 50% 45.0% 47.1% 64.3% FG% 3PT% FT% 6-13 1-4 1-2 7-17 1-2 2-2 7-16 1-4 4-6 7-14 5-7 2-4 27-60 8-17 9-14 0R DR TOT

1 6 7

2 3 5

0 3 3

1 1 2

2 3 5

3 5 8

0 1 1

1 3 4 3 3 0 1 1 2 3 0 2 1 3 4 0 1 4 1 2nd FG%
3PT%
FT%
3PT%
FT%
3PT%
FT%
3PT%
FT%
3PT%
FT%
3PT%
FT%

			FG	35	F 1	ne	DUU	iiius	FU	uis	TD	AS	T0	CT	DIU	CKS	+/-	31100111	ig by F	niou
NO.	Name	Min	M-A	M-A	M-A	OR	DR	TOT	PF	FD	IP	AS	10	31	BS	BA	+/-	1 <sup>st</sup> FG%	6-14	42.9%
5	Amari Robinson F	25:45	4-6	0-0	0-0	1	1	2	2	1	8	1	1	1	1	1	-14	3PT%	1-6	16.7%
55	Tylar Bennett C	27:48	1-2	0-0	0-0	1	3	4	1	1	2	1	0	0	1	0	-4	FT%	1-2	50%
00	Delicia Washington G	25:03	7-14	0-2	8-10	4	4	8	4	7	22	4	1	2	0	0	-4	2 <sup>nd</sup> FG%	5-14	35.7%
3	Kendall Spray G	22:45	1-7	0-6	1-1	0	1	1	1	1	3	2	2	1	0	0	-5	3PT%	0-4	0.0%
10	Gabby Elliott G	27:10	7-12	0-3	3-5	1	4	5	1	3	17	0	3	1	0	0	-6	FT%	3-4	75%
1	Destiny Thomas	23:16	1-7	1-7	2-2	0	1	1	2	2	5	3	1	2	0	1	-5	3rd FG%	6-15	40.0%
35	Nique Cherry	18:17	3-3	0-0	1-2	0	3	3	3	1	7	0	2	1	0	0	2	3PT%	0-4	0.0%
4	Weronika Hipp	09:57	0-3	0-3	0-0	0	0	0	0	0	0	1	0	0	0	0	-8	FT%	5-7	71.4%
12	Hannah Hank	01:54	0-2	0-0	1-2	0	0	0	0	1	1	0	0	0	0	0	-4	4th FG%	9-18	50.0%
24	Mikayla Hayes	07:20	1-2	0-0	0-0	0	3	3	0	1	2	1	0	0	0	1	-2	3PT%	0-7	0.0%
31	Shania Meertens	03:42	0-1	0-0	0-0	0	1	1	0	0	0	1	0	0	0	0	-1	FT%	9-14	64.3%
22	Danae McNeal	07:03	1-2	0-0	2-5	1	1	2	1	3	4	0	0	1	0	0	6	GM FG%	26-61	42.6%
Tear	n					1	1	2			0		2		•			3PT%	1-21	4.8%
Tota	ls		26-61	1-21	18-27	9	23	32	15	21	71	14	12	9	2	3	-9	FT%	18-27	66.7%
												T	echr	ical	Fou	ls::N	ONE	Dead	Ball Reb	ounds: 6, 0

liam	i (FL) - 60		Rec	cord: 4-3	3 (1-3)														Dead	ball nebu	unus. 3,
	. ( -)			FG	3P	FT	Re	bou	nds	Fo	uls					Blo	cks		Shooti	ng By Pe	riod
NO.	Name		Min	M-A	M-A	M-A	OR	DR	тот	PF	FD	TP	AS	то	ST	BS	ВА	+/-	1st FG%	5-13	38.5%
3	Destiny Harden	F	25:33	4-11	1-5	0-0	1	5	6	4	0	9	2	2	1	0	0	6	3PT%	2-8	25.0%
35	Naomi Mbandu	F	27:31	2-4	0-0	0-0	1	2	3	2	3	4	2	2	2	0	0	-7	FT%	1-2	50%
4	Endia Banks	G	34:11	7-18	3-8	1-3	0	2	2	1	4	18	5	3	3	0	0	-6	2 <sup>nd</sup> FG%	4-14	28.6%
13	Taylor Mason	G	34:26	3-9	0-2	5-8	4	3	7	1	4	11	0	3	1	0	2	-17	3PT%	1-6	16.7%
20	Kelsey Marshall	G	20:34	3-10	2-7	0-0	1	4	5	1	1	8	0	2	1	0	0	8	FT%	0-4	0%
25	Karla Erjavec		19:21	1-5	0-3	0-0	1	1	2	0	0	2	2	1	1	0	0	-18	3rd FG%	7-18	38.9%
44	Sydnee Roby		10:56	0-2	0-0	0-0	1	1	2	2	0	0	0	0	0	0	0	-9	3PT%	3-8	37.5%
1	Moulayna Johnson Sidi Baba		03:48	0-0	0-0	0-0	0	0	0	0	0	0	0	0	0	0	0	-11	FT%	3-4	75%
15	Jamir Huston		11:19	1-2	0-0	1-1	1	0	1	1	2	3	0	0	0	0	0	-2	4 <sup>th</sup> FG%	7-22	31.8%
14	Nyayongah Gony		12:21	2-6	1-3	0-2	3	2	5	1	2	5	0	1	0	0	1	1	3PT%	1-6	16.7%
Tear							3	2	5			0		0				_	FT%	3-4	75%
Tota				23-67	7-28	7-14			38	13	16	60	11	14	9	0	3	-11	GM FG% 3PT%	23-67 7-28	34.3% 25.0%
													Т	echr	nical	Fou	ls::N	ONE	FT%	7-14	50.0%

	UND	MIA	Points from	UND	MIA	Perio	ad h	v Do	riod	Cor	rina
Biggest lead	16 (4 <sup>th</sup> 3:20)	9 (1 <sup>st</sup> 5:10)	Turnovers	20	23	ren					TOT
Best Scoring Run	12(2 <sup>nd</sup> 9:42)	9(3 <sup>rd</sup> 8:17)	Paint	28	24			47	40	~	
Lead Changes	5		Second Chance	13	9	UND	14	17	19	21	71
Times Tied	1		Fast Breaks	18	12	MIA	12	9	20	18	60
Time with Lead	27:02	11:22	Bench	31	10	WIIA	13	ກ	20	9	50

Miam	i (FL) - 80		Red	ord: 5-0	3 (2-3)													
				FG	3P	FT	Re	bou	nds	Fo	uls	TP	40	то	СТ	Blo	cks	+/-
NO.	Name		Min	M-A	M-A	M-A	OR	DR	TOT	PF	FD	IP	AS	10	31	BS	BA	+/-
3	Destiny Harden	F	21:24	3-7	0-3	3-4	0	3	3	2	3	9	3	3	1	1	1	1
35	Naomi Mbandu	F	23:42	3-8	0-1	1-1	1	6	7	3	3	7	4	3	1	0	0	-5
4	Endia Banks	G	33:52	9-13	2-3	0-0	2	4	6	4	1	20	3	3	0	0	0	4
13	Taylor Mason	G	34:31	4-13	0-2	0-0	3	5	8	3	1	8	2	3	2	0	1	13
20	Kelsey Marshall	G	30:02	8-17	3-9	0-1	1	1	2	2	3	19	2	2	0	1	0	-4
25	Karla Erjavec		12:42	1-3	1-3	0-0	0	1	1	2	0	3	1	0	1	0	0	12
44	Sydnee Roby		14:15	4-5	0-0	2-2	1	4	5	1	3	10	0	0	1	1	0	17
1	Moulayna Johnson Sidi Baba		14:59	0-2	0-2	0-0	0	1	1	1	0	0	1	1	0	0	0	12
15	Jamir Huston		07:48	1-2	0-0	0-0	3	2	5	2	0	2	0	1	0	0	0	-4
21	Brianna Jackson		02:28	0-0	0-0	0-0	0	0	0	1	0	0	0	0	0	0	0	1
14	Nyayongah Gony		04:17	0-1	0-1	2-2	0	0	0	0	1	2	0	0	0	0	0	-2
Tean	n						5	2	7			0		1				
Tota	ls			33-71	6-24	8-10	16	29	45	21	15	80	16	17	6	3	2	9
					•	•							Τ.		:1	F	oNI	ONIE

													TP		то				+/-		
NO.	Name			Min	M-A	M-A	M-A	OR	DR	TOT	PF	FD	11-	AS	10	31	BS	BA	+/-	1 <sup>st</sup>	FG%
3	Destiny Harde	en	F	21:24	3-7	0-3	3-4	0	3	3	2	3	9	3	3	1	1	1	1		3PT%
35	Naomi Mbano	du	F	23:42	3-8	0-1	1-1	1	6	7	3	3	7	4	3	1	0	0	-5		FT%
4	Endia Banks		G	33:52	9-13	3 2-3	0-0	2	4	6	4	1	20	3	3	0	0	0	4	2 <sup>nd</sup>	FG%
13	Taylor Mason		G	34:31	4-13	3 0-2	0-0	3	5	8	3	1	8	2	3	2	0	1	13		3PT%
20	Kelsey Marsh	all	G	30:02	8-17	7 3-9	0-1	1	1	2	2	3	19	2	2	0	1	0	-4		FT%
25	Karla Erjavec			12:42	1-3	1-3	0-0	0	-1	1	2	0	3	1	0	1	0	0	12	3 <sup>rd</sup>	FG%
44	Sydnee Roby			14:15	4-5	0-0	2-2	1	4	5	1	3	10	0	0	1	1	0	17	1	3PT%
1	Moulayna Joh Baba	nnson Sidi		14:59	0-2	0-2	0-0	0	1	1	1	0	0	1	1	0	0	0	12		FT%
15	Jamir Huston			07:48	1-2	0-0	0-0	3	2	5	2	0	2	0	1	0	0	0	-4	4 <sup>th</sup>	FG%
21	Brianna Jacks	son		02:28	0-0	0-0	0-0	0	0	0	1	0	0	0	0	0	0	0	1		3PT%
14	Nyayongah G	iony		04:17	0-1	0-1	2-2	0	0	0	0	1	2	0	0	0	0	0	-2		FT%
Tear								5	2	7	Ė		0		1					GM	IFG%
Tota	ls				33-7	1 6-24	8-10	16	29	45	21	15	80	16	17	6	3	2	9		3PT%
											1					_	_	ls::N	_	ш	FT%
					_											iicai	· ou	i3v	OIVL		Dead B
_		CLM		MIA		Points	from		CLN	MI	Α	Per	hoi	bv P	erior	1 Sc	orina				
Bigg	est lead	2 (1st 9:16)	18	(2 <sup>nd</sup> 0:	45)	Turnov	ers		11	14	ı	1 61		t 2nd	_	-	-	_			
Best	Scoring Run	6(3 <sup>rd</sup> 9:22)	13	(2 <sup>nd</sup> 0:4		Paint			36	44	ī	_	1					4			
Leac	Changes		3			Second	d Char	ıce	9	17	7	CLI	<b>A</b> 14	13	17	27	71	1			
Time	s Tied		4			Fast B	reaks		16	10	)							1			
Time	with Lead	01:18		33:24		Bench			19	17	7	MIA	20	21	17	22	80	1			
			_					_				_									

## - 2020-21 BOX SCORES

Miami (FL) at North Carolina 01/10/21 Carmichael Arena, Chapel Hill 2020-21 Women's Basketball

Official Basketball Box Score - Final
Miami (FL) at Wake Forest
01/07/21 LJVM Coliseum, Winston-Salem

Miami	(FL) - 60		Re	cord: 5-	4 (2-4)																
				FG	3P	FT	Re	bou	nds	Fo	uls	TD	AS	Τ0	СТ	Blo	cks	+/-	Shooti	ng By Po	eriod
NO.	Name		Min	M-A	M-A	M-A	OR	DR	TOT	PF	FD	IP	AS	10	31	BS	ВА	+/-	1 <sup>st</sup> FG%	6-21	28.6%
3	Destiny Harden	F	07:22	0-1	0-0	0-0	0	0	0	1	0	0	0	0	0	0	0	-7	3PT%	0-4	0.0%
35	Naomi Mbandu	F	28:47	6-11	1-2	3-4	2	1	3	3	5	16	2	0	0	0	0	5	FT%	4-4	100%
4	Endia Banks	G	31:56	2-8	0-2	0-0	4	2	6	3	1	4	3	1	3	0	0	-5	2 <sup>nd</sup> FG%	5-14	35.7%
13	Taylor Mason	G	33:13	2-10	0-0	2-3	1	6	7	0	3	6	4	1	1	0	1	-7	3PT%	1-7	14.3%
20	Kelsey Marshall	G	31:37	6-19	2-9	2-2	0	3	3	1	1	16	0	0	1	1	0	-2	FT%	1-1	100%
44	Sydnee Roby		10:51	0-0	0-0	0-0	1	1	2	3	0	0	0	1	0	0	0	-2	3rd FG%	6-14	42.9%
	Moulayna Johnson Sidi Baba		21:58	2-5	0-2	4-5	1	5	6	1	3	8	0	1	1	0	0	8	3PT% FT%	1-3	33.3% 50%
25	Karla Erjavec		15:13	0-2	0-0	0-0	0	0	0	1	0	0	1	2	0	0	0	-6			
15	Jamir Huston		10:07	2-2	0-0	1-1	0	1	1	0	2	5	0	0	1	0	0	0	4 <sup>th</sup> FG%	5-13	38.5%
14	Nyayongah Gony		08:56	2-4	1-3	0-0	1	1	2	0	0	5	0	1	0	0	0	1	3PT%	2-4	50.0%
Team	, , <u>, , , , , , , , , , , , , , , , , </u>						1	2	3	T		0		2				_	FT%	6-8	75%
Total	s			22-62	4-18	12-15	11	22	33	13	15	60	10	9	7	1	1	-3	GM FG% 3PT%	22-62 4-18	35.5% 22.2%
													Te	chn	ical	Foul	s::N	ONE	FT%	12-15	80.0%

	0 110 1	1 0 0
FT%	12-15	80.0%
3P1%		22.2%

				FG	3P	FT	Re	bou	ınds	Fo	uls	Ŧ	AS	Τ0	СТ	Blo	cks	+/-	Shooti	ing By P	erio
NO	. Name		Min	M-A	M-A	M-A	OR	DR	TOT	PF	FD	11-	AS	10	31	BS	BA	+/-	1st FG%	4-14	2
3	Destiny Harden	H	26:25	3-5	1-1	1-2	1	4	5	1	2	8	2	2	1	0	1	14	3PT%	1-6	1
35	Naomi Mbandu	F	29:26	3-5	1-2	0-0	0	8	8	2	2	7	3	2	1	1	0	9	FT%	0-2	
4	Endia Banks	G	31:29	6-10	1-3	1-2	0	1	1	2	4	14	8	2	1	0	1	0	2 <sup>nd</sup> FG%	8-17	
13	Taylor Mason	G	22:54	2-5	1-3	1-2	0	2	2	0	2	6	0	5	1	0	0	4	3PT%	4-8	
20	Kelsey Marshall	G	30:25	5-13	4-9	5-7	0	5	5	3	3	19	2	1	0	0	1	20	FT%	1-2	
1	Moulayna Johnson Sidi Baba		11:28	0-2	0-2	0-0	0	0	0	0	1	0	1	0	0	0	0	1	3rd FG%	10-17	
15	Jamir Huston		14:17	3-6	0-0	1-6	5	0	5	1	4	7	1	0	0	0	0	5	3PT%	3-6	
25	Karla Erjavec		18:50	2-3	2-3	0-0	0	2	2	1	0	6	2	2	0	0	0	0	FT%	1-4	
44	Sydnee Roby		08:02	1-4	0-0	0-0	1	3	4	1	0	2	0	1	1	0	0	8	4 <sup>th</sup> FG%	3-7	
14	Nyayongah Gony		03:02	0-1	0-1	0-0	0	0	0	0	0	0	0	1	0	0	0	-4	3PT%	2-4	
21	Brianna Jackson		03:42	0-1	0-0	0-0	0	0	0	1	0	0	0	0	0	0	1	-7	FT%	7-11	
Tea	m	_				-	0	3	3			0		1	Ė			•	GM FG%	25-55	
Tota	als			25-55	10-24	9-19	7	28	35	12	18	69	19	17	5	1	4	10	3PT%	10-24	
							<u> </u>				_	-	_	_	_	<u> </u>	_	2:33	FT%	9-19	

Vake	Forest - 63	Re	cord: 5-	3 (2-2)														
			FG	3P	FT	Re	bou	nds	Fo	uls	TP	۸.	то	ст	Blo	cks	+/-	ı
NO.	Name	Min	M-A	M-A	M-A	OR	DR	TOT	PF	FD	11	AS	10	31	BS	BA	+/-	. 1
11	Ivana Raca F	38:01	8-20	1-5	5-5	4	10	14	5	6	22	3	4	1	1	1	9	·Н
23	Christina Morra F	35:27	9-11	0-0	1-2	1	6	7	2	2	19	0	2	0	0	0	3	·Н
5	Gina Conti G	38:24	2-11	1-5	2-2	2	5	7	0	2	7	4	3	1	0	0	8	. 2
24	Jewel Spear G	34:22	4-6	3-4	2-2	1	3	4	0	3	13	0	0	0	0	0	13	П
32	Alexandria Scruggs G	23:56	0-2	0-2	0-0	0	2	2	3	0	0	2	2	0	0	0	-14	М
1	Anaia Hoard	08:55	1-3	0-1	0-0	1	0	1	1	0	2	0	0	0	0	0	4	
2	Kaia Harrison	10:28	0-3	0-0	0-0	1	1	2	1	0	0	1	1	0	0	0	1	П
20	Olivia Summiel	05:39	0-1	0-0	0-0	0	0	0	2	0	0	0	0	0	0	0	-1	·Н
15	Nevaeh Brown	04:48	0-1	0-0	0-0	0	0	0	1	0	0	0	2	0	0	0	-8	
Tear	n					2	2	4			0		0					П

				_	_			
	то	ST		cks	+/-		oting By P	eriod
		٠.	BS	BA	• •	1 <sup>st</sup> FG%	5-13	38.5%
	4	1	1	1	9	3PT <sup>9</sup>	6 1-4	25.0%
	2	0	0	0	3	FT%	0-0	0%
	3	1	0	0	8	2 <sup>nd</sup> FG%	7-17	41.2%
	0	0	0	0	13	3PT <sup>c</sup>	% 0-4	0.0%
	2	0	0	0	-14	FT%	2-2	100%
	0	0	0	0	4	3 <sup>rd</sup> FG%	7-17	41.2%
	1	0	0	0	1	3PT	% 3-5	60.0%
	0	0	0	0	-1	FT%	6-6	100%
	2	0	0	0	-8	4 <sup>th</sup> FG%	5-11	45.5%
	0					3PT <sup>9</sup>	% 1-4	25.0%
	14	2	1	1	3	FT%	2-3	66.7%
•	echr	ical	Fou	ls::N	ONE	GM FG%	24-58	41.4%
						3PT	% 5-17	29.4%
						FT%	10-11	90.9%
						Dea	ad Ball Reb	ounds: 1, 0
i	Dori	2 h	cori	na				

lorth	Carolina - 59	_	Rec	cord: 7-3								_	_		_			_			
				FG	3P	FT	Re	bou	nds	Fo	uls	ТР	AS	то	ςт	Blo	cks	+/-	Shooti	ng By Pe	eriod
NO.	Name		Min	M-A	M-A	M-A	OR	DR	TOT	PF	FD		~5		٥.	BS	BA	<b>T</b> /-	1st FG%	6-16	37.59
21	Malu Tshitenge	F	15:23	3-6	0-0	0-1	3	1	4	0	1	6	0	0	0	1	0	-9	3PT%	2-6	33.39
44	Janelle Bailey	С	37:08	8-20	2-6	0-0	9	6	15	3	1	18	3	2	1	0	0	-5	FT%	2-3	66.79
1	Alyssa Ustby	G	30:03	4-10	0-4	0-0	4	3	7	3	1	8	1	2	0	0	0	-11	2 <sup>nd</sup> FG%	5-10	50.09
2	Petra Holesínská	G	24:02	3-11	2-7	2-3	1	2	3	3	2	10	2	2	1	0	0	-1	3PT%	3-7	42.99
25	Deja Kelly	G	25:44	2-11	1-6	1-2	0	1	1	5	3	6	4	4	0	0	1	-8	FT%	1-2	509
4	Kennady Tucker		12:05	2-4	0-1	0-0	2	1	3	0	0	4	1	1	0	0	0	4	3 <sup>rd</sup> FG%	6-22	27.39
5	Stephanie Watts		15:54	1-6	0-5	0-0	2	0	2	2	0	2	1	1	0	0	0	-12	3PT%	0-7	0.09
31	Anya Poole		14:29	0-2	0-0	2-4	1	4	5	2	3	2	1	2	1	2	0	-5	FT%	1-3	33.39
3	Kennedy Todd-Williams		21:25	1-5	1-4	0-0	0	5	5	1	0	3	2	4	1	1	0	-2	4th FG%	7-28	25.09
11	Ariel Young		03:47	0-1	0-1	0-0	1	0	1	0	0	0	0	0	0	0	0	-1	3PT%	1-14	7.19
Tear	n						2	2	4			0		0					FT%	1-2	509
Tota	ls			24-76	6-34	5-10	25	25	50	19	11	59	15	18	4	4	1	-10	GM FG%	24-76	31.69
											Tec	hnic	al Fo	ouls:	Hole	síns	ká 4 <sup>1</sup>	h2:33	3PT%	6-34	17.69
																			FT%	5-10	50.09

Sco	ring
4th	TOT
18	60
13	63

	MIA	UNC	Points from
Biggest lead	15 (4 <sup>th</sup> 6:51)	0 (1810-21)	
Diggeot icaa			
Best Scoring Run	9(2 <sup>nd</sup> 0:13)	10(1st 0:21)	Paint
Lead Changes	5		Second Chance
Times Tied	2		Fast Breaks
Time with Lead	20:33	16:44	Bench

3PT%	6-34	17.69
FT%	5-10	50.09
Dead	Rall Rah	nunde: 3

	MIA	WFU	T								
			1	Points from	MIA	WFU	Perio	ad b	, Da	riod	i
Biggest lead	11 (2 <sup>nd</sup> 4:57)	10 (4th 9:28)	ı	Turnovers	22	6					
	, ,		+	Turriovers		-		1st	2nd	3rd	
Best Scoring Run	12(2 <sup>nd</sup> 9:36)	10(2 <sup>nd</sup> 0:56)	ı	Paint	34	30					
Lead Changes	9		Ī	Second Chance	6	11	MIA	16	12	14	
Times Tied	3		1	Fast Breaks	18	3	WFU	11	16	23	1
Time with Lead	17:33	19:40	I	Bench	18	2	WFU	11	0	23	

i (FL) - 64		Re	ecord: 6	-5 (3-5	)															
	FG 3P FT				FT	Rebounds F			Fo	uls	7.0	••	τ0	<b>^</b>	Blo	cks	.,	Shooti	ng By P	eriod
Name		Min	M-A	M-A	M-A	OR	DR	TOT	PF	FD	IP	AS	10	51	BS	BA	+/-	1st FG%	5-11	45.5%
Destiny Harden	F	10:06	0-1	0-0	2-2	0	0	0	1	1	2	1	0	0	0	0	-14	3PT%	1-3	33.39
Naomi Mbandu	F	22:45	2-4	0-0	5-8	2	2	4	3	4	9	2	1	1	0	0	-20	FT%	3-4	75%
Endia Banks	G	28:01	5-8	1-3	1-1	0	1	1	1	2	12	4	1	0	0	0	-20	2 <sup>nd</sup> FG%	8-19	42.19
Taylor Mason	G	27:15	2-9	1-2	0-0	2	3	5	2	3	5	0	2	2	0	0	-25	3PT%	1-5	20.09
Kelsey Marshall	G	14:50	0-4	0-3	0-0	0	0	0	2	0	0	0	2	1	0	0	-11		1-2	50%
Moulayna Johnson Sidi Baba		22:57	2-7	0-2	2-2	0	1	1	1	1	6	1	0	1	0	1	-21	3 <sup>rd</sup> FG% 3PT%	3-14 0-2	21.49
Jamir Huston		26:10	5-12	0-0	2-3	0	2	2	2	4	12	1	2	1	0	1	-21	FT%	9-10	909
Karla Erjavec		14:34	1-1	0-0	0-0	0	0	0	3	0	2	0	4	1	0	0	-18	4th FG%	6-10	60.09
Sydnee Roby		09:52	1-3	0-0	1-3	1	2	3	0	2	3	0	0	0	0	1	-8	3PT%	1-1	100.09
Nyayongah Gony		21:55	4-5	1-1	4-4	1	2	3	2	2	13	1	0	1	0	1	-18	FT%	4-7	57.19
Brianna Jackson		01:35	0-0	0-0	0-0	0	1	1	0	0	0	0	0	0	0	0	1	GM FG%	22-54	40.79
n						1	1	2			0		0					3PT%	3-11	27.39
ls			22-54	3-11	17-23	7	15	22	17	19	64	10	12	8	0	4	-35			73.9%
	Name Destiny Harden Naomi Mbandu Endia Banks Taylor Mason Kelsey Marshall Moulayna Johnson Sidi Baba	Name Destiry Harden F Naomi Meandu F F Naomi Meandu F F Tedid Banks G T Taylor Mason G Kelesy Marshall G Mouleyna Johnson Sidi Baba Jamir Huston Karla Erjavec Sydnee Roby Brianna Jackson I I	Name         Min           Destiny Harden         F 10:06           Naomi Mbandu         F 10:06           Endia Banks         G 28:01           Taylor Mason         G 27:15           Roles y Marshall         G 14:50           Moulayna Johnson Sidi         Baba           Jamir Huston         26:10           Karia Erjavec         14:34           Sydnee Roby         09:52           Brianna Jackson         01:35           n         n	Name   Min   Max	Name	Name	Name	Name         Min         FG         3P         TR         Rebox           Destiny Harden         F         10.06         0-1         0-0         2-2         0           Natomi Mbandu         F         10.06         0-1         0-0         2-2         0         0           Fridia Banks         C         28.01         5-8         1-3         1-1         0         1           Taylor Mason         G         27:15         2-9         1-2         0-0         0 <td>Name         Min         FG         3P         FT         Rebounds           Destiny Harden         F         10.06         0-1         0-0         2-2         0</td> <td>  Name</td> <td>Name         Min         Max Max         AMA Max         Revounds         Founds         From Max         Rebounds         From Fer Bo           Destify Harden         F 1006         0-1         0-0         2-2         0</td> <td>Name         Min         FG         3P         FT         Rebounds         Fouls         Fouls           Destiry Hardon         F         10.06         0-1         0-0         2-2         0         0         1.4         9           Natomi Mbandu         F         12.245         2-4         0-0         5-8         2         2         4         3         4         9           Fridid Banks         C         2801         5-6         1-3         1-1         0         1         1         2         12         1         2         3         5         2         3         5         2         3         5         2         3         5         2         3         5         2         3         5         2         3         5         2         3         5         2         3         5         2         3         5         2         3         5         2         3         5         2         3         5         2         3         5         2         3         5         2         3         0         2         2         2         0         0         0         0         0         0</td> <td>Name         Min         FG         3P         FT         Rebounds         Fouls         IP         AS           Destry Harden         F         1006         0-1         0-0         2-2         0         0         1         1         2         1         Nam         Na         N</td> <td>  Name</td> <td>  Name</td> <td>Name         Min         FG         3.9 pt         FT         Rebounds         Fouls         TO         ST         85 st           Destiny Hardon         F         10.05 c         0.4 c         0.0 c         2.2 c         0 c         0 c         1</td> <td>  Name   Min   FG   3P   FT   Rebounds   Fouls   Foul</td> <td>  Name   Min   Min   Ma   Ma   Ma   Ma   Ma   Ma   Ma   M</td> <td>  Name   Min   MA   MA   MA   MA   REPORT   Foul Str.   Foul Str.</td> <td>  Name   Min</td>	Name         Min         FG         3P         FT         Rebounds           Destiny Harden         F         10.06         0-1         0-0         2-2         0	Name	Name         Min         Max Max         AMA Max         Revounds         Founds         From Max         Rebounds         From Fer Bo           Destify Harden         F 1006         0-1         0-0         2-2         0	Name         Min         FG         3P         FT         Rebounds         Fouls         Fouls           Destiry Hardon         F         10.06         0-1         0-0         2-2         0         0         1.4         9           Natomi Mbandu         F         12.245         2-4         0-0         5-8         2         2         4         3         4         9           Fridid Banks         C         2801         5-6         1-3         1-1         0         1         1         2         12         1         2         3         5         2         3         5         2         3         5         2         3         5         2         3         5         2         3         5         2         3         5         2         3         5         2         3         5         2         3         5         2         3         5         2         3         5         2         3         5         2         3         5         2         3         5         2         3         0         2         2         2         0         0         0         0         0         0	Name         Min         FG         3P         FT         Rebounds         Fouls         IP         AS           Destry Harden         F         1006         0-1         0-0         2-2         0         0         1         1         2         1         Nam         Na         N	Name	Name	Name         Min         FG         3.9 pt         FT         Rebounds         Fouls         TO         ST         85 st           Destiny Hardon         F         10.05 c         0.4 c         0.0 c         2.2 c         0 c         0 c         1	Name   Min   FG   3P   FT   Rebounds   Fouls   Foul	Name   Min   Min   Ma   Ma   Ma   Ma   Ma   Ma   Ma   M	Name   Min   MA   MA   MA   MA   REPORT   Foul Str.   Foul Str.	Name   Min

Syrac	use - 99		Re	cord: 6	-1 (3-1)													
				FG	3P	FT	Re	bou	nds	Fo	uls	тр	۸6	то	ет	Blo	cks	+/-
NO.	Name		Min	M-A	M-A	M-A	OR	DR	TOT	PF	FD	•••	~		٥.	BS	BA	.,-
45	Digna Strautmane	Т	31:37	5-12	2-9	0-0	1	4	5	3	0	12	2	0	1	1	0	22
14	Kamilla Cardoso	С	23:16	8-9	0-0	1-2	4	4	8	2	4	17	2	3	0	1	0	26
2	Priscilla Williams	G	27:18	9-9	6-6	2-3	1	3	4	4	2	26	2	1	1	0	0	19
4	Tiana Mangakahia	G	25:57	4-5	2-3	0-0	1	2	3	1	5	10	10	9	0	0	0	27
23	Kiara Lewis	G	34:04	3-10	2-5	1-2	0	1	1	3	3	9	5	2	1	0	0	33
21	Emily Engstler		24:33	5-8	1-2	0-1	1	9	10	3	2	11	3	0	1	1	0	24
3	Maeva Djaldi-Tabdi		15:55	2-4	2-3	0-0	1	2	3	3	0	6	2	2	2	1	0	12
15	Kiara Fisher		12:42	2-2	2-2	2-2	0	0	0	0	1	8	1	1	0	0	0	12
0	Ava Irvin		02:19	0-0	0-0	0-0	0	0	0	0	0	0	0	0	0	0	0	0
13	Maud Huijbens		02:19	0-0	0-0	0-0	0	1	1	0	0	0	1	0	0	0	0	0
Tean	n						1	2	3			0		0				
Tota	ls			38-59	17-30	6-10	10	28	38	19	17	99	28	18	6	4	0	35
						•							T	echr	nical	Fou	e N	ONE

+/-	Sho	ooting By P	eriod
T/-	1 <sup>st</sup> FG	% 13-17	76.5%
22	3P1	<b>Г</b> % 6-10	60.0%
26	FT9		0%
19	2nd FG	% 7-16	43.8%
27	3P1	<b>Г%</b> 3-7	42.9%
33	FT?		100%
24	3rd FG	% 10-14	71.4%
12	3P1	<b>Г%</b> 3-6	50.0%
12	FT9	% 3-6	50%
0	4th FG	% 8-12	66.7%
0	3P1	<b>Г</b> % 5-7	71.4%
	FT9	% 2-2	100%
35	GM FG	% 38-59	64.4%
	3P1	r% 17-30	56.7%
NE	FT5	% 6-10	60.0%

	MIA	SYR
Biggest lead	1 (1 <sup>st</sup> 8:45)	38 (4 <sup>th</sup> 1:19)
Best Scoring Run	6 (2 <sup>nd</sup> 1:43)	13 (2 <sup>nd</sup> 9:12)
Lead Changes		2
Times Tied		1
Time with Lead	00:14	39:35

oints from	MIA	SYR	Peri	od b	y Pe	riod	Sco	oring
urnovers	23	16		1st	2nd	3rd	4th	TOT
aint	26	40			40	,	į	
econd Chance	7	21	MIA	14	18	15	17	64
ast Breaks	11	11	SYR	20	40	3	22	00
ench	36	25	SIK	32	10	20	23	99

## TV/RADIO CHART





### KENZA SALGUES

So. I G I 5-9 MONTPELLIER, FRANCE MAJOR: Sports Administration

	GP-GS	PPG	RPG	APG	MPG
2020-21	-	-	-	-	
CAREER	25-0	1.5	0.5	0.4	8.3



- Represented France at FIBA U18 European Championship
- Played against Moulayna Sidi Baba at the FIBA U16 European Championship
- First Frenchwoman to play under Katie Meier
- INSEP alums include Tony Parker and Clint Capela





### MOULAYNA JOHNSON SIDI BABA

So. | F | 6-0 STOCKHOLM, SWEDEN MAJOR: Business Technology

	GP-GS	PPG	RPG	APG	MPG
2020-21	11-6	3.6	3.5	0.5	18.8
CAREER	36-9	2.7	2.7	0.7	16.7

· Started six of 11 games this season

Hauled in a career-high nine rebounds last game against FAU (12/3)

Led all Miami scorers with a career-high 17 points against North Florida

 Played against Kenza Salgues at the FIBA U16 European Championship · Second Swedish player to sign with Coach Katie Meier



## **DESTINY HARDEN**

R-Jr. | F | 6-0 CHICAGO, ILL. MAJOR: Criminology

	GP-GS	PPG	RPG	APG	MPG
2020-21	11-11	8.8	4.8	1.5	20.9
CAREER	71-26	4.3	2.8	0.6	13.1

· Has tallied double-figures in four of 11 games this season

Leads Miami in double-doubles (two)

· Ranks third on the Canes in scoring (8.8)

• Sat out the 2018-19 season due to NCAA transfer rules

• Earned Chicago Tribune and USA Today All-USA IL Second Team honors



### **ENDIA BANKS**

Sr. | G | 5-9 DULUTH, GA MAJOR: Sports Administration

	GP-GS	PPG	RPG	APG	MPG
2020-21	11-5	10.0	3.7	3.6	29.0
CAREER	107-81	6.5	3.9	2.8	25.9

Has recorded double-digits in four of the last five games

Ranks fifth in the ACC for assist/turnover ratio (1.74)

• Tallied her second career 20-point game against Clemson (20)

• Totaled 24 double-digit outings in her career

• Led all guards in rebounding in 2019-20 with 3.8 per game



### **MYKEA GRAY**

Sr. | G | 5-4 UPPER MARLBORO, MD. MAJOR: Criminology

	GP-GS	PPG	RPG	APG	MPG
2020-21	-	-	-	-	
CAREER	96-96	12.3	2.1	2.5	27.6

· Will miss the 2020-21 season due to an ACL injury

• Ranks 19th in program history in scoring (1,184)

Paced the ACC in steals in 2019-20 at 2.13 steals per game

· Has totaled 61 double-digit outings in her career

· Career goal is to become an FBI agent



### TAYLOR MASON

Sr. | G | 5-9 NORCROSS, GA MAJOR: Interactive Media

	GP-GS	PPG	RPG	APG	MPG
2020-21	11-11	8.4	5.8	2.4	30.2
CAREER	105-12	3.9	2.2	1.1	17.1

Leads the Canes in rebounding, one of two ACC guards to lead their team

• Has doubled her scoring output from last season (4.8 ppg > 8.4 ppg)

• Recorded her first career double-double against UNF (10 points, 10 rebounds)

· Led Miami bench in minutes (18.9) and assists (30) in 2019-20

· Teammate of Diamond DeShields as a freshman at Norcross



### **NYAYONGAH GONY**

Fr. | F | 6-3 LINCOLN, NEB. MAJOR: Communication Studies

	GP-GS	PPG	RPG	APG	MPG
2020-21	11-0	4.7	1.5	0.3	11.7
CAREER	11-0	4.7	1.5	0.3	11.7

Set a new career high in scoring against Syracuse (13 points)

• No. 56 overall player in the class of 2020 according to espnW HoopGurlz

Earned 2020 Nebraska Class A All-State Honorable Mention

· No. 13 player at her position according to espnW HoopGurlz

· Sister, Nyagoa, plays basketball at Purdue



### **JAMIR HUSTON**

Jr. I F I 6-0 CLEVELAND, OHIO MAJOR: Sports Administration

	GP-GS	PPG	RPG	APG	MPG
2020-21	11-1	4.2	2.4	0.4	13.7
CAREER	65-11	2.6	3.0	0.4	12.1

•	Score	ed	а	car	eer-l	high	12	poi	nts a	at S	Syra	acus	е (	1/	1	7)	

Paced in the Canes in offensive rebounds in 2019-20 with 57

· Has tallied two double-digit rebounding games in her career

· Attended the same school as UM football standout Wesley Carroll

• Cousin, Denzel Ward, plays for the Cleveland Browns



### **KELSEY MARSHALL**

Sr. I G I 5-9 DAVIE, FLA. MAJOR: Sports Administration

	GP-GS	PPG	RPG	APG	MPG	ı
2020-21	11-11	13.5	3.3	1.2	27.5	
CAREER	10660	9.5	2.4	1.7	23.8	

• Eclipsed the 1,000-point mark in her career at UNC (1/10)

• Paces the Canes in scoring this season (13.5)

• Tallied the 50th double-digit outing of her career against FAU (12/3)

Has posted 20-plus points in two games this seasor

· Older brother, Khyle, played at Butler and professionally in France



### BRIANNA JACKSON

So. | F | 6-3 VIRGINIA BEACH, VA MAJOR: Philosophy

	GP-GS	PPG	RPG	APG	MPG
2020-21	9-4	3.7	2.9	0.2	9.1
CAREER	39-20	4.6	4.2	0.3	15.1

· Leads the Canes in free-throw percentage (.929)

• Led all Miami freshmen in starts (16), scoring (4.9) and rebounding (4.5) last year

• Only freshman to start more than 10 games last season

• Totaled six double-digit scoring games in 2019-20

· Father, Brian, played semi-pro basketball



## **PAULA FRAILE RUIZ**

Fr | F | 6-4 BARCELONA, SPAIN MAJOR: International Studies

	GP-GS	PPG	RPG	APG	MPG
2020-21	-	-	-	-	-
CAREER	-	-	-	-	-

· Played four seasons with Segle XXI in Barcelona, Spain

• Competed at the FIBA U18 Women's European Championship - Division B

• Helped Spain to a third-place finish at the 2016 FIBA U16 Women's European

Championship - Division B games

Participated in the 2020 Basketball Without Borders Global Camp



### KARLA ERJAVEC

Jr. | G | 5-10 ZAGREB. CROATIA MAJOR: Exercise Physiology

	GP-GS	PPG	RPG	APG	MPG
2020-21	6-0	2.7	0.8	1.3	17.5
CAREER	62-52	7.4	2.6	3.3	28.5

Was granted immediate eligibility by the NCAA on Dec. 16

• Spent two seasons at Wyoming, starting 51 of 53 games played

 Member of the U18 and U20 National Women's Team in Croatia Played with Croatia at the FIBA Women's Eurobasket Qualifiers in Nov. 2020

· Both parents played professional basketball in Croatia



### NAOMI MBANDU

Jr. | F | 6-2 TARBES. FRANCE MAJOR: Sports Administration

	GP-GS	PPG	RPG	APG	MPG
2020-21	11-5	6.3	4.0	1.6	22.9
CAREER	11-5	6.3	4.0	1.6	22.9

Posted a career-high 16 points against Wake Forest (1/7)

• No. 2 junior college prospect according to ASGR Basketball

Helped Gulf Coast to the NJCAA Division I national championship in 2019

• Represented France at 2019 FIBA U20 Women's European Championship • Former teammate of Kenza Salgues at Le Centre Fédéral de Basketball

## **SYDNEE ROBY**

So. | C | 6-3 MII WALIKEE WIS MAJOR: Sports Administration

	GP-GS	PPG	RPG	APG	MPG
2020-21	10-1	2.9	2.7	0.2	9.1
CAREER	39-3	2.7	1.9	0.2	8.8

Earned her first start of the season against North Carolina (12/14)

• Recorded a season-high seven points against Syracuse (12/10) Posted five multi-block games last season

· Mother, Essie, played professionally for the Virginia Wave of the WABA

• Cousin, Ericka Haney, started on Notre Dame's 2001 national championship team





### **KATIE MEIER**

HEAD COACH 16TH SEASON ALMA MATER: Duke

- Career Record: 374-237 Miami Record: 298-192
  - · Guided the Canes to 10 straight postseasons 2011 AP National Coach of the Year · Has coached 25 Canes to professional careers

Four-year letterwinner at Duke







PITTSBURGH • GAME 12