

### 2020-21 @CANESHOOPS GAME NOTES

Miami Athletics Communications • 5821 San Amaro Drive • Coral Gables, FL 33146 • MiamiHurricanes.com Associate Director of Communications: Alex Schwartz • Email: alexschwartz@miami.edu • Phone: 609-802-3674/305-284-3249 Twitter: @CanesHoops | Instagram: @CanesHoops | Facebook: /CanesHoops

#### **SHOT SWATTERS**

Miami leads the ACC and is tied for No. 34 in the nation with 4.8 blocks per game, after tallying five-plus in six of 10 outings.

#### **UNCOMMONLY UNFORTUNATE**

According to the Elias Sports Bureau, Miami is the second team in ACC history to lose three consecutive games by five (5) total points or fewer, joining 1989-90 Georgia Tech.

#### **CLOSE CONTESTS**

Six of the Hurricanes' 10 games this year have been decided by five (5) points or fewer, including each of the past four. 5

#### **MAN DOWN**

Sam Waardenburg, who led Miami in rebounds (6.0) and blocks (1.1) per game in 2019-20, is out for the entire season due to a left foot injury sustained in practice in late October.

#### MILESTONE APPROACHING

Kameron McGusty has 993 points in his collegiate career, putting him just seven (7) away from reaching the 1,000 mark.

#### **FOUR IN A ROW**

From 2014-15 to 2017-18. Miami. Duke. North Carolina and 10 Virginia were the only teams with **10**-plus ACC wins each year.

#### **EARLY ENDING**

Rodney Miller Jr., who started 28 games in 2019-20, is out for 28 the season with a right knee injury, as announced 12/27/20.

#### **HOMECOMING GAME**

Matt Cross hails from Beverly, Mass., which is approximately 31 miles from Boston College, according to Google Maps. 31

#### DYNAMIC FROM DOWNTOWN

63.2 Since his right arm injury healed, Matt Cross is shooting 63.2 percent (12-of-19) from 3-point range in the last four games.

#### WINNING WAYS

With a 665-452 career record, Jim Larrañaga is No. 10 in ovictories among active DI coaches and No. 36 all-time (min. 10 years at DI school). More on pages 9-10

#### 2020-21 SCHEDULE

DATE	OPPONENT	TIME/SCORE (TV)
NOV. 29	NORTH FLORIDA	W, 77-59 (ACCN)
DEC. 4	STETSON	W, 82-60 (ACCN)
DEC. 8	PURDUE+	W, 58-54 (ESPN2)
DEC. 12	FGCU	L, 66-62 (RSN)
DEC. 16	PITTSBURGH*	L, 70-55 (ACCN)
DEC. 19	JACKSONVILLE	W, 73-64 (RSN)
Dec. 29	at #24/RV Virginia Tech*	L, 80-78 (ACCN)
JAN. 2	RV/RV CLEMSON*	L, 66-65 (RSN)
JAN. 5	NORTH CAROLINA*	L, 67-65 (ESPN)
Jan. 9	at RV/RV NC State*	W, 64-59 (RSN)
Jan. 12	at Boston College*	7 p.m. (RSN)
JAN. 16	#16/18 LOUISVILLE*	8 p.m. (ACCN)
Jan. 19	at Syracuse*	7 p.m. (ACCN)
JAN. 24	NOTRE DAME*	6 p.m. (ACCN)
Jan. 27	at Florida State*	6 p.m. (ESPN2)
Jan. 30	at Wake Forest*	2 p.m. (ACCN)
FEB. 1	DUKE*	7 p.m. (ESPN)
FEB. 6	VIRGINIA TECH*	12 p.m. (RSN)
Feb. 8	at North Carolina*	7 p.m. (ESPN)
Feb. 14	at Notre Dame*	6 p.m. (ACCN)
FEB. 20	GEORGIA TECH*	12 p.m. (RSN)
FEB. 24	FLORIDA STATE*	8:30 p.m. (ACCN)
Feb. 27	at Clemson*	2 p.m. (RSN)
March 1	at Virginia*	9 p.m. (ESPN/2/U)
March 5	BOSTON COLLEGE*	6 p.m. (ACCN)
March 9-13	ACC Tournament (Greensboro, N.	C.) TBD (TBD)

BOLD CAPS - home game, played at the Watsco Center in Coral Gables, Fla

- ACC game

- ACC/Big Ten Challenge (Coral Gables, Fla.)

#### **GAME 11** | JAN. 12, 2021 • 7 P.M. ET • CHESTNUT HILL, MASS.



#### MIAMI HURRICANES (5-5, 1-4 ACC)

Head Coach: Jim Larrañaga (Providence, 1971)

Record at UM: 195-118 (10th season). Career Record: 665-452 (37th season)



#### **BOSTON COLLEGE EAGLES** (2-9, 0-5 ACC)

Head Coach: Jim Christian (Rhode Island, 1988)

Record at BC: 77-128 (seventh season), Career Record: 319-272 (19th season)

All-Time: 25-26 (24-26 since rebirth) | Home: 14-11 | Away: 10-13 | Neutral: 1-2 | Coach L: 12-2 (12-2 at UM) Streak: Won 1 | Last Meeting: 85-58 home win (Feb. 12, 2020) | First Meeting: 72-69 road win (Dec. 4, 1962)

#### **BROADCAST INFORMATION**

RSN • Play-by-Play: Evan Lepler • Color: Mike Gminski | FOX Sports Florida | https://es.pn/3bsYgLZ WQAM 560 AM • Joe Zagacki • Danny Rabinowitz | WQAM.Radio.com

#### **NEWS & NOTES**

#### **LENGHTY HISTORY**

Miami's 51 meetings with Boston College are its sixth-most with any team and fourth-most versus current Division I foes, trailing Florida State (85), Stetson (83) and Florida (71). The Hurricanes' 25 victories over the Eagles are their seventh-most against any team and fourth-most versus current Division I programs, behind Stetson (50), Florida State (36) and Jacksonville (28). Before splitting the last four meetings with Boston College, Miami logged 12 straight wins from 1/5/11 to 1/25/17 to cap a 15-2 stretch in the series after losing 13 in a row from 1/7/01 to 3/9/07.

Miami's four returning senior starters have totaled eight-of a possible 40-outings in which they were available start to finish. Chris Lykes hurt his left ankle late in game two and missed the next eight contests. Kameron McGusty injured his hamstring early in game four and missed five of the next six affairs. Rodney Miller Jr., missed two games with injuries and is now out for the year with a right knee injury. Sam Waardenburg hurt his left foot in October and will not play all season. Freshman guard Earl Timberlake, a top-40 recruit, also missed five games with a right ankle injury.

The Hurricanes are one of just seven teams from a high-major conference (Power Five + BIG EAST) that did not lose a transfer from last season's roster, alongside Baylor, Florida State, Marquette, TCU, Villanova and Virginia. Of those programs, only four (Miami, Baylor, TCU and Virginia) also lost no players to the NBA early-entry list.

#### THE U TO THE LEAGUE

Miami is one of 18 schools with four-plus NBA Draft selections over the last four years and one of 20 schools with at least one draftee in at least three of the past four years. The Hurricanes are one of just 15 teams featured on both lists, alongside Arizona, Duke, Florida State, Iowa State, Kansas, Kentucky, Maryland, Michigan, North Carolina, Oregon, UCLA, USC, Villanova and Washington. More information can be found on page five.

Jim Larrañaga ranks second at Miami with 195 victories and third with a .623 winning percentage. His six 20-win seasons at The U are the most of any coach and a third of the program's total. Coach L has also led Miami to all three of its 25-win campaigns, two of its three Sweet 16 berths and four of its 10 NCAA Tournament trips.

The Eagles, 2-9 (0-5) on the season, are led by junior guard Wynston Tabbs' 13.3 points per game. After going 13-19 (7-13) during the 2019-20 campaign, Boston College was picked No. 14 in the ACC preseason poll.

#### PROJECTED STARTERS

**ISAIAH WONG** So. | G | 6-3 | 180 Piscataway, N.J. 2020-21: 17.5 ppg, 6.0 rpg, 1.8 apg

**CAREER HIGHS** Pts: 27 Stl: 3 Reb: 12 Blk: 1 Ast: 3 Min: 42

Since entering starting lineup, averaging 15.6 ppg & 5.3 rpg in last 23 games (47.0 FG%)

NOTES

**NYSIER BROOKS** RSr. | C | 7-0 | 240 Philadelphia, Pa. 2020-21: 6.5 ppg, 6.4 rpg, 0.2 apg

**CAREER HIGHS** Pts: 17 Stl: 3 Reb: 15 Blk: 5 Ast: 3 Min: 36 NOTES Career-high 15 boards vs. FGCU; Logged 8.1 ppg, 6.3 rpg & 1.5 bpg at Cincinnati in 2018-19

HARLOND BEVERLY So. | G | 6-5 | 185 Detroit. Mich. 2020-21: 8.7 ppg, 5.9 rpg, 3.8 apg

CAREER HIGHS Pts: 20 Stl: 4 Reb: 11 Blk: 2 Ast: 6 Min: 40 NOTES Eighth in ACC in apg & tied for ninth in spg; Logged double-double in first game of season

**EARL TIMBERLAKE** Fr. | G | 6-6 | 215 Washington, D.C. 2020-21: 9.8 ppg, 5.2 rpg, 2.8 apg

Stl: 5 Pts: 13 Reb: 8 Blk: 2 Ast: 5 Min: 37 CAREER HIGHS

**CAREER HIGHS** 

Top-40 recruit: First ACC player to record 10p/5r/5a/5s/2b in a game since Nov. 2010

**MATT CROSS** Fr. | F | 6-7 | 225 Beverly, Mass. 2020-21: 8.1 ppg, 4.1 rpg, 1.5 apg



Pts: 16 Stl: 2 Reb: 8 Blk: 2 Ast: 7 Min: 32

NOTES

Shooting 48.5% on 3Ps; Seven assists vs. Clemson most by UM frosh since Mar. 2018

### ROSTER BREAKDOWN

#### **NUMERICAL ROSTER**

NO.	NAME	POS.	HT.	WT.	CL.	HOMETOWN / LAST SCHOOL
0	Chris Lykes	G	5-7	160	Sr.	Mitchellville, Md. / Gonzaga College HS (D.C.)
1	Anthony Walker	F	6-9	210	So.	Baltimore, Md. / Brewster Academy (N.H.)
2	Isaiah Wong	G	6-3	180	So.	Piscataway, N.J. / Monsignor Bonner (Pa.)
3	Nysier Brooks	С	7-0	240	RSr.	Philadelphia, Pa. / Cincinnati / Advanced Prep International (Texas)
4	Elijah Olaniyi	G	6-5	205	Sr.	Newark, N.J. / Stony Brook / East Side
5	Harlond Beverly	G	6-5	185	So.	Detroit, Mich. / Montverde Academy (Fla.)
10	Filippos Gkogkos	G	6-3	190	So.	Athens, Greece / International School of Bucharest (Romania)
13	Earl Timberlake	G	6-6	215	Fr.	Washington, D.C. / DeMatha Catholic (Md.)
14	Rodney Miller Jr.	С	7-0	250	RSr.	Laurelton, N.Y. / Oak Hill Academy (Va.)
15	Willie Herenton	G	6-2	180	Sr.	Lincolnshire, III. / Adlai Stevenson
21	Sam Waardenburg	F	6-10	225	RSr.	Auckland, New Zealand / Rangitoto College
22	Deng Gak	F	6-11	220	RJr.	Sydney, Australia / Blair Academy (N.J.)
23	Kameron McGusty	G	6-5	190	RSr.	Katy, Texas / Oklahoma / Sunrise Christian Academy (Kan.)
33	Matt Cross	F	6-7	225	Fr.	Beverly, Mass. / Brewster Academy (N.H.)

#### **ALPHABETICAL ROSTER**

NO.	NAME	POS.	HT.	WT.	CL.	HOMETOWN / LAST SCHOOL
5	Harlond Beverly	G	6-5	185	So.	Detroit, Mich. / Montverde Academy (Fla.)
3	Nysier Brooks	С	7-0	240	RSr.	Philadelphia, Pa. / Cincinnati / Advanced Prep International (Texas)
33	Matt Cross	F	6-7	225	Fr.	Beverly, Mass. / Brewster Academy (N.H.)
22	Deng Gak	F	6-11	220	RJr.	Sydney, Australia / Blair Academy (N.J.)
10	Filippos Gkogkos	G	6-3	190	So.	Athens, Greece / International School of Bucharest (Romania)
15	Willie Herenton	G	6-2	180	Sr.	Lincolnshire, III. / Adlai Stevenson
0	Chris Lykes	G	5-7	160	Sr.	Mitchellville, Md. / Gonzaga College HS (D.C.)
23	Kameron McGusty	G	6-5	190	RSr.	Katy, Texas / Oklahoma / Sunrise Christian Academy (Kan.)
14	Rodney Miller Jr.	С	7-0	250	RSr.	Laurelton, N.Y. / Oak Hill Academy (Va.)
4	Elijah Olaniyi	G	6-5	205	Sr.	Newark, N.J. / Stony Brook / East Side
13	Earl Timberlake	G	6-6	215	Fr.	Washington, D.C. / DeMatha Catholic (Md.)
21	Sam Waardenburg	F	6-10	225	RSr.	Auckland, New Zealand / Rangitoto College
1	Anthony Walker	F	6-9	210	So.	Baltimore, Md. / Brewster Academy (N.H.)
2	Isaiah Wong	G	6-3	180	So.	Piscataway, N.J. / Monsignor Bonner (Pa.)

#### **COACHING STAFF**

Head Coach: Jim Larrañaga (Providence '71, 10th season)
Associate Head Coach: Chris Caputo (Westfield State [Mass.] '02, 10th season)
Assistant Coach: Bill Courtney (Bucknell '92, second season)
Assistant Coach: Adam Fisher (Penn State '06, eighth season, sixth as AC)
Director of Basketball Operations: Lamont Franklin (UNC Wilmington '97, fourth season)

Associate Director of Basketball Operations: Lamont Franklin (UNC Wilmington 97, fourth season)

Athletic Trainer: Cory Kaplan (Florida 14, second season)

Strength & Conditioning Coach: Phil Baier (Springfield [Mass.] '13, second season)

#### **RETURNERS (11)**

No. 0	Chris Lykes*
No. 1	Anthony Walker
No. 2	Isaiah Wong
No. 3	Nysier Brooks+
No. 5	Harlond Beverly
No. 10	Filippos Gkogkos
No. 14	Rodney Miller, Jr.*
No. 15	Willie Herenton
No. 21	Sam Waardenburg
No. 22	Deng Gak

<sup>\*</sup> returning starter

No. 23

Kameron McGusty\*

#### **NEWCOMERS (3)**

No. 4 Elijah Olaniyi No. 13 Earl Timberlake No. 33 Matt Cross

#### FRESHMEN (2)

No. 13 Earl Timberlake No. 33 Matt Cross

### SOPHOMORES (4)

No. 1 Anthony Walker No. 2 Isaiah Wong No. 5 Harlond Beverly No. 10 Filippos Gkogkos

#### **JUNIORS (1)**

No. 22 Deng Gak (RS)

#### SENIORS (7)

#### PRONUNCIATION GUIDE

Jim Larrañaga: Lare-Uh-NAY-Guh Chris Caputo: Kuh-PEW-Toe Phil Baier: BUY-er Nysier Brooks: Nah-SEER Deng Gak: GACK Filippos Gkogkos: Fill-EEP-Ose GO-Gose Willie Herenton: HEHR-In-Ton Elijah Olaniyi: Oh-LAH-Nee-Yee Sam Waardenburg: WAR-Din-Berg

#### BY LOCATION

MARYLAND (2)

No. 0 Chris Lykes No. 1 Anthony Walker

ILLINOIS (1)

No. 15 Willie Herenton

MASSACHUSETTS (1)

No. 33 Matt Cross

MICHIGAN (1)

No. 5 Harlond Beverly

NEW JERSEY (1)

No. 2 Isaiah Wong

NEW YORK (1)

No. 14 Rodney Miller, Jr.

PENNSYLVANIA (1)

No. 3 Nysier Brooks

TEXAS (1)

No. 23 Kameron McGusty

WASHINGTON, D.C. (1)

No. 13 Earl Timberlake

AUSTRALIA (1)

No. 22 Deng Gak

----

**GREECE (1)**No. 10 Filippos Gkogkos

NEW ZEALAND (1)

<sup>+</sup> redshirted last season

### **PLAYER SPOTLIGHTS**



#0 CHRIS LYKES Sr. • G • 5-7 • 160 Mitchellville, Md.

	GP-GS	PPG	RPG	APG	MPG
2020-21	2-2	15.5	4.0	5.5	28.5
CAREER	92-68	13.7	2.0	2.7	28.4




#3 NYSIER BROOKS RSr. • C • 7-0 • 240 Philadelphia, Pa.

	GP-GS	PPG	RPG	APG	MPG
2020-21	10-10	6.5	6.4	0.2	24.3
CARFFR	113-47	4.6	3.7	0.2	14 7



#10 FILIPPOS GKOGKOS So. • G • 6-3 • 193 Athens, Greece

	GP-GS	PPG	RPG	APG	MPG
2020-21	-	-	-	-	-
CAREER	7-0	0.0	0.4	0.0	2.0




#1 ANTHONY WALKER So. • F • 6-9 • 210 Baltimore, Md.

	GP-GS	PPG	RPG	APG	MPG
2020-21	10-3	7.2	3.6	0.6	20.2
CAREER	35-3	4.4	2.5	0.3	14.5



#4 ELIJAH OLANIYI Sr. • G • 6-5 • 205 Newark, N.J.

	GP-GS	PPG	RPG	APG	MPG
2020-21	6-4	8.3	2.3	1.2	26.3
CAREER	97-68	12.2	5.2	1.4	28.3



#13 EARL TIMBERLAKE
Fr. • G • 6-6 • 215
Washington, D.C.

	3, =							
	GP-GS	PPG	RPG	APG	MPG			
2020-21	5-2	9.8	5.2	2.8	28.1			
CAREER	5-2	9.8	5.2	2.8	28.1			



#14 RODNEY MILLER JR.
RSr. • C • 7-0 • 250
Laurelton, N.Y.

,						
	GP-GS	PPG	RPG	APG	MPG	
2020-21	5-0	0.4	0.4	0.0	4.2	
CAREER	65-28	3.8	2.8	0.2	13.2	




#2 ISAIAH WONG So. • G • 6-3 • 180 Piscataway, N.J.

	GP-GS	PPG	RPG	APG	MPG
2020-21	10-10	17.5	6.0	1.8	35.0
CAREER	41-23	10.1	3.7	1.2	24.6



#5 HARLOND BEVERLY So. • G • 6-5 • 185 Detroit, Mich.

	GP-GS	PPG	RPG	APG	MPG
2020-21	10-8	8.7	5.9	3.8	30.6
CAREER	41-13	7.6	3.2	2.7	22.5



#15 WILLIE HERENTON Sr. • G • 6-2 • 180 Lincolnshire, III.

	GP-GS	PPG	RPG	APG	MPG
2020-21	4-0	0.0	0.0	0.3	2.9
CAREER	31-0	0.7	0.1	0.1	2.3



#21 SAM WAARDENBURG RSr. • F • 6-10 • 215 Auckland, New Zealand

	GP-GS	PPG	RPG	APG	MPG
2020-21	-	-	-	-	-
CAREER	83-35	5.0	4.3	1.0	23.6



#22 DENG GAK RJr. • F • 6-11 • 220 Sydney, Australia

	GP-GS	GP-GS PPG RI	PG APG	MPG
2020-21	9-0	)-21 9-0 1.8 3	.0 0.3	12.9
CAREER	24-1	EER 24-1 2.0 3	.1 0.3	13.1



#23 KAMERON McGUSTY

RSr. • G • 6-5 • 190

Katy, Texas

	GP-GS	PPG	RPG	APG	MPG
2020-21	5-4	10.2	3.0	2.0	25.0
CAREER	96-50	10.3	2.7	1.0	24.1



#33 MATT CROSS Fr. • F • 6-7 • 225 Beverly, Mass.

	GP-GS	PPG	RPG	APG	MPG
2020-21	10-7	8.1	4.0	1.5	27.1
CAREER	10-7	8.1	4.0	1.5	27.1

### HE LAST TIME IT HAPPENED...

Darius Rice (43), vs. Connecticut, 1/20/03 Miami Opponent Sean Singletary (41), vs. Virginia, 3/1/08

Player Scored 35+ Points

Jack McClinton (35), vs. North Carolina, 3/15/09 Opponent Xavier Rathan-Mayes (35), vs. Florida State, 2/25/15

Player Scored 30+ Points

Bruce Brown, Jr. (30), vs. North Carolina, 1/28/17 Opponent Coby White (33), at North Carolina, 2/9/19

Two Players Scored 20 Points

Isaiah Wong (27), Chris Lykes (23), Kameron McGusty (21), at Virginia Tech, Miami

2/19/20 (three players)

Opponent Tyrece Raford (26), Jalen Cone (20), at Virginia Tech, 2/19/20

Three Players Scored 20+ Points

Isaiah Wong (27), Chris Lykes (23), Kameron McGusty (21), at Virginia Tech,

Opponent Travis Mays (40), Alvin Heggs (22), Lance Blanks (21), Texas, 2/22/89

Five (not 5+) Players Scored in Double Figures

Matt Cross (16), Isaiah Wong (16), Harlond Beverly (14), Elijah Olaniyi (11), Miami

Nysier Brooks (10), at Virginia Tech, 12/29/20

Opponent MJ Walker (14), Patrick Williams (14), Devin Vassell (13), Wyatt Wilkes (11),

Trent Forrest (10), at Florida State, 2/8/20

Six (not 6+) Players Scored in Double Figures

Chris Lykes (18), Ja'Quan Newton (15), Dewan Huell (14), Lonnie Walker IV Miami

(13), Ebuka Izundu (12), DJ Vasiljevic (10), at North Carolina, 2/27/18 Phil Cofer (21), Braian Angola (18), CJ Walker (17), Terance Mann (14), MJ Opponent

Walker (13), Christ Koumadje (13), at Florida State, 1/27/18

Seven+ Players Scored in Double Figures

Miami Sheldon McClellan (18), Ja'Quan Newton (15), James Palmer (14), Ebuka

Izundu (11) Angel Rodriguez (11), Ivan Cruz Uceda (10), Anthony Lawrence II

(10), vs. Mississippi State, 11/19/15

Player Grabbed 15+ Rebounds

Nysier Brooks (15), vs. FGCU, 12/8/20 Miami

Opponent Day'Ron Sharpe (16), vs. North Carolina, 1/5/21

Player Grabbed 20+ Rebounds

Reggie Johnson (20), vs. Florida Atlantic, 3/16/11 Miami

Opponent Kelly Wise (21), vs. Memphis, 12/21/00

Two Players Grabbed 10+ Rebounds

Keith Stone (18) & Isaiah Wong (12), at Virginia Tech, 2/19/20 Miami

Opponent Landers Nolley II (11) & Tyrece Radford (10), at Virginia Tech, 2/19/20

Three Players Grabbed 10+ Rebounds

Mark Richardson (11), Eric Brown (10), Joe Wylie (10) vs. FIU, 3/6/89

Opponent Matt Harpring (12), Dion Glover (10), Michael Maddox (10), Georgia Tech, 12/27/97

Player Had 10+ Assists

Bruce Brown, Jr. (10), vs. Gardner-Webb, 11/10/17 Miami

**Opponent** Prentiss Hubb (10), at Notre Dame, 2/23/20

Anthony King (10), vs. Florida Atlantic, 11/29/04 Miami

Opponent Jarvis Varnado (10), Mississippi State, 12/13/07

Player Had a Double-Double

Anthony Walker (18 pts, 10 reb), vs. Jacksonville, 12/19/20

Opponent Day'Ron Sharpe (12 pts, 16 reb), vs. North Carolina, 1/5/21

Player Had a Triple-Double

Bruce Brown, Jr. (10 pts, 11 reb, 11 ast), vs. Gardner-Webb, 11/10/17

Opponent Brendan Haywood (18 pts, 14 reb, 10 blk), North Carolina, 12/4/00

Hit Last-Second Shot to Win

Zach Johnson, jumper with 0.4 secs remaining vs. Clemson to win, 65-64, 2/13/19

**Opponent** Donte Ingram, Loyola Chicago, 3-pointer with 0.3 secs remaining to win, 64-62

in NCAA Tournament, 3/15/18

Two Players Had Double-Doubles

Keith Stone (12 pts, 18 reb) & Isaiah Wong (27 pts, 12 reb), at Virginia Tech, Miami

Opponent Prentiss Hubb (15 pts, 10 ast) & John Mooney (29 pts, 12 reb), at Notre

Dame, 2/23/20

Team Scored 100+ Points

102, at Virginia Tech (3OT), 2/19/20 | In regulation: 105, vs. Mississippi State,

11/19/15

Opponent 103, at Florida State (OT), 1/27/18 | In regulation: 105, at North Carolina,

1/3/07

Team Scored 90-99 Points

91, vs. Coppin State, 12/21/19 Miami Opponent 99, at Florida State, 2/8/20

Team Scored 50 Points in a Half

Miami 50, first half, at Illinois, 12/2/19 **Opponent** 50, first half, at Florida State, 2/8/20

Team Shot 50 Percent in Both Halves

 Miami
 .519 (14-27) / .552 (16-29), at Virginia Tech, 12/29/20

 Opponent
 .550 (22-40) / .621 (18-29), at North Carolina, 1/25/20

Team Shot 60 Percent in a Half

.600 (15-25), second half, vs. Boston College, 2/12/20 Opponent .621 (18-29), second half, at North Carolina, 1/25/20

Team Shot 70 Percent in a Half

.720 (18-25), second half, vs. Middle Tennessee, 12/25/17

Team Shot 60 Percent in a Game

Miami .600 (30-50), vs. Middle Tennessee, 12/25/17 **Opponent** .600 (33-55), at Florida State, 1/27/18

Team Shot Under 30 Percent in a Game

.279 (17-61), at Louisville, 1/7/20 Miami **Opponent** .288 (15-52), vs. La Salle, 11/22/17

Team Won by 50+ Points

50, vs. Nova Southeastern (108-58), 11/16/09 Miami

**Opponent** 53, vs. Notre Dame (126-73), 2/22/86

Team won by 40-49 Points

Miami 49, vs. Western Carolina (92-43), 11/11/16 **Opponent** 41, at North Carolina (105-64), 1/31/07

Team Won by 30-39 Points

31, vs. Coppin State (91-60), 12/21/19 Miami

**Opponent** 33, vs. Duke (95-62), 1/4/20

Overtime

Miami won in overtime 69-65 (OT), vs. Syracuse, 3/7/20 Miami lost in overtime 83-79 (OT), vs. Florida State, 1/18/20

Miami defeated a ranked opponent 91-88, at No. 9 North Carolina, 2/27/18 Miami lost to a ranked opponent 80-78, at No. 24/RV Virginia Tech, 12/29/20 Miami defeated a top-10 opponent 91-88, at No. 9 North Carolina, 2/27/18 Miami lost to a top-10 opponent 99-81, at No. 8 Florida State, 2/8/20 Miami defeated a top-five opponent 64-61, vs. No. 3 Virginia, 2/22/16 Miami lost to a top-five opponent 95-62, vs. No. 2 Duke, 1/4/20

Comebacks

Miami won when down 10+ points Miami lost when up 10+ points Miami won when down 15+ points Miami lost when up 15+ points Miami won when down 20+ points Miami won when down at halftime

Miami lost when up at halftime

Miami won when down 10+ at halftime 58-54 (down 18), vs. Purdue, 12/8/20

58-54 (down 20), vs. Purdue, 12/8/20 90-73 (up 15), at Louisville, 1/6/19 58-54 (down 20), vs. Purdue, 12/8/20 64-59 (down 1), at NC State, 1/9/21 66-65 (up 2), vs. Clemson, 1/2/21

58-54 (down 20), vs. Purdue, 12/8/20

67-65 (up 10), vs. North Carolina, 1/5/21

Miami lost when up 10+ at halftime 77-73 (up 10), vs. Yale at American Airlines Arena, 12/1/18

THE LAST TIME A MIAMI FRESHMAN...

Scored 30 Points: Bruce Brown, Jr. (30), vs. North Carolina, 1/28/17 Scored 20+ Points: Isaiah Wong (27), at Virginia Tech, 2/19/20

Perfect from Field (5+ att): Reggie Johnson (RS), 8-of-8, vs. Wake Forest, 3/11/10

Perfect from 3-Pt (3+ att): Anthony Lawrence II, 4-of-4, vs. Notre Dame, 2/3/16 Perfect from FT Line (5+ att): Isaiah Wong, 14-of-14, at Virginia Tech, 2/19/20 10+ Rebounds: Isaiah Wong, 12, at Virginia Tech, 2/19/20 10+ Assists: Bruce Brown, Jr., 10, vs. South Carolina State, 12/6/16

5-9 Assists: Earl Timberlake, 5, vs. North Carolina, 1/5/21

5+ Steals: Earl Timberlake, 5, vs. North Carolina, 1/5/21

4+ Blocks: Raphael Akpejiori, 4, McNeese State, 11/24/10

Double-Double: Isaiah Wong (27 pts, 12 reb), at Virginia Tech, 2/19/20

Triple-Double: Bruce Brown, Jr. (11 pts, 11 reb, 10 ast), vs. South Carolina State, 12/6/16

#### **UPCOMING CAREER MILESTONES**

Harlond Beverly is nine free-throw attempts away from 300 ... Nysier Brooks is seven made field goals away from 200 ... Matt Cross is 19 points away from 100 ... Deng Gak is two points away from 50 ... Kameron McGusty is seven points away from 1,000 ... Elijah Olaniyi is one minute played away from 2,750, six made free throws from 250 and 15 points from 1,200 ... Earl Timberlake is one point away from 50 ... Anthony Walker is 11 rebounds away from 100.

#### 2020-21 STARTING LINEUPS

Miami has used four opening fives this season, with two players (Nysier Brooks and Isaiah Wong) starting each contest. Below is the complete list of the team's starting lineups.

- ~ Brooks/Cross/Lykes/McGusty/Wong: 2x. 2-0 record. most recent: 12/4/20
- ~ Beverly/Brooks/Cross/McGusty/Wong: 2x, 1-1 record, most recent: 12/12/20
- ~ Beverly/Brooks/Olaniyi/Walker/Wong: 3x, 1-2 record, most recent: 12/29/20
- ~ Beverly/Brooks/Cross/Olanivi/Wong: 1x, 0-1 record, most recent: 1/2/21
- ~ Beverly/Brooks/Cross/Timberlake/Wong: 2x, 1-1 record, most recent: 1/9/21)

#### **EXCEEDING EXPECTATIONS**

In seven of Jim Larrañaga's nine seasons, Miami has finished higher in the final ACC standings than it was picked in the preseason poll and it has never finished greater than one spot lower.

Year	Pre	Final	Margin	Year	Pre	Final	Margin	Year	Pre	Final	Margin
11-12	5th	t-4th	+1	14-15	10th	t-6th	+4	17-18	4th	t-3rd	+1
12-13	5th	1st	+4	15-16	5th	t-2nd	+3	18-19	10th	t-11th	-1
13-14	12th	10th	+2	16-17	9th	t-7th	+2	19-20	9th	t-10th	-1

#### BEATING THE BLUE BLOODS

During Jim Larrañaga's nine seasons at Miami, the Hurricanes are 11-17 against Duke (5-7) and North Carolina (6-10), good for the third-most wins—trailing only Duke (13) and Virginia (14)—by any school against those two teams since 2011-12. They defeated at least one of them in each of Coach L's first seven years, topping both in 2012-13 (four total wins) and 2016-17. Prior to Larrañaga's arrival, Miami was 4-31 all-time against the two. The Hurricanes are the only team with at least six victories over those schools by double digits since 2011-12 (only Duke has even five). Miami and Duke are the lone schools with five road wins against the two teams since 2011-12. Miami is also the only team with at least four triumphs by 15-plus—just Louisville even has three—and joins Ohio State as the lone schools with two decisions by 20-plus. Duke's most lopsided loss of the last nine years is to Miami (90-63 on 1/23/13) and it is the third-largest loss ever for an AP No. 1 team, while North Carolina's third-most lopsided loss of that stretch is to the Hurricanes (87-61 on 2/9/13). In 2012-13, Miami became the first team to top both schools by 20-plus since Maryland in 1974-75.

#### **QUITE THE COACH**

Jim Larrañaga, who passed John Wooden on the all-time wins list on 1/9/21, is one of 22 active coaches with 650 victories, including one of 11 at the DI level. He is the 64th of 67 NCAA coaches all-time to reach 650, including the 39th of 41 with DI experience and the 38th of 40 with at least 10 years at that level. Coach L ranks No. 16 all-time in ACC victories (regular season and ACC Tournament) with 97, including fifth among active coaches. He is also No. 17 all-time in total victories while serving as an ACC coach with 195, the fifth-most among active coaches. In addition, Larrañaga is one of 17 coaches with 100-plus wins at three DI schools and one of just four such active coaches, alongside Steve Alford, John Calipari and Lon Kruger.

#### HERE TO STAY

Over the last four years, Miami has not had a single scholarship player who appeared in a game transfer to another school. Every other program in the ACC has at least one, 13 have at least three, eight have at least five, five have at least eight and two are in double figures. The average number of scholarship players who appeared in a game for one of those 14 schools before transferring is 6.1 per team (85 total) over the past four years.

#### THE U TO THE LEAGUE (CONTINUED FROM PAGE 1)

Four Hurricanes have been selected in the NBA Draft over the past four years. In 2017, Davon Reed went No. 32 to Phoenix. In 2018–the third time Miami has had two players picked, along with 1968 and 1970–Lonnie Walker IV went No. 18 to San Antonio and Bruce Brown Jr., went No. 42 to Detroit. Most recently, in 2019, Dewan Hernandez went No. 59 to Toronto.

#### **MIAMI'S RECORD WHEN...**

	2020-2	1	Larrañaga
Record	All	ACC	At UM ACC
All games	5-5 4-4	1-4 0-3	195-118 88-79
Home Away	1-1	1-1	112-39 54-30 <b>51-55 34-49</b>
Neutral	_ 1-0	-	32-24 -
November December	3-3	0-2	<b>45-14 0-1</b> 44-15 3-3
January	1-2	1-2	<b>34-37 32-37</b> 44-30 43-30
March February	_	_	28-21 10-8
April	-	-	0-1 0-0
vs. Top-10 opponents	-	-	8-23 7-19
vs. Top-25 (includes top-10) vs. RV opponents	0-1 <b>1-1</b>	0-1 <b>1-1</b>	19-53 13-42 16-11 9-5
vs. Teams over .500 on gameday	3-5	1-4	123-104 64-69
vs. Teams under .500 on gameday	2-0	_	<b>47-9 18-8 25-5 6-2</b>
vs. Teams at .500 on gameday While UM in Top 10	_	_	21-10 9-7
While UM in Top 25 (includes top 10)	-	-	58-25 29-17 50-18 20-9
While UM is RV (only) In Top-25 matchups	_	_	8-10 6-6
In Top-10 matchups Note: above rankings records include te	ams ton-	_ 25/ton-10	0-3 0-2 1/RV in either poll
Leading at halftime Trailing at halftime	<b>3-1</b> 2-3	0-1 1-3	<b>148-23 63-18</b> 37-86 21-56
Tied at halftime	0-1	-	10-9 4-5
In overtime games Single overtime	_	_	11-11 8-6 <b>7-10 5-5</b>
Double overtime	-	-	3-1 2-1
Triple overtime Leading w/2:00 left in regulation	3-2	0-2	<b>1-0 1-0</b> 178-14 78-9
Trailing w/2:00 left in regulation	1-3	0-2	13-101 8-67
Tied w/2:00 left in regulation	1-0	1-0	4-3 2-3
UM shoots 50% or better from field UM shoots 40-49.9% from field	0-1 4-2	0-1 1-1	<b>78-9 26-4</b> 94-44 51-35
UM shoots under 40% from field	1-2	0-2	23-65 11-40
Opp. shoots 50% or better from field Opp. shoots 40-49.9% from field	_ 1-3	0-3	16-42 9-26 80-54 41-38
Opp. shoots under 40% from field UM shoots 70% or better from line	3-3 <b>3-2</b>	0-2 <b>1-2</b>	98-23 37-16 123-64 58-47
UM shoots under 70% from line	2-3	0-2	72-54 30-32
UM makes more 3-point FGs UM makes fewer 3-point FGs	0-1 5-4	<b>0-1</b> 1-3	111-43 49-34 61-55 28-38
3-point FGs are even	_	-	23-20 11-7
4+ Canes in double figures 3 Canes in double figures	2-2 <b>1-2</b>	0-2 <b>0-1</b>	104-32 42-24 68-43 36-25
2 or fewer Canes in double figures	2-1	1-1	23-43 10-30
Outrebounding opponent	3-3	0-2	124-36 50-24
Opponent outrebounds UM Tied in rebounds	1-2	0-2	62-81 33-54 <b>8-1 4-1</b>
UM records 10 or more steals	1-1	0-1	26-12 9-9
UM records 15 or more assists UM commits fewer than 15 turnovers	<b>2-2</b> 2-2	<b>0-2</b> 0-2	<b>68-10 30-9</b> 164-98 75-62
UM commits 15 or more turnovers	2-3	0-2	30-20 12-17
UM commits fewer turnovers than opp. UM commits more turnovers than opp.		0-2 <b>0-2</b>	114-49 48-32 65-50 30-34
Tied in turnovers	-	-	15-19 9-13
Games decided by 3 points or fewer	0-3	0-3	27-24 15-16
Games decided by 4-9 points Games decided by 10-19 points	3-1 <b>1-1</b>	1-0 <b>0-1</b>	56-40 33-30 70-39 29-24
Games decided by 20-29 points	1-0	-	28-12 11-6
Games decided by 30-39 points Games decided by 40+ points	_	_	12-3 0-3 2-0 –
Playing in morning	-	-	4-1 –
Playing in afternoon (12-4:59 p.m.) Playing in evening (5 p.m. or later)	2-2 <b>3-3</b>	1-1 <b>0-3</b>	68-44 37-30 123-73 51-49
Note: above game times are based off			
UM scores 49 points or fewer	_	_	2-8 1-6
UM scores 50-59 points UM scores 60-69 points	1-1 1-3	0-1 <b>1-2</b>	12-45 6-28 47-34 28-18
UM scores 70-79 points	2-1	0-1	77-25 34-22
UM scores 80-89 points UM scores 90-99 points	1-0 -	_	<b>41-5 14-4</b> 14-1 4-1
UM scores 100 or more points	-	-	2-0 1-0
Opponent scores 39 points or fewer Opponent scores 40-49 points	_	_	2-0 – 29-2 14-2
Opponent scores 50-59 points	3-0	1-0	62-12 23-9
Opponent scores 60-69 points Opponent scores 70-79 points	2-3 0-1	<b>0-2</b> 0-1	<b>55-34 31-19</b> 35-40 14-25
Opponent scores 80-89 points	0-1	0-1	10-22 5-17
Opponent scores 90-99 points Opponent scores 100 or more points	_	_	2-7 1-6 0-1 0-1

#### HAPPY AT HOME

The Hurricanes are 112-39 (.742) at the Watsco Center in Jim Larrañaga's nine seasons at the helm, including 62-19 (.765) over their last 81 outings. As a whole, Miami is 207-83 (.714) at the Watsco Center, which opened as the BankUnited Center Jan. 4, 2003. Prior to Coach L's arrival, the Hurricanes were 95-44 (.683) there.

#### Miami at the Watsco Center under Jim Larrañaga

Year	Overall	Non-Conf	ACC
2011-12	14-4	8-2	6-2
2012-13	14-1	6-0	8-1
2013-14	8-8	5-2	3-6
2014-15	12-6	7-2	5-4
2015-16	15-1	6-1	9-0
2016-17	14-2	7-0	7-2
2017-18	11-3	5-0	6-3
2018-19	11-5	6-1	5-4
2019-20	9-5	4-0	5-5
2020-21	4-4	4-1	0-3
Totals	112-39	58-9	54-30

#### **CURRENT PRO CANES (25)**

**NBA (2)** 

Name	Letter Years	Team
Bruce Brown Jr.	2016-18	Brooklyn Nets
Lonnie Walker IV	2017-18	San Antonio Spurs

**NFL (1)** 

Name	Letter Years	Team
Jimmy Graham	2005-09	Chicago Bears

NBA G League (5)

Name	Letter Years	Team
Dewan Hernandez	2016-18	Raptors 905
Anthony Lawrence II	2015-19	Northern Arizona Suns
Sheldon Mac	2014-16	Canton Charge
Davon Reed*	2015-18	Sioux Falls Skyforce
Angel Rodriguez <sup>^</sup>	2014-16	Austin Spurs

<sup>\*</sup> Playing for Taoyuan Pilots (China) in the offseason

#### International (17)

Name	Letter Years	Team	Country
Rion Brown	2010-14	KK Cedevita Olimpija	Slovenia
Ivan Cruz Uceda	2014-16	CB Leche Río Breogán	Spain
Guillermo Diaz	2003-06	Santeros de Aguada	Puerto Rico
Julian Gamble	2008-11; 12-13	Virtus Segafredo Bologna	Italy
Malcolm Grant	2009-12	Shahrdari Qazvin	Iran
Gary Hamilton	2002-06	Ibaraki Robots	Japan
Ebuka Izundu	2015-19	SIG Strasbourg	France
Tonye Jekiri	2012-16	Saski Baskonia	Spain
DeQuan Jones	2008-12	Nishinomiya Storks	Japan
Kenny Kadji	2011-13	Bursaspor Basketbol	Turkey
Anthony King	2003-06; 07-08	Keravnos Strovolou B.C.	Cyprus
Shane Larkin	2011-13	Anadolu Efes S.K.	Turkey
Trey McKinney Jones	2011-13	Gunma Crane Thunders	Japan
Kamari Murphy	2015-17	Fraport Skyliners	Germany
Durand Scott	2009-13	Maccabi Ashdod B.C	Israel
Keith Stone	2019-20	BC Musel Pikes	Luxembourg
DJ Vasiljevic	2016-20	Sydney Kings	Australia

### PRIME PROGRAM

Through Jim Larrañaga's first nine seasons at Miami (2011-20), the Hurricanes have the fifth-most victories (190) of any team in the ACC for that full stretch. In addition, Miami has the fourth-most road victories (51) and is tied for the fourth-most wins away from home (83) of any such program. In ACC play only, the Hurricanes own the fifth-most victories (87) and fifth-most road triumphs (33) during that nine-year span.

#### SHORT BENCH

Due largely to injury issues over the past three-plus seasons, the last time Miami used double-digit scholarship players in the same game was Dec. 23, 2017, against New Mexico State in the Diamond Head Classic semifiinals in Honolulu. For the last 24 games of the 2018-19 season, as well as in several contests in both 2019-20 and 2020-21, Miami had just seven scholarship players available, even entering a game with only six once last season.

#### **CARDIAC CANES**

Before rallying to beat Purdue (12/8/20), Miami posted just 14 points in the first half, its lowest total in a frame since joining the ACC in 2004-05. The Hurricanes trailed by 20 with under 21 minutes left, by 18 at halftime, by 17 with fewer than 13 minutes to go, by 13 with below nine minutes remaining, by eight with under five minutes to play and by one in the final two minutes. The 20-point comeback was Miami's biggest in the ACC era, while the 18-point halftime deficit was the largest it has overcome since the program rebirth in 1985-86.

#### **DOMINANT DOWN LOW**

Twice in 2020-21, Miami has finished a game at least +20 on the glass. The Hurricanes had a 49-29 edge (+20) against Stetson on 12/4/20 and a 49-26 advantage (+23) versus Jacksonville on 12/19/20. Over the first nine seasons of Jim Larrañaga's tenure, Miami had just two games with a margin of at least +20. The last one was 12/22/15 at La Salle, when it had a 51-24 mark (+27) and the lone prior one was 2/18/15 against Virginia Tech, when it tallied a 40-19 edge (+21).

#### **DISHING OUT DIMES**

Miami registered 18 assists in each of its first two games of the 2020-21 season, victories over North Florida (11/29/20) and Stetson (12/4/20). The Hurricanes reached 18 assists in a contest just once in 2019-20, doing so on 3/7/20 in an overtime matchup with Syracuse. This was the first time in Jim Larrañaga's tenure Miami logged 18-plus assists in consecutive games and the first time the program did so since the first threee games of the 2009-10 season (19 on 11/14/09 against NC Central, 26 on 11/16/09 against Nova Southeastern and 19 on 11/19/09 against Tulane).

The Hurricanes then logged 20 assists at Virginia Tech (12/29/20), their 15th time reaching that mark–sixth in ACC play–under Jim Larrañaga, including the first time since 2/23/19 versus Georgia Tech and first on the road since 1/21/18 at NC State. It marked the first time Miami lost a game under Coach L when logging at least 20 assists.

#### **BALLIN' ABROAD**

Former Miami guard Shane Larkin set the EuroLeague scoring record (49) on 11/29/19 on just 19 shots in Anadolu Efes' 103-75 win over FC Bayern Munich. He also owns the EuroLeague Final Four-era title game scoring record (29), set 5/19/19 in Anadolu Efes' 91-83 loss to CSKA Moscow. In addition, he holds the EuroLeague record for most points in a Final Four (59), as he tallied 30 in a 92-73 semifinal win over Fenerbahçe Basketball two days before posting 29 in the championship, both in Spain. After a 2019-20 season in which he became the first player with two 40-point games in a campaign, Eurobasket.com tabbed Larkin as the EuroLeague MVP. The website then also listed him as the top player in the league entering 2020-21.

<sup>^</sup> Played for Vaqueros de Bayamón (Puerto Rico) in the offseason

### 10 COMMITMENTS OF MIAMI BASKETBALL

Prior to each practice, 10 poster boards are placed on the baseline, each featuring one commitment of Miami basketball. The 10 are as follows:

- ~ We will set our defense every time.
- ~ We will pressure the man with the ball.
- ~ We will pack the lane to prevent penetration.
- ~ We will contest all shots, hands high. Without fouling.
- ~ We will block out, rebound and run.
- ~ We will run for layups and open threes.
- ~ We will share the ball.
- ~ We will penetrate the defense.
- ~ We will create good shots both inside and outside.
- ~ We will attack the offensive boards.

#### TALLYING TAKEAWAYS

The Hurricanes registered 14 steals agiainst North Carolina on 1/5/21, good for their most in over eight years, as they last reached that mark on 12/23/12 against No. 4/5 Arizona in Honolulu. In addition, it was the second-highest total Miami has ever recorded in ACC competition.

#### COACHING CONTINUITY

Miami's three assistant coaches are in their 38th combined season working for Jim Larrañaga. Associate head coach Chris Caputo is in his 19th year (10 at Miami, nine at George Mason), Bill Courtney is in his 11th (two at Miami, eight at George Mason, one at Bowling Green) and Adam Fisher is in his eighth (all at Miami). That is the second-highest total in the ACC, behind only the 43-year tally from North Carolina's three assistants.

#### **COACHING COORDINATORS**

Jim Larrañaga's assistant coaching staff is set up in a coordinator system. Associate head coach Chris Captuo, in his 10th year with the Hurricanes, is the defensive coordinator. Adam Fisher, in his eighth season at Miami (sixth as a coach) is the offensive coordinator. Bill Courtney, in his second year with the Hurricanes, handles the scout for every opponent.

#### PERFECTION

The Miami men's basketball team posted its first perfect Graduate Success Rate (GSR) in 2018 and then repeated the feat in both 2019 and 2020. The Hurricanes' 100 score was at least 12 points above the national average, regardless of sport, each year. In addition, University of Miami student-athletes as a whole tallied a 91 in 2020, the eighth time in nine years and fifth in a row the Hurricanes posted a figure of 90-plus.

#### ATTENDANCE INCREASE

Miami sold over 4,000 season tickets at the Watsco Center each of the past five years, fully selling out the season ticket allotment in three of them (noted with asterisks). The 5,406 average over the last five years is an 84.4 percent increase from the 2,931 mark in Coach L's first four years.

**2011-12**: 2.251 **2014-15**: 3.427 2017-18: 5.986\* 2012-13: 2,372 2015-16: 5,550\* **2018-19**: 5,461 **2013-14**: 3,674 2016-17: 5,965\* 2019-20: 4,071 Tickets are not available for purchase in 2020-21 due to COVID-19.

#### WELCOME TO THE U

Miami inked a pair of guards, Nisine Poplar and Jakai Robinson, during the early signing period in November. Poplar (6'5, 180) hails from Philadelphia and is a four-star, top-120 recruit according to both 247Sports and Rivals. Robinson (6'4, 200) is a unanimous four-star, top-90 prospect out of Ossining, N.Y., who goes to high school in Maryland and checks in at No. 70 in the 247Sports Composite rankings.

#### FRESHMAN FEATS

Matt Cross had seven assists against Clemson (1/2/21) to become the first Hurricane with at least that many since Chris Lykes on 3/8/19 against Virginia Tech and the first freshman to do so since Lykes on 3/3/18, also versus the Hokies.

Earl Timberlake logged five steals versus North Carolina (1/5/21) to become the first Hurricane to hit that mark since Lykes on 12/17/19 against Temple and the first freshman to do so since Shane Larkin on 1/10/12 at third-ranked North Carolina.

#### **FAMILIAR FACES**

Associate head coach Chris Caputo is in his 19th year on Jim Larrañaga's coaching staff, dating back to 2002-03 at George Mason. Only three assistants in the ACC have worked for their current head coach longer: North Carolina's Steve Robinson (26), Florida State's Stan Jones (24) and Notre Dame's Rod Balanis (21). In addition, Caputo and Larrañaga are both New York natives and graduates of Archbishop Molloy High School, where they played for legendary coach Jack Curran. The only other DI staffs with two coaches who attended the same high school are Southern Illinois, St. Mary's and Wake Forest. The Salukis, with brothers Bryan and Brendan Mullins, are the lone other team with the head coach a part of the duo.

#### RARE AIR

Jim Larrañaga is one of just 14 active DI head coaches to earn conference coach of the year accolades in at least three different leagues. Of those 14, he is one of just seven with at least five total honors. The other coaches on the list are as follows. An asterisk indicates the coach has at least five total plaudits.

- Oregon's Dana Altman\*
- Tennessee's Rick Barnes\*
- Kentucky's John Calipari\*
- UCLA's Mick Cronin
- Ole Miss' Kermit Davis
- · Coastal Carolina's Cliff Ellis\*
- Ohio State's Chris Holtmann
- Mississippi State's Ben Howland
- West Virginia's Bob Huggins\*
- Santa Clara's Herb Sendek
- High Point's Tubby Smith\* - Kansas State's Bruce Weber
- Florida's Mike White

#### ACC PRESEASON POLL

Miami was picked to finish seventh in the ACC this year, three positions above where it finished the 2019-20 season. It is Miami's top mark since a fourth-place prediction in 2017-18 and the fifth-highest spot of Jim Larrañaga's 10-year tenure. Below is the predicted order of finish with each team's point total and number of first-place votes.

- Virginia (97, 2214) 1.
- 2. Duke (34, 2146)
- 3. Florida State (15, 1973)
- 4. North Carolina (7, 1933)
- 5. Louisville (2, 1693)
- 6. Syracuse (1234)
- 7. Miami (1233)
- 8. NC State (1149)
- 9. Georgia Tech (1147) 10. Clemson (1057)
- 11. Virginia Tech (794)
- 12. Notre Dame (769)
- 13. Pittsburgh (635)
- 14. Boston College (404)
- 15. Wake Forest (229)

#### 20-GAME SLATE

This season is the second of the 20game ACC schedule. Miami still has the same two primary rivals (Florida State and Virginia Tech), while its other repeats are Boston College, Clemson, North Carolina and Notre Dame. Just two of those six finished top-six in the ACC last year, whereas four of Miami's 2019-20 doubles did so. Next year, the Hurricanes' repeat foes are set to be Florida State, Georgia Tech, Syracuse Virginia, Virginia Tech and Wake Forest.

#### SIT-OUT SUCCESS

Nysier Brooks is the fifth player to transfer to Miami during Jim Larrañaga's tenure and play after sitting out a season. The prior four (Sheldon McClellan, Kameron McGusty, Kamari Murphy and Angel Rodriguez) averaged 11.2 points, 4.3 rebounds and 2.1 assists in 29.3 minutes per game during their first season back in action.

#### **BIG NUMBERS**

Miami was one of 12 DI teams to return over 75 percent of its scoring, rebounds, assists, steals and blocks from last year. The others are Drexel, East Carolina, George Mason, Navy, New Hampshire, Richmond, Rutgers, South Dakota State, Texas, UCLA and USC Upstate. Miami's totals include Rodney Miller Jr., and Sam Waardenburg, who are out for the year.

### **LOTS TO KNOW ABOUT LYKES**

#### TRACKING LYKES (ACC-ONLY)

	INACMING LIT		L' <i>)</i>
ACC-Only S	coring		
Rank	Name	Years	Total (Avg.)
1.	Jack McClinton	2006-09	888 (18.7)
3.	Davon Reed	2013-17	752 (10.4)
4.	Chris Lykes	2017-pres.	735 (14.4)
ACC-Only F	ield Goals Made		
Rank	Name	Years	Total
1.	Durand Scott	2009-13	293
3.	Davon Reed	2013-17	254
4.	Chris Lykes	2017-pres.	241
ACC-Only F	ree Throws Made		
Rank	Name	Years	Total
T1.	Jack McClinton	2006-09	170
T1.	Durand Scott	2009-13	170
3.	Chris Lykes	2017-pres.	159
ACC-Only F	ree Throws Attempted		
Rank	Name	Years	Total
1.	Dwayne Collins	2006-10	249
2.	Durand Scott	2009-13	224
3.	Chris Lykes	2017-pres.	201

#### ACC-Only Free Throw Percentage (min. 1 FTM per game)

Rank	Name	Years	Total
1.	Jack McClinton	2006-09	.904 (170-188)
7.	Davon Reed	2013-17	.805 (128-159)
8.	Malcolm Grant	2009-12	.804 (82-102)
9.	Chris Lykes	2017-pres.	.791 (159-201)
10.	Lance Hurdle	2007-09	.786 (77-98)

#### **ACC-Only 3-Pointers Made**

6.	Chris Lykes	2017-pres.	94
5.	Adrian Thomas	2005-11	99
1.	Jack McClinton	2006-09	170
Rank	Name	Years	i otai

#### **ACC-Only 3-Pointers Attempted**

Rank	Name	Years	Total
1.	Jack McClinton	2006-09	357
3.	Davon Reed	2013-17	286
4.	Malcolm Grant	2009-12	285
5.	Chris Lykes	2017-pres.	283

#### **ACC-Only Assists**

Rank	Name	Years	Total (Avg.)
1.	Anthony Harris	2004-07	187 (3.9)
4.	Anthony Lawrence II	2015-19	145 (2.0)
5.	Chris Lykes	2017-pres.	144 (2.8)



#### TRACKING LYKES (OVERALL)

		`	
Scoring			
Rank	Name	Years	Total
1.	Rick Barry	1962-65	2,298
10.	Dick Hickox	1958-61	1,529
21.	DJ Vasiljevic	2016-20	1,271
22.	Chris Lykes	2017-pres.	1,256
3-Pointer			
Rank	Name	Years	Total
1.	Jack McClinton	2006-09	286
T10	Rion Brown	2010-14	174
T10.	Guillermo Diaz	2003-06	174
14.	Johnny Hemsley	1996-200	164
15.	Chris Lykes	2017-pres.	163
3-Pointer	s Attempted		
Rank	Name	Years	Total
1.	Steven Edwards	1992-96	766
10.	Johnny Hemsley	1996-2000	487
11.	Chris Lykes	2017-pres.	476

#### **HEART OVER HEIGHT**

Chris Lykes the shortest high-major (Power Five + BIG EAST) player in the country and is one of just 16 recruited scholarship players under 6'0 at a high-major program. Five of the 16 are in the ACC and just 11 began college at a high-major program. The only two other high-major scholarship players under 5'10 are Iowa State's Tyler Harris (5'9) and Virginia's Kihei Clark (5'9). Among all players under 6'0, Lykes finished No. 17 nationally and third at the high-major level with 15.4 points per game in 2019-20. The prior year, as a sophomore, he placed No. 12 and second, respectively, with a 16.2 scoring average.

#### **TOP THREE YET AGAIN**

Chris Lykes entered the 2020-21 season as the third-leading returning scorer (15.4 ppg) in the ACC, behind the Preseason ACC Player of the Year, North Carolina's Garrison Brooks (16.8), and Georgia Tech's Michael Devoe (16.0). In 2019-20, Lykes entered the year as the second-leading returning scorer (16.2) behind then-Preseason ACC Player of the Year, Louisville's Jordan Nwora (17.0). No other player in the league placed top-eight in scoring among returnees in both 2019-20 and 2020-21.

#### SYNERGY SAYS

Per Synergy Sports, Chris Lykes finished the 2019-20 season second among ACC point guards in offensive rating (105.6), behind Duke's Tre Jones. Among those same players, he tied Boston College's Derryck Thornton for second place in usage rate (26.8), trailing North Carolina's Cole Anthony. Lykes shot 47 percent from 3-point range off the bounce and led all ACC players in points per possession when shooting off a ball screen.

#### PRESEASON PICK

Chris Lykes earned 2020-21 Preseason First Team All-ACC accolades. A second-team pick in 2019-20, Lykes is the first back-to-back honoree in program history. The only other Hurricanes to receive the plaudit even once are fellow guards Jack McClinton (2008-09), Malcolm Grant (2011-12) and Bruce Brown Jr. (2017-18) on the list, with the former two the lone others to pick up first-team recognition. In addition, Lykes was one of eight players to get a vote for Preseason ACC Player of the Year, tying for sixth with three.

#### **QUICK FACTS**

UNIVERSITY INFORMATION	
Location	Coral Gables, Fla.
Enrollment	17,809
Founded	1925
Nickname	Hurricanes
Colors	Orange (PMS 1665), Green (PMS 3435) and White
President	Dr. Julio Frenk
Director of Athletics	Blake James
Faculty Athletics Representative	Dr. Marvin Dawkins
Conference	Atlantic Coast Conference (joined in 2004)
Arena / Capacity	Watsco Center / 7,972
Ticket Office Phone	1-800-GO-CANES
Press Row Phone	305 <b>-</b> 284-2111
Website	MiamiHurricanes.com
Mailing Address	5821 San Amaro Drive, Coral Gables, FL 33146
COACHING STAFF	
Head Coach	Jim Larrañaga (Providence, 1971)
Record at Miami	195-118, 88-79 ACC (10th season)
Career Record	665-452 (37th season)
Associate Head Coach	Chris Caputo (Westfield State [Mass.] '02, 10th season)
Assistant Coach	Bill Courtney (Bucknell '92, second season)
Assistant Coach	Adam Fisher (Penn State '06, eighth season, sixth as AC)
Director of Basketball Operations	Lamont Franklin (UNC Wilmington '97, fourth season)
Associate Director of Basketball Operation	, ,
Athletic Trainer	Cory Kaplan (Florida '14, second season)
Strength & Conditioning Coach	Phil Baier (Springfield [Mass.] '13, second season)

#### PROGRAM INFORMATION

First Year of Basketball All-Time Record All-Time ACC Record NCAA Tournament Appearances Last NCAA Tournament Opponer NIT Appearances Last NIT Opponent	nt `	, '98, '99, 2000, Loyol	16-27 (no team f 102, '08, '13, '11 Ia Chicago, 201 105, '06, '09, '11 Stanford, 20	1,067- 131- 6, '17, '18 8- 8 (L, 64-62, Fir	788 (.575) 148 (.470) 10 record) st Round) 12 record)
2019-20 Overall Record Home / Away / Neutral ACC Record / Finish Letter Winners Returning / Lost Starters Returning / Lost Newcomers			3 (		15-16 / 4-8 / 2-3 3 / T-10th 10 / 2 4 / 1 e transfer)
RETURNING STARTERS	CL	POS	PPG	RPG	APG
Chris Lykes Kameron McGusty Rodney Miller Jr. Sam Waardenburg	Sr. RSr. RSr. RSr.	G G C F	16.2 12.5 7.2 5.9	2.7 4.0 5.5 6.0	3.2 1.6 0.5 1.0
LOSSES		POS	PPG	RPG	APG
Dejan "DJ" Vasiljevic (graduation) Keith Stone (graduation)		G F	13.2 4.9	4.2 4.6	1.0 0.9
RETURNING NUMBERS		AVG/NUN	I	PCT	
Points		34.3		.478	
Rebounds (excludes team rebound	s)	11.8		.387	
Assists		5.7		.443	
Blocks		0.7		.220	
Steals		2.6		.387	
Starts		69 of 160		.431	
NEWCOMERS		POS	HT	WT	CL
Nysier Brooks (redshirted last year)		C	6-11	240	Sr.
Matt Cross		F	6-7	225	Fr.
Elijah Olaniyi (redshirting) Earl Timberlake		G G	6-5 6-6	205 215	Sr. Fr.
Lan millionano		0	0 0	210	

#### TERRIFIC TENURE

In his first nine seasons, Jim Larrañaga has led Miami to 20 more wins (190) than it had in any prior nine-year stretch (170 from 1958-59 to 1966-67). The six 20-win campaigns in Coach L's tenure are over half of the program's previous total (11) and match the full prior total since the rebirth (1985-86). Miami's four NCAA Tournament trips under Coach L are two shy of its previous total, including just one short of its combined total after the rebirth. The Hurricanes' six postseason trips in their first seven campaigns under Coach L match the program record for any seven-year span.

2011-12: 20-13 (9-7 ACC; T4th); NIT Second Round

2012-13: 29-7 (15-3 ACC; 1st), NCAA Tournament Sweet 16

2013-14: 17-16 (7-11 ACC; 10th), no postseason

2014-15: 25-13 (10-8 ACC; T6th), NIT Final

2015-16: 27-8 (13-5 ACC; T2nd), NCAA Tournament Sweet 16 2016-17: 21-12 (10-8; T7th), NCAA Tournament First Round 2017-18: 22-10 (11-7; T3rd), NCAA Tournament First Round

2018-19: 14-18 (5-13 ACC; T11th), no postseason

2019-20: 15-16 (7-13 ACC; T10th), postseason play canceled due to COVID-19

#### WINNINGEST COACHES OF ALL-TIME

Rank Name Schools Wins Mike Krzyewski Army West Point, Duke 1,162 Jim Boeheim Jim Calhoun Northeastern, UConn, St. Joseph (CT) 915 Roy Williams Deb Huggins Robe Huggins Robel Robel Huggins Robel Huggins Robel Robel Huggins Robel Robel Huggins Robel R				hing seasons in Division I areer victories are listed; Coaches in bold are still ac	tive
Rank Name Schools Wins 1. Mike Krzyewski Army West Point, Duke 2. Jim Boeheim Syracuse 3. Jim Calhoun Northeastern, UConn, St. Joseph (CT) 4. Bob Knight Army West Point, Indiana, Texas Tech 8. Roy Williams Kansas, North Carolina 8. Adolph Rupp 9. Jim Phelan Mount St. Mary's 10. Rollie Massimico Story Brook, Vilanova, UNLV, Cleveland St., Keiser (FL) 816 11. Eddie Sutton Creighton, Arkansas, Kentucky (2x) 876 12. Rick Byrd Maryville (TN), Lincoln Memorial, Belimont 805 13. Cliff Ellis Austina Clemson, Auburn, Coastal Carolina 789 14. Lefty Driesell Davidson, Maryland, James Madison, Georgia State 786 15. Lute Olson Long Beach State, Iowa, Arizona 781 16. Lou Henson Bo Ryan Wisconsin-Platteville, Milwaukee, Wisconsin 762 17. Bo Ryan Wisconsin-Platteville, Milwaukee, Wisconsin 762 18. Ed Diddle Western Kentucky 759 19. Henry Iba Northwest Missouri State, Colorado, Oklahoma State 755 20. John Beilein six Schools Plate (Neyney (PA), Temple 23. John Calipari UMass, Memphis, Kentucky 737 24. Norm Stewart Northern Iowa, Missouri 729 25. Ray Meyer Dana Altman Marshall, Kansas State, Creighton, Oregon 678 26. Ray Meyer Dana Altman Marshall, Kansas State, Creighton, Oregon 675 27. John Calipari UMass, Memphis, Kentucky 737 28. Don Haskins UTEP 719 29. Rick Barnes George Mason, Providence, Clemson, Texas, Tennessee 718 31. Larry Hunter Wittenberg, Ohio, Western Carolina 702 32. Don Haskins UTEP 719 33. Larry Hunter Morthern Iowa, Missouri 729 34. Denny Crum John Wooden Indiana State, UCLA 664 36. Jim Larrañaga American Intf (MA), Bowling Green, George Mason, Miami 665 37. Lon Kruger Six Schools (currently at Oklahoma, Indiana, Houston 649 38. Relph Miller Wichita State, Iowa, Oregon State 647 39. Relph Miller Six Schools (currently at High Point) 625 40. Kelvin Sampson Montana Tech, Washington St., Wash					
1. Mike Krzyewski Army West Point, Duke 2. Jim Boeheim Syracuse 3. Jim Calhoun 4. Bob Knight Army West Point, Indiana, Texas Tech 5. Roy Williams 6. Bob Huggins 7. Dean Smith North Carolina 8. Adolph Rupp 8. Adolph Rupp 8. Rollie Massimino Stony Brook, Vilanova, UNLV, Cleveland St., Keiser (FL) 816 11. Eddie Sutton 12. Rick Byrd Maryville (TN), Lincoln Memorial, Belmont 13. Cliff Ellis 14. Lefty Driesell 15. Lute Olson 16. Lou Henson Hardin-Platteville, Milwaukee, Wisconsin 16. Lou Henson Hardin-Platteville, Milwaukee, Wisconsin 17. Bo Ryan 18. Ed Diddle 19. Henry Iba 19. Henry Iba 10. Northwest Missouri State, Colorado, Oklahoma State 17. John Calipari 19. John Calipari 10. John Calipari 10. John Chaney 10. John Calipari 11. John Calipari 12. John Beilein 12. John Calipari 12. John Calipari 13. Larry Hunter 14. Larry Hunter 15. Ray Meyer 16. Ray Meyer 17. John Calipari 18. Edory Williams 19. Rick Barnes 10. Ray Miller 10. Wichita State, Iowa, Arizona 17. Tom Izzo 17. Monthest Missouri State, Colorado, Oklahoma State 17. John Calipari 19. Northwest Missouri State, Colorado, Oklahoma State 17. John Calipari 19. Northwest Missouri State, Colorado, Oklahoma State 17. John Calipari 19. Northwest Missouri 20. Pana Altman 21. Mike Montgomery 22. Morthen Ilowa, Missouri 23. John Beilein 24. Norm Stewart 25. John Beilein 26. Ray Meyer 27. Jerry Slocum 28. Roy Weyer 29. Rick Barnes 29. Rick Barnes 20. Rick Barnes 20. Rick Barnes 20. Rick Barnes 21. Dan Altman 22. Mike Montgomery 23. Mortheas State, UNLV, Fresno State 24. Norm Sloan 25. Gary Williams 26. George Mason, Providence, Clemson, Texas, Tennessee 27. Jerry Montana 28. Kiewing Morthana Eckylerian, Trolidae, John Mortana 29. Rick Barnes 20. Rick Barnes 20. Rick Barnes 21. Dan Altman 22. Mike Montgomery 23. Morthwest Missouri 24. Norm Sloan 25. Gary Williams 26. George Mason, Providence, Clemson, Texas, Tennessee 27. Morthen Ilowa, Missour	ı				Wins
2. Jim Boeheim Syracuse 971 3. Jim Calhoun Northeastern, UConn, St. Joseph (CT) 915 5. Roy Williams Kansas Folint, Indiana, Texas Tech 902 6. Bob Huggins Walsh (OH), Akron, Cincinnati, Kansas St., West Virginia 890 6. Bob Huggins Walsh (OH), Akron, Cincinnati, Kansas St., West Virginia 890 7. Dean Smith Mount St. Mary's 879 8. Adolph Rupp Helan Mount St. Mary's 879 9. Jim Phelan Mount St. Mary's 870 10. Rollie Massimino Story Brook, Villanova, UNLV, Cleveland St., Keiser (FL) 816 11. Eddie Sutton Creighton, Arkansas, Kentucky, Oklahoma St., San Francisco 806 12. Rick Byrd Maryville (TN), Lincoln Memorial, Belmont 805 13. Cliff Ellis South Alabama, Clemson, Auburn, Coastal Carolina 789 14. Lute Olson Lou Beand State, Iowa, Arizona Hardin-Simmons (TX), New Mexico St. (2x), Illinois 779 15. Lute Olson Hardin-Simmons (TX), New Mexico St. (2x), Illinois 779 16. Lou Henson Hardin-Simmons (TX), New Mexico St. (2x), Illinois 779 17. Bo Ryan Wisconsin-Platteville, Milwaukee, Wisconsin 762 18. Ed Diddle Western Kentucky 759 19. Henry Iba Northwest Missouri State, Colorado, Oklahoma State 755 19. Hong Allen Baker (KS) (2x), Kansas (3x), Haskell (KS), Central Missouri 746 20. John Calipari UMass, Memphis, Kentucky 737 21. Phog Allen Baker (KS) (2x), Kansas (3x), Haskell (KS), Central Missouri 746 22. John Calipari UMass, Memphis, Kentucky 737 23. Pang Allen Saler (St.) (2x), Kansas (3x), Haskell (KS), Central Missouri 746 24. Norm Stewart Northern Iowa, Missouri 729 25. Ray Meyer DePaul Nyack (NY), Geneva (PA), Gannon (PA), Youngstown St. 723 26. Ray Meyer DePaul Nyack (NY), Geneva (PA), Gannon (PA), Youngstown St. 723 27. Jerry Slocum Marshall, Kansas State, Creighton, Oregon 678 28. Don Haskins Dral Roberts, Tulsa, Illinois, Kansas 718 29. Rick Barnes George Mason, Providence, Clemson, Texas, Tennessee 718 29. Rick Barnes George Mason, Providence, Clemson, Texas, Tennessee 718 29. Rick Barnes George Mason, Providence, Clemson, Texas, Tennessee 718 20. Tub Williams American, Boston College, Ohio State, Maryland 684 21. Ke	ı				
3. Jim Calhoun Bob Knight Army West Point, Indiana, Texas Tech 902 5. Roy Williams Kansas, North Carolina 892 6. Bob Huggins Dean Smith North Carolina 893 7. Dean Smith North Carolina 879 9. Jim Phelan Mount St. Mary's 830 10. Rollie Massimino Stony Brook, Vilianova, UNLV, Cleveland St., Keiser (FL) 816 11. Eddie Sutton Rick Byrd Mount St. Mary's 830 12. Rick Byrd Maryville (TN), Lincoln Memorial, Belmont 805 13. Cliff Ellis South Alabama, Clemson, Auburn, Coastal Carolina 894 14. Lefty Driesell Lute Olson Lou Henson Hardin-Simmons (TX), New Mexico St. (2x), Illinois 779 16. Lou Henson Hardin-Simmons (TX), New Mexico St. (2x), Illinois 779 17. Bo Ryan Wisconsin-Platteville, Milwaukee, Wisconsin 762 18. Ed Diddle Western Kentucky 759 19. Henry Iba Northwest Missouri State, Colorado, Oklahoma State 755 20. John Beilein St. (2x), Kansas (3x), Haskell (KS), Central Missouri 773 21. John Calipari UMass, Memphis, Kentucky 737 22. Dana Altman Mike Montgomery Montana, State, Unit Paper John Wooden Jim Larrafiaga American Horl (MA), Bowling Green, George Mason, Miama 663 23. Lon Kruger John Wooden State, Unit Larrafiaga American Hrl (MA), Bowling Green, George Mason, Miami 665 24. Ralph Miller Wichita State, Lowa, Arizona 702 25. Dana Altman Mike Montgomery Montana, Stanford, California 677 26. Gary Williams American, Boston College, Ohio State, Maryland 664 27. Lon Kruger John Wooden 1 Mortana Teck, Washington St. Oklahoma, Indiana, Houston 649 28. Rick Britin Sampson Montana, Stanford, California 665 37. Lon Kruger John Wooden 1 Mortana Teck, Washington St. Oklahoma, Indiana, Houston 649 38. Gene Bartow Mary Harshman Pacific Lutheran (WA), Washington St., Washington St. Washingto	I				
4. Bob Knight Army West Point, Indiana, Texas Tech 902 5. Roy Williams Kansas, North Carolina 892 6. Bob Huggins Walsh (OH), Akron, Cincinnati, Kansas St., West Virginia 890 7. Dean Smith North Carolina 879 8. Adolph Rupp Kentucky (2x) 876 8. Califf Ellis South Alabama, Startucky, Cklehoma St., San Francisco 806 11. Eddie Sutton Ceighton, Arkansas, Kentucky, Cklehoma St., San Francisco 806 12. Rick Byrd Maryville (TN), Lincoln Memorial, Bellmont 805 13. Cliff Ellis South Alabama, Clemson, Auburn, Coastal Carolina 789 14. Lefty Driesell Davidson, Maryland, James Madison, Georgia State 786 15. Lute Olson Lou Henson Hardin-Simmons (TX), New Mexico St. (2x), Illinois 779 16. Lou Henson Hardin-Simmons (TX), New Mexico St. (2x), Illinois 779 17. Bo Ryan Wisconsin-Platteville, Milwaukee, Wisconsin 762 18. Ed Diddle Western Kentucky 759 19. Henry Iba Northwest Missouri State, Colorado, Oklahoma State 755 19. Henry Ba Baker (KS) (2x), Kansas (3x), Haskell (KS), Central Missouri 746 20. John Calipari UMass, Memphis, Kentucky 737 21. Phog Allen Baker (KS) (2x), Kansas (3x), Haskell (KS), Central Missouri 746 22. John Calipari UMass, Memphis, Kentucky 737 23. Don Haskins 29. Rick Barnes Bill Self Oral Roberts, Tulsa, Illinois, Kansas 718 29. Rick Barnes George Mason, Providence, Clemson, Texas, Tennessee 718 29. Rick Barnes George Mason, Providence, Clemson, Texas, Tennessee 718 31. Larry Hunter 32. Dana Altman Marshall, Kansas State, Creighton, Oregon 678 Mike Montgomery Montana, Stanford, California 675 34. Denny Crum Louisville 684 36. Jim Larrañaga American Int'l (MA), Bowling Green, George Mason, Miami 665 36. Jew Alford Steve Alford Steve Alford Steve Alford Steve Morrill Montana, Colorado State, Utal State George Mason, Providence, Clemson, Indiana, Houston 649 36. Gene Bartow Mortana Tech, Washington St. Oklahoma, Indiana, Houston 649 37. Tom Izzo Michigan Colorado State, Utal State 620 38. Ben Braun Stewen Schools (currently at High Point) 652 48. Gene Bartow Steven Schools (currently at High Point) 652 58. See Al	ı				
<ul> <li>5. Roy Williams Bob Huggins Go Bob Huggins Walsh (OH), Akron, Cincinnati, Kansas St., West Virginia 890</li> <li>7. Dean Smith Adolph Rupp Jim Phelan Mentral Stony Brook, Villanova, UNILV, Cleveland St., Keiser (FL) 816</li> <li>8. Rollie Massimino Stony Brook, Villanova, UNILV, Cleveland St., Keiser (FL) 816</li> <li>8. Eddie Sutton Eddie Sutton Creighton, Arkansas, Kentucky, Oklahoma St., San Francisco 806</li> <li>8. Litte Olson Creighton, Arkansas, Kentucky, Oklahoma St., San Francisco 806</li> <li>8. Lute Olson Lenson Hardin-Simmons (TX), New Mexico St. (2x), Illinois 779</li> <li>8. Bo Ryan Wisconsin-Platteville, Milwaukee, Wisconsin 762</li> <li>8. Ed Diddle Western Kentucky 759</li> <li>9. Henry Iba Northmest Missouri State, Colorado, Oklahoma State 755</li> <li>20. John Beilein 24. John Chaney Jerry Tarkanian Long Beach State, UNILV, Fresno State 729</li> <li>21. John Calipari Agray Morthern lowa, Missouri 729</li> <li>22. John Chaney Jerry Tarkanian Long Beach State, UNILV, Fresno State 729</li> <li>23. Bon Haskins UTEP George Mason, Providence, Clemson, Texas, Tennessee 718</li> <li>34. Larry Hunter 31. Larry Hunter 32. Dana Altman Mike Montgomery Montana, Stanford, California 677</li> <li>35. Gary Williams 36. Jim Larrañaga 77. Lon Kruger John Wooden 100 Rick Pitino 41. Editor Six schools (currently at Oklahoma, Indiana, Houston 649</li> <li>37. Lon Kruger John Wooden 100 Rick Pitino 41. Keivin Sampson Montana Tech, Washington St. Oklahoma, Indiana, Houston 649</li> <li>36. Jim Larrañaga 51. Editor Six schools (currently at Oklahoma) 664</li> <li>37. Lon Kruger John Wooden 100 Rick Pitino 640</li> <li>38. Rejaph Miller Six schools (currently at High Point) 652</li> <li>39. Rejaph Miller Six schools (currently at High Point) 652</li> <li>40. Rick Pitino 641</li> <li>41. Keith Pitino 642</li> <li>42. Steve Alford 552</li> <li>43. Ben Braun 545</li> <li>446. Mark Few Gonzaga 611</li> <li>447. Tom Izzo 641</li> <li>456. Jay Wright 645</li> <li>457. Steve Alford 554</li> <li>458. Jay Wright 646&lt;</li></ul>	I				
6. Bob Huggins 7. Dean Smith 8. Adolph Rupp 9. Jim Phelan 8. Adolph Rupp 9. Jim Phelan 10. Rollie Massimino 11. Eddie Sutton 12. Rick Byrd 13. Cliff Ellis 14. Lefty Driesell 15. Lute Olson 16. Lou Henson 16. Lou Henson 17. Bo Ryan 18. Ed Diddle 19. Henry Iba 19. John Calipari 20. John Beilein 21. Phog Allen 22. John Calapari 23. John Calipari 24. Norm Stewat 27. Jerry Slocum 28. Don Haskins 29. Rick Barnes 8iil Self 30. Wask (NY), Geneva (PA), Gannon (PA), Youngstown St. 73. UTEP 31. Larry Hunter 32. Dana Altman Mike Montgomery 33. Dim Larrañaga 36. Jim Larrañaga 37. Lon Kruger John Wooden 39. Ralph Miller 40. Rick Pitino 41. Kelvin Sampson 10. Tubby Smith Norm Sloan 50. Jay Wright	I				
7.       Dean Smith       North Čarolina       879         8.       Adolph Rupp       Kentucky (2x)       876         9.       Jim Phelan       Mount St. Mary's       830         10.       Rollie Massimino       Stony Brook, Villanova, UNLV, Cleveland St., Keiser (FL)       816         11.       Eddie Sutton       Creighton, Arkaneas, Kentucky, Coklahoma St., San Francisco       806         12.       Rick Byrd       Maryville (TN), Lincoln Memorial, Belmont       805         13.       Cliff Ellis       South Alabama, Clemson, Auburn, Coastal Carolina       789         14.       Lefty Driesell       Long Beach State, Iowa, Arizona       781         16.       Lou Henson       Hardin-Simmons (TX), New Mexicos St. (2x), Illinois 779         17.       Bo Ryan       Wisconsin-Platteville, Milwaukee, Wisconsin       762         18.       Ed Diddle       Western Kentucky       759         19.       Henry Iba       Northest Missouri State, Colorado, Oklahoma State 755       752         20.       John Beilein       Northest Missouri State, Kentucky       737         21.       John Calipari       Northest Missouri State, Kentucky       737         22.       John Calipari       Northest Missouri       729         23.	ı		•		890
9. Jim Phelan' Mount St. Mary's 830 10. Rollie Massimino Stony Brook, Vilianova, UNILV, Cleveland St., Keiser (FL) 816 11. Eddie Sutton Creighton, Arkansas, Kentucky, Oklahoma St., San Francisco 806 12. Rick Byrd Maryville (TN), Lincoln Memorial, Belmont 805 13. Cliff Ellis South Alabama, Clemson, Auburn, Coastal Carolina 789 14. Lefty Driesell Davidson, Maryland, James Madison, Georgia State 786 15. Lute Olson Lou Henson Lou Henson Hardin-Simmons (TX), New Mexico St. (2x), Illinois 779 17. Bo Ryan Wisconsin-Platteville, Milwaukee, Wisconsin 762 18. Ed Diddle Western Kentucky 759 19. Henry Iba Hardin-Simmons (TX), New Mexico St. (2x), Illinois 779 19. Henry Iba Hardin-Simmons (TX), New Mexico St. (2x), Illinois 779 19. Henry Iba Hardin-Simmons (TX), New Mexico St. (2x), Illinois 779 19. Henry Iba Hardin-Simmons (TX), New Mexico St. (2x), Illinois 779 19. Henry Iba Hardin-Simmons (TX), New Mexico St. (2x), Illinois 779 19. Henry Iba Hardin-Simmons (TX), New Mexico St. (2x), Illinois 779 19. Henry Iba Hardin-Simmons (TX), New Mexico St. (2x), Illinois 779 19. Henry Iba Hardin-Simmons (TX), New Mexico St. (2x), Illinois 779 19. Henry Iba Hardin-Simmons (TX), New Mexico St. (2x), Illinois 779 10. John Calipari Northwest Missouri State, Colorado, Oklahoma State 755 10. Say Meyer Jervy Illinois Missouri State, Central Missouri 746 11. Cheyney (PA), Temple 741 12. John Calipari Long Beach State, UNLV, Fresno State 729 12. Dana Altman Mike Montgomery Montana, Stanford, California 729 13. Larry Hunter Wittenberg, Ohio, Western Carolina 720 14. Mortina State, Ohio, Western Carolina 720 15. Dana Altman Mike Montgomery Montana, Stanford, California 720 16. Jay Wright 70. Lamar (2x), Oklahoma, Hodiana, Houston 649 17. Kelvin Sampson Montana Tech, Washington St. Oklahoma, Indiana, Houston 649 18. Steve Alford Mortana, Colorado State, Utah State 620 18. Ed Diddle Mark Few 600 18. Ed Diddle Mar	ı	7.			
9. Jim Phelan	ı	8.	Adolph Rupp	Kentucky (2x)	876
11. Eddie Sutton 12. Rick Byrd 13. Cliff Ellis 14. Lefty Driesell 15. Lute Olson 16. Lou Henson 17. Bo Ryan 18. Ed Diddle 19. Henry Iba 19. Henry Iba 20. John Calipari 21. Phog Allen 22. John Calipari 24. Norm Stewart 25. Ray Meyer 26. Ray Meyer 27. Jerry Slocum 28. Don Haskins 29. Rick Barnes 20. Dana Altman Mike Montgomery 31. Lon Kruger 32. Dana Altman Mike Montgomery 33. Jim Larrañaga 34. Denny Crum 35. Gary Williams 36. Jim Larrañaga 37. Lon Kruger John Wooden	I	9.			830
12. Rick Byrd Maryville (TN), Lincoln Memorial, Belmont 789 14. Lefty Driesell Davidson, Maryland, James Madison, Georgia State 786 15. Lute Olson Long Beach State, Iowa, Arizona 781 16. Lou Henson Hardin-Simmons (TX), New Mexico St. (2x), Illinois 779 17. Bo Ryan Wisconsin-Platteville, Milwaukee, Wisconsin 762 18. Ed Diddle Western Kentucky 759 19. Henry Iba Northwest Missouri State, Colorado, Oklahoma State 755 20. John Beilein six schools 753 21. Phog Allen Baker (KS) (2x), Kansas (3x), Haskell (KS), Central Missouri 746 22. John Chaney (PA), Temple 741 23. John Calipari Vortern Iowa, Missouri 729 24. Norm Stewart Jerry Tarkanian Long Beach State, UNLV, Fresno State 729 26. Ray Meyer DePaul Nyack (NY), Geneva (PA), Gannon (PA), Youngstown St. 723 27. Jerry Slocum DePaul Nyack (NY), Geneva (PA), Gannon (PA), Youngstown St. 723 28. Don Haskins UTEP 719 29. Rick Barnes George Mason, Providence, Clemson, Texas, Tennessee 718 31. Larry Hunter Wittenberg, Ohio, Western Carolina 702 32. Dana Altman Mike Montgomery Montana, Stanford, California 702 34. Denny Crum Louisville 775 35. Jun Larrañaga American Int'l (MA), Bowling Green, George Mason, Miami 665 36. Jim Larrañaga American Int'l (MA), Bowling Green, George Mason, Miami 665 37. Lon Kruger Six schools (currently at Oklahoma) 664 40. Rick Pitino 8ix schools (currently at Oklahoma) 664 41. Kelvin Sampson Montana Tech, Washington St. Oklahoma, Indiana, Houston 649 42. Billy Tubbs Southwestern (TX), Lamar (2x), Oklahoma, TCU 641 43. Gree Bartow 8ix schools (currently at lique Point) 625 44. Billy Tubbs Southwestern (TX), Lamar (2x), Oklahoma, TCU 641 45. Homer Drew Bethel (IN), Indiana-South Bend, Valparaiso 640 46. Mary Harshman Pacific Lutheran (WA), Washington St., Washington 637 47. Tom Izzo Michigan State 666 48. Greg Kampe Oakland Florida State, Georgia, Jacksonville 633 49. Florida State, Georgia, Jacksonville 633 40. Steve Alford 549 41. Kelvin Sampson Montana Florida State, Georgia, Jacksonville 633 42. Steve Morrill 640 43. Ben Braun Siene Reich Indiana,	I	10.	Rollie Massimino	Stony Brook, Villanova, UNLV, Cleveland St., Keiser (FL)	816
13.Cliff Elis Letty Driesell Lute Olson Lou Henson 	I		Eddie Sutton	Creighton, Arkansas, Kentucky, Oklahoma St., San Francisco	806
14. Lefty Driesell 15. Lute Olson 16. Lute Olson 17. Bo Ryan 17. Bo Ryan 18. Ed Diddle 19. Henry Iba 19. Henry Iba 19. John Chaney 20. John Chaney 21. Phog Allen 22. John Chaney 23. John Calipari 24. Norm Stewart 25. Jerry Tarkanian 26. Ray Meyer 27. Jerry Slocum 28. Don Haskins 29. Rick Barnes 29. Rick Barnes 29. Rick Barnes 20. John Wittenberg, Ohio, Wastern Carolina 31. Larry Hunter 32. Dana Altman Mike Montgomery 34. Denny Crum 35. Gary Williams 36. Jim Larrañaga 37. Lon Kruger John Wooden 39. Ralph Miller 40. Rick Pitino 39. Rick Bramson Tom Penders 40. Rick Pitino 41. Kelvin Sampson Tom Penders 43. Gene Bartow 44. Billy Tubbs Southwestern (TX), Lamar (2x), Oklahoma, TCU 45. Homer Drew 46. Mary Harshman Pacific Lutheran (WhA), Washington St. Washington St. Steve Alford 55. Jay Wright 10. Vestern Kentucky 759 Northwest Missouri State, Colorado, Oklahoma State 755 753 753 754 755 753 754 755 753 754 755 753 754 755 753 754 755 753 754 755 753 754 755 753 754 755 753 754 755 753 754 755 757 757 757 744 750 762 762 762 763 764 764 765 765 765 765 765 765 765 765 765 765	I	12.	Rick Byrd	Maryville (TN), Lincoln Memorial, Belmont	805
15. Lute Olson Long Beach State, Iowa, Arizona 781 16. Lou Henson Hardin-Simmons (TX), New Mexico St. (2x), Illinois 779 17. Bo Ryan Wisconsin-Platteville, Milwaukee, Wisconsin 762 18. Ed Diddle Western Kentucky 759 19. Henry Iba Northwest Missouri State, Colorado, Oklahoma State 755 20. John Beilein six schools 753 21. Phog Allen Baker (KS) (2x), Kansas (3x), Haskell (KS), Central Missouri 746 22. John Chaney Cheyney (PA), Temple 741 23. John Calipari UMass, Memphis, Kentucky 737 24. Norm Stewart Jerry Tarkanian Jerry Tarkanian Jerry Tarkanian DePaul Nyack (NY), Geneva (PA), Gannon (PA), Youngstown St. 723 28. Don Haskins UTEP 719 29. Rick Barnes Bill Self Oral Roberts, Tulsa, Illinois, Kansas 718 31. Larry Hunter Wittenberg, Ohio, Western Carolina 702 32. Dana Altman Misc Montgomery Montana, Stanford, California 702 34. Denny Crum Louisville 675 35. Gary Williams American, Boston College, Ohio State, Maryland 668 36. Jim Larrañaga American Int'l (MA), Bowling Green, George Mason, Miami 665 37. Lon Kruger John Wooden John Wooden John Wooden John Wooden Wichita State, UCLA 804 39. Ralph Miller Wichita State, Lowa, Oregon State 657 40. Rick Pitino 8 wix schools (currently at lona) 664 41. Billy Tubbs Southwestern (TX), Lamar (2x), Oklahoma, TCU 641 42. Homer Drew Bethel (IN), Indiana-South Bend, Valparaiso 640 43. Gene Bartow 8 wix schools (currently at High Point) 672 44. Billy Tubbs Southwestern (TX), Lamar (2x), Oklahoma, TCU 641 45. Homer Drew Hele (IN), Indiana-South Bend, Valparaiso 640 46. Marv Harshman Pacific Lutheran (WA), Washington St. Washington 637 47. Tom Izzo Michigan State 620 48. Greg Kampe Hugh Durham Florida State, Georgia, Jacksonville 633 50. Tubby Smith Florida (2x), NC State 624 51. Norm Sloan Presbyterian, The Citadel, Florida (2x), NC State 624 52. Stew Morrill Montana, Colorado State, Utah State 620 53. Ben Braun Siena Heights (MI), Eastern Michigan, California, Rice 615 54. Steve Alford 54. Steve Alford 662 55. Mark Few Gonzaga 611 56. Jay Wright Hofstra, Villanova 662	I				
16. Lou Henson 17. Bo Ryan 18. Ed Diddle 19. Henry lba 19. Henry lba 19. Henry lba 19. Northwest Missouri State, Colorado, Oklahoma State 755 20. John Beilein 21. Phog Allen 22. John Calipari 23. John Calipari 24. Norm Stewart 26. Ray Meyer 27. Jerry Slocum 28. Don Haskins 29. Rick Barnes 29. Rick Barnes 29. Rick Barnes 31. Larry Hunter 32. Dana Altman Mike Montgomery Montana, Stanford, California 34. Denny Crum 35. Gary Williams 36. Jim Larrañaga 37. Lon Kruger John Wooden 39. Ralph Miller Montana, Stanford, California 30. Ralph Miller Montana State, ULA Marshall, Kansas State, Oreighton, Oregon Marshall, Kansas State, Oreighton, Miami 665 Montana, Stanford, California Montana, Stanford, California Montana, Stanford, California Montana, Stanford, California Montana State, ULA Montana, Stanford, California Montana State, ULA Montana, Colorado State, Utan State Montana, Colorado S	I				
17. Bo Ryan Wisconsin-Platteville, Milwaukee, Wisconsin 762 18. Ed Diddle Western Kentucky 759 19. Henry Iba Northwest Missouri State, Colorado, Oklahoma State 755 20. John Beilein six schools 753 21. Phog Allen Baker (KS) (2x), Kansas (3x), Haskell (KS), Central Missouri 746 22. John Calipari 24. Norm Stewart Jerry Tarkanian Parry Tarkanian Parry Tarkanian Parry Tarkanian Parry Jerry Slocum Jerry Jerry Slocum Jerry Je	I				
18. Ed Diddle 19. Henry Iba 19. Henry Iba 20. John Beilein 21. Phog Allen 22. John Chaney 23. John Calipari 24. Norm Stewart Jerry Tarkanian 26. Ray Meyer 27. Jerry Slocum 28. Don Haskins 29. Rick Barnes Bill Self 30. Jan Altman Mike Montgomery 34. Denny Crum 35. Gary Williams 36. Jim Larrañaga 37. Lon Kruger John Wooden 38. American Int'l (MA), Bowling Green, George Mason, Miami 665 36. Jim Larrañaga 37. Lon Kruger John Wooden 39. Ralph Miller 40. Rick Pitino 70. Tom Penders 40. Rick Pitino 70. Tom Penders 41. Kelvin Sampson Tom Penders 42. Stew Morrill 43. Care Mary 44. Billy Tubbs 45. Gene Bartow 46. Marv Harshman 50. Tubby Smith 51. Norm Sloan 52. Stew Morrill 53. Steve Alford 54. Steve Alford 55. Mark Few 66. Jay Wright 759 Northwest Missouri State, Colorado, Oklahoma State, 755 six schools 75. Six schools 75. John Allen 74. Colorado, Oklahoma State, 755 8ix schools 75. Six schools 75. John Allen 74. Colorado, Oklahoma State, 755 8aker (KS) (2x), Kansas (3x), Haskell (KS), Central Missouri 746 Cheyney (PA), Temple 74. UMass, Memphis, Kentucky 73. Cheynney (PA), Genera (3x), Haskell (KS), Central Missouri 746 Cheyney (PA), Temple 74. Cheynney (PA), Temple 74. UMass, Memphis, Kentucky 73. Ventral Missouri 74. Cheynney (PA), Geneva (PA), Gannon (PA), Youngstown St. 723 10. Templo Ventral Missouri 74. Vorther lowa, Mismi Gaven, Forther lowa, Mortana, California 75. Vorther lowa, Memphis, Kentucky 76. Vorther lowa, Memphis, Kentucky 7	I			Hardin-Simmons (TX), New Mexico St. (2x), Illinois	
19. Henry Iba 20. John Beilein 21. Phog Allen 22. John Chaney 23. John Calipari 24. Norm Stewart Jerry Tarkanian 26. Ray Meyer 27. Jerry Slocum 28. Don Haskins 29. Rick Barnes Bill Self Oral Roberts, Tulsa, Illinois, Kansas 31. Larry Hunter 32. Dana Altman Mike Montgomery 34. Denny Crum 35. Gary Williams 36. Jim Larrañaga 37. Lon Kruger John Wooden 39. Ralph Miller 40. Rick Pitino 70. Tom Penders 40. Rick Pitino 70. Serven Schools 70. Seven schools (currently at lona) 70. Seven schools 70. Seven schools (currently at High Point) 70. Seven schools (currently at Nevada) 71. Seven schools (currently at Nevada) 72. Seven schools (currently at Nevada) 7	I				
20. John Beilein Six schools 753 21. Phog Allen Chaney 741 22. John Calipari 24. Norm Stewart Jerry Tarkanian Party Tarkanian Jerry Slocum Stewart 32. John Haskins 14. Larry Hunter 34. Denny Crum Mike Montgomery Montana, Stanford, California 35. Gary Williams 36. Jim Larrañaga 37. Lon Kruger John Wooden John Wooden 39. Ralph Miller Kelvin Sampson Tom Penders Seven schools 649 43. Gene Bartow 44. Billy Tubbs Southwestern (TX), Lamar (2x), Oklahoma, TCU 641 45. Homer Drew Hogh Erick Six schools (currently at High Point) 625 46. Steve Alford Mark Few Georga Mars (Mark Few Gonzaga 611 56. Jay Wright Hoster, Villanova 602 50. Tubby Smith 56. Jay Wright Hoster, Villanova 602 50. Tubby Smith 56. Jay Wright Hoster, Villanova 602 50. Tubby Smith 56. Jay Wright Hoster, Villanova 602	I				
21. Phog Allen 22. John Chaney 23. John Calipari 24. Norm Stewart Jerry Tarkanian 26. Ray Meyer 27. Jerry Slocum 28. Don Haskins 29. Rick Barnes Bill Self 30. Larry Hunter 31. Larry Hunter 32. Dana Altman Mike Montgomery 34. Denny Crum 35. Gary Williams 36. Jim Larrañaga 37. Lon Kruger John Wooden 39. Ralph Miller 40. Rick Pitino 41. Kelvin Sampson Tom Penders 42. Kelvin Sampson Tom Penders 43. Gene Bartow 44. Billy Tubbs 50. Tubby Smith 51. Norm Sloan 50. Tubby Smith 51. Norm Sloan 52. Dan Baker (KS) (2x), Kansas (3x), Haskell (KS), Central Missouri 74. Cheyney (PA), Temple 74. Cheyney (PA), Gannon (PA), Youngstown St. 723 72. Dana Altman 84. Geroge Mason, Providence, Clemson, Texas, Tennessee 718 718 719 729 724 729 729 724 729 729 729 729 729 729 729 729 729 729	I				
22. John Chaney 23. John Calipari 24. Norm Stewart Jerry Tarkanian 26. Ray Meyer DePaul Don Haskins Jerry Slocum Nyack (NY), Geneva (PA), Gannon (PA), Youngstown St. 723 28. Don Haskins Jerry Hunter J	ı				
23. John Calipari 24. Norm Stewart Jerry Tarkanian 26. Ray Meyer 27. Jerry Slocum Nyack (NY), Geneva (PA), Gannon (PA), Youngstown St. 723 28. Don Haskins 29. Rick Barnes Bill Self Oral Roberts, Tulsa, Illinois, Kansas 718 31. Larry Hunter Wittenberg, Ohio, Western Carolina 702 32. Dana Altman Mike Montgomery Montana, Stanford, California 73. Lonny Crum 36. Jim Larrañaga 77. Lon Kruger John Wooden 78. American Int'l (MA), Bowling Green, George Mason, Miami 665 37. Lon Kruger John Wooden 79. Rick Pitino 70. Rick Pitino 70	ı		•		
24. Norm Stewart Jerry Tarkanian Long Beach State, UNLV, Fresno State 729 26. Ray Meyer DePaul 774 27. Jerry Slocum Nyack (NY), Geneva (PA), Gannon (PA), Youngstown St. 723 28. Don Haskins UTEP 719 29. Rick Barnes Bill Self Oral Roberts, Tulsa, Illinois, Kansas 718 31. Larry Hunter Wittenberg, Ohio, Western Carolina Mike Montgomery Montana, Stanford, California 702 32. Dana Altman Mike Montgomery Montana, Stanford, California 703 34. Denny Crum John Wooden 704 35. Gary Williams Merican, Boston College, Ohio State, Maryland 705 36. Jim Larrañaga Merican Int'l (MA), Bowling Green, George Mason, Miami 706 37. Lon Kruger John Wooden 1 Indiana State, UCLA 708 39. Ralph Miller Wichita State, lowa, Oregon State 109 100 100 100 100 100 100 100 100 100	ı				
Jerry Tarkanian  Angelea State, UNLV, Fresno State  729  26. Ray Meyer  Jerry Slocum  Nyack (NY), Geneva (PA), Gannon (PA), Youngstown St.  723  28. Don Haskins  UTEP  79. Rick Barnes  George Mason, Providence, Clemson, Texas, Tennessee  718  31. Larry Hunter  Wittenberg, Ohio, Western Carolina  Mike Montgomery  Montana, Stanford, California  Denny Crum  John Wooden  John Wooden  John Wooden  John Wooden  Ralph Miller  Wichita State, UCLA  Ralph Miller  Wichita State, lowa, Oregon State  All. Kelvin Sampson  Montana Tech, Washington St. Oklahoma, Indiana, Houston  Kelvin Sampson  Montana Tech, Washington St. Oklahoma, TCU  Mary Harshman  Pacific Lutheran (WA), Washington St., Washington  Mary Harshman  Florida State, Georgia, Jacksonville  Seven schools (currently at High Point)  Florida State, Georgia, Jacksonville  Seven schools (currently at High Point)  Florida State, Celade, Florida (2x), NC State  All Greg Kampe  Hugh Durham  Florida State, Georgia, Jacksonville  Seven schools (currently at High Point)  Florida State, Georgia, Jacksonville  Seven schools (currently at High Point)  Florida State, Georgia, Jacksonville  Seven schools (currently at High Point)  Florida State, Georgia, Jacksonville  Seven schools (currently at High Point)  Florida State, Georgia, Jacksonville  Seven schools (currently at High Point)  Florida State, Georgia, Jacksonville  Seven schools (currently at High Point)  Florida State, Georgia, Jacksonville  Seven schools (currently at High Point)  Florida State, Georgia, Jacksonville  Seven schools (currently at High Point)  Seven schools (currently at High Point)  Seven schools (currently at High Point)  Seven schools (currently at Nevada)  Mark Few  Gonzaga  611  Hofstra, Villanova  John Wooden  American Intl (IMA), Bowling Green, Celergiton, Oregon  Florida State, Georgia, Jacksonville  Seven schools (currently at High Point)  Seven schools (currently at High Point)  Seven schools (currently at Nevada)  Mary Harbinan  Mary Harbinan  American Intl (IMA), Bowling Green, Georgia Harbi	ı				
26. Ray Meyer DePaul Nyack (NY), Geneva (PA), Gannon (PA), Youngstown St. 723 27. Jerry Slocum Nyack (NY), Geneva (PA), Gannon (PA), Youngstown St. 723 28. Don Haskins UTEP 719 29. Rick Barnes George Mason, Providence, Clemson, Texas, Tennessee 718 31. Larry Hunter Wittenberg, Ohio, Western Carolina 718 32. Dana Altman Marshall, Kansas State, Creighton, Oregon 678 Mike Montgomery Montana, Stanford, California 677 34. Denny Crum Louisville 675 35. Gary Williams American, Boston College, Ohio State, Maryland 668 36. Jim Larrañaga American Int'l (MA), Bowling Green, George Mason, Miami 665 37. Lon Kruger six schools (currently at Oklahoma) 664 39. Ralph Miller Wichita State, UCLA 664 39. Ralph Miller Wichita State, UCLA 664 40. Rick Pitino six schools (currently at Iona) 652 41. Kelvin Sampson Montana Tech, Washington St. Oklahoma, Indiana, Houston 649 Tom Penders seven schools (currently at Iona) 652 41. Kelvin Sampson Montana Tech, Washington St. Oklahoma, Indiana, Houston 649 Tom Penders seven schools 649 43. Gene Bartow six schools 649 44. Billy Tubbs Southwestern (TX), Lamar (2x), Oklahoma, TCU 641 45. Homer Drew Bethel (IN), Indiana-South Bend, Valparaiso 640 46. Marv Harshman Pacific Lutheran (WA), Washington St., Washington 637 47. Tom Izzo Michigan State 636 48. Greg Kampe Oakland 633 50. Tubby Smith Florida State, Georgia, Jacksonville 633 50. Tubby Smith Florida State, Georgia, Jacksonville 633 51. Norm Sloan Presbyterian, The Citadel, Florida (2x), NC State 624 52. Stew Morrill Montana, Colorado State, Utah State 620 53. Ben Braun Siena Heights (MI), Eastern Michigan, California, Rice 615 54. Steve Alford six schools (currently at Nevada) 611 56. Jay Wright Hofstra, Villanova 602	I	۷٦.			
27. Jerry Slocum Nyack (NY), Geneva (PA), Gannon (PA), Youngstown St. 723 28. Don Haskins UTEP 719 29. Rick Barnes Bill Self Oral Roberts, Tulsa, Illinois, Kansas 718 31. Larry Hunter Wittenberg, Ohio, Western Carolina 702 32. Dana Altman Mike Montgomery Montana, Stanford, California 675 34. Denny Crum Louisville 675 35. Gary Williams American, Boston College, Ohio State, Maryland 668 36. Jim Larrañaga American, Boston College, Ohio State, Maryland 668 37. Lon Kruger six schools (currently at Oklahoma) 664 39. Ralph Miller Wichita State, Iowa, Oregon State 657 40. Rick Pitino six schools (currently at Iona) 652 41. Kelvin Sampson Montana Tech, Washington St. Oklahoma, Indiana, Houston 649 Tom Penders seven schools (2000) 649 43. Gene Bartow six schools (2000) 649 44. Billy Tubbs Southwestern (TX), Lamar (2x), Oklahoma, TCU 641 45. Homer Drew Bethel (IN), Indiana-South Bend, Valparaiso 640 46. Marv Harshman Pacific Lutheran (WA), Washington St., Washington 637 47. Tom Izzo Michigan State 636 48. Greg Kampe Hugh Durham Florida State, Georgia, Jacksonville 633 50. Tubby Smith Florida State, Georgia, Jacksonville 633 51. Tubby Smith Seven schools (currently at High Point) 625 52. Stew Morrill Montana, Colorado State, Utah State 624 53. Ben Braun Siena Heights (MI), Eastern Michigan, California, Rice 615 54. Steve Alford 55. Mark Few Gonzaga 611 56. Jay Wright Hofstra, Villanova 602	ı	26			
28. Don Haskins 29. Rick Barnes Bill Self Oral Roberts, Tulsa, Illinois, Kansas 718 31. Larry Hunter Wittenberg, Ohio, Western Carolina Mike Montgomery Montana, Stanford, California 675 36. John Wooden John Wooden John Wooden John Wooden Rick Pitino Rick Pitino Fine Penders Seven schools Gene Bartow Hashing Tubbs Southwestern (TX), Lamar (2x), Oklahoma, TCU Homer Drew Bethel (IN), Indiana-South Bend, Valparaiso Hugh Durham Florida State, Georgia, Jacksonville Six Schools (currently at High Point) Florida State, Georgaay Horstern Carolina 702 Mortana, Colorado State, Creighton, Oregon 678 Mortana, Stanford, California 675 675 675 675 675 675 675 677 678 Mortana, Stanford, California 677 675 675 675 675 675 675 675 675 675	ı	_		· · · · · ·	
Bill Self Oral Roberts, Tulsa, Illinois, Kansas 718 31. Larry Hunter Wittenberg, Ohio, Western Carolina 702 32. Dana Altman Mike Montgomery Montana, Stanford, California 677 34. Denny Crum Louisville American, Boston College, Ohio State, Maryland 665 36. Jim Larrañaga American Int'l (MA), Bowling Green, George Mason, Miami 665 37. Lon Kruger six schools (currently at Oklahoma) 664 John Wooden Indiana State, UCLA 664 39. Ralph Miller Wichita State, Iowa, Oregon State 657 40. Rick Pitino six schools (currently at Iona) 652 41. Kelvin Sampson Montana Tech, Washington St. Oklahoma, Indiana, Houston 649 Tom Penders seven schools 43. Gene Bartow six schools 44. Billy Tubbs Southwestern (TX), Lamar (2x), Oklahoma, TCU 641 45. Homer Drew Bethel (IN), Indiana-South Bend, Valparaiso 640 Mary Harshman Pacific Lutheran (WA), Washington St., Washington 637 47. Tom Izzo Michigan State 636 48. Greg Kampe Hugh Durham Florida State, Georgia, Jacksonville 633 50. Tubby Smith Florida State, Georgia, Jacksonville 633 51. Norm Sloan Fresbyterian, The Citadel, Florida (2x), NC State 624 52. Stew Morrill Montana, Colorado State, Utah State 620 53. Ben Braun Siena Heights (MI), Eastern Michigan, California, Rice 615 Mark Few Gonzaga 611 Moffenda State, Villanova 602	ı				
31. Larry Hunter 32. Dana Altman Mike Montgomery Montana, Stanford, California 34. Denny Crum John Vorden 35. Gary Williams Jim Larrañaga American Int'l (MA), Bowling Green, George Mason, Miami 665 36. Jim Larrañaga American Int'l (MA), Bowling Green, George Mason, Miami 665 37. Lon Kruger John Wooden John Wooden John Wooden John Willer Wichita State, UCLA 39. Ralph Miller Wichita State, Iowa, Oregon State Melvin Sampson Tom Penders Seven schools Montana Tech, Washington St. Oklahoma, Indiana, Houston 649 43. Gene Bartow Six schools 44. Billy Tubbs Southwestern (TX), Lamar (2x), Oklahoma, TCU 46. Marv Harshman Pacific Lutheran (WA), Washington St., Washington 637 47. Tom Izzo Michigan State Mary Harshman Pacific Lutheran (WA), Washington St., Washington 637 47. Tom Izzo Michigan State  Oakland Florida State, Georgia, Jacksonville Seven schools (currently at High Point) Florida State, Georgia, Jacksonville Seven schools (currently at High Point) Seven schools (currently at Nevada) Montana, Colorado State, Utah State Mark Few Gonzaga Mark Few Gonzaga Gonzaga Gonzaga Hoft	l	29.	Rick Barnes	George Mason, Providence, Clemson, Texas, Tennessee	718
32. Dana Altman Mike Montgomery Montana, Stanford, California 677 34. Denny Crum Louisville 675 35. Gary Williams American, Boston College, Ohio State, Maryland 668 36. Jim Larrañaga American Int'l (MA), Bowling Green, George Mason, Miami 665 37. Lon Kruger six schools (currently at Oklahoma) 664 John Wooden Indiana State, UCLA 664 39. Ralph Miller Wichita State, Iowa, Oregon State 657 40. Rick Pitino six schools (currently at Iona) 652 41. Kelvin Sampson Montana Tech, Washington St. Oklahoma, Indiana, Houston 649 Tom Penders seven schools 649 43. Gene Bartow six schools 647 44. Billy Tubbs Southwestern (TX), Lamar (2x), Oklahoma, TCU 647 45. Homer Drew Bethel (IN), Indiana-South Bend, Valparaiso 640 46. Marv Harshman Pacific Lutheran (WA), Washington St., Washington 637 47. Tom Izzo Michigan State 636 48. Greg Kampe Hugh Durham Florida State, Georgia, Jacksonville 633 50. Tubby Smith Florida State, Georgia, Jacksonville 633 51. Norm Sloan Fresbyterian, The Citadel, Florida (2x), NC State 624 52. Stew Morrill Montana, Colorado State, Utah State 620 53. Ben Braun Siena Heights (MI), Eastern Michigan, California, Rice 615 54. Steve Alford six schools (currently at Nevada) 611 55. Mark Few Gonzaga 611 56. Jay Wright Hofstra, Villanova	ı		Bill Self		718
Mike Montgomery Montana, Stanford, California 677 34. Denny Crum Louisville 675 35. Gary Williams American, Boston College, Ohio State, Maryland 668 36. Jim Larrañaga American Int'l (MA), Bowling Green, George Mason, Miami 665 37. Lon Kruger six schools (currently at Oklahoma) 664 John Wooden Indiana State, UCLA 664 39. Ralph Miller Wichita State, Iowa, Oregon State 657 40. Rick Pitino six schools (currently at Iona) 652 41. Kelvin Sampson Montana Tech, Washington St. Oklahoma, Indiana, Houston 649 Tom Penders seven schools 647 43. Gene Bartow six schools 647 44. Billy Tubbs Southwestern (TX), Lamar (2x), Oklahoma, TCU 641 45. Homer Drew Bethel (IN), Indiana-South Bend, Valparaiso 640 46. Marv Harshman Pacific Lutheran (WA), Washington St., Washington 637 47. Tom Izzo Michigan State 0akland 633 48. Greg Kampe Hugh Durham Florida State, Georgia, Jacksonville 633 50. Tubby Smith seven schools (currently at High Point) 625 51. Norm Sloan Presbyterian, The Citadel, Florida (2x), NC State 624 52. Stew Morrill Montana, Colorado State, Utah State 620 53. Ben Braun Siena Heights (MI), Eastern Michigan, California, Rice 615 54. Steve Alford 55. Mark Few Gonzaga 611 56. Jay Wright Hofstra, Villanova 668	ı			Wittenberg, Ohio, Western Carolina	
34. Denny Crum 35. Gary Williams American, Boston College, Ohio State, Maryland 668 36. Jim Larrañaga American Int'l (MA), Bowling Green, George Mason, Miami 665 37. Lon Kruger John Wooden Indiana State, UCLA 664 39. Ralph Miller Wichita State, Iowa, Oregon State 657 40. Rick Pitino six schools (currently at Iona) 652 41. Kelvin Sampson Montana Tech, Washington St. Oklahoma, Indiana, Houston 649 Tom Penders seven schools 647 43. Gene Bartow six schools 647 44. Billy Tubbs Southwestern (TX), Lamar (2x), Oklahoma, TCU 641 45. Homer Drew Bethel (IN), Indiana-South Bend, Valparaiso 640 46. Marv Harshman Pacific Lutheran (WA), Washington St., Washington 637 47. Tom Izzo Michigan State 0akland 633 48. Greg Kampe Hugh Durham Florida State, Georgia, Jacksonville 633 50. Tubby Smith seven schools (currently at High Point) 625 51. Norm Sloan Presbyterian, The Citadel, Florida (2x), NC State 624 52. Stew Morrill Montana, Colorado State, Utah State 620 53. Ben Braun Siena Heights (MI), Eastern Michigan, California, Rice 615 54. Steve Alford 55. Mark Few Gonzaga 611 56. Jay Wright Hofstra, Villanova 6664	ı	32.			
35. Gary Williams American, Boston College, Ohio State, Maryland 668 36. Jim Larrañaga American Int'l (MA), Bowling Green, George Mason, Miami 665 37. Lon Kruger six schools (currently at Oklahoma) 664 39. Ralph Miller Wichita State, Iowa, Oregon State 657 40. Rick Pitino six schools (currently at Iona) 652 41. Kelvin Sampson Montana Tech, Washington St. Oklahoma, Indiana, Houston 649 43. Gene Bartow six schools 647 44. Billy Tubbs Southwestern (TX), Lamar (2x), Oklahoma, TCU 641 45. Homer Drew Bethel (IN), Indiana-South Bend, Valparaiso 640 46. Marv Harshman Pacific Lutheran (WA), Washington St., Washington 637 47. Tom Izzo Michigan State 0akland 633 48. Greg Kampe Hugh Durham Florida State, Georgia, Jacksonville 633 50. Tubby Smith seven schools (currently at High Point) 625 51. Norm Sloan Presbyterian, The Citadel, Florida (2x), NC State 624 52. Stew Morrill Montana, Colorado State, Utah State 620 53. Ben Braun Siena Heights (MI), Eastern Michigan, California, Rice 615 54. Steve Alford 55. Mark Few Gonzaga 611 56. Jay Wright Hofstra, Villanova 6664		0.4	,		
36. Jim Larrañaga American Int'l (MA), Bowling Green, George Mason, Miami 665 37. Lon Kruger six schools (currently at Oklahoma) 664 39. Ralph Miller Wichita State, Iowa, Oregon State 657 40. Rick Pitino six schools (currently at Iona) 652 41. Kelvin Sampson Montana Tech, Washington St. Oklahoma, Indiana, Houston 649 Tom Penders seven schools 647 43. Gene Bartow six schools 647 44. Billy Tubbs Southwestern (TX), Lamar (2x), Oklahoma, TCU 641 45. Homer Drew Bethel (IN), Indiana-South Bend, Valparaiso 640 46. Marv Harshman Pacific Lutheran (WA), Washington St., Washington 637 47. Tom Izzo Michigan State 636 48. Greg Kampe Hugh Durham Florida State, Georgia, Jacksonville 633 50. Tubby Smith seven schools (currently at High Point) 625 51. Norm Sloan Presbyterian, The Citadel, Florida (2x), NC State 624 52. Stew Morrill Montana, Colorado State, Utah State 620 53. Ben Braun Siena Heights (MI), Eastern Michigan, California, Rice 615 54. Steve Alford six schools (currently at Nevada) 614 55. Mark Few Gonzaga 611 56. Jay Wright Hofstra, Villanova	I				
37. Lon Kruger John Wooden Indiana State, UCLA 664 39. Ralph Miller Wichita State, Iowa, Oregon State 657 40. Rick Pitino six schools (currently at Iona) 652 41. Kelvin Sampson Montana Tech, Washington St. Oklahoma, Indiana, Houston 649 Tom Penders seven schools 647 43. Gene Bartow six schools 647 44. Billy Tubbs Southwestern (TX), Lamar (2x), Oklahoma, TCU 641 45. Homer Drew Bethel (IN), Indiana-South Bend, Valparaiso 640 46. Marv Harshman Pacific Lutheran (WA), Washington St., Washington 637 47. Tom Izzo Michigan State 636 48. Greg Kampe Hugh Durham Florida State, Georgia, Jacksonville 633 50. Tubby Smith seven schools (currently at High Point) 625 51. Norm Sloan Presbyterian, The Citadel, Florida (2x), NC State 624 52. Stew Morrill Montana, Colorado State, Utah State 620 53. Ben Braun Siena Heights (MI), Eastern Michigan, California, Rice 615 54. Steve Alford six schools (currently at Nevada) 614 55. Mark Few Gonzaga 611 56. Jay Wright Hofstra, Villanova	I				
John Wooden Indiana State, UCLA 664 39. Ralph Miller Wichita State, Iowa, Oregon State 657 40. Rick Pitino six schools (currently at Iona) 652 41. Kelvin Sampson Montana Tech, Washington St. Oklahoma, Indiana, Houston 649 Tom Penders seven schools 649 43. Gene Bartow six schools 649 44. Billy Tubbs Southwestern (TX), Lamar (2x), Oklahoma, TCU 641 45. Homer Drew Bethel (IN), Indiana-South Bend, Valparaiso 640 46. Marv Harshman Pacific Lutheran (WA), Washington St., Washington 637 47. Tom Izzo Michigan State 636 48. Greg Kampe Hugh Durham Florida State, Georgia, Jacksonville 633 50. Tubby Smith Florida State, Georgia, Jacksonville 633 51. Norm Sloan Fresbyterian, The Citadel, Florida (2x), NC State 624 52. Stew Morrill Montana, Colorado State, Utah State 620 53. Ben Braun Siena Heights (MI), Eastern Michigan, California, Rice 615 54. Steve Alford six schools (currently at Nevada) 614 55. Mark Few Gonzaga 611 56. Jay Wright Hofstra, Villanova	I				
39. Ralph Miller Wichita State, Iowa, Oregon State 657 40. Rick Pitino six schools (currently at Iona) 652 41. Kelvin Sampson Montana Tech, Washington St. Oklahoma, Indiana, Houston 649 Tom Penders seven schools 649 43. Gene Bartow six schools 647 44. Billy Tubbs Southwestern (TX), Lamar (2x), Oklahoma, TCU 647 45. Homer Drew Bethel (IN), Indiana-South Bend, Valparaiso 640 46. Marv Harshman Pacific Lutheran (WA), Washington St., Washington 637 47. Tom Izzo Michigan State 636 48. Greg Kampe Hugh Durham Florida State, Georgia, Jacksonville 633 50. Tubby Smith seven schools (currently at High Point) 625 51. Norm Sloan Presbyterian, The Citadel, Florida (2x), NC State 624 52. Stew Morrill Montana, Colorado State, Utah State 620 53. Ben Braun Siena Heights (MI), Eastern Michigan, California, Rice 615 54. Steve Alford six schools (currently at Nevada) 611 55. Mark Few Gonzaga 611 56. Jay Wright	I	31.	•	· · · · · · · · · · · · · · · · · · ·	
40. Rick Pitino six schools (currently at Iona) 652 41. Kelvin Sampson Montana Tech, Washington St. Oklahoma, Indiana, Houston 649 Tom Penders seven schools 649 43. Gene Bartow six schools 647 44. Billy Tubbs Southwestern (TX), Lamar (2x), Oklahoma, TCU 641 45. Homer Drew Bethel (IN), Indiana-South Bend, Valparaiso 640 46. Marv Harshman Pacific Lutheran (WA), Washington St., Washington 637 47. Tom Izzo Michigan State 636 48. Greg Kampe Hugh Durham Florida State, Georgia, Jacksonville 633 50. Tubby Smith seven schools (currently at High Point) 625 51. Norm Sloan Presbyterian, The Citadel, Florida (2x), NC State 624 52. Stew Morrill Montana, Colorado State, Utah State 620 53. Ben Braun Siena Heights (MI), Eastern Michigan, California, Rice 615 54. Steve Alford six schools (currently at Nevada) 611 55. Mark Few Gonzaga 611 56. Jay Wright	I	39			
41. Kelvin Sampson Montana Tech, Washington St. Oklahoma, Indiana, Houston 649 Tom Penders seven schools 649 43. Gene Bartow six schools 647 44. Billy Tubbs Southwestern (TX), Lamar (2x), Oklahoma, TCU 641 45. Homer Drew Bethel (IN), Indiana-South Bend, Valparaiso 640 46. Marv Harshman Pacific Lutheran (WA), Washington St., Washington 637 47. Tom Izzo Michigan State 636 48. Greg Kampe Oakland 633 Hugh Durham Florida State, Georgia, Jacksonville 633 50. Tubby Smith seven schools (currently at High Point) 625 51. Norm Sloan Presbyterian, The Citadel, Florida (2x), NC State 624 52. Stew Morrill Montana, Colorado State, Utah State 620 53. Ben Braun Siena Heights (MI), Eastern Michigan, California, Rice 615 54. Steve Alford six schools (currently at Nevada) 614 55. Mark Few Gonzaga 611 56. Jay Wright	I				
Tom Penders seven schools 649 43. Gene Bartow six schools 647 44. Billy Tubbs Southwestern (TX), Lamar (2x), Oklahoma, TCU 641 45. Homer Drew Bethel (IN), Indiana-South Bend, Valparaiso 640 46. Marv Harshman Pacific Lutheran (WA), Washington St., Washington 637 47. Tom Izzo Michigan State 636 48. Greg Kampe Oakland 633 50. Tubby Smith Florida State, Georgia, Jacksonville 633 51. Norm Sloan Presbyterian, The Citadel, Florida (2x), NC State 624 52. Stew Morrill Montana, Colorado State, Utah State 620 53. Ben Braun Siena Heights (MI), Eastern Michigan, California, Rice 615 54. Steve Alford 55. Mark Few Gonzaga 611 56. Jay Wright Hofstra, Villanova 602	I				
43. Gene Bartow six schools 647 44. Billy Tubbs Southwestern (TX), Lamar (2x), Oklahoma, TCU 641 45. Homer Drew Bethel (IN), Indiana-South Bend, Valparaiso 640 46. Marv Harshman Pacific Lutheran (WA), Washington St., Washington 637 47. Tom Izzo Michigan State 636 48. Greg Kampe Oakland 633 50. Tubby Smith Florida State, Georgia, Jacksonville 633 51. Norm Sloan Presbyterian, The Citadel, Florida (2x), NC State 624 52. Stew Morrill Montana, Colorado State, Utah State 620 53. Ben Braun Siena Heights (MI), Eastern Michigan, California, Rice 615 54. Steve Alford 55. Mark Few Gonzaga 611 56. Jay Wright Hofstra, Villanova 602					
44. Billy Tubbs Southwestern (TX), Lamar (2x), Oklahoma, TCU 641 45. Homer Drew Bethel (IN), Indiana-South Bend, Valparaiso 640 46. Marv Harshman Pacific Lutheran (WA), Washington St., Washington 637 47. Tom Izzo Michigan State 636 48. Greg Kampe Hugh Durham Florida State, Georgia, Jacksonville 633 50. Tubby Smith seven schools (currently at High Point) 625 51. Norm Sloan Presbyterian, The Citadel, Florida (2x), NC State 624 52. Stew Morrill Montana, Colorado State, Utah State 620 53. Ben Braun Siena Heights (MI), Eastern Michigan, California, Rice 615 54. Steve Alford 55. Mark Few Gonzaga 611 56. Jay Wright Hofstra, Villanova 602		43.			
45. Homer Drew Bethel (IN), Indiana-South Bend, Valparaiso 640 46. Marv Harshman Pacific Lutheran (WA), Washington St., Washington 637 47. Tom Izzo Michigan State 636 48. Greg Kampe Hugh Durham Florida State, Georgia, Jacksonville 633 50. Tubby Smith seven schools (currently at High Point) 625 51. Norm Sloan Presbyterian, The Citadel, Florida (2x), NC State 624 52. Stew Morrill Montana, Colorado State, Utah State 620 53. Ben Braun Siena Heights (MI), Eastern Michigan, California, Rice 615 54. Steve Alford 55. Mark Few Gonzaga 611 56. Jay Wright Hofstra, Villanova 602			Billy Tubbs		
46. Marv Harshman Pacific Lutheran (WA), Washington St., Washington 637 47. Tom Izzo Michigan State 636 48. Greg Kampe Hugh Durham Florida State, Georgia, Jacksonville 633 50. Tubby Smith seven schools (currently at High Point) 625 51. Norm Sloan Presbyterian, The Citadel, Florida (2x), NC State 624 52. Stew Morrill Montana, Colorado State, Utah State 620 53. Ben Braun Siena Heights (MI), Eastern Michigan, California, Rice 615 54. Steve Alford six schools (currently at Nevada) 614 55. Mark Few Gonzaga 611 56. Jay Wright Hofstra, Villanova 602					
47.Tom IzzoMichigan State63648.Greg Kampe Hugh DurhamOakland63350.Tubby SmithFlorida State, Georgia, Jacksonville63351.Norm Sloanseven schools (currently at High Point)62552.Stew MorrillMontana, Colorado State, Utah State62053.Ben BraunSiena Heights (MI), Eastern Michigan, California, Rice61554.Steve Alfordsix schools (currently at Nevada)61455.Mark FewGonzaga61156.Jay WrightHofstra, Villanova602	I		Marv Harshman		
Hugh Durham Florida State, Georgia, Jacksonville 633  50. Tubby Smith seven schools (currently at High Point) 625  51. Norm Sloan Presbyterian, The Citadel, Florida (2x), NC State 624  52. Stew Morrill Montana, Colorado State, Utah State 620  53. Ben Braun Siena Heights (MI), Eastern Michigan, California, Rice 615  54. Steve Alford six schools (currently at Nevada) 614  55. Mark Few Gonzaga 611  56. Jay Wright Hofstra, Villanova 602			Tom Izzo	Michigan State	636
50.Tubby Smith 51.seven schools (currently at High Point)62551.Norm Sloan 52.Presbyterian, The Citadel, Florida (2x), NC State Montana, Colorado State, Utah State62453.Ben Braun 54.Steve Alford six schools (currently at Nevada)61455.Mark Few 56.Gonzaga Hofstra, Villanova612	I	48.			
51. Norm Sloan 52. Stew Morrill 53. Ben Braun 54. Steve Alford 55. Mark Few 56. Jay Wright 57. Norm Sloan Fresbyterian, The Citadel, Florida (2x), NC State 624 Montana, Colorado State, Utah State 625 Siena Heights (MI), Eastern Michigan, California, Rice 615 Six schools (currently at Nevada) 614 Gonzaga 615 602	I				
52. Stew Morrill Montana, Colorado State, Utah State 620 53. Ben Braun Siena Heights (MI), Eastern Michigan, California, Rice 615 54. Steve Alford six schools (currently at Nevada) 614 55. Mark Few Gonzaga 611 56. Jay Wright Hofstra, Villanova 602	I				
53. Ben Braun Siena Heights (MI), Eastern Michigan, California, Rice 615 54. Steve Alford six schools (currently at Nevada) 614 55. Mark Few Gonzaga 611 56. Jay Wright Hofstra, Villanova 602	I				
54. Steve Alford six schools (currently at Nevada) 614 55. Mark Few Gonzaga 611 56. Jay Wright Hofstra, Villanova 602	I				
55. Mark Few Gonzaga 611 56. Jay Wright Hofstra, Villanova 602					
56. Jay Wright Hofstra, Villanova 602	I				
	I			•	
	L				

#### ATHLETICS COMMUNICATIONS

Associate Director of Communications (MBB Primary) Alex Schwartz C: 609-802-3674 / O: 305-284-3249 Phone alexschwartz@miami.edu Email @AlexJSchwartz Twitter Communications Assistant (MBB Co-Secondary) Ashleigh Young C: 786-423-1320 / ashleigh.young@miami.edu Communications Assistant (MBB Co-Secondary) Kevin Ivany C: 305-389-6612 / ksi9@miami.edu Phone / Email @CanesHoops | @MiamiHurricanes Twitter @CanesHoops | @Miami Hurricanes Instagram Facebook /CanesHoops | /MiamiHurricanes

Coach Larrañaga & Blake James Twitter

@CanesCoachL | @CanesAllAccess



## HEAD COACH JIM LARRAÑAGA

10th Season At Miami | 37th Season Overall

#### Alma Mater: Providence, 1971 | Hometown: Bronx, N.Y.

#### LARRAÑAGA'S CAREER

Davidson Assistant Coach 1971-76 Geronemo BC Player/Coach 1976-77 1977-79 American Int'l Head Coach Virginia Assistant Coach 1979-86 1986-97 **Bowling Green Head Coach** 1997-2011 George Mason Head Coach 2011-pres. Miami Head Coach

#### **EDUCATION**

Archbishop Molloy High School, 1967 Providence College, 1971 (B.A. Economics)

#### **NCAA APPEARANCES**

1999 - George Mason - First Round 2001 - George Mason - First Round

2006 - George Mason - Final Four

2008 - George Mason - First Round

2011 - George Mason - Second Round

2013 - Miami - Sweet 16 2016 - Miami - Sweet 16

2017 - Miami - First Round

2018 - Miami - First Round

#### **NIT APPEARANCES**

1990 - Bowling Green - First Round

1991 - Bowling Green - First Round

1997 - Bowling Green - First Round 2002 - George Mason - Opening Round

2004 - George Mason - Round of 16

2009 - George Mason - First Round 2012 - Miami - Round of 16

2015 - Miami - Final

#### **CIT APPEARANCES**

2010 - George Mason - First Round

#### PLAYING CAREER

Archbishop Molloy High School, 1963-67 Providence College, 1968-71 1971 NBA Draft sixth-round pick (Detroit) Geronemo BC (Belgium), 1976-77

#### NATIONAL COACHING HONORS

Associated Press - 2013 Naismith - 2013 Rupp - 2013 USBWA Henry Iba - 2013 Clair Bee - 2006

#### **REGION COACHING HONORS**

USBWA District IV - 2016, 2013 (2x) NABC All-District II - 2013

#### CONFERENCE COACHING HONORS

ACC - 2016, 2013 (2x) CAA - 2011, 1999 (2x) MAC - 1997

#### **TEAM SUCCESS**

18 postseason appearances (six at Miami) Nine NCAA Tournament beths (four at Miami) Eight NIT appearances (two at Miami) 12 20-win campaigns (six at Miami) 21 10-win conference seasons (six at Miami)

In his nine seasons at the University of Miami, head coach Jim Larrañaga has led the Hurricanes to four NCAA Tournament appearances, including two trips to the Sweet 16, and won the 2013 ACC regular-season and tournament titles. He has been named the Associated Press, Naismith, USBWA and Henry Iba National Coach of the Year, twice was both the ACC and USBWA District Coach of the Year and was the 2013 NABC District Coach of the Year.

LARRAÑAGA'S CAREER RECORDS				
School	Years	Overall	Conf.	
American International	1977-79 (2)	27-26	n/a	
Bowling Green	1986-97 (11)	170-144	101-85	
George Mason	1997-2011 (14)	273-164	165-79	
Miami	2011-pres. (10)	195-118	88-79	
Overall	37	665-452	354-243	

Larrañaga has posted three 25-win seasons at UM - the only Miami coach to do so - and five in his career. He also has recorded six 20-win campaigns at Miami and 12 in his career. In conference action, the Canes have won nine or more league games in six of eight seasons, while prior to Larrañaga's arrival, Miami had never won more than eight ACC games in a season. Larrañaga has helped the Canes to 18 postseason victories, including four in the NCAA Tournament (three appearances), nine in the ACC Tournament (eight) and five in the NIT (two).

During Coach L's nine seasons, the Hurricanes have the fifth-most total victories (190) of any team in the ACC for that full stretch. In addition, Miami has the fourth-most road victories and is tied for the fourth-most wins away from home of any such program. In ACC play only, the Hurricanes own the fifth-most victories (87) and fifth-most road triumphs (33) during that nine-year span.

Miami has seen unprecedented fan interest in the program under Larrañaga. For the third straight season in 2017-18, Miami sold out its season-ticket allotment at the Watsco Center. The 2015-16 season marked the first time in Miami Hurricanes' history that any team sold out of season tickets.

Miami played in its fourth NCAA Tournament in the past six years in 2017-18, claiming a No. 6 seed in the South Region. The Hurricanes tied for third in the ACC and finished the season with a 22-10 mark, including an 11-7 record in conference play. The Canes were nationally ranked for 15 weeks, reaching as high as No. 6 in the polls.

Freshman Lonnie Walker IV was named Honorable Mention All-ACC, becoming the first freshman all-conference honoree in program history. He also was named to the ACC All-Freshman Team. Miami earned road wins over then-No. 12 Minnesota and then-No. 9 North Carolina, the fourth straight year and the sixth time in Larrañaga's seven seasons that the Canes defeated two or more top-15 teams.

The 2015-16 Hurricanes played their way into the NCAA Tournament's Sweet 16 for the second time in four seasons, and just the third time in school history.

In 2012-13, Larrañaga helped Miami to a No. 2 national ranking by both the AP and USA TODAY and a No. 2 seed in the NCAA tournament. At the time, he was the 10th coach in the last 10 years to lead two top-10 programs, as Miami was No. 2 on Feb. 18, 2013, and George Mason was No. 8 in the final Top 25 poll in 2006.

Individually, Shane Larkin earned the ACC Player of the Year and Lute Olson National Player of the Year awards, as well as All-American status and finalist nods for the Bob Cousy, John Wooden and James Naismith player of the year honors before declaring early for the 2013 NBA Draft. Larkin was also the ACC Tournament MVP, on the ACC All-Defensive Team and a Defensive All-American. Durand Scott was the ACC Defensive Player of

Larrañaga came to Miami after serving as the head coach at George Mason for 14 seasons. He guided the program to five NCAA Tournament appearances (1999, 2001, 2006, 2008, 2011), including an unprecedented run to the 2006 Final Four that captured the nation's attention, as the Patriots defeated Michigan State, North Carolina. Wichita State and UConn along the way. Following

#### WINNINGEST ACTIVE COACHES AT **DIVISION I SCHOOLS (600+ VICTORIES)**

Rank	Name	School	Wins
1.	Mike Krzyzewski	Duke	1,162
2.	Jim Boeheim	Syracuse	971
3.	Roy Williams	North Carolina	892
4.	Bob Huggins	West Virginia	890
5.	Cliff Ellis	Coastal Carolina	789
6.	John Calipari	Kentucky	737
7.	Rick Barnes	Tennessee	718
	Bill Self	Kansas	718
9.	Dana Altman	Oregon	678
10.	Jim Larrañaga	Miami	665
11.	Lon Kruger	Oklahoma	664
12.	Rick Pitino	Iona	652
13.	Kelvin Sampson	Houston	649
14.	Tom Izzo	Michigan State	636
15.	Greg Kampe	Oakland	633
16.	Tubby Smith	High Point	625
17.	Steve Alford	Nevada	614
18.	Mark Few	Gonzaga	611
19.	Jay Wright	Villanova	602
20.	Bob McKillop	Davidson	600
List inclu	udes games played th	rough 1/9/21	

that run, Larrañaga was selected the 2006 Clair Bee National Coach of the Year.

Larrañaga built the George Mason program into a perennial contender in the highly-regarded Colonial Athletic Association, winning more games than any other coach in program and conference history (273) en route to three conference titles (1999, 2001, 2008).

In 2006, Larrañaga became the first coach at a mid-major school to take his team to the Final Four in 27 years and earned the CAA's first NCAA tournament at-large berth in 20 years. Along the way, he led Mason to a school record in wins, its first-ever national ranking, its first-ever appearance in the Top 10 and its first wins over Top 10 teams.

Larrañaga served as the head coach at Bowling Green for 11 seasons (1986-1997) and at Division II American International for two seasons (1977-79).

At Bowling Green, he made an immediate impact in his first season. In 1986-87, the Falcons were the nation's most improved team under a first-year head coach that took over a program with a losing record, posting a 15-14 record for an eight-game improvement over the previous season. Larrañaga went on to record a 170-144 mark in 11 years at Bowling Green, earning 1997 Mid-American Conference Coach of the Year honors after leading Bowling Green to a 22-10 record, a conference regular season co-championship and a berth in the NIT. The 22 victories were the most by a Bowling Green team in 47 years and the 13 conference wins were the second- highest total in BGSU history.

Larrañaga's 170 victories at Bowling Green ranked second all-time on the Falcons' coaching list and he was only the second coach to record consecutive postseason appearances. Larrañaga led his squad to NIT berths in 1990 (18-11) and again in 1991 (17-13), the first time the Falcons enjoyed back-to-back postseason appearances since the early '60s. Bowling Green won better than 60 percent of its games in Larrañaga's last four years, recording a 70-44 mark during that stretch. The Falcons finished fourth or better in the MAC in five of Larrañaga's 11 seasons and he is among the winningest coaches in MAC history.

Larrañaga received his first head coaching position in 1977 when he was named to the post at American International, a Division II program in Springfield, Mass. Taking over a team that had suffered through five consecutive losing seasons prior to his arrival, Larrañaga turned AIC into a winning program in his first year and compiled a 28-25 mark in two seasons.

Larrañaga's first coaching opportunity came at Davidson College from 1971-76, serving as an assistant coach to Terry Holland. Davidson captured three Southern Conference regular-season championships and an NIT berth in his five years there, and he compiled a 47-12 record doubling as the freshman team coach. In 1976, he left Davidson and spent one season as player-coach for the Geronemo Basketball Club in Belgium.

After his two-year stint at American International, Larrañaga was reunited with Holland at the University of Virginia in April 1979. An assistant coach under Holland at UVA for seven seasons from 1979-86, he helped the Cavaliers reach the NCAA Final Four on

two occasions (1981 and 1984), finish in the top five of the AP and UPI polls and average more than 24 victories per season. The Cavaliers were 169-62, won three regular-season Atlantic Coast Conference championships and

NRA DI AVERS/DRAFTEES COACHE	ח

Name	School
Lance Blanks	Virginia
Frank Booker	Bowling Green
Bruce Brown Jr.	Miami
Rick Carlisle	Virginia
Antonio Daniels	Bowling Green
Dewan Hernandez	Miami
DeQuan Jones	Miami
Jeff Jones	Virginia
Andrew Kennedy	Virginia
Jeff Lamp	Virginia
Shane Larkin	Miami
Lewis Latimore	Virginia
Sheldon Mac	Miami
Trey McKinney Jones	Miami
Jason Miskiri	George Mason
Olden Polynice	Virginia
Lee Raker	Virginia
Davon Reed	Miami
Ralph Sampson	Virginia
Tom Sheehey	Virginia
Clinton Venable	Bowling Green
Lonnie Walker IV	Miami
Othell Wilson	Virginia

made four NCAA Tournament appearances in that span. Virginia also made a pair of NIT appearances, winning the NIT Championship in 1980. Larrañaga was on the staff during the careers of three-time National Player of the Year Ralph Sampson and NBA first-round draft choice Olden Polynice.

A 1971 graduate of Providence College with a degree in economics, Larrañaga was a four-year letterman for the Friars. As the team captain in his senior season, he led Providence to a 20-8 record and an NIT appearance. He graduated as the school's fifth all-time leading scorer with 1,258 points and was selected in the sixth round of the draft by the Detroit Pistons of the National Basketball Association. He was the team's top scorer as a sophomore and junior and was named New England's Division I Sophomore of the Year in 1969. He was inducted into the Providence College Hall of Fame in 1991.

Larrañaga and his wife, Liz, have two sons and four grandchildren. Their son, Jay, played for his father at Bowling Green, was the head coach of the NBDL's Erie Bayhawks and is now an assistant coach with the Boston Celtics. Jon was a member of his father's George Mason teams from 1999-2003, earning first team Academic All-America honors for NCAA Division I-AAA schools.

Year		Overall	Conf.		Post-
i eai	School	W-L	W-L	Finish	Season
1977-78	American Int'l	14-13			
1978-79	American Int'l	13-13			
1986-87	Bowling Green	15-14	10-6	3	
1987-88	Bowling Green	12-16	7-9	t-5	
1988-89	Bowling Green	13-15	6-10	t-6	
1989-90	Bowling Green	18-11	9-7	t-3	NIT 0-1
1990-91	Bowling Green	17-13	9-7	t-4	NIT 0-1
1991-92	Bowling Green	14-15	8-8	5	
1992-93	Bowling Green	11-16	8-10	t-6	
1993-94	Bowling Green	18-10	12-6	t-2	
1994-95	Bowling Green	16-11	10-8	t-5	
1995-96	Bowling Green	14-13	9-9	t-6	
1996-97	Bowling Green	22-10	13-5	t-1	NIT 0-1
1997-98	George Mason	9-18	6-10	6	
1998-99	George Mason	19-11	13-3	1	NCAA 0-1
1999-2000	George Mason	19-11	12-4	t-1	
2000-01	George Mason	18-12	11-5	3	NCAA 0-1
2001-02	George Mason	19-10	13-5	2	NIT 0-1
2002-03	George Mason	16-12	11-7	4	
2003-04	George Mason	23-10	12-6	3	NIT 2-1
2004-05	George Mason	16-13	10-8	6	
2005-06	George Mason	27-8	15-3	t-1	NCAA 4-1
2006-07	George Mason	18-15	9-9	5	
2007-08	George Mason	23-11	12-6	2	NCAA 0-1
2008-09	George Mason	22-11	13-5	2	NIT 0-1
2009-10	George Mason	17-15	12-6	4	CIT 0-1
2010-11	George Mason	27-7	16-2	1	NCAA 1-1
2011-12	Miami	20-13	9-7	t-4	NIT 1-1
2012-13	Miami	29-7	15-3	1	NCAA 2-1
2013-14	Miami	17-16	7-11	10	
2014-15	Miami	25-13	10-8	t-6	NIT 4-1
2015-16	Miami	27-8	13-5	t-2	NCAA 2-1
2016-17	Miami	21-12	10-8	t-7	NCAA 0-1
2017-18	Miami	22-10	11-7	t-3	NCAA 0-1
2018-19	Miami	14-18	5-13	t-11	
2019-20	Miami	15-16	7-13	t-10	n/a
2020-21	Miami	5-5 <b>665-452</b>	1-4 <b>354-2</b>		

#### STUDENT-ATHLETE HONORS

#### AT MIAMI

One All-American
One USBWA District IV selection
One Basketball Times All-District honoree
One ACC Player of the Year
One ACC Defensive Player of the Year
One ACC Skip Prosser Award winner
One ACC Tournament MVP
Two ACC All-Rookie Team selections
Three NABC Honors Court designees
Four Preseason All-ACC Team choices
Five ACC All-Defensive Team honorees
Five ACC All-Tournament picks
Seven ACC Players of the Week
Eight NBA players (five drafted)

#### PRIOR TO MIAMI

15 All-ACC Team selections

Two All-Americans
Two MAC Freshman of the Year honorees
Three Dean Ehlers Award winners
Four MAC All-Freshman Team picks
Eight CAA All-Rookie Team choices
Nine CAA All-Defensive Team picks
12 All-MAC Team selections
28 All-CAA Team designees



## HARLOND BEVERLY



SOPHOMORE | GUARD | 6-5 | 185

#### Detroit, Mich. | Montverde Academy (Fla.)

- 20-Point Games: One (none in 2020-21) - 10-Point Games: 12 (three in 2020-21)
- Five-Assist Games: Seven (three in 2020-21)
- Double-Doubles: One (one in 2020-21)
- Size, skill and versatility give Miami the flexibility to play him at multiple positions on both offense and defense
- Brings experience and a genuine, youthful enthusiam to the team; fun for everyone to be around and play basketball with
- Logged 20 points on 7-of-12 shooting in 40 minutes of action against NC State (2/5/20), becoming the first Miami freshman to tally 20 points in a game since 1/27/18 when Lonnie Walker IV had 23 versus Florida State
- Became the fifth Miami true freshmen-then-11th total showing-with a 20-point game in the program's ACC era (2004-05 to present), joining Lonnie Walker IV (three), Bruce Brown, Jr., (three), Durand Scott (three) and Dwayne Collins (one)
- In the 2020-21 season opener against North Florida (11/29/20), logged the first double-double of his career, totaling 11 points to go along with a career- and gamehigh 11 rebounds
- Started against Purdue (12/8/20) in place of the injured Chris Lykes and stuffed the stat sheet with nine points, nine rebounds, a career-high-tying six assists, a career-best four steals and a career-high-tying two blocks in Miami's comeback victory
- Grabbed eight-plus rebounds in four of the first seven games of 2020-21, including each of the first three after posting a high of seven in 2019-20
- Connected on multiple 3-pointers in consecutive ACC games, at No. 24/RV Virginia Tech (12/29/20) and against Clemson (1/2/21), after making one or zero in each of the first 21 league games of his career

As a Freshman (2019-20): One of three Hurricanes to play in all 31 games, earning five starts ... Averaged 7.2 points, 2.3 rebounds and 2.3 assists, second on the team, across 19.9 minutes per game ... Seventh of eight Miami freshmen (six true) with a 20-point game in the ACC era, including the first since Lonnie Walker IV on 1/27/18 ... Tied for the fifth-most minutes (40) in a contest by a Miami freshman in the ACC era ... First Miami freshman with a five-assist game since Chris Lykes on 1/31/18 ... Amassed three of the team's six, sixassist games and tied for the second-most made free throws (eight) in a contest by a Hurricane ... Logged double-digit points nine times, five-plus rebounds in three appearances and multiple steals on five occasions, while playing 30-plus minutes in four affairs ... Led Miami with four five-assist performances and with 71 total assists ... Paced the Hurricanes twice each in scoring and rebounding ... Scored nine points against fifth-ranked Louisville (11/5) in his college debut ... Notched 14 points and four assists versus Florida Atlantic (11/8), finishing 6-of-9 from the floor and 2-of-3 beyond the arc ... Posted 15 points on 6-of-11 shooting, adding four assists, in his first road game, a win at UCF (11/12) ... Notched 10 points and went 2-of-4 from deep against Quinnipiac (11/16) ... Scored 12 points and went 6-of-8 at the line versus Alabama A&M (12/14) ... Dished out a season-best six assists versus Coppin State (12/21) ... Limited to three minutes at No. 13/11 Louisville (1/7) due to upper back spasms ... Posted five assists and a season-high two blocks against Pittsburgh (1/12) ... Scored nine points in 35 minutes in his first start, a road affair at North Carolina (1/25) ... Tallied 13 points, including six in the final 42 seconds, plus tied season highs in both assists (six) and steals (three), against Virginia Tech (1/28) in his first home start ... Logged 11 points and five boards in 35 minutes at Pittsburgh (2/2) ... Scored a season-high 20 points against NC State (2/5), finishing 7-of-12 from the floor and 5-of-6 at the line while playing all 40 minutes, also setting season bests in made field goals and minutes ... Scored 14 points at eighth-ranked Florida State (2/8), setting season highs in free throws made (eight) and attempted (10) ... Stuffed the stat sheet with nine points, a season-high seven rebounds, a season-high-tying six assists and two steals against Boston College (2/12), while making all of his shots from the field and the line ... Compiled 12 points on 6-of-12 shooting and a co-season-high six steals at Notre Dame (2/23).

2020-21 Opposition	Р	R	Α		2019-20 Opposition	Р	R	<u>A</u>
orth Florida	11	11	2		Louisville	9	1	2
tetson	5	8	6		Florida Atlantic	14	3	4
urdue	9	9	6		at UCF	15	1	4
GCU	9	5	4		Quinnipiac	10	3	3
ittsburgh	9	4	3		vs. Missouri State	6	1	1
acksonville	5	4	3		vs. Florida	2	2	1
Virginia Tech	14	9	6	١,	vs. UConn	7	3	3
lemson	10	3	3	- 1	at Illinois	2	0	0
orth Carolina	9	2	2		Alabama A&M	12	4	3
NC State	6	4	3	١,	vs. Temple	6	0	1
Boston College	-	-	-		Coppin State	3	4	6
ouisville	-	-	-	- 1	at Clemson	3	3	1
t Syracuse	-	-	-		Duke	6	1	1
otre Dame	-	-	-		at Louisville	2	0	0
t Florida State	-	-	-		Pittsburgh	6	1	5
t Wake Forest	-	-	-		at NC State	6	0	0
uke	-	-	-		Florida State	8	3	3
irginia Tech	-	-	-		at Duke	0	2	3
t North Carolina	-	-	-		at North Carolina	9	3	
Notre Dame	-	-	-		Virginia Tech	13	4	6
eorgia Tech	-	-	-		at Pittsburgh	11	5	2
lorida State	-	-	-		NC State	20	3	3
t Clemson	-	-	-		at Florida State	14	2	1
t Virginia	-	-	-		Boston College	9	7	6
oston College	-	-	-		Wake Forest	2	2	3
					at Virginia Tech	0	1	2
					at Notre Dame	12	6	3
					at Georgia Tech	6	1	0
					Virginia	6	2	1
each of the f	irst	thr	ee.		Syracuse	6	2	1
			,	1	vs. Clemson	0	1	0

BEVERLY CAREER / SEASON HIGHS

Points Career: 20, vs. NC State, 2/5/20 Season: 14, at Virginia Tech, 12/29/20

ACC: 20, vs. NC State, 2/5/20 Rebounds

Career: 11, vs. North Florida, 11/29/20 Season: 11, vs. North Florida, 11/29/20 ACC: 9, at Virginia Tech, 12/29/20

Assists

Career: 6\*, at Virginia Tech, 12/29/20 Season: 6\*, at Virginia Tech, 12/29/20 ACC: 6\*, at Virginia Tech, 12/29/20

Steals

Career: 4, vs. Purdue, 12/8/20 Season: 4, vs. Purdue, 12/8/20 ACC: 3\*, vs. Virginia Tech, 1/28/20

Blocked Shots

Career: 2\*, at NC State, 1/9/21 Season: 2\*, at NC State, 1/9/21 ACC: 2\*, at NC State, 1/9/21

Field Goals Made

Career: 7, vs. NC State, 2/5/20 Season: 6, at Virginia Tech, 12/29/20 ACC: 7, vs. NC State, 2/5/20

Field Goal Attempts

Career: 14, vs. North Carolina, 1/5/21 Season: 14, vs. North Carolina, 1/5/21 ACC: 14, vs. North Carolina, 1/5/21

3-Point Field Goals Made Career: 2\*, vs. Clemson, 1/2/21

Career: 2\*, vs. Clemson, 1/2/21 Season: 2\*, vs. Clemson, 1/2/21 ACC: 2\*, vs. Clemson, 1/2/21 3-Point Field Goal Attempts

Career: 7, at Pittsburgh, 2/2/20 Season: 5\*, vs. Jacksonville, 12/19/20 ACC: 7, at Pittsburgh, 2/2/20

Free Throws Made

Career: 8, at Florida State, 2/8/20 Season: 5, vs. Stetson, 12/4/20 ACC: 8, at Florida State, 2/8/20

Free Throw Attempts

Career: 10, at Florida State, 2/8/20 Season: 9, vs. North Florida, 11/29/20 ACC: 10, at Florida State, 2/8/20

Minutes

Career: 40, vs. NC State, 2/5/20 Season: 39, vs. FGCU, 12/12/20 ACC: 40, vs. NC State, 2/5/20

\* Recorded more than once with most recent listed

High School: Graduated from Montverde Academy (Fla.) ... Consensus four-star recruit ... Tabbed as the No. 42 prospect nationally by Rivals, including ninth among shooting guards ... Ranked No. 69 in the country by 247Sports and No. 55 by ESPN ... Averaged 14.0 points per game in his lone year at Montverde, aiding the team to a 22-3 record and a No. 4 spot in the USA TODAY Super 25 Expert Rankings ... Scored a team-high 23 points in the GEICO Nationals semifinals against national champion IMG Academy ... Led Southfield Christian (Mich.) to the Class D state championship during his junior season, tallying 23 points, seven rebounds, four assists, eight blocks and six steals in the title game ... Earned Associated Press Class D Player of the Year honors after averaging 16 points, six rebounds, six assists and three steals per game ... Helped his team to the Class D semifinals as a sophomore ... Attended University of Detroit Jesuit as a freshman and scored 51 points in a junior varsity game ... Former Montverde basketball players include Precious Achiuwa, RJ Barrett, Jordan Caroline, Joel Embiid, Dakari Johnson, Luc Richard Mbah a Moute, D'Angelo Russell and Ben Simmons ... Roommate of Achiuwa, now with the Miami Heat, during their year together at Montverde.

Personal: Full name is Harlond Terrill Beverly ... Goes by "H" ... Born May 31, 2001 ... Parents are Clayton and Rebecca Holmes ... Father works for an energy company and mother works in a senior citizen community ... Has a younger sister, Madison ... First cousin once removed is Jon Berti of the Miami Marlins ... Major is undecided ... Favorite athlete is CJ McCollum ... Best sports memory is playing in the 2019 GEICO Nationals ... Committed to Miami over Georgia, Indiana, Kansas and Michigan State.

CAREER	STAT	ISTIC	cs		Tota	I		3-Po	int		Free	Throws	S		Rebo	ounds							Scor	ing	
Year	GP	GS	Min	Avg	FG	FGA	Pct	FG	FGA	Pct	FT	FTA	Pct	Off	Def	Tot	Avg	PF	FΟ	Ast	TO	Blk	StI	Pts	Avg
2019-20	31	5	617	19.9	85	210	.405	14	64	.219	40	54	.741	11	60	71	2.3	48	0	71	69	6	21	224	7.2
2020-21	10	8	305	30.5	32	94	.340	7	33	.212	16	37	.432	5	54	59	5.9	22	0	38	36	4	18	87	8.7
TOTAL	41	13	922	22.5	117	304	.385	21	97	.216	56	91	.615	16	114	130	3.2	70	0	109	105	10	39	311	7.6





## Nysier Brooks

Op Ohi Nor Mile

We vs. vs. Ark at L Nor Xav at M UCo Sou Tula at E at T UC US at V Tuls at I Nor Xav at M E Wice UC at L at S Mei at L Hou vs. vs. vs. vs.

#3

REDSHIRT SENIOR | CENTER | 7-0 | 245

#### Philadelphia, Pa. | Cincinnati | Advanced Prep International (Texas)

- 10-Point Games: 17 (three in 2020-21)
- 10-Rebound Games: Seven (one in 2020-21)
- Double-Doubles: Four (one in 2020-21)
- Even as big and strong as he is, his best attributes are his communication skills and ability to make his teammates/team better
- Uses his own energy to raise the energy level of the entire team, especially on defense

Opposition North Florida Stetson

Purdue FGCU

Pittsburgh Jacksonvill

at Virginia Tech

at NC State at Boston College Louisville at Syracuse

Notre Dame at Florida State at Wake Forest

Virginia Tech at North Carolina at Notre Dame

Florida State

at Clemson at Virginia

Boston College

- Team co-captain is expected to help elevate Miami on a national level
- Helped Cincinnati to an 89-18 (46-8

AAC) record, three NCAA Tournament berths (two wins), two AAC Tournament titles and one AAC regular season crown in his three seasons there

- Logged the fourth double-double of his career in his fourth game as a Hurricane, notching 13 points and a career-high 15 rebounds against FGCU (12/12)
- First Hurricane to grab 15-plus boards in a game since Keith Stone (18) on 2/19/20 at Virginia Tech (3OT) and first to do so in a regulation affair since Ebuka Izundu (19) on 11/13/18 against Stephen F. Austin

#### As a Senior (2019-20): NABC Honors Court

Transferred from the University of Cincinnati ... Sat out season in accordance with NCAA rules.

As a Junior at Cincinnati (2018-19): Started all 35 games, averaging 8.1 points, 6.3 rebounds and 1.5 blocks in 22.9 minutes ... Ranked among the AAC leaders in blocks (third at 1.5), offensive rebounds (fourth at 2.7) and rebounds (No. 11 at 6.3) ... Posted three double-doubles ... Led the

2018-19 (at Cinc	inna	ti)		2017-18 (at Cin	cinna	ti)		2016-17 (at Cir.	cinna	ti)	
pposition	Ρ	Ŕ		Opposition	Ρ	Ŕ	Α	Opposition	P	Ŕ	Α
io State	7	6	0	Savannah State	3	7	0	Brown	1	1	0
rth Carolina Central	5	7	1	Western Carolina		8	2	Albany	1	1	1
lwaukee	12	10	0	Coppin State	2	2	1	vs. Rhode Island	1	0	0
estern Michigan	15	10	1	vs. Buffalo	2	2	0	vs. Penn State	0	1	0
George Mason	3	3	0	vs. Richmond	2	1	0	Samford	10	4	0
Ole Miss	4	4	1	vs. Wyoming	2	2	0	Lipscomb	5	0	0
kansas-Pine Bluff	6	3	0	Alabama State	9	1	0	at Iowa State	2	4	0
UNLV	9	4	0	at Xavier	0	0	0	Bowling Green	6	1	0
rthern Kentucky	10	2	0	vs. Florida	2	2	0	at Butler	0	0	0
vier	4	4	0	Mississippi State	0	1	0	Texas Southern	6	2	0
Mississippi State	9	8	0	at UCLA	2	1	0	Farleigh Dickinson	8	3	0
CLA	14	6	3	Arkansas-Pine Bluff	7	1	0	Marshall	2	0	0
uth Carolina State	17	8	0	Cleveland State	8	2	1	at Temple	0	2	0
lane	0	2	1	Memphis	6	3	0	Tulane	5	1	0
East Carolina	15	5	0	at Temple	2	7	0	at Houston	0	1	0
Tulsa	2	4	1	SMU	0	2	0	SMU	0	0	0
Conn	17	6	1	at USF	6	2	0	at East Carolina	2	4	0
SF.	10	6	1	at UCF	2	0	0	Temple	2	1	0
Wichita State	8	10	0	East Carolina	8	5	1	at Tulane	0	3	1
lsa	8	7	0	Temple	0	2	0	Xavier	4	3	0
Temple	2	6	0	at Memphis	0	2	0	USF	-	-	-
1U	10	5	1	Houston	6	0	0	at Tulsa	-	-	-
Memphis	0	5	1	at UConn	0	0	0	UConn	-	-	-
Houston	7	10	0	UCF	3	6	0	UCF	8	1	0
chita State	3	6	0	at SMU	4	5	1	at SMU	0	0	0
F	9	7	0	at Houston	0	5	0	at USF	1	1	0
UConn	4	5	0	Wichita State	0	0	0	Tulsa	3	2	0
SMU	8	12	0	UConn	2	3	1	Memphis	4	2	0
emphis	13	12	0	Tulsa	0	0	0	at UCF	2	1	0
UCF	2	3	0	at Tulane	4	3	0	Houston	0	2	0
uston	16	6	1	at Wichita State	0	3	0	at UConn	0	0	0
. SMU	7	8	1	vs. SMU	6	1	0	vs. Tulsa	0	3	0
Wichita State	13	9	0	vs. Memphis	0	0	0	at UConn	3	5	0
Houston	2	7	0	vs. Houston	0	1	0	vs. SMU	0	2	0
. Iowa	11	5	0	vs. Georgia State	0	1	1	vs. Kansas State	1	1	0
				vs. Nevada	-	-	-	vs. UCLA	2	1	0

2016-17 (at Ci	incinna			BROOKS CAREER / SEASON HIGHS
osition `	Р	R	<u>A</u>	(Includes three years at University of Cincinn
/n	1	1	0	
ny	1	1	1	Points
thode Island	1	0	0	Career: 17*, vs. UConn. 1/13/19
enn State	0	1	0	
ford	10	4	0	Season: 13, vs. FGCU, 12/12/20
comb	5	0	0	ACC: 10*, vs. North Carolina, 1/5/21
wa State	2	4	0	Rebounds
ing Green	6	1	0	Career: 15 vs FGCU 12/12/20
	^	^	^	Career 15 VS F(3CU 12/12/20

Career: 15, vs. FGCU, 12/12/20 Season: 15, vs. FGCU, 12/12/20 ACC: 6\*, vs. North Carolina, 1/5/21

Assists
Career: 3, vs. UCLA, 12/20/18
Season: 1\*, at Virginia Tech, 12/29/20
ACC: 1, at Virginia Tech, 12/29/20

Steals
Career: 3, at Tulsa, 1/10/19
Season: 2, vs. North Carolina, 1/5/21
ACC: 2, vs. North Carolina, 1/5/21

Blocked Shots
Career: 5, vs. Wichita State, 2/17/19
Season: 2\*, vs. North Carolina, 1/5/21
ACC: 2, vs. North Carolina, 1/5/21

Field Goals Made
Career: 6\*, vs. Houston, 3/10/19
Season: 5\*, vs. North Carolina, 1/5/21
ACC: 5\*, vs. North Carolina, 1/5/21
Field Goal Attempts

Career: 12, at SMU, 2/27/19
Season: 8\*, vs. North Carolina, 1/5/21
ACC: 8, vs. North Carolina, 1/5/21
3-Point Field Goals Made

Career: N/A Season: N/A ACC: N/A

**3-Point Field Goal Attempts** Career: 1, vs. Purdue, 12/8/20 Season: 1, vs. Purdue, 12/8/20

ACC: N/A Free Throws Made

Career: 7, vs. South Carolina State, 12/22/18 Season: 5, vs. FGCU, 12/12/20 ACC: 1, at NC State, 1/9/21

Free Throw Attempts
Career: 9, at East Carolina, 1/5/19

Career: 9, at East Carolina, 1/5/19
Season: 7, vs. FGCU, 12/12/20
ACC: 2, at NC State, 1/9/21
Minutes

Career: 36=, vs. Houston, 3/17/19 Season: 34, vs. FGCU, 12/12/20 ACC: 24, vs. Pittsburgh, 12/16/20

\* Recorded more than once with most recent listed = AAC Tournament

Bearcats in rebounds in 15 games ... Recorded at least two blocks in 17 games ... Scored 17 points on 5-of-8 shooting from the field and 7-of-8 shooting from the free throw line with eight rebounds against South Carolina State (12/22) ... Matched a career high, scoring 17 points on 6-of-8 shooting against UConn (1/12) ... Matched a career high with five blocks against Wichita State (2/17) ... Grabbed a career-high 12 rebounds against SMU (2/27) and Memphis (3/2) ... Tallied 16 points on 6-of-8 shooting with six rebounds and two blocks against Houston (3/10) ... Scored a team-high 13 points to go with a game-high nine rebounds against Wichita State (3/16) in the semifinals of the AAC Tournament ... Aided the Bearcats to a 28-7 (14-4 AAC) finish, including winning the AAC Tournament and reaching the NCAA Tournament.

As a Sophomore at Cincinnati (2017-18): Started two of 35 games played, averaging 2.6 points, 2.3 rebounds and 0.6 blocks in 9.7 minutes ... Pulled down three or more rebounds in 11 games ... Recorded at least one block in 10 conference games ... Blocked two shots each at No. 21 Xavier (12/2), at USF (1/13) and at Wichita State (3/4) ... Scored a season-high nine points on 3-of-3 shooting from the field in 13 minutes against Alabama State (11/27) ... Netted eight points on 4-of-5 shooting with two rebounds, a block and

## Nysier Brooks



a steal in 12 minutes against Cleveland State (12/21) ... Tallied eight points with five rebounds in 11 minutes against ECU (1/20) ... Made his first collegiate start, pulling down a season-best eight rebounds with four points and two assists in 12 minutes against Western Carolina (11/13) ... Grabbed a team-high seven rebounds at Temple (1/4) ... Helped the Bearcats go 31-5 (16-2 AAC), sweep the AAC championships and make the NCAA Tournament Round of 32.

As a Freshman at Cincinnati (2016-17): Played in 33 games as a reserve, averaging 2.4 points, 1.6 rebounds and 0.7 blocks in 8.5 minutes ... Scored 10 points on 4-of-5 shooting with four rebounds and three blocks against Samford (11/23) ... Had eight points with three rebounds against Fairleigh Dickinson (12/17) ... Recorded a season-best five blocks with four rebounds at East Carolina (1/15) ... Tallied eight points in a season-high 16 minutes against USF (1/29) ... Grabbed a season-high five rebounds at UConn (3/5) ... Earned the Legion of Excellence award for the best GPA (3.5) on the men's basketball team ... Cincinnati finished 30-6 (16-2 AAC) and advanced to the second round of the NCAA Tournament.

High School: Graduated from Advanced Prep International (API) in Dallas ... Tabbed as a three-star prospect by 247Sports, ESPN and Rivals ... Considered the No. 207 recruit nationally by 247Sports, as well as No. 213 on its composite list ... Averaged eight points, eight rebounds and two blocks in his lone year at API, helping the team go 34-7 and win the league title ... Aided his team to a No. 24 finish in the No. 24 in the USA TODAY Super 25 Expert Rankings, alongside teammate Terrance Ferguson, the No. 21 pick in the 2017 NBA Draft ... Attended Life Center Academy (N.J.) as a junior, tallying 12 points and eight rebounds per game while playing for the No. 1 pick in the 1989 NBA Draft, Pervis Ellison ... Went to Archbishop Carroll (Pa.) as a sophomore and Imhotep Charter (Pa.) as a freshman, claiming the Class AAA state title at the latter.

Personal: Full name is Nysier Ta-Jhon Brooks ... Goes by Nas ... First name is pronounced Nah-SEER... Born Dec. 5, 1996 ... Parents are John Walter Mitchell and Monique Brooks ... Guardian is James Johns ... Has 10 siblings (two older sisters, three younger sisters and five younger brothers) ... Majoring in criminology with a minor in sociology ... Career goal is to be a children's psychologist ... Enjoys giving back to the youth in his community ... Made the Dean's List in two of his three years at Cincinnati ... Favorite athlete is Russell Westbrook because of his activity on the court and determination to be the best ... Best sports memory is getting a late-game stop at Wichita State in 2018 to clinch the AAC regular season title with the Bearcats ... Chose Miami because he felt it would help him get better on and off the court, as well as allow him to build a resume and gain the tools he needs for the workplace when he is done with basketball ... Committed to Miami over Baylor, Georgia, LSU, Texas Tech, UCLA, Virginia Tech and West Virginia.

CAREER	STAT	ISTIC	cs		Total			3-Po	int		Free	Throws	5		Rebo	unds							Sco	ring	
Year	GP	GS	Min	Avg	FG	FGA	Pct	FG	FGA	Pct	FT	FTA	Pct	Off	Def	Tot	Avg	PF	FO	Ast	TO	Blk	StI	Pts	Avg
2016-17*	33	0	279	8.5	28	53	.528	0	0	.000	23	40	.575	20	33	53	1.6	55	1	2	19	22	4	79	2.4
2017-18*	35	2	340	9.7	38	77	.494	0	0	.000	16	29	.552	32	49	81	2.3	54	0	8	22	20	12	92	2.6
2018-19*	35	35	802	22.9	99	185	.535	0	0	.000	84	133	.632	94	127	221	6.3	114	6	14	31	51	13	282	8.1
2019-20	DNF	)																							
2020-21	10	10	241	24.1	28	53	.528	0	1	.000	9	16	.563	20	44	64	6.4	28	1	2	13	12	6	65	6.5
TOTAL	113	47	1637	14.7	193	368	.524	0	1	.000	132	218	.606	166	253	419	3.7	251	8	26	85	105	35	518	4.6
* - at Uni	versit	of C	Cincinn	ati																					



## MATT CROSS

Freshman | Forward | 6-7 | 225



Beverly, Mass. | Brewster Academy (N.H.)

- 10-Point Games: Three (all in 2020-21)
- Five-Assist Games: One (one in 2020-21)
- Complete offensive player with an outstanding 3-point stroke
- Hard-nosed competitor, who needs to learn how to play college defense, as most
- Plaved for the same AAU program as former Miami standout Bruce Brown Jr., now a member of the Detroit Pistons
- Uniform number (33) is one of only two in program history, along with No. 13, to produce four 1,000-point scorers: Willie Allen, James Jones, Jack McClinton and
- Uniform number (33) is one of only two in program history, along with No. 13, to produce three UM Sports Hall of Fame members: Allen, Jones and Popa
- Third Miami freshman to start a season opener in the ACC era (2004-05 to present). joining Manu Lecomote (2013-14) and Denis Clemente (2005-06)
- Posted 10 points, seven rebounds, two assists, two blocks and one steal in his first collegiate game, finishing 4-of-5 from the floor and 2-of-3 from deep against North Florida (11/29/20)
- Did not start against Pittsburgh (12/16/20) while battling through a right arm injury and then missed the final 12-plus minutes of the game after suffering a left leg injury
- Scored 16 points in the first road game of his career, at No. 24/RV Virginia Tech (12/29/20), shooting 6-of-8 overall and 4-of-6 from 3-point range
- Recorded seven assists against Clemson (1/2/21), good for the most by a Hurricane since Chris Lykes had nine on 3/8/19 at Virginia Tech and the most by a Miami freshman since Lykes logged seven against Virginia Tech on 3/3/18

High School: Graduated from Brewster Academy (N.H.) ... Consensus four-star, top-100 prospect ... Tabbed as the nation's No. 82 prospect by ESPN, including No. 14 among power forwards ... Listed No. 85 overall by 247Sports and No. 99 by Rivals ... Finished No. 87 in the 247Sports Composite rankings ... Averaged 18.6 points, 10.0 rebounds and 3.0 assists per game as a senior ... Aided his team to a 37-3 record, a NEPSAC runner-up finish and a National Prep Championships crown ... Named First Team All-NEPSAC Class AAA and a McDonald's All-American Game nominee ... Averaged 13.0 points, 8.0 rebounds and 5.0 assists per game as a junior at Woodstock Academy (Mass.), helping his team to a conference title ... Attended Cushing Academy (Mass.) as a sophomore ... Led St. Mary's (Mass.) to the Division 4 state title game as a freshman after winning the championship as an eighth-grader ... Played tight end and defensive end on the football field as a freshman before breaking his right leg ... On the Nike EYBL circuit, averaged 23.3 points, 9.5 rebounds, 2.7 assists and 1.6 steals in 31.4 minutes per game for BABC

2020-21		_	
Opposition	P	R	<u>A</u>
North Florida	10	7	2
Stetson	11	3	0 2 1
Purdue	7	5	2
FGCU	2	4	
Pittsburgh	4	2	0
Jacksonville	7	8	0
at Virginia Tech	16	5	3
Clemson	9	4	7
North Carolina	6	3	2
at NC State	9	2	0
at Boston College	-	-	-
Louisville	-	-	-
at Syracuse	-	-	-
Notre Dame	-	-	-
at Florida State	-	-	-
at Wake Forest	-	-	-
Duke	-	-	-
Virginia Tech	-	-	-
at North Carolina	-	-	-
at Notre Dame	-	-	-
Georgia Tech	-	-	-
Florida State	-	-	-
at Clemson	-	-	-
at Virginia	-	-	-
Boston College	-	-	-

**CROSS CAREER / SEASON HIGHS** 

**Points** 

16, at Virginia Tech, 12/29/20 Season: 16, at Virginia Tech, 12/29/20 16, at Virginia Tech, 12/29/20

ACC: Rebounds

Career: 8, vs. Jacksonville, 12/19/20 Season: 8, vs. Jacksonville, 12/19/20 5, at Virginia Tech, 12/29/20

Assists

Career: 7, vs. Clemson, 1/2/21 Season: 7, vs. Clemson, 1/2/21 7, vs. Clemson, 1/2/21

Steals

Career: 2\*, vs. North Carolina, 1/5/21 Season: 2\*, vs. North Carolina, 1/5/21 ACC: 2\*, vs. North Carolina, 1/5/21

Blocked Shots

Career: 2, vs. North Florida, 11/29/20 Season: 2, vs. North Florida, 11/29/20 ACC: 1\*, at NC State, 1/9/21

Field Goals Made

Career: 6, at Virginia Tech, 12/29/20 Season: 6, at Virginia Tech, 12/29/20 ACC: 6, at Virginia Tech, 12/29/20

Field Goal Attempts

Career: 9, vs. Jacksonville, 12/19/20 Season: 9, vs. Jacksonville, 12/19/20 8, at Virginia Tech, 12/29/20

3-Point Field Goals Made

Career: 4, at Virginia Tech, 12/29/20 Season: 4, at Virginia Tech, 12/29/20 ACC: 4, at Virginia Tech, 12/29/20

3-Point Field Goal Attempts

Career: 6, at Virginia Tech, 12/29/20 Season: 6, at Virginia Tech, 12/29/20 ACC: 6, at Virginia Tech, 12/29/20

Free Throws Made

Career: 2, vs. Pittsburgh, 12/16/20 Season: 2, vs. Pittsburgh, 12/16/20 2, vs. Pittsburgh, 12/16/20

Free Throw Attempts

Career: 2\*, vs. Pittsburgh, 12/16/20 Season: 2\*, vs. Pittsburgh, 12/16/20 2, vs. Pittsburgh, 12/16/20

Minutes

Career: 32, at NC State, 1/9/21 Season: 32, at NC State, 1/9/21 32, at NC State, 1/9/21

\* Recorded more than once with most recent listed

in 2019 ... Scored at least 15 points in all 18 outings, notching 20-plus 15 times with a high of 30, and logged 11 double-doubles ... Placed sixth in rebounding and seventh in scoring during the EYBL regular season ... Joined DeAndre Ayton, Marvin Bagley III, RJ Barrett, Miles Bridges and Michael Porter Jr., on the list of players to finish top-10 in both categories ... Graduated from the same high school as Miami teammate Anthony Walker ... Among the many NBA players to attend Brewster Academy are Will Barton, Donovan Mitchell, Thomas Robinson and TJ Warren.

Personal: Full name is Matthew Jacob Cross ... Born Feb. 21, 2001 ... Parents are Jim and Cyndi Cross ... Has an older brother, Nick, and an older sister, Jess ... Major is undecided ... Enjoys outdoor activities such as kayaking and going to the beach ... Favorite athlete is Larry Bird ... Best sports memory is making the game-winning shot at TD Garden as an eighth-grader to send St. Mary's to the Division 4 state championship ... Chose Miami because he felt it was the best fit, it would most advance his game and the staff truly wanted him ... Committed to Miami over Butler, Florida, Iowa, Indiana, South Carolina and Texas A&M.

CAREER	STAT	ISTIC	cs		Tota			3-Po	int		Free	Throw	S		Rebo	ounds							Scor	ring	
Year	GP	GS	Min	Avg	FG	FGA	Pct	FG	FGA	Pct	FT	FTA	Pct	Off	Def	Tot	Avg	PF	FO	Ast	TO	Blk	StI	Pts	Avg
2020-21	10	7	271	27.1	31	59	.525	16	33	.485	3	4	.750	12	28	40	4.0	18	0	15	17	5	8	81	8.1
TOTAL	10	7	271	27.1	31	59	.525	16	33	.485	3	4	.750	12	28	40	4.0	18	0	15	17	5	8	81	8.1



## DENG GAK

# 22

REDSHIRT JUNIOR | FORWARD | 6-11 | 220

### Sydney, Australia | Blair Academy (N.J.)

- Missed the last 24 contests of the 2019-20 season due to a right knee injury sustained in practice
- Missed the final 24 games of the 2018-19 season due to a serious left knee injury that needed surgery
- Height and length are exactly what Miami needs to protect the rim when the defense breaks down
- Team co-captain's offensive game is steadily improving
- If he remains healthy, will help fill in for the absence of Sam Waardenburg
- Grabbed five rebounds, the second-most of his career, against Purdue (12/8/20) and earned credit from Jim Larrañaga as a key cog in Miami's rally to victory after trailing by 20 points

his final outing of the season.

- Shot 4-of-4 from the field in his first-career ACC road game, at No. 24/RV Virginia Tech (12/29/20), and totaled a career-high eight points

2020-21 Opposition North Florida Purdue FGCU Pittsburgh Jacksonville at Virginia Tech Clemson North Carolina at NC State 3 0 5 1 0 0 0 0 at Boston College Louisville at Syracuse Notre Dame at Florida State Duke Virginia Tech at North Carolina at Notre Dame Georgia Tech Florida State at Virginia Boston College

Opposition Louisville Florida Atlantic at UCF Quinnipiac vs. Missouri State vs. Florida vs. UConn at Illinois Alabama A&M vs. Temple Coppin State at Clemson Duke at Louisville Pittsburgh at NC State Florida State at Duke at North Carolina at Pittsburgh NC State at Florida State Boston College Wake Forest at Virginia Tech at Notre Dame at Georgia Tech Virginia Syracuse vs. Clemson

Opposition Bethune-Cookman vs. La Salle vs. La Salle vs. Fresno State vs. Seton Hall Rutgers vs. Yale at Penn Houston Baptist Florida Atlantic Campbell NC State at Louisville at Florida State Wake Forest North Carolina at Syracuse Florida State Virginia Tech at Virginia Notre Dame at North Carolina Clemson at Boston College Georgia Tech at Wake Forest at Duke Pittsburgh vs. Virginia Tech

2018-19

GAK CAREER / SEASON HIGHS

Career: 8, at Virginia Tech, 12/29/20 Season: 8, at Virginia Tech, 12/29/20

ACC: 8, at Virginia Tech, 12/29/20 Rebounds

Career: 7~, vs. La Salle, 11/25/18 Season: 5\*, vs. North Carolina, 1/5/21 5, vs. North Carolina, 1/5/21

Assists

Career: 1\*, vs. Jacksonville, 12/19/20 Season: 1\*, vs. Jacksonville, 12/19/20

N/A Steals

Career: 2, vs. Louisville, 11/5/19 Season: 1\*, vs. Clemson, 1/2/21 2, vs. Louisville, 11/5/19

**Blocked Shots** 

Career: 3, vs. Lehigh, 11/9/18 Season: 2, vs. FGCU, 12/12/20 2, vs. Louisville, 11/5/19

Field Goals Made

Career: 4, at Virginia Tech, 12/29/20 Season: 4, at Virginia Tech, 12/29/20 4, at Virginia Tech, 12/29/20

Field Goal Attempts

Career: 6, vs. Stephen F. Austin, 1/13/18 Season: 4, at Virginia Tech, 12/29/20 4, at Virginia Tech, 12/29/20

3-Point Field Goals Made

Career: N/A Season: N/A ACC: N/A

3-Point Field Goal Attempts

Career: 1\*, vs. Purdue, 12/8/20 Season: 1\*, vs. Purdue, 12/8/20 ACC: N/A

Free Throws Made

Career: 3~, vs. Yale, 12/1/18 Season: 1\*, vs. FGCU, 12/12/20

ACC: N/A

Free Throw Attempts

Career: 4~, vs. Yale, 12/1/18 Season: 2, vs. FGCU, 12/12/20 1\*, vs. North Carolina, 1/5/21

Minutes

Career: 20~, vs. UConn, 11/24/19 Season: 19, vs. FGCU, 12/12/20 ACC: 15\*, at Virginia Tech, 12/29/20

\* Recorded more than once with most recent listed

~ Regular season game at neutral site

As a Redshirt Freshman (2018-19): Played in eight games, including making one start ... Suffered season-ending

left knee injury on Dec. 1 against Yale ... Played at least 11 minutes off the bench in each of his eight games ... Recorded six rebounds and three blocks in 14 minutes of action in his Miami debut against Lehigh (11/9) ... Scored first college points in win over Stephen F. Austin (11/13) ... Made first college start against Yale (12/1), scored five points in season-high 19 minutes.

As a Redshirt Sophomore (2019-20): Played in the first seven affairs of the season before suffering a season-

to action in the season opener against fifth-ranked Louisville (11/5), recording two rebounds, two blocks and two

ending right knee injury in practice ... Averaged 1.7 points and 2.0 rebounds in 12.0 minutes per game ... Returned

steals ... Scored four points in the victory at UCF (11/12) ... Notched four points, a season-high four rebounds and

two blocks against Quinnipiac (11/16) ... Scored four points in a matchup with his brother, Gorjok, of Florida (11/22)

at the Charleston Classic ... Played a career-high 20 minutes against UConn (11/24) at the Charleston Classic in

As a Freshman (2017-18): Redshirted and did not compete.

High School: Member of the 2017 Jordan Brand Classic Regional Team ... Ranked No. 91 nationally by ESPN, including No. 16 among power forwards and first in New Jersey ... Joined former Miami teammate Dejan Vasilievic on the Australian U19 team, averaging 4.0 points, 4.1 rebounds and 0.7 blocks for the Emus at the 2015 FIBA

World Championship ... Played high school basketball at Australia's Centre of Excellence before attending Blair Academy in New Jersey ... Other Blair grads include NBA players Luol Deng, Charlie Villanueva and Royal Ivey ... Played on the AAU circuit for the PSA Cardinals ... Pangos All-American Camp Top 30 Cream of the Crop Game ... A long shot blocker who protects the rim with his 7-foot-5-inch wingspan ... A versatile big man who can run the floor and hit the mid-range jump shot ... Committed to Miami over Connecticut, Florida and Kansas.

Personal: Born in Cairo and moved to Australia at three months old ... Of Dinka descent ... Older brother, Gorjok, plays basketball at California Baptist after spending four years at Florida ... Moved to New Jersey in the fall of 2015 to begin his career at Blair Academy ... Majoring in sociology with a minor in sport administration.

CAREER	STAT	ISTIC	cs		Tota			3-Po	int		Free	Throws	5		Rebo	unds							Sco	ring	
Year	GP	GS	Min	Avg	FG	FGA	Pct	FG	FGA	Pct	FT	FTA	Pct	Off	Def	Tot	Avg	PF	F0	Ast	TO	Blk	StI	Pts	Avg
2017-18	DNI	<u> </u>																							
2018-19	8	1	117	14.6	8	24	.333	0	1	.000	4	10	.400	16	17	33	4.1	15	0	5	3	9	1	20	2.5
2019-20	7	0	84	12.0	5	8	.625	0	0	.000	2	6	.333	4	10	14	2.0	7	0	1	2	4	4	12	1.7
2020-21	9	0	114	12.7	7	19	.368	0	2	.000	2	4	.500	6	21	27	3.0	10	0	2	4	6	3	16	1.8
TOTAL	24	1	315	13.1	20	51	.392	0	3	.000	8	20	.400	26	48	74	3.1	32	0	8	9	19	8	48	2.0





## FILIPPOS GKOGKOS

#13

SOPHOMORE | GUARD | 6-3 | 193

Athens, Greece | International School of Bucharest (Romania)

- A brilliant student who brings an energetic personality to the team
- Solid shooter and ball-handler
- After playing five total minutes in the first 18 games of his career, saw six minutes of action at the Dean E. Smith Center against North Carolina (1/25)

As a Freshman (2019-20): Joined the team as a walk-on ... Appeared in seven games, including five in ACC play ... Totaled three rebounds and one steal in 14 minutes of action ... Made his Miami debut against Quinnipiac (11/16) ... Grabbed two rebounds versus Coppin State (12/21) ... Played a season-high six minutes at North

Carolina (1/25) and recorded his first steal ... Pulled down a rebound at eighth-ranked Florida State (2/8).

Opposition Florida Atlanti at UCF Quinnipiac vs. Missouri State vs. Florida vs. UConn vs. Temple at Louisville Pittsburgh at NC State Florida State at Duke at North Carolin Virginia Tech at Pittsburgh NC State at Florida State Boston College Wake Forest at Virginia Tech at Notre Dame at Georgia Tech Virginia

GKOGK	OS CAREER / SEASON HIGHS
Points	
Career:	N/A
Season:	N/A
ACC:	N/A
Rebound	ds
Career:	2, vs. Coppin State, 12/21/19
Season:	N/A
ACC:	1, at Florida State, 2/8/20
Assists	,
Career:	N/A
Season:	N/A
ACC:	N/A
Steals	
Career:	1, at North Carolina, 1/25/20
Season:	N/A
ACC:	1, at North Carolina, 1/25/20
Blocked	Shots
Career:	N/A
Season:	N/A
ACC:	N/A
Field Go	als Made
Career:	N/A
Season:	N/A
ACC:	N/A
Field Go	al Attempts
Career:	2, at North Carolina, 1/25/20
Season:	
ACC:	2, at North Carolina, 1/25/20
3-Point I	Field Goals Made
Career:	N/A
Season:	
ACC:	N/A
	Field Goal Attempts
Career:	
Season:	
ACC:	N/A
	ows Made
Career:	N/A
Season:	
ACC:	N/A
	ow Attempts
Career:	N/A

**High School:** Graduated from the International School of Bucharest in Romania ... Played for Ka Sam Basketball Club ... Aided his team to a third-place finish in the Romanian Basketball Federation tournament in 2019 ... Ranked as a top-five player in the league after averaging 23 points, 12 rebounds and four assists per game ... Helped his team finish second in 2018 after tallying 20 points, 11 boards and five assists per contest ... Finished in fourth place in Romania in 2017 and took second in 2016 ... Competed in national and international fencing tournaments, including winning the Romanian U16 title in 2017 and U17 crown in 2018, as well as the Greek U20 championship in 2018 ... High school prefect and high honors receipt for his academic success.

**Personal:** Full name is Filippos Gkogkos ... Name is pronounced Fill-EEP-Ose GO-Gose ... Goes by Filip ... Born June 16, 2001 ... Parents are Anargyros Gkogkos and Theano Milla ... Father is a business executive and mother owns a company ... Has an older brother, Alexandros ... Double-majoring in economics and finance ... Favorite athlete is LeBron

James because of his athletic ability, accomplishments, community involvement and personality ... Best sports memory is winning the Romanian national title in 2015, the year before starting high school ... Chose Miami because of its great business school, receiving an academic scholarship and the opportunities the University provides ... Also considered attending Drexel, Hofstra, North Carolina and San Diego.

CAREER	STAT	ISTIC	cs		Total			3-Po	int		Free	Throws	;		Rebo	ounds							Sco	ring	
Year	GP	GS	Min	Avg	FG	FGA	Pct	FG	FGA	Pct	FT	FTA	Pct	Off	Def	Tot	Avg	PF	F0	Ast	TO	Blk	Stl	Pts	Avg
2019-20	7	0	14	2.0	0	3	.000	0	0	.000	0	0	.000	1	2	3	0.4	1	0	0	0	0	1	0	0.0
2020-21	-																								
TOTAL	7	0	14	2.0	0	3	.000	0	0	.000	0	0	.000	1	2	3	0.4	1	0	0	0	0	1	0	0.0

Season: N/A ACC: N/A Minutes

Season: N/A

Career: 6, at North Carolina, 1/25/20

6, at North Carolina, 1/25/20

\* Recorded more than once with most recent listed



2019-20

P R

Opposition Louisville Florida Atlantic

at UCF



## WILLIE HERENTON

#15

SENIOR | GUARD | 6-2 | 180

2020-21

R

#### Lincolnshire, III. | Adlai Stevenson

Opposition North Florida

Purdue

FGCU

Duke

- Has created a solid role within the program
- Terrific practice player who may earn some playing time because of his tenacious defense and 3-point shooting ability
- Wore No. 2 as a sophomore in 2018-

### As a Junior (2019-20): NABC Honors

Appeared in 11 contests, including seven in ACC play ... Amassed nine points, three steals, two rebounds and

one assist over 28 minutes of action ... Registered his first collegiate steal against Quinnipiac (11/16) in his first action of the season ... Set new career highs in points (six),

rebounds (two), made field goals (two) and minutes played

(10) at North Carolina (1/25), finishing 2-of-3 from the floor and making his lone attempt both from long range and at the line ... Scored three points at eighth-ranked Florida State (2/8).

As a Sophomore (2018-19): Joined team as walk-on, but was awarded scholarship for remainder of season on Jan. 18 ... Played in 16 games, including 11 in conference action ... Hit 3-pointers in ACC play at Syracuse (1/24), Boston College (2/17) and Duke (3/2) ... Saw his first playing time in final minute of season opener against Lehigh (11/9) ... Scored first five Miami points against La Salle (11/22) ... Played two minutes, including final minute of first half, at Louisville (1/6) ... Played season-high four minutes at Boston College (2/17).

High School: Graduated from Adlai Stevenson High School ... Named First Team All-Area and First Team All-Conference by the Daily Herald in 2017 ... Finished as one of the top 10 scorers in Stevenson history despite only playing one year as a full-time starter (2016-17) ... Averaged 17.2 ppg during his senior season, including 19.8 ppg during conference play ... Also averaged 1.8 spg

... Went to Whitney Young Magnet High School in Chicago his first two years of high school ... Once named Prep Hoops Player of the

\* Recorded more than once with most recent listed ~ Regular season game at neutral site ... Shot 51.0 percent from the field and 80.0 percent at the charity stripe during his senior campaign

at UCF Quinnipiac vs. Missouri State vs. Florida vs. UConn at Illinois Alabama A&M 0 0 0 Pittsburgh Jacksonville 1 at Virginia Tech Clemson North Carolina at NC State at Boston College Louisville at Syracuse Coppin State at Clemson Duke Assists Notre Dame at Louisville at Florida State at Wake Forest Pittsburgh at NC State Steals Florida State Virginia Tech at North Carolina at Notre Dame at Duke at North Carolina ACC: Georgia Tech at Pittsburgh Florida State NC State at Clemson at Virginia at Florida State Boston College Boston College Wake Forest at Virginia Tech at Notre Dame at Georgia Tech Virginia 0 0 0 0 1 0 vs. Virginia Tech

	2018-19			
1	Opposition	Ρ	R	Α
	Lehigh	0	0	0
	Stephen F. Austin	0	0	0
	Bethune-Cookman	-	-	-
)	vs. La Salle	5	0	0
	vs. Fresno State	-	-	-
)	vs. Seton Hall	-	-	-
)	Rutgers	-	-	-
1	vs. Yale	-	-	-
	at Penn	-	-	-
	Houston Baptist	-	-	-
)	Florida Atlantic	0	0	0
1	Campbell	-	-	-
	NC State	-	-	-
)	at Louisville	0	0	0
	at Florida State	0	0	0
)	Wake Forest	-	-	-
1	North Carolina	-	-	-
)	at Syracuse	3	0	0
	Florida State	0	0	0
)	Virginia Tech	-	-	-
	at Virginia	-	-	-
)	Notre Dame	-	-	-
)	at North Carolina	0	0	0
	Clemson	-	-	-
	at Boston College	3	0	0
	Georgia Tech	0	1	0
	at Wake Forest	0	0	0
	at Duke	3	0	0
	Pittsburgh	0	0	0

HERENTON CAREER / SEASON HIGHS 6, at North Carolina, 1/25/20

Season: N/A

ACC: 6, at North Carolina, 1/25/20 Rebounds

Career: 2, at North Carolina, 1/25/20 Season: N/A

2, at North Carolina, 1/25/20

Career: 1\*, vs. Jacksonville, 12/19/20 Season: 1, vs. Jacksonville, 12/19/20

1, at North Carolina, 1/25/20

Career: 1\*, at North Carolina, 1/25/20

Season: N/A

1, at North Carolina, 1/25/20

Blocked Shots Career: N/A Season: N/A Field Goals Made

Career: 2, at North Carolina, 1/25/20

Season: N/A

2, at North Carolina, 1/25/20

Field Goal Attempts

Career: 3\*, at North Carolina, 1/25/20 Season: 2, vs. Jacksonville, 12/19/20 ACC: 3, at North Carolina, 1/25/20 3-Point Field Goals Made

Career: 1\*, at North Carolina, 1/25/20

Season: N/A

ACC: 1\*, at North Carolina, 1/25/20
3-Point Field Goal Attempts Career: 2, vs. Coppin State, 12/21/19 Season: 1\*, vs. Jacksonville, 12/19/20 ACC: 1\*, at North Carolina, 1/25/20

Free Throws Made

Career: 2~, vs. La Salle, 11/22/18

Season: N/A 1\*, at Florida State, 2/8/20

Free Throw Attempts

Career: 2~, vs. La Salle, 11/22/18

Season: N/A 1\*, at Florida State, 2/8/20

Minutes

Career: 10, at North Carolina, 1/25/20 Season: 5, vs. Jacksonville, 12/19/20 10, at North Carolina, 1/25/20

Week for Illinois ... Played in every AAU Basketball National since the second grade ... Was home schooled up until high school.

Personal: Parents are Rodney and Andrea Herenton, both of whom attended Harvard University ... Has two brothers, Rodney and Samuel ... Rodney played basketball at Stanford from 2016-20 ... Named after his grandfather, Dr. Willie Herenton, who was a fivetime Golden Glove Boxing Champion and whose jersey is retired at Lemoyne-Owen College ... His grandfather was also a five-term mayor of Memphis and the first African-American mayor in the state of Tennessee ... Enjoys international travel and entrepreneurialism ... Chose Miami because it was his dream school ... Majoring in economics with a minor in sociology.

CAREER	STAT	ISTIC	cs		Tota			3-Po	int		Free	Throws	5		Rebo	ounds							Scor	ring	
Year	GP	GS	Min	Avg	FG	FGA	Pct	FG	FGA	Pct	FT	FTA	Pct	Off	Def	Tot	Avg	PF	FO	Ast	TO	Blk	StI	Pts	Avg
2018-19	16	0	30	1.9	4	11	.364	4	8	.500	2	2	1.000	1	1	2	0.1	2	0	0	0	0	0	14	0.9
2019-20	11	0	28	2.5	3	7	.429	1	4	.250	2	2	1.000	0	2	2	0.2	2	0	1	2	0	3	9	8.0
2020-21	4	0	12	3.0	0	3	.000	0	2	.000	0	0	.000	0	0	0	0.0	0	0	1	0	0	0	0	0.0
TOTAL	31	0	70	2.3	7	21	.333	5	14	.357	4	4	1.000	1	3	4	0.1	4	0	2	2	0	3	23	0.7



## CHRIS LYKES

SENIOR | GUARD | 5-7 | 160



#### Mitchellville, Md. | Gonzaga College HS (D.C.)

- 20-Point Games: 17 (one in 2020-21)
- 10-Point Games: 66 (two in 2020-21)
- Five-Assist Games: 17 (two in 2020-21)
- Team captain is an offensive dynamo with the ability to get in the paint repeatedly against anybody
- One of the top scorers in the ACC, but for the Hurricanes to excel, needs to demonstrate tremendous leadership qualities for his teammates to follow, as well as

distribute and make others better

- Wore No. 2 as a freshman in 2017-18
- First Hurricane to garner Preseason All-ACC honors in back-to-back years and fourth to do so

even once, alongside Jack McClinton (2008-09), Malcolm Grant (2011-12) and Bruce Brown, Jr. (2017-18)

- Third Miami player to earn Preseason First Team All-ACC status, joining Grant and McClinton
- In an anonymous poll conducted by The Athletic (11/20/20), voted by his ACC peers as the toughest player in the league to guard, earning seven of the 13 votes cast for active players (no other current player surpassed two)
- Entered his senior season with the most points and fifth-most steals of any active ACC player (based off time in ACC only)
- Third-leading returning scorer in the ACC (15.4 ppg) from 2019-20 after being the second-leading returning scorer (16.2 ppg) last season from 2018-19
- Placed No. 12 nationally in 2018-19 and No. 17 in 2019-20 among Division I players under 6-foot, including second among players in a high-major league (Power Five + BIG EAST) in 2018-19 and third in 2019-20
- Shortest player at a high-major program this season and one of just 16 high-major scholarship players under 6-foot
- Scored 27 points, one shy of his career best, in an overtime victory at Clemson (12/31/19), to eclipse 1,000 in his career, becoming the 41st Hurricane to reach quadruple digits, including the 26th in fewer than four years and the 10th under Jim Larrañaga
- Needed just 43 games to enter the top five on Miami's all-time ACC-only scoring list, doing so against Florida State (1/18/20) when he passed Dwavne Collins
- After appearing in the first 82 contests of his career and making 52 consecutive starts, missed Miami's games versus North Carolina (1/25/20), Virginia Tech (1/28/20), Pittsburgh (2/2/20) and NC State (2/5/20) with a groin injury
- Scored 16 of Miami's first 30 points against No. 22 Virginia (3/4/20) before leaving the game with 12:11 remaining after suffering face injuries and then also missed the matchup with Syracuse (3/7/20)
- Logged the fourth 20-point, five-assist game of his career in the win over Stetson (12/4/20), but departed with 11:30 to play due to a left ankle injury
- Did not play in the ensuing eight games against Purdue (12/8/20), FGCU (12/12/20), Pittsburgh (12/16/20), Jacksonville (12/19/20), No. 24/RV Virginia Tech (12/29/20), Clemson (1/2/21), North Carolina (1/5/21) and NC State (1/9/21)

As a Senior (2020-21): Preseason First Team All-ACC

Opposition North Florida Stetson Purdue **FGCU** Pittsburgh Jacksonville at Virginia Tech Clemson North Carolina at NC State at Boston College Louisville at Syracuse Notre Dame at Florida State at Wake Forest Duke Virginia Tech at North Carolina at Notre Dame Georgia Tech Florida State at Clemson at Virginia

Boston College

2019-20	_	_	
Opposition	P	R	<u>A</u>
Louisville	18	1	5
Florida Atlantic	15	3	2
at UCF	11	1	3
Quinnipiac	12	4	1
vs. Missouri State	11	1	1
vs. Florida	16	0	2
vs. UConn	7	1	1
at Illinois	28	0	2
Alabama A&M	13	3	5
vs. Temple	17	1	6
Coppin State	16	4	3
at Clemson	27	2	2
Duke	8	1	4
at Louisville	18	4	2
Pittsburgh	12	2	4
at NC State	20	4	1
Florida State	24	0	2
at Duke	9	1	0
at North Carolina	-	-	-
Virginia Tech	-	-	-
at Pittsburgh	-	-	-
NC State	-	-	-
at Florida State	8	1	0
Boston College	16	2	3
Wake Forest	13	2	3
at Virginia Tech	23	3	4
at Notre Dame	8	4	4
at Georgia Tech	14	5	0
Virginia	16	2	1
Syracuse	ı.		_
vs. Clemson	21	3	1

2018-19					
Opposition	Р		Α		<b>Opposition</b>
Lehigh	22		4		Gardner-Webb
Stephen F. Austin	20		6		Navy
Bethune-Cookman	21		6		Florida A&M
vs. La Salle	18		0		vs. La Salle
vs. Fresno State	17		2		North Florida
vs. Seton Hall	18		2		at Minnesota
Rutgers	8	2	4		vs. Princeton
vs. Yale	12	0	3		Boston Univer
at Penn	16		5		at George Wa
Houston Baptist	14		4		at Hawai'i
Florida Atlantic	12		7		vs. New Mexic
Campbell	21		2		vs. Middle Ten
NC State	28	0	2		at Pittsburgh
at Louisville	18	4	4		at Georgia Teo
at Florida State	17	3	2		Florida State
Wake Forest	25		4		at Clemson
North Carolina	20		6		Duke
at Syracuse	8	3	2		at NC State
Florida State	1	2	2		Louisville
Virginia Tech	19	0	4		at Florida Stat
at Virginia	16		1		Pittsburgh
Notre Dame	11	3	1		at Virginia Tec
at North Carolina	27		4		Wake Forest
Clemson	21	4	2		at Boston Coll
at Boston College	10		4		Virginia
Georgia Tech	11	2	0		Syracuse
at Wake Forest	26	4	1		at Notre Dame
at Duke	4		2		Boston Colleg
Pittsburgh	8	2	3		at North Carol
at Virginia Tech	16		9		Virginia Tech
vs. Wake Forest	13		4		vs. North Card
vs. Virginia Tech	19	2	1		vs. Loyola Chi
				ı	

9				2017-18			
	Р	R	<u>A</u>	Opposition	Р	R	Α
	22	5	4	Gardner-Webb	3	1	1
	20	2	6	Navy	8	1	2
	21	2	6	Florida A&M	13	1	4
	18	1	0	vs. La Salle	0	1	0
	17	5	2	North Florida	10	0	4
	18	4	2	at Minnesota	10	1	0
	8	2	4	vs. Princeton	5	1	2
	12	0	3	Boston University	8	0	0
	16	4	5	at George Washington	3	0	1
	14	5	4	at Hawai'i	7	5	0
	12	1	7	vs. New Mexico State	1	1	0
	21	2	2	vs. Middle Tennessee	8	0	2
	28	0	2	at Pittsburgh	10	1	0
	18	4	4	at Georgia Tech	8	0	5
	17	3	2	Florida State	18	1	2
	25	2	4	at Clemson	13	1	1
	20	3	6	Duke	13	1	2
	8	3	2	at NC State	6	2	5
	1	2	2	Louisville	9	0	4
	19	0	4	at Florida State	0	0	5
	16	4	1	Pittsburgh	13	3	5
	11	3	1	at Virginia Tech	6	2	0
	27	2	4	Wake Forest	13	2	5
	21	4	2	at Boston College	16	3	2
	10	2	4	Virginia	19	1	1
	11	2	0	Syracuse	14	0	4
	26	4	1	at Notre Dame	9	1	1
	4	3	2	Boston College	15	0	3
	8	2	3	at North Carolina	18	1	4
	16	3	9	Virginia Tech	15	1	7
	13	5	4	vs. North Carolina	6	1	1
	19	2	1	vs. Loyola Chicago	10	6	2

LYKES	CAREER /	SEASON	HIGHS
Points			

Career: 28\*, at Illinois, 12/2/19 Season: 20, vs. Stetson, 12/4/20 28, vs. NC State, 1/3/19

Rebounds

Career: 6!, vs. Loyola Chicago, 3/15/18 Season: 4\*, vs. Stetson, 12/4/20 5, at Georgia Tech, 2/29/20

Assists

Career: 9, at Virginia Tech, 3/8/19 Season: 6, vs. North Florida, 11/29/20 9, at Virginia Tech, 3/8/19

Steals

Career: 5~, vs. Temple, 12/17/19 Season: 3, vs. North Florida, 11/29/20 3, at Virginia Tech, 3/8/19

Blocked Shots

Career: 2, vs. Florida State, 1/18/20 Season: 1, vs. North Florida, 11/29/20 2, vs. Florida State, 1/18/20

Field Goals Made

Career: 11, at Illinois, 12/2/19 Season: 5, vs. Stetson, 12/4/20 ACC: 10\*, at Clemson, 12/31/19

Field Goal Attempts

Career: 23, at North Carolina, 2/9/19 Season: 13, vs. North Florida, 11/29/20 23, at North Carolina, 2/9/19

3-Point Field Goals Made

Career: 6\*, vs. Florida State, 1/18/20 Season: 3, vs. Stetson, 12/4/20 6\*, vs. Florida State, 1/18/20

3-Point Field Goal Attempts Career: 11<sup>\*</sup>, vs. Clemson, 3/11/20 Season: 6, vs. North Florida, 11/29/20 11, at North Carolina, 2/9/19

Free Throws Made

Career: 14, vs. Wake Forest, 1/12/19 Season: 7, vs. Stetson, 12/4/20 14, vs. Wake Forest, 1/12/19

Free Throw Attempts

Career: 14, vs. Wake Forest, 1/12/19 Season: 7, vs. Stetson, 12/4/20 ACC: 14, vs. Wake Forest, 1/12/19 Minutes

Career: 42, vs. Florida State, 1/18/20 Season: 34, vs. North Florida, 11/29/20 42, vs. Florida State, 1/18/20

- Recorded more than once with most recent listed ! NCAA Tournament
- ^ ACC Tournament
- ~ Regular season game at neutral site

As a Junior (2019-20): All-ACC Honorable Mention ... Air Force Reserve Basketball HOF Invitational Game MVP (12/17) ... Preseason Second Team All-ACC Played in 26 games, missing five due to injury, and started 24, including each of the first 18 ... Averaged 15.4 points, 2.1 rebounds, 2.4 assists and 1.1 steals in 30.0 minutes per game ... Led the Hurricanes in points, assists and steals per game, as well as made field goals (140), made free throws (70) and free-throw attempts (86) ... Placed second in minutes per game and made 3-pointers (51) ... Finished fourth in the ACC in free-throw percentage (81.4), ninth in field-goal percentage (43.2), No. 10 in scoring and No. 12 3-pointers per game (1.96) ... In ACC-only action, placed fourth in free-throw clip (84.3), ninth in scoring (15.6) and No. 14 in 3-pointers (1.93) ... Placed No. 17 nationally in scoring among individuals under 6-foot, including third of high-major players ... Fourth Hurricane to earn preseason All-ACC honors ... Notched the eighth-best single-season free-throw clip in program history ... Tied for the fifth-most made 3-pointers (six) by a Hurricane ever in an ACC game ... Ascended to No. 24 on Miami's all-time scoring list (1,225) ... Finished the season in the top 10 of nine ACC-only career leaderboards and the top five of six of them, including third in made free throws (159) and fourth in both points (735) and made field goals (241) ... Tied for the most (28) and third-most (27) points in a game by a Hurricane on the season, as well as notched the most steals in a contest (five) and tied for both the most assists (six) and made 3-pointers (six) ... Recorded the only two instances (11

### CHRIS LYKES



and 10) of a Miami player hitting double-digit made field goals, plus tied for second in made free throws (eight) and made free throws without a miss (eight) ... Scored in double figures 21 times, notching 15-plus on 14 occasions and 20-plus in six outings, the latter two both team highs ... Notched five-plus assists in three appearances and 30-plus minutes 13 times, with 40-plus twice ... Paced Miami in scoring a team-best 13 times ... Opened the season with an 18-point, five-assist showing against fifth-ranked Louisville (11/5) ... Scored 15 points versus Florida Atlantic (11/8) ... Tallied 16 points on 7-of-12 shooting against Florida (11/22) in the Charleston Classic ... Dropped a season-best 28 points in the win at Illinois (12/2), adding four steals and finishing 11-of-17 from the floor to set a career high in makes ... Recorded 17 points to go along with a season-high six assists and career-best five steals against Temple (12/17) at the Barclays Center, hitting the game-winning free throws with 4.4 seconds left ... Posted 16 points and four rebounds against Coppin State (12/21) ... Registered 27 points on 10-of-16 shooting in 41 minutes in the overtime victory at Clemson (12/31) ... Put up 18 points and four rebounds in 38 minutes at No. 13/11 Louisville (1/7), finishing 8-of-8 at the stripe ... Totaled 20 points and four boards at NC State (1/15), as well as hit all seven of his free throws ... Notched 24 points and a career-high two blocks in a career-best 42 minutes against ninth-ranked Florida State (1/18), tallying a 9-of-18 mark from the floor and a 6-of-10 ledger from long range, tying his career high in made 3-pointers ... After playing in the first 82 affairs of his career, missed Miami's contests at North Carolina (1/25), against Virginia Tech (1/28), at Pittsburgh (2/2) and against NC State (2/5) due to a groin injury sustained versus the Seminoles, snapping a 52-game streak of starts ... Scored 16 points against Boston College (2/12) ... Amassed 23 points in the triple-overtime triumph at Vir

#### As a Sophomore (2018-19): All-ACC Academic Team

Played and started in all 32 games ... Ranked ninth in ACC in overall scoring (16.2) and eighth in league play (15.9) ... was fifth in conference in free-throw shooting in ACC play at 80.8 percent (63-78) ... Racked up 10 games of 20 or more points, including six in conference action ... Scored in double figures in all but five games and 16 or more points in 20 games ... Upped his scoring average by 6.6 ppg (9.6 to 16.2), which was third highest among ACC players ... Played at least 30 minutes in 26 of 32 games ... Ranked No. 14 in ACC in minutes per game (33.8) and No. 16 in league-only action (34.8) ... Ranked fifth in ACC in free-throw shooting in conference games (63-78, 80.8 percent) ... First Miami player to record three straight 20-point efforts since Shane Larkin in March 2013 ... Scored 20 or more points in each of the first three games this season, becoming first UM player since Joe Wylie in 1989 to do so ... Scored 22 points and also played then-career-best 39 minutes in season opener against Lehigh (11/9) ... Averaged 17.7 ppg in three games at Wooden Legacy ... Scored career-high 28 points on 10-of-15 shooting in ACC opener against NC State (1/3) ... Scored 25 points against Wake Forest (1/12), including 14-of-14 from free-throw line which is second-best FT performance in program history (Jack McClinton, 16-16 vs. NC State, March 7, 2009) ... Recorded 27 points in career-high 41 minutes at North Carolina (2/9), including 19 points in second half and overtime ... Scored 21 points in win over Clemson (2/13) ... Scored 26 points and hit career-high six 3-pointers at Wake Forest (2/26) ... Had streak of 21 straight made free throws snapped against Florida State (1/27) ... Scored 16 points and dished out career-high nine assists at Virginia Tech (3/8) ... Totaled 19 points and hit 3-pointers against Virginia Tech in ACC Tournament (3/13).

#### As a Freshman (2017-18): All-ACC Academic Team ... ACC Rookie of the Week (1/8)

Played in all 32 games, with 10 starts ... Averaged 9.6 points and 2.3 assists per game ... Shot 72 percent (59-82) from free-throw line ... Averaged 11.9 points per game in ACC play (second on team) ... Scored in double figures in 12 ACC games, including eight of last 10 in regular season ... Averaged team-high 12.8 points per game in the 12 games after Bruce Brown Jr.'s injury ... Averaged 12.1 ppg in his 10 starts ... Hit at least one 3-pointer in 26 of 32 games, including two or more in 17 contests ... Hit a 3-pointer and played 18 minutes in college debut against Gardner-Webb (11/10) ... Scored 13 points and dished out four assists in win over Florida A&M (11/16) ... Scored 10 points and added three steals in win at No. 12 Minnesota (11/29) ... Recorded 10 points (2-3 3FG) in ACC opener at Pittsburgh (12/30) ... Scored eight points and handed out five assists at Georgia Tech (1/3) ... Recorded 18 points on 6-of-10 shooting in 25 minutes in win over Florida State (1/7) ... Named ACC Rookie of Week on Jan. 8 after GT/FSU performances ... Scored 13 points (3-5 3FG) at Clemson (1/13) ... Made first college start at NC State (1/21) ... Started and played season-high 33 minutes against Pittsburgh, scoring 13 points and dishing out five assists (1/31) ... Scored 16 points at Boston College (2/10) ... Scored career-high 19 points (17 in second half) against Virginia (2/13) ... Scored 15 points, including 11 in the game's final four minutes, in comeback win over Boston College (2/24) ... Recorded team-high 18 points, including four 3-pointers, in victory at UNC (2/27) ... Scored 15 points and dished out season-high seven assists against Virginia Tech (3/3); hit go-ahead free throw with three seconds remaining.

High School: Member of the 2017 Jordan Brand Classic Regional Team ... Ranked No. 45 in the ESPN Top 100, No. 12 at his position and first in Maryland ... 2017 All-Met Player of the Year ... 2017 DC State Athletic Association MVP... 2016 Washington, D.C. Gatorade Player of the Year ... 2017 American Family Insurance third team ALL-USA Boys Basketball Team ... 2017 Max Preps All-American, fifth team ... Two-time Washington Catholic Athletic Conference (WCAC) Player of the Year ... As a senior, set school's career scoring record with 2,266 points ... Won 2017 Triple Crown of WCAC Championship, DC State Athletic Association (DCSAA) Championship and Alhambra Catholic Invitational Tournament ... Also won Gonzaga D.C. Classic and took third at Les Schwab Invitational (Ore.) ... Eagles finished No. 1 in D.C. area, according to The Washington Post final rankings ... Averaged 17.6 points, 4.2 assists and 2.9 rebounds while leading Gonzaga to a 32-5 overall and 15-3 region record ... As a junior, averaged 22.0 points, 4.3 assists, 3.7 rebounds and 2.7 steals. Knocked down 47.3 percent of shots from three and hit 74.9 percent at the line ... Led Eagles (24-10) to the semifinals in both the WCAC and DCSAA ... As a sophomore won the WCAC Championship ... Skilled ball-handler with a dynamic combination of quickness and shooting ability who can finish in traffic with contact or hit long-range threes ... Played AAU ball for Team Takeover on the EYBL circuit ... Chose Miami over offers from Villanova, Georgetown, Notre Dame and Stanford.

Personal: Born July 22, 1998, in Mitchellville, Md. ... Parents are Marvin and Vanessa Lykes ... Sport administration major with a marketing minor ... Has donated his time as a youth basketball instructor, as well as volunteering both at his church and the National Foundation for Cancer Research as a peer tutor.

CAREER	CAREER STATISTICS Total Year GP GS Min Avg FG						3-Po	int		Free	Throw	S		Rebo	ounds							Sco	ring		
Year	GP	GS	Min	Avg	FG	FGA	Pct	FG	FGA	Pct	FT	FTA	Pct	Off	Def	Tot	Avg	PF	FΟ	Ast	TO	Blk	StI	Pts Avg	g
2017-18	32	10	690	21.6	100	249	.402	48	139	.345	59	82	.720	3	36	39	1.2	70	0	75	58	1	25	307 9.6	5
2018-19	32	32	1082	33.8	171	421	.406	61	192	.318	114	146	.781	14	72	86	2.7	72	0	103	93	1	43	517 16.2	.2
2019-20	26	24	780	30.0	140	324	.432	51	134	.381	70	86	.814	10	45	55	2.1	68	1	62	54	7	28	401 15.4	.4
2020-21	2	2	57	28.5	8	22	.364	5	11	.455	10	11	.909	0	8	8	4.0	4	0	11	3	1	4	31 15.	.5
TOTAL	92	68	2609	28.4	419	1016	.412	165	476	.347	253	325	.778	27	161	188	2.0	214	1	251	208	10	100	1256 13.	.7





## KAMERON McGusty

#23

REDSHIRT SENIOR | GUARD | 6-5 | 190

3

0

#### Katy, Texas | Oklahoma | Sunrise Christian Academy (Kan.)

- 20-Point Games: 10 (none in 2020-21)

Opposition North Florida Stetson

Purdue

**FGCU** 

Pittsburgh Jacksonville

at Virginia Tech

Clemson North Carolina at NC State

at Boston College Louisville at Syracuse

Notre Dame

Duke Virginia Tech at North Carolina at Notre Dame

at Florida State at Wake Forest

Florida State

at Clemson at Virginia

Boston College

- 10-Point Games: 52 (three in 2020-21)
- 10-Rebound Games: Two (none in 2020-21)
- Double-Doubles: Two (none in 2020-21)
- Experienced, multidimensional offensive player who will counted upon as a leader on and off the court
- Team co-captain got in the best shape of his life, as well as

improved his athletic ability, 3-point range and overall game in advance of his final season

- Wore No. 20 both years at Oklahoma
- Recorded the first double-digit rebounding output (10) and first double-double of his career in his first road game at Miami, a victory at UCF (11/12/19)

Opposition

Louisville Florida Atlantic

Quinnipiac vs. Missouri State vs. Florida

vs. UConn at Illinois Alabama A&M

vs. Temple Coppin State at Clemson Duke

at Louisville

Pittsburgh at NC State Florida State

Virginia Tech at Pittsburgh

at Florida State Boston College

Wake Forest

at Virginia Tech at Notre Dame at Georgia Tech

Virginia Syracuse vs. Clemson

NC State

at Duke at North Carolina

at UCF

2 5 0

0

18

- Logged three-plus assists in six of his first nine games as a Hurricane, including hitting that figure in four straight games, after doing so twice in two seasons at Oklahoma
- Tallied five-plus rebounds in eight of his first 16 games at Miami after doing so three times in two years as a Sooner
- Earned Co-ACC Player of the Week distinction on 12/23/19 after averaging 20.0 points on 58.3 percent shooting to go along with 7.5 boards in Miami's wins over Temple (12/17/19) and Coppin State (12/23/19)
- Averaged 15.6 points in wins and 8.8 points in losses during the 2019-20 season, plus missed three additional defeats due to back spasms
- Scored 15 points of his 18 points in the second half in the win over Purdue (12/8/20) to help Miami rally back from down by 20, including giving the team the lead on a pair of free throws with 1:36 left, notching a three-point play with 42.3 ticks to go and icing the game with two more free throws with three seconds left
- Suffered a right hamstring injury just 4:31 into Miami's game against FGCU (12/12/20) and missed the final 35-plus minutes, other than throwing an inbounds pass in the closing seconds
- Missed the ensuing three games against Pittsburgh (12/16/20), Jacksonville (12/19/20) and No. 24/RV Virginia Tech (12/29/20), then returned to play against Clemson (1/2/21) before missing the matchups with North Carolina (1/5/21) and NC State (1/9/21)

2017-18 (at Ok					16-17 (at Oklaho		
Opposition	P	R	<u>A</u>	<u>Oppos</u>			<u>A</u>
Omaha	9	3	0		stern State 3	- 1	0
Ball State	8	3	1	vs. Tular			2
vs. Arkansas	7	2	1		iern Iowa 3		0
vs. Portland	7	2	2	vs. Clem			0
vs. Oregon	5	0	0	Abilene	Christian 6		3
North Texas	6	2	1	Northern	Colorado 6		1
UTSA	3	4	0	at Wisco	nsin 11		0
vs. USC	8	1	1	Oral Rob	erts 8	3	2
at Wichita State	13	1	0	Wichita	State 0	0	0
Northwestern State	15	6	0	Memphis	0		1
Northwestern	11	2	0	vs. Aubu	rn 4		1
at TCU	22	2	0	Baylor	9		0
Oklahoma State	15	2	1	at TCU	11		3
at West Virginia	10	4	1	at Kansa	s State 20	1	0
Texas Tech	5	4	0	Kansas	13		1
TCU	3	0	0	Texas Te	ch 10	2	1
at Kansas State	0	1	0	at West	Virginia 17	5	1
at Oklahoma State	5	2	0	Iowa Sta	te 19	2	0
Kansas	5	1	0	at Texas	21	- 1	1
at Alabama	3	2	0	Florida	10	2	0
Baylor	5	2	0	Oklahon	a State 22	4	2
at Texas	4	1	0	at Texas	Tech 16	3	1
West Virginia	0	0	0	West Vir	ginia 11	3	1
at Iowa State	0	0	0	at Iowa S		3	0
at Texas Tech	13	1	0	Texas	11	2	1
Texas	9	0	0	at Oklah	oma State 10	1 2	1
at Kansas	22	3	0	at Baylo	- 13	1	2
Kansas State	4	2	0	Kansas		4	0
at Baylor	6	4	1	at Kansa	ıs 14	2	0
Iowa State	18	2	0	TCU	22	1	0
vs. Oklahoma State	6	2	0	vs. TCU	9	7	1
vs. Rhode Island	9	1	2				

#### McGUSTY CAREER / SEASON HIGHS (Includes two years at University of Oklahoma) Points

Career: 28, vs. Coppin State, 12/21/19 Season: 18, vs. Purdue, 12/8/20 ACC: 21, at Virginia Tech, 2/19/20

Rebounds

Career: 10~\*, vs. Temple, 12/17/19 Season: 7, vs. North Florida, 11/29/20 ACC: 8, at NC State, 1/15/20

Assists

Career: 6, vs. Florida State, 1/18/20 Season: 4, vs. North Florida, 11/29/20 ACC: 6, vs. Florida State, 1/18/20

Steals

Career: 5, vs. Texas, 2/14/17 Season: 1\*, vs. Clemson, 1/2/21 ACC: 1\*, vs. Clemson, 1/2/21

Blocked Shots

Career: 2, vs. Northern Colorado, 11/29/16

Season: N/A

ACC: 1\*, vs. Syracuse, 3/7/20

Field Goals Made

Career: 9\*, vs. Coppin State, 12/21/19 Season: 5\*, vs. Purdue, 12/8/20 ACC: 8, vs. Pittsburgh, 1/12/20

Field Goal Attempts

Career: 18, at Clemson, 12/31/19 Season: 13, vs. Stetson, 12/4/20 ACC: 18, at Clemson, 12/31/19

3-Point Field Goals Made

Career: 5, vs. Coppin State, 12/21/19
Season: 1\*, vs. FGCU, 12/12/20
ACC: 3\*, vs. Syracuse, 3/7/20
3-Point Field Goal Attempts
Career: 9<sup>A</sup> vs. Clampon 3/11/20

Career: 9<sup>^</sup>, vs. Clemson, 3/11/20 Season: 4, vs. Stetson, 12/4/20 ACC: 7<sup>\*</sup>, vs. Pittsburgh, 1/12/20

Free Throws Made

Career: 8, at Kansas State, 1/7/17 Season: 7, vs. Purdue, 12/8/20 ACC: 6, at Virginia Tech, 2/19/20

Free Throw Attempts

Career: 10, vs. Purdue, 12/8/20 Season: 10, vs. Purdue, 12/8/20 ACC: 8, at Virginia Tech, 2/19/20

Minutes
Career: 44\*, at Virginia Tech, 2/19/20
Season: 32, vs. North Florida, 11/29/20
ACC: 44, at Virginia Tech, 2/19/20

- \* Recorded more than once with most recent listed
- ACC Tournament
- ~ Regular season game at neutral site

#### As a Redshirt Junior (2019-20): Co-ACC Player of the Week (12/23)

Played in 28 games, missing three due to injury, and earned 21 starts, including in each of the first 18 affairs before getting hurt ... Averaged 12.5 points, third on the team, 4.0 rebounds and 1.6 assists over 29.4 minutes, also third-best on the roster, per game ... Shot 43.5 percent from the floor, second among Hurricanes ... Tenth Hurricane—13th honor—to win ACC Player of the Week, including the first since Tonye Jekiri on 11/23/15 ... Tied for the most points (28) and assists (six) in a game by a Hurricane, as well as posted the second-highest minute total (44) ... Scored in double figures 21 times, with 15-plus in 10 appearances and 20-plus in four ... Grabbed five-plus rebounds 10 times, including doing so in six of the first 11 games, and notched 10 twice ... Played 30-plus minutes 15 times, 35-plus 10 times and 40-plus thrice ... Paced Miami in scoring on eight occasions and in rebounding twice ... Lone Hurricane with two double-doubles ... Scored 12 points against fifth-ranked Louisville (11/5) in his Miami debut ... Notched a double-double with 17 points and a career-high 10 boards in 35 minutes at UCF (11/12) ... Scored 22 points on 7-of-11 shooting from the floor, including 4-of-6 from deep, and a 4-of-4 mark at the line against Quinnipiac (11/16) ... Totaled 19 points and five boards versus Missouri State (11/21) in the Charleston Classic ... Posted 21 points and six rebounds against Alabama A&M, shooting 9-of-15 from the floor ... Tallied his second double-double in the win over Temple (12/17) at the Barclays Center, posting 12 points and a career-high-tying 10 rebounds ... Poured in 28 points on 9-of-

## KAMERON McGusty

11 shooting from the floor, with a 5-of-7 mark from deep and 5-of-6 tally at the line against Coppin State (12/21), setting career highs in points, made field goals and made 3-pointers, as well as a season high in steals (three) ... Notched 15 points in 41 minutes in the overtime win at Clemson (12/31) ... Compiled 18 points and seven boards at No. 13/11 Louisville (1/7) ... Scored 19 points on 8-of-12 shooting versus Pittsburgh (1/12) ... Registered 15 points and a career-high six assists against ninth-ranked Florida State (1/18) ... Scored 13 points at eighth-ranked Duke and went 6-of-6 from the line ... Did not play at North Carolina (1/25) or, after returning for one game, at Pittsburgh (2/2) and against NC State (2/5) due to back spasms ... Amassed 21 points, including the game-tying three-point play in the closing seconds of regulation, in a career-high 44 minutes in the triple-overtime win at Virginia Tech (2/19) ... Tallied 13 points in 41 minutes in the regular season finale, an overtime triumph over Syracuse (3/7).

As a Junior (2018-19): Transferred from the University of Oklahoma ... Sat out season in accordance with NCAA transfer rules.

#### As a Sophomore at Oklahoma (2017-18): Preseason All-Big 12 Team Honorable Mention

Played in 32 games, making eight starts ... Averaged 8.0 points per game in 18.5 minutes per game ... Shot 42.3 percent from field, 33.3 percent from 3-point range and 75.0 percent from free-throw line ... Averaged 8.1 points and shot 40.0 percent (20-50) from 3-point range in Big 12 play ... Had nine games of double-digit scoring, including two games with 20-plus points ... Shot 4-of-6 from the field to score nine points against Omaha (11/12) ... Sunk a pair of 3-pointers and scored eight points against USC (12/8) ... Led Oklahoma reserves with a then-season-high 13 points at Wichita State (12/16), making 3-of-6 attempts from behind the arc ... Produced a career-high-tying 22 points against TCU (12/30) ... Came off bench to shoot 3-of-3 from deep and score 13 points at Texas Tech (2/13) ... Tied his career high with 22 points at Kansas (2/19) ... Scored 18 points with 4-of-7 3-point shooting against lowa State (3/2) ... Started and scored nine points in the NCAA Tournament Round of 64 against Rhode Island (3/15).

### As a Freshman at Oklahoma (2016-17): All Big-12 Team Honorable Mention ... Big 12 All-Newcomer Team ... Big 12 Newcomer of the Week (3/5)

Played in all 31 games with 17 starts ... Averaged 10.9 points and 2.2 rebounds in 24.9 minutes ... Shot 43.0 percent from the field, 35.2 percent from 3-point range and 77.8 percent from the line ... During conference play, led the Sooners with 14.4 points (No. 12 in Big 12), 2.3 rebounds and 1.0 steal in 30.7 minutes per game ... Shot 30-of-79 (38.0 percent) from 3-point range in Big 12 games (No. 11 in Big 12) ... First Oklahoma freshman to earn All-Big 12 honors and All-Newcomer status since Tommy Mason-Griffin in 2009-10 ... Finished third in conference scoring among freshmen ... Had a double-figure scoring streak of 15 consecutive outings (Jan. 3-Feb. 21), the longest streak by a Sooner freshman since Jeff Webster (22) in 1990-91 and longest by any Big 12 freshman on the season ... Shot 4-of-4 from the field to score 11 points in first true road game at Wisconsin (12/3) ... Logged 20 points, shooting 5-of-9 from the field and 2-of-3 from 3-point range while making 8-of-9 foul shots, against Kansas State (1/7) ... Made his starting debut versus Kansas (1/10), scoring a team-best 13 points ... Notched 17 points at seventh-ranked West Virginia (1/18) ... Tallied 21 points at Texas (1/23) ... Posted 19 points against lows State (1/21) ... Recorded a career-high 22 points against Oklahoma State (1/30) ... Scored 14 points against Kansas (2/27) ... Tied a career best with 22 points versus TCU (3/4).

High School: Graduated from Sunrise Christian Academy (Kan.) ... Consensus four-star, top-55 recruit ... Ranked as the No. 46 prospect, including the No. 10 shooting guard, by ESPN ... Tabbed as the No. 47 overall player, including seventh among shooting guards, by 247Sports, which placed him No. 41 on its composite list ... Listed as the nation's No. 51 recruit by Rivals ... Attended Seven Lakes High School (Texas) the first three years of his high school tenure ... Averaging 22 points, five rebounds and three rebounds as a junior, winning district offensive player of the year honors and helping team reach the third round of the state playoffs ... Became the first player in his district to win MVP as a sophomore after leading Seven Lakes to a perfect 14-0 mark in district play ... NBA standout Buddy Hield and former Miami basketball player Raphael Akpjeiori also attended Sunrise Christian Academy.

**Personal:** Full name is Kameron Alexander McGusty ... Goes by Kam ... Born Sept. 9, 1997 ... Parents are Kerol McGusty and Julie Winn ... Father played basketball at Stephen F. Austin ... Mother is a talent acquisition manager ... Has a younger half-sister, Kylie, a younger stepsister, Jayden, and a younger stepbrother, Jackson ... Majoring in sport administration with a minor in sociology ... Favorite athlete is LeBron James because of his influence ... Chose Miami because of the opportunity to play and accomplish his goals ... Committed to Miami over Houston and Virginia Tech.

CAREER	CAREER STATISTICS Total							3-Po	int		Free	Throws	3		Rebo	unds							Sco	ring	
Year	GP	GS	Min	Avg	FG	FGA	Pct	FG	FGA	Pct	FT	FTA	Pct	Off	Def	Tot	Avg	PF	FO	Ast	TO	Blk	Stl	Pts	Avg
2016-17*	31	17	771	24.9	125	291	.430	38	108	.352	49	63	.778	12	55	67	2.2	41	0	27	48	8	24	337	10.9
2017-18*	32	8	592	18.5	90	213	.423	34	102	.333	42	56	.750	12	50	62	1.9	34	0	11	26	1	11	256	8.0
2018-19	DNF	)																							
2019-20	28	21	824	29.4	130	299	.435	38	116	.328	51	68	.750	13	98	111	4.0	35	0	44	64	5	19	349	12.5
2020-21	5	4	126	25.2	18	39	.462	3	11	.273	12	15	.800	2	13	15	3.0	2	0	10	11	0	4	51	10.2
TOTAL	96	50	2313	24.1	363	842	.431	113	337	.335	154	202	.762	39	216	255	2.7	112	0	92	149	14	58	993	10.3
* - at Univ	at University of Oklahoma																								





## RODNEY MILLER JR.

REDSHIRT SENIOR | CENTER | 7-0 | 250

### Laurelton, N.Y. | Oak Hill Academy (Va.)

- 10-Point Games: 10 (none in
- in 2020-21)
- Double-Doubles: One (none in 2020-21)
- Missed the final 30-plus minutes against FGCU (12/12/20) and the entire ensuing outing versus Pittsburgh (12/16/20), with a left groin injury - Returned against Jacksonville (12/19/20), but departed after 33 seconds of action due to a right knee injury that will keep him out for the remainder of the season
- When healthy, team cocaptain's back-to-the-basket game is extremely fundamental. while his left and right jump hooks are both very difficult to guard

2020-21			
<u>Opposition</u>	Р	R	,
North Florida	0	1	-
Stetson	2	0	-
Purdue	0	0	-
FGCU	0	1	-
Pittsburgh	0	0	-
Jacksonville	-	-	
at Virginia Tech	-	-	
Clemson	-	-	
North Carolina	-	-	
at NC State	-	-	
at Boston College	-	-	
Louisville	-	-	
at Syracuse	-	-	
Notre Dame	-	-	
at Florida State	-	-	
at Wake Forest	-	-	
Duke	-	-	
Virginia Tech	-	-	
at North Carolina	-	-	
at Notre Dame	-	-	
Georgia Tech	-	-	
Florida State	-	-	
at Clemson	-	-	
at Virginia	-	-	
Boston College	-	-	

2019-20	Р	_	
Opposition Louisville	6	<u>R</u> 9	<u>A</u>
Florida Atlantic	12	5	
	8		2
at UCF		6	0
Quinnipiac	4	7	0
vs. Missouri State	8	8	0
vs. Florida	4	4	1
vs. UConn	10	1	0
at Illinois	2	2	2
Alabama A&M	6	3	1
vs. Temple	11	9	1
Coppin State	0	5	1
at Clemson	0	2	0
Duke	8	3	0
at Louisville	0	6	0
Pittsburgh	7	7	0
at NC State	16	7	0
Florida State	4	8	0
at Duke	13	13	0
at North Carolina	13	4	0
Virginia Tech	11	8	0
at Pittsburgh	16	4	1
NC State	5	3	0
at Florida State	-	-	-
Boston College	11	7	0
Wake Forest	8	10	1
at Virginia Tech	10	5	0
at Notre Dame	5	6	0
at Georgia Tech	8	4	2
Virginia	6	4	1
Syracuse	4	4	1
vs. Clemson	0	1	0

2017-18 Opposition	Р	R	Α
Gardner-Webb	0	1	0
Navy	4	0	0
Florida A&M	2	1	0
vs. La Salle	0	0	0
North Florida	-	-	-
at Minnesota	-	-	-
vs. Princeton	2	0	0
Boston University	-	-	-
at George Washington	-	-	-
at Hawai'i	-	-	-
vs. New Mexico State	0	1	0
vs. Middle Tennessee	2	0	0
at Pittsburgh	0	0	0
at Georgia Tech	0	0	0
Florida State	-	-	-
at Clemson	-	-	-
Duke	-	-	-
at NC State	-	-	-
Louisville	-	-	-
at Florida State	-	-	-
Pittsburgh	-	-	-
at Virginia Tech	2	3	0
Wake Forest	1	0	0
at Boston College	0	0	0
Virginia	-	-	-
Syracuse at Notre Dame	0	0	0
	U	U	U
Boston College at North Carolina	-	-	-
Virginia Tech	2	0	0
vs. North Carolina	3	1	0
vs. Loyola Chicago	-		-
vo. Loyola Officago			

2016-17			
Opposition	P	R	Α
Western Carolina	5	2	0
at North Florida	4	3	0
Penn	2	0	0
vs. Stanford	-	-	-
vs. Iowa State	-	-	-
vs. Florida	0	0	0
Rutgers	0	0	0
vs. Wofford	-	-	-
South Carolina State	0	2	0
Florida Atlantic	0	0	0
George Washington	-	-	-
Columbia	-	-	-
NC State	0	0	0
at Syracuse	0	0	0
Notre Dame	-	-	-
at Pittsburgh	0	0	0
at Wake Forest	1	0	0
at Duke	-	-	-
Boston College	-	-	-
North Carolina	-	-	-
Florida State	0	0	0
at NC State	-	-	-
Virginia Tech	-	-	-
at Louisville	0	0	0
Georgia Tech	-	-	-
Clemson	-	-	-
at Virginia	-	-	-
Duke	-	-	-
at Virginia Tech	-	-	-
at Florida State	-	-	-
vs. Syracuse	-	-	-
vs. North Carolina	2	1	0
vs. Michigan State	0	1	0

#### MILLER JR. CAREER / SEASON HIGHS

16\*, at Pittsburgh, 2/2/20 Career: Season: 2, vs. Stetson, 12/4/20 ACC: 16\*, at Pittsburgh, 2/2/20

Rebounds

Career: 13, at Duke, 1/21/20 Season: 1\*, vs. FGCU, 12/12/20 13, at Duke, 1/21/20

Assists

Career: 2\*, at Georgia Tech, 2/29/20

Season: N/A

2, at Georgia Tech, 2/29/20

Steals

Career: 4, at Georgia Tech, 2/29/20 Season: 2, vs. Stetson, 12/4/20 4, at Georgia Tech, 2/29/20

Blocked Shots

Career: 2\*, at Virginia Tech, 2/19/20 Season: 1, vs. Stetson, 12/4/20 ACC: 2\*, at Virginia Tech, 2/19/20

Field Goals Made

Career: 6\*, at Pittsburgh, 2/2/20 Season: N/A ACC: 6\*, at Pittsburgh, 2/2/20

Field Goal Attempts

Career: 10, Virginia Tech, 2/19/20 Season: 2, vs. FGCU, 12/12/20 10, Virginia Tech, 2/19/20

3-Point Field Goals Made

Career: N/A Season: N/A N/A

3-Point Field Goal Attempts Career: 1, Virginia Tech, 2/19/20

Season: N/A

ACC: 1, Virginia Tech, 2/19/20

Free Throws Made

Career: 5, at Duke, 1/21/20 Season: 2, vs. Stetson, 12/4/20 5, at Duke, 1/21/20 Free Throw Attempts

Career: 6\*, at Duke, 1/21/20 Season: 4, vs. Stetson, 12/4/20 6, at Duke, 1/21/20

Minutes

Career: 36, vs. Pittsburgh, 1/12/20 Season: 10, vs. Stetson, 12/4/20 36, vs. Pittsburgh, 1/12/20

\* Recorded more than once with most recent listed

# - 10-Rebound Games: Two (none

As a Redshirt Junior (2019-20): All-ACC Academic Team

Played in 30 of 31 games, missing one due to injury, and

earned 28 starts ... Averaged 7.2 points and 5.5 rebounds,

Louisville	6	9	0
Florida Atlantic	12	5	2
at UCF	8	6	0
Quinnipiac	4	7	0
vs. Missouri State	8	8	0
vs. Florida	4	4	1
vs. UConn	10	1	0
at Illinois	2	2	2
Alabama A&M	6	3	1
vs. Temple	11	9	1
Coppin State	0	5	1
at Clemson	0	2	0
Duke	8	3	0
at Louisville	0	6	0
Pittsburgh	7	7	0
at NC State	16	7	0
Florida State	4	8	0
at Duke	13	13	0
at North Carolina	13	4	0
Virginia Tech	11	8	0
at Pittsburgh	16	4	1
NC State	5	3	0
at Florida State	-	-	-
Boston College	11	7	0
Wake Forest	8	10	1
at Virginia Tech	10	5	0
at Notre Dame	5	6	0
at Georgia Tech	8	4	2
Virginia	6	4	1
Syracuse	4	4	1
vs. Clemson	0	1	0

earned 28 starts Averaged 7.2 points and 5.5 rebounds,
second on the team, over 24.1 minutes per game, while
shooting a team-high 57.5 percent from the floor Tied for No. 15 in ACC-only offensive rebounding (2.0) and tied for No. 20 in ACC-only total rebounding
(6.0) Registered the fifth-best single-season ACC-only field goal percentage (56.9) in program history Recorded two of the four-best single-game
field goal marks (5-of-6) and tied for the second-most steals (four) in a game by a Hurricane Scored in double figures 10 times and grabbed seven-plus
boards 11 times, including 10-plus twice with a high of 13, the second-most by a Hurricane all season Blocked multiple shots five times and played
30-plus minutes in eight outings Led Miami in scoring twice and in rebounding eight times Grabbed nine boards against fifth-ranked Louisville (11/5)
in the season opener in his first collegiate start Totaled 12 points, his first double-digit performance, on 5-of-6 shooting in 32 minutes against Florida
Atlantic (11/8) Notched eight points and eight boards versus Missouri State (11/21) in the Charleston Classic Scored 10 points against UConn
(11/24), also in the Charleston Classic In a return to New York, posted 11 points and nine rebounds versus Temple (12/17) at the Barclays Center
Scored a career-high 16 points at NC State (1/15), shooting 6-of-8 from the floor and 4-of-5 at the line, while adding seven boards Logged his first-
career double-double with 13 points and a career-best 13 rebounds at eighth-ranked Duke (1/21) Notched 13 points on 6-of-8 shooting at North Carolina
(1/25) Posted 11 points on 5-of-6 shooting, adding eight rebounds, against Virginia Tech (1/28) Recorded a fourth consecutive double-digit scoring
total with a career-high-tying 16 points at Pittsburgh (2/2), finishing 6-of-9 from the floor and 4-of-4 at the stripe in 33 minutes Did not play at eighth-
ranked Florida State (2/8) due to a left ankle injury sustained against NC State (2/5) Scored 11 points, made all four of his field goals and grabbed
seven boards against Boston College (2/12) Compiled eight points and 10 rebounds against Wake Forest (2/15) Put up 10 points in a career-high 35
minutes in the triple-overtime win at Virginia Tech (2/19), his seventh double-digit scoring total in a 10-outing stretch during which he averaged 10.7 points

As a Junior (2018-19): Redshirted and did not compete.

per game.

As a Sophomore (2017-18): Played in 15 games off bench, including seven in ACC play ... Averaged 1.1 points and 0.5 rebounds per game ... Scored four points in five minutes of action against Navy (11/12) ... Played season-high six minutes against Middle Tennessee (12/25) ... Scored two points and matched career high with three rebounds at Virginia Tech (2/3) ... Recorded three points in five minutes of action in ACC tournament against North Carolina (3/8)

As a Freshman (2016-17): Played 15 games ... Averaged 0.9 points, 0.6 rebounds, 0.1 blocks in 3.8 minutes per game ... Totaled 14 points, nine rebounds and one block in 57 minutes ... Hit 45.5 percent (5-of-11) from the field, and 44.4 percent (4-of-9) at the line ... Season highs: 5 points vs. Western Carolina (11/11); 3 rebounds at North Florida (11/16); 1 blocked shot vs. NC State (12/31); 11 minutes at North Florida (11/16) ... Played in six ACC games ... In ACC play, totaled one point in 10 minutes.

High School: Consensus four-star recruit, ranked No. 90 overall by Scout and No. 96 by 247Sports ... As a center, tabbed No. 15 by ESPN and No. 17 by Scout ... Has a 7-foot-1-inch wingspan ... In 2014 participated in the Nike Elite 100 ... Played AAU ball for the NY Lightning ... Played freshman season at St. Benedict's (N.J.) ... On Oak Hill's Honor Court, a leadership committee where student members are chosen by the administration for their citizenship and sound ethical and moral judgment.

Personal: Born Dec. 29, 1996 ... Parents are Rodney Sr., and Maria ... Has a sister, Sasha ... Enrolled in Miami's sport administration master's program ... Earned a bachelor's degree from Miami in 2020 after majoring in sport administration with a minor in sociology ... Started playing basketball at age 11 and first dunk was at age 12, in the Rucker League ... While attending Eaglebrook School (Mass.) in seventh and eighth grade, also competed in middle school baseball and water polo.

CAREER	STAT	ISTIC	cs		Total			3-Pc	int		Free	Throws	5		Rebo	ounds							Scor	ring	
Year	GP	GS	Min	Avg	FG	FGA	Pct	FG	FGA	Pct	FT	FTA	Pct	Off	Def	Tot	Avg	PF	FO	Ast	TO	Blk	StI	Pts	Avg
2016-17	15	0	57	3.8	5	11	.455	0	0	.000	4	9	.444	4	5	9	0.6	6	0	0	1	1	0	14	0.9
2017-18	15	0	52	3.5	8	14	.571	0	0	.000	2	12	.167	3	4	7	0.5	7	0	0	3	1	0	18	1.2
2018-19	DNF	)																							
2019-20	30	28	723	24.1	92	160	.575	0	1	.000	32	53	.604	57	108	165	5.5	68	0	14	21	22	19	216	7.2
2020-21	5	0	23	4.6	0	2	.000	0	0	.000	2	4	.500	2	0	2	0.4	4	0	0	2	1	2	2	0.4
TOTAL	65	28	855	13.2	105	187	.561	0	1	.000	40	78	.513	66	117	183	2.8	85	0	14	27	25	21	250	3.8



## ELIJAH OLANIYI

SENIOR | GUARD | 6-5 | 205

2019-20



#### Newark, N.J. | Stony Brook | East Side

Opposition

at Seton Hall

at Hofstra

at Providence at Virginia

at American

at Maine

at Vermont

at Hartford

Binghamton

UMBC UMass Lowel

Hartford

at Albany at UMBC

Albany Hartford

at UMass Lowel

at New Hampshire

Albany

New Hampshire

Norfolk State

2020-21

RA

0

Opposition North Florida Stetson

Purdue

**FGCU** 

Pittsburgh Jacksonville

at NC State

Louisville at Syracuse

Notre Dame

Duke

at Florida State

at Wake Forest

Virginia Tech at North Carolina at Notre Dame

Florida State

Boston College

at Virginia

at Boston College

at Virginia Tech

- 20-Point Games: 18 (none in 2020-21)
- 10-Point Games: 62 (three in 2020-21)
- 10-Rebound Games: Seven (none in 2020-21)
- Five-Assist Games: Two (none in 2020-21)
- Double-Doubles: Seven (none in 2020-21)
- Very good athlete and scorer who is adept at both driving to the basket with the ball and cutting without the ball
- Hard worker defensively who will make a nice contribution this season

after receiving a waiver at an opportune time with the Hurricanes facing so many injuries

- Wore No. 3 during his full career at Stony Brook
- After sitting out the first four games of the

season, ruled eligible on 12/16/20 when the NCAA approved a blanket waiver request for four-year transfers serving a year of residence and then, one hour after the announcement, started the Hurricanes' ACC opener against Pittsburgh, playing 37

- Wears his mother, Ruth's, maiden name, "Abidoye," on the back of his jersey to honor her, as she passed away in 2017, after his senior year of high school (pronounced Ahh-Bee-DOY-Aay)

#### As a Junior at Stony Brook (2019-20): First Team All-NABC District I ... First Team All-America East ... Three-time America East Player of the Week (1/13, 12/30, 12/9)

Appeared in 28 games, missing five due to injury, and earned 26 starts ... Averaged team-highs in points (18.0), rebounds (6.5) and assists (2.1) per game ... Also ranked first in made field goals (172), made free throws (107), free-throw attempts (151) and 3-point percentage (36.1) ... Placed second in steals (1.6) and minutes (32.6) per contest ... Finished fifth in America East in scoring, sixth in steals, eighth in field-goal percentage (43.5), eighth in free-throw percentage (70.9), ninth in made 3-pointers per game (1.9) and No. 11 in rebounding ... In conference-only action, ranked second in steals (2.0), fifth in rebounding (7.1), sixth in scoring (17.5) and eighth in free-throw percentage (72.3) ... One of three players in the league with multiple 30-point games ... Fourth Stony Brook player to earn first team all-district accolades ... The 27th 1,000-point scorer in program history, finishing No. 18, and 10th in its Division I era ... Registered five double-doubles, including four in a row ... Scored in double figures 25 times, notching 16-plus in 20 games and 20-plus in 15 outings, including five in a row ... Totaled at least 25 points four times and at least 30 twice, the latter mark tying a program singleseason record ... Grabbed five-plus rebounds 21 times with eight-plus nine times and double figures five times, including

2018-19 2017-18 Opposition vs. Maryland at UConn Opposition at George Washington at South Carolina 21 19 vs. Holy Cross at Ball State Farmingoale State 21
at Texas A&M-CC 19
vs. UTRGV 20
vs. North Dakota State 20
at Wagner 18
at Delaware 20
Manhattan 16
Rrown 30 vs. Norfolk State Molloy at Rhode Island at Michigan State Brown Bucknell at Norfolk State Quinnipiac at Manhattan St. Francis (PA) at LIU 30 at Columbia Hofstra at Providence at Rutgers LIU Brooklyn Delaware Hofstra 9 7 6 7 4 11 11 11 6 7 5 10 1 at Quinnipiac Norfolk State at Northern Iowa at UMass Lowell Binghamton Maine at Hartford at Albany 22 22 20 New Hampshire at Vermont Binghamton at New Hampshire at UMass Lowell at Maine at Albany Albany UMBC at UMBC Hartford at Binghamton 28 17 15 Hartford **UMass Lowell** UMass Lowell at New Hampshire at Maine Albany Maine at Binghamton UMBC at UMBC 11 12 13 Vermont at Albany 3 27 13 at Vermont at USF

OLANIYI CAREER / SEASON HIGHS (Includes three years at Stony Brook University)

33, vs. UMass Lowell, 2/5/20 Season: 11\*, vs. North Carolina, 1/5/21 ACC: 11\*, vs. North Carolina, 1/5/21

Rebounds Career: 11\*, vs. Albany, 1/18/20 Season: 4, vs. Clemson, 1/2/21 4, vs. Clemson, 1/2/21

Assists Career: 7, vs. Norfolk State, 12/29/19 Season: 3, vs. Pittsburgh, 12/16/20 3, vs. Pittsburgh, 12/16/20

Steals Career: 5, at UMass Lowell, 1/29/20 Season: 2, vs. Pittsburgh, 12/16/20 vs. Pittsburgh, 12/16/20

Blocked Shots Career: 2\*, at Manhattan, 12/5/18 Season: N/A

N/A Field Goals Made Career: 11, vs. UMass Lowell, 2/5/20 Season: 4, at Virginia Tech, 12/29/20

4, at Virginia Tech, 12/29/20 Field Goal Attempts Career: 21, at Vermont, 1/8/20

Season: 12, vs. Pittsburgh, 12/16/20 12, vs. Pittsburgh, 12/16/20 3-Point Field Goals Made

Career: 6, vs. Brown, 12/7/19 Season: 1\*, vs. North Carolina, 1/5/21 ACC: 1\*, vs. North Carolina, 1/5/21 3-Point Field Goal Attempts

Career: 9, at Vermont, 1/8/20 Season: 7, vs. Pittsburgh, 12/16/20 7, vs. Pittsburgh, 12/16/20 Free Throws Made

Career: 10, at Hartford, 1/5/20 Season: 4\*, vs. North Carolina, 1/5/21 4\*, vs. North Carolina, 1/5/21

Free Throw Attempts Career: 14, at Vermont, 1/8/20 Season: 5, vs. Clemson, 1/2/21 5, vs. Clemson, 1/2/21

Minutes Career: 41, at Albany, 1/23/19 Season: 37, vs. Pittsburgh, 12/16/20 37, vs. Pittsburgh, 12/16/20

logging 11 in four consecutive games ... Recorded at least three assists in 10 outings, at least three steals in five contests and over 30 minutes in 23 affairs, with 35-plus 13 times ... Opened the season with a 19-point showing in 38 minutes against Yale (11/5) ... Tallied 14 points and six boards at No. 12/13 Seton Hall (11/9) ... Scored 21 points in just 20 minutes versus Farmingdale State (11/11) ... Notched 19 points and six boards at Texas A&M-Corpus Christi (11/15) ... Posted 20 points on 6-of-9 shooting to go along with six rebounds and three assists versus UTRGV (11/16) ... Logged 20 points and eight boards against North Dakota State (11/17), finishing 5-of-5 at the line ... Scored 18 points and went 6-of-7 from the line at Wagner (11/23) ... Amassed 20 points and nine rebounds at Delaware (11/27) ... Scored 16 points versus Manhattan (12/2) ... In his 10th straight game with at least 14 points, dropped a then-career-high 30 against Brown (12/7), finishing 11-of-15 from the floor, tying a career-best in makes, and 6-of-8 from deep, while adding seven boards ... At Providence (12/14), recorded 25 points, nine rebounds, three assists and four steals, shooting 9-of-15 overall, 3-of-5 on 3-pointers and 4-of-4 at the stripe in 38 minutes ... Tallied 11 points and seven boards at the reigning national champion, No. 9/7 Virginia (12/18) ... Registered 21 points, including the tiebreaking layup with 1:24 left, and six boards at American (12/21) ... Compiled 20 points, seven rebounds and a career-high seven assists against Norfolk State (12/29) and went 8-of-10 on free throws in 35 minutes ... Set or tied then-career-highs in points (28), rebounds (11), made free throws (eight), free-throw attempts (14) and field-goal attempts (21) at Vermont (1/8), adding four assists in 39 minutes ... Scored 22 points on 7-of-11 shooting to go along with 11 rebounds against New Hampshire (1/11) ... Posted 22 points and 11 boards at Hartford (1/15), finishing 10-of-12 from the line to set a career high in makes ... Recorded 20 points on 9-of-14 shooting, 11 rebounds and three steals in 38 minutes against Albany (1/18), his fourth straight game with a 20-point double-double and a career-best 11 boards ... Notched 20 points, six rebounds and three assists in 35 minutes against Binghamton (1/22), capping a five-game 20-point streak ... Amassed 21 points and five boards versus UMBC (2/1), hitting all seven of his free throws in 35 minutes ... Scored a career-high 33 points against UMass Lowell (2/5), shooting 11-of-20 from the field, 3-of-4 on 3-pointers and 8-of-10 at the line, while adding 10 boards to notch a double-double ... Played

<sup>\*</sup> Recorded more than once with most recent listed

### ELIJAH OLANIYI



just 12 minutes at New Hampshire (2/8) and then missed the next five games due to an ankle injury ... Posted 11 points, five rebounds, three assists and three steals versus Albany (3/7) in the conference quarterfinals ... Totaled 19 points and nine boards against Hartford (3/10) in the America East semifinals to end the year.

#### As a Sophomore at Stony Brook (2018-19): Third Team All-America East

Appeared in 31 of 33 games, logging 30 starts ... Averaged 12.3 points, 5.9 rebounds and 1.7 assists in 31.1 minutes per outing ... Ranked second on the team in points, rebounds, assists, made field goals (131), made free throws (91) and free-throw attempts (129) ... Placed eighth in America East in free-throw percentage (70.5), No. 10 in rebounding, No. 11 in field-goal percentage (42.5) and No. 18 in scoring ... In league-only play, finished sixth in field-goal percentage (47.9), ninth in rebounding (6.3) and No. 16 in scoring (12.1) ... Scored double-digit points 21 times, notching at least 15 in 10 appearances and surpassing 25 twice ... Grabbed five-plus boards in 23 outings, including each of his last 11, with at least eight on nine occasions ... Posted three-plus assists nine times and reached 30 minutes in 20 appearances, with 35-plus in eight ... Recorded his lone double-double of the year in the season opener, finishing with 18 points, including 15 after halftime, and 10 boards in an overtime win at George Washington (11/6), adding three assists in 40 minutes, one shy of a career high ... Logged 16 points and nine rebounds in a win at South Carolina (11/9), finishing 8-of-10 at the line ... In the Hall of Fame Tip-Off, scored 19 points against Holy Cross (11/16), then totaled 14 points and eight rebounds versus Norfolk State (11/17), posting a 6-of-7 clip at the line ... Scored 13 points against Quinnipiac (12/1) ... Registered 14 points, five boards and three assists versus LIU (12/12) ... Notched 12 points, five rebounds and three assists against Delaware (12/16) ... Dished out a season-best five assists against Hofstra (12/19) ... Put up 12 points and five rebounds in a victory at Northern Iowa (12/29) ... Posted 11 points and six boards at UMass Lowell (1/5) ... Recorded 12 points and six rebounds against Binghamton (1/9) ... Amassed 15 points and six boards versus New Hampshire (1/12) ... Scored 14 points at Maine (1/19) ... Dropped a season-high 28 points, including 20 before halftime, against Hartford (2/2), finishing 11-of-16 from the floor, good for a career-high in makes, and 4-of-9 from deep, while adding seven boards and four assists in 35 minutes ... Compiled 17 points and six rebounds at Binghamton (2/6) ... Posted 15 points and eight boards against UMass Lowell (2/9), shooting 6-of-7 from the floor in 37 minutes ... Totaled 16 points and eight rebounds against Maine (2/23), shooting 5-of-6 from the field and hitting both his 3-pointers ... Notched 15 points, six rebounds and three assists against UMBC (2/27), finishing 6-of-7 at the stripe in 38 minutes ... Logged 11 points and nine boards at Vermont (3/2) ... Recorded 11 points and seven rebounds at Hartford (3/5) to end the regular season ... Amassed 27 points and nine rebounds in 36 minutes against Binghamton (3/9) in the America East quarterfinals, tying a season high in made free throws (eight) and setting a top mark in attempts (12) ... Posted 13 points and five rebounds at USF (3/20) in the opening round of the CBI to conclude the season.

### As a Freshman at Stony Brook (2017-18): America East Rookie of the Year ... America East All-Rookie Team ... Four-time America East Rookie of the Week (2/26, 2/12, 12/4, 11/27)

One of five Seawolves to play in all 32 games ... Started eight of the final nine outings ... Averaged 7.8 points, 3.8 rebounds and 1.0 steal in 22.3 minutes per game, while shooting 45.7 percent from the floor ... Placed second on the team in field-goal percentage and field goals made (96), as well as third in steals ... Ranked fourth in both scoring, rebounding and minutes ... Compiled double-digit points in 13 appearances, eclipsing 15 in three of them, as well as five-plus rebounds in nine outings and three steals on four occasions, while playing 30-plus minutes seven times ... Posted one double-double ... Amassed 13 double-digit point totals, eclipsing 15 three times, and nine five-rebound outings ... Recorded three steals in three outings and played 30-plus minutes on seven occasions ... Logged three points and three steals against Maryland (11/10) in his collegiate debut ... Registered seven points at UConn (11/14) in his first road outing ... Scored a season-high 16 points on 6-of-10 shooting, including a 3-of-4 clip from deep, at second-ranked Michigan State (11/19) in the fourth game of his career ... Posted 11 points versus Brown (11/22) ... Tallied 14 points on 6-of-7 shooting against Bucknell (11/26) ... Recorded a season-high-tying 16 points on 6-of-9 shooting versus Shawnee State (11/29), adding three steals ... Notched 13 points against St. Francis (PA) (12/2), his fifth straight double-digit outing ... Registered eight points and nine rebounds at Columbia (12/7) ... Finished with 16 points and six rebounds against Hofstra (12/12), shooting 5-of-8 from the field, 2-of-4 on 3-pointers and 4-of-4 at the line in 30 minutes ... Logged a co-season-best 16 points on 7-of-11 shooting at UMass Lowell (1/24), adding five boards in 36 minutes ... In his first collegiate start, set season highs in rebounds (10), assists (three) and minutes (39) against Hartford (2/3), as well as tied a season-best with three steals and scored 10 points to tally his first double-double ... Posted 11 points, six rebounds, th

High School: Graduated from East Side in Newark, N.J. ... Labeled the No. 11 recruit in New Jersey by ESPN ... Averaged 10.7 points and 6.8 rebounds per game in his four-year high school career, totaling 928 and 588, respectively ... As a senior, tallied nearly 15.0 points per game ... Aided his team to a state title as a sophomore (2015) and to county championships as both a senior (2017) and freshman (2014) ... Attended Great Oaks Charter School for the first semester of his freshman year ... Played AAU ball for the NJ Roadrunners, who produced players such as Kyrie Irving, Al Harrington and Randy Foye, the latter of whom also went to East Side.

Personal: Full name is Elijah Olaniyi ... Last name is pronounced Oh-LAH-Nee-Yee ... Born Jan. 11, 1999 in Brooklyn, N.Y. ... Goes by "E" ... Parents are Festus and Ruth Olaniyi ... Father, who works in construction, immigrated to the U.S. from Nigeria over 30 years ago and mother followed several years after ... Fourth of seven children and the first one born in the U.S. ... Has two older brothers, Noah and Samson, and one older sister, Esther ... Has two younger brothers, Gabriel and David, and one younger sister, Hannah ... Family moved from Brooklyn to New Jersey when he was three or four years old ... Majoring in sociology with a minor in Africana studies ... Favorite athlete is Kobe Bryant because of his approach to both life and basketball ... Best sports memory is getting his first scholarship offer ... Committed to Miami over Arkansas, DePaul, Minnesota, Nevada, Western Kentucky and Xavier ... Chose Miami because of its combination of high-level academics and basketball.

CAREER	STAT	ISTIC	cs		Total			3-Po	int		Free	Throw	5		Rebo	unds							Scor	ing	
Year	GP	GS	Min	Avg	FG	FGA	Pct	FG	FGA	Pct	FT	FTA	Pct	Off	Def	Tot	Avg	PF	FΟ	Ast	TO	Blk	Stl	Pts	Avg
2017-18*	32	8	713	22.3	96	211	.455	26	83	.313	31	58	.534	39	84	123	3.8	62	0	21	48	4	32	249	7.8
2018-19*	31	30	965	31.1	131	308	.425	29	91	.319	91	129	.705	58	125	183	5.9	63	1	53	76	11	26	382	12.3
2019-20*	28	26	913	32.6	172	395	.435	53	147	.361	107	151	.709	34	147	181	6.5	57	2	58	89	9	44	504	18.0
2020-21	6	4	158	26.3	16	44	.364	3	18	.167	15	17	.882	7	7	14	2.3	10	0	7	7	0	3	50	8.3
TOTAL	97	68	2749	28.3	415	958	.433	111	339	.327	244	355	.687	138	363	501	5.2	192	3	139	220	24	105	1185	12.2
* - at Stor	ny Br	ook L	Inivers	ity																					





## EARL TIMBERLAKE

# 13

Freshman | Guard | 6-6 | 215

Washington, D.C. | DeMatha Catholic (Md.)

- 10-Point Games: Four (all in 2020-21)
- Five-Assist Games: Two (all in 2020-21)
- Plays hard every possession and among the toughest competitors Jim Larrañaga has coached in 10 years at Miami
- Multi-dimensional player with a similar size and skill profile of recent Miami standouts such as Bruce Brown Jr., Davon Reed, Durand Scott and Lonnie Walker IV
- Uniform number (13) is one of only two in program history, along with No. 33, to produce four 1,000-point scorers: Guillermo Diaz, Dick Hickox, Rick Jones and Gene Stage
- Uniform number (13) is one of only two in program history, along with No. 33, to produce three UM Sports Hall of Fame members: Hickox, Stage and Abe Friedman
- Missed the first five games of the season due to a right ankle injury sustained in preseason practice
- In his first collegiate start, stuffed the stat sheet against North Carolina (1/5/21), logging a team-high 12 points, five rebounds, game-high five assists, game-high five steals and co-team high two blocks, becoming the first Hurricane under Jim Larrañaga to record five assists/rebounds/steals in a game
- Outing versus North Carolina made him the third Hurricane-first in ACC play-in Jim Larrañaga's tenure to register a 4x5 game, joining Reggie Johnson (15p/9r/5a/5b on 12/17/11 vs. Florida Atlantic) and Tonye Jekiri (13p/8r/8a/5b on 11/28/14 vs. South Alabama)
- In addition, became the first ACC player to tally five rebounds/assists/steals in a game since Notre Dame's Rex Pflueger on 11/21/19 versus Toledo and first to do so in ACC play since Duke's Cam Reddish on 1/26/19 against Georgia Tech, as well as the first ACC player to notch a stat line of at least 7p/5r/5a/5s/2b since Florida State's Chris Singleton on 11/14/10 versus UNC Greensboro
- Also against the Tar Heels, became the first Miami player with five steals in a game since Chris Lykes on 12/17/19 against Temple in Brooklyn, N.Y., and the first Hurricane freshman with at least five in a contest since Shane Larkin on 1/10/12 at third-ranked North Carolina

High School: Graduated from DeMatha Catholic (Md.) ... Consensus four-star, top-40 recruit ... Labeled as the best player in Maryland by all three major outlets ... Named the No. 32 player in the nation—one spot outside five-star status—and seventh-best small forward by Rivals ... Tabbed No. 36 overall and seventh among shooting guards by 247Sports, as well as No. 35 in the 247Sports Composite ranking and No. 37 nationally by ESPN ... Averaged 16.5 points, 10.0 rebounds and 4.0 assists per game as a senior, helping DeMatha to a 30-3 record ... Tallied 19 points and eight rebounds in the WCAC league title game to help the Stags to their 41st such crown ... McDonald's All-American Game nominee ... Earned both First Team All-WCAC and The Washington Post First Team All-Met honors, as well as MaxPreps All-America Honorable Mention and Jersey Mike's Naismith All-America Honorable Mention ... WaPo Second Team All-Met as a junior ... Averaged 13.2 points and 8.9 rebounds as a sophomore, garnering WaPo Fourth Team All-Met and MaxPreps Sophomore All-America Team Honorable

2020-21			
Opposition	P	R	Α
North Florida	-	-	_
Stetson	-	-	-
Purdue	-	-	-
FGCU	-	-	-
Pittsburgh	-	-	-
Jacksonville	12	5	2
at Virginia Tech	1	4	5
Clemson	11	8	1
North Carolina	12	5	5
at NC State	13	4	1
at Boston College	-	-	-
Louisville	-	-	-
at Syracuse	-	-	-
Notre Dame	-	-	-
at Florida State	-	-	-
at Wake Forest	-	-	-
Duke	-	-	-
Virginia Tech	-	-	-
at North Carolina	-	-	-
at Notre Dame	-	-	-
Georgia Tech	-	-	-
Florida State	-	-	-
at Clemson	-	-	-
at Virginia	-	-	-

<b>TIMBER</b>	LAKE CAREER / SEASON HIGHS
Points	
Career:	13, at NC State, 1/9/21
Season:	13, at NC State, 1/9/21
ACC:	13, at NC State, 1/9/21

Rebounds

Career: 8, vs. Clemson, 1/2/21 Season: 8, vs. Clemson, 1/2/21 8, vs. Clemson, 1/2/21

Assists

Career: 5\*, vs. North Carolina, 1/5/21 Season: 5\*, vs. North Carolina, 1/5/21 ACC: 5\*, vs. North Carolina, 1/5/21

Steals

Career: 5. vs. North Carolina. 1/5/21 Season: 5, vs. North Carolina, 1/5/21 5, vs. North Carolina, 1/5/21

Blocked Shots

Career: 2\*, vs. North Carolina, 1/5/21 Season: 2\*, vs. North Carolina, 1/5/21 ACC: 2\*, vs. North Carolina, 1/5/21

Field Goals Made

Career: 5, vs. Clemson, 1/2/21 Season: 5, vs. Clemson, 1/2/21 ACC: 5, vs. Clemson, 1/2/21 Field Goal Attempts

Career: 13, vs. North Carolina, 1/5/21 Season: 13, vs. North Carolina, 1/5/21 13, vs. North Carolina, 1/5/21

3-Point Field Goals Made

Career: 1\*, vs. Clemson, 1/2/21 Season: 1\*, vs. Clemson, 1/2/21 1, vs. Clemson, 1/2/21

3-Point Field Goal Attempts

Career: 3, vs. North Carolina, 1/5/21 Season: 3, vs. North Carolina, 1/5/21 3, vs. North Carolina, 1/5/21

Free Throws Made

Career: 6, vs. North Carolina, 1/5/21 Season: 6, vs. North Carolina, 1/5/21 6, vs. North Carolina, 1/5/21

Free Throw Attempts

Career: 7, vs. North Carolina, 1/5/21 Season: 7, vs. North Carolina, 1/5/21 ACC: 7, vs. North Carolina, 1/5/21 Minutes

Career: 37, vs. North Carolina, 1/5/21 Season: 37 vs. North Carolina 1/5/21 37, vs. North Carolina, 1/5/21

\* Recorded more than once with most recent listed

Mention distinctions ... Attended Rock Christian Academy (Md.) as a freshman ... Voted a member of the WCAC All-Decade Team ... Honor roll student ... On the Nike EYBL circuit, averaged 18.3 points on 46.4 percent shooting across 18 outings for Team Durant in 2019, adding 9.6 rebounds and 2.4 assists per game ... Tallied double-digit points in 17 of 18 appearances, notched 20-plus on eight occasions and recorded nine double-doubles ... Former DeMatha basketball standouts include Adrian Dantley, Danny Ferry, Markelle Fultz, Victor Oladipo and several other NBA players.

Personal: Full name is Earl Anthony Timberlake Jr. ... Nickname is "Easy" ... Born Nov. 4, 2000 ... Parents are Earl Timberlake Sr., and Taundaleah Stewart ... Has two younger sisters, Christiana and Brooklyn ... Majoring in sport administration ... Favorite athletes are Jimmy Butler and James Harden ... Best sports memory is hitting the go-ahead shot to help DeMatha win the WCAC title both as a sophomore and a senior ... Pregame superstitions include writing the names on his shoes of family and friends who have passed away and calling his grandmother, Juanita Walker, who prays for him ... Chose Miami because it was the best fit for him and, on his visit, he loved both the coaching staff and the beautiful campus ... Committed to Miami over Alabama, North Carolina, Pittsburgh, Providence, Seton Hall, South Carolina.

CAI	REER	STAT	ISTI	cs		Tota	I		3-Po	int		Free	Throw	S		Rebo	unds							Sco	ring	
Yea	ar	GP	GS	Min	Avg	FG	FGA	Pct	FG	FGA	Pct	FT	FTA	Pct	Off	Def	Tot	Avg	PF	FO	Ast	TO	Blk	StI	Pts	Avg
202	20-21	5	2	141	28.2	15	36	.417	2	7	.286	17	23	.739	8	18	26	5.2	16	0	14	17	4	9	49	9.8
TO	TAL	5	2	141	28.2	15	36	.417	2	7	.286	17	23	.739	8	18	26	5.2	16	0	14	17	4	9	49	9.8





## SAM WAARDENBURG

REDSHIRT SENIOR | FORWARD | 6-10 | 225



WAARDENBURG CAREER / SEASON HIGHS

15\*, at Florida State, 2/8/20

15, at Florida State, 2/8/20

11, vs. Florida State, 1/18/20

4, at North Carolina, 2/27/18

Career: 5, vs. Stephen F. Austin, 11/13/18

Career: 11\*, vs. Florida State, 1/18/20

Points

Career:

ACC:

Season: N/A

Rebounds

Season: N/A

Season: N/A

#### Auckland, New Zealand | Rangitoto College

- 10-Point Games: 12 (five in 2019-20)
- 10-Rebound Games: Five (all in 2019-20)
- Double-Doubles: One (in 2019-20)
- Will miss the entire 2020-21 season due to a left foot injury sustained in practice in late October
- Miami's most experienced frontcourt player, as well as its best returning frontcourt defender and rebounder
- Team co-captain is a quality 3-point shooter who can also drive to the rim and finish strong
- One of two players from New Zealand in a high-major league (ACC, Big 12, BIG EAST, Big Ten, Pac-12 and SEC), along with TCU walk-on Harrison Young (Auckland)

As a Redshirt Junior (2019-20): Played in 30 of 31 games, missing one due to injury, and earned 24 starts, including in each of the first 23 contests ... Averaged 5.9 points, a team-high 6.0 rebounds and a team-best 1.1 blocks in 28.3 minutes per game Placed No. 12 in the ACC in blocked shots per game and No. 11 in league-only play, also with 1.1 per contest ... Tied for No. 10 on Miami's ACC-only single-season blocks list (20) ... Moved into the top 10 on the Hurricanes' ACC-only career blocks list (33) ... Scored in double figures five times, registered multiple blocked shots in nine appearances and played at least 30 minutes 10 times, including 40-plus thrice ... Grabbed seven-plus rebounds

11 times, including reaching double figures in five appearances to lead the team ... Paced Miami in rebounding in a team-best 13 outings, including doing so 10 times in the first 17 games ... Put up nine points and a career-high 11 rebounds versus Florida Atlantic (11/8) ... Notched 12 points on 4-of-7 shooting to go along with eight rebounds in 34 minutes in the win at Illinois (12/2) ... Tallied 11 points and nine

2019-20 Opposition Florida Atlantic at UCF 2 5 5 5 5 5 8 9 5 11 6 6 6 10 10 3 11 Quinnipiac vs. Missouri State vs. Florida vs. UConn at Illinois Alabama A&M vs. Temple Coppin State at Clemson Duke at Louisville Florida State at Duke at North Carolina Virginia Tech at Pittsburgh NC State at Florida State Boston College 15 Wake Forest at Virginia Tech at Notre Dame at Georgia Tech Virginia Syracuse vs. Clemson

boards against Alabama A&M (12/14) ... Set a career high with three blocked shots in 35 minutes in the victory over Temple (12/17) at the Barclays Center .. Registered his first double-double with a 15-point, 11-rebound performance, both career highs, against Coppin State (12/21), finishing 6-of-8 from the floor and

3-of-5 from deep to set a new top mark in made field goals and tie his best total in made 3-pointers ... Scored 11 points versus second-ranked Duke (1/4) ..

Grabbed 10 boards at No. 13/11 Louisville (1/7) ... Posted 10 rebounds and three assists, playing all 40 minutes, against Pittsburgh (1/12) ... Tied his career high

in practice the day prior ... Tallied nine rebounds, a season-high-tying three assists and career-high-tying three blocks in an overtime win versus Syracuse (3/7) in

College (2/17) ... Scored 10 points in 36 minutes at Virginia (2/2) ... Recorded nine points in 30 minutes against Virginia Tech (1/30) ... Scored 13 points on 4-for-

Recorded eight rebounds at Louisville (1/6) ... Scored career-high 14 points in 37 minutes at Penn (12/4) ... Averaged 7.0 ppg and 4.3 rpg in three games at

Wooden Legacy ... Made first-career start and scored 11 points with career-high five rebounds in career-high 28 minutes in season opener against Lehigh (11/9).

As a Redshirt Freshman (2017-18): Played in 21 games off bench, including each of last 15 contests ... Averaged 3.3 points and 2.8 rebounds per game ...

Shot 43.8 percent (14-32) from 3-point range ... Averaged 16.7 minutes per game in conference play ... Did not play in first three games of season (back) ...

Made solid Miami debut with seven points and two rebounds in 12 minutes of action vs. La Salle (11/22) ... Scored nine points and added six rebounds against

North Florida (11/25) ... Saw first action in ACC play in final minute of first half at NC State (1/21) ... Played 13 minutes off bench against Louisville and recorded

of 3-pointers and racked up three steals at Boston College (2/10) ... Played season-high 23 minutes and pulled down six rebounds in comeback win over Boston

career-high seven rebounds (1/24) ... Hit three straight 3-pointers in second half and scored career-high 12 points in win over Wake Forest (2/7) ... Nailed pair

4 shooting against Florida State (1/27) ... Grabbed career-high nine rebounds and added six points and three assists in 26 minutes against Wake Forest (1/12)

with 11 boards in a career-best 41 minutes against ninth-ranked Florida State (1/18) ... Tied his career high with 15 points at eighth-ranked Florida State (2/8), finishing 4-of-4 from the floor and 6-of-6 at the line ... Missed the game against Boston College (2/12) due to an injury sustained from getting elbowed in the face

the regular season finale ... Grabbed eight boards and tied his career high with three steals against Clemson (3/11) in the ACC Tournament to cap the season.

As a Redshirt Sophomore (2018-19): Played in all 32 games, with 11 starts ... Scored 10 points on perfect shooting (3-3 FG, 2-2 3FG, 2-2 FT) at Boston

2018-19 Opposition Lehigh Bethune-Cookman vs. La Salle vs. Fresno State vs. Seton Hall Rutgers vs. Yale at Penn Houston Baptist Florida Atlantic Campbell NC State at Louisville at Florida State Wake Forest North Carolina at Syracuse Florida State Virginia Tech 13 10 at Virginia Notre Dame at North Carolina at Boston College Georgia Tech at Wake Forest at Duke Pittsburgh at Virginia Tech vs. Wake Forest

vs. Virginia Tech

Opposition R Navy Florida A&M vs. La Salle North Florida at Minnesota vs. Princeton Boston University at George Washington at Hawai'i vs. New Mexico State vs. Middle Tennessee at Pittsburgh at Georgia Tech Florida State at Clemson Duke at NC State Louisville at Florida State Pittsburgh at Virginia Tech Wake Forest at Boston College Virginia Syracuse at Notre Dame Boston College at North Carolina Virginia Tech vs. North Carolina vs. Loyola Chicago

Steals Career: 3<sup>^\*</sup>, vs. Clemson, 3/11/20 Season: N/A ACC: 3, at Boston College, 2/10/18 Blocked Shots Career: 3\*, vs. Syracuse, 3/7/20 Season: N/A 3, vs. Syracuse, 3/7/20 Field Goals Made Career: 6, vs. Coppin State, 12/21/19 Season: N/A 4\*, at Florida State, 2/8/20 Field Goal Attempts

Career: 10~, vs. La Salle, 11/22/18 Season: N/A

ACC: 9\*, vs. Florida State, 1/18/20
3-Point Field Goals Made

Career: 3\*, vs. Coppin State, 12/21/19 Season: N/A

ACC: 3, vs. Wake Forest, 2/7/18
3-Point Field Goal Attempts

Career: 5\*, at Clemson, 12/31/19 Season: N/A 5, at Clemson, 12/31/19

ACC: Free Throws Made

Career: 6, at Florida State, 2/8/20 Season: N/A

6, at Florida State, 2/8/20 ACC: Free Throw Attempts

Career: 9, vs. Alabama A&M, 12/14/19

Season: N/A

6\*, at Florida State, 2/8/20 Minutes

Career: 41, vs. Florida State, 1/18/20

Season: N/A

41, vs. Florida State, 1/18/20

Recorded more than once with most recent listed

^ ACC Tournament

~ Regular season game at neutral site

As a Freshman (2016-17): Enrolled at Miami at the semester break ... Did not compete and redshirted.

High School: Won tournament MVP honors when he helped Rangitoto College win the SAS Secondary Schools National Championship. In the final game, he had 18 points, eight rebounds and four blocks ... Internationally, has represented New Zealand in the FIBA 3×3 U18 World Championship in Kazakhstan ... On the U17 team that won silver at the age-groups FIBA Oceania Championships ... Member of the U16 team that won bronze at the Australian State Championships ... Played in adidas Nations Tournament in Los Angeles, averaging 13.4 points and 6.4 rebounds in five outings, finishing 7-of-11 from long range in the event and to be named one of the top 10 players of the camp ... Participated in the NBPA Top 100 Camp in Charlottesville, Va. ... Named the most outstanding player at both the Nike All Asia Camp in Beijing and the Basketball Without Borders Camp in Australia ... Spent time with the Supercity Rangers and the Breakers Academy, which led him to a role as a development player for the SKYCITY Breakers ... Played games in the United States with Harbour Basketball.

Personal: Through the first four years of his career, was one of of three Hurricanes from the Australasia region of the South Pacific, along with Dejan Vasiljevic and Deng Gak, both of Australia ... Enrolled in Miami's sport administration master's program ... Earned a bachelor's degree from Miami in 2020 after majoring in geography with a minor in sociology ... Committed to Miami over offers from Virginia, SMU and Utah.

CAREER	STAT	ISTIC	cs		Total			3-Po	int		Free	Throws	S		Rebo	unds							Sco	ring	
Year	GP	GS	Min	Avg	FG	FGA	Pct	FG	FGA	Pct	FT	FTA	Pct	Off	Def	Tot	Avg	PF	FO	Ast	TO	Blk	StI	Pts	Avg
2016-17	DN	>																							
2017-18	21	0	310	14.8	24	58	.414	14	32	.438	7	8	.875	26	33	59	2.8	31	0	17	14	9	10	69	3.3
2018-19	32	11	798	24.9	56	134	.418	19	54	.352	39	52	.750	35	78	113	3.5	71	0	38	37	11	16	170	5.3
2019-20	30	24	848	28.3	61	148	.412	13	52	.250	41	60	.683	49	132	181	6.0	53	1	31	34	33	23	176	5.9
2020-21																									
TOTAL	83	35	1956	23.6	141	340	.415	46	138	.333	87	120	.725	110	243	353	4.3	155	1	86	85	53	49	415	5.0



## ANTHONY WALKER

Sophomore | Forward | 6-9 | 210

#### Baltimore, Md. | Brewster Academy (N.H.)

- 10-Point Games: Four (three in 2020-21)
- 10-Rebound Games: Two (all in 2020-21)
- Double-Doubles: Two (all in 2020-21)
- Shown signs of tremendous long-term potential and improved dramatically from his freshman season
- Counted upon to help fill the absence left by Keith Stone (graduation) and Sam Waardenburg (injury)
- Missed four weeks of preseason practice due to a right knee injury
- Wore No. 11 as a freshman in 2019-20
- As a freshman, set season highs in points (14), field goals made (four) and attempted (eight), free throws made (five) and attempted (five), 3-point attempts (four) and minutes (25) at North Carolina (1/25/20), plus tied his high in made 3-pointers (one)
- Made the first start of his career versus Pittsburgh (12/16/20) and tallied his first collegiate double-double, notching 12 points and a career-high 10 rebounds, while also setting a new top mark in minutes played (35)
- In his second start, against Jacksonville (12/19/20), logged his third straight doubledigit point total, second consecutive double-digit rebounding output and second straight double-double, finishing with career highs in points (18) and made free throws (five), while tying his top mark in

rebounds (10), made field goals (five), free-throw attempts (eight) and blocked shots (three)

As a Freshman (2019-20): Played in 25 contests, averaging 3.3 points and 2.1 rebounds over 12.3 minutes per game ... Scored in double figures once, grabbed five-plus boards in three appearances, blocked multiple shots on three occasions and played 20-plus minutes five times ... Twice paced Miami in rebounding ... Opened his collegiate career by notching nine points and five rebounds against fifth-ranked Louisville (11/5), finishing 3-of-6 from the floor and hitting a 3-pointer ... Registered six points, two blocks and a season-high two steals in the road win at UCF (11/12) ... Set a season best with three blocked shots in 20 minutes of action against UConn (11/24) in the Charleston Classic ... Played 24 minutes at eighth-ranked Duke (1/21), notching four points and four boards ... Set season highs in points (14), field goals made (four) and attempted (eight), free throws made (five) and attempted (five), and minutes played (25) at North Carolina (1/25) ... Posted seven points and two blocks in the win over Virginia Tech (1/28) ... Recorded six points and a season-best seven rebounds in 21 minutes versus NC State (2/5) ... Grabbed five boards and dished out a season-high two assists in 21 minutes at eighth-ranked Florida State (2/8) ... Scored nine points on 4-of-7 shooting in the victory against Boston College (2/12).

High School: Graduated from Brewster Academy (N.H.) ... Listed as a four-star prospect by ESPN, as well as a three-star recruit by 247Sports and Rivals ... Tabbed as the No. 33 power forward in the country by both

247Sports and Rivals ... McDonald's All-American Game nominee ... Helped Brewster win the National Prep Championships and a region championship. as well as reach the NEPSAC AAA title game, during his lone year with the team ... Led Perry Hall (Md.) to 4A state crowns, the first two in school history, as a junior and sophomore ... Attended Hope Academy (Ga.) as a freshman and did not play basketball ... Member of multiple high schools honor rolls ... Numerous NBA players have attended Brewster, including Will Barton, Donovan Mitchell, Thomas Robinson and TJ Warren.

Personal: Full name is Anthony Edward Walker III ... Born Feb. 9, 2001 ... Parents are Anthony Walker Jr., and Towanda Hayes ... Has a younger brother, Darius ... Majoring in sociology ... Started playing competitive basketball as a 15-year-old sophomore ... Favorite athlete is Giannis Antetokounmpo ... Best sports memory is making a game-winning shot in the state playoffs as a junior ... Chose Miami because he felt was a great fit both basketball-wise and academically ... Committed to Miami over Kansas, Maryland, Pittsburgh, Seton Hall and VCU.

at Virginia Tech	2	U	2		vs. UC
Clemson	1	0	1		at Illino
North Carolina	9	3	0		Alaban
at NC State	0	0	0		vs. Ten
at Boston College	-	-	-		Coppin
Louisville	-	-	-		at Clen
at Syracuse	-	-	-		Duke
Notre Dame	-	-	-		at Loui
at Florida State	-	-	-		Pittsbu
at Wake Forest	-	-	-		at NC
Duke	-	-	-		Florida
Virginia Tech	-	-	-		at Duk
at North Carolina	-	-	-		at Nort
at Notre Dame	-	-	-		Virginia
Georgia Tech	-	-	-		at Pitts
Florida State	-	-	-		NC Sta
at Clemson	-	-	-		at Flori
at Virginia	-	-	-		Boston
Boston College	-	-	-		Wake I
					at Virgi
				•	at Notr
					at Geo

Opposition North Florida

Purdue

Pittsburgh

**FGCU** 

	2019-20	_	_	
	Opposition	P	R	<u>A</u>
	Louisville	9	5	0
	Florida Atlantic	4	2	1
	at UCF	6	2	1
	Quinnipiac	4	3	1
	vs. Missouri State	0	1	0
	vs. Florida	4	1	0
	vs. UConn	2	2	0
	at Illinois	0	0	0
	Alabama A&M	0	0	0
	vs. Temple	-	-	-
	Coppin State	3	2	0
	at Clemson	-	-	0
	Duke	0	0	
	at Louisville	0	0	0
	Pittsburgh	-	-	-
	at NC State	-	-	0
	Florida State	2	3	
	at Duke	4	4	0
	at North Carolina	14	3	0
	Virginia Tech	7	4	0
	at Pittsburgh	0	2	0
	NC State	6	7	0
	at Florida State	0	5	2
	Boston College	9	3	0
	Wake Forest	2	1	0
	at Virginia Tech	0	1	0
	at Notre Dame	4	1	0
	at Georgia Tech	-	-	-
	Virginia	-	-	-
	Syracuse	2	1	0
_	vs. Clemson	0	0	0

ш	2019-20			
	Opposition	P	R	Α
ш	Louisville	9	5	0
ш	Florida Atlantic	4	2	1
ш	at UCF	6	2	1
ш	Quinnipiac	4	3	1
ш	vs. Missouri State	0	1	0
ш	vs. Florida	4	1	0
ш	vs. UConn	2	2	0
ш	at Illinois	0	0	0
ш	Alabama A&M	0	0	0
ш	vs. Temple	-	-	-
ш	Coppin State	3	2	0
ш	at Clemson	-	-	-
ш	Duke	0	0	0
ш	at Louisville	0	0	0
ш	Pittsburgh	-	-	-
ш	at NC State	-	-	
ш	Florida State	2	3	0
ш	at Duke	4	4	0
ш	at North Carolina	14	3	0
ш	Virginia Tech	7	4	0
ш	at Pittsburgh	0	2	0
ш	NC State	6	7	0
ш	at Florida State	0	5	2
ш	Boston College	9	3	2
	Wake Forest	2	1	0
	at Virginia Tech	0	1	0
	at Notre Dame	4	1	0
	at Georgia Tech	-	-	-
	Virginia	-	-	-
	Syracuse	2	1	0

Steals Career: 2, at UCF, 11/12/19 Season: 1\*, vs. North Carolina, 1/5/21 ACC: 1\*, vs. North Carolina, 1/5/21 **Blocked Shots** Career: 3\*, vs. Jacksonville, 12/19/20

ACC:

Assists

Season: 3\*, vs. Jacksonville, 12/19/20 ACC: 2\*, vs. Pittsburgh, 12/16/20 Field Goals Made Career: 5\*, vs. Jacksonville, 12/19/20 Season: 5\*, vs. Jacksonville, 12/19/20 ACC: 4\*, vs. Pittsburgh, 12/16/20

WALKER CAREER / SEASON HIGHS

Season 18, vs. Jacksonville, 12/19/20

Career: 10\*, vs. Jacksonville, 12/19/20

Season: 10\*, vs. Jacksonville, 12/19/20

Career: 2\*, vs. North Florida, 11/29/20

Season: 2, vs. North Florida, 11/29/20 2, at Florida State, 2/8/20

18, vs. Jacksonville, 12/19/20

14, at North Carolina, 1/25/20

10, vs. Pittsburgh, 12/16/20

Field Goal Attempts Career: 12, vs. Pittsburgh, 12/16/20

Season: 12, vs. Pittsburgh, 12/16/20 12, vs. Pittsburgh, 12/16/20 3-Point Field Goals Made

Career: 1\*, vs. Pittsburgh, 12/16/20 Season: 1\*, vs. Pittsburgh, 12/16/20 ACC: 1\*, vs. Pittsburgh, 12/16/20 3-Point Field Goal Attempts

Career: 6, vs. Pittsburgh, 12/16/20 Season: 6, vs. Pittsburgh, 12/16/20 6, vs. Pittsburgh, 12/16/20 Free Throws Made

Career: 8, vs. Jacksonville, 12/19/20 Season: 8, vs. Jacksonville, 12/19/20 5, at North Carolina, 1/25/20 Free Throw Attempts

Career: 8\*, vs. Jacksonville, 12/19/20 Season: 8\*, vs. Jacksonville, 12/19/20 ACC: 8, vs. Pittsburgh, 12/16/20 Minutes

Career: 35, vs. Pittsburgh, 12/16/20 Season: 35, vs. Pittsburgh, 12/16/20 35, vs. Pittsburgh, 12/16/20

CAREER	STAT	ISTI	cs		Tota	I		3-Po	int		Free	Throws	5		Rebo	unds							Scor	ing	
Year	GP	GS	Min	Avg	FG	FGA	Pct	FG	FGA	Pct	FT	FTA	Pct	Off	Def	Tot	Avg	PF	FO	Ast	TO	Blk	StI	Pts	Avg
2019-20	25	0	308	12.3	32	79	.405	3	19	.158	15	23	.652	23	30	53	2.1	31	0	5	15	17	13	82	3.3
2020-21	10	3	200	20.0	25	59	.424	2	21	.095	20	29	.690	5	31	36	3.6	19	0	6	17	9	4	72	7.2
TOTAL	35	3	508	14.5	57	138	.413	5	40	.125	35	52	.673	28	61	89	2.5	50	0	11	32	26	17	154	4.4

<sup>\*</sup> Recorded more than once with most recent listed



### ISAIAH WONG

SOPHOMORE | GUARD | 6-3 | 180



#### Piscataway, N.J. | Monsignor Bonner (Pa.)

- 20-Point Games: Eight (five in 2020-21) - 10-Point Games: 19 (nine in 2020-21) - 10-Rebound Games: Two (one in 2020-21) - Double-Doubles: Two (one in 2020-21)
- Aggressive player at both ends of the court and a high-octane scorer who is consistently in attack mode
- Increased size and strength through added muscle give him the chance to take his game to another level
- Scored in double figures in each of his first nine starts, beginning with a 19-point performance at North Carolina (1/25/20) in place of the injured Kameron McGusty, after not tallying even nine points in a game through the first 18 appearances of his career
- Averaged 3.1 points, 1.7 rebounds and 0.6 assists in 12.9 minutes per game through his first 18 outings, shooting 29.7 percent overall, 30.8 percent from deep and 60.9 percent at the line
- With 23 points at eighth-ranked Florida State (2/8/20), became the eighth Miami freshman (sixth true) with a 20-point performance in the ACC era (2004-05) and the third of that group to do so on the road
- Named ACC Freshman of the Week on 2/17/20–the seventh Hurricane to claim the award and first since Lonnie Walker IV (2/5/18)—after averaging 17.0 points on 60.0 percent shooting
- in wins over Boston College (2/12/20) and Wake Forest (2/15/20), adding 4.5 rebounds and 3.0 assists per game - His 27 points at Virginia Tech (2/19/20) are the 10th-most by a Miami freshman-ninth-most by a true freshmansince the program rebirth (1985-86) and he is the ninth freshman (eighth true) since then to log a 25-point outing, including the fifth freshman (fourth true) to do so on the road
- The lone five DI players from 2010-11 to 2019-20 to post 27-plus points, 12-plus rebounds and 14-plus made free throws in a game without a miss are Miami's Isaiah Wong (2/19/20 at Virginia Tech), Coastal Carolina's DeVante Jones (3/7/20 at UT Arlington), South Dakota State's Mike Daum (1/3/18 at North Dakota State), High Point's John Brown (2/15/14 at Radford) and USC's Nikola Vucevic (12/29/10 vs. Washington)
- The only other Miami freshman with multiple 20-point outings in conference road action is Darius Rice, who did so three times in BIG EAST play in 2000-01, while Rice (twice) and Durand Scott (2009-10) are the only others with a 25-point showing in a league road game
- Named ACC Freshman of the Week for the second time in a row on 2/24/20 after averaging 19.5 points and 7.5 rebounds in Miami's victory at Virginia Tech (2/19/20) and its setback at Notre Dame (2/23/20)
- One of three Hurricanes to win back-to-back weekly conference rookie accolades, joining Lonnie Walker (2017-18) and Tim James (1995-96 in the BIG EAST)
- One of 14 players since the start of the 2010-11 campaign–Jim Larrañaga's first at Miami–to win consecutive ACC Freshman of the Week honors, with eight of the prior 13 going top-10 in the NBA Draft and all making the NBA: Coby White (2018-19), RJ Barrett (2018-19), Miami's Lonnie Walker IV (2017-18), Marvin Bagley III (2017-18), Jayson

Tatum (2016-17), Ky Bowman (2016-17), Brandon Ingram (2015-16), Dwayne Bacon (2015-16), Jahlil Okafor (2014-15), Jabari Parker (2013-14), Olivier Hanlan (2012-13), Austin Rivers (2011-12) and Quinn Cook (2011-12)

- Connected on 32 consecutive free throws over the course of two seasons, from his second attempt on 2/12/20 against Boston College through his second attempt on 12/4/20 versus Stetson
- In the second game of 2020-21, logged his second-career double-double by posting 17 points and a career-high-tying 12 rebounds against Stetson (12/4/20)
- Logged his fourth 20-point game in the season's first seven outings in the win over Jacksonville (12/19/20), finishing with the second-highest point total of his career (25) and connecting on three 3-pointers for the second game in a row after never doing so in his first 35 outings
- Registered 20-plus points in four of the first six contests of 2020-21 after doing so three times in the entire 2019-20 campaign

### As a Freshman (2019-20): Two-time ACC Freshman of the Week (2/17, 2/24) ... College Sports Madness ACC Player of the Week (2/17)

One of three Hurricanes to appear in all 31 games, earning starts in the final 13 ... Averaged 7.7 points, 3.0 rebounds and 1.0 assist in 21.2 minutes per contest ... Shot 82.9 percent from the free-throw line and 37.3 percent from 3-point range, both second-best on the team ... Fourth Hurricane to win multiple ACC Freshman of the Week honors and the second to do so back-to-back, joining Lonnie Walker IV (February 2018) ... Lone player to claim the accolade consecutively in 2019-20 and just the 14th in the nine seasons since Jim Larrañaga got to Miami ... Tied for seventh in ACC-only free-throw percentage with an 80.9 clip ... Tied for the most made free throws in a game (14) without a miss by an ACC player—the second-best mark at Miami since the program

2020-21				2019-20			
position	Р	R	Α	Opposition	P	R	Α
rth Florida	20	7	2	Louisville	2	2	0
etson	17	12	3	Florida Atlantic	4	1	0
rdue	11	3	1	at UCF	0	1	0
CU	20	3	1	Quinnipiac	7	1	2
tsburgh	21	3	1	vs. Missouri State	5	0	2
cksonville	25	9	1	vs. Florida	5	3	1
/irginia Tech	16	5	3	vs. UConn	7	1	3
emson	13	5	4	at Illinois	2	2	0
rth Carolina	8	4	0	Alabama A&M	4	2	1
NC State	24	9	2	vs. Temple	0	0	0
Boston College	-	-	-	Coppin State	3	2	2
uisville	-	-	-	at Clemson	0	1	0
Syracuse	-	-	-	Duke	2	1	0
tre Dame	-	-	-	at Louisville	3	2	0
Florida State	-	-	-	Pittsburgh	2	3	0
Nake Forest	-	-	-	at NC State	2	6	0
ke	-	-	-	Florida State	0	0	0
ginia Tech	-	-	-	at Duke	8	1	0
North Carolina	-	-	-	at North Carolina	19	2	3
Notre Dame	-	-	-	Virginia Tech	10	1	1
orgia Tech	-	-	-	at Pittsburgh	15	2	0
rida State	-	-	-	NC State	12	7	2
Clemson	-	-	-	at Florida State	23	1	1
√irginia	-	-	-	Boston College	21	5	3
ston College	-	-	-	Wake Forest	13	4	3
				at Virginia Tech	27	12	-1
				at Notre Dame	12	3	0
00 (0	^^		٠-،	at Georgia Tech	6	6	0
CC ara 12	ΛN.	/1_[	いつし	\ Complete	0	2	0

	2019-20	Р	R	Λ
Opposition Louisville		2	2	<u>A</u>
Florida Atlantic		4	1	0
at UCF	,	0	1	0
Quinnipiac		7	1	2
vs. Missouri S	toto	5	0	2
vs. Florida	late	5	3	1
vs. UConn		7	1	3
at Illinois		2	2	0
Alabama A&M		4	2	1
vs. Temple		0	0	0
Coppin State		3	2	2
at Clemson		0	1	0
Duke		2	1	0
at Louisville		3	2	0
Pittsburgh		2	3	0
at NC State		2	6	0
Florida State		0	0	0
at Duke		8	1	0
at North Carol	ina	19	2	3
Virginia Tech		10	1	1
at Pittsburgh		15	2	0
NC State		12	7	2
at Florida Stat	е	23	1	1
Boston Colleg		21	5	3
Wake Forest		13	4	3
at Virginia Tec	h	27	12	1
at Notre Dame		12		0
at Georgia Teo	ch	6	6	0
Virginia		0	3	0
Syracuse		18		4
vs. Clemson		8	6	3

WONG CAREER / SEASON HIGHS

Career: 27, at Virginia Tech, 2/19/20 Season: 25, vs. Jacksonville, 12/19/20 27, at Virginia Tech, 2/19/20

Rebounds

Career: 12\*, vs. Stetson, 12/4/20 Season: 12, vs. Stetson, 12/4/20 12, at Virginia Tech, 2/19/20

Career: 4\*, vs. Clemson, 1/2/21 Season: 4, vs. Clemson, 1/2/21 4\*, vs. Clemson, 1/2/21

Steals

Career: 3\*, at NC State, 1/9/21 Season: 3\*, at NC State, 1/9/21 3\*, at NC State, 1/9/21

**Blocked Shots** 

Career: 1\*, vs. Pittsburgh, 12/16/20 Season: 1\*, vs. Pittsburgh, 12/16/20 ACC: 1\*, vs. Pittsburgh, 12/16/20

Field Goals Made

Career: 9\*, vs. Jacksonville, 12/19/20 Season: 9\*, vs. Jacksonville, 12/19/20 ACC: 8\*, at NC State, 1/9/21

Field Goal Attempts
Career: 19, vs. FGCU, 12/12/20 Season: 19, vs. FGCU, 12/12/20 16, at Virginia Tech, 2/19/20

3-Point Field Goals Made

Career: 3\*, vs. Jacksonville, 12/19/20 Season: 3\*, vs. Jacksonville, 12/19/20 ACC: 3, vs. Pittsburgh, 12/16/20
3-Point Field Goal Attempts

Career: 9, at Virginia Tech, 12/29/20 Season: 9, at Virginia Tech, 12/29/20 9, at Virginia Tech, 12/29/20

Free Throws Made

Career: 14, at Virginia Tech, 2/19/20 Season: 7\*, at NC State, 1/9/21 14, at Virginia Tech, 2/19/20 Free Throw Attempts

Career: 14, at Virginia Tech, 2/19/20 Season: 11, vs. Purdue, 12/8/20 ACC: 14, at Virginia Tech, 2/19/20 Minutes

Career: 42, at Virginia Tech, 2/19/20 Season: 40, vs. FĞCU, 12/12/20 42, at Virginia Tech, 2/19/20

<sup>\*</sup> Recorded more than once with most recent listed

## ISAIAH WONG

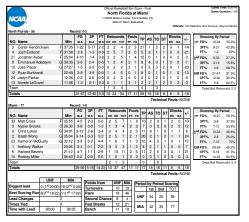
rebirth in 1985-96—and tied for the third-most made free throws ... Fourth of five DI players in the last 10 years to record a 27-point, 12-rebound game while hitting 14 free throws without a miss and the first high-major player to do so since USC junior Nikola Vucevic on 12/29/10 ... First DI freshman in the last decade to notch a 25-point, 10-rebound game while making 10 free throws without a miss and one of just three players nationally to do so in 2019-20, joining Washington State sophomore CJ Elleby and Coastal Carolina sophomore DeVante Jones ... First Miami freshman with a double-double since Bruce Brown Jr., on 12/22/16, first to do so in league play since Dwayne Collins on 2/21/07 and first to do so on the road since Collins on 1/16/07 ... Sixth Miami freshman (fifth true) since the program rebirth to notch back-to-back 20-point games, including the second in the ACC era and fourth in league play ... Fifth Miami freshman (fourth true) since the program rebirth with multiple 20-point road games and the second to do so in conference action, joining Darius Rice (2000-01 in the BIG EAST) ... One of 13 Miami freshmen (11 true) since the program rebirth with at least three 20-point showings, including the fourth of the ACC era, alongside Lonnie Walker (2017-18), Bruce Brown Jr. (2016-17) and Durand Scott (2009-10) ... Ninth freshman (eighth true) since the program rebirth to tally a 25-point performance, including the fifth (fourth true) to do so on the road ... Logged the second-best single-season free-throw percentage and third-most made free throws (63) by a Miami freshman in the ACC era, as well as played the second-most minutes (42) in a game by a Miami freshman in that time ... Shot 49-of-53 (92.5 percent) from the line in the last 13 games, making his final 28 attempts ... Posted the most (14) and tied for the second-most (eight) made free throws in a game by a Hurricane, as well as tied for the best single-game field goal clip (5-of-6), tallied three of the four perfect 3-point marks on multiple attempts and tied for the third-most points (27) in an outing ... Scored 10-plus points 10 times, all in the final 13 games, notching 15-plus in six outings and 20-plus thrice ... Logged five-plus assists on seven occasions, reaching double figures once, and played 30-plus minutes eight times, all in the last 13 games ... Led the Hurricanes in scoring in seven outings and in rebounding three times ... Made his collegiate debut with 17 minutes in the season opener against fifth-ranked Louisville (11/5) ... Made his first start at North Carolina (1/25) and finished with 19 points and three assists, shooting 6-of-11 from the floor and 5-of-5 at the line in 35 minutes ... Tallied 15 points in 39 minutes at Pittsburgh (2/2), finishing 5-of-6 from the floor, including his first 2-of-2 3-point clip in a four-game span ... Compiled 12 points, seven rebounds and a season-high three steals in 39 minutes against NC State (2/5) ... Put up 23 points on 8-of-12 shooting, both marks season highs, at eighth-ranked Florida State (2/8) ... Notched 21 points on 7-of-10 shooting, adding five rebounds and three assists, versus Boston College (2/12) ... Set season highs in points (27), free throws made (14) and attempted (14), rebounds (12), and minutes played (42) in the triple-overtime win at Virginia Tech (2/19), hitting game-tying jump-shots in the final 20 seconds of the first two extra sessions ... Scored 12 points at Notre Dame (2/23) to conclude a nine-game double-digit scoring streak ... Posted 18 points, nine boards, a season-high four assists and a season-high-tying three steals in 37 minutes in the overtime triumph versus Syracuse (3/7) to cap the regular season.

High School: Graduated from Monsignor Bonner (Pa.) ... Consensus top-90, four-star recruit ... Ranked No. 78 nationally, including No. 12 among point guards, by Rivals ... Tabbed No. 83 in the country and No. 16 among shooting guards by ESPN ... Listed No. 87 overall, including No. 13 among combo guards, by 247Sports, as well as No. 79 nationally in its composite rankings ... McDonald's All-American Game nominee ... Helped Bonner go 22-6 and reach the 4A state finals his senior season, logging 29 points and eight rebounds in the title game ... Averaged 22.0 points and 7.4 rebounds per game, claiming a second straight Philadelphia Catholic League MVP distinction ... Posted 22.3 points and 6.9 boards per game as a junior, winning his first PCL MVP award ... Attended Notre Dame (N.J.) the first two years of his high school tenure ... Won the Mercer County Tournament title as a freshman ... Notable Bonner alums include former NBA general managers John Nash and Ed Stafanski, La Salle head men's basketball coach Ashley Howard, Villanova head women's basketball coach Harry Perretta, 1973 Heisman Trophy winner John Cappelletti and 12-year NFL veteran Anthony Becht.

**Personal:** Full name is Isaiah Robert-Johan Wong ... Nickname is Zay ... Born Jan. 28, 2001 ... Parents are Terrence and Lachelle Wong ... Has two older brothers, Brian and Tyler, and a younger brother, Elijah ... Majoring in sport administration ... Favorite athlete is Kobe Bryant ... Best sports memory is making a game-winning shot against Roman Catholic in a league game as a senior ... Chose Miami because he felt it was a great opportunity and he could have a big role ... Committed to Miami over Clemson, Connecticut, Pittsburgh and Villanova.

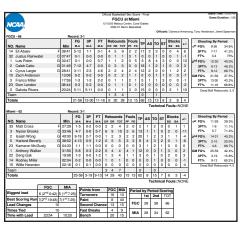
CAREER	STAT	ISTIC	cs		Tota			3-Po	int		Free	Throw	s		Rebo	ounds							Sco	ring	
Year	GP	GS	Min	Avg	FG	FGA	Pct	FG	FGA	Pct	FT	FTA	Pct	Off	Def	Tot	Avg	PF	FO	Ast	TO	Blk	StI	Pts	Avg
2019-20	31	13	657	21.2	79	190	.416	19	51	.373	63	76	.829	33	59	92	3.0	43	0	32	52	11	15	240	7.7
2020-21	10	10	352	35.2	59	127	.465	15	49	.306	42	54	.778	15	45	60	6.0	17	0	18	15	6	14	175	17.5
TOTAL	41	23	1009	24.6	138	317	.435	34	100	.340	105	130	.808	48	104	152	3.7	60	0	50	67	17	29	415	10.1

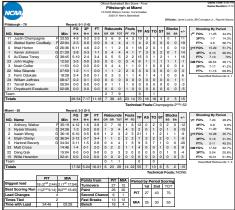
### **BOX SCORES**



						Stets	on	~* 14	ami								Game Da	iration: 20		
220	'AA										Coral Ga	ables								
m	ANA							2020-2	Men	's Basi	lettel									
																Offici	als: Tin	Clougherty, Jef	fery Clark	Nick Heate
Stets	on - 60		Re	cord: 0-																
				FG	3P	Ħ		boun		Foul		ΔS	τo	ST		cks	+/-		ng By Pr	
	Name		Min	M-A	M-A	M-A		DR T		PF F	9			ï	DS.	BA		1 <sup>st</sup> FG%	11-29	37.9%
-1	Wheza Panzo	F		0.0	0-0	0.0	0			2 (		1	3	2	0	0	2	3PT%	5-12	41.7%
	Joel Kabimba	F		3-5	2-3	0-0	0			2 (		0	2	0	1	0	-26	FT%	0-0	0%
	Mahamadou Diaw			6-8	0-0	2-6	1			4 5		0	0	1	0	0	-2	2nd FG%	12-30	40.0%
0	Christiaan Jones	G		3-7	1-2	0-0	1			0 0		0	1	1	0	1	-13	3PT%	6-19	31.6%
2	Rob Perry		26:39			1.2	1					0					-24	FT%	3-8	37.5%
	Stephan Swensor	n	25:05	1-4	0-1	0-0	0			3 2		8	0	0	0	0	-14	GM FG%	23-59	39.0%
11	Chase Johnston		26:24	7-13	5-10	0.0	1			1 0		4	1	1	0	1	-4	3PT%	11-31	35.5%
	GianCarlo Valdez	ž.	10:00	2.6	2.6	0.0	0			2 1	0	0	1	0	0	1	-9 -22	FT%	3-8	37.5%
	Gahriel Wunr		06:49	0.2	0.0	0.0						1				0		Dead	Ball Rebo	ounds:0,0
4	Keith Lamar		05:16	1-2	1-2	0.0	0			0 0		1	0	0	0	0	-2			
Tear			05:16	1.2	1-2	0-0	1		1	0 0	0	1	0	٥	U	0	-2			
				_										_			_			
Tota	uls			23-59	11-31	3-8	5	24 2	9	17 1	60	16	14	5	1	3	-22			
												Т	echr	sical	Fou	is::N	ONE			
Miam	ii - 82		Re	cord: 2-																
				FG	3P	FT		bour		Fou		AS	то	ST		ocks	+/-		ng By Pr	
	Name		Min	M-A	M-A	M-A			TOT	PF I	9				85	BA		1# FG%	13-30	43.3%
33	Matt Cross	F		5-7	1-2	0-0	1	2	3		1 11	0	2	1	0	0	30	3PT%	6-16	37.5%
3	Nysier Brooks	C		4-7	0.0	0-0	4	4	8	2	2 8	0	1	1	1	0	14	FT%	8-11	72.7%
0																		and FOSC		
	Chris Lykes	G		5-9	3-5	7-7	0	4	4		4 20		2	1	0	- 1	18		15-34	
2	Isaiah Wong	G	30:57	6-15	2-6	3-4	4	8	12	0	2 17	3	1	0	1	0	12	3PT%	2-7	28.6%
23	Isaiah Wong Kameron McGust	G	30:57 30:34	6-15 5-13	2-6 1-4	3-4	4	8	12	0	2 17	3	1 0	0	1 0	0	12 27	3PT% FT%	2-7 10-12	28.6% 83.3%
23 1	Isaiah Wong Kameron McGust Anthony Walker	G	30:57 30:34 20:35	6-15 5-13 2-5	2-6 1-4 1-3	3-4 0-0 1-2	0 0	8 2 4	12 2 4	1 1	2 17 1 11 1 6	3 3	1 0 0	0 1 0	1 0	0	12 27 7	3PT% FT% GM FG%	2-7 10-12 28-64	28.6% 83.3% 43.8%
23 1 5	Isalah Wong Karneron McGust Anthony Walker Harlond Beverly	G	30:57 30:34 20:35 24:21	6-15 5-13 2-5 0-5	2-6 1-4 1-3 0-2	3-4 0-0 1-2 5-6	0 0	8 2 4 8	12 2 4 8	0 1 1 3	2 17 1 11 1 6 3 5	3 1 6	1 0 0 3	0 1 0 0	1 0 0	0 0	12 27 7 3	3PT% FT% GM FG% 3PT%	2-7 10-12 28-64 8-23	28.6% 83.3% 43.8% 34.8%
23 1 5 14	Isalah Wong Kameron McGust Anthony Walker Harlond Beverly Rodney Miller	G	30:57 30:34 20:35 24:21 10:01	6-15 5-13 2-5 0-5 0-0	2-6 1-4 1-3 0-2 0-0	3-4 0-0 1-2 5-6 2-4	4 0 0 0	8 2 4 8 0	12 2 4 8	0 1 1 3	2 17 1 11 1 6 3 5 2 2	3 1 6 0	1 0 0 3	0 1 0 0 2	0 0 0	0 0 0	12 27 7 3	SPT% FT% GM FG% SPT% FT%	2-7 10-12 28-64 8-23 18-23	28.6% 83.3% 43.8% 34.8% 78.3%
23 1 5 14 22	Isalah Wong Kameron McGust Anthony Walker Harlond Beverly Rodney Miller Deng Gak	G	30:57 30:34 20:35 24:21	6-15 5-13 2-5 0-5	2-6 1-4 1-3 0-2	3-4 0-0 1-2 5-6	4 0 0 0 0	8 2 4 8	12 2 4 8 0 4	0 1 1 3	2 17 1 11 1 6 3 5 2 2 1 2	3 1 6	1 0 0 3 0	0 1 0 0	1 0 0	0 0	12 27 7 3	SPT% FT% GM FG% SPT% FT%	2-7 10-12 28-64 8-23 18-23	28.6% 83.3% 43.8% 34.8% 78.3%
23 1 5 14 22 Tear	Isalah Wong Kameron McGust Anthony Walker Harlond Beverly Rodney Miller Deng Gak	G	30:57 30:34 20:35 24:21 10:01	6-15 5-13 2-5 0-5 0-0 1-3	2-6 1-4 1-3 0-2 0-0 0-1	3-4 0-0 1-2 5-6 2-4 0-0	4 0 0 0 0 1	8 2 4 8 0 3	12 2 4 8 0 4	0 1 1 3 1 1	2 17 1 11 1 6 3 5 2 2 1 2	3 1 6 0	1 0 0 3 0 0	0 1 0 0 2 0	1 0 0 0 1 0	0 0 0 0 0	12 27 7 3 8	SPT% FT% GM FG% SPT% FT%	2-7 10-12 28-64 8-23 18-23	28.6% 83.3% 43.8% 34.8% 78.3%
23 1 5 14 22	Isalah Wong Kameron McGust Anthony Walker Harlond Beverly Rodney Miller Deng Gak	G	30:57 30:34 20:35 24:21 10:01	6-15 5-13 2-5 0-5 0-0	2-6 1-4 1-3 0-2 0-0 0-1	3-4 0-0 1-2 5-6 2-4	4 0 0 0 0	8 2 4 8 0 3	12 2 4 8 0 4	0 1 1 3	2 17 1 11 1 6 3 5 2 2 1 2	3 3 1 6 0 0	1 0 0 3 0 0 1	0 1 0 0 2 0	1 0 0 0 1 0	0 0 0 0 0	12 27 7 3 8 -9	SPT% FT% GM FG% SPT% FT%	2-7 10-12 28-64 8-23 18-23	28.6% 83.3% 43.8% 34.8% 78.3%
23 1 5 14 22 Tear	Isaiah Wong Kameron McGust Anthony Walker Harlond Beverly Rodney Miller Deng Gak m	ity G	30:57 30:34 20:35 24:21 10:01 10:44	6-15 5-13 2-5 0-5 0-0 1-3	2-6 1-4 1-3 0-2 0-0 0-1	3-4 0-0 1-2 5-6 2-4 0-0	4 0 0 0 0 1	8 2 4 8 0 3	12 2 4 8 0 4	0 1 1 3 1 1	2 17 1 11 1 6 3 5 2 2 1 2	3 3 1 6 0 0	1 0 0 3 0 0 1	0 1 0 0 2 0	1 0 0 0 1 0	0 0 0 0 0	12 27 7 3 8	SPT% FT% GM FG% SPT% FT%	2-7 10-12 28-64 8-23 18-23	28.6% 83.3% 43.8% 34.8% 78.3%
23 1 5 14 22 Tear	Isaiah Wong Kameron McGust Anthony Walker Harlond Beverly Rodney Miller Deng Gak m	G	30:57 30:34 20:35 24:21 10:01	6-15 5-13 2-5 0-5 0-0 1-3	2-6 1-4 1-3 0-2 0-0 0-1	3-4 0-0 1-2 5-6 2-4 0-0	4 0 0 0 1 3	8 2 4 8 0 3 1	12 2 4 8 0 4 4 4	0 1 1 3 1 1 1 1 2 1 2	2 17 1 11 1 6 3 5 2 2 1 2 0 7 82	3 3 1 6 0 0	1 0 0 3 0 0 1 10 echr	0 1 0 0 2 0	1 0 0 1 0	0 0 0 0 0 0	12 27 7 3 8 -9	SPT% FT% GM FG% SPT% FT%	2-7 10-12 28-64 8-23 18-23	28.6% 83.3% 43.8% 34.8% 78.3%
23 1 5 14 22 Tear Tota	Isaiah Wong Kameron McGust Anthony Walker Harlond Beverly Rodney Miller Deng Gak m	ity G	30:57 30:34 20:35 24:21 10:01 10:44	6-15 5-13 2-5 0-5 0-0 1-3	2-6 1-4 1-3 0-2 0-0 0-1	3-4 0-0 1-2 5-6 2-4 0-0	4 0 0 0 1 3	8 2 4 8 0 3	12 2 4 8 0 4 4 49	0 1 1 3 1 1	2 17 1 11 1 6 3 5 2 2 1 2	3 3 1 6 0 0	1 0 0 3 0 0 1 10 echr	0 1 0 0 2 0	1 0 0 1 0 3 Fou	0 0 0 0 0 1 1s::N	12 27 7 3 8 -9	SPT% FT% GM FG% SPT% FT%	2-7 10-12 28-64 8-23 18-23	28.6% 83.3% 43.8% 34.8% 78.3%
23 1 5 14 22 Tear Tota	Isaiah Wong Kameron McGust Anthony Walker Harlond Beverly Rodney Miller Deng Gak in Mils	STE 1 <sup>st</sup> 20:00)	30:57 30:34 20:35 24:21 10:01 10:44 MLA 31 (2 <sup>nd</sup>	6-15 5-13 2-5 0-5 0-0 1-3 28-64	2-6 1-4 1-3 0-2 0-0 0-1 8-23	3-4 0-0 1-2 5-6 2-4 0-0	4 0 0 0 1 3	8 2 4 8 0 3 1 36	12 2 4 8 0 4 49	0 1 1 3 1 1 1	2 17 1 11 1 6 3 5 2 2 1 2 0 7 82	3 3 1 6 0 0 0 T 18 T 1 1 1 1 1 1 1 1 1 1 1 1 1 1 1 1	1 0 0 3 0 0 1 1 10 echr	0 1 0 0 2 0 6 mical	1 0 0 0 1 0 1 0 1 0 1 0 1 1 0 1 1 1 1 1	0 0 0 0 0 0 1 8s:N	12 27 7 3 8 -9	SPT% FT% GM FG% SPT% FT%	2-7 10-12 28-64 8-23 18-23	28.6% 83.3% 43.8% 34.8% 78.3%
23 1 5 14 22 Tear Tota Bigg	Isalah Wong Kameron McGust Anthony Walker Harlond Beverly Rodney Miller Deng Gak n lis gest lead 0 (1) t Scoring Run 9(2)	STE 1 <sup>st</sup> 20:00) 2 <sup>rd</sup> 2:24)	30:57 30:34 20:35 24:21 10:01 10:44 ML/ 31 (2 <sup>nd</sup> 21(2 <sup>nd</sup> 1	6-15 5-13 2-5 0-5 0-0 1-3 28-64	2-6 1-4 1-3 0-2 0-0 0-1 8-23 Point:	3-4 0-0 1-2 5-6 2-4 0-0 18-23	4 0 0 0 0 1 3 13	8 2 4 8 0 3 1 36	12 2 4 8 0 4 4 49	0 1 1 3 1 1 1 12	2 17 1 11 1 6 3 5 2 2 1 2 0 7 82	3 3 1 6 0 0	1 0 0 3 0 0 1 1 10 echr	0 1 0 0 2 0	1 0 0 1 0 3 Fou	0 0 0 0 0 0 1 8s:N	12 27 7 3 8 -9	SPT% FT% GM FG% SPT% FT%	2-7 10-12 28-64 8-23 18-23	28.6% 83.3% 43.8% 34.8% 78.3%
23 1 5 14 22 Tear Tota Bigg Best	Isaiah Wong Kameron McGust Anthony Walker Harlond Beverly Rodney Miller Deng Gak m als	STE 1 <sup>st</sup> 20:00)	30:57 30:34 20:35 24:21 10:01 10:44 ML/ 31 (2 <sup>nd</sup> 21(2 <sup>nd</sup> 1	6-15 5-13 2-5 0-5 0-0 1-3 28-64	2-6 1-4 1-3 0-2 0-0 0-1 8-23	3-4 0-0 1-2 5-6 2-4 0-0 18-23 s from	4 0 0 0 0 1 3 13	8 2 4 8 0 3 1 36 STE	12 2 4 8 0 4 4 4 49	0 1 1 3 1 1 1 12	2 17 1 11 1 6 3 5 2 2 1 2 7 82 Perio	3 3 3 1 6 0 0 0 0 1 18 T 18 27	1 0 0 3 0 0 1 1 10 echr	0 1 0 0 2 0 6 8 8 8 8 8 8 8 8 8 8 8 8 8 8 8 8 8 8	1 0 0 0 0 1 0 0 0 0 0 0 0 0 0 0 0 0 0 0	0 0 0 0 0 0 0 0 0 1 1s::N	12 27 7 3 8 -9	SPT% FT% GM FG% SPT% FT%	2-7 10-12 28-64 8-23 18-23	28.6% 83.3% 43.8% 34.8% 78.3%
23 1 5 14 22 Tear Tota Bigg Best Leac	Isalah Wong Kameron McGust Anthony Walker Harfond Beverly Rodney Miller Deng Gak m jest lead 0 (1 8 Scoring Run 9(2 8 Changes 15 Ted	STE 1 <sup>st</sup> 20.00) 2 <sup>nd</sup> 2.24)	30:57 30:34 20:35 24:21 10:01 10:44 ML/ 31 (2 <sup>nd</sup> 21(2 <sup>nd</sup> 1	6-15 5-13 2-5 0-5 0-0 1-3 28-64 4:03) 8:00)	2-6 1-4 1-3 0-2 0-0 0-1 8-23 Point: Turno Paint Secon	3-4 0-0 1-2 5-6 2-4 0-0 18-23 s from wers	4 0 0 0 0 1 3 13	8 2 4 8 0 3 1 36 STE 11 18 3	12 2 4 8 0 4 4 4 9	0 1 1 3 1 1 1 12	2 17 1 11 1 6 3 5 2 2 1 2 0 7 82	3 3 1 6 0 0 0 T 18 T 1 1 1 1 1 1 1 1 1 1 1 1 1 1 1 1	1 0 0 3 0 0 1 1 10 echr	0 1 0 0 2 0 6 mical	1 0 0 0 1 0 1 0 1 0 1 0 1 1 0 1 1 1 1 1	0 0 0 0 0 0 0 0 0 1 1s::N	12 27 7 3 8 -9	SPT% FT% GM FG% SPT% FT%	2-7 10-12 28-64 8-23 18-23	28.6% 83.3% 43.8% 34.8%

						rdue											Game D	ration: 21			
NC	20						206		stsco i				bles								
								2020	21 Me	n's B	aske	thall				~			Avers, Bill Covi		Stor Flater
Puntu	ne - 54		Re	cont- 3	9											-		ruge	Ayers, MI CON	ngurur, i	and Hou
			T	FG	3P	FT	Re	bour	nds	For	uls	_				Blo	cks		Shooti	na By P	riod
NO.	Name		Min	M-A	M-A	M-A		DR		PF		TP	AS	то	ST	DS.	DA	+/-	set FG%	15-31	48.41
1	Aaron Wheels	er F	20:22	0-6	0-4	0.0	2	2	4	0	1	0	2	1	1	2	1	-4	3PT%	2-11	18.29
50	Trevion William	ms F	22:47	4-10	0.0	0.0	3	4	7	5	2	8	0	2	2	0	0	-8	FT%	0-0	05
5	Brandon New	man G	24:40	3-7	1-3	0.0	1	4	5	5	0	7	2	1	2	0	1	-2	and FG%	6-29	20.79
11	Isaiah Thomp	son G	25:01	0-3	0.3	0.0	0	2	2	1	1	0	2	2	1	0	0	-11	3PT%	2.14	14.35
	Sasha Stefan		32:08	1-5	1-4	1-2	0	5	5	3	2	4	1	1	0	0	1	3	FT%	8-10	809
	Eric Hunter Jr		26:50	4-10	1-5	2.2	1	1	2	1	0	11	0	0	1	0	1	-7	GM FG%	21-60	35.09
15	Zach Edey		14:25	5-5	0.0	5-6	0	2	2	5	6	15	1	4	1	0	0	7	3PT%	4-25	16.09
	Mason Gillis		22:25	4-10	1-4	0.0	3	3	6	3	0	9	3	2	0	0	1	0	FT%	8-10	80.09
25	Ethan Morton		11:22	0-4	0.2	0.0	1	2	3	0	1	0	0	0	0	0	0	4	Dead	Ball Reb	unds: 2
Tean	n						2	2	4			0		1							
Total	ls			21-60	4-25	8-10	13	27	40	23	13	54	11	14	8	2	5	-4			
				•	•							•	T	echr	ical	Fou	lsc:N	ONE			
Miami	i - 58		Re	cord: 3-	0																
				FG	3P	FT	B	ebou	ınds	Fc	ouls				Ī.,	Bk	ocks		Shooti	ng By P	riod
NO.	Name		Min	M-A	M-A	M-A	OR	DR	TOT	pp	FD	TP	AS	TO	ST	DS	DA	+/-	1 <sup>st</sup> FG%	5-22	22.79
33	Matt Cross	F	30:44	3-6	0.3	1.2	2	3	- 5	3	- 1	7	2	2	0	0	0	12	3PT%	0-10	0.09
	Nysier Brooks	s C	30:29	3-6	0-1	0.0	1	2	3	3	3	6	0	1	1	1	0	1	FT%	4-8	509
	Isaiah Wong	0		2-8	0-4	7-11	0	3	3	2	8	11	1	2	2	1	0	3	2nd FG%	15-25	60.09
	Harlond Beve			4-9	0.3	1-3	1	8	9	2	2	9	6	4	4	2	- 1	0	3PT%	1-7	14.39
	Kameron McC			5-10	1-3	7-10	1	4	5	0	7	18	2	1	0	0	0	3	FT%	13-21	61.99
	Rodney Miller		04:42	0.0	0.0	0.0	0	0	0	3	0	0	0	0	0	0	0	-6	GM FG%	20-47	42.69
	Anthony Walk	er	17:52	2-5	0.2	0.2	1	1	2	1	1	4	0	3	0	0	- 1	0	3PT%	1-17	5.99
	Deng Gak		17:23	1-3	0-1	1-1	0	5	5	0	-1	3	1	0	0	1	0	7	FT%	17-29	58.61
Tean							1	0	1	┸		0	_	0	L				Dead	Ball Reb	unds: 5,
Tota	is			20-47	1-17	17-29	7	26	33	14	23		12	13	7	5	2	4			
												Tecl	hnica	al Fo	uls:	Miller	2 <sup>nd</sup>	14:18			
		PUR	MI	Α	Dele	ts fron	_	In	JRII	MIA	٦.			_		_	_				
Bigg	est lead	20 (1 <sup>st</sup> 2:08)	4 (2 <sup>nd</sup>	0:42)		overs	_	1		10	115	erio	d by		od t	Scor					
Best	Scoring Run	15(1 <sup>st</sup> 14:35)	11(2 <sup>nd</sup>	16:21)	Pain			2		28	11		+**	-		1.7	-				
Lead	Changes		2	,		ind Ch	anc	e i		3	11	PUF	3	2	22	5	4				
Time	s Tied		1		Fast	Break		1	2	8	٦ħ	МΙΔ	1		44	5					
Time	with Lead	37:36	02:	08	Beno	:h		3	5	7	٦1	milA	Π,	*	44	5	0				
Time	with Lead	37:36	02:	08	Beno	h		3	5	7	JL		Т,	1		1 3	_				



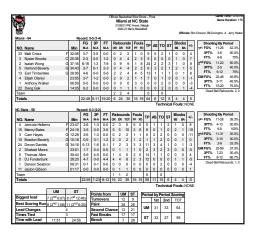


					0		il Basio ickso												Game D	uration: 1:
NC44					1	2/19	20 Was 2020-2					pies								
							2020-2	Mee	18.00	Exec	San						Officia	ale: AJ Dessi, S	ean Hull, T	ony Chiaz
Jacksonville - 64		Re	cord: 6-																	
			FG	3P	FT		boun		For		TP	AS	то	ST	Blo		+/-		ng By P	
NO. Name		Min	M-A	M-A	M-A	OR		OT	PF						DS.	DA.		1st FG%	11-30	36.75
<ol> <li>Dontarius Jan</li> </ol>			7-10	5-8	0.0	1	1	2	5	2	19	0	2	0	1	1	-5	3PT%	4-13	30.81
33 Cameron Boo			0-1	0.0	0.0	0		0	1	0	0	0	0	0	0	1	-4	FT%	0-3	01
2 Corey Romici			0.2	0-2	0-0	0		0	2	1	0	1	0	1	0	0	1	2 <sup>nd</sup> FG%	14-28	50.01
14 Mo Amold	G		4-7	0.0	0-0	1		5	1	2	8	5	3	1	0	0	-6	3PT%	6-15	40.01
23 Tyreese David	s G		3-6	2-5	0-1	0		4	1	1	8	0	2	1	0	1	-7	FT%	4-7	57.19
11 Trey Sides		32:48	3-7	3-7	0-0	0		3	2	3	9	1	0	2	0	0	-10	GM FG%	25-58	43.11
30 Zameron Boo	zer	09:18	1-4	0.0	0.2	2		2	1	1	2	0	0	1	1	0	-6	3PT%	10-28	35.75
3 Kevion Nolan		30:38	2-15	0-5	0-1	0		4	3	4	4	6	3	0	0	2	-9	FT%	4-10	40.01
21 Derrick Flowe		06:33	0-1	0-1	0.0	0	0	0	0	0	0	1	0	0	0	0	-6	Dead	Ball Reb	ounds: 2,
13 Bryce Workm	an	18:49	5-5	0.0	4-6	0	2	2	5	6	14	0	0	0	0	0	7			
Team						3	1	4			0		1							
Totals			25-58	10-28	4-10	7	19 :	26	21	20	64	14	11	6	2	5	-9			
			•	•	•							Te	echn	ical	Foul	ls::N	ONE			
Miami - 73		Re	cord: 4-	2																
			FG	3P	FT	R	ebour	ds	Fo	uls	TP	AS	то		Blo	cks	+/-		ng By P	
NO. Name		Min	M-A	M-A	M-A	OR	DR :	TO	PF	FD	110	AS	10	31	DG	BA	+/*	1st FG%	11-29	37.95
1 Anthony Walk			5-10	0-1	8-8	1		10	3	6	18	1	2	1	3	0	14	3PT%	5-13	38.51
3 Nysier Brooks			0.3	0.0	2-4	2	6	8	3	2	2	0	4	1	1	0	0	FT%	10-10	1001
2 Isaiah Wong	G	35:32	9.18											0	0	0	10	and FG%	12-31	38.75
4 Elijah Olaniyi			9-18	3-7	4-5	4	5	9	1	6	25	1	2							
5 Harlond Beve	G		1-4	0-1	2-2	4	5	9	4	6	25 4	0	2	0	0	0	2	3PT%	1-7	14.31
	G	20:05																3PT% FT%		
13 Earl Timberlai	rly G	20:05	1-4	0-1	2.2	0	0	0	4	2	4	0	2	0	0	0	2		1-7	73.31
	rly G	20:05 27:09	1-4	0-1 1-5	2-2	0 2	0	0	4	0	4	0	2	0	0	0	2	FT%	1-7 11-15	73.31
13 Earl Timberlal	rly G	20:05 27:09 25:31	1-4 2-7 3-5	0-1 1-5 1-2	2-2 0-0 5-6	0 2	0 2 4	0 4 5	4 4 3	0 4	4 5 12	3 2	1 4	1 1	0	0	2 7 4	FT% GM FG%	1-7 11-15 23-60	73.31 38.31 30.01
13 Earl Timberlal 33 Matt Cross	rly G	20:05 27:09 25:31 28:50	1-4 2-7 3-5 3-9	0-1 1-5 1-2 1-3	2-2 0-0 5-6 0-0	0 2 1 5	0 2 4 3	0 4 5 8	4 3 1	2 0 4 1	4 5 12 7	0 3 2 0	1 4 1	0 1 1	0 0 0 1	0 0 0 1	2 7 4 5	FT% GM FG% 3PT% FT%	1-7 11-15 23-60 6-20 21-25	73.31 38.31 30.01 84.01
13 Earl Timberlal 33 Matt Cross 14 Rodney Miller	d dy G	20:05 27:09 25:31 28:50 00:33	1-4 2-7 3-5 3-9 0-0	0-1 1-5 1-2 1-3 0-0	2·2 0·0 5·6 0·0 0·0	0 2 1 5 0	0 2 4 3	0 4 5 8	4 3 1 0	2 0 4 1	4 5 12 7 0	0 3 2 0 0	2 1 4 1	0 1 1 0	0 0 0 1 0	0 0 0 1 0	2 7 4 5	FT% GM FG% 3PT% FT%	1-7 11-15 23-60 6-20 21-25	73.31 38.31 30.01 84.01
13 Earl Timberlal 33 Matt Cross 14 Rodney Miller 22 Deng Gak	d dy G	20:05 27:09 25:31 28:50 00:33 03:40	1-4 2-7 3-5 3-9 0-0 0-2	0-1 1-5 1-2 1-3 0-0	2-2 0-0 5-6 0-0 0-0	0 2 1 5 0 2	0 2 4 3 0	0 4 5 8 0 2	4 4 3 1 0 1	2 0 4 1 0 0	4 5 12 7 0	0 3 2 0 0 1	2 1 4 1 0	0 1 1 0 0 0	0 0 1 0 0	0 0 1 0 1	2 7 4 5 -2 4	FT% GM FG% 3PT% FT%	1-7 11-15 23-60 6-20 21-25	73.31 38.31 30.01 84.01
13 Earl Timberlal 33 Matt Cross 14 Rodney Miller 22 Deng Gak 15 Wille Herento Team	d dy G	20:05 27:09 25:31 28:50 00:33 03:40	1-4 2-7 3-5 3-9 0-0 0-2	0-1 1-5 1-2 1-3 0-0 0-0 0-1	2-2 0-0 5-6 0-0 0-0	0 2 1 5 0 2	0 2 4 3 0 0	0 4 5 8 0 2	4 4 3 1 0 1	2 0 4 1 0 0	4 5 12 7 0 0	0 3 2 0 0 1	2 1 4 1 0 0	0 1 1 0 0 0	0 0 1 0 0	0 0 1 0 1	2 7 4 5 -2 4	FT% GM FG% 3PT% FT%	1-7 11-15 23-60 6-20 21-25	73.31 38.31 30.01 84.01
13 Earl Timberlal 33 Matt Cross 14 Rodney Miller 22 Deng Gak 15 Wille Herento Team	d dy G	20:05 27:09 25:31 28:50 00:33 03:40	1-4 2-7 3-5 3-9 0-0 0-2 0-2	0-1 1-5 1-2 1-3 0-0 0-0 0-1	2-2 0-0 5-6 0-0 0-0 0-0	0 2 1 5 0 2 0	0 2 4 3 0 0	0 4 5 8 0 2 0	4 4 3 1 0 1 0	2 0 4 1 0 0	4 5 12 7 0 0 0	0 3 2 0 0 1 1	2 1 4 1 0 0 0 0	0 1 1 0 0 0	0 0 0 1 0 0	0 0 0 1 0 1 0 2	2 7 4 5 -2 4 1	FT% GM FG% 3PT% FT%	1-7 11-15 23-60 6-20 21-25	73.31 38.31 30.01 84.01
13 Earl Timberlal 33 Matt Cross 14 Rodney Miller 22 Deng Gak 15 Wille Herento Team	dry G	20:05 27:09 25:31 28:50 00:33 03:40 05:06	1-4 2-7 3-5 3-9 0-0 0-2 0-2 23-60	0-1 1-5 1-2 1-3 0-0 0-0 0-1	2-2 0-0 5-6 0-0 0-0 0-0 21-25	0 2 1 5 0 2 0 2	0 2 4 3 0 0 0 1	0 4 5 8 0 2 0 3	4 4 3 1 0 1 0	2 0 4 1 0 0	4 5 12 7 0 0 0	0 3 2 0 0 1 1	2 1 4 1 0 0 0 0	0 1 1 0 0 0	0 0 0 1 0 0 0	0 0 0 1 0 1 0 2	2 7 4 5 -2 4 1	FT% GM FG% 3PT% FT%	1-7 11-15 23-60 6-20 21-25	73.31 38.31 30.01 84.01
13 Earl Timberial 33 Matt Cross 14 Rodney Miler 22 Deng Gak 15 Wille Herento Team Totals	n Jax	20:05 27:09 25:31 28:50 00:33 03:40 05:06	1-4 2-7 3-5 3-9 0-0 0-2 0-2 23-60	0-1 1-5 1-2 1-3 0-0 0-0 0-1 6-20	2-2 0-0 5-6 0-0 0-0 0-0 21-25	0 2 1 5 0 2 0 2	0 2 4 3 0 0 0 1 30	0 4 5 8 0 2 0 3	4 4 3 1 0 1 0	2 0 4 1 0 0 0	4 5 12 7 0 0 0 0 73	0 3 2 0 0 1 1 1	2 1 4 1 0 0 0 16 echn	0 1 1 0 0 0 0 4	0 0 0 1 0 0 0 5 Foul	0 0 0 1 0 1 0 2 ls::N	2 7 4 5 -2 4 1	FT% GM FG% 3PT% FT%	1-7 11-15 23-60 6-20 21-25	73.31 38.31 30.01 84.01
13 Earl Timberlai 33 Matt Cross 14 Rodney Miller 22 Deng Gak 15 Wille Herento Team Totals	n JAX	20:05 27:09 25:31 28:50 00:33 03:40 05:06	1-4 2-7 3-5 3-9 0-0 0-2 0-2 23-60 A	0-1 1-5 1-2 1-3 0-0 0-1 6-20 Point	2-2 0-0 5-6 0-0 0-0 0-0 21-25	0 2 1 5 0 2 0 2	0 2 4 3 0 0 0 1 30	0 4 5 8 0 2 0 3	4 4 3 1 0 1 0 20	2 0 4 1 0 0 0	4 5 12 7 0 0 0 0 73	0 3 2 0 0 1 1	2 1 4 1 0 0 0 16 echn	0 1 1 0 0 0 0	0 0 0 1 0 0 0	0 0 0 1 0 1 0 2 ls::N	2 7 4 5 -2 4 1	FT% GM FG% 3PT% FT%	1-7 11-15 23-60 6-20 21-25	73.31 38.31 30.01 84.01
13 Earl Timberlai 33 Matt Cross 14 Rodney Miller 22 Deng Gak 15 Wille Herento Team Totals  Biggest lead  Best Scoring Run	G G G G G G G G G G G G G G G G G G G	20:05 27:09 25:31 28:50 00:33 03:40 05:06 ML	1-4 2-7 3-5 3-9 0-0 0-2 0-2 23-60 A	0-1 1-5 1-2 1-3 0-0 0-0 0-1 Foint Turn	2·2 0·0 5·6 0·0 0·0 0·0 21·25	0 2 1 5 0 2 0 2 19	0 2 4 3 0 0 0 1 30	0 4 5 8 0 2 0 3	4 4 3 1 0 1 0 20	2 0 4 1 0 0 0	4 5 12 7 0 0 0 0 73	0 3 2 0 0 1 1 1	2 1 4 1 0 0 0 0 16 echn	0 1 1 0 0 0 0 4	0 0 0 1 0 0 0 5 Foul	0 0 0 1 0 1 0 2 (s::N	2 7 4 5 -2 4 1	FT% GM FG% 3PT% FT%	1-7 11-15 23-60 6-20 21-25	73.31 38.31 30.01 84.01
13 Earl Timberlal 33 Matt Cross 14 Rodney Miller 22 Deng Gak 15 Wille Harento Team Totals  Biggest lead Best Scoring Run Lead Changes	JAX 1 (1 <sup>st</sup> 18:49) 7(2 <sup>nd</sup> 11:45)	20:05 27:09 25:31 28:50 00:33 03:40 05:06	1-4 2-7 3-5 3-9 0-0 0-2 0-2 23-60 A	0-1 1-5 1-2 1-3 0-0 0-1 6-20 Point Turn Paint Seco	2-2 0-0 5-6 0-0 0-0 0-0 21-25 ts from overs	0 2 1 5 0 2 0 2 19	0 2 4 3 0 0 0 1 30 30 23 30 e 10	0 4 5 8 0 2 0 3	4 4 3 1 0 1 0 20	2 0 4 1 0 0 0	4 5 12 7 0 0 0 7 7 7 8	0 3 2 0 0 1 1 1	2 1 4 1 0 0 0 0 16 echn	0 1 1 0 0 0 0 0 0	0 0 0 1 0 0 0 5 Foul	0 0 0 1 0 1 0 2 (s::N	2 7 4 5 -2 4 1	FT% GM FG% 3PT% FT%	1-7 11-15 23-60 6-20 21-25	73.31 38.31 30.01 84.01
13 Earl Timberlai 33 Matt Cross 14 Rodney Miller 22 Deng Gak 15 Wille Herento Team Totals Biggest lead Best Scoring Run	G G G G G G G G G G G G G G G G G G G	20:05 27:09 25:31 28:50 00:33 03:40 05:06	1-4 2-7 3-5 3-9 0-0 0-2 0-2 23-60 A 13:45) 1:16)	0-1 1-5 1-2 1-3 0-0 0-1 6-20 Point Turn Paint Seco	2.2 0.0 5.6 0.0 0.0 0.0 0.0 21.25 is from overs	0 2 1 5 0 2 0 2 19	0 2 4 3 0 0 0 1 30	0 4 5 8 0 2 0 3	4 4 3 1 0 1 0 20	2 0 4 1 0 0 0	4 5 12 7 0 0 0 7 7 7 8	0 3 2 0 0 1 1 1	2 1 4 1 0 0 0 16 schn	0 1 1 0 0 0 0 0 0	0 0 0 1 0 0 0 5 Foul	0 0 0 1 0 1 0 2 (ss::N	2 7 4 5 -2 4 1	FT% GM FG% 3PT% FT%	1-7 11-15 23-60 6-20 21-25	14.39 73.39 38.39 30.09 84.09 sunds: 3,

7   <u>ACC</u>					-	Miar 29/20 C	ni at Vi nosel Cri 20-21 Me	rginia eum Be	Tecl	,						Avers, Brian Do	Game Az	Duration: 2 tendance: 2
Miami . 78			ecord: 4	2 10.2									Umsc	1000	egar	Ayers, breatus	rsey, care	PICE ATTRIBUTE
NO. Name		Min	FG M-A	3P M-A	FT M-A		ounds	Fouls	TP	AS	то	ST	Blo	cks BA	+/-	Shoot	ing By P 14-27	eriod 51 9%
1 Anthony Wal	ker F	12-18	1,3	0.1	0.0	0		2 0	2	2	3	0	0	0	12	3PT%	2-9	22.2%
3 Nysier Brook		20:38	5-5	0-0	0-0	2 .	4 6	2 1	10	1	2	0	1	0	3	FT%	3-4	75%
2 Isalah Wong	G	35-12	4-11	3.9	5.6	1 .	4 5	4 6	16	3	2	1	n	0	-4	2 <sup>nd</sup> FG%	16-29	55.2%
4 Eliah Olaniy		34:06	4-8	1-4	2-2	0 :	3 3	1 2	11	2	1	0	0	1	-9	3PT%		50.0%
5 Harlond Bey	arty G	30:20	6-13	2-4	0-0	1	8 9	3 0	14	6	5	2	0	1	-8	FT%	5-6	83.3%
22 Deng Gak		14:45	4-4	0-0	0.0	0	3 3	2 0	8	0	0	1	1	0	-5	GM FG%	30-56	53.6%
33 Matt Cross		25:46	6-8	4-6	0.0		2 2	2 1	16	1	4	2	0	0	8	3PT% FT%	10-25	40.0% 80.0%
13 Earl Timbert	ske	25:29	0-4	0-1	1.2	0 .	4 4	3 1	1	5	2	1	0	2	-7			
15 Willie Herent	on	01:26	0-0	0-0	0-0	0	0 0	0 0	0	0	0	0	0	0	0	Dead	Ball Reb	ounds: 2,0
Team		•	•	•	•	1	1 2		0		0							
Totals			30-56	10-25	8-10	5 2	9 34	19 11	78	20	19	7	2	4	-2			
Virginia Tech - 80		R	ecord: 8							Т	echr	nical	Foul		ONE			
Virginia Tech - 80		Rin	FG M-A	1 (24) 3P M-A	FT M-A		ounds	Fouls	TP	AS		_	Blo 88		H/.	Shoot	ing By P	eriod 42.1%
		Min	FG	3P	FT	OR E			TP 26			_	Blo	cks		1st FG% 3PT%	16-38 5-16	42.1% 31.3%
NO. Name	F	Min	FG M-A	3P M-A	FT M-A	OR E	R TOT	PF FD		AS	то	ST	Blo	cks BA	+/-	1st FG% 3PT% FT%	16-38 5-16 5-8	42.1% 31.3% 62.5%
NO. Name 22 Keve Aluma	F	Min 31:18 34:40	FG M-A 9-16	3P M-A 1-4	FT M-A 7-10	OR E	R TOT	PF FC	26	AS 4 2 2	то	ST 1	Blo BS	cks BA	+/-	1st FG% 3PT% FT% 2nd FG%	16-38 5-16 5-8 13-24	42.1% 31.3% 62.5% 54.2%
NO. Name 22 Keve Aluma 25 Justyn Mutts	te G	Min 31:18 34:40 26:11	FG M-A 9-16 5-11	3P M-A 1-4 3-5	FT M-A 7-10 2-5	3 : 3 :	3 6 6 9 1 1	2 7 2 4	26 15	AS 4 2	TO 1 3	<b>ST</b>	Blo es 3 0	cks BA 0	+/-	1st FG% 3PT% FT% 2nd FG% 3PT%	16-38 5-16 5-8 13-24 4-7	42.1% 31.3% 62.5% 54.2% 57.1%
NO. Name 22 Keve Aluma 25 Justyn Mutts 3 Wabissa Be	te G	Min 31:18 34:40 26:11 24:36	FG M-A 9-16 5-11 1-3	3P M-A 1-4 3-5 1-2	FT M-A 7-10 2-5 1-3	3 3 0 1 1	3 6 6 9 1 1	2 7 2 4 3 2	26 15 4	AS 4 2 2	1 3 3	ST 1 3 2	Blo 88 3 0 0	oks BA 0 1	+/• 2 8 -3	1st FG% 3PT% FT% 2nd FG% 3PT% FT%	16-38 5-16 5-8 13-24 4-7 8-13	42.1% 31.3% 62.5% 54.2% 57.1% 61.5%
NO. Name 22 Keve Auma 25 Justyn Mutts 3 Wabissa Be 4 Nahiem Alley	de G ne G ord G	Min 31:18 34:40 26:11 24:36	FG M-A 9-16 5-11 1-3 2-7	3P M-A 1-4 3-5 1-2 1-2	FT M-A 7-10 2-5 1-3 2-2	3 3 0 1 1	0R TOT 3 6 6 9 1 1 0 1 8 9	PF FC 2 7 2 4 3 2 1 1	26 15 4 7 13	AS 4 2 2 1	1 3 3 2	ST 1 3 2 2	Blo 88 3 0 0	oks BA 0 1 0	+/- 2 8 -3 -8	1st FG% 3PT% FT% 2nd FG% 3PT% FT% GM FG%	16-38 5-16 5-8 13-24 4-7 8-13 29-62	42.1% 31.3% 62.5% 54.2% 57.1% 61.5% 46.8%
NO. Name  22 Keve Aluma 25 Justyn Mutts 3 Wabissa Be 4 Nahiem Alley 23 Tyrece Radf 35 Cordell Pem 0 Hunter Catto	de G ne G ord G	Min 31:18 34:40 26:11 24:36 34:00 08:42 17:19	FG M-A 9-16 5-11 1-3 2-7 6-9 0-0 1-4	3P M-A 1-4 3-5 1-2 1-2 0-1 0-0 1-2	7-10 2-5 1-3 2-2 1-1 0-0 0-0	3 3 0 0 1 1 1 0 0 0 0 0 0 0 0 0 0 0 0 0	0R TOT 3 6 6 9 1 1 0 1 8 9 1 1 0 0	PF FC 2 7 2 4 3 2 1 1 2 1 1 0 0 2	26 15 4 7 13 0 3	AS 4 2 2 1 1 0 1	TO 1 3 3 2 0 1	ST 1 3 2 2 1 0 2	Blo 88 3 0 0 0 0	0 tks 0 1 0 0 0 0 1	+/- 2 8 -3 -8 7 0 3	1st FG% 3PT% FT% 2nd FG% 3PT% FT% GM FG% 3PT%	16-38 5-16 5-8 13-24 4-7 8-13 29-62 9-23	42.1% 31.3% 62.5% 54.2% 57.1% 61.5% 46.8% 39.1%
NO. Name  22 Keve Aluma 25 Jushyn Mutts 3 Wahlssa Bo 4 Nahlem Alley 23 Tyrece Radi 35 Cordell Perm 0 Hunter Catto 15 Jalen Cone	de G ne G ord G	Min 31:18 34:40 26:11 24:36 34:00 08:42 17:19 15:04	FG M-A 9-16 5-11 1-3 2-7 6-9 0-0 1-4 5-10	3P M-A 1-4 3-5 1-2 1-2 0-1 0-0 1-2 2-7	FT M-A 7-10 2-5 1-3 2-2 1-1 0-0 0-0 0-0	3 3 0 1 1 1 0 0 0 0 0	0R TOT 3 6 6 9 1 1 0 1 8 9 1 1 0 0	PF FC 2 7 2 4 3 2 1 1 2 1 1 0 0 2 0 2	26 15 4 7 13 0 3	AS 4 2 2 1 1 0 1 2	TO 1 3 3 2 0 1 1 0	ST 1 3 2 2 1 0 2 1	3 0 0 0 0 0	0 1 0 0 0 1 0 0 1 0 0 1 0 0 0 1 0 0 0 0	+/- 2 8 -3 -8 7 0 3 8	1st FG% 3PT% FT% 2nd FG% 3PT% FT% GM FG% 3PT% FT%	16-38 5-16 5-8 13-24 4-7 8-13 29-62 9-23 13-21	42.1% 31.3% 62.5% 54.2% 57.1% 61.5% 46.8% 39.1% 61.9%
NO. Name  22 Keve Aluma 25 Justyn Mutts 3 Wabissa Be 4 Nahlem Alle, 23 Tyrece Radf 35 Cordell Pem 0 Hunter Catto 15 Jalen Cone 5 David N'Gue	de Gord Gord Gord Gord Gord Gord Gord Gord	Min 31:18 34:40 26:11 24:36 34:00 08:42 17:19 15:04 02:10	FG M-A 9-16 5-11 1-3 2-7 6-9 0-0 1-4 5-10 0-0	3P M-A 1-4 3-5 1-2 1-2 0-1 0-0 1-2 2-7 0-0	7-10 2-5 1-3 2-2 1-1 0-0 0-0 0-0	3 3 0 1 1 1 0 0 0 0 0 0 0 0 0 0 0 0 0 0	3 6 9 1 1 1 0 1 8 9 1 1 1 0 0 0 0 0 0 0 0	2 7 2 4 3 2 1 1 2 1 1 0 0 2 0 2 0 0	26 15 4 7 13 0 3 12 0	AS 4 2 2 1 1 0 1 2 1	TO 1 3 3 2 0 1 1 0 0	ST 1 3 2 2 1 0 2 1 0	Blo BS 3 0 0 0 0 0 0	0 1 0 0 0 1 0 0 0 0 0 0 0 0 0 0 0 0 0 0	+/- 2 8 -3 -8 7 0 3 8 -2	1st FG% 3PT% FT% 2nd FG% 3PT% FT% GM FG% 3PT% FT%	16-38 5-16 5-8 13-24 4-7 8-13 29-62 9-23 13-21	42.1% 31.3% 62.5% 54.2% 57.1% 61.5% 46.8% 39.1%
NO. Name  22 Keve Aluma 25 Justyn Mutts 3 Wabissa Be 4 Nahiem Aley 23 Tyrece Radf 35 Cordell Pem 0 Hunter Catto 15 Jalen Cone 5 David N'Gue 13 Darkus Madd	de Gord Gord Gord Gord Gord Gord Gord Gord	Min 31:18 34:40 26:11 24:36 34:00 08:42 17:19 15:04	FG M-A 9-16 5-11 1-3 2-7 6-9 0-0 1-4 5-10	3P M-A 1-4 3-5 1-2 1-2 0-1 0-0 1-2 2-7	FT M-A 7-10 2-5 1-3 2-2 1-1 0-0 0-0 0-0	3 3 0 1 1 1 0 0 0 0 0 0 0 0 0 0 0 0 0 0	3 6 9 1 1 1 0 1 8 9 1 1 1 0 0 0 0 0 0 0 0 0 0	PF FC 2 7 2 4 3 2 1 1 2 1 1 0 0 2 0 2	26 15 4 7 13 0 3 12 0	AS 4 2 2 1 1 0 1 2	TO 1 3 3 2 0 1 1 0 0 0	ST 1 3 2 2 1 0 2 1	3 0 0 0 0 0	0 1 0 0 0 1 0 0 1 0 0 1 0 0 0 1 0 0 0 0	+/- 2 8 -3 -8 7 0 3 8	1st FG% 3PT% FT% 2nd FG% 3PT% FT% GM FG% 3PT% FT%	16-38 5-16 5-8 13-24 4-7 8-13 29-62 9-23 13-21	42.1% 31.3% 62.5% 54.2% 57.1% 61.5% 46.8% 39.1% 61.9%
NO. Name  22 Keve Aluma  25 Justyn Mutts  3 Wabissa Bo  4 Nahiem Alley  23 Tyroce Radf  35 Cordeil Pem  0 Hunter Catto  15 Jalen Cone  5 David N'Gue  13 Darius Madd  Team	de Gord Gord Gord Gord Gord Gord Gord Gord	Min 31:18 34:40 26:11 24:36 34:00 08:42 17:19 15:04 02:10	FG M-A 9-16 5-11 1-3 2-7 6-9 0-0 1-4 5-10 0-0 0-2	3P M-A 1-4 3-5 1-2 1-2 0-1 0-0 1-2 2-7 0-0 0-0	FT M-A 7-10 2-5 1-3 2-2 1-1 0-0 0-0 0-0 0-0	OR 5	3 6 9 1 1 1 0 1 8 9 1 1 1 0 0 0 0 0 0 0 0 1 1 1	PF FC 2 7 2 4 3 2 1 1 2 1 1 0 0 2 0 2 0 0 0 0 0	26 15 4 7 13 0 3 12 0 0	AS 4 2 2 1 1 0 1 2 1 0	TO  1 3 3 2 0 1 1 0 0 0 0	ST 1 3 2 2 1 0 0 2 1 0 0	Blo 88 3 0 0 0 0 0 0 0	0 1 0 0 0 0 0 0 0 0 0 0 0 0 0 0 0 0 0 0	+/- 2 8 -3 -8 7 0 3 8 -2 -5	1st FG% 3PT% FT% 2nd FG% 3PT% FT% GM FG% 3PT% FT%	16-38 5-16 5-8 13-24 4-7 8-13 29-62 9-23 13-21	42.1% 31.3% 62.5% 54.2% 57.1% 61.5% 46.8% 39.1% 61.9%
NO. Name  22 Keve Aluma 25 Justyn Mutts 3 Wabissa Be 4 Nahiem Aley 23 Tyrece Radf 35 Cordell Pem 0 Hunter Catto 15 Jalen Cone 5 David N'Gue 13 Darkus Madd	de Gord Gord Gord Gord Gord Gord Gord Gord	Min 31:18 34:40 26:11 24:36 34:00 08:42 17:19 15:04 02:10	FG M-A 9-16 5-11 1-3 2-7 6-9 0-0 1-4 5-10 0-0	3P M-A 1-4 3-5 1-2 1-2 0-1 0-0 1-2 2-7 0-0 0-0	FT M-A 7-10 2-5 1-3 2-2 1-1 0-0 0-0 0-0 0-0	3 3 0 1 1 1 0 0 0 0 0 0 0 0 0 0 0 0 0 0	3 6 9 1 1 1 0 1 8 9 1 1 1 0 0 0 0 0 0 0 0 1 1 1	2 7 2 4 3 2 1 1 2 1 1 0 0 2 0 2 0 0	26 15 4 7 13 0 3 12 0	AS 4 2 2 1 1 0 1 2 1 0 0 14	TO 1 3 3 2 0 1 1 0 0 0 11	ST 1 3 2 2 1 0 2 1 0 0 0	Blo 88 3 0 0 0 0 0 0 0 1	0 1 0 0 0 0 1 0 0 0 0 0 0 0 0 0 0 0 0 0	+/- 2 8 -3 -8 7 0 3 8 -2 -5	1st FG% 3PT% FT% 2nd FG% 3PT% FT% GM FG% 3PT% FT%	16-38 5-16 5-8 13-24 4-7 8-13 29-62 9-23 13-21	42.1% 31.3% 62.5% 54.2% 57.1% 61.5% 46.8% 39.1% 61.9%
NO. Name  22 Keve Aluma  25 Justyn Mutts  3 Wabissa Bo  4 Nahiem Alley  23 Tyroce Radf  35 Cordeil Pem  0 Hunter Catto  15 Jalen Cone  5 David N'Gue  13 Darius Madd  Team	de G ne G ord G sl or	Min 31:18 34:40 26:11 24:36 34:00 08:42 17:19 15:04 02:10 06:00	FG M-A 9-16 5-11 1-3 2-7 6-9 0-0 1-4 5-10 0-0 0-2 29-62	3P M-A 1-4 3-5 1-2 1-2 0-1 0-0 1-2 2-7 0-0 0-0	FT M-A 7-10 2-5 1-3 2-2 1-1 0-0 0-0 0-0 0-0	OR 5	3 6 9 1 1 1 0 1 8 9 1 1 1 0 0 0 0 0 0 0 0 1 1 1	PF FC 2 7 2 4 3 2 1 1 2 1 1 0 0 2 0 2 0 0 0 0 0	26 15 4 7 13 0 3 12 0 0	AS 4 2 2 1 1 0 1 2 1 0 0 14	TO 1 3 3 2 0 1 1 0 0 0 11	ST 1 3 2 2 1 0 2 1 0 0 0	Blo 88 3 0 0 0 0 0 0 0	0 1 0 0 0 0 1 0 0 0 0 0 0 0 0 0 0 0 0 0	+/- 2 8 -3 -8 7 0 3 8 -2 -5	1st FG% 3PT% FT% 2nd FG% 3PT% FT% GM FG% 3PT% FT%	16-38 5-16 5-8 13-24 4-7 8-13 29-62 9-23 13-21	42.1% 31.3% 62.5% 54.2% 57.1% 61.5% 46.8% 39.1% 61.9%
NO. Name  22 Keve Auma  25 Jushyn Mults  3 Wablessa Be  4 Nahlem All  55 Cordell Pem  16 Jahen Cone  5 David N'Gue  13 Daviss Madd  Totals	de G ne G ord G sl or ssan ox	Min 31:18 34:40 26:11 24:36 34:00 08:42 17:19 15:04 02:10 06:00	FG M-A 9-16 5-11 1-3 2-7 6-9 0-0 1-4 5-10 0-0 0-2 29-62	3P M-A 1-4 3-5 1-2 0-1 0-0 1-2 2-7 0-0 0-0	FT M-A 7-10 2-5 1-3 2-2 1-1 0-0 0-0 0-0 0-0	OR 5	3 6 9 1 1 1 0 1 8 9 1 1 1 0 0 0 0 0 0 0 0 1 1 1 1 1 1 1 1	PF FC 2 7 2 4 3 2 1 1 2 1 1 0 0 2 0 2 0 0 0 0 0	26 15 4 7 13 0 3 12 0 0 0	AS 4 2 2 1 1 1 0 1 2 1 0 1 14 T	1 3 3 2 0 1 1 0 0 0 0 11 echr	ST 1 3 2 2 1 0 0 2 1 1 0 0 1 1 2 nical	Blo 88 3 0 0 0 0 0 0 0 1	0 0 0 0 0 0 0 0 0 0 0 0 0 0 0 0 0 0 0	+/- 2 8 -3 -8 7 0 3 8 -2 -5	1st FG% 3PT% FT% 2nd FG% 3PT% FT% GM FG% 3PT% FT%	16-38 5-16 5-8 13-24 4-7 8-13 29-62 9-23 13-21	42.1% 31.3% 62.5% 54.2% 57.1% 61.5% 46.8% 39.1% 61.9%
NO. Name  22 Keve Aluma  25 Justyn Mutts  3 Wabissa Bo  4 Nahiem Alley  23 Tyroce Radf  35 Cordeil Pem  0 Hunter Catto  15 Jalen Cone  5 David N'Gue  13 Darius Madd  Team	de G ne G ord G sl or ssan ox	Min 31:18 34:40 26:11 24:36 34:00 08:42 17:19 15:04 02:10 06:00	FG M-A 9-16 5-11 1-3 2-7 6-9 0-0 1-4 5-10 0-0 0-2 29-62	3P M-A 1-4 3-5 1-2 1-2 0-1 0-0 1-2 2-7 0-0 0-0 9-23	FT M-A 7-10 2-5 1-3 2-2 1-1 0-0 0-0 0-0 0-0 13-21	OR 5	3 6 9 1 1 1 0 1 8 9 1 1 1 0 0 0 0 0 0 0 0 1 1 1 1 1 1 1 1	2 7 2 4 3 2 1 1 1 2 1 1 0 0 2 0 0 0 0 0 0 11 19	26 15 4 7 13 0 3 12 0 0 0	AS 4 2 2 1 1 1 0 1 2 1 0 1 14 T	1 3 3 2 0 1 1 0 0 0 0 11 echr	ST 1 3 2 2 1 0 0 2 1 1 0 0 1 1 2 nical	8lo 88 3 0 0 0 0 0 0 0 0 1 4 Foul	0 0 0 0 0 0 0 0 0 0 0 0 0 0 0 0 0 0 0	+/- 2 8 -3 -8 7 0 3 8 -2 -5	1st FG% 3PT% FT% 2nd FG% 3PT% FT% GM FG% 3PT% FT%	16-38 5-16 5-8 13-24 4-7 8-13 29-62 9-23 13-21	42.1% 31.3% 62.5% 54.2% 57.1% 61.5% 46.8% 39.1% 61.9%
NO. Name  22 Keve Auma  25 Jushyn Mults  3 Wablessa Be  4 Nahlem All  55 Cordell Pem  16 Jahen Cone  5 David N'Gue  13 Daviss Madd  Totals	Ganes  Canes  4 (1 <sup>st</sup> 17:52)	Min 31:18 34:40 26:11 24:36 34:00 08:42 17:19 15:04 02:10 06:00	FG M-A 9-16 5-11 1-3 2-7 6-9 0-0 1-4 5-10 0-2 29-62 ies 16:05)	3P M-A 1-4 3-5 1-2 1-2 0-1 0-0 1-2 2-7 0-0 0-0 9-23	FT M-A 7-10 2-5 1-3 2-2 1-1 0-0 0-0 0-0 0-0 13-21 nts from	OR 5	R TOF 3 6 6 9 1 1 0 1 8 9 1 1 0 0 0 0 0 0 0 0 1 1 10 28	2 7 2 4 3 2 1 1 1 2 1 1 0 0 2 0 0 0 0 0 0 11 19	26 15 4 7 13 0 3 12 0 0 0	AS 4 2 2 1 1 0 1 2 1 0 T Perio	1 3 3 2 0 1 1 0 0 0 0 11 echr	ST 1 3 2 2 1 0 2 1 1 0 0 1 1 2 1 1 1 2 1 1 1 2 1 1 1 2 1	8lo 88 3 0 0 0 0 0 0 0 0 1 1 4 Foul 2nd	0 1 0 0 0 0 1 0 0 0 0 0 0 0 0 0 0 0 0 0	+/- 2 8 -3 -8 7 0 3 8 -2 -5  2  ONE	1st FG% 3PT% FT% 2nd FG% 3PT% FT% GM FG% 3PT% FT%	16-38 5-16 5-8 13-24 4-7 8-13 29-62 9-23 13-21	42.1% 31.3% 62.5% 54.2% 57.1% 61.5% 46.8% 39.1% 61.9%
NO. Name  22 Keve Aluma 25 Justyn Mutta 35 Justyn Mutta 36 Justyn Mutta 37 Webissa Be 4 Nahiem Alley 35 Cordell Pem 0 Hunter Catto 15 Jalen Cone 5 David N'Gue 13 Darius Maid Team Totals  Biggest lead Best Scoring Ru Lead Changes	Fig. 12 (1981) 1 (198	Min 31:18 34:40 26:11 24:36 34:00 08:42 17:19 15:04 02:10 06:00 Hole 17 (2 <sup>nd</sup>	FG M-A 9-16 5-11 1-3 2-7 6-9 0-0 1-4 5-10 0-2 29-62 ies 16:05)	3P MA 1-4 3-5 1-2 0-1 0-0 1-2 2-7 0-0 0-0 9-23	FT M-A 7-10 2-5 1-3 2-2 1-1 0-0 0-0 0-0 0-0 13-21 nts from novers	OR 5	R TOF 3 6 6 9 1 1 0 1 8 9 1 1 0 0 0 0 0 0 1 1 10 28 Cane:	2 7 2 4 3 2 1 1 1 0 0 2 0 0 0 0 0 11 19 Hokke 10 32 11	26 15 4 7 13 0 3 12 0 0 0	AS 4 2 2 1 1 1 0 1 2 1 0 1 14 T	1 3 3 2 0 1 1 0 0 0 0 11 echr	ST 1 3 2 2 1 0 0 0 12 iical	8lo es 3 0 0 0 0 0 0 0 1 1 4 4 Foul	0 1 0 0 0 0 1 0 0 0 0 0 0 0 0 0 0 0 0 0	+/- 2 8 -3 -8 7 0 3 8 -2 -5	1st FG% 3PT% FT% 2nd FG% 3PT% FT% GM FG% 3PT% FT%	16-38 5-16 5-8 13-24 4-7 8-13 29-62 9-23 13-21	42.1% 31.3% 62.5% 54.2% 57.1% 61.5% 46.8% 39.1% 61.9%
22 Keve Auma 25 Justyn Muste 3 Wabisa 4 Nahlem Aley 23 Tyrece Radi 35 Cordell Pem 0 Hunter Catto 15 Jalen Come 13 Darkus Madd Totals Biggest lead Best Sooring Ru	Fig. 12 (1981) 1 (198	Min 31:18 34:40 26:11 24:36 34:00 08:42 17:19 15:04 02:10 06:00 Hoki	FG MA 9-16 5-11 1-3 2-7 6-9 0-0 1-4 5-10 0-0 0-2 29-62 16:05 1:15)	3P MA 1-4 3-5 1-2 0-1 0-0 1-2 2-7 0-0 0-0 9-23	FT M-A 7-10 2-5 1-3 2-2 1-1 0-0 0-0 0-0 0-0 13-21 ints from oversit	OR 5	28 TOF 3 6 6 9 1 1 0 1 8 9 1 1 0 0 0 0 0 0 1 1 1 1 1 2 2 2 8 2 1 3 1 4 1 5 1 5 1 5 1 6 1 7 1 7 1 7 1 7 1 7 1 7 1 7 1 7	2 7 2 4 3 2 1 1 2 1 1 0 0 2 0 0 0 0 11 19 Hokke	26 15 4 7 13 0 3 12 0 0 0	AS 4 2 2 1 1 0 1 2 1 0 T Perio	TO 1 3 3 2 0 1 1 0 0 0 11 echr	ST 1 3 2 2 1 0 2 1 1 0 0 1 1 2 1 1 1 2 1 1 1 2 1 1 1 2 1	8lo 88 3 0 0 0 0 0 0 0 0 1 1 4 Foul 2nd	0 0 0 0 0 0 0 0 0 0 0 0 0 0 0 0 0 0 0	+/- 2 8 -3 -8 7 0 3 8 -2 -5  2  ONE	1st FG% 3PT% FT% 2nd FG% 3PT% FT% GM FG% 3PT% FT%	16-38 5-16 5-8 13-24 4-7 8-13 29-62 9-23 13-21	42.1% 31.3% 62.5% 54.2% 57.1% 61.5% 46.8% 39.1% 61.9%



MULALI							2020	21 Me	r's Da	sket	al					Mirish	- Mice	Stephens, Bris	n O'Connel	Del Artes
North Carolina - 67		Re	cord: 7-	4 (2-2)											-					
			FG	3P	FT	Re	bou	ınds	Fo	uls	TP	AS	то		Blo	cks	+/-	Shoot	ing By Pe	riod
NO. Name		Min	M-A	M-A	M-A	OR	DR	TOT	PF	FD	IP	AS	10	81	DS	DA	+/-	1 <sup>81</sup> FG%	9-29	31.09
5 Armando B			1-3	0.0	5-5	0	2	2	3	4	7	0	1	0	0	0	6	3PT%	5-11	45.59
11 Day'Ron St		26:30	4-12	0.0	4-5	7	9	16	3	3	12	0	3	2	1	3	3	FT%	9-12	759
<ol> <li>Leaky Black</li> </ol>		34:23	6-9	4-4	0.2	2	7	9	3	1	16	3	2	2	1	0	7	2nd FG%	12-32	37.5%
4 RJ Davis	G		1-5	0.2	0.0	0	0	0	2	1	2	0	3	0	0	0	-8	3PT%	4.9	44.49
24 Kerwin Wal	ton G		4-8	3-7	2-2	0	1	1	2	2	13	4	3	1	1	0	3	FT%	7-10	709
2 Caleb Love		28:06	1-9	1-3	0.0	0	4	4	3	2	3	4	4	1	0	1	3	GM FG%	21-61	34.49
<ol> <li>Andrew Pla</li> </ol>		20:42	3-6	1-3	0.0	1	0	1	2	0	7	1	1	1	0	1	1	3PT%	9-20	45.01
15 Garrison Br		25:39	1-7	0.0	4-6	3	4	7	4	3	6	1	2	2	3	2	-2	FT%	16-22	72.79
13 Walker Kes		05:05	0-1	0.0	1-2	0	2	2	1	1	1	0	1	0	0	0	-3	Dead	Ball Rebo	unds: 5,
14 Puff Johnson	ın	03:46	0-1	0-1	0.0	0	1	1	0	0	0	0	0	0	0	0	0			
Team				_		1	-1	2	_		0		0	_	_		_			
Totals			21-61	9-20	16-22	14	31	45	23	17	67	13	20	9	6	7	2			
												Te	echni	ical	Foul	s::N	SNE			
Miami - 65		Re	cord: 4-	5 (0-4)																
			FG	3P	FT	Re	por	ınds	Fo	uls	TP	AS	то	CT.	Blo	cks	+/-	Shoot	ing By Po	rriod
NO. Name		Min	M-A	M-A	M-A		DR	TOT	PF						8	DA		1st FG%	10-28	35.79
33 Matt Cross	F		2-4	2-4	0.0	0	3	3	3	0	6	2	2	2	1	0	-8	3PT%	2-7	28.61
3 Nysier Broo		21:10	5-8	0.0	0.0	2	4	6	5	3	10	0	1	2	2	0	-1	FT%	8-10	809
2 Isaiah Won		29:38	3-8	0-1	2-2	1	3	4	2	3	8	0	1	0	0	1	-5	2nd FG%	12-35	34.31
5 Harlond Ber			3-14	0-4	3-5	0	2	2	1	3	9	2	3	2	0	1	-2	3PT%	1-9	11.19
13 Earl Timber	lake G		3-13	0-3	6-7	2	3	5	3	7	12	5	5	5	2	4	1	FT%	10-12	83.31
22 Deng Gak 4 Eliah Olani		16:30	0.2	0.0	0-1	2	3	5	1	1 2	0	0	1	1	1	0	9	GM FG%	22-63	34.91
		14:59	3.8	1-2		2	3		1	4	11	0	1	1	0	0	0	3PT%	3-16	18.89
1 Anthony Wa	aker	1426	3-8	0.2	3-3	0		3	1	4	9	U	0	-	1	0	-4			81.89
																		Dead	Ball Rebo	unds: 2,
Team							5	8	_	-		_		_						
Team Totals			22-63	3-16	18-22	12		39	17	23	65	9	14	14	7	6	-2			
			22-63	3-16	18-22				17	23					7 Foul					
	UNC	MI				12	27	39			65	Te	14 echni	ical		s::N				
			Α	Poin	ts from	12	27 UI	39 NC N	IIA		65	To d by	14 echn	ical od S	cori	s::Ni				
Totals  Biggest lead	6 (1 <sup>st</sup> 11:41)	10 (2 <sup>nd</sup>	A 12:03)	Poin	ts from	12	27 UI	39 NC N	IIA 19		65	Te	14 echn	ical		s::Ni				
Totals	6 (1 <sup>st</sup> 11:41)	8(1 <sup>st</sup> 7	A 12:03)	Poin Turr Pain	ts from	12	27 UI	39 NC N 7	IIA	P	65	To d by	14 echn Perio	ical od S	cori	s::Ni ng T				
Totals  Biggest lead Best Scoring Ru	6 (1 <sup>st</sup> 11:41) I	8(1 <sup>st</sup> 7	A 12:03)	Poin Turr Pain Seco	ts from	12	27 UI	39 NC N 7	IIA 19	P	65 erio	To d by 1s 33	14 Periodic Periodic	ical od S nd	TO 67	s::Ni ng T				
Biggest lead Best Scoring Ru Lead Changes	6 (1 <sup>st</sup> 11:41) 1 in 8(2 <sup>nd</sup> 1:42)	8(1 <sup>st</sup> 7	A 12:03) 1:45)	Poin Turr Pain Seco	ts from lovers t and Chi Breaks	12	27 UI 1 2	39 7 4	IIA 19 32 4	P	65 erio	To d by	14 Periodic Periodic	ical od S	TO	s::Ni ng T				





#### 2020-21 Miami (FL) Men's Basketball Player Highs Analysis All games

Page 1/3 **as of Jan 10, 2021** 

Miami (FL) - Individual Game Highs

Miami (FL) - Individual Game Highs			
POINTS	25		Isaiah Wong vs Jacksonville (12/19/2020)
	24		Isaiah Wong at NC State (01/09/2021)
	21		Isaiah Wong vs Pittsburgh (12/16/2020)
	20		Isaiah Wong vs FGCU (12/12/2020)
	20		Chris Lykes vs Stetson (12/04/2020)
	20		Isaiah Wong vs North Florida (11/29/2020)
FIELD GOALS MADE	9		Isaiah Wong vs Jacksonville (12/19/2020)
	9		Isaiah Wong vs FGCU (12/12/2020)
	9		Isaiah Wong vs North Florida (11/29/2020)
FIELD GOAL ATTEMPTS	19		Isaiah Wong vs FGCU (12/12/2020)
	18		Isaiah Wong vs Jacksonville (12/19/2020)
FIELD GOAL PERCENTAGE (min 5 made)	1.000	(5-5)	Nysier Brooks at Virginia Tech (12/29/2020)
THE COAL PERCENTAGE (IIIII S IIII S)	.750	(6-8)	Matt Cross at Virginia Tech (12/29/2020)
3 PT FG MADE	4	(0 0)	Matt Cross at Virginia Tech (12/29/2020)
31110 MADE	3		Matt Cross at NC State (01/09/2021)
	3		Matt Cross vs Clemson (01/02/2021)
	3		Isaiah Wong at Virginia Tech (12/29/2020)
	3		Isaiah Wong vs Jacksonville (12/19/2020)
	3		Isaiah Wong vs Pittsburgh (12/16/2020)
	3		Chris Lykes vs Stetson (12/04/2020)
3 PT FG ATTEMPTS	9		Isaiah Wong at Virginia Tech (12/29/2020)
3 FTT GATTEMFT3	7		Isaiah Wong at Virginia Tech (12/29/2020)
	7		Elijah Olaniyi vs Pittsburgh (12/16/2020)
	7		Isaiah Wong vs FGCU (12/12/2020)
3 PT FG PERCENTAGE (min 2 made)	.750	(3-4)	Matt Cross vs Clemson (01/02/2021)
3 F I I G F ERCENTAGE (IIIII 2 IIIade)	.667	(4-6)	Matt Cross at Virginia Tech (12/29/2020)
	.667	(2-3)	Harlond Beverly vs Clemson (01/02/2021)
	.667	(2-3)	Matt Cross vs North Florida (11/29/2020)
FREE THROWS MADE	.007	(2-5)	Anthony Walker vs Jacksonville (12/19/2020)
TREE THROWS PIADE	7		Isaiah Wong at NC State (01/09/2021)
	7		Kameron McGusty vs Purdue (12/08/2020)
	7		Isaiah Wong vs Purdue (12/08/2020)
	7		Chris Lykes vs Stetson (12/04/2020)
FREE THROW ATTEMPTS	11		Isaiah Wong vs Purdue (12/08/2020)
TREE TIMOW ATTERN 13	10		Kameron McGusty vs Purdue (12/08/2020)
FREE THROW PERCENTAGE (min 3 made)	1.000	(8-8)	Anthony Walker vs Jacksonville (12/19/2020)
TREE TIMOW I ENCENTAGE (IIIII 5 IIIdde)	1.000	(7-7)	Chris Lykes vs Stetson (12/04/2020)
	1.000	(6-6)	Isaiah Wong vs Clemson (01/02/2021)
	1.000	(4-4)	Elijah Olaniyi vs North Carolina (01/05/2021)
	1.000	(4-4)	Kameron McGusty vs North Florida (11/29/2020)
	1.000	(3-3)	Anthony Walker vs North Carolina (01/05/2021)
REBOUNDS	1.000	(5.5)	Nysier Brooks vs FGCU (12/12/2020)
REBOONDS	12		Isaiah Wong vs Stetson (12/04/2020)
ASSISTS	7		Matt Cross vs Clemson (01/02/2021)
A331313	6		Harlond Beverly at Virginia Tech (12/29/2020)
	6		Harlond Beverly vs Purdue (12/08/2020)
	6		Harlond Beverly vs Stetson (12/04/2020)
	6		Chris Lykes vs North Florida (11/29/2020)
STEALS	5		Earl Timberlake vs North Carolina (01/05/2021)
JIEMLJ			
DI OCKED CHOTC	4		Harlond Beverly vs Purdue (12/08/2020)
BLOCKED SHOTS	3		Anthony Walker vs Jacksonville (12/19/2020)
	3		Anthony Walker vs FGCU (12/12/2020)



#### 2020-21 Miami (FL) Men's Basketball Player Highs Analysis All games

Page 2/3 as of Jan 10, 2021

Miami (FL) - Individual Game Highs

mann (12) marriadar came mgns		
TURNOVERS	7	Harlond Beverly vs Pittsburgh (12/16/2020)
	5	Earl Timberlake vs North Carolina (01/05/2021)
	5	Earl Timberlake vs Clemson (01/02/2021)
	5	Harlond Beverly at Virginia Tech (12/29/2020)
	5	Harlond Beverly vs North Florida (11/29/2020)
	5	Kameron McGusty vs North Florida (11/29/2020)
FOULS	5	Nysier Brooks vs North Carolina (01/05/2021)
	4	Earl Timberlake at NC State (01/09/2021)
	4	Isaiah Wong at Virginia Tech (12/29/2020)
	4	Elijah Olaniyi vs Jacksonville (12/19/2020)
	4	Harlond Beverly vs Jacksonville (12/19/2020)
	4	Nysier Brooks vs Pittsburgh (12/16/2020)
	4	Anthony Walker vs FGCU (12/12/2020)

### Individual Double-Doubles (as of Jan 10, 2021) All games

Harlond Beverly	11 pts, 11 reb; NORTH FLORIDA, 11/29/20
Nysier Brooks	13 pts, 15 reb; FGCU, 12/12/20
Anthony Walker	12 pts, 10 reb; PITTSBURGH, 12/16/20
Anthony Walker	18 pts, 10 reb; JACKSONVILLE, 12/19/20
Isaiah Wong	17 pts, 12 reb; STETSON, 12/04/20



#### 2020-21 Miami (FL) Men's Basketball Team High/Low Analysis All games

Page 1/4 as of Jan 10, 2021

Miami (FL) - Game Highs

Miami (FL) - Game Highs			
POINTS	82		Stetson (12/04/2020)
	78		at Virginia Tech (12/29/2020)
	77		North Florida (11/29/2020)
	73		Jacksonville (12/19/2020)
	65		North Carolina (01/05/2021)
	65		Clemson (01/02/2021)
FIELD GOALS MADE	30		at Virginia Tech (12/29/2020)
	29		North Florida (11/29/2020)
FIELD GOAL ATTEMPTS	64		Stetson (12/04/2020)
	63		North Carolina (01/05/2021)
FIELD GOAL PERCENTAGE	.536	(30-56)	at Virginia Tech (12/29/2020)
	.492	(29-59)	North Florida (11/29/2020)
3 PT FG MADE	10		at Virginia Tech (12/29/2020)
	8		Stetson (12/04/2020)
3 PT FG ATTEMPTS	25		at Virginia Tech (12/29/2020)
	24		Pittsburgh (12/16/2020)
3 PT FG PERCENTAGE	.455	(5-11)	at NC State (01/09/2021)
	.412	(7-17)	Clemson (01/02/2021)
FREE THROWS MADE	21		Jacksonville (12/19/2020)
	18		North Carolina (01/05/2021)
	18		Stetson (12/04/2020)
FREE THROW ATTEMPTS	31		Pittsburgh (12/16/2020)
	29		Purdue (12/08/2020)
FREE THROW PERCENTAGE	.840		Jacksonville (12/19/2020)
	.818	(18-22)	North Carolina (01/05/2021)
REBOUNDS	49		Jacksonville (12/19/2020)
	49		Stetson (12/04/2020)
ASSISTS	20		at Virginia Tech (12/29/2020)
	18		Stetson (12/04/2020)
	18		North Florida (11/29/2020)
STEALS	14		North Carolina (01/05/2021)
	11		North Florida (11/29/2020)
BLOCKED SHOTS	8		FGCU (12/12/2020)
	7		North Carolina (01/05/2021)
TURNOVERS	19		at Virginia Tech (12/29/2020)
	16		Clemson (01/02/2021)
	16		Jacksonville (12/19/2020)
	16		North Florida (11/29/2020)
FOULS	20		Jacksonville (12/19/2020)
	19		at Virginia Tech (12/29/2020)



#### 2020-21 Miami (FL) Men's Basketball Season Schedule/Results & Leaders All games

Page 1/1 as of Jan 10, 2021

#### **Game Records**

Record	Overall	Home	Away	Neutral
ALL GAMES	5-5	4-4	1-1	0-0
CONFERENCE	1-4	0-3	1-1	0-0
NON-CONFERENCE	4-1	4-1	0-0	0-0

#### **Team Results**

Date	Opponent		Score	Att.	High Points	High Rebounds
11/29/2020	North Florida	W	77-59	0	(20) WONG, Isaiah	(11) BEVERLY, Harlond
12/04/2020	Stetson	W	82-60	0	(20) LYKES, Chris	(12) WONG, Isaiah
12/08/2020	Purdue	W	58-54	0	(18) MCGUSTY, Kameron	(9) BEVERLY, Harlond
12/12/2020	FGCU	L	62-66	0	(20) WONG, Isaiah	(15) BROOKS, Nysier
12/16/2020	Pittsburgh	L	55-70	0	(21) WONG, Isaiah	(10) WALKER, Anthony
12/19/2020	Jacksonville	W	73-64	0	(25) WONG, Isaiah	(10) WALKER, Anthony
12/29/2020	at Virginia Tech	L	78-80	250	(16) WONG, Isaiah	(9) BEVERLY, Harlond
					(16) CROSS, Matt	
01/02/2021	Clemson	L	65-66	0	(13) WONG, Isaiah	(8) TIMBERLAKE, Earl
01/05/2021	North Carolina	L	65-67	0	(12) TIMBERLAKE, Earl	(6) BROOKS, Nysier
01/09/2021	at NC State	W	64-59	0	(24) WONG, Isaiah	(9) WONG, Isaiah



#### 2020-21 Miami (FL) Men's Basketball Team Game-by-Game All games

Page 1/1 as of Jan 10, 2021

				Tota	I	3-Point	ers	Free thr	rows Rebounds											
Opponent	Date	Score		FG-FGA	PCT	3FG-FGA	PCT	FT-FTA	PCT	OFF	DEF	TOT	AVG	PF	Α	то	BLK	STL	PTS	AVG
North Florida	11/29/2020	77-59	W	29-59	.492	5-16	.313	14-23	.609	10	37	47	47.0	11	18	16	6	11	77	77.0
Stetson	12/04/2020	82-60	W	28-64	.438	8-23	.348	18-23	.783	13	36	49	48.0	12	18	10	3	6	82	79.5
Purdue	12/08/2020	58-54	W	20-47	.426	1-17	.059	17-29	.586	7	26	33	43.0	14	12	13	5	7	58	72.3
FGCU	12/12/2020	62-66	L	25-59	.424	3-19	.158	9-13	.692	14	29	43	43.0	15	8	15	8	7	62	69.8
Pittsburgh	12/16/2020	55-70	L	17-52	.327	5-24	.208	16-31	.516	6	23	29	40.2	14	7	13	5	6	55	66.8
Jacksonville	12/19/2020	73-64	W	23-60	.383	6-20	.300	21-25	.840	19	30	49	41.7	20	9	16	5	4	73	67.8
at Virginia Tech	12/29/2020	78-80	L	30-56	.536	10-25	.400	8-10	.800	5	29	34	40.6	19	20	19	2	7	78	69.3
Clemson	01/02/2021	65-66	L	23-49	.469	7-17	.412	12-18	.667	9	26	35	39.9	13	17	16	3	7	65	68.8
North Carolina	01/05/2021	65-67	L	22-63	.349	3-16	.188	18-22	.818	12	27	39	39.8	17	9	14	7	14	65	68.3
at NC State	01/09/2021	64-59	W	22-48	.458	5-11	.455	15-20	.750	6	24	30	38.8	15	6	12	4	6	64	67.9
Total		679		239-557	.429	53-188	.282	148-214	.692	101	287	388	38.8	150	124	144	48	75	679	67.9
Opponents		645		235-595	.395	91-258	.353	84-130	.646	96	244	340	34.0	186	143	144	35	76	645	64.5

#### Miami (FL) Averages

Games Played	Points/ game	FG Pct	3FG Pct	FT Pct	Rebounds/ game	Assists/ game	game game ratio		Steals/ game	Blocks/ game
10	67.9	42.9	28.2	69.2	38.8	12.4	14.4	0.9	7.5	4.8



#### 2020-21 Miami (FL) Men's Basketball Combined Team Statistics In Conference games

Page 1/1 as of Jan 10, 2021

**Game Records** 

ounic necesius				
Record	Overall	Home	Away	Neutral
ALL GAMES	1-4	0-3	1-1	0-0
CONFERENCE	1-4	0-3	1-1	0-0
NON-CONFERENCE	0-0	0-0	0-0	0-0

Score by Periods				
Team	1st	2nd	ОТ	тот
Miami (FL)	153	174	0	327
Opponents	165	177	0	342

#### Team Box Score

	DI				Tota	ıl	3-Poi	nt	F-Th	row		Rebo	ound	5								
NO.	Player	GP-GS	MIN	AVG	FG-FGA	FG%	3FG-FGA	3FG%	FT-FTA	FT%	OFF	DEF	тот	AVG	PF	DQ	Α	то	BLK	STL	PTS	AVG
2	WONG, Isaiah	5-5	174:10	34.8	24-53	.453	8-22	.364	26-32	.813	4	22	26	5.2	10	0	10	7	2	7	82	16.4
5	BEVERLY, Harlond	5-5	159:48	32.0	18-53	.340	5-17	.294	7-17	.412	1	21	22	4.4	8	0	17	20	2	8	48	9.6
13	TIMBERLAKE, Earl	4-2	114:54	28.7	12-31	.387	1-5	.200	12-17	.706	7	14	21	5.3	13	0	12	13	4	8	37	9.3
4	OLANIYI, Elijah	5-3	137:36	27.5	15-40	.375	3-17	.176	13-15	.867	7	7	14	2.8	6	0	7	5	0	3	46	9.2
23	MCGUSTY, Kameron	1-0	27:46	27.8	4-7	.571	0-1	.000	1-1	1.000	0	1	1	1.0	0	0	0	3	0	1	9	9.0
33	CROSS, Matt	5-3	131:36	26.3	15-27	.556	12-20	.600	2-2	1.000	0	13	13	2.6	10	0	10	10	2	6	44	8.8
3	BROOKS, Nysier	5-5	107:17	21.5	14-22	.636	0-0	.000	1-3	.333	6	20	26	5.2	15	1	1	4	5	3	29	5.8
1	WALKER, Anthony	5-2	77:60	15.6	8-27	.296	1-11	.091	7-13	.538	3	10	13	2.6	9	0	2	8	3	1	24	4.8
22	GAK, Deng	5-0	64:45	13.0	4-8	.500	0-0	.000	0-1	.000	2	10	12	2.4	7	0	0	3	3	3	8	1.6
15	HERENTON, Willie	2-0	04:07	2.1	0-0	.000	0-0	.000	0-0	.000	0	0	0	0.0	0	0	0	0	0	0	0	0.0
Tea	am										8	11	19					1				
Tot	tal	5	1000		114-268	.425	30-93	.323	69-101	.683	38	129	167	33.4	78	1	59	74	21	40	327	65.4
Op	ponents	5	1000		124-295	.420	41-104	.394	53-78	.679	53	130	183	36.6	95	1	72	74	21	41	342	68.4

#### **Team Statistics**

	MIAMI	OPI
Scoring	327	342
Points per game	65.4	68.4
Scoring margin	-3.0	-
Field goals-att	114-268	124-295
Field goal pct	.425	.420
3 point fg-att	30-93	41-104
3-point FG pct	.323	.394
3-pt FG made per game	6.0	8.2
Free throws-att	69-101	53-78
Free throw pct	.683	.679
F-Throws made per game	13.8	10.6
Rebounds	167	183
Rebounds per game	33.4	36.6
Rebounding margin	-3.2	-
Assists	59	72
Assists per game	11.8	14.4
Turnovers	74	74
Turnovers per game	14.8	14.8
Turnover margin	0.0	-
Assist/turnover ratio	0.8	1.0
Steals	40	41
Steals per game	8.0	8.2
Blocks	21	21
Blocks per game	4.2	4.2
Winning streak	1	-
Home win streak	0	-
Attendance	0	250
Home games-Avg/Game	3-0	2-125
Neutral site-Avg/Game	_	0-0

#### **Team Results**

Date	Opponent		Score	Att.
12/16/2020	Pittsburgh	L	55-70	0
12/29/2020	at Virginia Tech	L	78-80	250
01/02/2021	Clemson	L	65-66	0
01/05/2021	North Carolina	L	65-67	0
01/09/2021	at NC State	W	64-59	0



#### 2020-21 Miami (FL) Men's Basketball Combined Team Statistics All games

Page 1/1 **as of Jan 10, 2021** 

**Game Records** 

came necoras				
Record	Overall	Home	Away	Neutral
ALL GAMES	5-5	4-4	1-1	0-0
CONFERENCE	1-4	0-3	1-1	0-0
NON-CONFERENCE	4-1	4-1	0-0	0-0

Score by Periods									
Team	1st	2nd	ОТ	тот					
Miami (FL)	314	365	0	679					
Opponents	312	333	0	645					

**Team Box Score** 

···	III DOX SCOLE																					
NI.	Diavas				Tota	ıl	3-Poi	nt	F-Thre	ow		Rebo	ounds	;								
NO.	Player	GP-GS	MIN	AVG	FG-FGA	FG%	3FG-FGA	3FG%	FT-FTA	FT%	OFF	DEF	TOT	AVG	PF	DQ	Α	то	BLK	STL	PTS	AVG
2	WONG, Isaiah	10-10	350:05	35.0	59-127	.465	15-49	.306	42-54	.778	15	45	60	6.0	17	0	18	15	6	14	175	17.5
00	LYKES, Chris	2-2	56:42	28.4	8-22	.364	5-11	.455	10-11	.909	0	8	8	4.0	4	0	11	3	1	4	31	15.5
23	MCGUSTY, Kameron	5-4	125:01	25.0	18-39	.462	3-11	.273	12-15	.800	2	13	15	3.0	2	0	10	11	0	4	51	10.2
13	TIMBERLAKE, Earl	5-2	140:25	28.1	15-36	.417	2-7	.286	17-23	.739	8	18	26	5.2	16	0	14	17	4	9	49	9.8
5	BEVERLY, Harlond	10-8	305:54	30.6	32-94	.340	7-33	.212	16-37	.432	5	54	59	5.9	22	0	38	36	4	18	87	8.7
4	OLANIYI, Elijah	6-4	157:41	26.3	16-44	.364	3-18	.167	15-17	.882	7	7	14	2.3	10	0	7	7	0	3	50	8.3
33	CROSS, Matt	10-7	271:23	27.1	31-59	.525	16-33	.485	3-4	.750	12	28	40	4.0	18	0	15	17	5	8	81	8.1
1	WALKER, Anthony	10-3	201:42	20.2	25-59	.424	2-21	.095	20-29	.690	5	31	36	3.6	19	0	6	17	9	4	72	7.2
3	BROOKS, Nysier	10-10	243:09	24.3	28-53	.528	0-1	.000	9-16	.563	20	44	64	6.4	28	1	2	13	12	6	65	6.5
22	GAK, Deng	9-0	115:40	12.9	7-19	.368	0-2	.000	2-4	.500	6	21	27	3.0	10	0	2	4	6	3	16	1.8
14	MILLER, Rodney	5-0	20:45	4.2	0-2	.000	0-0	.000	2-4	.500	2	0	2	0.4	4	0	0	2	1	2	2	0.4
15	HERENTON, Willie	4-0	11:31	2.9	0-3	.000	0-2	.000	0-0	.000	0	0	0	0.0	0	0	1	0	0	0	0	0.0
Tea	am										19	18	37					2				
Tot	tal	10	2000		239-557	.429	53-188	.282	148-214	.692	101	287	388	38.8	150	1	124	144	48	75	679	67.9
Op	ponents	10	2000		235-595	.395	91-258	.353	84-130	.646	96	244	340	34.0	186	6	143	144	35	76	645	64.5

#### **Team Statistics**

	MIAMI	OPP
Scoring	679	645
Points per game	67.9	64.5
Scoring margin	+3.4	-
Field goals-att	239-557	235-595
Field goal pct	.429	.395
3 point fg-att	53-188	91-258
3-point FG pct	.282	.353
3-pt FG made per game	5.3	9.1
Free throws-att	148-214	84-130
Free throw pct	.692	.646
F-Throws made per game	14.8	8.4
Rebounds	388	340
Rebounds per game	38.8	34.0
Rebounding margin	+4.8	-
Assists	124	143
Assists per game	12.4	14.3
Turnovers	144	144
Turnovers per game	14.4	14.4
Turnover margin	0.0	-
Assist/turnover ratio	0.9	1.0
Steals	75	76
Steals per game	7.5	7.6
Blocks	48	35
Blocks per game	4.8	3.5
Winning streak	1	-
Home win streak	0	-
Attendance	0	250
Home games-Avg/Game	8-0	2-125
Neutral site-Avg/Game	-	0-0

#### **Team Results**

Date	Opponent	Score	Att.	
11/29/2020	North Florida	W	77-59	0
12/04/2020	Stetson	W	82-60	0
12/08/2020	Purdue	w	58-54	0
12/12/2020	FGCU	L	62-66	0
12/16/2020	Pittsburgh	L	55-70	0
12/19/2020	Jacksonville	w	73-64	0
12/29/2020	at Virginia Tech	L	78-80	250
01/02/2021	Clemson	L	65-66	0
01/05/2021	North Carolina	L	65-67	0
01/09/2021	at NC State	W	64-59	0