

MI HURRICANES

GAME INFO

Date: Thursday, Jan. 28, 2021

Time: 6 p.m. EST Location: Coral Gables, Fla. Arena: Watsco Center

Live Stats: MiamiHurricanes.com/wbbgameday

Television: ACC Network Radio: WVUM 90.5 Series: 17-15, UM at Miami: 10-5 at Georgia Tech: 5-7 Neutral: 2-3

Last Meeting: 54-49, UM (1/30/20)

SCHEDULE (H: 5-2, A: 2-4, N: 0-0)

DATE	OPPONENT	TV TI	ME/RESULT
Nov	ember		
25	JACKSONVILLE	ACCNX	W, 74-58
28	NORTH FLORIDA	ACCNX	W, 81-39
Door	ember		
3	FAU	ACCNX	W 72 64
ა 10	#20/18 SYRACUSE*	ACCNX	W, 73-61
14	NORTH CAROLINA*	ACCN	L, 69-58 W, 67-63
20			
20 31	at #4/3 NC State NOTRE DAME*	ACCNX ACCN	L, 78-47
31	NOTRE DAME	ACCN	L, 71-60
Janu	ıary		
3	CLEMSON*	ACCN	W, 80-71
7	at Wake Forest*	ACCN	L, 63-60
10	at North Carolina*	RSN	W, 69-59
17	at #24/21 Syracuse*	RSN	L, 99-64
21	at Pittsburgh*	ACCN	W, 72-68
26	at #1 Louisville*	ACCN	L, 79-76
28	GEORGIA TECH*	ACCN	6 p.m.
31	BOSTON COLLEGE*	RSN	1 p.m.
Fahr	uary		
7	FLORIDA STATE*	ESPNU	12 p.m.
11	VIRGINIA TECH*	ACCN	6 p.m.
14	at Florida State*	ACCNX	2 p.m.
16	at Georgia Tech*	ACCNX	12 p.m.
25	WAKE FOREST*	ACCNX	7 p.m.
28	at Clemson*	ACCNX	2 p.m.
20	at Olombori	71001171	2 p.111.

BOLD CAPS - home game

- ACC game

All times Eastern and subject to change

ATHLETIC COMMUNICAT

WBB Contact: Megan Barnes Email: meganbarnes@miami.edu Office Phone: 305-284-6797 Cell Phone: 630-651-8801

THE MATCHUP

Miami (7-6, 4-6 ACC)

Head Coach: Katie Meier (Duke '89, '90)

Record at UM: 299-193 Career Record: 375-238 Record vs. GT: 13-14



Georgia Tech (8-3, 6-2 ACC)

Miami

Head Coach: Nell Fortner (Texas '82)

Record at GT: 28-14 Career Record: 190-131

Record vs. UM: 1-1



OUICK HITS

HAVE A NIGHT, NAO

Junior Naomi Mbandu recorded her first-career doubledouble on Tuesday, totaling 17 points and 11 rebounds against No. 1 Louisville. The Tarbes, France, native set new career highs in both categories and led the Canes on the boards in the game. Since joining the starting lineup, Mbandu is averaging 10.7 points and 6.1 rebounds per contest.

TONIGHT WE BOUNCE BACK

Coming off a loss to No. 1 Louisville, Miami is looking to bounce back on Thursday against Georgia Tech. The Canes have been strong in games following a loss this season, posting a 4-1 record. The only back-to-back losses Miami has faced this year came with an 11-day break for the holidays in between them (Dec. 20-31).

GOOD TO BE HOME

The Canes return home to the Watsco on Thursday for their first home game in more than three weeks. Miami excels in front of the home crowd, posting a 507-203 all-time record when playing at home. Since the inception of the program, the Canes have only finished the season with a losing home record four times.

THE ROAD TO 300

Head coach Katie Meier is just one win away from 300 career wins as the leader of the Miami Hurricanes. She will become one of three active coaches to reach 300 wins at the helm of an ACC team, joining Louisville's Jeff Walz and Syracuse's Quentin Hillsman. Meier boasts a 299-192 record at the helm of the Canes.

- Miami shot better than 40 percent (44.4) from 3-point range for the second time this year on Tuesday.
- Senior Endia Banks ranks sixth in the ACC in assist to turnover ratio this season at 1.92.
- Kelsey Marshall ranks 19th in the 19 nation for made 3-pointers, having knocked down 36 this season.
- Miami boasts a 31-22 all-time 31 record when playing teams from the state of Georgia.
- The Canes shot a season-best 47.5 percent from the field at No. 1 Louisville on Tuesday.

HEAD-TO-HEAD

Georgia Tech

67.8	Points/Game	68.9
37.9	Field-Goal %	41.3
29.8	3-Point %	32.7
66.8	Free-Throw %	70.5
39.5	Rebounds/Game	40.6
12.7	Assists/Game	13.5
1.4	Blocks/Game	3.9
7.6	Steals/Game	6.8
67.5	Scoring Defense	60.3
41.5	FG% Defense	38.6
28.9	3FG% Defense	31.1
-1.5	Rebound Margin	+6.0
0.9	AST-TO Ratio	1.0

PROBABLE STARTERS (FROM LAST GAME)

Miami Hurricanes

No.	Player	Pos.	Yr.	Ht.	Hometown	PPG	RPG	APG	FG%	3FG%	FT%
3	Destiny Harden	F	R-Jr.	6-1	Chicago, III.	8.1	4.4	1.3	.410	.355	.634
4	Endia Banks	G	Sr.	5-9	Duluth, Ga.	10.5	4.4	3.8	.456	.306	.458
13	Taylor Mason	G	Sr.	5-9	Norcross, Ga.	7.8	5.2	2.5	.321	.250	.610
20	Kelsey Marshall	G	Sr.	5-9	Davie, Fla.	14.5	3.3	1.3	.352	.305	.758
35	Naomi Mbandu	F	Jr.	6-2	Tarbes, France	7.8	4.8	1.6	.447	.316	.794

Georgia Tech Yellow Jackets

No.	Player	Pos.	Yr.	Ht.	Hometown	PPG	RPG	APG	FG%	3FG%	FT%
	Sarah Bates				Fresno, Calif.	6.9	1.9	1.2	.342	.348	1.000
13	Lorela Cubaj	F	Sr.	6-4	Terni, Italy	12.6	11.9	2.9	.417	.188	.591
20	Nerea Hermosa	С	So.	6-5	Vitoria, Spain	7.7	4.9	0.7	.514	.000	.611
31	Lotta-Maj Lahtinen	G	Jr.	5-7	Helsinki, Finland	16.4	6.5	3.5	.456	.370	.788
41	Kierra Fletcher	G	Sr.	5-9	Warren, Mich.	13.3	5.2	3.0	.420	.500	.778

OUICK FACTS

UNIVERSITY INFORMATION

Location	Coral Gables, Fla.
Enrollment	17,809
Founded	1925
Nickname	Hurricanes
Colors	Orange, Green and White
President	Dr. Julio Frenk
Director of Athletics	Blake James
Faculty Athletics Representative	Dr. Marvin Dawkins
Conference	Atlantic Coast Conference
Arena / Capacity	Watsco Center / 7,972
Ticket Office Phone	1-800-GO-CANES
Press Row Phone	305-284-2111
Website	MiamiHurricanes.com
Mailing Address	5821 San Amaro Drive, Coral Gables, FL 33146

COACHING STAFF

Head Coach	Katie Meier (Duke, '89 [B.A.], '90 [M.A.])
Record at Miami	299-193 (16th season)
Career Record	375-238 (20th season)
Assistant Coach	Octavia Blue (Miami '98)
Assistant Coach	Fitzroy Anthony (Palm Beach Atlantic '08'
Director of Ops / Coord. of Recruiting	Lonnette Hall (CSU-Northridge '94)
Director of Ops & Special Projects	Margie Gill (Florida '03'
Assistant Director of Ops	Morgan Stroman (Miami '13'
Video Coordinator	Noelle Cobb (La Verne '16'

PROGRAM INFORMATION

PROGRAM HISTORY

First Year of Basketball	1972-73
All-Time Record	805-566 (.589)
All-Time ACC Record	125-129 (.494)
NCAA Tournament Apps.	14 (last, 2019)
Last NCAAT Opponent	Arizona St., 2019 (L, 57-55, 2nd Round)
WNIT Appearances	Six (last, 2014)
Last WNIT Opponent	Stetson, 2014 (L, 70-63, First Round)

TEAM INFORMATION

2019-20 Overall Record	15-15 (12-6 H, 2-8 A, 1-1 N)
ACC Record / Finish	7-11 / T-11th
Letter Winners Returning / Lost	10 / 3
Starters Returning / Lost	4/1
Newcomers	4

RETURNING STARTERS	POS	PPG	RPG	APG
Mykea Gray	G	12.6	2.1	2.2
Kelsey Marshall	G	7.8	2.3	1.8
Endia Banks	G	7.1	3.8	3.2
Brianna Jackson	F	4.9	4.5	0.3

KEY LOSSES (5.0+ PPG)	POS	PPG	RPG	APG
Beatrice Mompremier	F	16.8	9.8	0.6
RETURNING NUMBERS		AVG		PCT
Points		53.9		.840
Rebounds (includes team rebounds)		31.8		.838
Assists		12.3		.961
Blocks		3.0		.788
Steals		7.9		.908
Starts		136 of 150		907

10 STRAIGHT POSTSEASONS

Miami has made 10 straight postseason appearances under Katie Meier.

*Note: the 2019-20 postseason was cancelled due to the novel coronavirus.

2009-10: WNIT Finals (22-14, 4-10 ACC)

2010-11: NCAA Tournament Second Round (28-5, 12-2 ACC) **2011-12:** NCAA Tournament Second Round (26-6, 14-2 ACC)

2012-13: NCAA Tournament First Round (21-11, 11-7 ACC)

2013-14: WNIT First Round (16-15, 8-8 ACC)

2013-14: WMIT First Round (16-15, 6-6 ACC) 2014-15: NCAA Tournament Second Round (20-13, 8-8 ACC) 2015-16: NCAA Tournament First Round (24-9, 10-6 ACC)

2016-17: NCAA Tournament Second Round (24-9, 10-6 ACC)

2017-18: NCAA Tournament First Round (21-11, 10-6 ACC)

2018-19: NCAA Tournament Second Round (25-9, 12-4 ACC)

the matchur

- Miami returns home on Thursday to take on the Georgia Tech Yellow Jackets in a two-day turnaround for the Canes. Tipoff is slated for 6 p.m. and the game will air on ACC Network with Pam Ward and LaChina Robinson on the call. Fans can also listen to the game on WVUM 90.5.
- The Canes and the Yellow Jackets are neck and neck in the all-time series between the programs, with Miami holding the slight 17-15 edge. However, inside the confines of McCamish Pavilion, Georgia Tech has come out on top in 7 of the 12 meetings.
- Miami split the series with Georgia Tech a season ago, falling to the Yellow Jackets in Atlanta before finding redemption at home with a 54-49 overtime victory. The overtime win was even more impressive as the Canes mounted the largest second-half comeback (-18) since 1995.

last time out

- The Canes came up one bucket short at No. 1 Louisville on Tuesday, falling to the Cardinals 79-76. Miami had its best shooting night of the season, knocking down 47.5 percent of its shots from the field and 44.4 percent from 3-point range.
- Junior Naomi Mbandu recorded her first-career double-double with 17 points and a team-best 11 rebounds against the Cardinals. Seniors Kelsey Marshall and Endia Banks joined Mbandu in double-figures with 19 and 13 points, respectively.

scouting georgia tech

- Georgia Tech currently sits in third in the ACC standings, boasting a 6-2 record in conference play this season. The Yellow Jackets only losses in ACC action were single-digit losses in back-toback games against Notre Dame and NC State.
- Three Yellow Jackets are averaging double-figures this season, paced by Lotta-Maj Lahtinen at 16.4 points per game. Lorela Cubaj is averaging a double-double for Georgia Tech with 12.6 points and 11.9 rebounds per contest.

big-time banks

- Senior Endia Banks has been a revelation for the Canes this season, ranking second on the team in scoring (10.5). Banks joined the starting lineup against Notre Dame and has increased her scoring output to 13.4 points per game since then.
- The guard paces the Canes in assists, averaging 3.8 dishes per contest, good for eighth in the ACC. Banks currently sits in 14th in program history for career assists and is six away from taking over the 13-spot from former teammate Laura Cornelius.

HIRRICANF I FADERS

Led Team in Points	0	0
Mykea Gray Kelsey Marshall Endia Banks Destiny Harden Naomi Mbandu Moulayna Johnson Sidi Baba Nyayongah Gony Brianna Jackson Taylor Mason	7 2 2 1 1 1 1	Career 25 17 9 4 1 1 1
Led Team in Rebounds		
Destiny Harden Brianna Jackson Taylor Mason Jamir Huston Endia Banks Naomi Mbandu Moulayna Johnson Sidi Baba Mykea Gray Kelsey Marshall	Season 2 6 1 2 2	Career 10 9 7 3 4 2 2 2
Double-Figure Scoring Game		0
Mykea Gray Kelsey Marshall Endia Banks Destiny Harden Taylor Mason Brianna Jackson Naomi Mbandu Sydnee Roby Moulayna Johnson Sidi Baba	Season 10 7 4 5 2 3 1	Career 61 57 26 8 10 7 3 3

L LLADLIIU		
Jamir Huston Nyayongah Gony	1	2
Consecutive Games in Do	ouble Figures	
Mykea Gray Kelsey Marshall Endia Banks Taylor Mason Destiny Harden Naomi Mbandu Brianna Jackson	Season 3 4 3 2 2	Career 9 5 4 3 2 2 2
20-Point Games		
Mykea Gray Kelsey Marshall Destiny Harden Endia Banks	Season 3 1 1	Career 14 8 1 2
Double-Figure Reboundi	ng Games	
Destiny Harden Jamir Huston Taylor Mason Brianna Jackson Endia Banks	Season 2 1	Career 2 2 1 1 1 1
Double-Doubles		
Destiny Harden Taylor Mason Brianna Jackson Endia Banks	Season 2 1	Career 2 1 1 1



when playing the jackets

- While Miami will have to play without senior Mykea Gray, who has averaged 15.5 points per game against the Yellow Jackets in her career, it still has threats on both offense and defense. Senior Kelsey Marshall averages 9.0 points per game against Georgia Tech.
- On defense, Jamir Huston has excelled when playing the Yellow Jackets, hauling in 8.0 rebounds per contest. In Miami's overtime victory last season, Huston recorded her second career double-figure rebounding game with 10 boards.

hanging with #1 -

- The Canes scored 76 points against No. 1 Louisville on Tuesday, the most points by a Louisville opponent this season. Miami is one of just three teams to reach the 70-point mark against the Cardinals this year.
- Miami also recorded a 47.5 shooting percentage and a .44 clip from 3-point range, which are also seasonhighs by Cardinal opponents.

moving on up

- Kelsey Marshall currently sits tied for second in program history for career 3-pointers made at 228. She is one away from taking sole possession of second place, as she is currently tied with Stefanie Yderstrom.
- Riquna Williams is Miami's all-time 3-point leader having knocked down 272 in her career as a Cane.
- Marshall also sits in third for career 3-point field goal attempts with 658.

in acc play

 Since joining the ACC ahead of the 2004-05 season, Miami holds a 124-130 overall record against conference teams. The Canes boast a 77-54 record when playing ACC teams in Coral Gables, Fla.

jammin' in january

- Since the Canes' inaugural season in 1972-73, Miami boasts a 214-181 record (.541) when playing in the month of January.
- Miami's win percentage in January increases to .634 (120-69) when the Canes are playing inside the friendly confines of the Watsco Center.

senior scorer

- Senior Kelsey Marshall leads the Canes in scoring this season, averaging 14.5 points per game. When Marshall paces the offense, Miami holds a 4-3 record. However, two of the three losses were three-point defeats at Wake Forest (60-63) and at No. 1 Louisville (79-76).
- In games where she is the leading scorer, Marshall averages 18.9 points per contest.

competing with the best

- Miami has a history of challenging top-five teams and Tuesday's game against No. 1 Louisville was no different. In the last 10 games against teams ranked in the top five, six of the 10 games were decided by single-digits.
- The three-point loss to Louisville was the closest Miami has ever played a top-ranked team, edging out a 2OT six-point loss to Duke in 2006.

keeping it close

- The Canes have played in four games decided by five points or less this season and are 2-2 in those four contests.
- Miami holds a 124-130 all-time record in games with a victory margin of five points or less.

bleed orange and green

- There are currently three Canes greats on the Miami women's basketball staff: Octavia Blue (associate head coach), Morgan Stroman (asst. director of ops.) and Shenise Johnson (coordinator, player development).
- All three staff members played professional basketball either in the WNBA and overseas and two of the three (Blue and Johnson) were All-Americans.

canes in the pros

• The Canes currently have nine alumni playing professional basketball overseas. Laura Cornelius, Serena Geldof, Emese Hof and Laura Quevedo are all playing in Spain, while Jessica Thomas (Latvia), Adrienne Motley (Greece), Keyona Hayes (Hungary), Riquna Williams (Turkey) and Beatrice Mompremier (Hungary) are all across Europe.

		Team	ACC Rec.	ACC Pct.	Overall Rec.	Overall Pct.	Win Streak
	1.	Louisville	8-0	1.000	15-0	1.000	W15
	2.	NC State	6-0	1.000	11-0	1.000	W11
	3.	Georgia Tech	6-2	.750	8-3	.727	W4
40	4.	Notre Dame	6-4	.600	8-6	.571	L1
တ္ထ	5.	Syracuse	4-3	.571	7-3	.700	L2
듩	6.	Florida State	4-3	.571	5-3	.625	L1
acc standings	7.	Wake Forest	4-5	.444	7-6	.538	L2
St	8.	Miami	4-6	.400	7-6	.538	L1
ပ္ပ	9.	Pittsburgh	2-3	.400	4-4	.500	W1
ä	10.	Clemson	4-6	.400	9-6	.600	L1
	11.	North Carolina	3-5	.375	8-5	.615	W1
		Virginia Tech	2-7	.222	7-7	.500	L3
	13.	Boston College	1-7	.125	5-7	.417	L3
		Duke	0-1	.000	3-1	.750	L1
	15.	Virginia	0-2	.000	0-5	.000	L5

THE POLLS

Associated Press

Rk.	Team (No. 1 votes)	Rec.	Pts.
1	Louisville (22)	14-0	739
2	North Carolina State (5)	11-0	710
3	Connecticut (1)	10-0	692
4	South Carolina (2)	12-1	679
5	UCLA	9-2	618
6	Stanford	12-2	572
7	Maryland	11-1	565
8	Texas A&M	14-1	550
9	Baylor	10-2	522
10	Arizona	11-2	494
11	Oregon	11-3	420
12	Michigan	10-1	382
13	South Florida	10-1	353
14	Ohio State	8-1	346
15	Kentucky	11-4	320
16	Indiana	9-3	308
17	DePaul	9-3	238
18	Gonzaga	13-2	186
19	Arkansas	11-5	182
20	Tennessee	10-3	180
21	Mississippi State	8-4	156
22	Georgia	12-2	122
23	Northwestern	8-3	93
24	West Virginia	11-2	72
25	South Dakota State	13-2	66

Others receiving votes: Texas 52, Missouri State 49, Iowa State 29, Syracuse 27, Alabama 10, Rice 7, Milwaukee 4, Georgia Tech 3, South Dakota 2, TCU 2

USA Today Coaches Poll

		•	
Rk.	Team (No. 1 votes)	Rec.	Pts.
1	Louisville (30)	14-0	798
2	NC State (2)	11-0	760
3	South Carolina	12-1	726
4	Connecticut	10-0	714
5	UCLA	9-2	663
6	Stanford	12-2	637
7	Texas A&M	14-1	602
8	Baylor	10-2	556
9	Arizona	11-2	527
10	Maryland	11-2	519
11	Ohio St.	9-1	449
12	Oregon	11-3	421
13	Michigan	10-1	412
14	Kentucky	11-4	354
15	Indiana	9-3	345
16	South Florida	10-1	335
17	Gonzaga	13-2	265
18	Arkansas	11-6	190
19	Mississippi State	8-4	179
20	DePaul	9-3	177
21	Georgia	13-2	170
22	Tennessee	10-3	120
23	Texas	11-3	112
23	Northwestern	8-3	112
25	Missouri St.	8-2	72

Others receiving votes: Syracuse 45; South Dakota State 44; West Virginia 41; Florida Gulf Coast 15; Iowa 11; Michigan St 9; Washington St. 8; Dayton 5; Alabama 3; Milwaukee 1; Iowa State 1; IUPUI 1; Arizona State 1

*updated 1/28/21

U

NCAA STATS

_	
<u>Team</u>	
Category (Value)	.NCAAACC
Assist Turnover Ratio (0.88)	128 9
Assists (165)	112 /
Assists Per Game (12.7)	
Blocked Shots (18)	295 13
Blocked Shots Per Game (1.4)	323 15
Fewest Fouls (208)	8 8
Fewest Turnovers (187)	178 10
Field-Goal Percentage (37.9)	252 14
Field-Goal Percentage Defense (41.5)	
Free Throw Attempts (250)	61 3
Free Throws Made (167)	6 6
Free-Throw Percentage (66.8)	
Personal Fouls Per Game (16)	86 5
Rebound Margin (-1.5)	
Rebounds (513)	86 5
Rebounds Per Game (39.46)	109 10
Scoring Defense (67.5)	213 10
Scoring Margin (0.2)	166 13
Scoring Offense (67.8)	
Steals (99)	115 5
Steals Per Game (7.6)	175 7
3-Point FG Defense (28.9)	107 5
3-Point Field Goals Attempted (309)	44 3
3-Point Field Goals Made (92)	61 3
3-Point Field Goals Per Game (7.1)	6 6
3-Point Field-Goal Percentage (29.8)	206 14
Turnover Margin (2.31)	80 3
Turnovers Forced (16.69)	5
Turnovers Per Game (14.4)	67 6
Won-Lost Percentage (53.8)	152 10
. ,	
Individual (Top-75 Nationally)	
Individual (Top-75 Nationally) Category (Value)	.NCAAACC
Field Goal Attempts Kelsey Marshall (182)	69 5
3-Point FG Attempted Kelsey Marshall (118)	2

Kelsey Marshall (2.77)......5

*updated 1/27/21

3-Point FG Made

3-Point FG Per Game

croatian sensation

- Karla Erjavec may have had to sit out for the beginning of the 2020-21 season, but that doesn't mean that the ball stopped dribbling. Erjavec represented her home country of Croatia at the 2021 FIBA Women's EuroBasket Qualifiers in November.
- The guard earned a pair of starts in the competition and tallied four assists and three steals in Croatia's 80-62 victory over North Macedonia. The final round of the qualifiers will take place Feb. 4-6, 2021.

family tradition

- Siblings: Three Hurricanes have siblings who play(ed) college basketball. Kelsey Marshall's brother, Khyle, was a three-year starter at Butler and made the 2011 NCAA title game. Taylor Mason's brother, Nate, was a First Team All-Big Ten pick at Minnesota in 2016-17. Nyayongah Gony's sister, Nyagoa, is a junior on the Purdue women's basketball team.
- Parents: Three other Miami players have relatives who play(ed) basketball. Both Karla Erjavec's mother and father played professional basketball in Croatia. Brianna Jackson's father played semi-pro basketball, while Sydnee Roby's mother played collegiate ball at Grambling State and Howard University. Roby's mom, Essie Washington, also played professional basketball for the Virginia Wave of the WABA.
- Cousins: Sydnee Roby's cousin, Ericka Haney, started on Notre Dame's 2001 national championship team.

VS. 2020-21 OPPONENTS

OPPONENT	REC.	STRK	LAST MEETING
Boston College	28-18	L1	L, 75-64 (2/23/20)
Clemson	13-8	L1	L, 71-56 (3/4/20)
Duke	4-15	L1	L, 74-55 (2/9/20)
FAU	17-0	W17	W, 76-61 (11/23/12)
Florida State	15-47	L2	L, 79-61 (1/26/20)
Georgia Tech	17-15	W1	W, 54-49 (1/30/20)
Jacksonville	1-1	W1	W, 65-36 (12/6/14)
Louisville	2-5	L1	L, 87-41 (1/9/20)
North Carolina	10-14	L1	L, 78-58 (1/16/20)
NC State	11-12	L2	L, 50-48 (2/20/20)
North Florida	5-0	W5	W, 78-55 (11/13/19)
Notre Dame	5-20	L1	L, 76-53 (1/19/20)
Pittsburgh	23-9	W6	W, 73-54 (3/1/20)
Stetson	19-4	L1	L, 70-63 (3/20/14)
Syracuse	21-10	W1	W, 77-62 (1/12/20)
Virginia	10-10	L1	L, 69-64 (2/13/20)
Virginia Tech	21-8	L2	L, 69-45 (2/2/20)
Wake Forest	14-9	W4	W, 79-63 (2/27/20)

*All information is as of the start of the 2020-21 season

#21SQUAD

- The 2021 signing class features a group of immense talent in Jasmyne Roberts, Lashae Dwyer, Ja'Leah Williams and Chisomaga Okafor. The quartet is made up of a pair of Florida natives (Roberts and Williams), a top-80 recruit (Dwyer) and an international standout (Okafor).
- Roberts is the reigning Florida Times-Union All-First Coast Player of the Year, while Dwyer was named a BioSteel All Canadian Basketball Games nominee in 2020.
- Williams helped her team to its first state championship since 1992 and Okafor represented Spain at the 2019 FIBA U16 Women's European Championship in Skopje, Macedonia.

GAME-BY-GAME BREAKDOWN

Date	Opponent	Site	Time	TV	Jersey	Tip-off	Attend.	Result
N25	Jacksonville	Coral Gables, Fla.	1 p.m.	ACCNX	White	JÚ	-	W, 74-58
N28	North Florida	Coral Gables, Fla.	3 p.m.	ACCNX	White	UNF	-	W, 81-39
D3	FAU	Coral Gables, Fla.	7:30 p.m.	ACCNX	White	UM	-	W, 73-61
D10	Syracuse*	Coral Gables, Fla.	8 p.m.	ACCN	White	SU	-	L, 69-58
D13	Duke*	Coral Gables, Fla.	3 p.m.	RSN	PPD	PDD	PPD	PPD
D14	North Carolina*	Coral Gables, Fla.	2 p.m.	ACCN	White	UM	-	W, 67-63
D17	at Georgia Tech*	Atlanta, Fla.	7 p.m.	ACCNX	PPD	PPD	PPD	PPD
D20	at Louisville*	Louisville, Ky.	1 p.m.	RSN	PPD	PPD	PPD	PPD
D20	at NC State*	Raleigh, N.C.	12 p.m.	ACCNX	Orange	NCST	25	L, 78-47
D31	Notre Dame*	Coral Gables, Fla.	1 p.m.	ACCN	White	ND	-	L, 71-60
J3	Clemson*	Coral Gables, Fla.	12 p.m.	ACCN	White	CU	-	W, 80-71
J7	at Wake Forest*	Winston-Salem, N.C.	6 p.m.	ACCN	Black	WF	-	L, 63-60
J10	North Carolina*	Coral Gables, Fla.	1 p.m.	RSN	Black	UNC	-	W, 69-59
J17	at Syracuse*	Syracuse, N.Y.	12 p.m.	RSN	Black	SU	-	L, 99-64
J21	at Pittsburgh*	Pittsburgh, Pa.	6 p.m.	ACCN	Orange	UP	-	W, 72-68
J26	at Louisville*	Louisville, Ky.	4 p.m.	ACCN	Black	UL	2,653	L, 79-76
J28	Georgia Tech*	Coral Gables, Fla.	6 p.m.	ACCN				
J31	Boston College*	Coral Gables, Fla.	1 p.m.	RSN				
F7	Florida State*	Coral Gables, Fla.	12 p.m.	ESPNU				
F11	Virginia Tech*	Coral Gables, Fla.	6 p.m.	ACCN				
F14	at Florida State*	Tallahassee, Fla.	2 p.m.	ACCNX				
F16	at Georgia Tech*	Atlanta, Ga.	12 p.m.	ACCNX				
F21	Virginia*	Coral Gables, Fla.	4 p.m.	ACCN				
F25	Wake Forest*	Coral Gables, Fla.	7 p.m.	ACCNX				
F28	at Clemson*	Clemson, S.C.	2 p.m.	ACCNX				
M3-7	ACC Tournament	Greensboro, N.C.						

MIAMI HURRICANES ROSTER

	- Humencai				
NO.	NAME	POS.	HT.	CL.	HOMETOWN / HIGH SCHOOL / LAST SCHOOL
0	Kenza Salgues	G	5-9	So.	Montpellier, France / INSEP
1	Moulayna Johnson Sidi Baba	G/F	6-0	So.	Stockholm, Sweden / Solna Gymnasium
3	Destiny Harden	F	6-0	R-Jr.	Chicago, III. // West Virginia
4	Endia Banks	G	5-9	Sr.	Duluth, Ga. / Duluth
5	Mykea Gray	G	5-4	Sr.	Upper Marlboro, Md. / N'tl Christian Academy
13	Taylor Mason	G	5-9	Sr.	Decatur, Ga. / Norcross
14	Nyayongah Gony	F/G	6-4	Fr.	Lincoln, Neb. / Lincoln High
15	Jamir Huston	F	6-0	Jr.	Cleveland, Ohio / John Hay
20	Kelsey Marshall	G	5-9	Sr.	Davie, Fla. / Miami Country Day School
21	Brianna Jackson	F	6-3	So.	Virginia Beach, Va. / Princess Anne
23	Paula Fraile Ruiz	F	6-4	Fr.	Barcelona, Spain / Institut Joaquim Blume
25	Karla Erjavec	G	5-10	Jr.	Zagreb, Croatia // Wyoming
35	Naomi Mbandu	F	6-2	Jr.	Tarbes, Frances // Gulf Coast State College
44	Sydnee Roby	С	6-3	So.	Milwaukee, Wis. / Rufus King

വ	n	ha	ha'	tical
aı	v	на	nσ	แบลเ

NO	. NAME	POS.	HT.	CL.	HOMETOWN / HIGH SCHOOL / LAST SCHOOL
4	Endia Banks	G	5-9	Sr.	Duluth, Ga. / Duluth
25	Karla Erjavec	G	5-10	Jr.	Zagreb, Croatia // Wyoming
23	Paula Fraile Ruiz	F	6-4	Fr.	Barcelona, Spain / Institut Joaquim Blume
14	Nyayongah Gony	F/G	6-4	Fr.	Lincoln, Neb. / Lincoln High
5	Mykea Gray	G	5-4	Sr.	Upper Marlboro, Md. / N'tl Christian Academy
3	Destiny Harden	F	6-0	R-Jr.	Chicago, III. // West Virginia
15	Jamir Huston	F	6-0	Jr.	Cleveland, Ohio / John Hay
21	Brianna Jackson	F	6-3	So.	Virginia Beach, Va. / Princess Anne
1	Moulayna Johnson Sidi Baba	G/F	6-0	So.	Stockholm, Sweden / Solna Gymnasium
20	Kelsey Marshall	G	5-9	Sr.	Davie, Fla. / Miami Country Day School
13	Taylor Mason	G	5-9	Sr.	Decatur, Ga. / Norcross
35	Naomi Mbandu	F	6-2	Jr.	Tarbes, Frances // Gulf Coast State College
44	Sydnee Roby	С	6-3	So.	Milwaukee, Wis. / Rufus King
0	Kenza Salgues	G	5-9	So.	Montpellier, France / INSEP

basketball staff -

Head Coach: Katie Meier (Duke '89 [B.A] & '90 [M.A.], 16th season)
Associate Head Coach: Octavia Blue (Miami '98, ninth season)
Assistant Coach: Fitzroy Anthony (Palm Beach Atlantic '08, sixth season)

Director of Operations / Recruiting: Lonnette Hall (CSU-Northridge '94, 14th season)
Director of Operations / Special Projects: Margie Gill (Florida '03, seventh season)
Assistant Director of Operations: Morgan Stroman (Miami '13, second season)

Video Coordinator: Noelle Cobb (La Verne '17, second season)

Strength and Conditioning Coach: Brandon Kuhn (Angelo State '07, first season)

Athletic Trainer: Abbey Misenheimer (North Carolina '16, first season)

pronunciation guide

NAME	FIRST	LAST	HOMETOWN	
Endia Banks	IN-dee-uh			
Karla Erjavec	CAR-luh	AIR-yeh-vets	Zagreb	ZAH-greb
Paula Fraile Ruiz	PAWL-uh	FRY-lay Roo-eez		
Nyayongah Gony	nye-YUN-guh	GO-nee		
Mykea Gray	My-KEY-uh			
Jamir Huston	Juh-Meer	Hue-ston		
Brianna Jackson	Bree-AHN-uh			
Moulayna Johnson Sidi Baba	Moo-LAY-nah	See-dee Bah-bah		
Naomi Mbandu	nye-OH-mee	em-bahn-DOO	Tarbes	TAR-buh
Katie Meier		MY-urr		
Sydnee Roby		ROW-bee		
Kenza Salgues		SAHL-guh	Montpellier	MOHN-pill-ee-AY

CLASS BREAKDOWN

Freshmen	2
Paula Fraile Ruiz	
Nyayongah Gony	
Sophomores	4
Brianna Jackson	
Sydnee Roby	
Kenza Salgues	
Moulayna Johnson Sidi Baba	
Juniors	4
Karla Erjavec	
Destiny Harden	
Jamir Huston	
Naomi Mbandu	
Seniors	4
Endia Banks	
Mykea Gray	
Kelsey Marshall	
Taylor Mason	

GEOGRAPHIC BREAKDOWN

Croatia	1
Karla Erjavec	
Florida Kelsey Marshall	1_
<u>France</u> Naomi Mbandu Kenza Salgues	1_
Georgia Endia Banks Taylor Mason	1_
Maryland Mykea Gray	1_
Illinois Destiny Harden	1_
Nebraska Nyayongah Gony	1_
Ohio Jamir Huston	1_
Spain Paula Fraile Ruiz	1_
Sweden Moulayna Johnson Sidi Baba	1_
<u>Virginia</u> Brianna Jackson	1_

Wisconsin Sydnee Roby

RECORD WHEN

ı	NEGUND WHEN
ı	At home5-2
ı	On the road
ı	Neutral site0-0
ı	Scoring 90-plus points0-0
ı	Scoring 80-plus points2-0
ı	Scoring 70-plus points5-1
ı	Scoring 60-plus points
ı	Scoring under 60 points
ı	Allowing under 60 points3-0
ı	Allowing under 50 points1-0
ı	Allowing under 40 points1-0
ı	Leading at halftime5-1
ı	Trailing at halftime1-5
ı	Tied at halftime1-0
ı	Outrebounding opponent5-0
ı	Outrebounded by opponent2-6
ı	Rebounds tied0-0
ı	Higher field goal percentage4-1
ı	Lower field goal percentage3-5
ı	Field goal percentage tied0-0
ı	Fewer turnovers4-5
ı	More turnovers3-1
ı	Turnovers tied0-0
ı	40-plus field goal percentage3-2
ı	Under 40 field goal percentage4-4
ı	30-plus 3-point field goal percentage4-2
ı	Under 30 3-point field goal percentage3-4
ı	90-plus free throw percentage0-0
ı	80-plus free throw percentage3-1
ı	70-plus free throw percentage4-3
ı	Under 70 free throw percentage3-3 20-plus 3-point attempts7-3
ı	Under 20 3-point attempts
ı	More free throw attempts
ı	Fewer free throw attempts1-1
ı	Free throw attempts tied0-2
ı	More made free throws6-3
ı	Fewer made free throws1-3
ı	Made free throws tied0-0
ı	40-plus free throw attempts1-0
ı	30-plus free throw attempts
ı	20-plus free throw attempts
ı	20-plus turnovers forced1-1
ı	15-plus turnovers forced5-4
ı	10-plus turnovers forced5-5
ı	Under 10 turnovers forced0-0
ı	15-plus turnovers4-1
ı	Under 15 turnovers
ı	20-plus assists 0-0 15-plus assists 5-0
ı	Under 15 assists
ı	More 3-pointers made
ı	Fewer 3-pointers made1-5
ı	3-pointers made tied0-1
ı	One possession games0-2
ı	Final margin 10 or more points4-4
ı	Final margin fewer than 10 points3-2
ı	Final margin fewer than 5 points2-2
ı	Overtime game0-0
ı	With a 30-point scorer0-0
ı	With a 20-point scorer5-0
ı	With a 10-plus rebounder
ı	Wearing white jerseys5-2
ı	Wearing orange jerseys1-1
	Wearing green jerseys0-0
ı	Wearing black jerseys1-3
	Wearing pink jerseys0-0
	On Sundays2-2
	On Mondays1-0
	On Tuesdays0-1
	On Wednesdays1-0
	On Thursdays
	On Saturdays1-0
	Day games5-3
	Night games2-3

last time it happened

last time it happened	
MIAMI INDIVIDUAL	
	Valance Marshall (21) at Dittabursh (1/21/21)
Scored 20-29 points	
Scored 30-39 points	Beatrice Mompremier (31) at [19/20] DePaul (11/23/19)
Scored 40+ points	Renee Taylor (42) at Houston (12/19/05)
Consecutive 20-point games	Kelsey Marshall (22 vs. Clemson, 21 at Florida State) (1/23-1/26)
Made 10-14 field goals	Beatrice Mompremier (12) at [19/20] DePaul (11/23/19)
Made 15+ field goals	Tamara James (17) vs. Fairfield (12/28/04)
Made six 3-point field goals	Kelsey Marshall (6) at Wake Forest (2/27/20)
Made seven-plus 3-point field goals	
Made 10-14 free throws	Emese Hof (11) at [13/14] Syracuse (1/23/19)
Had 15-19 rebounds	Beatrice Mompremier (18) at [19/20] DePaul (11/23/19)
	Beatrice Mompremier (22) vs. [22/20] Arizona State (3/24/19)
	Laura Cornelius (10) at [13/14] Syracuse (1/23/19)
Had 5-9 Stedis	Drianna Jackson (5) at [14/44] Florida State (4/26/20)
	Brianna Jackson (5) at [14/14] Florida State (1/26/20)
	Naomi Mbandu (17 points, 11 rebounds) at [1/1] Louisville (1/26/21)
20 points and 20 rebounds Be	atrice Mompremier (24 pts, 21 reb) vs. [11/11] Marquette (11/15/18)
MIAMI TEAM_	
Scored 90-99 points	
	e
Had 50-59 rebounds	
Made 35-39 field goals	
Made 15+ 3-point field goals	16 vs. Alabama (12/21/18)
Dished 20-25 assists	24 vs. Vanderbilt (12/20/18)
Dished 25-29 assists	26 vs. Alabama (12/21/18)
	22 vs. North Carolina (2/8/12)
	17), Marshall (13), Harden (12), Mason (10) vs. North Florida (11/28/20)
Five players with 10+ points Hot (22), No	ompremier (17), Marshall (17), Cornelius (11), Huston (10) vs. Florida A&M (12/28/18)
	Endia Banks (23), Beatrice Mompremier (20) vs. IUPUI (11/17/19)
Two players with double-figure rebounds	Emese Hof (12), Beatrice Mompremier (10) vs. FGCU (3/22/19)
Two players with double-doublesMo	ompremier (21 pts, 10 reb), Hof (10 pts, 12 reb) vs. FGCU (3/22/19)
Won by 30-39 points	
Won by 40-49 points	42 vs. North Florida (11/28/20)
	51 at FIU (11/6/18)
	54-49 (OT) vs. Georgia Tech (1/30/20)
	72-67 (OT) vs. Florida State (3/6/14)
Lost to a ranked opported	
Leet to a ten 6.40 announce	
Lost to a top-5 opponent	79-76 at [1/1] Louisville (1/26/21)
MIAMI OPPONENT	
Scored 80-89 points	
Won by 30-39 points	35 at [24/21] Syracuse (1/17/21)
Individual scored 30-30 points	
	Janelle Bailey (15) at North Carolina (1/16/20)
Individual had 20+ rebounds	Crystal Langhorne (22) vs. Maryland (2/17/05)
	Tiana Mangakahia (10) at Syracuse (1/17/21)
Individual had 5+ steals	Taylor Koenen (5) at North Carolina (1/16/20)
Individual had 5+ blocks	Brianna Turner (5) vs. Notre Dame (2/7/19)



HEAD COACH KATIE MEIER

16TH SEASON | DUKE, 1989 (B.A.) | DUKE, 1990 (M.A.)

Career Record: 375-238 | UM Record: 299-193 | ACC Record: 122-120

MEIER'S CAREER

Assistant Coach

1993-94 UNC Asheville 1994-99 Tulane

Associate Head Coach

1999-2001 Tulane

Head Coach

2001-05 Charlotte 2005-pres. Miami

EDUCATION

Wheaton Central High School, 1985 Duke University, 1989 B.A. English (Literature) Duke University, 1990 M.A. English (Teaching English)

NCAA APPEARANCES

2003 - Charlotte - First Round 2011 - Miami - Second Round

2012 - Miami - Second Round

2013 - Miami - First Round

2015 - Miami - Second Round

2016 - Miami - First Round

2017 - Miami - Second Round 2018 - Miami - First Round

WNIT APPEARANCES

2004 - Charlotte - Second Round

2005 - Charlotte - First Round

2006 - Miami - Second Round

2010 - Miami - Finals

2014 - Miami - First Round

PLAYING CAREER

Wheaton Central High School, 1981-85 Duke University, 1985-90 BBC Mini-Flat Waregem (Belgium), 1990-93

MISCELLANEOUS

ACC Rookie of the Year, 1986
GTE Academic All-American, 1988
First Team All-ACC, 1990
Kodak/WBCA District All-American, 1990
Duke Hall of Honor Inductee, 2002
ACC 50th Anniversary Team, 2002
C-USA Coach of the Year, 2003
WBCA Regional Coach of the Year, 2003
ACC Legend, 2006
Wheaton Central HS HOF Inductee, 2009
ACC Coach of the Year, 2011
WBCA Region 2 Coach of the Year, 2011
AP National Coach of the Year, 2011
USA Basketball Coach of the Year, 2013
UM Sports HOF Inductee, 2017

Katie Meier completed her 15th season at the helm of the Hurricanes' women's basketball program in 2019-20. A well-known and respected figure in women's basketball with 19 years of head coaching experience, Meier has worked tirelessly to put her mark on Miami's program and to build a winning tradition.

In her 15 seasons leading the Canes, Meier has amassed nine 20-win seasons and coached the team to 11 postseason appearances, including 10 straight from 2009-2019. Meier is the all-time winningest head coach of Miami women's basketball by percentage (.617) and the Canes have not finished below .500 since 2009.

Through the 2019-20 campaign, Meier boasts a career record of 368-232 and holds a 292-187 mark during her time heading up the Miami program.

Honors and Accolades

Meier has been recognized for her coaching success numerous times throughout her career. From being named a co-recipient of the 2013 USA Basketball National Coach of the Year award following a 9-0 record and gold medal at the 2013 FIBA U19 World Championship, to being inducted into the University of Miami Sports Hall of Fame in 2017, Meier's name has become synonymous with elite basketball.

One of the most prestigious honors bestowed on Meier came at the conclusion of the 2010-11 season when she was named the Associated Press National Coach of the Year - sharing the award with Connecticut's Geno Auriemma and Stanford's Tara VanDerveer. That season, Meier led the Hurricanes into the NCAA tournament for the first time since 2004 and coached the Canes to their first NCAA Tournament win since 1993.

The Canes entered the 2010-11 season with high internal expectations, but were picked eighth in the Preseason ACC Poll. Miami exceeded all outside expectations posting a perfect 20-0 record inside BankUnited Center and finished conference play with a 12-2 record, earning their first regular season conference title since joining the league in 2004. As a result, Meier was named the ACC Coach of the Year and later would be selected as the WBCA/ RUSSELL ATHLETIC Region 2 Coach of the Year, as voted on by her peers.

During the 2011-12 season, Meier coached the Canes to their highest ranking in program history at No. 5. Miami went undefeated at home for the second consecutive season, pushing the home win streak to 40 games.

Five coaches who have been assistants for Meier during her head coaching career have gone on to earn Division I head coaching positions: Lynn Bria (Stetson), Amanda Butler (Florida and Clemson), Darrick Gibbs (North Florida), Carolyn Kieger (Marquette) and Stephanie McCormick (Western Carolina).

All About the Players

Meier has developed Miami into a program committed to its players and said players have flourished over the last 15 years.

Five All-Americans have emerged under Meier's tutelage: Tamara James (2006), Shenise Johnson (2011, 2012), Riquna Williams (2011, 2012), Adrienne Motley (2016) and Beatrice Mompremier (2019, 2020).

All five of those players were drafted into the WNBA following their time at Miami, most recently being Mompremier who was selected 20th overall by the Los Angeles Sparks in the 2020 WNBA Draft. In total, Meier has coached 24 players that have gone on to play professionally, whether that is in the WNBA or overseas.

Under Meier's direction, 12 players have earned All-ACC Team postseason accolades, including Shenise Johnson who earned ACC Player of the Year (2011). Five Canes have been tabbed to the ACC All-Defensive Team, while four rookies have made an appearance on the ACC All-Freshman Team. Emese Hof ('18), earned the first ACC Most Improved Player for Miami in program history.

Meier's players have also excelled in the classroom as 12 players have earned a spot on the ACC All-Academic team, with four players earning multi-year bids. Additionally, Miami has placed someone on the ACC Honor Roll in 15 of Meier's 15 seasons.

A New Era

Hired April 19, 2005, Meier was appointed by then-Miami AD Paul Dee in front of national and local media, fans, alumni and support staff, signifying the beginning of a new era.

Following an unprecedented career as one of the greatest athletes to ever play in the Atlantic Coast Conference, Meier quickly established herself in the coaching ranks. Following an impressive four-year tenure as the head coach at Charlotte where she helped bring the 49er program into national prominence, Meier made it clear that her goal was to make Miami one of the premier women's basketball programs in the country.

Creating a Winning Program

In her first season, Meier wasted little time in making the first steps towards those goals. The Hurricanes posted an impressive overall record of 17-13 and earned a berth into the second round of the 2006 WNIT. Standout Tamara James produced one of the greatest seasons ever seen by a UM player, becoming Miami's all-time leading scorer.

James was selected with the eighth overall pick in the 2006 WNBA Draft by the Washington Mystics.

Over the next two years, the Hurricanes continued to develop under Meier's direction. Miami's Renee Taylor emerged as the ACC's leading scorer in 2006-07, while Maurita Reid finished the 2007-08 campaign with 110 steals (second in the ACC and fifth in the NCAA).

With the No. 21-ranked incoming recruiting class, Meier and the Hurricanes saw significant improvement during the 2008-09 season. The freshman class was highlighted by McDonald's All-American Shenise Johnson of Henrietta, N.Y., and Riquna Williams from nearby Pahokee, Fla. Under Meier's guidance, Johnson was named the ACC Rookie of the Week on three occasions and was named to the ACC All-Freshmen team as well as ACC Honorable Mention. The versatile guard/forward also led the U19 USA team to a gold medal finish in the 2009 World Championships in Bangkok, Thailand.

The 2009-10 season was one of the most successful in program history. Under Meier's vision, the Hurricanes advanced to the WNIT Championship game. Miami posted a 22-14 overall record - the first 20-win campaign since the 2002-03 season and just the eighth all-time in history. In her sophomore season, Johnson was named first team All-ACC, while a healthy Riquna Williams garnered second-team honors. The tandem led Miami to a 5-1 WNIT record - the deepest postseason run in team history, with both earning all-tournament honors along the way.

Following the success of the 2009-10 campaign, Meier signed a contract extension through 2015 and the Hurricanes continued their rise in the ACC. Miami earned a conference regular season title in 2010-11 and returned to the NCAA Tournament for the first time in seven seasons. Johnson was named to four different All-America squads and became the second player in program history to be named the conference player of the year (Frances Savage - BIG EAST - 1992). Williams, along with Johnson, was named First Team All-ACC and was the conference scoring leader, posting 21.7 points per game.

Miami's dominance continued into the 2011-12 season. The Canes finished second in the conference standings with a record of 14-2 and were 26-6 overall, earning a No. 3 seed in the NCAA Tournament.

Seniors Shenise Johnson and Riquna Williams continued to shine in the ACC as the duo were second and third in the league in scoring and each were again named First Team All-ACC. Johnson was also named to the All-ACC Defensive Team for the third consecutive season and earned a place on five different All-America teams, including the WBCA squad for the second straight year. Williams earned AP All-America third team recognition in her final collegiate campaign as well.

MEIER '	YEAR-BY-Y	EAR		
		Overall	Conf.	Post-
Year	School	W-L	W-L Finish	Season
2001-02	Charlotte	16-13	7-7 t-7	
2002-03	Charlotte	21-9	12-2 1	NCAA 0-1
2003-04	Charlotte	17-14	8-6 7	WNIT 1-1
2004-05	Charlotte	22-9	9-5 t-5	WNIT 0-1
2005-06	Miami	17-13	6-8 6	WNIT 1-1
2006-07	Miami	11-19	2-12 11	
2007-08	Miami	9-21	2-12 12	
2008-09	Miami	13-17	2-12 t-10	
2009-10	Miami	22-14	4-10 t-10	WNIT 5-1
2010-11	Miami	28-5	12-2 t-1	NCAA 1-1
2011-12	Miami	26-6	14-2 2	NCAA 1-1
2012-13	Miami	21-11	11-7 t-4	NCAA 0-1
2013-14	Miami	16-15	8-8 8	WNIT 0-1
2014-15	Miami	20-13	8-8 8	NCAA 1-1
2015-16	Miami	24-9	10-6 t-5	NCAA 0-1
2016-17	Miami	24-9	10-6 7	NCAA 1-1
2017-18	Miami	21-11	10-6 t-6	NCAA 0-1
2018-19	Miami	25-9	12-4 4	NCAA 1-1
2019-20	Miami	15-15	7-11 t-11	-
2020-21	Miami	7-6	4-6 -	-
	Overall	375-238	158-140	12-14

After reaching the WNIT in 2014, Meier guided the Hurricanes back to the NCAA Tournament in 2015 and the 11th-seeded Hurricanes defeated No. 6 seed Washington in the first round, before dropping their second round matchup against third-seeded lowa, the host school.

Earlier in the 2014-15 season, Meier also led the Hurricanes to the program's first win over a team in the top four of the AP Poll. They defeated No. 4/4 Notre Dame, 78-63, the Fighting Irish's only loss in their first two years in the ACC. Sophomore guard Adrienne Motley went on to be named a consensus First Team All-ACC pick after averaging 16.9 points on 49.2 percent shooting. Meier also earned her 250th career win during the season.

In 2015-16, Meier led Miami to a 24-9 record to tie for the fifth-most wins in a season in program history. Miami received a No. 5 seed the NCAA Tournament and made its fifth appearance in the field in the past six years. The 2015-16 campaign also saw the Hurricanes beat both Duke and North Carolina in the same year for the first time. The victory at North Carolina was good for the 200th of Meier's tenure at Miami. Adrienne Motley was also tabbed as a consensus First Team All-ACC honoree for the second straight year, in addition to garnering WBCA All-America Team Honorable Mention recognition.

In 2016-17, Meier guided the Hurricanes to a second straight 24-9 record. In the quarterfinals of the ACC Tournament, Miami again defeated a Florida State team ranked in the top 10, downing the No. 8/12 Seminoles, 56-54, to earn back-to-back semifinal appearances for the first time. The Hurricanes beat four top-25 teams, defeating three ranked teams – two of which were in the top 10 – away from home for the first time in the ACC era. Miami earned a No. 4 seed in the NCAA Tournament, hosting the first two rounds of play, and reached the second round for the fourth time in seven years.

Adrienne Motley and Jessica Thomas were both Second Team All-ACC picks in 2016-17, with Motley becoming Miami's fifth WNBA Draft pick. In addition, Motley, Thomas and Keyona Hayes formed the second Miami teammate trio to all reach 1,000 points and each signed a WNBA contract, the first time three Hurricanes in the same class did so.

Despite losing many talented players to graduation and injuries, Meier led the Hurricanes to a 21-11 finish in 2017-18 and surpassed 250 wins in her tenure with the program. Erykah Davenport, a Second Team All-ACC honoree, and Keyanna Harris became the first Miami seniors to make four straight NCAA Tournaments. Miami had two freshman all-league honorees for the first time since 1992-93 in the BIG EAST, as Mykea Gray and Kelsey Marshall both made the cut.

In 2018-19, Meier guided her team to a 10th consecutive postseason appearance, including an eighth trip to the NCAA Tournament in the last nine years and fifth straight NCAA Tournament bid. Miami also reached 20-plus wins for the ninth time in 10 years and double-digit ACC victories for the seventh time in nine years.

Establishing Her Legacy as a Player

Meier's success as a coach is a direct reflection of her playing career as a standout at Duke University. A four-year letter winner for the Blue Devils under head coach Debbie Leonard from 1986-90, Meier's name is scattered throughout the Duke record books.

She currently ranks among the school's all-time career leaders in scoring average (16.2 points per game), steals (232), free throws made (447) and free throws attempted (624). She is also listed among Duke's leaders in career points (1,761), field goals made (653), field goals attempted (1,283), assists (409) and rebounding average (6.1 rebounds per game).

Meier wasted no time making her mark at Duke, earning ACC Rookie of the Year and Basketball Yearbook Freshman All-America honors in 1986. Meier injured her knee in 1988 during her junior season and ultimately missed the entire 1988-89 campaign while recovering.

Meier returned to Duke for her senior season in 1990 without missing a beat, earning Kodak/WBCA District 2 All-America and All-ACC first team accolades while being named the Blue Devils' most valuable player.

In 2002, Meier was honored by Duke for her efforts as a player when she was named to the inaugural induction class in the Blue Devils' Hall of Honor. That same year, Meier was named to the ACC's 50th Anniversary Team. In 2006, she was once again honored by the conference when she was named an ACC Legend at the 2006 ACC Women's Basketball Tournament.

Meier's success on the court was only outdone by her accomplishments in the classroom. She was named to the Dean's List from 1986-88. In 1988 she also earned GTE Academic All-America Second Team honors.

After receiving a bachelor's degree in English with cum laude honors in 1989, Meier went on to earn a master's degree in teaching English from Duke in 1990.

Following her career at Duke, Meier moved overseas to play three seasons with BBC Mini-Flat Waregem in Belgium from 1990-93. There, she helped lead her team to three First Division regular season titles and one Belgian Cup Championship. While in Belgium, Meier also spent time teaching classes of conversational English while coaching teams of 15- to 17-year-olds.

A native of Wheaton, Ill., Meier graduated from Wheaton Central High School in 1985 and in October 2009 was inducted into her high school's athletic hall of fame.





G • Kenza Saglues So. • 5-9 • Montpellier, France

- Appeared in 25 games for the Canes in 2019-20
- Led all freshmen in 3-pointers made with 11 last season
- Ranked the No. 20 international player in the 2018 class by ProspectsNations.com
- Has represented France at multiple FIBA events, including the U18 Women's European Championship (Division A) in Udine, Italy
- Graduated from INSEP, a French training institute for the nation's elite athletes between 15-18 (alums include Tony Parker and Clint Capela)
- Is the first Frenchwoman to player under Katie Meier



PIAYFR HIGHS — 2020-21 game-by-game -

— PLAYEK MIUNƏ —
Minutes 20-21 Career24, vs. Florida State (1/5/20)
Points 20-21
Field Goals Made 20-21
Field Goals Attempted 20-21
3-Point Field Goals Made 20-21
3-Point Field Goals Attempted 20-21
Free Throws Made 20-21
Free Throws Attempted 20-21
Rebounds 20-21
Assists 20-21
Blocks 20-21
Steals 20-21 Career
Double-Doubles 20-21 Career
Double-Digit Game 20-21

CARFFR STATS

UNITED UNIT															
			Field G	ioals	3-Po	int	F-Thr	ows	Reb	ounds					Scoring
SEASON TEAM	GP-GS I	MIN/AVG	FG-FGA	FG%	3FG-FGA	3FG%	FT-FTA	FT%	OFF DEF	TOT AVG	PF-FO	AST TO	BLK S	STL	PTS AVG
2019-20 Miami	25-0	205/8.2	11-49	.224	11-46	.239	4-6	.667	1 12	13 0.5	10-0	9 18	0	0	37 1.5
TOTAL	25-0	205/8.2	11-49	.224	11-46	.239	4-6	.667	1 12	13 0.5	10-0	9 18	0	0	37 1.5





F • Moulayna Johnson Sidi Baba So. • 6-0 • Stockholm, Sweden

- Has recorded a bucket in three straight games and seven of 13 games played this season
- Led all Miami players with 17 points against North Florida (11/28), a new career-high in scoring Johnson Sidi Baba
- Made the fourth start of her career against Jacksonville (11/25), recording career-highs in rebounds (seven) and free throws made (four)
- One of two freshman to average 15-plus minutes per game in 2019-20
- · Poured in a bucket in eight straight games last season
- Four-star international prospect according to Keil Moore Basketball
- Represented Sweden in August 2018 at the FIBA U18 Women's European Championship in Udine, Italy
- The second Swedish player to sign with Miami during Katie Meier's tenure



PLAYER HIGHS

Minutes		
20-21	29, vs. Jacksonville	(11/25/20)
Career	33, vs. DePaul	(11/23/19)

Points						
20-21	17,	VS.	North	Florida	(11/28/20))
Career	17,	VS.	North	Florida	(11/28/20))

Rebounds	
20-21	9, vs. FAU (12/3/20)
Career	9 vs FALL (12/3/20)

Assists		
20-21	2, vs. UNC	(12/14/20)
Career4		

Steals			
20-211,	3x, last at	Louisville	(1/26/21)
Career 2. 1	2x. last vs.	NC A&T (1	11/22/19)

Blocks 20-21 1, 2x, last at Pittsburgh (1/21/21) Career..... 1, 3x, last at Pittsburgh (1/21/21)

Field Goals Made 20-216, vs. North Florida (11/28/20) Career.......6, vs. North Florida (11/28/20)

Field Goals Attempted

20-21	13,	VS.	North	Florida	(11/28/20))
Career	13,	VS.	North	Florida	(11/28/20))

3-Point Field Goals Attempted

3-Point Field Goals Attempted 20-215, vs. North Florida (11/28/20) Career........5, vs. North Florida (11/28/20)

Free Throws Made 20-21 4, 2x, last at Wake Forest (1/7/21) Career... 4, 2x, last at Wake Forest (1/7/21)

Free Throws Attempted 20-21 5, 2x, last at Wake Forest (1/7/21)

20-21 3, 2)	i, iasi ai vvake	FUIESI (1/1/21)
Career 5, 2x	k, last at Wake	Forest (1/7/21)

Double-Doubles
20-21
Career

0.000	
Double-Digit Game	
20-21	1

2020-21 game-by-game


				Tota	al	3-Pointe	ers	Free th	nrows	1	Rebo	unds	6							
Opponent	Date	GS	MIN	FG-FGA	PCT	3FG-3FGA	PCT	FT-FTA	PCT	OFF	DEF	тот	AVG	PF	Α	T/O	BLK	STL	PTS	AVG
Jacksonville	11/25/2020	*	29:41	1-6	.167	0-1	.000	4-5	.800	1	6	7	7.0	1	0	1	1	0	6	6.0
North Florida	11/28/2020	*	24:55	6-13	.462	3-5	.600	2-2	1.000	1	3	4	5.5	0	0	0	0	0	17	11.5
Fla. Atlantic	12/03/2020	*	28:20	1-8	.125	0-4	.000	1-2	.500	3	6	9	6.7	1	0	3	0	0	3	8.7
Syracuse	12/10/2020	*	18:02	0-2	.000	0-1	.000	0-0	.000	2	4	6	6.5	1	1	2	0	0	0	6.5
North Carolina	12/14/2020	*	15:53	0-2	.000	0-2	.000	0-0	.000	1	3	4	6.0	3	2	0	0	0	0	5.2
at NC State	12/20/2020	*	14:43	0-2	.000	0-1	.000	0-0	.000	0	0	0	5.0	0	0	0	0	0	0	4.3
Notre Dame	12/31/2020		03:48	0-0	.000	0-0	.000	0-0	.000	0	0	0	4.3	0	0	0	0	0	0	3.7
Clemson	01/03/2021		14:59	0-2	.000	0-2	.000	0-0	.000	0	1	1	3.9	1	1	1	0	0	0	3.3
at Wake Forest	01/07/2021		21:58	2-5	.400	0-2	.000	4-5	.800	1	5	6	4.1	1	0	1	0	1	8	3.8
at North Carolina	01/10/2021		11:28	0-2	.000	0-2	.000	0-0	.000	0	0	0	3.7	0	1	0	0	0	0	3.4
at Syracuse	01/17/2021		22:57	2-7	.286	0-2	.000	2-2	1.000	0	1	1	3.5	1	1	0	0	1	6	3.6
at Pittsburgh	01/21/2021		23:17	2-7	.286	2-4	.500	0-0	.000	3	3	6	3.7	0	0	1	1	0	6	3.8
at Louisville	01/26/2021		27:38	1-3	.333	0-0	.000	0-0	.000	0	4	4	3.7	4	0	2	0	1	2	3.7
Totals		6	257:39	15-59	.254	5-26	.192	13-16	.813	12	36	48	3.7	13	6	11	2	3	48	3.7

Player Averages

	Games Played	Minutes/ game	Points/ game	FG Pct	3FG Pct	FT Pct	Rebounds/ game	Assists/ game	Turnovers/ game	Assist/Turnover ratio	Steals/ game	Blocks/ game
l	13	19.8	3.7	25.4	19.2	81.3	3.7	0.5	0.8	0.5	0.2	0.2

				Field G	oals	3-Poi	nt	F-Thr	ows		Rebo	ounds	5						Sco	ring
SEASON	TEAM	GP-GS	MIN/AVG	FG-FGA	FG%	3FG-FGA	3FG%	FT-FTA	FT%	OFF	DEF	TOT	AVG	PF-FO	AST	то	BLK	STL	PTS	AVG
2019-20	Miami	25-3	396/15.8	20-77	.260	10-44	.227	8-16	.500	22	36	58	2.3	19-0	20	24	1	9	58	2.3
2020-21	Miami	13-6	258/19.8	15-59	.254	5-26	.192	13-16	.813	12	36	48	3.7	13-0	6	11	2	3	48	3.7
TOT	AL	38-9	653/17.2	35-136	.257	15-70	.214	21-32	.656	34	72	106	2.8	32-0	26	35	3	12	106	2.8





R-Jr. • 6-0 • Chicago, III.

- · Leads the team in double-doubles with two so far
- Has scored five-plus points in nine of 13 games this season
- Set a new career-high in scoring with 20 points against UNC (12/14)
- Had a career-game against Jacksonville (11/25), recording her first ever double-double (16 points, 13 rebounds)
- Sat out the 2018-19 season due to NCAA transfer rules
- Listed as a four-star recruit by ProspectsNation.com and a three-star prospect by espnW HoopGurlz
- Earned Chicago Tribune Second Team All-State and USA TODAY All-USA Illinois Second Team honors

				Tota	al	3-Point	ers	Free t	hrows	Rebounds		5								
Opponent	Date	GS	MIN	FG-FGA	PCT	3FG-3FGA	PCT	FT-FTA	PCT	OFF	DEF	тот	AVG	PF	Α	T/O	BLK	STL	PTS	AVG
Jacksonville	11/25/2020	*	29:18	5-9	.556	2-4	.500	4-4	1.000	1	12	13	13.0	0	4	2	0	2	16	16.0
North Florida	11/28/2020	*	19:40	6-9	.667	0-1	.000	0-0	.000	0	1	1	7.0	1	0	1	0	1	12	14.0
Fla. Atlantic	12/03/2020	*	26:31	1-7	.143	0-2	.000	5-9	.556	5	2	7	7.0	4	4	3	1	3	7	11.7
Syracuse	12/10/2020	*	17:37	3-8	.375	2-2	1.000	3-6	.500	1	0	1	5.5	4	0	1	0	2	11	11.5
North Carolina	12/14/2020	*	29:09	6-12	.500	3-8	.375	5-9	.556	5	7	12	6.8	2	1	1	0	2	20	13.2
at NC State	12/20/2020	*	17:13	1-6	.167	1-3	.333	0-0	.000	1	4	5	6.5	2	0	3	0	0	3	11.5
Notre Dame	12/31/2020	*	25:33	4-11	.364	1-5	.200	0-0	.000	1	5	6	6.4	4	2	2	0	1	9	11.1
Clemson	01/03/2021	*	21:24	3-7	.429	0-3	.000	3-4	.750	0	3	3	6.0	2	3	3	1	1	9	10.9
at Wake Forest	01/07/2021	*	07:23	0-1	.000	0-0	.000	0-0	.000	0	0	0	5.3	1	0	0	0	0	0	9.7
at North Carolina	01/10/2021	*	26:25	3-5	.600	1-1	1.000	1-2	.500	1	4	5	5.3	1	2	2	0	1	8	9.5
at Syracuse	01/17/2021	*	10:06	0-1	.000	0-0	.000	2-2	1.000	0	0	0	4.8	1	1	0	0	0	2	8.8
at Pittsburgh	01/21/2021		08:26	0-1	.000	0-0	.000	2-2	1.000	0	3	3	4.7	2	0	1	0	0	2	8.3
at Louisville	01/26/2021	*	10:52	2-6	.333	1-2	.500	1-3	.333	1	0	1	4.4	1	0	1	0	0	6	8.1
Totals		12	249:36	34-83	.410	11-31	.355	26-41	.634	16	41	57	4.4	25	17	20	2	13	105	8.1

Player Averages

u.y c. <i>r</i>	ive.uges										
Games Played	Minutes/ game	Points/ game	FG Pct	3FG Pct	FT Pct	Rebounds/ game	Assists/ game	Turnovers/ game	Assist/Turnover ratio	Steals/ game	Blocks/ game
13	19.2	8.1	41.0	35.5	63.4	4.4	1.3	1.5	0.9	1.0	0.2

PLAYER HIGHS

Assists
Rebounds 20-21 13, vs. Jacksonville (11/25/20) Career 13, vs. Jacksonville (11/25/20)
Points 20-21 20, vs. UNC (12/14/20) Career 20, vs. UNC (12/14/20)
20-21 29, 2x, last vs. UNC (12/14/20) Career 36, vs. Georgia Tech (1/30/20)

		FAU (12/3/20) FAU (12/3/20)
Steals 20-21	3, vs.	FAU (12/3/20)

Blocks		
Career 4,	2x, last vs. Bucknell	(3/15/18)
20-21	3, vs. FAU	(12/3/20)

Career 2, 5x, last at Florida St. (1/26/20)
Field Goals Made

20-21	6, 2x,	last vs.	UNC	(12/14/20)
Career	6, 2x,	last vs.	UNC	(12/14/20)

Field Goals	Attempted
20-21	12, vs. UNC (12/14/20)
Career	12, vs. UNC (12/14/20)

3-Point F	eld Goals Made	
20-21	3, vs. UNC (12/14/20))
	3 3x last vs UNC (12/14/20)	

3-Point Field Goals Attempted	
20-21 4, vs. Jacksonville (11/25)	(20)

20-21 4, vs.	Jacksonville (11/25/20)
Career7	, vs. NC State (2/20/20)

⊦ree	Inrows	Ma	ıde		
20-21	5,	2x,	last vs.	UNC	(12/14/20)
Caree	r 5	3x	last vs	UNC	(12/14/20)

Free Thr	ows Attempted
20-21	9, 2x, last vs. UNC (12/14/20)
Career	9, 3x, last vs. UNC (12/14/20)

	,	,	`	,
Double-Do	uble	s		
20-21	2	last vs	UNC (12/1	4/20)

Double-Do	ubica
20-21	2, last vs. UNC (12/14/20)
Career	2, last vs. UNC (12/14/20)

Double-Digit Game	
20-21	4
Career	8

				Field G	oals	3-Point		F-Throws		Rebounds									Scoring	
SEASON	TEAM	GP-GS	MIN/AVG	FG-FGA	FG%	3FG-FGA	3FG%	FT-FTA	FT%	OFF	DEF	TOT	AVG	PF-FO	AST	то	BLK	STL	PTS	AVG
2017-18	WVU	35-0	286/8.2	35-79	.443	0-0	.000	18-41	.439	25	26	51	1.5	34-1	12	23	10	19	88	2.5
2019-20	Miami	25-15	415/16.6	46-127	.362	12-41	.293	18-31	.581	35	63	98	3.9	58-1	15	39	9	22	122	4.9
2020-21	Miami	13-12	250/19.2	34-83	.410	11-31	.355	26-41	.634	16	41	57	4.4	25-0	17	20	2	13	105	8.1
TOTAL FO	R Miami	38-27	665/17.5	80-210	.381	23-72	.319	44-72	.611	51	104	155	4.1	83-1	32	59	11	35	227	6.0
тот	AL	73-27	951/13.0	115-289	.398	23-72	.319	62-113	.549	76	130	206	2.8	117-2	44	82	21	54	315	4.3





Sr. • 5-9 • Duluth, Ga

- · Has scored in double-digits in six of the last seven games
- Since joining the starting lineup, is averaging 13.4 points, 4.7 assists and 4.6 rebounds per game
- Eclipsed the 300-assist mark in her career with six at Pittsburgh (1/21)
- Recorded the second 20-point outing of her career, pouring in 20 points on Sunday against Clemson on 9-of-13 shooting
- Ranks fifth in the ACC in assist to turnover ratio (1.92) and leads Miami in assists per game (3.8)
- Paced the Canes in scoring (18), assists (five) and steals (three) against Notre Dame, setting a new season-high in all three categories
- Tabbed to the All-ACC Academic Team as a freshman
- Listed by ProspectsNation.com as a four-star recruit and the No. 53 player in the country

				Tota	al	3-Point	ers	Free ti	nrows	ı	Rebo	unds	5							
Opponent	Date	GS	MIN	FG-FGA	PCT	3FG-3FGA	PCT	FT-FTA	PCT	OFF	DEF	тот	AVG	PF	Α	T/O	BLK	STL	PTS	AVG
Jacksonville	11/25/2020		27:26	4-8	.500	1-2	.500	1-2	.500	2	3	5	5.0	2	3	5	0	0	10	10.0
North Florida	11/28/2020		24:13	2-7	.286	1-2	.500	1-2	.500	1	1	2	3.5	1	4	1	0	0	6	8.0
Fla. Atlantic	12/03/2020		19:58	4-7	.571	0-2	.000	1-1	1.000	1	4	5	4.0	2	1	2	0	0	9	8.3
Syracuse	12/10/2020		30:20	3-9	.333	1-4	.250	1-2	.500	0	3	3	3.8	0	3	4	0	1	8	8.3
North Carolina	12/14/2020		28:40	2-5	.400	0-1	.000	0-2	.000	1	7	8	4.6	1	4	1	0	1	4	7.4
at NC State	12/20/2020		29:19	2-8	.250	0-2	.000	1-2	.500	0	2	2	4.2	1	2	0	0	0	5	7.0
Notre Dame	12/31/2020	*	34:11	7-18	.389	3-8	.375	1-3	.333	0	2	2	3.9	1	5	3	0	3	18	8.6
Clemson	01/03/2021	*	33:52	9-13	.692	2-3	.667	0-0	.000	2	4	6	4.1	4	3	3	0	0	20	10.0
at Wake Forest	01/07/2021	*	31:56	2-8	.250	0-2	.000	0-0	.000	4	2	6	4.3	3	3	1	0	3	4	9.3
at North Carolina	01/10/2021	*	31:29	6-10	.600	1-3	.333	1-2	.500	0	1	1	4.0	2	8	2	0	1	14	9.8
at Syracuse	01/17/2021	*	28:01	5-8	.625	1-3	.333	1-1	1.000	0	1	1	3.7	1	4	1	0	0	12	10.0
at Pittsburgh	01/21/2021	*	34:26	5-11	.455	0-2	.000	3-4	.750	3	6	9	4.2	0	6	2	0	2	13	10.3
at Louisville	01/26/2021	*	34:25	6-13	.462	1-2	.500	0-3	.000	2	5	7	4.4	1	4	1	0	1	13	10.5
Totals		7	388:16	57-125	.456	11-36	.306	11-24	.458	16	41	57	4.4	19	50	26	0	12	136	10.5

Player Averages

Games Played	Minutes/ game	Points/ game	FG Pct	3FG Pct	FT Pct	Rebounds/ game	Assists/ game	Turnovers/ game	Assist/Turnover ratio	Steals/ game	Blocks/ game
13	29.9	10.5	45.6	30.6	45.8	4.4	3.8	2.0	1.9	0.9	0.0

PLAYER HIGHS

winutes
20-2134, 3x, last at Louisville (1/26/21)
Career 42, vs. Georgia Tech (1/30/20)

Points		
20-21	. 20, vs. Clemson (1/3/2	21)
Career	23, vs. IUPUI (11/17/	19)

Rebounds	
20-21	8, vs. UNC (12/14/20)
Career10, 2x, v	/s. Quinnipiac (3/17/18)

ASSISTS	
20-21	8, at UNC (1/10/21)
Career8, 2	k, last at UNC (1/10/21)

Steals		
20-21 3. 3	2x, last at Wake I	Forest (1/7/21)
Caroor		DI II (11/17/10)

Career	5, \	/S. I	UPUI	(11/17	(/19)
Blocks					

DIUCKS	
20-21	
Career 1, 8x, last vs. NC State	e (2/20/20)

Field Goals Made	
20-21 9, vs. Clemson	(1/3/21)
Career9, 2x, last vs. Clemson	(1/3/21)

Field Goa	s Attempted	
20-21	. 18, vs. Notre Dame (12/31/2	20)
Coroor	10 va Notro Dama (10/01/0	nní

C	are	er.	 	18	3,	VS.	Not	re	Dame	(12/31/20)
	_	_		_	_	_	_			

3-Point Field Goals Made 20-213, vs. Notre Dame (12/31/20) Career..3, 3x, last vs. Notre Dame (12/31/20)

3-Point Field Goals Attempted

20-21	8, vs.	Notre	Dame	(12/31/20)
Career	8, vs.	Notre	Dame	(12/31/20)

Free Throws Made 20-213, at Pittsburgh (1/21/21) Career......6, vs. Michigan State (11/30/17)

Free Throws Attempted 20-21.....4, at Pittsburgh (1/21/21) Career....8, vs. Southern Illinois (12/20/17)

Double-Doubles 20-21 Career.	
20-21	
Career	 1

Career 1
Double-Digit Game
20-21 7
Career 26

				Field G	oals	3-Poi	nt	F-Thre	ows		Rebo	unds							Sco	ring
SEASON	TEAM	GP-GS	MIN/AVG	FG-FGA	FG%	3FG-FGA	3FG%	FT-FTA	FT%	OFF	DEF	TOT	AVG	PF-FO	AST	то	BLK	STL	PTS	AVG
2017-18	Miami	32-32	845/26.4	99-222	.446	12-48	.250	37-55	.673	36	105	141	4.4	55-0	87	90	3	34	247	7.7
2018-19	Miami	34-14	727/21.4	51-144	.354	14-46	.304	14-23	.609	27	93	120	3.5	43-0	74	47	3	18	130	3.8
2019-20	Miami	30-30	880/29.3	80-207	.386	19-62	.306	34-55	.618	27	87	114	3.8	41-0	97	72	3	33	213	7.1
2020-21	Miami	13-7	388/29.9	57-125	.456	11-36	.306	11-24	.458	16	41	57	4.4	19-0	50	26	0	12	136	10.5
тот	AL	109-83	2841/26.1	287-698	.411	56-192	.292	96-157	.611	106	326	432	4.0	158-0	308	235	9	97	726	6.7





- Will miss the 2020-21 season due to an ACL injury
- Ranked in the top 15 in the ACC in three statistical categories last season:
 - Steals 1st (2.13 spg)
 - Free Throw Percentage 7th (.806)
 - 3-Pointers Made 11th (1.83/game)
- · One of two Canes to start all 30 games played in 2019-20
- Tied her career-high with 27 points against Duke, accounting for almost half of Miami's 55 points
- Totaled 21 double-digit outings last season with 61 in her career
- Eclipsed the 1,000-career point mark at UNC (1/16) with 21 points
- Ranks 19th in Miami program history for career scoring (1,184)
- · Leads all Canes in career 20-point games with 14

PLAYER HIGHS

Minutes Career... 37, 2x, last at Florida St. (1/31/19) Rebounds 20-217, vs. NC State (2/8/18) Career......6, 4x, last vs. Clemson (3/4/20) **Field Goals Made** Field Goals Attempted 3-Point Field Goals Made 3-Point Field Goals Attempted Free Throws Made Career.. 10, 2x, last vs. Boston College (1/27/19) Free Throws Attempted Career..11, 3x, last vs. Boston College (1/27/19) **Double-Doubles** Career.....N/A **Double-Digit Game** Career......61

				Field Go	als	3-Point		F-Throws		110000							Scoring			
SEASON	TEAM	GP-GS	MIN/AVG	FG-FGA	FG%	3FG-FGA	3FG%	FT-FTA	FT%	OFF	DEF	TOT	AVG	PF-FO	AST	то	BLK	STL	PTS	AVG
2017-18	Miami	32-32	830/25.9	121-335	.361	48-152	.316	83-111	.748	8	44	52	1.6	74-0	74	86	0	45	373	11.7
2018-19	Miami	34-34	952/28.0	135-338	.399	61-176	.347	98-126	.778	7	63	70	2.1	71-0	76	98	1	41	429	12.6
2019-20	Miami	30-30	873/29.1	120-343	.350	55-168	.327	87-108	.806	13	62	75	2.5	53-0	90	88	1	64	382	12.7
TOT	AL	96-96	2655/27.7	376-1016	.370	164-496	.331	268-345	.777	28	169	197	2.1	198-0	240	272	2	150	1184	12.3





G • Taylor Mason Sr. • 5-9 • Decatur, Ga

- · Has started all 13 games for Miami this season and ranks fourth on the team in scoring at 7.8 points per game
- Has led the Canes in rebounding in six of 13 games this season and currently paces the team with 5.2 boards per game
- Played a career-high 36 minutes against FAU, posting 14 points in the contest
- Had a career-night against North Florida (11/28), posting 10 points and 10 rebounds for her first-career double-double
- Led all Miami bench players in minutes played (18.9), free throw percentage (.705) and total assists (30) in 2019-20
- Teammate of Diamond DeShields as a freshman
- · Older brother, Nate, played basketball at Minnesota and was a First Team All-Big Ten pick in 2016-17

				Tota	al	3-Pointe	ers	Free t	nrows	ı	Rebo	unds	5							
Opponent	Date	GS	MIN	FG-FGA	PCT	3FG-3FGA	PCT	FT-FTA	PCT	OFF	DEF	тот	AVG	PF	Α	T/O	BLK	STL	PTS	AVG
Jacksonville	11/25/2020	*	30:49	2-11	.182	0-2	.000	2-2	1.000	2	2	4	4.0	1	4	2	0	0	6	6.0
North Florida	11/28/2020	*	24:52	4-9	.444	1-2	.500	1-1	1.000	1	9	10	7.0	1	5	0	0	4	10	8.0
Fla. Atlantic	12/03/2020	*	36:30	4-8	.500	0-1	.000	6-10	.600	0	5	5	6.3	1	3	5	0	0	14	10.0
Syracuse	12/10/2020	*	34:41	2-7	.286	1-2	.500	0-0	.000	0	4	4	5.8	3	3	5	0	3	5	8.8
North Carolina	12/14/2020	*	25:09	3-12	.250	1-3	.333	4-8	.500	2	2	4	5.4	4	2	2	0	0	11	9.2
at NC State	12/20/2020	*	28:08	3-9	.333	1-4	.250	3-6	.500	1	7	8	5.8	1	3	0	0	3	10	9.3
Notre Dame	12/31/2020	*	34:26	3-9	.333	0-2	.000	5-8	.625	4	3	7	6.0	1	0	3	0	1	11	9.6
Clemson	01/03/2021	*	34:31	4-13	.308	0-2	.000	0-0	.000	3	5	8	6.3	3	2	3	0	2	8	9.4
at Wake Forest	01/07/2021	*	33:13	2-10	.200	0-0	.000	2-3	.667	1	6	7	6.3	0	4	1	0	1	6	9.0
at North Carolina	01/10/2021	*	22:54	2-5	.400	1-3	.333	1-2	.500	0	2	2	5.9	0	0	5	0	1	6	8.7
at Syracuse	01/17/2021	*	27:15	2-9	.222	1-2	.500	0-0	.000	2	3	5	5.8	2	0	2	0	2	5	8.4
at Pittsburgh	01/21/2021	*	15:22	2-3	.667	0-0	.000	0-0	.000	0	2	2	5.5	1	4	1	0	0	4	8.0
at Louisville	01/26/2021	*	29:16	2-4	.500	0-1	.000	1-1	1.000	2	0	2	5.2	2	2	2	0	1	5	7.8
Totals		13	377:07	35-109	.321	6-24	.250	25-41	.610	18	50	68	5.2	20	32	31	0	18	101	7.8

Player Averages

Games Played	Minutes/ game	Points/ game	FG Pct	3FG Pct	FT Pct	Rebounds/ game	Assists/ game	Turnovers/ game	Assist/Turnover ratio	Steals/ game	Blocks/ game
13	29.0	7.8	32.1	25.0	61.0	5.2	2.5	2.4	1.0	1.4	0.0

PLAYER HIGHS

20-21	
Points 20-21	
Rebounds 20-2110, vs. North Florida (11/28/20) Career10, vs. North Florida (11/28/20)	
Assists	

20-215, vs. North Florida (11/28/20) Career..5, 3x, last vs. North Florida (11/28/20)

Steals					
20-21	.4,	VS.	North	Florida	(11/28/20)
Career	4	VS	North	Florida	(11/28/20)

Blocks

Career.. 1, 3x, last at Boston College (2/23/20) Field Goals Made

20-214, 3x, last vs. Clemson (1/3/21) Career......4, 7x, last vs. Clemson (1/3/21)

3-Point Field Goals Made 20-211, 4x, last at Syracuse (1/17/21) Career.....4, at Clemson (2/16/20)

3-Point Field Goals Attempted

20-214, vs. NC State (12/20/20) Career.....7, at Virginia Tech (2/2/20)

Free Throws Attempted

Double-Doubles

Double-Digit Game 20-21

CVDEED GAVE

UANL	.LH U																				
				Field G	oals	3-Poi	int	F-Thro	ws		Rebo	unds							Scoring		
SEASON	I TEAM	GP-GS	MIN/AVG	FG-FGA	FG%	3FG-FGA	3FG%	FT-FTA	FT%	OFF	DEF	TOT	AVG	PF-FO	AST	то	BLK	STL	PTS	AVG	
2017-18	Miami	32-0	398/12.4	26-79	.329	4-15	.267	22-37	.595	16	30	46	1.4	34-0	23	26	0	13	78	2.4	
2018-19	Miami	34-0	541/15.9	31-100	.310	8-36	.222	34-45	.756	22	46	68	2.0	45-0	41	33	1	11	104	3.1	
2019-20	Miami	28-1	529/18.9	44-141	.312	14-53	.264	31-44	.705	13	42	55	2.0	33-0	30	34	3	17	133	4.8	
2020-21	Miami	13-13	377/29.0	35-109	.321	6-24	.250	25-41	.610	18	50	68	5.2	20-0	32	31	0	18	101	7.8	
TO	ΓAL	107-14	1845/17.2	136-429	.317	32-128	.250	112-167	.671	69	168	237	2.2	132-0	126	124	4	59	416	3.9	





F • Nyayongah Gony Fr. • 6-4 • Lincoln, Neb.

- Has knocked down a 3-pointer in eight of 13 games played
- Set new career-highs in scoring at Syracuse (1/17) with 13 points
- A four-star prospect according to espnW HoopGurlz and ProspectsNaton.com
- Ranked the No. 56 overall player in the class of 2020 by espnW HoopGurlz
- Named the No. 13 and No. 30 player at her position by espnW HoopGurlz and ProspectsNation.com, respectively
- · Top recruit in the state of Nebraska
- Earned 2020 Nebraska Class A All-State Honorable Mention
- · Sister, Nyagoa, plays basketball for Purdue



PLAYER HIGHS

Minutes 20-21
Points 20-21 13, at Syracuse (1/17/21) Career 13, at Syracuse (1/17/21)
Rebounds 20-21 3, vs. Syracuse (12/10/20) Career 3, vs. Syracuse (12/10/20)
Assists 20-21 2, vs. Syracuse (12/10/20) Career 2, vs. Syracuse (12/10/20)
Steals 20-212, vs. North Florida (11/28/20) Career2, vs. North Florida (11/28/20)
Blocks 20-21

Field Goals Made

20-214,	at Syracuse (1/17/21))
Career4,	at Syracuse (1/17/21))

Field Goals Attempted

20-21	7,	vs.	Syracuse	(12/10/20)
Career	7,	VS.	Syracuse	(12/10/20)

3-Point Field Goals Made

20-21 2, 3x, last vs. NC State (12/20/20) Career.... 2, 3x, last vs. NC State (12/20/20)

3-Point Field Goals Attempted

20-21 5, 2x, last vs. UNC (12/14/20) Career........ 5, 2x, last vs. UNC (12/14/20)

Free Throws Made

Free Throws Attempted

Double-Doubles

20-21 Career

Double-Digit Game

2020-21 game-by-game


				Tota	al	3-Point	ers	Free th	irows	ı	Rebo	unds	5							
Opponent	Date	GS	MIN	FG-FGA	PCT	3FG-3FGA	PCT	FT-FTA	PCT	OFF	DEF	тот	AVG	PF	A T	Γ/Ο	BLK	STL	PTS	AVG
Jacksonville	11/25/2020		07:39	0-1	.000	0-1	.000	0-0	.000	1	0	1	1.0	1	0	0	0	1	0	0.0
North Florida	11/28/2020		13:33	2-4	.500	1-3	.333	0-0	.000	0	0	0	0.5	2	0	2	0	2	5	2.5
Fla. Atlantic	12/03/2020		08:51	0-2	.000	0-1	.000	2-2	1.000	0	1	1	0.7	0	0	1	0	0	2	2.3
Syracuse	12/10/2020		21:01	3-7	.429	2-5	.400	0-0	.000	2	1	3	1.3	1	2	5	0	0	8	3.8
North Carolina	12/14/2020		14:16	2-5	.400	2-5	.400	0-0	.000	0	0	0	1.0	3	0	1	0	0	6	4.2
at NC State	12/20/2020		12:30	2-4	.500	2-4	.500	0-0	.000	1	1	2	1.2	2	0	1	0	1	6	4.5
Notre Dame	12/31/2020		12:21	2-6	.333	1-3	.333	0-2	.000	3	2	5	1.7	1	0	1	0	0	5	4.6
Clemson	01/03/2021		04:17	0-1	.000	0-1	.000	2-2	1.000	0	0	0	1.5	0	0	0	0	0	2	4.3
at Wake Forest	01/07/2021		08:56	2-4	.500	1-3	.333	0-0	.000	1	1	2	1.6	0	0	1	0	0	5	4.3
at North Carolina	01/10/2021		03:02	0-1	.000	0-1	.000	0-0	.000	0	0	0	1.4	0	0	1	0	0	0	3.9
at Syracuse	01/17/2021		21:55	4-5	.800	1-1	1.000	4-4	1.000	1	2	3	1.5	2	1	0	0	1	13	4.7
at Pittsburgh	01/21/2021		20:06	1-5	.200	0-3	.000	0-0	.000	4	0	4	1.8	1	0	2	0	0	2	4.5
at Louisville	01/26/2021		12:59	1-4	.250	1-4	.250	1-2	.500	0	1	1	1.7	1	0	1	0	0	4	4.5
Totals		0	161:25	19-49	.388	11-35	.314	9-12	.750	13	9	22	1.7	14	3	16	0	5	58	4.5

Player Averages

Games Played	Minutes/ game	Points/ game	FG Pct	3FG Pct	FT Pct	Rebounds/ game	Assists/ game	Turnovers/ game	Assist/Turnover ratio	Steals/ game	Blocks/ game
13	12.4	4.5	38.8	31.4	75.0	1.7	0.2	1.2	0.2	0.4	0.0

		Field Goals	3-Point	F-Throws	Rebounds		Scoring	
SEASON TEAM	GP-GS MIN/AVG	FG-FGA FG%	3FG-FGA 3FG%	FT-FTA FT%	OFF DEF TOT AVG	PF-FO AST TO BLK STL	PTS AVG	
2020-21 Miami	13-0 161/12.4	19-49 .388	11-35 .314	9-12 .750	13 9 22 1.7	14-0 3 16 0 5	58 4.5	
TOTAL	13-0 161/12.4	19-49 .388	11-35 .314	9-12 .750	13 9 22 1.7	14-0 3 16 0 5	58 4.5	





F • Jamir Huston Jr. • 6-0 • Cleveland, Ohio

- Earned her second start of the season at Pittsburgh (1/21)
- Set new career highs in scoring (12) and made field goals (five) at Syracuse
- · Paced the Canes in total offensive rebounds (57) last season
- Led all Miami reserves in rebounding (4.0) in 2019-20, while ranking third on the team
- Helped lead her AAU team, Sports City U, to the championship game of the U.S. Junior Nationals U17 National Championship in July 2018
- Cousin, Denzel Ward, plays for the Cleveland Browns and was the fourth pick in the 2018 NFL Draft



PLAYER HIGHS

Minutes 20-2126, at Syracuse (1/17/21) Career35, vs. Georgia Tech (1/30/20)
Points

20-211, 4x, last at Syracuse (1/17/21) Career......4, vs. Alabama (12/21/18)

Steals 20-21 1, 5x, last at Pittsburgh (1/21/21) Career.......3, at Georgia Tech (2/2/20)

Blocks 20-211, vs. UNC (12/14/20) Career.....3, vs. UMES (12/16/18)

Field Goals Attempted

3-Point Field Goals Made

3-Point Field Goals Attempted 20-21

Career......1, 3x, last vs. Clemson (1/23/20)

Free Throws Made

20-212, 2x, last at Syracuse (1/17/21) Career......4, 2x, last vs. Indiana (12/4/19)

Free Throws Attempted 20-213, 2x, last at Syracuse (1/17/21) Career.......6, 3x, last vs. Indiana (12/4/19)

Double-Doubles 20-21

Career.....

 Double-Digit Game

 20-21
 1

 Career
 2

2020-21 game-by-game

						3-Point	ers	Free ti	nrows		Rebo	unds	5							
Opponent	Date	GS	MIN	FG-FGA	PCT	3FG-3FGA	PCT	FT-FTA	PCT	OFF	DEF	тот	AVG	PF	Α	T/O	BLK	STL	PTS	AVG
Jacksonville	11/25/2020		08:58	0-1	.000	0-0	.000	0-0	.000	0	0	0	0.0	1	0	1	0	0	0	0.0
North Florida	11/28/2020		22:38	4-9	.444	0-0	.000	0-0	.000	5	1	6	3.0	2	0	1	0	1	8	4.0
Fla. Atlantic	12/03/2020		01:59	0-0	.000	0-0	.000	0-0	.000	0	0	0	2.0	3	1	1	0	0	0	2.7
Syracuse	12/10/2020		10:51	1-4	.250	0-0	.000	1-1	1.000	1	1	2	2.0	1	0	0	0	0	3	2.8
North Carolina	12/14/2020		23:07	2-9	.222	0-0	.000	2-3	.667	1	2	3	2.2	3	1	0	1	1	6	3.4
at NC State	12/20/2020	*	13:37	0-2	.000	0-0	.000	0-0	.000	1	0	1	2.0	2	0	2	0	0	0	2.8
Notre Dame	12/31/2020		11:19	1-2	.500	0-0	.000	1-1	1.000	1	0	1	1.9	1	0	0	0	0	3	2.9
Clemson	01/03/2021		07:48	1-2	.500	0-0	.000	0-0	.000	3	2	5	2.3	2	0	1	0	0	2	2.8
at Wake Forest	01/07/2021		10:07	2-2	1.000	0-0	.000	1-1	1.000	0	1	1	2.1	0	0	0	0	1	5	3.0
at North Carolina	01/10/2021		14:17	3-6	.500	0-0	.000	1-6	.167	5	0	5	2.4	1	1	0	0	0	7	3.4
at Syracuse	01/17/2021		26:10	5-12	.417	0-0	.000	2-3	.667	0	2	2	2.4	2	1	2	0	1	12	4.2
at Pittsburgh	01/21/2021	*	05:52	1-4	.250	0-0	.000	0-0	.000	1	0	1	2.3	0	0	1	0	1	2	4.0
Totals		2	156:44	20-53	.377	0-0	.000	8-15	.533	18	9	27	2.3	18	4	9	1	5	48	4.0

Player Averages

Games Played	Minutes/ game	Points/ game	FG Pct	3FG Pct	FT Pct	Rebounds/ game	Assists/ game	Turnovers/ game	Assist/Turnover ratio	Steals/ game	Blocks/ game
12	13.1	4.0	37.7	0.0	53.3	2.3	0.3	0.8	0.4	0.4	0.1

SEASON	TEAM	GP-GS	MIN/AVG	FG-FGA	FG%	3FG-FGA	3FG%	FT-FTA	FT%	OFF	DEF	TOT	AVG	PF-FO	AST	то	BLK	STL	PTS	AVG
2018-19	Miami	24-0	177/7.4	15-37	.405	0-0	.000	12-25	.480	20	25	45	1.9	30-0	9	15	7	13	42	1.8
2019-20	Miami	30-10	461/15.4	34-86	.395	1-3	.333	12-36	.333	57	64	121	4.0	64-0	15	33	6	22	81	2.7
2020-21	Miami	12-2	157/13.1	20-53	.377	0-0	.000	8-15	.533	18	9	27	2.3	18-0	4	9	1	5	48	4.0
тот	'AL	66-12	794/12.0	69-176	.392	1-3	.333	32-76	.421	95	98	193	2.9	112-0	28	57	14	40	171	2.6





Sr. • 5-9 • Davie, Fla.

- · Has scored in double-digits in nine of 13 games
- Paces the Canes with three 20-point outings this season and is at nine in her career
- Eclipsed the 1,000-point mark in her career with 19 points at UNC (1/10), becoming the 29th player in Miami history to join the 1,000-point club
- Ranks tied for second in Miami program history for career 3-pointers (228) and is one away from taking sole possession of second place
- Totaled 74 threes in 2019-20, ranking fifth in program history for 3-pointers
- Named to the Maggie Dixon Classic and Miami Holiday Classic All-Tournament Teams
- · Head football coach Manny Diaz also attended Miami Country Day School

				Tota	al	3-Point	ers	Free tl	nrows	ı	Rebo	unds	5							
Opponent	Date	GS	MIN	FG-FGA	PCT	3FG-3FGA	PCT	FT-FTA	PCT	OFF	DEF	тот	AVG	PF	Α	T/O	BLK	STL	PTS	AVG
Jacksonville	11/25/2020	*	29:17	5-12	.417	3-10	.300	9-11	.818	0	3	3	3.0	3	4	4	0	0	22	22.0
North Florida	11/28/2020	*	27:13	5-9	.556	2-4	.500	1-2	.500	0	3	3	3.0	2	3	1	0	0	13	17.5
Fla. Atlantic	12/03/2020	*	34:23	6-15	.400	5-12	.417	4-4	1.000	2	4	6	4.0	1	1	3	0	5	21	18.7
Syracuse	12/10/2020	*	25:45	2-14	.143	2-11	.182	0-0	.000	1	2	3	3.8	3	0	1	0	2	6	15.5
North Carolina	12/14/2020	*	32:20	4-13	.308	2-8	.250	1-2	.500	0	4	4	3.8	1	1	2	0	0	11	14.6
at NC State	12/20/2020	*	25:51	6-19	.316	2-11	.182	0-1	.000	2	0	2	3.5	1	0	2	0	2	14	14.5
Notre Dame	12/31/2020	*	20:34	3-10	.300	2-7	.286	0-0	.000	1	4	5	3.7	1	0	2	0	1	8	13.6
Clemson	01/03/2021	*	30:02	8-17	.471	3-9	.333	0-1	.000	1	1	2	3.5	2	2	2	1	0	19	14.3
at Wake Forest	01/07/2021	*	31:36	6-19	.316	2-9	.222	2-2	1.000	0	3	3	3.4	1	0	0	1	1	16	14.4
at North Carolina	01/10/2021	*	30:25	5-13	.385	4-9	.444	5-7	.714	0	5	5	3.6	3	2	1	0	0	19	14.9
at Syracuse	01/17/2021	*	14:50	0-4	.000	0-3	.000	0-0	.000	0	0	0	3.3	2	0	2	0	1	0	13.5
at Pittsburgh	01/21/2021	*	34:59	8-24	.333	5-18	.278	0-0	.000	0	4	4	3.3	1	3	3	0	2	21	14.2
at Louisville	01/26/2021	*	27:10	6-13	.462	4-7	.571	3-3	1.000	0	3	3	3.3	4	1	1	0	0	19	14.5
Totals		13	364:26	64-182	.352	36-118	.305	25-33	.758	7	36	43	3.3	25	17	24	2	14	189	14.5

Player Averages

Games Played	Minutes/ game	Points/ game	FG Pct	3FG Pct	FT Pct	Rebounds/ game	Assists/ game	Turnovers/ game	Assist/Turnover ratio	Steals/ game	Blocks/ game
13	28.0	14.5	35.2	30.5	75.8	3.3	1.3	1.8	0.7	1.1	0.2

PLAYER HIGHS

Minutes 20-21 34, vs. FAU (12/3/20) Career 39, at Virginia (2/13/20)
Points 20-21
Rebounds 20-21
Assists 20-21
Steals 20-21 5, vs. FAU (12/3/20) Career 5, vs. FAU (12/3/20)
Blocks 20-21 1, 2x, last at Wake Forest (1/7/21) Career
Field Goals Made 20-21

Field Goals Attempted20-2124, at Pittsburgh (1/21/21)
Career.....24, at Pittsburgh (1/21/21) 3-Point Field Goals Made

3-Point Field Goals Attempted

Free Throws Made

Free Throws Attempted 20-2111, vs. Jacksonville (11/25/20) Career.....11, vs. Jacksonville (11/25/20)

Double-Doubles 20-21

Career..... **Double-Digit Game**

20-219

CARFFR STATS

<u>ONITE II OINIO</u>																					
					Field Goals		3-Point		F-Throws			Rebo	unds							Scor	ing
	SEASON	TEAM	GP-GS	MIN/AVG	FG-FGA	FG%	3FG-FGA	3FG%	FT-FTA	FT%	OFF	DEF	TOT	AVG	PF-FO	AST	то	BLK	STL	PTS	AVG
ſ	2017-18	Miami	31-0	599/19.3	80-221	.362	51-155	.329	37-50	.740	11	57	68	2.2	49-0	39	49	1	25	248	8.0
	2018-19	Miami	34-20	792/23.3	94-248	.379	67-179	.374	11-18	.611	7	71	78	2.3	66-0	60	50	5	26	266	7.8
ĺ	2019-20	Miami	30-29	831/27.7	118-299	.395	74-206	.359	31-43	.721	6	62	68	2.3	61-2	72	59	8	27	341	11.4
	2020-21	Miami	13-13	364/28.0	64-182	.352	36-118	.305	25-33	.758	7	36	43	3.3	25-0	17	24	2	14	189	14.5
ľ	тот	AL	108-62	2586/23.9	356-950	.375	228-658	.347	104-144	.722	31	226	257	2.4	201-2	188	182	16	92	1044	9.7





F • Brianna Jackson So. • 6-3 • Virginia Beach, Va.

- · Started 16 games as a freshman, stepping up after Beatrice Mompremier missed time due to injury
- Ranked sixth in the ACC in blocked shots (1.30 per game) in 2019-20, a number that increased to 1.75 (third in ACC) in conference games only
- · One of three freshman to earn a start and the only freshman to start more than 10 games
- Totaled six double-digit scoring games in 2019-20
- · Named the Virginia Class 5 State Player of the Year as a senior
- · Won the state title all four years of high school



Minutes				
20-21	.21, 2x,	last vs.	FAU (12/3/2	20)
Career	32,	at Florid	da St (1/26/:	20)

Points 20-21 14, vs. Jacksonville (11/25/20)

Acciete

Stoolo

Career 14, 2x, last vs. Jacksonvii	ie (11/25/20)
Rebounds	

20-21	9, vs. Jacksonville (11/25/20))
Career	10, vs. Florida State (1/5/20))

ASSISIS	
20-21	2, vs. North Florida (11/28/20)
	3x, last vs. North Florida (11/28/20)

Steals	
20-211, 4x, last	at Louisville (1/26/21)
Career4.	vs. NC State (2/20/20)

Blocks 20-21......1, 4x, last vs. NC State (12/20/20) Career......5, at Florida St (1/26/20)

Field Goals Made 20-21 5, vs. Jacksonville (11/25/20) Career.. 6, 2x, last at Wake Forest (2/27/20)

Field Cools Attempted

rielu Goals Attempteu	
20-21	
Career 13 vs. Florida State (1/5/20)	

3-Point Field Goals Made
20-21
Career

3-Point Field Goals Attempted

Double-Doubles

Career1	
Double-Digit Game	

Double Bigit Guille	
20-21	2
Career	8

2020-21 game-by-game

				Tot	al	3-Pointers		Free t	Rebounds											
Opponent	Date	GS	MIN	FG-FGA	PCT	3FG-3FGA	PCT	FT-FTA	PCT	OFF	DEF	тот	AVG	PF	A	T/O	BLK	STL	PTS	AVG
Jacksonville	11/25/2020	*	21:30	5-6	.833	0-1	.000	4-5	.800	3	6	9	9.0	4	0	1	1	1	14	14.0
North Florida	11/28/2020	*	16:48	1-4	.250	0-0	.000	1-1	1.000	3	5	8	8.5	1	2	1	1	1	3	8.5
Fla. Atlantic	12/03/2020	*	21:03	3-7	.429	0-1	.000	6-6	1.000	3	4	7	8.0	3	0	2	1	0	12	9.7
Syracuse	12/10/2020	*	07:48	1-3	.333	0-0	.000	2-2	1.000	1	0	1	6.3	1	0	0	0	1	4	8.3
North Carolina	12/14/2020		01:51	0-0	.000	0-0	.000	0-0	.000	0	0	0	5.0	2	0	0	0	0	0	6.6
at NC State	12/20/2020		04:42	0-2	.000	0-1	.000	0-0	.000	0	0	0	4.2	0	0	1	1	0	0	5.5
Clemson	01/03/2021		02:28	0-0	.000	0-0	.000	0-0	.000	0	0	0	3.6	1	0	0	0	0	0	4.7
at North Carolina	01/10/2021		03:42	0-1	.000	0-0	.000	0-0	.000	0	0	0	3.1	1	0	0	0	0	0	4.1
at Syracuse	01/17/2021		01:35	0-0	.000	0-0	.000	0-0	.000	0	1	1	2.9	0	0	0	0	0	0	3.7
at Louisville	01/26/2021		02:37	1-1	1.000	0-0	.000	0-0	.000	0	0	0	2.6	2	0	0	0	1	2	3.5
Totals		4	84:04	11-24	.458	0-3	.000	13-14	.929	10	16	26	2.6	15	2	5	4	4	35	3.5

Player Averages

. luyel z	verages										
Games Played	Minutes/ game	Points/ game	FG Pct	3FG Pct	FT Pct	Rebounds/ game	Assists/ game	Turnovers/ game	Assist/Turnover ratio	Steals/ game	Blocks/ game
10	8.4	3.5	45.8	0.0	92.9	2.6	0.2	0.5	0.4	0.4	0.4

CARFFR STATS

			Field G	ioals	3-Point		F-Throws		Rebounds										ring
SEASON TEA	1 GP-GS	MIN/AVG	FG-FGA	FG%	3FG-FGA	3FG%	FT-FTA	FT%	OFF	DEF	TOT	AVG	PF-FO	AST	то	BLK	STL	PTS	AVG
2019-20 Miam	i 30-16	507/16.9	56-112	.500	1-6	.167	33-52	.635	46	90	136	4.5	83-4	10	27	39	30	146	4.9
2020-21 Miam	i 10-4	84/8.4	11-24	.458	0-3	.000	13-14	.929	10	16	26	2.6	15-0	2	5	4	4	35	3.5
TOTAL	40-20	591/14.8	67-136	.493	1-9	.111	46-66	.697	56	106	162	4.1	98-4	12	32	43	34	181	4.5





Fr. • 6-4 • Olsea de Serat, Span

- Spent four seasons competing for Segle XXI Barcelona in the LF2 basketball league in Spain
- · Averaged 5.0 points and 5.4 rebounds in 2019-20
- Competed at the FIBA U18 Women's European Championships Division B, helping Spain to a fifth-place showing
- Took home the bronze at the 2016 FIBA U16 Women's European Championship Division B games
- Participated in the 2020 Basketball Without Borders Global Camp held in Chicago as part of NBA All-Star Weekend

00
73

PLAYER HIGHS

Minutes Career..... **Points** Career..... Rebounds 20-21 **Assists** Career..... Steals 20-21 Career..... **Blocks** 20-21 Career..... Field Goals Made 20-21 Career..... Field Goals Attempted 20-21 Career..... 3-Point Field Goals Made 20-21 3-Point Field Goals Attempted 20-21 Career..... Free Throws Made 20-21 Career..... Free Throws Attempted 20-21 **Double-Doubles** 20-21 Career..... **Double-Digit Game** 20-21 Career.....

2020-21 game-by-game





- · Has scored in seven of eight games played with the Canes
- Tallied a season-high six points on 2-of-3 shooting at UNC (1/10)
- · Was granted immediate eligibility on Dec. 16 by the NCAA's blanket waiver
- · Transferred to Miami in 2020 after playing two seasons at Wyoming
- Started 51 of 53 games played for the Cowgirls, averaging 30.2 minutes/game
- Named to the Mountain West All-Freshman Team in 2018-19
- Member of the U18 and U20 National Women's Team in Croatia
- for the Croatian national team from 2009-11; 2013.

	Total		3-Pointers		Free throws		Rebounds			5										
Opponent	Date	GS	MIN	FG-FGA	PCT	3FG-3FGA	PCT	FT-FTA	PCT	OFF	DEF	тот	AVG	PF	Α	T/O	BLK	STL	PTS	AVG
at NC State	12/20/2020		24:18	1-8	.125	1-4	.250	0-0	.000	0	0	0	0.0	0	2	1	0	1	3	3.0
Notre Dame	12/31/2020		19:21	1-5	.200	0-3	.000	0-0	.000	1	1	2	1.0	0	2	1	0	1	2	2.5
Clemson	01/03/2021		12:42	1-3	.333	1-3	.333	0-0	.000	0	1	1	1.0	2	1	0	0	1	3	2.7
at Wake Forest	01/07/2021		15:13	0-2	.000	0-0	.000	0-0	.000	0	0	0	8.0	1	1	2	0	0	0	2.0
at North Carolina	01/10/2021		18:50	2-3	.667	2-3	.667	0-0	.000	0	2	2	1.0	1	2	2	0	0	6	2.8
at Syracuse	01/17/2021		14:34	1-1	1.000	0-0	.000	0-0	.000	0	0	0	8.0	3	0	4	0	1	2	2.7
at Pittsburgh	01/21/2021		19:17	2-5	.400	1-2	.500	0-0	.000	0	1	1	0.9	0	0	0	0	1	5	3.0
at Louisville	01/26/2021		17:40	1-3	.333	1-2	.500	0-0	.000	0	1	1	0.9	1	3	0	0	0	3	3.0
Totals		0	141:55	9-30	.300	6-17	.353	0-0	.000	1	6	7	0.9	8	11	10	0	5	24	3.0

Player Averages

ú	,											
	Games Played	Minutes/ game	Points/ game	FG Pct	3FG Pct	FT Pct	Rebounds/ game	Assists/ game	Turnovers/ game	Assist/Turnover ratio	Steals/ game	Blocks/ game
ı	8	17.7	3.0	30.0	35.3	0.0	0.9	1.4	1.3	1.1	0.6	0.0

Minutes	
20-21	24, vs. NC State (12/20/20)
Career	42, at San Diego State (1/8/20)*

Points			
20-21	 6,	at UN0	C(1/10/2)
Caraar			

	 	 	 (,
Rebounds			

20-212	2, 2x, last at UNC (1/10/21)
Career8,	at New Mexico (12/7/19)*

ASSISTS	
20-21	3, at Louisville (1/26/21)
Career10. vs	. San Jose State (3/4/19)*

Steals				
20-21	1 3x	last at	Pittshurah	(1/21/21)

Career....... 6, vs. Chadron State (11/8/18)*

Career.....1, vs. San Diego State (3/12/19)*

Blocks

Field Goals Made

20-212, 2x, last at Pittsburgh (1/21/21) Career..7, 2x, last at New Mexico (12/7/19)*

Field Goals Attempted 20-218, vs. NC State (12/20/20) Career.....16, vs. San Diego State (1/9/19)*

3-Point Field Goals Made

3-Point Field Goals Attempted

20-214, vs. NC State (12/20/20) Career.....7, vs. South Alabama (3/24/19)*

Free Throws Made 20-21

Career......6, vs. Colorado (11/17/19)*

Free Throws Attempted

Career.....7, vs. Colorado (11/17/19)*

Double-Doubles

20-21 Career...... 1

Double-Digit Game

20-21

				Field C	1-	2 Da!		F Tl			D a la a								C	
				Field G	oais	3-201	3-Point		F-Throws		Rebounds								Scoring	
SEASON	TEAM	GP-GS	MIN/AVG	FG-FGA	FG%	3FG-FGA	3FG%	FT-FTA	FT%	OFF	DEF	TOT	AVG	PF-FO	AST	то	BLK	STL	PTS	AVG
2018-19	UW	34-34	1073/31.5	117-297	.394	33-99	.333	35-46	.761	7	82	89	2.6	58-0	124	90	6	28	302	8.9
2019-20	UW	22-18	592/26.9	49-148	.331	17-55	.309	23-28	.821	4	63	67	3.0	31-0	70	44	3	9	138	6.3
2020-21	Miami	8-0	142/17.7	9-30	.300	6-17	.353	0-0	.000	1	6	7	0.9	8-0	11	10	0	5	24	3.0
TOTAL FO	R Miami	8-0	142/17.7	9-30	.300	6-17	.353	0-0	.000	1	6	7	0.9	8-0	11	10	0	5	24	3.0
тот	AL	64-52	1806/28.2	175-475	.368	56-171	.327	58-74	.784	12	151	163	2.5	97-0	205	144	9	42	464	7.3



• Represented Croatia at the FIBA Women's Eurobasket Qualifiers in Nov. 2020

· Both parents, Mlhaden and Ivana, played basketball professionally and father served an assistant coach

CAREE	R STA	<u>ITS</u>
SEASON	TEAM	GP-G





Jr. • 6-2 • Tarbes, France

- Tallied her first career double-double with 17 points and 11 rebounds at No. 1 Louisvile, setting new career highs in both categories
- Recorded her first double-digit game at Miami with 16 points at Wake Forest along with three rebounds and two assists
- Earned her first career start as a Cane against Notre Dame (12/31)
- Considered the No. 2 junior college prospect by ASGR Basketball
- Spent two seasons at Gulf Coast State College, helping the Commodores to the NJCAA Division I Women's Basketball national championship title in 2019
- Averaged 14.6 points and 5.9 rebounds in 2019-20, starting all 28 games
- Represented France at the 2019 FIBA U20 Women's European Championship, helping the team to a third-place finish
- Former teammate of current Miami player, Kenza Salgues, at Le Centre Fédéral de Basketball in Paris,

	Total		3-Pointers		Free throws		Rebounds			5										
Opponent	Date	GS	MIN	FG-FGA	PCT	3FG-3FGA	PCT	FT-FTA	PCT	OFF	DEF	тот	AVG	PF	Α	T/O	BLK	STL	PTS	AVG
Jacksonville	11/25/2020		15:22	0-2	.000	0-2	.000	0-0	.000	1	1	2	2.0	1	1	2	0	2	0	0.0
North Florida	11/28/2020		18:23	3-8	.375	0-4	.000	0-0	.000	0	1	1	1.5	1	1	0	0	1	6	3.0
Fla. Atlantic	12/03/2020		14:38	1-1	1.000	0-0	.000	1-2	.500	1	3	4	2.3	2	0	2	0	0	3	3.0
Syracuse	12/10/2020		21:44	2-7	.286	0-0	.000	2-2	1.000	0	5	5	3.0	2	1	2	0	1	6	3.8
North Carolina	12/14/2020		23:15	1-4	.250	1-3	.333	4-4	1.000	1	2	3	3.0	0	1	1	0	2	7	4.4
at NC State	12/20/2020		26:53	1-1	1.000	1-1	1.000	1-2	.500	2	2	4	3.2	2	1	2	0	0	4	4.3
Notre Dame	12/31/2020	*	27:31	2-4	.500	0-0	.000	0-0	.000	1	2	3	3.1	2	2	2	0	2	4	4.3
Clemson	01/03/2021	*	23:42	3-8	.375	0-1	.000	1-1	1.000	1	6	7	3.6	3	4	3	0	1	7	4.6
at Wake Forest	01/07/2021	*	28:46	6-11	.545	1-2	.500	3-4	.750	2	1	3	3.6	3	2	0	0	0	16	5.9
at North Carolina	01/10/2021	*	29:26	3-5	.600	1-2	.500	0-0	.000	0	8	8	4.0	2	3	2	1	1	7	6.0
at Syracuse	01/17/2021	*	22:45	2-4	.500	0-0	.000	5-8	.625	2	2	4	4.0	3	2	1	0	1	9	6.3
at Pittsburgh	01/21/2021	*	32:38	4-12	.333	2-4	.500	5-6	.833	4	3	7	4.3	2	2	0	1	2	15	7.0
at Louisville	01/26/2021	*	29:07	6-9	.667	0-0	.000	5-5	1.000	6	5	11	4.8	4	1	5	0	2	17	7.8
Totals		7	314:10	34-76	.447	6-19	.316	27-34	.794	21	41	62	4.8	27	21	22	2	15	101	7.8

Player Averages

Games Played	Minutes/ game	Points/ game	FG Pct	3FG Pct	FT Pct	Rebounds/ game	Assists/ game	Turnovers/ game	Assist/Turnover ratio	Steals/ game	Blocks/ game
13	24.2	7.8	44.7	31.6	79.4	4.8	1.6	1.7	1.0	1.2	0.2

PLAYER HIGHS


I LAI LII IIIOIIO
Minutes 20-21 29, at Louisville (1/26/21) Career 29, at Louisville (1/26/21)
Points 20-21 17, at Louisville (1/26/21) Career 17, at Louisville (1/26/21)
Rebounds 20-2111, at Louisville (1/26/21) Career11, at Louisville (1/26/21)
Assists 20-21 4, vs. Clemson (1/3/21) Career 4, vs. Clemson (1/3/21)
Steals 20-212, 5x, last at Louisville (1/26/21) Career2, 5x, last at Louisville (1/26/21)
Blocks 20-21 1, 2x, last at Pittsburgh (1/21/21) Career 1, 2x, last at Pittsburgh (1/21/21)
Field Goals Made 20-216, 2x, last at Louisville (1/26/21) Career6, 2x, last at Louisville (1/26/21)
Field Goals Attempted 20-2112, at Pittsburgh (1/21/21) Career12, at Pittsburgh (1/21/21)
3-Point Field Goals Made 20-21
3-Point Field Goals Attempted 20-21 4, 2x, last at Pittsburgh (1/21/21) Career 4, 2x, last at Pittsburgh (1/21/21)
Free Throws Made 20-215, 3x, last at Louisville (1/26/21) Career5, 3x, last at Louisville (1/26/21)
Free Throws Attempted 20-21 8, at Syracuse (1/17/21) Career 8, at Syracuse (1/17/21)
Double-Doubles 20-21 1, at Louisville (1/26/21) Career 1, at Louisville (1/26/21)
Double-Digit Game

CAREER STATS

		Field Goals		3-Point		F-Throws		Rebounds					Scoring						
SEASON TEAM	GP-GS	MIN/AVG	FG-FGA	FG%	3FG-FGA	3FG%	FT-FTA	FT%	OFF D	EF	тот	AVG	PF-FO	AST	то	BLK	STL	PTS	AVG
2020-21 Miami	13-7	314/24.2	34-76	.447	6-19	.316	27-34	.794	21	41	62	4.8	27-0	21	22	2	15	101	7.8
TOTAL	13-7	314/24.2	34-76	.447	6-19	.316	27-34	.794	21	41	62	4.8	27-0	21	22	2	15	101	7.8

Career......3





- · On a four-game scoring streak and has tallied a bucket in eight games
- Recorded her best game of the season against Clemson, tallying 10 points on 4-of-5 shooting for her third career double-digit game
- Earned her first start of the season against North Carolina (12/14)
- Totaled a season-high seven points and five rebound against Syracuse (12/10)
- Checked in among the Top 65 nationally in the Class of 2019 according to ASGR Basketball, ProspectsNation.com and espnW HoopGurlz
- Mother, Essie Washington, played basketball at Grambling State and Howard University before playing professionally for the Virginia Wave of the WABA
- Cousin, Ericka Haney, started on Notre Dame's 2001 national championship team



PLAYER HIGHS

Minutes 20-21
Points

ronna	
20-21	10, vs. Clemson (1/3/21)
Career11	, vs. Miami (OH) (11/30/19)

Rebounds			
20-215,	2x, last vs. 0	Clemson ((1/3/21)
Career5.	3x. last vs. (Clemson (1/3/21)

Maaiala	
20-21 1, 2x, last vs.	Syracuse (12/10/20)
Career 1, 6x, last vs.	Syracuse (12/10/20)

Acciete

Steals				
20-21	2,	VS.	Syracuse	(12/10/20)
Career	2,	VS.	Syracuse	(12/10/20)

Blocks	
20-21	2, vs. North Florida (11/28/20)
Career 3, 2	2x, last vs. Wake Forest (12/29/19)

Field Goa	als Made
20-21	
Caroor	5 vs Miami (OH) (11/30/10)

Career 5, vs. Miami (OH) (11/30/19)	
Field Goals Attempted	

20-21 5, v	s. Clemson (1/3/21)
Career5, 2x, last v	rs. Clemson (1/3/21)

3-Point Field Goals Made	
20-21	
CareerN/	Α

20-21	•
Career	N/A

3-Point Field Goals Attempted

Eros Throws Made

riee iiiic	ws wave	
20-21	3, vs. Syracuse (12/10/20)
Career	4 2v last at LINC (1/16/20	١

Eraa T	hrous Attornated	
rree i	hrows Attempted	
20-21	4 3v lastive Syracuse (1	2/10/201

20-21 4, 3x, last vs. Syracuse	(12/10/20)
Career7, vs. Jackson St.	(11/10/19)

Double-Doubles	
20-21	
Career	

CareerN/	А
Double-Digit Game	
20-21	1
•	^

2020-21 game-by-game

				Tot	al	3-Point	ers	Free ti	hrows	1	Rebo	unds	•							
Opponent	Date	GS	MIN	FG-FGA	PCT	3FG-3FGA	PCT	FT-FTA	PCT	OFF	DEF	тот	AVG	PF	Α	T/O	BLK	STL	PTS	AVG
North Florida	11/28/2020		07:45	0-0	.000	0-0	.000	1-4	.250	1	0	1	1.0	1	0	1	2	0	1	1.0
Fla. Atlantic	12/03/2020		07:47	0-1	.000	0-0	.000	2-4	.500	1	1	2	1.5	2	1	1	0	0	2	1.5
Syracuse	12/10/2020		12:10	2-4	.500	0-0	.000	3-4	.750	4	1	5	2.7	4	1	0	1	2	7	3.3
North Carolina	12/14/2020	*	06:20	1-4	.250	0-0	.000	0-0	.000	1	0	1	2.3	4	0	3	0	1	2	3.0
at NC State	12/20/2020		02:46	1-1	1.000	0-0	.000	0-2	.000	1	1	2	2.2	2	0	0	0	0	2	2.8
Notre Dame	12/31/2020		10:56	0-2	.000	0-0	.000	0-0	.000	1	1	2	2.2	2	0	0	0	0	0	2.3
Clemson	01/03/2021		14:15	4-5	.800	0-0	.000	2-2	1.000	1	4	5	2.6	1	0	0	1	1	10	3.4
at Wake Forest	01/07/2021		10:51	0-0	.000	0-0	.000	0-0	.000	1	1	2	2.5	3	0	1	0	0	0	3.0
at North Carolina	01/10/2021		08:02	1-4	.250	0-0	.000	0-0	.000	1	3	4	2.7	1	0	1	0	1	2	2.9
at Syracuse	01/17/2021		09:52	1-3	.333	0-0	.000	1-3	.333	1	2	3	2.7	0	0	0	0	0	3	2.9
at Pittsburgh	01/21/2021		05:37	1-3	.333	0-0	.000	0-0	.000	2	0	2	2.6	1	0	1	0	0	2	2.8
at Louisville	01/26/2021		08:16	2-3	.667	0-0	.000	1-1	1.000	1	1	2	2.6	3	0	1	1	0	5	3.0
Totals		1	104:37	13-30	.433	0-0	.000	10-20	.500	16	15	31	2.6	24	2	9	5	5	36	3.0

Player Averages

Games Played	Minutes/ game	Points/ game	FG Pct	3FG Pct	FT Pct	Rebounds/ game	Assists/ game	Turnovers/ game	Assist/Turnover ratio	Steals/ game	Blocks/ game
12	8.7	3.0	43.3	0.0	50.0	2.6	0.2	0.8	0.2	0.4	0.4

				Field G	ioals	3-Poi	nt	F-Thr	ows		Rebo	und	5						Sco	ring
SEASON	TEAM	GP-GS	MIN/AVG	FG-FGA	FG%	3FG-FGA	3FG%	FT-FTA	FT%	OFF	DEF	тот	AVG	PF-FO	AST	то	BLK	STL	PTS	AVG
2019-20	Miami	29-2	252/8.7	24-49	.490	0-0	.000	30-54	.556	24	23	47	1.6	59-1	4	19	18	4	78	2.7
2020-21	Miami	12-1	105/8.7	13-30	.433	0-0	.000	10-20	.500	16	15	31	2.6	24-0	2	9	5	5	36	3.0
тот	AL	41-3	357/8.7	37-79	.468	0-0	.000	40-74	.541	40	38	78	1.9	83-1	6	28	23	9	114	2.8

— 2020-21 STATS

Game Records

Record	Overall	Home	Away	Neutral
ALL GAMES	7-6	5-2	2-4	0-0
CONFERENCE	4-6	2-2	2-4	0-0
NON-CONFERENCE	3-0	3-0	0-0	0-0

Score by Periods

ocore by rerious						
Team	1st	2nd	3rd	4th	ОТ	TOT
Miami (FL)	195	223	245	218	0	881
Opponents	250	184	241	203	0	878

Team Box Score

Na	Player				Tota	ıl	3-Poi	nt	F-Thro	ow		Rebo	ounds	;								
NO.	riayei	GP-GS	MIN	AVG	FG-FGA	FG%	3FG-FGA	3FG%	FT-FTA	FT%	OFF	DEF	TOT	AVG	PF	DQ	Α	TO	BLK	STL	PTS	AVG
20	MARSHALL, Kelsey	13-13	364:26	28.0	64-182	.352	36-118	.305	25-33	.758	7	36	43	3.3	25	0	17	24	2	14	189	14.5
4	BANKS, Endia	13-7	388:16	29.9	57-125	.456	11-36	.306	11-24	.458	16	41	57	4.4	19	0	50	26	0	12	136	10.5
3	HARDEN, Destiny	13-12	249:36	19.2	34-83	.410	11-31	.355	26-41	.634	16	41	57	4.4	25	0	17	20	2	13	105	8.1
13	MASON, Taylor	13-13	377:07	29.0	35-109	.321	6-24	.250	25-41	.610	18	50	68	5.2	20	0	32	31	0	18	101	7.8
35	MBANDU, Naomi	13-7	314:10	24.2	34-76	.447	6-19	.316	27-34	.794	21	41	62	4.8	27	0	21	22	2	15	101	7.8
14	GONY, Nyayongah	13-0	161:25	12.4	19-49	.388	11-35	.314	9-12	.750	13	9	22	1.7	14	0	3	16	0	5	58	4.5
15	HUSTON, Jamir	12-2	156:44	13.1	20-53	.377	0-0	.000	8-15	.533	18	9	27	2.3	18	0	4	9	1	5	48	4.0
1	SIDI BABA, Moulayna Johnson	13-6	257:39	19.8	15-59	.254	5-26	.192	13-16	.813	12	36	48	3.7	13	0	6	11	2	3	48	3.7
21	JACKSON, Brianna	10-4	84:04	8.4	11-24	.458	0-3	.000	13-14	.929	10	16	26	2.6	15	0	2	5	4	4	35	3.5
44	ROBY, Sydnee	12-1	104:37	8.7	13-30	.433	0-0	.000	10-20	.500	16	15	31	2.6	24	0	2	9	5	5	36	3.0
25	ERJAVEC, Karla	8-0	141:55	17.7	9-30	.300	6-17	.353	0-0	.000	1	6	7	0.9	8	0	11	10	0	5	24	3.0
Tea	m										31	34	65					4				
Tot	al	13	2600		311-820	.379	92-309	.298	167-250	.668	179	334	513	39.5	208	0	165	187	18	99	881	67.8
Op	ponents	13	2600		335-808	.415	92-318	.289	116-181	.641	168	365	533	41.0	231	4	184	217	47	82	878	67.5

Team Statistics

	MIAMI	OPI
Scoring	881	878
Points per game	67.8	67.5
Scoring margin	+0.2	-
Field goals-att	311-820	335-808
Field goal pct	.379	.415
3 point fg-att	92-309	92-318
3-point FG pct	.298	.289
3-pt FG made per game	7.1	7.1
Free throws-att	167-250	116-181
Free throw pct	.668	.641
F-Throws made per game	12.8	8.9
Rebounds	513	533
Rebounds per game	39.5	41.0
Rebounding margin	-1.5	
Assists	165	184
Assists per game	12.7	14.2
Turnovers	187	217
Turnovers per game	14.4	16.7
Turnover margin	+2.3	
Assist/turnover ratio	0.9	0.8
Steals	99	82
Steals per game	7.6	6.3
Blocks	18	47
Blocks per game	1.4	3.6
Winning streak	0	
Home win streak	1	
Attendance	0	3178
Home games-Avg/Game	7-0	6-530
Neutral site-Avg/Game	-	0-0

Team Results

realli Kesuits				
Date	Opponent		Score	Att.
11/25/2020	Jacksonville	W	74-58	0
11/28/2020	North Florida	W	81-39	0
12/03/2020	Fla. Atlantic	W	73-61	0
12/10/2020	Syracuse	L	58-69	0
12/14/2020	North Carolina	W	67-63	0
12/20/2020	at NC State	L	47-78	25
12/31/2020	Notre Dame	L	60-71	0
01/03/2021	Clemson	W	80-71	0
01/07/2021	at Wake Forest	L	60-63	0
01/10/2021	at North Carolina	W	69-59	0
01/17/2021	at Syracuse	L	64-99	0
01/21/2021	at Pittsburgh	W	72-68	500
01/26/2021	at Louisville	L	76-79	2653

2020-21 ACC STATS

Game Records

Record	Overall	Home	Away	Neutra
ALL GAMES	4-6	2-2	2-4	0-0
CONFERENCE	4-6	2-2	2-4	0-0
NON-CONFERENCE	0-0	0-0	0-0	0-0

Score by Periods

ocore by rerious						
Team	1st	2nd	3rd	4th	ОТ	тот
Miami (FL)	138	170	176	169	0	653
Opponents	205	154	190	171	0	720

Team Box Score

	III DOX SCOLE																					
No	Player				Tota	ıl	3-Poi	nt	F-Thr	ow		Rebo	unds	3								
NO.	riayei	GP-GS	MIN	AVG	FG-FGA	FG%	3FG-FGA	3FG%	FT-FTA	FT%	OFF	DEF	TOT	AVG	PF	DQ	Α	то	BLK	STL	PTS	AVG
20	MARSHALL, Kelsey	10-10	273:32	27.4	48-146	.329	26-92	.283	11-16	.688	5	26	31	3.1	19	0	9	16	2	9	133	13.3
4	BANKS, Endia	10-7	316:39	31.7	47-103	.456	9-30	.300	8-19	.421	12	33	45	4.5	14	0	42	18	0	12	111	11.1
35	MBANDU, Naomi	10-7	265:47	26.6	30-65	.462	6-13	.462	26-32	.813	19	36	55	5.5	23	0	19	18	2	12	92	9.2
13	MASON, Taylor	10-10	284:56	28.5	25-81	.309	5-19	.263	16-28	.571	15	34	49	4.9	17	0	20	24	0	14	71	7.1
3	HARDEN, Destiny	10-9	174:08	17.4	22-58	.379	9-24	.375	17-28	.607	10	26	36	3.6	20	0	9	14	1	7	70	7.0
14	GONY, Nyayongah	10-0	131:23	13.1	17-42	.405	10-30	.333	7-10	.700	12	8	20	2.0	11	0	3	13	0	2	51	5.1
15	HUSTON, Jamir	9-2	123:09	13.7	16-43	.372	0-0	.000	8-15	.533	13	8	21	2.3	12	0	3	6	1	4	40	4.4
44	ROBY, Sydnee	10-1	89:05	8.9	13-29	.448	0-0	.000	7-12	.583	14	14	28	2.8	21	0	1	7	3	5	33	3.3
25	ERJAVEC, Karla	8-0	141:55	17.7	9-30	.300	6-17	.353	0-0	.000	1	6	7	0.9	8	0	11	10	0	5	24	3.0
1	SIDI BABA, Moulayna Johnson	10-3	174:43	17.5	7-32	.219	2-16	.125	6-7	.857	7	21	28	2.8	11	0	6	7	1	3	22	2.2
21	JACKSON, Brianna	7-1	24:43	3.5	2-7	.286	0-1	.000	2-2	1.000	1	1	2	0.3	7	0	0	1	1	2	6	0.9
Tea	m										21	25	46					4				
Tot	al	10	2000		236-636	.371	73-242	.302	108-169	.639	130	238	368	36.8	163	0	123	138	11	75	653	65.3
Op	ponents	10	2000		272-626	.435	76-241	.315	100-152	.658	137	297	434	43.4	170	2	154	163	35	61	720	72.0

Team Statistics

	MIAMI	OPP
Scoring	653	720
Points per game	65.3	72.0
Scoring margin	-6.7	-
Field goals-att	236-636	272-626
Field goal pct	.371	.435
3 point fg-att	73-242	76-241
3-point FG pct	.302	.315
3-pt FG made per game	7.3	7.6
Free throws-att	108-169	100-152
Free throw pct	.639	.658
F-Throws made per game	10.8	10.0
Rebounds	368	434
Rebounds per game	36.8	43.4
Rebounding margin	-6.6	-
Assists	123	154
Assists per game	12.3	15.4
Turnovers	138	163
Turnovers per game	13.8	16.3
Turnover margin	+2.5	-
Assist/turnover ratio	0.9	0.9
Steals	75	61
Steals per game	7.5	6.1
Blocks	11	35
Blocks per game	1.1	3.5
Winning streak	0	-
Home win streak	1	-
Attendance	0	3178
Home games-Avg/Game	4-0	6-530
Neutral site-Avg/Game	-	0-0

Team Results

Date	Opponent		Score	Att.
12/10/2020	Syracuse	L	58-69	0
12/14/2020	North Carolina	W	67-63	0
12/20/2020	at NC State	L	47-78	25
12/31/2020	Notre Dame	L	60-71	0
01/03/2021	Clemson	W	80-71	0
01/07/2021	at Wake Forest	L	60-63	0
01/10/2021	at North Carolina	W	69-59	0
01/17/2021	at Syracuse	L	64-99	0
01/21/2021	at Pittsburgh	W	72-68	500
01/26/2021	at Louisville	L	76-79	2653

- MIAMI GAME-BY-GAME -

				Tota	I	3-Point	ers	Free thi	rows	Rebounds										
Opponent	Date	Score		FG-FGA	PCT	3FG-FGA	PCT	FT-FTA	PCT	OFF	DEF	TOT	AVG	PF	Α	то	BLK	STL	PTS	AVG
Jacksonville	11/25/2020	74-58	W	22-56	.393	6-23	.261	24-29	.828	14	37	51	51.0	14	16	18	2	6	74	74.0
North Florida	11/28/2020	81-39	W	33-72	.458	8-21	.381	7-12	.583	18	27	45	48.0	12	15	8	3	10	81	77.5
Fla. Atlantic	12/03/2020	73-61	W	20-56	.357	5-23	.217	28-40	.700	17	32	49	48.3	19	11	23	2	8	73	76.0
Syracuse	12/10/2020	58-69	L	19-65	.292	8-25	.320	12-17	.706	16	26	42	46.8	20	11	20	1	12	58	71.5
North Carolina	12/14/2020	67-63	W	21-66	.318	9-30	.300	16-28	.571	14	32	46	46.6	23	12	11	1	7	67	70.6
at NC State	12/20/2020	47-78	L	17-62	.274	8-31	.258	5-13	.385	11	18	29	43.7	13	8	12	1	7	47	66.7
Notre Dame	12/31/2020	60-71	L	23-67	.343	7-28	.250	7-14	.500	16	22	38	42.9	13	11	14	0	9	60	65.7
Clemson	01/03/2021	80-71	W	33-71	.465	6-24	.250	8-10	.800	16	29	45	43.1	21	16	17	3	6	80	67.5
at Wake Forest	01/07/2021	60-63	L	22-62	.355	4-18	.222	12-15	.800	11	22	33	42.0	13	10	9	1	7	60	66.7
at North Carolina	01/10/2021	69-59	W	25-55	.455	10-24	.417	9-19	.474	7	28	35	41.3	12	19	17	1	5	69	66.9
at Syracuse	01/17/2021	64-99	L	22-54	.407	3-11	.273	17-23	.739	7	15	22	39.5	17	10	12	0	8	64	66.6
at Pittsburgh	01/21/2021	72-68	W	26-75	.347	10-33	.303	10-12	.833	20	26	46	40.1	8	15	12	2	8	72	67.1
at Louisville	01/26/2021	76-79	L	28-59	.475	8-18	.444	12-18	.667	12	20	32	39.5	23	11	14	1	6	76	67.8
Total		881		311-820	.379	92-309	.298	167-250	.668	179	334	513	39.5	208	165	187	18	99	881	67.8
Opponents		878		335-808	.415	92-318	.289	116-181	.641	168	365	533	41.0	231	184	217	47	82	878	67.5

Miami (FL) Averages

Games Played	Points/ game	FG Pct	3FG Pct	FT Pct	Rebounds/ game	Assists/ game	Turnovers/ game	Assist/Turnover ratio	Steals/ game	Blocks/ game
13	67.8	37.9	29.8	66.8	39.5	12.7	14.4	0.9	7.6	1.4

OPPONENT GAME-BY-GAME -

				Tota	I	3-Point	ers	Free th	rows	Rebounds										
Opponent	Date	Score		FG-FGA	PCT	3FG-FGA	PCT	FT-FTA	PCT	OFF	DEF	TOT	AVG	PF	Α	то	BLK	STL	PTS	AVG
Jacksonville	11/25/2020	74-58	W	25-68	.368	3-24	.125	5-12	.417	12	24	36	36.0	21	6	11	4	10	58	58.0
North Florida	11/28/2020	81-39	W	16-53	.302	6-27	.222	1-1	1.000	10	21	31	33.5	13	15	24	4	2	39	48.5
Fla. Atlantic	12/03/2020	73-61	w	22-61	.361	7-26	.269	10-16	.625	9	23	32	33.0	27	9	19	4	9	61	52.7
Syracuse	12/10/2020	58-69	L	26-69	.377	8-26	.308	9-17	.529	19	31	50	37.3	14	15	21	5	9	69	56.8
North Carolina	12/14/2020	67-63	w	25-69	.362	3-19	.158	10-22	.455	18	39	57	41.2	20	11	15	5	6	63	58.0
at NC State	12/20/2020	47-78	L	30-56	.536	10-25	.400	8-9	.889	9	39	48	42.3	17	15	18	3	5	78	61.3
Notre Dame	12/31/2020	60-71	L	27-60	.450	8-17	.471	9-14	.643	13	31	44	42.6	16	11	17	3	9	71	62.7
Clemson	01/03/2021	80-71	w	26-61	.426	1-21	.048	18-27	.667	9	23	32	41.3	15	14	12	2	9	71	63.8
at Wake Forest	01/07/2021	60-63	L	24-58	.414	5-17	.294	10-11	.909	12	29	41	41.2	15	10	14	1	2	63	63.7
at North Carolina	01/10/2021	69-59	W	24-76	.316	6-34	.176	5-10	.500	25	25	50	42.1	19	15	18	4	4	59	63.2
at Syracuse	01/17/2021	64-99	L	38-59	.644	17-30	.567	6-10	.600	10	28	38	41.7	19	28	18	4	6	99	66.5
at Pittsburgh	01/21/2021	72-68	W	28-66	.424	8-22	.364	4-5	.800	11	29	40	41.6	13	20	17	8	7	68	66.6
at Louisville	01/26/2021	76-79	L	24-52	.462	10-30	.333	21-27	.778	11	23	34	41.0	22	15	13	0	4	79	67.5
Total		878		335-808	.415	92-318	.289	116-181	.641	168	365	533	41.0	231	184	217	47	82	878	67.5
Miami (FL)		881		311-820	.379	92-309	.298	167-250	.668	179	334	513	39.5	208	165	187	18	99	881	67.8

Opponents Averages

Games Played	Points/ game	FG Pct	3FG Pct	FT Pct	Rebounds/ game	Assists/ game	Turnovers/ game	Assist/Turnover ratio	Steals/ game	Blocks/ game
13	67.5	41.5	28.9	64.1	41.0	14.2	16.7	0.8	6.3	3.6

— INDIVIDUAL GAME HIGHS

Miami (FL) - Individual Game Highs POINTS	22		Kelsey Marshall vs Jacksonville (11/25/2020)
PUNIS	22		
	21		Kelsey Marshall at Pittsburgh (01/21/2021)
	20		Kelsey Marshall vs Fla. Atlantic (12/03/2020)
	20		Endia Banks vs Clemson (01/03/2021) Destiny Harden vs North Carolina (12/14/2020)
TELD GOALS MADE	9		Endia Banks vs Clemson (01/03/2021)
TELD GOALS MADE	8		Kelsey Marshall at Pittsburgh (01/21/2021)
	8		Kelsey Marshall vs Clemson (01/03/2021)
IELD GOAL ATTEMPTS	24		Kelsey Marshall at Pittsburgh (01/21/2021)
TELD GOAL ATTEMPTS	19		Kelsey Marshall at Wake Forest (01/07/2021)
	19		Kelsey Marshall at NC State (12/20/2020)
IELD GOAL PERCENTAGE (min 5 made)	.833	(5-6)	Brianna Jackson vs Jacksonville (11/25/2020)
ILLD GOAL FERCENTAGE (IIIII 5 IIIade)	.692	(9-13)	Endia Banks vs Clemson (01/03/2021)
PT FG MADE	5	(3-13)	Kelsey Marshall at Pittsburgh (01/21/2021)
TTT G MADE	5		Kelsey Marshall vs Fla. Atlantic (12/03/2020)
PT FG ATTEMPTS	18		Kelsey Marshall at Pittsburgh (01/21/2021)
	12		Kelsey Marshall vs Fla. Atlantic (12/03/2020)
PT FG PERCENTAGE (min 2 made)	1.000	(2-2)	Destiny Harden vs Syracuse (12/10/2020)
, , , , , , , , , , , , , , , , , , , ,	.667	(2-3)	Karla Erjavec at North Carolina (01/10/2021)
	.667	(2-3)	Endia Banks vs Clemson (01/03/2021)
REE THROWS MADE	9	/	Kelsey Marshall vs Jacksonville (11/25/2020)
	6		Taylor Mason vs Fla. Atlantic (12/03/2020)
	6		Brianna Jackson vs Fla. Atlantic (12/03/2020)
REE THROW ATTEMPTS	11		Kelsey Marshall vs Jacksonville (11/25/2020)
-	10		Taylor Mason vs Fla. Atlantic (12/03/2020)
REE THROW PERCENTAGE (min 3 made)	1.000	(6-6)	Brianna Jackson vs Fla. Atlantic (12/03/2020)
, , , , , , , , , , , , , , , , , , , ,	1.000	(5-5)	Naomi Mbandu at Louisville (01/26/2021)
	1.000	(4-4)	Nyayongah Gony at Syracuse (01/17/2021)
	1.000	(4-4)	Naomi Mbandu vs North Carolina (12/14/2020)
	1.000	(4-4)	Kelsey Marshall vs Fla. Atlantic (12/03/2020)
	1.000	(4-4)	Destiny Harden vs Jacksonville (11/25/2020)
	1.000	(3-3)	Kelsey Marshall at Louisville (01/26/2021)
REBOUNDS	13	()	Destiny Harden vs Jacksonville (11/25/2020)
	12		Destiny Harden vs North Carolina (12/14/2020)
ASSISTS	8		Endia Banks at North Carolina (01/10/2021)
	6		Endia Banks at Pittsburgh (01/21/2021)
STEALS	5		Kelsey Marshall vs Fla. Atlantic (12/03/2020)
	4		Taylor Mason vs North Florida (11/28/2020)
BLOCKED SHOTS	2		Sydnee Roby vs North Florida (11/28/2020)
	1		Sydnee Roby at Louisville (01/26/2021)
	1		Naomi Mbandu at Pittsburgh (01/21/2021)
	1		Moulayna Johnson Sidi Baba at Pittsburgh (01/21/2021)
	1		Naomi Mbandu at North Carolina (01/10/2021)
	1		Kelsey Marshall at Wake Forest (01/07/2021)
	1		Sydnee Roby vs Clemson (01/03/2021)
	1		Kelsey Marshall vs Clemson (01/03/2021)
	1		Destiny Harden vs Clemson (01/03/2021)
	1 1		Brianna Jackson at NC State (12/20/2020)
	1		Jamir Huston vs North Carolina (12/14/2020)
	1		Sydnee Roby vs Syracuse (12/10/2020)
	1		Destiny Harden vs Fla. Atlantic (12/03/2020)
	1 1		Brianna Jackson vs Fla. Atlantic (12/03/2020)
URNOVERS	5		Naomi Mbandu at Louisville (01/26/2021)
	5		Taylor Mason at North Carolina (01/10/2021)
	5		Taylor Mason vs Syracuse (12/10/2020)
	5		Nyayongah Gony vs Syracuse (12/10/2020)
	5		Taylor Mason vs Fla. Atlantic (12/03/2020)
	5		Endia Banks vs Jacksonville (11/25/2020)
OULS	4		Naomi Mbandu at Louisville (01/26/2021)
	4		Moulayna Johnson Sidi Baba at Louisville (01/26/2021)
	4		Kelsey Marshall at Louisville (01/26/2021)
	4		Endia Banks vs Clemson (01/03/2021)
	4		Destiny Harden vs Notre Dame (12/31/2020)
	4		Taylor Mason vs North Carolina (12/14/2020)
	4		Sydnee Roby vs North Carolina (12/14/2020)
	4		Sydnee Roby vs Syracuse (12/10/2020)
			Destiny Harden vs Syracuse (12/10/2020)
	4		
	4 4		Destiny Harden vs Fla. Atlantic (12/03/2020) Brianna lackson vs lacksonville (11/25/2020)

POINTS	26		Priscilla Williams at Syracuse (01/17/2021)
	23		Iggy Allen vs Fla. Atlantic (12/03/2020)
	22		Ivana Raca at Wake Forest (01/07/2021)
	22		Delicia Washington vs Clemson (01/03/2021)
	21		Elizabeth Dixon at Louisville (01/26/2021)
FIELD GOALS MADE	9		Priscilla Williams at Syracuse (01/17/2021)
	9		Christina Morra at Wake Forest (01/07/2021)
	9		Iggy Allen vs Fla. Atlantic (12/03/2020)
FIELD GOAL ATTEMPTS	21		Deja Kelly vs North Carolina (12/14/2020)
	20		lanelle Bailey at North Carolina (01/10/2021)
	20		Ivana Raca at Wake Forest (01/07/2021)
FIELD GOAL PERCENTAGE (min 5 made)	1.000	(9-9)	Priscilla Williams at Syracuse (01/17/2021)
	1.000	(6-6)	Rita Igbokwe at Pittsburgh (01/21/2021)
3 PT FG MADE	6		Priscilla Williams at Syracuse (01/17/2021)
	5		Iggy Allen vs Fla. Atlantic (12/03/2020)
3 PT FG ATTEMPTS	9		Dana Evans at Louisville (01/26/2021)
	9		Digna Strautmane at Syracuse (01/17/2021)
	9		Iggy Allen vs Fla. Atlantic (12/03/2020)
3 PT FG PERCENTAGE (min 2 made)	1.000	(6-6)	Priscilla Williams at Syracuse (01/17/2021)
	1.000	(2-2)	Kiara Fisher at Syracuse (01/17/2021)
FREE THROWS MADE	9		Elizabeth Dixon at Louisville (01/26/2021)
	8		Dana Evans at Louisville (01/26/2021)
	8		Delicia Washington vs Clemson (01/03/2021)
FREE THROW ATTEMPTS	12		Elizabeth Dixon at Louisville (01/26/2021)
	10		Delicia Washington vs Clemson (01/03/2021)
FREE THROW PERCENTAGE (min 3 made)	1.000	(8-8)	Dana Evans at Louisville (01/26/2021)
	1.000	(5-5)	Ivana Raca at Wake Forest (01/07/2021)
	1.000	(4-4)	Jada Boyd at NC State (12/20/2020)
REBOUNDS	15		Janelle Bailey at North Carolina (01/10/2021)
	14		Ivana Raca at Wake Forest (01/07/2021)
ASSISTS	10		Tiana Mangakahia at Syracuse (01/17/2021)
	7		Tiana Mangakahia vs Syracuse (12/10/2020)
STEALS	4		Alyssa Ustby vs North Carolina (12/14/2020)
	4		Jada Perry vs Jacksonville (11/25/2020)
BLOCKED SHOTS	6		Rita Igbokwe at Pittsburgh (01/21/2021)
	3		Janelle Bailey vs North Carolina (12/14/2020)
	3		Jada Perry vs Jacksonville (11/25/2020)
TURNOVERS	9		Tiana Mangakahia at Syracuse (01/17/2021)
	9		Tiana Mangakahia vs Syracuse (12/10/2020)
FOULS	5		Deja Kelly at North Carolina (01/10/2021)
	5		Ivana Raca at Wake Forest (01/07/2021)
	5		Janeta Rozentale vs Fla. Atlantic (12/03/2020)
	5		Tamia Stallings vs Jacksonville (11/25/2020)

— TEAM GAME HIGHS/LOWS

Miami (FL) - Game Highs			
POINTS	81		North Florida (11/28/2020)
	80		Clemson (01/03/2021)
	76		at Louisville (01/26/2021)
	74		Jacksonville (11/25/2020)
	73		Fla. Atlantic (12/03/2020)
FIELD GOALS MADE	33		Clemson (01/03/2021)
	33		North Florida (11/28/2020)
FIELD GOAL ATTEMPTS	75		at Pittsburgh (01/21/2021)
	72		North Florida (11/28/2020)
FIELD GOAL PERCENTAGE	.475	(28-59)	at Louisville (01/26/2021)
	.465	(33-71)	Clemson (01/03/2021)
3 PT FG MADE	10		at Pittsburgh (01/21/2021)
	10		at North Carolina (01/10/2021)
3 PT FG ATTEMPTS	33		at Pittsburgh (01/21/2021)
	31		at NC State (12/20/2020)
3 PT FG PERCENTAGE	.444	(8-18)	at Louisville (01/26/2021)
	.417	(10-24)	at North Carolina (01/10/2021)
FREE THROWS MADE	28		Fla. Atlantic (12/03/2020)
	24		Jacksonville (11/25/2020)
FREE THROW ATTEMPTS	40		Fla. Atlantic (12/03/2020)
	29		Jacksonville (11/25/2020)
FREE THROW PERCENTAGE	.833	(10-12)	at Pittsburgh (01/21/2021)
	.828	(24-29)	Jacksonville (11/25/2020)
REBOUNDS	51		Jacksonville (11/25/2020)
	49		Fla. Atlantic (12/03/2020)
ASSISTS	19		at North Carolina (01/10/2021)
	16		Clemson (01/03/2021)
	16		Jacksonville (11/25/2020)
STEALS	12		Syracuse (12/10/2020)
	10		North Florida (11/28/2020)
BLOCKED SHOTS	3		Clemson (01/03/2021)
	3		North Florida (11/28/2020)
TURNOVERS	23		Fla. Atlantic (12/03/2020)
	20		Syracuse (12/10/2020)
FOULS	23		at Louisville (01/26/2021)
	23		North Carolina (12/14/2020)

Miami (FL) - Game Lows			
POINTS	47		at NC State (12/20/2020)
	58		Syracuse (12/10/2020)
	60		at Wake Forest (01/07/2021)
	60		Notre Dame (12/31/2020)
	64		at Syracuse (01/17/2021)
FIELD GOALS MADE	17		at NC State (12/20/2020)
	19		Syracuse (12/10/2020)
FIELD GOAL ATTEMPTS	54		at Syracuse (01/17/2021)
	55		at North Carolina (01/10/2021)
FIELD GOAL PERCENTAGE	.274	(17-62)	at NC State (12/20/2020)
	.292	(19-65)	Syracuse (12/10/2020)
3 PT FG MADE	3		at Syracuse (01/17/2021)
	4		at Wake Forest (01/07/2021)
3 PT FG ATTEMPTS	11		at Syracuse (01/17/2021)
	18		at Louisville (01/26/2021)
	18		at Wake Forest (01/07/2021)
3 PT FG PERCENTAGE	.217	(5-23)	Fla. Atlantic (12/03/2020)
	.222	(4-18)	at Wake Forest (01/07/2021)
FREE THROWS MADE	5		at NC State (12/20/2020)
	7		Notre Dame (12/31/2020)
	7		North Florida (11/28/2020)
FREE THROW ATTEMPTS	10		Clemson (01/03/2021)
	12		at Pittsburgh (01/21/2021)
	12		North Florida (11/28/2020)
FREE THROW PERCENTAGE	.385	(5-13)	at NC State (12/20/2020)
	.474	(9-19)	at North Carolina (01/10/2021)
REBOUNDS	22		at Syracuse (01/17/2021)
	29		at NC State (12/20/2020)
ASSISTS	8		at NC State (12/20/2020)
	10		at Syracuse (01/17/2021)
	10		at Wake Forest (01/07/2021)
STEALS	5		at North Carolina (01/10/2021)
	6		at Louisville (01/26/2021)
	6		Clemson (01/03/2021)
	6		Jacksonville (11/25/2020)
BLOCKED SHOTS	0		at Syracuse (01/17/2021)
	0		Notre Dame (12/31/2020)
TURNOVERS	8		North Florida (11/28/2020)
	9		at Wake Forest (01/07/2021)
FOULS	8		at Pittsburgh (01/21/2021)
	12		at North Carolina (01/10/2021)
	12		North Florida (11/28/2020)

POINTS	99		at Syracuse (01/17/2021)
	79		at Louisville (01/26/2021)
	78		at NC State (12/20/2020)
	71		Clemson (01/03/2021)
	71		Notre Dame (12/31/2020)
FIELD GOALS MADE	38		at Syracuse (01/17/2021)
	30		at NC State (12/20/2020)
FIELD GOAL ATTEMPTS	76		at North Carolina (01/10/2021)
	69		North Carolina (12/14/2020)
	69		Syracuse (12/10/2020)
FIELD GOAL PERCENTAGE	.644	(38-59)	at Syracuse (01/17/2021)
	.536	(30-56)	at NC State (12/20/2020)
3 PT FG MADE	17		at Syracuse (01/17/2021)
	10		at Louisville (01/26/2021)
	10		at NC State (12/20/2020)
3 PT FG ATTEMPTS	34		at North Carolina (01/10/2021)
	30		at Louisville (01/26/2021)
	30		at Syracuse (01/17/2021)
3 PT FG PERCENTAGE	.567	(17-30)	at Syracuse (01/17/2021)
	.471	(8-17)	Notre Dame (12/31/2020)
FREE THROWS MADE	21		at Louisville (01/26/2021)
	18		Clemson (01/03/2021)
FREE THROW ATTEMPTS	27		at Louisville (01/26/2021)
	27		Clemson (01/03/2021)
FREE THROW PERCENTAGE	1.000	(1-1)	North Florida (11/28/2020)
	.909	(10-11)	at Wake Forest (01/07/2021)
REBOUNDS	57		North Carolina (12/14/2020)
	50		at North Carolina (01/10/2021)
	50		Syracuse (12/10/2020)
ASSISTS	28		at Syracuse (01/17/2021)
	20		at Pittsburgh (01/21/2021)
STEALS	10		Jacksonville (11/25/2020)
	9		Clemson (01/03/2021)
	9		Notre Dame (12/31/2020)
	9		Syracuse (12/10/2020)
	9		Fla. Atlantic (12/03/2020)
BLOCKED SHOTS	8		at Pittsburgh (01/21/2021)
	5		North Carolina (12/14/2020)
	5		Syracuse (12/10/2020)
TURNOVERS	24		North Florida (11/28/2020)
	21		Syracuse (12/10/2020)
FOULS	27		Fla. Atlantic (12/03/2020)
	22		at Louisville (01/26/2021)

POINTS	39		North Florida (11/28/2020)
	58		Jacksonville (11/25/2020)
	59		at North Carolina (01/10/2021)
	61		Fla. Atlantic (12/03/2020)
	63		at Wake Forest (01/07/2021)
	63		North Carolina (12/14/2020)
FIELD GOALS MADE	16		North Florida (11/28/2020)
	22		Fla. Atlantic (12/03/2020)
FIELD GOAL ATTEMPTS	52		at Louisville (01/26/2021)
	53		North Florida (11/28/2020)
FIELD GOAL PERCENTAGE	.302	(16-53)	North Florida (11/28/2020)
	.316	(24-76)	at North Carolina (01/10/2021)
3 PT FG MADE	1		Clemson (01/03/2021)
	3		North Carolina (12/14/2020)
	3		Jacksonville (11/25/2020)
3 PT FG ATTEMPTS	17		at Wake Forest (01/07/2021)
	17		Notre Dame (12/31/2020)
3 PT FG PERCENTAGE	.048	(1-21)	Clemson (01/03/2021)
	.125	(3-24)	Jacksonville (11/25/2020)
FREE THROWS MADE	1		North Florida (11/28/2020)
	4		at Pittsburgh (01/21/2021)
FREE THROW ATTEMPTS	1		North Florida (11/28/2020)
	5		at Pittsburgh (01/21/2021)
FREE THROW PERCENTAGE	.417	(5-12)	Jacksonville (11/25/2020)
	.455	(10-22)	North Carolina (12/14/2020)
REBOUNDS	31		North Florida (11/28/2020)
	32		Clemson (01/03/2021)
	32		Fla. Atlantic (12/03/2020)
ASSISTS	6		Jacksonville (11/25/2020)
	9		Fla. Atlantic (12/03/2020)
STEALS	2		at Wake Forest (01/07/2021)
	2		North Florida (11/28/2020)
BLOCKED SHOTS	0		at Louisville (01/26/2021)
	1		at Wake Forest (01/07/2021)
TURNOVERS	11		Jacksonville (11/25/2020)
	12		Clemson (01/03/2021)
FOULS	13		at Pittsburgh (01/21/2021)
	13		North Florida (11/28/2020)

— POINTS-REBOUNDS-ASSISTS ————

				1	3	4	13	14	15	20	21	25	35	44
Opponent	Date	Score		SIDI BABA,	HARDEN, DES	BANKS,ENDI	MASON,TAYL	GONY,NYAYO	HUSTON,JAM	MARSHALL,	JACKSON,BR	ERJAVEC,KA	MBANDU,NAO	ROBY,SYDNE
JVille	11/25/2020	74-58	W	6-7-0	16-13-4	10-5-3	6-4-4	0-1-0	0-0-0	22-3-4	14-9-0	DNP	0-2-1	DNP
UNF	11/28/2020	81-39	W	17-4-0	12-1-0	6-2-4	10-10-5	5-0-0	8-6-0	13-3-3	3-8-2	DNP	6-1-1	1-1-0
FAU	12/03/2020	73-61	W	3-9-0	7-7-4	9-5-1	14-5-3	2-1-0	0-0-1	21-6-1	12-7-0	DNP	3-4-0	2-2-1
Syr	12/10/2020	58-69	L	0-6-1	11-1-0	8-3-3	5-4-3	8-3-2	3-2-0	6-3-0	4-1-0	DNP	6-5-1	7-5-1
UNC	12/14/2020	67-63	W	0-4-2	20-12-1	4-8-4	11-4-2	6-0-0	6-3-1	11-4-1	0-0-0	DNP	7-3-1	2-1-0
at NCSU	12/20/2020	47-78	L	0-0-0	3-5-0	5-2-2	10-8-3	6-2-0	0-1-0	14-2-0	0-0-0	3-0-2	4-4-1	2-2-0
ND	12/31/2020	60-71	L	0-0-0	9-6-2	18-2-5	11-7-0	5-5-0	3-1-0	8-5-0	DNP	2-2-2	4-3-2	0-2-0
Clem	01/03/2021	80-71	W	0-1-1	9-3-3	20-6-3	8-8-2	2-0-0	2-5-0	19-2-2	0-0-0	3-1-1	7-7-4	10-5-0
at Wake	01/07/2021	60-63	L	8-6-0	0-0-0	4-6-3	6-7-4	5-2-0	5-1-0	16-3-0	DNP	0-0-1	16-3-2	0-2-0
at UNC	01/10/2021	69-59	W	0-0-1	8-5-2	14-1-8	6-2-0	0-0-0	7-5-1	19-5-2	0-0-0	6-2-2	7-8-3	2-4-0
at Syr	01/17/2021	64-99	L	6-1-1	2-0-1	12-1-4	5-5-0	13-3-1	12-2-1	0-0-0	0-1-0	2-0-0	9-4-2	3-3-0
at Pitt	01/21/2021	72-68	W	6-6-0	2-3-0	13-9-6	4-2-4	2-4-0	2-1-0	21-4-3	DNP	5-1-0	15-7-2	2-2-0
at LOU	01/26/2021	76-79	L	2-4-0	6-1-0	13-7-4	5-2-2	4-1-0	DNP	19-3-1	2-0-0	3-1-3	17-11-1	5-2-0

- 2020-21 BOX SCORES

Official Basketball Box Score - Final North Florida at Miami (FL) 11/28/20 Watsco Center, Coral Gables 2020-21 Women's Basketball

Official Basketball Box Score - Final
Jacksonville at Miami (FL)
11/25/20 Watsco Center, Coral Gables
2020-21 Women's Basketball

lacksonville - 58		Re	cord: 0			_		_	-		_	_					_			
			FG	3P	FT	Re	bou	ınds	Fo	uls	TΡ	ΔS	то	ςт	Blo	cks	+/-		ng By Po	
NO. Name		Min	M-A	M-A	M-A	OR	DR	TOT	PF	FD	٠	~	.0	٥.	BS	BA	.,-	1st FG%	6-15	40.0%
5 Shekinah Rachel	F	29:28	1-3	0-2	0-2	2	1	3	2	2	2	1	0	0	0	0	-10	3PT%	0-4	0.0%
20 Makayla Edwards	F	23:17	2-8	0-4	0-0	0	3	3	3	3	4	0	4	1	0	0	0	FT%	0-2	0%
21 Jada Perry	F	33:20	2-10	0-2	1-3	2	8	10	4	2	5	1	2	4	3	1	1	2 nd FG%	6-16	37.5%
DeShari Graham	G	39:10	7-18	0-4	0-0	5	3	8	2	0	14	1	2	2	0	1	-16	3PT%	1-5	20.0%
4 Alexis Pierce	G	32:58	6-11	1-5	1-3	0	3	3	3	4	14	3	1	0	1	0	-15	FT%	1-2	50%
12 Tamia Stallings		08:41	0-3	0-0	0-0	1	0	1	5	0	0	0	0	0	0	0	-19	3rd FG%	7-20	35.0%
11 Ashley Malone		19:23	6-13	2-7	3-4	0	1	1	2	1	17	0	1	2	0	0	0	3PT%	0-8	0.0%
10 Kassidy Ingram		09:57	1-1	0-0	0-0	1	2	3	0	2	2	0	1	0	0	0	-13	FT%	1-2	50%
23 Khalela Hayes		03:46	0-1	0-0	0-0	0	0	0	0	0	0	0	0	1	0	0	-8	4th FG%	6-17	35.3%
eam						1	3	4			0		0					3PT%	2-7	28.6%
Totals			25-68	2 24	E 12	12	24	36	21	14	58	6	11	10	4	2	-16	FT%	3-6	50%

0-4	0.0%
0-2	0%
6-16	37.5%
1-5	20.0%
1-2	50%
7-20	35.0%
0-8	0.0%
1-2	50%
6-17	35.3%
2-7	28.6%
3-6	50%
25-68	36.8%
3-24	12.5%
5-12	41.7%
	0-2 6-16 1-5 1-2 7-20 0-8 1-2 6-17 2-7 3-6 25-68 3-24

	Florida - 39		1100	ord: 0-2			-			-						ъ.			01	n n	
				FG	3P	FT	Re	bou	nds	Fo	uls	TP	۸G	то	СТ	Blo	cks	+/-	Shootii	ng By P	eriod
NO.	Name		Min	M-A	M-A	M-A	OR	DR	TOT	PF	FD		~5		٠.	BS	BA	T/-	1st FG%	5-12	41.7%
11	Jazz Bond	F	21:16	5-8	2-4	1-1	0	4	4	3	2	13	1	1	0	2	0	-12	3PT%	3-7	42.9%
14	Erin Jones	F	31:25	0-4	0-2	0-0	1	4	5	2	0	0	2	3	0	0	1	-32	FT%	0-0	0%
40	Emma Broermann	F	13:12	1-4	0-0	0-0	0	1	1	1	0	2	0	1	0	0	0	-23	2 nd FG%	3-13	23.1%
3	Tiffany Tolbert	G	29:21	2-8	0-5	0-0	0	2	2	1	2	4	2	4	0	1	0	-26	3PT%	0-4	0.0%
4	Marissa Mackins	G	28:47	4-9	3-5	0-0	0	2	2	1	2	11	3	3	0	0	1	-34	FT%	1-1	100%
13	Rhetta Moore		18:23	1-6	1-4	0-0	2	0	2	0	1	3	2	2	1	0	0	-22	3rd FG%	5-14	35.7%
1	Nubia Bendedith		16:16	0-3	0-2	0-0	0	0	0	0	3	0	2	1	0	0	0	-16	3PT%	3-9	33.3%
0	Elise Harden		15:37	1-2	0-0	0-0	0	3	3	3	1	2	1	3	1	0	0	-20	FT%	0-0	0%
23	Summah Evans		14:03	1-5	0-3	0-0	3	3	6	1	1	2	1	2	0	1	0	-17	4th FG%	3-14	21.4%
15	Tia Robinson		07:00	0-1	0-1	0-0	0	0	0	0	0	0	0	1	0	0	0	-5	3PT%	0-7	0.0%
10	Sara Idris		04:40	1-3	0-1	0-0	0	0	0	1	0	2	1	0	0	0	1	-3	FT%	0-0	0.0%
Tear	n						4	2	6			0		3					GM FG%	16-53	30.2%
Tota	ls			16-53	6-27	1-1	10	21	31	13	12	39	15	24	2	4	3	-42	3PT%	6-27	22.2%
										•				oobr	iool	Ear	lou.N	ONE	FT%	1-1	100.0%

1	2	U	1	U	-17	4	th FG%	3-14	21.4%
0	1	0	0	0	-5	ı	3PT%	0-7	0.0%
1	0	0	0	1	-3	ı	FT%	0-0	0%
	3					l	GM FG%	16-53	30.2%
15	24	2	4	3	-42	ı	3PT%	6-27	22.2%
Т	echr	nical	Fou	ls::N	ONE	ı	FT%	1-1	100.0%
							Dead	Ball Reb	ounds: 0, 0

				FG	3P	FT	Re	bou	nds	Fo	uls	TD	40	то	СТ	Blo	cks	+/-
NO.	Name		Min	M-A	M-A	M-A	OR	DR	TOT	PF	FD	IP	AS	10	31	BS	BA	- /-
3	Destiny Harden	F	29:18	5-9	2-4	4-4	1	12	13	0	5	16	4	2	2	0	0	24
21	Brianna Jackson	F	21:30	5-6	0-1	4-5	3	6	9	4	6	14	0	1	1	1	0	20
1	Moulayna Johnson Sidi Baba	G	29:41	1-6	0-1	4-5	1	6	7	1	3	6	0	1	0	1	1	7
13	Taylor Mason	G	30:49	2-11	0-2	2-2	2	2	4	1	1	6	4	2	0	0	2	29
20	Kelsey Marshall	G	29:17	5-12	3-10	9-11	0	3	3	3	4	22	4	4	0	0	0	18
35	Naomi Mbandu		15:22	0-2	0-2	0-0	1	1	2	1	0	0	1	2	2	0	0	1
4	Endia Banks		27:26	4-8	1-2	1-2	2	3	5	2	2	10	3	5	0	0	1	7
15	Jamir Huston		08:58	0-1	0-0	0-0	0	0	0	1	0	0	0	1	0	0	0	-14
14	Nyayongah Gony		07:39	0-1	0-1	0-0	1	0	1	1	0	0	0	0	1	0	0	-12
Tear	n						3	4	7			0		0				
Tota	ıls			22-56	6-23	24-29	14	37	51	14	21	74	16	18	6	2	4	16

Sh	ooting By	Period
1 st FG	5-17	29.4%
3P	T% 3-10	30.0%
FT	% 2-2	100%
2 nd FG	5-14	35.7%
3P	T% 1-4	25.0%
FT	% 6-8	75%
3rd FG	% 7-15	46.7%
3P	T% 1-4	25.0%
FT	% 3-3	100%
4 th FG	5-10	50.0%
3P	T% 1-5	20.0%
FT	% 13-16	81.3%
GM FG	% 22-56	
	T% 6-23	
FT	% 24-29	82.8%

liam	i (FL) - 81		Re	cord: 2-0																		, .
				FG	3P	FT	Re	bou	nds	Fo	uls	то	AS	то	ет	Blo	cks	+/-		Shootii	ng By Pe	riod
NO.	Name		Min	M-A	M-A	M-A	OR	DR	TOT	PF	FD	11-	AS	10	31	BS	BA	+/-	1 st	FG%	9-22	40.9%
3	Destiny Harden	F	19:40	6-9	0-1	0-0	0	1	1	1	1	12	0	1	1	0	1	27		3PT%	3-8	37.5%
21	Brianna Jackson	F	16:48	1-4	0-0	1-1	3	5	8	1	1	3	2	1	1	1	0	21		FT%	1-2	50%
1	Moulayna Johnson Sidi Baba	G	24:55	6-13	3-5	2-2	1	3	4	0	1	17	0	0	0	0	1	25	2 ^{no}	FG%	5-14	35.7%
13	Taylor Mason	G	24:52	4-9	1-2	1-1	1	9	10	1	1	10	5	0	4	0	0	33		3PT% FT%	3-6 4-5	50.0% 80%
20	Kelsey Marshall	G	27:13	5-9	2-4	1-2	0	3	3	2	2	13	3	1	0	0	0	39				
4	Endia Banks		24:13	2-7	1-2	1-2	1	1	2	1	1	6	4	1	0	0	0	17	3rd	FG%	14-20	70.0%
15	Jamir Huston		22:38	4-9	0-0	0-0	5	1	6	2	3	8	0	1	1	0	2	19		3PT%	2-4	50.0%
35	Naomi Mbandu		18:23	3-8	0-4	0-0	0	1	1	1	1	6	1	0	1	0	0	16		FT%	1-1	100%
14			13:33	2-4	1-3	0-0	0	0	0	2	0	5	0	2	2	0	0	11	4 th	FG%	5-16	31.3%
	Sydnee Roby		07:45	0-0	0-0	1-4	1	0	1	1	2	1	0	1	0	2	0	2		3PT%	0-3	0.0%
Tear			07.10	0.0	00		6	3	9	·	_	0	·	0	Ü	_	-	_		FT%	1-4	25%
				33-72	0.01	7 10	٠	-	-	10	10	-	45	-	10	0	-	40	GN	IFG%	33-72	45.8%
Tota	IS			33-72	8-21	7-12	18	27	45	12	13	81			10			42		3PT%	8-21	38.1%
													Te	echn	ical	Foul	s::N	ONE		FT%	7-12	58.3%
																			1	Dead	Ball Rebo	unds: 5, 0
	UNF		MIA	n-	inte f		٠.	INIT	MIA				_				,					

	UNF	MIA	Points from	UNF	MIA	Perio	ad h	u Do	riod	Car	rino
		42 (4 th 0:03)	Turnovers	10	27			2nd			
Best Scoring Run	5(3 rd 1:41)	11(3 rd 8:10)	Paint	16	34						
Lead Changes		1	Second Chance	3	14	UNF	13	/	13	ь	39
Times Tied		0	Fast Breaks	8	15	MIA	00	17	04		81
Time with Lead	01:39	38:06	Bench	9	26	WIA	22	17	5	Ξ	6

	JAX	AIM
Biggest lead	2 (1st 1:26)	23 (4 th 2:49)
Best Scoring Run	7 (2 nd 1:18)	8 (2 nd 8:28)
Lead Changes		2
Times Tied		3
Time with Lead	00:31	34:41

Points from	JAX	MIA	Perio	od l	у Ре	erioc	Sc	oring
Turnovers	24	14		1st	2nd	3rd	4th	TOT
Paint	40	30						
Second Chance	5	11	JAX	12	14	15	1/	58
Fast Breaks	16	7	MIA	45	47	40	0.4	74
Bench	19	10	IVIIA	15	17	10	24	74

Official Basketball Box Score - Final Fla. Atlantic at Miami (FL) 12/03/20 Watsco Center, Coral Gables 2020-21 Women's Basketball

	Blo	rks			Shooti	ng By Pe	eriod
ST	BS	BA	+/-	1 st	FG%	8-16	50.0%
0	1	0	-4		3PT%	3-8	37.5%
3	0	1	3		FT%	1-4	25%
0	0	0	-13	2 nd	FG%	2-9	22.2%
0	0	0	-20		зрт%	0-3	0.0%
2	0	1	-7		FT%	5-8	62.5%
2	1	0	-3	3 rd	FG%	8-18	44.4%
0	2	0	1	Г	зрт%	3-9	33.3%
2	0	0	1		FT%	4-4	100%
0	0	0	-12	4th	FG%	4-18	22.2%
0	0	0	-6		зрт%	1-6	16.7%
					FT%	0-0	0%
9	4	2	-12	GM	FG%	22-61	36.1%
al	Fou	ls::N	ONE		3PT%	7-26	26.9%
					FT%	10-16	62.5%

		Syracuse at Miami (FL
		12/10/20 Watsco Center, Coral Gab 2020-21 Women's Basketball
59	Record: 4-0 (1-0)	

	196 - 09		1101	201U. 4-C	(10)																
				FG	3P	FT	Re	bou	ınds	Fo	uls	TP		то	СТ	Blo	cks	+/-	Shooti	ng By Pe	riod
NO.	Name		Min	M-A	M-A	M-A	OR	DR	TOT	PF	FD	IP	AS	10	31	BS	BA	+/-	1st FG%	8-19	42.19
45	Digna Strautmane	F	31:14	3-9	3-6	0-0	6	5	11	3	1	9	0	3	2	0	0	10	3PT%	3-7	42.99
14	Kamilla Cardoso	С	12:32	5-9	0-0	4-6	4	4	8	3	4	14	0	1	2	1	0	6	FT%	4-5	809
2	Priscilla Williams	G	17:37	3-6	2-5	0-0	0	2	2	2	1	8	0	0	0	0	0	13	2 nd FG%	8-16	50.0%
4	Tiana Mangakahia	G	24:32	5-12	1-4	3-4	1	1	2	2	7	14	7	9	3	0	1	8	3PT%	3-6	50.0%
23	Kiara Lewis	G	39:21	3-18	0-5	1-3	1	5	6	1	2	7	6	2	2	0	0	11	FT%	0-2	0%
21	Emily Engstler		28:01	3-6	1-2	0-0	3	6	9	0	2	7	2	3	0	2	0	-6	3rd FG%	5-17	29.49
22	Amaya Finklea-Guity		17:12	3-4	0-0	0-2	0	3	3	0	1	6	0	2	0	2	0	3	3PT%	1-6	16.79
15	Kiara Fisher		00:40	0-0	0-0	0-0	0	0	0	1	0	0	0	0	0	0	0	0	FT%	1-3	33.39
1	Taleah Washington		15:27	1-3	1-3	0-0	1	0	1	1	0	3	0	0	0	0	0	3	4th FG%	5-17	29.49
3	Maeva Djaldi-Tabdi		13:24	0-2	0-1	1-2	1	2	3	1	2	1	0	0	0	0	0	7	3PT%	1-7	14.3%
Tean	1						2	3	5			0		1					FT%	4-7	57.1%
Tota	s			26-69	8-26	9-17	19	31	50	14	20	69	15	21	9	5	1	11	GM FG%	26-69	37.7%
							•			•			Te	echn	ical	Fou	ls::N	ONE	3PT%	8-26	30.8%
																			FT%	9-17	52.9%
																			Dead	Ball Rebo	unds: 6,

NO.	Name	WIII	M-A	M-A	M-A	UH	DH	101	PF	FD					В5	ВА		1º1 FG%	8-16	50.0%
00	Astou Gaye F	12:27	0-3	0-1	0-0	0	0	0	4	0	0	0	0	0	1	0	-4	3PT%	3-8	37.5%
2	Iggy Allen	30:59	9-16	5-9	0-0	0	8	8	4	3	23	1	4	3	0	1	3	FT%	1-4	25%
3	Lotta Vehka-Aho C	27:12	1-8	1-7	0-2	0	0	0	2	2	3	0	2	0	0	0	-13	2 nd FG%	2-9	22.2%
12	Allie Tylka C	13:47	0-2	0-1	2-2	0	0	0	4	1	2	1	1	0	0	0	-20	3PT%	0-3	0.0%
34	Alexa Zaph C	33:36	4-10	0-2	5-6	0	5	5	2	3	13	3	2	2	0	1	-7	FT%	5-8	62.5%
23	Tanyia Gordon	17:57	3-8	0-1	0-0	0	3	3	2	0	6	1	2	2	1	0	-3	3rd FG%	8-18	44.4%
30	Janeta Rozentale	23:56	3-3	0-0	3-4	2	3	5	5	4	9	1	3	0	2	0	1	3PT%	3-9	33.3%
15	Sofia Galeron	18:16	1-7	1-4	0-0	1	2	3	0	3	3	2	1	2	0	0	1	FT%	4-4	100%
4	Bre Beck	12:22	0-1	0-1	0-2	0	1	1	1	2	0	0	2	0	0	0	-12	4th FG%	4-18	22.2%
32	Amber Gaston	09:28	1-3	0-0	0-0	2	0	2	3	1	2	0	2	0	0	0	-6	3PT%	1-6	16.7%
Tear	n					4	1	5			0		0					FT%	0-0	0%
Tota	ls		22-61	7-26	10-16	9	23	32	27	19	61	9	19	9	4	2	-12	GM FG%	22-61	36.1%
												T	echn	ical	Fou	ls::N	ONE	3PT%	7-26	26.9%
																		FT%	10-16	62.5%
	. (51) 70	_		_														Dea	d Ball Reb	ounds: 4, 1

Miam	i (FL) - 73		Re	cord: 3-	0																	,
				FG	3P	FT	Re	bou	nds	Fo	uls		•	то		Blo	cks			Shooti	ng By Pe	riod
NO.	Name		Min	M-A	M-A	M-A	OR	DR	TOT	PF	FD	IP	AS	10	31	BS	BA	+/-	1 st	FG%	3-12	25.0%
3	Destiny Harden	F	26:31	1-7	0-2	5-9	5	2	7	4	7	7	4	3	3	1	1	1		зрт%	1-5	20.0%
21	Brianna Jackson	F	21:03	3-7	0-1	6-6	3	4	7	3	5	12	0	2	0	1	1	5		FT%	13-16	81.3%
1	Moulayna Johnson Sidi Baba	G	28:20	1-8	0-4	1-2	3	6	9	1	2	3	0	3	0	0	1	13	-	FG%	4-9	44.4%
13	Taylor Mason	G	36:30	4-8	0-1	6-10	0	5	5	1	5	14	3	5	0	0	- 1	7		3PT% FT%	1-3 10-17	33.3% 58.8%
20	Kelsey Marshall	G	34:23	6-15	5-12	4-4	2	4	6	1	3	21	1	3	5	0	0	17				
4	Endia Banks		19:58	4-7	0-2	1-1	1	4	5	2	1	9	1	2	0	0	0	0	٠	FG%	8-20	40.0%
15	Jamir Huston		01:59	0-0	0-0	0-0	0	0	0	3	0	0	1	1	0	0	0	4		3PT%	3-10	30.0%
35	Naomi Mbandu		14:38	1-1	0-0	1-2	1	3	4	2	1	3	0	2	0	0	0	6		FT%	1-1	100%
44	Sydnee Roby		07:47	0-1	0-0	2-4	1	1	2	2	2	2	1	1	0	0	0	-12		FG%	5-15	33.3%
14	Nyayongah Gony		08:51	0-2	0-1	2-2	0	1	1	0	1	2	0	1	0	0	0	19		3PT%	0-5	0.0%
Tear							1	2	3	-	_	0	Ť	0		-	-			FT%	4-6	66.7%
		_		00.50	F 00	28-40			-		07		11	_		2		40	GM	FG%	20-56	35.7%
Tota	IS			20-56	5-23	28-40	17	32	49	19	27	73		23	8	_	4	12		3PT%	5-23	21.7%
													Te	echn	ical	Fou	ls::N	ONE		FT%	28-40	70.0%
																				Dead	Ball Rebo	unds:7.0

Miam	i (FL) - 58		Re	cord: 3-	1 (0-1)															
				FG	3P	FT	Re	bou	ınds	Fo	uls	TP	40	то	СТ.	Blo	cks	.,	Shootii	ng By
NO.	Name		Min	M-A	M-A	M-A	OR	DR	TOT	PF	FD	IP	AS	10	31	BS	BA	+/-	1st FG%	6-17
3	Destiny Harden	F	17:37	3-8	2-2	3-6	1	0	1	4	4	11	0	1	2	0	0	-6	3PT%	2-6
21	Brianna Jackson	F	07:48	1-3	0-0	2-2	1	0	1	1	1	4	0	0	1	0	0	-14	FT%	5-8
1	Moulayna Johnson Sidi Baba	G	18:02	0-2	0-1	0-0	2	4	6	1	0	0	1	2	0	0	0	-5	2 nd FG%	5-18
13	Taylor Mason	G	34:41	2-7	1-2	0-0	0	4	4	3	2	5	3	5	3	0	0	-6	3PT% FT%	2-6 3-3
20	Kelsey Marshall	G	25:45	2-14	2-11	0-0	1	2	3	3	1	6	0	1	2	0	1	-19		
4	Endia Banks		30:20	3-9	1-4	1-2	0	3	3	0	1	8	3	4	1	0	0	-5	3 rd FG%	4-21
44	Sydnee Roby		12:10	2-4	0-0	3-4	4	1	5	4	3	7	1	0	2	1	1	-4	3PT%	1-9
35	Naomi Mbandu		21:44	2-7	0-0	2-2	0	5	5	2	1	6	1	2	1	0	2	1	FT%	2-2
15	Jamir Huston		10:52	1-4	0-0	1-1	1	1	2	1	1	3	0	0	0	0	0	5	4th FG%	4-9
			21:01	3-7	2-5	0-0	2	1	3	1	0	8	2	5	0	0	1	-2	3PT%	3-4
Tear			21.01	3-7	2-5	0-0	4	5	9		U	С	-	0	0	U			FT%	2-4
				40.05	0.05	10.17		-	-	-00		٠			40		_		GM FG%	19-6
Tota	IS			19-65	8-25	12-17	16	26	42	20	14	58	11	20	12	1		-11	3PT%	8-25
													T	echr	ical	Fou	ls::N	ONE	FT%	12-1

mi (FL) - 58		Re	cord: 3-	1 (0-1)																
			FG	3P	FT	Re	bou	nds	Fo	uls	į	AS		~=	Blo	cks		Shooti	ing By Pe	eriod
). Name		Min	M-A	M-A	M-A	OR	DR	TOT	PF	FD	IP	AS	10	31	BS	ВА	+/-	1st FG%	6-17	35.3%
Destiny Harden	F	17:37	3-8	2-2	3-6	1	0	1	4	4	11	0	1	2	0	0	-6	3PT%	2-6	33.3%
Brianna Jackson	F	07:48	1-3	0-0	2-2	1	0	1	1	1	4	0	0	1	0	0	-14	FT%	5-8	62.5%
Moulayna Johnson Sidi Baba	G	18:02	0-2	0-1	0-0	2	4	6	1	0	0	1	2	0	0	0	-5	2 nd FG%	5-18	27.8%
Taylor Mason	G	34:41	2-7	1-2	0-0	0	4	4	3	2	5	3	5	3	0	0	-6	3PT% FT%	2-6 3-3	33.3% 100%
Kelsey Marshall	G	25:45	2-14	2-11	0-0	1	2	3	3	1	6	0	1	2	0	1	-19			
Endia Banks		30:20	3-9	1-4	1-2	0	3	3	0	1	8	3	4	1	0	0	-5	3rd FG%	4-21	19.0%
Sydnee Roby		12:10	2-4	0-0	3-4	4	1	5	4	3	7	1	0	2	1	1	-4	3PT%	1-9	11.1%
Naomi Mbandu		21:44	2-7	0-0	2-2	0	5	5	2	1	6	1	2	1	0	2	1	FT%	2-2	100%
Jamir Huston		10:52	1-4	0-0	1-1	1	1	2	1	1	3	0	0	0	0	0	5	4th FG%	4-9	44.4%
Nyayongah Gony		21:01	3-7	2-5	0-0	2	1	3	1	0	8	2	5	0	0	1	-2	3PT%	3-4	75.0%
am		21.01	3-7	2-5	0-0	4	5	9		0	С	-	0	0	U	_	-2	FT%	2-4	50%
tals			10.05	0.05	12-17		_	-	00	14	٠	11	20	12		5	-11	GM FG%	19-65	29.2%
ais			19-65	0-25	12-17	16	∠6	42	20	14	28		-		1	-		3PT%	8-25	32.0%
												Te	echn	ical	Fou	ls::N	ONE	FT%	12-17	70.6%
																		D	Dall Dake	

ls::NONE	FT%	12-17	70.6%
_	Dead	Ball Rebo	unds: 3, 0
ī			
1			

	FAU	MIA
Biggest lead	1 (2 nd 7:04)	16 (4 th 6:04)
Best Scoring Run	7(1st 0:14)	12(4th 7:20)
Lead Changes		4
Times Tied		5
Time with Lead	00:44	36:02

FAU	MIA	Perio	od b	y Pe	riod	Sco	ring
24	17		1st	2nd	3rd	4th	TOT
22	20		00		- 0	۰	61
10	12	FAU	20	9	23	9	61
10	10		00	40	00		70
20	16	WIIA	20	19	20	14	/3
	24 22 10 10	22 20 10 12 10 10	24 17 22 20 10 12 10 10 MIA	24 17 1st 22 20 10 12 10 10 10 MIA 20	24 17 1st 2nd 22 20 10 12 10 10 MIA 20 19	24 17 22 20 10 12 10 10 MIA 20 19 20	24 17 1st 2nd 3rd 4th 22 20 FAU 20 9 23 9 10 10 10 MIA 20 19 20 14

•	SYR	MIA
Biggest lead	17 (4 th 7:01)	1 (1 st 2:42)
Best Scoring Run	10(2 nd 6:40)	7(1st 6:49)
Lead Changes	2	
Times Tied	2	
Time with Lead	38:46	00:32

Points from	SYR	MIA	Perio	od b	y Pe	riod	Sco	rin
Turnovers	19	20		1st	2nd	3rd	4th	то
Paint	34	16	SYR			,	,	- 00
Second Chance	18	16	SYH	23	19	12	15	69
ast Breaks	18	2	MIA	40	45		10	
Bench	17	32	WIA	19	15		13	50

- 2020-21 BOX SCORES

Miami (FL) at NC State 12/20/20 Reynolds Coliseum, Raleigh 2020-21 NCAA Women's Basketball

North Carolina at Miami (FL)
12/14/20 Watsco Center, Coral Gables

North	Carolina - 63		Re	cord: 5-	2 (0-2)															-		
				FG	3P	FT	Re	bou	nds	Fo	uls	ΤP	40	то	ст	Blo	cks	+/-		Shooti	ng By Pe	eriod
NO.	Name		Min	M-A	M-A	M-A	OR	DR	TOT	PF	FD	11-	AS	10	31	BS	BA	+/-	1	t FG%	5-18	27.8%
31	Anya Poole	F	20:15	1-4	0-0	2-4	3	7	10	2	4	4	1	0	0	1	1	-7	ı	3PT%	0-5	0.0%
44	Janelle Bailey	С	29:05	6-10	0-2	2-4	1	12	13	4	5	14	1	1	0	3	0	0	ı	FT%	1-2	50%
2	Petra Holesínská	G	26:12	2-8	0-4	1-4	0	2	2	1	3	5	2	4	0	0	0	-2	2	nd FG%	4-11	36.4%
5	Stephanie Watts	G	19:41	0-6	0-5	0-0	0	4	4	1	0	0	0	3	0	0	0	1		3PT%	1-2	50.0%
25	Deja Kelly	G	33:48	6-21	3-6	1-1	1	1	2	3	4	16	2	1	1	0	0	-8		FT%	3-8	37.5%
3	Kennedy Todd-Williams		25:22	2-6	0-0	1-2	5	3	8	4	2	5	2	2	1	1	0	-7	31	d FG%	9-18	50.0%
1	Alyssa Ustby		28:51	7-10	0-1	3-7	4	4	8	3	5	17	3	2	4	0	0	-1	Γ	3PT%	0-6	0.0%
11	Ariel Young		03:49	0-2	0-1	0-0	0	0	0	0	0	0	0	1	0	0	0	-4	ı	FT%	4-8	50%
4	Kennady Tucker		09:51	1-1	0-0	0-0	1	0	1	1	0	2	0	1	0	0	0	8	41	h FG%	7-22	31.8%
21	Malu Tshitenge		01:49	0-0	0-0	0-0	0	0	0	1	0	0	0	0	0	0	0	-2	Γ	3PT%	2-6	33.3%
0	Alexandra Zelaya		01:17	0-1	0-0	0-0	0	1	1	0	0	0	0	0	0	0	0	2		FT%	2-4	50%
Tear	n						3	5	8			0		0					G	M FG%	25-69	36.2%
Tota	ls			25-69	3-19	10-22	18	39	57	20	23	63	11	15	6	5	1	-4	Г	3PT%	3-19	15.8%
													Τe	echni	ical	Foul	s::N	ONE	ı	FT%	10-22	45.5%

7-22	31.8%
2-6	33.3%
2-4	50%
25-69	36.2%
3-19	15.8%
10-22	45.5%
	2-6 2-4 25-69 3-19

				FG	3P	FT	Re	bou	nds	Fo	uls	TD	AS	то.	СТ	Blo	cks	+/-	Shooti	ng By Pe	eriod
NO.	Name		Min	M-A	M-A	M-A	OR	DR	TOT	PF	FD	IP	AS	10	31	BS	BA	+/-	1 st FG%	4-15	26.7%
3 1	Destiny Harden	F	17:13	1-6	1-3	0-0	1	4	5	2	0	3	0	3	0	0	0	-18	3PT%	3-9	33.3%
15 .	Jamir Huston	F	13:37	0-2	0-0	0-0	1	0	1	2	0	0	0	2	0	0	0	-19	FT%	0-0	0%
	Moulayna Johnson Sidi Baba	G	14:43	0-2	0-1	0-0	0	0	0	0	0	0	0	0	0	0	0	-19	2 nd FG% 3PT%	2-14	14.3%
13	Taylor Mason	G	28:08	3-9	1-4	3-6	1	7	8	1	4	10	3	0	3	0	1	-6	5F1% FT%	0-2	0%
20 I	Kelsey Marshall	G	25:51	6-19	2-11	0-1	2	0	2	1	1	14	0	2	2	0	1	-28			
4	Endia Banks		29:19	2-8	0-2	1-2	0	2	2	1	1	5	2	0	0	0	0	-13	-	5-15	33.3%
25 I	Karla Erjavec		24:18	1-8	1-4	0-0	0	0	0	0	1	3	2	1	1	0	0	-21	3PT%	0-3 3-6	0.0%
35 1	Naomi Mbandu		26:53	1-1	1-1	1-2	2	2	4	2	9	4	1	2	0	0	0	-22	FT%		50%
44 5	Sydnee Roby		02:46	1-1	0-0	0-2	1	1	2	2	1	2	0	0	0	0	0	3	4 th FG%	6-18	33.3%
21 1	Brianna Jackson		04:42	0-2	0-1	0-0	0	0	0	0	0	0	0	1	0	1	1	-12	3PT%	4-10	40.0%
14 !	Nyayongah Gony		12:30	2-4	2-4	0-0	1	1	2	2	0	6	0	1	1	0	0	0	FT%	2-5	40%
Team		_					2	1	3			0		0			_		GM FG%	17-62	27.4%
Totals				17-62	0.21	E 12		18	29	13	17	47	8	12	7	1	3	-31	3PT%	8-31	25.8%
TOtals	5			17-02	0.01	3.13	11	10	23	13	17	4/	-		/		_	ONE	FT%	5-13	38.5%

·^	ST	Blo	cks	.,		Shooti	ng By Pe	eriod
٠	31	BS	BA	+/-	1 st	FG%	12-21	57.1%
0	0	0	0	34		3PT%	7-10	70.0%
2	0	1	1	24		FT%	0-0	0%
2	0	0	0	27	2 nd	FG%	6-12	50.0%
0	2	0	0	33		3PT%	1-5	20.0%

Miam	i (FL) - 67		Re	cord: 4-	1 (1-1)																
				FG	3P	FT	Re	bou	nds	Fo	uls	тр	۸s	то	ęт	Blo	cks	+/-		oting By F	eriod
NO.	Name		Min	M-A	M-A	M-A	OR	DR	TOT	PF	FD	١.	ę	.0	5	BS	BA	T/"	1 st FG9	5-17	29.49
3	Destiny Harden	F	29:09	6-12	3-8	5-9	5	7	12	2	6	20	1	1	2	0	1	5	3PT	% 3-12	25.09
44	Sydnee Roby	С	06:20	1-4	0-0	0-0	1	0	1	4	0	2	0	3	1	0	1	-2	FT%	0-0	0%
1	Moulayna Johnson Sidi Baba	G	15:53	0-2	0-2	0-0	1	3	4	3	0	0	2	0	0	0	0	7	2 nd FG9 3PT		33.3% 37.5%
13	Taylor Mason	G	25:09	3-12	1-3	4-8	2	2	4	4	4	11	2	2	0	0	1	3	FT%		71.4%
20	Kelsey Marshall	G	32:20	4-13	2-8	1-2	0	4	4	1	1	11	1	2	0	0	1	5	3rd FG9		30.0%
4	Endia Banks		28:40	2-5	0-1	0-2	1	7	8	1	2	4	4	1	1	0	0	2	3** FG7		42.9%
15	Jamir Huston		23:07	2-9	0-0	2-3	1	2	3	3	3	6	1	0	1	1	1	2	FT%		42.9% 75%
14	Nyayongah Gony		14:16	2-5	2-5	0-0	0	0	0	3	0	6	0	1	0	0	0	-2			
35	Naomi Mbandu		23:15	1-4	1-3	4-4	1	2	3	0	4	7	1	1	2	0	0	-2	4 th FG9		36.4%
21	Brianna Jackson		01:51	0-0	0-0	0-0	0	0	0	2	0	0	0	0	0	0	0	2	3PT		0.0%
Tear	n						2	5	7	T		0		0				_	FT%		47.1%
Tota	le			21-66	9-30	16-28	14	32	46	23	20	67	12	11	7	1	5	4	GM FG9		31.8%
. 010				2.00	0 00	10 20		OL.	-10			š				_			3PT	% 9-30	30.0%
													Te	chn	ical	Foul	s::N	ONE	FT%	16-28	57.1%
																			De	ad Ball Reb	ounds: 4,

Shooti	ing By Pe	riod
1 st FG%	5-17	29.4%
3PT%	3-12	25.0%
FT%	0-0	0%
2 nd FG%	6-18	33.3%
3PT%	3-8	37.5%
FT%	5-7	71.4%
3 rd FG%	6-20	30.0%
3PT%	3-7	42.9%
FT%	3-4	75%
4 th FG%	4-11	36.4%
3PT%	0-3	0.0%
FT%	8-17	47.1%
GM FG%	21-66	31.8%
3PT%	9-30	30.0%

				FG	3P	FT	Re	bou	nds	Fo	uls	ΤP	••	то	~ =	Blo	cks	+/-
NO.	Name		Min	M-A	M-A	M-A	OR	DR	тот	PF	FD	IP	AS	10	51	BS	ВА	+/-
25	Kayla Jones	F	24:05	4-7	1-2	1-1	0	3	3	1	1	10	0	0	0	0	0	34
33	Elissa Cunane	С	22:53	7-11	3-5	1-1	3	4	7	3	4	18	0	2	0	1	1	24
2	Raina Perez	G	22:10	2-5	0-3	0-0	1	2	3	1	0	4	6	2	0	0	0	27
3	Kai Crutchfield	G	27:43	5-8	3-4	1-1	2	3	5	0	1	14	3	0	2	0	0	33
11	Jakia Brown-Turner	G	27:38	4-9	2-5	0-0	1	3	4	2	4	10	2	1	1	0	0	30
5	Jada Boyd		12:16	1-3	0-1	4-4	0	9	9	1	2	6	0	4	0	0	0	16
41	Camille Hobby		10:26	2-4	0-1	0-0	1	2	3	4	0	4	0	1	0	0	0	8
1	Genesis Bryant		12:49	0-1	0-1	0-0	0	2	2	1	0	0	4	3	1	0	0	1
0	Rebecca Demeke		10:16	1-2	1-2	1-2	0	4	4	0	1	4	0	0	0	0	0	-4
24	Dontavia Waggoner		11:07	0-1	0-1	0-0	0	1	1	1	0	0	0	1	1	1	0	-4
31	Jada Rice		06:41	2-2	0-0	0-0	0	0	0	3	0	4	0	2	0	0	0	-1
20	Elle Sutphin		08:39	1-2	0-0	0-0	0	3	3	0	0	2	0	2	0	1	0	-7
15	Kendal Moore		03:17	1-1	0-0	0-0	0	1	1	0	0	2	0	0	0	0	0	-2
Tean	n						1	2	3			0		0				
Tota	ls			30-56	10-25	8-9	9	39	48	17	13	78	15	18	5	3	1	31

4	3PT%	7-10	70.0%
4	FT%	0-0	0%
7	2 nd FG%	6-12	50.0%
3	3PT%	1-5	20.0%
0	FT%	4-4	100%
6	3rd FG%	7-13	53.8%
;	3PT%	2-6	33.3%
	FT%	3-3	100%
1	4th FG%	5-10	50.0%
1	3PT%	0-4	0.0%
1	FT%	1-2	50%
7	GM FG%	30-56	53.6%
2	3PT%	10-25	40.0%
	FT%	8-9	88.9%
1	Dead	Ball Rebr	unds:0 0

	UNC	MIA	ı
Biggest lead	4 (1 st 6:47)	13 (3 rd 5:50)	٠
Best Scoring Run	5(3 rd 3:40)	8(1 st 2:25)	٠
Lead Changes		1	
Times Tied		1	
Time with Lead	03:27	34:02	

oints from	UNC	MIA	Perio	od b	y Pe	riod	Sco	ring
urnovers	6	17		1st	2nd	3rd	4th	TOT
aint	38	20						-00
econd Chance	15	13	UNC	11	12	22	18	63
ast Breaks	1	3	MIA	12	20	10	16	67
ench	24	23	WIIA	13	20	10	10	67

	MIA	NCSU
Biggest lead	0 (1st 10:00)	41 (4 th 6:49)
Best Scoring Run	7(4 th 3:15)	14(3 rd 8:06)
Lead Changes)
Times Tied)
Time with Lead	00:00	38:22

				- 10	ecnn	icai	rou	IS::IN
oints from	MIA	NCSU	Perio	d by	Per	iod :	Sco	ring
irnovers	10	18		1st	2nd	3rd	4th	TOT
int	14	30	MIA		5	13		47
cond Chance	9	17	MIA	11	5	13	18	4/
st Breaks	3	13	NCSU	01	47	40		70
ench	20	22	NCSU	31	17	19	11	78

Official Basketball Box Score - Final Notre Dame at Miami (FL)

Official Basketball Box Score - Final Clemson at Miami (FL) 01/03/21 Watsco Center, Coral Gables 2020-21 Women's Basketball

	Daille - / I			coiu. 4-														
				FG	3P	FT	Re	bοι	ınds	Fo	uls	TP	AS	то	ет	Blo	cks	+/-
NO.	Name		Min	M-A	M-A	M-A	OR	DR	TOT	PF	FD	11-	AS	10	31	BS	BA	+/-
34	Maddy Westbeld	F	34:55	7-12	1-2	0-2	1	6	7	3	3	15	2	4	1	1	0	9
30	Mikayla Vaughn	С	13:09	1-4	0-0	0-0	2	3	5	0	1	2	0	3	0	0	0	-14
1	Dara Mabrey	G	37:05	6-11	4-5	1-2	0	3	3	1	2	17	6	3	0	0	0	5
12	Abby Prohaska	G	15:58	0-3	0-1	0-0	1	1	2	3	0	0	1	1	1	0	0	2
21	Anaya Peoples	G	25:13	3-6	0-0	0-0	2	3	5	2	1	6	1	1	2	0	0	11
24	Destinee Walker		36:17	5-14	0-5	7-8	3	5	8	3	4	17	1	2	3	0	0	19
5	Alasia Hayes		06:55	0-1	0-0	1-2	0	1	1	0	1	1	0	1	0	0	0	2
33	Sam Brunelle		30:28	5-9	3-4	0-0	1	3	4	4	1	13	0	2	2	2	0	21
Tear	n						3	6	9			0		0				
Tota	ls			27-60	8-17	9-14	13	31	44	16	13	71	11	17	9	3	0	11
													т	echi	nical	Fou	ls::N	ONE

3PT%	1-4	
	1-4	25.0%
FT%	1-2	50%
2 nd FG%	7-17	41.2%
3PT%	1-2	50.0%
FT%	2-2	100%
3 rd FG%	7-16	43.8%
3PT%	1-4	25.0%
FT%	4-6	66.7%
4 th FG%	7-14	50.0%
3PT%	5-7	71.4%
FT%	2-4	50%
GM FG%	27-60	45.0%
3PT%	8-17	47.1%
FT%	9-14	64.3%
	3PT% FT% 3rd FG% 3PT% FT% 4th FG% 3PT% FT% GM FG% 3PT% FT%	3PT% 1-2 FT% 2-2 3rd FG% 7-16 3PT% 1-4 FF% 4-6 4th FG% 7-14 3PT% 5-7 FT% 2-4 GM FG% 27-60 3PT% 8-17

Clem	son - 71	Re	cord: 8-	2 (3-2)														
			FG	3P	FT	Re	bou	nds	Fo	uls	ΤP	AS	τ0	СТ	Blo	cks		S
NO.	Name	Min	M-A	M-A	M-A	OR	DR	TOT	PF	FD	IP	AS	10	31	BS	BA	+/-	1 st F
5	Amari Robinson F	25:45	4-6	0-0	0-0	1	1	2	2	1	8	1	1	1	1	1	-14	3
55	Tylar Bennett C	27:48	1-2	0-0	0-0	1	3	4	1	1	2	1	0	0	1	0	-4	F
00	Delicia Washington G	25:03	7-14	0-2	8-10	4	4	8	4	7	22	4	1	2	0	0	-4	2 nd F
3	Kendall Spray G	22:45	1-7	0-6	1-1	0	1	1	1	1	3	2	2	1	0	0	-5	3
10	Gabby Elliott G	27:10	7-12	0-3	3-5	1	4	5	1	3	17	0	3	1	0	0	-6	F
1	Destiny Thomas	23:16	1-7	1-7	2-2	0	1	1	2	2	5	3	1	2	0	1	-5	3rd F
35	Nique Cherry	18:17	3-3	0-0	1-2	0	3	3	3	1	7	0	2	1	0	0	2	lľ з
4	Weronika Hipp	09:57	0-3	0-3	0-0	0	0	0	0	0	0	1	0	0	0	0	-8	ll i
12	Hannah Hank	01:54	0-2	0-0	1-2	0	0	0	0	1	1	0	0	0	0	0	-4	4th F
24	Mikayla Hayes	07:20	1-2	0-0	0-0	0	3	3	0	1	2	1	0	0	0	1	-2	3
31	Shania Meertens	03:42	0-1	0-0	0-0	0	1	1	0	0	0	1	0	0	0	0	-1	ll ĕ
22	Danae McNeal	07:03	1-2	0-0	2-5	1	1	2	1	3	4	0	0	1	0	0	6	GM F
Tear	n					1	1	2			0		2					3
Tota	ls		26-61	1-21	18-27	9	23	32	15	21	71	14	12	9	2	3	-9	F
												Te	echn	ical	Fou	s::N	ONE	_

		Shooti	ng By Pe	riod
+/-	1 st	FG%	6-14	42.9%
-14		3PT%	1-6	16.7%
-4		FT%	1-2	50%
-4	2 nd	FG%	5-14	35.7%
-5		зрт%	0-4	0.0%
-6		FT%	3-4	75%
-5	3 rd	FG%	6-15	40.0%
2	Ш	зрт%	0-4	0.0%
-8		FT%	5-7	71.4%
-4	4 th	FG%	9-18	50.0%
-2		зрт%	0-7	0.0%
-1		FT%	9-14	64.3%
6	GM	FG%	26-61	42.6%
		3PT%	1-21	4.8%
-9	П	FT%	18-27	66.7%

i (FL) - 60		Re	cord: 4-	3 (1-3)													
			FG	3P	FT	Re	bou	nds	Fo	uls	TD	۸.	то	ет	Blo	cks	+/-
Name		Min	M-A	M-A	M-A	OR	DR	TOT	PF	FD	11-	AS	10	31	BS	BA	+/-
Destiny Harden	F	25:33	4-11	1-5	0-0	1	5	6	4	0	9	2	2	1	0	0	6
Naomi Mbandu	F	27:31	2-4	0-0	0-0	1	2	3	2	3	4	2	2	2	0	0	-7
Endia Banks	G	34:11	7-18	3-8	1-3	0	2	2	1	4	18	5	3	3	0	0	-6
Taylor Mason	G	34:26	3-9	0-2	5-8	4	3	7	1	4	11	0	3	1	0	2	-17
Kelsey Marshall	G	20:34	3-10	2-7	0-0	1	4	5	1	1	8	0	2	1	0	0	8
Karla Erjavec		19:21	1-5	0-3	0-0	1	1	2	0	0	2	2	1	1	0	0	-18
Sydnee Roby		10:56	0-2	0-0	0-0	1	1	2	2	0	0	0	0	0	0	0	-9
Moulayna Johnson Sidi Baba		03:48	0-0	0-0	0-0	0	0	0	0	0	0	0	0	0	0	0	-11
Jamir Huston		11:19	1-2	0-0	1-1	1	0	1	1	2	3	0	0	0	0	0	-2
Nyayongah Gony		12:21	2-6	1-3	0-2	3	2	5	1	2	5	0	1	0	0	1	1
n		•	•			3	2	5			0		0				
ls			23-67	7-28	7-14	16	22	38	13	16	60	11	14	9	0	3	-11
	Name Destiny Harden Naomi Mbandu Endia Banks Taylor Mason Kelsey Marshall Karla Erjavec Sydnee Roby Moulayna Johnson Sidi Jamir Huston Nyayongah Gony	Name Destiny Harden F Naomi Mbandu F Fendia Banks G Taylor Mason G Kelsey Marshall G Karla Erjawec Sydnee Roby Moulayna Johnson Sidi Salasi Jamir Huston Nyayongah Gony	Name Min Destiny Harden F 25:33 Naomi Mbandu F 27:31 Endia Banks G 34:11 Talylor Mason G 34:26 Kelsey Marshall G 20:41 Karia Erjavec 19:21 Sydnee Roby 10:56 Moulayna Johnson Sidi 30:48 Jamir Huston 11:19 Nyayongah Gony 12:21	Name Min Max Destiny Harden F 25:33 4-11 Naomi Mbandu F 27:31 2-4 Endid Banks G 34:11 7-18 Taylor Mason G 34:26 3-9 Kelsey Marshall G 20:34 3-10 Karla Erjävec 19:21 15:5 Sydnee Roby 10:56 0-2 Moulayna Johnson Sidi 63:48 0-0 Jamir Huston 11:19 1:2 Nyayongah Gony 12:21 2:6	Name Min FA JB Destiny Harden F 25.33 4.11 1.5 Naomi Mbandu F 27.31 2.4 0.0 Endid Banks G 31.11 7.18 3.8 Taylor Mason G 20.28 3.9 0.2 Kelsey Marshall G 20.43 3.10 2.7 Karla Erjävec 1921 1.5 0.3 Sychee Roby 10.56 0.2 0.0 Moulayna Johnson Sidi 0.348 0.0 0.0 Jamir Huston 11:19 1.2 0.0 Nyayongah Gony 12:21 2.6 1.3	Name	Name Min Ms Ms <th< td=""><td>Name Min FG Man BA Mark MA MA</td><td>Name Min MA <t< td=""><td>Name Min MA BA AB FT Rebounds FO Destiny Harden F 25:33 4:11 1-5 0-0 1 5 6 4 Naomi Mbandu F 27:31 2:4 0-0 0.0 1 2 3 2 2 1 1-3 0 2 2 1 1 3 0 2 2 1 1 3 0 2 2 1 1 4 3 7 1 4 3 7 1 4 3 7 1 4 3 7 1 4 3 7 1 4 3 7 1 4 3 7 1 4 5 1 4 3 7 1 4 5 1 4 7 1 1 2 0 1 1 1 1 1 2 0 2 0 0 1 <</td><td>Name Min Fab. 3P FT Rebounds FP PF Destiny Harden F 2533 4-11 1-5 0-0 1 5 6 4 0 Naomi Mbandu F 2731 2-4 0-0 0-0 1 2 3 2 5 1 4 3 7 1 4 4 3 7 1 4 4 3 7 1 4 3 7 1</td><td> Name Min Fad Mak Mak</td><td>Name Min FMA MA <t< td=""><td> Name</td><td>Name Min FG 3P FT Rebounds Folls TP AS TO ST Destity Harden F 25:33 4:11 1-5 0.0 1 5 6 4 0 9 2 2 1 Naomi Mbandu F 27:31 2:4 0-0 0.0 1 2 3 2 3 4 2 2 2 1 418 3 3 2 2 1 418 3 3 3 2 2 1 418 3 3 1 4 1 3 3 3 7 1 4 11 0 3 3 3 3 3 3 3 3 3 3 3 3 3 3 3 3 3 1 4 11 0 3 2 5 1 11 0 0 1 1 2 0 2 2<!--</td--><td> Name</td><td> Name Min Fad Mak Mak</td></td></t<></td></t<></td></th<>	Name Min FG Man BA Mark MA MA	Name Min MA MA <t< td=""><td>Name Min MA BA AB FT Rebounds FO Destiny Harden F 25:33 4:11 1-5 0-0 1 5 6 4 Naomi Mbandu F 27:31 2:4 0-0 0.0 1 2 3 2 2 1 1-3 0 2 2 1 1 3 0 2 2 1 1 3 0 2 2 1 1 4 3 7 1 4 3 7 1 4 3 7 1 4 3 7 1 4 3 7 1 4 3 7 1 4 3 7 1 4 5 1 4 3 7 1 4 5 1 4 7 1 1 2 0 1 1 1 1 1 2 0 2 0 0 1 <</td><td>Name Min Fab. 3P FT Rebounds FP PF Destiny Harden F 2533 4-11 1-5 0-0 1 5 6 4 0 Naomi Mbandu F 2731 2-4 0-0 0-0 1 2 3 2 5 1 4 3 7 1 4 4 3 7 1 4 4 3 7 1 4 3 7 1</td><td> Name Min Fad Mak Mak</td><td>Name Min FMA MA <t< td=""><td> Name</td><td>Name Min FG 3P FT Rebounds Folls TP AS TO ST Destity Harden F 25:33 4:11 1-5 0.0 1 5 6 4 0 9 2 2 1 Naomi Mbandu F 27:31 2:4 0-0 0.0 1 2 3 2 3 4 2 2 2 1 418 3 3 2 2 1 418 3 3 3 2 2 1 418 3 3 1 4 1 3 3 3 7 1 4 11 0 3 3 3 3 3 3 3 3 3 3 3 3 3 3 3 3 3 1 4 11 0 3 2 5 1 11 0 0 1 1 2 0 2 2<!--</td--><td> Name</td><td> Name Min Fad Mak Mak</td></td></t<></td></t<>	Name Min MA BA AB FT Rebounds FO Destiny Harden F 25:33 4:11 1-5 0-0 1 5 6 4 Naomi Mbandu F 27:31 2:4 0-0 0.0 1 2 3 2 2 1 1-3 0 2 2 1 1 3 0 2 2 1 1 3 0 2 2 1 1 4 3 7 1 4 3 7 1 4 3 7 1 4 3 7 1 4 3 7 1 4 3 7 1 4 3 7 1 4 5 1 4 3 7 1 4 5 1 4 7 1 1 2 0 1 1 1 1 1 2 0 2 0 0 1 <	Name Min Fab. 3P FT Rebounds FP PF Destiny Harden F 2533 4-11 1-5 0-0 1 5 6 4 0 Naomi Mbandu F 2731 2-4 0-0 0-0 1 2 3 2 5 1 4 3 7 1 4 4 3 7 1 4 4 3 7 1 4 3 7 1	Name Min Fad Mak Mak	Name Min FMA MA MA <t< td=""><td> Name</td><td>Name Min FG 3P FT Rebounds Folls TP AS TO ST Destity Harden F 25:33 4:11 1-5 0.0 1 5 6 4 0 9 2 2 1 Naomi Mbandu F 27:31 2:4 0-0 0.0 1 2 3 2 3 4 2 2 2 1 418 3 3 2 2 1 418 3 3 3 2 2 1 418 3 3 1 4 1 3 3 3 7 1 4 11 0 3 3 3 3 3 3 3 3 3 3 3 3 3 3 3 3 3 1 4 11 0 3 2 5 1 11 0 0 1 1 2 0 2 2<!--</td--><td> Name</td><td> Name Min Fad Mak Mak</td></td></t<>	Name	Name Min FG 3P FT Rebounds Folls TP AS TO ST Destity Harden F 25:33 4:11 1-5 0.0 1 5 6 4 0 9 2 2 1 Naomi Mbandu F 27:31 2:4 0-0 0.0 1 2 3 2 3 4 2 2 2 1 418 3 3 2 2 1 418 3 3 3 2 2 1 418 3 3 1 4 1 3 3 3 7 1 4 11 0 3 3 3 3 3 3 3 3 3 3 3 3 3 3 3 3 3 1 4 11 0 3 2 5 1 11 0 0 1 1 2 0 2 2 </td <td> Name</td> <td> Name Min Fad Mak Mak</td>	Name	Name Min Fad Mak Mak

Shooti	ng By Pe	riod
1 st FG%	5-13	38.5%
3PT%	2-8	25.0%
FT%	1-2	50%
2 nd FG%	4-14	28.6%
3PT%	1-6	16.7%
FT%	0-4	0%
3 rd FG%	7-18	38.9%
3PT%	3-8	37.5%
FT%	3-4	75%
4 th FG%	7-22	31.8%
3PT%	1-6	16.7%
FT%	3-4	75%
GM FG%	23-67	34.3%
3PT%	7-28	25.0%
FT%	7-14	50.0%

	(I L) - 00		1101	J010. J			_			_		_	_	_	_	_		_
				FG	3P	FT	Re	bou	nds	Fo	uls	TP	AS	то	ст	Blo	cks	+/-
NO.	Name		Min	M-A	M-A	M-A	OR	DR	TOT	PF	FD	11-	AS	10	31	BS	BA	+/-
3	Destiny Harden	F	21:24	3-7	0-3	3-4	0	3	3	2	3	9	3	3	1	1	1	1
35	Naomi Mbandu	F	23:42	3-8	0-1	1-1	1	6	7	3	3	7	4	3	1	0	0	-5
4	Endia Banks	G	33:52	9-13	2-3	0-0	2	4	6	4	1	20	3	3	0	0	0	4
13	Taylor Mason	G	34:31	4-13	0-2	0-0	3	5	8	3	1	8	2	3	2	0	1	13
20	Kelsey Marshall	G	30:02	8-17	3-9	0-1	1	1	2	2	3	19	2	2	0	1	0	-4
25	Karla Erjavec		12:42	1-3	1-3	0-0	0	1	1	2	0	3	1	0	1	0	0	12
44	Sydnee Roby		14:15	4-5	0-0	2-2	1	4	5	1	3	10	0	0	1	1	0	17
1	Moulayna Johnson Sidi Baba		14:59	0-2	0-2	0-0	0	1	1	1	0	0	1	1	0	0	0	12
15	Jamir Huston		07:48	1-2	0-0	0-0	3	2	5	2	0	2	0	1	0	0	0	-4
21	Brianna Jackson		02:28	0-0	0-0	0-0	0	0	0	1	0	0	0	0	0	0	0	1
14	Nyayongah Gony		04:17	0-1	0-1	2-2	0	0	0	0	1	2	0	0	0	0	0	-2
Tean	n					5	2	7			0		1					
Tota	ls		33-71	6-24	8-10	16	29	45	21	15	80	16	17	6	3	2	9	
													Tr	chn	ical	Foul	eN	ONE

Shoo	ting By P	eriod
1st FG%	8-19	42.1%
3PT%	2-4	50.0%
FT%	2-2	100%
2 nd FG%	9-16	56.3%
3PT%	6-0	0.0%
FT%	3-3	100%
3rd FG%	7-18	38.9%
3PT9	6 2-7	28.6%
FT%	1-2	50%
4th FG%	9-18	50.0%
3PT%	6 2-7	28.6%
FT%	2-3	66.7%
GM FG%	33-71	46.5%
3PT%	6-24	25.0%
FT%	8-10	80.0%

23-07	7-20	7-14	9	~~	30	13	10	80	-	-	D	U	3	L
									T	echr	nical	Fou	ls::N	C
									-					1

	UND	MIA	Points from	UND	BALA					_	
Biggest lead	16 (4 th 3:20)	0 (481 5.40)				Perio					
	- (/	,	Turriovers	20	23		1st	2nd	3rd	4th	TOT
Best Scoring Run	ing Run 12(2 nd 9:42) 9(3 rd 8:17)		Paint	28	24			47	19	~	7.
Lead Changes	5		Second Chance	13	9	UND	14	17	19	21	/1
Times Tied	1	1		18	12	МІА	13	9	20	18	60
Time with Lead	27:02 11:22 B		Bench	31	10	IVIIA	2	Э	20	9	00

	CLM	MIA
Biggest lead	2 (1 st 9:16)	18 (2 nd 0:45)
Best Scoring Run	6(3 rd 9:22)	13(2 nd 0:45)
Lead Changes		3
Times Tied		4
Time with Lead	01:18	33:24

Points from	CLM	MIA	Perio	d b	y Pe	riod	Sco	ring
Turnovers	11	14		1st	2nd	3rd	4th	TOT
Paint	36	44						
Second Chance	9	17	CLM	14	13	17	27	71
Fast Breaks	16	10	MIA					80
Bench	19	17	MIA	20	21	17	22	80

2020-21 BOX SCORES

Miami (FL) at North Carolina 01/10/21 Carmichael Arena, Chapel Hill 2020-21 Women's Basketball

Miami (FL) at Wake Forest
01/07/21 LJVM Coliseum, Winston-Salem
2020-21 Women's Basketball

Miam	i (FL) - 60	Re																				
				FG	3P	FT	Re	bou	nds	Fo	uls	ΤP	AS	то	ет	Blo	cks	+/-	8	hootin	ng By Po	eriod
NO.	Name		Min	M-A	M-A	M-A	OR	DR	TOT	PF	FD	11-	AS	10	31	BS	BA	+/-	1 st F	G%	6-21	28.6%
3	Destiny Harden	F	07:22	0-1	0-0	0-0	0	0	0	1	0	0	0	0	0	0	0	-7	3	PT%	0-4	0.0%
35	Naomi Mbandu	F	28:47	6-11	1-2	3-4	2	1	3	3	5	16	2	0	0	0	0	5	F	T%	4-4	100%
4	Endia Banks	G	31:56	2-8	0-2	0-0	4	2	6	3	1	4	3	1	3	0	0	-5	2 nd F	G%	5-14	35.7%
13	Taylor Mason	G	33:13	2-10	0-0	2-3	1	6	7	0	3	6	4	1	1	0	1	-7	3	PT%	1-7	14.3%
20	Kelsey Marshall	G	31:37	6-19	2-9	2-2	0	3	3	1	1	16	0	0	1	1	0	-2	F	T%	1-1	100%
44	Sydnee Roby		10:51	0-0	0-0	0-0	1	1	2	3	0	0	0	1	0	0	0	-2	3rd F	G%	6-14	42.9%
1	Moulayna Johnson Sidi Baba		21:58	2-5	0-2	4-5	1	5	6	1	3	8	0	1	1	0	0	8		PT%	1-3	33.3%
25	Karla Erjavec		15:13	0-2	0-0	0-0	0	0	0	1	0	0	1	2	0	0	0	-6				
15	Jamir Huston		10:07	2-2	0-0	1-1	0	1	1	0	2	5	0	0	1	0	0	0		G%	5-13	38.5%
14	Nyayongah Gony		08:56	2-4	1-3	0-0	1	1	2	0	0	5	0	1	0	0	0	1		PT%	2-4	50.0%
Tear	eam								3			0		2						T%	6-8	75%
Tota	Totals 22-62 4-18							22	33	13	15	60	10	9	7	1	1	-3	GM F		22-62	35.5%
,,,,	•						_	-			_		-	-	iool	Earri	N.I.	ONE		PT%	4-18	22.2%
													16	ecnn	icai	roui	SHIN	OINE	l F	T%	12-15	80.0%

38.5% 25.0% 0%

Miam	ii (FL) - 69		Re	cord: 6-	4 (3-4)																	
				FG	3P	FT	Re	bou	ınds	Fo	uls	TD	AS	Τ0	-	Blo	cks	+/-		Shootir	ng By Pe	riod
NO.	Name		Min	M-A	M-A	M-A	OR	DR	TOT	PF	FD	IP	AS	10	31	BS	BA	+/-	1 st F	FG%	4-14	28.69
3	Destiny Harden	F	26:25	3-5	1-1	1-2	1	4	5	1	2	8	2	2	1	0	1	14	3	BPT%	1-6	16.79
35	Naomi Mbandu	F	29:26	3-5	1-2	0-0	0	8	8	2	2	7	3	2	1	1	0	9	F	FT%	0-2	09
4	Endia Banks	G	31:29	6-10	1-3	1-2	0	1	1	2	4	14	8	2	1	0	1	0	2 nd [FG%	8-17	47.19
13	Taylor Mason	G	22:54	2-5	1-3	1-2	0	2	2	0	2	6	0	5	1	0	0	4	3	3PT%	4-8	50.09
20	Kelsey Marshall	G	30:25	5-13	4-9	5-7	0	5	5	3	3	19	2	1	0	0	1	20		FT%	1-2	509
1	Moulayna Johnson Sidi Baba		11:28	0-2	0-2	0-0	0	0	0	0	1	0	1	0	0	0	0	1	3rd I		10-17	58.89
15	Jamir Huston		14:17	3-6	0-0	1-6	5	0	5	1	4	7	1	0	0	0	0	5		3PT% FT%	3-6 1-4	50.09
25	Karla Erjavec		18:50	2-3	2-3	0-0	0	2	2	1	0	6	2	2	0	0	0	0				
44	Sydnee Roby		08:02	1-4	0-0	0-0	1	3	4	1	0	2	0	1	1	0	0	8	4 th I		3-7	42.99
14	Nyayongah Gony		03:02	0-1	0-1	0-0	0	0	0	0	0	0	0	1	0	0	0	-4		3PT%	2-4	50.09
21	Brianna Jackson		03:42	0-1	0-0	0-0	0	0	0	1	0	0	0	0	0	0	1	-7		FT%	7-11	63.69
Tea	m					•	0	3	3			0		1					GM I		25-55	45.5%
Tota	ale			25-55	10-24	9-19	7	28	35	12	18	69	19	17	5	1	4	10		3PT%	10-24	41.7%
		0 .0	•				_	-	-	_	_	<u> </u>				FT%	9-19	47.4%				
							Te	chn	ical	Foul	s:Ma	arsh	all 4 ^e	12:33		Dead B	Ball Rebo	ounds: 8,				
North	Carolina - 59																					

				FG	3P	FT	De	hou	nds	Ea	uls					Dia	cks	
				-	-						-	TP	AS	TO	ST	-		+/-
NO.	Name		Min	M-A	M-A	M-A	OR	DR	TOT	PF	FD					BS	BA	
11	Ivana Raca	F	38:01	8-20	1-5	5-5	4	10	14	5	6	22	3	4	1	1	1	9
23	Christina Morra	F	35:27	9-11	0-0	1-2	1	6	7	2	2	19	0	2	0	0	0	3
5	Gina Conti	G	38:24	2-11	1-5	2-2	2	5	7	0	2	7	4	3	1	0	0	8
24	Jewel Spear	G	34:22	4-6	3-4	2-2	1	3	4	0	3	13	0	0	0	0	0	13
32	Alexandria Scruggs	G	23:56	0-2	0-2	0-0	0	2	2	3	0	0	2	2	0	0	0	-14
1	Anaia Hoard		08:55	1-3	0-1	0-0	1	0	1	1	0	2	0	0	0	0	0	4
2	Kaia Harrison		10:28	0-3	0-0	0-0	1	1	2	1	0	0	1	1	0	0	0	1
20	Olivia Summiel		05:39	0-1	0-0	0-0	0	0	0	2	0	0	0	0	0	0	0	-1
15	Nevaeh Brown		04:48	0-1	0-0	0-0	0	0	0	1	0	0	0	2	0	0	0	-8
Tear	n		2	2	4			0		0								
Tota	ls		24-58	5-17	10-11	12	29	41	15	13	63	10	14	2	1	1	3	

7-17 0-4 2-2 7-17 3-5 6-6 5-11 1-4 2-3 24-58 sindous st FG% 3PT% FT% and FG% 3PT% FT% th FG% 3PT% FT% stM FG% STM FT% stM FT 41.2% 0.0% 100% 41.2% 60.0% 100% 45.5% 25.0% 66.7% 41.4%

	24-50	41.470	
6	5-17	29.4%	
	10-11	90.9%	

							Т	ech	nical	Fou	ıls:N	larsh	nall 4	"2:33		Dead I	Ball Rebo	ounds: 8				
North	Carolina - 59		Re	cord: 7-3	3 (2-3)																	
				FG	3P	FT	Re	bou	ınds	Fo	uls	Ŧ	AS	Τ0		Blo	cks			Shootir	ng By Pe	eriod
NO.	Name		Min	M-A	M-A	M-A	OR	DR	TOT	PF	FD	IP	AS	10	31	BS	BA	+/-	1 st	FG%	6-16	37.5
21	Malu Tshitenge	F	15:23	3-6	0-0	0-1	3	1	4	0	1	6	0	0	0	1	0	-9		3PT%	2-6	33.3
44	Janelle Bailey	C	37:08	8-20	2-6	0-0	9	6	15	3	1	18	3	2	1	0	0	-5		FT%	2-3	66.7
1	Alyssa Ustby	G	30:03	4-10	0-4	0-0	4	3	7	3	1	8	1	2	0	0	0	-11	2 nd	FG%	5-10	50.0
2	Petra Holesínská	G	24:02	3-11	2-7	2-3	1	2	3	3	2	10	2	2	1	0	0	-1		3PT%	3-7	42.9
25	Deja Kelly	G	25:44	2-11	1-6	1-2	0	1	1	5	3	6	4	4	0	0	1	-8		FT%	1-2	50
4	Kennady Tucker		12:05	2-4	0-1	0-0	2	1	3	0	0	4	1	1	0	0	0	4	3 rd	FG%	6-22	27.3
5	Stephanie Watts		15:54	1-6	0-5	0-0	2	0	2	2	0	2	1	1	0	0	0	-12	ľ	3PT%	0-7	0.0
31	Anya Poole		14:29	0-2	0-0	2-4	1	4	5	2	3	2	1	2	1	2	0	-5		FT%	1-3	33.3
3	Kennedy Todd-Williams		21:25	1-5	1-4	0-0	0	5	5	1	0	3	2	4	1	1	0	-2	4 th	FG%	7-28	25.0
11	Ariel Young		03:47	0-1	0-1	0-0	1	0	1	0	0	0	0	0	0	0	0	-1		3PT%	1-14	7.1
Tear	n						2	2	4			0		0						FT%	1-2	50
Tota	ls			24-76	6-34	5-10	25	25	50	19	11	59	15	18	4	4	1	-10	GM	FG%	24-76	31.6
					•	•					Tec	hnic	al Fo	nile.	Hole	erine	ká 4¹	h2:33		3PT%	6-34	17.6
											. 50									FT%	5-10	50.0
																				Dead I	Ball Rebo	ounds: 0

	MIA	UNC	Points from
Biggest lead	15 (4 th 6:51)	9 (1 st 0:21)	Turnovers
Best Scoring Run	9(2 nd 0:13)	10(1st 0:21)	
Lead Changes			Second Chance
Times Tied	2	2	Fast Breaks
Time with Lead	20:33	16:44	Bench

	MIA	UNC	Perio	od b	y Pe	riod	Sco	ring
	15	20		1st	2nd	3rd	4th	TOT
	26	34	MIA				,	-00
e	10	15	MIA	9	21	24	15	69
	4	4	UNC	10		10	40	
	15	11	UNC	16	14	13	10	59

st Scoring Run 12(2nd 9:36) 10(2nd 0:56) Lead Changes Times Tied

MIA WFU 11 (2nd 4:57) 10 (4th 9:28)

MIA WFU
22 6
34 30
86 6 11
18 3
18 2 | Period by Period Scoring | 1st 2nd 3rd 4th TOT | MIA | 16 | 12 | 14 | 18 | 60 | Fast Breaks

Game Time: 12:00 PM Game Duration: 2:40

76.5% 60.0% 0% 43.8% 42.9% 100% 71.4% 50.0% 66.7% 71.4% 100% 64.4% 56.7% 60.0%

Official Basketball Box Score - Final Miami (FL) at Pittsburgh

27.8% 0.0% 0% 47.6% 45.5% 50% 42.1% 50.0% 100% 17.6% 83.3% 34.7% 83.3% inds: 1, 1

Name																			
Mama		FG	3P	FT	Re	bou	ınds	Fo	uls	TP	•	то	^	Blo	cks	+/-	Shooti	ng By P	eriod
valle	Min	M-A	M-A	M-A	OR	DR	TOT	PF	FD	IP	AS	10	31	BS	BA	- /-	1st FG%	5-11	45.5%
Destiny Harden	10:00	0-1	0-0	2-2	0	0	0	1	1	2	1	0	0	0	0	-14	3PT%	1-3	33.3%
Naomi Mbandu I	22:4	2-4	0-0	5-8	2	2	4	3	4	9	2	1	1	0	0	-20	FT%	3-4	75%
Endia Banks (28:0	5-8	1-3	1-1	0	1	1	1	2	12	4	1	0	0	0	-20	2 nd FG%	8-19	42.1%
Taylor Mason (27:15	2-9	1-2	0-0	2	3	5	2	3	5	0	2	2	0	0	-25	3PT%	1-5	20.0%
Kelsey Marshall (14:50	0-4	0-3	0-0	0	0	0	2	0	0	0	2	1	0	0	-11		1-2	50%
Moulayna Johnson Sidi Baba	22:5	7 2-7	0-2	2-2	0	1	1	1	1	6	1	0	1	0	1	-21	3 rd FG% 3PT%	3-14 0-2	21.4%
Jamir Huston	26:10	5-12	0-0	2-3	0	2	2	2	4	12	1	2	1	0	1	-21	FT%	9-10	90%
Karla Erjavec	14:34	1-1	0-0	0-0	0	0	0	3	0	2	0	4	1	0	0	-18	4th FG%	6-10	60.0%
Sydnee Roby	09:52	1-3	0-0	1-3	1	2	3	0	2	3	0	0	0	0	1	-8	3PT%	1-1	100.0%
Nyayongah Gony	21:5	4-5	1-1	4-4	1	2	3	2	2	13	1	0	1	0	1	-18	FT%	4-7	57.1%
Brianna Jackson	01:3	0-0	0-0	0-0	0	1	1	0	0	0	0	0	0	0	0	1	GM FG%	22-54	40.7%
					1	1	2			0		0					3PT%	3-11	27.3%
S		22-54	3-11	17-23	7	15	22	17	19	64	10	12	8	0	4	-35			73.9%
	Destiny Harden F Asomi Mandu F Asomi Mandu F Asomi Mason Calesy Marshall Colesy Marshall Coles	100 100	Destiny Harden F 10.06 0.1	Destiny Harden F 10.06 0.1 0.0 0.1 0.0 0.1 0.0 0.1 0.0 0.1 0.0 0.1 0.0 0.1 0.0 0.1	Destiny Harden F 1006 0-1 0-0 2-2 2-2 2-2 0-1	Destiny Harden F 1006 0.1 0.0 2.2 0.1	Destiny Harden	Destiny Harden F 1008 0-1 0-0 2-2 0 0 0 0 0 0 0 0 0 0	Destiny Harden F 10.06 0-1 0-0 2-2 0 0 0 1 1 1 1 1 1 1	Destiny Harden F 10.06 0.1 0.0 2.2 0 0 0 1 1 1 1 1 1 1	Destiny Harden F 1006 0.1 0.0 2.2 0.0 0.1 1 1 2 1 1 1 1 1 1	Destiny Harden F 1006 0-1 0-0 2-2 0 0 0 0 1 1 2 0 1 1 2 0 1 1 2 0 1 1 2 0 1 2 0 1 2 0 1 2 0 1 2 0 1 2 0 1 2 0 1 2 0 1 2 0 1 2 0 2 0 2 0 2 0 0 0 0 0	Destiny Harden F 10.06 0-1 0-0 2-2 0 0 0 0 1 1 2 1 0 0 0 0 0 0 0 0 0 0 0 0 0 0 0 0 0 0	Destiny Harden F 1006 0-1 0-0 2-2 0 0 0 1 1 2 1 0 0 0 0 0 0 0 0 0	Destiny Harden F 1006 0.1 0.0 2.2 0 0 0 1 1 2 1 0 0 0 0	Destiny Harden F 1006 0-1 0-0 2-2 0 0 0 1 1 2 2 0 0 0 0 0	Destiny Harden F 1006 0-1 0-0 2-2 0 0 0 1 1 2 1 0 0 0 0 0 1-4	Sestiny Harden	Sesting Harden

														ecil	IICai	Fou	15.14	OINE		
Syra	cuse - 99		R	ecord: 6	-1 (3-1)															
				FG	3P	FT	Re	bou	ınds	Fo	uls	ŕ	••	то		Blo	cks	+/-	Shootii	ng By Pe
NO.	Name		Min	M-A	M-A	M-A	OR	DR	TOT	PF	FD	IP	AS	10	31	BS	BA	- /-	1st FG%	13-17
45	Digna Strautmane	F	31:37	5-12	2-9	0-0	1	4	5	3	0	12	2	0	1	1	0	22	3PT%	6-10
14	Kamilla Cardoso	С	23:16	8-9	0-0	1-2	4	4	8	2	4	17	2	3	0	1	0	26	FT%	0-1
2	Priscilla Williams	G	27:18	9-9	6-6	2-3	1	3	4	4	2	26	2	1	1	0	0	19	2 nd FG%	7-16
4	Tiana Mangakahia	G	25:57	4-5	2-3	0-0	1	2	3	1	5	10	10	9	0	0	0	27	3PT%	3-7
23	Kiara Lewis	G	34:04	3-10	2-5	1-2	0	1	- 1	3	3	9	5	2	1	0	0	33	FT%	1-1
21	Emily Engstler		24:33	5-8	1-2	0-1	1	9	10	3	2	11	3	0	1	1	0	24	3rd FG%	10-14
3	Maeva Djaldi-Tabdi		15:55	2-4	2-3	0-0	1	2	3	3	0	6	2	2	2	1	0	12	3PT%	3-6
15	Kiara Fisher		12:42	2-2	2-2	2-2	0	0	0	0	1	8	1	1	0	0	0	12	FT%	3-6
0	Ava Irvin		02:19	0-0	0-0	0-0	0	0	0	0	0	0	0	0	0	0	0	0	4th FG%	8-12
13	Maud Huijbens		02:19	0-0	0-0	0-0	0	1	1	0	0	0	1	0	0	0	0	0	3PT%	5-7
Tea	n						1	2	3			0		0		•			FT%	2-2
Tota	als	17-30	6-10	10	28	38	19	17	99	28	18	6	4	0	35	GM FG%	38-59			
				00 00	11 00	0 10	10		00	10	•••	00		_	_		-	ONE	3PT%	17-30
														ecni	nicai	rou	IS: N	ONE	FT%	6-10

												Tec	hnic	al F	ouls:
	MIA	SYR		Points	from		MIA	SYI	2	Per	od l	ov Pe	rioc	Sc	orina
Biggest lead	1 (1 st 8:45)	38 (4 th 1:	19)	Turno	vers		23	16	71		191	2nd	3rd	4th	тот
Best Scoring Run	6 (2 nd 1:43)	13 (2 nd 9:	12)	Paint			26	40	7						
Lead Changes		2		Secon	d Cha	nce	7	21	7 1	MIA	14	18	15	17	64
Times Tied		1		Fast B	reaks		11	11	7 1	CVE	20	18	26	22	99
Time with Lead	00:14	39:35		Bench			36	25	11	STF	32	18	26	23	99

				FG	3P	FT	Re	bou	ınds	Fo	uls	TD	AS	τ0	СТ	Blo	cks	+/-	Shooti	ng By Pe	
NO.	Name		Min	M-A	M-A	M-A	OR	DR	TOT	PF	FD	IP	AS	10	31	BS	BA	+/-	1st FG%	5-18	
15	Jamir Huston	F	05:52	1-4	0-0	0-0	1	0	1	0	0	2	0	1	1	0	2	-5	3PT%	0-6	
35	Naomi Mbandu	F	32:38	4-12	2-4	5-6	4	3	7	2	7	15	2	0	2	1	2	16	FT%	0-0	
4	Endia Banks	G	34:26	5-11	0-2	3-4	3	6	9	0	3	13	6	2	2	0	1	4	2 nd FG%	10-21	
13	Taylor Mason	G	15:22	2-3	0-0	0-0	0	2	2	1	0	4	4	1	0	0	0	2	3PT%	5-11	
20	Kelsey Marshall	G	34:59	8-24	5-18	0-0	0	4	4	1	1	21	3	3	2	0	2	12	FT%	1-2	
3	Destiny Harden		08:26	0-1	0-0	2-2	0	3	3	2	1	2	0	1	0	0	0	-2	3rd FG%	8-19	
25	Karla Erjavec		19:17	2-5	1-2	0-0	0	1	1	0	0	5	0	0	1	0	0	-13	3PT%	4-8	
1	Moulayna Johnson Sidi Baba		23:17	2-7	2-4	0-0	3	3	6	0	1	6	0	1	0	1	0	4	FT%	4-4	
44	Sydnee Roby		05:37	1-3	0-0	0-0	2	0	2	1	0	2	0	1	0	0	0	-15	4th FG%	3-17	
	Nyayongah Gony		20:06		0-3	0-0	4	0	4	1	0	2	0	2	0	0	1	17	3PT%	1-8	
Tear							3	4	7	Ė	Ť	0	Ť	0	-	-			FT%	5-6	
Tota			26-75	10-33	10-12	20	26	46	8	13	72	15	12	Ω	2	8	4	GM FG%	26-75		
· Ota	iio .			20.73	10,33	10'12	20	20	40	J	10	12				_	-		3PT%	10-33	
													T	echn	iical	Fou	ls::N	ONF	ETW.	10.12	

				FG	3P	FT	Re	bou	nds	Fo	uls	TP	•	то	^=	Blo	cks	,	Shooti	ng By Pe	eriod
NO.	Name		Min	M-A	M-A	M-A	OR	DR	тот	PF	FD	IP	AS	10	SI	BS	BA	+/-	1 st FG%	12-20	60.0%
23	Rita Igbokwe	F	28:47	6-6	0-0	0-0	2	6	8	3	0	12	1	2	2	6	0	-14	3PT%	4-6	66.7%
1	Dayshanette Harris	G	28:30	2-12	0-0	0-0	1	4	5	1	3	4	5	4	1	1	0	-3	FT%	3-4	75%
5	Amber Brown	G	29:10	3-5	0-0	2-3	1	7	8	3	3	8	3	3	1	0	1	0	2 nd FG%	3-13	23.1%
12	Gabbie Green	G	22:24	2-8	2-7	0-0	1	0	1	1	0	6	3	1	1	0	0	-2	3PT%	0-4	0.0%
20	Jayla Everett	G	29:22	5-14	3-7	0-0	0	1	1	0	0	13	2	5	0	1	0	-4	FT%	0-0	09
2	Liatu King		16:08	4-9	0-0	0-0	2	7	9	3	0	8	0	1	0	0	1	4	3rd FG%	7-17	41.2%
3	Taisha Exanor		09:59	1-4	1-3	0-0	0	1	1	0	0	3	0	0	0	0	0	-6	3PT%	3-7	42.9%
4	Emy Hayford		15:59	2-2	0-0	0-0	0	0	0	0	0	4	2	1	1	0	0	-1	FT%	1-1	1009
13	Tracey Hueston		04:37	0-0	0-0	2-2	1	0	1	1	2	2	1	0	1	0	0	10	4th FG%	6-16	37.59
31	Destiny Strother		15:04	3-6	2-5	0-0	0	0	0	1	0	8	2	0	0	0	0	-4	3PT%	1-5	20.09
Tear	n						3	3	6			0		0					FT%	0-0	0%
Tota	ls			28-66	8-22	4-5	11	29	40	13	8	68	19	17	7	8	2	-4	GM FG%	28-66	42.4%
						•							1	echr	ical	Fou	ls::N	ONE	3PT%	8-22	36.49
																			FT%	4-5	80.09

	Miami	Pitt									
L			Points from	Miami	Pitt	Perio	d b	v Per	iod	Sco	rina
Biggest lead	11 (3 rd 2:04)	23 (1 st 1:32)	Turnovers	17	15		1st	2nd	3rd	4th	тот
Best Scoring Run	17(2 nd 5:43)	17(1st 1:32)	Paint	28	30			H		Ė	_
Lead Changes		3	Second Chance	19	14	Miami	10	26	24	12	72
Times Tied		1	Fast Breaks	12	5	Pitt	31	_	18	10	68
Time with Lead	20:09	18:47	Bench	17	25	PILL	31	ь	10	13	00
				•			•	•	•		

- 2020-21 BOX SCORES

Official Basketball Box Score - Fina Miami (FL) at Louisville 01/26/21 KFC Yum! Center, Louisville 2020-21 Women's Basketball

Miami (FL) - 76	Re	cord: 7-	6 (4-6
		FG	3P

viiam	I (FL) - /6		He	cora: /-	b (4-b)																
				FG	3P	FT	Re	bou	nds	Fo	uls	ΤP	۸.	то	ет	Blo	cks	+/-	Shoot	ing By P	eriod
NO.	Name		Min	M-A	M-A	M-A	OR	DR	TOT	PF	FD	11-	AS	10	31	BS	BA	+/-	1 st FG%	5-13	38.5%
3	Destiny Harden	F	10:52	2-6	1-2	1-3	1	0	1	1	2	6	0	1	0	0	0	-16	3PT%	1-1	100.0%
35	Naomi Mbandu	F	29:07	6-9	0-0	5-5	6	5	11	4	7	17	1	5	2	0	0	-7	FT%	2-3	66.7%
4	Endia Banks	G	34:25	6-13	1-2	0-3	2	5	7	1	3	13	4	1	1	0	0	-9	2 nd FG%	8-14	57.1%
13	Taylor Mason	G	29:16	2-4	0-1	1-1	2	0	2	2	1	5	2	2	1	0	0	-3	3PT%	3-6	50.0%
20	Kelsey Marshall	G	27:10	6-13	4-7	3-3	0	3	3	4	4	19	1	1	0	0	0	-11	FT%	4-6	66.7%
1	Moulayna Johnson Sidi Baba		27:38	1-3	0-0	0-0	0	4	4	4	2	2	0	2	1	0	0	11	3 rd FG%	8-15	53.3%
25	Karla Erjavec		17:40	1-3	1-2	0-0	0	1	1	1	0	3	3	0	0	0	0	6	3PT% FT%	2-6 2-5	33.3% 40%
14	Nyayongah Gony		12:59	1-4	1-4	1-2	0	1	1	1	1	4	0	1	0	0	0	10			
44	Sydnee Roby		08:16	2-3	0-0	1-1	1	1	2	3	2	5	0	1	0	1	0	0	4 th FG%	7-17	41.2%
21	Brianna Jackson		02:37	1-1	0-0	0-0	0	0	0	2	0	2	0	0	1	0	0	4	3PT%		40.0%
Tear	n						0	0	0			0		0					FT%	4-4	100%
Tota				28-59	8-18	12-18	12	20	32	23	22	76	11	14	6	1	0	-3	GM FG%	28-59	47.5%
		_		-0 00						-0					-	-		-	3PT%		44.4%
													- 10	ecnn	iicai	Fou	IS::IN	ONE	FT%	12-18	66.7%

														,,,,,,,,,,,,,,,,,,,,,,,,,,,,,,,,,,,,,,,	icai	· ou	1314	OIVE
Louis	sville - 79		Re	cord: 1	5-0 (8-0)													
				FG	3P	FT	Re	bοι	ınds	Fo	uls	тр	AS	то	ст	Blo	cks	+/-
NO.	. Name		Min	M-A	M-A	M-A	OR	DR	TOT	PF	FD	11-	АЗ	10	31	BS	BA	+/-
44	Olivia Cochran	F	13:37	3-3	0-0	1-1	0	2	2	3	1	7	0	2	0	0	0	6
1	Dana Evans	G	37:22	5-15	2-9	8-8	0	6	6	1	6	20	5	2	0	0	0	3
4	Elizabeth Balogun	G	28:12	5-7	4-5	0-0	2	3	5	4	1	14	4	0	0	0	0	5
5	Mykasa Robinson	G	24:21	0-0	0-0	0-2	2	0	2	3	1	0	2	2	0	0	0	2
40	11.2 14. 120	_	00 00			4.0			-	_	-							

10 Hailey Van Lith 22 Elizabeth Dixon 11 Norika Konno 14 Kianna Smith 2 Ahlana Smith

Shooting By Period

1st FG% 9-18 50.0%

3PT% 3-9 33.3%

FT% 1-2 50%

2nd FG% 8-15 53.3%

3PT% 49 44.4%

FT% 2-2 100%

3rd FG% 4-7 57.1%

3PT% 3-6 50.0%

FT% 10-13 76.9%

4P FG% 3-12 25.0%

3PT% 0-6 0.0%

FT% 0-6 0.0%

SPT% 0-8 42.2

GM FG% 24.52 46.2%

3PT% 10-30 33.3%

FT% 21-27 77.8%

Dead Ball Rebounds: 3, 0

	MIA	LOU
Biggest lead	0 (1 st 10:00)	16 (3 rd 4:03)
Best Scoring Run	8(2 nd 6:13)	9(2 nd 0:53)
Lead Changes	()
Times Tied		1
Time with Lead	00:00	39:29

Points from	MIA	LOU	Perio	od b	у Ре	riod	Scc	ring
Turnovers	14	14		1st	2nd	3rd	4th	TOT
Paint	30	26	MIA					
Second Chance	20	13	MIA	13	23	20	20	76
Fast Breaks	4	2	LOU	22	22	21	14	79
Bench	16	29	LOU	22	22	21	14	19

TV/RADIO CHART





KENZA SALGUES

So. I G I 5-9 MONTPELLIER, FRANCE MAJOR: Sports Administration

	GP-GS	PPG	RPG	APG	MPG
2020-21	-	-	-	-	
CAREER	25-0	1.5	0.5	0.4	8.3



- Represented France at FIBA U18 European Championship
- Played against Moulayna Sidi Baba at the FIBA U16 European Championship
- First Frenchwoman to play under Katie Meier
- · INSEP alums include Tony Parker and Clint Capela





MOULAYNA JOHNSON SIDI BABA

So. IF I 6-0 STOCKHOLM, SWEDEN MAJOR: Business Technology

	GP-GS	PPG	RPG	APG	MPG
2020-21	13-6	3.7	3.7	0.5	19.8
CAREER	38-9	2.8	2.8	0.7	17.2

· Has recorded a bucket in seven of 13 games this season

Hauled in a career-high nine rebounds last game against FAU (12/3)

 Led all Miami scorers with a career-high 17 points against North Florida Played against Kenza Salgues at the FIBA U16 European Championship

· Second Swedish player to sign with Coach Katie Meier





DESTINY HARDEN

R-Jr. | F | 6-0 CHICAGO, ILL. MAJOR: Criminology

	GP-GS	PPG	RPG	APG	MPG	
2020-21	13-12	8.1	4.4	1.3	19.2	
CAREER	73-27	4.3	2.8	0.5	13.0	

· Has scored five-plus points in nine of 13 games this season

- Leads Miami in double-doubles (two)
- Ranks third on the Canes in scoring (8.1)
- Sat out the 2018-19 season due to NCAA transfer rules
- Earned Chicago Tribune and USA Today All-USA IL Second Team honors





ENDIA BANKS

Sr. | G | 5-9 DULUTH, GA MAJOR: Sports Administration

	GP-GS	PPG	RPG	APG	MPG
2020-21	13-7	10.5	4.4	3.8	29.9
CAREER	109-83	6.7	4.0	2.8	26.1

Has recorded double-digits in six of the last seven games

 \bullet Eclipsed the 300-assist mark in her career with six against Pittsburgh

• Ranks fifth in the ACC for assist/turnover ratio (1.92)

• Totaled 26 double-digit outings in her career

• Is averaging double-digits (10.8) for the first time in her career





MYKEA GRAY

Sr. | G | 5-4 UPPER MARLBORO, MD. MAJOR: Criminology

	GP-GS	PPG	RPG	APG	MPG
2020-21	-		-	-	
CAREER	96-96	12.3	2.1	2.5	27.6

•	Will	miss	the	2020-21	season	due	to	an	ACL	injury	y
---	------	------	-----	---------	--------	-----	----	----	-----	--------	---

- Ranks 19th in program history in scoring (1,184)
- Paced the ACC in steals in 2019-20 at 2.13 steals per game
- · Has totaled 61 double-digit outings in her career
- · Career goal is to become an FBI agent





TAYLOR MASON

Sr. | G | 5-9 NORCROSS, GA MAJOR: Interactive Media

		GP-GS	PPG	RPG	APG	MPG
202	0-21	13-13	7.8	5.2	2.5	29.0
CAF	REER	107-14	3.9	2.2	1.2	17.2

 Leads the Canes in rebounding, one of two ACC guards to lead their tean
• Has increased her scoring output from last season (4.8 ppg > 8.0 ppg)

- · Recorded her first career double-double against UNF (10 points, 10 rebounds)
- Led Miami bench in minutes (18.9) and assists (30) in 2019-20
- · Teammate of Diamond DeShields as a freshman at Norcross



NYAYONGAH GONY

Fr. | F | 6-4 LINCOLN, NEB. MAJOR: Communication Studies

	GP-GS	PPG	RPG	APG	MPG
2020-21	13-0	4.5	1.7	0.2	12.4
CAREER	13-0	4.5	1.7	0.2	12.4

Set a new career high in scoring against Syracuse (13 points)

- No. 56 overall player in the class of 2020 according to espnW HoopGurlz Earned 2020 Nebraska Class A All-State Honorable Mention
- · No. 13 player at her position according to espnW HoopGurlz
- Sister, Nyagoa, plays basketball at Purdue



JAMIR HUSTON

Jr. I F I 6-0 CLEVELAND, OHIO MAJOR: Sports Administration

	GP-GS	PPG	RPG	APG	MPG
2020-21	12-2	4.0	2.3	0.3	13.1
CAREER	66-12	2.6	2.9	0.4	12.0

 Scored a career-high 	12 points at Syracuse	(1/17)
--	-----------------------	--------

- Earned her second start of the season at Pittsburgh (1/21)
- · Has tallied two double-digit rebounding games in her career
- · Attended the same school as UM football standout Wesley Carroll
- Cousin, Denzel Ward, plays for the Cleveland Browns



KELSEY MARSHALL

Sr. I G I 5-9 DAVIE, FLA. MAJOR: Sports Administration

	GP-GS	PPG	RPG	APG	MPG	
2020-21	13-13	14.5	3.3	1.3	28.0	
CAREER	108-62	9.7	2.4	1.7	23.9	

One made 3FG away from moving into second all-time in program history

- Has posted 20-plus points in three games this season
- Eclipsed the 1,000-point mark in her career at UNC (1/10)
- Tallied the 50th double-digit outing of her career against FAU (12/3)
- Older brother, Khyle, played at Butler and professionally in France



BRIANNA JACKSON

So. | F | 6-3 VIRGINIA BEACH, VA MAJOR: Philosophy

	GP-GS	PPG	RPG	APG	MPG
2020-21	10-4	3.5	2.6	0.2	8.4
CAREER	40-20	4.5	4.1	0.3	14.8

• Broke a five-game scoreless streak with a bucket at Louisville (1/26)

• Led all Miami freshmen in starts (16), scoring (4.9) and rebounding (4.5) last year

- Only freshman to start more than 10 games last season
- Totaled six double-digit scoring games in 2019-20
- · Father, Brian, played semi-pro basketball



PAULA FRAILE RUIZ

Fr | F | 6-4 BARCELONA, SPAIN MAJOR: International Studies

	GP-GS	PPG	RPG	APG	MPG
2020-21	-	-	-	-	-
CAREER	-		-	-	

· Played four seasons with Segle XXI in Barcelona, Spain

• Competed at the FIBA U18 Women's European Championship - Division B

• Helped Spain to a third-place finish at the 2016 FIBA U16 Women's European

Championship - Division B games Participated in the 2020 Basketball Without Borders Global Camp



KARLA ERJAVEC

Jr. | G | 5-10 ZAGREB. CROATIA MAJOR: Exercise Physiology

	GP-GS	PPG	RPG	APG	MPG	١
2020-21	9-0	3.0	0.9	1.4	17.7	
CAREER	64-52	7.3	2.5	3.2	28.2	

Was granted immediate eligibility by the NCAA on Dec. 16

• Spent two seasons at Wyoming, starting 51 of 53 games played

• Member of the U18 and U20 National Women's Team in Croatia Played with Croatia at the FIBA Women's Eurobasket Qualifiers in Nov. 2020

• Both parents played professional basketball in Croatia



Jr. | F | 6-2 TARBES. FRANCE MAJOR: Sports Administration

	GP-GS	PPG	RPG	APG	MPG
2020-21	13-7	7.8	4.8	1.6	24.2
CAREER	13-7	7.8	4.8	1.6	24.2

 Recorded first career double-double (17 pts. 11 reb) at Louisvill 	a (1/26)

No. 2 junior college prospect according to ASGR Basketball

Helped Gulf Coast to the NJCAA Division I national championship in 2019

• Represented France at 2019 FIBA U20 Women's European Championship • Former teammate of Kenza Salgues at Le Centre Fédéral de Basketball



SYDNEE ROBY So. | C | 6-3 MII WALIKEE WIS MAJOR: Sports Administration

	GP-GS	PPG	RPG	APG	MPG
2020-21	12-1	3.0	2.6	0.2	8.7
CAREER	41-3	2.8	1.9	0.1	8.7

On a four-game scoring streak and has tallied a basket in eight games this year

• Cousin, Ericka Haney, started on Notre Dame's 2001 national championship team

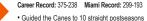
• Earned her first start of the season against North Carolina (12/14)

 Recorded a season-high seven points against Syracuse (12/10) · Mother, Essie, played professionally for the Virginia Wave of the WABA



KATIE MEIER

HEAD COACH 16TH SEASON ALMA MATER: Duke



Four-year letterwinner at Duke

- 2011 AP National Coach of the Year
- · Has coached 25 Canes to professional careers







