

2020-21 @CANESHOOPS GAME NOTES

Miami Athletics Communications • 5821 San Amaro Drive • Coral Gables, FL 33146 • MiamiHurricanes.com Associate Director of Communications: Alex Schwartz • Email: alexschwartz@miami.edu • Phone: 609-802-3674/305-284-3249 Twitter: @CanesHoops | Instagram: @CanesHoops | Facebook: /CanesHoops

STAYING ON SCHEDULE

Of the 15 teams in the ACC, Miami is the only one (1) without 1 a league game postponed or canceled thus far in 2020-21.

UNCOMMONLY UNFORTUNATE

- According to the Elias Sports Bureau, Miami is the second team in ACC history to lose three consecutive games by five 5
- (5) total points or fewer, joining 1989-90 Georgia Tech.

DOWNING DUKE

In its last game, Miami (6-7) joined North Carolina (8-13) as the only teams with six wins over Duke in the last 10 seasons. 6

MAN DOWN

Sam Waardenburg, who led Miami in rebounds (6.0) and blocks (1.1) per game in 2019-20, is out for the entire season 6.0 due to a left foot injury sustained in practice in late October.

FOUR IN A ROW

From 2014-15 to 2017-18, Miami, Duke, North Carolina and 10 Virginia were the only teams with 10-plus ACC wins each year.

BLIPS ON THE RADAR

Five of Coach L's eight losses to Virginia Tech came in 2013-14 or 2018-19, while Miami is **13**-3 in the other eight seasons. 13

TOUGH TASK

Keve Aluma's **26** points on 12/29/20 are the second-most Miami has allowed to an opposing player this year (Rich Kelly had 27). 26

QUITE THE CONTRAST

44.1 Miami is holding opponents to just a 28.1 3P% (52-of-185) in its six wins and to a **44.1** 3P% (104-of-236) in its 10 losses.

CENTURY MARK

Jim Larrañaga is one victory away from being the 16th coach with **100** wins in ACC action (regular season and tournament). 100

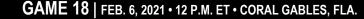
WINNING WAYS

With a 667-457 career record, Jim Larrañaga is No. 11 in 667 victories among active DI coaches and No. 37 all-time (min. 10 years at DI school). *More on pages* 9-10

2020-21 SCHEDULE

DATE	OPPONENT	TIME/SCORE (TV)			
NOV. 29	NORTH FLORIDA	W, 77-59 (ACCN)			
DEC. 4	STETSON	W, 82-60 (ACCN)			
DEC. 8	PURDUE+	W, 58-54 (ESPN2)			
DEC. 12	FGCU	L, 66-62 (RSN)			
DEC. 16	PITTSBURGH*	L, 70-55 (ACCN)			
DEC. 19	JACKSONVILLE	W, 73-64 (RSN)			
Dec. 29	at #24/RV Virginia Tech*	L, 80-78 (ACCN)			
JAN. 2	RV/RV CLEMSON*	L, 66-65 (RSN)			
JAN. 5	NORTH CAROLINA*	L, 67-65 (ESPN)			
Jan. 9	at RV/RV NC State*	W, 64-59 (RSN)			
Jan. 12	at Boston College*	L, 84-62 (RSN)			
JAN. 16	#16/18 LOUISVILLE*	W, 78-72 (ACCN)			
Jan. 19	at Syracuse*	L, 83-57 (ACCN)			
JAN. 24	NOTRE DAME*	L, 73-59 (ACCN)			
Jan. 27	at #16/16 Florida State*	L, 81-59 (ACCN)			
Jan. 30	at Wake Forest*	L, 66-54 (ACCN)			
FEB. 1	DUKE*	W, 77-75 (ESPN)			
FEB. 6	#16/16 VIRGINIA TECH*	12 p.m. (RSN)			
Feb. 8	at North Carolina*	7 p.m. (ESPN)			
Feb. 14	at Notre Dame*	6 p.m. (ACCN)			
FEB. 20	GEORGIA TECH*	12 p.m. (RSN)			
FEB. 24	FLORIDA STATE*	8:30 p.m. (ACCN)			
Feb. 27	at Clemson*	2 p.m. (RSN)			
March 1	at Virginia*	9 p.m. (ESPN/2/U)			
March 5	BOSTON COLLEGE*	6 p.m. (ACCN)			
March 9-13	ACC Tournament (Greensboro, N.C	C.) TBD (TBD)			
BOLD CAPS - home game, played at the Watsco Center in Coral Gables, Fla. * - ACC game					

+ - ACC/Big Ten Challenge (Coral Gables, Fla.)





MIAMI HURRICANES (7-10, 3-9 ACC)

Head Coach: Jim Larrañaga (Providence, 1971) Record at UM: 197-123 (10th season). Career Record: 667-457 (37th season)



#16 VIRGINIA TECH HOKIES (13-4, 7-3 ACC)

Record at VT: 29-20 (second season), Career Record: 328-264 (19th season)

SERIES HISTORY

All-Time: 24-18 (24-18 since rebirth) | Home: 12-5 | Away: 8-10 | Neutral: 4-3 | Coach L: 14-8 (14-8 at UM) Streak: Lost 1 | Last Meeting: 80-78 road loss (Dec. 29, 2020) | First Meeting: 85-74 road loss (Jan. 10, 2001)

WQAM 560 AM • Joe Zagacki • Danny Rabinowitz | WQAM.Radio.com WMYM 990 AM • Alfredo Alvarez • Jose Martinez • Lorenzo Berry | UnanimoDeportes.com WVUM 90.5 FM • Alex Bitchatchi • Brendan Reilly | WVUM.org

A LOOK BACK

In the first 2020-21 meeting between Miami and Virginia Tech, the Hurricanes trailed by 17 with under 16 minutes left, but came back to cut the deficit to one with 28 seconds left, before falling by two. It is one of two games, along with the season opener, in which five Hurricanes scored in double figures and Miami shot a season-high 53.6 percent.

INJURY ISSUES

Miam's four returning senior starters have totaled 13-of a possible 68-outings in which they were available start to finish. Chris Lykes injured his left ankle late in game two and has not played since. Kameron McGusty hurt his right hamstring early in game four and missed seven of the next eight affairs. Rodney Miller Jr., injured his left groin early in game four, missed the next outing and then suffered a season-ending right knee injury in his return. Sam Waardenburg hurt his left foot in October and will not play at all in 2020-21. In addition, Earl Timberlake (10), Elijah Olaniyi (two), Deng Gak (one) and Anthony Walker (one) have combined to miss 14 games due to injury.

THE U TO THE LEAGUE (MORE ON PAGE 5)

Miami is one of 18 schools with four-plus NBA Draft choices over the last four years and one of 20 with at least one draftee in at least three of the past four years. The 15 teams on both lists are Miami, Arizona, Duke, Florida State, lowa State, Kansas, Kentucky, Maryland, Michigan, North Carolina, Oregon, UCLA, USC, Villanova and Washington.

RUN IT BACK

The Hurricanes are one of just seven teams from a high-major conference (Power Five + BIG EAST) that did not lose a transfer from last season's roster, alongside Baylor, Florida State, Marquette, TCU, Villanova and Virginia. Of those programs, only four (Miami, Baylor, TCU and Virginia) also lost no players to the NBA early-entry list.

HURRICANE HERO

Jim Larrañaga ranks second at Miami with 197 victories and third with a .616 winning percentage. His six 20-win seasons at The U are the most of any coach and a third of the program's total. Coach L has also led Miami to all three of its 25-win campaigns, two of its three Sweet 16 berths and four of its 10 NCAA Tournament trips.

VIRGINIA TECH

The Hokies, currently 13-4 (7-3) and ranked No. 16, are led by redshirt junior forward Keve Aluma's 15.7 points and 7.7 rebounds per game. Virginia Tech was picked No. 11 in the ACC preseason poll after going 16-16 (7-13) last year.

PROJECTED STARTERS							
ANTHONY WALKER So. F 6-9 210 Baltimore, Md. 2020-21: 8.4 ppg, 3.4 rpg, 0.7 apg		CAREER HIGHS Pts: 18 Stl: 2 Reb: 10 Blk: 3 Ast: 2 Min: 36	NOTES Averaging 11.0 ppg & 4.6 rpg in eight starts, with 12+ points 6x and two double-doubles				
ISAIAH WONG So. G 6-3 180 Piscataway, N.J. 2020-21: 17.3 ppg, 5.4 rpg, 2.2 apg		CAREER HIGHS Pts: 30 Stl: 3 Reb: 12 Blk: 2 Ast: 6 Min: 42	NOTES Since entering starting lineup, averaging 15.9 ppg & 5.1 rpg in last 30 games (45.5 FG%)				
ELIJAH OLANIYI 4 Sr. G 6-5 205 Newark, N.J. 2020-21: 10.4 ppg, 4.3 rpg, 1.0 apg		CAREER HIGHS Pts: 33 Stl: 5 Reb: 11 Blk: 2 Ast: 7 Min: 41	NOTES Double-double in win vs. Louisville; Season- high 21 points on 8/10 FG in win vs. Duke				
HARLOND BEVERLY So. G 6-5 185 Detroit, Mich. 2020-21: 7.2 ppg, 4.8 rpg, 3.4 apg		CAREER HIGHS Pts: 20 Stl: 4 Reb: 11 Blk: 2 Ast: 9 Min: 40	NOTES Leads Miami and is top-10 in ACC in apg & spg; Career-high nine assists at Wake				
KAMERON McGUSTY 23 RSr. G 6-5 190 Katy, Texas 2020-21: 11.6 ppg, 3.0 rpg, 2.1 apg		CAREER HIGHS Pts: 28 Stl: 5 Reb: 10 Blk: 2 Ast: 6 Min: 44	NOTES Won Co-ACC POTW on 12/23/19; Scored 10+ points in 27 of 38 appearances at Miami				

Head Coach: Mike Young (Emory & Henry, 1986)

BROADCAST INFORMATION

RSN • Play-by-Play: Evan Lepler • Color: Brian Oliver | FOX Sports Sun | https://es.pn/3jcdsPn

NEWS & NOTES

ROSTER BREAKDOWN Numerigal roster

NO.	NAME	POS.	HT.	WT.	CL.	HOMETOWN / LAST SCHOOL
0	Chris Lykes	G	5-7	160	Sr.	Mitchellville, Md. / Gonzaga College HS (D.C.)
1	Anthony Walker	F	6-9	210	So.	Baltimore, Md. / Brewster Academy (N.H.)
2	Isaiah Wong	G	6-3	180	So.	Piscataway, N.J. / Monsignor Bonner (Pa.)
3	Nysier Brooks	С	7-0	240	RSr.	Philadelphia, Pa. / Cincinnati / Advanced Prep International (Texas)
4	Elijah Olaniyi	G	6-5	205	Sr.	Newark, N.J. / Stony Brook / East Side
5	Harlond Beverly	G	6-5	185	So.	Detroit, Mich. / Montverde Academy (Fla.)
10	Filippos Gkogkos	G	6-3	190	So.	Athens, Greece / International School of Bucharest (Romania)
13	Earl Timberlake	G	6-6	215	Fr.	Washington, D.C. / DeMatha Catholic (Md.)
14	Rodney Miller Jr.	С	7-0	250	RSr.	Laurelton, N.Y. / Oak Hill Academy (Va.)
15	Willie Herenton	G	6-2	180	Sr.	Lincolnshire, III. / Adlai Stevenson
21	Sam Waardenburg	F	6-10	225	RSr.	Auckland, New Zealand / Rangitoto College
22	Deng Gak	F	6-11	220	RJr.	Sydney, Australia / Blair Academy (N.J.)
23	Kameron McGusty	G	6-5	190	RSr.	Katy, Texas / Oklahoma / Sunrise Christian Academy (Kan.)

ALPHABETICAL ROSTER

NO.	NAME	POS.	HT.	WT.	CL.	HOMETOWN / LAST SCHOOL
5	Harlond Beverly	G	6-5	185	So.	Detroit, Mich. / Montverde Academy (Fla.)
3	Nysier Brooks	С	7-0	240	RSr.	Philadelphia, Pa. / Cincinnati / Advanced Prep International (Texas)
22	Deng Gak	F	6-11	220	RJr.	Sydney, Australia / Blair Academy (N.J.)
10	Filippos Gkogkos	G	6-3	190	So.	Athens, Greece / International School of Bucharest (Romania)
15	Willie Herenton	G	6-2	180	Sr.	Lincolnshire, III. / Adlai Stevenson
)	Chris Lykes	G	5-7	160	Sr.	Mitchellville, Md. / Gonzaga College HS (D.C.)
23	Kameron McGusty	G	6-5	190	RSr.	Katy, Texas / Oklahoma / Sunrise Christian Academy (Kan.)
14	Rodney Miller Jr.	С	7-0	250	RSr.	Laurelton, N.Y. / Oak Hill Academy (Va.)
4	Elijah Olaniyi	G	6-5	205	Sr.	Newark, N.J. / Stony Brook / East Side
13	Earl Timberlake	G	6-6	215	Fr.	Washington, D.C. / DeMatha Catholic (Md.)
21	Sam Waardenburg	F	6-10	225	RSr.	Auckland, New Zealand / Rangitoto College
1	Anthony Walker	F	6-9	210	So.	Baltimore, Md. / Brewster Academy (N.H.)
2	Isaiah Wong	G	6-3	180	So.	Piscataway, N.J. / Monsignor Bonner (Pa.)

COACHING STAFF

Head Coach: Jim Larrañaga (Providence '71, 10th season) Associate Head Coach: Chris Caputo (Westfield State [Mass.] '02, 10th season) Assistant Coach: Bill Courtney (Bucknell '92, second season) Assistant Coach: Adam Fisher (Penn State '06, eighth season, sixth as AC) Director of Basketball Operations: Lamont Franklin (UNC Wilmington '97, fourth season) Associate Director of Basketball Operations: Jeff Dyer (Delaware '14, fourth season) Athletic Trainer: Cory Kaplan (Florida '14, second season) Strength & Conditioning Coach: Phil Baier (Springfield [Mass.] '13, second season)

RETURNERS (11)

	••••••					
No. 0	Chris Lykes*					
No. 1	Anthony Walker					
No. 2	Isaiah Wong					
No. 3	Nysier Brooks+					
No. 5	Harlond Beverly					
No. 10	Filippos Gkogkos					
No. 14	Rodney Miller Jr.*					
No. 15	Willie Herenton					
No. 21	Sam Waardenburg*					
No. 22	Deng Gak					
No. 23	Kameron McGusty*					
	ng starter					
+ redshii	+ redshirted last season					

NEWCOMERS (2)

No. 4 Elijah Olaniyi No. 13 Earl Timberlake

FRESHMEN (1)

No. 13 Earl Timberlake

SOPHOMORES (4)

No. 1	Anthony Walker
No. 2	Isaiah Wong
No. 5	Harlond Beverly
No. 10	Filippos Gkogkos

JUNIORS (1)

No. 22 Deng Gak (RS)

SENIORS (7)

- No. 0 Chris Lykes
- No. 3 Nysier Brooks (RS)
- No. 4 Elijah Olaniyi
- No. 14 Rodney Miller, Jr. (RS)
- No. 15 Willie Herenton
- No. 21 Sam Waardenburg (RS)
- No. 23 Kameron McGusty (RS)

PRONUNCIATION GUIDE

Jim Larrañaga: Lare-Uh-NAY-Guh Chris Caputo: Kuh-PEW-Toe Phil Baier: BUY-er Nysier Brooks: Nah-SEER Deng Gak: GACK Filippos Gkogkos: Fill-EEP-Ose GO-Gose Willie Herenton: HEHR-In-Ton Elijah Olaniyi: Oh-LAH-Nee-Yee Sam Waardenburg: WAR-Din-Berg

BY LOCATION

MARYLAND (2) No. 0 Chris Lykes No. 1 Anthony Walker

ILLINOIS (1) No. 15 Willie Herenton

MICHIGAN (1) No. 5 Harlond Beverly

NEW JERSEY (1) No. 2 Isaiah Wong

NEW YORK (1) No. 14 Rodney Miller Jr.

PENNSYLVANIA (1) No. 3 Nysier Brooks

TEXAS (1) No. 23 Kameron McGusty

WASHINGTON, D.C. (1) No. 13 Earl Timberlake

AUSTRALIA (1) No. 22 Deng Gak

GREECE (1) No. 10 Filippos Gkogkos

NEW ZEALAND (1) No. 21 Sam Waardenburg

@CANESHOOPS GAME 18

PLAYER SPOTLIGHTS



#0 CHRIS LYKES Sr. • G • 5-7 • 160 Mitchellville, Md.

	GP-GS	PPG	RPG	APG	MPG
2020-21	2-2	15.5	4.0	5.5	28.5
CAREER	92-68	13.7	2.0	2.7	28.4



#3 NYSIER BROOKS RSr. • C • 7-0 • 240 Philadelphia, Pa.

	GP-GS	PPG	RPG	APG	MPG
2020-21	17-15	6.2	6.1	0.4	24.0
CAREER	120-52	4.7	3.8	0.3	15.2



#10 FILIPPOS GKOGKOS So. • G • 6-3 • 193 Athens, Greece

,							
	GP-GS	PPG	RPG	APG	MPG		
2020-21	1-0	0.0	0.0	0.0	2.0		
CAREER	8-0	0.0	0.4	0.0	2.0		




#15 WILLIE HERENTON Sr. • G • 6-2 • 180 Lincolnshire, III.

	GP-GS	PPG	RPG	APG	MPG			
2020-21	9-0	0.7	0.7	0.1	5.9			
CAREER	36-0	0.8	0.3	0.1	3.1			



#1 ANTHONY WALKER So. • F • 6-9 • 210 Baltimore, Md.

	GP-GS	PPG	RPG	APG	MPG	
2020-21	16-8	8.4	3.4	0.7	22.5	
CAREER	41-8	5.3	2.6	0.4	16.2	



Sr. • G • 6-5 • 205 Newark, N.J.

	GP-GS	PPG	RPG	APG	MPG
2020-21	11-8	10.4	4.3	1.0	28.9
CAREER	102-72	12.2	5.2	1.4	28.5



#13 EARL TIMBERLAKE Fr. • G • 6-6 • 215 Washington, D.C.

Haonington, Broi					
	GP-GS	PPG	RPG	APG	MPG
2020-21	7-3	9.3	5.0	2.4	27.2
CAREER	7-3	9.3	5.0	2.4	27.2

#22 DENG GAK

RJr. • F • 6-11 • 220

Sydney, Australia

PPG RPG APG MPG

2.6 3.0 0.3 14.9

2.4 3.1 0.4 14.1

GP-GS

15-1

30-2

2020-21

CAREER



#21 SAM WAARDENBURG RSr. • F • 6-10 • 215

Auckland, New Zealand							
	GP-GS PPG RPG APG MPG						
2020-21	-	-	-	-	-		
CAREER	83-35	5.0	4.3	1.0	23.6		



#2 ISAIAH WONG So. • G • 6-3 • 180 Piscataway, N.J.

	GP-GS	PPG	RPG	APG	MPG
2020-21	17-17	17.3	5.4	2.2	35.9
CAREER	48-30	11.1	3.8	1.4	26.5



#5 HARLOND BEVERLY So. • G • 6-5 • 185 Detroit, Mich.

	GP-GS	PPG	RPG	APG	MPG
2020-21	17-14	7.2	4.8	3.4	29.4
CAREER	48-19	7.2	3.2	2.7	23.3



#14 RODNEY MILLER JR. RSr. • C • 7-0 • 250 Laurelton, N.Y.

	,,						
	GP-GS	PPG	RPG	APG	MPG		
2020-21	5-0	0.4	0.4	0.0	4.2		
CAREER	65-28	3.8	2.8	0.2	13.2		



#23 KAMERON McGUSTY RSr. • G • 6-5 • 190 Katy, Texas

	GP-GS	PPG	RPG	APG	MPG	
2020-21	10-8	11.6	3.0	2.1	28.9	
CAREER	101-54	10.5	2.7	1.0	24.5	

HE LAST TIME IT HAPPENED.... Plaver Scored 40+ Points

Darius Rice (43), vs. Connecticut, 1/20/03 Miami Opponent Sean Singletary (41), vs. Virginia, 3/1/08

Player Scored 35+ Points Jack McClinton (35), vs. North Carolina, 3/15/09 Miami Opponent Xavier Rathan-Mayes (35), vs. Florida State, 2/25/15

Player Scored 30+ Points *Miami* Isaiah Wong (30), vs. Louisville, 1/16/21 *Opponent* Coby White (33), at North Carolina, 2/9/19

Two Players Scored 20 Points

Isaiah Wong (27), Chris Lykes (23), Kameron McGusty (21), at Virginia Tech, Miami 2/19/20 (three players)

Opponent Buddy Boeheim (23), Joseph Girard III (23), at Syracuse, 1/19/21

Three Players Scored 20+ Points

- Miami Isaiah Wong (27), Chris Lykes (23), Kameron McGusty (21), at Virginia Tech, 2/19/20
- Opponent Travis Mays (40), Alvin Heggs (22), Lance Blanks (21), Texas, 2/22/89

Five (not 5+) Players Scored in Double Figures

Matt Cross (16), Isaiah Wong (16), Harlond Beverly (14), Elijah Olaniyi (11), Miami Nysier Brooks (10), at Virginia Tech, 12/29/20

Opponent MJ Walker (14), Patrick Williams (14), Devin Vassell (13), Wyatt Wilkes (11), Trent Forrest (10), at Florida State, 2/8/20

Six (not 6+) Players Scored in Double Figures

Chris Lykes (18), Ja'Quan Newton (15), Dewan Huell (14), Lonnie Walker IV Miami (13), Ebuka Izundu (12), DJ Vasiljevic (10), at North Carolina, 2/27/18 Phil Cofer (21), Braian Angola (18), CJ Walker (17), Terance Mann (14), MJ Opponent Walker (13), Christ Koumadje (13), at Florida State, 1/27/18

Seven+ Players Scored in Double Figures

Miami Sheldon McClellan (18), Ja'Quan Newton (15), James Palmer (14), Ebuka Izundu (11) Angel Rodriguez (11), Ivan Cruz Uceda (10), Anthony Lawrence II (10), vs. Mississippi State, 11/19/15

Player Grabbed 15+ Rebounds

Nysier Brooks (15), vs. FGCU, 12/8/20 Miami Opponent Day'Ron Sharpe (16), vs. North Carolina, 1/5/21

Player Grabbed 20+ Rebounds

Reggie Johnson (20), vs. Florida Atlantic, 3/16/11 Miami Opponent Kelly Wise (21), vs. Memphis, 12/21/00

Two Players Grabbed 10+ Rebounds

Nysier Brooks (11) & Elijah Olaniyi (10), vs. Louisville, 1/16/21 Miami Opponent Landers Nolley II (11) & Tyrece Radford (10), at Virginia Tech, 2/19/20

Three Players Grabbed 10+ Rebounds

Mark Richardson (11), Eric Brown (10), Joe Wylie (10) vs. FIU, 3/6/89 Miami Opponent Matt Harpring (12), Dion Glover (10), Michael Maddox (10), Georgia Tech, 12/27/97

Player Had 10+ Assists

Bruce Brown, Jr. (10), vs. Gardner-Webb, 11/10/17 Miami **Opponent** Prentiss Hubb (10), at Notre Dame, 2/23/20

Player Had 10+ Blocks

Anthony King (10), vs. Florida Atlantic, 11/29/04 Miami Opponent Jarvis Varnado (10), Mississippi State, 12/13/07

Player Had a Double-Double

Elijah Olaniyi (15 pts, 10 reb), vs. Louisville, 1/16/21 Miami Opponent RaiQuan Gray (10 pts, 11 reb) & Malik Osborne (11 pts, 10 reb), at Florida State, 1/27/21

Player Had a Triple-Double

Bruce Brown, Jr. (10 pts, 11 reb, 11 ast), vs. Gardner-Webb, 11/10/17 Miami Opponent Brendan Haywood (18 pts, 14 reb, 10 blk), North Carolina, 12/4/00

Two Players Had Double-Doubles

Keith Stone (12 pts, 18 reb) & Isaiah Wong (27 pts, 12 reb), at Virginia Tech, Miami 2/19/20

Opponent RaiQuan Gray (10 pts, 11 reb) & Malik Osborne (11 pts, 10 reb), at Florida State, 1/27/21

Hit Last-Second Shot to Win

4

Zach Johnson, jumper with 0.4 secs remaining vs. Clemson to win, 65-64, 2/13/19 Miami Opponent Donte Ingram, Loyola Chicago, 3-pointer with 0.3 secs remaining to win, 64-62 in NCAA Tournament, 3/15/18

Team Scored 100+ Points 102, at Virginia Tech (3OT), 2/19/20 | In regulation: 105, vs. Mississippi State, Miami 11/19/15 Opponent 103, at Florida State (OT), 1/27/18 | In regulation: 105, at North Carolina, 1/3/07

Team Scored 90-99 Points 91, vs. Coppin State, 12/21/19 Miami Opponent 99, at Florida State, 2/8/20

Team Scored 50 Points in a Half Miami 50, first half, at Illinois, 12/2/19

Opponent 50, first half, at Florida State, 2/8/20

Team Shot 50 Percent in Both Halves Miami .519 (14-27) / .552 (16-29), at Virginia Tech, 12/29/20 Opponent .500 (14-28) / .545 (18-33), at Syracuse, 1/19/21

Team Shot 60 Percent in a Half Miami .607 (17-28), second half, vs. Duke, 2/1/21 Opponent .654 (17-26), second half, vs. Notre Dame, 1/24/21

Team Shot 70 Percent in a Half .720 (18-25), second half, vs. Middle Tennessee, 12/25/17 Miami

Team Shot 60 Percent in a Game Miami .600 (30-50), vs. Middle Tennessee, 12/25/17 Opponent .600 (33-55), at Florida State, 1/27/18

Team Shot Under 30 Percent in a Game .279 (17-61), at Louisville, 1/7/20 Miami

Opponent .288 (15-52), vs. La Salle, 11/22/17

Team Won by 50+ Points

50, vs. Nova Southeastern (108-58), 11/16/09 Miami **Opponent** 53, vs. Notre Dame (126-73), 2/22/86

Team won by 40-49 Points

Miami 49, vs. Western Carolina (92-43), 11/11/16 Opponent 41, at North Carolina (105-64), 1/31/07

Team Won by 30-39 Points

31, vs. Coppin State (91-60), 12/21/19 Miami **Opponent** 33, vs. Duke (95-62), 1/4/20

Overtime

Miami won in overtime 69-65 (OT), vs. Syracuse, 3/7/20 Miami lost in overtime 83-79 (OT), vs. Florida State, 1/18/20

Rankings

Miami defeated a ranked opponent 78-72, vs. No. 16/18 Louisville, 1/16/21 Miami lost to a ranked opponent 81-59, at No. 16 Florida State, 1/27/21 Miami defeated a top-10 opponent 91-88, at No. 9 North Carolina, 2/27/18 Miami lost to a top-10 opponent 99-81, at No. 8 Florida State, 2/8/20 Miami defeated a top-five opponent 64-61, vs. No. 3 Virginia, 2/22/16 Miami lost to a top-five opponent 95-62, vs. No. 2 Duke, 1/4/20

Comebacks

Miami won when down 10+ points Miami lost when up 10+ points Miami won when down 15+ points Miami lost when up 15+ points Miami won when down 20+ points Miami won when down at halftime Miami lost when up at halftime Miami won when down 10+ at halftime 58-54 (down 18), vs. Purdue, 12/8/20 Miami lost when up 10+ at halftime 77-73 (up 10), vs. Yale at AmericanAirlines Arena, 12/1/18

58-54 (down 20), vs. Purdue, 12/8/20 67-65 (up 10), vs. North Carolina, 1/5/21 58-54 (down 20), vs. Purdue, 12/8/20 90-73 (up 15), at Louisville, 1/6/19 58-54 (down 20), vs. Purdue, 12/8/20 77-75 (down 2), vs. Duke, 2/1/21

66-65 (up 2), vs. Clemson, 1/2/21

THE LAST TIME A MIAMI FRESHMAN...

Scored 30 Points: Bruce Brown, Jr. (30), vs. North Carolina, 1/28/17 Scored 20+ Points: Isaiah Wong (27), at Virginia Tech, 2/19/20 Perfect from Field (5+ att): Reggie Johnson (RS), 8-of-8, vs. Wake Forest, 3/11/10 Perfect from 3-Pt (3+ att): Anthony Lawrence II, 4-of-4, vs. Notre Dame, 2/3/16 Perfect from FT Line (5+ att): Isaiah Wong, 14-of-14, at Virginia Tech, 2/19/20 10+ Rebounds: Isaiah Wong, 12, at Virginia Tech, 2/19/20 10+ Assists: Bruce Brown, Jr., 10, vs. South Carolina State, 12/6/16 5-9 Assists: Earl Timberlake, 5, vs. North Carolina, 1/5/21 5+ Steals: Earl Timberlake, 5, vs. North Carolina, 1/5/21 4+ Blocks: Raphael Akpejiori, 4, McNeese State, 11/24/10 Double-Double: Isaiah Wong (27 pts, 12 reb), at Virginia Tech, 2/19/20 Triple-Double: Bruce Brown, Jr. (11 pts, 11 reb, 10 ast), vs. South Carolina State, 12/6/16

UPCOMING CAREER MILESTONES

Harlond Beverly is one free-throw attempt away from 300, two steals from 50 and four points from 350 ... **Deng Gak** is eight rebounds away from 100 ... **Elijah Olaniyi** is one point away from 1,250 and seven assists from 150 ... **Anthony Walker** is three made free throws away from 50 ... **Isaiah Wong** is one made 3-pointer away from 50 and 16 points from 550.

2020-21 STARTING LINEUPS (9)

- ~ Brooks/Cross/Lykes/McGusty/Wong: 2x, 2-0 record, most recent: 12/4/20
- ~ Beverly/Brooks/Cross/McGusty/Wong: 2x, 1-1 record, most recent: 12/12/20
- ~ Beverly/Brooks/Olaniyi/Walker/Wong: 5x, 2-3 record, most recent: 1/19/21
- ~ Beverly/Brooks/Cross/Olaniyi/Wong: 1x, 0-1 record, most recent: 1/2/21
- ~ Beverly/Brooks/Cross/Timberlake/Wong: 3x, 1-2 record, most recent: 1/12/21
- ~ Brooks/Cross/McGusty/Olaniyi/Wong: 1x, 0-1 record, most recent: 1/24/21
- ~ Beverly/Brooks/McGusty/Walker/Wong: 1x, 0-1 record, most recent: 1/27/21
- ~ Beverly/Gak/McGusty/Walker/Wong: 1x, 0-1 record, most recent: 1/30/21
- ~ Beverly/McGusty/Olaniyi/Walker/Wong: 1x, 1-0 record, most recent: 2/1/21

EXCEEDING EXPECTATIONS

In seven of Jim Larrañaga's nine seasons, Miami has finished higher in the final ACC standings than it was picked in the preseason poll and it has never finished greater than one spot lower. Year Pre Final Margin Year Pre Final Margin Year Pre Final Margin 14-15 +4 11-12 5th t-4th +1 10th t-6th 17-18 4th t-3rd +1 12-13 5th 1st +4 15-16 5th t-2nd +3 18-19 10th t-11th -1 13-14 12th 10th +2 16-17 9th t-7th +2 19-20 9th t-10th -1

BEATING THE BLUE BLOODS

During Jim Larrañaga's 10 seasons at Miami, the Hurricanes are 12-17 against Duke (6-7) and North Carolina (6-10), good for the third-most wins-trailing only Duke (13) and Virginia (14)-by any school against those two teams since 2011-12. Miami beat at least one of them in each of Coach L's first seven years, topping both in 2012-13 (four total wins) and 2016-17. Prior to Larrañaga's arrival, Miami was 4-31 all-time against the two. The Hurricanes are the only team with at least six victories over those schools by double digits since 2011-12 (only Duke has even five). Miami and Duke are the lone schools with five road wins against the two teams since 2011-12. Miami is also the only team with at least four triumphs by 15-plus-just Louisville even has three-and joins Ohio State as the lone schools with two decisions by 20-plus. Duke's most lopsided loss of the last nine years is to Miami (90-63 on 1/23/13) and it is the third-largest loss ever for an AP No. 1 team, while North Carolina's third-most lopsided loss of that stretch is to the Hurricanes (87-61 on 2/9/13). In 2012-13, Miami became the first team to top both schools by 20-plus since Maryland in 1974-75.

QUITE THE COACH

Jim Larrañaga, who passed John Wooden on the all-time wins list on 1/9/21, is one of 24 active coaches with 650 victories, including one of 14 at the DI level. He is the 64th of 68 NCAA coaches all-time to reach 650, including the 39th of 42 with DI experience and the 38th of 41 with at least 10 years at that level. Coach L ranks No. 16 all-time in ACC victories (regular season and ACC Tournament) with 99, including fifth among active coaches. He is also No. 17 all-time in total victories while serving as an ACC coach with 197, the fifth-most among active coaches. In addition, Larrañaga is one of 17 coaches with 100-plus wins at three DI schools and one of just four such active coaches, alongside Steve Alford, John Calipari and Lon Kruger.

HERE TO STAY

Over the last four years, Miami has not had a single scholarship player who appeared in a game transfer to another school. Every other program in the ACC has at least one, 13 have at least three, eight have at least five, five have at least eight and two are in double figures. The average number of scholarship players who appeared in a game for one of those 14 schools before transferring is 6.1 per team (85 total) over the past four years.

THE U TO THE LEAGUE (CONTINUED FROM PAGE 1)

Four Hurricanes have been selected in the NBA Draft over the past four years. In 2017, Davon Reed went No. 32 to Phoenix. In 2018–the third time Miami has had two players picked, along with 1968 and 1970–Lonnie Walker IV went No. 18 to San Antonio and Bruce Brown Jr., went No. 42 to Detroit. Most recently, in 2019, Dewan Hernandez went No. 59 to Toronto.

MIAMI'S RECORD WHEN.

MIAMI'S RECORD WHEN					
Record All games Home Away Neutral November December January February March April	2020-2 All 7-10 6-5 1-5 - 1-0 3-3 2-7 1-0 -	1 3-9 2-4 1-5 - 0-2 2-7 1-0 -	Larrañ: At UM 197-123 114-40 51-59 32-24 45-14 44-15 35-42 45-30 28-21 0-1	ĂCC 90-84	
vs. Top-10 opponents vs. Top-25 (includes top-10) vs. RV opponents vs. Teams over .500 on gameday vs. Teams at .500 on gameday While UM in Top 10 While UM in Top 25 (includes top 10) While UM is RV (only) In Top-25 matchups In Top-10 matchups Note: above rankings records include te	_ 1-2 5-7 2-3 _ _ _ _ _ _ _ ams top-	_ 1-2 1-1 3-6 0-3 _ _ _ _ _ 25/top-10	8-23 20-54 16-11 125-106 47-12 25-5 21-10 58-25 50-18 8-10 0-3 WRV in eit	18-11 6-2 9-7 29-17 20-9 6-6 0-2	
Leading at halftime Trailing at halftime Tied at halftime In overtime games Single overtime Double overtime Triple overtime Leading w/2:00 left in regulation Trailing w/2:00 left in regulation Tied w/2:00 left in regulation	4-1 3-8 0-1 - - 5-2 1-8 1-0	1-1 2-8 - - 2-2 0-7 1-0	149-23 38-91 10-9 11-11 7-10 3-1 1-0 180-14 13-106 4-3		
UM shoots 50% or better from field UM shoots 40-49.9% from field Opp. shoots 50% or better from field Opp. shoots 40-49.9% from field Opp. shoots 40-49.9% from field UM shoots 70% or better from line UM shoots under 70% from line UM makes more 3-point FGs 3-point FGs are even 4+ Canes in double figures 3 Canes in double figures 2 or fewer Canes in double figures	1-1 5-4 1-5 0-3 3-5 4-2 3-3 4-7 2-2 5-8 - 2-3 3-5 2-2	1-1 2-3 0-5 0-3 2-5 0-2 1-3 2-6 2-2 1-7 - 0-3 2-4 1-2	79-9 95-46 23-68 16-45 82-56 99-22 123-65 74-58 113-44 61-59 23-20 104-33 70-46 23-44	27-4 52-37 11-43 9-29 43-40 37-16 58-48 32-36 51-35 28-42 11-7 42-25 38-28 10-31	
Outrebounding opponent Opponent outrebounds UM Tied in rebounds UM records 10 or more steals UM records 15 or more assists UM commits fewer than 15 turnovers UM commits 15 or more turnovers UM commits fewer turnovers than opp. UM commits more turnovers than opp. Tied in turnovers		2-2 1-6 0-1 0-3 1-2 3-6 0-3 1-5 2-4 -	126-36 63-85 8-2 26-14 69-10 167-102 30-21 115-52 67-52 15-19	12-18	
Games decided by 3 points or fewer Games decided by 4-9 points Games decided by 10-19 points Games decided by 20-29 points Games decided by 30-39 points Games decided by 40+ points Playing in morning Playing in afternoon (12-4:59 p.m.) Playing in evening (5 p.m. or later) Note: above game times are based off	1-3 4-1 1-3 1-3 - - 2-3 5-7 Iocal tim	1-3 2-0 0-3 0-3 - 1-2 2-7 e at gam	28-24 57-40 70-41 28-15 12-3 2-0 4-1 68-45 125-77 <i>e</i> location	16-16 34-30 29-26 11-9 0-3 - - 37-31 53-53	
UM scores 49 points or fewer UM scores 50-59 points UM scores 60-69 points UM scores 70-79 points UM scores 80-89 points UM scores 100 or more points Opponent scores 39 points or fewer Opponent scores 40-49 points Opponent scores 50-59 points Opponent scores 60-69 points Opponent scores 80-89 points Opponent scores 80-89 points Opponent scores 90-99 points Opponent scores 100 or more points	- 1-5 1-4 4-1 1-0 - - - - - - - - - - - - -	- 0-5 1-3 2-1 - - 1-0 0-3 2-2 0-4 -	2-8 12-49 47-35 79-25 41-5 14-1 2-0 29-2 62-12 55-35 37-41 10-25 2-7 0-1	1-6 6-32 28-19 36-22 14-4 4-1 1-0 - 14-2 23-9 31-20 16-26 5-20 1-6 0-1	

HAPPY AT HOME

The Hurricanes are 114-40 (.740) at the Watsco Center in Jim Larrañaga's nine seasons at the helm, including 64-20 (.762) over their last 84 outings. As a whole, Miami is 209-84 (.713) at the Watsco Center, which opened as the BankUnited Center Jan. 4, 2003. Prior to Coach L's arrival, the Hurricanes were 95-44 (.683) there.

Miami at the Watsco Center under Jim Larrañaga

Year	Overall	Non-Conf	ACC
2011-12	14-4	8-2	6-2
2012-13	14-1	6-0	8-1
2013-14	8-8	5-2	3-6
2014-15	12-6	7-2	5-4
2015-16	15-1	6-1	9-0
2016-17	14-2	7-0	7-2
2017-18	11-3	5-0	6-3
2018-19	11-5	6-1	5-4
2019-20	9-5	4-0	5-5
2020-21	6-5	4-1	2-4
Totals	114-40	58-9	56-31

CURRENT PRO CANES (25)

Team

Team

NBA (2) Name

Letter Years Bruce Brown Jr. 2016-18 Lonnie Walker IV 2017-18

San Antonio Spurs

NFL (1) Name

Jimmy Graham

Chicago Bears

Brooklyn Nets

NBA G League (5)

Name	Letter Years	Team
Dewan Hernandez	2016-18	Raptors 905
Anthony Lawrence II	2015-19	Fort Wayne Mad Ants
Sheldon Mac	2014-16	Canton Charge
Davon Reed*	2015-18	Sioux Falls Skyforce
Angel Rodriguez [^]	2014-16	Austin Spurs

Letter Years

2005-09

* Playing for Taoyuan Pilots (China) in the offseason

^ Played for Vagueros de Bayamón (Puerto Rico) in the offseason

International (17)

Name	Letter Years	Team	Country
Rion Brown	2010-14	KK Cedevita Olimpija	Slovenia
Ivan Cruz Uceda	2014-16	CB Leche Río Breogán	Spain
Guillermo Diaz	2003-06	Santeros de Aguada	Puerto Rico
Julian Gamble	2008-11; 12-13	Virtus Segafredo Bologna	ltaly
Malcolm Grant	2009-12	Shahrdari Qazvin	Iran
Gary Hamilton	2002-06	Ibaraki Robots	Japan
Ebuka Izundu	2015-19	SIG Strasbourg	France
Tonye Jekiri	2012-16	Saski Baskonia	Spain
DeQuan Jones	2008-12	Nishinomiya Storks	Japan
Kenny Kadji	2011-13	Bursaspor Basketbol	Turkey
Anthony King	2003-06; 07-08	Keravnos Strovolou B.C.	Cyprus
Shane Larkin	2011-13	Anadolu Efes S.K.	Turkey
Trey McKinney Jones	2011-13	Gunma Crane Thunders	Japan
Kamari Murphy	2015-17	Fraport Skyliners	Germany
Durand Scott	2009-13	Maccabi Ashdod B.C	Israel
Keith Stone	2019-20	BC Musel Pikes	Luxembourg
DJ Vasiljevic	2016-20	Sydney Kings	Australia

PRIME PROGRAM

Through Jim Larrañaga's first nine seasons at Miami (2011-20), the Hurricanes have the fifth-most victories (190) of any team in the ACC for that full stretch. In addition, Miami has the fourth-most road victories (51) and is tied for the fourth-most wins away from home (83) of any such program. In ACC play only, the Hurricanes own the fifth-most victories (87) and fifth-most road triumphs (33) during that nine-year span.

SHORT BENCH

Due largely to injury issues over the past three-plus seasons, the last time Miami used double-digit scholarship players in the same game was Dec. 23, 2017, against New Mexico State in the Diamond Head Classic semifiinals in Honolulu. For the last 24 games of the 2018-19 season, as well as in several contests in both 2019-20 and 2020-21, Miami had just seven scholarship players available, even entering a game with only six on multiple occasions.

CARDIAC CANES

Before rallying to beat Purdue (12/8/20), Miami posted just 14 points in the first half, its lowest total in a frame since joining the ACC (2004-05). The Hurricanes trailed by 20 with under 21 minutes left, by 18 at halftime, by 17 with fewer than 13 minutes to go, by 13 with below nine minutes remaining, by eight with under five minutes to play and by one in the final two minutes. The 20-point comeback was Miami's biggest in the ACC era, while the 18-point halftime deficit was the largest it has overcome since the progam rebirth (1985-86). It is tied for the sixth-largest DI comeback this year, through 2/3/21, per KenPom.

DOMINANT DOWN LOW

Twice in 2020-21, Miami has finished a game at least +20 on the glass. The Hurricanes had a 49-29 edge (+20) against Stetson on 12/4/20 and a 49-26 advantage (+23) versus Jacksonville on 12/19/20. Over the first nine seasons of Jim Larrañaga's tenure, Miami had just two games with a margin of at least +20. The last one was 12/22/15 at La Salle, when it had a 51-24 mark (+27) and the lone prior one was 2/18/15 against Virginia Tech, when it tallied a 40-19 edge (+21).

DISHING OUT DIMES

Miami registered 18 assists in each of its first two games of the 2020-21 season, victories over North Florida (11/29/20) and Stetson (12/4/20). The Hurricanes reached 18 assists in a contest just once in 2019-20, doing so on 3/7/20 in an overtime matchup with Syracuse. This was the first time in Jim Larrañaga's tenure Miami logged 18-plus assists in consecutive games and the first time the program did so since the first threee games of the 2009-10 season (19 on 11/14/09 against NC Central, 26 on 11/16/09 against Nova Southeastern and 19 on 11/19/09 against Tulane).

The Hurricanes then logged 20 assists at Virginia Tech (12/29/20), their 15th time reaching that mark-sixth in ACC play-under Jim Larrañaga, including the first time since 2/23/19 versus Georgia Tech and first on the road since 1/21/18 at NC State. It marked the first time Miami lost a game under Coach L when logging at least 20 assists.

BALLIN' ABROAD

Former Miami guard Shane Larkin set the EuroLeague scoring record (49) on 11/29/19 on just 19 shots in Anadolu Efes' 103-75 win over FC Bavern Munich. He also owns the EuroLeague Final Four-era title game scoring record (29), set 5/19/19 in Anadolu Efes' 91-83 loss to CSKA Moscow. In addition, he holds the EuroLeague record for most points in a Final Four (59), as he tallied 30 in a 92-73 semifinal win over Fenerbahce Basketball two days before posting 29 in the championship, both in Spain. After a 2019-20 season in which he became the first player with two 40-point games in a campaign, Eurobasket.com tabbed Larkin as the EuroLeague MVP. The website then also listed him as the top player in the league entering 2020-21.

OUTSTANDING OUTING

Isaiah Wong posted 30 points, seven rebounds, six assists and no turnovers in the win over No. 16/18 Louisville (1/16/21). He is the fifth ACC player– alongside RJ Barrett, Ky Bowman, Dennis Smith and Anthony Barber–in the last 10 seasons with 30p/7r/6a and the only one to do so without a giveaway. The only other ACC player in the past decade with even 30p/5r/5a/0t is Marcus Paige. Wong is the fifth Hurricane to log 30 points in Jim Larrañaga's tenure and first since Bruce Brown Jr., on 1/28/17, as well as the first ACC player in 2020-21 to tally the 30 in regulation and/or in league play. He shot 12-of-20, becoming the first ACC player with 12 FGM in a game this season and matching the second-highest total ever by a Hurricane in ACC action.

TALLYING TAKEAWAYS

The Hurricanes registered 14 steals agiainst North Carolina on 1/5/21, good for their most in over eight years, as they last reached that mark on 12/23/12 against No. 4/5 Arizona in Honolulu. In addition, it was the second-highest total Miami has ever recorded in ACC competition.

COACHING CONTINUITY

Miami's three assistant coaches are in their 38th combined season working for Jim Larrañaga. Associate head coach Chris Caputo is in his 19th year (10 at Miami, nine at George Mason), Bill Courtney is in his 11th (two at Miami, eight at George Mason, one at Bowling Green) and Adam Fisher is in his eighth (all at Miami). That is the second-highest total in the ACC, behind only the 43-year tally from North Carolina's three assistants.

COACHING COORDINATORS

Jim Larrañaga's assistant coaching staff is set up in a coordinator system. Associate head coach Chris Captuo, in his 10th year with the Hurricanes, is the defensive coordinator. Adam Fisher, in his eighth season at Miami (sixth as a coach) is the offensive coordinator. Bill Courtney, in his second year with the Hurricanes, handles the scout for every opponent.

PERFECTION

The Miami men's basketball team posted its first perfect Graduate Success Rate (GSR) in 2018 and then repeated the feat in both 2019 and 2020. The Hurricanes' 100 score was at least 12 points above the national average, regardless of sport, each year. In addition, University of Miami student-athletes as a whole tallied a 91 in 2020, the eighth time in nine years and fifth in a row the Hurricanes posted a figure of 90-plus.

WELCOME TO THE U

Miami inked guards Nisine Poplar and Jakai Robinson in the early signing period. Poplar (6'5, 180) hails from Philadelphia and is a four-star, top-120 recruit, per both 247Sports and Rivals. Robinson (6'4, 200) is a unanimous four-star, top-90 prospect out of Ossining, N.Y., who goes to high school in Maryland and checks in at No. 72 in the 247Sports Composite rankings.

10 COMMITMENTS OF MIAMI BASKETBALL

Prior to each practice, 10 poster boards are placed on the baseline, each featuring one commitment of Miami basketball. The 10 are as follows:

- ~ We will set our defense every time.
- ~ We will pressure the man with the ball.
- ~ We will pack the lane to prevent penetration.
- ~ We will contest all shots, hands high. Without fouling.
- \sim We will block out, rebound and run.
- \sim We will run for layups and open threes.
- \sim We will share the ball.
- \sim We will penetrate the defense.
- \sim We will create good shots both inside and outside.
- ~ We will attack the offensive boards.

FANTASTIC FEAT

Freshman guard Earl Timberlake totaled 10 points, five rebounds, five assists and five steals versus North Carolina (1/5/21), becoming the third Miami player in Jim Larrañaga's tenure to record a 4x5 game, including the first to do so with steals. In addition, he became the first Hurricane to register five steals in a contest since Chris Lykes did so on 12/17/19 against Temple and the first freshman to post five steals since Shane Larkin on 1/10/12 at thirdranked North Carolina.

FAMILIAR FACES

Associate head coach Chris Caputo is in his 19th year on Jim Larrañaga's coaching staff, dating back to 2002-03 at George Mason. Only three assistants in the ACC have worked for their current head coach longer: North Carolina's Steve Robinson (26), Florida State's Stan Jones (24) and Notre Dame's Rod Balanis (21). In addition, Caputo and Larrañaga are both New York natives and graduates of Archbishop Molloy High School, where they played for legendary coach Jack Curran. The only other DI staffs with two coaches who attended the same high school are Southern Illinois, St. Mary's and Wake Forest. The Salukis, with brothers Bryan and Brendan Mullins, are the lone other team with the head coach a part of the duo.

RARE AIR

Jim Larrañaga is one of just 14 active DI head coaches to earn conference coach of the year accolades in at least three different leagues. Of those 14, he is one of just seven with at least five total honors. The full is of coaches is as follows. An asterisk indicates the coach has five-plus total plaudits.

- Oregon's Dana Altman*
- Tennessee's Rick Barnes*
- Kentucky's John Calipari*
- UCLA's Mick Cronin
- Ole Miss' Kermit Davis
- Coastal Carolina's Cliff Ellis*
- Ohio State's Chris Holtmann
- Mississippi State's Ben Howland
- West Virginia's Bob Huggins*
- Miami's Jim Larrañaga*
- Santa Clara's Herb Sendek - High Point's Tubby Smith*
- Kansas State's Bruce Weber
- Florida's Mike White

ACC PRESEASON POLL

Miami was picked to finish seventh in the ACC this year, three positions above where it finished the 2019-20 season. It is Miami's top mark since a fourth-place prediction in 2017-18 and the fifth-highest spot of Jim Larrañaga's 10-year tenure. Below is the predicted order of finish with each team's point total and number of first-place votes.

- Virginia (97, 2214) Duke (34, 2146) Florida State (15, 1973) North Carolina (7, 1933) Louisville (2, 1693) Syracuse (1234) *Miami (1233)* NC State (1149) Georgia Tech (1147) Clemson (1057) Virginia Tech (794)
- Virginia Tech (794)
 Notre Dame (769)
- 12. Notre Dame (768 13. Pittsburgh (635)

1.

2.

3.

4.

5.

6.

7.

8.

9.

10.

14.

15.

- Pittsburgn (635)
- Boston College (404) Wake Forest (229)

FRESH FACES

Largely because of injuries, 59.8 percent of Miami's minutes this season have been played by freshmen or sophomores. Another 21.4 percent have been played by transfers in their first season competing for the Hurricanes. In total, 81.1 percent of Miami's minutes this year have gone to players in their first or second year with the program.

WALK ON IN

Thrice since joining the ACC has a Miami walk-on played double-digit minutes. Senior guard Willie Herenton did so in the last two games (11 on 1/30/21 at Wake Forest, 17 on 1/24/21 at No. 16 Florida State) and previously played 10 on 1/25/20 at North Carolina. The prior top mark was eight, set by Ryan Quigtar on 3/3/12 against Boston College. Brandon Okpalobi played 10-plus 12 times in 2004-05, including 18 twice, but was on scholarship that season.

BIG NUMBERS

Miami was one of 12 DI teams to return over 75 percent of its scoring, rebounds, assists, steals and blocks from last year. The others are Drexel, East Carolina, George Mason, Navy, New Hampshire, Richmond, Rutgers, South Dakota State, Texas, UCLA and USC Upstate. Miami's totals include Rodney Miller Jr., and Sam Waardenburg, who are out for the year.

LOTS TO KNOW ABOUT LYKES **TRACKING LYKES (ACC-ONLY)**

ACC-Only S	Scoring	-	
Rank	Name	Years	Total (Avg.)
1.	Jack McClinton	2006-09	888 (18.7)
3.	Davon Reed	2013-17	752 (10.4)
4.	Chris Lykes	2017-pres.	735 (14.4)
	·		. ,
•	ield Goals Made		
Rank	Name	Years	Total
1.	Durand Scott	2009-13	293
3.	Davon Reed	2013-17	254
4.	Chris Lykes	2017-pres.	241
ACC-Only F	Free Throws Made		
Rank	Name	Years	Total
T1.	Jack McClinton	2006-09	170
T1.	Durand Scott	2009-13	170
3.	Chris Lykes	2017-pres.	159
-	Free Throws Attempted		
Rank	Name	Years	Total
1.	Dwayne Collins	2006-10	249
2.	Durand Scott	2009-13	224
3.	Chris Lykes	2017-pres.	201
ACC-Only F	Free Throw Percentage	(min. 1 FTM per gai	me)
Rank	Name	Years	Total
1.	Jack McClinton	2006-09	.904 (170-188)
7.	Davon Reed	2013-17	.805 (128-159)
8.	Malcolm Grant	2009-12	.804 (82-102)
9.	Chris Lykes	2017-pres.	.791 (159-201)
10.	Lance Hurdle	2007-09	.786 (77-98)
ACC Only	Deintere Mede		
-	B-Pointers Made	Veene	Tatal
Rank	Name	Years	Total
1.	Jack McClinton	2006-09	170
5.	Adrian Thomas	2005-11	99
6.	Chris Lykes	2017-pres.	94
ACC-Only 3	B-Pointers Attempted		
Rank	Name	Years	Total
1.	Jack McClinton	2006-09	357
3.	Davon Reed	2013-17	286
4.	Malcolm Grant	2009-12	285
5.	Chris Lykes	2017-pres.	283
	Vaciata		
ACC-Only A Rank	Name	Veere	Total (Ava)
Rank 1.	Anthony Harris	Years 2004-07	Total (Avg.)
ı. 4.	Anthony Lawrence II	2004-07 2015-19	187 (3.9) 145 (2.0)
4. 5.	Chris Lykes	2015-19 2017-pres.	145 (2.0) 144 (2.8)
J.	CIIIIS LYNUS	2011-0165.	
			, U
	PRESEASON DE L	ME BON	

TRACKING LYKES (OVERALL)

Scoring			_
Rank	Name	Years	Total
1.	Rick Barry	1962-65	2,298
10.	Dick Hickox	1958-61	1,529
21.	DJ Vasiljevic	2016-20	1,271
22.	Chris Lykes	2017-pres.	1,256
3-Pointers M	lade		
Rank	Name	Years	Total
1.	Jack McClinton	2006-09	286
T10	Rion Brown	2010-14	174
T10.	Guillermo Diaz	2003-06	174
14.	Johnny Hemsley	1996-200	164
15.	Chris Lykes	2017-pres.	163
3-Pointers A	Attempted		
Rank	Name	Years	Total
1.	Steven Edwards	1992-96	766
10.	Johnny Hemsley	1996-2000	487
	Chris Lykes	2017-pres.	476
	CIIIIS LYNCS	2011-0163.	

HEART OVER HEIGHT

Chris Lykes the shortest high-major (Power Five + BIG EAST) player in the country and is one of just 16 recruited scholarship players under 6'0 at a high-major program. Five of the 16 are in the ACC and just 11 began college at a high-major program. The only two other high-major scholarship players under 5'10 are Iowa State's Tyler Harris (5'9) and Virginia's Kihei Clark (5'9). Among all players under 6'0, Lykes finished No. 17 nationally and third at the high-major level with 15.4 points per game in 2019-20. The prior year, as a sophomore, he placed No. 12 and second, respectively, with a 16.2 scoring average.

TOP THREE YET AGAIN

Chris Lykes entered the 2020-21 season as the third-leading returning scorer (15.4 ppg) in the ACC, behind the Preseason ACC Player of the Year, North Carolina's Garrison Brooks (16.8), and Georgia Tech's Michael Devoe (16.0). In 2019-20, Lykes entered the year as the second-leading returning scorer (16.2) behind then-Preseason ACC Player of the Year, Louisville's Jordan Nwora (17.0). No other player in the league placed top-eight in scoring among returnees in both 2019-20 and 2020-21.

SYNERGY SAYS

Per Synergy Sports, Chris Lykes finished the 2019-20 season second among ACC point guards in offensive rating (105.6), behind Duke's Tre Jones. Among those same players, he tied Boston College's Derryck Thornton for second place in usage rate (26.8), trailing North Carolina's Cole Anthony. Lykes shot 47 percent from 3-point range off the bounce and led all ACC players in points per possession when shooting off a ball screen.

PRESEASON PICK

Chris Lykes earned 2020-21 Preseason First Team All-ACC accolades. A second-team pick in 2019-20, Lykes is the first back-to-back honoree in program history. The only other Hurricanes to receive the plaudit even once are fellow guards Jack McClinton (2008-09), Malcolm Grant (2011-12) and Bruce Brown Jr. (2017-18) on the list, with the former two the lone others to pick up first-team recognition. In addition, Lykes was one of eight players to get a vote for Preseason ACC Player of the Year, tying for sixth with three.

QUICK FACTS

UNIVERSITY INFORMATION	
Location	Coral Gables, Fla.
Enrollment	17,809
Founded	1925
Nickname	Hurricanes
Colors	Orange (PMS 1665), Green (PMS 3435) and White
President	Dr. Julio Frenk
Director of Athletics	Blake James
Faculty Athletics Representative	Dr. Marvin Dawkins
Conference	Atlantic Coast Conference (joined in 2004)
Arena / Capacity	Watsco Center / 7,972
Ticket Office Phone	1-800-GO-CANES
Press Row Phone	305 - 284-2111
Website	MiamiHurricanes.com
Mailing Address	5821 San Amaro Drive, Coral Gables, FL 33146
COACHING STAFF	
Head Coach	Jim Larrañaga (Providence, 1971)
Record at Miami	197-123, 90-84 ACC (10th season)
Career Record	667-457 (37th season)
Associate Head Coach	Chris Caputo (Westfield State [Mass.] '02, 10th season)
Assistant Coach	Bill Courtney (Bucknell '92, second season)
Assistant Coach	Adam Fisher (Penn State '06, eighth season, sixth as AC)
Director of Basketball Operations	Lamont Franklin (UNC Wilmington '97, fourth season)
Associate Director of Basketball Operation	, , , , ,
Athletic Trainer	Cory Kaplan (Florida '14, second season)
Strength & Conditioning Coach	Phil Baier (Springfield [Mass.] '13, second season)

PROGRAM INFORMATION

First Year of Basketball All-Time Record All-Time ACC Record NCAA Tournament Appearances Last NCAA Tournament Opponer NIT Appearances 12 (19 Last NIT Opponent	nt	60, '98, '99, 2000,	ʻ02, ʻ08, ʻ13, ʻ1 a Chicago, 201 05, ʻ06, ʻ09, ʻ11	133- 6, '17, '18 8- 8 (L, 64-62, Fir	793 (.574) 153 (.465) 10 record) rst Round) 12 record)
2019-20 Overall Record Home / Away / Neutral ACC Record / Finish Letter Winners Returning / Lost Starters Returning / Lost Newcomers			3		15-16 / 4-8 / 2-3 I3 / T-10th 10 / 2 4 / 1 e transfer)
RETURNING STARTERS	CL	POS	PPG	RPG	APG
Chris Lykes Kameron McGusty Rodney Miller Jr. Sam Waardenburg	Sr. RSr. RSr. RSr.	G G C F	16.2 12.5 7.2 5.9	2.7 4.0 5.5 6.0	3.2 1.6 0.5 1.0
LOSSES		POS	PPG	RPG	APG
Dejan "DJ" Vasiljevic (graduation) Keith Stone (graduation)		G F	13.2 4.9	4.2 4.6	1.0 0.9
RETURNING NUMBERS		AVG/NUM		PCT	
Points Rebounds <i>(excludes team rebound</i> Assists Blocks Steals Starts	's)	34.3 11.8 5.7 0.7 2.6 69 of 160		.478 .387 .443 .220 .387 .431	
NEWCOMERS		POS	HT	WT	CL
Nysier Brooks <i>(redshirted last year)</i> Elijah Olaniyi Earl Timberlake		C G G	6-11 6-5 6-6	240 205 215	Sr. Sr. Fr.

TERRIFIC TENURE

In his first nine seasons, Jim Larrañaga has led Miami to 20 more wins (190) than it had in any prior nine-year stretch (170 from 1958-59 to 1966-67). The six 20-win campaigns in Coach L's tenure are over half of the program's previous total (11) and match the full prior total since the rebirth (1985-86). Miami's four NCAA Tournament trips under Coach L are two shy of its previous total, including just one short of its combined total after the rebirth. The Hurricanes' six postseason trips in their first seven campaigns under Coach L match the program record for any seven-year span.

2011-12: 20-13 (9-7 ACC; T4th); NIT Second Round

2012-13: 29-7 (15-3 ACC; 1st), NCAA Tournament Sweet 16

2013-14: 17-16 (7-11 ACC; 10th), no postseason 2014-15: 25-13 (10-8 ACC; T6th), NIT Final

- 2015-16: 27-8 (13-5 ACC; T2nd), NCAA Tournament Sweet 16
- 2016-17: 21-12 (10-8; T7th), NCAA Tournament First Round
- 2017-18: 22-10 (11-7; T3rd), NCAA Tournament First Round 2018-19: 14-18 (5-13 ACC; T11th), no postseason

2019-20: 15-16 (7-13 ACC; T10th), postseason play canceled due to COVID-19

WINNINGEST COACHES OF ALL-TIME

Minimum 10 head coaching seasons in Division I All coaches with 600+ career victories are listed; Coaches in bold are still active List includes games played through 2/3/21 Rank Name Schools Wins Mike Krzyewski Army West Point, Duke 1,164 Jim Boeheim Syracuse 974 2 3. Jim Calhoun Northeastern, UConn, St. Joseph (CT) 915 Army West Point, Indiana, Texas Tech 902 4 Bob Knight 5. **Roy Williams** Kansas, North Carolina 896 **Bob Huggins** Walsh (OH), Akron, Cincinnati, Kansas St., West Virginia 893 6. Dean Smith North Carolina 879 Kentucky (2x) 8. Adolph Rupp 876 9. Jim Phelan Mount St. Mary's 830 10. Rollie Massimino Stony Brook, Villanova, UNLV, Cleveland St., Keiser (FL) 816 Creighton, Arkansas, Kentucky, Oklahoma St., San Francisco 806 11 Eddie Sutton 12. Maryville (TN), Lincoln Memorial, Belmont Rick Byrd 805 **Cliff Ellis** South Alabama, Clemson, Auburn, Coastal Carolina 792 13. 14. Lefty Driesell Davidson, Maryland, James Madison, Georgia State 786 Long Beach State, Iowa, Arizona Lute Olson 15. 781 16. Lou Henson Hardin-Simmons (TX), New Mexico St. (2x), Illinois 779 Wisconsin-Platteville, Milwaukee, Wisconsin 17. Bo Ryan 762 18. Ed Diddle Western Kentucky 759 19. Northwest Missouri State, Colorado, Oklahoma State 755 Henry Iba 20 John Beilein six schools 753 21 Phog Allen Baker (KS) (2x), Kansas (3x), Haskell (KS), Central Missouri 746 22 John Chaney Cheyney (PA), Temple 741 23. John Calipari UMass, Memphis, Kentucky 738 24. Norm Stewart Northern Iowa, Missouri 729 Jerry Tarkanian Long Beach State, UNLV, Fresno State 729 26 DePaul 724 Ray Meyer 27. Jerry Slocum Nyack (NY), Geneva (PA), Gannon (PA), Youngstown St. 723 Rick Barnes 28. George Mason, Providence, Clemson, Texas, Tennessee 721 29. **Bill Self** Oral Roberts, Tulsa, Illinois, Kansas 720 30. Don Haskins UTFP 719 Wittenberg, Ohio, Western Carolina 31. Larry Hunter 702 Marshall, Kansas State, Creighton, Oregon 32. Dana Altman 678 33. Mike Montgomery Montana, Stanford, California 677 Denny Crum 34. Louisville 675 six schools (currently at Oklahoma) 35. Lon Kruger 669 Gary Williams 36. American, Boston College, Ohio State, Maryland 668 Jim Larrañaga American Int'l (MA), Bowling Green, George Mason, Miami 37. 667 38. John Wooden Indiana State, UCLA 664 39. Wichita State, Iowa, Oregon State Ralph Miller 657 40. Kelvin Sampson Montana Tech, Washington St. Oklahoma, Indiana, Houston 654 41. **Rick Pitino** six schools (currently at lona) 652 42. 649 Tom Penders seven schools 43. Gene Bartow six schools 647 Southwestern (TX), Lamar (2x), Oklahoma, TCU 44. Billy Tubbs 641 Bethel (IN), Indiana-South Bend, Valparaiso 45. Homer Drew 640 46. Marv Harshman Pacific Lutheran (WA), Washington St., Washington 637 47. Greg Kampe Oakland 638 48. Tom Izzo **Michigan State** 636 49. Hugh Durham Florida State, Georgia, Jacksonville 633 50. Tubby Smith seven schools (currently at High Point) 628 51. Norm Sloan Presbyterian, The Citadel, Florida (2x), NC State 624 52 Stew Morrill Montana, Colorado State, Utah State 620 53. Ben Braun Siena Heights (MI), Eastern Michigan, California, Rice 615 Steve Alford 54. six schools (currently at Nevada) 618 55. Mark Few Gonzaga 616 Hofstra, Villanova 56. **Jay Wright** 605

ATHLETICS COMMUNICATIONS

604

9

Davidson

57.

Bob McKillop

Associate Director of Communications (MBB Primar	
Phone	C: 609-802-3674 / O: 305-284-3249
Email	alexschwartz@miami.edu
Twitter	@AlexJSchwartz
Communications Assistant (MBB Co-Secondary)	Ashleigh Young
Phone / Email	C: 786-423-1320 / ashleigh.young@miami.edu
Communications Assistant (MBB Co-Secondary)	Kevin Ivany
Phone / Email	C: 305-389-6612 / ksi9@miami.edu
Twitter	@CanesHoops @MiamiHurricanes
Instagram	@CanesHoops @Miami Hurricanes
Facebook	/CanesHoops /MiamiHurricanes
Coach Larrañaga & Blake James Twitter	<pre>@CanesCoachL @CanesAllAccess</pre>



HEAD COACH JIM LARRAÑAGA

10th Season At Miami | 37th Season Overall

Alma Mater: Providence, 1971 | Hometown: Bronx, N.Y.

LARRAÑAGA'S CAREER

1971-76	Davidson Assistant Coach
1976-77	Geronemo BC Player/Coach
1977-79	American Int'l Head Coach
1979-86	Virginia Assistant Coach
1986-97	Bowling Green Head Coach
1997-2011	George Mason Head Coach
2011-pres.	Miami Head Coach

EDUCATION

Archbishop Molloy High School, 1967 Providence College, 1971 (B.A. Economics)

NCAA APPEARANCES

1999 - George Mason - First Round
2001 - George Mason - First Round
2006 - George Mason - Final Four
2008 - George Mason - First Round
2011 - George Mason - Second Round
2013 - Miami - Sweet 16
2016 - Miami - Sweet 16
2017 - Miami - First Round
2018 - Miami - First Round

NIT APPEARANCES

1990 - Bowling Green - First Round 1991 - Bowling Green - First Round 1997 - Bowling Green - First Round 2002 - George Mason - Opening Round 2004 - George Mason - Round of 16 2009 - George Mason - First Round 2012 - Miami - Round of 16 2015 - Miami - Final

CIT APPEARANCES

2010 - George Mason - First Round

PLAYING CAREER

Archbishop Molloy High School, 1963-67 Providence College, 1968-71 1971 NBA Draft sixth-round pick (Detroit) Geronemo BC (Belgium), 1976-77

NATIONAL COACHING HONORS

Associated Press - 2013 Naismith - 2013 Rupp - 2013 USBWA Henry Iba - 2013 Clair Bee - 2006

REGION COACHING HONORS

USBWA District IV - 2016, 2013 (2x) NABC All-District II - 2013

CONFERENCE COACHING HONORS

ACC - 2016, 2013 (2x) CAA - 2011, 1999 (2x) MAC - 1997

TEAM SUCCESS

10

18 postseason appearances (six at Miami) Nine NCAA Tournament beths (four at Miami) Eight NIT appearances (two at Miami) 12 20-win campaigns (six at Miami) 21 10-win conference seasons (six at Miami) In his nine seasons at the University of Miami, head coach Jim Larrañaga has led the Hurricanes to four NCAA Tournament appearances, including two trips to the Sweet 16, and won the 2013 ACC regular-season and tournament titles. He has been named the Associated Press, Naismith, USBWA and Henry Iba National Coach of the Year, twice was both the ACC and USBWA District Coach of the Year and was the 2013 NABC District Coach of the Year.

LARRAÑAGA'S CAREER RECORDS

School	Years	Overall	Conf.
American International	1977-79 (2)	27-26	n/a
Bowling Green	1986-97 (11)	170-144	101-85
George Mason	1997-2011 (14)	273-164	165-79
Miami	2011-pres. (10)	197-123	90-84
Overall	37	667-457	356-248

Larrañaga has posted three 25-win seasons at UM – the only Miami coach to do so – and five in his career. He also has recorded six 20-win campaigns at Miami and 12 in his career. In conference action, the Canes have won nine or more league games in six of eight seasons, while prior to Larrañaga's arrival, Miami had never won more than eight ACC games in a season. Larrañaga has helped the Canes to 18 postseason victories, including four in the NCAA Tournament (three appearances), nine in the ACC Tournament (eight) and five in the NIT (two).

During Coach L's nine seasons, the Hurricanes have the fifth-most total victories (190) of any team in the ACC for that full stretch. In addition, Miami has the fourth-most road victories and is tied for the fourth-most wins away from home of any such program. In ACC play only, the Hurricanes own the fifth-most victories (87) and fifth-most road triumphs (33) during that nine-year span.

Miami has seen unprecedented fan interest in the program under Larrañaga. For the third straight season in 2017-18, Miami sold out its season-ticket allotment at the Watsco Center. The 2015-16 season marked the first time in Miami Hurricanes' history that any team sold out of season tickets.

Miami played in its fourth NCAA Tournament in the past six years in 2017-18, claiming a No. 6 seed in the South Region. The Hurricanes tied for third in the ACC and finished the season with a 22-10 mark, including an 11-7 record in conference play. The Canes were nationally ranked for 15 weeks, reaching as high as No. 6 in the polls.

Freshman Lonnie Walker IV was named Honorable Mention All-ACC, becoming the first freshman all-conference honoree in program history. He also was named to the ACC All-Freshman Team. Miami earned road wins over then-No. 12 Minnesota and then-No. 9 North Carolina, the fourth straight year and the sixth time in Larrañaga's seven seasons that the Canes defeated two or more top-15 teams.

The 2015-16 Hurricanes played their way into the NCAA Tournament's Sweet 16 for the second time in four seasons, and just the third time in school history.

In 2012-13, Larrañaga helped Miami to a No. 2 national ranking by both the AP and USA TODAY and a No. 2 seed in the NCAA tournament. At the time, he was the 10th coach in the last 10 years to lead two top-10 programs, as Miami was No. 2 on Feb. 18, 2013, and George Mason was No. 8 in the final Top 25 poll in 2006.

Individually, Shane Larkin earned the ACC Player of the Year and Lute Olson National Player of the Year awards, as well as All-American status and finalist nods for the Bob Cousy, John Wooden and James Naismith player of the year honors before declaring early for the 2013 NBA Draft. Larkin was also the ACC Tournament MVP, on the ACC All-Defensive Team and a Defensive All-American. Durand Scott was the ACC Defensive Player of the Year.

Larrañaga came to Miami after serving as the head coach at George Mason for 14 seasons. He guided the program to five NCAA Tournament appearances (1999, 2001, 2006, 2008, 2011), including an unprecedented run to the 2006 Final Four that captured the nation's attention, as the Patriots defeated Michigan State, North Carolina, Wichita State and UConn along the way. Following

Rank	Name	School	Wins
1.	Mike Krzyzewski	Duke	1,164
2.	Jim Boeheim	Syracuse	974
3.	Roy Williams	North Carolina	896
4.	Bob Huggins	West Virginia	893
5.	Cliff Ellis	Coastal Carolina	792
6.	John Calipari	Kentucky	738
7.	Rick Barnes	Tennessee	721
8.	Bill Self	Kansas	720
9.	Dana Altman	Oregon	678
10.	Lon Kruger	Oklahoma	669
11.	Jim Larrañaga	Miami	667
12.	Kelvin Sampson	Houston	654
13.	Rick Pitino	lona	652
14.	Greg Kampe	Oakland	638
15.	Tom Izzo	Michigan State	636
16.	Tubby Smith	High Point	628
17.	Steve Alford	Nevada	618
18.	Mark Few	Gonzaga	616
19.	Jay Wright	Villanova	605
20.	Bob McKillop	Davidson	604

that run, Larrañaga was selected the 2006 Clair Bee National Coach of the Year.

Larrañaga built the George Mason program into a perennial contender in the highlyregarded Colonial Athletic Association, winning more games than any other coach in program and conference history (273) en route to three conference titles (1999, 2001, 2008).

In 2006, Larrañaga became the first coach at a mid-major school to take his team to the Final Four in 27 years and earned the CAA's first NCAA tournament at-large berth in 20 years. Along the way, he led Mason to a school record in wins, its first-ever national ranking, its first-ever appearance in the Top 10 and its first wins over Top 10 teams.

Larrañaga served as the head coach at Bowling Green for 11 seasons (1986-1997) and at Division II American International for two seasons (1977-79).

At Bowling Green, he made an immediate impact in his first season. In 1986-87, the Falcons were the nation's most improved team under a first-year head coach that took over a program with a losing record, posting a 15-14 record for an eight-game improvement over the previous season. Larrañaga went on to record a 170-144 mark in 11 years at Bowling Green, earning 1997 Mid-American Conference Coach of the Year honors after leading Bowling Green to a 22-10 record, a conference regular season co-championship and a berth in the NIT. The 22 victories were the most by a Bowling Green team in 47 years and the 13 conference wins were the second-highest total in BGSU history.

Larrañaga's 170 victories at Bowling Green ranked second all-time on the Falcons' coaching list and he was only the second coach to record consecutive postseason appearances. Larrañaga led his squad to NIT berths in 1990 (18-11) and again in 1991 (17-13), the first time the Falcons enjoyed back-to-back postseason appearances since the early '60s. Bowling Green won better than 60 percent of its games in Larrañaga's last four years, recording a 70-44 mark during that stretch. The Falcons finished fourth or better in the MAC in five of Larrañaga's 11 seasons and he is among the winningest coaches in MAC history.

Larrañaga received his first head coaching position in 1977 when he was named to the post at American International, a Division II program in Springfield, Mass. Taking over a team that had suffered through five consecutive losing seasons prior to his arrival, Larrañaga turned AIC into a winning program in his first year and compiled a 28-25 mark in two seasons.

Larrañaga's first coaching opportunity came at Davidson College from 1971-76, serving as an assistant coach to Terry Holland. Davidson captured three Southern Conference regular-season championships and an NIT berth in his five years there, and he compiled a 47-12 record doubling as the freshman team coach. In 1976, he left Davidson and spent one season as player-coach for the Geronemo Basketball Club in Belgium.

After his two-year stint at American International, Larrañaga was reunited with Holland at the University of Virginia in April 1979. An assistant coach under Holland at UVA for seven seasons from 1979-86, he helped the Cavaliers reach the NCAA Final Four on

two occasions (1981 and 1984), finish in the top five of the AP and UPI polls and average more than 24 victories per season. The Cavaliers were 169-62, won three regular-season Atlantic Coast Conference championships and

NBA PLAYERS/DRAFTEE	
Name	School
Lance Blanks	
Frank Booker	Virginia Bowling Green
Bruce Brown Jr.	Miami
Rick Carlisle	Virginia
Antonio Daniels	Bowling Green
Dewan Hernandez	Miami
DeQuan Jones	Miami
Jeff Jones	Virginia
Andrew Kennedy	Virginia
Jeff Lamp	Virginia
Shane Larkin	Miami
Lewis Latimore	Virginia
Sheldon Mac	Miami
Trey McKinney Jones	Miami
Jason Miskiri	George Mason
Olden Polynice	Virginia
Lee Raker	Virginia
Davon Reed	Miami
Ralph Sampson	Virginia
Tom Sheehey	Virginia
Clinton Venable	Bowling Green
Lonnie Walker IV	Miami
Othell Wilson	Virginia

made four NCAA Tournament appearances in that span. Virginia also made a pair of NIT appearances, winning the NIT Championship in 1980. Larrañaga was on the staff during the careers of three-time National Player of the Year Ralph Sampson and NBA first-round draft choice Olden Polynice.

A 1971 graduate of Providence College with a degree in economics, Larrañaga was a four-year letterman for the Friars. As the team captain in his senior season, he led Providence to a 20-8 record and an NIT appearance. He graduated as the school's fifth all-time leading scorer with 1,258 points and was selected in the sixth round of the draft by the Detroit Pistons of the National Basketball Association. He was the team's top scorer as a sophomore and junior and was named New England's Division I Sophomore of the Year in 1969. He was inducted into the Providence College Hall of Fame in 1991.

Larrañaga and his wife, Liz, have two sons and four grandchildren. Their son, Jay, played for his father at Bowling Green, was the head coach of the NBDL's Erie Bayhawks and is now an assistant coach with the Boston Celtics. Jon was a member of his father's George Mason teams from 1999-2003, earning first team Academic All-America honors for NCAA Division I-AAA schools.

LARRAÍ	ŇAGA YEAR				_
Year	School	Overall W-L	Conf. W-L	Finish	Post- Season
1977-78	American Int'l	14-13	VV-L	FIIISII	Jeason
1978-79	American Int'l	13-13			
1986-87	Bowling Green	15-14	10-6	3	
1987-88 Bowling Green		12-16	7-9	t-5	
1988-89	Bowling Green	13-15	6-10	t-6	
1989-90	Bowling Green	18-11	9-7	t-3	NIT 0-1
1990-91	Bowling Green	17-13	9-7	t-4	NIT 0-1
1991-92	Bowling Green	14-15	8-8	5	
1992-93	Bowling Green	11-16	8-10	t-6	
1993-94	Bowling Green	18-10	12-6	t-2	
1994-95	Bowling Green	16-11	10-8	t-5	
1995-96	Bowling Green	14-13	9-9	t-6	
1996-97	Bowling Green	22-10	13-5	t-1	NIT 0-1
1997-98	George Mason	9-18	6-10	6	
1998-99	George Mason	19-11	13-3	1	NCAA 0-1
1999-2000	George Mason	19-11	12-4	t-1	
2000-01	George Mason	18-12	11-5	3	NCAA 0-1
2001-02	George Mason	19-10	13-5	2	NIT 0-1
2002-03	George Mason	16-12	11-7	4	
2003-04	George Mason	23-10	12-6	3	NIT 2-1
2004-05	George Mason	16-13	10-8	6	
2005-06	George Mason	27-8	15-3	t-1	NCAA 4-1
2006-07	George Mason	18-15	9-9	5	
2007-08	George Mason	23-11	12-6	2	NCAA 0-1
2008-09	George Mason	22-11	13-5	2	NIT 0-1
2009-10	George Mason	17-15	12-6	4	CIT 0-1
2010-11	George Mason	27-7	16-2	1	NCAA 1-1
2011-12	Miami	20-13	9-7	t-4	NIT 1-1
2012-13	Miami	29-7	15-3	1	NCAA 2-1
2013-14	Miami	17-16	7-11	10	
2014-15	Miami	25-13	10-8	t-6	NIT 4-1
2015-16	Miami	27-8	13-5	t-2	NCAA 2-1
2016-17	Miami	21-12	10-8	t-7	NCAA 0-1
2017-18	Miami	22-10	11-7	t-3	NCAA 0-1
2018-19	Miami	14-18	5-13	t-11	
2019-20	Miami	15-16	7-13	t-10	n/a
2020-21	Miami	7-10	3-9		
	Overall	667-457	356-2	48	16-18

STUDENT-ATHLETE HONORS

One All-American One USBWA District IV selection One Basketball Times All-District honoree One ACC Player of the Year One ACC Defensive Player of the Year One ACC Skip Prosser Award winner One ACC Tournament MVP Two ACC All-Rookie Team selections Three NABC Honors Court designees Four Preseason All-ACC Team choices Five ACC All-Defensive Team honorees Five ACC Rookies of the Week Six ACC All-Tournament picks Seven ACC Players of the Week Eight NBA players (five drafted) 15 All-ACC Team selections

PRIOR TO MIAMI

Two All-Americans Two MAC Freshman of the Year honorees Three Dean Ehlers Award winners Four MAC All-Freshman Team picks Eight CAA All-Rookie Team choices Nine CAA All-Defensive Team picks 12 All-MAC Team selections 28 All-CAA Team designees



HARLOND BEVERLY



SOPHOMORE | GUARD | 6-5 | 185

2020-21

14

10

10

0

Opposition North Florida

Jacksonville

at Virginia Tech Clemson

North Carolina at NC State

at Boston College Louisville at Syracuse

Notre Dame at Florida State at Wake Forest Duke

Virginia Tech at North Carolina at Notre Dame

Georgia Tech

Florida State at Clemson

Boston College

at Virginia

Purdue FGCU Pittsburgh

Detroit, Mich. | Montverde Academy (Fla.)

- 20-Point Games: One (none in 2020-21)

- 10-Point Games: 13 (four in 2020-21)

- Five-Assist Games: Eight (four in 2020-21)

- Double-Doubles: One (one in 2020-21)

- Size, skill and versatility give Miami the flexibility to play him at multiple positions on both offense and defense

- Brings experience and a genuine, youthful enthusiam to the team; fun for everyone to be around and play basketball with

- Logged 20 points on 7-of-12 shooting in 40 minutes of action against NC State (2/5/20), becoming the first Miami freshman to tally 20 points in a game since 1/27/18 when Lonnie Walker IV had 23 versus Florida State

- Became the fifth Miami true freshmen-then-11th total showing-with a 20-point game in the program's ACC era (2004-05 to present), joining Lonnie Walker IV (three), Bruce Brown, Jr., (three), Durand Scott (three) and Dwavne Collins (one)

- In the 2020-21 season opener against North Florida (11/29/20), logged the first double-double of his career, totaling 11 points to go along with a career- and gamehigh 11 rebounds

- Started against Purdue (12/8/20) in place of the injured Chris Lykes and stuffed the stat sheet with nine points, nine rebounds, a career-high-tying six assists, a careerbest four steals and a career-high-tying two blocks in Miami's comeback victory

- Grabbed eight-plus rebounds in four of the first seven games of 2020-21, including each of the first three posting a high of seven in 2019-20

- Connected on multiple 3-pointers in consecutive ACC games, at No. 24/RV Virginia Tech (12/29/20) and

against Clemson (1/2/21), after making one or zero in each of the first 21 league games of his career

- Dished out a career-high nine assists at Wake Forest (1/30/21), good for the top mark by a Hurricane since Chris Lykes logged the same amount on 3/8/19 at Virginia Tech

As a Freshman (2019-20): One of three Hurricanes to play in all 31 games, earning five starts ... Averaged 7.2 points, 2.3 rebounds and 2.3 assists, second on the team, across 19.9 minutes per game ... Seventh of eight Miami freshmen (six true) with a 20-point game in the ACC era, including the first since Lonnie Walker IV on 1/27/18 ... Tied for the fifth-most minutes (40) in a contest by a Miami freshman in the ACC era ... First Miami freshman with a five-assist game since Chris Lykes on 1/31/18 ... Amassed three of the team's six, six-assist games and tied for the second-most made free throws (eight) in a contest by a Hurricane ... Logged double-digit points nine times, five-plus rebounds in three appearances and multiple steals on five occasions, while playing 30-plus minutes in four affairs ... Led Miami with four five-assist performances and with 71 total assists ... Paced the Hurricanes twice each in scoring and rebounding ... Scored nine points against fifth-ranked Louisville (11/5) in his college debut ... Notched 14 points and four assists versus Florida Atlantic (11/8), finishing 6-of-9 from the floor and 2-of-3 beyond the arc ... Posted 15 points on 6-of-11 shooting, adding four assists, in his first road game, a win at UCF (11/12) ... Notched 10 points and went 2-of-4 from deep against Quinnipiac (11/16) ... Scored 12 points and went 6-of-8 at the line versus Alabama A&M (12/14) ... Dished out a season-best six assists versus Coppin State (12/21) ... Limited to three minutes at No. 13/11 Louisville (1/7) due to upper back spasms ... Posted five assists and a season-high two blocks against Pittsburgh (1/12) ... Scored nine points in 35 minutes in his first start, a road affair at North Carolina (1/25) ... Tallied 13 points, including six in the final 42 seconds, plus tied season highs in both assists (six) and steals (three), against Virginia Tech (1/28) in his first home start ... Logged 11 points and five boards in 35 minutes at Pittsburgh (2/2) ... Scored a season-high 20 points against NC State (2/5), finishing 7-of-12 from the floor and 5-of-6 at the line while playing all 40 minutes, also setting season bests in made field goals and minutes ... Scored 14 points at eighth-ranked Florida State (2/8), setting season highs in free throws made (eight) and attempted (10) ... Stuffed the stat sheet with nine points, a season-high seven rebounds, a season-high-tying six assists and two steals against Boston College (2/12), while making all of his shots from the field and the line ... Compiled 12 points on 6-of-12 shooting and a co-season-high six steals at Notre Dame (2/23).

		2019-20				
R	<u>A</u> 2	Opposition	Р	R	Α	
11	2	Louisville	9	1	<u>A</u> 2	
8	6	Florida Atlantic	14	3	4	
9	6	at UCF	15	1	4	
5	4	Quinnipiac	10	3	3	
4	3	vs. Missouri State	6	1	1	
4	3	vs. Florida	2	2	1	
9	6	vs. UConn	7	3	3	
3	3	at Illinois	2	0	0	
2	2	Alabama A&M	12	4	3	
4	2 3 2	vs. Temple	6	0	1	
5	2	Coppin State	3	4	6	
4	2	at Clemson	3	3	1	
3	3	Duke	6	1	1	
1	2	at Louisville	2	0	0	
3	0	Pittsburgh	6	1	5	
3	9	at NC State	6	0	0	
4	2	Florida State	8	3	3	
-	-	at Duke	0	2	3	
-	-	at North Carolina	9	3	2	
-	-	Virginia Tech	13	4	6	
-	-	at Pittsburgh	11	5	2	
-	-	NC State	20	3	3	
-	-	at Florida State	14	2	1	
-	-	Boston College	9	7	6	
-	-	Wake Forest	2	2	3	
		at Virginia Tech	0	1	2	
	_	at Notre Dame	12	6	3	
		at Georgia Tech	6	1	0	
		Virginia	6	2	1	
e, at	fter	Syracuse	6	2	1	
,		vs. Clemson	0	1	0	

Rebounds
Career: 11, vs. North Florida, 11/29/20
Season: 11, vs. North Florida, 11/29/20
ACC: 9, at Virginia Tech, 12/29/20
Assists
Career: 9, at Wake Forest, 1/30/21
Season: 9, at Wake Forest, 1/30/21 ACC: 9, at Wake Forest, 1/30/21
Steals
Career: 4, vs. Purdue, 12/8/20
Career: 4, vs. Purdue, 12/8/20 Season: 4, vs. Purdue, 12/8/20
ACC: 3*, vs. Virginia Tech, 1/28/20
Blocked Shots
Career: 2*, at NC State, 1/9/21 Season: 2*, at NC State, 1/9/21
ACC: 2*, at NC State, 1/9/21
Field Goals Made
Career: 7, vs. NC State, 2/5/20
Season: 6, at Virginia Tech, 12/29/20
ACC: 7, vs. NC State, 2/5/20
Field Goal Attempts
Career: 14, vs. North Carolina, 1/5/21
Season: 14, vs. North Carolina, 1/5/21
ACC: 14, vs. North Carolina, 1/5/21
3-Point Field Goals Made
Career: 2* vs Clemson 1/2/21
Season: 2* vs. Clemson, 1/2/21
Career: 2*, vs. Clemson, 1/2/21 Season: 2*, vs. Clemson, 1/2/21 ACC: 2*, vs. Clemson, 1/2/21
3-Point Field Goal Attempts
Career: 7, at Pittsburgh, 2/2/20
Season: 5*, vs. Jacksonville, 12/19/20
ACC: 7, at Pittsburgh, 2/2/20
Free Throws Made
Career: 8, at Florida State, 2/8/20
Season: 5, vs. Stetson, 12/4/20
ACC: 8, at Florida State, 2/8/20
Free Throw Attempts
Career: 10, at Florida State, 2/8/20
Season: 9, vs. North Florida, 11/29/20
ACC: 10, at Florida State, 2/8/20
Minutes
Career: 40, vs. NC State, 2/5/20
Season: 39, vs. FGCU, 12/12/20
ACC: 40, vs. NC State, 2/5/20

BEVERLY CAREER / SEASON HIGHS

Season: 14, at Virginia Tech, 12/29/20

20, vs. NČ State, 2/5/20

Career: 20, vs. NC State, 2/5/20

Points

ACC:

Rebounds

* Recorded more than once with most recent listed

High School: Graduated from Montverde Academy (Fla.) ... Consensus four-star recruit ... Tabbed as the No. 42 prospect nationally by Rivals, including ninth among shooting guards ... Ranked No. 69 in the country by 247Sports and No. 55 by ESPN ... Averaged 14.0 points per game in his lone year at Montverde, aiding the team to a 22-3 record and a No. 4 spot in the USA TODAY Super 25 Expert Rankings ... Scored a team-high 23 points in the GEICO Nationals semifinals against national champion IMG Academy ... Led Southfield Christian (Mich.) to the Class D state championship during his junior season, tallying 23 points, seven rebounds, four assists, eight blocks and six steals in the title game ... Earned Associated Press Class D Player of the Year honors after averaging 16 points, six rebounds, six assists and three steals per game ... Helped his team to the Class D semifinals as a sophomore ... Attended University of Detroit Jesuit as a freshman and scored 51 points in a junior varsity game ... Former Montverde basketball players include Precious Achiuwa, RJ Barrett, Jordan Caroline, Joel Embiid, Dakari Johnson, Luc Richard Mbah a Moute, D'Angelo Russell and Ben Simmons ... Roommate of Achiuwa, now with the Miami Heat, during their year together at Montverde.

Personal: Full name is Harlond Terrill Beverly ... Goes by "H" ... Born May 31, 2001 ... Parents are Clayton and Rebecca Holmes ... Father works for an energy company and mother works in a senior citizen community ... Has a younger sister, Madison ... First cousin once removed is Jon Berti of the Miami Marlins ... Major is undecided ... Favorite athlete is CJ McCollum ... Best sports memory is playing in the 2019 GEICO Nationals ... Committed to Miami over Georgia, Indiana, Kansas and Michigan State.

CAREER STATISTICS				Total					3-Point Free Throws					Rebo	ounds							Scor	ring		
Year	GP	GS	Min	Avg	FG	FGA	Pct	FG	FGA	Pct	FT	FTA	Pct	Off	Def	Tot	Avg	PF	FO	Ast	ΤO	Blk	Stl	Pts	Avg
2019-20	31	5	617	19.9	85	210	.405	14	64	.219	40	54	.741	11	60	71	2.3	48	0	71	69	6	21	224	7.2
2020-21	17	14	499	29.4	48	142	.338	7	45	.156	19	45	.422	6	76	82	4.8	30	0	58	51	4	27	122	7.2
TOTAL	48	19	1116	23.3	133	352	.378	21	109	.193	59	99	.596	17	136	153	3.2	78	0	129	120	10	48	346	7.2



Nysier Brooks



REDSHIRT SENIOR | CENTER | 7-0 | 245

Philadelphia, Pa. | Cincinnati | Advanced Prep International (Texas)

- 10-Point Games: 18 (four in 2020-21) - 10-Rebound Games: Eight (two in 2020-21) - Double-Doubles: Four (one in 2020-21)

- Even as big and strong as he is, his best attributes are his communication skills and ability to make his teammates/team better

- Uses his own

energy to raise the energy level of the entire team, especially on defense

2020-21

Opposition North Florida Stetson

Purdue

FGCU

Pittsburgh Iacksonvil

at NC State at Boston Colleg

at Syracuse

Notre Dame at Florida State

t Wake Forest Juke /irginia Tech

t North Carolina t Notre Dame

Georgia Tech Florida State

Boston College

at Virginia

at Virginia Tech

- Team co-captain is expected to help elevate Miami on a national level

- Helped Cincinnati to an 89-18 (46-8

2018-19 (at Cinc Opposition	inna P	ti) R	A	2017-18 (at Cir Opposition	ncinna P	ti) R	A	2016-17 (at Ci Opposition	ncinnat P	ti) F
Ohio State	7	6	0	Savannah State	3	7	0	Brown	1	1
North Carolina Central	5	7	1	Western Carolina	4	8	2	Albany	1	1
Milwaukee	12	10	0	Coppin State	2	2	1	vs. Rhode Island	1	C
Western Michigan	15	10	1	vs. Buffalo	2	2	0	vs. Penn State	0	1
vs. George Mason	3	3	0	vs. Richmond	2	1	0	Samford	10	4
vs. Ole Miss	4	4	1	vs. Wyoming	2	2	0	Lipscomb	5	C
Arkansas-Pine Bluff	6	3	0	Alabama State	9	1	0	at Iowa State	2	4
at UNLV	9	4	0	at Xavier	0	0	0	Bowling Green	6	1
Northern Kentucky	10	2	0	vs. Florida	2	2	0	at Butler	0	C
Xavier	4	4	0	Mississippi State	0	1	0	Texas Southern	6	2
at Mississippi State	9	8	0	at UCLA	2	1	0	Farleigh Dickinson	8	3
UCLA	14	6	3	Arkansas-Pine Bluff	7	1	0	Marshall	2	C
South Carolina State	17	8	0	Cleveland State	8	2	1	at Temple	0	2
Tulane	0	2	1	Memphis	6	3	0	Tulane	5	1
at East Carolina	15	5	0	at Temple	2	7	0	at Houston	0	1
at Tulsa	2	4	1	SMU	0	2	0	SMU	0	C
UConn	17	6	1	at USF	6	2	0	at East Carolina	2	4
USF	10	6	1	at UCF	2	0	0	Temple	2	1
at Wichita State	8	10	0	East Carolina	8	5	1	at Tulane	0	3
Tulsa	8	7	0	Temple	0	2	0	Xavier	4	3
at Temple	2	6	0	at Memphis	0	2	0	USF	-	-
SMU	10	5	1	Houston	6	0	0	at Tulsa	-	-
at Memphis	0	5	1	at UConn	0	0	0	UConn	-	-
at Houston	7	10	0	UCF	3	6	0	UCF	8	1
Wichita State	3	6	0	at SMU	4	5	1	at SMU	0	C
UCF	9	7	0	at Houston	0	5	0	at USF	1	1
at UConn	4	5	0	Wichita State	0	0	0	Tulsa	3	2
at SMU	8	12	0	UConn	2	3	1	Memphis	4	2
Memphis	13	12	0	Tulsa	0	0	0	at UCF	2	1
at UCF	2	3	0	at Tulane	4	3	0	Houston	0	2
Houston	16	6	1	at Wichita State	0	3	0	at UConn	0	C
vs. SMU	7	8	1	vs. SMU	6	1	0	vs. Tulsa	0	3
vs. Wichita State	13	9	0	vs. Memphis	0	0	0	at UConn	3	5
vs. Houston	2	7	0	vs. Houston	0	1	0	vs. SMU	0	2
vs. Iowa	11	5	0	vs. Georgia State	0	1	1	vs. Kansas State	1	1
				vs. Nevada	-	-	-	vs. UCLA	2	1

AAC) record, three NCAA Tournament berths (two wins), two AAC Tournament titles and one AAC regular season crown in his three seasons there

- Logged the fourth double-double of his career in his fourth game as a Hurricane, notching 13 points and a career-high 15 rebounds against FGCU (12/12)

- First Hurricane to grab 15-plus boards in a game since Keith Stone (18) on 2/19/20 at Virginia Tech (3OT) and first to do so in a regulation affair since Ebuka Izundu (19) on 11/13/18 against Stephen F. Austin

- Pulled down 10 rebounds in the first half of Miami's win over No. 16/18 Louisville (1/16/21), the most by a Hurricane in a frame since Ebuka Izundu had 11 before the break on 11/13/18 versus Stephen F. Austin

- After starting his opening 15 games as a Hurricane, came off the bench at Wake Forest (1/30/21), marking his first non-start since 3/18/18, while at Cincinnati, against Nevada in the NCAA Tournament

- Recorded a career-high-tying three assists in Miami's victory over Duke (2/1/21), marking just the second time he reached the mark, along with a game on 12/20/18 against UCLA while playing for Cincinnati

As a Senior (2019-20): NABC Honors Court

Transferred from the University of Cincinnati ... Sat out season in accordance with NCAA rules.

As a Junior at Cincinnati (2018-19): Started all 35 games, averaging 8.1 points, 6.3 rebounds and 1.5 blocks in 22.9 minutes ... Ranked among the AAC leaders in blocks (third at 1.5), offensive rebounds (fourth at 2.7) and rebounds (No. 11 at 6.3) ... Posted three double-doubles ... Led the Bearcats in rebounds in 15 games ... Recorded at least two blocks in 17 games ... Scored 17 points on 5-of-8 shooting from the field and 7-of-8 shooting from the free throw line with eight rebounds against South Carolina State (12/22)

... Matched a career high, scoring 17 points on 6-of-8 shooting against UConn (1/12) ... Matched a career high with five blocks against Wichita State (2/17) ... Grabbed a career-high 12 rebounds against SMU (2/27) and Memphis (3/2) ... Tallied 16 points on 6-of-8 shooting with six rebounds and two blocks against Houston (3/10) ... Scored a team-high 13 points to go with a game-high nine

Season:	14, at Boston College, 1/12/21
ACC: Rebound	14, at Boston College, 1/12/21
	15, vs. FGCU, 12/12/20
	15, vs. FGCU, 12/12/20
ACC:	11, vs. Louisville, 1/16/21
Assists	
Career:	3*, vs. Duke, 2/1/21
Season:	
ACC:	3, vs. Duke, 2/1/21
Steals	
Career:	3, at Tulsa, 1/10/19 2, vs. North Carolina, 1/5/21
	2, vs. North Carolina, 1/5/21
Blocked	
Career:	5, vs. Wichita State, 2/17/19 2*, vs. Duke, 2/1/21
Season:	2*, vs. Duke, 2/1/21
ACC:	2*, vs. Duke, 2/1/21
Field Go	als Made
Career:	6°, VS. Houston, 3/10/19
Season:	6*, vs. Houston, 3/10/19 5*, vs. North Carolina, 1/5/21 5*, vs. North Carolina, 1/5/21
AUU:	5", VS. NORTH Carolina, 1/5/21
	al Attempts 12, at SMU, 2/27/19
	8*, vs. North Carolina, 1/5/21
	8, vs. North Carolina, 1/5/21
	Field Goals Made
Career:	
Season:	
ACC:	
	Field Goal Attempts
Career:	1 vs Purdue 12/8/20
Season:	1, vs. Purdue, 12/8/20
	N/A
	rows Made
Career:	
Season:	6, at Boston College, 1/12/21
ACC:	6, at Boston College, 1/12/21
	row Attempts
Career:	
	7, vs. FGCU, 12/12/20
ACC:	6, at Boston College, 1/12/21
Minutes	20
Career:	
	34, vs. FGCU, 12/12/20
ACC:	29, vs. Louisville, 1/16/21

BROOKS CAREER / SEASON HIGHS

Career: 17*, vs. UConn, 1/13/19

(Includes three years at University of Cincinnati)

4

Points

* Recorded more than once with most recent list = AAC Tournament

Nysier Brooks



rebounds against Wichita State (3/16) in the semifinals of the AAC Tournament ... Aided the Bearcats to a 28-7 (14-4 AAC) finish, including winning the AAC Tournament and reaching the NCAA Tournament.

As a Sophomore at Cincinnati (2017-18): Started two of 35 games played, averaging 2.6 points, 2.3 rebounds and 0.6 blocks in 9.7 minutes ... Pulled down three or more rebounds in 11 games ... Recorded at least one block in 10 conference games ... Blocked two shots each at No. 21 Xavier (12/2), at USF (1/13) and at Wichita State (3/4) ... Scored a season-high nine points on 3-of-3 shooting from the field in 13 minutes against Alabama State (11/27) ... Netted eight points on 4-of-5 shooting with two rebounds, a block and a steal in 12 minutes against Cleveland State (12/21) ... Tallied eight points with five rebounds in 11 minutes against ECU (1/20) ... Made his first collegiate start, pulling down a season-best eight rebounds with four points and two assists in 12 minutes against Western Carolina (11/13) ... Grabbed a team-high seven rebounds at Temple (1/4) ... Helped the Bearcats go 31-5 (16-2 AAC), sweep the AAC championships and make the NCAA Tournament Round of 32.

As a Freshman at Cincinnati (2016-17): Played in 33 games as a reserve, averaging 2.4 points, 1.6 rebounds and 0.7 blocks in 8.5 minutes ... Scored 10 points on 4-of-5 shooting with four rebounds and three blocks against Samford (11/23) ... Had eight points with three rebounds against Fairleigh Dickinson (12/17) ... Recorded a season-best five blocks with four rebounds at East Carolina (1/15) ... Tallied eight points in a season-high 16 minutes against USF (1/29) ... Grabbed a season-high five rebounds at UConn (3/5) ... Earned the Legion of Excellence award for the best GPA (3.5) on the men's basketball team ... Cincinnati finished 30-6 (16-2 AAC) and advanced to the second round of the NCAA Tournament.

High School: Graduated from Advanced Prep International (API) in Dallas ... Tabbed as a three-star prospect by 247Sports, ESPN and Rivals ... Considered the No. 207 recruit nationally by 247Sports, as well as No. 213 on its composite list ... Averaged eight points, eight rebounds and two blocks in his lone year at API, helping the team go 34-7 and win the league title ... Aided his team to a No. 24 finish in the No. 24 in the USA TODAY Super 25 Expert Rankings, alongside teammate Terrance Ferguson, the No. 21 pick in the 2017 NBA Draft ... Attended Life Center Academy (N.J.) as a junior, tallying 12 points and eight rebounds per game while playing for the No. 1 pick in the 1989 NBA Draft, Pervis Ellison ... Went to Archbishop Carroll (Pa.) as a sophomore and Imhotep Charter (Pa.) as a freshman, claiming the Class AAA state title at the latter.

Personal: Full name is Nysier Ta-Jhon Brooks ... Goes by Nas ... First name is pronounced Nah-SEER... Born Dec. 5, 1996 ... Parents are John Walter Mitchell and Monique Brooks ... Guardian is James Johns ... Has 10 siblings (two older sisters, three younger sisters and five younger brothers) ... Majoring in criminology with a minor in sociology ... Career goal is to be a children's psychologist ... Enjoys giving back to the youth in his community ... Made the Dean's List in two of his three years at Cincinnati ... Favorite athlete is Russell Westbrook because of his activity on the court and determination to be the best ... Best sports memory is getting a late-game stop at Wichita State in 2018 to clinch the AAC regular season title with the Bearcats ... Chose Miami because he felt it would help him get better on and off the court, as well as allow him to build a resume and gain the tools he needs for the workplace when he is done with basketball ... Committed to Miami over Baylor, Georgia, LSU, Texas Tech, UCLA, Virginia Tech and West Virginia.

CAREER	STAT	ISTIC	s		Tota			3-Po	int		Free	Throws	5		Rebo	ounds							Sco	ring	
Year	GP	GS	Min	Avg	FG	FGA	Pct	FG	FGA	Pct	FT	FTA	Pct	Off	Def	Tot	Avg	PF	FO	Ast	TO	Blk	Stl	Pts	Avg
2016-17*	33	0	279	8.5	28	53	.528	0	0	.000	23	40	.575	20	33	53	1.6	55	1	2	19	22	4	79	2.4
2017-18*	35	2	340	9.7	38	77	.494	0	0	.000	16	29	.552	32	49	81	2.3	54	0	8	22	20	12	92	2.6
2018-19*	35	35	802	22.9	99	185	.535	0	0	.000	84	133	.632	94	127	221	6.3	114	6	14	31	51	13	282	8.1
2019-20	DNF	2																							
2020-21	17	15	406	23.9	44	85	.518	0	2	.000	17	30	.567	42	61	103	6.1	43	1	7	23	17	8	105	6.2
TOTAL	120	52	1827	15.2	209	400	.523	0	2	.000	140	232	.603	188	270	458	3.8	266	8	31	95	110	37	558	4.7
* - at Uni	versit	y of C	Cincinn	ati																					



DENG GAK

O No St PL FC

a La Na a DV a a GF a a B



REDSHIRT JUNIOR | FORWARD | 6-11 | 220

Sydney, Australia | Blair Academy (N.J.)

- Missed the last 24 contests of the 2019-20 season due to a right knee injury sustained in practice

- Missed the final 24 games of the 2018-19 season due to a left knee injury

- Height and length are exactly what Miami needs to protect the rim when the defense breaks down - Team co-captain's offensive game is steadily

improving - If he remains healthy, will help fill in for the absence of Sam Waardenburg

- Grabbed five rebounds, the second-most of his career, against Purdue (12/8/20) and earned credit from Jim Larrañaga as a key cog in Miami's rally to victory after trailing by 20 points

- Withheld from action at Boston College (1/12/21) because of his left knee

- Shot 4-of-4 from the field in his first-career ACC road game, at No. 24/RV Virginia Tech (12/29/20),

and totaled a career-high eight points

- Turned in one of his best games as a Hurricane ag (1/24/21), finishing with six points, five rebounds and a career-best three steals in a career-high-tying 20 minutes of action

- In the next outing, at No. 16 Florida State (1/27/21), set a new top mark with 25 minutes of playing time - At Wake Forest (1/30/21), set or tied a career high in minutes for the third straight game, notching a new top mark of 29, while also making his first collegiate 3-pointer

As a Redshirt Sophomore (2019-20): Played in the first seven affairs of the season before suffering a season-ending right knee injury in practice ... Averaged 1.7 points and 2.0 rebounds in 12.0 minutes per game ... Returned to action in the season opener against fifth-ranked Louisville (11/5), recording two rebounds, two blocks and two steals ... Scored four points in the victory at UCF (11/12) ... Notched four points, a season-high four rebounds and two blocks against Quinnipiac (11/16) ... Scored four points in a matchup with his brother, Gorjok, of Florida (11/22) at the Charleston Classic ... Played a career-high 20 minutes against UConn (11/24) at the Charleston Classic in his final outing of the season.

As a Redshirt Freshman (2018-19): Played in eight games, including making one start ... Suffered season-ending left knee injury on Dec. 1 against Yale ... Played at least 11 minutes off the bench in each of his eight games ... Recorded six rebounds and three blocks in 14 minutes of action in his Miami debut against Lehigh (11/9) ... Scored first college points in win over Stephen F. Austin (11/13) ... Made first college start against Yale (12/1), scored five points in season-high 19 minutes.

As a Freshman (2017-18): Redshirted and did not compete.

High School: Member of the 2017 Jordan Brand Classic Regional Team ... Ranked No. 91 nationally by ESPN, including No. 16 among power forwards and first in New Jersey ... Joined former Miami teammate Dejan Vasiljevic on the Australian U19 team, averaging 4.0 points, 4.1 rebounds and 0.7 blocks for the Emus at the 2015 FIBA World Championship ... Played high school basketball at Australia's Centre of Excellence before attending Blair Academy in New Jersey ... Other Blair grads include NBA players Luol Deng, Charlie Villanueva and Royal Ivey ... Played on the AAU circuit for the PSA Cardinals ... Pangos All-American Camp Top 30 Cream of the Crop Game ... A long shot blocker who protects the rim with his 7-foot-5-inch wingspan ... A versatile big man who can run the floor and hit the midrange jump shot ... Committed to Miami over Connecticut, Florida and Kansas.

Personal: Born in Cairo and moved to Australia at three months old ... Of Dinka descent ... Older brother, Gorjok, plays basketball at California Baptist after spending four years at Florida ... Moved to New Jersey in the fall of 2015 to begin his career at Blair Academy ... Majoring in sociology with a minor in sport administration.

CAREER	STAT	risti	cs		Tota			3-Po	oint		Free	Throw	s		Rebo	ounds							Scor	ring	
Year	GP	GS	Min	Avg	FG	FGA	Pct	FG	FGA	Pct	FT	FTA	Pct	Off	Def	Tot	Avg	PF	FO	Ast	то	Blk	Stl	Pts	Avg
2017-18	DN	P																							
2018-19	8	1	117	14.6	8	24	.333	0	1	.000	4	10	.400	16	17	33	4.1	15	0	5	3	9	1	20	2.5
2019-20	7	0	84	12.0	5	8	.625	0	0	.000	2	6	.333	4	10	14	2.0	7	0	1	2	4	4	12	1.7
2020-21	15	1	222	14.8	18	36	.500	1	3	.333	2	4	.500	11	34	45	3.0	16	0	5	7	12	6	39	2.6
TOTAL	30	2	423	14.1	31	68	.456	1	4	.250	8	20	.400	31	61	92	3.1	38	0	11	12	25	11	71	2.4

2020-21	Р	R	Α	2019-20 Opposition	Р	R	Α	2018-19 Opposition
orth Florida		-	-	Louisville	0	2	0	Lehigh
tetson	2	4	0	Florida Atlantic	0	0	0	Stephen F. Austin
urdue	3	5	1	at UCF	4	2	0	Bethune-Cookman
GCU	3	4	0	Quinnipiac	4	4	0	vs. La Salle
ittsburgh	0	3	0	vs. Missouri State	0	0	0	vs. Fresno State
acksonville	0	2	1	vs. Florida	4	3	0	vs. Seton Hall
Virginia Tech	8	3	0	vs. UConn	0	3	1	Rutgers
lemson	0	0	0	at Illinois	2	-	-	vs. Yale
orth Carolina	0	5	0	Alabama A&M	-	-	-	at Penn
NC State	0	1	0	vs. Temple	-	-	-	Houston Baptist
Boston College	-	-	-	Coppin State	-	-	-	Florida Atlantic
ouisville	2	0	0	at Clemson	-	-	-	Campbell
Syracuse	0	3	1	Duke	-	-	-	NC State
otre Dame	6	5	0	at Louisville	-	-	-	at Louisville
Florida State	2	3	0	Pittsburgh	-	-	-	at Florida State
Wake Forest	7	3	0	at NC State	-	-	-	Wake Forest
uke	6	4	2	Florida State	-	-	-	North Carolina
irginia Tech	-	-	-	at Duke	-	-	-	at Syracuse
North Carolina	-	-	-	at North Carolina	-	-	-	Florida State
Notre Dame	-	-	-	Virginia Tech	-	-	-	Virginia Tech
eorgia Tech	-	-	-	at Pittsburgh	-	-	-	at Virginia
lorida State	-	-	-	NC State	-	-	-	Notre Dame
Clemson	-	-	-	at Florida State	-	-	-	at North Carolina
t Virginia	-	-	-	Boston College	-	-	-	Clemson
oston College	-	-	-	Wake Forest	-	-	-	at Boston College
				at Virginia Tech	-	-	-	Georgia Tech
				at Notre Dame	-	-	-	at Wake Forest
				at Georgia Tech	-	-	-	at Duke
				Virginia	-	-	-	Pittsburgh
				Syracuse	-	-	-	at Virginia Tech
		_		vs. Clemson	-	-	-	vs. Wake Forest
against Notro	e [Dar	ne					vs. Virginia Tech
•								

Career:	8, at Virginia Tech, 12/29/20 8, at Virginia Tech, 12/29/20 8, at Virginia Tech, 12/29/20
Season:	8, at Virginia Tech, 12/29/20
ACC:	8, at Virginia Tech, 12/29/20
Rebound	
Career:	7~, vs. La Salle, 11/25/18
Season:	5*, vs. Notre Dame, 1/24/21
	5*, vs. Notre Dame, 1/24/21
Assists	
	2, vs. Duke, 2/1/21
	2, vs. Duke, 2/1/21
	2, vs. Duke, 2/1/21
Steals	
	3, vs. Notre Dame, 1/24/21
	3, vs. Notre Dame, 1/24/21
	3, vs. Notre Dame, 1/24/21
Blocked	
Career:	3, vs. Lehigh, 11/9/18 2*, at Florida State, 1/27/21
Season:	2°, at Florida State, 1/2//21
	2*, at Florida State, 1/27/21
	als Made
	4, at Virginia Tech, 12/29/20
Season:	4, at Virginia Tech, 12/29/20
	4, at Virginia Tech, 12/29/20
	al Attempts
Career:	6*, vs. Notre Dame, 1/24/21
Season:	6, vs. Notre Dame, 1/24/21
	6, vs. Notre Dame, 1/24/21
	Field Goals Made
Career:	1, at Wake Forest, 1/30/21
Season:	1, at Wake Forest, 1/30/21 1, at Wake Forest, 1/30/21
AUU:	1, at wake Forest, 1/30/21
	Field Goal Attempts
Career:	1*,at Wake Forest, 1/30/21
Season:	1*,at Wake Forest, 1/30/21 1, at Wake Forest, 1/30/21
	ows Made
Career:	3~, vs. Yale, 12/1/18
	1*, vs. FGCU, 12/12/20
	N/A
	ow Attempts
	4~, vs. Yale, 12/1/18
	2, vs. FGCU, 12/12/20
ACC: Minutes	1*, vs. North Carolina, 1/5/21
	20. at Wake Forest 1/20/21
	29, at Wake Forest, 1/30/21
	29, at Wake Forest, 1/30/21
ACC:	29, at Wake Forest, 1/30/21
* Recorder	I more than once with most recent listed
~ Regular :	season game at neutral site

GAK CAREER / SEASON HIGHS

Points





SOPHOMORE | GUARD | 6-3 | 193

Athens, Greece | International School of Bucharest (Romania)

Opposit North Flor

Stetson Purdue

FGCU Pittsburg

Jackson at Virginia

at NC St

at Bostor Louisville

at Syracı Notre Da

at Florid

Duke

/irginia it North it Notre

Georgia Florida S at Clems at Virginia Boston C

- A brilliant student who brings an energetic personality to the team

- Solid shooter and ball-handler

- After playing five total minutes in the first 18 games of his career, saw six minutes of action at the Dean E. Smith Center against North Carolina (1/25/20)

- Took classes remotely from Romania during the 2020 fall semester, before returning to Miami in January and rejoining the team in advance of the win over No. 16/18 Louisville (1/6/21)

As a Freshman (2019-20): Joined the team as a walk-on ... Appeared in seven games, including five

in ACC play ... Totaled three rebounds and one steal in 14 minutes of action ... Made his Miami debut against Quinnipiac (11/16) ... Grabbed two rebounds versus Coppin State (12/21) ... Played a season-high six

minutes at North Carolina (1/25) and recorded his first steal ... Pulled down a rebound at eighth-ranked Florida State (2/8).

High School: Graduated from the International School of Bucharest in Romania ... Played for Ka Sam Basketball Club ... Aided his team to a third-place finish in the Romanian Basketball Federation tournament in 2019 ... Ranked as a top-five player in the league after averaging 23 points, 12 rebounds and four assists per game ... Helped his team finish second in 2018 after tallying 20 points, 11 boards and five assists per contest ... Finished in fourth place in Romania in 2017 and took second in 2016 ... Competed in national and international fencing tournaments, including winning the Romanian U16 title in 2017 and U17 crown in 2018, as well as the Greek U20 championship in 2018 ... High school prefect and high honors receipt for his academic success.

Personal: Full name is Filippos Gkogkos ... Name is pronounced Fill-EEP-Ose GO-Gose ...

Goes by Filip ... Born June 16, 2001 ... Parents are Anargyros Gkogkos and Theano Milla ... Father is a business executive and mother owns a company ... Has an older brother, Alexandros ... Double-majoring in economics and finance ... Favorite athlete is LeBron James because of his athletic ability, accomplishments, community involvement and personality ... Best sports memory is winning the Romanian national title in 2015, the year before starting high school ... Chose Miami because of its great business school, receiving an academic scholarship and the opportunities the University provides ... Also considered attending Drexel, Hofstra, North Carolina and San Diego.

CAREER	STAT	ristic	cs		Tota	l		3-Po	int		Free	Throws	5		Rebo	unds							Sco	ring	
Year	GP	GS	Min	Avg	FG	FGA	Pct	FG	FGA	Pct	FT	FTA	Pct	Off	Def	Tot	Avg	PF	FO	Ast	ΤO	Blk	Stl	Pts	Avg
2019-20	7	0	14	2.0	0	3	.000	0	0	.000	0	0	.000	1	2	3	0.4	1	0	0	0	0	1	0	0.0
2020-21	1	0	2	2.0	0	1	.000	0	0	.000	0	0	.000	0	0	0	0.0	0	0	0	0	0	0	0	0.0
TOTAL	8	0	16	2.0	0	4	.000	0	0	.000	0	0	.000	1	2	3	0.4	1	0	0	0	0	1	0	0.0

2020-21	_	_			2019-20
ion	Р	R	Α		Opposition
rida	-	-	-		Louisville
	-	-	-		Florida Atlantic
	-	-	-		at UCF
	-	-	-		Quinnipiac
1 I	-	-	-		vs. Missouri State
ille	-	-	-		vs. Florida
a Tech	-	-	-		vs. UConn
	-	-	-		at Illinois
rolina	-	-	-		Alabama A&M
ite	-	-	-		vs. Temple
College	-	-	-		Coppin State
-	-	-	-		at Clemson
se	-	-	-		Duke
me	-	-	-		at Louisville
State	0	0	0		Pittsburgh
Forest	-	-	-		at NC State
	-	-	-		Florida State
ech	-	-	-		at Duke
Carolina	-	-	-		at North Carolina
Dame	-	-	-		Virginia Tech
Tech	-	-	-		at Pittsburgh
tate	-	-	-		NC State
on	-	-	-		at Florida State
3	-	-	-		Boston College
ollege	-	-	-		Wake Forest
onogo					at Virginia Tech
				J	at Notre Dame
					at Georgia Tech
	۰.	_	- 4		Virginia
minu	te	S	OT		Syracuse
-					vs. Clemson
Cr.	h	h	24		13. 010113011

PRA

2 0

0

0

0 0

0 0 0

Points	OU DAREER? DEADOR MONO
Career:	N/A
Season:	
ACC:	N/A
Reboun	
Career:	
Season:	
ACC:	1, at Florida State, 2/8/20
Assists	
Career:	N/A
Season:	
ACC:	N/A
Steals	
	1, at North Carolina, 1/25/20
Season:	
	1, at North Carolina, 1/25/20
Blocked	
Career:	N/A
Season:	
ACC:	N/A
	als Made
Career:	N/A
Season:	
ACC:	N/A
	al Attempts
Career:	
	1, at Florida State, 1/27/21
ACC:	2, at North Carolina, 1/25/20
	Field Goals Made
Career:	
Season:	N/A
ACC:	N/A
	Field Goal Attempts
Career:	•
Season:	
ACC:	N/A
	rows Made
Career:	N/A
Season:	N/A
ACC:	N/A
	row Attempts
Career:	N/A
Season:	N/A
ACC:	N/A
Minutes	
	6, at North Carolina, 1/25/20
Career:	
	2, at Florida State, 1/27/21

GKOGKOS CAREER / SEASON HIGHS



WILLIE HERENTON



SENIOR | GUARD | 6-2 | 180

Lincolnshire, III. | Adlai Stevenson

- Has created a solid role within the program - Terrific practice player who may earn some playing time because of his tenacious defense and 3-point shooting ability - Wore No. 2 as a sophomore in 2018-19 - Set new career highs in minutes played (17), rebounds (three), field-goal attempts (six), 3-point attempts (three) and free-throw attempts (three), as well as matched his top marks in steals (one) and made 3-pointers (one), at No. 16 Florida State (1/27/21) - Owns the three highest minute totals by a Miami non-scholarship walk-on since the Hurricanes joined the ACC in 2004-05: 17 on 1/27/21 at No. 16 Florida State, 11 at Wake Forest on 1/30/21 and 10 on 1/25/20 at North Carolina

2020-21 Opposition		R	Δ	Or	2019-20 position		R	Α	0	2018-1 Doposition	9
North Florida	<u>.</u>	-	-		isville		-	-		ehiah	(
Stetson		-	-		rida Atlantic		-			tephen F. Austin	6
Purdue		-	-		ICF		-			ethune-Cookman	
FGCU	0	0	0		nnipiac	0	0	0		s. La Salle	
Pittsburgh	0	0	0		Missouri State	-	-		v	s. Fresno State	
Jacksonville	0	0	1	VS.	Florida	0	0	0	v	s. Seton Hall	
at Virginia Tech	0	0	0	VS.	UConn	0	0	0	B	lutaers	
Clemson	-	-	-		llinois	-	-	-		s. Yale	
North Carolina	-	-	-	Ala	bama A&M	-	-	-	а	t Penn	
at NC State	-	-	-	VS.	Temple	-	-	-	E	louston Baptist	
at Boston College	0	1	0	Co	opin State	0	0	0		Iorida Atlantic	(
Louisville	-	-	-		Clemson	-	-	-	C	ampbell	
at Syracuse	2	1	0	Du	ke	-	-	-	N	IC State	
Notre Dame	1	0	0	at L	ouisville	0	0	0	a	t Louisville	(
at Florida State	3	3	0	Pitt	sburgh	-	-	-	a	t Florida State	
at Wake Forest	0	1	0	at I	IC State	0	0	0	V	Vake Forest	
Duke	-	-	-	Flo	rida State	-	-	-	N	lorth Carolina	
Virginia Tech	-	-	-	at [Duke	0	0	0	а	t Syracuse	1
at North Carolina	-	-	-	at l	Iorth Carolina	6	2	1	F	lorida State	(
at Notre Dame	-	-	-	Virg	ginia Tech	-	-	-	V	'irginia Tech	
Georgia Tech	-	-	-	at F	Pittsburgh	0	0	0		t Virginia	
Florida State	-	-	-	NC	State	0	0	0	N	lotre Dame	
at Clemson	-	-	-	at F	Iorida State	3	0	0	a	t North Carolina	
at Virginia	-	-	-		ston College	-	-	-	C	lemson	
Boston College	-	-	-	Wa	ke Forest	-	-	-	a	t Boston College	
				at \	/irginia Tech	-	-	-		Georgia Tech	(
					lotre Dame	-	-	-		t Wake Forest	(
					Georgia Tech	-	-	-		t Duke	1
					ginia	-	-	-		littsburgh	(
					acuse	-	-	-		t Virginia Tech	(
				VS.	Clemson	-	-	-		s. Wake Forest	
									v	s. Virginia Tech	(

A		HERENTON CAREER / SEASON HIGHS
0		Points
0		Career: 6, at North Carolina, 1/25/20
0		Season: 3, at Florida State, 1/27/21
-		ACC: 6, at North Carolina, 1/25/20
1		Rebounds Career: 3, at Florida State, 1/27/21
-		Season: 3, at Florida State, 1/27/21
		ACC: 3, at Florida State, 1/27/21
0		Assists
-		Career: 1*, vs. Jacksonville, 12/19/20
0		Season: 1, vs. Jacksonville, 12/19/20
Õ		ACC: 1, at North Carolina, 1/25/20
-		Steals
0		Career: 1*, at Florida State, 1/27/21
0		Season: 1, at Florida State, 1/27/21
1		Season: 1, at Florida State, 1/27/21 ACC: 1*, at Florida State, 1/27/21
-		Blocked Shots
0		Career: N/A
0		Season: N/A
0		ACC: N/A
0		Field Goals Made
0		Career: 2, at North Carolina, 1/25/20
0		Season: 1, at Florida State, 1/27/21
0		ACC: 2, at North Carolina, 1/25/20 Field Goal Attempts
		Career: 6, at Florida State, 1/27/21
		Season: 6, at Florida State, 1/27/21
		ACC: 6, at Florida State, 1/27/21
		3-Point Field Goals Made
in		Career: 1*, at Florida State, 1/27/21
)		Season: 1. at Florida State, 1/27/21
/		ACC: 1*, at Florida State, 1/27/21
pt		3-Point Field Goal Attempts
		Career: 3, at Florida State, 1/27/21
		Season: 3, at Florida State, 1/27/21
		ACC: 3, at Florida State, 1/27/21
		Free Throws Made
		Career: 2~, vs. La Salle, 11/22/18
		Season: 1, vs. Notre Dame, 1/24/21
		ACC: 1*, vs. Notre Dame, 1/24/21 Free Throw Attempts
vo)	Career: 3, at Florida State, 1/27/21
		Season: 3, at Florida State, 1/27/21
۱		ACC: 3, at Florida State, 1/27/21
		Minutes
		Career: 17, at Florida State, 1/27/21
		Season: 17, at Florida State, 1/27/21
1		ACC: 17, at Florida State, 1/27/21

As a Junior (2019-20): NABC Honors Court

Appeared in 11 contests, including seven in ACC play ... Amassed nine points, three steals, two rebounds and one assist over 28 minutes of action ... Registered his first collegiate steal against Quinnipiac (11/16) in his first action of the season ... Set new career highs in points (six), rebounds (two), made field goals (two) and minutes played (10) at North Carolina (1/25), finishing 2-of-3 from the floor and making his lone attempt both from long range and at the line ... Scored three points at eighth-ranked Florida State (2/8).

As a Sophomore (2018-19): Joined team as walk-on, but was awarded scholarship for remainder of season on Jan. 18 ... Played in 16 games, including 11 in conference action ... Hit 3-pointers in ACC play at Syracuse (1/24), Boston College (2/17) and Duke (3/2) ... Saw his first playing time in final minute of season opener against Lehigh (11/9) ... Scored first five Miami points against La Salle (11/22) ... Played two minutes, including final minute of first half, at Louisville (1/6) ... Played season-high four minutes at Boston College (2/17).

High School: Graduated from Adlai Stevenson High School ... Named First Team All-Area and First Team All-Conference by the Daily Herald in 2017 ... Finished as one of the top 10 scorers in Stevenson history despite only playing one year as a full-time starter (2016-17) ... Averaged 17.2 ppg during his senior season, including 19.8 ppg during conference play ... Also averaged 1.8 spg ... Shot 51.0 percent from the field and

* Recorded more than once with most recent listed	
~ Regular season game at neutral site	

17

80.0 percent at the charity stripe during his senior campaign ... Went to Whitney Young Magnet High School in Chicago his first two years of high school ... Once named Prep Hoops Player of the Week for Illinois ... Played in every AAU Basketball National since the second grade ... Was home schooled up until high school.

Personal: Parents are Rodney and Andrea Herenton, both of whom attended Harvard University ... Has two brothers, Rodney and Samuel ... Rodney played basketball at Stanford from 2016-20 ... Named after his grandfather, Dr. Willie Herenton, who was a five-time Golden Glove Boxing Champion and whose jersey is retired at Lemoyne-Owen College ... His grandfather was also a five-term mayor of Memphis and the first African-American mayor in the state of Tennessee ... Enjoys international travel and entrepreneurialism ... Chose Miami because it was his dream school ... Majoring in economics with a minor in sociology.

CAREER	STAT	ISTIC	CS		Total			3-Po	int		Free	Throws	s		Rebo	unds							Scori	ng	
Year	GP	GS	Min	Avg	FG	FGA	Pct	FG	FGA	Pct	FT	FTA	Pct	Off	Def	Tot	Avg	PF	FO	Ast	ΤO	Blk	Stl	Pts	Avg
2018-19	16	0	30	1.9	4	11	.364	4	8	.500	2	2	1.000	1	1	2	0.1	2	0	0	0	0	0	14	0.9
2019-20	11	0	28	2.5	3	7	.429	1	4	.250	2	2	1.000	0	2	2	0.2	2	0	1	2	0	3	9	0.8
2020-21	9	0	53	5.9	2	15	.133	1	9	.111	1	5	.200	2	4	6	0.7	2	0	1	0	0	1	6	0.7
TOTAL	36	0	111	3.1	9	33	.273	6	21	.286	5	9	.556	3	7	10	0.3	6	0	2	2	0	4	29	0.8



CHRIS LYKES SENIOR | GUARD | 5-7 | 160

<u>Opposit</u>

Florida Atl

at UCF

Quinnipiao vs. Missou vs. Florida

vs. UConr at Illinois Alabama /

vs. Templ

Coppin St at Clemso Duke

at Louisvi

Pittsburgh at NC Stat Florida Sta

at Duke at North C

Virginia Te at Pittsbur

NC State

at Florida

Boston C

Wake For at Virginia at Notre D

at Georgi

Virginia Syracuse vs. Clems

2020-21

Opposition North Florida Stetson

Purdue

Pittsburgh Jacksonvill

at Virginia Tech

Clemson North Carolina

at Boston College Louisville at Syracuse

at NC State

Notre Dame

Duke

at Florida State at Wake Forest

Virginia Tech at North Carolina at Notre Dame

Georgia Tech

Florida State

at Clemson

Boston College

at Virginia

FGCU



Mitchellville, Md. | Gonzaga College HS (D.C.)

- 20-Point Games: 17 (one in 2020-21) - 10-Point Games: 66 (two in 2020-21) - Five-Assist Games: 17 (two in 2020-21) - Team captain is an offensive dynamo with the ability to get in the paint repeatedly against anybody - One of the top scorers in the ACC, but for the

Hurricanes to excel, needs to demonstrate tremendous leadership qualities for his

teammates to follow, as

well as distribute and make others better

- Wore No. 2 as a freshman in 2017-18

- First Hurricane to garner Preseason All-ACC

honors in back-to-back years and fourth to do so

even once, alongside Jack McClinton (2008-09), Malcolm Grant (2011-12) and Bruce Brown, Jr. (2017-18)

- Third Miami player to earn Preseason First Team All-ACC status, joining Grant and McClinton

- In an anonymous poll conducted by The Athletic (11/20/20), voted by his ACC peers as the toughest player in the league to guard, earning seven of the 13 votes cast for active players (no other current player surpassed two)

- Entered his senior season with the most points and fifth-most steals of any active ACC player (based off time in ACC only)

- Third-leading returning scorer in the ACC (15.4 ppg) from 2019-20 after being the second-leading returning scorer (16.2 ppg) last season from 2018-19

- Placed No. 12 nationally in 2018-19 and No. 17 in 2019-20 among Division I players under 6-foot, including second among players in a high-major league (Power Five + BIG EAST) in 2018-19 and third in 2019-20

- Shortest player at a high-major program this season and one of just 16 high-major scholarship players under 6-foot - Scored 27 points, one shy of his career best, in an overtime victory at Clemson (12/31/19), to eclipse 1,000 in his career, becoming the 41st Hurricane to reach quadruple digits, including the 26th in fewer than four years and the 10th under Jim Larrañaga

- Needed just 43 games to enter the top five on Miami's all-time ACC-only scoring list, doing so against Florida State (1/18/20) when he passed Dwayne Collins

- After appearing in the first 82 contests of his career and making 52 consecutive starts, missed Miami's games versus North Carolina (1/25/20), Virginia Tech (1/28/20), Pittsburgh (2/2/20) and NC State (2/5/20) with a groin injury

- Scored 16 of Miami's first 30 points against No. 22 Virginia (3/4/20) before leaving the game with 12:11 remaining after suffering face injuries and then also missed the matchup with Syracuse (3/7/20)

- Logged the fourth 20-point, five-assist game of his career in the win over Stetson (12/4/20), but departed with 11:30 to play due to a left ankle injury and then missed the ensuing 15 games

As a Senior (2020-21): Preseason First Team All-ACC

18

As a Junior (2019-20): All-ACC Honorable Mention ... Air Force Reserve Basketball HOF Invitational Game MVP (12/17) ... Preseason Second Team All-ACC Played in 26 games, missing five due to injury, and started 24, including each of the first 18 ... Averaged 15.4 points, 2.1 rebounds, 2.4 assists and 1.1 steals in 30.0 minutes per game ... Led the Hurricanes in points, assists and steals per game, as well as made field goals (140), made free throws (70) and free-throw attempts (86) ... Placed second in minutes per game and made 3-pointers (51) ... Finished fourth in the ACC in free-throw percentage (81.4), ninth in field-goal percentage (43.2), No. 10 in scoring and No. 12 3-pointers per game (1.96) ... In ACC-only action, placed fourth in free-throw clip (84.3), ninth in scoring (15.6) and No. 14 in 3-pointers (1.93) ... Placed No. 17 nationally in scoring among individuals under 6-foot, including third of high-major players ... Fourth Hurricane to earn preseason All-ACC honors ... Notched the eighth-best single-season free-throw clip in program history ... Tied for the fifth-most made 3-pointers (six) by a Hurricane ever in an ACC game ... Ascended to No. 24 on Miami's all-time scoring list (1,225) ... Finished the season in the top 10 of nine ACC-only career leaderboards and the top five of six of them, including third in made free throws (159) and fourth in both points (735) and made field goals (241) ... Tied for the most (28) and third-most (27) points in a game by a Hurricane on the season, as well as notched the most steals in a contest (five) and tied for both the most assists (six) and made 3-pointers (six) ... Recorded the only two instances (11 and 10) of a Miami player hitting double-digit made field goals, plus tied for second in made free throws (eight) and made free throws without

2019-20				2018-19				2017-18		
tion	Р	R	Α	Opposition	Р	R	Α	Opposition	Р	R
	18	1	5	Lehigh	22	5	4	Gardner-Webb	3	1
tlantic	15	3	2	Stephen F. Austin	20	2	6	Navy	8	1
	11	1	3	Bethune-Cookman	21	2	6	Florida A&M	13	1
IC	12	4	1	vs. La Salle	18	1	0	vs. La Salle	0	1
uri State	11	1	1	vs. Fresno State	17	5	2	North Florida	10	0
а	16	0	2	vs. Seton Hall	18	4	2	at Minnesota	10	1
n	7	1	1	Rutgers	8	2	4	vs. Princeton	5	1
	28	0	2	vs. Yale	12	0	3	Boston University	8	0
A&M	13	3	5	at Penn	16	4	5	at George Washington	3	0
le	17	1	6	Houston Baptist	14	5	4	at Hawai'i	7	5
tate	16	4	3	Florida Atlantic	12	1	7	vs. New Mexico State	1	1
n	27	2	2	Campbell	21	2	2	vs. Middle Tennessee	8	0
	8	1	4	NC State	28	0	2	at Pittsburgh	10	1
ille	18	4	2	at Louisville	18	4	4	at Georgia Tech	8	0
h	12	2	4	at Florida State	17	3	2	Florida State	18	1
ate	20	4	1	Wake Forest	25	2	4	at Clemson	13	1
tate	24	0	2	North Carolina	20	3	6	Duke	13	1
	9	1	0	at Syracuse	8	3	2	at NC State	6	2
Carolina	-	-	-	Florida State	1	2	2	Louisville	9	0
ech	-	-	-	Virginia Tech	19	0	4	at Florida State	0	0
rgh	-	-	-	at Virginia	16	4	1	Pittsburgh	13	3
	-	-	-	Notre Dame	11	3	1	at Virginia Tech	6	2
State	8	1	0	at North Carolina	27	2	4	Wake Forest	13	2
ollege	16	2	3	Clemson	21	4	2	at Boston College	16	3
rest	13	2	3	at Boston College	10	2	4	Virginia	19	1
a Tech	23	3	4	Georgia Tech	11	2	0	Syracuse	14	0
Dame	8	4	4	at Wake Forest	26	4	1	at Notre Dame	9	1
a Tech	14	5	0	at Duke	4	3	2	Boston College	15	0
	16	2	1	Pittsburgh	8	2	3	at North Carolina	18	1
	-	-	-	at Virginia Tech	16	3	9	Virginia Tech	15	1
son	21	3	1	vs. Wake Forest	13	5	4	vs. North Carolina	6	1
				vs. Virginia Tech	19	2	1	vs. Loyola Chicago	10	6

100. 0, ut 0001giu 10011, 2/20/20
Assists
Career: 9, at Virginia Tech, 3/8/19
Season: 6, vs. North Florida, 11/29/20
ACC: 9, at Virginia Tech, 3/8/19
Steals
Career: 5~, vs. Temple, 12/17/19
Season: 3, vs. North Florida, 11/29/20
ACC: 3, at Virginia Tech, 3/8/19
Blocked Shots
Career: 2, vs. Florida State, 1/18/20
Season: 1, vs. North Florida, 11/29/20 ACC: 2, vs. Florida State, 1/18/20
ACC: 2, vs. Florida State, 1/18/20
Field Goals Made
Career: 11, at Illinois, 12/2/19
Season: 5, vs. Stetson, 12/4/20
ACC: 10*, at Clemson, 12/31/19
Field Goal Attempts
Career: 23, at North Carolina, 2/9/19
Season: 13, vs. North Florida, 11/29/20
ACC: 23, at North Carolina, 2/9/19
3-Point Field Goals Made
Career: 6*, vs. Florida State, 1/18/20
Season: 3, vs. Stetson, 12/4/20
ACC: 6*, vs. Florida State, 1/18/20
3-Point Field Goal Attempts
Career: 11 ^{^*} , vs. Clemson, 3/11/20
Season: 6, vs. North Florida, 11/29/20
ACC: 11 at North Carolina 2/0/10
ACC: 11, at North Carolina, 2/9/19
Free Throws Made
Career: 14, vs. Wake Forest, 1/12/19
Season: 7, vs. Stetson, 12/4/20
ACC: 14, vs. Wake Forest, 1/12/19
Free Throw Attempts
Career: 14, vs. Wake Forest, 1/12/19
Season: 7, vs. Stetson, 12/4/20
ACC: 14, vs. Wake Forest, 1/12/19
Minutes
Career: 42, vs. Florida State, 1/18/20
Season: 34, vs. North Florida, 11/29/20
ACC: 42, vs. Florida State, 1/18/20
100. +2, vo. Holida Otato, 1/10/20
* Recorded more than once with most recent listed
! NCAA Tournament
^ ACC Tournament
~ Regular season game at neutral site
g doon gamo at noatan ono

LYKES CAREER / SEASON HIGHS

28, vs. NC State, 1/3/19

Career: 6!, vs. Loyola Chicago, 3/15/18

5, at Georgia Tech, 2/29/20

Career: 28*, at Illinois, 12/2/19 Season: 20, vs. Stetson, 12/4/20

Season: 4*, vs. Stetson, 12/4/20

0 0

521254550521

Points

ACC:

ACC:

Rebounds

CHRIS LYKES



a miss (eight) ... Scored in double figures 21 times, notching 15-plus on 14 occasions and 20-plus in six outings, the latter two both team highs ... Notched five-plus assists in three appearances and 30-plus minutes 13 times, with 40-plus twice ... Paced Miami in scoring a team-best 13 times ... Opened the season with an 18-point, five-assist showing against fifth-ranked Louisville (11/5) ... Scored 15 points versus Florida Atlantic (11/8) ... Tallied 16 points on 7-of-12 shooting against Florida (11/22) in the Charleston Classic ... Dropped a season-best 28 points in the win at Illinois (12/2), adding four steals and finishing 11-of-17 from the floor to set a career high in makes ... Recorded 17 points to go along with a season-high six assists and career-best five steals against Temple (12/17) at the Barclays Center, hitting the game-winning free throws with 4.4 seconds left ... Posted 16 points and four rebounds against Coppin State (12/21) ... Registered 27 points on 10-of-16 shooting in 41 minutes in the overtime victory at Clemson (12/31) ... Put up 18 points and four rebounds in 38 minutes at No. 13/11 Louisville (1/7), finishing 8-of-8 at the stripe Totaled 20 points and four boards at NC State (1/15), as well as hit all seven of his free throws ... Notched 24 points and a career-high two blocks in a career-best 42 minutes against ninth-ranked Florida State (1/18), tallying a 9-of-18 mark from the floor and a 6-of-10 ledger from long range, tying his career high in made 3-pointers ... After playing in the first 82 affairs of his career, missed Miami's contests at North Carolina (1/25), against Virginia Tech (1/28), at Pittsburgh (2/2) and against NC State (2/5) due to a groin injury sustained versus the Seminoles, snapping a 52-game streak of starts ... Scored 16 points against Boston College (2/12) ... Amassed 23 points in the triple-overtime triumph at Virginia Tech (2/19) ... Posted 14 points and a season-high five boards at Georgia Tech (2/29) ... Scored 16 points on 7-of-12 shooting against N

As a Sophomore (2018-19): All-ACC Academic Team

Played and started in all 32 games ... Ranked ninth in ACC in overall scoring (16.2) and eighth in league play (15.9) ... was fifth in conference in free-throw shooting in ACC play at 80.8 percent (63-78) ... Racked up 10 games of 20 or more points, including six in conference action ... Scored in double figures in all but five games and 16 or more points in 20 games ... Upped his scoring average by 6.6 ppg (9.6 to 16.2), which was third highest among ACC players ... Played at least 30 minutes in 26 of 32 games ... Ranked No. 14 in ACC in minutes per game (33.8) and No. 16 in league-only action (34.8) ... Ranked fifth in ACC in free-throw shooting in conference games (63-78, 80.8 percent) ... First Miami player to record three straight 20-point efforts since Shane Larkin in March 2013 ... Scored 20 or more points in each of the first three games this season, becoming first UM player since Joe Wylie in 1989 to do so ... Scored 22 points and also played then-career-best 39 minutes in season opener against Lehigh (11/9) ... Averaged 17.7 ppg in three games at Wooden Legacy ... Scored career-high 28 points on 10-of-15 shooting in ACC opener against NC State (1/3) ... Scored 25 points against Wake Forest (1/12), including 14-of-14 from free-throw line which is second-best FT performance in program history (Jack McClinton, 16-16 vs. NC State, March 7, 2009) ... Recorded 27 points in career-high 41 minutes at North Carolina (2/9), including 19 points in second half and overtime ... Scored 21 points in win over Clemson (2/13) ... Scored 26 points and hit career-high six 3-pointers at Wake Forest (2/26) Had streak of 21 straight made free throws snapped against Florida State (1/27) ... Scored 16 points and dished out career-high nine assists at Virginia Tech (3/8) Totaled 19 points and hit 3-pointers against Virginia Tech in ACC Tournament (3/13).

As a Freshman (2017-18): All-ACC Academic Team ... ACC Rookie of the Week (1/8)

Played in all 32 games, with 10 starts ... Averaged 9.6 points and 2.3 assists per game ... Shot 72 percent (59-82) from free-throw line ... Averaged 11.9 points per game in ACC play (second on team) ... Scored in double figures in 12 ACC games, including eight of last 10 in regular season ... Averaged team-high 12.8 points per game in the 12 games after Bruce Brown Jr.'s injury ... Averaged 12.1 ppg in his 10 starts ... Hit at least one 3-pointer in 26 of 32 games, including two or more in 17 contests ... Hit a 3-pointer and played 18 minutes in college debut against Gardner-Webb (11/10) ... Scored 13 points and dished out four assists in win over Florida A&M (11/16) ... Scored 10 points and added three steals in win at No. 12 Minnesota (11/29) ... Recorded 10 points (2-3 3FG) in ACC opener at Pittsburgh (12/30) ... Scored eight points and handed out five assists at Georgia Tech (1/3) ... Recorded 18 points on 6-of-10 shooting in 25 minutes in win over Florida State (1/7) ... Named ACC Rookie of Week on Jan. 8 after GT/FSU performances ... Scored 13 points (3-5 3FG) at Clemson (1/13) ... Made first college start at NC State (1/21) ... Started and played season-high 33 minutes against Pittsburgh, scoring 13 points and dishing out five assists (1/31) ... Scored 16 points at Boston College (2/10) ... Scored career-high 19 points (17 in second half) against Virginia (2/13) ... Scored 15 points, including 11 in the game's final four minutes, in comeback win over Boston College (2/24) ... Recorded team-high 18 points, including four 3-pointers, in victory at UNC (2/27) ... Scored 15 points and dished out season-high seven assists against Virginia Tech (3/3); hit go-ahead free throw with three seconds remaining.

High School: Member of the 2017 Jordan Brand Classic Regional Team ... Ranked No. 45 in the ESPN Top 100, No. 12 at his position and first in Maryland ... 2017 All-Met Player of the Year ... 2017 DC State Athletic Association MVP... 2016 Washington, D.C. Gatorade Player of the Year ... 2017 American Family Insurance third team ALL-USA Boys Basketball Team ... 2017 Max Preps All-American, fifth team ... Two-time Washington Catholic Athletic Conference (WCAC) Player of the Year ... As a senior, set school's career scoring record with 2,266 points ... Won 2017 Triple Crown of WCAC Championship, DC State Athletic Association (DCSAA) Championship and Alhambra Catholic Invitational Tournament ... Also won Gonzaga D.C. Classic and took third at Les Schwab Invitational (Ore.) ... Eagles finished No. 1 in D.C. area, according to The Washington Post final rankings ... Averaged 17.6 points, 4.2 assists and 2.9 rebounds while leading Gonzaga to a 32-5 overall and 15-3 region record ... As a junior, averaged 22.0 points, 4.3 assists, 3.7 rebounds and 2.7 steals. Knocked down 47.3 percent of shots from three and hit 74.9 percent at the line ... Led Eagles (24-10) to the semifinals in both the WCAC and DCSAA ... As a sophomore won the WCAC Championship ... Played AAU ball for Team Takeover on the EYBL circuit.

Personal: Born July 22, 1998, in Mitchellville, Md. ... Parents are Marvin and Vanessa Lykes ... Sport administration major with a marketing minor ... Has donated his time as a youth basketball instructor, as well as volunteering both at his church and the National Foundation for Cancer Research as a peer tutor ... Committed to Miami over offers from Georgetown, Notre Dame, Stanford and Villanova.

CAREER	STAT	ISTIC	cs		Total			3-Po	int		Free	Throw	s		Rebo	ounds							Scor	ing	
Year	GP	GS	Min	Avg	FG	FGA	Pct	FG	FGA	Pct	FT	FTA	Pct	Off	Def	Tot	Avg	PF	FO	Ast	TO	Blk	Stl	Pts	Avg
2017-18	32	10	690	21.6	100	249	.402	48	139	.345	59	82	.720	3	36	39	1.2	70	0	75	58	1	25	307	9.6
2018-19	32	32	1082	33.8	171	421	.406	61	192	.318	114	146	.781	14	72	86	2.7	72	0	103	93	1	43	517	16.2
2019-20	26	24	780	30.0	140	324	.432	51	134	.381	70	86	.814	10	45	55	2.1	68	1	62	54	7	28	401	15.4
2020-21	2	2	57	28.5	8	22	.364	5	11	.455	10	11	.909	0	8	8	4.0	4	0	11	3	1	4	31	15.5
TOTAL	92	68	2609	28.4	419	1016	.412	165	476	.347	253	325	.778	27	161	188	2.0	214	1	251	208	10	100	1256	13.7



2020-21

P

10 11

18

3

20 13 17

6

Opposition North Florida Stetson

Purdue

FGCU

Pittsburgh Jacksonville

at Virginia Tech

Clemson North Carolina at NC State

at Boston College Louisville at Syracuse

Notre Dame

Duke

at Florida State at Wake Forest

Virginia Tech at North Carolina at Notre Dame

Georgia Tech

Florida State

at Clemson

Boston College

at Virginia

KAMERON MCGUSTY



McGUSTY CAREER / SEASON HIGHS

Career: 28, vs. Coppin State, 12/21/19

Season: 20, vs. Notre Dame, 1/24/21

Career: 10~*, vs. Temple, 12/17/19

Season: 7, vs. North Florida, 11/29/20

8, at NC State, 1/15/20

Points

ACC:

ACC:

Rebounds

(Includes two years at University of Oklahoma)

21, at Virginia Tech, 2/19/20

REDSHIRT SENIOR | GUARD | 6-5 | 190

Katy, Texas | Oklahoma | Sunrise Christian Academy (Kan.)

- 20-Point Games: 11 (one in 2020-21) - 10-Point Games: 55 (six in 2020-21) - 10-Rebound Games: Two (none in 2020-21) - Double-Doubles: Two (none in 2020-21) - Experienced, multidimensional offensive player who will counted upon as a leader on and off the court - Team co-captain got in the best shape

of his life, as well as improved his athletic ability, 3-point range and overall game in advance of his final season

- Wore No. 20 both years at Oklahoma

- Recorded the first double-digit rebounding output (10) and first double-double of his career in his first road game at Miami, a victory at UCF (11/12/19)

Virginia Tech at Pittsburgh

Wake Forest

at Virginia Tech at Notre Dame at Georgia Tech

Virginia Syracuse vs. Clemson

NC State at Florida State Boston College

at North Carolina

at Duke

13 4

3 2

12 11

21

11

13 12

0

0

- Logged three-plus assists in six of his first nine games as a Hurricane, including hitting that figure in four straight games, after doing so twice in two seasons at Oklahoma

- Tallied five-plus rebounds in eight of his first 16 games at Miami after doing so three times in two years as a Sooner

- Earned Co-ACC Player of the Week distinction on 12/23/19 after averaging 20.0 points on 58.3 percent shooting to go along with 7.5 boards in Miami's wins over Temple (12/17/19) and Coppin State (12/23/19) - Averaged 15.6 points in wins and 8.8 points in losses during the 2019-20 season, plus missed three additional defeats due to back spasms

- Scored 15 points of his 18 points in the second half in the win over Purdue (12/8/20) to help Miami rally back from down by 20, including giving the team the lead on a pair of free throws with 1:36 left, notching a threepoint play with 42.3 ticks to go and icing the game with two more free throws with three seconds left - Suffered a right hamstring injury just 4:31 into Miami's game against FGCU (12/12/20) and missed the final 35-plus minutes, other than throwing an inbounds pass in the closing seconds

- Missed the ensuing three games against Pittsburgh (12/16/20), Jacksonville (12/19/20) and No. 24/RV Virginia Tech (12/29/20), then returned to play against Clemson (1/2/21) before missing the next four matchups versus North Carolina (1/5/21), NC State (1/9/21), Boston College (1/12/21) and No. 16/18 Louisville (1/16/21)

- Returned to action at Syracuse (1/19/21) and scored nine points to eclipse 1,000 in his career, reaching quadruple digits in his 97th collegiate outing - In his second game back from injury, against Notre Dame (1/24/21), scored a season-high 20 points on 8-of-15 shooting, tying a career high for makes in an ACC contest

As a Redshirt Junior (2019-20): Co-ACC Player of the Week (12/23)

Played in 28 games, missing three due to injury, and earned 21 starts, including in each of the first 18 affairs before getting hurt ... Averaged 12.5 points, third on the team, 4.0 rebounds and 1.6 assists over 29.4 minutes, also third-best on the roster, per game ... Shot 43.5 percent from the floor, second among Hurricanes ... Tenth Hurricane—13th honor—to win ACC Player of the Week, including the first since Tonye Jekiri on 11/23/15 ... Tied for the most points (28) and assists (six) in a game by a Hurricane, as well as posted the second-highest minute total (44) ... Scored in double figures 21 times, with 15-plus in 10 appearances and 20-plus in four ... Grabbed five-plus rebounds 10 times, including doing so in six of the first 11 games, and notched 10 twice ... Played 30-plus minutes 15 times, 35-plus 10 times and 40-plus thrice ... Paced Miami in scoring on eight occasions and in rebounding twice ... Lone Hurricane with two double-doubles ... Scored 12 points against fifth-ranked Louisville (11/5) in his Miami debut ... Notched a double-double with 17 points and a career-high 10 boards in 35 minutes at UCF (11/12) ... Scored 22 points on 7-of-11 shooting from the floor,

-		2019-20		_		2017-18 (at Oklahoma)	2016-
<u>R</u>	<u>_</u> A	Opposition	P	<u>R</u>	<u>A</u>	Opposition P R A Omaha 9 3 0	<u>Oppositio</u>
	4	Louisville	12		1	omana o o o	Northwester
2	3	Florida Atlantic	8	3	1	Ball State 8 3 1	vs. Tulane
5	2	at UCF	17	10	3	vs. Arkansas 7 2 1	vs. Northern
0	1	Quinnipiac	22	3	3	vs. Portland 7 2 2	vs. Clemsor
-	-	vs. Missouri State	19	5	1	vs. Oregon 5 0 0	Abilene Chr
-	-	vs. Florida	10	5	3	North Texas 6 2 1	Northern Co
-	-	vs. UConn	5	3	4	UTSA 3 4 0	at Wisconsi
1	0	at Illinois	13	3	3	vs. USC 8 1 1	Oral Robert
-	-	Alabama A&M	21	6	3	at Wichita State 13 1 0	Wichita Stat
-	-	vs. Temple	12	10	0	Northwestern State 15 6 0	Memphis
-	-	Coppin State	28	5	2	Northwestern 11 2 0	vs. Auburn
-	-	at Clemson	15	3	1	at TCU 22 2 0	Baylor
0	1	Duke	12	0	0	Oklahoma State 15 2 1	at TCU
3	3	at Louisville	18	7	1	at West Virginia 10 4 1	at Kansas S
4	3	Pittsburgh	19	3	1	Texas Tech 5 4 0	Kansas
5	2	at NC State	2	8	1	TCU 3 0 0	Texas Tech
3	2	Florida State	15	1	6	at Kansas State 0 1 0	at West Virg
5	2				5		at west virg

at Oklahoma State

Kansas at Alabama

at Texas Tech

Kansas State

lowa State vs. Oklahoma State

vs. Rhode Island

at Baylor

Baylor at Texas West Virginia at Iowa State

Texas at Kansas 0 13

22

18

4

2

2

A	2016-17 (at OF Opposition	dahom P	a) R	A
0	Northwestern State		1	-
1	vs. Tulane	4		2
i	vs. Northern Iowa	3	1	0
1 2	vs. Clemson	14	1	0
0	Abilene Christian	6	2	3
1	Northern Colorado	6	3	1
0	at Wisconsin	11	1	0
1	Oral Roberts	8	3	2
0	Wichita State	Ō	Ō	0
0	Memphis	0	0	1
0	vs. Auburn	4	2	1
0	Baylor	9	2	0
1	at TCU	11	3	3
1	at Kansas State	20	1	0
0	Kansas	13	1	1
0	Texas Tech	10	2	1
0	at West Virginia	17	5	1
0	Iowa State	19	2	0
0	at Texas	21	1	1
0	Florida	10		0
0	Oklahoma State	22	4	2
0	at Texas Tech	16	3	1
0	West Virginia	11	3	1
0	at Iowa State	13	3	0
0	Texas	11	2	1
0	at Oklahoma State	10	2	1
0	at Baylor	13	1	2
0	Kansas State	7	4	0
1	at Kansas	14	2	0
0	TCU	22	1	0
0	vs. TCU	9	7	1

Assists Career: 6, vs. Florida State, 1/18/20 Season: 4. vs. North Florida. 11/29/20 ACC: 6, vs. Florida State, 1/18/20 Steals Career: 5, vs. Texas, 2/14/17 Season: 2, vs. Notre Dame, 1/24/21 ACC: 2, vs. Notre Dame, 1/24/21 Blocked Shots Career: 2, vs. Northern Colorado, 11/29/16 Season: 1, at Wake Forest, 1/30/21 ACC 1*, at Wake Forest, 1/30/21 Field Goals Made Career: 9*, vs. Coppin State, 12/21/19 Season: 8, vs. Notre Dame, 1/24/21 8*, vs. Notre Dame, 1/24/21 ACC: Field Goal Attempts Career: 18, at Clemson, 12/31/19 Season: 15, vs. Notre Dame, 1/24/21 18, at Clemson, 12/31/19 ACC 3-Point Field Goals Made Career: 5, vs. Coppin State, 12/21/19 Season: 3, at Wake Forest, 1/30/21 3*,at Wake Forest, 1/30/21 3-Point Field Goal Attempts Career: 9[^], vs. Clemson, 3/11/20 Season: 6, at Florida State, 1/27/21 7^{*}, vs. Pittsburgh, 1/12/20 ACC: Free Throws Made Career: 8, at Kansas State, 1/7/17 Season: 7, vs. Purdue, 12/8/20 6, at Virginia Tech, 2/19/20 ACC. Free Throw Attempts Career: 10, vs. Purdue, 12/8/20 Season: 10, vs. Purdue, 12/8/20 ACC. 8, at Virginia Tech, 2/19/20 Minutes Career: 44*, at Virginia Tech, 2/19/20 Season: 36*, at Wake Forest, 1/30/21 ACC: 44, at Virginia Tech, 2/19/20 * Recorded more than once with most recent listed



[^] ACC Tournament ~ Regular season game at neutral site

KAMERON MCGUSTY



including 4-of-6 from deep, and a 4-of-4 mark at the line against Quinnipiac (11/16) ... Totaled 19 points and five boards versus Missouri State (11/21) in the Charleston Classic ... Posted 21 points and six rebounds against Alabama A&M, shooting 9-of-15 from the floor ... Tallied his second double-double in the win over Temple (12/17) at the Barclays Center, posting 12 points and a career-high-tying 10 rebounds ... Poured in 28 points on 9-of-11 shooting from the floor, with a 5-of-7 mark from deep and 5-of-6 tally at the line against Coppin State (12/21), setting career highs in points, made field goals and made 3-pointers, as well as a season high in steals (three) ... Notched 15 points in 41 minutes in the overtime win at Clemson (12/31) ... Compiled 18 points and seven boards at No. 13/11 Louisville (1/7) ... Scored 19 points on 8-of-12 shooting versus Pittsburgh (1/12) ... Registered 15 points and a career-high six assists against ninth-ranked Florida State (1/18) ... Scored 13 points at eighth-ranked Duke and went 6-of-6 from the line ... Did not play at North Carolina (1/25) or, after returning for one game, at Pittsburgh (2/2) and against NC State (2/5) due to back spasms ... Amassed 21 points, including the game-tying three-point play in the closing seconds of regulation, in a career-high 44 minutes in the triple-overtime win at Virginia Tech (2/19) ... Tallied 13 points in 41 minutes in the regular season finale, an overtime triumph over Syracuse (3/7).

As a Junior (2018-19): Transferred from the University of Oklahoma ... Sat out season in accordance with NCAA transfer rules.

As a Sophomore at Oklahoma (2017-18): Preseason All-Big 12 Team Honorable Mention

Played in 32 games, making eight starts ... Averaged 8.0 points per game in 18.5 minutes per game ... Shot 42.3 percent from field, 33.3 percent from 3-point range and 75.0 percent from free-throw line ... Averaged 8.1 points and shot 40.0 percent (20-50) from 3-point range in Big 12 play ... Had nine games of double-digit scoring, including two games with 20-plus points ... Shot 4-of-6 from the field to score nine points against Omaha (11/12) ... Sunk a pair of 3-pointers and scored eight points against USC (12/8) ... Led Oklahoma reserves with a then-season-high 13 points at Wichita State (12/16), making 3-of-6 attempts from behind the arc ... Produced a career-high-tying 22 points against TCU (12/30) ... Came off bench to shoot 3-of-3 from deep and score 13 points at Texas Tech (2/13) ... Tied his career high with 22 points at Kansas (2/19) ... Scored 18 points with 4-of-7 3-point shooting against Iowa State (3/2) ... Started and scored nine points in the NCAA Tournament Round of 64 against Rhode Island (3/15).

As a Freshman at Oklahoma (2016-17): All Big-12 Team Honorable Mention ... Big 12 All-Newcomer Team ... Big 12 Newcomer of the Week (3/5)

Played in all 31 games with 17 starts ... Averaged 10.9 points and 2.2 rebounds in 24.9 minutes ... Shot 43.0 percent from the field, 35.2 percent from 3-point range and 77.8 percent from the line ... During conference play, led the Sooners with 14.4 points (No. 12 in Big 12), 2.3 rebounds and 1.0 steal in 30.7 minutes per game ... Shot 30-of-79 (38.0 percent) from 3-point range in Big 12 games (No. 11 in Big 12) ... First Oklahoma freshman to earn All-Big 12 honors and All-Newcomer status since Tommy Mason-Griffin in 2009-10 ... Finished third in conference scoring among freshmen ... Had a double-figure scoring streak of 15 consecutive outings (Jan. 3-Feb. 21), the longest streak by a Sooner freshman since Jeff Webster (22) in 1990-91 and longest by any Big 12 freshman on the season ... Shot 4-of-4 from the field to score 11 points in first true road game at Wisconsin (12/3) ... Logged 20 points, shooting 5-of-9 from the field and 2-of-3 from 3-point range while making 8-of-9 foul shots, against Kansas State (1/7) ... Made his starting debut versus Kansas (1/10), scoring a team-best 13 points ... Notched 17 points at seventh-ranked West Virginia (1/18) ... Tallied 21 points at Texas (1/23) ... Posted 19 points against Iowa State (1/21) ... Recorded a career-high 22 points against Oklahoma State (1/30) ... Scored 14 points against Kansas (2/27) ... Tied a career best with 22 points versus TCU (3/4).

High School: Graduated from Sunrise Christian Academy (Kan.) ... Consensus four-star, top-55 recruit ... Ranked as the No. 46 prospect, including the No. 10 shooting guard, by ESPN ... Tabbed as the No. 47 overall player, including seventh among shooting guards, by 247Sports, which placed him No. 41 on its composite list ... Listed as the nation's No. 51 recruit by Rivals ... Attended Seven Lakes High School (Texas) the first three years of his high school tenure ... Averaging 22 points, five rebounds and three rebounds as a junior, winning district offensive player of the year honors and helping team reach the third round of the state playoffs ... Became the first player in his district to win MVP as a sophomore after leading Seven Lakes to a perfect 14-0 mark in district play ... NBA standout Buddy Hield and former Miami basketball player Raphael Akpjeiori also attended Sunrise Christian Academy.

Personal: Full name is Kameron Alexander McGusty ... Goes by Kam ... Born Sept. 9, 1997 ... Parents are Kerol McGusty and Julie Winn ... Father played basketball at Stephen F. Austin ... Mother is a talent acquisition manager ... Has a younger half-sister, Kylie, a younger stepsister, Jayden, and a younger stepbrother, Jackson ... Majoring in sport administration with a minor in sociology ... Favorite athlete is LeBron James because of his influence ... Chose Miami because of the opportunity to play and accomplish his goals ... Committed to Miami over Houston and Virginia Tech.

CAREER	STAT	ISTIC	s		Tota			3-Po	int		Free	Throws	6		Rebo	ounds							Sco	ring	
Year	GP	GS	Min	Avg	FG	FGA	Pct	FG	FGA	Pct	FT	FTA	Pct	Off	Def	Tot	Avg	PF	FO	Ast	ΤO	Blk	Stl	Pts	Avg
2016-17*	31	17	771	24.9	125	291	.430	38	108	.352	49	63	.778	12	55	67	2.2	41	0	27	48	8	24	337	10.9
2017-18*	32	8	592	18.5	90	213	.423	34	102	.333	42	56	.750	12	50	62	1.9	34	0	11	26	1	11	256	8.0
2018-19	DNF)																							
2019-20	28	21	824	29.4	130	299	.435	38	116	.328	51	68	.750	13	98	111	4.0	35	0	44	64	5	19	349	12.5
2020-21	10	8	289	28.9	43	95	.453	14	33	.424	16	19	.842	4	26	30	3.0	9	0	21	24	1	12	116	11.6
TOTAL	101	54	2476	24.5	388	898	.432	124	359	.345	158	206	.767	41	229	270	2.7	119	0	103	162	15	66	1058	10.5
* - at I Iniv	Preit	/ of (klahor	na																					



RODNEY MILLER JR.



REDSHIRT SENIOR | CENTER | 7-0 | 250

2017

vs. New Mexico St vs. Middle Tenness at Pittsburgh

Laurelton, N.Y. | Oak Hill Academy (Va.)

2020-

Opposition North Florida

Stetson

FGCU Pittsburgh Jacksonville

at Virginia Tech

North Carolina

at Boston College Louisville

at NC State

at Syracuse

Notre Dame at Florida State at Wake Forest

Virginia Tech at North Carolina at Notre Dame

Georgia Tech

Boston College

Florida State at Clemson at Virginia

Duke

Purdue

- 10-Point Games: 10 (none in 2020-21)

- 10-Rebound Games: Two (none in 2020-21)

- Double-Doubles: One (none in

2020-21)

- Missed the final 30-plus minutes against FGCU (12/12/20) and the entire ensuing outing versus Pittsburgh (12/16/20), with a left groin injury - Returned against Jacksonville (12/19/20), but departed after 33 seconds of action due to a right knee injury that will keep him out for the remainder of the season - When healthy, team cocaptain's back-to-the-basket game is extremely fundamental. while his left and right jump hooks are both very difficult to guard

As a Redshirt Junior (2019-20): All-ACC Academ Played in 30 of 31 games, missing one due to injury earned 28 starts ... Averaged 7.2 points and 5.5 rebounds,

second on the team, over 24.1 minutes per game, while

shooting a team-high 57.5 percent from the floor ... Tied for No. 15 in ACC-only offensive rebounding (2.0) and tied for No. 20 in ACC-only total rebounding (6.0) ... Registered the fifth-best single-season ACC-only field goal percentage (56.9) in program history ... Recorded two of the four-best single-game field goal marks (5-of-6) and tied for the second-most steals (four) in a game by a Hurricane ... Scored in double figures 10 times and grabbed seven-plus boards 11 times, including 10-plus twice with a high of 13, the second-most by a Hurricane all season ... Blocked multiple shots five times and played 30-plus minutes in eight outings ... Led Miami in scoring twice and in rebounding eight times ... Grabbed nine boards against fifth-ranked Louisville (11/5) in the season opener in his first collegiate start ... Totaled 12 points, his first double-digit performance, on 5-of-6 shooting in 32 minutes against Florida Atlantic (11/8) ... Notched eight points and eight boards versus Missouri State (11/21) in the Charleston Classic ... Scored 10 points against UConn (11/24), also in the Charleston Classic ... In a return to New York, posted 11 points and nine rebounds versus Temple (12/17) at the Barclays Center ... Scored a career-high 16 points at NC State (1/15), shooting 6-of-8 from the floor and 4-of-5 at the line, while adding seven boards ... Logged his firstcareer double-double with 13 points and a career-best 13 rebounds at eighth-ranked Duke (1/21) ... Notched 13 points on 6-of-8 shooting at North Carolina (1/25) ... Posted 11 points on 5-of-6 shooting, adding eight rebounds, against Virginia Tech (1/28) ... Recorded a fourth consecutive double-digit scoring total with a career-high-tying 16 points at Pittsburgh (2/2), finishing 6-of-9 from the floor and 4-of-4 at the stripe in 33 minutes ... Did not play at eighthranked Florida State (2/8) due to a left ankle injury sustained against NC State (2/5) ... Scored 11 points, made all four of his field goals and grabbed seven boards against Boston College (2/12) ... Compiled eight points and 10 rebounds against Wake Forest (2/15) ... Put up 10 points in a career-high 35 minutes in the triple-overtime win at Virginia Tech (2/19), his seventh double-digit scoring total in a 10-outing stretch during which he averaged 10.7 points per dame.

As a Junior (2018-19): Redshirted and did not compete

As a Sophomore (2017-18): Played in 15 games off bench, including seven in ACC play ... Averaged 1.1 points and 0.5 rebounds per game ... Scored four points in five minutes of action against Navy (11/12) ... Played season-high six minutes against Middle Tennessee (12/25) ... Scored two points and matched career high with three rebounds at Virginia Tech (2/3) ... Recorded three points in five minutes of action in ACC tournament against North Carolina (3/8)

As a Freshman (2016-17): Played 15 games ... Averaged 0.9 points, 0.6 rebounds, 0.1 blocks in 3.8 minutes per game ... Totaled 14 points, nine rebounds and one block in 57 minutes ... Hit 45.5 percent (5-of-11) from the field, and 44.4 percent (4-of-9) at the line ... Season highs: 5 points vs. Western Carolina (11/11); 3 rebounds at North Florida (11/16); 1 blocked shot vs. NC State (12/31); 11 minutes at North Florida (11/16) ... Played in six ACC games ... In ACC play, totaled one point in 10 minutes.

High School: Consensus four-star recruit, ranked No. 90 overall by Scout and No. 96 by 247Sports ... As a center, tabbed No. 15 by ESPN and No. 17 by Scout ... Has a 7-foot-1-inch wingspan ... In 2014 participated in the Nike Elite 100 ... Played AAU ball for the NY Lightning ... Played freshman season at St. Benedict's (N.J.) ... On Oak Hill's Honor Court, a leadership committee where student members are chosen by the administration for their citizenship and sound ethical and moral judgment.

Personal: Born Dec. 29, 1996 ... Parents are Rodney Sr., and Maria ... Has a sister, Sasha ... Enrolled in Miami's sport administration master's program ... Earned a bachelor's degree from Miami in 2020 after majoring in sport administration with a minor in sociology ... Started playing basketball at age 11 and first dunk was at age 12, in the Rucker League ... While attending Eaglebrook School (Mass.) in seventh and eighth grade, also competed in middle school baseball and water polo

cignin grade,	0000	ompo			001 500		mator pe																	_	
CAREER	STAT	ISTIC	CS		Total			3-Po	oint		Free	Throw	5		Rebo	ounds							Sco	ring	
Year	GP	GS	Min	Avg	FG	FGA	Pct	FG	FGA	Pct	FT	FTA	Pct	Off	Def	Tot	Avg	PF	FO	Ast	ΤO	Blk	Stl	Pts	Avg
2016-17	15	0	57	3.8	5	11	.455	0	0	.000	4	9	.444	4	5	9	0.6	6	0	0	1	1	0	14	0.9
2017-18	15	0	52	3.5	8	14	.571	0	0	.000	2	12	.167	3	4	7	0.5	7	0	0	3	1	0	18	1.2
2018-19	DNF	2																							
2019-20	30	28	723	24.1	92	160	.575	0	1	.000	32	53	.604	57	108	165	5.5	68	0	14	21	22	19	216	7.2
2020-21	5	0	23	4.6	0	2	.000	0	0	.000	2	4	.500	2	0	2	0.4	4	0	0	2	1	2	2	0.4
TOTAL	65	28	855	13.2	105	187	.561	0	1	.000	40	78	.513	66	117	183	2.8	85	0	14	27	25	21	250	3.8

22

CANESHOOPS	I MIAMIHURRICANES COM

Career:	
	1*, vs. FGCU, 12/12/20
ACC:	13, at Duke, 1/21/20
Assists	15, at Duke, 1/21/20
Career:	2*, at Georgia Tech, 2/29/20
Season:	
ACC:	2, at Georgia Tech, 2/29/20
Steals	
	4, at Georgia Tech, 2/29/20
	2, vs. Stetson, 12/4/20
ACC:	
Blocked	4, at Georgia Tech, 2/29/20
Career.	2*, at Virginia Tech, 2/19/20
	1, vs. Stetson, 12/4/20
ACC:	2*, at Virginia Tech, 2/19/20
	6*, at Pittsburgh, 2/2/20
Season:	
ACC:	6*, at Pittsburgh, 2/2/20
	al Attempts
	10, Virginia Tech, 2/19/20
	2, vs. FGCU, 12/12/20
ACC:	10, Virginia Tech, 2/19/20
	Field Goals Made
Career:	
Season:	
	N/A
	Field Goal Attempts
	1, Virginia Tech, 2/19/20
Season:	
ACC:	1, Virginia Tech, 2/19/20
	rows Made
Career:	5, at Duke, 1/21/20 2, vs. Stetson, 12/4/20
	5, at Duke, 1/21/20
-	row Attempts
Career:	
	4, vs. Stetson, 12/4/20
ACC:	6, at Duke, 1/21/20
Minutes	
Career:	
Season:	
ACC:	36, vs. Pittsburgh, 1/12/20

MILLER JR. CAREER / SEASON HIGHS

16*, at Pittsburgh, 2/2/20

16*, at Pittsburgh, 2/2/20

Season: 2, vs. Stetson, 12/4/20

Points

Career:

ACC:

Rebounds

U	U	Ι,	Ν.	 Uak fill	1/-	16	au	IE	illy (va.
_	_	_					_		
21				2019-20					201
21	Р	R	Α	Opposition 2013-20	Р	R	Α		Opposition
	0	1	0	Louisville	6	9	0		Gardner-Webb
	2	0	0	Florida Atlantic	12	5	2		Navy
	0	0	0	at UCF	8	6	0		Florida A&M
	0	1	0	Quinnipiac	4	7	0		vs. La Salle
	-	-	-	vs. Missouri State	8	8	0		North Florida
	0	0	0	vs. Florida	4	4	1		at Minnesota
	-	-	-	vs. UConn	10	1	0		vs. Princeton
	-	-	-	at Illinois	2	2	2		Boston University
	-	-	-	Alabama A&M	6	3	1		at George Washin
	-	-	-	vs. Temple	11	9	1		at Hawai'i
	-	-	-	Coppin State	0	5	1		vs. New Mexico S
	-	-	-	at Clemson	0	2	0		vs. Middle Tennes
	-	-	-	Duke	8	3	0		at Pittsburgh
	-	-	-	at Louisville	0	6	0		at Georgia Tech
	-	-	-	Pittsburgh	7	7	0		Florida State
	-	-	-	at NC State	16	7	0		at Clemson
	-	-	-	Florida State	4	8	0		Duke
	-	-	-	at Duke	13	13	0		at NC State
	-	-	-	at North Carolina	13	4	0		Louisville
	-	-	-	Virginia Tech	11	8	0		at Florida State
	-	-	-	at Pittsburgh	16	4	1		Pittsburgh
	-	-	-	NC State	5	3	0		at Virginia Tech
	-	-	-	at Florida State	-	-	-		Wake Forest
	-	-	-	Boston College	11	7	0		at Boston College
	-	-	-	Wake Forest	8	10	1		Virginia
				at Virginia Tech	10	5	0		Syracuse
_				at Notre Dame	5	6	0		at Notre Dame
				at Georgia Tech	8	4	2		Boston College
				Virginia	6	4	1		at North Carolina
	. т.	an		Syracuse	4	4	1		Virginia Tech
111		all	1	vs. Clemson	0	1	0		vs. North Carolina
y,	anc								vs. Loyola Chicag
ho	und	le							
νU	unit	<i>,</i> 0,							

-18	Р	R	A	2016 Opposition	-17 P	R	A
	0	1	0	Western Carolina	5	2	0
	4	0	0	at North Florida	4	3	0
	2	1	0	Penn	2	0	0
	0	0	0	vs. Stanford	-	-	1
	2	-	-	vs. Iowa State	-	-	-
	-	-	-	vs. Florida	0	0	0
	2	0	0	Rutgers	0	0	0
	-	-	-	vs. Wofford	-	-	-
gton	-	-	-	South Carolina Sta	te 0	2	0
	-	-	-	Florida Atlantic	0	0	0
ate	0	1	0	George Washington	1 -	-	-
see	2	0	0	Columbia	-	-	-
	0	0	0	NC State	0	0	0
	0	0	0	at Syracuse	0	0	0
	-	-	-	Notre Dame	-	-	-
	-	-	-	at Pittsburgh	0	0	0
	-	-	-	at Wake Forest	1	0	0
	-	-	-	at Duke	-	-	-
	-	-	-	Boston College	-	-	-
	-	-	-	North Carolina	-	-	-
	-	-	-	Florida State	0	0	0
	2	3	0	at NC State	-	-	-
	1	0	0	Virginia Tech	-	-	-
	0	0	0	at Louisville	0	0	0
	2	-	-	Georgia Tech	-	-	-
	-	-	-	Clemson	-	-	-
	0	0	0	at Virginia	-	-	-
	2	-	-	Duke	-	-	-
	-	-	-	at Virginia Tech	-	-	
	2	0	0	at Florida State	-	-	
	3	1	0	vs. Syracuse	-	-	
)	-	-		vs. North Carolina	2	1	0
				vs. Michigan State	0	1	Ō



ELIJAH OLANIYI SENIOR | GUARD | 6-5 | 205



OLANIYI CAREER / SEASON HIGHS

Career: 33, vs. UMass Lowell, 2/5/20

21, vs. Duke, 2/1/21

Season: 21, vs. Duke, 2/1/21

Career: 11*, vs. Albany, 1/18/20

Season: 10, vs. Louisville, 1/16/21

Season: 3*, vs. Louisville, 1/16/21

(Includes three years at Stony Brook University)

10, vs. Louisville, 1/16/21

3*, vs. Louisville, 1/16/21

4, vs. Notre Dame, 1/24/21

1*, vs. Notre Dame, 1/24/21

12, vs. Pittsburgh, 12/16/20

Career: 7, vs. Norfolk State, 12/29/19

Career: 5, at UMass Lowell, 1/29/20

Season: 4, vs. Notre Dame, 1/24/21

Career: 2*, at Manhattan, 12/5/18 Season: 1*, vs. Notre Dame, 1/24/21

Career: 11, vs. UMass Lowell, 2/5/20

8, vs. Duke, 2/1/21

Season: 12, vs. Pittsburgh, 12/16/20

3, vs. Duke, 2/1/21

Season: 7, vs. Pittsburgh, 12/16/20

Season: 4*, vs. North Carolina, 1/5/21

5*, vs. Duke, 2/1/21

7, vs. Pittsburgh, 12/16/20

4*, vs. North Carolina, 1/5/21

37, vs. Pittsburgh, 12/16/20

23

* Recorded more than once with most recent listed

Career: 21, at Vermont, 1/8/20

Season: 8, vs. Duke, 2/1/21

3-Point Field Goals Made

Career: 6, vs. Brown, 12/7/19

3-Point Field Goal Attempts Career: 9, at Vermont, 1/8/20

Free Throws Made Career: 10, at Hartford, 1/5/20

Free Throw Attempts

Career: 14, at Vermont, 1/8/20 Season: 5*, vs. Duke, 2/1/21

Career: 41, at Albany, 1/23/19 Season: 37, vs. Pittsburgh, 12/16/20

Season: 3, vs. Duke, 2/1/21

A

2 2 1

0

0 0

0

Points

ACC:

ACC:

ACC.

Steals

ACC

ACC.

ACC.

ACC:

ACC.

ACC:

ACC:

ACC.

ACC:

Minutes

Blocked Shots

Field Goals Made

Field Goal Attempts

Assists

Rebounds

Newark, N.J. | Stony Brook | East Side

2020-21

P R Α

11 10 11

7 14 0 0

15 4 10

21 0

0

Opposition North Florida Stetson

Purdue FGCU

Pittsburgh Jacksonville

at Virginia Tech Clemson North Carolina at NC State

at Boston College Louisville at Syracuse

Notre Dame

Duke Virginia Tech at North Carolina at Notre Dame

at Florida State at Wake Forest

Georgia Tech

Florida State

at Clemson

Boston College

at Virginia

- 20-Point Games: 19 (one in 2020-21) - 10-Point Games: 66 (seven in 2020-21) - 10-Rebound Games: Eight (one in 2020-21) - Five-Assist Games: Two (none in 2020-21) - Double-Doubles: Eight (one in 2020-21) - Very good athlete and scorer who is adept at both driving to the basket with the ball and cutting without the ball

- Hard worker defensively who will make a nice contribution this season

after receiving a waiver at an opportune time with the Hurricanes facing so many injuries

- Wore No. 3 during his full career at Stony Brook

- After sitting out the first four games of the season,

ruled eligible on 12/16/20 when the NCAA approved

a blanket waiver request for four-year transfers serving a year of residence and then, one hour after the announcement, started the Hurricanes' ACC opener against Pittsburgh, playing 37 minutes

- Wears his mother, Ruth's, maiden name, "Abidoye," on the back of his jersey to honor her, as she passed away in 2017, after his senior year of high school (pronounced Ahh-Bee-DOY-Aay)

- In his first game against a top-20 foe at Miami, logged season highs in points (15), rebounds (10) and made field goals (six) in the win over No. 16/18 Louisville (1/16/21) to register his first double-double as a Hurricane

- Did not play in Miami's games at No. 16 Florida State (1/27/21) and Wake Forest (1/30/21) due to a left shoulder injury

- In his return to action against Duke (2/1/21), scored a season-best and co-game-high 21 points on 8-of-10 shooting, including a 3-of-5 clip from 3-point range, to set season bests in makes in both categories, as well as paced all players with three steals and co-led all players with seven rebounds, helping Miami defeat the Blue Devils

As a Junior at Stony Brook (2019-20): First Team All-NABC District I ... First Team All-America East ... Three-time America East Player of the Week (1/13, 12/30, 12/9)

Appeared in 28 games, missing five due to injury, and earned 26 starts ... Averaged team-highs in points (18.0), rebounds (6.5) and assists (2.1) per game ... Also ranked first in made field goals (172), made free throws (107), free-throw attempts (151) and 3-point percentage (36.1) ... Placed second in steals (1.6) and minutes (32.6) per contest ... Finished fifth in America East in scoring, sixth in steals, eighth in field-goal percentage (43.5), eighth in free-throw percentage (70.9), ninth in made 3-pointers per game (1.9) and No. 11 in rebounding ... In conference-only action, ranked second in steals (2.0), fifth in rebounding (7.1), sixth in scoring (17.5) and eighth in free-throw percentage (72.3) ... One of three players in the league with multiple 30-point games ... Fourth Stony Brook player to earn first team all-district accolades ... The 27th 1,000-point scorer in program history,

finishing No. 18. and 10th in its Division I era ... Registered five double-doubles, including four in a row ... Scored in double figures 25 times, notching 16-plus in 20 games and 20-plus in 15 outlings, including five in a row ... Totaled at least 25 points four times and at least 30 twice, the latter mark tying a program single-season record ... Grabbed five-plus rebounds 21 times with eight-plus nine times and double figures five times, including logging 11 in four consecutive games ... Recorded at least three assists in 10 outings, at least three steals in five contests and over 30 minutes in 23 affairs, with 35-plus 13 times ... Opened the season with a 19-point showing in 38 minutes against Yale (11/5) ... Tallied 14 points and six boards at No. 12/13 Seton Hall (11/9) ... Scored 21 points in just 20 minutes versus Farmingdale State (11/11) ... Notched 19 points and six boards at Texas A&M-Corpus Christi (11/15) ... Posted 20 points on 6-of-9 shooting to go along with six rebounds and three assists versus UTRGV (11/16) ... Logged 20 points and eight boards against North Dakota State (11/17), finishing 5-of-5 at the line ... Scored 18 points and went 6-of-7 from the line at Wagner (11/23) ... Amassed 20 points and nine rebounds at Delaware (11/27) ... Scored 16 points versus Manhattan (12/2) ... In his 10th straight game with at least 14 points, dropped a then-career-high 30 against Brown (12/7), finishing 11-of-15 from the floor, tying a career-best in makes, and 6-of-8 from deep, while adding seven boards ... At Providence (12/14), recorded 25 points, nine rebounds, three assists and four steals, shooting 9-of-15 overall, 3-of-5 on 3-pointers and 4-of-4 at the stripe in 38 minutes

... Tallied 11 points and seven boards at the reigning national champion, No. 9/7 Virginia (12/18) ... Registered 21 points, including the tiebreaking lavup with 1:24 left, and six boards at American (12/21) ... Compiled 20 points, seven rebounds and a career-high seven assists against Norfolk State (12/29) and went 8-of-10 on free throws in 35 minutes ... Set or tied then-career-highs in points (28), rebounds (11), made free throws (eight), free-throw attempts (14) and field-goal attempts (21) at Vermont (1/8), adding four assists in 39 minutes ... Scored 22 points on 7-of-11 shooting to go along with 11 rebounds against New Hampshire (1/11) ... Posted 22 points and 11 boards at Hartford (1/15), finishing 10-of-12 from the line to set a career high in makes ... Recorded 20 points on 9-of-14 shooting, 11 rebounds and three steals in 38 minutes against Albany (1/18), his fourth straight game with a 20-point double-double and a career-best 11 boards ... Notched 20 points, six rebounds and three assists in 35 minutes

2019-20				2018-19				2017-18		
Opposition	Р	R	Α	Opposition	Р	R	Α	Opposition	Р	R
Yale	19	5	1	at George Washington	18	10	3	vs. Maryland	3	2
at Seton Hall	14	6	1	at South Carolina	16	9	1	at UConn	7	1
Farmingdale State	21	3	0	vs. Holy Cross	19	0	0	at Ball State	2	3
at Texas A&M-CC	19	6	2	vs. Norfolk State	14	8	3	at Michigan State	16	4
vs. UTRGV	20	6	3	Molloy	9	8	4	Brown	11	4
vs. North Dakota State	20	8	2	at Rhode Island	-	-	-	Bucknell	14	3
at Wagner	18	3	4	at Norfolk State	-	-	-	Shawnee State	16	4
at Delaware	20	9	0	Quinnipiac	13	4	2	St. Francis (PA)	13	1
Manhattan	16	3	1	at Manhattan	3	6	2	at LIU	0	2
Brown	30	7	1	at Brown	2	1	1	at Columbia	8	9
at Hofstra	8	4	3	LIU Brooklyn	14	5	3	Hofstra	16	6
at Providence	25	9	3	Delaware	12	5	3	at Providence	2	5
at Virginia	11	7	2	Hofstra	8	4	5	at Rutgers	9	5
at American	21	6	1	at Quinnipiac	9	3	0	Norfolk State	0	5
Norfolk State	20	7	7	at Northern Iowa	12	5	2	Maine	3	2
at Maine	11	4	4	at UMass Lowell	11	6	1	at Hartford	2	3
at Vermont	28	11	4	Binghamton	12	6	1	at Albany	2	3
New Hampshire	22	11	2	New Hampshire	15	6	0	at Vermont	6	4
at Hartford	22	11	1	at Maine	14	3	1	Binghamton	4	4
Albany	20	11	2	at Albany	5	4	1	at New Hampshire	2	1
Binghamton	20	6	3	Vermont	6	6	1	at UMass Lowell	16	5
at UMass Lowell	13	7	3	at UMBC	4	4	0	Albany	2	2
UMBC	21	5	1	Hartford	28	7	4	UMBC	2	2
UMass Lowell	33	10	1	at Binghamton	17	6	2	Hartford	10	10
at New Hampshire	0	1	1	UMass Lowell	15	8	2	UMass Lowell	9	6
at Binghamton	-	-	-	at New Hampshire	4	7	1	at Maine	11	6
Vermont	-	-	-	Albany	9	8	3	at Binghamton	5	3
Maine	-	-	-	Maine	16	8	1	New Hampshire	9	4
Hartford	-	-	-	UMBC	15	6	3	at UMBC	13	4
at Albany	-	-	-	at Vermont	11	9	0	Vermont	11	2
at UMBC	2	1	2	at Hartford	11	7	0	at Albany	12	4
Albany	11	5	3	Binghamton	27	9	2	at Vermont	13	4
Hartford	19	9	0	at USF	13	5	1			

ELIJAH OLANIYI



against Binghamton (1/22), capping a five-game 20-point streak ... Amassed 21 points and five boards versus UMBC (2/1), hitting all seven of his free throws in 35 minutes ... Scored a career-high 33 points against UMass Lowell (2/5), shooting 11-of-20 from the field, 3-of-4 on 3-pointers and 8-of-10 at the line, while adding 10 boards to notch a double-double ... Played just 12 minutes at New Hampshire (2/8) and then missed the next five games due to an ankle injury ... Posted 11 points, five rebounds, three assists and three steals versus Albany (3/7) in the conference quarterfinals ... Totaled 19 points and nine boards against Hartford (3/10) in the America East semifinals to end the year.

As a Sophomore at Stony Brook (2018-19): Third Team All-America East

Appeared in 31 of 33 games, logging 30 starts ... Averaged 12.3 points, 5.9 rebounds and 1.7 assists in 31.1 minutes per outing ... Ranked second on the team in points, rebounds, assists, made field goals (131), made free throws (91) and free-throw attempts (129) ... Placed eighth in America East in free-throw percentage (70.5), No. 10 in rebounding, No. 11 in field-goal percentage (42.5) and No. 18 in scoring ... In league-only play, finished sixth in field-goal percentage (47.9), ninth in rebounding (6.3) and No. 16 in scoring (12.1) ... Scored double-digit points 21 times, notching at least 15 in 10 appearances and surpassing 25 twice ... Grabbed five-plus boards in 23 outings, including each of his last 11, with at least eight on nine occasions ... Posted three-plus assists nine times and reached 30 minutes in 20 appearances, with 35-plus in eight

... Recorded his lone double-double of the year in the season opener, finishing with 18 points, including 15 after halftime, and 10 boards in an overtime win at George Washington (11/6), adding three assists in 40 minutes, one shy of a career high ... Logged 16 points and nine rebounds in a win at South Carolina (11/9), finishing 8-of-10 at the line ... In the Hall of Fame Tip-Off, scored 19 points against Holy Cross (11/16), then totaled 14 points and eight rebounds versus Norfolk State (11/17), posting a 6-of-7 clip at the line ... Scored 13 points against Quinnipiac (12/1) ... Registered 14 points, five boards and three assists versus LIU (12/12) ... Notched 12 points, five rebounds and three assists against Delaware (12/16) ... Dished out a season-best five assists against Hofstra (12/19) ... Put up 12 points and five rebounds in a victory at Northern lowa (12/29) ... Posted 11 points and six boards at UMass Lowell (1/5) ... Recorded 12 points and six rebounds against Binghamton (1/9) ... Amassed 15 points and six boards versus New Hampshire (1/12) ... Scored 14 points at Maine (1/19) ... Dropped a season-high 28 points, including 20 before halftime, against Hartford (2/2), finishing 11-of-16 from the floor, good for a career-high in makes, and 4-of-9 from deep, while adding seven boards and four assists in 35 minutes ... Compiled 17 points and six rebounds at Binghamton (2/6) ... Posted 15 points and eight boards against UMass Lowell (2/9), shooting 6-of-7 from the floor in 37 minutes Totaled 16 points and eight rebounds against Maine (2/23), shooting 5-of-6 from the field and hitting both his 3-pointers ... Notched 15 points, six rebounds at Hartford (3/5) to end the regular season ... Amassed 27 points and nine rebounds in 36 minutes against Binghamton (3/9) in the America East quarterfinals, tying a season high in made free throws (eight) and setting a top mark in attempts (12) ... Posted 13 points and five rebounds at USF (3/20) in the opening round of the CBI to conclude the season.

As a Freshman at Stony Brook (2017-18): America East Rookie of the Year ... America East All-Rookie Team ... Four-time America East Rookie of the Week (2/26, 2/12, 12/4, 11/27)


One of five Seawolves to play in all 32 games ... Started eight of the final nine outings ... Averaged 7.8 points, 3.8 rebounds and 1.0 steal in 22.3 minutes per game, while shooting 45.7 percent from the floor ... Placed second on the team in field-goal percentage and field goals made (96), as well as third in steals ... Ranked fourth in both scoring, rebounding and minutes ... Compiled double-digit points in 13 appearances, eclipsing 15 in three of them, as well as five-plus rebounds in nine outings and three steals on four occasions, while playing 30-plus minutes seven times ... Posted one double-double ... Amassed 13 double-digit point totals, eclipsing 15 three times, and nine five-rebound outings ... Recorded three steals in three outings and played 30-plus minutes on seven occasions ... Logged three points and three steals against Maryland (11/10) in his collegiate debut ... Registered seven points at UConn (11/14) in his first road outing ... Scored a season-high 16 points on 6-of-10 shooting, including a 3-of-4 clip from deep, at second-ranked Michigan State (11/19) in the fourth game of his career ... Posted 11 points versus Brown (11/22) ... Tallied 14 points on 6-of-7 shooting against Bucknell (11/26) ... Recorded a season-high-tying 16 points on 6-of-9 shooting versus Shawnee State (11/29), adding three steals ... Notched 13 points against St. Francis (PA) (12/2), his fifth straight double-digit outing ... Registered eight points and 4-of-4 at the line in 30 minutes ... Logged a co-season-best 16 points on 7-of-11 shooting at UMass Lowell (11/24), adding five boards in 36 minutes ... In his first collegiate start, set season highs in rebounds (10), assists (three) and minutes (39) against Hartford (2/3), as well as tied a season-best with three steals and scored 10 points to tally his first double-double ... Posted 11 points, six rebounds, three steals, a season-high two blocks and a 3-of-5 clip from deep in 33 minutes at Maine (2/11) ... Scored 13 points on 5-of-7 shooting in 31 minutes at UMBC (2

High School: Graduated from East Side in Newark, N.J. ... Labeled the No. 11 recruit in New Jersey by ESPN ... Averaged 10.7 points and 6.8 rebounds per game in his four-year high school career, totaling 928 and 588, respectively ... As a senior, tallied nearly 15.0 points per game ... Aided his team to a state title as a sophomore (2015) and to county championships as both a senior (2017) and freshman (2014) ... Attended Great Oaks Charter School for the first semester of his freshman year ... Played AAU ball for the NJ Roadrunners, who produced players such as Kyrie Irving, Al Harrington and Randy Foye, the latter of whom also went to East Side.

Personal: Full name is Elijah Olaniyi ... Last name is pronounced Oh-LAH-Nee-Yee ... Born Jan. 11, 1999 in Brooklyn, N.Y. ... Goes by "E" ... Parents are Festus and Ruth Olaniyi ... Father, who works in construction, immigrated to the U.S. from Nigeria over 30 years ago and mother followed several years after ... Fourth of seven children and the first one born in the U.S. ... Has two older brothers, Noah and Samson, and one older sister, Esther ... Has two younger brothers, Gabriel and David, and one younger sister, Hannah ... Family moved from Brooklyn to New Jersey when he was three or four years old ... Majoring in sociology with a minor in Africana studies ... Favorite athlete is Kobe Bryant because of his approach to both life and basketball ... Best sports memory is getting his first scholarship offer ... Committed to Miami over Arkansas, DePaul, Minnesota, Nevada, Western Kentucky and Xavier ... Chose Miami because of its combination of high-level academics and basketball.

CAREER	STAT	ISTIC	cs		Total			3-Po	int		Free	Throw	s		Rebo	ounds							Scor	ring	
Year	GP	GS	Min	Avg	FG	FGA	Pct	FG	FGA	Pct	FT	FTA	Pct	Off	Def	Tot	Avg	PF	FO	Ast	ΤO	Blk	Stl	Pts	Avg
2017-18*	32	8	713	22.3	96	211	.455	26	83	.313	31	58	.534	39	84	123	3.8	62	0	21	48	4	32	249	7.8
2018-19*	31	30	965	31.1	131	308	.425	29	91	.319	91	129	.705	58	125	183	5.9	63	1	53	76	11	26	382	12.3
2019-20*	28	26	913	32.6	172	395	.435	53	147	.361	107	151	.709	34	147	181	6.5	57	2	58	89	9	44	504	18.0
2020-21	11	8	319	29.0	41	91	.451	9	37	.243	23	32	.719	11	36	47	4.3	21	0	11	18	2	12	114	10.4
TOTAL	102	72	2910	28.5	440	1005	.438	117	358	.327	252	370	.681	142	392	534	5.2	203	3	143	231	26	111	1249) 12.2
* - at Stor	ny Bro	ook L	Inivers	ity																					

Z



EARL TIMBERLAKE



FRESHMAN | GUARD | 6-6 | 215

Washington, D.C. | DeMatha Catholic (Md.)

- 10-Point Games: Five (all in 2020-21)

- Five-Assist Games: Two (all in 2020-21)

- Plays hard every possession and among the toughest competitors Jim Larrañaga has coached in 10 years at Miami

- Multi-dimensional player with a similar size and skill profile of recent Miami standouts such as Bruce Brown Jr., Davon Reed, Durand Scott and Lonnie Walker IV

- Uniform number (13) is one of only two in program history, along with No. 33, to produce four 1,000-point scorers: Guillermo Diaz, Dick Hickox, Rick Jones and Gene Stage

- Uniform number (13) is one of only two in program history, along with No. 33, to produce three UM Sports Hall of Fame members: Hickox, Stage and Abe Friedman

- Missed the first five games of the season due to a right ankle injury sustained in preseason practice

- In his first collegiate start, stuffed the stat sheet against North Carolina (1/5/21), logging a teamhigh 12 points, five rebounds, game-high five assists, game-high five steals and co-team high two blocks, becoming the first Hurricane under Jim Larrañaga to record five assists/rebounds/ steals in a game

- Against the Tar Heels, became the first Miami player with five steals in a game since Chris

Lykes on 12/17/19 against Temple in Brooklyn, N.Y., and the first Hurricane freshman with at least five in a contest since Shane Larkin on 1/10/12 at third-ranked North Carolina

- Outing versus North Carolina made him the third Hurricane–first in ACC play–in Jim Larrañaga's tenure to register a 4x5 game, joining Reggie Johnson (15p/9r/5a/5b on 12/17/11 vs. Florida Atlantic) and Tonye Jekiri (13p/8r/8a/5b on 11/28/14 vs. South Alabama)

- In addition, became the first ACC player to tally five rebounds/assists/steals in a game since Notre Dame's Rex Pflueger on 11/21/19 versus Toledo and first to do so in ACC play since Duke's Cam Reddish on 1/26/19 against Georgia Tech, as well as the first ACC player to notch a stat line of at least 7p/5r/5a/5s/2b since Florida State's Chris Singleton on 11/14/10 versus UNC Greensboro

- One of three players to record 10p/5r/5a/5s for or against a Power Five team during the 2020-21 season, through 2/3/21, joining South Carolina's AJ Lawson (1/16/21 at LSU) and Rutgers' Geo Baker (1/28/21 vs. Michigan State)

- Did not play in Miami's game against No. 16/18 Louisville (1/16/21) due to a left arm injury

- Out for an indefinite amount of time because of a lingering left shoulder injury, as announced 1/24/21

High School: Graduated from DeMatha Catholic (Md.) ... Consensus four-star, top-40 recruit ... Labeled as the best player in Maryland by all three major outlets ... Named the No. 32 player in the nation—one spot outside five-star status—and seventh-best small forward by Rivals ... Tabbed No. 36 overall and seventh among shooting guards by 247Sports, as well as No. 35 in the 247Sports Composite ranking and No. 37 nationally by ESPN ... Averaged 16.5 points, 10.0 rebounds and 4.0 assists per game as a senior, helping DeMatha to a 30-3 record ... Tallied 19 points and eight rebounds in the WCAC league title game to help the Stags to their 41st such crown ... McDonald's All-American Game nominee ... Earned both First Team All-WCAC and *The Washington Post* First Team All-Met honors, as well as MaxPreps All-America Honorable Mention and Jersey Mike's Naismith All-America Honorable Mention ... *WaPo* Second

Points	LAKE CAREER / SEASON HI
Career:	13, at NC State, 1/9/21
Season:	13 at NC State 1/9/21
ACC:	13, at NC State, 1/9/21 13, at NC State, 1/9/21
Reboun	ds
Career:	8*, at Boston College, 1/12/21 8*, at Boston College, 1/12/21 8*, at Boston College, 1/12/21
Season	8*, at Boston College, 1/12/21
ACC:	8*, at Boston College, 1/12/21
Assists	
Career:	5*, vs. North Carolina, 1/5/21
Season:	5*, vs. North Carolina, 1/5/21
ACC:	5*, vs. North Carolina, 1/5/21
Steals	
Career:	5, vs. North Carolina, 1/5/21
	5, vs. North Carolina, 1/5/21
ACC:	5, vs. North Carolina, 1/5/21
Blocked	Shots
Career:	2*, vs. North Carolina, 1/5/21 2*, vs. North Carolina, 1/5/21
Season:	2*, vs. North Carolina, 1/5/21
ACC:	2*, vs. North Carolina, 1/5/21
	bals Made
Career:	5*, at Boston College, 1/12/21
Season:	5*, at Boston College, 1/12/21 5*, at Boston College, 1/12/21
ACC:	5*, at Boston College, 1/12/21
Field Go	oal Attempts
Career:	13, vs. North Carolina, 1/5/21
Season:	13, vs. North Carolina, 1/5/21
ACC:	13, vs. North Carolina, 1/5/21
3-Point	Field Goals Made
Career:	1*, vs. Clemson, 1/2/21
Season:	1*, vs. Clemson, 1/2/21
ACC:	1*, vs. Clemson, 1/2/21 1, vs. Clemson, 1/2/21
3-Point	Field Goal Attempts
	3, vs. North Carolina, 1/5/21
	3, vs. North Carolina, 1/5/21
ACC:	3, vs. North Carolina, 1/5/21
	rows Made
Career:	6, vs. North Carolina, 1/5/21
Season:	6, vs. North Carolina, 1/5/21
ACC:	6, vs. North Carolina, 1/5/21
Free Th	row Attempts
	7, vs. North Carolina, 1/5/21
	7, vs. North Carolina, 1/5/21
	7, vs. North Carolina, 1/5/21
Minutes	
	37, vs. North Carolina, 1/5/21 37, vs. North Carolina, 1/5/21
Season:	37. vs. North Carolina. 1/5/21

2020-21

PR

12

. 11 12

13

12

4

4

Opposition North Florida

Stetson Purdue

FGCU Pittsburgh

Jacksonville

at Virginia Tech Clemson North Carolina

at Boston Colle Louisville

at NC State

at Syracuse Notre Dame

at Florida State at Wake Fores

Georgia Tech

Florida State at Clemson

at Virginia Boston College

Duke Virginia Tech at North Carolina at Notre Dame

* Recorded more than once with most recent listed

Team All-Met as a junior ... Averaged 13.2 points and 8.9 rebounds as a sophomore, garnering WaPo Fourth Team All-Met and MaxPreps Sophomore All-America Team Honorable Mention distinctions ... Attended Rock Christian Academy (Md.) as a freshman ... Voted a member of the WCAC All-Decade Team ... Honor roll student ... On the Nike EYBL circuit, averaged 18.3 points on 46.4 percent shooting across 18 outings for Team Durant in 2019, adding 9.6 rebounds and 2.4 assists per game ... Tallied double-digit points in 17 of 18 appearances, notched 20-plus on eight occasions and recorded nine double-doubles ... Former DeMatha basketball standouts include Adrian Dantley, Danny Ferry, Markelle Fultz, Victor Oladipo and several other NBA players.

Personal: Full name is Earl Anthony Timberlake Jr. ... Nickname is "Easy" ... Born Nov. 4, 2000 ... Parents are Earl Timberlake Sr., and Taundaleah Stewart ... Has two younger sisters, Christiana and Brooklyn ... Majoring in sport administration ... Favorite athletes are Jimmy Butler and James Harden ... Best sports memory is hitting the go-ahead shot to help DeMatha win the WCAC title both as a sophomore and a senior ... Pregame superstitions include writing the names on his shoes of family and friends who have passed away and calling his grandmother, Juanita Walker, who prays for him ... Chose Miami because it was the best fit for him and, on his visit, he loved both the coaching staff and the beautiful campus ... Committed to Miami over Alabama, North Carolina, Pittsburgh, Providence, Seton Hall, South Carolina.

	AIIO	TICS			Total			3-Po	oint		Free	Throws	5		Rebo	ounds							Sco	ring	
Year G	SP G	SS M	lin	Avg	FG	FGA	Pct	FG	FGA	Pct	FT	FTA	Pct	Off	Def	Tot	Avg	PF	FO	Ast	TO	Blk	Stl	Pts	Avg
2020-21 7	3	19	91	27.3	22	49	.449	2	7	.286	19	27	.704	11	24	35	5.0	21	0	17	23	4	12	65	9.3
TOTAL 7	3	19	91	27.3	22	49	.449	2	7	.286	19	27	.704	11	24	35	5.0	21	0	17	23	4	12	65	9.3



SAM WAARDENBURG



REDSHIRT SENIOR | FORWARD | 6-10 | 225

Auckland, New Zealand | Rangitoto College

- 10-Point Games: 12 (five in 2019-20)

- 10-Rebound Games: Five (all in 2019-20)

- Double-Doubles: One (in 2019-20)

- Will miss the entire 2020-21 season due to a left foot injury sustained in practice in late October

- Miami's most experienced frontcourt player, as well as its best

returning frontcourt defender and rebounder - Team co-captain is a quality 3-point shooter who can also drive

to the rim and finish strong

 One of two players from New Zealand in a high-major league (ACC, Big 12, BIG EAST, Big Ten, Pac-12 and SEC), along with TCU walk-on Harrison Young (Auckland)

As a Redshirt Junior (2019-20): Played in 30 of 31 games, missing one due to injury, and earned 24 starts, including in each of the first 23 contests ... Averaged 5.9 points, a team-high 6.0 rebounds and a team-best 1.1 blocks in 28.3 minutes per game

Inducts and a team out in books in blocks in the set game and No. 11 in league-only play, also with 1.1 per contest ... Tied for No. 10 on Miam's ACC-only single-season blocks list (20) ... Moved into the top 10 on the Hurricanes' ACC-only career blocks list (33) ... Scored in double figures five times, registered multiple blocked shots in nine appearances and played at least 30 minutes 10 times, including 40-plus thrice ... Grabbed seven-plus rebounds 11 times, including reaching double figures in five appearances to lead the team ... Paced Miami in rebounding in a team-best 13 outings, including so 10 times in the first 17 games ... Put up nine points and a career-high 11 rebounds versus Florida

2019-20]	2018-19] [2017-18		
Opposition 2019-20	Р	R	Α		Opposition 2018-19	Р	R	Α		2017-18 Opposition	Р	ŀ
Louisville	2	4	1		Lehiah	11	5	2		Gardner-Webb	<u>.</u>	<u> </u>
Florida Atlantic	9	11	2		Stephen F. Austin	2	4	5		Navy		
at UCF	2	2	1		Bethune-Cookman	8	4	1		Florida A&M	-	
Quinnipiac	4	5	1		vs. La Salle	10	4	2		vs. La Salle	7	1
vs. Missouri State	0	5	1		vs. Fresno State	6	4	0		North Florida	9	1
vs. Florida	5	5	1		vs. Seton Hall	5	5	0		at Minnesota	0	
vs. UConn	6	5	0		Rutgers	2	3	0		vs. Princeton	0	4
at Illinois	12	8	1		vs. Yale	0	0	0		Boston University	0	1
Alabama A&M	11	9	1		at Penn	14	3	0		at George Washington	-	
vs. Temple	8	5	1		Houston Baptist	6	3	1		at Hawai'i	-	
Coppin State	15	11	1		Florida Atlantic	4	2	1		vs. New Mexico State	0	1
at Clemson	7	6	2		Campbell	2	4	1		vs. Middle Tennessee	-	
Duke	11	6	0		NC State	0	0	0		at Pittsburgh	-	
at Louisville	5	10	2		at Louisville	2	8	1		at Georgia Tech	-	
Pittsburgh	7	10	3		at Florida State	4	0	0		Florida State	-	
at NC State	1	3	0		Wake Forest	6	9	3		at Clemson	-	
Florida State	7	11	1		North Carolina	5	3	3		Duke	-	
at Duke	0	5	2		at Syracuse	0	3	1		at NC State	0	1
at North Carolina	2	2	2		Florida State	13	2	1		Louisville	0	
Virginia Tech	9	6	0		Virginia Tech	9	6	3		at Florida State	5	
at Pittsburgh	5	5	2		at Virginia	10	3	0		Pittsburgh	4	4
NC State	5	7	0		Notre Dame	2	5	0		at Virginia Tech	3	ł
at Florida State	15	3	1		at North Carolina	8	3	1		Wake Forest	12	
Boston College	-	-	-		Clemson	6	2	0		at Boston College	6	1
Wake Forest	9	7	0		at Boston College	10	5	2		Virginia	6	1
at Virginia Tech	3	1	0		Georgia Tech	7	2	1		Syracuse	2	4
at Notre Dame	3	4	0		at Wake Forest	4	1	3		at Notre Dame	6	1
at Georgia Tech	5	3	0		at Duke	6	3	2		Boston College	4	1
Virginia	2	5	1		Pittsburgh	0	1	2		at North Carolina	3	1
Syracuse	6	9	3		at Virginia Tech	0	5	0		Virginia Tech	0	
vs. Clemson	0	8	0		vs. Wake Forest	6	5	1		vs. North Carolina	2	
					vs. Virginia Tech	2	6	1		vs. Loyola Chicago	0	1

Atlantic (11/8) ... Notched 12 points on 4-of-7 shooting to go along with eight rebounds in 34 minutes in the win at Illinois (12/2) ... Tallied 11 points and nine boards against Alabama A&M (12/14) ... Set a career high with three blocked shots in 35 minutes in the victory over Temple (12/17) at the Barclays Center ... Registered his first double-double with a 15-point, 11-rebound performance, both career highs, against Coppin State (12/21), finishing 6-of-8 from the floor and 3-of-5 from deep to set a new top mark in made field goals and tie his best total in made 3-pointers ... Scored 11 points versus second-ranked Duke (11/4) ... Grabbed 10 boards at No. 13/11 Louisville (1/7) ... Posted 10 rebounds and three assists, playing all 40 minutes, against Pittsburgh (1/12) ... Tied his career high with 11 boards in a career-best 41 minutes against ninth-ranked Florida State (1/18) ... Tied his career high with 15 points at eighth-ranked Florida State (2/8), finishing 4-of-4 from the floor and 6-of-6 at the line ... Missed the game against Boot College (2/12) due to an injury sustained from getting elbowed in the face in practice the day prior ... Tallied nine rebounds, a season-high-tying three assists and career-high-tying three blocks in an overtime win versus Syracuse (3/7) in the regular season finale ... Grabbed eight boards and tied his career figh with three steals against Clemson (3/11) in the ACC Tournament to cap the season.

As a Redshirt Sophomore (2018-19): Played in all 32 games, with 11 starts ... Scored 10 points on perfect shooting (3-3 FG, 2-2 3FG, 2-2 FT) at Boston College (2/17) ... Scored 10 points in 36 minutes at Virginia (2/2) ... Recorded nine points in 30 minutes against Virginia Tech (1/30) ... Scored 13 points on 4-for-4 shooting against Florida State (1/27) ... Grabbed career-high nine rebounds and added six points and three assists in 26 minutes against Wake Forest (1/12) ... Recorded eight rebounds at Louisville (1/6) ... Scored career-high 14 points in 37 minutes at Penn (12/4) ... Averaged 7.0 ppg and 4.3 rpg in three games at Wooden Legacy ... Made first-career start and scored 11 points with career-high five rebounds in career-high 28 minutes in season opener against Lehigh (11/9).

As a Redshirt Freshman (2017-18): Played in 21 games off bench, including each of last 15 contests ... Averaged 3.3 points and 2.8 rebounds per game ... Shot 43.8 percent (14-32) from 3-point range ... Averaged 16.7 minutes per game in conference play ... Did not play in first three games of season (back) ... Made solid Miami debut with seven points and two rebounds in 12 minutes of action vs. La Salle (11/22) ... Scored nine points and added six rebounds against North Florida (11/25) ... Saw first action in ACC play in final minute of first half at NC State (1/21) ... Played 13 minutes off bench against Louisville and recorded career-high seven rebounds (1/24) ... Hit three straight 3-pointers in second half and scored career-high 12 points in win over Wake Forest (2/7) ... Nailed pair of 3-pointers and racked up three steals at Boston College (2/10) ... Played season-high 23 minutes and pulled down six rebounds in comeback win over Boston College (2/24).

As a Freshman (2016-17): Enrolled at Miami at the semester break ... Did not compete and redshirted.

High School: Won tournament MVP honors when he helped Rangitoto College win the SAS Secondary Schools National Championship. In the final game,

he had 18 points, eight rebounds and four blocks ... Internationally, has represented New Zealand in the FIBA 3×3 U18 World Championship in Kazakhstan ... On the U17 team that won silver at the age-groups FIBA Oceania Championships ... Nember of the U16 team that won bronze at the Australian State Championships ... Played in adidas Nations Tournament in Los Angeles, averaging 13.4 points and 6.4 rebounds in five outings, finishing 7-of-11 from long range in the event and to be named one of the top 10 players of the camp ... Participated in the NBPA Top 100 Camp in Charlottesville, Va. ... Named the most outstanding player at both the Nike All Asia Camp in Besketball Without Borders Camp in Australia ... Spent time with the Supercity Rangers and the Breakers Academy, which led him to a role as a development player for the SKYCITY Breakers Played games in the United States with Harbour Basketball.

Personal: Through the first four years of his career, was one of of three Hurricanes from the Australasia region of the South Pacific, along with Dejan Vasiljevic and Deng Gak, both of Australia ... Enrolled in Miami's sport administration master's program ... Earned a bachelor's degree from Miami in 2020 after majoring in geography with a minor in sociology ... Committed to Miami over offers from Virginia, SMU and Utah.

CAREER	STAT	ISTIC	CS		Total			3-Po	int		Free	Throws	5		Rebo	unds							Scor	ring	
Year	GP	GS	Min	Avg	FG	FGA	Pct	FG	FGA	Pct	FT	FTA	Pct	Off	Def	Tot	Avg	PF	FO	Ast	ΤO	Blk	Stl	Pts	Avg
2016-17	DN	D C																							
2017-18	21	0	310	14.8	24	58	.414	14	32	.438	7	8	.875	26	33	59	2.8	31	0	17	14	9	10	69	3.3
2018-19	32	11	798	24.9	56	134	.418	19	54	.352	39	52	.750	35	78	113	3.5	71	0	38	37	11	16	170	5.3
2019-20	30	24	848	28.3	61	148	.412	13	52	.250	41	60	.683	49	132	181	6.0	53	1	31	34	33	23	176	5.9
2020-21																									
TOTAL	83	35	1956	23.6	141	340	.415	46	138	.333	87	120	.725	110	243	353	4.3	155	1	86	85	53	49	415	5.0

Points	
Career:	
Season:	
ACC:	15, at Florida State, 2/8/20
Reboun	
Career:	
Season:	
ACC:	11, vs. Florida State, 1/18/20
Assists	E vo Stophon E Austin 11/12/19
Career: Season:	· · · · · · · · · · · · · · · · · · ·
ACC:	4, at North Carolina, 2/27/18
Steals	4, at North Carolina, 2/27/10
Career:	3^*, vs. Clemson, 3/11/20
Season:	
ACC:	3, at Boston College, 2/10/18
Blocked	
Career:	
Season:	
ACC:	3, vs. Syracuse, 3/7/20
Field Go	bals Made
Career:	
Season:	
ACC:	4*, at Florida State, 2/8/20
-	oal Attempts
Career:	10~, vs. La Salle, 11/22/18
Season:	
ACC:	
	Field Goals Made
Career:	
Season:	
ACC: 3-Point	3, vs. Wake Forest, 2/7/18 Field Goal Attempts
	5*, at Clemson, 12/31/19
Season:	
ACC:	5, at Clemson, 12/31/19
	rows Made
	6, at Florida State, 2/8/20
Season:	
ACC:	6, at Florida State, 2/8/20
	row Attempts
Career:	
Season:	
ACC:	6*, at Florida State, 2/8/20
Minutes	
Career:	41, vs. Florida State, 1/18/20
Season:	
ACC:	41, vs. Florida State, 1/18/20

^ ACC Tournament

~ Regular season game at neutral site



ANTHONY WALKER



SOPHOMORE | FORWARD | 6-9 | 210

Baltimore, Md. | Brewster Academy (N.H.)

- 10-Point Games: Eight (seven in 2020-21)

- 10-Rebound Games: Two (all in 2020-21)

- Double-Doubles: Two (all in 2020-21)

- Shown signs of tremendous long-term potential and improved dramatically from his freshman season

- Counted upon to help fill the absence left by Keith Stone (graduation) and Sam Waardenburg (injury)

- Missed four weeks of preseason practice due to a right knee injury

- Wore No. 11 as a freshman in 2019-20

- As a freshman, set season highs in points (14), field goals made (four) and attempted (eight), free throws made (five) and attempted (five), 3-point attempts (four) and minutes (25) at North Carolina (1/25/20), plus tied his high in made 3-pointers (one)

- Made the first start of his career versus Pittsburgh (12/16/20) and tallied his first collegiate double-double, notching 12 points and a career-high 10 rebounds, while also setting a new top mark in minutes played (35)

- In his second start, against Jacksonville (12/19/20), logged his third straight double-digit point total, second consecutive double-digit rebounding output

and second straight double-double, finishing with career highs in points (18) and made free throws (five), while tying his top mark in rebounds (10), made field goals (five), free-throw attempts (eight) and blocked shots (three)

- Scored nine points the first seven minutes at Syracuse (1/19/21), eclipsing his total from the prior three games combined, and finished with 13, good for his third-highest mark as a collegian, as well as matched his then-career best in made field goals (five)

- Did not play against Notre Dame (1/24/21) due to a right foot injury sustained in practice two days prior

- Returned to action at No. 16 Florida State (1/27/21) and scored 13 points in a career-high 36 minutes, shooting 2-of-3 on 3-pointers to tally multiple long-range makes for the first time as a collegian

- In the win over Duke (2/1/21), scored 16 points, the second-most of his career and most in ACC play, on 6-of-9 shooting to set a career high in made field goals, as well as tied his top mark in assists (two) and steals (two)

As a Freshman (2019-20): Played in 25 contests, averaging 3.3 points and 2.1 rebounds over 12.3 minutes per game ... Scored in double figures once, grabbed five-plus boards in three appearances, blocked multiple shots on three occasions and played 20-plus minutes five times ... Twice paced Miami in rebounding ... Opened his collegiate career by notching nine points and five rebounds against fifth-ranked Louisville (11/5), finishing 3-of-6 from the floor and hitting a 3-pointer ... Registered six points, two blocks and a season-high two steals in the road win at UCF (11/12) ... Set a season best with three blocked shots in 20 minutes of action against UConn (11/24) in the Charleston Classic ... Played 24 minutes at eighth-ranked Duke (1/21), notching four points and four boards ... Set season highs in points (14), field goals made (four) and attempted (eight), free throws made (five) and attempted (five), and minutes played (25) at North Carolina (1/25) ... Posted seven points and two blocks in the win over Virginia Tech (1/28) ... Recorded six points and a season-best seven rebounds in 21 minutes versus NC State (2/5) ... Grabbed five boards and dished out a season-high two assists in 21 minutes at eighth-ranked Florida State (2/8) ... Scored nine points on 4-of-7 shooting in the victory against Boston College (2/12).

_	_		2019-20	_	_	
P	R	<u>A</u> 2	Opposition	P	R	
8	3	2	Louisville	9	5	
6	4		Florida Atlantic	4	2	1
4	2	0	at UCF	6	2	1
12	4	0	Quinnipiac	4	3	1
12	10	0	vs. Missouri State	0	1	(
18	10	1	vs. Florida	4	1	(
2	0	2	vs. UConn	2	2	0
1	0	1	at Illinois	0	0	0
9	3	0	Alabama A&M	0	0	0
0	0	0	vs. Temple	-	-	-
6	2	0	Coppin State	3	2	C
2	0	1	at Clemson	-	-	
13	5	0	Duke	0	0	C
-	-	-	at Louisville	0	0	C
13	2	1	Pittsburgh	-	-	
12	7	1	at NC State	-	-	
16	3	2	Florida State	2	3	0
-	-	-	at Duke	4	4	0
-	-	-	at North Carolina	14	3	0
-	-	-	Virginia Tech	7	4	(
-	-	-	at Pittsburgh	0	2	0
-	-	-	NC State	6	7	0
-	-	-	at Florida State	0	5	2
-	-	-	Boston College	9	3	0
-	-	-	Wake Forest	2	1	0
			at Virginia Tech	0	1	0
-	-	-	at Notre Dame	4	1	0
			at Georgia Tech	-	-	
			Virginia	-	-	-
≏ tł	۱ro	w/s	Svracuse	2	1	(

vs. Clemson

0 0 0

2020-21

Opposition North Florida

Stetson

Purdue

Pittsburgh Jacksonvil

at Virginia Tech Clemson North Carolina

at Boston College

at NC State

Louisville at Syracuse

Notre Dame at Florida State at Wake Forest Duke

Virginia Tech

at North Carolina at Notre Dame

Georgia Tech

Florida State

at Clemson at Virginia

Boston College

FGCU

Rebounds Career: 10*, vs. Jacksonville, 12/19/20 Season: 10*, vs. Jacksonville, 12/19/20 ACC: 10, vs. Pittsburgh, 12/16/20 Assists Career: 2*, vs. Duke, 2/1/21 Season: 2*, vs. Duke, 2/1/21 ACC: 2*, vs. Duke, 2/1/21 Steals Career: 2*, vs. Duke, 2/1/21 Season: 2, vs. Duke, 2/1/21 2. vs. Duke, 2/1/21 ACC. Blocked Shots Career: 3*, vs. Jacksonville, 12/19/20 Season: 3*, vs. Jacksonville, 12/19/20 ACC: 2*, at Wake Forest, 1/30/21 Field Goals Made Career: 6, vs. Duke, 2/1/21 Season: 6, vs. Duke, 2/1/21 6, vs. Duke, 2/1/21 ACC. Field Goal Attempts Career: 12, vs. Pittsburgh, 12/16/20 Season: 12, vs. Pittsburgh, 12/16/20 12, vs. Pittsburgh, 12/16/20 ACC. 3-Point Field Goals Made Career: 2, at Florida State, 1/27/21 Season: 2, at Florida State, 1/27/21 ACC: 2, at Florida State, 1/27/21 3-Point Field Goal Attempts Career: 6, vs. Pittsburgh, 12/16/20 Season: 6, vs. Pittsburgh, 12/16/20 ACC: 6, vs. Pittsburgh, 12/16/20 Free Throws Made Career: 8, vs. Jacksonville, 12/19/20 Season: 8, vs. Jacksonville, 12/19/20 ACC: 5, at North Carolina, 1/25/20 Free Throw Attempts Career: 8*, vs. Jacksonville, 12/19/20 Season: 8*, vs. Jacksonville, 12/19/20 ACC: 8, vs. Pittsburgh, 12/16/20 Minutes Career: 36, at Florida State, 1/27/21 Season: 36, at Florida State, 1/27/21 36, at Florida State, 1/27/21 ACC: * Recorded more than once with most recent listed

WALKER CAREER / SEASON HIGHS

Season 18, vs. Jacksonville, 12/19/20

16, vs. Duke, 2/1/21

18, vs. Jacksonville, 12/19/20

Points

Career:

ACC:

High School: Graduated from Brewster Academy (N.H.) ... Listed as a four-star prospect by ESPN, as well as a three-star recruit by 247Sports and Rivals ... Tabbed as the No. 33 power forward in the country by both 247Sports and Rivals ... McDonald's All-American Game nominee ... Helped Brewster win the National Prep Championships and a region championship, as well as reach the NEPSAC AAA title game, during his lone year with the team ... Led Perry Hall (Md.) to 4A state crowns, the first two in school history, as a junior and sophomore ... Attended Hope Academy (Ga.) as a freshman and did not play basketball ... Member of multiple high schools honor rolls ... Numerous NBA players have attended Brewster, including Will Barton, Donovan Mitchell, Thomas Robinson and TJ Warren.

Personal: Full name is Anthony Edward Walker III ... Born Feb. 9, 2001 ... Parents are Anthony Walker Jr., and Towanda Hayes ... Has a younger brother, Darius ... Majoring in sociology ... Started playing competitive basketball as a 15-year-old sophomore ... Favorite athlete is Giannis Antetokounmpo ... Best sports memory is making a game-winning shot in the state playoffs as a junior ... Chose Miami because he felt was a great fit both basketball-wise and academically ... Committed to Miami over Kansas, Maryland, Pittsburgh, Seton Hall and VCU.

CAREER	STAT	ISTIC	cs		Total			3-Po	int		Free	Throws	5		Rebo	ounds							Scor	ring	
Year	GP	GS	Min	Avg	FG	FGA	Pct	FG	FGA	Pct	FT	FTA	Pct	Off	Def	Tot	Avg	PF	FO	Ast	TO	Blk	Stl	Pts	Avg
2019-20	25	0	308	12.3	32	79	.405	3	19	.158	15	23	.652	23	30	53	2.1	31	0	5	15	17	13	82	3.3
2020-21	16	8	357	22.3	48	105	.457	6	32	.188	32	49	.653	9	46	55	3.4	32	0	11	27	14	9	134	8.4
TOTAL	41	8	665	16.2	80	184	.435	9	51	.176	47	72	.653	32	76	108	2.6	63	0	16	42	31	22	216	5.3



ISAIAH WONG



SOPHOMORE | GUARD | 6-3 | 180

Piscataway, N.J. | Monsignor Bonner (Pa.)

2020-21

Р

20 17 11

24 6

Opposition North Florida

Stetson Purdue

FGCU

Pittsburgh

Jacksonville

at Virginia Tech

North Carolina

at Boston College Louisville

Virginia Tech at North Carolina at Notre Dame

Georgia Tech Florida State

at Clemson at Virginia

Boston College

at NC State

at Syracuse Notre Dame at Florida State at Wake Forest Duke

- 20-Point	Games:	10	(seven	in	202	0-21)

- 10-Point Games: 25 (15 in 2020-21)
- 10-Rebound Games: Two (one in 2020-21)
- Five-Assist Games: One (one in 2020-21)
- Double-Doubles: Two (one in 2020-21)

- Aggressive player at both ends of the court and a high-octane scorer who is consistently in attack mode

- Increased size and strength through added muscle give him the chance to take his game to another level

- Scored in double figures in each of his first nine starts, beginning with a 19-point performance at North Carolina (1/25/20) in place of the injured Kameron McGusty, after not tallying even nine points in a game through the first 18 appearances of his career

- Averaged 3.1 points, 1.7 rebounds and 0.6 assists in 12.9 minutes per game through his first 18 outings, shooting 29.7 percent overall, 30.8 percent from deep and 60.9 percent at the line

- With 23 points at eighth-ranked Florida State (2/8/20), became the

eighth Miami freshman (sixth true) with a 20-point performance in the ACC era (2004-05) and the third of that group to do so on the road

- Named ACC Freshman of the Week on 2/17/20-the seventh Hurricane to claim the award

and first since Lonnie Walker IV (2/5/18)-after averaging 17.0 points on 60.0 percent shooting in wins over Boston College (2/12/20) and Wake Forest (2/15/20), adding 4.5 rebounds and 3.0 assists per game

- His 27 points at Virginia Tech (2/19/20) are the 10th-most by a Miami freshman-ninth-most by a true freshman-since the program rebirth (1985-86) and he is the ninth freshman (eighth true) since then to log a 25-point outing, including the fifth freshman (fourth true) to do so on the road

- The lone five DI players from 2010-11 to 2020-21 to post 27-plus points, 12-plus rebounds and 14-plus made free throws in a game without a miss are Wong (2/19/20 at Virginia Tech), Coastal Carolina's DeVante' Jones (3/7/20 at UT Arlington), South Dakota State's Mike Daum (1/3/18 at North Dakota State), High Point's John Brown (2/15/14 at Radford) and USC's Nikola Vucevic (12/29/10 vs. Washington)

- The only other Miami freshman with multiple 20-point outings in conference road action is Darius Rice, who did so three times in BIG EAST play in 2000-01, while Rice (twice) and Durand Scott (2009-10) are the only others with a 25-point showing in a league road game

- Named ACC Freshman of the Week for the second time in a row on 2/24/20 after averaging 19.5 points and 7.5 rebounds in Miami's victory at Virginia Tech (2/19/20) and its setback at Notre Dame (2/23/20), becoming the third Hurricane to win back-to-back weekly conference rookie accolades, joining Lonnie Walker (2017-18) and Tim James (1995-96 in the BIG EAST)

- One of 14 players since the start of the 2010-11 campaign-Jim Larrañaga's first at Miami-to win consecutive ACC Freshman of the Week honors, with eight of the prior 13 going top-10 in the NBA Draft and all making the NBA

- Connected on 32 consecutive free throws over the course of two seasons, from his second attempt on 2/12/20 against Boston College through his second attempt on 12/4/20 versus Stetson

- In the second game of 2020-21, logged his second-career double-double by posting 17 points and a career-high-tying 12 rebounds against Stetson (12/4/20) - Logged his fourth 20-point game in the season's first six outings in the win over Jacksonville (12/19/20), finishing with the then-second-highest point total of his career (25) and connecting on three 3-pointers for the second game in a row after never doing so in his first 35 outings

- Tallied career highs in points (30), assists (six) and made field goals (12) in the win over No. 16/18 Louisville, while tying a career best in made 3-pointers (three), grabbing seven rebounds and committing zero turnovers in 39 minutes, becoming the first Miami player in 25 seasons to log at least 30p/5r/5a, per ESPN Stats & Info Group

- First Hurricane in nearly four years to score 30 points and the fifth to do so under Jim Larrañaga, joining Bruce Brown Jr. (30 on 1/28/17 vs. No. 9/6 North Carolina), Sheldon McClellan (31 on 11/25/14 at Charlotte), Durand Scott (32 on 3/16/13 vs. NC State in ACCT) and Kenny Kadii (30 on 1/2/12 vs. UNCG)

- First ACC player with 30 points in a league game or in regulation during the 2020-21 campaign, as well as the first to post 12 made field goals in any contest - Twelve made field goals tied for the second-most in an ACC game by a Hurricane and made him the third Hurricane-fourth occurrence-to post at least that many, including the first since Jack McClinton on on 2/7/09 at No. 4/3 Duke

- Over the last 10 seasons, since Jim Larrañaga got to Miami, is one of 12 players-17 total instances-to record 30p/5r/5a in a game, with North Carolina's Marcus Paige (1/4/16 at Florida State) the only other to do so with zero turnovers

- Fifth ACC player in the last 10 years to register 30p/7r/6a in a contest, joining Duke's RJ Barrett, Boston College's Ky Bowman, NC State's Dennis Smith and

28

	2019-20				WONG CAREER / SEASON HIGHS
<u>R A</u> 7 2	Opposition	<u>P</u>	R	<u>A</u>	Points
	Louisville	2	2	0	Career: 30, vs. Louisville, 1/16/21
12 3 3 1	Florida Atlantic at UCF	4 0	1	0	
3 1	Quinnipiac	7	1	2	Season: 30, vs. Louisville, 1/16/21
3 1	vs. Missouri State	5	0	2	ACC: 30, vs. Louisville, 1/16/21
9 1	vs. Florida	5	3	1	Rebounds
9 1 5 3	vs. UConn	5 7	1	3	Career: 12*, vs. Stetson, 12/4/20
5 4	at Illinois	2	2	Ō	
4 0	Alabama A&M	4	2	1	Season: 12, vs. Stetson, 12/4/20
9 2 5 3	vs. Temple	0	0 2	0	ACC: 12, at Virginia Tech, 2/19/20
	Coppin State	3	2	2	Assists
7 6	at Clemson	0	1	0	Career: 6, vs. Louisville, 1/16/21
4 0	Duke	2	1	0	
4 3	at Louisville	3	2 3	0	Season: 6, vs. Louisville, 1/16/21
1 3	Pittsburgh	2	3	0	ACC: 6, vs. Louisville, 1/16/21
7 1 3 3	at NC State	2 0	6 0	0	Steals
3 3	Florida State at Duke	0 8	1	0	Career: 3*, at Florida State, 1/27/21
	at North Carolina	0 19	2	3	
	Virginia Tech	10	1	1	Season: 3*, at Florida State, 1/27/21
	at Pittsburgh	15		0	ACC: 3 [*] , at Florida State, 1/27/21
	NC State	12		2	Blocked Shots
	at Florida State	23		1	Career: 2, vs. Duke, 2/1/21
	Boston College	21	5	3	
	Wake Forest	13	4	3	Season: 2, vs. Duke, 2/1/21
	at Virginia Tech	27		1	ACC: 2, vs. Duke, 2/1/21
	at Notre Dame	12	3	0	Field Goals Made
	at Georgia Tech	6	6	0	Career: 12, vs. Louisville, 1/16/21
)	Virginia	0	3	0	
) and	Syracuse	18	9 6	4	Season: 12, vs. Louisville, 1/16/21
	vs. Clemson	8	6	3	ACC: 12, vs. Louisville, 1/16/21

Galeel. 12, vs. Stetsoll, 12/4/20
Season: 12, vs. Stetson, 12/4/20
ACC: 12, at Virginia Tech, 2/19/20
Assists
Career: 6, vs. Louisville, 1/16/21
Season: 6, vs. Louisville, 1/16/21
ACC: 6, vs. Louisville, 1/16/21
Steals
Career: 3*, at Florida State, 1/27/21 Season: 3*, at Florida State, 1/27/21
ACC: 3*, at Florida State, 1/27/21
Blocked Shots
Career: 2, vs. Duke, 2/1/21
Season: 2, vs. Duke, 2/1/21
ACC: 2, vs. Duke, 2/1/21
Field Goals Made
Career: 12, vs. Louisville, 1/16/21
Season: 12, vs. Louisville, 1/16/21
ACC: 12, vs. Louisville, 1/16/21
Field Goal Attempts
Career: 20, vs. Louisville, 1/16/21
Season: 20, vs. Louisville, 1/16/21
ACC: 20, vs. Louisville, 1/16/21
3-Point Field Goals Made
Career: 4, at Wake Forest, 1/30/21
Season: 4, at Wake Forest, 1/30/21
ACC: 4, at Wake Forest, 1/30/21
3-Point Field Goal Attempts
Career: 12, at Syracuse, 1/19/21
Season: 12, at Syracuse, 1/19/21
ACC: 12, at Syracuse, 1/19/21
Free Throws Made
Career: 14, at Virginia Tech, 2/19/20
Season: 7*, at NC State, 1/9/21
ACC: 14, at Virginia Tech, 2/19/20
Free Throw Attempts
Career: 14, at Virginia Tech, 2/19/20
Career. 14, at Virginia Tech, 2/19/20
Season: 11, vs. Purdue, 12/8/20
ACC: 14, at Virginia Tech, 2/19/20
Minutes
Career: 42, at Virginia Tech, 2/19/20
Season: 40, vs. FGCU, 12/12/20
ACC: 42, at Virginia Tech, 2/19/20

* Recorded more than once with most recent listed

ISAIAH WONG



NC State's Anthony Barber, with Wong the only one to tally zero turnovers

- Among the four players to record 30p/5r/5a/0t against a Division I opponent this season, through 2/3/21, alongside Jason Preston of Ohio, Tommy Kuhse of St. Mary's and Tavin Lovan of UAB

- One of seven players to post 30p/7r/6a versus a Division I foe-only one for or against a Power Five team-this year, through 2/3/21, joining Kuhse, Wyoming's Hunter Maldonado, Coppin State's Anthony Tarke, Seattle's Darrion Trammell, Coastal Carolina's DeVante' Jones and UNC Wilmington's Okauru, with Kuhse the only other to not turn the ball over

As a Freshman (2019-20): Two-time ACC Freshman of the Week (2/17, 2/24) ... College Sports Madness ACC Player of the Week (2/17)

One of three Hurricanes to appear in all 31 games, earning starts in the final 13 ... Averaged 7.7 points, 3.0 rebounds and 1.0 assist in 21.2 minutes per contest ... Shot 82.9 percent from the free-throw line and 37.3 percent from 3-point range, both second-best on the team ... Fourth Hurricane to win multiple ACC Freshman of the Week honors and the second to do so back-to-back, joining Lonnie Walker IV (February 2018) ... Lone player to claim the accolade consecutively in 2019-20 and just the 14th in the nine seasons since Jim Larrañaga got to Miami ... Tied for seventh in ACC-only free-throw percentage with an 80.9 clip ... Tied for the most made free throws in a game (14) without a miss by an ACC player-the second-best mark at Miami since the program rebirth in 1985-96—and tied for the third-most made free throws ... Fourth of five DI players in the last 10 years to record a 27-point, 12-rebound game while hitting 14 free throws without a miss and the first high-major player to do so since USC junior Nikola Vucevic on 12/29/10 ... First DI freshman in the last decade to notch a 25-point, 10-rebound game while making 10 free throws without a miss and one of just three players nationally to do so in 2019-20, joining Washington State sophomore CJ Elleby and Coastal Carolina sophomore DeVante' Jones ... First Miami freshman with a double-double since Bruce Brown Jr., on 12/22/16, first to do so in league play since Dwayne Collins on 2/21/07 and first to do so on the road since Collins on 1/16/07 ... Sixth Miami freshman (fifth true) since the program rebirth to notch back-to-back 20-point games, including the second in the ACC era and fourth in league play ... Fifth Miami freshman (fourth true) since the program rebirth with multiple 20-point road games and the second to do so in conference action, joining Darius Rice (2000-01 in the BIG EAST) ... One of 13 Miami freshmen (11 true) since the program rebirth with at least three 20-point showings, including the fourth of the ACC era, alongside Lonnie Walker (2017-18), Bruce Brown Jr. (2016-17) and Durand Scott (2009-10) ... Ninth freshman (eighth true) since the program rebirth to tally a 25-point performance, including the fifth (fourth true) to do so on the road ... Logged the second-best single-season free-throw percentage and third-most made free throws (63) by a Miami freshman in the ACC era, as well as played the second-most minutes (42) in a game by a Miami freshman in that time ... Shot 49-of-53 (92.5 percent) from the line in the last 13 games, making his final 28 attempts ... Posted the most (14) and tied for the second-most (eight) made free throws in a game by a Hurricane, as well as tied for the best single-game field goal clip (5-of-6), tallied three of the four perfect 3-point marks on multiple attempts and tied for the third-most points (27) in an outing ... Scored 10-plus points 10 times, all in the final 13 games, notching 15-plus in six outings and 20-plus thrice ... Logged five-plus assists on seven occasions, reaching double figures once, and played 30-plus minutes eight times, all in the last 13 games ... Led the Hurricanes in scoring in seven outlings and in rebounding three times ... Made his collegiate debut with 17 minutes in the season opener against fifth-ranked Louisville (11/5) ... Made his first start at North Carolina (1/25) and finished with 19 points and three assists, shooting 6-of-11 from the floor and 5-of-5 at the line in 35 minutes ... Tallied 15 points in 39 minutes at Pittsburgh (2/2), finishing 5-of-6 from the floor, including his first 2-of-2 3-point clip in a four-game span ... Compiled 12 points, seven rebounds and a season-high three steals in 39 minutes against NC State (2/5) ... Put up 23 points on 8-of-12 shooting, both marks season highs, at eighth-ranked Florida State (2/8) ... Notched 21 points on 7-of-10 shooting, adding five rebounds and three assists, versus Boston College (2/12) ... Set season highs in points (27), free throws made (14) and attempted (14), rebounds (12), and minutes played (42) in the triple-overtime win at Virginia Tech (2/19), hitting game-tying jump-shots in the final 20 seconds of the first two extra sessions ... Scored 12 points at Notre Dame (2/23) to conclude a nine-game double-digit scoring streak ... Posted 18 points, nine boards, a season-high four assists and a season-high-tying three steals in 37 minutes in the overtime triumph versus Syracuse (3/7) to cap the regular season.

High School: Graduated from Monsignor Bonner (Pa.) ... Consensus top-90, four-star recruit ... Ranked No. 78 nationally, including No. 12 among point guards, by Rivals ... Tabbed No. 83 in the country and No. 16 among shooting guards by ESPN ... Listed No. 87 overall, including No. 13 among combo guards, by 247Sports, as well as No. 79 nationally in its composite rankings ... McDonald's All-American Game nominee ... Helped Bonner go 22-6 and reach the 4A state finals his senior season, logging 29 points and eight rebounds in the title game ... Averaged 22.0 points and 7.4 rebounds per game, claiming a second straight Philadelphia Catholic League MVP distinction ... Posted 22.3 points and 6.9 boards per game as a junior, winning his first PCL MVP award ... Attended Notre Dame (N.J.) the first two years of his high school tenure ... Won the Mercer County Tournament title as a freshman ... Notable Bonner alums include former NBA general managers John Nash and Ed Stafanski, La Salle head men's basketball coach Ashley Howard, Villanova head women's basketball coach Harry Perretta, 1973 Heisman Trophy winner John Cappelletti and 12-year NFL veteran Anthony Becht.

Personal: Full name is Isaiah Robert-Johan Wong ... Nickname is Zay ... Born Jan. 28, 2001 ... Parents are Terrence and Lachelle Wong ... Has two older brothers, Brian and Tyler, and a younger brother, Elijah ... Majoring in sport administration ... Favorite athlete is Kobe Bryant ... Best sports memory is making a game-winning shot against Roman Catholic in a league game as a senior ... Chose Miami because he felt it was a great opportunity and he could have a big role ... Committed to Miami over Clemson, Connecticut, Pittsburgh and Villanova.

CAREER	STAT	ISTIC	cs		Total : FG FGA Pct I				int		Free	Throws	5		Rebo	ounds							Sco	ring	
Year	GP	GS	Min	Avg	FG	FGA	Pct	FG	FGA	Pct	FT	FTA	Pct	Off	Def	Tot	Avg	PF	FO	Ast	ΤO	Blk	Stl	Pts	Avg
2019-20	31	13	657	21.2	79	190	.416	19	51	.373	63	76	.829	33	59	92	3.0	43	0	32	52	11	15	240	7.7
2020-21	17	17	613	36.1	102	230	.443	30	94	.319	60	78	.769	21	70	91	5.4	26	0	37	29	9	21	294	17.3
TOTAL	48	30	1270	26.5	181	420	.431	49	145	.338	123	154	.799	54	129	183	3.8	69	0	69	81	20	36	534	11.1

BOX SCORES

								al Bas													100.0101
								orth												Game D	aration: 1:
NC	44					11	292) Wate					s, Fa								
								2020-	21 Me	n's D	asket	bal						Terl'	Valentine, Ron G	inner Br	umia Santi
North	Florida - 59		Be	cord: 0	-3											-					,
				FG	3P	FT	Re	bour	ıds	For	uls	TP	AS	то	ST	Blo	icks		Shooti	ng By P	eriod
NO.	Name		Min	M-A	M-A	M-A	on	DR	тот	PF	FD	IP	AS	10	51	85	BA	+/-	1 st FG%	12-34	35.3%
3	Carter Hendrid	cksen F	37:35	7.22	5-17	2.2	2	2	4	2	3	21	1	3	2	0	1	-14	3PT%	9-21	42.9%
4	Josh Endicott	F	31:58	2-8	1-3	0-0	2	5	7	2	0	5	3	1	1	0	0	-21	FT%	1-2	50%
21	Jonathan Ayb	ar F		4-10	1-4	3-6	3	2	5	1	4	12	0	1	0	4	2	-3	2 nd FG%	9-33	27.3%
	Emmanuel Ad		30:35	3-8	2-4	0-0	1	3	4	2	1	8	4	3	1	0	0	-7	3PT%	3-19	15.8%
15	Jose Placer	G	27:27	1-5	0.2	0-0	0	2	2	3	1	2	5	3	2	0	1	-20	FT%	4-6	66.7%
12	Ryan Burkhar	dt	22:49	3-9	3-9	0-0	1	4	5	0	1	9	0	1	0	1	0	-13	GM FG%	21-67	31.3%
	Jadyn Parker		12:36	0-2	0-0	0-0	0	2	2	4	0	0	0	2	0	1	0	-9	3PT%	12-40	30.0%
13	Alonde LeGra	nd	11:56	1-3	0-1	0-0	0	1	1	3	1	2	2	1	2	0	2	-3	FT%	5-8	62.5%
Tear	n						1	3	4			0		3					Dead	Ball Reb	ounds: 2, 0
Tota	ls			21-67	12-40	5-8	10	24	34	17	11	59	15	18	8	6	6	-18			
													Te	tchr	lical	Fou	ils::N	IONE			
Miam	- 77		Re	cord: 1	-0																
				FG	3P	FT	R	ebou	nds	Fo	ouls	TP	AS	TO	ST	Ble	ocks	+/-	Shooti	ng By P	eriod
	Name		Min																		
				M-A	M-A	M-A		1 DR		Pf	FD					85	BA		1 st FG%	16-27	59.3%
	Matt Cross	F	25:55	4.5	2.3	0-0	2	5	7	1	0	10	2	0	1	2	0	10	1#1 FG% 3PT%	16-27 3-8	59.3% 37.5%
	Matt Cross Nysier Brooks	: C	25:55 26:30	4-5 3-8		0-0	2	5 3		12	0		0	0	1			12			
33 3 0	Matt Cross Nysier Brooks Chris Lykes	s C G	25:55 26:30 34:01	4-5 3-8 3-13	2-3 0-0 2-6	0-0 1-2 3-4	2 1 0	5 3 4	7 4 4	1 2 2	0 2 3	10 7 11	0	2 1	3	2 2 1	0 2 1	12	3PT%	3-8	37.5%
33 3 0 2	Matt Cross Nysier Brooks Chris Lykes Isaiah Wong	s C G G	25:55 26:30 34:01 35:04	4-5 3-8 3-13 9-14	2-3 0-0 2-6 0-3	0-0 1-2 3-4 2-2	2 1 0 2	5 3 4 5	7 4 4 7	1 2 2 2	0 2 3 1	10 7 11 20	0 6 2	2 1 1	3 2	2 2 1 1	0 2 1	12 6 24	3PT% FT%	3-8 7-13	37.5% 53.8%
33 3 0 2 23	Matt Cross Nysier Brooks Chris Lykes Isaiah Wong Kameron McG	s C G G Gusty G	25:55 26:30 34:01	4-5 3-8 3-13	2-3 0-0 2-6	0-0 1-2 3-4	2 1 0	5 3 4	7 4 4 7 7	1 2 2	0 2 3 1 3	10 7 11 20 10	0 6 2 4	2 1	3	2 2 1 1 0	0 2 1 1 1	12 6 24 13	3PT% FT% 2 nd FG%	3-8 7-13 13-32	37.5% 53.8% 40.6%
33 3 0 2 23	Matt Cross Nysier Brooks Chris Lykes Isaiah Wong Kameron McG Anthony Walk	s C G G Gusty G er	25:55 26:30 34:01 35:04 32:12 20:26	4-5 3-8 3-13 9-14	2-3 0-0 2-6 0-3	0-0 1-2 3-4 2-2	2 1 0 2	5 3 4 5	7 4 4 7	1 2 2 2	0 2 3 1	10 7 11 20	0 6 2 4 2	2 1 1	3 2	2 2 1 1	0 2 1	12 6 24 13 7	3PT% FT% 2 nd FG% 3PT%	3-8 7-13 13-32 2-8	37.5% 53.8% 40.6% 25.0%
33 3 0 2 23 1 5	Matt Cross Nysier Brooks Chris Lykes Isaiah Wong Kameron McG Anthony Walk Harlond Bever	s C G G Gusty G er	25:55 26:30 34:01 35:04 32:12 20:26 21:12	4-5 3-8 3-13 9-14 3-8 3-4 4-7	2-3 0-0 2-6 0-3 0-2 0-1 1-1	0-0 1-2 3-4 2-2 4-4 2-2 2-9	2 1 2 1 0 1	5 3 4 5 6 3 10	7 4 7 7 3 11	1 2 2 1 1 2	0 2 3 1 3 2 6	10 7 11 20 10 8 11	0 6 2 4 2 2	2 1 1 5 1 5	3 2 1 1 3	2 1 1 0 0	0 2 1 1 1 1 0	12 6 24 13 7 21	3PT% FT% 2 nd FG% 3PT% FT%	3.8 7.13 13.32 2.8 7.10 29.59 5.16	37.5% 53.8% 40.6% 25.0% 70% 49.2% 31.3%
33 3 0 2 23 1 5 14	Matt Cross Nysier Brooks Chris Lykes Isaiah Wong Kameron McC Anthony Walk Harlond Bever Rodney Miller	s C G G Gusty G er	25:55 26:30 34:01 35:04 32:12 20:26	4-5 3-8 3-13 9-14 3-8 3-4	2-3 0-0 2-6 0-3 0-2 0-1	0-0 1-2 3-4 2-2 4-4 2-2	2 1 0 2 1 0 1 1	5 3 4 5 6 3	7 4 7 7 3 11 1	1 2 2 2 1	0 2 3 1 3 2	10 7 11 20 10 8 11 0	0 6 2 4 2	2 1 1 5 1	3 2 1 1	2 2 1 1 0 0	0 2 1 1 1 0	12 6 24 13 7	3PT% FT% 2 nd FG% 3PT% FT% GM FG%	3.8 7.13 13.32 2.8 7.10 29.59	37.5% 53.8% 40.6% 25.0% 70% 49.2%
33 3 0 2 23 1 5	Matt Cross Nysier Brooks Chris Lykes Isaiah Wong Kameron McC Anthony Walk Harlond Bever Rodney Miller	s C G G Gusty G er	25:55 26:30 34:01 35:04 32:12 20:26 21:12	4-5 3-8 3-13 9-14 3-8 3-4 4-7 0-0	2-3 0-0 2-6 0-3 0-2 0-1 1-1 0-0	0-0 1-2 3-4 2-2 4-4 2-2 2-9 0-0	2 1 0 2 1 0 1 1 2	5 3 4 5 6 3 10	7 4 7 7 3 11	1 2 2 1 1 2	0 2 3 1 3 2 6	10 7 11 20 10 8 11	0 6 2 4 2 2	2 1 1 5 1 5	3 2 1 1 3	2 1 1 0 0	0 2 1 1 1 1 0	12 6 24 13 7 21	3PT% FT% 2 nd FG% 3PT% FT% GM FG% 3PT% FT%	3.8 7.13 13.32 2.8 7.10 29.59 5.16 14.23	37.5% 53.8% 40.6% 25.0% 70% 49.2% 31.3%
33 3 0 2 23 1 5 14	Matt Cross Nysier Brooks Chris Lykes Isaiah Wong Kameron McG Anthony Walk Harlond Bever Rodney Miller n	s C G G Gusty G er	25:55 26:30 34:01 35:04 32:12 20:26 21:12	4-5 3-8 3-13 9-14 3-8 3-4 4-7 0-0	2-3 0-0 2-6 0-3 0-2 0-1 1-1	0-0 1-2 3-4 2-2 4-4 2-2 2-9 0-0	2 1 0 2 1 0 1 1 2	5 4 5 6 3 10 0	7 4 7 7 3 11 1	1 2 2 1 1 2	0 2 3 1 3 2 6 0	10 7 11 20 10 8 11 0 0	0 6 2 4 2 2 0 18	2 1 5 1 5 1 0 16	3 2 1 3 0	2 1 1 0 0 0	0 2 1 1 1 1 0 1 0	12 6 24 13 7 21 -3	3PT% FT% 2 nd FG% 3PT% FT% GM FG% 3PT% FT%	3.8 7.13 13.32 2.8 7.10 29.59 5.16 14.23	37.5% 53.8% 40.6% 25.0% 70% 49.2% 31.3% 60.9%
33 3 0 2 23 1 5 14 Tear	Matt Cross Nysier Brooks Chris Lykes Isaiah Wong Kameron McG Anthony Walk Harlond Bever Rodney Miller n	s C G G Gusty G er	25:55 26:30 34:01 35:04 32:12 20:26 21:12	4-5 3-8 3-13 9-14 3-8 3-4 4-7 0-0	2-3 0-0 2-6 0-3 0-2 0-1 1-1 0-0	0-0 1-2 3-4 2-2 4-4 2-2 2-9 0-0	2 1 0 2 1 0 1 1 2	5 4 5 6 3 10 0	7 4 7 7 3 11 1 3	1 2 2 1 1 2 0	0 2 3 1 3 2 6 0	10 7 11 20 10 8 11 0 0	0 6 2 4 2 2 0 18	2 1 5 1 5 1 0 16	3 2 1 3 0	2 1 1 0 0 0	0 2 1 1 1 1 0 1 0	12 6 24 13 7 21 -3	3PT% FT% 2 nd FG% 3PT% FT% GM FG% 3PT% FT%	3.8 7.13 13.32 2.8 7.10 29.59 5.16 14.23	37.5% 53.8% 40.6% 25.0% 70% 49.2% 31.3% 60.9%
33 3 0 2 23 1 5 14 Tear	Matt Cross Nysier Brooks Chris Lykes Isaiah Wong Kameron McG Anthony Walk Harlond Bever Rodney Miller n	s C G G Gusty G er	25:55 26:30 34:01 35:04 32:12 20:26 21:12	4-5 3-8 3-13 9-14 3-8 3-4 4-7 0-0 29-59	2-3 0-0 2-6 0-3 0-2 0-1 1-1 0-0 5-16	0-0 1-2 3-4 2-2 4-4 2-2 2-9 0-0 14-23	2 1 0 2 1 1 0 1 1 2 3 10	5 4 5 6 3 10 0 1 37	7 4 7 7 3 11 1 3 47	1 2 2 2 1 1 2 0	0 2 3 1 3 2 6 0	10 7 11 20 10 8 11 0 77	0 6 2 4 2 2 0 18 T	2 1 5 1 5 1 0 16	3 2 1 3 0 11	2 2 1 0 0 0 0 6 Fou	0 2 1 1 0 1 0 6 6	12 6 24 13 7 21 -3	3PT% FT% 2 nd FG% 3PT% FT% GM FG% 3PT% FT%	3.8 7.13 13.32 2.8 7.10 29.59 5.16 14.23	37.5% 53.8% 40.6% 25.0% 70% 49.2% 31.3% 60.9%
33 0 2 23 1 5 14 Tear Tota	Matt Cross Nysier Brooks Chris Lykes Isaiah Wong Kameron McC Anthony Walk Harlond Bever Rodney Miller n	s C G Gusty G er rly UNF	25:55 26:30 34:01 35:04 32:12 20:26 21:12 04:40	4-5 3-8 3-13 9-14 3-8 3-4 4-7 0-0 29-59	2-3 0-0 2-6 0-3 0-2 0-1 1-1 0-0 5-16 Points	0-0 1-2 3-4 2-2 4-4 2-9 0-0 14-23 from	2 1 0 2 1 1 0 1 1 2 3 10	5 4 5 6 3 10 0 1 0 37	7 4 7 7 3 11 1 3 47	1 2 2 1 1 2 0 11	0 2 3 1 3 2 6 0	10 7 11 20 10 8 11 0 77	0 6 2 4 2 2 0 18 18	2 1 5 1 5 1 0 16 echr	3 2 1 1 3 0 11 11 11 11 10 0 0 5 0 0 5	2 2 1 1 0 0 0 0 0 Fou	0 2 1 1 0 1 0 6 0 6	12 6 24 13 7 21 -3	3PT% FT% 2 nd FG% 3PT% FT% GM FG% 3PT% FT%	3.8 7.13 13.32 2.8 7.10 29.59 5.16 14.23	37.5% 53.8% 40.6% 25.0% 70% 49.2% 31.3% 60.9%
33 3 0 2 23 1 5 14 Tear Tota Bigg	Matt Cross Nysier Brooks Chris Lykes Isaiah Wong Isaiah Wong Anthony Walk Harlond Bever Rodney Miller n Is est lead	s C G Gusty G er rly UNF 0 (1 st 20:00) 1	25:55 26:30 34:01 35:04 32:12 20:26 21:12 04:40 MLA 18 (2 nd	4-5 3-8 3-13 9-14 3-8 3-4 4-7 0-0 29-59 29-59	2-3 0-0 2-6 0-3 0-2 0-1 1-1 0-0 5-16 Points Turnov	0-0 1-2 3-4 2-2 4-4 2-9 0-0 14-23 from	2 1 0 2 1 1 0 1 1 2 3 10	5 3 4 5 6 3 10 0 1 10 37	7 4 7 7 3 11 1 3 47 F M	1 2 2 2 1 1 2 0 11	0 2 3 1 3 2 6 0	10 7 11 20 10 8 11 0 77	0 6 2 4 2 2 0 18 T	2 1 5 1 5 1 0 16 echr	3 2 1 3 0 11	2 2 1 0 0 0 0 6 Fou	0 2 1 1 0 1 0 6 0 6	12 6 24 13 7 21 -3	3PT% FT% 2 nd FG% 3PT% FT% GM FG% 3PT% FT%	3.8 7.13 13.32 2.8 7.10 29.59 5.16 14.23	37.5% 53.8% 40.6% 25.0% 70% 49.2% 31.3% 60.9%
33 3 0 2 23 1 5 14 Tear Tota Bigg	Matt Cross Nysier Brooks Chris Lykes Isaiah Wong Isaiah Wong Anthony Walk Harlond Bever Rodney Miller n Is est lead Scoring Run	s C G Gusty G er rly UNF 0 (1 st 20:00) 1	25:55 26:30 34:01 35:04 32:12 20:26 21:12 04:40 MIA 18 (2 nd) 11(1 st 1	4-5 3-8 3-13 9-14 3-8 3-4 4-7 0-0 29-59 29-59	2-3 0-0 2-6 0-3 0-2 0-1 1-1 0-0 8 5-16 Voints Turnov Paint	0-0 1-2 3-4 2-2 2-9 0-0 14-23 from vers	2 1 0 2 1 0 1 1 2 3 10	5 4 5 6 3 10 0 1 0 37	7 4 7 7 3 11 1 3 47 F M 1 4	1 2 2 1 1 2 0 11	0 2 3 1 3 2 6 0 17 Pe	10 7 11 20 10 8 11 0 77	0 6 2 4 2 2 0 18 18	2 1 5 1 0 16 echr	3 2 1 1 3 0 11 11 11 11 10 0 0 5 0 0 5	2 2 1 1 0 0 0 0 0 Fou	0 2 1 1 0 1 0 6 6 ds::N	12 6 24 13 7 21 -3	3PT% FT% 2 nd FG% 3PT% FT% GM FG% 3PT% FT%	3.8 7.13 13.32 2.8 7.10 29.59 5.16 14.23	37.5% 53.8% 40.6% 25.0% 70% 49.2% 31.3% 60.9%
33 3 0 2 23 1 5 14 Tear Tota Bigg Best Leac	Matt Cross Nysier Brooks Chris Lykes Isaiah Wong Isaiah Wong Anthony Walk Harlond Bever Rodney Miller n Is est lead	s C G G Gusty G er dy UNF 0 (1 st 20:00) 1 8(2 rd 18:22) 1	25:55 26:30 34:01 35:04 32:12 20:26 21:12 04:40 MLA 8 (2 nd 11(1 st 1)	4-5 3-8 3-13 9-14 3-8 3-4 4-7 0-0 29-59 29-59	2-3 0-0 2-6 0-3 0-2 0-1 1-1 0-0 5-16 Points Turnov	0-0 1-2 3-4 2-2 4-4 2-2 2-9 0-0 14-23 from vers	22 1 0 2 1 0 1 1 2 3 10	5 3 4 5 6 3 10 0 1 1 0 37 UN 10 18	7 4 7 7 3 11 1 3 47 F M 1 4	1 2 2 2 1 1 2 0 11 1 2 0 11	0 2 3 1 3 2 6 0 17 17	10 7 11 20 10 8 11 0 0 77	0 6 2 4 2 2 0 18 18 1st	2 1 5 1 5 1 0 16 echr 2 2 2	3 2 1 1 3 0 11 11 11 11 11 11 11 11 11 11 11 11 1	2 2 1 0 0 0 0 0 Fou TO	0 2 1 1 1 0 1 0 6 ds::N	12 6 24 13 7 21 -3	3PT% FT% 2 nd FG% 3PT% FT% GM FG% 3PT% FT%	3.8 7.13 13.32 2.8 7.10 29.59 5.16 14.23	37.5% 53.8% 40.6% 25.0% 70% 49.2% 31.3% 60.9%

		_		_	_		Official	asket	aal Bo	x Score	Fina	_	_	_	_			ane: icou più				_
										Miam							Game D	luration: 2:00				
N	'AA									r, Coral	lables								N	CAA		
							20	20-21 1	Verit 1	astera					irialar 1	im Cloucherty.	Jeffery Clark	Nick Menter				
Stets	on - 60		Rec	cord: 0-	2															due - 54		
				FG	3P	FT	Rebr	unds	Fo	uls T	A	з то		Block	3 +/·	Shot	oting By P	heriod	Pur	GUR - 34		+
NO.	Name		Min	M-A	M-A	M-A	OR D	101	r PF	FD	- 1~	10	51	BS B	•	1 ^{#1} FG%		37.9%	NO	D. Name		
1	Wheza Panzo	F	12:26	0.0	0-0	0-0	0 1	1	2	0 0		3	2	0 0		3PT:		41.7%	L 18	Aaron Wheel	or	F 20
	Joel Kabimba	F	24:43	3-5	2-3	0-0	0 5		2	0 8		2	0	1 0			0-0	0%				FZ
	Mahamadou Diawara	C	24:17	6-8	0-0	2-6	1 5		4	5 1		0	1	0 0		2nd FG%	12-30	40.0%				G 24
0	Christiaan Jones		23:00	3.7	1-2	0-0	1 2		0	0 7		1	1	0 1				31.6%		I Isaiah Thomp		G 25
	Rob Perry	G	26:39	0-8	0-4	1.2	1 1	2	3	2 1	0	5	0	0 0			3-8	37.5%	1			
	Stephan Swenson		25:05	1-4	0-1	0.0	0 3		3	2 2		0	0	0 0				39.0%	5			G 32
	Chase Johnston		26:24	7-13	5-10		1 2		1	0 1		1	1	0 1		3PT:	€ 11-31	35.5%	2		r.	21
	GianCarlo Valdez		10:00	0-4	0-3	0-0	0 0		2	1 0		1	0	0 :		FT%	3-8	37.5%		5 Zach Edey		14
	Josh Smith		15:21	2-6	2.6	0-0	0 3		0	2 6	0	1	0	0 0		Dec	sd Ball Reb	ounds:0,0	0			23
	Gabriel Wuor		06:49	0.2	0-0	0-0	0 0		0	0 0		0	0	0 0					2	5 Ethan Mortor		1
	Keith Lamar		05:16	1.2	1-2	0-0	0 2		0	0 3	1	0	0	0 0	-2				Te	am		
Tear	n						1 (1		(0							To	tals		
				23,59	11.3	1 3.8	5 2	1 29	17													
Tota	ls .									12 6	16	5 14	5	1 3	3 -22							
Tota	ls			23-59	11-3	1 3-8	5 2	1 29	17	12 6				1 S								
Tota	-		Re:	23-59	1	1 3-8	5 2	1 29	17	12 6									Mia	mi - 58		_
	-		Re:		1	1 3-8		ound	1.0	ute	1	Tech	nical			E	oting By P	heriod				Τ.
Aiam	-		Re: Min	cord: 2-	0			ound	s F	ute		Tech	nical	Fouls		E		heriod 43.3%	N	D. Name		
Alum NO.	1 - 82	F		cord: 2- FG	0 3P	FT	Ret	ound	IS F	ouls	P A	Techi S TC	nical	Fouls: Bloc		Short 1# FG%	13-30		N0 3	D. Name 3 Matt Cross		F 30
NO.	i - 82 Name	FC	Min	FG M-A	0 3P M-A	FT M-A	Reb OR I	ound in To	IS F	puls FD	PA	Techi S TC	nical	Fouls: Bloc 0	NON	E 1 st FG% 3PT	13-30 6 6-16	43.3%	NG 33 3	D. Name 3 Matt Cross 1 Nysier Brook		F 30 C 30
NO. 33 3	i - 82 Name Matt Cross		Min 26:49	FG H-A 5-7	0 3P M-A 1-2	FT M-A 0-0	Ret or i 1 4	ound ar to 2 3	IS F	FID 1 2	P A	S TC	nical ST	Fouls: Bloc 0	NON	E 1# FG% 3PT FT%	13-30 6 6-16 8-11	43.3% 37.5%	NG 33 32	D. Name 3 Matt Cross 1 Nysier Brook 2 Isaiah Wong		F 30 C 30 G 34
NO. 33 3	i - 82 Name Matt Cross Nysier Brooks		Min 26:49 23:18	FG H-A 5-7 4-7	0 3P M-A 1-2 0-0	FT M-A 0-0 0-0	Ret 0R 1 1 4 0	ound 2 3 4 8	5 F	FD 1 2 4	P A	Techi S TC 0 2 0 1 5 2	D ST	Bloc as 0 1 0	NON	5hor 1# FG% 3PT FT% 2nd FG%	13-30 6 6-16 8-11 15-34	43.3% 37.5% 72.7%	N0 33 22 5	Name Matt Cross Nysier Brook Isaiah Wong Harlond Beve	rly	F 30 C 30 G 34 G 34
NO. 33 3 0 2	i - 82 Name Matt Cross Nysier Brocks Chris Lykes	G	Min 26:49 23:18 22:41	FG M-A 5-7 4-7 5-9	0 3P M-A 1-2 0-0 3-5	FT M-A 0-0 0-0 7-7	Ret 0R 1 1 4 0 4	ound 08 TO 2 3 4 8 4 4	IS F	FD 1 2 4 2	P A	Techr S TC 0 2 0 1 5 2 8 1	ST	Bloc as 0 1 0 1	INON	5hor 1# FG% 3PT FT% 2nd FG%	13-30 6 6-16 8-11 15-34 6 2-7	43.3% 37.5% 72.7% 44.1%	NG 33 24 5 25	Name Matt Cross Nysier Brook Isalah Wong Harlond Beve Kameron Mc	rly Gusty	F 31 C 31 G 34 G 34 G 25
NO. 33 3 0 2	i - 82 Name Matt Cross Nysiar Brooks Chris Lykes Isalah Wong	G	Min 26:49 23:18 22:41 30:57	FG M-A 5-7 4-7 5-9 6-15	0 3P M-A 1-2 0-0 3-5 2-6	FT M-A 0-0 0-0 7-7 3-4	Ret 0R 1 1 4 0 4 0	ound an to 2 3 4 8 4 4 8 12	s F pt pt 1 2 2 2 2 1	FD FD 1 2 4 2 1	P A	Techr 5 TC 0 2 0 1 5 2 8 1 8 0	nical 0 ST 1 1 1 0	Fouls: Bloc as 1 0 1 0 1 0	xxxxxxxxxxxxxxxxxxxxxxxxxxxxxxxxxxxxxx	Short 1# FG% 3PT% FT% 2nd FG% 3PT	13-30 6-16 8-11 15-34 6 2-7 10-12	43.3% 37.5% 72.7% 44.1% 28.6%	NG 33 24 5 25	Name Matt Cross Nysier Brook Isaiah Wong Harlond Beve	rly Gusty	F 30 C 30 G 34 G 34
NO. 33 3 0 2 23 1	i - 82 Name Matt Cross Nysiar Brooks Chris Lykes Isalah Wong Kameron McGusty	G G	Min 26:49 23:18 22:41 30:57 30:34	FG M-A 5-7 4-7 5-9 6-15 5-13	0 3P M-A 1-2 0-0 3-5 2-6 1-4	FT M-A 0-0 0-0 7-7 3-4 0-0	Ret oR 1 1 4 0 4 0	ound 2 3 4 8 4 4 8 12 2 2	s Fi 17 Pi 8 1 8 2 1 2 2 0 2 1 1 1	FD 1 2 4 2 1 1	P A	Techi S TC 0 2 0 1 5 2 8 1 8 0 1 0	1 1 1 1 1	Bloc as 0 1 0 1 0 0 1 0 0 1 0 0 1 0 0 1 1 0 1 1 1 1 1 1 1 1 1 1 1 1 1	xxxxxxxxxxxxxxxxxxxxxxxxxxxxxxxxxxxxxx	Shor 1# FG% 3PT FT% 2nd FG% 3PT FT%	13-30 6 6-16 8-11 15-34 6 2-7 10-12 28-84	43.3% 37.5% 72.7% 44.1% 28.6% 83.3%	NG 33 24 5 25	Name Matt Cross Nysier Brook Isalah Wong Harlond Beve Kameron Mc	rly Gusty r	F 31 G 32 G 32 G 25 D 1
NO. 33 3 2 23 1 5	i - 82 Name Matt Cross Nysier Brooks Chris Lykes Isalah Wong Kameron McGusty Anthony Walker	G G	Min 26:49 23:18 22:41 30:57 30:34 20:35	FG M-A 5-7 4-7 5-9 6-15 5-13 2-5	0 3P M-A 1-2 0-0 3-5 2-6 1-4 1-3	FT M-A 0-0 7-7 3-4 0-0 1-2	Ret or 1 4 0 4 0 0 0	ound 2 3 4 8 4 4 8 11 2 2 4 4	IS F IT PI I 2 2 0 2 1 1 3	FD 1 2 4 2 1 1 3 3	P A 1 0 3 0 5 1 5 1	Techi S TC 0 2 0 1 5 2 8 1 8 0 1 0 5 3	0 ST	Bloc as 0 1 0 1 0 0 0 0 0 0 0 0 0 0 0 0 0	xxxxxxxxxxxxxxxxxxxxxxxxxxxxxxxxxxxxxx	5 5 5 5 5 5 5 5 5 5 5 5 5 5 5 5 5 5 5	13-30 6 6-16 8-11 15-34 6 2-7 10-12 28-84	43.3% 37.5% 72.7% 44.1% 28.6% 83.3% 43.8%	NG 33 22 5 22 14 1	D. Name 3 Matt Cross 4 Nysier Brook 5 Isalah Wong 6 Harlond Bevo 6 Kameron Mc 4 Rodney Mille	rly Gusty r	F 30 C 30 G 34 G 34 G 25
NO. 33 3 0 2 23 1 5 14	i - 82 Name Matt Cross Nysier Brooks Chris Lykes Isalah Wong Kameron McGusty Anthony Walker Harlond Beverly	G G	Min 26:49 23:18 22:41 30:57 30:34 20:35 24:21	FG H-A 5-7 4-7 5-9 6-15 5-13 2-5 0-5	0 3P M-A 1-2 0-0 3-5 2-6 1-4 1-3 0-2	FT M-A 0-0 0-0 7-7 3-4 0-0 1-2 5-6	Ret or 1 4 0 4 0 0 0 0 0	ound 2 3 4 8 4 4 8 11 2 2 4 4 8 8	IS F IT PI 1 2 2 0 2 1 1 1 1 3 1 1	FD 1 2 4 2 1 1 3 2 2	P A 1 0 3 0 5 1 5 6	Techi S TC 0 2 0 1 5 2 8 1 3 0 1 0 5 3 0 0	9 ST 1 1 1 0 1 0 0	Bloc as 1 0 1 0 1 0 0 0 1 0 0 1	NON ks +/ 0 30 0 14 1 18 0 12 0 21 0 7 0 3	Shoo 1 st FGN 3PT FTS 2 nd FGS 3PT FTS GM FGS 3PT FTS	13-30 6-18 8-11 15-34 6 2-7 10-12 28-64 6 8-23 18-23 18-23	43.3% 37.5% 72.7% 44.1% 28.6% 83.3% 43.8% 34.8%	NG 33 22 5 22 1- 1 2	D. Name 3 Matt Cross 4 Nysier Brook 5 Isalah Wong 4 Harlond Beve 3 Kameron Mo 4 Rodney Mille Anthony Wall	rly Gusty r	F 30 G 34 G 34 G 25 04 17
NO. 33 3 0 2 23 1 5 14 22	I - 82 Mart Cross Nysier Brocks Chris Lykes Isalah Wong Kameron McGusty Anthony Walker Harlond Beverly Rodney Miller Deng Gak	G G	Min 26:49 23:18 22:41 30:57 30:34 20:35 24:21 10:01	FG H-A 5-7 4-7 5-9 6-15 5-13 2-5 0-5 0-0	0 3P M-A 1-2 0-0 3-5 2-6 1-4 1-3 0-2 0-0	FT M-A 0-0 0-0 7-7 3-4 0-0 1-2 5-6 2-4	Ret or 1 4 0 4 0 0 0 0 0	ound 2 3 4 8 4 4 8 1 2 2 4 4 8 8 8 8 0 0	s F F 1 P 2 2 2 0 2 1 1 1 1 3 1 1 1 1	FD 1 2 4 2 1 1 3 2 1 1 1 3 2 1 1	P A 1 0 3 0 7 3 1 3 5 6 2 0	Techi S TC 0 2 0 1 5 2 8 1 3 0 1 0 5 3 0 0	b ST 1 1 1 1 0 1 0 2	Bloc as 1 0 1 0 1 0 0 0 1 0 0 1	ks +/ 0 30 0 14 1 18 0 12 0 27 0 7 0 3 0 8	Shoo 1 st FGN 3PT FTS 2 nd FGS 3PT FTS GM FGS 3PT FTS	13-30 6-18 8-11 15-34 6 2-7 10-12 28-64 6 8-23 18-23 18-23	43.3% 37.5% 72.7% 44.1% 28.6% 83.3% 43.8% 34.8% 34.8%	NG 3 3 2 5 2 2 1- 1 1 2 1 1- 1 2 1 1- 1 2	Name Matt Cross Mysier Brook Isalah Wong Harlond Beve Kameron Mc Rodney Mile Anthony Wall Deng Gak am	rly Gusty r	F 30 G 34 G 34 G 25 04 17
NO. 33 3 0 2 23 1 5 14 22 Tear	I - 82 Name Matt Cross Nysier Brocks Chris Lykes Isalah Wong Kameon McGusty Arthony Waker Hartond Beverly Bochey Miller Deng Gak n	G G	Min 26:49 23:18 22:41 30:57 30:34 20:35 24:21 10:01	FG H-A 5-7 4-7 5-9 6-15 5-13 2-5 0-5 0-0 1-3	0 3P M-A 1-2 0-0 3-5 2-6 1-4 1-3 0-2 0-0 0-1	FT M-A 0-0 0-0 7-7 3-4 0-0 1-2 5-6 2-4 0-0	Ret or 1 1 4 0 4 0 0 0 0 1 3	ound 2 3 4 8 4 4 8 12 2 2 4 4 8 8 0 0 3 4 1 4	IS F IT PI 1 2 2 0 2 1 1 1 1 3 1 1 1 1 1	2 1 1 2 1 1 1 1 1 1 1 1 1 1 1 1 1 1 1 1	P A 1 (3 (0 5 1 (5 1 5 6 2 (0 0	Techi S TC 0 2 0 1 5 2 8 1 3 0 1 0 5 3 0 0 0 0 1	ST 1 1 1 1 0 1 0 2 0	Bloc ss 1 0 1 0 1 0 0 1 0 0 1 0 0 1 0 0 1 0 0 1 0 0 1 0 0 1 0 0 1 0 0 0 1 0 0 0 1 0 0 0 0 0 0 0 0 0 0 0 0 0	KS +/ 0 30 0 14 1 18 0 12 0 27 0 7 0 3 0 8 0 -5	E Shot 1# FGX 3PT: FTX 2nd FGX 3PT: FTX GM FGX 3PT: FTX Dec	13-30 6-18 8-11 15-34 6 2-7 10-12 28-64 6 8-23 18-23 18-23	43.3% 37.5% 72.7% 44.1% 28.6% 83.3% 43.8% 34.8% 34.8%	NG 3 3 2 5 2 2 1- 1 1 2 1 1- 1 2 1 1- 1 2	Name Matt Cross Nysier Brook Isalah Wong Harlond Bevo Kameron Mo Komeron Mo Rodney Mille Anthony Wall Deng Gak	rly Gusty r	F 31 G 32 G 32 G 22 D 1
NO. 33 3 0 2 23 1 5 14	I - 82 Name Matt Cross Nysier Brocks Chris Lykes Isalah Wong Kameon McGusty Arthony Waker Hartond Beverly Bochey Miller Deng Gak n	G G	Min 26:49 23:18 22:41 30:57 30:34 20:35 24:21 10:01	FG H-A 5-7 4-7 5-9 6-15 5-13 2-5 0-5 0-0	0 3P M-A 1-2 0-0 3-5 2-6 1-4 1-3 0-2 0-0	FT M-A 0-0 0-0 7-7 3-4 0-0 1-2 5-6 2-4	Ret or 1 1 4 0 4 0 0 0 0 1 3	ound 2 3 4 8 4 4 8 12 2 2 4 4 8 8 0 0 3 4 1 4	IS F IT PI 1 2 2 0 2 1 1 1 1 3 1 1 1 1 1	FD 1 2 4 2 1 1 3 2 1 1 1 3 2 1 1	P A 1 (0 3 (0 5 1 5 6 2 (0 2 (0 0 2 1	Techi S TC 0 2 0 1 5 2 8 1 8 0 1 0 5 3 0 0 0 0 1 8 10	ST 1 1 1 1 1 0 0 2 0	Fouls: Bloc ss 0 1 0 1 0 1 0 0 1 0 0 1 1 0 1 1 1 1 1 1 1 1 1 1 1 1 1	INON ks +/ 0 30 0 14 1 18 0 12 0 22 0 7 0 3 0 8 0 -5 1 22	E Shot 14 FGST FTS 2nd FGS 3PT FTS GM FGS 3PT FTS Det	13-30 6-18 8-11 15-34 6 2-7 10-12 28-64 6 8-23 18-23 18-23	43.3% 37.5% 72.7% 44.1% 28.6% 83.3% 43.8% 34.8% 34.8%	NG 3 3 2 5 2 2 1- 1 1 2 1 1- 1 2 1 1- 1 2	Name Matt Cross Mysier Brook Isalah Wong Harlond Beve Kameron Mc Rodney Mile Anthony Wall Deng Gak am	rly Gusty r	F 31 G 32 G 32 G 22 D 1
Miam 33 3 0 2 23 1 5 14 22 Tear	i - 62 Name Matt Cross Nysier Brocks Chris Lykes Isalah Wong Kameron McGusty Anthony Waker Harlond Beverly Rodney Miller Dang Gak n s	G G	Min 26:49 23:18 22:41 30:57 30:34 20:35 24:21 10:01 10:44	Example 2- FG M-A 5-7 4-7 5-9 6-15 5-13 2-5 0-5 0-0 1-3 28-64	0 3P M-A 1-2 0-0 3-5 2-6 1-4 1-3 0-2 0-0 0-1	FT M-A 0-0 0-0 7-7 3-4 0-0 1-2 5-6 2-4 0-0	Ret or 1 1 4 0 4 0 0 0 0 1 3	ound 2 3 4 8 4 4 8 12 2 2 4 4 8 8 0 0 3 4 1 4	IS F IT PI 1 2 2 0 2 1 1 1 1 3 1 1 1 1 1	2 1 1 2 1 1 1 1 1 1 1 1 1 1 1 1 1 1 1 1	P A 1 (0 3 (0 5 1 5 6 2 (0 2 (0 0 2 1	Techi S TC 0 2 0 1 5 2 8 1 8 0 1 0 5 3 0 0 0 0 1 8 10	ST 1 1 1 1 1 0 0 2 0	Bloc ss 1 0 1 0 1 0 0 1 0 0 1 0 0 1 0 0 1 0 0 1 0 0 1 0 0 1 0 0 1 0 0 0 1 0 0 0 1 0 0 0 0 0 0 0 0 0 0 0 0 0	INON ks +/ 0 30 0 14 1 18 0 12 0 22 0 7 0 3 0 8 0 -5 1 22	E Shot 14 FGST FTS 2nd FGS 3PT FTS GM FGS 3PT FTS Det	13-30 6-18 8-11 15-34 6 2-7 10-12 28-64 6 8-23 18-23 18-23	43.3% 37.5% 72.7% 44.1% 28.6% 83.3% 43.8% 34.8% 34.8%	NG 3 3 2 5 2 2 1- 1 1 2 1 1- 1 2 1 1- 1 2	Name Matt Cross Mysier Brook Isalah Wong Harlond Beve Kameron Mc Rodney Mile Anthony Wall Deng Gak am	rly Gusty r	F 30 G 34 G 34 G 25 04 17
NO. 33 3 2 23 1 5 14 22 Tear Tota	1 42 Name Matt Cross Nysier Brooks Chris Lykes Isalah Wong Kameron McGusty Kameron McGusty Rochay Miler Deng Gak n 65	GGG	Min 26:49 23:18 22:41 30:57 30:34 20:35 24:21 10:01 10:44 MIA	Cord: 2- FG 8-4 5-7 4-7 5-9 6-15 5-13 2-5 0-5 0-0 1-3 28-64	0 3P M-A 1-2 0-0 3-5 2-6 1-4 1-3 0-2 0-0 0-1 8-23	FT M-A 0-0 0-0 7-7 3-4 0-0 1-2 5-6 2-4 0-0	Reb 08 1 4 0 4 0 0 0 1 3 13	ound R TO 2 3 4 8 4 4 8 12 2 2 4 8 8 8 0 0 3 4 1 4 8 4 1 4 9 4 1 4 1 4 1 4 1 4 1 4 1 4 1 4 1	IS F IT PI 1 2 2 0 2 1 1 1 1 3 1 1 1 1 1	Pulls FD 1 2 4 2 1 1 3 2 1 1 3 2 1 1 1 1 1 1 1 2 1 1 1 1	P A 1 (0 3 (0 5 (1 5 (2 2 (0 2 (1 2 1	S TC 0 2 0 1 5 2 3 1 3 0 0 0 0 0 1 8 10 Techn	ST 1 1 1 1 1 1 0 0 2 0 0 5 6 1 6	Fouls: Bloc ss 0 1 0 1 0 1 0 0 1 0 0 1 0 1 0 0 1 0 0 1 0 0 1 1 0 1 1 1 1 1 1 1 1 1 1 1 1 1	Image: Non ksa +/ 0 30 0 14 1 18 0 12 0 27 0 30 0 30 0 30 1 12 1 22 1 23 1 24 1 24	E Shot 14 FGST FTS 2nd FGS 3PT FTS GM FGS 3PT FTS Det	13-30 6-18 8-11 15-34 6 2-7 10-12 28-64 6 8-23 18-23 18-23	43.3% 37.5% 72.7% 44.1% 28.6% 83.3% 43.8% 34.8% 34.8%	NO 3 3 2 5 2 2 1 1 2 2 7 1 7 1 7 1 7 1	Name Matt Cross Mysier Brook Isalah Wong Harlond Beve Kameron Mc Rodney Mile Anthony Wall Deng Gak am	erly Gusty r ver	F 30 G 34 G 34 G 25 04 17 17
NO. 33 3 2 23 1 5 14 22 Tear Tota Bigg	I - 82 Name Matt Cross Nysier Brocks Chris Lykes Isalah Wong Kamoro McGusty Arthony Waker Hartond Brevely Rodrey Gilk Rodrey Gilk n Isala STE est Lead 0 (11 ⁴² 201)	G G G 00) 3	Min 26:49 23:18 22:41 30:57 30:34 20:35 24:21 10:01 10:44 MIA 11 (2 nd 4	Cord: 2- FG M-A 5-7 4-7 5-9 6-15 5-13 2-5 0-5 0-0 1-3 28-64 4:03)	0 3P M-A 1-2 0-0 3-5 2-6 1-4 1-3 0-2 0-0 0-1 8-23 Point Turn	FT M-A 0-0 0-0 0-0 7-7 3-4 0-0 1-2 5-6 2-4 0-0 18-23 sfrom	Reb 08 1 4 0 4 0 0 0 1 3 13	ound as to 2 3 4 8 4 4 8 12 2 2 4 4 8 8 8 8 0 0 0 0 3 4 1 4 8 5 4 1 4 8 8 8 8 8 8 8 8 8 8 8 8 8	Is F 8 1 8 2 22 0 22 1 1 3 1 1 1 9 12 1 MIA 20	Pulls FD 1 2 4 2 1 1 3 2 1 1 3 2 1 1 1 1 1 1 1 2 1 1 1 1	P A 1 () 3 () 5 () 2 () 2 () 0 () 2 () 0 () 1 () 5 () 2 () 0 () 2 () 0 () 1	S TC 0 2 0 1 5 2 1 3 0 0 1 0 5 3 0 0 0 0 1 0 1 0 1 0 1 0 1 0 1 0	ST 1 1 1 1 1 1 0 0 2 0 0 5 6 1 6	Fouls: Bloc as 0 1 0 1 0 0 1 0 0 1 0 0 1 0 0 1 0 0 1 0 0 1 0 0 1 0 0 1 0 0 1 0 0 1 0 0 1 0 0 0 1 0 0 0 1 0 0 0 1 0 0 0 0 1 0 0 0 0 0 1 0 0 0 0 0 0 0 1 0 0 0 0 0 0 0 0 0 0 0 0 0	Image: Non ksa +/ 0 30 0 14 1 18 0 12 0 27 0 30 0 30 0 30 1 12 1 22 1 23 1 24 1 24	E Shot 14 FGST FTS 2nd FGS 3PT FTS GM FGS 3PT FTS Det	13-30 6-18 8-11 15-34 6 2-7 10-12 28-64 6 8-23 18-23 18-23	43.3% 37.5% 72.7% 44.1% 28.6% 83.3% 43.8% 34.8% 34.8%	NO 3 2 2 2 2 1 1 1 1 2 1 1 1 1 1 1 1 1 1 1	2. Name 3. Matt Cross 1. Nysier Brook 1. Isaiah Wong 1. Harlond Beve 3. Kameron Mo 4. Rodney Mille Anthony Wali 2. Deng Gak am tals 3. Sector 2. S	erly Gusty r ver 20 (1 st 2:08	F 30 G 34 G 25 04 17 17
Aliam NO. 33 3 0 2 23 1 5 14 22 Tear Tota Bigg Best	I se Name Mat Cross Nysier Brocks Cris Lykes Issaib Wong Kameron McGusty Arthony Wake Harbond Bevely Bochsy Miler Dong Gak n Be Street Lead 0 (1 ⁴² 20) (1 ⁴² 20) Scoring Run Jpc ²⁴ 2.2	G G G 00) 3	Min 26:49 23:18 22:41 30:57 30:34 20:35 24:21 10:01 10:44 MIA 11 (2 nd 4	Cord: 2- FG M-A 5-7 4-7 5-9 6-15 5-13 2-5 0-5 0-0 1-3 28-64 4:03)	0 3P M-A 1-2 0-0 3-5 2-6 1-4 1-3 0-2 0-0 0-1 8-23 Point Turn Paint	FT M-A 0-0 0-0 7-7 3-4 0-0 1-2 5-6 2-4 0-0 18-2 5 5 6 2-4 0-0 18-2 5 5 6 5 7 6 9 7 7 7 8 7 8 7 8 7 8 7 8 7 8 7 8 7 8 7	Ret2 or 1 1 4 0 0 0 0 1 1 3 1 3 1 3 3	ound or to 2 3 4 8 4 4 8 12 2 2 4 4 8 8 11 11 18	is F 8 1 8 1 8 2 0 2 1 3 0 1 1 1 1 1 1 1 1 20 32 32	Dulls 1 FD 1 2 4 2 1 1 3 2 1 1 3 2 1 1 1 3 2 1 1 1 3 2 1 1 1 2 4 1 2 4 1 1 2 4 1 2 4 1 1 2 4 1 1 1 2 4 1 1 1 1	P A 1 (0 3 (0 5 6 2 (0 2 (0 0 2 1 0 0 1	S TC 2 2 3 1 3 0 1 0 3 3 0 0 0 1 1 0 3 1 0 0 0 0 1 1 8 10 Techn y Peri st 2 2	ST 1 1 1 1 1 0 1 0 2 0 1 6 nical od S tnd	Fouls: Bloc ss 1 0 0 1 0 0 1 0 0 1 0 0 1 0 0 1 0 0 1 0 0 1 0 0 0 1 0 0 0 1 0 0 0 1 0 0 0 0 0 0 0 0 0 0 0 0 0	Image: Non ksa +/ 0 30 0 14 1 18 0 12 0 27 0 30 0 30 0 30 1 12 1 22 1 23 1 24 1 24	E Shot 14 FGST FTS 2nd FGS 3PT FTS GM FGS 3PT FTS Det	13-30 6-18 8-11 15-34 6 2-7 10-12 28-64 6 8-23 18-23 18-23	43.3% 37.5% 72.7% 44.1% 28.6% 83.3% 43.8% 34.8% 34.8%	NO 3 2 2 2 2 1 1 1 1 1 1 1 1 1 1 1 1 1 1 1	2). Name 3 Matt Cross 1 Nysier Brook 1 Isaiah Wong 4 Harlond Bever 5 Kameron Mo 4 Rodney Mille Anthony Wall 2 Deng Gak am tals 3 3 3 3 3 3 3 3 3 4 3 5 3 4 3 5 3 4 3 5 5 4 3 5 5 5 5 5 5 5 5 5 5 5 5 5	erly Gusty r ver 20 (1 st 2:08	F 30 G 34 G 25 04 17 17
Aliam NO. 33 3 0 2 23 1 5 14 22 7 14 22 7 14 22 7 14 22 8 16 8 16 8 16 16 16 16 16 16 16 16 16 16 16 16 16	I sé Mar Cross Nysier Brooks Chris Lykes Issahl Wong Kameron McGusty Kameron McGusty Kameron McGusty Marchony Walker Harbond Bowedy Rodolsy Miller Dong Glak S S S S S S S S Chris Lykes S S S S S S S S S S S S S	G G 3 3 3 3 4) 2 0	Min 26:49 23:18 22:41 30:57 30:34 20:35 24:21 10:01 10:44 MIA 11 (2 nd 4	Cord: 2- FG M-A 5-7 4-7 5-9 6-15 5-13 2-5 0-5 0-0 1-3 28-64 4:03)	0 3P M-A 1-2 0-0 3-5 2-6 1-4 1-3 0-2 0-0 0-1 8-23 Point Turn Paint Seco	FT M-A 0-0 0-0 7-7 3-4 0-0 1-2 5-6 2-4 0-0 18-23 stron overs	Ret or 1 4 0 0 0 0 1 3 3 1 1 3 3 3 1 1 3 3	ound 08 TO 2 3 4 8 4 8 2 2 4 4 8 8 2 2 4 4 8 8 0 0 3 4 1 4 8 8 8 8 8 8 8 8 8 8 8 8 8 8 8	is F 8 1 8 1 8 2 1 2 2 0 1 1 1 1 1 1 1 1 1 1 1 1 1 1 1 1 1 1 1 1 1 1 1 1 20 32 10 1	Pulls FD 1 2 4 2 1 1 3 2 1 1 3 2 1 1 1 1 1 1 1 2 1 1 1 1	P A 1 (0 3 (0 5 6 2 (0 2 (0 0 2 1 0 0 1	S TC 2 2 3 1 3 0 1 0 3 3 0 0 0 1 1 0 3 1 0 0 0 1 1 1 8 10 Techn y Peri st 2 2	ST 1 1 1 1 0 2 0 1 6 1 6 1 6	Fouls: Bloc as 0 1 0 1 0 1 0 0 1 0 0 1 0 0 1 0 0 1 0 0 1 0 0 1 0 0 1 0 0 1 0 0 0 1 0 0 0 1 0 0 0 1 0 0 0 1 0 0 0 1 0 0 0 1 0 0 0 1 0 0 0 0 1 0 0 0 0 1 0 0 0 0 1 0 0 0 0 0 0 0 0 0 0 0 0 0	Image: Non ksa +/ 0 30 0 14 1 18 0 12 0 27 0 30 0 30 0 30 1 12 1 22 1 23 1 24 1 24	E Shot 14 FGST FTS 2nd FGS 3PT FTS GM FGS 3PT FTS Det	13-30 6-18 8-11 15-34 6 2-7 10-12 28-64 6 8-23 18-23 18-23	43.3% 37.5% 72.7% 44.1% 28.6% 83.3% 43.8% 34.8% 34.8%	NG 3 3 5 5 2 2 1 1 1 2 2 1 1 1 2 2 1 1 1 1 2 2 1 1 1 1 2 2 5 5 5 2 2 5 5 5 2 2 5 5 5 5	2. Name 3. Matt Cross I Nysier Brook I Isaiah Wong Hariond Beve 3. Kameron Mo 4. Rodney Mila Anthony Wall 2. Deng Gak am tals ggest lead at Scoring Run ad Changes	erly Gusty r ver 20 (1 st 2:08	F 30 G 34 G 25 04 17 17
Aliam NO. 33 3 0 2 23 1 5 14 22 7 6 3 1 4 22 7 6 3 1 4 22 7 6 8 1 4 22 8 1 8 1 8 1 8 1 8 1 8 1 8 1 8 1 9 1 1 1 1	I se Name Mat Cross Nysier Brocks Cris Lykes Issaib Wong Kameron McGusty Arthony Wake Harbond Bevely Bochsy Miler Dong Gak n Be Street Lead 0 (1 ⁴² 20) (1 ⁴² 20) Scoring Run Jpc ²⁴ 2.2	G G G G 4) 2 0 0 0	Min 26:49 23:18 22:41 30:57 30:34 20:35 24:21 10:01 10:44 MIA 11 (2 nd 4	Corrd: 2- FG M-A 5-7 4-7 5-9 5-13 2-5 0-5 0-5 0-13 28-64 4:03) 8:00)	0 3P M-A 1-2 0-0 3-5 2-6 1-4 1-3 0-2 0-0 0-1 8-23 Point Turn Paint Seco	FT 64A 0-0 0-0 7-7 3-4 0-0 1-2 5-6 2-4 0-0 1-2 5-6 2-4 0-0 1-8-22 8 from strongs	Ret or 1 4 0 0 0 0 1 3 3 1 1 3 3 3 1 3 3	ound or to 2 3 4 8 4 4 8 12 2 2 4 4 8 8 11 11 18	is F 8 1 8 1 8 2 0 2 1 3 0 1 1 1 1 1 1 1 1 20 32 32	Dulls 1 FD 1 2 4 2 1 1 3 2 1 1 3 2 1 1 3 2 1 1 1 3 2 1 1 1 2 4 1 2 4 1 2 4 1 2 4 1 2 4 1 2 4 1 2 1 1 2 4 1 2 1 1 1 1	P A 1 (0 3 (0 0 5 7 (2 0 2 (0 2 (0 2 (0 0 1 1 E (2 0 1 1 1 1 1 1 1 1 1 1 1 1 1	S TCC 0 2 0 1 5 2 3 1 0 0 1 0 3 1 0 0 1 0	ST 1 1 1 1 1 0 1 0 2 0 1 6 nical od S tnd	Fouls: Bloc ss 1 0 0 1 0 0 1 0 0 1 0 0 1 0 0 1 0 0 1 0 0 1 0 0 0 1 0 0 0 1 0 0 0 1 0 0 0 0 0 0 0 0 0 0 0 0 0	Image: Non ksa +/ 0 30 0 14 1 18 0 12 0 27 0 30 0 30 0 30 1 12 1 22 1 23 1 24 1 24	E Shot 14 FGST FTS 2nd FGS 3PT FTS GM FGS 3PT FTS Det	13-30 6-18 8-11 15-34 6 2-7 10-12 28-64 6 8-23 18-23 18-23	43.3% 37.5% 72.7% 44.1% 28.6% 83.3% 43.8% 34.8% 34.8%	NG 3 3 2 2 5 5 7 1 1 1 1 1 1 1 1 1 1 1 1 1 1 1 1 1	2). Name 3 Matt Cross 1 Nysier Brook 1 Isaiah Wong 4 Harlond Bever 5 Kameron Mo 4 Rodney Mille Anthony Wall 2 Deng Gak am tals 3 3 3 3 3 3 3 3 3 4 3 5 3 4 3 5 3 4 3 5 5 4 3 5 5 5 5 5 5 5 5 5 5 5 5 5	erly Gusty r ver 20 (1 st 2:08	F 30 G 34 G 25 04 17 17

					_	,	Offic	al Bas	kebs	I Bo	x Scc	re - F	nal	_	_	_	_	_	_			MAC STOD PM
<u> </u>								Pu	rdue	at	Mia	mi									Game Di	anation: 2:02
3.2	CAA)						12/00	120 W	ateco C	lerte	r, Co	ral Gab	ies -									
K								2020	-21 Me	n's E	asket	bal										
																on	licials	: Roge	r Ayer	s, Bill Covil	nglan Jr., I	Vike Roberts
Purd	lue - 54		Re	cord: 3-	2																	
				FG	3P	FT	Ro	bou	nds	Fo	uls	TP	AS	то		Blo	cks	+/-		Shooti	ng By P	eriod
NO	. Name		Min	M-A	M-A	M-A	OR	DR	тот	PF	FD	IP	AS	10	51	DS.	BA	+/*	18	FG%	15-31	48.4%
1	Aaron Wheele	ar F	20:22	0.6	0.4	0.0	2	2	4	0	1	0	2	1	1	2	1	4	1	3PT%	2-11	18.2%
50	Trevion William	ms F	22:47	4-10	0.0	0.0	3	4	7	5	2	8	0	2	2	0	0	-8		ET%	0-0	0%
5	Brandon New	man G	24:40	3.7	1-3	0.0	1	4	5	5	0	7	2	1	2	0	1	-2	27	FG%	6-29	20.7%
11	Isaiah Thomp	son G	25:01	0-3	0.3	0.0	0	2	2	1	1	0	2	2	1	0	0	-11	-	SPT%	2.14	14.3%
55	Sasha Stefan	ovic G	32:08	1-5	1-4	1.2	0	5	5	3	2	4	1	1	0	0	1	3		ET%	8-10	82%
2	Eric Hunter Jr		26:50	4-10	1-5	2.2	1	1	2	1	0	11	0	0	1	0	1	-7	a	A FON	21.60	35.0%
15	Zach Edey		14:25	5-5	0.0	5-6	0	2	2	5	6	15	1	4	1	0	0	7		3PT%	4-25	16.0%
0	Mason Gillis		22:25	4-10	1-4	0.0	3	3	6	3	0	9	3	2	0	0	1	0		FT%	8-10	80.0%
25	Ethan Morton		11:22	0.4	0.2	0.0	1	2	3	0	1	0	0	0	0	0	0	4	-	Dead	Bull Rate	aunda: 2.0
Tea	m						2	2	4	-		0		1	-		-					
Tot	als			21-60	4.25	8-10	13	27	40	23	13	54	11	14	8	2	5	-4				
																		ONE				
														ecnn	ica.	Fou	SC:N	UNE				
Mian	ni - 58		Be	cord: 3-			_			_					_	_		_	-			
				FG	3P	FT		ebou			ouls	TP	AS	то	ST		icks				ng By P	
	. Name		Min	M-A	M-A	M-A		1 08			70					8	BA	4 1-	18	FG%	5-22	22.7%
33		F		3-6	0.3	1.2	2		5	3	1	7	2	2	0	0	0	12		3PT%	0-10	0.0%
3	Nysier Brooks	s C		3-6	0-1	0.0	1	2	3	3	3	6	0	1	1	1	0	1		FT%	4-8	50%
2	Isaiah Wong	G		2-8	0-4	7-11	0		3	2	8	11	1	2	2	1	0	3	27	FG%	15-25	60.0%
5	Harlond Beve			4-9	0.3	1-3	1	8	9	2	2	9	6	4	4	2	1	0		3PT%	1.7	14.3%
	Kameron Mc0		29:56	5-10	1-3	7-10	1	4	5	0	7	18	2	1	0	0	0	3		FT%	13-21	61.9%
	Rodney Miller		04:42	0.0	0.0	0.0	0		0	3	0	0	0	0	0	0	0	-6	GI	A FG%	20-47	42.6%
1	Anthony Walk	er	17:52	2-5	0.2	0.2	1	1	2	1	1	4	0	3	0	0	1	0		3PT%	1-17	5.9%
22	Deng Gak		17:23	1-3	0-1	1-1	0	5	5	0	1	3	1	0	0	1	0	7		FT%	17-29	58.6%
Tea	m						1	0	1	Г		0		0	Γ				-	Dead	Ball Reb	ounds: 5, 0
Tot	als			20.47	1-17	17-25	1 7	26	33	14	23	58	12	13	7	5	2	4				
							-	-		-	-	Tech	-				and	14-10				
												reci	ince	I FO	uis.	Miller	-	14.10				
_		PUR	MI		Poin	ts fror	n	PI	URI	AIA	16	erio		Deel	-		-					
Big	gest lead	20 (1st 2:08)	4 (2 nd	0:42)		overs	-			10	ΗE	eno	112		hod a	TO						
Res	t Scoring Run	15(1 st 14:35)	a a cond	10.01	Pain		-			28	٩ŀ		15	8 2	na	IC.	ч.					
	d Changes	10(1 14.33)		10.21)		Ind Ch			8	3	41	PUR	3	2	22	54	:					
	es Tied			_		Break			2	8	┨┝		-	_	_	_	_					
							5			8	41	MIA	1	4	44	58	3					
Lim	e with Lead	37:36	02:	US	Benc	n		13	15	1	JL		1			1						

	Citical Basketball Box Score - Final Game Puration: 1250 PM	Official Basketball Box Score - Final Game Head - 100 PM Pittsburgh at Miami Game Curstion: 2:10	Official Basketball Box Score - Final Game Time: 3:40 PM Jacksonville at Miami Game Duration: 156
	FGCU at Miami 12/12/20 Watero Center, Coral Gables	121620 Watso Center, Cont Gables	
NCAA	2020-21 Metric Backetal	2020-21 Merk Basketal	NCAA 2000-21 Merin Basketball
	Officials: Clarence Armstrong, Tony Henderson, Jemel Spearman	Officials: Jamie Luckin, Bill Covington Jr., Raymie Stytons	Otticials: AJ Desai, Sean Hull, Tony Chiazza
FGCU - 66	Record: 3-1	Pittsburgh - 70 Record: 5-1 (1-0)	Jacksonville - 64 Record: 6-3
	FG 3P FT Rebounds FoulsBlocks Shooting By Period	FG 3P FT Rebounds Fouls TR AS TO ST Blocks to Shooting By Period	FG 3P FT Rebounds Fouls TD AS TO GT Blocks 16 Shooting By Period
NO. Name	Min MA MA OR OR TOT PF FD TP AS TO ST BS BA +/* 1# F0% 9-28 34.6%	NO. Name Min M-A M-A M-A OR DR TOT PF FD IF AS 10 S1 as BA +1 1 st FO% 11-25 44.0%	NO. Name Min M-A M-A M-A OR DR TOT PF F0 17 AD 10 31 BS BA *** 141 F0% 11-30 38.7%
14 Eli Abagy	F 38,41 5-12 1-1 0-1 4 5 9 2 2 11 3 3 0 0 4 6 397% 7-17 41.2%	11 Justin Champagnie F 23:55 4-9 0-2 2-3 3 6 9 4 3 10 3 1 1 0 1 11 3PT% 1-7 14:3%	0 Dontarius James F 20:46 7-10 58 0.0 1 1 2 5 2 19 0 2 0 1 1 -5 3PT% 4-13 30.8%
32 Justus Rainwater	C 07:47 0-1 0-0 0-0 1 1 3 1 0 0 1 0 0 1 -1 FT% 3-4 75%	12 Abdoul Karim Coulibaly F 22:04 2:3 0.0 0.0 0 4 4 4 1 4 2 0 0 0 0 19 FT% 4-6 66.7%	33 Cameron Boozer F 03:56 0.1 0.0 0.0 0 0 1 0 0 0 0 0 1 -4 FT% 0-3 0%
1 Luis Bolon	G 3247 0-1 0-0 5-7 1 1 2 0 5 5 8 4 3 0 0 10 and FOR 12-30 40 00	0 Ithial Horton G 26:36 6-11 4-6 2-2 1 1 2 0 1 18 2 0 1 0 0 10 24 F05 15:29 51.7%	2 Corey Romich G 06:13 0-2 0-2 0-0 0 0 0 2 1 0 1 0 1 0 0 1 2 rd F0% 14-28 50.0%
2 Caleb Catto	G 31:49 7-12 4-7 0-0 0 3 3 0 0 18 1 2 1 0 0 3 3PT% 6-13 46.2%	1 Xavier Johnson G 21:29 3-8 0-3 1-1 0 4 4 4 1 7 3 5 2 0 1 14 397% 6-10 60.0% 5 Au/Diese Toney G 38:45 5-10 2-4 3-4 0 5 5 2 2 15 3 1 2 1 1 1 16 PT% 7-10 70%	14 Mo Amold G 35:39 4-7 0-0 0-0 1 4 5 1 2 8 5 3 1 0 0 -6 397% 6-15 40.0%
4 Cyrus Largie	G 2841 311 23 46 2 2 4 2 4 12 2 0 0 1 2 2 FT% 812 667%		23 Tyreese Davis G 35:20 3-6 2-5 0-1 0 4 4 1 1 8 0 2 1 0 1 -7 FT% 4-7 57.1% 11 Trev Sides 32:48 3-7 3-7 0-0 0 3 3 2 3 9 1 0 2 0 0 1-10 cm FC% 25-58 43.1%
10 Zach Anderson	13:08 0-2 0-2 0-0 0 2 2 1 1 0 0 1 1 0 0 -7 0M F0% 21-56 37.5%		
3 Franco Miller	1759 1-3 1-3 2-2 0 1 1 2 1 5 1 1 3 0 0 -1 3P75 13-0 43.35		30 Zameron Boozer 09:18 1.4 0.0 0.2 2 0 2 1 1 2 0 0 1 1 0 -6 307% 10-28 35.7% 3 Kevion Nolan 30:38 2-15 0.5 0.1 0 4 4 3 4 4 6 3 0 0 2 -9 PT% 4-10 40.0%
23 Dom London	08:44 0-3 0-3 0-0 0 1 1 0 1 0 0 0 0 0 0 -2 FT% 11-16 68.8%	22 Nike Sibande 07:59 1-2 1-1 0-0 1 1 2 2 0 3 0 3 0 0 0 3 FT% 11-16 68.6% 2 Femi Odukale 18:28 2-4 0-0 0-1 0 3 3 1 1 4 1 4 1 0 0 6 Devided Intervented 1	3 Kevion Notan 3038 2-15 0-5 0-1 0 4 4 3 4 4 6 3 0 0 2 -9 PTs 4-10 40.05 21 Denick Flowers 06:33 0-1 0-1 0-0 0 0 0 0 0 0 1 0 0 0 -6 Dead Ball Rebounds 2.0
0 Dakota Rivers	20:24 5-11 5-11 0-0 0 1 1 3 0 15 0 0 0 2 1 10 Deed Ball Rebounds 3.0	2 Patrill Courtable 16.28 2-4 0-0 0-1 0-3 3 1 1 4 1 4 1 0 0 6 Dead Ball Rebounds:3,1	21 Demok Howers UBC33 0-1 0-1 0-0 0 0 0 0 0 0 1 0 0 0 0 0 -6 Dead Ball Rebounds: 2, 0 13 Bryce Workman 18:49 55 0-0 4-6 0 2 2 5 6 14 0 0 0 0 0 7
Team	1 3 4 0 1	21 Terrell Brown 0504 00 00 0 1 1 1 0 0 0 0 0 0 3	Team 3 4 0 1 0 1 0 1 0 7
Totals	21-56 13-30 11-16 8 20 28 13 15 66 15 13 8 3 8 4	31 Onvebuchi Ezeakudo 02:08 0.0 0.0 0.0 0.0 1.0 0.0 0.0 0.0 5	Totals 25-58 10-28 4-10 7 19 26 21 20 64 14 11 6 2 5 -9
- Charles	Technical Fouls:NONE	Team 2 7 9 0 1	
		Totals 28-54 7-17 11-16 7 36 43 23 14 70 16 16 8 2 5 15	Technical Fouls::NONE
Miami - 62	Record: 3-1 FG 3P FT Rebounds Fouls Blocks Shooting By Period	Technical Fouls:Chamcaorie 2 nd :52	Miami - 73 Record: 4-2
NO Name	Min MA MA MA OR DE TOT DE ED TP AS TO ST Blocks +/- Shooting By Period	Niami - 55 Record: 3-2 (0-1)	NO. Name Min MA MA MA MA OR DR TOT PF FD TT AS TO ST Blocks +/* Shooting By Period
33 Matt Cross		Miami - 55 Necord: 3-2 (0-1) FG 3P FT Rebounds Fouls Blocks Shooting By Period	
3 Nysier Brooks	F 2729 1.5 0.2 0.0 2 2 4 2 0 2 1 2 0 0 1 1 3PT% 1.0 11.1% C 3346 4.7 0.0 5.7 6 9 15 3 6 13 1 1 0 2 0 .11 FT% 5.7 71.4%	NO. Name HG 3P F1 Hebounds Folus TP AS TO ST Blocks +/- yet F05 7.2 22	1 Anthony Walker F 32:59 5-10 0-1 8-8 1 9 10 3 6 18 1 2 1 3 0 14 397% 5-13 38.5% 3 Nysier Brooks C 20:35 0-3 0-0 2-4 2 6 8 3 2 2 0 4 1 1 0 0 FT% 10-10 10%
2 Isalah Wong		No. Name No. 101 101 101 101 101 101 101 101 101 10	2 Isaah Wong G 35:32 9:18 3-7 4-5 4 5 9 1 6 2 5 1 2 0 0 0 10 10 10 10 10 10 10 10 10 10 10
2 Isaan Wong 5 Harlond Beverly		3 Nusier Brooks C 2426 12 10 00 00 1 3 4 4 3 2 0 1 0 1 0 15 FTs 11-0 255	4 Eligh Olanlyi G 2005 14 01 22 0 0 4 2 4 0 2 0 0 0 2 2075 17 1435
23 Kameron McGusty	G 3852 4-13 0-5 1-2 0 5 5 3 3 9 4 3 2 0 1 -6 397% 2-10 20.0% G 04:33 1-1 1-1 0-0 0 0 0 0 0 3 1 2 1 0 0 0 FT% 4-6 66.7%	2 Isaiah Wong G 3616 6-10 35 6-9 1 2 3 2 5 21 1 1 2 1 1 -9 90 FOS 10.28 35.75	5 Haring Bayely G 27:09 27 15 0.0 2 2 4 4 0 5 3 1 1 0 0 7 FTs 11-15 73.35
23 Kameron McGusty 1 Anthony Walker		4 Eliah Olampi G 3654 212 07 34 1 1 2 2 2 7 3 2 2 0 1 -9 397% 516 3135	13 Earl Timberlake 25:31 35 1.2 56 1 4 5 3 4 12 2 4 1 0 0 4 GM F0% 23:60 33.35
1 Anthony Walker 22 Deng Gak		5 Harlond Boverty G 34:34 3:11 1:5 2:8 0 4 4 1 5 9 3 7 1 0 0 -20 FTs 5:11 4555	33 Matt Cross 28:50 39 1-3 0.0 5 3 8 1 1 7 0 1 0 1 1 5 3975 6-20 20.05
14 Bodney Miller	19:08 1-3 0-0 1-2 1 3 4 1 1 3 0 1 0 2 0 3 3PT% 3-19 15.8% 02:04 0-2 0-0 0-0 1 0 1 0 0 0 0 1 0 0 0 -1 FT% 9-13 69.2%	33 Matt Cross 14:46 1-4 0-1 2-2 0 2 2 1 1 4 0 0 1 0 0 -9 00 P05 17-52 32.75	14 Bodney Miler 0033 0-0 0-0 0-0 0-0 0-0 0-0 0-0 0-2 PT% 21-25 84.0%
14 Hodney Miler 15 Wille Herenton	02:18 0-1 0-1 0-0 0 0 0 0 0 0 0 0 0 0 0 0 0 0	22 Deno Gak 15:04 0.0 0.0 0.0 3 3 3 0 0 0 0 1 0 4 3PT% 5:24 20.8%	22 Deng Gak 03:40 0.2 0.0 0.0 2 0 2 1 0 0 1 0 0 0 1 4 Deat Rel Retrorte 1 0
	02.18 01 01 00 0 0 0 0 0 0 0 0 0 0 0 0 0 0	15 Wille Herenton 02:41 0-0 0-0 0-0 0 0 0 0 0 0 0 0 0 0 3 FT% 16-31 51.6%	15 Wile Herenton 05:06 0-2 0-1 0-0 0 0 0 0 0 1 0 0 0 1
Team		Team 0 1 1 0 0 Dead Ball Rebounds:7,0	Team 2 1 3 0 0
Totals	25-59 3-19 9-13 14 29 43 15 13 62 8 15 7 8 3 -4	Totals 17-52 5-24 16-31 6 23 29 14 22 55 7 13 6 5 2 -15	Totals 23-60 6-20 21-25 19 30 49 20 21 73 9 16 4 5 2 9
	Technical Fouls::NONE	Technical Fouls: NONE	Technical Fouls: NONE
FGC	MIA Points from FGC MIA Deviced by Period Section		JAX MIA
Biggest lead 6 (2 nd 0)		Points from P11 MIA Period by Period Scoring	Points from JAX MIA Period by Period Scoring
		Best Scoring Run 11(2nd 9:14) 8(2nd 15:45) Paint 26 20 PIT 27 43 70	Best Scoring Run 7(2 nd 11:45) 8(1 st 11:16) Paint 30 28 JAX 26 38 64
	7(117:25) Paint 8 40 FGC 28 38 66		
Lead Changes	10 Second Chance 13 15 FGC 28 38 66	Lead Changes 4 Second Chance 6 1	Lead Changes 2 Second Change 10 16
Lead Changes Times Tied	10 Second Chance 13 15 FGC 28 38 66 10 Fast Breaks 4 9 Hit 20 24 50	Times Tied 2 Fast Breaks 13 13	Times Tied 2 Fast Breaks 8 6 Hit or 70 To
Lead Changes	10 Second Chance 13 15 FGC 28 38 66 10 Fast Breaks 4 9 Hit 20 24 50	Lead Changes 4 Second Chance 6 1	Lead Changes 2 Second Chance 10 16
Lead Changes Times Tied	10 Second Chance 13 15 FGC 28 38 66 10 Fast Breaks 4 9 Hit 20 24 50	Times Tied 2 Fast Breaks 13 13	Times Tied 2 Fast Breaks 8 6 Hit or 70 To

					12	Mi:	ami	at Vi at Vi at Colo 21 Mar	rgir	nia 1 Bad	ech	1			Offic	ists:	ibger.	Ayers,	Brian D		Att	Duration: 21 endance: 21
Miami - 78		R	ecord: 4		۶.																	
			FG	3P	FT			unds		uls	TP	AS	то	ST	Blo		+6				ByP	
NO. Name		Min	M-A	M-A	M-A	OR	DR	TOT	PF	FD				÷.	8	BA		131	FG%		14-27	51.9%
1 Anthony Walker	F	12:18	1-3	0-1	0-0	0	0	0	2	0	2	2	3	0	0	0	12		3PT9		2-9	22.2%
3 Nysier Brooks	C	20:38	5-5	0-0	0-0	2	-4	6	2	1	10	1	2	0	1	0	3		FT%		34	75%
2 Isaiah Wong	G	35:12	4-11	3-9	5-6	1	4	5	4	6	16	3	2	1	0	0	-4	2 ^{rs}	fG%		16-29	55.2%
4 Elijah Olaniyi	G	34:06	4-8	1-4	2-2	0	3	3	1	2	11	2	1	0	0	1	-9		3PT9		8-16	50.0%
5 Harlond Beverly	G	30:20	6-13	2-4	0-0	1	8	9	3	0	14	6	5	2	0	1	-8		FT%		5-6	83.3%
22 Deng Gak		14:45	4-4	0-0	0-0	0	3	3	2	0	8	0	0	1	1	0	-5	GA	IFG% 3PT%		30-56	53.6% 40.0%
33 Matt Cross		25:46	6-8	4-6	0-0	0	2	2	2	1	16	1	4	2	0	0	8		SP19 ET%		8,10	40.0%
13 Earl Timberlake		25:29	0-4	0-1	1-2	0	4	- 4	3	1	1	5	2	1	0	2	-7					au.un/s: 2.0
15 Willie Herenton		01:26	0-0	0-0	0-0	0	0	0	0	0	0	0	0	0	0	0	0		Dea	d Ha	II Hebo	unds: 2,0
Team						1	1	2			0		0									
Totals			30-56	10-25	5 8-10	5	29	34	19	11	78	20	19	7	2	4	-2					
												т	echr	nical	Fou							
Virginia Tech - 80		B	cord: 8	-1 (2-0													ONE					
Virginia Tech - 80		R	FG	-1 (2-0 3P	FT	R	bo	unds	Fo	uls	*0				Blo				Shoo	đing	By Pi	ariod
Virginia Tech - 80 NO. Name		Rin						unds TOT	Fo		тр	AS	то	ST	Blo		ONE +/•	14	Shoo FG%		By P	ariod 42.1%
	F		FG	3P	FT						TP 26	AS 4	TO	ST 1		cks		741		. 1 6 8	16-38 5-16	42.1%
NO. Name	F	Min	FG M-A	3P M-A	FT M-A	OR	DR	TOT	PF	FD				÷	8	cks BA	+/•	Ĺ	FG% 3PT% FT%	6 6	16-38 5-16 5-8	42.1% 31.3% 62.5%
NO. Name 22 Keve Auma		Min 31:18	FG M-A 9-16	3P M-A 1-4	FT M-A 7-10	OR 3	DR 3	TOT 6	PF	FD 7	26	4	1	1	BS 3	cks BA 0	+/ • 2	Ĺ	FG% 3PT%	6 6	16-38 5-16	42.1%
NO. Name 22 Keve Aluma 25 Justyn Mutts	F	Min 31:18 34:40	FG M-A 9-16 5-11	3P M-A 1-4 3-5	FT M-A 7-10 2-5	0R 3 3	0R 3 6	тот 6 9	22	FD 7 4	26 15	4	1 3	1	88 3 0	cks BA 0	+/• 2 8	Ĺ	FG% 3PT9 FT% FG% 3PT9	1 6 E	16-38 5-16 5-8 13-24 4-7	42.1% 31.3% 62.5% 54.2% 57.1%
NO. Name 22 Keve Auma 25 Justyn Mutts 3 Wabissa Bede	F	Min 31:18 34:40 26:11	FG M-A 9-16 5-11 1-3	3P M-A 1-4 3-5 1-2	FT M-A 7-10 2-5 1-3	0R 3 3 0	3 6 1	тот 6 9 1	2 2 3	FD 7 4 2	26 15 4	4 2 2	1 3 3	1 3 2	88 3 0 0	0 1 0	*/* 2 8 -3	2 ^{es}	FG% 3PT% FT% FG% 3PT% FT%	1	16-38 5-16 5-8 13-24 4-7 8-13	42.1% 31.3% 62.5% 54.2% 57.1% 61.5%
NO. Name 22 Keve Auma 25 Justyn Mutts 3 Wabissa Bode 4 Nahiem Alleyne	G	Min 31:18 34:40 26:11 24:36	FG M-A 9-16 5-11 1-3 2-7	3P M-A 1-4 3-5 1-2 1-2	FT M-A 7-10 2-5 1-3 2-2	0R 3 3 0 1	3 6 1 0	6 9 1	2 2 3 1	FD 7 4 2 1	26 15 4 7	4 2 2 1	1 3 3 2	1 3 2 2	88 3 0 0 0	0 1 0 0	* 2 8 3 Q	2 ^{es}	FG% 3PT9 FT% FG% 3PT9 FT% FG%	1	16-38 5-16 5-8 13-24 4-7 8-13 29-62	42.1% 31.3% 62.5% 54.2% 57.1% 61.5% 46.8%
NO. Name 22 Keve Auma 25 Justyn Mutts 3 Wabissa Bede 4 Nahiem Aleyne 23 Tyrece Radford	G	Min 31:18 34:40 26:11 24:36 34:00	FG M-A 9-16 5-11 1-3 2-7 6-9	3P M-A 1-4 3-5 1-2 1-2 0-1	FT M-A 7-10 2-5 1-3 2-2 1-1	0R 3 0 1	DR 3 6 1 0 8	тот 6 9 1 1 9	2 2 3 1 2	FD 7 4 2 1 1	26 15 4 7 13	4 2 2 1	1 3 2 0	1 3 2 2 1	85 0 0 0 0	Cks BA 0 1 0 0 0	* 2 8 3 8 7	2 ^{es}	FG% 3PT% FT% 4FG% 3PT% FT% 4FG% 3PT%	1	16-38 5-16 5-8 13-24 4-7 8-13 29-62 9-23	42.1% 31.3% 62.5% 54.2% 57.1% 61.5% 46.8% 39.1%
22 Keve Auma 25 Justyn Mutts 3 Wabissa Bede 4 Nahlem Aleyne 23 Tyrece Radford 35 Cordell Pernsl 0 Hunter Cattoor 15 Jalen Cone	G	Min 31:18 34:40 26:11 24:36 34:00 08:42	FG M-A 9-16 5-11 1-3 2-7 6-9 0-0	3P M-A 1-4 3-5 1-2 1-2 0-1 0-0	FT M-A 7-10 2-5 1-3 2-2 1-1 0-0	OR 3 3 0 1 1 0	DR 3 6 1 0 8 1	TOT 6 9 1 1 9 1	2 2 3 1 2 1 0 0	FD 7 4 2 1 1 0 2 2	26 15 4 7 13 0 3 12	4 2 1 1 0	1 3 2 0 1 1 0	1 3 2 1 0 2 1	88 3 0 0 0 0 0	0 1 0 0 0 0 0 0 0 0 0 0 0 0 0 0 0 0 0 0	* 28787038	2 ^{es}	FG% 3PT% FG% 3PT% FG% 3PT% FG% 3PT% FT%		16-38 5-16 5-8 13-24 4-7 8-13 29-62 9-23 13-21	42.1% 31.3% 62.5% 54.2% 57.1% 61.5% 46.8% 39.1% 61.9%
NO. Name 22 Keve Aluma 25 Justyn Mutts 3 Wabissa Bode 4 Nahiem Aleyne 23 Tyrece Ratford 35 Cordell Pemsil 0 Hurter Cattoor	G	Min 31:18 34:40 26:11 24:36 34:00 08:42 17:19	FG M-A 9-16 5-11 1-3 2-7 6-9 0-0 1-4	3P M-A 1-4 3-5 1-2 1-2 0-1 0-0 1-2	FT M-A 7-10 2-5 1-3 2-2 1-1 0-0 0-0	0R 3 0 1 1 0 0 0	3 6 1 0 8 1 0	TOF 6 9 1 1 9 1 0	2 2 3 1 2 1 0	FD 7 4 2 1 1 0 2	26 15 4 7 13 0 3	4 2 2 1 1 0	1 3 3 2 0 1	1 3 2 2 1 0 2	88 0 0 0 0 0 0	0 1 0 0 0 0 1 1 0 0 1 0 0 1 0 0 1 0 0 1 0	* 2878703	2 ^{es}	FG% 3PT% FG% 3PT% FG% 3PT% FG% 3PT% FT%		16-38 5-16 5-8 13-24 4-7 8-13 29-62 9-23 13-21	42.1% 31.3% 62.5% 54.2% 57.1% 61.5% 46.8% 39.1%
NO. Name 22 Keve Auma 25 Justyn Mutts 3 Wabiesa Bede 4 Nahiem Aleyne 23 Tyroce Radford 35 Cordell Pemal 0 Hunter Cattoor 15 Jalen Cone	G	Min 31:18 34:40 26:11 24:36 34:00 08:42 17:19 15:04	FG M-A 9-16 5-11 1-3 2-7 6-9 0-0 1-4 5-10	3P M-A 1-4 3-5 1-2 1-2 0-1 0-0 1-2 2-7	FT M-A 7-10 2-5 1-3 2-2 1-1 0-0 0-0 0-0 0-0	0R 3 0 1 1 0 0 0	3 6 1 0 8 1 0 0 0	TOT 6 9 1 1 9 1 0 0	2 2 3 1 2 1 0 0	FD 7 4 2 1 1 0 2 2	26 15 4 7 13 0 3 12	4 2 1 1 0 1 2	1 3 2 0 1 1 0	1 3 2 1 0 2 1	88 0 0 0 0 0 0 0	cks BA 0 1 0 0 0 0 1 0 0	* 28787038	2 ^{es}	FG% 3PT% FG% 3PT% FG% 3PT% FG% 3PT% FT%		16-38 5-16 5-8 13-24 4-7 8-13 29-62 9-23 13-21	42.1% 31.3% 62.5% 54.2% 57.1% 61.5% 46.8% 39.1% 61.9%
Ko. Name Z2 Keve Auma Z5 Justyn Mutts Wabissa Bede Anahiem Alleyne Tyrocc Radford S Cordell Pemsil U Hurter Cattoor 15 Javie None S David N'Guessan	G	Min 31:18 34:40 26:11 24:36 34:00 08:42 17:19 15:04 02:10	FG M-A 9-16 5-11 1-3 2-7 6-9 0-0 1-4 5-10 0-0	3P M-A 1-4 3-5 1-2 1-2 0-1 0-0 1-2 2-7 0-0	FT M-A 7-10 2-5 1-3 2-2 1-1 0-0 0-0 0-0 0-0 0-0	OR 3 3 0 1 1 0 0 0 0	DR 3 6 1 0 8 1 0 0 0 0	TOF 6 9 1 1 9 1 0 0 0	2 2 3 1 2 1 0 0	FD 7 4 2 1 1 1 0 2 2 0	26 15 4 7 13 0 3 12 0	4 2 1 1 0 1 2 1	1 3 2 0 1 1 0 0	1 3 2 1 0 2 1 0	3 0 0 0 0 0 0 0 0 0 0	cks BA 0 1 0 0 0 0 1 0 0	* 287870382	2 ^{es}	FG% 3PT% FG% 3PT% FG% 3PT% FG% 3PT% FT%		16-38 5-16 5-8 13-24 4-7 8-13 29-62 9-23 13-21	42.1% 31.3% 62.5% 54.2% 57.1% 61.5% 46.8% 39.1% 61.9%
NO. Name Z2 Keve Aluma Z5 Justyn Mutts Wabiss Bode Nublem Aleyne Tysce Radford S0 Cordell Pemal O Hurter Catloor Jalen Cone D Jalen Cone D Jakin Kusesan Jankin Maddox	G	Min 31:18 34:40 26:11 24:36 34:00 08:42 17:19 15:04 02:10	FG M-A 9-16 5-11 1-3 2-7 6-9 0-0 1-4 5-10 0-0	3P M-A 1-4 3-5 1-2 1-2 0-1 0-0 1-2 2-7 0-0	FT M-A 7-10 2-5 1-3 2-2 1-1 0-0 0-0 0-0 0-0 0-0	08 3 3 0 1 1 1 0 0 0 0 0 0 0 0	0R 3 6 1 0 8 1 0 0 0 0 0 0 0	TOT 6 9 1 1 9 1 0 0 0 0 0	2 2 3 1 2 1 0 0 0 0	FD 7 4 2 1 1 1 0 2 2 0	26 15 4 7 13 0 3 12 0 0	4 2 1 1 0 1 2 1	1 3 2 0 1 1 0 0 0	1 3 2 1 0 2 1 0	3 0 0 0 0 0 0 0 0 0 0	cks BA 0 1 0 0 0 0 1 0 0	* 287870382	2 ^{es}	FG% 3PT% FG% 3PT% FG% 3PT% FG% 3PT% FT%		16-38 5-16 5-8 13-24 4-7 8-13 29-62 9-23 13-21	42.1% 31.3% 62.5% 54.2% 57.1% 61.5% 46.8% 39.1% 61.9%
Ko. Name Z2 Keve Auma Z5 Justyn Mutts Wabiesa Bede Nahiem Alleyne Z3 Tyrece Radford S Cordell Pemal Uniter Cattoor S Jaine Cone S David N/Guessan Taam	G	Min 31:18 34:40 26:11 24:36 34:00 08:42 17:19 15:04 02:10	FG M-A 9-16 5-11 1-3 2-7 6-9 0-0 1-4 5-10 0-0 0-0 0-2	3P M-A 1-4 3-5 1-2 1-2 0-1 0-0 1-2 2-7 0-0 0-0 0-0	FT M-A 7-10 2-5 1-3 2-2 1-1 0-0 0-0 0-0 0-0 0-0 0-0 0-0 0-0	088 3 3 0 1 1 1 0 0 0 0 0 0 0 0 0	3 6 1 0 8 1 0 0 0 0 0 1	TOT 6 9 1 1 9 1 0 0 0 0 0 1	2 2 3 1 2 1 0 0 0 0	FD 7 4 2 1 1 1 0 2 2 0 0 0	26 15 4 7 13 0 3 12 0 0 0	4 2 2 1 1 1 0 1 2 1 0 1 1 1 1 0	1 3 2 0 1 1 0 0 0 0 0	1 3 2 2 1 0 2 1 0 2 1 0 0 0 12	88 3 0 0 0 0 0 0 0 1 4	cks BA 0 1 0 0 0 1 0 0 0 0 2	+ 2 8 3 8 7 0 3 8 2 5 2	2 ^{es}	FG% 3PT% FG% 3PT% FG% 3PT% FG% 3PT% FT%		16-38 5-16 5-8 13-24 4-7 8-13 29-62 9-23 13-21	42.1% 31.3% 62.5% 54.2% 57.1% 61.5% 46.8% 39.1% 61.9%
No. Name No. Name Z2 Kove Alumna Zis Justyn Mutis Wabksas Bode A Nahiem Aligne Zi Tyroce Ranford Zi Tyroce Ranford Si Cortell Prensi O Hutter Cattoor To Later Cattoor S Dark NGuessan Totals	F G G	Min 31:18 34:40 26:11 24:36 34:00 08:42 17:19 15:04 02:10 06:00	FG M-A 9-16 5-11 1-3 2-7 6-9 0-0 1-4 5-10 0-0 0-2 29-62	3P M-A 1-4 3-5 1-2 1-2 0-1 0-0 1-2 2-7 0-0 0-0 9-23	FT M-A 7-10 2-5 1-3 2-2 1-1 0-0 0-0 0-0 0-0 0-0 13-21	0R 3 0 1 1 0 0 0 0 0 0 0 8	3 6 1 0 8 1 0 0 0 0 0 1 20	TOT 6 9 1 1 9 1 0 0 0 0 0 1 28	PF 2 2 3 1 2 1 0 0 0 0 0 11	FD 7 4 2 1 1 1 0 2 2 0 0 0	26 15 4 7 13 0 3 12 0 0 0 80	4 2 2 1 1 1 2 1 0 1 2 1 0 14	1 3 2 0 1 1 0 0 0 0 0 11 °echr	1 3 2 2 1 0 2 1 0 0 0 12 12	88 3 0 0 0 0 0 0 0 1 Fou	cks BA 0 1 0 0 0 0 1 0 0 0 0 2 1 5: N	+/- 2 8 -3 -8 7 0 3 8 -2 -5 2 0NE	2 ^{es}	FG% 3PT% FG% 3PT% FG% 3PT% FG% 3PT% FT%		16-38 5-16 5-8 13-24 4-7 8-13 29-62 9-23 13-21	42.1% 31.3% 62.5% 54.2% 57.1% 61.5% 46.8% 39.1% 61.9%
Z2 Keve Aluma Z5 Jushyn Muts 33 Wabissa Bode 4 Nahiem Alleyne 35 Cordol Pennsi 0 Hurter Cattoor 15 Jaien Cone 5 David WGuessan 13 Darius Maddox Teatals Cane	F G G	Min 31:18 34:40 26:11 24:36 34:00 08:42 17:19 15:04 02:10 06:00 Hok	FG MA 9-16 5-11 1-3 2-7 6-9 0-0 1-4 5-10 0-0 0-2 29-62 29-62	3P M-A 1-4 3-5 1-2 1-2 0-1 0-0 1-2 2-7 0-0 0-0 9-23 9-23	FT M-A 7-10 2-5 1-3 2-2 1-1 0-0 0-0 0-0 0-0 0-0 13-21 13-21	0R 3 3 0 1 1 0 0 0 0 0 0 0 0 0 0 8	3 6 1 0 8 1 0 0 0 0 0 1 20	TOT 6 9 1 1 9 1 0 0 0 0 0 1 28	PF 2 2 3 1 2 1 0 0 0 0 0 11	FD 7 4 2 1 1 1 0 2 2 0 0 0 19	26 15 4 7 13 0 3 12 0 0 0 80	4 2 2 1 1 1 2 1 0 1 2 1 0 14	1 3 2 0 1 1 0 0 0 0 0 11	1 3 2 2 1 0 2 1 0 0 0 12 12	88 3 0 0 0 0 0 0 0 1 Fou	cks BA 0 1 0 0 0 0 1 0 0 0 0 2 1 5: N	+/- 2 8 -3 -8 7 0 3 8 -2 -5 2 0NE	2 ^{es}	FG% 3PT% FG% 3PT% FG% 3PT% FG% 3PT% FT%		16-38 5-16 5-8 13-24 4-7 8-13 29-62 9-23 13-21	42.1% 31.3% 62.5% 54.2% 57.1% 61.5% 46.8% 39.1% 61.9%
No. Name No. Name Z2 Kove Aluma Z5 Justyn Mins Wabisas Bode A Nahiem Alleyne Z3 Tyroce Radford Si Godd Femai Hardr Catloor S Dark NGuessan S Dark NGuessan Tetals Elggest lead 4 (4 ²⁴ 17	F G G G	Min 31:18 34:40 26:11 24:36 34:00 08:42 17:19 15:04 02:10 06:00 Holki 7 (2 nd	FG MA 9-16 5-11 1-3 2-7 6-9 0-0 1-4 5-10 0-0 0-2 29-62 29-62 29-62 16:05)	3P MA 1-4 3-5 1-2 1-2 0-1 1-2 2-7 0-0 0-0 1-2 2-7 0-0 0-0 9-23 9-23 Poin Tur	FT M-A 7-10 2-5 1-3 2-2 1-1 0-0 0-0 0-0 0-0 0-0 0-0 13-21 13-21	0R 3 3 0 1 1 0 0 0 0 0 0 0 0 0 0 8	3 6 1 0 8 1 0 0 0 0 0 1 20	TOF 6 9 1 1 9 1 1 9 1 1 0 0 0 0 0 1 28 28 2anes 19	2 2 3 1 2 1 0 0 0 0 11	PD 7 4 2 1 1 1 0 2 2 0 0 0 19 19	26 15 4 7 13 0 3 12 0 0 0 80	4 2 2 1 1 1 2 1 0 1 2 1 0 14	1 3 2 0 1 1 0 0 0 0 0 11 °echr	1 3 2 2 1 0 2 1 0 0 0 12 12	85 3 0 0 0 0 0 0 0 1 Fou	cks BA 0 1 0 0 0 1 0 0 1 0 0 1 0 0 1 0 0 1 0 0 1 0 0 0 1 0 0 0 1 0 0 0 0 1 0 0 0 0 0 0 0 0 0 0 0 0 0	+/- 2 8 -3 -8 7 0 3 8 -2 -5 2 0NE	2 ^{es}	FG% 3PT% FG% 3PT% FG% 3PT% FG% 3PT% FT%		16-38 5-16 5-8 13-24 4-7 8-13 29-62 9-23 13-21	42.1% 31.3% 62.5% 54.2% 57.1% 61.5% 46.8% 39.1% 61.9%
22 Kove Atuma 22 Južný Mutis 3 Wabissa Bode 4 Nahien Alleyne 23 Tyroce Ratford 35 Cordol Pensi 0 Harter Cattoor 15 Jalan Consen 13 Darius Matidox Teatis Cane Biggest lead I (1 ^{an} 17)	5 52) 1 52) 1	Min 31:18 34:40 26:11 24:36 34:00 08:42 17:19 15:04 02:10 06:00 Holki 7 (2 nd 12 (1 st	FG MA 9-16 5-11 1-3 2-7 6-9 0-0 1-4 5-10 0-0 0-2 29-62 29-62 29-62 16:05)	3P MA 1-4 3-5 1-2 1-2 0-1 0-0 1-2 2-7 0-0 0-0 0-0 9-23 Poin Tur Pain	FT M-A 7-10 2-5 1-3 2-2 1-1 0-0 0-0 0-0 0-0 0-0 0-0 13-21 13-21	0R 3 3 0 1 1 1 0 0 0 0 0 0 0 0 8 8	200 C	TOT 6 9 1 1 9 1 0 0 0 0 0 0 0 1 28 28 220000 1 9 38	PF 2 2 3 1 2 1 0 0 0 0 11	PD 7 4 2 1 1 1 0 2 2 0 0 0 19 19 0 kles 32	26 15 4 7 13 0 3 12 0 0 0 80	4 2 1 1 0 1 2 1 0 14 T	1 3 2 0 1 1 1 0 0 0 0 1 1 1 0 0 0 1 1 1 0 0 0 0 1 1 1 0 0 0 0 1 1 1 0	1 3 2 2 1 0 2 1 0 0 0 12 12 12 12 12 12 12 12 12 12 12 12 12	85 3 0 0 0 0 0 0 0 0 1 Foul find	cks BA 0 1 0 0 0 0 1 0 0 0 1 0 0 0 1 0 0 0 1 0 0 0 1 0 0 0 0 1 0 0 0 0 1 0 0 0 0 0 0 0 0 0 0 0 0 0	+/- 2 8 -3 -3 8 -7 0 3 8 -2 5 2 0NE 0T	2 ^{es}	FG% 3PT% FG% 3PT% FG% 3PT% FG% 3PT% FT%		16-38 5-16 5-8 13-24 4-7 8-13 29-62 9-23 13-21	42.1% 31.3% 62.5% 54.2% 57.1% 61.5% 46.8% 39.1% 61.9%
No. Name 22 Keye Aluma 23 Jutzjn Matts 3 Wabiesa Bode 4 Nahien Aleyna 23 Contal Pensil 0 Hatter Aleyna 24 Contal Pensil 0 Hatter Catbor 15 Jakin Kotdox 13 Darkin Meddox Team Team Best Scoring Run (§ (2*6)) Laid Changes	F G G G G 32) 1 (32) 1 (32)	Min 31:18 34:40 26:11 24:36 34:00 08:42 17:19 15:04 02:10 06:00 Hold 7 (2 nd 12 (1 st	FG MA 9-16 5-11 1-3 2-7 6-9 0-0 1-4 5-10 0-0 0-2 29-62 29-62 29-62 16:05)	3P MA 1-4 3-5 1-2 1-2 0-1 1-2 2-7 0-0 0-0 0-0 9-23 9-23 9-23 9-23 9-23 9-23 9-23 9-23	FT M-A 7-10 2-5 1-3 2-2 1-1 0-0 0-0 0-0 0-0 0-0 13-21 13-21	0R 3 3 0 1 1 1 0 0 0 0 0 0 0 0 0 0 0 8 8	200 C	TOT 6 9 1 1 9 1 1 0 0 0 0 0 0 0 1 2 8 2 38 5 5	2 2 3 1 2 1 0 0 0 0 0 11	PD 7 4 2 1 1 1 0 2 2 0 0 0 19 19 0 10 32 11	26 15 4 7 13 0 3 12 0 0 0 80	4 2 2 1 1 1 2 1 0 1 2 1 0 14	1 3 2 0 1 1 1 0 0 0 0 1 1 1 0 0 0 1 1 1 0 0 0 0 1 1 1 0 0 0 0 1 1 1 0	1 3 2 2 1 0 2 1 0 2 1 0 0 1 2 1 0 0 1 2 1 0 0 1 2 1 0 0 1 1 2 1 0 1 0	85 3 0 0 0 0 0 0 0 1 Fou	cks BA 0 1 0 0 0 0 1 0 0 0 1 0 0 0 1 0 0 0 1 0 0 0 1 0 0 0 0 1 0 0 0 0 1 0 0 0 0 0 0 0 0 0 0 0 0 0	+/- 2 8 -3 -3 8 -2 -5 2 0 NE	2 ^{es}	FG% 3PT% FG% 3PT% FG% 3PT% FG% 3PT% FT%		16-38 5-16 5-8 13-24 4-7 8-13 29-62 9-23 13-21	42.1% 31.3% 62.5% 54.2% 57.1% 61.5% 46.8% 39.1% 61.9%
22 Kove Atuma 22 Južný Mutis 3 Wabissa Bode 4 Nahien Alleyne 23 Tyroce Ratford 35 Cordol Pensi 0 Harter Cattoor 15 Jalan Consen 13 Darius Matidox Teatis Cane Biggest lead I (1 ^{an} 17)	F G G G S S 2 1 2 52) 1 3 3 3 3 3 3 3 3 3 3 3 3 3 3 3 3 3 3 3	Min 31:18 34:40 26:11 24:36 34:00 08:42 17:19 15:04 02:10 06:00 Hold 7 (2 nd 12 (1 st	FG MA 9-16 5-11 1-3 2-7 6-9 0-0 1-4 5-10 0-0 0-2 29-62 29-62 16:05) 1:15)	3P MA 1-4 3-5 1-2 1-2 0-1 1-2 2-7 0-0 0-0 0-0 9-23 9-23 9-23 9-23 9-23 9-23 9-23 9-23	FT MA 7-10 2-5 1-3 2-2 1-1 0-0 0-0 0-0 0-0 0-0 0-0 0-0 13-21 1 13-21 1 13-21 1 13-21 1 13-21 1 13-21 1 13-21 1 13-21 13-21 13-21 13-21 13-21 13-21 14-	0R 3 3 0 1 1 1 0 0 0 0 0 0 0 0 0 0 0 8 8	200 C	TOT 6 9 1 1 9 1 0 0 0 0 0 0 0 1 28 28 220000 1 9 38	PF 2 2 3 1 2 1 0 0 0 0 0 11	PD 7 4 2 1 1 1 0 2 2 0 0 0 19 19 0 kles 32	26 15 4 7 13 0 3 12 0 0 80	4 2 1 1 0 1 2 1 0 14 T	1 3 2 0 1 1 1 0 0 0 0 0 1 1 1 2 0 0 1 1 1 0 0 0 0	1 3 2 2 1 0 2 1 0 0 0 12 12 12 12 12 12 12 12 12 12 12 12 12	85 3 0 0 0 0 0 0 0 0 1 Foul find	cks BA 0 1 0 0 0 1 0 0 0 1 0 0 0 1 0 0 0 1 0 0 0 1 0 0 0 1 0 0 0 1 0 0 0 1 0 0 0 1 0 0 0 1 0 0 0 1 0 0 0 0 1 0 0 0 0 0 1 0	+/- 2 8 -3 -3 8 -7 0 3 8 -2 5 2 0NE 0T	2 ^{es}	FG% 3PT% FG% 3PT% FG% 3PT% FG% 3PT% FT%		16-38 5-16 5-8 13-24 4-7 8-13 29-62 9-23 13-21	42.1% 31.3% 62.5% 54.2% 57.1% 61.5% 46.8% 39.1% 61.9%

								ial Bas											Game D	
								Cler											Garrie D	
w	244						01/0	221 W			Coral C ketball	ables								
_								2020							on	icials:	Jamie	Luckie, Mike R	oberts. Tor	v Henderso
lem	son - 66		Be	cord: 8-1	(2-1)															
-			1	FG	3P	FT	Be	boun	ds	Foul	s				Blo	cks		Shoot	ing By P	eriod
NO.	Name		Min	M-A	M-A	M-A	OR	DR 1	тот	PF F	TF	AS	то	ST	85	DA.	+/-	1 st FG%	13-27	48.1%
1	Jonathan Bae	hre F	24:07	3-6	1-1	0.0	1	5	6	2 1		1	2	0	0	1	13	3PT%	6-12	50.0%
25	Aamir Simms	F	32:59	10-14	2.2	3.4	4	3	7	3	7 25	4	2	0	4	1	-4	FT%	0-1	0%
0	Clyde Trapp	G	35:04	2.9	1.2	0-0	0	5	5	2 :	3 5	5	1	0	0	0	2	2 nd FG%	13-32	40.6%
	Al-Amir Dawe		35:59	2.7	0.3	0.0	1	4	5	2 1	4	2	1	2	0	0	-2	3PT%	3.9	33.3%
12	Alex Hemerw	ay G	16:05	3-6	2.4	0.0	0	0	0	2 1	3 8	0	0	0	1	0	7	ET%	5.6	83.3%
3	Chase Hunter		13:32	1-3	1.2	0.0	0	1	1	4	1 3	1	2	0	0	0	-5	GM FG%	26-59	44.1%
4	Nick Honor		24:44	2.7	1-5	2.3	0	0	0	3 :		5	2	4	0	0	-5	3PT%	9-21	42.9%
	PJ Hall		11:14	3-4	1-1	0.0	0	1	1	0 1	7	0	1	0	0	0	2	FT%	5.7	71.4%
10	Olivier-Maxer	ce Prosper	05:16	0-3	0-1	0-0	0	0	0	1 (0 0	0	0	0	0	1	-3	Dead	Ball Reb	ounds: 1.0
fear	n						2	1	3		0		1							
	uls			26-59	9-21	5.7	8	20	28	19 1	3 66	18	12	6	5	3	1			
							-	-				+	Tech			_				
l ota																				
			P.										ocm	lical	Foul	Is: N	DNE			
	ii - 65		Re	cord: 4-		ET		lahou	inde	Eor	de	-		1	0.0		DNE	Short	ina By P	bolie
liam				FG	3P	FT		Rebou		For		-	S TO	1	Blo	is: N	+/•		ing By P	
liam	Name		Min	FG M-A	3P M-A	M-A	0	R DR	тот	PF	FD T	PA	5 то	ST	Blo	ciks BA	+/•	1 st FG%	12-26	46.2%
NO.	Name Matt Cross	F C	Min 31:02	FG	3P			R DR		P#	FD T	P A	5 TC	1	Blo	cks BA 0				48.2% 44.4%
NO. 33 3	Name Matt Cross Nysier Brooks		Min 31:02 15:25	FG M-A 3-4	3P M-A 3-4	M-A	0	R DR 0 4	тот 4	PF	FD T	P A:	5 то	ST	Blo as	ciks BA	+/• 2	1 st FG% 3PT% FT%	12-26 4-9 6-10	46.2% 44.4% 60%
NO. 33 3 2	Matt Cross Nysier Brooks Isaiah Wong	G	Min 31:02 15:25 35:48	FG M-A 3-4 1-3 3-8	3P 8-A 3-4 0-0 1-4	M-A 0-0 0-1 6-6	0	R DR 0 4 1 5	тот 4 6 5	PF 3 2 1	0 9 1 2 6 1	P A	2 0 1	0 1	Blc as 1 0 0	ocks BA 0 2 0	+/• 2 •6 •1	1 st FO% 3PT% FT% 2 nd FO%	12-26 4-9 6-10 11-23	46.2% 44.4% 60% 47.8%
NO. 33 3 2 4	Name Matt Cross Nysier Brooks Isaiah Wong Elijah Olaniyi	G	Min 31:02 15:25 35:48 24:32	FG 8-A 3-4 1-3 3-8 3-7	3P M-A 3-4 0-0	M-A 0-0 0-1	0	R DR 0 4 1 5 1 4 2 2	тот 4 6	ре 3 2	0 9 1 2	P A: 7 2 0 3 4 0 2	2 0 1	0 1 1 0	Blo as 1 0	ocks BA 0 2	+/• 2 •6	1 st F0% 3PT% FT% 2 nd F0% 3PT%	12-26 4-9 6-10 11-23 3-8	46.2% 44.4% 60% 47.8% 37.5%
NO. 33 3 2 4 5	Name Matt Cross Nysier Brooks Isalah Wong Elijah Otaniyi Harlond Bever	G G thy G	Min 31:02 15:25 35:48 24:32 25:47	FG M-A 3-4 1-3 3-8	3P 8-A 3-4 0-0 1-4 0-2	M-A 0-0 0-1 6-6 4-5 0-1	0	R DR 0 4 1 5 1 4 2 2 0 3	тот 4 6 5 4	PF 3 2 1 1 1	FD T 0 9 1 2 6 1 4 1 1 1	P A: 7 2 0 3 4 0 2	5 TC 2 0 1 1 3	0 1	Blc ss 1 0 0 0 0	0 2 0 1	+/* 2 -6 -1 -2 0	1 st FO% 3PT% FT% 2 nd FO% 3PT% FT%	12-26 4-9 6-10 11-23 3-8 6-8	48.2% 44.4% 60% 47.8% 37.5% 75%
NO. 33 2 4 5 13	Name Matt Cross Nysier Brooks Isaiah Wong Elijah Olaniyi Harlond Beve Earl Timberlak	d G thy G	Min 31:02 15:25 35:48 24:32 25:47 26:21	FG 84-A 1-3 3-8 3-7 4-8	3P 8-A 3-4 0-0 1-4 0-2 2-3	M-A 0-0 0-1 6-6 4-5	0	R DR 0 4 1 5 1 4 2 2 0 3 8 5	TOT 4 6 5 4 3	PF 3 2 1 1	0 9 1 2 6 1 4 1 1 1 2 1	P A 7 2 0 3 4 0 2 0 3 1 1	6 TC 2 0 1 1 3 5	0 1 1 0	Blc ss 1 0 0 0	0 2 0 1	+/* 2 -6 -1 -2 0 0	1 st F0% 3PT% FT% 2 nd F0% 3PT%	12-26 4-9 6-10 11-23 3-8	46.2% 44.4% 60% 47.8% 37.5% 75% 46.9%
NO. 33 2 4 5 13 23	Name Matt Cross Nysier Brooks Isaiah Wong Eljah Olaniyi Harlond Beve Earl Timberlak Kameron McC	G Hy G Re Busty	Min 31:02 15:25 35:48 24:32 25:47	FG M-A 3-4 1-3 3-8 3-7 4-8 5-8	3P 8-A 3-4 0-0 1-4 0-2 2-3 1-1 0-1	M-A 0-0 0-1 6-6 4-5 0-1 0-2	0 1 1 2 0 3 0	R DR 0 4 1 5 1 4 2 2 0 3 8 5 0 1	TOT 4 6 5 4 3 8	PF 3 2 1 1 1 3 0	FD T 0 9 1 2 6 1 4 1 1 1 2 1 3 9	P A 1 7 2 0 3 4 0 2 0 3 1 1 0	5 TC 2 0 1 1 3 5 3	0 1 1 0 2 1	Blc as 1 0 0 0 2 0	0 2 0 1 1 1 0 0	+/* 2 -6 -1 -2 0 0 8	1 ⁴⁴ FO% 3PT% FT% 2 nd FO% 3PT% FT% GM FO% 3PT%	12-26 4-9 6-10 11-23 3-8 6-8 23-49 7-17	46.2% 44.4% 60% 47.8% 37.5% 75% 46.9% 41.2%
NO. 33 2 4 5 13 23 1	Name Matt Cross Nysier Brooks Isaiah Wong Elijah Olaniyi Harlond Beve Earl Timberlak	G Hy G Re Busty	Min 31:02 15:25 35:48 24:32 25:47 26:21 27:46	FG M-A 3-4 1-3 3-8 3-7 4-8 5-8 4-7	3P 8-A 0-0 1-4 0-2 2-3 1-1	84A 0-0 0-1 6-6 4-5 0-1 0-2 1-1	0 1 2 0 3	R DR 0 4 1 5 1 4 2 2 0 3 3 5 0 1 0 0	TOT 4 6 5 4 3 8 1	PF 3 2 1 1 1 3	0 9 1 2 6 1 4 1 1 1 2 1	P A	5 TC 2 0 1 1 3 5 3 0	0 1 1 0	Blc ns 1 0 0 0 0 2	0 2 0 1 1 1 1	+/* 2 -6 -1 -2 0 0	1 ⁴⁴ FO% 3PT% FT% 2 nd FO% 3PT% FT% GM FO% 3PT% FT%	12-26 4-9 6-10 11-23 3-8 6-8 23-49 7-17 12-18	46.2% 44.4% 60% 47.8% 37.5% 75% 46.9%
NO. 33 2 4 5 13 23 1	Name Matt Cross Nysier Brooks Isalah Wong Elijah Olaniyi Harlond Beve Earl Timberlah Kameron McC Anthony Walk Deng Gak	G Hy G Re Busty	Min 31:02 15:25 35:48 24:32 25:47 26:21 27:46 08:58	FG 8-A 3-4 1-3 3-8 3-7 4-8 5-8 4-7 0-4	3P M-A 3-4 0-0 1-4 0-2 2-3 1-1 0-1 0-2	M-A 0-0 0-1 6-6 4-5 0-1 0-2 1-1 1-2	0 1 2 0 3 0 0	R DR 0 4 1 5 1 4 2 2 0 3 3 5 0 1 0 0 0 0	TOT 4 6 5 4 3 8 1 0	PF 3 2 1 1 1 3 0 2	0 9 1 2 6 1 4 1 1 1 2 1 3 9 2	P A: 7 2 3 4 0 3 4 0 3 4 0 3 4 0 3 1 1 0 0 0 0 0 0 0 0 0 0 0 0 0	5 TC 2 0 1 1 3 5 3 0	0 1 1 0 2 1	Bic as 1 0 0 0 2 0 0	0 2 0 1 1 1 0 0 0 0	+/* 2 ·6 ·1 2 0 0 8 ·3	1 ⁴⁴ FO% 3PT% FT% 2 nd FO% 3PT% FT% GM FO% 3PT% FT%	12-26 4-9 6-10 11-23 3-8 6-8 23-49 7-17 12-18	46.2% 44.4% 60% 47.8% 37.5% 75% 46.9% 41.2% 66.7%
NO. 33 2 4 5 13 23 1 22 10 23	Name Matt Cross Nysier Brooks Isalah Wong Eijah Otahiyi Harlond Beve Earl Timbertał Kameron McC Anthony Walk Deng Gak m	G Hy G Re Busty	Min 31:02 15:25 35:48 24:32 25:47 26:21 27:46 08:58	FG H-A 3.4 1.3 3.8 3.7 4.8 5.8 4.7 0.4 0.0	3P M-A 3-4 0-0 1-4 0-2 2-3 1-1 0-1 0-2 0-0	M-A 0-0 0-1 6-6 4-5 0-1 0-2 1-1 1-2 0-0		R DR 0 4 1 5 1 4 2 2 0 3 5 1 0 0 0 0 0 0 0 0 0 0	TOT 4 5 4 3 8 1 0 0	PF 3 2 1 1 1 3 0 2 0	T T T T T T T T T T T T T T T T T T T	P A 7 0 3 4 0 2 0 3 4 0 2 0 3 1 1 0 0 0 0 0 0 0 0 0 0 0 0 0	5 TC 2 0 1 1 3 5 3 0 0 1	ST 0 1 1 0 2 1 1 0 1	Blc 0 0 0 0 0 0 0 0 0 0 0 0 0	0 2 0 1 1 1 0 0 0 0 0 0 0 0 0 0 0 0 0 0	+/* 2 ·6 ·1 2 0 0 8 ·3	1 ⁴⁴ FO% 3PT% FT% 2 nd FO% 3PT% FT% GM FO% 3PT% FT%	12-26 4-9 6-10 11-23 3-8 6-8 23-49 7-17 12-18	46.2% 44.4% 60% 47.8% 37.5% 75% 46.9% 41.2% 66.7%
NO. 33 2 4 5 13 23 1 22	Name Matt Cross Nysier Brooks Isalah Wong Eijah Otahiyi Harlond Beve Earl Timbertał Kameron McC Anthony Walk Deng Gak m	G Hy G Re Busty	Min 31:02 15:25 35:48 24:32 25:47 26:21 27:46 08:58	FG H-A 3.4 1.3 3.8 3.7 4.8 5.8 4.7 0.4 0.0	3P M-A 3-4 0-0 1-4 0-2 2-3 1-1 0-1 0-2	M-A 0-0 0-1 6-6 4-5 0-1 0-2 1-1 1-2 0-0		R DR 0 4 1 5 1 4 2 2 0 3 3 5 0 1 0 0 0 0	TOT 4 6 5 4 3 8 1 0 0 4	PF 3 2 1 1 1 3 0 2 0	0 9 1 4 6 1 4 1 1 2 1 3 9 2 0	P A: 7 7 2 0 3 4 4 2 3 4 0 3 1 1 1 0 0 0 0 0 0 0 0 0 0 0 0 0	5 TC 2 0 1 1 3 5 3 0 0 0 1 1 7 16	ST 0 1 1 2 1 1 0 1 1 7	Blc as 1 0 0 0 0 2 0 0 0 0 0 3	оскя вл 0 2 0 1 1 1 1 0 0 0 0	+/* 2 6 -1 -2 0 8 -3 -3 -3 -1	1 ⁴⁴ FO% 3PT% FT% 2 nd FO% 3PT% FT% GM FO% 3PT% FT%	12-26 4-9 6-10 11-23 3-8 6-8 23-49 7-17 12-18	46.2% 44.4% 60% 47.8% 37.5% 75% 46.9% 41.2% 66.7%
NO. 33 2 4 5 13 23 1 22 10 23	Name Matt Cross Nysier Brooks Isalah Wong Eijah Otahiyi Harlond Beve Earl Timbertał Kameron McC Anthony Walk Deng Gak m	G G In Gusty er	Min 31:02 15:25 35:48 24:32 25:47 26:21 27:46 08:58 04:21	FG 3.4 1.3 3.8 3.7 4.8 5.8 4.7 0.4 0.0 23-49	3P M-A 3-4 0-0 1-4 0-2 2-3 1-1 0-1 0-2 0-0	M-A 0-0 0-1 6-6 4-5 0-1 0-2 1-1 1-2 0-0		R DR 0 4 1 5 1 4 2 2 0 3 5 1 0 0 0 0 0 0 0 0 0 0	TOT 4 6 5 4 3 8 1 0 0 4	PF 3 2 1 1 1 3 0 2 0	T T T T T T T T T T T T T T T T T T T	P A: 7 7 2 0 3 4 4 2 3 4 0 3 1 1 1 0 0 0 0 0 0 0 0 0 0 0 0 0	5 TC 2 0 1 1 3 5 3 0 0 0 1 1 7 16	ST 0 1 1 2 1 1 0 1 1 7	Blc 0 0 0 0 0 0 0 0 0 0 0 0 0	оскя вл 0 2 0 1 1 1 1 0 0 0 0	+/* 2 6 -1 -2 0 8 -3 -3 -3 -1	1 ⁴⁴ FO% 3PT% FT% 2 nd FO% 3PT% FT% GM FO% 3PT% FT%	12-26 4-9 6-10 11-23 3-8 6-8 23-49 7-17 12-18	46.2% 44.4% 60% 47.8% 37.5% 75% 46.9% 41.2% 66.7%
NO. 33 2 4 5 13 23 1 22 7 0ar 7 0ta	Name Matt Cross Nysier Brooks Isalah Wong Eiljah Olanyi Harlond Beve Earl Timberlak Kameron McC Anthony Walk Deng Gak m	G G thy G Susty er CLM	Min 31:02 15:25 35:48 24:32 25:47 26:21 27:46 08:58 04:21	FG 8-4 1-3 3-8 3-7 4-8 5-8 4-7 0-4 0-0 23-49 A	3P M-A 3-4 0-0 1-4 0-2 2-3 1-1 0-1 0-2 0-0	M-A 0-0 0-1 6-6 4-5 0-1 0-2 1-1 1-2 0-0 12-10	0 1 1 2 0 3 0 0 0 0 0 0 0 0 0 0 0 0 0 0 0 0 0	R DR 0 4 1 5 1 4 2 2 0 3 5 1 0 0 0 0 0 0 0 0 0 0	TOT 4 5 4 3 8 1 0 0 4 35	PF 3 2 1 1 1 3 0 2 0	T T T T T T T T T T T T T T T T T T T	P A	5 TC 2 0 1 1 3 5 3 0 0 1 1 1 5 3 0 0 0 1 1 5 3 0 0 0 1 1 1 5 3 0 0 0 1 1 1 5 3 0 0 0 1 1 1 1 1 3 5 3 0 0 0 0 1 1 1 1 3 5 1 1 1 1 1 1 1 1 1 1 1 1 1	51 0 1 1 0 2 1 1 1 0 1 1 7 7	Blc es 1 0 0 0 2 0 0 0 0 0 5 Foul	0 2 0 1 1 1 1 0 0 0 5 5	+/* 2 6 -1 -2 0 8 -3 -3 -3 -1	1 ⁴⁴ FO% 3PT% FT% 2 nd FO% 3PT% FT% GM FO% 3PT% FT%	12-26 4-9 6-10 11-23 3-8 6-8 23-49 7-17 12-18	46.2% 44.4% 60% 47.8% 37.5% 75% 46.9% 41.2% 66.7%
NO. 33 2 4 5 13 23 1 22 7 0ar 7 0ta	Name Matt Cross Nysier Brooks Isalah Wong Eijah Otahiyi Harlond Beve Earl Timbertał Kameron McC Anthony Walk Deng Gak m	G G In Gusty er	Min 31:02 15:25 35:48 24:32 25:47 26:21 27:46 08:58 04:21	FG 8-4 1-3 3-8 3-7 4-8 5-8 4-7 0-4 0-0 23-49 A	3P H-A 3-4 0-0 1-4 0-2 2-3 1-1 0-2 0-0 7-17	M-A 0-0 0-1 6-6 4-5 0-1 0-2 1-1 1-2 0-0 12-11 ts fro	o 1 1 2 0 3 0 0 0 0 0 0 0 0 0 0 0 0 0 0 0 0 0	R DR 0 4 1 5 1 4 2 2 3 5 0 1 0 0 0 0 0 0 0 0 2 2 3 2	TOT 4 5 4 3 8 1 0 0 4 35 M	PF 3 2 1 1 1 1 3 0 2 0 1 3 1 3	T T T T T T T T T T T T T T T T T T T	P A 7 0 3 4 0 2 0 3 1 1 0 0 0 0 0 0 0 0 0 0 0 0 0 0	5 TC 2 0 1 1 3 5 3 0 0 0 1 1 7 16 7 16	0 1 1 1 0 2 1 1 0 1 1 0 1 1 7 nical	Blc ns 1 0 0 2 0 0 0 0 0 5 0 0 0 0 0 0 0 0 0 0 0	0 0 2 0 1 1 1 0 0 0 5 5 1 5 1 1 1 1 1 1 0 0 0 1 1 1 1	+/* 2 6 -1 -2 0 8 -3 -3 -3 -1	1 ⁴⁴ FO% 3PT% FT% 2 nd FO% 3PT% FT% GM FO% 3PT% FT%	12-26 4-9 6-10 11-23 3-8 6-8 23-49 7-17 12-18	46.2% 44.4% 60% 47.8% 37.5% 75% 46.9% 41.2% 66.7%
NO. 33 3 2 4 5 13 23 1 22 7 0ta 8 1995	Name Matt Cross Nysier Brooks Isalah Wong Eiljah Olanyi Harlond Beve Earl Timberlak Kameron McC Anthony Walk Deng Gak m	G G thy G Susty er CLM	Min 31:02 15:25 35:48 24:32 25:47 26:21 27:46 08:58 04:21	FG HA 3.4 1.3 3.8 3.7 4.8 5.8 4.7 0.4 0.0 23.49 A 18.25)	3P M-A 3-4 0-0 1-4 0-2 2-3 1-1 0-2 0-0 7-17 Point	M-A 0-0 0-1 6-6 4-5 0-1 0-2 1-1 1-2 0-0 12-10 s fro	o 1 1 2 0 3 0 0 0 0 0 0 0 0 0 0 0 0 0 0 0 0 0	R DR 0 4 1 5 1 4 2 2 0 3 5 0 1 0 0 0 0 2 2 9 26 CL	TOT 4 6 5 4 3 8 1 0 0 4 35 M 1 0 0 4 35 0 0 0 0 0 0 0 0 0 0 0 0 0	PF 3 2 1 1 1 3 0 2 0 1 3 1 3 1 3 1 3 1 3 1 3 1 3 1 3 1 3 1	Peri	P A: 7 2 0 3 4 0 2 0 3 1 1 0 0 0 0 0 0 0 0 0 0 0 0 0 0	5 TC 2 0 1 1 3 5 3 0 0 0 1 1 7 16 Fecht y Per	ST 0 1 1 0 2 1 1 0 1 1 0 1 1 7 nical 2nd	Blc es 1 0 0 0 2 0 0 0 0 3 Foul Scorri	0 2 0 1 1 1 1 0 0 0 5 1 5 1 5 1 5 1 1 0 0 0 0	+/* 2 6 -1 -2 0 8 -3 -3 -3 -1	1 ⁴⁴ FO% 3PT% FT% 2 nd FO% 3PT% FT% GM FO% 3PT% FT%	12-26 4-9 6-10 11-23 3-8 6-8 23-49 7-17 12-18	46.2% 44.4% 60% 47.8% 37.5% 75% 46.9% 41.2% 66.7%
NO. 33 3 2 4 5 13 23 1 22 7 0ar 7 0ta 8 1995	Name Matt Cross Nysier Brooks Isalah Wong Eiljah Olanyi Harlond Beve Earl Timberlak Kameron McC Anthony Walk Deng Gak m als	CLM 12 (1#11:47) 5(1#11:47)	Min 31:02 15:25 35:48 24:32 25:47 26:21 27:46 08:58 04:21 MI 6 (2 nd	FG HA 3.4 1.3 3.8 3.7 4.8 5.8 4.7 0.4 0.0 23.49 A 18.25)	3P 84-A 3-4 0-0 1-4 0-2 2-3 1-1 0-2 0-0 7-17 Point Turn	M-A 0-0 0-1 6-6 4-5 0-1 0-2 1-1 1-2 1-2 1-2 1-2 1-2 1-2 1-2 1-2 1	0 1 1 2 0 0 0 0 0 0 0 0 0 0 0 0 0 0 0 0	R DR 0 4 1 5 1 4 2 2 0 3 3 5 0 1 0 0 0 0 0 0 2 2 2 2 2 2 2 2 2 2	TOT 4 6 5 4 3 8 1 0 0 4 35 M 1 0 0 8 35 8	PF 3 2 1 1 1 1 3 0 2 0 1 3 1 3 1 3 1 3 1 3 1 1 1 1 1 3 0 2 0 1 1 1 1 1 1 1 3 0 2 0 1 1 1 1 1 1 1 1 1 1 1 1 1 1 1 1 1	T T T T T T T T T T T T T T T T T T T	P A: 7 2 0 3 4 0 2 0 3 1 1 0 0 0 0 0 0 0 0 0 0 0 0 0 0	5 TC 2 0 1 1 3 5 3 0 0 0 1 1 7 16 7 7	0 1 1 1 0 2 1 1 0 1 1 0 1 1 7 nical	Blc ns 1 0 0 2 0 0 0 0 5 0 0 0 0 0 0 0 0 0 0 0 0	0 2 0 1 1 1 1 0 0 0 5 1 5 1 5 1 5 1 1 0 0 0 0	+/* 2 6 -1 2 0 8 3 3 3 -1	1 ⁴⁴ FO% 3PT% FT% 2 nd FO% 3PT% FT% GM FO% 3PT% FT%	12-26 4-9 6-10 11-23 3-8 6-8 23-49 7-17 12-18	46.2% 44.4% 60% 47.8% 37.5% 75% 46.9% 41.2% 66.7%
NO. 33 3 2 4 5 13 23 1 22 1 22 1 22 1 22 1 22 1 22 1	Name Matt Cross Nysier Brooks Isalah Wong Eijah Olaniyi Harlond Beve Earl Timberlah Kameron McC Anthony Walk Deng Gak m als gest lead R Scoring Run	CLM 12 (1 st 11:47) 5(1 st 16:43)	Min 31:02 15:25 35:48 24:32 25:47 26:21 27:46 08:58 04:21 6.(2 nd 7(1 st)	FG HA 3.4 1.3 3.8 3.7 4.8 5.8 4.7 0.4 0.0 23.49 A 18.25)	3P 8-A 3-4 0-0 1-4 0-2 2-3 1-1 0-1 0-2 0-0 7-17 Point Turn Paint	M-A 0-0 0-1 6-6 4-5 0-1 0-2 1-1 1-2 1-2 1-1 1-2 0-0 12-11 1-2 1-2 1-1 1-2 1-2 1-1 1-2 1-2 1	0 1 1 2 0 3 0 0 0 0 0 0 0 0 0 0 0 0 0 0 0 0 0	R DR 0 4 1 5 1 4 2 2 0 3 3 5 0 1 0 0 0 0 0 0 2 2 2 2 2 2 2 2 2 2	TOT 4 5 4 3 8 1 0 0 4 35 M 1 1 1 1 1 1 1 1 1 1 1 1 1	PF 3 2 1 1 1 3 0 2 0 2 0 1 3 1 3 1 3 1 3 1 3 1 3 1 3 1 1 1 1 1	Peri	P A: + 7 : 0 3 4 0 2 0 3 4 0 2 0 1 0 0 0 0 0 0 0 0 0 0 0 0 0	5 TC 2 0 1 1 3 5 3 0 0 0 1 1 7 166 fecht y Per	ST 0 1 1 0 2 1 1 0 1 1 0 1 1 7 nical 2nd	Blc es 1 0 0 0 2 0 0 0 0 3 Foul Scorri	ocks nA 0 2 0 1 1 1 0 0 5 ls::N ing 5	+/* 2 6 -1 2 0 8 3 3 3 -1	1 ⁴⁴ FO% 3PT% FT% 2 nd FO% 3PT% FT% GM FO% 3PT% FT%	12-26 4-9 6-10 11-23 3-8 6-8 23-49 7-17 12-18	46.2% 44.4% 60% 47.8% 37.5% 75% 46.9% 41.2% 66.7%

												ne - Pi									Carrie T	anation: 2
									Carol												uame D	araespen: 2
M	'AA					0			staco C				ies -									
.								2020	21 Me	n's Be	skett	al										
																c	micial	E Mike	Stephe	ers, Driar	O'Conne	I, Pat Ada
North	Carolina - 67		Re	cord: 7-														_				
				FG	3P	FT			inds	Fo		TP	48	то			icks	+/-			ng By P	eriod
	Name		Min	M-A	M-A	M-A	OR	DR	TOT	PF	FD		×0	10		BS.	BA	+/*	1 st	FG%	9-29	31.09
	Armando Bac			1-3	0.0	5.5	0	2	2	3	4	7	0	1	0	0	0	6		3PT%	5-11	45.5%
11	Day'Ron Shar	pe F	26:30	4.12	0.0	4-5	7	9	16	3	3	12	0	3	2	1	3	3		FT%	9-12	755
1	Leaky Black	G	34:23	6.9	4-4	0.2	2	7	9	3	1	16	3	2	2	1	0	7	and	EQ%	12,32	37.54
4	BJ Davis	G	14:19	1-5	0.2	0.0	0	0	0	2	1	2	0	3	0	0	0	-8	-	SPT%	4.9	44.43
24	Kerwin Walton	ı G	20:59	4-8	3.7	2.2	0	1	1	2	2	13	4	3	1	1	0	3		ET%	7,10	705
2	Caleb Love		28:05	1.9	1-3	0.0	0	4	4	3	2	3	4	4	1	0	1	3	GM	EQ%	21.61	34.45
3	Andrew Platek	(20:42	3.6	1.3	0.0	1	0	1	2	0	7	1	1	1	0	1	1		SPT%	9.20	45.05
15	Garrison Broo	ks	25:39	1.7	0.0	4.6	3	4	7	4	3	6	1	2	2	3	2	.2		ET%	16.22	72.74
13	Walker Kessle	5r	05:05	0.1	0.0	1.2	0	2	2	1	1	1	0	1	0	0	0	-3	-	Deed	Ball Bab	a and a st
	Puff Johnson		03:46	0.1	0.1	0.0	0	1	1	0	0	0	0	0	0	0	0	0		-eas	uan POED	AN 128: D
Tear			00.40	0.1	0.1	00	1	-	2		0	0		0	0		0					
Tota						16-22				1			13	20	9	6	-	_				
Miam			Re	cord: 4		16:22		31	45 inds	23		67	Т	chni	cal	Foul	7 Is::N	_		Shooti	na By P	eriod
Miam	ni - 65			cord: 4 FG	5 (0-4) 3P	FT	Re	bou	inds	Fo	uls	67 TP			cal	Foul	ls::N					
Miam NO.	ni - 65 . Name		Min	FG M-A	5 (0-4) 3P M-A	FT N-A	Re	bou	inds TOT	Fo	uls ro	тр	T	tO	cal ST	Blo	IS::N	3NC	1 st	FG%	10-28	35.79
Miam NO.	ii - 65 . Name Matt Cross	F	Min 27:54	FG M-A 2-4	5 (0-4) 3P M-A 2-4	FT M-A 0-0	Re on	bou DR 3	inds TOT 3	Fo pr 3	uls ro 0	TP 6	Ti AS 2	TO 2	cal ST 2	Foul Blc ps	is::N icks IIA 0	3NC +/+ 8-	1 st	FG% 3PT%	10-28	35.75
NO.	ni - 65 Name Matt Cross Nysier Brooks	, C	Min 27:54 21:10	FG M-A 2-4 5-8	5 (0-4) 3P M-A 2-4 0-0	FT M-A 0-0 0-0	Re oR 0 2	bou DR 3 4	inds TOT 3 6	Fo PF 3 5	uls no 0 3	TP 6 10	T AS	TO 2 1	cal ST 2 2	Foul Blc ss 1 2	is::N icks BA 0 0	+/+ -8 -1	1 st	FG% 3PT% FT%	10-28 2-7 8-10	35.75 28.65 805
Miam NO. 33 3 2	ni - 65 Name Matt Cross Nysier Brooks Isalah Wong	i C G	Min 27:54 21:10 29:38	FG M-A 2-4 5-8 3-8	5 (0-4) 3P M-A 2-4 0-0 0-1	FT N-A 0-0 0-0 2-2	Re 0R 0 2	2000 2000 3 4 3	inds tot 3 6 4	Fo pr 3 5 2	uls no 0 3 3	TP 6 10 8	Tr AS 2 0 0	TO 2 1	cal ST 2 2 0	Foul Blc Blc Blc Blc Blc Blc Blc Blc Blc Bl	is::N icks BA 0 1	+/* -8 -1 -5	1 st 2 nd	FG% 3PT% FT% FG%	10-28 2-7 8-10 12-35	35.79 28.69 809 34.39
Miam NO. 33 3 2 5	ni - 65 Name Matt Cross Nysier Brooks Isaiah Wong Harlond Bever	s C G nly G	Min 27:54 21:10 29:38 34:24	FG M-A 2-4 5-8 3-8 3-14	5 (0-4) 3P M-A 2-4 0-0 0-1 0-4	FT M-A 0-0 0-0 2-2 3-5	Re 0R 0 2 1 0	2 2 2 2 2	ands 101 3 6 4 2	F0 pr 3 5 2 1	uls no 3 3 3	TP 6 10 8 9	T AS	TO 2 1 3	cal ST 2 2 0 2	Foul 85 1 2 0 0	IS: N ICKS ICKS 0 0 1 1	+/* -8 -1 -5 -2	1 st 2 nd	FG% SPT% FT% FG% SPT%	10-28 2-7 8-10 12-35 1-9	35.71 28.61 801 34.31 11.11
NO. 33 3 2 5 13	ni - 65 Name Matt Cross Nysier Brooks Isalah Wong Harlond Bever Earl Timberlak	s C G nly G	Min 27:54 21:10 29:38 34:24 36:59	cord: 4 FG M-A 2-4 5-8 3-14 3-13	5 (0-4) 3P M-A 2-4 0-0 0-1 0-4 0-3	FT M-A 0-0 2-2 3-5 6-7	Re 0R 0 2 1 0 2	2 3 3 4 3 2 3	ands <u>tot</u> 3 6 4 2 5	Fa 9F 3 5 2 1 3	uls no 3 3 3 7	TP 6 10 8 9 12	AS 2 0 2 5	TO 2 1 3 5	cal ST 2 2 0 2 5	Foul 81c 12 0 0 2	0 1 4	+/* -8 -1 -5 -2 1	1 ⁸¹ 2 nd	FG% SPT% FT% FG% SPT% FT%	10-28 2-7 8-10 12-35 1-9 10-12	35.79 28.69 809 34.39 11.19 83.39
NO. 33 3 2 5 13 22	ni - 65 Matt Cross Nysler Brooks Isalah Wong Harlond Bever Earl Timberlak Deng Gak	s C G nly G	Min 27:54 21:10 29:38 34:24 36:59 16:30	FG M-A 2-4 5-8 3-14 3-13 0-2	5 (0-4) 3P M-A 2-4 0-0 0-1 0-4 0-3 0-0	FT M-A 0-0 0-0 2-2 3-5 6-7 0-1	Re 0R 0 2 1 0 2 2 2	2 3 3 4 3 2 3 3	ands <u>tot</u> 3 6 4 2 5 5	Fa 9F 3 5 2 1 3 1	uls 10 3 3 3 7 1	TP 6 10 8 9 12 0	AS 2 0 2 5 0	TO 2 1 3 5 1	cal ST 2 2 0 2 5 1	Foul 85 1 2 0 2 1	0 1 4 0	+/* -8 -1 -5 -2 1 9	1 ⁸¹ 2 nd GM	FG% 3PT% FT% FG% 3PT% FT% FG%	10-28 2-7 8-10 12-35 1-9 10-12 22-63	35.79 28.69 34.39 11.19 83.39 34.99
NO. 33 3 2 5 13 22 4	ni - 65 Name Matt Cross Nysler Brooks Isalah Wong Harlond Bever Earl Timberlak Deng Gak Elijah Olaniyi	s C G dy G ke G	Min 27:54 21:10 29:38 34:24 36:59 16:30 18:59	FG MA 2-4 5-8 3-14 3-13 0-2 3-6	5 (0-4) 3P M-A 2-4 0-0 0-1 0-4 0-3 0-0 1-2	FT M-A 0-0 2-2 3-5 6-7 0-1 4-4	Re on 2 1 0 2 2 2 2	2 3 4 3 2 3 3 1	ands <u>tot</u> 3 6 4 2 5 5 3	Fo pr 3 5 2 1 3 1 1	uls 10 3 3 3 7 1 2	TP 6 10 8 9 12 0 11	AS 2 0 2 5 0 0	TO 2 1 3 5 1 0	cal ST 2 2 0 2 5	Foul Blc as 1 2 0 0 2 1 0 0 2 1 0	0 0 1 1 4 0 0	-8 -1 -5 -2 1 9 0	1 st 2 nd GM	FG% SPT% FT% FG% SPT% FG% SPT%	10-28 2-7 8-10 12-35 1-9 10-12 22-63 3-16	35.79 28.69 34.39 11.19 83.39 34.99 18.89
NO. 33 3 2 5 13 22 4 1	ai - 65 Name Matt Cross Nysier Brooks Earl Timborial Deng Gak Eijah Otaniyi Anthony Walk	s C G dy G ke G	Min 27:54 21:10 29:38 34:24 36:59 16:30	FG M-A 2-4 5-8 3-14 3-13 0-2	5 (0-4) 3P M-A 2-4 0-0 0-1 0-4 0-3 0-0	FT M-A 0-0 0-0 2-2 3-5 6-7 0-1	Re 08 0 2 1 0 2 2 2 2 0	box 3 4 3 2 3 3 1 3	ands <u>TOT</u> 3 6 4 2 5 3 3 3	Fa 9F 3 5 2 1 3 1	uls 10 3 3 3 7 1	TP 6 10 8 9 12 0 11 9	AS 2 0 2 5 0	TO 2 1 3 5 1 0 1	cal ST 2 2 0 2 5 1	Foul 85 1 2 0 2 1	0 1 4 0	+/* -8 -1 -5 -2 1 9	1 st 2 nd GM	FG% 3PT% FT% FG% 3PT% FT% FG%	10-28 2-7 8-10 12-35 1-9 10-12 22-63	35.79 28.69 34.39 11.19 83.39 34.99 18.89
Miam NO. 33 3 2 5 13 22 4 1 Tear	Name Matt Cross Nysier Brooks Isalah Wong Harlond Bevee Earl Timborlah Deng Gaak Elijah Olaniyi Anthony Walk m	s C G dy G ke G	Min 27:54 21:10 29:38 34:24 36:59 16:30 18:59	Cord: 4 FG M-A 2-4 5-8 3-14 3-13 0-2 3-6 3-8	5 (0-4) 3P M-A 2-4 0-0 0-1 0-4 0-3 0-0 1-2 0-2	FT M-A 0-0 2-2 3-5 6-7 0-1 4-4 3-3	Re 0R 0 2 1 0 2 2 2 0 3	2 3 4 3 2 3 3 1 3 5	ands <u>tot</u> 3 6 4 2 5 3 3 8	Fo pr 3 5 2 1 3 1 1 1	uls FD 0 3 3 3 7 1 2 4	TP 6 10 8 9 12 0 11 9 0	To AS 2 0 2 5 0 0 0 0 0	TO 2 1 3 5 1 0 1 0	cal ST 2 2 2 0 2 5 1 1 1 1	Blc ss 1 2 0 0 2 1 0 1 1 1 1 1 2 1 1 2 1 1 2 1 1 2 1 1 2 1 1 2 1 1 2 1 1 1 2 1 1 1 1 1 1 1 1 1 1 1 1 1	IS:N ICKS 0 0 1 1 4 0 0 0	+/* -8 -1 -5 -2 1 9 0 -4	1 st 2 nd GM	FG% 3PT% FD% 5PT% 5PT% FD% 3PT% FD%	10-28 2-7 8-10 12-35 1-9 10-12 22-63 3-16 18-22	35.79 28.69 34.39 11.19 83.39 34.99 18.89 81.89
NO. 33 3 2 5 13 22 4 1	Name Matt Cross Nysier Brooks Isalah Wong Harlond Bevee Earl Timborlah Deng Gaak Elijah Olaniyi Anthony Walk m	s C G dy G ke G	Min 27:54 21:10 29:38 34:24 36:59 16:30 18:59	Cord: 4 FG M-A 2-4 5-8 3-14 3-13 0-2 3-6 3-8	5 (0-4) 3P M-A 2-4 0-0 0-1 0-4 0-3 0-0 1-2 0-2	FT M-A 0-0 2-2 3-5 6-7 0-1 4-4	Re 0R 0 2 1 0 2 2 2 0 3	box 3 4 3 2 3 3 1 3	ands <u>TOT</u> 3 6 4 2 5 3 3 3	Fo pr 3 5 2 1 3 1 1	uls 10 3 3 3 7 1 2	TP 6 10 8 9 12 0 11 9	AS 2 0 2 5 0 0	TO 2 1 3 5 1 0 1	cal ST 2 2 0 2 5 1	Foul Blc as 1 2 0 0 2 1 0 0 2 1 0	0 0 1 1 4 0 0	-8 -1 -5 -2 1 9 0	1 st 2 nd GM	FG% 3PT% FD% 5PT% 5PT% FD% 3PT% FD%	10-28 2-7 8-10 12-35 1-9 10-12 22-63 3-16 18-22	ariod 35.71 28.61 34.31 11.19 83.31 34.91 18.81 81.81 81.81 91,81 91,81 91,81 91,81 91,81 91,910
Miam NO. 33 3 2 5 13 22 4 1 Tear	Name Matt Cross Nysier Brooks Isalah Wong Harlond Bevee Earl Timborlah Deng Gaak Elijah Olaniyi Anthony Walk m	s C G dy G ke G	Min 27:54 21:10 29:38 34:24 36:59 16:30 18:59	Cord: 4 FG M-A 2-4 5-8 3-14 3-13 0-2 3-6 3-8	5 (0-4) 3P M-A 2-4 0-0 0-1 0-4 0-3 0-0 1-2 0-2	FT M-A 0-0 2-2 3-5 6-7 0-1 4-4 3-3	Re 0R 0 2 1 0 2 2 2 0 3	2 3 4 3 2 3 3 1 3 5	ands <u>tot</u> 3 6 4 2 5 3 3 8	Fo pr 3 5 2 1 3 1 1 1	uls FD 0 3 3 3 7 1 2 4	TP 6 10 8 9 12 0 11 9 0	AS 2 0 2 5 0 0 0 9	TO 2 1 1 3 5 1 0 1 0 1 0 14	cal ST 2 2 2 0 2 5 1 1 1 1	Foul Blc ns 1 2 0 0 2 1 0 1 7	IS:N ICKS 0 0 1 1 4 0 0 0	+/* *8 -1 -5 -2 1 9 0 -4 -2	1 st 2 nd GM	FG% 3PT% FD% 5PT% 5PT% FD% 3PT% FD%	10-28 2-7 8-10 12-35 1-9 10-12 22-63 3-16 18-22	35.79 28.69 34.39 11.19 83.39 34.99 18.89 81.89
Miam NO. 33 3 2 5 13 22 4 1 Tear	Name Matt Cross Nysier Brooks Isalah Wong Harlond Bevee Earl Timborlah Deng Gaak Elijah Olaniyi Anthony Walk m	s C G dy G ke G er	Min 27:54 21:10 29:38 34:24 36:59 16:30 18:59 14:26	cord: 4 FG M-A 2-4 5-8 3-14 3-13 0-2 3-6 3-8 22-63	5 (0-4) 3P M-A 2-4 0-0 0-1 0-4 0-3 0-0 1-2 0-2 3-16	FT M-A 0-0 2-2 3-5 6-7 0-1 4-4 3-3 18-22	Re 0 2 1 0 2 2 2 2 0 3 12	box 0R 3 4 3 2 3 1 3 5 27	ands <u>tot</u> 3 6 4 2 5 3 3 3 8 39	Fo pr 3 5 2 1 3 1 1 1 1 1 1 7	uls FD 0 3 3 3 7 1 2 4	TP 6 10 8 9 12 0 11 9 0	AS 2 0 2 5 0 0 0 9	TO 2 1 1 3 5 1 0 1 0 1 0 14	cal ST 2 2 2 0 2 5 1 1 1 1	Foul Blc ns 1 2 0 0 2 1 0 1 7	IS:N ICKS IBA 0 0 1 1 4 0 0 0 0 5	+/* *8 -1 -5 -2 1 9 0 -4 -2	1 st 2 nd GM	FG% 3PT% FD% 5PT% 5PT% FD% 3PT% FD%	10-28 2-7 8-10 12-35 1-9 10-12 22-63 3-16 18-22	35.79 28.69 34.39 11.19 83.39 34.99 18.89 81.89
NO. 33 3 2 5 13 22 4 1 Tear Tota	Name Matt Cross Nysier Brooks Isalah Wong Isalah Wong Earl Timborlak Deng Gak Eijah Olaniyi Anthony Walk m als	er UNC	Min 27:54 21:10 29:38 34:24 36:59 16:30 18:59 14:26 MI	cord: 4 FG 2-4 5-8 3-14 3-13 0-2 3-6 3-8 22-63	5 (0-4) 3P M-A 2-4 0-0 0-1 0-4 0-3 0-0 1-2 0-2 3-16	FT M-A 0-0 2-2 3-5 6-7 0-1 4-4 3-3	Re 0 2 1 0 2 2 2 2 0 3 12	2 3 4 3 2 3 3 1 3 5	ands <u>tot</u> 3 6 4 2 5 3 3 3 8 39	Fo pr 3 5 2 1 3 1 1 1	uls FD 0 3 3 3 7 1 2 4 23	TP 6 10 8 9 12 0 11 9 0 65	AS 2 0 2 5 0 0 0 0 7 1	TO 2 1 1 3 5 1 0 1 0 1 0 14	cal ST 2 2 2 2 2 5 1 1 1 1 1 1 2 2 5 1 1 1 1 2 2 3 1 1 1 2 2 3 1 1 1 1 1 1 1	Bic ss 1 2 0 0 2 1 0 1 7 Foul	ecks BA 0 0 1 1 4 0 0 0 0 6 5:N	+/* *8 -1 -5 -2 1 9 0 -4 -2	1 st 2 nd GM	FG% 3PT% FD% 5PT% 5PT% FD% 3PT% FD%	10-28 2-7 8-10 12-35 1-9 10-12 22-63 3-16 18-22	35.79 28.69 34.39 11.19 83.39 34.99 18.89 81.89
NO. 33 3 2 5 13 22 4 1 Tear Tota	ni - 65 Matti Cross Nysier Brooks Laalah Wong Harlond Bever Earl Timberlah Deng Gak Elijah Olaniyi Alah Olaniyi Alah Olaniyi Matsu gest lead	G G G G G G G G G G G G G G G G G G G	Min 27:54 21:10 29:38 34:24 36:59 16:30 18:59 14:26 MIJ 0 (2 nd	cord: 4 FG 3-8 3-14 3-13 0-2 3-6 3-8 22-63 22-63	5 (0-4) 3P M-A 2-4 0-0 0-1 0-4 0-3 0-0 1-2 0-2 3-16 Poin	FT M-A 0-0 2-2 3-5 6-7 0-1 4-4 3-3 18-22	Re 0 2 1 0 2 2 2 2 0 3 12	box 0R 3 4 3 2 3 1 3 5 27	ands TOT 3 6 4 2 5 3 3 3 8 39 NC N	Fo pr 3 5 2 1 3 1 1 1 1 1 1 7	uls FD 0 3 3 3 7 1 2 4 23	TP 6 10 8 9 12 0 11 9 0 65	AS 2 0 2 5 0 0 0 0 7 1	TO 2 1 1 3 5 1 0 1 0 1 0 14 echni	cal ST 2 2 2 2 2 5 1 1 1 1 1 1 2 2 5 1 1 1 1 2 2 3 1 1 1 2 2 3 1 1 1 1 1 1 1	Bic ss 1 2 0 0 2 1 0 1 7 Foul	s:N cks BA 0 0 1 1 4 0 0 5 S:N ng	+/* *8 -1 -5 -2 1 9 0 -4 -2	1 st 2 nd GM	FG% 3PT% FD% 5PT% 5PT% FD% 3PT% FD%	10-28 2-7 8-10 12-35 1-9 10-12 22-63 3-16 18-22	35.79 28.69 34.39 11.19 83.39 34.99 18.89 81.89
Miam NO. 33 3 2 5 13 22 4 1 Tear Tota Bigg	ni - 65 Matti Cross Nysier Brooks Laalah Wong Harlond Bever Earl Timberlah Deng Gak Elijah Olaniyi Alah Olaniyi Alah Olaniyi Matsu gest lead	er UNC	Min 27:54 21:10 29:38 34:24 36:59 16:30 18:59 14:26 MI	cord: 4 FG 3-8 3-14 3-13 0-2 3-6 3-8 22-63 22-63	5 (0-4) 3P M-A 2-4 0-0 0-1 0-4 0-3 0-0 1-2 0-2 3-16 Poin	FT M-A 0-0 2-2 3-5 6-7 0-1 4-4 3-3 18-22 ts from overs	Re 0 2 1 0 2 2 2 2 0 3 12	box 3 4 3 2 3 3 1 3 5 27	ands TOT 3 6 4 2 5 3 3 3 3 9 NC M	Fo pr 3 5 2 1 3 1 1 1 17 MIA	uls 10 3 3 7 1 2 4 23 Pe	TP 6 10 8 9 12 0 11 9 0 65	AS 2 0 2 5 0 0 2 5 0 0 0 0 1 1 1	TO 2 1 1 3 5 1 0 1 0 14 Perio	cal ST 2 2 2 0 2 5 1 1 1 1 1 1 4 cal sd S	Bic ps 1 2 0 2 1 0 2 1 0 2 1 0 2 1 7 Foul Score TC	s:N ecks BA 0 0 1 1 4 0 0 1 1 4 0 0 0 1 1 4 0 0 1 1 1 4 0 0 0 1 1 1 4 0 0 0 1 1 1 4 0 0 0 1 1 1 1 1 1 1 1 1 1 1 1 1	+/* *8 -1 -5 -2 1 9 0 -4 -2	1 st 2 nd GM	FG% 3PT% FD% 5PT% 5PT% FD% 3PT% FD%	10-28 2-7 8-10 12-35 1-9 10-12 22-63 3-16 18-22	35.79 28.69 34.39 11.19 83.39 34.99 18.89 81.89
Miam NO. 33 3 2 5 13 22 4 1 Tear Tota Bigg Best	ni - 65 Matti Cross Nysier Brooks Laalah Wong Harlond Bever Earl Timberlah Deng Gak Elijah Olaniyi Alah Olaniyi Alah Olaniyi Matsu gest lead	G G G G G G G G G G G G G G G G G G G	Min 27:54 21:10 29:38 34:24 36:59 16:30 18:59 14:26 MIJ 0 (2 nd 8(1 ^{at} 7	cord: 4 FG 3-8 3-14 3-13 0-2 3-6 3-8 22-63 22-63	5 (0-4) 3P M-A 2-4 0-0 0-1 0-4 0-3 0-0 1-2 0-2 3-16 Poin Turr Pain	FT M-A 0-0 2-2 3-5 6-7 0-1 4-4 3-3 18-22 ts from overs	Re 0R 0 2 2 2 2 2 0 3 12	box 08 3 4 3 2 3 3 1 3 5 27 UI 1 2	ands TOT 3 6 4 2 5 3 3 8 39 NC N 7 4	Fo pr 3 5 2 1 3 1 1 1 17 MIA 19	uls 10 3 3 7 1 2 4 23 Pe	TP 6 10 8 9 12 0 11 9 0 65	AS 2 0 2 5 0 0 2 5 0 0 0 7 1 1 1 by	TO 2 1 1 3 5 1 0 1 0 14 Perio	cal ST 2 2 0 2 5 1 1 1 1 1 4 cal	Bic ss 1 2 0 0 2 1 0 1 7 Foul Score	s:N ecks BA 0 0 1 1 4 0 0 1 1 4 0 0 0 1 1 4 0 0 1 1 1 4 0 0 0 1 1 1 4 0 0 0 1 1 1 4 0 0 0 1 1 1 1 1 1 1 1 1 1 1 1 1	+/* *8 -1 -5 -2 1 9 0 -4 -2	1 st 2 nd GM	FG% 3PT% FD% 5PT% 5PT% FD% 3PT% FD%	10-28 2-7 8-10 12-35 1-9 10-12 22-63 3-16 18-22	35.79 28.69 34.39 11.19 83.39 34.99 18.89 81.89
NO. 33 3 2 5 13 22 4 1 Tear Tota Bigg Best Leac	ni - 65 Name Matt Cross Nysier Brooks Isaiah Wong Harlond Bevet Earl Timborlab Deng Gak Eijah Olaniyi Anthony Walk m ats pest lead t Scoring Run	G dy G e G er UNC 6 (1 st 11:41) 1 8(2 rd 1:42)	Min 27:54 21:10 29:38 34:24 36:59 16:30 18:59 14:26 MIJ 0 (2 nd 8(1 ^{al} 7	cord: 4 FG 3-8 3-14 3-13 0-2 3-6 3-8 22-63 22-63	5 (0-4) 3P M-A 2-4 0-0 0-1 0-4 0-3 0-0 1-2 0-2 3-16 Point Seco	FT M-A 0.0 2.2 3.5 6.7 0.1 4.4 3.3 18-22 ts from tovers t	Re 0 R 0 2 1 0 2 2 2 2 0 3 12 12 12	box 08 3 4 3 2 3 3 1 3 5 27 UI 1 2	ands TOT 3 6 4 2 5 3 3 3 8 39 NC N 7 4 2	Fo pr 3 5 2 1 3 1 1 1 17 MIA 32	uls 10 3 3 7 1 2 4 23 Per	TP 6 10 8 9 12 0 11 9 0 65	AS 2 0 2 5 0 0 0 0 0 0 0 1 1 1 3	TO 2 1 1 3 5 1 0 1 0 14 Perio 2 2 2 3 2 2 3 5 1 0 1 2 1 2 1 3 5 1 0 1 2 2 1 1 3 5 1 0 1 2 1 1 3 5 1 0 1 2 1 1 3 5 1 0 1 1 2 1 1 2 1 1 2 1 1 2 1 1 2 1 1 2 1 1 2 1 1 2 1 1 2 1 1 2 1 1 2 1 1 2 1 1 2 1 1 2 1 1 2 1 1 2 1 1 2 1 2 1 2 1 2 1 2 1 2 1 2 1 2 1 2 1 2 1 2 1 2 2 2 2 2 2 2 2 2 2 2 2 2	cal ST 2 2 2 2 5 1 1 1 1 1 1 4 cal 5 5 1 1 1 1 5 5 1 1 1 1 5 5 1 1 1 1 5 5 1 1 1 1 5 5 5 1	Foul Blc as 1 2 0 2 1 0 2 1 0 2 1 0 1 7 Foul 5 5 5 6 5 5 5 5 5 5 5 5 5 5 5 5 5	s:N BA 0 0 1 1 4 0 0 1 1 4 0 0 0 1 1 4 0 0 1 1 1 4 0 0 1 1 7 7	+/* *8 -1 -5 -2 1 9 0 -4 -2	1 st 2 nd GM	FG% 3PT% FD% 5PT% 5PT% FD% 3PT% FD%	10-28 2-7 8-10 12-35 1-9 10-12 22-63 3-16 18-22	35.79 28.69 34.39 11.19 83.39 34.99 18.89 81.89
NO. 33 3 2 5 13 22 4 1 Tear Tota Bigg Best Lesc Time	il - 65 Mart Cross Mart Cross Nysier Brocks Isalah Wong Harlond Bevel Earl Timberta Earl Timberta Earl Timberta Earl Timberta Earl Timberta Earl Timberta Martiney Walk m als Sest lead I Scoring Run d Changes	s C G dy G er <u>UNC</u> 6 (1 st 11:41) 1 8 (2 nd 1:42) 8	Min 27:54 21:10 29:38 34:24 36:59 16:30 18:59 14:26 MIJ 0 (2 nd 8(1 ^{al} 7	cord: 4 FG 9-A 2-4 5-8 3-8 3-14 3-13 3-6 3-8 22-63 22-63 4 12:03) 245)	5 (0-4) 3P M-A 2-4 0-0 0-1 0-4 0-3 0-0 1-2 0-2 3-16 Point Seco	FT N-A 0-0 0-0 2-2 3-5 6-7 0-1 4-4 3-3 18-22 18-22 ts from ovvers t Break:	Re 0 R 0 2 1 0 2 2 2 2 0 3 12 12 12	bou bra 3 4 3 2 3 3 3 5 277 UI 1 2 1 2 1 2 1 2 1 2 1 2 2 1 2 2 2 2 2 2 2 2 2 2 2 2 2	ands TOT 3 6 4 2 5 3 3 3 8 39 NC N 7 4 2 4 2 4 3 4 3 3 3 3 4 3 3 3 4 3 3 3 4 3 3 3 4 4 4 5 5 5 3 3 3 3 3 3 3 3 3 3 3 3 3	Fo pr 3 5 2 1 3 1 1 1 1 1 1 1 7 1 7 1 7 1 7 1 7 1 7	uls 10 3 3 7 1 2 4 23 Per	TP 6 10 8 9 12 0 11 9 0 65	AS 2 0 2 5 0 0 2 5 0 0 0 0 1 1 1	TO 2 1 1 3 5 1 0 1 0 14 Perio 2 2 2 3 2 1 1 3 5 1 0 1 2 1 2 1 1 3 5 1 0 1 2 1 2 1 1 3 5 1 0 1 1 2 1 1 3 5 1 0 1 1 1 2 1 1 1 3 5 1 0 1 1 1 1 1 1 1 1 1 1 1 1 1	cal ST 2 2 2 0 2 5 1 1 1 1 1 1 4 cal sd S	Bic ps 1 2 0 2 1 0 2 1 0 2 1 0 1 7 Foul Score TC	s:N BA 0 0 1 1 4 0 0 1 1 4 0 0 0 1 1 4 0 0 1 1 1 4 0 0 1 1 7 7	+/* *8 -1 -5 -2 1 9 0 -4 -2	1 st 2 nd GM	FG% 3PT% FD% 5PT% 5PT% FD% 3PT% FD%	10-28 2-7 8-10 12-35 1-9 10-12 22-63 3-16 18-22	35.7° 28.6° 34.3° 11.1° 83.3° 34.9° 18.8° 81.8°

	}					0		Mian	hettel ni at 11 PNC 21 Me	NC	Sta	ite sich	nal								ana: 12:00 Duration: 1
Ľ								205	-21 Me	ris Ba	and	al .					Officia	da: Ro	n Groover, Bill G	vington, J	r, Jarry Ha
Wam	i - 64		R	cord: 5		e e															
				FG	3P	FT			unds		uls	TP	AS	то	ST		ocks	+6		ng By P	
	Name		Min	M-A	M-A	M-A		DR	TOT		FD					88	BA		1st FG%	11-26	42.3%
33	Matt Cross	8		3-7	3-5	0-0	0	2	2	1	0	9	0	2	1	0	0	4	3PT%	3-6	50.0%
3	Nysier Brooks	0		2-3	0-0	1-2	0	4	4	2	3	5	0	0	0	1	0	7	FT%		759
2	Isaiah Wong	0		8-16	1-3	7-9	0	9	9	1	8	24	2	2	3	1	0	9	2 nd FG%	11-22	50.0%
5	Harlond Bever			2.7	0-1	2-3	0	4	4	2	2	6	3	2	1	2	1	5	3PT%	2-5 9-12	40.09
	Earl Timberlak	e (46	0-0	5-6	2	2	4	4	5	13	1	1	1	0	1	8	FT% GM EG%	9-12 22.48	45.8%
4	Elijah Olaniyi		23:05	3.7	1-2	0-0	2	0	2	1	1	7	0	1	0	0	1	-1	GM FG% 3PT%	22-48	45.87
1	Anthony Walks	r	06:59	0-0	0-0	0-0	0	0	0	3	0	0	0	2	0	0	0	-3	3P1%	15-11 15-20	45.57
22	Deng Gak		14:05	0-2	0-0	0-0	0	1	1	1	0	0	0	2	0	0	1	-4			73.07 words: 2
Tear	n						2	2	4			0		0					Dead	Ball Heb	sunds: 2,
Tota	ls			22-48	5-11	15-20	6	24	30	15	19	64	6	12	6	4	4	5			
							-			-			т	echr	nical	Fou	ils: N	ONE			
IC St	ate - 59		R	cord: E	5-3 (2-2	9															
				FG	3P	FT		bou		For		TP	22	TO	ST	Blo		+/-		ng By P	
NO.	Name		Min	M-A	M-A	M-A		DR		PF	FD		~	10	31	88	BA	*1*	1 st FG%	11-28	39.39
4	Jericole Hellen	ns B	23:47	2.6	1-3	0.0	2	3	5	5	0	5	1	1	2	1	0	8	3PT%	4-13	30.89
15	Manny Bates	8	24:18	3-5	0-0	3-5	5	5	10	3	6	9	0	1	0	2	1	-10	FT%	6-6	1009
3	Cam Hayes	0	12:28	2.6	1-3	0-0	0	2	2	1	1	5	2	2	0	0	0	-11	2nd FG%	11-31	35.59
10	Braxton Bever	y c	15:18	0.5	0-1	1-2	2	0	2	1	2	1	1	2	0	0	1	0	3PT%	3-10	30.09
24	Devon Daniels		34:16	5-13	1-6	0-1	1	2	3	3	3	11	3	4	1	0	1	-3	FT%	2-6	33.39
2	Shakeel Moore		23:01	1-7	0-4	0-0	0	1	1	1	0	2	3	2	3	0	0	-5	GM FG%	22-59	37.39
5	Thomas Allen		30:44	5-9	4-5	0-0	1	4	5	3	0	14	1	1	0	0	0	4	3PT%	7-23	30.49
0	DJ Funderburk		28:20	4.7	0-0	4-4	4	4	8	2	3	12	0	0	0	1	1	-5	FT%	8-12	66.7%
1	Dereon Seabn	n	06:31	0-1	0-1	0-0	0	0	0	0	0	0	0	2	0	0	0	-4	Dead	Ball Reb	ounds: 1,
11	Jaylon Gibson		01:17	0-0	0-0	0-0	0	1	1	0	0	0	0	0	0	0	0	1			
Tear	n						1	1	2			0		0							
Tota	ís			22-59	7-23	8-12	16	23	39	19	15	59	11	15	6	4	4	-5			
												_	Т	echr	nical	Fou	ils: N	ONE			
		UM	ST			s from	_	Lu		ST				_		_	_				
Bigg	est lead	7 (2 nd 0:07)	R (1 st 12	-48)	Turne			1		9	P	erio									
		8 (2 nd 1-08)			Paint		-	2		26	┢		15		nd	TO	-				
Best							-				11	UM	31	1.2	33	64	1				
	Changes	4			Seco			1		21											
Lead	Changes Is Tied	4 13		-		nd Ch Break		2 1.		21 17	H	ST	32		27	54	_				

			_				C	ficia	d Basi	ketba	Bax	Scor	ю-F	nal	_	_	_	-				Index 7000 Pro
									mi a												Game D	uration: 1:40
NC	4 4						01/12/2							HR, M	888-							
									Bosto	in Coli	iĝe vi	. Mar	ni -							e Siephens, Pal	Depart 1	
liami					ord: 5-													inicia	ac Nos	s Stephens, Pa	LINECOL P	obb vezzude
	. 62		-	nec	FG	3P	FT	Π.	bou		E.e.	ale.		-			Blo	alua I		Oheer	ing By P	and and
NO	Name			Min	M-A	M-A	M-A		DR		PF		TP	AS	то	ST		84	4/-	1# FG%	14.24	58.3%
	Matt Cross			205	0.4	0-4	0.0	0	0	0	0	1	0	0	2	0	0	0	-14	397%	1.6	16.7%
	Nysier Brooks			1:26	4.7	0.0	6.6	4	3	7	1	4	14	1	2	0	0		-16	SP1%	5.6	83.3%
	Isaiah Wong			5.51	3.9	0.5	0-0	1	4	5	2	3	6	3	3	1	1	1	-25	and EGN.	10.29	34.5%
	Isaian wong Harlond Beverl			4:34	5-8	0.5	0-0		4	5	2		ь 10	2	0	1	0	1	-25			
	Farl Timberlak			7-33	5-8	0-0	2-4	3	5	8	1	3	10	2	2	0	0	2	-17	3PT% FT%	1-10	10.0%
	Anthony Walke			0:58	2-4	0-0	2.4	3	2	2	2	2	12	2	2	1	1	2	-17			
	Anthony wake Elijah Olanivi	8		0:10	5-11	2.4	2.4	1	5	6	2	2	14	0	1	2	1	3	-8	GM FG% 3PT%	24-53 2-16	45.3%
	Eijan Olaniyi Willie Herenton			7:23	0.2	0.2	2-4	1	1	1	1	0	14	0	0	2	0	3	-10	3P1%	2-16	12.5% 66.7%
Tear			0	1:23	0.2	0.2	0-0	0	0	0	υ	U	0	U	0	U	U	0	1			
				_														-		Dead	Ball Reb	ounds:2,0
Total	\$				24-53	2-16	12-18	9	25	34	10		62	8	12	4	2		-22			
Bosto	n College - 84			Re	FG	9 (1-5) 3P	FT	Be	ebou	inds	Fo	uls				_	Foul			Shoot	ing By P	veriod
	n College - 84			Rea			FT		ebou		Fo		TP		TO	_		icks	0NE +/-	Shoot	ing By P 15-32	veriod 46.9%
NO.					FG	ЗP						FD	TP	AS		ST	Blo	icks	+/-			
NO. 1	Name CJ Felder		F 3	Min 5:24	FG M-A	3P M-A	M-A 2-2	0R	DR 7	тот	р т 2	70 2	10	AS 2	то	ST 3	Blo ss	BA 0	*/* 29	1# FG%	15-32	46.9%
NO. 1 41	Name CJ Felder Steffon Mitchel		F 3	Min 5:24 5:03	FG M-A 3-8	3P M-A 2-4 3-4	M-A		DR 7	тот 8	PF	70 2 4		AS	TO 0 1	ST 3 1	Blo	icks BA	+/- 29 21	1# FG% 3PT%	15-32 9-17	48.9% 52.9%
NO. 1 41 5	Name CJ Felder		F 3 F 3 G 3	Min 5:24	FG M-A 3-8 4-7	3P M-A 2-4	8-A 2-2 1-3	0R 1 2	7 5	тот 8 7	рт 2 3	70 2 4	10 12	AS	то	ST 3	Blo ss 5 2	BA 0 0	*/* 29	1# FG% 3PT% FT%	15-32 9-17 5-8	46.9% 52.9% 62.5%
NO. 1 41 5 15	Name CJ Felder Steffon Mitchel Jay Heath	rd	F 3 F 3 G 3 G 3	Min 5:24 5:03 6:34	FG M-A 3-8 4-7 9-19	3P M-A 2-4 3-4 5-9	M-A 2-2 1-3 2-2	08 1 2 1	7 5 6	тот 8 7 7	2 3 2	2 4 1	10 12 25	AS	0 1 2	ST 3 1 2	Blo 85 5 2 0	0 0 1	+/- 29 21 19	1# FG% 3PT% FT% 2*** FG%	15-32 9-17 5-8 15-31	48.9% 52.9% 62.5% 48.4%
NO. 1 41 5 15 22	Name CJ Felder Steffon Mitchel Jay Heath DeMarr Langfo	rd	F 3 G 3 G 3	Min 5:24 5:03 6:34 11:10	FG M-A 3-8 4-7 9-19 2-7	3P M-A 2-4 3-4 5-9 1-4	8-A 2-2 1-3 2-2 1-2	on 1 2 1 0	7 5 6 3 1	тот 8 7 7 3	PF 2 3 2 0	2 4 1 2	10 12 25 6	AS 2 2 4 3	0 1 2 1	ST 3 1 2 2	Blo 85 5 2 0 0	0 0 1 0	+/+ 29 21 19 21	1# FG% 3PT% FT% 2nd FG% 3PT%	15-32 9-17 5-8 15-31 9-18	46.9% 52.9% 62.5% 48.4% 50.0%
NO. 1 41 5 15 22 33	Name CJ Felder Steffon Mitchel Jay Heath DeMarr Langfo Rich Kelly	rd	F 3 G 3 G 3 G 3 G 3 0	Min 5:24 5:03 6:34 11:10 7:49	FG M-A 3-8 4-7 9-19 2-7 10-16	3P M-A 2-4 3-4 5-9 1-4 7-12	8-A 2-2 1-3 2-2 1-2 0-1	on 1 2 1 0 1	7 5 6 3 1	TOT 8 7 7 3 2	2 3 2 0 2	2 4 1 2 1	10 12 25 6 27	AS 2 2 4 3 4	0 1 2 1	ST 3 1 2 2 0	Blo 85 5 2 0 0 0	0 0 1 0 0	+/* 29 21 19 21 22	1# FG% 3PT% FT% 2nd FG% 3PT% FT%	15-32 9-17 5-8 15-31 9-18 1-2	46.9% 52.9% 62.5% 48.4% 50.0% 50%
NO. 1 41 5 15 22 33 14	Name CJ Felder Steffon Mitchel Jay Heath DeMarr Langfo Rich Kelly James Karnik	and IS	F 3 G 3 G 3 G 3 I G 3 I G S I G 3 I G 3 I G S I G 3 I G S I G 3 I G S I G 3 I G S I G 3 I G 3 I G S I G 3 I G S I G 3 I G G 3 I G S I G 3 I G S I G 3 I G S I G S I G 3 I G S I G 3 I G S I G S I G S I G S I G S I G S I G S G S	Min 5:24 5:03 6:34 11:10 7:49 7:47	FG M-A 3-8 4-7 9-19 2-7 10-16 2-4	3P M-A 2-4 3-4 5-9 1-4 7-12 0-0	8-A 2-2 1-3 2-2 1-2 0-1 0-0	om 1 2 1 0 1 2	7 5 6 3 1 0	TOT 8 7 7 3 2 2 2	PF 2 3 2 0 2 4	2 4 1 2 1 0	10 12 25 6 27 4	AS 2 2 4 3 4 0	0 1 2 1 1 2	ST 3 1 2 2 0 0	Blo 85 2 0 0 0 0	0 0 1 0 0 1	+/* 29 21 19 21 22 -9	1# FG% 3PT% FT% 2*** FG% 3PT% FT% GM FG%	15-32 9-17 5-8 15-31 9-18 1-2 30-63	46.9% 52.9% 62.5% 48.4% 50.0% 50% 47.6%
NO. 1 41 5 15 22 33 14 32	Name CJ Felder Steffon Mitchel Jay Heath DeMarr Langfo Rich Kelly James Kamik Kamari William	rd IS Baan	F 3 G 3 G 3 G 3 I I I I I I	Min 5:24 5:03 6:34 11:10 7:49 7:47 3:27	FG 8-A 3-8 4-7 9-19 2-7 10-16 2-4 0-2	3P M-A 2-4 3-4 5-9 1-4 7-12 0-0 0-2	8-A 2-2 1-3 2-2 1-2 0-1 0-0 0-0	0R 1 2 1 0 1 2 3	7 5 6 3 1 0	TOT 8 7 7 3 2 2 4	PF 2 3 2 0 2 4 2	2 4 1 2 1 0 0	10 12 25 6 27 4 0	AS 2 2 4 3 4 0	TO 0 1 2 1 1 2 1 1 2 1	ST 3 1 2 2 0 0 0	Blo 85 2 0 0 0 0 0 0	0 0 1 0 1 0 0 1 0 0	+/* 29 21 19 21 22 ·9 3	1# FG% 3PT% FT% 2*** FG% 3PT% FT% GM FG% 3PT% FT%	15-32 9-17 5-8 15-31 9-18 1-2 30-63 18-35 6-10	46.9% 52.9% 62.5% 48.4% 50.0% 50% 47.6% 51.4%
NO. 1 41 5 15 22 33 14 32	Name CJ Felder Steffon Mitchel Jay Heath DeMarr Langfo Rich Kelly James Kamik Kamari Wilam Justin Vander I Andrew Kenny	rd IS Baan	F 3 G 3 G 3 G 3 I I I I I I	Min 5:24 5:03 6:34 11:10 7:49 7:47 3:27 1:46	FG M-A 3-8 4-7 9-19 2-7 10-16 2-4 0-2 0-0	3P MA 2-4 3-4 5-9 1-4 7-12 0-0 0-2 0-0	8-A 2-2 1-3 2-2 1-2 1-2 0-1 0-0 0-0 0-0	08 1 2 1 0 1 2 3 0	7 5 6 3 1 0 1 0	TOT 8 7 3 2 2 4 0	2 3 2 0 2 4 2 0 2 4 2 0	2 4 1 2 1 0 0 0	10 12 25 6 27 4 0 0	AS 2 2 4 3 4 0 1	TO 0 1 2 1 1 2 1 0	ST 3 1 2 2 0 0 0 0	Blo ss 5 2 0 0 0 0 0 0 0 0 0	0 0 1 0 1 0 0 1 0 0	+/* 29 21 19 21 22 -9 3 3	1# FG% 3PT% FT% 2*** FG% 3PT% FT% GM FG% 3PT% FT%	15-32 9-17 5-8 15-31 9-18 1-2 30-63 18-35 6-10	46.9% 52.9% 62.5% 48.4% 50.0% 50% 47.6% 51.4% 60.0%
NO. 1 41 5 15 22 33 14 32 23	Name CJ Felder Steffon Mitchel Jay Heath DeMart Langfo Rich Kelly James Kamik Kamari William Justin Vander I Andrew Kenny	rd IS Baan	F 3 G 3 G 3 G 3 I I I I I I	Min 5:24 5:03 6:34 11:10 7:49 7:47 3:27 1:46	FG M-A 3-8 4-7 9-19 2-7 10-16 2-4 0-2 0-0 0-0 0-0	3P MA 2-4 3-4 5-9 1-4 7-12 0-0 0-2 0-0	8-A 2:2 1:3 2:2 1:2 0:1 0:0 0:0 0:0 0:0	om 1 2 1 0 1 2 3 0 0 0 0	7 5 6 3 1 0 1 0 1 0	TOT 8 7 3 2 2 4 0	2 3 2 0 2 4 2 0 2 4 2 0	2 4 1 2 1 0 0 0 0	10 12 25 6 27 4 0 0 0	AS 2 2 4 3 4 0 1	0 1 2 1 1 2 1 0 0	ST 3 1 2 2 0 0 0 0	Blo ss 5 2 0 0 0 0 0 0 0 0 0	0 0 1 0 1 0 0 1 0 0	+/* 29 21 19 21 22 -9 3 3	1# FG% 3PT% FT% 2*** FG% 3PT% FT% GM FG% 3PT% FT%	15-32 9-17 5-8 15-31 9-18 1-2 30-63 18-35 6-10	46.9% 52.9% 62.5% 48.4% 50.0% 50% 47.6% 51.4% 60.0%
NO. 1 41 5 15 22 33 14 32 23 Team	Name CJ Felder Steffon Mitchel Jay Heath DeMart Langfo Rich Kelly James Kamik Kamari William Justin Vander I Andrew Kenny	rd IS Baan	F 3 G 3 G 3 G 3 I I I I I I	Min 5:24 5:03 6:34 11:10 7:49 7:47 3:27 1:46	FG M-A 3-8 4-7 9-19 2-7 10-16 2-4 0-2 0-0 0-0 0-0	3P M-A 2-4 3-4 5-9 1-4 7-12 0-0 0-2 0-0 0-0	8-A 2-2 1-3 2-2 1-2 0-1 0-0 0-0 0-0 0-0 0-0	om 1 2 1 0 1 2 3 0 0 0 0	7 5 6 3 1 0 1 0 1 0	TOT 8 7 3 2 2 4 0 0 0	PF 2 3 2 0 2 4 2 0 0	2 4 1 2 1 0 0 0 0	10 12 25 6 27 4 0 0 0	AS 2 2 4 3 4 0 1 0 0	TO 0 1 2 1 1 2 1 0 0 0 8	ST 3 1 2 2 0 0 0 0 0 0 0 8	Blo 0 0 0 0 0 0 7	EA 0 0 1 0 0 1 0 0 0 0 0 2	+/* 29 21 19 21 22 -9 3 3 1 22	1# FG% 3PT% FT% 2*** FG% 3PT% FT% GM FG% 3PT% FT%	15-32 9-17 5-8 15-31 9-18 1-2 30-63 18-35 6-10	46.9% 52.9% 62.5% 48.4% 50.0% 50% 47.6% 51.4% 60.0%
NO. 1 41 5 15 22 33 14 32 23 Team	Name CJ Felder Steffon Mitchel Jay Heath DeMart Langfo Rich Kelly James Kamik Kamari William Justin Vander I Andrew Kenny	rd Is Baan	F 3 G 3 G 3 G 3 I I I I I I	Min 5:24 5:03 6:34 11:10 7:49 7:47 3:27 11:46 11:00	FG M-A 3-8 4-7 9-19 2-7 10-16 2-4 0-2 0-0 0-0 0-0	3P M-A 2-4 3-4 5-9 1-4 7-12 0-0 0-2 0-0 0-0	8-A 2-2 1-3 2-2 1-2 0-1 0-0 0-0 0-0 0-0 0-0	om 1 2 1 0 1 2 3 0 0 0 0	7 5 6 3 1 0 1 0 1 0	TOT 8 7 3 2 2 4 0 0 0	PF 2 3 2 0 2 4 2 0 0	2 4 1 2 1 0 0 0 0	10 12 25 6 27 4 0 0 0	AS 2 2 4 3 4 0 1 0 0	TO 0 1 2 1 1 2 1 0 0 0 8	ST 3 1 2 2 0 0 0 0 0 0 0 8	Blo ss 5 2 0 0 0 0 0 0 0 0 0 0 0 0 0	EA 0 0 1 0 0 1 0 0 0 0 0 2	+/* 29 21 19 21 22 -9 3 3 1 22	1# FG% 3PT% FT% 2*** FG% 3PT% FT% GM FG% 3PT% FT%	15-32 9-17 5-8 15-31 9-18 1-2 30-63 18-35 6-10	46.9% 52.9% 62.5% 48.4% 50.0% 50% 47.6% 51.4% 60.0%
NO. 1 41 5 15 22 33 14 32 23 Total	Name CJ Feider Steffon Mitchel Jay Heath DeMarr Langfo Mich Kelly James Kamik Kamari Willam Justin Vander I Andrew Kenny I Is	rd Is Baan UM	F 3 G 3 G 3 G 3 0 1 0 0	Min 5:24 5:03 6:34 11:10 7:49 7:47 3:27 1:46 11:00 BC	FG M-A 3-8 4-7 9-19 2-7 10-16 2-4 0-2 0-0 0-0 30-63	3P M-A 2-4 3-4 5-9 1-4 7-12 0-0 0-2 0-0 0-0	8-A 2-2 1-3 2-2 1-2 0-1 0-0 0-0 0-0 0-0 0-0 0-0 0-0	om 1 2 1 0 1 2 3 0 0 0 0	7 5 6 3 1 0 1 0 1 0	TOT 8 7 3 2 2 4 0 0 1 34	PF 2 3 2 0 2 4 2 0 0 0 15	FD 2 4 1 2 1 0 0 0 0 10	10 12 25 6 27 4 0 0 0 84	AS 2 2 4 3 4 0 1 0 0 1 6	TO 0 1 2 1 1 2 1 0 0 0 8 schn	ST 3 1 2 2 0 0 0 0 0 0 0 0 0 8 8	Blo 0 0 0 0 0 0 7	EKS EA 0 0 1 0 0 1 0 0 0 0 2 5::N	+/* 29 21 19 21 22 -9 3 3 1 22	1# FG% 3PT% FT% 2*** FG% 3PT% FT% GM FG% 3PT% FT%	15-32 9-17 5-8 15-31 9-18 1-2 30-63 18-35 6-10	46.9% 52.9% 62.5% 48.4% 50.0% 50% 47.6% 51.4% 60.0%
NO. 1 41 5 15 22 33 14 32 23 Total	Name CJ Felder Steffon Mitchel Jay Heath DelMarr Langfo Rich Kelly James Kamik Kamari Willam James Kamik Kamari Willam Justin Vander Andrew Kenny 1 Is	rd Baan UM 3 (1 st 17:49)	F 3 G 3 G 3 G 3 0 1 0 0	Min 5:24 5:03 6:34 11:10 7:49 7:47 3:27 11:46 11:00 8C (2 rd 9	FG M-A 3-8 4-7 9-19 2-7 10-16 2-4 0-2 0-0 0-0 30-63 (37)	3P N-A 2-4 3-4 5-9 1-4 7-12 0-0 0-2 0-0 0-0 18-35	8-A 2-2 1-3 2-2 1-2 0-1 0-0 0-0 0-0 0-0 0-0 0-0 0-0 0-0 0-0	om 1 2 1 0 1 2 3 0 0 0 0	08 7 5 6 3 1 0 1 0 1 0 1 24	TOT 8 7 3 2 2 4 0 0 1 34	PF 2 3 2 0 2 4 2 0 0 0 15	FD 2 4 1 2 1 0 0 0 0 10	10 12 25 6 27 4 0 0 0 0 84	AS 2 2 4 3 4 0 1 0 0 1 6 Tr by F	TO 0 1 2 1 1 2 1 1 2 1 0 0 0 8 schn	ST 3 1 2 2 0 0 0 0 0 0 0 0 0 0 8 ical	Blo s 5 2 0 0 0 0 0 0 0 0 7 Foul corin	EKS EA 0 0 1 0 0 1 0 0 0 0 2 5::N	+/* 29 21 19 21 22 -9 3 3 1 22	1# FG% 3PT% FT% 2*** FG% 3PT% FT% GM FG% 3PT% FT%	15-32 9-17 5-8 15-31 9-18 1-2 30-63 18-35 6-10	46.9% 52.9% 62.5% 48.4% 50.0% 50% 47.6% 51.4% 60.0%
NO. 1 41 5 15 22 33 14 32 23 Tean Total Bigg	Name CJ Felder Steffon Mitchel Jay Heath DelMarr Langfo Rich Kelly James Kamik Kamari Willam James Kamik Kamari Willam Justin Vander Andrew Kenny 1 Is	rd Is Baan UM	F 3 G 3 G 3 G 3 0 1 0 0	Min 5:24 5:03 6:34 11:10 7:49 7:47 3:27 1:46 11:00 BC	FG M-A 3-8 4-7 9-19 2-7 10-16 2-4 0-2 0-0 0-0 30-63 (37)	3P N-A 2-4 3-4 5-9 1-4 7-12 0-0 0-2 0-0 0-0 18-35 Points	8-A 2-2 1-3 2-2 1-2 0-1 0-0 0-0 0-0 0-0 0-0 0-0 0-0 0-0 0-0	om 1 2 1 0 1 2 3 0 0 0 0	00000000000000000000000000000000000000	TOT 8 7 3 2 2 4 0 0 1 34 B 1	PF 2 3 2 0 2 4 2 0 0 2 4 2 0 0 15	FD 2 4 1 2 1 0 0 0 0 10 Per	10 12 25 6 27 4 0 0 0 0 84	AS 2 2 4 3 4 0 1 0 0 16 Te by F	TO 0 1 2 1 1 2 1 0 0 8 schn Perio	ST 3 1 2 2 0 0 0 0 0 0 0 0 0 0 0 0 0 0 0 0 0	Blo 0 0 0 0 0 0 0 0 0 0 0 0 0	EKS EA 0 0 1 0 0 1 0 0 0 0 2 5::N	+/* 29 21 19 21 22 -9 3 3 1 22	1# FG% 3PT% FT% 2*** FG% 3PT% FT% GM FG% 3PT% FT%	15-32 9-17 5-8 15-31 9-18 1-2 30-63 18-35 6-10	46.9% 52.9% 62.5% 48.4% 50.0% 50% 47.6% 51.4% 60.0%
NO. 1 41 5 15 22 33 14 32 23 Tean Total Bigg Best	Name CJ Felder Steffon Mitchel Jay Heath DelMarr Langfo Rich Kelly James Kamik Kamari Willam James Kamik Kamari Willam Justin Vander Andrew Kenny 1 Is	rd Baan UM 3 (1 st 17:49)	F 3 G 3 G 3 G 3 0 1 0 0	Min 5:24 5:03 6:34 11:10 7:49 7:47 3:27 11:46 11:00 8C (2 rd 9	FG 84 3-8 4-7 9-19 2-7 10-16 2-4 0-2 0-0 0-0 30-63 (37) (12)	3P N-A 2-4 3-4 5-9 1-4 7-12 0-0 0-2 0-0 0-0 18-35 Points Turnov	84. 2-2 1-3 2-2 1-2 0-1 0-0 0-0 0-0 0-0 0-0 0-0 0-0 0-0 0-0	08 1 2 1 0 1 2 3 0 0 0 10 10	00000000000000000000000000000000000000	TOT 8 7 3 2 2 4 0 0 1 34 B 1	2 3 2 0 2 4 2 0 0 2 4 2 0 0 0 15 C 2 2 2	FD 2 4 1 2 1 0 0 0 0 10	10 12 25 6 27 4 0 0 0 0 84	AS 2 2 4 3 4 0 1 0 0 1 6 Tr by F	TO 0 1 2 1 1 2 1 1 2 1 0 0 0 8 schn	ST 3 1 2 2 0 0 0 0 0 0 0 0 0 0 0 0 0 0 0 0 0	Blo s 5 2 0 0 0 0 0 0 0 0 7 Foul corin	EKS EA 0 0 1 0 0 1 0 0 0 0 2 5::N	+/* 29 21 19 21 22 -9 3 3 1 22	1# FG% 3PT% FT% 2*** FG% 3PT% FT% GM FG% 3PT% FT%	15-32 9-17 5-8 15-31 9-18 1-2 30-63 18-35 6-10	46.9% 52.9% 62.5% 48.4% 50.0% 50% 47.6% 51.4% 60.0%
NO. 1 41 5 15 22 33 14 32 23 Team Total Bigg Best Lead	Name CJ Feider Steffon Mitchel Jay Heath DeMart Langfo Rich Kelly James Karnik Kamari Wilam Justin Vander I Andrew Kenny Steffon Steffon Is set lead Scoring Run	rd Baan UM 3 (1 st 17:49)	F 3 G 3 G 3 G 3 G 3 0 1 0 0 26 9(2	Min 5:24 5:03 6:34 11:10 7:49 7:47 3:27 11:46 11:00 8C (2 rd 9	FG 84 3.8 4.7 9.19 2.7 10.16 2.4 0.2 0.0 0.0 30.63 30.63	3P N-A 2-4 3-4 5-9 1-4 7-12 0-0 0-2 0-0 0-0 18-35 Points Turnov Paint	8-A 2-2 1-3 2-2 1-2 0-1 0-0 0-0 0-0 0-0 0-0 6-10 6-10 from vers	08 1 2 1 0 1 2 3 0 0 0 10 10	00000000000000000000000000000000000000	TOT 8 7 3 2 2 4 0 0 1 34 B 1 2 1 2 1 3 4 1 2 1 3 4 1 2 1 3 4 1 1 1 1 1 1 1 1 1 1 1 1 1	PF 2 3 2 0 2 4 2 0 0 0 15 15	FD 2 4 1 2 1 0 0 0 0 10 Per	10 12 25 6 27 4 0 0 0 0 84	AS 2 2 4 3 4 0 1 0 0 16 Te by F	TO 0 1 2 1 1 2 1 0 0 8 schn Perio	ST 3 1 2 2 0 0 0 0 0 0 0 0 0 0 0 0 0 0 0 0 0	Blo 0 0 0 0 0 0 0 0 0 0 0 0 0	EKS EA 0 0 1 0 0 1 0 0 0 0 2 5::N	+/* 29 21 19 21 22 -9 3 3 1 22	1# FG% 3PT% FT% 2*** FG% 3PT% FT% GM FG% 3PT% FT%	15-32 9-17 5-8 15-31 9-18 1-2 30-63 18-35 6-10	46.9% 52.9% 62.5% 48.4% 50.0% 50% 47.6% 51.4% 60.0%

| | _ | |

 | | c

 | ficia | I Bas
 | kebal | Bax | Score

 | Ein | al l | -

 | - | _ | _ | _
 | _ | | | 14C 0100 PM |
|---|---|--
--
--

--
--
--
--|---
---|--|--
--
--
---|---|--
--
--|--|--
---|---|--|---|---
---|
| | | |

 | |

 | L | oui
 | sville | at | Mian

 | ni | |

 | | | | |
 | | | Game Du | ration: 2:03 |
| | | |

 | |

 | 1/16 | 21 Wb
 | rinco C | enter. | Coral

 | Gable | |

 | | | | |
 | | | | |
| | | |

 | |

 | | 2020-
 | 21 Mer | n Da | skette

 | | |

 | | | | |
 | | | | |
| | | |

 | |

 | |
 | | |

 | | |

 | | Of | ticiale | : Rog
 | it Aye | s, Jeffery I | Clark, Tony | / Henderson |
| ville - 72 | | Rec |

 | |

 | |
 | | |

 | | |

 | | | |
 | | | | |
| | | | FG

 | 3P | FT

 | Re | bou
 | nds | Fou | ÷.

 | | | -

 | 8 | Blo | cks |
 | 1 F | Shooti | ng By Pe | riod |
| Name | | Min | M-A

 | M-A | M-A

 | oR | DR
 | тот | PF | 10

 | P٢ | ASI | 10

 | 51 | 85 | BA | +/-
 | 11 | FG% | 10-28 | 35.7% |
| Samuel Williamson | F 2 | 27:58 | 1-6

 | 0-4 | 2-2

 | 0 | 5
 | 5 | 3 | 1

 | 4 | 0 | 0

 | 0 | 0 | 0 | -11
 | 11 | 3PT% | 0-10 | 0.0% |
| Dre Davis | F 3 | 31:35 | 2-8

 | 0-1 | 7-8

 | 2 | 0
 | 2 | 2 | 5 1

 | 1 | 1 | 0

 | 1 | 0 | 0 | 2
 | 11 | FT% | 1-2 | 50% |
| Jae'Lyn Withers | F 2 | 27:37 | 8-9

 | 1-1 | 1-3

 | 3 | 8
 | 11 | 4 |

 | | | 2

 | 2 | 1 | 0 | 10
 | 2 | d FG% | 17-32 | 53.1% |
| Carlik Jones | G 4 | \$0:00 | 11-20

 | 1-5 | 2.2

 | 1 | 2
 | 3 | 3 |

 | | 7 | 2

 | 3 | 0 | 0 | -6
 | | 3PT% | 3-10 | 30.0% |
| David Johnson | G 3 | 34:27 | 2.6

 | 1-4 | 0-0

 | 0 | 5
 | 5 | 2 |

 | | 3 | 2

 | 1 | 0 | 0 | -2
 | 11 | ET% | 14-16 | 87.5% |
| JJ Traynor | 0 | 07:06 | 1-2

 | 0-0 | 0-0

 | 0 | 0
 | 0 | 0 | 0

 | 2 | 0 | 0

 | 0 | 0 | 0 | -6
 | G | M FG% | 27-60 | 45.0% |
| Josh Nickelberry | 1 | 11:13 | 0-4

 | 0-3 | 0-0

 | 0 | 0
 | 0 | 0 | 0

 | 0 | 0 | 0

 | 0 | 0 | 0 | -12
 | 11 | 3PT% | 3-20 | 15.0% |
| Quinn Slazinski | 1 | 18:33 | 2-5

 | 0-2 | 3-3

 | 1 | 2
 | 3 | 1 | 1

 | 7 | 0 | 0

 | 0 | 0 | 1 | -1
 | 11 | ET% | 15-18 | 83.3% |
| Gabe Wiznitzer | 0 | 01:31 | 0-0

 | 0-0 | 0-0

 | 0 | 0
 | 0 | 0 | 0

 | 0 | 0 | 0

 | 0 | 0 | 0 | -4
 | | Dead | Ball Raty | under 3.0 |
| n | | |

 | |

 | 0 | 1
 | 1 | - |

 | n | | 1

 | | | |
 | 1 | | | |
| | - | - 1 | 27.60

 | 2.20 | 15.19

 | 7 | 22
 | 20 | 15 | 12 3

 | 12 | 11 | 7

 | 7 | 1 | 1 | а.
 | | | | |
| 14 | | | 21.00

 | 0.20 | 13.10

 | | 2.0
 | 50 | 15 | 10 1

 | ~ | | ,
hai

 | | East | | |
 | | | | |
| | | |

 | |

 | |
 | | |

 | | iec | :001

 | icai | Fou | ISC:N | UNE
 | | | | |
| 1-78 | | |

 | |

 | |
 | | |

 | | |

 | | | | |
 | | | | |
| | | |

 | |

 | - |
 | | - |

 | - 1 | - 1 | -

 | _ | | |
 | 1 🗖 | | | |
| | | | FG

 | 3P | FT

 | | bou
 | | For |

 | IP . | AS | то

 | ST | | ocks | +/-
 | 1 | | ng By Pe | |
| Name | | Min | M-A

 | M-A | M-A

 | OR | DR
 | TOT | Pf | 10

 | | |

 | | 85 | BA |
 | 1 | f FG% | 15-34 | 44.1% |
| Anthony Walker | F 1 | 18:22 | M-A
1-6

 | M-A
0-3 | M-A
0-0

 | 0 | 0
 | тот | P# | 1

 | 2 | 1 | 2

 | 0 | 85
0 | 8A
1 | -3
 | ٢ | FG%
3PT% | 15-34
2-10 | 44.1%
20.0% |
| Anthony Walker
Nysier Brooks | F 1
C 2 | 18:22 | M-A
1-6
3-6

 | M-A
0-3
0-0 | M-A
0-0
2-4

 | 0R
0
5 | 0
6
 | тот
0
11 | рт
2
4 | 1 3

 | 28 | 1 | 2 2

 | 0 | 85
0
0 | 8A
1
0 | -3
-2
 | Iľ. | FG%
3PT%
FT% | 15-34
2-10
1-3 | 44.1%
20.0%
33.3% |
| Anthony Walker
Nysier Brooks
Isaiah Wong | F 1
C 2
G 3 | 18:22
28:36
38:31 | M-A
1-6
3-6
12-20

 | M-A
0-3
0-0
3-5 | M-A
0-0
2-4
3-5

 | 0
5
3 | 0
6
4
 | тот
0
11
7 | 2
4
1 | 1
3
5

 | 2
8
30 | 1
1
6 | 2
2
0

 | 0 | 85
0
0 | 8A
1
0
0 | -3
-2
10
 | Iľ. | FG%
3PT%
FT%
FG% | 15-34
2-10
1-3
14-25 | 44.1%
20.0%
33.3%
56.0% |
| Anthony Walker
Nysier Brooks
Isaiah Wong
Elijah Olaniyi | F 1
C 2
G 3
G 3 | 18:22
28:36
38:31
35:41 | M-A
1-6
3-6
12-20
6-11

 | M-A
0-3
0-0
3-5
1-4 | M-A
0-0
2-4
3-5
2-4

 | 0
5
3
1 | 0
6
4
9
 | тот
0
11
7
10 | 2
4
1
2 | 1
3
5
2

 | 2
8
30 | 1
1
6
3 | 2 2 0 3

 | 0 0 0 | 85
0
0
0
0 | 8A
1
0
0
0 | -3
-2
10
-1
 | Iľ. | FG%
3PT%
FT%
FG%
3PT% | 15-34
2-10
1-3
14-25
6-10 | 44.1%
20.0%
33.3%
56.0%
60.0% |
| Arthony Walker
Nysier Brooks
Isaiah Wong
Elijah Otaniyi
Harlond Beverly | F 1
C 2
G 3
G 3
G 3 | 18:22
28:36
38:31
35:41
37:56 | M-A
1-6
3-6
12-20
6-11
2-8

 | M-A
0-3
0-0
3-5
1-4
0-2 | M-A
0-0
2-4
3-5
2-4
1-2

 | 0
5
3
1
0 | 0
6
4
9
4
 | 0
11
7
10
4 | PF
2
4
1
2
1 | 1
3
5
2
2

 | 2
8
30
15
5 | 1
1
6
3
2 | 2
2
0
3

 | 0
0
0
1 | 85
0
0
0
0 | BA
1
0
0
0
0 | -3
-2
10
-1
6
 | Iľ. | FG%
3PT%
FT%
FG% | 15-34
2-10
1-3
14-25 | 44.1%
20.0%
33.3%
56.0% |
| Anthony Walker
Nysier Brooks
Isaiah Wong
Elijah Olaniyi
Harlond Beverly
Matt Cross | F 1
C 2
G 3
G 3
G 3
2 | 18:22
28:36
38:31
35:41
37:56
29:30 | M-A
1-6
3-6
12-20
6-11
2-8
4-7

 | M-A
0-3
0-0
3-5
1-4
0-2
4-6 | M-A
0-0
2-4
3-5
2-4
1-2
4-4

 | 0
5
3
1
0
2 | DR
0
6
4
9
4
2
 | тот
0
11
7
10
4
4 | PF
2
4
1
2
1
2 | 1
3
5
2
2
2

 | 2
8
30
15
5 | 1
1
6
3
2
2 | 2
2
0
3
1
2

 | 0
0
0
1
2 | 85
0
0
0
0 | BA
1
0
0
0
0
0 | -3
-2
10
-1
6
12
 | 2 | FG%
3PT%
FT%
FG%
3PT%
FT%
FT% | 15-34
2-10
1-3
14-25
6-10
11-16
29-59 | 44.1%
20.0%
33.3%
56.0%
60.0%
68.8%
49.2% |
| Arthony Walker
Nysier Brooks
Isaiah Wong
Elijah Olaniyi
Harlond Beverly
Matt Cross
Deng Gak | F 1
C 2
G 3
G 3
G 3
2 | 18:22
28:36
38:31
35:41
37:56 | M-A
1-6
3-6
12-20
6-11
2-8

 | M-A
0-3
0-0
3-5
1-4
0-2 | M-A
0-0
2-4
3-5
2-4
1-2

 | 0
5
3
1
0
2
0 | 0
6
4
9
4
 | TOT
0
11
7
10
4
4
0 | PF
2
4
1
2
1 | ro
1
3
5
2
2
2
0

 | 2
8
30
15
5
16
2 | 1
1
6
3
2
2
0 | 2
2
0
3
1
2
0

 | 0
0
0
1 | 85
0
0
0
0 | BA
1
0
0
0
0 | -3
-2
10
-1
6
 | 2 | FG%
3PT%
FT%
4 FG%
3PT%
FT%
4 FG%
3PT% | 15-34
2-10
1-3
14-25
6-10
11-16
29-59
8-20 | 44.1%
20.0%
33.3%
56.0%
60.0%
68.8%
49.2%
40.0% |
| Anthony Walker
Nysier Brooks
Isaiah Wong
Elijah Olaniyi
Harlond Beverly
Matt Cross | F 1
C 2
G 3
G 3
G 3
2 | 18:22
28:36
38:31
35:41
37:56
29:30 | M-A
1-6
3-6
12-20
6-11
2-8
4-7

 | M-A
0-3
0-0
3-5
1-4
0-2
4-6 | M-A
0-0
2-4
3-5
2-4
1-2
4-4

 | 0
5
3
1
0
2 | DR
0
6
4
9
4
2
 | тот
0
11
7
10
4
4 | PF
2
4
1
2
1
2 | ro
1
3
5
2
2
2
0

 | 2
8
30
15
5 | 1
1
6
3
2
2
0 | 2
2
0
3
1
2

 | 0
0
0
1
2 | 85
0
0
0
0 | BA
1
0
0
0
0
0 | -3
-2
10
-1
6
12
 | 2 | FG%
3PT%
FT%
FG%
3PT%
FT%
FT% | 15-34
2-10
1-3
14-25
6-10
11-16
29-59 | 44.1%
20.0%
33.3%
56.0%
60.0%
68.8%
49.2% |
| Arthony Walker
Nysier Brooks
Isaiah Wong
Elijah Olaniyi
Harlond Beverly
Matt Cross
Deng Gak | F 1
C 2
G 3
G 3
G 3
2 | 18:22
28:36
38:31
35:41
37:56
29:30
11:24 | M-A
1-6
3-6
12-20
6-11
2-8
4-7

 | M-A
0-3
0-0
3-5
1-4
0-2
4-6
0-0 | M-A
0-0
2-4
3-5
2-4
1-2
4-4

 | 0
5
3
1
0
2
0 | DR
0
6
4
9
4
2
 | тот
0
11
7
10
4
4
0 | PF
2
4
1
2
1
2 | ro
1
3
5
2
2
2
0

 | 2
8
30
15
5
16
2
0 | 1
1
6
3
2
2
0 | 2
2
0
3
1
2
0

 | 0
0
0
1
2 | 85
0
0
0
0 | BA
1
0
0
0
0
0 | -3
-2
10
-1
6
12
 | 2 | FG%
3PT%
FT%
4 FG%
3PT%
FT%
4 FG%
3PT%
FT% | 15-34
2-10
1-3
14-25
6-10
11-16
29-59
8-20
12-19 | 44.1%
20.0%
33.3%
56.0%
60.0%
68.8%
49.2%
40.0% |
| Anthony Walker
Nysier Brooks
Isaiah Wong
Elijah Olaniyi
Harlond Bevenly
Matt Cross
Deng Gak
n | F 1
C 2
G 3
G 3
G 3
2 | 18:22
28:36
38:31
35:41
37:56
29:30
11:24 | M-A
1-6
3-6
12-20
6-11
2-8
4-7
1-1

 | M-A
0-3
0-0
3-5
1-4
0-2
4-6
0-0 | N-A
0-0
2-4
3-5
2-4
1-2
4-4
0-0

 | 0
5
3
1
0
2
0 | DR
0
6
4
9
4
2
0
 | TOT
0
11
7
10
4
4
0
2 | PF
2
4
1
2
1
2
1 | ro
1
3
5
2
2
2
0

 | 2
8
30
15
5
16
2
0 | 1
1
3
2
2
0 | 2
2
0
3
1
2
0
2
12

 | 0 0 0 1 2 0 3 | 0
0
0
0
0
1 | BA
1
0
0
0
0
0
0
0 | -3
-2
10
-1
6
12
8
 | 2 ² | FG%
3PT%
FT%
4 FG%
3PT%
FT%
4 FG%
3PT%
FT% | 15-34
2-10
1-3
14-25
6-10
11-16
29-59
8-20
12-19 | 44.1%
20.0%
33.3%
56.0%
68.8%
49.2%
40.0%
63.2% |
| Anthony Walker
Nysier Brooks
Isaiah Wong
Elijah Olaniyi
Harlond Beverly
Matt Cross
Deng Gak
n
Is | F 1
C 2
G 3
G 3
G 3
2 | 18:22
28:36
38:31
35:41
37:56
29:30
11:24 | M-A
1-6
3-6
12-20
6-11
2-8
4-7
1-1
29-59

 | M-A
0-3
0-0
3-5
1-4
0-2
4-6
0-0 | N-A
0-0
2-4
3-5
2-4
1-2
4-4
0-0

 | 0
5
3
1
0
2
0 | DR
0
6
4
9
4
2
0
 | TOT
0
11
7
10
4
4
0
2 | PF
2
4
1
2
1
2
1 | ro
1
3
5
2
2
2
0

 | 2
8
30
15
5
16
2
0 | 1
1
3
2
2
0 | 2
2
0
3
1
2
0
2
12

 | 0 0 0 1 2 0 3 | 0
0
0
0
0
1 | BA
1
0
0
0
0
0
0
0 | -3
-2
10
-1
6
12
8
6
 | 2 ² | FG%
3PT%
FT%
4 FG%
3PT%
FT%
4 FG%
3PT%
FT% | 15-34
2-10
1-3
14-25
6-10
11-16
29-59
8-20
12-19 | 44.1%
20.0%
33.3%
56.0%
68.8%
49.2%
40.0%
63.2% |
| Anthony Walker
Nysier Brooks
Lasiah Wong
Elijah Otaniyi
Harlond Bevenly
Matt Cross
Deng Gak
n
Is
LOU | F 1
G 3
G 3
G 3
1 | 18:22
28:36
38:31
35:41
37:56
29:30
11:24
MIA | M-A
1-6
3-6
12-20
6-11
2-8
4-7
1-1
29-59

 | M-A
0-3
0-0
3-5
1-4
0-2
4-6
0-0
8-20 | N-A
0-0
2-4
3-5
2-4
1-2
4-4
0-0

 | 0
5
3
1
0
2
0
1 | DR
0
6
4
9
4
2
0
 | тот
0
11
7
10
4
4
0
2
38 | PF
2
4
1
2
1
2
1 | FD 1
3
5
2
2
2
0
15

 | 2
8
30
15
5
16
2
0 | 1
1
6
3
2
2
0
15
Tec | 2
2
0
3
1
2
0
2
12

 | 0
0
0
1
2
0
3 | 0
0
0
0
1
Foul | BA
1
0
0
0
0
0
0
1
ls::N | -3
-2
10
-1
6
12
8
6
 | 2 ² | FG%
3PT%
FT%
4 FG%
3PT%
FT%
4 FG%
3PT%
FT% | 15-34
2-10
1-3
14-25
6-10
11-16
29-59
8-20
12-19 | 44.1%
20.0%
33.3%
56.0%
68.8%
49.2%
40.0%
63.2% |
| Anthony Walker
Nysier Brooks
Isaiah Wong
Elijah Olaniyi
Harlond Beverly
Matt Cross
Deng Gak
n
Is | F 1
G 3
G 3
G 3
1 | 18:22
28:36
38:31
35:41
37:56
29:30
11:24
MIA | M-A
1-6
3-6
12-20
6-11
2-8
4-7
1-1
29-59

 | M-A
0-3
0-0
3-5
1-4
0-2
4-6
0-0
8-20
8-20 | M-A
0-0
2-4
3-5
2-4
1-2
4-4
0-0
12-19

 | 0
5
3
1
0
2
0
1 | DR
0
6
4
9
4
2
0
1
26
 | TOT
0
11
7
10
4
4
0
2
38 | PF
2
4
1
2
1
2
1
1
3 | FD 1
3
5
2
2
2
0
15

 | 2
8
30
15
5
16
2
0 | 1
1
3
2
2
0
15
Tec | 2
2
0
3
1
2
0
2
12
2
12
2
0
2

 | 0
0
0
1
2
0
3
ical | 0
0
0
0
0
1
Foul | 8A
1
0
0
0
0
0
0
0
1
1
1
1
1
1 | -3
-2
10
-1
6
12
8
6
 | 2 ² | FG%
3PT%
FT%
4 FG%
3PT%
FT%
4 FG%
3PT%
FT% | 15-34
2-10
1-3
14-25
6-10
11-16
29-59
8-20
12-19 | 44.1%
20.0%
33.3%
56.0%
68.8%
49.2%
40.0%
63.2% |
| Anthony Walker
Nysier Brooks
Lasiah Wong
Elijah Otaniyi
Harlond Bevenly
Matt Cross
Deng Gak
n
Is
LOU | F 1
C 2
G 3
G 3
G 3
C 3
2
1
1
5 | 18:22
28:36
38:31
35:41
37:56
29:30
11:24
MIA | M-A
1-6
3-6
12-20
6-11
2-8
4-7
1-1
29-59
9:41)

 | M-A
0-3
0-0
3-5
1-4
0-2
4-6
0-0
8-20
8-20 | M-A
0-0
2-4
3-5
2-4
1-2
4-4
0-0
12-19
ts from
overs

 | 0
5
3
1
0
2
0
1 | 0
6
4
9
4
2
0
1
26
 | тот
0
11
7
10
4
4
0
2
38
38 | PF
2
4
1
2
1
2
1
1
3 | Per

 | 2
8
30
15
5
16
2
0
78 | 1
1
6
3
2
2
0
15
Tec
by P | 2
2
0
3
1
2
0
2
12
12
2
12
2
12
2
12

 | 0
0
0
1
2
0
3
ical
3
d S | 0
0
0
0
0
1
7
0
0
0
0
1
1
7
0
0
0
0
1 | 8A
1
0
0
0
0
0
0
0
1
1
1
1
1
1
1
1
0
0
0
0
0
0
0
0
0
0
0
0
0 | -3
-2
10
-1
6
12
8
6
 | 2 ² | FG%
3PT%
FT%
4 FG%
3PT%
FT%
4 FG%
3PT%
FT% | 15-34
2-10
1-3
14-25
6-10
11-16
29-59
8-20
12-19 | 44.1%
20.0%
33.3%
56.0%
68.8%
49.2%
40.0%
63.2% |
| Anthony Walker
Nysier Brooks
Esiah Wong
Elijah Olamji
Harlond Beverly
Matt Cross
Deng Gak
n
Is
Es | F 1
C 2
G 3
G 3
G 3
C 3
2
1
1
5 | 18:22
28:36
38:31
35:41
37:56
29:30
11:24
MIA
(2 nd 1 | M-A
1-6
3-6
12-20
6-11
2-8
4-7
1-1
29-59
9:41)

 | N-A
0-3
0-0
3-5
1-4
0-2
4-6
0-0
8-20
8-20
Poin
Turn
Pain | M-A
0-0
2-4
3-5
2-4
1-2
4-4
0-0
12-19
ts from
overs

 | 00000000000000000000000000000000000000 | 0
6
4
9
4
2
0
1
26
1
26
 | TOT
0
11
7
10
4
4
0
2
38
00
N
6
6 | PF 2 4 1 2 1 2 1 1 3 1 3 1 3 1 4 | FD 1
3
5
2
2
2
0
15

 | 2
8
30
15
5
16
2
0
78 | 1
1
3
2
2
0
15
Tec | 2
2
0
3
1
2
0
2
12
12
2
12
2
12
2
12

 | 0
0
0
1
2
0
3
ical | 0
0
0
0
0
1
Foul | 8A
1
0
0
0
0
0
0
0
1
1
1
1
1
1
1
1
0
0
0
0
0
0
0
0
0
0
0
0
0 | -3
-2
10
-1
6
12
8
6
 | 2 ² | FG%
3PT%
FT%
4 FG%
3PT%
FT%
4 FG%
3PT%
FT% | 15-34
2-10
1-3
14-25
6-10
11-16
29-59
8-20
12-19 | 44.1%
20.0%
33.3%
56.0%
68.8%
49.2%
40.0%
63.2% |
| Arthory Walker
Nysier Brooks
Isaáh Wong
Eljáh Olanýi
Harlond Bevenly
Matt Cross
Deng Gak
n
Is
Is
Is
Is
Is
Is
Is
Is
Is
Is
Is
Is
Is | F 1
C 2
G 3
G 3
G 3
C | 18:22
28:36
38:31
35:41
37:56
29:30
11:24
MIA
(2 nd 1 | M-A
1-6
3-6
12-20
6-11
2-8
4-7
1-1
29-59
9:41)

 | M-A
0-3
0-0
3-5
1-4
0-2
4-6
0-0
8-20
8-20
8-20
Poin
Turn
Pain
Secc | M-A
0-0
2-4
3-5
2-4
1-2
4-4
0-0
12-19
12-19
ts from
overs

 | 0
5
3
1
0
2
0
1
12 | 0
6
4
9
4
2
0
1
26
1
26
 | TOT
0
11
7
10
4
4
0
2
38
DU N
6
5 | PF 2 4 1 2 1 2 1 1 1 1 1 1 1 1 1 1 1 1 1 1 | Per

 | 2
8
30
15
5
16
2
0
78 | 1
1
6
3
2
2
0
15
Tec
by P | 2
2
0
3
1
2
0
2
12
2
12
2
12
2
12
2
12
2

 | 0
0
0
1
2
0
3
ical
3
d S | 0
0
0
0
0
1
7
0
0
0
0
1
1
7
0
0
0
0
1 | BA
1
0
0
0
0
0
0
1
ls::N
ing
2 | -3
-2
10
-1
6
12
8
6
 | 2 ² | FG%
3PT%
FT%
4 FG%
3PT%
FT%
4 FG%
3PT%
FT% | 15-34
2-10
1-3
14-25
6-10
11-16
29-59
8-20
12-19 | 44.1%
20.0%
33.3%
56.0%
68.8%
49.2%
40.0%
63.2% |
| | Name
Samuell Willamson
Dre Davis
Jan'Lyn Withers
Carlik Jones
David Johnson
JJ Traynor
Josh Nickeberry
Quinn Slazinski
Gabe Wiznitzer
1 | kile - 72
Name
Samuel Willamson F
Dro Davis F
Carlik Jones G
David Johnson G
J.J Traynor
Jach Nickebery
Quán Staznski
Gabe Wanitzer
1
s | Hile - 72 Re Mine Min. Samual Wilsmann F (275) Don Davic F (315) Jao Lyn Wilsman F (315) Jao Lyn Wilsman G (4200) David Jahnson G (4200) David Jahnson G (4200) Jan Lyn Wilsmann O (56) Jan Lyn Wilsmann O (56) Jan Lyn Wilsmann G (4200) David Jahnson G (4200) Jan Lyn Wilsmann O (56) Jan Lyn Wilsmann O (56) </td <td>Itit - 72 Recent 9: 2 Name III III Samuel Willmanson F 2231 18 Samuel Willmanson F 2232 18 Jack Tyw Willmans F 2232 18 Jack Tyw Willmanson F 2232 18 David Johnson G 2400 142 David Johnson G 2457 16 Jack Needmann G 1420 1133 David Manson 1133 0.5 Jack Needmann 1133 0.5 Sabe Wentzer 1133 0.5 Sabe Wentzer 1133 0.5</td> <td>Histor Recent: 8 2 4-11 Name La 84.4 Samuel Wilsonson 722-36 14.6 Samuel Wilsonson 722-36 14.6 14.3 Jack Jung Wilsonson 722-37 86.1 11.0 15.5 Deard Johnson 6.4200 11.02 15.5 12.6 14.3 Jack Jung Wilsons G.4200 11.02 15.5 26.6 14.0 14.3 14.7 14.0 14.3 14.9 14.0 14.3 14.9 14.0 14.3 14.9 14.0 14.3 14.9 14.0 14.3 14.9 14.0 14.3 14.9 14.9 14.0 14.3 14.9 14.0 14.3 14.9 14.0 14.9 14.0 <t< td=""><td>Mit. Result \$2 (41) Name Min Name Name Samuel Wilstream 72754 160 32 74 Jack Wilstream 72754 160 14 24 34 Jack Wilstream 72754 160 14 24 34 34 Jack Wilstream 72734 160 14 26 34 3</td><td>Manual Manual Manual<</td><td>Image: Second Second</td><td>Image: Second Second</td><td>Name Name <th< td=""><td>Image: Provide a state of the stat</td><td>Non-Work Part 1 Part</td><td>Num Description <thdescription< th=""> <thdes< td=""><td>Careford and a second and</td><td>Normality Sector 3 Sector 4 Sector 4</td><td>Localities of Harming Non-state Non-state</td><td>Image: Provide a Handler (Provide Handler (Provide a Handler (Provide a Handler (Prov</td><td>Image: Provide and the provide and the</td><td>Image: Province of the state of th</td><td>Locket Mark Autor Starting Registering Starting Registering Registeri</td><td>Convertient Human Convertient Human Convertien Human Convertien Human</td></thdes<></thdescription<></td></th<></td></t<></td> | Itit - 72 Recent 9: 2 Name III III Samuel Willmanson F 2231 18 Samuel Willmanson F 2232 18 Jack Tyw Willmans F 2232 18 Jack Tyw Willmanson F 2232 18 David Johnson G 2400 142 David Johnson G 2457 16 Jack Needmann G 1420 1133 David Manson 1133 0.5 Jack Needmann 1133 0.5 Sabe Wentzer 1133 0.5 Sabe Wentzer 1133 0.5 | Histor Recent: 8 2 4-11 Name La 84.4 Samuel Wilsonson 722-36 14.6 Samuel Wilsonson 722-36 14.6 14.3 Jack Jung Wilsonson 722-37 86.1 11.0 15.5 Deard Johnson 6.4200 11.02 15.5 12.6 14.3 Jack Jung Wilsons G.4200 11.02 15.5 26.6 14.0 14.3 14.7 14.0 14.3 14.9 14.0 14.3 14.9 14.0 14.3 14.9 14.0 14.3 14.9 14.0 14.3 14.9 14.0 14.3 14.9 14.9 14.0 14.3 14.9 14.0 14.3 14.9 14.0 14.9 14.0 <t< td=""><td>Mit. Result \$2 (41) Name Min Name Name Samuel Wilstream 72754 160 32 74 Jack Wilstream 72754 160 14 24 34 Jack Wilstream 72754 160 14 24 34 34 Jack Wilstream 72734 160 14 26 34 3</td><td>Manual Manual Manual<</td><td>Image: Second Second</td><td>Image: Second Second</td><td>Name Name <th< td=""><td>Image: Provide a state of the stat</td><td>Non-Work Part 1 Part</td><td>Num Description <thdescription< th=""> <thdes< td=""><td>Careford and a second and</td><td>Normality Sector 3 Sector 4 Sector 4</td><td>Localities of Harming Non-state Non-state</td><td>Image: Provide a Handler (Provide Handler (Provide a Handler (Provide a Handler (Prov</td><td>Image: Provide and the provide and the</td><td>Image: Province of the state of th</td><td>Locket Mark Autor Starting Registering Starting Registering Registeri</td><td>Convertient Human Convertient Human Convertien Human Convertien Human</td></thdes<></thdescription<></td></th<></td></t<> | Mit. Result \$2 (41) Name Min Name Name Samuel Wilstream 72754 160 32 74 Jack Wilstream 72754 160 14 24 34 Jack Wilstream 72754 160 14 24 34 34 Jack Wilstream 72734 160 14 26 34 3 | Manual Manual< | Image: Second | Image: Second | Name Name <th< td=""><td>Image: Provide a state of the stat</td><td>Non-Work Part 1 Part</td><td>Num Description <thdescription< th=""> <thdes< td=""><td>Careford and a second and</td><td>Normality Sector 3 Sector 4 Sector 4</td><td>Localities of Harming Non-state Non-state</td><td>Image: Provide a Handler (Provide Handler (Provide a Handler (Provide a Handler (Prov</td><td>Image: Provide and the provide and the</td><td>Image: Province of the state of th</td><td>Locket Mark Autor Starting Registering Starting Registering Registeri</td><td>Convertient Human Convertient Human Convertien Human Convertien Human</td></thdes<></thdescription<></td></th<> | Image: Provide a state of the stat | Non-Work Part 1 Part | Num Description Description <thdescription< th=""> <thdes< td=""><td>Careford and a second and</td><td>Normality Sector 3 Sector 4 Sector 4</td><td>Localities of Harming Non-state Non-state</td><td>Image: Provide a Handler (Provide Handler (Provide a Handler (Provide a Handler (Prov</td><td>Image: Provide and the provide and the</td><td>Image: Province of the state of th</td><td>Locket Mark Autor Starting Registering Starting Registering Registeri</td><td>Convertient Human Convertient Human Convertien Human Convertien Human</td></thdes<></thdescription<> | Careford and a second and | Normality Sector 3 Sector 4 Sector 4 | Localities of Harming Non-state Non-state | Image: Provide a Handler (Provide Handler (Provide a Handler (Provide a Handler (Prov | Image: Provide and the | Image: Province of the state of th | Locket Mark Autor Starting Registering Starting Registering Registeri | Convertient Human Convertien Human Convertien Human |

BOX SCORES

						~						ore - P	linal .								uration: 2:30
								Mian												04110 01	
NC	AA						66/	19/21 0					10								
								20540-	21 Me	ITE M	aaxe	D.SI				otti	ciale:	Ted Va	ientice, Jethrey A	inderson .	Jeb Hartness
Mami	- 57		Re	cord: 6	-7 (2-6)																
				FG	3P	FT	Re	bour	nda	Fo	ula	TP	AS		ST	Blo	cka		Shooti	ng By P	eriod
NO.	Name		Min	M-A	M-A	M-A	OR	DR	тот	PF	FD	п	AS	10	81	85	RA	+/-	1 st FG%	9-26	34.6%
1	Anthony Walk	er F	22.53	5.9	0-1	3-4	1	4	5	1	3	13	0	0	1	1	0	-7	3PT%	0-11	0.0%
3	Nysier Brooks	a C	26.33	3-6	0-0	0-0	5	1	6	1	0	6	0	2	0	0	2	-18	FT%	4-6	66.7%
2	Isaiah Wong	G		5-16	3-12	3-5	0	4	4	2	4	16	0	1	0	0	0	-16	2 nd FG%	13-30	43.3%
	Elijah Olaniyi	G			0.3	0-0	1	4	5	3	0	4	1	2	0	1	0	-25	3PT%	4-14	28.6%
5	Harlond Beve	rly G	16:46	1-5	0.2	1.2	1	2	3	0	1	3	3	6	2	0	2	-9	FTN	5-7	71.4%
13	Earl Timberlal	(e	22.45	2.5	0-0	0-0	0	1	1	2	1	4	1	4	2	0	1	-23	GM FG%	22-56	39.3%
23	Kameron McC	Busty	20:18	3-6	1-4	2.2	0	0	0	0	2	9	1	1	0	0	0	-19	3PT%	4-25	16.0%
22	Deng Gak		08:54	0-0	0-0	0-0	0	3	3	1	1	0	1	1	0	1	0	-6	FT%	9-13	69.2%
33	Matt Cross		18:41	0-3	0-3	0-0	0	1	1	2	0	0	2	0	1	2	0	-8	Dead	Ball Reb	ounds: 1.0
15	Willie Herento	n	02.22	1-1	0-0	0-0	0	1	1	0	0	2	0	0	0	0	0	1			
Tean	1						2	2	4			0		0							
Tota	a			22.55	4-25	9-13	10	23	33	12	12	57	9	17	6	5	5	-26			
							-	-			-	-	Te	chr	lical	Eou	le ^{-h}	IONE			
Suran	use - 83		Be	cord: 8	4 (2.3)																
			1	FG	3P	FT	D.	ebou	nde	E.	suls	T	r –	r	T_	PL	ocks	\mathbf{T}	Shooti	na By P	eriod
NO	Name		Min	MA	M-A	M-A			TOT		FD	TP	AS	то	ST	RS	RA	+/-	1 st FON	14.28	50.0%
1	Quincy Guerr	ior F	34:12	8,10	0.1	2.2	2	6	8	0	3	18	1	0	1	1	0	17	JPT%	5.12	41.7%
21	Marek Doleza		27:07	0.1	0.0	0.0	2	2	4	4	1	0	3	0	1	1	1	16	FTN	3-4	75%
0	Alan Grittin	G	15:43	2.8	1.5	0.0	0	3	3	0	1	5	0	1	1	1	1	9	and FG%	18,33	54.5%
11	Joseph Girard	illi G	38:38	8-15	5.9	2.2	0	2	2	2	3	23	4	2	1	0	1	30	JPT%	5.13	38.5%
35	Buddy Boehei	im G	34:38	9-16	4.8	1-1	0	1	1	2	1	23	3	1	0	0	0	21	FTN	6-7	85.7%
14	Jesse Edward	is	22:37	2.4	0-0	3.4	0	6	6	4	2	7	0	2	2	1	1	21	GM EGS	12.61	52.5%
3	Kadary Richn	nond	20:37	3-6	0-1	1.2	1	1	2	0	1	7	8	2	5	1	1	29	3PT%	10-25	40.0%
20	Robert Brasw	ell	01:00	0-1	0-1	0-0	0	1	1	0	0	0	0	0	0	0	0	3	FTN	2-11	61.6%
12	Chaz Owens		01:22	0.0	0-0	0-0	0	0	0	0	0	0	0	0	0	0	0	-4	Dead	Ball Reb	ounds: 1.0
13	Chris Lavalle		01:22	0-0	0-0	0-0	0	0	0	0	0	0	0	0	0	0	0	-4			
25	Shane Feldma	an	01:22	0-0	0-0	0-0	0	0	0	0	0	0	0	0	0	0	0	-4			
32	Nick Giancola		01:22	0-0	0-0	0-0	0	1	1	0	0	0	0	0	0	0	0	-4			
Tean	1						2	4	6			0		0							
Tota	la l			32-61	10-25	9-11	7	27	34	12	12	83	19	8	11	5	5	26			
													Т	chr	lical	Fou	lenh.	IONE			
		MIA	SVE	D	_																
01	est lead		-			s from		ML		YR	P	erioc	dby	Peri	od S	icori	ng				
				1:25)	Turno	wers		3		27			15	1 2	nd	TO	т				
	Scoring Run	7(1# 13:37)	12(2 nd 1	7:24)	Paint	_		28		32		MIA	22		25	53					
	Changes	1				1d Chi				10	11.	MIA	122	11	30	51					
	s Tied	2	,		Fast I	Breaks	. –	11	ьE	14			1	Т							
Time	with Lead	08:17	29:0	15	Bencl	h	-	15	5	14	1	SYR	36	1	47	83	8				

N	244						N	otre 21 Wa	Dan Isco C	Box Se le at l inter, C is Bask	Miami oral Gal									inter 6:00 Pil anation: 1:6
Neter	Dame - 73		Po	cord: 5-											Offici	als: J	lamie Li	ckie, Clarence	Annation	, Pat Driscol
	Name		Min	FG M-A	3P M-A	FT		ebou		Foul PF F		AS	то	ST	Blo	ks DA	+/-	Shooti	ng By P 11.26	eriod 42.3%
		Jr. F	04:03	0.1	0.0	0-0	1	0	1	0 0	0 0	0	0	0	0	1	-3	3PT%	5-11	45.5%
25	Matt Zona	F	04:03	0.3	0.0	0.0	0	2	2	0 0	0 0	0	0	0	0	0	-3	FT%	3-6	50%
5	Cormac Ryan	G	22:40	1-3	1-3	2.2	0	0	0	1 2	5	2	0	2	0	0	-2	and FON	17.26	85.4%
13	Nikola Diogo	G	16:46	2.3	1.2	0-0	0	1	1	1 1	5	0	1	1	0	0	0	SPT%	5.7	71.4%
31	Elijah Morgan	G	04:03	0-1	0-1	0-0	0	0	0	0 0	0 0	0	0	0	0	0	-3	FT%	4.5	80%
3	Prentiss Hubb		35:57	7-12	5.7	0-1	1	2	3	1 5	19	9	7	1	0	1	17	GM FG%	28-52	53.8%
11	Juwan Durham		25:38	6-10	0.0	46	3	2	5	2 3	16	2	0	1	1	1	8	3PT%	10-18	55.6%
14	Nate Laszewsk	d	32:40	7-10	1.2	1.2	0	10	10	0 1	16	1	2	1	1	0	21	FT%	7-11	63.6%
23	Dane Goodwin		27:33	3-4	1-1	0-0	1	5	6	2 1		2	1	0	0	0	12	Dead	Ball Reb	ounds: 2.0
2	Trey Wertz		26:37	2.5	1.2	0.0	0	5	5	1 0	5	3	4	2	0	0	23			
Tea	m						0	4	4		0		1							
Tota	als			28-52	10-18	7-11	6	31	37	8 1	3 73	19	16	8	2	3	14			
										0 1					Fouls					
	ni - 59			cord: 6-	8 (2-7) 3P	FT		boun		Fouls	TP		schn	ical	Fouls	ks			ng By P	
NO.	Name		Min	FG M-A	8 (2-7) 3P M-A	M-A		DR 1	TOT	Fouls	TP	Те	TO	ical ST	Fouls Bloc	ks BA	ONE +/*	1 st FG%	9-30	30.0%
NO. 33	Name Matt Cross	F	Min 27:59	FG M-A 0-5	8 (2-7) 3P M-A 0-4	M-A 0-0	on 1		тот 4	Fouls	TP	To AS	schn	ical	Bloc s 0	ks na 1	+/* +/5	1 st FG% 3PT%	9-30 1-11	30.0% 9.1%
NO. 33 3	Name Matt Cross Nysier Brooks	c	Min 27:59 23:57	FG M-A 0-5 3-5	8 (2-7) 3P M-A 0-4 0-0	M-A 0-0	0R 1 2	DR 1 3	тот 4 3	Fouls PF FC 0 0 3 0	TP 0 6	T 0	TO 1	ST 0 1	Bloc s 1	ks IA 1	+/* -16 1	1 ⁸¹ FG% 3PT% FT%	9-30 1-11 3-4	30.0% 9.1% 75%
NO. 33 3 2	Name Matt Cross Nysier Brooks Isaiah Wong	0	Min 27:59 23:57 38:49	FG M-A 0-5 3-5 6-17	8 (2-7) 3P M-A 0-4 0-0 1-8	M-A 0-0 0-0 3-4	0R 1 2 1	DR 1 3 1 3	4 3 4	Fouls pr ro 0 0 3 0 3 4	TP 0 6 16	T (TO 0 1 1	ST 0 1 0	Bloc as 0 1 0	ks 1 0	+/- -16 1 -10	1 st FG% 3PT% FT% 2 nd FG%	9-30 1-11 3-4 15-32	30.0% 9.1% 75% 46.9%
NO. 33 3 2 4	Name Matt Cross Nysier Brooks Isaiah Wong Elijah Olaniyi	0	Min 27:59 23:57 38:49 33:39	FG M-A 0-5 3-5 6-17 4-10	8 (2-7) 3P M-A 0-4 0-0 1-8 0-3	84-A 0-0 0-0 3-4 2-2	0R 1 2 1 0	DR 1 3 1 3 5	4 3 4 5	Fouls PF FC 0 0 3 0 3 4 2 1	TP 0 6 16 10	AS 1 3 0	TO 0 1 1 2	5T 0 1 0 4	Bloc s 0 1 0 1	ks 1 0 0	+/+ -16 1 -10 -20	1 ^{#1} FO% 3PT% FT% 2 nd FO% 3PT%	9-30 1-11 3-4 15-32 2-11	30.0% 9.1% 75% 46.9% 18.2%
NO. 33 3 2 4 23	Name Matt Cross Nysier Brooks Isalah Wong Elijah Olaniyi Kameron McGi	G usty G	Min 27:59 23:57 38:49 33:39 33:48	FG 8-A 0-5 3-5 6-17 4-10 8-15	8 (2-7) 3P 8-A 0-4 0-0 1-8 0-3 2-5	M-A 0-0 0-0 3-4 2-2 2-2	0R 1 2 1 0 0	DR 1 3 1 3	4 3 4	Fouls pr ro 0 0 3 0 3 4	TP 0 6 16	AS 1 0 3 0 3	TO 0 1 2 3	ST 0 1 0	Bloc as 0 1 0 1 0	ks 1 0 0 1	+/+ -16 1 -20 -12	1 ⁴¹ FG% 3PT% FT% 2 ⁸⁴ FG% 3PT% FT%	9-30 1-11 3-4 15-32 2-11 5-6	30.0% 9.1% 75% 46.9% 18.2% 83.3%
NO. 33 3 2 4 23 5	Name Matt Cross Nysier Brooks Isalah Wong Elijah Olaniyi Kameron McGi Harlond Bevert	G usty G	Min 27:59 23:57 38:49 33:39 33:48 19:00	FG M-A 0-5 3-5 6-17 4-10	8 (2-7) 3P M-A 0-4 0-0 1-8 0-3 2-5 0-1	84-A 0-0 0-0 3-4 2-2	0R 1 2 1 0 0 0	DR 1 3 1 3 5 3	4 3 4 5 3	Fouls pr rc 0 0 3 0 3 4 2 1 3 2	TP 0 6 16 10 20	AS 1 3 0	TO 0 1 1 2	ST 0 1 0 4 2 1	Bloc as 0 1 0 1 0 0	ks 1 0 0	+/+ -16 1 -10 -20 -12 -3	1 ⁴¹ FG% 3PT% FT% 2 ⁸⁴ FG% 3PT% FT% GM FG%	9-30 1-11 3-4 15-32 2-11 5-6 24-62	30.0% 9.1% 75% 46.9% 18.2% 83.3% 38.7%
NO. 33 3 2 4 23 5 22	Name Matt Cross Nysier Brooks Isalah Wong Elijah Olaniyi Kameron McGit Harlond Bevert Deng Gak	G G usty G Y	Min 27:59 23:57 38:49 33:39 33:48 19:00 19:33	FG M-A 0-5 3-5 6-17 4-10 8-15 0-3 3-6	8 (2-7) 3P M-A 0-4 0-0 1-8 0-3 2-5 0-1 0-0	M-A 0-0 3-4 2-2 2-2 0-0 0-0	0R 1 2 1 0 0 0 3	DR 1 3 1 3 5 3 1 2	4 3 4 5 3 1 5	Fouls pr rc 0 0 3 0 3 4 2 1 3 2 1 0 1 0	TP 0 6 16 10 20 0 6	AS 1 0 3 0 3 2 0	TO 0 1 2 3 2 1	5T 0 1 2 1 3	Bloc Bloc 0 1 0 1 0 1 0 1 0 1 1 0 1 1 0 1 1 0 1 1 0 1 1 0 1 1 0 1 1 0 1 1 0 1 1 1 1 1 1 1 1 1 1 1 1 1	ks 1 0 0 1 0 0 0 0 0 0 0 0 0 0 0 0 0	+/* -16 1 -10 -20 -12 -3 -5	1 ⁴¹ FG% 3PT% FT% 2 nd FG% 3PT% FT% GM FG% 3PT%	9-30 1-11 3-4 15-32 2-11 5-8 24-82 3-22	30.0% 9.1% 75% 46.9% 18.2% 83.3% 38.7% 13.6%
NO. 33 3 2 4 23 5 22 15	Name Matt Cross Nysier Brooks Isalah Wong Elijah Olaniyi Kameron McGi Harlond Bevert Deng Gak Wille Herenton	G G usty G Y	Min 27:59 23:57 38:49 33:39 33:48 19:00	FG M-A 0-5 3-5 6-17 4-10 8-15 0-3	8 (2-7) 3P M-A 0-4 0-0 1-8 0-3 2-5 0-1	M-A 0-0 3-4 2-2 2-2 0-0	0R 1 2 1 0 0 0	DR 1 3 1 3 5 3 1 2 0	4 3 4 5 3 1 5 0	Fouls PF FC 0 0 3 0 3 4 2 1 3 2 1 0	TP 0 6 16 10 20 0 6 1	AS 1 0 3 0 3 2	TO 0 1 2 3 2 1 0	ST 0 1 0 4 2 1	Bloc Bloc 0 1 0 1 0 1 0 1 0 1 1 0 1 1 0 1 1 0 1 1 0 1 1 0 1 1 0 1 1 0 1 1 0 1 1 1 1 1 1 1 1 1 1 1 1 1	ks 1 0 0 1 0 1 0	+/+ -16 1 -10 -20 -12 -3	1 ⁴¹ F0% 3PT% FT% 2 nd F0% 3PT% FT% GM F0% 3PT% FT%	9-30 1-11 3-4 15-32 2-11 5-6 24-62 3-22 8-10	30.0% 9.1% 75% 46.9% 18.2% 83.3% 38.7% 13.6% 80.0%
NO. 33 3 2 4 23 5 22 15 Teal	Name Matt Cross Nysier Brooks Isalah Wong Elijah Olaniyi Kameron McGr Harlond Bevert Deng Gak Wille Herenton m	G G usty G Y	Min 27:59 23:57 38:49 33:39 33:48 19:00 19:33	FG 8-A 0-5 3-5 6-17 4-10 8-15 0-3 3-6 0-1	8 (2-7) 3P M-A 0-4 0-0 1-8 0-3 2-5 0-1 0-0 0-1	M-A 0-0 3-4 2-2 2-2 0-0 0-0 1-2	0R 1 2 1 0 0 0 3 0 1	DR 1 3 1 3 5 3 1 2 0 2	4 3 4 5 3 1 5 0 3	Fouls pr rc 0 0 3 0 3 4 2 1 3 2 1 0 1 0 0 1	TP 0 6 16 10 20 0 6 1 0	Te AS 1 0 3 0 3 2 0 0 0	TO 0 1 2 3 2 1 0 0	0 1 0 4 2 1 3 0	Bloc Bloc 0 1 1 0 1 1 0 1 1 1 1 1 1 1 1 1 1 1 1 1	ks nA 1 0 0 1 0 0 0	+/* -16 1 -10 -20 -12 -3 -5 -5	1 ⁴¹ F0% 3PT% FT% 2 nd F0% 3PT% FT% GM F0% 3PT% FT%	9-30 1-11 3-4 15-32 2-11 5-6 24-62 3-22 8-10	30.0% 9.1% 75% 46.9% 18.2% 83.3% 38.7% 13.6%
NO. 33 3 2 4 23 5 22 15	Name Matt Cross Nysier Brooks Isalah Wong Elijah Olaniyi Kameron McGr Harlond Bevert Deng Gak Wille Herenton m	G G usty G Y	Min 27:59 23:57 38:49 33:39 33:48 19:00 19:33	FG 8-A 0-5 3-5 6-17 4-10 8-15 0-3 3-6 0-1	8 (2-7) 3P M-A 0-4 0-0 1-8 0-3 2-5 0-1 0-0	M-A 0-0 3-4 2-2 2-2 0-0 0-0 1-2	0R 1 2 1 0 0 0 3 0 1	DR 1 3 1 3 5 3 1 2 0 2	4 3 4 5 3 1 5 0 3	Fouls pr rc 0 0 3 0 3 4 2 1 3 2 1 0 1 0	TP 0 6 16 10 20 0 6 1	To AS 1 0 3 0 3 2 0 0 0 9	TO 0 1 2 3 2 1 0 0 10	5T 0 1 0 4 2 1 3 0	Bloc Bloc 0 1 1 0 1 1 0 1 1 1 1 1 1 1 1 1 1 1 1 1	ks nA 1 0 0 0 1 0 0 0 2	+/+ -16 1 -10 -20 -12 -3 -5 -5 -14	1 ⁴¹ F0% 3PT% FT% 2 nd F0% 3PT% FT% GM F0% 3PT% FT%	9-30 1-11 3-4 15-32 2-11 5-6 24-62 3-22 8-10	30.0% 9.1% 75% 46.9% 18.2% 83.3% 38.7% 13.6% 80.0%
NO. 33 3 2 4 23 5 22 15 Teal	Name Matt Cross Nysier Brooks Isalah Wong Elijah Olaniyi Kameron McGr Harlond Bevert Deng Gak Wille Herenton m	G G usty G Y	Min 27:59 23:57 38:49 33:39 33:48 19:00 19:33	FG M-A 0-5 3-5 6-17 4-10 8-15 0-3 3-6 0-1 24-62	8 (2-7) 3P M-A 0-4 0-0 1-8 0-3 2-5 0-1 0-0 0-1 3-22	M-A 0-0 0-0 3-4 2-2 2-2 0-0 0-0 1-2 8-10	08 1 2 1 0 0 0 3 0 1 8	DR 1 3 1 3 5 3 1 2 0 2 20	4 3 4 5 3 1 5 0 3 28	Fouls pr rc 0 0 0 3 0 3 4 2 1 3 2 1 0 1 0 1 0 1 3 8	TP 0 6 16 10 20 0 6 1 0 59	Te AS 1 0 3 0 3 2 0 0 0 9 Te	TO 0 1 2 3 2 1 0 0 10 schn	ST 0 1 0 4 2 1 3 0 11 1 1 1 1 1 1 1 1 1 1 1 1 1 1 1	Bloc Bloc B 0 1 1 0 1 1 0 1 1 0 1 1 0 1 1 0 1 1 1 1 1 1 1 1 1 1 1 1 1	ks a 1 0 0 1 0 0 1 0 0 2 2 1 1 0 0 0 0 0 0 0 0 0 0 0 0 0	+/+ -16 1 -10 -20 -12 -3 -5 -5 -14	1 ⁴¹ F0% 3PT% FT% 2 nd F0% 3PT% FT% GM F0% 3PT% FT%	9-30 1-11 3-4 15-32 2-11 5-6 24-62 3-22 8-10	30.0% 9.1% 75% 46.9% 18.2% 83.3% 38.7% 13.6% 80.0%
NO. 33 3 2 4 23 5 22 15 Tea Tota	Name Matt Cross Nysier Brooks Isalah Wong Elijah Olaniyi Kameron McGi Harlond Beveri Deng Gak Willie Herenton m als	G G usty G y	Min 27:59 23:57 38:49 33:39 33:48 19:00 19:33 03:15	FG M-A 0-5 3-5 6-17 4-10 8-15 0-3 3-6 0-1 24-62 IA	8 (2-7) 3P M-A 0-4 0-0 1-8 0-3 2-5 0-1 0-0 0-1 3-22	8-10 s from	08 1 2 1 0 0 0 3 0 1 8	DR 1 3 1 3 5 3 1 2 0 2	TOT 4 3 4 5 3 1 5 0 3 28 D N	Fouls pr rc 0 0 0 3 0 3 4 2 1 3 2 1 0 1 0 1 0 1 3 8	TP 0 6 16 10 20 0 6 1 0	AS 1 0 3 0 3 2 0 0 9 To dby	TO 0 1 2 3 2 1 0 0 10 Peri	ical ST 0 1 0 4 2 1 3 0 11 3 0 11 10 cal sod S	Bloc Bloc 0 1 0 0 1 0 0 1 0 0 1 0 0 1 0 0 1 0 0 1 0 0 1 0 0 1 0 0 1 0 0 1 0 0 0 1 0 0 0 1 0 0 0 1 0 0 0 1 0 0 0 0 1 0 0 0 0 0 1 0 0 0 0 0 0 0 0 0 0 0 0 0	ks a 1 0 0 0 1 0 0 0 2 ks 8 8 8 8 8 8 8 8 8 8 8 8 8	+/+ -16 1 -10 -20 -12 -3 -5 -5 -14	1 ⁴¹ F0% 3PT% FT% 2 nd F0% 3PT% FT% GM F0% 3PT% FT%	9-30 1-11 3-4 15-32 2-11 5-6 24-62 3-22 8-10	30.0% 9.1% 75% 46.9% 18.2% 83.3% 38.7% 13.6% 80.0%
NO. 33 3 2 4 23 5 22 15 7 5 22 15 7 6 8 19 8	Name Matt Cross Nysier Brooks Isalah Wong Elijah Olaniyi Kameron McGi Harlond Beveri Deng Gak Willie Herenton m als	usty G y UND	Min 27:59 23:57 38:49 33:39 33:48 19:00 19:33 03:15	FG M-A 0-5 3-5 6-17 4-10 8-15 0-3 3-6 0-1 24-62 IA 16:45)	8 (2-7) 3P N-A 0-4 0-3 2-5 0-1 0-0 0-1 3-22 Point	8-10 s from	08 1 2 1 0 0 0 3 0 1 8	DR 1 3 1 3 5 3 1 2 0 2 20 UN	TOT 4 3 4 5 3 1 5 0 3 28 D N	Fouls Fouls Fr rc 0 0 0 3 0 3 4 2 1 3 2 1 0 1 0 0 1 13 8 IIA	TP 0 6 16 10 20 0 6 1 0 59 Perio	AS 1 0 3 0 3 2 0 0 9 Te d by	TO 0 1 1 2 3 2 1 0 0 10 schn Peri	st 0 1 0 4 2 1 3 0 11 ical od 5 md	Bloc BS 0 1 0 0 1 0 0 1 0 0 1 0 0 1 0 0 1 0 0 1 0 0 1 0 0 1 0 0 1 0 0 1 0 0 1 0 0 1 0 0 1 0 0 1 0 0 1 0 0 1 0 0 1 0 0 0 1 0 0 0 1 0 0 0 0 0 0 0 0 0 0 0 0 0	ks a 1 0 0 0 1 0 0 0 2 ks 8 8 8 8 8 8 8 8 8 8 8 8 8	+/+ -16 1 -10 -20 -12 -3 -5 -5 -14	1 ⁴¹ F0% 3PT% FT% 2 nd F0% 3PT% FT% GM F0% 3PT% FT%	9-30 1-11 3-4 15-32 2-11 5-6 24-62 3-22 8-10	30.0% 9.1% 75% 46.9% 18.2% 83.3% 38.7% 13.6% 80.0%
NO. 33 3 2 4 23 5 22 15 Tea Tota Bigg Bes	Name Matt Cross Nysler Brooks Isalah Wong Eljah Olaniyi Kameron McGr Harlond Beverl Deng Gak Willie Herenton m als gest lead 1 5 Scoring Run d Changes	UND 19 (2 nd 10:23 8(1 st 2:06)	Min 27:59 23:57 38:49 33:39 33:48 19:00 19:33 03:15 Mi 9(2 nd 5	FG M-A 0-5 3-5 6-17 4-10 8-15 0-3 3-6 0-1 24-62 IA 16:45)	8 (2-7) 3P 8-A 0-4 0-0 1-8 0-3 2-5 0-1 0-0 0-1 3-22 Point Turne Paint Secon	8-10 s from overs nd Ch	0R 1 2 1 0 0 0 3 0 1 8 8	DR 1 3 1 3 5 3 1 2 0 2 20 2 20 UN 1 2 20 UN	D N	Fouls pr rc 0 0 0 3 0 3 4 2 1 3 2 1 0 1 0 1 0 1 1 13 8 14 13 8 13 8 13 8 14 15 8 15	TP 0 6 16 10 20 0 6 1 0 59	AS 1 0 3 0 3 2 0 0 9 Te d by	TO 0 1 1 2 3 2 1 0 0 10 schn Peri	ical ST 0 1 0 4 2 1 3 0 11 3 0 11 10 cal sod S	Bloc Bloc 0 1 0 0 1 0 0 1 0 0 1 0 0 1 0 0 1 0 0 1 0 0 1 0 0 1 0 0 1 0 0 1 0 0 0 1 0 0 0 1 0 0 0 1 0 0 0 1 0 0 0 0 1 0 0 0 0 0 1 0 0 0 0 0 0 0 0 0 0 0 0 0	ks a 1 0 0 0 1 0 0 0 2 ks 8 8 8 8 8 8 8 8 8 8 8 8 8	+/+ -16 1 -10 -20 -12 -3 -5 -5 -14	1 ⁴¹ F0% 3PT% FT% 2 nd F0% 3PT% FT% GM F0% 3PT% FT%	9-30 1-11 3-4 15-32 2-11 5-6 24-62 3-22 8-10	30.0% 9.1% 75% 46.9% 18.2% 83.3% 38.7% 13.6% 80.0%
NO. 33 3 2 4 23 5 22 15 Tea Tota Bigg Bes	Name Matt Cross Nysier Brooks Isalah Wong Eljah Olaniyi Kameron McGri Deng Gak Wille Herenton m als gest lead 1 Scoring Run	UND 19 (2 nd 10:23 8(1 st 2:06)	Min 27:59 23:57 38:49 33:39 33:48 19:00 19:33 03:15 Mi 9(2 nd	FG M-A 0-5 3-5 6-17 4-10 8-15 0-3 3-6 0-1 24-62 IA 16:45)	8 (2-7) 3P 8-A 0-4 0-0 1-8 0-3 2-5 0-1 0-0 0-1 3-22 Point Turne Paint Secon	8-10	0R 1 2 1 0 0 0 3 0 1 8 8	DR 1 3 1 3 5 3 1 2 0 2 20 UN	D N	Fouls pr rc 0 0 0 3 0 3 4 2 1 3 2 1 0 1 0 1 0 1 1 13 8 IIA 13 8	TP 0 6 16 10 20 0 6 1 0 59 Perio	AS 1 0 3 0 3 2 0 0 9 Te d by	TO 0 1 1 2 3 2 1 0 0 10 schn Peri at 2 0 0 10 10 10 10 10 10 10 10	0 1 0 4 2 1 3 0 11 ical od 5	Bloc BS 0 1 0 0 1 0 0 1 0 0 1 0 0 1 0 0 1 0 0 1 0 0 1 0 0 1 0 0 1 0 0 1 0 0 1 0 0 1 0 0 1 0 0 1 0 0 1 0 0 1 0 0 1 0 0 0 1 0 0 0 1 0 0 0 0 0 0 0 0 0 0 0 0 0	ks a 1 0 0 0 1 0 0 0 2 ks 8 8 8 8 8 8 8 8 8 8 8 8 8	+/+ -16 1 -10 -20 -12 -3 -5 -5 -14	1 ⁴¹ F0% 3PT% FT% 2 nd F0% 3PT% FT% GM F0% 3PT% FT%	9-30 1-11 3-4 15-32 2-11 5-6 24-62 3-22 8-10	30.0% 9.1% 75% 46.9% 18.2% 83.3% 38.7% 13.6% 80.0%

 Shooling by Period

 # FG%
 14.29
 43.3%

 3PT%
 1.8
 12.5%

 FT%
 6.7
 85.7%

 af FG%
 15.34
 44.1%

 3PT%
 4.61
 40.0%

 FT%
 6.6
 100%

 FT%
 6.6
 100%

 FT%
 5.18
 22.3%

 FT%
 5.18
 22.3%

 Shooting By Period

 et FQ%
 14-31
 45.2%

 3PT%
 2.7
 28.6%

 FT%
 3.3
 100%

 ef FQ%
 17.28
 60.7%

 3PT%
 5.6
 83.3%

 FT%
 5.10
 50%

 MF FQ%
 31-59
 52.5%

 3PT%
 5.13
 61.5%

0 0 6 6 5 -2

								at Fl											Game Dr	antion: 12
MCAA					01/25			L Tuo				hasse							Atteor	dance: 2,8
The second se							2020	21 Me	vis Re	isket	lac									
															Offici	als: A	SON A	ers, Tony Hend	ierson, Jar	nes Breed
Miami - 59		Re	cord: 6			-			_		_	_	_	_	-		_	-		
NO Name		Min	FG	3P	FT		bou	nds	Fo		TP	AS	то	ST	Blo	cks pa	+/-	Shooti	ng By P	aried 32.01
1 Anthony Walk	er F	36:01	M-A 4-8	M-A 2.3	M-A 3.6	1	1	2	PF 2	4	13	1	2	1	0	0	.26	101 PG/5	8-25	32.05
 Anthony Walk Nysier Brooks 		18:55	4-8	0-0	3-6	1	3	5	23	4	13	1	1	1	0	0	-26	SPT%	5-13	
	i C	18:55	1-2	3.7	6-6	2	3	5	3	4	2	3	1	1	0	1	-16	PT%	2-5	401
 Isaiah Wong Harlond Beve 		27:15	2.8	3-7	6-6	0	3	3	1	2	5	3	3	3	0	1	-20			
23 Kameron McG		35:42	5.11	3-6	0.0	1	3	4	0	1	13	3	4	3	0	1	-22	SPT% FT%	4-10	40.0%
22 Deng Gak	susty G	25:04	1.2	0.0	0.0	0	3	3	1	0	2	0	0	0	2	0	-2	GM FG%	20.54	37.0%
15 Willie Herento	0	17:03	1.6	1.3	0.3	2	1	3	0	3	3	0	0	1	ő	1	-4	SIDTS	9.23	37.0%
10 Filippos Gkog		02:17	0.1	0.0	0-0	0	0	0	0	0	0	0	0	0	0	0	-2	aP1%	9-23	50.0%
Team	RUGS	02:17	0-1	0-0	0-0	1	1	2	0	0	0	0	0	0	0	0	-4		Dall Reb	
Totals			20.54	9.23	10-17	7	16	23	9	14	59	7	13	10	2	4	-22	Dead	uar reco	sunde: 4,
lotais			20-54	3-23	10-17	1	16	23	a.											
											Tec	hnic	al Fo	uls:	:Tear	n 2**	\$8:02			
Florida State - 81		Re	cord: 10																	
			FG	39	FT		bou			uls	ΤР	AS	то	ST		icks	+/-		ng By P	eriod
NO. Name		Min	M-A	M-A	M-A	OR	DR	TOT	PF	FD		~ ~		5.	83	RA		1 ⁴¹ FG%	14-29	48.31
1 RaiQuan Gra		22:04	4-11	0-1	2-4	4	7	11	1	2	10	1	2	1	1	1	10	3PT%	3-11	27.3%
31 Wyatt Wilkes	F	19:33	2-4	2-4	0-0	0	1	1	1	0	6	1	1	1	0	0	24	PT%	4-6	66.7%
5 Balaa Koprivis	⇒a C	16:47	3.6	0.0	3.3													2 nd FG%		
						2	2	4	1	2	9	0	1	0	0	1	3		18-33	
0 RayQuan Eva	ins G	18:23	4.4	0-0	0-1	1	1	2	1	1	8	4	2	0	0	0	-4	3PT%	3-7	42.91
0 RayQuan Eva 23 M.J. Walker	ins G G	27:12	4-4 5-6	0-0	0-1	1 0	1 2	2	1 2	1	8	4	23	0	0	0	-4 20	SPT% FT%	3-7 7-8	42.91 87.51
0 RayQuan Eva 23 M.J. Walker 4 Scottie Barner	ins G G	27:12 19:20	4-4 5-6 3-7	0-0 1-1 0-2	0-1 0-0 2-2	1 0 1	1 2 2	2 2 3	1 2 3	1 1 2	8 11 8	4 0 4	231	0 1 0	0 1 0	0	-4 20 24	SPT% FT% GM FG%	3-7 7-8 32-62	42.91 87.51 51.61
0 RayQuan Eva 23 M.J. Walker 4 Scottie Barner 10 Malik Osborn	ins G G a	27:12 19:20 19:29	4-4 5-6 3-7 4-7	0-0 1-1 0-2 1-2	0-1 0-0 2-2 2-2	1 0 1 2	1 2 2 8	2 2 3 10	1 2 3 1	1 1 2 1	8 11 8 11	4 0 4 0	2 3 1 0	0 1 0 0	0 1 0 0 0	0 0 0 0	4 20 24 13	3PT% FT% GM FG% 3PT%	3-7 7-8 32-62 6-18	42.9% 87.5% 51.6% 33.3%
0 RayQuan Eva 23 M.J. Walker 4 Scottie Barner 10 Malik Osborn 24 Sardaar Calho	ins G G a	27:12 19:20 19:29 24:33	4-4 5-6 3-7 4-7 4-8	0-0 1-1 0-2 1-2 1-3	0-1 0-0 2-2 2-2 2-2	1 0 1 2 1	1 2 2 8 0	2 2 3 10 1	1 2 3 1	1 1 2 1 0	8 11 8 11 11	4 0 4 0 1	2 3 1 0 3	0 1 0 1 1 1 1	0 1 0 0 0 0	0 0 0 0 0	4 20 24 13 4	SPT% PT% GM FG% SPT% PT%	3-7 7-8 32-62 6-18 11-14	42.9% 87.5% 51.6% 33.3% 78.6%
0 RayQuan Eva 23 M.J. Walker 4 Scottie Barner 10 Malik Osborn 24 Sardaar Calho 34 Tanor Ngom	ins G G s s sun	27:12 19:20 19:29 24:33 08:42	4-4 5-6 3-7 4-7 4-8 1-1	0-0 1-1 0-2 1-2 1-3 0-0	0-1 0-0 2-2 2-2 2-2 2-2 0-0	1 0 1 2 1 0	1 2 2 8 0 1	2 2 3 10 1	1 2 3 1 1 2	1 1 2 1 0 0	8 11 8 11 11 2	4 0 4 0 1 0	231030	0 1 0 1 1 1 1	0 1 0 0 0 0 0		4 20 24 13 4 8	SPT% PT% GM FG% SPT% PT%	3-7 7-8 32-62 6-18	42.9% 87.5% 51.6% 33.3% 78.6%
0 RayQuan Eva 23 M.J. Walker 4 Scottie Barner 10 Malik Osborn 24 Sardaar Calho 34 Tanor Ngom 11 Nathanael Jac	ins G G a a xun xun	27:12 19:20 19:29 24:33 08:42 12:48	4-4 5-6 3-7 4-7 4-8 1-1 1-5	0-0 1-1 0-2 1-2 1-3 0-0 1-4	0-1 0-0 2-2 2-2 2-2 0-0 0-0	1 0 1 2 1 0 2	1 2 2 8 0 1 2	2 2 3 10 1 1 4	1 2 3 1 1 2 1	1 1 2 1 0 0 0	8 11 8 11 11 2 3	4 0 4 0 1 0 0	2 3 1 0 3 0 1	0 1 0 1 1 1 1 0	0 1 0 0 0 0 0 0		4 20 24 13 4 8 2	SPT% PT% GM FG% SPT% PT%	3-7 7-8 32-62 6-18 11-14	42.9% 87.5% 51.6% 33.3% 78.6%
0 RayQuan Eva 23 M.J. Walker 4 Scottie Barner 10 Malik Oaborn 24 Sardiaer Calho 34 Tanor Ngom 11 Nathanael Jai 15 Quincy Ballan	ins G G a a xun xun	27:12 19:20 19:29 24:33 08:42 12:48 04:18	4-4 5-6 3-7 4-7 4-8 1-1 1-5 0-0	0-0 1-1 0-2 1-2 1-3 0-0 1-4 0-0	0-1 0-0 2-2 2-2 2-2 0-0 0-0 0-0 0-0	1 0 1 2 1 0 2 0	1 2 2 8 0 1 2 0	2 2 3 10 1 1 4 0	1 2 3 1 1 2 1 0	1 1 2 1 0 0 0 0	8 11 8 11 11 2 3 0	4 0 4 0 1 0 0 0	2 3 1 0 3 0 1 0	0 1 0 1 1 0 1 1 0 0 1 1 0 0 0 0 0 0 0 0	0 1 0 0 0 0 1 1		4 20 24 13 4 8 2 0	SPT% PT% GM FG% SPT% PT%	3-7 7-8 32-62 6-18 11-14	42.9% 87.5% 51.6% 33.3% 78.6%
0 RayQuan Eva 23 M.J. Walker 4 Scottie Banne 10 Malik Oaborn 24 Sardaar Calho 34 Tanor Ngom 11 Nathanael Jat 15 Quincy Ballan 12 Juatin Lindnes	ins G G a a xun xun	27:12 19:20 19:29 24:33 08:42 12:48 04:18 02:17	4-4 5-6 3-7 4-7 4-8 1-1 1-5 0-0 0-1	0-0 1-1 0-2 1-2 1-3 0-0 1-4 0-0 0-1	0-1 0-0 2-2 2-2 2-2 0-0 0-0 0-0 0-0 0-0	1 0 1 2 1 0 2 0 2	1 2 2 8 0 1 2 0 1 2 0	2 2 3 10 1 1 4 0 3	1 2 3 1 1 2 1 0 0	1 1 2 1 0 0 0 0 0 0	8 11 8 11 11 2 3 0	4 0 4 0 1 0 0 0 0	2 3 1 0 3 0 1 0	0 1 0 1 1 0 0 1 0 0 0 0 0	0 1 0 0 0 0 1 0 1 0 0 0 1 0 1 0 0 0 0 0		4 22 24 13 4 8 2 0 2	SPT% PT% GM FG% SPT% PT%	3-7 7-8 32-62 6-18 11-14	42.9% 87.5% 51.6% 33.3% 78.6%
0 RayQuan Eva 23 M.J. Walker 4 Scottie Barne 10 Malk Caborn 24 Sardaar Cahr 34 Tanor Ngom 11 Nathanael Jae 15 Quincy Ballan 12 Justin Lindner 20 Travis Light	ins G G a a xun xun	27:12 19:20 19:29 24:33 08:42 12:48 04:18 02:17 02:17	4.4 5-6 3-7 4-7 4-8 1-1 1-5 0-0 0-1 0-0	0-0 1-1 0-2 1-2 1-3 0-0 1-4 0-0 0-1 0-0	0-1 0-0 2-2 2-2 2-2 0-0 0-0 0-0 0-0 0-0 0-0	1 0 1 2 1 0 2 0 2 0	1 2 2 8 0 1 2 0 1 2 0 1	2 2 3 10 1 1 4 0 3 1	1 2 3 1 1 2 1 0 0 0	1 1 2 1 0 0 0 0 0 0 0	8 11 8 11 11 2 3 0 0 0	4040100000	2 3 1 0 3 0 1 0 0 0	0 1 0 1 1 0 0 0 0	0 1 0 0 0 0 1 0 1 1 1 1 1 1 1 1 1 1 1 1 1 1 1 1 1 1 1 1		4 20 24 33 4 8 10 10 10 10	SPT% PT% GM FG% SPT% PT%	3-7 7-8 32-62 6-18 11-14	42.91 87.51 51.61 33.31 78.61
0 RayQuan Eva 23 M.J. Walker 4 Scottie Barne 10 Malk Osborn 24 Sardaar Calh 34 Tanor Ngom 11 Nathanael Jae 15 Quincy Ballan 12 Justin Lindne 20 Travis Light 33 Will Miles	ins G G a a xun xun	27:12 19:20 19:29 24:33 08:42 12:48 04:18 02:17	4-4 5-6 3-7 4-7 4-8 1-1 1-5 0-0 0-1	0-0 1-1 0-2 1-2 1-3 0-0 1-4 0-0 0-1	0-1 0-0 2-2 2-2 2-2 0-0 0-0 0-0 0-0 0-0	1 1 2 1 0 2 0 2 0 0	1 2 2 8 0 1 2 0 1 0 1 0	2 2 3 10 1 1 4 0 3 1 0	1 2 3 1 1 2 1 0 0	1 1 2 1 0 0 0 0 0 0	8 11 8 11 11 2 3 0 0 2	4 0 4 0 1 0 0 0 0	2 3 1 0 3 0 1 0 0 1 0 0 1	0 1 0 1 1 0 0 1 0 0 0 0 0	0 1 0 0 0 0 1 0 1 0 0 0 1 0 1 0 0 0 0 0		4 22 24 13 4 8 2 0 2	SPT% PT% GM FG% SPT% PT%	3-7 7-8 32-62 6-18 11-14	42.9% 87.5% 51.6% 33.3% 78.6%
0 RayQuan Eva 23 M.J. Walker 14 Scottle Barne 10 Malk Osborn 24 Santaer Callo 34 Tanor Ngom 11 Nathanael Jae 15 Quincy Ballan 12 Justin Lindne 20 Travis Light 33 Will Miles Team	ins G G a a xun xun	27:12 19:20 19:29 24:33 08:42 12:48 04:18 02:17 02:17	4-4 5-6 3-7 4-7 4-8 1-1 1-5 0-0 0-1 0-0 1-2	0-0 1-1 0-2 1-2 1-3 0-0 1-4 0-0 0-1 0-0 0-0	0-1 0-0 2-2 2-2 2-2 0-0 0-0 0-0 0-0 0-0 0-0	1 1 2 1 0 2 0 2 0 0 0 0	1 2 2 8 0 1 2 0 1 2 0 1 1 0 2	2 2 3 10 1 1 4 0 3 1 0 2	1 2 3 1 1 2 1 0 0 0 0	1 1 2 1 0 0 0 0 0 0 0 0 0	8 11 8 11 11 2 3 0 0 2 0	40401000000	2 3 1 0 3 0 1 0 0 1 0 0 1	0 1 0 0 1 1 0 0 0 0 0 0	0 1 0 0 0 0 0 1 0 1 0 1 0 1 0 1 0 1 0 1		4 2 2 13 4 8 2 0 2 2 2 2	SPT% PT% GM FG% SPT% PT%	3-7 7-8 32-62 6-18 11-14	42.9% 87.5% 51.6% 33.3% 78.6%
0 RayQuan Eva 23 M.J. Walker 4 Scottie Barne 10 Malk Osborn 24 Sardaar Calh 34 Tanor Ngom 11 Nathanael Jae 15 Quincy Ballan 12 Justin Lindne 20 Travis Light 33 Will Miles	ins G G a a xun xun	27:12 19:20 19:29 24:33 08:42 12:48 04:18 02:17 02:17	4.4 5-6 3-7 4-7 4-8 1-1 1-5 0-0 0-1 0-0	0-0 1-1 0-2 1-2 1-3 0-0 1-4 0-0 0-1 0-0 0-0	0-1 0-0 2-2 2-2 2-2 0-0 0-0 0-0 0-0 0-0 0-0	1 1 2 1 0 2 0 2 0 0	1 2 2 8 0 1 2 0 1 0 1 0	2 2 3 10 1 1 4 0 3 1 0	1 2 3 1 1 2 1 0 0 0	1 1 2 1 0 0 0 0 0 0 0	8 11 8 11 11 2 3 0 0 2	4 0 4 0 1 0 0 0 0 0 0 0 1 1 1	2 3 1 0 3 0 1 0 0 1 0 0 1 5	0 1 0 0 1 1 0 0 0 0 0 0 5	0 1 0 0 0 0 1 0 1 0 1 0 4	000000000000000000000000000000000000000	4 2 24 13 4 8 2 0 2 2 2 2	SPT% PT% GM FG% SPT% PT%	3-7 7-8 32-62 6-18 11-14	42.9% 87.5% 51.6% 33.3% 78.6%
0 RayQuan Eva 23 M.J. Walker 14 Scottle Barne 10 Malk Osborn 24 Santaer Callo 34 Tanor Ngom 11 Nathanael Jae 15 Quincy Ballan 12 Justin Lindne 20 Travis Light 33 Will Miles Team	ins G G B Sun Sk d	27:12 19:20 19:29 24:33 08:42 12:48 04:18 02:17 02:17 02:17	4-4 5-6 3-7 4-7 4-8 1-1 1-5 0-0 0-1 0-0 1-2 32-62	0-0 1-1 0-2 1-2 1-3 0-0 1-4 0-0 0-1 0-0 0-0	0-1 0-0 2-2 2-2 2-2 0-0 0-0 0-0 0-0 0-0 0-0	1 1 2 1 0 2 0 2 0 0 0 0	1 2 2 8 0 1 2 0 1 2 0 1 1 0 2	2 2 3 10 1 1 4 0 3 1 0 2	1 2 3 1 1 2 1 0 0 0 0	1 1 2 1 0 0 0 0 0 0 0 0 0	8 11 8 11 11 2 3 0 0 2 0	4 0 4 0 1 0 0 0 0 0 0 0 1 1 1	2 3 1 0 3 0 1 0 0 1 0 0 1 5	0 1 0 0 1 1 0 0 0 0 0 0 5	0 1 0 0 0 0 0 1 0 1 0 1 0 1 0 1 0 1 0 1	000000000000000000000000000000000000000	4 2 24 13 4 8 2 0 2 2 2 2	SPT% PT% GM FG% SPT% PT%	3-7 7-8 32-62 6-18 11-14	42.9% 87.5% 51.6% 33.3% 78.6%
0 RayOuan Evo 23 MJ. Walker 4 Scotie Banne 10 Malk Osborn 24 Sardaar Cahn 34 Tanor Ngorn 11 Nathanael Jae 15 Quincy Ballan 12 Juatin Lindne 20 Travis Light 33 Will Miss Team Totals	uns G G a sun Sk d d	27:12 19:20 19:29 24:33 08:42 12:48 04:18 02:17 02:17 02:17	4-4 5-6 3-7 4-7 4-8 1-1 1-5 0-0 0-1 0-0 1-2 32-82	0-0 1-1 0-2 1-2 1-3 0-0 1-4 0-0 0-1 0-0 0-0 0-0 6-18	0-1 0-0 2-2 2-2 2-2 0-0 0-0 0-0 0-0 0-0 0-0	1 1 2 1 0 2 0 2 0 0 0 0	1 2 2 8 0 1 2 0 1 2 0 1 1 0 2	2 2 3 10 1 1 4 0 3 1 0 2 45	1 2 3 1 1 2 1 0 0 0 0 0 1 4	1 1 2 1 0 0 0 0 0 0 0 0 0 9	8 11 8 11 11 2 3 0 0 0 2 0 81	4 0 4 0 1 0 0 0 0 0 0 0 0 1 1 1	2 3 1 0 3 0 1 0 0 0 1 0 0 1 1 5 schn	0 1 0 0 1 1 1 0 0 0 0 0 0 0 0 0 0 0 0 0	0 1 0 0 0 1 0 1 0 1 0 1 0 4 Foul	0 0 0 0 0 0 0 0 0 0 0 0 0 0 0 0 0 0 0	4 2 24 13 4 8 2 0 2 2 2 2	SPT% PT% GM FG% SPT% PT%	3-7 7-8 32-62 6-18 11-14	42.9% 87.5% 51.6% 33.3% 78.6%
0 RayQuan Eva 23 M.J. Walker 14 Scottle Barne 10 Malk Osborn 24 Santaer Callo 34 Tanor Ngom 11 Nathanael Jae 15 Quincy Ballan 12 Justin Lindne 20 Travis Light 33 Will Miles Team	uns G G a sun Sk d d	27:12 19:20 19:29 24:33 08:42 12:48 04:18 02:17 02:17 02:17	4-4 5-6 3-7 4-7 4-8 1-1 1-5 0-0 0-1 0-0 1-2 32-82	0-0 1-1 0-2 1-2 1-3 0-0 1-4 0-0 0-1 0-0 0-0 0-0 6-18	0-1 0-0 2-2 2-2 2-2 2-2 0-0 0-0 0-0 0-0 0-0	1 1 2 1 0 2 0 2 0 0 0 0	1 2 2 8 0 1 2 0 1 2 0 1 1 0 2 30	2 2 3 10 1 1 4 0 3 1 0 2 45	1 2 3 1 1 2 1 0 0 0 0 0 1 4	1 1 2 1 0 0 0 0 0 0 0 0 0 9	8 11 8 11 11 2 3 0 0 0 2 0 81	4 0 4 0 1 0 0 0 0 0 0 0 0 0 0 0 0 0 0 0	2 3 1 0 3 0 1 0 0 0 1 0 0 1 1 5 schn	0 1 0 0 1 1 1 0 0 0 0 0 0 0 0 0 0 0 0 0	0 1 0 0 0 0 0 1 0 1 0 1 0 1 0 1 0 1 5 Foul Continues of the second	0 0 0 0 0 0 0 0 0 0 0 0 0 0 0 0 0 0 0	4 2 24 13 4 8 2 0 2 2 2 2	SPT% PT% GM FG% SPT% PT%	3-7 7-8 32-62 6-18 11-14	42.9% 87.5% 51.6% 33.3% 78.6%
0 RayOuan Evo 23 MJ. Walker 4 Scotie Banne 10 Malk Osborn 24 Sardaar Cahn 34 Tanor Ngorn 11 Nathanael Jae 15 Quincy Ballan 12 Juatin Lindne 20 Travis Light 33 Will Miss Team Totals	uns G G a suun Sk d 1 (1 [#] 18:02) 2	27:12 19:20 19:29 24:33 08:42 12:48 04:18 02:17 02:17 02:17	4-4 5-6 3-7 4-7 4-8 1-1 1-5 0-0 0-1 1-2 32-62 32-62	0-0 1-1 0-2 1-2 1-3 0-0 1-4 0-0 0-1 0-0 0-0 6-18 Point	0-1 0-0 2-2 2-2 2-2 2-2 0-0 0-0 0-0 0-0 0-0	1 1 2 1 0 2 0 2 0 0 0 0	1 2 2 8 0 1 2 0 1 2 0 1 1 2 0 1 1 1 0 2 30	2 2 3 10 1 1 4 0 3 1 0 2 45	1 2 3 1 1 2 1 0 0 0 0 0 0 1 4	1 1 2 1 0 0 0 0 0 0 0 0 0 0 9	8 11 8 11 11 2 3 0 0 0 2 0 81	4 0 4 0 1 0 0 0 0 0 0 0 0 0 0 111 Te by F	2 3 1 0 3 0 1 0 0 1 0 0 1 0 0 1 1 5 achin Perio	0 1 0 0 1 1 1 0 0 0 0 0 0 0 0 0 0 0 0 0	0 1 0 0 0 0 1 0 1 0 1 0 1 0 1 0 1 0 1 0 1 0 1 0 0 0 0 0 0 0 1 1 0 0 0 0 0 0 0 0 0 0 0 0 0	0 0 0 0 0 0 0 0 0 0 0 0 0 0 0 0 0 0 0	4 2 24 13 4 8 2 0 2 2 2 2	SPT% PT% GM FG% SPT% PT%	3-7 7-8 32-62 6-18 11-14	42.9% 87.5% 51.6% 33.3% 78.6%
0 RayQuan Ev 23 MJ. Waker 4 Scottie Barne 10 Malk Oabom 24 Sardaar Calh 24 Sardaar Calh 24 Sardaar Calh 24 Sardaar Calh 24 Sardaar Calh 24 Sardaar Calh 24 Sardaar Calh 25 Cuincy Balan 12 Justin Lindhe 20 Travis Light 23 Will Miles Totals Biggest lead	uns G G a suun Sk d 1 (1 [#] 18:02) 2	27:12 19:20 19:29 24:33 08:42 12:48 04:18 02:17 02:17 02:17 02:17	4-4 5-6 3-7 4-7 4-8 1-1 1-5 0-0 0-1 1-2 32-62 32-62	0-0 1-1 0-2 1-2 1-3 0-0 1-4 0-0 0-1 0-0 0-0 0-0 6-18 Point Turno Paint	0-1 0-0 2-2 2-2 2-2 2-2 0-0 0-0 0-0 0-0 0-0	1 0 1 2 0 2 0 2 0 0 0 15	1 2 2 8 0 1 2 0 1 1 0 2 30 UN	2 2 3 10 1 1 4 0 3 1 0 2 45	1 2 3 1 1 2 1 0 0 0 0 0 0 1 4	1 1 2 1 0 0 0 0 0 0 0 0 0 0 0 9	8 11 8 11 11 2 3 0 0 0 2 0 81	4 0 4 0 1 0 0 0 0 0 0 0 0 0 0 0 0 0 0 0	2 3 1 0 3 0 1 0 0 0 1 0 0 1 1 5 schn	0 1 0 0 1 1 1 0 0 0 0 0 0 0 0 0 0 0 0 0	0 1 0 0 0 0 0 1 0 1 0 1 0 1 0 1 0 1 5 Foul Continues of the second	0 0 0 0 0 0 0 0 0 0 0 0 0 0 0 0 0 0 0	4 2 24 13 4 8 2 0 2 2 2 2	SPT% PT% GM FG% SPT% PT%	3-7 7-8 32-62 6-18 11-14	42.9% 87.5% 51.6% 33.3% 78.6%
0 RayQuan Ev2 23 M.J. Waker 4 Scotle Barne 10 Malk Oaborn 44 Sardar Calh 34 Tanor Ngom 11 Nathanael Jac 15 Quincy Ballan 2 Justin Lindne 20 Travis Light 33 Wil Miles Team Totals Biggest lead Best Scoring Run	UM 1 (1 ⁴¹ 18:02) 2 9 (1 ⁴¹ 1:37)	27:12 19:20 19:29 24:33 08:42 12:48 04:18 02:17 02:17 02:17 02:17	4-4 5-6 3-7 4-7 4-8 1-1 1-5 0-0 0-1 1-2 32-62 32-62	0-0 1-1 0-2 1-2 1-3 0-0 1-4 0-0 0-1 0-0 0-0 0-0 6-18 Point Turno Paint Secon	0-1 0-0 2-2 2-2 2-2 2-2 0-0 0-0 0-0 0-0 0-0	1 0 1 2 0 2 0 2 0 0 0 15	1 2 8 0 1 2 0 1 2 0 1 1 0 2 30 0 UN	2 2 3 10 1 1 4 0 3 1 0 2 45	1 2 3 1 1 2 1 0 0 0 0 0 0 0 0 1 4	1 1 2 1 0 0 0 0 0 0 0 0 0 0 0 0 0 0 0 0	8 11 8 11 11 2 3 0 0 0 2 0 81	4 0 4 0 1 0 0 0 0 0 0 0 0 0 0 111 Te by F	2 3 1 0 3 0 1 0 0 1 0 0 1 0 0 1 1 5 achin Perio	0 1 0 0 1 1 1 0 0 0 0 0 0 0 0 0 0 0 0 0	0 1 0 0 0 0 1 0 1 0 1 0 1 0 1 0 1 0 1 0 1 0 1 0 0 0 0 0 0 0 1 1 0 0 0 0 0 0 0 0 0 0 0 0 0	0 0 0 0 0 0 0 0 0 0 0 0 0 0 0 0 0 0 0	4 2 24 13 4 8 2 0 2 2 2 2	SPT% PT% GM FG% SPT% PT%	3-7 7-8 32-62 6-18 11-14	42.91 87.51 51.61 33.31 78.61

						Mia	ami at	Wak	e Fo	rest							Gam	e Durat Attend	200740 on: 1:44 ince: 82	Official Basketbell Box Score - Final Duke at Miami	
NCAA							1 Wake I												_ I	NC44, 02/01/21 Watsco Center, Coral Gables 2020-21 Meria Basketaal	
Warri - 54			ord: 6-											Officiali	t: Ted V	sientine, Ro	Groover,	Justin P	orterfield		Officials:
Wami - 54	- r	Hec	FG	10 (2-9) 3P	FT	Deb	ounds	Fou	de l	-	-r	-	10	locks	r –	01	oting B	. Deals		Duke - 75 Record: 7-6 (5-4)	
NO. Name		Min	M-A	M-A	MA		R TOT			TP /	AS 1	ro s	Т		+/-	1#1 FC			7.5%	FG 3P FT Rebounds Fouls TP AS TO	ST Block
1 Anthony Walker		30:56	5.10	1.2	1.2	2 1				12	1	2	1 2		0	391			0.0%	NO. Name Min M-A M-A M-A OR DR TOT PF PD	85 8
22 Deng Gak	E 2	29:10	3-4	1-1	0-0	0 3	3 3	1	1	7	0	0 1	0 1	0	-6	FT	6 04	6	0%	0 Wendel Moore Jr. F 35:19 7-9 1-1 3-3 3 3 6 3 4 18 3 2	1 0 1
2 Isalah Wong	G	37:43	5-15	4.7	0-0	0 3	77	0	0	14		3 :	2 0		-10	2nd FG	s 13-	27 .	8.1%	1 Jalen Johnson F 25:42 6-12 0-1 1-1 2 5 7 2 1 13 2 4	1 0 :
5 Harlond Beverly		34:58	2-6	0-1	0.2	0 3	3 3	3					2 0	1	-8	3P1	1% 34	6 :	0.0%	21 Matthew Hurt F 38:31 7-15 1-6 6-7 0 3 3 3 3 21 0 1	0 1 1
23 Kameron McGusty	G		7-12	3-4	0-0	0 5		2					2 1	0	-10	FT	6 1-3	2	50%	2 DJ Steward G 33:38 5-13 2-5 2-2 3 3 6 1 3 14 0 1	0 1 1
3 Nysier Brooks		19:54	0.2	0-0	0-4	1 2	2 3	1					2		-18	GM FG	% 22-	51 .	3.1%	14 Jordan Goldwire G 35:10 2-10 1-4 0-0 2 2 4 2 0 5 1 3	2 0
15 Willie Herenton	1	11:18	0.2	0-1	0-0	0 1	1 1	2					D O	0	-8	3P			8.3%	3 Jeremy Roach 14:12 1-3 0-1 0-0 0 0 0 0 2 0 1	1 0
Team						0 1				0		0				FT			2.5%	15 Mark Williams 15:47 1-1 0-0 0-0 0 3 3 2 0 2 2 1	1 4 1
Totals				9-16	1-8	3 2	7 30	12	12	54	13	10	7 6	2	-12	D	rad Ball F	Reboun	fs: 3, 0	13 Joey Baker 01:41 0-0 0-0 0-0 0 0 0 0 0 0 0 0	0 0
											Те	chnie	al Fo	uls::1	NONE				- 1	Team 2 1 3 0 0	
Wake Forest - 66		Rec	ord: 5-	7 (2-7)																Totals 29-63 5-18 12-13 12 20 32 13 11 75 8 13	6 6 1
			FG	3P	FT		bound		als	TP	AS	то		locks			oting B			Techn	ical Fouls:
NO. Name		Min	M-A	M-A	M-A		DR TO		FD		-			S DA		1 st FG			3.3%	Miami - 77 Becord: 7-10 (3-9)	
1 Isaiah Mucius 25 Ismael Massoud	F 2	27:47	4-10	2.6	3-4		7 9	€ 0		13	2		0 1	1	6	3P ¹ FT ¹			7.4%	FG 3P FT Rebounds Fouls	Block
25 Ismael Massoud 33 Ody Oguama	F 1		0.8	0.3				1 1	0	0	0	0			-4	and FG			75%	NO, Name Min HA HA HA OR DR TOT PF FD AS TO	ST BS B
4 Daivien Williamson			2-6	3-6	1-3		9 1		4	5 16					4				2.2%	1 Anthony Walker F 29:00 6-9 1-2 3-4 0 3 3 3 3 16 2 3	2 1
4 Davien Williamson 20 Jonah Antonio		1:57	0-1	0.1	0.0		2 2	2 3	3	16	1	3	1 0		-10	3P1 FT1			0.0%	2 Isaiah Wang G 38:51 6-10 1-1 3-4 1 2 3 0 3 16 3 3	1 2
2 Jalen Johnson		3:10		3.7	2.2		1 1		1	15		0	2 0		19	GM FG			1.1%	4 Eliah Olanivi G 31:43 8-10 3-5 2-5 1 6 7 3 4 21 0 2	3 0 1
30 Emmanuel Okpomo		2:46	0.2	0.0	0.0		1 2	2 1	0	0	1		0 1	0	8	38			4.8%	5 Harlond Beverly G 23:10 4-10 0-1 0-0 0 4 4 0 0 8 2 1	2 0 1
0 Jahcobi Neath		1:49	0.1	0.0	0.0	0	2 2	2 2	Ő	0	3		0 0	1	7	ET			3.6%	23 Kameron McGusty G 38:00 2-12 2-3 0-0 1 2 3 2 1 6 2 3	1 0 3
23 Isalah Wilkins	1	6:43	2-4	2.3	0.0	1	4 5	5 1	0	6	2	0	1 0	0 0	12	0	ad Ball F	lahoun	Sec. 1. 0	3 Nysier Brooks 25:44 2-4 0-1 0-0 3 1 4 2 2 4 3 1	0 2
35 Carter Whitt		1:32	4-4	3.3	0.0	0	2 2			11	1	2	1 0	0 0	12					22 Deng Gak 13:32 3-4 0-0 0-0 2 2 4 1 0 6 2 1	0 0
55 Miles Lester	0	10:10	0.0	0.0	0-0	0	0 0		0	0	0	0	0 0	0 (0				- 1	Team 3 2 5 0 0	
Team					÷	1	1 2			0		1			÷				_ I	Totals 31-59 7-13 8-13 11 22 33 11 13 77 14 14	9 5
Totals			23-56	13-29	7-1	19	30 3	9 12	12	66	11	11	6 2	2 6	12	[_ I		ical Fouls:
											Те	chnie	al Fo	uls::1	NONE				_ I		lical Fouls:
MIA		WFU							_					_					_ I	DUK MIA Points from DUK MIA Period by Perio	d Ceering
Biggest lead 8 (1 st 12:	201 15	(2 nd 1)		Points			MIA 11	WFU	Per	riod			Sco						_ I	Biggest lead 6 (2 nd 19:03) 6 (1 st 10:05) Turnovers 18 14 1st 2n	
		(1**8)		Turno Paint	vers		22	10			1st	200	1 T	TC					- 1	Best Scoring Run 10(1st 1:57) 8(2 nd 8:00) Paint 36 40	-
		ifi ., 82		Secon	1.01		0	16	M	IIA	24	30	1.	54					_ I	Lead Changes 20 Second Change 12 15 DUK 35 4	0 75
Best Scoring Run 7(1 st 16:0													1.1						- 1	Times Tied 5 Fast Breaks 4 14	
Best Scoring Run 7(1 st 16:0 Lead Changes	1						11	2													
Biggest teau 8 (1** 12: Best Scoring Run 7(1*t 16:0 Lead Changes Times Tied Time with Lead 09:17	1	30:21		Fast B Bench	reak	s	11	2	w	FU	34	32	. 6	56					- 1	Time with Lead 11:20 23:36 Bench 4 10 MIA 33 4	4 77



2020-21 Miami (FL) Men's Basketball Player Highs Analysis All games

Miami (FL) - Individual Game Highs

Miami (FL) - Individual Game Fighs			
POINTS	30		Isaiah Wong vs Louisville (01/16/2021)
	25		Isaiah Wong vs Jacksonville (12/19/2020)
	24		Isaiah Wong at NC State (01/09/2021)
	21		Elijah Olaniyi vs Duke (02/01/2021)
	21		Isaiah Wong at Florida St. (01/27/2021)
	21		Isaiah Wong vs Pittsburgh (12/16/2020)
FIELD GOALS MADE	12		Isaiah Wong vs Louisville (01/16/2021)
	9		Isaiah Wong vs Jacksonville (12/19/2020)
	9		Isaiah Wong vs FGCU (12/12/2020)
	9		Isaiah Wong vs North Florida (11/29/2020)
FIELD GOAL ATTEMPTS	20		Isaiah Wong vs Louisville (01/16/2021)
	19		Isaiah Wong vs FGCU (12/12/2020)
FIELD GOAL PERCENTAGE (min 5 made)	1.000	(5-5)	Nysier Brooks at Virginia Tech (12/29/2020)
	.800	(8-10)	Elijah Olaniyi vs Duke (02/01/2021)
3 PT FG MADE	4		Isaiah Wong at Wake Forest (01/30/2021)
	4		Matt Cross vs Louisville (01/16/2021)
	4		Matt Cross at Virginia Tech (12/29/2020)
3 PT FG ATTEMPTS	12		Isaiah Wong at Syracuse (01/19/2021)
	9		Isaiah Wong at Virginia Tech (12/29/2020)
3 PT FG PERCENTAGE (min 2 made)	.750	(3-4)	Kameron McGusty at Wake Forest (01/30/2021)
	.750	(3-4)	Matt Cross vs Clemson (01/02/2021)
FREE THROWS MADE	8		Anthony Walker vs Jacksonville (12/19/2020)
	7		Isaiah Wong at NC State (01/09/2021)
	7		Kameron McGusty vs Purdue (12/08/2020)
	7		Isaiah Wong vs Purdue (12/08/2020)
	7		Chris Lykes vs Stetson (12/04/2020)
FREE THROW ATTEMPTS	11		Isaiah Wong vs Purdue (12/08/2020)
	10		Kameron McGusty vs Purdue (12/08/2020)
FREE THROW PERCENTAGE (min 3 made)	1.000	(8-8)	Anthony Walker vs Jacksonville (12/19/2020)
. ,	1.000	(7-7)	Chris Lykes vs Stetson (12/04/2020)
	1.000	(6-6)	Isaiah Wong at Florida St. (01/27/2021)
	1.000	(6-6)	Nysier Brooks at Boston College (01/12/2021)
	1.000	(6-6)	Isaiah Wong vs Clemson (01/02/2021)
	1.000	(4-4)	Matt Cross vs Louisville (01/16/2021)
	1.000	(4-4)	Elijah Olaniyi vs North Carolina (01/05/2021)
	1.000	(4-4)	Kameron McGusty vs North Florida (11/29/2020)
	1.000	(3-3)	Anthony Walker vs North Carolina (01/05/2021)
REBOUNDS	15		Nysier Brooks vs FGCU (12/12/2020)
	12		Isaiah Wong vs Stetson (12/04/2020)
ASSISTS	9		Harlond Beverly at Wake Forest (01/30/2021)
	7		Matt Cross vs Clemson (01/02/2021)
STEALS	5		Earl Timberlake vs North Carolina (01/05/2021)
	4		Elijah Olaniyi vs Notre Dame (01/24/2021)
	4		Harlond Beverly vs Purdue (12/08/2020)
BLOCKED SHOTS	3		Anthony Walker vs Jacksonville (12/19/2020)
	3		Anthony Walker vs FGCU (12/12/2020)
TURNOVERS	7		Harlond Beverly vs Pittsburgh (12/16/2020)
	6		Harlond Beverly at Syracuse (01/19/2021)



2020-21 Miami (FL) Men's Basketball Player Highs Analysis All games

Page 2/3 as of Feb 02, 2021

Miami	(FL) -	Individual	Game	Highs
-------	--------	------------	------	-------

FOULS	5	Nysier Brooks vs North Carolina (01/05/2021)
	4	Nysier Brooks vs Louisville (01/16/2021)
	4	Earl Timberlake at NC State (01/09/2021)
	4	Isaiah Wong at Virginia Tech (12/29/2020)
	4	Elijah Olaniyi vs Jacksonville (12/19/2020)
	4	Harlond Beverly vs Jacksonville (12/19/2020)
	4	Nysier Brooks vs Pittsburgh (12/16/2020)
	4	Anthony Walker vs FGCU (12/12/2020)



2020-21 Miami (FL) Men's Basketball Team Game-by-Game All games

Page 1/1 as of Feb 02, 2021

				Tota		3-Point	ers	Free thr	ows		Rebo	unds	5							
Opponent	Date	Score		FG-FGA	РСТ	3FG-FGA	РСТ	FT-FTA	РСТ	OFF	DEF	тот	AVG	PF	Α	то	BLK	STL	PTS	AVG
North Florida	11/29/2020	77-59	W	29-59	.492	5-16	.313	14-23	.609	10	37	47	47.0	11	18	16	6	11	77	77.0
Stetson	12/04/2020	82-60	W	28-64	.438	8-23	.348	18-23	.783	13	36	49	48.0	12	18	10	3	6	82	79.5
Purdue	12/08/2020	58-54	W	20-47	.426	1-17	.059	17-29	.586	7	26	33	43.0	14	12	13	5	7	58	72.3
FGCU	12/12/2020	62-66	L	25-59	.424	3-19	.158	9-13	.692	14	29	43	43.0	15	8	15	8	7	62	69.8
Pittsburgh	12/16/2020	55-70	L	17-52	.327	5-24	.208	16-31	.516	6	23	29	40.2	14	7	13	5	6	55	66.8
Jacksonville	12/19/2020	73-64	W	23-60	.383	6-20	.300	21-25	.840	19	30	49	41.7	20	9	16	5	4	73	67.8
at Virginia Tech	12/29/2020	78-80	L	30-56	.536	10-25	.400	8-10	.800	5	29	34	40.6	19	20	19	2	7	78	69.3
Clemson	01/02/2021	65-66	L	23-49	.469	7-17	.412	12-18	.667	9	26	35	39.9	13	17	16	3	7	65	68.8
North Carolina	01/05/2021	65-67	L	22-63	.349	3-16	.188	18-22	.818	12	27	39	39.8	17	9	14	7	14	65	68.3
at NC State	01/09/2021	64-59	W	22-48	.458	5-11	.455	15-20	.750	6	24	30	38.8	15	6	12	4	6	64	67.9
at Boston College	01/12/2021	62-84	L	24-53	.453	2-16	.125	12-18	.667	9	25	34	38.4	10	8	12	2	4	62	67.4
Louisville	01/16/2021	78-72	W	29-59	.492	8-20	.400	12-19	.632	12	26	38	38.3	13	15	12	1	3	78	68.3
at Syracuse	01/19/2021	57-83	L	22-56	.393	4-25	.160	9-13	.692	10	23	33	37.9	12	9	17	5	6	57	67.4
Notre Dame	01/24/2021	59-73	L	24-62	.387	3-22	.136	8-10	.800	8	20	28	37.2	13	9	10	3	11	59	66.8
at Florida St.	01/27/2021	59-81	L	20-54	.370	9-23	.391	10-17	.588	7	16	23	36.3	9	7	13	2	10	59	66.3
at Wake Forest	01/30/2021	54-66	L	22-51	.431	9-16	.563	1-8	.125	3	27	30	35.9	12	13	10	6	7	54	65.5
Duke	02/01/2021	77-75	W	31-59	.525	7-13	.538	8-13	.615	11	22	33	35.7	11	14	14	5	9	77	66.2
Total		1125		411-951	.432	95-323	.294	208-312	.667	161	446	607	35.7	230	199	232	72	125	1125	66.2
Opponents		1179		436-1012	.431	156-421	.371	151-218	.693	162	429	591	34.8	275	238	222	62	127	1179	69.4

Miami (FL) Averages

Games Played	Points/ game	FG Pct	3FG Pct	FT Pct	Rebounds/ game	Assists/ game	Turnovers/ game	Assist/Turnover ratio	Steals/ game	Blocks/ game
17	66.2	43.2	29.4	66.7	35.7	11.7	13.6	0.9	7.4	4.2



2020-21 Miami (FL) Men's Basketball Team High/Low Analysis All games

Page 1/4 as of Feb 02, 2021

Miami (FL) - Game Highs

Mailli (FL) - Gaille Highs			
POINTS	82		Stetson (12/04/2020)
	78		Louisville (01/16/2021)
	78		at Virginia Tech (12/29/2020)
	77		Duke (02/01/2021)
	77		North Florida (11/29/2020)
FIELD GOALS MADE	31		Duke (02/01/2021)
	30		at Virginia Tech (12/29/2020)
FIELD GOAL ATTEMPTS	64		Stetson (12/04/2020)
	63		North Carolina (01/05/2021)
FIELD GOAL PERCENTAGE	.536	(30-56)	at Virginia Tech (12/29/2020)
	.525	(31-59)	Duke (02/01/2021)
3 PT FG MADE	10		at Virginia Tech (12/29/2020)
	9		at Wake Forest (01/30/2021)
	9		at Florida St. (01/27/2021)
3 PT FG ATTEMPTS	25		at Syracuse (01/19/2021)
	25		at Virginia Tech (12/29/2020)
3 PT FG PERCENTAGE	.563	(9-16)	at Wake Forest (01/30/2021)
	.538	(7-13)	Duke (02/01/2021)
FREE THROWS MADE	21		Jacksonville (12/19/2020)
	18		North Carolina (01/05/2021)
	18		Stetson (12/04/2020)
FREE THROW ATTEMPTS	31		Pittsburgh (12/16/2020)
	29		Purdue (12/08/2020)
FREE THROW PERCENTAGE	.840	(21-25)	Jacksonville (12/19/2020)
	.818	(18-22)	North Carolina (01/05/2021)
REBOUNDS	49		Jacksonville (12/19/2020)
	49		Stetson (12/04/2020)
ASSISTS	20		at Virginia Tech (12/29/2020)
	18		Stetson (12/04/2020)
	18		North Florida (11/29/2020)
STEALS	14		North Carolina (01/05/2021)
	11		Notre Dame (01/24/2021)
	11		North Florida (11/29/2020)
BLOCKED SHOTS	8		FGCU (12/12/2020)
	7		North Carolina (01/05/2021)
TURNOVERS	19		at Virginia Tech (12/29/2020)
	17		at Syracuse (01/19/2021)
FOULS	20		Jacksonville (12/19/2020)
	19		at Virginia Tech (12/29/2020)



2020-21 Miami (FL) Men's Basketball Season Schedule/Results & Leaders All games

Game Records

Record	Overall	Home	Away	Neutral
ALL GAMES	7-10	6-5	1-5	0-0
CONFERENCE	3-9	2-4	1-5	0-0
NON-CONFERENCE	4-1	4-1	0-0	0-0

Team Results						
Date	Opponent		Score	Att.	High Points	High Rebounds
11/29/2020	North Florida	W	77-59	0	(20) WONG, Isaiah	(11) BEVERLY, Harlond
12/04/2020	Stetson	W	82-60	0	(20) LYKES, Chris	(12) WONG, Isaiah
12/08/2020	Purdue	W	58-54	0	(18) MCGUSTY, Kameron	(9) BEVERLY, Harlond
12/12/2020	FGCU	L	62-66	0	(20) WONG, Isaiah	(15) BROOKS, Nysier
12/16/2020	Pittsburgh	L	55-70	0	(21) WONG, Isaiah	(10) WALKER, Anthony
12/19/2020	Jacksonville	W	73-64	0	(25) WONG, Isaiah	(10) WALKER, Anthony
12/29/2020	at Virginia Tech	L	78-80	250	(16) WONG, Isaiah	(9) BEVERLY, Harlond
					(16) CROSS, Matt	
01/02/2021	Clemson	L	65-66	0	(13) WONG, Isaiah	(8) TIMBERLAKE, Earl
01/05/2021	North Carolina	L	65-67	0	(12) TIMBERLAKE, Earl	(6) BROOKS, Nysier
01/09/2021	at NC State	w	64-59	0	(24) WONG, Isaiah	(9) WONG, Isaiah
01/12/2021	at Boston College	L	62-84	0	(14) BROOKS, Nysier	(8) TIMBERLAKE, Earl
					(14) OLANIYI, Elijah	
01/16/2021	Louisville	W	78-72	0	(30) WONG, Isaiah	(11) BROOKS, Nysier
01/19/2021	at Syracuse	L	57-83	0	(16) WONG, Isaiah	(6) BROOKS, Nysier
01/24/2021	Notre Dame	L	59-73	0	(20) MCGUSTY, Kameron	(5) GAK, Deng
						(5) OLANIYI, Elijah
01/27/2021	at Florida St.	L	59-81	2825	(21) WONG, Isaiah	(5) BROOKS, Nysier
01/30/2021	at Wake Forest	L	54-66	82	(17) MCGUSTY, Kameron	(7) WONG, Isaiah
						(7) WALKER, Anthony
02/01/2021	Duke	W	77-75	0	(21) OLANIYI, Elijah	(7) OLANIYI, Elijah

Individual Double-Doubles (as of Feb 02, 2021) All games

Harlond Beverly	11 pts, 11 reb; NORTH FLORIDA, 11/29/20
Nysier Brooks	13 pts, 15 reb; FGCU, 12/12/20
Elijah Olaniyi	15 pts, 10 reb; #16/18 LOUISVILLE, 01/16/21
Anthony Walker	12 pts, 10 reb; PITTSBURGH, 12/16/20
Anthony Walker	18 pts, 10 reb; JACKSONVILLE, 12/19/20
Isaiah Wong	17 pts, 12 reb; STETSON, 12/04/20



2020-21 Miami (FL) Men's Basketball Combined Team Statistics In Conference games

Page 1/1 as of Feb 02, 2021

Game Records				Score by Periods							
Record	Overall	Home	Away	Neutral	Team	1st	2nd	ОТ	тот		
ALL GAMES	3-9	2-4	1-5	0-0	Miami (FL)	344	429	0	772		
CONFERENCE	3-9	2-4	1-5	0-0				0	115		
NON-CONFERENCE	0-0	0-0	0-0	0-0	Opponents	400	476	0	876		

Team Box Score

					Tota	I	3-Poi	3-Point F-1			Rebounds											
No.	Player	GP-GS	MIN	AVG	FG-FGA	FG%	3FG-FGA	3FG%	FT-FTA	FT%	OFF	DEF	тот	AVG	PF	DQ	A	то	BLK	STL	PTS	AVG
2	WONG, Isaiah	12-12	433:34	36.1	67-156	.429	23-67	.343	44-56	.786	10	47	57	4.8	19	0	29	21	5	14	201	16.8
23	MCGUSTY, Kameron	6-4	191:35	31.9	29-63	.460	11-23	.478	5-5	1.000	2	14	16	2.7	7	0	11	16	1	9	74	12.3
4	OLANIYI, Elijah	10-7	297:41	29.8	40-87	.460	9-36	.250	21-30	.700	11	36	47	4.7	17	0	11	16	2	12	110	11.0
13	TIMBERLAKE, Earl	6-3	165:12	27.5	19-44	.432	1-5	.200	14-21	.667	10	20	30	5.0	18	0	15	19	4	11	53	8.8
1	WALKER, Anthony	11-7	236:10	21.5	31-73	.425	5-22	.227	19-33	.576	7	25	32	2.9	22	0	7	18	8	6	86	7.8
5	BEVERLY, Harlond	12-11	353:27	29.5	34-101	.337	5-29	.172	10-25	.400	2	43	45	3.8	16	0	37	35	2	17	83	6.9
33	CROSS, Matt	9-5	229:51	25.5	19-46	.413	16-37	.432	6-6	1.000	3	19	22	2.4	14	0	15	14	4	9	60	6.7
3	BROOKS, Nysier	12-10	272:22	22.7	30-54	.556	0-1	.000	9-17	.529	28	37	65	5.4	30	1	6	14	10	5	69	5.8
22	GAK, Deng	11-1	172:23	15.7	15-25	.600	1-1	1.000	0-1	.000	7	23	30	2.7	13	0	3	6	9	6	31	2.8
15	HERENTON, Willie	7-0	45:28	6.5	2-12	.167	1-7	.143	1-5	.200	2	4	6	0.9	2	0	0	0	0	1	6	0.9
10	GKOGKOS, Filippos	1-0	02:17	2.3	0-1	.000	0-0	.000	0-0	.000	0	0	0	0.0	0	0	0	0	0	0	0	0.0
Tea	m										16	20	36					3				
Tot	al	12	2400		286-662	.432	72-228	.316	129-199	.648	98	288	386	32.2	158	1	134	162	45	90	773	64.4
Ор	ponents	12	2400		325-712	.456	106-267	.397	120-166	.723	119	315	434	36.2	184	1	167	152	48	92	876	73.0

Team Statistics

	MIAMI	OPP
Scoring	773	876
Points per game	64.4	73.0
Scoring margin	-8.6	-
Field goals-att	286-662	325-712
Field goal pct	.432	.456
3 point fg-att	72-228	106-267
3-point FG pct	.316	.397
3-pt FG made per game	6.0	8.8
Free throws-att	129-199	120-166
Free throw pct	.648	.723
F-Throws made per game	10.8	10.0
Rebounds	386	434
Rebounds per game	32.2	36.2
Rebounding margin	-4.0	-
Assists	134	167
Assists per game	11.2	13.9
Turnovers	162	152
Turnovers per game	13.5	12.7
Turnover margin	-0.8	-
Assist/turnover ratio	0.8	1.1
Steals	90	92
Steals per game	7.5	7.7
Blocks	45	48
Blocks per game	3.8	4.0
Winning streak	1	-
Home win streak	1	-
Attendance	0	3157
Home games-Avg/Game	6-0	6-526
Neutral site-Avg/Game	-	0-0

Team Results				
Date	Opponent		Score	Att.
12/16/2020	Pittsburgh	L	55-70	0
12/29/2020	at Virginia Tech	L	78-80	250
01/02/2021	Clemson	L	65-66	0
01/05/2021	North Carolina	L	65-67	0
01/09/2021	at NC State	W	64-59	0
01/12/2021	at Boston College	L	62-84	0
01/16/2021	Louisville	W	78-72	0
01/19/2021	at Syracuse	L	57-83	0
01/24/2021	Notre Dame	L	59-73	0
01/27/2021	at Florida St.	L	59-81	2825
01/30/2021	at Wake Forest	L	54-66	82
02/01/2021	Duke	W	77-75	0



2020-21 Miami (FL) Men's Basketball **Combined Team Statistics** All games

Page 1/1 as of Feb 02, 2021

Score

77-59

82-60

58-54

62-66

55-70

73-64

78-80

65-66

65-67

64-59

62-84

78-72

57-83

59-73

59-81

54-66

77-75

W

W

W

L

L W

L

L

L

W

L

W

L

L

L

L

W

Att.

0

0

0

0

0

0

0

0

0

0

0

0

0

2825

82

0

37

250

Game Records				Score by Periods								
Record	Overall	Home	Away	Neutral	Team	1st	2nd	ОТ	тот			
ALL GAMES	7-10	6-5	1-5	0-0	Miami (FL)	505	620	0	-			
CONFERENCE	3-9	2-4	1-5	0-0				0	1125			
NON-CONFERENCE	4-1	4-1	0-0	0-0	Opponents	547	632	0	1179			

Team Box Score

	Discourse				Total	l	3-Poi	nt	F-Thre	ow	Rebounds											
NO.	Player	GP-GS	MIN	AVG	FG-FGA	FG%	3FG-FGA	3FG%	FT-FTA	FT%	OFF	DEF	тот	AVG	PF	DQ	Α	то	BLK	STL	PTS	AVG
2	WONG, Isaiah	17-17	609:29	35.9	102-230	.443	30-94	.319	60-78	.769	21	70	91	5.4	26	0	37	29	9	21	294	17.3
00	LYKES, Chris	2-2	56:42	28.4	8-22	.364	5-11	.455	10-11	.909	0	8	8	4.0	4	0	11	3	1	4	31	15.5
23	MCGUSTY, Kameron	10-8	288:50	28.9	43-95	.453	14-33	.424	16-19	.842	4	26	30	3.0	9	0	21	24	1	12	116	11.6
4	OLANIYI, Elijah	11-8	317:46	28.9	41-91	.451	9-37	.243	23-32	.719	11	36	47	4.3	21	0	11	18	2	12	114	10.4
13	TIMBERLAKE, Earl	7-3	190:43	27.2	22-49	.449	2-7	.286	19-27	.704	11	24	35	5.0	21	0	17	23	4	12	65	9.3
1	WALKER, Anthony	16-8	359:52	22.5	48-105	.457	6-32	.188	32-49	.653	9	46	55	3.4	32	0	11	27	14	9	134	8.4
5	BEVERLY, Harlond	17-14	499:33	29.4	48-142	.338	7-45	.156	19-45	.422	6	76	82	4.8	30	0	58	51	4	27	122	7.2
33	CROSS, Matt	14-9	369:38	26.4	35-78	.449	20-50	.400	7-8	.875	15	34	49	3.5	22	0	20	21	7	11	97	6.9
3	BROOKS, Nysier	17-15	408:15	24.0	44-85	.518	0-2	.000	17-30	.567	42	61	103	6.1	43	1	7	23	17	8	105	6.2
22	GAK, Deng	15-1	223:18	14.9	18-36	.500	1-3	.333	2-4	.500	11	34	45	3.0	16	0	5	7	12	6	39	2.6
15	HERENTON, Willie	9-0	52:52	5.9	2-15	.133	1-9	.111	1-5	.200	2	4	6	0.7	2	0	1	0	0	1	6	0.7
14	MILLER, Rodney	5-0	20:45	4.2	0-2	.000	0-0	.000	2-4	.500	2	0	2	0.4	4	0	0	2	1	2	2	0.4
10	GKOGKOS, Filippos	1-0	02:17	2.3	0-1	.000	0-0	.000	0-0	.000	0	0	0	0.0	0	0	0	0	0	0	0	0.0
Tea	am										27	27	54					4				
Tot	tal	17	3400		411-951	.432	95-323	.294	208-312	.667	161	446	607	35.7	230	1	199	232	72	125	1125	66.2
Op	ponents	17	3400		436-1012	.431	156-421	.371	151-218	.693	162	429	591	34.8	275	6	238	222	62	127	1179	69.4

Team Statistics

Team Statistics	MIAMI	OPP	Team Results	Opponent
Scoring	1125	1179	11/29/2020	North Florida
Points per game	66.2	69.4	12/04/2020	Stetson
Scoring margin	-3.2	-	12/08/2020	Purdue
Field goals-att	411-951	436-1012	12/12/2020	FGCU
Field goal pct	.432	.431	12/16/2020	Pittsburgh
3 point fg-att	95-323	156-421	12/19/2020	Jacksonville
3-point FG pct	.294	.371	12/29/2020	at Virginia Tech
3-pt FG made per game	5.6	9.2	01/02/2021	Clemson
Free throws-att	208-312	151-218	01/05/2021	North Carolina
Free throw pct	.667	.693	01/09/2021	at NC State
F-Throws made per game	12.2	8.9	01/12/2021	at Boston Colleg
Rebounds	607	591	01/16/2021	Louisville
Rebounds per game	35.7	34.8	01/19/2021	at Syracuse
Rebounding margin	+0.9	-	01/24/2021	Notre Dame
Assists	199	238	01/27/2021	at Florida St.
Assists per game	11.7	14.0	01/30/2021	at Wake Forest
Turnovers	232	222	02/01/2021	Duke
Turnovers per game	13.6	13.1		
Turnover margin	-0.6			
Assist/turnover ratio	0.9	1.1		
Steals	125	127		
Steals per game	7.4	7.5		
Blocks	72	62		
Blocks per game	4.2	3.6		
Winning streak	1	-		
Home win streak	1	-		
Attendance	0	3157		
Home games-Avg/Game	11-0	6-526		
Neutral site-Avg/Game	_	0-0		