

GEORGIA TECH BASKETBALL 2020-21

ACC Champions 1985, 1990, 1993 • Final Four 1990, 2004 • 16 NCAA Tournament appearances

2020-21 Schedule/Results

N25	GEORGIA STATE	RSN	L, 120-123 (4 ot)
N27	MERCER	RSN	L, 73-83
D6	vs. Kentucky# (20/na)	ESPN	W, 79-62
D9	at Nebraska+	ESPN2	W, 75-64
D15	at Florida State (15/15)	ACCN	L, 61-74
D18	FLORIDA A&M	RSN	W, 74-64
D20	DELAWARE STATE	ACCN	W, 97-69
D23	at UAB	CBSSN	cancelled
D30	NORTH CAROLINA (rv/rv)	RSN	W, 72-67
<u>J3</u>	WAKE FOREST	ACCN	W, 70-54
<u>J6</u>	at Notre Dame	RSN	postponed
<u>J9</u>	at Louisville (rv/25)	ACCN	postponed
<u>J13</u>	PITTSBURGH	ACCN	postponed
J16	at NC State (rv/nr)	RSN	postponed
J20	CLEMSON (20/22)	RSN	W. 83-65
J23	at Virginia (13/12)	ACCN	L, 62-64
J26	at Duke	ESPN	L, 68-75
J30	FLORIDA STATE (16/16)	ACCN	W, 76-65
F1	at Louisville (rv/rv)	ACCN	L, 58-74
F6	NOTRE DAME	ACCN	W, 82-80
F10	VIRGINIA (9/9)	RSN	L, 49-57
F12	at Clemson (rv/rv)	ACCN	L, 72-74
F14	PITTSBURGH	ACCN	W, 71-65
F17	BOSTON COLLEGE	ACCN	postponed
F20	at Miami	RSN	W, 87-60
F23	at Virginia Tech (16/15)	RSN	W, 69-53
F27	SYRACUSE	ACCN	W, 84-77
M2	DUKE	ACCN	W, 81-77 (ot)
M5	at Wake Forest	ACCN	W, 75-63
M11	vs. Miami*	ESPN/ESPN2	2:30 p.m.

#Holiday Hoopsgiving (State Farm Arena, Atlanta, Ga.); +ACC/Big Ten Challenge 'ACC Tournament (Geenstoon Colliseum, Genersboro, N.C.) All times Eastern; horne games in ALL CAPS APCoaches' - arkingo in APCoaches polls at time of game, current rankings for upcoming

games (re-receiving votes)

TV:	ESPN or ESPN2
Play-by-play	Sean McDonough
Analyst	Cory Alexander

Learfield IMG College/WCNN-Radio
Andy Demetra
Randy Waters
Miller Pope
680 AM, 93.7 FM
Ch. 80 (internet 80)
GT Gameday App, Ramblinwreck.com
buzz.gt/LiveTuneIn

COMMUNICATIONS

GTMBB	contact	Mike Stamus
Phone	404-894-5445 (0	ofc), 404-218-9723 (cell)
E-mail	mstam	us@athletics.gatech.edu

SOCIAL MEDIA: #TogetherWeSwarm

Official Twitter	@GTMBB / @GTJoshPastner
Facebook	gtmensbasketball
Instagram	gtmensbasketball

GEORGIA TECH (15-8, 11-6 ACC) vs. **MIAMI** (10-16, 4-15 ACC) **ACC TOURNAMENT • Game 24 • March 11, 2021 • 2:30 p.m. EST**

Tech Opens ACC Tournament With

Highest Seed Since 2004

Riding a six-game winning streak to finish the regular season, Georgia Tech begins competition in the 68th New York Life Atlantic Coast Conference Tournament as the No. 4 seed, its highest since 2004, and a double-bye to a 2:30 p.m. quarterfinal date at the Greensboro (N.C.) Coliseum. The Yellow Jackets draw Miami as their opponent, whom Tech defeated, 87-60, in Coral Gables on Feb. 20

Georgia Tech update - The Yellow Jackets, winners of six straight games and 9-5 since its 17-day COVID pause in January, grabbed its highest ACC finish since the 2004 national runner-up team also finished fourth, and have a NCAA NET ranking of No. 38. Tech's current surge began with a 71-65 home win over Pitt on Feb. 14, and continued with a pair of big road wins at Miami (87-60) and No. 16 Virginia Tech (69-53), home wins over Syracuse (84-77) and Duke (81-77) and a 75-63 win at Wake Forest last weekend.

Miami update - The Hurricanes have come alive to win three straight games since a six-game losing streak late in the regular season, including a 79-73 triumph over Pitt in the opening round and a 67-64 win over Clemson in Wednesday's econd round. The Jackets' win in Coral Gables handed Miami its third loss in that streak, and the Canes lost to Florida State,

GAME INFORMATION Greensboro Coliseum, Greensboro, N.C. Event site 26-37 (2-3 as No. 4 seed) Tech in the ACC Tournament Tech in Greensboro 9-17 Series vs. Miami Miami leads 14-11 In the ACC Tournament Miami leads, 1-0 Last meeting 2/20/2021 - Tech won 87-60 in Coral Gables **GEORGIA TECH YELLOW JACKETS** nr | nr | 30 | 37 Rankings (AP/coaches/KenPom/NET) 10-3 home | 4-5 road | 1-0 neutral Record breakdown Head coach Josh Pastner (Arizona, 1997) Career record/at GT 247-148 ! (12th yr) | 80-75 ! (5th yr) Pastner vs. Miami 3-2 Pastner in the ACC Tournament On-court record - 22 wins and 1 loss vacated by NCAA Committee on Infractions **MIAMI HURRICANES** Rankings (AP/coaches/KenPom/NET) nr | nr | 135 | 153 Record breakdown 7-8 home | 1-8 road | 2-0 neutral Head coach Jim Larrañaga (Providence, 1971) Career record/at UM 670-463 (37th yr) | 200-129 (10th yr)

7-6 (7-5 at Miami)

Larrañaga vs. Tech

U.	STER AT-A-GLANCE (#indicates probable starters)
D	Jose Alvarado#
4	Niko Broadway
3	Coleman Boyd
	Michael Devoe#
4	David Didenko
	Saba Gigiberia
4	Rodney Howard
5	Jehloni James
1	Tristan Maxwell
5	Shaheed Medlock
3	Jordan Meka
2	Khalid Moore#
}	Bubba Parham
5	Malachi Rice
	Kyle Sturdivant
ŀ	Jordan Usher#
5	Moses Wright#

Tech Team S	Statist	ics			
Category	2020-21	#ACC	*NCAA		
Scoring offense	75.6	3	71		
Scoring defense	70.0	7	166		
Scoring margin	+5.6	4	92		
Field goal pct.	.475	2	36		
Field goal pct. def.	.454	12	260		
3-pt FG pct.	.352	6	106		
3-pt FG made	7.7	10	128		
3-pt FG pct. def.	.363	12	303		
3-pt FG allowed	7.2				
Free throw pct.	.730	6	98		
Free throws made	12.2	7	186		
Free throws against	11.2				
Rebound average	31.1	15	322		
Rebound margin	-3.3	14	282		
O-Reb per game	8.0	13	294		
D-Reb per game	23.2	14	305		
Assists per game	16.3	2	26		
Assist/TO ratio	1.4	3	19		
Turnover margin	+4.1	1	12		
Turnovers per game	11.3	3	46		
Turnovers forced	15.4	2	46		
Blocks per game	3.4	12	139		
Steals per game	9.0	1	10		
Personal fouls per game	e 15.7	5	55		
#ACC rankings through games of March 9					

*NCAA rankings (357 teams ranked) through end of regular season

Games Started

Player	Consec.	2020-21	Career	Conf.	
Jose Alvarado	24	23	101	65	
Michael Devoe	32	23	74	56	
David Didenko	-	-	-	-	
Saba Gigiberia	-	-	-	-	
Rodney Howard	-	2	4	-	
Tristan Maxwell	-	-	-	-	
Jordan Meka	-	-	-	-	
Khalid Moore	6	8	30	18	
Bubba Parham	-	13	81	46	
Kyle Sturdivant	-	-	-	-	
Jordan Usher	46	23	50	37	
Moses Wright	61	23	85	52	
*includes starts at previ	ious school				
Career ACC includes ACC Tournament starts					

Non-Conference Breakdown

Team	Conf.	Record	Conf.	KP	NET
Delaware State	MEAC	3-16	1-11	352	340
Florida A&M	MEAC	8-11	7-5	277	279
Georgia State	Sun Belt	16-6	8-4	148	129
Kentucky	SEC	9-15	8-9	46	59
Mercer	SoCon	18-11	8-9	132	116
Nebraska	Big Ten	7-19	3-16	92	127
GT strength of schedule rank (2020-21)				50	45
GI strength of	Scrieuule ra	uik (2020-	<u> </u>		10
GT Strength of S				233	192
0	of schedul				
GT NC strength	of schedul				
GT NC strength vs. Quad 1: 2-6	of schedul				
GT NC strength vs. Quad 1: 2-6 vs. Quad 2: 6-0	of schedul				
GT NC strength vs. Quad 1: 2-6 vs. Quad 2: 6-0 vs. Quad 3: 4-2	of schedul	e rank (20	20-21)		
GT NC strength vs. Quad 1: 2-6 vs. Quad 2: 6-0 vs. Quad 3: 4-2 vs. Quad 4: 2-0	of schedul b 2 0 0 0 0 0 0 0 0 0 0 0 0 0 0 0 0 0 0	e rank (20	20-21)		

2020-21 GEORGIA TECH BASKETBALL GAME NOTES www.BAMBLINWBECK.com

Clemson and Virginia before ending the regular season with a home win over Boston College.

Broadcast information - Live TV broadcast on the ESPN or ESPN2 and live streaming on the ESPN app. Radio coverage is provided by the Georgia Tech Sports Network by Learfield IMG College and flagship station WCNN-Radio (680 AM, 93.7 FM) in Atlanta. The ESPN broadcast can be heard on SiriusXM Ch. 80 (internet 80).

They Said It

"Josh (Pastner) has done a great job with his team. They've created a great environment. I think they're 8-1 at home (in ACC play). So they have a band, they have cheerleaders, they have a certain amount of fans, and that helps. It helps you. There's no question about it. But, congratulations to them. They took another step forward to an NCAA berth, which, that would be great for their program and very well-deserved with the job that he's done."

Duke head coach Mike Krzyzewski after Tech's 81-77 victory March 2 in Atlanta

Tech's ACC Tournament History

Georgia Tech has played in 40 ACC Tournaments, and has a 26-37 all-time record in the event. The Yellow Jackets have won three championships, in 1985 (Atlanta), 1990 (Charlotte) and 1993 (Charlotte).

Tech has been a runner-up four times (1986, 1996, 2005, 2010). The 1986, 1996 and 2010 runs to the finals occurred in Greensboro. Tech also made the finals in 2005 at the Verizon Center in Washington, D.C.

Tech was 0-2 in the ACC Tournament under coach Dwane Morrison, 15-16 under Bobby Cremins (including all three titles), 9-11 under Paul Hewitt (runner-up in 2005 and 2010), 2-5 under Brian Gregory. and 0-3 under Josh Pastner.

Tech did not play in the 2020 tournament while serving an NCAA postseason ban.

Jackets Receive Top ACC Honors

Moses Wright was named Atlantic Coast Conference Player of the Year and earned a spot on the All-ACC first team, and Jose Alvarado was voted the ACC's Defensive Player of the Year and a second-team All-ACC honoree, highlighting the list of honors awarded to Yellow Jacket players following the team's run to a fourth-place finish in the ACC.

Wright became the third Yellow Jacket to be named the conference's top player. Mark Price was named by the Associated Press in 1985, and Dennis Scott was honored in 1990 by the Atlantic Coast Sportswriters Association, whose selections are recognized as the official team. Alvarado is the second Tech player to earn Defensive Player of the Year honors, following center Ben Lammers in 2017.

A native of Raleigh, N.C., Wright is the first Tech player to make the All-ACC first team since center Alvin Jones in 2001, and was the overall leading vote-getter in the balloting by the panel. Alvarado, a 6-foot senior, made the second team after being voted to the third-team in 2020. Junior guard **Michael Devoe (Orlando, Fla.) received honorable mention for the second year in a row**, 16th in overall points received.

Further, Alvarado and Wright both were named to the **ACC All-Defensive Team**, the first time Tech has placed two individuals on that unit. Alvarado led the voting for that team, being named on 69 of 76 ballots.

The Tipoff

• Tech in Greensboro - Georgia Tech has never won an ACC Tournament played in Greensboro, but it has reached the finals on three occasions, falling to Duke in 1986 (68-67), Wake Forest in 1996 (75-74) and Duke in 2010 (65-61). Greensboro has also been the scene of 12 one-and-done appearances for the Yellow Jackets, who are 9-17 all-time in the Series vs. Miami

Georgia Tech trails, 11-14

Georgia lech trails, 11-14
Home: 6-6, Away: 5-7, Neutral: 0-1
All Home Games: 6-6
At McCamish Pavilion: 2-3
At Alexander Memorial Coliseum: 4-2
At Philips Arena: 0-2
In Atlanta: 6-7
All Road Games: 5-7
At Watsco Center: 4-6
As ACC members: 9-13
In the ACC Tournament: 0-1
All Neutral Games: 0-0
Under Whack Hyder: 1-1
Under Bobby Cremins: 1-0
Under Paul Hewitt: 4-6
Under Brian Gregory: 2-5
Under Josh Pastner: 3-2
Vs. Jim Larranaga: 6-7 (5-7 at Miami)
Longest Winning Streak: 4 games (1967-2005)
Longest Losing Streak: 4 games (2006-08)
Most Points Scored: 90 on 2-27-1967
Fewest Points Scored: 36 on 3-8-2012
Most Points Allowed: 90 on 12-3-2006
Fewest Points Allowed: 54 on 3-8-2012, 1-3-2018
Largest Margin of Victory: 27 on 2-20-2021
Largest Margin of Defeat: 22 on 1-3-1953

Series Results

oonoo nooano			
1-3-1953	а	L	60-82
2-27-1967	h10	W	90-84
12-27-1997	a1	W	69-61
1-6-20059/10	h10	W	80-69
2-26-2005	а	W	76-72
2-4-2006	h10	L	53-70
12-3-2006 21/23	а	L	82-90
1-12-2008	.25/va	L	68-78
2-17-2008	h10	L	63-64
3-4-2009	h10	W	78-68
2-10-2010 20/20	a	L	62-64
2-3-2011	а	L	57-59
3-6-2011	h10	W	66-57
1-24-2012	h13	L	49-64
3-8-2012	n1	L	36-54
1-5-2013	h15	L	49-62
3-6-2013	.6/7a	W	71-69
1-18-2014		L	42-56
1-28-2015		W	70-50
2-7-2016	.17/15h15	L	68-75
2-15-2017		L	61-70
1-3-2018	.15/16h15	W	64-54
2-23-2019	a	L	65-80
2-29-2020	h15	W	63-57
2-20-2021			87-60
a1-Orange Bowl Classic (Miami Are	ena); n1-ACC Tourna	ament,	Philips Arena

a i-orange Bowi Classic (miami Arena); n i-ACC tournament, Philips Arena Atlanta, Ga.

Just Georgia Tech, please...

The Georgia Institute of Technology is the official title, but Georgia Tech will work fine, or just Tech (unless you're in Virginia or Texas). We would appreciate it if you would use our name in those ways. Georgia Tech University is incorrect. Thank you.

Georgia Tech Quick Facts

aborgia iboli quion i uoto
Official Name: Georgia Institute of Technology
Location: Atlanta, Ga.
Enrollment: 35,000
Founded: 1885
Colors: Old Gold and White
Nickname: Yellow Jackets, Ramblin' Wreck
Mascot: Buzz (Yellow Jacket)
Fight Songs: Ramblin' Wreck, White and Gold
Conference: Atlantic Coast (ACC)
Home Arena: McCamish Pavilion (capacity 8,600)
President: Dr. Angel Cabrera
Director of Athletics: Todd Stansbury
Faculty Rep. for Athletics: Dr. Baratunde Cola
Head Coach: Josh Pastner (Arizona, 1997)
Record at Tech: 80-75 ! (5th season)
Overall: 247-148 ! (12th season)
ACC Regular Season: 42-49 !
ACC Tournament: 0-3 NCAA Tournament: 2-4
Ho, F Hoan anona E
Associate Head Coach: Eric Reveno (Stanford, 1989), 5th season
Assistant Coach: Julian Swartz (Carroll College, 2005), 5th season
Assistant Coach: Anthony Wilkins (Kent State, 2013), 3rd season
Assoc. Dir. of Player Personnel: B.J. Elder (Georgia Tech, 2014)
Director of Operations: Tyler Benson (St. Bonaventure, 2009)
Director of Scouting: Hayden Sheridan (Arizona, 2016)
Player Development Coach: Dr. Dan Taylor (Franklin
Pierce, 2002)
Athletic Trainer: Richard Stewart (Salisbury, 2005)
! On-court record (Georgia Tech had 22 wins and one loss during the
2016-17 and 2017-18 seasons vacated by the NCAA's Committee on
Infractions.)
Basketball History
Busketball History

105th season: 1st game, Feb. 17, 1906 vs. Auburn
All-time Record: 1,408-1,266 !
Winning/Losing/.500 Seasons: 53 / 47 / 4
NCAA Appearances (16): 23-16 record
1960, 1985, 1986, 1987, 1988, 1989, 1990, 1991,
1992, 1993, 1996, 2001, 2004, 2005, 2007, 2010
Final Fours (2): 1990, 2004
NIT Appearances (8): 10-8 record
1970, 1971, 1984, 1994, 1998, 1999, 2003, 2016
ACC Championships (3): 1985, 1990, 1993
ACC Regular-Season Titles (2): 1985 (tie), 1996
ACC Regular-Season Record (42nd season): 276-391 !
ACC Tournament Record: 26-37
SEC Championships (1): 1938
SEC Regular-Season Titles (1): 1937
SEC Regular-Season Record (1932-64): 201-207
Metro Conference Regular-Season Record (1975-78): 9-10
Metro Conference Tournament Record: 4-3
Record at McCamish Pavilion: 103-53 ! (9th season)
Record at Alexander Memorial Coliseum:
556-194 (55 seasons, 1956-2011)
Record at State Farm Arena: 8-11
Record at Infinite Energy Center: 4-1
Record at Georgia Dome: 9-5
All-Time Head Coaches: 14
ACC Head Coaches: 5
All-America Selections: 14 (12 players)
Consensus All-Americans: 2
First-Team All-Americans: 5
National Players of the Year: 1
All-ACC Selections: 52 times (31 players)
ACC Players of the Year: 2
ACC Rookies of the Year: 11
ACC Coaches of the Year: 5 (3 coaches)
ACC Tournament MVPs: 3
ACC All-Freshman Team: 15

Greensboro Coliseum.

• Can I get a win? - Tech has lost its last four ACC Tournament games since defeating Clemson in overtime in the opening round of the 2016 tournament in Washington, D.C. The Jackets did not participate in the 2020 tournament.

2020-21 GEORGIA TECH BASKETBALL GAME NOTES @GTMBB • @GT.IDSHPASTNER

• Long time coming - With an 11-6 ACC record to follow last year's 11-9 finish, Georgia Tech has its most ACC victories (22) in back-to-back years in its 42-year history in the conference. The Yellow Jackets went 8-8 in 1994-95 and 13-3 in 1995-96 (21 wins).

• High cotton - Tech's fourth-place finish in the ACC regular season is its highest since its NCAA Tournament runnerup team tied for third in 2004. Coupled with last year's fifthplace finish, the Yellow Jackets have their highest back-to-back finishes since 2004 (T-3) and 2005 (4th).

• Double bye-bye - This is the first time the Yellow Jackets have opened the ACC Tournament beyond the first day since 2005, and Tech has the coveted double-bye for the first time since the ACC expanded to 15 teams.

 Also - Tech achieved 10-plus ACC wins in back-toback years for the first time in program history. Tech also has posted winning ACC records in back-to-back seasons since 1989 and 1990 (both 8-6). Also, the Yellow Jackets are five games over .500 in the ACC for the first time since March 3, 1996.

 Six straight - Tech has won six consecutive ACC games, a program high under head coach Josh Pastner. The Yellow Jackets have not won that many consecutive ACC games since they won the last seven regular season games of the 1995-96 season.

• Home sweet home - Tech finished the 2020-21 campaign with an 8-1 reord at home in ACC games this season, and has won 14 of its last 15 conference games at McCamish Pavilion. The Jackets won four of those ACC games at home after trailing as the half.

 Snack runs - After dropping its first five ACC road games this season, Tech won its last three by an average of 18.3 points against Miami (87-60), No. 16 Virginia Tech (69-53) and Wake Forest (75-63). It is the first time since the 2007-08 season that the Yellow Jackets have won three straight ACC road games,

• Rise above - The Yellow Jackets once again outperformed pre-season projections in 2020-21, finishing fourth in the ACC after being projected to finish ninth. Last season, Tech finished in fifth place after being picked to finish 12th in the official poll of ACC media. Same thing in 2018-19, when Tech finished 10th in the ACC after being projected to finish no higher than 13th in the preseason. Tech also outperformed projections in 2016-17, finishing 11th after being picked to finish 14th in Josh Pastner's first season.

 The winning side - Tech now has a winning streak or has won the last meeting against 11 of its 14 ACC foes. The Yellow Jackets have lost their last meetings only to Clemson, Louisville and Virginia (eight straight losses), and two of those teams are on Tech's side of the ACC Tournament bracket.

 Nothing but NET - Georgia Tech's six-game winning streak has elevated the Yellow Jackets 24 spots in the NCAA's NET rankings (from 62 to 38) and 23 spots in the KenPom.com rankings (from 55 to 32). Those are Tech's highest positions in both rankings during head coach Josh Pastner's tenure. Tech is 8-6 against quad 1 and 2 teams.

• Tech's ACC schedule rated the toughest - Georgia Tech went 11-6 against an ACC schedule ranked No. 3 in strength according to KenPom.com. Tech's schedule had been rated the strongest prior to playing at Wake Forest to finish the season.

• Big wins for the Jackets - Tech has defeated four AP top 25 teams this season - No. 20 Kentucky (Dec. 6), No. 20 Clemson (Jan. 20), No. 16 Florida State (Jan. 30) and No. 16 Virginia Tech - all by double digits, an average of 15.5 points per game. Only Virginia Tech has beaten as many top 25 teams (also four).

This Season vs. Miami

Georgia Tech 87, Miami 60 Feb. 20, 2021 • Watsco Center

Michael Devoe led all scorers with 29 points as Georgia Tech dominated Miami in an 87-60 victory at the Watsco Center for its first ACC road victory of the 2020-21 season

Devoe led three Yellow Jackets in double-figures, including Moses Wright who finished with 14 points to surpass the 1,000-career points mark.

The 27-point win marked the largest margin of victory by Georgia Tech in an Atlantic Coast Conference game in program history. The Jackets gained momentum with a strong first half as Miami won the second half, 42-39, but wasn't able to significantly cut into Tech's 30-point halftime advantage.

Georgia Tech (11-8, 7-6 ACC) held a convincing 48-18 lead at halftime, marking the highest scoring half for the Jackets in an ACC game this season. Devoe and Wright combined for 26 points as Tech shot 63.3 percent (19-30) in the half, while limiting the Hurricanes (7-13, 3-12 ACC) to a 28.6 percent (6-21) effort from the floor. The Jackets recorded 13 assists on 19 made field goals in the first half, paced by Jose Alvarado's five. On the defensive side, Tech swiped eight steals in the half to force 12 Miami turnovers.

Devoe added 13 points in the second half to keep the Hurricanes at bay, and the Jackets shot 51.5 percent in the final 20 minutes to hold off Miami's attempt to rally. Alvarado posted seven points in the second half to finish with 16. Along with becoming the 21st player in Georgia Tech history to own 1,000 career points and 500 rebounds, Wright posted a double-double with 12 rebounds to lead Tech's performance on the glass, his fourth this season.

Tech won the rebounding battle, 35-26, and finished the game shooting 57.1 percent (36-63) from the field. Miami was led by Elijah Olaniyi with 18 points, followed by Anthony Walker with 16 and Nysier Brooks with 12.

See box score on page 24



Tech's Record

	0000.01	0.10
At home	2020-21	CJP
At home On the road	10-3 4-5	60-26 17-40
At neutral sites	1-0	3-6
Vs. top-10 opponents	0-1	3-14
Vs. top-25 opponents	4-4	10-25
Vs. teams over .500	9-6	49-64
Vs. teams under .500	6-0	25-6
Vs. teams at .500	0-2	5-4
While in the top 25	0-0	0-0
In November	0-2	14-8
In December	5-1	19-17
In January	3-2	20-19
In February	5-3	15-25
In March/April	2-0	12-5
Wearing white uniforms	9-3	56-26
Wearing gold uniforms	3-2	15-27
Wearing navy uniforms	3-3	10-18
Wearing black uniforms	0-0	0-0
	0.0	
Game is decided by 5 pts./fewer or OT	3-3	18-19
Game is decided by 10/fewer or OT	6-6	36-40
Leading at the half	10-3	59-17
Trailing at the half	4-5	19-57
Tied at the half	1-0	2-0
Leading with 5:00 to play	13-2	69-6
Trailing with 5:00 to play	2-5	8-66
Tied with 5:00 to play	0-1	2-3
In overtime games	0-1	3-3
After a bye in the ACC schedule	0-0	2-3
Tech scores 100 or more points	0-1	0-1
Tech scores 70 or more points	14-3	56-15
Tech scores fewer than 70 points	14-5	24-60
Opponent scores 100 or more points	0-1	0-2
Opponent scores 70 or more	3-6	14-44
Opponent scores fewer than 70	12-2	68-28
Opponent scores fewer than 50	0-0	4-0
Tech shoots 50 pct. or better	10-1	32-8
Opponent shoots 50 pct. or better	3-1	4-14
Opponent shoots under 40 pct.	2-1	51-15
Tech has a higher FG% than opponent	13-2	76-19
Tech has a lower FG% than opponent	2-6	2-52
FG percentage is even	0-0	0-2
Tech has more 3-point FGs	8-3	27-18
Tech has fewer 3-point FGs	3-5	41-47
3-point FGs are even	3-0	12-8
Tech attempts more FT than opponent	11-2	59-21
Tech attempts fewer FT than opponent	2-5	17-48
Free throw attempts are even	2-1	4-5
Tech outrebounds opponent	7-2	42-20
Opponent outrebounds Tech	7-6	32-54
Rebounds are even	1-0	6-1
Tech has fewer turnovers than opponent		40-23
Tech has more turnovers than opponent		37-43
Turnovers are even	0-0	4-6
Tech has more assists than turnovers	15-5	52-23
Committing more faule	4.0	10 45
Committing more fouls Committing fewer fouls	<u>4-6</u> 9-1	<u>18-45</u> 55-21
Fouls are even	2-1	7-8
	<u></u> <u> </u>	1-0
4/more Jackets score in double figures	8-2	39-17
A Jacket scores 20 or more	14-6	50-38
A Jacket scores 30 or more	1-1	4-3
Scoring more bench points	5-0	34-25
Scoring fewer bench points	10-7	44-43
Bench scoring is even	0-1	2-5

• Four-large - Georgia Tech is one of two NCAA Division I teams (Ole Miss is the other) to have four active players with 1,000 career points. This has never happened in Tech history. Moses Wright joined the group Feb. 20 at Miami and has 1,108 career points. Michael Devoe (1,102 points) reached that benchmark Feb. 14 against Pitt. Bubba Parham (1,432) already had 1,000 when he transferred to Tech, and Jose Alvarado (1,390) surpassed the mark late last season.

 Doing it at both ends - Through the end of the regular season, Georgia Tech ranked No. 6 in the ACC (conference games only) in scoring offense (71.76 ppg) and No. 4 scoring defense (67.29 ppg). Florida State is the only other team to rank sixth or higher in both.

• On second thought - After intermission during its sixgame winning streak, the Yellow Jackets have shot 55.2 percent from the floor (96-of-174). Tech shot 50 percent or better the second half of 12 of its 17 ACC games this season. In Tech's 11 ACC wins, the Jackets have made 56.1 percent (174-310) of their attempts after halftime.

 Getting himself Wright - Moses Wright probably sealed his selection as ACC Player of the Year with a remarkable stretch during Tech's six-game winning streak, averaged 23.5 points and 10.0 rebounds. He has hit 65-of-97 FG (67 pct.), 23-of-36 FT (63.9 pct.) and 3-of-4 3pt FG, adding in 19 assists, 12 blocks, and 6 steals during the stretch.

• The Wright stuff - Moses Wright ranks among the ACC's TOP EIGHT in scoring average (3rd, 17.96 ppg), rebound average (3rd, 8.13 rpg), field goal percentage (3rd, .544), steals (8th. 1.52 pg), blocked shots (6th, 1.65 per game), offensive rebounds (3rd, 3.13 rpg) and minutes (5th, 35.76 mpg).

 Moses climbs the mountain - Moses Wright is the 21st player in Tech history to score 1,000 points and grab 500 rebounds in a career, reaching the scoring mark Feb. 20 at Miami and the rebound mark Jan. 30 vs. Florida State. The 6-9 senior now has 1,108 career points and 600 career rebounds.

• All in for Alvarado - A season-long ACC Player of the Year candidate (he received four votes), Jose Alvarado ranks among the top 10 in the ACC in seven (7) statistical categories ... No. 9 in ACC in scoring (15.48 ppg), No. 6 in FG percentage (.512), No. 1 in FT percentage (.881), No. 6 in assist average (4.17), No. 1 in steals (2.87), No. 6 in assist/turnover ratio (1.96), No. 3 in minutes (36.93) ... With enough makes he would also rank in the top 10 in three-point percentage (.406).

• On guard - Michael Devoe (16.12 ppg vs, the ACC) and Jose Alvarado (14.41 ppg vs. ACC) rank No. 8 and 12, respectively, in the ACC and have accounted for 42.5 percent of the Yellow Jackets' points in conference games. They have scored or assisted on 66.4 percent of Tech's field goals in conference play. The Jackets are 11-1 this season when both players score in double digits, 9-0 in ACC games.

• The Three Amigos - Moses Wright (16.94), Michael Devoe (16.12 ppg) and Jose Alvarado (14.41) and all rank among the top 12 players in scoring average. Syracuse is the only other team with three players in the top 20. They have accounted for 66.1 percent of the Jackets' scoring in league games. Tech is 7-0 in ACC games (9-1 overall) this season when all three reach double figures.

• Bombs away - Alvarado and Devoe have combined to make 40.8 percent of their three-point shots in ACC games, combining for 71 of the Yellow Jackets' 128 threes.

• Ball security - The Jackets remain No. 1 in the ACC in turnover margin (plus-4.13) and rank No. 10 nationally in turnover margin. Tech's margin of plus 4.12 in ACC games also ranks No. 1. Tech leads the ACC in turnovers forced (15.43) in league games, and is third in turnovers committed (11.30).

Series vs. Miami

 Georgia Tech has won three of the last four meetings with Miami to close the gap in the all-time series to 14-11 in favor of the Hurricanes.

• Tech won the first two meetings against Miami after

A Make-or-Miss Game

Year	PPG	FG Pct.	3pt FG Pct.
2020-21	71.8 (6)	.482 (2)	.360 (3)
2019-20	69.9 (9)	.462 (2)	.341 (6)
2018-19	60.7 (15)	.426 (8)	.306 (12)
2017-18	63.6 (14)	.419 (12)	.312 (15)
2016-17	65.1 (14)	.434 (14)	.309 (15)

they became members of the ACC, but Hurricanes won nine of the next 11 before the Yellow Jackets captured five of the last nine.

• Miami has 13-9 edge against the Yellow Jackets since it joined the ACC.

 Tech won the only regular-season meeting between the two teams in 2020-21, an 87-60 victory at the Watsco Center on Feb. 20 which is the Yellow Jackets' biggest ACC road win in terms of margin over victory.

• Tech has won three of its last five games against Miami in Coral Gables, including a 71-69 victory over 6th-ranked Miami on March 6, 2013. It was Tech's first win at the Watsco Center since Feb. 26, 2005. The Jackets also captured a 70-50 win against No. 23 Miami on Jan. 28, 2015.

 Miami had won five straight meetings in Atlanta and was 3-0 at McCamish Pavilion before Tech won the last two.
 Miami defeated the Jackets twice at Philips Arena in the 2011-12 season, one during the regular season and the other in the opening round of the ACC Tournament.

 Miami was the opponent for Tech in its last game at Alexander Memorial Coliseum, a game the Yellow Jackets won 66-57 to close out the 2010-11 regular season. Tech won four of six games against the Hurricanes in the building.

• Fifteen of the 25 meetings have been decided by 10 points or less.

 Tech is 5-7 against Miami teams coached by Jim Larranaga, and 6-7 against Larranaga, including a 70-62 win over his George Mason team on Nov. 20, 2009 in San Juan, Puerto Rico.

 Tech coach Josh Pastner is 5-2 against Miami, including a pair of victories during his term as head coach at Memphis.

• The last meeting between the two schools prior to Miami's joining the ACC occurred in December of 1997 as part of the Orange Bowl Classic doubleheader at Miami Arena, the Hurricanes' home court until the team moved into the oncampus Convocation Center. The Yellow Jackets, led that year by senior forward Matt Harpring, won that game, 69-61, over a Hurricanes' team coached by Leonard Hamilton.

 Tech played Miami twice under former head coach Whack Hyder, losing the first-ever meeting in the series by 22 points in 1953, then taking a six-point homecourt victory in 1967. That was the only pre-ACC visit by the Hurricanes to Alexander Memorial Coliseum, and the 90-84 Tech win has been the highest scoring game in the short series.

Last Time Out

Michael Devoe scored a game-high 20 points on 8-of-10 shooting from the field and Georgia Tech men's basketball closed the regular season with its sixth-straight win, a 75-63 triumph over Wake Forest at Joel Coliseum on Friday night.

With the win, Georgia Tech (15-8, 11-6 ACC) clinched no worse than a fifth-place finish in the Atlantic Coast Conference standings for the second-straight year.

The Jackets' sixth-straight victory didn't come easy against a gritty Wake Forest squad. Tech trailed for a large part of the first half and the game was tied at 23-23 with less than four minutes to go in the opening period. However, the Jackets closed the half with an 8-2 run to take a 31-25 lead and Wake

Tech Highs and Lows Under Josh Pastner

Longest winning streak: 5 games (2020-21

Longest ACC winning streak: 5 games (2020-21)

Longest ACC home winning streak: 11 games (last 6 home games of 2019-29, first 5 of 2020-21, program record) Longest losing streak: 7 games (2017-18, 2018-19 Longest ACC losing streak: 7 games (2017-18, 2018-19)

Most points scored in a game: 120 vs. Georgia State (4ot), 11/25/20 Most points scored in a game (regulation): 97 vs. Delaware State,

Most points scored - ACC opponent: 96 at North Carolina, 1/4/20 Fewest points scored in a game: 42 vs. Clemson, 2/6/19 Fewest points scored - ACC opponent: 42 vs. Clemson, 2/6/19 Most points allowed in a game: 123 vs. Georgia State (4ot), 11/2 Most points allowed in a game (regulation): 110 at Duke, 1/4/17 Most points allowed - ACC opponent: 110 at Duke, 1/4/17 Fewest points allowed in a game: 40 vs. Florida A&M, 12/9/18 Fewest points allowed - ACC opponent: 51 vs. Syracuse, 1/31/18 Largest margin of victory: 38 vs. Tusculum (96-58), 2/7/17 Largest margin of victory - ACC opponent: 27 at Miami (87-60),

Largest margin of victory - road game: 27 at Miami (87-60).

Largest margin of victory - ACC road game: 27 at Miami (87-60),

2/20/2021 (program record) Largest losing margin: 53 (110-57) at Duke, 1/4/17 Largest losing margin at home: 34 (97-63) vs. Syracuse, 12/18/19 Largest losing margin - ACC opponent: 53 at Duke, 1/4/17 Most points allowed in a win: 83 at North Carolina (96-83), 1/4/20 Most points scored in a loss: 120 vs. Georgia State (4 ot), 11/25/20 Most points scored in a loss (regulation): 81 vs. Wright State,

Fewest points scored in a win: 52 vs. Northwestern (52-51), 11/28/17 Fewest points allowed in a loss: 52 vs. Virginia Tech (52-49), 1/9/19 Largest deficit overcome to win a game: 17 vs. Notre Dame (1stH-6:47). 2/6/20

Largest 2nd-half deficit overcome to win a game: 9 vs. NC State (17:15), 3/1/18; vs. Prairie View A&M (16:49), 11/23/18; at Hawai'i (16:11), 11/25/19

Largest deficit overcome to win a road game: 15 (4:01-1st) at NC State, 11/5/19

Largest lead given up in a loss: 16 (15:06-2nd half) vs. St. John's,

Largest 2nd-half lead given up in a loss: 16 (15:06-2nd half) vs. St. John's, 12/1/18

Highest FG pct.: 59.5 (25-42) at Syracuse, 1/12/19

Highest FG pct. - ACC opponent: 59.5 (25-42) at Syracuse, 1/12/19

Lowest FG pct.: 27.1 (16-59) vs. Florida State, 2/16/19 Lowest FG pct. - ACC opponent: 27.1 (16-59) vs. Florida State,

Highest 3-pt pct.: 62.5 (10-16) at NC State, 1/15/12

Highest 3-pt pct. - ACC opponent: 62.5 (10-16) at NC State, 1/15/17

Most 3-pt FG: 16 vs. Clemson, 1/20/2021

Most 3-pt FG - ACC opponent: 16 vs. Clemson, 1/20/2021 Lowest 3-pt pct.: 10.0 (1-10) vs. Miami, 1/3/18, (1-10) vs. Louisville,

Lowest 3-pt pct. - ACC opponent: 10.0 (1-10) vs. Miami, 1/3/18,

Highest FG pct. allowed: 59.3 (32-54) at Florida State, 1/24/18; (32-

54) Notre Dame, 2/6/202 Highest FG pct. allowed - ACC opponent: 59.3 (32-54) at Florida

State, 1/24/18; (32-54) Notre Dame, 2/6/2021 Lowest FG pct. allowed: 21.6 (16-74) vs. Elon, 11/11/19

Lowest FG pct. allowed - ACC opponent: 28.2 (20-71) vs. Florida State, 1/25/17

Highest 3-pt pct. allowed: 60.0 (12-20) at Louisville, 2/8/18 Highest 3-pt pct. allowed - ACC opponent: 60.0 (12-20) at Louisville,

Lowest 3-pt pct. allowed: 6.7 (1-15) at Hawai'i, 11/25/19 Lowest 3-pt pct. allowed - ACC opponent: 9.5 (2-21) vs. Duke,

Highest FT pct.: 95.2 (20-21) vs. Coppin State, 12/27/17

Highest FT pct. - ACC opponent: 91.3 (21-23) vs. Pittsburgh, 2/14/

Lowest FT pct.: 28.6 (2-7) vs. Notre Dame, 3/12/19 Most free throws made: 41 vs. Georgia State, 11/25/3

Most free throws attempted: 59 vs. Georgia State, 11/25/20 (program

record) Fewest free throws made: 2 at Miami, 2/15/17; at Duke, 1/26/19; vs.

Notre Dame, 3/12/19; at Kentucky, 12/14/19 Most assists: 29 vs. Kennesaw State, 12/28/18

Fewest assists: 5 at Georgia, 12/19/17, at Tennessee, 11/13/18, at Florida State, 2/2/19, vs. Boise State, 12/22/19

Most turnovers: 24 vs. Arkansas, 11/25/19; Ball State, 12/18/19

Fewest turnovers: 5 at Notre Dame, 2/1/20 Most blocked shots: 16 vs. Southern, 11/14/16 (Tech record)

Most steals: 15 vs. North Carolina, 12/31/16; at Syracuse, 1/13/19; vs. Kentucky, 12/6/20

Forest pulled no closer than five points in the second half.

Devoe's 8-of-10 shooting performance included making 2-of-3 3-pointers. His 20 points led four Yellow Jackets in double-figures. Moses Wright added 17, Jordan Usher poured in 14 and Jose Alvarado chipped in with 11. Usher added game-high six rebounds while Alvarado led all players with five assists and four steals.

Beating the Best

Georgia Tech's ACC schedule was ranked No. 1 in strength according to KenPom.com, prior to its final regular season game at Wake Forest, and was No. 3 after. In the 15team ACC era, Tech's 11-6 mark was by far the best, and the only winning record posted by teams whose conference strength of schedule was rated No. 1 (thanks to GT radio voice Andy Demetra for researching).

Here is a history of records compiled by ACC teams who played the strongest conference schedule since expansion to 15 teams

Year	Team	ACC Record
2013-14	Wake Forest	6-12
2014-15	Wake Forest	5-13
2015-16	Boston College	0-18
2016-17	Pittsburgh	4-14
2017-18	Pittsburgh	0-18
2018-19	Wake Forest	4-14
2019-20	Miami	7-13
2020-21	Georgia Tech	10-6

Team Trends

• Small ball - After Georgia Tech lost its opening two games at home to Georgia State and Mercer, head coach Josh Pastner moved 6-9 senior Moses Wright, who has played the "4" position most of his career, into the "5" spot and started 5-10 senior Bubba Parham beginning with the Dec. 6 win over Kentucky (since replaced by 6-7 junior Khalid Moore for the last six games). The re-alignment worked as the Jackets have shot 48.5 percent from the floor, hit 7.7 three-point field goals per game (36.2 percent), have a plus-102 margin on turnovers, and assisted on 60.1 percent of its field goals in that stretch.

 Size doesn't matter - Since going to its smaller lineup, Tech has had just 50 shots blocked in its last 21 games (2.38 per game), 14 of those by Virginia in two games. The Yellow Jackets had 13 shots blocked in their two season-opening losses. At the time of Tech's meetings with them, Kentucky ranked No. 4, Nebraska No. 28, FSU No. 1 (both meetings), North Carolina No. 8, Miami No. 12 and Notre Dame No. 14 in average height, according to KenPom.com. The Jackets rank No. 258, near the bottom among power conference teams.

• Four of Tech's starters are averaging in double figures in scoring for the season, something Tech has not had since the

Opponent	Overall	in ACC	Tourney	In McCamish Pavilion	In Opponent Current Venue	Current Streak
Boston College	16-12	12-11	1-3	2-1	4-6	Won 2
Clemson	66-74	38-51	4-1	5-4	9-40	Lost 1
Duke	24-75	20-63	3-7	1-4	5-37	Won 1
Florida State	29-44	20-30	0-2	2-3	9-17	Won 1
Louisville	14-23	1-8		1-3	0-4	Lost 1
Miami	11-14	9-13	0-1	2-3	4-6	Won 2
North Carolina	26-69	24-55	5-4	1-4	5-25	Won 2
NC State	43-57	35-43	3-3	2-3	6-11	Won 4
Notre Dame	12-12	6-10	0-1	6-2	1-8	Won 1
Pittsburgh	10-5	5-5	0-1	4-1	1-3	Won 2
Syracuse	6-7	5-5		3-2	2-4	Won 1
Virginia	40-45	38-44	5-5	2-4	1-9	Lost 8
Virginia Tech	8-20	6-16	1-3	2-4	2-10	Won 2
Wake Forest	46-40	45-38	0-4	6-0	10-20	Won 5

2015-16 season. Four or more Yellow Jackets have reached double figures in 10 games this season, at least three in all but three games.

· Tech has turned the ball over just 11.30 times per game this season. Most impressively, Moses Wright has just 37 turnovers in more than 822 minutes of action, and Bubba Parham, who has only 11 in 613 minutes. The Yellow Jackets are plus-4.13 in that category this season (plus-4.12 against ACC teams), ranking No. 1 in the ACC. Tech was minus-2.4 last year and ranked 14th.

 Tech made great strides in its offensive efficiency during the latter part of last season and continues to progress, ranking No. 23 nationally at 114.1, its highest ranking under Josh Pastner. The Jackets have managed to exceed one point per possession in 19 of 23 games this season (Tech reached that benchmark 11 times in all of 2019-20). Tech has been over a point a game in seven straight games.

• Tech has shot better than 50 percent from the floor in 11 games this season, winning 10 of them. The Jackets fell at Clemson on Feb. 12 despite hitting 52 percent of its field goal tries

· According to KenPom.com, Tech ranks No. 4 in the nation in experience (average 2.55 years per player) and No. 10 in minutes continuity (75.5 percent), a measure of playing minutes from 2019-20 carrying over to 2020-21.

• Three Tech starters rank among the top 10 players in the ACC in average minutes played in ACC games - Jose Alvarado (No. 3), Moses Wright (No. 4), Michael Devoe (No. 10) - the only team with three players among the top 15. Tech ranks No. 337 in the nation in percentage of minutes played by reserves (19.3). The national average is 31.3 percent.

• Two fouls in the first half? No problem. Georgia Tech ranks No. 3 in the nation (No. 1 among power conference teams), a measure of percentage of available minutes played by players with two fouls (66.7 percent for Tech). Tech led the nation in this category each of the last two seasons, and were fourth in 2017-18.

• Tech ranks No. 258 in average height according to KenPom.com. Only two power conference teams - Penn State and Georgia - rank lower than the Yellow Jackets.

Leftovers from Wake Forest

• Tech shot 50 percent or better in nine ACC games this season, and connected on 48.2 percent of its shots in ACC games this season. That's the highest mark for the Jackets since the 1992-93 season (49.0 pct.). After 11 straight years of never shooting higher than 43.5 percent against the conference, Tech has now posted marks of 46.2 percent and 48.2 percent the last two years.

 After intermission during its six-game winning streak, the Yellow Jackets have shot 55.1 percent from the floor (96of-174). Tech has shot 50 percent or better the second half of 12 of its 17 ACC games this season, logging a 51.5-percent

Tech All-Time vs. the ACC



The Last Time a Jacket
Scored 30 or more points: Moses Wright, 31 vs. Syracuse, 2/27/2021
Led Tech in scoring off the bench:
Evan Cole, 16 vs. USC Upstate, 1/2/2019
Grabbed 15 or more rebounds:
Moses Wright, 16 vs. Syracuse, 2/27/2021
Had 10 or more assists:
Josh Heath, 10 vs. NC State, 1/15/2017
Had a double-double:
Moses Wright (29 pts/14 reb) vs. Duke, 3/2/2021
Played 40 minutes in regulation:
Jose Alvarado vs. Duke, 3/2/2021
Played every minute of an overtime game:
Jose Alvarado (45 minutes/1 OT) vs. Duke, 3/2/2021
Played every minute of a multiple-OT game: Matt Harpring (50 minutes/2 OT) vs. North Carolina, 2/9/1998
Matt Halphing (30 minutes/2 01) vs. North Carolina, 2/9/1990
The Last Time the Jackets
Scored 100 or more points:
vs. Georgia State (120-123) on 11/25/2020
Scored 100 or more points in regulation:
vs. Green Bay (107-77) on 11/19/2015
Scored 100 or more points in consecutive games:
vs. Jackson State (100-70) on 11/13/2006, Georgia State (103-74) o 11/16/2006
Scored 100 or more points twice in one season:
vs. Cornell (116-81), 11/13/2015, Green Bay (107-77) on 11/19/20
Allowed 100 or more points:
vs. Georgia State (120-123) on 11/25/2020
Allowed 100 or more points in regulation:
vs. Duke (110-57) on 1/4/2017
Shot 60 percent or better:
.603 (47-78) vs. Cornell, 11/13/2015
Failed to make a three-point basket:
0-for-12 vs. Virginia, 1/22/2015

5 id not allow a three-point basket for-11 vs. Pittsburgh, 3/5/2016 Failed to make a free throw: 0-for-6 vs. Duke, 1/7/3014 Grabbed 50 or more rebounds:) vs. Georgia State, 11/25/2020 Two players had a double-double: Jose Alvarado (29 pts/10 reb), Michael Devoe (24/13), Jordan Usher (15/10) and Moses Wright (31/19) vs. Georgia State, 11/25/2020 Two players had 10 or more rebounds: Jose Alvarado (10), Michael Devoe (13), Jordan Usher (10 and Moses Wright (19) vs. Georgia State, 11/25/2020 Had 25 or more assists: 26 vs. Syracuse, 2/27/202 Blocked 10 or more shots: vs. Pittsburgh, 3/4/2020 Had 15 or more steals: vs. Kentucky, 12/6/2020 Had fewer than 10 turnovers: vs. Notre Dame, 2/6/2021 Had five or more players in double-figures in points: Moses Wright (21), Bubba Parham (17), Kyle Sturdivant (15), Jordan Usher (12), Jose Alvarado (10) vs. Kentucky, 12/6/2020 Had three or more players score 20 points: Michael Devoe (22), Jordan Usher (21) and Moses Wright (21) vs. Clemson 1/20/2021 Had no player score 10+ points: Virginia (57-28 loss), 1/22/20 Allowed no player to score 10+ points: Hawai'i (73-40 win), 12/25/2019 Had no player play 30 minutes: at Miami (87-60 win), 2/20/2021 Won by 30 or more points: Kennesaw State (87-57), 1/28/2018 Won by 40 or more points: Kentucky State (98-50), 1/30/2010 Won by 50 or more points: Winston-Salem State (97-46), 1/3/2007 Lost by 30 or more points: vracuse (97-63), 12/7/2019 Played an overtime game: vs. Georgia State (lost 123-120, 4 ot), 11/25/2020 Defeated a Top 10 team: #5/5 Louisville (64-58), 2/12/2020 Defeated a Top 25 team: #16/15 Virginia Tech (69-53), 2/23/2021 Defeated a Top 10 team on the road: #7/7 Syracuse (67-62), 3/4/2014 Defeated a Top 25 team on the road #16/15 Virginia Tech (69-53), 2/23/2015 Had a game postponed: oston College in Atlanta, 2/17/2021 (COVID) Had a game cancelled: UAB in Birmingham, 12/23/2020 (COVID)

rate against the league for the season, 56.1 percent in its 11 wins.

 Tech improved to 11-1 overall, 9-0 in ACC games, when Jose Alvarado and Michael Devoe reach double figures in points.

• Tech won the turnover battle for the 19th time in the last 21 games (12 to Wake's 16). The Yellow Jackets have a plus-4.1 turnover margin in conference play, plus-4.1 in all games. Both rank No. 1 in the ACC. Tech also leads the ACC in turnovers forced in conference games (15.2) and is second in all games (15.4).

• Tech has scored over a point per possession (KenPom. com offensive efficiency) in its last seven games and 19 times this season. The Yellow Jackets rank No. 23 in the nation on offensive efficiency (114.1).

• Tech was credited with eight steals against Wake Forest, close to its ACC-leading average of 9.0 per game.

 Tech was outrebounded for the first time in five games (29-28 at Wake Forest). One of the bottom teams in the ACC in rebound margin, Georgia Tech has a plus-24 rebound margin over its last five games.

Personnel Highlights

 During Tech's six-game winning streak, Moses Wright has averaged 23.5 points and 10.0 rebounds. He has hit 65of-97 FG (67 pct.), 23-of-36 FT (63.9 pct.) and 3-of-4 3pt FG, adding in 19 assists, 12 blocks, and 6 steals. Wright had 17 points (7-12 FG) and four rebounds with three assists at Wake Forest.

 Only seven players in Division I basketball since the 1992-93 averaged what Moses Wright is averaging in the categories of points per game (18.0, rebounds per game (8.1), assists per game (2.3), blocked shots per game (1.7) and steals per game (1.5). Only one of those seven played for a power conference team (Jerry Stackhouse of North Carolina, 1994-95).

 Jordan Usher has scored 47 points in his last three games (19 vs. Syracuse, 14 vs. Duke, 14 vs. Wake Forest), after tallying 16 total in his previous three games. The 6-7 senior has hit 19-of-33 shots from the floor with 17 rebounds, 10 assists and seven steals combined in the three games.

 Jose Alvarado was credited with four steals against Wake Forest, giving him 218 for his career and moving him past Travis Best for third place on Tech's all-time list. He is bidding to become the first Tech player to lead the ACC in steals twice and the first ACC player to do so since Chris Paul in 2004 and 2005. Alvarado's conference-leading rate is 2.87 in all games, 3.12 in ACC games. His overall rate is the most by an ACC player since Johnny Rhodes of Maryland set the ACC record in 1996 (3.7), and his rate in ACC games is the most since Clemson's Vernon Hamilton set the conference record of 4.1 in 2006.

 Since Tech's last loss, at Clemson on Feb. 12 when he missed two free throws in the final seconds that led to the Tigers' game-winning three-point basket, Jose Alvarado has not missed a free throw, going 16-for-16 during the Yellow Jackets' six-game winning streak.

 Michael Devoe (game-high 20 points against Wake Forest) has scored 20 or more points in seven ACC games this season, and has averaged 16.1 points in conference games. Against the Demon Deacons, he hit 8-of-10 shots from the floor, which included two 3-pointers in three attempts. He added five rebounds against Wake, the ninth time this season he has had a game of five or more rebounds, and two assists with just one turnover. In his last four games, Devoe has 15 assists and six turnovers.

• Reserve center Rodney Howard scored six points (2-2 FG, 2-2 FT) and grabbed five rebounds with a blocked shot in just 9:07 off the bench at Wake Forest.

		e Under P	
<u>Source: Ke</u> Year	e <u>nPom.com. N</u> Tempo	<u>at'l rank in pare</u> Off. Eff.	<i>entheses.</i> Def. Eff.
2020-21	67.8 (219)	114.1 (23)	94.7 (56)
2019-20	70.0 (88)	103.0 (171)	91.8 (16)
2018-19	66.8 (225)	101.7 (228)	96.5 (43)
2017-18	66.1 (227)	103.6 (197)	98.7 (61)
2016-17	68.2 (179)	100.0 (259)	91.0 (6)

Pastner's Key Metrics

• Assists to made field goals: Tech has assisted on 58.4 percent of its field goals this season, and 58.8 percent in ACC games after getting a 13 assists on 29 field goals against Wake Forest (44.8 percent). Its nightly goal is to assist on 60 percent, which Tech has met 10 times this season.

• Free throws made to opponents' attempts: Tech made 13-of-18 from the free throw line against Wake Forest, which was 8-of-14. Tech's goal each night is to make more free throws than the opponent attempts. The Jackets have scored just 10.2 points per game from the line in ACC games.

• Turnovers: Tech committed 12 to Wake's 16. Tech has won the turnover battle in 19 of 23 games this season after doing so in only nine of 31 games all last season. Target each night is to commit 11 or fewer, which Tech met three times last season, and 12 times this season. Tech has averaged the third fewest turnovers in the ACC (11.3). More telling for Tech under Josh Pastner is that when Tech has committed fewer turnovers than its opponent, it is 40-23. When it has committed more, it is 35-43.

• Guard rebounding: Tech's perimeter players grabbed 16 of its 23 defensive rebounds against Wake Forest (342 of 533 for the season).

Eleven Straight ACC Home Wins

Georgia Tech set a program record for consecutive ACC wins at home with 11, a string that began Jan. 25 of the 2019-20 season and ended with a loss to No. 9 Virginia on Feb. 10 of this season.

Date	Opponent	Score
Jan. 25, 2020	NC State	64-58
Feb. 4, 2020	Virginia Tech	76-57
Feb. 12, 2020	#5/5 Louisville	64-58
Feb. 25, 2020	Clemson	68-59
Feb. 29, 2020	Miami	63-57
Mar. 4, 2020	Pittsburgh	73-57
Dec. 29, 2020	North Carolina	72-67
Jan. 3, 2021	Wake Forest	70-54
Jan. 20, 2021	Clemson	83-65
Jan. 30, 2021	#16/16 Florida State	76-65
Feb. 6, 2021	Notre Dame	82-80

Tech's Dynamic Duo

It could be argued that no team in the ACC relies more on its guards than do the Yellow Jackets.

In the 21 games that Jose Alvarado and Michael Devoe both played last season (Alvarado missed seven games, Devoe three due to injury), they accounted for 42.1 percent of the Jackets' scoring. Both players earned All-ACC recognition.

This season they have accounted for 42.5 percent of Tech's points in ACC games, and they have either scored or assisted on 305 of the Yellow Jackets' 459 baskets (66.6 percent). They rank No. 8 (Devoe) and 12 (Alvarado) in the ACC in scoring average. Combined, they have shot 49.9 percent from the floor and 40.8 percent from three-point range.

Again, both players earned All-ACC recognition, Alvarado on the second team and Devoe honorable mention.

Tech Alumni in the NBA

Player	Team
Derrick Favors	Utah Jazz
Josh Okogie	Minnesota Timberwolves
Iman Shumpert	Brooklyn Nets
Thaddeus Young	Chicago Bulls

Tech Alumni Elsewhere

Player (years at Tech)	Most Recent Team
Tony Akins (1998-2002)	SK Knights (South Korea)
Brandon Alston (2017-19)	Team Ehingen Urspring (Germany)
Alade Aminu (2005-09)	Polski Cukier Torun (Poland)
James Banks III (2018-20)	Hapool Beer Sheva (Israel)
Will Bynum (2004-06)	Bivouac/Big 3 (USA)
Demarco Cox (2014-15)	Quimper (France)
Mouhammad Faye (2006-08)	Promithias (Greece)
Marcus Georges-Hunt (2012-16)	Sichuan (China)
Dion Glover (1997-99)	Bivouac/Big 3 (USA)
Trae Golden (2013-14)	Bahcesehir Koleji Istanbul (Turkey)
Abdoulaye Gueye (2014-19)	Ashdod (Israel)
Josh Heath (2014-17)	Leuven Bears (Belgium)
Kammeon Holsey (2011-14)	MBC Mykolaiv (Ukraine)
Jarrett Jack (2002-05)	Ignite (G League)
Tadric Jackson (2014-18)	Sentjur (Slovenia)
Ben Lammers (2014-18)	ALBA Berlin (Germany)
Gani Lawal (2007-10)	Fukuoka Rizing (Japan)
Anthony McHenry (2001-05)	Shinshu BW (Japan)
Daniel Miller (2009-14)	Sendai 89ers (Japan)
Charles Mitchell (2014-16)	Niigata Albirex (Japan)
Anthony Morrow (2004-08)	Bivouac/Big3 (USA)
Zachery Peacock (2006-10)	JL Bourg (France)
Glen Rice, Jr. (2009-12)	Juventus (Lithuania)
Robert Sampson (2013-15)	CSM Focsani (Romania)
Avi Schafer (2017-19)	Mikawa Sea Horses (Japan)
Adam Smith (2015-16)	Ionikos Nikias (Greece)
Jeremis Smith (2004-08)	Biqua (Uruguay)
Quinton Stephens (2013-17)	Leyma Basquet Coruna (Spain)
James White (2015-16)	Ural Ekaterinburg (Russia)
Quinton Stephens (2013-17)	Leyma Basquet Coruna (Spa

Former Tech Players in Coaching

Player (years at Tech)	Current Position
Kenny Anderson (1989-91)	*Fisk University
Ty Anderson (2006-09)	+Jacksonville State
Rod Balanis (1990-94)	#Notre Dame
Anthony Byrd (1981-84)	*Knightdale (N.C.) HS
Shaun Fein (1999-2001)	#Brooklyn Nets
Dion Glover (1997-98)	#Grand Rapids (NBA G-League)
Maurice Miller (2007-11)	*Arlington HS (Memphis)
Winston Neal (1999-01)	*Columbia State (Tenn.)
Mark Price (1982-86)	Denver Nuggets
Fred Vinson (1992-94)	#New Orleans Pelicans
Mfon Udofia (2009-13)	#College Park (NBA G-League)

Former Tech Coaches in Coaching

Coach (years at Tech)	Current Position
Amir Abdur-Rahim (2011-12)	*Kennesaw State
Sherman Dillard (1988-94)	#lowa
Chad Dollar (2011-16)	#Georgia
Bruce Evans (2012-16)	#North Florida
Brian Gregory (2011-16)	*South Florida
Tavaras Hardy (2016-18)	*Loyola-Maryland
Tom Herrion (2014-16)	#South Florida
Paul Hewitt (2000-11)	*Agua Caliente Clippers (G League)
Chris Kreider (2007-09)	#Georgia State
Darryl LaBarrie (2009-11, 2016-17)	#Agua Caliente Clippers (G League)
Robert McCullum (2010-11)	*Florida A&M
Mamadou N'Diaye (2014-16)	#San Francisco
Billy Schmidt (2011-14)	+Chicago Bulls
Cliff Warren (2000-05)	#Georgia State
Charlton Young (2005-09)	#Florida State
*head coach; #assistant coach; +other si	taff

Tech is 11-1 this season when both score in double figures, 9-0 in ACC games. In their two-plus seasons together at Tech. the Yellow Jackets are 24-6 when doing

BOTH IN DOUBLE FIGURES VS. ACC

SO.

Def. North Carolina, 72-67 - 20 points each (40 of Tech's 72 points), 15-of-21 FG, 11 assists, 11 rebounds combined

Def. Wake Forest, 70-54 - combined for 42 of Tech's 70 points (Alvarado 25, Devoe 17), combined for 15-of-28 FG, 6-of-14 from distance.

Def. Florida State, 76-65 - scoring 21 and 19, respectively, hit 6-of-14 three-pointers and dished 10 assists

Def. Notre Dame, 82-80 - 19 points each, hit 15-of-22 shots and 6-of-8 threes with seven assists

Def. Pittsburgh, 71-65 - 13 points for Devoe, including the tiebreaking 3-point FG with 4:20 left in the game; 12 for Alvarado, with five assists; 10-of-10 FT combined in the second half

Def. Miami, 87-60 - Season-high 29 ponts from Devoe, who hit a career-high seven three-point field goals, while Alvarado scored 16 with six assists and three steals. Combined to hit 17-of-24 FG, 9-of-15 threes.

Def. Virginia Tech, 69-53 - Alvarado scored 13 points, Devoe 12, combining to hit 10-of-24 shots from the floor, 4-of-11 from three-point range, with seven assists and six steals.

Def. Duke, 81-77 (ot) - Devoe scored 15 points, Alvarado 10. Combined for seven assists and 12-of-14 from the foul line. Alvarado scored six of his 10 in overtime.

Def. Wake Forest, 75-63 - Devoe scored 20 points on 8-of-10 shooting from the floor, including a pair of threes, while Alvarado added 11 while hitting 4-of-7 and one three, five assists and four steals.

All in for Alvarado

Point guard Jose Alvarado, recruited to Georgia Tech primarily for his winning attitude, toughness and determination, was given the green light by head coach Josh Pastner to handle the position as a freshman, sink or swim. He has developed into Tech's engine and leader on the floor, earning third-team All-ACC honors as a junior.

A season-long candidate for ACC Player of the Year, Alvarado wound up on the All-ACC second team and was named the ACC's Defensive Player of the Year.

The Brooklyn, N.Y., native among the top 10 in the ACC in seven (7) statistical categories ... No. 9 in ACC in scoring (15.48 ppg), No. 6 in FG percentage (.512), No. 1 in FT percentage (.881), No. 6 in assist average (4.17), No. 1 in steals (2.87), No. 6 in assist/turnover ratio (1.96), No. 3 in minutes (36.93) ... With enough makes he would also rank in the top 10 in three-point percentage (.406).

He holds top-10 rankings in many of those categories for ACC games only.

Alvarado is No. 4 in the nation in steals per game. If he holds his conference lead in steals, he will become the first Tech player to do so twice, and the first ACC player since Chris Paul in 2004 and 2005 to accomplish that.

Will to Win

Many of Georgia Tech's biggest wins bear Jose Alvarado's fingerprints.

 Though he scored just 12 points, he went 6-for-6 from the free throw line, had five assists, and played blanket defense on Pitt guard Xavier Johnson, who turned the ball over seven times and fouled our after playing just 20 minutes.

 He scored 20-plus points in consecutive games against Virginia, Duke and Florida State, helping fell the No. 16 Seminoles with 21 points (12 in the second half), six assists and five steals, and then scoring 19 points with five assists and six steals to rally the Jackets past Notre Dame.

• At Virginia in a close loss on Jan, 23, Alvarado scored

**Career s	teals per gar	ne		
Rk Player		G	Stl	Avg.
4. Kenny	Anderson	65	168	2.58
12. Iman S	humpert	92	207	2.25
* Jose A	Ivarado	103	218	2.12
t25. Mark F	rice	126	240	1.90

20 points, made four three-point field goals, and added eight assists and six steals. He nearly led Tech to a win at Duke, scoring 18 of his 26 points and dishing four of his five assists in the second half as the Jackets came from 11 points down to lead inside the final four minutes.

• In that same meeting against Virginia, guarded Sam Hauser for the entire 40 minutes he was on the floor, holding the Cavaliers' forward to eight points on seven shot attempts (0-for-1 on threes), and no free throw attempts

 Alvarado scored 12 of his game-high 20 points in the second half and added seven assists and three steals in Tech's 72-67 victory over North Carolina.

 Similarly, he scored 15 of Tech's first 17 points out of halftime against Wake Forest, finishing with a game-high 25 points. He scored 19 of his 24 in the second half of the Jackets' ACC/Big Ten Challenge game at Nebraska.

• In Tech's win over Pitt on Feb. 14, Alvarado hounded Pitt's Xavier Johnson into seven turnovers and five fouls in just 20:32 of playing time.

 In Tech's win at Miami, hit 6-of-8 shots from the floor and a pair of threes, adding six assists and three steals, helping hold high-scoring Isaiah Wong to four points.

• In Tech's OT win over Duke, scored six of his 10 points in overtime, including a field goal and 4-of-4 from the foul line. Played all 45 minutes.

• In the regular-season finale at Wake Forest, scored nine of his 11 points in the second half, hitting 4-of-5 shots from the floor and his only three, and recorded foour of his five assists and three of his four steals after intermission.

WHAT THEY SAY ABOUT ALVARADO

 Duke head coach Mike Krzyzewski: "He's talented, he's motivated, and he's incredibly savvy. He's as good a competitor as we have in our league."

• ACC Network analyst Luke Hancock: "Are there many point guards in this league I would take? I can't name too many. He's a competitor, he's an upperclassman, he's tough. He plays the game within the game. He can really frustrate opposing players, because he's crafty, he'll talk a little trash to you, he's very physical, he's always emotional out there, and that fires other guys up."

• Atlanta Journal-Constitution: "While Alvarado was a three-star prospect coming out of high school who picked Tech over Rutgers and Seton Hall, there is no player quite like him this season. Across Division I, after Sunday's (Feb. 14) games, there were three players averaging at least 15 points, three assists and two steals per game while shooting at least 50% from the field. Of the three, Alvarado (16.8 points, 4.1 assists, 2.8 steals, 51.7% field-goal percentage) is the only one registering those numbers in a power conference."

• Notre Dame coach Mike Brey: "Thoroughly impressed with him. I used the line that they use with the Yankees since he's a New Yorker, he is absolutely the straw the stirs the drink for Georgia Tech. We're watching tape, and obviously he leads the league in steals, and he had a couple key ones the other night against us ... and he comes from behind and gets somebody from Duke and goes coast to coast, and I turned to our staff, and I told them 'that's called getting New Yorked.' New York guards have an instinct for picking your pocket and great hands. He is right out of that mold. He makes them go."

Media Guidelines

Due to Covid-19 restrictions, all media access during the 2020-21 season, including non-game day sessions and post-game press conferences, will be conducted virtually via Zoom call.

The Yellow Jackets' student-athletes and coaches are generally available to the media prior to practices once prior to each game during the season. The practice schedule varies once the season begins, and media sessions will be scheduled and announced weekly.

Georgia Tech's practices are closed to the public and the media even during normal times.

Interview requests with student-athletes that need to be conducted at other times must be made through Mike Stamus in the communications office at least 24 hours in advance. These interviews will be scheduled around the student-athletes' availability and class schedule.

Media are asked not to contact student-athletes directly either by phone, text, social media or e-mail; they are instructed to refer media to the communications office. Every effort will be made to make players available when requested. Players are not available on game days until after the game.

Interviewing Coach Pastner

Media wishing to speak with Coach Pastner at times other than scheduled media availabilities must notify Mike Stamus in the communications office in advance to make or confirm arrangements. He also is available each Monday on the ACC Teleconference beginning January 4.

Post-Game Protocol

Each team will host its own postgame press conference via video teleconference. Georgia Tech will employ Zoom technology and provide a link to the media the day of each game..

Josh Pastner Radio Show

Head coach Josh Pastner's weekly radio show airs each Monday from 7-8 p.m. on "680 the Fan" and 93.7 FM, beginning in December.

ACC Coaches Weekly Teleconference

The 15 ACC head basketball coaches will be featured on nine Monday teleconferences during the 2019-20 season, beginning on January 4, and continuing through March 1. Each coach will have 10 minutes to make an opening statement and answer questions. There will be an instant replay of each teleconference on the Conference's internet site TheACC.com each Monday afternoon.

Coaches whose teams play on Monday in January and February are not required to participate in that day's call. Coaches who do not have a Monday game - Georgia Tech is one - will be on every Monday at the same time. The teleconference schedule for each Monday will differ for the other head coaches, depending on what teams play that Monday night.

Contact Andy Fledderjohann at the ACC media relations office (afledder@theacc.org) for the call-in number and for questions on the schedule.

• Louisville coach Chris Mack: "To me, Alvarado has played all year long as a First Team All-ACC player..."

• Virginia coach Tony Bennett: "He really has quick hands. Look at his eyes, he is wired. He's experienced, and he's really got a defensive mindset, really quick with good instincts."

 Chris Carlson, Syracuse Post-Standard: "Point guard Jose Alvarado, who feels like he's been playing forever, has emerged as an early candidate for ACC Player of the Year."

• Clemson coach Brad Brownell: "He's got an unbelievable nose for the ball and great anticipation skills. he wants to be involved in every play."

YEAR-BY-YEAR FOR ALVARADO

Year	PPG	APG	FG%	3PT%	FT%	A/T0	MPG
2017-18	12.1	3.1	.448	.370	.802	77/59	35.0
2018-19	12.5	3.4	.392	.286	.743	105/64	34.3
2019-20	14.4	4.1	.444	.336	.793	96/64	33.5
2020-21	15.5	4.12	.512	.406	.881	96/49	36.9

Alvarado Moving Up Career Charts

Jose Alvarado sits at No. 22 with 1,390 points and needs six to catch No. 21 Marvin Lewis (1,396 from 2000-04).

He has exceeded 20 points 15 times over his last 38 games, including six times this season. He has posted 68

double-figure scoring games in his career, 25 times scoring 20 or more.

CAREER RANKINGS AT TEC	H FOR ALVARADO	
Stat	Value	Rank
Points	1,390	22
3-point field goals	169	12
3-point FG attempts	493	9
Assists	374	12
Steals	218	4
Minutes per game	34.8	9

Zero-Star to All-Star

The best player development story in Georgia Tech's program is that of junior forward Moses Wright, who played only one year of high school basketball and was not rated at all coming out of high school.

His senior season has seen an even greater jump for the 6-9 Raleigh, N.C., native, who ranks among the ACC's TOP EIGHT in scoring average (3rd, 17.96 ppg), rebound average (3rd, 8.13 rpg), field goal percentage (3rd, .544), steals (8th. 1.52 pg), blocked shots (6th, 1.65 per game), offensive rebounds (3rd, 3.13 rpg) and minutes (5th, 35.76 mpg).

That across-the-board performance and his explosive performance of the last three weeks of the regular season made him the ACC's Player of the Year, Tech's first since 1990, and he is the first All-ACC first-team selection since 2001.

During Tech's six-game winning streak, Wright has averaged 23.5 points and 10.0 rebounds, with four doubledouble performances. He has hit 65-of-97 FG (67 pct.), 23-of-36 FT (63.9 pct.) and 3-of-4 3pt FG, adding in 19 assists, 12 blocks, and 6 steals.

Most remarkable is the improvement in his ballhandling. He has turned over the ball just 33 times (once every 22.2 minutes), compared to once every 13.2 minutes his first three seasons. He has achieved career highs in assists (54) and steals (35).

Remarkably consistent, Wright has failed to reach double figures in scoring only 11 times since the beginning of last season and is the only Jacket to play and start every game.

Wright has scored in double figures in 20 games this season, hitting 20 or more in 10 of those. He has seven double-doubles, six of them against ACC teams. His 31-point, 16-rebound game Saturday against Syracuse was his third game of 30 points or more with 10 or more rebounds in his career.

WHAT THEY SAY ABOUT WRIGHT

Duke head coach Mike Krzyewski prior to Tech's March 2 win over the Blule Devils: He is "arguably playing as well or better than anybody in our conference. He's been sensational."

Tweeted ESPN play-by-play announcer Anish Shroff following Tech's win over Syracuse: "@GTMBB's Moses Wright ranks in the ACC's top 5 in scoring, rebounding, blocks and steals. That's POY material. Not bad..."

Said ESPN analyst Paul Biancardi during Tech's Dec. 20 win over Delaware State: "A zero-star recruit out of high school maybe, but he's producing like a 5-star player."

Said ACC Network analyst Luke Hancock: "Moses Wright is a beast. He can do it all. He's emerging as a scorer, block shots, rebounder, will absolutely dunk it right on your head. He's an intimidator and plays with a lot of emotion as well."

YEAR-BY-YEAR FOR WRIGHT

Year	PPG	RPG	FG%	3PT%	FT%	A/T0	MPG
2016-17	3.6	3.4	.307	.065	.543	17/29	16.6
2017-18	6.7	3.7	.470	.208	.489	23/34	18.5
2018-19	13.0	7.0	.531	.241	.617	28/82	30.4
2019-20	18.0	8.1	.544	.393	.667	54/37	35.8

Be Like Mike

Sophomore guard Michael Devoe, the highest-rated high school prospect Georgia Tech has recruited under Josh Pastner until this fall, steadily improved over the course of his freshman season and made a quantum leap for the Yellow Jackets as a sophomore, finishing No. 7 in the ACC at 16.0 points per game and No. 5 in field goal percentage (47.6).

He warmed back up to that level in ACC play this season, and earned honorable mention All-ACC recognition for the second year in a row.

The 6-5 guard has averaged 16.1 points in ACC games (No. 8 in the conference), scoring a season-high 29 points at Miami, 21 and 19 points in two games against Florida State, 22 at home against Clemson, 20 in its win over North Carolina, 17 against Wake Forest and Louisville, 19 against Notre Dame, 23 at Clemson, 18 against Syracuse and 20 at Wake Forest.

He has led the ACC in three-point percentage in conference play at times this season, currently No. 3 at 41.2 percent, and ranks No. 4 in threes per game (2.47). He drained a career-high seven threes at Miami in 11 attempts, and had a 6-for-7 game Jan. 20 against Clemson.

For his career, Devoe has connected on 40.3 percent of his three-point tries, and has hit 42.9 percent in ACC games.

He passed 1,000-point career milestone with his 13-point game Feb. 14 against Pittsburgh and is No. 39 on Tech's all-time list (1,102).

Burning at Both Ends

Georgia Tech has lived and succeeded by playing excellent defense during its four-plus years under Josh Pastner, but behind their guard combo of Jose Alvarado and Michael Devoe, the Yellow Jackets have risen to become one of the better offensive teams in the ACC.

In the KenPom.com rankings, Tech currently holds its highest offensive efficiency rating (114.1) and national ranking (23) under Pastner, and ranks No. 42 in effective field goal percentage (54.1) and No. 37 in lowest turnover percentage (16.2). The Jackets have done this relying more on the three-point shot than they did last season (37.4 percent of their FGA are threes compared to 29.6 percent last season).

Tech enters the ACC Tournament having scored more than a point per possession in seven straight games and 19 times this season.

Without relying a great deal on three-point shooting last season, Tech ranked No. 171 nationally with a 103.1 offensive efficiency rating, and No. 157 with a 49.8 percent effective field goal percentage.

Career Games	With	
Double-Figure Points	2020-21	Career
Jose Alvarado	18	68
Michael Devoe	18	56
Khalid Moore	2	7
Bubba Parham	6	+65
Kyle Sturdivant	1	#2
Jordan Usher	15	*33
Moses Wright	20	51
+includes 53 at VMI; *includes		
	10 41 000, 1110,4400	1 41 000
20-plus Points	2020-21	Career
Jose Alvarado	8	26
Michael Devoe	7	19
Bubba Parham		24
Jordan Usher	1	*3
Moses Wright	10	13
30-plus Points	2020-21	Career
Michael Devoe	1	1
Bubba Parham	0	9
Moses Wright	2	3
10-plus Rebounds	2020-21	Career
Jose Alvarado	1	2
Michael Devoe	1	1
Jordan Usher	1	1
Moses Wright	7	15
Double-Doubles	2020-21	Career
looo Alvorada	1	0

Double-Double3	2020-21	041661
Jose Alvarado	1	2
Michael Devoe	1	1
Jordan Usher	1	1
Moses Wright	7	14

Tech in ACC Rankings

All Games	Player	#	Rank
Scoring average	Moses Wright	17.96	3
	Jose Alvarado	15.48	9
	Michael Devoe	14.96	12
Rebouning	Moses Wright	8.13	12 3
Field goal pct.	Moses Wright	.544	3
	Jose Alvarado	.512	6
	Michael Devoe	.440	11
Free throw pct.	Jose Alvarado	.881	1
	Moses Wright	.677	t15
3-point FG made	Michael Devoe	2.26	8
Assists	Jose Alvarado	4.17	6
	Michael Devoe	3.17	14
Assist/TO ratio	Jose Alvarado	1.96	7
	Michael Devoe	1.26	13
Blocked shots	Moses Wright	1.65	6
Steals	Jose Alvarado	2.87	1
	Jordan Usher	1.59	4
	Moses Wright	1.52	8
Offensive rebounds	Moses Wright	3.13	3
Defensive rebounds	Moses Wright	5.00	12
Minutes Played	Jose Alvarado	36.93	3
,	Moses Wright	35.76	5
	Michael Devoe	34.42	11
ACC Games	Player	#	Rank
Scoring average	Moses Wright	16.94	3
oooning avoiago	Michael Devoe	16.12	8
	Jose Alvarado	14.41	12
Rebounding	Moses Wright	8.06	6
Field goal pct.	Moses Wright	.531	5
riold godi pot.	Jose Alvarado	.526	6
	Michael Devoe	.458	11
Free throw pct.	Michael Devoe	.754	10
3-point FG made	Michael Devoe	2.47	4
Assists	Jose Alvarado	4.24	5
1001010	Michael Devoe	2.88	14
Assist/TO ratio	Jose Alvarado	2.00	6
	000074444440	2.00	

Moses Wright

Jordan Usher

Moses Wright

Moses Wright

Moses Wright

Jose Alvarado

Moses Wright

Michael Devoe

Blocked shots

Offensive rebounds

Defensive rebounds

Through games of March 6

Minutes Played

3-POINT RELIANCE UNDER PASTNER

Percentage of 3FA/FGA according to KenPom.com

Year	3PA/FGA	Nat'l Rank
2016-17	24.6%	349
2017-18	27.7%	335
2018-19	33.4%	303
2019-20	29.6%	324
2020-21	37.4%	179

Takeaways Over Rejection

Not only has Georgia Tech cut down on its own turnovers this season, it has become one of the nation's best teams at creating turnovers as a way of generating offense. It has been a by-product of playing a smaller lineup that lacks a rim protector.

Tech's center has made the ACC's All-Defensive Team each of the last four years - Ben Lammers (2017, 2018) and James Banks III (2019, 2020), both of whom lead the conference in blocked shots. This year, Tech has two representatives on the All-Defensive Team - Jose Alvarado, who was also named ACC Defensive Player of the Year, and forward Moses Wright.

Tech is No. 1 in the ACC in steals in conference games (9.00 per game), with Alvarado and Wright No. 1 and 7 individually. Tech remains No. 1 in most turnovers forced (15.24 per game). Wright also has improved as a rim protector, sitting No. 5 in the ACC in blocked shots (1.88 per game)

The Jackets are No. 5 nationally in steal percentage and No. 38 in turnover percentage, according to KenPom.com. Those takeaways have directly boosted Tech's scoring.

Year	TO Forced	Steals	Pts/T0	FBrk Pts	Blocks
2019-20	13.9 pg	7.1 pg	14.9 pg	10.2 pg	4.6 pg
2020-21	15.4 pg	9.0 pg	18.5 pg	13.5 pg	3.4 pg

Wire-to-Wire

Though he has expanded his bench to reflect the growing level of talent within the program, head coach Josh Pastner remains committed to a tight playing rotation when conference play rolls around, reminiscent of the way Bobby Cremins coached the Yellow Jackets over his 19 seasons.

Tech currently ranks No. 337 in percentage of minutes played by reserves (19.3). Jose Alvarado and Moses Wright rank No. 30 and No. 58 nationally in percentage of minutes used. Between them, Alvarado and Wright have eight complete games this season.

Tech's highest ranking in bench minutes under Josh Pastner came in 2917-18, when the Jackets ranked No. 89 at 33.5 percent. They have not ranked higher than No. 210 in any other year under Pastner.

BENCH MINUTES UNDER PASTNER

Year	Pct.	Nat'l Rank	Natl Avg.	Vs. ACC
2020-21	19.3	337	31.2	na
2019-20	26.5	267	30.3	na
2018-19	33.5	89	30.3	na
2017-18	30.1	210	31.5	na
2016-17	24.6	323	31.9	na

Assisted Living

5

5

Δ

10

1.59

1.53

37.40

35.75

34.90

Georgia Tech coach Josh Pastner preached and prodded his Yellow Jackets on ball and player movement and hard cutting from the first time he got his team on the practice court. His primary measuring stick on how well the Jackets perform offensively is their ratio of assists to made field goals.

Tech has consistently been above the national average and maintained a high rate in ACC games. The Jackets currently rank No. 34 nationally at 58.4 percent. They hold the secondhighest mark in ACC games (58.8 pct.).

Tech's top assists-to-made field goals ratios: 1987-88 - 68.3; 1988-89 - 65.9; 1986-87 - 65.8; 1992-93 - 65.0; 1985-86 – 64.8; 2000-01 – 62.9; 1999-00 – 62.9; 2016-17 - 62.6.

ASSISTS TO MADE FG UNDER PASTNER

Year	A/FGM	Nat'l Rank	Natl Avg.	Vs. ACC
2020-21	58.4	34	51.8	na
2019-20	53.3	139	51.5	58.0
2018-19	57.4	46	51.9	56.4
2017-18	54.3	119	52.3	53.9
2016-17	62.4	13	52.4	63.2

Build the Wall

Due to its ability to play both zone and man-to-man and keep opponents off-balance, Georgia Tech has been able to rely on its mixture of defenses to win games over Josh Pastner's first four seasons at Georgia Tech.

After giving up 205 points against Georgia State and Mercer, Tech has gone on to limit 12 of its last 21 opponents to less than one point per possession, eight of them in the ACC (Wake Forest 0.772, North Carolina 0.955, Florida State 0.886, Virginia 0.993, Pittsburgh 0.985, Miami 0.877, Virginia Tech 0.936, Duke 0.981, Wake Forest 0.932).

The Jackets are currently No. 54 nationally according to KenPom.com in defensive efficiency (94.6), and have a 99.5 rating in ACC games (second-best).

The Pause Nobody Wanted

Four of Georgia Tech's January ACC games were postponed due to COVID-19 protocols prior, matching the longest layoff (16 days between games) in program history.

The last such break occurred the 1982-83 season, when coach Bobby Cremins' second Tech team, led by freshman Mark Price, went 16 days between games (Dec. 18 to Jan. 4). Tech has five in-season breaks of 14 days or longer all-time, all of them around the Christmas holiday.

Only two of Georgia Tech's five postponed ACC games were rescheduled and played, at Louisville (Feb. 1) and at home against Pitt (Feb. 14). The Yellow Jackets' games at Notre Dame (originally Jan. 6) and NC State (Jan. 16) and the home game against Boston College (Feb. 17) will not be made up unless a cancellation occurs this week. Tech also had a non-conference game at UAB (Dec. 23) cancelled due to COVID concerns with the Blazers.

LONGEST LAYOFFS

LUNGEST LA	UFF3	
Season	Dates	#Days b/t Games
2020-21	Jan. 3-20	16
1982-83	Dec. 18-Jan. 4	16
1953-54	Dec. 12-28	15
1948-49	Dec. 22-Jan. 7	15
1945-46	Dec. 20-Jan. 4	14

Three Freshmen Join 2020-21 Squad

Georgia Tech filled all three of its available scholarships for this season, signing four-star 7-1 center **Saba Gigiberia**, threestar 6-2 guard **Tristan Maxwell** and three-star 6-9 forward **Jordan Meka**.

Gigiberia, originally from Tbilisi in the Republic of Georgia, attended Prolific Preparatory School in Napa, Calif., after a year at Findlay Prep in Las Vegas, Nev. He has represented Georgia in the FIBA U16 and U18 European Championships.

Meka, originally from Yaounde, Cameroon, has attended Mt. Bethel Christian Academy in Marietta, Ga., since ninth grade, and has made all-state teams the last three years and is the school's all-time leading scorer, rebounder and shot-blocker.

Maxwell, the son of 13-year NBA veteran Vernon Maxwell, led class 4A in three-point shooting last season at North Mecklenburg High School in Huntersville, N.C. He is the school's all-time leading three-point shooter and scorer, and was the consensus North Carolina Player of the Year in 2019-20.

2020-21 GEORGIA TECH BASKETBALL GAME NOTES www.BAMBLINWBECK.com

TECH NOTEBOOK

McCamish Pavilion 411

Name: McCamish Pavilion (mc-CAME-ish), named for Atlanta insurance executive Hank McCamish who gave the lead gift for the facility

Capacity: approximately 8,600 (6935 court level,

1665 balcony level)

Cost: \$50 million Contractor: Whiting-Turner

Architect: Populous

Cremins Court: the court remains named for the former Tech head coach

Alexander Courtyard: located at the Fowler Street entrance, honors the former Tech director of athletics and the history of the former Tech home arena named for him

Grand entrance: 10th and Fowler Streets, foyer includes graphic representations of retired jerseys and Tech's two Final Four appearances

Other entrances: West entrance off Fowler Street (students and media), East entrance from main arena parking (for club patrons)

Features: center-hung scoreboard and video boards, mezzanine fascia ribbon boards, theatrical lighting, primarily chairback seating, club area

Facts and Dates

- 2,500 cubic yards of concrete removed
- 3,000 cubic yards of concrete installed
- 500 tons of new steel installed
- Over 1 mile of new railing installed
- 20,000 gallons of paint used
- 2,000 feet of new mechanical piping
- 2,500 feet of new ductwork
- \$4M in new audio-visual and scoreboards
- 50 TV's throughout the concourse and Callaway ClubFarthest distance material has traveled to get on site:
- 4,835 miles
- Shortest distance material has traveled to get on site:
 I mile
- Number of Tech alumni involved in the project: over 100
- Number of days construction took: 520
- Number of 1950's old style Coke bottles found while installing the underground foundations: 11
- Number of new staircases: 13
- Number of new sports lights for the competition floor: Over 300
- 270-degree court view from concourse

Groundbreaking: May 5, 2011

Opening: October, 2012 First public event: Oct. 21, 2012 - Jacket Jam (men's and women's scrimmages)

First men's game: Nov. 9, 2012 vs. Tulane

Head coaches: Brian Gregory of Georgia Tech, Ed Conroy of Tulane

Officiating crew: Karl Hess, Gary Maxwell, Raymond Stvons

TV announce crew: Tom Werme, Cory Alexander (ACC Network)

First Tech points: Marcus Georges-Hunt (2 FT, 18:13, 1st half)

First basket: Tulane's Josh Davis (18:44, 1st half) Attendance: 8,600 (sellout)

First women's game: Nov. 11, 2012 vs. Tennessee

Tech played 55 seasons in Alexander Memorial Coliseum, compiling a record of 556-194 (.741). Miami was the last team to play Tech there, a game Tech won, and was the first ACC team to play in McCamish Pavilion, which Miami won. For the 2011-12 season, Tech played its home games at Philips Arena and the Arena at Gwinnett.

Transfers Howard, Sturdivant Eligible Immediately

Georgia Tech added two players with high-major college experience when 6-10 forward Rodney Howard and 6-2 guard Kyle Sturdivant, both of whom prepped in the state of Georgia, transferred into the Tech program from Georgia and Southern California, respectively, following the 2019-20 season.

Both players were granted immediately eligibility by the NCAA and have three seasons to play for the Yellow Jackets.

Howard, who played 24 games last year and was the second-leading shot-blocker for the Bulldogs, adds experience a young post group that includes freshmen Saba Gigiberia and Jordan Meka.

Sturdivant, who played 21 games at USC before his season ended abruptly due to the death of his father, joins a deep and talented group of guards.

Pre-Season Storylines

• Core group returns - Georgia Tech returned four of its five starters and seven of its eight primary rotation players in 2020-21. Tech's returning players combined for 125 starts and 79.7 percent of Tech's minutes in 2019-20.

• Firepower returning - Tech returned its top three scorers from last season - Jose Alvarado, Michael Devoe and Moses Wright - who accounted for 56.2 percent of its points, 36.1 percent of its rebounds and 43.7 percent of its minutes.

• Get old and stay old - Tech's core group of returning players includes four seniors and two juniors.

• Reinforcements - Tech added three freshmen rated the nation's No. 51 recruiting class by 247Sports - 6-3 highscoring guard Tristan Maxwell from North Mecklenburg High School in Charlotte, N.C., 6-9 post player Jordan Meka from Mt. Bethel Christian Academy in Kennesaw, Ga., and 7-1 post player Saba Gigiberia from Prolific Prep Academy in California.

• Boomerang boys - All four of the transfers on Georgia Tech's roster are from the Atlanta metropolitan area or went to high school here - Rodney Howard (Alpharetta/Centennial HS), Bubba Parham (Snellville/Brookwood HS), Kyle Sturdivant (Norcross/Norcross HS) and Jordan Usher (Canton/Wheeler HS). Tech graduated two others last season - James Banks III (Decatur, Ga., transferred from Texas) and Shembari Phillips (Atlanta, Ga., transferred from Tennessee).

 106th season - Georgia Tech is playing its 106th season of basketball in 2020-21 and began the season with an all-time record of 1,393-1,258 (22 wins and one loss from the 2016-17 and 2017-18 seasons were vacated by the NCAA Committee on Infractions).

• Tech in ACC play - This is Tech's 42nd season as a member of the Atlantic Coast Conference, having won the conference championship in 1985, 1990 and 1993. Prior to that, Tech competed in the Metro Conference for three seasons from 1975-78, was an independent from 1964-75, and was a member of the Southeastern Conference for 32 years from 1932-64, winning one title in 1938.

• 63 - Total years of full-time experience on Division I staffs for Tech's coaching staff.

 Never on Tuesday - Because Georgia Tech dropped the appeal of its postseason ban by the NCAA, it did not play in the ACC Tournament. It is worth noting, however, that the Yellow Jackets' fifth-place regular-season finish would have given them a first-round bye for the first time since the conference expanded to 15 teams.

• The News at 11 - Tech achieved double-digit ACC wins for the first time since the Yellow Jackets went 13-3 to win the 1995-96 regular season title in the ACC. Tech has won 10 or more ACC games only three times in its 41-year history in the conference.

• Winning - Tech's last winning record in the ACC before last season was 2003-04 (9-7), and the Jackets have posted only seven such seasons in 41 years in the league.

• Home stretch - Georgia Tech won its final seven home

Georgia Tech By the Numbers

1 NCAA Post-Graduate Scholar 1 Naismith Award winner 2 Final Four appearances 2 ACC regular-season titles 2 ACC Players of the Year 2 National Freshmen of the Year 3 ACC Championships 3 Years a Member of the Metro Conference 5 First-team All-America players 6 Academic All-Americans 7 NCAA Sweet 16 appearances 8 Wins over teams ranked No. 1
2 Final Four appearances 2 ACC regular-season titles 2 ACC Players of the Year 2 National Freshmen of the Year 3 ACC Championships 3 Years a Member of the Metro Conference 5 First-team All-America players 6 Jersey numbers retired 6 Academic All-Americans 7 NCAA Sweet 16 appearances
2 ACC regular-season titles 2 ACC Players of the Year 2 National Freshmen of the Year 3 ACC Championships 3 Years a Member of the Metro Conference 5 First-team All-America players 6 Jersey numbers retired 6 Academic All-Americans 7 NCAA Sweet 16 appearances
2 ACC Players of the Year 2 National Freshmen of the Year 3 ACC Championships 3 Years a Member of the Metro Conference 5 First-team All-America players 6 Jersey numbers retired 6 Accademic All-Americans 7 NCAA Sweet 16 appearances
2 National Freshmen of the Year 3 ACC Championships 3 Years a Member of the Metro Conference 5 First-team All-America players 6 Jersey numbers retired 6 Academic All-Americans 7 NCAA Sweet 16 appearances
3 ACC Championships 3 Years a Member of the Metro Conference 5 First-team All-America players 6 Jersey numbers retired 6 Academic All-Americans 7 NCAA Sweet 16 appearances
3 ACC Championships 3 Years a Member of the Metro Conference 5 First-team All-America players 6 Jersey numbers retired 6 Academic All-Americans 7 NCAA Sweet 16 appearances
3 Years a Member of the Metro Conference 5 First-team All-America players 6 Jersey numbers retired 6 Academic All-Americans 7 NCAA Sweet 16 appearances
6 Jersey numbers retired 6 Academic All-Americans 7 NCAA Sweet 16 appearances
6 Academic All-Americans 7 NCAA Sweet 16 appearances
7 NCAA Sweet 16 appearances
8 Wins over teams ranked No. 1
8 NBA lottery picks
12 ACC Rookie of the Year honorees
14 Head coaches in program history
16 NCAA Tournament berths
19 NBA first-round draft picks
24 Total postseason berths (NCAA and NIT)
32 Years a Member of the SEC
40 Years a Member of the ACC
47 Players taken in the NBA Draft
49 Players selected All-ACC
228 Weeks ranked in either AP or Coaches Poll

games (six of them ACC games) after starting the season 3-6 within the confines of McCamish Pavilion. Tech's six-game home ACC win streak was its longest since the Jackets went 8-0 at home in the conference in 1995-96.

• More snacks - Tech finished 5-5 on the road in the ACC, having defeated NC State, North Carolina, Boston College, Wake Forest and Clemson. The last time Tech won five conference road games was 1995-96 (5-3), when the Jackets finished 13-3 overall and won the ACC regular season title. It is the only other time Tech has won as many as five ACC road games.

 ACC honors
 — Jose Alvarado (All-ACC third team), Michael Devoe (honorable mention All-ACC), James Banks III (ACC All-Defensive team for the second time).

• Offense catches up to defense - Tech finished the regular season No. 17 in the nation in defensive efficiency, according to KenPom.com, and with its best rankings in offensive efficiency and adjusted tempo in the Yellow Jackets' four years under Josh Pastner. Tech improved its overall field goal percentage in ACC games over 2018-19 by 3.6 percent, and its three-point rate by 3.5 percent.

• A make-or-miss game - After ranking near the bottom of the ACC in shooting over the first three years under Josh Pastner, Georgia Tech finished 2019-20 ranked No. 2 in the ACC in field goal percentage (46.2) against the conference, No. 6 in three-point percentage (34.1) and No. 9 in scoring (69.85). See chart on page 4.

• More balanced - Tech ranked ninth in the ACC in scoring average in conference games (69.85) and sixth in scoring defense (69.20). The Jackets have typically ranked near the top in defense (average ranking 4.3) and near the bottom in offense (14.3) the last three seasons. Tech also ranked near the middle in offensive (9th) and defensive efficiency (5th) against the league, according to KenPom.com.

• Defending the arc - Tech finished the season with a program record in 3-point field goal percentage defense (28.5 pct.), beating the 2004 Final Four team mark of 29.74 pct. ACC foes shot 29.2 percent against the Jackets, just shy of the mark of 29.0 percent yielded by the 2007-08 team.

 Clamping down - Tech won its final six ACC games at home (NC State, Virginia Tech, Louisville, Clemson, Miami,



Pittsburgh), holding all five to less than 60 points (57.7 ppg) and limiting them to 36.7 percent shooting from the floor, 18.1 percent from three-point range. *See chart on page 6.*

Building Depth

The upward progress of Georgia Tech's program is evident in the development of its last three classes, each of whom has played significant minutes and made significant contributions on the ACC level. Though not highly-rated in terms of rankings, the players have a wide range of skills and have developed into consistent conference-level performers for the next couple of years.

a. The 2017-18 class of Jose Alvarado, Evan Cole and Moses Wright combined to start 152 games, and contributed 31.8 points, 11.0 rebounds and 76.5 minutes per game last season (Cole graduated and transferred after last season).

b. The 2018-19 class of Michael Devoe, Khalid Moore and Kristian Sjolund combined to start 117 games, and contributed 19.5 points, 6.0 rebounds and 50.4 minutes last season (Sjolund redshirted before transferring to UTEP after last season).

c. James Banks III, who transferred from Texas, and Jordan Usher, a transfer from Southern California, started 54 games, contributed 17.7 points, 12.0 rebounds and played 56.2 minutes per game in 2019-20.

Five-Star Player Development

Notable player development successes over the past four seasons include Josh Okogie, Ben Lammers, Tadric Jackson, Abdoulaye Gueye, James Banks III, Jose Alvarado, Moses Wright and Michael Devoe, who maximized their skill sets and their production under the current coaching staff.

Okogie went from being ranked 11th in the state as a HS senior to a first-round NBA draft pick. Gueye, a 6-9 forward, developed from a project player into an ACC-level contributor in the first two seasons with the current staff. Graduate transfer Brandon Alston had similar statistical numbers at the ACC level as he compiled in two seasons at Lehigh.

Banks, a 6-10 center, made the ACC's All-Defensive team twice in two years and finished his career No. 8 in blocked shots at Tech. Wright blossomed at the end of the 2018-19 season and doubled his scoring and rebounding averages in 2019-20 over his sophomore year. Devoe added more than six points to his scoring average and ranked among the top five in the ACC in field goal and three-point percentage.

Tech Inks 16th-Ranked Recruiting Class

Georgia Tech signed its highest-rated class in nine years during the November signing period when four-star guards **Dallan "Deebo" Coleman** and **Miles Kelly**, as well as threestar forward **Jalon Moore**, put their names on letters-of-intent to join the Yellow Jackets.

The three-player class is rated the 17th-best in the nation and third-best in the Atlantic Coast Conference according to the 247Sports composite team rankings. Coleman, a 6-6 guard from Callahan, Fla., at No. 48 nationally, is the highest-rated player to sign with Tech during the tenure of head coach Josh Pastner. Kelly, a 6-5 guard from Lilburn, Ga., is No. 108 according to 247Sports but as high as No. 98 according to Rivals. Moore, a 6-6 forward from Gardendale, Ala., holds a 247Sports ranking of No. 137.

Coleman and Kelly are both among the nominees for the 2021 McDonald's All-American Game.

It is the first time since 2012 that Georgia Tech has signed as many as three players ranked among the nation's top 150 in the 247Sports ranking. Tech's 2012 recruiting class included four-star forwards **Marcus Georges-Hunt** and **Robert Carter**, **Jr**, and was rated the nation's 10th-best. The Jackets had the nation's 11th-ranked class in 2009, a six-player group highlighted by forward **Derrick Favors**, the nation's top-ranked prospect, and guard **Mfon Udofia**.

Winning Starts at Home

Georgia Tech and head coach Josh Pastner have made a priority of making McCamish Pavilion a real homecourt advantage for the program, and the Yellow Jackets made a good start on that by setting a program record for wins at home (17) in 2017-18, including a 7-2 ACC record and two NIT victories.

Tech is 28-16 against ACC teams at home under Pastner, and that includes a 8-9 mark against ranked opponents.

Tech is 58-23 at McCamish Pavilion under Pastner, 101-53 since the building opened for the 2012-13 season.

Welcome to The Hank

Georgia Tech is playing its ninth season in McCamish Pavilion, which was essentially brand new when it opened for the 2012-13 season. The only physical elements of McCamish Pavilion that remain from the venerable Alexander Memorial Coliseum are the roof and the 32 steel ribs that support it.

The capacity of McCamish Pavilion is 8,600, including 1,665 seats in the new balcony level and 6,935 seats in the lower seating bowl. There are no suites, but there is a club area that seats 500. Alexander Memorial Coliseum seated 9,191 spectators in its final configuration.

The most impressive features of McCamish Pavilion are its grand entrance, which fronts 10th and Fowler Streets, the ability for patrons to view the court from the main concourse all the way around, and the theatrical lighting system, which concentrates light on the court while leaving the seating areas dark, modeled after the Staples Center in Los Angeles and Madison Square Garden in New York.

Tech played 55 seasons in Alexander Memorial Coliseum, compiling a record of 556-194 (.741). Miami was the last team to play Tech in Alexander Memorial Coliseum, a game Tech won, and was the first ACC team to play in McCamish Pavilion on Jan. 5, which Miami won. For the 2011-12 season, Tech played its home games at Philips Arena and the Arena at Gwinnett.

Four Tech Alumni on NBA Rosters

Since 1982, Georgia Tech has produced 19 first-round NBA draft picks and 46 draft picks overall. A total of 40 Georgia Tech alumni have played in the NBA.

Four former Georgia Tech basketball stars are currently on NBA rosters, including nine-year veteran Iman Shumpert, who was signed by the Brooklyn Nets, his fifth NBA team, at the end of January after a year unsigned.

Josh Okogie, drafted 20th overall by the Minnesota Timberwolves in 2018, is in his third season with the team.

Thaddeus Young, a 14-year NBA veteran, is in his second season with the Chicago Bulls following three full seasons with the Indiana Pacers, seven seasons in Philadelphia, one in Minnesota and two in Brooklyn.

Derrick Favors, an 11-year veteran, has returned to the Utah Jazz after spending the 2019-20 campaign with the New Orleans Pelicans. He emerged as a key figure in his previous nine-year stint, but became a free agent after the 2018-19 season and signed with New Orleans.

Arts and Letters

Georgia Tech placed seven members of its team on the fall semester Dean's List, a high for one semester for the program - seniors Jose Alvarado, Shaheed Medlock and Malachi Rice, and sophomores Niko Broadway, Rodney Howard, Jehloni James and Kyle Sturdivant.

Beginning with Moe Miller and Lance Storrs in the summer of 2011, every four-year senior in the Georgia Tech program has graduated, with the exception 2019 senior Ben Lammers, who is playing pro ball overseas and needs to complete one course.

Ten different Georgia Tech players have made the ACC All-Academic team since it was established in 2011, with Marcus Georges-Hunt and Tadric Jackson making it twice.

Tech's men's basketball team has recorded the highest Academic Progress Report scores the last five years since the NCAA began tracking academic performance in 2004-05. The Jackets scored a perfect team single year APR score of 1000 three straight years from 2011-13.

BASKETBALL GRADUATES

2012 - Derek Craig, Nick Foreman	
----------------------------------	--

- 2013 Mfon Udofia, Pierre Jordan (Master's), Brandon Reed
- 2014 Kammeon Holsey, Daniel Miller, Jason Morris
- 2015 Robert Sampson
- 2016 Marcus George-Hunt, Travis Jorgenson

2017 - Josh Heath, Corey Heyward, Kellen McCormick (Master's), Jodan Price (Master's). Rand Rowland, Quinton Stephens

2018 - Tadric Jackson, Ben Lammers (has one course to complete)

2019 - Abdoulaye Gueye, Sylvester Ogbonda, Brandon Alston (Master's)

2020 - Evan Cole, Shembari Phillips

Tech's NCAA Tournament History

Georgia Tech has played in the NCAA Tournament 16 times in its history. Fifteen of those appearances have occurred from 1985 to the present, 10 under head coach Bobby Cremins and five under Paul Hewitt.

Tech has a record of 23-16 in NCAA Tournament play, highlighted by its 2004 trip to the NCAA title game as well as a Final Four berth in 1990. The Yellow Jackets have reached the NCAA Sweet 16 seven times (1960, 1985, 1986, 1990, 1992, 1996, 2004).

The 2004 and 2005 appearances were Tech's' first back-to-back appearances since Bobby Cremins led the Institute to the Big Dance nine straight years from 1985-93.

Georgia Tech has won at least one game in 11 of its 16 NCAA Tournament appearances.



BIO UPDATES

Head Coach Josh Pastner • 5th season

fter guiding Memphis to five post-season berths in seven seasons as the Tigers' head coach, Josh Pastner became Georgia Tech's 14th head basketball coach on April 8, 2016.

Implementing a high-energy style of play and creative offensive and defensive schemes, and building the Jackets' talent base for the future. Pastner has established the Yellow Jackets as one of the top defensive teams in the nation, while he and his staff have steadily improved the team's offense to be ranked in the top half of the Atlantic Coast Conference.

Pastner has tirelessly promoted the program on campus and throughout the city of Atlanta in an effort to re-create the major homecourt atmosphere that surrounded the Yellow Jackets throughout the 1980s, 1990s and into the middle of the 2000s. The result has been numerous wins, high excitement and 13 sellouts in four seasons at McCamish Pavilion.

Four of his players - guards Josh Okogie, Jose Alvarado and Michael Devoe, as well as centers Ben Lammers and James Banks III - have earned Atlantic Conference honors during his tenure. Okogie, in particular, developed from an under-the-radar high school prospect into a highly-regarded NBA prospect, having been selected 20th in the 2018 NBA Draft, while Lammers has had a successful first two years as a pro in Europe.

In year four of Pastner's rebuilding of the Tech program, the Yellow Jackets posted a 17-14 record in 2019-20, winning nine of its last 12 games, including six of the last seven. Tech finished with the program's first winning ACC record since 2004, its highest ACC finish since 2005 (fifth) and its most conference victories (11-9 record) since 1996.

The Jackets ranked No. 17 in the nation in defensive efficiency while finishing ninth in the ACC in scoring against league teams, second in field goal percentage and sixth in three-point percentage.

Three players - guards Jose Alvarado (All-ACC third team), Michael Devoe (All-ACC honorable mention) and center James Banks III (ACC All-Defensive team) - earned conference honors.

In his first season at the helm, his Yellow Jacket team defied all pre-season expectations by reaching the postseason and advancing to the finals of the National Invitation Tournament. Tech earned victories over No. 9 North Carolina, No. 6 Florida State and No. 14 Notre Dame (later vacated by the NCAA Committee on Infractions), who all finished among the top four in the ACC regular season. He was named Coach of the Year in the ACC and in NABC District 2.

Two of his players earned all-Atlantic Coast Conference honors; junior center Ben Lammers was named second-team All-ACC and ACC Defensive Player of the Year, while freshman guard Josh Okogie was named to the ACC All-Freshman team.

Though hampered by several significant injuries and other issues in 2017-18, Tech still was able to knock off a pair of top-25 teams while Lammers and Okogie again earned conference honors, and Okogie developed into an NBA first-round draft choice. In 2018-19, the Yellow Jackets picked up significant road wins at Arkansas, Syracuse and NC State, each of whom made post-season play.

Pastner, 43, compiled a 167-73 record over seven seasons as the head coach at Memphis, where the Tigers earned bids to the NCAA Tournament four times. He tied for the 10th most wins for a head coach in his first seven seasons in Division I basketball history, and was the second winningest active coach under the age of 40 in NCAA Division I at the time.

Despite his young age, Pastner has been involved in basketball at the Division I level for 22 years, as a player and an assistant coach at Arizona, and as an assistant coach and the head coach at Memphis. He has been a part of teams that have won 541 games, played in 17 NCAA Tournaments and 19 total post-season events. Teams he has been involved with have won 12 conference tournament or regular-season championships, advanced to seven Sweet Sixteens, five Elite Eights, two Final Fours and two NCAA championship games.

As an NCAA head or assistant coach and an AAU head coach, he has coached nearly 25 NBA draft selections.

Pastner's Memphis teams averaged 23.9 wins per season and compiled a conference regular-season record of 82-36, including a conference winning streak of 28 games. The Tigers went 11-4 in Conference USA and American Athletic Conference tournaments, including three championships.

He guided Memphis to five post-season berths, the NIT in 2010 and the NCAA Tournament in 2011, 2012, 2013 and 2014. Pastner twice won Conference USA Coach of the Year honors (2010, 2013) by various organizations and news media.

Pastner was born in Glen Dale, W.Va., and grew up in Kingwood, Texas. He earned his bachelor's degree in family studies in December of 1998, in just two and a half years, from Arizona and his master's degree in teaching and teacher education from Arizona in December of 1999, all while lettering four years in basketball under head coach Lute Olson.

He married the former Kerri Lamas of Sierra Vista, Ariz., in 2009. He has a stepson (Ethan) and three daughters, Payten, Kamryn and Harper.

Pastner as a Head Coach

Season	School	Overall	Conference	Postseason
2009-10	Memphis	24-10	13-3/2nd	NIT second round
2010-11	Memphis	25-10	10-6/4th	NCAA Tournament
2011-12	Memphis	26-9	13-3/1st	NCAA Tournament
2012-13	Memphis	31-5	16-0/1st	NCAA Tournament, round of 32
2013-14	Memphis	24-10	12-6/t-3rd	NCAA Tournament, round of 32
2014-15	Memphis	18-14	10-8/t-5th	
2015-16	Memphis	19-15	8-10/7th	
at Memphis	7 years	167-73	82-36	
2016-17	Georgia Tech	! 21-16	! 8-10/11th	NIT finals!
2017-18	Georgia Tech	! 13-19	6-12/13th	
2018-19	Georgia Tech	14-18	6-12/10th	
2019-20	Georgia Tech	17-14	11-9/5th	
2020-21	Georgia Tech	15-8	11-6/5th	
at Georgia Tech	5th year	! 80-75	! 42-49	
Career	12th year	! 247-148	! 124-85	

Pastner Resume

- · Head coach, Georgia Tech (2016-present)
- Head coach, Memphis (2009-16) 4 NCAA Tournaments, 1 NIT, 4 Conference USA titles
 Assistant coach under John Calipari, Memphis (2008-09) NCAA Sweet 16, C-USA champions
- Assistant coach under Lute Olson, Arizona (2002-08) 6 NCAA Tournaments, 2 Pac-10 titles
- Basketball staff assistant under Lute Olson, Arizona (2000-02) Pac-10 champions in 2002
 Played collegiately for Lute Olson, Arizona (1996-2000) 4 NCAA Tournaments, 1997 National Champions, 2 Pac-10 titles

Also on the Bench

ERIC REVENO

Associate Head Coach • 5th year at Tech

Eric Reveno, who served 10 years as the head coach at the University of Portland, joined Josh Pastner's men's basketball staff in May, 2016. He was promoted to associate head coach on Nov. 1, 2019.

The former post player oversaw one of the Yellow Jackets' great successes in 2016-17 in the development of 6-10 center Ben Lammers, who became a secondteam All-ACC performer and the conference's Defensive Player of the Year. He also helped transfer James Banks III develop into one of the ACC's top defensive players, making the ACC's All-Defensive team twice.

Reveno's penchant for analytics has led the Jackets to adopt advanced new methods and technologies to help the team's performance, such as the new Noah shot-tracking systems in the Zelnak Practice Facility and the McCamish Pavilion main floor, along with other analytics and datagathering methods. In addition to recruiting, player development, on-court coaching, scouting and gameplanning. Reveno also handles budget management. staff organization and game scheduling for the program..

Reveno, 54, and his wife, Amanda, have two children: Katie (16) and Andrew (13).

JULIAN SWARTZ Assistant Coach • 5th year at Tech

A 17-year coaching veteran, including 10 years on the NCAA Division I level, Julian Swartz was named an assistant coach on Josh Pastner's staff in August of 2018.

Swartz, 40, is responsible for on-court development of Tech players and focuses his efforts on the Yellow Jackets' defensive schemes as well as handle recruiting responsibilities. He helped guide Tech's defense to a national ranking of No. 37 in efficiency in 2018-19 and No. 17 in 2019-20, according to KenPom.com, and the Yellow Jackets also ranked among the top 15 in effective field goal percentage and three-point defense.

Swartz's efforts have been central to the Jackets' last two recruiting classes, and he has been ranked No. 6 among college basketball recruiters by 247Sports. Tech's 20201 class of guards Dallan "Deebo" Coleman and Miles Kelly and forward Jalon Moore was ranked the 17th-best in the nation.

ANTHONY WILKINS Assistant Coach • 3rd year at Tech

Anthony Wilkins, an Atlanta native who spent the past five seasons on the coaching staff at Tulane University, joined Georgia Tech's basketball staff in June of 2018.

Wilkins, 40, served as an assistant coach for four seasons at Tulane after serving as director of basketball operations during his first year with the Green Wave. At Tulane, Wilkins handled game strategy and scout prep responsibilities along with player development and recruiting duties. He also had six years of professional playing experience prior to entering the coaching world.

Focusing his on-court efforts with Tech's offense, the Yellow Jackets made significant strides in his two seasons on The Flats, helping elevate the Jackets into the top half of the ACC in scoring, field goal percentage and three-point shooting. He helped develop Tech's guard tandem of Jose Alvarado and Michael Devoe into two of the ACC's top 10 scorers last season.

Born in Atlanta, Wilkins lived in the city for much of his childhood and attended Therrell High School for two years before finishing his high school studies at Glenville High School in Cleveland, Ohio.

BIO UPDATES (see game-by-game stats and career highs in stat pack)

10 • Jose Alvarado • G • 6-0 • 179 • Sr.

 Tough, determined, high-motor point guard who has been an ironman and the heart and soul of the Yellow Jackets for four years

• Named the ACC Defensive Player of the Year, the second Tech player to be so honored (center Ben Lammers in 2017), and made the All-ACC second team

• Had been named to Midseason Team for the Naismith Trophy Men's College Player of the Year, but did not make the list of finalists ... Was a second-team All-ACC choice in the preseason by the official panel of media at ACC Operation Basketball

• Ranks among the top 10 in the ACC in seven (7) statistical categories ... No. 9 in ACC in scoring (15.48 ppg), No. 6 in FG percentage (.512), No. 1 in FT percentage (.881), No. 6 in assist average (4.17), No. 1 in steals (2.87), No. 6 in assist/turnover ratio (1.96), No. 3 in minutes (36.93) ... With enough makes he would also rank in the top 10 in three-point percentage (.406).

• Ranks No. 4 nationally in steals per game ... Bidding to lead the ACC in steals for the second year in a row, which would be a first for a Tech player and first ACC player to do so since Chris Paul in 2004 and 2005 ... Averaged 2.37 last year, including a Tech-record nine in a win over NC State

• In ACC games, averaging 14.41 points (12th), 4.24 assists (5th) and 3.12 steals (1st), hitting .526 from the floor (6th), .403 from three-point range, .872 from the foul line

 Scored 20 or points eight times this season, five times in ACC games ... In Tech's ACC wins, he scored 20 vs. North Carolina, 25 vs. Wake Forest, 21 vs. Florida state19 vs. Notre dame 12 vs. Pitt, 16 at Miami, 13 at Virginia Tech

• Fueled second-half comeback against Notre Dame with three assists and all six of his steals along with seven points, and 19 in the second meeting with Virginia ... Tallied 12 of his 20 in the second half to lift Tech past North Carolina (8-10 FG, 7 assists, 3 steals) ... Scored 15 of his 25 against Wake Forest out of the halftime break to help expand Tech's lead from 14 to 25 ... Led Jackets to win at Nebraska with 19 of his 24 points in second half (7-12 FG, 3-5 3pt FG, 3 assists) ... Scored 12 of his 21 after intermission against FSU (4-6 FG, 2-4 3pt FG, 3 assists)

Named ACC Player of the Week after his performances against North Carolina and Wake Forest
Has 68 career double-figure scoring games (16 as a freshman, 20 as a sophomore, 15 as a junior) ... Has topped 20 points 25 times

• Ranks No. 22 in career points at Tech (1,390) ... No. 3 all-time at Tech in career steals (218) ... His 374 career assists are 12th all-time at Tech ... No. 12 at Tech in career three-point field goals (169)

• Is the ACC's active career leader in points and steals, No. 2 in assists

Hit at least one three-point field goal in 35 straight games before going 0-for-1 Feb. 14 against
 Pitt ... It is the fifth-longest streak in program history

• Has started all but one game he has been available to play in his career ... Missed 15 games due to injury, seven as a junior with a sprained ankle and eight as a freshman due to a broken elbow

• Has 22 complete games (40 minutes) in his career ... Has five this season, all in ACC play, including one OT game ... Played 58:22 of a possible 60 minutes in Tech's 4 OT loss to Georgia State ... Ranks No. 3 in the ACC in average minutes this season

0 • Michael Devoe • G • 6-5 • 197 • Jr.

Left-handed combo guard with a high basketball IQ who earned honorable mention All-Atlantic Coast Conference honors for the second straight year

• Playing at a higher level in ACC games this season just as he did last year, averaging 16.1 points per game (No. 9 in the conference) while connecting on 41.2 percent of his three-point tries

 Ranks No. 2 in the ACC in three-point field goals per game (2.47) in conference games, and is No. 3 in percentage ... Made a career-high seven threes in 11 attempts at Miami, and went 6-of-7 in Jan. 20 win vs. Clemson

 Went 14-for-24 in a three-game stretch against North Carolina, Wake Forest and Clemson in January ... Went 9-of-17 in Tech's three games against FSU, Louisville and Notre Dame more recently

• Scored a season-high 29 points in Tech's win at Miami (11-of-16 FG) ... Also scored 21 points at Florida State, 20 vs. North Carolina, 17 vs. Wake Forest, 22 vs. Clemson, 19 vs. Florida State, 17 at Louisville, 19 vs. Notre Dame, 23 at Clemson, 18 vs. Syracuse, 20 at Wake Forest

• Averaging 14.96 points per game overall (12th in ACC), ranks No. 6 in the ACC in 3-point FG made (2.26), 14th in assists (3.17)

 Tech's No. 2 rebounder (4.4 rpg) and No. 2 assist man ... Has hit 38.8 percent of his threes overall and 75.7 percent from the foul line

• Has hit 40.3 percent of his three-point shots over his career, and has entered the top 20 all-time at Tech in three-pointers made (13th place with 147) ... Has hit 42.9 percent against the ACC over his career.

• Passed the 1,000-point plateau for his career Feb. 14 against Pitt, reaching the mark with a tie-breaking 3-point field goal with 4:20 left in the game ... Stands 39th on the Tech career list with 1,102 points

• Scored 20 or more points 10 times last season, seven times this season

• Notched first career double-double vs. Georgia State with 24 points and a career-high 13 rebounds

• Scored in double digits 55 times in his career, and has 19 20+ games

14 • David Didenko • F • 6-9 • 233 • Jr.

• Last name pronounced "duh-DEN-ko"

Played in six games last season, scoring his first points on a three-pointer vs. Morehouse ... Played in five games this season

Native of Russia who attended Boca Raton Community School in Florida and spent the 2018-19 season at Palm Beach State College, a junior college in Boca Raton

• Excellent student and a full academic qualifier out of high school who signed a letter-of-intent to attend Tech in November, 2018 and enrolled for the summer, 2019 term

• Eligible immediately and has three seasons with the Yellow Jackets ... Excellent physical size with high basketball IQ and skills

• Born in Yakutsk, Russia, came to Brooklyn, N.Y., in August, 2010, at the age of 11, on vacation, and has remained in the United States

Prior to his enrollment at Boca Raton Community High School, attended Northeast High School as a junior, and Montverde Academy for his ninth- and 10th grade years

Played in 27 games, starting four, for Palm Beach State, where he averaged 3.8 points and 3.4 rebounds ... Team went 21-9

Hit 32.7 percent of his shots from the floor, 21.7 from three-point range and 60.5 percent from the foul line

 \bullet Hit double figures three times, scoring 12 points each against Cape Fear CC, Polk State College and Florida National Univ. JV

2 • Saba Gigiberia • C • 7-1 • 250 • Fr.

- Name pronounced "SOBB-uh GEE-GEE-buh-REE-uh" with a hard G
- Played short minutes in eight games this season, with a high of 10:01 vs. Delaware State (2 pts, 6 reb) ... Scored buckets in four games, including his first 3-pointer vs. Clemson

Four-star post prospect originally from the Republic of Georgia who played his high school basketball in the United States

• Excellent basketball IQ who can play with his back to the basket or facing the basket, has a 7-foot-4 wingspan

• Grew up playing rugby, but said his grandfather encouraged him to switch to basketball at 12 because of his height ... Developed well and earned a spot with a club in Spain at 14 years old, where he played for two years before leaving for the U.S. at age 16

• Played his final year of high school at Prolific Preparatory School in Napa, Calif., ranked as high as No. 72 nationally (247Sports) and No. 14 at his position ... Played at Findlay Prep his junior year.

• Played for his home country of Georgia in the FIBA U16 European Division B Championship in 2017, and in the FIBA U18 European Division B Championship in 2019.

24 • Rodney Howard • F • 6-10 • 241 • So.

• Enrolled at Georgia Tech in the summer of 2020 following his transfer from Georgia, where he played his freshman year

- Received immediate eligibility from the NCAA and has three years of eligibility at Tech
- Started Tech's first two games in the post this season, with highs of six points and four rebounds against Mercer, but played limited minutes in 14 games since as Tech played a small lineup

Played in 12 ACC games, including nine of the last 11 (DNP vs. Virginia on Feb. 10, Syracuse) for 60 total minutes as he has worked his way into more playing time

 Scored a season-high eight points (4-7 FG) in season-high 16:35 at Miami ... six points (2-2 FG, 2-2 FT) with five rebounds at Wake Forest

 Played 10:01 vs. Delaware State (7 pts, 3-3 FG), 7:32 against North Carolina to help counter the Tar Heels' army of big men, and 4:37 in the second meeting vs. FSU

Originally signed with Ole Miss before re-opening his recruitment following a coaching change there, and signed with the Bulldogs

 Attended high school in Alpharetta, Ga., prior to his senior year, which he spent at Legacy Charter School in South Carolina

 Played in 24 games, including a pair of starts against N.C. Central and at Arizona State, last season at Georgia ... Averaged 1.3 points, 1.5 rebounds and 0.6 blocks in 7.3 minutes of action per game, hitting 13-of-23 shots from the floor (56.5 pct.)

• Finished second on the team in blocked shots (15) despite seeing a fraction of the playing time of the team leaders

• Played double-digit minutes in two SEC games late in the season - South Carolina and LSU

BIO UPDATES (see game-by-game stats and career highs in stat pack)

11 • Tristan Maxwell • G • 6-2 • 209 • Fr.

 High-scoring and record-setting guard who was named the North Carolina state player of the year by the Charlotte Observer and MaxPreps following his senior year

 \bullet A consensus three-star rating with a ranking as high as No. 198 nationally, and No. 37 at his position

 Missed most of Tech's preseason practice with a broken bone in his right foot, had a setback in recovery in January and has played only one game as a result ... Saw his only action against Delaware State (3 points on free throws in 8:12)

Son of Vernon Maxwell, a former University of Florida All-American and longtime NBA veteran and champion with the Houston Rockets

• The first Charlotte, N.C., area prospect to sign with Georgia Tech since Anthony Morrow in 2005

• Double-figure scorer for North Mecklenburg High School since his freshman year, earning allconference honors four years and all-state honors as a junior and senior

• Became the school's all-time leading scorer his senior year (finished with 2,253 points, 20th-most all-time in the state) and set the school mark for three-point field goals (finished with 331) by the end of his junior year

• North Mecklenburg compiled a record of 104-12 in his four years on the team, winning its conference and reaching the sectional finals each year

23 • Jordan Meka • F • 6-8 • 224 • Fr.

• Last name pronounced "MECK-uh"

- Played in one game, eight minutes vs. Mercer, but is out for the season with a back injury
- Multiple all-state and all-Atlanta Metro performer with a 7-foot-1 wingspan
- Ranked as high as No. 129 nationally and No. 26 at his position by 247Sports (power forward)

• Enjoyed a record-breaking career at Mount Bethel Christian Academy, setting school records for points, rebounds and blocked shots

High-level student academically, originally from Yaoundé, Cameroon, moved to the United States in 2016

• Earned all-state honors in Mount Bethel's classification (A-private) every year since his freshman year, including player of the year honors as a sophomore

 Led the Eagles to a pair of state Georgia Independent Christian Athletic Association (GICAA) titles in 2017 and 2018, and to the Class A semifinals as a junior in 2019 ... Reached the A-private state playoffs in 2020 and finished second, beating the No. 4, No. 9 and 15 teams along the way ... Four-year record of 87-36

• Before his senior year even began, had set career school records for points (finished with 1,670, surpassing current Tech guard Coleman Boyd), rebounds (920) and blocked shots (>400)

12 • Khalid Moore • F • 6-7 • 200 • Jr.

• First name pronounced "kuh-LEED"

 Athletic and long (7-foot, 0.5-inch wingspan) forward with good scoring ability and basketball IQ, and an excellent defender

• Started Tech's last six games, all wins over Pitt, Miami, Virginia Tech, Syracuse, Duke and Wake Forest, playing more than 30 minutes in all except Miami ... Averaged 5.3 ppints, 3.7 rebounds in more than 30 minutes per game over that stretch ... Eight total starts this season

• Was assigned to defend the Pitt's ACC-leading scorer and rebounder, Justin Champagnie ... Held him to 13 points, six under his average, on six FG attempts, and six rebounds, half his average, and scored seven points with a pair of 3-point field goals in a season-high 37:35

• Scored nine points, matching his ACC high for the year, with five rebounds and six assists (no turnovers) against Syracuse ... Seven points, six boards March 2 vs. Duke

 Scored four points at Virginia and nine at Duke in his first two games back from Tech's pause, hitting 5-of-9 shots from the floor

• Averaging 4.7 points and 3.1 rebounds in 23.7 minutes per game for the season (ACC games: 4.1 ppg, 2.9 rpg, 24.1 mpg)

• Key player in Tech's win at Nebraska with season highs of 11 points (5-7 FG) and eight rebounds ... Had four points, six rebounds, four assists Dec. 15 at Florida State ... Matched career high with 11 vs. Delaware State (2-3 FG, 2-2 3pt FG, 5-6 FT)

Started 12 games last season, 30 for his career

 Does a lot of things that don't show up in the box score, good passer, moves well without the ball, keeps Tech offense moving, and his length and activity is an asset on defense ... Plus/minus rating generally on the positive side

• Excellent sophomore debut with 11 points, four rebounds, three assists and six steals in Tech's season-opening victory at NC State ... Collected a critical offensive rebound and dish to James Banks for field goal attempt on which he was foulded for the winning points

• Had two double-figure games last season, also scored 10 at Kentucky

 One of two New York natives on the team ... Came from the same high school (Archbishop Molloy) as Yellow Jackets' legendary point guard Kenny Anderson, and played on the same AAU team as teammate Jose Alvarado

3 • Bubba Parham • G • 5-10 • 160 • Jr.

• Last name pronounced "PARR-um"

 Atlanta-area product who transferred to Georgia Tech following two standout seasons at VMI, where he made the All-Southern Conference team as a sophomore and was named SoCon Freshman of the Year

• Deep range three-point shooter who can score in a variety of ways despite his small stature

 Averaging 6.7 points in 2020-21, including a Tech career high of 17 vs. Kentucky, 16 vs. Mercer, 14 vs. Georgia State, 13 vs. FAMU

• Scored 12 points at Clemson and 11 vs. Pitt, hitting 7-17 FG, 4-11 3pt FG ... Went 3-of-6 from three-point range in the Pitt game

• Drained three 3-point field goals against North Carolina, two of them as Tech rallied from a 61-53 second-half deficit to win the game

• Came off the bench in Tech's first two games, started nine straight before missing the FSU game due to death in the family, and has averaged 27.9 minutes per game ... Has come off the bench in Tech's last five games

Has team's best turnover rate, just 11 against 34 assists in 613 minutes ... Has 30 games with zero or one turnover at Tech

• In ACC games, has averaged 4.8 points and 1.3 assists with just nine turnovers in 16 games ... 18-of-50 on three-pointers (36 pct.)

• Twelve career career double-digit games at Tech ... In three career games vs. Kentucky, averaged 20.7 points (22-of-37 FG, 15-of-26 3pt FG)

• Has scored 1,432 points in his career, 307 of those at Tech, and has hit 229 career three-point field goals (55 at Tech)

• Started six games last season while Jose Alvarado was injured, averaged 26.5 minutes per game ... Averaged 5.2 points and 1.8 assists per game, and went 26-of-30 at the free throw line

 Tallied six double-figure scoring games, all against power conference teams (Georgia, Arkansas, Syracuse, Kentucky, North Carolina, Virginia Tech)

 Ranked No. 18 among 2019-20 transfer class by Stadium's Jeff Goodman, who quoted a scout as saying, "He's a badass. Cat-quick combo guard who can score 40. Elite in ball screens, deep range and can really pass."

• Topped the SoCon in scoring with 21.4 points per game in 2018-19, and ranked third in the SoCon with 3.63 three-point field goals per game, hitting 39.7 percent of his attempts ... Had 10 games with five or more three-pointers made during the season

1 • Kyle Sturdivant • G • 6-2 • 198 • So.

• Played his freshman season at Southern California, transferred to Georgia Tech following the spring, 2020 semester ... Made the All-ACC Academic Team

 Played in every game off the bench for Tech this season ... Averaged 7.3 points across Kentucky/ Nebraska/FSU games after going scoreless in first two ... Hit for a career-high 15 points (5-6 FG, 4-4 FT) with three assists against Kentucky

• ACC high is seven points against Wake Forest and Clemson (5-9 FG combined) ... Scored four in second meeting vs. FSU, five at Louisville, four vs. Notre Dame ... Averaging 3.4 points (44.9 pct. FG) and 10.9 minutes in conference games

• First Norcross High School alumnus to join the Tech program since Gani Lawal (2007-10)

• Played in 21 games last season at USC, averaging 8.3 minutes, 2.0 points and 1.1 rebounds while hitting 34.8 percent of his shots from the floor ... Recorded 25 assists over 22 turnovers

Scored a season-high 11 points vs. Marquette on Nov. 29, played season-high 18 minutes vs.
 Florida Gulf Coast on Dec. 29

• Did not play after Feb. 8 following the passing of his father, Gary.

• Named to the Georgia 7A All-State second team as a high school senior, and was named the 7A Georgia Player of the Year as a junior ... Helped Norcross finish as 7A state runners-up his sophomore and junior seasons, and also to the state final four as a senior

• Ranked the No. 6 player in the state of Georgia and the No. 12 point guard in the country by 247Sports, No. 93 overall in the country by Rivals.com

G

BIO UPDATES (see game-by-game stats and career highs in stat pack)

4 • Jordan Usher • G/F • 6-7 • 220 • Jr.

• Atlanta-area product who transferred to Georgia Tech from the University of Southern California prior to the start of spring semester 2019

· Became eligible last Dec. 18 vs. Ball State and has started all 46 games since, manning the wing spot on the floor

• Able to create for himself and others, averaging 11.2 points (fourth on the team) and 2.8 assists while grabbing 4.3 rebounds (third on the team) and 1.5 steals per game, while hitting 49.5 percent of his field goal tries

 Averaging 15.7 points and 5.7 rebounds over his last three games (Syracuse, Duke, Wake Forest), hitting 19-of-33 from the floor with 10 assists and seven steals ... Broke a three-game scoring slump with 19 against Syracuse (7-11 FG), adding a seven rebounds, a career-high seven assists and three steals ... Scored 14 each against Duke and Wake Forest

• Averaged 13.4 points in an eight-game stretch before Pitt, in which he injured an ankle and played only 23 minutes ... Reached double figures in six of the games, including 21 and 19 in back-toback games against Clemson and Virginia ... Hit 49.4 percent of his shots from the floor and 33 percent of his threes during the stretch

· Scored 14 points against North Carolina, 11 of them in the first half to keep Tech within striking distance after falling behind by 11 ... Scored only one point in first meeting against Wake Forest, but took eight rebounds, had five assists and blocked four shots

• Averaging 11.6 points and 3.8 rebounds in ACC games ... Hitting 49.7 percent from the floor, 31.1 percent from three-point range

- Recorded his first career double-double with 15 points and 10 rebounds against Georgia State
- Has notched 23 double-digit games at Tech, 15 of those this season

• Last season: averaged 8.2 points and 4.4 rebounds overall, 7.7 points and 4.4 rebounds in conference games

• Strong wing with size, a high motor and the ability to get to the rim and create scoring opportunities ... His athleticism and strength make him a force both offensively and defensively

 Prior to leaving the USC team, started twice and saw action in 12 games overall in 2018-19 Averaged a career-high 24.5 minutes per game, with 8.6 points per game and 3.7 rebounds per game ... Hit 45.2 percent of his shots from the floor, and was 8-of-28 from three-point range

5 • Moses Wright • F • 6-9 • 233 • Sr.

• Voted ACC Player of the Year, the third Tech player to receive that honor, and was named to the All-ACC first team, the first Yellow Jacket to make the first team since 2001 ... Also was voted to the ACC's All-Defensive Team

• Exploded during Tech's six-game winning streak to finish the regular season, averaging 23.5 points and 10.0 rebounds ... Has hit 65-of-97 FG (67.0 pct.), 23-of-36 FT (63.9 pct.) and 3-of-4 3pt FG, adding in 19 assists, 12 blocks, and 6 steals during the stretch

• Last season, nearly doubled his scoring and rebounding averages from his sophomore year ... Shooting percentages improved as well (+6.1% FG, +3.3% 3pt, +12.8% FT) ... Has made greater strides this season and could also be the Most Improved Player in the conference

 Ranks among the ACC's TOP EIGHT in scoring average (3rd, 17.96 ppg), rebound average (3rd, 8.13 rpg), field goal percentage (3rd, .544), steals (8th. 1.52 pg), blocked shots (6th, 1.65 per game), offensive rebounds (3rd, 3.13 rpg) and minutes (5th, 35.76 mpg)

• Has seven double-doubles this season, six in ACC games altogether, and four in a row during the final two weeks of the regular season ... Monster efforts in wins vs. Syracuse (31 points, 16 rebounds) and Duke (29 points, 14 rebounds) ... Syracuse game was only the second 30/15 game in Tech history ... It was his second 30-point game this season (31/19 vs Georgia State) and third of his career (33/10 last year at Syracuse)

• Scored 26 points with 10 rebounds in Tech's win at Virginia Tech, 14 and 12 at Miami, 15 and 16 at Louisville and 12 and 14 at Duke (Jan. 26)

· Eclipsed 20 points in a game 10 times this season, including 21 in the first meeting against Clemson (9-15 FG, 2-2 3pt FG, 3 assists, 2 steals, 2 blocks), 23 in second meeting vs. Florida State (8-15 FG, 7-9 FT, 8 rebounds, 6 steals) and 24 on Feb. 14 vs. Pitt (9-13 FG, 5-6 FT)

• Has become the 21st Tech player to reach 1,000 points and 500 rebounds for his career ... Has 1,108 points (38th all-time at Tech) and 600 rebounds

• Earned ACC Player of the Week honors three times, first after scoring 21 points (9-14 FG, 3-3 FT) with seven rebounds and three blocks in Tech's win over Kentucky, on March 1 following his performances against Virginia Tech and Syracuse, and again March 8 after his big games against Duke and Wake Forest in the final week of the regular season

 Scored 31 points in this season's opener against Georgia State with 19 rebounds (11 offensive) ... The 19 rebounds were the most by a Tech player in five seasons, and he hit 14-of-22 shots from the foul line, the 22 attempts tying a Tech record

• Has been a consistent performer since the beginning of the 2020-21 season, missing double digits in scoring only nine times

 Had played one year of varsity basketball in high school before signing with Tech in spring of 2017 ... Added about 25 pounds since between the beginning of his sophomore year and the beginning of his junior year and improved his athleticism

. Grew four inches and added 40 pounds after his sophomore year in high school... Has a 6-foot, 11.25-inch wingspan

13 • Coleman Boyd • G • 6-1 • 173 • So.

• Non-scholarship guard who enrolled at Tech for the summer term

• Played in four games last season, scoring five points with two assists and a steal ... Drove for a layup against Hawaii for his first collegiate points, and hit a three-pointer against Morehouse

• All-state point guard from Georgia private school powerhouse Mt. Bethel Christian Academy

• Four-year letterwinner and captain at Mt. Bethel, which won state Georgia Independent Christian Athletic Association (GICAA) championships in 2017 and 2019, and reached the final four in 2016 and 2019 ... Team went 97-26 in his four years

• Earned all-region and honorable mention all-state honors in 2019 by the Georgia High School Association

• Played at Mt. Bethel for his father, Cal, a longtime successful high school coach in the Atlanta area and a standout basketball player at Wake Forest following a legendary high school career at Campbell High School in Smyrna

34 • Niko Broadway • G • 6-3 • 195 • So.

- · Non-scholarship guard who enrolled at Tech for the fall term
- · Played in three games last season, scored his first collegiate points on a reverse layup against Morehouse
- Comes from a Tech family ... Both parents went to Tech, and his brother, Olin, is on the football team

• Two-year starter for coach Aaron Parr who helped St. Pius X win 102 games while he was on the varsity team ... Second-team all-state and first team

• All-region as a senior, when he averaged 10.6 points, 5.4 rebounds and 2.1 assists per game, all second-best on the team

• Led St. Pius X to back-to-back runner-up finishes in the state championship in 2017 and 2018 (both at McCamish Pavilion), and three consecutive region titles in 2017, 2018 and 2019

35 • Jehloni James • F • 6-6 • 180 • So.

- Non-scholarship player who joined the Tech program for the fall, 2019 semester
- His father, Elbridge, played college basketball at Binghamton University

• Played in one game in 2019-20, for the final minute against Elon, and made his only field goal attempt

• Played four years and lettered three at Lanier High School in Sugar Hill, Ga.

45 • Shaheed Medlock • G • 6-5 • 196 • Sr.

• Non-(athletic)-scholarship player who enrolled at Tech and joined the basketball program in the summer of 2016 ... Was not on the team in 2017-18, but returned for the 2018-19 season

- Played in seven games for the Yellow Jackets over the past three years
- Enrolled at Tech on a Bill Gates Millennium Scholarship
- Earned a reputation as an outstanding defensive player in high school

55 • Malachi Rice • G • 6-0 • 186 • Sr.

· Left-handed point guard who played four years, lettering in three, on the varsity team at Brebeut Jesuit Preparatory School ... Led Brebeuf to Circle City Conference championships twice

• Played in six games for the Yellow Jackets over the past two years ... Played in just one game this season, missing opportunities due to an injured ankle

• Older brother Solomon is a distance runner on the track team at Columbia University .. Twin brother Isaiah is a freshman walk-on basketball player at Vanderbilt ... His uncle, Kenneth Rice, played basketball at Alabama from 1988-91



C TOURNAMENT HISTORY

1980 - Greensboro Coliseum, Greensboro, N.C. #1 Maryland 51, #8 Georgia Tech 49 (ot)

1981 - Capital Centre, Landover, Md. #1 Virginia 76, #8 Georgia Tech 47

1982 - Greensboro Coliseum, Greensboro, N.C. #1 North Carolina 55, #8 Georgia Tech 39

1983 - The Omni, Atlanta, Ga #6 Georgia Tech 64, #3 Maryland 58 #2 Virginia 96. Georgia Tech 67

1984 - Greensboro Coliseum, Greensboro, N.C. #3 Duke 67, #6 Georgia Tech 63 (ot)

1985 - The Omni, Atlanta, Ga. (Champions) #1 Georgia Tech 55, #8 Virginia 48 Georgia Tech 75, #4 Duke 64 Georgia Tech 57, #2 North Carolina 54

1986 - Greensboro Coliseum, Greensboro, N.C. (Runner-up) #1 Georgia Tech 79, #8 Clemson 61 Georgia Tech 64, #6 Maryland 62 #1 Duke 68, Georgia Tech 67

1987 - Capital Centre, Landover, Md. #4 Virginia 55, #5 Georgia Tech 54

1988 - Greensboro Coliseum, Greensboro, N.C. #5 Maryland 84, #4 Georgia Tech 67

1989 - The Omni, Atlanta, Ga. #4 North Carolina 77, #5 Georgia Tech 62

1990 - Charlotte Coliseum, Charlotte, N.C. (Champions) #3 Georgia Tech 76, #6 NC State 67 Georgia Tech 83, #2 Duke 72 Georgia Tech 70, #5 Virginia 61

1991 - Charlotte Coliseum, Charlotte, N.C. #4 NC State 82, #5 Georgia Tech 68

1992 - Charlotte Coliseum, Charlotte, N.C. #4 Georgia Tech 68, #5 Virginia 56 #1 Duke 89, Georgia Tech 76

1993 - Charlotte Coliseum, Charlotte, N.C. (Champions) #6 Georgia Tech 69, #3 Duke 66 Georgia Tech 69, #7 Clemson 61 Georgia Tech 77, #1 North Carolina 75

1994 - Charlotte Coliseum, Charlotte, N.C. #3 Wake Forest 74, #6 Georgia Tech 49

1995 - Greensboro Coliseum, Greensboro, N.C. #4 Virginia 77, #5 Georgia Tech 67

1996 - Greensboro Coliseum, Greensboro, N.C. (Runner-up) #1 Georgia Tech 88, # 9 NC State 73 Georgia Tech 84, #5 Maryland 79 #2 Wake Forest 75, Georgia Tech 74

1997 - Greensboro Coliseum, Greensboro, N.C. #8 NC State 60, #9 Georgia Tech 46

1998 - Greensboro Coliseum, Greensboro, N.C. #3 Maryland 83, #6 Georgia Tech 65

1999 - Charlotte Coliseum, Charlotte, N.C. #3 North Carolina 78, #6 Georgia Tech 49

2000 - Charlotte Coliseum, Charlotte, N.C. #7 Florida State 63, #8 Georgia Tech 62

2001 - Georgia Dome, Atlanta, Ga. #5 Georgia Tech 74, #4 Virginia 69 #1 North Carolina 70, Georgia Tech 63

2002 - Charlotte Coliseum, Charlotte, N.C. #3 Wake Forest 92, #6 Georgia Tech 83

2003 - Greensboro Coliseum, Greensboro, N.C. #4 NC State 71, #5 Georgia Tech 65

2004 - Greensboro Coliseum, Greensboro, N.C. #4 Georgia Tech 83, #5 North Carolina 82 #1 Duke 85, Georgia Tech 71

2005 - MCI Center, Washington, D.C. (Runner-up) #5 Georgia Tech 73, #4 Virginia Tech 54 Georgia Tech 78, #1 North Carolina 75 #3 Duke 69, Georgia Tech 64

2006 - Greensboro Coliseum, Greensboro, N.C. #6 Maryland 84, #11 Georgia Tech 62

2007 - St. Pete Times Forum, Tampa, Fla. #11 Wake Forest 114, #5 Georgia Tech 112 (2 ot)

2008 - Bobcats Arena, Charlotte, N.C. #7 Georgia Tech 94, #10 Virginia 76 #2 Duke 82, Georgia Tech 70

2009 - Georgia Dome, Atlanta, Ga. #12 Georgia Tech 86, #5 Clemson 81 #4 Florida State 64, Georgia Tech 62

2010 - Greensboro Coliseum, Greensboro, N.C. #7 Georgia Tech 62, #10 North Carolina 58 #7 Georgia Tech 69, #2 Maryland 64 #7 Georgia Tech 64, #11 NC State 59 #1 Duke 65, #7 Georgia Tech 61

2011 - Greensboro Coliseum, Greensboro, N.C. #6 Virginia Tech 59, #11 Georgia Tech 43

2012 - Philips Arena, Atlanta, Ga #6 Miami 54, #11 Georgia Tech 36

2013 - Greensboro Coliseum, Greensboro, N.C. #8 Boston College 84, #9 Georgia Tech 64

2014 - Greensboro Coliseum, Greensboro, N.C. #11 Georgia Tech 73, #14 Boston College 70 (ot) #6 Clemson 69, #11 Georgia Tech 65 (ot)

2015 - Greensboro Coliseum, Greensboro, N.C. #12 Boston College 66, #13 Georgia Tech 65

2016 - Verizon Center, Washington, D.C. #10 Georgia Tech 88, #7 Clemson 85 (ot) #2 Virginia 72, #10 Georgia Tech 52

2017 - Barclays Center, Brooklyn, N.Y. #14 Pittsburgh 61, #11 Georgia Tech 59

2018 - Barclays Center, Brooklyn, N.Y. #12 Boston College 87, #13 Georgia Tech 77

2019 - Spectrum Center, Charlotte, N.C. #15 Notre Dame 78, #10 Georgia Tech 71

2020 - Greensboro Coliseum, Greensboro, N.C. Georgia Tech did not participate (NCAA postseason ban)

ACC All-Tournament

- Brook Steppe, G (2nd) 1980 1983 Mark Price, G (2nd) 1984 Mark Price, G (2nd) Mark Price, G (1st), Bruce Dalrymple, G (1st), 1985 Yvon Joseph, C (2nd), John Salley, F (2nd)
- Duane Ferrell, F (1st), Mark Price, G (2nd), 1986 Tom Hammonds, F (2nd), John Salley, F (3rd) Brian Oliver, G (1st), Dennis Scott, F (1st), 1990 Kenny Anderson, G (1st), Malcolm Mackey, F (3rd)
- 1992 Malcolm Mackey, F (2nd) James Forrest, F (1st), Drew Barry, G (1st), 1993 Travis Best, G (2nd)
- 1996 Matt Harpring, F (1st),
- Stephon Marbury, G (1st) Alvin Jones, C (2nd)
- 2001 2004 B.J. Elder, G (2nd)
- 2005 Will Bynum, G (1st), Jarrett Jack, G (2nd)
- Lewis Clinch, G (2nd) 2009
- Derrick Favors, F (1st), Gani Lawal, F (2nd), 2010 Iman Shumpert, G (2nd)

Everett Case Award*

1985 Mark Price, G 1990 Brian Oliver, G 1993 James Forrest, F

*ACC Tournament MVP

Record by Site

Barclays Center, Brooklyn, N.Y.	0-2
Bobcats Arena/Spectrum Center, Charlotte, N.C.	1-2
Capital Centre, Landover, Md.	0-2
Charlotte (N.C.) Coliseum	7-6
Georgia Dome, Atlanta, Ga.	2-2
Greensboro (N.C.) Coliseum	9-17
The Omni, Atlanta, Ga.	4-2
Philips Arena, Atlanta, Ga.	0-1
St. Pete Times Forum, Tampa, Fla.	0-1
MCI/Verizon Center, Washington, D.C.	3-2

Record by Seed

	0004	
Seed (Yrs)	Record	Titles
No. 1 (2)	5-1	1
No. 2 (1)	2-1	0
No. 3 (1)	3-0	1
No. 4 (3)	2-3	0
No. 5 (7)	3-7	0
No. 6 (7)	4-7	1
No. 7 (2)	4-2	0
No. 8 (4)	0-4	0
No. 9 (2)	0-2	0
No. 10 (2)	1-2	0
No. 11 (4)	1-5	0
No. 12 (1)	1-1	0
No. 13 (2)	0-2	0

A	Deserve				
Annual	Recu	iar Se	:501	FINS	165

Year	Record	Finish	Tourney Seed	*Projection
1980	1-13	8th	8th	8th
1981	0-14	8th	8th	8th
1982	3-11	8th	8th	8th
1983	4-10	6th	6th	8th
1984	6-8	t-5th	6th	6th
1985	9-5	t-1st	1st	3rc
1986	11-3	2nd	2nd	2nc
1987	7-7	5th	5th	2nc
1988	8-6	4th	4th	3rc
1989	8-6	5th	5th	Зrc
1990	8-6	t-3rd	3rd	5th
1991	6-8	t-5th	5th	4th
1992	8-8	t-4th	4th	4th
1993	8-8	6th	6th	4th
1994	7-9	6th	6th	3rc
1995	8-8	5th	5th	6th
1996	13-3	1st	1st	6th
1997	3-13	9th	9th	6th
1998	6-10	6th	6th	9th
1999	6-10	t-5th	6th	7th
2000	5-11	8th	8th	6th
2001	8-8	t-5th	5th	8th
2002	7-9	t-5th	6th	6th
2003	7-9	5th	5th	4th
2004	9-7	t-3rd	4th	7th
2005	8-8	t-4th	5th	3rc
2006	4-12	t-10th	11th	9th
2007	8-8	t-6th	6th	4th
2008	7-9	t-7th	7th	7th
2009	2-14	12th	12th	8th
2010	7-9	7th	7th	4th
2011	5-10	t-10th	11th	9th
2012	4-12	T9th	11th	
2013	6-12	T9th	9th	9th
2014	6-12	t-11th		
2015	3-15	13th	13th	13th
2016	8-10	t-11th	10th	13th
2017	!0-10	11th	11th	14th
2017	6-12	13th	13th	9th
2018	6-12	10th	10th	
2019	11-9	5th	n/a	13t 12th
2020	11-9	4th	4th	9th
			4ui A Committee on Ir	
	ns vacated by On Operation E			in actions

ACC TOURNAMENT HISTORY

ACC Tournament Progression Chart

Team	Years	1st Rd	2nd Rd	QF	SF	F	Total	Pct.	GT vs.
Duke	1954-2020	4-1	1-0	42-18	32-14	20-12	99-45	.688	3-7
North Carolina	1954-60, 1962-2020	1-1	2-1	45-13	35-15	18-17	101-47	.682	5-4
Notre Dame	2014-20	2-1	2-1	2-1	1-1	1-0	8-4	.667	0-1
NC State	1954-2020	9-6	4-2	33-22	17-18	10-7	73-55	.570	3-3
Miami	2005-2020	8-2	1-3	3-7	1-2	1-0	14-14	.500	0-1
Maryland	1954-90, 1992-2014	7-3	0-1	28-27	9-20	3-6	47-57	.452	4-4
Pittsburgh	2014-20	2-1	2-3	1-1	0-1	0-0	5-7	.417	0-1
Boston College	2006-20	6-5	1-2	2-5	1-1	0-1	10-13	.435	1-3
South Carolina	1954-1971	N/A	N/A	9-9	3-6	1-2	13-17	.433	
Georgia Tech	1980-2020	4-11	1-1	11-17	7-4	3-4	26-37	.413	
Wake Forest	1954-2020	3-10	0-1	26-28	10-17	4-6	43-62	.410	0-4
Florida State	1992-2020	8-5	2-2	4-16	3-1	1-2	18-26	.409	0-2
Virginia	1954-2020	4-5	0-0	25-35	9-16	3-6	41-62	.398	5-4
Louisville	2015-20	0-0	2-0	0-3	0-0	0-0	2-3	.400	
Virginia Tech	2005-2020	4-4	2-2	3-6	0-3	0-0	9-15	.375	1-1
Clemson	1954-2020	3-12	2-3	13-37	2-11	0-2	20-65	.235	4-1
Syracuse	2014-20	1-0	2-1	0-2	0-0	0-0	3-4	.429	

Tournament Superlatives

Individual by Tech

- Points: 35, Will Bynum vs. North Carolina, 2005 Field goals: 13, James Forrest vs. Duke, 1993 Field goal attempts: 24, Dennis Scott vs. Duke, 1990 Field goal percentage: 1.000 (7-7), Alade Aminu vs. Wake Forest, 2007
- 3-point field goals: 6, Anthony Morrow vs. Virginia, 2008 3-point FG attempts: 15, Dennis Scott vs. N. Carolina, 1989 Free throws: 14, Mark Price vs. Duke, 1985 Free throw attempts: 14, Mark Price vs. Duke, 1985
- Free throw percentage: 1.000 (14-14), Mark Price vs. Duke,
- 1985
- Rebounds: 17, Luke Schenscher vs. North Carolina, 2004 Assists: 13, Drew Barry vs. Clemson, 1993 Turnovers: 9, Stu Lyons vs. Virginia, 1981 Blocked shots: 7, Matt Geiger vs. Virginia, 1992 Steals: 7, Jarrett Jack vs. NC State, 2003

Team by Tech

Points: 112 vs. Wake Forest, 2007 Fewest points: 36 vs. Miami, 2012 Fewest points in a win: 55 vs. Virginia, 1985 Winning margin: 19 vs. Virginia Tech, 2005 Losing margin: 29 vs. Virginia, 1981 & 1983, North Carolina, 1991 Field goals: 40 vs. Wake Forest, 2007 Field goal attempts: 75 vs. Boston College, 2013 Field goal percentage: .579 (33-57) vs. Virginia, 2008 Lowest FG percentage: .296 (21-71) vs. Duke, 2005 Field goal percentage (tournament): .508 (60-118), 2008 3-point field goals: 13 vs. Virginia, 2008 3-point FG attempts: 33 vs. North Carolina, 2001 Free throws: 26 vs. Maryland, 1983 Free throw attempts: 35 vs. Maryland, 1983; Wake Forest, 2007 Free throw percentage: .885 (23-26) vs. North Carolina, 1993 Free throw percentage (tournament): .806 (25-31), 2008 Rebounds: 47 vs. North Carolina, 2005 Assists: 23 vs. Duke, 1993 Turnovers: 24 vs. Maryland, 1996 Fewest turnovers: 6 vs. Wake Forest, 1996 Blocked shots: 13 vs. Virginia, 1992 Steals: 14 vs. North Carolina, 1985

Individual by Opponents

- Points: 41, Olivier Hanlan, Boston College, 2013 Field goals: 14, Olivier Hanlan, Boston College, 2013 Field goal attempts: 23, Junior Burrough, Virginia, 1995 Field goal percentage: .833, (5-6) Kenny Smith, North
- Carolina, 1985
- 3-point field goals: 8, Olivier Hanlan, Boston College, 2013 3-point FG attempts: 12, Donald Williams, North Carolina,
- 1993: Chris Whitney, Clemson, 1993
- Free throws: 14, Kyle Singler, Duke, 2010
- Free throw attempts: 16, Kyle Singler, Duke, 2010 Free throw percentage: 1.000, Rashad McCants (10-10),
- North Carolina, 2004 (10-10); J.J. Redick (10-10), Duke, 2005
- Rebounds: 22, Tim Duncan, Wake Forest, 1996
- Assists: 10, Rudy Archer, Maryland, 1988; Sean Singletary, Virginia, 2008
- Blocked Shots: 6, Tim Duncan, Wake Forest, 1994; Johnny Rhodes, Maryland, 1996; Josh Powell, NC State, 2003; Shelden Williams, Duke, 2005
- Steals: 5, Jeff Jones, Virginia, 1981; Landon Milbourne, Maryland, 2010

Team by Opponents

Points: 114 by Wake Forest, 2007 Fewest points: 48 by Virginia, 1985 Fewest points in a win: 51 by Maryland, 1980 Field goals: 34 by Wake Forest, 2007 Field goal attempts: 81 by Virginia, 1992 Field goal percentage: .642 (34-53) by Wake Forest, 2007 Lowest FG percentage: .247 (20-81) by Virginia, 1992 Lowest FG percentage (tournament): .375 (63-168), 2005 3-point field goals: 14 by Boston College, 2013 3-point field goal attempts: 24 by Boston College, 2013 3-point field goal percentage: .582 (14-24) by Boston College, 2013 Free throws: 33 by Virginia, 1983 Free throw attempts: 48 by Wake Forest, 2007 Free throw percentage: 1.000 (12-12) by North Carolina, 1985 Rebounds: 50 by Virginia, 2001 Assists: 22 by Wake Forest, 2007 Turnovers: 23 by Maryland, 1983 Blocked shots: 9 by Duke, 2005; Maryland, 2006 Steals: 16 by Virginia, 1981

Best Career Totals

Minimum 4 games, 2 tournaments Points: 162, Mark Price, 1983-86 (9 games) Scoring average: 20.6, Dennis Scott, 1988-90 (6) Field goals: 54, Mark Price, 1983-86 (9) Field goal attempts: 132, Mark Price, 1983-86 (9) Field goal percentage: .593 (35-59), Tom Hammonds, 1986-89 (6) 3-point field goals; 20. Tony Akins, 1999-2002 (5) 3-point FG attempts: 52, Tony Akins, 1999-2002 (5) 3-point FG percentage: .600 (9-15), Michael Maddox, 1995-96 (4) Free throws: 46, Mark Price, 1983-86 (9) Free throw attempts: 50. Mark Price, 1983-86 (9) Free throw percentage: .920 (46-50), Mark Price, 1983-86 Rebounds: 89, Malcolm Mackey, 1990-93 (9) Assists: 61, Drew Barry, 1993-96 (8) Blocked shots: 18, John Salley, 1983-86 (9) Steals: 23, Mark Price, 1983-86 (9) Games played: 9, Malcolm Mackey, 1990-93; Mark Price, 1983-86; John Salley, 1983-86; Zachery Peacock, 2007-10 **Best Tournament Totals** Points: 80. James Forrest, 1993 Scoring average: 26.7, James Forrest, 1993 Field goals: 35, James Forrest, 1993 Field goal attempts: 55, Dennis Scott, 1990 Field goal percentage: .686 (35-51), James Forrest, 1993 3-point field goals: 10, Stephon Marbury, 1996 3-point FG attempts: 27, Dennis Scott, 1990 3-point FG percentage: .667, Michael Maddox (8-12), 1996; Anthony Morrow (8-12), 2008 Free throws: 20, Mark Price (20 att.), 1985 Free throw attempts: 27, Derrick Favors (18 made), 2010 Free throw percentage: 1.000 (20-20), Mark Price, 1985 Rebounds: 39, Derrick Favors, 2010 Assists: 27, Drew Barry, 1993 Blocked shots: 12, Derrick Favors, 2010

Steals: 11, Bruce Dalrymple, 1985

2020-21 SEASON STATISTICS AND RESULTS

Game Records				Score by Periods					
Record	Overall	Home	Away	Neutral	Team	1st	2nd	ОТ	тот
ALL GAMES	15-8	10-3	4-5	1-0	Georgia Tech	755	923	60	1738
CONFERENCE	11-6	8-1	3-5	0-0	5				
NON-CONFERENCE	4-2	2-2	1-0	1-0	Opponents	696	854	59	1609

Team Box Score

No	Player				Tota		3-Poi	nt	F-Thr	ow		Rebo	ounds									
NO.	Player	GP-GS	MIN	AVG	FG-FGA	FG%	3FG-FGA	3FG%	FT-FTA	FT%	OFF	DEF	тот	AVG	PF	DQ	Α	то	BLK	STL	PTS	AVG
5	WRIGHT, Moses	23-23	822:29	35.8	167-307	.544	11-28	.393	68-102	.667	72	115	187	8.1	58	2	54	37	38	35	413	18.0
10	ALVARADO, Jose	23-23	849:29	36.9	127-248	.512	43-106	.406	59-67	.881	17	65	82	3.6	51	2	96	49	1	66	356	15.5
0	DEVOE, Michael	23-23	791:46	34.4	118-268	.440	52-134	.388	56-74	.757	17	85	102	4.4	41	0	73	58	6	27	344	15.0
4	USHER, Jordan	23-23	668:39	29.1	102-206	.495	23-75	.307	30-46	.652	14	85	99	4.3	66	1	65	51	17	36	257	11.2
3	PARHAM, Bubba	22-13	613:02	27.9	49-124	.395	29-87	.333	20-25	.800	13	46	59	2.7	55	0	34	11	0	22	147	6.7
12	MOORE, Khalid	22-8	514:28	23.4	31-86	.360	11-46	.239	26-41	.634	11	55	66	3.0	32	0	21	19	8	16	99	4.5
1	STURDIVANT, Kyle	23-0	268:33	11.7	29-67	.433	7-21	.333	13-17	.765	2	22	24	1.0	22	0	25	15	1	3	78	3.4
55	RICE, Malachi	1-0	02:05	2.1	1-1	1.000	0-0	.000	1-2	.500	0	0	0	0.0	0	0	1	0	0	0	3	3.0
11	MAXWELL, Tristan	1-0	08:12	8.2	0-2	.000	0-2	.000	3-3	1.000	0	0	0	0.0	0	0	0	0	0	0	3	3.0
24	HOWARD, Rodney	16-2	111:04	6.9	11-22	.500	0-0	.000	5-7	.714	4	18	22	1.4	23	0	3	4	7	1	27	1.7
2	GIGIBERIA, Saba	8-0	32:47	4.1	4-11	.364	1-2	.500	0-1	.000	4	10	14	1.8	10	0	2	2	0	0	9	1.1
45	MEDLOCK, Shaheed	2-0	02:01	1.0	1-1	1.000	0-0	.000	0-0	.000	0	0	0	0.0	0	0	0	0	0	0	2	1.0
23	MEKA, Jordan	1-0	08:04	8.1	0-1	.000	0-0	.000	0-0	.000	0	1	1	1.0	0	0	0	0	0	0	0	0.0
14	DIDENKO, David	5-0	09:07	1.8	0-2	.000	0-2	.000	0-0	.000	0	2	2	0.4	0	0	0	0	0	0	0	0.0
35	JAMES, Jehloni	4-0	10:23	2.6	0-0	.000	0-0	.000	0-0	.000	1	3	4	1.0	2	0	0	0	0	0	0	0.0
13	BOYD, Coleman	2-0	02:01	1.0	0-0	.000	0-0	.000	0-0	.000	0	0	0	0.0	0	0	0	0	0	0	0	0.0
34	BROADWAY, Niko	2-0	01:52	0.9	0-0	.000	0-0	.000	0-0	.000	0	0	0	0.0	0	0	0	0	0	0	0	0.0
Теа	am										28	26	54					14				
Tot	tal	23	4716		640-1346	.475	177-503	.352	281-385	.730	183	533	716	31.1	360	5	374	260	78	206	1738	75.6
Op	ponents	23	4725		593-1305	.454	165-455	.363	258-367	.703	224	569	793	34.5	350	11	328	355	63	130	1609	70.0

Team Statistics

Team Results

Att.

leam Statistics			leam Results				
	GATECH	OPP	Date	Opponent		Score	ŗ
Scoring	1738	1609	11/25/2020	Georgia St.	Lot4	120-123	Г
Points per game	75.6	70.0	11/27/2020	Mercer	L	73-83	
Scoring margin	+5.6	-	12/06/2020	vs Kentucky	w	79-62	
Field goals-att	640-1346	593-1305	12/09/2020	at Nebraska	w	75-64	
Field goal pct	.475	.454	12/15/2020	at Florida St.	L	61-74	
3 point fg-att	177-503	165-455	12/18/2020	Florida A&M	w	74-64	
3-point FG pct	.352	.363	12/20/2020	Delaware St.	w	97-69	
3-pt FG made per game	7.7	7.2	12/30/2020	North Carolina	W	72-67	
Free throws-att	281-385	258-367	01/03/2021	Wake Forest	W	70-54	
Free throw pct	.730	.703	01/20/2021	Clemson	w	83-65	
F-Throws made per game	12.2	11.2	01/23/2021	at Virginia	L	62-64	
Rebounds	716	793	01/26/2021	at Duke	L	68-75	
Rebounds per game	31.1	34.5	01/30/2021	Florida St.	w	76-65	
Rebounding margin	-3.3	-	02/01/2021	at Louisville	L	58-74	
Assists	374	328	02/06/2021	Notre Dame	w	82-80	
Assists per game	16.3	14.3	02/10/2021	Virginia	L	49-57	
Turnovers	260	355	02/12/2021	at Clemson	L	72-74	
Turnovers per game	11.3	15.4	02/14/2021	Pittsburgh	w	71-65	
Turnover margin	+4.1	-	02/20/2021	at Miami (FL)	w	87-60	
Assist/turnover ratio	1.4	0.9	02/23/2021	at Virginia Tech	W	69-53	
Steals	206	130	02/27/2021	Syracuse	W	84-77	
Steals per game	9.0	5.7	03/02/2021	Duke	Wot	81-77	
Blocks	78	63	03/05/2021	at Wake Forest	W	75-63	
Blocks per game	3.4	2.7					
Winning streak	6	2.7					
Home win streak	3	-					
Attendance	15600	9137					
Home games-Avg/Game	13-1200	9-1015					
Neutral site-Avg/Game	-	1-0					

G<u>r</u> –

2020-21 SEASON STATISTICS AND RESULTS - ACC ONLY

Game Records				Score by Periods					
Record	Overall	Home	Away	Neutral	Team	1st	2nd	ОТ	тот
ALL GAMES	11-6	8-1	3-5	0-0		_	-	17	-
CONFERENCE	11-6	8-1	3-5	0-0	Georgia Tech	548	655	17	1220
NON-CONFERENCE	0-0	0-0	0-0	0-0	Opponents	509	622	13	1144

Team Box Score

No	Diavar				Tota	h i	3-Poi	nt	F-Thr	ow		Rebo	ounds									
NO.	Player	GP-GS	MIN	AVG	FG-FGA	FG%	3FG-FGA	3FG%	FT-FTA	FT%	OFF	DEF	тот	AVG	PF	DQ	Α	то	BLK	STL	PTS	AVG
5	WRIGHT, Moses	17-17	607:40	35.7	120-226	.531	7-21	.333	41-63	.651	51	86	137	8.1	44	1	42	28	32	26	288	16.9
0	DEVOE, Michael	17-17	593:15	34.9	93-203	.458	42-102	.412	46-61	.754	10	59	69	4.1	28	0	49	38	5	21	274	16.1
10	ALVARADO, Jose	17-17	635:47	37.4	91-173	.526	29-72	.403	34-39	.872	9	52	61	3.6	33	1	72	36	0	53	245	14.4
4	USHER, Jordan	17-17	512:29	30.1	79-159	.497	19-61	.311	20-31	.645	6	59	65	3.8	46	0	47	40	13	27	197	11.6
3	PARHAM, Bubba	16-9	408:59	25.6	25-66	.379	18-50	.360	9-11	.818	6	29	35	2.2	38	0	20	9	0	15	77	4.8
12	MOORE, Khalid	16-8	378:11	23.6	21-59	.356	6-33	.182	15-25	.600	4	40	44	2.8	26	0	19	15	5	8	63	3.9
1	STURDIVANT, Kyle	17-0	185:56	10.9	22-49	.449	6-15	.400	7-8	.875	1	12	13	0.8	15	0	17	11	1	2	57	3.4
24	HOWARD, Rodney	12-0	77:20	6.4	6-13	.462	0-0	.000	2-2	1.000	4	12	16	1.3	17	0	3	1	5	1	14	1.2
2	GIGIBERIA, Saba	5-0	11:48	2.4	2-3	.667	1-1	1.000	0-0	.000	0	2	2	0.4	3	0	1	1	0	0	5	1.0
34	BROADWAY, Niko	1-0	00:13	0.2	0-0	.000	0-0	.000	0-0	.000	0	0	0	0.0	0	0	0	0	0	0	0	0.0
45	MEDLOCK, Shaheed	1-0	00:22	0.4	0-0	.000	0-0	.000	0-0	.000	0	0	0	0.0	0	0	0	0	0	0	0	0.0
14	DIDENKO, David	4-0	06:52	1.7	0-1	.000	0-1	.000	0-0	.000	0	1	1	0.3	0	0	0	0	0	0	0	0.0
35	JAMES, Jehloni	3-0	05:45	1.9	0-0	.000	0-0	.000	0-0	.000	1	2	3	1.0	2	0	0	0	0	0	0	0.0
13	BOYD, Coleman	1-0	00:22	0.4	0-0	.000	0-0	.000	0-0	.000	0	0	0	0.0	0	0	0	0	0	0	0	0.0
Теа	im										20	15	35					10				
Tot	al	17	3425		459-952	.482	128-356	.360	174-240	.725	112	369	481	28.3	252	2	270	189	61	153	1220	71.8
Ор	ponents	17	3425		428-931	.460	112-314	.357	176-251	.701	162	412	574	33.8	236	7	239	259	47	99	1144	67.3

Team Statistics

	GATECH	OPP
Scoring	1220	1144
Points per game	71.8	67.3
Scoring margin	+4.5	-
Field goals-att	459-952	428-931
Field goal pct	.482	.460
3 point fg-att	128-356	112-314
3-point FG pct	.360	.357
3-pt FG made per game	7.5	6.6
Free throws-att	174-240	176-251
Free throw pct	.725	.701
F-Throws made per game	10.2	10.4
Rebounds	481	574
Rebounds per game	28.3	33.8
Rebounding margin	-5.5	-
Assists	270	239
Assists per game	15.9	14.1
Turnovers	189	259
Turnovers per game	11.1	15.2
Turnover margin	+4.1	-
Assist/turnover ratio	1.4	0.9
Steals	153	99
Steals per game	9.0	5.8
Blocks	61	47
Blocks per game	3.6	2.8
Winning streak	6	-
Home win streak	3	-
Attendance	10800	9137
Home games-Avg/Game	9-1200	8-1142
Neutral site-Avg/Game	-	0-0

Team Results

Feam Results				
Date	Opponent		Score	Att.
12/15/2020	at Florida St.	L	61-74	2664
12/30/2020	North Carolina	W	72-67	1200
01/03/2021	Wake Forest	W	70-54	1200
01/20/2021	Clemson	W	83-65	1200
01/23/2021	at Virginia	L	62-64	250
01/26/2021	at Duke	L	68-75	0
01/30/2021	Florida St.	w	76-65	1200
02/01/2021	at Louisville	L	58-74	2868
02/06/2021	Notre Dame	w	82-80	1200
02/10/2021	Virginia	L	49-57	1200
02/12/2021	at Clemson	L	72-74	1876
02/14/2021	Pittsburgh	W	71-65	1200
02/20/2021	at Miami (FL)	W	87-60	0
02/23/2021	at Virginia Tech	W	69-53	250
02/27/2021	Syracuse	w	84-77	1200
03/02/2021	Duke	Wot	81-77	1200
03/05/2021	at Wake Forest	w	75-63	1229



| NCAA | | | | | G | /25/20 M

 |
 |
 | | Ga | | | | | | |
 | Game
Atte | ndance: |
|--|---|--|--|--|---
--
--
--
--|---
--|---|---|---|---|---|--|--

--|--|
| NCAA | | | | | |

 | 20-21 Me
 |
 | | , Ga. | | | | | | | ente de
 | | r, Kellen N |
| Georgia St 123 | | Re | cord: 1- | -0 | |

 |
 |
 | | | | | | Jinciai | 15: MB | ке нос | ens, Je
 | rry Heate | r, Kelen N |
| | | | FG | 3P | FT |

 | ounds
 |
 | | AS | то | ST | Blo | | +/- | |
 | ing By | |
| NO. Name | | Min | M-A | M-A | M-A |

 | R TOT
 |
 | D | - | - | | BS | BA | | 1 st | FG%
 | 16-28 | |
| 1 Eliel Nsoseme
25 Jalen Thomas | | | 10-13
3-5 | 0-0 | 2-3
0-0 | 7 0

 |
 |
 | 2 22 | 0 | 0 | 1 | 3
4 | 1 | 4 | 1 | 3PT%
FT%
 | 2-7
4-8 | 28.6
50 |
| 25 Jalen Thomas 2 Justin Roberts | | | 3-5 | 0-1 | 0-0 | 5 3

 |
 |
 | 1 6
5 26 | 1 | 1 | 0 | 4 | | -4 | ond | FT%
FG%
 | 4-8 | |
| 11 Corey Allen | G | | 9-16 | 3-7 | 1-3 | 1 8

 |
 |
 | 5 20
4 22 | 2 | 2 | 1 | 0 | 0 | 7 | 2"0 | FG%
3PT%
 | 16-3t
3-11 | 27.3 |
| 12 Kane Williams | G | | 7-22 | 1-6 | 6-16 | 1 1

 |
 |
 | 2 21 | 1 | 4 | 3 | 0 | 2 | -8 | | FT%
 | 4-10 | 40 |
| 4 JoJo Toppin | | 26:09 | 1-3 | 0-0 | 2-4 | 1 2

 | 2 3
 |
 | 2 4 | 1 | 1 | 0 | 1 | 1 | 1 | :01 | FG%
 | 14-32 | 43.8 |
| 0 Evan Johnson | | 20:59 | 1-4 | 1-3 | 3-4 | 0 2

 | 2 2
 |
 | 2 6 | 4 | 2 | 0 | 0 | 0 | 14 | | 3PT%
 | 5-12 | 41.7 |
| 24 Collin Moore | | 23:34 | 5-8 | 0-2 | 2-2 | 2 0

 |
 |
 | 1 12 | 1 | 2 | 1 | 1 | 0 | 0 | | FT%
 | 13-20 | |
| 32 Ryan Boyce | | 14:54 | 2-2 | 0-0 | 0-0 | 2 1

 |
 |
 | 0 4 | 0 | 1 | 1 | 0 | 0 | 9 | GM | FG%
 | 46-95 | |
| 30 Kaleb Scott | | 03:20 | 0-0 | 0-0 | 0-0 | 0 0

 |
 |
 | 0 0 | 0 | 0 | 0 | 0 | | -8 | | 3PT%
 | 10-30 | |
| 21 Kalik Brooks | | 01:09 | 0-0 | 0-0 | 0-0 | 0 0

 |
 | 0
 | 0 0 | 0 | 0 | 0 | 0 | 0 | 1 | | FT%
 | 21-38 | |
| Team
Totals | | | 46-95 | 10-30 | 21-38 | 2 1

 |
 | 37 2
 | 0 | 16 | 1
20 | 8 | 9 | 4 | 3 | | Dead
 | i Ball Re | bounds: |
| Totais | | | 40-90 | 10-30 | 21-30 | 22 3

 | 0 30
 | 37 2
 | Techn | | | | | · · | | |
 | | |
| Georgia Tech - 120 | | Re | cord: 0 | -1 | |

 |
 |
 | | -oui i | oun | | 1011 0 | | | |
 | | |
| NO. Name | | Min | FG
M-A | 3P
M-A | FT
M-A |

 | DUNDS
 | Fou
PF F
 | | AS | то | sт | Bloo
BS | BA | +/- | a st | Shoot
FG%
 | ing By
10-29 | |
| 4 Jordan Usher | F | | 5-11 | 0-3 | 5-8 | 5 5

 |
 |
 | 4 15 | 1 | 4 | 1 | 1 | 0 | -8 | 1 | 3PT%
 | 3-12 | 25.0 |
| 5 Moses Wright | | | 8-18 | 1-2 | 14-22 | 11 8

 |
 |
 | 1 31 | 2 | 1 | 2 | 0 | 1 | -6 | 1 | FT%
 | 8-12 | 61.5 |
| 24 Rodney Howa | | | 0-1 | 0-0 | 0-0 | 0 1

 |
 |
 | 0 0 | 0 | 1 | 0 | 1 | | 6 | 2 nd | FG%
 | 16-38 | |
| 0 Michael Devo | e G | | 9-25 | 3-12 | 3-4 | 5 8

 |
 |
 | 3 24 | 3 | 8 | 0 | 0 | | -9 | 1 | 3PT%
 | 4-12 | 33.3 |
| 10 Jose Alvarado | | | 8-24 | 2-7 | 11-12 | 55

 |
 |
 | 8 29 | 4 | 4 | 6 | 0 | 3 | -2 | | FT%
 | 10-18 | |
| 2 Saba Gigiberia | | 05:23 | 0-0 | 0-0 | 0-0 | 1 1

 |
 |
 | 1 0 | 0 | 0 | 0 | 0 | | -2 | :01 | FG%
 | 10-31 | 32.3 |
| 3 Bubba Parhan | n | 46:44 | 6-13 | 1-6 | 3-5 | 1 4

 |
 |
 | 1 16 | 2 | 1 | 1 | 0 | 1 | 3 | 1 | 3PT%
 | 0-8 | 0.0 |
| 12 Khalid Moore
1 Kyle Sturdiyar | nt | 29:37
01:31 | 0-6 | 0-2 | 5-8
0-0 | 1 4

 |
 |
 | 8 5
0 0 | 0 | 2 | 2 | 2 | 1 | 6
-3 | C1- | FT%
 | 23-28 | |
| Kyle Sturdivar Team | ц. | 01:31 | 0-0 | 0-0 | 0-0 | 4 1

 | 5
 | 0
 | 0 0 | 0 | 0 | J | U | U | -3 | GM | FG%
3PT%
 | 36-98 | 21.9 |
| Totals | | | 36-98 | 7-32 | 41-59 | 33 37

 |
 | 29 3
 | B6 120 | 12 | 22 | 12 | 4 | 9 | -3 | | FT%
 | 41-59 | |
| | | | | | | ,,

 |
 |
 | | | | | | ::NO | _ | _ | Dead
 | Ball Reb | ounds: 1 |
| | GSU | GaTeo | | Points | from | GS

 | SU Ga
 | Tech
 | | P | eriod | bv | Perio | od Sc | orin | a |
 | | |
| Biggest lead | | 3 (1 st 14 | :49) | Turnov | | 24

 | 4
 | 28
 | | | | | | | | | тот
 | | |
| Best Scoring Run | | 8(1 st 2: | | Paint | | 64

 |
 | 50
 | GS | u | 38 3 | 9 | 6 | 13 | 14 | 13 | 123
 | | |
| Lead Changes | 13 | | | | d Chan |

 |
 | 30
 | uu | • | 0 3 | | • | 15 | 14 | 10 | 120
 | | |
| Times Tied
Time with Lead | 17
30:17 | 17:58 | | Fast B
Bench | reaks | 34

 |
 | 16
21
 | GaTe | ch 3 | 31 4 | 6 | 6 | 13 | 14 | 10 | 120
 | | |
| | | | | | |

 |
 |
 | | | | | | | | |
 | | |
| | | | | | |

 |
 |
 | | | | | | | | |
 | | |
| | | | | | | entuc

 | cky at
 | Geor
 | Score - F
r gia Te | ch | | | | | | |
 | Game | Time: 5:0 |
| мсаа | | | | | | entuc
12/06/20

 | cky at
 | Geor
 | rgia Te | ch | | | | | | |
 | Game | Duration: |
| e | | Re | cord: 1 | | ĸ | entuc
12/06/20
202

 | CKY at
0 State F
20-21 M
 | arm Are
 | rgia Te
ana, Atlan
ketball | ch | | | | | als: Te | td Vale |
 | Game | Duration: |
| e e | | Re | cord: 1-
FG
MA | 3
3P
M-A | | entuc
12/06/20
202
Rebo

 | cky at
0 State F
 | Geor
arm Are
en's Bas
 | rgia Te
ana, Atlan
ketball | ia
ia | то | ST | Bloc | ks | uls: Te
+/- | |
 | Game | Duration:
h, Ron Gro
Period |
| Kentucky - 62 | nF | Min | FG | 3P | FT | entuc
12/06/20
202
Rebo

 | Cky at
0 State F
20-21 Me
Dunds
R TOT
 | Farm Are
en's Bas
 | rgia Te
ena, Atlan
ketbal | ia
ia | TO
3 | ST 1 | Bloc | BA | | | Shoot
 | Game
iny Green
ing By | Duration:
h, Ron Gro
Period |
| Kentucky - 62
NO. Name
23 Isaiah Jackso
30 Olivier Sarr | F | Min
32:42
29:39 | FG
M-A
4-8
1-4 | 3P
M-A
0-0
0-0 | FT
M-A
1-1
4-4 | Rebo
0R DF
0 3 9
0 3

 | Cky at
0 State F
20-21 Me
Counds
R TOT
0 12
3 3
 | Fou
PF I
3
4
 | rgia Te
ena, Atan
ketbal
sp
TP
1 9
4 6 | AS
4
2 | 3 | 1
0 | Bloc
BS
1
0 | ks
BA
0
1 - | +/-
-1
-21 | 1 st | Shoot
FG%
3PT%
FT%
 | Game
iny Green
ing By
10-24
4-9
3-4 | Duration:
, Ron Gro
Period
41.7
44.4
75 |
| Kentucky - 62
NO. Name
23 Isaiah Jackso
30 Olivier Sarr
2 Devin Askew | F | Min
32:42
29:39
26:54 | FG
M-A
4-8
1-4
1-2 | 3P
M-A
0-0
0-0
1-1 | FT
M-A
1-1
4-4
0-0 | Rebo
0R DR
0 3 9
0 3
0 1

 | cky at 0 State F 20-21 Me counds R TOT 0 12 3 1
 | Fou
PF I
3
4
 | rgia Te
ena, Atlan
ketbal | AS
4
2
1 | 3
2
2 | 1
0
1 | Bloc
BS
1
0
0 | BA
0
1 - | +/-
-1
-21
-15 | 1 st | Shoot
FG%
3PT%
FT%
FG%
 | Game
iny Green
ing By
10-24
4-9
3-4
12-25 | Duration :
h, Ron Gro
Period
41.1
44.4
75
6
48.6 |
| Kentucky - 62
NO. Name
23 Isaiah Jackso
30 Olivier Sarr
2 Devin Askew
3 Brandon Bosto | F
G
on Jr. G | Min
32:42
29:39
26:54
27:19 | FG
M-A
4-8
1-4
1-2
4-11 | 3P
M-A
0-0
0-0
1-1
3-7 | FT
M-A
1-1
4-4
0-0
0-0 | Rebo
0R DF
3 9
0 3
0 1
1 3

 | cky at 0 State F 20-21 Me counds R TOT 0 12 3 3 1 3 4
 | Fou
PF 1
3
4
1
2
 | rgia Te
ena, Atlan
ketbal | AS
4
2
1
0 | 3
2
2
3 | 1
0
1
1 | Bloc
BS
1
0
0
0 | BA
0
1 -
0 -
1 - | +/-
-1
-21
-15
-16 | 1 st | Shoot
FG%
3PT%
FT%
FG%
3PT%
 | Game
iny Green
ing By
10-24
4-9
3-4
12-25
4-11 | Duration:
h, Ron Gro
Period
41.1
44.4
75
6 48.6
36.4 |
| Kentucky - 62
NO. Name
23 Isaiah Jackso
30 Olivier Sarr
2 Devin Askew
3 Brandon Bost
5 Terrence Clarl | F
G
on Jr. G | Min
32:42
29:39
26:54
27:19
37:59 | FG
M-A
4-8
1-4
1-2
4-11
9-14 | 3P
M-A
0-0
0-0
1-1
3-7
3-4 | FT
M-A
1-1
4-4
0-0
0-0
1-2 | Rebo
0R DF
3 9
0 3
0 1
1 3
1 2

 | cky at 0 State F 20-21 Me counds R TOT 0 12 3 1 3 4 2
 | Fou
PF 1
3
4
1
2
1
 | rgia Te
ana, Atlan
ketbal
1 9
4 6
1 3
3 11
3 22 | AS
4
2
1
0
3 | 3
2
2
3
4 | 1
0
1
1
0 | Bloc
BS
1
0
0
0
0 | BA
0
1
1
3 | +/-
-1
-21
-15
-16
-8 | 1 st
2 nd | Shoot
FG%
3PT%
FT%
FG%
3PT%
FT%
 | Game
iny Green
ing By
10-24
4-9
3-4
12-25
4-11
7-7 | Duration:
h, Ron Gro
Period
44.4
75
44.4
75
44.4
100 |
| Kentucky - 62
NO. Name
23 Isaiah Jackso
30 Olivier Sarr
2 Devin Askew
3 Brandon Bost
5 Terrence Clari
10 Davion Mintz | F
G
on Jr. G | Min
32:42
29:39
26:54
27:19
37:59
27:49 | FG
M-A
4-8
1-4
1-2
4-11
9-14
2-8 | 3P
M-A
0-0
1-1
3-7
3-4
1-7 | FT
M-A
1-1
4-4
0-0
0-0
1-2
2-2 | Rebo
0R DR
3 9
0 3
0 1
1 3
1 2
0 3

 | cky at 0 State F 20-21 Me counds R TOT 0 12 3 1 3 4 2 3 3 3
 | Fou
PF 1
3
4
1
2
1
1
 | rgia Te
ana, Atlan
ketbal
1 9
4 6
1 3
3 11
3 22
1 7 | AS
4
2
1
0
3
6 | 3
2
2
3
4
2 | 1
0
1
1
0
1 | Bloc
BS
1
0
0
0
0
0
0 | BA
0
1
-
0
-
1
-
3
0 | +/-
-1
-15
-15
-16
-8
-6 | 1 st
2 nd | Shoot
FG%
3PT%
FT%
3PT%
FT%
FG%
 | Game
ing By
10-24
4-9
3-4
12-25
4-11
7-7
22-45 | Duration:
h, Ron Gro
Period
44.4
75
i 48.0
36.4
100
9 44.5 |
| Kentucky - 62
NO. Name
23 Isaiah Jackso
30 Olivier Sarr
2 Devin Askew
3 Brandon Bost
5 Terrence Clarl
10 Davion Mintz
0 Jacob Toppin | F
G
on Jr. G | Min
32:42
29:39
26:54
27:19
37:59
27:49
10:08 | FG
M-A
4-8
1-4
1-2
4-11
9-14
2-8
1-1 | 3P
M-A
0-0
1-1
3-7
3-4
1-7
0-0 | FT
M-A
1-1
4-4
0-0
0-0
1-2
2-2
0-0 | Rebo
0R DF
3 9
0 3
0 1
1 3
1 2

 | cky at 0 State F 20-21 Ma 0 State F 0 S
 | Fou
PF I
3
4
1
2
1
1
0
 | rgia Te
ena, Atlan
ketbal
1 9
4 6
1 3
3 11
3 22
1 7
0 2 | AS
4
2
1
0
3 | 3
2
2
3
4 | 1
0
1
1
0 | Bloc
BS
1
0
0
0
0 | BA
0
1
-
0
-
1
-
3
0
0 | +/-
-1
-21
-15
-16
-8 | 1 st
2 nd | Shoot
FG%
3PT%
FT%
FG%
3PT%
FT%
 | Game
ing By
10-24
4-9
3-4
12-25
4-11
7-7
22-45
8-20 | Duration :
a, Ron Gro
Period
44.4
75
6 48.6
36.4
100
9 44.9
40.0 |
| Kentucky - 62
NO. Name
23 Isaiah Jackso
30 Olivier Sarr
2 Devin Askew
3 Brandon Bost
5 Terrence Clari
10 Davion Mintz | F
G
on Jr. G | Min
32:42
29:39
26:54
27:19
37:59
27:49 | FG
M-A
4-8
1-4
1-2
4-11
9-14
2-8 | 3P
M-A
0-0
1-1
3-7
3-4
1-7 | FT
M-A
1-1
4-4
0-0
0-0
1-2
2-2 | Rebo
0R DR
3 9
0 3
0 1
1 20
0 3
0 1
1 2
0 3
0 1

 | cky at 0 State F 20-21 Ma character cha
 | Fou
PF 1
3
4
1
2
1
1
0
0
 | rgia Te
ena, Atlan
ketbal
Is
TP
TP
T
1
9
4
6
1
3
11
3
22
1
7
0
2 | AS
4
2
1
0
3
6
0 | 3
2
2
3
4
2
0 | 1
0
1
1
0
1
0 | Bloc
BS
1
0
0
0
0
0
0
0 | BA
0
1 -
0 -
1 -
3
0
0
0
0 | +/-
-1
-15
-16
-8
-6
-8 | 1 st
2 nd | Shoot
FG%
3PT%
FT%
3PT%
FT%
FG%
3PT%
FT%
 | Game
iny Green
10-24
4-9
3-4
12-25
4-11
7-7
22-46
8-20
10-11 | Duration:
A, Ron Gro
Period
44.4
75
44.4
36.4
100
944.9
40.0
90.9 |
| Kentucky - 62
NO. Name
23 Isaiah Jackso
30 Olivier Sarr
2 Davin Askew
3 Brandon Bostt
5 Terrence Clarl
10 Davion Minzz
5 Jacne Ware
11 Dontaie Allen
11 Dontaie Allen
21 Cam'Ron Fiet | F
G
on Jr. G
ke G | Min
32:42
29:39
26:54
27:19
37:59
27:49
10:08
02:14 | FG
M-A
4-8
1-4
1-2
4-11
9-14
2-8
1-1
0-0 | 3P
M-A
0-0
1-1
3-7
3-4
1-7
0-0
0-0 | FT
M-A
1-1
4-4
0-0
0-0
1-2
2-2
0-0
2-2 | Rebo
0R DR
3 9
0 3
0 1
1 3
1 2
0 3
0 1
1 3
1 2
0 3
0 1
1 0
0 0
0 0
0 0

 | cky at 0 State F 20-21 Me 0 12 3 1 3 1 3 1 3 1 3 1 3 1 0 1 0 1 0 0 0 0
 | Fou
PF 1
3
4
1
2
1
1
0
0
1
 | rgia Te
ma, Atan
ketbal
Is
TP
1
9
4
6
1
3
11
3
22
1
7
0
2
1
2
0
0
0
0
0 | AS
4
2
1
0
3
6
0
0 | 3
2
2
3
4
2
0
1
3
0 | 1
0
1
1
0
1
0
0
0 | Bloc
BS
1
0
0
0
0
0
0
0
0
0
0
0
0 | BA 0 1 0 1 0 1 3 0 0 0 0 0 0 0 0 0 0 0 0 0 0 0 0 | +/-
-1
-21
-15
-16
-8
-6
-8
2 | 1 st
2 nd | Shoot
FG%
3PT%
FT%
3PT%
FT%
FG%
3PT%
FT%
 | Game
iny Green
10-24
4-9
3-4
12-25
4-11
7-7
22-46
8-20
10-11 | Duration :
a, Ron Gro
Period
44.4
75
6 48.6
36.4
100
9 44.9
40.0 |
| Kentucky - 62
NO. Name
23 Isaiah Jackso
30 Olivier Sarr
2 Devin Askew
3 Brandon Bost
5 Terrence Clarl
10 Davion Mintz
0 Jacob Toppin
55 Lance Ware
11 Dontaie Alien
21 Cam'Ron Flet
Team | F
G
on Jr. G
ke G | Min
32:42
29:39
26:54
27:19
37:59
27:49
10:08
02:14
03:49 | FG
M-A
4-8
1-4
1-2
4-11
9-14
2-8
1-1
0-0
0-1
0-0
0-1
0-0 | 3P
M-A
0-0
1-1
3-7
3-4
1-7
0-0
0-0
0-1
0-0 | FT
M-A
1-1
4-4
0-0
0-0
1-2
2-2
0-0
2-2
0-0
2-2
0-0
0-0 | Rebo 08 08 08 09 0 3 9 0 3 0 1 1 3 1 2 0 3 1 2 0 3 1 2 0 3 0 1 1 3 1 2 0 3 0 1 1 0
 0 0<
 | cky at 0 State F 20-21 Ma 0 0 0 12 3 3 1 3 4 2 3 3 1 1 2 3 3 1 1 0 12 3 3 1 1 0 0 0 0 0 0
 | EGeol
arm Arr
Base
PF I
3
4
1
2
1
1
1
0
0
1
0
0
 | rgia Te
rna, Atlan
ketbal
TP
TP
TP
TP
TP
TP
TP
TP
TP
TP | AS
4
2
1
0
3
6
0
0
0
0
0
0
0 | 3
2
2
3
4
2
0
1
3
0
1
3
0 | 1
0
1
1
0
1
0
0
0
0 | Bloc
BS
1
0
0
0
0
0
0
0
0
0
0
0
0 | ks BA 0 1 0 1 3 0 0 0 0 0 0 0 0 0 0 0 0 0 0 | +/-
-1
-15
-16
-8
-6
-8
2
-8
-8
-8
-4 | 1 st
2 nd | Shoot
FG%
3PT%
FT%
3PT%
FG%
3PT%
FT%
 | Game
iny Green
10-24
4-9
3-4
12-25
4-11
7-7
22-46
8-20
10-11 | Duration:
A, Ron Gro
Period
44.4
75
44.4
36.4
100
944.9
40.0
90.9 |
| Kentucky - 62
NO. Name
23 Isaiah Jackso
30 Olivier Sarr
2 Devin Askew
3 Brandon Bost
5 Terrence Clarl
10 Davion Mintz
0 Jacob Toppin
5 Lance Ware
11 Dontaie Alien
21 Cam'Ron Flet
Team | F
G
on Jr. G
ke G | Min
32:42
29:39
26:54
27:19
37:59
27:49
10:08
02:14
03:49 | FG
M-A
4-8
1-4
1-2
4-11
9-14
2-8
1-1
0-0
0-1
0-0
0-1
0-0 | 3P
M-A
0-0
1-1
3-7
3-4
1-7
0-0
0-0
0-1
0-0 | FT
M-A
1-1
4-4
0-0
0-0
1-2
2-2
0-0
2-2
0-0
2-2
0-0 | Rebo
0R DR
3 9
0 3
0 1
1 3
1 2
0 3
0 1
1 3
1 2
0 3
0 1
1 0
0 0
0 0
0 0

 | cky at 0 State F 20-21 Ma 0 0 0 12 3 3 1 3 4 2 3 3 1 1 2 3 3 1 1 0 12 3 3 1 1 0 0 0 0 0 0
 | EGeol
arm Arr
Base
PF I
3
4
1
2
1
1
1
0
0
1
0
0
 | rgia Te
rna, Atlan
ketbal
TP
TP
TP
TP
TP
TP
TP
TP
TP
TP | AS
4
2
1
0
3
6
0
0
0
0
0
0
1
6 | 3
2
2
3
4
2
0
1
3
0
1
21 | 1
0
1
1
0
1
0
0
0
0
0 | Bloc
BS
1
0
0
0
0
0
0
0
0
0
0
0
1
1 | ks . BA - 0 - 1 - 0 - 1 - 3 - 0 - 0 - 0 - 0 - 0 - 0 - 0 - 0 - 0 - 0 - 0 - 5 - | +/-
-1
-15
-16
-8
-8
2
-8
-8
-8
-4
-17 | 1 st
2 nd | Shoot
FG%
3PT%
FT%
3PT%
FG%
3PT%
FT%
 | Game
iny Green
10-24
4-9
3-4
12-25
4-11
7-7
22-46
8-20
10-11 | Duration:
A, Ron Gro
Period
44.4
75
44.4
36.4
100
944.9
40.0
90.9 |
| Kentucky - 62
NO. Name
23 Isaiah Jackso
30 Olivier Sarr
2 Devin Askew
3 Brandon Bost
5 Terrence Clarl
10 Davion Mintz
55 Lance Ware
11 Dontaie Allen
21 Can'Ron Fielt
Team
Totals | F
G
on Jr. G
ke G | Min
32:42
29:39
26:54
27:19
37:59
27:49
10:08
02:14
03:49
01:27 | FG
M-A
4-8
1-4
1-2
4-11
9-14
2-8
1-1
0-0
0-1
0-0
0-1
0-0
22-49
cord: 1 | 3P
M-A
0-0
1-1
3-7
3-4
1-7
0-0
0-0
0-1
0-0
8-20 | FT M-A
1-1
4-4
0-0
0-0
2-2
2-0
0-0
0-0
0-0
10-11 | Rebo 0r Dr 3 9 0 3 12:06:22 202 3 9 0 3 0 3 0 3 0 3 0 1 1 20 0 0 0 0 0 0 0 0 0 0 0 0 0 0 0 0

 | Cky at 0 State R 0 12 3 1 3 1 3 1 3 1 0 1 0
 | Fou PF I 3 4 1 2 1 1 0 0 1 0 1 0 1 0 1 1 0 1 1
 | Is TP 1 9 4 6 1 3 3 11 3 22 1 7 2 0 0 2 1 22 1 7 2 1 2 0 0 0 0 0 14 62 | AS
4
2
1
0
3
6
0
0
0
0
0
0
1
6 | 3
2
2
3
4
2
0
1
3
0
1
21 | 1
0
1
1
0
1
0
0
0
0
0 | Bloc
BS
1
0
0
0
0
0
0
0
0
0
1
Fouls | ks . BA . 0 . 0 . 1 . 3 . 0 . 0 . 0 . 0 . 0 . 5 . 5 . | +/-
-1
-15
-16
-8
-8
2
-8
-8
-8
-4
-17 | 1 st
2 nd | Shoot
FG%
3PT%
FG%
3PT%
FG%
3PT%
FT%
Deac
 | Game
ny Green
10-24
4-9
3-4
12-25
4-11
7-7
22-45
8-20
10-11
10-11
Ball Re | Duration:
a, Ron Grr
Period
41.1.
44.4
72
548.6
36.6
36.6
100
90.5
90.5
bounds: |
| Kentucky - 62
NO. Name
23 Isaiah Jacksoo
30 Olivier Sarr
2 Devin Askew
3 Brandon Bost
5 Terrence Clarl
10 Davion Mintz
0 Jacob Toppin
5 Lance Ware
11 Dontaie Allen
21 Canr\for Flett
Team
Totals
Seergia Tech - 79 | F
G
on Jr. G
ke G | Min
32:42
29:39
26:54
27:19
37:59
27:49
10:08
02:14
03:49
01:27
Re | FG
M-A
4-8
1-4
1-2
4-11
9-14
2-8
1-1
0-0
0-1
0-0
22-49
cord: 1-
FG | 3P
M-A
0-0
1-1
3-7
3-4
1-7
0-0
0-0
0-1
0-0
8-20
-2
3P | FT
M-A
1-1
4-4
0-0
0-0
1-2
2-2
0-0
2-2
0-0
0-0
10-11
FT | Rebo or or 0 3 9 0 3 9 0 3 9 0 3 1 1 3 1 1 3 1 1 3 1 1 1 1 1 1 0 3 1 1 0
 0 <td>Cky at 0 State P 20-21 Mi 0 State P 0 S</td> <td>Four Four 3 4 1 2 1 1 0 1 0 1 0 1 0 1 0 1 0 1 0 1 0 1 0 1 0 1 0 1 0 1 0 1</td> <td>rgia Te
rna, Atlan
ketbal
Is
TP
1 9
4 6
3 11
3 22
1 7
0 2
1 2
0 0
0
0
0
14 62
Is
TP
I
I
I
I
I
I
I
I</td> <td>AS
4
2
1
0
3
6
0
0
0
0
0
0
16
Te</td> <td>3
2
2
3
4
2
0
1
3
0
1
21</td> <td>1
0
1
1
0
1
0
0
0
0
0</td> <td>Bloc
BS
1
0
0
0
0
0
0
0
0
0
0
0
0
1
Fouls</td> <td>ks . BA 0 0 1 0 - 1 - 3 0 0 0 0 0 0 0 0 0 5 - 5 - 5 - 5 - 5 - 5 - 5 - 5 - 5 - 5 - 5 - 6 - 7 - 6 - 7 - 6 - 7 - 8 - 8 -</td> <td>+/-
-1
-15
-16
-8
-8
2
-8
-8
-8
-4
-17</td> <td>1st
2nd
GM</td> <td>Shoot
FG%
FT%
FG%
3PT%
FG%
3PT%
FG%
3PT%
Deac
Shoot</td> <td>Game
ny Green
10-24
4-9
3-4
12-25
4-11
7-7
22-45
8-20
10-11
Ball Re
10-11
10-11
10-11
10-11
10-11
10-11
10-11
10-11
10-11
10-11
10-11
10-11
10-11
10-11
10-11
10-11
10-11
10-11
10-11
10-11
10-11
10-11
10-11
10-11
10-11
10-11
10-11
10-11
10-11
10-11
10-11
10-11
10-11
10-11
10-11
10-11
10-11
10-11
10-11
10-11
10-11
10-11
10-11
10-11
10-11
10-11
10-11
10-11
10-11
10-11
10-11
10-11
10-11
10-11
10-11
10-11
10-11
10-11
10-11
10-11
10-11
10-11
10-11
10-11
10-11
10-11
10-11
10-11
10-11
10-11
10-11
10-11
10-11
10-11
10-11
10-11
10-11
10-11
10-11
10-11
10-11
10-11
10-11
10-11
10-11
10-11
10-11
10-11
10-11
10-11
10-11
10-11
10-11
10-11
10-11
10-11
10-11
10-11
10-11
10-11
10-11
10-11
10-11
10-11
10-11
10-11
10-11
10-11
10-11
10-11
10-11
10-11
10-11
10-11
10-11
10-11
10-11
10-11
10-11
10-11
10-11
10-11
10-11
10-11
10-11
10-11
10-11
10-11
10-11
10-11
10-11
10-11
10-11
10-11
10-11
10-11
10-11
10-11
10-11
10-11
10-11
10-11
10-11
10-11
10-11
10-11
10-11
10-11
10-11
10-11
10-11
10-11
10-11
10-11
10-11
10-11
10-11
10-11
10-110
10-11
10-11
10-11
10-11
10-11
10-11
10-11
10-11
10-11
10-11
10-11
10-11
10-11
10-11
10-11
10-11
10-11
10-11
10-11
10-11
10-11
10-11
10-11
10-11
10-11
10-11
10-11
10-11
10-11
10-11
10-11
10-11
10-11
10-11
10-11
10-11
10-11
10-11
10-11
10-11
10-11
10-11
10-11
10-11
10-11
10-11
10-11
10-11
10-11
10-11
10-11
10-11
10-11
10-11
10-11
10-11
10-11
10-11
10-11
10-11
10-11
10-11
10-11
10-11
10-11
10-11
10-11
10-11
10-11
10-11
10-11
10-11
10-11
10-11
10-11
10-11
10-11
10-11
10-11
10-11
10-11
10-11
10-11
10-11
10-11
10-11
10-11
10-11
10-11
10-11
10-11
10-11
10-11
10-11
10-11
10-11
10-11
10-11
10-11
10-11
10-11
10-11
10-11
10-11
10-11
10-11
10-11
10-11
10-11
10-11
10-11
10-11
10-11
10-11
10-11
10-11
10-11
10-11
10-11
10-11
10-11
10-11
10-11
10-11
10-11
10-11
10-11
10-11
10-11
10-11
10-11
10-11
10-11
10-11
10-11
10-11
10-11
10-11
10-11
10-11
10-11
10-11
10-11
10-11
10-11
10-11
10-11
10-11
10-11
10-11
10-11
10-11
10-11
10-11
10-11
10-11
10-11
10-11
10-11
10-11
10-11
10-11
10-11
10-11
10-11
10-11
10-11
10-11
10-11
10-11
10-</td> <td>Duration:
b, Ron Ground
Period
4 41.1
44.4
44.4
44.4
44.4
44.4
40.0
90.0
90.0
90.0
90.0
Period</td>
 | Cky at 0 State P 20-21 Mi 0 State P 0 S
 | Four Four 3 4 1 2 1 1 0 1 0 1 0 1 0 1 0 1 0 1 0 1 0 1 0 1 0 1 0 1 0 1 0 1 | rgia Te
rna, Atlan
ketbal
Is
TP
1 9
4 6
3 11
3 22
1 7
0 2
1 2
0 0
0
0
0
14 62
Is
TP
I
I
I
I
I
I
I
I
 | AS
4
2
1
0
3
6
0
0
0
0
0
0
16
Te | 3
2
2
3
4
2
0
1
3
0
1
21 | 1
0
1
1
0
1
0
0
0
0
0 | Bloc
BS
1
0
0
0
0
0
0
0
0
0
0
0
0
1
Fouls | ks . BA 0 0 1 0 - 1 - 3 0 0 0 0 0 0 0 0 0 5 - 5 - 5 - 5 - 5 - 5 - 5 - 5 - 5 - 5 - 5 - 6 - 7 - 6 - 7 - 6 - 7 - 8 - 8 - | +/-
-1
-15
-16
-8
-8
2
-8
-8
-8
-4
-17 | 1 st
2 nd
GM | Shoot
FG%
FT%
FG%
3PT%
FG%
3PT%
FG%
3PT%
Deac
Shoot
 | Game
ny Green
10-24
4-9
3-4
12-25
4-11
7-7
22-45
8-20
10-11
Ball Re
10-11
10-11
10-11
10-11
10-11
10-11
10-11
10-11
10-11
10-11
10-11
10-11
10-11
10-11
10-11
10-11
10-11
10-11
10-11
10-11
10-11
10-11
10-11
10-11
10-11
10-11
10-11
10-11
10-11
10-11
10-11
10-11
10-11
10-11
10-11
10-11
10-11
10-11
10-11
10-11
10-11
10-11
10-11
10-11
10-11
10-11
10-11
10-11
10-11
10-11
10-11
10-11
10-11
10-11
10-11
10-11
10-11
10-11
10-11
10-11
10-11
10-11
10-11
10-11
10-11
10-11
10-11
10-11
10-11
10-11
10-11
10-11
10-11
10-11
10-11
10-11
10-11
10-11
10-11
10-11
10-11
10-11
10-11
10-11
10-11
10-11
10-11
10-11
10-11
10-11
10-11
10-11
10-11
10-11
10-11
10-11
10-11
10-11
10-11
10-11
10-11
10-11
10-11
10-11
10-11
10-11
10-11
10-11
10-11
10-11
10-11
10-11
10-11
10-11
10-11
10-11
10-11
10-11
10-11
10-11
10-11
10-11
10-11
10-11
10-11
10-11
10-11
10-11
10-11
10-11
10-11
10-11
10-11
10-11
10-11
10-11
10-11
10-11
10-11
10-11
10-11
10-11
10-11
10-11
10-11
10-11
10-11
10-11
10-11
10-11
10-11
10-11
10-11
10-11
10-11
10-11
10-11
10-11
10-110
10-11
10-11
10-11
10-11
10-11
10-11
10-11
10-11
10-11
10-11
10-11
10-11
10-11
10-11
10-11
10-11
10-11
10-11
10-11
10-11
10-11
10-11
10-11
10-11
10-11
10-11
10-11
10-11
10-11
10-11
10-11
10-11
10-11
10-11
10-11
10-11
10-11
10-11
10-11
10-11
10-11
10-11
10-11
10-11
10-11
10-11
10-11
10-11
10-11
10-11
10-11
10-11
10-11
10-11
10-11
10-11
10-11
10-11
10-11
10-11
10-11
10-11
10-11
10-11
10-11
10-11
10-11
10-11
10-11
10-11
10-11
10-11
10-11
10-11
10-11
10-11
10-11
10-11
10-11
10-11
10-11
10-11
10-11
10-11
10-11
10-11
10-11
10-11
10-11
10-11
10-11
10-11
10-11
10-11
10-11
10-11
10-11
10-11
10-11
10-11
10-11
10-11
10-11
10-11
10-11
10-11
10-11
10-11
10-11
10-11
10-11
10-11
10-11
10-11
10-11
10-11
10-11
10-11
10-11
10-11
10-11
10-11
10-11
10-11
10-11
10-11
10-11
10-11
10-11
10-11
10-11
10-11
10-11
10-11
10-11
10-11
10-11
10-11
10-11
10-11
10-11
10-11
10-11
10-11
10-11
10-11
10-11
10-11
10-11
10-11
10-11
10-11
10-11
10-11
10-11
10-11
10-11
10-11
10-11
10-11
10-11
10-11
10-11
10-11
10-11
10-11
10-11
10-11
10-11
10-11
10- | Duration:
b, Ron Ground
Period
4 41.1
44.4
44.4
44.4
44.4
44.4
40.0
90.0
90.0
90.0
90.0
Period |
| Kentucky - 62
NO. Name
23 Isalah Jackso
30 Olivier Sarr
2 Devin Askew
3 Brandon Bost
5 Terrence Clara
3 Brandon Bost
5 Terrence Clara
10 Davion Mintz
10 Davion
10 Davion Mintz
10 Davion Mintz
10 Davion Mintz
10 Da | F
G
on Jr. G
ke G
cher | Min
32:42
29:39
26:54
27:19
37:59
27:49
10:08
02:14
03:49
01:27
Re
Min | FG
M-A
4-8
1-4
1-2
4-11
9-14
2-8
1-1
0-0
0-1
0-0
0-1
0-0
22-49
Cord: 1-
FG
M-A | 3P
M-A
0-0
1-1
3-7
3-4
1-7
0-0
0-0
0-1
0-0
8-20 | FT M-A
1-1
4-4
0-0
0-0
2-2
2-0
0-0
0-0
0-0
10-11 | Rebo 0r Dr 3 9 0 3 12:06:22 202 3 9 0 3 0 3 0 3 0 3 0 1 1 20 0 0 0 0 0 0 0 0 0 0 0 0 0 0 0 0

 | Cky at 0 0 State P 20-21 Mi 0 0 State P 0 0 0 0 0 0 0 0 0 0 0 0 0 0 0 0 0 0 0 0 0 0 0 0 0 0 0 0 0 0 0 0 0 0
 | Fou Fou 1 3 4 1 2 1 1 0 0 1 0 1 0 1 0 13 - - Fou - - PF r Fou - | rgia Te
rna, Atlan
ketbal
Is
TP
1 9
4 6
3 11
3 22
1 7
0 2
1 2
0 0
0
0
0
14 62
Is
TP
I
I
I
I
I
I
I
I
 | AS
4
2
1
0
3
6
0
0
0
0
0
0
16
Te | 3
2
2
3
4
2
0
1
3
0
1
21 | 1
0
1
1
0
1
0
0
0
0
0
4
(cal | Bloc
BS
1
0
0
0
0
0
0
0
0
0
0
0
0
1
Fouls | ks . BBA 0 0 1 0 - 1 - 3 0 0 0 0 0 0 0 0 0 0 0 0 0 0 0 5 - 5:::NC | +/-
-1
-15
-16
-8
-6
-8
2
-8
-4
-17
DNE | 1 st
2 nd
GM | Shoot
FG%
3PT%
FG%
3PT%
FG%
3PT%
FT%
Deac
 | Game
ing By
10-24
4-9
3-4
12-25
4-11
12-25
4-11
7-7
7-7
22-45
8-20
10-11
17-7
7
7-7
22-45
8-20
10-11
17-7
7
8-20
10-14
10-14
10-14
10-14
10-14
10-14
10-14
10-14
10-14
10-14
10-14
10-14
10-14
10-14
10-14
10-14
10-14
10-14
10-14
10-14
10-14
10-14
10-14
10-14
10-14
10-14
10-14
10-14
10-14
10-14
10-14
10-14
10-14
10-14
10-14
10-14
10-14
10-14
10-14
10-14
10-14
10-14
10-14
10-14
10-14
10-14
10-14
10-14
10-14
10-14
10-14
10-14
10-14
10-14
10-14
10-14
10-14
10-14
10-14
10-14
10-14
10-14
10-14
10-14
10-14
10-14
10-14
10-14
10-14
10-14
10-14
10-14
10-14
10-14
10-14
10-14
10-14
10-14
10-14
10-14
10-14
10-14
10-14
10-14
10-14
10-14
10-14
10-14
10-14
10-14
10-14
10-14
10-14
10-14
10-14
10-14
10-14
10-14
10-14
10-14
10-14
10-14
10-14
10-14
10-14
10-14
10-14
10-14
10-14
10-14
10-14
10-14
10-14
10-14
10-14
10-14
10-14
10-14
10-14
10-14
10-14
10-14
10-14
10-14
10-14
10-14
10-14
10-14
10-14
10-14
10-14
10-14
10-14
10-14
10-14
10-14
10-14
10-14
10-14
10-14
10-14
10-14
10-14
10-14
10-14
10-14
10-14
10-14
10-14
10-14
10-14
10-14
10-14
10-14
10-14
10-14
10-14
10-14
10-14
10-14
10-14
10-14
10-14
10-14
10-14
10-14
10-14
10-14
10-14
10-14
10-14
10-14
10-14
10-14
10-14
10-14
10-14
10-14
10-14
10-14
10-14
10-14
10-14
10-14
10-14
10-14
10-14
10-14
10-14
10-14
10-14
10-14
10-14
10-14
10-14
10-14
10-14
10-14
10-14
10-14
10-14
10-14
10-14
10-14
10-14
10-14
10-14
10-14
10-14
10-14
10-14
10-14
10-14
10-14
10-14
10-14
10-14
10-14
10-14
10-14
10-14
10-14
10-14
10-14
10-14
10-14
10-14
10-14
10-14
10-14
10-14
10-14
10-14
10-14
10-14
10-14
10-10-14
10-14
10-14
10-14
10-14
10-14
10-14
10-14
10-14
10-14
10-14
10-14
10-14
10-14
10-14
10-14
10-14
10-14
10-14
10-14
10-14
10-14
10-14
10-14
10-14
10-14
10-14
10-14
10-14
10-14
10-14
10-14
10-14
10-14
10-14
10-14
10-14
10-14
10-14
10-14
10-14
10-14
10-14
10-14
10-14
10-14
10-14
10-14
10-14
10-14
10-14
10-14
10-14
10-14
10-14
10-14
10-14
10-14
10-14
10-14
10-14
10-14
10-14
10-14
10-14
10-14
10-14
10-14
10-14
10-14
10-14
10-14
10-14
10-14
10-14
10-14
10-14
10-14
10-14
10-14
10-14
10-14
10-14
10-14
10-14
10-1 | Duration:
b, Ron Ground
Period
4 41.1
44.4
44.4
44.4
44.4
44.4
40.0
90.0
90.0
90.0
90.0
Period |
| Kentucky - 62
NO. Name
23 Isaiah Jacksoo
30 Olivier Sarr
2 Devin Askew
3 Brandon Bost
5 Terrence Clarl
10 Davion Mintz
0 Jacob Toppin
5 Lance Ware
11 Dontaie Allen
21 Canr\for Flett
Team
Totals
Seergia Tech - 79 | F
G
on Jr. G
ke G
cher | Min
32:42
29:39
26:54
27:19
37:59
27:49
10:08
02:14
03:49
01:27
Re
Min
24:36 | FG
M-A
4-8
1-4
1-2
4-11
9-14
2-8
1-1
0-0
0-1
0-0
0-1
0-0
22-49
cord: 1
FG
M-A
5-10 | 3P
M-A
0-0
0-0
1-1
3-7
3-4
1-7
0-0
0-0
0-1
0-0
0-1
0-0
8-20
-2
-2
3P
M-A
2-3 | FT
M-A
1-1
4-4
0-0
0-0
1-2
2-2
0-0
2-2
0-0
0-0
10-11
FT
M-A | Rebo or or 0 3 9 0 3 9 0 3 9 0 3 1 1 3 1 1 3 1 1 3 1 1 3 1 1 0 3 1 1 0
 0 <td>Cky at 0 State F 0 12 3 3 1 1 2 3 3 3 1 1 2 3 3 3 1 1 0 1 0 0</td> <td>Fou 9 1 2 1 2 1 0 1 0 13 4 1 0 13</td> <td>rgia Te
rna, Atlan
ketbal
is
TP
1 9
4 6
1 3
3 11
3 12
1 7
0 2
1 2
0 0
0 0
0 0
14 62
is
is
is
is
is
is
is
is</td> <td>AS
4
2
1
0
3
6
0
0
0
0
0
16
Te
AS</td> <td>3
2
2
3
4
2
0
1
3
0
1
21
echni</td> <td>1
0
1
1
0
1
0
0
0
0
0
0
0
0
0
0
0
0
0
0</td> <td>Bloc
BS
1
0
0
0
0
0
0
0
0
0
0
0
0
0</td> <td>ks . 0 1 1 - 0 - 1 - 3 0 0 - 3 0 0 0 0 - 5 - 55 - 55 - 58::NC - 684 -</td> <td>+/-
-1
-15
-16
-8
-6
-8
2
-8
-4
-17
DNE
+/-</td> <td>1st
2nd
GM</td> <td>Shoot
FG%
3PT%
FG%
3PT%
FG%
3PT%
FT%
Deac
Shoot
FG%</td> <td>Game
ing By
10-24
4-9
3-4
12-25
4-11
12-25
4-11
7-7
7-7
22-45
8-20
10-11
17-7
7
7-7
22-45
8-20
10-11
17-7
7
8-20
10-14
10-14
10-14
10-14
10-14
10-14
10-14
10-14
10-14
10-14
10-14
10-14
10-14
10-14
10-14
10-14
10-14
10-14
10-14
10-14
10-14
10-14
10-14
10-14
10-14
10-14
10-14
10-14
10-14
10-14
10-14
10-14
10-14
10-14
10-14
10-14
10-14
10-14
10-14
10-14
10-14
10-14
10-14
10-14
10-14
10-14
10-14
10-14
10-14
10-14
10-14
10-14
10-14
10-14
10-14
10-14
10-14
10-14
10-14
10-14
10-14
10-14
10-14
10-14
10-14
10-14
10-14
10-14
10-14
10-14
10-14
10-14
10-14
10-14
10-14
10-14
10-14
10-14
10-14
10-14
10-14
10-14
10-14
10-14
10-14
10-14
10-14
10-14
10-14
10-14
10-14
10-14
10-14
10-14
10-14
10-14
10-14
10-14
10-14
10-14
10-14
10-14
10-14
10-14
10-14
10-14
10-14
10-14
10-14
10-14
10-14
10-14
10-14
10-14
10-14
10-14
10-14
10-14
10-14
10-14
10-14
10-14
10-14
10-14
10-14
10-14
10-14
10-14
10-14
10-14
10-14
10-14
10-14
10-14
10-14
10-14
10-14
10-14
10-14
10-14
10-14
10-14
10-14
10-14
10-14
10-14
10-14
10-14
10-14
10-14
10-14
10-14
10-14
10-14
10-14
10-14
10-14
10-14
10-14
10-14
10-14
10-14
10-14
10-14
10-14
10-14
10-14
10-14
10-14
10-14
10-14
10-14
10-14
10-14
10-14
10-14
10-14
10-14
10-14
10-14
10-14
10-14
10-14
10-14
10-14
10-14
10-14
10-14
10-14
10-14
10-14
10-14
10-14
10-14
10-14
10-14
10-14
10-14
10-14
10-14
10-14
10-14
10-14
10-14
10-14
10-14
10-14
10-14
10-14
10-14
10-14
10-14
10-14
10-14
10-14
10-14
10-14
10-14
10-14
10-14
10-14
10-14
10-14
10-14
10-14
10-14
10-14
10-14
10-14
10-14
10-14
10-14
10-14
10-14
10-14
10-14
10-10-14
10-14
10-14
10-14
10-14
10-14
10-14
10-14
10-14
10-14
10-14
10-14
10-14
10-14
10-14
10-14
10-14
10-14
10-14
10-14
10-14
10-14
10-14
10-14
10-14
10-14
10-14
10-14
10-14
10-14
10-14
10-14
10-14
10-14
10-14
10-14
10-14
10-14
10-14
10-14
10-14
10-14
10-14
10-14
10-14
10-14
10-14
10-14
10-14
10-14
10-14
10-14
10-14
10-14
10-14
10-14
10-14
10-14
10-14
10-14
10-14
10-14
10-14
10-14
10-14
10-14
10-14
10-14
10-14
10-14
10-14
10-14
10-14
10-14
10-14
10-14
10-14
10-14
10-14
10-14
10-14
10-14
10-14
10-14
10-14
10-1</td> <td>Duration:
b, Ron Gro
Period
4 1.1.1
74
74
44.4
74
74
36
100
100
100
100
100
100
100
10</td>
 | Cky at 0 State F 0 12 3 3 1 1 2 3 3 3 1 1 2 3 3 3 1 1 0 1 0 0
 | Fou 9 1 2 1 2 1 0 1 0 13 4 1 0 13
 | rgia Te
rna, Atlan
ketbal
is
TP
1 9
4 6
1 3
3 11
3 12
1 7
0 2
1 2
0 0
0 0
0 0
14 62
is
is
is
is
is
is
is
is | AS
4
2
1
0
3
6
0
0
0
0
0
16
Te
AS | 3
2
2
3
4
2
0
1
3
0
1
21
echni | 1
0
1
1
0
1
0
0
0
0
0
0
0
0
0
0
0
0
0
0 | Bloc
BS
1
0
0
0
0
0
0
0
0
0
0
0
0
0 | ks . 0 1 1 - 0 - 1 - 3 0 0 - 3 0 0 0 0 - 5 - 55 - 55 - 58::NC - 684 - | +/-
-1
-15
-16
-8
-6
-8
2
-8
-4
-17
DNE
+/- | 1 st
2 nd
GM | Shoot
FG%
3PT%
FG%
3PT%
FG%
3PT%
FT%
Deac
Shoot
FG%
 | Game
ing By
10-24
4-9
3-4
12-25
4-11
12-25
4-11
7-7
7-7
22-45
8-20
10-11
17-7
7
7-7
22-45
8-20
10-11
17-7
7
8-20
10-14
10-14
10-14
10-14
10-14
10-14
10-14
10-14
10-14
10-14
10-14
10-14
10-14
10-14
10-14
10-14
10-14
10-14
10-14
10-14
10-14
10-14
10-14
10-14
10-14
10-14
10-14
10-14
10-14
10-14
10-14
10-14
10-14
10-14
10-14
10-14
10-14
10-14
10-14
10-14
10-14
10-14
10-14
10-14
10-14
10-14
10-14
10-14
10-14
10-14
10-14
10-14
10-14
10-14
10-14
10-14
10-14
10-14
10-14
10-14
10-14
10-14
10-14
10-14
10-14
10-14
10-14
10-14
10-14
10-14
10-14
10-14
10-14
10-14
10-14
10-14
10-14
10-14
10-14
10-14
10-14
10-14
10-14
10-14
10-14
10-14
10-14
10-14
10-14
10-14
10-14
10-14
10-14
10-14
10-14
10-14
10-14
10-14
10-14
10-14
10-14
10-14
10-14
10-14
10-14
10-14
10-14
10-14
10-14
10-14
10-14
10-14
10-14
10-14
10-14
10-14
10-14
10-14
10-14
10-14
10-14
10-14
10-14
10-14
10-14
10-14
10-14
10-14
10-14
10-14
10-14
10-14
10-14
10-14
10-14
10-14
10-14
10-14
10-14
10-14
10-14
10-14
10-14
10-14
10-14
10-14
10-14
10-14
10-14
10-14
10-14
10-14
10-14
10-14
10-14
10-14
10-14
10-14
10-14
10-14
10-14
10-14
10-14
10-14
10-14
10-14
10-14
10-14
10-14
10-14
10-14
10-14
10-14
10-14
10-14
10-14
10-14
10-14
10-14
10-14
10-14
10-14
10-14
10-14
10-14
10-14
10-14
10-14
10-14
10-14
10-14
10-14
10-14
10-14
10-14
10-14
10-14
10-14
10-14
10-14
10-14
10-14
10-14
10-14
10-14
10-14
10-14
10-14
10-14
10-14
10-14
10-14
10-14
10-14
10-14
10-14
10-14
10-14
10-14
10-14
10-14
10-14
10-14
10-14
10-14
10-14
10-14
10-14
10-14
10-14
10-14
10-14
10-14
10-14
10-14
10-14
10-10-14
10-14
10-14
10-14
10-14
10-14
10-14
10-14
10-14
10-14
10-14
10-14
10-14
10-14
10-14
10-14
10-14
10-14
10-14
10-14
10-14
10-14
10-14
10-14
10-14
10-14
10-14
10-14
10-14
10-14
10-14
10-14
10-14
10-14
10-14
10-14
10-14
10-14
10-14
10-14
10-14
10-14
10-14
10-14
10-14
10-14
10-14
10-14
10-14
10-14
10-14
10-14
10-14
10-14
10-14
10-14
10-14
10-14
10-14
10-14
10-14
10-14
10-14
10-14
10-14
10-14
10-14
10-14
10-14
10-14
10-14
10-14
10-14
10-14
10-14
10-14
10-14
10-14
10-14
10-14
10-14
10-14
10-14
10-14
10-14
10-1 | Duration:
b, Ron Gro
Period
4 1.1.1
74
74
44.4
74
74
36
100
100
100
100
100
100
100
10 |
| Kentucky - 62
NO. Name
23 Isaiah Jackso
30 Olivier Sarr
2 Devin Askew
3 Brandon Bosti
5 Terrence Clard
10 Davion Mintz
5 Tarrence Clard
5 Lance Ware
11 Dontale Allen
21 Cam'Roh
Totals
Georgia Tech - 79
NO. Name
4 Jordan Usher
5 Moses Wright
0 Michael Devo | F G
Gon Jr. G
ke G
cher
F
F
F
F
e G | Min
32:42
29:39
26:54
27:19
37:59
27:49
10:08
02:14
03:49
01:27
Re
Min
24:36
33:12
31:18 | FG
M-A
4-8
1-4
1-2
4-11
9-14
2-8
1-1
0-0
0-1
0-0
22-49
cord: 1-
FG
M-A | 3P
M-A
0-0
0-0
1-1
3-7
3-4
1-7
0-0
0-0
0-1
0-0
0-1
0-0
8-20
-2
-2
3P
M-A
2-3 | К
FT
M-A
1-1
1-1
4-4
4-4
4-4
0-0
0-0
1-2
2-2
0-0
0-0
2-2
0-0
0-0
10-11
К
М-А
0-0
0-0
0-0
1-2
2-2
0-0
0-0
0-0
0-0
1-2
2-2
0-0
0-0
0-0
0-0
0-0
0-0
0 | Rebo OR DF 0 R 0 0 0 0 R 0 0 1 1 0 0 0 0 0 1 1 2 0 1 0 0 0 0 0 0 0 0 0 0 0 0 0 0 0 0 0 0 0 0 0 0 0 0 0 0 0 0 0 0 0 0 0 0 0 0 0 0 0 0 0 0 0 0 0 0 0 0 0 0 0 0 0 0 0 0 0 0 0 0 0 0 0 0

 | Cocky at
0 State P
20-21 M
0 12
3 3
1 1
3 4
1 2
3 3
1 1
3 4
1 2
3 3
1 1
0 12
2 3
3 3
1 1
0 12
2 3
3 3
1 1
0 12
2 3
3 3
1 1
0 12
3 3
1 1
0 12
3 3
1 1
0 12
3 3
1 1
0 12
1 1
0 1
0 0
0 0
0 0
0 0
0 0
0 0
 | Four Four 9 1 1 2 1 1 0 1 1 1 1 1 1 1 1 1 1 1 1 1 </td <td>rgia Te
rna, Atlan
ketbal
sp
pp
TP
1 9
4 1 3
3 11
1 2
1 7
0 2
1 2
0 0
0 0
0 0
0 0
0 0
14 62
sp
pp
TP
1 9
4 4 5
1 2
2 0 0
0 0
0 0
0 0
1 2
2 0
1 2
1 2
0 0
0 0
0 0
0 0
0 0
0 0
0 0
0 0
0 0
0</td> <td>AS
4
2
1
0
3
6
0
0
0
0
0
0
16
AS
3
3</td> <td>3
2
2
3
4
2
0
1
3
0
1
21
21
0
chni
7
0</td> <td>1
0
1
1
0
1
0
0
0
0
0
0
4
5
5
5
3</td> <td>Bloc
BS
1
0
0
0
0
0
0
0
0
0
0
0
0
0
0
0
0
0
0</td> <td>EKS . 0 1 0 - 1 - 3 0 0 0 0 0 0 0 0 0 0 0 0 0 0 0 0 0 0 0 0 0 0 0 0 0</td> <td>+/-
-1
-15
-16
-8
-6
-8
2
-8
-4
-17
DNE
+/-
7</td> <td>1st
2nd
GM</td> <td>Shoot
FG%
3PT%
FG%
3PT%
FG%
3PT%
Deac
Shoot
FG%
3PT%</td> <td>Game
ing By
10-24
4-9
3-4
12-25
4-11
12-24
8-20
10-11
17-7
7-7
22-45
8-20
10-11
1 Ball Re
ing By
13-31
3-9
3-9</td> <td>Duration:
, Ron Greriod
41.1.
44.4
44.4
46.4
36.6
36.6
30.6
90.9
90.9
Period
41.3
37.7
40.0
40.0
90.9
90.9
90.9
90.9
90.9
90.9
90.9
90.9
90.9
90.9
90.9
90.9
90.9
90.9
90.9
90.9
90.9
90.9
90.9
90.9
90.9
90.9
90.9
90.9
90.9
90.9
90.9
90.9
90.9
90.9
90.9
90.9
90.9
90.9
90.9
90.9
90.9
90.9
90.9
90.9
90.9
90.9
90.9
90.9
90.9
90.9
90.9
90.9
90.9
90.9
90.9
90.9
90.9
90.9
90.9
90.9
90.9
90.9
90.9
90.9
90.9
90.9
90.9
90.9
90.9
90.9
90.9
90.9
90.9
90.9
90.9
90.9
90.9
90.9
90.9
90.9
90.9
90.9
90.9
90.9
90.9
90.9
90.9
90.9
90.9
90.9
90.9
90.9
90.9
90.9
90.9
90.9
90.9
90.9
90.9
90.9
90.9
90.9
90.9
90.9
90.9
90.9
90.9
90.9
90.9
90.9
90.9
90.9
90.9
90.9
90.9
90.9
90.9
90.9
90.9
90.9
90.9
90.9
90.9
90.9
90.9
90.9
90.9
90.9
90.9
90.9
90.9
90.9
90.9
90.9
90.9
90.9
90.9
90.9
90.9
90.9
90.9
90.9
90.9
90.9
90.9
90.9
90.9
90.9
90.9
90.9
90.9
90.9
90.9
90.9
90.9
90.9
90.9
90.9
90.9
90.9
90.9
90.9
90.9
90.9
90.9
90.9
90.9
90.9
90.9
90.9
90.9
90.9
90.9
90.9
90.9
90.9
90.9
90.9
90.9
90.9
90.9
90.9
90.9
90.9
90.9
90.9
90.9
90.9
90.9
90.9
90.9
90.9
90.9
90.9
90.9
90.9
90.9
90.9
90.9
90.9
90.9
90.9
90.9
90.9
90.9
90.9
90.9
90.9
90.9
90.9
90.9
90.9
90.9
90.9
90.9
90.9
90.9
90.9
90.9
90.9
90.9
90.9
90.9
90.9
90.9
90.9
90.9
90.9
90.9
90.9
90.9
90.9
90.9
90.9
90.9
90.9
90.9
90.9
90.9
90.9
90.9
90.9
90.9
90.9
90.9
90.9
90.9
90.9
90.9
90.9
90.9
90.9
90.9
90.9
90.9
90.9
90.9
90.9
90.9
90.9
90.9
90.9
90.9
90.9
90.9
90.9
90.9
90.9
90.9
90.9
90.9
90.9
90.9
90.9
90.9
90.9
90.9
90.9
90.9
90.9
90.9
90.9
90.9
90.9
90.9
90.9
90.9
90.9
90.9
90.9
90.9
90.9
90.9
90.9
90.9
90.9
90.9
90.9
90.9
90.9
90.9
90.9
90.9
90.9
90.9
90.9
90.9
90.9
90.9
90.9
90.9
90.9
90.9
90.9
90.9
90.9
90.9
90.9
90.9
90.9
90.9
90.9
90.9
90.9
90.9
90.9
9</td>
 | rgia Te
rna, Atlan
ketbal
sp
pp
TP
1 9
4 1 3
3 11
1 2
1 7
0 2
1 2
0 0
0 0
0 0
0 0
0 0
14 62
sp
pp
TP
1 9
4 4 5
1 2
2 0 0
0 0
0 0
0 0
1 2
2 0
1 2
1 2
0 0
0 0
0 0
0 0
0 0
0 0
0 0
0 0
0 0
0 | AS
4
2
1
0
3
6
0
0
0
0
0
0
16
AS
3
3 | 3
2
2
3
4
2
0
1
3
0
1
21
21
0
chni
7
0 | 1
0
1
1
0
1
0
0
0
0
0
0
4
5
5
5
3 | Bloc
BS
1
0
0
0
0
0
0
0
0
0
0
0
0
0
0
0
0
0
0 | EKS . 0 1 0 - 1 - 3 0 0 0 0 0 0 0 0 0 0 0 0 0 0 0 0 0 0 0 0 0 0 0 0 0 | +/-
-1
-15
-16
-8
-6
-8
2
-8
-4
-17
DNE
+/-
7 | 1 st
2 nd
GM | Shoot
FG%
3PT%
FG%
3PT%
FG%
3PT%
Deac
Shoot
FG%
3PT%
 | Game
ing By
10-24
4-9
3-4
12-25
4-11
12-24
8-20
10-11
17-7
7-7
22-45
8-20
10-11
1 Ball Re
ing By
13-31
3-9
3-9 | Duration:
, Ron Greriod
41.1.
44.4
44.4
46.4
36.6
36.6
30.6
90.9
90.9
Period
41.3
37.7
40.0
40.0
90.9
90.9
90.9
90.9
90.9
90.9
90.9
90.9
90.9
90.9
90.9
90.9
90.9
90.9
90.9
90.9
90.9
90.9
90.9
90.9
90.9
90.9
90.9
90.9
90.9
90.9
90.9
90.9
90.9
90.9
90.9
90.9
90.9
90.9
90.9
90.9
90.9
90.9
90.9
90.9
90.9
90.9
90.9
90.9
90.9
90.9
90.9
90.9
90.9
90.9
90.9
90.9
90.9
90.9
90.9
90.9
90.9
90.9
90.9
90.9
90.9
90.9
90.9
90.9
90.9
90.9
90.9
90.9
90.9
90.9
90.9
90.9
90.9
90.9
90.9
90.9
90.9
90.9
90.9
90.9
90.9
90.9
90.9
90.9
90.9
90.9
90.9
90.9
90.9
90.9
90.9
90.9
90.9
90.9
90.9
90.9
90.9
90.9
90.9
90.9
90.9
90.9
90.9
90.9
90.9
90.9
90.9
90.9
90.9
90.9
90.9
90.9
90.9
90.9
90.9
90.9
90.9
90.9
90.9
90.9
90.9
90.9
90.9
90.9
90.9
90.9
90.9
90.9
90.9
90.9
90.9
90.9
90.9
90.9
90.9
90.9
90.9
90.9
90.9
90.9
90.9
90.9
90.9
90.9
90.9
90.9
90.9
90.9
90.9
90.9
90.9
90.9
90.9
90.9
90.9
90.9
90.9
90.9
90.9
90.9
90.9
90.9
90.9
90.9
90.9
90.9
90.9
90.9
90.9
90.9
90.9
90.9
90.9
90.9
90.9
90.9
90.9
90.9
90.9
90.9
90.9
90.9
90.9
90.9
90.9
90.9
90.9
90.9
90.9
90.9
90.9
90.9
90.9
90.9
90.9
90.9
90.9
90.9
90.9
90.9
90.9
90.9
90.9
90.9
90.9
90.9
90.9
90.9
90.9
90.9
90.9
90.9
90.9
90.9
90.9
90.9
90.9
90.9
90.9
90.9
90.9
90.9
90.9
90.9
90.9
90.9
90.9
90.9
90.9
90.9
90.9
90.9
90.9
90.9
90.9
90.9
90.9
90.9
90.9
90.9
90.9
90.9
90.9
90.9
90.9
90.9
90.9
90.9
90.9
90.9
90.9
90.9
90.9
90.9
90.9
90.9
90.9
90.9
90.9
90.9
90.9
90.9
90.9
90.9
90.9
90.9
90.9
90.9
90.9
90.9
90.9
90.9
90.9
90.9
90.9
90.9
90.9
90.9
90.9
90.9
90.9
90.9
90.9
90.9
90.9
90.9
90.9
90.9
90.9
90.9
90.9
90.9
90.9
90.9
90.9
90.9
90.9
90.9
90.9
90.9
90.9
90.9
90.9
90.9
90.9
90.9
90.9
90.9
90.9
90.9
90.9
90.9
90.9
90.9
90.9
90.9
90.9
90.9
90.9
90.9
90.9
90.9
9 |
| Kentucky - 62 Koi Markey - 62 Sialah Jackso Si Jackso | F G
Gon Jr. G
ke G
cher
F F
G C
n G | Min 32:42 29:39 26:54 37:59 27:49 10:08 02:14 03:49 01:27 Re Min 24:36 33:12 31:18 35:59 | FG
M-A
4-8
1-4
1-2
4-11
9-14
2-8
1-1
0-0
0-1
0-0
22-49
cord: 1-
FG
M-A
5-10
9-14
0-6
7-10 | 3P
M-A
0-0
0-0
1-1
3-7
3-4
1-7
0-0
0-0
0-1
0-0
0-1
0-0
0-1
0-0
2-2
3P
M-A
2-3
0-0
0-3
3-6 | К
FT
MA
1-1
4-4
0-0
0-0
1-2
2-2
0-0
0-0
0-0
10-11
FT
MA
0-0
3-3
3-0
0-0
0-0
0-0
0-0
0-0 | Rebo OR DF 12:06:22:02 202 202 0 R DF OF DF 3 9 3 0 3 0 3 0 3 1 2 0 3 1 2 2 0 3 1 1 0 2 3 4 0 3 0 2 3 0 2 3 0 2 3 0 2 3 0 2 3 0 2 3 0 2 3 0 2 3 0 2 3 0 2 3 0 2 3 0 2 3 0 2 3 0 2 <td>Cky at 0 State F 0</td> <td>Fou PF I 3 4 1 2 1 1 2 1 1 0 0 1 0 1 0 1 3 4 1 2 1 1 0 0 1 0 0 1 1 0 1 1 0 1 1 0 1 1 0 1 1 1 1 0 1</td> <td>rgia Te
rna. Atlan
ketbal
b
b
r TP
1 9
4 6
1 3
3 12
1 7
0 2
1 2
1 7
0 2
1 2
1 7
0 0
0 0
0 0
0 0
0 0
14 62
50
7P
0 12
4 21
1 2
1 2
1 2
1 2
1 2
1 2
1 2</td> <td>AS
4
2
1
0
3
6
0
0
0
0
0
0
0
0
0
0
0
0
0</td> <td>3
2
2
3
4
2
0
1
3
0
1
21
21
cchni
1
1
1
1
0
0</td> <td>1
0
1
1
0
0
0
0
0
0
0
4
5
T
3
2
3
1</td> <td>Bloc
BS
1
0
0
0
0
0
0
0
0
0
0
0
0
0</td> <td>ks . 0 1 0 - 1 - 3 0 0 0 0
 0 0 0 0 0 0 0 0 0 0 0 0 0 0 0 1 - 0 0 1 0</td> <td>+/-
-1
-15
-16
-8
-6
-8
2
-8
-4
-17
DNE
+/-
7
23
3
19</td> <td>1st
2nd
GM</td> <td>Shoot
FG%
3PT%
FG%
3PT%
FG%
3PT%
Deac
Shoot
FG%
3PT%
FT%</td> <td>Game
ing By
10-24
4-9
3-4
12-25
4-11
7-7
22-4(4)
8-20
10-11
Ball Re
ing By
13-31
3-9
5-7
18-25
18-25
18-25
18-25
18-25
18-25
19-26
19-26
19-26
19-26
19-26
19-26
19-26
19-26
19-26
19-26
19-26
19-26
19-26
19-26
19-26
19-26
19-26
19-26
19-26
19-26
19-26
19-26
19-26
19-26
19-26
19-26
19-26
19-26
19-26
19-26
19-26
19-26
19-26
19-26
19-26
19-26
19-26
19-26
19-26
19-26
19-26
19-26
19-26
19-26
19-26
19-26
19-26
19-26
19-26
19-26
19-26
19-26
19-26
19-26
19-26
19-26
19-26
19-26
19-26
19-26
19-26
19-26
19-26
19-26
19-27
19-26
19-27
19-27
19-26
19-27
19-27
19-27
19-27
19-27
19-27
19-26
19-27
19-27
19-27
19-27
19-26
19-27
19-27
19-27
19-27
19-27
19-27
19-27
19-27
19-27
19-27
19-27
19-27
19-27
19-27
19-27
19-27
19-27
19-27
19-27
19-27
19-27
19-27
19-27
19-27
19-27
19-27
19-27
19-26
19-27
19-27
19-27
19-27
19-27
19-27
19-27
19-27
19-27
19-27
19-27
19-27
19-27
19-27
19-27
19-27
19-27
19-27
19-27
19-27
19-27
19-27
19-27
19-27
19-27
19-27
19-27
19-27
19-27
19-27
19-27
19-27
19-27
19-27
19-27
19-27
19-27
19-27
19-27
19-27
19-27
19-27
19-27
19-27
19-27
19-27
19-27
19-27
19-27
19-27
19-27
19-27
19-27
19-27
19-27
19-27
19-27
19-27
19-27
19-27
19-27
19-27
19-27
19-27
19-27
19-27
19-27
19-27
19-27
19-27
19-27
19-27
19-27
19-27
19-27
19-27
19-27
19-27
19-27
19-27
19-27
19-27
19-27
19-27
19-27
19-27
19-27
19-27
19-27
19-27
19-27
19-27
19-27
19-27
19-27
19-27
19-27
19-27
19-27
19-27
19-27
19-27
19-27
19-27
19-27
19-27
19-27
19-27
19-27
19-27
19-27
19-27
19-27
19-27
19-27
19-27
19-27
19-27
19-27
19-27
19-27
19-27
19-27
19-27
19-27
19-27
19-27
19-27
19-27
19-27
19-27
19-27
19-27
19-27
19-27
19-27
19-27
19-27
19-27
19-27
19-27
19-27
19-27
19-27
19-27
19-27
19-27
19-27
19-27
19-27
19-27
19-27
19-27
19-27
19-27
19-27
19-27
19-27
19-27
19-27
19-27
19-27
10</td> <td>Duration:
, Ron Green
Period
41.1.
44.4
44.9
40.9
90.9
bounds:
Period
41.5.
77
7
7
7
7
7
7
7
7
7
7
7
7</td> | Cky at 0 State F 0
 | Fou PF I 3 4 1 2 1 1 2 1 1 0 0 1 0 1 0 1 3 4 1 2 1 1 0 0 1 0 0 1 1 0 1 1 0 1 1 0 1 1 0 1 1 1 1 0 1
 1 | rgia Te
rna. Atlan
ketbal
b
b
r TP
1 9
4 6
1 3
3 12
1 7
0 2
1 2
1 7
0 2
1 2
1 7
0 0
0 0
0 0
0 0
0 0
14 62
50
7P
0 12
4 21
1 2
1 2
1 2
1 2
1 2
1 2
1 2 | AS
4
2
1
0
3
6
0
0
0
0
0
0
0
0
0
0
0
0
0 |
3
2
2
3
4
2
0
1
3
0
1
21
21
cchni
1
1
1
1
0
0 | 1
0
1
1
0
0
0
0
0
0
0
4
5
T
3
2
3
1 | Bloc
BS
1
0
0
0
0
0
0
0
0
0
0
0
0
0 | ks . 0 1 0 - 1 - 3 0 0 0 0 0 0 0 0 0 0 0 0 0 0 0 0 0 0 0 1 - 0 0 1 0 | +/-
-1
-15
-16
-8
-6
-8
2
-8
-4
-17
DNE
+/-
7
23
3
19 | 1 st
2 nd
GM | Shoot
FG%
3PT%
FG%
3PT%
FG%
3PT%
Deac
Shoot
FG%
3PT%
FT% | Game
ing By
10-24
4-9
3-4
12-25
4-11
7-7
22-4(4)
8-20
10-11
Ball Re
ing
By
13-31
3-9
5-7
18-25
18-25
18-25
18-25
18-25
18-25
19-26
19-26
19-26
19-26
19-26
19-26
19-26
19-26
19-26
19-26
19-26
19-26
19-26
19-26
19-26
19-26
19-26
19-26
19-26
19-26
19-26
19-26
19-26
19-26
19-26
19-26
19-26
19-26
19-26
19-26
19-26
19-26
19-26
19-26
19-26
19-26
19-26
19-26
19-26
19-26
19-26
19-26
19-26
19-26
19-26
19-26
19-26
19-26
19-26
19-26
19-26
19-26
19-26
19-26
19-26
19-26
19-26
19-26
19-26
19-26
19-26
19-26
19-26
19-26
19-27
19-26
19-27
19-27
19-26
19-27
19-27
19-27
19-27
19-27
19-27
19-26
19-27
19-27
19-27
19-27
19-26
19-27
19-27
19-27
19-27
19-27
19-27
19-27
19-27
19-27
19-27
19-27
19-27
19-27
19-27
19-27
19-27
19-27
19-27
19-27
19-27
19-27
19-27
19-27
19-27
19-27
19-27
19-27
19-26
19-27
19-27
19-27
19-27
19-27
19-27
19-27
19-27
19-27
19-27
19-27
19-27
19-27
19-27
19-27
19-27
19-27
19-27
19-27
19-27
19-27
19-27
19-27
19-27
19-27
19-27
19-27
19-27
19-27
19-27
19-27
19-27
19-27
19-27
19-27
19-27
19-27
19-27
19-27
19-27
19-27
19-27
19-27
19-27
19-27
19-27
19-27
19-27
19-27
19-27
19-27
19-27
19-27
19-27
19-27
19-27
19-27
19-27
19-27
19-27
19-27
19-27
19-27
19-27
19-27
19-27
19-27
19-27
19-27
19-27
19-27
19-27
19-27
19-27
19-27
19-27
19-27
19-27
19-27
19-27
19-27
19-27
19-27
19-27
19-27
19-27
19-27
19-27
19-27
19-27
19-27
19-27
19-27
19-27
19-27
19-27
19-27
19-27
19-27
19-27
19-27
19-27
19-27
19-27
19-27
19-27
19-27
19-27
19-27
19-27
19-27
19-27
19-27
19-27
19-27
19-27
19-27
19-27
19-27
19-27
19-27
19-27
19-27
19-27
19-27
19-27
19-27
19-27
19-27
19-27
19-27
19-27
19-27
19-27
19-27
19-27
19-27
19-27
19-27
19-27
19-27
19-27
19-27
19-27
19-27
19-27
19-27
19-27
19-27
19-27
19-27
19-27
19-27
19-27
19-27
19-27
19-27
19-27
19-27
19-27
19-27
19-27
10 | Duration:
, Ron Green
Period
41.1.
44.4
44.9
40.9
90.9
bounds:
Period
41.5.
77
7
7
7
7
7
7
7
7
7
7
7
7 |
| Kentucky - 62
NO. Name
23 Isaiah Jackso
30 Olivier Sarr
2 Devin Askew
3 Brandon Bosts
5 Terrence Clarl
10 Davion Mintz
5 Tarrence Clarl
10 Jacko Toppin
55 Lance Ware
11 Dontale Allen
12 Cam Ron Fiel
Team
Totals
Beergia Tech - 79
NO. Name
4 Jordan Usher
5 Michael Devo
3 Bubba Parhan
10 Jose Alvaradd | F F C C C C C C C C C C C C C C C C C C | Min
32:42
29:39
27:49
37:59
27:49
00:214
03:49
01:27
Re
Min
24:36
33:12
33:12
33:12
33:12
33:12 | FG
M-A
4-8
1-4
1-2
4-11
9-14
2-8
1-1
0-0
0-1
0-0
0-1
0-0
22-49
22-49
S-10
9-14
5-10
9-514
0-6
7-10
4-9 | ЗР
м-А
0-0
0-0
1-1
3-7
3-4
1-7
0-0
0-0
0-1
0-0
0-1
0-0
8-20
2-3
0-0
0-3
3-6
1-5 | К
FT
M-A
1-1
4-4
0-0
0-0
2-2
0-0
2-2
0-0
0-0
10-11
FT
M-A
0-0
3-3
0-0
0-0
1-2
1-2
1-2
1-1
1-1
1-2
1-2
1-2 | Rebo OR DF 08 07 07 07 3 9 0 3 0 1 1 3 1 2 0 3 0 1 1 1 3 1 2 0 3 0 1 1 0 2 3 4 0 3 4 0 3 4 0 3 4 0 3 2 1 2 1 1

 | Cky at 0 State F 0
 | Fou PF 1 3 4 1 2 1 1 0 0 1 0 13 * • • <tr< td=""><td>rgia Te
rna, Atlart
ketball
Is
TP
1
9
4
4
6
1
3
3
11
7
0
2
1
2
0
0
0
0
0
0
0
0
0
0
0
0
0
0
0
0</td><td>AS
4
2
1
0
3
6
0
0
0
0
0
0
0
0
0
0
0
0
0</td><td>3
2
2
3
4
2
0
1
3
0
1
21
21
TO
1
1
1
1
0
2</td><td>1
0
1
1
0
0
0
0
0
0
0
0
0
0
0
0
0
0
0
0</td><td>Bloc
BS
1
0
0
0
0
0
0
0
0
0
0
0
0
0
0
0
0
0
0</td><td>ks . 0 1 0 - 1 - 3 0 0 - 3 0 0 - 0 0 0 0 5 - 5 - 5 - 0 0 5 - 0 0 1 0 0 1 0 0</td><td>+/-
-1
-15
-16
-8
-6
-8
2
-8
-4
-17
DNE
+/-
7
23
3
19
18</td><td>1st
2nd
GM</td><td>Shoot
FG%
3PT%
FG%
3PT%
FG%
Deac
Shoot
FG%
3PT%
FT%
FG%
3PT%
FT%</td><td>Game
ing By
10-24
4-9
3-4
12-22-44
8-20
10-11
7-7
22-44
8-20
10-11
17-7
10-24
8-20
10-11
17-7
22-44
8-20
10-11
17-7
10-24
10-24
10-24
10-24
10-24
10-24
10-24
10-24
10-24
10-24
10-24
10-24
10-24
10-24
10-24
10-24
10-24
10-24
10-24
10-24
10-24
10-24
10-24
10-124
10-124
10-124
10-124
10-124
10-124
10-124
10-124
10-124
10-124
10-124
10-124
10-124
10-124
10-124
10-124
10-11
10-11
10-14
10-11
10-14
10-14
10-14
10-14
10-14
10-14
10-14
10-14
10-14
10-14
10-14
10-14
10-14
10-14
10-14
10-14
10-14
10-14
10-14
10-14
10-14
10-14
10-14
10-14
10-14
10-14
10-14
10-14
10-14
10-14
10-14
10-14
10-14
10-14
10-14
10-14
10-14
10-14
10-14
10-14
10-14
10-14
10-14
10-14
10-14
10-14
10-14
10-14
10-14
10-14
10-14
10-14
10-14
10-14
10-14
10-14
10-14
10-14
10-14
10-14
10-14
10-14
10-14
10-14
10-14
10-14
10-14
10-14
10-14
10-14
10-14
10-14
10-14
10-14
10-14
10-14
10-14
10-14
10-14
10-14
10-14
10-14
10-14
10-14
10-14
10-14
10-14
10-14
10-14
10-14
10-14
10-14
10-14
10-14
10-14
10-14
10-14
10-14
10-14
10-14
10-14
10-14
10-14
10-14
10-14
10-14
10-14
10-14
10-14
10-14
10-14
10-14
10-14
10-14
10-14
10-14
10-14
10-14
10-14
10-14
10-14
10-14
10-14
10-14
10-14
10-14
10-14
10-14
10-14
10-14
10-14
10-14
10-14
10-14
10-14
10-14
10-14
10-14
10-14
10-14
10-14
10-14
10-14
10-14
10-14
10-14
10-14
10-14
10-14
10-14
10-14
10-14
10-14
10-14
10-14
10-14
10-14
10-14
10-14
10-14
10-14
10-14
10-14
10-14
10-14
10-14
10-14
10-14
10-14
10-14
10-14
10-14
10-14
10-14
10-14
10-14
10-14
10-14
10-14
10-14
10-14
10-14
10-14
10-14
10-14
10-14
10-14
10-14
10-14
10-14
10-14
10-14
10-14
10-14
10-14
10-14
10-14
10-14
10-14
10-14
10-14
10-14
10-14
10-14
10-14
10-14
10-14
10-14
10-14
10-14
10-14
10-14
10-14
10-14
10-14
10-14
10-14
10-14
10-14
10-14
10-14
10-14
10-14
10-14
10-14
10-14
10-14
10-</td><td>Duration ::
, Ron
Gre
Period
41.1.7
7
5
48.8
100
0
44.4
40.0
90.0
90.0
90.0
90.0
90.0
90.0
90.0
90.0
90.0
90.0
90.0
90.0
90.0
90.0
90.0
90.0
90.0
90.0
90.0
90.0
90.0
90.0
90.0
90.0
90.0
90.0
90.0
90.0
90.0
90.0
90.0
90.0
90.0
90.0
90.0
90.0
90.0
90.0
90.0
90.0
90.0
90.0
90.0
90.0
90.0
90.0
90.0
90.0
90.0
90.0
90.0
90.0
90.0
90.0
90.0
90.0
90.0
90.0
90.0
90.0
90.0
90.0
90.0
90.0
90.0
90.0
90.0
90.0
90.0
90.0
90.0
90.0
90.0
90.0
90.0
90.0
90.0
90.0
90.0
90.0
90.0
90.0
90.0
90.0
90.0
90.0
90.0
90.0
90.0
90.0
90.0
90.0
90.0
90.0
90.0
90.0
90.0
90.0
90.0
90.0
90.0
90.0
90.0
90.0
90.0
90.0
90.0
90.0
90.0
90.0
90.0
90.0
90.0
90.0
90.0
90.0
90.0
90.0
90.0
90.0
90.0
90.0
90.0
90.0
90.0
90.0
90.0
90.0
90.0
90.0
90.0
90.0
90.0
90.0
90.0
90.0
90.0
90.0
90.0
90.0
90.0
90.0
90.0
90.0
90.0
90.0
90.0
90.0
90.0
90.0
90.0
90.0
90.0
90.0
90.0
90.0
90.0
90.0
90.0
90.0
90.0
90.0
90.0
90.0
90.0
90.0
90.0
90.0
90.0
90.0
90.0
90.0
90.0
90.0
90.0
90.0
90.0
90.0
90.0
90.0
90.0
90.0
90.0
90.0
90.0
90.0
90.0
90.0
90.0
90.0
90.0
90.0
90.0
90.0
90.0
90.0
90.0
90.0
90.0
90.0
90.0
90.0
90.0
90.0
90.0
90.0
90.0
90.0
90.0
90.0
90.0
90.0
90.0
90.0
90.0
90.0
90.0
90.0
90.0
90.0
90.0
90.0
90.0
90.0
90.0
90.0
90.0
90.0
90.0
90.0
90.0
90.0
90.0
90.0
90.0
90.0
90.0
90.0
90.0
90.0
90.0
90.0
90.0
90.0
90.0
90.0
90.0
90.0
90.0
90.0
90.0
90.0
90.0
90.0
90.0
90.0
90.0
90.0
90.0
90.0
90.0
90.0
90.0
90.0
90.0
90.0
90.0
90.0
90.0
90.0
90.0
90.0
90.0
90.0
90.0
90.0
90.0
90.0
90.0
90.0
90.0
90.0
90.0
90.0
90.0
90.0
90.0
90.0
90.0
90.0
90.0
90.0
90.0
90.0
90.0
90.0
90.0
90.0
90.0
90.0
90.0
90.0
90.0
90.0
90.0
90.0
90.0
90.0
90.0
90.0
90.0
90.0
90.0
90.0
90.0
90.0
90.0
90.0
90.0
90.0
90.0
90.0
90.0
90.0
90.0
90.0
90.0
90.0
90.0</td></tr<> | rgia Te
rna, Atlart
ketball
Is
TP
1
9
4
4
6
1
3
3
11
7
0
2
1
2
0
0
0
0
0
0
0
0
0
0
0
0
0
0
0
0 | AS
4
2
1
0
3
6
0
0
0
0
0
0
0
0
0
0
0
0
0 | 3
2
2
3
4
2
0
1
3
0
1
21
21
TO
1
1
1
1
0
2 | 1
0
1
1
0
0
0
0
0
0
0
0
0
0
0
0
0
0
0
0 | Bloc
BS
1
0
0
0
0
0
0
0
0
0
0
0
0
0
0
0
0
0
0 | ks . 0 1 0 - 1 - 3 0 0 - 3 0 0 - 0 0 0 0 5 - 5 - 5 - 0 0 5 - 0 0 1 0 0 1 0 0 | +/-
-1
-15
-16
-8
-6
-8
2
-8
-4
-17
DNE
+/-
7
23
3
19
18 | 1 st
2 nd
GM | Shoot
FG%
3PT%
FG%
3PT%
FG%
Deac
Shoot
FG%
3PT%
FT%
FG%
3PT%
FT%
 | Game
ing By
10-24
4-9
3-4
12-22-44
8-20
10-11
7-7
22-44
8-20
10-11
17-7
10-24
8-20
10-11
17-7
22-44
8-20
10-11
17-7
10-24
10-24
10-24
10-24
10-24
10-24
10-24
10-24
10-24
10-24
10-24
10-24
10-24
10-24
10-24
10-24
10-24
10-24
10-24
10-24
10-24
10-24
10-24
10-124
10-124
10-124
10-124
10-124
10-124
10-124
10-124
10-124
10-124
10-124
10-124
10-124
10-124
10-124
10-124
10-11
10-11
10-14
10-11
10-14
10-14
10-14
10-14
10-14
10-14
10-14
10-14
10-14
10-14
10-14
10-14
10-14
10-14
10-14
10-14
10-14
10-14
10-14
10-14
10-14
10-14
10-14
10-14
10-14
10-14
10-14
10-14
10-14
10-14
10-14
10-14
10-14
10-14
10-14
10-14
10-14
10-14
10-14
10-14
10-14
10-14
10-14
10-14
10-14
10-14
10-14
10-14
10-14
10-14
10-14
10-14
10-14
10-14
10-14
10-14
10-14
10-14
10-14
10-14
10-14
10-14
10-14
10-14
10-14
10-14
10-14
10-14
10-14
10-14
10-14
10-14
10-14
10-14
10-14
10-14
10-14
10-14
10-14
10-14
10-14
10-14
10-14
10-14
10-14
10-14
10-14
10-14
10-14
10-14
10-14
10-14
10-14
10-14
10-14
10-14
10-14
10-14
10-14
10-14
10-14
10-14
10-14
10-14
10-14
10-14
10-14
10-14
10-14
10-14
10-14
10-14
10-14
10-14
10-14
10-14
10-14
10-14
10-14
10-14
10-14
10-14
10-14
10-14
10-14
10-14
10-14
10-14
10-14
10-14
10-14
10-14
10-14
10-14
10-14
10-14
10-14
10-14
10-14
10-14
10-14
10-14
10-14
10-14
10-14
10-14
10-14
10-14
10-14
10-14
10-14
10-14
10-14
10-14
10-14
10-14
10-14
10-14
10-14
10-14
10-14
10-14
10-14
10-14
10-14
10-14
10-14
10-14
10-14
10-14
10-14
10-14
10-14
10-14
10-14
10-14
10-14
10-14
10-14
10-14
10-14
10-14
10-14
10-14
10-14
10-14
10-14
10-14
10-14
10-14
10-14
10-14
10-14
10-14
10-14
10-14
10-14
10-14
10-14
10-14
10-14
10-14
10-14
10-14
10-14
10-14
10-14
10-14
10-14
10-14
10-14
10-14
10-14
10-14
10-14
10-14
10-14
10-14
10-14
10-14
10-14
10-14
10-14
10-14
10-14
10-14
10-14
10- | Duration ::
, Ron
Gre
Period
41.1.7
7
5
48.8
100
0
44.4
40.0
90.0
90.0
90.0
90.0
90.0
90.0
90.0
90.0
90.0
90.0
90.0
90.0
90.0
90.0
90.0
90.0
90.0
90.0
90.0
90.0
90.0
90.0
90.0
90.0
90.0
90.0
90.0
90.0
90.0
90.0
90.0
90.0
90.0
90.0
90.0
90.0
90.0
90.0
90.0
90.0
90.0
90.0
90.0
90.0
90.0
90.0
90.0
90.0
90.0
90.0
90.0
90.0
90.0
90.0
90.0
90.0
90.0
90.0
90.0
90.0
90.0
90.0
90.0
90.0
90.0
90.0
90.0
90.0
90.0
90.0
90.0
90.0
90.0
90.0
90.0
90.0
90.0
90.0
90.0
90.0
90.0
90.0
90.0
90.0
90.0
90.0
90.0
90.0
90.0
90.0
90.0
90.0
90.0
90.0
90.0
90.0
90.0
90.0
90.0
90.0
90.0
90.0
90.0
90.0
90.0
90.0
90.0
90.0
90.0
90.0
90.0
90.0
90.0
90.0
90.0
90.0
90.0
90.0
90.0
90.0
90.0
90.0
90.0
90.0
90.0
90.0
90.0
90.0
90.0
90.0
90.0
90.0
90.0
90.0
90.0
90.0
90.0
90.0
90.0
90.0
90.0
90.0
90.0
90.0
90.0
90.0
90.0
90.0
90.0
90.0
90.0
90.0
90.0
90.0
90.0
90.0
90.0
90.0
90.0
90.0
90.0
90.0
90.0
90.0
90.0
90.0
90.0
90.0
90.0
90.0
90.0
90.0
90.0
90.0
90.0
90.0
90.0
90.0
90.0
90.0
90.0
90.0
90.0
90.0
90.0
90.0
90.0
90.0
90.0
90.0
90.0
90.0
90.0
90.0
90.0
90.0
90.0
90.0
90.0
90.0
90.0
90.0
90.0
90.0
90.0
90.0
90.0
90.0
90.0
90.0
90.0
90.0
90.0
90.0
90.0
90.0
90.0
90.0
90.0
90.0
90.0
90.0
90.0
90.0
90.0
90.0
90.0
90.0
90.0
90.0
90.0
90.0
90.0
90.0
90.0
90.0
90.0
90.0
90.0
90.0
90.0
90.0
90.0
90.0
90.0
90.0
90.0
90.0
90.0
90.0
90.0
90.0
90.0
90.0
90.0
90.0
90.0
90.0
90.0
90.0
90.0
90.0
90.0
90.0
90.0
90.0
90.0
90.0
90.0
90.0
90.0
90.0
90.0
90.0
90.0
90.0
90.0
90.0
90.0
90.0
90.0
90.0
90.0
90.0
90.0
90.0
90.0
90.0
90.0
90.0
90.0
90.0
90.0
90.0
90.0
90.0
90.0
90.0
90.0
90.0
90.0
90.0
90.0
90.0
90.0
90.0
90.0
90.0
90.0
90.0
90.0
90.0
90.0
90.0
90.0
90.0
90.0
90.0
90.0
90.0
90.0
90.0
90.0
90.0
90.0
90.0
90.0
90.0
90.0 |
| Kentucky - 62 NO. Name 23 Isaiah Jackso 30 Olivier Sarr 2 Devin Askew 3 Brandon Bosts 5 Terrence Ctaf 1 Davion Mintz 0 Jacob Topbin 5 Lance Ware 11 Dontaie Allen 21 Can'Ron Filet Team Totals Georgla Tech - 79 NO. Name 4 Jordan Usher 5 Moses Wright 0 Michael Devo 3 Bubba Parhan 10 Jose Alvaradc 12 Khalid Moore | F G
Gon Jr. G G
ke G
cher F
F F
e G
m G
o C | Min
32:42
29:39
26:54
27:19
37:59
27:49
00:14
03:49
01:27
Re
Min
33:12
33:12
33:12
33:12
33:12
33:12
33:559
38:49
14:52 | FG
M-A
4-8
1-4
1-2
4-11
9-14
2-8
1-1
2-4-11
9-14
2-8
1-2
4-9
1-2
2-49
22-49
Corrd: 1-
FG
M-A
5-10
9-14
-2
2-4
-2
-2
-2
-2
-2
-2
-2
-2
-2
-2 | 3P M-A 0-0 0-1 3-7 3-4 1-7 0-0 0-1 0-0 0-1 0-0 0-1 0-0 8-20 2 3P M-A 2-3 0-0 0-3 3-6 1-5 1-2 | К
<u>на</u>
1-1
4-4
0-0
0-0
1-2
2-2
0-0
0-0
0-0
10-11
FT
м.а
1-1
м.а
1-1
4-4
0-0
0-0
0-0
1-2
2-2
0-0
0-0
0-0
1-2
2-2
0-0
0-0
0-0
1-2
2-2
0-0
0-0
0-0
1-2
2-2
0-0
0-0
0-0
1-2
2-2
0-0
0-0
0-0
1-2
2-2
0-0
0-0
0-0
1-2
2-2
0-0
0-0
0-0
1-2
2-2
0-0
0-0
0-0
1-2
2-2
0-0
0-0
0-0
1-2
2-2
0-0
0-0
0-0
1-2
2-2
0-0
0-0
0-0
1-2
2-2
0-0
0-0
0-0
1-2
1-2
1-2
1-2
1-2
1-2
1-2
1-2 | Rebo 0R DB 0R DF

 | cky at 0.5tate F
 | Fou PF I 3 4 1 2 1 1 2 1 1 0 0 1 0 0 13 - - - - 10 0 - - - - 13 - </td <td>rgia Te
rna. Atlan
ketbal
rp
rp
rp
rp
rp
rp
rp
rp
rp
rp</td> <td>AS
4
2
1
0
3
6
0
0
0
0
0
0
0
0
0
0
0
0
0</td> <td>3
2
2
3
4
2
0
1
3
0
1
21
21
0
0
1
1
1
1
1
1
0
2
0
0</td> <td>1
0
1
1
0
1
0
0
0
0
0
0
0
0
0
0
0
0
0
0</td> <td>Bloc
BS
1
0
0
0
0
0
0
0
0
0
0
0
0
0
0
0
0
0
0</td> <td>ks . 0 1 0 - 1 - 3 0 0 - 3 0 0 - 0 0 0 0 0 0 5 - 5 - 0 0 0 0 1 0 0 0 1 0 0 0</td> <td>+/-
-1
-21
-15
-16
-8
-6
-8
2
-8
-4
-17
DNE
+/-
7
23
3
19
18
5</td> <td>1st
2nd
GM</td> <td>Shoot
FG%
3PT%
FG%
3PT%
FG%
3PT%
Deac
Shoot
FG%
3PT%
FG%
SPT%
FG%</td> <td>Game
ing By
10-24
4-9
3-4
12-25
4-11
7-7
22-44
8-20
10-11
17-7
18-21
13-31
3-9
5-7
18-25
5-12
4-4
31-60
31-60
31-60
31-60
31-60
31-60
31-60
31-60
31-60
31-60
31-60
31-60
31-60
31-60
31-60
31-60
31-60
31-60
31-60
31-60
31-60
31-60
31-60
31-60
31-60
31-60
31-60
31-60
31-60
31-60
31-60
31-60
31-60
31-60
31-60
31-60
31-60
31-60
31-60
31-60
31-60
31-60
31-60
31-60
31-60
31-60
31-60
31-60
31-60
31-60
31-60
31-60
31-60
31-60
31-60
31-60
31-60
31-60
31-60
31-60
31-60
31-60
31-60
31-60
31-60
31-60
31-60
31-60
31-60
31-60
31-60
31-60
31-60
31-60
31-60
31-60
31-60
31-60
31-60
31-60
31-60
31-60
31-60
31-60
31-60
31-60
31-60
31-60
31-60
31-60
31-60
31-60
31-60
31-60
31-60
31-60
31-60
31-60
31-60
31-60
31-60
31-60
31-60
31-60
31-60
31-60
31-60
31-60
31-60
31-60
31-60
31-60
31-60
31-60
31-60
31-60
31-60
31-60
31-60
31-60
31-60
31-60
31-60
31-60
31-60
31-60
31-60
31-60
31-60
31-60
31-60
31-70
31-60
31-70
31-70
31-70
31-70
31-70
31-70
31-70
31-70
31-70
31-70
31-70
31-70
31-70
31-70
31-70
31-70
31-70
31-70
31-70
31-70
31-70
31-70
31-70
31-70
31-70
31-70
31-70
31-70
31-70
31-70
31-70
31-70
31-70
31-70
31-70
31-70
31-70
31-70
31-70
31-70
31-70
31-70
31-70
31-70
31-70
31-70
31-70
31-70
31-70
31-70
31-70
31-70
31-70
31-70
31-70
31-70
31-70
31-70
31-70
31-70
31-70
31-70
31-70
31-70
31-70
31-70
31-70
31-70
31-70
31-70
31-70
31-70
31-70
31-70
31-70
31-70
31-70
31-70
31-70
31-70
31-70
31-70
31-70
31-70
31-70
31-70
31-70
31-70
31-70
31-70
31-70
31-70
31-70
31-70
31-70
31-70
31-70
31-70
31-70
31-70
31-70
31-70
31-70
31-70
31-70
31-70
31-70
31-70
31-70
31-70
31-70
31-70
31-70
31-70
31-70
31-70
31-70
31-70
31-70
31-70
31-70
31-70
31-70
31-70
31-70
31-70
31-70
31-70
31-70
31-70
31-70
31-70
31-70
31-70
31-70
31-70
31-70
31-70
31-70
31-70
31-70
31-70
31-7</td> <td>Duration:
a, Ron Grr
Period
4 1.1.7
44.4
77
7
4 4.4
40.0
100
0 44.8
40.0
100
0 44.8
40.0
100
0 44.8
40.0
100
0 44.8
40.0
100
0 5
100
0 5
100
100
100
100
100
100
100
10</td> | rgia Te
rna. Atlan
ketbal
rp
rp
rp
rp
rp
rp
rp
rp
rp
rp
 | AS
4
2
1
0
3
6
0
0
0
0
0
0
0
0
0
0
0
0
0 | 3
2
2
3
4
2
0
1
3
0
1
21
21
0
0
1
1
1
1
1
1
0
2
0
0 | 1
0
1
1
0
1
0
0
0
0
0
0
0
0
0
0
0
0
0
0 | Bloc
BS
1
0
0
0
0
0
0
0
0
0
0
0
0
0
0
0
0
0
0 | ks . 0 1 0 - 1 - 3 0 0 - 3 0 0 - 0 0 0 0 0 0 5 - 5 - 0 0 0 0 1 0 0 0 1 0 0 0 | +/-
-1
-21
-15
-16
-8
-6
-8
2
-8
-4
-17
DNE
+/-
7
23
3
19
18
5 | 1 st
2 nd
GM | Shoot
FG%
3PT%
FG%
3PT%
FG%
3PT%
Deac
Shoot
FG%
3PT%
FG%
SPT%
FG%
 | Game
ing By
10-24
4-9
3-4
12-25
4-11
7-7
22-44
8-20
10-11
17-7
18-21
13-31
3-9
5-7
18-25
5-12
4-4
31-60
31-60
31-60
31-60
31-60
31-60
31-60
31-60
31-60
31-60
31-60
31-60
31-60
31-60
31-60
31-60
31-60
31-60
31-60
31-60
31-60
31-60
31-60
31-60
31-60
31-60
31-60
31-60
31-60
31-60
31-60
31-60
31-60
31-60
31-60
31-60
31-60
31-60
31-60
31-60
31-60
31-60
31-60
31-60
31-60
31-60
31-60
31-60
31-60
31-60
31-60
31-60
31-60
31-60
31-60
31-60
31-60
31-60
31-60
31-60
31-60
31-60
31-60
31-60
31-60
31-60
31-60
31-60
31-60
31-60
31-60
31-60
31-60
31-60
31-60
31-60
31-60
31-60
31-60
31-60
31-60
31-60
31-60
31-60
31-60
31-60
31-60
31-60
31-60
31-60
31-60
31-60
31-60
31-60
31-60
31-60
31-60
31-60
31-60
31-60
31-60
31-60
31-60
31-60
31-60
31-60
31-60
31-60
31-60
31-60
31-60
31-60
31-60
31-60
31-60
31-60
31-60
31-60
31-60
31-60
31-60
31-60
31-60
31-60
31-60
31-60
31-60
31-60
31-60
31-60
31-60
31-70
31-60
31-70
31-70
31-70
31-70
31-70
31-70
31-70
31-70
31-70
31-70
31-70
31-70
31-70
31-70
31-70
31-70
31-70
31-70
31-70
31-70
31-70
31-70
31-70
31-70
31-70
31-70
31-70
31-70
31-70
31-70
31-70
31-70
31-70
31-70
31-70
31-70
31-70
31-70
31-70
31-70
31-70
31-70
31-70
31-70
31-70
31-70
31-70
31-70
31-70
31-70
31-70
31-70
31-70
31-70
31-70
31-70
31-70
31-70
31-70
31-70
31-70
31-70
31-70
31-70
31-70
31-70
31-70
31-70
31-70
31-70
31-70
31-70
31-70
31-70
31-70
31-70
31-70
31-70
31-70
31-70
31-70
31-70
31-70
31-70
31-70
31-70
31-70
31-70
31-70
31-70
31-70
31-70
31-70
31-70
31-70
31-70
31-70
31-70
31-70
31-70
31-70
31-70
31-70
31-70
31-70
31-70
31-70
31-70
31-70
31-70
31-70
31-70
31-70
31-70
31-70
31-70
31-70
31-70
31-70
31-70
31-70
31-70
31-70
31-70
31-70
31-70
31-70
31-70
31-70
31-70
31-70
31-70
31-70
31-70
31-70
31-70
31-70
31-70
31-70
31-70
31-70
31-70
31-7 | Duration:
a, Ron Grr
Period
4 1.1.7
44.4
77
7
4 4.4
40.0
100
0 44.8
40.0
100
0 44.8
40.0
100
0 44.8
40.0
100
0 44.8
40.0
100
0 5
100
0 5
100
100
100
100
100
100
100
10 |
| Kentucky - 62
NO. Name
23 Isaiah Jackso
30 Olivier Sarr
2 Devin Askew
3 Brandon Bosts
5 Terrence Clarl
10 Davion Mintz
5 Jacrob Toppin
55 Lance Ware
11 Dontaie Allen
21 Cam'Ron Flett
Team
10 Jose Aubarado
Michael Devo
3 Bubba Parlana
10 Jose Alvarado
12 Kinalid Moore
14 Kipis Sturdiyar | F G
Gon Jr. G G
ke G
cher F
F F
e G
m G
o C | Min
32:42
29:39
27:49
37:59
27:49
00:214
03:49
01:27
Re
Min
24:36
33:12
33:12
33:12
33:12
33:12 | FG
M-A
4-8
1-4
1-2
4-11
9-14
2-8
1-1
0-0
0-1
0-0
0-1
0-0
22-49
22-49
S-10
9-14
5-10
9-514
0-6
7-10
4-9 | ЗР
м-А
0-0
0-0
1-1
3-7
3-4
1-7
0-0
0-0
0-1
0-0
0-1
0-0
8-20
2-3
0-0
0-3
3-6
1-5 | К
FT
M-A
1-1
4-4
0-0
0-0
2-2
0-0
2-2
0-0
0-0
10-11
FT
M-A
0-0
3-3
0-0
0-0
1-2
1-2
1-2
1-1
1-1
1-2
1-2
1-2 | Rebo OR DF 3 9 3 3 0 1 3 3 0 1 3 1 1 3 1 2 0 3 0 1 1 1 3 0 0 0 0 0 0 0 0 0 0 0 0 0 0 0 0 0 0 0 2 3 4 0 3 0 2 2 1 2 0 0 2 1 2 0 3 0 2 1 2 0 2 0 2 2 2 2 3 3

 | cky at 0 State F
 | Fou PF I 3 4 1 2 1 1 2 1 1 0 0 1 0 0 13 - - - - 10 0 - - - - 13 - </td <td>rgia Te
ma. Atlan
ketbal
b
p
p
p
p
p
p
p
p
p
p
p
p
p</td> <td>AS
4
2
1
0
3
6
0
0
0
0
0
0
0
0
0
0
0
0
0</td> <td>3
2
2
3
4
2
0
1
3
0
1
21
0
0
1
1
1
1
1
0
2
0
1
1
1
1
0
2
0
1</td> <td>1
0
1
1
0
0
0
0
0
0
0
0
0
0
0
0
0
0
0
0</td> <td>Bloc
BS
1
0
0
0
0
0
0
0
0
0
0
0
0
0
0
0
0
0
0</td> <td>ks . 0 1 0 - 1 - 3 0 0 - 3 0 0 - 0 0 0 0 0 0 5 - 5 - 0 0 0 0 1 0 0 0 1 0 0 0</td> <td>+/-
-1
-15
-16
-8
-6
-8
2
-8
-4
-17
DNE
+/-
7
23
3
19
18</td> <td>1st
2nd
GM</td> <td>Shoot
FG%
3PT%
FG%
3PT%
FG%
3PT%
Deac
Shoot
FG%
3PT%
FG%
3PT%
SP7%</td> <td>Game
ing By
10-24
4-9
3-4
12-22
4-11
12-22
4-11
12-22
4-11
12-22
4-11
10-24
8-20
10-11
17-77
7-7
7-7
7-7
7-7
7-7
7-7</td> <td>Duration 3:
Ren Gree
Period
41.1.1
44.4
44.4
44.4
44.4
44.4
44.4
44.4
44.4
44.4
44.4
44.4
44.4
44.4
44.4
44.4
44.4
44.4
44.4
44.4
44.4
44.4
44.4
44.4
44.4
44.4
44.4
44.4
44.4
44.4
44.4
44.4
44.4
44.4
44.4
44.4
44.4
44.4
44.4
44.4
44.4
44.4
44.4
44.4
44.4
44.4
44.4
44.4
44.4
44.4
44.4
44.4
44.4
44.4
44.4
44.4
44.4
44.4
44.4
44.4
44.4
44.4
44.4
44.4
44.4
44.4
44.4
44.4
44.4
44.4
44.4
44.5
44.4
44.4
44.4
44.4
44.4
44.4
44.4
44.4
44.4
44.4
44.4
44.4
44.4
44.4
44.4
44.4
44.4
44.4
44.4
44.4
44.4
44.4
44.4
44.4
44.4
44.4
44.4
44.4
44.4
44.4
44.4
44.4
44.4
44.4
44.4
44.4
44.4
44.4
44.4
44.4
44.4
44.4
44.4
44.4
44.4
44.4
44.4
44.4
44.4
44.4
44.4
44.4
44.4
44.4
44.4
44.4
44.4
44.4
44.4
44.4
44.4
44.4
44.4
44.4
44.4
44.4
44.4
44.4
44.4
44.4
44.4
44.4
44.4
44.4
44.4
44.4
44.4
44.4
44.4
44.4
44.4
44.4
44.4
44.4
44.4
44.4
44.4
44.4
44.4
44.4
44.4
44.4
44.4
44.4
44.4
44.4
44.4
44.4
44.4
44.4
44.4
44.5
44.5
44.5
44.5
44.5
44.5
44.5
44.5
44.5
44.5
44.5
44.5
44.5
44.5
44.5
44.5
44.5
44.5
44.5
44.5
44.5
44.5
44.5
44.5
44.5
44.5
44.5
44.5
44.5
44.5
44.5
44.5
44.5
44.5
44.5
44.5
44.5
44.5
44.5
44.5
44.5
44.5
44.5
44.5
44.5
44.5
44.5
44.5
44.5
44.5
44.5
44.5
44.5
44.5
44.5
44.5
44.5
44.5
44.5
44.5
44.5
44.5
44.5
44.5
44.5
44.5
44.5
44.5
44.5
44.5
44.5
44.5
44.5
44.5
44.5
44.5
44.5
44.5
44.5
44.5
44.5
44.5
44.5
44.5
44.5
44.5
44.5
44.5
44.5
44.5
44.5
44.5
44.5
44.5
44.5
44.5
44.5
44.5
44.5
44.5
44.5
44.5
44.5
44.5
44.5
44.5
44.5
44.5
44.5
44.5
44.5
44.5
44.5
44.5
44.5
44.5
44.5
44.5
44.5
44.5
44.5
44.5
44.5
44.5
44.5
44.5
44.5
44.5
44.5
44.5
44.5
44.5
44.5
44.5
44.5
44.5
44.5
44.5
44.5
44.5
44.5
44.5
44.5
44.5
44.5
44.5
44.5
44.5
44.5
44.5
44.5
44.5
44.5
44.5
44.5
44.5
44.5
44.5
44.5
44.5
44.5
44.5
44.</td>
 | rgia Te
ma. Atlan
ketbal
b
p
p
p
p
p
p
p
p
p
p
p
p
p | AS
4
2
1
0
3
6
0
0
0
0
0
0
0
0
0
0
0
0
0 | 3
2
2
3
4
2
0
1
3
0
1
21
0
0
1
1
1
1
1
0
2
0
1
1
1
1
0
2
0
1 | 1
0
1
1
0
0
0
0
0
0
0
0
0
0
0
0
0
0
0
0 | Bloc
BS
1
0
0
0
0
0
0
0
0
0
0
0
0
0
0
0
0
0
0 | ks . 0 1 0 - 1 - 3 0 0 - 3 0 0 - 0 0 0 0 0 0 5 - 5 - 0 0 0 0 1 0 0 0 1 0 0 0 | +/-
-1
-15
-16
-8
-6
-8
2
-8
-4
-17
DNE
+/-
7
23
3
19
18 | 1 st
2 nd
GM | Shoot
FG%
3PT%
FG%
3PT%
FG%
3PT%
Deac
Shoot
FG%
3PT%
FG%
3PT%
SP7%
 | Game
ing By
10-24
4-9
3-4
12-22
4-11
12-22
4-11
12-22
4-11
12-22
4-11
10-24
8-20
10-11
17-77
7-7
7-7
7-7
7-7
7-7
7-7 | Duration 3:
Ren Gree
Period
41.1.1
44.4
44.4
44.4
44.4
44.4
44.4
44.4
44.4
44.4
44.4
44.4
44.4
44.4
44.4
44.4
44.4
44.4
44.4
44.4
44.4
44.4
44.4
44.4
44.4
44.4
44.4
44.4
44.4
44.4
44.4
44.4
44.4
44.4
44.4
44.4
44.4
44.4
44.4
44.4
44.4
44.4
44.4
44.4
44.4
44.4
44.4
44.4
44.4
44.4
44.4
44.4
44.4
44.4
44.4
44.4
44.4
44.4
44.4
44.4
44.4
44.4
44.4
44.4
44.4
44.4
44.4
44.4
44.4
44.4
44.4
44.5
44.4
44.4
44.4
44.4
44.4
44.4
44.4
44.4
44.4
44.4
44.4
44.4
44.4
44.4
44.4
44.4
44.4
44.4
44.4
44.4
44.4
44.4
44.4
44.4
44.4
44.4
44.4
44.4
44.4
44.4
44.4
44.4
44.4
44.4
44.4
44.4
44.4
44.4
44.4
44.4
44.4
44.4
44.4
44.4
44.4
44.4
44.4
44.4
44.4
44.4
44.4
44.4
44.4
44.4
44.4
44.4
44.4
44.4
44.4
44.4
44.4
44.4
44.4
44.4
44.4
44.4
44.4
44.4
44.4
44.4
44.4
44.4
44.4
44.4
44.4
44.4
44.4
44.4
44.4
44.4
44.4
44.4
44.4
44.4
44.4
44.4
44.4
44.4
44.4
44.4
44.4
44.4
44.4
44.4
44.4
44.4
44.4
44.4
44.4
44.4
44.4
44.5
44.5
44.5
44.5
44.5
44.5
44.5
44.5
44.5
44.5
44.5
44.5
44.5
44.5
44.5
44.5
44.5
44.5
44.5
44.5
44.5
44.5
44.5
44.5
44.5
44.5
44.5
44.5
44.5
44.5
44.5
44.5
44.5
44.5
44.5
44.5
44.5
44.5
44.5
44.5
44.5
44.5
44.5
44.5
44.5
44.5
44.5
44.5
44.5
44.5
44.5
44.5
44.5
44.5
44.5
44.5
44.5
44.5
44.5
44.5
44.5
44.5
44.5
44.5
44.5
44.5
44.5
44.5
44.5
44.5
44.5
44.5
44.5
44.5
44.5
44.5
44.5
44.5
44.5
44.5
44.5
44.5
44.5
44.5
44.5
44.5
44.5
44.5
44.5
44.5
44.5
44.5
44.5
44.5
44.5
44.5
44.5
44.5
44.5
44.5
44.5
44.5
44.5
44.5
44.5
44.5
44.5
44.5
44.5
44.5
44.5
44.5
44.5
44.5
44.5
44.5
44.5
44.5
44.5
44.5
44.5
44.5
44.5
44.5
44.5
44.5
44.5
44.5
44.5
44.5
44.5
44.5
44.5
44.5
44.5
44.5
44.5
44.5
44.5
44.5
44.5
44.5
44.5
44.5
44.5
44.5
44.5
44.5
44.5
44.5
44.5
44.5
44.5
44.5
44.5
44.5
44.5
44.5
44.5
44.5
44.5
44.5
44. |
| Kentucky - 62 NO. Name 23 Isaiah Jackso 30 Olivier Sarr 2 Devin Askew 3 Brandon Bosts 5 Terrence Ctaf 1 Davion Mintz 0 Jacob Topbin 5 Lance Ware 11 Dontaie Allen 21 Can'Ron Filet Team Totals Georgla Tech - 79 NO. Name 4 Jordan Usher 5 Moses Wright 0 Michael Devo 3 Bubba Parhan 10 Jose Alvaradc 12 Khalid Moore | F G
Gon Jr. G G
ke G
cher F
F F
e G
m G
o C | Min
32:42
29:39
26:54
27:19
37:59
27:49
00:14
03:49
01:27
Re
Min
33:12
33:12
33:12
33:12
33:12
33:12
33:559
38:49
14:52 | FG
MA
4-8
1-4
1-2
4-11
9-14
2-8
1-1
0-0
0-1
0-0
0-1
0-0
22-49
5-10
9-14
0-6
7-10
4-9
1-5
5-6 | 3P M-A 0-0 0-1 3-7 3-4 1-7 0-0 0-1 0-0 0-1 0-0 0-1 0-0 8-20 2 3P M-A 2-3 0-0 0-3 3-6 1-5 1-2 | FT MA
1-1
1-1
4-4
0-0
0-0
2-2
0-0
0-0
2-2
0-0
0-0 | Reboo OR Dir 00 0 0 3 9 0 3 9 0 3 1 1 1 3 0 1
 1
 | Cky at 0. State F 2. State F 3. State F 2. State F 3. Sta
 | Fou Fou 3 4 1 2 1 1 0 1 1 0 13 4 1 2 1 1 0 1 0 1 1 0 1 2 1 0 2 2 1 0 2 2 1 0
 | rgia Te
rna. Atlan
ketbal
rp
rp
rp
rp
rp
rp
rp
rp
rp
rp | AS
4
2
1
0
3
6
0
0
0
0
0
0
0
0
0
0
0
0
0 | 3
2
2
3
4
2
0
1
3
0
1
21
0
0
1
1
1
1
1
1
0
2
0
0 | 1
0
1
1
0
1
0
0
0
0
0
0
0
0
0
0
0
0
0
0 | Bloc
BS
1
0
0
0
0
0
0
0
0
0
0
0
0
0
0
0
0
0
0 | ks . BA 0 1 - 0 - 1 - 3 0 0 0 0 0 0 0 0 0 0 0 0 0 0 0 0 0 0 0 0 0 0 0 0 0 0 0 | +/-
-1
-21
-15
-16
-8
-6
-8
2
-8
-4
-17
DNE
+/-
7
23
3
19
18
5 | 1 st
2 nd
GM | Shoot FG% 3PT% FG% 3PT% FG% 3PT% FG% 3PT% FG% 3PT% FT% FT% </td <td>Game
iny Green
ing By
10-24
4-9
3-4
4-11
7-7
7-22-44
4-11
7-7
7-22-44
8-20
10-11
1-8
8-10
10-11
1-8
1-8
1-9
10-24
10-24
10-24
10-24
10-24
10-24
10-24
10-24
10-24
10-24
10-24
10-24
10-24
10-24
10-24
10-24
10-24
10-24
10-24
10-24
10-24
10-24
10-24
10-24
10-24
10-24
10-24
10-24
10-24
10-24
10-24
10-24
10-24
10-24
10-24
10-24
10-24
10-24
10-24
10-24
10-24
10-24
10-24
10-11
10-84
10-11
10-84
10-84
10-84
10-84
10-84
10-84
10-84
10-84
10-84
10-84
10-84
10-84
10-84
10-84
10-84
10-84
10-84
10-84
10-84
10-84
10-84
10-84
10-84
10-84
10-84
10-84
10-84
10-84
10-84
10-84
10-84
10-84
10-84
10-84
10-84
10-84
10-84
10-84
10-84
10-84
10-84
10-84
10-84
10-84
10-84
10-84
10-84
10-84
10-84
10-84
10-84
10-84
10-84
10-84
10-84
10-84
10-84
10-84
10-84
10-84
10-84
10-84
10-84
10-84
10-84
10-84
10-84
10-84
10-84
10-84
10-84
10-84
10-84
10-84
10-84
10-84
10-84
10-84
10-84
10-84
10-84
10-84
10-84
10-84
10-84
10-84
10-84
10-84
10-84
10-84
10-84
10-84
10-84
10-84
10-84
10-84
10-84
10-84
10-84
10-84
10-84
10-84
10-84
10-84
10-84
10-84
10-84
10-84
10-84
10-84
10-84
10-84
10-84
10-84
10-84
10-84
10-84
10-84
10-84
10-84
10-84
10-84
10-84
10-84
10-84
10-84
10-84
10-84
10-84
10-84
10-84
10-84
10-84
10-84
10-84
10-84
10-84
10-84
10-84
10-84
10-84
10-84
10-84
10-84
10-84
10-84
10-84
10-84
10-84
10-84
10-84
10-84
10-84
10-84
10-84
10-84
10-84
10-84
10-84
10-84
10-84
10-84
10-84
10-84
10-84
10-84
10-84
10-84
10-84
10-84
10-84
10-84
10-84
10-84
10-84
10-84
10-84
10-84
10-84
10-84
10-84
10-84
10-84
10-84
10-84
10-84
10-84
10-84
10-84
10-84
10-84
10-84
10-84
10-84
10-84
10-84
10-84
10-84
10-84
10-84
10-84
10-84
10-84
10-84
10-84
10-84
10-84
10-84
10-84
10-84
10-84
10-84
10-84
10-84
10-84
10-84
10-84
10-84
10-84
10-84
10-84
10-84
10-84
10-84
10-84
10-84
10-84
10-84</td> <td>Duration:
a, Ron Grr
Period
4 1.1.7
44.4
77
7
4 4.4
40.0
100
0 44.8
40.0
100
0 44.8
40.0
100
0 44.8
40.0
100
0 44.8
40.0
100
0 5
100
0 5
100
100
100
100
100
100
100
10</td>
 | Game
iny Green
ing By
10-24
4-9
3-4
4-11
7-7
7-22-44
4-11
7-7
7-22-44
8-20
10-11
1-8
8-10
10-11
1-8
1-8
1-9
10-24
10-24
10-24
10-24
10-24
10-24
10-24
10-24
10-24
10-24
10-24
10-24
10-24
10-24
10-24
10-24
10-24
10-24
10-24
10-24
10-24
10-24
10-24
10-24
10-24
10-24
10-24
10-24
10-24
10-24
10-24
10-24
10-24
10-24
10-24
10-24
10-24
10-24
10-24
10-24
10-24
10-24
10-24
10-11
10-84
10-11
10-84
10-84
10-84
10-84
10-84
10-84
10-84
10-84
10-84
10-84
10-84
10-84
10-84
10-84
10-84
10-84
10-84
10-84
10-84
10-84
10-84
10-84
10-84
10-84
10-84
10-84
10-84
10-84
10-84
10-84
10-84
10-84
10-84
10-84
10-84
10-84
10-84
10-84
10-84
10-84
10-84
10-84
10-84
10-84
10-84
10-84
10-84
10-84
10-84
10-84
10-84
10-84
10-84
10-84
10-84
10-84
10-84
10-84
10-84
10-84
10-84
10-84
10-84
10-84
10-84
10-84
10-84
10-84
10-84
10-84
10-84
10-84
10-84
10-84
10-84
10-84
10-84
10-84
10-84
10-84
10-84
10-84
10-84
10-84
10-84
10-84
10-84
10-84
10-84
10-84
10-84
10-84
10-84
10-84
10-84
10-84
10-84
10-84
10-84
10-84
10-84
10-84
10-84
10-84
10-84
10-84
10-84
10-84
10-84
10-84
10-84
10-84
10-84
10-84
10-84
10-84
10-84
10-84
10-84
10-84
10-84
10-84
10-84
10-84
10-84
10-84
10-84
10-84
10-84
10-84
10-84
10-84
10-84
10-84
10-84
10-84
10-84
10-84
10-84
10-84
10-84
10-84
10-84
10-84
10-84
10-84
10-84
10-84
10-84
10-84
10-84
10-84
10-84
10-84
10-84
10-84
10-84
10-84
10-84
10-84
10-84
10-84
10-84
10-84
10-84
10-84
10-84
10-84
10-84
10-84
10-84
10-84
10-84
10-84
10-84
10-84
10-84
10-84
10-84
10-84
10-84
10-84
10-84
10-84
10-84
10-84
10-84
10-84
10-84
10-84
10-84
10-84
10-84
10-84
10-84
10-84
10-84
10-84
10-84
10-84
10-84
10-84
10-84
10-84
10-84
10-84
10-84
10-84
10-84
10-84
10-84
10-84
10-84
10-84
10-84
10-84
10-84
10-84
10-84
10-84
10-84
10-84
10-84
10-84
10-84
10-84
10-84
10-84 | Duration:
a, Ron Grr
Period
4 1.1.7
44.4
77
7
4 4.4
40.0
100
0 44.8
40.0
100
0 44.8
40.0
100
0 44.8
40.0
100
0 44.8
40.0
100
0 5
100
0 5
100
100
100
100
100
100
100
10 |
| Kentucky - 62 NO. Name 23 Isaiah Jackso 20 Isaiah Jackso 20 Isaiah Jackso 20 Devin Askew 3 Brandon Bosti 5 Terrence Claft 10 Davion Mintz 0 Jackob Tophin 12 CamRon Filet Tearm Totals Georgia Tech - 79 NO. Name 4 Jordan Usher 5 Moses Wright 10 Joschan Usher Veje Sturdiwar Tearm | F G
Gon Jr. G G
ke G
cher F
F F
e G
m G
o C | Min
32:42
29:39
26:54
27:19
37:59
27:49
00:14
03:49
01:27
Re
Min
33:12
33:12
33:12
33:12
33:12
33:12
33:559
38:49
14:52 | FG
MA
4-8
1-4
1-2
4-11
9-14
2-8
1-1
0-0
0-1
0-0
0-1
0-0
22-49
5-10
9-14
0-6
7-10
4-9
1-5
5-6 | 3P
M-A
0-0
0-0
1-1
3-7
3-4
1-7
0-0
0-0
0-0
0-1
0-0
8-20
8-20
8-20
0-3
3-6
1-5
1-2
1-2
1-2 | FT MA
1-1
1-1
4-4
0-0
0-0
2-2
0-0
0-0
2-2
0-0
0-0 | Rebo 0 3 9 0 3 9 0 3 9 0 3 9 0 3 9 0 3 9 0 3 9 0 3 9 0 3 0 1 1 2 0 0 0 0 0 0 0 0 0 0 2 3 0 2 3 0 2 3 0 2 3 0 2 3 0 2 2 0 0 2 0 0 2 0 0 2 0 0 2 0 0 2 0 0 2 0 4

 | Cky at 0. State F 2. State F 3. State F 2. State F 3. Sta
 | Fou Fou 3 4 1 2 1 1 0 1 1 0 13 4 1 2 1 1 0 1 0 1 1 0 1 2 1 0 2 2 1 0 2 2 1 0 | rgia Tera, Atisn
ketbal
b
p
p
p
p
p
p
p
p
p
p
p
p
p
p
p
p
p
p
p | AS
4
2
1
0
3
6
0
0
0
0
0
0
0
0
0
0
0
0
0 | 3
2
2
3
4
2
0
1
3
0
1
21
21
0
1
1
1
1
1
1
0
2
0
1
0
1
0
1 | 1
0
1
0
0
0
0
0
0
0
0
0
0
0
0
0
0
0
0
0 | Bloc
BS
1
0
0
0
0
0
0
0
0
0
0
0
0
0
0
0
0
0
0 | ks . BA 0 1 - 0 - 1 - 3 0 0 0 0 0 0 0 0 0 0 0 0 0 0 0 0 0 0 0 0 0 0 0 0 0 0 0 | +/-
-1
-15
-16
-8
-6
-8
2
-8
-4
-17
DNE
+/-
7
23
3
19
18
5
10
17 | 1 st
2 nd
GM | Shoot FG% 3PT% FG% 3PT% FG% 3PT% FG% 3PT% FG% 3PT% FT% FT% </td <td>Game
iny Green
ing By
10-24
4-9
3-4
4-11
7-7
7-22-44
4-11
7-7
7-22-44
8-20
10-11
1-8
8-10
10-11
1-8
1-8
1-9
10-24
10-24
10-24
10-24
10-24
10-24
10-24
10-24
10-24
10-24
10-24
10-24
10-24
10-24
10-24
10-24
10-24
10-24
10-24
10-24
10-24
10-24
10-24
10-24
10-24
10-24
10-24
10-24
10-24
10-24
10-24
10-24
10-24
10-24
10-24
10-24
10-24
10-24
10-24
10-24
10-24
10-24
10-24
10-11
10-84
10-11
10-84
10-84
10-84
10-84
10-84
10-84
10-84
10-84
10-84
10-84
10-84
10-84
10-84
10-84
10-84
10-84
10-84
10-84
10-84
10-84
10-84
10-84
10-84
10-84
10-84
10-84
10-84
10-84
10-84
10-84
10-84
10-84
10-84
10-84
10-84
10-84
10-84
10-84
10-84
10-84
10-84
10-84
10-84
10-84
10-84
10-84
10-84
10-84
10-84
10-84
10-84
10-84
10-84
10-84
10-84
10-84
10-84
10-84
10-84
10-84
10-84
10-84
10-84
10-84
10-84
10-84
10-84
10-84
10-84
10-84
10-84
10-84
10-84
10-84
10-84
10-84
10-84
10-84
10-84
10-84
10-84
10-84
10-84
10-84
10-84
10-84
10-84
10-84
10-84
10-84
10-84
10-84
10-84
10-84
10-84
10-84
10-84
10-84
10-84
10-84
10-84
10-84
10-84
10-84
10-84
10-84
10-84
10-84
10-84
10-84
10-84
10-84
10-84
10-84
10-84
10-84
10-84
10-84
10-84
10-84
10-84
10-84
10-84
10-84
10-84
10-84
10-84
10-84
10-84
10-84
10-84
10-84
10-84
10-84
10-84
10-84
10-84
10-84
10-84
10-84
10-84
10-84
10-84
10-84
10-84
10-84
10-84
10-84
10-84
10-84
10-84
10-84
10-84
10-84
10-84
10-84
10-84
10-84
10-84
10-84
10-84
10-84
10-84
10-84
10-84
10-84
10-84
10-84
10-84
10-84
10-84
10-84
10-84
10-84
10-84
10-84
10-84
10-84
10-84
10-84
10-84
10-84
10-84
10-84
10-84
10-84
10-84
10-84
10-84
10-84
10-84
10-84
10-84
10-84
10-84
10-84
10-84
10-84
10-84
10-84
10-84
10-84
10-84
10-84
10-84
10-84
10-84
10-84
10-84
10-84
10-84
10-84
10-84
10-84
10-84
10-84
10-84
10-84
10-84
10-84
10-84
10-84
10-84
10-84
10-84
10-84
10-84
10-84</td> <td>Duration 3:
Ren
Gro
Period
41.1
44.4
7
7
48.4
40.0
90.0
90.0
90.0
90.0
90.0
90.0
90.0
90.0
90.0
90.0
90.0
90.0
90.0
90.0
90.0
90.0
90.0
90.0
90.0
90.0
90.0
90.0
90.0
90.0
90.0
90.0
90.0
90.0
90.0
90.0
90.0
90.0
90.0
90.0
90.0
90.0
90.0
90.0
90.0
90.0
90.0
90.0
90.0
90.0
90.0
90.0
90.0
90.0
90.0
90.0
90.0
90.0
90.0
90.0
90.0
90.0
90.0
90.0
90.0
90.0
90.0
90.0
90.0
90.0
90.0
90.0
90.0
90.0
90.0
90.0
90.0
90.0
90.0
90.0
90.0
90.0
90.0
90.0
90.0
90.0
90.0
90.0
90.0
90.0
90.0
90.0
90.0
90.0
90.0
90.0
90.0
90.0
90.0
90.0
90.0
90.0
90.0
90.0
90.0
90.0
90.0
90.0
90.0
90.0
90.0
90.0
90.0
90.0
90.0
90.0
90.0
90.0
90.0
90.0
90.0
90.0
90.0
90.0
90.0
90.0
90.0
90.0
90.0
90.0
90.0
90.0
90.0
90.0
90.0
90.0
90.0
90.0
90.0
90.0
90.0
90.0
90.0
90.0
90.0
90.0
90.0
90.0
90.0
90.0
90.0
90.0
90.0
90.0
90.0
90.0
90.0
90.0
90.0
90.0
90.0
90.0
90.0
90.0
90.0
90.0
90.0
90.0
90.0
90.0
90.0
90.0
90.0
90.0
90.0
90.0
90.0
90.0
90.0
90.0
90.0
90.0
90.0
90.0
90.0
90.0
90.0
90.0
90.0
90.0
90.0
90.0
90.0
90.0
90.0
90.0
90.0
90.0
90.0
90.0
90.0
90.0
90.0
90.0
90.0
90.0
90.0
90.0
90.0
90.0
90.0
90.0
90.0
90.0
90.0
90.0
90.0
90.0
90.0
90.0
90.0
90.0
90.0
90.0
90.0
90.0
90.0
90.0
90.0
90.0
90.0
90.0
90.0
90.0
90.0
90.0
90.0
90.0
90.0
90.0
90.0
90.0
90.0
90.0
90.0
90.0
90.0
90.0
90.0
90.0
90.0
90.0
90.0
90.0
90.0
90.0
90.0
90.0
90.0
90.0
90.0
90.0
90.0
90.0
90.0
90.0
90.0
90.0
90.0
90.0
90.0
90.0
90.0
90.0
90.0
90.0
90.0
90.0
90.0
90.0
90.0
90.0
90.0
90.0
90.0
90.0
90.0
90.0
90.0
90.0
90.0
90.0
90.0
90.0
90.0
90.0
90.0
90.0
90.0
90.0
90.0
90.0
90.0
90.0
90.0
90.0
90.0
90.0
90.0
90.0
90.0
90.0
90.0
90.0
90.0
90.0
90.0
90.0
90.0
90.0
90.0
90.0
90.0
90.0
90.0
90.0
90.0
90.0
90.0
90.0
90.0
90.0
90.0
90.0
90.0
90.0
90.0</td> | Game
iny Green
ing By
10-24
4-9
3-4
4-11
7-7
7-22-44
4-11
7-7
7-22-44
8-20
10-11
1-8
8-10
10-11
1-8
1-8
1-9
10-24
10-24
10-24
10-24
10-24
10-24
10-24
10-24
10-24
10-24
10-24
10-24
10-24
10-24
10-24
10-24
10-24
10-24
10-24
10-24
10-24
10-24
10-24
10-24
10-24
10-24
10-24
10-24
10-24
10-24
10-24
10-24
10-24
10-24
10-24
10-24
10-24
10-24
10-24
10-24
10-24
10-24
10-24
10-11
10-84
10-11
10-84
10-84
10-84
10-84
10-84
10-84
10-84
10-84
10-84
10-84
10-84
10-84
10-84
10-84
10-84
10-84
10-84
10-84
10-84
10-84
10-84
10-84
10-84
10-84
10-84
10-84
10-84
10-84
10-84
10-84
10-84
10-84
10-84
10-84
10-84
10-84
10-84
10-84
10-84
10-84
10-84
10-84
10-84
10-84
10-84
10-84
10-84
10-84
10-84
10-84
10-84
10-84
10-84
10-84
10-84
10-84
10-84
10-84
10-84
10-84
10-84
10-84
10-84
10-84
10-84
10-84
10-84
10-84
10-84
10-84
10-84
10-84
10-84
10-84
10-84
10-84
10-84
10-84
10-84
10-84
10-84
10-84
10-84
10-84
10-84
10-84
10-84
10-84
10-84
10-84
10-84
10-84
10-84
10-84
10-84
10-84
10-84
10-84
10-84
10-84
10-84
10-84
10-84
10-84
10-84
10-84
10-84
10-84
10-84
10-84
10-84
10-84
10-84
10-84
10-84
10-84
10-84
10-84
10-84
10-84
10-84
10-84
10-84
10-84
10-84
10-84
10-84
10-84
10-84
10-84
10-84
10-84
10-84
10-84
10-84
10-84
10-84
10-84
10-84
10-84
10-84
10-84
10-84
10-84
10-84
10-84
10-84
10-84
10-84
10-84
10-84
10-84
10-84
10-84
10-84
10-84
10-84
10-84
10-84
10-84
10-84
10-84
10-84
10-84
10-84
10-84
10-84
10-84
10-84
10-84
10-84
10-84
10-84
10-84
10-84
10-84
10-84
10-84
10-84
10-84
10-84
10-84
10-84
10-84
10-84
10-84
10-84
10-84
10-84
10-84
10-84
10-84
10-84
10-84
10-84
10-84
10-84
10-84
10-84
10-84
10-84
10-84
10-84
10-84
10-84
10-84
10-84
10-84
10-84
10-84
10-84
10-84
10-84
10-84
10-84
10-84
10-84
10-84
10-84
10-84
10-84
10-84
10-84
10-84
10-84
10-84
10-84
10-84 | Duration 3:
Ren Gro
Period
41.1
44.4
7
7
48.4
40.0
90.0
90.0
90.0
90.0
90.0
90.0
90.0
90.0
90.0
90.0
90.0
90.0
90.0
90.0
90.0
90.0
90.0
90.0
90.0
90.0
90.0
90.0
90.0
90.0
90.0
90.0
90.0
90.0
90.0
90.0
90.0
90.0
90.0
90.0
90.0
90.0
90.0
90.0
90.0
90.0
90.0
90.0
90.0
90.0
90.0
90.0
90.0
90.0
90.0
90.0
90.0
90.0
90.0
90.0
90.0
90.0
90.0
90.0
90.0
90.0
90.0
90.0
90.0
90.0
90.0
90.0
90.0
90.0
90.0
90.0
90.0
90.0
90.0
90.0
90.0
90.0
90.0
90.0
90.0
90.0
90.0
90.0
90.0
90.0
90.0
90.0
90.0
90.0
90.0
90.0
90.0
90.0
90.0
90.0
90.0
90.0
90.0
90.0
90.0
90.0
90.0
90.0
90.0
90.0
90.0
90.0
90.0
90.0
90.0
90.0
90.0
90.0
90.0
90.0
90.0
90.0
90.0
90.0
90.0
90.0
90.0
90.0
90.0
90.0
90.0
90.0
90.0
90.0
90.0
90.0
90.0
90.0
90.0
90.0
90.0
90.0
90.0
90.0
90.0
90.0
90.0
90.0
90.0
90.0
90.0
90.0
90.0
90.0
90.0
90.0
90.0
90.0
90.0
90.0
90.0
90.0
90.0
90.0
90.0
90.0
90.0
90.0
90.0
90.0
90.0
90.0
90.0
90.0
90.0
90.0
90.0
90.0
90.0
90.0
90.0
90.0
90.0
90.0
90.0
90.0
90.0
90.0
90.0
90.0
90.0
90.0
90.0
90.0
90.0
90.0
90.0
90.0
90.0
90.0
90.0
90.0
90.0
90.0
90.0
90.0
90.0
90.0
90.0
90.0
90.0
90.0
90.0
90.0
90.0
90.0
90.0
90.0
90.0
90.0
90.0
90.0
90.0
90.0
90.0
90.0
90.0
90.0
90.0
90.0
90.0
90.0
90.0
90.0
90.0
90.0
90.0
90.0
90.0
90.0
90.0
90.0
90.0
90.0
90.0
90.0
90.0
90.0
90.0
90.0
90.0
90.0
90.0
90.0
90.0
90.0
90.0
90.0
90.0
90.0
90.0
90.0
90.0
90.0
90.0
90.0
90.0
90.0
90.0
90.0
90.0
90.0
90.0
90.0
90.0
90.0
90.0
90.0
90.0
90.0
90.0
90.0
90.0
90.0
90.0
90.0
90.0
90.0
90.0
90.0
90.0
90.0
90.0
90.0
90.0
90.0
90.0
90.0
90.0
90.0
90.0
90.0
90.0
90.0
90.0
90.0
90.0
90.0
90.0
90.0
90.0
90.0
90.0
90.0
90.0
90.0
90.0
90.0
90.0
90.0
90.0
90.0
90.0
90.0
90.0
90.0
90.0
90.0
90.0
90.0
90.0
90.0
90.0
90.0
90.0
90.0
90.0 |
| Kentucky - 62
NO. Name
23 Isaiah Jackso
30 Olivier Sarr
2 Devin Askew
3 Brandon Bostik
5 Terrence Clarl
10 Davion Mintz
0 Jacob Toppin
5 Lance Ware
11 Dontale Allen
21 Cam'Ron Field
Team
Totals
Georgia Tech - 79
NO. Name
4 Jordan Usher
5 Moses Wright
0 Michael Devo
3 Bubba Parhan
10 Jose Alvarado
12 Knalid Moore
1 Kyle Sturdwar
Team
Totals | F G
on Jr. G
Ke G
cher
F F
F C
n C
b C
n C
t
t | Min
32:42
29:39
26:54
27:19
27:49
10:08
02:14
03:49
01:27
Re
Min
24:36
33:12
33:12
33:12
33:12
33:12
33:12
33:12
33:12
35:59
01:27 | FG
MA
4-8
1-2
4-11
9-14
1-2
4-11
9-14
2-8
1-1
0-0
0-1
0-0
22-49
9
1-5
5-6
31-60 | 3P
M-A
0-0
0-0
1-1
3-7
3-4
1-7
3-4
1-7
0-0
0-0
0-0
0-1
0-0
8-20
8-20
0-3
3-6
1-5
1-2
1-2
1-2
8-21 | FT MA
1-1
1-1
4-4
0-0
0-0
2-2
0-0
0-0
2-2
0-0
0-0 | Rebo OR DF 0 3 9 0 3 9 0 3 9 0 3 1 2 0 3 1 1 3 1 1 3 1 1 0 3 1 1 0
 0 0 <td>Cky at 0 State F 0 State F</td> <td>Fou 7 1 2 1 0 1 0 1 0 1 0 1 0 1 0 1 0 1 0 1 0 1 0 1 0 1 0 1</td> <td>rgia Terma, Atlant
rana, Atla</td> <td>AS
4
2
1
0
3
6
0
0
0
0
0
0
0
0
0
0
0
0
0</td> <td>3
2
2
3
4
2
0
1
3
0
1
21
0
0
1
21
0
0
1
1
1
0
2
0
1
0
1
0</td> <td>ST
3
2
3
1
2
3
1
2
3
1
1
5
1
1
1
1
1
0
0
0
0
0
0
0
0
0
0
0
0
0</td> <td>Bloc
BS
1
0
0
0
0
0
0
0
0
0
0
0
0
0</td> <td>ks . BA 0 1 - 0 - 3 0 0 - 3 0 0 - 3 0 0 0 0 0 5 - 5 - 5 - 5 - 5 - 5 - 5 - 5 - 6 0 0 0 0 0 0 0 0 0 0 0 1 - 5 -</td> <td>+/-
-1
-15
-16
-8
-6
-8
2
-8
-4
-17
DNE
+/-
7
23
3
19
18
5
10
17</td> <td>1st
2nd
GM</td> <td>Shoot FG% 3PT% FG% 3PT% FG% 3PT% FG% 3PT% FG% 3PT% FT% FT%<!--</td--><td>Game
iny Green
ing By
10-24
4-9
3-4
4-11
7-7
7-22-44
4-11
7-7
7-22-44
8-20
10-11
1-8
8-10
10-11
1-8
1-8
1-9
10-24
10-24
10-24
10-24
10-24
10-24
10-24
10-24
10-24
10-24
10-24
10-24
10-24
10-24
10-24
10-24
10-24
10-24
10-24
10-24
10-24
10-24
10-24
10-24
10-24
10-24
10-24
10-24
10-24
10-24
10-24
10-24
10-24
10-24
10-24
10-24
10-24
10-24
10-24
10-24
10-24
10-24
10-24
10-11
10-84
10-11
10-84
10-84
10-84
10-84
10-84
10-84
10-84
10-84
10-84
10-84
10-84
10-84
10-84
10-84
10-84
10-84
10-84
10-84
10-84
10-84
10-84
10-84
10-84
10-84
10-84
10-84
10-84
10-84
10-84
10-84
10-84
10-84
10-84
10-84
10-84
10-84
10-84
10-84
10-84
10-84
10-84
10-84
10-84
10-84
10-84
10-84
10-84
10-84
10-84
10-84
10-84
10-84
10-84
10-84
10-84
10-84
10-84
10-84
10-84
10-84
10-84
10-84
10-84
10-84
10-84
10-84
10-84
10-84
10-84
10-84
10-84
10-84
10-84
10-84
10-84
10-84
10-84
10-84
10-84
10-84
10-84
10-84
10-84
10-84
10-84
10-84
10-84
10-84
10-84
10-84
10-84
10-84
10-84
10-84
10-84
10-84
10-84
10-84
10-84
10-84
10-84
10-84
10-84
10-84
10-84
10-84
10-84
10-84
10-84
10-84
10-84
10-84
10-84
10-84
10-84
10-84
10-84
10-84
10-84
10-84
10-84
10-84
10-84
10-84
10-84
10-84
10-84
10-84
10-84
10-84
10-84
10-84
10-84
10-84
10-84
10-84
10-84
10-84
10-84
10-84
10-84
10-84
10-84
10-84
10-84
10-84
10-84
10-84
10-84
10-84
10-84
10-84
10-84
10-84
10-84
10-84
10-84
10-84
10-84
10-84
10-84
10-84
10-84
10-84
10-84
10-84
10-84
10-84
10-84
10-84
10-84
10-84
10-84
10-84
10-84
10-84
10-84
10-84
10-84
10-84
10-84
10-84
10-84
10-84
10-84
10-84
10-84
10-84
10-84
10-84
10-84
10-84
10-84
10-84
10-84
10-84
10-84
10-84
10-84
10-84
10-84
10-84
10-84
10-84
10-84
10-84
10-84
10-84
10-84
10-84
10-84
10-84
10-84
10-84
10-84
10-84
10-84
10-84
10-84
10-84
10-84
10-84
10-84
10-84
10-84
10-84
10-84
10-84</td><td>Duration 3:
Ren Gro
Period
41.1:
44.4
7
7
44.4
7
40.
90.0:
90.0:
90.0:
90.0:
90.0:
90.0:
90.0:
90.0:
90.0:
90.0:
90.0:
90.0:
90.0:
90.0:
90.0:
90.0:
90.0:
90.0:
90.0:
90.0:
90.0:
90.0:
90.0:
90.0:
90.0:
90.0:
90.0:
90.0:
90.0:
90.0:
90.0:
90.0:
90.0:
90.0:
90.0:
90.0:
90.0:
90.0:
90.0:
90.0:
90.0:
90.0:
90.0:
90.0:
90.0:
90.0:
90.0:
90.0:
90.0:
90.0:
90.0:
90.0:
90.0:
90.0:
90.0:
90.0:
90.0:
90.0:
90.0:
90.0:
90.0:
90.0:
90.0:
90.0:
90.0:
90.0:
90.0:
90.0:
90.0:
90.0:
90.0:
90.0:
90.0:
90.0:
90.0:
90.0:
90.0:
90.0:
90.0:
90.0:
90.0:
90.0:
90.0:
90.0:
90.0:
90.0:
90.0:
90.0:
90.0:
90.0:
90.0:
90.0:
90.0:
90.0:
90.0:
90.0:
90.0:
90.0:
90.0:
90.0:
90.0:
90.0:
90.0:
90.0:
90.0:
90.0:
90.0:
90.0:
90.0:
90.0:
90.0:
90.0:
90.0:
90.0:
90.0:
90.0:
90.0:
90.0:
90.0:
90.0:
90.0:
90.0:
90.0:
90.0:
90.0:
90.0:
90.0:
90.0:
90.0:
90.0:
90.0:
90.0:
90.0:
90.0:
90.0:
90.0:
90.0:
90.0:
90.0:
90.0:
90.0:
90.0:
90.0:
90.0:
90.0:
90.0:
90.0:
90.0:
90.0:
90.0:
90.0:
90.0:
90.0:
90.0:
90.0:
90.0:
90.0:
90.0:
90.0:
90.0:
90.0:
90.0:
90.0:
90.0:
90.0:
90.0:
90.0:
90.0:
90.0:
90.0:
90.0:
90.0:
90.0:
90.0:
90.0:
90.0:
90.0:
90.0:
90.0:
90.0:
90.0:
90.0:
90.0:
90.0:
90.0:
90.0:
90.0:
90.0:
90.0:
90.0:
90.0:
90.0:
90.0:
90.0:
90.0:
90.0:
90.0:
90.0:
90.0:
90.0:
90.0:
90.0:
90.0:
90.0:
90.0:
90.0:
90.0:
90.0:
90.0:
90.0:
90.0:
90.0:
90.0:
90.0:
90.0:
90.0:
90.0:
90.0:
90.0:
90.0:
90.0:
90.0:
90.0:
90.0:
90.0:
90.0:
90.0:
90.0:
90.0:
90.0:
90.0:
90.0:
90.0:
90.0:
90.0:
90.0:
90.0:
90.0:
90.0:
90.0:
90.0:
90.0:
90.0:
90.0:
90.0:
90.0:
90.0:
90.0:
90.0:
90.0:
90.0:
90.0:
90.0:
90.0:
90.0:
90.0:
90.0:
90.0:
90.0:
90.0:
90.0:
90.0:
90.0:
90.0:
90.0:
90.0:
90.0:
90.0:
90.0:
90.0:
90.0:
90.0:
90.0:
90.0:
90.0:
90.0:
90.0:
90.0:
90.0:
90.0:
90.0:
90.0:
90.0:
90</td></td> | Cky at 0 State F
 | Fou 7 1 2 1 0 1 0 1 0 1 0 1 0 1 0 1 0 1 0 1 0 1 0 1 0 1 0 1
 | rgia Terma, Atlant
rana, Atla | AS
4
2
1
0
3
6
0
0
0
0
0
0
0
0
0
0
0
0
0 | 3
2
2
3
4
2
0
1
3
0
1
21
0
0
1
21
0
0
1
1
1
0
2
0
1
0
1
0 | ST
3
2
3
1
2
3
1
2
3
1
1
5
1
1
1
1
1
0
0
0
0
0
0
0
0
0
0
0
0
0 | Bloc
BS
1
0
0
0
0
0
0
0
0
0
0
0
0
0 | ks . BA 0 1 - 0 - 3 0 0 - 3 0 0 - 3 0 0 0 0 0 5 - 5 - 5 - 5 - 5 - 5 - 5 - 5 - 6 0 0 0 0 0 0 0 0 0 0 0 1 - 5 - | +/-
-1
-15
-16
-8
-6
-8
2
-8
-4
-17
DNE
+/-
7
23
3
19
18
5
10
17 | 1 st
2 nd
GM | Shoot FG% 3PT% FG% 3PT% FG% 3PT% FG% 3PT% FG% 3PT% FT% FT% </td <td>Game
iny Green
ing
By
10-24
4-9
3-4
4-11
7-7
7-22-44
4-11
7-7
7-22-44
8-20
10-11
1-8
8-10
10-11
1-8
1-8
1-9
10-24
10-24
10-24
10-24
10-24
10-24
10-24
10-24
10-24
10-24
10-24
10-24
10-24
10-24
10-24
10-24
10-24
10-24
10-24
10-24
10-24
10-24
10-24
10-24
10-24
10-24
10-24
10-24
10-24
10-24
10-24
10-24
10-24
10-24
10-24
10-24
10-24
10-24
10-24
10-24
10-24
10-24
10-24
10-11
10-84
10-11
10-84
10-84
10-84
10-84
10-84
10-84
10-84
10-84
10-84
10-84
10-84
10-84
10-84
10-84
10-84
10-84
10-84
10-84
10-84
10-84
10-84
10-84
10-84
10-84
10-84
10-84
10-84
10-84
10-84
10-84
10-84
10-84
10-84
10-84
10-84
10-84
10-84
10-84
10-84
10-84
10-84
10-84
10-84
10-84
10-84
10-84
10-84
10-84
10-84
10-84
10-84
10-84
10-84
10-84
10-84
10-84
10-84
10-84
10-84
10-84
10-84
10-84
10-84
10-84
10-84
10-84
10-84
10-84
10-84
10-84
10-84
10-84
10-84
10-84
10-84
10-84
10-84
10-84
10-84
10-84
10-84
10-84
10-84
10-84
10-84
10-84
10-84
10-84
10-84
10-84
10-84
10-84
10-84
10-84
10-84
10-84
10-84
10-84
10-84
10-84
10-84
10-84
10-84
10-84
10-84
10-84
10-84
10-84
10-84
10-84
10-84
10-84
10-84
10-84
10-84
10-84
10-84
10-84
10-84
10-84
10-84
10-84
10-84
10-84
10-84
10-84
10-84
10-84
10-84
10-84
10-84
10-84
10-84
10-84
10-84
10-84
10-84
10-84
10-84
10-84
10-84
10-84
10-84
10-84
10-84
10-84
10-84
10-84
10-84
10-84
10-84
10-84
10-84
10-84
10-84
10-84
10-84
10-84
10-84
10-84
10-84
10-84
10-84
10-84
10-84
10-84
10-84
10-84
10-84
10-84
10-84
10-84
10-84
10-84
10-84
10-84
10-84
10-84
10-84
10-84
10-84
10-84
10-84
10-84
10-84
10-84
10-84
10-84
10-84
10-84
10-84
10-84
10-84
10-84
10-84
10-84
10-84
10-84
10-84
10-84
10-84
10-84
10-84
10-84
10-84
10-84
10-84
10-84
10-84
10-84
10-84
10-84
10-84
10-84
10-84
10-84
10-84
10-84
10-84
10-84
10-84
10-84
10-84
10-84
10-84
10-84
10-84
10-84</td> <td>Duration 3:
Ren Gro
Period
41.1:
44.4
7
7
44.4
7
40.
90.0:
90.0:
90.0:
90.0:
90.0:
90.0:
90.0:
90.0:
90.0:
90.0:
90.0:
90.0:
90.0:
90.0:
90.0:
90.0:
90.0:
90.0:
90.0:
90.0:
90.0:
90.0:
90.0:
90.0:
90.0:
90.0:
90.0:
90.0:
90.0:
90.0:
90.0:
90.0:
90.0:
90.0:
90.0:
90.0:
90.0:
90.0:
90.0:
90.0:
90.0:
90.0:
90.0:
90.0:
90.0:
90.0:
90.0:
90.0:
90.0:
90.0:
90.0:
90.0:
90.0:
90.0:
90.0:
90.0:
90.0:
90.0:
90.0:
90.0:
90.0:
90.0:
90.0:
90.0:
90.0:
90.0:
90.0:
90.0:
90.0:
90.0:
90.0:
90.0:
90.0:
90.0:
90.0:
90.0:
90.0:
90.0:
90.0:
90.0:
90.0:
90.0:
90.0:
90.0:
90.0:
90.0:
90.0:
90.0:
90.0:
90.0:
90.0:
90.0:
90.0:
90.0:
90.0:
90.0:
90.0:
90.0:
90.0:
90.0:
90.0:
90.0:
90.0:
90.0:
90.0:
90.0:
90.0:
90.0:
90.0:
90.0:
90.0:
90.0:
90.0:
90.0:
90.0:
90.0:
90.0:
90.0:
90.0:
90.0:
90.0:
90.0:
90.0:
90.0:
90.0:
90.0:
90.0:
90.0:
90.0:
90.0:
90.0:
90.0:
90.0:
90.0:
90.0:
90.0:
90.0:
90.0:
90.0:
90.0:
90.0:
90.0:
90.0:
90.0:
90.0:
90.0:
90.0:
90.0:
90.0:
90.0:
90.0:
90.0:
90.0:
90.0:
90.0:
90.0:
90.0:
90.0:
90.0:
90.0:
90.0:
90.0:
90.0:
90.0:
90.0:
90.0:
90.0:
90.0:
90.0:
90.0:
90.0:
90.0:
90.0:
90.0:
90.0:
90.0:
90.0:
90.0:
90.0:
90.0:
90.0:
90.0:
90.0:
90.0:
90.0:
90.0:
90.0:
90.0:
90.0:
90.0:
90.0:
90.0:
90.0:
90.0:
90.0:
90.0:
90.0:
90.0:
90.0:
90.0:
90.0:
90.0:
90.0:
90.0:
90.0:
90.0:
90.0:
90.0:
90.0:
90.0:
90.0:
90.0:
90.0:
90.0:
90.0:
90.0:
90.0:
90.0:
90.0:
90.0:
90.0:
90.0:
90.0:
90.0:
90.0:
90.0:
90.0:
90.0:
90.0:
90.0:
90.0:
90.0:
90.0:
90.0:
90.0:
90.0:
90.0:
90.0:
90.0:
90.0:
90.0:
90.0:
90.0:
90.0:
90.0:
90.0:
90.0:
90.0:
90.0:
90.0:
90.0:
90.0:
90.0:
90.0:
90.0:
90.0:
90.0:
90.0:
90.0:
90.0:
90.0:
90.0:
90.0:
90.0:
90.0:
90.0:
90.0:
90.0:
90.0:
90.0:
90.0:
90.0:
90.0:
90.0:
90.0:
90.0:
90.0:
90.0:
90.0:
90.0:
90.0:
90.0:
90.0:
90</td> | Game
iny Green
ing By
10-24
4-9
3-4
4-11
7-7
7-22-44
4-11
7-7
7-22-44
8-20
10-11
1-8
8-10
10-11
1-8
1-8
1-9
10-24
10-24
10-24
10-24
10-24
10-24
10-24
10-24
10-24
10-24
10-24
10-24
10-24
10-24
10-24
10-24
10-24
10-24
10-24
10-24
10-24
10-24
10-24
10-24
10-24
10-24
10-24
10-24
10-24
10-24
10-24
10-24
10-24
10-24
10-24
10-24
10-24
10-24
10-24
10-24
10-24
10-24
10-24
10-11
10-84
10-11
10-84
10-84
10-84
10-84
10-84
10-84
10-84
10-84
10-84
10-84
10-84
10-84
10-84
10-84
10-84
10-84
10-84
10-84
10-84
10-84
10-84
10-84
10-84
10-84
10-84
10-84
10-84
10-84
10-84
10-84
10-84
10-84
10-84
10-84
10-84
10-84
10-84
10-84
10-84
10-84
10-84
10-84
10-84
10-84
10-84
10-84
10-84
10-84
10-84
10-84
10-84
10-84
10-84
10-84
10-84
10-84
10-84
10-84
10-84
10-84
10-84
10-84
10-84
10-84
10-84
10-84
10-84
10-84
10-84
10-84
10-84
10-84
10-84
10-84
10-84
10-84
10-84
10-84
10-84
10-84
10-84
10-84
10-84
10-84
10-84
10-84
10-84
10-84
10-84
10-84
10-84
10-84
10-84
10-84
10-84
10-84
10-84
10-84
10-84
10-84
10-84
10-84
10-84
10-84
10-84
10-84
10-84
10-84
10-84
10-84
10-84
10-84
10-84
10-84
10-84
10-84
10-84
10-84
10-84
10-84
10-84
10-84
10-84
10-84
10-84
10-84
10-84
10-84
10-84
10-84
10-84
10-84
10-84
10-84
10-84
10-84
10-84
10-84
10-84
10-84
10-84
10-84
10-84
10-84
10-84
10-84
10-84
10-84
10-84
10-84
10-84
10-84
10-84
10-84
10-84
10-84
10-84
10-84
10-84
10-84
10-84
10-84
10-84
10-84
10-84
10-84
10-84
10-84
10-84
10-84
10-84
10-84
10-84
10-84
10-84
10-84
10-84
10-84
10-84
10-84
10-84
10-84
10-84
10-84
10-84
10-84
10-84
10-84
10-84
10-84
10-84
10-84
10-84
10-84
10-84
10-84
10-84
10-84
10-84
10-84
10-84
10-84
10-84
10-84
10-84
10-84
10-84
10-84
10-84
10-84
10-84
10-84
10-84
10-84
10-84
10-84
10-84
10-84
10-84
10-84
10-84
10-84
10-84
10-84
10-84
10-84
10-84
10-84 | Duration 3:
Ren
Gro
Period
41.1:
44.4
7
7
44.4
7
40.
90.0:
90.0:
90.0:
90.0:
90.0:
90.0:
90.0:
90.0:
90.0:
90.0:
90.0:
90.0:
90.0:
90.0:
90.0:
90.0:
90.0:
90.0:
90.0:
90.0:
90.0:
90.0:
90.0:
90.0:
90.0:
90.0:
90.0:
90.0:
90.0:
90.0:
90.0:
90.0:
90.0:
90.0:
90.0:
90.0:
90.0:
90.0:
90.0:
90.0:
90.0:
90.0:
90.0:
90.0:
90.0:
90.0:
90.0:
90.0:
90.0:
90.0:
90.0:
90.0:
90.0:
90.0:
90.0:
90.0:
90.0:
90.0:
90.0:
90.0:
90.0:
90.0:
90.0:
90.0:
90.0:
90.0:
90.0:
90.0:
90.0:
90.0:
90.0:
90.0:
90.0:
90.0:
90.0:
90.0:
90.0:
90.0:
90.0:
90.0:
90.0:
90.0:
90.0:
90.0:
90.0:
90.0:
90.0:
90.0:
90.0:
90.0:
90.0:
90.0:
90.0:
90.0:
90.0:
90.0:
90.0:
90.0:
90.0:
90.0:
90.0:
90.0:
90.0:
90.0:
90.0:
90.0:
90.0:
90.0:
90.0:
90.0:
90.0:
90.0:
90.0:
90.0:
90.0:
90.0:
90.0:
90.0:
90.0:
90.0:
90.0:
90.0:
90.0:
90.0:
90.0:
90.0:
90.0:
90.0:
90.0:
90.0:
90.0:
90.0:
90.0:
90.0:
90.0:
90.0:
90.0:
90.0:
90.0:
90.0:
90.0:
90.0:
90.0:
90.0:
90.0:
90.0:
90.0:
90.0:
90.0:
90.0:
90.0:
90.0:
90.0:
90.0:
90.0:
90.0:
90.0:
90.0:
90.0:
90.0:
90.0:
90.0:
90.0:
90.0:
90.0:
90.0:
90.0:
90.0:
90.0:
90.0:
90.0:
90.0:
90.0:
90.0:
90.0:
90.0:
90.0:
90.0:
90.0:
90.0:
90.0:
90.0:
90.0:
90.0:
90.0:
90.0:
90.0:
90.0:
90.0:
90.0:
90.0:
90.0:
90.0:
90.0:
90.0:
90.0:
90.0:
90.0:
90.0:
90.0:
90.0:
90.0:
90.0:
90.0:
90.0:
90.0:
90.0:
90.0:
90.0:
90.0:
90.0:
90.0:
90.0:
90.0:
90.0:
90.0:
90.0:
90.0:
90.0:
90.0:
90.0:
90.0:
90.0:
90.0:
90.0:
90.0:
90.0:
90.0:
90.0:
90.0:
90.0:
90.0:
90.0:
90.0:
90.0:
90.0:
90.0:
90.0:
90.0:
90.0:
90.0:
90.0:
90.0:
90.0:
90.0:
90.0:
90.0:
90.0:
90.0:
90.0:
90.0:
90.0:
90.0:
90.0:
90.0:
90.0:
90.0:
90.0:
90.0:
90.0:
90.0:
90.0:
90.0:
90.0:
90.0:
90.0:
90.0:
90.0:
90.0:
90.0:
90.0:
90.0:
90.0:
90.0:
90.0:
90.0:
90.0:
90.0:
90.0:
90.0:
90.0:
90.0:
90.0:
90 |
| Kentucky - 62
NO. Name
23 Isaiah Jackso
30 Olivier Sarr
2 Devin Askew
3 Brandon Bosti
5 Terrence Clarl
10 Davion Mintz
5 Tarrence Mart
11 Dontaie Allen
21 Cam'Ron Fleb
11 Dontaie Allen
21 Cam'Ron Fleb
12 Cam'Ron Fleb
12 Cam'Ron Fleb
13 Cam'Ron Fleb
14 Jordan Usher
5 Moses Wichael Devo
3 Bubba Parhari
10 Joce Alvaradc
11 Kyle Sturdivar
Team
Totals | F G | Min
32:42
29:39
26:54
27:19
37:59
27:49
10:08
27:49
01:27
Re
Min
24:36
33:12
33:12
31:18
33:559
33:49
33:49
33:41
21:14
52
21:14 | FG
MA
4-8
1-4
1-2
4-11
9-14
2-8
1-1
0-0
0-1
0-0
22-49
22-49
0-1
0-0
22-49
0-1
0-0
22-49
9-14
0-6
7-10
0-6
31-60
31-60 | 3P
M-A
0-0
0-0
1-1
3-7
3-4
1-7
3-4
1-7
0-0
0-0
0-0
0-1
0-0
8-20
8-20
0-3
3-6
1-5
1-2
1-2
1-2
8-21 | К
МА
1-1
1-1
1-4
4-4
0-0
0-0
1-2
2-2
0-0
0-0
0-0
10-11
К
К
МА
0-0
0-0
10-11
К
1-2
1-2
1-2
1-2
1-2
1-2
1-2
1-2 | Rebo OR DF 0 3 9 3 3 0 3 1 2 2 0 3 1 2 0 3 1 1 2 0 3 1 2 0 3 1 2 0 3 0 1 1 0 2 3 4 0 3 4 0 2 1 2 0 0 2 1 2 0 0 2 1 2 0 0 2 0 0 2 1 2 0 0 2 1 2 1 1 1 1 1 1 1 1 1 1 1
<td>Construction Construction 0 State F F 0 State F F 0 State F F 0 State F F 1 State F State F <tr< td=""><td>Fou 7 1 2 1 0 1 0 1 0 1 0 1 0 1 0 1 0 1 0 1 0 1 0 1 0 1 0 1</td><td>rgia Tera, Atisn
ketbal
b p
p
p
p
p
p
p
p
p
p
p
p
p
p
p
p
p
p
p</td><td>AS
4
2
1
0
3
6
0
0
0
0
0
0
0
0
0
0
0
0
0</td><td>3
2
2
3
4
2
0
1
3
0
1
21
0
0
1
21
0
0
1
1
1
0
2
0
1
0
1
0</td><td>1
0
1
0
1
0
0
0
0
0
0
0
0
0
0
0
0
0</td><td>Bloc
BS
1
0
0
0
0
0
0
0
0
0
0
0
0
0</td><td>ks . BA 0 1 - 0 - 3 0 0 - 3 0 0 - 3 0 0 0 0 0 5 - 5 - 5 - 5 - 5 - 5 - 5 - 5 - 6 0 0 0 0 0 0 0 0 0 0 0 1 - 5 -</td><td>+/-
-1
-15
-16
-8
-6
-8
2
-8
-4
-17
DNE
+/-
7
23
3
19
18
5
10
17</td><td>1st
2nd
GM</td><td>Shoot FG% 3PT% FG% 3PT% FG% 3PT% FG% 3PT% FG% 3PT% FT% FT%<!--</td--><td>Game
iny Green
ing By
10-24
4-9
3-4
4-11
7-7
7-22-44
4-11
7-7
7-22-44
8-20
10-11
1-8
8-10
10-11
1-8
1-8
1-9
10-24
10-24
10-24
10-24
10-24
10-24
10-24
10-24
10-24
10-24
10-24
10-24
10-24
10-24
10-24
10-24
10-24
10-24
10-24
10-24
10-24
10-24
10-24
10-24
10-24
10-24
10-24
10-24
10-24
10-24
10-24
10-24
10-24
10-24
10-24
10-24
10-24
10-24
10-24
10-24
10-24
10-24
10-24
10-11
10-84
10-11
10-84
10-84
10-84
10-84
10-84
10-84
10-84
10-84
10-84
10-84
10-84
10-84
10-84
10-84
10-84
10-84
10-84
10-84
10-84
10-84
10-84
10-84
10-84
10-84
10-84
10-84
10-84
10-84
10-84
10-84
10-84
10-84
10-84
10-84
10-84
10-84
10-84
10-84
10-84
10-84
10-84
10-84
10-84
10-84
10-84
10-84
10-84
10-84
10-84
10-84
10-84
10-84
10-84
10-84
10-84
10-84
10-84
10-84
10-84
10-84
10-84
10-84
10-84
10-84
10-84
10-84
10-84
10-84
10-84
10-84
10-84
10-84
10-84
10-84
10-84
10-84
10-84
10-84
10-84
10-84
10-84
10-84
10-84
10-84
10-84
10-84
10-84
10-84
10-84
10-84
10-84
10-84
10-84
10-84
10-84
10-84
10-84
10-84
10-84
10-84
10-84
10-84
10-84
10-84
10-84
10-84
10-84
10-84
10-84
10-84
10-84
10-84
10-84
10-84
10-84
10-84
10-84
10-84
10-84
10-84
10-84
10-84
10-84
10-84
10-84
10-84
10-84
10-84
10-84
10-84
10-84
10-84
10-84
10-84
10-84
10-84
10-84
10-84
10-84
10-84
10-84
10-84
10-84
10-84
10-84
10-84
10-84
10-84
10-84
10-84
10-84
10-84
10-84
10-84
10-84
10-84
10-84
10-84
10-84
10-84
10-84
10-84
10-84
10-84
10-84
10-84
10-84
10-84
10-84
10-84
10-84
10-84
10-84
10-84
10-84
10-84
10-84
10-84
10-84
10-84
10-84
10-84
10-84
10-84
10-84
10-84
10-84
10-84
10-84
10-84
10-84
10-84
10-84
10-84
10-84
10-84
10-84
10-84
10-84
10-84
10-84
10-84
10-84
10-84
10-84
10-84
10-84
10-84
10-84
10-84
10-84
10-84
10-84
10-84
10-84
10-84
10-84
10-84
10-84
10-84
10-84
10-84
10-84
10-84
10-84
10-84
10-84
10-84</td><td>Duration 3:
Ren Gro
Period
41.1:
44.4
7
7
44.4
7
40.
90.0:
90.0:
90.0:
90.0:
90.0:
90.0:
90.0:
90.0:
90.0:
90.0:
90.0:
90.0:
90.0:
90.0:
90.0:
90.0:
90.0:
90.0:
90.0:
90.0:
90.0:
90.0:
90.0:
90.0:
90.0:
90.0:
90.0:
90.0:
90.0:
90.0:
90.0:
90.0:
90.0:
90.0:
90.0:
90.0:
90.0:
90.0:
90.0:
90.0:
90.0:
90.0:
90.0:
90.0:
90.0:
90.0:
90.0:
90.0:
90.0:
90.0:
90.0:
90.0:
90.0:
90.0:
90.0:
90.0:
90.0:
90.0:
90.0:
90.0:
90.0:
90.0:
90.0:
90.0:
90.0:
90.0:
90.0:
90.0:
90.0:
90.0:
90.0:
90.0:
90.0:
90.0:
90.0:
90.0:
90.0:
90.0:
90.0:
90.0:
90.0:
90.0:
90.0:
90.0:
90.0:
90.0:
90.0:
90.0:
90.0:
90.0:
90.0:
90.0:
90.0:
90.0:
90.0:
90.0:
90.0:
90.0:
90.0:
90.0:
90.0:
90.0:
90.0:
90.0:
90.0:
90.0:
90.0:
90.0:
90.0:
90.0:
90.0:
90.0:
90.0:
90.0:
90.0:
90.0:
90.0:
90.0:
90.0:
90.0:
90.0:
90.0:
90.0:
90.0:
90.0:
90.0:
90.0:
90.0:
90.0:
90.0:
90.0:
90.0:
90.0:
90.0:
90.0:
90.0:
90.0:
90.0:
90.0:
90.0:
90.0:
90.0:
90.0:
90.0:
90.0:
90.0:
90.0:
90.0:
90.0:
90.0:
90.0:
90.0:
90.0:
90.0:
90.0:
90.0:
90.0:
90.0:
90.0:
90.0:
90.0:
90.0:
90.0:
90.0:
90.0:
90.0:
90.0:
90.0:
90.0:
90.0:
90.0:
90.0:
90.0:
90.0:
90.0:
90.0:
90.0:
90.0:
90.0:
90.0:
90.0:
90.0:
90.0:
90.0:
90.0:
90.0:
90.0:
90.0:
90.0:
90.0:
90.0:
90.0:
90.0:
90.0:
90.0:
90.0:
90.0:
90.0:
90.0:
90.0:
90.0:
90.0:
90.0:
90.0:
90.0:
90.0:
90.0:
90.0:
90.0:
90.0:
90.0:
90.0:
90.0:
90.0:
90.0:
90.0:
90.0:
90.0:
90.0:
90.0:
90.0:
90.0:
90.0:
90.0:
90.0:
90.0:
90.0:
90.0:
90.0:
90.0:
90.0:
90.0:
90.0:
90.0:
90.0:
90.0:
90.0:
90.0:
90.0:
90.0:
90.0:
90.0:
90.0:
90.0:
90.0:
90.0:
90.0:
90.0:
90.0:
90.0:
90.0:
90.0:
90.0:
90.0:
90.0:
90.0:
90.0:
90.0:
90.0:
90.0:
90.0:
90.0:
90.0:
90.0:
90.0:
90.0:
90.0:
90.0:
90.0:
90.0:
90.0:
90.0:
90.0:
90.0:
90.0:
90.0:
90.0:
90.0:
90.0:
90.0:
90.0:
90.0:
90.0:
90</td></td></tr<></td>
 | Construction Construction 0 State F F 0 State F F 0 State F F 0 State F F 1 State F State F <tr< td=""><td>Fou 7 1 2 1 0 1 0 1 0 1 0 1 0 1 0 1 0 1 0 1 0 1 0 1 0 1 0 1</td><td>rgia Tera, Atisn
ketbal
b p
p
p
p
p
p
p
p
p
p
p
p
p
p
p
p
p
p
p</td><td>AS
4
2
1
0
3
6
0
0
0
0
0
0
0
0
0
0
0
0
0</td><td>3
2
2
3
4
2
0
1
3
0
1
21
0
0
1
21
0
0
1
1
1
0
2
0
1
0
1
0</td><td>1
0
1
0
1
0
0
0
0
0
0
0
0
0
0
0
0
0</td><td>Bloc
BS
1
0
0
0
0
0
0
0
0
0
0
0
0
0</td><td>ks . BA 0 1 - 0 - 3 0 0 - 3 0 0 - 3 0 0 0 0 0 5 - 5 - 5 - 5 - 5 - 5 - 5 - 5 - 6 0 0 0 0 0 0 0 0 0 0 0 1 - 5 -</td><td>+/-
-1
-15
-16
-8
-6
-8
2
-8
-4
-17
DNE
+/-
7
23
3
19
18
5
10
17</td><td>1st
2nd
GM</td><td>Shoot FG% 3PT% FG% 3PT% FG% 3PT% FG% 3PT% FG% 3PT% FT% FT%<!--</td--><td>Game
iny Green
ing By
10-24
4-9
3-4
4-11
7-7
7-22-44
4-11
7-7
7-22-44
8-20
10-11
1-8
8-10
10-11
1-8
1-8
1-9
10-24
10-24
10-24
10-24
10-24
10-24
10-24
10-24
10-24
10-24
10-24
10-24
10-24
10-24
10-24
10-24
10-24
10-24
10-24
10-24
10-24
10-24
10-24
10-24
10-24
10-24
10-24
10-24
10-24
10-24
10-24
10-24
10-24
10-24
10-24
10-24
10-24
10-24
10-24
10-24
10-24
10-24
10-24
10-11
10-84
10-11
10-84
10-84
10-84
10-84
10-84
10-84
10-84
10-84
10-84
10-84
10-84
10-84
10-84
10-84
10-84
10-84
10-84
10-84
10-84
10-84
10-84
10-84
10-84
10-84
10-84
10-84
10-84
10-84
10-84
10-84
10-84
10-84
10-84
10-84
10-84
10-84
10-84
10-84
10-84
10-84
10-84
10-84
10-84
10-84
10-84
10-84
10-84
10-84
10-84
10-84
10-84
10-84
10-84
10-84
10-84
10-84
10-84
10-84
10-84
10-84
10-84
10-84
10-84
10-84
10-84
10-84
10-84
10-84
10-84
10-84
10-84
10-84
10-84
10-84
10-84
10-84
10-84
10-84
10-84
10-84
10-84
10-84
10-84
10-84
10-84
10-84
10-84
10-84
10-84
10-84
10-84
10-84
10-84
10-84
10-84
10-84
10-84
10-84
10-84
10-84
10-84
10-84
10-84
10-84
10-84
10-84
10-84
10-84
10-84
10-84
10-84
10-84
10-84
10-84
10-84
10-84
10-84
10-84
10-84
10-84
10-84
10-84
10-84
10-84
10-84
10-84
10-84
10-84
10-84
10-84
10-84
10-84
10-84
10-84
10-84
10-84
10-84
10-84
10-84
10-84
10-84
10-84
10-84
10-84
10-84
10-84
10-84
10-84
10-84
10-84
10-84
10-84
10-84
10-84
10-84
10-84
10-84
10-84
10-84
10-84
10-84
10-84
10-84
10-84
10-84
10-84
10-84
10-84
10-84
10-84
10-84
10-84
10-84
10-84
10-84
10-84
10-84
10-84
10-84
10-84
10-84
10-84
10-84
10-84
10-84
10-84
10-84
10-84
10-84
10-84
10-84
10-84
10-84
10-84
10-84
10-84
10-84
10-84
10-84
10-84
10-84
10-84
10-84
10-84
10-84
10-84
10-84
10-84
10-84
10-84
10-84
10-84
10-84
10-84
10-84
10-84
10-84
10-84
10-84
10-84
10-84
10-84
10-84
10-84
10-84
10-84
10-84
10-84</td><td>Duration 3:
Ren Gro
Period
41.1:
44.4
7
7
44.4
7
40.
90.0:
90.0:
90.0:
90.0:
90.0:
90.0:
90.0:
90.0:
90.0:
90.0:
90.0:
90.0:
90.0:
90.0:
90.0:
90.0:
90.0:
90.0:
90.0:
90.0:
90.0:
90.0:
90.0:
90.0:
90.0:
90.0:
90.0:
90.0:
90.0:
90.0:
90.0:
90.0:
90.0:
90.0:
90.0:
90.0:
90.0:
90.0:
90.0:
90.0:
90.0:
90.0:
90.0:
90.0:
90.0:
90.0:
90.0:
90.0:
90.0:
90.0:
90.0:
90.0:
90.0:
90.0:
90.0:
90.0:
90.0:
90.0:
90.0:
90.0:
90.0:
90.0:
90.0:
90.0:
90.0:
90.0:
90.0:
90.0:
90.0:
90.0:
90.0:
90.0:
90.0:
90.0:
90.0:
90.0:
90.0:
90.0:
90.0:
90.0:
90.0:
90.0:
90.0:
90.0:
90.0:
90.0:
90.0:
90.0:
90.0:
90.0:
90.0:
90.0:
90.0:
90.0:
90.0:
90.0:
90.0:
90.0:
90.0:
90.0:
90.0:
90.0:
90.0:
90.0:
90.0:
90.0:
90.0:
90.0:
90.0:
90.0:
90.0:
90.0:
90.0:
90.0:
90.0:
90.0:
90.0:
90.0:
90.0:
90.0:
90.0:
90.0:
90.0:
90.0:
90.0:
90.0:
90.0:
90.0:
90.0:
90.0:
90.0:
90.0:
90.0:
90.0:
90.0:
90.0:
90.0:
90.0:
90.0:
90.0:
90.0:
90.0:
90.0:
90.0:
90.0:
90.0:
90.0:
90.0:
90.0:
90.0:
90.0:
90.0:
90.0:
90.0:
90.0:
90.0:
90.0:
90.0:
90.0:
90.0:
90.0:
90.0:
90.0:
90.0:
90.0:
90.0:
90.0:
90.0:
90.0:
90.0:
90.0:
90.0:
90.0:
90.0:
90.0:
90.0:
90.0:
90.0:
90.0:
90.0:
90.0:
90.0:
90.0:
90.0:
90.0:
90.0:
90.0:
90.0:
90.0:
90.0:
90.0:
90.0:
90.0:
90.0:
90.0:
90.0:
90.0:
90.0:
90.0:
90.0:
90.0:
90.0:
90.0:
90.0:
90.0:
90.0:
90.0:
90.0:
90.0:
90.0:
90.0:
90.0:
90.0:
90.0:
90.0:
90.0:
90.0:
90.0:
90.0:
90.0:
90.0:
90.0:
90.0:
90.0:
90.0:
90.0:
90.0:
90.0:
90.0:
90.0:
90.0:
90.0:
90.0:
90.0:
90.0:
90.0:
90.0:
90.0:
90.0:
90.0:
90.0:
90.0:
90.0:
90.0:
90.0:
90.0:
90.0:
90.0:
90.0:
90.0:
90.0:
90.0:
90.0:
90.0:
90.0:
90.0:
90.0:
90.0:
90.0:
90.0:
90.0:
90.0:
90.0:
90.0:
90.0:
90.0:
90.0:
90.0:
90.0:
90.0:
90.0:
90.0:
90.0:
90.0:
90.0:
90.0:
90.0:
90.0:
90.0:
90.0:
90.0:
90.0:
90.0:
90</td></td></tr<> | Fou 7 1 2 1 0 1 0 1 0 1 0 1 0 1 0 1 0 1 0 1 0 1 0 1 0 1 0 1
 1 | rgia Tera, Atisn
ketbal
b p
p
p
p
p
p
p
p
p
p
p
p
p
p
p
p
p
p
p |
AS
4
2
1
0
3
6
0
0
0
0
0
0
0
0
0
0
0
0
0 | 3
2
2
3
4
2
0
1
3
0
1
21
0
0
1
21
0
0
1
1
1
0
2
0
1
0
1
0 | 1
0
1
0
1
0
0
0
0
0
0
0
0
0
0
0
0
0 | Bloc
BS
1
0
0
0
0
0
0
0
0
0
0
0
0
0 | ks . BA 0 1 - 0 - 3 0 0 - 3 0 0 - 3 0 0 0 0 0 5 - 5 - 5 - 5 - 5 - 5 - 5 - 5 - 6 0 0 0 0 0 0 0 0 0 0 0 1 - 5 - | +/-
-1
-15
-16
-8
-6
-8
2
-8
-4
-17
DNE
+/-
7
23
3
19
18
5
10
17 | 1 st
2 nd
GM | Shoot FG% 3PT% FG% 3PT% FG% 3PT% FG% 3PT% FG% 3PT% FT% FT% </td <td>Game
iny Green
ing By
10-24
4-9
3-4
4-11
7-7
7-22-44
4-11
7-7
7-22-44
8-20
10-11
1-8
8-10
10-11
1-8
1-8
1-9
10-24
10-24
10-24
10-24
10-24
10-24
10-24
10-24
10-24
10-24
10-24
10-24
10-24
10-24
10-24
10-24
10-24
10-24
10-24
10-24
10-24
10-24
10-24
10-24
10-24
10-24
10-24
10-24
10-24
10-24
10-24
10-24
10-24
10-24
10-24
10-24
10-24
10-24
10-24
10-24
10-24
10-24
10-24
10-11
10-84
10-11
10-84
10-84
10-84
10-84
10-84
10-84
10-84
10-84
10-84
10-84
10-84
10-84
10-84
10-84
10-84
10-84
10-84
10-84
10-84
10-84
10-84
10-84
10-84
10-84
10-84
10-84
10-84
10-84
10-84
10-84
10-84
10-84
10-84
10-84
10-84
10-84
10-84
10-84
10-84
10-84
10-84
10-84
10-84
10-84
10-84
10-84
10-84
10-84
10-84
10-84
10-84
10-84
10-84
10-84
10-84
10-84
10-84
10-84
10-84
10-84
10-84
10-84
10-84
10-84
10-84
10-84
10-84
10-84
10-84
10-84
10-84
10-84
10-84
10-84
10-84
10-84
10-84
10-84
10-84
10-84
10-84
10-84
10-84
10-84
10-84
10-84
10-84
10-84
10-84
10-84
10-84
10-84
10-84
10-84
10-84
10-84
10-84
10-84
10-84
10-84
10-84
10-84
10-84
10-84
10-84
10-84
10-84
10-84
10-84
10-84
10-84
10-84
10-84
10-84
10-84
10-84
10-84
10-84
10-84
10-84
10-84
10-84
10-84
10-84
10-84
10-84
10-84
10-84
10-84
10-84
10-84
10-84
10-84
10-84
10-84
10-84
10-84
10-84
10-84
10-84
10-84
10-84
10-84
10-84
10-84
10-84
10-84
10-84
10-84
10-84
10-84
10-84
10-84
10-84
10-84
10-84
10-84
10-84
10-84
10-84
10-84
10-84
10-84
10-84
10-84
10-84
10-84
10-84
10-84
10-84
10-84
10-84
10-84
10-84
10-84
10-84
10-84
10-84
10-84
10-84
10-84
10-84
10-84
10-84
10-84
10-84
10-84
10-84
10-84
10-84
10-84
10-84
10-84
10-84
10-84
10-84
10-84
10-84
10-84
10-84
10-84
10-84
10-84
10-84
10-84
10-84
10-84
10-84
10-84
10-84
10-84
10-84
10-84
10-84
10-84
10-84
10-84
10-84
10-84
10-84
10-84
10-84
10-84
10-84
10-84
10-84
10-84
10-84</td> <td>Duration 3:
Ren Gro
Period
41.1:
44.4
7
7
44.4
7
40.
90.0:
90.0:
90.0:
90.0:
90.0:
90.0:
90.0:
90.0:
90.0:
90.0:
90.0:
90.0:
90.0:
90.0:
90.0:
90.0:
90.0:
90.0:
90.0:
90.0:
90.0:
90.0:
90.0:
90.0:
90.0:
90.0:
90.0:
90.0:
90.0:
90.0:
90.0:
90.0:
90.0:
90.0:
90.0:
90.0:
90.0:
90.0:
90.0:
90.0:
90.0:
90.0:
90.0:
90.0:
90.0:
90.0:
90.0:
90.0:
90.0:
90.0:
90.0:
90.0:
90.0:
90.0:
90.0:
90.0:
90.0:
90.0:
90.0:
90.0:
90.0:
90.0:
90.0:
90.0:
90.0:
90.0:
90.0:
90.0:
90.0:
90.0:
90.0:
90.0:
90.0:
90.0:
90.0:
90.0:
90.0:
90.0:
90.0:
90.0:
90.0:
90.0:
90.0:
90.0:
90.0:
90.0:
90.0:
90.0:
90.0:
90.0:
90.0:
90.0:
90.0:
90.0:
90.0:
90.0:
90.0:
90.0:
90.0:
90.0:
90.0:
90.0:
90.0:
90.0:
90.0:
90.0:
90.0:
90.0:
90.0:
90.0:
90.0:
90.0:
90.0:
90.0:
90.0:
90.0:
90.0:
90.0:
90.0:
90.0:
90.0:
90.0:
90.0:
90.0:
90.0:
90.0:
90.0:
90.0:
90.0:
90.0:
90.0:
90.0:
90.0:
90.0:
90.0:
90.0:
90.0:
90.0:
90.0:
90.0:
90.0:
90.0:
90.0:
90.0:
90.0:
90.0:
90.0:
90.0:
90.0:
90.0:
90.0:
90.0:
90.0:
90.0:
90.0:
90.0:
90.0:
90.0:
90.0:
90.0:
90.0:
90.0:
90.0:
90.0:
90.0:
90.0:
90.0:
90.0:
90.0:
90.0:
90.0:
90.0:
90.0:
90.0:
90.0:
90.0:
90.0:
90.0:
90.0:
90.0:
90.0:
90.0:
90.0:
90.0:
90.0:
90.0:
90.0:
90.0:
90.0:
90.0:
90.0:
90.0:
90.0:
90.0:
90.0:
90.0:
90.0:
90.0:
90.0:
90.0:
90.0:
90.0:
90.0:
90.0:
90.0:
90.0:
90.0:
90.0:
90.0:
90.0:
90.0:
90.0:
90.0:
90.0:
90.0:
90.0:
90.0:
90.0:
90.0:
90.0:
90.0:
90.0:
90.0:
90.0:
90.0:
90.0:
90.0:
90.0:
90.0:
90.0:
90.0:
90.0:
90.0:
90.0:
90.0:
90.0:
90.0:
90.0:
90.0:
90.0:
90.0:
90.0:
90.0:
90.0:
90.0:
90.0:
90.0:
90.0:
90.0:
90.0:
90.0:
90.0:
90.0:
90.0:
90.0:
90.0:
90.0:
90.0:
90.0:
90.0:
90.0:
90.0:
90.0:
90.0:
90.0:
90.0:
90.0:
90.0:
90.0:
90.0:
90.0:
90.0:
90.0:
90.0:
90.0:
90.0:
90.0:
90.0:
90.0:
90.0:
90.0:
90.0:
90.0:
90</td> | Game
iny Green
ing
By
10-24
4-9
3-4
4-11
7-7
7-22-44
4-11
7-7
7-22-44
8-20
10-11
1-8
8-10
10-11
1-8
1-8
1-9
10-24
10-24
10-24
10-24
10-24
10-24
10-24
10-24
10-24
10-24
10-24
10-24
10-24
10-24
10-24
10-24
10-24
10-24
10-24
10-24
10-24
10-24
10-24
10-24
10-24
10-24
10-24
10-24
10-24
10-24
10-24
10-24
10-24
10-24
10-24
10-24
10-24
10-24
10-24
10-24
10-24
10-24
10-24
10-11
10-84
10-11
10-84
10-84
10-84
10-84
10-84
10-84
10-84
10-84
10-84
10-84
10-84
10-84
10-84
10-84
10-84
10-84
10-84
10-84
10-84
10-84
10-84
10-84
10-84
10-84
10-84
10-84
10-84
10-84
10-84
10-84
10-84
10-84
10-84
10-84
10-84
10-84
10-84
10-84
10-84
10-84
10-84
10-84
10-84
10-84
10-84
10-84
10-84
10-84
10-84
10-84
10-84
10-84
10-84
10-84
10-84
10-84
10-84
10-84
10-84
10-84
10-84
10-84
10-84
10-84
10-84
10-84
10-84
10-84
10-84
10-84
10-84
10-84
10-84
10-84
10-84
10-84
10-84
10-84
10-84
10-84
10-84
10-84
10-84
10-84
10-84
10-84
10-84
10-84
10-84
10-84
10-84
10-84
10-84
10-84
10-84
10-84
10-84
10-84
10-84
10-84
10-84
10-84
10-84
10-84
10-84
10-84
10-84
10-84
10-84
10-84
10-84
10-84
10-84
10-84
10-84
10-84
10-84
10-84
10-84
10-84
10-84
10-84
10-84
10-84
10-84
10-84
10-84
10-84
10-84
10-84
10-84
10-84
10-84
10-84
10-84
10-84
10-84
10-84
10-84
10-84
10-84
10-84
10-84
10-84
10-84
10-84
10-84
10-84
10-84
10-84
10-84
10-84
10-84
10-84
10-84
10-84
10-84
10-84
10-84
10-84
10-84
10-84
10-84
10-84
10-84
10-84
10-84
10-84
10-84
10-84
10-84
10-84
10-84
10-84
10-84
10-84
10-84
10-84
10-84
10-84
10-84
10-84
10-84
10-84
10-84
10-84
10-84
10-84
10-84
10-84
10-84
10-84
10-84
10-84
10-84
10-84
10-84
10-84
10-84
10-84
10-84
10-84
10-84
10-84
10-84
10-84
10-84
10-84
10-84
10-84
10-84
10-84
10-84
10-84
10-84
10-84
10-84
10-84
10-84
10-84
10-84
10-84
10-84
10-84
10-84
10-84
10-84
10-84 | Duration 3:
Ren Gro
Period
41.1:
44.4
7
7
44.4
7
40.
90.0:
90.0:
90.0:
90.0:
90.0:
90.0:
90.0:
90.0:
90.0:
90.0:
90.0:
90.0:
90.0:
90.0:
90.0:
90.0:
90.0:
90.0:
90.0:
90.0:
90.0:
90.0:
90.0:
90.0:
90.0:
90.0:
90.0:
90.0:
90.0:
90.0:
90.0:
90.0:
90.0:
90.0:
90.0:
90.0:
90.0:
90.0:
90.0:
90.0:
90.0:
90.0:
90.0:
90.0:
90.0:
90.0:
90.0:
90.0:
90.0:
90.0:
90.0:
90.0:
90.0:
90.0:
90.0:
90.0:
90.0:
90.0:
90.0:
90.0:
90.0:
90.0:
90.0:
90.0:
90.0:
90.0:
90.0:
90.0:
90.0:
90.0:
90.0:
90.0:
90.0:
90.0:
90.0:
90.0:
90.0:
90.0:
90.0:
90.0:
90.0:
90.0:
90.0:
90.0:
90.0:
90.0:
90.0:
90.0:
90.0:
90.0:
90.0:
90.0:
90.0:
90.0:
90.0:
90.0:
90.0:
90.0:
90.0:
90.0:
90.0:
90.0:
90.0:
90.0:
90.0:
90.0:
90.0:
90.0:
90.0:
90.0:
90.0:
90.0:
90.0:
90.0:
90.0:
90.0:
90.0:
90.0:
90.0:
90.0:
90.0:
90.0:
90.0:
90.0:
90.0:
90.0:
90.0:
90.0:
90.0:
90.0:
90.0:
90.0:
90.0:
90.0:
90.0:
90.0:
90.0:
90.0:
90.0:
90.0:
90.0:
90.0:
90.0:
90.0:
90.0:
90.0:
90.0:
90.0:
90.0:
90.0:
90.0:
90.0:
90.0:
90.0:
90.0:
90.0:
90.0:
90.0:
90.0:
90.0:
90.0:
90.0:
90.0:
90.0:
90.0:
90.0:
90.0:
90.0:
90.0:
90.0:
90.0:
90.0:
90.0:
90.0:
90.0:
90.0:
90.0:
90.0:
90.0:
90.0:
90.0:
90.0:
90.0:
90.0:
90.0:
90.0:
90.0:
90.0:
90.0:
90.0:
90.0:
90.0:
90.0:
90.0:
90.0:
90.0:
90.0:
90.0:
90.0:
90.0:
90.0:
90.0:
90.0:
90.0:
90.0:
90.0:
90.0:
90.0:
90.0:
90.0:
90.0:
90.0:
90.0:
90.0:
90.0:
90.0:
90.0:
90.0:
90.0:
90.0:
90.0:
90.0:
90.0:
90.0:
90.0:
90.0:
90.0:
90.0:
90.0:
90.0:
90.0:
90.0:
90.0:
90.0:
90.0:
90.0:
90.0:
90.0:
90.0:
90.0:
90.0:
90.0:
90.0:
90.0:
90.0:
90.0:
90.0:
90.0:
90.0:
90.0:
90.0:
90.0:
90.0:
90.0:
90.0:
90.0:
90.0:
90.0:
90.0:
90.0:
90.0:
90.0:
90.0:
90.0:
90.0:
90.0:
90.0:
90.0:
90.0:
90.0:
90.0:
90.0:
90.0:
90.0:
90.0:
90.0:
90.0:
90.0:
90.0:
90.0:
90.0:
90.0:
90.0:
90 |
| Kentucky - 62 No. Name Z3 Isaiah Jackso Z3 Isaiah Jackso Z0 Isaiah Jackso Jorado Kara Sona Jackso Jorada Alan Sona Jackso Z1 CarrNon Flet Totals Seergia Tech - 79 NO. Name 4 Jordan Usher S Moses Wright Jordan Usher Sona Ushba Parlan Jose Alvarado Lishaid Moore Kyle Sturdivar Team Totals Biggest lead Best Scoring Run | F G
on Jr. G
Ke G
cher
F F
F C
n C
b C
n C
t
t | Min
32:42
29:39
26:54
27:19
37:59
27:49
10:08
27:49
01:27
Re
Min
24:36
33:12
33:12
31:18
33:559
33:49
33:49
33:41
21:14
52
21:14 | FG
MA
4-8
1-4
1-2
4-11
9-14
2-8
1-1
0-0
0-1
0-0
22-49
22-49
0-1
0-0
22-49
0-1
0-0
7-10
4-9
9-14
0-6
7-10
9-14
0-5
5-6
31-60
31-60
31-60
31-60
31-60
31-60
31-60
31-60
31-60
31-60
31-60
31-60
31-60
31-60
31-60
31-60
31-60
31-60
31-60
31-60
31-60
31-60
31-60
31-60
31-60
31-60
31-60
31-60
31-60
31-60
31-60
31-60
31-60
31-60
31-60
31-60
31-60
31-60
31-60
31-60
31-60
31-60
31-60
31-60
31-60
31-60
31-60
31-60
31-60
31-60
31-60
31-60
31-60
31-60
31-60
31-60
31-60
31-60
31-60
31-60
31-60
31-60
31-60
31-60
31-60
31-60
31-60
31-60
31-60
31-60
31-60
31-60
31-60
31-60
31-60
31-60
31-60
31-60
31-60
31-60
31-60
31-60
31-60
31-60
31-60
31-60
31-60
31-60
31-60
31-60
31-60
31-60
31-60
31-60
31-60
31-60
31-60
31-60
31-60
31-60
31-60
31-60
31-60
31-60
31-60
31-60
31-60
31-60
31-60
31-60
31-60
31-60
31-60
31-60
31-60
31-60
31-60
31-60
31-60
31-60
31-60
31-60
31-60
31-60
31-60
31-60
31-60
31-60
31-60
31-60
31-60
31-60
31-60
31-60
31-60
31-60
31-60
31-60
31-60
31-60
31-60
31-60
31-60
31-60
31-60
31-60
31-60
31-60
31-60
31-60
31-60
31-60
31-60
31-60
31-60
31-60
31-60
31-60
31-60
31-60
31-60
31-60
31-60
31-60
31-60
31-60
31-60
31-60
31-60
31-60
31-60
31-60
31-60
31-60
31-60
31-60
31-60
31-60
31-60
31-60
31-60
31-60
31-60
31-60
31-60
31-60
31-60
31-60
31-60
31-60
31-60
31-60
31-60
31-60
31-60
31-60
31-60
31-60
31-60
31-60
31-60
31-60
31-60
31-60
31-60
31-60
31-60
31-60
31-60
31-60
31-60
31-60
31-60
31-60
31-60
31-60
31-60
31-60
31-60
31-60
31-60
31-60
31-60
31-60
31-60
31-60
31-60
31-60
31-60
31-60
31-60
31-60
31-60
31-60
31-60
31-60
31-60
31-60
31-60
31-60
31-60
31-60
31-60
31-60
31-60
31-60
31-60
31-60
31-60
31-60
31-60
31-60
31-60
31-60
31-60
31-60
31-60
31-60
31-60
31-60
31-60
31-60
31-60
31-60
31-60
31-60
31-60
31-60
31-60
31-60
31-60
31-60
31-60
31-60
31-60
31-60
31-60
31-60
31-60
31-60
31-60
31-60
31-60
31-60
31-60
31-60
31-60
31-60
31-60
31-60
31-60
31-60
31-60
31-60
31-60
31-60
31-60
31-60
31-60
31-60
31-60
31-60
31-60
31-60
31-60
31-60
31-60
31-60
31-60
31-60
31-60
31-60
31-60
31-60
31-60
31-60
31-60
31-60
31-60
31-60
31-60
31 | 3P
M-A
0-0
0-0
1-1
3-7
3-4
1-7
0-0
0-0
0-0
0-1
0-0
0-0
8-20
2-3
3-6
1-5
1-2
1-2
8-21
Pointt
Paint | К
FT
MA
1.1
1.4
4.4
0.0
0.0
1.2
2.2
0.0
0.0
0.0
1.2
2.2
0.0
0.0
1.2
2.2
0.0
0.0
0.0
1.2
1.2
1.2
1.2
1.2
1.2
1.2
1.2 | Rebo OR DF 0 3 9 3 0 1 1 3 9 3 0 1 1 3 0 1 1 1 0 3 0 1 1 1 0 <td>Constant Constant Constant</td> <td>Fou 7 7
 8 9 1 2 1 1 1 1 1 1 0 11 0 13 4 1 1 0 13 4 10 13 13 13 13 13 14 14 14 14</td> <td>rgia Tera, Atlan
Is TP
1 9
1 9
1 4 6
1 3
3 222
1 7
0 2
1 7
0 0
0 0
0 0
0 0
0 0
0 0
0 0
0</td> <td>AS
4
2
1
0
3
6
0
0
0
0
0
0
0
0
0
0
0
0
0</td> <td>3
2
2
3
4
2
0
1
3
0
1
21
0
1
1
1
1
1
0
2
0
1
2
1
0
1
2
1
0
1
2
1
0
1
2
1
0
0
1
2
1
0
0
1
2
1
0
0
1
1
0
0
1
1
0
0
1
1
0
0
1
0
0
1
1
0
0
0
1
0
0
0
1
0
0
0
1
0
0
0
0
0
0
0
0
0
0
0
0
0</td> <td>1 1 0 1 0 1 0</td> <td>Bloc
BS
1
0
0
0
0
0
0
0
0
0
0
0
0
0</td> <td>ks . BA 0 1 - 0 - 3 0 0 - 3 0 0 - 3 0 0 0 0 0 5 - 5 - 5 - 5 - 5 - 5 - 5 - 5 - 6 0 0 0 0 0 0 0 0 0 0 0 1 - 5 -</td> <td>+/-
-1
-15
-16
-8
-6
-8
2
-8
-4
-17
DNE
+/-
7
23
3
19
18
5
10
17</td> <td>1st
2nd
GM</td> <td>Shoot
FG%
3PT%
FG%
3PT%
FG%
3PT%
FT%
Deac
Shoot
Shoot
Shoot
FG%
3PT%
FT%
FG%
3PT%
FT%
FG%
3PT%
FT%</td> <td>Game
iny Green
ing By
10-24
4-9
3-4
4-11
7-7
7-22-44
4-11
7-7
7-22-44
8-20
10-11
1-8
8-10
10-11
1-8
1-8
1-9
10-24
10-24
10-24
10-24
10-24
10-24
10-24
10-24
10-24
10-24
10-24
10-24
10-24
10-24
10-24
10-24
10-24
10-24
10-24
10-24
10-24
10-24
10-24
10-24
10-24
10-24
10-24
10-24
10-24
10-24
10-24
10-24
10-24
10-24
10-24
10-24
10-24
10-24
10-24
10-24
10-24
10-24
10-24
10-11
10-84
10-11
10-84
10-84
10-84
10-84
10-84
10-84
10-84
10-84
10-84
10-84
10-84
10-84
10-84
10-84
10-84
10-84
10-84
10-84
10-84
10-84
10-84
10-84
10-84
10-84
10-84
10-84
10-84
10-84
10-84
10-84
10-84
10-84
10-84
10-84
10-84
10-84
10-84
10-84
10-84
10-84
10-84
10-84
10-84
10-84
10-84
10-84
10-84
10-84
10-84
10-84
10-84
10-84
10-84
10-84
10-84
10-84
10-84
10-84
10-84
10-84
10-84
10-84
10-84
10-84
10-84
10-84
10-84
10-84
10-84
10-84
10-84
10-84
10-84
10-84
10-84
10-84
10-84
10-84
10-84
10-84
10-84
10-84
10-84
10-84
10-84
10-84
10-84
10-84
10-84
10-84
10-84
10-84
10-84
10-84
10-84
10-84
10-84
10-84
10-84
10-84
10-84
10-84
10-84
10-84
10-84
10-84
10-84
10-84
10-84
10-84
10-84
10-84
10-84
10-84
10-84
10-84
10-84
10-84
10-84
10-84
10-84
10-84
10-84
10-84
10-84
10-84
10-84
10-84
10-84
10-84
10-84
10-84
10-84
10-84
10-84
10-84
10-84
10-84
10-84
10-84
10-84
10-84
10-84
10-84
10-84
10-84
10-84
10-84
10-84
10-84
10-84
10-84
10-84
10-84
10-84
10-84
10-84
10-84
10-84
10-84
10-84
10-84
10-84
10-84
10-84
10-84
10-84
10-84
10-84
10-84
10-84
10-84
10-84
10-84
10-84
10-84
10-84
10-84
10-84
10-84
10-84
10-84
10-84
10-84
10-84
10-84
10-84
10-84
10-84
10-84
10-84
10-84
10-84
10-84
10-84
10-84
10-84
10-84
10-84
10-84
10-84
10-84
10-84
10-84
10-84
10-84
10-84
10-84
10-84
10-84
10-84
10-84
10-84
10-84
10-84
10-84
10-84
10-84
10-84
10-84
10-84
10-84
10-84
10-84
10-84
10-84
10-84
10-84</td> <td>Duration 3:
Ren Gro
Period
41.1:
44.4
7
7
44.4
7
40.
90.0:
90.0:
90.0:
90.0:
90.0:
90.0:
90.0:
90.0:
90.0:
90.0:
90.0:
90.0:
90.0:
90.0:
90.0:
90.0:
90.0:
90.0:
90.0:
90.0:
90.0:
90.0:
90.0:
90.0:
90.0:
90.0:
90.0:
90.0:
90.0:
90.0:
90.0:
90.0:
90.0:
90.0:
90.0:
90.0:
90.0:
90.0:
90.0:
90.0:
90.0:
90.0:
90.0:
90.0:
90.0:
90.0:
90.0:
90.0:
90.0:
90.0:
90.0:
90.0:
90.0:
90.0:
90.0:
90.0:
90.0:
90.0:
90.0:
90.0:
90.0:
90.0:
90.0:
90.0:
90.0:
90.0:
90.0:
90.0:
90.0:
90.0:
90.0:
90.0:
90.0:
90.0:
90.0:
90.0:
90.0:
90.0:
90.0:
90.0:
90.0:
90.0:
90.0:
90.0:
90.0:
90.0:
90.0:
90.0:
90.0:
90.0:
90.0:
90.0:
90.0:
90.0:
90.0:
90.0:
90.0:
90.0:
90.0:
90.0:
90.0:
90.0:
90.0:
90.0:
90.0:
90.0:
90.0:
90.0:
90.0:
90.0:
90.0:
90.0:
90.0:
90.0:
90.0:
90.0:
90.0:
90.0:
90.0:
90.0:
90.0:
90.0:
90.0:
90.0:
90.0:
90.0:
90.0:
90.0:
90.0:
90.0:
90.0:
90.0:
90.0:
90.0:
90.0:
90.0:
90.0:
90.0:
90.0:
90.0:
90.0:
90.0:
90.0:
90.0:
90.0:
90.0:
90.0:
90.0:
90.0:
90.0:
90.0:
90.0:
90.0:
90.0:
90.0:
90.0:
90.0:
90.0:
90.0:
90.0:
90.0:
90.0:
90.0:
90.0:
90.0:
90.0:
90.0:
90.0:
90.0:
90.0:
90.0:
90.0:
90.0:
90.0:
90.0:
90.0:
90.0:
90.0:
90.0:
90.0:
90.0:
90.0:
90.0:
90.0:
90.0:
90.0:
90.0:
90.0:
90.0:
90.0:
90.0:
90.0:
90.0:
90.0:
90.0:
90.0:
90.0:
90.0:
90.0:
90.0:
90.0:
90.0:
90.0:
90.0:
90.0:
90.0:
90.0:
90.0:
90.0:
90.0:
90.0:
90.0:
90.0:
90.0:
90.0:
90.0:
90.0:
90.0:
90.0:
90.0:
90.0:
90.0:
90.0:
90.0:
90.0:
90.0:
90.0:
90.0:
90.0:
90.0:
90.0:
90.0:
90.0:
90.0:
90.0:
90.0:
90.0:
90.0:
90.0:
90.0:
90.0:
90.0:
90.0:
90.0:
90.0:
90.0:
90.0:
90.0:
90.0:
90.0:
90.0:
90.0:
90.0:
90.0:
90.0:
90.0:
90.0:
90.0:
90.0:
90.0:
90.0:
90.0:
90.0:
90.0:
90.0:
90.0:
90.0:
90.0:
90.0:
90.0:
90.0:
90.0:
90.0:
90.0:
90.0:
90.0:
90.0:
90.0:
90.0:
90.0:
90.0:
90.0:
90.0:
90</td>
 | Constant
 | Fou 7 7 8 9 1 2 1 1 1 1 1 1 0 11 0 13 4 1 1 0 13 4 10 13 13 13 13 13 14 14 14 14 | rgia Tera, Atlan
Is TP
1 9
1 9
1 4 6
1 3
3 222
1 7
0 2
1 7
0 0
0 0
0 0
0 0
0 0
0 0
0 0
0
 | AS
4
2
1
0
3
6
0
0
0
0
0
0
0
0
0
0
0
0
0 | 3
2
2
3
4
2
0
1
3
0
1
21
0
1
1
1
1
1
0
2
0
1
2
1
0
1
2
1
0
1
2
1
0
1
2
1
0
0
1
2
1
0
0
1
2
1
0
0
1
1
0
0
1
1
0
0
1
1
0
0
1
0
0
1
1
0
0
0
1
0
0
0
1
0
0
0
1
0
0
0
0
0
0
0
0
0
0
0
0
0 | 1 1 0 1 0 1 0 | Bloc
BS
1
0
0
0
0
0
0
0
0
0
0
0
0
0 | ks . BA 0 1 - 0 - 3 0 0 - 3 0 0 - 3 0 0 0 0 0 5 - 5 - 5 - 5 - 5 - 5 - 5 - 5 - 6 0 0 0 0 0 0 0 0 0 0 0 1 - 5 - | +/-
-1
-15
-16
-8
-6
-8
2
-8
-4
-17
DNE
+/-
7
23
3
19
18
5
10
17 | 1 st
2 nd
GM | Shoot
FG%
3PT%
FG%
3PT%
FG%
3PT%
FT%
Deac
Shoot
Shoot
Shoot
FG%
3PT%
FT%
FG%
3PT%
FT%
FG%
3PT%
FT%
 | Game
iny Green
ing By
10-24
4-9
3-4
4-11
7-7
7-22-44
4-11
7-7
7-22-44
8-20
10-11
1-8
8-10
10-11
1-8
1-8
1-9
10-24
10-24
10-24
10-24
10-24
10-24
10-24
10-24
10-24
10-24
10-24
10-24
10-24
10-24
10-24
10-24
10-24
10-24
10-24
10-24
10-24
10-24
10-24
10-24
10-24
10-24
10-24
10-24
10-24
10-24
10-24
10-24
10-24
10-24
10-24
10-24
10-24
10-24
10-24
10-24
10-24
10-24
10-24
10-11
10-84
10-11
10-84
10-84
10-84
10-84
10-84
10-84
10-84
10-84
10-84
10-84
10-84
10-84
10-84
10-84
10-84
10-84
10-84
10-84
10-84
10-84
10-84
10-84
10-84
10-84
10-84
10-84
10-84
10-84
10-84
10-84
10-84
10-84
10-84
10-84
10-84
10-84
10-84
10-84
10-84
10-84
10-84
10-84
10-84
10-84
10-84
10-84
10-84
10-84
10-84
10-84
10-84
10-84
10-84
10-84
10-84
10-84
10-84
10-84
10-84
10-84
10-84
10-84
10-84
10-84
10-84
10-84
10-84
10-84
10-84
10-84
10-84
10-84
10-84
10-84
10-84
10-84
10-84
10-84
10-84
10-84
10-84
10-84
10-84
10-84
10-84
10-84
10-84
10-84
10-84
10-84
10-84
10-84
10-84
10-84
10-84
10-84
10-84
10-84
10-84
10-84
10-84
10-84
10-84
10-84
10-84
10-84
10-84
10-84
10-84
10-84
10-84
10-84
10-84
10-84
10-84
10-84
10-84
10-84
10-84
10-84
10-84
10-84
10-84
10-84
10-84
10-84
10-84
10-84
10-84
10-84
10-84
10-84
10-84
10-84
10-84
10-84
10-84
10-84
10-84
10-84
10-84
10-84
10-84
10-84
10-84
10-84
10-84
10-84
10-84
10-84
10-84
10-84
10-84
10-84
10-84
10-84
10-84
10-84
10-84
10-84
10-84
10-84
10-84
10-84
10-84
10-84
10-84
10-84
10-84
10-84
10-84
10-84
10-84
10-84
10-84
10-84
10-84
10-84
10-84
10-84
10-84
10-84
10-84
10-84
10-84
10-84
10-84
10-84
10-84
10-84
10-84
10-84
10-84
10-84
10-84
10-84
10-84
10-84
10-84
10-84
10-84
10-84
10-84
10-84
10-84
10-84
10-84
10-84
10-84
10-84
10-84
10-84
10-84
10-84
10-84
10-84
10-84
10-84
10-84
10-84
10-84
10-84
10-84
10-84
10-84
10-84
10-84
10-84 | Duration 3:
Ren Gro
Period
41.1:
44.4
7
7
44.4
7
40.
90.0:
90.0:
90.0:
90.0:
90.0:
90.0:
90.0:
90.0:
90.0:
90.0:
90.0:
90.0:
90.0:
90.0:
90.0:
90.0:
90.0:
90.0:
90.0:
90.0:
90.0:
90.0:
90.0:
90.0:
90.0:
90.0:
90.0:
90.0:
90.0:
90.0:
90.0:
90.0:
90.0:
90.0:
90.0:
90.0:
90.0:
90.0:
90.0:
90.0:
90.0:
90.0:
90.0:
90.0:
90.0:
90.0:
90.0:
90.0:
90.0:
90.0:
90.0:
90.0:
90.0:
90.0:
90.0:
90.0:
90.0:
90.0:
90.0:
90.0:
90.0:
90.0:
90.0:
90.0:
90.0:
90.0:
90.0:
90.0:
90.0:
90.0:
90.0:
90.0:
90.0:
90.0:
90.0:
90.0:
90.0:
90.0:
90.0:
90.0:
90.0:
90.0:
90.0:
90.0:
90.0:
90.0:
90.0:
90.0:
90.0:
90.0:
90.0:
90.0:
90.0:
90.0:
90.0:
90.0:
90.0:
90.0:
90.0:
90.0:
90.0:
90.0:
90.0:
90.0:
90.0:
90.0:
90.0:
90.0:
90.0:
90.0:
90.0:
90.0:
90.0:
90.0:
90.0:
90.0:
90.0:
90.0:
90.0:
90.0:
90.0:
90.0:
90.0:
90.0:
90.0:
90.0:
90.0:
90.0:
90.0:
90.0:
90.0:
90.0:
90.0:
90.0:
90.0:
90.0:
90.0:
90.0:
90.0:
90.0:
90.0:
90.0:
90.0:
90.0:
90.0:
90.0:
90.0:
90.0:
90.0:
90.0:
90.0:
90.0:
90.0:
90.0:
90.0:
90.0:
90.0:
90.0:
90.0:
90.0:
90.0:
90.0:
90.0:
90.0:
90.0:
90.0:
90.0:
90.0:
90.0:
90.0:
90.0:
90.0:
90.0:
90.0:
90.0:
90.0:
90.0:
90.0:
90.0:
90.0:
90.0:
90.0:
90.0:
90.0:
90.0:
90.0:
90.0:
90.0:
90.0:
90.0:
90.0:
90.0:
90.0:
90.0:
90.0:
90.0:
90.0:
90.0:
90.0:
90.0:
90.0:
90.0:
90.0:
90.0:
90.0:
90.0:
90.0:
90.0:
90.0:
90.0:
90.0:
90.0:
90.0:
90.0:
90.0:
90.0:
90.0:
90.0:
90.0:
90.0:
90.0:
90.0:
90.0:
90.0:
90.0:
90.0:
90.0:
90.0:
90.0:
90.0:
90.0:
90.0:
90.0:
90.0:
90.0:
90.0:
90.0:
90.0:
90.0:
90.0:
90.0:
90.0:
90.0:
90.0:
90.0:
90.0:
90.0:
90.0:
90.0:
90.0:
90.0:
90.0:
90.0:
90.0:
90.0:
90.0:
90.0:
90.0:
90.0:
90.0:
90.0:
90.0:
90.0:
90.0:
90.0:
90.0:
90.0:
90.0:
90.0:
90.0:
90.0:
90.0:
90.0:
90.0:
90.0:
90.0:
90.0:
90.0:
90.0:
90.0:
90.0:
90.0:
90.0:
90 |
| Kentucky - 62
NO. Name
23 Isaiah Jackso
30 Olivier Sarr
2 Devin Askew
3 Brandon Bosti
5 Terrence Clarl
10 Davion Mintz
5 Tarrence Mart
5 Jacroe Ware
11 Dontaie Allen
21 Cam'Ron Fleb
11 Dontaie Allen
21 Cam'Ron Fleb
11 Dontaie Allen
21 Cam'Ron Fleb
10 Jose Avarado
10 Jose Avarado
10 Jose Avarado
10 Jose Avarado
11 Kyle Sturdivar
Team
Totals | F G | Min Min 22:42 29:39 26:54 27:19 37:59 27:49 37:59 27:49 37:59 27:49 37:59 27:49 37:18 30:12 Min 24:36 33:12 33:12 33:12 33:14 35:59 33:49 14:52 21:14 GT GT 33:12 33:13 36:49 14:52 20 (2 nd) 13(1 st 2 | FG
MA
4-8
1-4
1-2
4-11
2-8
1-1
0-0
0-1
0-0
22-49
5-10
9-14
0-0
0-1
0-0
22-49
5-10
9-14
0-6
7-10
4-9
1-5
5-5
5-5
31-60
0
2:23)
::00) | 3P
M-A
0-0
0-0
1-1
3-7
3-4
1-7
0-0
0-0
0-1
0-1
0-1
0-1
0-1
0-1 | К
МА
1-1
1-1
1-4
4-4
0-0
0-0
1-2
2-2
0-0
0-0
0-0
10-11
К
К
МА
0-0
0-0
10-11
К
1-2
1-2
1-2
1-2
1-2
1-2
1-2
1-2 | Rebo OR DF 0 3 9 3 9 3 9 1 1 3 9 1 1 1 3 9 1 1 1 3 9 1 1 1 2 0 3 0 1 1 1 0
<td>Cky at C 0 State F 0 State F 0 State F 0 State F 0 State F 1 0 State F 1</td> <td>Fou 3 4 1 2 1 0 13 4 1 1 0 13 4 1 1 0 13 7 10 2 11 0 2 1 0 2 1<</td> <td>rgia Terma, Atlant
rana, Atla</td> <td>AS
4
2
1
0
3
6
0
0
0
0
0
0
0
0
0
0
0
0
0</td> <td>3
2
2
3
4
2
0
1
3
0
1
21
0
1
1
1
1
0
2
0
1
1
1
0
0
1
2
0
1
2
0
1
2
0
0
1
2
0
0
1
2
0
0
1
2
0
0
1
2
0
0
1
2
0
0
1
2
0
0
1
2
0
0
1
2
0
0
1
2
0
0
1
2
0
0
1
2
0
0
1
2
1
0
0
1
2
1
0
0
1
2
1
0
0
1
2
1
0
0
1
2
1
0
0
1
2
1
0
0
0
1
2
1
0
0
0
1
2
1
0
0
0
1
2
1
0
0
0
1
2
1
0
0
0
1
2
1
0
0
0
1
0
0
0
1
0
0
0
0
0
0
0
0
0
0
0
0
0</td> <td>1 1 0 1 0 1 0</td> <td>Bloc
BS
1
0
0
0
0
0
0
0
0
0
0
0
0
0</td> <td>ks . BA 0 1 - 0 - 3 0 0 - 3 0 0 - 3 0 0 0 0 0 5 - 5 - 5 - 5 - 5 - 5 - 5 - 5 - 6 0 0 0 0 0 0 0 0 0 0 0 1 - 5 -</td> <td>+/-
-1
-15
-16
-8
-6
-8
2
-8
-4
-17
DNE
+/-
7
23
3
19
18
5
10
17</td> <td>1st
2nd
GM</td> <td>Shoot
FG%
3PT%
FG%
3PT%
FG%
3PT%
FT%
Deac
Shoot
Shoot
Shoot
FG%
3PT%
FT%
FG%
3PT%
FT%
FG%
3PT%
FT%</td> <td>Game
iny Green
ing By
10-24
4-9
3-4
4-11
7-7
7-22-44
4-11
7-7
7-22-44
8-20
10-11
1-8
8-10
10-11
1-8
1-8
1-9
10-24
10-24
10-24
10-24
10-24
10-24
10-24
10-24
10-24
10-24
10-24
10-24
10-24
10-24
10-24
10-24
10-24
10-24
10-24
10-24
10-24
10-24
10-24
10-24
10-24
10-24
10-24
10-24
10-24
10-24
10-24
10-24
10-24
10-24
10-24
10-24
10-24
10-24
10-24
10-24
10-24
10-24
10-24
10-11
10-84
10-11
10-84
10-84
10-84
10-84
10-84
10-84
10-84
10-84
10-84
10-84
10-84
10-84
10-84
10-84
10-84
10-84
10-84
10-84
10-84
10-84
10-84
10-84
10-84
10-84
10-84
10-84
10-84
10-84
10-84
10-84
10-84
10-84
10-84
10-84
10-84
10-84
10-84
10-84
10-84
10-84
10-84
10-84
10-84
10-84
10-84
10-84
10-84
10-84
10-84
10-84
10-84
10-84
10-84
10-84
10-84
10-84
10-84
10-84
10-84
10-84
10-84
10-84
10-84
10-84
10-84
10-84
10-84
10-84
10-84
10-84
10-84
10-84
10-84
10-84
10-84
10-84
10-84
10-84
10-84
10-84
10-84
10-84
10-84
10-84
10-84
10-84
10-84
10-84
10-84
10-84
10-84
10-84
10-84
10-84
10-84
10-84
10-84
10-84
10-84
10-84
10-84
10-84
10-84
10-84
10-84
10-84
10-84
10-84
10-84
10-84
10-84
10-84
10-84
10-84
10-84
10-84
10-84
10-84
10-84
10-84
10-84
10-84
10-84
10-84
10-84
10-84
10-84
10-84
10-84
10-84
10-84
10-84
10-84
10-84
10-84
10-84
10-84
10-84
10-84
10-84
10-84
10-84
10-84
10-84
10-84
10-84
10-84
10-84
10-84
10-84
10-84
10-84
10-84
10-84
10-84
10-84
10-84
10-84
10-84
10-84
10-84
10-84
10-84
10-84
10-84
10-84
10-84
10-84
10-84
10-84
10-84
10-84
10-84
10-84
10-84
10-84
10-84
10-84
10-84
10-84
10-84
10-84
10-84
10-84
10-84
10-84
10-84
10-84
10-84
10-84
10-84
10-84
10-84
10-84
10-84
10-84
10-84
10-84
10-84
10-84
10-84
10-84
10-84
10-84
10-84
10-84
10-84
10-84
10-84
10-84
10-84
10-84
10-84
10-84
10-84
10-84
10-84
10-84
10-84
10-84
10-84
10-84
10-84
10-84
10-84
10-84
10-84
10-84</td> <td>Duration 3:
Ren Gro
Period
41.1:
44.4
7
7
44.4
7
40.
90.0:
90.0:
90.0:
90.0:
90.0:
90.0:
90.0:
90.0:
90.0:
90.0:
90.0:
90.0:
90.0:
90.0:
90.0:
90.0:
90.0:
90.0:
90.0:
90.0:
90.0:
90.0:
90.0:
90.0:
90.0:
90.0:
90.0:
90.0:
90.0:
90.0:
90.0:
90.0:
90.0:
90.0:
90.0:
90.0:
90.0:
90.0:
90.0:
90.0:
90.0:
90.0:
90.0:
90.0:
90.0:
90.0:
90.0:
90.0:
90.0:
90.0:
90.0:
90.0:
90.0:
90.0:
90.0:
90.0:
90.0:
90.0:
90.0:
90.0:
90.0:
90.0:
90.0:
90.0:
90.0:
90.0:
90.0:
90.0:
90.0:
90.0:
90.0:
90.0:
90.0:
90.0:
90.0:
90.0:
90.0:
90.0:
90.0:
90.0:
90.0:
90.0:
90.0:
90.0:
90.0:
90.0:
90.0:
90.0:
90.0:
90.0:
90.0:
90.0:
90.0:
90.0:
90.0:
90.0:
90.0:
90.0:
90.0:
90.0:
90.0:
90.0:
90.0:
90.0:
90.0:
90.0:
90.0:
90.0:
90.0:
90.0:
90.0:
90.0:
90.0:
90.0:
90.0:
90.0:
90.0:
90.0:
90.0:
90.0:
90.0:
90.0:
90.0:
90.0:
90.0:
90.0:
90.0:
90.0:
90.0:
90.0:
90.0:
90.0:
90.0:
90.0:
90.0:
90.0:
90.0:
90.0:
90.0:
90.0:
90.0:
90.0:
90.0:
90.0:
90.0:
90.0:
90.0:
90.0:
90.0:
90.0:
90.0:
90.0:
90.0:
90.0:
90.0:
90.0:
90.0:
90.0:
90.0:
90.0:
90.0:
90.0:
90.0:
90.0:
90.0:
90.0:
90.0:
90.0:
90.0:
90.0:
90.0:
90.0:
90.0:
90.0:
90.0:
90.0:
90.0:
90.0:
90.0:
90.0:
90.0:
90.0:
90.0:
90.0:
90.0:
90.0:
90.0:
90.0:
90.0:
90.0:
90.0:
90.0:
90.0:
90.0:
90.0:
90.0:
90.0:
90.0:
90.0:
90.0:
90.0:
90.0:
90.0:
90.0:
90.0:
90.0:
90.0:
90.0:
90.0:
90.0:
90.0:
90.0:
90.0:
90.0:
90.0:
90.0:
90.0:
90.0:
90.0:
90.0:
90.0:
90.0:
90.0:
90.0:
90.0:
90.0:
90.0:
90.0:
90.0:
90.0:
90.0:
90.0:
90.0:
90.0:
90.0:
90.0:
90.0:
90.0:
90.0:
90.0:
90.0:
90.0:
90.0:
90.0:
90.0:
90.0:
90.0:
90.0:
90.0:
90.0:
90.0:
90.0:
90.0:
90.0:
90.0:
90.0:
90.0:
90.0:
90.0:
90.0:
90.0:
90.0:
90.0:
90.0:
90.0:
90.0:
90.0:
90.0:
90.0:
90.0:
90.0:
90.0:
90.0:
90.0:
90.0:
90.0:
90.0:
90.0:
90.0:
90.0:
90.0:
90.0:
90.0:
90</td> | Cky at C 0 State F 0 State F 0 State F 0 State F 0 State F 1
 | Fou 3 4 1 2 1 0 13 4 1 1 0 13 4 1 1 0 13 7 10 2 11 0 2 1 0 2 1<
 | rgia Terma, Atlant
rana, Atla | AS
4
2
1
0
3
6
0
0
0
0
0
0
0
0
0
0
0
0
0 | 3
2
2
3
4
2
0
1
3
0
1
21
0
1
1
1
1
0
2
0
1
1
1
0
0
1
2
0
1
2
0
1
2
0
0
1
2
0
0
1
2
0
0
1
2
0
0
1
2
0
0
1
2
0
0
1
2
0
0
1
2
0
0
1
2
0
0
1
2
0
0
1
2
0
0
1
2
0
0
1
2
1
0
0
1
2
1
0
0
1
2
1
0
0
1
2
1
0
0
1
2
1
0
0
1
2
1
0
0
0
1
2
1
0
0
0
1
2
1
0
0
0
1
2
1
0
0
0
1
2
1
0
0
0
1
2
1
0
0
0
1
0
0
0
1
0
0
0
0
0
0
0
0
0
0
0
0
0 | 1 1 0 1 0 1 0 | Bloc
BS
1
0
0
0
0
0
0
0
0
0
0
0
0
0 | ks . BA 0 1 - 0 - 3 0 0 - 3 0 0 - 3 0 0 0 0 0 5 - 5 - 5 - 5 - 5 - 5 - 5 - 5 - 6 0 0 0 0 0 0 0 0 0 0 0 1 - 5 - | +/-
-1
-15
-16
-8
-6
-8
2
-8
-4
-17
DNE
+/-
7
23
3
19
18
5
10
17 | 1 st
2 nd
GM | Shoot
FG%
3PT%
FG%
3PT%
FG%
3PT%
FT%
Deac
Shoot
Shoot
Shoot
FG%
3PT%
FT%
FG%
3PT%
FT%
FG%
3PT%
FT%
 | Game
iny Green
ing By
10-24
4-9
3-4
4-11
7-7
7-22-44
4-11
7-7
7-22-44
8-20
10-11
1-8
8-10
10-11
1-8
1-8
1-9
10-24
10-24
10-24
10-24
10-24
10-24
10-24
10-24
10-24
10-24
10-24
10-24
10-24
10-24
10-24
10-24
10-24
10-24
10-24
10-24
10-24
10-24
10-24
10-24
10-24
10-24
10-24
10-24
10-24
10-24
10-24
10-24
10-24
10-24
10-24
10-24
10-24
10-24
10-24
10-24
10-24
10-24
10-24
10-11
10-84
10-11
10-84
10-84
10-84
10-84
10-84
10-84
10-84
10-84
10-84
10-84
10-84
10-84
10-84
10-84
10-84
10-84
10-84
10-84
10-84
10-84
10-84
10-84
10-84
10-84
10-84
10-84
10-84
10-84
10-84
10-84
10-84
10-84
10-84
10-84
10-84
10-84
10-84
10-84
10-84
10-84
10-84
10-84
10-84
10-84
10-84
10-84
10-84
10-84
10-84
10-84
10-84
10-84
10-84
10-84
10-84
10-84
10-84
10-84
10-84
10-84
10-84
10-84
10-84
10-84
10-84
10-84
10-84
10-84
10-84
10-84
10-84
10-84
10-84
10-84
10-84
10-84
10-84
10-84
10-84
10-84
10-84
10-84
10-84
10-84
10-84
10-84
10-84
10-84
10-84
10-84
10-84
10-84
10-84
10-84
10-84
10-84
10-84
10-84
10-84
10-84
10-84
10-84
10-84
10-84
10-84
10-84
10-84
10-84
10-84
10-84
10-84
10-84
10-84
10-84
10-84
10-84
10-84
10-84
10-84
10-84
10-84
10-84
10-84
10-84
10-84
10-84
10-84
10-84
10-84
10-84
10-84
10-84
10-84
10-84
10-84
10-84
10-84
10-84
10-84
10-84
10-84
10-84
10-84
10-84
10-84
10-84
10-84
10-84
10-84
10-84
10-84
10-84
10-84
10-84
10-84
10-84
10-84
10-84
10-84
10-84
10-84
10-84
10-84
10-84
10-84
10-84
10-84
10-84
10-84
10-84
10-84
10-84
10-84
10-84
10-84
10-84
10-84
10-84
10-84
10-84
10-84
10-84
10-84
10-84
10-84
10-84
10-84
10-84
10-84
10-84
10-84
10-84
10-84
10-84
10-84
10-84
10-84
10-84
10-84
10-84
10-84
10-84
10-84
10-84
10-84
10-84
10-84
10-84
10-84
10-84
10-84
10-84
10-84
10-84
10-84
10-84
10-84
10-84
10-84
10-84
10-84
10-84
10-84
10-84
10-84
10-84
10-84
10-84 | Duration 3:
Ren
Gro
Period
41.1:
44.4
7
7
44.4
7
40.
90.0:
90.0:
90.0:
90.0:
90.0:
90.0:
90.0:
90.0:
90.0:
90.0:
90.0:
90.0:
90.0:
90.0:
90.0:
90.0:
90.0:
90.0:
90.0:
90.0:
90.0:
90.0:
90.0:
90.0:
90.0:
90.0:
90.0:
90.0:
90.0:
90.0:
90.0:
90.0:
90.0:
90.0:
90.0:
90.0:
90.0:
90.0:
90.0:
90.0:
90.0:
90.0:
90.0:
90.0:
90.0:
90.0:
90.0:
90.0:
90.0:
90.0:
90.0:
90.0:
90.0:
90.0:
90.0:
90.0:
90.0:
90.0:
90.0:
90.0:
90.0:
90.0:
90.0:
90.0:
90.0:
90.0:
90.0:
90.0:
90.0:
90.0:
90.0:
90.0:
90.0:
90.0:
90.0:
90.0:
90.0:
90.0:
90.0:
90.0:
90.0:
90.0:
90.0:
90.0:
90.0:
90.0:
90.0:
90.0:
90.0:
90.0:
90.0:
90.0:
90.0:
90.0:
90.0:
90.0:
90.0:
90.0:
90.0:
90.0:
90.0:
90.0:
90.0:
90.0:
90.0:
90.0:
90.0:
90.0:
90.0:
90.0:
90.0:
90.0:
90.0:
90.0:
90.0:
90.0:
90.0:
90.0:
90.0:
90.0:
90.0:
90.0:
90.0:
90.0:
90.0:
90.0:
90.0:
90.0:
90.0:
90.0:
90.0:
90.0:
90.0:
90.0:
90.0:
90.0:
90.0:
90.0:
90.0:
90.0:
90.0:
90.0:
90.0:
90.0:
90.0:
90.0:
90.0:
90.0:
90.0:
90.0:
90.0:
90.0:
90.0:
90.0:
90.0:
90.0:
90.0:
90.0:
90.0:
90.0:
90.0:
90.0:
90.0:
90.0:
90.0:
90.0:
90.0:
90.0:
90.0:
90.0:
90.0:
90.0:
90.0:
90.0:
90.0:
90.0:
90.0:
90.0:
90.0:
90.0:
90.0:
90.0:
90.0:
90.0:
90.0:
90.0:
90.0:
90.0:
90.0:
90.0:
90.0:
90.0:
90.0:
90.0:
90.0:
90.0:
90.0:
90.0:
90.0:
90.0:
90.0:
90.0:
90.0:
90.0:
90.0:
90.0:
90.0:
90.0:
90.0:
90.0:
90.0:
90.0:
90.0:
90.0:
90.0:
90.0:
90.0:
90.0:
90.0:
90.0:
90.0:
90.0:
90.0:
90.0:
90.0:
90.0:
90.0:
90.0:
90.0:
90.0:
90.0:
90.0:
90.0:
90.0:
90.0:
90.0:
90.0:
90.0:
90.0:
90.0:
90.0:
90.0:
90.0:
90.0:
90.0:
90.0:
90.0:
90.0:
90.0:
90.0:
90.0:
90.0:
90.0:
90.0:
90.0:
90.0:
90.0:
90.0:
90.0:
90.0:
90.0:
90.0:
90.0:
90.0:
90.0:
90.0:
90.0:
90.0:
90.0:
90.0:
90.0:
90.0:
90.0:
90.0:
90.0:
90.0:
90.0:
90.0:
90.0:
90.0:
90.0:
90.0:
90.0:
90 |

| F
F
G
G | Re
Min
36:04 | cord: 2- | _ |

 | | 2020 | | |
 | n, Atla
 | |

 |
 |
 |
 | | | | Attend | ance: 1,20
 |
|------------------|----------------------|---|---
--
--
--|---|--|--|---|---
--
---|--
--
--
--
--
--
--|--
--|---|---|---|---|
| F | Min | | |

 | | | J-21 M | en's l | Baske
 | tball
 | |

 |
 | fficia
 | ils: .lan
 | nie Luck | cie Justin | Porter | ield Tomr | y Morrisse
 |
| F | | | |

 | | | | |
 |
 | |

 |
 |
 |
 | | | | | -
 |
| F | | FG
M-A | 3P
M-A | FT
M-A

 | | | DUND: | | Foul:
 |
 | A | sт

 |) ST
 | . В
 | IOCKS
 | +/- | 1 st F | | ng By Pe
15-31 | riod
48.4%
 |
| F | | 6-16 | M-A | 0-0

 | _ | 1 4 | | | 2 1
 | _
 | 7 3 | 3

 | 1
 | в:
С
 |
 | 14 | | G%
PT% | 8-14 | 48.4%
 |
| G | 15:45 | 2-6 | 0-0 | 0-0

 | | 2 1 | | | 1 0
 |
 | |

 | 1
 | 2
 |
 | 0 | | T% | 0-14 | 0%
 |
| | 35:50 | 3-12 | 1-4 | 10-1

 | | 1 7 | | | 18
 |
 | |

 |
 | 0
 |
 | 17 | 2nd Fe | | 12-30 | 40.0%
 |
| | 33:12 | 2-5 | 2-3 | 2-2

 | | 03 | | | 3 3
 |
 | |

 |
 | 0
 |
 | 8 | | PT% | 4-11 | 36.4%
 |
| G | 34:36 | 5-7 | 3-4 | 3-3

 | | 0 2 | | | 2 1
 |
 | |

 | 0
 | 0
 |
 | 13 | | т% | 17-18 | 94.4%
 |
| 1 | 24:37 | 6-7 | 0-0 | 2-2

 | | 2 4 | 6 | | 0 2
 | 1
 | 1 2 | 0

 | 1
 | 1
 | 0
 | 5 | GM F | G% | 27-61 | 44.3%
 |
| | 19:56 | 3-8 | 1-3 | 0-0

 | | 1 3 | 3 4 | 1 | 2 0
 | 7
 | C | 0

 | 0
 | 1
 | 0
 | -7 | 31 | РТ% | 12-25 | 48.0%
 |
| | | | |

 | 1 | 0 2 | 2 2 | |
 | 0
 | | 1

 |
 |
 |
 | | F | Т% | 17-18 | 94.4%
 |
| | | 27-61 | 12-25 | 17-1

 | B . | 72 | 6 33 | 3 1 | 1 1
 | 5 8
 | 3 2 | 2 10

 | 8 (
 | 4
 | - 1
 | 10 | - | Dead | Ball Rebo | unds: 1, 0
 |
| | | | |

 | | | | |
 |
 | 1 | Tech

 | nical
 | Fo
 | uls::N
 | IONE | | | |
 |
| | Re | cord: 0- | 2 |

 | | | | |
 |
 | |

 |
 |
 |
 | | | | |
 |
| | | FG | 3P | FT

 | | | | |
 | тр
 | ۵s | то

 | ST
 |
 |
 | ±/= | | | |
 |
| | | | |

 | | | | |
 |
 | | -

 | -
 |
 |
 | | | | | 55.6%
 |
| | | | |

 | | | | |
 |
 | |

 |
 |
 |
 | | | | | 37.5%
 |
| | | | |

 | | | | |
 |
 | |

 |
 |
 |
 | | | | | 100%
 |
| | | | |

 | | | | |
 |
 | |

 |
 |
 |
 | | | | | 38.2%
 |
| | | | |

 | | | | |
 |
 | |

 |
 |
 |
 | | | | | 31.3%
 |
| G | | | |

 | | | | |
 |
 | |

 |
 |
 |
 | | | | | 77.8%
 |
| | | | |

 | | | | |
 |
 | |

 |
 |
 |
 | | | | | 45.9%
33.3%
 |
| | | | |

 | | | | |
 |
 | |

 |
 |
 |
 | | | | | 33.3%
 |
| | | | |

 | | | - | |
 |
 | |

 |
 |
 |
 | | | | • • • | 00
 |
| | 00.01 | 01 | | 00

 | | | | Ŭ |
 |
 | Ŭ | 1

 | Ŭ
 | Ŭ
 |
 | Ŭ | | Deau | ball nebu | unus. 1, c
 |
| | | 28-61 | 8-24 | 9-11

 | | | | 15 | 11
 |
 | 16 | 15

 | 5
 | 1
 | 4
 | -10 | | | |
 |
| | | | - |

 | - | | | |
 |
 | |

 |
 | Fo
 | uls::N
 | ONE | | | |
 |
| IEBCED | GaTe | ch | |

 | | | | |
 |
 | |

 |
 |
 |
 | | | | |
 |
| - | | | |

 | | ME | - | RO |
 |
 | Pe | riod

 | by P
 | eric
 | d Sc
 | oring | 1 | | |
 |
| · / | | ~ | | vers

 | | | | |
 |
 | |

 |
 | 1st
 | 2nd
 | тот | | | |
 |
| | 5(1 st 6: | | |

 | | _ | | |
 |
 | м | ERC

 | B
 | 38
 | 45
 | 83 | | | |
 |
| | | | |

 | nce | 9 | | |
 |
 | |

 |
 | 00
 |
 | 00 | | | |
 |
| | | | |

 | | _ | | |
 |
 | G | aTec

 | h
 | 35
 | 38
 | 73 | | | |
 |
| 37:28 | 00:3 | 0 | Bench |

 | | | 21 | | 14
 | •
 | | _

 |
 |
 |
 | - | J | | |
 |
| | ` ´ | Image: Part of the second se | 27-61
Record: 0-
FG Min MA F 22:20 5-10 F 38:32 9-15 C 13:52 2-5 G 34:15 4-9 G 30:46 3-6 28:07 4-9 09:41 08:04 0-1
28:61
IERCER GaTech [2 nd 1:17] 2 (1 st 18:29)]
(1 st 15:57) 5(1 st 6:10) 2 2 | Image: 27-61 12-25 Record: 0-2 Min MA MA F 22-20 5-10 1.3 1.3 F 33.22 9-15 2.3 0 0 G 34.15 4.9 2.4 G 3.046 6.4 2.807 4-9 2.6 0.4 1.4 <td< th=""><th>Image: 27-61 12-25 17-11 Record: 0-2 Min MA MA MA F 22:20 50 13 0-0 F 33:22 9-15 2-3 0-1 C 33:25 9-15 2-3 0-1 C 33:25 9-15 2-3 0-1 C 33:45 4-9 2-4 2-5 G 30:46 5-1-4 1-1 2-0 14:23 1-4 0-2 0-0 14:23 1-4 0-3 0-0 08:04 0-1 0-0 0-0 28-61 8-24 9-11 128-62 8-24 9-11 129-11:17/2 2 (14*18-20) Turnoversa 79ant 3econd Cha 79ant 32 784 Fast Breaks</th><th>Z7-61 12-25 17-18 Record: 0-2 Min MA MA</th><th>Image: Constraint of the second: 0-2 Constraint of the second: 0-2 Min MA MA MA MA Constraint of the second: 0-2 Min MA MA MA MA Constraint of the second: 0-2 Min MA MA MA MA MA Constraint of the second: 0-2 FG 3P FT Rescord: 0-2 Constraint of the second: 0-1 T Rescord: 0-1 T Constraint of the second: 0-1 Min Min</th><th>Image 0 2 2 27-61 12-25 17.18 7 26 32 Record: 0-2 Record: 0-2 Min MA MA MA On On TO F 22-20 5-10 1-3 0-0 1 7 8 F 38-32 9-15 2-3 0-1 1 7 8 G 34:15 49 2+4 5-10 1 1 5 G 30:46 3-6 1-4 1-1 1 2 3 28:07 4-9 2-6 2 1 1 2 09:41 0-2 0-0 1 1 2 3 20:04 0-1 0-0 1 1 2 3 20:04 0-1 0-0 1 1 2 3 20:04 0-1 0-0 1 1 2 3 20:04 0-1</th><th>Image: Constraint of the second constraints Image: Constraint of the second constraints Image: Constraint of the second constraints Image: Constraints Imag</th><th>Image Image <th< th=""><th>Image: Non-State Normal State Image: Normal State <thimage: normal="" state<="" th=""> Image: Normal St</thimage:></th><th>Image Image <th< th=""><th>Image Image <th< th=""><th>Image Image <th< th=""><th>Image Image <th< th=""><th>Image: Construct of the second character in the second</th><th>Min Ka Max Max Max None Becord: 0-2 0 1</th><th>Image: Normal Science Image: Normal Science</th><th>Image: Normal base in the image in the image. The image in the image. There image in t</th><th>Image Image <th< th=""></th<></th></th<></th></th<></th></th<></th></th<></th></th<></th></td<> | Image: 27-61 12-25 17-11 Record: 0-2 Min MA MA MA F 22:20 50 13 0-0 F 33:22 9-15 2-3 0-1 C 33:25 9-15 2-3 0-1 C 33:25 9-15 2-3 0-1 C 33:45 4-9 2-4 2-5 G 30:46 5-1-4 1-1 2-0 14:23 1-4 0-2 0-0 14:23 1-4 0-3 0-0 08:04 0-1 0-0 0-0 28-61 8-24 9-11 128-62 8-24 9-11 129-11:17/2 2 (14*18-20) Turnoversa 79ant 3econd Cha 79ant 32 784 Fast Breaks | Z7-61 12-25 17-18 Record: 0-2 Min MA MA | Image: Constraint of the second: 0-2 Constraint of the second: 0-2 Min MA MA MA MA Constraint of the second: 0-2 Min MA MA MA MA Constraint of the second: 0-2 Min MA MA MA MA MA Constraint of the second: 0-2 FG 3P FT Rescord: 0-2 Constraint of the second: 0-1 T Rescord: 0-1 T Constraint of the second: 0-1 Min Min | Image 0 2 2 27-61 12-25 17.18 7 26 32 Record: 0-2 Record: 0-2 Min MA MA MA On On TO F 22-20 5-10 1-3 0-0 1 7 8 F 38-32 9-15 2-3 0-1 1 7 8 G 34:15 49 2+4 5-10 1 1 5 G 30:46 3-6 1-4 1-1 1 2 3 28:07 4-9 2-6 2 1 1 2 09:41 0-2 0-0 1 1 2 3 20:04 0-1 0-0 1 1 2 3 20:04 0-1 0-0 1 1 2 3 20:04 0-1 0-0 1 1 2 3 20:04 0-1 | Image: Constraint of the second constraints Image: Constraint of the second constraints Image: Constraint of the second constraints Image: Constraints Imag | Image Image <th< th=""><th>Image: Non-State Normal State Image: Normal State <thimage: normal="" state<="" th=""> Image: Normal St</thimage:></th><th>Image Image <th< th=""><th>Image Image <th< th=""><th>Image Image <th< th=""><th>Image Image <th< th=""><th>Image: Construct of the second character in the second</th><th>Min Ka Max Max Max None Becord: 0-2 0 1</th><th>Image: Normal Science Image: Normal Science</th><th>Image: Normal base in the image in the image. The image in the image. There image in t</th><th>Image Image <th< th=""></th<></th></th<></th></th<></th></th<></th></th<></th></th<> | Image: Non-State Normal State Image: Normal State <thimage: normal="" state<="" th=""> Image: Normal St</thimage:> | Image Image <th< th=""><th>Image Image <th< th=""><th>Image Image <th< th=""><th>Image Image <th< th=""><th>Image: Construct of the second character in the second</th><th>Min Ka Max Max Max None Becord: 0-2 0 1</th><th>Image: Normal Science Image: Normal Science</th><th>Image: Normal base in the image in the image. The image in the image. There image in t</th><th>Image Image <th< th=""></th<></th></th<></th></th<></th></th<></th></th<> | Image Image <th< th=""><th>Image Image <th< th=""><th>Image Image <th< th=""><th>Image: Construct of the second character in the second</th><th>Min Ka Max Max Max None Becord: 0-2 0 1</th><th>Image: Normal Science Image: Normal Science</th><th>Image: Normal base in the image in the image. The image in the image. There image in t</th><th>Image Image <th< th=""></th<></th></th<></th></th<></th></th<> | Image Image <th< th=""><th>Image Image <th< th=""><th>Image: Construct of the second character in the second</th><th>Min Ka Max Max Max None Becord: 0-2 0 1</th><th>Image: Normal Science Image: Normal Science</th><th>Image: Normal base in the image in the image. The image in the image. There image in t</th><th>Image Image <th< th=""></th<></th></th<></th></th<> | Image Image <th< th=""><th>Image: Construct of the second character in the second</th><th>Min Ka Max Max Max None Becord: 0-2 0 1</th><th>Image: Normal Science Image: Normal Science</th><th>Image: Normal base in the image in the image. The image in the image. There image in t</th><th>Image Image <th< th=""></th<></th></th<> | Image: Construct of the second character in the second | Min Ka Max Max Max None Becord: 0-2 0 1 | Image: Normal Science Image: Normal Science | Image: Normal base in the image in the image. The image in the image. There image in t | Image Image <th< th=""></th<> |

Cleorgia Tech at Nebraska Decretation of the Nebraska vs. Georgia Tech Minimum diamateria Shooling By 12/200 Provide Bark Area, Landon Winimum diamateria Shooling By 14 Jordan Lubher Filication of the Nebraska vs. Georgia Tech Minimum diamateria Shooling By 14 Jordan Lubher Filication of the Nebraska vs. Georgia Tech Shooling By 14 Jordan Lubher Filication of the Nebraska vs. Georgia Tech Shooling By 14 Jordan Lubher Shooling By 14 Jordan Lubher Filication of the Nebraska vs. Georgia Tech Shooling By 14 Jordan Lubher Shooling By 14 Forks	eriod 40.69 21.49 759 50.09 45.59 759 44.89 32.09 75.09
Notative Notative Control Section	eriod 40.69 21.49 759 50.09 45.59 759 44.89 32.09 75.09
No. Name Min Ka MA MA No.	eriod 40.69 21.49 759 50.09 45.59 759 44.89 32.09 75.09
Georgia Tech- 75 Record: 2-2 NO. Name Imin Int Imin Im	eriod 40.69 21.49 759 50.09 45.59 759 44.89 32.09 75.09
No. Name Im Eds 3P FT Rebounds Fouls TP AS TO ST Blocks ++ 4 Jordan Usher F 15.57 3.7 0.1 0.0 0.3 3 2 0 6 3 0 1 0 0 1 5 Messe Wright F 53.22 5.68 1.1 2.3 4 4.8 3 4 1.3 0 0 0 0 2.0 1 0 0 1.2 1 6 3 0 1 0 0 0 2.0 1 0 <	40.69 21.49 759 50.09 45.59 759 44.89 32.09 75.09
NO. Name Min No. Name Min No. Name No. N	21.49 759 50.09 45.59 759 44.89 32.09 75.09
5 Moses Wright F 3332 58 1.1 2.3 4 4 8 3 4 13 4 11 2.1 1 6 per group, 132 3 0 Michael Deveo G 2119 4 2 2 1 3 2 1 1 2 1 6 0 -2 per group, 132 32 2 1 <td< th=""><th>759 50.09 45.59 759 44.89 32.09 75.09</th></td<>	759 50.09 45.59 759 44.89 32.09 75.09
0 Michael Devoe G 2119 40 2.6 2.2 0 3 2 1 1 0 0 0 0 1 0 1 0 0 0 0 5 3 1.9 0 1 1 1 0 0 0 5 3 0 0 0 5 3 3 1 1 4 7 2 0 3 0 0 0 5 3 3 1 1 4 7 2 0 1 0 1 4 7 2 0 1 0	50.09 45.59 759 44.89 32.09 75.09
3 Bubba Parham G 3743 19 1.8 4.5 1 3.4 4 3 7 2 0 3 0 0 5 397%, 5.11 1.1 4.4 3 7 2 1.0 3 0 0 5 3 0 0 5 77%, 5.11 1.1 4.4 3 7 2 1.0 0 0 1.6 1.0 1.4 7 2 1.0 0 0 1.6 1.0 1.4 7 2 1.0 0 0 0 1.6 1.0 1.0 0 2 0 0 1.6 1.0 0.0 2 0 0 1.6 0.0 1.6 0.0 0 0 1.6 0.0 0 0 0 0 1.6 0.0 0 <td< th=""><td>45.59 759 44.89 32.09 75.09</td></td<>	45.59 759 44.89 32.09 75.09
10 Jose Alvarado G 2710 7.12 3.5 7.8 0 1 1 7 24 3 2 0 0 0 0 16 FTPs 121 1 1 1 1 7 24 3 2 0 0 0 0 16 FTPs 121 2 0 0 0 16 FTPs 121 2 0 0 0 0 16 FTPs 121 0 0 0 0 16 FTPs 152 7 8 0 1 1 0 2 0 0 0 0 0 16 FTPs 152 1 10 0 2 1 11 0 12 1 11 16 <t< th=""><td>759 44.89 32.09 75.09</td></t<>	759 44.89 32.09 75.09
T Kyle Sturdivant 2943 14 0.2 0.2 0.5 5 4 2 2 1 1 0 0 0 1 6 0 0 1 6 0 0 1 6 0 0 0 0 1 0 0 0 0 1 6 0 1 1 0 0 0 1 6 0 1 1 0 0 1 1 0 0 1 1 0 0 1 1 0 0 1 1 0 0 1	44.89 32.09 75.09
12 Khalid Moore 32:36 5.7 1.2 0.0 3 5 8 0 1 11 0 0 2 0 0 15 Team 26:58 8:25 15:20 8 2 1 10 0 1 11 0 0 1 11 0 0 15 This 53:20 75 15:20 8 10 16 1 11 10 0 1 11 10 10 15 13 9 8 2 1 11 10	32.09 75.09
Team 0 2 0 1 1 FTM 1632 Totals 26.58 8.25 15.20 8 26 19 18 75 1 9 8 2 1 11 Term 1632 Dead Ball R Nebraska - 64 Record: 3-2 Technical FOL Rep FT Rebounds Fouls To str Bio Rat +1 11 Technical Following +1 Foll	75.09
Totals 26-58 8-26 15-20 8 26 34 19 18 75 13 9 8 2 1 11 Dead Ball Re Nebraska - 64 Record: 3-2 Technical Foulds::NONE Name Min MA	
Technical Fouls::NONE Nebraska - 64 Record: 3-2 Technical Fouls::NONE NO. Name FG 3P FT Rebonds Foul STO ST Blocks +/ Shooting By 11 Lat Mayon F (2515) 25 13 2-2 13 4 2 7 0 2 0 1 12 14 1 0	oundo: 2
Nebraska - 64 Record: 3-2 FT Rebounds Four FT A TO FT Blocks Full Status H Rebounds Four FT AS TO ST Blocks + Status H A Mon TO TO FT AS TO ST Blocks + Status H A Mon TO TO FT AS TO ST Blocks + Status H Ga TO TO <thto< th=""> TO</thto<>	
Nebraska - 64 Record: 3-2 FT Rebounds Four FT A TO FT Blocks Full Status H Rebounds Four FT AS TO ST Blocks + Status H A Mon TO TO FT AS TO ST Blocks + Status H A Mon TO TO FT AS TO ST Blocks + Status H Ga TO TO <thto< th=""> TO</thto<>	
NO. Name FG Min 3P Min FT Min Reb Min TT Min Reb Min Min Min	
NO. Name Min M.A M.	eriod
11 Lat Mayen F 26:15 2-5 1.3 2-2 1 3 4 2 7 0 2 0 0 1-12 3PT% 5-14 0 Tody Allen G G7/38 4-16 0-5 2-2 3 0 3 1 4 10 1 2 1 <t< th=""><th>34.5%</th></t<>	34.5%
0 Tody Ållen G 2738 4.16 0.5 2.2 3 0 3 1 4 10 1 2 1 1 1 1 1 FT** 55 2 Troy/Thordjamarson G 21:19 2.9 0.3 2.6 1 8 9 5 9 6 1 3 0 0 0 10 12 2 1 1 1 1 1 1 1 1 1 1 1 1 1 0 0 10 12 13 3	35.7%
2 Trey McGowens G 31:19 2-9 0.3 2-6 1 8 9 5 9 6 1 3 0 0 0 1-10 34 Thorir Thorbjamarson G 25:39 1-4 0-1 0-4 3 7 1 0 0 0 0 1-10 2m* GW 397% 39 4 10 0 4 3 7 1 0 0 1-10 0 3 3PT% 39 45 5 1.4 4 4 4 7 1 0 2 1 1 0 0 1 3PT% 39 45 1 1 4 4 4 4 7 1 6 5 1 0 0 1 2 F% 5 10 0 0 1 1 7 1 0 0 1 1 1 1 1 1	1009
34 Thorir Thorbjanarson G 25:39 1.4 0.1 0.0 4 3 7 1 0 2 5 1 1 0 0 32 39T% 39 45 Dataro Banton G 35:50 6:15 1:4 4:5 2 7 9 4 1 0 0 32 39T% 39 10 Kobe Webster C 7:22 7 0 0 2 2 4 0 0 1:2 0 0 1:2 GM Fer% 2:5:0 1:4 0:0 1:0 0 1:0 0 1:0 0 1:0 0 0:0 1:2 0 0:0 1:2 GM Fer% 2:6:0 GM Fer% 2:6:0 GM Fer% 2:6:0 1:0 0 0:0 1:0 0:0 1:0 0:0 0:0 1:0 0:0 0:0 1:0 0:0 0:0 1:0 0:0 0:0 1:0 0:0 <td< th=""><td>40.69</td></td<>	40.69
45 Dalano Banton G 35:50 6.15 1.4 4.5 2 7 9 3 4 17 6 5 1 0 0.12 FT% 5.10 10 Kobe Webster 27:22 7.9 6.7 0.0 0 2 2 4 0 20 1 2 0 0 -21 GM F6% 23:61	33.39
10 Kobe Webster 27:22 7-9 6-7 0-0 0 2 2 4 0 20 1 2 0 0 0 -21 GM FG% 23-61	33.39
	37.7%
	34.89
4 Shamiel Stevenson 15:17 1-2 0-0 0-0 1 2 3 1 0 2 0 1 0 0 0 -3 FT% 10-15	66.79
Team 2 2 4 0 0 Dead Ball Re	
Totals 23-61 8-23 10-15 15 27 42 19 19 64 14 16 3 1 2 -11	001105.2,
Technical Fouls:Mayen 1st14:00	
GEO NEB Points from GEO NEB Period by Period Scoring	
Biggest lead 13 (2nd 0.50) 6 (2nd 15:21)	
Image: Second processing Run 8(2 nd 3:29) 8(2 nd 19:46) Paint 26 28	
Lead Changes 3 Second Chance 12 17 GEO 32 43 75	
Times Tied 7 Fast Breaks 7 6	
NFB 30 34 64	
Time with Lead 15:29 17:55 Bench 13 22	

GAME NOTES

G<u>r</u>. —

and the second sec							l Basi													Game Til Game Du	
												State									lance: 2,6
NC44					12/15		onald					ahasse	e								
C C							2020-	21 Me	n's Ba	iskei	Dali					fficial	e- Roo	Groom	er, Brian E	loreau Tir	n Clouch
Georgia Tech - 61		Re	cord: 2-	3 (0-1)											Ŭ			0.004	or, brian c	<i>Joi 309</i> , 11	ii oloogiii
		1	FG	3P	FT	Re	bou	nds	Fo	uls					Blo	cks			Shooti	ng By Pe	eriod
NO. Name		Min	M-A	M-A	M-A	OR	DR	тот	PF	FD	TP	AS	то	ST	BS	BA	+/-	1 st	FG%	12-22	54.5%
4 Jordan Ushe	r l	26:02	5-9	2-4	0-0	1	3	4	3	0	12	3	3	2	1	0	-13	Ľ	3PT%	3-10	30.0%
5 Moses Wright	it F	33:20	3-6	0-1	6-8	2	0	2	5	6	12	0	1	1	0	0	-14		FT%	2-4	509
0 Michael Devo	be C	34:38	7-15	2-6	5-6	1	4	5	2	7	21	0	4	0	0	1	-18	200	FG%	10-29	34.59
3 Bubba Parha	m C	16:48	0-2	0-2	0-0	0	2	2	1	1	0	1	1	1	0	0	-7	Ē.	3PT%	2-10	20.05
10 Jose Alvarad	lo 0	38:13	3-7	1-3	0-0	0	1	1	3	0	7	1	2	2	0	0	-12		FT%	10-11	90.99
1 Kyle Sturdiva	int	22:36	2-5	0-1	1-1	0	1	1	2	1	5	2	1	0	1	0	2	GN	IEG%	22-51	43.19
12 Khalid Moore		26:29	2-7	0-3	0-0	0	5	5	0	0	4	4	0	1	0	0	1	· · · ·	3PT%	5-20	25.09
2 Saba Gigiber	ia	01:54	0-0	0-0	0-0	0	0	0	1	0	0	0	0	0	0	0	-4		FT%	12-15	80.09
Team						2	1	3			0	-	0					_		Ball Rebo	
Totals			22-51	5-20	12-15	6	17	23	17	15	61	11	12	7	2	1	-13		Deud	Dunnicot	
Totalo			22.01	0 20	12.10	v		20	.,	10	0.					Iou:N	ONE				
		_											CIIII	icai	Fou	1511	ONE				
Florida State - 74		Re	cord: 4-	-0 (1-0) 3P	FT	-	bou		Fo						-	cks			01	na By Pe	
			FG M-A					nas TOT		FD	ΤР	AS	то	ST	BIO	BA	+/-		FG%	5,	
NO. Name		Min		M-A	M-A		DH 4							•				151		15-29	51.79
 RaiQuan Gra 			1-5	0-1	2-2	2	4	6	4	1	4	2	2	0	0	1	-1		3PT%	6-11	54.59
5 Balsa Koprivi			4-5	0-0	2-4	2	5	7	0	5	10	3	2	0	0	0	16		FT%	0-1	
2 Anthony Polit	e C	34:19	4-7	2-4	0-0	0	2	2	1	1	10	3	1	3	0	0	23	2 nd	FG%	12-22	54.5
2 Anthony Polit 4 Scottie Barne	e Ces C	34:19 30:05	4-7 6-10	2-4 0-3	0-0 4-6	0 0	2 6	2 6	1 3	1 4	10 16	3 1	1 3	3 2	0	0	23 13	2 ⁿ⁰	d FG% 3PT%	12-22 2-6	54.59 33.39
2 Anthony Polit 4 Scottie Barne 23 M.J. Walker	e Ces C	34:19 30:05 34:47	4-7 6-10 4-9	2-4 0-3 2-4	0-0 4-6 4-4	0 0 1	2 6 3	2 6 4	1 3 1	1 4 5	10 16 14	3 1 1	1 3 2	3 2 1	0 0 0	0 0 0	23 13 11	-	d FG% 3PT% FT%	12-22 2-6 12-15	54.59 33.39 809
2 Anthony Polit 4 Scottie Barne 23 M.J. Walker 11 Nathanael Ja	e Ces Co ck	34:19 30:05 34:47 04:46	4-7 6-10 4-9 1-2	2-4 0-3 2-4 1-2	0-0 4-6 4-4 0-0	0 0 1	2 6 3 0	2 6 4 0	1 3 1	1 4 5 0	10 16 14 3	3 1 1 0	1 3 2 0	3 2 1 0	0 0 0 0	0 0 0 0	23 13 11 9	-	FG% 3PT% FT% FG%	12-22 2-6 12-15 27-51	54.59 33.39 809 52.99
2 Anthony Polit 4 Scottie Barne 23 M.J. Walker 11 Nathanael Ja 10 Malik Osborr	ie C es C ck ne	34:19 30:05 34:47 04:46 19:00	4-7 6-10 4-9 1-2 1-3	2-4 0-3 2-4 1-2 0-0	0-0 4-6 4-4 0-0 0-0	0 0 1 0 0	2 6 3 0 1	2 6 4 0 1	1 3 1 1 3	1 4 5 0	10 16 14 3 2	3 1 1 0 1	1 3 2 0 1	3 2 1 0	0 0 0 0	0 0 0 0	23 13 11 9 6	-	d FG% 3PT% FT% M FG% 3PT%	12-22 2-6 12-15 27-51 8-17	54.59 33.39 809 52.99 47.19
2 Anthony Polit 4 Scottie Barne 23 M.J. Walker 11 Nathanael Ja 10 Malik Osborr 31 Wyatt Wilkes	ie Co es Co ck ne	34:19 30:05 34:47 04:46 19:00 11:17	4-7 6-10 4-9 1-2 1-3 4-7	2-4 0-3 2-4 1-2 0-0 3-3	0-0 4-6 4-4 0-0 0-0 0-0	0 1 0 0 1	2 6 3 0 1	2 6 4 0 1	1 3 1 1 3 1	1 4 5 0 0 0	10 16 14 3 2 11	3 1 1 0 1	1 3 2 0 1	3 2 1 0 0	0 0 0 0 0 1	0 0 0 0 0	23 13 11 9 6 -2	-	^d FG% 3PT% FT% M FG% 3PT% FT%	12-22 2-6 12-15 27-51 8-17 12-16	54.59 33.39 809 52.99 47.19 75.09
2 Anthony Polit 4 Scottie Barne 23 M.J. Walker 11 Nathanael Ja 10 Malik Osborr 31 Wyatt Wilkes 24 Sardaar Calh	e Cos	34:19 30:05 34:47 04:46 19:00 11:17 05:46	4-7 6-10 4-9 1-2 1-3 4-7 1-2	2-4 0-3 2-4 1-2 0-0 3-3 0-0	0-0 4-6 4-4 0-0 0-0 0-0 0-0	0 1 0 0 1 0	2 6 3 0 1 0 1	2 6 4 0 1 1	1 3 1 1 3 1 0	1 4 5 0 0 0 0 0	10 16 14 3 2 11 2	3 1 1 0 1 1 1	1 2 0 1 0 1	3 2 1 0 0 0 0	0 0 0 0 1	0 0 0 0 0 1	23 13 11 9 6 -2 -12	-	^d FG% 3PT% FT% M FG% 3PT% FT%	12-22 2-6 12-15 27-51 8-17	54.59 33.39 809 52.99 47.19 75.09
2 Anthony Polit 4 Scottie Barne 23 M.J. Walker 11 Nathanael Ja 10 Malik Osborr 31 Wyatt Wilkes 24 Sardaar Calh 15 Quincy Ballar	e Cos	34:19 30:05 34:47 04:46 19:00 11:17	4-7 6-10 4-9 1-2 1-3 4-7	2-4 0-3 2-4 1-2 0-0 3-3	0-0 4-6 4-4 0-0 0-0 0-0	0 1 0 1 0 1 0 1	2 6 3 0 1 0 1 0	2 6 4 0 1 1 1 1	1 3 1 1 3 1	1 4 5 0 0 0	10 16 14 3 2 11 2 2	3 1 1 0 1	1 2 0 1 0 1 1	3 2 1 0 0	0 0 0 0 0 1	0 0 0 0 0	23 13 11 9 6 -2	-	^d FG% 3PT% FT% M FG% 3PT% FT%	12-22 2-6 12-15 27-51 8-17 12-16	54.59 33.39 809 52.99 47.19 75.09
2 Anthony Polit 4 Scottie Barne 23 M.J. Walker 11 Nathanael Ja 10 Malik Osborr 31 Wyatt Wikes 24 Sardaar Calh 15 Quincy Ballar Team	e Cos	34:19 30:05 34:47 04:46 19:00 11:17 05:46	4-7 6-10 4-9 1-2 1-3 4-7 1-2 1-1	2-4 0-3 2-4 1-2 0-0 3-3 0-0 0-0	0-0 4-6 4-4 0-0 0-0 0-0 0-0 0-0	0 0 1 0 1 0 1 0 1 0	2 6 3 0 1 0 1 0 1 0 0	2 6 4 0 1 1 1 1 1 0	1 3 1 3 1 3 1 0 1	1 4 5 0 0 0 0 1	10 16 14 3 2 11 2 2 0	3 1 1 0 1 1 1 0	1 3 2 0 1 0 1 1 1 0	3 2 1 0 0 0 0 0	0 0 0 0 1 0	0 0 0 0 1 0	23 13 11 9 6 -2 -12 2	-	^d FG% 3PT% FT% M FG% 3PT% FT%	12-22 2-6 12-15 27-51 8-17 12-16	54.59 33.39 809 52.99 47.19 75.09
2 Anthony Polit 4 Scottie Barne 23 M.J. Walker 11 Nathanael Ja 10 Malik Osborr 31 Wyatt Wilkes 24 Sardaar Calh 15 Quincy Ballar	e Cos	34:19 30:05 34:47 04:46 19:00 11:17 05:46	4-7 6-10 4-9 1-2 1-3 4-7 1-2	2-4 0-3 2-4 1-2 0-0 3-3 0-0	0-0 4-6 4-4 0-0 0-0 0-0 0-0	0 1 0 1 0 1 0 1	2 6 3 0 1 0 1 0	2 6 4 0 1 1 1 1	1 3 1 3 1 3 1 0 1	1 4 5 0 0 0 0 0	10 16 14 3 2 11 2 2	3 1 1 1 1 1 1 0 13	1 3 2 0 1 0 1 1 1 0 13	3 2 1 0 0 0 0 0	0 0 0 0 1 0 0	0 0 0 0 1 0 0 2	23 13 11 9 6 -2 -12 2 13	-	^d FG% 3PT% FT% M FG% 3PT% FT%	12-22 2-6 12-15 27-51 8-17 12-16	54.59 33.39 809 52.99 47.19 75.09
2 Anthony Polit 4 Scottie Barne 23 M.J. Walker 11 Nathanael Ja 10 Malik Osborr 31 Wyatt Wikes 24 Sardaar Calh 15 Quincy Ballar Team	e Cos	34:19 30:05 34:47 04:46 19:00 11:17 05:46	4-7 6-10 4-9 1-2 1-3 4-7 1-2 1-1	2-4 0-3 2-4 1-2 0-0 3-3 0-0 0-0	0-0 4-6 4-4 0-0 0-0 0-0 0-0 0-0	0 0 1 0 1 0 1 0 1 0	2 6 3 0 1 0 1 0 1 0 0	2 6 4 0 1 1 1 1 1 0	1 3 1 3 1 3 1 0 1	1 4 5 0 0 0 0 1	10 16 14 3 2 11 2 2 0	3 1 1 1 1 1 1 0 13	1 3 2 0 1 0 1 1 1 0 13	3 2 1 0 0 0 0 0	0 0 0 0 1 0 0	0 0 0 0 1 0 0 2	23 13 11 9 6 -2 -12 2	-	^d FG% 3PT% FT% M FG% 3PT% FT%	12-22 2-6 12-15 27-51 8-17 12-16	54.59 33.39 809 52.99 47.19 75.09
2 Anthony Polit 4 Scottie Barne 23 M.J. Walker 11 Nathanael Ja 10 Malik Osborr 31 Wyatt Wikes 24 Sardaar Calh 15 Quincy Ballar Team	e Cos	34:19 30:05 34:47 04:46 19:00 11:17 05:46	4-7 6-10 4-9 1-2 1-3 4-7 1-2 1-1 27-51	2-4 0-3 2-4 1-2 0-0 3-3 0-0 0-0 8-17	0-0 4-6 4-4 0-0 0-0 0-0 0-0 0-0 12-16	0 1 0 1 0 1 0 1 0 7	2 6 3 0 1 0 1 0 22	2 6 4 0 1 1 1 1 29	1 3 1 1 3 1 0 1 1 15	1 4 5 0 0 0 0 1 17	10 16 14 3 2 11 2 2 0 74	3 1 1 1 1 1 1 0 13 Te	1 2 0 1 0 1 1 0 13 chn	3 2 1 0 0 0 0 0 0 0 0 0 0	0 0 0 1 0 1 0	0 0 0 0 1 0 0 2	23 13 11 9 6 -2 -12 2 13	-	^d FG% 3PT% FT% M FG% 3PT% FT%	12-22 2-6 12-15 27-51 8-17 12-16	54.59 33.39 809 52.99 47.19 75.09
2 Anthony Polit 4 Scottie Barne 23 M.J. Walker 11 Nathanael Ja 10 Malik Osborr 31 Wyatt Wilkes 24 Sardaar Calh 15 Quincy Ballar Team Totals	e Co ss Co ck ne oun rd GT	34:19 30:05 34:47 04:46 19:00 11:17 05:46 04:06	4-7 6-10 4-9 1-2 1-3 4-7 1-2 1-1 27-51	2-4 0-3 2-4 1-2 0-0 3-3 0-0 0-0 8-17 Poin	0-0 4-6 4-4 0-0 0-0 0-0 0-0 0-0 12-16	0 1 0 1 0 1 0 1 0 7	2 6 3 0 1 0 1 0 0 22 G	2 6 4 0 1 1 1 1 29 T	1 3 1 1 3 1 0 1 1 5 5 U	1 4 5 0 0 0 0 1 17	10 16 14 3 2 11 2 2 0 74	3 1 1 1 1 1 1 0 13 Te	1 3 2 0 1 0 1 1 0 13 echn	3 2 1 0 0 0 0 0 0 0 0 0 0 0 0 0 0 0 0 0 0	0 0 0 0 1 0 0 1 0 0 1 5 Cor	0 0 0 0 1 0 0 2 1s:: N	23 13 11 9 6 -2 -12 2 13	-	^d FG% 3PT% FT% M FG% 3PT% FT%	12-22 2-6 12-15 27-51 8-17 12-16	54.59 33.39 809 52.99 47.19 75.09
2 Anthony Polit 4 Scottie Barm 23 M.J. Walker 21 Nathanael Ja 10 Malik Osborr 31 Wyatt Wilkes 24 Sardaar Calt 15 Quincy Ballar Team Totals Biggest lead	e C is C ck ne oun rd 3 (1 st 17:39)	34:19 30:05 34:47 04:46 19:00 11:17 05:46 04:06 FSI 16 (2 nd	4-7 6-10 4-9 1-2 1-3 4-7 1-2 1-1 27-51 U 13:00)	2-4 0-3 2-4 1-2 0-0 3-3 0-0 0-0 8-17 Poin Turn	0-0 4-6 4-4 0-0 0-0 0-0 0-0 0-0 12-16	0 1 0 1 0 1 0 1 0 7	2 6 3 0 1 0 1 0 0 22 G	2 6 4 0 1 1 1 1 29 T F	1 3 1 1 3 1 0 1 1 5 5 U 13	1 4 5 0 0 0 0 1 17	10 16 14 3 2 11 2 2 0 74	3 1 1 1 1 1 1 0 13 Te	1 3 2 0 1 0 1 1 0 13 echn	3 2 1 0 0 0 0 0 0 0 0 0 0	0 0 0 1 0 1 0	0 0 0 0 1 0 0 2 1s:: N	23 13 11 9 6 -2 -12 2 13	-	^d FG% 3PT% FT% M FG% 3PT% FT%	12-22 2-6 12-15 27-51 8-17 12-16	54.59 33.39 809 52.99 47.19 75.09
2 Anthony Polii 4 Scottie Barm 23 M.J. Walker 11 Nathanael Ja 10 Malik Osborr 24 Sardaar Caih 15 Quincy Ballai Team Totals Biggest lead Best Scoring Rur	e C is C ck ie oun rd GT 3 (1 st 17:39) 15(2 nd 9:58)	34:19 30:05 34:47 04:46 19:00 11:17 05:46 04:06 FSI 16 (2 nd 8(1 st 1-	4-7 6-10 4-9 1-2 1-3 4-7 1-2 1-1 27-51 U 13:00)	2-4 0-3 2-4 1-2 0-0 3-3 0-0 0-0 8-17 Poin Turn Pain	0-0 4-6 4-4 0-0 0-0 0-0 0-0 12-16 ts from	0 0 1 0 1 0 1 7	2 6 3 0 1 0 1 0 0 22 G	2 6 4 0 1 1 1 1 1 29 T F 0 6	1 3 1 1 3 1 0 1 1 5 5 0 1 5 5 0 1 3 2	1 4 5 0 0 0 0 1 17	10 16 14 3 2 11 2 2 0 74	3 1 1 1 1 1 1 1 1 1 1 1 1 1 1 1 1 1 1 1	1 3 2 0 1 0 1 1 0 13 echn Peri t 2	3 2 1 0 0 0 0 0 0 0 0 0 0 6 ical od \$	0 0 0 0 1 0 0 1 0 0 7 0	0 0 0 0 1 0 0 0 2 Is:: N	23 13 11 9 6 -2 -12 2 13	-	^d FG% 3PT% FT% M FG% 3PT% FT%	12-22 2-6 12-15 27-51 8-17 12-16	54.59 33.39 809 52.99 47.19 75.09
Anthony Poli Anthony Poli Anthony Poli M.J. Walker M.J. Walker In Nathanael Ja Mathanael Ja Wyatt Wikes A Sardaar Caln Totals Biggest lead Best Scoring Run Lead Changes	e C is C ck ne oun rd 3 (1 st 17:39) 15(2 nd 9:58)	34:19 30:05 34:47 04:46 19:00 11:17 05:46 04:06 FS 16 (2 nd 8(1 st 1- 2	4-7 6-10 4-9 1-2 1-3 4-7 1-2 1-1 27-51 U 13:00)	2-4 0-3 2-4 1-2 0-0 3-3 0-0 0-0 8-17 Poin Turn Pain Seco	0-0 4-6 4-4 0-0 0-0 0-0 0-0 12-16 ts from novers t	0 0 1 0 1 0 1 0 7	2 6 3 0 1 0 1 0 0 22 G 8 5	2 6 4 0 1 1 1 1 1 29 T F 6 6	1 3 1 1 3 1 0 1 1 5 5 U 13 32 7	1 4 5 0 0 0 0 1 17	10 16 14 3 2 11 2 2 0 74	3 1 1 1 1 1 1 0 13 Te	1 3 2 0 1 0 1 1 0 13 echn Peri t 2	3 2 1 0 0 0 0 0 0 0 0 0 0 0 0 0 0 0 0 0 0	0 0 0 0 1 0 0 1 0 0 1 5 Cor	0 0 0 0 1 0 0 0 2 Is:: N	23 13 11 9 6 -2 -12 2 13	-	^d FG% 3PT% FT% M FG% 3PT% FT%	12-22 2-6 12-15 27-51 8-17 12-16	54.59 33.39 809 52.99 47.19 75.09
2 Anthony Polii 4 Scottie Barm 23 M.J. Walker 11 Nathanael Ja 10 Malik Osborr 24 Sardaar Caih 15 Quincy Ballai Team Totals Biggest lead Best Scoring Rur	e C is C ck ne oun rd 3 (1 st 17:39) 15(2 nd 9:58)	34:19 30:05 34:47 04:46 19:00 11:17 05:46 04:06 FSI 16 (2 nd 8(1 st 1-	4-7 6-10 4-9 1-2 1-3 4-7 1-2 1-1 27-51 U 13:00) 4:31)	2-4 0-3 2-4 1-2 0-0 3-3 0-0 0-0 8-17 Poin Turn Pain Seco	0-0 4-6 4-4 0-0 0-0 0-0 0-0 12-16 12-16 ts from tovers t bond Ch Break	0 0 1 0 1 0 1 0 7	2 6 3 0 1 0 1 0 0 22 G	2 6 4 0 1 1 1 1 1 29 T F 0 6 5	1 3 1 1 3 1 0 1 1 5 5 0 1 5 5 0 1 3 2	1 4 5 0 0 0 0 1 17	10 16 14 3 2 11 2 2 0 74	3 1 1 0 1 1 1 1 0 13 Te d by 25	1 3 2 0 1 0 1 1 0 13 echn	3 2 1 0 0 0 0 0 0 0 0 0 0 6 ical od \$	0 0 0 0 1 0 0 1 0 0 7 0	0 0 0 0 1 0 0 0 2 is:: N ing 0 T	23 13 11 9 6 -2 -12 2 13	-	^d FG% 3PT% FT% M FG% 3PT% FT%	12-22 2-6 12-15 27-51 8-17 12-16	54.59 33.39 809 52.99 47.19 75.09

				_				law:	are	sketbal St. a VcCarris -21 Mar	t Ge sh Par	eorg	ia T Atlant	ech		or	ficials	: Bil	Covingt	an, Jr., Tany H	Game Atte	Time: 6:00 Duration: 2 ndance: 1,: emel Spearr
Delav	vare St 69			Re	cord: 0			-			-			_								
					FG	3P	FT			unds		uls	ΤР	AS	то	ST	Bloc		+/-		ting By P	
	Name		_	Min	M-A	M-A	M-A	OR	_		PF	FD		-		-		BA		1st FG%	11-23	47.8%
1	D'Marco Bauc			22:08	2-7	0-3	0-0	1	4	5	2	1	4	1	3	1	1	0	-7	3PT% FT%	4-13 4-5	30.8% 80%
	Ronald Lucas	1		11:53	3-3	0-0	0-0	2	2	4	3	0	6	0	2	0	0	0	-14			
15	Ameer Bennet			21:49	1-1	0-0	4-5	1	1	2	0	4	6	0	3	0	0	0	-13	2 nd FG%	12-30	40.0%
3	Martaz Robins	on (17:24	0-2	0-1	0-0	0	3	3	3	0	0	2	0	1	0	0	-2	3PT%		30.8%
4	Pinky Wiley	0	з	32:47	3-8	3-6	0-0	0	3	3	2	1	9	3	2	1	0	0	-35	FT%	11-16	68.8%
2	Omari Peek-G	ireen		14:00	0-5	0-3	2-2	1	2	3	2	1	2	2	1	0	0	1	6	GM FG%	23-53	43.4%
13	Fahim Jenneto)		12:35	2-2	0-0	3-4	0	2	2	4	3	7	0	2	0	0	0	-9	3PT%		30.8%
32	Myles Carter			25:50	6-11	2-4	3-3	0	5	5	1	4	17	3	3	0	0	1	-19	FT%	15-21	71.4%
24	Zach Kent			11:16	1-6	0-3	0-0	0	0	0	1	1	2	0	1	0	0	0	-24	Dea	d Ball Reb	ounds: 1,
12	Dominik Fraga	la		20:27	3-6	3-6	1-2	0	0	0	3	1	10	1	1	1	0	0	-26			
	Christopher Si		Т	09:51	2-2	0-0	2-5	0	2	2	1	3	6	0	1	0	0	0	3			
Tean			+					1	0	1		-	0	-	1	- 1	-	-				
Tota					23-53	8-26	15-21	6	24	30	22	19	69	12	20	4	1	2	-28			
TULA	15				23-03	0-20	10-21	0	24	30	22											
												Т	echi	nical	Fou	IIS: B	ench	2 ⁿⁱ	9:51			
Georg	gia Tech - 97			Re	cord: 4																	
					FG	3P	FT			unds	Fo		ΤР	AS	то	ST	Blo		-		ting By P	
NO.	Name			Min	M-A	M-A	M-A	OR	DR	TOT	PF	FD		~5	10	31	BS	BA	+/-	1st FG%	13-28	46.4%
4	Jordan Usher	1	F	26:00	3-5	1-3	3-3	0	5	5	4	3	10	6	1	4	1	0	33	3PT%		38.5%
5	Moses Wright	1	F	22:36	7-9	0-1	2-2	0	4	4	0	2	16	3	2	2	0	0	23	FT%	9-10	90%
0	Michael Devoe		з	24:30	2-5	1-3	0-0	1	4	5	3	0	5	5	1	1	0	0	27	2nd FG%	20-32	62.5%
3	Bubba Parhan			19:51	1-6	1-4	2-2	1	2	3	2	1	5	1	0	0	0	0	6	3PT%	4-10	40.0%
10	Jose Alvarado			27:57	11-14	4-5	3-3	1	1	2	3	3	29	5	3	2	0	0	31	FT%	13-18	72.2%
1	Kyle Sturdivan	t		15:14	1-4	0-1	2-3	0	2	2	2	2	4	2	1	0	0	0	-4	GM FG%	33-60	55.0%
	Khalid Moore			21:43	2-3	2-2	5-6	1	2	3	1	4	11	1	1	0	0	0	24	3PT%		39.1%
2	Saba Gigiberia			10:01	1-6	0-1	0-1	1	5	6	2	3	2	1	0	0	0	1	-1	FT%	22-28	78.6%
24	Rodney Howa			10:01	3-3	0-0	1-3	0	1	1	2	2	7	0	0	0	1	0	-1	Dea	d Ball Reb	ounds: 3,
11	Tristan Maxwe			08:12	0-2	0-2	3-3	0	0	0	0	1	3	0	0	0	0	0	-3			
35	Jehloni James	u		04:38	0-2	0-2	0-0	0	1	1	0	0	0	0	0	0	0	0	-3			
14	David Didenko			02:15	0-0	0-0	0-0	0	1	1	0	0	0	0	0	0	0	0	2			
	Malachi Rice			02:15	1-1	0-0	1-2	0	0	0	0	1	3	1	0	0	0	0	2			
													0					0				
	Coleman Boyo			01:39	0-0	0-0	0-0	0	0	0	0	0		0	0	0	0		0			
34	Niko Broadway			01:39	0-0	0-0	0-0	0	0	0	0	0	0	0	0	0	0	0	0			
	Shaheed Medi	ock		01:39	1-1	0-0	0-0	0	0	0	0	0	2	0	0	0	0	0	0			
Tean								1	1	2			0		0							
Tota	ls				33-60	9-23	22-28	6	29	35	19	22	97	25	9	9	2	1	28			
											_			T	echr	nical	Foul	s: N	IONE			
	1	DelSt		GaTe	ch																	
Rigg	est lead		~	2 (2 nd	-		nts fro		1	DelSt			1	Perie	od b	y Per	riod		ring			
		1 /	-		,		novers	3		10	2	26	1 F			1st	t 2n	d 1	гот			
Best	Scoring Run	8 (2 nd 7:33)	20	0 (2 ^{nd -}	11:05)	Pair	nt			26	4	16		-								
Lead	I Changes		2			Sec	ond Cl	nano	æ	9		0		De	lSt	30	39	1	69			
Time	s Tied		0			Fas	t Break	s	1	19	3	30	1 F			1.	1.					
Time	with Lead	01:32		37:3	7	Ber	nch		+	44		32	11	GaT	ech	40	57		97			

6	77									Box												Time: 7:00 Duration: 1
1						Fle		a A&														ndance: 1,
-	יחוש							/20 Mb 2020-2					ta									
-								LOLU L		10 000							Off	cials:	led Va	entine, M	ark Schnu	r, Tony Chia
lorid	ia A&M - 64		R	ecord: 1																		
				FG	3P	FT		ooun		Fou		ΤР	AS	то	ST	Blo		+/-			ing By F	
	Name		Min	M-A	M-A	M-A		DR 1			FD				-	BS	BA		1 ⁵¹	t FG%	10-29	34.5%
25	D.J. Jones	F		0-3	0-0	0-0			2		0	0	0	1	1	0	0	-12		3PT%	1-6	16.7%
1	Jalen Speer	G		5-7	2-3	0-0			0		1	12	1	1	1	0	0	-5		FT%	3-4	75%
2	Kamron Reav	es G	G 28:34	2-7	1-4	3-5	1	1	2	0	2	8	2	1	0	0	1	-10	2 ⁿ	d FG%	14-26	53.8%
3	M.J. Randolph	n G	38:34	7-13	0-1	3-4	0	6	6		2	17	3	0	0	0	1	-9		3PT%	6-11	54.5%
23	Bryce Moragn	e G	31:46	2-5	0-0	1-2	1	6	7	3	2	5	1	0	1	0	0	-8		FT%	6-9	66.7%
20	Jai Clark		18:28	2-6	2-5	0-0	0	1	1	1	0	6	1	2	0	0	0	-4	GN	MFG%	24-55	43.6%
22	Evins Desir		18:38	4-8	0-0	2-2	3	1	4	0	4	10	0	2	1	0	0	-4		3PT% FT%	7-17 9-13	41.2%
13	Jamir Williams	s	05:09	0-0	0-0	0-0	0	0	0	3	1	0	0	1	0	0	0	-3				69.2%
21	Johnny Brown	1	17:59	2-6	2-4	0-0	0	3	3	3	0	6	1	0	0	0	1	5		Dead	Ball Reb	ounds: 3,
Tean	n						1	2	3			0		1								
				24-55	7-17	9-13	6	22 3	28	13	12	64	9	9	4	0	3	-10				
l ota																						
lota	-												Т	echr	nical	Fou	Is: N	JONE				
	aia Tech - 74		R	ecord: 3	-3								т	echr	nical	Fou	ls: N	IONE				
	gia Tech - 74		R	ecord: 3	-3 3P	FT	Re	bou	nds	Fo	ıls	70	-	1			ls: N			Shooti	ing By F	eriod
Seorg	gia Tech - 74 Name		Min			FT M-A		boui DR		Fo		тр	-		nical ST					Shooti t FG%	ing By F 13-30	eriod 43.3%
Seorg		F	Min	FG	3P							TP	-	1		Blo	ocks				13-30 4-13	43.3% 30.8%
Georg	Name		Min 27:47	FG M-A	3P M-A	M-A	OR	DR	тот	PF	FD		AS	то	ST	Blo BS	ocks BA	+/-		t FG%	13-30	43.3% 30.8%
NO.	Name Jordan Usher	F	Min 27:47 33:06	FG M-A 2-4	3P M-A 0-1	M-A 2-4	OR 2	DR 4	тот 6	PF 2	FD 2	6	AS 2	то 2	ST 0	Blo BS	BA 0	+/- 5	1 ⁵¹	t FG% 3PT%	13-30 4-13	43.3% 30.8% 100%
Beorg NO. 4 5 0	Name Jordan Usher Moses Wright	: F 9 G	Min 27:47 33:06 37:33	FG M-A 2-4 9-17	3P M-A 0-1 0-0	M-A 2-4 6-8	0R 2 2 0	DR 4 5	тот 6 7	PF 2 2 1	FD 2 6	6 24 15	AS 2 0	TO 2 2	ST 0 1	Blo BS 1 0 1	BA 0	+/- 5 13 9	1 ⁵¹	t FG% 3PT% FT%	13-30 4-13 5-5	43.3% 30.8% 100%
NO. 4 5 0 3	Name Jordan Usher Moses Wright Michael Devoe	e G n G	Min 27:47 33:06 37:33 35:40	FG M-A 2-4 9-17 6-11	3P M-A 0-1 0-0 2-4	M-A 2-4 6-8 1-2	0R 2 2	DR 4 5 4	тот 6 7 4	PF 2 2	FD 2 6 2	6 24	AS 2 0 8	TO 2 2 3	0 1 1 0	Blo BS 1 0	BA 0 0	+/- 5 13	1 ⁵¹	t FG% 3PT% FT% d FG%	13-30 4-13 5-5 14-27	43.3% 30.8% 100% 51.9% 55.6%
NO. 4 5 0 3 10	Name Jordan Usher Moses Wright Michael Devoe Bubba Parhan Jose Alvarado	F B G M G	Min 27:47 33:06 37:33 35:40	FG M-A 2-4 9-17 6-11 5-11	3P M-A 0-1 0-0 2-4 3-7	M-A 2-4 6-8 1-2 0-0	0R 2 2 0 3	DR 4 5 4 5	TOT 6 7 4 8	PF 2 2 1 2 1 2 1	FD 2 6 2 0	6 24 15 13	AS 2 0 8 3	TO 2 2 3 0	ST 0 1	Blo BS 1 0 1 0	0 BA 0 0 0 0	+/- 5 13 9 15	1 ^{s1} 2 ⁿ	FG% 3PT% FT% FG% 3PT% FT% M FG%	13-30 4-13 5-5 14-27 5-9 6-11 27-57	43.3% 30.8% 100% 51.9% 55.6% 54.5% 47.4%
NO. 4 5 0 3 10 1	Name Jordan Usher Moses Wright Michael Devoe Bubba Parhan Jose Alvarado Kyle Sturdivan	F F C C C C C C C C	Min 27:47 33:06 37:33 35:40 30:38 05:14	FG M-A 2-4 9-17 6-11 5-11 3-10 0-0	3P M-A 0-1 0-0 2-4 3-7 3-8 0-0	M-A 2-4 6-8 1-2 0-0 2-2 0-0	0R 2 2 0 3 0 0 0	DR 4 5 4 5 2 0	TOT 6 7 4 8 2 0	PF 2 1 2 1 2 1 0	FD 2 6 2 0 2 0	6 24 15 13 11 0	AS 2 0 8 3 4 1	TO 2 2 3 0 1 0	ST 0 1 1 2 0	Blo BS 1 0 1 0 0 0	0 BA 0 0 0 0 0 0	+/- 5 13 9 15 8 0	1 ^{s1} 2 ⁿ	 FG% 3PT% FT% FG% 3PT% FT% M FG% 3PT% 	13-30 4-13 5-5 14-27 5-9 6-11 27-57 9-22	43.3% 30.8% 100% 51.9% 55.6% 54.5% 47.4% 40.9%
NO. 4 5 0 3 10 1 2	Name Jordan Usher Moses Wright Michael Devoe Bubba Parhan Jose Alvarado Kyle Sturdivan Saba Gigiberia	F F C C C C C C C C	Min 27:47 33:06 37:33 35:40 30:38	FG M-A 2-4 9-17 6-11 5-11 3-10 0-0 1-2	3P M-A 0-1 0-0 2-4 3-7 3-8 0-0 0-0	M-A 2-4 6-8 1-2 0-0 2-2	0R 2 2 0 3 0	DR 4 5 4 5 2	TOT 6 7 4 8 2	PF 2 2 1 2 1 0 4	FD 2 6 2 0 2 0 0 0	6 24 15 13 11 0 2	AS 2 0 8 3 4 1 0	TO 2 2 3 0 1 0 1	ST 0 1 1 0 2 0 0	Blo BS 1 0 1 0 0 0 0	0 BA 0 0 0 0 0 0 0 0 0 0	+/- 5 13 9 15 8 0 2	1 ^{s1} 2 ⁿ	 FG% 3PT% FT% FG% 3PT% FT% MFG% 3PT% FT% 	13-30 4-13 5-5 14-27 5-9 6-11 27-57 9-22 11-16	43.3% 30.8% 100% 51.9% 55.6% 54.5% 47.4% 40.9% 68.8%
NO. 4 5 0 3 10 1 2	Name Jordan Usher Moses Wright Michael Devoe Bubba Parhan Jose Alvarado Kyle Sturdivan Saba Gigiberia Khalid Moore	F B G M G M G M M	Min 27:47 33:06 37:33 35:40 30:38 05:14 05:35	FG M-A 2-4 9-17 6-11 5-11 3-10 0-0	3P M-A 0-1 0-0 2-4 3-7 3-8 0-0	M-A 2-4 6-8 1-2 0-0 2-2 0-0 0-0 0-0	0R 2 2 0 3 0 0 2	DR 4 5 4 5 2 0 2	TOT 6 7 4 8 2 0 4	PF 2 1 2 1 2 1 0	FD 2 6 2 0 2 0	6 24 15 13 11 0	AS 2 0 8 3 4 1	TO 2 2 3 0 1 0	ST 0 1 1 2 0	Blo BS 1 0 1 0 0 0	0 BA 0 0 0 0 0 0	+/- 5 13 9 15 8 0	1 ^{s1} 2 ⁿ	 FG% 3PT% FT% FG% 3PT% FT% MFG% 3PT% FT% 	13-30 4-13 5-5 14-27 5-9 6-11 27-57 9-22 11-16	43.3% 30.8% 100% 51.9% 55.6% 54.5% 47.4% 40.9% 68.8%
NO. 4 5 0 3 10 1 2 12	Name Jordan Usher Moses Wright Michael Devoe Bubba Parhan Jose Alvarado Kyle Sturdivan Saba Gigiberia Khalid Moore Rodney Howa	F B G M G M G Mt a	Min 27:47 33:06 37:33 35:40 30:38 05:14 05:35 23:06	FG M-A 2-4 9-17 6-11 5-11 3-10 0-0 1-2 1-2	3P M-A 0-1 0-0 2-4 3-7 3-8 0-0 0-0 0-0 1-2	M-A 2-4 6-8 1-2 0-0 2-2 0-0 0-0 0-0 0-0	OR 2 2 0 3 0 0 2 1	DR 4 5 4 5 2 0 2 3	TOT 6 7 4 8 2 0 4 4 4	PF 2 2 1 2 1 0 4 0	FD 2 6 2 0 2 0 0 1	6 24 15 13 11 0 2 3	AS 2 0 8 3 4 1 0 0	TO 2 2 3 0 1 0 1 0	ST 0 1 1 0 2 0 0 0 0	Blo BS 1 0 1 0 0 0 0 0	0 0 0 0 0 0 0 0 0 0 0 0 0 0	+/- 5 13 9 15 8 0 2 3	1 ^{s1} 2 ⁿ	 FG% 3PT% FT% FG% 3PT% FT% MFG% 3PT% FT% 	13-30 4-13 5-5 14-27 5-9 6-11 27-57 9-22 11-16	43.3% 30.8% 100% 51.9% 55.6% 54.5% 47.4% 40.9% 68.8%
NO. 4 5 0 3 10 1 2 12 24	Name Jordan Usher Moses Wright Michael Devoe Bubba Parhan Jose Alvarado Kyle Sturdivan Saba Gigiberia Khalid Moore Rodney Howa n	F B G M G M G Mt a	Min 27:47 33:06 37:33 35:40 30:38 05:14 05:35 23:06	FG M-A 2-4 9-17 6-11 5-11 3-10 0-0 1-2 1-2	3P M-A 0-1 0-0 2-4 3-7 3-8 0-0 0-0 0-0 1-2	M-A 2-4 6-8 1-2 0-0 2-2 0-0 0-0 0-0 0-0	OR 2 2 0 3 0 0 2 1 0 2 1 0 2	DR 4 5 4 5 2 0 2 3 0 2 3 0	TOT 6 7 4 8 2 0 4 4 4 0	PF 2 2 1 2 1 0 4 0	FD 2 6 2 0 2 0 0 1 0	6 24 15 13 11 0 2 3 0	AS 2 0 8 3 4 1 0 0	TO 2 2 3 0 1 0 1 0 0	ST 0 1 1 0 2 0 0 0 0	Blo BS 1 0 1 0 0 0 0 0	0 0 0 0 0 0 0 0 0 0 0 0 0 0	+/- 5 13 9 15 8 0 2 3	1 ^{s1} 2 ⁿ	 FG% 3PT% FT% FG% 3PT% FT% MFG% 3PT% FT% 	13-30 4-13 5-5 14-27 5-9 6-11 27-57 9-22 11-16	43.3% 30.8% 100% 51.9% 55.6% 54.5% 47.4% 40.9%
Seorg NO. 4 5 0 3 10 1 2 12 24 Tean	Name Jordan Usher Moses Wright Michael Devoe Bubba Parhan Jose Alvarado Kyle Sturdivan Saba Gigiberia Khalid Moore Rodney Howa n	F B G M G M G Mt a	Min 27:47 33:06 37:33 35:40 30:38 05:14 05:35 23:06	FG M-A 2-4 9-17 6-11 5-11 3-10 0-0 1-2 1-2 0-0	3P M-A 0-1 0-0 2-4 3-7 3-8 0-0 0-0 1-2 0-0	M-A 2-4 6-8 1-2 0-0 2-2 0-0 0-0 0-0 0-0 0-0	OR 2 2 0 3 0 0 2 1 0 2 1 0 2	DR 4 5 4 5 2 0 2 3 0 2 3 0	TOT 6 7 4 8 2 0 4 4 4 0 3	PF 2 2 1 2 1 0 4 0 0 0	FD 2 6 2 0 2 0 0 1 0	6 24 15 13 11 0 2 3 0 0	AS 2 0 8 3 4 1 0 0 0 0 18	TO 2 2 3 0 1 0 1 0 1 0 1 1 0 0 1	ST 0 1 1 0 2 0 0 0 0 0 0 0 4	Blo BS 1 0 1 0 0 0 0 0 1 0 0 3	BA 0 0 0 0 0 0 0 0 0 0 0 0 0 0	+/- 5 13 9 15 8 0 2 3 -5	1 ^{si} 2 ⁿⁱ GM	 FG% 3PT% FT% FG% 3PT% FT% MFG% 3PT% FT% 	13-30 4-13 5-5 14-27 5-9 6-11 27-57 9-22 11-16	43.3% 30.8% 100% 51.9% 55.6% 54.5% 47.4% 40.9% 68.8%
Seorg NO. 4 5 0 3 10 1 2 12 24 Tean	Name Jordan Usher Moses Wright Michael Devoe Bubba Parhan Jose Alvarado Kyle Sturdivan Saba Gigiberia Khalid Moore Rodney Howa n	F B G M G M G Mt a	Min 27:47 33:06 37:33 35:40 30:38 05:14 05:35 23:06	FG M-A 2-4 9-17 6-11 5-11 3-10 0-0 1-2 1-2 0-0 27-57	3P M-A 0-1 0-0 2-4 3-7 3-8 0-0 0-0 1-2 0-0 9-22	M-A 2-4 6-8 1-2 0-0 2-2 0-0 0-0 0-0 0-0 0-0 11-16	OR 2 2 0 3 0 0 2 1 0 2 1 2 12	DR 4 5 4 5 2 0 2 3 0 2 3 0 1 26	TOT 6 7 4 8 2 0 4 4 0 3 3 8	PF 2 2 1 2 1 2 1 0 4 0 0 0 12	FD 2 6 2 0 2 0 0 1 0 13	6 24 15 13 11 0 2 3 0 0 74	AS 2 0 8 3 4 1 0 0 0 0 118 T	TO 2 2 3 0 1 0 1 0 0 1 1 0 0 1 1 0 0 0 1 1 0 0 0	ST 0 1 1 0 2 0 0 0 0 0 0 0 4	Blo BS 1 0 1 0 0 0 1 0 0 1 0 7 5 0 8 7 7 8 7 8 7 8 7 8 7 8 7 8 7 8 7 8 7	BA 0 0 0 0 0 0 0 0 0 0 0 0 0 0 0 0 0 0 0	+/- 5 13 9 15 8 0 2 3 -5 10 IONE	1 ^{si} 2 ⁿⁱ GM	 FG% 3PT% FT% FG% 3PT% FT% MFG% 3PT% FT% 	13-30 4-13 5-5 14-27 5-9 6-11 27-57 9-22 11-16	43.3% 30.8% 100% 51.9% 55.6% 54.5% 47.4% 40.9% 68.8%
Georg NO. 4 5 0 3 10 1 2 24 Tean	Name Jordan Usher Moses Wright Michael Devoc Bubba Parhan Jose Alvarado Kyle Sturdivan Saba Gigiberia Khalid Moore Rodney Howa n Is	s F B C n C D C D D D D D D D D D D D D D D D D D	Min 27:47 33:06 37:33 35:40 05:35 23:06 01:21 GaT	FG M-A 2-4 9-17 6-11 5-11 3-10 0-0 1-2 1-2 0-0 27-57 ech	3P M-A 0-1 0-0 2-4 3-7 3-8 0-0 0-0 1-2 0-0 9-22 Poin	M-A 2-4 6-8 1-2 0-0 2-2 0-0 0-0 0-0 0-0 0-0 11-16	0R 2 2 0 3 0 0 2 1 0 2 1 0 2 12 m	DR 4 5 4 5 2 0 2 3 0 1 26 FA	TOT 6 7 4 8 2 0 4 4 0 3 3 8 38	PF 2 2 1 2 1 0 4 0 0 1 1 2 Ga	FD 2 6 2 0 2 0 0 1 0 1 3	6 24 15 13 11 0 2 3 0 0 74	AS 2 0 8 3 4 1 0 0 0 0 118 T	TO 2 2 3 0 1 0 1 0 0 1 1 0 0 1 1 0 0 0 1 1 0 0 0	ST 0 1 1 0 2 0 0 0 0 0 0 4 4 nical	Blo BS 1 0 1 0 0 0 0 1 0 0 1 0 0 5 Fou	0 0 0 0 0 0 0 0 0 0 0 0 0 0 0 0 0 0 0	+/- 5 13 9 15 8 0 2 3 -5 10 NONE	1 ^{si} 2 ⁿⁱ GM	 FG% 3PT% FT% FG% 3PT% FT% MFG% 3PT% FT% 	13-30 4-13 5-5 14-27 5-9 6-11 27-57 9-22 11-16	43.3% 30.8% 100% 51.9% 55.6% 54.5% 47.4% 40.9% 68.8%
Seorg NO. 4 5 0 3 10 1 2 12 24 Tean Bigg	Name Jordan Usher Moses Wright Michael Devoc Bubba Parhan Jose Alvarado Kyle Sturdivan Saba Gigiberia Khalid Moore Rodney Howa n Is	FAMU 0 (1 st 20:00)	Min 27:47 33:06 37:33 35:40 30:38 05:14 05:35 23:06 01:21 GaT 17 (2 nd	FG M-A 2-4 9-17 6-11 5-11 3-10 0-0 1-2 1-2 0-0 27-57 27-57 ech 18:38)	3P M-A 0-1 0-0 2-4 3-7 3-8 0-0 0-0 1-2 0-0 9-22 Poin Tur	M-A 2-4 6-8 1-2 0-0 2-2 0-0 0-0 0-0 0-0 0-0 11-16	0R 2 2 0 3 0 0 2 1 0 2 1 0 2 12 m	DR 4 5 4 5 2 0 2 3 0 1 26 F/	TOT 6 7 4 8 2 0 4 4 0 4 4 0 3 38 38 AMU 13	PF 2 2 1 2 1 0 4 0 0 1 1 2 Gai	FD 2 6 2 0 2 0 1 0 1 0 1 3 7 ec 6	6 24 15 13 11 0 2 3 0 0 74	AS 2 0 8 3 4 1 0 0 0 0 118 T	TO 2 2 3 0 1 0 1 0 0 1 1 0 0 1 1 0 0 0 1 1 0 0 0	ST 0 1 1 0 2 0 0 0 0 0 0 0 4	Blo BS 1 0 1 0 0 0 0 0 1 0 0 1 0 0 5 Fou	0 0 0 0 0 0 0 0 0 0 0 0 0 0 0 0 0 0 0	+/- 5 13 9 15 8 0 2 3 -5 10 IONE	1 ^{si} 2 ⁿⁱ GM	 FG% 3PT% FT% FG% 3PT% FT% MFG% 3PT% FT% 	13-30 4-13 5-5 14-27 5-9 6-11 27-57 9-22 11-16	43.3% 30.8% 100% 51.9% 55.6% 54.5% 47.4% 40.9% 68.8%
Seorg NO. 4 5 0 3 10 1 2 12 24 Tean Tota Bigg Best	Name Jordan Usher Moses Wright Michael Devoc Bubba Parhan Jose Alvarado Kyle Sturdivan Saba Giglberia Khalid Moore Rodney Howa n Is est lead	FAMU 0 (1 st 20:00) 8 (1 st 5:53)	Min 27:47 33:06 37:33 35:40 05:35 23:06 01:21 GaT	FG M-A 2-4 9-17 6-11 5-11 3-10 0-0 1-2 1-2 0-0 27-57 27-57 ech 18:38)	3P M-A 0-1 0-0 2-4 3-7 3-8 0-0 0-0 1-2 0-0 9-22 9-22 Poir Tur Pair	M-A 2-4 6-8 1-2 0-0 2-2 0-0 0-0 0-0 0-0 0-0 11-16	0R 2 2 0 3 0 0 2 1 0 2 1 0 2 12 12 m s	DR 4 5 4 5 2 0 2 3 0 1 26 F/	TOT 6 7 4 8 2 0 4 4 0 3 3 8 38	PF 2 2 1 2 1 0 4 0 0 1 1 2 Gai	FD 2 6 2 0 2 0 0 1 0 1 3	6 24 15 13 11 0 2 3 0 0 74	AS 2 0 8 3 4 1 0 0 0 0 1 8 T Peri	TO 2 2 3 0 1 0 1 0 0 1 1 0 0 1 1 0 0 0 1 1 0 0 0	ST 0 1 1 0 2 0 0 0 0 0 0 4 4 nical	Blo BS 1 0 1 0 0 0 0 1 0 0 1 0 0 1 0 0 7 5 0 0 7 8 7 8 7 8 7 8 7 8 7 8 7 8 7 8 7 8	0 0 0 0 0 0 0 0 0 0 0 0 0 0 0 0 0 0 0	+/- 5 13 9 15 8 0 2 3 -5 10 NONE	1 ^{si} 2 ⁿⁱ GM	 FG% 3PT% FT% FG% 3PT% FT% MFG% 3PT% FT% 	13-30 4-13 5-5 14-27 5-9 6-11 27-57 9-22 11-16	43.3% 30.8% 100% 51.9% 55.6% 54.5% 47.4% 40.9% 68.8%
Seorg NO. 4 5 0 3 10 1 2 12 24 Tean Bigg Best	Name Jordan Usher Moses Wright Michael Devoc Bubba Parhan Jose Alvarado Kyle Sturdivan Saba Gigiberia Khalid Moore Rodney Howa n Is Pest lead t Scoring Run	FAMU 0 (1 st 20:00) 8 (1 st 5:53)	Min 27:47 33:06 37:33 35:40 30:38 05:14 05:35 23:06 01:21 GaT 17 (2 nd 9 (2 nd	FG M-A 2-4 9-17 6-11 5-11 3-10 0-0 1-2 1-2 0-0 27-57 27-57 ech 18:38)	3P M-A 0-1 0-0 2-4 3-7 3-8 0-0 0-0 1-2 0-0 9-22 Poin Tur Pain Sec	M-A 2-4 6-8 1-2 0-0 2-2 0-0 0-0 0-0 0-0 0-0 11-16 nts fro	0R 2 2 0 3 0 0 2 1 0 2 1 0 2 12 12 m s	DR 4 5 4 5 2 0 2 3 0 1 26 F/	TOT 6 7 4 8 2 0 4 4 0 4 4 0 3 3 8 38 AMU 13 16	PF 2 2 1 2 1 0 4 0 0 1 1 2 Ga [*]	FD 2 6 2 0 2 0 0 1 0 1 3 1 3 4	6 24 15 13 11 0 2 3 0 0 74	AS 2 0 8 3 4 1 0 0 0 1 18 T Peri	TO 2 2 3 0 1 0 1 0 1 1 0 0 1 1 10 echr	ST 0 1 1 0 2 0 0 0 0 0 0 0 4 4 mical y Pe	Blo BS 1 0 1 0 0 0 1 0 0 1 0 0 1 0 0 1 0 0 5 7 8 7 8 7 8 7 8 7 8 7 8 7 8 8 8 8 8 8	BA 0 0 0 0 0 0 0 0 0 0 0 0 0	+/- 5 13 9 15 8 0 2 3 -5 10 10 NONE pring	1 ^{si} 2 ⁿⁱ GM	 FG% 3PT% FT% FG% 3PT% FT% MFG% 3PT% FT% 	13-30 4-13 5-5 14-27 5-9 6-11 27-57 9-22 11-16	43.3% 30.8% 100% 51.9% 55.6% 54.5% 47.4% 40.9% 68.8%

NC	744						th C	aro	ketba lina IcCam	at C	Geo	rgia	Tec	h						Game Du	ne: 8:00 P ration: 1: ance: 1,2
	Carolina - 67			cord: 5-				2020	21 100		askei	Daii				Offic	ials: F	Ron Gro	over, Clarence	Armstrong.	Lee Cass
iortn	Carolina - 67		не	FG	4 (0-2) 3P	FT	Rel	oour	ade	Fo	ıls					Blo	rks		Shooti	ng By Pe	riod
NO.	Name		Min	M-A	M-A	M-A		DR			FD	TP	AS	то	ST	BS	BA	+/-	1 st FG%	13-27	48.1%
5	Armando Bacot	F	22.49	5-8	0-0	4-6	0	5	5	3	3	14	0	3	2	0	0	4	3PT%	2-8	25.0%
11	Day'Ron Sharpe	Ē	19:24	3-6	0-0	1-4	3	4	7	0	6	7	1	1	2	0	1	0	FT%	7-7	100%
3	Andrew Platek	G	15:10	1-5	1-5	0-0	0	1	1	3	0	3	1	2	0	0	0	-9	and EG%	12-29	41.4%
4	B.I Davis	G	24.12	1-7	1-3	2-2	0	3	3	2	2	5	3	3	0	0	0	9	3PT%	6-12	50.0%
24	Kerwin Walton	G	22:16	3-4	3-4	0-0	1	1	2	1	0	9	4	1	1	õ	õ	1	FT%	2-7	28.6%
15	Garrison Brooks		29:21	4-7	1-1	0-0	3	8	11	3	3	9	1	1	0	1	0	-12	GM FG%	25-56	44.6%
1	Leaky Black		28:47	5-7	0-2	0-0	1	2	3	2	0	10	2	3	1	1	0	-1	3PT%	8-20	40.0%
2	Caleb Love		24:55	3-10	2-5	0-0	0	2	2	2	1	8	4	4	1	0	0	-12	FT%	9-14	64.3%
14	Puff Johnson		05:00	0-0	0-0	2-2	0	0	0	1	2	2	1	0	0	0	0	-3	Dead	Ball Rebo	unds: 3.
13	Walker Kessler		08:06	0-2	0-0	0-0	1	1	2	2	0	0	0	0	0	0	1	-2			
Tear	n						1	0	1			0		0							
Tota	Is			25-56	8-20	9-14	10	27	37	19	17	67	17	18	7	2	2	-5			
													Т	echr	nical	Fou	eN	ONF			
Geor	gia Tech - 72		Re	cord: 5-	3 (1-1)																
				FG	3P	FT	Be	bou	inds	Fo	uls					Blo	ocks		Shooti	na By Pe	eriod
NO.	Name		Min	M-A	M-A	M-A	OR	DR	тот	PF	FD	TP	AS	то	ST	BS	BA	+/-	1 st FG%	11-25	44.0%
4	Jordan Usher	F	30:56	6-13	2-5	0-1	0	1	1	4	1	14	2	1	0	0	1	13	3PT%	4-13	30.8%
5	Moses Wright	F	39:06	3-10	0-2	2-3	1	5	6	4	2	8	1	2	5	1	1	10	FT%	3-7	42.9%
0	Michael Devoe	G	37:00	7-11	4-7	2-4	0	2	2	0	3	20	4	5	0	0	0	7	2nd FG%	16-26	61.5%
3	Bubba Parham	G	27:08	3-4	3-4	0-1	0	4	4	3	3	9	3	1	2	0	0	-1	3PT%	6-9	66.7%
10	Jose Alvarado	G	36:21	8-10	1-3	3-5	0	7	7	2	8	20	7	3	3	0	0	13	FT%	5-9	55.6%
12	Khalid Moore		20:32	0-1	0-1	1-2	0	3	3	3	1	1	1	1	1	1	0	-6	GM FG%	27-51	52.9%
24	Rodney Howard		07:32	0-2	0-0	0-0	0	0	0	1	1	0	0	0	0	0	0	-7	3PT%	10-22	45.5%
1	Kyle Sturdivant		01:25	0-0	0-0	0-0	0	0	0	0	0	0	0	0	0	0	0	-4	FT%	8-16	50.0%
	n						1	1	2			0		0					Dead	Ball Rebo	unds:3,
Tear																		-			
Tear Tota	ls			27-51	10-22	8-16	2	23	25	17	19	72	18	13	11	2	2	5			

	UNC	GaTech							
			Points from	UNC	GaTech	Period by	Peri	od So	corina
Biggest lead	11 (1 st 7:43)	5 (2 nd 0:12)	Turnovers	10	19		_		TOT
Best Scoring Run	8(2nd 6:53)	7(2 nd 11:04)	Paint	22	24				
Lead Changes			Second Chance	7	3	UNC	35	32	67
Times Tied			Fast Breaks	8	15	GaTech	29	43	72
Time with Lead	30:52	03:55	Bench	29	1	Garech	29	43	12
						-			

G<u>r</u>

Game Time: 6:00 PM

Game Time: 8:00 PM Game Duration: 1:47 Attendance: 250

ng By Period

14-28

Sho

FG%

2020-21 BOX SCORES

Gr -

| 2 44 | | | | | w

 | ake | Fo

 | McCarr

 | at G
 | eor | gia
n, Atla | Tecl

 | ı
 | | |
 | | | | ance: 1,2
 |
|---------------|--|---|---|--
--
--
--|--
--

--

--
---|--|---
--

--
---|---|--
---|--
--|---|---|
| Forest - 54 | | Po | cord: 2 | 1 (0.1) |

 | |

 |

 |
 | | |

 |
 | | 01 | ficials
 | : Mike | Roberts, Jeffrey | Anderson, | Keith Kim
 |
| TOTOST OF | | 1 | FG | 3P | FT

 | Re | bou

 | nds

 | Fo
 | uls | |

 |
 | | Blo | cks
 | | Shoot | ina By P | eriod
 |
| Name | | Min | M-A | M-A | M-A

 | OR | DR

 | тот

 | PF
 | FD | TP | AS

 | то
 | ST | BS | BA
 | +/- | 1 st FG% | 8-26 | 30.8%
 |
| Isaiah Mucius | . 1 | 28:31 | 9-16 | 1-4 | 2-4

 | 3 | 2

 | 5

 | 1
 | 3 | 21 | 0

 | 0
 | 0 | 0 | 1
 | -9 | 3PT% | 3-13 | 23.1%
 |
| Ody Oguama | . í | 28:46 | 5-7 | 0-0 | 2-3

 | 1 | 4

 | 5

 | 0
 | 4 | 12 | 1

 | 0
 | 2 | 0 | 0
 | -10 | FT% | 2-3 | 66.79
 |
| | | | 2-5 | 1-2 | 2-2

 | 0 | 2

 | 2

 | 5
 | 2 | 7 | 2

 | 6
 | 2 | 0 | 1
 | -11 | 2nd FG% | 14-27 | 51.9%
 |
| Jalen Johnson | | | 0-1 | 0-1 | 0-0

 | 1 | 2

 | 3

 | 1
 | 0 | 0 | 0

 | 4
 | 0 | 0 | 0
 | -14 | 3PT% | 0-7 | 0.09
 |
| | | | | 1-4 | 1-2

 | 0 |

 |

 | 0
 | 1 | 6 | 4

 | 4
 | 1 | 0 | 1
 | -15 | FT% | 5-8 | 62.59
 |
| | bud | | | | 0-0

 | 0 |

 |

 | 0
 | | |

 |
 | 1 | 0 | 0
 | -8 | GM FG% | 22-53 | 41.59
 |
| | | | | | 0-0

 | 0 |

 |

 | 1
 | | |

 |
 | 1 | 0 | 1
 | -1 | 3PT% | 3-20 | 15.09
 |
| | | | | |

 | |

 | -

 |
 | | |

 |
 | | |
 | | FT% | 7-11 | 63.6%
 |
| Jonah Antonic |) | 23:36 | 0-5 | 0-5 | 0-0

 | |

 |

 | 2
 | 0 | | 1

 |
 | 1 | 0 | 0
 | -7 | Dead | Ball Rebo | ounds: 1,
 |
| n | | | | |

 | |

 |

 |
 | | |

 |
 | | |
 | | | |
 |
| lls | | | 22-53 | 3-20 | 7-11

 | 6 | 25

 | 31

 | 10
 | 13 | 54 | 10

 | 18
 | 9 | 0 | 4
 | -16 | | |
 |
| | | | | |

 | |

 |

 |
 | | | т

 | echr
 | nical | Fou | Is::N
 | ONE | | |
 |
| gia Tech - 70 | | Re | | | ET

 | D, | hou

 | ndo

 | Ec
 | ulo | 1 | r

 | 1
 | | DI | acka
 | 1 | Shoot | ing By B | oriod
 |
| Name | | Min | - | |

 | |

 |

 |
 | | TP | AS

 | то
 | ST | |
 | +/- | | | 50.0%
 |
| | | | | |

 | |

 |

 |
 | | 1 | 5

 | 4
 | 1 | |
 | 21 | | | 46.7%
 |
| | | | | |

 | |

 |

 |
 | | |

 |
 | | |
 | | | | 66.7%
 |
| | | | 6-14 | |

 | | 4

 | 4

 | 1
 | 1 | |

 | 4
 | | 0 |
 | | | | 50.0%
 |
| | | | 3-6 | |

 | | 2

 | 3

 | 4
 | 1 | |

 | 2
 | | 0 |
 | | | | 18.2%
 |
| | | | | |

 | | 4

 | 4

 |
 | | |

 |
 | | |
 | | | | 62.5%
 |
| Khalid Moore | | | 1-2 | 0-1 | 2-4

 | | 3

 | 3

 |
 | | 4 | 1

 |
 | 1 | 0 | 0
 | | | | 50.0%
 |
| | nt | 11:29 | 3-5 | 1-2 | 0-0

 | 0 | 1

 | 1

 | 1
 | 0 | 7 | 0

 | 1
 | 1 | 0 | ō
 | -4 | | | 34.6%
 |
| | | 02:55 | 0-0 | 0-0 | 0-0

 | 0 | 1

 | 1

 | 0
 | 0 | 0 | 0

 | 0
 | 0 | 0 | 0
 | -2 | FT% | 9-14 | 64.3%
 |
| | | 03:39 | 0-1 | 0-0 | 0-0

 | 0 | 1

 | 1

 | 1
 | 0 | 0 | 0

 | 0
 | 0 | 0 | 0
 | -4 | Dead | Roll Roby | sunde: 3
 |
| | | 01:07 | 0-0 | 0-0 | 0-0

 | 0 | 0

 | 0

 | 0
 | 0 | 0 | 0

 | 0
 | 0 | 0 | 0
 | 0 | Deud | Dunnicos | /01/03.0,
 |
| n | | | | |

 | 0 | 0

 | 0

 |
 | | 0 | 1

 | 0
 | | |
 | | | |
 |
| lis | | | 26-52 | 9-26 | 9-14

 | 3 | 28

 | 31

 | 13
 | 10 | 70 | 17

 | 14
 | 11 | 4 | 0
 | 16 | | |
 |
| | | | | 10.00 |

 | |

 |

 |
 | | |

 |
 | | |
 | | | |
 |
| | Wake | GaTe | ch | |

 | |

 |

 | ~ 7
 | | 1 |

 |
 | | |
 | _ | | |
 |
| est lead | 2 (1 st 16:45) | 26 (2 nd | 12:35) | |

 | |

 |

 |
 | | P | erioc

 | l by
 | | |
 | | | |
 |
| | | | | |

 | | _

 | -

 |
 | • | ┥┝ |

 |
 | 1st | 2nd | 10
 | 1 | | |
 |
| d Changes | - () | 9(2 1 | 7:39) | | nd Cl

 | hone |

 | 30
6

 | 3
 | | | Wak

 | е
 | 21 | 33 | 54
 | F | | |
 |
| Changes | | 2 | | | Break

 | |

 | 6

 | 2
 | _ | |

 | _
 | _ | | -
 | | | |
 |
| es Tied | | | 50 | Bend |

 | 10 | _

 | 8

 | 1
 | | 0 | GaTe

 | ch
 | 35 | 35 | 70
 | | | |
 |
| | Forest - 54 Name Isaiah Auciek Ody Oguama Jalen Jahcobi Neati Isaiah Auciek Isaiah Waikins Jalen Jahcobi Neati Isaiah Wiikins Jonah Antonin Davien Wiila Isaiah Wiikins Jonah Antonin Is Jato Tech - 70 Name Jato Tech - 70 Name Jordan Usher Moses Winja Michael Devc Bubba Parhar Jose Alvarad Khalid Moore Naba Gijabre Isaba Gijabre Noder How David Didenk n Is | Foreat - 54 Name Isaiah Mucius I Ody Oguarna J Jalen Johnson C Jalen Johnson C Davien Wilkinss Jonarh Antonio Davien Wilkins Jonarh Antonio n Isaiah Wikins Jalen Johnson C Name Jordan Usher Jordan Usher Michael Devoce Bubba Parham C Jose Alwarado Jose Alwarado Rodney Howard David Didenko n Is Is Scoring Run [5(2 nd 11:645) | Forest - 54 Re Name Min Isaiah Mucis F Isaiah Mucis F Isaiah Mucis F Jahod Neath G Jahod Johnson G Dalwid Williamson G Dalwid Williamson G Dalwid Williamson G Stalah Massoud 23:36 Isalah Mulkins 09:54 Jonah Antonio 23:36 n Jordan Villiamson G Jonah Antonio 23:36 n Moses Wright F Jordan Usher F Noses Wright F Subda Partnam G Josa Alvarado G Josa Kurardo G Josa Kurardo G David Didenko 01:07 n Scoring Run B(2 rd 19:03) 26(2 rd 19:03) | Forest - 54 Record: 3 Name Min FG Name Min FG Isalah Mucias F 28:31 9-16 Ody Oguama F 28:25 3:5 Jahon Johnson G 12:10 0-1 Davice Willsmon G 29:36 2-7 Ismael Massoud 18:04 1.3 Carlar Whiti 22:25 3-9 Isalah Wilkins 09:54 0.0 Jordan Hantonio 22:53 1 Is 22:53 1 Is 22:53 1 Jordan Usher F 3:036 0:3 Jordan Usher F 3:038 0:32 Moses Wright F 20:04 7 Michael Devoce G 3:2:46 6-1 Jordan Usher F 3:038 0:339 0:12 Saba Gigbberghei 0:2:55 0.0 Rodrey Howard 0:3:39 0:12 Saba Gigbberghei 0:2:55 0.0 10:07 < | Forest - 54 Record: 5-1 (0-1) Name Min FG 3P Isaiah Muclus F 28.44 5-7 0-0 Jahon Johnson G 22.93 0-16 1-16 Jahon Johnson G 22.93 2.7 1-4 Ismael Massoud 18.04 1.3 0-2 Carler Whit 23.25 3.90 0-2 Isalah Mulkins 0.95.4 0-0 <td>Forest - 54 Record: 5-1 (0-1) Name IFG 3P FT Jaineb Nuclus F 28:31 6-16 1.4 2.4 Ody Oguama F 28:31 6-16 1.4 2.4 Jackob Neath G 25:58 2.5 1.2 2.2 Jaten Johnson G 22:53 2.6 1.2 2.2 Jaten Johnson G 22:53 2.7 1.4 1.2 Israid Mukins 09:54 0.0 0.3 1.2 0.6 0.4 1.4 1.4 0.2 0.5 0.0 0.0 0.0 0.0</td> <td>Press Record: 3-1 (0-1) Name Min FG 92 FT Re Isalah Muclus F 28.31 9-16 1.4 2.4 3 Ody Oguama F 28.31 9-16 1.4 2.4 3 Jahcob Neath G 25.58 2.5 1.2 2.2 0 Jahcob Neath G 25.58 2.5 1.2 2.0 0 Davien Willamson G 29.31 1.4 1.4 1.4 1.4 2.4 3 Jahcob Johnson G 22.53 2.5 1.2 2.0 0 1 1.4 1.4 1.4 3 0.2 0.0 0 1 1.4 1.4 3 0.2 0.0 0 1.4 1.4 1.4 3 0.2 0.0 0 1.4 1.4 3 0.2 0.0 0 1.4 1.4 3 0.2 0.0 0 1.4 1.4 3<td>Press Paccord: 3-1 (c-1) Name Nin FG 3P FT Record: 3-1 (c-1) Name Nin Na Na<td>Protest - 54 Record: 3-1 (0-1) Name III FG BP FT Rebounds Isaiah Muclus F 28:46 57 0-0 23 1 4.5 Jahrobi Nash 54:34 57 0-10 2.4 5 Jahrobi Nash 64:25 2.5 1 2.6 0 2.3 1 4.5 Jahrobi Nash G 25:58 2.5 1.2 2.2 0 2 2 Jahrobi Nash G 25:53 2.5 1.2 2.0 0 2 3 Jahrobi Nash G 2:53 3.0 2.7 1.4 2.0 2 2 3.3 Jahrobi Nash 0.5 5.5 0.0 0.0 0.0 0.0 Jahrobi Nash 0.5 5.5 0.5<td>Porest - 54 Record: 31 (b-1) Fr Rebounds Fr Rebounds</td><td>Name Min Ka Ma Ka Ka</td><td>Name Name <th< td=""><td>Point Point <th< td=""><td>Fore: Pecord: 3- (0-1) Record: 3- (0-1) Pecord: 3- (0-1) Pecord: 3- (0-1) Name III III.A IIII.A IIII.A III.A<</td><td>Provest Becord: 3-1 (b-1) Subscription Transmit Autria Transmit Autria Subscription Transmit Autria Subscription Transmit Autria Subscription Transmit Autria Transmit Autria</td><td>Name Name <th< td=""><td>Normal Particular Part A Normal A</td><td>Note: Product Market and Market Arriver Arrive</td><td>Note: Note: <th< td=""><td>Difference Partine Atom Difference Partine Atom Difference Partine Atom Difference Partine <thdifference partine<="" th=""> <thdifference par<="" td=""></thdifference></thdifference></td></th<></td></th<></td></th<></td></th<></td></td></td></td> | Forest - 54 Record: 5-1 (0-1) Name IFG 3P FT Jaineb Nuclus F 28:31 6-16 1.4 2.4 Ody Oguama F 28:31 6-16 1.4 2.4 Jackob Neath G 25:58 2.5 1.2 2.2 Jaten Johnson G 22:53 2.6 1.2 2.2 Jaten Johnson G 22:53 2.7 1.4 1.2 Israid Mukins 09:54 0.0 0.3 1.2 0.6 0.4 1.4 1.4 0.2 0.5 0.0 0.0 0.0 0.0 | Press Record: 3-1 (0-1) Name Min FG 92 FT Re Isalah Muclus F 28.31 9-16 1.4 2.4 3 Ody Oguama F 28.31 9-16 1.4 2.4 3 Jahcob Neath G 25.58 2.5 1.2 2.2 0 Jahcob Neath G 25.58 2.5 1.2 2.0 0 Davien Willamson G 29.31 1.4 1.4 1.4 1.4 2.4 3 Jahcob Johnson G 22.53 2.5 1.2 2.0 0 1 1.4 1.4 1.4 3 0.2 0.0 0 1 1.4 1.4 3 0.2 0.0 0 1.4 1.4 1.4 3 0.2 0.0 0 1.4 1.4 3 0.2 0.0 0 1.4 1.4 3 0.2 0.0 0 1.4 1.4 3 <td>Press Paccord: 3-1 (c-1) Name Nin FG 3P FT Record: 3-1 (c-1) Name Nin Na Na<td>Protest - 54 Record: 3-1 (0-1) Name III FG BP FT Rebounds Isaiah Muclus F 28:46 57 0-0 23 1 4.5 Jahrobi Nash 54:34 57 0-10 2.4 5 Jahrobi Nash 64:25 2.5 1 2.6 0 2.3 1 4.5 Jahrobi Nash G 25:58 2.5 1.2 2.2 0 2 2 Jahrobi Nash G 25:53 2.5 1.2 2.0 0 2 3 Jahrobi Nash G 2:53 3.0 2.7 1.4 2.0 2 2 3.3 Jahrobi Nash 0.5 5.5 0.0 0.0 0.0 0.0 Jahrobi Nash 0.5 5.5 0.5<td>Porest - 54 Record: 31 (b-1) Fr Rebounds Fr Rebounds</td><td>Name Min Ka Ma Ka Ka</td><td>Name Name <th< td=""><td>Point Point <th< td=""><td>Fore: Pecord: 3- (0-1) Record: 3- (0-1) Pecord: 3- (0-1) Pecord: 3- (0-1) Name III III.A IIII.A IIII.A III.A<</td><td>Provest Becord: 3-1 (b-1) Subscription Transmit Autria Transmit Autria Subscription Transmit Autria Subscription Transmit Autria Subscription Transmit Autria Transmit Autria</td><td>Name Name <th< td=""><td>Normal Particular Part A Normal A</td><td>Note: Product Market and Market Arriver Arrive</td><td>Note: Note: <th< td=""><td>Difference Partine Atom Difference Partine Atom Difference Partine Atom Difference Partine <thdifference partine<="" th=""> <thdifference par<="" td=""></thdifference></thdifference></td></th<></td></th<></td></th<></td></th<></td></td></td> | Press Paccord: 3-1 (c-1) Name Nin FG 3P FT Record: 3-1 (c-1) Name Nin Na Na <td>Protest - 54 Record: 3-1 (0-1) Name III FG BP FT Rebounds Isaiah Muclus F 28:46 57 0-0 23 1 4.5 Jahrobi Nash 54:34 57 0-10 2.4 5 Jahrobi Nash 64:25 2.5 1 2.6 0 2.3 1 4.5 Jahrobi Nash G 25:58 2.5 1.2 2.2 0 2 2 Jahrobi Nash G 25:53 2.5 1.2 2.0 0 2 3 Jahrobi Nash G 2:53 3.0 2.7 1.4 2.0 2 2 3.3 Jahrobi Nash 0.5 5.5 0.0 0.0 0.0 0.0 Jahrobi Nash 0.5 5.5 0.5<td>Porest - 54 Record: 31 (b-1) Fr Rebounds Fr Rebounds</td><td>Name Min Ka Ma Ka Ka</td><td>Name Name <th< td=""><td>Point Point <th< td=""><td>Fore: Pecord: 3- (0-1) Record: 3- (0-1) Pecord: 3- (0-1) Pecord: 3- (0-1) Name III III.A IIII.A IIII.A III.A<</td><td>Provest Becord: 3-1 (b-1) Subscription Transmit Autria Transmit Autria Subscription Transmit Autria Subscription Transmit Autria Subscription Transmit Autria Transmit Autria</td><td>Name Name <th< td=""><td>Normal Particular Part A Normal A</td><td>Note: Product Market and Market Arriver Arrive</td><td>Note: Note: <th< td=""><td>Difference Partine Atom Difference Partine Atom Difference Partine Atom Difference Partine <thdifference partine<="" th=""> <thdifference par<="" td=""></thdifference></thdifference></td></th<></td></th<></td></th<></td></th<></td></td> | Protest - 54 Record: 3-1 (0-1) Name III FG BP FT Rebounds Isaiah Muclus F 28:46 57 0-0 23 1 4.5 Jahrobi Nash 54:34 57 0-10 2.4 5 Jahrobi Nash 64:25 2.5 1 2.6 0 2.3 1 4.5 Jahrobi Nash G 25:58 2.5 1.2 2.2 0 2 2 Jahrobi Nash G 25:53 2.5 1.2 2.0 0 2 3 Jahrobi Nash G 2:53 3.0 2.7 1.4 2.0 2 2 3.3 Jahrobi Nash 0.5 5.5 0.0 0.0 0.0 0.0 Jahrobi Nash 0.5 5.5 0.5 <td>Porest - 54 Record: 31 (b-1) Fr Rebounds Fr Rebounds</td> <td>Name Min Ka Ma Ka Ka</td> <td>Name Name <th< td=""><td>Point Point <th< td=""><td>Fore: Pecord: 3- (0-1) Record: 3- (0-1) Pecord: 3- (0-1) Pecord: 3- (0-1) Name III III.A IIII.A IIII.A III.A<</td><td>Provest Becord: 3-1 (b-1) Subscription Transmit Autria Transmit Autria Subscription Transmit Autria Subscription Transmit Autria Subscription Transmit Autria Transmit Autria</td><td>Name Name <th< td=""><td>Normal Particular Part A Normal A</td><td>Note: Product Market and Market Arriver Arrive</td><td>Note: Note: <th< td=""><td>Difference Partine Atom Difference Partine Atom Difference Partine Atom Difference Partine <thdifference partine<="" th=""> <thdifference par<="" td=""></thdifference></thdifference></td></th<></td></th<></td></th<></td></th<></td> | Porest - 54 Record: 31 (b-1) Fr Rebounds Fr Rebounds | Name Min Ka Ma Ka Ka | Name Name <th< td=""><td>Point Point <th< td=""><td>Fore: Pecord: 3- (0-1) Record: 3- (0-1) Pecord: 3- (0-1) Pecord: 3- (0-1) Name III III.A IIII.A IIII.A III.A<</td><td>Provest Becord: 3-1 (b-1) Subscription Transmit Autria Transmit Autria Subscription Transmit Autria Subscription Transmit Autria Subscription Transmit Autria Transmit Autria</td><td>Name Name <th< td=""><td>Normal Particular Part A Normal A</td><td>Note: Product Market and Market Arriver Arrive</td><td>Note: Note: <th< td=""><td>Difference Partine Atom Difference Partine Atom Difference Partine Atom Difference Partine <thdifference partine<="" th=""> <thdifference par<="" td=""></thdifference></thdifference></td></th<></td></th<></td></th<></td></th<> | Point Point <th< td=""><td>Fore: Pecord: 3- (0-1) Record: 3- (0-1) Pecord: 3- (0-1) Pecord: 3- (0-1) Name III III.A IIII.A IIII.A III.A<</td><td>Provest Becord: 3-1 (b-1) Subscription Transmit Autria Transmit Autria Subscription Transmit Autria Subscription Transmit Autria Subscription Transmit Autria Transmit Autria</td><td>Name Name <th< td=""><td>Normal Particular Part A Normal A</td><td>Note: Product Market and Market Arriver Arrive</td><td>Note: Note: <th< td=""><td>Difference Partine Atom Difference Partine Atom Difference Partine Atom Difference Partine <thdifference partine<="" th=""> <thdifference par<="" td=""></thdifference></thdifference></td></th<></td></th<></td></th<> | Fore: Pecord: 3- (0-1) Record: 3- (0-1) Pecord: 3- (0-1) Pecord: 3- (0-1) Name III III.A IIII.A IIII.A III.A< | Provest Becord: 3-1 (b-1) Subscription Transmit Autria Transmit Autria Subscription Transmit Autria Subscription Transmit Autria Subscription Transmit Autria Transmit Autria | Name Name <th< td=""><td>Normal Particular Part A Normal A</td><td>Note: Product Market and Market Arriver Arrive</td><td>Note: Note: <th< td=""><td>Difference Partine Atom Difference Partine Atom Difference Partine Atom Difference Partine <thdifference partine<="" th=""> <thdifference par<="" td=""></thdifference></thdifference></td></th<></td></th<> | Normal Particular Part A Normal A | Note: Product Market and Market Arriver Arrive | Note: Note: <th< td=""><td>Difference Partine Atom Difference Partine Atom Difference Partine Atom Difference Partine <thdifference partine<="" th=""> <thdifference par<="" td=""></thdifference></thdifference></td></th<> | Difference Partine Atom Difference Partine Atom Difference Partine Atom Difference Partine Difference Partine <thdifference partine<="" th=""> <thdifference par<="" td=""></thdifference></thdifference> |

Official Basketball Box Score - Final

~~~	22						01/20	/21 McCa	d Georg	on, Atl	anta							Atten	
	*							2020-21 1	len's Bask	etball							ger Ayers, Rayn	in Ohm	
Clems	son - 65		Re	cord: 9-	3 (3-3)										Utticial	s: Hog	ger Ayers, Hayn	nie Styons	, Jeri
				FG	3P	FT		ounds	Fouls	ΤР	AS	то	ST	Blo		+/-		ing By F	
	Name Jonathan Bae	hro	Min 18:26	M-A	M-A	M-A	OR E	R TOT	PF FD 3 0	0	4	2	1	BS 1	BA	-19	1 st FG% 3PT%	13-24 6-10	1
	Aamir Simms		F 31:30	9-14	0-0	1-1		34	3 0	19	3	4	2	0	1	0	3P1% FT%	6-10 3-3	
	Clyde Trapp	(		6-8	2-2	0-0		6 7	0 2	14	1	2	0	2	0	-2	and FG%	12-24	ŧ
2	Al-Amir Dawe	is (	17:56	1-4	1-4	0-0	0	3 3	2 2	3	1	3	0	0	0	-1	3PT%	3-8	-
15	John Newman	n III 🛛 🔾	3 28:30	5-8	2-2	0-0	3	14	3 1	12	2	1	0	0	1	-18	FT%	3-4	
	Chase Hunter		12:24	0-2	0-2	0-0		0 0	0 0	0	1	1	0	0	0	-8	GM FG%	25-48	ŧ
	Nick Honor		25:30	3-5	3-4	1-2		0 0	0 3	10 2	2	1	1	0	0	-21 0	3PT% FT%	9-18 6-7	5
	Hunter Tyson PJ Hall		06:51	0-2	0-1	2-2		0 0	2 1	2	0	2	0	0	0	-12		6-7 Ball Reb	_
	Alex Hemenw	av	19:45	1-2	1-2	0-0		2 2	1 0	3	2	2	2	0	0	-10	Dead	Ball Rec	Journ
	Olivier-Maxen		01:49	0-0	0-0	0-0	0	0 0	1 0	0	0	0	0	0	0	1			
Team							0	22		0		1							
Total	ls			25-48	9-18	6-7	9 1	9 28	15 13	65	16	20	6	3	2	-18			
											1	Techr	nical	Fou	ls::N	ONE			
Georg	ia Tech - 83		Re	FG	3 (3-1) 3P	FT	Del	bounds	Fouls					D.	ocks		Chert	ing By F	) or l
NO.	Name		Min	M-A	M-A	M-A				TF	AS	то	ST	BIC	BA	+/-	1 st FG%	16-30	eric
	Jordan Usher		F 27:56	8-12	5-8	0-0	0 0	4 4	0 2	21	3	2	1	0	0	21	3PT%	9-15	e
	Moses Wright		F 38:11	9-15	2-2	1-2		0 3	2 4	21		0	2	2	0	19	FT%	3-6	
	Michael Devo			8-12	6-7	0-0		4 4	2 0	22		1	3	0	2	22	2 nd FG%	15-24	6
	Bubba Parhar Jose Alvarado			0-3	0-2	1-2		1 2	3 4	1	3	0	0	0	1	22 13	3PT% FT%	7-12 2-2	5
	Rodney Howa		03:34	3-7 0-0	1-5	0-0		4 4	2 0	8	4	3	0	0	0	-3	FT% GM EG%	2-2	,
	Kyle Sturdivar		16:25	2-4	1-2	2-2		1 1	0 2	7	2	2	0	0	0	9	GM FG% 3PT%	31-54	5
	Saba Gigiberia		01:14	1-1	1-1	0-0		0 0	1 0	3	0	1	0	0	0	-1	FT%	5-8	ē
	David Didenke		01:04	0-0	0-0	0-0		0 0	0 0	0	0	0	0	0	0	-3	Dead	Ball Reb	ooun
	Jehloni James		01:04	0-0	0-0	0-0		0 0	0 0		0	0	0	0	0	-3			
	Coleman Boy Shaheed Med		00:22	0-0	0-0	0-0		0 0	0 0	0	0	0	0	0	0	-3 -3			
	Niko Broadwa		00:22	0-0	0-0	0-0		0 0	0 0	0	0	0	0	0	0	-3			
Team							1	0 1	1	0	Ť	0	Ē	. <u> </u>		·			
Total	ls			31-54	16-27	5-8	3 5	14 19	13 15	5 83	3 21	10	11	2	3	18			
											٦	Techr	nical	Fou	ls::N	ONE			
		Clem	GaTe		Points	fron	n	Clem	aTech	Pe	riod	by Pe	erio		oring	1			
Bigg	est lead		22 (2 nd 9	9:26)	Turno			16	30				st 2		TOT	1			
Best	Scoring Run		10(2 nd 9		Paint			30	24		Clore					1			
Best Lead	Changes		3		Secon			30 9	24 6	,	Clem	1 3		30	65				
Best Lead Time	Changes s Tied		3		Secon Fast B	reak		30 9 4	24 6 19	_	Clem aTec		5 3						
Best Lead Time	Changes		3		Secon	reak		30 9	24 6	_			5 3	30	65				
Best Lead Time Time	Changes s Tied	03:35	3		Secon Fast B	reak		30 9 4	24 6 19	_			5 3	30	65				
	Changes s Tied with Lead	03:35	3 335	7	Secon Fast B Bench	reak	S Official Ge 20	I Baskett borgia Cameror 20-21 Duk	24 6 19 10 10 10 stall Box S and Stall Box S a	G core t Du dium,	Final ke Durha	h 4	5 3	39	Offic	ials: C	Joug Shows, Ke		Durat Kipp
Best Lead Time Time	IChanges is Ted with Lead	03:35	3 3 3 33:5	cord: 7-	Secon Fast B Bench	FT	S Official Ge 11/28/21 20	I Basket orgia cameror 20-21 Duk	24 6 19 10 10 5 <b>Fech al</b> 8 Moor State Indoor State Be Merris B: <b>Fouls</b>	G core t Du dium,	Final ke Durha	m	5 3	Bic	offic offic	ials: C	Shoo	Game I ith Kimble, ting By I	Kipp Perio
Best Lead Time Time Time	IChanges 5 Tied with Lead IUESTATS INTERNATION	03:35 5	3 3 3 3 3 3 3 3 3 3 3 5 9 9 9 9 9 9 9 9	cord: 7	Secon Fast B Bench	FT M-A	S Officia Gé 01/26/21 20 Reb OR I	al Baskett orgia Cameror 20-21 Dub	24 6 19 10 10 5 <b>Fech ai</b> Indor 55 <b>Fech ai</b> Indor 55 <b>Fech ai</b> <b>Fouls</b> <b>PF FDU</b>	G Core - t Du dium, askett	Final ke Durha	m TO	5 : 4 : ST	Blo	Offic Offic	+/-	Shoo 1 st FG%	Game I ith Kimble, ting By I 10-31	Kipp Perio
	IChanges is Ted with Lead	03:35	3 3 3 33:5	cord: 7-	Secon Fast B Bench	FT	Officia Ge 01/26/2 20 Reb OR 1	I Basket orgia cameror 20-21 Duk	24 6 19 10 10 5 <b>Fech al</b> 8 Moor State Indoor State Be Merris B: <b>Fouls</b>	G core t Du dium, askett	Final ke Durha	m	4 :	Bic	offic offic		Shoo	Game I ith Kimble, ting By I 10-31	Kipp Perio
Rest Lead Time Time Time Coorg	IChanges is Ted with Lead IVESTATS Ease years is Tech - 68 Name Jordan Usher	03:35	Re Min F 33:51	cord: 7 FG M-A 4-9	Secon Fast B Bench 5 (3-3) 3P M-A 1-4	FT M-A 0-0	Officia Gé N/26/21 20 Reb 0 R I 1 2	al Baskett borgia Cameror 20-21 Duk counds Sor Tot 1 2	24 6 19 10 10 10 Fouls Fech al Fouls FF FD	G G COTE - L DU dium, askett	Final ke Durha edl	m TO 4	5 : 4 : 5 : 5 : 4 :	Bic BS 0	Offic BA 0	+/- -3	Shoo 1 st FG% 3PT%	Game I ith Kimble, ting By I 10-31 5 3-13	Kipp Perio
Best Lead Time Time Control Control Co	Changes 9 Tied 9 Tied with Lead UESTATS INTERPORT Interport Interport Interport Interport Interport Interport Interport Interport Interport Interport Interport Interport Interport Interport Interport Interport Interport Interport Interport Interport Interport Interport Interport Interport Interport Interport Interport Interport Interport Interport Interport Interport Interport Interport Interport Interport Interport Interport Interport Interport Interport Interport Interport Interport Interport Interport Interport Interport Interport Interport Interport Interport Interport Interport Interport Interport Interport Interport Interport Interport Interport Interport Interport Interport Interport Interport Interport Interport Interport Interport Interport Interport Interport Interport Interport Interport Interport Interport Interport Interport Interport Interport Interport Interport Interport Interport Interport Interport Interport Interport Interport Interport Interport Interport Interport Interport Interport Interport Interport Interport Interport Interport Interport Interport Interport Interport Interport Interport Interport Interport Interport Interport Interport Interport Interport Interport Interport Interport Interport Interport Interport Interport Interport Interport Interport Interport Interport Interport Interport Interport Interport Interport Interport Interport Interport Interport Interport Interport Interport Interport Interport Interport Interport Interport Interport Interport Interport Interport Interport Interport Interport Interport Interport Interport Interport Interport Interport Interport Interport Interport Interport Interport Interport Interport Interport Interport Interport Interport Interport Interport Interport Interport Interport Interport Interport Interport Interport Interport Interport Interport Interporte	3 03:35 5	Be         Min           F         30.51	cord: 7- FG M-A 4-9 6-17 2-9 2-4	Secon Fast B Bench 5 (3-3) 3P M-A 1-4 0-2 0-2 0-2 2-4	FT M-A 0-0 0-0 0-0	001112821 20 00 R I 2 0 0 0	30 9 4 17 17 17 20 20 21 20 20 21 20 20 21 20 20 21 20 20 21 20 20 21 20 20 20 20 20 20 20 20 20 20 20 20 20	24 6 19 10 70 <b>Foch</b> S Foch S	G G G G G G G G G G G G G G G G G G G	Final ke Durha kail AS	m TO 4 1 2 0	ST 3 1 1 0	Blc BS 0 3 0 0 0 0 0	0 65 83 0 0 1 1 0	+/- -3 -7 -11 -22	Shoo 1 st FG% 3PT% FT% 2 nd FG% 3PT%	Game I ith Kimble, 10-31 - 3-13 2-3 18-33 - 5-11	Nipp Perio
Best Lead Time Time Georg NO. 4 5 0 3 10	IChanges is Tied with Lead IVESTATS INESTATS INESTATS INESTATS INESTATS INESTATS INESTATS INESTATS INESTATS INESTATS INESTATS INESTATS INESTATS INESTATS INESTATS INESTATS INESTATS INESTATS INESTATS INESTATS INESTATS INESTATS INESTATS INESTATS INESTATS INESTATS INESTATS INESTATS INESTATS INESTATS INESTATS INESTATS INESTATS INESTATS INESTATS INESTATS INESTATS INESTATS INESTATS INESTATS INESTATS INESTATS INESTATS INESTATS INESTATS INESTATS INESTATS INESTATS INESTATS INESTATS INESTATS INESTATS INESTATS INESTATS INESTATS INESTATS INESTATS INESTATS INESTATS INESTATS INESTATS INESTATS INESTATS INESTATS INESTATS INESTATS INESTATS INESTATS INESTATS INESTATS INESTATS INESTATS INESTATS INESTATS INESTATS INESTATS INESTATS INESTATS INESTATS INESTATS INESTATS INESTATS INESTATS INESTATS INESTATS INESTATS INESTATS INESTATS INESTATS INESTATS INESTATS INESTATS INESTATS INESTATS INESTATS INESTATS INESTATS INESTATS INESTATS INESTATS INESTATS INESTATS INESTATS INESTATS INESTATS INESTATS INESTATS INESTATS INESTATS INESTATS INESTATS INESTATS INESTATS INESTATS INESTATS INESTATS INESTATS INESTATS INESTATS INESTATS INESTATS INESTATS INESTATS INESTATS INESTATS INESTATS INESTATS INESTATS INESTATS INESTATS INESTATS INESTATS INESTATS INESTATS INESTATS INESTATS INESTATS INESTATS INESTATS INESTATS INESTATS INESTATS INESTATS INESTATS INESTATS INESTATS INESTATS INESTATS INESTATS INESTATS INESTATS INFO INFO INFO INFO INESTATS INESTATS INESTATS INESTATS INESTATS INESTATS INESTATS INESTATS INESTATS INESTATS INESTATS INESTATS INESTATS INESTATS INESTATS INESTATS INESTATS INESTATS INESTATS INESTATS INESTATS INESTATS INESTATS INESTATS INESTATS INESTATS INESTATS INESTATS INESTATS INESTATS INESTATS INESTATS INESTATS INESTATS INESTATS INESTATS INESTATS INESTATS INESTATS INESTATS INESTATS INESTATS INESTATS INESTATS INESTATS INESTATS INESTATS INESTATS IN	3 03:35 5	Re 33:5 33:5 33:5 80:5 80:5 80:5 80:5 80:5 80:5 80:5 80:5 80:5 80:5 80:5 80:5 80:5 80:5 80:5 80:5 80:5 80:5 80:5 80:5 80:5 80:5 80:5 80:5 80:5 80:5 80:5 80:5 80:5 80:5 80:5 80:5 80:5 80:5 80:5 80:5 80:5 80:5 80:5 80:5 80:5 80:5 80:5 80:5 80:5 80:5 80:5 80:5 80:5 80:5 80:5 80:5 80:5 80:5 80:5 80:5 80:5 80:5 80:5 80:5 80:5 80:5 80:5 80:5 80:5 80:5 80:5 80:5 80:5 80:5 80:5 80:5 80:5 80:5 80:5 80:5 80:5 80:5 80:5 80:5 80:5 80:5 80:5 80:5 80:5 80:5 80:5 80:5 80:5 80:5 80:5 80:5 80:5 80:5 80:5 80:5 80:5 80:5 80:5 80:5 80:5 80:5 80:5 80:5 80:5 80:5 80:5 80:5 80:5 80:5 80:5 80:5 80:5 80:5 80:5 80:5 80:5 80:5 80:5 80:5 80:5 80:5 80:5 80:5 80:5 80:5 80:5 80:5 80:5 80:5 80:5 80:5 80:5 80:5 80:5 80:5 80:5 80:5 80:5 80:5 80:5 80:5 80:5 80:5 80:5 80:5 80:5 80:5 80:5 80:5 80:5 80:5 80:5 80:5 80:5 80:5 80:5 80:5 80:5 80:5 80:5 80:5 80:5 80:5 80:5 80:5 80:5 80:5 80:5 80:5 80:5 80:5 80:5 80:5 80:5 80:5 80:5 80:5 80:5 80:5 80:5 80:5 80:5 80:5 80:5 80:5 80:5 80:5 80:5 80:5 80:5 80:5 80:5 80:5 80:5 80:5 80:5 80:5 80:5 80:5 80:5 80:5 80:5 80:5 80:5 80:5 80:5 80:5 80:5 80:5 80:5 80:5 80:5 80:5 80:5 80:5 80:5 80:5 80:5 80:5 80:5 80:5 80:5 80:5 80:5 80:5 80:5 80:5 80:5 80:5 80:5 80:5 80:5 80:5 80:5 80:5 80:5 80:5 80:5 80:5 80:5 80:5 80:5 80:5 80:5 80:5 80:5 80:5 80:5 80:5 80:5 80:5 80:5 80:5 80:5 80:5 80:5 80:5 80:5 80:5 80:5 80:5 80:5 80:5 80:5 80:5 80:5 80:5 80:5 80:5 80:5 80:5 80:5 80:5 80:5 80:5 80:5 80:5 80:5 80:5 80:5 80:5 80:5 80:5 80:5 80:5 80:5 80:5 80:5 80:5 80:5 80:5 80:5 80:5 80:5 80:5 80:5 80:5 80:5 80:5 80:5 80:5 80:5 80:5 80:5 80:5 80:5 80:5 80:5 80:5 80:5 80:5 80:5 80:5 80:5 80:5 80:5 80:5 80:5 80:5 80:5 80:5 80:5 80:5 80:5 80:5 80:5 80:5 80:5 80:5 80:5 80:5 80:5 80:5 80:5 80:5 80:5 80	cord: 7- FG M-A 9 6-17 2-9 2-4 10-15	Secon Fast B Bench 5 (3-3) 3P M-A 1-4 0-2 0-3 2-4 3-5	FT M-A 0-0 0-0 0-0 3-3	Official Ge Beb 0 R I 1 2 0 0 1	30 9 4 17 17 17 20 20 21 20 21 21 1 2 12 14 3 3 4	24 6 19 10 10 <b>Fouls</b> <b>Fouls</b> <b>Fouls</b> <b>Fouls</b> <b>Fouls</b> <b>Fouls</b> <b>Fouls</b> <b>Fouls</b> <b>Fouls</b> <b>Fouls</b> <b>Fouls</b> <b>Fouls</b> <b>Fouls</b> <b>Fouls</b> <b>Fouls</b> <b>Fouls</b> <b>Fouls</b> <b>Fouls</b> <b>Fouls</b> <b>Fouls</b> <b>Fouls</b> <b>Fouls</b> <b>Fouls</b> <b>Fouls</b> <b>Fouls</b> <b>Fouls</b> <b>Fouls</b> <b>Fouls</b> <b>Fouls</b> <b>Fouls</b> <b>Fouls</b> <b>Fouls</b> <b>Fouls</b> <b>Fouls</b> <b>Fouls</b> <b>Fouls</b> <b>Fouls</b> <b>Fouls</b> <b>Fouls</b> <b>Fouls</b> <b>Fouls</b> <b>Fouls</b> <b>Fouls</b> <b>Fouls</b> <b>Fouls</b> <b>Fouls</b> <b>Fouls</b> <b>Fouls</b> <b>Fouls</b> <b>Fouls</b> <b>Fouls</b> <b>Fouls</b> <b>Fouls</b> <b>Fouls</b> <b>Fouls</b> <b>Fouls</b> <b>Fouls</b> <b>Fouls</b> <b>Fouls</b> <b>Fouls</b> <b>Fouls</b> <b>Fouls</b> <b>Fouls</b> <b>Fouls</b> <b>Fouls</b> <b>Fouls</b> <b>Fouls</b> <b>Fouls</b> <b>Fouls</b> <b>Fouls</b> <b>Fouls</b> <b>Fouls</b> <b>Fouls</b> <b>Fouls</b> <b>Fouls</b> <b>Fouls</b> <b>Fouls</b> <b>Fouls</b> <b>Fouls</b> <b>Fouls</b> <b>Fouls</b> <b>Fouls</b> <b>Fouls</b> <b>Fouls</b> <b>Fouls</b> <b>Fouls</b> <b>Fouls</b> <b>Fouls</b> <b>Fouls</b> <b>Fouls</b> <b>Fouls</b> <b>Fouls</b> <b>Fouls</b> <b>Fouls</b> <b>Fouls</b> <b>Fouls</b> <b>Fouls</b> <b>Fouls</b> <b>Fouls</b> <b>Fouls</b> <b>Fouls</b> <b>Fouls</b> <b>Fouls</b> <b>Fouls</b> <b>Fouls</b> <b>Fouls</b> <b>Fouls</b> <b>Fouls</b> <b>Fouls</b> <b>Fouls</b> <b>Fouls</b> <b>Fouls</b> <b>Fouls</b> <b>Fouls</b> <b>Fouls</b> <b>Fouls</b> <b>Fouls</b> <b>Fouls</b> <b>Fouls</b> <b>Fouls</b> <b>Fouls</b> <b>Fouls</b> <b>Fouls</b> <b>Fouls</b> <b>Fouls</b> <b>Fouls</b> <b>Fouls</b> <b>Fouls</b> <b>Fouls</b> <b>Fouls</b> <b>Fouls</b> <b>Fouls</b> <b>Fouls</b> <b>Fouls</b> <b>Fouls</b> <b>Fouls</b> <b>Fouls</b> <b>Fouls</b> <b>Fouls</b> <b>Fouls</b> <b>Fouls</b> <b>Fouls</b> <b>Fouls</b> <b>Fouls</b> <b>Fouls</b> <b>Fouls</b> <b>Fouls</b> <b>Fouls</b> <b>Fouls</b> <b>Fouls</b> <b>Fouls</b> <b>Fouls</b> <b>Fouls</b> <b>Fouls</b> <b>Fouls</b> <b>Fouls</b> <b>Fouls</b> <b>Fouls</b> <b>Fouls</b> <b>Fouls</b> <b>Fouls</b> <b>Fouls</b> <b>Fouls</b> <b>Fouls</b> <b>Fouls</b> <b>Fouls</b> <b>Fouls</b> <b>Fouls</b> <b>Fouls</b> <b>Fouls</b> <b>Fouls</b> <b>Fouls</b> <b>Fouls</b> <b>Fouls</b> <b>Fouls</b> <b>Fouls</b> <b>Fouls</b> <b>Fouls</b> <b>Fouls</b> <b>Fouls</b> <b>Fouls</b> <b>Fouls</b> <b>Fouls</b> <b>Fouls</b> <b>Fouls</b> <b>Fouls</b> <b>Fouls</b> <b>Fouls</b> <b>Fouls</b> <b>Fouls</b> <b>Fouls</b> <b>Fouls</b> <b>Fouls</b> <b>Fouls</b> <b>Fouls</b> <b>Fouls</b> <b>Fouls</b> <b>Fouls</b> <b>Fouls</b> <b>Fouls</b> <b>Fouls</b> <b>Fouls</b> <b>Fouls</b> <b>Fouls</b> <b>Fouls</b> <b>Fouls</b> <b>Fouls</b> <b>Fouls</b> <b>Fouls</b> <b>Fouls</b> <b>Fouls</b> <b>Fouls</b> <b>Fouls</b> <b>Fouls</b> <b>Fouls</b> <b>Fouls</b> <b>Fouls</b> <b>Fouls</b> <b>Fouls</b> <b>Fouls</b> <b>Fouls</b> <b>Fouls</b> <b>Fouls</b> <b>Fouls</b> <b>Fouls</b> <b>Fouls</b> <b>Fouls</b> <b>Fouls</b> <b>Fouls</b> <b>Fouls</b> <b>Fouls</b> <b>Fouls</b> <b>Fouls</b> <b>Fouls</b> <b>Fouls</b> <b>Fouls</b> <b>Fouls</b> <b>Fouls</b> <b>Fouls</b> <b>Fouls</b> <b>Fouls</b> <b>Fouls</b> <b>Fouls</b> <b>Fouls</b> <b>Fouls</b> <b>Fouls</b> <b>Fouls</b> <b>Fouls</b> <b>Fouls</b> <b>Fouls</b> <b>Fouls</b> <b>Fouls</b> <b>Fouls</b> <b>Fouls</b>	G G G G G G G G G G G G G G G G G G G	Final ke Durha al AS 1 6 1 0 5	m TO 4 1 2 0 3	ST 3 1 1 0 3	Bic BS 0 3 0 0 0 0 0	0 0 0 0 0 0 0 1 0 1 0 1 0 1	+/- -3 -7 -11 -22 -7	Shoo 1 st FG% 3PT% FT% 2 nd FG% 3PT% FT%	Game I ith Kimble, 10-31 3-13 2-3 18-33 5-11 2-2	Dural Kipp Perio
Best Lead Time Time Control Georg NO. 4 5 0 3 10	Changes 9 Tied With Lead With Lead UESTATS UESTATS 10 Tech - 68 Name Jordan Usher Michael Devo Bubba Parlaria José Alvarade Khalid Moore	03:35 03:35 5	Be         Min           F         33:5	cord: 7-7 FG MAA 4-9 2-4 10-15 3-7 3-7	5 (3-3) 5 (	FT M-A 0-0 0-0 0-0 0-0 0-0 1-2	S S S S S S S S S S S S S S	30 9 4 17 17 17 17 17 00000 00000 00000 00000 00000 000000 0000	24 6 19 10 10 <b>Fouls</b> Fouls Fouls Fouls 2 0 4 3 2 1 4 1 1	Core- t Du dium, askett TP 9 12 4 6 26 9	Final ke Durha adl 1 6 1 0 5 0	m TO 4 1 2 0 3 1	<b>ST</b> 3 1 1 0 3 0	Bic 339 0 39 0 3 0 0 0 0 0 0 2	00ffic 83 00ffic 88 0 1 1 0 1 0	+/- -3 -7 -11 -22 -7 9	Shoo 1 st FG% 3PT% FT% 2 nd FG% 3PT% FT% GM FG%	Game I ith Kimble, ting By I 10-31 3-13 2-3 18-33 5-11 2-2 28-64	Durat Kipp Perio
Best Lead Time Time Control Georg NO. 4 5 0 3 10	IChanges 9 Tied with Lead IUESTAT: INTERPORT Interport Interport Interport Interport Interport Interport Interport Interport Interport Interport Interport Interport Interport Interport Interport Interport Interport Interport Interport Interport Interport Interport Interport Interport Interport Interport Interport Interport Interport Interport Interport Interport Interport Interport Interport Interport Interport Interport Interport Interport Interport Interport Interport Interport Interport Interport Interport Interport Interport Interport Interport Interport Interport Interport Interport Interport Interport Interport Interport Interport Interport Interport Interport Interport Interport Interport Interport Interport Interport Interport Interport Interport Interport Interport Interport Interport Interport Interport Interport Interport Interport Interport Interport Interport Interport Interport Interport Interport Interport Interport Interport Interport Interport Interport Interport Interport Interport Interport Interport Interport Interport Interport Interport Interport Interport Interport Interport Interport Interport Interport Interport Interport Interport Interport Interport Interport Interport Interport Interport Interport Interport Interport Interport Interport Interport Interport Interport Interport Interport Interport Interport Interport Interport Interport Interport Interport Interport Interport Interport Interport Interport Interport Interport Interport Interport Interport Interport Interport Interport Interport Interport Interport Interport Interport Interport Interport Interport Interport Interport Interport Interport Interport Interport Interport Interport Interport Interport Interport Interport Interport Interport Interport Interport Interport Interport Interport Interport Interport Interport Interport Interport Inter	03:35 03:35 5	Re 33:5 33:5 33:5 80:5 80:5 80:5 80:5 80:5 80:5 80:5 80:5 80:5 80:5 80:5 80:5 80:5 80:5 80:5 80:5 80:5 80:5 80:5 80:5 80:5 80:5 80:5 80:5 80:5 80:5 80:5 80:5 80:5 80:5 80:5 80:5 80:5 80:5 80:5 80:5 80:5 80:5 80:5 80:5 80:5 80:5 80:5 80:5 80:5 80:5 80:5 80:5 80:5 80:5 80:5 80:5 80:5 80:5 80:5 80:5 80:5 80:5 80:5 80:5 80:5 80:5 80:5 80:5 80:5 80:5 80:5 80:5 80:5 80:5 80:5 80:5 80:5 80:5 80:5 80:5 80:5 80:5 80:5 80:5 80:5 80:5 80:5 80:5 80:5 80:5 80:5 80:5 80:5 80:5 80:5 80:5 80:5 80:5 80:5 80:5 80:5 80:5 80:5 80:5 80:5 80:5 80:5 80:5 80:5 80:5 80:5 80:5 80:5 80:5 80:5 80:5 80:5 80:5 80:5 80:5 80:5 80:5 80:5 80:5 80:5 80:5 80:5 80:5 80:5 80:5 80:5 80:5 80:5 80:5 80:5 80:5 80:5 80:5 80:5 80:5 80:5 80:5 80:5 80:5 80:5 80:5 80:5 80:5 80:5 80:5 80:5 80:5 80:5 80:5 80:5 80:5 80:5 80:5 80:5 80:5 80:5 80:5 80:5 80:5 80:5 80:5 80:5 80:5 80:5 80:5 80:5 80:5 80:5 80:5 80:5 80:5 80:5 80:5 80:5 80:5 80:5 80:5 80:5 80:5 80:5 80:5 80:5 80:5 80:5 80:5 80:5 80:5 80:5 80:5 80:5 80:5 80:5 80:5 80:5 80:5 80:5 80:5 80:5 80:5 80:5 80:5 80:5 80:5 80:5 80:5 80:5 80:5 80:5 80:5 80:5 80:5 80:5 80:5 80:5 80:5 80:5 80:5 80:5 80:5 80:5 80:5 80:5 80:5 80:5 80:5 80:5 80:5 80:5 80:5 80:5 80:5 80:5 80:5 80:5 80:5 80:5 80:5 80:5 80:5 80:5 80:5 80:5 80:5 80:5 80:5 80:5 80:5 80:5 80:5 80:5 80:5 80:5 80:5 80:5 80:5 80:5 80:5 80:5 80:5 80:5 80:5 80:5 80:5 80:5 80:5 80:5 80:5 80:5 80:5 80:5 80:5 80:5 80:5 80:5 80:5 80:5 80:5 80:5 80:5 80:5 80:5 80:5 80:5 80:5 80:5 80:5 80:5 80:5 80:5 80:5 80:5 80:5 80:5 80:5 80:5 80:5 80:5 80:5 80:5 80:5 80:5 80:5 80:5 80:5 80:5 80:5 80:5 80:5 80:5 80:5 80:5 80:5 80:5 80:5 80:5 80:5 80:5 80:5 80:5 80:5 80:5 80:5 80:5 80:5 80:5 80:5 80:5 80:5 80:5 80:5 80:5 80:5 80:5 80:5 80:5 80:5 80	cord: 7- FG M-A 9 6-17 2-9 2-4 10-15	Secon Fast B Bench 5 (3-3) 3P M-A 1-4 0-2 0-3 2-4 3-5	FT M-A 0-0 0-0 0-0 3-3	S Cofficia Ge OR I 20 OR I 1 2 0 0 1 0 0 0 0 0 0 0	30 9 4 17 17 17 20 20 21 20 21 21 1 2 12 14 3 3 4	24 6 19 10 10 <b>Fouls</b> <b>Fouls</b> <b>Fouls</b> <b>Fouls</b> <b>Fouls</b> <b>Fouls</b> <b>Fouls</b> <b>Fouls</b> <b>Fouls</b> <b>Fouls</b> <b>Fouls</b> <b>Fouls</b> <b>Fouls</b> <b>Fouls</b> <b>Fouls</b> <b>Fouls</b> <b>Fouls</b> <b>Fouls</b> <b>Fouls</b> <b>Fouls</b> <b>Fouls</b> <b>Fouls</b> <b>Fouls</b> <b>Fouls</b> <b>Fouls</b> <b>Fouls</b> <b>Fouls</b> <b>Fouls</b> <b>Fouls</b> <b>Fouls</b> <b>Fouls</b> <b>Fouls</b> <b>Fouls</b> <b>Fouls</b> <b>Fouls</b> <b>Fouls</b> <b>Fouls</b> <b>Fouls</b> <b>Fouls</b> <b>Fouls</b> <b>Fouls</b> <b>Fouls</b> <b>Fouls</b> <b>Fouls</b> <b>Fouls</b> <b>Fouls</b> <b>Fouls</b> <b>Fouls</b> <b>Fouls</b> <b>Fouls</b> <b>Fouls</b> <b>Fouls</b> <b>Fouls</b> <b>Fouls</b> <b>Fouls</b> <b>Fouls</b> <b>Fouls</b> <b>Fouls</b> <b>Fouls</b> <b>Fouls</b> <b>Fouls</b> <b>Fouls</b> <b>Fouls</b> <b>Fouls</b> <b>Fouls</b> <b>Fouls</b> <b>Fouls</b> <b>Fouls</b> <b>Fouls</b> <b>Fouls</b> <b>Fouls</b> <b>Fouls</b> <b>Fouls</b> <b>Fouls</b> <b>Fouls</b> <b>Fouls</b> <b>Fouls</b> <b>Fouls</b> <b>Fouls</b> <b>Fouls</b> <b>Fouls</b> <b>Fouls</b> <b>Fouls</b> <b>Fouls</b> <b>Fouls</b> <b>Fouls</b> <b>Fouls</b> <b>Fouls</b> <b>Fouls</b> <b>Fouls</b> <b>Fouls</b> <b>Fouls</b> <b>Fouls</b> <b>Fouls</b> <b>Fouls</b> <b>Fouls</b> <b>Fouls</b> <b>Fouls</b> <b>Fouls</b> <b>Fouls</b> <b>Fouls</b> <b>Fouls</b> <b>Fouls</b> <b>Fouls</b> <b>Fouls</b> <b>Fouls</b> <b>Fouls</b> <b>Fouls</b> <b>Fouls</b> <b>Fouls</b> <b>Fouls</b> <b>Fouls</b> <b>Fouls</b> <b>Fouls</b> <b>Fouls</b> <b>Fouls</b> <b>Fouls</b> <b>Fouls</b> <b>Fouls</b> <b>Fouls</b> <b>Fouls</b> <b>Fouls</b> <b>Fouls</b> <b>Fouls</b> <b>Fouls</b> <b>Fouls</b> <b>Fouls</b> <b>Fouls</b> <b>Fouls</b> <b>Fouls</b> <b>Fouls</b> <b>Fouls</b> <b>Fouls</b> <b>Fouls</b> <b>Fouls</b> <b>Fouls</b> <b>Fouls</b> <b>Fouls</b> <b>Fouls</b> <b>Fouls</b> <b>Fouls</b> <b>Fouls</b> <b>Fouls</b> <b>Fouls</b> <b>Fouls</b> <b>Fouls</b> <b>Fouls</b> <b>Fouls</b> <b>Fouls</b> <b>Fouls</b> <b>Fouls</b> <b>Fouls</b> <b>Fouls</b> <b>Fouls</b> <b>Fouls</b> <b>Fouls</b> <b>Fouls</b> <b>Fouls</b> <b>Fouls</b> <b>Fouls</b> <b>Fouls</b> <b>Fouls</b> <b>Fouls</b> <b>Fouls</b> <b>Fouls</b> <b>Fouls</b> <b>Fouls</b> <b>Fouls</b> <b>Fouls</b> <b>Fouls</b> <b>Fouls</b> <b>Fouls</b> <b>Fouls</b> <b>Fouls</b> <b>Fouls</b> <b>Fouls</b> <b>Fouls</b> <b>Fouls</b> <b>Fouls</b> <b>Fouls</b> <b>Fouls</b> <b>Fouls</b> <b>Fouls</b> <b>Fouls</b> <b>Fouls</b> <b>Fouls</b> <b>Fouls</b> <b>Fouls</b> <b>Fouls</b> <b>Fouls</b> <b>Fouls</b> <b>Fouls</b> <b>Fouls</b> <b>Fouls</b> <b>Fouls</b> <b>Fouls</b> <b>Fouls</b> <b>Fouls</b> <b>Fouls</b> <b>Fouls</b> <b>Fouls</b> <b>Fouls</b> <b>Fouls</b> <b>Fouls</b> <b>Fouls</b> <b>Fouls</b> <b>Fouls</b> <b>Fouls</b> <b>Fouls</b> <b>Fouls</b> <b>Fouls</b> <b>Fouls</b> <b>Fouls</b> <b>Fouls</b> <b>Fouls</b> <b>Fouls</b> <b>Fouls</b> <b>Fouls</b> <b>Fouls</b> <b>Fouls</b> <b>Fouls</b> <b>Fouls</b> <b>Fouls</b> <b>Fouls</b> <b>Fouls</b> <b>Fouls</b> <b>Fouls</b> <b>Fouls</b> <b>Fouls</b> <b>Fouls</b> <b>Fouls</b> <b>Fouls</b> <b>Fouls</b> <b>Fouls</b> <b>Fouls</b> <b>Fouls</b> <b>Fouls</b> <b>Fouls</b> <b>Fouls</b> <b>Fouls</b> <b>Fouls</b> <b>Fouls</b> <b>Fouls</b> <b>Fouls</b> <b>Fouls</b> <b>Fouls</b> <b>Fouls</b> <b>Fouls</b> <b>Fouls</b> <b>Fouls</b> <b>Fouls</b> <b>Fouls</b> <b>Fouls</b> <b>Fouls</b>	G G G G G G G G G G G G G G G G G G G	Final ke Durha al AS 1 6 1 0 5	m TO 4 1 2 0 3	ST 3 1 1 0 3	Bic BS 0 3 0 0 0 0 0	0 0 0 0 0 0 0 1 0 1 0 1 0 1	+/- -3 -7 -11 -22 -7	Shoo 1 st FG% 3PT% FT% 2 nd FG% 3PT% FT%	Game I ith Kimble, ting By I 10-31 3-13 2-3 18-33 5-11 2-2 28-64	Kipp Perio

Official Basketball Box Score - Final

NCAA					0			neron I 1 Duke				)urham /I									
Georgia Tech - 68		Ree	ord: 7-5	5 (3-3)												Offic	ials: De	oug Sl	hows, Keith	Kimble, Ki	pp Kissi
			FG	3P	FT	Ret			Fo		ΤР	AS	то	ST	Blo		+/-			ng By Pe	
4 Jordan Ushe	er F	Min 33:51	M-A 4-9	M-A 1-4	M-A 0-0	OR 1	DR 1	2 2	PF 2	FD 0	9	1	4	3	BS 0	<b>BA</b>	-3	1 ⁵	FG%	10-31 3-13	32.3
4 Jordan Ushe 5 Moses Wrigi			4-9 6-17	0-2	0-0		1 12	2	4	3	9	1	4	3	3	1	-3		3PT% FT%	3-13 2-3	23.1
0 Michael Dev			2-9	0-2	0-0	0	3	3	2	1	4	1	2	1	0	1	-11	0.0	d FG%	18-33	54.
3 Bubba Parha			2-4	2-4	0-0	0	1	1	4	1	6	0	0	0	0	0	-22	2	3PT%	5-11	45
10 Jose Alvarad			10-15	3-5	3-3	1	3	4	2	3	26	5	3	3	0	1	-7		FT%	2-2	10
12 Khalid Moore		27:10	3-7	2.6	1-2	0	2	2	1	1	9	0	1	0	2	0	9	GI	M FG%	28-64	43.4
1 Kyle Sturdiva		10:25	1-3	0-0	0-0	0	1	1	2	1	2	2	0	0	0	0	6	ũ.,	3PT%	8-24	33.
Team						1	0	1			0		0	- 1	-		-		FT%	4-5	80.
Fotals			28-64	8-24	4-5	5	23	28	17	10	68	15	11	8	5	3	-7		Dead	Ball Rebo	unds:
												Т	echn	ical	Fou	ls::N	ONE				
Ouke - 75		Rec	ord: 6-5	5 (4-3)																	
			FG	3P	FT	R	ebo	unds	F	ouls			-	~	Blo	ocks			Shooti	ng By Pe	riod
NO. Name		Min	M-A	M-A	M-A	OF	DF	1 101	r PF	FD	TP	AS	то	ST	BS	BA	+/-	1 ⁵	FG%	13-33	39.4
0 Wendell Mod	re Jr. F	29:15	1-5	0-0	2-2	0	4	4	3	2	4	3	4	0	0	0	-2		3PT%	3-9	33.3
1 Jalen Johnso	on F	24:00	7-11	0-1	4-6	0	6	6	2	3	18	2	3	3	2	0	10		FT%	4-4	10
21 Matthew Hur	t F	37:50	6-11	1-4	4-6	2	6	8	0	7	17	1	2	0	0	0	7	2 ⁿ	d FG%	13-25	52.
2 DJ Steward	G	37:50	5-12	3-6	6-6	1	4	5	1	4	19	3	0	1	1	1	7		3PT%	2-7	28.
3 Jeremy Roa			0-3	0-3	0-0	0		1	3		0	0	2	1	0	0	3		FT%	14-18	77.
14 Jordan Gold		35:00	4-7	1-1	2-2	2		5	1	1	11	7	1	2	0	2	13	GI	M FG%	26-58	44.8
15 Mark William	s	12:33	3-6	0-0	0-0	3			0		6	0	0	1	0	2	-3		3PT%	5-16	31.3
13 Joey Baker		02:05	0-2	0-1	0-0	0		0	0		0	0	1	0	0	0	0		FT%	18-22	81.8
5 Jaemyn Bral		02:10	0-1	0-0	0-0	1	1	2	0		0	0	0	0	0	0	0		Dead	Ball Rebo	unds:
34 Henry Colem	nan III	03:24	0-0	0-0	0-0	2	1	1	0	0	0	0	0	0	0	0	0				
Team			00.50	5 40	10.0	_	32	5 43			75	10		0	0	5					
Totals			26-58	5-16	18-2	2 11	32	2 43	10	) 17	75	16	14	8	3	5	7				
												т	echn	ical	Fou	ls::N	ONE				
	TECH	DUK		Points	s fror	n	TE	СН	DUK	E	Dor	iod b	v Do	riad	C.o.	rina	1				
	4 (1 st 8:22) 1	1 (2 nd 1		Turno		-	1	8	12		Fei	100 D	1st	2n		TOT					
Biggest lead	4 (1 0.22) 1		1.22)	Paint			:	32	36					1	-	-					
	. (	2(2nd 19		-	nd Ch	anc		4	8		TE	СН	25	43	3	68					
Biggest lead Best Scoring Rui Lead Changes	. (	2(2 nd 19 4		Secor									-	-							
	7(1 st 12:57) 1	4		Secor Fast E		s		13	15			JKE	33	42		75					

 
 Record: 74 (3-2)

 Min
 M-A
 M-A
 No
 Rebounds
 Fouls
 TP

 F 38.07
 7.11
 24
 34
 0
 0
 6
 6
 1
 3
 19

 F 38.07
 7.11
 24
 34
 0
 6
 6
 1
 3
 19

 G 26:14
 1.8
 1.3
 0
 0
 2
 2
 1
 1
 3

 G 26:24
 1.4
 1.8
 1.0
 0
 0
 2
 2
 1
 2
 3
 4
 1
 1

 G 26:24
 1.1
 1.00
 0
 5
 5
 2
 1
 3
 1
 2

 G 40:00
 1.2
 2.2
 0.0
 0.0
 0
 2
 2
 1
 2

 I209
 2.2
 0.0
 0.0
 0
 1
 1
 0
 0

 V7:56
 0.1
 0.4
 0.0
 1
 1
 1
 0 50.0% 62.5% 75% 40.0% 57.1% 100% 45.3% 60.0% 83.3% 
 AS
 IO
 SI
 BS
 BA
 +

 1
 0
 1
 3
 1
 3
 2
 1
 0
 5
 3
 -9
 3
 -7
 0
 0
 1
 0
 0
 3
 -7
 0
 0
 1
 0
 0
 -2
 8
 2
 6
 0
 3
 -7
 0
 0
 1
 0
 0
 -2
 8
 0
 1
 0
 0
 -2
 8
 0
 1
 0
 0
 -2
 8
 0
 1
 0
 0
 -2
 6
 0
 0
 -2
 6
 0
 0
 -2
 6
 0
 0
 -2
 6
 0
 0
 0
 1
 0
 0
 0
 6
 0
 -2
 6
 0
 0
 0
 0
 1
 0
 0
 0
 0
 1
 0
 0
 0
 1
 0
 0
 0
 0

 st
 FG%
 14-28

 3PT%
 5-8

 PT
 3-4

 Ind
 FG%
 10-25

 3PT%
 4-7

 FT%
 2-2

 SM FG%
 24-53

 3PT%
 9-15

 FT%
 5-6

 Decred Fall Repho
 A Jordan Usher
 Jordan Usher
 Moses Wright
 Michael Devoe
 Bubba Parham
 Jose Alvarado
 Khalid Moore
 Kkle Sturdivant
 Team Team Totals 24-53 9-15 5-6 3 22 25 11 8 62 12 6 8 8 7 -2 Dead Ball Re Technical Fouls::NONE 
 Becord: 10-2 (5-1)

 FG
 3PA
 FOLIS
 TO IST BIOCKS: VOID

 F 35:28
 9:12
 45
 01
 07
 FF
 70
 83
 70
 87
 BioCks
 +/

 F 35:28
 9:12
 45
 01
 0
 6
 6
 1
 3
 22
 0
 2
 1
 1
 0
 7
 F
 F
 26
 3
 1
 1
 18
 2
 0
 0
 7
 6
 3
 3
 1
 1
 1
 3
 0
 0
 2
 1
 1
 0
 3
 0
 0
 2
 1
 6
 3
 3
 1
 1
 1
 3
 9
 0
 0
 0
 1
 1
 1
 0
 0
 1
 1
 0
 0
 1
 1
 0
 0
 0
 0
 0
 0
 0
 0
 0
 0
 0
 0
 0</ Virginia - 64 NO. Name 10 Sam Hauser 30 Jay Huff 0 Kihei Clark 2 Reece Beekman 25 Trey Murphy III 13 Casey Morsell 13 Tomas Woldelensae 22 Francisco Caffaro Team Shooting By Period 
 Shooting By Period

 1^{at} FO%
 1.2.6
 50.0%

 3PT%
 4.9
 44.4%

 FT%
 2.3
 66.7%

 2mf FO%
 1.2.6
 46.2%

 FT%
 4.9
 44.4%

 FT%
 4.4
 100%

 GM FG%
 25.52
 48.1%

 FT%
 6.7
 85.7%

 Dead Ball Rebounds: 0.1
 1
 Team Totals 
 25-52
 8-18
 6-7
 6
 26
 32
 8
 11
 64
 14
 9
 2
 7
 8
 2
 Technical Fouls::NONE GT UVA Points fromGTUVATurnovers117Paint2628Second Chance55Fast Breaks94Bench413 Period by Period Scoring 1st 2nd TOT 
 Biggest lead
 11 (2nd 15:26)
 4 (1st 13:08)

 Best Scoring Run
 10(1st 5:30)
 9(1st 13:08)
 GT 36 26 62

Official Basketball Box Score - Final Georgia Tech at Virginia 01/23/21 John Paul Jones Arena, Charlottesvi #13 Virginia vs. Georgia Tech

7-4 (3-2

vile, Va.

UVA 32 32

64

AS TO ST Blocks BS BA +/-

NCAA

Georgia Tech

NO. Name

Lead Changes Times Tied Time with Lead

4 06:01

29:46

In         Apple	e						01/30/	21 McC+	mish P	wiion	a Te	ta								At	tendar		
	lorida St 65											ta				015	iale I		Zoharte	Mark Sc	hnur h	Matt De	
			Re																				
	NO. Name		Min								ΤР	AS	то	sт			+/-	15				iod 34.5	
5       8.6. kops/kop       C       1.0.0.0.0.0.0.0.0.0.0.0.0.0.0.0.0.0.0.0	1 RaiQuan Gra		F 34:25	7-10	0-0	5-8	3	69	3	4					1	0		Ľ	3PT9	6 2-1	з	25.0	
																		on				57.1	
	0 RayQuan Ev	ans C	3 27:17	1-6	0-0	3-4	2		0	2	5		3	1	0	1	-5	2	3PT9	6 1-1		16.7	
42       Straner Vanou       657       3.7       0.0       1       1       1       1       1       1       1       1       1       1       1       1       1       1       1       1       1       1       1       1       1       1       1       1       1       1       1       1       1       1       1       1       1       1       1       1       1       1       1       1       1       1       1       1       1       1       1       1       1       1       1       1       1       1       1       1       1       1       1       1       1       1       1       1       1       1       1       1       1       1       1       1       1       1       1       1       1       1       1       1       1       1       1       1       1       1       1       1       1       1       1       1       1       1       1       1       1       1       1       1       1       1       1       1       1       1       1       1       1       1       1       1       1																						62.5	
01         0.1         0.1         0.1         0.1         0.1         0.1         0.1         0.1         0.1         0.1         0.1         0.1         0.1         0.1         0.1         0.1         0.1         0.1         0.1         0.1         0.1         0.1         0.1         0.1         0.1         0.1         0.1         0.1         0.1         0.1         0.1         0.1         0.1         0.1         0.1         0.1         0.1         0.1         0.1         0.1         0.1         0.1         0.1         0.1         0.1         0.1         0.1         0.1         0.1         0.1         0.1         0.1         0.1         0.1         0.1         0.1         0.1         0.1         0.1         0.1         0.1         0.1         0.1         0.1         0.1         0.1         0.1         0.1         0.1         0.1         0.1 <th0.1< th="">         0.1         0.1         0.1         0.1         0.1         0.1         0.1         0.1         0.1         0.1         0.1         0.1         0.1         0.1         0.1         0.1         0.1         0.1         0.1         0.1         0.1         <th0.1< th=""> <th0.1< th=""> <th0.1< th=""></th0.1<></th0.1<></th0.1<></th0.1<>																		GI				42.9	
																						60.9	
end         of with the second se											· ·				-				Dea	d Ball F	Rebour	nds: 6	
Product Fuel         Technical Fourie: NONE           One wate from the field of the field	eam	on	01.10				1	3 4			0		0				-						
Nome         Record: 95:03           00. Name         1         Nome         1         Nome	otals			24-56	3-14	14-23	15	24 39	22	17	65												
No. Name         Min         Na.         Ma.         Na.         Na	eorgia Tech - 76		Re						-									_					
5         Mode Wright F         58         BaseD         Bot of BaseD         7         1         6         7         2         8         2         1         6         1         1         First         7         0         5         Mode Marco         1         1         1         1         1         1         1         1         1         1         1         1         1         1         1         1         1         1         1         1         1         1         1         1         1         1         1         1         1         1         1         1         1         1         1         1         1         1         1         1         1         1         1         1         1         1         1         1         1         1         1         1         1         1         1         1         1         1         1         1         1         1         1         1         1         1         1         1         1         1         1         1         1         1         1         1         1         1         1         1 <th1< th="">         1         1         1</th1<>				M-A	M-A	M-A	OR	DR TO	TPF	FD		-	-	-	BS	ва		1 st	FG%	12-3	31	38.7	
12       Kraid Moore       6       600       6       6       7       8       8       8       1       1       1       1       1       1       1       1       1       1       1       1       1       1       1       1       1       1       1       1       1       1       1       1       1       1       1       1       1       1       1       1       1       1       1       1       1       1       1       1       1       1       1       1       1       1       1       1       1       1       1       1       1       1       1       1       1       1       1       1       1       1       1       1       1       1       1       1       1       1       1       1       1       1       1       1       1       1       1       1       1       1       1       1       1       1       1       1       1       1       1       1       1       1       1       1       1       1       1       1       1       1       1       1       1       1       1       1																							
0         Model Alega 3         8         1         1         1         1         1         1         1         1         1         1         1         1         1         1         1         1         1         1         1         1         1         1         1         1         1         1         1         1         1         1         1         1         1         1         1         1         1         1         1         1         1         1         1         1         1         1         1         1         1         1         1         1         1         1         1         1         1         1         1         1         1         1         1         1         1         1         1         1         1         1         1         1         1         1         1         1         1         1         1         1         1         1         1         1         1         1         1         1         1         1         1         1         1         1         1         1         1         1         1         1         1         1         1         <		1	F 32:24	0-2	0-2	2-2	0	3 3	4		2	1	3		0		-1	2 ⁿ				50.0	
24       Roding Monard       04.37       0.0       0.0       1       1.2       1       1       0.0       0.0       0.0       0.0       0.0       0.0       0.0       0.0       0.0       0.0       0.0       0.0       0.0       0.0       0.0       0.0       0.0       0.0       0.0       0.0       0.0       0.0       0.0       0.0       0.0       0.0       0.0       0.0       0.0       0.0       0.0       0.0       0.0       0.0       0.0       0.0       0.0       0.0       0.0       0.0       0.0       0.0       0.0       0.0       0.0       0.0       0.0       0.0       0.0       0.0       0.0       0.0       0.0       0.0       0.0       0.0       0.0       0.0       0.0       0.0       0.0       0.0       0.0       0.0       0.0       0.0       0.0       0.0       0.0       0.0       0.0       0.0       0.0       0.0       0.0       0.0       0.0       0.0       0.0       0.0       0.0       0.0       0.0       0.0       0.0       0.0       0.0       0.0       0.0       0.0       0.0       0.0       0.0       0.0       0.0       0.0       0.0																		Ē	3PT%	6 5-1	2	41.7	
1       Kyle Skundkant       1518       23       0       0       0       1       2       1       1       1       1       1       1       1       1       1       1       1       1       1       1       1       1       1       1       1       1       1       1       1       1       1       1       1       1       1       1       1       1       1       1       1       1       1       1       1       1       1       1       1       1       1       1       1       1       1       1       1       1       1       1       1       1       1       1       1       1       1       1       1       1       1       1       1       1       1       1       1       1       1       1       1       1       1       1       1       1       1       1       1       1       1       1       1       1       1       1       1       1       1       1       1       1       1       1       1       1       1       1       1       1       1       1       1       1       1																		G				70.6	
Online         125-57         7.24         19.26         10         19         20         17         22         10         14         14         3         11           ingest lead         (11*1103)         (22*027)         10         10         12         24         10         10         10         10         10         10         10         10         10         10         10         10         10         10         10         10         10         10         10         10         10         10         10         10         10         10         10         10         10         10         10         10         10         10         10         10         10         10         10         10         10         10         10         10         10         10         10         10         10         10         10         10         10         10         10         10         10         10         10         10         10         10         10         10         10         10         10         10         10         10         10         10         10         10         10         10         10         10	1 Kyle Sturdiva						0	0 0	1		4		2					Ĩ	3PT9	6 7-2	4	29.2	
Instrument         Technical Fouls:NONE           iggest lead         6 (1*1105) [3 (2**0.57)         Immoving 12 (2*1)         Immoving 12 (				25-57	7-24	19-25				22		19		14	3	3	11	L					
Index         Index <th< td=""><td></td><td>501</td><td><u> </u></td><td></td><td></td><td></td><td>_</td><td></td><td></td><td></td><td></td><td>Те</td><td></td><td></td><td></td><td>s::NC</td><td>ONE</td><td></td><td></td><td></td><td></td><td></td></th<>		501	<u> </u>				_					Те				s::NC	ONE						
Official Baskethull Box Score - Field         Same The diagonal of the score of	iggest lead			0.070			I			h	Peri	od by											
Note of the second of	est Scoring Run	/		34)	Paint			36	30			217											
Ime with Lead         12.28         24.12         Bench         22         4         Ual loch         33         43         75           Official Dasketball Box Score - Final         Game Time 8.0           Notro Dame at Georgia Tech         Game Time 8.0           Notro Dame at Georgia Tech         Game Duation           Colspan="4">Min For 38         Fr As for or motion for the statestat           Official Colspan="4">Interface           Official Colspan="4">Colspan="4">Game Duation           Colspan="4">Colspan="4">Colspan="4">Colspan="4">Colspan="4">Colspan="4">Colspan="4">Colspan="4">Colspan="4">Colspan="4">Colspan="4">Colspan="4">Colspan="4">Colspan="4">Colspan="4">Colspan="4">Colspan="4">Colspan= 4           Colspan="4">Colspan="4">Colspan="4">Colspan="4">Colspan="4">Colspan="4">Colspan="4">Colspan="4">Colspan="4">Colspan="4">Colspan="4">Colspan="4">Colspan="4">Colspan="4">Colspan="4">Colspan="4">Colspan="4">Colspan="4">Colspan="4">Colspan="4">Colspan="4">Colspan="4">Colspan="4">Colspan="4">Colspan="4">Colspan="4">Colspan="4">Colspan="4">Colspan="4">Colspan="4">Colspan="4">Colspan="4">Colspan="4">Colspan="4">Colspan="4">Colspan="4">Colspan="4">Colspan="4">Colspan="4">Colspan="4">Colspan="4">Colspan="4">Colspan="4">Colspan="4">Colspan="4">Colspan="4">Colspan="4">Colspan="4">Colspan="4">Colspan="4">Colspan="4">Colspan="4" <colspan="4">Colspan="4"<colspan="4">Colspan="4"<colspan="4">Colspan="4"<colspan="4">Colspan="4"<colspan="4">Colspan="4"<colspan="4">Colspan= 4            <td c<="" td=""><td></td><td></td><td></td><td></td><td></td><td></td><td></td><td></td><td></td><td>] </td><td>F</td><td>50</td><td>26</td><td>3</td><td>9</td><td>65</td><td></td><td></td><td></td><td></td><td></td><td></td></td></colspan="4"></colspan="4"></colspan="4"></colspan="4"></colspan="4"></colspan="4">	<td></td> <td></td> <td></td> <td></td> <td></td> <td></td> <td></td> <td></td> <td></td> <td>] </td> <td>F</td> <td>50</td> <td>26</td> <td>3</td> <td>9</td> <td>65</td> <td></td> <td></td> <td></td> <td></td> <td></td> <td></td>										]	F	50	26	3	9	65						
Official Baskebal Box Score - Final Notro Dame at Georgia Tech 2002 / Maria Baskebal         Score - Final Control Dame at Georgia Tech 2002 / Maria Baskebal         Score - Final Control Dame at Georgia Tech 2002 / Maria Baskebal         Score - Final Control Dame at Georgia Tech 2002 / Maria Baskebal         Score - Final Control Dame at Georgia Tech 2002 / Maria Baskebal         Score - Final Control Dame at Georgia Tech 2002 / Maria Baskebal         Score - Final Control Dame at Georgia Tech 2002 / Maria Baskebal         Score - Final Control Dame at Georgia Tech 2002 / Maria Baskebal         Score - Final Control Dame at Georgia Tech 2002 / Maria Baskebal         Score - Final Control Dame at Georgia Tech 2002 / Maria Baskebal         Score - Final Control Dame at Georgia Tech 2002 / Maria Baskebal         Score - Final Control Dame at Georgia Tech 2002 / Maria Baskebal         Score - Final Control Dame at Georgia Tech 2002 / Final Georgia 2002 / Fin							•			+	Gal	Tech	33	4	3	76							
Notro         Description         Description         Description         Description           Unit 10 model         Fig. 4 model         10 model </th <th></th>																							
No         No         Find         No         N																							
No.         No. <th>NCAA</th> <th></th> <th></th> <th></th> <th></th> <th>N</th> <th>otre</th> <th>Dame 1 McCarr</th> <th>at G ish Pav</th> <th>eorg ilion, /</th> <th><b>gia T</b> Atlanta</th> <th>ech</th> <th></th> <th></th> <th></th> <th></th> <th></th> <th></th> <th></th> <th>Gan</th> <th>ne Dura</th> <th>ation</th>	NCAA					N	otre	Dame 1 McCarr	at G ish Pav	eorg ilion, /	<b>gia T</b> Atlanta	ech								Gan	ne Dura	ation	
11       Juxan Durham       F       25:14       8.9       0.0       2.3       2.5       7       1       4       18       3       3       0       1       0       1.0       0.1       0       1.0       0.1       0       1.0       0.1       0       1.0       0.1       0       0       0       0       0       0       0       0       0       0       0       0       0       0       0       0       0       0       0       0       0       0       0       0       0       0       0       0       0       0       0       0       0       0       0       0       0       0       0       0       0       0       0       0       0       0       0       0       0       0       0       0       0       0       0       0       0       0       0       0       0       0       0       0       0       0       0       0       0       0       0       0       0       0       0       0       0       0       0       0       0       0       0       0       0       0       0       0       0	e					N	otre	Dame 1 McCarr	at G ish Pav	eorg ilion, /	<b>gia T</b> Atlanta	ech			Of	ficials	E BII C	ovingt	on, Jr., 1	Gan A	ttenda	ation ince:	
141       Nate       F3 440       113       4-6       1-2       3       0       3       2       1       1       0       2       0       0       0       0       0       0       0       0       0       0       0       0       0       0       0       0       0       0       0       0       0       0       0       0       0       0       0       0       0       0       0       0       0       0       0       0       0       0       0       0       0       0       0       0       0       0       0       0       0       0       0       0       0       0       0       0       0       0       0       0       0       0       0       0       0       0       0       0       0       0       0       0       0       0       0       0       0       0       0       0       0       0       0       0       0       0       0       0       0       0       0       0       0       0       0       0       0       0       0       0       0       0       0       0	otre Dame - 80			FG	3P	N ) FT	otre 2/06/2 2	Dame 1 McCarr 2020-21 I	at G ish Pav Men's B	eorg ilion, / asket	gia T Atlanta ball	GA	то	ST	Blo	cks			Sho	Gan A J. Des: oting E	ai, Ray	ation ince: mie S riod	
3       Prentiss Hubb       G       40:00       6:15       26       1:2       0       3       1       2       15       10       5       2       1       1       2       1       1       2       1       1       2       1       1       2       1       1       2       1       1       2       1       1       2       1       1       2       1       1       2       1       1       2       1       1       1       2       0       1       1       1       2       0       1       1       0       0       5       5       5       1       1       1       0       0       1       1       0       0       1       1       0       0       1       1       0       0       1       1       0       0       1       1       1       1       0       1       1       0       1       1       1       1       1       1       1       1       1       1       1       1       1       1       1       1       1       1       1       1       1       1       1       1       1       1       1	otre Dame - 80	m	Min	FG M-A	3P M-A	N FT M-A	Otre	Dame	at G ish Pav Men's B Foi F PF	eorg iion, / asket uls FD	gia T Atlanta ball	AS			Blo BS	CKS BA	+/-		Sho FG%	Gan A J.J. Des oting E	ai, Rayı N <b>y Per</b>	nce: mie Sl riod 65.5	
22 Dane Goodwin       G       3736       4.6       1.2       4.4       0       3       3       1       2       13       0       0       0       5       Comma Cigano Cigan	otre Dame - 80 NO. Name 11 Juwan Durha 14 Nate Laszew	ski	Min F 25:14 F 34:40	FG M-A 8-9 11-13	3P M-A 0-0 4-6	N FT M-A 2-3 1-2	otre 12/06/2: Reb OR 1 2 1	Dame 1 McCarr 2020-211 00000ds 000 TO 5 7 2 3	at Generation of the second se	uls FD 4 3	tre TP 18 27	ech , GA AS 3 1	3 1	0 0	Blo BS 1 2	Cks BA 0 0	+/- -10 0	15	Sho FG% 3PT FT%	Gan A.J. Des oting E 5 19- 5 6- 6 6-	ai, Rayı <b>19 Per</b> 29 13 7	mie S riod 46.1 85.1	
Sormac Ryan         27:00         25         92         12         0         6         6         3         5         1         1         0         0         10           oam         2         0         6         6         3         5         1         2         0         0         10           otals         32.54         7.18         9.13         5         21         26         9         16         80         20         11         5         4         2         2         0         0         Technical         Bioding By Period           Technical Colspan="4">Technical Colspan="4">All for Bar for Figure For         Forus         Technical Colspan="4">Technical Colspan="4">Technical Colspan="4">Technical Colspan="4"           0         Notes and Users         64         7.14         8.1         0         1         1         1         2         5         0         1         7.14         5.8         2.3         2         1         1         0         0         1         7.14         5.8         5.3         5.8         1         1         2         5         1         1         2         2         3         1         1         1         1 </td <td>otre Dame - 80 NO. Name 11 Juwan Durha 14 Nate Laszew 2 Trey Wertz</td> <td>ski (</td> <td>Min F 25:14 F 34:40 G 18:15</td> <td>FG M-A 8-9 11-13 0-4</td> <td>3P M-A 0-0 4-6 0-1</td> <td>N FT M-A 2-3 1-2 0-0</td> <td>0tre 22/06/2 2 0R 1 2 1 0</td> <td>Dame 1 McCarr 2020-211 00Unds 0R TO 5 7 2 3 0 0</td> <td>at Generation Stress Former's B</td> <td>uls FD 4 0</td> <td>tre TP 18 27 0</td> <td>AS 3 1 0</td> <td>3 1 0</td> <td>0 0 0</td> <td>Blo BS 1 2 0</td> <td><b>cks</b> BA 0 1</td> <td>+/- -10 0 -7</td> <td>15</td> <td>Sho FG% 3PT FT%</td> <td>Gan A.J. Des: bting E 5 19- % 6- 6 5 5 13-</td> <td>ne Dura ttenda ni, Ray <b>1y Per</b> 29 13 .7 .25</td> <td>mie S riod 65.1 46.1 85.7 52.1</td>	otre Dame - 80 NO. Name 11 Juwan Durha 14 Nate Laszew 2 Trey Wertz	ski (	Min F 25:14 F 34:40 G 18:15	FG M-A 8-9 11-13 0-4	3P M-A 0-0 4-6 0-1	N FT M-A 2-3 1-2 0-0	0tre 22/06/2 2 0R 1 2 1 0	Dame 1 McCarr 2020-211 00Unds 0R TO 5 7 2 3 0 0	at Generation Stress Former's B	uls FD 4 0	tre TP 18 27 0	AS 3 1 0	3 1 0	0 0 0	Blo BS 1 2 0	<b>cks</b> BA 0 1	+/- -10 0 -7	15	Sho FG% 3PT FT%	Gan A.J. Des: bting E 5 19- % 6- 6 5 5 13-	ne Dura ttenda ni, Ray <b>1y Per</b> 29 13 .7 .25	mie S riod 65.1 46.1 85.7 52.1	
Barn         2         0         2         0         0         0         0         0         0         0         0         0         0         0         0         0         0         0         0         0         0         0         0         0         0         0         0         0         0         0         0         0         0         0         0         0         0         0         0         0         0         0         0         0         0         0         0         0         0         0         0         0         0         0         0         0         0         0         0         0         0         0         0         0         0         0         0         0         0         0         0         0         0         0         0         0         0         0         0         0         0         0         0         0         0         0         0         0         0         0         0         0         0         0         0         0         0         0         0         0         0         0         0         0         0         0	NO. Name 11 Juwan Durha 14 Nate Laszew 2 Trey Wertz 3 Prentiss Hub 23 Dane Goodw	ski ( b ( in (	Min F 25:14 F 34:40 3 18:15 3 40:00 3 37:36	FG M-A 8-9 11-13 0-4 6-15 4-6	3P M-A 0-0 4-6 0-1 2-6 1-2	N FT M-A 2-3 1-2 0-0 1-2 4-4	otre 22/06/2 32 0 0 0 0 0 0	Dame 1 McCarr 2020-211 DR TO 5 7 2 3 0 0 3 3 3 3	At Generation At Generation At Generation At Generation At the second state of the sec	eorg ilion, J asket FD 4 3 0 2 2	<b>TP</b> 18 27 0 15 13	ech , GA 3 1 0 10 3	3 1 0 5 0	0 0 0 2 1	Blo BS 1 2 0 1 0	<b>cks</b> BA 0 1 1 0	+/- -10 0 -7 -2 -5	15	Sho 3PT 5T% 6d FG% 3PT	Gan A.J. Des: oting E 5 19 % 6- 6 6- 5 13- % 1-	ai, Rays Ay Per 229 13 -7 -25 -5	mie S riod 65. 46. 85. 52.	
Vol. Name         Microsoft S         S2-54         7-18         9-13         5-21         26         9         16         80         201         11         5         4         2         2         Dead Ball Rebounds:           Technical Fouls::NONE           Statistical Carbon           A         Technical Fouls::NONE           Statistical Carbon         Statistical Carbon           Statistical Carbon         Statistical Carbon         Technical Carbon         Statistical Carbon           10         Joce Alvarado         G         31/24         36         1         1         0         1         0         1         0         0         0         0         2         1         1         0         1         0         0         0         0         0         0	No. Name No. Name 11 Juwan Durha 14 Nate Laszew 2 Trey Wertz 3 Prentiss Hub 23 Dane Goodw 13 Nikola Djogo	ski ( b () in ()	Min F 25:14 F 34:40 G 18:15 G 40:00 G 37:36 17:15	FG M-A 8-9 11-13 0-4 6-15 4-6 1-2	3P M-A 0-0 4-6 0-1 2-6 1-2 0-1	N FT M-A 2-3 1-2 0-0 1-2 4-4 0-0	0tre 02/06/2	Dame 1 McCarr 2020-211 00Unds 0R TO 5 7 2 3 0 0 3 3 3 3 2 2	at Generat Generat Generat Generat Generat Generation Parameters Beneration Beneratio Beneration Beneration Be	uls FD 4 3 0 2 2 0	<b>TP</b> 18 27 0 15 13 2	AS 3 1 0 10 3 0	3 1 0 5 0 0	0 0 2 1 1	Blo BS 1 2 0 1 0 0 0 0	<b>cks</b> <b>BA</b> 0 1 1 0 0	+/- -10 0 -7 -2 -5 4	1 [±] 2 ^r	Sho FG% 3PT FT% d FG% 3PT FT% M FG%	Gan A.J. Des: bting E 5 19- 6 6- 6 6- 6 13- 6 13- 7 3- 3 32- 5 32-	e Dura ttenda ai, Ray 29 13 .7 .25 .5 .6 .54	ation ince: riod 65.1 46.1 85. 52.1 51 59.1	
No.         Recur: 96 (G-1)         FI         Rebounds         Fouls         TP         As         TO         ST         Blocks         +/-         +/-         Shooting By Period           40. Name         Min         MA         MA         MA         MA         OR         OR         TO         FP         AS         TO         ST         Blocks         +/-         +/-         FG%         15.28         63.33         63.4         OR         OR         TO         PF         PD         AS         TO         ST         Blocks         +/-         FG%         15.28         63.3         33         8         50.1         1         1         7         PT%         34         24.2         2         2         3         3         8         50.0         1         0         1         0         5         3         8         50.0         1         0         1         0         0         5         3         3         8         50.0         1         0         5         0         7         8         30.2         2         1         1         0         0         0         5         2         2         2         2         1	Abre Dame - 80 AD. Name 11 Juwan Durha 14 Nate Laszew 2 Trey Wertz 3 Prentiss Hub 23 Dane Goodw 13 Nikola Djogo 5 Cormac Rya	ski ( b () in ()	Min F 25:14 F 34:40 G 18:15 G 40:00 G 37:36 17:15	FG M-A 8-9 11-13 0-4 6-15 4-6 1-2	3P M-A 0-0 4-6 0-1 2-6 1-2 0-1	N FT M-A 2-3 1-2 0-0 1-2 4-4 0-0	0tre 02/06/2 2 1 0 0 0 0 0 0 0	Dame 1 McCarr 2020-211 0 0 0 T TO 5 7 2 3 0 0 3 3 3 3 2 2 6 6 6	at Generat Generat Generat Generat Generat Generation Parameters Beneration Beneratio Beneration Beneration Be	uls FD 4 3 0 2 2 0	<b>TP</b> 18 27 0 15 13 2 5	AS 3 1 0 10 3 0	3 1 0 5 0 0 2	0 0 2 1 1	Blo BS 1 2 0 1 0 0 0 0	<b>cks</b> <b>BA</b> 0 1 1 0 0	+/- -10 0 -7 -2 -5 4	1 [±] 2 ^r	Show 3PT FT% 3PT FT% 3PT FT% M FG% 3PT	Gan A.J. Des: bting E 5 19- % 6- 6 6- 6 13- % 1- 3 - 3 - 3 - 3 - 3 - 3 - 3 - 3 - 3 - 3	<b>b</b> Duration titenda ai, Raya 29 13 -7 -25 -5 -6 -54 18	ation ince: mie S fiod 65.1 46.3 85.1 52.0 52.0 59.1 59.3 38.1	
ND         Name         Min         MA	Abtre Dame - 80 IO. Name 11 Juwan Durha 14 Nate Laszew 2 Trey Wertz 3 Prentiss Hub 23 Dane Goodw 13 Nikola Djogo 5 Cormac Rya eam	ski ( b () in ()	Min F 25:14 F 34:40 G 18:15 G 40:00 G 37:36 17:15	FG M-A 8-9 11-13 0-4 6-15 4-6 1-2 2-5	3P M-A 0-0 4-6 0-1 2-6 1-2 0-1 0-2	N FT M-A 2-3 1-2 0-0 1-2 4-4 0-0 1-2	Contraction of the second seco	Dame 1 McCarr 2020-211 0 0 0 0 0 0 0 0 0 0 3 3 3 2 2 2 6 6 0 2 2 2 2 2 2 2 2 2 2 2 2 2	at Generat Generat Generat Generat Generat Generation Member 2014	uls FD 4 3 0 2 2 0 5	<b>TP</b> 18 27 0 15 13 2 5 0	AS 3 1 0 10 3 0 3 20	3 1 0 5 0 0 2 0 11	0 0 2 1 1 1 5	Blo BS 1 2 0 1 0 0 0 0 0	cks BA 0 1 1 0 0 0 0	+/- -10 0 -7 -2 -5 4 10 -2	1 [±] 2 ^r G	Show 3PT FT% 3PT FT% 3PT FT% 3PT 3PT FT%	Gan A.J. Des: bting E 5 19- % 6- 5 13- % 1- 5 32- % 7- 9- 9-	e Dura ttenda ai, Ray 29 13 .7 .25 .5 .6 .5 .5 .6 .54 13 .13	ation ince: riod 65.1 46.1 85.7 52.1 53.1 59.1 38.1 69.1	
5         Moses Wright         F         3255         6.14         0.0         0.0         5         3         8         1         0         1         1         2         2         3         1         1         1         0         1         1         2         2         3         1         1         1         0         1         1         1         0         1         1         0         0         1         1         0         0         1         1         0         0         1         1         0         0         1         1         0         0         1         1         0         0         1         1         0         0         1         1         0         0         1         1         0         0         1         1         0         1         1         0         1         1         0         0         0         1         1         0         0         0         0         0         2         2         3         1         1         1         1         1         1         1         1         1         1         1 <th1< th="">         1         1         <th1< th=""></th1<></th1<>	Attre Dame - 80 IO. Name 11 Juwan Durha 14 Nate Laszew 2 Trey Wertz 3 Prentiss Hub 23 Dane Goodw 3 Nikola Djogo 5 Cormac Rya eam otals	ski ( b () in ()	Min F 25:14 F 34:40 3 18:15 3 40:00 3 37:36 17:15 27:00	FG M-A 8-9 11-13 0-4 6-15 4-6 1-2 2-5 32-54 32-54	3P M-A 0-0 4-6 0-1 2-6 1-2 0-1 0-2 7-18 7-18	N FT <u>M-A</u> 2-3 1-2 0-0 1-2 4-4 0-0 1-2 9-13	Reb           07.0672           2           1           0           0           0           0           0           0           0           0           0           0           0           0           0           0           0           0           0           0           0           0           0           0           0           0           0           0           0           0           0           0           0           0           0           0           0           0           0           0           0           0           0           0           0           0           0           0           0           0           0           0	Dame 1 McCarr 2020-211 00UIIds 0R TO 5 7 2 3 0 0 3 3 3 3 2 2 6 6 0 2 21 26	at Gi iish Paw Men's B FOI F PF 1 0 0 1 1 3 3 3 9	eorg iion, / asket FD 4 3 0 2 2 0 5 16	<b>TP</b> 18 27 0 15 13 2 5 0	AS 3 1 0 10 3 0 3 20	3 1 0 5 0 0 2 0 11	0 0 2 1 1 1 5	Blo BS 1 2 0 1 0 0 0 0 4 Fou	cks BA 0 1 1 0 0 0 0 2 Is::N	+/- -10 0 -7 -2 -5 4 10 -2	1 [±] 2 ^r G	Short 3PT FT% dFG% 3PT FT% MFG% 3PT 5T% De	Gan A	ttenda ai, Rayr <b>ty Per</b> 29 13 7 225 5 6 5 4 18 13 Rebou	ation: mie S riod 65.1 46.3 85.2 59.3 59.3 59.3 38.9 69.3 unds:	
0 Michael Devoe G 3404 7.9 5.4 2.4 0 2 2 2 3 19 2 1 1 0 0 5 3 Bubba Parham G 3124 3.6 1.3 1.1 0 3 3 3 3 3 3 5 0 1 0 0 5 12 Khalid Moore 1409 2.3 0.0 0.2 0.2 0.3 3 1 1 1 5 1 6 0 1 2 2 12 Khalid Moore 1409 2.3 0.0 0.2 0 3 3 1 1 1 4 0 1 1 0 0 0 2 2 24 Rodowy Howard 0652 0.0 0.0 0 1 1 1 1 0 0 1 0 0 2 0 5 24 Rodowy Howard 0652 0.0 0.0 0 1 1 1 0 0 1 0 0 0 2 0 5 24 Rodowy Howard 0652 0.0 0.0 0 1 1 1 0 0 1 0 0 0 0 0 0 0 0 0	tre Dame - 80 10. Name 11. Juwan Durha 14. Nate Laszew 2 Trey Wertz 3 Prentiss Hub 23 Dane Goodw 3 Nikola Djogo 5 Cormac Rya eam otals eorgia Tech - 82 40. Name	ski ( b ( in ( n	Min F 25:14 F 34:40 3 18:15 3 40:00 3 37:36 17:15 27:00 Re Min	FG M-A 8-9 11-13 0-4 6-15 4-6 1-2 2-5 32-54 32-54 Scord: 9 FG M-A	3P M-A 0-0 4-6 0-1 2-6 1-2 0-1 0-2 7-18 7-18 6 (5-4) M-A	N FT M-A 2-3 1-2 0-0 1-2 4-4 0-0 1-2 9-13 9-13	Reb           0R I           2           1           0           0           0           0           0           0           0           0           0           0           0           0           0           0           0           0           0           0           0           0           0           0           0           0           0           0           0           0           0           0           0           0           0           0           0           0           0           0           0           0           0           0           0           0           0           0           0           0           0           0 <td>Dame 1 McCarror 2020-21 1 2020-21 1 2020</td> <td>at Gi iish Pav Men's B FOI PF 1 0 0 1 1 3 3 9 FOI PF FOI PF FOI PF PF PF PF PF PF PF PF PF PF</td> <td>uls FD 4 3 0 2 2 0 5 16</td> <td>TP           18           27           0           15           13           2           5           0           80</td> <td>AS 3 1 0 10 3 20 Te AS</td> <td>3 1 0 5 0 2 0 11 echn</td> <td>0 0 2 1 1 1 5 ical ST</td> <td>Blo BS 1 2 0 1 0 0 0 0 4 Fou Blc BS</td> <td>cks         BA           0         0           1         1           0         0           1         0           0         0           2         Is::N           pcks         BA</td> <td>+/- -10 0 -7 -5 4 10 -2 ONE +/-</td> <td>1¹ 2^r G</td> <td>Show 3PT' FT% 3PT' FT% 3PT' FT% 3PT' FT% Dec Show</td> <td>Gam A A.J. Desa boting E 5 19-5 6 6 6 6 7 6 6 7 3 3 2 5 7 - 9 - 9 - 9 - 9 - 9 - 9 - 13- 3 2 - 9 - 9 - 9 - 9 - 13- 13- 13- 13- 13- 13- 13- 13- 13- 1</td> <td>e Durattenda ai, Rayi 29 13 7 225 5 6 5 4 13 Rebou Ny Per 28</td> <td>ation: ince: fiod 65.1 46.3 85.1 52.1 50.3 59.3 38.1 69.2 100 59.3 38.1 59.3 38.1 59.3 59.3 38.1 59.3 59.3 59.3 59.3 59.3 59.3 59.3 59.3</td>	Dame 1 McCarror 2020-21 1 2020-21 1 2020	at Gi iish Pav Men's B FOI PF 1 0 0 1 1 3 3 9 FOI PF FOI PF FOI PF PF PF PF PF PF PF PF PF PF	uls FD 4 3 0 2 2 0 5 16	TP           18           27           0           15           13           2           5           0           80	AS 3 1 0 10 3 20 Te AS	3 1 0 5 0 2 0 11 echn	0 0 2 1 1 1 5 ical ST	Blo BS 1 2 0 1 0 0 0 0 4 Fou Blc BS	cks         BA           0         0           1         1           0         0           1         0           0         0           2         Is::N           pcks         BA	+/- -10 0 -7 -5 4 10 -2 ONE +/-	1 ¹ 2 ^r G	Show 3PT' FT% 3PT' FT% 3PT' FT% 3PT' FT% Dec Show	Gam A A.J. Desa boting E 5 19-5 6 6 6 6 7 6 6 7 3 3 2 5 7 - 9 - 9 - 9 - 9 - 9 - 9 - 13- 3 2 - 9 - 9 - 9 - 9 - 13- 13- 13- 13- 13- 13- 13- 13- 13- 1	e Durattenda ai, Rayi 29 13 7 225 5 6 5 4 13 Rebou Ny Per 28	ation: ince: fiod 65.1 46.3 85.1 52.1 50.3 59.3 38.1 69.2 100 59.3 38.1 59.3 38.1 59.3 59.3 38.1 59.3 59.3 59.3 59.3 59.3 59.3 59.3 59.3	
3         Bubba Panham         G         31241         36         1.5         1.1         0         3         3         3         3         8         5         0         1         0         1         5         0         1         0         1         5         0         1         0         1         5         0         1         0         1         5         0         1         1         1         2           10         Jose Alvarado         G         40:00         8:13         3:4         0         1         1         0         1         1         0         1         2         7         FWs         3:5         6         6         3         1         1         0         0         0         2         2         5:0         0         0         0         1         1         0         0         0         0         0         0         0         0         0         0         0         0         0         0         0         0         0         0         0         0         0         0         0         0         0         0         0         0         0         0 <td< td=""><td>A Standard Stand</td><td>ski () b () n () r</td><td>Min F 25:14 F 34:40 3 18:15 3 40:00 3 37:36 17:15 27:00 Re Re Min F 27:13</td><td>FG M-A 8-9 11-13 0-4 6-15 4-6 1-2 2-5 32-54 32-54 Scord: 9 FG M-A 7-12</td><td>3P M-A 0-0 4-6 0-1 2-6 1-2 0-1 0-2 7-18 -6 (5-4) 3P M-A 0-2</td><td>N FT M-A 2-3 1-2 0-0 1-2 4-4 0-0 1-2 9-13 9-13</td><td>Reb           0R           0           1           0           0           0           0           0           0           0           0           0           0           0           0           0           0           0           0           0           0           0           0           0           0           0           0           0</td><td>Dame 1 McCarran 2020-21 1 2 3 2 3 0 0 3 3 3 3 2 2 2 1 26 6 6 6 6 6 6 0 2 2 1 20 0 0 0 0 0 0 0 0 0 0 0 0 0</td><td>at Gi s Fourses r PF 1 0 0 1 1 3 3 - 9 Fourses Fourses Fourses Fourses Fourses Fourses Fourses Fourses Fourses Fourses Fourses Fourses Fourses Fourses Fourses Fourses Fourses Fourses Fourses Fourses Fourses Fourses Fourses Fourses Fourses Fourses Fourses Fourses Fourses Fourses Fourses Fourses Fourses Fourses Fourses Fourses Fourses Fourses Fourses Fourses Fourses Fourses Fourses Fourses Fourses Fourses Fourses Fourses Fourses Fourses Fourses Fourses Fourses Fourses Fourses Fourses Fourses Fourses Fourses Fourses Fourses Fourses Fourses Fourses Fourses Fourses Fourses Fourses Fourses Fourses Fourses Fourses Fourses Fourses Fourses Fourses Fourses Fourses Fourses Fourses Fourses Fourses Fourses Fourses Fourses Fourses Fourses Fourses Fourses Fourses Fourses Fourses Fourses Fourses Fourses Fourses Fourses Fourses Fourses Fourses Fourses Fourses Fourses Fourses Fourses Fourses Fourses Fourses Fourses Fourses Fourses Fourses Fourses Fourses Fourses Fourses Fourses Fourses Fourses Fourses Fourses Fourses Fourses Fourses Fourses Fourses Fourses Fourses Fourses Fourses Fourses Fourses Fourses Fourses Fourses Fourses Fourses Fourses Fourses Fourses Fourses Fourses Fourses Fourses Fourses Fourses Fourses Fourses Fourses Fourses Fourses Fourses Fourses Fourses Fourses Fourses Fourses Fourses Fourses Fourses Fourses Fourses Fourses Fourses Fourses Fourses Fourses Fourses Fourses Fourses Fourses Fourses Fourses Fourses Fourses Fourses Fourses Fourses Fourses Fourses Fourses Fourses Fourses Fourses Fourses Fourses Fourses Fourses Fourses Fourses Fourses Fourses Fourses Fourses Fourses Fourses Fourses Fourses Fourses Fourses Fourses Fourses Fourses Fourses Fourses Fourses Fourses Fourses Fourses Fourses Fourses Fourses Fourses Fourses Fourses Fourses Fourses Fourses Fourses Fourses Fourses Fourse</td><td>uls FD 4 3 0 2 2 0 5 16</td><td>TP           18           27           0           15           13           2           5           0           80           TP</td><td>AS 3 1 0 10 3 0 3 20 Te AS 2</td><td>3 1 0 5 0 2 0 11 echn 5</td><td>0 0 2 1 1 1 5 ical ST 0</td><td>Blo BS 1 2 0 1 0 0 0 0 4 Fou Blo Blo Blo Blo Blo Blo</td><td>cks         BA           0         0           1         1           0         0           1         1           0         0           2         Is::N           ocks         BA           1         1</td><td>+/- -10 0 -7 -2 -5 4 10 -2 ONE +/- -7</td><td>1¹ 2^r G</td><td>Shoo 3PT' FT% 3PT' FT% 3PT' FT% De: 3PT' 5hoo 3PT' 5hoo 3PT'</td><td>Gan A A.J. Des: boting E 5 19- 6 6 6 6 7 6 7 7 9 - 9 - 32 % 7 - 7 % 7 % 7 7 % 7 %</td><td>e Dura ttenda ai, Ray 29 13 .7 225 5 6 5 4 13 13 Rebou ky Per 28 8</td><td>ation: ince: mie S 65.4 66.3 85.5 20.1 59.3 38.9 69.3 38.9 69.3 38.9 59.3 38.9 59.3 38.9 59.3 38.9 59.3 38.9 59.3 38.9 59.3 38.9 59.3 38.9 59.3 38.9 59.3 38.9 59.3 59.3 59.3 59.3 59.3 59.3 59.3 59</td></td<>	A Standard Stand	ski () b () n () r	Min F 25:14 F 34:40 3 18:15 3 40:00 3 37:36 17:15 27:00 Re Re Min F 27:13	FG M-A 8-9 11-13 0-4 6-15 4-6 1-2 2-5 32-54 32-54 Scord: 9 FG M-A 7-12	3P M-A 0-0 4-6 0-1 2-6 1-2 0-1 0-2 7-18 -6 (5-4) 3P M-A 0-2	N FT M-A 2-3 1-2 0-0 1-2 4-4 0-0 1-2 9-13 9-13	Reb           0R           0           1           0           0           0           0           0           0           0           0           0           0           0           0           0           0           0           0           0           0           0           0           0           0           0           0           0	Dame 1 McCarran 2020-21 1 2 3 2 3 0 0 3 3 3 3 2 2 2 1 26 6 6 6 6 6 6 0 2 2 1 20 0 0 0 0 0 0 0 0 0 0 0 0 0	at Gi s Fourses r PF 1 0 0 1 1 3 3 - 9 Fourses Fourses Fourses Fourses Fourses Fourses Fourses Fourses Fourses Fourses Fourses Fourses Fourses Fourses Fourses Fourses Fourses Fourses Fourses Fourses Fourses Fourses Fourses Fourses Fourses Fourses Fourses Fourses Fourses Fourses Fourses Fourses Fourses Fourses Fourses Fourses Fourses Fourses Fourses Fourses Fourses Fourses Fourses Fourses Fourses Fourses Fourses Fourses Fourses Fourses Fourses Fourses Fourses Fourses Fourses Fourses Fourses Fourses Fourses Fourses Fourses Fourses Fourses Fourses Fourses Fourses Fourses Fourses Fourses Fourses Fourses Fourses Fourses Fourses Fourses Fourses Fourses Fourses Fourses Fourses Fourses Fourses Fourses Fourses Fourses Fourses Fourses Fourses Fourses Fourses Fourses Fourses Fourses Fourses Fourses Fourses Fourses Fourses Fourses Fourses Fourses Fourses Fourses Fourses Fourses Fourses Fourses Fourses Fourses Fourses Fourses Fourses Fourses Fourses Fourses Fourses Fourses Fourses Fourses Fourses Fourses Fourses Fourses Fourses Fourses Fourses Fourses Fourses Fourses Fourses Fourses Fourses Fourses Fourses Fourses Fourses Fourses Fourses Fourses Fourses Fourses Fourses Fourses Fourses Fourses Fourses Fourses Fourses Fourses Fourses Fourses Fourses Fourses Fourses Fourses Fourses Fourses Fourses Fourses Fourses Fourses Fourses Fourses Fourses Fourses Fourses Fourses Fourses Fourses Fourses Fourses Fourses Fourses Fourses Fourses Fourses Fourses Fourses Fourses Fourses Fourses Fourses Fourses Fourses Fourses Fourses Fourses Fourses Fourses Fourses Fourses Fourses Fourses Fourses Fourses Fourses Fourses Fourses Fourses Fourses Fourses Fourses Fourses Fourses Fourses Fourses Fourses Fourses Fourses Fourses Fourses Fourses Fourses Fourses Fourses Fourses Fourses Fourses Fourses Fourses Fourses Fourse	uls FD 4 3 0 2 2 0 5 16	TP           18           27           0           15           13           2           5           0           80           TP	AS 3 1 0 10 3 0 3 20 Te AS 2	3 1 0 5 0 2 0 11 echn 5	0 0 2 1 1 1 5 ical ST 0	Blo BS 1 2 0 1 0 0 0 0 4 Fou Blo Blo Blo Blo Blo Blo	cks         BA           0         0           1         1           0         0           1         1           0         0           2         Is::N           ocks         BA           1         1	+/- -10 0 -7 -2 -5 4 10 -2 ONE +/- -7	1 ¹ 2 ^r G	Shoo 3PT' FT% 3PT' FT% 3PT' FT% De: 3PT' 5hoo 3PT' 5hoo 3PT'	Gan A A.J. Des: boting E 5 19- 6 6 6 6 7 6 7 7 9 - 9 - 32 % 7 - 7 % 7 % 7 7 % 7 %	e Dura ttenda ai, Ray 29 13 .7 225 5 6 5 4 13 13 Rebou ky Per 28 8	ation: ince: mie S 65.4 66.3 85.5 20.1 59.3 38.9 69.3 38.9 69.3 38.9 59.3 38.9 59.3 38.9 59.3 38.9 59.3 38.9 59.3 38.9 59.3 38.9 59.3 38.9 59.3 38.9 59.3 38.9 59.3 59.3 59.3 59.3 59.3 59.3 59.3 59	
12         Khalid Moore         14.09         2.3         0.0         0.2         0.3         3         1         1         0         1         1         0         0         2.2         2.3         0.0         0.2         0.3         3         1         1         0         1         1         0         1         1         0         1         1         0         0         0         0         5         5         5         5         5         5         5         5         5         5         5         5         5         5         5         5         5         5         5         5         5         5         5         5         5         5         5         5         5         5         5         5         5         5         5         5         5         5         5         5         5         5         5         5         5         5         5         5         5         5         5         5         5         5         5         5         5         5         5         5         5         5         5         5         5         5         5         5         5	dre Dame - 60     do. Name     11 Juwan Durha     14 Nata Laszew     2 Trey Wertz     3 Prentiss Hub     23 Dane Goodw     3 Nikola Djogo     5 Cormac Rya     ear     ear     totals     eorgia Tech - 82     No. Name     4 Jordan Ushe     5 Moses Wrig     Michael Devo	ski () b () n () r	Min F 25:14 F 34:40 3 18:15 3 40:00 3 37:36 17:15 27:00 Re Min F 27:13 F 33:55	FG M-A 8-9 11-13 0-4 6-15 4-6 1-2 2-5 32-54 32-54 FG M-A 7-12 6-14	3P M-A 0-0 4-6 0-1 2-6 1-2 0-1 0-2 	N FT M-A 2-3 1-2 0-0 1-2 4-4 0-0 1-2 9-13 9-13 FT M-A 2-2 0-0 2-4	Reb           00           0           0           0           0           0           0           0           0           0           0           0           0           0           0           0           0           0           0           0           0           0           0           0	Dame 1 McCarr 2020-211 0 0 0 0 0 0 0 0 0 2 2 3 3 3 3 3 2 2 2 3 3 3 3 3 3 3 3 2 2 2 6 6 6 0 0 2 2 1 6 0 0 0 0 0 0 0 0 0 0 0 0 0	at Gi iish Pav Men's B Fou PF 1 0 0 1 1 3 3 9 Fou PF 4 1 2	uls FD 4 3 0 2 2 0 5 16 1 0 1 0 0 5	TP           18           27           0           15           13           2           5           0           80           TP           16           12	AS 3 1 0 10 3 0 200 Te AS 2 0 2 0 2 0 2	3 1 0 5 0 2 0 11 1 echn 5 1	0 0 2 1 1 1 5 ical ST 0 0	Blo BS 1 2 0 1 0 0 0 0 4 Four Blc BS 1 1 1 1 1 1 1 1 1 1 1 1 1	BA         0           0         1           1         0           0         0           2         Is::N           BA         1           1         1	+/- -10 0 -7 -2 -5 4 10 -2 ONE +/- -7 2	1 ¹ 2 ^r G	Shoo 3PT' FT% 3PT' FT% 3PT' FT% Dex 5hoo 3PT' FT%	Gan A.J. Des: bting E 5 19- % 6- 6 6 13- % 1- 3 3 6 32- % 7- 9- 9 - 9 - 9 - 9 - 9 - 9 - 13- % 7- 9 - 9 - 9 - 13- % 9 - 13- % 6 - 13- % 7 - 13- % 6 - 13- % 7 - % 7	e Dura ttenda ai, Rayu y Per 229 13 7 225 5 6 554 18 13 Rebou y Per 228 8 4	riod 65.1 65.1 65.2 65.1 59.1 59.1 59.1 69.1 69.1 69.1 69.1 53.1 53.1 55.1 53.1 55.1 55.1 55.1 55	
NP         GaTech         D23         2.3         0.4         0.0         0         1         1         0         4         0         0         0         0         5         397%         7.14         5.0         397%         7.14         5.0         397%         7.14         5.0         397%         7.14         5.0         397%         7.14         5.0         397%         7.14         5.0         397%         7.14         5.0         397%         7.14         5.0         397%         7.14         5.0         397%         5.1         397%         5.1         397%         5.1         397%         5.1         397%         5.1         397%         5.1         397%         5.1         397%         5.1         397%         5.1         397%         5.1         397%         5.1         397%         5.1         397%         5.1         398         317         307         308         308         308         308         308         308         308         308         318         318         318         318         318         318         318         318         318         318         318         318         318         318         318         318	otre Dame - 80           VO. Name           11 Juwan Durha           14 Nate Laszew           2 Trey Wertz           3 Prantiss Hub           32 Dane Goodw           13 Nikola Diogo           5 Cormac Rya           earn           otals           etaria           biologica           5 Cormac Rya           earn           otals           biologica           biologica           carna           biologica           biologica           carna           biologica           carna           carna           biologica           carna           carna           biologica           carna	ski () b () in () n r t t c c e () m ()	Min F 25:14 F 34:40 3 40:00 3 40:00 3 37:36 17:15 27:00 Re Min F 27:13 F 33:55 3 34:04 3 31:24	FG M-A 8-9 11-13 0-4 6-15 4-6 1-2 2-5 32-54 32-54 32-54 7-12 6-14 7-9 3-6	3P M-A 0-0 4-6 0-1 2-6 1-2 0-1 0-2 0-1 0-2 0-1 0-2 0-1 0-2 0-1 0-2 0-1 0-2 0-1 0-2 0-1 0-2 0-1 0-2 0-1 0-2 0-0 0-0 0-0 0-0 0-1 2-6 0-0 0-1 2-6 0-0 0-1 2-6 0-0 0-1 2-6 0-0 0-1 2-6 0-0 0-1 2-6 0-0 0-1 2-6 0-0 0-1 2-6 0-1 0-2 0-1 0-2 0-1 0-2 0-1 0-2 0-1 0-2 0-1 0-2 0-1 0-2 0-1 0-2 0-1 0-2 0-1 0-2 0-1 0-2 0-1 0-2 0-1 0-2 0-1 0-2 0-1 0-2 0-1 0-2 0-1 0-2 0-1 0-2 0-1 0-2 0-1 0-2 0-1 0-2 0-1 0-2 0-1 0-2 0-1 0-2 0-1 0-2 0-1 0-2 0-1 0-2 0-1 0-2 0-1 0-2 0-1 0-2 0-1 0-2 0-1 0-2 0-1 0-2 0-1 0-2 0-1 0-2 0-1 0-2 0-2 0-1 0-2 0-2 0-1 0-2 0-2 0-2 0-2 0-2 0-2 0-2 0-2 0-2 0-2	Р <b>FT</b> <u>M-A</u> 2-3 1-2 0-0 1-2 4-4 0-0 1-2 <b>9-13</b> <b>FT</b> <u>M-A</u> 2-2 0-0 0-2-4 1-1	Reb           00           0           0           0           0           0           0           0           0           0           0           0           0           0           0           0           0           0           0           0           0           0           5           0           5           0	Dame I McCarr 2020-211 DR TO 5 7 2 3 0 0 0 2 2 2 6 6 0 2 2 1 26 0 0 2 2 1 26 0 0 2 1 1 1 1 1 3 8 2 2 2 3 3	at Gi ish Pav Men's B For PF 1 0 0 1 1 3 3 9 For PF 4 1 2 3	eorg iion, J asket FD 4 3 0 2 2 0 5 16 10 3 3 3	gia T           Atlanta           bal           TP           18           27           0           15           13           2           5           0           80           TP           16           12           19           8	AS 3 1 0 10 3 0 200 Te AS 2 0 2 5	3 1 0 5 0 2 0 11 1 echn 5 1 1 0	0 0 2 1 1 1 5 ical ST 0 0 1 1	Blo BS 1 2 0 1 0 0 0 4 Fou BS 1 1 0 0 0	cks         BA           0         0           1         1           0         0           2         Is::N           bcks         BA           1         1           0         0	+/- -10 0 -7 -2 -5 4 10 -2 ONE +/- -7 2 5 5	1 ¹ 2 ^r G	Shoo 3PT' FT% 3PT' FT% 3PT' FT% De: Shoo 3PT' FT% 3PT' FT% 3PT'	Gan A A.J. Des: bting E 5 19- % 6 6- 6 6 5 13- % 13- % 7- 9- 9- 9- 0 4- 8- 8- 8- 8- 9- 9- 9- 9- 9- 9- 9- 9- 9- 9	ee Dura tteenda ai, Rayr <b>iy Per</b> 29 13 7 225 5 6 5 4 13 Rebou <b>iy Per</b> 28 8 4 32 6	nice: mie S fiod 65.3 46.3 52.1 20.1 59.3 38.9 69.3 50.3 51.3 53.1 53.1 53.1 54.5 53.1 54.5 54.5 55.5 55.5 55.5 55.5 55.5 55.5 55.5 55.5 55.5 55.5 55.5 55.5 55.5 55.5 55.5 55.5 55.5 55.5 55.5 55.5 55.5 55.5 55.5 55.5 55.5 55.5 55.5 55.5 55.5 55.5 55.5 55.5 55.5 55.5 55.5 55.5 55.5 55.5 55.5 55.5 55.5 55.5 55.5 55.5 55.5 55.5 55.5 55.5 55.5 55.5 55.5 55.5 55.5 55.5 55.5 55.5 55.5 55.5 55.5 55.5 55.5 55.5 55.5 55.5 55.5 55.5 55.5 55.5 55.5 55.5 55.5 55.5 55.5 55.5 55.5 55.5 55.5 55.5 55.5 55.5 55.5 55.5 55.5 55.5 55.5 55.5 55.5 55.5 55.5 55.5 55.5 55.5 55.5 55.5 55.5 55.5 55.5 55.5 55.5 55.5 55.5 55.5 55.5 55.5 55.5 55.5 55.5 55.5 55.5 55.5 55.5 55.5 55.5 55.5 55.5 55.5 55.5 55.5 55.5 55.5 55.5 55.5 55.5 55.5 55.5 55.5 55.5 55.5 55.5 55.5 55.5 55.5 55.5 55.5 55.5 55.5 55.5 55.5 55.5 55.5 55.5 55.5 55.5 55.5 55.5 55.5 55.5 55.5 55.5 55.5 55.5 55.5 55.5 55.5 55.5 55.5 55.5 55.5 55.5 55.5 55.5 55.5 55.5 55.5 55.5 55.5 55.5 55.5 55.5 55.5 55.5 55.5 55.5 55.5 55.5 55.5 55.5 55.5 55.5 55.5 55.5 55.5 55.5 55.5 55.5 55.5 55.5 55.5 55.5 55.5 55.5 55.5 55.5 55.5 55.5 55.5 55.5 55.5 55.5 55.5 55.5 55.5 55.5 55.5 55.5 55.5 55.5 55.5 55.5 55.5 55.5 55.5 55.5 55.5 55.5 55.5 55.5 55.5 55.5 55.5 55.5 55.5 55.5 55.5 55.5 55.5 55.5 55.5 55.5 55.5 55.5 55.5 55.5 55.5 55.5 55.5 55.5 55.5 55.5 55.5 55.5 55.5 55.5 55.5 55.5 55.5 55.5 55.5 55.5 55.5 55.5 55.5 55.5 55.5 55.5 55.5 55.5 55.5 55.5 55.5 55.5 55.5 55.5 55.5 55.5 55.5 55.5 55.5 55.5 55.5 55.5 55.5 55.5 55.5 55.5 55.5 55.5 55.5 55.5 55.5 55.5 55.5 55.5 55.5 55.5 55.5 55.5 55.5 55.5 55.5 55.5 55.5 55.5 55.5 55.5 55.5 55.5 55.5 55.5 55.5 55.5 55.5 55.5 55.5 55.5 55.5 55.5 55.5 55.5 55.5 55.5 55.5 55.5 55.5 55.5 55.5 55.5 55.5 55.5 55.5 55.5 55.5	
Team         1         1         2         0         0         Dead Ball Rebounds:           otals         35-60         7-14         5-9         6         21         27         16         9         82         15         9         9         2         4         2           MD         GaTech         Points from         ND         GaTech         Points from         GaTech         Points from         ND         GaTech         Points from	otre Dame - 80 VO. Name 11 Juwan Durita 14 Nate Laszewe 23 Prentiss Hub 23 Dane Goodw 23 Dane Goodw 23 Dane Goodw 24 Jordan Ushe 5 Moses Wrigt 0 Michael Dew 5 Moses Wrigt 0 Michael Dew 3 Bubba Parha	ski () b () in () n r tt tt De () () () b () ()	Min F 25:14 34:40 34:40 34:40 37:36 17:15 27:00 Re Min F 27:13 F 33:55 34:04 33:55 34:04 34:04 34:04 34:00	FG M-A 8-9 11-13 0-4 6-15 2-5 32-54 32-54 FG M-A 7-12 6-14 7-9 3-6 8-13	3P M-A 0-0 4-6 0-1 2-6 1-2 0-1 2-6 (5-4) 3P M-A 0-2 - 7-18 - - - - - - - - - - - - -	Р <b>FT</b> <b>M-A</b> 2-3 1-2 0-0 1-2 1-2 4-4 0-0 1-2 9-13 <b>FT</b> <b>M-A</b> 2-2 0-0 0-1 2-2 0-1 0-1 2-2 1-2 0-1 0-1 0-1 0-1 0-1 0-1 0-1 0-1	Reb           0R         1           2         1           0         0           0         0           0         0           0         0           0         0           0         0           0         0           0         0           0         0           0         0           0         0           0         0           0         0           0         0           0         0           0         0	Dame 1 McCarr 20202-211 20202-211 2020-211 5 7 2 3 3 3 3 3 3 3 3 3 2 2 2 6 6 6 0 2 21 20 0 2 21 20 0 2 21 20 0 2 21 20 0 2 21 20 0 2 21 1 1 1 1 1 1 3 8 8 TO 0 0 2 2 2 2 2 2 2 2 2 2 2 2 2	at Gi ish Pav For F PF 1 0 0 1 1 3 3 9 For PF 4 1 2 3 3 3	eorg ilion, J asket FD 4 3 0 2 2 0 5 16 1 0 3 3 1	gia T           Atlanta           bal           TP           18           27           0           15           13           2           5           0           80           TP           16           12           19           8           19	AS 3 1 0 10 3 20 Te AS 2 0 2 5 5	3 1 0 5 0 0 2 0 111 echno 5 1 1 0 1	0 0 2 1 1 1 1 5 ical 5 5 0 0 1 1 6	Blo BS 1 2 0 1 0 0 0 0 <b>B</b> S Blo BS 1 1 0 0 0 0	cks         BA           0         0           1         0           0         0           1         0           0         0           2         Is::N           bcks         BA           1         0           1         0           1         1           0         1           1         1           1         1	+/- -10 0 -7 -2 -5 4 10 -2 ONE +/- -7 2 5 5 2	1* 2r G	Shoo 3PT' FT% 3PT' FT% 3PT' FT% De: 5hoo 3PT' FT% 3PT' FT% 3PT' FT%	Gan A A.J. Des: bting E 5 19- % 6 - 6 6 6 7 - 9 - 9 - 9 - 9 - 9 - 9 - 9 - 9	ee Durattenda ai, Rayr 29 13 7 7 25 5 6 5 5 4 18 13 Rebou 8 9 9 9 9 9 9 9 9 9 9 9 9 9 9 9 9 9 13 7 7 25 5 6 6 5 4 18 13 8 13 8 19 9 9 9 13 7 7 7 25 5 6 6 5 4 18 8 19 9 13 7 7 7 7 25 5 6 6 5 4 18 18 19 19 7 7 7 7 7 7 7 7 7 7 7 7 7 7 7 7 7	nice: mie S fiod 65.3 46.3 52.1 20.1 59.3 38.9 69.3 37.9 51. 69.3 51. 69.3 51. 69.3 51. 69.3 51. 69.3 51. 69.3 51. 69.3 51. 69.3 51. 69.3 51. 69.3 51. 69.3 51. 69.3 51. 69.3 51. 69.3 51. 69.3 51. 69.3 51. 69.3 51. 69.3 51. 69.3 51. 69.3 51. 69.3 51. 69.3 51. 69.3 51. 69.3 51. 69.3 51. 69.3 51. 69.3 51. 69.3 51. 69.3 51. 69.3 51. 69.3 69.3 69.3 69.3 69.3 69.3 69.3 69.3 69.3 69.3 69.3 69.3 69.3 69.3 69.3 69.3 69.3 69.3 69.3 69.3 69.3 69.3 69.3 69.3 69.3 69.3 69.3 69.3 69.3 69.3 69.3 69.3 69.3 69.3 69.3 69.3 69.3 69.3 69.3 69.3 69.3 69.3 69.3 69.3 69.3 69.3 69.3 69.3 69.3 69.3 69.3 69.3 69.3 69.3 69.3 69.3 69.3 69.3 69.3 69.3 69.3 69.3 69.3 69.3 69.3 69.3 69.3 69.3 69.3 69.3 69.3 69.3 69.3 69.3 69.3 69.3 69.3 69.3 69.3 69.3 69.3 69.3 69.3 69.3 69.3 69.3 69.3 69.3 69.3 69.3 69.3 69.3 69.3 69.3 69.3 69.3 69.3 69.3 69.3 69.3 69.3 69.3 69.3 69.3 69.3 69.3 69.3 69.3 69.3 69.3 69.3 69.3 69.3 69.3 69.3 69.3 69.3 69.3 69.3 69.3 60.3 60.3 60.3 60.3 60.3 60.3 60.3 60.3 60.3 60.3 60.3 60.3 60.3 60.3 60.3 60.3 60.3 60.3 60.3 60.3 60.3 60.3 60.3 60.3 60.3 60.3 60.3 60.3 60.3 60.3 60.3 60.3 60.3 60.3 60.3 60.3 60.3 60.3 60.3 60.3 60.3 60.3 60.3 60.3 60.3 60.3 60.3 60.3 60.3 60.3 60.3 60.3 60.3 60.3 60.3 60.3 60.3 60.3 60.3 60.3 60.3 60.3 60.3 60.3 60.3 60.3 60.3 60.3 60.3 60.3 60.3 60.3 60.3 60.3 60.3 60.3 60.3 60.3 60.3 60.3 60.3 60.3 60.3 60.3 60.3 60.3 60.3 60.3 60.3 60.3 60.3 60.3 60.3 60.3 60.3 60.3 60.3 60.3 60.3 60.3 60.3 60.3 60.3 60.3 60.3 60.3 60.3 60.3 60.3 60.3 60.3 60.3 60.3 60.3 60.3 60.3 60.3 60.3 60.3 60.3 60.3 60.3 60.3 60.3 60.3 60.3 60.3 60.3 60.3 60.3 60.3 60.3 60.3 60.3 60.3 60.3 60.3 60.3 60.3 60.3 60.3 60.3 60.3 60.3 60.3 60.3 60.3 60.3 60.3 60.3 60.3 60.3 60.3 60.3	
ND         GaTech         Points from         ND         GaTech         Points f	otre Dame - 80 - 0. Name 10. Name 11. Juwan Durita 14. Nate Laszew 23. Prentiss Hub 23. Dane Goodw 23. Dane Goodw 23. Dane Goodw 24. Jordan Usheh 25. Moses Wigi 0. Michael Dew 35. Moses Wigi 0. Michael Dew 36. Mose Parla 10. Jose Alvara 12. Khali Moore 12. Khali Moore	ski () b () in () n r tt ts be () b b b () () () () () () () () () () () () ()	Min F 25:4 3 4:40 3 18:15 3 40:00 3 37:36 17:15 27:00	FG M-A 8-9 11-13 0-4 6-15 4-6 1-2 2-5 32-54 32-54 FG M-A 7-12 6-14 7-9 3-6 8-13 2-3 2-3	3P           M-A           0-0           4-6           0-1           2-6           1-2           0-1           0-2           7-18           3P           M-A           0-0           3-1           1-3           0-0           3-4           1-3           3-4           0-0           3-4           0-0           0-1	N FT M-A 2-3 1-2 0-0 1-2 4-4 0-0 1-2 1-2 1-2 1-2 0-0 1-2 2-4 1-1 0-0 2-4 1-1 0-0 2-4 1-1 1-0 0-0 2-4 0-0 2-4 0-0 0-0 2-0 0-0 0-0 2-0 0-0 0-0 1-2 0-0 0-0 1-2 0-0 0-0 1-2 0-0 0-0 1-2 0-0 0-0 1-2 0-0 0-0 1-2 0-0 0-0 1-2 0-0 0-0 1-2 0-0 0 1-2 0-0 0 1-2 0-0 0 1-2 0-0 0 1-2 0-0 0 1-2 0-0 0 1-2 0-0 0 1-2 0-0 0 1-2 0-0 0 1-2 0 0-0 0 1-2 0 0-0 0 1-2 0 0-0 0 1-2 0 0-0 0 1-2 0 0-0 0 1-2 0 0-0 0 0 0 0 0 0 0 0 0 0 0 0 0 0 0 0	Reb           00           2           1           0           0           0           0           0           0           0           0           0           0           0           0           0           0           0           0           0           0           0           0           0           0           0           0           0           0           0           0           0           0           0           0           0           0           0	Dame 1 McCarr 20202-211 00ULds PR TO' 5 7 2 3 0 0 3 3 3 3 2 2 21 26 0 0 21 26 0 0 21 26 0 0 2 2 3 3 3 8 2 2 3 3 6 6 6 3 3 3 3 1 1 1 1 1 1 1 1 1 1 1 1	at Gi ish Pav Men's B Fou r PF 1 0 0 1 1 3 3 3 Fou PF 4 1 2 3 3 1 1 1	Lils FD 4 3 0 2 2 0 5 16 1 0 3 3 1 1 0 3 3 1 1 0	gia T           Attanta           ball           TP           18           27           0           15           13           2           5           0           80           TP           16           12           19           8           19           4	AS         3           1         0           10         3           20         0           20         Te           AS         2           0         2           5         0           0         0	3 1 0 5 0 2 0 11 1 echn 5 1 1 0 1 1 0 1 1 0	0 0 2 1 1 1 5 ical 5 5 0 0 1 1 6 1 0	Blo BS 1 2 0 1 0 0 0 0 <b>B</b> S Blc BS 1 1 0 0 0 0 0 0 0 0 0 0	cks         BA           0         0           1         1           0         0           2         Is::N           ocks         BA           1         1           0         0           0         0	+/- -10 0 -7 -2 -5 4 10 -2 ONE +/- -7 2 5 2 -2 5 2 -2 5 2 -2 5 2 -2 5 -2 -5 -5 -5 -5 -5 -5 -5 -5 -5 -5	1* 2r G	Shoo 3PT' FT% 3PT' FT% MF FG% 3PT' FT% Shoo 3PT' FT% 3PT' FT% MF FG% 3PT' FT%	Gan A A.J. Des: boting E boting B boting E boting E botin	ee Dura tteenda ai, Rayi y Per 229 13 7 225 5 6 5 4 13 7 225 5 6 5 4 13 7 225 5 6 5 4 13 7 225 5 6 5 4 13 7 225 5 6 5 4 13 7 225 5 6 5 4 13 7 225 5 6 5 4 13 7 225 5 6 5 4 13 7 225 5 6 5 4 13 7 225 5 6 5 4 13 7 225 5 6 5 4 13 7 225 5 6 5 4 13 7 225 5 6 5 4 13 7 7 225 5 6 5 4 13 7 7 225 5 6 5 4 13 7 7 228 8 8 4 4 3 228 8 4 4 3 226 5 5 6 5 4 13 7 7 228 8 8 4 4 3 226 5 5 6 6 5 4 13 228 8 6 5 5 6 6 5 4 13 228 8 6 6 5 5 6 6 6 7 7 228 8 6 6 5 5 6 6 6 6 6 6 6 6 6 6 6 6 6	ation: mes: riod 65.: 46.: 85.: 52.1 59.: 38.: 69.: 38.: 69.: 37.: 51. 62.: 66.: 61. 66.: 61. 61. 61. 61. 61. 53.1 53.1 53.1 55.1 55.1 55.1 55.1 55	
ND GaTech Points from ND GaTech Paried to Design Comment	ber Dame - 80 - 40. Name 40. Name 11 Juwan Durha 14 Nate Laszew 2 Trey Wertz 3 Prentiss Hub 23 Dane Goodwill 3 Nikota Djogo 5 Comae Rya earn otals 5 Comae Name 4 Jordan Least 5 Motes Wigf 0 Michael Devi 3 Bubba Parta 1 Juse Alvarad 1 Skald Surdwill 4 Rodhya How	ski () b () in () n r tt ts be () b b b () () () () () () () () () () () () ()	Min F 25:4 3 4:40 3 18:15 3 40:00 3 37:36 17:15 27:00	FG M-A 8-9 11-13 0-4 6-15 4-6 1-2 2-5 32-54 32-54 FG M-A 7-12 6-14 7-9 3-6 8-13 2-3 2-3	3P           M-A           0-0           4-6           0-1           2-6           1-2           0-1           0-2           7-18           3P           M-A           0-0           3-1           1-3           0-0           3-4           1-3           3-4           0-0           3-4           0-0           0-1	N FT M-A 2-3 1-2 0-0 1-2 4-4 0-0 1-2 1-2 1-2 1-2 0-0 1-2 2-4 1-1 0-0 2-4 1-1 0-0 2-4 1-1 1-0 0-0 2-4 0-0 2-4 0-0 0-0 2-0 0-0 0-0 2-0 0-0 0-0 1-2 0-0 0-0 1-2 0-0 0-0 1-2 0-0 0-0 1-2 0-0 0-0 1-2 0-0 0-0 1-2 0-0 0-0 1-2 0-0 0-0 1-2 0-0 0 1-2 0-0 0-0 1-2 0-0 0 1-2 0-0 0 1-2 0-0 0 1-2 0-0 0 1-2 0-0 0 1-2 0-0 0 1-2 0-0 0 1-2 0 0-0 0 1-2 0 0-0 0 1-2 0 0-0 0 1-2 0 0-0 0 1-2 0 0-0 0 1-2 0 0-0 0 0 1-2 0 0-0 0 1-2 0 0-0 0 1-2 0 0-0 0 1-2 0 0-0 0 1-2 0 0-0 0 1-2 0 0-0 0 1-2 0 0-0 0 0 0 0 0 0 0 0 0 0 0 0 0 0 0 0	Reb           0R         2           1         0           0         0           0         0           0         0           0         0           0         0           0         0           0         0           0         0           0         0           0         0           0         0           0         0           0         0           0         0           0         0	Dame I McCarr I M I M I M I M I M I M I M I M	at Gi ish Pav Men's B Fou r PF 1 0 0 1 1 3 3 3 Fou PF 4 1 2 3 3 1 1 1	Lils FD 4 3 0 2 2 0 5 16 1 0 3 3 1 1 0 3 3 1 1 0	TP           18           27           0           15           13           2           5           0           80           TP           16           12           19           4           0	AS         3           1         0           10         3           20         0           20         Te           AS         2           0         2           5         0           0         0	3 1 0 5 0 2 0 11 1 echn 5 1 1 0 1 1 0 0 1 1 0 0	0 0 2 1 1 1 5 ical 5 5 0 0 1 1 6 1 0	Blo BS 1 2 0 1 0 0 0 0 <b>B</b> S Blc BS 1 1 0 0 0 0 0 0 0 0 0	cks         BA           0         0           1         1           0         0           2         Is::N           ocks         BA           1         1           0         0           0         0	+/- -10 0 -7 -2 -5 4 10 -2 ONE +/- -7 2 5 2 -2 5 2 -2 5 2 -2 5 2 -2 5 -2 -5 -5 -5 -5 -5 -5 -5 -5 -5 -5	1* 2r G	Shoo 3PT' FT% 3PT' FT% 3PT' FT% MF FG% 3PT' FT% 3PT' FT% MF FG% 3PT' FT%	Gan A A.J. Des: boting E 5 19- 6 6- 6 19- 6 6- 6 19- 7 19- 6 19- 7 19- 1	ee Dura ttenda ai, Rayı y Per 229 13 7 225 5 6 5 4 18 13 Rebou y Per 28 8 4 32 6 5 6 6 6 6 18 13 8 4 32 6 6 6 6 6 6 6 6 6 6 6 6 6	ation mess fiod 65.3 46.3 52.1 20.1 59.3 38.1 59.3 38.1 59.3 38.1 53.1 53.1 53.1 53.1 53.1 53.1 53.1 53	
Found from the fudicult (Daried by Daried Secring)	btre Dame - 80           4D. Name           11 Juwan Durita           11 Juwan Durita           21 Trey Wertz           21 Trey Wertz           21 Trey Wertz           22 Dane Goodw           23 Dane Goodw           25 Dane Goodw           26 Dane Goodw           20 Dane Goodw           21 Schalp Moodw           22 Roddhave How           23 Dane Goodw           24 Boodwey How	ski () b () in () n r tt ts be () b b b () () () () () () () () () () () () ()	Min F 25:4 3 4:40 3 18:15 3 40:00 3 37:36 17:15 27:00	FG M-A 8-9 11-13 0-4 6-15 4-6 1-2 2-5 32-54 FG M-A 7-12 6-14 7-9 3-6 8-13 2-3 2-3 2-3 2-3 2-3 0-0	3P M-A 0-0 4-6 2-6 1-2 0-1 0-2 7-18 <b>3P</b> M-A <b>3P</b> M-A 1-2 0-0 3-2 0-1 0-2 0-1 0-2 0-1 0-2 0-1 0-2 0-1 0-2 0-1 0-2 0-1 0-2 0-1 0-2 0-1 0-2 0-1 0-2 0-1 0-2 0-1 0-2 0-1 0-2 0-1 0-2 0-1 0-2 0-1 0-2 0-1 0-2 0-1 0-2 0-1 0-2 0-1 0-2 0-1 0-2 0-1 0-2 0-1 0-2 0-1 0-2 0-1 0-2 0-1 0-2 0-1 0-2 0-1 0-2 0-1 0-2 0-1 0-2 0-1 0-2 0-1 0-2 0-1 0-2 0-1 0-2 0-1 0-2 0-1 0-2 0-1 0-2 0-1 0-2 0-1 0-2 0-1 0-2 0-1 0-2 0-1 0-2 0-1 0-2 0-1 0-2 0-1 0-2 0-1 0-2 0-1 0-2 0-1 0-2 0-1 0-2 0-1 0-2 0-2 0-0 0-2 0-0 0-2 0-0 0-2 0-0 0-2 0-0 0-2 0-0 0-2 0-0 0-2 0-0 0-2 0-0 0-2 0-0 0-2 0-0 0-2 0-0 0-2 0-0 0-1 0-2 0-0 0-2 0-0 0-2 0-0 0-0 0-1 0-2 0-0 0-0 0-0 0-0 0-0 0-0 0-0	N FT 9-13 FT M-A 2-3 1-2 0-0 1-2 9-13 FT M-A 2-2 0-0 1-2 9-13	Reb           0R           2           1           0           0           0           0           0           0           0           0           0           0           0           0           0           0           0           0           0           0           0           0           0           0           0           0           0           0           0           0           0           0           0           0           0           0           0	Dame 1 McCarr 2020-21 1 2020-21 1 2020-21 1 2020-21 1 5 7 2 3 0 0 0 3 3 3 2 2 2 6 6 6 0 2 2 21 26 0 0 2 21 26 0 0 2 21 26 0 0 2 21 26 0 0 3 3 3 3 2 2 2 6 6 6 0 0 2 2 1 26 0 0 1 1 1 1 1 1 1 1 1 1 1 1 1 1	at Gi iish Pav Men's B Fou r PF 1 0 0 1 1 3 3 Fou PF 4 1 2 3 3 1 1 1 2 3 1 1 2 3 1 1 1 1 1 1 1 1 1 1 1 1 1	Lilon, J asket JIS FD 4 3 0 2 2 0 5 16 1 0 3 3 1 1 0 0 0	gia T           Attanta           bball           TP           18           27           0           15           13           2           5           0           80           TP           16           12           19           4           0           0	AS         3           1         0           0         10           3         20           20         7           AS         2           0         2           5         0           0         1           15         15	3 1 0 5 0 2 0 11 2 0 11 5 1 1 0 1 1 1 0 0 0 9 9	0 0 2 1 1 1 1 5 ical 5 5 ical 5 1 6 1 0 0 1 1 5 9	Blo BS 1 2 0 1 0 0 0 0 4 Four BIC BS 1 1 0 0 0 0 0 0 0 0 0 0 2 2 0 0 0 0 0 0 0 0 0 0 0 0 0	cks         BA           0         0           1         1           0         0           2         Is::N           bcks         BA           1         1           0         0           1         0           1         0           1         0           1         0           0         0           4         4	+/- -10 0 -7 -2 -5 4 10 -2 -2 -5 4 10 -2 -2 -5 4 10 -2 -5 -2 -5 -2 -5 -2 -5 -2 -5 -2 -5 -2 -5 -2 -5 -2 -5 -2 -5 -2 -5 -2 -5 -2 -5 -2 -5 -2 -5 -2 -5 -2 -5 -2 -5 -2 -5 -2 -5 -2 -5 -2 -2 -5 -2 -5 -2 -2 -5 -2 -2 -5 -2 -2 -5 -2 -2 -2 -5 -2 -2 -2 -5 -2 -2 -2 -2 -2 -2 -2 -2 -2 -2	1 ¹ 2 ^r G	Shoo 3PT' FT% 3PT' FT% 3PT' FT% MF FG% 3PT' FT% 3PT' FT% MF FG% 3PT' FT%	Gan A A.J. Des: boting E 5 19- 6 6- 6 19- 6 6- 6 19- 7 19- 6 19- 7 19- 1	ee Dura ttenda ai, Rayı y Per 229 13 7 225 5 6 5 4 18 13 Rebou y Per 28 8 4 32 6 5 6 6 6 6 6 6 6 6 6 6 6 7 28 8 4 3 28 8 4 3 29 10 10 10 10 10 10 10 10 10 10	ation: mie Si fiod 65.9 46.2 20.0 50.0 59.3 38.9 2 59.3 38.9 2 59.3 38.9 2 59.3 38.9 2 59.3 38.9 2 59.3 38.9 2 59.3 38.9 2 59.3 38.9 2 59.3 38.9 2 59.3 38.9 2 59.3 38.9 2 59.3 38.9 2 59.3 38.9 2 59.3 38.9 2 59.3 38.9 2 59.3 38.9 2 59.3 38.9 2 59.3 38.9 2 59.3 38.9 2 59.3 38.9 2 59.3 38.9 2 59.3 38.9 2 59.3 38.9 2 59.3 38.9 2 59.3 38.9 2 59.3 38.9 2 59.3 38.9 2 59.3 38.9 2 59.3 59.3 59.3 59.3 59.3 59.3 59.3 59.3	
liggest lead 17 (1 st 6:47) 3 (2 nd 1:25) Turnovers 15 14 1st 2nd TOT	otre Dame - 80           VO. Name           11 Juwa Duffat           11 Juwa Duffat           21 Torey Wertz           21 Torey Wertz           21 Dane Goodw           23 Dane Goodw           24 Dane Goodw           25 Dane Goodw           3 Nicka Digos           5 Cormae Hya           acergia Tech - 82           VO. Name           4 Jordan Ushe 5           5 Moses Wirdw           20 Subba Parka           21 Khald Moore           21 Khald Moore           21 Khald Moore           21 Kohden How           6am	ski ( b ( in ( n r t t be ( m ( b) c t t t t ard	Min           F         25:14           F         34:40           3         18:15           40:00         37:36           37:36         37:36           17:15         27:00           F         33:55           3         34:00           3         31:24           3         34:00           14:09         12:23           06:52         3	FG MA 8-9 10-4 6-15 4-6 1-2 2-5 32-54 52-54 52-54 7-12 6-14 7-12 6-14 7-9 3-6 8-13 2-3 2-3 0-0 35-60	3P           M-A           0-00           4-6           0-1           2-6           1-2           0-1           0-2           7-18           6 (5-4)           M-A           0-2           0-1           0-2           7-18           M-A           0-2           0-1           0-2           0-1           0-2           0-1           0-2           0-0           3-4           0-2           0-1           0-2           0-1           0-2           0-1           0-1           0-0           0-1           0-0           0-1	FT         M-A           2-3         1-2           9-13         1-2           9-13         1-2           9-13         1-2           9-14         1-2           9-15         1-2           9-16         1-2           9-17         1-2           9-18         1-2           9-19         1-2           9-10         1-2           9-13         1-2           9-14         1-1           0-0         0-2           1-1         0-0           0-2         2-4           1-1         1-1           0-0         0-2           1-5         9	Reb           0R           2           1           0           0           0           5           0           5           0           5           0           0           0           0           0           0           0           0           0           0           0           0           0           0           0           0           0           0           0           0           0           0           0           0           0           0           0           0      0           1           0           1           1	Dame McCarr McCarr TO TO TO TO TO TO TO TO TO TO	at Galaxiesh Pave Men's B 5 Foo 1 1 0 0 1 1 3 3 3 9 7 7 8 7 9 7 7 8 7 9 7 7 8 7 9 7 7 8 7 9 7 7 8 7 9 7 7 8 7 9 7 7 8 7 9 7 7 8 7 9 7 7 9 7 7 9 7 7 9 7 7 9 7 7 9 7 7 9 7 9 7 9 7 9 7 9 7 9 7 9 7 9 7 9 7 9 7 9 7 9 7 9 7 9 7 9 7 9 7 9 7 9 7 9 7 9 7 9 7 9 7 9 7 9 7 9 7 9 7 9 7 9 7 9 7 9 7 9 7 9 7 9 7 9 7 9 9 7 9 9 7 9 9 7 9 9 7 9 9 7 9 9 9 9 9 9 9 9 9 9 9 9 9 9 9 9 9 9 9 9	Bion, J         asket           ilion, J         asket           JIS         FD           4         3           0         2           0         5           16         JIS           FD         1           0         3           1         0           0         9	Jia T           Atlanta           Atlanta           ball           TP           18           27           0           15           13           2           5           0           80           TP           16           12           19           8           19           4           0           82	AS 3 1 0 10 3 20 Te AS 2 0 2 5 5 0 0 1 15 Te	3 1 0 5 0 2 0 1 1 1 0 1 1 0 1 1 0 0 9 9 9 9 9	0 0 2 1 1 1 5 ical ST 0 0 1 1 6 1 0 0 9 ical	Blo BS 1 2 0 1 0 0 0 0 Fou 5 5 0 0 0 0 0 0 0 0 0 0 0 0 0 0 0 0 0	cks         BA           0         0           1         1           0         0           2         1           1         0           0         0           2         Is::N           0         0           1         1           0         1           1         0           0         0           4         Is::N	+/- -10 0 -7 -2 -5 4 10 -2 -2 -5 4 10 -2 -2 -5 4 10 -2 -5 -2 -5 -2 -5 -2 -5 -2 -5 -2 -5 -2 -5 -2 -5 -2 -5 -2 -5 -2 -5 -2 -5 -2 -5 -2 -5 -2 -5 -2 -5 -2 -5 -2 -5 -2 -5 -2 -5 -2 -5 -2 -2 -5 -2 -5 -2 -2 -5 -2 -2 -5 -2 -2 -5 -2 -2 -2 -5 -2 -2 -2 -5 -2 -2 -2 -2 -2 -2 -2 -2 -2 -2	1 ¹ 2 ^r G	Shoo 3PT' FT% 3PT' FT% 3PT' FT% MF FG% 3PT' FT% 3PT' FT% MF FG% 3PT' FT%	Gan A A.J. Des: boting E 5 19- 6 6- 6 19- 6 6- 6 19- 7 19- 6 19- 7 19- 1	ee Dura ttenda ai, Rayı y Per 229 13 7 225 5 6 5 4 18 13 Rebou y Per 28 8 4 32 6 5 6 6 6 6 6 6 6 6 6 6 6 7 28 8 4 3 28 8 4 3 29 10 10 10 10 10 10 10 10 10 10	ation: mie Si fiod 65.9 46.2 20.0 50.0 59.3 38.9 2 59.3 38.9 2 59.3 38.9 2 59.3 38.9 2 59.3 38.9 2 59.3 38.9 2 59.3 38.9 2 59.3 38.9 2 59.3 38.9 2 59.3 38.9 2 59.3 38.9 2 59.3 38.9 2 59.3 38.9 2 59.3 38.9 2 59.3 38.9 2 59.3 38.9 2 59.3 38.9 2 59.3 38.9 2 59.3 38.9 2 59.3 38.9 2 59.3 38.9 2 59.3 38.9 2 59.3 38.9 2 59.3 38.9 2 59.3 38.9 2 59.3 38.9 2 59.3 38.9 2 59.3 38.9 2 59.3 59.3 59.3 59.3 59.3 59.3 59.3 59.3	
Sest Scoring Run 14(1 st 14:00) 9(2 nd 12:38) Paint 48 48 IND 50 20 80	volten Dame - 80 VO. Name U. Stane J. Juwan Durha H. Nate Laszew 2 Trey Wertz 2 Tre	ski ( b ( n ( n ( n ( n ( n ( n ( n ( n	Min           F         25:14           F         34:40           G         18:15           40:00         37:36           17:15         27:00           F         37:36           F         37:37           F         37:35           33:34         33:34           40:00         14:09           12:23         06:52           GaTe         3 (2 nd )	FG MA 8-9 0-4 6-15 2-5 32-54 6-14 7-12 2-5 32-54 FG MA 7-12 2-5 FG MA 8-13 2-3 0-0 35-60 (ch 1:25)	3P M-A 0-0 0-1 2-6 1-2 0-1 0-2 - 7-18 - 6 (5-4) 3P M-A 0-2 0-0 3P M-A 0-2 0-0 3P M-A 0-2 0-0 0-2 - - - - - - - - - - - - -	N FT MA 2-3 1-2 2-3 1-2 4-4 0-0 1-2 4-4 0-0 1-2 9-13 2-2 0-0 2-4 1-1 0-0 0-2 0-0 0-2 0-0 0-2 0-0 0-2 0-0 0-0	Reb           0R           2           1           0           0           0           5           0           5           0           5           0           0           0           0           0           0           0           0           0           0           0           0           0           0           0           0           0           0           0           0           0           0           0           0           0           0           0           0      0           1           0           1           1	Dame I McCannel I McCanel	at Galaxies Parket Galaxies Parket Galaxies Parket Galaxies Food 1 1 0 0 1 1 1 3 3 3 3 3 3 3 3 3 3 3 3 3	Bion, J         asket           ilion, J         asket           JIS         FD           4         3           0         2           0         5           16         JIS           FD         1           0         3           1         0           0         9	Jia T           Atlanta           Atlanta           ball           TP           18           27           0           15           13           2           5           0           80           TP           16           12           19           8           19           4           0           82	AS 3 1 0 10 3 20 Te AS 2 0 2 5 5 0 0 1 15 Te	3 1 0 5 0 2 0 1 1 1 0 1 1 0 0 1 1 0 0 9 9 9 9 9	0 0 2 1 1 1 5 ical ST 0 0 1 1 6 1 0 0 1 1 6 1 0 0 1 1 1 1 1 1 1 1 1 1 1 1 1	Blo BS 1 2 0 1 0 0 0 0 Four 5 C Score Score Score Score Score Score Score Score Score Score Score Score Score Score Score Score Score Score Score Score Score Score Score Score Score Score Score Score Score Score Score Score Score Score Score Score Score Score Score Score Score Score Score Score Score Score Score Score Score Score Score Score Score Score Score Score Score Score Score Score Score Score Score Score Score Score Score Score Score Score Score Score Score Score Score Score Score Score Score Score Score Score Score Score Score Score Score Score Score Score Score Score Score Score Score Score Score Score Score Score Score Score Score Score Score Score Score Score Score Score Score Score Score Score Score Score Score Score Score Score Score Score Score Score Score Score Score Score Score Score Score Score Score Score Score Score Score Score Score Score Score Score Score Score Score Score Score Score Score Score Score Score Score Score Score Score Score Score Score Score Score Score Score Score Score Score Score Score Score Score Score Score Score Score Score Score Score Score Score Score Score Score Score Score Score Score Score Score Score Score Score Score Score Score Score Score Score Score Score Score Score Score Score Score Score Score Score Score Score Score Score Score Score Score Score Score Score Score Score Score Score Score Score Score Score Score Score Score Score Score Score Score Score Score Score Score Score Score Score Score Score Score Score Score Score Score Score Score Score Score Score Score Score Score Score Score Score Score Score Score Score Score Score Score Score Score Score Score Score Score Score Score Score Score Score Score Score Score Score Score Score Score Score Score Score Score	скв вА 0 0 1 1 0 0 0 0 1 1 1 0 0 0 1 1 1 0 0 0 0 1 1 1 0 0 0 0 1 1 1 0 0 0 0 0 1 1 1 0 0 0 0 0 0 1 1 1 0 0 0 0 0 0 0 0 0 0 0 0 0	+/- -10 0 -7 -2 -5 4 10 -2 -2 -5 4 10 -2 -2 -5 4 10 -2 -5 -2 -5 -2 -5 -2 -5 -2 -5 -2 -5 -2 -5 -2 -5 -2 -5 -2 -5 -2 -5 -2 -5 -2 -5 -2 -5 -2 -5 -2 -5 -2 -5 -2 -5 -2 -5 -2 -5 -2 -5 -2 -2 -5 -2 -5 -2 -2 -5 -2 -2 -5 -2 -2 -5 -2 -2 -2 -5 -2 -2 -2 -5 -2 -2 -2 -2 -2 -2 -2 -2 -2 -2	1 ¹ 2 ^r G	Shoo 3PT' FT% 3PT' FT% 3PT' FT% MF FG% 3PT' FT% 3PT' FT% MF FG% 3PT' FT%	Gan A A.J. Des: boting E 5 19- 6 6- 6 19- 6 6- 6 19- 7 19- 6 19- 7 19- 1	ee Dura ttenda ai, Rayı y Per 229 13 7 225 5 6 5 4 18 13 Rebou y Per 28 8 4 32 6 5 6 6 6 6 6 6 6 6 6 6 6 7 28 8 4 3 28 8 4 3 29 10 10 10 10 10 10 10 10 10 10	ation: mie Si fiod 65.9 46.2 20.0 50.0 59.3 38.9 2 59.3 38.9 2 59.3 38.9 2 59.3 38.9 2 59.3 38.9 2 59.3 38.9 2 59.3 38.9 2 59.3 38.9 2 59.3 38.9 2 59.3 38.9 2 59.3 38.9 2 59.3 38.9 2 59.3 38.9 2 59.3 38.9 2 59.3 38.9 2 59.3 38.9 2 59.3 38.9 2 59.3 38.9 2 59.3 38.9 2 59.3 38.9 2 59.3 38.9 2 59.3 38.9 2 59.3 38.9 2 59.3 59.3 59.3 59.3 59.3 59.3 59.3 59.3	
Times Tied 3 Fast Breaks 10 22 Contracts 25 47 92	No. Name 11 Juwan Durha 14 Nate Laszew 2 Trey Wertz 3 Prentiss Hub 3 Dane Goodw 13 Nikola Digog 5 Cormac Rya Team Totals 14 Nate Laszew 15 Nosee SWrig 0 Michael Dev 15 Mosee Wrig 0 Michael Dev 15 Khalid Moore 12 Khalid Moore 12 Khalid Moore 12 Khalid Moore 12 Khalid Moore 12 Khalid Moore 12 Khalid Moore 13 Kiyle Sturdive 24 Rodney How Feam Totals Biggest lead Best Scoring Rur	ski ( b ( n ) r tt tt tt tt tt tt tt tt tt tt tt tt t	Min           F         25:14           F         34:40           3         18:15           3         37:36           3         37:36           12:17:15         27:00           Re         Min           F         33:55           3         34:04           16:15         27:00           17:15         27:00           16:17:15         27:00           16:17:15         33:55           3         34:04           12:23         34:04           12:23         06:52           3 (2nd         3(2nd           9(2nd 1:         27:01	FG MA 8-9 11-13 0-4 6-15 2-5 32-54 FG 1-2 2-5 32-54 FG 8-9 7-12 6-14 7-12 6-14 7-9 6-14 7-9 3-6 8-13 2-3 2-3 0-0 35-60 8-19 9-10 9-10 9-10 9-10 9-10 9-10 9-10 9	3P M-A 0-0 0-1 2-6 0-1 1-2 0-1 0-2 7-18 3P M-A 0-2 3P M-A 0-2 0-2 0-1 0-2 7-18 3P M-A 0-1 0-2 7-18 0-1 0-2 0-1 0-2 0-1 0-2 0-1 0-2 0-1 0-2 0-1 0-2 0-1 0-2 0-2 0-2 0-2 0-2 0-2 0-2 0-2	FT         M-A           2-3         1-2           0-0         1-2           4-4         0-0           1-2         1-2           9-13	Reb           0R         1           2         1           0         0           0         0           0         0           0         0           0         0           0         0           0         0           0         0           0         0           0         0           0         0           0         0           0         0           0         0           0         0           0         0           0         0           0         0           0         0           0         0           0         0           0         0           0         0           0         0      0         0      0         0         0      0         0         0      0         0         0      0         0         0      0         0         0      0         0         0      0         0         0      0         0	Dame il McCarra Il McCarra courdes 211 courdes 2 3 3 0 0 0 3 3 3 3 2 2 2 6 6 6 0 2 2 1 2 6 0 0 2 2 1 2 6 0 0 2 2 1 2 6 0 0 2 2 1 2 6 0 0 0 0 0 0 0 0 0 0 0 0 0 0 0 0 0 0	at Galaxie	Bion, J         asket           ilion, J         asket           JIS         FD           4         3           0         2           0         5           16         JIS           FD         1           0         3           1         0           0         9	Jia T           Atlanta           Atlanta           TP           18           27           0           15           13           2           0           15           13           2           0           80           TP           16           12           19           4           0           82           Peri	AS 3 1 0 10 3 0 3 20 Te AS 2 0 2 5 5 0 0 1 15 Te od b	3 1 0 5 0 2 0 11 1 0 1 1 0 1 1 0 0 1 1 0 0 9 Peechnology Peechnology 1 1 1 0 0 1 1 1 0 0 1 1 1 0 0 1 1 1 0 0 1 1 1 0 0 1 1 1 0 0 1 1 1 0 0 1 1 1 0 0 1 1 1 0 0 1 0 1 0 1 0 1 0 1 0 1 0 1 0 1 0 1 0 0 1 0 1 0 0 1 0 0 0 1 0 0 0 1 0 0 0 0 1 0 0 0 0 0 0 0 0 0 0 0 0 0	0 0 2 1 1 1 1 5 ical ST 0 0 1 1 6 1 0 0 1 1 1 5 ical ST 0 0 1 1 1 1 1 1 1 1 1 1 1 1 1	Blo BS 1 2 0 1 0 0 0 0 0 0 0 0 0 0 0 0 0	Cks         BA           0         0           1         0           0         0           1         0           2         Is::N           bcks         BA           1         1           0         0           1         1           0         0           1         0           0         0           4         Is::N           foring         TOT	+/- -10 0 -7 -2 -5 4 10 -2 -2 -5 4 10 -2 -2 -5 4 10 -2 -5 -2 -5 -2 -5 -2 -5 -2 -5 -2 -5 -2 -5 -2 -5 -2 -5 -2 -5 -2 -5 -2 -5 -2 -5 -2 -5 -2 -5 -2 -5 -2 -5 -2 -5 -2 -5 -2 -5 -2 -5 -2 -2 -5 -2 -5 -2 -2 -5 -2 -2 -5 -2 -2 -5 -2 -2 -2 -5 -2 -2 -2 -5 -2 -2 -2 -2 -2 -2 -2 -2 -2 -2	1 ¹ 2 ^r G	Shoo 3PT' FT% 3PT' FT% 3PT' FT% MF FG% 3PT' FT% 3PT' FT% MF FG% 3PT' FT%	Gan A A.J. Des: boting E 5 19- 6 6- 6 19- 6 6- 6 19- 7 19- 6 19- 7 19- 1	ee Dura ttenda ai, Rayı y Per 229 13 7 225 5 6 5 4 18 13 Rebou y Per 28 8 4 32 6 5 6 6 6 6 6 6 6 6 6 6 6 7 28 8 4 3 28 8 4 3 29 10 10 10 10 10 10 10 10 10 10	ation: mie Si fiod 65.9 46.2 20.0 50.0 59.3 38.9 2 59.3 38.9 2 59.3 38.9 2 59.3 38.9 2 59.3 38.9 2 59.3 38.9 2 59.3 38.9 2 59.3 38.9 2 59.3 38.9 2 59.3 38.9 2 59.3 38.9 2 59.3 38.9 2 59.3 38.9 2 59.3 38.9 2 59.3 38.9 2 59.3 38.9 2 59.3 38.9 2 59.3 38.9 2 59.3 38.9 2 59.3 38.9 2 59.3 38.9 2 59.3 38.9 2 59.3 38.9 2 59.3 59.3 59.3 59.3 59.3 59.3 59.3 59.3	
Fine with Lead         35:16         03:19         Bench         7         8         GaTech         35         47         82	Arren Dame - 80     MO. Name     11 Juwan Durha     14 Nate Laszew     2 Trey Wertz     3 Prentiss Hub     23 Dane Goodw     13 Nikola Djogo     5 Cormac Rya     Cormac Rya     Totals     Monogation     A Jordan Ushe     5 Mosses Wrig     Michael Dowy     3 Bubba Parha     10 Jose Alvarad     12 Khalid Moore     1 Kylo Studiva     24 Rodney How     Team	ski ( b ( n ( n ) r t t b ( b ) c ( n ) t t t t t t t t t t t t t t t t t t t	Min           F         34:40           3         18:15           3         18:15           3         18:15           3         13:15           27:00         27:00	FG MA 8-9 11-13 0-4 6-15 2-5 32-54 32-54 7-12 2-5 FG MA 7-12 6-14 7-9 3-6 6-14 7-9 3-6 8-13 2-3 2-3 0-0 0-0 0-0 35-60 km 8-13 2-3 2-3 2-3 8-13 2-3 2-3 2-3 8-13 2-3 8-13 2-3 2-3 2-3 12-3 12-13 2-3 12-13 12-13 12-13 12-13 12-13 12-13 12-13 12-13 12-13 12-13 12-13 12-13 12-13 12-13 12-13 12-13 12-13 12-13 12-13 12-13 12-13 12-13 12-13 12-13 12-13 12-13 12-13 12-13 12-13 12-13 12-13 12-13 12-13 12-13 12-13 12-13 12-13 12-13 12-13 12-13 12-13 12-13 12-13 12-13 12-13 12-13 12-13 12-13 12-13 12-13 12-13 12-13 12-13 12-13 12-13 12-13 12-13 12-13 12-13 12-13 12-13 12-13 12-13 12-13 12-13 12-13 12-13 12-13 12-13 12-13 12-13 12-13 12-13 12-13 12-13 12-13 12-13 12-13 12-13 12-13 12-13 12-13 12-13 12-13 12-13 12-13 12-13 12-13 12-13 12-13 12-13 12-13 12-13 12-13 12-13 12-13 12-13 12-13 12-13 12-13 12-13 12-13 12-13 12-13 12-13 12-13 12-13 12-13 12-13 12-13 12-13 12-13 12-13 12-13 12-13 12-13 12-13 12-13 12-13 12-13 12-13 12-13 12-13 12-13 12-13 12-13 12-13 12-13 12-13 12-13 12-13 12-13 12-13 12-13 12-13 12-13 12-13 12-13 12-13 12-13 12-13 12-13 12-13 12-13 12-13 12-13 12-13 12-13 12-13 12-13 12-13 12-13 12-13 12-13 12-13 12-13 12-13 12-13 12-13 12-13 12-13 12-13 12-13 12-13 12-13 12-13 12-13 12-13 12-13 12-13 12-13 12-13 12-13 12-13 12-13 12-13 12-13 12-13 12-13 12-13 12-13 12-13 12-13 12-13 12-13 12-13 12-13 12-13 12-13 12-13 12-13 12-13 12-13 12-13 12-13 12-13 12-13 12-13 12-13 12-13 12-13 12-13 12-13 12-13 12-13 12-13 12-13 12-13 12-13 12-13 12-13 12-13 12-13 12-13 12-13 12-13 12-13 12-13 12-13 12-13 12-13 12-13 12-13 12-13 12-13 12-13 12-13 12-13 12-13 12-13 12-13 12-13 12-13 12-13 12-13 12-13 12-13 12-13 12-13 12-13 12-13 12-13 12-13 12-13 12-13 12-13 12-13 12-13 12-13 12-13 12-13 12-13 12-13 12-13 12-13 12-13 12-13 12-13 12-13 12-13 12-13 12-13 12-13 12-13 12-13 12-13 12-13 12-13 12-13 12-13 12-13 12-13 12-13 12-13 12-13 12-13 12-13 12-13 12-13 12-13 12-13 12-13 12-13 12-13 12-13 12-13 12-13 12-13 12-13 12-13 12-13 12-13 12-13 12-13 12-13 12-13 12-13 12-13 12-13 12-13 12-13 12-13 12-13 12-13 12-13 12-13 12-13 12-13 12	3P           M-A           0-0           4-6           0-1           2-6           1-2           -1           0-2           7-18           6 (5-4)           M-A           -6 (5-4)           M-A           -6 (3P)           M-A           0-0           -7-18           M-A           -6 (5-4)           M-A           -0.2           -7-18           M-A           0-0           0-3.4           1-3.3           3-4           0-0           0-1           0-0           0-1           0-0           0-1           0-0           0-1           0-0           0-1           0-0           0-1           0-0           0-1           0-0           0-1           0-0           0-1           0-0           0-1           0-1           0-1	N FT M-A 2-3 1-2 0-0 1-2 4-4 4-4 0-0 1-2 4-4 1-2 2-2 0-0 0-2 2-4 1-1 2-2 0-0 0-2 0-0 0-2 0-0 0-2 0-0 0-2 0-0 0-2 0-0 0-2 0-2	Otre         22/06/2           22/06/2         2           1         2           1         0           0         0           0         0           0         0           0         0           0         0           0         0           0         0           0         0           0         0           0         0           0         0           0         0           0         0           0         0           0         0           0         0           0         0           0         0           0         0           0         0           0         0           0         0           0         0           0         0           0         0           0         0           0         0           0         0           0         0           0         0           0         0           0	Dame I McCam I McCam DB TO 5 7 3 3 2 2 3 3 3 3 2 2 2 6 6 0 2 2 2 1 2 6 0 0 2 2 1 26 0 2 2 1 2 6 0 2 2 2 1 2 6 0 2 2 2 1 2 6 0 2 2 2 1 2 6 0 3 3 3 3 3 3 3 3 3 3 3 3 3 3 3	at Gailer And Control of Control	Bion, J         asket           ilion, J         asket           JIS         FD           4         3           0         2           0         5           16         JIS           FD         1           0         3           1         0           0         9	Jia T           Atlanta           Atlanta           TP           18           27           0           15           13           2           5           0           80           TP           16           12           19           8           19           4           0           82           Perri	AS         3           1         0           10         10           3         1           20         Te           AS         2           5         5           0         2           5         5           0         1           15         Te           odd b         I	3 1 0 5 0 2 0 11 echn 5 1 1 0 0 1 1 0 0 9 9 echn 5 5 1 1 5 5 1 1 5 5 5 1 1 5 5 5 5 5 5 5 5 5 5 5 5 5	0 0 2 1 1 1 5 ical 5 5 1 1 1 1 5 5 5 7 0 0 1 1 1 5 5 5 7 0 0 1 1 1 1 5 5 5 7 7 7 7 7 7 7 7 7 7 7 7 7	Blo BS 1 2 0 1 0 0 0 0 0 0 0 0 0 0 0 0 0	скв ва 0 1 1 0 0 0 1 1 1 0 0 0 1 1 1 0 0 0 0 1 1 1 0 0 0 0 0 1 1 1 0 0 0 0 0 0 0 1 1 1 0 0 0 0 0 0 0 0 0 0 0 0 0	+/- -10 0 -7 -2 -5 4 10 -2 -2 -5 4 10 -2 -2 -5 4 10 -2 -5 -2 -5 -2 -5 -2 -5 -2 -5 -2 -5 -2 -5 -2 -5 -2 -5 -2 -5 -2 -5 -2 -5 -2 -5 -2 -5 -2 -5 -2 -5 -2 -5 -2 -5 -2 -5 -2 -5 -2 -5 -2 -2 -5 -2 -5 -2 -2 -5 -2 -2 -5 -2 -2 -5 -2 -2 -2 -5 -2 -2 -2 -5 -2 -2 -2 -2 -2 -2 -2 -2 -2 -2	1 ¹ 2 ^r G	Shoo 3PT' FT% 3PT' FT% 3PT' FT% MF FG% 3PT' FT% 3PT' FT% MF FG% 3PT' FT%	Gan A A.J. Des: boting E 5 19- 6 6- 6 19- 6 6- 6 19- 7 19- 6 19- 7 19- 1	ee Dura ttenda ai, Rayı y Per 229 13 7 225 5 6 5 4 18 13 Rebou y Per 28 8 4 32 6 5 6 6 6 6 6 6 6 6 6 6 6 7 28 8 4 3 28 8 4 3 29 10 10 10 10 10 10 10 10 10 10	ation: mie St riod 65.5 46.2 46.2 50.0 50.2 50.2 50.2 50.2 50.2 50.2 50.2 50.2 50.2 50.2 50.2 50.2 50.2 50.2 50.2 50.2 50.2 50.2 50.2 50.2 50.2 50.2 50.2 50.2 50.2 50.2 50.2 50.2 50.2 50.2 50.2 50.2 50.2 50.2 50.2 50.2 50.2 50.2 50.2 50.2 50.2 50.2 50.2 50.2 50.2 50.2 50.2 50.2 50.2 50.2 50.2 50.2 50.2 50.2 50.2 50.2 50.2 50.2 50.2 50.2 50.2 50.2 50.2 50.2 50.2 50.2 50.2 50.2 50.2 50.2 50.2 50.2 50.2 50.2 50.2 50.2 50.2 50.2 50.2 50.2 50.2 50.2 50.2 50.2 50.2 50.2 50.2 50.2 50.2 50.2 50.2 50.2 50.2 50.2 50.2 50.2 50.2 50.2 50.2 50.2 50.2 50.2 50.2 50.2 50.2 50.2 50.2 50.2 50.2 50.2 50.2 50.2 50.2 50.2 50.2 50.2 50.2 50.2 50.2 50.2 50.2 50.2 50.2 50.2 50.2 50.2 50.2 50.2 50.2 50.2 50.2 50.2 50.2 50.2 50.2 50.2 50.2 50.2 50.2 50.2 50.2 50.2 50.2 50.2 50.2 50.2 50.2 50.2 50.2 50.2 50.2 50.2 50.2 50.2 50.2 50.2 50.2 50.2 50.2 50.2 50.2 50.2 50.2 50.2 50.2 50.2 50.2 50.2 50.2 50.2 50.2 50.2 50.2 50.2 50.2 50.2 50.2 50.2 50.2 50.2 50.2 50.2 50.2 50.2 50.2 50.2 50.2 50.2 50.2 50.2 50.2 50.2 50.2 50.2 50.2 50.2 50.2 50.2 50.2 50.2 50.2 50.2 50.2 50.2 50.2 50.2 50.2 50.2 50.2 50.2 50.2 50.2 50.2 50.2 50.2 50.2 50.2 50.2 50.2 50.2 50.2 50.2 50.2 50.2 50.2 50.2 50.2 50.2 50.2 50.2 50.2 50.2 50.2 50.2 50.2 50.2 50.2 50.2 50.2 50.2 50.2 50.2 50.2 50.2 50.2 50.2 50.2 50.2 50.2 50.2 50.2 50.2 50.2 50.2 50.2 50.2 50.2 50.2 50.2 50.2 50.2 50.2 50.2 50.2 50.2 50.2 50.2 50.2 50.2 50.2 50.2 50.2 50.2 50.2 50.2 50.2 50.2 50.2 50.2 50.2 50.2 50.2 50.2 50.2 50.2 50.2 50.2 50.2 50.2 50.2 50.2 50.2 50.2 50.2 50.2 50.2 50.2 50.2 50.2 50.2 50.2 50.2 50.2 50.2 50.2 50.2 50.2 50.2 50.2 50.2 50.2 50.2 50.2 50.2 50.2 50.2 50.2 50.2 50.2 50.2 50.2 50.2 50.2 50.2 50.2 50.2 50.2 50.2 50.2 50.2 50.2 50.2 50.2 50	

NC44						02/01/21	1 KFC Y	ch at Lo um! Center	, Louis								Game D Atten	jance: 2,86
Georgia Tech - 58			cord: 84	e (A A)		20	20-21 1	iens bask	ewaii				(	Officia	ls: Ro	er Ayers, Pat D	riscoll, Tor	y Henderso
seorgia Tech - 56		ne	FG	3P	FT	Rebo	unds	Fouls		AS	то	ST	Blo	cks		Shoot	ing By P	eriod
NO. Name		Min	M-A	M-A	M-A	OR DR		PF FD	TP			- · ·	BS	BA	+/-	1 st FG%	10-31	32.3%
4 Jordan Usher		29:36	4-14	2-7	1-2	0 2	2	4 2	11	2	0	1	0	0	-20	3PT%	3-13	23.1%
5 Moses Wright 12 Khalid Moore		40:00 21:27	6-17 0-4	1-2	2-4 0-0	5 11 0 0	16 0	0 5 2 0	15 0	3	1	1	7	0	-16	FT% 2 nd FG%	4-6 12-37	66.7% 32.4%
0 Michael Devo		36:20	6-15	3-6	2-2	3 6	9	4 4	17	2	2	0	1	2	-10	2 ¹⁰ FG% 3PT%		32.4%
10 Jose Alvarade		37:25	3-11	1-6	0-0	1 4	5	2 0	7	4	3	2	0	1	-16	FT%	2-3	66.7%
1 Kyle Sturdiva	nt	14:48	2-4	0-1	1-1	0 0	0	2 1	5	1	0	1	0	0	-4	GM FG%	22-68	32.4%
3 Bubba Parhar		10:50	1-3	1-2	0-0	0 1	1	0 0	3	0	0	0	0	0	-7	3PT%	8-27	29.6%
24 Rodney Howa	ard	09:34	0-0	0-0	0-0	1 3	4	2 1	0	0	0	0	3	0	0	FT%	6-9	66.7%
Team Totals			22-68	0.07	6-9	2 0	2	16 13	0	13	2 8	5	11	3	-16	Dead	I Ball Reb	ounds: 1,
Totais			22-08	8-27	0-9	12 2/	39	10 13	00					ہ Is::N				
ouisville - 74		Ro	cord: 11	-4 (6-3)	<b>`</b>					'	ecni	ncai	FOU	ISCIN	UNE			
Subtrine 14		110	FG	3P	FT	Reb	ound	s Foul	S TF		TO		. Blo	ocks		Shoot	ing By P	eriod
NO. Name		Min	M-A	M-A	M-A	OR E	ов то	T PF FI		AS	то	ST	BS	BA	+/-	1 st FG%	13-33	39.4%
11 Quinn Slazins		15:52	1-4	0-2	0-0		1 2				1	1	0	1	-5 -	3PT%	5-12	41.7%
14 Dre Davis 24 Jae'Lyn Withe	F Ars F	29:15 20:00	1-5	0-0	4-4		46 47	3 1			2	0	0	3	7	FT%	2-3	66.7%
<ol> <li>24 Jae'Lyn Withe</li> <li>1 Carlik Jones</li> </ol>	ers F G	20:00 38:36	2-5 5-17	0-0	2-2	~	47 56		- ×		0	1	2	2	9	2 nd FG% 3PT%	15-39 2-7	38.5% 28.6%
13 David Johnso		38:11	9-20	6-11	0-0		8 10				3	2	1	0	15	3P1% FT%	2-7 9-14	28.6%
10 Samuell Willia	imson	30:32	8-13	1-1	3-6	7 1	11 18	3 0 5	20	1	1	0	0	0	23	GM FG%	28-72	38.9%
21 Charles Minle		07:34	0-2	0-1	0-0	-	1 1	1 1			0	0	0	0	8	3PT%	7-19	36.8%
12 JJ Traynor		03:45	0-0	0-0	0-0		0 0				0	0	0	0	0	FT%	11-17	64.7%
23 Gabe Wiznitz Team	er	16:15	2-6	0-0	0-3		2 6		2 4		0	0	0	3	7	Dead	I Ball Reb	ounds: 3,
Totals			28-72	7-19	11-1		0 0 36 56					4	3	11	16			
						. 1-0 .								ls::N				
	GIT	LO	u															
Biggest lead	7 (1 st 13:43)			Point				LOU	Perio	od by								
				Turn														
Reet Scoring Run	10/15110-100	orond -	4.50	Daint			8	7		1	st	2nd	TC	T				
			14:52)	Paint	t		22	24	GIT		st : 27	2nd 31	5					
Lead Changes	10(1 st 13:43) 1 10 5		14:52)	Seco	nd Cl	hance		24 20		r 2	27	31	5	8				
Lead Changes Times Tied	10				nd Cl Breat	hance	22 9	24	GIT	r 2		-		8				
Lead Changes Times Tied	10	)		Seco Fast	nd Cl Breat	hance	22 9 10	24 20 0		r 2	27	31	5	8				
Best Scoring Run Lead Changes Times Tied Time with Lead Virginia - 57 NO. Name 10 Sam Hause 30 Jay Huiff 20 J	- 11 5 08:24	28:0 28:0 8 Min 40:00 37:36 37:34	ecord: 1 FG MA 4.7 3-5	Seco Fast Benc 4-3 (10 3P M-A 0-1 0-2 4-8	1) FT M-A 0-0 0-0 0-0	Official B Virgin 02/102 20 Rebo OR BR 0 10 1 8	22 9 10 8 8 8 8 8 8 8 8 8 8 10 8 10 8 10 8	all Box So           Georgi           Fouls           Base	DOTE - F a Tev Atlant tball TP 8 6 14	r 2 JJ 3 Final ch ta 5 1 6	TO 1 2 1	31 41 ST 1 1 0	Blo BS 0 4 0	00fficia CKS BA 1 0 0	<b>+/-</b> 8 13 9	Shohara, Kip Shohara JIF GW, 3PW, 7PV, 8PW, 3PW, 3PW, 3PW, 3PW,	Game D Atten	
Lead Changes Times Tied Time with Lead Virginia - 57 NO. Name 10 Sam Hauser 30 Jay Huff	- 11 5 08:24	28:0 28:0 Min 40:00 37:34 23:57	ecord: 1 FG M.A 1 4-7 3-5 5-13 3-7	Seco Fast Benc 4-3 (10 3P M-A 0-2	H1) FT M-A 0-0 0-0	Official B Virgin 02102 20 Rebo OR 07 0 10 1 8	22 9 10 8 8 kasketb iia at 20-21 W unds Tor 10 9	all Box So           0           24           20           0           24           25           24           24           24           24           24           24           24           24           24           24           24           25           26           27           28           29           29           29           21           21           21           21           21           21           21           21           21           21           21           21           21           21           21           21           21           21           21           21           21           21           21           21           21           21           21	LOU ore - F a Tee thal TP 8 6	Final ch ta 5 1	TO 1 2	31 41 ST 1 1	Bloo BS 0 4	0fficia Cks BA 1 0	<b>+/-</b> 8 13	Shootin 1 st FG% 3PT% FT% 2 nd FG% 3PT% FT%	Game D Atten Kissinger, B By Pe 8-24 2-10 2-2 16-25 5-10 0-0	ration: 1: dance: 1,2 Doug Show riod 33.3% 20.0% 100% 64.0% 50.0% 0%
Lead Changes Times Tied Time with Lead Virginia - 57 NO. Name 10 Sam Hauser 30 Jay Huff 0 Kihei Clark 2 Reece Bay	F 608.24 F F F G man G 8 W G S	28:0 28:0 Min 40:00 37:36 37:36 37:36	ecord: 1 FG MA 4-7 3-5-13 3-71 7-11 2-5	Seco Fast Benc 4-3 (10 3P M-A 0-1 0-2 4-8 1-3 2-4 4-8 1-3 2-4-4 0-1	-1) FT M-A 0-0 0-0 0-0 0-0 0-0 0-0 0-0 0	Official B Reboo or or or 1 2 0 5 1 4 0 1	22 9 10 8 8 10 8 8 10 8 10 9 10 9 3 5 5 1	all Box So 0 24 all Box So 6 corgi 1 brs Bake FF FD 1 1 1 3 0 1 4 1 1 3 0 0 1 1 4 1 3 0 0 1	Dore - F a Tee A Atlant thal TP 8 6 14 7 18 4	r         2           JJ         3           Innal         ch           ch         5           1         6           2         1           1         1	<b>TO</b> 1 2 1 4 3 0	31 41 1 1 0 0 0 0	Bio BS 0 4 0 2 1 0	00fficia BA 1 0 1 0 0 1 0 0	+/- 8 13 9 -1 13 8	Shootin 1 st FG% 3PT% FT% 2 nd FG% 3PT% FT% GM FG%	Game D Atten Kissinger, ng By Pe 8-24 2-10 2-2 16-25 5-10 0-0 24-49	ration: 1: dance: 1,2 Doug Show riod 33.3% 20.0% 100% 64.0% 50.0% 0% 49.0%
Lead Changes Times Tied Time with Lead Virginia - 57 NO. Name 10 Sam Hauser 30 Jay Huff 10 Sam Hauser 30 Say Huff 2 Reece Beek 25 Trey Murphy 53 Tomas Wold 13 Cansey Morse	- 11 - 5 - 08:24 - F - F - F - F - F - F - F - F	28:0 28:0 Min 37:36 37:35 37:36 18:29 02:24	ecord: 1 FG MA 4-7 5-5 13-7 7-11 2-55 0-1	Seco Fast Benc 3P M-A 0-1 0-2 4-8 1-3 2-4 0-1 0-1 0-2	H) FT M-A 0-0 0-0 0-0 0-0 0-0	Cofficial B Virgin 02102 20 Rebo OR BR 0 10 1 8 1 2 0 5 1 4 0 1 0 0	22 9 10 8 8 8 8 8 8 8 8 8 8 9 10 8 8 8 8 8 8 8 8 8 8 8 8 8 8 8 8 8 8	all Box So 0 24	Dre-F a Tek bal TP 8 6 14 7 18 4 0	AS 5 1 6 2 1 1 0	<b>TO</b> 12 1 2 1 4 3 0 1	31 41 1 1 0 0 0 0 0	Blo BS 0 4 0 2 1 0 0	6 4 4 0 0 1 0 0 0 0 0 0	+/- 8 13 9 -1 13 8 -5	Shootin 1 st FG% 3PT% FT% 2 nd FG% 3PT% FT%	Game D Atten Kissinger, B By Pe 8-24 2-10 2-2 16-25 5-10 0-0	ration: 1: dance: 1,2 Doug Show riod 33.3% 20.0% 100% 64.0% 50.0% 0%
Lead Changes Times Tied Time with Lead Virginia - 57 NO. Name 10 Sam Hauser 30 Jay Huff 0 Kihei Clark 2 Reece Bay	- 11 - 5 - 08:24 - F - F - F - F - F - F - F - F	28:0 28:0 Min 40:00 37:36 37:36 37:36	ecord: 1 FG MA 4-7 5-5 13-7 7-11 2-55 0-1	Seco Fast Benc 4-3 (10 3P M-A 0-1 0-2 4-8 1-3 2-4 4-8 1-3 2-4-4 0-1	-1) FT M-A 0-0 0-0 0-0 0-0 0-0 0-0 0-0 0	Official B Reboo or or or 1 2 0 5 1 4 0 1	22 9 10 8 8 10 8 8 10 8 10 9 10 9 3 5 5 1	all Box So 0 24 all Box So 6 corgi 1 brs Bake FF FD 1 1 1 3 0 1 4 1 1 3 0 0 1 1 4 1 3 0 0 1	Dore - F a Tee A Atlant thal TP 8 6 14 7 18 4	r         2           JJ         3           Innal         ch           ch         5           1         6           2         1           1         1	<b>TO</b> 1 2 1 4 3 0	31 41 1 1 0 0 0 0	Bio BS 0 4 0 2 1 0	00fficia BA 1 0 1 0 0 1 0 0	+/- 8 13 9 -1 13 8	Shootin 1 st FG% 3PT% FT% 2 nd FG% 3PT% FT% GM FG% 3PT% FT%	Game D Atten Kissinger, ng By Pe 8-24 2-10 2-2 16-25 5-10 0-0 24-49 7-20	ration: 1: Jance: 1,2 Doug Show riod 33.3% 20.0% 100% 64.0% 50.0% 0% 49.0% 35.0% 100.0%

C							Vir	<b>gini</b> 10/21	sketba <b>a at C</b> McCarri )-21 Me	Geo ish Pa	rgia	a Teo	h								Game I Atter	Time: 7:00 1 Duration: 1: Idance: 1,2
Virai	nia - 57		P	cord: 1	4-3 (10	1)											Officia	als: Mł	e Stephen	is, Kipp	Kissinger	, Doug Shov
virgi	lia - Ji			FG	3P	FT	Po	bou	nde	Fo	ule					Blo	cke		SI	nonti	ng By Pe	nind
NO.	Name		Min	M-A	M-A	M-A		DR		PF		ΤР	AS	то	ST	BS	BA	+/-	1 st F		8-24	33.3%
10	Sam Hauser	F	40:00	4-7	0-1	0-0	0	10	10	1	1	8	5	1	1	0	1	8	38	•т%	2-10	20.0%
30	Jay Huff	F	37:36	3-5	0-2	0-0	1	8	9	3	0	6	1	2	1	4	0	13	F	۳%	2-2	100%
0	Kihei Clark	G	37:34	5-13	4-8	0-0	1	2	3	1	4	14	6	1	0	0	0	9	2nd F		16-25	64.0%
2	Reece Beekman	G	23:57	3-7	1-3	0-0	0	5	5	1	0	7	2	4	0	2	1	-1		•Т%	5-10	50.0%
25	Trey Murphy III	G	37:36	7-11	2-4	2-2	1	4	5	3	3	18	1	3	0	1	0	13		۳%	0-0	0%
53	Tomas Woldetensae		18:29	2-5	0-1	0-0	0	1	1	0	1	4	1	0	0	0	0	8	GM F		24-49	49.0%
13	Casey Morsell		02:24	0-1	0-1	0-0	0	0	0	0	0	0	0	1	0	0	0	-5		РТ% Г%	7-20 2-2	35.0%
21	Kadin Shedrick		02:24	0-0	0-0	0-0	0	0	0	0	0	0	0	0	0	0	0	-5				100.0%
Tear	n						2	0	2			0		5						Jead	Ball Rebo	unds: 2, 0
Tota	als			24-49	7-20	2-2	5	30	35	9	9	57	16	17	2	7	2	8				
													Т	echi	nical	Fou	ls: N	IONE				
Geor	gia Tech - 49		Re	FG	-7 (5-5) 3P	FT	D,	ho	inds	Fo	ula	1				Blo	aka		61	a a a fi	na By Pe	wind
	Name		Min	M-A	M-A	M-A	1	DR		PF		ΤР	AS	то	ST	BS	BA	+/-	1st F(		9-28	32 1%
4	Jordan Usher	F	35:00	4-9	0-3	4-5	0	3	3	1	3	12	4	0	0	1	2	-4		РТ%	3-10	30.0%
4	Moses Wright	F	30:53	4-9	0-3	4-5 0-0	2	4	6	2	1	8	4	2	1	0	2	-4		r%	5-5	100%
0	Michael Devoe	G	34:29	1-10	0-2	0-0	0	3	3	0	0	2	3	2	0	1	1	-1	2nd F	3%	9-22	40.9%
3	Bubba Parham	G	34:58	1-4	1-3	2-2	0	3	3	2	2	5	0	0	3	0	1	-11		РТ%	1-11	9.1%
10	Jose Alvarado	G	40:00	7-12	2-5	2-2	0	3	3	1	2	5 18	2	4	3	0	1	-11		Γ%	4-6	66.7%
12	Khalid Moore	G	14:07	1-4	1-3	0-0	0	0	0	2	1	3	0	4	1	0	0	-2	GM F	3%	18-50	36.0%
1	Kyle Sturdivant		10:33	0-0	0-0	1-2	0	0	0	1	1	1	1	0	0	0	0	-3		РТ%	4-21	19.0%
Tear			10.33	0-0	040	1-2	1	2	3	-	-	0	-	0	J	J	J	-3		۳%	9-11	81.8%
Tota				18-50	4-21	0.11	3	18	21	9	9	49	11	8	6	2	7	-8	(	Dead	Ball Rebo	unds: 1, 0
1 314	10			10-30	7-21	<i>o</i> -11	13	10	21	3	3	-3		-	-	Fou		-				

	UVA	GaTech							
<b>1</b>			Points from	UVA	GaTech	Period by	Peri	od So	coring
	8 (2 nd 3:15)			4	17		<u> </u>	2nd	
Best Scoring Run	9 (2 nd 17:15)	8 (1 st 9:16)	Paint	22	26				
Lead Changes	4		Second Chance	4	3	UVA	20	37	57
Times Tied	2		Fast Breaks	2	4	0.7.1	26	23	49
Time with Lead	13:32	23:51	Bench	4	4	GaTech	26	23	49

<u>Gr</u>

							c	Geo	rgia	Ketbal Tec tlejohn	h at	Cle	ms	on								Game Du Attend	ration: 2 ance: 1,8
	44									lemsor													
																		Officia	als: Te	ed Va	alentine, AJ D	esai, Ton	Hende
aeorg	ia Tech - 72			Re		9-8 (5-6)																	
					FG	3P	FT			Inds		uls	ΤР	AS	то	ST		cks	+/-		Shootir		
	Name			Min	M-A	M-A	M-A			TOT	PF	FD		-	-	-	BS	BA		1	st FG%	11-24	45.8
	Jordan Usher		F	37:13	5-9	1-3	1-3	1	5	6	1	2	12	2	3	2	1	0	-3		3PT%	1-8	12.5
	Moses Wright		F	29:37	6-7	0-0	3-3	2	3	5	4	4	15	1	2	1	4	1	-4		FT%	7-7	100
	Michael Devo		G	39:37	7-12		8-8	0	2	2	2	6	23	6	3	5	0	0	-2	2	nd FG%	15-26	57.7
	Bubba Parhar			38:36	4-9	1-5	3-3	0	3	3	4	1	12	1	2	1	0	0	-2		3PT%	4-11	36.4
	Jose Alvarado		G	36:54	3-11	2-7	0-2	1	3	4	0	2	8	0	1	0	0	1	-7		FT%	8-12	66.7
	Khalid Moore			06:02	0-1	0-1	0-0	0	1	1	2	0	0	0	1	0	0	0	-2	G	GM FG%	26-50	52.0
	Rodney Howa			07:08	0-0	0-0	0-0	0	0	0	3	0	0	0	0	0	0	0	5		3PT%	5-19	26.3
	Kyle Sturdiva	nt		04:53	1-1	0-0	0-0	0	3	3	1	0	2	0	0	0	0	0	5	I L	FT%	15-19	78.9
Team								0	0	0			0		1						Dead B	Ball Rebo	unds: 2
Total	s				26-50	5-19	15-19	4	20	24	17	15	72	10	13	9	5	2	-2				
												Т	chr	nical	Foul	s:Co	bach	2 nd 1	6:41				
Clems	on - 74			Re	cord: 1	3-5 (7-5	6																
	-				FG	3P	FT	Re	ebou	Inds	Fo	uls	ΤР			ST	Blo	cks		1 Г	Shootir	ng By Pe	riod
NO.	Name			Min	M-A	M-A	M-A	OR	DR	тот	PF	FD	IP	AS	то	SI	BS	BA	+/-	1	st FG%	8-24	33.3
5	Hunter Tyson		F	13:28	1-4	0-1	2-2	1	1	2	0	0	4	0	1	0	0	0	3	11	3PT%	2-9	22.2
	Aamir Simms		F	32:59	9-16	3-4	4-5	1	2	3	3	6	25	3	2	1	1	3	2		FT%	8-9	88.9
	Clyde Trapp		G	31:38	2-7	2-4	0-0	0	8	8	4	0	6	3	3	1	0	0	-1	2	nd FG%	16-28	57.1
	Nick Honor		G	35:30	5-7	2-2	0-0	0	1	1	2	0	12	3	1	2	0	1	6	I٢	3PT%	7-9	77.8
	Alex Hemenw	ray	G	14:45	0-3	0-0	2-2	0	2	2	2	1	2	0	1	0	0	1	-2	11	FT%	9-10	90
10	Olivier-Maxer	ice Prosper		13:35	1-2	1-1	2-2	1	1	2	0	1	5	1	0	0	0	0	-1	G	GM FG%	24-52	46.2
3	Chase Hunter			08:50	0-1	0-1	0-0	1	1	2	1	0	0	1	1	0	0	0	1	11	3PT%	9-18	50.0
2	Al-Amir Dawe	s		24:07	3-7	1-4	1-2	0	2	2	1	3	8	1	3	0	0	0	1	П	FT%	17-19	89.5
24	PJ Hall			06:12	0-0	0-0	2-2	1	0	1	0	1	2	0	1	0	0	0	-1	-	Dead B	Ball Rebo	unds: 1
15	John Newma	n III		07:05	1-3	0-1	0-0	0	1	1	0	3	2	0	0	0	0	0	-1				
1	Jonathan Bae	hre		11:51	2-2	0-0	4-4	1	1	2	2	2	8	1	0	0	1	0	3				
Team	I							3	2	5			0		3					1			
Total	s				24-52	9-18	17-19	9	22	31	15	17	74	13	16	4	2	5	2	1			
														Te	chn	ical	Foul	s::N	ONE				
		GAT	_	CLE	_																		
		-				Points	from		GA'	CL	Е	Per	iod	by P	eriod	Sc	orin						
Bigge	est lead	9 (1 st 5:01)	31	(2 nd 11	:29)	Turno	vers		21	15	5			1st	2ne	d   '	тот	-					
Best	Scoring Run	6(1 st 14:49)	6(	2 nd 11	29)	Paint			34	28	3					-	-	+					
Lead	Changes	1	11			Secon	d Char	nce	2	4		G/	١T	30	42		72						
	s Tied		8			Fast B			10	2			-			-		1					
Time	with Lead	30:33		04:49		Bench	1		2	25		С	E	26	48		74						

NCAA						Pitts	<b>bur</b> 4/21 /	sketba ghat McCam	Ge ish Pa	org wilor	ia T , Atla	ech							Game Du Attend	aration:
·							2020	I-21 Me	n's Ba	sket	ball									
																Offi	cials: I	Ron Groover, Le	e Cassell,	Jerry H
Pittsburgh - 65		Re	cord: 9-		-	_														
			FG	3P	FT			nds	Fou		ΤР	AS	то	sт		cks	+/-		ng By P	
NO. Name		Min	M-A	M-A	M-A			TOT	PF						BS	BA		1 st FG%	8-21	38.
11 Justin Champ			5-6	0-1	3-3	1	5	6	2	4	13	1	2	0	0	0	-4	3PT%	2-8	25.
12 Abdoul Karim			1-5	0-2	0-0	3	5	8	3	0	2	2	2	3	1	1	-1	FT%	4-10	4
0 Ithiel Horton	G		7-13	4-8	0-0	0	1	1	4	1	18	1	0	1	0	0	0	2 nd FG%	17-28	60.
<ol> <li>Xavier Johnso</li> <li>Au'Diese Tone</li> </ol>		20:32 36:04	5-8 6-14	1-3 2-4	2-2 1-4	1	0	1 9	5 3	1	13 15	4	7	2	0	0	2	3PT%	5-10	50.
2 Femi Odukale		21:53	1-3	0-0	0-2	0	2	2	3	2	2	4	3	2	0	1	-11	FT%	4-5	8
24 William Jeffres		21:53	0-0	0-0	2-4	0	2	2	0	2	2	4	0	0	0	0	-8	GM FG% 3PT%	25-49 7-18	51. 38.
22 Nike Sibande		02:27	0-0	0-0	0-0	0	0	0	0	0	0	0	0	0	0	0	-2	3P1% FT%	7-18 8-15	
21 Terrell Brown		02:27	0-0	0-0	0-0	0	0	0	1	0	0	0	1	0	0	0	-2		0.0	53.
		02:42	0-0	0-0	0-0	0	0	0	1	0	0	U	0	0	U	0	-0	Dead	Ball Reb	ounds:
Team								-					-	-		-				
Totals			25-49	7-18	8-15	-	21	29	19		65	14	18	8	1	2	-6			
							Tecl	nnica	l Fo	uls:	Johr	nson	1 st 9:	32H	ortor	12nd	10:58			
Georgia Tech - 71		Re	cord: 10	-8 (6-6	)															
-			FG	3P	FT	R	ebo	unds	Fo	uls				_	Bl	ocks		Shooti	ng By P	eriod
NO. Name		Min	M-A	M-A	M-A	OR	DR	тот	PF	FD	TP	AS	то	ST	BS	BA	+/-	1 st FG%	12-28	42.
4 Jordan Usher	F	22:47	1-5	0-2	0-1	0	2	2	2	2	2	2	2	4	0	0	-6	3PT%	3-11	27.
5 Moses Wright	t F	35:57	9-13	1-2	5-6	1	3	4	2	6	24	2	3	1	2	0	8	FT%	4-4	10
12 Khalid Moore	F	37:35	2-3	1-2	2-2	1	0	1	4	1	7	1	2	0	0	0	3	2nd FG%	10-19	52.
0 Michael Devo	e G	36:17	3-7	1-4	6-6	0	3	3	0	5	13	3	1	1	0	0	5	3PT%	3-7	42.
10 Jose Alvarado	b G	32:42	3-6	0-1	6-6	2	5	7	1	2	12	5	3	2	0	1	5	FT%	17-19	89.
24 Rodney Howa	ard	04:03	0-1	0-0	0-0	0	0	0	1	0	0	0	0	0	0	0	-2	GM FG%	22-47	46.1
3 Bubba Parhan	n	20:31	3-8	3-6	2-2	1	1	2	2	1	11	0	0	1	0	0	14	3PT%	6-18	33.3
1 Kyle Sturdivar	nt	10:08	1-4	0-1	0-0	0	2	2	0	0	2	3	1	0	0	0	3	FT%	21-23	91.3
Team						0	3	3			0		1					Dead	Ball Reb	ounds:
Totals			22-47	6-18	21-23	5	19	24	12	17	71	16	13	9	2	1	6			
											Ter	hnid	al F	ouls	el lei	ner 1 ^s	10.32			
	Pitt													Juio			0.02			
		GaTe		Point	ts fror	n	P	itt G	aTe	ch	Pe	riod	bv P	eric	d Se	orin	a			
Biggest lead	5 (1 st 15:40)	1 (2 nd	8:18)	Turn	overs		1	17	18		-				2nd	TOT				
Best Scoring Run	9(2 nd 4:36)	7(1 st 5	:16)	Paint	t		3	32	28		F		-		-	-				
Lead Changes			, i	Seco	nd Ch	anc	е	9	5			Pitt	2	22	43	65				
Times Tied		5		Fast	Break	s		8	4								-			
Time with Lead	08:59	25:2	8	Bend	:h	-		4	13		G	aTec	h 3	31	40	71				

<b>7</b>   <u>ACC</u>							2020-										e Lucki	: Jamie	:kie, (	Clarence Arm	strong, Jef	ffrev An
				~ ~ ~ ~	~									0	ficials	i: Jami						,
Georgia Tech - 69		FGE	FG	2-8 (8-1 3P	FT	Re	bour	nds	Fou	ls _	P	AS	то	ст	Blo	cks	+/-	cks	٦٢	Shooti	ng By P	eriod
NO. Name		Min	M-A	M-A	M-A	OR	DR	тот	PF	Ð		AS	10	51	BS	BA	<b>T</b> /-	BA	1	1st FG%	10-24	41.7
4 Jordan Ushe	r F	25:55	3-5	0-2	0-0	0	0	0	4	2	6	3	1	2	0	0	3	0	11	3PT%	3-11	27.3
5 Moses Wrigh	nt F	36:55	9-11	1-1	7-11	3	7	10	3	7 2	26	3	1	0	1	0	17	0	4	FT%	1-2	5
12 Khalid Moore	F F	33:58	2-6	1-3	1-1	1	4	5	0	2	6	1	1	1	1	1	17	1	1	2 ^{nd FG%}	16-26	61.
0 Michael Dev	be G	36:32	5-14	1-6	1-2	0	2	2	2		12	4	2	1	1	1	17	1	1	3PT%	5-9	55.0
10 Jose Alvarad			5-10	3-5	0-0	1	2	3			13	3	1	5	0	1	18			FT%	8-12	66.
3 Bubba Parha	ım	14:41	1-1	1-1	0-0	0	0	0			3	0	0	0	0	0	9	0		GM FG% 3PT%	26-50 8-20	52.0 40.0
24 Rodney How		03:05	0-0	0-0	0-0	0	0	0			0	0	0	0	0	0	-1			3P1% FT%	8-20 9-14	40.0
<ol> <li>Kyle Sturdiva</li> </ol>	ant	07:38	1-3	1-2	0-0	0	0	0	0	0	3	0	0	0	0	0	3	0	l r		Ball Reb	
2 Saba Gigiber		00:53	0-0	0-0	0-0	0	1	1	•		0	0	0	0	0	0	-1			Deau	ball Rep	ounus.
14 David Diden		00:53	0-0	0-0	0-0	0	0	0			0	0	0	0	0	0	-1					
35 Jehloni Jame	IS	00:53	0-0	0-0	0-0	0	0	0	1	0	0	0	0	0	0	0	-1	0				
Team						2	0	2			0		1						-			
Totals			26-50	8-20	9-14	7	40															
						1	16	23	12	15 6	69	14	7	9	3	3	16		6			
		-				1	16	23	12	15 6	69		7		3 Fou				6			
/irginia Tech - 53		Re	FG							1		Te	7 echr	nical	Fou	IS: N	ONE	ls: N	Ē	Shooti	na By P	eriod
/irginia Tech - 53 NO. Name		Re Min	FG M-A	4-5 (8- 3P M-A	4) FT M-A	R	16 ebou	nds	Fo	1	69 TP	Te	7	nical		IS: N		ls: N	Ē	Shootii 1 st FG%	ng By P 9-23	
	F	Min	FG	3P	FT	R	ebou	nds	Fou	ils . FD	ТР	Te	7 echr	nical	Fou	ls: N	ONE	ls:N cks BA	5 E			39.1
22 Keve Aluma	F	Min 34:33	FG M-A	3P M-A	FT M-A	R	ebou DR 7	nds TOT	For PF	IIS FD 5	<b>TP</b>	Te AS	7 echr	nical ST	Fou Blo BS	IS: N cks BA	•/-	CKS BA 0	5 E	1 st FG%	9-23	39.1 50.0
NO. Name	F	Min 34:33 24:41	FG M-A 5-15	3P M-A 0-2	FT M-A 2-4	Ri OR 7	ebou DR 7	nds TOT 14	Fou	IIS FD 5 0	<b>TP</b> 12 9	Te AS 5	7 echr TO 2	st	Fou Blo BS 0	CKS BA 0	+/- -14 -5	ls:N BA 0 0	5 E	1 st FG% 3PT%	9-23 2-4	39.1 50.0 80
NO. Name 22 Keve Aluma 25 Justyn Mutts 3 Wabissa Be	f de G	Min 34:33 24:41 27:17	FG M-A 5-15 4-6	3P M-A 0-2 1-2	FT M-A 2-4 0-0	Ri OR 7	ebou DR 7 3	nds TOT 14 5	Foi PF 2 3	<b>IIS</b> . FD 5 0 0	<b>TP</b>	<b>AS</b>	7 echr TO 2 4	ST 1 0	Fou Blo BS 0 1	cks BA 0	•/-	CKS BA 0 0 0	5 E	1 st FG% 3PT% FT%	9-23 2-4 4-5	39.1 50.0 80 43.5
NO. Name 22 Keve Aluma 25 Justyn Mutts 3 Wabissa Be 4 Nahiem Alley	F de G me G	Min 34:33 24:41 27:17 34:05	FG M-A 5-15 4-6 1-1	3P M-A 0-2 1-2 0-0	FT M-A 2-4 0-0 0-0	R OR 7 2 0	ebou DR 7 3 1	nds TOT 14 5 1	<b>For</b> <b>PF</b> 2 3 0	<b>FD</b> 5 0 3	<b>TP</b> 12 9 2	<b>AS</b> 5 1 2	7 echr 7 2 4 0	<b>ST</b> 1 0 0	Fou Blo BS 0 1 1	cks BA 0 0	+/- -14 -5 -19	<b>bs:</b> No <b>BA</b> 0 0 0 1	5 E 1 1	1 st FG% 3PT% FT% 2 nd FG% 3PT% FT%	9-23 2-4 4-5 10-23 3-10 6-9	39.1 50.0 80 43.5 30.0 66.7
NO. Name 22 Keve Aluma 25 Justyn Mutts 3 Wabissa Be	f de G me G ord G	Min 34:33 24:41 27:17 34:05 36:33	FG M-A 5-15 4-6 1-1 3-12	3P M-A 0-2 1-2 0-0 2-7	FT M-A 2-4 0-0 0-0 4-5	R OR 7 2 0 0	2 DR 7 3 1	nds TOT 14 5 1 1	Foi PF 2 3 0 2 1	<b>IIS</b> FD 5 0 3 3	<b>TP</b> 12 9 2 12	<b>AS</b> 5 1 2 0 2	7 echr 2 4 0 4 0	<b>ST</b> 1 0 0 0 0	<b>Blo</b> <b>BS</b> 0 1 1 0	<b>cks</b> <b>BA</b> 0 0 0	+/- -14 -5 -19 -14	<b>cks</b> <b>BA</b> 0 0 1 1	5 E 1 9 1	1 st FG% 3PT% FT% 2 nd FG% 3PT% FT% GM FG%	9-23 2-4 4-5 10-23 3-10 6-9 19-46	39.1 50.0 80 43.5 30.0 66.7 41.3
NO. Name 22 Keve Aluma 25 Justyn Mutts 3 Wabissa Be 4 Nahiem Alley 23 Tyrece Radf	F de G me G ord G or	Min 34:33 24:41 27:17 34:05	FG M-A 5-15 4-6 1-1 3-12 4-6	3P M-A 0-2 1-2 0-0 2-7 0-0	FT M-A 2-4 0-0 0-0 4-5 3-3	R 08 7 2 0 0 0 0	2 DR 7 3 1 1 3 1	nds TOT 14 5 1 1 3	For PF 2 3 0 2	IIS - FD - 5 0 3 3 1	<b>TP</b> 12 9 2 12 11	<b>AS</b> 5 1 2 0	7 echr 2 4 0 4	<b>ST</b> 1 0 0 0	Fou BIO BS 0 1 1 0 1 1	<b>cks</b> <b>BA</b> 0 0 1	+/- -14 -5 -19 -14 -17	<b>cks</b> <b>BA</b> 0 0 1 1 1	) E	1 st FG% 3PT% FT% 2 nd FG% 3PT% FT% GM FG% 3PT%	9-23 2-4 4-5 10-23 3-10 6-9 19-46 5-14	39.1 50.0 80 43.5 30.0 66.1 41.3 35.1
NO. Name 22 Keve Aluma 25 Justyn Mutts 3 Wabissa Be 4 Nahiem Alley 23 Tyrece Radf 0 Hunter Catto	F de G me G ord G or sl	Min 34:33 24:41 27:17 34:05 36:33 24:37 03:48	FG M-A 5-15 4-6 1-1 3-12 4-6 1-2	3P M-A 0-2 1-2 0-0 2-7 0-0 1-1	FT M-A 2-4 0-0 0-0 4-5 3-3 1-2	R 08 7 2 0 0 0 0 0 0 0	2 DR 7 3 1 1 3 1	nds TOT 14 5 1 1 3 1	For PF 2 3 0 2 1 3 1 3	<b>FD</b> 5 0 3 3 1 0	<b>TP</b> 12 9 12 11 4 0	<b>AS</b> 5 1 2 0 2 2	7 echr 2 4 0 4 0 3 0	<b>ST</b> 1 0 0 0 0 0 0	Fou Blo BS 0 1 1 0 1 0 0 0	<b>cks</b> <b>BA</b> 0 0 1 1 1	ONE +/14 -19 -14 -17 -1 -1 -1	<b>cks</b> <b>BA</b> 0 0 1 1 1 0	) E 1	1 st FG% 3PT% FT% 2 nd FG% 3PT% FT% GM FG% 3PT% FT%	9-23 2-4 4-5 10-23 3-10 6-9 19-46 5-14 10-14	39.1 50.0 80 43.5 30.0 66.7 41.2 35.7 71.4
NO. Name 22 Keve Aluma 25 Justyn Mutts 3 Wabissa Be 4 Nahiem Alley 23 Tyrece Radf 0 Hunter Catto 35 Cordell Pem	F de G me G ord G or sl ssan	Min 34:33 24:41 27:17 34:05 36:33 24:37	FG M-A 5-15 4-6 1-1 3-12 4-6 1-2 0-0	3P M-A 0-2 1-2 0-0 2-7 0-0 1-1 0-0	FT M-A 2-4 0-0 0-0 4-5 3-3 1-2 0-0	R 0R 7 2 0 0 0 0 0	2 DR 7 3 1 1 3 1 3 1 2	nds TOT 14 5 1 1 3 1 2	For PF 2 3 0 2 1 3	<b>FD</b> 5 0 3 3 1 0	<b>TP</b> 12 9 12 12 11 4	<b>AS</b> 5 1 2 0 2 2 0	7 echr 2 4 0 4 0 3	<b>ST</b> 1 0 0 0 0 0	<b>Blo</b> <b>BS</b> 0 1 1 0 1 0 1 0	<b>cks</b> <b>BA</b> 0 0 1 1 1 0	+/- -14 -5 -19 -14 -17 -1	<b>cks</b> <b>BA</b> 0 0 1 1 1 0 0	) E	1 st FG% 3PT% FT% 2 nd FG% 3PT% FT% GM FG% 3PT% FT%	9-23 2-4 4-5 10-23 3-10 6-9 19-46 5-14	39.1 50.0 80 43.5 30.0 66.7 41.2 35.7 71.4
NO. Name 22 Keve Aluma 25 Justyn Mutts 3 Wabissa Be 4 Nahiem Alley 23 Tyrece Radf 0 Hunter Catto 35 Cordell Pem 5 David N'Gue	F de G me G ord G or sl ssan	Min 34:33 24:41 27:17 34:05 36:33 24:37 03:48 06:29	FG M-A 5-15 4-6 1-1 3-12 4-6 1-2 0-0 0-1	3P M-A 0-2 1-2 0-0 2-7 0-0 1-1 0-0 0-0 0-0	FT M-A 2-4 0-0 0-0 4-5 3-3 1-2 0-0 0-0	Ri OR 2 0 0 0 0 0 0 1	2 DR 7 3 1 1 3 1 3 1 2 0	nds TOT 14 5 1 1 3 1 2 1	For PF 2 3 0 2 1 3 1 3 1 3	Ils         .           FD         .           5         .           0         .           3         .           1         .           0         .           0         .           0         .           0         .	TP 12 9 2 12 11 4 0 0	<b>AS</b> 5 1 2 0 2 2 0 0 0	7 echr 2 4 0 4 0 3 0 0	<b>ST</b> 1 0 0 0 0 0 0 0 0	Fou Blo BS 0 1 1 0 1 0 0 0 0 0	<b>cks</b> <b>BA</b> 0 0 1 1 1 0 0	+/- -14 -5 -19 -14 -17 -1 -1 -1 -1 -3	<b>cks</b> <b>BA</b> 0 0 1 1 1 0 0	) E	1 st FG% 3PT% FT% 2 nd FG% 3PT% FT% GM FG% 3PT% FT%	9-23 2-4 4-5 10-23 3-10 6-9 19-46 5-14 10-14	39.1 50.0 80 43.5 30.0 66.7 41.2 35.7 71.4
NO. Name 22 Keve Aluma 25 Justyn Mutts 3 Wabissa Be 4 Nahiem Alley 23 Tyrece Radf 0 Hunter Catto 35 Cordell Pem 5 David N'Gue 1 Joe Bamisile	F de G me G ord G or sl ssan	Min 34:33 24:41 27:17 34:05 36:33 24:37 03:48 06:29	FG M-A 5-15 4-6 1-1 3-12 4-6 1-2 0-0 0-1 1-3	3P M-A 0-2 1-2 0-0 2-7 0-0 1-1 0-0 0-0 0-0	FT M-A 2-4 0-0 0-0 4-5 3-3 1-2 0-0 0-0	Ri OR 2 0 0 0 0 0 0 1 0 2	2 DR 7 3 1 1 3 1 2 0 0 0	nds TOT 14 5 1 1 3 1 2 1 0	For PF 2 3 0 2 1 3 1 3 1 3	IIS . FD . 5 0 0 0 3 3 1 0 0 0 0 0	TP 12 9 2 12 11 4 0 3	<b>AS</b> 5 1 2 0 2 2 0 0 0 0	7 2 4 0 4 0 3 0 2 2 4 0 3 0 2 2 4 0 2 4 0 3 0 2 2 4 0 2 4 0 2 4 0 2 4 0 1 0 1 0 1 0 1 0 1 0 1 0 1 0 1 0 1 0 1 0 1 0 1 0 1 0 1 1 1 1 1 1 1 1 1 1 1 1 1	<b>ST</b> 1 0 0 0 0 0 0 0 0	Fou Blo BS 0 1 1 0 1 0 0 0 0 0	<b>cks</b> <b>BA</b> 0 0 1 1 1 0 0	+/- -14 -5 -19 -14 -17 -1 -1 -1 -1 -3	ls: No BA 0 0 1 1 1 0 0 0 0	) E	1 st FG% 3PT% FT% 2 nd FG% 3PT% FT% GM FG% 3PT% FT%	9-23 2-4 4-5 10-23 3-10 6-9 19-46 5-14 10-14	39.1 50.0 80 43.5 30.0 66.7 41.2 35.7 71.4
NO. Name 22 Keve Aluma 25 Justyn Mutts 3 Wabissa Be 4 Nahiem Alleg 23 Tyrece Radf 0 Hunter Catto 35 Cordell Pem 5 David N'Gue 1 Joe Bamisile Team	de G me G ord G or sl ssan	Min 34:33 24:41 27:17 34:05 36:33 24:37 03:48 06:29 07:57	FG M-A 5-15 4-6 1-1 3-12 4-6 1-2 0-0 0-1 1-3 19-46	3P M-A 0-2 1-2 0-0 2-7 0-0 1-1 0-0 0-0 1-2	FT M-A 2-4 0-0 4-5 3-3 1-2 0-0 0-0 0-0 0-0	Ri OR 2 0 0 0 0 0 0 1 0 2	2 DR 7 3 1 1 3 1 2 0 0 0	nds TOT 14 5 1 1 3 1 2 1 0 3	For PF 2 3 0 2 1 3 1 3 0 0 0 0 0 0 0 0 0 0 0 0 0 0 0 0	IIS . FD . 5 0 0 0 3 3 1 0 0 0 0 0	TP 12 9 2 12 11 4 0 3 0	<b>AS</b> 5 1 2 0 2 2 0 0 0 0 12	7 echr 2 4 0 4 0 3 0 0 2 1 16	<b>ST</b> 1 0 0 0 0 0 0 0 0 1	<b>Blo</b> <b>Blo</b> <b>B</b> 0 1 1 0 1 0 0 0 0 0 0 0	cks         BA           0         0           1         1           0         0           0         0           3         3	+/- -14 -5 -19 -14 -17 -1 -1 -1 -3 -6 -16	ls: No cks BA 0 0 0 1 1 1 0 0 0 0 3	δ Ε Ε	1 st FG% 3PT% FT% 2 nd FG% 3PT% FT% GM FG% 3PT% FT%	9-23 2-4 4-5 10-23 3-10 6-9 19-46 5-14 10-14	39.1 50.0 80 43.5 30.0 66.7 41.3 35.7 71.4
No. Name     22 Keve Aluma     25 Justyn Mutts     3 Wabissa Be     4 Nahiem Alley     23 Tyrece Radf     0 Hunter Catto     35 Cordell Pem     5 David NGue     1 Joe Barnisile     Team     Totals	de G me G ord G or sl ssan GT	Min 34:33 24:41 27:17 34:05 36:33 24:37 03:48 06:29 07:57 Hok	FG M-A 5-15 4-6 1-1 3-12 4-6 1-2 0-0 0-1 1-3 19-46 iies	3P M-A 0-2 1-2 0-0 2-7 0-0 1-1 0-0 0-0 1-2 5-14	FT M-A 2-4 0-0 4-5 3-3 1-2 0-0 0-0 0-0 0-0	R 000000000000000000000000000000000000	2 DR 7 3 1 1 3 1 2 0 0 0 1 1 9	nds TOT 14 5 1 1 3 1 2 1 0 3 3 31	For PF 2 3 0 2 1 3 1 3 0 0 0 0 0 0 0 0 0 0 0 0 0 0 0 0	IIS . FD 5 0 0 3 3 1 0 0 0 0 0 12	TP 12 9 2 12 11 4 0 3 0 53	<b>AS</b> 5 1 2 0 2 2 0 0 0 0 12	7 echr 2 4 0 4 0 3 0 2 1 16 echr	<b>ST</b> 1 0 0 0 0 0 0 1 1 1 1 1 1 1 1 1 1 1 1	Fou Blo BS 0 1 1 0 0 0 0 0 0 0 0 5 0 Fou	Is: N BA 0 0 0 1 1 1 0 0 0 0 1 1 1 1 0 0 0 1 1 1 1 1 0 0 0 1 1 1 1 1 1 0 0 0 1 1 1 1 1 1 0 0 0 1 1 1 1 1 1 1 1 1 1 1 1 1	+/- -14 -19 -14 -17 -1 -1 -1 -3 -6 -16 ONE	IS: No BA 0 0 0 1 1 1 1 0 0 0 0 1 8: No	δ Ε Ε	1 st FG% 3PT% FT% 2 nd FG% 3PT% FT% GM FG% 3PT% FT%	9-23 2-4 4-5 10-23 3-10 6-9 19-46 5-14 10-14	39.1 50.0 80 43.5 30.0 66.7 41.3 35.7 71.4
No. Name     22 Keve Aluma     25 Justyn Mutts     3 Wabissa Be     4 Nahiem Alley     23 Tyrece Radi     0 Hunter Catto     0 Hunter Catto     5 Cordell Pem     5 David NGue     1 Joe Barnisile     Totals     Biggest lead	GT GT GT GT GT GT GT 17 (2 nd 0:52)	Min           34:33           24:41           27:17           34:05           36:33           24:37           03:48           06:29           07:57           Hok           6 (1st.)	FG M-A 5-15 4-6 1-1 3-12 4-6 1-2 0-0 0-1 1-3 19-46 11:24)	3P M-A 0-2 1-2 0-0 2-7 0-0 1-1 0-0 0-0 1-2 5-14 <b>Poir</b> Tur	FT M-A 2-4 0-0 0-0 4-5 3-3 1-2 0-0 0-0 0-0 0-0 0-0 10-14	Ri OR 7 2 0 0 0 0 0 0 0 0 0 1 0 0 2 12	ebou 7 3 1 1 3 1 2 0 0 1 1 19	nds TOT 14 5 1 1 3 1 2 1 0 3 31 31	For PF 2 3 0 2 1 3 1 3 0 15 Hoki 8	IIS . FD 5 0 0 3 3 1 0 0 0 0 0 12	TP 12 9 2 12 11 4 0 3 0 53	<b>AS</b> 5 1 2 0 2 2 0 0 0 0 0 12 <b>Te</b>	7 2 4 0 2 4 0 2 4 0 2 1 16 by	ST 1 0 0 0 0 0 0 0 0 1 1 nical	Fou Blo BS 0 1 1 0 0 0 0 0 0 0 0 5 0 Fou	Is: N           cks           BA           0           0           1           1           0           0           1           1           0           0           1           1           0           0           0           0           0           0           0           0           0           0           0           0           0           0           0           0           0           0           0           0           0           0           0           0           0           0           0           0           0           0           0           0           0           0           0           0           0           0           0<	+/- -14 -5 -19 -14 -17 -1 -1 -1 -1 -16 ONE	IS: No BA 0 0 0 1 1 1 1 0 0 0 0 1 8: No	δ Ε Ε	1 st FG% 3PT% FT% 2 nd FG% 3PT% FT% GM FG% 3PT% FT%	9-23 2-4 4-5 10-23 3-10 6-9 19-46 5-14 10-14	39.1 50.0 80 43.5 30.0 66.7 41.3 35.7 71.4
NO. Name 22 Keve Aluma 25 Justyn Mutts 3 Wabissa Be 4 Nahiem Alley 23 Tyrece Radf 0 Hunter Catto 35 Cordell Pem 5 David NGue 1 Joe Bamisile Team Totals Bigggest lead Best Scoring Ru	F de G one G ord G or Sl ssan 17 (2 nd 0:52) n 12 (2 nd 13:31)	Min           34:33           24:41           27:17           34:05           36:33           24:37           03:48           06:29           07:57           Hold           6 (1 st )           8 (2 nd )	FG M-A 5-15 4-6 1-1 3-12 4-6 1-2 0-0 0-1 1-3 19-46 11:24)	3P M-A 0-2 1-2 0-0 2-7 0-0 2-7 0-0 1-1 0-0 0-0 1-2 5-14 Poirr Pair Pair	FT M-A 2-4 0-0 0-0 4-5 3-3 1-2 0-0 0-0 0-0 0-0 0-0 10-14 10-14	R/ 0R 7 2 0 0 0 0 0 0 1 0 0 1 2 12 m s	ebou c DR 7 3 1 1 3 1 2 0 0 1 1 2 0 0 1 1 2 0 0 1 1 2 0 0 0 1 1 2 0 0 0 1 1 2 0 0 0 0 0 0 0 0 0 0 0 0 0	nds TOT 14 5 1 1 3 1 2 1 0 3 31 31 <b>GT</b>	For PF 2 3 0 2 1 3 1 3 0 15 Hoki 8 24	IIS . FD 5 0 0 3 3 1 0 0 0 0 0 112 0	TP 12 9 2 12 11 4 0 3 0 53	AS 5 1 2 0 0 2 2 0 0 0 0 12 Te	7 2 4 0 4 0 2 4 0 3 0 0 2 1 16 echr by 1 by	ST 1 0 0 0 0 0 0 0 0 0 0 0 0 0	Fou Blo BS 0 1 1 0 0 0 0 0 0 0 5 Fou S 2nd	Is: N           cks           BA           0           0           1           1           0           0           1           1           0           0           1           0           0           0           0           0           0           0           0           0           0           0           0           0           0           0           0           0           0           0           0           0           0           0           0           0           0           0           0           0           0           0           0           0           0           0           0           0           0           0           0<	+/- -14 -5 -19 -14 -17 -1 -1 -1 -1 -1 -1 -16 ONE	Is: N BA 0 0 0 1 1 1 1 0 0 0 0 3 Is: N Is: N TO	δ Ε Ε	1 st FG% 3PT% FT% 2 nd FG% 3PT% FT% GM FG% 3PT% FT%	9-23 2-4 4-5 10-23 3-10 6-9 19-46 5-14 10-14	39.1 50.0 80 43.5 30.0 66.7 41.3 35.7 71.4
NO. Name 22 Keve Aluma 25 Justyn Mutts 3 Wabissa Be 4 Nahiem Aleg 23 Tyrece Radf 0 Hunter Catto 35 Cordell Pem 5 David NGue 1 Joe Bamisile Team Totals Biggest lead Best Scoring Ru Lead Changes	F de G me G ord G or sl ssan 17 (2 nd 0:52) 1 12 (2 nd 13:31) 5	Min           34:33           24:41           27:17           34:05           36:33           24:37           03:48           06:29           07:57           Hold           6 (1 st )           8 (2 nd )	FG M-A 5-15 4-6 1-1 3-12 4-6 1-2 0-0 0-1 1-3 19-46 11:24)	3P M-A 0-2 1-2 0-0 2-7 0-0 1-1 0-0 0-0 1-2 5-14 Point Fair Sec	FT M-A 2-4 0-0 0-0 4-5 3-3 1-2 0-0 0-0 0-0 0-0 0-0 10-14 10-14	R4 08 7 2 0 0 0 0 0 0 0 0 0 0 0 0 0 0 0 0 0 0	Ebou DR 7 3 1 1 3 1 2 0 0 1 1 19 ( Ce	nds TOT 14 5 1 1 3 1 2 1 0 3 31 31 31 31 32 7	For PF 2 3 0 2 1 3 1 3 0 15 Hoki 8 24 10	IIS . FD 5 0 0 3 3 1 0 0 0 0 0 112 0	TP 12 9 2 12 11 4 0 3 0 53	<b>AS</b> 5 1 2 0 2 2 0 0 0 0 0 12 <b>Te</b>	7 2 4 0 4 0 2 4 0 3 0 0 2 1 16 echr by 1 by	ST 1 0 0 0 0 0 0 0 0 1 1 nical	Fou Blo BS 0 1 1 0 1 0 0 0 0 0 5 Fou S	Is: N           cks           BA           0           0           1           1           0           0           1           1           0           0           1           0           0           0           0           0           0           0           0           0           0           0           0           0           0           0           0           0           0           0           0           0           0           0           0           0           0           0           0           0           0           0           0           0           0           0           0           0           0           0           0<	+/- -14 -5 -19 -14 -17 -1 -1 -1 -1 -1 -1 -16 ONE	Is: N BA 0 0 0 1 1 1 1 0 0 0 0 1 1 5 : N Corir	δ Ε Ε	1 st FG% 3PT% FT% 2 nd FG% 3PT% FT% GM FG% 3PT% FT%	9-23 2-4 4-5 10-23 3-10 6-9 19-46 5-14 10-14	39.1 50.0 80 43.5 30.0 66.7 41.3 35.7 71.4
NO. Name 22 Keve Aluma 25 Justyn Mutts 3 Wabissa Be 4 Nahiem Alley 23 Tyrece Radf 0 Hunter Catto 35 Cordell Pem 5 David NGue 1 Joe Bamisile Team Totals Bigggest lead Best Scoring Ru	F de G one G ord G or Sl ssan 17 (2 nd 0:52) n 12 (2 nd 13:31)	Min           34:33           24:41           27:17           34:05           36:33           24:37           03:48           06:29           07:57           Hold           6 (1 st )           8 (2 nd )	FG M-A 5-15 4-6 1-1 3-12 4-6 1-2 0-0 0-1 1-3 19-46 11:24) 7:20)	3P M-A 0-2 1-2 0-0 2-7 0-0 1-1 0-0 0-0 1-2 5-14 Point Fair Sec	FT M-A 2-4 0-0 0-0 4-5 3-3 1-2 0-0 0-0 0-0 0-0 0-0 0-0 0-0 0-0 0-0 0	R4 08 7 2 0 0 0 0 0 0 0 0 0 0 0 0 0 0 0 0 0 0	Ebou DR 7 3 1 1 3 1 2 0 0 1 1 19 ( Ce	nds TOT 14 5 1 1 3 1 2 1 0 3 31 31 <b>GT</b>	For PF 2 3 0 2 1 3 1 3 0 15 Hoki 8 24	IIS . FD 5 0 0 3 3 1 0 0 0 0 0 112 0	TP 12 9 2 12 11 4 0 3 0 5 3	AS 5 1 2 0 0 2 2 0 0 0 0 12 Te	7 7 7 7 7 7 7 7 7 7 7 7 7 7	ST 1 0 0 0 0 0 0 0 0 0 0 0 0 0	Fou Blo BS 0 1 1 0 0 0 0 0 0 0 5 Fou S 2nd	BA         0           0         0           1         1           1         0           0         0           3         Ils: N           corii         TO           65         65	ONE +/- -14 -5 -19 -14 -17 -1 -1 -1 -1 -1 -16 ONE T	Is: N BA 0 0 0 1 1 1 1 0 0 0 0 3 Is: N Is: N TO	δ Ε Ε	1 st FG% 3PT% FT% 2 nd FG% 3PT% FT% GM FG% 3PT% FT%	9-23 2-4 4-5 10-23 3-10 6-9 19-46 5-14 10-14	39.1 50.0 80 43.5 30.0 66.7 41.3 35.7 71.4

NO.	Name
4	Jordan Usher
5	Moses Wright
12	Khalid Moore
0	Michael Devoe
10	Jose Alvarado
3	Bubba Parham
24	Rodney Howard
1	Kyle Sturdivant
2	Saba Gigiberia
14	David Didenko
35	Jehloni James
Tean	n
Tota	ls
Miami	- 60

NC44

Georgia Tech

Georg	gia Tech - 87		Re	cord: 11	-8 (7-6	)															
				FG	3P	FT	Re	bou	nds	Fou	ls ,	ГР	AS	то	ST	Blo	ocks	+/-	Shooti	ing By Pe	eriod
NO.	Name		Min	M-A	M-A	M-A	OR	DR	тот	PF I	D	"	AG	10	31	BS	BA	+/*	1 st FG%	19-30	63.3%
4	Jordan Usher	F	26:16	3-6	0-1	2-2	0	5	5	4	2	8	4	3	2	0	0	27	3PT%	6-12	50.0%
5	Moses Wright	F	27:07	7-9	0-0	0-0	3	9	12	2	1 1	14	3	0	1	1	0	24	FT%	4-4	100%
12	Khalid Moore	F		1-4	0-2	0-0	0	4	4	1		2	2	1	0	0	0	25	2 nd FG%	17-33	51.5%
0	Michael Devo	e G		11-16	7-11	0-0	2	0	2	1		29	0	3	2	0	0	22	3PT%	5-14	35.7%
10	Jose Alvarado	b G	28:01	6-8	2-4	2-2	0	2	2	1	0	16	6	2	з	0	0	25	FT%	0-0	0%
3	Bubba Parhan	n	21:58	1-5	1-5	0-0	0	1	1	1	1	3	3	0	1	0	1	14	GM FG%	36-63	57.1%
24	Rodney Howa		16:35	4-7	0-0	0-0	1	2	3	3	0	8	1	0	1	0	1	1	3PT%	11-26	42.3%
1	Kyle Sturdivar		14:30	2-5	1-2	0-0	0	1	1			5	2	2	0	0	0	1	FT%	4-4	100.0%
2	Saba Gigiberia		04:52	1-2	0-0	0-0	0	0	0	· ·	~	2	1	0	0	0	0	-2	Dead	Ball Rebo	ounds: 0,
14	David Didenko		03:48	0-1	0-1	0-0	0	1	1			0	0	0	0	0	0	-1			
35	Jehloni James	\$	03:48	0-0	0-0	0-0	1	2	3	1		0	0	0	0	0	0	-1			
Tean	n						1	0	1		_	0		0							
Tota	ls			36-63	11-26	6 4-4	8	27	35	16	5 8	87	22	11	10	1	2	27			
													Te	echn	ical	Fou	ls::N	ONE			
Miami	i - 60		Re	cord: 7-	13 (3-1)	2)															
				FG	3P	FT	Re	bou	inds	Fou	ls .	TP	AS	то	ST	Blo	ocks		Shooti	ing By Pe	eriod
NO.	Name		Min	M-A	M-A	M-A	OR	DR	тот	PF	FD	IP	AS	10	51	BS	BA	+/-	1 st FG%	6-21	28.6%
1	Anthony Walk	er F	27:33	6-11	2-5	2-2	1	0	1	1	2	16	0	4	0	0	0	-12	3PT%	2-8	25.0%
3	Nysier Brooks	s C	35:00	2-8	0-0	8-10	2	0	2	0	6	12	4	0	1	0	0	-27	FT%	4-7	57.1%
2	Isaiah Wong	G	17:33	2-7	0-3	0-0	0	3	3	1	1	4	1	3	0	1	0	-26	2 nd FG%	14-30	46.7%
4	Elijah Olaniyi	G	34:44	6-9	2-3	4-8	2								1	1	0	-21	3PT%	3-9	33.3%
23								5	7	3		18	1	4			-				33.3%
	Kameron McG		36:11	3-10	1-4	1-1	0	5	5	0	1	8	1	4	1	0	0	-27	FT%	11-14	78.6%
15	Willie Herenton		19:47	0-5	0-2	0-0	0 1	5 0	5 1	0	1	8 0	4	3 0	1 0	0	0	-27 -10	FT% GM FG%	11-14 20-51	
22	Willie Herentor Deng Gak	n	19:47 26:48	0-5 1-1			0	5 0 5	5	0 0 0	1 1 0	8 0 2	4 0 0	3	1	0 0 0	0 1 0	-27 -10 -10			78.6%
22	Willie Herenton	n	19:47	0-5	0-2	0-0	0 1 1 0	5 0 5 0	5 1 6 0	0	1 1 0	8 0 2 0	4	3 0 0	1 0	0	0	-27 -10	GM FG%	20-51	78.6% 39.2% 29.4%
22 10 Tean	Willie Herenton Deng Gak Filippos Gkogl m	n	19:47 26:48	0-5 1-1 0-0	0-2 0-0 0-0	0-0 0-0 0-0	0 1 1 0 0	5 0 5 0	5 1 6 0	0 0 0 0	1 1 0 0	8 0 2 0	4 0 0 0	3 0 0 0	1 0 1	0 0 0 0	0 1 0	-27 -10 -10 -2	GM FG% 3PT% FT%	20-51 5-17	78.6% 39.2% 29.4% 71.4%
22 10	Willie Herenton Deng Gak Filippos Gkogl m	n	19:47 26:48	0-5 1-1 0-0	0-2 0-0 0-0	0-0 0-0	0 1 1 0	5 0 5 0	5 1 6 0	0 0 0 0	1 1 0 0	8 0 2 0	4 0 0	3 0 0	1 0 1	0 0 0	0 1 0	-27 -10 -10	GM FG% 3PT% FT%	20-51 5-17 15-21	78.6% 39.2% 29.4% 71.4%
22 10 Tean	Willie Herenton Deng Gak Filippos Gkogl m	n	19:47 26:48	0-5 1-1 0-0	0-2 0-0 0-0	0-0 0-0 0-0	0 1 1 0 0	5 0 5 0 1	5 1 6 0	0 0 0 0	1 1 0 0	8 0 2 0 0 60	4 0 0 0	3 0 0 1 15	1 0 1 0 4	00000	0 1 0 0 1 1 1 1 1	-27 -10 -10 -2 -27	GM FG% 3PT% FT%	20-51 5-17 15-21	78.6% 39.2% 29.4% 71.4%
22 10 Tean	Willie Herenton Deng Gak Filippos Gkogl m	n kos	19:47 26:48 02:24	0-5 1-1 0-0 20-51	0-2 0-0 0-0 5-17	0-0 0-0 0-0 15-21	0 1 1 0 0 7	5 0 5 0 1	5 1 6 0 1 26 Tech	0 0 0 6 nica	1 1 0 0	8 0 2 0 0 60	4 0 0 0	3 0 0 1 15	1 0 1 0 4	00000	0 1 0 0 1 1 1 1 1	-27 -10 -10 -2 -27	GM FG% 3PT% FT%	20-51 5-17 15-21	78.6% 39.2% 29.4% 71.4%
22 10 Tean Tota	Willie Herenton Deng Gak Filippos Gkogl n IIS	n kos GAT	19:47 26:48 02:24	0-5 1-1 0-0 20-51	0-2 0-0 0-0 5-17	0-0 0-0 0-0 15-21	0 1 1 0 0 7	5 0 5 0 1 19	5 1 6 0 1 26 Tech	0 0 0 6 nica	1 0 0 16	8 0 2 0 60 60	4 0 0 0 10 Coa	3 0 0 1 15 ch 1 ⁵	1 0 1 0 4	00000	0 1 0 0	-27 -10 -10 -2 -27	GM FG% 3PT% FT%	20-51 5-17 15-21	78.6% 39.2% 29.4% 71.4%
22 10 Tean Tota Bigg	Willie Herentor Deng Gak Filippos Gkogl n Ils	n kos GAT 36 (2 nd 14:26)	19:47 26:48 02:24 M 0 (1 st	0-5 1-1 0-0 20-51 <b>A</b> 20:00)	0-2 0-0 0-0 5-17 Point Turn	0-0 0-0 0-0 15-21	0 1 1 0 0 7	5 0 5 0 1 19 <b>G</b>	5 1 6 0 1 26 Tech AT M 24	0 0 0 6 nica ///	1 0 0 16	8 0 2 0 60 60	4 0 0 0 10 Coa	3 0 0 1 15 ch 1 Peri	1 0 1 0 4	0 0 0 2 9Tea	0 1 0 1 1 1 am 1 ^s	-27 -10 -10 -2 -27	GM FG% 3PT% FT%	20-51 5-17 15-21	78.6% 39.2% 29.4% 71.4%
22 10 Tean Tota Bigg Best	Willie Herento Deng Gak Filippos Gkogl n Is Jest lead t Scoring Run	n kos GAT 36 (2 nd 14:26)	19:47 26:48 02:24	0-5 1-1 0-0 20-51 <b>A</b> 20:00)	0-2 0-0 0-0 5-17 Point Turn Paint	0-0 0-0 0-0 15-21	0 1 1 0 7	5 0 5 1 19 <b>G</b> 4	5 1 6 0 1 26 Tech AT M 24	0 0 0 6 nica 11A 7 26	1 0 0 16 Fou	8 0 2 0 60 uls:0	4 0 0 10 Coa	3 0 0 1 15 ch 1 ¹ Peri	1 0 1 0 4 st7:5 0 d S 2nd	0 0 0 2 9Tea <b>Scor</b>	0 1 0 1 am 1 ^s ing DT	-27 -10 -10 -2 -27	GM FG% 3PT% FT%	20-51 5-17 15-21	78.6% 39.2% 29.4% 71.4%
22 10 Tean Tota Bigg Best	Willie Herentor Deng Gak Filippos Gkogl n Ils	n kos GAT 36 (2 nd 14:26)	19:47 26:48 02:24 0 (1 st 7(2 nd	0-5 1-1 0-0 20-51 <b>A</b> 20:00)	0-2 0-0 0-0 5-17 Point Turn Paint	0-0 0-0 0-0 15-21	0 1 1 0 7	5 0 1 19 <b>G</b> 2 4 e 1	5 1 6 0 1 26 <b>Tech</b> 8 4 3	0 0 0 6 nica ///	1 0 0 16 Fou	8 0 2 0 60 60	4 0 0 10 Coa	3 0 0 1 15 ch 1 ¹ Peri	1 0 1 0 4 st7:5	0 0 0 2 9Tea	0 1 0 1 am 1 ^s ing DT	-27 -10 -10 -2	GM FG% 3PT% FT%	20-51 5-17 15-21	78.6% 39.2% 29.4% 71.4%
22 10 Tean Tota Bigg Best Lead	Willie Herento Deng Gak Filippos Gkogl n Is Jest lead t Scoring Run	n kos GAT 36 (2 nd 14:26) 12(1 st 17:16)	19:47 26:48 02:24 0 (1 st ) 7(2 nd	0-5 1-1 0-0 20-51 <b>A</b> 20:00)	0-2 0-0 0-0 5-17 Point Turn Paint Seco	0-0 0-0 0-0 15-21	0 1 1 0 7 7	5 0 5 0 1 19 <b>G</b> 4 <b>e</b> 1 1	5 1 6 0 1 26 Tech AT M 24	0 0 0 6 nica 11A 7 26	1 1 0 16 16 For G	8 0 2 0 60 uls:0	4 0 0 10 Coa	3 0 0 1 15 ch 1 ¹ Peri st 2 3	1 0 1 0 4 st7:5 0 d S 2nd	0 0 0 2 9Tea <b>Scor</b>	0 1 0 1 1 am 1 ^s ing DT 7	-27 -10 -10 -2	GM FG% 3PT% FT%	20-51 5-17 15-21	78.6% 39.2% 29.4% 71.4%

Official Basketball Box Score - Final Georgia Tech at Miami 02/20/21 Watsco Center, Coral Gables 2020-21 Men's Basketball

ord: 11-8 (7-6)

Offic

Game Time: 12:00 PM Game Duration: 1:48

NCAA					6yrac 02/27/	CUSE 21 McC	atball B at Ge Camish	eorgi Pavilior	ia Te	ech								Game Tim Game Du Attend	ance:
	_		0		2	20-21	Men's	Jaskel	udl				Off	icials:	Lee Ca	ssell, Tor	vy Hen	derson, Br	ent Han
Syracuse - 77	Re	FG	-8 (7-7) 3P	FT	Ret	bound	ds F	ouls	ΤР	AS	то	ST	Blo	cks	+/-	S	hooti	ng By Pe	eriod
NO. Name 1 Quincy Guerrier	Min F 28:47	M-A 6-12	M-A	M-A 0-1	OR 2		от рі 4 2		13	A5 0	10	0	BS 0	ва 1	+/-	1 st F	G% PT%	14-29 5-10	48.3 50.0
21 Marek Dolezaj	F 10:12	1-1	0-0	0-0	0	3	3 5	0	2	0	4	0	0	0	-14		РТ% Т%	6-8	50.0
	G 32:59 G 25:54	9-15 4-11	4-7 0-3	4-4 2-2	3 0		4 3 2 1	5	26 10	1 3	2	1	1 0	0	-8 -1	2 nd F	<b>a</b> /o	14-33 2-11	42.4
	G 32:58	4-11	1-5	3-4	2		5 3		12	1	1	1	0	0	-14		PT% T%	2-11 8-11	18.2 72.7
2 John Bol Ajak 3 Kadary Richmond	08:33 25:48	0-0 0-5	0-0 0-0	0-0 2-4	0		1 1 4 0		0	0	0	0	1 0	0	4 3	GM F	G% PT%	28-62 7-21	45.2 33.3
20 Robert Braswell	11:13	1-2	1-2	2-2	0		1 0		5	1	0	2	0	0	-1		F%	14-19	73.7
14 Jesse Edwards Team	23:36	3-5	0-0	1-2	1		8 2	2	7	0	0	0	1	1	2		Dead	Ball Rebo	ounds:
Totals		28-62	7-21	14-19			- 36 11	3 16	77	12	14	6	3	2	-7				
									Tech	nica	l Fou	ils:(	Coac	h 1 st 1	19:16				
Georgia Tech - 84	Re	FG	-8 (9-6) 3P	FT	Ret	bound	ds F	ouls					Blo	cks		S	hooti	ng By Pe	eriod
NO. Name	Min	M-A	M-A	M-A	OR	DR T	от р	FD	TP	AS	то	ST	BS	BA	+/-	1 st F	G%	14-36	38.9
	F 39:25 F 40:00	7-11 14-25	0-1 0-0	5-6 3-7	2 9		7 3 16 2		19 31	7	4	3 2	0	1	13 7		PT% T%	2-10 4-4	20.0
	F 34:18 G 38:22	3-8	1-4	2-4	2		5 3		9	6	0	1	1	0	10	2 nd F		19-30	63.3
	G 38:22 G 36:53	7-16 1-4	3-10 0-1	1-2 2-2	1 0		6 0 0 5		18 4	5 6	2	2	0	0	16 10		PT% T%	3-8 9-17	37.5 52.9
3 Bubba Parham	06:39	1-2 0-0	1-2 0-0	0-0	1 0		2 2	0	3 0	0	1 0	0 0	0	0	-11 -10	GM F		33-66	50.0
1 Kyle Sturdivant Team	04:23	0-0	0-0	0-0	1		0 1 5	0	0	0	2	0	0	0	-10		PT% T%	5-18 13-21	27.8 61.9
Totals		33-66	5-18	13-21	16	25 4	41 1	7 17	84	26	13	9	2	3	7		Dead	Ball Rebo	ounds:
Syr	GaTec	h –							Tec	hnic	al Fo	ouls	:Ben	ch 1 ^s	42:53				
	14 (2 nd 4	05) P	oints urnov			Syr (	GaTe 28	ch	Perio	od b	y Per 1st			ring OT					
	8(1 st 18:	59) <b>P</b>	Paint			24	54		•	yr	39	3	-	77					
Lead Changes 4 Times Tied 2	4 2	-	econo ast Br	d Char reaks	nce	14 17	11 19			-		-							
Time with Lead 07:52	31:29		Bench	Caka		14	3		GaT	lech	34	5	0	84					
							etball B											Game Ti Game D	uration
NCAA				Ge	eorgi 3/05/21	<b>іа Те</b> П ЦЈУМ	ch at Coliseu	Wak m, Win	ce Fo	ores Salem	t							Game Du	ime: 8: uration dance:
a				Ge	eorgi 3/05/21	<b>іа Те</b> П ЦЈУМ	ch at	Wak m, Win	ce Fo	ores Salem	t				Official	s: Roger	Ayers	Game Du	uration dance:
e	Re	cord: 15 FG	-8 (11- 3P	Ge	eorgi 3/05/21 2020-2	<b>іа Те</b> П ЦЈУМ	ch at Coliseu Forest	Wak m, Win	te Fo	ores Salem etball		61	Blo	ocks				Game Du Attend	uration dance: wer, Je
Georgia Tech - 75	Min	FG M-A	3P M-A	Ge 0 5) FT M-A	80rgi 3/05/21 2020-2 Re OR	boun	Coliseu Forest Ids F FOT F	Wak m, Win Men's Ouls F FD	te Fo	Salem etball	то	ST	BS	OCKS BA	+/-	S 1 st F	hooti G%	Game Du Attens Ron Groc ng By P 12-24	uration dance: wer, Je eriod 50.
Georgia Tech - 75 NO. Name 4 Jordan Usher		FG	3P	Ge 0 2 6) FT	2020-2	ia Te LJVM 1 Wake boun DR T 6	ch at Coliseu Forest Ids F FOT F 6 4	Wak m, Win Men's	Baske	ores Salem etball		<b>ST</b> 3		ocks		5 1 st F 3	hooti	Game De Attend Ron Groo	uration dance: wer, Je eriod
Georgia Tech - 75 NO. Name 4 Jordan Usher 5 Moses Wright 12 Khalid Moore	Min F 27:35 F 32:32 F 16:13	FG M-A 6-11 7-12 0-1	3P M-A 1-3 0-0 0-1	Ge 0 2 6) FT M-A 1-2 3-5 1-2	805/21 2020-2 Re 0R 0 1 0	boun BR T 6 3	ch at Colseu Forest	Wał m, Win Men's F FD 1 2 3 4 ) 1	TP	AS	<b>TO</b> 2 4 1	3 1 0	BS 0 0 0	DCKS BA 0 0 0	+/- 8 9 3	S 1 st F 3 F 2 nd F	hooti G% PT% T% G%	Game Di Attend Ron Groo 12-24 2-7 5-6 17-28	eriod 50. 28. 83. 60.
Georgia Tech - 75 NO. Name 4 Jordan Usher 5 Moses Wright 12 Khalid Moore 0 Michael Devoe 0	Min F 27:35 F 32:32 F 16:13 G 33:42	FG M-A 6-11 7-12 0-1 8-10	3P M-A 1-3 0-0 0-1 2-3	Ge 0 2 6) FT M-A 1-2 3-5 1-2 2-3	805/21 2020-2 Re 0R 0 1 0 1 0	boun Boun 1 Wake boun 1 Wake 1 Wake 1 Wake 1 S	ch at Colseu Forest ds F FOT F 6 4 4 3 1 0 5 4	Wak m, Win Men's F FD 4 2 3 4 0 1 4 2	<b>TP</b> 14 17 1 20	AS AS 1 3 0 2	<b>TO</b> 2 4 1	3 1 0 0	BS 0 0 0 1	0 0 0 0 0 0 0	+/- 8 9 3 9	S 1 st F 3 F 2 nd F 3	hooti G% PT% T% G% PT%	Game Di Attens Ron Groo 12-24 2-7 5-6 17-28 2-6	eriod 28 83 60 33
Seorgia Tech - 75           NO. Name           4         Jordan Usher           5         Moses Wright           12         Khalid Moore           0         Michael Devoe         (1)           10         Jose Alvarado         (1)           3         Bubba Parham         (1)	Min F 27:35 F 32:32 F 16:13 G 33:42 G 37:18 27:21	FG M-A 6-11 7-12 0-1 8-10 4-7 1-4	3P M-A 1-3 0-0 0-1 2-3 1-3 0-3	Ge 6) FT M-A 1-2 3-5 1-2 2-3 2-2 0-0	Re 00 00 00 00 00 00 00 00 00 00 00 00 00	<b>boun</b> 1 Wake 1 Wake 1 Wake 1 Wake 1 Wake 1 0 1 0 5 3 1 5 3 1	ch at           Coliseu           Forest           Ids           F           6           4           5           4           0           5           4           0           1           2	Wak m, Win Men's F FD 4 2 3 4 0 1 4 2 0 3 2 0	<b>TP</b> 14 17 1 20 11 2	AS AS 1 3 0 2 5 0	<b>TO</b> 2 4 1 1 3 1	3 1 0 4 0	BS 0 0 1 0 0 0 0	0 0 0 0 0 0 0 0 0 0	+/- 8 9 3 9 9 9	S 1 st F 3 F 2 nd F 3 F GM F	hooti G% PT% T% G% PT% T% G%	Game Di Attend Ron Groo 12-24 2-7 5-6 17-28 2-6 8-12 29-52	eriod 50 28 83 60 33 66 55
Georgia Tech - 75 NO. Name 4 Jordan Usher 5 Moses Wright 12 Khalid Moore 0 Michael Devoe 00 10 Jose Alvarado 00	Min F 27:35 F 32:32 F 16:13 G 33:42 G 37:18	FG M-A 6-11 7-12 0-1 8-10 4-7	3P M-A 1-3 0-0 0-1 2-3 1-3	Ge 0 2 6) FT M-A 1-2 3-5 1-2 2-3 2-2	Re 00 00 0 0 0 1 0 0 1 0 0 1	<b>boun</b> 1 Wake 1 Wake 1 Wake 1 Wake 1 Wake 1 0 1 0 5 3 1 5 3 1	colseu Forest dds F rot F 6 4 4 3 1 0 5 4 4 0	Wak m, Win Men's F FD 1 2 3 4 0 1 1 2 3 4 0 1 1 2 0 3 2 0 2 2	<b>TP</b> 14 17 1 20 11	AS AS 1 3 0 2 5	<b>TO</b> 2 4 1 1 3	3 1 0 0 4	BS 0 0 1 0	DCKS BA 0 0 0 0 0	+/- 8 9 3 9 9	S 1 st F 3 F 2 nd F 3 F GM F 3	hooti G% PT% T% G% PT% T%	Game Di Attens Ron Groo 12-24 2-7 5-6 17-28 2-6 8-12	eriod 50. 28. 83. 60. 33. 66. 55. 30.
Aeorgia Tech - 75 NO. Name 4 Jordan Usher 5 Moses Wright 12 Khaid Moore 0 Michael Devoe (C) 0 Jose Alvarado 24 Rodney Howard 1 Kyle Sturdvant Team	Min F 27:35 F 32:32 F 16:13 G 33:42 G 37:18 27:21 09:07	FG M-A 6-11 7-12 0-1 8-10 4-7 1-4 2-2 1-5	3P M-A 1-3 0-0 0-1 2-3 1-3 0-3 0-3 0-0 0-0	Ge 0.2 5 6) FT M-A 1-2 3-5 1-2 2-3 2-2 0-0 2-2 2-2 2-2	Re           0R           0           1           0           1           0           1           0           1           0           1           0           1           0           1           1	<b>boun</b> 1 Wake <b>boun</b> 0 1 1 Wake 1 Wake 1 0 1 0	ch at           Coliseu           Forest           Ids           F           6           4           1           0           5           1           0           1           2           1           0           1           2           1           1	Wak m, Win Men's F FD 4 2 3 4 0 1 4 2 0 3 2 0 2 2 2 0 2 2 2 0 1	<b>TP</b> 14 17 1 20 11 20 11 20 11 20 11 20 11 20 11 20 11 20 11 20 11 20 11 20 11 20 11 20 11 20 11 20 11 20 11 20 11 20 11 20 11 20 11 20 11 20 11 20 11 20 11 20 11 20 11 20 11 20 11 20 11 20 11 20 11 20 11 20 11 20 11 20 11 20 11 20 11 20 11 20 11 20 11 20 11 20 11 20 11 20 11 20 11 20 11 20 11 20 11 20 11 20 11 20 11 20 11 20 11 20 11 20 11 20 11 20 11 20 11 20 11 20 11 20 11 20 11 20 11 20 11 20 11 20 11 20 11 20 11 20 11 20 11 20 11 20 11 20 11 20 11 20 11 20 11 20 11 20 11 20 11 20 11 20 11 20 11 20 11 20 11 20 11 20 11 20 11 20 11 20 11 20 11 20 11 20 11 20 11 20 11 20 11 20 11 20 11 20 11 20 11 20 11 20 11 20 11 20 11 20 11 20 11 20 11 20 11 20 11 20 11 20 11 20 11 20 11 20 11 20 11 20 11 20 11 20 11 20 11 11 20 11 11 20 11 11 11 11 11 11 11 11 11 1	AS           1           3           0           2           5           0           2	<b>TO</b> 2 4 1 1 3 1 0 0 0	3 1 0 4 0 0 0	BS 0 0 1 0 0 1 0 1 0	DCKS BA 0 0 0 0 0 0 0 0 0 0	+/- 8 9 3 9 9 15 -2 9	S 1 st F 3 F 2 nd F 3 F GM F 3 F	hooti G% PT% G% PT% G% PT% T%	Game Di Attend Ron Groo 12-24 2-7 5-6 17-28 2-6 8-12 29-52 4-13	eriod 50. 28. 83. 60. 33. 66. 55. 30. 72.
Seorgin Tech - 75 NO. Name 4 Jordan Usher 5 Moses Wright 12 Khalid Moore 0 Michael Devoe 0 0 Jose Alvarado 0 Jose Alvarado 24 Rodrey Howard 1 Kyle Sturdivant Team Totals	Min F 27:35 F 32:32 F 16:13 G 33:42 G 37:18 27:21 09:07 16:12	FG M-A 6-11 7-12 0-1 8-10 4-7 1-4 2-2	3P M-A 1-3 0-0 0-1 2-3 1-3 0-3 0-0 0-0 0-0 4-13 15 (3-1)	Ge 0 2 6) FT M-A 1-2 3-5 1-2 2-3 2-2 0-0 2-2 2-2 2-2 13-18 5)	Re           0R           0           1           0           1           0           1           0           1           0           1           0           1           0           1           1	<b>boun</b> 1 Wake <b>boun</b> 0 1 1 Wake 1 Wake 1 0 1 0	ch at           Coliseu           Forest           Ids           F           6           4           1           0           5           1           0           1           2           1           0           1           2           1           1	Wak m, Win Men's F FD 1 2 3 4 0 1 1 2 3 4 0 1 1 2 0 3 2 0 2 2	<b>TP</b> 14 17 14 17 1 20 11 20 11 20 11 20 11 20 11 20 11 20 11 20 11 20 11 20 11 20 11 20 11 20 11 20 11 20 11 20 11 20 11 20 11 20 11 20 11 20 11 20 11 20 11 20 11 20 11 20 11 20 11 20 11 20 11 20 11 20 11 20 11 20 11 20 11 20 11 20 11 20 11 20 11 20 11 20 11 20 11 20 11 20 11 20 11 20 11 20 11 20 11 20 11 20 11 20 11 20 11 20 11 20 11 20 11 20 11 20 11 20 11 20 11 20 11 20 11 20 11 20 11 20 11 20 11 20 11 20 11 20 11 20 11 20 11 20 11 20 11 20 11 20 11 20 11 20 11 20 11 20 11 20 11 20 11 20 11 20 11 20 11 20 11 20 11 20 11 20 11 20 11 20 11 20 11 20 11 20 11 20 11 20 11 20 11 20 11 20 11 20 11 20 11 20 11 20 11 20 11 20 11 20 11 20 11 20 11 20 11 20 11 20 11 20 11 20 11 20 11 11 20 11 11 20 11 11 11 11 11 11 11 11 11 1	AS 1 3 0 2 5 0 0 2 1 1 3 0 2 5 0 0 2 1 1 1 1 1 1 1 1 1 1 1 1 1	<b>TO</b> 2 4 1 1 3 1 0 0 0 0 12	3 1 0 4 0 0 0 0 8	BS 0 0 1 0 1 0 1 0 2	0 0 0 0 0 0 0 0 0 0 0 0	+/- 8 9 3 9 9 9 15 -2	S 1 st F 3 F 2 nd F 3 GM F 3 F	hooti G% PT% G% PT% G% PT% G% Dead	Game D Attend Ron Groo <b>ng By P</b> 12-24 2-7 5-6 17-28 2-6 8-12 29-52 4-13 13-18 Ball Reb	ver, Je eriod 50. 28. 83. 66. 55. 30. 72. ounds:
Seorgin Tech - 75 NO. Name 4 Jordan Usher 5 Moses Wright 12 Khalid Moore 0 Michael Devoe 0 0 Jose Alvarado 0 Jose Alvarado 24 Rodrey Howard 1 Kyle Sturdivant Team Totals	Min F 27:35 F 32:32 F 16:13 G 33:42 G 37:18 27:21 09:07 16:12	FG MA 6-11 7-12 0-1 8-10 4-7 1-4 2-2 1-5 29-52 29-52 cord: 6-1 FG	3P M-A 1-3 0-0 0-1 2-3 1-3 0-3 0-0 0-0 0-0 0-0 1-3 1-3 0-3 0-0 0-0 1-3 1-3 0-3 0-0 0-1 1-3 0-3 0-0 0-1 1-3 0-3 0-0 0-1 1-3 0-3 0-0 0-1 1-3 0-3 0-0 0-1 1-3 0-3 0-0 0-1 1-3 0-3 0-0 0-1 1-3 0-3 0-0 0-1 1-3 0-3 0-0 0-1 1-3 0-3 0-0 0-1 1-3 0-3 0-0 0-1 1-3 0-3 0-0 0-1 1-3 0-3 0-0 0-1 1-3 0-3 0-0 0-1 1-3 0-3 0-0 0-1 1-3 0-3 0-0 0-1 1-3 0-3 0-0 0-1 1-3 0-3 0-0 0-1 0-1 1-3 0-3 0-0 0-1 0-1 1-3 0-3 0-0 0-0 0-0 0-0 1-3 0-0 0-0 0-0 0-0 0-0 0-0 0-0 0	Ge 0 2 6) FT M-A 1-2 2-3 2-2 2-2 2-2 2-2 13-18 5) FT	Re           0R           0           1           0           1           0           1           0           1           0           1           0           1           0           1           0           1           1           1           1           1           1           1           1	ia Ter I LJVM 1 Wake boun 1 Wake bound 3 1 5 3 1 5 3 1 5 3 1 4 0 0 23 23 5 5 0 0	ch at         coiseu           P Forest         P Forest           dds         F           dds         I           0         5           1         0           5         2           1         0           28         1	Wak           m, Win           Men's           Fouls           F           FD           4           2           3           4           2           3           4           2           3           4           2           3           4           5           15           5           15	<b>TP</b> 14 17 1 20 11 20 11 20 11 20 11 20 11 20 11 20 11 20 11 20 11 20 11 20 11 20 11 20 11 20 11 20 11 20 11 20 11 20 11 20 11 20 11 20 11 20 11 20 11 20 11 20 11 20 11 20 11 20 11 20 11 20 11 20 11 20 11 20 11 20 11 20 11 20 11 20 11 20 11 20 11 20 11 20 11 20 11 20 11 20 11 20 11 20 11 20 11 20 11 20 11 20 11 20 11 20 11 20 11 20 11 20 11 20 11 20 11 20 11 20 11 20 11 20 11 20 11 20 11 20 11 20 11 20 11 20 11 20 11 20 11 20 11 20 11 20 11 20 11 20 11 20 11 20 11 20 11 20 11 20 11 20 11 20 11 20 11 20 11 20 11 20 11 20 11 20 11 20 11 20 11 20 11 20 11 20 11 20 11 20 11 20 11 20 11 20 11 20 11 20 11 20 11 20 11 20 11 20 11 20 11 20 11 20 11 20 11 20 11 20 11 20 11 20 11 20 11 20 11 20 11 20 11 20 11 20 11 20 11 11 20 11 11 11 11 11 11 11 11 11 1	AS 1 3 0 2 5 0 0 2 1 1 3 0 2 5 0 0 2 1 1 1 1 1 1 1 1 1 1 1 1 1	<b>TO</b> 2 4 1 1 3 1 0 0 0 12 echn	3 1 0 4 0 0 0 0 8	BS 0 0 1 0 1 0 1 0 2 Fou Blo	00000000000000000000000000000000000000	+/- 8 9 3 9 9 15 -2 9 12	S 1 st F 3 F 2 nd F 3 F GM F 3 F S	hooti G% PT% G% PT% G% PT% C% Dead	Game Di Attend Ron Groc 12-24 2-7 5-6 17-28 2-6 8-12 29-52 4-13 13-18	ver, Je eriod 50, 28, 83, 60, 33, 66, 55, 30, 72, ounds eriod
Aeorgia Tech - 75 NO. Name 4 Jordan Usher 5 Moses Wright 12 Khald Moore 0 Michael Devoe 0 10 Jose Alvarado 0 3 Bubba Parham 24 Rodney Howard 1 Kyle Sturdvant Totals Wake Forest - 63 NO. Name 1 Isalah Muclus	Min F 27:35 F 32:32 F 16:13 G 33:42 G 37:18 27:21 09:07 16:12 Re Min F 26:16	FG M-A 6-11 7-12 0-1 8-10 4-7 1-4 2-2 1-5 29-52 29-52 cord: 6-1 FG M-A 2-8	3P M-A 1-3 0-0 0-1 2-3 1-3 0-3 0-0 0-0 4-13 15 (3-1: 3P M-A 1-4	Ge 0 2 6) FT M-A 1-2 3-5 1-2 2-3 2-2 2-2 2-2 2-2 2-2 5) FT M-A 0-0	Reg           0R           0           1           0           1           0           1           0           1           0           1           0           1           2	ia Ter I LJVM 1 Wake boun 6 3 1 5 3 1 5 3 1 4 0 0 23 2 3 2 3 1 2 3 1 2 3 2 2 3 2 2 3 2 2 3 2 2 3 2 2 3 2 2 3 2 2 3 2 2 3 2 2 3 2 3 2 2 3 2 3 2 3 2 3 2 3 2 3 3 1 2 3 3 1 2 3 3 1 2 3 3 1 2 3 3 1 2 3 3 1 2 3 3 1 2 3 3 1 2 3 3 1 2 3 3 1 2 3 3 1 2 3 3 1 2 3 3 1 2 3 3 1 2 3 3 1 2 3 3 1 2 3 3 1 2 3 3 1 2 3 3 1 3 3 1 2 3 3 1 1 2 3 3 1 3 1	ch at         Coiseu           Forest         Forest           ids         F           6         4           1         0           5         2           1         0           1         2           1         0           1         0           1         0           1         0           1         0           1         0           1         0           1         0           1         0           1         0           1         0           1         0           1         0           1         0           1         0           1         0           1         0           1         0           1         0           1         0           1         0           1         0           1         0           1         0           1         0           1         0	Wak           m, Win           Men's           FOUIS           F           F           1           2           0           3           4           2           0           2           0           5           15           5           15           15	<b>TP</b> 14 17 14 17 12 6 4 0 75 <b>TP</b> 5	AS AS AS AS 1 3 0 2 5 0 0 2 1 3 0 2 5 0 0 2 1 3 T AS 1 1 3 0 2 5 0 0 1 1 3 0 2 5 0 0 1 1 1 3 0 2 5 0 0 1 1 1 1 1 1 1 1 1 1 1 1 1	TO 2 4 1 1 3 1 0 0 0 12 echn TO 1	3 1 0 4 0 0 8 iical ST	BS 0 0 1 0 1 0 1 0 1 0 0 1 0 0 5 0 0	0 0 0 0 0 0 0 0 0 0 0 0 0 0	+/- 8 9 3 9 9 9 15 -2 9 15 -2 9 12 ONE +/-	S 1 st F 2 nd F 3 F GM F 3 F 3 1 st F 3	hooti G% PT% T% G% PT% T% Dead Dead	Game Dr Attend Ron Groc 12-24 2-7 5-6 17-28 2-6 8-12 29-52 4-13 13-18 Ball Reb 9-24 2-9	eriod 37. 222
Alergin Tech - 75      No. Name     4 Jordan Usher     5 Moses Wright     12 Khaid Moore     0 Michael Devoe     0     0 Michael Devoe     0     10 Jose Alvarado     0     10 Jose Alvarado     1     1 Kyle Sturdivant     Team     Totals      Wake Forest - 63      No. Name     1 Isaiah Muclus     30 Ody Oguama	Min F 27:35 F 32:32 F 16:13 G 33:42 G 37:18 27:21 09:07 16:12 Re Min F 26:16 F 18:04	FG M-A 6-11 7-12 0-1 8-10 4-7 1-4 2-2 1-5 29-52 29-52 Cord: 6- FG M-A 2-8 1-4	3P M-A 1-3 0-0 0-1 2-3 1-3 0-3 0-0 0-0 0-0 4-13 15 (3-1: 3P M-A	Ge 0 2 5) FT M-A 1-2 3-5 1-2 2-3 2-2 2-2 2-2 2-2 13-18 5) FT M-A 0-0 0-4 0-4	Reg           0R           0           1           0           1           0           1           0           1           0           1           0           1           2           1	ia Ter I LJVM 1 Wake boun 6 3 1 5 3 1 4 0 0 23 2 3 2 3 1 4 0 0 23 2 2 2 2 2 2 2 2 2 2	ch at         Coiseu           P Forest         P Forest           Mds         F           Mds         F           4         0           5         2           1         0           5         2           1         0           28         1           0         F           0         F           0         F           0         F	Wak           m, Win           Men's           FOUIS           F           F           1           2           0           3           4           2           0           2           0           5           15           5           15           15	<b>TP</b> 14 17 14 17 12 6 4 0 75 75	AS AS AS AS AS AS AS	TO 2 4 1 3 1 0 0 0 12 echnology TO 1 2	3 1 0 4 0 0 0 8 8 iical ST 1 0	BS 0 0 1 0 0 1 0 0 1 0 0 5 0 0 0 0	0000000 00 00 00 00 00 00 00 00 00 00 0	+/- 8 9 9 9 9 15 -2 9 15 -2 9 12 ONE +/- -1 -7	S 1 st F 2 nd F 3 F GM F 3 F S 1 st F 3 F	hooti G% PT% G% PT% G% PT% Dead hooti G% PT% T%	Game Dr Attend Ron Groc 2-7 5-6 8-12 2-9 5-2 4-13 13-18 Ball Reb 9-24 9-24 4-13 13-18 Ball Reb	eriod 37. 22. 21. 22. 22. 23. 24. 24. 24. 25. 30. 27. 20. 24. 24. 24. 24. 24. 24. 24. 24. 24. 24
Alexan and a second secon	Min           F         22:32           F         32:32           F         32:32           F         32:32           G         33:42           G         37:18           27:21         09:07           16:12             Re           Min           F         26:16           F         18:04           G         35:58           G         35:58           G         35:58	FG M-A 6-11 7-12 0-1 8-10 4-7 1-4 2-2 1-5 29-52 29-52 29-52 Cord: 6- FG M-A 2-8 1-4 5-9 7-9	3P M-A 1-3 0-0 0-1 2-3 1-3 0-3 0-0 0-0 0-0 4-13 15 (3-1: 3P M-A 1-4 0-0 1-4 1-4 1-4 1-4 0-0 1-4 1-1	Ge 0 2 6) FT M-A 1-2 2-3 2-2 2-2 2-2 2-2 2-2 13-18 5) FT M-A 4-5 3-4	Reg         OR           0R         0           0         1           0         1           0         1           1         1           1         5	ia Ter I LUVM 1 Wake bound 6 3 1 5 3 1 5 3 1 4 0 0 23 2 3 2 3 1 2 3 1 2 3 1 2 3 1 2 3 1 2 3 1 2 3 1 2 3 1 2 3 1 2 3 1 2 3 1 2 3 1 2 3 1 2 3 1 2 3 1 2 3 1 2 3 1 2 3 1 2 3 1 2 3 1 2 3 1 2 3 1 2 3 1 2 3 1 2 3 1 2 3 1 2 3 1 2 3 1 2 3 1 2 3 1 2 3 1 2 3 1 2 3 1 2 3 1 2 3 1 2 3 1 2 3 1 2 3 1 2 3 1 2 3 1 2 3 1 2 3 1 2 3 1 1 2 3 1 2 3 1 2 3 1 2 3 1 2 3 1 2 3 1 2 3 1 1 2 3 1 1 2 3 1 2 3 1 2 3 1 2 3 1 2 3 1 2 3 1 2 3 1 2 3 1 2 3 1 2 3 1 2 3 1 2 3 1 2 3 1 2 3 1 2 3 1 2 3 1 2 3 1 2 3 1 2 3 1 2 3 1 2 3 1 2 3 1 2 3 1 2 3 1 2 3 1 2 3 3 1 1 2 3 1 1 2 3 1 2 3 1 2 3 1 2 3 1 2 3 1 2 3 1 2 3 1 2 3 1 1 2 3 1 1 2 3 1 2 3 1 2 3 1 2 3 1 2 3 1 1 1 2 3 1 1 1 2 3 1 1 2 3 1 2 3 1 1 1 2 3 1 1 1 1	ch at         Coiseuration           Coiseuration         Forest           Intervention         F           Intervention         F           Intervention         Intervention           Intervention         Interventinterventinter	Wak           m, Win           Men's           F           F           F           F           F           F           F           F           F           F           F           F           F           F           F           F           F           F           F           F           F           F           F           F           F           F           F           F           F           F           F           F           F           F           F           F           F           F           F           F           Mail           F           F           F           F           F           F           F           F           F	<b>TP</b> 5 2 15 15 18 18 14 17 1 20 11 11 20 11 20 11 20 11 20 5 2 15 18	AS 1 AS 1 1 3 0 2 5 0 0 2 1 1 3 0 2 5 0 0 2 1 1 3 0 2 5 0 0 2 1 1 3 0 2 5 0 0 1 1 3 0 2 5 0 0 1 1 1 3 0 2 5 0 0 1 1 1 3 0 2 5 0 0 1 1 1 1 1 1 1 1 1 1 1 1 1	TO 2 4 1 1 3 1 0 0 0 0 12 echn 7 0 1 2 2 4	3 1 0 4 0 0 0 0 8 <b>iical</b> <b>ST</b> 1 0 0 4	BS           0           0           0           1           0           1           0           1           0           1           0           1           0           1           0           1           0           0           0           0           0           0           0           0           0	BA           0           0           0           0           0           0           0           0           0           0           0           0           0           0           0           0           0           0           0           0           0           0           0           0           0	+/- 8 9 9 9 9 15 -2 9 12 0NE +/- -1 -7 -13 -2	S 1 st F 3 F 3 F GM F 3 F GM F 3 F 1 st F 3 1 st F 3 F 2 nd F 3 5 7 1 st S 3 7 1 st S 3 1 st S 3 1 st S 1 st	hooti G% PT% G% PT% G% PT% Dead hooti G% PT% G% PT%	Game D Attend Ron Groc 12-24 2-7 5-6 17-28 2-6 2-7 2-5 2-6 8-12 2-9-52 2-4-13 13-18 Ball Rebu 9-24 2-9 5-7 15-30 5-51	eriod sounds eriod sounds eriod sounds eriod sounds eriod sounds eriod sounds eriod sounds eriod sounds sounds eriod sounds eriod sounds sounds eriod sounds eriod sounds eriod sounds eriod sounds eriod sounds eriod sounds eriod sounds eriod sounds eriod sounds eriod sounds eriod sounds eriod sounds eriod sounds eriod sounds eriod sounds eriod sounds eriod sounds eriod sounds eriod sounds eriod sounds eriod sounds eriod sounds eriod sounds eriod sounds eriod sounds eriod sounds eriod sounds eriod sounds eriod sounds eriod sounds eriod sounds eriod sounds eriod sounds eriod sounds eriod eriod eriod eriod eriod eriod eriod eriod eriod eriod eriod eriod eriod eriod eriod eriod eriod eriod eriod eriod eriod eriod eriod eriod eriod eriod eriod eriod eriod eriod eriod eriod eriod eriod eriod eriod eriod eriod eriod eriod eriod eriod eriod eriod eriod eriod eriod eriod eriod eriod eriod eriod eriod eriod eriod eriod eriod eriod eriod eriod eriod eriod eriod eriod eriod eriod eriod eriod eriod eriod eriod eriod eriod eriod eriod eriod eriod eriod eriod eriod eriod eriod eriod eriod eriod eriod eriod eriod eriod eriod eriod eriod eriod eriod eriod eriod eriod eriod eriod eriod eriod eriod eriod eriod eriod eriod eriod eriod eriod eriod eriod eriod eriod eriod eriod eriod eriod eriod eriod eriod eriod eriod eriod eriod eriod eriod eriod eriod eriod eriod eriod eriod eriod eriod eriod eriod eriod eriod eriod eriod eriod eriod eriod eriod eriod eriod eriod eriod eriod eriod eriod eriod eriod eriod eriod eriod eriod eriod eriod eriod eriod eriod eriod eriod eriod eriod eriod eriod eriod eriod eriod eriod eriod eriod eriod eriod eriod eriod eriod eriod eriod eriod eriod eriod eriod eriod eriod eriod eriod eriod eriod eriod eriod eriod eriod eriod
Aeorgia Tech - 75 NO. Name 4 Jordan Usher 5 Moses Wright 12 Khaid Moore 0 Michael Devoe 0 Michael Devoe 0 Michael Devoe 1 Jose Alvarado 1 Kyle Sturdvant 1 Kyle Sturdvant 1 Kyle Sturdvant 1 Isalah Mucius 33 Ody Oguama 4 Daivien Williamson 0 11 Ian DuBose 0 11 Jan DuBose 0 1 1 1 1 1 1 1 1 1 1 1 1 1 1 1 1 1 1	Min           F         27:35           F         32:32           F         16:13           G         33:42           G         37:18           27:21         09:07           16:12	FG M-A 6-11 7-12 0-1 8-10 4-7 1-4 2-2 1-5 29-52 29-52 29-52 29-52 Cord: 6- FG M-A 2-8 1-4 5-9 7-9 3-8	3P M-A 1-3 0-0 0-1 2-3 1-3 0-3 0-0 0-0 4-13 3P M-A 1-4 1-4 1-4 1-4 1-4 1-4	Ge 0 2 6) FT M-A 1-2 2-3 2-2 2-2 2-2 2-2 13-18 5) FT M-A 0-0 0-4 4-5 3-4 0-0	Record           00           1           0           1           0           1           1           2           2           1           1           1           1           1           1           1           1           1           1           1           1           1           1           1	ia Ter LUVM 1 Wake bound DR T 6 3 1 5 3 1 5 3 1 4 0 0 23 2 2 2 2 2 2 2 2 2 2 2 2 2	ch at         Coiseur           Coiseur         Forest           Image: Second state         Image: Second state           Image: Second state	Wak           m, Win           Men's           F           F           F           F           P           2           0           3           4           2           0           2           0           2           0           1           2           0           2           0           1           5           15           5           15           5           15           5           15           5           15           5           15           5           15           15           15           15           15           15           15           15           15           15           15           15           16           17           17           17 <td><b>TP</b> 5 2 5 5 5 5 5 2 15 18 8</td> <td>AS AS 1 3 0 2 5 0 0 2 1 1 3 0 2 5 0 0 2 1 1 3 0 2 5 0 0 1 1 1 1 1 1 1 1 1 1 1 1 1</td> <td>TO 2 4 1 1 3 1 0 0 0 12 echnol 1 2 2 2 4 1 1 3 1 0 0 0 12 1 2 2 2 4 1 1 2 2 4 1 1 2 2 4 1 1 2 2 4 1 1 2 2 2 4 1 1 2 2 2 2 2 2 2 2 2 2 2 2 2</td> <td>3 1 0 4 0 0 0 8 iical ST 1 0 0</td> <td>BS 0 0 1 0 0 1 0 0 1 0 0 5 0 0 0 0 0 0 0 0</td> <td>ocks         BA           0         0           0         0           0         0           0         0           0         0           0         0           0         0           0         0           0         0           0         0           0         0           0         0           0         0           0         0           0         0</td> <td>+/- 8 9 3 9 9 15 -2 9 12 ONE +/- -1 -7 -13 -2 -8</td> <td>S 1st F 3 F 3 F GM F 3 F GM F 3 F 1st F 3 1st F 3 F 2nd F 3 5 7 1st S 3 7 1st S 3 1st S 3 1st S 1st S 1st</td> <td>hooti G% PT% G% PT% G% PT% Cead hooti G% PT% G% PT% G% PT% T%</td> <td>Game Dr Attend Ron Groco 17-28 2-7 5-6 8-12 2-9-52 4-13 13-18 Ball Reb 9-24 2-9 5-7 15-30 15-30 15-30 3-7</td> <td>eriod 37. 22. 21. 22. 22. 23. 23. 24. 24. 24. 24. 24. 24. 24. 24. 24. 24</td>	<b>TP</b> 5 2 5 5 5 5 5 2 15 18 8	AS AS 1 3 0 2 5 0 0 2 1 1 3 0 2 5 0 0 2 1 1 3 0 2 5 0 0 1 1 1 1 1 1 1 1 1 1 1 1 1	TO 2 4 1 1 3 1 0 0 0 12 echnol 1 2 2 2 4 1 1 3 1 0 0 0 12 1 2 2 2 4 1 1 2 2 4 1 1 2 2 4 1 1 2 2 4 1 1 2 2 2 4 1 1 2 2 2 2 2 2 2 2 2 2 2 2 2	3 1 0 4 0 0 0 8 iical ST 1 0 0	BS 0 0 1 0 0 1 0 0 1 0 0 5 0 0 0 0 0 0 0 0	ocks         BA           0         0           0         0           0         0           0         0           0         0           0         0           0         0           0         0           0         0           0         0           0         0           0         0           0         0           0         0           0         0	+/- 8 9 3 9 9 15 -2 9 12 ONE +/- -1 -7 -13 -2 -8	S 1 st F 3 F 3 F GM F 3 F GM F 3 F 1 st F 3 1 st F 3 F 2 nd F 3 5 7 1 st S 3 7 1 st S 3 1 st S 3 1 st S 1 st	hooti G% PT% G% PT% G% PT% Cead hooti G% PT% G% PT% G% PT% T%	Game Dr Attend Ron Groco 17-28 2-7 5-6 8-12 2-9-52 4-13 13-18 Ball Reb 9-24 2-9 5-7 15-30 15-30 15-30 3-7	eriod 37. 22. 21. 22. 22. 23. 23. 24. 24. 24. 24. 24. 24. 24. 24. 24. 24
No. Name         4         Jordan Usher         5         Moses Wright         12         Xhaid Moore         0         Michael Devoe         0         10         Josa Alvarado         0         24         Rodrey Howard         1         Subba Parham         24         Rodrey Howard         1         Kyle Sturdivant         Totals           Wake Forest - 63         NO. Name         1         Isaiah Mucius         3         Ody Oguama         4         Daivien Williamson         0         11         In DuBose         0         3         Galer Johnson         25         Isaiah Massoud         25         Isaiah Massoud         30         Missoud	Min F 27:35 F 32:32 F 16:13 G 37:18 27:21 09:07 16:12 Re Min F 26:16 F 18:04 G 35:58 G 26:37 G 24:20 10:57 32:49	FG M-A 6-11 7-12 0-1 8-10 4-7 1-4 2-2 1-5 29-52 29-52 Cord: 6- FG M-A 2-8 1-4 5-9 7-9 3-8 3-8 2-4 3-10	3P M-A 1-3 0-0 0-1 2-3 1-3 1-3 0-0 0-0 0-0 0-0 0-0 15 (3-1: 3P M-A 1-4 0-0 0-0 1-4 1-3 1-3 1-3 0-3 0-0 0-0 0-0 1-3 1-3 1-3 1-3 1-3 1-3 1-3 1-3	Ge 0 1 1 2 3 5 5 5 6 7 7 7 7 7 7 7 7 7 7 7 7 7	еогді 305/212020-2 2020-2 2020-2 0 1 0 0 1 0 0 1 0 0 1 1 1 1 1 1 1 1 1 0 0 0 1 1 0 0 1 1 0 0 1 0 0 1 0 0 1 0 0 1 0 0 1 0 0 1 0 0 1 0 0 1 0 0 1 0 0 1 0 0 1 0 0 1 0 0 1 0 0 1 0 0 1 0 0 1 0 0 1 0 0 1 0 0 1 0 0 1 0 0 1 0 0 1 0 0 1 0 0 1 0 0 1 0 0 1 0 0 1 0 0 1 0 0 0 1 0 0 1 1 0 0 0 1 0 0 1 0 0 1 0 0 1 0 0 1 0 0 1 0 0 1 1 0 0 0 1 1 0 0 1 1 1 1 1 1 1 1 1 1 1 1 1	ia Ter LUVM 1 Wake boun 0 T 2 3 1 4 0 0 2 3 1 4 0 0 0 2 3 1 1 4 0 0 0 2 3 1 1 4 2 3 1 1 4 0 0 0 2 3 5 5 5 5 5 5 5 5 5 5 5 5 5 5 5 5 5 5	ch at         Coise erest           Coise erest         Forest           Ids         F           1         6           4         1           5         2           1         1           28         1           1         2           4         5           3         2           1         1           2         4           5         1	Wak           m, Win           Men's           F           FD           2           0           3           4           2           0           3           4           2           0           3           2           0           5           15           5           3           0           1           1	<b>TP</b> 14 17 14 17 1 20 11 20 11 20 11 20 11 20 11 20 11 20 11 20 11 20 11 20 11 20 11 20 11 20 11 20 11 20 11 20 11 20 11 20 11 20 11 20 11 20 11 20 11 20 11 20 11 20 11 20 11 20 11 20 11 20 11 20 11 20 11 20 11 20 11 20 11 20 11 20 11 20 11 20 11 20 11 20 11 20 11 20 11 20 11 20 11 20 11 20 11 20 11 20 11 20 11 20 11 20 11 20 11 20 11 20 11 20 11 20 11 20 11 20 11 20 11 20 11 20 11 20 11 20 11 20 11 20 11 20 11 20 11 20 11 20 11 20 11 20 11 20 11 20 11 20 11 20 11 20 11 20 11 20 11 20 11 20 11 20 11 20 11 20 11 20 11 20 11 20 11 20 11 20 10 10 10 10 10 10 10 10 10 1	AS AS 1 3 0 2 5 0 0 2 1 3 0 2 5 0 0 2 1 3 1 3 0 2 5 0 0 2 1 3 1 3 0 2 5 0 0 0 2 1 1 3 0 2 5 0 0 0 1 1 3 0 0 2 5 0 0 0 0 1 1 3 0 0 2 5 0 0 0 0 1 1 3 0 0 2 5 0 0 0 0 1 3 0 0 0 1 3 0 0 0 0 1 3 0 0 0 0 0 0 0 0 0 0 0 0 0	TO 2 4 1 1 3 1 0 0 0 12 echn TO 1 2 4 2 4 2 1 2 4 2 4 2 4 2 4 2 4 1 2 2 4 1 1 1 2 2 4 1 1 1 2 2 4 1 2 2 4 1 2 2 4 1 2 2 4 1 2 2 4 1 2 2 4 1 2 2 2 4 1 2 2 2 2 2 2 2 2 2 2 2 2 2	3 1 0 4 0 0 0 0 8 8 iical 5 T 1 0 0 4 1 1 0 0 4 1	BS 0 0 0 0 1 0 0 1 0 0 0 0 0 0 0 0 0 0 0	00000000000000000000000000000000000000	+/- 8 9 3 9 9 15 -2 9 12 ONE +/- -1 -7 -13 -2 -8 -9 -11	S 1 st F 2 nd F 3 F GM F 3 F 3 1 st F 3 F 2 nd F 3 F 3 F 3 F 3 F 3 F 3 F 3 5 5 5 5 5 5 5 5 5 5 5 5 5	hooti G% PT% G% PT% G% PT% Dead Dead hooti G% PT% G% PT% G% PT%	Game Dr Attend Ron Groc ng By P 12-24 2-7 5-6 8-12 29-52 4-13 8-8 12-29 5-2 29-52 4-13 13-18 Ball Rebu 9-24 2-9 5-7 15-30 5-71 3-7 24-54 7-20	eriod 37. 22. 37. 37. 37. 37. 37. 37. 37. 37. 37. 37
Jongia Tech - 75           NO. Name         4           4         Jordan Usher           5         Moses Wright           12         Knalid Moore           0         Michael Devoe         Cl           12         Knalid Moore         Cl           3         Bubba Parham         Cl           24         Rodrey Howard         1           1         Kyle Sturdwant         Totals           Wake Forest - 63         Cl         Cl           1         Isajah Muclus         Cl           33         Ody Opuama         Cl           4         Daivien Williamson         Cl           11         Ian Dubose         Cl           25         Jalen Johnson         Cl           25         Jalen Johnson         Sl	Min           F         22:32           F         32:32           F         16:13           G         33:42           G         37:18           27:21         09:07           16:12   Re           Min           F         26:16           F         18:04           G         36:58           G         26:27           G         24:20           10:57         32:49           18:12         18:12	FG MA 6-11 7-12 0-1 8-10 4-7 1-4 2-2 1-5 29-52 29-52 29-52 59 7-9 3-8 2-4 3-10 1-2	3P M-A 1-3 0-0 0-1 2-3 1-3 0-3 0-0 0-0 15 (3-1) 3P M-A 1-4 1-4 1-2 1-5 0-0	Ge 0 7 FT M-A 1-2 3-5 1-2 2-2 2-2 2-2 2-2 13-18 5) FT M-A 0-0 0-4 4-5 3-4 0-0 0-4 1-1 1-2 2-3 5-5 1-2 2-2 2-2 2-2 2-2 2-2 2-2 2-2	Record           0R           0R           0R           0R           0R           1           0           1           1           1           1           1           1           1           1           1           1           1           1           1           1           1           1           0           0           1	ia Ter LUVM 1 Wake bound 0 0 23 1 5 3 1 5 3 1 4 0 0 23 5 5 3 1 4 0 0 23 5 5 3 1 1 2 2 2 5 5 5 1 1 2 3 1 1 2 3 1 1 2 3 1 1 2 3 1 1 2 3 1 1 2 3 1 1 1 2 3 1 1 2 3 1 1 1 2 3 1 1 1 2 3 1 1 1 2 3 1 1 1 2 3 1 1 1 2 3 1 1 1 1 1 2 3 1 1 1 2 3 1 1 1 2 3 1 1 1 2 3 1 1 1 2 3 1 1 1 2 3 1 1 1 2 3 1 1 1 2 3 1 1 1 2 3 1 1 1 2 3 1 1 1 2 3 1 1 1 2 3 1 1 1 2 3 1 1 1 2 3 1 1 1 2 3 1 1 1 2 3 5 5 5 5 5 5 5 5 5 5 5 5 5	ch at         Coiseue           Coiseue         Forest           Ids         F           1         1           2         1           1         2           1         1           28         1           1         2           1         1           28         1           1         2           1         1           28         1           1         2           1         1           1         2           1         1           2         1           1         2           1         1	Wak           m, Win           Men's           F           F           F           F           F           F           2           2           2           2           2           2           2           2           2           2           1           5           5           3           0           1           0	<b>TP</b> 14 17 14 17 1 20 11 20 11 20 11 20 11 20 11 20 11 20 11 20 11 20 15 15 18 8 5 8 2	AS Salem teball AS 1 3 0 2 5 0 0 2 5 0 0 2 5 0 0 2 5 0 0 2 5 0 0 2 5 0 0 2 5 0 0 1 1 3 0 2 5 0 0 0 2 5 0 0 0 2 5 0 0 0 2 5 0 0 0 2 5 0 0 0 2 5 0 0 0 0 2 5 0 0 0 0 2 5 0 0 0 0 0 0 0 0 0 0 0 0 0	<b>TO</b> 2 4 1 1 3 1 0 0 0 0 12 <b>TO</b> 1 2 2 4 2 1 2 2 4 2 1 2 0	3 1 0 4 0 0 0 8 <b>8</b> <b>iical</b> <b>ST</b> 1 0 0 4 1 1 0 2	BS         0           0         0         0           1         0         0           1         0         0           1         0         0           1         0         0           1         0         0           0         0         0           0         0         0           0         0         0           0         0         0           0         0         0           0         0         0	ocks BA 0 0 0 0 0 0 0 0 0 0 0 0 0 0 0 0 0 0	+/- 8 9 3 9 9 15 -2 9 15 -2 9 15 -2 9 15 -2 9 15 -2 9 15 -2 9 15 -2 9 15 -2 9 15 -2 -2 9 15 -2 -2 9 15 -2 -2 9 15 -2 -2 9 15 -2 -2 -2 -2 -2 -2 -2 -2 -2 -2	S 1 st F 2 nd F 3 F 2 nd F 3 F 3 5 F 2 nd F 3 5 5 C M F 3 5 7 C M F 3 5 7 5 7 5 7 8 7 8 7 8 7 8 7 8 7 8 7 8 7	hooti G% PT% G% PT% G% PT% C% Dead hooti G% PT% G% PT% G% PT% C% F%	Game Dr Attend Ron Groco 12-24 2-7 5 6 8-12 2-26 8-12 2-26 8-12 2-26 8-12 2-26 8-12 2-26 8-12 2-26 8-12 2-26 8-14 13-18 Ball Reb P 9-24 2-9 5-7 15-30 7-20 8-14 7-20 8-14	varior dance: wer, Je eriod 50, 28, 83, 60, 28, 83, 60, 28, 83, 60, 28, 83, 60, 28, 83, 60, 28, 83, 60, 28, 83, 60, 28, 83, 60, 28, 83, 60, 28, 83, 60, 28, 83, 60, 28, 83, 60, 28, 83, 60, 28, 83, 60, 28, 83, 60, 28, 83, 60, 28, 83, 60, 28, 83, 60, 29, 20, 20, 20, 20, 20, 20, 20, 20, 20, 20
Seorgia Tech - 75           NO. Name         4           4         Jordan Usher           5         Moses Wright           12         Knaid Moore           0         Michael Devoe           0         Jordan Parham           24         Rodney Howard           1         Kyle Sturdwant           Totals         Subba Parham           Wake Forest - 63         Subba Parham           1         Isajah Mucius           33         Ody Oguama           4         Davien Williamsonn (C)           2         Jaen Johnson           25         Ismark Massoud           13         Oudy Adams           20         Jonah Antonio	Min F 27:35 F 32:32 F 16:13 G 37:18 27:21 09:07 16:12 Re Min F 26:16 F 18:04 G 35:58 G 26:37 G 24:20 10:57 32:49	FG MA 6-11 7-12 0-1 8-10 4-7 1-4 2-2 1-5 29-52 29-52 Cord: 6-5 FG MA 2-8 5-9 7-9 7-9 7-9 3-8 2-4 3-10 1-2 0-0	3P M-A 1-3 0-0 0-1 2-3 1-3 0-3 0-0 0-0 4-13 3P M-A 1-4 0-0 0-0 4-13 3P M-A 1-4 1-4 0-0 0-0 0-0 0-0 0-0 0-0 0-0 0	Ge 0 7 7 6) FT M-A 1-2 3-5 1-2 3-5 1-2 2-2 2-2 0-0 2-2 2-2 2-2 13-18 5) FT M-A 0-0 0-4 4-5 3-4 0-0 0-4 1-1 0-0 0-0 1-2 1-2 1-2 1-2 1-2 1-2 1-2 1-2	Reg           07           08           08           08           01           1           0           1           0           1           1           1           1           1           1           1           1           1           1           1           1           1           1           0           1           0           1           0           2	ia Ter I LUVM DR 1 5 3 1 5 3 1 4 0 0 23 5 5 5 5 5 1 2 2 2 2 5 5 5 5 1 2 0 0 0 0 0 0 0 0 0 0 0 0 0	ch at         ccoiseue           coiseue         Forest           dds         F           from         F           dds         f.           dds         f.           dds         f.           dds         f.           dds         f.           dds         f.           ds         f.           f.         f.           ds         f.	Wak           m., Win           Men's           F           F           4           2           3           4           2           3           4           2           3           2           3           2           3           4           5           5           5           3           0           1           0           0	<b>TP</b> 14 17 14 17 14 17 10 11 20 6 4 0 75 <b>TP</b> 5 2 15 18 8 5 8 2 0 0 0	AS 3 AS 3 AS 3 0 2 5 0 0 2 5 0 0 2 5 0 0 2 13 T AS 1 0 1 3 4 0 0 0 0 0 0 0	<b>TO</b> 2 4 1 1 3 1 0 0 0 12 <b>echn</b> <b>TO</b> 1 2 4 2 4 2 4 1 1 1 0 0 0 12 <b>echn</b> 1 2 4 1 1 1 1 1 1 1 1 1 1 1 1 1	3 1 0 4 0 0 0 8 stical 5 T 1 0 0 4 1 1 0 2 0	BS           0           0           0           1           0           1           0           1           0           1           0           1           0           0           0           0           0           0           0           0           0           0           0           0           0           0           0           0           0	0 0 0 0 0 0 0 0 0 0 0 0 0 0	+/- 8 9 3 9 9 15 -2 9 15 -2 9 12 ONE +/- -1 -7 -13 -2 -8 -9 -11 -8 -1	S 1 st F 2 nd F 3 F 2 nd F 3 F 3 5 F 2 nd F 3 5 5 C M F 3 5 7 C M F 3 5 7 5 7 5 7 8 7 8 7 8 7 8 7 8 7 8 7 8 7	hooti G% PT% G% PT% G% PT% C% Dead hooti G% PT% G% PT% G% PT% C% F%	Game Dr Attend Ron Groc ng By P 12-24 2-7 5-6 8-12 29-52 4-13 8-8 12-29 5-2 29-52 4-13 13-18 Ball Rebu 9-24 2-9 5-7 15-30 5-71 3-7 24-54 7-20	eriod 37 22 37 37 22 71 50 45 44 44 35 57
Aeorgia Tech - 75 NO. Name 4 Jordan Usher 5 Moses Wright 12 Khaid Moore 0 Michael Devoe 0 0 Jose Alvarado 1 Jose Alvarado 24 Rodrey Howard 1 Kyle Sturdivant Team Totals Weke Forest - 63 NO. Name 1 Isaiah Muclus 33 Ody Oguama 4 Daivien Williamson 13 Guadry Adams 25 Isanael Massoud 13 Guadry Adams 20 Jonah Antonio	Min           F         22:32           F         32:32           F         16:13           G         33:42           G         37:18           27:21         09:07           16:12   Re           Min           F         26:16           F         18:04           G         36:58           G         26:27           G         24:20           10:57         32:49           18:12         18:12	FG MA 6-11 7-12 0-1 8-10 4-7 1-4 2-2 1-5 29-52 29-52 29-52 59 7-9 3-8 2-4 3-10 1-2	3P M-A 1-3 0-0 0-1 2-3 1-3 0-3 0-0 0-0 4-13 3P M-A 1-4 0-0 0-0 4-13 3P M-A 1-4 1-4 0-0 0-0 0-0 0-0 0-0 0-0 0-0 0	Ge 0 7 FT M-A 1-2 3-5 1-2 2-2 2-2 2-2 2-2 13-18 5) FT M-A 0-0 0-4 4-5 3-4 0-0 0-4 1-1 1-2 2-3 5-5 1-2 2-2 2-2 2-2 2-2 2-2 2-2 2-2	Reg           07           08           08           08           01           1           0           1           0           1           1           1           1           1           1           1           1           1           1           1           1           1           1           0           1           0           1           0           2	ia Ter I LUVM DR 1 5 3 1 5 3 1 4 0 0 23 5 5 5 5 5 1 2 2 2 2 5 5 5 5 1 2 0 0 0 0 0 0 0 0 0 0 0 0 0	ch at         ccoiseue           coiseue         Forest           dds         F           fror         F           dd         1           1         1           1         1           1         2           1         1           1         2           1         1           28         1           1         2           4         5           3         2           1         2           4         5           3         2           1         2           4         3           0         2	Wak           m., Win           Men's           F           F           4           2           3           4           2           3           4           2           3           2           3           2           3           4           5           5           5           3           0           1           0           0	<b>TP</b> 14 17 14 17 1 20 11 20 11 20 11 20 11 20 11 20 11 20 11 20 11 20 11 20 15 15 18 8 5 8 2 0 0	AS 3 AS 3 AS 3 AS 4 AS 5 0 0 2 5 0 0 2 1 3 1 3 0 0 2 5 0 0 2 1 1 3 0 0 2 5 0 0 0 2 1 3 1 3 0 0 0 0 0 2 1 3 1 3 0 0 0 0 0 0 0 0 0 0 0 0 0 0 0	<b>TO</b> 2 4 1 1 3 1 0 0 0 12 <b>echn</b> <b>TO</b> 1 2 4 2 4 2 1 2 4 2 1 1 1 1 1 1 1 1 1 1 1 1 1	3 1 0 4 0 0 8 <b>8</b> <b>iical</b> <b>ST</b> 1 0 0 4 1 1 0 2 0 9	BS 0 0 1 0 0 1 0 0 1 0 0 0 0 0 0 0 0 0 0	BA           0           0           0           0           0           0           0           0           0           0           0           0           0           0           0           0           0           0           0           0           0           0           0           0           0           0           0           0           0           0           0           0           0           0           0	+/- 8 9 3 9 9 15 -2 9 15 -2 9 12 ONE +/- -1 -7 -13 -2 -8 -9 -1 -1 -7 -1 -2 -8 -9 -112 -12 -12 -12 -12 -12 -12 -1	S 1 st F 2 nd F 3 F 2 nd F 3 F 3 5 F 2 nd F 3 5 5 C M F 3 5 7 C M F 3 5 7 5 7 5 7 8 7 8 7 8 7 8 7 8 7 8 7 8 7	hooti G% PT% G% PT% G% PT% C% Dead hooti G% PT% G% PT% G% PT% C% F%	Game Dr Attend Ron Groco 12-24 2-7 5 6 8-12 2-26 8-12 2-26 8-12 2-26 8-12 2-26 8-12 2-26 8-12 2-26 8-12 2-26 8-12 2-26 8-14 7-28 8-14 7-20 8-14	eriod 37 22 37 37 22 71 50 45 44 44 35 57
Seorgia Tech - 75           NO. Name         4           4         Jordan Usher           5         Moses Wright           12         Knaid Moore           0         Michael Devoe           0         Jordan Parham           24         Rodney Howard           1         Kyle Sturdwant           Totals         Subba Parham           Wake Forest - 63         Subba Parham           1         Isajah Mucius           33         Ody Oguama           4         Davien Williamsonn (C)           2         Jaen Johnson           25         Ismark Massoud           13         Oudy Adams           20         Jonah Antonio	Min           F         22:32           F         32:32           F         16:13           G         33:42           G         37:18           27:21         09:07           16:12   Re           Min           F         26:16           F         18:04           G         36:58           G         26:27           G         24:20           10:57         32:49           18:12         18:12	FG MA 6-11 8-10 1.4 2.2 1.5 29:52 coord: 6- FG MA 2.8 1.4 2.9 5.9 7.9 3.8 2.4 3.10 1.2 0.0 24:54	ЗР M-A 1-3 0-0 0-1 2-3 1-3 0-3 0-0 0-0 0-0 15 (3-13 ЗР М-А 1-4 0-0 1-4 1-2 1-2 1-3 0-0 0-0 0-0 0-0 0-0 0-0 0-0 0	Ge 0 7 7 6) FT 1-2 2-3 2-2 2-2 2-2 2-2 13-18 5) FT M-A 0-0 0-4 4-5 3-4 0-0 0-0 1-1 0-0 1-2 2-2 2-2 2-2 2-2 2-2 2-2 2-2	Rec         OR         I           0         1         0         1           1         1         1         1           1         1         1         1           1         1         1         1           1         1         1         1           1         1         1         1           1         1         1         1           1         1         1         1           0         0         1         0         1           1         0         0         1         0         2           9         2         2         2         2         2         2         2         2         2         3         3         3         3         3         3         3         3         3         3         3         3         3         3         3         3         3         3         3         3         3         3         3         3         3         3         3         3         3         3         3         3         3         3         3         3         3         3         3         3	ia Tel I JVM boun DR T 6 3 1 5 3 1 4 0 0 23 1 4 0 0 23 2 2 2 2 2 2 2 2 2 2 2 2 2	ch at         coiseue         prost           of S Porest         Porest         Porest           dds         F         F         Porest           for         F         P         Porest           1         0         1         0         Porest           1         2         1         1         2           1         2         2         1         1           1         2         2         1         1           1         2         2         1         1           1         2         1         2         1           1         1         2         1         2           1         1         2         1         2           1         1         2         1         2           1         1         2         1         2           1         1         2         1         2           1         2         1         2         1           1         1         2         1         2           1         1         2         1         2           1         2	Wak           m., Wen           Men's           F           F           I           2           0           3           4           2           0           5           15           5           5           5           3           0           1           0           0           15	<b>TP</b> 114 17 14 17 20 11 20 11 20 11 20 11 20 11 20 11 20 11 20 11 20 11 20 11 20 11 20 11 20 11 20 11 20 11 20 11 20 11 20 11 20 11 20 11 20 11 20 11 20 11 20 11 20 11 20 11 20 11 20 11 20 11 20 11 20 11 20 11 20 11 20 11 20 11 20 11 20 11 20 11 20 11 20 11 20 11 20 11 20 11 20 11 20 11 20 11 20 11 20 11 20 11 20 11 20 11 20 11 20 11 20 11 20 11 20 11 20 11 20 11 20 11 20 11 20 11 20 10 10 11 20 11 20 11 20 15 20 15 15 15 18 18 20 00 10 10 10 10 10 10 10 10 1	AS 344em 445 1 3 0 2 5 0 0 2 5 0 0 2 5 0 0 2 5 0 0 2 5 0 0 2 5 0 0 2 5 0 0 2 5 0 0 2 5 0 0 2 5 0 0 2 5 0 0 2 5 0 0 2 5 0 0 2 5 0 0 2 5 0 0 0 2 5 0 0 0 2 5 0 0 0 2 5 0 0 0 2 5 0 0 0 2 5 0 0 0 2 5 0 0 0 2 5 0 0 0 2 5 0 0 0 2 5 0 0 0 2 5 0 0 0 2 5 0 0 0 2 5 0 0 0 2 5 0 0 0 2 5 0 0 0 2 5 0 0 0 2 5 0 0 0 2 5 0 0 0 2 5 0 0 0 2 5 0 0 0 2 5 0 0 0 2 5 0 0 0 2 5 0 0 0 2 5 0 0 0 2 5 0 0 0 2 5 0 0 0 2 5 0 0 0 1 3 3 4 0 0 0 1 3 7 7 7 7 7 7 7 7 7 7 7 7 7	TO 2 4 1 1 3 1 0 0 0 12 1 2 2 4 2 1 2 4 2 1 1 1 2 4 2 1 1 1 1 0 0 0 12 1 1 1 1 1 1 1 1 1 1 1 1 1	3 1 0 4 0 0 4 0 0 8 <b>st</b> 1 0 0 4 1 1 0 0 4 1 1 0 2 0 9 9 ical	BS         0           0         0           1         0           0         1           0         1           0         0           Four         Bio           BS         0           0         0           0         0           0         0           0         0           0         0           0         0           0         0           0         0           0         0           0         0	BA         0           0         0           0         0           0         0           0         0           0         0           0         0           0         0           0         0           0         0           0         0           0         0           1         0           0         0           1         0           0         0           1         0           0         0           1         0           0         0           0         0           1         0           0         0           1         0           0         0           0         0           1         0           1         0           1         0           1         0           1         0           1         0           1         0           1         0           1         0           1         0	+/- 8 9 3 9 9 15 -2 9 15 -2 9 12 ONE +/- -1 -7 -13 -2 -8 -9 -11 -8 -1	S 1 st F 2 nd F 3 F 2 nd F 3 F 3 5 F 2 nd F 3 5 5 C M F 3 5 7 C M F 3 5 7 5 7 5 7 8 7 8 7 8 7 8 7 8 7 8 7 8 7	hooti G% PT% G% PT% G% PT% C% Dead hooti G% PT% G% PT% G% PT% C% F%	Game Dr Attend Ron Groco 12-24 2-7 5 6 8-12 2-26 8-12 2-26 8-12 2-26 8-12 2-26 8-12 2-26 8-12 2-26 8-12 2-26 8-12 2-26 8-14 7-28 8-14 7-20 8-14	varior dance: wer, Je eriod 50, 28, 83, 60, 28, 83, 60, 28, 83, 60, 33, 66, 55, 30, 72, 72, 0, 0, 0, 28, 83, 66, 55, 30, 72, 20, 0, 20, 20, 20, 20, 20, 20, 20, 20
No. Name         4           4         Jordan Usher           5         Moses Wright           12         Knail Moore           0         Michael Devce           0         Jordan Usher           2         Knail Moore           0         Michael Devce           10         Jose Alvarado           24         Rodrey Howard           1         Kajal Muclus           33         Ody Oguana           4         Davion Williamson           11         Ian Dubose           25         Ismael Massoud           25         Jornan Antonio           20         Jornah Antonio           Totals         Cat	Min           F         22:35           G         33:42           G         33:42           Z7:21         09:07           16:12         27:21           Re         Min           F         26:26           G         35:18           G         35:26           G         25:21           G         26:20           G         26:20           Min         13:12           06:47         06:47	FG MA 6-11 7-12 0-1 8-10 4-7 1-4 2-2 1-5 1-5 1-5 1-5 1-5 1-5 29-52 cord: 6- FG MA 2-8 2-9 5-9 7-9 7-9 24-54 2-4 3-10 24-54 2-4 3-10 24-54 2-4 5-9 2-4-54 2-4 2-4 2-4 2-4 2-4 2-4 2-4 2-4 2-4 2-	3P M-A 1-3 0-0 0-1 2-3 1-3 0-3 1-3 0-0 0-0 0-0 15 (3-11 3P M-A 1-4 0-0 1-4 1-2 1-2 1-3 0-0 0-0 1-1 2-3 1-3 0-0 0-0 0-0 0-0 0-0 0-0 0-0 0	Ge 0 7 7 6) FT M-A 1-2 3-5 1-2 3-5 1-2 2-2 2-2 0-0 2-2 2-2 2-2 13-18 5) FT M-A 0-0 0-4 4-5 3-4 0-0 0-4 1-1 0-0 0-0 1-2 1-2 1-2 1-2 1-2 1-2 1-2 1-2	Reb 0R 1 0 0 0 0 0 1 0 0 1 0 0 1 0 0 1 0 0 1 1 1 1 0 0 1 0 0 1 0 0 1 0 0 1 0 0 1 0 0 1 0 0 1 0 0 1 0 0 1 0 0 1 0 0 1 0 0 1 0 0 1 0 0 1 0 0 1 0 0 1 0 0 1 0 0 1 0 0 1 0 0 1 0 0 1 0 0 1 0 0 1 0 0 1 0 0 1 0 0 1 0 0 1 0 0 0 1 0 0 0 1 0 0 0 1 0 0 0 1 0 0 0 1 0 0 0 1 0 0 0 0 0 0 0 0 0 0 0 0 0	ia Ter I LUVM DR 1 5 3 1 5 3 1 4 0 0 23 5 5 5 5 5 1 2 2 2 2 5 5 5 5 1 2 0 0 0 0 0 0 0 0 0 0 0 0 0	ch at         coiseu         s         s         coiseu         s         coiseu         s         s         s         s         s         s         s         s         s         s         s         s         s         s         s         s         s         s         s         s         s         s         s         s         s         s         s         s         s         s         s         s         s         s         s         s         s         s         s         s         s         s         s         s         s         s         s         s         s         s         s         s         s         s         s         s         s         s         s         s         s         s         s         s         s         s         s         s         s         s         s         s         s         s         s         s         <	Wak           mm, Wenderns,	<b>TP</b> 114 17 14 17 20 11 20 11 20 11 20 11 20 11 20 11 20 11 20 11 20 11 20 11 20 11 20 11 20 11 20 11 20 11 20 11 20 11 20 11 20 11 20 11 20 11 20 11 20 11 20 11 20 11 20 11 20 11 20 11 20 11 20 11 20 11 20 11 20 11 20 11 20 11 20 11 20 11 20 11 20 11 20 11 20 11 20 11 20 11 20 11 20 11 20 11 20 11 20 11 20 11 20 11 20 11 20 11 20 11 20 11 20 11 20 11 20 11 20 11 20 11 20 11 20 11 20 10 10 11 20 11 20 11 20 15 20 15 15 15 18 18 20 00 10 10 10 10 10 10 10 10 1	AS 344em 4AS 1 3 0 2 5 0 0 2 5 0 0 2 5 0 0 2 5 0 0 2 5 0 0 2 5 0 0 2 5 0 0 2 5 0 0 2 5 0 0 0 2 5 0 0 0 2 5 0 0 0 2 5 0 0 0 2 5 0 0 0 2 5 0 0 0 2 5 0 0 0 2 5 0 0 0 2 5 0 0 0 0 2 5 0 0 0 2 5 0 0 0 0 2 5 0 0 0 0 2 5 0 0 0 0 2 5 0 0 0 0 2 5 0 0 0 0 2 5 0 0 0 0 2 5 0 0 0 0 0 2 5 0 0 0 0 0 0 0 0 0 0 0 0 0	TO 2 4 1 1 3 1 0 0 0 12 echn TO 1 2 4 2 1 2 4 2 1 1 1 0 0 0 12 echn TO 1 2 4 1 1 1 1 1 1 1 1 1 1 1 1 1	3 1 0 4 0 0 4 0 0 8 8 1 0 0 8 8 1 0 0 1 0 0 1 0 0 1 0 0 0 0 0 0 0 0 0 0 0 0 0	BIS           0           0           0           1           0           1           0           1           0           1           0           1           0           1           0           0           0           0           0           0           0           0           0           0           0           0           0           0           0           0           0           0           0           0           0           0           0           0           0           0           0           0           0           0           0           0           0           0           0           0           0           0           0	BA         0           0         0           0         0           0         0           0         0           0         0           0         0           0         0           0         0           0         0           0         0           0         0           0         0           0         0           0         0           0         0           0         0           1         0           0         0           1         0           0         0           0         0           1         0           1         0           1         0           1         0           1         0           1         0           1         0           1         0           1         0           1         0           1         0           1         0           1         0           1         0	+/- 8 9 3 9 9 15 -2 9 15 -2 9 12 ONE +/- -1 -7 -13 -2 -8 -9 -1 -1 -7 -1 -2 -8 -9 -112 -12 -12 -12 -12 -12 -12 -1	S 1 st F 2 nd F 3 F 2 nd F 3 F 3 5 F 2 nd F 3 5 5 C M F 3 5 7 C M F 3 5 7 5 7 5 7 8 7 8 7 8 7 8 7 8 7 8 7 8 7	hooti G% PT% G% PT% G% PT% C% Dead hooti G% PT% G% PT% G% PT% C% F%	Game Dr Attend Ron Groco 12-24 2-7 5 6 8-12 2-26 8-12 2-26 8-12 2-26 8-12 2-26 8-12 2-26 8-12 2-26 8-12 2-26 8-12 2-26 8-14 7-28 8-14 7-20 8-14	varior dance: wer, Je eriod 50, 28, 83, 60, 28, 83, 60, 28, 83, 60, 33, 66, 55, 30, 72, 72, 0, 0, 0, 28, 83, 66, 55, 30, 72, 20, 0, 20, 20, 20, 20, 20, 20, 20, 20
Secretal Feb + 75           NO. Name         4           4         Jordan Usher           5         Moses Wright           12         Khald Moore           0         Michael Devoe           10         Jose Alvarado           24         Rodray Howard           1         Kyle Sturdivant           Totals         Totals           NO. Name         1           1         Isalah Mucius           33         Ody Oguama           4         Davien Williamson           25         Scarler Whitt           20         Jonah Antonio           Team         Totals	Min           F         22:35           G         33:42           G         33:42           Z7:21         09:07           16:12         27:21           Re         Min           F         26:26           G         35:18           G         35:26           G         25:21           G         26:20           G         26:20           Min         13:12           06:47         06:47	FG MA 6-11 7-12 0-1 8-10 4-7 1-4 2-2 1-5 1-5 1-5 1-5 1-5 1-5 29-52 cord: 6- FG MA 2-8 2-9 5-9 7-9 7-9 24-54 2-4 3-10 24-54 2-4 3-10 24-54 2-4 5-9 2-4-54 2-4 2-4 2-4 2-4 2-4 2-4 2-4 2-4 2-4 2-	3P M-A 1-3 0-0 0-1 2-3 1-3 0-3 0-0 0-0 4-13 1-4 1-4 1-1 2-4 1-5 0-0 0-0 1-4 1-1 2-5 0-0 0-0 7-20 Point	Ge 0 1 1 1 2 2 3 5 FT M-A 1 2 2 2 2 2 2 2 2 2 2 2 2 2	Reb         OR           0         1           0         1           0         1           1         1           1         1           1         1           1         1           1         1           1         1           1         1           1         1           1         1           1         1           1         1           0         1           1         1           0         2           9         2	ia Tel i Livin boun DR T 6 3 1 4 0 0 23 3 1 4 0 0 23 3 1 4 0 0 23 3 1 4 0 0 0 23 3 1 4 0 0 0 1 2 2 2 2 2 2 2 2 2 2 2 2 2	ch at         colseue         Forest           dds         F         F         F           for         F         F         F	Wak           mm, Wenderns,	<b>TP</b> 114 17 14 17 20 11 20 11 20 11 20 11 20 11 20 11 20 11 20 11 20 11 20 11 20 11 20 11 20 11 20 11 20 11 20 11 20 11 20 11 20 11 20 11 20 11 20 11 20 11 20 11 20 11 20 11 20 11 20 11 20 11 20 11 20 11 20 11 20 11 20 11 20 11 20 11 20 11 20 11 20 11 20 11 20 11 20 11 20 11 20 11 20 11 20 11 20 11 20 11 20 11 20 11 20 11 20 11 20 11 20 11 20 11 20 11 20 11 20 11 20 11 20 11 20 11 20 10 10 11 20 11 20 11 20 15 20 15 15 15 18 18 20 00 10 10 10 10 10 10 10 10 1	AS AS 1 3 0 2 5 0 0 2 5 0 0 2 5 0 0 2 5 0 0 2 5 0 0 2 5 0 0 2 5 0 0 2 5 0 0 2 5 0 0 2 5 0 0 2 5 0 0 2 5 0 0 2 5 0 0 2 5 0 0 2 5 0 0 2 5 0 0 0 2 5 0 0 0 2 5 0 0 0 0 2 5 0 0 0 0 2 5 0 0 0 0 0 0 0 0 0 0 0 0 0	TO 2 4 1 1 3 1 0 0 0 12 echnological 1 2 2 4 2 1 1 2 4 2 1 1 1 2 4 2 1 1 1 1 0 0 0 12 echnological 1 1 1 1 1 1 1 1 1 1 1 1 1	3 1 0 4 0 0 4 0 0 8 <b>st</b> 1 0 0 4 1 1 0 0 4 1 1 0 2 0 9 9 ical	BIO BIO BIO BIO BS 0 0 0 0 0 0 0 0 0 0 0 0 0	Docks         BA           0         0           0         0           0         0           0         0           0         0           0         0           0         0           0         0           0         0           0         0           0         0           0         0           0         0           0         0           0         0           1         0           0         0           1         0           0         0           0         0           0         0           0         0           0         0           0         0           0         0           0         0           0         0           0         0           0         0           0         0           0         0           0         0           0         0           0         0           0         0 <td>+/- 8 9 3 9 9 15 -2 9 15 -2 9 12 ONE +/- -1 -7 -13 -2 -8 -9 -1 -1 -7 -1 -2 -8 -9 -112 -12 -12 -12 -12 -12 -12 -1</td> <td>S 1st F 2nd F 3 F 2nd F 3 F 3 5 F 2nd F 3 5 5 C M F 3 5 7 C M F 3 5 7 5 7 5 7 8 7 8 7 8 7 8 7 8 7 8 7 8 7</td> <td>hooti G% PT% G% PT% G% PT% C% Dead hooti G% PT% G% PT% G% PT% C% F%</td> <td>Game Dr Attend Ron Groco 12-24 2-7 5 6 8-12 2-26 8-12 2-26 8-12 2-26 8-12 2-26 8-12 2-26 8-12 2-26 8-12 2-26 8-12 2-26 8-14 7-28 8-14 7-20 8-14</td> <td>varior dance: wer, Je eriod 50, 28, 83, 60, 28, 83, 60, 28, 83, 60, 33, 66, 55, 30, 72, 72, 0, 0, 0, 28, 83, 66, 55, 30, 72, 20, 0, 20, 20, 20, 20, 20, 20, 20, 20</td>	+/- 8 9 3 9 9 15 -2 9 15 -2 9 12 ONE +/- -1 -7 -13 -2 -8 -9 -1 -1 -7 -1 -2 -8 -9 -112 -12 -12 -12 -12 -12 -12 -1	S 1 st F 2 nd F 3 F 2 nd F 3 F 3 5 F 2 nd F 3 5 5 C M F 3 5 7 C M F 3 5 7 5 7 5 7 8 7 8 7 8 7 8 7 8 7 8 7 8 7	hooti G% PT% G% PT% G% PT% C% Dead hooti G% PT% G% PT% G% PT% C% F%	Game Dr Attend Ron Groco 12-24 2-7 5 6 8-12 2-26 8-12 2-26 8-12 2-26 8-12 2-26 8-12 2-26 8-12 2-26 8-12 2-26 8-12 2-26 8-14 7-28 8-14 7-20 8-14	varior dance: wer, Je eriod 50, 28, 83, 60, 28, 83, 60, 28, 83, 60, 33, 66, 55, 30, 72, 72, 0, 0, 0, 28, 83, 66, 55, 30, 72, 20, 0, 20, 20, 20, 20, 20, 20, 20, 20
Seergia Tech - 75           NO. Name         4           4         Jordan Usher           5         Mooses Wright           12         Khald Moore           0         Michael Devoe           10         Jose Alvarado           24         Rodrey Howardo           1         Kyle Sturdivant           Team         Totals           Wake Forest - 63           NO. Name         1           1         Isalah Mucius           33         Ody Oguama           4         Daivien Williamson           25         Landen Williamson           20         Jolah Johnson           25         Isalah Mucius           30         Ody Oguama           4         Daivien Williamson           25         Isalah Masoud           25         Isalah Masoud           20         Jonah Antonio           Team         Totals           Setter Scoring Run         8(2 nd 12:11           Best Scoring Run         8(2 nd 19:27           Lad Changes         Times Tied	Min           F 27:35           F 32:32           F 16:13           G 33:42           Z:21           09:07           16:12             Re           Min           F 26:16           G 35:58           G 35:58           G 24:20           10:54           0:647           9           4 (1 st )           7           5	FG MA 6-11 7-12 0-1 8-10 4-7 1-4 2-2 1-5 29-52 29-52 29-52 29-52 29-52 29-52 29-52 29-52 29-52 29-52 29-52 29-52 29-52 29-52 29-52 29-52 29-52 29-52 29-52 29-52 29-52 29-52 29-52 29-52 29-52 29-52 29-52 29-52 29-52 29-52 29-52 29-52 29-52 29-52 29-52 29-52 29-52 29-52 29-52 29-52 29-52 29-52 29-52 29-52 29-52 29-52 29-52 29-52 29-52 29-52 29-52 29-52 29-52 29-52 29-52 29-52 29-52 29-52 29-52 29-52 29-52 29-52 29-52 29-52 29-52 29-52 29-52 29-52 29-52 29-52 29-52 29-52 29-52 29-52 29-52 29-52 29-52 29-52 29-52 29-52 29-52 29-52 29-52 29-52 29-52 29-52 29-52 29-52 29-52 29-52 29-52 29-52 29-52 29-52 29-52 29-52 29-52 29-52 29-52 29-52 29-52 29-52 29-52 29-52 29-52 29-52 29-52 29-52 29-52 29-52 29-52 29-52 29-52 29-52 29-52 29-52 29-52 29-52 29-52 29-52 29-52 29-52 29-52 29-52 29-52 29-52 29-52 29-52 29-52 29-52 29-52 29-52 29-52 29-52 29-52 29-52 29-52 29-52 29-52 29-52 29-52 29-52 29-52 29-52 29-52 29-52 29-52 29-52 29-52 29-52 29-52 29-52 29-52 29-52 29-52 29-52 29-52 29-52 29-52 29-52 29-52 29-52 29-52 29-52 29-52 29-52 29-52 29-52 29-52 29-52 29-52 29-52 29-52 29-52 29-52 29-52 29-52 29-52 29-52 29-52 29-52 29-52 29-52 29-52 29-52 29-52 29-52 29-52 29-52 29-52 29-52 29-52 29-52 29-52 29-52 29-52 29-52 29-52 29-52 29-52 29-52 29-52 29-52 29-52 29-52 29-52 29-52 29-52 29-52 29-52 29-52 29-52 29-52 29-52 29-52 29-52 29-52 29-52 29-52 29-52 29-52 29-52 29-52 29-52 29-52 29-52 29-52 29-52 29-52 29-52 29-52 29-52 29-52 29-52 29-52 29-52 29-52 29-52 29-52 29-52 29-52 29-52 29-52 29-52 29-52 29-52 29-52 29-52 29-52 29-52 29-52 29-52 29-52 29-52 29-52 29-52 29-52 29-52 29-52 29-52 29-52 29-52 29-52 29-52 29-52 29-52 29-52 29-52 29-52 29-52 29-52 29-52 29-52 29-52 29-52 29-52 29-52 29-52 29-52 29-52 29-52 29-52 29-52 29-52 29-52 29-52 29-52 29-52 29-52 29-52 29-52 29-52 29-52 29-52 29-52 29-52 29-52 29-52 29-52 29-52 29-52 29-52 29-52 29-52 29-52 29-52 29-52 29-52 29-52 29-52 29-52 29-52 29-52 29-52 29-52 29-52 29-52 29-52 29-52 29-52 29-52 29-52 29-52 29-52 29-52 29-52 29-52 29-52 29-52 29-52 29-52 29-52 29-52 29-52 2	3P M-A 1-3 0-0 0-1 2-3 0-0 0-3 0-0 0-0 0-0 4-13 3P M-A 1-4 0-0 0-0 15 (3-1: 3P 1-3 0-3 0-0 0-1 1-3 0-3 0-0 0-1 1-3 0-3 0-0 0-1 1-3 0-3 0-0 0-0 0-1 1-3 0-3 0-0 0-0 0-1 1-3 0-3 0-0 0-0 0-0 0-1 1-3 0-3 0-0 0-0 0-0 0-0 0-0 0-0 0	Ge 0 1 1 1 2 2 3 5 FT MA 1 2 2 2 2 2 2 2 2 2 2 2 2 2	Reb           00           1           0           1           0           1           1           1           1           1           1           1           1           1           1           1           1           0           1           1           0           2           1           1           0           2           1           1           0           2           1           1           0           2           1           1           0           2           9      2           m	ia Ted ia Vake bound DR T 6 3 1 5 3 1 5 3 1 5 3 1 5 3 1 5 5 3 1 2 2 2 2 2 2 2 2 2 2 2 2 2	ch at         ch at           Colseue         Forest           dds         F           dds         F           1         1           5         -           4         1           5         -           1         1           28         1           1         28           1         1           28         1           1         2           4         5           28         1           1         2           4         5           2         4           3         0           2         1           1         2           4         5           1         1           2         4           3         0           2         1           1         1           2         1           1         1           2         1           1         2           1         1           2         1           1         1           2	Wake           m, Win           Men's           F           F           F           F           2           3           4           2           0           5           5           5           3           0           0           0           115	Construction         Construction           Image: State of the	AS AS 1 3 0 2 5 0 0 2 5 0 0 2 5 0 0 2 5 0 0 2 5 0 0 2 5 0 0 2 5 0 0 2 5 0 0 2 5 0 0 0 2 5 0 0 0 2 5 0 0 0 2 5 0 0 0 2 5 0 0 0 2 5 0 0 0 2 5 0 0 0 2 5 0 0 0 2 5 0 0 0 0 2 5 0 0 0 0 2 5 0 0 0 0 2 5 0 0 0 0 2 5 0 0 0 0 2 5 0 0 0 0 2 5 0 0 0 0 2 5 0 0 0 0 2 5 0 0 0 0 2 5 0 0 0 0 2 5 0 0 0 0 2 5 0 0 0 0 0 0 0 0 0 0 0 0 0	TO 2 4 1 1 3 1 0 0 0 12 echn TO 1 2 2 4 2 1 2 0 1 1 16 echn Peri 11 10 10 10 10 10 10 10 10 10	3 1 0 0 4 0 0 0 8 st 1 0 0 4 1 0 2 0 9 9 iical 0 4 4 4 4 4	BIO           0           0           0           0           1           0           1           0           1           0           1           0           0           0           0           0           0           0           0           0           0           0           0           0           0           0           0           0           0           0           0           0           0           0           0           0           0           0           0           0           0           0           0           0           0           0           0           0           0           0           0           0           0	BA           0           0           0           0           0           0           0           0           0           0           0           0           0           0           0           0           0           0           0           0           0           0           0           0           0           0           0           0           0           0           0           0           0           0           0           0           0           0           0           0           0           0           0           0           0           0           0           0           0           0           0           0           0	+/- 8 9 3 9 9 15 -2 9 15 -2 9 12 ONE +/- -1 -7 -13 -2 -8 -9 -1 -1 -7 -1 -2 -8 -9 -112 -12 -12 -12 -12 -12 -12 -1	S 1 st F 2 nd F 3 F 2 nd F 3 F 3 5 F 2 nd F 3 5 5 C M F 3 5 7 C M F 3 5 7 5 7 5 7 8 7 8 7 8 7 8 7 8 7 8 7 8 7	hooti G% PT% G% PT% G% PT% C% Dead hooti G% PT% G% PT% G% PT% C% F%	Game Dr Attend Ron Groco 12-24 2-7 5 6 8-12 2-26 8-12 2-26 8-12 2-26 8-12 2-26 8-12 2-26 8-12 2-26 8-12 2-26 8-14 13-18 8ail Reb P 9-24 2-9 5-7 15-30 7-20 8-14 7-20 8-14	varior dance: wer, Je eriod 50, 28, 83, 60, 28, 83, 60, 28, 83, 60, 28, 83, 60, 28, 83, 60, 28, 83, 60, 28, 83, 60, 28, 83, 60, 28, 83, 60, 28, 83, 60, 28, 83, 60, 28, 83, 60, 28, 83, 60, 28, 83, 60, 28, 83, 60, 28, 83, 60, 28, 83, 60, 28, 83, 60, 29, 20, 20, 20, 20, 20, 20, 20, 20, 20, 20
Characteries         Construction           NO. Name         4           4         Jordan Usher           5         Moses Wright           12         Khald Moore           0         Mochael Devoe           0         Mochael Devoe           0         Jordan Parham           24         Rodney Howard           1         Kyle Sturdwart           Team         Totais           Wake Forest - 63           MO. Name         1           1         Isalah Muclus           33         Ody Oquama           4         Davione Williamson           25         Carter Whith           32         Jalen Johnson           25         Jalen Johnson           20         Jonah Antonio           Team         Totais           Biggest lead         13 (2 ^{erd} 12:11           Best Scoring Run         8(2 ^{erd} 19:27)           Lade Changes         19	Min           F 27:35           F 32:32           F 33:32           G 33:42           G 33:42           27:21           09:07           16:12             Re           Min           F 18:04           6 35:58           G 24:20           10:57           32:49           10:47	FG MA 6-11 7-12 0-1 8-10 4-7 1-4 2-2 1-5 29-52 29-52 29-52 29-52 29-52 29-52 29-52 29-52 29-52 29-52 29-52 29-52 29-52 29-52 29-52 29-52 29-52 29-52 29-52 29-52 29-52 29-52 29-52 29-52 29-52 29-52 29-52 29-52 29-52 29-52 29-52 29-52 29-52 29-52 29-52 29-52 29-52 29-52 29-52 29-52 29-52 29-52 29-52 29-52 29-52 29-52 29-52 29-52 29-52 29-52 29-52 29-52 29-52 29-52 29-52 29-52 29-52 29-52 29-52 29-52 29-52 29-52 29-52 29-52 29-52 29-52 29-52 29-52 29-52 29-52 29-52 29-52 29-52 29-52 29-52 29-52 29-52 29-52 29-52 29-52 29-52 29-52 29-52 29-52 29-52 29-52 29-52 29-52 29-52 29-52 29-52 29-52 29-52 29-52 29-52 29-52 29-52 29-52 29-52 29-52 29-52 29-52 29-52 29-52 29-52 29-52 29-52 29-52 29-52 29-52 29-52 29-52 29-52 29-52 29-52 29-52 29-52 29-52 29-52 29-52 29-52 29-52 29-52 29-52 29-52 29-52 29-52 29-52 29-52 29-52 29-52 29-52 29-52 29-52 29-52 29-52 29-52 29-52 29-52 29-52 29-52 29-52 29-52 29-52 29-52 29-52 29-52 29-52 29-52 29-52 29-52 29-52 29-52 29-52 29-52 29-52 29-52 29-52 29-52 29-52 29-52 29-52 29-52 29-52 29-52 29-52 29-52 29-52 29-52 29-52 29-52 29-52 29-52 29-52 29-52 29-52 29-52 29-52 29-52 29-52 29-52 29-52 29-52 29-52 29-52 29-52 29-52 29-52 29-52 29-52 29-52 29-52 29-52 29-52 29-52 29-52 29-52 29-52 29-52 29-52 29-52 29-52 29-52 29-52 29-52 29-52 29-52 29-52 29-52 29-52 29-52 29-52 29-52 29-52 29-52 29-52 29-52 29-52 29-52 29-52 29-52 29-52 29-52 29-52 29-52 29-52 29-52 29-52 29-52 29-52 29-52 29-52 29-52 29-52 29-52 29-52 29-52 29-52 29-52 29-52 29-52 29-52 29-52 29-52 29-52 29-52 29-52 29-52 29-52 29-52 29-52 29-52 29-52 29-52 29-52 29-52 29-52 29-52 29-52 29-52 29-52 29-52 29-52 29-52 29-52 29-52 29-52 29-52 29-52 29-52 29-52 29-52 29-52 29-52 29-52 29-52 29-52 29-52 29-52 29-52 29-52 29-52 29-52 29-52 29-52 29-52 29-52 29-52 29-52 29-52 29-52 29-52 29-52 29-52 29-52 29-52 29-52 29-52 29-52 29-52 29-52 29-52 29-52 29-52 29-52 29-52 29-52 29-52 29-52 29-52 29-52 29-52 29-52 29-52 29-52 29-52 29-52 29-52 29-52 29-52 29-52 29-52 29-52 29-52 29-52 29-52 29-52 29-52 29-52 29-52 29-52 29-52 29-52 29-52 2	ЗР м-А 1-3 0-0 0-1 2-3 1-3 0-0 0-0 0-0 4-13 3P м-А 4-13 3P м-А 1-3 0-0 0-0 0-0 15 (3-19 3P м-А 1-4 0-0 0-0 0-0 0-0 0-0 0-0 0-0 0	Ge 0 1 1 1 2 2 3 5 FT MA 1 2 2 2 2 2 2 2 2 2 2 2 2 2	Reb           00           1           0           1           0           1           1           1           1           1           1           1           1           1           1           1           1           0           1           1           0           2           1           1           0           2           1           1           0           2           1           1           0           2           1           1           0           2           9      2           m	ia Te- ia Te- Te- ia Te- ia Te	ch at         ch at           Colseue         Forest           dds         F           dds         F           1         1           5         -           4         1           5         -           1         1           28         1           1         28           1         1           28         1           1         2           4         5           28         1           1         2           4         5           2         4           3         0           2         1           1         2           4         5           1         1           2         4           3         0           2         1           1         1           2         1           1         1           2         1           1         2           1         1           2         1           1         1           2	Wake           m, Win           Men's           F           F           F           F           2           3           4           2           0           5           5           5           3           0           0           0           115	TP         5           114         17           120         111           200         111           200         75           75         2           15         18           5         8           2         0           633         0	AS AS 1 3 0 2 5 0 0 2 5 0 0 2 5 0 0 2 5 0 0 2 5 0 0 2 5 0 0 2 5 0 0 2 5 0 0 2 5 0 0 0 2 5 0 0 0 2 5 0 0 0 2 5 0 0 0 2 5 0 0 0 2 5 0 0 0 2 5 0 0 0 2 5 0 0 0 2 5 0 0 0 0 2 5 0 0 0 0 2 5 0 0 0 0 2 5 0 0 0 0 2 5 0 0 0 0 2 5 0 0 0 0 2 5 0 0 0 0 2 5 0 0 0 0 2 5 0 0 0 0 2 5 0 0 0 0 2 5 0 0 0 0 2 5 0 0 0 0 0 0 0 0 0 0 0 0 0	TO 2 4 1 1 3 1 0 0 0 12 echn TO 1 2 2 4 2 1 2 0 1 1 16 echn Peri 11 10 10 10 10 10 10 10 10 10	3 1 0 4 0 0 4 0 0 8 8 1 0 0 8 8 1 0 0 8 8 1 0 0 0 1 0 0 1 0 0 1 0 0 0 0 0 0 0 0 0 0 0 0 0	BS         0           0         0           1         0           0         1           0         1           0         1           0         1           0         0           0         0           0         0           0         0           0         0           0         0           0         0           0         0           0         0           0         0           0         0           0         0           0         0	BA           0           0           0           0           0           0           0           0           0           0           0           0           0           0           0           0           0           0           0           0           0           0           0           0           0           0           0           0           0           0           0           0           0           0           0           0           0           0           0           0           0           0           0           0           0           0           0           0           0           0           0           0           0	+/- 8 9 3 9 9 15 -2 9 15 -2 9 12 ONE +/- -1 -7 -13 -2 -8 -9 -1 -1 -7 -1 -2 -8 -9 -112 -12 -12 -12 -12 -12 -12 -1	S 1 st F 2 nd F 3 F 2 nd F 3 F 3 5 F 2 nd F 3 5 5 C M F 3 5 7 C M F 3 5 7 5 7 5 7 8 7 8 7 8 7 8 7 8 7 8 7 8 7	hooti G% PT% G% PT% G% PT% C% Dead hooti G% PT% G% PT% G% PT% C% F%	Game Dr Attend Ron Groco 12-24 2-7 5 6 8-12 2-26 8-12 2-26 8-12 2-26 8-12 2-26 8-12 2-26 8-12 2-26 8-12 2-26 8-14 13-18 8ail Reb P 9-24 2-9 5-7 15-30 7-20 8-14 7-20 8-14	varior dance: wer, Je eriod 50, 28, 83, 60, 28, 83, 60, 28, 83, 60, 28, 83, 60, 28, 83, 60, 28, 83, 60, 28, 83, 60, 28, 83, 60, 28, 83, 60, 28, 83, 60, 28, 83, 60, 28, 83, 60, 28, 83, 60, 28, 83, 60, 28, 83, 60, 28, 83, 60, 28, 83, 60, 28, 83, 60, 29, 20, 20, 20, 20, 20, 20, 20, 20, 20, 20
Beergin Tech - 75           NO. Name         4           4         Jordan Usher           5         Moses Wright           12         Khald Moore           0         Michael Devoe           0         Jordan Varado           1         Jordan Parham           24         Rodrey Howardo           1         Kyle Sturdivant           Team         Totals           Wake Forest - 63           NO. Name           1         Isalah Mucius           30         Ody Oguama           4         Daiven Williamson           25         Laneel Missoud           13         Carder Whitt           20         Jonah Antonio           Team         Totals	Min           F 27:35           F 32:32           F 16:13           G 33:42           Z:21           09:07           16:12             Re           Min           F 26:16           G 35:58           G 35:58           G 24:20           10:54           0:647           9           4 (1 st )           7           5	FG MA 6-11 7-12 0-1 8-10 4-7 1-4 2-2 1-5 29-52 29-52 29-52 29-52 29-52 29-52 29-52 29-52 29-52 29-52 29-52 29-52 29-52 29-52 29-52 29-52 29-52 29-52 29-52 29-52 29-52 29-52 29-52 29-52 29-52 29-52 29-52 29-52 29-52 29-52 29-52 29-52 29-52 29-52 29-52 29-52 29-52 29-52 29-52 29-52 29-52 29-52 29-52 29-52 29-52 29-52 29-52 29-52 29-52 29-52 29-52 29-52 29-52 29-52 29-52 29-52 29-52 29-52 29-52 29-52 29-52 29-52 29-52 29-52 29-52 29-52 29-52 29-52 29-52 29-52 29-52 29-52 29-52 29-52 29-52 29-52 29-52 29-52 29-52 29-52 29-52 29-52 29-52 29-52 29-52 29-52 29-52 29-52 29-52 29-52 29-52 29-52 29-52 29-52 29-52 29-52 29-52 29-52 29-52 29-52 29-52 29-52 29-52 29-52 29-52 29-52 29-52 29-52 29-52 29-52 29-52 29-52 29-52 29-52 29-52 29-52 29-52 29-52 29-52 29-52 29-52 29-52 29-52 29-52 29-52 29-52 29-52 29-52 29-52 29-52 29-52 29-52 29-52 29-52 29-52 29-52 29-52 29-52 29-52 29-52 29-52 29-52 29-52 29-52 29-52 29-52 29-52 29-52 29-52 29-52 29-52 29-52 29-52 29-52 29-52 29-52 29-52 29-52 29-52 29-52 29-52 29-52 29-52 29-52 29-52 29-52 29-52 29-52 29-52 29-52 29-52 29-52 29-52 29-52 29-52 29-52 29-52 29-52 29-52 29-52 29-52 29-52 29-52 29-52 29-52 29-52 29-52 29-52 29-52 29-52 29-52 29-52 29-52 29-52 29-52 29-52 29-52 29-52 29-52 29-52 29-52 29-52 29-52 29-52 29-52 29-52 29-52 29-52 29-52 29-52 29-52 29-52 29-52 29-52 29-52 29-52 29-52 29-52 29-52 29-52 29-52 29-52 29-52 29-52 29-52 29-52 29-52 29-52 29-52 29-52 29-52 29-52 29-52 29-52 29-52 29-52 29-52 29-52 29-52 29-52 29-52 29-52 29-52 29-52 29-52 29-52 29-52 29-52 29-52 29-52 29-52 29-52 29-52 29-52 29-52 29-52 29-52 29-52 29-52 29-52 29-52 29-52 29-52 29-52 29-52 29-52 29-52 29-52 29-52 29-52 29-52 29-52 29-52 29-52 29-52 29-52 29-52 29-52 29-52 29-52 29-52 29-52 29-52 29-52 29-52 29-52 29-52 29-52 29-52 29-52 29-52 29-52 29-52 29-52 29-52 29-52 29-52 29-52 29-52 29-52 29-52 29-52 29-52 29-52 29-52 29-52 29-52 29-52 29-52 29-52 29-52 29-52 29-52 29-52 29-52 29-52 29-52 29-52 29-52 29-52 29-52 29-52 29-52 29-52 29-52 29-52 29-52 29-52 29-52 29-52 29-52 29-52 29-52 29-52 2	3P M-A 1-3 0-0 0-1 2-3 0-0 0-3 0-0 0-0 0-0 4-13 3P M-A 1-4 0-0 0-0 15 (3-1: 3P 1-3 0-3 0-0 0-1 1-3 0-3 0-0 0-1 1-3 0-3 0-0 0-1 1-3 0-3 0-0 0-0 0-1 1-3 0-3 0-0 0-0 0-1 1-3 0-3 0-0 0-0 0-0 0-1 1-3 0-3 0-0 0-0 0-0 0-0 0-0 0-0 0	Ge 0 1 1 1 2 2 3 5 FT MA 1 2 2 2 2 2 2 2 2 2 2 2 2 2	Reb           00           1           0           1           0           1           1           1           1           1           1           1           1           1           1           1           1           0           1           1           0           2           1           1           0           2           1           1           0           2           1           1           0           2           1           1           0           2           9      2           m	ia Ted ia Vake bound DR T 6 3 1 5 3 1 5 3 1 5 3 1 5 3 1 5 3 1 5 5 1 2 2 2 2 2 2 2 2 2 2 2 2 2	ch at         ch at           Colseue         Forest           dds         F           dds         F           1         1           5         -           4         1           5         -           1         1           28         1           1         28           1         1           28         1           1         2           4         5           28         1           1         2           4         5           2         4           3         0           2         1           1         2           4         5           1         1           2         4           3         0           2         1           1         1           2         1           1         1           2         1           1         2           1         1           2         1           1         1           2	Wake           m, Win           Men's           F           F           F           F           2           3           4           2           0           5           5           5           3           0           0           0           115	Construction         Construction           Image: State of the	AS AS 1 3 0 2 5 0 0 2 5 0 0 2 5 0 0 2 5 0 0 2 5 0 0 2 5 0 0 2 5 0 0 2 5 0 0 2 5 0 0 0 2 5 0 0 0 2 5 0 0 0 2 5 0 0 0 2 5 0 0 0 2 5 0 0 0 2 5 0 0 0 2 5 0 0 0 2 5 0 0 0 0 2 5 0 0 0 0 2 5 0 0 0 0 2 5 0 0 0 0 2 5 0 0 0 0 2 5 0 0 0 0 2 5 0 0 0 0 2 5 0 0 0 0 2 5 0 0 0 0 2 5 0 0 0 0 2 5 0 0 0 0 2 5 0 0 0 0 0 0 0 0 0 0 0 0 0	TO 2 4 1 1 3 1 0 0 0 12 echn TO 1 2 2 4 2 1 2 0 1 1 16 echn Peri 11 10 10 10 10 10 10 10 10 10	3 1 0 0 4 0 0 0 8 st 1 0 0 4 1 0 2 0 9 9 iical 0 4 4 4 4 4	BS         0           0         0           1         0           0         1           0         1           0         1           0         1           0         0           0         0           0         0           0         0           0         0           0         0           0         0           0         0           0         0           0         0           0         0           0         0           0         0	BA           0           0           0           0           0           0           0           0           0           0           0           0           0           0           0           0           0           0           0           0           0           0           0           0           0           0           0           0           0           0           0           0           0           0           0           0           0           0           0           0           0           0           0           0           0           0           0           0           0           0           0           0           0	+/- 8 9 3 9 9 15 -2 9 15 -2 9 12 ONE +/- -1 -7 -13 -2 -8 -9 -1 -1 -7 -1 -2 -8 -9 -112 -12 -12 -12 -12 -12 -12 -1	S 1 st F 2 nd F 3 F 2 nd F 3 F 3 5 F 2 nd F 3 5 5 C M F 3 5 7 C M F 3 5 7 5 7 5 7 8 7 8 7 8 7 8 7 8 7 8 7 8 7	hooti G% PT% G% PT% G% PT% C% Dead hooti G% PT% G% PT% G% PT% C% F%	Game Dr Attend Ron Groco 12-24 2-7 5 6 8-12 2-26 8-12 2-26 8-12 2-26 8-12 2-26 8-12 2-26 8-12 2-26 8-12 2-26 8-14 13-18 8ail Reb P 9-24 2-9 5-7 15-30 7-20 8-14 7-20 8-14	varior dance: wer, Je eriod 50, 28, 83, 60, 28, 83, 60, 28, 83, 60, 28, 83, 60, 28, 83, 60, 28, 83, 60, 28, 83, 60, 28, 83, 60, 28, 83, 60, 28, 83, 60, 28, 83, 60, 28, 83, 60, 28, 83, 60, 28, 83, 60, 28, 83, 60, 28, 83, 60, 28, 83, 60, 28, 83, 60, 29, 20, 20, 20, 20, 20, 20, 20, 20, 20, 20
Beergin Tech - 75           NO. Name         4           4         Jordan Usher           5         Moses Wright           12         Khald Moore           0         Michael Devoe           0         Jordan Varado           1         Jordan Parham           24         Rodrey Howardo           1         Kyle Sturdivant           Team         Totals           Wake Forest - 63           NO. Name           1         Isalah Mucius           30         Ody Oguama           4         Daiven Williamson           25         Laneel Missoud           13         Carder Whitt           20         Jonah Antonio           Team         Totals	Min           F 27:35           F 32:32           F 16:13           G 33:42           Z:21           09:07           16:12             Re           Min           F 26:16           G 35:58           G 35:58           G 24:20           10:54           0:647           9           4 (1 st )           7           5	FG MA 6-11 7-12 0-1 8-10 4-7 1-4 2-2 1-5 29-52 29-52 29-52 29-52 29-52 29-52 29-52 29-52 29-52 29-52 29-52 29-52 29-52 29-52 29-52 29-52 29-52 29-52 29-52 29-52 29-52 29-52 29-52 29-52 29-52 29-52 29-52 29-52 29-52 29-52 29-52 29-52 29-52 29-52 29-52 29-52 29-52 29-52 29-52 29-52 29-52 29-52 29-52 29-52 29-52 29-52 29-52 29-52 29-52 29-52 29-52 29-52 29-52 29-52 29-52 29-52 29-52 29-52 29-52 29-52 29-52 29-52 29-52 29-52 29-52 29-52 29-52 29-52 29-52 29-52 29-52 29-52 29-52 29-52 29-52 29-52 29-52 29-52 29-52 29-52 29-52 29-52 29-52 29-52 29-52 29-52 29-52 29-52 29-52 29-52 29-52 29-52 29-52 29-52 29-52 29-52 29-52 29-52 29-52 29-52 29-52 29-52 29-52 29-52 29-52 29-52 29-52 29-52 29-52 29-52 29-52 29-52 29-52 29-52 29-52 29-52 29-52 29-52 29-52 29-52 29-52 29-52 29-52 29-52 29-52 29-52 29-52 29-52 29-52 29-52 29-52 29-52 29-52 29-52 29-52 29-52 29-52 29-52 29-52 29-52 29-52 29-52 29-52 29-52 29-52 29-52 29-52 29-52 29-52 29-52 29-52 29-52 29-52 29-52 29-52 29-52 29-52 29-52 29-52 29-52 29-52 29-52 29-52 29-52 29-52 29-52 29-52 29-52 29-52 29-52 29-52 29-52 29-52 29-52 29-52 29-52 29-52 29-52 29-52 29-52 29-52 29-52 29-52 29-52 29-52 29-52 29-52 29-52 29-52 29-52 29-52 29-52 29-52 29-52 29-52 29-52 29-52 29-52 29-52 29-52 29-52 29-52 29-52 29-52 29-52 29-52 29-52 29-52 29-52 29-52 29-52 29-52 29-52 29-52 29-52 29-52 29-52 29-52 29-52 29-52 29-52 29-52 29-52 29-52 29-52 29-52 29-52 29-52 29-52 29-52 29-52 29-52 29-52 29-52 29-52 29-52 29-52 29-52 29-52 29-52 29-52 29-52 29-52 29-52 29-52 29-52 29-52 29-52 29-52 29-52 29-52 29-52 29-52 29-52 29-52 29-52 29-52 29-52 29-52 29-52 29-52 29-52 29-52 29-52 29-52 29-52 29-52 29-52 29-52 29-52 29-52 29-52 29-52 29-52 29-52 29-52 29-52 29-52 29-52 29-52 29-52 29-52 29-52 29-52 29-52 29-52 29-52 29-52 29-52 29-52 29-52 29-52 29-52 29-52 29-52 29-52 29-52 29-52 29-52 29-52 29-52 29-52 29-52 29-52 29-52 29-52 29-52 29-52 29-52 29-52 29-52 29-52 29-52 29-52 29-52 29-52 29-52 29-52 29-52 29-52 29-52 29-52 29-52 29-52 29-52 29-52 29-52 29-52 29-52 29-52 29-52 29-52 29-52 29-52 2	3P M-A 1-3 0-0 0-1 2-3 0-0 0-3 0-0 0-0 0-0 4-13 3P M-A 1-4 0-0 0-0 15 (3-1: 3P 1-3 0-3 0-0 0-1 1-3 0-3 0-0 0-1 1-3 0-3 0-0 0-1 1-3 0-3 0-0 0-0 0-1 1-3 0-3 0-0 0-0 0-1 1-3 0-3 0-0 0-0 0-0 0-1 1-3 0-3 0-0 0-0 0-0 0-0 0-0 0-0 0	Ge 0 1 1 1 2 2 3 5 FT MA 1 2 2 2 2 2 2 2 2 2 2 2 2 2	Reb           00           1           0           1           0           1           1           1           1           1           1           1           1           1           1           1           1           0           1           1           0           2           1           1           0           2           1           1           0           2           1           1           0           2           1           1           0           2           9      2           m	ia Ted ia Vake bound DR T 6 3 1 5 3 1 5 3 1 5 3 1 5 3 1 5 3 1 5 5 1 2 2 2 2 2 2 2 2 2 2 2 2 2	ch at         ch at           Colseue         Forest           dds         F           dds         F           1         1           5         -           4         1           5         -           1         1           28         1           1         28           1         1           28         1           1         2           4         5           28         1           1         2           4         5           2         4           3         0           2         1           1         2           4         5           1         1           2         4           3         0           2         1           1         1           2         1           1         1           2         1           1         2           1         1           2         1           1         1           2	Wake           m, Win           Men's           F           F           F           F           2           3           4           2           0           5           5           5           3           0           0           0           115	Construction         Construction           Image: State of the	AS AS 1 3 0 2 5 0 0 2 5 0 0 2 5 0 0 2 5 0 0 2 5 0 0 2 5 0 0 2 5 0 0 2 5 0 0 2 5 0 0 0 2 5 0 0 0 2 5 0 0 0 2 5 0 0 0 2 5 0 0 0 2 5 0 0 0 2 5 0 0 0 2 5 0 0 0 2 5 0 0 0 0 2 5 0 0 0 0 2 5 0 0 0 0 2 5 0 0 0 0 2 5 0 0 0 0 2 5 0 0 0 0 2 5 0 0 0 0 2 5 0 0 0 0 2 5 0 0 0 0 2 5 0 0 0 0 2 5 0 0 0 0 2 5 0 0 0 0 0 0 0 0 0 0 0 0 0	TO 2 4 1 1 3 1 0 0 0 12 echn TO 1 2 2 4 2 1 2 0 1 1 16 echn Peri 11 10 10 10 10 10 10 10 10 10	3 1 0 0 4 0 0 0 8 st 1 0 0 4 1 0 2 0 9 9 iical 0 4 4 4 4 4	BS         0           0         0           1         0           0         1           0         1           0         1           0         1           0         0           0         0           0         0           0         0           0         0           0         0           0         0           0         0           0         0           0         0           0         0           0         0           0         0	BA           0           0           0           0           0           0           0           0           0           0           0           0           0           0           0           0           0           0           0           0           0           0           0           0           0           0           0           0           0           0           0           0           0           0           0           0           0           0           0           0           0           0           0           0           0           0           0           0           0           0           0           0           0	+/- 8 9 3 9 9 15 -2 9 15 -2 9 12 ONE +/- -1 -7 -13 -2 -8 -9 -1 -1 -7 -1 -2 -8 -9 -112 -12 -12 -12 -12 -12 -12 -1	S 1 st F 2 nd F 3 F 2 nd F 3 F 3 5 F 2 nd F 3 5 5 C M F 3 5 7 C M F 3 5 7 5 7 5 7 8 7 8 7 8 7 8 7 8 7 8 7 8 7	hooti G% PT% G% PT% G% PT% C% Dead hooti G% PT% G% PT% G% PT% C% F%	Game Dr Attend Ron Groco 12-24 2-7 5 6 8-12 2-26 8-12 2-26 8-12 2-26 8-12 2-26 8-12 2-26 8-12 2-26 8-12 2-26 8-14 13-18 8ail Reb P 9-24 2-9 5-7 15-30 7-20 8-14 7-20 8-14	varior dance: wer, Je eriod 50, 28, 83, 60, 28, 83, 60, 28, 83, 60, 28, 83, 60, 28, 83, 60, 28, 83, 60, 28, 83, 60, 28, 83, 60, 28, 83, 60, 28, 83, 60, 28, 83, 60, 28, 83, 60, 28, 83, 60, 28, 83, 60, 28, 83, 60, 28, 83, 60, 28, 83, 60, 28, 83, 60, 29, 20, 20, 20, 20, 20, 20, 20, 20, 20, 20
Beergin Tech - 75           NO. Name         4           4         Jordan Usher           5         Moses Wright           12         Khald Moore           0         Michael Devoe           0         Jordan Varado           1         Jordan Parham           24         Rodrey Howardo           1         Kyle Sturdivant           Team         Totals           Wake Forest - 63           NO. Name           1         Isalah Mucius           30         Ody Oguama           4         Daiven Williamson           25         Laneel Missoud           13         Carder Whitt           20         Jonah Antonio           Team         Totals	Min           F 27:35           F 32:32           F 16:13           G 33:42           Z:21           09:07           16:12             Re           Min           F 26:16           G 35:58           G 35:58           G 24:20           10:54           0:647           9           4 (1 st )           7           5	FG MA 6-11 7-12 0-1 8-10 4-7 1-4 2-2 1-5 29-52 29-52 29-52 29-52 29-52 29-52 29-52 29-52 29-52 29-52 29-52 29-52 29-52 29-52 29-52 29-52 29-52 29-52 29-52 29-52 29-52 29-52 29-52 29-52 29-52 29-52 29-52 29-52 29-52 29-52 29-52 29-52 29-52 29-52 29-52 29-52 29-52 29-52 29-52 29-52 29-52 29-52 29-52 29-52 29-52 29-52 29-52 29-52 29-52 29-52 29-52 29-52 29-52 29-52 29-52 29-52 29-52 29-52 29-52 29-52 29-52 29-52 29-52 29-52 29-52 29-52 29-52 29-52 29-52 29-52 29-52 29-52 29-52 29-52 29-52 29-52 29-52 29-52 29-52 29-52 29-52 29-52 29-52 29-52 29-52 29-52 29-52 29-52 29-52 29-52 29-52 29-52 29-52 29-52 29-52 29-52 29-52 29-52 29-52 29-52 29-52 29-52 29-52 29-52 29-52 29-52 29-52 29-52 29-52 29-52 29-52 29-52 29-52 29-52 29-52 29-52 29-52 29-52 29-52 29-52 29-52 29-52 29-52 29-52 29-52 29-52 29-52 29-52 29-52 29-52 29-52 29-52 29-52 29-52 29-52 29-52 29-52 29-52 29-52 29-52 29-52 29-52 29-52 29-52 29-52 29-52 29-52 29-52 29-52 29-52 29-52 29-52 29-52 29-52 29-52 29-52 29-52 29-52 29-52 29-52 29-52 29-52 29-52 29-52 29-52 29-52 29-52 29-52 29-52 29-52 29-52 29-52 29-52 29-52 29-52 29-52 29-52 29-52 29-52 29-52 29-52 29-52 29-52 29-52 29-52 29-52 29-52 29-52 29-52 29-52 29-52 29-52 29-52 29-52 29-52 29-52 29-52 29-52 29-52 29-52 29-52 29-52 29-52 29-52 29-52 29-52 29-52 29-52 29-52 29-52 29-52 29-52 29-52 29-52 29-52 29-52 29-52 29-52 29-52 29-52 29-52 29-52 29-52 29-52 29-52 29-52 29-52 29-52 29-52 29-52 29-52 29-52 29-52 29-52 29-52 29-52 29-52 29-52 29-52 29-52 29-52 29-52 29-52 29-52 29-52 29-52 29-52 29-52 29-52 29-52 29-52 29-52 29-52 29-52 29-52 29-52 29-52 29-52 29-52 29-52 29-52 29-52 29-52 29-52 29-52 29-52 29-52 29-52 29-52 29-52 29-52 29-52 29-52 29-52 29-52 29-52 29-52 29-52 29-52 29-52 29-52 29-52 29-52 29-52 29-52 29-52 29-52 29-52 29-52 29-52 29-52 29-52 29-52 29-52 29-52 29-52 29-52 29-52 29-52 29-52 29-52 29-52 29-52 29-52 29-52 29-52 29-52 29-52 29-52 29-52 29-52 29-52 29-52 29-52 29-52 29-52 29-52 29-52 29-52 29-52 29-52 29-52 29-52 29-52 29-52 29-52 29-52 29-52 29-52 29-52 29-52 29-52 29-52 29-52 2	3P M-A 1-3 0-0 0-1 2-3 0-0 0-3 0-0 0-0 0-0 4-13 3P M-A 1-4 0-0 0-0 15 (3-1: 3P 1-3 0-3 0-0 0-1 1-3 0-3 0-0 0-1 1-3 0-3 0-0 0-1 1-3 0-3 0-0 0-0 0-1 1-3 0-3 0-0 0-0 0-1 1-3 0-3 0-0 0-0 0-0 0-1 1-3 0-3 0-0 0-0 0-0 0-0 0-0 0-0 0	Ge 0 1 1 1 2 2 3 5 FT MA 1 2 2 2 2 2 2 2 2 2 2 2 2 2	Reb           00           1           0           1           1           1           1           1           1           1           1           1           1           1           1           1           1           0           1           1           0           2           1           1           0           2           1           1           0           2           1           1           0           2           1           1           0           2           9      2           m	ia Ted ia Vake bound DR T 6 3 1 5 3 1 5 3 1 5 3 1 5 3 1 5 3 1 5 5 1 2 2 2 2 2 2 2 2 2 2 2 2 2	ch at         ch at           Colseue         Forest           dds         F           dds         F           1         1           5         -           4         1           5         -           1         1           28         1           1         28           1         1           28         1           1         2           4         5           28         1           1         2           4         5           2         4           3         0           2         1           1         2           4         5           1         1           2         4           3         0           2         1           1         1           2         1           1         1           2         1           1         2           1         1           2         1           1         1           2	Wake           m, Win           Men's           F           F           F           F           2           3           4           2           0           5           5           5           3           0           0           0           115	Construction         Construction           Image: State of the	AS AS 1 3 0 2 5 0 0 2 5 0 0 2 5 0 0 2 5 0 0 2 5 0 0 2 5 0 0 2 5 0 0 2 5 0 0 2 5 0 0 0 2 5 0 0 0 2 5 0 0 0 2 5 0 0 0 2 5 0 0 0 2 5 0 0 0 2 5 0 0 0 2 5 0 0 0 2 5 0 0 0 0 2 5 0 0 0 0 2 5 0 0 0 0 2 5 0 0 0 0 2 5 0 0 0 0 2 5 0 0 0 0 2 5 0 0 0 0 2 5 0 0 0 0 2 5 0 0 0 0 2 5 0 0 0 0 2 5 0 0 0 0 2 5 0 0 0 0 0 0 0 0 0 0 0 0 0	TO 2 4 1 1 3 1 0 0 0 12 echn TO 1 2 2 4 2 1 2 0 1 1 16 echn Peri 11 10 10 10 10 10 10 10 10 10	3 1 0 0 4 0 0 0 8 st 1 0 0 4 1 0 2 0 9 9 iical 0 4 4 4 4 4	BS         0           0         0           1         0           0         1           0         1           0         1           0         1           0         0           0         0           0         0           0         0           0         0           0         0           0         0           0         0           0         0           0         0           0         0           0         0           0         0	BA           0           0           0           0           0           0           0           0           0           0           0           0           0           0           0           0           0           0           0           0           0           0           0           0           0           0           0           0           0           0           0           0           0           0           0           0           0           0           0           0           0           0           0           0           0           0           0           0           0           0           0           0           0	+/- 8 9 3 9 9 15 -2 9 15 -2 9 12 ONE +/- -1 -7 -13 -2 -8 -9 -1 -1 -7 -1 -2 -8 -9 -112 -12 -12 -12 -12 -12 -12 -1	S 1 st F 2 nd F 3 F 2 nd F 3 F 3 5 F 2 nd F 3 5 5 C M F 3 5 7 C M F 3 5 7 5 7 5 7 8 7 8 7 8 7 8 7 8 7 8 7 8 7	hooti G% PT% G% PT% G% PT% C% Dead hooti G% PT% G% PT% G% PT% C% F%	Game Dr Attend Ron Groco 12-24 2-7 5 6 8-12 2-26 8-12 2-26 8-12 2-26 8-12 2-26 8-12 2-26 8-12 2-26 8-12 2-26 8-14 13-18 8ail Reb P 9-24 2-9 5-7 15-30 7-20 8-14 7-20 8-14	varior dance: wer, Je eriod 50, 28, 83, 60, 28, 83, 60, 28, 83, 60, 28, 83, 60, 28, 83, 60, 28, 83, 60, 28, 83, 60, 28, 83, 60, 28, 83, 60, 28, 83, 60, 28, 83, 60, 28, 83, 60, 28, 83, 60, 28, 83, 60, 28, 83, 60, 28, 83, 60, 28, 83, 60, 28, 83, 60, 29, 20, 20, 20, 20, 20, 20, 20, 20, 20, 20
Beergin Tech - 75           NO. Name         4           4         Jordan Usher           5         Moses Wright           12         Khald Moore           0         Michael Devoe           0         Jordan Varado           1         Jordan Parham           24         Rodrey Howardo           1         Kyle Sturdivant           Team         Totals           Wake Forest - 63           NO. Name           1         Isalah Mucius           30         Ody Oguama           4         Daiven Williamson           25         Laneel Missoud           13         Carder Whitt           20         Jonah Antonio           Team         Totals	Min           F 27:35           F 32:32           F 16:13           G 33:42           Z:21           09:07           16:12             Re           Min           F 26:16           G 35:58           G 35:58           G 24:20           10:54           0:647           9           4 (1 st )           7           5	FG MA 6-11 7-12 0-1 8-10 4-7 1-4 2-2 1-5 29-52 29-52 29-52 29-52 29-52 29-52 29-52 29-52 29-52 29-52 29-52 29-52 29-52 29-52 29-52 29-52 29-52 29-52 29-52 29-52 29-52 29-52 29-52 29-52 29-52 29-52 29-52 29-52 29-52 29-52 29-52 29-52 29-52 29-52 29-52 29-52 29-52 29-52 29-52 29-52 29-52 29-52 29-52 29-52 29-52 29-52 29-52 29-52 29-52 29-52 29-52 29-52 29-52 29-52 29-52 29-52 29-52 29-52 29-52 29-52 29-52 29-52 29-52 29-52 29-52 29-52 29-52 29-52 29-52 29-52 29-52 29-52 29-52 29-52 29-52 29-52 29-52 29-52 29-52 29-52 29-52 29-52 29-52 29-52 29-52 29-52 29-52 29-52 29-52 29-52 29-52 29-52 29-52 29-52 29-52 29-52 29-52 29-52 29-52 29-52 29-52 29-52 29-52 29-52 29-52 29-52 29-52 29-52 29-52 29-52 29-52 29-52 29-52 29-52 29-52 29-52 29-52 29-52 29-52 29-52 29-52 29-52 29-52 29-52 29-52 29-52 29-52 29-52 29-52 29-52 29-52 29-52 29-52 29-52 29-52 29-52 29-52 29-52 29-52 29-52 29-52 29-52 29-52 29-52 29-52 29-52 29-52 29-52 29-52 29-52 29-52 29-52 29-52 29-52 29-52 29-52 29-52 29-52 29-52 29-52 29-52 29-52 29-52 29-52 29-52 29-52 29-52 29-52 29-52 29-52 29-52 29-52 29-52 29-52 29-52 29-52 29-52 29-52 29-52 29-52 29-52 29-52 29-52 29-52 29-52 29-52 29-52 29-52 29-52 29-52 29-52 29-52 29-52 29-52 29-52 29-52 29-52 29-52 29-52 29-52 29-52 29-52 29-52 29-52 29-52 29-52 29-52 29-52 29-52 29-52 29-52 29-52 29-52 29-52 29-52 29-52 29-52 29-52 29-52 29-52 29-52 29-52 29-52 29-52 29-52 29-52 29-52 29-52 29-52 29-52 29-52 29-52 29-52 29-52 29-52 29-52 29-52 29-52 29-52 29-52 29-52 29-52 29-52 29-52 29-52 29-52 29-52 29-52 29-52 29-52 29-52 29-52 29-52 29-52 29-52 29-52 29-52 29-52 29-52 29-52 29-52 29-52 29-52 29-52 29-52 29-52 29-52 29-52 29-52 29-52 29-52 29-52 29-52 29-52 29-52 29-52 29-52 29-52 29-52 29-52 29-52 29-52 29-52 29-52 29-52 29-52 29-52 29-52 29-52 29-52 29-52 29-52 29-52 29-52 29-52 29-52 29-52 29-52 29-52 29-52 29-52 29-52 29-52 29-52 29-52 29-52 29-52 29-52 29-52 29-52 29-52 29-52 29-52 29-52 29-52 29-52 29-52 29-52 29-52 29-52 29-52 29-52 29-52 29-52 29-52 29-52 29-52 29-52 29-52 29-52 29-52 29-52 29-52 29-52 2	3P M-A 1-3 0-0 0-1 2-3 0-0 0-3 0-0 0-0 0-0 4-13 3P M-A 1-4 0-0 0-0 15 (3-1: 3P 1-3 0-3 0-0 0-1 1-3 0-3 0-0 0-1 1-3 0-3 0-0 0-1 1-3 0-3 0-0 0-0 0-1 1-3 0-3 0-0 0-0 0-1 1-3 0-3 0-0 0-0 0-0 0-1 1-3 0-3 0-0 0-0 0-0 0-0 0-0 0-0 0	Ge 0 1 1 1 2 2 3 5 FT MA 1 2 2 2 2 2 2 2 2 2 2 2 2 2	Reb           00           1           0           1           1           1           1           1           1           1           1           1           1           1           1           1           1           0           1           1           0           2           1           1           0           2           1           1           0           2           1           1           0           2           1           1           0           2           9      2           m	ia Ted ia Vake bound DR T 6 3 1 5 3 1 5 3 1 5 3 1 5 3 1 5 3 1 5 5 1 2 2 2 2 2 2 2 2 2 2 2 2 2	ch at         ch at           Colseue         Forest           dds         F           dds         F           1         1           5         -           4         1           5         -           1         1           28         1           1         28           1         1           28         1           1         2           4         5           28         1           1         2           4         5           2         4           3         0           2         1           1         2           4         5           1         1           2         4           3         0           2         1           1         1           2         1           1         1           2         1           1         2           1         1           2         1           1         1           2	Wake           m, Win           Men's           F           F           F           F           2           3           4           2           0           5           15           5           3           0           0           11           0           0           15	Construction         Construction           Image: State of the	AS AS 1 3 0 2 5 0 0 2 5 0 0 2 5 0 0 2 5 0 0 2 5 0 0 2 5 0 0 2 5 0 0 2 5 0 0 2 5 0 0 0 2 5 0 0 0 2 5 0 0 0 2 5 0 0 0 2 5 0 0 0 2 5 0 0 0 2 5 0 0 0 2 5 0 0 0 2 5 0 0 0 0 2 5 0 0 0 0 2 5 0 0 0 0 2 5 0 0 0 0 2 5 0 0 0 0 2 5 0 0 0 0 2 5 0 0 0 0 2 5 0 0 0 0 2 5 0 0 0 0 2 5 0 0 0 0 2 5 0 0 0 0 2 5 0 0 0 0 0 0 0 0 0 0 0 0 0	TO 2 4 1 1 3 1 0 0 0 12 echn TO 1 2 2 4 2 1 2 0 1 1 16 echn Peri 11 10 10 10 10 10 10 10 10 10	3 1 0 0 4 0 0 0 8 st 1 0 0 4 1 0 2 0 9 9 iical 0 4 4 4 4 4	BS         0           0         0           1         0           0         1           0         1           0         1           0         1           0         0           0         0           0         0           0         0           0         0           0         0           0         0           0         0           0         0           0         0           0         0           0         0           0         0	BA           0           0           0           0           0           0           0           0           0           0           0           0           0           0           0           0           0           0           0           0           0           0           0           0           0           0           0           0           0           0           0           0           0           0           0           0           0           0           0           0           0           0           0           0           0           0           0           0           0           0           0           0           0	+/- 8 9 3 9 9 15 -2 9 15 -2 9 12 ONE +/- -1 -7 -13 -2 -8 -9 -1 -1 -7 -1 -2 -8 -9 -112 -12 -12 -12 -12 -12 -12 -1	S 1 st F 2 nd F 3 F 2 nd F 3 F 3 5 F 2 nd F 3 5 5 C M F 3 5 7 C M F 3 5 7 5 7 5 7 8 7 8 7 8 7 8 7 8 7 8 7 8 7	hooti G% PT% G% PT% G% PT% C% Dead hooti G% PT% G% PT% G% PT% C% F%	Game Dr Attend Ron Groco 12-24 2-7 5 6 8-12 2-26 8-12 2-26 8-12 2-26 8-12 2-26 8-12 2-26 8-12 2-26 8-12 2-26 8-12 2-26 8-14 7-28 8-14 7-20 8-14	varior dance: wer, Je eriod 50, 28, 83, 60, 28, 83, 60, 28, 83, 60, 28, 83, 60, 28, 83, 60, 28, 83, 60, 28, 83, 60, 28, 83, 60, 28, 83, 60, 28, 83, 60, 28, 83, 60, 28, 83, 60, 28, 83, 60, 28, 83, 60, 28, 83, 60, 28, 83, 60, 28, 83, 60, 28, 83, 60, 29, 20, 20, 20, 20, 20, 20, 20, 20, 20, 20
Beergin Tech - 75           NO. Name         4           4         Jordan Usher           5         Moses Wright           12         Khald Moore           0         Michael Devoe           0         Jordan Varado           1         Jordan Parham           24         Rodrey Howardo           1         Kyle Sturdivant           Team         Totals           Wake Forest - 63           NO. Name           1         Isalah Mucius           30         Ody Oguama           4         Daiven Williamson           25         Laneel Missoud           13         Carder Whitt           20         Jonah Antonio           Team         Totals	Min           F 27:35           F 32:32           F 16:13           G 33:42           Z:21           09:07           16:12             Re           Min           F 26:16           G 35:58           G 35:58           G 24:20           10:54           0:647           9           4 (1 st )           7           5	FG MA 6-11 7-12 0-1 8-10 4-7 1-4 2-2 1-5 29-52 29-52 29-52 29-52 29-52 29-52 29-52 29-52 29-52 29-52 29-52 29-52 29-52 29-52 29-52 29-52 29-52 29-52 29-52 29-52 29-52 29-52 29-52 29-52 29-52 29-52 29-52 29-52 29-52 29-52 29-52 29-52 29-52 29-52 29-52 29-52 29-52 29-52 29-52 29-52 29-52 29-52 29-52 29-52 29-52 29-52 29-52 29-52 29-52 29-52 29-52 29-52 29-52 29-52 29-52 29-52 29-52 29-52 29-52 29-52 29-52 29-52 29-52 29-52 29-52 29-52 29-52 29-52 29-52 29-52 29-52 29-52 29-52 29-52 29-52 29-52 29-52 29-52 29-52 29-52 29-52 29-52 29-52 29-52 29-52 29-52 29-52 29-52 29-52 29-52 29-52 29-52 29-52 29-52 29-52 29-52 29-52 29-52 29-52 29-52 29-52 29-52 29-52 29-52 29-52 29-52 29-52 29-52 29-52 29-52 29-52 29-52 29-52 29-52 29-52 29-52 29-52 29-52 29-52 29-52 29-52 29-52 29-52 29-52 29-52 29-52 29-52 29-52 29-52 29-52 29-52 29-52 29-52 29-52 29-52 29-52 29-52 29-52 29-52 29-52 29-52 29-52 29-52 29-52 29-52 29-52 29-52 29-52 29-52 29-52 29-52 29-52 29-52 29-52 29-52 29-52 29-52 29-52 29-52 29-52 29-52 29-52 29-52 29-52 29-52 29-52 29-52 29-52 29-52 29-52 29-52 29-52 29-52 29-52 29-52 29-52 29-52 29-52 29-52 29-52 29-52 29-52 29-52 29-52 29-52 29-52 29-52 29-52 29-52 29-52 29-52 29-52 29-52 29-52 29-52 29-52 29-52 29-52 29-52 29-52 29-52 29-52 29-52 29-52 29-52 29-52 29-52 29-52 29-52 29-52 29-52 29-52 29-52 29-52 29-52 29-52 29-52 29-52 29-52 29-52 29-52 29-52 29-52 29-52 29-52 29-52 29-52 29-52 29-52 29-52 29-52 29-52 29-52 29-52 29-52 29-52 29-52 29-52 29-52 29-52 29-52 29-52 29-52 29-52 29-52 29-52 29-52 29-52 29-52 29-52 29-52 29-52 29-52 29-52 29-52 29-52 29-52 29-52 29-52 29-52 29-52 29-52 29-52 29-52 29-52 29-52 29-52 29-52 29-52 29-52 29-52 29-52 29-52 29-52 29-52 29-52 29-52 29-52 29-52 29-52 29-52 29-52 29-52 29-52 29-52 29-52 29-52 29-52 29-52 29-52 29-52 29-52 29-52 29-52 29-52 29-52 29-52 29-52 29-52 29-52 29-52 29-52 29-52 29-52 29-52 29-52 29-52 29-52 29-52 29-52 29-52 29-52 29-52 29-52 29-52 29-52 29-52 29-52 29-52 29-52 29-52 29-52 29-52 29-52 29-52 29-52 29-52 29-52 29-52 29-52 29-52 29-52 29-52 29-52 2	3P M-A 1-3 0-0 0-1 2-3 0-0 0-3 0-0 0-0 0-0 4-13 3P M-A 1-4 0-0 0-0 15 (3-1: 3P 1-3 0-3 0-0 0-1 1-3 0-3 0-0 0-1 1-3 0-3 0-0 0-1 1-3 0-3 0-0 0-0 0-1 1-3 0-3 0-0 0-0 0-1 1-3 0-3 0-0 0-0 0-0 0-1 1-3 0-3 0-0 0-0 0-0 0-0 0-0 0-0 0	Ge 0 1 1 1 2 2 3 5 FT MA 1 2 2 2 2 2 2 2 2 2 2 2 2 2	Reb           00           1           0           1           1           1           1           1           1           1           1           1           1           1           1           1           1           0           1           1           0           2           1           1           0           2           1           1           0           2           1           1           0           2           1           1           0           2           9      2           m	ia Ted ia Vake bound DR T 6 3 1 5 3 1 5 3 1 5 3 1 5 3 1 5 3 1 5 5 1 2 2 2 2 2 2 2 2 2 2 2 2 2	ch at         ch at           Colseue         Forest           dds         F           dds         F           1         1           5         -           4         1           5         -           1         1           28         1           1         28           1         1           28         1           1         2           4         5           28         1           1         2           4         5           2         4           3         0           2         1           1         2           4         5           1         1           2         4           3         0           2         1           1         1           2         1           1         1           2         1           1         2           1         1           2         1           1         1           2	Wake           m, Win           Men's           F           F           F           F           2           3           4           2           0           5           15           5           3           0           0           11           0           0           15	Construction         Construction           Image: State of the	AS AS 1 3 0 2 5 0 0 2 5 0 0 2 5 0 0 2 5 0 0 2 5 0 0 2 5 0 0 2 5 0 0 2 5 0 0 2 5 0 0 0 2 5 0 0 0 2 5 0 0 0 2 5 0 0 0 2 5 0 0 0 2 5 0 0 0 2 5 0 0 0 2 5 0 0 0 2 5 0 0 0 0 2 5 0 0 0 0 2 5 0 0 0 0 2 5 0 0 0 0 2 5 0 0 0 0 2 5 0 0 0 0 2 5 0 0 0 0 2 5 0 0 0 0 2 5 0 0 0 0 2 5 0 0 0 0 2 5 0 0 0 0 2 5 0 0 0 0 0 0 0 0 0 0 0 0 0	TO 2 4 1 1 3 1 0 0 0 12 echn TO 1 2 2 4 2 1 2 0 1 1 16 echn Peri 11 10 10 10 10 10 10 10 10 10	3 1 0 0 4 0 0 0 8 st 1 0 0 4 1 0 2 0 9 9 iical 0 4 4 4 4 4	BS         0           0         0           1         0           0         1           0         1           0         1           0         1           0         0           0         0           0         0           0         0           0         0           0         0           0         0           0         0           0         0           0         0           0         0           0         0           0         0	BA           0           0           0           0           0           0           0           0           0           0           0           0           0           0           0           0           0           0           0           0           0           0           0           0           0           0           0           0           0           0           0           0           0           0           0           0           0           0           0           0           0           0           0           0           0           0           0           0           0           0           0           0           0	+/- 8 9 3 9 9 15 -2 9 15 -2 9 12 ONE +/- -1 -7 -13 -2 -8 -9 -1 -1 -7 -1 -2 -8 -9 -112 -12 -12 -12 -12 -12 -12 -1	S 1 st F 2 nd F 3 F 2 nd F 3 F 3 5 F 2 nd F 3 5 5 C M F 3 5 7 C M F 3 5 7 5 7 5 7 8 7 8 7 8 7 8 7 8 7 8 7 8 7	hooti G% PT% G% PT% G% PT% C% Dead hooti G% PT% G% PT% G% PT% C% F%	Game Dr Attend Ron Groco 12-24 2-7 5 6 8-12 2-26 8-12 2-26 8-12 2-26 8-12 2-26 8-12 2-26 8-12 2-26 8-12 2-26 8-12 2-26 8-14 7-28 8-14 7-20 8-14	varior dance: wer, Je eriod 50, 28, 83, 60, 28, 83, 60, 28, 83, 60, 33, 66, 55, 30, 72, 72, 0, 0, 0, 28, 83, 66, 55, 30, 72, 20, 0, 20, 20, 20, 20, 20, 20, 20, 20
Beergin Tech - 75           NO. Name         4           4         Jordan Usher           5         Moses Wright           12         Khald Moore           0         Michael Devoe           0         Jordan Varado           1         Jordan Parham           24         Rodrey Howardo           1         Kyle Sturdivant           Team         Totals           Wake Forest - 63           NO. Name           1         Isalah Mucius           30         Ody Oguama           4         Daiven Williamson           25         Laneel Missoud           13         Carder Whitt           20         Jonah Antonio           Team         Totals	Min           F 27:35           F 32:32           F 16:13           G 33:42           Z:21           09:07           16:12             Re           Min           F 26:16           G 35:58           G 35:58           G 24:20           10:54           0:647           9           4 (1 st )           7           5	FG MA 6-11 7-12 0-1 8-10 4-7 1-4 2-2 1-5 29-52 29-52 29-52 29-52 29-52 29-52 29-52 29-52 29-52 29-52 29-52 29-52 29-52 29-52 29-52 29-52 29-52 29-52 29-52 29-52 29-52 29-52 29-52 29-52 29-52 29-52 29-52 29-52 29-52 29-52 29-52 29-52 29-52 29-52 29-52 29-52 29-52 29-52 29-52 29-52 29-52 29-52 29-52 29-52 29-52 29-52 29-52 29-52 29-52 29-52 29-52 29-52 29-52 29-52 29-52 29-52 29-52 29-52 29-52 29-52 29-52 29-52 29-52 29-52 29-52 29-52 29-52 29-52 29-52 29-52 29-52 29-52 29-52 29-52 29-52 29-52 29-52 29-52 29-52 29-52 29-52 29-52 29-52 29-52 29-52 29-52 29-52 29-52 29-52 29-52 29-52 29-52 29-52 29-52 29-52 29-52 29-52 29-52 29-52 29-52 29-52 29-52 29-52 29-52 29-52 29-52 29-52 29-52 29-52 29-52 29-52 29-52 29-52 29-52 29-52 29-52 29-52 29-52 29-52 29-52 29-52 29-52 29-52 29-52 29-52 29-52 29-52 29-52 29-52 29-52 29-52 29-52 29-52 29-52 29-52 29-52 29-52 29-52 29-52 29-52 29-52 29-52 29-52 29-52 29-52 29-52 29-52 29-52 29-52 29-52 29-52 29-52 29-52 29-52 29-52 29-52 29-52 29-52 29-52 29-52 29-52 29-52 29-52 29-52 29-52 29-52 29-52 29-52 29-52 29-52 29-52 29-52 29-52 29-52 29-52 29-52 29-52 29-52 29-52 29-52 29-52 29-52 29-52 29-52 29-52 29-52 29-52 29-52 29-52 29-52 29-52 29-52 29-52 29-52 29-52 29-52 29-52 29-52 29-52 29-52 29-52 29-52 29-52 29-52 29-52 29-52 29-52 29-52 29-52 29-52 29-52 29-52 29-52 29-52 29-52 29-52 29-52 29-52 29-52 29-52 29-52 29-52 29-52 29-52 29-52 29-52 29-52 29-52 29-52 29-52 29-52 29-52 29-52 29-52 29-52 29-52 29-52 29-52 29-52 29-52 29-52 29-52 29-52 29-52 29-52 29-52 29-52 29-52 29-52 29-52 29-52 29-52 29-52 29-52 29-52 29-52 29-52 29-52 29-52 29-52 29-52 29-52 29-52 29-52 29-52 29-52 29-52 29-52 29-52 29-52 29-52 29-52 29-52 29-52 29-52 29-52 29-52 29-52 29-52 29-52 29-52 29-52 29-52 29-52 29-52 29-52 29-52 29-52 29-52 29-52 29-52 29-52 29-52 29-52 29-52 29-52 29-52 29-52 29-52 29-52 29-52 29-52 29-52 29-52 29-52 29-52 29-52 29-52 29-52 29-52 29-52 29-52 29-52 29-52 29-52 29-52 29-52 29-52 29-52 29-52 29-52 29-52 29-52 29-52 29-52 29-52 29-52 29-52 29-52 29-52 29-52 29-52 29-52 29-52 2	3P M-A 1-3 0-0 0-1 2-3 0-0 0-3 0-0 0-0 0-0 4-13 3P M-A 1-4 0-0 0-0 15 (3-1: 3P 1-3 0-3 0-0 0-1 1-3 0-3 0-0 0-1 1-3 0-3 0-0 0-1 1-3 0-3 0-0 0-0 0-1 1-3 0-3 0-0 0-0 0-1 1-3 0-3 0-0 0-0 0-0 0-1 1-3 0-3 0-0 0-0 0-0 0-0 0-0 0-0 0	Ge 0 1 1 1 2 2 3 5 FT MA 1 2 2 2 2 2 2 2 2 2 2 2 2 2	Reb           00           1           0           1           1           1           1           1           1           1           1           1           1           1           1           0           1           1           0           1           1           0           2           1           0           2           1           1           0           2           1           1           0           2           1           1           0           2           9      2           m	ia Ted ia Vake bound DR T 6 3 1 5 3 1 5 3 1 5 3 1 5 3 1 5 3 1 5 5 1 2 2 2 2 2 2 2 2 2 2 2 2 2	ch at         ch at           Colseue         Forest           dds         F           dds         F           1         1           5         -           4         1           5         -           1         1           28         1           1         28           1         1           28         1           1         2           4         5           28         1           1         2           4         5           2         4           3         0           2         1           1         2           4         5           1         1           2         4           3         0           2         1           1         1           2         1           1         1           2         1           1         2           1         1           2         1           1         1           2	Wake           m, Win           Men's           F           F           F           F           2           3           4           2           0           5           15           5           3           0           0           11           0           0           15	Construction         Construction           Image: State of the	AS AS 1 3 0 2 5 0 0 2 5 0 0 2 5 0 0 2 5 0 0 2 5 0 0 2 5 0 0 2 5 0 0 2 5 0 0 2 5 0 0 0 2 5 0 0 0 2 5 0 0 0 2 5 0 0 0 2 5 0 0 0 2 5 0 0 0 2 5 0 0 0 2 5 0 0 0 2 5 0 0 0 0 2 5 0 0 0 0 2 5 0 0 0 0 2 5 0 0 0 0 2 5 0 0 0 0 2 5 0 0 0 0 2 5 0 0 0 0 2 5 0 0 0 0 2 5 0 0 0 0 2 5 0 0 0 0 2 5 0 0 0 0 2 5 0 0 0 0 0 0 0 0 0 0 0 0 0	TO 2 4 1 1 3 1 0 0 0 12 echn TO 1 2 2 4 2 1 2 0 1 1 16 echn Peri 11 10 10 10 10 10 10 10 10 10	3 1 0 0 4 0 0 0 8 st 1 0 0 4 1 0 2 0 9 9 iical 0 4 4 4 4 4	BS         0           0         0           1         0           0         1           0         1           0         1           0         1           0         0           0         0           0         0           0         0           0         0           0         0           0         0           0         0           0         0           0         0           0         0           0         0           0         0	BA           0           0           0           0           0           0           0           0           0           0           0           0           0           0           0           0           0           0           0           0           0           0           0           0           0           0           0           0           0           0           0           0           0           0           0           0           0           0           0           0           0           0           0           0           0           0           0           0           0           0           0           0           0	+/- 8 9 3 9 9 15 -2 9 15 -2 9 12 ONE +/- -1 -7 -13 -2 -8 -9 -1 -1 -7 -1 -2 -8 -9 -112 -12 -12 -12 -12 -12 -12 -1	S 1 st F 2 nd F 3 F 2 nd F 3 F 3 5 F 2 nd F 3 5 5 C M F 3 5 7 C M F 3 5 7 5 7 5 7 8 7 8 7 8 7 8 7 8 7 8 7 8 7	hooti G% PT% G% PT% G% PT% C% Dead hooti G% PT% G% PT% G% PT% C% F%	Game Dr Attend Ron Groco 12-24 2-7 5 6 8-12 2-26 8-12 2-26 8-12 2-26 8-12 2-26 8-12 2-26 8-12 2-26 8-12 2-26 8-12 2-26 8-14 7-28 8-14 7-20 8-14	varior dance: wer, Je eriod 50, 28, 83, 60, 28, 83, 60, 28, 83, 60, 33, 66, 55, 30, 72, 72, 0, 0, 0, 28, 83, 66, 55, 30, 72, 20, 0, 20, 20, 20, 20, 20, 20, 20, 20
Beergin Tech - 75           NO. Name         4           4         Jordan Usher           5         Moses Wright           12         Khald Moore           0         Michael Devoe           0         Jordan Varado           1         Jordan Parham           24         Rodrey Howardo           1         Kyle Sturdivant           Team         Totals           Wake Forest - 63           NO. Name           1         Isalah Mucius           30         Ody Oguama           4         Daiven Williamson           25         Laneel Missoud           13         Carder Whitt           20         Jonah Antonio           Team         Totals	Min           F 27:35           F 32:32           F 16:13           G 33:42           Z:21           09:07           16:12             Re           Min           F 26:16           G 35:58           G 35:58           G 24:20           10:54           0:647           9           4 (1 st )           7           5	FG MA 6-11 7-12 0-1 8-10 4-7 1-4 2-2 1-5 29-52 29-52 29-52 29-52 29-52 29-52 29-52 29-52 29-52 29-52 29-52 29-52 29-52 29-52 29-52 29-52 29-52 29-52 29-52 29-52 29-52 29-52 29-52 29-52 29-52 29-52 29-52 29-52 29-52 29-52 29-52 29-52 29-52 29-52 29-52 29-52 29-52 29-52 29-52 29-52 29-52 29-52 29-52 29-52 29-52 29-52 29-52 29-52 29-52 29-52 29-52 29-52 29-52 29-52 29-52 29-52 29-52 29-52 29-52 29-52 29-52 29-52 29-52 29-52 29-52 29-52 29-52 29-52 29-52 29-52 29-52 29-52 29-52 29-52 29-52 29-52 29-52 29-52 29-52 29-52 29-52 29-52 29-52 29-52 29-52 29-52 29-52 29-52 29-52 29-52 29-52 29-52 29-52 29-52 29-52 29-52 29-52 29-52 29-52 29-52 29-52 29-52 29-52 29-52 29-52 29-52 29-52 29-52 29-52 29-52 29-52 29-52 29-52 29-52 29-52 29-52 29-52 29-52 29-52 29-52 29-52 29-52 29-52 29-52 29-52 29-52 29-52 29-52 29-52 29-52 29-52 29-52 29-52 29-52 29-52 29-52 29-52 29-52 29-52 29-52 29-52 29-52 29-52 29-52 29-52 29-52 29-52 29-52 29-52 29-52 29-52 29-52 29-52 29-52 29-52 29-52 29-52 29-52 29-52 29-52 29-52 29-52 29-52 29-52 29-52 29-52 29-52 29-52 29-52 29-52 29-52 29-52 29-52 29-52 29-52 29-52 29-52 29-52 29-52 29-52 29-52 29-52 29-52 29-52 29-52 29-52 29-52 29-52 29-52 29-52 29-52 29-52 29-52 29-52 29-52 29-52 29-52 29-52 29-52 29-52 29-52 29-52 29-52 29-52 29-52 29-52 29-52 29-52 29-52 29-52 29-52 29-52 29-52 29-52 29-52 29-52 29-52 29-52 29-52 29-52 29-52 29-52 29-52 29-52 29-52 29-52 29-52 29-52 29-52 29-52 29-52 29-52 29-52 29-52 29-52 29-52 29-52 29-52 29-52 29-52 29-52 29-52 29-52 29-52 29-52 29-52 29-52 29-52 29-52 29-52 29-52 29-52 29-52 29-52 29-52 29-52 29-52 29-52 29-52 29-52 29-52 29-52 29-52 29-52 29-52 29-52 29-52 29-52 29-52 29-52 29-52 29-52 29-52 29-52 29-52 29-52 29-52 29-52 29-52 29-52 29-52 29-52 29-52 29-52 29-52 29-52 29-52 29-52 29-52 29-52 29-52 29-52 29-52 29-52 29-52 29-52 29-52 29-52 29-52 29-52 29-52 29-52 29-52 29-52 29-52 29-52 29-52 29-52 29-52 29-52 29-52 29-52 29-52 29-52 29-52 29-52 29-52 29-52 29-52 29-52 29-52 29-52 29-52 29-52 29-52 29-52 29-52 29-52 29-52 29-52 29-52 29-52 29-52 29-52 2	3P M-A 1-3 0-0 0-1 2-3 0-0 0-3 0-0 0-0 0-0 4-13 3P M-A 1-4 0-0 0-0 15 (3-1: 3P 1-3 0-3 0-0 0-1 1-3 0-3 0-0 0-1 1-3 0-3 0-0 0-1 1-3 0-3 0-0 0-0 0-1 1-3 0-3 0-0 0-0 0-1 1-3 0-3 0-0 0-0 0-0 0-1 1-3 0-3 0-0 0-0 0-0 0-0 0-0 0-0 0	Ge 0 1 1 1 2 2 3 5 FT MA 1 2 2 2 2 2 2 2 2 2 2 2 2 2	Reb           00           1           0           1           1           1           1           1           1           1           1           1           1           1           1           0           1           1           0           1           1           0           2           1           0           2           1           1           0           2           1           1           0           2           1           1           0           2           9      2           m	ia Ted ia Vake bound DR T 6 3 1 5 3 1 5 3 1 5 3 1 5 3 1 5 3 1 5 5 1 2 2 2 2 2 2 2 2 2 2 2 2 2	ch at         ch at           Colseue         Forest           dds         F           dds         F           1         1           5         -           4         1           5         -           1         1           28         1           1         28           1         1           28         1           1         2           4         5           28         1           1         2           4         5           2         4           3         0           2         1           5         1           7         1           7         1           9         15           1         1           28         1           12         4           3         0           2         1           13         28           4         8	Wake           m, Win           Men's           F           F           F           F           2           3           4           2           0           5           15           5           3           0           0           11           0           0           15	Construction         Construction           Image: State of the	AS AS 1 3 0 2 5 0 0 2 5 0 0 2 5 0 0 2 5 0 0 2 5 0 0 2 5 0 0 2 5 0 0 2 5 0 0 2 5 0 0 0 2 5 0 0 0 2 5 0 0 0 2 5 0 0 0 2 5 0 0 0 2 5 0 0 0 2 5 0 0 0 2 5 0 0 0 2 5 0 0 0 0 2 5 0 0 0 0 2 5 0 0 0 0 2 5 0 0 0 0 2 5 0 0 0 0 2 5 0 0 0 0 2 5 0 0 0 0 2 5 0 0 0 0 2 5 0 0 0 0 2 5 0 0 0 0 2 5 0 0 0 0 2 5 0 0 0 0 0 0 0 0 0 0 0 0 0	TO 2 4 1 1 3 1 0 0 0 12 echn TO 1 2 2 4 2 1 2 0 1 1 16 echn Peri 11 10 10 10 10 10 10 10 10 10	3 1 0 0 4 0 0 0 8 st 1 0 0 4 1 0 2 0 9 9 iical 0 4 4 4 4 4	BS         0           0         0           1         0           0         1           0         1           0         1           0         1           0         0           0         0           0         0           0         0           0         0           0         0           0         0           0         0           0         0           0         0           0         0           0         0           0         0	BA           0           0           0           0           0           0           0           0           0           0           0           0           0           0           0           0           0           0           0           0           0           0           0           0           0           0           0           0           0           0           0           0           0           0           0           0           0           0           0           0           0           0           0           0           0           0           0           0           0           0           0           0           0	+/- 8 9 3 9 9 15 -2 9 15 -2 9 12 ONE +/- -1 -7 -13 -2 -8 -9 -1 -1 -7 -1 -2 -8 -9 -112 -12 -12 -12 -12 -12 -12 -1	S 1 st F 2 nd F 3 F 2 nd F 3 F 3 5 F 2 nd F 3 5 5 C M F 3 5 7 C M F 3 5 7 5 7 5 7 8 7 8 7 8 7 8 7 8 7 8 7 8 7	hooti G% PT% G% PT% G% PT% C% Dead hooti G% PT% G% PT% G% PT% C% F%	Game Dr Attend Ron Groco 12-24 2-7 5 6 8-12 2-26 8-12 2-26 8-12 2-26 8-12 2-26 8-12 2-26 8-12 2-26 8-12 2-26 8-12 2-26 8-14 7-28 8-14 7-20 8-14	varior dance: wer, Je eriod 50, 28, 83, 60, 28, 83, 60, 28, 83, 60, 33, 66, 55, 30, 72, 72, 0, 0, 0, 28, 83, 66, 55, 30, 72, 20, 0, 20, 20, 20, 20, 20, 20, 20, 20
Seergia Tech - 75           NO. Name         4           4         Jordan Usher           5         Mooses Wright           12         Khald Moore           0         Michael Devoe           10         Jose Alvarado           24         Rodrey Howardo           1         Kyle Sturdivant           Team         Totals           Wake Forest - 63           NO. Name         1           1         Isalah Mucius           33         Ody Oguama           4         Daivien Williamson           25         Landen Williamson           20         Jolah Johnson           25         Isalah Mucius           30         Ody Oguama           4         Daivien Williamson           25         Isalah Masoud           25         Isalah Masoud           20         Jonah Antonio           Team         Totals           Setter Scoring Run         8(2 nd 12:11           Best Scoring Run         8(2 nd 19:27           Lad Changes         Times Tied	Min           F 27:35           F 32:32           F 16:13           G 33:42           Z:21           09:07           16:12             Re           Min           F 26:16           G 35:58           G 35:58           G 24:20           10:54           0:647           9           4 (1 st )           7           5	FG MA 6-11 7-12 0-1 8-10 4-7 1-4 2-2 1-5 29-52 29-52 29-52 29-52 29-52 29-52 29-52 29-52 29-52 29-52 29-52 29-52 29-52 29-52 29-52 29-52 29-52 29-52 29-52 29-52 29-52 29-52 29-52 29-52 29-52 29-52 29-52 29-52 29-52 29-52 29-52 29-52 29-52 29-52 29-52 29-52 29-52 29-52 29-52 29-52 29-52 29-52 29-52 29-52 29-52 29-52 29-52 29-52 29-52 29-52 29-52 29-52 29-52 29-52 29-52 29-52 29-52 29-52 29-52 29-52 29-52 29-52 29-52 29-52 29-52 29-52 29-52 29-52 29-52 29-52 29-52 29-52 29-52 29-52 29-52 29-52 29-52 29-52 29-52 29-52 29-52 29-52 29-52 29-52 29-52 29-52 29-52 29-52 29-52 29-52 29-52 29-52 29-52 29-52 29-52 29-52 29-52 29-52 29-52 29-52 29-52 29-52 29-52 29-52 29-52 29-52 29-52 29-52 29-52 29-52 29-52 29-52 29-52 29-52 29-52 29-52 29-52 29-52 29-52 29-52 29-52 29-52 29-52 29-52 29-52 29-52 29-52 29-52 29-52 29-52 29-52 29-52 29-52 29-52 29-52 29-52 29-52 29-52 29-52 29-52 29-52 29-52 29-52 29-52 29-52 29-52 29-52 29-52 29-52 29-52 29-52 29-52 29-52 29-52 29-52 29-52 29-52 29-52 29-52 29-52 29-52 29-52 29-52 29-52 29-52 29-52 29-52 29-52 29-52 29-52 29-52 29-52 29-52 29-52 29-52 29-52 29-52 29-52 29-52 29-52 29-52 29-52 29-52 29-52 29-52 29-52 29-52 29-52 29-52 29-52 29-52 29-52 29-52 29-52 29-52 29-52 29-52 29-52 29-52 29-52 29-52 29-52 29-52 29-52 29-52 29-52 29-52 29-52 29-52 29-52 29-52 29-52 29-52 29-52 29-52 29-52 29-52 29-52 29-52 29-52 29-52 29-52 29-52 29-52 29-52 29-52 29-52 29-52 29-52 29-52 29-52 29-52 29-52 29-52 29-52 29-52 29-52 29-52 29-52 29-52 29-52 29-52 29-52 29-52 29-52 29-52 29-52 29-52 29-52 29-52 29-52 29-52 29-52 29-52 29-52 29-52 29-52 29-52 29-52 29-52 29-52 29-52 29-52 29-52 29-52 29-52 29-52 29-52 29-52 29-52 29-52 29-52 29-52 29-52 29-52 29-52 29-52 29-52 29-52 29-52 29-52 29-52 29-52 29-52 29-52 29-52 29-52 29-52 29-52 29-52 29-52 29-52 29-52 29-52 29-52 29-52 29-52 29-52 29-52 29-52 29-52 29-52 29-52 29-52 29-52 29-52 29-52 29-52 29-52 29-52 29-52 29-52 29-52 29-52 29-52 29-52 29-52 29-52 29-52 29-52 29-52 29-52 29-52 29-52 29-52 29-52 29-52 29-52 29-52 29-52 29-52 29-52 29-52 29-52 2	3P M-A 1-3 0-0 0-1 2-3 0-0 0-3 0-0 0-0 0-0 4-13 3P M-A 1-4 0-0 0-0 15 (3-1: 3P 1-3 0-3 0-0 0-1 1-3 0-3 0-0 0-1 1-3 0-3 0-0 0-1 1-3 0-3 0-0 0-0 0-1 1-3 0-3 0-0 0-0 0-1 1-3 0-3 0-0 0-0 0-0 0-1 1-3 0-3 0-0 0-0 0-0 0-0 0-0 0-0 0	Ge 0 1 1 1 2 2 3 5 FT MA 1 2 2 2 2 2 2 2 2 2 2 2 2 2	Reb           00           1           0           1           1           1           1           1           1           1           1           1           1           1           1           0           1           1           0           1           1           0           2           1           0           2           1           1           0           2           1           1           0           2           1           1           0           2           9      2           m	ia Ted ia Vake bound DR T 6 3 1 5 3 1 5 3 1 5 3 1 5 3 1 5 3 1 5 5 1 2 2 2 2 2 2 2 2 2 2 2 2 2	ch at         ch at           Colseue         Forest           dds         F           dds         F           1         1           5         -           4         1           5         -           1         1           28         1           1         28           1         1           28         1           1         2           4         5           28         1           1         2           4         5           2         4           3         0           2         1           5         1           7         1           7         1           9         15           1         1           28         1           12         4           3         0           2         1           13         28           4         8	Wake           m, Win           Men's           F           F           F           F           2           3           4           2           0           5           15           15           15           0           0           11           0           15	Construction         Construction           Image: State of the	AS AS 1 3 0 2 5 0 0 2 5 0 0 2 5 0 0 2 5 0 0 2 5 0 0 2 5 0 0 2 5 0 0 2 5 0 0 2 5 0 0 0 2 5 0 0 0 2 5 0 0 0 2 5 0 0 0 2 5 0 0 0 2 5 0 0 0 2 5 0 0 0 2 5 0 0 0 2 5 0 0 0 0 2 5 0 0 0 0 2 5 0 0 0 0 0 0 2 5 0 0 0 0 0 0 0 0 0 0 0 0 0	TO 2 4 1 1 3 1 0 0 0 12 echn TO 1 2 2 4 2 1 2 0 1 1 16 echn Peri 11 10 10 10 10 10 10 10 10 10	3 1 0 0 4 0 0 0 8 st 1 0 0 4 1 0 2 0 9 9 iical 0 4 4 4 4 4	BS         0           0         0           1         0           0         1           0         1           0         1           0         1           0         0           0         0           0         0           0         0           0         0           0         0           0         0           0         0           0         0           0         0           0         0           0         0           0         0	BA           0           0           0           0           0           0           0           0           0           0           0           0           0           0           0           0           0           0           0           0           0           0           0           0           0           0           0           0           0           0           0           0           0           0           0           0           0           0           0           0           0           0           0           0           0           0           0           0           0           0           0           0           0	+/- 8 9 3 9 9 15 -2 9 15 -2 9 12 ONE +/- -1 -7 -13 -2 -8 -9 -1 -1 -7 -1 -2 -8 -9 -112 -12 -12 -12 -12 -12 -12 -1	S 1 st F 2 nd F 3 F 2 nd F 3 F 3 5 F 2 nd F 3 5 5 C M F 3 5 7 C M F 3 5 7 5 7 5 7 8 7 8 7 8 7 8 7 8 7 8 7 8 7	hooti G% PT% G% PT% G% PT% C% Dead hooti G% PT% G% PT% G% PT% C% F%	Game Dr Attend Ron Groco 12-24 2-7 5 6 8-12 2-26 8-12 2-26 8-12 2-26 8-12 2-26 8-12 2-26 8-12 2-26 8-12 2-26 8-12 2-26 8-14 7-28 8-14 7-20 8-14	varior dance: wer, Je eriod 50, 28, 83, 60, 28, 83, 60, 28, 83, 60, 33, 66, 55, 30, 72, 72, 0, 0, 0, 28, 83, 66, 55, 30, 72, 20, 0, 20, 20, 20, 20, 20, 20, 20, 20
Seergia Tech - 75           NO. Name         4           4         Jordan Usher           5         Mooses Wright           12         Khald Moore           0         Michael Devoe           10         Jose Alvarado           24         Rodrey Howardo           1         Kyle Sturdivant           Team         Totals           Wake Forest - 63           NO. Name         1           1         Isalah Mucius           33         Ody Oguama           4         Daivien Williamson           25         Landen Williamson           20         Jolah Johnson           25         Isalah Mucius           30         Ody Oguama           4         Daivien Williamson           25         Isalah Masoud           25         Isalah Masoud           20         Jonah Antonio           Team         Totals           Setter Scoring Run         8(2 nd 12:11           Best Scoring Run         8(2 nd 19:27           Lad Changes         Times Tied	Min           F 27:35           F 32:32           F 16:13           G 33:42           Z:21           09:07           16:12             Re           Min           F 26:16           G 35:58           G 35:58           G 24:20           10:54           0:647           9           4 (1 st )           7           5	FG MA 6-11 7-12 0-1 8-10 4-7 1-4 2-2 1-5 29-52 29-52 29-52 29-52 29-52 29-52 29-52 29-52 29-52 29-52 29-52 29-52 29-52 29-52 29-52 29-52 29-52 29-52 29-52 29-52 29-52 29-52 29-52 29-52 29-52 29-52 29-52 29-52 29-52 29-52 29-52 29-52 29-52 29-52 29-52 29-52 29-52 29-52 29-52 29-52 29-52 29-52 29-52 29-52 29-52 29-52 29-52 29-52 29-52 29-52 29-52 29-52 29-52 29-52 29-52 29-52 29-52 29-52 29-52 29-52 29-52 29-52 29-52 29-52 29-52 29-52 29-52 29-52 29-52 29-52 29-52 29-52 29-52 29-52 29-52 29-52 29-52 29-52 29-52 29-52 29-52 29-52 29-52 29-52 29-52 29-52 29-52 29-52 29-52 29-52 29-52 29-52 29-52 29-52 29-52 29-52 29-52 29-52 29-52 29-52 29-52 29-52 29-52 29-52 29-52 29-52 29-52 29-52 29-52 29-52 29-52 29-52 29-52 29-52 29-52 29-52 29-52 29-52 29-52 29-52 29-52 29-52 29-52 29-52 29-52 29-52 29-52 29-52 29-52 29-52 29-52 29-52 29-52 29-52 29-52 29-52 29-52 29-52 29-52 29-52 29-52 29-52 29-52 29-52 29-52 29-52 29-52 29-52 29-52 29-52 29-52 29-52 29-52 29-52 29-52 29-52 29-52 29-52 29-52 29-52 29-52 29-52 29-52 29-52 29-52 29-52 29-52 29-52 29-52 29-52 29-52 29-52 29-52 29-52 29-52 29-52 29-52 29-52 29-52 29-52 29-52 29-52 29-52 29-52 29-52 29-52 29-52 29-52 29-52 29-52 29-52 29-52 29-52 29-52 29-52 29-52 29-52 29-52 29-52 29-52 29-52 29-52 29-52 29-52 29-52 29-52 29-52 29-52 29-52 29-52 29-52 29-52 29-52 29-52 29-52 29-52 29-52 29-52 29-52 29-52 29-52 29-52 29-52 29-52 29-52 29-52 29-52 29-52 29-52 29-52 29-52 29-52 29-52 29-52 29-52 29-52 29-52 29-52 29-52 29-52 29-52 29-52 29-52 29-52 29-52 29-52 29-52 29-52 29-52 29-52 29-52 29-52 29-52 29-52 29-52 29-52 29-52 29-52 29-52 29-52 29-52 29-52 29-52 29-52 29-52 29-52 29-52 29-52 29-52 29-52 29-52 29-52 29-52 29-52 29-52 29-52 29-52 29-52 29-52 29-52 29-52 29-52 29-52 29-52 29-52 29-52 29-52 29-52 29-52 29-52 29-52 29-52 29-52 29-52 29-52 29-52 29-52 29-52 29-52 29-52 29-52 29-52 29-52 29-52 29-52 29-52 29-52 29-52 29-52 29-52 29-52 29-52 29-52 29-52 29-52 29-52 29-52 29-52 29-52 29-52 29-52 29-52 29-52 29-52 29-52 29-52 29-52 29-52 29-52 29-52 29-52 29-52 29-52 29-52 2	3P M-A 1-3 0-0 0-1 2-3 0-0 0-3 0-0 0-0 0-0 4-13 3P M-A 1-4 0-0 0-0 15 (3-1: 3P 1-3 0-3 0-0 0-1 1-3 0-3 0-0 0-1 1-3 0-3 0-0 0-1 1-3 0-3 0-0 0-0 0-1 1-3 0-3 0-0 0-0 0-1 1-3 0-3 0-0 0-0 0-0 0-1 1-3 0-3 0-0 0-0 0-0 0-0 0-0 0-0 0	Ge 0 1 1 1 2 2 3 5 FT MA 1 2 2 2 2 2 2 2 2 2 2 2 2 2	Reb           00           1           0           1           1           1           1           1           1           1           1           1           1           1           1           0           1           1           0           1           1           0           2           1           0           2           1           1           0           2           1           1           0           2           1           1           0           2           9      2           m	ia Ted ia Vake bound DR T 6 3 1 5 3 1 5 3 1 5 3 1 5 3 1 5 3 1 5 5 1 2 2 2 2 2 2 2 2 2 2 2 2 2	ch at         ch at           Colseue         Forest           dds         F           dds         F           1         1           5         -           4         1           5         -           1         1           28         1           1         28           1         1           28         1           1         2           4         5           28         1           1         2           4         5           2         4           3         0           2         1           5         1           7         1           7         1           9         15           1         1           28         1           12         4           3         0           2         1           13         28           4         8	Wake           m, Win           Men's           F           F           F           F           2           3           4           2           0           5           15           15           15           0           0           11           0           15	Construction         Construction           Image: State of the	AS AS 1 3 0 2 5 0 0 2 5 0 0 2 5 0 0 2 5 0 0 2 5 0 0 2 5 0 0 2 5 0 0 2 5 0 0 2 5 0 0 0 2 5 0 0 0 2 5 0 0 0 2 5 0 0 0 2 5 0 0 0 2 5 0 0 0 2 5 0 0 0 2 5 0 0 0 2 5 0 0 0 0 2 5 0 0 0 0 2 5 0 0 0 0 0 0 2 5 0 0 0 0 0 0 0 0 0 0 0 0 0	TO 2 4 1 1 3 1 0 0 0 12 echn TO 1 2 2 4 2 1 2 0 1 1 16 echn Peri 11 10 10 10 10 10 10 10 10 10	3 1 0 0 4 0 0 0 8 st 1 0 0 4 1 0 2 0 9 9 iical 0 4 4 4 4 4	BS         0           0         0           1         0           0         1           0         1           0         1           0         1           0         0           0         0           0         0           0         0           0         0           0         0           0         0           0         0           0         0           0         0           0         0           0         0           0         0	BA           0           0           0           0           0           0           0           0           0           0           0           0           0           0           0           0           0           0           0           0           0           0           0           0           0           0           0           0           0           0           0           0           0           0           0           0           0           0           0           0           0           0           0           0           0           0           0           0           0           0           0           0           0	+/- 8 9 3 9 9 15 -2 9 15 -2 9 12 ONE +/- -1 -7 -13 -2 -8 -9 -1 -1 -7 -1 -2 -8 -9 -112 -12 -12 -12 -12 -12 -12 -1	S 1 st F 2 nd F 3 F 2 nd F 3 F 3 5 F 2 nd F 3 5 5 C M F 3 5 7 C M F 3 5 7 5 7 5 7 8 7 8 7 8 7 8 7 8 7 8 7 8 7	hooti G% PT% G% PT% G% PT% C% Dead hooti G% PT% G% PT% G% PT% C% F%	Game Dr Attend Ron Groco 12-24 2-7 5 6 8-12 2-26 8-12 2-26 8-12 2-26 8-12 2-26 8-12 2-26 8-12 2-26 8-12 2-26 8-14 13-18 8ail Reb P 9-24 2-9 5-7 15-30 7-20 8-14 7-20 8-14	varior dance: wer, Je eriod 50, 28, 83, 60, 28, 83, 60, 28, 83, 60, 33, 66, 55, 30, 72, 72, 0, 0, 0, 28, 83, 66, 55, 30, 72, 20, 0, 20, 20, 20, 20, 20, 20, 20, 20
No. Name         4         Jordan Usher         5         Moses Wright         12         Xhaid Moore         0         Michael Devoe         0         00         Michael Devoe         0         00         Michael Devoe         0         00         Jordan Usher         3         3         3         24         Rodrey Howard         1         Kyle Sturdwant         Totals           Vake Forest - 63         Wake Forest - 63         3         Gdy Oguama         4         Dalvion Williamson         0         11         Ian DuBose         0         2         Jalen Johnson         25         Isaiah Mucius         35         Gatr Whitt         0         2         Jalen Johnson         25         Iana Antonio         25         Jalen Johnson         25         Iana Antonio         20         Jonah Antonio         13         Quida'y Adams         20         Jonah Antonio         13         Iana         <	Min           F 27:35           F 32:32           F 16:13           G 33:42           Z:21           09:07           16:12             Re           Min           F 26:16           G 35:58           G 35:58           G 24:20           10:54           0:647           9           4 (1 st )           7           5	FG MA 6-11 7-12 0-1 8-10 4-7 1-4 2-2 1-5 29-52 29-52 29-52 29-52 29-52 29-52 29-52 29-52 29-52 29-52 29-52 29-52 29-52 29-52 29-52 29-52 29-52 29-52 29-52 29-52 29-52 29-52 29-52 29-52 29-52 29-52 29-52 29-52 29-52 29-52 29-52 29-52 29-52 29-52 29-52 29-52 29-52 29-52 29-52 29-52 29-52 29-52 29-52 29-52 29-52 29-52 29-52 29-52 29-52 29-52 29-52 29-52 29-52 29-52 29-52 29-52 29-52 29-52 29-52 29-52 29-52 29-52 29-52 29-52 29-52 29-52 29-52 29-52 29-52 29-52 29-52 29-52 29-52 29-52 29-52 29-52 29-52 29-52 29-52 29-52 29-52 29-52 29-52 29-52 29-52 29-52 29-52 29-52 29-52 29-52 29-52 29-52 29-52 29-52 29-52 29-52 29-52 29-52 29-52 29-52 29-52 29-52 29-52 29-52 29-52 29-52 29-52 29-52 29-52 29-52 29-52 29-52 29-52 29-52 29-52 29-52 29-52 29-52 29-52 29-52 29-52 29-52 29-52 29-52 29-52 29-52 29-52 29-52 29-52 29-52 29-52 29-52 29-52 29-52 29-52 29-52 29-52 29-52 29-52 29-52 29-52 29-52 29-52 29-52 29-52 29-52 29-52 29-52 29-52 29-52 29-52 29-52 29-52 29-52 29-52 29-52 29-52 29-52 29-52 29-52 29-52 29-52 29-52 29-52 29-52 29-52 29-52 29-52 29-52 29-52 29-52 29-52 29-52 29-52 29-52 29-52 29-52 29-52 29-52 29-52 29-52 29-52 29-52 29-52 29-52 29-52 29-52 29-52 29-52 29-52 29-52 29-52 29-52 29-52 29-52 29-52 29-52 29-52 29-52 29-52 29-52 29-52 29-52 29-52 29-52 29-52 29-52 29-52 29-52 29-52 29-52 29-52 29-52 29-52 29-52 29-52 29-52 29-52 29-52 29-52 29-52 29-52 29-52 29-52 29-52 29-52 29-52 29-52 29-52 29-52 29-52 29-52 29-52 29-52 29-52 29-52 29-52 29-52 29-52 29-52 29-52 29-52 29-52 29-52 29-52 29-52 29-52 29-52 29-52 29-52 29-52 29-52 29-52 29-52 29-52 29-52 29-52 29-52 29-52 29-52 29-52 29-52 29-52 29-52 29-52 29-52 29-52 29-52 29-52 29-52 29-52 29-52 29-52 29-52 29-52 29-52 29-52 29-52 29-52 29-52 29-52 29-52 29-52 29-52 29-52 29-52 29-52 29-52 29-52 29-52 29-52 29-52 29-52 29-52 29-52 29-52 29-52 29-52 29-52 29-52 29-52 29-52 29-52 29-52 29-52 29-52 29-52 29-52 29-52 29-52 29-52 29-52 29-52 29-52 29-52 29-52 29-52 29-52 29-52 29-52 29-52 29-52 29-52 29-52 29-52 29-52 29-52 29-52 29-52 29-52 29-52 29-52 29-52 29-52 2	3P M-A 1-3 0-0 0-1 2-3 0-0 0-3 0-0 0-0 0-0 4-13 3P M-A 1-4 0-0 0-0 15 (3-1: 3P 1-3 0-3 0-0 0-1 1-3 0-3 0-0 0-1 1-3 0-3 0-0 0-1 1-3 0-3 0-0 0-0 0-1 1-3 0-3 0-0 0-0 0-1 1-3 0-3 0-0 0-0 0-0 0-1 1-3 0-3 0-0 0-0 0-0 0-0 0-0 0-0 0	Ge 0 1 1 1 2 2 3 5 FT MA 1 2 2 2 2 2 2 2 2 2 2 2 2 2	Reb           00           1           0           1           1           1           1           1           1           1           1           1           1           1           1           1           1           0           1           1           0           2           1           1           0           2           1           1           0           2           1           1           0           2           1           1           0           2           9      2           m	ia Ted ia Vake bound DR T 6 3 1 5 3 1 5 3 1 5 3 1 5 3 1 5 3 1 5 5 1 2 2 2 2 2 2 2 2 2 2 2 2 2	ch at         ch at           Colseue         Forest           dds         F           dds         F           1         1           5         -           4         1           5         -           1         1           28         1           1         28           1         1           28         1           1         2           4         5           28         1           1         2           4         5           2         4           3         0           2         1           5         1           7         1           7         1           9         15           1         1           28         1           12         4           3         0           2         1           13         28           4         8	Wake           m, Win           Men's           F           F           F           F           2           3           4           2           0           5           15           15           15           0           0           11           0           15	Construction         Construction           Image: State of the	AS AS 1 3 0 2 5 0 0 2 5 0 0 2 5 0 0 2 5 0 0 2 5 0 0 2 5 0 0 2 5 0 0 2 5 0 0 2 5 0 0 0 2 5 0 0 0 2 5 0 0 0 2 5 0 0 0 2 5 0 0 0 2 5 0 0 0 2 5 0 0 0 2 5 0 0 0 2 5 0 0 0 0 2 5 0 0 0 0 2 5 0 0 0 0 0 0 2 5 0 0 0 0 0 0 0 0 0 0 0 0 0	TO 2 4 1 1 3 1 0 0 0 12 echn TO 1 2 2 4 2 1 2 0 1 1 16 echn Peri 11 10 10 10 10 10 10 10 10 10	3 1 0 0 4 0 0 0 8 st 1 0 0 4 1 0 2 0 9 9 iical 0 4 4 4 4 4	BS         0           0         0           1         0           0         1           0         1           0         1           0         1           0         0           0         0           0         0           0         0           0         0           0         0           0         0           0         0           0         0           0         0           0         0           0         0           0         0	BA           0           0           0           0           0           0           0           0           0           0           0           0           0           0           0           0           0           0           0           0           0           0           0           0           0           0           0           0           0           0           0           0           0           0           0           0           0           0           0           0           0           0           0           0           0           0           0           0           0           0           0           0           0	+/- 8 9 3 9 9 15 -2 9 15 -2 9 12 ONE +/- -1 -7 -13 -2 -8 -9 -1 -1 -7 -1 -2 -8 -9 -112 -12 -12 -12 -12 -12 -12 -1	S 1 st F 2 nd F 3 F 2 nd F 3 F 3 5 F 2 nd F 3 5 5 C M F 3 5 7 C M F 3 5 7 5 7 5 7 8 7 8 7 8 7 8 7 8 7 8 7 8 7	hooti G% PT% G% PT% G% PT% C% Dead hooti G% PT% G% PT% G% PT% C% F%	Game Dr Attend Ron Groco 12-24 2-7 5 6 8-12 2-26 8-12 2-26 8-12 2-26 8-12 2-26 8-12 2-26 8-12 2-26 8-12 2-26 8-14 13-18 8ail Reb P 9-24 2-9 5-7 15-30 7-20 8-14 7-20 8-14	varior dance: wer, Je eriod 50, 28, 83, 60, 28, 83, 60, 28, 83, 60, 33, 66, 55, 30, 72, 72, 0, 0, 0, 28, 83, 66, 55, 30, 72, 20, 0, 20, 20, 20, 20, 20, 20, 20, 20
No. Name         4         Jordan Usher         5         Moses Wright         12         Xhaid Moore         0         Michael Devoe         0         00         Michael Devoe         0         00         Michael Devoe         0         00         Jordan Usher         3         3         3         24         Rodrey Howard         1         Kyle Sturdwant         Totals           Vake Forest - 63         Wake Forest - 63         3         Gdy Oguama         4         Dalvion Williamson         0         11         Ian DuBose         0         2         Jalen Johnson         25         Isaiah Mucius         35         Gatr Whitt         0         2         Jalen Johnson         25         Iana Antonio         25         Jalen Johnson         25         Iana Antonio         20         Jonah Antonio         13         Quida'y Adams         20         Jonah Antonio         13         Iana         <	Min           F 27:35           F 32:32           F 16:13           G 33:42           Z:21           09:07           16:12             Re           Min           F 26:16           G 35:58           G 35:58           G 24:20           10:54           0:647           9           4 (1 st )           7           5	FG MA 6-11 7-12 0-1 8-10 4-7 1-4 2-2 1-5 29-52 29-52 29-52 29-52 29-52 29-52 29-52 29-52 29-52 29-52 29-52 29-52 29-52 29-52 29-52 29-52 29-52 29-52 29-52 29-52 29-52 29-52 29-52 29-52 29-52 29-52 29-52 29-52 29-52 29-52 29-52 29-52 29-52 29-52 29-52 29-52 29-52 29-52 29-52 29-52 29-52 29-52 29-52 29-52 29-52 29-52 29-52 29-52 29-52 29-52 29-52 29-52 29-52 29-52 29-52 29-52 29-52 29-52 29-52 29-52 29-52 29-52 29-52 29-52 29-52 29-52 29-52 29-52 29-52 29-52 29-52 29-52 29-52 29-52 29-52 29-52 29-52 29-52 29-52 29-52 29-52 29-52 29-52 29-52 29-52 29-52 29-52 29-52 29-52 29-52 29-52 29-52 29-52 29-52 29-52 29-52 29-52 29-52 29-52 29-52 29-52 29-52 29-52 29-52 29-52 29-52 29-52 29-52 29-52 29-52 29-52 29-52 29-52 29-52 29-52 29-52 29-52 29-52 29-52 29-52 29-52 29-52 29-52 29-52 29-52 29-52 29-52 29-52 29-52 29-52 29-52 29-52 29-52 29-52 29-52 29-52 29-52 29-52 29-52 29-52 29-52 29-52 29-52 29-52 29-52 29-52 29-52 29-52 29-52 29-52 29-52 29-52 29-52 29-52 29-52 29-52 29-52 29-52 29-52 29-52 29-52 29-52 29-52 29-52 29-52 29-52 29-52 29-52 29-52 29-52 29-52 29-52 29-52 29-52 29-52 29-52 29-52 29-52 29-52 29-52 29-52 29-52 29-52 29-52 29-52 29-52 29-52 29-52 29-52 29-52 29-52 29-52 29-52 29-52 29-52 29-52 29-52 29-52 29-52 29-52 29-52 29-52 29-52 29-52 29-52 29-52 29-52 29-52 29-52 29-52 29-52 29-52 29-52 29-52 29-52 29-52 29-52 29-52 29-52 29-52 29-52 29-52 29-52 29-52 29-52 29-52 29-52 29-52 29-52 29-52 29-52 29-52 29-52 29-52 29-52 29-52 29-52 29-52 29-52 29-52 29-52 29-52 29-52 29-52 29-52 29-52 29-52 29-52 29-52 29-52 29-52 29-52 29-52 29-52 29-52 29-52 29-52 29-52 29-52 29-52 29-52 29-52 29-52 29-52 29-52 29-52 29-52 29-52 29-52 29-52 29-52 29-52 29-52 29-52 29-52 29-52 29-52 29-52 29-52 29-52 29-52 29-52 29-52 29-52 29-52 29-52 29-52 29-52 29-52 29-52 29-52 29-52 29-52 29-52 29-52 29-52 29-52 29-52 29-52 29-52 29-52 29-52 29-52 29-52 29-52 29-52 29-52 29-52 29-52 29-52 29-52 29-52 29-52 29-52 29-52 29-52 29-52 29-52 29-52 29-52 29-52 29-52 29-52 29-52 29-52 29-52 29-52 29-52 29-52 29-52 29-52 29-52 29-52 29-52 2	3P M-A 1-3 0-0 0-1 2-3 0-0 0-3 0-0 0-0 0-0 4-13 3P M-A 1-4 0-0 0-0 15 (3-1: 3P 1-3 0-3 0-0 0-1 1-3 0-3 0-0 0-1 1-3 0-3 0-0 0-1 1-3 0-3 0-0 0-0 0-1 1-3 0-3 0-0 0-0 0-1 1-3 0-3 0-0 0-0 0-0 0-1 1-3 0-3 0-0 0-0 0-0 0-0 0-0 0-0 0	Ge 0 1 1 1 2 2 3 5 FT MA 1 2 2 2 2 2 2 2 2 2 2 2 2 2	Reb           00           1           0           1           1           1           1           1           1           1           1           1           1           1           1           1           1           0           1           1           0           2           1           1           0           2           1           1           0           2           1           1           0           2           1           1           0           2           9      2           m	ia Ted ia Vake bound DR T 6 3 1 5 3 1 5 3 1 5 3 1 5 3 1 5 3 1 5 5 1 2 2 2 2 2 2 2 2 2 2 2 2 2	ch at         ch at           Colseue         Forest           dds         F           dds         F           1         1           5         -           4         1           5         -           1         1           28         1           1         28           1         1           28         1           1         2           4         5           28         1           1         2           4         5           2         4           3         0           2         1           5         1           7         1           7         1           9         15           1         1           28         1           12         4           3         0           2         1           13         28           4         8	Wake           m, Win           Men's           F           F           F           F           2           3           4           2           0           5           5           5           3           0           1           0           1           0           1           0           1           0	Construction         Construction           Image: State of the	AS AS 1 3 0 2 5 0 0 2 5 0 0 2 5 0 0 2 5 0 0 2 5 0 0 2 5 0 0 2 5 0 0 2 5 0 0 2 5 0 0 0 2 5 0 0 0 2 5 0 0 0 2 5 0 0 0 2 5 0 0 0 2 5 0 0 0 2 5 0 0 0 2 5 0 0 0 2 5 0 0 0 0 2 5 0 0 0 0 2 5 0 0 0 0 0 0 2 5 0 0 0 0 0 0 0 0 0 0 0 0 0	TO 2 4 1 1 3 1 0 0 0 12 echn TO 1 2 2 4 2 1 2 0 1 1 16 echn Peri 11 10 10 10 10 10 10 10 10 10	3 1 0 0 4 0 0 0 8 st 1 0 0 4 1 0 2 0 9 9 iical 0 4 4 4 4 4	BS         0           0         0           1         0           0         1           0         1           0         1           0         1           0         0           0         0           0         0           0         0           0         0           0         0           0         0           0         0           0         0           0         0           0         0           0         0           0         0	BA           0           0           0           0           0           0           0           0           0           0           0           0           0           0           0           0           0           0           0           0           0           0           0           0           0           0           0           0           0           0           0           0           0           0           0           0           0           0           0           0           0           0           0           0           0           0           0           0           0           0           0           0           0	+/- 8 9 3 9 9 15 -2 9 15 -2 9 12 ONE +/- -1 -7 -13 -2 -8 -9 -1 -1 -7 -1 -2 -8 -9 -112 -12 -12 -12 -12 -12 -12 -1	S 1 st F 2 nd F 3 F 2 nd F 3 F 3 5 F 2 nd F 3 5 5 C M F 3 5 7 C M F 3 5 7 5 7 5 7 8 7 8 7 8 7 8 7 8 7 8 7 8 7	hooti G% PT% G% PT% G% PT% C% Dead hooti G% PT% G% PT% G% PT% C% F%	Game Dr Attend Ron Groco 12-24 2-7 5 6 8-12 2-26 8-12 2-26 8-12 2-26 8-12 2-26 8-12 2-26 8-12 2-26 8-12 2-26 8-14 13-18 8ail Reb P 9-24 2-9 5-7 15-30 7-20 8-14 7-20 8-14	varior dance: wer, Je eriod 50, 28, 83, 60, 28, 83, 60, 28, 83, 60, 33, 66, 55, 30, 72, 72, 0, 0, 0, 28, 83, 66, 55, 30, 72, 20, 0, 20, 20, 20, 20, 20, 20, 20, 20

C							Du	ke a	ketball at Ge IcCarris 21 Men	orgia h Pavil	a Te	ech Mant				Xficia	ls: Te	d Vale	ntine, E	Sill Covingt	Game Atte	Time: 8:00 Duration: 2: ndance: 1,2 frey Anders
Duke	- 77		R	ecord: 1	1-10 (9	<del>)</del> -8)																
				FG	3P	FT	Re	bou	ınds	Fou	ls .	ΤР	AS	то	ет	Blo	cks	+/-			ng By P	
NO.	Name		Min	M-A	M-A	M-A	OR	DR	TOT	PF I	FD		A3	10	31	BS	BA	+/-	1 ^{s1}	FG%	15-32	46.9%
0	Wendell Moore	∋Jr. F	40:25	9-19	2-4	0-0	2	6	8	3	2	20	3	1	4	0	3	0		3PT%	3-11	27.3%
21	Matthew Hurt	F	29:01	5-8	1-2	1-1	1	3	4	5	3	12	2	2	1	0	0	-1		FT%	1-2	50%
15	Mark Williams	C	34:33	9-9	0-0	2-7	4	3	7	5	5	20	1	1	3	3	0	-1	2 ⁿ	FG%	11-23	47.8%
2	DJ Steward	G	30:49	2-8	1-6	3-3	1	2	3	0	2	8	1	3	0	0	0	-3		3PT%	2-8	25.0%
3	Jeremy Roach	i G	25:46	1-3	1-3	0-0	0	1	1	3	2	3	2	3	0	0	0	-5		FT%	6-8	75%
5	Jaemvn Brake	field	19:00	1-8	0-4	0-1	0	2	2	0	2	2	1	1	0	0	1	-3	Ю	FG%	4-13	30.8%
14	Jordan Goldwir	re	32.00	2-6	1-3	0-0	1	5	6	2	0	5	8	2	0	0	0	-4		3PT%	2-7	28.6%
13	Joev Baker		11:06	1-5	1-4	3-3	0	1	1		1	6	1	0	0	0	0	1		FT%	3-7	42.9%
34	Henry Colema	n III	00:57	0-1	0-0	0-0	1	0	1	1	0	0	0	0	0	0	1	-4	GN	IFG%	30-68	44.1%
	Patrick Tape		01:23	0-1	0-0	1-2	1	0	1		1	1	0	0	1	0	0	0		3PT%	7-26	26.9%
Tear			01.20	0-1	0.0	1-2	0	2	2	0		0	0	1		0	0	0		FT%	10-17	58.8%
	11			-	_		-	_	_			77	19	14	9		-			Dead	Ball Reb	ounds: 4, 0
	als			30-68	7-26	10-17	11	25	36	20 '	18	11				3	5	-4				
Tota							11	25	36	20 1	18	11		echn								
Γota	als gia Tech - 81		R	ecord: 1	4-8 (10	0-6)						11				Fou	ls: N					
Fota	gia Tech - 81			ecord: 1 FG	4-8 (10 3P	0-6) FT	Re	bou	inds	Fou	ls .	TP	Т		ical	Fou	ls: N				ng By P	
Fota Seor	gia Tech - 81 Name		Min	FG M-A	4-8 (10 3P M-A	D-6) FT M-A	Re OR	bou	Inds TOT	Fou PF	ls. FD	тр	T(	echn TO	sT	Fou Blo BS	IS: N cks BA	ONE +/-		FG%	12-26	46.2%
Fota ieor NO. 4	gia Tech - 81 Name Jordan Usher	F	Min 24:18	FG M-A 6-11	4-8 (10 3P M-A 2-4	0-6) FT M-A 0-1	Re OR	bou DR 4	Inds TOT 4	Fou PF	ls. FD 2	<b>TP</b> 14	<b>AS</b>	TO 4	sT	Fou Blo BS 0	IS:N cks BA 1	ONE +/- -6		FG% 3PT%	12-26 4-12	46.2% 33.3%
NO.	gia Tech - 81 Name Jordan Usher Moses Wright	F	Min 24:18 43:25	FG M-A 6-11 13-20	4-8 (10 3P M-A 2-4 1-1	0-6) FT M-A 0-1 2-4	Re OR 0 8	bou DR 4 6	Inds TOT 4 14	Fou PF 1 2 4	ls . FD 2 4	<b>TP</b> 14 29	<b>AS</b> 2 5	TO 4 4	ST 1 0	Fou Blo BS 0 3	IS: N Cks BA 1 1	+/- -6 3	1 ⁵¹	FG% 3PT% FT%	12-26 4-12 3-5	46.2% 33.3% 60%
<b>NO</b> . 4 5	gia Tech - 81 Name Jordan Usher Moses Wright Khalid Moore	F	Min 24:18 43:25 38:43	FG M-A 6-11 13-20 2-4	4-8 (10 3P M-A 2-4 1-1 0-1	<b>FT</b> <b>M-A</b> 0-1 2-4 3-4	Re OR 0 8 0	<b>bo</b> L DR 4 6	Inds TOT 4 14 6	Fou PF 1 2 4 2	<b>Is</b> . FD 2 4 3	<b>TP</b> 14 29 7	<b>AS</b> 2 5 1	TO 4 4 1	<b>ST</b> 1 0 1	Blo BS 0 3 0	<b>cks</b> BA 1 1 0	+/- -6 3 3	1 ⁵¹	FG% 3PT% FT%	12-26 4-12 3-5 13-32	46.2% 33.3% 60% 40.6%
NO.	gia Tech - 81 Name Jordan Usher Moses Wright Khalid Moore Michael Devoe	F F G	Min 24:18 43:25 38:43 44:00	6-11 13-20 2-4 3-13	4-8 (10 3P M-A 2-4 1-1 0-1 1-7	0-6) FT M-A 0-1 2-4 3-4 8-10	Re OR 0 8 0	<b>bo</b> L DR 4 6 6 7	<b>Inds</b> TOT 4 14 6 7	Fou PF 1 2 4 2 3	Is . FD 2 4 3 6	<b>TP</b> 14 29 7 15	<b>AS</b> 2 5 1 4	TO 4 4 1	<b>ST</b> 1 1 2	<b>Blo</b> BS 0 3 0 1	<b>bcks</b> <b>BA</b> 1 1 0	+/- -6 3 3 8	1 ⁵¹	FG% 3PT% FT% FG% 3PT%	12-26 4-12 3-5 13-32 2-9	46.2% 33.3% 60% 40.6% 22.2%
<b>NO</b> . 4 5	gia Tech - 81 Name Jordan Usher Moses Wright Khalid Moore Michael Devoe Jose Alvarado	F F G G	Min 24:18 43:25 38:43 44:00 45:00	6-11 13-20 2-4 3-13 3-10	4-8 (10 3P M-A 2-4 1-1 0-1 1-7 0-4	0-6) FT M-A 0-1 2-4 3-4 8-10 4-4	Re OR 0 8 0	<b>DR</b> 4 6 7 3	<b>Inds</b> TOT 4 14 6 7 4	Fou PF 1 2 4 2 3 2	Is . FD 2 4 3 6 3	<b>TP</b> 14 29 7 15 10	AS 2 5 1 4 3	TO 4 4 1 1	<b>ST</b> 1 0 1 2 3	Fou Blo BS 0 3 0 1 0	<b>cks</b> <b>BA</b> 1 1 0 1 0	+/- -6 3 3 8 4	1 ^{s1} 2 ⁿ	FG% 3PT% FT% FG% 3PT% FT%	12-26 4-12 3-5 13-32 2-9 5-6	46.2% 33.3% 60% 40.6% 22.2% 83.3%
NO. 4 5 12 0	gia Tech - 81 Name Jordan Usher Moses Wright Khalid Moore Michael Devoe	F F G G	Min 24:18 43:25 38:43 44:00	6-11 13-20 2-4 3-13	4-8 (10 3P M-A 2-4 1-1 0-1 1-7	0-6) FT M-A 0-1 2-4 3-4 8-10	Re OR 0 8 0	<b>bo</b> L DR 4 6 6 7	<b>Inds</b> TOT 4 14 6 7 4 0	Fou PF 1 2 4 2 3 2 1	Is . FD 2 4 3 6 3 0	<b>TP</b> 14 29 7 15 10 6	<b>AS</b> 2 5 1 4	TO 4 4 1	<b>ST</b> 1 1 2 3 0	<b>Blo</b> BS 0 3 0	<b>bcks</b> <b>BA</b> 1 1 0	+/- -6 3 3 8 4 5	1 ^{s1} 2 ⁿ	FG% 3PT% FT% FG% 3PT% FT% FG%	12-26 4-12 3-5 13-32 2-9 5-6 4-6	46.2% 33.3% 60% 40.6% 22.2% 83.3% 66.7%
NO. 4 5 12 0 10	gia Tech - 81 Name Jordan Usher Moses Wright Khalid Moore Michael Devoe Jose Alvarado Kyle Sturdivan Bubba Parhan	F F G G t	Min 24:18 43:25 38:43 44:00 45:00	6-11 13-20 2-4 3-13 3-10	4-8 (10 3P M-A 2-4 1-1 0-1 1-7 0-4	0-6) FT M-A 0-1 2-4 3-4 8-10 4-4	Re OR 0 8 0 1	<b>DR</b> 4 6 7 3	<b>Inds</b> TOT 4 14 6 7 4	Fou PF 1 2 4 2 3 2 1	Is . FD 2 4 3 6 3	<b>TP</b> 14 29 7 15 10	AS 2 5 1 4 3	TO 4 4 1 1	<b>ST</b> 1 0 1 2 3	Fou Blo BS 0 3 0 1 0	<b>cks</b> <b>BA</b> 1 1 0 1 0	+/- -6 3 3 8 4	1 ^{s1} 2 ⁿ	FG% 3PT% FT% FG% 3PT% FG% 3PT%	12-26 4-12 3-5 13-32 2-9 5-6 4-6 0-1	46.2% 33.3% 60% 40.6% 22.2% 83.3% 66.7% 0.0%
<b>NO</b> . 4 5 12 0 10	gia Tech - 81 Name Jordan Usher Moses Wright Khalid Moore Michael Devoe Jose Alvarado Kyle Sturdivan Bubba Parham	F F G G t	Min 24:18 43:25 38:43 44:00 45:00 04:55	6-11 13-20 2-4 3-13 3-10 2-3	4-8 (10 3P M-A 2-4 1-1 0-1 1-7 0-4 2-3	0-6) FT M-A 0-1 2-4 3-4 8-10 4-4 0-0	Re OR 0 8 0 1 0	<b>bo</b> DR 4 6 7 3 0	<b>Inds</b> TOT 4 14 6 7 4 0	Fou PF 1 2 4 2 3 2 1 4	Is . FD 2 4 3 6 3 0	<b>TP</b> 14 29 7 15 10 6	<b>AS</b> 2 5 1 4 3 1	TO 4 4 1 1 1 1	<b>ST</b> 1 1 2 3 0	Fou Blo BS 0 3 0 1 0 0	<b>cks</b> <b>BA</b> 1 1 0 1 0 0 0	+/- -6 3 3 8 4 5	1 ^{s1} 2 ⁿ 01	FG% 3PT% FT% FG% 3PT% FT% FG% 3PT% FT%	12-26 4-12 3-5 13-32 2-9 5-6 4-6 0-1 9-12	46.2% 33.3% 60% 40.6% 22.2% 83.3% 66.7% 0.0% 75%
NO. 4 5 12 0 10 1 3	gia Tech - 81 Jordan Usher Moses Wright Khalid Moore Michael Devoe Jose Alvarado Kyle Sturdivam Bubba Parhan Rodney Howar	F F G G t	Min 24:18 43:25 38:43 44:00 45:00 04:55 23:04	FG M-A 6-11 13-20 2-4 3-13 3-10 2-3 0-3	4-8 (10 3P M-A 2-4 1-1 0-1 1-7 0-4 2-3 0-2	0-6) FT M-A 0-1 2-4 3-4 8-10 4-4 0-0 0-0	Re OR 0 8 0 1 1 2	<b>bol</b> 0R 4 6 7 3 0 0	<b>inds</b> TOT 4 14 6 7 4 0 2	Fou PF 1 2 4 2 3 2 1 4	Is . FD 2 4 3 6 3 0 2	<b>TP</b> 14 29 7 15 10 6 0	<b>AS</b> 2 5 1 4 3 1	TO 4 4 1 1 1 1 1	<b>ST</b> 1 0 1 2 3 0 2	<b>Blo</b> <b>BS</b> 0 3 0 1 0 0 0 0	EA BA 1 1 0 1 0 0 0	+/- -6 3 3 4 5 2	1 ^{s1} 2 ⁿ 01	FG% 3PT% FT% 4FG% 3PT% FT% 5G% 3PT% FT% FT%	12-26 4-12 3-5 13-32 2-9 5-6 4-6 0-1 9-12 29-64	46.2% 33.3% 60% 40.6% 22.2% 83.3% 66.7% 0.0% 75% 45.3%
<b>NO</b> . 4 5 12 0 10 1 3 24	gia Tech - 81 Name Jordan Usher Moses Wright Khalid Moore Jose Alvarado Kyle Sturdivan Bubba Parham Rodney Howar n	F F G G t	Min 24:18 43:25 38:43 44:00 45:00 04:55 23:04	FG M-A 6-11 13-20 2-4 3-13 3-10 2-3 0-3	4-8 (10 3P M-A 2-4 1-1 0-1 1-7 0-4 2-3 0-2	0-6) FT M-A 0-1 2-4 3-4 8-10 4-4 0-0 0-0	Re OR 0 8 0 1 0 2 0	<b>bo</b> <b>D</b> 4 6 7 3 0 0 0 0 1	<b>ands</b> <b>TOT</b> 4 14 6 7 4 0 2 0	Fou PF 1 2 4 2 3 2 1 4 0	ls . FD 2 4 3 6 3 0 2 0	<b>TP</b> 14 29 7 15 10 6 0 0	<b>AS</b> 2 5 1 4 3 1	TO 4 4 1 1 1 1 1 0	<b>ST</b> 1 0 1 2 3 0 2	<b>Blo</b> <b>BS</b> 0 3 0 1 0 0 0 0	EA BA 1 1 0 1 0 0 0	+/- -6 3 3 4 5 2	1 ^{s1} 2 ⁿ 01	FG% 3PT% FT% FG% 3PT% FG% 3PT% FT%	12-26 4-12 3-5 13-32 2-9 5-6 4-6 0-1 9-12 29-64 6-22	46.2% 33.3% 60% 40.6% 22.2% 83.3% 66.7% 0.0% 75% 45.3% 27.3%
<b>NO.</b> 4 5 12 0 10 1 3 24 Tear	gia Tech - 81 Name Jordan Usher Moses Wright Khalid Moore Jose Alvarado Kyle Sturdivan Bubba Parham Rodney Howar n	F F G G t	Min 24:18 43:25 38:43 44:00 45:00 04:55 23:04	FG M-A 6-11 13-20 2-4 3-13 3-10 2-3 0-3 0-0	4-8 (10 3P M-A 2-4 1-1 0-1 1-7 0-4 2-3 0-2 0-0	0-6) FT M-A 0-1 2-4 3-4 8-10 4-4 0-0 0-0 0-0 0-0	Re OR 0 0 1 0 2 0 1	<b>bo</b> <b>D</b> 4 6 7 3 0 0 0 0 1	<b>ands</b> <b>TOT</b> 4 14 6 7 4 0 2 0 2 0	Fou PF 1 2 4 2 3 2 1 4 0	ls . FD 2 4 3 6 3 0 2 0	<b>TP</b> 14 29 7 15 10 6 0 0 0	<b>AS</b> 2 5 1 4 3 1 1 0 17	TO 4 4 1 1 1 1 1 1 0 2 15	<b>ST</b> 1 0 1 2 3 0 2 0 9	<b>Blo</b> BS 0 3 0 1 0 0 0 1 5	Is: N BA 1 1 0 1 0 0 0 0 3	+/- -6 3 3 8 4 5 2 1 4	1 ^{s1} 2 ⁿ¹ OT GN	FG% 3PT% FT% G FG% 3PT% FT% FT% 3PT% FT% FT%	12-26 4-12 3-5 13-32 2-9 5-6 4-6 0-1 9-12 29-64 6-22 17-23	46.2% 33.3% 60% 40.6% 22.2% 83.3% 66.7% 0.0% 75% 45.3% 27.3% 73.9%
<b>NO.</b> 4 5 12 0 10 1 3 24 Tear	gia Tech - 81 Name Jordan Usher Moses Wright Khalid Moore Jose Alvarado Kyle Sturdivan Bubba Parham Rodney Howar n	F F G G t n rd	Min 24:18 43:25 38:43 44:00 45:00 04:55 23:04 01:35	FG M-A 6-11 13-20 2-4 3-13 3-10 2-3 0-3 0-0 29-64	4-8 (10 3P M-A 2-4 1-1 0-1 1-7 0-4 2-3 0-2 0-0	0-6) FT M-A 0-1 2-4 3-4 8-10 4-4 0-0 0-0 0-0 0-0	Re OR 0 0 1 0 2 0 1	<b>bo</b> <b>D</b> 4 6 7 3 0 0 0 0 1	<b>ands</b> <b>TOT</b> 4 14 6 7 4 0 2 0 2 0	Fou PF 1 2 4 2 3 2 1 4 0	ls . FD 2 4 3 6 3 0 2 0	<b>TP</b> 14 29 7 15 10 6 0 0 0	<b>AS</b> 2 5 1 4 3 1 1 0 17	TO 4 4 1 1 1 1 1 2	<b>ST</b> 1 0 1 2 3 0 2 0 9	<b>Blo</b> BS 0 3 0 1 0 0 0 1 5	Is: N BA 1 1 0 1 0 0 0 0 3	+/- -6 3 3 8 4 5 2 1 4	1 ^{s1} 2 ⁿ¹ OT GN	FG% 3PT% FT% G FG% 3PT% FT% FT% 3PT% FT% FT%	12-26 4-12 3-5 13-32 2-9 5-6 4-6 0-1 9-12 29-64 6-22	46.2% 33.3% 60% 40.6% 22.2% 83.3% 66.7% 0.0% 75% 45.3% 27.3% 73.9%
<b>NO.</b> 4 5 12 0 10 10 1 3 24 <b>Tear</b>	gia Tech - 81 Name Jordan Usher Moses Wright Khalid Moore Jose Alvarado Kyle Sturdivan Bubba Parhan Rodney Howar n als	F F G G t n rd <b>Duke</b>	Min 24:18 43:25 38:43 44:00 45:00 04:55 23:04 01:35 Ga	Cord: 1 FG M-A 6-11 13-20 2-4 3-13 3-10 2-3 0-3 0-0 29-64 29-64	4-8 (10 3P M-A 2-4 1-1 0-1 1-7 0-4 2-3 0-2 0-0 6-22 PC	0-6) FT M-A 0-1 2-4 3-4 8-10 4-4 0-0 0-0 0-0 0-0	Re OR 0 8 0 1 0 2 0 1 12	<b>bo</b> <b>D</b> 4 6 7 3 0 0 0 0 1	<b>ands</b> <b>TOT</b> 4 14 6 7 4 0 2 0 2 0	Fou PF 2 4 2 3 2 1 4 0 18 2	ls . FD 2 2 4 3 6 3 0 2 0 2 0	<b>TP</b> 14 29 7 15 10 6 0 0 81	<b>AS</b> 2 5 1 4 3 1 1 0 17 <b>T</b>	TO 4 4 1 1 1 1 1 1 0 2 15	<b>ST</b> 1 1 2 3 0 2 0 9 sical	<b>Blo</b> <b>Blo</b> <b>Blo</b> <b>0</b> 3 0 1 0 0 1 5 <b>Fou</b>	Is: N BA 1 1 0 1 0 0 0 0 0 3 Is: N	+/- -6 3 8 4 5 2 1 4 ONE	1 ^{s1} 2 ⁿ 01 GM	FG% 3PT% FT% G FG% 3PT% FT% FT% 3PT% FT% FT%	12-26 4-12 3-5 13-32 2-9 5-6 4-6 0-1 9-12 29-64 6-22 17-23	46.2% 33.3% 60% 40.6% 22.2% 83.3% 66.7% 0.0% 75% 45.3% 27.3% 73.9%
<b>NO.</b> 4 5 12 0 10 1 3 24 <b>Tear</b> <b>Tota</b>	gia Tech - 81 Name Jordan Usher Moses Wright Khalid Moore Michael Devoe Jose Avarado Kyle Sturdivan Bubba Parhan Rodney Howar n als gest lead	F F G G G t n rd <b>Duke</b> 6 (1 st 1:26)	Min 24:18 43:25 38:43 44:00 45:00 04:55 23:04 01:35	Cord: 1 FG M-A 6-11 13-20 2-4 3-13 3-10 2-3 0-3 0-0 29-64 29-64 Tech	4-8 (10 3P M-A 2-4 1-1 0-1 1-7 0-4 2-3 0-2 0-0 6-22 TT	FT         M-A           0-1         2-4           3-4         8-10           4-4         0-0           0-0         0-0           17-23	Re OR 0 8 0 1 0 2 0 1 1 12 0 0	<b>bo</b> <b>D</b> 4 6 7 3 0 0 0 0 1	<b>Inds</b> TOT 4 14 6 7 4 0 2 0 2 39	Fou PF 2 4 2 3 2 1 4 0 18 2 5 6 Gal	ls . FD 2 2 4 3 6 3 0 2 0 2 0	<b>TP</b> 14 29 7 15 10 6 0 0 81	<b>AS</b> 2 5 1 4 3 1 1 0 17 <b>T</b>	TO 4 4 1 1 1 1 0 2 15 echn	ST 1 1 2 3 0 2 0 9 9 iical	<b>Blo</b> <b>Blo</b> <b>Blo</b> <b>0</b> 3 0 1 0 0 1 5 <b>Fou</b>	IS: N BA 1 1 0 1 0 0 0 0 0 0 0 0 0 0 0 0 0 0 0	+/- -6 3 8 4 5 2 1 4 ONE	1 ^{s1} 2 ⁿ 01 GM	FG% 3PT% FT% G FG% 3PT% FT% FT% 3PT% FT% FT%	12-26 4-12 3-5 13-32 2-9 5-6 4-6 0-1 9-12 29-64 6-22 17-23	46.2% 33.3% 60% 40.6% 22.2% 83.3% 66.7% 0.0% 75% 45.3% 27.3% 73.9%
<b>NO.</b> 4 5 12 0 10 1 3 24 <b>Tear</b> <b>Tota</b>	gia Tech - 81 Name Jordan Usher Moses Wright Khalid Moore Jose Alvarado Kyle Sturdivan Bubba Parhan Rodney Howar n als	F F G G G t n rd <b>Duke</b> 6 (1 st 1:26)	Min 24:18 43:25 38:43 44:00 45:00 04:55 23:04 01:35	Cord: 1 FG M-A 6-11 13-20 2-4 3-13 3-10 2-3 0-3 0-0 29-64 29-64 Tech	4-8 (10 3P M-A 2-4 1-1 0-1 1-7 0-4 2-3 0-2 0-0 6-22 0-0 Free Previous Construction (Construction (Co	0-6) FT M-A 0-1 2-4 3-4 8-10 4-4 0-0 0-0 0-0 17-23 0-0 0-0 0-0 0-0 0-0 0-0 0-0 0-	Re OR 0 8 0 1 0 2 0 1 12 0 m rs	<b>DR</b> 4 6 7 3 0 0 0 1 27	<b>Inds</b> TOT 4 14 6 7 4 0 2 0 2 39	Fou PF 1 2 4 2 3 2 1 4 0 18 2 1 4 0 18 2 1 1 1 1 1 1 1 1 1 1 1 1 1	Is . PD 2 2 4 3 6 3 0 2 0 2 0	<b>TP</b> 14 29 7 15 10 6 0 0 81	<b>AS</b> 2 5 1 4 3 1 1 0 17 <b>Te</b>	TO 4 4 1 1 1 1 1 2 15 echn	ST 1 0 1 2 0 2 0 9 9 iical by P 1st	Fou Blo BS 0 1 0 0 1 0 0 1 5 Fou erio 2nd	Is: N BA 1 1 0 1 0 0 0 0 0 0 0 0 1 s: N 0 0 0 0 0 0 0 0 0 0 0 0 0 0 0 0 0 0 0	+/- -6 3 3 8 4 5 2 1 4 ONE orin 1 TC	1 ^{s1} 2 ⁿ 01 GM	FG% 3PT% FT% G FG% 3PT% FT% FT% 3PT% FT% FT%	12-26 4-12 3-5 13-32 2-9 5-6 4-6 0-1 9-12 29-64 6-22 17-23	46.2% 33.3% 60% 40.6% 22.2% 83.3% 66.7% 0.0% 75% 45.3% 27.3% 73.9%
NO. 4 5 12 0 10 1 3 24 Tear Tota Bigg	gia Tech - 81 Name Jordan Usher Moses Wright Khalid Moore Michael Devoe Jose Avarado Kyle Sturdivan Bubba Parhan Rodney Howar n als gest lead	F F G G t n rd Duke 6 (1 st 1:26) 10 (1 ^{st OT} 4:4	Min 24:18 43:25 38:43 44:00 45:00 04:55 23:04 01:35	Cord: 1 FG M-A 6-11 13-20 2-4 3-13 3-10 2-3 0-3 0-0 29-64 29-64 Tech	4-8 (10 3P M-A 2-4 1-1 0-1 1-7 0-4 2-3 0-2 0-0 6-22 0-0 Free Previous Construction (Construction (Co	0-6) FT M-A 0-1 2-4 3-4 8-10 4-4 0-0 0-0 0-0 17-23 Dints froumove	Re OR 0 8 0 1 0 2 0 1 12 0 m rs	<b>DR</b> 4 6 7 3 0 0 0 1 27	Inds TOT 4 14 6 7 4 0 2 0 2 39 <b>Duke</b>	Fou PF 1 2 4 2 3 2 1 4 0 18 2 1 4 0 18 2 1 4 0 1 4 0 1 4 0 1 4 0 1 4 0 1 4 1 4 1 4 1 4 1 4 1 4 1 4 1 4 1 4 1 4 1 4 1 4 1 4 1 4 1 4 1 4 1 4 1 4 1 4 1 4 1 4 1 4 1 4 1 4 1 4 1 4 1 4 1 4 1 4 1 4 1 4 1 4 1 4 1 4 1 4 1 4 1 4 1 4 1 4 1 4 1 4 1 4 1 4 1 4 1 4 1 4 1 4 1 4 1 4 1 4 1 4 1 4 1 4 1 4 1 4 1 4 1 4 1 4 1 4 1 4 1 4 1 4 1 4 1 4 1 4 1 4 1 4 1 4 1 4 1 4 1 4 1 4 1 4 1 4 1 4 1 4 1 4 1 4 1 4 1 4 1 4 1 4 1 4 1 4 1 4 1 4 1 4 1 4 1 4 1 4 1 4 1 4 1 4 1 4 1 4 1 4 1 4 1 4 1 4 1 4 1 4 1 4 1 4 1 4 1 4 1 4 1 4 1 4 1 4 1 4 1 1 1 1 1 1 1 1 1 1 1 1 1	Is . PD 2 2 4 3 6 3 0 2	<b>TP</b> 14 29 7 15 10 6 0 0 81	<b>AS</b> 2 5 1 4 3 1 1 0 17 <b>Te</b>	TO 4 4 1 1 1 1 0 2 15 echn	ST 1 1 2 3 0 2 0 9 9 iical	Fou Blo BS 0 1 0 1 0 0 1 5 Fou erio	IS: N BA 1 1 0 1 0 0 0 0 0 0 0 0 0 0 0 0 0 0 0	+/- -6 3 3 8 4 5 2 1 4 ONE orin 1 TC	1 ^{s1} 2 ⁿ 01 GM	FG% 3PT% FT% G FG% 3PT% FT% FT% 3PT% FT% FT%	12-26 4-12 3-5 13-32 2-9 5-6 4-6 0-1 9-12 29-64 6-22 17-23	46.2% 33.3% 60% 40.6% 22.2% 83.3% 66.7% 0.0% 75% 45.3% 27.3% 73.9%
NO. 4 5 12 0 10 1 3 24 Tear Tota Bigg Bes	gia Tech - 81 Name Jordan Usher Moses Wright Khalid Moore Jose Alvarado Kyle Sturdivan Bubba Parhan Rodney Howar n als pest lead t Scoring Run	F F G G t n rd <u>Duke</u> 6 (1 st 1:26) 10 (1 ^{st OT} 4:4	Min 24:18 43:25 38:43 44:00 45:00 04:55 23:04 01:35 8 (2 8 (2 2) 6 (2	Cord: 1 FG M-A 6-11 13-20 2-4 3-13 3-10 2-3 0-3 0-0 29-64 29-64 Tech	4-8 (10 3P M-A 2-4 1-1 0-1 1-7 0-4 2-3 0-2 0-0 6-22 0-0 Fri Science Science Scie	0-6) FT M-A 0-1 2-4 3-4 8-10 4-4 0-0 0-0 0-0 17-23 0-0 0-0 0-0 0-0 0-0 0-0 0-0 0-	Re OR 0 8 0 1 0 1 12 0 1 12 0 0 1 12 0 0 1 12 0 0 1 12 0 0 1 12 0 0 1 12 0 0 1 1 12 0 0 1 12 0 0 1 12 0 0 1 12 0 12 0 12 0 12 0 12 0 12 0 12 0 12 0 12 0 12 0 12 0 12 0 12 0 12 12 12 12 12 12 12 12 12 12	<b>DR</b> 4 6 7 3 0 0 0 1 27	Inds TOT 4 14 6 7 4 0 2 0 2 39 <b>Duke</b> 21 44	Fou PF 1 2 4 2 3 2 1 4 0 18 2 1 4 0 18 2 1 4 0 1 1 4 0 1 1 1 2 1 1 1 1 1 1 1 1 1 1 1 1 1	Is FD 2 4 3 6 3 0 2 0 2 0 2 0 2 0 2 0 2 0 2 0 2 0 2 0 2 0 2 0 2 0 2 0 2 0 2 0 2 0 0 0 0 0 0 0 0 0 0 0 0 0	<b>TP</b> 14 29 7 15 10 6 0 0 81	AS 2 5 1 4 3 1 1 0 17 To Per Du	TO 4 4 1 1 1 1 1 2 15 echn	<b>ST</b> 1 0 1 2 3 0 2 0 9 <b>iical</b> <b>by P</b> <b>1st</b> 34	Fou Blo BS 0 1 0 0 1 0 0 1 5 Fou erio 2nd	Is: N BA 1 1 0 1 0 0 0 0 0 0 0 0 1 s: N 0 0 0 0 0 0 0 0 0 0 0 0 0 0 0 0 0 0 0	+/- -6 3 3 8 4 5 2 1 4 ONE orin 1 TC	1 ^{s1} 2 ⁿ 01 GN	FG% 3PT% FT% G FG% 3PT% FT% FT% 3PT% FT% FT%	12-26 4-12 3-5 13-32 2-9 5-6 4-6 0-1 9-12 29-64 6-22 17-23	46.2% 33.3% 60% 40.6% 22.2% 83.3% 66.7% 0.0% 75% 45.3% 27.3% 73.9%

8:00 PM				
ion: 1:59 ce: 1,229				
Je. 1,225				
Jeff Pon				
Jen Fon				
bd				
50.0%				
28.6%				
83.3%				
60.7%				
33.3%				
66.7%				
55.8%				
30.8%				
72.2%				
ds: 3, 2				
bd				
37.5%				
22.2%				
71.4%				
50.0%				
45.5%				
42.9%				
44.4%				
35.0%				
57.1%				
ds: 2, 0				

GAME NOTES

Gr.



# 2020-21 Georgia Tech Men's Basketball Points-rebounds-assists All games

		_		0	1	2	3	4	5	10	11	12	13	14
Opponent	Date	Score		DEVOE,MICH	STURDIVANT	GIGIBERIA,	PARHAM, BUB	USHER, JORD	WRIGHT,MOS	ALVARADO,J	MAXWELL,TR	MOORE, KHAL	BOYD,COLEM	DIDENKO,DA
GSU	11/25/2020	120-123	Lot4	24-13-3	0-0-0	0-2-0	16-5-2	15-10-1	31-19-2	29-10-4	DNP	5-5-0	DNP	DNP
Mercer	11/27/2020	73-83	L	14-5-3	0-2-1	DNP	12-2-1	11-8-3	20-5-1	8-3-7	DNP	2-2-0	DNP	DNP
vs UK	12/06/2020	79-62	W	0-3-5	15-2-3	DNP	17-2-5	12-2-3	21-7-2	10-3-1	DNP	4-0-1	DNP	DNP
at Nebr	12/09/2020	75-64	W	12-3-0	2-5-1	DNP	7-4-2	6-3-3	13-8-4	24-1-3	DNP	11-8-0	DNP	DNP
at FSU	12/15/2020	61-74	L	21-5-0	5-1-2	0-0-0	0-2-1	12-4-3	12-2-0	7-1-1	DNP	4-5-4	DNP	DNP
FAMU	12/18/2020	74-64	W	15-4-8	0-0-1	2-4-0	13-8-3	6-6-2	24-7-0	11-2-4	DNP	3-4-0	DNP	DNP
DSU	12/20/2020	97-69	W	5-5-5	4-2-2	2-6-1	5-3-1	10-5-6	16-4-3	29-2-5	3-0-0	11-3-1	0-0-0	0-1-0
UNC	12/30/2020	72-67	W	20-2-4	0-0-0	DNP	9-4-3	14-1-2	8-6-1	20-7-7	DNP	1-3-1	DNP	DNP
Wake	01/03/2021	70-54	W	17-4-1	7-1-0	0-1-0	8-3-3	1-8-5	8-6-5	25-4-2	DNP	4-3-1	DNP	0-0-0
Clem	01/20/2021	83-65	W	22-4-6	7-1-2	3-0-0	1-2-3	21-4-3	21-3-3	8-4-4	DNP	DNP	0-0-0	0-0-0
at UVa	01/23/2021	62-64	L	3-2-1	0-1-0	DNP	3-5-0	19-6-1	13-4-2	20-1-8	DNP	4-2-0	DNP	DNP
at Duke	01/26/2021	68-75	L	4-3-1	2-1-2	DNP	6-1-0	9-2-1	12-14-6	26-4-5	DNP	9-2-0	DNP	DNP
FSU	01/30/2021	76-65	W	19-8-5	4-0-1	DNP	DNP	7-4-3	23-7-2	21-2-6	DNP	2-3-1	DNP	DNP
at LOU	02/01/2021	58-74	L	17-9-2	5-0-1	DNP	3-1-0	11-2-2	15-16-3	7-5-4	DNP	0-0-1	DNP	DNP
ND	02/06/2021	82-80	W	19-2-2	4-1-0	DNP	8-3-5	16-1-2	12-8-0	19-6-5	DNP	4-3-0	DNP	DNP
UVa	02/10/2021	49-57	L	2-3-3	1-0-1	DNP	5-3-0	12-3-4	8-6-1	18-3-2	DNP	3-0-0	DNP	DNP
at Clem	02/12/2021	72-74	L	23-2-6	2-3-0	DNP	12-3-1	12-6-2	15-5-1	8-4-0	DNP	0-1-0	DNP	DNP
Pitt	02/14/2021	71-65	W	13-3-3	2-2-3	DNP	11-2-0	2-2-2	24-4-2	12-7-5	DNP	7-1-1	DNP	DNP
at Miami	02/20/2021	87-60	W	29-2-0	5-1-2	2-0-1	3-1-3	8-5-4	14-12-3	16-2-6	DNP	2-4-2	DNP	0-1-0
at Hokies	02/23/2021	69-53	W	12-2-4	3-0-0	0-1-0	3-0-0	6-0-3	26-10-3	13-3-3	DNP	6-5-1	DNP	0-0-0
Syr	02/27/2021	84-77	W	18-6-5	0-0-0	DNP	3-2-0	19-7-7	31-16-2	4-0-6	DNP	9-5-6	DNP	DNP
Duke	03/02/2021	81-77	Wot	15-7-4	6-0-1	DNP	0-2-1	14-4-2	29-14-5	10-4-3	DNP	7-6-1	DNP	DNP
at Wake	03/05/2021	75-63	W	20-5-2	4-1-2	DNP	2-1-0	14-6-1	17-4-3	11-4-5	DNP	1-1-0	DNP	DNP





# 2020-21 Georgia Tech Men's Basketball Points-rebounds-assists All games

Page 2/2 as of Mar 06, 2021

<b>0</b>	<b>D</b> -+-	<b>6</b>		23	24	34	35	45	55
Opponent	Date	Score		MEKA,JORDA	HOWARD,ROD	BROADWAY,N	JAMES,JEHL	MEDLOCK,SH	RICE,MALAC
GSU	11/25/2020	120-123	Lot4	DNP	0-1-0	DNP	DNP	DNP	DNP
Mercer	11/27/2020	73-83	L	0-1-0	6-4-0	DNP	DNP	DNP	DNP
vs UK	12/06/2020	79-62	W	DNP	DNP	DNP	DNP	DNP	DNP
at Nebr	12/09/2020	75-64	W	DNP	DNP	DNP	DNP	DNP	DNP
at FSU	12/15/2020	61-74	L	DNP	DNP	DNP	DNP	DNP	DNP
FAMU	12/18/2020	74-64	W	DNP	0-0-0	DNP	DNP	DNP	DNP
DSU	12/20/2020	97-69	W	DNP	7-1-0	0-0-0	0-1-0	2-0-0	3-0-1
UNC	12/30/2020	72-67	W	DNP	0-0-0	DNP	DNP	DNP	DNP
Wake	01/03/2021	70-54	W	DNP	0-1-0	DNP	DNP	DNP	DNP
Clem	01/20/2021	83-65	W	DNP	0-0-0	0-0-0	0-0-0	0-0-0	DNP
at UVa	01/23/2021	62-64	L	DNP	DNP	DNP	DNP	DNP	DNP
at Duke	01/26/2021	68-75	L	DNP	DNP	DNP	DNP	DNP	DNP
FSU	01/30/2021	76-65	W	DNP	0-2-1	DNP	DNP	DNP	DNP
at LOU	02/01/2021	58-74	L	DNP	0-4-0	DNP	DNP	DNP	DNP
ND	02/06/2021	82-80	W	DNP	0-1-1	DNP	DNP	DNP	DNP
UVa	02/10/2021	49-57	L	DNP	DNP	DNP	DNP	DNP	DNP
at Clem	02/12/2021	72-74	L	DNP	0-0-0	DNP	DNP	DNP	DNP
Pitt	02/14/2021	71-65	W	DNP	0-0-0	DNP	DNP	DNP	DNP
at Miami	02/20/2021	87-60	W	DNP	8-3-1	DNP	0-3-0	DNP	DNP
at Hokies	02/23/2021	69-53	W	DNP	0-0-0	DNP	0-0-0	DNP	DNP
Syr	02/27/2021	84-77	W	DNP	DNP	DNP	DNP	DNP	DNP
Duke	03/02/2021	81-77	Wot	DNP	0-0-0	DNP	DNP	DNP	DNP
at Wake	03/05/2021	75-63	W	DNP	6-5-0	DNP	DNP	DNP	DNP





# 2020-21 Georgia Tech Men's Basketball Team Game-by-Game All games

				Tota		3-Point	ers	Free th	rows		Rebo	ounds								
Opponent	Date	Score		FG-FGA	РСТ	3FG-FGA	РСТ	FT-FTA	PCT	OFF	DEF	тот	AVG	PF	Α	то	BLK	STL	PTS	AVG
Georgia St.	11/25/2020	120-123	Lot4	36-98	.367	7-32	.219	41-59	.695	33	37	70	70.0	29	12	22	4	12	120	120.0
Mercer	11/27/2020	73-83	L	28-61	.459	8-24	.333	9-11	.818	8	27	35	52.5	15	16	15	1	5	73	96.5
vs Kentucky	12/06/2020	79-62	W	31-60	.517	8-21	.381	9-11	.818	4	19	23	42.7	14	20	6	5	15	79	90.7
at Nebraska	12/09/2020	75-64	W	26-58	.448	8-25	.320	15-20	.750	8	26	34	40.5	19	13	9	2	8	75	86.8
at Florida St.	12/15/2020	61-74	L	22-51	.431	5-20	.250	12-15	.800	6	17	23	37.0	17	11	12	2	7	61	81.6
Florida A&M	12/18/2020	74-64	W	27-57	.474	9-22	.409	11-16	.688	12	26	38	37.2	12	18	10	3	4	74	80.3
Delaware St.	12/20/2020	97-69	W	33-60	.550	9-23	.391	22-28	.786	6	29	35	36.9	19	25	9	2	9	97	82.7
North Carolina	12/30/2020	72-67	W	27-51	.529	10-22	.455	8-16	.500	2	23	25	35.4	17	18	13	2	11	72	81.4
Wake Forest	01/03/2021	70-54	W	26-52	.500	9-26	.346	9-14	.643	3	28	31	34.9	13	17	14	4	11	70	80.1
Clemson	01/20/2021	83-65	W	31-54	.574	16-27	.593	5-8	.625	5	14	19	33.3	13	21	10	2	11	83	80.4
at Virginia	01/23/2021	62-64	L	24-53	.453	9-15	.600	5-6	.833	3	22	25	32.5	11	12	6	8	8	62	78.7
at Duke	01/26/2021	68-75	L	28-64	.438	8-24	.333	4-5	.800	5	23	28	32.2	17	15	11	5	8	68	77.8
Florida St.	01/30/2021	76-65	W	25-57	.439	7-24	.292	19-25	.760	10	19	29	31.9	17	19	14	3	14	76	77.7
at Louisville	02/01/2021	58-74	L	22-68	.324	8-27	.296	6-9	.667	12	27	39	32.4	16	13	8	11	5	58	76.3
Notre Dame	02/06/2021	82-80	W	35-60	.583	7-14	.500	5-9	.556	6	21	27	32.1	16	15	9	2	9	82	76.7
Virginia	02/10/2021	49-57	L	18-50	.360	4-21	.190	9-11	.818	3	18	21	31.4	9	11	8	2	6	49	74.9
at Clemson	02/12/2021	72-74	L	26-50	.520	5-19	.263	15-19	.789	4	20	24	30.9	17	10	13	5	9	72	74.8
Pittsburgh	02/14/2021	71-65	W	22-47	.468	6-18	.333	21-23	.913	5	19	24	30.6	12	16	13	2	9	71	74.6
at Miami (FL)	02/20/2021	87-60	W	36-63	.571	11-26	.423	4-4	1.000	8	27	35	30.8	16	22	11	1	10	87	75.2
at Virginia Tech	02/23/2021	69-53	W	26-50	.520	8-20	.400	9-14	.643	7	16	23	30.4	12	14	7	3	9	69	74.9
Syracuse	02/27/2021	84-77	W	33-66	.500	5-18	.278	13-21	.619	16	25	41	30.9	16	26	13	2	9	84	75.3
Duke	03/02/2021	81-77	Wot	29-64	.453	6-22	.273	17-23	.739	12	27	39	31.3	18	17	15	5	9	81	75.6
at Wake Forest	03/05/2021	75-63	W	29-52	.558	4-13	.308	13-18	.722	5	23	28	31.1	15	13	12	2	8	75	75.6
Total		1738		640-1346	.475	177-503	.352	281-385	.730	183	533	716	31.1	360	374	260	78	206	1738	75.6
Opponents		1609		593-1305	.454	165-455	.363	258-367	.703	224	569	793	34.5	350	328	355	63	130	1609	70.0

# Georgia Tech Averages

Games Played	Points/ game	FG Pct	3FG Pct	FT Pct	Rebounds/ game	Assists/ game	Turnovers/ game	Assist/Turnover ratio	Steals/ game	Blocks/ game
23	75.6	47.5	35.2	73.0	31.1	16.3	11.3	1.4	9.0	3.4





# 2020-21 Georgia Tech Men's Basketball Opponents Game-by-Game All games

				Total		3-Point	ers	Free th	rows		Rebo	ounds	;							
Opponent	Date	Score		FG-FGA	РСТ	3FG-FGA	РСТ	FT-FTA	РСТ	OFF	DEF	тот	AVG	PF	Α	то	BLK	STL	PTS	AVG
Georgia St.	11/25/2020	120-123	Lot4	46-95	.484	10-30	.333	21-38	.553	22	36	58	58.0	36	16	20	9	8	123	123.0
Mercer	11/27/2020	73-83	L	27-61	.443	12-25	.480	17-18	.944	7	26	33	45.5	11	22	10	4	8	83	103.0
vs Kentucky	12/06/2020	79-62	W	22-49	.449	8-20	.400	10-11	.909	6	22	28	39.7	13	16	21	1	4	62	89.3
at Nebraska	12/09/2020	75-64	W	23-61	.377	8-23	.348	10-15	.667	15	27	42	40.3	19	14	16	1	3	64	83.0
at Florida St.	12/15/2020	61-74	L	27-51	.529	8-17	.471	12-16	.750	7	22	29	38.0	15	13	13	1	6	74	81.2
Florida A&M	12/18/2020	74-64	W	24-55	.436	7-17	.412	9-13	.692	6	22	28	36.3	13	9	9	0	4	64	78.3
Delaware St.	12/20/2020	97-69	W	23-53	.434	8-26	.308	15-21	.714	6	24	30	35.4	22	12	20	1	4	69	77.0
North Carolina	12/30/2020	72-67	W	25-56	.446	8-20	.400	9-14	.643	10	27	37	35.6	19	17	18	2	7	67	75.8
Wake Forest	01/03/2021	70-54	W	22-53	.415	3-20	.150	7-11	.636	6	25	31	35.1	10	10	18	0	9	54	73.3
Clemson	01/20/2021	83-65	W	25-48	.521	9-18	.500	6-7	.857	9	19	28	34.4	15	16	20	3	6	65	72.5
at Virginia	01/23/2021	62-64	L	25-52	.481	8-18	.444	6-7	.857	6	26	32	34.2	8	14	9	7	2	64	71.7
at Duke	01/26/2021	68-75	L	26-58	.448	5-16	.313	18-22	.818	11	32	43	34.9	10	16	14	3	8	75	72.0
Florida St.	01/30/2021	76-65	W	24-56	.429	3-14	.214	14-23	.609	15	24	39	35.2	22	15	21	3	9	65	71.5
at Louisville	02/01/2021	58-74	L	28-72	.389	7-19	.368	11-17	.647	20	36	56	36.7	13	13	9	3	4	74	71.6
Notre Dame	02/06/2021	82-80	W	32-54	.593	7-18	.389	9-13	.692	5	21	26	36.0	9	20	11	4	5	80	72.2
Virginia	02/10/2021	49-57	L	24-49	.490	7-20	.350	2-2	1.000	5	30	35	35.9	9	16	17	7	2	57	71.3
at Clemson	02/12/2021	72-74	L	24-52	.462	9-18	.500	17-19	.895	9	22	31	35.6	15	13	16	2	4	74	71.4
Pittsburgh	02/14/2021	71-65	W	25-49	.510	7-18	.389	8-15	.533	8	21	29	35.3	19	14	18	1	8	65	71.1
at Miami (FL)	02/20/2021	87-60	W	20-51	.392	5-17	.294	15-21	.714	7	19	26	34.8	5	10	15	2	4	60	70.5
at Virginia Tech	02/23/2021	69-53	W	19-46	.413	5-14	.357	10-14	.714	12	19	31	34.6	15	12	16	3	1	53	69.6
Syracuse	02/27/2021	84-77	W	28-62	.452	7-21	.333	14-19	.737	12	24	36	34.7	17	12	14	3	6	77	70.0
Duke	03/02/2021	81-77	Wot	30-68	.441	7-26	.269	10-17	.588	11	25	36	34.7	20	19	14	3	9	77	70.3
at Wake Forest	03/05/2021	75-63	W	24-54	.444	7-20	.350	8-14	.571	9	20	29	34.5	15	9	16	0	9	63	70.0
Total		1609		593-1305	.454	165-455	.363	258-367	.703	224	569	793	34.5	350	328	355	63	130	1609	70.0
Georgia Tech		1738		640-1346	.475	177-503	.352	281-385	.730	183	533	716	31.1	360	374	260	78	206	1738	75.6

# **Opponents Averages**

Games Played	Points/ game	FG Pct	3FG Pct	FT Pct	Rebounds/ game	Assists/ game	Turnovers/ game	Assist/Turnover ratio	Steals/ game	Blocks/ game
23	70.0	45.4	36.3	70.3	34.5	14.3	15.4	0.9	5.7	2.7





## #0 DEVOE, Michael

				Tota	I	3-Pointe	ers	Free t	nrows		Rebo	ounds	5							
Opponent	Date	GS	MIN	FG-FGA	РСТ	3FG-3FGA	РСТ	FT-FTA	РСТ	OFF	DEF	тот	AVG	PF	Α	T/O	BLK	STL	PTS	AVG
Georgia St.	11/25/2020	*	47:36	9-25	.360	3-12	.250	3-4	.750	5	8	13	13.0	3	3	8	0	0	24	24.0
Mercer	11/27/2020	*	34:15	4-9	.444	2-4	.500	4-5	.800	1	4	5	9.0	4	3	3	0	0	14	19.0
vs Kentucky	12/06/2020	*	31:18	0-6	.000	0-3	.000	0-0	.000	0	3	3	7.0	0	5	1	0	3	0	12.7
at Nebraska	12/09/2020	*	23:19	4-9	.444	2-6	.333	2-2	1.000	0	3	3	6.0	2	0	4	0	1	12	12.5
at Florida St.	12/15/2020	*	34:38	7-15	.467	2-6	.333	5-6	.833	1	4	5	5.8	2	0	4	0	0	21	14.2
Florida A&M	12/18/2020	*	37:33	6-11	.545	2-4	.500	1-2	.500	0	4	4	5.5	1	8	3	1	1	15	14.3
Delaware St.	12/20/2020	*	24:30	2-5	.400	1-3	.333	0-0	.000	1	4	5	5.4	3	5	1	0	1	5	13.0
North Carolina	12/30/2020	*	37:00	7-11	.636	4-7	.571	2-4	.500	0	2	2	5.0	0	4	5	0	0	20	13.9
Wake Forest	01/03/2021	*	32:46	6-14	.429	4-10	.400	1-2	.500	0	4	4	4.9	1	1	4	0	2	17	14.2
Clemson	01/20/2021	*	37:07	8-12	.667	6-7	.857	0-0	.000	0	4	4	4.8	2	6	1	0	3	22	15.0
at Virginia	01/23/2021	*	26:14	1-8	.125	1-3	.333	0-0	.000	0	2	2	4.5	1	1	1	0	0	3	13.9
at Duke	01/26/2021	*	22:49	2-9	.222	0-3	.000	0-0	.000	0	3	3	4.4	2	1	2	0	1	4	13.1
Florida St.	01/30/2021	*	40:00	4-12	.333	3-7	.429	8-12	.667	3	5	8	4.7	2	5	3	0	1	19	13.5
at Louisville	02/01/2021	*	36:20	6-15	.400	3-6	.500	2-2	1.000	3	6	9	5.0	4	2	2	1	0	17	13.8
Notre Dame	02/06/2021	*	34:04	7-9	.778	3-4	.750	2-4	.500	0	2	2	4.8	2	2	1	0	1	19	14.1
Virginia	02/10/2021	*	34:29	1-10	.100	0-5	.000	0-0	.000	0	3	3	4.7	0	3	2	1	0	2	13.4
at Clemson	02/12/2021	*	39:37	7-12	.583	1-3	.333	8-8	1.000	0	2	2	4.5	2	6	3	0	5	23	13.9
Pittsburgh	02/14/2021	*	36:17	3-7	.429	1-4	.250	6-6	1.000	0	3	3	4.4	0	3	1	0	1	13	13.9
at Miami (FL)	02/20/2021	*	29:18	11-16	.688	7-11	.636	0-0	.000	2	0	2	4.3	1	0	3	0	2	29	14.7
at Virginia Tech	02/23/2021	*	36:32	5-14	.357	1-6	.167	1-2	.500	0	2	2	4.2	2	4	2	1	1	12	14.6
Syracuse	02/27/2021	*	38:22	7-16	.438	3-10	.300	1-2	.500	1	5	6	4.3	0	5	2	0	2	18	14.7
Duke	03/02/2021	*	44:00	3-13	.231	1-7	.143	8-10	.800	0	7	7	4.4	3	4	1	1	2	15	14.7
at Wake Forest	03/05/2021	*	33:42	8-10	.800	2-3	.667	2-3	.667	0	5	5	4.4	4	2	1	1	0	20	15.0
Totals		23	791:46	118-268	.440	52-134	.388	56-74	.757	17	85	102	4.4	41	73	58	6	27	344	15.0

Games Played	Minutes/ game	Points/ game	FG Pct	3FG Pct	FT Pct	Rebounds/ game	Assists/ game	Turnovers/ game	Assist/Turnover ratio	Steals/ game	Blocks/ game
23	34.4	15.0	44.0	38.8	75.7	4.4	3.2	2.5	1.3	1.2	0.3





# #1 STURDIVANT, Kyle

				Tot	al	3-Pointe	ers	Free t	hrows		Rebo	unds	5							
Opponent	Date	GS	MIN	FG-FGA	РСТ	3FG-3FGA	РСТ	FT-FTA	РСТ	OFF	DEF	тот	AVG	PF	Α	T/O	BLK	STL	PTS	AVG
Georgia St.	11/25/2020		01:31	0-0	.000	0-0	.000	0-0	.000	0	0	0	0.0	0	0	0	0	0	0	0.0
Mercer	11/27/2020		09:41	0-2	.000	0-1	.000	0-0	.000	1	1	2	1.0	1	1	0	0	0	0	0.0
vs Kentucky	12/06/2020		21:14	5-6	.833	1-2	.500	4-4	1.000	0	2	2	1.3	0	3	1	0	1	15	5.0
at Nebraska	12/09/2020		29:43	1-6	.167	0-2	.000	0-2	.000	0	5	5	2.3	4	1	2	0	0	2	4.3
at Florida St.	12/15/2020		22:36	2-5	.400	0-1	.000	1-1	1.000	0	1	1	2.0	2	2	1	1	0	5	4.4
Florida A&M	12/18/2020		05:14	0-0	.000	0-0	.000	0-0	.000	0	0	0	1.7	0	1	0	0	0	0	3.7
Delaware St.	12/20/2020		15:14	1-4	.250	0-1	.000	2-3	.667	0	2	2	1.7	2	2	1	0	0	4	3.7
North Carolina	12/30/2020		01:25	0-0	.000	0-0	.000	0-0	.000	0	0	0	1.5	0	0	0	0	0	0	3.3
Wake Forest	01/03/2021		11:29	3-5	.600	1-2	.500	0-0	.000	0	1	1	1.4	1	0	1	0	1	7	3.7
Clemson	01/20/2021		16:25	2-4	.500	1-2	.500	2-2	1.000	0	1	1	1.4	0	2	2	0	0	7	4.0
at Virginia	01/23/2021		07:56	0-1	.000	0-0	.000	0-0	.000	0	1	1	1.4	1	0	1	0	0	0	3.6
at Duke	01/26/2021		10:25	1-3	.333	0-0	.000	0-0	.000	0	1	1	1.3	2	2	0	0	0	2	3.5
Florida St.	01/30/2021		15:18	2-3	.667	0-0	.000	0-0	.000	0	0	0	1.2	1	1	2	0	0	4	3.5
at Louisville	02/01/2021		14:48	2-4	.500	0-1	.000	1-1	1.000	0	0	0	1.1	2	1	0	0	1	5	3.6
Notre Dame	02/06/2021		12:23	2-3	.667	0-1	.000	0-0	.000	0	1	1	1.1	1	0	0	0	0	4	3.7
Virginia	02/10/2021		10:33	0-0	.000	0-0	.000	1-2	.500	0	0	0	1.1	1	1	0	0	0	1	3.5
at Clemson	02/12/2021		04:53	1-1	1.000	0-0	.000	0-0	.000	0	3	3	1.2	1	0	0	0	0	2	3.4
Pittsburgh	02/14/2021		10:08	1-4	.250	0-1	.000	0-0	.000	0	2	2	1.2	0	3	1	0	0	2	3.3
at Miami (FL)	02/20/2021		14:30	2-5	.400	1-2	.500	0-0	.000	0	1	1	1.2	1	2	2	0	0	5	3.4
at Virginia Tech	02/23/2021		07:38	1-3	.333	1-2	.500	0-0	.000	0	0	0	1.2	0	0	0	0	0	3	3.4
Syracuse	02/27/2021		04:23	0-0	.000	0-0	.000	0-0	.000	0	0	0	1.1	1	0	0	0	0	0	3.2
Duke	03/02/2021		04:55	2-3	.667	2-3	.667	0-0	.000	0	0	0	1.0	1	1	1	0	0	6	3.4
at Wake Forest	03/05/2021		16:12	1-5	.200	0-0	.000	2-2	1.000	1	0	1	1.0	0	2	0	0	0	4	3.4
Totals		0	268:33	29-67	.433	7-21	.333	13-17	.765	2	22	24	1.0	22	25	15	1	3	78	3.4

Games Played	Minutes/ game	Points/ game	FG Pct	3FG Pct	FT Pct	Rebounds/ game	Assists/ game	Turnovers/ game	Assist/Turnover ratio	Steals/ game	Blocks/ game
23	11.7	3.4	43.3	33.3	76.5	1.0	1.1	0.7	1.7	0.1	0.0





# #2 GIGIBERIA, Saba

				Tot	al	3-Point	ers	Free th	rows		Rebo	und	5							
Opponent	Date	GS	MIN	FG-FGA	РСТ	3FG-3FGA	РСТ	FT-FTA	РСТ	OFF	DEF	тот	AVG	PF	A	T/O	BLK	STL F	TS	AVG
Georgia St.	11/25/2020		05:23	0-0	.000	0-0	.000	0-0	.000	1	1	2	2.0	1	0	0	0	0	0	0.0
at Florida St.	12/15/2020		01:54	0-0	.000	0-0	.000	0-0	.000	0	0	0	1.0	1	0	0	0	0	0	0.0
Florida A&M	12/18/2020		05:35	1-2	.500	0-0	.000	0-0	.000	2	2	4	2.0	4	0	1	0	0	2	0.7
Delaware St.	12/20/2020		10:01	1-6	.167	0-1	.000	0-1	.000	1	5	6	3.0	2	1	0	0	0	2	1.0
Wake Forest	01/03/2021		02:55	0-0	.000	0-0	.000	0-0	.000	0	1	1	2.6	0	0	0	0	0	0	0.8
Clemson	01/20/2021		01:14	1-1	1.000	1-1	1.000	0-0	.000	0	0	0	2.2	1	0	1	0	0	3	1.2
at Miami (FL)	02/20/2021		04:52	1-2	.500	0-0	.000	0-0	.000	0	0	0	1.9	1	1	0	0	0	2	1.3
at Virginia Tech	02/23/2021		00:53	0-0	.000	0-0	.000	0-0	.000	0	1	1	1.8	0	0	0	0	0	0	1.1
Totals		0	32:47	4-11	.364	1-2	.500	0-1	.000	4	10	14	1.8	10	2	2	0	0	9	1.1

Games	Minutes/	Points/	FG Pct	3FG	FT	Rebounds/	Assists/	Turnovers/	Assist/Turnover	Steals/	Blocks/
Played	game	game		Pct	Pct	game	game	game	ratio	game	game
8	4.1	1.1	36.4	50.0	0.0	1.8	0.3	0.3	1.0	0.0	0.0





### #3 PARHAM, Bubba

				Tota	al	3-Point	ers	Free th	nrows	F	Rebo	unds	5							
Opponent	Date	GS	MIN	FG-FGA	РСТ	3FG-3FGA	РСТ	FT-FTA	РСТ	OFF	DEF	тот	AVG	PF	Α	<b>T/O</b>	BLK	STL	PTS	AVG
Georgia St.	11/25/2020		46:44	6-13	.462	1-6	.167	3-5	.600	1	4	5	5.0	3	2	1	0	1	16	16.0
Mercer	11/27/2020		28:07	4-9	.444	2-6	.333	2-2	1.000	1	1	2	3.5	4	1	1	0	2	12	14.0
vs Kentucky	12/06/2020	*	35:59	7-10	.700	3-6	.500	0-0	.000	0	2	2	3.0	2	5	0	0	1	17	15.0
at Nebraska	12/09/2020	*	37:43	1-9	.111	1-8	.125	4-5	.800	1	3	4	3.3	4	2	0	0	3	7	13.0
at Florida St.	12/15/2020	*	16:48	0-2	.000	0-2	.000	0-0	.000	0	2	2	3.0	1	1	1	0	1	0	10.4
Florida A&M	12/18/2020	*	35:40	5-11	.455	3-7	.429	0-0	.000	3	5	8	3.8	2	3	0	0	0	13	10.8
Delaware St.	12/20/2020	*	19:51	1-6	.167	1-4	.250	2-2	1.000	1	2	3	3.7	2	1	0	0	0	5	10.0
North Carolina	12/30/2020	*	27:08	3-4	.750	3-4	.750	0-1	.000	0	4	4	3.8	3	3	1	0	2	9	9.9
Wake Forest	01/03/2021	*	30:28	3-6	.500	2-5	.400	0-0	.000	1	2	3	3.7	4	3	2	0	2	8	9.7
Clemson	01/20/2021	*	38:47	0-3	.000	0-2	.000	1-2	.500	1	1	2	3.5	3	3	0	0	0	1	8.8
at Virginia	01/23/2021	*	40:00	1-2	.500	1-1	1.000	0-0	.000	0	5	5	3.6	2	0	0	0	1	3	8.3
at Duke	01/26/2021	*	25:45	2-4	.500	2-4	.500	0-0	.000	0	1	1	3.4	4	0	0	0	0	6	8.1
at Louisville	02/01/2021		10:50	1-3	.333	1-2	.500	0-0	.000	0	1	1	3.2	0	0	0	0	0	3	7.7
Notre Dame	02/06/2021	*	31:24	3-6	.500	1-3	.333	1-1	1.000	0	3	3	3.2	3	5	0	0	1	8	7.7
Virginia	02/10/2021	*	34:58	1-4	.250	1-3	.333	2-2	1.000	0	3	3	3.2	2	0	0	0	3	5	7.5
at Clemson	02/12/2021	*	38:36	4-9	.444	1-5	.200	3-3	1.000	0	3	3	3.2	4	1	2	0	1	12	7.8
Pittsburgh	02/14/2021		20:31	3-8	.375	3-6	.500	2-2	1.000	1	1	2	3.1	2	0	0	0	1	11	8.0
at Miami (FL)	02/20/2021		21:58	1-5	.200	1-5	.200	0-0	.000	0	1	1	3.0	1	3	0	0	1	3	7.7
at Virginia Tech	02/23/2021		14:41	1-1	1.000	1-1	1.000	0-0	.000	0	0	0	2.8	1	0	0	0	0	3	7.5
Syracuse	02/27/2021		06:39	1-2	.500	1-2	.500	0-0	.000	1	1	2	2.8	2	0	1	0	0	3	7.3
Duke	03/02/2021		23:04	0-3	.000	0-2	.000	0-0	.000	2	0	2	2.8	4	1	1	0	2	0	6.9
at Wake Forest	03/05/2021		27:21	1-4	.250	0-3	.000	0-0	.000	0	1	1	2.7	2	0	1	0	0	2	6.7
Totals		13	613:02	49-124	.395	29-87	.333	20-25	.800	13	46	59	2.7	55	34	11	0	22	147	6.7

Games Played	Minutes/ game	Points/ game	FG Pct	3FG Pct	FT Pct	Rebounds/ game	Assists/ game	Turnovers/ game	Assist/Turnover ratio	Steals/ game	Blocks/ game
22	27.9	6.7	39.5	33.3	80.0	2.7	1.5	0.5	3.1	1.0	0.0





# #4 USHER, Jordan

				Tota	I	3-Pointe	ers	Free t	hrows		Rebo	ound	s							
Opponent	Date	GS	MIN	FG-FGA	РСТ	3FG-3FGA	РСТ	FT-FTA	РСТ	OFF	DEF	тот	AVG	PF	Α	т/о	BLK	STL	PTS	AVG
Georgia St.	11/25/2020	*	39:29	5-11	.455	0-3	.000	5-8	.625	5	5	10	10.0	4	1	4	1	1	15	15.0
Mercer	11/27/2020	*	22:20	5-10	.500	1-3	.333	0-0	.000	1	7	8	9.0	3	3	3	0	0	11	13.0
vs Kentucky	12/06/2020	*	24:36	5-10	.500	2-3	.667	0-0	.000	0	2	2	6.7	5	3	1	1	3	12	12.7
at Nebraska	12/09/2020	*	15:57	3-7	.429	0-1	.000	0-0	.000	0	3	3	5.8	2	3	0	0	1	6	11.0
at Florida St.	12/15/2020	*	26:02	5-9	.556	2-4	.500	0-0	.000	1	3	4	5.4	3	3	3	1	2	12	11.2
Florida A&M	12/18/2020	*	27:48	2-4	.500	0-1	.000	2-4	.500	2	4	6	5.5	2	2	2	1	0	6	10.3
Delaware St.	12/20/2020	*	26:00	3-5	.600	1-3	.333	3-3	1.000	0	5	5	5.4	4	6	1	1	4	10	10.3
North Carolina	12/30/2020	*	30:56	6-13	.462	2-5	.400	0-1	.000	0	1	1	4.9	4	2	1	0	0	14	10.8
Wake Forest	01/03/2021	*	30:38	0-3	.000	0-3	.000	1-2	.500	0	8	8	5.2	3	5	4	4	1	1	9.7
Clemson	01/20/2021	*	27:56	8-12	.667	5-8	.625	0-0	.000	0	4	4	5.1	0	3	2	0	1	21	10.8
at Virginia	01/23/2021	*	38:07	7-11	.636	2-4	.500	3-4	.750	0	6	6	5.2	1	1	0	3	1	19	11.5
at Duke	01/26/2021	*	33:51	4-9	.444	1-4	.250	0-0	.000	1	1	2	4.9	2	1	4	0	3	9	11.3
Florida St.	01/30/2021	*	29:41	3-9	.333	1-5	.200	0-0	.000	1	3	4	4.8	4	3	2	2	1	7	11.0
at Louisville	02/01/2021	*	29:36	4-14	.286	2-7	.286	1-2	.500	0	2	2	4.6	4	2	0	0	1	11	11.0
Notre Dame	02/06/2021	*	27:13	7-12	.583	0-2	.000	2-2	1.000	0	1	1	4.4	4	2	5	1	0	16	11.3
Virginia	02/10/2021	*	35:00	4-9	.444	0-3	.000	4-5	.800	0	3	3	4.3	1	4	0	1	0	12	11.4
at Clemson	02/12/2021	*	37:13	5-9	.556	1-3	.333	1-3	.333	1	5	6	4.4	1	2	3	1	2	12	11.4
Pittsburgh	02/14/2021	*	22:47	1-5	.200	0-2	.000	0-1	.000	0	2	2	4.3	2	2	2	0	4	2	10.9
at Miami (FL)	02/20/2021	*	26:16	3-6	.500	0-1	.000	2-2	1.000	0	5	5	4.3	4	4	3	0	2	8	10.7
at Virginia Tech	02/23/2021	*	25:55	3-5	.600	0-2	.000	0-0	.000	0	0	0	4.1	4	3	1	0	2	6	10.5
Syracuse	02/27/2021	*	39:25	7-11	.636	0-1	.000	5-6	.833	2	5	7	4.2	3	7	4	0	3	19	10.9
Duke	03/02/2021	*	24:18	6-11	.545	2-4	.500	0-1	.000	0	4	4	4.2	2	2	4	0	1	14	11.0
at Wake Forest	03/05/2021	*	27:35	6-11	.545	1-3	.333	1-2	.500	0	6	6	4.3	4	1	2	0	3	14	11.2
Totals		23	668:39	102-206	.495	23-75	.307	30-46	.652	14	85	99	4.3	66	65	51	17	36	257	11.2

Games Played	Minutes/ game	Points/ game	FG Pct	3FG Pct	FT Pct	Rebounds/ game	Assists/ game	Turnovers/ game	Assist/Turnover ratio	Steals/ game	Blocks/ game
23	29.1	11.2	49.5	30.7	65.2	4.3	2.8	2.2	1.3	1.6	0.7





### #5 WRIGHT, Moses

				Tota	I	3-Point	ers	Free th	nrows		Rebo	ounds	5							
Opponent	Date	GS	MIN	FG-FGA	РСТ	3FG-3FGA	РСТ	FT-FTA	РСТ	OFF	DEF	тот	AVG	PF	Α	т/о	BLK	STL	PTS	AVG
Georgia St.	11/25/2020	*	53:51	8-18	.444	1-2	.500	14-22	.636	11	8	19	19.0	5	2	1	0	2	31	31.0
Mercer	11/27/2020	*	38:32	9-15	.600	2-3	.667	0-1	.000	1	4	5	12.0	0	1	3	1	1	20	25.5
vs Kentucky	12/06/2020	*	33:12	9-14	.643	0-0	.000	3-3	1.000	3	4	7	10.3	4	2	1	3	2	21	24.0
at Nebraska	12/09/2020	*	33:32	5-8	.625	1-1	1.000	2-3	.667	4	4	8	9.8	3	4	0	2	1	13	21.3
at Florida St.	12/15/2020	*	33:20	3-6	.500	0-1	.000	6-8	.750	2	0	2	8.2	5	0	1	0	1	12	19.4
Florida A&M	12/18/2020	*	33:06	9-17	.529	0-0	.000	6-8	.750	2	5	7	8.0	2	0	2	0	1	24	20.2
Delaware St.	12/20/2020	*	22:36	7-9	.778	0-1	.000	2-2	1.000	0	4	4	7.4	0	3	2	0	2	16	19.6
North Carolina	12/30/2020	*	39:06	3-10	.300	0-2	.000	2-3	.667	1	5	6	7.3	4	1	2	1	5	8	18.1
Wake Forest	01/03/2021	*	31:60	4-7	.571	0-1	.000	0-1	.000	2	4	6	7.1	2	5	2	0	3	8	17.0
Clemson	01/20/2021	*	38:11	9-15	.600	2-2	1.000	1-2	.500	3	0	3	6.7	2	3	0	2	2	21	17.4
at Virginia	01/23/2021	*	36:42	6-17	.353	1-2	.500	0-0	.000	1	3	4	6.5	2	2	1	5	0	13	17.0
at Duke	01/26/2021	*	40:00	6-17	.353	0-2	.000	0-0	.000	2	12	14	7.1	4	6	1	3	1	12	16.6
Florida St.	01/30/2021	*	38:00	8-15	.533	0-3	.000	7-9	.778	1	6	7	7.1	2	2	1	1	6	23	17.1
at Louisville	02/01/2021	*	40:00	6-17	.353	1-2	.500	2-4	.500	5	11	16	7.7	0	3	1	7	1	15	16.9
Notre Dame	02/06/2021	*	33:55	6-14	.429	0-0	.000	0-0	.000	5	3	8	7.7	1	0	1	1	0	12	16.6
Virginia	02/10/2021	*	30:53	4-11	.364	0-2	.000	0-0	.000	2	4	6	7.6	2	1	2	0	1	8	16.1
at Clemson	02/12/2021	*	29:37	6-7	.857	0-0	.000	3-3	1.000	2	3	5	7.5	4	1	2	4	1	15	16.0
Pittsburgh	02/14/2021	*	35:57	9-13	.692	1-2	.500	5-6	.833	1	3	4	7.3	2	2	3	2	1	24	16.4
at Miami (FL)	02/20/2021	*	27:07	7-9	.778	0-0	.000	0-0	.000	3	9	12	7.5	2	3	0	1	1	14	16.3
at Virginia Tech	02/23/2021	*	36:55	9-11	.818	1-1	1.000	7-11	.636	3	7	10	7.7	3	3	1	1	0	26	16.8
Syracuse	02/27/2021	*	40:00	14-25	.560	0-0	.000	3-7	.429	9	7	16	8.0	2	2	2	1	2	31	17.5
Duke	03/02/2021	*	43:25	13-20	.650	1-1	1.000	2-4	.500	8	6	14	8.3	4	5	4	3	0	29	18.0
at Wake Forest	03/05/2021	*	32:32	7-12	.583	0-0	.000	3-5	.600	1	3	4	8.1	3	3	4	0	1	17	18.0
Totals		23	822:29	167-307	.544	11-28	.393	68-102	.667	72	115	187	8.1	58	54	37	38	35	413	18.0

Games Played	Minutes/ game	Points/ game	FG Pct	3FG Pct	FT Pct	Rebounds/ game	Assists/ game	Turnovers/ game	Assist/Turnover ratio	Steals/ game	Blocks/ game
23	35.8	18.0	54.4	39.3	66.7	8.1	2.3	1.6	1.5	1.5	1.7





# #10 ALVARADO, Jose

				Tota	I	3-Pointe	ers	Free t	hrows		Rebo	ound	s							
Opponent	Date	GS	MIN	FG-FGA	РСТ	3FG-3FGA	РСТ	FT-FTA	РСТ	OFF	DEF	тот	AVG	PF	Α	т/о	BLK	STL	PTS	AVG
Georgia St.	11/25/2020	*	58:22	8-24	.333	2-7	.286	11-12	.917	5	5	10	10.0	5	4	4	0	6	29	29.0
Mercer	11/27/2020	*	30:46	3-6	.500	1-4	.250	1-1	1.000	1	2	3	6.5	3	7	1	0	1	8	18.5
vs Kentucky	12/06/2020	*	38:49	4-9	.444	1-5	.200	1-2	.500	1	2	3	5.3	2	1	2	1	2	10	15.7
at Nebraska	12/09/2020	*	27:10	7-12	.583	3-5	.600	7-8	.875	0	1	1	4.3	4	3	2	0	0	24	17.8
at Florida St.	12/15/2020	*	38:13	3-7	.429	1-3	.333	0-0	.000	0	1	1	3.6	3	1	2	0	2	7	15.6
Florida A&M	12/18/2020	*	30:38	3-10	.300	3-8	.375	2-2	1.000	0	2	2	3.3	1	4	1	0	2	11	14.8
Delaware St.	12/20/2020	*	27:57	11-14	.786	4-5	.800	3-3	1.000	1	1	2	3.1	3	5	3	0	2	29	16.9
North Carolina	12/30/2020	*	36:21	8-10	.800	1-3	.333	3-5	.600	0	7	7	3.6	2	7	3	0	3	20	17.3
Wake Forest	01/03/2021	*	35:49	9-14	.643	2-4	.500	5-5	1.000	0	4	4	3.7	0	2	0	0	1	25	18.1
Clemson	01/20/2021	*	33:41	3-7	.429	1-5	.200	1-2	.500	0	4	4	3.7	3	4	3	0	5	8	17.1
at Virginia	01/23/2021	*	38:53	7-12	.583	4-5	.800	2-2	1.000	0	1	1	3.5	4	8	2	0	6	20	17.4
at Duke	01/26/2021	*	40:00	10-15	.667	3-5	.600	3-3	1.000	1	3	4	3.5	2	5	3	0	3	26	18.1
Florida St.	01/30/2021	*	40:00	8-16	.500	3-7	.429	2-2	1.000	1	1	2	3.4	3	6	2	0	6	21	18.3
at Louisville	02/01/2021	*	37:25	3-11	.273	1-6	.167	0-0	.000	1	4	5	3.5	2	4	3	0	2	7	17.5
Notre Dame	02/06/2021	*	40:00	8-13	.615	3-4	.750	0-0	.000	0	6	6	3.7	3	5	1	0	6	19	17.6
Virginia	02/10/2021	*	40:00	7-12	.583	2-5	.400	2-2	1.000	0	3	3	3.6	1	2	4	0	1	18	17.6
at Clemson	02/12/2021	*	36:54	3-11	.273	2-7	.286	0-2	.000	1	3	4	3.6	0	0	1	0	0	8	17.1
Pittsburgh	02/14/2021	*	32:42	3-6	.500	0-1	.000	6-6	1.000	2	5	7	3.8	1	5	3	0	2	12	16.8
at Miami (FL)	02/20/2021	*	28:01	6-8	.750	2-4	.500	2-2	1.000	0	2	2	3.7	1	6	2	0	3	16	16.7
at Virginia Tech	02/23/2021	*	38:37	5-10	.500	3-5	.600	0-0	.000	1	2	3	3.7	1	3	1	0	5	13	16.6
Syracuse	02/27/2021	*	36:53	1-4	.250	0-1	.000	2-2	1.000	0	0	0	3.5	5	6	2	0	1	4	16.0
Duke	03/02/2021	*	45:00	3-10	.300	0-4	.000	4-4	1.000	1	3	4	3.5	2	3	1	0	3	10	15.7
at Wake Forest	03/05/2021	*	37:18	4-7	.571	1-3	.333	2-2	1.000	1	3	4	3.6	0	5	3	0	4	11	15.5
Totals		23	849:29	127-248	.512	43-106	.406	59-67	.881	17	65	82	3.6	51	96	49	1	66	356	15.5

Games Played	Minutes/ game	Points/ game	FG Pct	3FG Pct	FT Pct	Rebounds/ game	Assists/ game	Turnovers/ game	Assist/Turnover ratio	Steals/ game	Blocks/ game
23	36.9	15.5	51.2	40.6	88.1	3.6	4.2	2.1	2.0	2.9	0.0





## #11 MAXWELL, Tristan

	1 : :			Tota	al	3-Pointe	ers	Free t	hrows		Rebo	unds	5						
Opponent	Date	GS	MIN	FG-FGA	РСТ	3FG-3FGA	РСТ	FT-FTA	РСТ	OFF	DEF	тот	AVG	PF A	<b>T/O</b>	BLK	STL	PTS /	AVG
Delaware St.	12/20/2020		08:12	0-2	.000	0-2	.000	3-3	1.000	0	0	0	0.0	0 0	0	0	0	3	3.0
Totals		0	08:12	0-2	.000	0-2	.000	3-3	1.000	0	0	0	0.0	0 0	0	0	0	3	3.0

Games	Minutes/	Points/	FG	3FG	FT Pct	Rebounds/	Assists/	Turnovers/	Assist/Turnover	Steals/	Blocks/
Played	game	game	Pct	Pct		game	game	game	ratio	game	game
1	8.2	3.0	0.0	0.0	100.0	0.0	0.0	0.0	0.0	0.0	0.0





#### #12 MOORE, Khalid

				Tot	al	3-Point	ers	Free th	nrows		Rebo	unds	5							
Opponent	Date	GS	MIN	FG-FGA	РСТ	3FG-3FGA	РСТ	FT-FTA	РСТ	OFF	DEF	тот	AVG	PF	Α	T/O	BLK	STL	PTS	AVG
Georgia St.	11/25/2020		29:37	0-6	.000	0-2	.000	5-8	.625	1	4	5	5.0	4	0	2	2	2	5	5.0
Mercer	11/27/2020		14:23	1-4	.250	0-3	.000	0-0	.000	1	1	2	3.5	0	0	1	0	1	2	3.5
vs Kentucky	12/06/2020		14:52	1-5	.200	1-2	.500	1-2	.500	0	0	0	2.3	1	1	0	0	3	4	3.7
at Nebraska	12/09/2020		32:36	5-7	.714	1-2	.500	0-0	.000	3	5	8	3.8	0	0	0	0	2	11	5.5
at Florida St.	12/15/2020		26:29	2-7	.286	0-3	.000	0-0	.000	0	5	5	4.0	0	4	0	0	1	4	5.2
Florida A&M	12/18/2020		23:06	1-2	.500	1-2	.500	0-0	.000	1	3	4	4.0	0	0	0	1	0	3	4.8
Delaware St.	12/20/2020		21:43	2-3	.667	2-2	1.000	5-6	.833	1	2	3	3.9	1	1	1	0	0	11	5.7
North Carolina	12/30/2020		20:32	0-1	.000	0-1	.000	1-2	.500	0	3	3	3.8	3	1	1	1	1	1	5.1
Wake Forest	01/03/2021		19:09	1-2	.500	0-1	.000	2-4	.500	0	3	3	3.7	1	1	1	0	1	4	5.0
at Virginia	01/23/2021		12:09	2-2	1.000	0-0	.000	0-0	.000	0	2	2	3.5	0	0	1	0	0	4	4.9
at Duke	01/26/2021		27:10	3-7	.429	2-6	.333	1-2	.500	0	2	2	3.4	1	0	1	2	0	9	5.3
Florida St.	01/30/2021	*	32:24	0-2	.000	0-2	.000	2-2	1.000	0	3	3	3.3	4	1	3	0	0	2	5.0
at Louisville	02/01/2021	*	21:27	0-4	.000	0-3	.000	0-0	.000	0	0	0	3.1	2	1	0	0	0	0	4.6
Notre Dame	02/06/2021		14:09	2-3	.667	0-0	.000	0-2	.000	0	3	3	3.1	1	0	1	0	1	4	4.6
Virginia	02/10/2021		14:07	1-4	.250	1-3	.333	0-0	.000	0	0	0	2.9	2	0	0	0	1	3	4.5
at Clemson	02/12/2021		06:02	0-1	.000	0-1	.000	0-0	.000	0	1	1	2.8	2	0	1	0	0	0	4.2
Pittsburgh	02/14/2021	*	37:35	2-3	.667	1-2	.500	2-2	1.000	1	0	1	2.6	4	1	2	0	0	7	4.4
at Miami (FL)	02/20/2021	*	23:47	1-4	.250	0-2	.000	0-0	.000	0	4	4	2.7	1	2	1	0	0	2	4.2
at Virginia Tech	02/23/2021	*	33:58	2-6	.333	1-3	.333	1-1	1.000	1	4	5	2.8	0	1	1	1	1	6	4.3
Syracuse	02/27/2021	*	34:18	3-8	.375	1-4	.250	2-4	.500	2	3	5	3.0	3	6	0	1	1	9	4.6
Duke	03/02/2021	*	38:43	2-4	.500	0-1	.000	3-4	.750	0	6	6	3.1	2	1	1	0	1	7	4.7
at Wake Forest	03/05/2021	*	16:13	0-1	.000	0-1	.000	1-2	.500	0	1	1	3.0	0	0	1	0	0	1	4.5
Totals		8	514:28	31-86	.360	11-46	.239	26-41	.634	11	55	66	3.0	32	21	19	8	16	99	4.5

Games Played	Minutes/ game	Points/ game	FG Pct	3FG Pct	FT Pct	Rebounds/ game	Assists/ game	Turnovers/ game	Assist/Turnover ratio	Steals/ game	Blocks/ game
22	23.4	4.5	36.0	23.9	63.4	3.0	1.0	0.9	1.1	0.7	0.4





## #14 DIDENKO, David

					al	3-Point	ers	Free th	rows		Rebou	nds	5							
Opponent	Date	GS	MIN	FG-FGA	РСТ	3FG-3FGA	РСТ	FT-FTA	РСТ	OFF	DEF T	ΌТ	AVG	PF	ΑT	/O B	LK	STL I	ידs /	AVG
Delaware St.	12/20/2020		02:15	0-1	.000	0-1	.000	0-0	.000	0	1	1	1.0	0	0	0	0	0	0	0.0
Wake Forest	01/03/2021		01:07	0-0	.000	0-0	.000	0-0	.000	0	0	0	0.5	0	0	0	0	0	0	0.0
Clemson	01/20/2021		01:04	0-0	.000	0-0	.000	0-0	.000	0	0	0	0.3	0	0	0	0	0	0	0.0
at Miami (FL)	02/20/2021		03:48	0-1	.000	0-1	.000	0-0	.000	0	1	1	0.5	0	0	0	0	0	0	0.0
at Virginia Tech	02/23/2021		00:53	0-0	.000	0-0	.000	0-0	.000	0	0	0	0.4	0	0	0	0	0	0	0.0
Totals		0	09:07	0-2	.000	0-2	.000	0-0	.000	0	2	2	0.4	0	0	0	0	0	0	0.0

Games	Minutes/	Points/	FG	3FG	FT	Rebounds/	Assists/	Turnovers/	Assist/Turnover	Steals/	Blocks/
Played	game	game	Pct	Pct	Pct	game	game	game	ratio	game	game
5	1.8	0.0	0.0	0.0	0.0	0.4	0.0	0.0	0.0	0.0	





## #24 HOWARD, Rodney

				Tot	al	3-Pointe	ers	Free t	hrows		Rebo	unds	5							
Opponent	Date	GS	MIN	FG-FGA	РСТ	3FG-3FGA	РСТ	FT-FTA	РСТ	OFF	DEF	тот	AVG	PF	<b>A</b> 1	0/۲	BLK	STL	PTS	AVG
Georgia St.	11/25/2020	*	08:30	0-1	.000	0-0	.000	0-0	.000	0	1	1	1.0	4	0	1	1	0	0	0.0
Mercer	11/27/2020	*	13:52	2-5	.400	0-0	.000	2-2	1.000	0	4	4	2.5	0	0	2	0	0	6	3.0
Florida A&M	12/18/2020		01:21	0-0	.000	0-0	.000	0-0	.000	0	0	0	1.7	0	0	0	0	0	0	2.0
Delaware St.	12/20/2020		10:01	3-3	1.000	0-0	.000	1-3	.333	0	1	1	1.5	2	0	0	1	0	7	3.3
North Carolina	12/30/2020		07:32	0-2	.000	0-0	.000	0-0	.000	0	0	0	1.2	1	0	0	0	0	0	2.6
Wake Forest	01/03/2021		03:39	0-1	.000	0-0	.000	0-0	.000	0	1	1	1.2	1	0	0	0	0	0	2.2
Clemson	01/20/2021		03:34	0-0	.000	0-0	.000	0-0	.000	0	0	0	1.0	2	0	1	0	0	0	1.9
Florida St.	01/30/2021		04:37	0-0	.000	0-0	.000	0-0	.000	1	1	2	1.1	1	1	0	0	0	0	1.6
at Louisville	02/01/2021		09:34	0-0	.000	0-0	.000	0-0	.000	1	3	4	1.4	2	0	0	3	0	0	1.4
Notre Dame	02/06/2021		06:52	0-0	.000	0-0	.000	0-0	.000	0	1	1	1.4	1	1	0	0	0	0	1.3
at Clemson	02/12/2021		07:08	0-0	.000	0-0	.000	0-0	.000	0	0	0	1.3	3	0	0	0	0	0	1.2
Pittsburgh	02/14/2021		04:03	0-1	.000	0-0	.000	0-0	.000	0	0	0	1.2	1	0	0	0	0	0	1.1
at Miami (FL)	02/20/2021		16:35	4-7	.571	0-0	.000	0-0	.000	1	2	3	1.3	3	1	0	0	1	8	1.6
at Virginia Tech	02/23/2021		03:05	0-0	.000	0-0	.000	0-0	.000	0	0	0	1.2	0	0	0	0	0	0	1.5
Duke	03/02/2021		01:35	0-0	.000	0-0	.000	0-0	.000	0	0	0	1.1	0	0	0	1	0	0	1.4
at Wake Forest	03/05/2021		09:07	2-2	1.000	0-0	.000	2-2	1.000	1	4	5	1.4	2	0	0	1	0	6	1.7
Totals		2	111:04	11-22	.500	0-0	.000	5-7	.714	4	18	22	1.4	23	3	4	7	1	27	1.7

Games Played	Minutes/ game	Points/ game	FG Pct	3FG Pct	FT Pct	Rebounds/ game	Assists/ game	Turnovers/ game	Assist/Turnover ratio	Steals/ game	Blocks/ game
16	6.9	1.7	50.0	0.0	71.4	1.4	0.2	0.3	0.8	0.1	0.4





#### Georgia Tech - Game Highs

deorgia rechi - Game ringiis			
POINTS	120		Georgia St. (11/25/2020)
	97		Delaware St. (12/20/2020)
	87		at Miami (FL) (02/20/2021)
	84		Syracuse (02/27/2021)
	83		Clemson (01/20/2021)
FIELD GOALS MADE	36		at Miami (FL) (02/20/2021)
	36		Georgia St. (11/25/2020)
FIELD GOAL ATTEMPTS	98		Georgia St. (11/25/2020)
	68		at Louisville (02/01/2021)
FIELD GOAL PERCENTAGE	.583	(35-60)	Notre Dame (02/06/2021)
	.574	(31-54)	Clemson (01/20/2021)
3 PT FG MADE	16		Clemson (01/20/2021)
	11		at Miami (FL) (02/20/2021)
3 PT FG ATTEMPTS	32		Georgia St. (11/25/2020)
	27		at Louisville (02/01/2021)
	27		Clemson (01/20/2021)
3 PT FG PERCENTAGE	.600		at Virginia (01/23/2021)
	.593	(16-27)	Clemson (01/20/2021)
FREE THROWS MADE	41		Georgia St. (11/25/2020)
	22		Delaware St. (12/20/2020)
FREE THROW ATTEMPTS	59		Georgia St. (11/25/2020)
	28		Delaware St. (12/20/2020)
FREE THROW PERCENTAGE	1.000	(4-4)	at Miami (FL) (02/20/2021)
	.913	(21-23)	Pittsburgh (02/14/2021)
REBOUNDS	70		Georgia St. (11/25/2020)
	41		Syracuse (02/27/2021)
ASSISTS	26		Syracuse (02/27/2021)
	25		Delaware St. (12/20/2020)
STEALS	15		vs Kentucky (N) (12/06/2020)
	14		Florida St. (01/30/2021)
BLOCKED SHOTS	11		at Louisville (02/01/2021)
	8		at Virginia (01/23/2021)
TURNOVERS	22		Georgia St. (11/25/2020)
	15		Duke (03/02/2021)
	15		Mercer (11/27/2020)
FOULS	29		Georgia St. (11/25/2020)
	19		Delaware St. (12/20/2020)
	19		at Nebraska (12/09/2020)





## Opponent - Game Highs

POINTS         123         Georgia St. (11/27/2020)           83         Mercer (11/27/2020)           84         Motre Dame (02/06/201)           77         Duke (03/02/201)           77         Duke (03/02/201)           78         Syracuse (02/07/2021)           FIELD GOAL ATTEMPTS         2           72         Georgia St. (11/25/2020)           72         at Louisville (02/01/2021)           FIELD GOAL PERCENTAGE         .59           .59         (22-54)         Notre Dame (02/06/2021)           FIELD GOAL PERCENTAGE         .59         (22-51)           .59         (22-51)         at Louisville (02/01/2021)           .59         (22-51)         at Louisville (02/01/2021)           .50         Georgia St. (11/25/2020)         .50           .50         Georgia St. (11/25/2020)           .50         (9-18)         at Clemson (02/12/2021)           .500         (9-18)         at Duke (01/26/2021)           .500         (9-18)         at Duke (01/26/2021)           .501         (9-18)         at Duke (01/26/2021)           .501         (9-18)         at Duke (01/26/2021)           .502         Georgia St. (11/25/2020)           .51 <th>opponent - danie myns</th> <th></th> <th></th> <th></th>	opponent - danie myns			
80         Notre Dame (02/06/2021)           77         Duke (03/02/2021)           77         Syracuse (02/27/2021)           FIELD GOAL S MADE         46         Georgia St. (11/25/2020)           72         Abtre Dame (02/06/2021)         Notre Dame (02/06/2021)           FIELD GOAL ATTEMPTS         95         Georgia St. (11/25/2020)           72         at Louisville (02/01/2021)         Field GOAL PERCENTAGE         .593           39 TF G MADE         12         Mercer (11/27/2020)           3 PT FG ATTEMPTS         30         Georgia St. (11/25/2020)           3 PT FG PERCENTAGE         .500         (9-18)         at Louisville (02/01/2021)           72         at Duke (03/02/2021)         Duke (03/02/2021)         Duke (03/02/2021)           73         FF G PERCENTAGE         .500         (9-18)         at Cluesmon (02/12/2021)           74         Ceorgia St. (11/25/2020)         Duke (03/02/201)         FRE THROWS MADE         23         Florida St. (10/30/2021)           75         REBOUNDS         28         Georgia St. (11/25/2020)         Georgia St. (11/25/2020)           76         .200         (22)         Virginin (02/10/2021)         Georgia St. (11/25/2020)           77         .201         Mercer (11/27/2020)         <	POINTS			
77Duke (03/02/2021) Syracuse (02/71/021)FIELD GOALS MADE4632Notre Dame (02/06/2021)FIELD GOAL ATTEMPTS9595Georgia St. (11/25/2020)72at Louisville (02/01/2021)FIELD GOAL PERCENTAGE.59332(27-51)3 PT FG MADE123 PT FG MADE103 PT FG MADE103 PT FG ATTEMPTS303 Georgia St. (11/25/2020)3 PT FG PERCENTAGE.5003 PT FG PERCENTAGE.214 Clemson (01/20/2021)5 FREE THROW ATTEMPTS.383 Georgia St. (11/25/2020)5 REE UNOW SMADE.215 Georgia St. (11/25/2020)5 Georgia St. (11/25/2020)5 ST.225 Georgia St. (11/25/2020)5 STEALS.386 Georgia St. (11/25/2020)5 STEALS.396 Georgia St. (11/25/2020)7 STEALS.308 CECKED SHOTS.307 CHUROVERS.317 CHUROVERS.317 CHUROVERS.317 CHUROVERS.317 CHUROVERS.317 CHUROVERS.317 CHUROVERS.317 CHUROVERS.31		1		
77         Syracuse (02/27/2021)           FIELD GOALS MADE         46         Georgia St. (11/25/2020)           32         Notre Dame (02/06/2021)           FIELD GOAL ATTEMPTS         95         Georgia St. (11/25/2020)           32         Varter Dame (02/06/2021)           FIELD GOAL PERCENTAGE         593         (22-54)           3 PT FG MADE         12         Mercer (11/27/2020)           3 PT FG MADE         12         Mercer (11/27/2020)           3 PT FG ATTEMPTS         30         Georgia St. (11/25/2020)           3 PT FG PERCENTAGE         .500         (9-18)         at Clemson (02/12/2021)           26         Delaware St. (12/20/0200)         Datke (03/12/2021)         10           77         45         Georgia St. (11/25/2020)         10           3 PT FG PERCENTAGE         .500         (9-18)         at Clemson (02/12/2021)           78         Georgia St. (11/25/2020)         11         11           78         Georgia St. (11/25/2020)         11         11           79         At Duke (01/26/2021)         11         11           79         Georgia St. (11/25/2020)         11         11           70         (12-2)         Virginia (02/10/02021)         11     <		1		Notre Dame (02/06/2021)
FIELD GOALS MADE         46         Georgia St. (11/25/2020) Notre Dame (02/06/2021)           FIELD GOAL ATTEMPTS         95         Georgia St. (11/25/2020) at Louisville (02/01/2021)           FIELD GOAL PERCENTAGE         553         (32-54)         Notre Dame (02/06/2021)           FIELD GOAL PERCENTAGE         .529         (27-51)         at Florida St. (11/25/2020)           3 PT FG MADE         12         Mercer (11/27/2020)           3 PT FG ATTEMPTS         30         Georgia St. (11/25/2020)           26         Duke (03/02/2021)         Delaware St. (12/20/2020)           3 PT FG PERCENTAGE         .500         (9-18)           500         (9-18)         at Clemson (01/27/2021)           FREE THROWS MADE         21         Georgia St. (11/25/2020)           18         at Duke (01/22/021)         10           FREE THROW ATTEMPTS         38         Georgia St. (11/25/2020)           19         at Duke (01/20/2021)         10           FREE THROW ATTEMPTS         38         Georgia St. (11/25/2020)           19         At Duke (01/20/2021)         10           FREE THROW PERCENTAGE         1.000         (2-2)         Virginia (02/10/2021)           STES         22         Virginia (02/20/2020)         10		77		Duke (03/02/2021)
32         Notre Dame (02/06/2021)           FIELD GOAL ATTEMPTS         95         Georgia St. (11/25/2020)           72         at Louisville (02/01/2021)           FIELD GOAL PERCENTAGE         .593         (32-54)         Notre Dame (02/06/2021)           3 PT FG MADE         .22         (27-51)         at Florida St. (12/15/2020)           3 PT FG MADE         12         Mercer (11/27/2020)           3 PT FG ATTEMPTS         30         Georgia St. (11/25/2020)           3 PT FG PERCENTAGE         .500         (9-18)         at Clemson (02/12/2021)           3 PT FG PERCENTAGE         .500         (9-18)         at Clemson (02/12/2021)           FREE THROWS MADE         21         Georgia St. (11/25/2020)           5 FREE THROW ATTEMPTS         38         Georgia St. (11/25/2020)           7 Ford AS C. (11/25/2020)         18         at Duke (01/26/2021)           FREE THROW ATTEMPTS         .23         Florida St. (01/30/2021)           FREE THROW PERCENTAGE         1.000         (2-2)         Virginia (02/10/2021)           ASSISTS         .23         Florida St. (01/30/2021)		77		Syracuse (02/27/2021)
FIELD GOAL ATTEMPTS         95         Georgia St. (11/25/2020) at Louisville (02/01/2021)           FIELD GOAL PERCENTAGE         .593         (32-54)         Notre Dame (02/06/2021)           3 PT FG MADE         12         Mercer (11/27/2020)           3 PT FG ATTEMPTS         30         Georgia St. (11/25/2020)           3 PT FG ATTEMPTS         30         Georgia St. (11/25/2020)           3 PT FG PERCENTAGE         .500         (9-18)           3 PT FG PERCENTAGE         .500         (9-18)           500         (9-18)         At Clemson (01/20/2021)           7         Delaware St. (11/25/2020)         Clemson (01/20/2021)           7         St. (11/25/2020)         Clemson (01/20/2021)           7         Virginia (02/06/2021)         Florida St. (11/25/2020)           7         Virginia (02/10/2021)         Florida St. (11/25/2020)           7         Virginia (02/10/2021)         Florida St. (01/30/2021)           7         Statt Data St. (01/20/2021)         Statt Data St. (01/20/2021)           7         Statt Data St. (01/20/2021)         Statt Data St. (01/20/2021)           7         Statt Data St. (01/20/2021)         Statt Data St. (01/20/2021)           7         Statt Data St. (01/20/2021)         Statt Data St. (01/20/2021)	FIELD GOALS MADE	46		Georgia St. (11/25/2020)
72at Louisville (02/01/2021)FIELD GOAL PERCENTAGE.593(32-54)Notre Dame (02/06/2021).529(27-51)at Florida 5t. (12/15/2020)3 PT FG MADE10Georgia 5t. (11/25/2020)3 PT FG ATTEMPTS30Georgia 5t. (11/25/2020)3 PT FG PERCENTAGE.500(9-18)3 PT FG PERCENTAGE.500(9-18)4 Clemson (02/12/2021).500(9-18)5 Clemson (01/20/2021).500(9-18)5 Clemson (01/20/2021).500.5005 Clemson (01/20/2021).5005 Clemson		32		Notre Dame (02/06/2021)
FIELD GOAL PERCENTAGE         .593         (32-54)         Notre Dame (02/06/2021)           3 PT FG MADE         12         Mercer (11/27/2020)           3 PT FG MADE         12         Mercer (11/27/2020)           3 PT FG ATTEMPTS         30         Georgia St. (11/25/2020)           26         Delaware St. (12/20/2020)         Duke (03/02/2021)           26         Delaware St. (12/20/2020)         Elemson (02/12/2021)           27         Georgia St. (11/25/2020)         Elemson (02/12/2021)           28         TCP/00/2021)         Elemson (02/12/2021)           29         FREE THROWS MADE         21         Georgia St. (11/25/2020)           18         at Duke (01/26/2021)         Elemson (02/10/2021)           FREE THROW ATTEMPTS         38         Georgia St. (11/25/2020)           18         at Duke (01/26/2021)         Elemson (02/10/2021)           FREE THROW PERCENTAGE         1.000         (2-2)         Virginia (02/10/2021)           9         Stistrs         22         Mercer (11/27/2020)           7         At Substrille (02/06/2021)         Stistrs         22           8         Georgia St. (11/25/2020)         Stistrs         22           9         At Werce Forest (03/07/2021)         Stistrs	FIELD GOAL ATTEMPTS	95		Georgia St. (11/25/2020)
529         (27.51)         at Florida St. (12/15/2020)           3 PT FG MADE         12         Mercer (11/27/2020)           10         Georgia St. (11/25/2020)           3 PT FG ATTEMPTS         26         Duke (03/02/2021)           26         Delaware St. (12/20/2020)           3 PT FG PERCENTAGE         .500         (9-18)         at Clemson (02/12/2021)           FREE THROWS MADE         21         Georgia St. (11/25/2020)           FREE THROW ATTEMPTS         38         Georgia St. (11/25/2020)           FREE THROW ATTEMPTS         38         Georgia St. (11/25/2020)           FREE THROW PERCENTAGE         10         (2-2)         Virginia (02/10/2021)           FREE THROW PERCENTAGE         10.000         (2-2)         Virginia (02/10/2021)           FREE THROW PERCENTAGE         10.000         (2-2)         Virginia (02/10/2021)           REBOUNDS         58         Georgia St. (11/25/2020)           55         41000000000000000000000000000000000000		72		at Louisville (02/01/2021)
3 PT FG MADE         12         Mercer (11/27/2020)           3 PT FG ATTEMPTS         30         Georgia St. (11/25/2020)           26         Duke (03/02/2021)         26           3 PT FG PERCENTAGE         .500         (9-18)         at Clemson (02/12/2021)           3 FF FG PERCENTAGE         .500         (9-18)         at Clemson (02/12/2021)           FREE THROWS MADE         21         Georgia St. (11/25/2020)           FREE THROW ATTEMPTS         38         Georgia St. (11/25/2020)           FREE THROW PERCENTAGE         1.000         (2-2)         Virginia (02/10/2021)           ASSISTS         22         Mercer (11/27/2020)           STEALS         9         at Uwke Forest (03/05/2021)           9         Duke (03/02/2021)         9           9         Duke (03/02/2021)         9           9         BLOCKED SHOTS         9         Georgia St. (11/25/2020)           7         Virginia (02/10/2021)         7         4	FIELD GOAL PERCENTAGE	.593	(32-54)	Notre Dame (02/06/2021)
10Georgia St. (11/25/2020)3 PT FG ATTEMPTS30Georgia St. (11/25/2020)2 CDuke (03/02/2021)2 CDelaware St. (12/20/020)3 PT FG PERCENTAGE.500(9-18)4 Clemson (02/12/2021)St. (11/25/2020)5 PT FG PERCENTAGE.21Clemson (01/20/2021)5 PT FG PERCENTAGE.21Georgia St. (11/25/2020)5 PT FG PERCENTAGE.21Clemson (01/20/2021)5 PT FG PERCENTAGE.23Georgia St. (11/25/2020)5 PEE THROW ATTEMPTS.38Georgia St. (01/30/2021)5 PEE THROW PERCENTAGE.000(2-2)1000(2-2)Virginia (02/10/2021)5 PEBOUNDS.58Georgia St. (11/25/2020)5 PEALS.22Mercer (11/27/2020)5 PEALS.22Mercer (11/27/2020)5 PEALS.23.246 PEACENTAGE.24.247 PEACENTAGE.24.248 PEACENTAGE.24.247 PEACENTAGE.24.248 PEACENTAGE.24.249 PEACENTAGE		.529	(27-51)	at Florida St. (12/15/2020)
3 PT FG ATTEMPTS         30         Georgia St. (11/25/2020)           26         Duke (03/02/2021)           26         Delaware St. (12/20/2020)           3 PT FG PERCENTAGE         500         (9-18)           500         (9-18)         ta Clemson (02/2021)           FREE THROWS MADE         21         Georgia St. (11/25/2020)           7         Georgia St. (11/25/2020)         18           8         At Duke (01/26/2021)           FREE THROW ATTEMPTS         38         Georgia St. (11/25/2020)           7         Florida St. (01/30/2021)           FREE THROW PERCENTAGE         1.000         (2-2)           9         Virginia (02/10/2021)           9         Georgia St. (11/25/2020)           7         At Louisville (02/01/2021)           7         At Louisville (02/01/2021)           8         Georgia St. (11/25/2020)           8         Georgia St. (01/03/2021)           9         Duke (03/02/2021)           9         Duke (03/02/2021)           9	3 PT FG MADE	12		Mercer (11/27/2020)
26         Duke (03/02/2021)           26         Delaware St. (12/20/2020)           3 PT FG PERCENTAGE         .500         (9-18)         at Clemson (02/12/2021)           .500         (9-18)         Clemson (01/20/2021)           FREE THROWS MADE         21         Georgia St. (11/25/2020)           FREE THROW ATTEMPTS         38         Georgia St. (11/25/2020)           FREE THROW PERCENTAGE         1.000         (2-2)         Virginia (02/10/2021)           FREE THROW PERCENTAGE         1.000         (2-2)         Virginia (02/10/2021)           REBOUNDS         58         Georgia St. (11/25/2020)           56         at Louisville (02/01/2021)           ASSISTS         22         Mercer (11/27/2020)           STEALS         9         at Wake Forest (03/05/2021)           9         Duke (03/02/2021)         9           9         Florida St. (01/30/2021)           9         Georgia St. (11/25/2020)           9         Georgia St. (11/25/2020)           9         BlocKED SHOTS         9           9         Georgia St. (11/25/2020)           7         Virginia (02/10/2021)           7         Virginia (01/23/2021)           7         At Virginia (01/23/2021)		10		Georgia St. (11/25/2020)
26Delaware St. (12/20/2020)3 PT FG PERCENTAGE.500(9-18)at Clemson (02/12/2021).500(9-18)Clemson (01/20/2021)FREE THROWS MADE.21Georgia St. (11/25/2020)18at Duke (01/26/2021)FREE THROW ATTEMPTS.38Georgia St. (11/25/2020)FREE THROW PERCENTAGE1.000(2-2)Virginia (02/10/2021)FREE THROW PERCENTAGE1.000(2-2)Virginia (02/10/2021)REBOUNDS.56at Duke (01/26/2021)ASSISTS.22Mercer (11/27/2020)STEALS.9at Wake Forest (03/05/2021)BLOCKED SHOTS.9.40 (83/02/2021)BLOCKED SHOTS.9.97.40 (13/02/021)TURNOVERS.21.40 (93/02/2021)FOULS.37.40 (93/02/2021)FOULS.37.40 (93/02/2021)	3 PT FG ATTEMPTS	30		Georgia St. (11/25/2020)
3 PT FG PERCENTAGE         .500         (9-18)         at Clemson (02/12/2021)           FREE THROWS MADE         21         Georgia St. (11/25/2020)           18         at Duke (01/26/2021)           FREE THROW ATTEMPTS         38         Georgia St. (11/25/2020)           FREE THROW PERCENTAGE         1.000         (2-2)         Virginia (02/10/2021)           FREE THROW PERCENTAGE         1.000         (2-2)         Virginia (02/10/2021)           REBOUNDS         58         Georgia St. (11/25/2020)           ASSISTS         22         Mercer (11/27/2020)           STEALS         29         at Louisville (02/01/2021)           STEALS         20         Notre Dame (02/06/2021)           STEALS         9         at Wake Forest (03/05/2021)           9         Duke (03/02/2021)         9           9         Duke (03/02/2021)         1           9         Florida St. (01/30/2021)         1           9         <		26		Duke (03/02/2021)
.500         (9-18)         Clemson (01/20/2021)           FREE THROWS MADE         21         Georgia St. (11/25/2020)           18         at Duke (01/26/2021)           FREE THROW ATTEMPTS         38         Georgia St. (11/25/2020)           23         Florida St. (01/30/2021)           FREE THROW PERCENTAGE         1.000         (2-2)           FREDUNDS         .944         (17-18)           REBOUNDS         56         at Louisville (02/01/2021)           ASSISTS         22         Mercer (11/27/2020)           STEALS         29         Mercer (11/27/2020)           STEALS         9         at Wake Forest (03/05/2021)           BLOCKED SHOTS         9         Duke (03/02/2021)           7         Wake Forest (01/03/2021)         9           8LOCKED SHOTS         9         Georgia St. (11/25/2020)           7         Virginia (02/10/2021)         7           7         Virginia (02/10/2021)           7         4t Virginia (01/23/2021)           7         7         4t Virginia (01/23/2021)           7         7         7           7         7         7           7         7         7           7         7 </th <th></th> <th>26</th> <th></th> <th>Delaware St. (12/20/2020)</th>		26		Delaware St. (12/20/2020)
FREE THROWS MADE         21         Georgia St. (11/25/2020) at Duke (01/26/2021)           FREE THROW ATTEMPTS         38         Georgia St. (11/25/2020) 23           FREE THROW PERCENTAGE         1.000         (2-2)           Virginia (02/10/2021)	3 PT FG PERCENTAGE	.500	(9-18)	at Clemson (02/12/2021)
18         at Duke (01/26/2021)           FREE THROW ATTEMPTS         38         Georgia St. (11/25/2020)           23         Florida St. (01/30/2021)           FREE THROW PERCENTAGE         1.000         (2-2)         Virginia (02/10/2021)		.500	(9-18)	Clemson (01/20/2021)
FREE THROW ATTEMPTS         38         Georgia St. (11/25/2020)           23         Florida St. (01/30/2021)           FREE THROW PERCENTAGE         1.000         (2-2)         Virginia (02/10/2021)           .944         (17-18)         Mercer (11/27/2020)           REBOUNDS         58         Georgia St. (11/25/2020)           ASSISTS         22         Mercer (11/27/2020)           ASSISTS         22         Mercer (11/27/2020)           STEALS         9         at Wake Forest (03/05/2021)           9         Duke (03/02/2021)         9           9         Florida St. (01/30/2021)           9         Georgia St. (11/25/2020)           9         Georgia St. (01/30/2021)           9         Georgia St. (01/30/2021)           9         Georgia St. (11/25/2020)           9         Georgia St. (11/25/2020)           9         Georgia St. (11/25/2020)           9         Georgia St. (11/25/2020)           7         at Virginia (02/10/2021)           10         Yirginia (01/23/2021)           10         Yirginia (01/23/2021)           10         Yirginia (01/23/2021)           11         Florida St. (01/30/2021)           11         Yirginia (01/20	FREE THROWS MADE	21		Georgia St. (11/25/2020)
23         Florida St. (01/30/2021)           FREE THROW PERCENTAGE         1.000         (2-2)         Virginia (02/10/2021)           .944         (17-18)         Mercer (11/27/2020)           REBOUNDS         58         Georgia St. (11/25/2020)           ASSISTS         22         Mercer (11/27/2020)           ASSISTS         22         Mercer (11/27/2020)           STEALS         20         Notre Dame (02/06/2021)           STEALS         9         at Wake Forest (03/05/2021)           BLOCKED SHOTS         9         At Wake Forest (01/03/2021)           BLOCKED SHOTS         9         Georgia St. (11/25/2020)           7         7         Virginia (02/10/2021)           7         4t Virginia (01/23/2021)           7         50         at Virginia (01/23/2021)           7         7         at Virginia (01/23/2021)           7         7         at Virginia (01/23/2021)           7         50         yirginia (01/23/2021)           7         7         yirginia (01/23/2021)           7         7         at Virginia (01/23/2021)           7         50         yirginia (01/23/2021)           7         9         Steppida St. (01/30/2021)		18		at Duke (01/26/2021)
FREE THROW PERCENTAGE         1.000         (2-2)         Virginia (02/10/2021)           .944         (17-18)         Mercer (11/27/2020)           REBOUNDS         58         Georgia St. (11/25/2020)           ASSISTS         22         Mercer (11/27/2020)           ASSISTS         22         Mercer (11/27/2020)           STEALS         9         at Wake Forest (03/05/2021)           Duke (03/02/2021)         9         Duke (03/02/2021)           STEALS         9         at Wake Forest (01/03/2021)           9         Buck Eforest (01/03/2021)         9           9         Virginia (02/10/2021)           9         Georgia St. (11/25/2020)           9         Virginia (02/10/2021)           9         Georgia St. (11/03/2021)           9         Virginia (02/10/2021)           10         7         at Virginia (01/23/2021)           10         7         at Virginia (01/23/2021)           10         Florida St. (01/30/2021)         vs Kentucky (N) (12/06/2020)           10         7         Georgia St. (11/25/2020)	FREE THROW ATTEMPTS	38		Georgia St. (11/25/2020)
.944         (17-18)         Mercer (11/27/2020)           REBOUNDS         58         Georgia St. (11/25/2020) at Louisville (02/01/2021)           ASSISTS         22         Mercer (11/27/2020)           STEALS         20         Notre Dame (02/06/2021)           STEALS         9         at Wake Forest (03/05/2021)           9         Duke (03/02/2021)           9         Florida St. (01/30/2021)           9         Wake Forest (01/03/2021)           9         Georgia St. (11/25/2020)           7         Virginia (02/10/2021)           7         Virginia (01/23/2021)           7         at Virginia (01/23/2021)           7         Florida St. (01/30/2021)           7         Virginia (01/23/2021)           7         Virginia (01/23/2021)           7         Florida St. (01/30/2021)           7         Virginia (01/23/2021)           <		23		Florida St. (01/30/2021)
REBOUNDS         58         Georgia St. (11/25/2020) at Louisville (02/01/2021)           ASSISTS         22         Mercer (11/27/2020) Notre Dame (02/06/2021)           STEALS         9         at Wake Forest (03/05/2021)           9         Duke (03/02/2021)         9           9         Florida St. (01/30/2021)           9         Georgia St. (11/25/2020)           9         Georgia St. (11/25/2020)           9         Georgia St. (11/25/2020)           7         Virginia (02/10/2021)           7         Virginia (02/10/2021)           7         at Virginia (01/23/2021)           7         Florida St. (01/30/2021)           7         Virginia (02/10/2021)           7         Virginia (02/10/2021)           7         Virginia (01/23/2021)           7         Florida St. (01/30/2021)           7         Virginia (01/23/2021)           7         Virginia (01/23/2021)           7         Virginia (01/20/2021)           7 <th>FREE THROW PERCENTAGE</th> <th>1.000</th> <th>(2-2)</th> <th>Virginia (02/10/2021)</th>	FREE THROW PERCENTAGE	1.000	(2-2)	Virginia (02/10/2021)
56         at Louisville (02/01/2021)           ASSISTS         22         Mercer (11/27/2020)           200         Notre Dame (02/06/2021)           STEALS         9         at Wake Forest (03/05/2021)           9         Duke (03/02/2021)           9         Florida St. (01/30/2021)           9         Wake Forest (01/03/2021)           9         Georgia St. (11/25/2020)           9         Georgia St. (11/25/2020)           10         7         at Virginia (02/10/2021)           11         7         at Virginia (01/23/2021)           11         Florida St. (01/30/2021)         10           11         Florida St. (01/30/2021)         11           12         vs Kentucky (N) (12/06/2020)         12           13         Georgia St. (11/25/2020)         12		.944	(17-18)	Mercer (11/27/2020)
ASSISTS         22         Mercer (11/27/2020)           20         Notre Dame (02/06/2021)           STEALS         9         at Wake Forest (03/05/2021)           9         Duke (03/02/2021)           9         Florida St. (01/30/2021)           9         Kake Forest (01/03/2021)           9         Virginia (02/10/2021)           9         Georgia St. (11/25/2020)           7         at Virginia (02/10/2021)           7         at Virginia (01/23/2021)           7         Florida St. (01/30/2021)           7         St Virginia (01/23/2021)           7         St Virginia (01/23/2021)           7         Virginia (01/23/2021)           7         Virginia (01/23/2021)           7         Virginia (01/23/2021)           7         St Virginia (01/23/2021)           7         Virginia (01/23/2021)           7         Virginia (01/23/2021)           7         Virginia (01/20/2021)	REBOUNDS	58		Georgia St. (11/25/2020)
20         Notre Dame (02/06/2021)           STEALS         9         at Wake Forest (03/05/2021)           9         Duke (03/02/2021)           9         Florida St. (01/30/2021)           9         Wake Forest (01/03/2021)           9         Wake Forest (01/03/2021)           9         Georgia St. (11/25/2020)           7         Virginia (02/10/2021)           7         at Virginia (01/23/2021)           7         Florida St. (01/30/2021)           7         Florida St. (01/30/2021)           7         St. (01/30/2021)           7         Virginia (01/23/2021)           7         Florida St. (01/30/2021)           7         St. (01/30/2020)           7         St. (01/30/2020)		56		at Louisville (02/01/2021)
STEALS         9         at Wake Forest (03/05/2021)           9         Duke (03/02/2021)         Duke (03/02/2021)           9         Florida St. (01/30/2021)         Plorida St. (01/30/2021)           8         Georgia St. (11/25/2020)         Virginia (02/10/2021)           7         Virginia (02/10/2021)         at Virginia (01/23/2021)           7         Florida St. (01/30/2021)         TURNOVERS           21         Florida St. (01/30/2021)           7         Virginia (01/23/2021)           7         Skentucky (N) (12/06/2020)           7         Skentucky (N) (12/06/2020)           7         Skentucky (N) (12/06/2020)	ASSISTS	22		Mercer (11/27/2020)
9         Duke (03/02/2021)           9         Florida St. (01/30/2021)           9         Wake Forest (01/03/2021)           8LOCKED SHOTS         9         Georgia St. (11/25/2020)           7         Virginia (02/10/2021)           7         at Virginia (01/23/2021)           7         Florida St. (01/30/2021)           7         21           7         Florida St. (01/30/2021)           7         virginia (01/23/2021)           7         51           7         Virginia (01/23/2021)           7         51           7         Sentucky (N) (12/06/2020)           7         37           7         Georgia St. (11/25/2020)		20		Notre Dame (02/06/2021)
9         Florida St. (01/30/2021)           BLOCKED SHOTS         9         Georgia St. (11/25/2020)           7         Virginia (02/10/2021)           7         at Virginia (01/23/2021)           TURNOVERS         21         Florida St. (01/30/2021)           21         virginia (01/23/2021)           7         virginia (01/23/2021)           7         St. (01/30/2021)	STEALS	9		at Wake Forest (03/05/2021)
9         Wake Forest (01/03/2021)           BLOCKED SHOTS         9         Georgia St. (11/25/2020)           7         Virginia (02/10/2021)           7         at Virginia (01/23/2021)           TURNOVERS         21         Florida St. (01/30/2021)           70         virginia (01/23/2021)           70         St. (01/30/2021)           71         St. (01/30/2021)           72         St. (01/30/2021)           73         Georgia St. (11/25/2020)		9		Duke (03/02/2021)
BLOCKED SHOTS         9         Georgia St. (11/25/2020)           7         7         Virginia (02/10/2021)           7         at Virginia (01/23/2021)           TURNOVERS         21         Florida St. (01/30/2021)           21         vs Kentucky (N) (12/06/2020)           FOULS         37         Georgia St. (11/25/2020)		9		Florida St. (01/30/2021)
7         Virginia (02/10/2021) at Virginia (01/23/2021)           TURNOVERS         21         Florida St. (01/30/2021) vs Kentucky (N) (12/06/2020)           FOULS         37         Georgia St. (11/25/2020)		9		Wake Forest (01/03/2021)
TURNOVERS         21         at Virginia (01/23/2021)           TURNOVERS         21         Florida St. (01/30/2021)           21         vs Kentucky (N) (12/06/2020)           FOULS         37         Georgia St. (11/25/2020)	BLOCKED SHOTS	9		Georgia St. (11/25/2020)
TURNOVERS         21         Florida St. (01/30/2021)           21         vs Kentucky (N) (12/06/2020)           FOULS         37         Georgia St. (11/25/2020)		7		Virginia (02/10/2021)
21         vs Kentucky (N) (12/06/2020)           FOULS         37         Georgia St. (11/25/2020)		7		at Virginia (01/23/2021)
FOULS         37         Georgia St. (11/25/2020)	TURNOVERS	21		Florida St. (01/30/2021)
		21		vs Kentucky (N) (12/06/2020)
22 Florida St. (01/30/2021)	FOULS	37		Georgia St. (11/25/2020)
		22		Florida St. (01/30/2021)
22 Delaware St. (12/20/2020)		22		Delaware St. (12/20/2020)





## Georgia Tech - Game Lows

POINTS	49		Virginia (02/10/2021)
	58		at Louisville (02/01/2021)
	61		at Florida St. (12/15/2020)
	62		at Virginia (01/23/2021)
	68		at Duke (01/26/2021)
FIELD GOALS MADE	18		Virginia (02/10/2021)
	22		Pittsburgh (02/14/2021)
	22		at Louisville (02/01/2021)
	22		at Florida St. (12/15/2020)
FIELD GOAL ATTEMPTS	47		Pittsburgh (02/14/2021)
	50		at Virginia Tech (02/23/2021)
	50		at Clemson (02/12/2021)
	50		Virginia (02/10/2021)
FIELD GOAL PERCENTAGE	.324	(22-68)	at Louisville (02/01/2021)
	.360	(18-50)	Virginia (02/10/2021)
3 PT FG MADE	4		at Wake Forest (03/05/2021)
	4		Virginia (02/10/2021)
3 PT FG ATTEMPTS	13		at Wake Forest (03/05/2021)
	14		Notre Dame (02/06/2021)
3 PT FG PERCENTAGE	.190	(4-21)	Virginia (02/10/2021)
	.219	(7-32)	Georgia St. (11/25/2020)
FREE THROWS MADE	4		at Miami (FL) (02/20/2021)
	4		at Duke (01/26/2021)
FREE THROW ATTEMPTS	4		at Miami (FL) (02/20/2021)
	5		at Duke (01/26/2021)
FREE THROW PERCENTAGE	.500	(8-16)	North Carolina (12/30/2020)
	.556	(5-9)	Notre Dame (02/06/2021)
REBOUNDS	19		Clemson (01/20/2021)
	21		Virginia (02/10/2021)
ASSISTS	10		at Clemson (02/12/2021)
	11		Virginia (02/10/2021)
	11		at Florida St. (12/15/2020)
STEALS	4		Florida A&M (12/18/2020)
	5		at Louisville (02/01/2021)
	5		Mercer (11/27/2020)
BLOCKED SHOTS	1		at Miami (FL) (02/20/2021)
	1		Mercer (11/27/2020)
TURNOVERS	6		at Virginia (01/23/2021)
	6		vs Kentucky (N) (12/06/2020)
FOULS	9		Virginia (02/10/2021)





## **Opponent - Game Lows**

POINTS	53		at Virginia Tech (02/23/2021)
	54		Wake Forest (01/03/2021)
	57		Virginia (02/10/2021)
	60		at Miami (FL) (02/20/2021)
	62		vs Kentucky (N) (12/06/2020)
FIELD GOALS MADE	19		at Virginia Tech (02/23/2021)
	20		at Miami (FL) (02/20/2021)
FIELD GOAL ATTEMPTS	46		at Virginia Tech (02/23/2021)
	48		Clemson (01/20/2021)
FIELD GOAL PERCENTAGE	.377	(23-61)	at Nebraska (12/09/2020)
	.389	(28-72)	at Louisville (02/01/2021)
3 PT FG MADE	3		Florida St. (01/30/2021)
	3		Wake Forest (01/03/2021)
3 PT FG ATTEMPTS	14		at Virginia Tech (02/23/2021)
	14		Florida St. (01/30/2021)
3 PT FG PERCENTAGE	.150	(3-20)	Wake Forest (01/03/2021)
	.214	(3-14)	Florida St. (01/30/2021)
FREE THROWS MADE	2		Virginia (02/10/2021)
	6		at Virginia (01/23/2021)
	6		Clemson (01/20/2021)
FREE THROW ATTEMPTS	2		Virginia (02/10/2021)
	7		at Virginia (01/23/2021)
	7		Clemson (01/20/2021)
FREE THROW PERCENTAGE	.533	(8-15)	Pittsburgh (02/14/2021)
	.553	(21-38)	Georgia St. (11/25/2020)
REBOUNDS	26		at Miami (FL) (02/20/2021)
	26		Notre Dame (02/06/2021)
ASSISTS	9		at Wake Forest (03/05/2021)
	9		Florida A&M (12/18/2020)
STEALS	1		at Virginia Tech (02/23/2021)
	2		Virginia (02/10/2021)
	2		at Virginia (01/23/2021)
BLOCKED SHOTS	0		at Wake Forest (03/05/2021)
	0		Wake Forest (01/03/2021)
	0		Florida A&M (12/18/2020)
TURNOVERS	9		at Louisville (02/01/2021)
	9		at Virginia (01/23/2021)
	9		Florida A&M (12/18/2020)
FOULS	6		at Miami (FL) (02/20/2021)





## 2020-21 Georgia Tech Men's Basketball Player Highs Analysis All games

## **Georgia Tech - Individual Game Highs**

Georgia Tech - mulvidual Game Fighs			
POINTS	31		Moses Wright vs Syracuse (02/27/2021)
	31		Moses Wright vs Georgia St. (11/25/2020)
	29		Moses Wright vs Duke (03/02/2021)
	29		Michael Devoe at Miami (FL) (02/20/2021)
	29		Jose Alvarado vs Delaware St. (12/20/2020)
	29		Jose Alvarado vs Georgia St. (11/25/2020)
FIELD GOALS MADE	14		Moses Wright vs Syracuse (02/27/2021)
	13		Moses Wright vs Duke (03/02/2021)
FIELD GOAL ATTEMPTS	25		Moses Wright vs Syracuse (02/27/2021)
	25		Michael Devoe vs Georgia St. (11/25/2020)
FIELD GOAL PERCENTAGE (min 5 made)	.857	(6-7)	Moses Wright at Clemson (02/12/2021)
	.833	(5-6)	Kyle Sturdivant vs Kentucky (N) (12/06/2020)
3 PT FG MADE	7	( <u>/</u>	Michael Devoe at Miami (FL) (02/20/2021)
	6		Michael Devoe vs Clemson (01/20/2021)
3 PT FG ATTEMPTS	12		Michael Devoe vs Georgia St. (11/25/2020)
	11		Michael Devoe at Miami (FL) (02/20/2021)
3 PT FG PERCENTAGE (min 2 made)	1.000	(2-2)	Moses Wright vs Clemson (01/20/2021)
	1.000	(2-2)	Khalid Moore vs Delaware St. (12/20/2020)
FREE THROWS MADE	1.000	(2-2)	Moses Wright vs Georgia St. (12/20/2020)
	14		Jose Alvarado vs Georgia St. (11/25/2020)
FREE THROW ATTEMPTS	22		
	1		Moses Wright vs Georgia St. (11/25/2020) Michael Devoe vs Florida St. (01/30/2021)
	12		
	12	(0, 0)	Jose Alvarado vs Georgia St. (11/25/2020)
FREE THROW PERCENTAGE (min 3 made)	1.000	(8-8)	Michael Devoe at Clemson (02/12/2021)
	1.000	(6-6)	Jose Alvarado vs Pittsburgh (02/14/2021)
	1.000	(6-6)	Michael Devoe vs Pittsburgh (02/14/2021)
	1.000	(5-5)	Jose Alvarado vs Wake Forest (01/03/2021)
	1.000	(4-4)	Jose Alvarado vs Duke (03/02/2021)
	1.000	(4-4)	Kyle Sturdivant vs Kentucky (N) (12/06/2020)
	1.000	(3-3)	Moses Wright at Clemson (02/12/2021)
	1.000	(3-3)	Bubba Parham at Clemson (02/12/2021)
	1.000	(3-3)	Jose Alvarado at Duke (01/26/2021)
	1.000	(3-3)	Jose Alvarado vs Delaware St. (12/20/2020)
	1.000	(3-3)	Jordan Usher vs Delaware St. (12/20/2020)
	1.000	(3-3)	Tristan Maxwell vs Delaware St. (12/20/2020)
	1.000	(3-3)	Moses Wright vs Kentucky (N) (12/06/2020)
REBOUNDS	19		Moses Wright vs Georgia St. (11/25/2020)
	16		Moses Wright vs Syracuse (02/27/2021)
	16		Moses Wright at Louisville (02/01/2021)
ASSISTS	8		Jose Alvarado at Virginia (01/23/2021)
	8		Michael Devoe vs Florida A&M (12/18/2020)
STEALS	6		Jose Alvarado vs Notre Dame (02/06/2021)
	6		Moses Wright vs Florida St. (01/30/2021)
	6		Jose Alvarado vs Florida St. (01/30/2021)
	6		Jose Alvarado at Virginia (01/23/2021)
	6		Jose Alvarado vs Georgia St. (11/25/2020)
BLOCKED SHOTS	7		Moses Wright at Louisville (02/01/2021)
	5		Moses Wright at Virginia (01/23/2021)
TURNOVERS			Michael Devoe vs Georgia St. (11/25/2020)
	8		
	5		Jordan Usher vs Notre Dame (02/06/2021) Michael Devoe vs North Carolina (12/30/2020)





## 2020-21 Georgia Tech Men's Basketball Player Highs Analysis All games

## **Opponent - Individual Game Highs**

POINTS	27		Nate Laszewski vs Notre Dame (02/06/2021)
	26		Alan Griffin vs Syracuse (02/27/2021)
	26		Justin Roberts vs Georgia St. (11/25/2020)
	25		Aamir Simms at Clemson (02/12/2021)
	24		David Johnson at Louisville (02/01/2021)
FIELD GOALS MADE	11		Nate Laszewski vs Notre Dame (02/06/2021)
	10		Eliel Nsoseme vs Georgia St. (11/25/2020)
FIELD GOAL ATTEMPTS	22		Kane Williams vs Georgia St. (11/25/2020)
	22		Justin Roberts vs Georgia St. (11/25/2020)
FIELD GOAL PERCENTAGE (min 5 made)	1.000	(9-9)	Mark Williams vs Duke (03/02/2021)
	.889	(8-9)	Juwan Durham vs Notre Dame (02/06/2021)
3 PT FG MADE	6		David Johnson at Louisville (02/01/2021)
	6		Kobe Webster at Nebraska (12/09/2020)
3 PT FG ATTEMPTS	11		David Johnson at Louisville (02/01/2021)
	11		Felipe Haase vs Mercer (11/27/2020)
	11		Justin Roberts vs Georgia St. (11/25/2020)
3 PT FG PERCENTAGE (min 2 made)	1.000	(3-3)	Wyatt Wilkes at Florida St. (12/15/2020)
	1.000	(2-2)	Nick Honor at Clemson (02/12/2021)
	1.000	(2-2)	Clyde Trapp vs Clemson (01/20/2021)
	1.000	(2-2)	John Newman III vs Clemson (01/20/2021)
FREE THROWS MADE	10	( /	Neftali Alvarez vs Mercer (11/27/2020)
	8		Nysier Brooks at Miami (FL) (02/20/2021)
FREE THROW ATTEMPTS	16		Kane Williams vs Georgia St. (11/25/2020)
	11		Neftali Alvarez vs Mercer (11/27/2020)
FREE THROW PERCENTAGE (min 3 made)	1.000	(6-6)	DJ Steward at Duke (01/26/2021)
	1.000	(4-4)	Alan Griffin vs Syracuse (02/27/2021)
	1.000	(4-4)	Jonathan Baehre at Clemson (02/12/2021)
	1.000	(4-4)	Dane Goodwin vs Notre Dame (02/06/2021)
	1.000	(4-4)	Dre Davis at Louisville (02/01/2021)
	1.000	(4-4)	M.J. Walker at Florida St. (12/15/2020)
	1.000	(4-4)	Olivier Sarr vs Kentucky (N) (12/06/2020)
	1.000	(3-3)	Joey Baker vs Duke (03/02/2021)
	1.000	(3-3)	DJ Steward vs Duke (03/02/2021)
	1.000	(3-3)	Tyrece Radford at Virginia Tech (02/23/2021)
	1.000	(3-3)	Justin Champagnie vs Pittsburgh (02/14/2021)
	1.000	(3-3)	Myles Carter vs Delaware St. (12/20/2020)
	1.000	(3-3)	Ross Cummings vs Mercer (11/27/2020)
REBOUNDS	18	(3.5)	Samuell Williamson at Louisville (02/01/2021)
	14		Keve Aluma at Virginia Tech (02/23/2021)
ASSISTS	10		Prentiss Hubb vs Notre Dame (02/06/2021)
	9		Neftali Alvarez vs Mercer (11/27/2020)
STEALS	4		lan DuBose at Wake Forest (03/05/2021)
	4		Wendell Moore Jr. vs Duke (03/02/2021)
	4		Jeff Gary vs Mercer (11/27/2020)
BLOCKED SHOTS	5		Jay Huff at Virginia (01/23/2021)
	1 :		Jay Huff vs Virginia (02/10/2021)
	4		
TUDNOVERS	4		Jalen Thomas vs Georgia St. (11/25/2020)
TURNOVERS	7		Xavier Johnson vs Pittsburgh (02/14/2021)
	6		Jahcobi Neath vs Wake Forest (01/03/2021)
	6		Justin Roberts vs Georgia St. (11/25/2020)





#### **Game Records**

Record	Overall	Home	Away	Neutral
ALL GAMES	15-8	10-3	4-5	1-0
CONFERENCE	11-6	8-1	3-5	0-0
NON-CONFERENCE	4-2	2-2	1-0	1-0

#### Team Box Score Extended

	Diawar				Tota	I	3-Poir	nt	F-Thr	ow		Rebo	unds														
NO.	Player	GP-GS	MIN	AVG	FG-FGA	FG%	3FG-FGA	3FG%	FT-FTA	FT%	OFF	DEF	тот	AVG	PF	DQ	Α	A/G	то	TO/G	A/TO	BLK	BLK/G	STL	STL/G	PTS	AVG
5	WRIGHT, Moses	23-23	822:29	35.8	167-307	.544	11-28	.393	68-102	.667	72	115	187	8.1	58	2	54	2.35	37	1.61	1.46	38	1.65	35	1.52	413	18.0
10	ALVARADO, Jose	23-23	849:29	36.9	127-248	.512	43-106	.406	59-67	.881	17	65	82	3.6	51	2	96	4.17	49	2.13	1.96	1	0.04	66	2.87	356	15.5
0	DEVOE, Michael	23-23	791:46	34.4	118-268	.440	52-134	.388	56-74	.757	17	85	102	4.4	41	0	73	3.17	58	2.52	1.26	6	0.26	27	1.17	344	15.0
4	USHER, Jordan	23-23	668:39	29.1	102-206	.495	23-75	.307	30-46	.652	14	85	99	4.3	66	1	65	2.83	51	2.22	1.27	17	0.74	36	1.57	257	11.2
3	PARHAM, Bubba	22-13	613:02	27.9	49-124	.395	29-87	.333	20-25	.800	13	46	59	2.7	55	0	34	1.55	11	0.50	3.09	0	0.00	22	1.00	147	6.7
12	MOORE, Khalid	22-8	514:28	23.4	31-86	.360	11-46	.239	26-41	.634	11	55	66	3.0	32	0	21	0.95	19	0.86	1.11	8	0.36	16	0.73	99	4.5
1	STURDIVANT, Kyle	23-0	268:33	11.7	29-67	.433	7-21	.333	13-17	.765	2	22	24	1.0	22	0	25	1.09	15	0.65	1.67	1	0.04	3	0.13	78	3.4
55	RICE, Malachi	1-0	02:05	2.1	1-1	1.000	0-0	.000	1-2	.500	0	0	0	0.0	0	0	1	1.00	0	0.00	1.00	0	0.00	0	0.00	3	3.0
11	MAXWELL, Tristan	1-0	08:12	8.2	0-2	.000	0-2	.000	3-3	1.000	0	0	0	0.0	0	0	0	0.00	0	0.00	0.00	0	0.00	0	0.00	3	3.0
24	HOWARD, Rodney	16-2	111:04	6.9	11-22	.500	0-0	.000	5-7	.714	4	18	22	1.4	23	0	3	0.19	4	0.25	0.75	7	0.44	1	0.06	27	1.7
2	GIGIBERIA, Saba	8-0	32:47	4.1	4-11	.364	1-2	.500	0-1	.000	4	10	14	1.8	10	0	2	0.25	2	0.25	1.00	0	0.00	0	0.00	9	1.1
45	MEDLOCK, Shaheed	2-0	02:01	1.0	1-1	1.000	0-0	.000	0-0	.000	0	0	0	0.0	0	0	0	0.00	0	0.00	0.00	0	0.00	0	0.00	2	1.0
23	MEKA, Jordan	1-0	08:04	8.1	0-1	.000	0-0	.000	0-0	.000	0	1	1	1.0	0	0	0	0.00	0	0.00	0.00	0	0.00	0	0.00	0	0.0
14	DIDENKO, David	5-0	09:07	1.8	0-2	.000	0-2	.000	0-0	.000	0	2	2	0.4	0	0	0	0.00	0	0.00	0.00	0	0.00	0	0.00	0	0.0
35	JAMES, Jehloni	4-0	10:23	2.6	0-0	.000	0-0	.000	0-0	.000	1	3	4	1.0	2	0	0	0.00	0	0.00	0.00	0	0.00	0	0.00	0	0.0
13	BOYD, Coleman	2-0	02:01	1.0	0-0	.000	0-0	.000	0-0	.000	0	0	0	0.0	0	0	0	0.00	0	0.00	0.00	0	0.00	0	0.00	0	0.0
34	BROADWAY, Niko	2-0	01:52	0.9	0-0	.000	0-0	.000	0-0	.000	0	0	0	0.0	0	0	0	0.00	0	0.00	0.00	0	0.00	0	0.00	0	0.0
Tot	al	23	4716		640-1346	.475	177-503	.352	281-385	.730	183	533	716	31.1	360	5	374	16.26	260	11.30	1.44	78	3.39	206	8.96	1738	75.6
Ор	ponents	23	4725		593-1305	.454	165-455	.363	258-367	.703	224	569	793	34.5	350	11	328	14.26	355	15.43	0.92	63	2.74	130	5.65	1609	70.0

#### Score by Periods

Team	1st	2nd	ОТ	тот
Georgia Tech	755	923	60	1738
Opponents	696	854	59	1609





## ALVARADO, Jose

			Field Goals 3-Point			nt	F-Thro	ws		Rebo	ounds							Scol	ring
SEASON TEAM	GP-GS	MIN/AVG	FG-FGA	FG%	3FG-FGA	3FG%	FT-FTA	FT%	OFF	DEF	тот	AVG	PF-FO	AST	то	BLK	STL	PTS	AVG
2017-18 GaTech	25-25	874/35.0	99-221	.448	40-108	.370	65-81	.802	15	78	93	3.7	60-1	77	59	2	43	303	12.1
2018-19 GaTech	31-30	1062/34.3	132-337	.392	44-154	.286	78-105	.743	21	100	121	3.9	79-2	105	64	3	56	386	12.5
2019-20 GaTech	24-23	804/33.5	119-268	.444	42-125	.336	65-82	.793	9	72	81	3.4	69-3	96	64	2	53	345	14.4
2020-21 GaTech	23-23	849/36.9	127-248	.512	43-106	.406	59-67	.881	17	65	82	3.6	51-2	96	49	1	66	356	15.5
TOTAL	103-101	3589/34.8	477-1074	.444	169-493	.343	267-335	.797	62	315	377	3.7	259-8	374	236	8	218	1390	13.5

## Single Game Highs

Statistic	Value	
Points	29	vs Pittsburgh 02/20/19, vs Georgia St. 11/25/20, vs Delaware St. 12/20/20
Rebounds	10	at Louisville 01/22/20, vs Georgia St. 11/25/20
Assists	9	vs Notre Dame 01/15/20
Steals	9	vs NC State 01/25/20
Blocks	2	vs Miami (FL) 01/03/18
FG Made	11	vs Delaware St. 12/20/20
FG Attempts	24	vs Georgia St. 11/25/20
3FG Made	4	7 times
3FG Attempts	10	vs Grambling 12/01/17
FT Made	13	at Wake Forest 02/19/20
FT Attempts	15	at Wake Forest 02/19/20

## **BOYD**, Coleman

				Field G	ioals	3-Poi	nt	F-Thr	ows		Rebo	unds						Scorin
SEASON	TEAM	GP-GS	MIN/AVG	FG-FGA	FG%	3FG-FGA	3FG%	FT-FTA	FT%	OFF	DEF	ΤΟΤ Ανά	PF-FO	AST	то	BLK	STL	PTS AV
2019-20	GaTech	4-0	7/1.8	2-5	.400	1-4	.250	0-0	.000	0	2	2 0.5	1-0	3	0	0	1	51.
2020-21	GaTech	2-0	2/1.0	0-0	.000	0-0	.000	0-0	.000	0	0	0 0.0	0-0	0	0	0	0	0 0.
тот	AL	6-0	9/1.5	2-5	.400	1-4	.250	0-0	.000	0	2	2 0.3	1-0	3	0	0	1	50.

Statistic	Value	
Points	3	vs Morehouse 01/28/20
Rebounds	1	vs Elon 11/11/19, vs Virginia Tech 02/04/20
Assists	2	vs Morehouse 01/28/20
Steals	1	vs Morehouse 01/28/20
FG Made	1	vs Morehouse 01/28/20, at Hawaii 12/25/19
FG Attempts	3	vs Morehouse 01/28/20
3FG Made	1	vs Morehouse 01/28/20
3FG Attempts	3	vs Morehouse 01/28/20





## **BROADWAY**, Niko

				Field G	ioals	3-Poi	nt	F-Thr	ows		Rebo	unds						Scoring
SEASON	TEAM	GP-GS	MIN/AVG	FG-FGA	FG%	3FG-FGA	3FG%	FT-FTA	FT%	OFF	DEF	TOT AVG	PF-FO	AST	TO B	IK	STL	PTS AVG
2019-20	GaTech	3-0	4/1.5	1-3	.333	0-0	.000	0-0	.000	2	2	4 1.3	2-0	1	0	0	0	2 0.7
2020-21	GaTech	2-0	2/0.9	0-0	.000	0-0	.000	0-0	.000	0	0	0.0	0-0	0	0	0	0	0 0.0
тот	AL	5-0	6/1.3	1-3	.333	0-0	.000	0-0	.000	2	2	4 0.8	2-0	1	0	0	0	2 0.4

#### Single Game Highs

Statistic	Value	
Points	2	vs Morehouse 01/28/20
Rebounds	3	vs Morehouse 01/28/20
Assists	1	vs Morehouse 01/28/20
FG Made	1	vs Morehouse 01/28/20
FG Attempts	2	vs Morehouse 01/28/20

## **DEVOE**, Michael

				Field G	oals	3-Poi	nt	F-Thro	ws		Rebo	unds	;						Sco	ring
SEASON	TEAM	GP-GS	MIN/AVG	FG-FGA	FG%	3FG-FGA	3FG%	FT-FTA	FT%	OFF	DEF	тот	AVG	PF-FO	AST	то	BLK	STL	PTS	AVG
2018-19	GaTech	32-23	1030/32.2	101-251	.402	42-107	.393	66-93	.710	13	93	106	3.3	57-1	81	71	16	44	310	9.7
2019-20	GaTech	28-28	984/35.1	157-330	.476	53-124	.427	81-108	.750	11	99	110	3.9	68-2	96	95	3	34	448	16.0
2020-21	GaTech	23-23	792/34.4	118-268	.440	52-134	.388	56-74	.757	17	85	102	4.4	41-0	73	58	6	27	344	15.0
тот	TAL	83-74	2805/33.8	376-849	.443	147-365	.403	203-275	.738	41	277	318	3.8	166-3	250	224	25	105	1102	13.3

Statistic	Value	
Points	34	at Georgia 11/20/19
Rebounds	13	vs Georgia St. 11/25/20
Assists	8	vs Clemson 02/25/20, vs Florida A&M 12/18/20
Steals	5	at Clemson 02/12/21
Blocks	2	at Notre Dame 02/10/19, at Northwestern 11/28/18
FG Made	12	at Georgia 11/20/19
FG Attempts	25	vs Georgia St. 11/25/20
3FG Made	7	at Miami (FL) 02/20/21
3FG Attempts	12	vs Georgia St. 11/25/20
FT Made	8	vs Florida St. 01/30/21, vs Duke 03/02/21, at Clemson 02/12/21
FT Attempts	12	vs Florida St. 01/30/21





## DIDENKO, David

				Field G	ioals	3-Poi	nt	F-Thr	ows		Rebo	ounds	5						Scoring
SEASON	TEAM	GP-GS	MIN/AVG	FG-FGA	FG%	3FG-FGA	3FG%	FT-FTA	FT%	OFF	DEF	тот	AVG	PF-FO	AST	то	BLK	STL	PTS AVG
2019-20	GaTech	6-0	25/4.2	1-8	.125	1-7	.143	0-0	.000	1	5	6	1.0	0-0	0	1	1	1	3 0.5
2020-21	GaTech	5-0	9/1.8	0-2	.000	0-2	.000	0-0	.000	0	2	2	0.4	0-0	0	0	0	0	0.0
тот	AL	11-0	34/3.1	1-10	.100	1-9	.111	0-0	.000	1	7	8	0.7	0-0	0	1	1	1	3 0.3

## Single Game Highs

Statistic	Value	
Points	3	vs Morehouse 01/28/20
Rebounds	3	vs Morehouse 01/28/20
Steals	1	vs Morehouse 01/28/20
Blocks	1	vs Morehouse 01/28/20
FG Made	1	vs Morehouse 01/28/20
FG Attempts	5	vs Morehouse 01/28/20
3FG Made	1	vs Morehouse 01/28/20
3FG Attempts	4	vs Morehouse 01/28/20

## GIGIBERIA, Saba

			Field G	Goals	3-Poi	nt	F-Thr	ows		Rebo	unds	5						Sco	ring
SEASON TEAM	GP-GS	MIN/AVG	FG-FGA	FG%	3FG-FGA	3FG%	FT-FTA	FT%	OFF	DEF	тот	AVG	PF-FO	AST	TO E	BLK	STL	PTS	AVG
2020-21 GaTech	8-0	33/4.1	4-11	.364	1-2	.500	0-1	.000	4	10	14	1.8	10-0	2	2	0	0	9	1.1
TOTAL	8-0	33/4.1	4-11	.364	1-2	.500	0-1	.000	4	10	14	1.8	10-0	2	2	0	0	9	1.1

Statistic	Value	
Points	3	vs Clemson 01/20/21
Rebounds	6	vs Delaware St. 12/20/20
Assists	1	vs Delaware St. 12/20/20, at Miami (FL) 02/20/21
FG Made	1	4 times
FG Attempts	6	vs Delaware St. 12/20/20
3FG Made	1	vs Clemson 01/20/21
3FG Attempts	1	vs Delaware St. 12/20/20, vs Clemson 01/20/21
FT Attempts	1	vs Delaware St. 12/20/20





## HOWARD, Rodney

				Field G	ioals	3-Poi	nt	F-Thr	ows		Rebo	ound	5						Sco	ring
SEASON	TEAM	GP-GS	MIN/AVG	FG-FGA	FG%	3FG-FGA	3FG%	FT-FTA	FT%	OFF	DEF	тот	AVG	PF-FO	AST	то	BLK	STL	PTS	AVG
2019-20	UGa	24-2	174/7.2	13-23	.565	0-0	.000	5-18	.278	15	20	35	1.5	31-0	3	10	15	2	31	1.3
2020-21	GaTech	16-2	111/6.9	11-22	.500	0-0	.000	5-7	.714	4	18	22	1.4	23-0	3	4	7	1	27	1.7
TOTAL FO	R GaTech	16-2	111/6.9	11-22	.500	0-0	.000	5-7	.714	4	18	22	1.4	23-0	3	4	7	1	27	1.7
тот	AL	40-4	285/7.1	24-45	.533	0-0	.000	10-25	.400	19	38	57	1.4	54-0	6	14	22	3	58	1.5

## Single Game Highs

Statistic	Value	
Points	8	at Miami (FL) 02/20/21
Rebounds	6	vs South Carolina 02/12/20
Assists	1	6 times
Steals	1	vs Austin Peay 12/30/19, vs Michigan St. 11/26/19, at Miami (FL) 02/20/21
Blocks	4	vs N.C. Central 12/04/19
FG Made	4	at Miami (FL) 02/20/21
FG Attempts	7	at Miami (FL) 02/20/21
FT Made	2	4 times
FT Attempts	4	vs Western Caro. 11/05/19

#### JAMES, Jehloni

			Field (	Goals	3-Poi	nt	F-Thr	ows	F	Rebo	ounds						Scoring
SEASON TEAI	1 GP-GS	MIN/AVG	FG-FGA	FG%	3FG-FGA	3FG%	FT-FTA	FT%	OFF	DEF	TOT AVG	PF-FO	AST	то в	LK S	5TL I	PTS AVG
2019-20 GaTe	h 1-0	1/0.7	1-1	1.000	0-0	.000	0-0	.000	0	0	0 0.0	0-0	0	0	0	0	2 2.0
2020-21 GaTe	h 4-0	10/2.6	0-0	.000	0-0	.000	0-0	.000	1	3	4 1.0	2-0	0	0	0	0	0 0.0
TOTAL	5-0	11/2.2	1-1	1.000	0-0	.000	0-0	.000	1	3	4 0.8	2-0	0	0	0	0	2 0.4

Statistic	Value	
Points	2	vs Elon 11/11/19
Rebounds	3	at Miami (FL) 02/20/21
FG Made	1	vs Elon 11/11/19
FG Attempts	1	vs Elon 11/11/19





#### MAXWELL, Tristan

			Field	Goals	3-Po	int	F-Th	rows	F	Rebou	unds					5	Scoring
SEASON TE	EAM GP-G	S MIN/AVG	FG-FG/	A FG%	3FG-FGA	3FG%	FT-FTA	FT%	OFF	DEF 1	FOT AVG	PF-FO	AST	TO B	BLK S	ΓL P	PTS AVG
2020-21 Ga	Tech 1-0	8/8.2	0-2	.000	0-2	.000	3-3	1.000	0	0	0 0.0	0-0	0	0	0	0	3 3.0
TOTAL	1-0	8/8.2	0-2	.000	0-2	.000	3-3	1.000	0	0	0.0	0-0	0	0	0	0	3 3.0

## Single Game Highs

Statistic	Value	
Points	3	vs Delaware St. 12/20/20
FG Attempts	2	vs Delaware St. 12/20/20
3FG Attempts	2	vs Delaware St. 12/20/20
FT Made	3	vs Delaware St. 12/20/20
FT Attempts	3	vs Delaware St. 12/20/20

#### MEDLOCK, Shaheed

				Field C	Goals	3-Poi	nt	F-Thr	ows		Rebo	ounds						Scoring
SEASON	TEAM	GP-GS	MIN/AVG	FG-FGA	FG%	3FG-FGA	3FG%	FT-FTA	FT%	OFF	DEF	TOT AVG	PF-FO	AST	TO	BLK	STL	PTS AVC
2016-17	GaTech	3-0	6/2.0	1-3	.333	0-0	.000	0-0	.000	0	1	1 0.3	3-0	0	0	0	0	2 0.7
2018-19	GaTech	3-0	2/0.8	0-0	.000	0-0	.000	0-0	.000	0	0	0.0	1-0	0	0	0	0	0.0
2019-20	GaTech	3-0	4/1.3	0-0	.000	0-0	.000	0-0	.000	0	0	0.0	2-0	0	1	0	0	0.0
2020-21	GaTech	2-0	2/1.0	1-1	1.000	0-0	.000	0-0	.000	0	0	0 0.0	0-0	0	0	0	0	2 1.0
тот	TAL	11-0	14/1.3	2-4	.500	0-0	.000	0-0	.000	0	1	1 0.1	6-0	0	1	0	0	4 0.4

## Single Game Highs

Statistic	Value	
Points	2	vs Tusculum 02/07/17, vs Delaware St. 12/20/20
Rebounds	1	vs TCU 03/30/17
FG Made	1	vs Tusculum 02/07/17, vs Delaware St. 12/20/20
FG Attempts	3	vs Tusculum 02/07/17

#### **MEKA**, Jordan

			Field Goals 3-Point F-Throws Rebounds								Scoring							
SEASON TEA	M GP-GS	5 MIN/AVG	FG-FGA	FG%	3FG-FGA	3FG%	FT-FTA	FT%	OFF	DEF	TOT AVG	PF-FO	AST	TO E	BLK S	TL	PTS A	٩VG
2020-21 GaTe	ch 1-0	8/8.1	0-1	.000	0-0	.000	0-0	.000	0	1	1 1.0	0-0	0	0	0	0	0	0.0
TOTAL	1-0	8/8.1	0-1	.000	0-0	.000	0-0	.000	0	1	1 1.0	0-0	0	0	0	0	0 (	0.0

Statistic	Value	
Rebounds	1	vs Mercer 11/27/20
FG Attempts	1	vs Mercer 11/27/20





## MOORE, Khalid

				Field G	oals	3-Point		F-Throws		Rebounds									Scoring	
SEASON	TEAM	GP-GS	MIN/AVG	FG-FGA	FG%	3FG-FGA	3FG%	FT-FTA	FT%	OFF	DEF	тот	AVG	PF-FO	AST	то	BLK	STL	PTS	AVG
2018-19	GaTech	31-10	509/16.4	40-84	.476	7-22	.318	42-64	.656	5	40	45	1.5	54-1	36	22	2	11	129	4.2
2019-20	GaTech	29-12	491/16.9	31-89	.348	9-27	.333	24-47	.511	15	47	62	2.1	48-3	33	36	4	20	95	3.3
2020-21	GaTech	22-8	514/23.4	31-86	.360	11-46	.239	26-41	.634	11	55	66	3.0	32-0	21	19	8	16	99	4.5
тот	TAL	82-30	1515/18.5	102-259	.394	27-95	.284	92-152	.605	31	142	173	2.1	134-4	90	77	14	47	323	3.9

Statistic	Value	
Points	14	vs Florida A&M 12/09/18
Rebounds	9	vs Elon 11/11/19
Assists	6	vs Syracuse 12/07/19, vs Syracuse 02/27/21
Steals	6	at NC State 11/05/19
Blocks	2	vs Georgia St. 11/25/20, at Duke 01/26/21
FG Made	6	vs Florida A&M 12/09/18
FG Attempts	9	vs Notre Dame 03/12/19, vs Nebraska 12/04/19
3FG Made	2	6 times
3FG Attempts	6	vs Notre Dame 03/12/19, at Duke 01/26/21
FT Made	6	vs Wake Forest 01/05/19
FT Attempts	8	vs Georgia St. 11/25/20





## PARHAM, Bubba

				Field Go	als	3-Poi	nt	F-Thro											Sco	ring
SEASON	TEAM	GP-GS	MIN/AVG	FG-FGA	FG%	3FG-FGA	3FG%	FT-FTA	FT%	OFF	DEF	тот	AVG	PF-FO	AST	то	BLK	STL	PTS	AVG
2017-18	VMI	30-30	895/29.8	145-363	.399	58-175	.331	91-114	.798	12	89	101	3.4	67-0	74	83	0	24	439	14.6
2018-19	VMI	32-32	1084/33.9	210-494	.425	116-292	.397	150-189	.794	10	99	109	3.4	60-0	112	82	1	20	686	21.4
2019-20	GaTech	31-6	822/26.5	54-151	.358	26-86	.302	26-30	.867	12	63	75	2.4	85-3	55	42	1	25	160	5.2
2020-21	GaTech	22-13	613/27.9	49-124	.395	29-87	.333	20-25	.800	13	46	59	2.7	55-0	34	11	0	22	147	6.7
TOTAL FO	R GaTech	53-19	1435/27.1	103-275	.375	55-173	.318	46-55	.836	25	109	134	2.5	140-3	89	53	1	47	307	5.8
тот	AL	115-81	3414/29.7	458-1132	.405	229-640	.358	287-358	.802	47	297	344	3.0	267-3	275	218	2	91	1432	12.5

## Single Game Highs

Statistic	Value	
Points	41	vs Western Caro. 03/08/19
Rebounds	9	at Stetson 11/23/18
Assists	9	vs The Citadel 03/02/19
Steals	4	at The Citadel 02/17/18
Blocks	1	vs UNC Greensboro 01/05/19, vs Morehouse 01/28/20
FG Made	13	at Western Caro. 02/23/19
FG Attempts	26	at Western Caro. 02/23/19
3FG Made	10	at Kentucky 11/18/18
3FG Attempts	16	at Kentucky 11/18/18
FT Made	17	vs Western Caro. 03/08/19
FT Attempts	18	vs Western Caro. 03/08/19

## RICE, Malachi

				Field C	Goals	3-Poi	F-Thr		Rebo	unds						Scoring		
SEASON	TEAM	GP-GS	MIN/AVG	FG-FGA	FG%	3FG-FGA	3FG%	FT-FTA	FT%	OFF	DEF	TOT AVG	PF-FO	AST	το ι	BLK	STL	PTS AVG
2017-18	GaTech	6-0	6/1.0	0-1	.000	0-0	.000	0-0	.000	0	0	0.0	0-0	0	1	0	0	0.0
2018-19	GaTech	2-0	2/1.1	0-1	.000	0-0	.000	0-0	.000	0	0	0 0.0	1-0	0	0	0	0	0.0
2019-20	GaTech	1-0	1/1.1	0-0	.000	0-0	.000	0-0	.000	0	0	0.0	0-0	0	0	0	1	0.0
2020-21	GaTech	1-0	2/2.1	1-1	1.000	0-0	.000	1-2	.500	0	0	0 0.0	0-0	1	0	0	0	3 3.0
тот	AL	10-0	11/1.1	1-3	.333	0-0	.000	1-2	.500	0	0	0.0	1-0	1	1	0	1	3 0.3

Statistic	Value	
Points	3	vs Delaware St. 12/20/20
Assists	1	vs Delaware St. 12/20/20
Steals	1	vs Elon 11/11/19
FG Made	1	vs Delaware St. 12/20/20
FG Attempts	1	vs UTRGV 11/21/18, vs Florida A&M 12/17/17, vs Delaware St. 12/20/20
FT Made	1	vs Delaware St. 12/20/20
FT Attempts	2	vs Delaware St. 12/20/20





#### STURDIVANT, Kyle

				Field G	ioals	3-Po	3-Point		F-Throws											ring
SEASON	TEAM	GP-GS	MIN/AVG	FG-FGA	FG%	3FG-FGA	3FG%	FT-FTA	FT%	OFF	DEF	тот	AVG	PF-FO	AST	то	BLK	STL	PTS	AVG
2019-20	USC	21-0	175/8.3	16-46	.348	3-14	.214	8-9	.889	4	20	24	1.1	10-0	25	22	1	5	43	2.0
2020-21	GaTech	23-0	269/11.7	29-67	.433	7-21	.333	13-17	.765	2	22	24	1.0	22-0	25	15	1	3	78	3.4
TOTAL FO	R GaTech	23-0	269/11.7	29-67	.433	7-21	.333	13-17	.765	2	22	24	1.0	22-0	25	15	1	3	78	3.4
тот	'AL	44-0	444/10.1	45-113	.398	10-35	.286	21-26	.808	6	42	48	1.1	32-0	50	37	2	8	121	2.8

## Single Game Highs

Statistic	Value	
Points	15	vs Kentucky 12/06/20
Rebounds	5	at Nebraska 12/09/20
Assists	5	vs FGCU 12/29/19
Steals	1	8 times
Blocks	1	at Washington 01/05/20, at Florida St. 12/15/20
FG Made	5	vs Kentucky 12/06/20
FG Attempts	6	4 times
3FG Made	2	vs LSU 12/21/19, vs Duke 03/02/21
3FG Attempts	4	vs LSU 12/21/19
FT Made	4	at Washington 01/05/20, vs Kentucky 12/06/20
FT Attempts	4	at Washington 01/05/20, vs Kentucky 12/06/20

#### **USHER**, Jordan

				Field G	oals	3-Poi	nt	F-Thro	-Throws Rebounds										Scoring	
SEASON	TEAM	GP-GS	MIN/AVG	FG-FGA	FG%	3FG-FGA	3FG%	FT-FTA	FT%	OFF	DEF	тот	AVG	PF-FO	AST	то	BLK	STL	PTS	AVG
2017-18	USC	36-2	509/14.1	60-135	.444	27-66	.409	24-32	.750	21	50	71	2.0	65-0	34	25	4	18	171	4.8
2018-19	USC	12-2	290/24.2	38-84	.452	8-28	.286	19-27	.704	10	34	44	3.7	36-1	20	20	3	4	103	8.6
2019-20	GaTech	23-23	612/26.6	69-171	.404	9-44	.205	41-54	.759	17	84	101	4.4	58-1	49	58	6	18	188	8.2
2020-21	GaTech	23-23	669/29.1	102-206	.495	23-75	.307	30-46	.652	14	85	99	4.3	66-1	65	51	17	36	257	11.2
TOTAL FO	R GaTech	46-46	1281/27.8	171-377	.454	32-119	.269	71-100	.710	31	169	200	4.3	124-2	114	109	23	54	445	9.7
тот	AL	94-50	2080/22.1	269-596	.451	67-213	.315	114-159	.717	62	253	315	3.4	225-3	168	154	30	76	719	7.6

Statistic	Value	
Points	22	vs CSU Bakersfield 11/25/18, at Santa Clara 12/18/18
Rebounds	10	vs Georgia St. 11/25/20
Assists	7	vs Syracuse 02/27/21
Steals	4	4 times
Blocks	4	vs Wake Forest 01/03/21
FG Made	8	vs CSU Bakersfield 11/25/18, vs Clemson 01/20/21
FG Attempts	16	vs Vanderbilt 11/11/18
3FG Made	5	vs Clemson 01/20/21
3FG Attempts	9	vs Western Ky. 03/19/18
FT Made	8	at Santa Clara 12/18/18
FT Attempts	8	vs CSU Bakersfield 11/25/18, at Santa Clara 12/18/18, vs Georgia St. 11/25/20





## WRIGHT, Moses

				Field G	oals	3-Poi	int	F-Thro	ws		Rebo	unds							Sco	ring
SEASON	TEAM	GP-GS	MIN/AVG	FG-FGA	FG%	3FG-FGA	3FG%	FT-FTA	FT%	OFF	DEF	тот	AVG	PF-FO	AST	то	BLK	STL	PTS	AVG
2017-18	GaTech	25-10	414/16.6	35-114	.307	2-31	.065	19-35	.543	25	60	85	3.4	42-2	17	29	13	16	91	3.6
2018-19	GaTech	30-21	554/18.5	87-185	.470	5-24	.208	22-45	.489	23	89	112	3.7	37-0	23	34	19	13	201	6.7
2019-20	GaTech	31-31	941/30.4	169-318	.531	7-29	.241	58-94	.617	55	161	216	7.0	96-4	28	82	35	18	403	13.0
2020-21	GaTech	23-23	822/35.8	167-307	.544	11-28	.393	68-102	.667	72	115	187	8.1	58-2	54	37	38	35	413	18.0
тот	AL	109-85	2732/25.1	458-924	.496	25-112	.223	167-276	.605	175	425	600	5.5	233-8	122	182	105	82	1108	10.2

Statistic	Value	
Points	33	at Syracuse 02/22/20
Rebounds	19	vs Georgia St. 11/25/20
Assists	6	at Duke 01/26/21
Steals	6	vs Florida St. 01/30/21
Blocks	7	at Louisville 02/01/21
FG Made	14	at Syracuse 02/22/20, vs Syracuse 02/27/21
FG Attempts	25	vs Syracuse 02/27/21
3FG Made	2	vs Mercer 11/27/20, vs Clemson 01/20/21
3FG Attempts	4	vs Virginia Tech 02/17/18
FT Made	14	vs Georgia St. 11/25/20
FT Attempts	22	vs Georgia St. 11/25/20



# **MISCELLANEOUS**

## **Starting Lineups**

Game	Opponent	Result	С	F	G/F	G	G	Lineup#	Record
N25	GEORGIA STATE	L, 120-123 (4ot)	Howard	Wright	Usher	Devoe	Alvarado	1	0-1
N27	MERCER	L, 73-83	Howard	Wright	Usher	Devoe	Alvarado	1	0-2
D6	vs. Kentucky	W, 79-62	Wright	Usher	Devoe	Parham	Alvarado	2	1-0
D9	at Nebraska	W, 75-62	Wright	Usher	Devoe	Parham	Alvarado	2	2-0
D15	at Florida State	L, 61-74	Wright	Usher	Devoe	Parham	Alvarado	2	2-1
D18	FLORIDA A&M	W, 74-64	Wright	Usher	Devoe	Parham	Alvarado	2	3-1
D20	DELAWARE STATE	W, 97-69	Wright	Usher	Devoe	Parham	Alvarado	2	4-1
D23	at UAB	cancelled							
D30	NORTH CAROLINA	W, 72-67	Wright	Usher	Devoe	Parham	Alvarado	2	5-1
J3	WAKE FOREST	W, 70-54	Wright	Usher	Devoe	Parham	Alvarado	2	6-1
J6	at Notre Dame	postponed							
J9	at Louisville	postponed							
J12	PITTSBURGH	postponed							
J16	at NC State	postponed							
J20	CLEMSON	W, 83-65	Wright	Usher	Devoe	Parham	Alvarado	2	7-1
J23	at Virginia	L, 62-64	Wright	Usher	Devoe	Parham	Alvarado	2	7-2
J26	at Duke	L, 68-75	Wright	Usher	Devoe	Parham	Alvarado	2	7-3
J30	FLORIDA STATE	W, 76-65	Wright	Usher	Devoe	Moore	Alvarado	3	1-0
-1	at Louisville	L, 58-74	Wright	Usher	Devoe	Moore	Alvarado	3	1-1
-6	NOTRE DAME	W, 82-80	Wright	Usher	Devoe	Parham	Alvarado	2	8-3
F10	VIRGINIA	L, 49-57	Wright	Usher	Devoe	Parham	Alvarado	2	8-4
-12	at Clemson	L, 72-74	Wright	Usher	Devoe	Parham	Alvarado	2	8-5
-14	PITTSBURGH	W, 71-65	Wright	Usher	Devoe	Moore	Alvarado	3	2-1
F16	BOSTON COLLEGE	postponed							
-20	at Miami	W, 87-60	Wright	Usher	Devoe	Moore	Alvarado	3	3-1
-23	at Virginia Tech	W, 69-53	Wright	Usher	Devoe	Moore	Alvarado	3	4-1
27	SYRACUSE	W, 84-77	Wright	Usher	Devoe	Moore	Alvarado	3	5-1
M2	DUKE	W, 81-77 (ot)	Wright	Usher	Devoe	Moore	Alvarado	3	6-1
M5	at Wake Forest	W, 75-63	Wright	Usher	Devoe	Moore	Alvarado	3	7-1
M11	vs. Miami								

Sp	ecialty Sta	ts (GT/C	)pp)			
Game	Opponent	Paint	OffT0	2ndCh	FBreak	Bench
N25	GEORGIA STATE	50/64	28/24	30/21	16/34	21/26
N27	MERCER	32/28	12/10	11/8	11/9	14/21
D6	vs. Kentucky	36/20	33/4	3/8	19/7	19/11
D9	at Nebraska	26/28	15/6	12/17	7/6	13/22
D15	at Florida State	26/32	9/13	5/7	4/5	9/20
D18	FLORIDA A&M	34/16	6/13	22/6	10/14	5/22
D20	DELAWARE STATE	46/26	26/10	0/9	30/19	32/44
D23	at UAB	cancelled				
D30	NORTH CAROLINA	24/22	19/10	3/7	15/8	1/29
J3	WAKE FOREST	30/30	26/10	2/6	25/6	11/6
J6	at Notre Dame	postponed				
J9	at Louisville	postponed				
J12	PITTSBURGH	postponed				
J16	at NC State	postponed				
J20	CLEMSON	24/30	30/16	6/9	19/4	10/17
J23	at Virginia	26/28	11/7	5/5	9/4	4/13
J26	at Duke	32/36	8/12	4/8	13/15	11/17
J30	FLORIDA STATE	30/36	22/12	12/13	19/20	4/22
F1	at Louisville	22/24	8/7	9/20	10/0	8/24
F6	NOTRE DAME	48/48	14/15	6/7	22/10	8/7
F10	VIRGINIA	26/22	17/4	3/4	4/2	4/4
F12	at Clemson	34/28	21/15	2/4	10/2	2/25
F14	PITTSBURGH	28/32	18/17	5/9	4/8	13/4
F16	BOSTON COLLEGE	postponed				
F20	at Miami	48/26	24/7	13/6	15/6	18/2
F23	at Virginia Tech	32/24	19/8	7/10	8/6	6/7
F27	SYRACUSE	54/24	28/23	11/14	19/17	3/14
M2	DUKE	40/44	16/21	10/11	8/14	6/14
M5	at Wake Forest	48/28	15/13	7/4	14/8	12/15
M11	vs. Miami					

## Miscellaneous

	Ormanat	Uniform	Tie	Large	Large	Tine	Lead	GT	Opp	Game	1st GT Subs	On the Floor at the End
125	Opponent GEORGIA STATE	Color White	Tip GSU	Lead 8	Deficit 11	Ties 17	Changes 13	Led 17:58	Led 30:17	Tied 12:45	Gigiberia - 16:01/1st	Devoe, Parham, Sturdivant, Usher, Gigiberia
-	MERCER	White	Mer	2	19	2	2	0:30	30:17	2:02	Parham - 16:37/1st	
27					-							Alvarado, Devoe, Parham, Usher, Wright
6	vs. Kentucky	Gold	Ky	20	3	2	8	31:12	5:56	2:52	Moore - 16:12/1st	Alvarado, Parham, Devoe, Sturdivant, Moore
9	at Nebraska	Navy	Neb	13	6	1	3	15:29	17:55	6:36	Sturdivant, Moore - 14:43/1st	Alvarado, Parham, Sturdivant, Moore, Wright
15	at Florida State	Navy	FSU	16	3	2	2	2:07	35:43	2:10	Sturdivant, Moore - 14:12/1st	Alvarado, Devoe, Sturdivant, Usher, Gigiberia
18	FLORIDA A&M	White	GT	17	-	-	-	38:29	-	1:31	Sturdivant, Moore, Gigiberia - 14:53/1st	
20	DELAWARE STATE	White	GT	32	1	-	2	37:37	1:32	0:51	Sturdivant, Moore - 13:05-/1st	Boyd, Broadway, James, Medlock, Rice
23	at UAB	cancelled										
30	NORTH CAROLINA	Gold*	NC	5	11	4	3	3:55	30:52	5:13	Moore, Howard - 15:14/1st	Alvarado, Devoe, Parham, Usher, Wright
3	WAKE FOREST	White*	GT	26	2	2	4	37:50	0:56	1:14	Sturdivant - 9:54/1st	Sturdivant, Moore, Didenko, Howard, Gigiberia
5	at Notre Dame	postponed										
9	at Louisville	postponed										
12	PITTSBURGH	postponed										
16	at NC State	postponed										
20	CLEMSON	White*	CL	22	3	3	8	33:57	3:35	2:28	Howard - 11:11/1st	Boyd, Broadway, Didenko, James, Medlock
23	at Virginia	Gold*	VA	11	4	4	5	29:46	6:01	4:13	Moore - 13:07/1st	Alvarado, Devoe, Parham, Usher, Wright
26	at Duke	Navy	GT	4	11	11	14	7:23	26:05	6:32	Moore - 15:30/1st	Alvarado, Parham, Devoe, Usher, Wright
30	FLORIDA STATE	White	FSU	13	8	3	5	24:12	12:26	3:22	Howard - 14:58/1st	Alvarado, Devoe, Moore, Usher, Wright
1	at Louisville	Gold	GT	7	20	5	10	8:24	28:09	3:30	Sturdivant - 12:00/1st	Alvarado, Devoe, Sturdivant, Howard, Wright
6	NOTRE DAME	White	GT	3	17	3	6	3:19	35:18	1:23	Moore - 14:43/1st	Alvarado, Devoe, Parham, Sturdivant, Wright
10	VIRGINIA	White	VA	6	8	2	4	23:51	13:32	2:37	Moore - 14:41/1st	Alvarado, Devoe, Parham, Usher, Wright
12	at Clemson	Navy	GT	9	3	8	11	30:33	4:49	4:38	Moore, Howard - 12:33/1st	Alvarado, Devoe, Parham, Usher, Wright
14	PITTSBURGH	White*	PITT	11	5	5	1	25:28	8:59	5:33	Howard - 16:00/1st	Alvarado, Devoe, Moore, Parham, Wright
16	BOSTON COLLEGE	postponed										· · · · · · · · · · · ·
20	at Miami	Gold	MIA	36	-	-	-	39:13	-	0:47	Parham, Howard - 14:01/1st	Sturdivant, Didenko, James, Howard, Gigiberia
23	at Virginia Tech	Navy	VT	17	6	4	5	22:07	12:26	5:27	Parham, Howard - 14:59/1st	Sturdivant, Didenko, James, Howard, Gigiberia
27	SYRACUSE	White	GT	14	5	2	4	31:29	7:52	0:39	Parham - 14:25/1st	Devoe, Parham, Sturdivant, Usher, Wright
2	DUKE	White	DU	8	6	8	11	18:31	19:35	6:54	Parham, Sturdivant - 14:45/1st	Alvarado, Devoe, Moore, Usher, Wright
5	at Wake Forest	Navy	GT	13	4	5	7	27:49	6:43	5:48	Parham, Howard - 15:17/1st	Alvarado, Devoe, Parham, Usher, Wright
11	vs. Miami	)										
	gold or white uniform											

#### 2020-21 GEORGIA TECH BASKETBALL GAME NOTES

#### @GTMBB • @GTJOSHPASTNER

# **ROSTER AT-A-GLANCE**

#### NUMERICAL

No.	Name	Pos.	Ht.	Wt.	CI.	Exp.	Hometown (High School/College)
0	Michael Devoe	G	6-5	197	Jr.	2VL	Orlando, Fla. (Montverde Academy)
1	Kyle Sturdivant	G	6-2	198	So.	TR	Norcross, Ga. (Norcross HS/Southern California)
2	Saba Gigiberia	C/F	7-1	250	Fr.	HS	Tbilisi, Georgia (Prolific Preparatory School [Napa, Calif.])
3	Bubba Parham	G	5-10	160	Sr.	1VL	Snellville, Ga. (Brookwood HS/VMI)
4	Jordan Usher	G/F	6-7	213	Sr.	1VL	Canton, Ga. (Wheeler HS/Southern California)
5	Moses Wright	F	6-9	233	Sr.	3VL	Raleigh, N.C. (William G. Enloe HS)
10	Jose Alvarado	G	6-0	179	Sr.	3VL	Brooklyn, N.Y. (Christ the King HS)
11	Tristan Maxwell	G	6-2	209	Fr.	HS	Charlotte, N.C. (North Mecklenburg HS)
12	Khalid Moore	F	6-7	200	Jr.	2VL	Briarwood, N.Y. (Archbishop Molloy HS)
13	Coleman Boyd	G	6-1	173	So.	1VL	Smyrna, Ga. (Mt. Bethel Christian Academy)
14	David Didenko	F	6-9	233	Jr.	1VL	Yakutsk, Russia (Boca Raton [Fla.] Community School/Palm Beach State)
23	Jordan Meka	F	6-8	224	Fr.	HS	Yaoundé, Cameroon (Mt. Bethel Christian Academy [Marietta, Ga.])
24	Rodney Howard	F	6-10	241	So.	TR	Ypsilanti, Mich. (Legacy Charter School [Greenville, S.C.]/Georgia)
34	Niko Broadway	G	6-3	195	So.	1VL	Atlanta, Ga. (St. Pius X HS)
35	Jehloni James	F	6-6	180	So.	HS	Sugar Hill, Ga. (Lanier HS)
45	Shaheed Medlock	G	6-5	196	Sr.	3VL	Chicago, III. (Ware County HS, Waycross, Ga.)
55	Malachi Rice	G	6-0	186	Sr.	3VL	Indianapolis, Ind. (Brebeuf Jesuit Preparatory School)

#### ALPHABETICAL

No.	Name	Pos.	Ht.	Wt.	CI.	Exp.	Hometown (High School/College)
10	Jose Alvarado	G	6-0	179	Sr.	3VL	Brooklyn, N.Y. (Christ the King HS)
13	Coleman Boyd	G	6-1	173	So.	1VL	Smyrna, Ga. (Mt. Bethel Christian Academy)
34	Niko Broadway	G	6-3	195	So.	1VL	Atlanta, Ga. (St. Pius X HS)
0	Michael Devoe	G	6-5	197	Jr.	2VL	Orlando, Fla. (Montverde Academy)
14	David Didenko	F	6-9	233	Jr.	1VL	Yakutsk, Russia (Boca Raton [Fla.] Community School/Palm Beach State)
2	Saba Gigiberia	C/F	7-1	250	Fr.	HS	Tbilisi, Georgia (Prolific Preparatory School [Napa, Calif.])
24	Rodney Howard	F	6-10	241	So.	TR	Ypsilanti, Mich. (Legacy Charter School [Greenville, S.C.]/Georgia)
35	Jehloni James	F	6-6	180	So.	HS	Sugar Hill, Ga. (Lanier HS)
11	Tristan Maxwell	G	6-2	209	Fr.	HS	Charlotte, N.C. (North Mecklenburg HS)
45	Shaheed Medlock	G	6-5	196	Sr.	3VL	Chicago, III. (Ware County HS, Waycross, Ga.)
23	Jordan Meka	F	6-8	224	Fr.	HS	Yaoundé, Cameroon (Mt. Bethel Christian Academy [Marietta, Ga.])
12	Khalid Moore	F	6-7	200	Jr.	2VL	Briarwood, N.Y. (Archbishop Molloy HS)
3	Bubba Parham	G	5-10	160	Sr.	1VL	Snellville, Ga. (Brookwood HS/VMI)
55	Malachi Rice	G	6-0	186	Sr.	3VL	Indianapolis, Ind. (Brebeuf Jesuit Preparatory School)
1	Kyle Sturdivant	G	6-2	198	So.	TR	Norcross, Ga. (Norcross HS/Southern California)
4	Jordan Usher	G/F	6-7	213	Sr.	1VL	Canton, Ga. (Wheeler HS/Southern California)
5	Moses Wright	F	6-9	233	Sr.	3VL	Raleigh, N.C. (William G. Enloe HS)

#### Head Coach: Josh Pastner (Arizona, 1997), 5th season

Associate Head Coach: Eric Reveno (Stanford, 1989), 5th season
Assistant Coach: Julian Swartz (Carroll College, 2005), 5th season
Assistant Coach: Anthony Wilkins (Kent State, 2013), 3rd season
Director of Operations: Tyler Benson (St. Bonaventure, 2009), 5th season
Associate Director of Player Personnel: B.J. Elder (Georgia Tech, 2014), 2nd season
Director of Scouting: Hayden Sheridan (Arizona, 2016), 3rd season
Player Development Coach: Dr. Dan Taylor (Franklin Pierce, 2002), 5th season
Athletic Trainer: Richard Stewart (Salisbury, 2005), 14th season

#### **Pronunciations**

Jose Alvarado	AL-vuh-ROD-oh
David Didenko	duh-DENK-oh
Saba Gigiberia	SOB-uh GEE-GEE-buh-REE-uh (hard G)
Jordan Meka	MECK-uh
Khalid Moore	kuh-LEED
Bubba Parham	PAR-um
Eric Reveno	REV-uh-no
Malachi Rice	MAL-uh-kye

#### **BY CLASS**

Sophomore: Coleman Boyd, Niko Broadway, Rodney Howard, Jehloni James, Kyle Sturdivant Juniors: Michael Devoe, David Didenko, Khalid

Gr

Moore Seniors: Jose Alvarado, Shaheed Medlock, Bubba Parham, Malachi Rice, Jordan Usher,

Moses Wright Freshmen: Saba Gigiberia, Tristan Maxwell,

Jordan Meka

#### **BY STATE/COUNTRY**

Cameroon: Jordan Meka (by way of Marietta, Ga.) Florida: Michael Devoe Georgia: Coleman Boyd, Niko Broadway, Rodney Howard, Jehloni James, Bubba Parham, Kyle Sturdivant, Jordan Usher Georgia (Republic of): Saba Gigiberia Illinois: Shaheed Medlock Indiana: Malachi Rice New York: Jose Alvarado, Khalid Moore North Carolina: Tristan Maxwell, Moses Wright Russia: David Didenko (by way of Florida) **BY MAJOR** Aerospace Engineering: Jehloni James, Kyle Sturdivant Business Administration: Coleman Boyd, Michael Devoe, David Didenko, Tristan Maxwell, Shaheed Medlock, Jordan Meka,

Khalid Moore, Malachi Rice, Jordan Usher, Moses Wright History, Technology & Society: Bubba Parham Industrial Design: Saba Gigiberia Industrial Engineering: Niko Broadway

Literature, Media & Communication: Jose Alvarado

Public Policy: Rodney Howard

#### **BY HEIGHT**

5-10	Bubba Parham
6-0	Jose Alvarado, Malachi Rice
6-1	Coleman Boyd
6-2	Tristan Maxwell, Kyle Sturdivant
6-3	Niko Broadway
6-5	Michael Devoe, Shaheed Medlock
6-6	Jehloni James
6-7	Khalid Moore, Jordan Usher
6-8	Jordan Meka
6-9	David Didenko, Moses Wright
6-10	Rodney Howard
7-1	Saba Gigiberia


# **RADIO/TV ROSTER**



Jose Alvarado G • 6-0 • Sr.



Coleman Boyd G • 6-1 • So.



Niko **Broadway** G • 6-3 • So.



2020-21 GEORGIA TECH BASKETBALL GAME NOTES www.RAMBLINWRECK.com

> Devoe G • 6-5 • Jr.




David Didenko F • 6-9 • Jr.



Saba Gigiberia C • 7-1 • Fr.

4




Rodney Howard F•6-10•So.



Jehloni James F • 6-6 • So.



Tristan Maxwell G • 6-2 • Fr.



Shaheed Medlock G • 6-5 • Sr.

45



Jordan Meka F • 6-8 • Fr.



Khalid Moore F • 6-7 • Jr.

22

7





Bubba Parham G • 5-10 • Sr.



Malachi Rice G • 6-0 • Sr.



Kyle Sturdivant G • 6-2 • So.



Jordan Usher G/F • 6-7 • Sr.



Moses Wright F • 6-9 • Sr.



**Josh Pastner** Head Coach



**Eric Reveno** Associate Head Coach



**Julian Swartz** Assistant Coach



**Anthony Wilkins** Assistant Coach



**Tyler Benson** Director of Operations



**B.J. Elder** Director of Player Personnel



**Hayden Sheridan** Director of Scouting

Gr. ——

# **RADIO/TV CHEAT SHEET**



#### MICHAEL DEVOE

	Junior	Orland	<b>у, г</b> іа.			
GP/GS	PPG	RPG	APG	FG%	3FG%	FT%
23/23	15.0	4.4	3.2	.440	.388	.757
s P	<b>ts:</b> 29	Reb: 1	3	Ast: 8	Min:	47:36
20 pts, 8-'	10 FG, 2-	-3 3pt FG	, 2-3 FT	, 5 reb in	33:42 at	WF
	23/23 s P	23/23 15.0 s Pts: 29	23/23 15.0 4.4 s Pts: 29 Reb: 1	23/23 15.0 4.4 3.2 s Pts: 29 Reb: 13	23/23         15.0         4.4         3.2         .440           s         Pts:         29         Reb:         13         Ast:         8	23/23 15.0 4.4 3.2 .440 .388

#### KYLE STURDIVANT

 Guard • 6-2 • 198 • Sophomore • Norcross, Ga.

 Yr
 GP/GS
 PPG
 RPG
 APG
 FG%
 3FG%
 FT%

 2020-21
 23/0
 3.4
 1.0
 1.1
 4.33
 .333
 765

 Season Highs
 Pts:
 15
 Reb:
 5
 Ast:
 3
 Min: 29.43

 Last Game:
 4 pts, 1-5 FG, 1 reb, 2 ast in 16:12 at WF
 Colspan="2">Colspan="2">Colspan="2">Colspan="2">Colspan="2">Colspan="2">Colspan="2">Colspan="2">Colspan="2">Colspan="2">Colspan="2">Colspan="2">Colspan="2">Colspan="2">Colspan="2"Colspan="2"Colspan="2"Colspan="2"Colspan="2"Colspan="2"Colspan="2"Colspan="2"Colspan="2"Colspan="2"Colspan="2"Colspan="2"Colspan="2"Colspan="2"Colspan="2"Colspan="2"Colspan="2"Colspan="2"Colspan="2"Colspan="2"Colspan="2"Colspan="2"Colspan="2"Colspan="2"Colspan="2"Colspan="2"Colspan="2"Colspan="2"Colspan="2"Colspan="2"Colspan="2"Colspan="2"Colspan="2"Colspan="2"Colspan="2"Colspan="2"Colspan="2"Colspan="2"Colspan="2"Colspan="2"Colspan="2"Colspan="2"Colspan="2"Colspan="2"Colspan="2"Colspan="2"Colspan="2"Colspan="2"Colspan="2"Colspan="2"Colspan="2"Colspan="2"Colspan="2"Colspan="2"Colspan="2"Colspan="2"Colspan="2"Colspan="2"Colspan="2"Colspan="2"Colspan="2"Colspan="2"Colspan="2"Colspan="2"Colspan="2"Colspan="2"Colspan="2"Colspan="2"Colspan="2"Colspan="2"Colspan="2"Colspan="2"Colspan="2"Colspan="2"Colspan="2"Colspan="2"Colspan="2"Colspan="2"Colspan="2"Colspan="2"Colspan="2"Colspan="2"Colspan="2"Colspan="2"Colspan="2"Colspan="2"Colspan="2"Colspan="2"Colspan="2"Colspan="2"Colspan="2"Colspan="2"Colspan="2"Colspan="2"Colspan="2"Colspan="2"Colspan="2"Colspan="2"Colspan="2"

#### SABA GIGIBERIA

 Vr
 GP/GS
 PPG
 RPG
 BK/G
 FG%
 3FG%
 FT%

 2020-21
 8/0
 1.1
 1.8
 0.0
 .364
 .500
 .000

 Season Highs
 Pts: 3
 Reb: 6
 Ast: 1
 Min: 10.01
 Last Game: DNP at WF

#### **BUBBA PARHAM**

	Guard • 5-10 • 160 • Senior • Snellville, Ga.												
Season Highs Pts: 17 Reb: 8 Ast: 5 Min: 46		GP/GS	PPG	RPG	APG	FG%	3FG%	FT%					
	2020-21	22/13	6.7	2.7	1.5	.395	.333	.800					
Last Game: 2 nte 1.4 EG 1 reh in 27.21 at WE	Season Hig	hs P	<b>ts:</b> 17	Reb:	8	Ast: 5	Min:	46:44					
Last dame. 2 pts, 1 4 rd, r robin 27.2 rativi	Last Game:	: 2 pts, 1-4	FG, 1 ret	o in 27:2	1 at WF								

#### JORDAN USHER

 Guard/Forward • 6-7 • 213 • Senior • Canton, Ga.

 Yr
 GP/GS
 PPG
 RPG
 APG
 FG%
 3FG%
 FT%

 2020-21
 23/23
 11.2
 4.3
 2.8
 495
 .307
 652

 Season Highs
 Pts: 21
 Reb: 10
 Ast: 7
 Min: 39:29
 Last Game: 14 pts, 6-11 FG, 1-3 3pt FG, 6 reb, 3 stl in 27:35 at WF

#### MOSES WRIGHT Forward • 6-9 • 233 • Senior • Raleigh, N.C.

 Yr
 GP/GS
 PPG
 RPG
 BK/G
 FG%
 3FG%
 FT%

 2020-21
 23/23
 18.0
 8.1
 2.3
 544
 .393
 .667

 Season Highs
 Pts:
 31
 Reb:
 19
 Bik:
 7
 Min:
 53:51

 Last Game:
 17 pts, 7-12 FG, 3-5 FT, 4 reb, 3 ast in 32:32 at WF
 Stational actions
 Stational actions
 2020-21

# JOSE ALVARADO Guard • 6-0 • 179 • Senior • Brooklyn, N.Y. Yr GP/GS PPG RPG APG FG% 3FG% YOO 01 00/02 156 0 6 40 5 510 405

 2020-21
 23/23
 15.5
 3.6
 4.2
 .512
 .406
 .881

 Season Highs
 Pts:
 29
 Reb:
 10
 Ast:
 8
 Min:
 58:22

 Last Game:
 11 pts, 4-7 FG, 2-2 FT, 4 reb, 5 ast, 4 st in 37:18 at WF

#### TRISTAN MAXWELL

 Guard • 6-2 • 209 • Freshman • Charlotte, N.C.

 Yr
 GP/GS
 PPG
 RPG
 APG
 FG%
 3FG%
 FT%

 2020-21
 1/0
 3.0
 0.0
 0.0
 .000
 .000
 1.000

 Season Highs
 Pts: 3
 Reb: 0
 Ast: 0
 Min:
 8:12

 Last Game:
 DNP at WF
 Control of the state of

#### KHALID MOORE

 Forward • 6-7 • 200 • Junior • Briarwood, N.Y.

 Yr
 GP/GS
 PPG
 RPG
 APG
 FG%
 FT%

 2020-21
 22/8
 4.5
 3.0
 1.0
 .360
 .239
 .634'

 Season Highs
 Pts: 11
 Reb: 8
 Ast: 6
 Min: 37:35
 Last Game: 1 pt, 1-2 FT, 1 reb in 16:13 at WF

#### DAVID DIDENKO

 Forward • 6-9 • 233 • Junior • Yakutsk, Russia

 Yr
 GP/GS
 PPG
 RPG
 APG
 FG%
 3FG%
 FT%

 2020-21
 5/0
 0.0
 0.4
 0.0
 .000
 .000
 .000

 Season Highs
 Pts:
 0
 Reb:
 1
 Ast:
 Min:
 3:48

 Last Game:
 DNP at WF

 3:48

#### JORDAN MEKA

 Forward
 • 6-8
 • 224
 • Freshman
 • Yaoundé, Cameroon

 Yr
 GP/GS
 PPG
 RPG
 APG
 FG%
 3FG%
 FT%

 2020-21
 1/0
 0.0
 1.0
 0.0
 .000
 .000
 .000

 Season Highs
 PIs:
 Reb:
 0
 Ast:
 Min:
 0

 Last Game:
 out for season (back injury)
 V
 V
 V
 V
 V

#### **RODNEY HOWARD**

Forward • 6-10 • 241 • Sophomore • Ypsilanti, Mich.												
Yr	GP/GS	PPG	RPG	BK/G	FG%	3FG%	FT%					
2020-21	16/2	1.7	1.4	0.4	.500	.000	.714					
Season High	S	Pts: 8	Reb:	5	Blk: 3	Min:	16:35					
Last Game:	6 pts, 2-2	FG, 2-2 F	-T, 5 reb,	1 blk ir	9:07 at	WF						

#### Notes

Honorable mention All-ACC for the second straight year

- Averaging 15.9 ppg in ACC games (8th in ACC), No. 3 in 3pt FG made (2.47 pg), hitting 41.2 pct.
- Scored 21 at FSU, 20 vs. UNC, 17 vs. WF, 22 vs. Clemson, 19 vs. FSU 2nd mtg, 17 at UL, 23 at CL, 18 vs. Syr
- Six 20-point games this season, hit career-high 7 3pt FG (7-11) at Miami, 6-of-7 vs. Clemson on J20

#### Notes

- Transfer from Southern California, played in every game this season, All-ACC Academic Team
- High-game 15 pts (5-6 FG), 3 ast vs. Kentucky; scored 7 pts each (5-9 FG) vs. WF & CL
- High at USC was 11 pts (4-6 FG) vs. Marquette as freshman; had 25 assists over 22 turnovers
- First alumnus of Norcross (Ga.) HS to attend Tech since Gani Lawal (2007-10)

#### Notes

• Four-star post prospect originally from the Republic of Georgia, played in 8 games this season

- Played two years of HS basketball in the United States, , senior year at Prolific Prep in Napa, Calif.
- Ranked as high as No. 72 nationally (247Sports) and No. 14 at his position
- Has a 7-foot-4 wingspan

#### Notes

- Has 12 career double-digit games, 6 this season; scored 12 at Clemson, 11 vs. Pitt (7-17 FG, 4-11 3pt FG)
- Started 13 games this season (19 for his Tech career), missed J30 FSU game due to death in family
- Has turned the ball over just 11 times all season, 34 assists (13 games with no turnovers)
   Former All-SoCon performer at VMI, has 1,430 career points, 229 career 3pt FG

#### Notes

- Transfer from USC at mid-season last year, started all 46 games since becoming eligible at Tech
- Has reached double figures in points in 23 games at Tech, including 15 this season (10 vs. ACC teams)
- Last 3 games: 15.7 ppg, 5.7 rpg, 19-33 FG, 3-8 3pt FG, 10 assists, 7 steals
- In ACC games: 11.6 ppg, 49.7% FG, 31.1% 3pt FG, 64.5% FT, 3.8 rpg, 2.8 apg, 1.6 spg

#### Notes

- ACC Player of the Year, first since 1990; first-team All-ACC, first since 2001; ACC All-Defensive Team
- No. 3 in ACC in scoring, No. 3 in rebound avg., No. 3 in FG pct., No. 8 steals, No. 6 blocks, No. 5 minutes
- 7 double-doubles (31/19 Ga St, 12/14 Duke, 15/16 LOU, 14/12 MIA, 26/10 VT, 31/16 vs. Syr, 29/14 DU)
- In ACC games: 16.9 ppg, 8.3 rpg, 2.4 apg, 1.6 spg, 52.8% FG, 65.5% FT
- Notes
- ACC Defensive Player of the Year, second-team All-ACC, ACC All-Defensive Team
- Top 10 ACC ranking in 7 stat categories No. 9 ppg, No. 6 FG%, No. 1 FT%, No. 6 apg, No. 1 stl/g, No. 2 min
- Eight 20-point games this season 5 vs. ACC teams (20 vs. UNC, 25 vs. WF, 20 at UVA, 26 at Duke, 21 vs. FSU)
- In ACC games: 14.4 ppg, 3.6 rpg, 4.2 apg, 3.1 spg, 52.6% FG, 40.3% 3pt FG, 87.2% FT

#### Notes

FT%

- Consensus N.C. state high school player of the year as a senior (played only 1 game due to right foot injury)
- Led North Mecklenburg HS to the state championship game, which was never held due to Covid-19
- North Mecklenburg's all-time leading scorer (2,253), NC HS record for 3pt FG (331)
- Led North Mecklenburg to 104-12 record in his four years on the varsity team

#### Notes

- Versatile player who does a little of everything; started Tech's last 6 games, 8 this season, 30 during his career
- Scored season high 11 pts (5-7 FG), 8 rebs at Nebraska, 11 pts (2-2 3pt FG) vs. Delaware State
   start 6 starts 5 2 start 10 85 FG 2 12 2st FG 11 stricts
- Last 6 games: 5.3 ppg, 3.7 rpg, 10-26 FG, 3-13 3pt FG, 11 assists
- Attended alma mater of legendary Tech guard Kenny Anderson, played on same AAU team as Jose Alvarado

#### Notes

- Transferred from Palm Beach State CC in Florida with two years of eligibility remaining at Tech
- Native of Yakutsk, Russia, emigrated to the United States in 2010, attended HS in Boca Raton
- Played in six games in 2019-20, four this season
- Scored his first points at Tech vs. Morehouse on a 3-pointer, grabbed 3 rebounds

#### Notes

- Spent all four years of HS at Mt. Bethel Christian Academy in Kennesaw, Ga. (out for season with back injury)
- Four-time all-state and all-Atlanta metro performer who set school records for points, rebounds, blocked shots
- Led Mt. Bethel to two Georgia Independent Christian Athletic Association state titles, one trip to class A semifinals
   Has 7-foot-1 wingspan

#### Notes

- Transfer from Georgia, has three years of eligibility at Tech beginning this season; played in 16 games (12 ACC)
   Season-high 8 pts at Miami (4-7 FG), season-high 5 rebounds with 6 points at Wake Forest (2-2 FG, 2-2 FT)
- Played in 24 games with two starts at UGA, finished 2nd on team in blocked shots (15) despite limited minutes
   Para in Michigan attended HC in Copering until expire year (Legary Chatter in SC).
- Born in Michigan, attended HS in Georgia until senior year (Legacy Charter in S.C.)

GAME NOTES

**~**1.

