

2021 MIAMI BASEBALL GAME NOTES

Contact: David Villavicencio • Miami Athletic Communications • 5821 San Amaro Drive • Coral Gables, FL 33146 Website: HurricaneSports.com • Facebook • Twitter • Instagram: @CanesBaseball Home to Four National Championships (1982, 1985, 1999, 2001) and 46 NCAA Postseason Appearances

SERIES INFORMATION

Dates: Friday, March 5, 2021 - Sunday, March 7, 2021 **Game Times (ET):** 3:00 p.m. | 2:00 p.m. | 1:00 p.m. Site: Raleigh N.C. | Doak Field at Dail Park (3,051)

TV: ACC Network Extra

Student Radio: WVUM 90.5 FM | WVUM.org (all games)

Twitter Updates: @CanesBaseball / @MiamiHurricanes

Live Stats: MiamiHurricanes.com Postgame Recap: MiamiHurricanes.com

Series History: Miami leads, 34-19 Coral Gables: Miami leads, 20-8 Raleigh: Miami leads, 11-6 Neutral Site: NC State leads, 5-3

First Meeting: May 19, 1989 - Miami won, 7-4 Last Meeting: March 24, 2019 - NC State won, 6-4

Streak: NC State, three wins

#6 MIAMI 3-3. 1-2 ACC

2020: 12-4, 3-0 ACC (first place, Coastal) Last Game: Feb. 28. 2021 (Coral Gables, Fla.) 9-6 loss, vs. Virginia Tech

Head Coach: Gino DiMare (Miami, 1992) DI Career: 56-27 (third season) at Miami: 56-27 (third season)

vs. NC State:

Friday: JR RHP Daniel Federman (0-2, 7.84 ERA) Saturday: FR RHP Alejandro Rosario (1-0, 1.64 ERA) **Sunday:** FR RHP **Victor Mederos** (0-0, 4.35 ERA)

NC STATE 3-4, 0-3 ACC

2020: 14-3. 1-2 ACC (4th place, ACC Atlantic) Last Game:

Mar. 2, 2021 (Raleigh, N.C.)

14-6 win, vs. Campbell

Head Coach: Elliott Avent (VCU, 1983) 1.117-748 (33rd season) Career: at NC State: 892-535 (25th season)

Twitter: @NCStateBaseball

JR LHP Evan Justice (0-1, 7.94 ERA) Friday: Saturday: FR RHP Sam Highfills (0-0, 4.09 ERA)

Sunday: TBA



GAMES 7-9

RALEIGH, N.C.. (Doak Field at Dail Park)



6 MIAMI HURRICANES (3-3, 1-2 ACC)

Head Coach: Gino DiMare (Miami, 1992)

Career Division I Record: 56-27 (third season) | **Record at Miami:** 56-27 (third season)



NORTH CAROLINA STATE WOLFPACK (3-4, 0-3 ACC)

Head Coach: Elliott Avent (VCU, 1983)

Career Record: 1,117-748 (33rd season) | Record at NC State: 892-535 (25th season)


ACC SERIES STORYLINES & NEWS

- The Hurricanes travel to **NC State** for their first ACC road series this season. Miami is 11-6 in games played in Raleigh, N.C.
- The Canes went 3-0 in ACC play a year ago, sweeping Pittsburgh before the COVID-19 pandemic ended the season.
- Miami RHP Daniel Federman (0-2, 7.84 ERA) will start Friday opposite NC State LHP Evan Justice (0-1, 7.94 ERA).
- In his last outing, Federman allowed five runs on six hits over 6.0 innings, striking out seven for the second straight week.
- Outfielder Christian Del Castillo was named ACC Co-Player of the Week following a stellar series at then-No.1 Florida.
- Third-year catcher and two-time team captain **Adrian Del Castillo** leads all returning hitters in hitting (.358).
- A consensus preseason All-American, Del Castillo is one of four Hurricanes that were named Preseason All-America in 2021. The catcher was joined by 1B **Alex Toral**, RHP/UT **Ben Wanger** and LHP/UT **JP Gates** garnering recognition.
- Miami returns eight of nine hitters who made at least 11 starts over Hurricanes' 16 games in shortened 2020 season.
- The Canes, who finished 12-4 a season ago, added the No. 1 recruiting class in the country according to Baseball America, D1 Baseball and Collegiate Baseball. Miami has 15 returners and 20 newcomers making up its 2021 Opening Day roster.
- Miami has qualified for the College World Series 25 times the second-most of any program nationwide, trailing only Texas (36). The Hurricanes' four national championships (1982, 1985, 1999, 2001) are tied for fifth-most all-time.

PROJECTED STARTERS



Game 1: RHP Daniel Federman 0-2, 7.84 ERA, 10.1 IP



Game 2: RHP Alejandro Rosario 1-0, 1.64 ERA, 11.0 IP



Game 3: RHP Victor Mederos 0-0, 4.35 ERA, 10.1 IP

| POTENTIAL STARTING LINEUP | | | | | | | | | | | |
|---------------------------|------|------------------------|------|----|---|----|----|----|----|-----|--------|
| Pos. | # | Player | AVG | AB | R | Н | 2B | 3B | HR | RBI | SB-SBA |
| C | 44 | Adrian Del Castillo | .320 | 25 | 5 | 8 | 2 | 0 | 0 | 5 | 0-0 |
| 1B | 30 | Alex Toral | .214 | 14 | 2 | 3 | 0 | 0 | 0 | 1 | 0-0 |
| 2B | 27 | Anthony Vilar | .222 | 27 | 4 | 6 | 1 | 0 | 0 | 2 | 0-0 |
| SS | 46 | Dominic Pitelli | .250 | 12 | 2 | 3 | 0 | 0 | 0 | 1 | 0-0 |
| 3B | 35 | Yohandy Morales | .370 | 27 | 7 | 10 | 1 | 1 | 1 | 6 | 0-0 |
| LF | 28 | Jordan Lala | .208 | 24 | 6 | 5 | 0 | 0 | 0 | 0 | 3-4 |
| CF | 51 | Tony Jenkins | .143 | 21 | 1 | 3 | 0 | 0 | 0 | 4 | 1-2 |
| RF | 47 | Christian Del Castillo | .333 | 24 | 2 | 8 | 1 | 0 | 0 | 8 | 1-2 |
| DH | 16 | Raymond Gil | .182 | 11 | 1 | 2 | 0 | 0 | 11 | 2 | 0-0 |
| C/OF | 36 | Jared Thomas | .167 | 6 | 1 | 1 | 0 | 0 | 0 | 0 | 0-0 |
| INF/0 | OF22 | Adam Frank | .200 | 5 | 0 | 1 | 0 | 0 | 0 | 2 | 0-0 |
| OF | 4 | Chad Born | .000 | 6 | 0 | 0 | 0 | 0 | 0 | 0 | 0-0 |
| OF | 43 | Gabe Rivera | .200 | 5 | 0 | 1 | 0 | 0 | 0 | 0 | 0-1 |

2021 SCHEDIII E (7_7 1_2 ACC)



| FEBRUAR Date | Y (3-3) DAY | ODDONENT | TIME / PEGILIT |
|---|--|---|----------------------------|
| Feb. 19 | Friday | OPPONENT at Florida# | TIME / RESULT L, 5-7 |
| Feb. 19 | Saturday | at Florida\$ | W, 10-9 (13 inn.) |
| eb. 20 Feb. 21 | Sunday | at Florida\$ | W, 8-6 |
| FEB. 26 | FRIDAY | VIRGINIA TECH* | L, 3-5 |
| FEB. 27 | SATURDAY | VIRGINIA TECH* | W, 3-0 |
| FEB. 28 | SUNDAY | VIRGINIA TECH*^ | L, 6-9 |
| TED. 20 | SUNDAI | VIRGINIA IECH " | L, 0-9 |
| MARCH (0 | | ODDONENT | TIME / DEGULT |
| DATE | DAY | OPPONENT | TIME / RESULT |
| Mar. 5 | Friday | at NC State* | 3 p.m. |
| Mar. 6 | Saturday | at NC State* | 2 p.m. |
| Mar. 7 | Sunday | at NC State* FAU | 1 p.m. |
| MAR. 9 MAR. 12 | TUESDAY FRIDAY | | 6 p.m. |
| MAR. 12 | | WAKE FOREST* | 7 p.m. |
| MAR. 13 | SATURDAY | WAKE FOREST* WAKE FOREST*^ | 6 p.m. |
| | SUNDAY | | 1 p.m. |
| Mar. 17 | Wednesday | at FGCU | 6:30 p.m. |
| MAR. 19 MAR. 20 | FRIDAY SATURDAY | FLORIDA STATE*@ FLORIDA STATE*^ | 7 p.m. |
| MAR. 21 | SUNDAY | FLORIDA STATE** | 7 p.m. |
| Mar. 23 | | at FAU | 1 p.m. 6:30 p.m. |
| war. 23 Mar. 26 | Tuesday Friday | | |
| viar. 26 Mar. 27 | Friday Saturday | at Virginia* at Virginia* | 4 p.m. |
| Mar. 28 | Salurday | at Virginia* | 1 p.m. 1 p.m. |
| war. ∠o MAR. 31 | WEDNESDAY | FIU | 6 p.m. |
| | | | • |
| APRIL (0-0 DATE | DAY | OPPONENT | TIME / RESULT |
| APR. 2 | FRIDAY | DUKE* | 7 p.m. |
| APR. 3 | SATURDAY | DUKE* | 7 p.m. |
| APR. 4 | SUNDAY | DUKE*^ | 1 p.m. |
| Apr. 7 | Wednesday | at FIU | 7 p.m. |
| Apr. 9 | Friday | at Pittsburgh* | 3 p.m. |
| Apr. 10 | Saturday | at Pittsburgh* | 3 p.m. |
| Apr. 11 | Sunday | at Pittsburgh* | 1 p.m. |
| APR. 14 | WEDNESDAY | FGCU | 6 p.m |
| APR. 16 | FRIDAY | CLEMSON*@ | 7 p.m. |
| APR. 17 | SATURDAY | CLEMSON* | 6 p.m. |
| APR. 18 | SUNDAY | CLEMSON*@^ | 12 p.m. |
| APR. 21 | WEDNESDAY | FGCU@ | 6 p.m. |
| Apr. 23 | Friday | at North Carolina* | 6 p.m. |
| Apr. 24 | Saturday | at North Carolina* | 2 p.m. |
| Apr. 25 | Sunday | at North Carolina* | 12 p.m. |
| Apr. 30 | Friday | at Boston College* | 7 p.m. |
| MAY (0-0) | | | |
| DATE | DAY | OPPONENT | TIME / RESULT |
| May 1 | Saturday | at Boston College* | 3 p.m. |
| May 2 | Sunday | at Boston College* | 1 p.m. |
| MAY 7 | FRIDAY | APPALACHIAN STATE | 7 p.m. |
| MAY 8 | SATURDAY | APPALACHIAN STATE | 7 p.m. |
| MAY 9 | SUNDAY | APPALACHIAN STATE [^] | 1 p.m. |
| MAY 14 | FRIDAY | GEORGIA TECH* | 7 p.m. |
| MAY 15 | SATURDAY | GEORGIA TECH* | 7 p.m. |
| MAY 16 | SUNDAY | GEORGIA TECH** | 1 p.m. |
| MAY 18 | TUESDAY | FAU | 6 p.m. |
| May 20 | Thursday | at Louisville*@ | 6 p.m. |
| May 21 | Friday | at Louisville*@ | 6 p.m. |
| May 22 | Saturday | at Louisville*@ | 1 p.m. |
| | TuesSun. | ACC Tournament | TBA |
| May 25-30 Home games * indicates At | TuesSun. in CAPS, played at Mark lantic Coast Conference of | ACC Tournament Light Field in Coral Gables, Fla. Jame | |
| | name will be televised on name will be televised on | | |
| | ame will be televised on S | | |
| indicates ga | ame will be carried on 99 | | |
| | rried on WVUM 90.5 FM | 15. | |
| ar amod lik | nes carried on ACC Netwo | nrv Evtra | |

UNIVERSITY INFORMATION

| Location Enrollment | Coral Gables, Fla. 17,809 |
|------------------------|---|
| Founded | 1925 |
| Nickname | Hurricanes |
| Colors | Orange (PMS 1665), Green (PMS 3435) and White |
| President | Dr. Julio Frenk |
| Athletics Director | Blake James |
| Conference | Atlantic Coast Conference |
| Stadium / Capacity | Alex Rodriguez Park at Mark Light Field / 3,771 |
| Ticket Office Phone | 305-284-2263 |

BASEBALL COACHING / SUPPORT STAFF

| Head Coach | Gino DiMare |
|-----------------------|----------------------|
| Record at Miami | 56-27 (third season) |
| Career Overall Record | 56-27 (third season) |

| Associate Head Coach / Pitching | J.D. Arteaga (Miami, 2002) |
|--------------------------------------|--|
| Assis. Coach / Recruiting / Catchers | Norberto Lopez (Nova Southeastern, 1999) |
| Assistant Coach / Infielders | Chris Dominguez (Louisville, 2009) |

| Strength & Conditioning Coach | H.R. Powell (Montclair State, 2013) |
|---|--|
| Athletic Trainer | Brandon Platt (Franklin College, 2010) |
| Physical Therapist | Julian Rivera (Ithaca College '13) |
| Director of Baseball Operations / Camps | Robert "G.M." McDaniel (FIU, 2003) |
| Director of Player Development | Jonathan Anderson (Duke, '07) |

PROGRAM HISTORY

| First Year of Baseball | 1940 |
|--|---|
| All-Time Program Record | 2,655-1,108-18 (.702) |
| College World Series Appearances / Las | t 25 / 2016 |
| College World Series Record | 48-42 (.533) |
| NCAA Regional Appearances/ Last | 46 / 2019 |
| NCAA Regional Record | 127-46 (.734) |
| NCAA Super Regional Appearances / La | st 12 / 2016 |
| NCAA Super Regional Record | 18-11 (.621) |
| Last Postseason Opponent | Mississippi State / 2019 |
| | Starkville Regional Final (Starkville, Miss.) |
| Result | Lost, 2-5 |

POSTSEASON HISTORY

National Championships: 4 (1982, 1985, 1999, 2001)

College World Series Appearances: 25 (1974, 1978, 1979, 1980, 1981, 1982, 1984, 1985, 1986, 1988, 1989, 1992, 1994, 1995, 1996, 1997, 1998, 1999, 2001, 2003, 2004, 2006, 2008, 2015, 2016)

Super Regional Appearances: 12 (1999, 2000, 2001, 2002, 2003, 2004, 2005, 2006, 2008, 2010, 2015, 2016)

Super Regional Titles: 8 (1999, 2001, 2003, 2004, 2006, 2008, 2015, 2016)


NCAA Regional Appearances: 46 (1971, 1973, 1974, 1975, 1976, 1977, 1978, 1979, 1980, 1981, 1982, 1983, 1984, 1985, 1986, 1987, 1988, 1989, 1990, 1991, 1992, 1993, 1994, 1995, 1996, 1997, 1998, 1999, 2000, 2001, 2002, 2003, 2004, 2005, 2006, 2007, 2008, 2009, 2010, 2011, 2012, 2013, 2014, 2015, 2016, 2019)

NCAA Regional Titles: 29 (1974, 1978, 1979, 1980, 1981, 1982, 1984, 1985, 1986, 1988, 1989, 1992, 1994, 1995, 1996, 1997, 1998, 1999, 2001, 2002, 2003, 2004, 2005, 2006, 2008, 2010, 2015, 2016)



All home games carried on ACC Network Extra







2021 UNIVERSITY OF MIAMI BASEBALL ROSTER

| NO | . NAME | POS. | В/Т | HT. | WT. | YR. | CL. | HOMETOWN / PREVIOUS SCHOOL |
|----|------------------------|--------|-----|------|-----|-----|-------|---|
| 2 | CJ Kayfus | INF/OF | L/L | 5-11 | 189 | 1 | Fr. | Wellington, Fla. / Palm Beach Central |
| 4 | Chad Born | OF | R/R | 6-1 | 183 | 1 | Fr. | Placentia, Calif. / Orange Lutheran |
| 7 | Anthony Vilar | INF | L/R | 5-10 | 186 | 3 | So. | Miami, Fla. / Westminster Christian |
| 9 | Anthony Arguelles | RHP | R/R | 5-10 | 189 | 3 | So. | Miami, Fla. / Santa Fe College / Columbus |
| 10 | JP Gates | LHP/UT | L/L | 6-1 | 224 | 3 | So. | Brooksville, Fla. / Nature Coast |
| 13 | Mike Rosario | OF/LHP | L/L | 6-0 | 204 | 3 | So. | Newberry, Fla. / St. Johns River State / Buchholz |
| 14 | Carson Palmquist | LHP | L/L | 6-4 | 190 | 2 | Fr. | Fort Myers, Fla. / Riverdale |
| 16 | Raymond Gil | INF | R/R | 6-1 | 225 | 4 | Jr. | Miami, Fla. / Gulliver Prep |
| 17 | Spencer Bodanza | LHP | L/L | 6-1 | 192 | 4 | Jr. | Tampa, Fla. / Hillsborough CC / Alonso |
| 18 | Alex McFarlane | RHP | R/R | 6-4 | 212 | 2 | Fr. | St. Thomas, U.S. Virgin Islands / Habersham Central |
| 19 | Alex Munroe | LHP | L/L | 5-9 | 188 | 2 | Fr. | Clermont, Fla. / Ridge Community |
| 21 | Andrew Walters | RHP | R/R | 6-3 | 211 | 2 | Fr. | Palm Bay, Fla. / Eastern Florida State / Bayside |
| 22 | Adam Frank | INF/OF | R/B | 6-0 | 190 | 4 | R-So. | Saddle Brook, N.J. / Hillsborough CC / Fairleigh Dickinson / Don Bosco Prep |
| 24 | Alejandro Rosario | RHP | R/R | 6-0 | 183 | 1 | Fr. | Miami, Fla. / Miami Christian |
| 27 | Ben Wanger | RHP/UT | L/R | 6-3 | 223 | 6 | Gr. | Newton, Mass. / USC / Yale / Belmont Hill |
| 28 | Jordan Lala | OF | L/R | 5-9 | 175 | 3 | So. | Tampa, Fla. / Steinbrenner |
| 30 | Alex Toral | INF | L/L | 6-1 | 235 | 4 | Jr. | Davie, Fla. / Archbishop McCarthy |
| 34 | Luis Espinal | INF | R/R | 6-1 | 226 | 1 | Fr. | Miami, Fla. / Doral Academy |
| 35 | Yohandy Morales | INF | R/R | 6-3 | 199 | 1 | Fr. | Miami, Fla. / Braddock |
| 36 | Jared Thomas | C/OF | L/R | 5-11 | 185 | 2 | Fr. | Lakewood, Calif. / Orange Lutheran |
| 37 | Victor Mederos | RHP | R/R | 6-3 | 220 | 1 | Fr. | Miami, Fla. / Westminster Christian |
| 39 | Jacoby Long | OF | S-R | 6-1 | 180 | 1 | Fr. | Palm Beach Gardens, Fla. / Dwyer |
| 40 | Jamar Fairweather | RHP | R/R | 6-2 | 223 | 1 | Fr. | South Miami, Fla. / Westminster Christian |
| 41 | Jose Izarra | INF | R/R | 6-0 | 174 | 1 | Fr. | Miami, Fla. / Miami Christian |
| 43 | Gabe Rivera | OF | R/R | 5-10 | 220 | 4 | Jr. | Miami, Fla. / Miami Killian |
| 44 | Adrian Del Castillo | С | L/R | 5-11 | 210 | 3 | So. | Miami, Fla. / Gulliver Prep |
| 45 | Nicholas Regalado | RHP | R/R | 6-1 | 215 | 1 | Fr. | Miami Lakes, Fla. / Columbus |
| 46 | Dominic Pitelli | INF | L/R | 5-10 | 168 | 1 | Fr. | Miami, Fla. / Doral Academy |
| 47 | Christian Del Castillo | OF | L/R | 5-9 | 183 | 5 | R-Jr. | Miami, Fla. / Seton Hall / Belen Jesuit |
| 51 | Tony Jenkins | OF | R/R | 5-11 | 179 | 4 | Jr. | Rockledge, Fla. / Holy Trinity Episcopal |
| 52 | Jake Garland | RHP | R/R | 6-5 | 230 | 2 | Fr. | Jupiter, Fla. / Jupiter |
| 53 | Jordan Dubberly | RHP | R/R | 6-1 | 188 | 3 | R-So. | Hazlehurst, Ga. / St. Johns River State / Georgia / Jeff Davis |
| 55 | Jake Smith | RHP | R/R | 6-4 | 190 | 3 | So. | Chapel Hill, N.C. / State College of Florida / Chipola / Chapel Hill |
| 61 | Carlos Perez | С | R/R | 6-0 | 209 | 1 | Fr. | Miami, Fla. / Florida Christian |
| 99 | Daniel Federman | RHP | L/R | 6-1 | 195 | 4 | Jr. | Pembroke Pines, Fla. / Archbishop McCarthy |

COACHING STAFF

Head Coach: 6 Gino DiMare (3rd season, 22nd season at Miami, Miami '92) Associate Head Coach / Pitching: 33 J.D. Arteaga (19th season, Miami '97)

Assistant Coach / Recruiting Coordinator / Catchers / Hitters: 8 Norberto Lopez (6th season, Nova Southeastern '99)

Assistant Coach / Infielders: 49 Chris Dominguez (1st season, Louisville, '09)

SUPPORT STAFF

Director of Baseball Operations: Robert "GM" McDaniel (21st season, FIU '03) Director of Player Development: Jonathan Anderson (2nd season, Duke, '07) Strength and Conditioning Coach: H.R. Powell (6th season, Montclair State '13)

Athletic Trainer: Brandon Platt (2nd season, Franklin College '10)
Physical Therapist: Julian Rivera (4th season, Ithaca College '13)
Athletics Communications: David Villavicencio (3rd season, Miami '09)

PRONUNCIATION GUIDE

PLAYERS

2 CJ Kayfus - KAY-fuss

7 Anthony Vilar - VIH-lar

9 Anthony Arguelles - Arr-GWAY-yez **17 Spencer Bodanza** - Bo-DAN-za

18 Alex McFarlane - Mick-FAR-Lin

27 Ben Wanger - WANG-er 28 Jordan Lala - Lah-Lah

30 Alex Toral - Torr-AL

34 Luis Espinal - Loo-EECE es-pee-NAL

35 Yohandy Morales - Yo-AHN-dee mor-AH-less

37 Victor Mederos - meh-DEH-rose

41 Jose Izarra - ho-ZAY EE-zah-rah

44 Adrian Del Castillo - Del Cas-TEE-yoh

46 Dominic Pitelli - pih-TELL-ee

47 Christian Del Castillo - Del Cas-TEE-yoh

53 Jordan Dubberly - DUBB-err-lee

61 Carlos Perez - CAR-los PEHR-ess

99 Daniel Federman - Feh-DERR-men

COACHES

6 Gino DiMare - dih-MARR-ee

8 Norberto Lopez - Nor-BERR-to LOW-pez

33 J.D. Arteaga - are-tee-AH-guh

49 Chris Dominguez - Doh-MEEN-gezz







GINO DIMARE

HEAD COACH

THE HURRICANES' SKIPPER

UM Associate Head Coach 2011-2018 UM Assistant Head Coach 2008 UM Assistant Coach 1998-2007 UM Outfielder 1989-92



Gino DiMare became the ninth head baseball coach in University of Miami history, elevating to the helm of the program prior to the 2019 season.

DiMare previously served as associate head coach in charge of hitting, as well as the baseball program's recruiting coordinator. Overall, 2019 marked DiMare's 20th year as a member of the Hurricanes baseball staff. DiMare rejoined the University of Miami baseball program after three years away from the program in 2011. Prior to his exit in 2008, DiMare served as the Canes recruiting coordinator and hitting coach over his final nine seasons. He held the title of assistant head coach during the 2008 season – a year the Canes won the Atlantic Coast Conference championship before advancing to the College World Series.

Miami proved to be one of the top teams in the country during a shortened 2020 season. The Canes went 12-4 and finished the season ranked as high as No. 5 by Baseball America and in the top 15 of all six major polls. A preseason pick to win the ACC Coastal, Miami went 3-0 in conference play before the COVID-19 pandemic ended the season prematurely.

The 2020 Hurricanes featured a pair of All-Americans, as standout right-handed pitchers Brian Van Belle and Chris McMahon were both selected to Collegiate Baseball's All-America Second Team.

After the season, three Hurricanes were selected in the MLB First-Year Player Draft. Sophomore righthander Slade Cecconi was taken with the 33rd overall pick by the Arizona Diamondbacks, becoming the 29th Hurricane to be selected in the first round of an MLB Draft, McMahon, a junior right-hander, went in the second round to the Colorado Rockies and junior shortstop Freddy Zamora was taken in the second round by the Milwaukee Brewers.

With three players drafted, Miami tied with Mississippi State and Texas A&M with the most selections among the top 60 picks in the 2020 MLB Draft. Van Belle and fellow right-hander Tyler Keysor signed free agent contracts following the shortened five-round MLB Draft, joining the Red Sox and Reds organizations,

Miami had an impressive first season under his tutelage, winning 41 games and returning to the NCAA postseason for the first time since 2016. The Canes earned the 46th postseason berth in program history and reached the Starkville Regional final before falling to No. 6 Mississippi State. The Hurricanes went 18-12 in ACC play in 2019, winning seven conference series and turning in their best conference record since 2016.

Four Canes were named All-ACC, as redshirt sophomore Michael Amditis, freshman Adrian Del Castillo and redshirt junior Brian Van Belle were selected to the All-ACC Second Team, while sophomore Raymond Gil was named to the All-ACC Third Team. Del Castillo was also one of 12 players picked for the 2019 ACC All-Freshman Team and earned Freshman All-America honors from Baseball America, D1 Baseball, Collegiate Baseball Newspaper and Perfect Game.


The 2019 Canes hit an ACC-best 85 home runs on the season, the most since Miami hit 106 in 2010. First baseman Alex Toral smashed a conference-leading 24 home runs on the season that ranked third in Division I and moved him into a tie with Yonder Alonso for the second-most home runs by a Hurricane in a single season.

Twelve different Hurricanes hit at least one home run in 2019, sparking an explosion of power from the Miami bats that matched the 2018 season home run total of 23 after just 15 games in 2019. The Canes' 85 homers were more than the combined team home run total of 58 from the previous two seasons (35 in 2017 and 23 in 2018).

The Hurricanes qualified for their second straight College World Series berth and 25th in program history in 2016. Under DiMare's guidance as hitting coach, five field players (Zack Collins - first round, Willie Abreu - sixth round, Brandon Lopez - 10th round, Jacob Heyward - 18th round, Johnny Ruiz - 28th round) were selected in the 2016 MLB First-Year Player Draft. Collins was named a first-team All-American by several publications, and became Miami's first first-round draft pick since Yasmani Grandal in 2010 when he was selected by the Chicago White Sox with the No. 10 overall pick.

In 2015, DiMare guided the Hurricanes to the No. 1 national ranking in offense. Miami scored 547 runs over the season, which ranked first nationally at an average of 8.16 runs per game. Miami's offense, which ranked No. 7 nationally in batting average (.307) and No. 2 in on-base percentage (.417), led the way to the team's 24th College World Series appearance in program history and second straight ACC Coastal Division title.

DiMare's impact on the program was felt immediately upon his return in 2012, as the first recruiting class under his watch was ranked among the top 10 by two national publications. Miami's incoming 2012 freshman class was ranked No. 10 by Baseball America, its first top-10 ranking from BA since 2006, and No. 9 by Collegiate Baseball. One of those newcomers, third baseman David Thompson, earned Freshman All-America honors from Perfect Game following the conclusion of the 2013 season.



Previously, DiMare helped recruit and coach players such as Yonder Alonso, Ryan Braun, Jon Jay, Gaby Sanchez, Danny Valencia and Jemile Weeks – all of whom have reached the big leagues in recent years. DiMare's accomplishments on the recruiting scene during his nine years in the capacity of recruiting coordinator are as impressive as the Hurricanes' annual postseason results. His 2001 class was rated among the top five nationally and his 2003 class was ranked among the top 15 nationally.

UM's 2008 recruiting class, which was targeted primarily by DiMare, was ranked second by Collegiate Baseball and fifth by Baseball America prior to the 2007 season. That includes Braun, the 2005 ACC Player of the Year and Cesar Carrillo, the ACC's Pitcher of the Year that same season. Braun and Carrillo were also Miami's two first-round draft picks in 2005. DiMare has also kept Florida's top talent home. including 2006 first-round pick Chris Perez (Holmes Beach) and second-round pick Jay (Miami).

DiMare's offensive teams also proved to be some of the best in the history of the Hurricanes program. UMiami's offense ranked among the top 10 in school history in eight of DiMare's nine seasons as the club's hitting instructor. The 2005 team hit .321, the seventh-best team batting average in school history and the 2004 squad finished the season with a .330 batting average, which ranks fourth in school history. UM's .310 average in 2006 was only bested by five teams that were not under the guidance of DiMare, dating back 62 years.

The 1999 Hurricanes posted the third-best batting average in school history with a .333 mark, while the 2000 team finished with a .323 batting average that ranks sixth all time. Miami batted .315 in 2003 and .314 in 2002 (10th). The 2008 team that advanced to the College World Series and spent much of the season atop the national collegiate baseball polls finished the year hitting at a school eighth-best .320 average, while also ranking tied for second in home runs (106), fourth in slugging percentage (.541), eighth in total bases (1,202) and RBI (517), tied for ninth in doubles (135) and 10th in hits (711).

DiMare has long been associated with the Miami baseball program. First, he was a fan as a kid growing up in South Florida. Then, DiMare was a player for the Hurricanes following a stellar career at Miami Westminster Christian. He was a standout outfielder for the Canes from 1989-92, with a career batting average of .290. He currently ranks among UM's leaders in career games played (243), career stolen bases (93) and total sacrifices (36). In 1991, DiMare led the Hurricanes with a .353 batting average.

Following his career in Coral Gables, he was signed as a free agent by the Boston Red Sox. He played the 1992-93 seasons in the Red Sox minor league system in Winter Haven and Ft. Lauderdale. Upon returning to Miami, DiMare spent the 1996 season as an assistant coach at Westminster - the 1996 High School National Champions. DiMare then returned to UM in 1997 and was a volunteer coach for three seasons, in charge of outfielders and base running.

DiMare currently resides in Miami with his wife Denise and four daughters: Nicolette, Gianna, Giselle and Gina.









CANES HEAD TO RALEIGH TO FACE WOLFPACK

- Miami will hit the road for the first time in conference play this season, traveling to Raleigh, N.C., for a three-game set against the NC State Wolfpack.
- The Hurricanes return to Raleigh for the first time since 2017. Miami holds an 11-6 lead in games played at NC State.
- Miami leads the all-time series. 34-9, but NC State has won the last three meetings between the ACC foes.
- NC State is 3-4 on the season and enters the weekend off a 14-6 midweek win over Campbell on Tuesday.
- Fourth-year right-hander **Daniel Federman** (0-2, 7.84 ERA) will start Friday opposite NC State left-hander **Evan Justice** (0-1, 7.94 ERA).

REWIND: ROSARIO SHINES IN HOME DEBUT VS VT

- Miami dropped two games in its ACC-opening series vs. Virginia Tech, but freshan Alejandro Rosario was dominant in his home
- The 6-foot right-hander was brilliant in his first start at Mark Light Field, tossing seven shutout innings before a sold-out crowd of 652 fans.
- Rosario scattered three hits while striking out a career-high seven batters over a career-long seven innings, earning his first collegiate win.
- Newcomer **Adam Frank** recorded his first hit as Cane, a two-run single to help Miami take Saturday's game, 3-0.

CANES RANK IN TOP 10 OF FIVE POLLS

- Miami remained in the top 10 of five polls, while climbing one spot in the USA TODAY Coaches Poll to No. 14.
- •The Hurricanes (3-3, 1-2 ACC) are ranked highest by Baseball America and the NCBWA, sitting at No. 6 in both polls.
- The Canes are also ranked No. 7 by Perfect Game and No. 9 by both D1 Baseball and Collegiate Baseball.
- Miami entered the 2021 season as a consensus top 25 team, ranked as high as No. 6 by Collegiate Baseball.
- The Canes opened the season ranked No. 6 by Collegiate Baseball, No. 7 by Perfect Game, No. 10 by the National Collegiate Baseball Writers' Association, No. 11 by Baseball America, No. 15 in the USA Today Coaches Poll and No. 21 by D1 Baseball.
- Miami entered the 2021 season with multiple top-10 preseason rankings for the fourth time in the last 10 seasons: 2015 (2), 2016 (4), 2020 (6), 2021 (3).

DELLY NAMED ACC CO-PLAYER OF THE WEEK

- After a stellar debut as a Miami Hurricane, Christian Del Castillo was named ACC Co-Player of the Week on Feb. 22.
- "Delly," who had a .917 OPS over the weekend, went 4-for-12 with a double and six RBI in his first series as a Cane.
- He was 2-for-3 with three RBI on opening night, drove in a run in Miami's improbable comeback win over the top-ranked Gators on Saturday and had two hits and two RBI in Sunday's series finale.
- Del Castillo, who is the older brother of Miami star Adrian Del **Castillo**, came to The U as a graduate transfer after a standout career at Seton Hall. He earned the starting position in right field and led the Hurricanes in hitting on opening weekend.

2021 ACC PRESEASON POLL

Atlantic Division

- 1. Louisville (11) 95
- 2. NC State (1) 74
- 3. Florida State (1) 73
 - 4. Clemson (1) 48
 - 5. Wake Forest 45
- 6. Boston College 39
 - 7. Notre Dame 18

Coastal Division

1. Miami (7) - 89

- 2. Virginia (5) 85
- 3. Georgia Tech (2) 71 4. Duke - 59
- 5. North Carolina 40
- 6. Virginia Tech 31 7. Pitt - 17

Overall Champion:

Louisville

ACC YEAR-BY-YEAR RECORDS

| 2020 | 3-0 | First Place, Coastal* |
|------|---------|-----------------------|
| 2019 | 18-12 | Second Place, Coastal |
| 2018 | 16-13 | Third Place, Coastal |
| 2017 | 16-13 | Third Place, Coastal |
| 2016 | 21-7 | First Place, Coastal |
| 2015 | 22-8 | First Place, Coastal |
| 2014 | 24-6 | First Place, Coastal |
| 2013 | 14-16 | Fifth Place, Coastal |
| 2012 | 16-14 | Third Place, Coastal |
| 2011 | 19-10 | Fourth Place, Coastal |
| 2010 | 20-10 | Third Place, Coastal |
| 2009 | 18-12 | Third Place, Coastal |
| 2008 | 23-5 | First Place, Coastal |
| 2007 | 17-13 | Third Place, Coastal |
| 2006 | 17-13 | Fourth Place, Coastal |
| 2005 | 19-10-1 | Third Place, ACC# |
| I | | |

no Atlantic / Coastal division split * season shortened due to COVID-19

LAST TEN MATCHUPS (Miami, 10-0)

| 3/24/19 | NCST 6, Miami 4 (Coral Gables) |
|---------|--------------------------------|
| 3/23/19 | NCST 7, Miami 6 (Coral Gables) |
| 3/22/19 | NCST 6, Miami 3 (Coral Gables) |
| 3/19/17 | Miami 7, NCST 5 (Raleigh) |
| 3/18/17 | NCST 5, Miami 2 (Raleigh) |
| 3/17/17 | NCST 5, Miami 3 (Raleigh) |
| 5/26/16 | Miami 8, NCST 7 (Durham) |
| 5/22/15 | NCST 5, Miami 4 [12] (Durham) |
| 3/15/15 | Miami 6, NCST 0 (Coral Gables) |
| 3/14/15 | Miami 9, NCST 2 (Coral Gables) |

HOME RUN TRACKER (1)

| DATE | OPP. | PLAYER | RUNS | INNING |
|------|----------|---------|------|--------|
| 2/21 | @Florida | Gil | solo | T-3 |
| 2/28 | Va Tech | Morales | 2-R | B-1 |

GAME-WINNING HIT/RBI

| DATE | OPP. | PLAYER | HIT / RBI | INNING |
|------|----------|--------------|------------|--------|
| 2/20 | @Florida | Gil | 1B / 1 RBI | T-13 |
| 2/21 | @Florida | Del Castillo | 2B / 2 RBI | T-1 |
| 2/27 | Va Tech | Morales | 1B / 1 RBI | T-1 |

ACC AWARD WINNERS

| DATE | PLAYER | AWARD |
|------|------------------------|--------------------|
| 2/22 | Christian Del Castillo | Player of the Week |

PRESEASON ALL-AMERICANS

Adrian Del Castillo, C

Baseball America, First Team Collegiate Baseball, First Team D1 Baseball, First Team Team Perfect Game, First Team NCBWA, Second Team

Alex Toral, 1B

Baseball America, First Team Collegiate Baseball, Second Team Perfect Game, Second Team D1 Baseball, Third Team

Ben Wanger, RHP/UT

Collegiate Baseball, Second Team

JP Gates, LHP/UT

Perfect Game. Third Team

PRESEASON ALL-ACC SELECTIONS

Perfect Game

Adrian Del Castillo, C Alex Toral, DH





DEL CASTILLO BEHIND THE DISH

- Third-vear catcher **Adrian Del Castillo** enters the 2021 season as a consensus preseason All-American and National Player of the Year candidate.
- Del Castillo led the Canes with a .358 batting average and added five extra-base hits and 15 RBI in the shortened 2020 season.
- A second team All-ACC pick as a freshman in 2019, Del Castillo led the Canes in hits (78), doubles (22) and runs batted in (72).
- Del Castillo finished 2019 batting .331 and also scored 58 runs and clubbed 12 homers, while striking out just 24 times.
- The Miami native's 72 RBI were the second-most by a UM freshman in program history, finishing just four shy of Ryan Braun's record 76, set in 2003. The 72 runs batted in were also the most by a Miami freshman since Yonder Alonso drove in 69 runs as a freshman in 2006.
- Del Castillo finished tied for 13th in the nation and second in the ACC in RBI (72) and also ranked second in the ACC in doubles (22).
- A Freshman All-American, Del Castillo earned a host of awards after his collegiate debut season, including Second Team All-ACC, ACC All-Freshman Team, ABCA All-Region and All-Starkville Regional Team honors.

FOUR CANES NAMED PRESEASON ALL-AMERICA

- The Hurricanes had four different players selected to a Preseason All-America team in advance of the 2021 season: C Adrian Del Castillo, 1B Alex Toral, RHP/UT Ben Wanger and LHP/UT JP Gates.
- A consensus preseason All-American, Del Castillo leads all Hurricanes with five preseason All-America honors. The complete list of UM 2020 Preseason All-Americans is on page 5.

TORAL A TERROR AT THE PLATE

- Alex Toral enters the 2021 season as one of the most feared power hitters in Division I.
- Toral was 2-for-7 with six walks and two runs scored in the season-opening series at then consensus No. 1 Florida.
- Toral brings his big bat back to the heart of Miami's lineup after leading the team with five home runs and 16 RBI in 16 games in a shortened 2020 season.
- The fourth-year junior posted a .296 batting average in 2020, while leading the team with a.593 slugging percentage and was second on the Canes with .435 on-base percentage.
- Toral flexed his muscle at the plate in 2019, hitting an ACC leading 24 home runs that ranked third in Division I and helped propel Miami to a conference-high 85 homers on the year.
- The herculean first baseman's 24 homers moved him into a tie with **Yonder Alonso** for the second-most home runs by a Hurricane in a single season.
- In addition to his prolific power numbers, Toral hit .293 with six doubles, 47 runs scored and 67 RBI. The Davie, Fla., native's 19 multi-RBI games led the Canes and he also posted 15 multi-hit performances in 2019.
- Toral was one of the most dangerous hitters in the ACC in 2019 finishing tied for fifth in the ACC in RBI (67) and sixth in the ACC in slugging percentage (.656)
- Toral batted .412 (21-for-51) with a team-best seven homers, 19 RBI and 1.357 OPS over the final 14 games of 2019.

2021 RETURNING TEAM LEADERS

OFFENSE

Average: A. Del Dastillo (.358) Games Plaved: Seven Tied (16) Games Started: Six Tied (16) At Bats: Vilar (64) **Runs**: A. Del Castillo/Toral (13) Hits: A. Del Castillo/Vilar (19) **Doubles**: Vilar (5) Triples: A. Del Castillo (1) **Home Runs:** Toral (5) Runs Batted In: Toral (16) Total Bases: Toral (32) Slugging: Toral (.593) **Walks:** Lala (15) On-Base: A. Del Castillo (.478)

Steals: Lala (4)

PITCHING

ERA: Gates (0.82) Wins: McFarlane (2) Losses: McFarlane (2) **Appearances**: Gates (9) **Starts:** McFarlane (4) Complete Games: --- (0) Saves: Federman (3) Innings: McFarlane (12.0) Hits Allowed: McFarlane (13) **Runs Allowed:** McFarlane (7) Earned Runs Allowed: McFarlane (7) Walks: McFarlane (9) Strikeouts: Palmquist (15) Wild Pitches: McFarlane (2) **B/AVG**: Gates (.056)

THE LAST TIME A HURRICANE...

Led Off Game with HR... Back-to-Back Games with Leadoff HR...

Had Six Hits in a Game...

Five Hits...

Two Hits in One Inning...

Hit Three HRs in a Game...

Hit Two HRs in a Game...

Hit Two HRs in One Inning...

Hit Pinch Hit HR...

Hit Walk-off HR...

Hit Inside the Park HR...

Hit Grand Slam...

Hit for the Cycle...

Recorded 10 RBI in One Game...

Nine RBI... Eight RBI...

Seven RBI...

Six RBI...

Threw Complete Game Shutout... Recorded Back-to-Back CG's... Recorded CG 1-Hit S/O... Recorded a Perfect Game... Recorded a No-Hitter (non-PG)...

Struck Out 10 Batters... Recorded Three-Pitch Inning... Recorded Three Pickoffs in a Game...

Jordan Lala (3/27/2019 at FAU) Charlton Jimerson (6/09/2001, 6/11/2001) Mark Sobolewski (3/18/2008 vs. Cornell) Raymond Gil (5/10/2019 at Wake Forest) Raymond Gil (4/19/2019 at Louisville) David Thompson (5/15/2015 vs. Georgia Tech) Adrian Del Castillo (2/15/2020 vs. Rutgers) Kevin Brown (3/16/1999 vs. Ohio State) Isaac Quiñones (5/8/2019 vs. UCF) Raymond Gil (2/16/2020 vs. USF) Paco Figueroa (5/8/2005 vs. Jacksonville) Gabe Rivera (2/15/2020 vs. Rutgers) Gaby Sanchez (5/2/2003 vs. Pace)

Kevin Brown (5/27/2001 vs. Stetson) David Thompson (5/15/2015 vs. Georgia Tech) Danny Valencia (4/9/2005 vs. Virginia) Michael Burns (3/12/2017 vs. Georgia Tech) Jacob Heyward (5/16/2015 vs. Georgia Tech)

Jeb Bargfeldt (5/17/2018 vs. Boston College) David Gil (5/12/2000, 5/27/2000) Thomas Woodrey (5/14/2015 vs. Georgia Tech) Javi Salas (3/4/2014 vs. Villanova) Alex Fernandez (3/18/1989 vs. Maine)

Chris McMahon (2/29/2020 vs. Towson) Chris Hernandez (6/2/2010 vs. Florida) Brian Walker (3/16/2001 vs. East Carolina)





FEDERMAN BRINGS EXPERIENCE TO ROTATION

- Fourth-year right-hander **Daniel Federman** leads a new-look Miami starting rotation after the departure of standouts **Brian Van** Belle, Chris McMahon and Slade Cecconi.
- Federman posted a 2.08 ERA with 11 strikeouts and three saves over 8.2 innings as Miami's closer in shortened 2020 season.
- In 2019, Federman led all Miami pitchers with 35 appearances and tallied seven saves with a 3.51 ERA and 60 strikeouts over 48.2 innings pitched.
- As a true freshman in 2018, earned Freshman All-America honors from Collegiate Baseball after compiling a 2.25 ERA in 60.0 innings with 54 strikeouts over 23 appearances including starts.
- In his debut season, held opponents to .203 batting average and his 2.25 ERA was lowest among all pitchers on staff while his 54 strikeouts and 60.0 innings were fourth-most.
- Over four starts in 2018, went 1-2 with a 2.74 ERA and 21 strikeouts over 23 innings pitched. Allowed just one unearned run and struck our a career-high seven batters over a career-long eight innings at FGCU on 3/28/18.

ROOKIES EARN SPOTS IN STARTING ROTATION

- True freshmen right-handers Aleiandro Rosario and Victor Mederos follow veteran Daniel Federman on the mound Miami's starting rotation and they impressed in their debuts against the then-consensus No. 1 Florida Gators.
- Rosario had some tough luck in his debut, as only two of the five runs he allowed were earned. Rosario, who flashed velocity in the upper 90s, allowed six hits and struck out four in his first outing as a Hurricane.
- Mederos showed why he is one of the top true freshmen pitchers in the country. The right-hander settled in after giving up a leadoff double to Florida's Jacob Young, striking out the side in first collegiate inning.
- The true freshman held Florida to two runs (one earned) on seven hits while striking out five Gators over 4.2 innings pitched.
- Rosario was a 2019 Under Armour and Perfect Game All-American and a member of the 2019 18U USA National Team and the 2017 15U USA National Team. He is ranked the No. 5 Freshman in ACC by D1 Baseball and the No. 60 overall prospect by Baseball America.
- Mederos was named the No. 6 Freshman in ACC by D1 Baseball and was a three-time HS All-American, earning 2019 Under Armour All-America Game MVP honors.
- Left-handed pitcher **Bryan Radziewski** was the last freshman to start a game on the mound during opening weekend, allowing just one run on three hits over six innings to help Miami beat Rutgers, 2-1, in 11 innings on Feb. 18, 2011.

DEL CASTILLO BROTHERS REUNITE AT THE U

- Brothers Adrian Del Castillo and Christian Del Castillo reunited at Miami, becoming teammates for the first time since little league.
- Adrian, who is the younger brother, is in his third year as a catcher at The U and enters the 2021 season as a consensus first team All-American and one of the top hitters in the country.
- Christian, who is two years older than Adrian, comes to Coral Gables after four years as an outfielder at Seton Hall, where he was named Male Breakthrough Athlete of the Year in 2019.
- The Del Castillos are the first set of brothers to be teammates at Miami since Carlos and David Gutierrez (06-08).

CanesBaseball

MiamiHurricanes

USA TODAY PRESEASON POLL

- 1) Arkansas
- 2) Vanderbilt
- 3) Louisville*
- 4) Ole Miss
- 5) Florida*
- 6) Mississippi State
- 7) UC Santa Barbara
- 8) Louisiana State
- 9) **Texas Christian**
- 10) UCLA
- Texas Tech 11)
- South Carolina 12)
- Georgia Tech* 13)

14) Miami

- Oklahoma State 15)
- 16) East Carolina
- 17) Tennessee
- 18) Virginia*
- 19) Oregon State
- 20) North Carolina*
- 21) Georgia
- 22) Virginia Tech*
- 23) Boston College*
- 24) Arizona
- 25) Auburn
 - * indicates 2021 opponent

COLLEGIATE BASEBALL (3/1)

- 1) Arkansas
- 2) Vanderbilt
- 3) Florida*
- 4) Louisville*
- 5) Georgia
- 6) Ole Miss
- UC Santa Barbara 7)
- 8) Louisiana State

9) Miami

- 10) Mississippi State
- Oklahoma State 11)
- 12) East Carolina
- 13) South Carolina
- 14) UCLA
- 15) Texas Tech
- 16) Georgia Tech*
- North Carolina* 17)
- 18) Michigan
- 19) Texas Christian
- 20) Stetson
- 21) Oregon State
- 22) Arizona State
- 23) Alabama
- 24) Arizona
- 25) Virginia*
 - * indicates 2021 opponent

CANES IN THE POLLS - 3/1

- **Baseball America Top 25:** #6
- D1Baseball Top 25: #9
- Collegiate Baseball Top 25: #9
- Perfect Game Top 25: #7
- **NCBWA Top 25: #6**
- USA Today Coaches Poll: #14

BASEBALL AMERICA (3/1)

- 1) Arkansas
- 2) Mississippi State
- 3) Vanderbilt
- 4) Louisville*
- 5) Ole Miss

6) Miami

- 7) Florida*
- 8) Virginia*
- 9) UCLA
- 10) Texas Christian
- Texas Tech 11)
- 12) Louisiana State
- 13) South Carolina
- 14) Georgia Tech*
- 15) UC Santa Barbara
- 16 Virginia Tech*
- 17) North Carolina*
- 18) Boston College*
- 19) East Carolina
- 20) Texas
- 21) Michigan
- 22) Tennessee
- 23) Alabama
- 24) Arizona
- 25) Oklahoma
 - * indicates 2021 opponent

D1 BASEBALL (3/1)

- Arkansas 1)
- 2) Vanderbilt
- 3) Mississippi State
- 4) Ole Miss
- 5) Louisville*
- 6) Florida*
- UC Santa Barbara 7)
- 8) UCLA

9) Miami

- 10) Texas Tech
- Louisiana State 11)
- Georgia Tech* 12)
- 13) Texas Christian
- 14) South Carolina 15) Oklahoma State
- 16) Virginia*
- 17) East Carolina
- 18) Tennessee
- 19) Texas
- 20) Oregon State
- 21) Florida Atlantic* 22) Boston College*
- 23) West Virginia
- 24) Virginia Tech*
- 25) North carloina*

* indicates 2021 opponent









CANES PICKED TO WIN THE COASTAL

- For the second straight year. Miami was picked as the preseason favorite to win the ACC Coastal Division in a poll of the league's 14 head coaches.
- Miami, which was picked by 7 of 14 coaches as the likely division winner, is looking for its first Coastal title since 2016. The Hurricanes have won the division four times since joining the ACC in 2005. Miami won its first division crown in 2008 and won three consecutive Coastal titles from 2014-16.

WELCOME TO THE SHOW, YOYO!

- Infielder **Yohandy Morales** showed why he is one of the top true freshmen in the country, going 5-for-14 (.312) with a double, a triple, an RBI and four runs scored in the season-opening series at then consensus No. 1 Florida.
- Morales, who started on opening night at 3B, went 2-for-4 with a double and two runs scored in his collegiate debut on Feb. 19.
- He added a three-hit performance in the series finale, tripling and driving in a run for the first time as a Hurricane.
- Morales hit his first homer as a Hurricane on Feb. 28, clubbing a two-run shot in the bottom of the first inning against Virginia Tech.
- The Miami native leads the Hurricanes in hitting (.370) and runs scored (7), while ranking second on the team with six RBI.

PITELLI JOINS ELITE CREW AS OPENING DAY SS

- Dominic Pitelli became the fifth true freshman to earn the opening day start at shortstop since Mlami joined the ACC in 2005.
- The Miami native had a multi-hit game in his collegiate debut, going 2-for-4 at then consensus No. 1 Florida on Feb. 19
- Pitelli had the best at-bat of his young UM career, working a two-out, bases-loaded walk in the top of the ninth to tie Saturday's game at 8. Miami went on to win the game, 10-9, in 13 innings.

MIAMI TRUE FRESHMEN OPENING DAY SS SINCE 2005

2007 - Ryan Jackson

2010 - Stephen Perez

2013 - Brandon Lopez

2018 - Freddy Zamora

2021 - Dominic Pitelli

JENKINS SHINES IN 2021 OPENING SERIES

- Fourth-year outfielder **Tony Jenkins** leads an experienced group of outfield returners that includes Jordan Lala and Gabe Rivera.
- An elite defender. Jenkins made a diving catch in shallow centerfield to end Sunday's series finale at then-consensus No. 1 Florida and secure Miami's first series win in Gainesville since 2009.
- Jenkins tied a career high with three hits and drove in three runs in Miami's improbable 13-inning comeback win over the Gators on Saturday, Feb. 20.
- The Rockledge, Fla., native was having a career year in 2020, batting .300 with a double, a home run and three stolen bases while starting all 16 games in centerfield for the Hurricanes.

TRIO OF CAPTAINS LEADING THE WAY

- The University of Miami players and coaches combined to select C Adrian Del Castillo, RHP Daniel Federman and 1B Alex Toral as 2021 team captains.
- Del Castillo is a returning captain from the 2020 season, while Federman and Toral are both first-time captains in their career.

NCBWA TOP 25 (3/1)

- 1) Arkansas
- 2) Vanderbilt
- 3) Louisville*
- 4) Florida*
- 5) Mississippi State

6) Miami

- Ole Miss 7)
- UC Santa Barbara
- 9) UCI A
- 10) Louisiana State
- Georgia Tech* 11)
- Texas Christian 12)
- South Carolina 13)
- Oklahoma State
- 15) Texas Tech
- 16) East Carolina
- 17) Virginia*
- 18) Tennessee
- 19) Texas
- 20) Georgia
- 21) Oregon State
- 22) Arizona
- 23) Alabama
- 24) North Carolina*
- 25) NC State*
 - * indicates 2021 opponent

PERFECT GAME TOP 25 (3/1)

- 1) Louisville*
- 2) Florida*
- 3) Arkansas
- 4) Ole Miss
- 5) Vanderbilt
- Mississippi State 6)

7) Miami

- 8) Texas Tech
- 9) Louisiana State
- 10) Georgia Tech*
- 11) UC Santa Barbara
- 12) East Carolina
- 13) UCLA
- 14) Indiana
- 15) Virginia*
- 16) South Carolina
- 17) Arizona
- 18) Michigan
- 19) Arizona State
- 20) Georgia
- 21) Texas Christian
- 22) Auburn
- 23) Ohio State
- 24) NC State*
- 25) Florida Atlantic*

2021 ACC STANDINGS thru 3/2 **Atlantic Division Overall ACC** 1. Boston College 2-1 5-1 2-1 2. Notre Dame 2-1 3. Wake Forest 3-4 1-2 4. Louisville 6-2 0-0 4-2 5. Clemson 0-0 6. NC State 3-4 0-3 7. Florida State 2-4 0 - 3

| Coastal Division | Overall | <u>ACC</u> |
|-------------------|---------|------------|
| 1. Georgia Tech | 6-1 | 3-0 |
| 2. Pitt | 6-1 | 3-0 |
| 3. North Carolina | 6-1 | 2-1 |
| 4. Virginia Tech | 5-1 | 2-1 |
| 5. Virginia | 5-3 | 1-2 |
| 6. Duke | 4-4 | 1-2 |
| 7. MIAMI | 3-3 | 1-2 |
| | | |

FINAL 2020 ACC STANDINGS*

| Atlantic Division | Overall | ACC |
|------------------------------|---------|-----|
| 1. Notre Dame | 11-2 | 3-0 |
| 2. Clemson | 14-3 | 3-0 |
| Louisville | 13-4 | 2-1 |
| 4. NC State | 14-3 | 1-2 |
| 5. Florida State | 12-5 | 1-2 |
| 6. Wake Forest | 10-8 | 1-2 |
| 7. Boston College | 6-9 | 0-3 |

| Coastal Division | Overall | ACC |
|-------------------------|---------|-----|
| 1. MIAMI | 12-4 | 3-0 |
| 2. Virginia | 14-4 | 2-1 |
| 3. Duke | 12-4 | 2-1 |
| 4. Georgia Tech | 11-5 | 2-1 |
| 5. Virginia Tech | 11-5 | 1-2 |
| 6. North Carolina | 12-7 | 0-3 |
| 7. Pitt | 10-6 | 0-3 |

^{*} Season shortened due to COVID-19







^{*} indicates 2021 opponent

LALA IN THE LEADOFF SPOT

- Third-year outfielder **Jordan Lala** has been a spark at the top of Miami's order since arriving at The U in 2019.
- A year ago, Lala posted a .419 OBP and led UM with 15 walks and four stolen bases while ranking second with 12 runs scored.
- In 2019, Lala had a team-high 68 runs while leading the team with 61 walks, a .446 OBP and 28 stolen bases.
- Lala's 28 stolen bases in 2019 are the most by a Hurricane since **Zeke DeVoss** stole 32 bags in 2011.
- The Tampa, Fla. native finished the 2019 season ranked second in the ACC in SB (28), fourth in the ACC in runs (68) and tied for sixth in the NCAA in walks (61)

TWO CANES ON GOLDEN SPIKES WATCH LIST

- Catcher Adrian Del Castillo and first baseman Alex Toral were among the 55 players named to the preseason Golden Spikes Award watch list, as announced by USA Baseball.
- Del Castillo is on the preseason Golden Spikes Award watch list for the second straight year.
- Miami is one of 11 schools with multiple student-athletes represented.

PALMQUIST ON STOPPER WATCH LIST

- Left-hander Carson Palmquist is among the 45 players named to the initial Watch List for the 16th Annual National Collegiate Baseball Writers Association Stopper of the Year Award, given to the top relief pitcher in NCAA Division I Baseball.
- Palmquist got off to a strong start this season, striking out four batters while allowing just one hit over four shutout innings against then-consensus No. 1 Florida
- Former Miami closer **Bryan Garcia** is the only Hurricanes to win the NCBWA Stopper of the Year Award, earning the honor is 2016.

UM DUO ON BRAGAN AWARD WATCH LIST

- Adrian Del Castillo and Alex Toral were among the 48 players named to the Bobby Bragan Collegiate Slugger Award Watch List for the 2021 college baseball season.
- The Bobby Bragan Collegiate Slugger Award (BBCSA) presented by SR Bats is based on performance at the plate, academics and personal integrity. The 48 players on the watch list represent 17 conferences around the country, including all five power conferences.
- The BBCSA originally started out in 2017 as an honor going to the top college hitter in Texas. In 2019, the BBCSA expanded becoming a regional award covering Division I programs in Texas, Arkansas, Louisiana, New Mexico and Oklahoma. Last year, the BBCSA became a national award: however, no winner was announced due to the COVID-19 virus that cut the college baseball season short.
- Texas Tech's Hunter Hargrove won the initial BBCSA in 2017. Dallas Baptist's Devlin Granberg took home the honor in 2018, with Texas Tech's Josh Jung winning the award in 2019.

TOP ACC PROSPECTS

BASEBALL AMERICA Top 20 for 2021

#1 - Adrian Del Castillo, C

Top 10 for 2022

#4 - Victor Mederos, RHP #8 - Alex McFarlane, RHP

Top 10 Incoming Prospects

- #3 Victor Mederos, RHP
- #4 Alejandro Rosario, RHP
- #5 Yohandy Morales, SS
- #7 Carlos Perez, C
- #9 Jake Smith, RHP

Best Tools

Best Pure Hitter Adrian Del Castillo, C

Best Strike-Zone Discipline Adrian Del Castillo, C

Best Baserunner Jordan Lala, OF

D1 BASEBALL 2021

#1 - Adrian Del Castillo, C #14 - Jake Smith, RHP

2022

- #3 Victor Mederos, RHP
- #8 Alex McFarlane, RHP
- #17 Jared Thomas, C
- #29 Carson Palmquist, LHP

Impact Freshman

- #4 Yohandy Morales, SS
- #5 Alejandro Rosario, RHP
- #6 Victor Mederos, RHP
- #19 Carlos Perez, C
- #27 Chad Born, OF

BASEBALL AMERICA TOP 150

- #2 Adrian Del Castillo, C
- #28 Alex Toral, 1B
- #95 Daniel Federman, RHP
- #107 Victor Mederos, RHP
- #108 Alejandro Rosario, RHP
- #109 Yohandy Morales, INF

UM NEWCOMER DEBUTS

Yohandy Morales, INF

2/19 at Florida, started at 3B 2-for-4, 2B, two runs

Christian Del Castillo, OF

2/19 at Florida, started in RF 2-for-3, 2B, 1 run, 3 RBI

Dominic Pitelli. INF

2/19 at Florida, started at SS 2-for-4

CJ Kavfus. INF

2/19 at Florida, pinch ran One run scored

Alejandro Rosario, RHP

2/20 at Florida, started at P 4 IP. 6 H. 5 R. 2 ER. 2 BB. 4 K

Jordan Dubberly, RHP

2/20 at Florida, relief pitcher 2.1 IP, 4 H, 3 R, 2 BB, 2 K

Anthony Arguelles, RHP

2/20 at Florida, relief pitcher 1.0 IP, 1 H, 0 R, 0 BB, 2 K

Ben Wanger, RHP

2/20 at Florida, relief pitcher/PH W, 2.0 IP, 2 H, 1 R, 1 BB, 1 K / 0-1

Jacoby Long, OF

2/20 at Florida, pinch ran one run scored

Adam Frank, INF/OF

2/20 at Florida, pinch hit 0-for-1. K

Victor Mederos, RHP

2/21 at Florida, started at P 4.2 IP, 7 H, 2 R, 1 ER, 1 BB, 5 K

Jake Smith, RHP

2/21 at Florida, relief pitcher 0.2 IP, 1 H, 0 R, 1 BB, 1 K

Chad Born, OF

2/27 vs. Virginia Tech, startedt at DH 0-for-2. HBP









NEW FACES IN NEW PLACES

- Miami has 20 newcomers on the 2021 roster, with 13 freshmen, six JUCO transfers and two graduate transfers joining the 15 returning letterwinners from a year ago.
- Freshmen pitchers Alejandro Rosario and Victor Mederos and hitters **Yohandy Morales** and **Dominic Pitelli** figure to play key roles
- Graduate transfers **Ben Wanger** and **Christian Del Castillo** as well as JUCO transfers Adam Frank and Jake Smith are expected to contribute from the start of the season.

VETERAN BATS BACK AT THE U

- Miami returns eight of nine hitters who played in at least 11 of the Hurricanes' 16 games during the shortened 2020 season.
- Three of the returners have earned Preseason All-America recognition: C Adrian Del Castillo, 1B Alex Toral and LHP/UT JP Gates.
- Infielders Anthony Vilar and Raymond Gil and outfielders Jordan Lala, Tony Jenkins and Gabe Rivera round out the group of experienced returners.

SIX CANES NAMED TO BASEBALL AMERICA 150

- Miami had six players named to Baseball America's Top 150 College Players: #2 Adrian Del Castillo, C, #28 Alex Toral, 1B, #95 Daniel Federman, RHP, #107 Victor Mederos, RHP, #108 Alejandro Rosario. RHP and #109 Yohandy Morales. INF.
- Miami is one of six programs to have at least six players on Baseball America's Top 150 College Players:

Florida — 8

Virginia — 8

Louisville - 7

Miami — 6

UCLA - 6

Vanderbilt - 6

- For the second consecutive year, the Hurricanes have six of the top 150 players in college baseball. Miami's 2020 rankings: #22 Adrian Del Castillo. C. #47 Chris McMahon. RHP. #48 Freddy Zamora, SS, #52 Alex Toral, 1B, #60 Slade Cecconi, RHP and #142 Brian Van Belle, RHP
- Baseball America's Top 150 College Players ranks the most valuable players in the country. All classes, all positions, all conferences. The list is based it on production, countless conversations with coaches around the country and Baseball America's expectations for the 2021 season. It is best to think of it as a watch list for *Baseball America*'s Player of the Year award.

THE DESTINATION IS THE SAME: OMAHA

- Miami made its second straight trip to the College World Series in 2016, marking the program's 25th all-time trip to Omaha, Neb.
- Miami's 25 College World Series trips are the second-most of any program in the country. The Hurricanes have won 48 games in the College World Series, the **fourth-most** of any program; Miami's four national championships rank fifth-most.
- Since the NCAA began awarding national seeds prior to 1999, Miami has been among the top eight seven seasons: 1999 (#1), **2001** (#2), **2003** (#8), **2004** (#3), **2008** (#1), **2015** (#5) and **2016** (#3).

ACC SERIES NEWS & NOTES

DEL CASTILLO'S TOOLS AMONG BEST IN DRAFT

- Baseball America annually asks major league organizations' scouting departments to vote on preseason all-america teams and to vote on the players with the best tools in the country.
- Third-year catcher **Adrian Del Castillo**, who many consider one of the top prospects in the 2021 MLB Draft class, earned major praise from major league organizations in two categories:

Best Pure Hitter

- 1. Adrian Del Castillo, C, Miami
- 2. Colton Cowser, OF, Sam Houston State
- 3. Matt McLain, SS, UCLA

Best Catcher Arm

1. Henry Davis, C, Louisville

2. (3 tied) Adrian Del Castillo, C, Miami; Matheu Nelson, C, Florida State; Connor Pavolony, C, Tennessee

BASEBALL AMERICA TOP NEWCOMERS

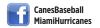
- Baseball America ranked the top 25 new additions in college baseball for 2020-21 and three Hurricanes made the list.
- Freshmen right-handers Alejandro Rosario and Victor **Mederos** combined at No. 6, as the freshmen headlined Miami's top-ranked recruiting class and emerged as weekend starters to open the 2021 season.
- Third-year right-hander **Jake Smith** is ranked No. 9, as the JUCO transfer features a potent fastball and tons of potential.

MIAMI IS #MLBU

- No school in the ACC has had more players drafted than Miami, which has seen 298 players picked into the professional ranks - including three in 2020. Since 1991, UM has produced 193 draft picks - 23 more than the next-highest ACC total (170, Clemson).
- RHP **Slade Cecconi** became the 29th Hurricane selected in the first round of an MLB Draft when he was picked 33rd overall by the Arizona Diamondbacks.
- RHP Chris McMahon (No. 46, Rockies) and SS Freddy Zamora (No. 53, Brewers) were both second round selections, while RHPs **Brian Van Belle** (Red Sox) and **Tyler Keysor** (Reds) signed as free agents following the shortened five-round MLB Draft,
- With three players selected, Miami tied with Mississippi State and Texas A&M for the most players drafted over the first 60 picks of the 2020 MLB Draft.
- With 15 players taken in 1996. Miami has the most players selected in a single draft by any ACC school.

"FROM THE CORNER OF PONCE AND SAN AMARO"

- For the sixth consecutive season, every single one of the Miami Hurricanes' home baseball games at Mark Light Field will be broadcast and carried live on ACC Network or ACC Network Extra.
- WVUM 90.5 FM, the student radio station at Miami, carries every Hurricanes Baseball game, home and away. They are live on local airwaves and also at WVUM.org.
- 990 AM Unanimo Deportes will carry eight games in Spanish in 2021. The complete broadcast schedule is available on page 2.







2021 MIAMI HURRICANES BASEBALL

PITCHER PROFILES

9 • ANTHONY ARGUELLES

5-10 • 171 • SO • Miami, Fla. • Santa Fe College/Columbus

- Competitive RHP in Miami bullpen with JUCO starter experience
- Went 4-0 with 1.38 ERA and 54 K in 29 IP in 2020 at Sante Fe
- Finished 2019 with 5-1 record, 3.91 ERA and 78 K in 73.2 IP
- 2018 Miami-Dade Pitcher of the Year 2017 led Dade in FRA
- First team All-Dade as RHP, third team All-Dade as QB in 2018

ARGUELLES CAREER STATISTICS

| YEAR | ERA | W-L | APP | IΡ | Н | R | ER | BB | SO. | SV | B/AVG | |
|------|------|-----|-----|-----|---|---|----|----|-----|----|-------|--|
| 2021 | 7.71 | 1-0 | 3 | 2.1 | 4 | 2 | 2 | 2 | 3 | 0 | .364 | |

ARGUELLES CAREER HIGHS

Innings: 1.0, twice (last, at Florida, 2/21/2021) Hits: 2, at Florida, 2/21/2021

Runs: 2, at Florida, 2/21/2021 Earned Runs: 2, at Florida, 2/21/2021 Strikeouts: 2, at Florida, 2/20/2021 Walks: 1, twice (last vs Virgina Tech, 2/28/2021)

ARGUELLES GAME-BY-GAME

*SOPHOMORE (2021)

| DATE | OPPO. | W-L | GS | ΙP | Н | R | ER | BB | SO | SV | NP |
|------|----------|-----|----|-----|---|---|----|----|----|----|----|
| 2/20 | @Florida | | | 1.0 | 1 | 0 | 0 | 0 | 2 | | 20 |
| 2/21 | @Florida | W | | 1.0 | 2 | 2 | 2 | 1 | 0 | | 30 |
| 2/28 | Va Tech | | | 0.1 | 1 | 0 | 0 | 1 | 1 | | 21 |

17 • SPENCER BODANZA

LHP

6-1 • 186 • JR • Tampa, Fla. • Hillsborough CC / Alonso

- One of four left-handers in the Miami bullpen
- Had a 3.08 ERA and 27 K in 26.1 IP in 2019 at Hillsborough
- Helped Hillsborough reach state tournament for first time since '88
- Four-year varsity letterwinner at Tampa Alonso
- Career 2.51 ERA with 67 strikeouts over 47.1 IP at Alonso DODANTA CADEED STATISTICS

| DUDA | NZA L | AKEEI | KOIAII | 21163 | | | | | | | |
|-------|---------------|-------|--------|-------|---|---|----|----|----|----|-------|
| YEAR | ERA | W-L | APP | IP | Н | R | ER | BB | SO | SV | B/AVG |
| 2020 | 3.60 | 0-0 | 5 | 5.0 | 2 | 3 | 2 | 4 | 7 | 0 | .133 |
| 2021 | 0.00 | 0-0 | 2 | 1.0 | 0 | 0 | 0 | 0 | 0 | 0 | .000 |
| CADEE | D 7 00 | 0.0 | 6 | 6.0 | 2 | 7 | 2 | 4 | 7 | 0 | 111 |

BODANZA CAREER HIGHS

Innings: 1.1. at FAU, 3/4/2020 Hits: 2, vs. Rutgers, 2/16/2020 Runs: 2, at FAU, 3/4/2020 Earned Runs: 2, at FAU, 3/4/2020 **Strikeouts:** 2, twice (last at FAU, 3/4/2020) Walks: 2, at FAU, 3/4/2020

BODANZA GAME-BY-GAME

@FAU

3/8

*JUNIOR (2021) DATE OPPO. W-L GS IP H R ER BB SO SV

| 2/21 @Florida | 0.1 | U | U | 0 | 0 | 0 | | 2 |
|-----------------------------------|------|---|---|----|----|----|----|----|
| JUNIOR (2020) DATE OPPO. W-L G | S IP | н | R | ER | ВВ | so | sv | NP |
| 2/16 Rutgers | 1.0 | 2 | 1 | 0 | 0 | 2 | | 15 |
| 2/19 Kent State | 1.0 | 0 | 0 | 0 | 1 | 1 | | 15 |
| 2/29 Towson | 0.2 | Λ | Λ | Λ | 1 | 1 | | 11 |

0

0

1.1 0 2

0

53 • JORDAN DUBBERLY

RHP

6-1 • 172 • R-SO • Hazlehurst, Ga. • St. Johns River State/Georgia/Jeff Davis

- Talented right-hander who can start or pitch out of the bullpen
- Did not play in 2020 after going 8-2 with 2.36 ERA and 60 K in 2019
- Redshirted in 2018 at Georgia before transferring to St. Johns
- Was a two-way player at Jeff Davis and also was starting QB

DUBBERLY CAREER STATISTICS

| YEAR | ERA | W-L | APP | IP | Н | R | ER | BB | SO | SV | B/AVG |
|------|-------|-----|-----|-----|---|---|----|----|----|----|-------|
| 2021 | 11.25 | 0-0 | 2 | 4.0 | 6 | 5 | 5 | 2 | 3 | 0 | .353 |

DUBBERLY CAREER HIGHS

Innings: 2.1, at Florida, 2/2/2021 Hits: 4, at Florida, 2/2/2021 Runs: 3, at Florida, 2/2/2021 Farned Runs: 3 at Florida 2/2/2021 Strikeouts: 2, at Florida, 2/2/2021 Walks: 2, at Florida, 2/2/2021

DUBBERLY GAME-BY-GAME

*REDSHIRT SOPHOMORE (2021)

| DATE | OPPO. | W-L | GS | ΙP | Н | R | ER | BB | SO | SV | NP |
|------|----------|-----|----|-----|---|---|----|----|----|----|----|
| 2/20 | @Florida | | | 2.1 | 4 | 3 | 3 | 2 | 2 | | 41 |
| 2/28 | Va Tech | | | 1.2 | 2 | 2 | 2 | 0 | 1 | | 22 |

40 • JAMAR FAIRWEATHER

6-2 • 225 • FR • South Miami, Fla. • Westminster Christian Hard-throwing RHP who will compete for innings in the bullpen

- Went 15-6 with a 2.76 ERA and 155 K over 131.2 IP in HS
- High school teammate of Anthony Vilar and Victor Mederos
- Went to same high school as Gino DiMare and J.D. Arteaga

52 • JAKE GARLAND

RHP

6-5 • 234 • FR • Jupiter, Fla. • Jupiter

- Struck out the side in UM debut vs. Rutgers on 2/16/20
- Two-time FHSAA all-state selection and 9A Player of the Year
- Set school record with 222 career strikeouts
- Had a 1.49 ERA and 1.13 WHIP in four-year varsity career
- Helped lead team ot first state championship in 2018

GARLAND CAREER STATISTICS

| YEAR | ERA | W-L | APP | ΙP | Н | R | ER | BB | SO | SV | B/AVG |
|-------|---------------|-----|-----|------|----|---|----|----|----|----|-------|
| 2020 | 1.93 | 1-0 | 6 | 9.1 | 7 | 2 | 2 | 5 | 12 | 0 | .212 |
| 2021 | 4.05 | 0-0 | 2 | 6.2 | 4 | 3 | 3 | 1 | 7 | 0 | .174 |
| CAREE | R 2.81 | 0-0 | 8 | 16.0 | 11 | 5 | 5 | 6 | 19 | 0 | .196 |

GARLAND CAREER HIGHS

Innings: 3.2. at Florida, 2/19/2021 Hits: 4, at Florida, 2/19/2021 Runs: 3, at Florida, 2/19/2021 Earned Runs: 3, at Florida, 2/19/2021 Strikeouts: 5, vs. Virginia Tech, 2/26/2021 Walks: 2, twice (last vs. Towson, 3/1/2020)

GARLAND GAME-BY-GAME

*FRESHMAN (2021)

| DATE OPPO. | W-L | GS | IP | Н | R | ER | BB | SO | SV | NP |
|--------------|-----|----|-----|---|---|----|----|----|----|----|
| 2/19@Florida | | | 3.2 | 4 | 3 | 3 | 0 | 2 | | 48 |
| 2/26 Va Tech | | | 3.0 | 0 | 0 | 0 | 1 | 5 | | 41 |
| | | | | | | | | | | |

FRESHMAN (2020)

| DATE OPPO. | W-L | GS | IP | Н | R | ER | BB | SO | SV | <u>NP</u> |
|----------------|-----|----|-----|---|---|----|----|----|----|-----------|
| 2/16 Rutgers | | | 1.0 | 0 | 0 | 0 | 0 | 3 | | 11 |
| 2/19Kent State | | | 2.0 | 1 | 0 | 0 | 0 | 2 | | 30 |
| 2/23 Florida | | | 0.2 | 2 | 1 | 1 | 0 | 2 | | 23 |
| 2/26 USF | | | 2.2 | 1 | 0 | 0 | 2 | 2 | | 42 |
| 3/1 Towson | W | | 1.0 | 1 | 0 | 0 | 2 | 1 | | 27 |
| 3/4 @FAU | | | 2.0 | 2 | 1 | 1 | 1 | 2 | | 44 |
| | | | | | | | | | | |

10 · JP GATES

LHP/UT

6-1 • 227 • SO • Brooksville, Fla. • Nature Coast

- Late-inning power lefty in Miami's bullpen
- Two-way player with a powerful lefty bat that can play 1B & DH
- 2018 Perfect Game All-American
- Posted 1.05 ERA, nine wins, six CG, 135 K over 14 starts (80 IP)
- Threw a perfect game in HS in which all 15 outs were strikeouts

GATES CAREER PITCHING STATISTICS

| YEAR | ERA | W-L | APP | IΡ | Н | R | ER | BB | SO. | SV | B/AVG |
|------|-------|-----|-----|------|----|----|----|----|-----|----|-------|
| 2019 | 5.82 | 1-1 | 20 | 17.0 | 19 | 13 | 11 | 18 | 18 | 0 | .292 |
| 2020 | 0.82 | 1-0 | 9 | 11.0 | 2 | 1 | 1 | 1 | 13 | 0 | .056 |
| 2021 | 81.00 | 0-0 | 2 | 0.1 | 1 | 4 | 3 | 3 | 0 | 0 | .333 |
| | | | | | | | | | | | |

CAREER 4.76 2-1 31 28.1 22 18 15 22 31 0 .212

GATES CAREER HIGHS

Innings: 3.0, at UCF, 3/11/20 Hits: 4, vs FGCU, 4/9/19

Runs: 3. three times (last vs FGCU, 4/9/19) Earned Runs: 3, twice (last vs FGCU, 4/9/19) Strikeouts: 4, at UCF, 3/11/20

Walks: 5, at Pitt, 3/30/19

GATES GAME-BY-GAME

*SOPHOMORE (2020)

| DATE UPPU. | AA-F | U.S | IP_ | | ĸ | EK | DD | 30 | 31 | MP |
|----------------|--------|-----|-----|---|---|----|----|----|----|----|
| 2/21@Florida | | | 0.1 | 1 | 2 | 1 | 1 | 0 | | 24 |
| 2/28 Va Tech | | | 0.0 | 0 | 2 | 2 | 2 | 0 | | 14 |
| SOPHOMORE | (2020) | | | | | | | | | |
| DATE OPPO. | W-L | GS | IP | Н | R | ER | BB | SO | SV | NP |
| 2/14 Rutgers | | | 0.1 | 0 | 0 | 0 | 0 | 1 | | 4 |
| 2/19Kent State | ! | | 1.0 | 0 | 0 | 0 | 0 | 1 | | 8 |
| 2/21 Florida | | | 2.0 | 0 | 0 | 0 | 0 | 2 | | 26 |
| 2/22 Florida | | | 0.2 | 0 | 0 | 0 | 0 | 1 | | 8 |
| 3/1 Towson | | | 0.2 | 1 | 0 | 0 | 0 | 0 | | 16 |
| 3/4 @FAU | | | 0.1 | 0 | 0 | 0 | 1 | 0 | | 10 |
| 3/6 Pitt | W | | 1.0 | 0 | 0 | 0 | 0 | 1 | | 9 |
| 3/7 Pitt | | | 2.0 | 0 | 0 | 0 | 0 | 3 | | 28 |
| 3/11 @UCF | | | 3.0 | 1 | 1 | 1 | 0 | 4 | | 30 |
| | | | | | | | | | | |

FRESHMAN (2019)

| DATE OPPO. | W-L | GS | IP | Н | R | ER | BB | SO | SV | NF |
|-----------------|-----|----|-----|---|---|----|----|----|----|----|
| 2/16 Rutgers | | | 1.0 | 1 | 0 | 0 | 0 | 3 | | 18 |
| 2/23@Florida | L | | 0.0 | 2 | 3 | 3 | 2 | 0 | | 19 |
| 3/1 UMBC | | | 1.0 | 0 | 0 | 0 | 0 | 2 | | 10 |
| 3/6App State | | | 1.0 | 0 | 0 | 0 | 0 | 0 | | 15 |
| 3/8 Ga Tech | | | 1.0 | 0 | 0 | 0 | 2 | 1 | | 24 |
| 3/9 Ga Tech | | | 0.2 | 1 | 0 | 0 | 1 | 1 | | 18 |
| 3/13 Jackson St | | | 1.0 | 1 | 0 | 0 | 0 | 1 | | 11 |
| 3/15 @UNC | | | 0.1 | 0 | 0 | 0 | 1 | 0 | | 9 |
| 3/17 @UNC | | | 2.1 | 2 | 3 | 2 | 3 | 1 | | 38 |
| 3/22NC State | | | 1.1 | 1 | 0 | 0 | 0 | 0 | | 13 |
| 3/27 @FAU | | | 0.1 | 1 | 0 | 0 | 0 | 0 | | 8 |
| 3/30 @Pitt | | | 1.0 | 0 | 1 | 1 | 5 | 1 | | 41 |
| 4/9 FGCU | | | 0.2 | 4 | 3 | 3 | 1 | 1 | | 38 |
| 4/16 FGCU | | | 1.0 | 0 | 0 | 0 | 0 | 2 | | 12 |
| 4/19@Louisville | W | | 1.0 | 0 | 0 | 0 | 0 | 2 | | 15 |
| 4/24 FIU | | | 1.0 | 3 | 1 | 0 | 0 | 2 | | 22 |
| 4/26 VT | | | 0.1 | 0 | 0 | 0 | 0 | 1 | | 10 |
| 4/28 VT | | | 0.2 | 0 | 0 | 0 | 0 | 0 | | 5 |
| 5/5 Bethune | | | 1.0 | 1 | 0 | 0 | 1 | 0 | | 17 |
| 5/8 LICE | | | 01 | 2 | 2 | 2 | 1 | 0 | | 10 |





PLAYER PROFILES

18 • ALEX McFARLANE

RHP

6-4 • 204 • FR • St. Thomas, USVI • Habersham Central

- Struck out three over two shutout innings in Miami debut (2/15)
- Tall athlete with electric arm and a wipeout slider
- Was drafted in 25th round by St. Louis Cardinals in 2019
- Struck out 69 batters in lone season at Habersham Central
- Hit. 479 with 33 runs scored as a senior at Habersham
- Named team MVP and best hitter after senior season

McFARLANE CAREER STATISTICS

| YEAR | ERA | W-L | APP | IΡ | Н | R | ER | BB | SO. | SV | B/AVG |
|------|------|-----|-----|------|----|---|----|----|-----|----|-------|
| 2020 | 5.25 | 2-2 | 6 | 12.0 | 13 | 7 | 7 | 9 | 14 | 0 | .265 |

McFARLANE CAREER HIGHS

Innings: 3.2, at UCF, 3/11/2020 Hits: 5, vs. USF, 2/26/2020) Runs: 3, vs. Florida, 2/22/2020 Earned Runs: 3. vs. Florida, 2/22/2020 Strikeouts: 3, four times (last at. UCF, 3/11/2020) Walks: 4, at UCF, 3/11/2020

MCFARLANE GAME-BY-GAME

FRESHMAN (2020)

| DATE OPPO. | W-L | GS | IP | Н | R | ER | BB | SO | SV | NP |
|----------------|-----|----|-----|---|---|----|----|----|----|----|
| 2/15 Rutgers | | | 2.0 | 0 | 0 | 0 | 0 | 3 | | 39 |
| 2/19Kent State | W | * | 2.0 | 1 | 0 | 0 | 2 | 3 | | 33 |
| 2/22 Florida | L | | 0.1 | 1 | 3 | 3 | 2 | 0 | | 16 |
| 2/26 USF | | * | 2.0 | 5 | 2 | 2 | 1 | 3 | | 38 |
| 3/4 @FAU | | * | 2.0 | 4 | 2 | 2 | 0 | 2 | | 35 |
| 3/11 @UCF | | * | 3.2 | 2 | 0 | 0 | 4 | 3 | | 63 |

19 • ALEX MUNROE

I HP

5-9 • 187 • FR • Clermont, Fla. • Ridge Community

- Struck out one in one shutout inning in Miami debut (2/16)
- One of four left-handers in the Miami bullpen
- Two-year varsity letterman at Ridge Community
- Helped team win district championship as a senior
- Recorded a 1.27 ERA and 108 strikeouts over 60.2 innings in '19

MUNROE CAREER STATISTICS

| YEAR | ERA | W-L | APP | IΡ | Н | R | ER | BB | SO. | SV | B/AVG |
|------|------|-----|-----|-----|---|---|----|----|-----|----|-------|
| 2020 | 5.40 | 0-0 | 5 | 3.1 | 4 | 4 | 2 | 1 | 5 | 0 | .267 |

MUNROE CAREER HIGHS

Innings: 1.0, twice (last vs. Kent State, 2/19/2020)

Hits: 2, vs. USF, 2/26/2020 Runs: 3, at FAU, 3/4/2020

Earned Runs: 1, twice (last at FAU, 3/4/2020) Strikeouts: 2, vs. Kent State, 2/19/2020 Walks: 1. at FAU. 3/4/2020

MUNROE GAME-BY-GAME

FRESHMAN (2020)

| DATE UPPO. W-L | או כט | | <u> </u> | EK | BB | 30 | _3V | NP |
|----------------|-------|---|----------|----|----|----|-----|----|
| 2/16 Rutgers | 1.0 | 1 | 0 | 0 | 0 | 1 | | 13 |
| 2/19Kent State | 1.0 | 0 | 0 | 0 | 0 | 2 | | 11 |
| 2/23 Florida | 0.1 | 0 | 0 | 0 | 0 | 1 | | 4 |
| 2/26 USF | 0.2 | 2 | 1 | 1 | 0 | 0 | | 18 |
| 3/4 @FAU | 0.1 | 1 | 3 | 1 | 1 | 1 | | 20 |
| | | | | | | | | |

14 • CARSON PALMQUIST

6-4 • 170 • FR • Fort Myers, Fla. • Riverdale

- Will be key late-inning reliever after impressive 2020 season
- 2021 NCBWA Stopper of the Year Preseason Watch List
- One of four left-handers in the Miami bullpen
- Four-year varsity starter, team captain as senior
- Did not allow an earned run in junior and senior seasons
- Had 106 strikeouts as a senior at Riverdale
- Earned two varsity letters in basketball, averaging 10 ppg

PALMQUIST CAREER STATISTICS

| YEAR | ERA | W-L | APP | IΡ | Н | R | ER | BB | SO | S۷ | B/AVG |
|------|------|-----|-----|------|---|---|----|----|----|----|-------|
| 2020 | 2.31 | 1-0 | 8 | 11.2 | 6 | 4 | 3 | 5 | 15 | 0 | .146 |
| 2021 | 0.00 | 0-0 | 3 | 5.0 | 2 | 0 | 0 | 1 | 5 | 2 | .125 |

CAREER 1.62 0-0 11 16.2 8 4 3 6 20 2 .140

PALMQUIST CAREER HIGHS

Innings: 3.0, twice (last at Florida, 2/20/2021) Hits: 2, twice (at UCF, 3/11/2020)

Runs: 2, at FAU, 3/4/2020 **Earned Runs:** 2, at FAU, 3/4/2020) Strikeouts: 5, vs. Florida, 2/23/2020 Walks: 2, at FAU, 3/4/2020

PALMQUIST GAME-BY-GAME

*FRESHMAN (2021)

| DATE OPPO. W- | GS | IP | Н | R | ER | BB | SO | SV | NP |
|---------------|----|-----|---|---|----|----|----|----|----|
| 2/20@Florida | | 3.0 | 1 | 0 | 0 | 1 | 4 | | 42 |
| 2/21@Florida | | 1.0 | 0 | 0 | 0 | 0 | 0 | 1 | 12 |
| 2/27 Va Tech | | 1.0 | 1 | 0 | 0 | 0 | 1 | 2 | 7 |

FRESHMAN (2020)

| NP. |
|-----|
| 37 |
| 37 |
| 13 |
| 8 |
| 28 |
| 11 |
| 31 |
| 18 |
| |

45 • NICHOLAS REGALADO RHP

6-1 • 215 • FR • Miami Lakes, Fla. • Columbus

- 2019 Miami-Dade County Pitcher of the Year
- Four-year varsity letterman: 19-20 at Columbus, 17-18 at Msgr Pace
- Went 10-1 with 1.02 ERA and 89 K over 62 IP at Columbus
- As a junior, went 9-1, 0.60 ERA and threw two no-hitters
- Was high school teammate of Victor Mederos in 2018 at Pace

13 • MIKE ROSARIO

6-0 • 198 • SO • Newberry, Fla. • St. Johns River State/Buchholz

- Versatile two-way player that can play corner OF and pitch
- Hit .295 with seven homers, 22 RBI and seven SB in 2020 Had 4 64 FRA and 23 K over 211 innings in 2020
- Cousin of MLB shortstop Amed Rosario

55 • JAKE SMITH

6-4 • 177 • SO • Chapel Hill, N.C. • State College of Fla./Chipola/Chapel Hill

RHP

- Projectable hard-throwing RHP with explosive stuff
- Went 5-1 with 1.57 ERA and 59 K over 40 IP in 2020
- Was 5-1 with 4.66 ERA, 43 K over 38.2 IP at Chipola in 2019
- Four-year letterman, two-time pitcher of the year (17-18)
- Drafted by Phillies in 21st round of 2018 MLB Draft

SMITH CAREER STATISTICS

| YEAR | ERA | W-L | APP | IΡ | Н | R | ER | BB | SO | SV | B/AVG |
|------|------|-----|-----|-----|---|---|----|----|----|----|-------|
| 2021 | 0.00 | 0-0 | 2 | 1.2 | 1 | 0 | 0 | 1 | 2 | 0 | .143 |

SMITH CAREER HIGHS

Innings: 1.0, vs Virginia Tech, 2/28/2021 Hits: 1, at Florida, 2/21/2021

Runs: 0, twice (last vs Virginia Tech, 2/28/2021)
Earned Runs: 0, twice (last vs Virginia Tech, 2/28/2021)

Strikeouts: 2, vs Virginia Tech, 2/28/2021 Walks: 1, at Florida, 2/21/2021

SMITH GAME-BY-GAME

LHP

*SOPHOMORE (2021)

| DATE OPPO. | W-L | GS | ΙP | Н | R | ER | BB | SO | SV | NF |
|--------------|-----|----|-----|---|---|----|----|----|----|----|
| 2/21@Florida | | | 0.2 | 1 | 0 | 0 | 1 | 1 | 0 | 19 |
| 2/28 Va Tech | | | 1.0 | 0 | 0 | 0 | 0 | 2 | 0 | 16 |

21 • ANDREW WALTERS

RHP

- 6-3 210 FR Palm Bay, Fla. Eastern Florida State College/Bayside
- Hard-throwing RHP competing for innings in relief
- Posted a 2.00 ERA and 26 K over 18 IP in 2020
- Had 1.57 ERA and 213 K over 125 IP in high school career
- Nephew of 2001 FB national champion DT Matt Walters
- Father, Kyle, and mother, Angela, both played college sports

27 • BEN WANGER

RHP/UT

6-3 • 215 • GR • Newton, Mass. • USC/Yale/Belmont Hill

- Late-inning reliever who can also swing the bat from left side
- 2021 Collegiate Baseball Preseason All-America, Second Team
- 2020 Collegiate Baseball All-America, Second Team at USC
- Had a 0.00 ERA and recorded three saves as USC closer
- Hit .410 with five extra-base hits and eight RBI in 2020
- Named All-Ivy as 1B and pitcher in 2018 and as DH in 2017.
- Played baseball, football and basketball at Belmont Hill
- Named All-Ivy as 1B and pitcher in 2018 and as DH in 2017.
- Both parents and three siblings were Ivy league student-athletes

WANGER CAREER PITCHING STATISTICS

| IIAII | ILIV CA | ///FFI/ | 1 11 (11) | 1100 | <u> </u> | <u>,,,,,,,,,,,,,,,,,,,,,,,,,,,,,,,,,,,,,</u> | | | | | |
|-------|---------|---------|-----------|------|----------|--|----|----|----|----|-------|
| YEAR | ERA | W-L | APP | ΙP | Н | R | ER | BB | SO | SV | B/AVG |
| 2021 | 4 15 | 1-1 | 4 | 41 | 7 | 2 | 2 | 2 | 2 | 0 | 368 |

WANGER CAREER HIGHS Innings: 2.0, at Florida, 2/20/2021

Hits: 2, three times (last vs Virginia Tech, 2/28/2021) Runs: 1, twice (last vs Virginia Tech, 2/28/2021)
Earned Runs: 1, twice (last vs Virginia Tech, 2/28/2021) Strikeouts: 1, twice (last vs Virginia Tech, 2/27/2021)

Walks: 1, twice (last vs Virginia Tech, 2/28/2021)

WANGER GAME-BY-GAME

*FRESHMAN (2021)

| DATE OPPO. | W-L | GS | IP | Н | R | ER | BB | SO | SV | NP |
|--------------|-----|----|-----|---|---|----|----|----|----|----|
| 2/20@Florida | W | | 2.0 | 2 | 1 | 1 | 1 | 1 | | 35 |
| 2/21@Florida | | | 1.0 | 2 | 0 | 0 | 0 | 0 | | 9 |
| 2/27 Va Tech | | | 1.0 | 1 | 0 | 0 | 0 | 1 | | 11 |
| 2/28 Va Tech | L | | 0.1 | 2 | 1 | 1 | 1 | 0 | | 17 |
| | | | | | | | | | | |







2021 MIAMI HURRICANES BASEBALL

HITTER PROFILES

4 · CHAD BORN

OF

6-1 • 180 • FR • Placentia, Calif. • Orange Lutheran

- Talented CF who was named MVP of Orange & Green WS
- Three-year varsity letterman at Orange Lutheran
- Won three straight NHSI titles and back-to-back league titles
- Named NHSI MVP and all-county
- High school teammate of C/OF Jared Thomas in 2019

BORN CAREER STATISTICS

| YEAR | AVG | GP-GS | AB | R | Н | 2B | 3B | HR | RBI | SB-A | |
|------|------|-------|----|---|---|----|----|----|-----|------|--|
| 2021 | .000 | 2-2 | 6 | 0 | 0 | 0 | 0 | 0 | 0 | 0-0 | |

BORN CAREER HIGHS

At Bats: 4, vs Virginia Tech, 2/28/2021

44 • ADRIAN DEL CASTILLO

5-11 • 211 • SO • Miami, Fla. • Gulliver Prep

- Arguably the best hitter in Division I & in 2021 MLB draft class
- Consensus 2021 Preseason First Team All-American
- Named All-ACC Second Team and All-Freshman in 2019
- An impact middle of the order bat that can play all over the field
- 15-game hit streak to start career tied for longest since 2013
- Rated No. 31 freshman nationally by Baseball America
- Ranked No. 8 Impact Freshman in ACC by D1 Baseball
- 36th round pick of Chicago White Sox in 2018 MLB Draft
- First team All-Dade after he hit. 530 with 15 HR and 39 RBI in '18
- Hit .435 with six home runs in '17, Hit .449 with 8 HR in '16
- Younger brother of Miami outfielder Christian Del Castillo

DEL CASTILLO CAREER STATISTICS

| IEAK | AVG | UP-US | AD | ĸ | п | ZD | 30 | пк | KDI | 3D-A | |
|-------|---------------|-------|-----|----|-----|----|----|----|-----|------|--|
| 2019 | .331 | 61-61 | 236 | 58 | 78 | 22 | 0 | 12 | 72 | 3-3 | |
| 2020 | .358 | 16-16 | 53 | 13 | 19 | 2 | 1 | 2 | 15 | 1-1 | |
| 2021 | .320 | 6-6 | 25 | 5 | 8 | 2 | 0 | 0 | 5 | 0-0 | |
| CAREE | R .334 | 83-83 | 314 | 76 | 105 | 26 | 1 | 14 | 92 | 4-4 | |

DEL CASTILLO CAREER HIGHS

At Bats: 7, at Florida, 2/20/2021 Runs: 3, vs Rutgers, 2/15/2020 Hits: 4 vs Bethune-Cookman 5/4/2019 2B: 2, four times (last vs Southern, 6/1/2019) HR: 2, twice (last vs Rutgers, 2/15/2020)

RBI: 4, six times (last vs Central Michigan, 5/31/2019)

47 • CHRISTIAN DEL CASTILLO

5-9 • 177 • R-JR • Miami, Fla. • Seton Hall/Belen Jesuit

- Could see time both in corner outfield spots
- Three-year starter in outfield at Seton Hall
- Seton Hall's Male Breakthrough Athlete of the Year in 2019
- Hit .286 with five Hr and 35 RBI in 2019, all career-highs
- Named 2016 Miami Herald Player of the Year, batted .315 in HS
- Older brother of Miami catcher Adrian Del Castillo

DEL CASTILLO MIAMI CAREER STATISTICS

| /EAR | AVG | GP-GS | AB | R | Н | 2B | 3B | HR | RBI | SB-A | |
|------|------|-------|----|---|---|----|----|----|-----|------|--|
| 2021 | .333 | 6-6 | 24 | 2 | 8 | 1 | 0 | 0 | 8 | 1-2 | |

DEL CASTILLO MIAMI CAREER HIGHS

At Bats: 5, at Florida, 2/21/2021 Runs: 1, twice (last at Florida, 2/20/2021) Hits: 3. vs Virginia Tech. 2/28/2021 2B: 1, at Florida, 2/19/2021 RRI: 3 at Florida 2/19/2021

34 • LUIS ESPINAL

- 6-1 230 FR Miami, Fla. Doral Academy
- Powerful 3B with strong throwing arm
- Hit .329 with 16 2B, two HR and 41 RBI in four varsity seasons
- Posted career-high .458 average as a sophomore at Coral Gables
- Named team MVP at SLAM Academy in 2017
- Two-time first-team all-district in 2019-20 at Doral Academy
- High school teammate with infielder Dominic Pitelli at Doral

22 • ADAM FRANK

INF/OF

6-0 • 186 • R-SO • Saddle Brook, N.J. • Hillsborough/FDU

- Versatile athlete who plays 2B, 3B and corner outfield
- Ambidextrous: plays infield righty and outfield lefty
- Named team MVP at Hillsborough in 2020, hit .347, 2 HR, 15 RBI
- 2019 All-NEC secoond team outfielder at FDU, hit .363
- Led FDU with 65 hits, 15 doubles and eight stolen bases in 2019
- Missed most of 2018 season with broken hand

FRANK MIAMI CAREER STATISTICS

| YEAR | AVG | GP-GS | AB | R | Н | 2B | 3B | HR | RBI | SB-A |
|------|------|-------|----|---|---|----|----|----|-----|------|
| 2021 | .200 | 3-1 | 5 | 0 | 1 | 0 | 0 | 0 | 2 | 0-0 |

FRANK MIAMI CAREER HIGHS

At Bats: 3, vs Virginia Tech. 2/27/2021 Hits: 1, vs Virginia Tech, 2/27/2021 RBI: 2, vs Virginia Tech, 2/27/2021

10 · JP GATES

LHP/UT

6-1 • 222 • SO • Brooksville, Fla. • Nature Coast

- Two-way player with a powerful lefty bat that can play 1B & DH
- Led team with .340 batting average over 147 ABs in 2019
- Named to Starkville All-Regional Team in 2019
- Named No. 16 freshman nationally by Baseball America
- Ranked No. 10 Impact Freshman in ACC by D1 Baseball
- 2018 Perfect Game All-American
- Had 22 extra-base hits, 10 2B, 10 HR and 48 RBI in high school
- Father, Jonathan, played baseball at Flagler College

GATES CAREER HITTING STATISTICS

| YEAR | AVG | GP-GS | AB | R | Н | 2B | 3B | HR | RBI | SB-A |
|-------|---------------|-------|-----|----|----|----|----|----|-----|------|
| 2019 | .340 | 42-38 | 147 | 21 | 50 | 9 | 2 | 4 | 31 | 0-1 |
| 2020 | .184 | 11-11 | 38 | 4 | 7 | 0 | 0 | 1 | 2 | 0-0 |
| 2021 | .000 | 2-0 | 1 | 0 | 0 | 0 | 0 | 0 | 1 | 0-0 |
| | | | | | | | | | | |
| CAREE | R .306 | 55-49 | 186 | 25 | 57 | 9 | 2 | 5 | 34 | 0-1 |

GATES CAREER HIGHS

At Bats: 5, six times (last vs Florida, 2/22/2020) Runs: 2, twice (last vs Central Michigan, 6/2/2019) Hits: 3, three times, (last vs Bethune-Cookman, 5/5/2019)

2B: 1, nine times, (last vs Duke, 5/18/2019) HR: 1, five times (last vs Rutgers, 2/14/2020) RBI: 4, vs Bethune-Cookman, 5/5/2019

16 · RAYMOND GIL

INF

6-1 • 222 • JR • Miami, Fla. • Gulliver Prep

- Big bat who was named third team All-ACC as sophomore
- 2020 Preseason All-American by Collegiate Baseball Newspaper
- Named to Starkville All-Regional Team in 2019
- Selected in 37th round of 2017 MLB Draft by Oakland
- 4-year letterwinner at Gulliver Prep; led team to 2 district titles
- Played w/Team USA 14U, 15U & 17U teams and won silver medal
- Finished high school career with .350 average, 13 HRs & 80 RBI

GIL CARFER STATISTICS

| YEAR | AVG | GP-GS | AB | R | Н | 2B | 3B | HR | RBI | SB-A |
|-------|---------------|---------|-----|----|-----|----|----|----|-----|------|
| 2018 | .234 | 46-34 | 128 | 19 | 30 | 6 | 1 | 3 | 19 | 3-4 |
| 2019 | .318 | 58-56 | 214 | 39 | 68 | 14 | 0 | 13 | 44 | 1-1 |
| 2020 | .179 | 16-16 | 56 | 9 | 10 | 2 | 0 | 3 | 11 | 0-1 |
| 2021 | .182 | 5-3 | 11 | 1 | 2 | 0 | 0 | 1 | 2 | 0-0 |
| | | | | | | | | | | |
| CAREE | R .269 | 125-109 | 409 | 68 | 110 | 22 | 1 | 20 | 76 | 4-6 |

GIL CAREER HIGHS

INF

At Bats: 5, 18 times (last vs Pitt, 3/8/2020) Runs: 3, twice (last at Wake Forest, 5/10/2019) Hits: 5, at Wake Forest, 5/10/2019 HR: 2, twice, (last at FAU, 3/27/2019)

RBI: 5, at FAU 3/27/2019 **Walks**: 3, vs Virginia Tech, 4/17/2019

41 • JOSE IZARRA

INF

6-0 • 165 • FR • Miami, Fla. • Miami Christian

- Athletic infielder who can play 2B, SS and 3B
- Hit .358 with seven 2B, three 3B and five HR in four-year HS career
- Batted .355 with a 2B, two 3B and seven RBI in 2020 season
- Hit .309 with five 2B, three HR and 13 RBI as a junior in 2019
- Helped Miami Christian win back-to-back state titles in 2018-19 High school teammate of RHP Aleiandro Rosario

51 • TONY JENKINS

0F

5-11 • 177 • JR • Rockledge, Fla. • Holy Trinity Episcopal

- Outstanding defender that can play all three OF positions
- Posted career-best .300 batting average in shorten 2020 seaso
- Recorded first career three-hit game vs. FAU on Feb. 20
- Played in 35 games with 25 starts as freshman in 2018
- Had four multi-hit games and three multi-RBI games in 2018
- Stole 44 bases to break county record as a HS junior in 2016
- Full name is Matey Antonio Jenkins. Jr. but goes by 'Tony'

JENKINS CAREER STATISTICS

| YEAR | AVG | GP-GS | AB | R | Н | 2B | 3B | HR | RBI | SB-A |
|------|------|-------|-----|----|----|----|----|----|-----|------|
| 2018 | .218 | 35-25 | 101 | 19 | 22 | 3 | 1 | 2 | 12 | 4-9 |
| 2019 | .268 | 47-26 | 97 | 28 | 26 | 4 | 1 | 0 | 12 | 9-11 |
| 2020 | .300 | 16-16 | 50 | 11 | 15 | 1 | 0 | 1 | 5 | 3-5 |
| 2021 | .143 | 6-5 | 21 | 1 | 3 | 0 | 0 | 0 | 4 | 1-2 |
| | | | | | | | | | | |

CARFER 245 104-72 269 59 66 8 2 3 33 17-27

JENKINS CAREER HIGHS

At Bats: 6, at Florida, 2/20/2021 Runs: 4, at Virginia Tech, 5/12/2018 Hits: 3. twice (last at Florida, 2/20/2021) HR: 2, at Virginia Tech, 5/12/2018

RBI: 4, twice (last vs. Kent State, 2/19/2020)

Walks: 3, three times (last at Louisville, 4/19/2019)

2 · CJ KAYFUS

INF/OF

5-11 • 174 • FR • Wellington, Fla. • Palm Beach Central

- · Advanced hitter that can play 1B and the outfield
- Four-year varsity letterman: Named team MVP as sophomore
- As a senior, batted .556 with four 3B, two HR and 13 RBI
- Named hitter of the year as a junior at Palm Beach Central
- Selected as all-district first bassemann in 2018-19 Helped Palm Beach Central reach state final four in 2019

VAVELIC CADEED STATISTICS

| NALL | <u> </u> | <u>INLLN 3</u> | INIIJ | 1163 | | | | | | |
|------|----------|----------------|-------|------|---|----|----|----|-----|------|
| YEAR | AVG | GP-GS | AB | R | Н | 2B | 3B | HR | RBI | SB-A |
| 2021 | .000 | 5-0 | 4 | 1 | 0 | 0 | 0 | 0 | 0 | 0-0 |

KAYFUS CAREER HIGHS

At Bats: 2, at Florida, 2/20/2021 Runs: 1, vs Virginia Tech, 2/28/21

28 • JORDAN LALA

OF

5-9 • 171 • SO • Tampa, Fla. • Steinbrenner

- · Speedy outfielder that can play all three spots
- Led Canes in '19 with 68 runs, 61 walks and .446 OBP
- 28 SBs in '19 are most by a Cane since Zeke DeVoss (32) in 2011
- First career HR was a leadoff shot vs. App State on 3/6/19 Played varsity baseball all four years, hitting over. 400 in final 3 Was team captain in 2018 and team MVP in 2017 and 2018

| LALA | CARE | ER STAT | TISTI(| :s | | | | | | |
|------|------|---------|--------|----|----|----|----|----|-----|-------|
| YEAR | AVG | GP-GS | AB | R | Н | 2B | 3B | HR | RBI | SB-A |
| 2019 | .276 | 60-60 | 210 | 68 | 58 | 9 | 1 | 4 | 18 | 28-33 |
| 2020 | .232 | 16-16 | 56 | 12 | 13 | 3 | 0 | 0 | 6 | 4-7 |
| 2021 | .208 | 6-6 | 24 | 6 | 5 | 0 | 0 | 0 | 0 | 3-4 |

CAREER.262 82-82 290 86 76 12 1 4 24 35-44

LALA CAREER HIGHS At Bats: 8, at Florida, 2/20/2021 Runs: 4, vs Bethune-Cookman, 5/5/2019 Hits: 3, twice (last vs Pitt, 3/8/2020)

2B: 1. 12 times (last vs Pitt. 3/8/2020) HR: 1, four times, (last vs Bethune-Cookman, 5/3/2019)

Walks: 4, vs. Kent State, 2/19/2020 **SB:** 3, twice (last at Virginia, 4/13/2019)







PLAYER PROFILES

39 • JACOBY LONG

OF

6-1 • 167 • FR • Palm Beach Gardens, Fla. • Dwyer

- Outstanding athlete in the outfield with great speed
- Three-year letterman at Dwyer, team captain in 2020
- 2020 Perfect Game Preseason All-American at Dwyer
- Selected to Sun Sentinel All-Palm Beach First Team in 2019
- Named 2019 district hitter of the year after batting .474
- Selected to 2017 MLB Breakthrough Series National Team

LONG CAREER STATISTICS

| YEAR | AVG | GP-GS | AB | R | Н | 2B | 3B | HR | RBI | SB-A |
|------|------|-------|----|---|---|----|----|----|-----|------|
| 2021 | .000 | 1-0 | 0 | 1 | 0 | 0 | 0 | 0 | 0 | 0-0 |

LONG CAREER HIGHS

Runs: 1, at Florida, 2/20/2021

35 • YOHANDY MORALES

INF

6-3 • 184 • FR • Miami, Fla. • Braddock

- Five-tool shortstop, Named #4 ACC freshman by D1 Baseball
- Named 2019 Under Armour and Perfect Game All-American
- Four-year varsity letterman, three-year captain at Braddock
- Selected to 2019 18U USA National Team
- Hit .359 with 19 2B, three 3B, eight HR and 50 RBI in four years
- Batted .500 with two 2B, four HR and 14 RBI in shortened 2020
- Hit .321 with five extra-base hits as a junior at Braddock
- Posted a .415 avg with eight 2B and two HR as a sophomore
- Father, Andy, was a member of Cuban National Team and NYY org

MORALES CAREER STATISTICS

| YEAR | AVG | GP-GS | AB | R | Н | 2B | 3B | HR | RBI | SB-A |
|------|------|-------|----|---|----|----|----|----|-----|------|
| 2021 | .370 | 6-6 | 27 | 7 | 10 | 1 | 1 | 1 | 6 | 0-0 |

MORALES CAREER HIGHS

At Bats: 7, at Florida, 2/20/2021

Runs: 2, three times (last vs Virginia Tech, 2/28/2021)

Hits: 3, at Florida, 2/21/2021 2B: 1. at Florida, 2/19/2021 3B: 1, at Florida, 2/21/2021 HR: 1, vs Virginia Tech, 2/28/2021 RBI: 3. vs Virginia Tech. 2/28/2021

61 • CARLOS PEREZ

6-0 • 210 • FR • Miami, Fla. • Florida Christian

- Advanced defensive catcher strong arm, excellent receiver
- Ranked No. 19 freshman in ACC by D1 Baseball
- Named to Miami Herald All-Dade First team in 2019
- Helped Florida Christian win consectuive district titles in 2018-19
- Hit .327 with 16 2B, three 3B, four HR and 50 RBI in HS

46 • DOMINIC PITELLI INF

5-10 • 170 • FR • Miami, Fla. • Doral Academy

- Excellent defender at shortstop, also plays second base
- Four-year letterman at Doral, served as team captain in 2020
- Led Doral to four district titles, two regional titles and a state runner-up.
- Hit .290 with three 2B, a 3B, a HR and seven RBI in 2020
- Batted .296 with six 2B, a 3B and 19 runs scored as a junior
- Posted a career-best four homers and 17 RBI as a sophomore

PITELLI CAREER STATISTICS

| YEAR | AVG | GP-GS | AB | R | Н | 2B | 3B | HR | RBI | SB-A |
|------|------|-------|----|---|---|----|----|----|-----|------|
| 2021 | .250 | 5-3 | 12 | 2 | 3 | 0 | 0 | 0 | 1 | 0-0 |

PITELLI CAREER HIGHS

At Bats: 4, at Florida, 2/19/2021

Runs: 1, twice (last vs Virginia Tech. 2/28/2021)

Hits: 2, at Florida, 2/19/2021 RBI: 1. at Florida, 2/20/2021

43 • GABE RIVERA

5-10 • 225 • JR • Miami, Fla. • Miami Killian

- Powerful corner outfielder, one of strongest players on team
- Homered in NCAA tournament debut vs. Central Michigan
- Has 10 multi-hit games and 10 multi-RBI games in career
- Three-year varsity letterwinner that led team to state title
- Named Class 9A player of the year and hitter of the year in 2017

RIVERA CAREER STATISTICS

| YEAR | AVG | GP-GS | AB | R | Н | 2B | 3B | HR | RBI | SB-A | | |
|------|-------|-------|-----|-----|----|----|----|----|-----|------|--|--|
| 2018 | .224 | 22-14 | 58 | 6 | 13 | 2 | 1 | 2 | 9 | 0-1 | | |
| 2019 | .290 | 38-29 | 100 | 29 | 29 | 5 | 2 | 7 | 31 | 6-6 | | |
| 2020 | .317 | 16-12 | 41 | 6 | 13 | 1 | 0 | 1 | 5 | 2-3 | | |
| 2021 | .500 | 1-1 | 2 | 0 | 1 | 0 | 0 | 0 | 0 | 0-1 | | |
| | | | | | | | | | | | | |
| CADE | D 270 | 77-56 | 201 | /11 | 56 | Ω | 7 | 10 | 45 | Q_11 | | |

RIVERA CAREER HIGHS

At Bats: 5, three times ((last vs Florida, 2/22/2020) Runs: 3, last vs Bethune-Cookman, 5/3/2019 Hits: 3, three times (last vs. Bethune, 5/6/2018)

HR: 1, 10 times (last vs Rutgers, 2/15/2020) **GS:** 1, twice (last vs Rutgers, 2/15/2020) RBI: 4, three times (last vs Rutgers, 2/15/2020)

Walks: 2, at Clemson, 4/13/2018

13 • MIKE ROSARIO

LHP/UT

OF

6-0 • 198 • SO • Newberry, Fla. •St. Johns River State/Buchholz

- Versatile two-way player that can play corner OF and pitch
- Hit .295 with seven homers, 22 RBI and seven SB in 2020
- Had 4.64 ERA and 23 K over 21.1 innings in 2020
- Cousin of MLB shortstop Amed Rosario

36 • JARED THOMAS

C/OF

5-11 • 169 • FR • Lakewood, Calif. • Orange Lutheran

- Advanced young bat that can catch and play corner outfield
- Four-year varsity starter, played senior year at Orange Lutheran
- Two-time team captain and three-time first team all-league
- Helped team win league title in all four years of high school
- Led Orange Lutheran to a NHSI Championship in 2019
- Brother, Zach, played baseball at Dixie State University

THOMAS CAPEED STATISTICS

| YEAR | AVG | GP-GS | AB | R | Н | 2B | 3B | HR | RBI | SB-A | |
|------|---------------|-------|-----|---|---|----|----|----|-----|------|--|
| 2020 | .188 | 11-7 | 32 | 7 | 6 | 1 | 0 | 1 | 3 | 1-1 | |
| 2021 | .167 | 4-2 | 6 | 1 | 1 | 0 | 0 | 0 | 0 | 0-0 | |
| CADE | D 19./ | 15_0 | 7.0 | ρ | 7 | 1 | ٥ | 1 | 7 | 1_1 | |

THOMAS CAREER HIGHS

At Bats: 5, vs USF, 2/26/2020 Runs: 3, vs Rutgers, 2/16/2020 Hits: 2, twice (last at FAU, 3/4/2020) 2B: 1, vs Kent State, 2/19/2020 HR: 1, vs USF, 2/26/2020 RBI: 2, vs Kent State, 2/19/2020

Walks: 2, twice (last vs Virginia Tech, 2/28/2021)

30 • ALEX TORAL

6-1 • 230 • JR • Davie, Fla. • Archbishop McCarthy

- Preseason All-American is one of top power hitters in country
- Powerful 1B led ACC and was third in D-1 with 24 HR in 2019
- His 24 HR are the second-most by a Hurricane in a season
- First Cane since Zack Collins to homer for first NCAA hit
- Four-year varsity letterwinner at Archbishop McCarthy
- Two-time Under Armour and Perfect Game All-American pick
- #2 overall prospect among college freshmen by Perfect Game
- Top 200 MLB Draft-eligible prospect out of HS Honor roll student all four years of high school - business major

TODAL CAPEED STATISTICS

| IUKA | LUAR | CEEK 31 | <u>Aliəi</u> | <u>IC3</u> | | | | | | |
|-------|-------|---------|--------------|------------|----|----|----|----|-----|------|
| YEAR | AVG | GP-GS | AB | R | Н | 2B | 3B | HR | RBI | SB-A |
| 2018 | .161 | 33-28 | 93 | 9 | 15 | 4 | 0 | 1 | 11 | 3-4 |
| 2019 | .293 | 61-61 | 215 | 47 | 63 | 6 | 0 | 24 | 67 | 1-1 |
| 2020 | .296 | 16-16 | 54 | 13 | 16 | 1 | 0 | 5 | 16 | 0-0 |
| 2021 | .214 | 6-6 | 14 | 2 | 3 | 0 | 0 | 0 | 1 | 0-0 |
| | | | | | | | | | | |
| CAREE | R.258 | 116-111 | 376 | 71 | 97 | 11 | 0 | 30 | 95 | 4-5 |

TORAL CAREER HIGHS

At Bats: 7, vs. Maine, 3/3/2018 **Runs:** 4, vs Central Michigan, 6/2/2019 Hits: 4, vs Central Michigan, 6/2/2019 HR: 2, four times (last vs Pitt, 3/6/2020) RBI: 4. six times (last vs Pitt, 3/6/2020) Walks: 3, three times (last at Florida, 2/19/2021)

7 • ANTHONY VILAR

INF

5-10 • 180 • SO • Miami, Fla. • Westminster Christian

- · High baseball IQ, good approach at plate, All-ACC Academic
- Started all 16 games at SS in 2020, batting ,297, five 2B, two HR
- Started all 61 games, making 50 starts at 2B and 11 at SS in 2019
- 37th round pick of Chicago Cubs in 2018 MLB Draft
- Team MVP and team captain as junior and senior at WCS
- Hit .457 with 12 HR as a senior and .500 with 10 HR as a junior
- .434 with 10 home runs, 59 RBI and 21 stolen bases in 2016
- Member of WCS state championship team in 2015
- Father, Henry, played baseball at Miami from 1990-91

VILAR CAREER STATISTICS

| YEAR | AVG | GP-GS | AB | R | Н | 2B | 3B | HR | RBI | SB-A |
|-------|--------|-------|-----|----|----|----|----|----|-----|------|
| 2019 | .291 | 61-61 | 237 | 49 | 69 | 12 | 1 | 5 | 39 | 0-2 |
| 2020 | .297 | 16-16 | 64 | 12 | 19 | 5 | 0 | 2 | 15 | 3-3 |
| 2021 | .222 | 6-6 | 27 | 4 | 6 | 1 | 0 | 0 | 2 | 0-0 |
| CAREI | ER.287 | 83-83 | 328 | 65 | 94 | 18 | 1 | 7 | 56 | 3-5 |

VILAR CAREER HIGHS At Bats: 6, four times (last at Florida, 2/21/2021) Runs: 4, twice (last at FAU, 3/27/2019)

Hits: 4, twice (last at FAU, 3/27/2019) 2B: 3, vs Pitt, 3/8/2020

HR: 2, at Wake Forest, 5/11/2019

RBI: 3, seven times (last vs. Towson, 3/1/2020) Walks: 3, three times (last vs FGCU, 4/16/2019)

27 • BEN WANGER

6-3 • 215 • GR • Newton, Mass. • USC/Yale/Belmont Hill

- Late-inning reliever who can also swing the bat from left side
- 2021 Collegiate Baseball Preseason All-America, Second Team
- 2020 Collegiate Baseball All-America, Second Team at USC
- Had a 0.00 ERA and recorded three saves as USC closer Hit .410 with five extra-base hits and eight RBI in 2020
- Named All-Ivy as 1B and pitcher in 2018 and as DH in 2017.
- Played baseball, football and basketball at Belmont Hill
- Named All-Ivy as 1B and pitcher in 2018 and as DH in 2017. Both parents and three siblings were Ivy league student-athletes

| WANGER MIAMI CAREER STATISTICS | | | | | | | | | | | |
|--------------------------------|------|-------|----|---|---|----|----|----|-----|------|--|
| YEAR | AVG | GP-GS | AB | R | Н | 2B | 3B | HR | RBI | SB-A | |
| 2021 | .000 | 1-0 | 1 | 1 | 0 | 0 | 0 | 0 | 0 | 0-0 | |

WANGER MIAMI CAREER HIGHS At Bats: 1. at Florida, 2/20/2021 Runs: 1, at Florida, 2/20/2021 Walks: 1, at Florida, 2/20/2021







99 DANIEL FEDERMAN JR RHP PEMBROKE PINES, FLA. 6-1, 185 LB.



The Federman Profile

B/T: R/R

High School: Archbishop McCarthy

Career Record: 5-12
Career ERA: 3.17

Federman Career-Highs

Innings: 8.0, at FGCU, 3/28/2018

Hits: 7, at Florida, 2/19/2021 **Runs:** 5, at Wake Forest, 5/13/2019

Earned Runs: 5, at Wake Forest, 5/13/2019

Strikeouts: 7, twice (last at Florida, 2/19/21)

Walks: 3, vs Bethune-Cookman, 5/4/2019

Federman Career Statistics

ERA W-L APP IP H R ER BB SO SV B/AVG 2.25 2-4 23 60.0 45 27 15 22 54 0 .203 2018 2019 35 48.2 45 24 19 19 60 7 .246 2020 2.08 0-1 7 8.2 7 2 2 2 11 3 .226 0-2 2 10.1 13 9 9 1 14 .295 2021 7.84 0 **CAREER** 3.17 5-12 67 127.2 110 62 45 44 139 10 .229

*The asterisk next to 2020 and 2021 season bios indicate the NCAA's decision to grant an extra year of eligibility for student-athletes in light of the COVID-19 pandemic; the student-athlete's year of eligibility did not "advance" from 2020 to 2021 due to this NCAA ruling.

*Junior (2020): Made seven appearances out of the Miami bullpen in shortened 2020 college baseball season...Went 0-1 with a 2.08 ERA and 11 strikeouts over 8.2 innings pitched...Led the Hurricanes with three saves...Recorded first save after throwing 1.1 scoreless innings vs. Rutgers (Feb. 14)...Struck out five batters in 2.2 innings vs. No. 2 Florida (Feb. 21-22)...Notched second save after recording final out in win over Towson (Feb. 28)...Had a strikeout in a scoreless inning vs. Towson (Mar. 1)...Had a season-high four strikeouts over a season-long 2.1 shutout innings in win over Pitt (Mar. 6)...Recorded third save after throwing a scoreless ninth inning at No. 12 UCF (Mar. 11).

2019 ALL-ACC ACADEMIC

Sophomore (2019): Led the Hurricanes with 35 appearances, serving as a set-up man...Went 3-5 with a 3.51 ERA and earned seven saves...Struck out 60 batters and walked just 19 over 48.2 innings pitched...
Tossed a scoreless inning in win over Rutgers (Feb. 16)...Earned first save after tossing two scoreless innings in win at Florida (Feb. 22)...Struck out a pair and earned second save in win over UMBC (Mar. 2)...Picked up third save in win over Appalachian State (Mar. 6)...Earned save after scoreless inning of relief vs. Jackson State (Mar. 12)...Picked up fifth save after throwing a scoreless ninth inning at UNC (Mar. 15)...Tossed a scoreless inning of relief in win at FAU (Mar. 27)...Struck out two over 1.2 innings pitched, earning win at Pitt (Mar. 29)...Threw two shutout innings in win at Pitt (Mar. 31)...Struck out two in a scoreless inning vs. Florida State (Apr. 6)...Fanned four in two shutout innings against Florida State (Apr. 7)...Struck out two in one scoreless frame vs. FGCU (Apr. 9)...Earned sixth save after 2.2 scoreless innings at Virginia (Apr. 13)...
Threw a scoreless inning in sweep-clinching win at Virginia (Apr. 14)...Earned win after throwing two scoreless innings vs. Virginia Tech (Apr. 26)...Earned seventh save and struck out four over season-high three shutout innings vs. Virginia Tech (Apr. 28)...Struck out the side in scoreless inning vs. Bethune-Cookman (May 3)...Blanked Bethune-Cookman for 1.2 innings in win (May 4)...Tossed scoreless inning vs. Virginia at the ACC tournament (May 23)...Fanned two batters in two shutout innings vs. North Carolina at the ACC tournament (May 24)...Threw two innings in NCAA tournament debut vs. Central Michigan (May 31).

2018 FRESHMAN ALL-AMERICA (Collegiate Baseball Newspaper)

True Freshman (2018): Served as one of Miami's top pitchers in first season, making 23 appearances and four starts...Compiled 2.25 ERA in 60.0 innings with 54 strikeouts...Walked 22 and surrendered just 15 earned runs all year...Held opponents to .203 batting average...2.25 ERA was lowest among all pitchers on staff...54 strikeouts and 60.0 innings were fourth-most... Struck out multiple batters in 15 of 23 appearances... Opened career with three scoreless appearances spanning 5.2 innings from Feb. 16-21...Picked up first win of career in first start, tossing 5.0 innings at UCF (March 14)...Struck out five and allowed three runs vs. Knights...Allowed two earned runs in 6.0 innings with five strikeouts against FAU (March 21)...Delivered best performance of career at FGCU (March 28), throwing complete game in hard-luck 1-0 loss to Eagles... Struck out career-high seven and allowed just one unearned run in career-long 8.0 innings at FGCU...Made final start of season vs. FAU (April 4)...Tossed 2.1 scoreless innings of relief in Game 2 of doubleheader at Clemson (April 14)...Struck out three batters at Florida State (April 28)...Combined for 5.1 innings of relief in two appearances at Virginia Tech (May 11-13).

High School/Prep: Four-year varsity letterwinner at Archbishop McCarthy...Ranked No. 348 by Perfect Game in its top-400 freshman rankings...Helped lead team to three state championships and national championship in final season...Earned Co-Pitcher of the Year honors...Recognized with all-state and all-county recognition.

Personal: Parents are David and Amy...Intends to major in finance.

| 2021 Game by Game | 2019 Game by Game | 2019 Game by Game |
|--|--|---|
| ATE OPPO. W-L GS IP H R ER BB SO SV NP | DATE OPPO. W-L GS IP H R ER BB SO SV NP | DATE OPPO. W-L GS IP H R ER BB SO SV NP |
| 19@Florida L * 4.1 7 4 4 1 7 75 | 2/16 Rutgers 1.0 0 0 0 1 8 | 2/16 Rutgers 2.0 0 0 0 2 2 34 |
| 26 Va Tech L * 6.0 6 5 5 0 7 92 | 2/17 Rutgers 2.0 4 3 2 1 2 34 2/22@Florida 2.0 1 0 0 1 2 1 32 | 2/18 Rutgers 2.2 2 0 0 0 1 48 |
| | 2/22@Florida 2.0 1 0 0 1 2 1 32 2/27 @FlU 1.0 4 2 2 0 1 18 | 2/21 Mizzou 1.0 1 0 0 1 1 25 |
| | 3/2 UMBC 1.0 1 0 0 1 2 2 15 | 2/23 Florida 2.0 2 2 1 1 1 40 |
| 2020 Game by Game | 3/6App State 0.1 0 0 0 0 3 3 | 2/28 @FAU 1.2 0 0 0 0 2 14 |
| | 3/8 Ga Tech L 2.0 1 1 1 0 3 30 | |
| ATE OPPO. W-L GS IP H R ER BB SO SV NP | 3/10 Ga Tech 1.0 3 1 1 0 2 18 | 3/2 Maine 0.2 0 2 0 1 1 14 |
| (14 Rutgers 1.1 0 0 0 1 0 1 15 | 3/12Jackson St 1.0 0 0 0 1 4 8 | 3/3 Maine 2.0 2 1 1 1 2 41 |
| (21 Florida L 1.1 4 1 1 0 2 28 | 3/15 @UNC 1.0 1 0 0 0 5 7 3/17 @UNC 1.0 2 1 0 2 1 29 | 3/7 @FIU L 2.2 1 1 1 0 2 30 |
| (22 Florida 1.1 2 1 1 0 3 21 (28 Towson 0.1 0 0 0 0 2 5 | 3/23NC State 0.2 0 0 0 0 1 5 | 3/10 ND (2) 2.0 2 0 0 1 3 34 |
| 28 Towson 0.1 0 0 0 0 0 2 5 1 Towson 1.0 0 0 0 0 1 11 | 3/24NC State L 1.1 3 4 1 1 0 37 | 3/14 @UCF W * 5.0 3 3 1 2 5 76 |
| 6 Pitt 2.1 1 0 0 1 4 32 | 3/27 @FAU 1.0 0 0 0 0 1 7 | 3/21 FAU * 6.0 6 3 2 2 5 96 |
| 11 @UCF 1.0 0 0 0 1 3 17 | 3/29 @Pitt W 1.2 1 0 0 0 2 17 | 3/28 @FGCU L * 8.0 4 1 0 0 7 93 |
| 11 @001 1.0 0 0 0 1 3 17 | 3/29 @Pitt 2.0 3 0 0 1 2 44 | 4/4 FAU L * 4.0 5 4 4 2 4 68 |
| | 4/6 FSU 1.0 1 0 0 0 2 18 | 4/7 UNC 2.2 3 2 2 1 1 44 |
| licates game started; others are relief appearances | 4/7 FSU 2.0 1 0 0 1 4 27 4/9 FGCU 1.0 2 0 0 1 2 21 | 4/14 @Clemson (2) 2.1 2 0 0 1 2 37 |
| | 4/9 FGCU 1.0 2 0 0 1 2 21 4/13 @UVA 2.2 1 0 0 0 2 6 33 | 4/18 FGCU 1.0 1 0 0 1 2 23 |
| | 4/14 @UVA 1.0 0 0 0 0 1 8 | 4/20 Pitt L 2.0 1 1 1 0 3 21 |
| | 4/20@Louisville L 2.1 4 3 3 1 2 39 | 4/25 FIU 1.0 0 0 0 0 2 11 |
| | 4/26 VT W 2.0 0 0 0 2 14 | |
| | 4/28 VT 3.0 1 0 0 1 4 7 46 | 1,720 6,000 110 2 3 0 0 3 2. |
| | 5/3 Bethune 1.0 0 0 0 3 15 | 5/5 Bethune 2.2 3 2 1 1 1 44 |
| | 5/4`Bethune 1.2 1 0 0 3 2 37 5/10 @Wake 0.2 2 1 1 1 1 17 | 5/6 Bethune 2.1 1 0 0 2 1 41 |
| | 5/10 @Wake 0.2 2 1 1 1 1 17 17 17 17 17 17 17 17 17 17 1 | 5/11@Va Tech W 2.1 1 0 0 1 0 29 |
| | 5/13 @Wake L 0.1 3 5 5 1 0 18 | 5/13@Va Tech 3.0 3 2 1 2 3 52 |
| | 5/16 Duke W 2.0 0 0 0 5 27 | |
| | 5/18 Duke 1.1 0 0 0 0 2 19 | |
| | 5/23 Virginia 1.2 0 0 0 0 2 14 | * indicates game started; others are relief appearances |
| | 5/24 UNC 2.0 0 0 0 0 2 28 | |
| | 5/31C. Michigan L 2.0 3 1 1 1 3 36 6/2Miss State 0.0 2 2 2 1 0 11 | |
| | 0,21,100,0000 | |
| | * indicates game started; others are relief appearances | |









ALEJANDRO ROSARIO MIAMI, FLA. 6-0, 180 LB. 24 **RHP** FR



The Rosario Profile B/T: R/R High School: Miami Christian

Career Record: 1-0 Career ERA: 1.64

Rosario Career-Highs

Innings: 7.0, vs Virginia Tech, 2/27/21 Hits: 6, at Florida, 2/20/21

Runs: 5, at Florida, 2/20/21 Earned Runs: 2, at Florida, 2/20/21

Strikeouts: 7, vs Virginia Tech, 2/27/21

Walks: 2, at Florida, 2/20/21

Rosario Career Statistics

ERA W-L APP IP H R ER BB SO SV B/AVG YEAR 2021 1-0 2 11.0 9 5 2 3 11 0 .209 1.64

CAREER 1.64 1-0 2 11.0 9 5 2 3 11 0 .209

High School: Named a 2019 Under Armour and Perfect Game All-American...Selected to 2019 18U USA National Team...Member of the 2019 17U National team development Program...Part of the 2017 USA Baseball 15U National Team that was named co-champions of the COPABE Pan American 'AA' Championships...Helped Miami Christian capture back-to-back state championships in 2018-19...Went 13-3 with a 1.67 ERA and 165 strikeouts over 142.2 innings in a four-year varsity career... In his junior season, had a 6-0 record with a 0.81 ERA and 42 strikeouts in 43.1 innings pitched...As a sophomore, went 3-1 with a 2.35 ERA and 68 strikeouts over 50.2 innings...Was 4-0 with a 2.10 ERA and 43 strikeouts over 40 innings pitched as a freshman in 2017.

Personal: Son of Patricia Ferrando...Has two siblings: brother, Michael Rosario, and sister, Michaelle Mancebo...Has not declared a major

| <u> 2021</u> | Game | by | Game |
|--------------|------|----|------|
| | | | |

| DATE OPPO. | W-L | GS | IP | Н | R | ER | BB | SO | SV | NP |
|--------------|-----|----|-----|---|---|----|----|----|----|----|
| 2/20@Florida | | * | 4.0 | 6 | 5 | 2 | 2 | 4 | | 75 |
| 2/27 Va Tech | W | * | 7.0 | 3 | 0 | 0 | 1 | 7 | | 88 |


indicates game started; others are relief appearances







37 VICTOR MEDEROS FR RHP MIAMI, FLA. 6-3, 215 LB.



The Mederos Profile

B/T: R/R

High School: Westminster Christian

Career Record: 0-0

Career ERA: 4.35

Mederos Career-Highs

Innings: 5.2, vs Virginia Tech, 2/28/21

Hits: 7, at Florida, 2/21/21

Runs: 4, vs Virginia Tech, 2/28/21

Earned Runs: 4, vs Virginia Tech, 2/28/21

Strikeouts: 5, twice (last vs Va Tech, 2/28/21)

Walks: 1, at Florida, 2/21/21

Mederos Career Statistics

YEAR ERA W-L APP IP H R ER BB SO SV B/AVG 2021 4.35 0-0 2 10.1 13 6 5 1 10 0 .295

CAREER 4.35 0-0 2 10.1 13 6 5 1 10 0 .295

High School: Four-year varsity letterman at Westminster Christian (2020), Monsignor Pace (2018-19) and Coral Reef (2017)...Three-time All-American, named MVP of 2019 Under Armour All-America Game...Went 8-7 with a 3.68 ERA and 128 strikeouts over 78 career innings...Went 6-1 with a 1.93 ERA and 65 strikeouts over 36.1 innings as a sophomore...Named player of the year at Coral Reef in 2017.

Personal: Son of Victor Mederos and Odalys Martos...Has one brother, Victor...Majoring in business administration...Honor Roll student all four years of high school.

| 2021 | Game | bv | Game |
|------|-------|-----|------|
| | ounic | NJ. | ounn |

| DATE OPPO. | W-L | GS | ΙP | Н | R | ER | BB | SO | SV | NP |
|--------------|-----|----|-----|---|---|----|----|----|----|----|
| 2/21@Florida | | | 4.2 | 7 | 2 | 1 | 1 | 5 | | 81 |
| 2/28 Va Tech | | | 5.2 | 6 | 4 | 4 | 0 | 5 | | 81 |

* indicates game started; others are relief appearances







2021 Miami Hurricanes Baseball Overall Statistics for Miami (FL) (as of Feb 28, 2021) (All games Sorted by Batting avg)

Record: 3-3 Home: 1-2 Away: 2-1 ACC: 1-2

| Player | avg | gp-gs | ab | r | h | 2b | 3b | hr | rbi | tb | slg% | bb | hp | so g | jdp | ob% | sf | sh | sb-att | ро | а | e fld% |
|------------------------|------|-------|-----|----|----|----|----|----|-----|----|------|----|----|------|-----|------|----|----|--------|-----|----|---------|
| 35 Yohandy Morales | .370 | 6-6 | 27 | 7 | 10 | 1 | 1 | 1 | 6 | 16 | .593 | 2 | 0 | 3 | 0 | .414 | 0 | 0 | 0-0 | 3 | 7 | 3 .769 |
| 47 C. Del Castillo | .333 | 6-6 | 24 | 2 | 8 | 1 | 0 | 0 | 8 | 9 | .375 | 4 | 1 | 4 | 0 | .448 | 0 | 0 | 1-2 | 14 | 1 | 0 1.000 |
| 44 Adrian Del Castillo | .320 | 6-6 | 25 | 5 | 8 | 2 | 0 | 0 | 5 | 10 | .400 | 3 | 2 | 4 | 0 | .433 | 0 | 0 | 0-0 | 55 | 4 | 0 1.000 |
| 46 Dominic Pitelli | .250 | 5-3 | 12 | 2 | 3 | 0 | 0 | 0 | 1 | 3 | .250 | 2 | 0 | 5 | 0 | .357 | 0 | 0 | 0-0 | 5 | 5 | 0 1.000 |
| 7 Anthony Vilar | .222 | 6-6 | 27 | 4 | 6 | 1 | 0 | 0 | 2 | 7 | .259 | 4 | 0 | 7 | 0 | .323 | 0 | 1 | 0-0 | 11 | 16 | 2 .931 |
| 30 Alex Toral | .214 | 6-6 | 14 | 2 | 3 | 0 | 0 | 0 | 1 | 3 | .214 | 8 | 0 | 4 | 0 | .478 | 1 | 0 | 0-0 | 32 | 9 | 2 .953 |
| 28 Jordan Lala | .208 | 6-6 | 24 | 6 | 5 | 0 | 0 | 0 | 0 | 5 | .208 | 4 | 2 | 8 | 0 | .367 | 0 | 1 | 3-4 | 19 | 0 | 0 1.000 |
| 16 Raymond Gil | .182 | 5-3 | 11 | 1 | 2 | 0 | 0 | 1 | 2 | 5 | .455 | 2 | 0 | 6 | 0 | .308 | 0 | 0 | 0-0 | 1 | 3 | 1 .800 |
| 51 Tony Jenkins | .143 | 6-5 | 21 | 1 | 3 | 0 | 0 | 0 | 4 | 3 | .143 | 2 | 0 | 3 | 1 | .208 | 1 | 0 | 1-2 | 8 | 0 | 1 .889 |
| 2 CJ Kayfus | .000 | 5-0 | 4 | 2 | 0 | 0 | 0 | 0 | 0 | 0 | .000 | 0 | 0 | 2 | 0 | .000 | 0 | 0 | 0-0 | 10 | 0 | 1 .909 |
| | | | | | | | | | | | | | | | | | | | | | | |
| 22 Adam Frank | .200 | 3-1 | 5 | 0 | 1 | 0 | 0 | 0 | 2 | 1 | .200 | 0 | 0 | 2 | 2 | .200 | 0 | 0 | 0-0 | 0 | 0 | 0 .000 |
| 43 Gabe Rivera | .200 | 2-2 | 5 | 0 | 1 | 0 | 0 | 0 | 0 | 1 | .200 | 2 | 0 | 3 | 0 | .429 | 0 | 0 | 0-1 | 0 | 0 | 0 .000 |
| 36 Jared Thomas | .167 | 4-2 | 6 | 1 | 1 | 0 | 0 | 0 | 0 | 1 | .167 | 3 | 0 | 2 | 0 | .444 | 0 | 0 | 0-0 | 0 | 0 | 0 .000 |
| 4 Chad Born | .000 | 2-2 | 6 | 0 | 0 | 0 | 0 | 0 | 0 | 0 | .000 | 0 | 1 | 2 | 0 | .143 | 0 | 0 | 0-0 | 2 | 0 | 0 1.000 |
| 10 JP Gates | .000 | 2-0 | 1 | 0 | 0 | 0 | 0 | 0 | 1 | 0 | .000 | 0 | 0 | 1 | 0 | .000 | 1 | 0 | 0-0 | 0 | 0 | 0 .000 |
| 27 Ben Wanger | .000 | 1-0 | 1 | 1 | 0 | 0 | 0 | 0 | 0 | 0 | .000 | 1 | 1 | 0 | 0 | .667 | 0 | 0 | 0-0 | 0 | 1 | 0 1.000 |
| 39 Jacoby Long | .000 | 1-0 | 0 | 1 | 0 | 0 | 0 | 0 | 0 | 0 | .000 | 0 | 0 | 0 | 0 | .000 | 0 | 0 | 0-0 | 0 | 0 | 0 .000 |
| Totals | .239 | 6 | 213 | 35 | 51 | 5 | 1 | 2 | 32 | 64 | .300 | 37 | 7 | 56 | 3 | .365 | 3 | 2 | 5-9 | 171 | 55 | 10 .958 |
| Opponents | .261 | 6 | 230 | 36 | 60 | 10 | 2 | 7 | 35 | 95 | .413 | 17 | 5 | 58 | 3 | .325 | 0 | 1 | 4-5 | 171 | 73 | 9 .964 |

LOB - Team (56), Opp (46). DPs turned - Team (6), Opp (4).

(All games Sorted by Earned run avg)

| Player | era | w-l | арр с | js | cg | sho | sv | ip | h | r | er | bb | so | 2b | 3b | hr | b/avg | wp | hp | bk s | sfa s | sha_ |
|----------------------|-------|-----|-------|----|----|-----|----|------|----|----|----|----|----|----|----|----|-------|----|----|------|-------|------|
| 24 Alejandro Rosario | 1.64 | 1-0 | 2 | 2 | 0 | 0/1 | 0 | 11.0 | 9 | 5 | 2 | 3 | 11 | 2 | 0 | 0 | .209 | 0 | 0 | 0 | 0 | 0 |
| 52 Jake Garland | 4.05 | 0-0 | 2 | 0 | 0 | 0/0 | 0 | 6.2 | 4 | 3 | 3 | 1 | 7 | 0 | 1 | 1 | .174 | 0 | 0 | 0 | 0 | 1 |
| 37 Victor Mederos | 4.35 | 0-0 | 2 | 2 | 0 | 0/0 | 0 | 10.1 | 13 | 6 | 5 | 1 | 10 | 1 | 0 | 1 | .295 | 2 | 1 | 0 | 0 | 0 |
| 99 Daniel Federman | 7.84 | 0-2 | 2 | 2 | 0 | 0/0 | 0 | 10.1 | 13 | 9 | 9 | 1 | 14 | 4 | 1 | 3 | .295 | 1 | 1 | 0 | 0 | 0 |
| | | | | | | | | | | | | | | | | | | | | | | |
| 14 Carson Palmquist | 0.00 | 0-0 | 3 | 0 | 0 | 0/1 | 2 | 5.0 | 2 | 0 | 0 | 1 | 5 | 0 | 0 | 0 | .125 | 0 | 0 | 0 | 0 | 0 |
| 55 Jake Smith | 0.00 | 0-0 | 2 | 0 | 0 | 0/0 | 0 | 1.2 | 1 | 0 | 0 | 1 | 3 | 0 | 0 | 0 | .143 | 0 | 0 | 0 | 0 | 0 |
| 17 Spencer Bodanza | 0.00 | 0-0 | 2 | 0 | 0 | 0/0 | 0 | 1.0 | 0 | 0 | 0 | 0 | 0 | 0 | 0 | 0 | .000 | 0 | 0 | 0 | 0 | 0 |
| 27 Ben Wanger | 4.15 | 1-1 | 4 | 0 | 0 | 0/1 | 0 | 4.1 | 7 | 2 | 2 | 2 | 2 | 0 | 0 | 0 | .368 | 1 | 0 | 0 | 0 | 0 |
| 9 Anthony Arguelles | 7.71 | 1-0 | 3 | 0 | 0 | 0/0 | 0 | 2.1 | 4 | 2 | 2 | 2 | 3 | 0 | 0 | 0 | .364 | 0 | 1 | 1 | 0 | 0 |
| 53 Jordan Dubberly | 11.25 | 0-0 | 2 | 0 | 0 | 0/0 | 0 | 4.0 | 6 | 5 | 5 | 2 | 3 | 2 | 0 | 2 | .353 | 0 | 1 | 0 | 0 | 0 |
| 10 JP Gates | 81.00 | 0-0 | 2 | 0 | 0 | 0/0 | 0 | 0.1 | 1 | 4 | 3 | 3 | 0 | 1 | 0 | 0 | .333 | 0 | 1 | 0 | 0 | 0 |
| Totals | 4.89 | 3-3 | 6 | 6 | 0 | 1/1 | 2 | 57.0 | 60 | 36 | 31 | 17 | 58 | 10 | 2 | 7 | .261 | 4 | 5 | 1 | 0 | 1 |
| Opponents | 4.26 | 3-3 | 6 | 6 | 0 | 0/0 | 3 | 57.0 | 51 | 35 | 27 | 37 | 56 | 5 | 1 | 2 | .239 | 8 | 7 | 0 | 3 | 2 |

PB - Team (0), Opp (5). Pickoffs - Team (1), Garland, J. 1.



2021 Miami Hurricanes Baseball Conference statistics for Miami (FL) (as of Feb 28, 2021) (ACC games only Sorted by Batting avg)

Record: 1-2 Home: 1-2 Away: 0-0 ACC: 1-2

| Player | avg | gp-gs | ab | r | h | 2b | 3b | hr | rbi | tb | slg% | bb | hp | so | gdp | ob% | sf | sh | sb-att | ро | а | e fld% |
|------------------------|------|-------|-----|----|----|----|----|----|-----|----|------|----|----|----|-----|------|----|----|--------|----|----|---------|
| 7 Anthony Vilar | .455 | 3-3 | 11 | 2 | 5 | 0 | 0 | 0 | 1 | 5 | .455 | 2 | 0 | 3 | 0 | .538 | 0 | 0 | 0-0 | 7 | 6 | 0 1.000 |
| 35 Yohandy Morales | .455 | 3-3 | 11 | 3 | 5 | 0 | 0 | 1 | 5 | 8 | .727 | 2 | 0 | 1 | 0 | .538 | 0 | 0 | 0-0 | 1 | 3 | 1 .800 |
| 44 Adrian Del Castillo | .417 | 3-3 | 12 | 2 | 5 | 0 | 0 | 0 | 1 | 5 | .417 | 1 | 0 | 2 | 0 | .462 | 0 | 0 | 0-0 | 29 | 2 | 0 1.000 |
| 47 C. Del Castillo | .333 | 3-3 | 12 | 0 | 4 | 0 | 0 | 0 | 2 | 4 | .333 | 1 | 0 | 1 | 0 | .385 | 0 | 0 | 0-1 | 5 | 0 | 0 1.000 |
| 28 Jordan Lala | .200 | 3-3 | 10 | 3 | 2 | 0 | 0 | 0 | 0 | 2 | .200 | 1 | 1 | 4 | 0 | .333 | 0 | 1 | 1-2 | 7 | 0 | 0 1.000 |
| 30 Alex Toral | .143 | 3-3 | 7 | 0 | 1 | 0 | 0 | 0 | 1 | 1 | .143 | 2 | 0 | 2 | 0 | .300 | 1 | 0 | 0-0 | 17 | 3 | 0 1.000 |
| 51 Tony Jenkins | .000 | 3-2 | 8 | 0 | 0 | 0 | 0 | 0 | 0 | 0 | .000 | 0 | 0 | 2 | 0 | .000 | 0 | 0 | 0-1 | 4 | 0 | 0 1.000 |
| | | | | | | | | | | | | | | | | | | | | | | |
| 46 Dominic Pitelli | .250 | 2-1 | 4 | 1 | 1 | 0 | 0 | 0 | 0 | 1 | .250 | 0 | 0 | 2 | 0 | .250 | 0 | 0 | 0-0 | 3 | 2 | 0 1.000 |
| 22 Adam Frank | .250 | 2-1 | 4 | 0 | 1 | 0 | 0 | 0 | 2 | 1 | .250 | 0 | 0 | 1 | 2 | .250 | 0 | 0 | 0-0 | 0 | 0 | 0 .000 |
| 4 Chad Born | .000 | 2-2 | 6 | 0 | 0 | 0 | 0 | 0 | 0 | 0 | .000 | 0 | 1 | 2 | 0 | .143 | 0 | 0 | 0-0 | 2 | 0 | 0 1.000 |
| 16 Raymond Gil | .000 | 2-1 | 4 | 0 | 0 | 0 | 0 | 0 | 0 | 0 | .000 | 1 | 0 | 2 | 0 | .200 | 0 | 0 | 0-0 | 1 | 1 | 0 1.000 |
| 43 Gabe Rivera | .000 | 1-1 | 3 | 0 | 0 | 0 | 0 | 0 | 0 | 0 | .000 | 0 | 0 | 2 | 0 | .000 | 0 | 0 | 0-0 | 0 | 0 | 0 .000 |
| 36 Jared Thomas | .000 | 1-1 | 2 | 0 | 0 | 0 | 0 | 0 | 0 | 0 | .000 | 2 | 0 | 2 | 0 | .500 | 0 | 0 | 0-0 | 0 | 0 | 0 .000 |
| 2 CJ Kayfus | .000 | 2-0 | 1 | 1 | 0 | 0 | 0 | 0 | 0 | 0 | .000 | 0 | 0 | 1 | 0 | .000 | 0 | 0 | 0-0 | 3 | 0 | 1 .750 |
| Totals | .253 | 3 | 95 | 12 | 24 | 0 | 0 | 1 | 12 | 27 | .284 | 12 | 2 | 27 | 2 | .345 | 1 | 1 | 1-4 | 81 | 22 | 2 .981 |
| Opponents | .218 | 3 | 101 | 14 | 22 | 1 | 1 | 4 | 14 | 37 | .366 | 6 | 3 | 30 | 0 | .282 | 0 | 1 | 2-3 | 78 | 37 | 3 .975 |

LOB - Team (21), Opp (16). DPs turned - Team (2), Opp (3).

(ACC games only Sorted by Earned run avg)

| Player | era | w-l | app g | js | cg | sho | sv | ip | h | r | er | bb | so | 2b | 3b | hr | b/avg | wp | hp | bk s | fa s | ha |
|----------------------|-------|-----|-------|----|----|-----|----|------|----|----|----|----|----|----|----|----|-------|----|----|------|------|----|
| 24 Alejandro Rosario | 0.00 | 1-0 | 1 | 1 | 0 | 0/1 | 0 | 7.0 | 3 | 0 | 0 | 1 | 7 | 0 | 0 | 0 | .130 | 0 | 0 | 0 | 0 | 0 |
| 52 Jake Garland | 0.00 | 0-0 | 1 | 0 | 0 | 0/0 | 0 | 3.0 | 0 | 0 | 0 | 1 | 5 | 0 | 0 | 0 | .000 | 0 | 0 | 0 | 0 | 1 |
| 37 Victor Mederos | 6.35 | 0-0 | 1 | 1 | 0 | 0/0 | 0 | 5.2 | 6 | 4 | 4 | 0 | 5 | 0 | 0 | 1 | .261 | 2 | 0 | 0 | 0 | 0 |
| 99 Daniel Federman | 7.50 | 0-1 | 1 | 1 | 0 | 0/0 | 0 | 6.0 | 6 | 5 | 5 | 0 | 7 | 1 | 1 | 2 | .250 | 1 | 1 | 0 | 0 | 0 |
| | | | | | | | | | | | | | | | | | | | | | | |
| 55 Jake Smith | 0.00 | 0-0 | 1 | 0 | 0 | 0/0 | 0 | 1.0 | 0 | 0 | 0 | 0 | 2 | 0 | 0 | 0 | .000 | 0 | 0 | 0 | 0 | 0 |
| 14 Carson Palmquist | 0.00 | 0-0 | 1 | 0 | 0 | 0/1 | 1 | 1.0 | 1 | 0 | 0 | 0 | 1 | 0 | 0 | 0 | .333 | 0 | 0 | 0 | 0 | 0 |
| 9 Anthony Arguelles | 0.00 | 0-0 | 1 | 0 | 0 | 0/0 | 0 | 0.1 | 1 | 0 | 0 | 1 | 1 | 0 | 0 | 0 | .500 | 0 | 1 | 0 | 0 | 0 |
| 27 Ben Wanger | 6.75 | 0-1 | 2 | 0 | 0 | 0/1 | 0 | 1.1 | 3 | 1 | 1 | 1 | 1 | 0 | 0 | 0 | .429 | 1 | 0 | 0 | 0 | 0 |
| 53 Jordan Dubberly | 10.80 | 0-0 | 1 | 0 | 0 | 0/0 | 0 | 1.2 | 2 | 2 | 2 | 0 | 1 | 0 | 0 | 1 | .286 | 0 | 1 | 0 | 0 | 0 |
| 10 JP Gates | 99.00 | 0-0 | 1 | 0 | 0 | 0/0 | 0 | 0.0 | 0 | 2 | 2 | 2 | 0 | 0 | 0 | 0 | | 0 | 0 | 0 | 0 | 0 |
| Totals | 4.67 | 1-2 | 3 | 3 | 0 | 1/1 | 1 | 27.0 | 22 | 14 | 14 | 6 | 30 | 1 | 1 | 4 | .218 | 4 | 3 | 0 | 0 | 1 |
| Opponents | 3.12 | 2-1 | 3 | 3 | 0 | 0/0 | 2 | 26.0 | 24 | 12 | 9 | 12 | 27 | 0 | 0 | 1 | .253 | 5 | 2 | 0 | 1 | 1 |

PB - Team (0), Opp (2).



2021 Miami Hurricanes Baseball Game Results for Miami (FL) (as of Mar 02, 2021) (All games)

| Date | Opponent | | Score | Inns | Overall | ACC | Pitcher of record | Attend | Time |
|----------------|---------------|---|-------|------|---------|-------|----------------------|--------|------|
| Feb 19, 2021 | at #1 Florida | L | 5-7 | 9 | 0-1-0 | 0-0-0 | Federman, D. (L 0-1) | 1418 | 3:06 |
| Feb 20, 2021 | at #1 Florida | W | 10-9 | (13) | 1-1-0 | 0-0-0 | Wanger, B. (W 1-0) | 1583 | 4:53 |
| Feb 21, 2021 | at #1 Florida | W | 8-6 | 9 | 2-1-0 | 0-0-0 | Arguelles, A (W 1-0) | 1668 | 3:44 |
| * Feb 26, 2021 | VIRGINIA TECH | L | 3-5 | 9 | 2-2-0 | 0-1-0 | Federman, D. (L 0-2) | 623 | 2:54 |
| * Feb 27, 2021 | VIRGINIA TECH | W | 3-0 | 9 | 3-2-0 | 1-1-0 | Rosario, A. (W 1-0) | 652 | 2:28 |
| * Feb 28, 2021 | VIRGINIA TECH | L | 6-9 | 9 | 3-3-0 | 1-2-0 | Wanger, B. (L 1-1) | 634 | 3:35 |

() extra inning game



2021 Miami Hurricanes Baseball Games Summary for Miami (FL) (as of Mar 02, 2021) (All games)

| Score b Miami (Oppone | FĽ) | ngs | 1 10 6 | 2 3 4 | 3 2 3 | 3 4 | 5 4 5 | 6 2 6 | 7 1 5 | 8 1 4 | 9 7 0 | EX 2 1 | T | otal 35 36 |
|------------------------------|---|---------------------------------|--|--------------------|--------------------------|---------|------------------------|--------------|--------------------|-------------------------|---------------------|---|-----------------------|---|
| | Record when Overall Conference Non-Conference Home games Away games Neutral site Day games Night games vs Left starter vs Right starter 1-Run games 2-Run games | | | | | | | | | After | t 7 le t t | railin tie eadin railin tie | g g g g g | 2-1 1-2 0-0 2-0 1-3 0-0 2-0 1-3 0-0 |
| | | 1-2 1-0 1-2 0-0 1-0 | | | | | lit 0 h 1 . 2+ h | hon | ne ru | n | 2-2 1-1 0-0 | | | |
| | Extra innings Shutouts Scoring 0-2 runs 3-5 runs 6-9 runs 10+ runs Opponent 0-2 runs | | | | | | | Opp | | nt 0 h 1 | hon | | n | 2-0 1-0 0-3 |
| | | | | | | | | | | | 1 | erroi L erroi erroi | or | 1-1 0-0 2-2 |
| | Ор | าร าร าร าร | 1-0 0-1 2-2 0-0 | | | (| | . mad | 1 | Lerro | or | 1-1 0-1 2-1 | | |
| | Ol | op. scor Sc | st innir red in 1 cores fir cores fir | st st | 2-2 1-1 2-2 1-1 | | | 0 | Oı ut-l | ut-hit nit by Hit | opp | oner oner re tie | nt | 1-0 2-1 0-2 |
| Record Runs W-L | when 0 0-0 | team s 0-0 | scores: 2 0-0 | 3 1-1 | 4 0-0 | 5 0- | | 6 0-1 | _ | 7 0-0 | | 3 -0 | 9 0-0 | 10+ 1-0 |
| Record Runs W-L | when 0 1-0 | oppon 1 0-0 | 2 0-0 | 3 0-0 | 4 0-0 | 5 0- | | 6 1-0 |) | 7 0-1 | | 8 -0 | 9 1-1 | 10+ 0-0 |
| Record Inn. W-L | | | | | | 6 2- | | 7 2-0 | | 8 2-0 | | | | |
| Record Inn. W-L | : 4 1-1 | 5 1-2 | 6 1- | | 7 1-3 | | 8 1-3 | | | | | | | |
| Record Inn. W-L | when 1 0-0 | tied at 2 0-1 | f ter: 3 0-2 | 4 0-2 | 5 0-0 | 6 0- | | 7 0-0 |) | 8 0-0 | | | | |
| Longest | Current losing streak: 1 Longest winning streak: 2 Longest losing streak: 1 | | | | | | | | | | | | | |

Home attendance : 1909 (3 dates avg = 636) Away attendance : 4669 (3 dates avg = 1556) Total attendance: 6578 (6 dates avg = 1096)



2021 Miami Hurricanes Baseball Miscellaneous Stats for Miami (FL) (as of Mar 02, 2021) (All games)

| Multiple Hit Games | 2 | 3 | 4 | 5+ | Total |
|---------------------------|----|---|---|----|-------|
| 35 Yohandy Morales | 3 | 1 | - | - | 4 |
| 47 C. Del Castillo | 2 | 1 | - | - | 3 |
| 44 Adrian Del Castillo | 3 | - | - | - | 3 |
| 7 Anthony Vilar | 2 | - | - | - | 2 |
| 30 Alex Toral | 1 | - | - | - | 1 |
| 51 Tony Jenkins | - | 1 | - | - | 1 |
| 28 Jordan Lala | 1 | - | - | - | 1 |
| 46 Dominic Pitelli | 1 | - | - | - | 1 |
| TEAM | 13 | 3 | 0 | 0 | 16 |

| Multiple RBI Games | 2 | 3 | 4 | 5+ | Total |
|------------------------|---|---|---|----|-------|
| 47 C. Del Castillo | 2 | 1 | - | - | 3 |
| 44 Adrian Del Castillo | 2 | - | - | - | 2 |
| 35 Yohandy Morales | - | 1 | - | - | 1 |
| 51 Tony Jenkins | - | 1 | - | - | 1 |
| 22 Adam Frank | 1 | - | - | - | 1 |
| TEAM | 5 | 3 | 0 | 0 | 8 |

| Hitting Streaks | Longest | Current |
|------------------------|---------|---------|
| 44 Adrian Del Castillo | 5 | 5 |
| 28 Jordan Lala | 4 | - |
| 35 Yohandy Morales | 4 | 4 |
| 7 Anthony Vilar | 3 | 3 |
| 16 Raymond Gil | 2 | - |
| 47 C. Del Castillo | 2 | 1 |
| 22 Adam Frank | 1 | - |
| 43 Gabe Rivera | 1 | - |
| 46 Dominic Pitelli | 1 | 1 |
| 36 Jared Thomas | 1 | - |
| 30 Alex Toral | 1 | 1 |
| 51 Tony Jenkins | 1 | - |

| Reached Base Streaks | Longest | Current |
|------------------------|---------|---------|
| 44 Adrian Del Castillo | 6 | 6 |
| 28 Jordan Lala | 5 | - |
| 47 C. Del Castillo | 4 | 1 |
| 35 Yohandy Morales | 4 | 4 |
| 16 Raymond Gil | 3 | - |
| 30 Alex Toral | 3 | 2 |
| 7 Anthony Vilar | 3 | 3 |
| 46 Dominic Pitelli | 2 | 1 |
| 36 Jared Thomas | 2 | 1 |
| 51 Tony Jenkins | 2 | - |
| 22 Adam Frank | 1 | - |
| 4 Chad Born | 1 | - |
| 27 Ben Wanger | 1 | 1 |
| 43 Gabe Rivera | 1 | - |



2021 Miami Hurricanes Baseball Miscellaneous Stats for Miami (FL) (as of Mar 02, 2021) (All games)

Starting Lineup By Position (Team W-L record when starter)

PITCHER: 2 99 Daniel Federman (0-2)(1-1) 37 Victor Mederos 24 Alejandro Rosario (2-0)CATCHER: 44 Adrian Del Castillo (3-3)FIRST BASE: 30 Alex Toral (3-3)SECOND BASE: 7 Anthony Vilar (3-3)THIRD BASÉ: 35 Yohandy Morales 3 (1-2)2 16 Raymond Gil (1-1)22 Adam Frank 1 (1-0)SHORTSTOP: 35 Yohandy Morales 46 Dominić Pitelli LEFT FIELD: 28 Jordan Lala (3-3)CENTER FIELD: 51 Tony Jenkins 4 Chad Born (0-1)RIGHT FIELD: 47 C. Del Castillo (3-3)DESIGNATED HITTER: 43 Gabe Rivera 2 (1-1)2 36 Jared Thomas (1-1)16 Raymond Gil 1 (0-1)4 Chád Born (1-0)

Starting Lineup By Lineup Spot (Team W-L record when starter)

| LEADOFF: | | |
|----------------------------------|-------------|----------------|
| 28 Jordan Lala | 6 | (3-3) |
| 2ND SPOT: 7 Anthony Vilar | 6 | (2.2) |
| 3RD SPOT: | O | (3-3) |
| 35 Yohandy Morales | 4 2 | (2-2) (1-1) |
| 44 Adrian Del Castillo CLEANUP: | 2 | (1-1) |
| 44 Adrian Del Castillo | 4 | (2-2) |
| _35 Yohandy Morales | 2 | (2-2) (1-1) |
| 5TH SPOT: | 4 | (2.2) |
| 30 Alex Toral 36 Jared Thomas | 4 1 | (2-2) (0-1) |
| 22 Adam Frank | 1 | (1-0) |
| 6TH SPOT: | _ | ` , |
| 16 Raymond Gil | 3 3 | (1-2) (2-1) |
| 47 C. Del Castillo 7TH SPOT: | 3 | (2-1) |
| 47 C. Del Castillo | 3 | (1-2) |
| 4 Chad Born | 3 2 1 | (1-1) |
| 36 Jared Thomas | 1 | (1-0) |
| 8TH SPOT: | | (0.0) |
| 51 Tony Jenkins | 4 2 | (2-2) (1-1) |
| 30 Alex Toral 9TH SPOT: | 2 | (1-1) |
| 46 Dominic Pitelli | 3 | (1-2) |
| 43 Gabe Rivera | 3 2 | (1-1) |
| 51 Tony Jenkins | 1 | (1-0) |
| | | |



2021 Miami Hurricanes Baseball Miscellaneous Stats for Miami (FL) (as of Mar 02, 2021) (All games)

STARTERS SUMMARY

| | | Position | | | | | | | | | | | | | Batting Order | | | | | | | | | | |
|--------------------|----|----------|---|----|----|----|----|----|----|----|----|----|-----|-----|---------------|-----|-----|-----|-----|-----|-----|--|--|--|--|
| Player | GS | р | С | 1b | 2b | 3b | SS | lf | cf | rf | of | dh | 1st | 2nd | 3rd | 4th | 5th | 6th | 7th | 8th | 9th | | | | |
| 44 Adrian Del Cas | 6 | | 6 | | | | | | | | | | . | | 2 | 4 | | | | | | | | | |
| 35 Yohandy Moral | 6 | | | | | 3 | 3 | | | | | | | | 4 | 2 | | | | | | | | | |
| 7 Anthony Vilar | 6 | | | | 6 | | | | | | | | | 6 | | | | | | | | | | | |
| 47 C. Del Castillo | 6 | | | | | | | | | 6 | | | | | | | | 3 | 3 | | | | | | |
| 28 Jordan Lala | 6 | | | | | | | 6 | | | | | 6 | | | | | | | | | | | | |
| 30 Alex Toral | 6 | | | 6 | | | | | | | | | | | | | 4 | | | 2 | | | | | |
| 51 Tony Jenkins | 5 | | | | | | | | 5 | | | | | | | | | | | 4 | 1 | | | | |
| 16 Raymond Gil | 3 | | | | | 2 | | | | | | 1 | | | | | | 3 | | | | | | | |
| 46 Dominic Pitelli | 3 | | | | | | 3 | | | | | | | | | | | | | | 3 | | | | |
| 24 Alejandro Rosa | 2 | 2 | | | | | | | | | | | | | | | | | | | | | | | |
| 99 Daniel Federm | 2 | 2 | | | | | | | | | | | | | | | | | | | | | | | |
| 37 Victor Mederos | 2 | 2 | | | | | | | | | | | | | | | | | | | | | | | |
| 4 Chad Born | 2 | | | | | | | | 1 | | | 1 | | | | | | | 2 | | | | | | |
| 36 Jared Thomas | 2 | | | | | | | | | | | 2 | | | | | 1 | | 1 | | | | | | |
| 43 Gabe Rivera | 2 | | | | | | | | | | | 2 | | | | | | | | | 2 | | | | |
| 22 Adam Frank | 1 | | | | | 1 | | | | | | | | | | | 1 | | | | | | | | |

2021 Miami Hurricanes Baseball Team Game-by-Game for Miami (FL) (as of Mar 02, 2021) Batting (All games)

| Date | Opponent | ab | r | h | rbi | 2b | 3b | hr | tb | bb | ibb | sb | cs | hbp : | sac | sf | gdp | k | ро | а | е | lob | avg |
|---------|---------------|-----|----|----|-----|----|----|----|----|----|-----|----|----|-------|-----|----|-----|----|-----|----|----|-----|------|
| Feb 19 | at Florida | 28 | 5 | 6 | 5 | 2 | 0 | 0 | 8 | 6 | 0 | 0 | 0 | 1 | 1 | 2 | 1 | 10 | 24 | 12 | 2 | 6 | .214 |
| Feb 20 | at Florida | 53 | 10 | 11 | 9 | 2 | 0 | 0 | 13 | 11 | 0 | 0 | 0 | 2 | 0 | 0 | 0 | 13 | 39 | 13 | 3 | 17 | .210 |
| Feb 21 | at Florida | 37 | 8 | 10 | 6 | 1 | 1 | 1 | 16 | 8 | 0 | 4 | 1 | 2 | 0 | 0 | 0 | 6 | 27 | 8 | 3 | 12 | .229 |
| *Feb 26 | VIRGINIA TECH | 29 | 3 | 6 | 3 | 0 | 0 | 0 | 6 | 4 | 0 | 1 | 1 | 1 | 0 | 1 | 0 | 11 | 27 | 8 | 0 | 5 | .224 |
| *Feb 27 | VIRGINIA TECH | 29 | 3 | 7 | 3 | 0 | 0 | 0 | 7 | 3 | 0 | 0 | 1 | 1 | 0 | 0 | 1 | 7 | 27 | 4 | 0 | 6 | .227 |
| *Feb 28 | VIRGINIA TECH | 37 | 6 | 11 | 6 | 0 | 0 | 1 | 14 | 5 | 1 | 0 | 1 | 0 | 1 | 0 | 1 | 9 | 27 | 10 | 2 | 10 | .239 |
| Totals | | 213 | 35 | 51 | 32 | 5 | 1 | 2 | 64 | 37 | 1 | 5 | 4 | 7 | 2 | 3 | 3 | 56 | 171 | 55 | 10 | 56 | .239 |

2021 Miami Hurricanes Baseball Team Game-by-Game for Miami (FL) (as of Mar 02, 2021) Pitching (All games)

| Date | Opponent | ip | h | r | er | bb | so | 2b | 3b | hr | wp | bk | hbp | dp | ibb | score | w-l | sv | era |
|---------|---------------|------|----|----|----|----|----|----|----|----|----|----|-----|----|-----|-------|-----|----|------|
| Feb 19 | at Florida | 8.0 | 11 | 7 | 7 | 1 | 9 | 3 | 1 | 2 | 0 | 0 | 0 | 1 | 0 | 5-7 | 0-1 | 0 | 7.88 |
| Feb 20 | at Florida | 13.0 | 14 | 9 | 6 | 6 | 13 | 4 | 0 | 1 | 0 | 0 | 0 | 0 | 0 | 10-9 | 1-1 | 0 | 5.57 |
| Feb 21 | at Florida | 9.0 | 13 | 6 | 4 | 4 | 6 | 2 | 0 | 0 | 0 | 1 | 2 | 3 | 0 | 8-6 | 2-1 | 1 | 5.10 |
| *Feb 26 | VIRGINIA TECH | 9.0 | 6 | 5 | 5 | 1 | 12 | 1 | 1 | 2 | 1 | 0 | 1 | 0 | 0 | 3-5 | 2-2 | 1 | 5.08 |
| *Feb 27 | VIRGINIA TECH | 9.0 | 5 | 0 | 0 | 1 | 9 | 0 | 0 | 0 | 0 | 0 | 0 | 2 | 0 | 3-0 | 3-2 | 2 | 4.12 |
| *Feb 28 | VIRGINIA TECH | 9.0 | 11 | 9 | 9 | 4 | 9 | 0 | 0 | 2 | 3 | 0 | 2 | 0 | 1 | 6-9 | 3-3 | 2 | 4.89 |
| Totals | | 57.0 | 60 | 36 | 31 | 17 | 58 | 10 | 2 | 7 | 4 | 1 | 5 | 6 | 1 | 35-36 | 3-3 | 2 | 4.89 |