

## 2020-21 @CANESHOOPS GAME NOTES

Miami Athletics Communications • 5821 San Amaro Drive • Coral Gables, FL 33146 • MiamiHurricanes.com Associate Director of Communications: Alex Schwartz • Email: alexschwartz@miami.edu • Phone: 609-802-3674/305-284-3249 Twitter: @CanesHoops | Instagram: @CanesHoops | Facebook: /CanesHoops

#### **UNCOMMONLY UNFORTUNATE**

According to the Elias Sports Bureau, Miami is the second

team in ACC history to lose three consecutive games by five (5) total points or fewer, joining 1989-90 Georgia Tech. 5

#### TOURNAMENT TIME

Miami won at least one ACC Tournament game in seven (7) of 7 Coach L's first nine seasons, reaching the guarterfinals in six.

#### **RECENT SUCCESS**

Before its current two-game series skid, Miami won seven (7) games in a row against Pittsburgh from 3/4/15 to 1/12/20. 7

#### **IDENTICAL OUTPUT**

**12.5** Kameron McGusty is averaging **12.5** points on 43.5 percent shooting, the exact same numbers he ended with in 2019-20.

#### **INFREQUENT FOULERS**

**12.5** The Hurricanes head into the postseason leading the nation in fewest personal fouls per game, at just **12.5** per outing.

#### ATOP THE LIST

Miami played an ACC-high 19 conference games and was one of two schools, along with Virginia, to play every other team. 19

#### SHOWING OUT ON SENIOR NIGHT

Redshirt seniors Kameron McGusty and Nysier Brooks combined for 48 points in the regular season finale, recording 48 a season-high 27 and career-high 21, respectively.

#### WALKING WOUNDED

Due entirely to injuries, 10 Hurricanes have combined to miss 98 98 full games and depart four others prior to halftime.

#### **CENTURY MARK**

Friday night, Jim Larrañaga became the 16th coach with **100** wins in ACC competition (regular season and tournament). 100

#### WINNING WAYS

With a 668-463 career record, Jim Larrañaga is No. 11 in 668 victories among active DI coaches and tied for No. 36 all-time (min. 10 years at DI school). *More on pages 11-12* 

## 2020-21 SCHEDULE

DATE	OPPONENT	TIME/SCORE (TV)
NOV. 29	NORTH FLORIDA	W, 77-59 (ACCN)
DEC. 4	STETSON	W, 82-60 (ACCN)
DEC. 8	PURDUE+	W, 58-54 (ESPN2)
DEC. 12	FGCU	L, 66-62 (RSN)
DEC. 16	PITTSBURGH*	L, 70-55 (ACCN)
DEC. 19	JACKSONVILLE	W, 73-64 (RSN)
Dec. 29	at #24/RV Virginia Tech*	L, 80-78 (ACCN)
JAN. 2	<b>RV/RV CLEMSON*</b>	L, 66-65 (RSN)
JAN. 5	NORTH CAROLINA*	L, 67-65 (ESPN)
Jan. 9	at RV/RV NC State*	W, 64-59 (RSN)
Jan. 12	at Boston College*	L, 84-62 (RSN)
JAN. 16	#16/18 LOUISVILLE*	W, 78-72 (ACCN)
Jan. 19	at Syracuse*	L, 83-57 (ACCN)
JAN. 24	NOTRE DAME*	L, 73-59 (ACCN)
Jan. 27	at #16/16 Florida State*	L, 81-59 (ACCN)
Jan. 30	at Wake Forest*	L, 66-54 (ACCN)
FEB. 1	DUKE*	W, 77-75 (ESPN)
FEB. 6	#16/16 VIRGINIA TECH*	L, 80-76 (OT) (RSN)
Feb. 8	at RV/ North Carolina*	POSTPONED (ESPN)
Feb. 14	at Notre Dame*	L, 71-61 (ACCN)
FEB. 20	GEORGIA TECH*	L, 87-60 (RSN)
FEB. 24	#11/9 FLORIDA STATE*	L, 88-71 (ACCN)
Feb. 27	at RV/RV Clemson*	L, 66-58 (RSN)
March 1	at #21/20 Virginia*	L, 62-51 (ACCN)
March 5	BOSTON COLLEGE*	W, 80-76 (ACCN)
March 9	vs. Pittsburgh^	2 p.m. (ACCN)
BOLD CAPS	- home game, played at the W	atsco Center in Coral Gables, Fla.
* - ACC gam		· · · · · · · · · · · · · · · · · · ·

### GAME 25 | MARCH 9, 2021 • 2:00 P.M. ET • GREENSBORO, N.C.



## [13] MIAMI HURRICANES (8-16, 4-15 ACC)

Head Coach: Jim Larrañaga (Providence, 1971) Record at UM: 198-129 (10th season). Career Record: 668-463 (37th season)



VS

## [12] PITTSBURGH PANTHERS (10-11, 6-10 ACC

Head Coach: Jeff Capel (Duke, 1997) Record at UP: 40-47 (third season), Career Record: 202-147 (12th season)

#### SERIES HISTORY

All-Time: 23-20 (16-16 since rebirth) | Home: 14-8 | Away: 8-10 | Neutral: 1-2 | Coach L: 7-4 (7-3 at UM) Streak: Lost 2 | Last Meeting: 70-55 home loss (Dec. 16, 2020) | First Meeting: 43-40 road win (Dec. 26, 1947)

### **BROADCAST INFORMATION**

ACCN • Play-by-Play: Dave O'Brien • Color: Cory Alexander | https://es.pn/3qpyQTj WQAM 560 AM • Joe Zagacki • Danny Rabinowitz | WQAM Radio.com

## **NEWS & NOTES**

#### **GREAT IN GREENSBORO**

The Hurricanes are 9-6 in ACC Tournament play in Greensboro, N.C., and 6-9 elsewhere. The nine victories are seven more than it has in any other city and Greensboro is the only place in which Miami is over .500. In 2013, the top-seeded Hurricanes claimed the tournament title at the Greensboro Coliseum after posting a trio of double-digit triumphs. More information on Miami's ACC Tournament history can be found on pages six and seven.

#### **INJURY ISSUES**

Miami's four returning senior starters have totaled 20-of a possible 96-outings in which they were available start to finish. Chris Lykes suffered a season-ending left ankle injury in game two. Kameron McGusty hurt his right hamstring early in game four and missed seven of the next eight affairs. Rodney Miller Jr., injured his left groin early in game four, missed the next outing and then suffered a season-ending right knee injury in his return. Sam Waardenburg hurt his left foot in October and will not play at all in 2020-21. In addition, Earl Timberlake (17), Harlond Beverly (five), Elijah Olaniyi (two), Deng Gak (one) and Anthony Walker (one) have combined to miss 26 contests due to injuries.

#### THE U TO THE LEAGUE (MORE ON PAGE 5)

Miami is one of 18 schools with four-plus NBA Draft choices over the last four years and one of 20 with at least one draftee in at least three of the past four years. The 15 teams on both lists are Miami, Arizona, Duke, Florida State, Iowa State, Kansas, Kentucky, Maryland, Michigan, North Carolina, Oregon, UCLA, USC, Villanova and Washington.

#### **RUN IT BACK**

The Hurricanes are one of just seven teams from a high-major conference (Power Five + BIG EAST) that did not lose a transfer from last season's roster, alongside Baylor, Florida State, Marquette, TCU, Villanova and Virginia. Of those programs, only four (Miami, Baylor, TCU and Virginia) also lost no players to the NBA early-entry list.

#### **HURRICANE HERO**

Jim Larrañaga ranks second at Miami with 198 victories and fourth with a .606 winning percentage. His six 20-win seasons at The U are the most of any coach and a third of the program's total. Coach L has also led Miami to all three of its 25-win campaigns, two of its three Sweet 16 berths and four of its 10 NCAA Tournament trips.

#### PITTSBURGH

The No. 12-seeded Panthers, 10-11 (6-10) on the year, are led by sophomore forward Justin Champagnie's 18.4 points and ACC-best 11.1 rebounds per game. Pittsburgh is 1-6 in its last seven games after starting the year 9-5.

PROJECTED STARTERS						
ANTHONY WALKER So.   F   6-9   210 Baltimore, Md. 2020-21: 9.5 ppg, 4.5 rpg, 0.8 apg	CAREER HIGHSNOTESPts:18Stl: 2Averaging 10.8 ppg &St:272 in 13 starts,with 12+ points 9x andthree double-doubles					
ISAIAH WONG So.   G   6-3   180 Piscataway, N.J. 2020-21: 17.1 ppg, 5.0 rpg, 2.3 apg	CAREER HIGHSNOTESPts:30Stl: 3Reb:12Blk: 2Ast:6Min: 42State37 games (44.3 FG%)					
<b>3 NYSIER BROOKS</b> RSr.   C   7-0   240 Philadelphia, Pa. 2020-21: 6.8 ppg, 5.8 rpg, 0.7 apg	CAREER HIGHS         NOTES           Pts:         21         Stl: 3         Career-best 21 points on 8/11 FG in victory over BC; Career-high 15 boards vs. FGCU					
ELIJAH OLANIYI Sr.   G   6-5   205 Newark, N.J. 2020-21: 11.1 ppg, 5.1 rpg, 0.8 apg	CAREER HIGHS         NOTES           Pts:         33         Stl: 5           Reb:         11         Blk: 2           Ast:         7         Min: 41   Pto: Note: Double-double in win vs. Louisville; Season- high 21 points on 8/10 FG in win vs. Duke					
KAMERON McGUSTY 23 RSr.   G   6-5   190 Katy, Texas 2020-21: 12.5 ppg, 3.7 rpg, 2.8 apg	CAREER HIGHS         NOTES           Pts:         28         Stl: 5           Reb:         10         Blk: 2           Ast:         7         Min: 44					

- ACC/Big Ten Challenge (Coral Gables, Fla.) ^ - ACC Tournament (Greensboro, N.C.)

## ROSTER BREAKDOWN Numerigal roster

NO.	NAME	POS.	HT.	WT.	CL.	HOMETOWN / LAST SCHOOL
0	Chris Lykes	G	5-7	160	Sr.	Mitchellville, Md. / Gonzaga College HS (D.C.)
1	Anthony Walker	F	6-9	210	So.	Baltimore, Md. / Brewster Academy (N.H.)
2	Isaiah Wong	G	6-3	180	So.	Piscataway, N.J. / Monsignor Bonner (Pa.)
3	Nysier Brooks	С	7-0	240	RSr.	Philadelphia, Pa. / Cincinnati / Advanced Prep International (Texas)
4	Elijah Olaniyi	G	6-5	205	Sr.	Newark, N.J. / Stony Brook / East Side
5	Harlond Beverly	G	6-5	185	So.	Detroit, Mich. / Montverde Academy (Fla.)
10	Filippos Gkogkos	G	6-3	190	So.	Athens, Greece / International School of Bucharest (Romania)
13	Earl Timberlake	G	6-6	215	Fr.	Washington, D.C. / DeMatha Catholic (Md.)
14	Rodney Miller Jr.	С	7-0	250	RSr.	Laurelton, N.Y. / Oak Hill Academy (Va.)
15	Willie Herenton	G	6-2	180	Sr.	Lincolnshire, III. / Adlai Stevenson
21	Sam Waardenburg	F	6-10	225	RSr.	Auckland, New Zealand / Rangitoto College
22	Deng Gak	F	6-11	220	RJr.	Sydney, Australia / Blair Academy (N.J.)
23	Kameron McGusty	G	6-5	190	RSr.	Katy, Texas / Oklahoma / Sunrise Christian Academy (Kan.)

## **ALPHABETICAL ROSTER**

NO.	NAME	POS.	HT.	WT.	CL.	HOMETOWN / LAST SCHOOL
5	Harlond Beverly	G	6-5	185	So.	Detroit, Mich. / Montverde Academy (Fla.)
3	Nysier Brooks	С	7-0	240	RSr.	Philadelphia, Pa. / Cincinnati / Advanced Prep International (Texas)
22	Deng Gak	F	6-11	220	RJr.	Sydney, Australia / Blair Academy (N.J.)
10	Filippos Gkogkos	G	6-3	190	So.	Athens, Greece / International School of Bucharest (Romania)
15	Willie Herenton	G	6-2	180	Sr.	Lincolnshire, III. / Adlai Stevenson
0	Chris Lykes	G	5-7	160	Sr.	Mitchellville, Md. / Gonzaga College HS (D.C.)
23	Kameron McGusty	G	6-5	190	RSr.	Katy, Texas / Oklahoma / Sunrise Christian Academy (Kan.)
14	Rodney Miller Jr.	С	7-0	250	RSr.	Laurelton, N.Y. / Oak Hill Academy (Va.)
4	Elijah Olaniyi	G	6-5	205	Sr.	Newark, N.J. / Stony Brook / East Side
13	Earl Timberlake	G	6-6	215	Fr.	Washington, D.C. / DeMatha Catholic (Md.)
21	Sam Waardenburg	F	6-10	225	RSr.	Auckland, New Zealand / Rangitoto College
1	Anthony Walker	F	6-9	210	So.	Baltimore, Md. / Brewster Academy (N.H.)
2	Isaiah Wong	G	6-3	180	So.	Piscataway, N.J. / Monsignor Bonner (Pa.)

## **COACHING STAFF**

Head Coach: Jim Larrañaga (Providence '71, 10th season) Associate Head Coach: Chris Caputo (Westfield State [Mass.] '02, 10th season) Assistant Coach: Bill Courtney (Bucknell '92, second season) Assistant Coach: Adam Fisher (Penn State '06, eighth season, sixth as AC) Director of Basketball Operations: Lamont Franklin (UNC Wilmington '97, fourth season) Associate Director of Basketball Operations: Jeff Dyer (Delaware '14, fourth season) Athletic Trainer: Cory Kaplan (Florida '14, second season) Strength & Conditioning Coach: Phil Baier (Springfield [Mass.] '13, second season)

## **RETURNERS (11)**

	••••••
No. 0	Chris Lykes*
No. 1	Anthony Walker
No. 2	Isaiah Wong
No. 3	Nysier Brooks+
No. 5	Harlond Beverly
No. 10	Filippos Gkogkos
No. 14	Rodney Miller Jr.*
No. 15	Willie Herenton
No. 21	Sam Waardenburg*
No. 22	Deng Gak
No. 23	Kameron McGusty*
	ng starter
+ redshii	ted last season

## **NEWCOMERS (2)**

No. 4 Elijah Olaniyi No. 13 Earl Timberlake

2

## FRESHMEN (1)

No. 13 Earl Timberlake

## **SOPHOMORES (4)**

No. 1	Anthony Walker
No. 2	Isaiah Wong
No. 5	Harlond Beverly
No 10	Filinnos Gkoakos

No. 10 Filippos Gkogkos

## JUNIORS (1)

No. 22 Deng Gak (RS)

### **SENIORS (7)**

- No. 0 Chris Lykes
- No. 3 Nysier Brooks (RS)
- No. 4 Elijah Olaniyi
- No. 14 Rodney Miller, Jr. (RS)
- No. 15 Willie Herenton
- No. 21 Sam Waardenburg (RS)
- No. 23 Kameron McGusty (RS)

### **PRONUNCIATION GUIDE**

Jim Larrañaga: Lare-Uh-NAY-Guh Chris Caputo: Kuh-PEW-Toe Phil Baier: BUY-er Nysier Brooks: Nah-SEER Deng Gak: GACK Filippos Gkogkos: Fill-EEP-Ose GO-Gose Willie Herenton: HEHR-In-Ton Elijah Olaniyi: Oh-LAH-Nee-Yee Sam Waardenburg: WAR-Din-Berg

### **BY LOCATION**

MARYLAND (2) No. 0 Chris Lykes No. 1 Anthony Walker

ILLINOIS (1) No. 15 Willie Herenton

MICHIGAN (1) No. 5 Harlond Beverly

NEW JERSEY (1) No. 2 Isaiah Wong

NEW YORK (1) No. 14 Rodney Miller Jr.

PENNSYLVANIA (1) No. 3 Nysier Brooks

TEXAS (1) No. 23 Kameron McGusty

WASHINGTON, D.C. (1) No. 13 Earl Timberlake

AUSTRALIA (1) No. 22 Deng Gak

GREECE (1) No. 10 Filippos Gkogkos

NEW ZEALAND (1) No. 21 Sam Waardenburg

## **PLAYER SPOTLIGHTS**




#0 CHRIS LYKES Sr. • G • 5-7 • 160 Mitchellville, Md.

	GP-GS	PPG	RPG	APG	MPG
2020-21	2-2	15.5	4.0	5.5	28.5
CAREER	92-68	13.7	2.0	2.7	28.4



#3 NYSIER BROOKS RSr. • C • 7-0 • 240 Philadelphia, Pa.

	GP-GS	PPG	RPG	APG	MPG
2020-21	24-22	6.8	5.8	0.7	26.8
CAREER	176-59	4.9	3.9	0.3	16.2



#10 FILIPPOS GKOGKOS So. • G • 6-3 • 193 Athens, Greece

	•							
	GP-GS	PPG	RPG	APG	MPG			
2020-21	4-0	0.0	0.3	0.0	1.8			
CAREER	11-0	0.0	0.4	0.0	1.8			




#15 WILLIE HERENTON Sr. • G • 6-2 • 180 Lincolnshire, III.

,								
	GP-GS	PPG	RPG	APG	MPG			
2020-21	14-1	0.8	0.6	0.1	7.9			
CAREER	41-1	0.8	0.3	0.1	4.1			



#1 ANTHONY WALKER So. • F • 6-9 • 210 Baltimore, Md.

	GP-GS	PPG	RPG	APG	MPG
2020-21	23-13	9.5	4.5	0.8	25.8
CAREER	48-13	6.3	3.3	0.5	18.7



Sr. • G • 6-5 • 205 Newark, N.J.

	GP-GS	PPG	RPG	APG	MPG
2020-21	18-15	11.1	5.1	0.8	32.5
CAREER	109-79	12.2	5.3	1.3	29.2



#13 EARL TIMBERLAKE Fr. • G • 6-6 • 215 Washington, D.C.

	Haonington, Bion									
	GP-GS	PPG	RPG	APG	MPG					
2020-21	7-3	9.3	5.0	2.4	27.2					
CAREER	7-3	9.3	5.0	2.4	27.2					

**#22 DENG GAK** 

RJr. • F • 6-11 • 220

Sydney, Australia

PPG RPG APG MPG

2.0 2.9 0.2 13.9

2.1 3.0 0.3 13.7

GP-GS

22-2

37-3

2020-21

CAREER



#21 SAM WAARDENBURG RSr. • F • 6-10 • 215

Auckland, New Zealand									
	GP-GS	PPG	RPG	APG	MPG				
2020-21	-	-	-	-	-				
CAREER	83-35	5.0	4.3	1.0	23.6				



#2 ISAIAH WONG So. • G • 6-3 • 180 Piscataway, N.J.

	GP-GS	PPG	RPG	APG	MPG
2020-21	24-23	17.1	5.0	2.3	35.1
CAREER	55-36	11.8	3.8	1.6	27.3



#5 HARLOND BEVERLY So. • G • 6-5 • 185 Detroit, Mich.

	GP-GS	PPG	RPG	APG	MPG
2020-21	19-15	6.7	4.5	3.3	28.7
CAREER	50-20	7.0	3.1	2.7	23.2



#14 RODNEY MILLER JR. RSr. • C • 7-0 • 250 Laurelton, N.Y.

,									
	GP-GS	PPG	RPG	APG	MPG				
2020-21	5-0	0.4	0.4	0.0	4.2				
CAREER	65-28	3.8	2.8	0.2	13.2				



#23 KAMERON McGUSTY RSr. • G • 6-5 • 190 Katy, Texas

		····· <b>j</b> , ·····							
	GP-GS	PPG	RPG	APG	MPG				
2020-21	17-15	12.5	3.7	2.8	32.6				
CAREER	108-61	10.7	2.8	1.2	25.4				

## HE LAST TIME IT HAPPENED.... Plaver Scored 40+ Points

#### Darius Rice (43), vs. Connecticut, 1/20/03 Miami Opponent Sean Singletary (41), vs. Virginia, 3/1/08

Player Scored 35+ Points

Jack McClinton (35), vs. North Carolina, 3/15/09 Miami Opponent Xavier Rathan-Mayes (35), vs. Florida State, 2/25/15

Player Scored 30+ Points *Miami* Isaiah Wong (30), vs. Louisville, 1/16/21 *Opponent* Coby White (33), at North Carolina, 2/9/19

#### **Two Players Scored 20 Points**

Kameron McGusty (27), Nysier Brooks (21), vs. Boston College, 3/5/21 Miami Opponent Buddy Boeheim (23), Joseph Girard III (23), at Syracuse, 1/19/21

#### **Three Players Scored 20+ Points**

Isaiah Wong (27), Chris Lykes (23), Kameron McGusty (21), at Virginia Tech, Miami 2/19/20

Opponent Travis Mays (40), Alvin Heggs (22), Lance Blanks (21), Texas, 2/22/89

#### Five (not 5+) Players Scored in Double Figures

Matt Cross (16), Isaiah Wong (16), Harlond Beverly (14), Elijah Olaniyi (11), Miami Nysier Brooks (10), at Virginia Tech, 12/29/20

**Opponent** Justyn Mutts (22), Keve Aluma (16), Hunter Cattoor (14), Joe Bamisile (11), Nahiem Alleyne (10), vs. Virginia Tech, 2/6/21

#### Six (not 6+) Players Scored in Double Figures

- Miami Chris Lykes (18), Ja'Quan Newton (15), Dewan Huell (14), Lonnie Walker IV (13), Ebuka Izundu (12), DJ Vasiljevic (10), at North Carolina, 2/27/18
- James Karnik (15), Makai Ashton-Langford (13), Frederick Scott (11), Kamari Opponent Williams (11), CJ Felder (10), Jay Heath (10), vs. Boston College, 3/5/21

#### Seven+ Players Scored in Double Figures

Sheldon McClellan (18), Ja'Quan Newton (15), James Palmer (14), Ebuka Miami Izundu (11) Angel Rodriguez (11), Ivan Cruz Uceda (10), Anthony Lawrence II (10), vs. Mississippi State, 11/19/15

#### Player Grabbed 15+ Rebounds

Miami Nysier Brooks (15), vs. FGCU, 12/8/20 Opponent Day'Ron Sharpe (16), vs. North Carolina, 1/5/21

#### Player Grabbed 20+ Rebounds

Reggie Johnson (20), vs. Florida Atlantic, 3/16/11 Miami Opponent Kelly Wise (21), vs. Memphis, 12/21/00

#### **Two Players Grabbed 10+ Rebounds**

Nysier Brooks (11) & Elijah Olaniyi (10), vs. Louisville, 1/16/21 Miami Opponent Landers Nolley II (11) & Tyrece Radford (10), at Virginia Tech, 2/19/20

#### **Three Players Grabbed 10+ Rebounds**

Mark Richardson (11), Eric Brown (10), Joe Wylie (10) vs. FIU, 3/6/89 Miami Opponent Matt Harpring (12), Dion Glover (10), Michael Maddox (10), Georgia Tech, 12/27/97

#### Player Had 10+ Assists

Bruce Brown, Jr. (10), vs. Gardner-Webb, 11/10/17 Miami Opponent Prentiss Hubb (10), at Notre Dame, 2/23/20

#### Player Had 10+ Blocks

Miami Anthony King (10), vs. Florida Atlantic, 11/29/04 Opponent Jarvis Varnado (10), Mississippi State, 12/13/07

#### Player Had a Double-Double

Anthony Walker (13 pts, 10 reb), at Clemson, 2/27/21 Miami Opponent RaiQuan Gray (12 pts, 13 reb), vs. Florida State, 2/24/21

#### Player Had a Triple-Double

Miami Bruce Brown, Jr. (10 pts, 11 reb, 11 ast), vs. Gardner-Webb, 11/10/17 Opponent Brendan Haywood (18 pts, 14 reb, 10 blk), North Carolina, 12/4/00

#### Two Players Had Double-Doubles

- Keith Stone (12 pts, 18 reb) & Isaiah Wong (27 pts, 12 reb), at Virginia Tech, Miami 2/19/20
- Opponent RaiQuan Gray (10 pts, 11 reb) & Malik Osborne (11 pts, 10 reb), at Florida State, 1/27/21

#### Hit Last-Second Shot to Win

Zach Johnson, jumper with 0.4 secs remaining vs. Clemson to win, 65-64, 2/13/19 Miami Donte Ingram, Loyola Chicago, 3-pointer with 0.3 secs remaining to win, 64-62 Opponent in NCAA Tournament. 3/15/18

Team Scored 100+ Points 102, at Virginia Tech (3OT), 2/19/20 | In regulation: 105, vs. Mississippi State, Miami 11/19/15 Opponent 103, at Florida State (OT), 1/27/18 | In regulation: 105, at North Carolina, 1/3/07

#### Team Scored 90-99 Points

91, vs. Coppin State, 12/21/19 Miami Opponent 99, at Florida State, 2/8/20

Team Scored 50 Points in a Half 50, first half, at Illinois, 12/2/19 Miami Opponent 51, second half, vs. Louisville, 1/16/21

## Team Shot 50 Percent in Both Halves Miami .519 (14-27) / .552 (16-29), at Virginia Tech, 12/29/20 Opponent .568 (21-37) / .500 (16-32), vs. Florida State, 2/24/21

Team Shot 60 Percent in a Half

Miami .607 (17-28), second half, vs. Duke, 2/1/21 Opponent .633 (19-30), first half, vs. Georgia Tech, 2/20/21

Team Shot 70 Percent in a Half .720 (18-25), second half, vs. Middle Tennessee, 12/25/17 Miami

#### Team Shot 60 Percent in a Game

Miami .600 (30-50), vs. Middle Tennessee, 12/25/17 Opponent .600 (33-55), at Florida State, 1/27/18

#### Team Shot Under 30 Percent in a Game Miami

.279 (17-61), at Louisville, 1/7/20 **Opponent** .288 (15-52), vs. La Salle, 11/22/17

#### Team Won by 50+ Points

50, vs. Nova Southeastern (108-58), 11/16/09 Miami **Opponent** 53, vs. Notre Dame (126-73), 2/22/86

#### Team won by 40-49 Points

49, vs. Western Carolina (92-43), 11/11/16 Miami Opponent 41, at North Carolina (105-64), 1/31/07

#### Team Won by 30-39 Points

31, vs. Coppin State (91-60), 12/21/19 Miami **Opponent** 33, vs. Duke (95-62), 1/4/20

#### Overtime

Miami won in overtime 69-65 (OT), vs. Syracuse, 3/7/20 Miami lost in overtime 83-79 (OT), vs. Florida State, 1/18/20

#### Rankings

Miami defeated a ranked opponent 78-72, vs. No. 16/18 Louisville, 1/16/21 Miami lost to a ranked opponent Miami defeated a top-10 opponent Miami lost to a top-10 opponent Miami defeated a top-five opponent 64-61, vs. No. 3 Virginia, 2/22/16 Miami lost to a top-five opponent

62-51, at No. 21/20 Virginia, 3/1/21 91-88, at No. 9 North Carolina, 2/27/18 88-71, vs. No. 11/9 Florida State, 2/24/21 95-62, vs. No. 2 Duke, 1/4/20

#### Comebacks

Miami won when down 10+ points Miami lost when up 10+ points Miami won when down 15+ points Miami lost when up 15+ points Miami won when down 20+ points Miami won when down at halftime Miami lost when up at halftime

58-54 (down 20), vs. Purdue, 12/8/20 67-65 (up 10), vs. North Carolina, 1/5/21 58-54 (down 20), vs. Purdue, 12/8/20 90-73 (up 15), at Louisville, 1/6/19 58-54 (down 20), vs. Purdue, 12/8/20 77-75 (down 2), vs. Duke, 2/1/21 66-65 (up 2), vs. Clemson, 1/2/21 Miami won when down 10+ at halftime 58-54 (down 18), vs. Purdue, 12/8/20 Miami lost when up 10+ at halftime 77-73 (up 10), vs. Yale at AmericanAirlines Arena, 12/1/18

## THE LAST TIME A MIAMI FRESHMAN...

Scored 30 Points: Bruce Brown Jr. (30), vs. North Carolina, 1/28/17 Scored 20+ Points: Isaiah Wong (27), at Virginia Tech, 2/19/20 Perfect from Field (5+ att): Reggie Johnson (RS), 8-of-8, vs. Wake Forest, 3/11/10 Perfect from 3-Pt (3+ att): Anthony Lawrence II, 4-of-4, vs. Notre Dame, 2/3/16 Perfect from FT Line (5+ att): Isaiah Wong, 14-of-14, at Virginia Tech, 2/19/20 10+ Rebounds: Isaiah Wong, 12, at Virginia Tech, 2/19/20 10+ Assists: Bruce Brown, Jr., 10, vs. South Carolina State, 12/6/16 5-9 Assists: Earl Timberlake, 5, vs. North Carolina, 1/5/21 5+ Steals: Earl Timberlake, 5, vs. North Carolina, 1/5/21 4+ Blocks: Raphael Akpejiori, 4, McNeese State, 11/24/10 Double-Double: Isaiah Wong (27 pts, 12 reb), at Virginia Tech, 2/19/20 Triple-Double: Bruce Brown Jr. (11 pts, 11 reb, 10 ast), vs. South Carolina State, 12/6/16

## **UPCOMING CAREER MILESTONES**

**Nysier Brooks** is six rebounds away from 500 ... **Kameron McGusty** is nine minutes played away from 2,750 ... **Elijah Olaniyi** is three assists away from 150 and 16 points from 1,350 ... **Anthony Walker** is eight free-throw attempts away from 100... **Isaiah Wong** is two made free throws away from 150.

## 2020-21 STARTING LINEUPS (12)

- ~ Brooks/Cross/Lykes/McGusty/Wong: 2x, 2-0 record, most recent: 12/4/20
- ~ Beverly/Brooks/Cross/McGusty/Wong: 2x, 1-1 record, most recent: 12/12/20
- ~ Beverly/Brooks/Olaniyi/Walker/Wong: 5x, 2-3 record, most recent: 1/19/21
- Beverly/Brooks/Cross/Olaniyi/Wong: 1x, 0-1 record, most recent: 1/2/21
   Beverly/Brooks/Cross/Timberlake/Wong: 3x, 1-2 record, most recent: 1/12/21
- Brooks/Cross/McGusty/Olaniyi/Wong: 1x, 0-1 record, most recent: 1/24/21
- ~ Beverly/Brooks/McGusty/Walker/Wong: 1x, 0-1 record, most recent: 1/24/21
- ~ Beverly/Gak/McGusty/Walker/Wong: 1x, 0-1 record, most recent: 1/30/21
- ~ Beverly/McGusty/Olaniyi/Walker/Wong: 1x, 1-0 record, most recent: 2/1/21
- ~ Brooks/McGusty/Olaniyi/Walker/Wong: 5x, 0-5 record, most recent: 3/1/21
- ~ Beverly/Brooks/McGusty/Olaniyi/Wong: 1x, 0-1 record, most recent: 2/14/21
- ~ Brooks/Gak/Herenton/McGusty/Olaniyi: 1x, 1-0 record, most recent: 3/5/21

## **EXCEEDING EXPECTATIONS**

Before 2020-21, through Jim Larrañaga's first nine years at Miami, his team finished higher in the ACC than it was picked preseason poll seven times and never finished more than one spot lower.											
			Margin								
11-12	5th	t-4th	+1	14-15	10th	t-6th	+4	17-18	4th	t-3rd	+1
12-13	5th	1st	+4	15-16	5th	t-2nd	+3	18-19	10th	t-11th	-1
13-14	12th	10th	+2	16-17	9th	t-7th	+2	19-20	9th	t-10th	-1

## **BEATING THE BLUE BLOODS**

During Jim Larrañaga's 10 seasons at Miami, the Hurricanes are 12-17 against Duke (6-7) and North Carolina (6-10), good for the third-most wins-trailing only Duke (13) and Virginia (15)-by any school against those two teams since 2011-12. Miami beat at least one of them in each of Coach L's first seven years, topping both in 2012-13 (four total wins) and 2016-17. Prior to Larrañaga's arrival, Miami was 4-31 all-time against the two. The Hurricanes are the only team with at least six victories over those schools by double digits since 2011-12 (only Duke and Virginia have even five). Miami and Duke are the lone schools with five road wins against the two teams since 2011-12. Miami is also the only team with at least four triumphs by 15-plus-just Louisville and North Carolina have even three-and joins Ohio State as the lone schools with two decisions by 20-plus. Duke's most lopsided loss of the last nine years is to Miami (90-63 on 1/23/13) and it is the third-largest loss ever for an AP No. 1 team, while North Carolina's third-most lopsided loss of that stretch is to the Hurricanes (87-61 on 2/9/13). In 2012-13, Miami became the first team to top both schools by 20-plus since Maryland did so in 1974-75.

## QUITE THE COACH

Jim Larrañaga, who passed John Wooden on the all-time wins list on 1/9/21, is one of 24 active coaches with 650 victories, including one of 14 at the DI level. He is the 64th of 68 NCAA coaches all-time to reach 650, including the 39th of 42 with DI experience and the 38th of 41 with at least 10 years at that level. Coach L is tied for No. 16 all-time in ACC victories (regular season and ACC Tournament) with 100, including tied for fifth among active coaches. He is also No. 18 all-time in total victories while serving as an ACC coach with 198, the sixth-most among active coaches. In addition, Larrañaga is one of 17 coaches with 100-plus wins at three DI schools and one of just four such active coaches, alongside Steve Alford, John Calipari and Lon Kruger.

## HERE TO STAY

Over the last four seasons (2016-20), Miami did not have a single scholarship player who appeared in a game transfer to another school. Every other program in the ACC had at least one, 13 had at least three, eight had at least five, five had at least eight and two are in double figures. The average number of scholarship players who appeared in a game for one of those 14 schools before transferring is 6.1 per team (85 total) over the past four years.

## THE U TO THE LEAGUE (CONTINUED FROM PAGE 1)

Four Hurricanes have been selected in the NBA Draft over the past four years. In 2017, Davon Reed went No. 32 to Phoenix. In 2018–the third time Miami has had two players picked, along with 1968 and 1970–Lonnie Walker IV went No. 18 to San Antonio and Bruce Brown Jr., went No. 42 to Detroit. Most recently, in 2019, Dewan Hernandez went No. 59 to Toronto.

## MIAMI'S RECORD WHEN...

Record All games Home Away Neutral November December January February March April	<b>2020-2</b> <b>All</b> 8-16 7-8 1-0 3-3 2-7 1-5 1-1 1-1	<b>ACC</b> 4-15 3-7 1-8 - 0-2 2-7 1-5 1-1 -	Larrañ: At UM 198-129 115-43 51-62 32-24 45-14 44-15 35-42 45-35 29-22 0-1	<b>ĂCC</b> 91-90
vs. Top-10 opponents vs. Top-25 (includes top-10) vs. RV opponents vs. Teams over .500 on gameday vs. Teams under .500 on gameday vs. Teams under .500 on gameday While UM in Top 10 While UM in Top 10 While UM in Top 25 (includes top 10) While UM is RV (only) In Top-25 matchups In Top-10 matchups Note: above rankings records include i	0-1 1-5 1-2 5-12 3-4 - - - - - - - - - - - - -	0-1 1-5 1-2 3-11 1-4 - - - - - -	8-24 20-57 16-12 125-111 48-13 25-5 21-10 58-25 50-18 8-10 0-3	7-20 14-46 9-6 66-76 19-12 6-2 9-7 29-7 29-17 20-9 6-6 0-2 -10/BV

Note: above rankings records include teams that were top-25/top-10/R in either poll, with precedence given to the team's higher ranking

Leading at halftime Trailing at halftime Tied at halftime In overtime games Single overtime Double overtime Triple overtime Leading w/2:00 left in regulation Trailing w/2:00 left in regulation Tied w/2:00 left in regulation	5-1 3-13 0-2 0-1 0-1 - - 6-2 1-13 1-1	2-1 2-13 0-1 0-1 0-1 - 3-2 0-12 1-1	150-23 38-96 10-10 11-12 7-11 3-1 1-0 181-14 13-111 4-4	65-18 22-66 4-6 8-7 5-6 2-1 1-0 81-9 8-77 2-4
UM shoots 50% or better from field UM shoots 40-49.9% from field UM shoots under 40% from field Opp. shoots 50% or better from field Opp. shoots under 40% from field UM shoots 70% or better from line UM shoots under 70% from line UM makes more 3-point FGs UM makes fewer 3-point FGs 3-point FGs are even 4+ Canes in double figures 3 Canes in double figures 2 or fewer Canes in double figures	1-1 6-6 1-9 0-5 4-9 4-2 4-8 4-8 2-2 6-14 - 2-5 4-8 2-3	1-1 3-5 0-9 0-5 3-9 0-2 2-8 2-7 2-2 2-13 - 0-5 3-7 1-3	79-9 96-48 23-72 16-47 83-60 99-22 124-70 74-59 113-44 62-65 23-20 104-35 71-49 23-45	27-4 53-39 11-47 9-31 44-44 37-16 59-53 32-37 51-35 29-48 11-7 42-27 39-31 10-32
Outrebounding opponent Opponent outrebounds UM Tied in rebounds UM records 10 or more steals UM records 15 or more assists UM commits fewer than 15 turnovers UM commits 15 or more turnovers than opp UM commits fewer turnovers than opp. Tied in turnovers		3-4 1-10 0-1 0-3 2-2 4-11 0-4 2-7 2-8 -	127-38 63-89 8-2 26-14 70-10 168-107 30-22 116-54 67-56 15-19	12-19
Games decided by 3 points or fewer Games decided by 4-9 points Games decided by 10-19 points Games decided by 20-29 points Games decided by 30-39 points Games decided by 40+ points Playing in morning Playing in afternoon (12-4:59 p.m.) Playing in evening (5 p.m. or later) Note: above game times are based off	1-3 5-3 1-6 1-4 - - 2-6 6-10 <i>clocal tim</i>	1-3 3-2 0-6 0-4 - 1-5 3-10 e at gam	28-24 58-42 70-44 28-16 12-3 2-0 4-1 68-48 126-80 we location	
UM scores 49 points or fewer UM scores 50-59 points UM scores 60-69 points UM scores 70-79 points UM scores 80-89 points UM scores 90-99 points UM scores 100 or more points Opponent scores 40-49 points Opponent scores 40-49 points Opponent scores 60-69 points Opponent scores 70-79 points Opponent scores 80-89 points Opponent scores 80-89 points Opponent scores 90-99 points Opponent scores 100 or more points	_ 1-7 1-6 4-3 2-0 - - - - 3-0 2-6 3-3 0-7 - -	_ 0-7 1-5 2-3 1-0 - - - 1-0 0-5 3-3 0-7 - _	2-8 12-51 47-37 79-27 42-5 14-1 2-0 29-2 62-12 55-37 38-42 10-28 2-7 0-1	1-6 6-34 28-21 36-24 15-4 4-1 1-0 - 14-2 23-9 31-22 17-27 5-23 1-6 0-1



## 2021 NEW YORK LIFE ACC TOURNAMENT

FIRST ROUND Uesday, March 9	<u>SECOND ROUND</u> Wednesday, March 10	QUARTERFINALS Thursday, March 11	SEMIFINALS Friday, March 12	CHAMPIONSHIP Saturday, March 1	3
		#1 VIRGINIA			
	#8 SYRACUSE	GAME 8 NOON			
	GAME 4 NOON	ESPN/2			
	ACCN #9 NC STATE		GAME 12 6:30 PM		
#12 PITT	_	#4 GEORGIA TECH	ESPN/2		
GAME 1 2 PM		GAME 9 2:30 PM			
ACCN #13 MIAMI	GAME 5 2:30 PM	ESPN/2			
#10 MIAM	ACCN #5 CLEMSON			CHAMPIONSHIP	
	#5 LLEMSUN	l		8:30 PM ESPN	ACC CHAMPION
#10 DUKE	_	#2 FLORIDA STATE			
GAME 2		GAME 10 6:30 PM			
4:30 PM ACCN	GAME 6	ESPN/2			
#15 BOSTON COLLEGE	6:30 PM ACCN				
	<b>#7 LOUISVILLE</b>		GAME 13 9 PM		
#11 NOTRE DAME	1	#3 VIRGINIA TECH	ESPN/2		
GAME 3 7 PM		GAME 11 9 PM			
ACCN #14 WAKE FOREST	GAME 7 9 PM ACCN	ESPN/2			

GREENSBORO COLISEUM | GREENSBORO, NC | MARCH 9-13 | #ACCTOURNEY | @ACCMBB | THEACC.com

### CAREER ACC TOURNAMENT STATS

NAME	GP	GS	FG	3P	FT	MPG	PPG	RPG	APG	SPG	BPG
H. Beverly	1	0	0-0	0-0	0-0	4.0	0.0	1.0	0.0	0.0	0.0
W. Herenton	1	0	0-3	0-1	0-0	3.0	0.0	1.0	0.0	0.0	0.0
C. Lykes	4	3	20-54	9-26	10-10	29.0	14.8	2.8	1.8	0.8	0.0
K. McGusty	1	1	5-15	2-9	0-0	31.0	12.0	3.0	1.0	1.0	1.0
R. Miller Jr.	3	0	2-6	0-0	1-2	6.7	1.7	1.0	0.0	0.0	0.0
S. Waardenburg	4	1	5-11	0-2	0-0	25.5	2.5	5.5	1.3	1.0	0.8
A. Walker	1	0	0-0	0-0	0-2	0.0+	0.0	0.0	0.0	0.0	0.0
I. Wong	1	1	3-9	1-4	1-1	31.0	8.0	6.0	3.0	1.0	0.0

## **OVERALL RECORD**

The Hurricanes posted a 6-12 record in BIG EAST Tournament play from 1992 to 2003. They did not qualify for the field in 2004. Including those seasons, Miami owns a 21-27 all-time mark in conference tournaments.

## ACC TOURNAMENT HISTORY (15-15)

2004-05 (No. 6 seed; Washington, D.C.) R1: L, 66-65, vs. No. 11 Virginia

2005-06 (No. 8 seed; Greensboro, N.C.) R1: W, 66-63, vs. No. 9 Clemson QF: L, 80-75, vs. No. 1 [#3] Duke

2006-07 (No. 12 seed; Tampa, Fla.) R1: W, 67-62, vs. No. 5 [#17/21] Maryland QF: L, 74-71 (OT), vs. No. 4 Boston College

2007-08 (No. 5 seed; Charlotte, N.C.) R1: W, 63-50, vs. No. 12 NC State QF: L, 63-49, vs. No. 4 Virginia Tech

2008-09 (No. 9 seed; Atlanta, Ga.) R1: L, 65-47, vs. No. 8 Virginia Tech

2009-10 (No. 12 seed; Greensboro, N.C.) R1: W, 83-62, vs. No. 5 Wake Forest QF: W, 70-65, vs, No. 4 Virginia Tech SF: L, 77-74, vs. No. 1 [#4] Duke

2010-11 (No. 9 seed; Greensboro, N.C.) R1: W, 69-62 (OT), vs. No. 8 Virginia QF: L, 61-59, vs. No. 1 [#6/7] North Carolina

<u>2011-12 (No. 6 seed; Atlanta, Ga.)</u> R1: W, 54-36, at No. 11 Georgia Tech QF: L, 82-71, vs. No. 3 [#17] Florida State

2012-13 (No. 1 seed; Greensboro, N.C.) QF: W, 69-58, vs. No. 8 Boston College SF: W, 81-71, vs. No. 5 NC State FN: W, 87-77, vs. No. 3 North Carolina

2013-14 (No. 10 seed; Greensboro, N.C.) R1: W, 57-53, vs. No. 15 Virginia Tech R2: L, 67-58 vs. No. 7 NC State

<u>2014-15 (No. 6 seed; Greensboro, N.C.)</u> R2: W, 59-49, vs. No. 14 Virginia Tech QF: L, 70-63, vs. No. 3 [#11/9] Notre Dame

2015-16 (No. 3 seed; Washington, D.C.) QF: W, 88-82, vs. No. 6 Virginia Tech SF: L, 73-68, vs. No. 2 [#4] Virginia

BREAKDOWN

~ Higher seed: 10-2

~ Lower seed: 5-13 ~ No. 13 seed: 0-0

~ No. 12 seeds: 1-0

~ Pittsburgh: 0-0

~ Double-digit seed: 5-4

~ Double-digit seeds: 5-1

~ North Carolina: 11-8

~ Coach L's tenure: 9-8

~ Opening games: 12-4

~ 12 vs. 13 games: 0-0

~ Greensboro: 9-6

As a . . .

Against . . .

In . . .

2016-17 (No. 9 seed; Brooklyn, N.Y.) R2: W, 62-57, vs. No. 8 Syracuse QF: L, 78-53, vs. No. 1 [#6] North Carolina

<u>2017-18 (No. 3 seed; Brooklyn, N.Y.)</u> QF: L, 82-65, vs. No. 6 [#12/11] North Carolina

2018-19 (No. 12 seed; Charlotte, N.C.) R1: W, 79-71, vs. No. 13 Wake Forest R2: L, 71-56, vs. No. 5 [#16/15] Virginia Tech

2019-20 (No. 9 seed; Greensboro, N.C.) R2: L, 69-64, vs. No. 8 Clemson

TEA	ΜΑССΤΟ	URN	AMEN	T RECOR	RDS	INDIV. A	CC TOURN	AMENT RE	CORD	S
	MIAMI			<b>OPPONENTS</b>		MIA		OPPON		
POINTS			POINTS			POINTS	—	POINTS		
88 87	vs. Virginia Tech vs. North Carolina	3/10/16 3/17/13	82 82	North Carolina Virginia Tech	3/8/18 3/10/16	32, Durand Scott 28, Shane Larkin	vs. NC State 3/16/13 vs. N. Carolina 3/17/13	32, Tyrese Rice 32, JR Reynolds	Boston Coll. Virginia	3/9/07 3/10/05
83	vs. Wake Forest	3/11/10	82	Florida State	3/9/12	23, Shane Larkin	vs. NC State 3/16/13		Nor. Carolina	
		0, 1 1, 10			0,0,12	,		,		
FIELD GOAL		24040	FIELD GOAL		2/0/40	FIELD GOALS MADE	NO 01-1- 04040	FIELD GOALS MADE	N.C	2/40/05
30 30	vs. Virginia Tech vs. North Carolina	3/10/16 3/17/13	29 28	North Carolina North Carolina	3/8/18 3/9/17	12, Durand Scott 10, Durand Scott	vs. NC State 3/16/13 vs. Duke 3/13/10	10, JR Reynolds 9	Virginia five times	3/10/05
30	vs. Wake Forest	3/11/10	27	Virginia Tech	3/13/19	9, Bruce Brown, Jr.	vs. N. Carolina 3/9/17	5	iivo timos	
			27	Wake Forest	3/12/19			FIELD GOALS ATTEM		
	S ATTEMPTED	2/0/45	27	North Carolina	3/17/13	FIELD GOALS ATTEM	PTED vs. Duke 3/10/06	18, TJ Warren	NC State Nor. Carolina	3/13/14
70 64	vs. North Carolina vs. Florida State	3/8/15 3/9/12	FIFI D GOAI	S ATTEMPTED		19, Guillermo Diaz 18, Durand Scott	vs. NC State 3/16/13	17, PJ Hariston	Duke	3/10/06
64	vs. Virginia	3/10/11	71	North Carolina	3/8/18	17	three times	,	Duno	0,10,00
64	vs. Virginia	3/10/05	68	Clemson	3/9/06			FIELD GOAL PERCEN		
	PERCENTAGE		63	Virginia Tech	3/12/10	FIELD GOAL PERCEN 100 (6-6), Reggie Johnsor		75.0 (9-12), Theo Pinson 75.0 (6-8), TJ Warren		3/8/18 3/16/13
	vs. Virginia Tech	3/10/16	FIELD GOAL	PERCENTAGE		69.2 (9-13), Bruce Brown		71.4 (10-14), JR Reynolds		3/10/05
54.8 (23-42)	vs. Virginia	3/11/16		North Carolina	3/9/17	66.7 (12-18), Durand Scot		71.4 (5-7), Michael Snaer		
52.7 (29-55)	vs. Boston College	3/9/07	52.0 (26-50)	•	3/11/16	66.7 recorded three oth	er times on fewer shots			
	LD GOALS MADE		50.0 (27-54)	0	3/13/19 3/16/13	3-POINT FIELD GOAL		3-POINT FIELD GOALS 6, PJ Hairson	5 MADE Nor. Carolina	2/17/12
12	vs. North Carolina	3/17/13	50.0 (25-50)	Virginia Tech	3/12/09	6, Trey McKinney Jones		6, Scott Wood	NC State	3/16/13
11	vs. Clemson	3/11/20	00.0 (21 12)	virginia room	0/12/00	5, Chris Lykes	vs. Clemson 3/11/20	6, Tyrese Rice	Boston Coll.	
10	vs. Virginia	3/11/16		LD GOALS MADE		5, Durand Scott	vs. NC State 3/16/13			_
10	vs. Boston College	3/9/07	13 12	North Carolina Duke	3/17/13 3/10/06	5, Malcolm Grant	vs. Fla. State 3/9/12	3-POINT FIELD GOALS 13. PJ Harison	Nor. Carolina	
3-POINT FIE	LD GOALS ATTEM	PTED	11	Virginia Tech	3/13/09	3-POINT FIELD GOAL	S ATTEMPTED	11, JJ Redick	Duke	3/10/06
36	vs. Clemson	3/11/20	11	Boston College	3/9/07	11, Chris Lykes	vs. Clemson, 3/11/20	10	four times	
29	vs. Virginia Tech	3/13/19				11, Adrian Thomas	vs. N. Carolina 3/11/11			
29	vs. Virginia	3/10/11	3-POINT FIE 32	LD GOALS ATTEM Duke	3/10/06	11, Malcolm Grant 11, Jack McClinton	vs. Virginia 3/10/11 vs. Va. Tech 3/14/08	3-POINT FIELD GOAL P 80.0 (4-5), Michael Snaer		
3-POINT FIE	LD GOAL PERCEN	TAGE	29	North Carolina	3/17/13		vs. va. recir 3/14/00	80.0 (4-5), Malcolm Delaney		
54.5 (12-22)	vs. North Carolina	3/17/13	27	Virginia Tech	3/13/19	3-POINT FIELD GOAL F		71.4 (5-7), JR Reynolds		3/10/05
53.3 (8-15)	vs. Duke	3/13/10			TAOF	66.7 (6-9), Trey McKinney Jone				
50.0 (4-8)	vs. Virginia Tech	3/10/16	<b>3-POINT FIE</b> 56.3 (9-16)	LD GOAL PERCEN Florida State	3/9/12	62.5 (5-8), Durand Scot 62.5 (5-8), Malcolm Gran		FREE THROWS MADE 14, Malcolm Delaney	Virginia Tech	3/12/09
FREE THRO	WS MADE		47.6 (10-21)		3/11/11	02.0 (0-0), Malcolin Gran	1 v3. 1 ld. Oldle 0/3/12	11, JJ Hickson	NC State	3/13/08
26	vs. NC State	3/13/08	46.7 (7-15)	Virginia Tech	3/13/19	FREE THROWS MADE		9, Isaiah Hicks	Nor. Carolina	
23	vs. NC State	3/16/13				10, Anthony King	vs. Duke 3/10/06	9, Andrew White III	Syracuse	3/8/17
22	vs. Maryland	3/8/07	FREE THRO 28	Virginia Tech	3/10/16	10, Guillermo Diaz 9, Ja'Quan Newton	vs. Virginia 3/10/05 vs. Virginia 3/11/16	FREE THROWS ATTEN	<b>MPTED</b>	
FREE THRO	WS ATTEMPTED		25	Florida State	3/9/12	-,		15, Malcolm Delaney	Virginia Tech	3/12/09
30	vs. NC State	3/13/08	19	Notre Dame	3/12/15	FREE THROWS ATTE		15, JJ Hickson	NC State	3/13/08
30 28	vs. NC State vs. Maryland	3/16/13 3/8/07	19	Virginia Tech	3/12/09	12, Anthony King 12, Guillermo Diaz	vs. Duke 3/10/06 vs. Virginia 3/10/05	13, Tyrese Rice	Boston Coll.	3/9/07
28	vs. Virginia	3/10/05	FREE THRO	WS ATTEMPTED		11, Ja'Quan Newton	vs. Virginia 3/10/05 vs. Virginia 3/11/16	FREE THROW PERCE	NTAGE (min.	6 FTM)
	····		32	Florida State	3/9/12	,	<b>j</b>	100 (9-9), Isaiah Hicks	Nor. Carolina	
	WPERCENTAGE	0/0/07	31	Virginia Tech	3/10/16	FREE THROW PERCE		100 (8-8), Al-Amir Dawes		3/11/20
100 (6-6) 86 7 (26-30)	vs. Boston College vs. NC State	3/9/07 3/13/08	28	Wake Forest	3/11/10	100 (8-8), Shane Larkin 100 (8-8), James Dews		100 (8-8), Luke Loucks	Florida State	3/9/12
	vs. Virginia Tech	3/12/14	FREE THRO	W PERCENTAGE		100 (6-6)	five times	REBOUNDS		
. ,	-		94.7 (18-19)		3/11/20			14, JJ Hickson	NC State	3/13/08
REBOUNDS		3/10/05	92.3 (12-13)	,	3/8/17 3/17/13	REBOUNDS	vs. Virginia 3/10/05	14, Akin Akingbala 13	Clemson three times	3/9/08
47 46	vs. Virginia vs. Virginia Tech	3/10/05 3/12/10	90.9 (10-11)	North Carolina	5/17/15	14, Anthony King 13, Julian Gamble	vs. Virginia 3/10/05 vs. Wake 3/11/10	10		
46	vs. Duke	3/10/06	REBOUNDS			12	four times	ASSISTS		
			52	North Carolina	3/8/18	4001070		10, Kendall Marshall	Nor. Carolina	
ASSISTS 18	vs. Virginia Tech	3/10/16	51 48	Virginia Tech Clemson	3/14/08 3/9/06	ASSISTS 9, Angel Rodriguez	vs. Va. Tech 3/10/16	8, Dexter Strickland	Nor. Carolina NC State	3/17/13 3/16/13
14	vs. Wake Forest	3/10/10	40	Clemson	3/3/00	7, Anthony Lawrence II			Virginia Tech	
14	vs. Duke	3/10/06	ASSISTS			7, Shane Larkin	vs. N. Carolina 3/17/13		0	
OTTAL O			21	North Carolina	3/9/17	7, Malcolm Grant	vs. Virginia 3/10/11		NC Ctata	2/46/40
STEALS 12	vs. North Carolina	3/11/11	19 17	North Carolina four times	3/8/18	7, Lance Hurdle	vs. Va. Tech 3/12/09	4, Lorenzo Brown 4, Joe Harris	NC State Virginia	3/16/13 3/10/11
12	vs. Virginia Tech	3/10/16				STEALS		4, Malcolm Delaney	Virginia Tech	
11	at Georgia Tech	3/8/12	STEALS			5, Jack McClinton	vs. NC State 3/13/08		-	
11	vs. NC State	3/13/08	13	Virginia Tech	3/12/10	4, Anthony Lawrence II		BLOCKED SHOTS	Coordia Tarl	2/0/40
BLOCKED S	HOTS		11 10	Maryland NC State	3/8/07 3/16/13	4, Sheldon McClellan 4, Malcolm Grant	vs. Notre Dame3/12/15 vs. N. Carolina 3/11/11	5, Daniel Miller 5, John Henson	Georgia Tech Nor. Carolina	
7	vs. Maryland	3/8/07			0,10/10	., maiosini ciunt		5, Shelden Williams	Duke	3/10/06
6	vs. North Carolina	3/8/18	BLOCKED S			BLOCKED SHOTS				
6 6	vs. Virginia	3/10/11	8	North Carolina	3/8/18	5, Jimmy Graham	vs. Maryland 3/8/07			
U	vs. Clemson	3/9/06	8 7	Florida State three times	3/9/12	4, Anthony King 3	vs. Clemson 3/9/06 five times			
			-					-		

## HAPPY AT HOME

The Hurricanes are 115-43 (.728) at the Watsco Center in Jim Larrañaga's nine seasons at the helm, including 65-23 (.739) over their last 88 outings. As a whole, Miami is 210-87 (.707) at the Watsco Center, which opened as the BankUnited Center Jan. 4, 2003. Prior to Coach L's arrival, the Hurricanes were 95-44 (.683) there.

#### Miami at the Watsco Center under Jim Larrañaga

Year	Overall	Non-Conf	ACC
2011-12	14-4	8-2	6-2
2012-13	14-1	6-0	8-1
2013-14	8-8	5-2	3-6
2014-15	12-6	7-2	5-4
2015-16	15-1	6-1	9-0
2016-17	14-2	7-0	7-2
2017-18	11-3	5-0	6-3
2018-19	11-5	6-1	5-4
2019-20	9-5	4-0	5-5
2020-21	7-8	4-1	3-7
Totals	115-43	58-9	57-34

## **CURRENT PRO CANES (25)**

NBA (2)

Name Bruce Brown Jr.\* Lonnie Walker IV\* Letter Years Team 2016-18 Brooklyn Nets 2017-18 San Antonio Spurs

NFL (1)

Name Jimmy Graham Letter Years Team 2005-09 Chicago Bears

### NBA G League (3)

NameLetter YearsTeamDewan Hernandez\*2016-18Raptors 905Anthony Lawrence II\*2015-19Fort Wayne Mad AntsSheldon Mac\*2014-16Canton Charge

### International (19)

Name	Letter Years	Team	Country
Rion Brown*	2010-14	KK Cedevita Olimpija	Slovenia
Ivan Cruz Uceda*	2014-16	CB Leche Río Breogán	Spain
Guillermo Diaz	2003-06	Santeros de Aguada	Puerto Rico
Julian Gamble*	2008-11; 12-13	Virtus Segafredo Bologna	ltaly
Malcolm Grant*	2009-12	Shahrdari Qazvin	Iran
Gary Hamilton	2002-06	Ibaraki Robots	Japan
Ebuka Izundu*	2015-19	SIG Strasbourg	France
Tonye Jekiri*	2012-16	Saski Baskonia	Spain
DeQuan Jones*	2008-12	Nishinomiya Storks	Japan
Kenny Kadji*	2011-13	Bursaspor Basketbol	Turkey
Anthony King	2003-06; 07-08	Keravnos Strovolou B.C.	Cyprus
Shane Larkin*	2011-13	Anadolu Efes S.K.	Turkey
Trey McKinney Jones*	2011-13	Gunma Crane Thunders	Japan
Kamari Murphy*	2015-17	Fraport Skyliners	Germany
Davon Reed*	2015-18	Taoyuan Pilots	China
Angel Rodriguez*	2014-16	Vaqueros de Bayamón	Puerto Rico
Durand Scott*	2009-13	Maccabi Ashdod B.C	Israel
Keith Stone*	2019-20	BC Musel Pikes	Luxembourg
DJ Vasiljevic*	2016-20	Sydney Kings	Australia

\* asterisk indicates the individual played for Jim Larrañaga at Miami

## PRIME PROGRAM

Through Jim Larrañaga's first nine seasons at Miami (2011-20), the Hurricanes have the fifth-most victories (190) of any team in the ACC for that full stretch. In addition, Miami has the fourth-most road victories (51) and is tied for the fourth-most wins away from home (83) of any such program. In ACC play only, the Hurricanes own the fifth-most victories (87) and fifth-most road triumphs (33) during that nine-year span.

## SHORT BENCH

Due largely to injury issues over the past three-plus seasons, the last time Miami used double-digit scholarship players in the same game was Dec. 23, 2017, against New Mexico State in the Diamond Head Classic semifiinals in Honolulu. For the last 24 games of the 2018-19 season, as well as in several contests in both 2019-20 and 2020-21, Miami had just seven scholarship players available, even entering a game with only six on several occasions.

## **CARDIAC CANES**

Before rallying to beat Purdue (12/8/20), Miami posted 14 points in the first half, its lowest total in a frame since joining the ACC (2004-05). The Hurricanes trailed by 20 with under 21 minutes left, by 18 at halftime, by 17 with fewer than 13 minutes to go, by 13 with below nine minutes remaining, by eight with under five minutes to play and by one in the final two minutes. The 20-point comeback is Miami's biggest in the ACC era, while the 18-point halftime deficit is the largest it has overcome since the progam rebirth (1985-86). It is tied for the 10th-largest DI comeback this year, through 3/6/21, per KenPom.

## DOMINANT DOWN LOW

Twice in 2020-21, Miami has finished a game at least +20 on the glass. The Hurricanes had a 49-29 edge (+20) against Stetson on 12/4/20 and a 49-26 advantage (+23) versus Jacksonville on 12/19/20. Over the first nine seasons of Jim Larrañaga's tenure, Miami had just two games with a margin of at least +20. The last one was 12/22/15 at La Salle, when it had a 51-24 mark (+27) and the lone prior one was 2/18/15 against Virginia Tech, when it tallied a 40-19 edge (+21).

## **DISHING OUT DIMES**

Miami registered 18 assists in each of its first two games of the 2020-21 season, victories over North Florida (11/29/20) and Stetson (12/4/20). The Hurricanes reached 18 assists in a contest just once in 2019-20, doing so on 3/7/20 in an overtime matchup with Syracuse. This was the first time in Jim Larrañaga's tenure Miami logged 18-plus assists in consecutive games and the first time the program did so since the first threee games of the 2009-10 season (19 on 11/14/09 against NC Central, 26 on 11/16/09 against Nova Southeastern and 19 on 11/19/09 against Tulane).

The Hurricanes then logged 20 assists at Virginia Tech (12/29/20), their 15th time reaching that mark–sixth in ACC play–under Jim Larrañaga, including the first time since 2/23/19 versus Georgia Tech and first on the road since 1/21/18 at NC State. It marked the first time Miami lost a game under Coach L when logging at least 20 assists.

## **BALLIN' ABROAD**

Former Miami guard Shane Larkin set the EuroLeague scoring record (49) on 11/29/19 on just 19 shots in Anadolu Efes' 103-75 win over FC Bayern Munich. He also owns the EuroLeague Final Four-era title game scoring record (29), set 5/19/19 in Anadolu Efes' 91-83 loss to CSKA Moscow. In addition, he holds the EuroLeague record for most points in a Final Four (59), as he tallied 30 in a 92-73 semifinal win over Fenerbahçe Basketball two days before posting 29 in the championship, both in Spain. After a 2019-20 season in which he became the first player with two 40-point games in a campaign, Eurobasket.com tabbed Larkin as the EuroLeague MVP. The website then also listed him as the top player in the league entering 2020-21.

## **OUTSTANDING OUTING**

Isaiah Wong posted 30 points, seven rebounds, six assists and no turnovers in the win over No. 16/18 Louisville (1/16/21). He is the fifth ACC player– alongside RJ Barrett, Ky Bowman, Dennis Smith and Anthony Barber–in the last 10 seasons with 30p/7r/6a and the only one to do so without a giveaway. The only other ACC player in the past decade with even 30p/5r/5a/0t is Marcus Paige. Wong is the fifth Hurricane to log 30 points in Jim Larrañaga's tenure and first since Bruce Brown Jr., on 1/28/17, as well as the first ACC player in 2020-21 to tally the 30 in regulation and/or in league play. He shot 12-of-20, becoming the first ACC player with 12 FGM in a game this season and matching the second-highest total ever by a Hurricane in ACC action.

## TALLYING TAKEAWAYS

The Hurricanes registered 14 steals agiainst North Carolina on 1/5/21, good for their most in over eight years, as they last reached that mark on 12/23/12 against No. 4/5 Arizona in Honolulu. In addition, it was the second-highest total Miami has ever recorded in ACC competition.

## **COACHING CONTINUITY**

Miami's three assistant coaches are in their 38th combined season working for Jim Larrañaga. Associate head coach Chris Caputo is in his 19th year (10 at Miami, nine at George Mason), Bill Courtney is in his 11th (two at Miami, eight at George Mason, one at Bowling Green) and Adam Fisher is in his eighth (all at Miami). That is the second-highest total in the ACC, behind only the 43-year tally from North Carolina's three assistants.

## **COACHING COORDINATORS**

Jim Larrañaga's assistant coaching staff is set up in a coordinator system. Associate head coach Chris Captuo, in his 10th year with the Hurricanes, is the defensive coordinator. Adam Fisher, in his eighth season at Miami (sixth as a coach) is the offensive coordinator. Bill Courtney, in his second year with the Hurricanes, handles the scout for every opponent.

## PERFECTION

The Miami men's basketball team posted its first perfect Graduate Success Rate (GSR) in 2018 and then repeated the feat in both 2019 and 2020. The Hurricanes' 100 score was at least 12 points above the national average, regardless of sport, each year. In addition, University of Miami student-athletes as a whole tallied a 91 in 2020, the eighth time in nine years and fifth in a row the Hurricanes posted a figure of 90-plus.

## WELCOME TO THE U

Miami inked guards Nisine Poplar and Jakai Robinson in the early signing period. Poplar (6'5, 180) hails from Philadelphia and is a four-star, top-120 recruit, per both 247Sports and Rivals. Robinson (6'4, 200) is a unanimous four-star, top-90 prospect out of Ossining, N.Y., who goes to high school in Maryland and checks in at No. 72 in the 247Sports Composite rankings.

## **10 COMMITMENTS OF MIAMI BASKETBALL**

Prior to each practice, 10 poster boards are placed on the baseline, each featuring one commitment of Miami basketball. The 10 are as follows:

- ~ We will set our defense every time.
- ~ We will pressure the man with the ball.
- $\sim$  We will pack the lane to prevent penetration.
- $\sim$  We will contest all shots, hands high. Without fouling.
- $\sim$  We will block out, rebound and run.
- $\sim$  We will run for layups and open threes.
- $\sim$  We will share the ball.
- $\sim$  We will penetrate the defense.
- $\sim$  We will create good shots both inside and outside.
- ~ We will attack the offensive boards.

## FANTASTIC FEAT

Earl Timberlake had 10 points, five rebounds, five assists and five steals versus North Carolina (1/5/21), becoming the third Miami player in Jim Larrañaga's tenure to record a 4x5 game, including the first with steals. He also became the first Hurricane to log five steals since Chris Lykes did so on 12/17/19 against Temple and the first Miami freshman to do so since Shane Larkin on 1/10/12 at third-ranked North Carolina.

## QUITE THE CONTRAST

Miami is holding opponents to just a 28.9 3-point percentage (61-of-211) in its eight wins this season, but its foes are shooting 41.3 percent (158-of-383) from deep in its 15 defeats.

## **FAMILIAR FACES**

Associate head coach Chris Caputo is in his 19th year on Jim Larrañaga's coaching staff, dating back to 2002-03 at George Mason. Only three assistants in the ACC have worked for their current head coach longer: North Carolina's Steve Robinson (26), Florida State's Stan Jones (24) and Notre Dame's Rod Balanis (21). In addition, Caputo and Larrañaga are both New York natives and graduates of Archbishop Molloy High School, where they played for the legendary Jack Curran. The only other DI staffs with two coaches who attended the same high school are Southern Illinois, St. Mary's and Wake Forest. The Salukis, with brothers Bryan and Brendan Mullins, are the lone other team with the head coach in the duo.

## **RARE AIR**

Jim Larrañaga is one of 15 active DI head coaches to earn conference coach of the year accolades in at least three leagues. Of those, he is one of seven with at least five total honors. The other 14 coaches are as follows, with an asterisk indicateing the coach has five-plus total plaudits: Oregon's Dana Altman\*, Tennessee's Rick Barnes\*, Kentuckv's John Calipari\*. UCLA's Mick Cronin, Ole Miss' Kermit Davis, Coastal Carolina's Cliff Ellis\*, Ohio State's Chris Holtmann, Mississippi State's Ben Howland, West Virginia's Bob Huggins\* Oklahoma's Lon Kruger, Santa Clara's Herb Sendek, High Point's Tubby Smith\*, Kansas State's Bruce Weber and Florida's Mike White.

## **FINAL ACC STANDINGS**

The Hurricanes finished No. 13 in the ACC this season, marking the first time in Jim Larrañaga's 10-year tenure they did not place in the top 11. The full final league standings are below.

1.

2.

3.

4.

T-5.

T-5.

7.

8.

9.

10.

11.

12.

13.

14.

15.

- Virginia (13-4, .765) Florida State (11-4, .733) Virginia Tech (9-4, .692) Georgia Tech (11-6, .647) Clemson (10-6, .625) North Carolina (10-6, .625) Louisville (8-5, .615) Syracuse (9-7, .563) NC State (9-8, .529) Duke (9-9, .500) Notre Dame (7-11, .389) Pittsburgh (6-10, .375) *Miami (4-15, .211)* Wake Forest (3-15, .167)
- Boston College (2-11, .154)

## **FRESH FACES**

Largely because of injuries, 52.8 percent of Miami's minutes this season have been played by freshmen or sophomores. Another 25.5 percent have been played by transfers in their first season competing for the Hurricanes. In total, 78.3 percent of Miami's minutes this year have gone to players in their first or second year with the program.

## WALK ON IN

Six times since joining the ACC has a Miami walk-on played double-digit minutes. Willie Herenton has logged five of those totals this season:

- ~ 1/27/21 at No. 16 Florida State (17)
- ~ 1/30/21 at Wake Forest (11)
- ~ 2/20/21 vs. Georgia Tech (20)
- ~ 2/24/21 vs. No. 11/9 Florida State (11)
- ~ 3/5/21 vs. Boston College (14)

The senior guard also did so last year on 1/25/20 at North Carolina (10). Ryan Quigtar set the prior top mark of eight on 3/3/12 vs. Boston College. Before that, Brandon Okpalobi played 10-plus minutes 12 times in 2004-05, but he was on scholarship that season.

## **BIG NUMBERS**

Miami was one of 12 DI teams to return over 75 percent of its scoring, rebounds, assists, steals and blocks from last year. The others are Drexel, East Carolina, George Mason, Navy, New Hampshire, Richmond, Rutgers, South Dakota State, Texas, UCLA and USC Upstate. The Hurricanes' totals include all of their injured players.

## WONG'S WONDERFUL SOPHOMORE SEASON

## ACC STATISTICAL RANKINGS

Isaiah Wong is near the top of the ACC leaderboard in numerous statistical categories, including placing top-six in eight areas, top-three in five and first in two. A complete list of his positions in the ACC standings is below.

FTM: 1st (85; No. 94 in NCAA) FTA: 1st (106) PTS: 3rd (410; No. 67 in NCAA) MIN: 3rd (842; No. 69 in NCAA) FGM: 3rd (139; No. 85 in NCAA) **PPG:** 4th (17.1)

FT%: 5th (80.2) MPG: 6th (35.1; No. 65 in NCAA) 3PM: 8th (47) FG%: 12th (43.0) STL: 18th (27)

## SOPHOMORE SENSATION

Isaiah Wong is on pace to become just the 10th ACC underclassman (FR or SO) in the last 20 years to average at least 17.0 points, 5.0 rebounds and 2.0 assists per game. He would be the eighth from that group to also average at least 1.0 steal per contest. Below is the full list of players to do so-an asterisk indicates the individual tallied at least 1.0 spg-along with each player's postseason league honor. All but one evenutally went top-20 in the NBA Draft

postseason league nonor. All but one evenutally went top-20 in the NBA Draft.			
Year	(CL) Name	School	ACC Honor
2019-20	(FR) Cole Anthony*	North Carolina	Third Team
2018-19	(FR) RJ Barrett	Duke	First Team
2018-19	(FR) Zion Williamson*	Duke	First Team (POY)
2017-18	(SO) Ky Bowman*	Boston College	Hon. Mention
2017-18	(SO) Josh Okogie*	Georgia Tech	Third Team
2016-17	(SO) Luke Kennard	Duke	First Team
2015-16	(FR) Brandon Ingram*	Duke	Second Team
2014-15	(SO) Terry Rozier*	Louisville	Second Team
2002-03	(SO) Julius Hodge*	NC State	First Team

## **OFFENSIVE ONSLAUGHT**

Should he keep up his pace, Isaiah Wong would be just the sixth ACC player in the last 20 years to average at least 17.0 points, 5.0 rebounds and 2.0 assists per game, while shooting at least 43 percent from the floor, 35 percent from deep and 80 percent at the line. Below is the full list of players to do so-just one is an underclassman-with their postseason league honor.

Year	(CL) Name	School	ACC Honor
2018-19	(R-SR) Marcquise Reed	l Clemson	Third Team
2016-17	(SO) Luke Kennard	Duke	First Team
2008-09	(SR) AD Vassallo	Virginia Tech	Third Team
2003-04	(JR) Julius Hodge	NC State	First Team
2001-02	(SR) Darius Songaila	Wake Forest	Second Team

## DOUBLING DOWN

Over the last 10 seasons, Isaiah Wong is one of just 10 ACC players to log two games in the same campaign with at least 19 points, seven rebounds and six assists. Below is the full list of the prior nine, with each one's league honor.

Year	Name	School	ACC Honor
2019-20	Elijah Hughes (2x)	Syracuse	First Team
2019-20	Tre Jones (2x)	Duke	First Team (POY)
2018-19	RJ Barrett (5x)	Duke	First Team
2018-19	Coby White (2x)	North Carolina	Second Team
2017-18	Ky Bowman (5x)	Boston College	Hon. Mention
2016-17	Dennis Smith Jr. (2x)	NC State	Second Team
2016-17	Michael Young (3x)	Pittsburgh	Third Team
2015-16	Anthony Barber (2x)	NC State	First Team
2013-14	Lamar Patterson (3x)	Pittsburgh	Second Team

## **ASTRONOMICAL ASCENSION**

Just nine Power Five players have increased their scoring output by at least nine points per game from last season (min. 3 GP in 2019-20). Isaiah Wong ranks seventh on the list, including first among ACC/Big Ten/Big 12 players and fifth among those who did not transfer in the offseason.

Rank	Name	School	Averages	Increase
1.	Johnny Juzang	UCLA (via Kentucky)	2.9 to 14.2	+11.3
2.	Allen Flanigan	Auburn	3.2 to 14.3	+11.1
3.	Iverson Molinar	Mississippi State	5.9 to 16.4	+10.5
T-4.	Colin Castleton	Florida (via Michigan)	3.1 to 12.8	+9.7
T-4.	Tre Mann	Florida	5.3 to 15.0	+9.7
6.	Emanuel Miller	Texas A&M	6.4 to 15.9	+9.5
7.	Isaiah Wong	Miami	7.7 to 17.1	+9.4
8.	EJ Liddell	Ohio State	6.7 to 16.0	+9.3
9.	Matthew Hurt	Duke	9.7 to 18.7	+9.0

## TALENTED TRIO

Isaiah Wong (+9.4 in 2020-21) has the second-highest scoring increase of any player in the ACC over the past three seasons and is one of only three individuals from the ACC with an improvement of at least nine points during that span. He joins Louisville's Jordan Nwora (+11.3 in 2018-19) and Duke's Matthew Hurt (+9.0 in 2020-21) on that list.

## QUALITY QUARTET

On 1/16/21, Isaiah Wong totaled 30 points, seven rebounds, six assists and zero turnovers in a win over No. 16/18 Louisville. Just four players in the country this season have reached even 30 points, five rebounds and five assists with no turnovers against a Division I foe. The full list is below.

School	(CL) Name	Opponent	Line
St. Mary's	(R-SR) Tommy Kuhse	Eastern Washington	34p, 7r, 6a, 0to
UAB	(JR) Tavin Lovan	Rice	32p, 11r, 5a, 0to
Ohio	(JR) Jason Preston	at Illinois	31p, 6r, 8a, 0to
Miami	(SO) Isaiah Wong	Louisville	30p, 7r, 6a, 0to

## STUFFING THE STAT SHEET

Just four Power Five players are on pace to average at least 17.0 points, 5.0 rebounds, 2.0 assists and 1.0 steal per game this season. Only two of them, including Isaiah Wong, are underclassmen (FR or SO). The full list is below.

School	(CL) Name	Averages	
Oklahoma State	(FR) Cade Cunningham	19.7p, 6.3r, 3.5a, 1.4s	
Illinois	(JR) Ayo Dosunmu	20.9p, 6.2r, 5.2a, 1.1s	
Miami	(SO) Isaiah Wong	17.1p, 5.0r, 2.3a, 1.1s	
Georgia Tech	(SR) Moses Wright	18.0p, 8.1r, 2.3a, 1.5s	

## HURRICANE HISTORY

Isaiah Wong is set to be the third Hurricane-would-be fifth occurrence-since the program 1985-86 rebirth to average at least 15.0 points, 5.0 rebounds and 2.0 assists per game, including just the second in the last 30 years. The complete list is below, with an asterisk meaning the player also averaged 17.0 points per game and a carrot indicating he averaged 1.0 steal per outing (none did both).

Season	(CL) Name	Averages
2013-14	(SR) Rion Brown <sup>^</sup>	15.5p, 5.8r, 2.3a
1988-89	(SR) Eric Brown*	24.7p, 8.0r, 2.1a
1986-87	(SO) Eric Brown <sup>^</sup>	15.9p, 5.9r, 2.3a
1985-86	(FR) Eric Brown	16.4p, 7.4r, 2.2a

NOTE: All information on this page is accurate through 3/6/21. Much of the data is via Sports-Reference.com's Play Index search tools.

## QUICK FACTS

UNIVERSITY INFORMATION	
Location	Coral Gables, Fla.
Enrollment	17,809
Founded	1925
Nickname	Hurricanes
Colors	Orange (PMS 1665), Green (PMS 3435) and White
President	Dr. Julio Frenk
Director of Athletics	Blake James
Faculty Athletics Representative	Dr. Marvin Dawkins
Conference	Atlantic Coast Conference (joined in 2004)
Arena / Capacity	Watsco Center / 7,972
Ticket Office Phone	1-800-GO-CANES
Press Row Phone	305 <b>-</b> 284-2111
Website	MiamiHurricanes.com
Mailing Address	5821 San Amaro Drive, Coral Gables, FL 33146
COACHING STAFF	
Head Coach	Jim Larrañaga (Providence, 1971)
Record at Miami	198-128, 91-90 ACC (10th season)
Career Record	668-463 (37th season)
Associate Head Coach	Chris Caputo (Westfield State [Mass.] '02, 10th season)
Assistant Coach	Bill Courtney (Bucknell '92, second season)
Assistant Coach	Adam Fisher (Penn State '06, eighth season, sixth as AC)
Director of Basketball Operations	Lamont Franklin (UNC Wilmington '97, fourth season)
Associate Director of Basketball Operation	, , , , , , , , , , , , , , , , , , , ,
Athletic Trainer	Cory Kaplan (Florida '14, second season)
Strength & Conditioning Coach	Phil Baier (Springfield [Mass.] '13, second season)

## **PROGRAM INFORMATION**

First Year of Basketball All-Time Record All-Time ACC Record NCAA Tournament Appearances Last NCAA Tournament Opponent NIT Appearances 12 (196 Last NIT Opponent		'98, '99, 2000 Loyo	26-27 (no team t , '02, '08, '13, '1 la Chicago, 201 '05, '06, '09, '11 Stanford, 2	1,070- <sup>-</sup> 134- <sup>-</sup> 6, '17, '18 8- 8 (L, 64-62, Fir	799 (.572) 159 (.457) 10 record) st Round) 12 record)
2019-20 Overall Record Home / Away / Neutral ACC Record / Finish Letter Winners Returning / Lost Starters Returning / Lost Newcomers			3 (		15-16 / 4-8 / 2-3 /3 / T-10th 10 / 2 4 / 1 e transfer)
RETURNING STARTERS	CL	POS	PPG	RPG	APG
Chris Lykes Kameron McGusty Rodney Miller Jr. Sam Waardenburg	Sr. RSr. RSr. RSr.	G G C F	16.2 12.5 7.2 5.9	2.7 4.0 5.5 6.0	3.2 1.6 0.5 1.0
LOSSES		POS	PPG	RPG	APG
Dejan "DJ" Vasiljevic (graduation) Keith Stone (graduation)		G F	13.2 4.9	4.2 4.6	1.0 0.9
RETURNING NUMBERS		AVG/NUN	1	PCT	
Points Rebounds (excludes team rebounds) Assists Blocks Steals Starts	)	34.3 11.8 5.7 0.7 2.6 69 of 160		.478 .387 .443 .220 .387 .431	
NEWCOMERS		POS	HT	WT	CL
Nysier Brooks <i>(redshirted last year)</i> Elijah Olaniyi Earl Timberlake		C G G	6-11 6-5 6-6	240 205 215	Sr. Sr. Fr.

## TERRIFIC TENURE

In his first nine seasons, Jim Larrañaga has led Miami to 20 more wins (190) than it had in any prior nine-year stretch (170 from 1958-59 to 1966-67). The six 20-win campaigns in Coach L's tenure are over half of the program's previous total (11) and match the full prior total since the rebirth (1985-86). Miami's four NCAA Tournament trips under Coach L are two shy of its previous total, including just one short of its combined total after the rebirth. The Hurricanes' six postseason trips in their first seven campaigns under Coach L match the program record for any seven-year span.

2011-12: 20-13 (9-7 ACC; T4th); NIT Second Round

2012-13: 29-7 (15-3 ACC; 1st), NCAA Tournament Sweet 16 2013-14: 17-16 (7-11 ACC; 10th), no postseason

2014-15: 25-13 (10-8 ACC; T6th), NIT Final

2015-16: 27-8 (13-5 ACC; T2nd), NCAA Tournament Sweet 16

2016-17: 21-12 (10-8; T7th), NCAA Tournament First Round

2017-18: 22-10 (11-7; T3rd), NCAA Tournament First Round 2018-19: 14-18 (5-13 ACC; T11th), no postseason

2019-20: 15-16 (7-13 ACC; T10th), postseason play canceled due to COVID-19

WINNINGEST COACHES OF ALL-TIME Minimum 10 head coaching seasons in Division I All coaches with 600+ career victories are listed; Coaches in bold are still active List includes games played through 3/6/21 Schools Rank Name Wins Mike Krzyewski Army West Point, Duke 1,168 Jim Boeheim Syracuse 979 2. 3. Jim Calhoun Northeastern, UConn, St. Joseph (CT) 916 4. Bob Knight Army West Point, Indiana, Texas Tech 902 **Roy Williams** Kansas, North Carolina 5. 901 6. **Bob Huggins** Walsh (OH), Akron, Cincinnati, Kansas St., West Virginia 899 Dean Smith North Carolina 879 7. 8. Adolph Rupp Kentucky (2x) 876 9. Jim Phelan Mount St. Mary's 830 10 Rollie Massimino Stony Brook, Villanova, UNLV, Cleveland St., Keiser (FL) 816 11 Eddie Sutton Creighton, Arkansas, Kentucky, Oklahoma St., San Francisco 806 12. Rick Byrd Maryville (TN), Lincoln Memorial, Belmont 805 13. Cliff Ellis South Alabama, Clemson, Auburn, Coastal Carolina 796 14. Lefty Driesell Davidson, Maryland, James Madison, Georgia State 786 15. Lute Olson Long Beach State, Iowa, Arizona 781 16 Lou Henson Hardin-Simmons (TX), New Mexico St. (2x), Illinois 779 17. Bo Ryan Wisconsin-Platteville, Milwaukee, Wisconsin 762 Ed Diddle 18 Western Kentucky 759 19. Northwest Missouri State, Colorado, Oklahoma State Henry Iba 755 20. John Beilein six schools 753 21 Phog Allen Baker (KS) (2x), Kansas (3x), Haskell (KS), Central Missouri 746 22. John Calipari UMass, Memphis, Kentucky 742 23. John Chaney Cheyney (PA), Temple 741 24 Norm Stewart Northern Iowa, Missouri 729 Long Beach State, UNLV, Fresno State 729 Jerry Tarkanian 26. Bill Self Oral Roberts, Tulsa, Illinois, Kansas 727 27. **Rick Barnes** George Mason, Providence, Clemson, Texas, Tennessee 725 Ray Meyer DePaul 724 Jerry Slocum 29 Nyack (NY), Geneva (PA), Gannon (PA), Youngstown St. 723 UTEP 30. Don Haskins 719 31. Larry Hunter Wittenberg, Ohio, Western Carolina 702 Marshall, Kansas State, Creighton, Oregon 32. Dana Altman 687 33. Mike Montgomery Montana, Stanford, California 677 Denny Crum 34. Louisville 675 35. Lon Kruger six schools (currently at Oklahoma) 672 Jim Larrañaga American Int'l (MA), Bowling Green, George Mason, Miami 668 36. Gary Williams American, Boston College, Ohio State, Maryland 668 38 John Wooden Indiana State, UCLA 664 Kelvin Sampson Montana Tech, Washington St. Oklahoma, Indiana, Houston 659 39. 40. Ralph Miller Wichita State, Iowa, Oregon State 657 41. **Rick Pitino** six schools (currently at lona) 655 Tom Penders seven schools 42. 649 43 Gene Bartow six schools 647 44. Tom Izzo **Michigan State** 642 45. 641 Greg Kampe Oakland Billy Tubbs Southwestern (TX), Lamar (2x), Oklahoma, TCU 641 Bethel (IN), Indiana-South Bend, Valparaiso 640 47 Homer Drew 48 Marv Harshman Pacific Lutheran (WA), Washington St., Washington 637 Florida State, Georgia, Jacksonville 49 633 Hugh Durham 50. seven schools (currently at High Point) **Tubby Smith** 631 51. Norm Sloan Presbyterian, The Citadel, Florida (2x), NC State 624 Mark Few 52. 623 Gonzaga 53. Steve Alford six schools (currently at Nevada) 621 54. Stew Morrill Montana, Colorado State, Utah State 620 55 Ben Braun Siena Heights (MI), Eastern Michigan, California, Rice 615 56. Jay Wright Hofstra, Villanova 610 57. **Bob McKillop** 

## ATHLETICS COMMUNICATIONS

Southern Indiana, Milwaukee, Tennessee, Auburn 600

607

11

Davidson

58.

Bruce Pearl

Associate Director of Communications (MBB Primar	y) Alex Schwartz
Phone	C: 609-802-3674 / O: 305-284-3249
Email	alexschwartz@miami.edu
Twitter	@AlexJSchwartz
Communications Assistant (MBB Co-Secondary)	Ashleigh Young
Phone / Email	C: 786-423-1320 / ashleigh.young@miami.edu
Communications Assistant (MBB Co-Secondary)	Kevin Ivany
Phone / Email	C: 305-389-6612 / ksi9@miami.edu
Twitter	@CanesHoops   @MiamiHurricanes
Instagram	@CanesHoops   @Miami Hurricanes
Facebook	/CanesHoops   /MiamiHurricanes
Coach Larrañaga & Blake James Twitter	@CanesCoachL   @CanesAllAccess



# HEAD COACH JIM LARRAÑAGA

10th Season At Miami | 37th Season Overall

## Alma Mater: Providence, 1971 | Hometown: Bronx, N.Y.

#### LARRAÑAGA'S CAREER

1971-76	Davidson Assistant Coach
1976-77	Geronemo BC Player/Coach
1977-79	American Int'l Head Coach
1979-86	Virginia Assistant Coach
1986-97	Bowling Green Head Coach
1997-2011	George Mason Head Coach
2011-pres.	Miami Head Coach

#### **EDUCATION**

Archbishop Molloy High School, 1967 Providence College, 1971 (B.A. Economics)

#### **NCAA APPEARANCES**

1999 - George Mason - First Round
2001 - George Mason - First Round
2006 - George Mason - Final Four
2008 - George Mason - First Round
2011 - George Mason - Second Round
2013 - Miami - Sweet 16
2016 - Miami - Sweet 16
2017 - Miami - First Round
2018 - Miami - First Round

#### NIT APPEARANCES

1990 - Bowling Green - First Round 1991 - Bowling Green - First Round 1997 - Bowling Green - First Round 2002 - George Mason - Opening Round 2004 - George Mason - Round of 16 2009 - George Mason - First Round 2012 - Miami - Round of 16 2015 - Miami - Final

#### **CIT APPEARANCES**

2010 - George Mason - First Round

#### **PLAYING CAREER**

Archbishop Molloy High School, 1963-67 Providence College, 1968-71 1971 NBA Draft sixth-round pick (Detroit) Geronemo BC (Belgium), 1976-77

#### NATIONAL COACHING HONORS

Associated Press - 2013 Naismith - 2013 Rupp - 2013 USBWA Henry Iba - 2013 Clair Bee - 2006

#### **REGION COACHING HONORS**

USBWA District IV - 2016, 2013 (2x) NABC All-District II - 2013

#### **CONFERENCE COACHING HONORS**

ACC - 2016, 2013 (2x) CAA - 2011, 1999 (2x) MAC - 1997

#### TEAM SUCCESS

12

18 postseason appearances (six at Miami) Nine NCAA Tournament beths (four at Miami) Eight NIT appearances (two at Miami) 12 20-win campaigns (six at Miami) 21 10-win conference seasons (six at Miami) In his nine seasons at the University of Miami, head coach Jim Larrañaga has led the Hurricanes to four NCAA Tournament appearances, including two trips to the Sweet 16, and won the 2013 ACC regular-season and tournament titles. He has been named the Associated Press, Naismith, USBWA and Henry Iba National Coach of the Year, twice was both the ACC and USBWA District Coach of the Year and was the 2013 NABC District Coach of the Year.

#### LARRAÑAGA'S CAREER RECORDS School Years Overall Conf

School	Years	Overall	Conf.
American International	1977-79 (2)	27-26	n/a
Bowling Green	1986-97 (11)	170-144	101-85
George Mason	1997-2011 (14)	273-164	165-79
Miami	2011-pres. (10)	198-129	91-90
Overall	37	668-463	357-254

Larrañaga has posted three 25-win seasons at UM – the only Miami coach to do so – and five in his career. He also has recorded six 20-win campaigns at Miami and 12 in his career. In conference action, the Canes have won nine or more league games in six of eight seasons, while prior to Larrañaga's arrival, Miami had never won more than eight ACC games in a season. Larrañaga has helped the Canes to 18 postseason victories, including four in the NCAA Tournament (three appearances), nine in the ACC Tournament (eight) and five in the NIT (two).

During Coach L's nine seasons, the Hurricanes have the fifth-most total victories (190) of any team in the ACC for that full stretch. In addition, Miami has the fourth-most road victories and is tied for the fourth-most wins away from home of any such program. In ACC play only, the Hurricanes own the fifth-most victories (87) and fifth-most road triumphs (33) during that nine-year span.

Miami has seen unprecedented fan interest in the program under Larrañaga. For the third straight season in 2017-18, Miami sold out its season-ticket allotment at the Watsco Center. The 2015-16 season marked the first time in Miami Hurricanes' history that any team sold out of season tickets.

Miami played in its fourth NCAA Tournament in the past six years in 2017-18, claiming a No. 6 seed in the South Region. The Hurricanes tied for third in the ACC and finished the season with a 22-10 mark, including an 11-7 record in conference play. The Canes were nationally ranked for 15 weeks, reaching as high as No. 6 in the polls.

Freshman Lonnie Walker IV was named Honorable Mention All-ACC, becoming the first freshman all-conference honoree in program history. He also was named to the ACC All-Freshman Team. Miami earned road wins over then-No. 12 Minnesota and then-No. 9 North Carolina, the fourth straight year and the sixth time in Larrañaga's seven seasons that the Canes defeated two or more top-15 teams.

The 2015-16 Hurricanes played their way into the NCAA Tournament's Sweet 16 for the second time in four seasons, and just the third time in school history.

In 2012-13, Larrañaga helped Miami to a No. 2 national ranking by both the AP and USA TODAY and a No. 2 seed in the NCAA tournament. At the time, he was the 10th coach in the last 10 years to lead two top-10 programs, as Miami was No. 2 on Feb. 18, 2013, and George Mason was No. 8 in the final Top 25 poll in 2006.

Individually, Shane Larkin earned the ACC Player of the Year and Lute Olson National Player of the Year awards, as well as All-American status and finalist nods for the Bob Cousy, John Wooden and James Naismith player of the year honors before declaring early for the 2013 NBA Draft. Larkin was also the ACC Tournament MVP, on the ACC All-Defensive Team and a Defensive All-American. Durand Scott was the ACC Defensive Player of the Year.

Larrañaga came to Miami after serving as the head coach at George Mason for 14 seasons. He guided the program to five NCAA Tournament appearances (1999, 2001, 2006, 2008, 2011), including an unprecedented run to the 2006 Final Four that captured the nation's attention, as the Patriots defeated Michigan State, North Carolina, Wichita State and UConn along the way. Following

#### WINNINGEST ACTIVE COACHES AT DIVISION I SCHOOLS (600+ VICTORIES)

Rank	Name	School	Wins
1.	Mike Krzyzewski	Duke	1,168
2.	Jim Boeheim	Syracuse	979
3.	Roy Williams	North Carolina	901
4.	Bob Huggins	West Virginia	899
5.	Cliff Ellis	Coastal Carolina	796
6.	John Calipari	Kentucky	742
7.	Bill Self	Kansas	727
8.	Rick Barnes	Tennessee	725
9.	Dana Altman	Oregon	687
10.	Lon Kruger	Oklahoma	672
11.	Jim Larrañaga	Miami	668
12.	Kelvin Sampson	Houston	659
13.	Rick Pitino	lona	655
14.	Tom Izzo	Michigan State	642
15.	Greg Kampe	Oakland	641
16.	Tubby Smith	High Point	631
17.	Mark Few	Gonzaga	623
18.	Steve Alford	Nevada	621
19.	Jay Wright	Villanova	610
20.	Bob McKillop	Davidson	607
21.	Brue Pearl	Auburn	600
List inclu	ides games played th	rough 3/6/21	

that run, Larrañaga was selected the 2006 Clair Bee National Coach of the Year.

Larrañaga built the George Mason program into a perennial contender in the highlyregarded Colonial Athletic Association, winning more games than any other coach in program and conference history (273) en route to three conference titles (1999, 2001, 2008).

In 2006, Larrañaga became the first coach at a mid-major school to take his team to the Final Four in 27 years and earned the CAA's first NCAA tournament at-large berth in 20 years. Along the way, he led Mason to a school record in wins, its first-ever national ranking, its first-ever appearance in the Top 10 and its first wins over Top 10 teams.

Larrañaga served as the head coach at Bowling Green for 11 seasons (1986-1997) and at Division II American International for two seasons (1977-79).

At Bowling Green, he made an immediate impact in his first season. In 1986-87, the Falcons were the nation's most improved team under a first-year head coach that took over a program with a losing record, posting a 15-14 record for an eight-game improvement over the previous season. Larrañaga went on to record a 170-144 mark in 11 years at Bowling Green, earning 1997 Mid-American Conference Coach of the Year honors after leading Bowling Green to a 22-10 record, a conference regular season co-championship and a berth in the NIT. The 22 victories were the most by a Bowling Green team in 47 years and the 13 conference wins were the second- highest total in BGSU history.

Larrañaga's 170 victories at Bowling Green ranked second all-time on the Falcons' coaching list and he was only the second coach to record consecutive postseason appearances. Larrañaga led his squad to NIT berths in 1990 (18-11) and again in 1991 (17-13), the first time the Falcons enjoyed back-to-back postseason appearances since the early '60s. Bowling Green won better than 60 percent of its games in Larrañaga's last four years, recording a 70-44 mark during that stretch. The Falcons finished fourth or better in the MAC in five of Larrañaga's 11 seasons and he is among the winningest coaches in MAC history.

Larrañaga received his first head coaching position in 1977 when he was named to the post at American International, a Division II program in Springfield, Mass. Taking over a team that had suffered through five consecutive losing seasons prior to his arrival, Larrañaga turned AIC into a winning program in his first year and compiled a 28-25 mark in two seasons.

Larrañaga's first coaching opportunity came at Davidson College from 1971-76, serving as an assistant coach to Terry Holland. Davidson captured three Southern Conference regular-season championships and an NIT berth in his five years there, and he compiled a 47-12 record doubling as the freshman team coach. In 1976, he left Davidson and spent one season as player-coach for the Geronemo Basketball Club in Belgium.

After his two-year stint at American International, Larrañaga was reunited with Holland at the University of Virginia in April 1979. An assistant coach under Holland at UVA for seven seasons from 1979-86, he helped the Cavaliers reach the NCAA Final Four on

two occasions (1981 and 1984), finish in the top five of the AP and UPI polls and average more than 24 victories per season. The Cavaliers were 169-62, won three regular-season Atlantic Coast Conference championships and

NBA PLAYERS/DRAFTE	
Name	School
Lance Blanks	Virginia
Frank Booker	Bowling Green
Bruce Brown Jr.	Miami
Rick Carlisle	Virginia
Antonio Daniels	Bowling Green
Dewan Hernandez	Miami
DeQuan Jones	Miami
Jeff Jones	Virginia
Andrew Kennedy	Virginia
Jeff Lamp	Virginia
Shane Larkin	Miami
Lewis Latimore	Virginia
Sheldon Mac	Miami
Trey McKinney Jones	Miami
Jason Miskiri	George Mason
Olden Polynice	Virginia
Lee Raker	Virginia
Davon Reed	Miami
Ralph Sampson	Virginia
Tom Sheehey	Virginia
Clinton Venable	Bowling Green
Lonnie Walker IV	Miami
Othell Wilson	Virginia

made four NCAA Tournament appearances in that span. Virginia also made a pair of NIT appearances, winning the NIT Championship in 1980. Larrañaga was on the staff during the careers of three-time National Player of the Year Ralph Sampson and NBA first-round draft choice Olden Polynice.

A 1971 graduate of Providence College with a degree in economics, Larrañaga was a four-year letterman for the Friars. As the team captain in his senior season, he led Providence to a 20-8 record and an NIT appearance. He graduated as the school's fifth all-time leading scorer with 1,258 points and was selected in the sixth round of the draft by the Detroit Pistons of the National Basketball Association. He was the team's top scorer as a sophomore and junior and was named New England's Division I Sophomore of the Year in 1969. He was inducted into the Providence College Hall of Fame in 1991.

Larrañaga and his wife, Liz, have two sons and four grandchildren. Their son, Jay, played for his father at Bowling Green, was the head coach of the NBDL's Erie Bayhawks and is now an assistant coach with the Boston Celtics. Jon was a member of his father's George Mason teams from 1999-2003, earning first team Academic All-America honors for NCAA Division I-AAA schools.

LARRAÑ	NAGA YEAR				
Veen	Cabaal	Overall W-L	Conf.	Fisial	Post-
Year 1977-78	School American Int'l	14-13	W-L	Finish	Season
1977-78	American Int'l	13-13			
1976-79	Bowling Green	15-13	10-6	3	
1987-88	Bowling Green	12-16	7-9	t-5	
1988-89	Bowling Green	13-15	6-10	t-6	
1989-90	Bowling Green	18-11	9-7	t-3	NIT 0-1
1990-91	Bowling Green	17-13	9-7	t-4	NIT 0-1
<u>1991-92</u>	Bowling Green	14-15	8-8	5	
1992-93	Bowling Green	11-16	8-10	t-6	
1993-94	Bowling Green	18-10	12-6	t-2	
1994-95	Bowling Green	16-11	10-8	t-5	
1995-96	Bowling Green	14-13	9-9	t-6	
1996-97	Bowling Green	22-10	13-5	t-1	NIT 0-1
1997-98	George Mason	9-18	6-10	6	
1998-99	George Mason	19-11	13-3	1	NCAA 0-1
1999-2000	George Mason	19-11	12-4	t-1	
2000-01	George Mason	18-12	11-5	3	NCAA 0-1
2001-02	George Mason	19-10	13-5	2	NIT 0-1
2002-03	George Mason	16-12	11-7	4	
2003-04	George Mason	23-10	12-6	3	NIT 2-1
2004-05	George Mason	16-13	10-8	6	
2005-06	George Mason	27-8	15-3	t-1	NCAA 4-1
2006-07	George Mason	18-15	9-9	5	
2007-08	George Mason	23-11	12-6	2	NCAA 0-1
2008-09	George Mason	22-11	13-5	2	NIT 0-1
2009-10	George Mason	17-15	12-6	4	CIT 0-1
2010-11	George Mason	27-7	16-2	1	NCAA 1-1
2011-12	Miami	20-13	9-7	t-4	NIT 1-1
2012-13	Miami	29-7	15-3	1	NCAA 2-1
2013-14	Miami	17-16	7-11	10	
2014-15	Miami	25-13	10-8	t-6	NIT 4-1
2015-16	Miami	27-8	13-5	t-2	NCAA 2-1
2016-17	Miami	21-12	10-8	t-7	NCAA 0-1
2017-18	Miami	22-10	11-7	t-3	NCAA 0-1
2018-19	Miami	14-18	5-13	t-11	
2019-20	Miami	15-16	7-13	t-10	n/a (COVID)
2020-21	Miami	8-16	4-15		
	Overall	668-463	357-2	54	16-18

## STUDENT-ATHLETE HONORS

One All-American One USBWA District IV selection One Basketball Times All-District honoree One ACC Player of the Year One ACC Defensive Player of the Year One ACC Skip Prosser Award winner One ACC Tournament MVP Two ACC All-Rookie Team selections Three NABC Honors Court designees Four Preseason All-ACC Team choices Five ACC All-Defensive Team honorees Five ACC Rookies of the Week Six ACC All-Tournament picks Seven ACC Players of the Week Eight NBA players (five drafted) 15 All-ACC Team selections

#### PRIOR TO MIAMI

Two All-Americans Two MAC Freshman of the Year honorees Three Dean Ehlers Award winners Four MAC All-Freshman Team picks Eight CAA All-Rookie Team choices Nine CAA All-Defensive Team picks 12 All-MAC Team selections 28 All-CAA Team designees



# HARLOND BEVERLY



SOPHOMORE | GUARD | 6-5 | 185

2020-21

Opposition North Florida

Jacksonville at Virginia Tech Clemson

North Carolina at NC State

at Boston College Louisville at Syracuse

Notre Dame at Florida State at Wake Forest

at Wake Forest Duke Virginia Tech at North Carolina at Notre Dame

Georgia Tech Florida State

at Clemson

at Virginia Boston College

vs. Pittsburgh

N

Purdue FGCU Pittsburgh

## Detroit, Mich. | Montverde Academy (Fla.)

- 20-Point Games: One (none in 2020-21)

- 10-Point Games: 13 (four in 2020-21)

- Five-Assist Games: Eight (four in 2020-21) - Double-Doubles: One (one in 2020-21)

- Size, skill and versatility give Miami the flexibility to play him at multiple positions on both offense and defense

- Brings experience and a genuine, youthful enthusiam to the team; fun for everyone to be around and play basketball with

- Logged 20 points on 7-of-12 shooting in 40 minutes of action against NC State (2/5/20), becoming the first Miami freshman to tally 20 points in a game since 1/27/18 when Lonnie Walker IV had 23 versus Florida State

- Became the fifth Miami true freshmen-then-11th total showing-with a 20-point game in the program's ACC era (2004-05 to present), joining Lonnie Walker IV (three), Bruce Brown, Jr., (three), Durand Scott (three) and Dwayne Collins (one)

- In the 2020-21 season opener against North Florida (11/29/20), logged the first double-double of his career, totaling 11 points to go along with a career- and gamehigh 11 rebounds

- Started against Purdue (12/8/20) in place of the injured Chris Lykes and stuffed the stat sheet with nine points, nine rebounds, a career-high-tying six assists, a careerbest four steals and a career-high-tying two blocks in Miami's comeback victory

- Grabbed eight-plus rebounds in four of the first seven games of 2020-21, including

each of the first three, after posting a high of seven in 2019-20

- Connected on multiple 3-pointers in consecutive ACC games, at No. 24/RV Virginia Tech (12/29/20) and against Clemson (1/2/21), after making one or zero in each of the first 21 league games of his career

- Dished out a career-high nine assists at Wake Forest (1/30/21), good for the top mark by a Hurricane since Chris Lykes logged the same amount on 3/8/19 at Virginia Tech

- After appearing in the first 50 games of his college career, announced on 2/20/21 as out indefinitely due to a lingering back injury and then, on 2/27/21, ruled out for the remainder of the season

As a Freshman (2019-20): One of three Hurricanes to play in all 31 games, earning five starts ... Averaged 7.2 points, 2.3 rebounds and 2.3 assists, second on the team, across 19.9 minutes per game ... Seventh of eight Miami freshmen (six true) with a 20-point game in the ACC era, including the first since Lonnie Walker IV on 1/27/18 ... Tied for the fifth-most minutes (40) in a contest by a Miami freshman in the ACC era ... First Miami freshman with a five-assist game since Chris Lykes on 1/31/18 ... Amassed three of the team's six, six-assist games and tied for the second-most made free throws (eight) in a contest by a Hurricane ... Logged double-digit points nine times, five-plus rebounds in three appearances and multiple steals on five occasions, while playing 30-plus minutes in four affairs ... Led Miami with four five-assist performances and with 71 total assists ... Paced the Hurricanes twice each in scoring and rebounding ... Scored nine points against fifth-ranked Louisville (11/5) in his college debut ... Notched 14 points and four assists versus Florida Atlantic (11/8), finishing 6-of-9 from the floor and 2-of-3 beyond the arc ... Posted 15 points on 6-of-11 shooting, adding four assists, in his first road game, a win at UCF (11/12) ... Notched 10 points and went 2-of-4 from deep against Quinnipiac (11/16) ... Scored 12 points and went 6-of-8 at the line versus Alabama A&M (12/14) ... Dished out a season-best six assists versus Coppin State (12/21) ... Limited to three minutes at No. 13/11 Louisville (1/7) due to upper back spasms ... Posted five assists and a season-high two blocks against Pittsburgh (1/12) ... Scored nine points in 35 minutes in his first start, a road affair at North Carolina (1/25) ... Tallied 13 points, including six in the final 42 seconds, plus tied season highs in both assists (six) and steals (three), against Virginia Tech (1/28) in his first home start ... Logged 11 points and five boards in 35 minutes at Pittsburgh (2/2) ... Scored a season-high 20 points against NC State (2/5), finishing 7-of-12 from the floor and 5-of-6 at the line while playing all 40 minutes, also setting season bests in made field goals and minutes ... Scored 14 points at eighth-ranked Florida State (2/8), setting season highs in free throws made (eight) and attempted (10) ... Stuffed the stat sheet with nine points, a season-high seven rebounds, a season-high-tying six assists and two steals against

Þ	_		2019-20	_	_		
1	<u>R</u> 11	<u>A</u> 2	Opposition Louisville	P 9	<u>R</u>	<u>A</u> 2	
		2		9 14		2	
5	8		Florida Atlantic		3		
9	9	6	at UCF	15	1	4	
9	5 4	4	Quinnipiac	10	3	3 1	
9 5		3	vs. Missouri State	6	1	1	
	4	3	vs. Florida	2	2		
4	9	6	vs. UConn	7	3	3	
0	3	3	at Illinois	2	0	0	
9	2	2	Alabama A&M	12	4	3	
6	4	3	vs. Temple	6	0	1	
0	5	2	Coppin State	3	4	6	
5	4	2	at Clemson	3	3	1	
3 D	3	3	Duke	6	1	1	
	1	2	at Louisville	2	0	0	
5	3	0	Pittsburgh	6	1	5	
4	3	9	at NC State	6	0	0	
В	4	2	Florida State	8	3	3	
4	1	1	at Duke	0	2	3	
	PLAY		at North Carolina	9	3	2	
2	3	3	Virginia Tech	13	4	6	
-	-	-	at Pittsburgh	11	5	2	
-	-	-	NC State	20	3	3	
-	-	-	at Florida State	14	2	1	
-	-	-	Boston College	9	7	6	
-	-	-	Wake Forest	2	2	3	
-	-	-	at Virginia Tech	0	1	2	
			at Notre Dame	12	6	3	
			at Georgia Tech	6	1	0	
			Virginia	6	2	1	
			Syracuse	6	2	1	
			vs. Clemson	0	1	0	

Season: 14, at virginia tech, 12/29/20
ACC: 20, vs. NC State, 2/5/20
Rebounds
Career: 11, vs. North Florida, 11/29/20
Season: 11, vs. North Florida, 11/29/20
ACC: 9, at Virginia Tech, 12/29/20
Assists
Career: 9, at Wake Forest, 1/30/21
Season: 9, at Wake Forest, 1/30/21
ACC: 9, at Wake Forest, 1/30/21
ACC. 9, at wake Folest, 1/30/21
Steals
Career: 4, vs. Purdue, 12/8/20
Season: 4, vs. Purdue, 12/8/20
ACC: 3*, vs. Virginia Tech, 1/28/20
Blocked Shots
Career: 2*, at Notre Dame, 2/14/21
Career: 2*, at Notre Dame, 2/14/21 Season: 2*, at Notre Dame, 2/14/21
ACC: 2*, at Notre Dame, 2/14/21
Field Goals Made
Career: 7, vs. NC State, 2/5/20
Season: 6, at Virginia Tech, 12/29/20
ACC: 7, vs. NC State, 2/5/20
Field Goal Attempts
Career: 14, vs. North Carolina, 1/5/21
Season: 14, vs. North Carolina, 1/5/21
ACC: 14, vs. North Carolina, 1/5/21
3-Point Field Goals Made
Career: 2* vs Clemson 1/2/21
Career: 2*, vs. Clemson, 1/2/21 Season: 2*, vs. Clemson, 1/2/21
Season: 2*, vs. Clemson, 1/2/21 ACC: 2*, vs. Clemson, 1/2/21
ACC: 2*, vs. Clemson, 1/2/21
3-Point Field Goal Attempts
Career: 7, at Pittsburgh, 2/2/20
Season: 5*, vs. Jacksonville, 12/19/20
ACC: 7, at Pittsburgh, 2/2/20
Free Throws Made
Career: 8, at Florida State, 2/8/20
Season: 5, vs. Stetson, 12/4/20
ACC: 8, at Florida State, 2/8/20
Free Throw Attempts
Career: 10, at Florida State, 2/8/20
Season: 9, vs. North Florida, 11/29/20
ACC: 10, at Florida State, 2/8/20
Minutes
Career: 40, vs. NC State, 2/5/20
Season: 39, vs. FGCU, 12/12/20
AUG. 40, VS. ING State, 2/0/20
ACC: 40, vs. NC State, 2/5/20

**BEVERLY CAREER / SEASON HIGHS** 

20, vs. NC State, 2/5/20

Season: 14, at Virginia Tech, 12/29/20

Points

Career:

\* Recorded more than once with most recent listed

Boston College (2/12), while making all of his shots from the field and the line ... Compiled 12 points on 6-of-12 shooting and a co-season-high six steals at Notre Dame (2/23).

High School: Graduated from Montverde Academy (Fla.) ... Consensus four-star recruit ... Tabbed as the No. 42 prospect nationally by Rivals, including ninth among shooting guards ... Ranked No. 69 in the country by 247Sports and No. 55 by ESPN ... Averaged 14.0 points per game in his lone year at Montverde, aiding the team to a 22-3 record and a No. 4 spot in the USA TODAY Super 25 Expert Rankings ... Scored a team-high 23 points in the GEICO Nationals semifinals against national champion IMG Academy ... Led Southfield Christian (Mich.) to the Class D state championship during his junior season, tallying 23 points, seven rebounds, four assists, eight blocks and six steals in the title game ... Earned Associated Press Class D Player of the Year honors after averaging 16 points, six rebounds, six assists and three steals per game ... Helped his team to the Class D semifinals as a sophomore ... Attended University of Detroit Jesuit as a freshman and scored 51 points in a junior varsity game ... Former Montverde basketball players include Precious Achiuwa, RJ Barrett, Jordan Caroline, Joel Embiid, Dakari Johnson, Luc Richard Mbah a Moute, D'Angelo Russell and Ben Simmons ... Roommate of Achiuwa, now with the Miami Heat, during their year together at Montverde.

Personal: Full name is Harlond Terrill Beverly ... Goes by "H" ... Born May 31, 2001 ... Parents are Clayton and Rebecca Holmes ... Father works for an energy company and mother works in a senior citizen community ... Has a younger sister, Madison ... First cousin once removed is Jon Berti of the Miami Marlins ... Major is undecided ... Favorite athlete is CJ McCollum ... Best sports memory is playing in the 2019 GEICO Nationals ... Committed to Miami over Georgia, Indiana, Kansas and Michigan State.

CAREER	STAT	ISTIC	cs		Total			3-Po	int		Free	Throws	5		Rebo	ounds							Sco	ring	
Year	GP	GS	Min	Avg	FG	FGA	Pct	FG	FGA	Pct	FT	FTA	Pct	Off	Def	Tot	Avg	PF	FO	Ast	ΤO	Blk	Stl	Pts	Avg
2019-20	31	5	617	19.9	85	210	.405	14	64	.219	40	54	.741	11	60	71	2.3	48	0	71	69	6	21	224	7.2
2020-21	19	15	545	28.7	51	154	.331	7	47	.149	19	47	.404	6	80	86	4.5	32	0	62	52	6	29	128	6.7
TOTAL	50	20	1162	23.2	136	364	.374	21	111	.189	59	101	.584	17	140	157	3.1	80	0	133	121	12	50	352	7.0



# Nysier Brooks

2018-19 (at Cincinna



REDSHIRT SENIOR | CENTER | 7-0 | 245

## Philadelphia, Pa. | Cincinnati | Advanced Prep International (Texas)

2017-18 (at Cincir

2016-17 (at Cincinnati)

vs. UCLA

4 0

20-Point Games: One (one in 2020-21)
10-Point Games: 21 (seven in 2020-21)
10-Rebound Games: 10 (four in 2020-21)
Double-Doubles: Five (two in 2020-21)

- Even as big and strong as he is, his best attributes are his communication skills and ability to make his teammates/team better

- Uses his own energy

to raise the energy level of the entire team, especially on defense

2020-21

15

11 6

4 12

NOT PLAYED 5 10 0 12 2 4

6

4

Opposition North Florida Stetson

Purdue

FGCU

Pittsburgh

Jacksonville at Virginia Tech

at NC State

at Syracuse Notre Dame

at Florida State at Wake Forest

/irginia Tech

Georgia Tech Florida State

Boston College

vs. Pittsburg

at Virginia

t North Carolina t Notre Dame

at Boston Colleg

- Team co-captain is expected to help elevate Miami on a national level
- Helped Cincinnati to an 89-18 (46-8 AAC)

	Ohio State	7	6	0		Savannah State	3	7	0	Brown
	North Carolina Central	5	7	1		Western Carolina	4	8	2	Albany
	Milwaukee	12	10	0		Coppin State	2	2	1	vs. Rhode Island
	Western Michigan	15	10	1		vs. Buffalo	2	2	0	vs. Penn State
	vs. George Mason	3	3	0		vs. Richmond	2	1	0	Samford
	vs. Ole Miss	4		1		vs. Wyoming	2	2	0	Lipscomb
	Arkansas-Pine Bluff	6	3	0		Alabama State	9	1	0	at Iowa State
	at UNLV	9	4	0		at Xavier	0	0	0	Bowling Green
	Northern Kentucky	10	2	0		vs. Florida	2	2	0	at Butler
	Xavier	4	4	0		Mississippi State	0	1	0	Texas Southern
	at Mississippi State	9		0		at UCLA	2	1	0	Farleigh Dickinson
	UCLA	14	6	3		Arkansas-Pine Bluff	7	1	0	Marshall
	South Carolina State	17	8	0		Cleveland State	8	2	1	at Temple
	Tulane	0	2	1		Memphis	6	3	0	Tulane
	at East Carolina	15	5	0		at Temple	2	7	0	at Houston
	at Tulsa	2	4	1		SMU	0	2	0	SMU
	UConn	17	6	1		at USF	6	2	0	at East Carolina
	USF	10		1		at UCF	2	0	0	Temple
	at Wichita State	8	10	0		East Carolina	8	5	1	at Tulane
	Tulsa	8	7	0		Temple	0	2	0	Xavier
	at Temple	2	6	0		at Memphis	0	2	0	USF
	SMU	10	5	1		Houston	6	0	0	at Tulsa
	at Memphis	0	5	1		at UConn	0	0	0	UConn
	at Houston	7	10	0		UCF	3	6	0	UCF
	Wichita State	3	6	0		at SMU	4	5	1	at SMU
	UCF	9	7	0		at Houston	0	5	0	at USF
	at UConn	4		0		Wichita State	0	0	0	Tulsa
·	at SMU	8	12	0		UConn	2	3	1	Memphis
	Memphis	13	12	0		Tulsa	0	0	0	at UCF
	at UCF	2	3	0		at Tulane	4	3	0	Houston
	Houston	16	6	1		at Wichita State	0	3	0	at UConn
	vs. SMU	7	8	1		vs. SMU	6	1	0	vs. Tulsa
	vs. Wichita State	13	9	0		vs. Memphis	0	0	0	at UConn
	vs. Houston	2	7	0		vs. Houston	0	1	0	vs. SMU
	vs. Iowa	11	5	0		vs. Georgia State	0	1	1	vs. Kansas State

vs. Nevada

record, three NCAA Tournament berths (two wins), two AAC Tournament titles and one AAC regular season crown in his three seasons there

- Logged the fourth double-double of his career in his fourth game as a Hurricane, notching 13 points and a career-high 15 rebounds against FGCU (12/12)

- First Hurricane to grab 15-plus boards in a game since Keith Stone (18) on 2/19/20 at Virginia Tech (3OT) and first to do so in a regulation affair since Ebuka Izundu (19) on 11/13/18 against Stephen F. Austin

 Pulled down 10 rebounds in the first half of Miami's win over No. 16/18 Louisville (1/16/21), the most by a Hurricane in a frame since Ebuka Izundu had 11 before the break on 11/13/18 versus Stephen F. Austin
 After starting his opening 15 games as a Hurricane, came off the bench at Wake Forest (1/30/21), marking

his first non-start since 3/18/18, while at Cincinnati, against Nevada in the NCAA Tournament - Recorded a career-high-tying three assists in Miami's victory over Duke (2/1/21), marking just the second time he reached the mark, along with a game on 12/20/18 against UCLA while playing for Cincinnati

- Played a career-high 39 minutes against No. 16 Virginia Tech (2/6/21) and finished with a 10-point, 12-rebound double-double, good for his most boards in an ACC outing

- Set a career highs in assists (four), free throws made (eight) and free throws attempted (10) in Miami's game against Georgia Tech (2/20/21)

- Tallied 16 first-half points on Senior Night against Boston College (3/5/21), finishing the game with 21 points on 8-of-11 shooting, setting career bests in both points and made field goals, while also logging a season-best three blocked shots

- One of three ACC players named a candidate for the 2020-21 Senior CLASS Award, alongside Virginia Tech's Wabissa Bede and North Carolina's Garrison Brooks

### As a Redshirt Senior (2020-21): Senior CLASS Award candidate

### As a Senior (2019-20): NABC Honors Court

Transferred from the University of Cincinnati ... Sat out season in accordance with NCAA rules.

As a Junior at Cincinnati (2018-19): Started all 35 games, averaging 8.1 points, 6.3 rebounds and 1.5 blocks in 22.9 minutes ... Ranked among the AAC leaders in blocks (third at 1.5), offensive rebounds (fourth at 2.7) and rebounds (No. 11 at 6.3) ... Posted three double-doubles ... Led

Points	three years at University of Cincinnati
Career:	21, vs. Boston College, 3/5/21
Season:	21, vs. Boston College, 3/5/21
ACC:	21, vs. Boston College, 3/5/21
Reboun	
Career:	15, vs. FGCU, 12/12/20
Season:	15, vs. FGCU, 12/12/20
ACC:	12, vs. Virginia Tech, 2/6/21
Assists	
Career:	4, vs. Georgia Tech, 2/20/21
Season:	4, vs. Georgia Tech, 2/20/21
ACC:	4, vs. Georgia Tech, 2/20/21
Steals	· • •
Career:	3, at Tulsa, 1/10/19
Season:	
ACC:	2, vs. North Carolina, 1/5/21
Blocked	Shots
Career:	5, vs. Wichita State, 2/17/19
Season:	3, vs. Boston College, 3/5/21
ACC:	3, vs. Boston College, 3/5/21
Field Go	als Made
Career:	8, vs. Boston College, 3/5/21
Season:	8, vs. Boston College, 3/5/21
ACC:	8, vs. Boston College, 3/5/21
Field Go	al Attempts
Career:	12, at SMU, 2/27/19
Season:	11. vs. Boston College, 3/5/21
ACC:	11, vs. Boston College, 3/5/21
3-Point	Field Goals Made
Career:	N/A
Season:	
ACC:	N/A
3-Point	Field Goal Attempts
Career:	1*, at Virginia, 3/1/21 1*, at Virginia, 3/1/21
Season:	1*, at Virginia, 3/1/21
ACC:	1*, at Virginia, 3/1/21
Free Thi	rows Made
Career:	8, vs. Georgia Tech, 2/20/21
Season:	8, vs. Georgia Tech, 2/20/21
ACC:	8, vs. Georgia Tech, 2/20/21
	row Attempts
Career:	10, vs. Georgia Tech, 2/20/21
	10, vs. Georgia Tech, 2/20/21
ACC:	10, vs. Georgia Tech, 2/20/21
Minutes	
Career:	39, vs. Virginia Tech, 2/6/21
Season:	39, vs. Virginia Tech, 2/6/21
ACC:	39, vs. Virginia Tech, 2/6/21
* Recorde	d more than once with most recent listed

BROOKS CAREER / SEASON HIGHS

## Nysier Brooks



the Bearcats in rebounds in 15 games ... Recorded at least two blocks in 17 games ... Scored 17 points on 5-of-8 shooting from the field and 7-of-8 shooting from the free throw line with eight rebounds against South Carolina State (12/22) ... Matched a career high, scoring 17 points on 6-of-8 shooting against UConn (1/12) ... Matched a career high with five blocks against Wichita State (2/17) ... Grabbed a career-high 12 rebounds against SMU (2/27) and Memphis (3/2) ... Tallied 16 points on 6-of-8 shooting with six rebounds and two blocks against Houston (3/10) ... Scored a team-high 13 points to go with a game-high nine rebounds against Wichita State (3/16) in the semifinals of the AAC Tournament ... Aided the Bearcats to a 28-7 (14-4 AAC) finish, including winning the AAC Tournament and reaching the NCAA Tournament.

As a Sophomore at Cincinnati (2017-18): Started two of 35 games played, averaging 2.6 points, 2.3 rebounds and 0.6 blocks in 9.7 minutes ... Pulled down three or more rebounds in 11 games ... Recorded at least one block in 10 conference games ... Blocked two shots each at No. 21 Xavier (12/2), at USF (1/13) and at Wichita State (3/4) ... Scored a season-high nine points on 3-of-3 shooting from the field in 13 minutes against Alabama State (11/27) ... Netted eight points on 4-of-5 shooting with two rebounds, a block and a steal in 12 minutes against Cleveland State (12/21) ... Tallied eight points with five rebounds in 11 minutes against ECU (1/20) ... Made his first collegiate start, pulling down a season-best eight rebounds with four points and two assists in 12 minutes against Western Carolina (11/13) ... Grabbed a team-high seven rebounds at Temple (1/4) ... Helped the Bearcats go 31-5 (16-2 AAC), sweep the AAC championships and make the NCAA Tournament Round of 32.

As a Freshman at Cincinnati (2016-17): Played in 33 games as a reserve, averaging 2.4 points, 1.6 rebounds and 0.7 blocks in 8.5 minutes ... Scored 10 points on 4-of-5 shooting with four rebounds and three blocks against Samford (11/23) ... Had eight points with three rebounds against Fairleigh Dickinson (12/17) ... Recorded a season-best five blocks with four rebounds at East Carolina (1/15) ... Tallied eight points in a seasonhigh 16 minutes against USF (1/29) ... Grabbed a season-high five rebounds at UConn (3/5) ... Earned the Legion of Excellence award for the best GPA (3.5) on the men's basketball team ... Cincinnati finished 30-6 (16-2 AAC) and advanced to the second round of the NCAA Tournament.

**High School:** Graduated from Advanced Prep International (API) in Dallas ... Tabbed as a three-star prospect by 247Sports, ESPN and Rivals ... Considered the No. 207 recruit nationally by 247Sports, as well as No. 213 on its composite list ... Averaged eight points, eight rebounds and two blocks in his lone year at API, helping the team go 34-7 and win the league title ... Aided his team to a No. 24 finish in the No. 24 in the USA TODAY Super 25 Expert Rankings, alongside teammate Terrance Ferguson, the No. 21 pick in the 2017 NBA Draft ... Attended Life Center Academy (N.J.) as a junior, tallying 12 points and eight rebounds per game while playing for the No. 1 pick in the 1989 NBA Draft, Pervis Ellison ... Went to Archbishop Carroll (Pa.) as a sophomore and Imhotep Charter (Pa.) as a freshman, claiming the Class AAA state title at the latter.

**Personal:** Full name is Nysier Ta-Jhon Brooks ... Goes by Nas ... First name is pronounced Nah-SEER... Born Dec. 5, 1996 ... Parents are John Walter Mitchell and Monique Brooks ... Guardian is James Johns ... Has 10 siblings (two older sisters, three younger sisters and five younger brothers) ... Majoring in criminology with a minor in sociology ... Career goal is to be a children's psychologist ... Enjoys giving back to the youth in his community ... Made the Dean's List in two of his three years at Cincinnati ... Favorite athlete is Russell Westbrook because of his activity on the court and determination to be the best ... Best sports memory is getting a late-game stop at Wichita State in 2018 to clinch the AAC regular season title with the Bearcats ... Chose Miami because he felt it would help him get better on and off the court, as well as allow him to build a resume and gain the tools he needs for the workplace when he is done with basketball ... Committed to Miami over Baylor, Georgia, LSU, Texas Tech, UCLA, Virginia Tech and West Virginia.

CAREER STATISTICS				Tota			3-Point			Free	Free Throws			Rebounds							Scoring				
Year	GP	GS	Min	Avg	FG	FGA	Pct	FG	FGA	Pct	FT	FTA	Pct	Off	Def	Tot	Avg	PF	FO	Ast	TO	Blk	Stl	Pts	Avg
2016-17*	33	0	279	8.5	28	53	.528	0	0	.000	23	40	.575	20	33	53	1.6	55	1	2	19	22	4	79	2.4
2017-18*	35	2	340	9.7	38	77	.494	0	0	.000	16	29	.552	32	49	81	2.3	54	0	8	22	20	12	92	2.6
2018-19*	35	35	802	22.9	99	185	.535	0	0	.000	84	133	.632	94	127	221	6.3	114	6	14	31	51	13	282	8.1
2019-20	DN	2																							
2020-21	24	22	640	26.7	62	123	.504	0	5	.000	39	63	.619	57	82	139	5.8	58	1	17	32	23	12	163	6.8
TOTAL	127	59	2061	16.2	227	438	.518	0	5	.000	162	265	.611	203	291	494	3.9	281	8	41	104	116	41	616	4.9
* - at Uni	versit	y of C	Cincinn	ati																					



## DENG GAK



REDSHIRT JUNIOR | FORWARD | 6-11 | 220

## Sydney, Australia | Blair Academy (N.J.)

- Missed the last 24 contests of the 2019-20 season due to a right knee injury sustained in practice

- Missed the final 24 games of the 2018-19 season due to a left knee injury

- Height and length are exactly what Miami needs to protect the rim when the defense breaks down

- Team co-captain's offensive game is steadily improving

- If he remains healthy, will help fill in for the absence of Sam Waardenburg

- Grabbed five rebounds, the second-most of his career, against Purdue (12/8/20) and earned credit from Jim Larrañaga as a key cog in Miami's rally to victory after trailing by 20 points

- Withheld from action at Boston College (1/12/21) because of his left knee

- Shot 4-of-4 from the field in his first-career ACC road game, at No. 24/RV Virginia Tech (12/29/20), and totaled a career-high eight points

- Turned in one of his best games as a Hurricane ag (1/24/21), finishing with six points, five rebounds and a career-best three steals in a career-high-tying 20 minutes of action

- In the next outing, at No. 16 Florida State (1/27/21), set a new top mark with 25 minutes of playing time

Op Nor Ste Pur FGI Pitt Jac at V Cle Nor at E Lou at S Not at N Duk Virg at N Geo Floi at V Bos

- At Wake Forest (1/30/21), set or tied a career high in minutes for the third straight game, notching a new top mark of 29, while also making his first collegiate 3-pointer

- Earned the start on Senior Night against Boston College (3/5/21) and grabbed five rebounds

As a Redshirt Sophomore (2019-20): Played in the first seven affairs of the season before suffering a season-ending right knee injury in practice ... Averaged 1.7 points and 2.0 rebounds in 12.0 minutes per game ... Returned to action in the season opener against fifth-ranked Louisville (11/5), recording two rebounds, two blocks and two steals ... Scored four points in the victory at UCF (11/12) ... Notched four points, a season-high four rebounds and two blocks against Quinnipiac (11/16) ... Scored four points in a matchup with his brother. Goriok, of Florida (11/22) at the Charleston Classic ... Plaved a careerhigh 20 minutes against UConn (11/24) at the Charleston Classic in his final outing of the season.

As a Redshirt Freshman (2018-19): Played in eight games, including making one start ... Suffered season-ending left knee injury on Dec. 1 against Yale ... Played at least 11 minutes off the bench in each of his eight games ... Recorded six rebounds and three blocks in 14 minutes of action in his Miami debut against Lehigh (11/9) ... Scored first college points in win over Stephen F. Austin (11/13) ... Made first college start against Yale (12/1), scored five points in season-high 19 minutes.

#### As a Freshman (2017-18): Redshirted and did not compete.

High School: Member of the 2017 Jordan Brand Classic Regional Team ... Ranked No. 91 nationally by ESPN, including No. 16 among power forwards and first in New Jersey ... Joined former Miami teammate Dejan Vasiljevic on the Australian U19 team, averaging 4.0 points, 4.1 rebounds and 0.7 blocks for the Emus at the 2015 FIBA World Championship ... Plaved high school basketball at Australia's Centre of Excellence before attending Blair Academy in New Jersey ... Other Blair grads include NBA players Luol Deng, Charlie Villanueva and Royal Ivey ... Played on the AAU circuit for the PSA Cardinals ... Pangos All-American Camp Top 30 Cream of the Crop Game ... A long shot blocker who protects the rim with his 7-foot-5-inch wingspan ... A versatile big man who can run the floor and hit the mid-range jump shot ... Committed to Miami over Connecticut, Florida and Kansas.

Personal: Born in Cairo and moved to Australia at three months old ... Of Dinka descent ... Older brother, Gorjok, plays basketball at California Baptist after spending four years at Florida ... Moved to New Jersey in the fall of 2015 to begin his career at Blair Academy ... Majoring in sociology with a minor in sport administration.

,						,				0				,	,	0		0,							
CAREER	STA	risti	cs		Tota			3-Po	oint		Free	Throws	3		Rebo	ounds							Scor	ring	
Year	GP	GS	Min	Avg	FG	FGA	Pct	FG	FGA	Pct	FT	FTA	Pct	Off	Def	Tot	Avg	PF	FO	Ast	TO	Blk	Stl	Pts	Avg
2017-18	DN	P																							
2018-19	8	1	117	14.6	8	24	.333	0	1	.000	4	10	.400	16	17	33	4.1	15	0	5	3	9	1	20	2.5
2019-20	7	0	84	12.0	5	8	.625	0	0	.000	2	6	.333	4	10	14	2.0	7	0	1	2	4	4	12	1.7
2020-21	22	2	305	13.9	21	48	.438	1	4	.250	2	4	.500	17	47	64	2.9	22	0	5	11	12	7	45	2.0
TOTAL	37	3	506	13.7	34	80	.425	1	5	.200	8	20	.400	37	74	111	3.0	44	0	11	16	25	12	77	2.1


2020-2	1			2019-20					201
oposition	Р	R	Α	Opposition	Р	R	Α		Opposition
orth Florida	-	-	-	Louisville	0	2	0		Lehigh
etson	2	4	0	Florida Atlantic	0	0	0		Stephen F. Austin
irdue	3	5	1	at UCF	4	2	0		Bethune-Cookma
GCU	3	4	0	Quinnipiac	4	4	0		vs. La Salle
tsburgh	0	3	0	vs. Missouri State	0	0	0		vs. Fresno State
cksonville	0	2	1	vs. Florida	4	3	0		vs. Seton Hall
Virginia Tech	8	3	0	vs. UConn	0	3	1		Rutgers
emson	0	0	0	at Illinois	-	-	-		vs. Yale
orth Carolina	0	5	0	Alabama A&M	-	-	-		at Penn
NC State	0	1	0	vs. Temple	-	-	-		Houston Baptist
Boston College	-	-	-	Coppin State	-	-	-		Florida Atlantic
uisville	2	0	0	at Clemson	-	-	-		Campbell
Syracuse	0	3	1	Duke	-	-	-		NC State
otre Dame	6	5	0	at Louisville	-	-	-		at Louisville
Florida State	2	3	0	Pittsburgh	-	-	-		at Florida State
Wake Forest	7	3	0	at NC State	-	-	-		Wake Forest
ike	6	4	2	Florida State	-	-	-		North Carolina
ginia Tech	2	1	0	at Duke	-	-	-		at Syracuse
North Carolina	NOT	PLAY	ΈD	at North Carolina	-	-	-		Florida State
Notre Dame	0	0	0	Virginia Tech	-	-	-		Virginia Tech
eorgia Tech	2	6	0	at Pittsburgh	-	-	-		at Virginia
orida State	0	5	0	NC State	-	-	-		Notre Dame
Clemson	0	2	0	at Florida State	-	-	-		at North Carolina
Virginia	2	0	0	Boston College	-	-	-		Clemson
ston College	0	5	0	Wake Forest	-	-	-		at Boston College
. Pittsburgh	-	-	-	at Virginia Tech	-	-	-		Georgia Tech
				at Notre Dame	-	-	-		at Wake Forest
				at Georgia Tech	-	-	-		at Duke
				Virginia	-	-	-		Pittsburgh
				Syracuse	-	-	-		at Virginia Tech
gainst Not	tro l	Dai	mo	vs. Clemson	-	-	-		vs. Wake Forest
-									vs. Virginia Tech
	1	<u>ما ل</u>						1	

i onto
Career: 8, at Virginia Tech, 12/29/20 Season: 8, at Virginia Tech, 12/29/20
Season: 8, at Virginia Tech, 12/29/20
ACC: 8, at Virginia Tech, 12/29/20
Rebounds
Career: 7~, vs. La Salle, 11/25/18
Season: 6, vs. Georgia Tech, 2/20/21
ACC: 6, vs. Georgia Tech, 2/20/21
Assists
Career: 2, vs. Duke, 2/1/21
Season: 2, vs. Duke, 2/1/21
ACC: 2, vs. Duke, 2/1/21
Steals
Career: 3, vs. Notre Dame, 1/24/21
Socon: 3 vs. Notre Dame, 1/24/21
Season: 3, vs. Notre Dame, 1/24/21
ACC: 3, vs. Notre Dame, 1/24/21
Blocked Shots
Career: 3, vs. Lehigh, 11/9/18
Season: 2*, at Florida State, 1/27/21
ACC: 2*, at Florida State, 1/27/21
Field Goals Made
Career: 4, at Virginia Tech, 12/29/20
Season: 4, at Virginia Tech, 12/29/20
ACC: 4, at Virginia Tech, 12/29/20
Field Goal Attempts
Career: 6*, vs. Notre Dame, 1/24/21 Season: 6, vs. Notre Dame, 1/24/21
Season: 6, vs. Notre Dame, 1/24/21
ACC: 6, vs. Notre Dame, 1/24/21
3-Point Field Goals Made
Career: 1, at Wake Forest, 1/30/21
Season: 1, at Wake Forest, 1/30/21
Season: 1, at Wake Forest, 1/30/21 ACC: 1, at Wake Forest, 1/30/21
3-Point Field Goal Attempts
Career: 1*,at Wake Forest, 1/30/21 Season: 1*,at Wake Forest, 1/30/21 ACC: 1, at Wake Forest, 1/30/21
Season: 1*.at Wake Forest, 1/30/21
ACC: 1 at Wake Forest 1/30/21
Free Throws Made
Career: 3~, vs. Yale, 12/1/18
Season: 1*, vs. FGCU, 12/12/20
ACC: N/A
Free Throw Attempts
Career: 4~, vs. Yale, 12/1/18
Season: 2, vs. FGCU, 12/1/16
ACC: 1* va North Carolina 1/5/21
ACC: 1*, vs. North Carolina, 1/5/21
Minutes
Career: 29, at Wake Forest, 1/30/21
Season: 29, at Wake Forest, 1/30/21
ACC: 29, at Wake Forest, 1/30/21
* Described more than analy with most recent listed
* Recorded more than once with most recent listed
~ Regular season game at neutral site

GAK CAREER / SEASON HIGHS

Points

2018-19



## **FILIPPOS GKOGKOS**



SOPHOMORE | GUARD | 6-3 | 193

## Athens, Greece | International School of Bucharest (Romania)

Og No Ste Pu FG Pit Jac at

- A brilliant student who brings an energetic personality to the team

- Solid shooter and ball-handler

18

- After playing five total minutes in the first 18 games of his career, saw six minutes of action at the Dean E. Smith Center against North Carolina (1/25/20)

- Took classes remotely from Romania during the 2020 fall semester, before returning to Miami in January and rejoining the team in advance of the win over No. 16/18 Louisville (1/6/21)

As a Freshman (2019-20): Joined the team as a walkon ... Appeared in seven games, including five in ACC play ... Totaled three rebounds and one steal in 14

minutes of action ... Made his Miami debut against Quinnipiac (11/16) ...

Grabbed two rebounds versus Coppin State (12/21) ... Played a season-

high six minutes at North Carolina (1/25) and recorded his first steal ... Pulled down a rebound at eighth-ranked Florida State (2/8).

High School: Graduated from the International School of Bucharest in Romania ... Played for Ka Sam Basketball Club ... Aided his team to a third-place finish in the Romanian Basketball Federation tournament in 2019 ... Ranked as a top-five player in the league after averaging 23 points, 12 rebounds and four assists per game ... Helped his team finish second in 2018 after tallying 20 points, 11 boards and five assists per contest ... Finished in fourth place in Romania in 2017 and took second in 2016 ... Competed in national and international fencing tournaments, including winning the Romanian U16 title in 2017 and U17 crown in 2018, as well as the Greek U20 championship in 2018 ... High school prefect and high honors receipt for his academic success.

Personal: Full name is Filippos Gkogkos ... Name is pronounced Fill-EEP-Ose GO-Gose ...

Goes by Filip ... Born June 16, 2001 ... Parents are Anargyros Gkogkos and Theano Milla ... Father is a business executive and mother owns a company ... Has an older brother, Alexandros ... Double-majoring in economics and finance ... Favorite athlete is LeBron James because of his athletic ability, accomplishments, community involvement and personality ... Best sports memory is winning the Romanian national title in 2015, the year before starting high school ... Chose Miami because of its great business school, receiving an academic scholarship and the opportunities the University provides ... Also considered attending Drexel, Hofstra, North Carolina and San Diego.

CAREER	STAT	ISTIC	cs		Tota			3-Po	int		Free	Throws	s		Rebo	ounds							Scor	ing	
Year	GP	GS	Min	Avg	FG	FGA	Pct	FG	FGA	Pct	FT	FTA	Pct	Off	Def	Tot	Avg	PF	FO	Ast	ΤO	Blk	Stl	Pts	Avg
2019-20	7	0	14	2.0	0	3	.000	0	0	.000	0	0	.000	1	2	3	0.4	1	0	0	0	0	1	0	0.0
2020-21	4	0	6	1.5	0	1	.000	0	0	.000	0	0	.000	1	0	1	0.3	0	0	0	0	0	0	0	0.0
TOTAL	11	0	20	1.8	0	4	.000	0	0	.000	0	0	.000	2	2	4	0.4	1	0	0	0	0	1	0	0.0
18	a	C	ANE	SHO	oo	os c	ЗАМ	E 2	5 -																

2020-2				2019-2
oposition	Р	R	Α	<b>Opposition</b>
orth Florida	-	-	-	Louisville
etson	-	-	-	Florida Atlantic
rdue	-	-	-	at UCF
GCU	-	-	-	Quinnipiac
tsburgh	-	-	-	vs. Missouri State
cksonville	-	-	-	vs. Florida
Virginia Tech	-	-	-	vs. UConn
emson	-	-	-	at Illinois
orth Carolina	-	-	-	Alabama A&M
NC State	-	-	-	vs. Temple
Boston College	-	-	-	Coppin State
uisville	-	-	-	at Clemson
Syracuse	-	-	-	Duke
tre Dame	-	-	-	at Louisville
Florida State	0	0	0	Pittsburgh
Wake Forest	-	-	-	at NC State
ike	-	-	-	Florida State
ginia Tech	-	-	-	at Duke
North Carolina	NOT	PLA	/ED	at North Carolina
Notre Dame	-	-	-	Virginia Tech
eorgia Tech	0	0	0	at Pittsburgh
orida State	0	1	0	NC State
Clemson	-	-	-	at Florida State
Virginia	0	0	0	Boston College
ston College	-	-	-	Wake Forest
. Pittsburgh	-	-	-	at Virginia Tech
				at Notre Dame
				at Georgia Tech
				Virginia
				Syracuse

Points	US CAREER / SEASON HIGHS
Career:	N/A
Season:	N/A
ACC:	N/A
Rebound	
	2, vs. Coppin State, 12/21/19
Season:	1 vs. Elorida State 2/24/21
ACC:	1, vs. Florida State, 2/24/21 1*, vs. Florida State, 2/24/21
Assists	.,
Career:	N/A
Season:	
ACC:	N/A
Steals	
Career:	1, at North Carolina, 1/25/20
Season:	
ACC:	1, at North Carolina, 1/25/20
Blocked	
Career:	
Season:	N/A
ACC:	N/A
	als Made
Career:	N/A
Season:	N/A
ACC:	N/A
Field Go	al Attempts
Career:	
Season:	1, at Florida State, 1/27/21
ACC:	2, at North Carolina, 1/25/20
	Field Goals Made
Career:	
Season:	
ACC:	N/A
	Field Goal Attempts
Career:	
Season:	
ACC:	N/A
	ows Made
Career:	
Season:	
ACC:	N/A
	row Attempts
Career:	N/A
Season:	
ACC:	N/A
Minutes	6 at North Carolin - 1/05/00
-	6. at North Carolina. 1/25/20
Career:	
-	

**GKOGKOS CAREER / SEASON HIGHS** 

PRA

0 0 0

2 0



# WILLIE HERENTON



HERENTON CAREER / SEASON HIGHS

Points

SENIOR | GUARD | 6-2 | 180

## Lincolnshire, III. | Adlai Stevenson

Opp Nort Stet: Purc FGC Clen Nort at Vi Clen Nort at N Nort at S Notr at S Notr at N Duk Virgi at N Geo Flor at V Bos Vos. I

 Has created a solid role within the program
 Terrific practice player who may earn some playing time because of his tenacious defense and 3-point shooting ability

- Wore No. 2 as a sophomore in 2018-19 - Set new career highs in minutes played (17), rebounds (three), field-goal attempts (six), 3-point attempts (three) and free-throw attempts (three), as well as matched his top marks in steals (one) and made 3-pointers (one), at No. 16 Florida State (1/27/21) - Earned the first start of his collegiate career on Senior Night against Boston College (3/5/21) and played 14 minutes in the win

- Owns the six highest minute totals by a Miami non-scholarship walk-on since the Hurricanes joined the ACC in 2004-05: 20 on 2/20/

Tech, 17 on 1/27/21 at No. 16 Florida State, 14 on 3/5/21 vs.

Boston College, 11 at Wake Forest on 1/30/21, 11 against No. 11/9 Florida State on 2/24/21 and, as a junior, 10 on 1/25/20 at North Carolina

### As a Junior (2019-20): NABC Honors Court

Appeared in 11 contests, including seven in ACC play ... Amassed nine points, three steals, two rebounds and one assist over 28 minutes of action ... Registered his first collegiate steal against Quinnipiac (11/16) in his first action of the season ... Set new career highs in points (six), rebounds (two), made field goals (two) and minutes played (10) at North Carolina (1/25), finishing 2-of-3 from the floor and making his lone attempt both from long range and at the line ... Scored three points at eighth-ranked Florida State (2/8).

As a Sophomore (2018-19): Joined team as walk-on, but was awarded scholarship for remainder of season on Jan. 18 ... Played in 16 games, including 11 in conference action ... Hit 3-pointers in ACC play at Syracuse (1/24), Boston College (2/17) and Duke (3/2) ... Saw his first playing time in final minute of season opener against Lehigh (11/9) ... Scored first five Miami points against La Salle (11/22) ... Played two minutes, including final minute of first half, at Louisville (1/6) ... Played season-high four minutes at Boston College (2/17).

**High School:** Graduated from Adlai Stevenson High School ... Named First Team All-Area and First Team All-Conference by the *Daily Herald* in 2017 ... Finished as one of the top 10 scorers in Stevenson history despite only playing one year as a full-time starter (2016-17) ... Averaged 17.2 ppg during his senior season, including

only playing one year as a fair the starter (2010 17) Averaged 11.2 ppg during no conten coulden, including
19.8 ppg during conference play Also averaged 1.8 spg Shot 51.0 percent from the field and 80.0 percent at the charity stripe during his senior
campaign Went to Whitney Young Magnet High School in Chicago his first two years of high school Once named Prep Hoops Player of the
Week for Illinois Played in every AAU Basketball National since the second grade Was home schooled up until high school.

**Personal:** Parents are Rodney and Andrea Herenton, both of whom attended Harvard University ... Has two brothers, Rodney and Samuel ... Rodney played basketball at Stanford from 2016-20 ... Named after his grandfather, Dr. Willie Herenton, who was a five-time Golden Glove Boxing Champion and whose jersey is retired at Lemoyne-Owen College ... His grandfather was also a five-term mayor of Memphis and the first African-American mayor in the state of Tennessee ... Enjoys international travel and entrepreneurialism ... Chose Miami because it was his dream school ... Majoring in economics with a minor in sociology.

CAREER	STAT	ISTIC	cs		Total			3-Po	int		Free	Throw	S		Rebo	ounds							Scor	ring	
Year	GP	GS	Min	Avg	FG	FGA	Pct	FG	FGA	Pct	FT	FTA	Pct	Off	Def	Tot	Avg	PF	FO	Ast	TO	Blk	Stl	Pts	Avg
2018-19	16	0	30	1.9	4	11	.364	4	8	.500	2	2	1.000	1	1	2	0.1	2	0	0	0	0	0	14	0.9
2019-20	11	0	28	2.5	3	7	.429	1	4	.250	2	2	1.000	0	2	2	0.2	2	0	1	2	0	3	9	0.8
2020-21	14	1	112	8.0	4	30	.133	2	17	.118	1	7	.143	3	6	9	0.6	5	0	2	0	0	2	11	0.8
TOTAL	41	1	170	4.1	11	48	.229	7	29	.241	5	11	.455	4	9	13	0.3	9	0	3	2	0	5	34	0.8

2020-2		_		2019-20	_	_		0
position th Florida	Р	R	Α	Opposition	Р	R	<u>A</u>	Opposition
tri Fiorida Ison	-	-	-	Florida Atlantic	-	-	-	Lehigh
	-	-	-		-	-	-	Stephen F. A
due CU	-	0	-	at UCF	0	0	0	Bethune-Coo
				Quinnipiac	0	0	0	vs. La Salle
sburgh	0	0	0	vs. Missouri State	-	0	-	vs. Fresno St
ksonville	~		1	vs. Florida	0		0	vs. Seton Ha
'irginia Tech	0	0	0	vs. UConn	0	0	0	Rutgers
mson	-	-	-	at Illinois	-	-	-	vs. Yale
th Carolina	-	-	-	Alabama A&M	-	-	-	at Penn
IC State			1	vs. Temple	-		-	Houston Bap
loston College	0	1	0	Coppin State	0	0	0	Florida Atlant
isville	-		1	at Clemson	-	-	-	Campbell
yracuse	2	1	0	Duke	-	-	-	NC State
re Dame	1	0	0	at Louisville	0	0	0	at Louisville
lorida State	3	3	0	Pittsburgh	-	-	-	at Florida Sta
Vake Forest	0	1	0	at NC State	0	0	0	Wake Forest
e	-	-	-	Florida State	-	-	-	North Carolin
inia Tech	-	-	-	at Duke	0	0	0	at Syracuse
lorth Carolina	NOT	PLAY	ΈD	at North Carolina	6	2	1	Florida State
lotre Dame	-	-	-	Virginia Tech	-	-	-	Virginia Tech
orgia Tech	0	1	0	at Pittsburgh	0	0	0	at Virginia
ida State	5	1	1	NC State	0	0	0	Notre Dame
lemson	0	0	0	at Florida State	3	0	0	at North Card
'irginia	0	0	0	Boston College	-	-	-	Clemson
ton College	0	1	0	Wake Forest	-	-	-	at Boston Co
Pittsburgh	-	-	-	at Virginia Tech	-	-	-	Georgia Tech
				at Notre Dame	-	-	-	at Wake Fore
				at Georgia Tech	-	-	-	at Duke
04				Virginia	-	-	-	Pittsburgh
/21 vs. G	ieor	gla	3	Syracuse	-	-	-	at Virginia Te
3/5/21 .		<u> </u>		vs. Clemson	-	-	-	vs. Wake For

		2018-19			
R	Α	<b>Opposition</b>	Ρ	R	Α
-	-	Lehigh	0	0	0
-	-	Stephen F. Austin	0	0	0
-	-	Bethune-Cookman	-	-	-
0	0	vs. La Salle	5	0	0
-	-	vs. Fresno State	-	-	-
0	0	vs. Seton Hall	-	-	-
0	0	Rutgers	-	-	-
-	-	vs. Yale	-	-	-
-	-	at Penn	-	-	-
-	-	Houston Baptist	-	-	-
0	0	Florida Atlantic	0	0	0
-	-	Campbell	-	-	-
-	-	NC State	-	-	-
0	0	at Louisville	0	0	0
-	-	at Florida State	0	0	0
0	0	Wake Forest	-	-	-
-	-	North Carolina	-	-	-
0	0	at Syracuse	3	0	0
2	1	Florida State	0	0	0
-	-	Virginia Tech	-	-	-
0	0	at Virginia	-	-	-
0	0	Notre Dame	-	-	-
0	0	at North Carolina	0	0	0
-	-	Clemson	-	-	-
-	-	at Boston College	3	0	0
-	-	Georgia Tech	0	1	0
-	-	at Wake Forest	0	0	0
-	-	at Duke	3	0	0
-	-	Pittsburgh	0	0	0
-	-	at Virginia Tech	0	0	0
-	-	vs. Wake Forest	-	-	-
		vs. Virginia Tech	0	1	0

Career: 6, at North Carolina, 1/25/20
Season: 5, vs. Florida State, 2/24/21
ACC: 6, at North Carolina, 1/25/20
Rebounds
Career: 3, at Florida State, 1/27/21
Season: 3, at Florida State, 1/27/21
ACC: 3, at Florida State, 1/27/21
Assists
Career: 1*, vs. Florida State, 2/24/21 Season: 1*, vs. Florida State, 2/24/21
Season: 1*, vs. Florida State, 2/24/21
ACC: 1*, vs. Florida State, 2/24/21
Steals
Career: 1*, vs. Florida State, 2/24/21
Season: 1*, vs. Florida State, 2/24/21
Career: 1*, vs. Florida State, 2/24/21 Season: 1*, vs. Florida State, 2/24/21 ACC: 1*, vs. Florida State, 2/24/21
Blocked Shots
Career: N/A
Season: N/A
ACC: N/A
Field Goals Made
Career: 2*, vs. Florida State, 2/24/21 Season: 2, vs. Florida State, 2/24/21 ACC: 2*, vs. Florida State, 2/24/21
Season: 2, vs. Florida State, 2/24/21
ACC: 2*, vs. Florida State, 2/24/21
Field Goal Attempts
Career: 6*, vs. Florida State, 2/24/21
Season: 6*, vs. Florida State, 2/24/21 ACC: 6*, vs. Florida State, 2/24/21
ACC: 6*, vs. Florida State, 2/24/21
3-Point Field Goals Made
Career: 1*, vs. Florida State, 2/24/21
Season: 1*, vs. Florida State, 2/24/21
Season: 1*, vs. Florida State, 2/24/21 ACC: 1*, vs. Florida State, 2/24/21
3-Point Field Goal Attempts
Career: 3*, vs. Florida State, 2/24/21
Season: 3*, vs. Florida State, 2/24/21
Career: 3*, vs. Florida State, 2/24/21 Season: 3*, vs. Florida State, 2/24/21 ACC: 3*, vs. Florida State, 2/24/21
Free Throws Made
Career: 2~, vs. La Salle, 11/22/18
Season: 1, vs. Notre Dame, 1/24/21
Season: 1, vs. Notre Dame, 1/24/21 ACC: 1*, vs. Notre Dame, 1/24/21
Free Throw Attempts
Career: 3, at Florida State, 1/27/21
Season: 3, at Florida State, 1/27/21
ACC: 3, at Florida State, 1/27/21
Minutes
Career: 20, vs. Georgia Tech, 2/20/21
Season: 20, vs. Georgia Tech, 2/20/21
ACC: 20, vs. Georgia Tech, 2/20/21
* Recorded more than once with most recent listed
~ Regular season game at neutral site



## CHRIS LYKES SENIOR | GUARD | 5-7 | 160



LYKES CAREER / SEASON HIGHS

28, vs. NC State, 1/3/19

Career: 6!, vs. Loyola Chicago, 3/15/18

5, at Georgia Tech, 2/29/20

9, at Virginia Tech, 3/8/19

3, at Virginia Tech, 3/8/19

Career: 28\*, at Illinois, 12/2/19

Season: 20, vs. Stetson, 12/4/20

Season: 4\*, vs. Stetson, 12/4/20

Career: 9, at Virginia Tech, 3/8/19

Career: 5~, vs. Temple, 12/17/19

Season: 6, vs. North Florida, 11/29/20

Season: 3, vs. North Florida, 11/29/20

Career: 2, vs. Florida State, 1/18/20

R

0

1

0 0

0

0 10 10 0

5

8

18 13 13

6

0 13

ssee 8 10 Points

ACC:

ACC:

ACC.

ACC.

Blocked Shots

Steals

Assists

Rebounds

## Mitchellville, Md. | Gonzaga College HS (D.C.)

- 20-Point Games: 17 (one in 2020-21)

- 10-Point Games: 66 (two

in 2020-21)

- Five-Assist Games: 17 (two in 2020-21)

- Team captain is an offensive dynamo with the ability to get in the paint repeatedly against anybody

- One of the top scorers in the ACC, but for the Hurricanes to excel, needs to demonstrate tremendous leadership qualities for his teammates to follow, as well as

2020-21 Opposition North Florida Stetson Oppo Louisv Florida Purdue at UC FGCU Quinn vs. Mi vs. Flo vs. UC at Illino Alabar vs. Ter Coppin at Cler Duke Pittsburgh Jacksonville at Virginia Tech Clemson North Carolina at NC State at Boston College Louisville at Syracuse at Lou Pittsb at NC Florida Notre Dame at Florida State at Wake Forest Duke Virginia Tech at North Carolina at Notre Dame at Duk at Nori Virgini at Pitts NC Sta at Flor Bostor Wake NOT PLAYED Georgia Tech Florida State at Clemson at Virginia Boston College at Virg at Not at Geo vs. Pittsburgh Virgini Syrac vs. Cle distribute and make others better

2019-20	_	_		2018-19	_	_		2017-18
osition	P	R	<u>A</u>	Opposition	P	R	<u>A</u>	Opposition
ville	18	1	5	Lehigh	22	5	4	Gardner-Webb
la Atlantic	15	3	2	Stephen F. Austin	20	2	6	Navy
F	11	1	3	Bethune-Cookman	21	2	6	Florida A&M
nipiac	12	4	1	vs. La Salle	18	1	0	vs. La Salle
lissouri State	11	1	1	vs. Fresno State	17	5	2	North Florida
lorida	16	0	2	vs. Seton Hall	18	4	2	at Minnesota
Conn	7	1	1	Rutgers	8	2	4	vs. Princeton
lois	28	0	2	vs. Yale	12	0	3	Boston University
ama A&M	13	3	5	at Penn	16	4	5	at George Washington
emple	17	1	6	Houston Baptist	14	5	4	at Hawai'i
in State	16	4	3	Florida Atlantic	12	1	7	vs. New Mexico State
emson	27	2	2	Campbell	21	2	2	vs. Middle Tennessee
	8	1	4	NC State	28	0	2	at Pittsburgh
uisville	18	4	2	at Louisville	18	4	4	at Georgia Tech
burgh	12	2	4	at Florida State	17	3	2	Florida State
C State	20	4	1	Wake Forest	25	2	4	at Clemson
la State	24	0	2	North Carolina	20	3	6	Duke
ike	9	1	0	at Syracuse	8	3	2	at NC State
rth Carolina	-	-	-	Florida State	1	2	2	Louisville
nia Tech	-	-	-	Virginia Tech	19	0	4	at Florida State
tsburgh	-	-	-	at Virginia	16	4	1	Pittsburgh
tate	-	-	-	Notre Dame	11	3	1	at Virginia Tech
orida State	8	1	0	at North Carolina	27	2	4	Wake Forest
on College	16	2	3	Clemson	21	4	2	at Boston College
e Forest	13	2	3	at Boston College	10	2	4	Virginia
ginia Tech	23	3	4	Georgia Tech	11	2	0	Syracuse
tre Dame	8	4	4	at Wake Forest	26	4	1	at Notre Dame
orgia Tech	14	5	0	at Duke	4	3	2	Boston College
nia	16	2	1	Pittsburgh	8	2	3	at North Carolina
cuse	-	-	-	at Virginia Tech	16	3	9	Virginia Tech
lemson	21	3	1	vs. Wake Forest	13	5	4	vs. North Carolina
				vs. Virginia Tech	19	2	1	vs. Loyola Chicago

- Wore No. 2 as a freshman in 2017-18

- First Hurricane to garner Preseason All-ACC

honors in back-to-back years and fourth to do so

even once, alongside Jack McClinton (2008-09), Malcolm Grant (2011-12) and Bruce Brown, Jr. (2017-18)

- Third Miami player to earn Preseason First Team All-ACC status, joining Grant and McClinton

- In an anonymous poll conducted by The Athletic (11/20/20), voted by his ACC peers as the toughest player in the league to guard, earning seven of the 13 votes cast for active players (no other current player surpassed two)

- Entered his senior season with the most points and fifth-most steals of any active ACC player (based off time in ACC only) - Third-leading returning scorer in the ACC (15.4 ppg) from 2019-20 after being the second-leading returning scorer (16.2

ppg) last season from 2018-19

- Placed No. 12 nationally in 2018-19 and No. 17 in 2019-20 among Division I players under 6-foot, including second among players in a high-major league (Power Five + BIG EAST) in 2018-19 and third in 2019-20

- Shortest player at a high-major program this season and one of just 16 high-major scholarship players under 6-foot

- Scored 27 points, one shy of his career best, in an overtime victory at Clemson (12/31/19), to eclipse 1,000 in his career, becoming the 41st Hurricane to reach quadruple digits, including the 26th in fewer than four years and the 10th under Jim Larrañaga

- Needed just 43 games to enter the top five on Miami's all-time ACC-only scoring list, doing so against Florida State (1/18/20) when he passed Dwavne Collins

- After appearing in the first 82 contests of his career and making 52 consecutive starts, missed Miami's games versus North Carolina (1/25/20), Virginia Tech (1/28/20), Pittsburgh (2/2/20) and NC State (2/5/20) with a groin injury

- Scored 16 of Miami's first 30 points against No. 22 Virginia (3/4/20) before leaving the game with 12:11 remaining after suffering face injuries and then also missed the matchup with Syracuse (3/7/20)

- Logged the fourth 20-point, five-assist game of his career in the win over Stetson (12/4/20), but departed with 11:30 remaining due to a left ankle injury and has not played since

- Ruled out for the remainder of the season on 2/27/21

#### As a Senior (2020-21): Preseason First Team All-ACC

Season:	1, vs. North Florida, 11/29/20
ACC:	2, vs. Florida State, 1/18/20
Field Go	als Made
Career:	11, at Illinois, 12/2/19
	5, vs. Stetson, 12/4/20
ACC:	10*, at Clemson, 12/31/19
	al Attempts
Career:	23, at North Carolina, 2/9/19
Season:	13, vs. North Florida, 11/29/20
ACC:	23, at North Carolina, 2/9/19
	Field Goals Made
Career:	6*, vs. Florida State, 1/18/20
Season:	3, vs. Stetson, 12/4/20
ACC:	6*, vs. Florida State, 1/18/20
3-Point	Field Goal Attempts
Career:	11^*, vs. Clemson, 3/11/20
Season:	6, vs. North Florida, 11/29/20
ACC:	11, at North Carolina, 2/9/19
	rows Made
Career:	14, vs. Wake Forest, 1/12/19
Season:	7, vs. Stetson, 12/4/20
ACC:	14, vs. Wake Forest, 1/12/19
Free Thi	row Attempts
Career:	14, vs. Wake Forest, 1/12/19
Season:	7, vs. Stetson, 12/4/20
ACC:	14, vs. Wake Forest, 1/12/19
Minutes	
Career:	42, vs. Florida State, 1/18/20
Season:	34, vs. North Florida, 11/29/20
ACC:	42, vs. Florida State, 1/18/20
* Recorde	d more than once with most recent listed

! NCAA Tournament ^ ACC Tournament

~ Regular season game at neutral site

As a Junior (2019-20): All-ACC Honorable Mention ... Air Force Reserve Basketball HOF Invitational Game MVP (12/17) ... Preseason Second Team All-ACC Played in 26 games, missing five due to injury, and started 24, including each of the first 18 ... Averaged 15.4 points, 2.1 rebounds, 2.4 assists and 1.1 steals in 30.0 minutes per game ... Led the Hurricanes in points, assists and steals per game, as well as made field goals (140), made free throws (70) and free-throw attempts (86) ... Placed second in minutes per game and made 3-pointers (51) ... Finished fourth in the ACC in free-throw percentage (81.4), ninth in field-goal percentage (43.2), No. 10 in scoring and No. 12 3-pointers per game (1.96) ... In ACC-only action, placed fourth in free-throw clip (84.3), ninth in scoring (15.6) and No. 14 in 3-pointers (1.93)

... Placed No. 17 nationally in scoring among individuals under 6-foot, including third of high-major players ... Fourth Hurricane to earn preseason All-ACC honors ... Notched the eighth-best single-season free-throw clip in program history ... Tied for the fifth-most made 3-pointers (six) by a Hurricane ever in an ACC game ... Ascended to No. 24 on Miami's all-time scoring list (1,225) ... Finished the season in the top 10 of nine ACC-only career leaderboards and the top five of six of them, including third in made free throws (159) and fourth in both points (735) and made field goals (241) ... Tied for the most (28) and third-most (27) points in a game by a Hurricane on the season, as well as notched the most steals in a contest (five) and tied for both the most assists (six) and made 3-pointers (six) ... Recorded the only two instances (11 and 10) of a Miami player hitting double-digit made field goals, plus tied for second in made free throws (eight) and made free throws without a miss (eight) ... Scored in

# **CHRIS LYKES**



double figures 21 times, notching 15-plus on 14 occasions and 20-plus in six outings, the latter two both team highs ... Notched five-plus assists in three appearances and 30-plus minutes 13 times, with 40-plus twice ... Paced Miami in scoring a team-best 13 times ... Opened the season with an 18-point, five-assist showing against fifth-ranked Louisville (11/5) ... Scored 15 points versus Florida Atlantic (11/8) ... Tallied 16 points on 7-of-12 shooting against Florida (11/22) in the Charleston Classic ... Dropped a season-best 28 points in the win at Illinois (12/2), adding four steals and finishing 11-of-17 from the floor to set a career high in makes ... Recorded 17 points to go along with a season-high six assists and career-best five steals against Temple (12/17) at the Barclays Center, hitting the game-winning free throws with 4.4 seconds left ... Posted 16 points and four rebounds against Coppin State (12/21) ... Registered 27 points on 10-of-16 shooting in 41 minutes in the overtime victory at Clemson (12/31) ... Put up 18 points and four rebounds in 38 minutes at No. 13/11 Louisville (1/7), finishing 8-of-8 at the stripe ... Totaled 20 points and four boards at NC State (1/15), as well as hit all seven of his free throws ... Notched 24 points and a career-high two blocks in a career-best 42 minutes against minth-ranked Florida State (1/18), tallying a 9-of-18 mark from the floor and a 6-of-10 ledger from long range, tying his career high in made 3-pointers ... After playing in the first 82 affairs of his career, missed Miami's contests at North Carolina (1/25), against Virginia Tech (1/28), at Pittsburgh (2/2) and against NC State (2/5) due to a groin injury sustained versus the Seminoles, snapping a 52-game streak of starts ... Scored 16 points against Boston College (2/12) ... Amassed 23 points in the triple-overtime triumph at Virginia Tech (2/19) ... Posted 14 points and a season-high five boards at Georgia Tech (2/29) ... Scored 16 points on 7-of-12 shooting against No. 22 Virginia (3/4), but miss

#### As a Sophomore (2018-19): All-ACC Academic Team

Played and started in all 32 games ... Ranked ninth in ACC in overall scoring (16.2) and eighth in league play (15.9) ... was fifth in conference in free-throw shooting in ACC play at 80.8 percent (63-78) ... Racked up 10 games of 20 or more points, including six in conference action ... Scored in double figures in all but five games and 16 or more points in 20 games ... Upped his scoring average by 6.6 ppg (9.6 to 16.2), which was third highest among ACC players ... Played at least 30 minutes in 26 of 32 games ... Ranked No. 14 in ACC in minutes per game (33.8) and No. 16 in league-only action (34.8) ... Ranked fifth in ACC in free-throw shooting in conference games (63-78, 80.8 percent) ... First Miami player to record three straight 20-point efforts since Shane Larkin in March 2013 ... Scored 20 or more points in each of the first three games this season, becoming first UM player since Joe Wylie in 1989 to do so ... Scored 22 points and also played then-career-best 39 minutes in season opener against Lehigh (11/9) ... Averaged 17.7 ppg in three games at Wooden Legacy ... Scored career-high 28 points on 10-of-15 shooting in ACC opener against NC State (1/3) ... Scored 25 points against Wake Forest (1/12), including 14-of-14 from free-throw line which is second-best FT performance in program history (Jack McClinton, 16-16 vs. NC State, March 7, 2009) ... Recorded 27 points in career-high 41 minutes at North Carolina (2/9), including 19 points in second half and overtime ... Scored 21 points in win over Clemson (2/13) ... Scored 26 points and hit career-high six 3-pointers at Wake Forest (1/27) ... Scored 16 points and dished out career-high nine assists at Virginia Tech (3/8) .... Totaled 19 points and hit 3-pointers against Virginia Tech in ACC Tournament (3/13).

#### As a Freshman (2017-18): All-ACC Academic Team ... ACC Rookie of the Week (1/8)

Played in all 32 games, with 10 starts ... Averaged 9.6 points and 2.3 assists per game ... Shot 72 percent (59-82) from free-throw line ... Averaged 11.9 points per game in ACC play (second on team) ... Scored in double figures in 12 ACC games, including eight of last 10 in regular season ... Averaged team-high 12.8 points per game in the 12 games after Bruce Brown Jr.'s injury ... Averaged 12.1 ppg in his 10 starts ... Hit at least one 3-pointer in 26 of 32 games, including two or more in 17 contests ... Hit a 3-pointer and played 18 minutes in college debut against Gardner-Webb (11/10) ... Scored 13 points and dished out four assists in win over Florida A&M (11/16) ... Scored 10 points and added three steals in win at No. 12 Minnesota (11/29) ... Recorded 10 points (2-3 3FG) in ACC opener at Pittsburgh (12/30) ... Scored eight points and handed out five assists at Georgia Tech (1/3) ... Recorded 18 points on 6-of-10 shooting in 25 minutes in win over Florida State (1/7) ... Named ACC Rookie of Week on Jan. 8 after GT/FSU performances ... Scored 13 points (3-5 3FG) at Clemson (1/13) ... Made first college start at NC State (1/21) ... Started and played season-high 33 minutes against Pittsburgh, scoring 13 points and dishing out five assists (1/31) ... Scored 16 points at Boston College (2/10) ... Scored career-high 19 points (17 in second half) against Virginia (2/13) ... Scored 15 points, including 11 in the game's final four minutes, in comeback win over Boston College (2/24) ... Recorded team-high 18 points, including four 3-pointers, in victory at UNC (2/27) ... Scored 15 points and dished out season-high seven assists against Virginia Tech (3/3); hit go-ahead free throw with three seconds remaining.

High School: Member of the 2017 Jordan Brand Classic Regional Team ... Ranked No. 45 in the ESPN Top 100, No. 12 at his position and first in Maryland ... 2017 All-Met Player of the Year ... 2017 DC State Athletic Association MVP... 2016 Washington, D.C. Gatorade Player of the Year ... 2017 American Family Insurance third team ALL-USA Boys Basketball Team ... 2017 Max Preps All-American, fifth team ... Two-time Washington Catholic Athletic Conference (WCAC) Player of the Year ... As a senior, set school's career scoring record with 2,266 points ... Won 2017 Triple Crown of WCAC Championship, DC State Athletic Association (DCSAA) Championship and Alhambra Catholic Invitational Tournament ... Also won Gonzaga D.C. Classic and took third at Les Schwab Invitational (Ore.) ... Eagles finished No. 1 in D.C. area, according to The Washington Post final rankings ... Averaged 17.6 points, 4.2 assists and 2.9 rebounds while leading Gonzaga to a 32-5 overall and 15-3 region record ... As a junior, averaged 22.0 points, 4.3 assists, 3.7 rebounds and 2.7 steals. Knocked down 47.3 percent of shots from three and hit 74.9 percent at the line ... Led Eagles (24-10) to the semifinals in both the WCAC and DCSAA ... As a sophomore won the WCAC Championship ... Played AAU ball for Team Takeover on the EYBL circuit.

Personal: Born July 22, 1998, in Mitchellville, Md. ... Parents are Marvin and Vanessa Lykes ... Sport administration major with a marketing minor ... Has donated his time as a youth basketball instructor, as well as volunteering both at his church and the National Foundation for Cancer Research as a peer tutor ... Committed to Miami over offers from Georgetown, Notre Dame, Stanford and Villanova.

CAREER	STAT	ISTIC	cs		Total			3-Po	int		Free	Throws	\$		Rebo	unds							Scor	ing	
Year	GP	GS	Min	Avg	FG	FGA	Pct	FG	FGA	Pct	FT	FTA	Pct	Off	Def	Tot	Avg	PF	FO	Ast	TO	Blk	Stl	Pts	Avg
2017-18	32	10	690	21.6	100	249	.402	48	139	.345	59	82	.720	3	36	39	1.2	70	0	75	58	1	25	307	9.6
2018-19	32	32	1082	33.8	171	421	.406	61	192	.318	114	146	.781	14	72	86	2.7	72	0	103	93	1	43	517	16.2
2019-20	26	24	780	30.0	140	324	.432	51	134	.381	70	86	.814	10	45	55	2.1	68	1	62	54	7	28	401	15.4
2020-21	2	2	57	28.5	8	22	.364	5	11	.455	10	11	.909	0	8	8	4.0	4	0	11	3	1	4	31	15.5
TOTAL	92	68	2609	28.4	419	1016	.412	165	476	.347	253	325	.778	27	161	188	2.0	214	1	251	208	10	100	1256	13.7



# KAMERON MCGUSTY



REDSHIRT SENIOR | GUARD | 6-5 | 190

## Katy, Texas | Oklahoma | Sunrise Christian Academy (Kan.)

- 20-Point Games: 12 (two in 2020-21) - 10-Point Games: 60 (11 in 2020-21) - 10-Rebound Games: Two (none in 2020-21) - Five-Assist Games: Three (two in 2020-21) - Double-Doubles: Two (none in 2020-21) - Experienced, multidimensional offensive player who will counted upon as a leader on and off the court

- Team co-captain got in the best shape of his

22

life, as well as improved his athletic ability, 3-point range and overall game in advance of

2020-21

0

0 3 4

NOT PLAYED 12 5 3 8 5 4 12 4 4

4 5 6

20 13 17

6 18

27 5

0

2

18 5

Opposition North Florida Stetson

Purdue

FGCU

Pittsburgh Jacksonville

at Virginia Tech

Clemson North Carolina

at NC State at Boston College Louisville at Syracuse

Notre Dame

Duke

at Florida State at Wake Forest

Virginia Tech at North Carolina at Notre Dame

Georgia Tech Florida State

at Clemson at Virginia

Boston College

vs. Pittsburgh

his final season

- Wore No. 20 both years at Oklahoma

- Recorded the first double-digit rebounding output (10) and first double-double of his career in his first road game at Miami, a victory at UCF (11/12/19)

- Logged three-plus assists in six of his first nine games as a Hurricane, including hitting that figure in four straight games, after doing so twice in two seasons at Oklahoma

- Tallied five-plus rebounds in eight of his first 16 games at Miami after doing so three times in two years as a Sooner

- Earned Co-ACC Plaver of the Week distinction on 12/23/19 after averaging 20.0 points on 58.3 percent shooting to go along with 7.5 boards in Miami's wins over Temple (12/17/19) and Coppin State (12/23/19)

- Averaged 15.6 points in wins and 8.8 points in losses during the 2019-20 season, plus missed three additional defeats due to back spasms

- Scored 15 points of his 18 points in the second half in the win over Purdue (12/8/20) to help Miami rally back from down by 20, including giving the team the lead on a pair of free throws with 1:36 left, notching a three-point play with 42.3 ticks to go and icing the game with two more free throws with three seconds left

- Suffered a right hamstring injury just 4:31 into Miami's game against FGCU (12/12/20) and missed the final 35plus minutes, other than throwing an inbounds pass in the closing seconds

- Missed the ensuing three games against Pittsburgh (12/16/20), Jacksonville (12/19/20) and No. 24/RV Virginia Tech (12/29/20), then returned to play against Clemson (1/2/21) before missing the next four matchups versus North Carolina (1/5/21), NC State (1/9/21), Boston College (1/12/21) and No. 16/18 Louisville (1/16/21)

- Returned to action at Syracuse (1/19/21) and scored nine points to eclipse 1,000 in his career, reaching quadruple digits in his 97th collegiate outing

- In his second game back from injury, against Notre Dame (1/24/21), scored a season-high 20 points on 8-of-15 shooting, tying a career high for makes in an ACC contest

- Dished out a career-high seven assists at Clemson (2/27/21), including notching a would-be season-high five in the first 11 minutes alone - On Senior Night against Boston College (3/5/21), recorded arguably his finest game as a Hurricane, notching a season-high 27 points-including nine of the team's final 14-along with six rebounds, five assists, two steals and just one turnover in 39-plus minutes, while shooting 9-of-12 from the floor, 4-of-7 beyond the arc and 5-of-5 at the line, tying his career high in made field goals

#### As a Redshirt Junior (2019-20): Co-ACC Player of the Week (12/23)

Played in 28 games, missing three due to injury, and earned 21 starts, including in each of the first 18 affairs before getting hurt ... Averaged 12.5 points, third on the team, 4.0 rebounds and 1.6 assists over 29.4 minutes, also third-best on the roster, per game ... Shot 43.5 percent from the floor, second among Hurricanes ... Tenth Hurricane—13th honor—to win ACC Player of the Week, including the first since Tonye Jekiri on 11/23/15 ... Tied for the most points (28) and assists (six) in a game by a Hurricane, as well as posted the second-highest minute total (44) ... Scored in double figures 21 times, with 15-

2019-20				2017-18 (at Ok				2016-17
Opposition	Р	R	Α	Opposition `	Р	R	<u>A</u>	<b>Opposition</b>
Louisville	12	2	1	Omaha	9	3	0	Northwestern 8
Florida Atlantic	8		1	Ball State	8	3	1	vs. Tulane
at UCF	17		3	vs. Arkansas	7	2	1	vs. Northern Io
Quinnipiac	22	3	3	vs. Portland	7	2	2	vs. Clemson
vs. Missouri State	19		1	vs. Oregon	5	0	0	Abilene Christi
vs. Florida	10		3	North Texas	6	2	1	Northern Color
vs. UConn	5	3	4	UTSA	3	4	0	at Wisconsin
at Illinois	13		3	vs. USC	8		1	Oral Roberts
Alabama A&M	21	6	3	at Wichita State	13		0	Wichita State
vs. Temple		10	0	Northwestern State	15	6	0	Memphis
Coppin State	28	5	2	Northwestern	11	2	0	vs. Auburn
at Clemson	15	3	1	at TCU	22	2	0	Baylor
Duke	12	0	0	Oklahoma State	15		1	at TCU
at Louisville	18	7	1	at West Virginia	10	4	1	at Kansas Stat
Pittsburgh	19		1	Texas Tech	5	4	0	Kansas
at NC State	2		1	TCU	3	0	0	Texas Tech
Florida State	15		6	at Kansas State	0		0	at West Virgini
at Duke	13	4	1	at Oklahoma State	5	2	0	Iowa State
at North Carolina	-	- 2	-	Kansas	5	1	0	at Texas
Virginia Tech	3	2	1	at Alabama	3	2	0	Florida
at Pittsburgh	-	-	-	Baylor	5	2	0	Oklahoma Stat
NC State	-	-	-	at Texas	4	1	0	at Texas Tech
at Florida State	0		1	West Virginia	0	0	0	West Virginia
Boston College	12		2	at Iowa State	0	0	0	at Iowa State
Wake Forest	11	5	0	at Texas Tech	13	1	0	Texas
at Virginia Tech	21		1	Texas	9	0	0	at Oklahoma S
at Notre Dame	5		1	at Kansas	22	3	0	at Baylor
at Georgia Tech	11		1	Kansas State	4	2	0	Kansas State
Virginia	0		0	at Baylor	6	4	1	at Kansas
Syracuse	13		1	Iowa State	18	2	0	TCU
vs. Clemson	12	3	1	vs. Oklahoma State	6	2	0	vs. TCU
				vs. Rhode Island	9	1	2	

2016-17 (at Ok	lahom	a)		McGUSTY CAREER / SEASON HIGHS
Opposition `	Р	Ŕ	<u>A</u>	(Includes two years at University of Oklahoma)
Northwestern State	3	1	0	Points
vs. Tulane	4		2	
vs. Northern Iowa	3		0	Career: 28, vs. Coppin State, 12/21/19
vs. Clemson Abilene Christian	14 6		3	Season: 27, vs. Boston College, 3/5/21
Northern Colorado		2	3 1	ACC: 27, vs. Boston College, 3/5/21
at Wisconsin		3	0	
Oral Roberts	8	3	2	Rebounds
Wichita State		0	0	Career: 10~*, vs. Temple, 12/17/19
Memphis		Ő	1	Season: 7, vs. North Florida, 11/29/20
vs. Auburn	4		1	ACC: 8, at NC State, 1/15/20
Baylor	9		Ó	
at TCU	11	3	3	Assists
at Kansas State	20	1	0	Career: 7, at Clemson, 2/27/21
Kansas		1	1	Season: 7, at Clemson, 2/27/21
Texas Tech	10		1	ACC: 7, at Clemson, 2/27/21
at West Virginia	17		1	
Iowa State	19		0	Steals
at Texas	21		1	Career: 5, vs. Texas, 2/14/17
Florida	10 22		0	Season: 3, at Notre Dame, 2/14/21
Oklahoma State at Texas Tech	22		2	ACC: 3, at Notre Dame, 2/14/21
West Virginia		3 3	1	
at Iowa State	13		0	Blocked Shots
Texas		2	1	Career: 2, vs. Northern Colorado, 11/29/16
at Oklahoma State		2	1	Season: 1, at Wake Forest, 1/30/21
at Baylor	13		2	
Kansas State		4	0	, , , , , , , , , , , , , , , , , , , ,
at Kansas	14	2	Ō	Field Goals Made
TCU	22	1	0	Career: 9*, vs. Boston College, 3/5/21
vs. TCU	9	7	1	Season: 9, vs. Boston College, 3/5/21
				ACC: 9, vs. Boston College, 3/5/21
				Field Goal Attempts

Points	
Career:	28, vs. Coppin State, 12/21/19
Season:	27, vs. Boston College, 3/5/21
ACC:	27, vs. Boston College, 3/5/21
Reboun	
Career:	10~*, vs. Temple, 12/17/19
Season:	7, vs. North Florida, 11/29/20
ACC:	8, at NC State, 1/15/20
Assists	
Career:	7, at Clemson, 2/27/21
Season:	7, at Clemson, 2/27/21
ACC:	7, at Clemson, 2/27/21
Steals	
Career:	5, vs. Texas, 2/14/17
Season:	3, at Notre Dame, 2/14/21
ACC:	3, at Notre Dame, 2/14/21
Blocked	
Career:	2, vs. Northern Colorado, 11/29/16
Season:	1, at Wake Forest, 1/30/21
ACC:	1*, at Wake Forest, 1/30/21
	bals Made
Career:	9*, vs. Boston College, 3/5/21
	9, vs. Boston College, 3/5/21
ACC:	9, vs. Boston College, 3/5/21
	al Attempts
	18, at Clemson, 12/31/19
Season	15*, vs. Virginia Tech, 2/6/21
ACC:	18, at Clemson, 12/31/19
	Field Goals Made
Career:	5, vs. Coppin State, 12/21/19
	4, vs. Boston College, 3/5/21
ACC:	
	4, vs. Boston College, 3/5/21 Field Goal Attempts
Career:	9 <sup>^</sup> , vs. Clemson, 3/11/20
Season:	7, vs. Boston College, 3/5/21
ACC:	
	7*, vs. Boston College, 3/5/21 rows Made
Career:	8, at Kansas State, 1/7/17
Season:	
ACC:	6*, vs. Florida State, 2/24/21
	row Attempts
Career:	
	10, vs. Purdue, 12/8/20
ACC:	9, at Notre Dame, 2/14/21
Minutes	
Career:	44*, at Virginia Tech, 2/19/20
Season:	
ACC:	44, at Virginia Tech, 2/19/20
	d more than once with most recent listed
^ ACC Tot.	irnament

^ ACC Tournament ~ Regular season game at neutral site

# KAMERON MCGUSTY



plus in 10 appearances and 20-plus in four ... Grabbed five-plus rebounds 10 times, including doing so in six of the first 11 games, and notched 10 twice ... Played 30-plus minutes 15 times, 35-plus 10 times and 40-plus thrice ... Paced Miami in scoring on eight occasions and in rebounding twice ... Lone Hurricane with two double-doubles ... Scored 12 points against fifth-ranked Louisville (11/5) in his Miami debut ... Notched a double-double with 17 points and a career-high 10 boards in 35 minutes at UCF (11/12) ... Scored 22 points on 7-of-11 shooting from the floor, including 4-of-6 from deep, and a 4-of-4 mark at the line against Quinnipiac (11/16) ... Totaled 19 points and five boards versus Missouri State (11/21) in the Charleston Classic ... Posted 21 points and six rebounds against Alabama A&M, shooting 9-of-15 from the floor ... Tallied his second double-double in the win over Temple (12/17) at the Barclays Center, posting 12 points and a career-high-tying 10 rebounds ... Poured in 28 points on 9-of-11 shooting from the floor, with a 5-of-7 mark from deep and 5-of-6 tally at the line against Coppin State (12/21), setting career highs in points, made field goals and made 3-pointers, as well as a season high in steals (three) ... Notched 15 points in 41 minutes in the overtime win at Clemson (12/31) ... Compiled 18 points and seven boards at No. 13/11 Louisville (1/7) ... Scored 19 points on 8-of-12 shooting versus Pittsburgh (1/12) ... Registered 15 points and a career-high six assists against ninth-ranked Florida State (1/18) ... Scored 13 points at eighth-ranked Duke and went 6-of-6 from the line ... Did not play at North Carolina (1/25) or, after returning for one game, at Pittsburgh (2/2) and against NC State (2/5) due to back spasms ...Amassed 21 points, including the game-tying three-point play in the closing seconds of regulation, in a career-high 44 minutes in the triple-overtime win at Virginia Tech (2/19) ... Tallied 13 points in 41 minutes in the regular season finale, an overtime triumph ove

As a Junior (2018-19): Transferred from the University of Oklahoma ... Sat out season in accordance with NCAA transfer rules.

#### As a Sophomore at Oklahoma (2017-18): Preseason All-Big 12 Team Honorable Mention

Played in 32 games, making eight starts ... Averaged 8.0 points per game in 18.5 minutes per game ... Shot 42.3 percent from field, 33.3 percent from 3-point range and 75.0 percent from free-throw line ... Averaged 8.1 points and shot 40.0 percent (20-50) from 3-point range in Big 12 play ... Had nine games of double-digit scoring, including two games with 20-plus points ... Shot 4-of-6 from the field to score nine points against Omaha (11/12) ... Sunk a pair of 3-pointers and scored eight points against USC (12/8) ... Led Oklahoma reserves with a then-season-high 13 points at Wichita State (12/16), making 3-of-6 attempts from behind the arc ... Produced a career-high-tying 22 points against TCU (12/30) ... Came off bench to shoot 3-of-3 from deep and score 13 points at Texas Tech (2/13) ... Tied his career high with 22 points at Kansas (2/19) ... Scored 18 points with 4-of-7 3-point shooting against lowa State (3/2) ... Started and scored nine points in the NCAA Tournament Round of 64 against Rhode Island (3/15).

As a Freshman at Oklahoma (2016-17): *All Big-12 Team Honorable Mention … Big 12 All-Newcomer Team … Big 12 Newcomer of the Week (3/5)* Played in all 31 games with 17 starts … Averaged 10.9 points and 2.2 rebounds in 24.9 minutes … Shot 43.0 percent from the field, 35.2 percent from 3-point range and 77.8 percent from the line … During conference play, led the Sooners with 14.4 points (No. 12 in Big 12), 2.3 rebounds and 1.0 steal in 30.7 minutes per game … Shot 30-of-79 (38.0 percent) from 3-point range in Big 12 games (No. 11 in Big 12) … First Oklahoma freshman to earn All-Big 12 honors and All-Newcomer status since Tommy Mason-Griffin in 2009-10 … Finished third in conference scoring among freshmen … Had a doublefigure scoring streak of 15 consecutive outings (Jan. 3-Feb. 21), the longest streak by a Sooner freshman since Jeff Webster (22) in 1990-91 and longest by any Big 12 freshman on the season … Shot 4-of-4 from the field to score 11 points in first true road game at Wisconsin (12/3) … Logged 20 points, shooting 5-of-9 from the field and 2-of-3 from 3-point range while making 8-of-9 foul shots, against Kansas State (1/7) … Made his starting debut versus Kansas (1/10), scoring a team-best 13 points … Notched 17 points at seventh-ranked West Virginia (1/18) … Tallied 21 points at Texas (1/23) … Posted 19 points against lowa State (1/21) … Recorded a career-high 22 points against Oklahoma State (1/30) … Scored 14 points against Kansas (2/27) … Tied a career best with 22 points versus TCU (3/4).

**High School:** Graduated from Sunrise Christian Academy (Kan.) ... Consensus four-star, top-55 recruit ... Ranked as the No. 46 prospect, including the No. 10 shooting guard, by ESPN ... Tabbed as the No. 47 overall player, including seventh among shooting guards, by 247Sports, which placed him No. 41 on its composite list ... Listed as the nation's No. 51 recruit by Rivals ... Attended Seven Lakes High School (Texas) the first three years of his high school tenure ... Averaging 22 points, five rebounds and three rebounds as a junior, winning district offensive player of the year honors and helping team reach the third round of the state playoffs ... Became the first player in his district to win MVP as a sophomore after leading Seven Lakes to a perfect 14-0 mark in district play ... NBA standout Buddy Hield and former Miami basketball player Raphael Akpjeiori also attended Sunrise Christian Academy.

**Personal:** Full name is Kameron Alexander McGusty ... Goes by Kam ... Born Sept. 9, 1997 ... Parents are Kerol McGusty and Julie Winn ... Father played basketball at Stephen F. Austin ... Mother is a talent acquisition manager ... Has a younger half-sister, Kylie, a younger stepsister, Jayden, and a younger stepbrother, Jackson ... Majoring in sport administration with a minor in sociology ... Favorite athlete is LeBron James because of his influence ... Chose Miami because of the opportunity to play and accomplish his goals ... Committed to Miami over Houston and Virginia Tech.

CAREER	STAT	ISTIC	s		Total			3-Po	int		Free	Throws	5		Rebo	ounds							Sco	ring	
Year	GP	GS	Min	Avg	FG	FGA	Pct	FG	FGA	Pct	FT	FTA	Pct	Off	Def	Tot	Avg	PF	FO	Ast	ΤO	Blk	Stl	Pts	Avg
2016-17*	31	17	771	24.9	125	291	.430	38	108	.352	49	63	.778	12	55	67	2.2	41	0	27	48	8	24	337	10.9
2017-18*	32	8	592	18.5	90	213	.423	34	102	.333	42	56	.750	12	50	62	1.9	34	0	11	26	1	11	256	8.0
2018-19	DNF	2																							
2019-20	28	21	824	29.4	130	299	.435	38	116	.328	51	68	.750	13	98	111	4.0	35	0	44	64	5	19	349	12.5
2020-21	17	15	554	32.6	77	177	.435	20	59	.339	39	46	.848	7	56	63	3.7	13	0	47	41	1	21	213	12.5
TOTAL	108	61	2741	25.4	422	980	.431	130	385	.338	181	233	.777	44	259	303	2.8	123	0	129	179	15	75	1155	10.7
* - at I Iniv	versit	v of (	Sklahoi	ma																					



# RODNEY MILLER JR.



REDSHIRT SENIOR | CENTER | 7-0 | 250

## Laurelton, N.Y. | Oak Hill Academy (Va.)

Oppositio

Florida Atlaı

Quinnipiac vs. Missour vs. Florida

vs. UConn at Illinois Alabama A8

vs. Temple

Coppin State at Clemson Duke

at Louisville

Pittsburgh at NC State Florida State

at North Ca

Virginia Tech at Pittsburgh

at Florida St Boston Colle

Wake Fores

at Virginia Te at Notre Dar at Georgia T

Virginia Syracuse vs. Clemso

NC State

at Duke

at UCF

2020-21

R

0 0 0

0

NOT PLAYED

0

Opposition North Florida

Stetson Purdue

FGCU Pittsburgh

Jacksonville

at Virginia Tech

North Carolina

at Boston College Louisville

at NC State

at Syracuse

Notre Dame

Duke

at Florida State at Wake Forest

Virginia Tech

at North Carolina at Notre Dame

Georgia Tech

Florida State

at Clemson at Virginia

Boston College vs. Pittsburgh

- 10-Point Games: 10 (none in 2020-21)

- 10-Rebound Games: Two (none in 2020-21)

- Double-Doubles: One (none in

2020-21)

- Missed the final 30-plus minutes against FGCU (12/12/20) and the entire ensuing outing versus Pittsburgh (12/16/20), with a left groin injury - Returned against Jacksonville (12/19/20), but departed after 33 seconds of action due to a right knee injury that will keep him out for the remainder of the season - When healthy, team cocaptain's back-to-the-basket game is extremely fundamental. while his left and right jump hooks are both very difficult

to guard As a Redshirt Junior (2019-20): All-ACC Academic Team Played in 30 of 31 games, missing one due to injury, and

earned 28 starts ... Averaged 7.2 points and 5.5 rebounds, second on the team, over 24.1 minutes per game, while

shooting a team-high 57.5 percent from the floor ... Tied for No. 15 in ACC-only offensive rebounding (2.0) and tied for No. 20 in ACC-only total rebounding (6.0) ... Registered the fifth-best single-season ACC-only field goal percentage (56.9) in program history ... Recorded two of the four-best single-game field goal marks (5-of-6) and tied for the second-most steals (four) in a game by a Hurricane ... Scored in double figures 10 times and grabbed seven-plus boards 11 times, including 10-plus twice with a high of 13, the second-most by a Hurricane all season ... Blocked multiple shots five times and played 30-plus minutes in eight outings ... Led Miami in scoring twice and in rebounding eight times ... Grabbed nine boards against fifth-ranked Louisville (11/5) in the season opener in his first collegiate start ... Totaled 12 points, his first double-digit performance, on 5-of-6 shooting in 32 minutes against Florida Atlantic (11/8) ... Notched eight points and eight boards versus Missouri State (11/21) in the Charleston Classic ... Scored 10 points against UConn (11/24), also in the Charleston Classic ... In a return to New York, posted 11 points and nine rebounds versus Temple (12/17) at the Barclays Center ... Scored a career-high 16 points at NC State (1/15), shooting 6-of-8 from the floor and 4-of-5 at the line, while adding seven boards ... Logged his firstcareer double-double with 13 points and a career-best 13 rebounds at eighth-ranked Duke (1/21) ... Notched 13 points on 6-of-8 shooting at North Carolina (1/25) ... Posted 11 points on 5-of-6 shooting, adding eight rebounds, against Virginia Tech (1/28) ... Recorded a fourth consecutive double-digit scoring total with a career-high-tying 16 points at Pittsburgh (2/2), finishing 6-of-9 from the floor and 4-of-4 at the stripe in 33 minutes ... Did not play at eighthranked Florida State (2/8) due to a left ankle injury sustained against NC State (2/5) ... Scored 11 points, made all four of his field goals and grabbed seven boards against Boston College (2/12) ... Compiled eight points and 10 rebounds against Wake Forest (2/15) ... Put up 10 points in a career-high 35 minutes in the triple-overtime win at Virginia Tech (2/19), his seventh double-digit scoring total in a 10-outing stretch during which he averaged 10.7 points per dame.

As a Junior (2018-19): Redshirted and did not compete

0

24

As a Sophomore (2017-18): Played in 15 games off bench, including seven in ACC play ... Averaged 1.1 points and 0.5 rebounds per game ... Scored four points in five minutes of action against Navy (11/12) ... Played season-high six minutes against Middle Tennessee (12/25) ... Scored two points and matched career high with three rebounds at Virginia Tech (2/3) ... Recorded three points in five minutes of action in ACC tournament against North Carolina (3/8)

As a Freshman (2016-17): Played 15 games ... Averaged 0.9 points, 0.6 rebounds, 0.1 blocks in 3.8 minutes per game ... Totaled 14 points, nine rebounds and one block in 57 minutes ... Hit 45.5 percent (5-of-11) from the field, and 44.4 percent (4-of-9) at the line ... Season highs: 5 points vs. Western Carolina (11/11); 3 rebounds at North Florida (11/16); 1 blocked shot vs. NC State (12/31); 11 minutes at North Florida (11/16) ... Played in six ACC games ... In ACC play, totaled one point in 10 minutes.

High School: Consensus four-star recruit, ranked No. 90 overall by Scout and No. 96 by 247Sports ... As a center, tabbed No. 15 by ESPN and No. 17 by Scout ... Has a 7-foot-1-inch wingspan ... In 2014 participated in the Nike Elite 100 ... Played AAU ball for the NY Lightning ... Played freshman season at St. Benedict's (N.J.) ... On Oak Hill's Honor Court, a leadership committee where student members are chosen by the administration for their citizenship and sound ethical and moral judgment.

Personal: Born Dec. 29, 1996 ... Parents are Rodney Sr., and Maria ... Has a sister, Sasha ... Enrolled in Miami's sport administration master's program ... Earned a bachelor's degree from Miami in 2020 after majoring in sport administration with a minor in sociology ... Started playing basketball at age 11 and first dunk was at age 12, in the Rucker League ... While attending Eaglebrook School (Mass.) in seventh and eighth grade, also competed in middle school baseball and water polo

cigitar grade,	0000	ompo			001 000	obuli une	a mator p	510.																	
CAREER	STAT	TISTICS Total 3-Point							oint		Free	Throw	5		Rebo	unds							Sco	ring	
Year	GP GS Min Avg FG FGA Pct					FG	FGA	Pct	FT	FTA	Pct	Off	Def	Tot	Avg	PF	FO	Ast	TO	Blk	Stl	Pts	Avg		
2016-17	15	0	57	3.8	5	11	.455	0	0	.000	4	9	.444	4	5	9	0.6	6	0	0	1	1	0	14	0.9
2017-18	15	0	52	3.5	8	14	.571	0	0	.000	2	12	.167	3	4	7	0.5	7	0	0	3	1	0	18	1.2
2018-19	DNF	2																							
2019-20	30	28	723	24.1	92	160	.575	0	1	.000	32	53	.604	57	108	165	5.5	68	0	14	21	22	19	216	7.2
2020-21	5	0	23	4.6	0	2	.000	0	0	.000	2	4	.500	2	0	2	0.4	4	0	0	2	1	2	2	0.4
TOTAL	65	28	855	13.2	105	187	.561	0	1	.000	40	78	.513	66	117	183	2.8	85	0	14	27	25	21	250	3.8

CANE	SHOOI	PS GAI	ME 25 🗕

2019-20	_	_		2017-18	_	_		2016-17	
n	P	R	<u>A</u>	Opposition	P	R	<u>A</u>	Opposition	P
	6	9	0	Gardner-Webb	0	1	0	Western Carolina	5
ntic	12	5	2	Navy	4	0	0	at North Florida	4
	8	6	0	Florida A&M	2	1	0	Penn	2
	4	7	0	vs. La Salle	0	0	0	vs. Stanford	-
i State	8	8	0	North Florida	-	-	-	vs. Iowa State	-
	4	4	1	at Minnesota	5	-	-	vs. Florida	0
	10	1	0	vs. Princeton	2	0	0	Rutgers	0
	2	2	2	Boston University	-	-	-	vs. Wofford	-
&M	6	3	1	at George Washington	-	-	-	South Carolina State	0
	11	9	1	at Hawai'i	-	-	-	Florida Atlantic	0
te	0	5	1	vs. New Mexico State	0	1	0	George Washington	-
	0	2	0	vs. Middle Tennessee	2	0	0	Columbia	-
	8	3	0	at Pittsburgh	0	0	0	NC State	0
9	0	6	0	at Georgia Tech	0	0	0	at Syracuse	0
	7	7	0	Florida State	-	-	-	Notre Dame	-
2	16	7	0	at Clemson	-	-	-	at Pittsburgh	0
e	4	8	0	Duke	-	-	-	at Wake Forest	1
	13	13	0	at NC State	-	-	-	at Duke	-
rolina	13	4	0	Louisville	-	-	-	Boston College	-
:h	11	8	0	at Florida State	-	-	-	North Carolina	-
h	16	4	1	Pittsburgh	-	-	-	Florida State	0
	5	3	0	at Virginia Tech	2	3	0	at NC State	-
tate	-	-	-	Wake Forest	1	0	0	Virginia Tech	-
lege	11	7	0	at Boston College	0	0	0	at Louisville	0
st	8	10	1	Virginia	-	-	-	Georgia Tech	-
lech	10	5	0	Syracuse	-	-	-	Clemson	-
me	5	6	0	at Notre Dame	0	0	0	at Virginia	-
Tech	8	4	2	Boston College	-	-	-	Duke	-
	6	4	1	at North Carolina	-	-	-	at Virginia Tech	-
	4	4	1	Virginia Tech	2	0	0	at Florida State	-
n	0	1	0	vs. North Carolina	3	1	0	vs. Syracuse	-
				vs. Loyola Chicago	-	-	-	vs. North Carolina	2
								vs. Michigan State	0

Career:	16*, at Pittsburgh, 2/2/20
	2, vs. Stetson, 12/4/20
ACC:	16*, at Pittsburgh, 2/2/20
Rebound	
Career:	13, at Duke, 1/21/20
	1*, vs. FGCU, 12/12/20
ACC:	13, at Duke, 1/21/20
Assists	0* 1 0 · T I 0/00/00
	2*, at Georgia Tech, 2/29/20
Season:	
ACC:	2, at Georgia Tech, 2/29/20
Steals	1 at Caargia Tach 2/20/20
	4, at Georgia Tech, 2/29/20
	2, vs. Stetson, 12/4/20
ACC: Blocked	4, at Georgia Tech, 2/29/20
Career:	2*, at Virginia Tech, 2/19/20
	1 vc Stateon 12/1/20
	1, vs. Stetson, 12/4/20 2*, at Virginia Tech, 2/19/20
Field Go	als Made
Career:	6*, at Pittsburgh, 2/2/20
Season:	
ACC:	6*, at Pittsburgh, 2/2/20
	al Attempts
	10, Virginia Tech, 2/19/20
Season:	
	10, Virginia Tech, 2/19/20
	Field Goals Made
Career:	N/A
Season:	N/A
	N/A
3-Point I	Field Goal Attempts
	1, Virginia Tech, 2/19/20
Season:	
ACC:	1, Virginia Tech, 2/19/20
-	rows Made
Career:	
Season:	, ,
ACC:	5, at Duke, 1/21/20
	ow Attempts
Career:	6*, at Duke, 1/21/20
	4, vs. Stetson, 12/4/20
ACC:	6, at Duke, 1/21/20
Minutes	26 va Dittaburah 1/12/20
Career:	36, vs. Pittsburgh, 1/12/20
Season: ACC:	10, vs. Stetson, 12/4/20 36, vs. Pittsburgh, 1/12/20
	JO. VS. MILISDUIGH. 1/12/20

MILLER JR. CAREER / SEASON HIGHS

16\* at Dittaburgh 0/0/00

-0 0

2 0

0 0

0 0

0

0

1

С ſ

0

0

Points



## ELIJAH OLANIYI SENIOR | GUARD | 6-5 | 205



Newark, N.J. | Stony Brook | East Side

2020-21

Р

11 10 11

21

19

6

Opposition North Florida Stetson

Purdue

FGCU

Pittsburgh Jacksonvill

at Virginia Tech Clemson North Carolina at NC State

at Boston College

Louisville at Syracuse

Notre Dame at Florida State

Duke Virginia Tech at North Carolina at Notre Dame

at Wake Forest

Georgia Tech

Florida State at Clemson

at Virginia Boston College

vs. Pittsburgh

- 20-Point Games: 19 (one in 2020-21)

- 10-Point Games: 71 (12

in 2020-21)

- 10-Rebound Games:

Eight (one in 2020-21)

- Five-Assist Games: Two

(none in 2020-21)

- Double-Doubles: Eight (one in 2020-21)

- Very good athlete and

scorer who is adept at both driving to the basket with the ball and cutting without

the ball - Hard worker defensively who will make a nice

contribution this season after receiving a waiver

at an opportune time with the Hurricanes facing many injuries

- Wore No. 3 during his full career at Stony Brook

- After sitting out the first four games of the season,

ruled eligible on 12/16/20 when the NCAA approved a blanket waiver request for four-year transfers serving a year of residence and then, one hour after the announcement, started the Hurricanes' ACC opener against Pittsburgh, playing 37 minutes

5 9

19 0 Binghamtor

at USF

- Wears his mother, Ruth's, maiden name, "Abidoye," on the back of his jersey to honor her, as she passed away in 2017, after his senior year of high school (pronounced Ahh-Bee-DOY-Aay)

- In his first game against a top-20 foe at Miami, logged season highs in points (15), rebounds (10) and made field goals (six) in the win over No. 16/18 Louisville (1/16/21) to register his first double-double as a Hurricane

- Did not play in Miami's games at No. 16 Florida State (1/27/21) and Wake Forest (1/30/21) due to a left shoulder injury

Albany Hartford

- In his return to action versus Duke (2/1/21), scored a season-best and co-game-high 21 points on 8-of-10 shooting, including a 3-of-5 clip from 3-point range, to set season bests in makes in both categories, as well as paced all players with three steals and co-led all players with seven rebounds, helping Miami defeat the Blue Devils

- Scored 19 points in a career-high-tying 41 minutes against No. 16 Virginia Tech (2/6/21), shooting 6-of-11 from the floor and 5-of-6 at the line, with both free-throw marks season bests

- Totaled 18 points and seven rebounds versus Georgia Tech (2/20/21), finishing 6-of-9 from the field and 2-of-4 from deep

As a Junior at Stony Brook (2019-20): First Team All-NABC District I ... First Team All-America East ... Three-time America East Player of the Week (1/13, 12/30, 12/9)

Appeared in 28 games, missing five due to injury, and earned 26 starts ... Averaged team-highs in points (18.0), rebounds (6.5) and assists (2.1) per game ... Also ranked first in made field goals (172), made free throws (107), free-throw attempts (151) and 3-point percentage (36.1) ... Placed second in steals (1.6) and minutes (32.6) per contest ... Finished fifth in America East in scoring, sixth in steals, eighth in field-goal percentage (43.5), eighth in free-throw percentage (70.9), ninth in made 3-pointers

per game (1.9) and No. 11 in rebounding ... In conference-only action, ranked second in steals (2.0), fifth in rebounding (7.1), sixth in scoring (17.5) and eighth in free-throw percentage (72.3) ... One of three players in the league with multiple 30-point games ... Fourth Stony Brook player to earn first team all-district accolades ... The 27th 1.000-point scorer in program history, finishing No. 18, and 10th in its Division I era ... Registered five double-doubles, including four in a row ... Scored in double figures 25 times, notching 16-plus in 20 games and 20-plus in 15 outings, including five in a row ... Totaled at least 25 points four times and at least 30 twice, the latter mark tying a program single-season record ... Grabbed five-plus rebounds 21 times with eight-plus nine times and double figures five times, including logging 11 in four consecutive games ... Recorded at least three assists in 10 outings, at least three steals in five contests and over 30 minutes in 23 affairs, with 35-plus 13 times ... Opened the season with a 19-point showing in 38 minutes against Yale (11/5) ... Tallied 14 points and six boards at No. 12/13 Seton Hall (11/9) ... Scored 21 points in just 20 minutes versus Farmingdale State (11/11) ... Notched 19 points and six boards at Texas A&M-Corpus Christi (11/15) ... Posted 20 points on 6-of-9 shooting to go along with six rebounds and three assists versus UTRGV (11/16) ... Logged 20 points and eight boards against North Dakota State (11/17), finishing 5-of-5 at the line ... Scored 18 points and went 6-of-7 from the line at Wagner (11/23) ... Amassed 20 points and nine rebounds at Delaware (11/27) ... Scored 16 points versus Manhattan (12/2) ... In his 10th straight game with at least 14 points, dropped a then-career-high 30 against Brown (12/7), finishing 11-of-15 from the floor, tying a career-best in makes, and 6-of-8 from deep, while adding seven boards ... At Providence (12/14), recorded 25 points, nine rebounds, three assists and four steals, shooting 9-of-15 overall, 3-of-5 on 3-pointers and 4-of-4 at the stripe in 38 minutes ... Tallied 11 points and seven boards at the reigning national champion, No. 9/7 Virginia (12/18) ... Registered 21 points, including the tiebreaking layup with 1:24 left, and six boards at American (12/21) ... Compiled 20 points, seven rebounds and a career-high seven assists against Norfolk State (12/29) and went 8-of-10 on free throws in 35 minutes ... Set or tied then-career-highs in points (28), rebounds (11), made free throws (eight), free-throw attempts (14) and field-goal attempts (21) at Vermont (1/8), adding four assists in 39 minutes ... Scored 22 points on 7-of-11 shooting to go along with 11 rebounds against New Hampshire (1/11) ... Posted 22 points

_			2019-20	_	_		2018-19
R	A		Opposition	Р	R	<u>A</u>	<u>Opposition</u>
-	-		Yale	19	5	1	at George Washington
-	-		at Seton Hall	14	6	1	at South Carolina
-	-		Farmingdale State	21	3	0	vs. Holy Cross
-	-		at Texas A&M-CC	19	6	2	vs. Norfolk State
2	3		vs. UTRGV	20	6	3	Molloy
0	0		vs. North Dakota State		8	2	at Rhode Island
3	2		at Wagner	18	3	4	at Norfolk State
4	2		at Delaware	20	9	0	Quinnipiac
3	0		Manhattan	16	3	1	at Manhattan
2	0		Brown	30	7	1	at Brown
6	0		at Hofstra	8	4	3	LIU Brooklyn
10	3		at Providence	25	9	3	Delaware
5	1		at Virginia	11	7	2	Hofstra
5	0		at American	21	6	1	at Quinnipiac
-	-		Norfolk State	20	7	7	at Northern Iowa
-	-		at Maine	11	4	4	at UMass Lowell
7	0		at Vermont	28	11	4	Binghamton
4	1		New Hampshire	22	11	2	New Hampshire
PLAY	ED		at Hartford	22	11	1	at Maine
7	0		Albany	20	11	2	at Albany
7	1		Binghamton	20	6	3	Vermont
4	1		at UMass Lowell	13	7	3	at UMBC
9	0		UMBC	21	5	1	Hartford
6	0		UMass Lowell	33	10	1	at Binghamton
8	1		at New Hampshire	0	1	1	UMass Lowell
-	-		at Binghamton	-	-	-	at New Hampshire
			Vermont	-	-	-	Albany
		' I	Maine	-	-	-	Maine
			Hartford	-	-	-	UMBC
			at Albany	-	-	-	at Vermont
g sc	)		at UMBC	2	1	2	at Hartford

R		2017-18	_	_	
10	<u>A</u> 3	Opposition vs. Maryland	<u>Р</u> 3	<i>R</i> 2	<u>A</u>
9	1	at UConn	7	1	0
0	0	at Ball State	2	3	1
8	3	at Michigan State	16	4	0
8	4	Brown	11	4	0
		Brown Bucknell	14	4	2
-	-	Shawnee State	14	4	2
4	2		13	4	2
4 6	2	St. Francis (PA)	0	2	0
6 1	2	at LIU	0 8	2	1
1		at Columbia	8 16	9	1
	3	Hofstra			
5	3	at Providence	2	5	0
4	5	at Rutgers	9	5	0
3	0	Norfolk State	0	5	0
5	2	Maine	3	2	0
6	1	at Hartford	2	3	1
6	1	at Albany	2	3	0
6	0	at Vermont	6	4	0
3	1	Binghamton	4	4	0
4	1	at New Hampshire	2	1	0
6	1	at UMass Lowell	16	5	1
4	0	Albany	2	2	0
7	4	UMBC	2	2	2
6	2	Hartford	10	10	3
8	2	UMass Lowell	9	6	1
7	1	at Maine	11	6	0
8	3	at Binghamton	5	3	0
8	1	New Hampshire	9	4	1
6	3	at UMBC	13	4	0
9	0	Vermont	11	2	0
7	0	at Albany	12	4	2
9	2	at Vermont	13	4	1
5	1				

ate 14 9

18 16

19

Season. 21, vs. Duke, 2/1/21
ACC: 21, vs. Duke, 2/1/21
Rebounds
Career: 11*, vs. Albany, 1/18/20
Season: 10, vs. Louisville, 1/16/21
ACC: 10, vs. Louisville, 1/16/21
Assists
Career: 7, vs. Norfolk State, 12/29/19
Season: 3*, vs. Louisville, 1/16/21
ACC: 3*, vs. Louisville, 1/16/21
Steals
Career: 5, at UMass Lowell, 1/29/20
Season: 4, vs. Notre Dame, 1/24/21
ACC: 4, vs. Notre Dame, 1/24/21
Blocked Shots
Career: 2*, at Virginia, 3/1/21
Season: 2, at Virginia, 3/1/21
ACC: 2, at Virginia, 3/1/21
Field Goals Made
Career: 11, vs. UMass Lowell, 2/5/20
Season: 8, vs. Duke, 2/1/21
ACC: 8, vs. Duke, 2/1/21
Field Goal Attempts
Career: 21 at Vermont 1/8/20
Career: 21, at Vermont, 1/8/20 Season: 17, vs. Florida State, 2/24/21
ACC: 17, vs. Florida State, 2/24/21
3-Point Field Goals Made
Career: 6, vs. Brown, 12/7/19
Season: 3, vs. Duke, 2/1/21
ACC: 3, vs. Duke, 2/1/21
3-Point Field Goal Attempts
Career: 9, at Vermont, 1/8/20
Season: 7, vs. Pittsburgh, 12/16/20 ACC: 7, vs. Pittsburgh, 12/16/20
Free Throws Made
Career: 10, at Hartford, 1/5/20
Season: 5, vs. Virginia Tech, 2/6/21
ACC: 5, vs. Virginia Tech, 2/6/21
Free Throw Attempts
Career: 14, at Vermont, 1/8/20
Season: 8, vs. Georgia Tech, 2/20/21
ACC: 8, vs. Georgia Tech, 2/20/21
Minutes
Career: 41*, vs. Virginia Tech, 2/6/21
Season: 41, vs. Virginia Tech, 2/6/21
ACC: 41, vs. Virginia Tech, 2/6/21
* Recorded more than once with most recent listed

**OLANIYI CAREER / SEASON HIGHS** 

Career: 33, vs. UMass Lowell, 2/5/20

Season: 21, vs. Duke, 2/1/21

Points

(Includes three years at Stony Brook University)

# ELIJAH OLANIYI



and 11 boards at Hartford (1/15), finishing 10-of-12 from the line to set a career high in makes ... Recorded 20 points on 9-of-14 shooting, 11 rebounds and three steals in 38 minutes against Albany (1/18), his fourth straight game with a 20-point double-double and a career-best 11 boards ... Notched 20 points, six rebounds and three assists in 35 minutes against Binghamton (1/22), capping a five-game 20-point streak ... Amassed 21 points and five boards versus UMBC (2/1), hitting all seven of his free throws in 35 minutes ... Scored a career-high 33 points against UMass Lowell (2/5), shooting 11-of-20 from the field, 3-of-4 on 3-pointers and 8-of-10 at the line, while adding 10 boards to notch a double-double ... Played just 12 minutes at New Hampshire (2/8) and then missed the next five games due to an ankle injury ... Posted 11 points, five rebounds, three assists and three steals versus Albany (3/7) in the conference quarterfinals ... Totaled 19 points and nine boards against Hartford (3/10) in the America East semifinals to end the year.

#### As a Sophomore at Stony Brook (2018-19): Third Team All-America East

Appeared in 31 of 33 games, logging 30 starts ... Averaged 12.3 points, 5.9 rebounds and 1.7 assists in 31.1 minutes per outing ... Ranked second on the team in points, rebounds, assists, made field goals (131), made free throws (91) and free-throw attempts (129) ... Placed eighth in America East in free-throw percentage (70.5), No. 10 in rebounding, No. 11 in field-goal percentage (42.5) and No. 18 in scoring ... In league-only play, finished sixth in field-goal percentage (47.9), ninth in rebounding (6.3) and No. 16 in scoring (12.1) ... Scored double-digit points 21 times, notching at least 15 in 10 appearances and surpassing 25 twice ... Grabbed five-plus boards in 23 outlings, including each of his last 11, with at least eight on nine occasions ... Posted three-plus assists nine times and reached 30 minutes in 20 appearances, with 35-plus in eight ... Recorded his lone double-double of the year in the season opener, finishing with 18 points, including 15 after halftime, and 10 boards in an overtime win at George Washington (11/6), adding three assists in 40 minutes, one shy of a career high ... Logged 16 points and nine rebounds in a win at South Carolina (11/9), finishing 8-of-10 at the line ... In the Hall of Fame Tip-Off, scored 19 points against Holy Cross (11/16), then totaled 14 points and eight rebounds versus Norfolk State (11/17), posting a 6-of-7 clip at the line ... Scored 13 points against Quinnipiac (12/1) ... Registered 14 points, five boards and three assists versus LIU (12/12) ... Notched 12 points, five rebounds and three assists against Delaware (12/16) ... Dished out a season-best five assists against Hofstra (12/19) ... Put up 12 points and five rebounds in a victory at Northern lowa (12/29) ... Posted 11 points and six boards at UMass Lowell (1/5) ... Recorded 12 points and six rebounds against Binghamton (1/9) ... Amassed 15 points and six boards versus New Hampshire (1/12) ... Scored 14 points at Maine (1/19) ... Dropped a season-high 28 points, including 20 before halftime, against Hartford (2/2), finishing 11-of-16 from the floor, good for a career-high in makes, and 4-of-9 from deep, while adding seven boards and four assists in 35 minutes ... Compiled 17 points and six rebounds at Binghamton (2/6) ... Posted 15 points and eight boards against UMass Lowell (2/9), shooting 6-of-7 from the floor in 37 minutes ... Totaled 16 points and eight rebounds against Maine (2/23), shooting 5-of-6 from the field and hitting both his 3-pointers ... Notched 15 points, six rebounds and three assists against UMBC (2/27), finishing 6-of-7 at the stripe in 38 minutes ... Logged 11 points and nine boards at Vermont (3/2) ... Recorded 11 points and seven rebounds at Hartford (3/5) to end the regular season ... Amassed 27 points and nine rebounds in 36 minutes against Binghamton (3/9) in the America East guarterfinals, tying a season high in made free throws (eight) and setting a top mark in attempts (12) ... Posted 13 points and five rebounds at USF (3/20) in the opening round of the CBI to conclude the season.

## As a Freshman at Stony Brook (2017-18): America East Rookie of the Year ... America East All-Rookie Team ... Four-time America East Rookie of the Week (2/26, 2/12, 12/4, 11/27)

One of five Seawolves to play in all 32 games ... Started eight of the final nine outings ... Averaged 7.8 points, 3.8 rebounds and 1.0 steal in 22.3 minutes per game, while shooting 45.7 percent from the floor ... Placed second on the team in field-goal percentage and field goals made (96), as well as third in steals ... Ranked fourth in both scoring, rebounding and minutes ... Compiled double-digit points in 13 appearances, eclipsing 15 in three of them, as well as five-plus rebounds in nine outings and three steals on four occasions, while playing 30-plus minutes seven times ... Posted one double-double ... Amassed 13 double-digit point totals, eclipsing 15 three times, and nine five-rebound outings ... Recorded three steals in three outings and played 30-plus minutes on seven occasions ... Logged three points and three steals against Maryland (11/10) in his collegiate debut ... Registered seven points at UConn (11/14) in his first road outing ... Scored a season-high 16 points on 6-of-10 shooting, including a 3-of-4 clip from deep, at second-ranked Michigan State (11/19) in the fourth game of his career ... Posted 11 points versus Brown (11/22) ... Tallied 14 points on 6-of-7 shooting against Bucknell (11/26) ... Recorded a season-high-tying 16 points on 6-of-9 shooting versus Shawnee State (11/29), adding three steals ... Notched 13 points against St. Francis (PA) (12/2), his fifth straight double-digit outing ... Registered eight points and 4-of-4 at the line in 30 minutes ... Logged a co-season-best 16 points on 7-of-11 shooting at UMass Lowell (1/24), adding five boards in 36 minutes ... In his first collegiate start, set season highs in rebounds (10), assists (three) and minutes (39) against Hartford (2/3), as well as stied a season-best with three steals adsocred 10 points to tally his first double-double ... Posted 11 points, six rebounds, three steals, a season-high two blocks and a 3-of-5 clip from deep in 33 minutes at Maine (2/11) ... Scored 13 points on 5-of-7 shooting in 31 minutes at UMBC (2/2

High School: Graduated from East Side in Newark, N.J. ... Labeled the No. 11 recruit in New Jersey by ESPN ... Averaged 10.7 points and 6.8 rebounds per game in his four-year high school career, totaling 928 and 588, respectively ... As a senior, tallied nearly 15.0 points per game ... Aided his team to a state title as a sophomore (2015) and to county championships as both a senior (2017) and freshman (2014) ... Attended Great Oaks Charter School for the first semester of his freshman year ... Played AAU ball for the NJ Roadrunners, who produced players such as Kyrie Irving, Al Harrington and Randy Foye, the latter of whom also went to East Side.

Personal: Full name is Elijah Olaniyi ... Last name is pronounced Oh-LAH-Nee-Yee ... Born Jan. 11, 1999 in Brooklyn, N.Y. ... Goes by "E" ... Parents are Festus and Ruth Olaniyi ... Father, who works in construction, immigrated to the U.S. from Nigeria over 30 years ago and mother followed several years after ... Fourth of seven children and the first one born in the U.S. ... Has two older brothers, Noah and Samson, and one older sister, Esther ... Has two younger brothers, Gabriel and David, and one younger sister, Hannah ... Family moved from Brooklyn to New Jersey when he was three or four years old ... Majoring in sociology with a minor in Africana studies ... Favorite athlete is Kobe Bryant because of his approach to both life and basketball ... Best sports memory is getting his first scholarship offer ... Committed to Miami over Arkansas, DePaul Minnesota Nevada Western Kentucky and Xavier ... Chose Miami because of his combination of hish-level academics and basketball

Deraul, Mi	lilles	ola, I	vevaua		en re	ΠΙΟΟΚΥ	anu na	viei	Chose	Ivilanii L	Jecaus		COMDIN		Tilgh-i	evel a	Lauenni	US all	u Das	skelbai	l				
CAREER	STAT	ISTIC	cs		Total			3-Po	int		Free	Throw	S		Rebo	ounds							Scor	ring	
Year	GP	GS	Min	Avg	FG	FGA	Pct	FG	FGA	Pct	FT	FTA	Pct	Off	Def	Tot	Avg	PF	FO	Ast	то	Blk	Stl	Pts	Avg
2017-18*	32	8	713	22.3	96	211	.455	26	83	.313	31	58	.534	39	84	123	3.8	62	0	21	48	4	32	249	7.8
2018-19*	31	30	965	31.1	131	308	.425	29	91	.319	91	129	.705	58	125	183	5.9	63	1	53	76	11	26	382	12.3
2019-20*	28	26	913	32.6	172	395	.435	53	147	.361	107	151	.709	34	147	181	6.5	57	2	58	89	9	44	504	18.0
2020-21	18	15	588	32.7	73	174	.420	18	70	.257	35	51	.686	24	68	92	5.1	37	0	15	32	7	19	199	11.1
TOTAL	109	79	3179	29.2	472	1088	.434	126	391	.322	264	389	.679	155	424	579	5.3	219	3	147	245	31	121	1334	12.2
* - at Stor	ny Br	ook L	Inivers	ity																					

26 @CANESHOOPS GAME 25



## EARL TIMBERLAKE



FRESHMAN | GUARD | 6-6 | 215

## Washington, D.C. | DeMatha Catholic (Md.)

- 10-Point Games: Five (all in 2020-21)

- Five-Assist Games: Two (all in 2020-21)

- Plays hard every possession and among the toughest competitors Jim Larrañaga has coached in 10 years at Miami

- Multi-dimensional player with a similar size and skill profile of recent Miami standouts such as Bruce Brown Jr., Davon Reed, Durand Scott and Lonnie Walker IV

- Uniform number (13) is one of only two in program history, along with No. 33, to produce four 1,000-point scorers: Guillermo Diaz, Dick Hickox, Rick Jones and Gene Stage

- Uniform number (13) is one of only two in program history, along with No. 33, to produce three UM Sports Hall of Fame members: Hickox, Stage and Abe Friedman

- Missed the first five games of the season due to a right ankle injury sustained in preseason practice

- In his first collegiate start, stuffed the stat sheet against North Carolina (1/5/21), logging a teamhigh 12 points, five rebounds, game-high five assists, game-high five steals and co-team high two blocks, becoming the first Hurricane under Jim Larrañaga to record five assists/rebounds/steals in a game

- Against the Tar Heels, became the first Miami player with five steals in a game since Chris Lykes on 12/17/19 against Temple in Brooklyn, N.Y., and the first Hurricane freshman with at least five in a statistic statistic statistic statistics.

a contest since Shane Larkin on 1/10/12 at third-ranked North Carolina

- Outing versus North Carolina made him the third Hurricane–first in ACC play–in Jim Larrañaga's tenure to register a 4x5 game, joining Reggie Johnson (15p/9r/5a/5b on 12/17/11 vs. Florida Atlantic) and Tonye Jekiri (13p/8r/8a/5b on 11/28/14 vs. South Alabama)

- In addition, became the first ACC player to tally five rebounds/assists/steals in a game since Notre Dame's Rex Pflueger on 11/21/19 versus Toledo and first to do so in ACC play since Duke's Cam Reddish on 1/26/19 against Georgia Tech, as well as the first ACC player to notch a stat line of at least 7p/5r/5a/5s/2b since Florida State's Chris Singleton on 11/14/10 versus UNC Greensboro

- The first of five players to record 10p/5r/5a/5s for or against a Power Five team during the 2020-21 season, through 3/6/21, joining South Carolina's AJ Lawson (1/16/21 at LSU), Rutgers' Geo Baker (1/28/21 vs. Michigan State), Georgia Tech's Jose Alvarado (2/6/21 vs. Notre Dame) and Arkansas' JD Notae (3/2/21 at South Carolina)

- Did not play in Miami's game against No. 16/18 Louisville (1/16/21) due to a left arm injury

- Announced on 1/24/21 as out indefinitely due to a lingering left shoulder injury and then, on 2/14/21, ruled out for the remainder of the season

**High School:** Graduated from DeMatha Catholic (Md.) ... Consensus four-star, top-40 recruit ... Labeled as the best player in Maryland by all three major outlets ... Named the No. 32 player in the nation—one spot outside five-star status—and seventh-best small forward by Rivals ... Tabbed No. 36 overall and seventh among shooting guards by 247Sports, as well as No. 35 in the 247Sports Composite ranking and No. 37 nationally by ESPN ... Averaged 16.5 points, 10.0 rebounds and 4.0 assists per game as a senior, helping DeMatha to a 30-3 record ... Tallied 19 points and eight rebounds in the WCAC league title game to help the Stags to their 41st such crown ... McDonald's All-American Game nominee ... Earned both First Team All-WCAC and *The Washington Post* First Team All-Met honors, as well as MaxPreps All-America Honorable Mention and

Jersey Mike's Naismith All-America Honorable Mention ... *WaPo* Second Team All-Met as a junior ... Averaged 13.2 points and 8.9 rebounds as a sophomore, garnering WaPo Fourth Team All-Met and MaxPreps Sophomore All-America Team Honorable Mention distinctions ... Attended Rock Christian Academy (Md.) as a freshman ... Voted a member of the WCAC All-Decade Team ... Honor roll student ... On the Nike EYBL circuit, averaged 18.3 points on 46.4 percent shooting across 18 outings for Team Durant in 2019, adding 9.6 rebounds and 2.4 assists per game ... Tallied double-digit points in 17 of 18 appearances, notched 20-plus on eight occasions and recorded nine double-doubles ... Former DeMatha basketball standouts include Adrian Dantley, Danny Ferry, Markelle Fultz, Victor Oladipo and several other NBA players.

Personal: Full name is Earl Anthony Timberlake Jr. ... Nickname is "Easy" ... Born Nov. 4, 2000 ... Parents are Earl Timberlake Sr., and Taundaleah Stewart ... Has two younger sisters, Christiana and Brooklyn ... Majoring in sport administration ... Favorite athletes are Jimmy Butler and James Harden ... Best sports memory is hitting the go-ahead shot to help DeMatha win the WCAC title both as a sophomore and a senior ... Pregame superstitions include writing the names on his shoes of family and friends who have passed away and calling his grandmother, Juanita Walker, who prays for him ... Chose Miami because it was the best fit for him and, on his visit, he loved both the coaching staff and the beautiful campus ... Committed to Miami over Alabama, North Carolina, Pittsburgh, Providence, Seton Hall and South Carolina.

CAREER	STAT	ISTIC	cs		Tota			3-Po	oint		Free	Throws	5		Rebo	ounds							Sco	ring	
Year	GP	GS	Min	Avg	FG	FGA	Pct	FG	FGA	Pct	FT	FTA	Pct	Off	Def	Tot	Avg	PF	FO	Ast	TO	Blk	Stl	Pts	Avg
2020-21	7	3	191	27.3	22	49	.449	2	7	.286	19	27	.704	11	24	35	5.0	21	0	17	23	4	12	65	9.3
TOTAL	7	3	191	27.3	22	49	.449	2	7	.286	19	27	.704	11	24	35	5.0	21	0	17	23	4	12	65	9.3

	TIMBERLAKE CAREER / SEASON HIGHS
PRA	Points
	Career: 13, at NC State, 1/9/21
	Season: 13, at NC State, 1/9/21
	ACC: 13, at NC State, 1/9/21
12 5 2	Rebounds
1 4 5	Career: 8*, at Boston College, 1/12/21
11 8 1 12 5 5	Season: 8*, at Boston College, 1/12/21
13 4 1	ACC: 8*, at Boston College, 1/12/21
12 8 2  4 1 1	Assists
5 5 5	
4 1 1	Season: 5* vs. North Carolina, 1/5/21
	Career: 5*, vs. North Carolina, 1/5/21 Season: 5*, vs. North Carolina, 1/5/21 ACC: 5*, vs. North Carolina, 1/5/21
	Steals
	Career: 5, vs. North Carolina, 1/5/21
IOT PLAYED	Season: 5, vs. North Carolina, 1/5/21
	ACC: 5, vs. North Carolina, 1/5/21
	Blocked Shots
	Career: 2*, vs. North Carolina, 1/5/21 Season: 2*, vs. North Carolina, 1/5/21
	ACC: 2*, vs. North Carolina, 1/5/21
	Field Goals Made
	Career: 5*, at Boston College, 1/12/21 Season: 5*, at Boston College, 1/12/21 ACC: 5*, at Boston College, 1/12/21
	Season: 5*, at Boston College, 1/12/21
	ACC: 5*, at Boston College, 1/12/21
ter a 4x5	Field Goal Attempts
11/28/14	Career: 13, vs. North Carolina, 1/5/21
11/20/11	Season: 13, vs. North Carolina, 1/5/21
	ACC: 13, vs. North Carolina, 1/5/21
Pflueger	3-Point Field Goals Made
Tech, as	Career: 1*, vs. Clemson, 1/2/21 Season: 1*, vs. Clemson, 1/2/21
11/14/10	Season: 1*, vs. Clemson, 1/2/21
11/14/10	ACC: 1, vs. Clemson, 1/2/21
	3-Point Field Goal Attempts
h 3/6/21	Career: 3, vs. North Carolina, 1/5/21
	Season' 3 ve North Carolina 1/6/21
ch's Jose	ACC: 3, vs. North Carolina, 1/5/21
	Free Throws Made
	Career: 6, vs. North Carolina, 1/5/21
ut for the	Season: 6, vs. North Carolina, 1/5/21
IL TOT THE	

ACC:

ACC:

Minutes

Free Throw Attempts

2020-21

Opposition North Florida

FGCU Pittsburgh Jacksonville

at Virginia Tech Clemson North Carolina

at Boston College Louisville

Virginia Tech at North Carolina at Notre Dame

Georgia Tech

Florida State at Clemson

at Virginia

Boston College

vs. Pittsburgh

at NC State

at Syracuse

Notre Dame at Florida State at Wake Forest Duke

Stetson Purdue

> Career: 37, vs. North Carolina, 1/5/21 Season: 37, vs. North Carolina, 1/5/21 ACC: 37, vs. North Carolina, 1/5/21 \* Recorded more than once with most recent listed

> > 27

6, vs. North Carolina, 1/5/21

7, vs. North Carolina, 1/5/21

Career: 7, vs. North Carolina, 1/5/21 Season: 7, vs. North Carolina, 1/5/21

## **@CANESHOOPS GAME 25**



## SAM WAARDENBURG



WAARDENBURG CAREER / SEASON HIGHS

A

Points

REDSHIRT SENIOR | FORWARD | 6-10 | 225

### Auckland, New Zealand | Rangitoto College

- 10-Point Games: 12 (five in 2019-20)

- 10-Rebound Games: Five (all in 2019-20)

- Double-Doubles: One (in 2019-20)

- Will miss the entire 2020-21 season due to a left foot injury sustained in practice in late October

- Miami's most experienced frontcourt player, as well as its best

returning frontcourt defender and rebounder - Team co-captain is a quality 3-point shooter who can also drive

to the rim and finish strong

 One of two players from New Zealand in a high-major league (ACC, Big 12, BIG EAST, Big Ten, Pac-12 and SEC), along with TCU walk-on Harrison Young (Auckland)

As a Redshirt Junior (2019-20): Played in 30 of 31 games, missing one due to injury, and earned 24 starts, including in each of the first 23 contests ... Averaged 5.9 points, a team-high 6.0 rebounds and a team-best 1.1 blocks in 28.3 minutes per game

Index and a team of the ACC in blocks in Solutions and a team of the ACC in blocked shots per game and No. 11 in league-only play, also with 1.1 per contest ... Tied for No. 10 on Miam's ACC-only single-season blocks list (20) ... Moved into the top 10 on the Hurricanes' ACC-only career blocks list (33) ... Scored in double figures five times, registered multiple blocked shots in nine appearances and played at least 30 minutes 10 times, including 40-plus thrice ... Grabbed seven-plus rebounds 11 times, including reaching double figures in five appearances to lead the team ... Paced Miami in rebounding in a team-best 13 outings, including doing so 10 times in the first 17 games ... Put up nine points and a career-high 11 rebounds versus Florida

2019-20				2018-19				2017-18		
Opposition 2019-20	Р	R	Α	Opposition	Р	R	Α	Opposition	Р	F
Louisville	2	4	1	Lehigh	11	5	2	Gardner-Webb	-	
Florida Atlantic	9	11	2	Stephen F. Austin	2	4	5	Navy	-	
at UCF	2	2	1	Bethune-Cookman	8	4	1	Florida A&M	-	
Quinnipiac	4	5	1	vs. La Salle	10	4	2	vs. La Salle	7	1
vs. Missouri State	0	5	1	vs. Fresno State	6	4	0	North Florida	9	6
vs. Florida	5	5	1	vs. Seton Hall	5	5	0	at Minnesota	0	
vs. UConn	6	5	0	Rutgers	2	3	0	vs. Princeton	0	4
at Illinois	12	8	1	vs. Yale	0	0	0	Boston University	0	1
Alabama A&M	11	9	1	at Penn	14	3	0	at George Washington	-	
vs. Temple	8	5	1	Houston Baptist	6	3	1	at Hawai'i	-	
Coppin State	15	11	1	Florida Atlantic	4	2	1	vs. New Mexico State	0	(
at Clemson	7	6	2	Campbell	2	4	1	vs. Middle Tennessee	-	
Duke	11	6	0	NC State	0	0	0	at Pittsburgh	-	
at Louisville	5	10	2	at Louisville	2	8	1	at Georgia Tech	-	
Pittsburgh	7	10	3	at Florida State	4	0	0	Florida State	-	
at NC State	1	3	0	Wake Forest	6	9	3	at Clemson	-	
Florida State	7	11	1	North Carolina	5	3	3	Duke	-	
at Duke	0	5	2	at Syracuse	0	3	1	at NC State	0	(
at North Carolina	2	2	2	Florida State	13	2	1	Louisville	0	7
Virginia Tech	9	6	0	Virginia Tech	9	6	3	at Florida State	5	
at Pittsburgh	5	5	2	at Virginia	10	3	0	Pittsburgh	4	4
NC State	5	7	0	Notre Dame	2	5	0	at Virginia Tech	3	Ę
at Florida State	15	3	1	at North Carolina	8	3	1	Wake Forest	12	1
Boston College	-	-	-	Clemson	6	2	0	at Boston College	6	(
Wake Forest	9	7	0	at Boston College	10	5	2	Virginia	6	(
at Virginia Tech	3	1	0	Georgia Tech	7	2	1	Syracuse	2	4
at Notre Dame	3	4	0	at Wake Forest	4	1	3	at Notre Dame	6	2
at Georgia Tech	5	3	0	at Duke	6	3	2	Boston College	4	6
Virginia	2	5	1	Pittsburgh	0	1	2	at North Carolina	3	2
Syracuse	6	9	3	at Virginia Tech	0	5	0	Virginia Tech	0	Ę
vs. Clemson	0	8	0	vs. Wake Forest	6	5	1	vs. North Carolina	2	1
				vs. Virginia Tech	2	6	1	vs. Loyola Chicago	0	2

Atlantic (11/8) ... Notched 12 points on 4-of-7 shooting to go along with eight rebounds in 34 minutes in the win at Illinois (12/2) ... Tallied 11 points and nine boards against Alabama A&M (12/14) ... Set a career high with three blocked shots in 35 minutes in the victory over Temple (12/17) at the Barclays Center ... Registered his first double-double with a 15-point, 11-rebound performance, both career highs, against Coppin State (12/21), finishing 6-of-8 from the floor and 3-of-5 from deep to set a new top mark in made field goals and tie his best total in made 3-pointers ... Scored 11 points versus second-ranked Duke (11/4) ... Grabbed 10 boards at No. 13/11 Louisville (1/7) ... Posted 10 rebounds and three assists, playing all 40 minutes, against Pittsburgh (1/12) ... Tied his career high with 11 boards in a career-best 41 minutes against ninth-ranked Florida State (1/18) ... Tied his career high with 15 points at eighth-ranked Florida State (2/8), finishing 4-of-4 from the floor and 6-of-6 at the line ... Missed the game against Boot College (2/12) due to an injury sustained from getting elbowed in the face in practice the day prior ... Tallied nine rebounds, a season-high-tying three assists and career-high-tying three blocks in an overtime win versus Syracuse (3/7) in the regular season finale ... Grabbed eight boards and tied his career figh with three steals against Clemson (3/11) in the ACC Tournament to cap the season.

As a Redshirt Sophomore (2018-19): Played in all 32 games, with 11 starts ... Scored 10 points on perfect shooting (3-3 FG, 2-2 3FG, 2-2 FT) at Boston College (2/17) ... Scored 10 points in 36 minutes at Virginia (2/2) ... Recorded nine points in 30 minutes against Virginia Tech (1/30) ... Scored 13 points on 4-for-4 shooting against Florida State (1/27) ... Grabbed career-high nine rebounds and added six points and three assists in 26 minutes against Wake Forest (1/12) ... Recorded eight rebounds at Louisville (1/6) ... Scored career-high 14 points in 37 minutes at Penn (12/4) ... Averaged 7.0 ppg and 4.3 rpg in three games at Wooden Legacy ... Made first-career start and scored 11 points with career-high five rebounds in career-high 28 minutes in season opener against Lehigh (11/9).

As a Redshirt Freshman (2017-18): Played in 21 games off bench, including each of last 15 contests ... Averaged 3.3 points and 2.8 rebounds per game ... Shot 43.8 percent (14-32) from 3-point range ... Averaged 16.7 minutes per game in conference play ... Did not play in first three games of season (back) ... Made solid Miami debut with seven points and two rebounds in 12 minutes of action vs. La Salle (11/22) ... Scored nine points and added six rebounds against North Florida (11/25) ... Saw first action in ACC play in final minute of first half at NC State (1/21) ... Played 13 minutes off bench against Louisville and recorded career-high seven rebounds (1/24) ... Hit three straight 3-pointers in second half and scored career-high 12 points in win over Wake Forest (2/7) ... Nailed pair of 3-pointers and racked up three steals at Boston College (2/10) ... Played season-high 23 minutes and pulled down six rebounds in comeback win over Boston College (2/24).

As a Freshman (2016-17): Enrolled at Miami at the semester break ... Did not compete and redshirted.

High School: Won tournament MVP honors when he helped Rangitoto College win the SAS Secondary Schools National Championship. In the final game,

he had 18 points, eight rebounds and four blocks ... Internationally, has represented New Zealand in the FIBA 3×3 U18 World Championship in Kazakhstan ... On the U17 team that won silver at the age-groups FIBA Oceania Championships ... Nember of the U16 team that won bronze at the Australian State Championships ... Played in adidas Nations Tournament in Los Angeles, averaging 13.4 points and 6.4 rebounds in five outings, finishing 7-of-11 from long range in the event and to be named one of the top 10 players of the camp ... Participated in the NBPA Top 100 Camp in Charlottesville, Va. ... Named the most outstanding player at both the Nike All Asia Camp in Besketball Without Borders Camp in Australia ... Spent time with the Supercity Rangers and the Breakers Academy, which led him to a role as a development player for the SKYCITY Breakers .... Played games in the United States with Harbour Basketball.

Personal: Through the first four years of his career, was one of of three Hurricanes from the Australasia region of the South Pacific, along with Dejan Vasiljevic and Deng Gak, both of Australia ... Enrolled in Miami's sport administration master's program ... Earned a bachelor's degree from Miami in 2020 after majoring in geography with a minor in sociology ... Committed to Miami over offers from Virginia, SMU and Utah.

CAREER	STAT	ISTIC	CS		Total			3-Po	int		Free	Throws	5		Rebo	unds							Scor	ring	
Year	GP	GS	Min	Avg	FG	FGA	Pct	FG	FGA	Pct	FT	FTA	Pct	Off	Def	Tot	Avg	PF	FO	Ast	ΤO	Blk	Stl	Pts	Avg
2016-17	DN	D C																							
2017-18	21	0	310	14.8	24	58	.414	14	32	.438	7	8	.875	26	33	59	2.8	31	0	17	14	9	10	69	3.3
2018-19	32	11	798	24.9	56	134	.418	19	54	.352	39	52	.750	35	78	113	3.5	71	0	38	37	11	16	170	5.3
2019-20	30	24	848	28.3	61	148	.412	13	52	.250	41	60	.683	49	132	181	6.0	53	1	31	34	33	23	176	5.9
2020-21																									
TOTAL	83	35	1956	23.6	141	340	.415	46	138	.333	87	120	.725	110	243	353	4.3	155	1	86	85	53	49	415	5.0

Points
Career: 15*, at Florida State, 2/8/20
Season: N/A
ACC: 15, at Florida State, 2/8/20
Rebounds
Career: 11*, vs. Florida State, 1/18/20
Season: N/A
ACC: 11, vs. Florida State, 1/18/20
Assists
Career: 5, vs. Stephen F. Austin, 11/13/18
Season: N/A
ACC: 4, at North Carolina, 2/27/18
Steals
Career: 3 <sup>*</sup> , vs. Clemson, 3/11/20
Season: N/A
ACC: 3, at Boston College, 2/10/18
Blocked Shots
Career: 3*, vs. Syracuse, 3/7/20
Season: N/A
ACC: 3, vs. Syracuse, 3/7/20
Field Goals Made
Career: 6, vs. Coppin State, 12/21/19
Season: N/A
ACC: 4*, at Florida State, 2/8/20
Field Goal Attempts
Career: 10~, vs. La Salle, 11/22/18
Season: N/A
ACC: 9*, vs. Florida State, 1/18/20
3-Point Field Goals Made
Career: 3*, vs. Coppin State, 12/21/19
Season: N/A
ACC: 3, vs. Wake Forest, 2/7/18
3-Point Field Goal Attempts
Career: 5*, at Clemson, 12/31/19
Season: N/A
ACC: 5, at Clemson, 12/31/19
Free Throws Made
Career: 6, at Florida State, 2/8/20
Season: N/A
ACC: 6, at Florida State, 2/8/20
Free Throw Attempts
Career: 9, vs. Alabama A&M, 12/14/19
Season: N/A
ACC: 6*, at Florida State, 2/8/20
Minutes
Career: 41, vs. Florida State, 1/18/20
Season: N/A
ACC: 41, vs. Florida State, 1/18/20

\* Recorded more than once with most recent listed ^ ACC Tournament

~ Regular season game at neutral site





SOPHOMORE | FORWARD | 6-9 | 210

Oppos North F

Stetsor Purdue

FGCU

Pittsbur Jacksor

at Virgii

Clemsor North Ca at NC Si

at Bost

Louisvill at Syrac

Notre D at Florid

at Wake Duke

Virginia at North at Notre

Georgia Florida S

at Clem: at Virgin

Boston

vs. Pitts

## Baltimore, Md. | Brewster Academy (N.H.)

- 10-Point Games: 13 (12 in 2020-21)

- 10-Rebound Games: Five (all in 2020-21)

- Double-Doubles: Four (all in 2020-21)

- Shown signs of tremendous long-term potential and improved dramatically from his freshman season

- Counted upon to help fill the absence left by Keith Stone (graduation) and Sam Waardenburg (injury)

- Missed four weeks of preseason practice due to a right knee injury

- Wore No. 11 as a freshman in 2019-20

- As a freshman, set season highs in points (14), field goals made (four) and attempted (eight), free throws made (five) and attempted (five), 3-point attempts (four) and minutes (25) at North Carolina (1/25/20), plus tied his high in made 3-pointers (one)

- Made the first start of his career versus Pittsburgh (12/16/20) and tallied his first collegiate double-double, notching 12 points and a career-high 10 rebounds, while also setting a new top mark in minutes played (35)

- In his second start, against Jacksonville (12/19/20), logged his third straight double-digit point total, second consecutive double-digit rebounding output and second straight double-double, finishing with career highs in points (18) and made free throws (five), while tying his top mark in rebounds (10), made field goals (five), free-throw attempts (eight) and blocked shots (three)

- Scored nine points the first seven minutes at Syracuse (1/19/21), eclipsing his total from the prior three games combined, and finished with 13, good for his third-highest mark as a collegian, as well as matched his then-career best in made field goals (five)

- Did not play against Notre Dame (1/24/21) due to a right foot injury sustained in practice two days prior

- Returned to action at No. 16 Florida State (1/27/21) and scored 13 points in a career-high 36 minutes, shooting 2-of-3 on 3-pointers to tally multiple long-range makes for the first time as a collegian

- In the win over Duke (2/1/21), scored 16 points, the second-most of his career and most in ACC play, on 6-of-9 shooting to set a career high in made field goals, as well as tied his top mark in assists (two) and steals (two)

- At Notre Dame (2/14/21), logged a double-double as a reserve for the first time, totaling 14 points and a team-high 10 rebounds

- Notched 16 points, equaling the second-highest mark of his career and tying his top total in ACC play, against Georgia Tech (2/20/21), finishing 6-of-11 from the floor, 2-of-5 on 3-pointers and 2-of-2 at the stripe

- Recorded his fourth double-double of the season at Clemson (2/27/21), totaling 13 points and 10 rebounds, the latter tying a career high and pacing all players in the contest

- In the regular season finale against Boston College (3/5/21), logged 17 points, one shy of his career best and his top total in ACC play, and added a career-best four assists, doubling his prior high mark

As a Freshman (2019-20): Played in 25 contests, averaging 3.3 points and 2.1 rebounds over 12.3 minutes per game ... Scored in double figures once, grabbed five-plus boards in three appearances, blocked multiple shots on three occasions and played 20-plus minutes five times ... Twice paced Miami in rebounding ... Opened his collegiate career by notching nine points and five rebounds against fifth-ranked Louisville (11/5), finishing 3-of-6 from the floor and hitting a 3-pointer ... Registered six points, two blocks and a season-high two steals in the road win at UCF (11/12) ... Set a season best with three blocked shots in 20 minutes of action against UConn (11/24) in the Charleston Classic ... Played 24 minutes at eighth-ranked Duke (1/21), notching four points and four boards ... Set season highs in points (14), field goals made (four) and attempted (eight), free throws made (five) and attempted (five), and minutes played (25) at North Carolina (1/25) ...

Posted seven points and two blocks in the win over Virginia Tech (1/28) ... Recorded six points and a season-best seven rebounds in 21 minutes versus NC State (2/5) ... Grabbed five boards and dished out a season-high two assists in 21 minutes at eighth-ranked Florida State (2/8) ... Scored nine points on 4-of-7 shooting in the victory against Boston College (2/12).

High School: Graduated from Brewster Academy (N.H.) ... Listed as a four-star prospect by ESPN, as well as a three-star recruit by 247Sports and Rivals ... Tabbed as the No. 33 power forward in the country by both 247Sports and Rivals ... McDonald's All-American Game nominee ... Helped Brewster win the National Prep Championships and a region championship, as well as reach the NEPSAC AAA title game, during his lone year with the team ... Led Perry Hall (Md.) to 4A state crowns, the first two in school history, as a junior and sophomore ... Attended Hope Academy (Ga.) as a freshman and did not play basketball ... Member of multiple high schools honor rolls ... Numerous NBA players have attended Brewster, including Will Barton, Donovan Mitchell, Thomas Robinson and TJ Warren.

Personal: Full name is Anthony Edward Walker III ... Born Feb. 9, 2001 ... Parents are Anthony Walker Jr., and Towanda Hayes ... Has a younger brother, Darius ... Majoring in sociology ... Started playing competitive basketball as a 15-year-old sophomore ... Favorite athlete is Giannis Antetokounmpo ... Best sports memory is making a game-winning shot in the state playoffs as a junior ... Chose Miami because he felt was a great fit both basketball-wise and academically ... Committed to Miami over Kansas, Maryland, Pittsburgh, Seton Hall and VCU.

CAREER	STAT	ISTIC	cs		Total			3-Po	int		Free	Throws	6		Rebo	ounds							Sco	ring	
Year	GP	GS	Min	Avg	FG	FGA	Pct	FG	FGA	Pct	FT	FTA	Pct	Off	Def	Tot	Avg	PF	FO	Ast	TO	Blk	Stl	Pts	Avg
2019-20	25	0	308	12.3	32	79	.405	3	19	.158	15	23	.652	23	30	53	2.1	31	0	5	15	17	13	82	3.3
2020-21	23	13	590	25.7	78	182	.429	13	57	.228	49	69	.710	23	80	103	4.5	44	0	19	39	19	14	218	9.5
TOTAL	48	13	898	18.7	110	261	.421	16	76	.211	64	92	.696	46	110	156	3.3	75	0	24	54	36	27	300	6.3

2020-2				2019-2
ition	Р	R	Α	<b>Opposition</b>
orida	8	3	2	Louisville
	6	4	1	Florida Atlantic
	4	2	0	at UCF
	12		0	Quinnipiac
gh	12	10	0	vs. Missouri State
ville	18	10	1	vs. Florida
ia Tech	2	0	2	vs. UConn
n	1	0	1	at Illinois
arolina	9	3	0	Alabama A&M
tate	0	0	0	vs. Temple
n College	6	2	0	Coppin State
е	2	0	1	at Clemson
use	13	5	0	Duke
ame	-	-	-	at Louisville
a State	13		1	Pittsburgh
Forest	12		1	at NC State
	16		2	Florida State
Tech	4	3	1	at Duke
Carolina	NOT	PLAY	ΈD	at North Carolina
Dame	14	10	0	Virginia Tech
Tech	16	1	0	at Pittsburgh
State	12	7	1	NC State
son	13	10	1	at Florida State
ia	8	10	1	Boston College
College	17	7	4	Wake Forest
burgh	-	-	-	at Virginia Tech
				at Notre Dame
				at Georgia Tech
				Virginia
				Syracuse

R

3 2 0

0 0 0 0 0 0

0 4

2 1 0


vs. Clemsor

Points

Points	10 1 1 10 10 100
Career:	18, vs. Jacksonville, 12/19/20
Season	18, vs. Jacksonville, 12/19/20
ACC:	17, vs. Boston College, 3/5/21
Reboun	
Career:	10*, at Virginia, 3/1/21
Season:	10*, at Virginia, 3/1/21
ACC:	10*, at Virginia, 3/1/21
Assists	A via Desten College 2/5/21
Career:	4, vs. Boston College, 3/5/21
Season:	4, vs. Boston College, 3/5/21 4, vs. Boston College, 3/5/21
ACC: Steals	4, vs. Busion College, 3/3/21
Career:	2*, vs. Boston College, 3/5/21
	2*, vs. Boston College, 3/5/21
ACC:	2*, vs. Boston College, 3/5/21
Blocked	
Career:	
Season:	
ACC:	2*, at Wake Forest, 1/30/21
	bals Made
Career:	6*, vs. Georgia Tech, 2/20/21 6*, vs. Georgia Tech, 2/20/21 6*, vs. Georgia Tech, 2/20/21
Season:	6*. vs. Georgia Tech. 2/20/21
ACC:	6*, vs. Georgia Tech, 2/20/21
Field Go	oal Attempts
Career:	15, at Notre Dame, 2/14/21
Season:	15, at Notre Dame, 2/14/21
ACC:	15, at Notre Dame, 2/14/21
3-Point	Field Goals Made
Career:	2*, vs. Florida State, 2/24/21
Season:	2*, vs. Florida State, 2/24/21 2*, vs. Florida State, 2/24/21
ACC:	2*, vs. Florida State, 2/24/21
	Field Goal Attempts
Career:	6, vs. Pittsburgh, 12/16/20
Season:	6, vs. Pittsburgh, 12/16/20 6, vs. Pittsburgh, 12/16/20
ACC:	6, vs. Pittsburgh, 12/16/20
	rows Made
Career:	
	8, vs. Jacksonville, 12/19/20
ACC:	6, vs. Boston College, 3/5/21
Career:	row Attempts
Season:	- , ,
ACC:	8, vs. Pittsburgh, 12/16/20
Minutes	
Career:	
Season:	
ACC:	38, vs. Virginia Tech, 2/6/21

WALKER CAREER / SEASON HIGHS

### @CANESHOOPS GAME 25



## ISAIAH WONG



SOPHOMORE | GUARD | 6-3 | 180

## Piscataway, N.J. | Monsignor Bonner (Pa.)

- 20-Point Games: 12 (nine in 2020-21, third-most in the ACC)
- 10-Point Games: 30 (20 in 2020-21)
- 10-Rebound Games: Two (one in 2020-21)
- Five-Assist Games: Three (all in 2020-21)
- Double-Doubles: Two (one in 2020-21)
- Aggressive player at both ends of the court and a high-octane scorer who is
- consistently in attack mode

- Increased size and strength through added muscle give him the chance to take his game to another level

- Scored in double figures in each of his first nine starts, beginning with a 19-point performance at North Carolina (1/25/20) in place of the injured Kameron McGusty, after not tallying even nine points in a game through the first 18 appearances of his career

- Averaged 3.1 points, 1.7 rebounds and 0.6 assists in 12.9 minutes per game through his first 18 outings, shooting 29.7 percent overall, 30.8 percent from deep and 60.9 percent at the line

- With 23 points at eighth-ranked Florida State (2/8/20), became the eighth Miami freshman (sixth true) with a 20-point performance in the ACC era (2004-05) and the third of that group to do so on the road

- Named ACC Freshman of the Week on 2/17/20-the seventh Hurricane to claim the award and first since Lonnie Walker IV (2/5/18)-after averaging 17.0 points on 60.0 percent shooting in wins over Boston College (2/12/20) and Wake Forest (2/15/20), adding 4.5 rebounds and 3.0 assists per game

- His 27 points at Virginia Tech (2/19/20) are the 10th-most by a Miami freshman-ninth-most by a true freshman-since the program rebirth (1985-86) and he is the ninth freshman (eighth true) since then to log a 25-point outing, including the fifth freshman (fourth true) to do so on the road

- The lone five DI players from 2010-11 to 2020-21 to post 27-plus points, 12-plus rebounds and 14-plus made free throws in a game without a miss are Wong (2/19/20 at Virginia Tech), Coastal Carolina's DeVante' Jones (3/7/20 at UT Arlington), South Dakota State's Mike Daum (1/3/18 at North Dakota State), High Point's John Brown (2/15/14 at Radford) and USC's Nikola Vucevic (12/29/10 vs. Washington)

- The only other Miami freshman with multiple 20-point outings in conference road action is Darius Rice, who did so three times in BIG EAST play in 2000-01, while Rice (twice) and Durand Scott (2009-10) are the only others with a 25-point showing in a league road game

- Named ACC Freshman of the Week for the second time in a row on 2/24/20 after averaging 19.5 points and 7.5 rebounds in Miami's victory at Virginia Tech (2/19/20) and its setback at Notre Dame (2/23/20), becoming the third Hurricane to win back-to-back weekly conference rookie accolades, joining Lonnie Walker (2017-18) and Tim James (1995-96 in the BIG EAST)

- One of 14 players since the start of the 2010-11 campaign-Jim Larrañaga's first at Miami-to win consecutive ACC Freshman of the Week honors, with eight of the prior 13 going top-10 in the NBA Draft and all making the NBA

- Connected on 32 consecutive free throws over the course of two seasons, from his second attempt on 2/12/20 against Boston College through his second attempt on 12/4/20 versus Stetson

- In the second game of 2020-21, logged his second-career double-double by posting 17 points and a career-high-tying 12 rebounds against Stetson (12/4/20)

- Logged his fourth 20-point game in the season's first six outings in the win over Jacksonville (12/19/20), finishing with the thensecond-highest point total of his career (25) and connecting on three 3-pointers for the second game in a row after never doing so in his first 35 outings

- Tallied career highs in points (30), assists (six) and made field goals (12) in the win over No. 16/18 Louisville, while tying a career best in made 3-pointers (three), grabbing seven rebounds and committing zero turnovers in 39 minutes, becoming the first Miami player in 25 seasons to log at least 30p/5r/5a, per ESPN Stats & Info Group

- First Hurricane in nearly four years to score 30 points and the fifth to do so under Jim Larrañaga, joining Bruce Brown Jr. (30 on 1/28/17 vs. No. 9/6 North Carolina), Sheldon McClellan (31 on 11/25/14 at Charlotte), Durand Scott (32 on 3/16/13 vs. NC State in ACCT) and Kenny Kadji (30 on 1/2/12 vs. UNCG)

- First ACC player with 30 points in a league game or in regulation during the 2020-21 campaign, as well as the first to post 12 made field goals in any contest

- Twelve made field goals tied for the second-most in an ACC game by a Hurricane and made him the third Hurricane-fourth occurrence-to post at least that many, including the first since Jack McClinton on on 2/7/09 at No. 4/3 Duke

- Over the last 10 seasons, since Jim Larrañaga got to Miami, is one of 13 ACC players-18 total instances-to record 30p/5r/5a in a game, with North Carolina's Marcus Paige (1/4/16 at Florida State) the only other to do so with zero turnovers

- Fifth ACC player in the last 10 years to register 30p/7r/6a in a contest, joining Duke's RJ Barrett, Boston College's Ky Bowman, NC State's Dennis Smith and NC State's Anthony Barber, with Wong the only one to tally zero turnovers

- Among the four players to record 30p/5r/5a/0t against a Division I opponent this season, through 2/17/21, alongside Jason Preston of Ohio, Tommy Kuhse of St. Mary's and Tavin Lovan of UAB

- One of 12 players to post 30p/7r/6a versus a Division I foe this season, through 3/6/21, inIcuding one of just three have for or against a Power Five team, alongside Washington State's Noah Williams (2/18/21 vs. Cal) and Nebraska's Teddy Allen (2/23/21 vs. Penn State)

- Totaled 19 points, eight rebounds and six assists in 40 minutes of action against No. 16 Virginia Tech (2/6/21), finishing 8-of-9 from the free-throw line, joining Duke's Jalen

2020-2	21			2019
<b>Opposition</b>	Р	R	<u>A</u> 2	Opposition
North Florida	20	7	2	Louisville
Stetson	17	12		Florida Atlantic
Purdue	11	3	1	at UCF
FGCU	20	3	1	Quinnipiac
Pittsburgh	21	3	1	vs. Missouri State
Jacksonville	25	9	1	vs. Florida
at Virginia Tech	16	5	3	vs. UConn
Clemson	13	5	4	at Illinois
North Carolina	8	4	0	Alabama A&M
at NC State	24	9	2	vs. Temple
at Boston College	6	5	3	Coppin State
Louisville	30	7	6	at Clemson
at Syracuse	16	4	0	Duke
Notre Dame	16	4	3	at Louisville
at Florida State	21		3	Pittsburgh
at Wake Forest	14	7	1	at NC State
Duke	16	3	3	Florida State
Virginia Tech	19	8	6	at Duke
at North Carolina	NOT	PLA	'ED	at North Carolina
at Notre Dame	17	3	1	Virginia Tech
Georgia Tech	4	3	1	at Pittsburgh
Florida State	29		1	NC State
at Clemson	28	3	1	at Florida State
at Virginia	10	6	2	Boston College
Boston College	9	1	5	Wake Forest
vs. Pittsburgh	-	-	-	at Virginia Tech
				at Notre Dame
				at Georgia Tech

Virginia

Syracuse vs. Clemson

-20

R

0

0 18 8 0

1 5 4

0

0

Points

Career:

ACC:

ACC:

Assists

Rebounds

Career: 6 <sup>*</sup> , vs. Virginia Tech, 2/6/21
Season: 6*, vs. Virginia Tech, 2/6/21
ACC: 6*, vs. Virginia Tech, 2/6/21
Steals
Career: 3*, at Florida State, 1/27/21
Season: 3*, at Florida State, 1/27/21
ACC: 3*, at Florida State, 1/27/21
Blocked Shots
Career: 2, vs. Duke, 2/1/21
Season: 2, vs. Duke, 2/1/21
ACC: 2, vs. Duke, 2/1/21
Field Goals Made
Career: 12 vs Louisville 1/16/21
Season: 12, vs. Louisville, 1/16/21
ACC: 12, vs. Louisville, 1/16/21
Field Goal Attempts
Career: 20, vs. Louisville, 1/16/21
Season: 20, vs. Louisville, 1/16/21
ACC: 20, vs. Louisville, 1/16/21
3-Point Field Goals Made
Career: 4*, vs. Florida State, 2/24/21 Season: 4*, vs. Florida State, 2/24/21
Season: 4*, vs. Florida State, 2/24/21
ACC: 4*, vs. Florida State, 2/24/21
3-Point Field Goal Attempts
Career: 12, at Syracuse, 1/19/21
Season: 12, at Syracuse, 1/19/21
ACC: 12, at Syracuse, 1/19/21
Free Throws Made
Career: 14, at Virginia Tech, 2/19/20
Season: 8, vs. Virginia Tech, 2/6/21
ACC: 14, at Virginia Tech, 2/19/20
Free Throw Attempts
Career: 14, at Virginia Tech, 2/19/20
Season: 11, vs. Purdue, 12/8/20
ACC: 14, at Virginia Tech, 2/19/20
Minutes
Career: 42, at Virginia Tech, 2/19/20
Season: 40*, vs. Virginia Tech, 2/6/21
ACC: 42, at Virginia Tech, 2/19/20
· · · · · · · · · · · · · · · · · · ·
*

WONG CAREER / SEASON HIGHS

Season: 30, vs. Louisville, 1/16/21

Career: 12\*, vs. Stetson, 12/4/20

Season: 12, vs. Stetson, 12/4/20

Career: 6\* vs Virginia Tech 2/6/21

30, vs. Louisville, 1/16/21

30, vs. Louisville, 1/16/21

12, at Virginia Tech, 2/19/20

\* Recorded more than once with most recent listed

## ISAIAH WONG



Johnson and Virginia Tech's Justyn Mutts as the lone ACC players to post a game with 19p/8r/6a this season, through 2/27/21

- One of 10 ACC players in the last decade with multiple 19p/7r/6a games in a season, alongside NC State's Anthony Barber, Duke's RJ Barrett, Boston College's Ky Bowman, Syracuse's Elijah Hughes, Duke's Tre Jones, Pittsburgh's Lamar Patterson, NC State's Dennis Smith Jr., North Carolina's Coby White and Pittsburgh's Michael Young

- Owns two of the three 19p/7r/6a games by a Hurricane during Jim Larrañaga's tenure, with Durand Scott (24p/8r/7a) posting the other on 2/1/12 vs. Maryland

- Missed the second half of Miami's game against Georgia Tech (2/20/21) due to a right ankle injury and finished with just four points, his lowest total of the season, dropping his scoring average at the time from 17.4 to 16.7 points per game

- Returned to action versus No. 11/9 Florida State (2/24/21) and totaled 29 points, shooting 9-of-16 from the floor, 4-of-5 from 3-point range and 7-of-8 at the line

- Poured in 28 points at Clemson (2/27/21), finishing 10-of-16 from the field, 3-of-6 beyond the arc and 5-of-5 at the stripe

- The 57 points against the Seminoles and Tigers are tied with Georgia Tech's Moses Wright for the third-most by an ACC player in back-to-back games this season, trailing only the mark of 60 set by Wright (includes one overlapping game with the 57-point tally) and 59 by Keve Aluma of Virginia Tech

- Came off the bench on Senior Night against Boston College (3/5/21), snapping a 36-game starting streak that dated back to 1/25/20 at North Carolina

- One of three ACC players, joining Georgia Tech's Jose Alvarado and Moses Wright, to log four 25-point showings this year and the first of two, alongside Wright, to reach 28 points three times, through 3/2/21

- Placed No. 12 in the All-ACC balloting with 102 points to pick up Third Team All-ACC distinction, becoming the first Hurricane to make one of the three all-conference teams since Davon Reed garnered third-team status in 2016-17

- Finished as the runner-up for ACC Most Improved Player, logging 13 votes to the 17 earned by Duke's Matthew Hurt, becoming the second Hurricane to place second for the honor, alongside Tonye Jekiri in 2014-15

#### As a Sophohmore (2020-21): Third Team All-ACC

#### As a Freshman (2019-20): Two-time ACC Freshman of the Week (2/17, 2/24) ... College Sports Madness ACC Player of the Week (2/17)

One of three Hurricanes to appear in all 31 games, earning starts in the final 13 ... Averaged 7.7 points, 3.0 rebounds and 1.0 assist in 21.2 minutes per contest ... Shot 82.9 percent from the free-throw line and 37.3 percent from 3-point range, both second-best on the team ... Fourth Hurricane to win multiple ACC Freshman of the Week honors and the second to do so back-to-back, joining Lonnie Walker IV (February 2018) ... Lone player to claim the accolade consecutively in 2019-20 and just the 14th in the nine seasons since Jim Larrañaga got to Miami ... Tied for seventh in ACC-only free-throw percentage with an 80.9 clip ... Tied for the most made free throws in a game (14) without a miss by an ACC player—the second-best mark at Miami since the program rebirth in 1985-96—and tied for the third-most made free throws ... Fourth of five DI players in the last 10 years to record a 27-point, 12-rebound game while hitting 14 free throws without a miss and the first high-major player to do so since USC junior Nikola Vucevic on 12/29/10 ... First DI freshman in the last decade to notch a 25-point, 10-rebound game while making 10 free throws without a miss and one of just three players nationally to do so in 2019-20, joining Washington State sophomore CJ Elleby and Coastal Carolina sophomore DeVante' Jones ... First Miami freshman with a double-double since Broven Jr., on 12/22/16, first to do so in league play since Dwayne Collins on 2/21/07 and first to do so on the road since Collins on 1/16/07 ... Sixth Miami freshman (fifth true) since the program rebirth to notch back-to-back 20-point games, including the second in the ACC era and fourth in league play ... Fifth Miami freshman (fourth true) since the program rebirth with multiple 20-point road games and the second to do so in conference action, joining Darius Rice (2000-01 in the BIG EAST) ... One of 13 Miami freshmen (11 true) since the program rebirth with at least three 20-point showings, including the fourth of the ACC era, alongside Lonnie Walker IV (2017-18), Bruce Brown Jr. (2016-17) and Durand Scott (2009-10) ... Ninth freshman (eighth true) since the program rebirth to tally a 25-point performance, including the fifth (fourth true) to do so on the road ... Logged the second-best singleseason free-throw percentage and third-most made free throws (63) by a Miami freshman in the ACC era, as well as played the second-most minutes (42) in a game by a Miami freshman in that time ... Shot 49-of-53 (92.5 percent) from the line in the last 13 games, making his final 28 attempts ... Posted the most (14) and tied for the second-most (eight) made free throws in a game by a Hurricane, as well as tied for the best single-game field goal clip (5-of-6), tallied three of the four perfect 3-point marks on multiple attempts and tied for the third-most points (27) in an outing ... Scored 10-plus points 10 times, all in the final 13 games, notching 15-plus in six outings and 20-plus thrice ... Logged five-plus assists on seven occasions, reaching double figures once, and played 30-plus minutes eight times, all in the last 13 games ... Led the Hurricanes in scoring in seven outrings and in rebounding three times ... Made his collegiate debut with 17 minutes in the season opener against fifth-ranked Louisville (11/5) ... Made his first start at North Carolina (1/25) and finished with 19 points and three assists, shooting 6-of-11 from the floor and 5-of-5 at the line in 35 minutes ... Tallied 15 points in 39 minutes at Pittsburgh (2/2), finishing 5-of-6 from the floor, including his first 2-of-2 3-point clip in a four-game span ... Compiled 12 points, seven rebounds and a season-high three steals in 39 minutes against NC State (2/5) ... Put up 23 points on 8-of-12 shooting, both marks season highs, at eighth-ranked Florida State (2/8) ... Notched 21 points on 7-of-10 shooting, adding five rebounds and three assists, versus Boston College (2/12) ... Set season highs in points (27), free throws made (14) and attempted (14), rebounds (12), and minutes played (42) in the tripleovertime win at Virginia Tech (2/19), hitting game-tying jump-shots in the final 20 seconds of the first two extra sessions ... Scored 12 points at Notre Dame (2/23) to conclude a nine-game double-digit scoring streak ... Posted 18 points, nine boards, a season-high four assists and a season-high-tying three steals in 37 minutes in the overtime triumph versus Syracuse (3/7) to cap the regular season.

High School: Graduated from Monsignor Bonner (Pa.) ... Consensus top-90, four-star recruit ... Ranked No. 78 nationally, including No. 12 among point guards, by Rivals ... Tabbed No. 83 in the country and No. 16 among shooting guards by ESPN ... Listed No. 87 overall, including No. 13 among combo guards, by 247Sports, as well as No. 79 nationally in its composite rankings ... McDonald's All-American Game nominee ... Helped Bonner go 22-6 and reach the 4A state finals his senior season, logging 29 points and eight rebounds in the title game ... Averaged 22.0 points and 7.4 rebounds per game, claiming a second straight Philadelphia Catholic League MVP distinction ... Posted 22.3 points and 6.9 boards per game as a junior, winning his first PCL MVP award ... Attended Notre Dame (N.J.) the first two years of his high school tenure ... Won the Mercer County Tournament title as a freshman ... Notable Bonner alums include former NBA general managers John Nash and Ed Stafanski, La Salle head men's basketball coach Harry Perretta, 1973 Heisman Trophy winner John Cappelletti and 12-year NFL veteran Anthony Becht.

Personal: Full name is Isaiah Robert-Johan Wong ... Nickname is Zay ... Born Jan. 28, 2001 ... Parents are Terrence and Lachelle Wong ... Has two older brothers, Brian and Tyler, and a younger brother, Elijah ... Majoring in sport administration ... Favorite athlete is Kobe Bryant ... Best sports memory is making a game-winning shot against Roman Catholic in a league game as a senior ... Chose Miami because he felt it was a great opportunity and he could have a big role ... Committed to Miami over Clemson, Connecticut, Pittsburgh and Villanova.

CAREER	STAT	ISTIC	cs		Total			3-Po	int		Free	Throw	5		Rebo	ounds							Scor	ring	
Year	GP	GS	Min	Avg	FG	FGA	Pct	FG	FGA	Pct	FT	FTA	Pct	Off	Def	Tot	Avg	PF	FO	Ast	TO	Blk	Stl	Pts	Avg
2019-20	31	13	657	21.2	79	190	.416	19	51	.373	63	76	.829	33	59	92	3.0	43	0	32	52	11	15	240	7.7
2020-21	24	23	845	35.2	139	323	.430	47	132	.356	85	106	.802	22	97	119	5.0	38	0	54	41	13	27	410	17.1
TOTAL	55	36	1502	27.3	218	513	.425	66	183	.361	148	182	.813	55	156	211	3.8	81	0	86	93	24	42	650	11.8

## **BOX SCORES**

								al Bas													100.0101
								orth												Game D	aration: 1:
NC	44					11	292	) Wate					s, Fa								
								2020-	21 Me	n's D	asket	bal						Terl'	Valentine, Ron G	inner Br	umia Santi
North	Florida - 59		Be	cord: 0	-3											-					,
				FG	3P	FT	Re	bour	ıds	For	uls	TP	AS	то	ST	Blo	icks		Shooti	ng By P	eriod
NO.	Name		Min	M-A	M-A	M-A	on	DR	тот	PF	FD	IP	AS	10	51	85	BA	+/-	1 <sup>st</sup> FG%	12-34	35.3%
3	Carter Hendrid	cksen F	37:35	7.22	5-17	2.2	2	2	4	2	3	21	1	3	2	0	1	-14	3PT%	9-21	42.9%
4	Josh Endicott	F	31:58	2-8	1-3	0-0	2	5	7	2	0	5	3	1	1	0	0	-21	FT%	1-2	50%
21	Jonathan Ayb	ar F		4-10	1-4	3-6	3	2	5	1	4	12	0	1	0	4	2	-3	2 <sup>nd</sup> FG%	9-33	27.3%
	Emmanuel Ad		30:35	3-8	2-4	0-0	1	3	4	2	1	8	4	3	1	0	0	-7	3PT%	3-19	15.8%
15	Jose Placer	G	27:27	1-5	0.2	0-0	0	2	2	3	1	2	5	3	2	0	1	-20	FT%	4-6	66.7%
12	Ryan Burkhar	dt	22:49	3-9	3-9	0-0	1	4	5	0	1	9	0	1	0	1	0	-13	GM FG%	21-67	31.3%
	Jadyn Parker		12:36	0-2	0-0	0-0	0	2	2	4	0	0	0	2	0	1	0	-9	3PT%	12-40	30.0%
13	Alonde LeGra	nd	11:56	1-3	0-1	0-0	0	1	1	3	1	2	2	1	2	0	2	-3	FT%	5-8	62.5%
Tear	n						1	3	4			0		3					Dead	Ball Reb	ounds: 2, 0
Tota	ls			21-67	12-40	5-8	10	24	34	17	11	59	15	18	8	6	6	-18			
													Te	tchr	lical	Fou	ils::N	IONE			
Miam	- 77		Re	cord: 1	-0																
				FG	3P	FT	R	ebou	nds	Fo	ouls	TP	AS	TO	ST	Ble	ocks	+/-	Shooti	ng By P	eriod
	Name		Min																		
				M-A	M-A	M-A		1 DR		Pf	FD					85	BA		1 <sup>st</sup> FG%	16-27	59.3%
	Matt Cross	F	25:55	4.5	2.3	0-0	2	5	7	1	0	10	2	0	1	2	0	10	1#1 FG% 3PT%	16-27 3-8	59.3% 37.5%
	Matt Cross Nysier Brooks	: C	25:55 26:30	4-5 3-8		0-0	2	5 3		12	0		0	0	1			12			
33 3 0	Matt Cross Nysier Brooks Chris Lykes	s C G	25:55 26:30 34:01	4-5 3-8 3-13	2-3 0-0 2-6	0-0 1-2 3-4	2 1 0	5 3 4	7 4 4	1 2 2	0 2 3	10 7 11	0	2 1	3	2 2 1	0 2 1	12	3PT%	3-8	37.5%
33 3 0 2	Matt Cross Nysier Brooks Chris Lykes Isaiah Wong	s C G G	25:55 26:30 34:01 35:04	4-5 3-8 3-13 9-14	2-3 0-0 2-6 0-3	0-0 1-2 3-4 2-2	2 1 0 2	5 3 4 5	7 4 4 7	1 2 2 2	0 2 3 1	10 7 11 20	0 6 2	2 1 1	3 2	2 2 1 1	0 2 1	12 6 24	3PT% FT%	3-8 7-13	37.5% 53.8%
33 3 0 2 23	Matt Cross Nysier Brooks Chris Lykes Isaiah Wong Kameron McG	s C G G Gusty G	25:55 26:30 34:01	4-5 3-8 3-13	2-3 0-0 2-6	0-0 1-2 3-4	2 1 0	5 3 4	7 4 4 7 7	1 2 2	0 2 3 1 3	10 7 11 20 10	0 6 2 4	2 1	3	2 2 1 1 0	0 2 1 1 1	12 6 24 13	3PT% FT% 2 <sup>nd</sup> FG%	3-8 7-13 13-32	37.5% 53.8% 40.6%
33 3 0 2 23	Matt Cross Nysier Brooks Chris Lykes Isaiah Wong Kameron McG Anthony Walk	s C G G Gusty G er	25:55 26:30 34:01 35:04 32:12 20:26	4-5 3-8 3-13 9-14	2-3 0-0 2-6 0-3	0-0 1-2 3-4 2-2	2 1 0 2	5 3 4 5	7 4 4 7	1 2 2 2	0 2 3 1	10 7 11 20	0 6 2 4 2	2 1 1	3 2	2 2 1 1	0 2 1	12 6 24 13 7	3PT% FT% 2 <sup>nd</sup> FG% 3PT%	3-8 7-13 13-32 2-8	37.5% 53.8% 40.6% 25.0%
33 3 0 2 23 1 5	Matt Cross Nysier Brooks Chris Lykes Isaiah Wong Kameron McG Anthony Walk Harlond Bever	s C G G Gusty G er	25:55 26:30 34:01 35:04 32:12 20:26 21:12	4-5 3-8 3-13 9-14 3-8 3-4 4-7	2-3 0-0 2-6 0-3 0-2 0-1 1-1	0-0 1-2 3-4 2-2 4-4 2-2 2-9	2 1 2 1 0 1	5 3 4 5 6 3 10	7 4 7 7 3 11	1 2 2 1 1 2	0 2 3 1 3 2 6	10 7 11 20 10 8 11	0 6 2 4 2 2	2 1 1 5 1 5	3 2 1 1 3	2 1 1 0 0	0 2 1 1 1 0 1	12 6 24 13 7 21	3PT% FT% 2 <sup>nd</sup> FG% 3PT% FT%	3.8 7.13 13.32 2.8 7.10 29.59 5.16	37.5% 53.8% 40.6% 25.0% 70% 49.2% 31.3%
33 3 0 2 23 1 5 14	Matt Cross Nysier Brooks Chris Lykes Isaiah Wong Kameron McC Anthony Walk Harlond Bever Rodney Miller	s C G G Gusty G er	25:55 26:30 34:01 35:04 32:12 20:26	4-5 3-8 3-13 9-14 3-8 3-4	2-3 0-0 2-6 0-3 0-2 0-1	0-0 1-2 3-4 2-2 4-4 2-2	2 1 0 2 1 0 1 1	5 3 4 5 6 3	7 4 7 7 3 11 1	1 2 2 2 1	0 2 3 1 3 2	10 7 11 20 10 8 11 0	0 6 2 4 2	2 1 1 5 1	3 2 1 1	2 1 1 0 0	0 2 1 1 1 0	12 6 24 13 7	3PT% FT% 2 <sup>nd</sup> FG% 3PT% FT% GM FG%	3.8 7.13 13.32 2.8 7.10 29.59	37.5% 53.8% 40.6% 25.0% 70% 49.2%
33 3 0 2 23 1 5	Matt Cross Nysier Brooks Chris Lykes Isaiah Wong Kameron McC Anthony Walk Harlond Bever Rodney Miller	s C G G Gusty G er	25:55 26:30 34:01 35:04 32:12 20:26 21:12	4-5 3-8 3-13 9-14 3-8 3-4 4-7 0-0	2-3 0-0 2-6 0-3 0-2 0-1 1-1 0-0	0-0 1-2 3-4 2-2 4-4 2-2 2-9 0-0	2 1 0 2 1 0 1 1 2	5 3 4 5 6 3 10	7 4 7 7 3 11	1 2 2 1 1 2	0 2 3 1 3 2 6	10 7 11 20 10 8 11	0 6 2 4 2 2	2 1 1 5 1 5	3 2 1 1 3	2 1 1 0 0	0 2 1 1 1 0 1	12 6 24 13 7 21	3PT% FT% 2 <sup>nd</sup> FG% 3PT% FT% GM FG% 3PT% FT%	3.8 7.13 13.32 2.8 7.10 29.59 5.16 14.23	37.5% 53.8% 40.6% 25.0% 70% 49.2% 31.3%
33 3 0 2 23 1 5 14	Matt Cross Nysier Brooks Chris Lykes Isaiah Wong Kameron McG Anthony Walk Harlond Bever Rodney Miller n	s C G G Gusty G er	25:55 26:30 34:01 35:04 32:12 20:26 21:12	4-5 3-8 3-13 9-14 3-8 3-4 4-7 0-0	2-3 0-0 2-6 0-3 0-2 0-1 1-1	0-0 1-2 3-4 2-2 4-4 2-2 2-9 0-0	2 1 0 2 1 0 1 1 2	5 4 5 6 3 10 0	7 4 7 7 3 11 1	1 2 2 1 1 2	0 2 3 1 3 2 6 0	10 7 11 20 10 8 11 0 0	0 6 2 4 2 2 0 18	2 1 5 1 5 1 0 16	3 2 1 3 0	2 1 1 0 0 0	0 2 1 1 1 1 0 1 0	12 6 24 13 7 21 -3	3PT% FT% 2 <sup>nd</sup> FG% 3PT% FT% GM FG% 3PT% FT%	3.8 7.13 13.32 2.8 7.10 29.59 5.16 14.23	37.5% 53.8% 40.6% 25.0% 70% 49.2% 31.3% 60.9%
33 3 0 2 23 1 5 14 Tear	Matt Cross Nysier Brooks Chris Lykes Isaiah Wong Kameron McG Anthony Walk Harlond Bever Rodney Miller n	s C G G Gusty G er	25:55 26:30 34:01 35:04 32:12 20:26 21:12	4-5 3-8 3-13 9-14 3-8 3-4 4-7 0-0	2-3 0-0 2-6 0-3 0-2 0-1 1-1 0-0	0-0 1-2 3-4 2-2 4-4 2-2 2-9 0-0	2 1 0 2 1 0 1 1 2	5 4 5 6 3 10 0	7 4 7 7 3 11 1 3	1 2 2 1 1 2 0	0 2 3 1 3 2 6 0	10 7 11 20 10 8 11 0 0	0 6 2 4 2 2 0 18	2 1 5 1 5 1 0 16	3 2 1 3 0	2 1 1 0 0 0	0 2 1 1 1 1 0 1 0	12 6 24 13 7 21 -3	3PT% FT% 2 <sup>nd</sup> FG% 3PT% FT% GM FG% 3PT% FT%	3.8 7.13 13.32 2.8 7.10 29.59 5.16 14.23	37.5% 53.8% 40.6% 25.0% 70% 49.2% 31.3% 60.9%
33 3 0 2 23 1 5 14 Tear	Matt Cross Nysier Brooks Chris Lykes Isaiah Wong Kameron McG Anthony Walk Harlond Bever Rodney Miller n	s C G G Gusty G er	25:55 26:30 34:01 35:04 32:12 20:26 21:12	4-5 3-8 3-13 9-14 3-8 3-4 4-7 0-0 29-59	2-3 0-0 2-6 0-3 0-2 0-1 1-1 0-0 5-16	0-0 1-2 3-4 2-2 4-4 2-2 2-9 0-0 14-23	2 1 0 2 1 1 0 1 1 2 3 10	5 4 5 6 3 10 0 1 37	7 4 7 7 3 11 1 3 47	1 2 2 2 1 1 2 0	0 2 3 1 3 2 6 0	10 7 11 20 10 8 11 0 77	0 6 2 4 2 2 0 18 T	2 1 5 1 5 1 0 16	3 2 1 3 0 11	2 2 1 0 0 0 0 6 Fou	0 2 1 1 0 1 0 6 6	12 6 24 13 7 21 -3	3PT% FT% 2 <sup>nd</sup> FG% 3PT% FT% GM FG% 3PT% FT%	3.8 7.13 13.32 2.8 7.10 29.59 5.16 14.23	37.5% 53.8% 40.6% 25.0% 70% 49.2% 31.3% 60.9%
33 0 2 23 1 5 14 Tear Tota	Matt Cross Nysier Brooks Chris Lykes Isaiah Wong Kameron McC Anthony Walk Harlond Bever Rodney Miller n	s C G Gusty G er rly UNF	25:55 26:30 34:01 35:04 32:12 20:26 21:12 04:40	4-5 3-8 3-13 9-14 3-8 3-4 4-7 0-0 29-59	2-3 0-0 2-6 0-3 0-2 0-1 1-1 0-0 5-16 Points	0-0 1-2 3-4 2-2 4-4 2-9 0-0 14-23 from	2 1 0 2 1 1 0 1 1 2 3 10	5 4 5 6 3 10 0 1 37	7 4 7 7 3 11 1 3 47	1 2 2 1 1 2 0 11	0 2 3 1 3 2 6 0	10 7 11 20 10 8 11 0 77	0 6 2 4 2 2 0 18 18	2 1 5 1 5 1 0 16 echr	3 2 1 1 3 0 11 11 11 11 11 10 0 5 0 0 5	2 2 1 1 0 0 0 0 0 Fou	0 2 1 1 0 1 0 6 0 6	12 6 24 13 7 21 -3	3PT% FT% 2 <sup>nd</sup> FG% 3PT% FT% GM FG% 3PT% FT%	3.8 7.13 13.32 2.8 7.10 29.59 5.16 14.23	37.5% 53.8% 40.6% 25.0% 70% 49.2% 31.3% 60.9%
33 3 0 2 23 1 5 14 Tear Tota Bigg	Matt Cross Nysier Brooks Chris Lykes Isaiah Wong Isaiah Wong Anthony Walk Harlond Bever Rodney Miller n Is est lead	s C G Gusty G er rly UNF 0 (1 <sup>st</sup> 20:00) 1	25:55 26:30 34:01 35:04 32:12 20:26 21:12 04:40 MLA 18 (2 <sup>nd</sup>	4-5 3-8 3-13 9-14 3-8 3-4 4-7 0-0 29-59 29-59	2-3 0-0 2-6 0-3 0-2 0-1 1-1 0-0 5-16 Points Turnov	0-0 1-2 3-4 2-2 4-4 2-9 0-0 14-23 from	2 1 0 2 1 1 0 1 1 2 3 10	5 3 4 5 6 3 10 0 1 10 37	7 4 7 7 3 11 1 3 47 <b>F</b> M	1 2 2 2 1 1 2 0 11	0 2 3 1 3 2 6 0	10 7 11 20 10 8 11 0 77	0 6 2 4 2 2 0 18 T	2 1 5 1 5 1 0 16 echr	3 2 1 3 0 11	2 2 1 0 0 0 0 6 Fou	0 2 1 1 0 1 0 6 0 6	12 6 24 13 7 21 -3	3PT% FT% 2 <sup>nd</sup> FG% 3PT% FT% GM FG% 3PT% FT%	3.8 7.13 13.32 2.8 7.10 29.59 5.16 14.23	37.5% 53.8% 40.6% 25.0% 70% 49.2% 31.3% 60.9%
33 3 0 2 23 1 5 14 Tear Tota Bigg	Matt Cross Nysier Brooks Chris Lykes Isaiah Wong Isaiah Wong Anthony Walk Harlond Bever Rodney Miller n Is est lead Scoring Run	s C G Gusty G er rly UNF 0 (1 <sup>st</sup> 20:00) 1	25:55 26:30 34:01 35:04 32:12 20:26 21:12 04:40 MIA 18 (2 <sup>nd</sup> ) 11(1 <sup>st</sup> 1	4-5 3-8 3-13 9-14 3-8 3-4 4-7 0-0 29-59 29-59	2-3 0-0 2-6 0-3 0-2 0-1 1-1 0-0 8 5-16 Voints Turnov Paint	0-0 1-2 3-4 2-2 2-9 0-0 14-23 from	2 1 0 2 1 0 1 1 2 3 10	5 4 5 6 3 10 0 1 0 37	7 4 7 7 3 11 1 3 47 F M 1 4	1 2 2 1 1 2 0 11	0 2 3 1 3 2 6 0 17 <b>Pe</b>	10 7 11 20 10 8 11 0 77	0 6 2 4 2 2 0 18 18	2 1 5 1 0 16 echr	3 2 1 1 3 0 11 11 11 11 10 0 0 5 0 0 5	2 2 1 1 0 0 0 0 0 Fou	0 2 1 1 0 1 0 6 6 ds::N	12 6 24 13 7 21 -3	3PT% FT% 2 <sup>nd</sup> FG% 3PT% FT% GM FG% 3PT% FT%	3.8 7.13 13.32 2.8 7.10 29.59 5.16 14.23	37.5% 53.8% 40.6% 25.0% 70% 49.2% 31.3% 60.9%
33 3 0 2 23 1 5 14 Tear Tota Bigg Best Leac	Matt Cross Nysier Brooks Chris Lykes Isaiah Wong Isaiah Wong Anthony Walk Harlond Bever Rodney Miller n Is est lead	s C G G Gusty G er dy UNF 0 (1 <sup>st</sup> 20:00) 1 8(2 <sup>rd</sup> 18:22) 1	25:55 26:30 34:01 35:04 32:12 20:26 21:12 04:40 MLA 8 (2 <sup>nd</sup> 11(1 <sup>st</sup> 1)	4-5 3-8 3-13 9-14 3-8 3-4 4-7 0-0 29-59 29-59	2-3 0-0 2-6 0-3 0-2 0-1 1-1 0-0 5-16 Points Turnov	0-0 1-2 3-4 2-2 4-4 2-2 2-9 0-0 14-23 from vers	22 1 0 2 1 0 1 1 2 3 10	5 3 4 5 6 3 10 0 1 1 0 37 <b>UN</b> 10 18	7 4 7 7 3 11 1 3 47 F M 1 4	1 2 2 2 1 1 2 0 11 1 2 0 11	0 2 3 1 3 2 6 0 17 17	10 7 11 20 10 8 11 0 0 77	0 6 2 4 2 2 0 18 18 1st	2 1 5 1 5 1 0 16 echr 2 2 2	3 2 1 1 3 0 11 11 sical od S nd	2 2 1 0 0 0 0 0 <b>Fou</b> TO	0 2 1 1 1 0 1 0 6 ds::N	12 6 24 13 7 21 -3	3PT% FT% 2 <sup>nd</sup> FG% 3PT% FT% GM FG% 3PT% FT%	3.8 7.13 13.32 2.8 7.10 29.59 5.16 14.23	37.5% 53.8% 40.6% 25.0% 70% 49.2% 31.3% 60.9%

		-					Midal	Sasko	ibal B	ax Sco	ne - P	inal				-			INTECTION PRO				_
									on at									Game Du	uration: 2:00				
XC	244						12042		co Cen Menir			ies.								21	CAA		
								20-21	Merre	105480	200				Offici	als: Ti	n Cloucherty, Jef	Tery Clark	Nick Heater				
Steta	on - 60		Bec	cord: 0-	2																due - 54		
				FG	3P	FT	Reb	ound	Is Fr	ouls	TP	AS	TOS	. В	locks		Shooti	ng By Pi	eriod	1 Put	GUR - 34		-
NO.	Name		Min	M-A	M-A	M-A	OR D	R TC	DT PF	FD	IP	AS	10 5	83		+/*	1 <sup>#1</sup> FG%	11-29	37.9%	N	). Name		
1	Wheza Panzo		12:26	0.0	0-0		0	1			0	1		2 0		2	3PT%	5-12	41.7%		Aaron Wheel	or	F 20
	Joel Kabimba		24:43	3-5	2-3		0 5				8	0		D 1	0	-26	FT%	0-0	0%				FZ
	Mahamadou Diawara		24:17	6-8	0-0	2.6	1.1				14	0	0			-2	2 <sup>nd</sup> FG%	12-30	40.0%				G 24
0			23:00	3.7	1-2	0.0	1 3				7	0		1 0		-13	3PT%	6-19	31.6%		I Isaiah Thomp		G 25
	Rob Perry		26:39	0-8	0-4	1.2	1 :				1	0		0 0		-24	FT%	3-8	37.5%				
	Stephan Swenson		25:05	1-4	0-1	0-0	0 3				2			0 0		-14	GM FG%	23-59	39.0%	5			G 33
	Chase Johnston		26:24	7-13	5-10		1 2				19	4	1			-4	3PT%	11-31	35.5%	1		r.	21
	GianCarlo Valdez		10:00	0-4	0-3	0-0	0 0				0	1		0 0		-9	FT%	3-8	37.5%		5 Zach Edey		14
	Josh Smith		15:21	2-6	2-6	0-0	0 3				6	0		0 0		-22	Dead	Ball Rebo	ounds:0,0	0			23
	Gabriel Wuor		06:49	0.2	0-0	0-0	0 0				0	1		0 0		4				2	5 Ethan Morton		1
	Keith Lamar		05:16	1.2	1-2	0-0	0 :		2 0	0	3	1		0 0	0	-2				Te	am		
Tear	m						1 1	0 1			0		0							To	tals		
Tota	als .			23-59	11-3	1 3-8	5 2	4 2	9 17	12	60	16	14	5 1	3	-22							
												Te	chnic	al Fo	uls::N	IONE					mi. 58		
Miam	ii - 82		Ret	cord: 2-								Те	chnic			· .				Mi,	mi - 58		
				FG	3P	FT		ioun		ouls	тр		_	07 E	llocks	· .	Shooti	ng By Pi			mi - 58		
NO.	. Name		Min	FG M-A	3P M-A	M-A	OR	DR T	OT P	F FD	тр	AS	то	ST a	llocks	+/-	Shooti 1# FG%	13-30	43.3%	N	D. Name		
NO. 33	Name Matt Cross	F 2	Min 26:49	FG M-A 5-7	3P M-A 1-2	M-A 0-0	OR 1	DR T	OT P	F FD	11	AS 0	<b>TO</b>	ST E	Blocks s BA	+/* 30	Shooti 1 <sup>st</sup> FG% 3PT%	13-30 6-16	43.3% 37.5%	NI 3	D. Name 3 Matt Cross		F 30
NO. 33 3	Name Matt Cross Nysier Brooks	F	Min 26:49 23:18	FG M-A 5-7 4-7	3P M-A 1-2 0-0	M-A 0-0 0-0	0R 1 4	2 4	3 3 8 3	F FD 1 1 2 2	11 8	<b>AS</b> 0	<b>TO</b>	ST 2	llocks s an 0 0 1 0	+/* 30 14	Shooti 1 <sup>st</sup> FG% 3PT% FT%	13-30 6-16 8-11	43.3% 37.5% 72.7%	N/ 3	D. Name 3 Matt Cross 1 Nysier Brook	5	F 30 C 30
NO. 33 3 0	Name Matt Cross Nysier Brooks Chris Lykes	FGG	Min 26:49 23:18 22:41	FG M-A 5-7 4-7 5-9	3P M-A 1-2 0-0 3-5	M-A 0-0 0-0 7-7	0R 1 4 0	2 4 4	от р 3 - 8 - 2 4 - 2	F FD 1 1 2 2 2 4	11 8 20	AS 0 5	2 1 2	ST 0	Blocks s BA 0 0 1 0 0 1	*/* 30 14 18	Shooti 1# FG% 3PT% FT% 2 <sup>nd</sup> FG%	13-30 6-16 8-11 15-34	43.3% 37.5% 72.7% 44.1%	N 3 3	D. Name 3 Matt Cross 1 Nysier Brook 2 Isaiah Wong		F 30 C 30 G 34
NO. 33 3 0 2	Name Matt Cross Nysier Brooks Chris Lykes Isalah Wong	FCGG	Min 26:49 23:18 22:41 30:57	FG M-A 5-7 4-7 5-9 6-15	3P M-A 1-2 0-0 3-5 2-6	M-A 0-0 0-0 7-7 3-4	0R 1 4 0 4	2 4 4 8	3 3 3 4 12 0	F FD 1 1 2 2 2 4 0 2	11 8 20 17	AS 0 5 3	TO 2 1 2 1	ST 201	Blocks s BA 0 0 1 0 1 0 1 0	+/+ 30 14 18 12	Shooti 1 <sup>st</sup> FG% 3PT% FT% 2 <sup>nd</sup> FG% 3PT%	13-30 6-16 8-11 15-34 2-7	43.3% 37.5% 72.7% 44.1% 28.6%	NI 3	Name     Matt Cross     Nysier Brook     Isaiah Wong     Harlond Beve	rly	F 31 C 31 G 34 G 34
NO. 33 3 0 2 23	Name Matt Cross Nysier Brooks Chris Lykes Isalah Wong Kameron McGusty	FCGGG	Min 26:49 23:18 22:41 30:57 30:34	FG M-A 5-7 4-7 5-9 6-15 5-13	3P M-A 1-2 0-0 3-5 2-6 1-4	M-A 0-0 7-7 3-4 0-0	0R 1 4 0 4 0	2 4 4 8 2	12 0	F FD 1 2 2 4 0 2 1 1 1 2 2 4 0 2 1 1 2 2 4 0 2 1 1 1 2 2 4 0 2 1 1 1 2 2 1 1 2 2 1 1 1 2 2 1 1 1 2 2 1 1 1 2 2 1 1 1 1 1 2 2 1 1 1 1 1 1 1 1 1 1 1 1 1	11 8 20 17 11	AS 0 5	TO 2 1 2 1 0	ST 1 1	Blocks s nA 0 0 1 0 0 1 1 0 0 0	+/+ 30 14 18 12 27	Shooti 1 <sup>st</sup> FG% 3PT% FT% 2 <sup>nd</sup> FG% 3PT% FT%	13-30 6-16 8-11 15-34 2-7 10-12	43.3% 37.5% 72.7% 44.1% 28.6% 83.3%	N 3 3 3 4 4 4 4 4 4 4 4 4 4 4 4 4 4 4 4	Name     Matt Cross     Nysier Brook     Isalah Wong     Harlond Beve     Kameron Mc	rly Gusty	F 30 C 30 G 34 G 34 G 25
NO. 33 3 0 2 23 1	Name Matt Cross Nysier Brooks Chris Lykes Isalah Wong Kameron McGusty Anthony Walker	FCGGGGG	Min 26:49 23:18 22:41 30:57 30:34 20:35	FG M-A 5-7 4-7 5-9 6-15 5-13 2-5	3P M-A 1-2 0-0 3-5 2-6 1-4 1-3	M-A 0-0 7-7 3-4 0-0 1-2	0R 1 4 0 4 0 0	2 4 4 8 2 4	OT P 3 3 4 2 12 0 2 3	F FD 2 2 2 4 0 2 1 1 1 1 1 1	11 8 20 17 11 6	AS 0 0 5 3 3 1	TO 2 1 2 1 0 0	BT 1 1	Blocks 5 DA 0 0 1 0 1 0 1 0 0 1 1 0 0 0 0 0	+/+ 30 14 18 12 27 7	Shootii 1 <sup>st</sup> FG% 3PT% FT% 2 <sup>nd</sup> FG% 3PT% FT% GM FG%	13-30 6-16 8-11 15-34 2-7 10-12 28-64	43.3% 37.5% 72.7% 44.1% 28.6% 83.3% 43.8%	N 3 3 3 4 4 4 4 4 4 4 4 4 4 4 4 4 4 4 4	D. Name 3 Matt Cross 4 Nysier Brook 5 Isalah Wong 6 Harlond Bevo 6 Kameron Mc 4 Rodney Mille	rly Gusty r	F 31 C 31 G 34 G 34 G 25 0
NO. 33 3 0 2 23 1 5	Name Matt Cross Nysier Brocks Chris Lykes Isalah Wong Kameron McGusty Anthony Walker Harlond Beverly		Min 26:49 23:18 22:41 30:57 30:34 20:35 24:21	FG M-A 5-7 4-7 5-9 6-15 5-13 2-5 0-5	3P M-A 1-2 0-0 3-5 2-6 1-4 1-3 0-2	M-A 0-0 7-7 3-4 0-0 1-2 5-6	0R 1 4 0 4 0 0 0 0	2 4 4 2 4 2 4 8	01 P 3 3 4 3 12 0 2 3 4 3 8 3	F FD 1 1 2 2 4 1 2 4 1 1 1 1 1 1 1 1 1 1 1 1	11 8 20 17 11 6 5	AS 0 0 5 3 3 1 6	TO 2 1 2 1 0 0 3	ST 1 1	Blocks S BA D 0 1 0 1 0 1 0 0 1 1 0 0 0 0 0 0	+/+ 30 14 18 12 27 7 3	Shooti 1 <sup>st</sup> FG's 3PT's FT's 2 <sup>nd</sup> FG's 3PT's FT's GM FG's 3PT's	13-30 6-16 8-11 15-34 2-7 10-12 28-64 8-23	43.3% 37.5% 72.7% 44.1% 28.6% 83.3% 43.8% 34.8%	Ni 3 2 2 1 1	D. Name 3 Matt Cross 4 Nysier Brook 5 Isalah Wong 4 Harlond Beve 3 Kameron Mo 4 Rodney Mille Anthony Wall	rly Gusty r	F 30 G 34 G 34 G 25 04 17
NO. 33 3 0 2 23 1 5 14	Name Matt Cross Nysier Brooks Chris Lykes Isalah Wong Kameron McGusty Anthony Waker Harlond Beveny Rodney Miller		Min 26:49 23:18 22:41 30:57 30:34 20:35 24:21 10:01	FG M-A 5-7 4-7 5-9 6-15 5-13 2-5 0-5 0-0	3P M-A 1-2 0-0 3-5 2-6 1-4 1-3 0-2 0-0	MA 0-0 7-7 3-4 0-0 1-2 5-6 2-4	OR 1 4 0 4 0 0 0 0 0	2 4 4 2 4 8 4 8 0	3 3 4 3 4 12 0 12 12 12 12 12 12 12 12 12 12 12 12 12	F FD 1 1 2 2 4 1 2 4 1 1 1 1 1 1 1 1 1 1 1 1	11 8 20 17 11 6 5 2	AS 0 0 5 3 3 1 6 0	TO 2 1 2 1 0 0 3 0	ST 0 1 1 1 0 1 0 1 0 0 0 0 0 2	Hocks s pa 0 0 1 0 0 1 1 0 0 0 0 0 0 0 0 0	+/+ 30 14 18 12 27 7 3 8	Shooti 1 <sup>st</sup> FG% 3PT% FT% 2 <sup>nd</sup> FG% 3PT% FT% GM FG% 3PT% FT%	13-30 6-16 8-11 15-34 2-7 10-12 28-64 8-23 18-23	43.3% 37.5% 72.7% 44.1% 28.6% 83.3% 43.8% 34.8% 78.3%	Ni 3 2 1 1 2	Name     Matt Cross     Nysier Brook     Isalah Wong     Harlond Bevo     Kameron Mo     Komeron Mo     Rodney Mille     Anthony Wall     Deng Gak	rly Gusty r	F 30 G 34 G 34 G 25 04
NO. 33 3 0 2 23 1 5 14 22	Name Matt Cross Nysier Brooks Chris Lykes Isalah Wong Kameron McGusty Anthony Waker Harlond Beverly Rodney Miler Deng Gak		Min 26:49 23:18 22:41 30:57 30:34 20:35 24:21	FG M-A 5-7 4-7 5-9 6-15 5-13 2-5 0-5	3P M-A 1-2 0-0 3-5 2-6 1-4 1-3 0-2	M-A 0-0 7-7 3-4 0-0 1-2 5-6	0R 1 4 0 4 0 0 0 0 0 1	2 4 4 2 4 8 0 3	3 8 4 12 2 4 8 3 4 2 4 4 3 4 4 4 4 4 4 4 4 4	F FD 1 1 2 2 2 4 0 2 1 1 1 1 3 3 1 2	11 8 20 17 11 6 5 2 2	AS 0 0 5 3 3 1 6	TO 2 1 2 1 0 0 3	ST 1 1	Hocks s pa 0 0 1 0 0 1 1 0 0 0 0 0 0 0 0 0	+/+ 30 14 18 12 27 7 3	Shooti 1 <sup>st</sup> FG% 3PT% FT% 2 <sup>nd</sup> FG% 3PT% FT% GM FG% 3PT% FT%	13-30 6-16 8-11 15-34 2-7 10-12 28-64 8-23 18-23	43.3% 37.5% 72.7% 44.1% 28.6% 83.3% 43.8% 34.8%	N 3 3 3 2 2 1 1 2 Te	Name     Matt Cross     Mysier Brook     Isalah Wong     Harlond Beve     Kameron Mc     Rodney Mile     Anthony Wall     Deng Gak am	rly Gusty r	F 31 G 34 G 34 G 25 D 1
33 3 0 2 3 1 5 14 22 Tear	Name Matt Cross Nysier Brooks Chris Lykes Isalah Wong Kameron McGusty Anthony Walker Harlond Beverly Rodney Miller Deng Gak m		Min 26:49 23:18 22:41 30:57 30:34 20:35 24:21 10:01	FG H-A 5-7 4-7 5-9 6-15 5-13 2-5 0-5 0-0 1-3	3P M-A 1-2 0-0 3-5 2-6 1-4 1-3 0-2 0-0 0-1	M-A 0-0 7-7 3-4 0-0 1-2 5-6 2-4 0-0	0R 1 4 0 4 0 0 0 0 0 1 3	2 4 4 2 4 8 0 3 1	3 3 4 4 4 4 4 4 4 4 4 4 4 4 4 4 4 4 4 4	F FD 1 1 2 2 4 1 1 2 2 4 1 1 1 1 1 1 1 1 1 1	11 8 20 17 11 6 5 2 2 2 0	AS 0 0 5 3 3 1 6 0 0	TO 2 1 2 1 0 0 3 0 0 1	ST 1 1 1 1 1 1 1 1 1 1 1 1 1 1 1 1 1 1 1	Blocks s BA 0 0 1 0 0 1 1 0 0 0 0 0 0 0 1 0 0 0 1 0 0 0 0	+/+ 30 14 18 12 27 7 3 8 -9	Shooti 1 <sup>st</sup> FG% 3PT% FT% 2 <sup>nd</sup> FG% 3PT% FT% GM FG% 3PT% FT%	13-30 6-16 8-11 15-34 2-7 10-12 28-64 8-23 18-23	43.3% 37.5% 72.7% 44.1% 28.6% 83.3% 43.8% 34.8% 78.3%	N 3 3 3 2 2 1 1 2 Te	Name     Matt Cross     Nysier Brook     Isalah Wong     Harlond Bevo     Kameron Mo     Komeron Mo     Rodney Mille     Anthony Wall     Deng Gak	rly Gusty r	F 30 G 34 G 34 G 25 04 17
NO. 33 3 0 2 23 1 5 14 22	Name Matt Cross Nysier Brooks Chris Lykes Isalah Wong Kameron McGusty Anthony Walker Harlond Beverly Rodney Miller Deng Gak m		Min 26:49 23:18 22:41 30:57 30:34 20:35 24:21 10:01	FG M-A 5-7 4-7 5-9 6-15 5-13 2-5 0-5 0-0	3P M-A 1-2 0-0 3-5 2-6 1-4 1-3 0-2 0-0	MA 0-0 7-7 3-4 0-0 1-2 5-6 2-4	0R 1 4 0 4 0 0 0 0 0 1 3	2 4 4 2 4 8 0 3 1	3 3 4 4 4 4 4 4 4 4 4 4 4 4 4 4 4 4 4 4	F FD 1 1 2 2 4 1 2 4 1 1 1 1 1 1 1 1 1 1 1 1	11 8 20 17 11 6 5 2 2	AS 0 0 5 3 3 1 6 0 0 18	TO 2 1 2 1 0 0 3 0 0 1 10	ST 1 1 1 1 1 1 1 1 1 1 1 1 1 1 1 1 1 1 1	Blocks s BA 0 0 1 0 0 1 1 0 0 0 1 0 0 1 1 0 0 0 1 0 0 1 1 0 0 0 1 0 0 1 1 0 0 0 1 0 0 0 0	+/+ 30 14 18 12 27 7 3 8 -9 22	Shooti 1 <sup>st</sup> FG's 3PT's FT's 2 <sup>nd</sup> FG's 3PT's FT's GM FG's 3PT's FT's Dead	13-30 6-16 8-11 15-34 2-7 10-12 28-64 8-23 18-23	43.3% 37.5% 72.7% 44.1% 28.6% 83.3% 43.8% 34.8% 78.3%	N 3 3 3 2 2 1 1 2 Te	Name     Matt Cross     Mysier Brook     Isalah Wong     Harlond Beve     Kameron Mc     Rodney Mile     Anthony Wall     Deng Gak am	rly Gusty r	F 30 G 34 G 34 G 25 04 17
NO. 33 3 0 2 23 1 5 14 22 Tear	Name Matt Cross Nysier Brooks Chris Lykes Isalah Wong Kameron McGusty Anthony Walker Harlond Beverly Rodney Miller Deng Gak m		Min 26:49 23:18 22:41 30:57 30:34 20:35 24:21 10:01	FG H-A 5-7 4-7 5-9 6-15 5-13 2-5 0-5 0-0 1-3	3P M-A 1-2 0-0 3-5 2-6 1-4 1-3 0-2 0-0 0-1	M-A 0-0 7-7 3-4 0-0 1-2 5-6 2-4 0-0	0R 1 4 0 4 0 0 0 0 0 1 3	2 4 4 2 4 8 0 3 1	3 3 4 4 4 4 4 4 4 4 4 4 4 4 4 4 4 4 4 4	F FD 1 1 2 2 4 1 1 2 2 4 1 1 1 1 1 1 1 1 1 1	11 8 20 17 11 6 5 2 2 2 0	AS 0 0 5 3 3 1 6 0 0 18	TO 2 1 2 1 0 0 3 0 0 1 10	ST 1 1 1 1 1 1 1 1 1 1 1 1 1 1 1 1 1 1 1	Blocks s BA 0 0 1 0 0 1 1 0 0 0 0 0 0 0 1 0 0 0 1 0 0 0 0	+/+ 30 14 18 12 27 7 3 8 -9 22	Shooti 1 <sup>st</sup> FG's 3PT's FT's 2 <sup>nd</sup> FG's 3PT's FT's GM FG's 3PT's FT's Dead	13-30 6-16 8-11 15-34 2-7 10-12 28-64 8-23 18-23	43.3% 37.5% 72.7% 44.1% 28.6% 83.3% 43.8% 34.8% 78.3%	N 3 3 3 2 2 1 1 2 Te	Name     Matt Cross     Mysier Brook     Isalah Wong     Harlond Beve     Kameron Mc     Rodney Mile     Anthony Wall     Deng Gak am	erly Gusty r ker	F 31 G 34 G 34 G 25 D 1
NO. 33 3 0 2 23 1 5 14 22 Tear	Name Matt Cross Nysier Brooks Chris Lykes Isalah Wong Kameron McGusty Anthony Walker Harlond Beverly Rodney Miller Deng Gak m		Min 26:49 23:18 22:41 30:57 30:34 20:35 24:21 10:01	FG M-A 5-7 4-7 5-9 6-15 5-13 2-5 0-5 0-5 0-0 1-3 28-64	3P M-A 1-2 0-0 3-5 2-6 1-4 1-3 0-2 0-0 0-1 8-23	M-A 0-0 7-7 3-4 0-0 1-2 5-6 2-4 0-0 18-23	0R 1 4 0 4 0 0 0 0 1 3 13	2 4 4 4 8 2 4 8 0 3 3 1 1 3 6 4	01 P 3 3 4 4 12 0 2 4 4 3 8 3 0 4 4 4 4 4 4 4 4 1	F FD 1 1 2 2 4 1 1 1 2 4 1 1 1 1 3 3 1 2 1 1 2 17	11 8 20 17 11 6 5 2 2 2 0 82	AS 0 5 3 3 1 6 0 0 18 Te	TO 2 1 2 1 2 1 0 0 3 0 0 0 1 1 10 chnic	BT 8 8 1 1 1 1 1 1 1 1 1 1 1 1 1 1 1 1 1	Hocks S BA D 0 1 0 0 1 1 0 0 0 0 0 0 0 0 0 0	+/+ 30 14 18 12 27 7 3 8 -9 22	Shooti 1 <sup>st</sup> FG's 3PT's FT's 2 <sup>nd</sup> FG's 3PT's FT's GM FG's 3PT's FT's Dead	13-30 6-16 8-11 15-34 2-7 10-12 28-64 8-23 18-23	43.3% 37.5% 72.7% 44.1% 28.6% 83.3% 43.8% 34.8% 78.3%	NN 3 3 5 2 2 1 1 2 7 1 7 1 7 1 7	Name     Matt Cross     Nysier Brook     Isalah Wong     Harlond Beve     Kameron Mc     Achony Mile     Anthony Wali     Anthony Wali     Deng Gak am tals	erly Gusty r ker <b>PUR</b>	F 30 G 34 G 34 G 25 04 17 17
NO. 33 3 0 2 23 1 5 14 22 Tear Tota	Marci Cross Marci Cross Nysier Brooks Chris Lykas Isalah Wong Kamenon McGusty Anthony Waker Hartond Beverly Rodney Miller Deng Gak ns st	FCGGG	Min 26:49 23:18 22:41 30:57 30:34 20:35 24:21 10:01 10:44 MIA	FG M-A 5-7 4-7 5-9 6-15 5-13 2-5 0-5 0-5 0-0 1-3 28-64	3P M-A 1-2 0-0 3-5 2-6 1-4 1-3 0-2 0-0 0-1 8-23 Point	M-A 0-0 7-7 3-4 0-0 1-2 5-6 2-4 0-0 18-23 s from	0R 1 4 0 4 0 0 0 0 1 3 13	0R T 2 4 4 8 2 4 8 0 3 3 1 36 4 8 5TE	OT P 3 3 4 2 12 0 2 4 4 3 4 2 4 3 4 4 4 4 4 4 4 4 4 4 9 1	F FD 1 1 2 2 4 1 1 1 2 4 1 1 1 1 3 3 1 2 1 1 2 17	11 8 20 17 11 6 5 2 2 2 0 82	AS 0 5 3 3 1 6 0 0 18 Te	TO 2 1 2 1 0 0 3 0 0 1 10 chnic	ST E 1 1 1 1 1 1 1 1 1 1 1 1 1 1 1 1 1 1	Nocks s pA 0 0 1 0 0 1 1 0 0 0 0 0 0 0 0 0	+/+ 30 14 18 12 27 7 3 8 -9 22	Shooti 1 <sup>st</sup> FG's 3PT's FT's 2 <sup>nd</sup> FG's 3PT's FT's GM FG's 3PT's FT's Dead	13-30 6-16 8-11 15-34 2-7 10-12 28-64 8-23 18-23	43.3% 37.5% 72.7% 44.1% 28.6% 83.3% 43.8% 34.8% 78.3%	NN 3 3 2 2 1 1 1 1 7 1 7 1 7 1 8 1 8	2. Name 3. Matt Cross 1. Nysier Brook 1. Isaiah Wong 1. Harlond Beve 3. Kameron Mo 4. Rodney Mille Anthony Wali 2. Deng Gak am tals 3. Sector 2. S	erly Gusty r ver 20 (1 <sup>st</sup> 2:08	F 31 G 32 G 25 01 11 11
NO. 33 3 0 2 23 1 5 14 22 Tear Tota Bigg	Mane Mat Cross Nysier Brooks Chris Lykes Isalah Wong Kameron McGusty Anthony Walker Hactong Bevenly Rodney Miller Deng Gak m Isa STE gest lead 0 (1 <sup>12</sup> 2000	F 1 G 1 G 1 G 1 G 1 G 1 G 1 G 1 G 1 G 1	Min 26:49 23:18 22:41 30:57 30:34 20:35 24:21 10:01 10:44 10:44 MIA (2 <sup>nd</sup> 4	FG M-A 5-7 4-7 5-9 6-15 5-13 2-5 0-5 0-0 1-3 28-64 4:03)	3P M-A 1-2 0-0 3-5 2-6 1-4 1-3 0-2 0-0 0-1 8-23 Point Turn	M-A 0-0 7-7 3-4 0-0 1-2 5-6 2-4 0-0 18-23 18-23 s from	0R 1 4 0 4 0 0 0 0 1 3 13	0R T 2 4 4 8 2 4 8 0 3 1 36 4 8 0 3 1 1 36 4 8 5 7 1 1	01 P 3 3 8 4 2 12 0 2 4 4 2 4 3 4 3 4 4 4 4 4 4 4 4 4 4 1 2 0 4 4 4 1 2 0 4 4 4 2 1 2 0 2 1 4 1 2	F FD 1 1 2 2 4 1 1 1 2 4 1 1 1 1 3 3 1 2 1 1 2 17	11 8 20 17 11 6 5 2 2 2 0 82	AS 0 5 3 3 1 6 0 0 18 Te	TO 2 1 2 1 2 1 0 0 3 0 0 0 1 1 10 chnic	ST E 1 1 1 1 1 1 1 1 1 1 1 1 1 1 1 1 1 1	Hocks S BA D 0 1 0 0 1 1 0 0 0 0 0 0 0 0 0 0	+/+ 30 14 18 12 27 7 3 8 -9 22	Shooti 1 <sup>st</sup> FG's 3PT's FT's 2 <sup>nd</sup> FG's 3PT's FT's GM FG's 3PT's FT's Dead	13-30 6-16 8-11 15-34 2-7 10-12 28-64 8-23 18-23	43.3% 37.5% 72.7% 44.1% 28.6% 83.3% 43.8% 34.8% 78.3%	NN 3 3 2 2 1 1 1 1 7 1 7 1 7 1 8 1 8	Name     Matt Cross     Nysier Brook     Isalah Wong     Harlond Beve     Kameron Mc     Achony Mile     Anthony Wali     Anthony Wali     Deng Gak am tals	erly Gusty r ver 20 (1 <sup>st</sup> 2:08	F 30 C 30 G 34 G 25 04 17 17 17
NO. 33 3 2 23 1 5 14 22 Tear Tota Bigg Best	Name Mart Cross Mart Cross Nysier Brooks Chris Lykes Isalah Wong Kameron McGusty Arthory Waker Hartond Bevenly Rodney Miller Deng Gak m ts Ste Steel tead p (1 <sup>ett</sup> 2000 S Georing Run p(2 <sup>ett</sup> 224)	F 1 G 2 G 3 1 1 1	Min 26:49 23:18 22:41 30:57 30:34 20:35 24:21 10:01 10:44 10:44 MIA (2 <sup>nd</sup> 4	FG M-A 5-7 4-7 5-9 6-15 5-13 2-5 0-5 0-0 1-3 28-64 4:03)	3P M-A 1-2 0-0 3-5 2-6 1-4 1-3 0-2 0-0 0-1 8-23 Point Turn Paint	MA 0-0 7-7 3-4 0-0 1-2 5-6 2-4 0-0 18-23 18-23 strom	0R 1 4 0 4 0 0 0 0 1 3 13	0R T 2 4 4 2 4 8 0 3 1 36 4 8 0 3 1 36 4 8 5 7 8 5 7 8 5 7 8 5 7 8 7 8 8 9 6 4 8 8 9 6 7 8 8 8 9 7 8 8 8 8 8 8 8 8 8 8 8 8 8 8	OT         P           3         3           8         2           4         2           12         0           2         4           4         2           4         4           4         4           44         20           32         32	F FD 1 1 2 2 4 1 1 2 2 4 1 1 3 3 1 2 1 1 2 17 Pe	11 8 20 17 11 6 5 2 2 2 0 82	AS 0 5 3 3 1 6 0 0 18 Te	TO 2 1 2 1 0 0 3 0 0 1 10 chnic	5T E 1 1 1 1 1 1 1 1 1 1 1 1 1 1 1	Nocks s pA 0 0 1 0 0 1 1 0 0 0 0 0 0 0 0 0	+/+ 30 14 18 12 27 7 3 8 -9 22	Shooti 1 <sup>st</sup> FG's 3PT's FT's 2 <sup>nd</sup> FG's 3PT's FT's GM FG's 3PT's FT's Dead	13-30 6-16 8-11 15-34 2-7 10-12 28-64 8-23 18-23	43.3% 37.5% 72.7% 44.1% 28.6% 83.3% 43.8% 34.8% 78.3%	NN 3 3 2 2 1 1 1 1 1 1 1 1 1 1 1 1 1 1 1 1	2. Name 3. Matt Cross 1. Nysier Brook 1. Isaiah Wong 1. Harlond Beve 3. Kameron Mo 4. Rodney Mille Anthony Wali 2. Deng Gak am tals 3. Sector 2. S	erly Gusty r ver 20 (1 <sup>st</sup> 2:08	F 30 C 30 G 34 G 25 04 17 17 17
NO. 33 3 2 23 1 5 14 22 Tear Tota Bigg Best	Mane Mat Cross Nysier Brooks Chris Lykes Isalah Wong Kameron McGusty Anthony Walker Hactong Bevenly Rodney Miller Deng Gak m Isa STE gest lead 0 (1 <sup>12</sup> 2000	F 1 G 1 G 1 G 1 G 1 G 1 G 1 G 1 G 1 G 1	Min 26:49 23:18 22:41 30:57 30:34 20:35 24:21 10:01 10:44 10:44 MIA (2 <sup>nd</sup> 4	FG M-A 5-7 4-7 5-9 6-15 5-13 2-5 0-5 0-0 1-3 28-64 4:03)	3P MA 1-2 0-0 3-5 2-6 1-4 1-3 0-2 0-0 0-1 8-23 8-23 Point Turn Paint Seco	M-A 0-0 7-7 3-4 0-0 1-2 5-6 2-4 0-0 18-23 18-23 s from	oR 1 4 0 4 0 0 0 0 1 3 13	0R T 2 4 4 2 4 8 0 3 1 36 4 8 0 3 1 36 4 8 5 7 8 5 7 8 5 7 8 5 7 8 7 8 9 8 9 8 9 8 9 8 9 8 9 8 9 8 9 8	OT         P           3         3           3         3           4         2           12         0           2         3           4         2           4         3           4         4           4         4           4         4           4         4           4         20           32         10	F FD 1 2 2 4 1 1 1 1 2 2 4 1 1 1 1 2 2 1 1 1 1 2 2 2 4 2 2 2 2 2 2 2 2 2 2 2 2 2	111 8 20 177 111 6 5 2 2 0 82 82 82	AS 0 5 3 1 6 0 0 18 Te by F 1st 27	TO 2 1 2 1 0 0 3 0 0 1 1 0 0 0 1 1 0 0 0 1 1 0 0 0 1 1 0 0 0 0 1 1 3 0 0 0 0	5T 6 1 1 1 1 1 1 1 1 1 1 1 1 1 1 1	Hocks s nA 0 0 1 0 0 1 1 0 0 1 1 0 0 0 0 0	+/+ 30 14 18 12 27 7 3 8 -9 22	Shooti 1 <sup>st</sup> FG's 3PT's FT's 2 <sup>nd</sup> FG's 3PT's FT's GM FG's 3PT's FT's Dead	13-30 6-16 8-11 15-34 2-7 10-12 28-64 8-23 18-23	43.3% 37.5% 72.7% 44.1% 28.6% 83.3% 43.8% 34.8% 78.3%	NW 3 3 5 2 2 1 1 2 To To To Bi B Be Lo	2). Name 3 Matt Cross 1 Nysier Brook 1 Isaiah Wong 4 Harlond Bever 5 Kameron Mo 4 Rodney Mille Anthony Wall 2 Deng Gak am tals 3 3 3 3 3 3 3 3 3 4 3 5 3 4 3 5 3 4 3 5 5 4 3 5 5 5 5 5 5 5 5 5 5 5 5 5	erly Gusty r ver 20 (1 <sup>st</sup> 2:08	F 30 C 30 G 34 G 25 04 17 17 17
NO. 33 3 0 2 23 1 5 14 22 Tear Tota Bigg Besi Lead Time	Name Mati Cross Nysier Brooks Chris Lykes Isalah Wong Kameron McGusty Arahony Waker Harond Beverly Bodnay Miller Dong Cak ng Sothay Miller Dong Cak ng STE Secting Run 9(2 <sup>rd</sup> 2224) 2 Changes	F 2 3 3 3 1 1 1 1 1 1 1 1 1 1 1 1 1 1 1 1	Min 26:49 23:18 22:41 30:57 30:34 20:35 24:21 10:01 10:44 10:44 MIA (2 <sup>nd</sup> 4	FG M-A 5-7 4-7 5-9 6-15 5-13 2-5 0-5 0-0 1-3 28-64 4:03) 8:00)	3P MA 1-2 0-0 3-5 2-6 1-4 1-3 0-2 0-0 0-1 8-23 8-23 Point Turn Paint Seco	MA 0-0 7-7 3-4 0-0 1-2 5-6 2-4 0-0 18-23 18-23 s from overs ad Chi Breaks	oR 1 4 0 4 0 0 0 0 1 3 13	0R T 2 4 4 2 4 8 0 3 1 36 4 8 0 3 1 36 4 8 5 7 8 5 7 8 5 7 8 5 7 8 7 8 8 9 6 4 8 8 9 6 7 8 8 8 9 7 8 8 8 8 8 8 8 8 8 8 8 8 8 8	OT         P           3         3           8         2           4         2           12         0           2         4           4         2           4         4           4         4           44         20           32         32	F FD 1 2 2 4 1 1 1 1 2 2 4 1 1 1 1 2 2 1 1 1 1 2 2 2 4 2 2 2 2 2 2 2 2 2 2 2 2 2	111 8 20 177 111 6 5 2 2 0 82	AS 0 5 3 1 6 0 0 18 Te 18	TO 2 1 2 1 0 0 3 0 0 1 10 chnic Perioc	5T 6 1 1 1 1 1 1 1 1 1 1 1 1 1 1 1	Blocks s BA 0 0 1 0 0 1 1 0 0 0 0 0 1 0 0 0 0	+/+ 30 14 18 12 27 7 3 8 -9 22	Shooti 1 <sup>st</sup> FG's 3PT's FT's 2 <sup>nd</sup> FG's 3PT's FT's GM FG's 3PT's FT's Dead	13-30 6-16 8-11 15-34 2-7 10-12 28-64 8-23 18-23	43.3% 37.5% 72.7% 44.1% 28.6% 83.3% 43.8% 34.8% 78.3%	NVI 3 3 2 2 2 1 1 2 7 1 7 1 7 1 7 1 7 1 7 1 7 1	2. Name 3. Matt Cross I Nysier Brook I Isaiah Wong Hariond Beve 3. Kameron Mo 4. Rodney Mila Anthony Wall 2. Deng Gak am tals ggest lead at Scoring Run ad Changes	erly Gusty r ver 20 (1 <sup>st</sup> 2:08	F 31 G 32 G 22 G 24 G 25 G 25 G 25 G 25 G 25 G 25 G 25 G 25

					_	,	Offic	al Bas	kebs	I Bo	x Scc	re - F	nal	_	_	_	_	_	_			MAC STOD PM
<u> </u>								Pu	rdue	at	Mia	mi									Game Di	anation: 2:02
3.2	CAA)						12/00	120 W	ateco C	lerte	r, Co	ral Gab	ies -									
K								2020	-21 Me	n's E	asket	bal										
																on	licials	: Roge	r Ayer	s, Bill Covil	nglan Jr., I	Vike Roberts
Purd	lue - 54		Re	cord: 3-	2																	
				FG	3P	FT	Ro	bou	nds	Fo	uls	TP	AS	то		Blo	cks	+/-		Shooti	ng By P	eriod
NO	. Name		Min	M-A	M-A	M-A	OR	DR	тот	PF	FD.	IP	AS	10	51	DS.	BA	+/*	18	FG%	15-31	48.4%
1	Aaron Wheele	ar F	20:22	0.6	0.4	0.0	2	2	4	0	1	0	2	1	1	2	1	4	1	3PT%	2-11	18.2%
50	Trevion William	ms F	22:47	4-10	0.0	0.0	3	4	7	5	2	8	0	2	2	0	0	-8		ET%	0-0	0%
5	Brandon New	man G	24:40	3.7	1-3	0.0	1	4	5	5	0	7	2	1	2	0	1	-2	27	FG%	6-29	20.7%
11	Isaiah Thomp	son G	25:01	0-3	0.3	0.0	0	2	2	1	1	0	2	2	1	0	0	-11	-	SPT%	2.14	14.3%
55	Sasha Stefan	ovic G	32:08	1-5	1-4	1.2	0	5	5	3	2	4	1	1	0	0	1	3		ET%	8-10	82%
2	Eric Hunter Jr		26:50	4-10	1-5	2.2	1	1	2	1	0	11	0	0	1	0	1	-7	a	A FON	21.60	35.0%
15	Zach Edey		14:25	5-5	0.0	5-6	0	2	2	5	6	15	1	4	1	0	0	7		3PT%	4-25	16.0%
0	Mason Gillis		22:25	4-10	1-4	0.0	3	3	6	3	0	9	3	2	0	0	1	0		FT%	8-10	80.0%
25	Ethan Morton		11:22	0-4	0.2	0.0	1	2	3	0	1	0	0	0	0	0	0	4	-	Dead	Bull Rate	aunda: 2.0
Tea	m						2	2	4	-		0		1	-		-					
Tot	als			21-60	4.25	8-10	13	27	40	23	13	54	11	14	8	2	5	-4				
																		ONE				
														ecnn	ica.	Fou	SC:N	UNE				
Mian	ni - 58		Be	cord: 3-			_			_					_	_		_	-			
				FG	3P	FT		ebou			ouls	TP	AS	то	ST		icks				ng By P	
	. Name		Min	M-A	M-A	M-A		1 08			70					8	BA	<b>4</b> 1-	18	FG%	5-22	22.7%
33		F		3-6	0.3	1.2	2		5	3	1	7	2	2	0	0	0	12		3PT%	0-10	0.0%
3	Nysier Brooks	s C		3-6	0-1	0.0	1	2	3	3	3	6	0	1	1	1	0	1		FT%	4-8	50%
2	Isaiah Wong	G		2-8	0-4	7-11	0		3	2	8	11	1	2	2	1	0	3	27	FG%	15-25	60.0%
5	Harlond Beve			4-9	0.3	1-3	1	8	9	2	2	9	6	4	4	2	1	0		3PT%	1.7	14.3%
	Kameron Mc0		29:56	5-10	1-3	7-10	1	4	5	0	7	18	2	1	0	0	0	3		FT%	13-21	61.9%
	Rodney Miller		04:42	0.0	0.0	0.0	0		0	3	0	0	0	0	0	0	0	-6	GI	A FG%	20-47	42.6%
1	Anthony Walk	er	17:52	2-5	0.2	0.2	1	1	2	1	1	4	0	3	0	0	1	0		3PT%	1-17	5.9%
22	Deng Gak		17:23	1-3	0-1	1-1	0	5	5	0	1	3	1	0	0	1	0	7		FT%	17-29	58.6%
Tea	m						1	0	1	Г		0		0	Γ				-	Dead	Ball Reb	ounds: 5, 0
Tot	als			20.47	1-17	17-25	1 7	26	33	14	23	58	12	13	7	5	2	4				
							-	-		-	-	Tech	-				and	14-10				
												reci	ince	FU	uis.	Miller	-	14.10				
_		PUR	MI		Poin	ts fror	n	PI	URI	AIA	16	erio		Deel			-					
Big	gest lead	20 (1st 2:08)	4 (2 <sup>nd</sup>	0:42)		overs	-			10	ΗE	eno	112		hod a	TO						
Res	t Scoring Run	15(1 <sup>st</sup> 14:35)	a a cond	10.01	Pain		-			28	٩ŀ		15	8 2	na	IC.	ч.					
	d Changes	10(1 14.33)		10.21)		Ind Ch			8	3	41	PUR	3	2	22	54	:					
	es Tied			_		Break			2	8	┨┝		-	_	_	_	_					
							5			8	41	MIA	1	4	44	58	3					
Lim	e with Lead	37:36	02:	US	Benc	n		13	15	1	JL		1			1						

	Official Basketball Box Score - Final Game Diration: 1250 PM		Oficial Baskeball Box Score - Final	Game Duration: 2:10		Official Basketball Box Score - Final	Game Punct 3.50 PM
			Pittsburgh at Miami 12/16/20 Watsco Center, Coral Gables		and the second se	Jacksonville at Miami 12/19/20 Watsco Center, Coral Gables	
NC44	12/12/20 Wetsco Center, Coral Gables 2020-21 Meris Basketball	NCAA	2020-21 Meris Basketall		NCAA	2020-21 Meri's Basketball	
	Officials: Clarence Armstrona, Tony Henderson, Jenel Scearman			e Luckie, Bill Covington Jr., Raymie Styons			Is: AJ Desai, Sean Hull, Tony Chiazza
FGCU - 66	Record: 3-1	Pittsburgh - 70	Record: 5-1 (1-0)		Jacksonville - 64	Record: 6-3	
1000-00	FG 3P FT Rebounds Fouls		FG 3P FT Rebounds Fouls Blocks	Shooting By Period	1	FG 3P FT Rebounds Fouls Blocks	Shooting By Period
NO. Name	Min M-A M-A OR DR TOT PF FD TP AS TO ST DOURS +/* 11 F0% 9-28 34.8%	NO. Name N	Min M-A M-A M-A OR DR TOT PF FD TP AS TO ST DS DA +/	1 <sup>44</sup> FG% 11-25 44.0%	NO, Name	MID N-A N-A N-A OR DR TOT PF FD TP AS TO ST BS BA +/-	1# FG% 11-30 38.7%
14 Fl Abaev	F 38,41 5-12 1-1 0-1 4 5 9 2 2 11 3 3 0 0 4 6 3PT% 7-17 41.2%	11 Justin Champaonie F 23	355 49 02 23 3 6 9 4 3 10 3 1 1 0 1 11	1 3PT% 1-7 14.3%	0 Dontarius James	F 20:46 7-10 58 0-0 1 1 2 5 2 19 0 2 0 1 1 -5	3PT% 4-13 30.8%
32 Justus Rainwater	C 07:47 0-1 0-0 0-0 0 1 1 3 1 0 0 1 0 0 1 -1 FT% 34 75%	12 Abdoul Karim Coulibaly F 22	2:04 2-3 0-0 0-0 0 4 4 4 1 4 2 0 0 0 0 15	9 FT% 4-6 66.7%	33 Cameron Boozer	F 03:56 0-1 0-0 0-0 0 0 1 0 0 0 0 0 1 -4	FT% 0-3 0%
32 Justus Hainwater 1 Luis Bolon		0 Ithiel Horton G 28		2nd FQ% 15-29 51.7%	2 Corey Romich	G 06:13 0-2 0-2 0-0 0 0 0 2 1 0 1 0 1 0 0 1	2nd FG% 14-28 50.0%
2 Caleb Catto		1 Xavier Johnson G 21		4 3PT% 6-10 60.0%	14 Mo Arnold	G 35:39 4-7 0-0 0-0 1 4 5 1 2 8 5 3 1 0 0 -6	3PT% 6-15 40.0%
		5 Au'Diese Toney G 38		6 FT% 7-10 70%	23 Tyreese Davis	G 35:20 3-6 2-5 0-1 0 4 4 1 1 8 0 2 1 0 1 -7	FT% 4-7 57.1%
4 Cyrus Largie 10 Zach Anderson			252 3-5 0-0 3-5 0 0 0 3 4 9 1 1 1 1 1 -1	GM FG% 25-54 48.1%	11 Trey Sides	32:48 3-7 3-7 0-0 0 3 3 2 3 9 1 0 2 0 0 -10	GM FG% 25-58 43.1%
3 Franco Miler	13:08 0-2 0-2 0-0 0 2 2 1 1 0 0 1 1 0 0 -7 QM F0% 21:58 37.5% 17:59 1-3 1-3 2-2 0 1 1 2 1 5 1 1 3 0 0 -1 3PT% 13:30 43:3%		1:53 0-0 0-0 0-0 0 4 4 1 1 0 1 0 0 0 0 4	3PT% 7-17 41.2%	30 Zameron Boozer	09:18 1-4 0-0 0-2 2 0 2 1 1 2 0 0 1 1 0 -6	3PT% 10-28 35.7%
23 Dom London	08:44 0.3 0.3 0.0 0 1 1 0 1 0 0 0 0 0 0 -1 3PT% 13:30 43:3%		7:59 1-2 1-1 0-0 1 1 2 2 0 3 0 3 0 0 0 3	FT% 11-16 68.8%	3 Kevion Nolan	30:38 2-15 0-5 0-1 0 4 4 3 4 4 6 3 0 0 2 -9	FT% 4-10 40.0%
0 Dakota Rivers			828 24 00 01 0 3 3 1 1 4 1 4 1 0 0 6	Dead Ball Rebounds: 3, 1	21 Derrick Flowers	06:33 0-1 0-1 0-0 0 0 0 0 0 0 1 0 0 0 -6	Dead Ball Rebounds: 2,0
	2024 5-11 5-11 0-0 0 1 1 3 0 15 0 0 0 2 1 10 Dead Ball Rebounds: 3,0		8:47 0-2 0-1 0-0 0 0 0 0 0 0 0 0 0 0 1 1	<u> </u>	13 Bryce Workman	18:49 5-5 0-0 4-6 0 2 2 5 6 14 0 0 0 0 0 7	
Team	1 3 4 0 1		5:04 0.0 0.0 0.0 0 1 1 1 0 0 0 0 0 0 0 .3	3	Team	3 1 4 0 1	
Totals	21-56 13-30 11-16 8 20 28 13 15 66 15 13 8 3 8 4		2:08 0.0 0.0 0.0 0 0 1 0 0 0 0 0 0 .5	5	Totals	25-58 10-28 4-10 7 19 26 21 20 64 14 11 6 2 5 -9	
	Technical Fouls::NONE	Team	2 7 9 0 1	4		Technical Fouls::NONE	
Miami - 62	Record: 3-1	Totals	26-54 7-17 11-16 7 36 43 23 14 70 16 16 8 2 5 15	5	Miami - 73	Record: 4-2	
	FG 3P FT Rebounds Fouls and the Blocks . Shooting By Period		Technical Fouls: Champaonie 2nd 1:5	52		FG 3P FT Rebounds Fouls Blocks	Shooting By Period
NO. Name	Min M-A M-A M-A OR DR TOT PF FD IF AD IO DI BS BA +1" 1# F0% 11-28 39.3%	Miami - 55	Record: 3-2 (0-1)	-	NO. Name	Min M-A M-A M-A OR DR TOT PF FD TP AS TO ST BS BA +/-	1 <sup>41</sup> FG% 11-29 37.9%
NO. Name 33 Matt Cross	Min M-A M-A M-A OR DR TOT PF F0 1 A 10 31 BS BA *** 1*** F0% 11-28 30.3% F 27:29 1-5 0-2 0-0 2 2 4 2 0 2 1 2 0 0 1 1 3PT% 1-0 11.1%		Record: 3-2 (0-1) FG 3P FT Rebounds Fouls TO AD TO BIOCKS	Shooting By Period	NO. Name 1 Anthony Walker	Min M-A M-A M-A OR DR TOT PF FD IP AS IO SI BS BA +1- F 32:59 5-10 0-1 8-8 1 9 10 3 6 18 1 2 1 3 0 14	
					1 Anthony Walker 3 Nysier Brooks	Min         M-A         M-A         OR         OR         OT         PF         IO         II         ISI         ISS         IA         + <sup>1</sup> F         32:59         5-10         0.1         8.8         1         9         10         3         6         18         1         2         1         3         0         14           C         20:35         0.3         0.0         2.4         2         6         8         3         2         0         4         1         1         0         0	1 <sup>41</sup> FO% 11-29 37.9%
33 Matt Cross	F 27:29 1-5 0-2 0-0 2 2 4 2 0 2 1 2 0 0 1 1 3PT% 1-0 11.1%	NO. Name N 1 Arthony Walker F 38	FG         3P         FT         Rebounds or pr to 5:19         Fulls         TP         AS         TO         ST         Blocks ps pa         +/           5:19         4-12         1-6         3-8         3         7         10         1         6         12         0         2         0         2         0         1         1	Shooting By Period 1st FC75 7-24 23.275 2 3PT% 0.8 0.075	1 Anthony Walker	Min         M-A         M-A         OR         DR         TO         PF         IP         AS         IU         SI         cs         a.t         +-           F         23259         5-10         0-1         8.8         1         9         10         3         6         18         1         2         1         3         0         14           C         20235         0.3         0.0         2.4         2         6         8         3         2         2         0         4         1         1         0         0           G         35532         9-18         3-7         4.5         4         5         1         6         1         1         0         0         10         0         10         0         1         0         0         1         0         0         1         0         1         0         0         1         0         0         1         0         0         1         0         0         1         0         0         1         0         0         1         0         0         1         0         0         1         0         0         1	1 <sup>41</sup> FG% 11-29 37.9% 3PT% 5-13 38.5%
33 Matt Cross 3 Nysler Brooks	F 2229         1.6         0.2         0.0         2         2         0         2         1         0         0         1         mpms         10         11.1s           G 3366         4.7         0.0         5.7         6         15         3         11         1         0         0         1         1.1s         1.1s <td>NO. Name N 1 Anthony Walker F 33 3 Nysier Brooks C 24</td> <td>FG         3P         FT         Rebounds         Fouls         TP         AS         TO         ST         Blocks         +/           Hin         H-A         M-A         OR         DR         TOT         PF         D         ST         Blocks         +/         AS         5         10         1         0         2         0         12         0         12         0         1         0         1         0         1         0         1         0         1         0         1         0         1         0         1         0         1         0         1         0         1         0         1         1         1         1         1         1         1         1         1         1         1         1         1         1         1         1         1         1         1         1         1         1         1         1         1         1         1         1         1         1         1         1         1         1         1         1         1         1         1         1         1         1         1         1         1         1         1         1         1</td> <td>Shooting By Period 1<sup>41</sup> F0% 7-24 29.2% 2 3PT% 0.8 0.0% 5 FT% 11-20 58%</td> <th>1 Anthony Walker 3 Nysier Brooks 2 Isalah Wong 4 Elijah Olaniyi</th> <td>Min         us.         us.         no.         no.<td>1<sup>41</sup> FO% 11-29 37.9% 3PT% 5-13 38.5% FT% 10-10 100% 2<sup>64</sup> FO% 12-31 38.7% 3PT% 1-7 14.3%</td></td>	NO. Name N 1 Anthony Walker F 33 3 Nysier Brooks C 24	FG         3P         FT         Rebounds         Fouls         TP         AS         TO         ST         Blocks         +/           Hin         H-A         M-A         OR         DR         TOT         PF         D         ST         Blocks         +/         AS         5         10         1         0         2         0         12         0         12         0         1         0         1         0         1         0         1         0         1         0         1         0         1         0         1         0         1         0         1         0         1         0         1         1         1         1         1         1         1         1         1         1         1         1         1         1         1         1         1         1         1         1         1         1         1         1         1         1         1         1         1         1         1         1         1         1         1         1         1         1         1         1         1         1         1         1         1         1         1         1         1	Shooting By Period 1 <sup>41</sup> F0% 7-24 29.2% 2 3PT% 0.8 0.0% 5 FT% 11-20 58%	1 Anthony Walker 3 Nysier Brooks 2 Isalah Wong 4 Elijah Olaniyi	Min         us.         us.         no.         no. <td>1<sup>41</sup> FO% 11-29 37.9% 3PT% 5-13 38.5% FT% 10-10 100% 2<sup>64</sup> FO% 12-31 38.7% 3PT% 1-7 14.3%</td>	1 <sup>41</sup> FO% 11-29 37.9% 3PT% 5-13 38.5% FT% 10-10 100% 2 <sup>64</sup> FO% 12-31 38.7% 3PT% 1-7 14.3%
33 Matt Cross 3 Nysler Brooks 2 Isaiah Wong	F         2729         1.5         0.2         0.0         2         2         4         2         0         2         1         2         0         0         1         10         317.5           C         3346         47         00         57         6         9         15         3         6         13         1         1         0         2         1.1         17%         57         7.4%           G         3346         47         00         57         6         9         15         3         6         13         1         1         0         2         1.1         1%         57         7.4%           G         4000         919         27         0         1         2         2         2         2         2         2         2         2         2         2         2         2         2         2         2         2         2         2         2         2         2         2         2         2         2         2         2         2         2         2         2         2         2         2         2         2         2         2         2	NO: Name N 1 Anthony Walker F 3 3 Nysier Brooks C 24 2 Isalah Wong G 38	Min         #A         A         Rebounds         Fouls         Fouls         Te         AS         To         ST         Blocks         as         A           111         #A         #A         MA         On on ToT         Fe         TF         AS         TO         ST         Blocks         A         4           151         412         16         38         37         10         16         12         0         2         0         12         0         1         0         1         0         1         0         1         0         1         0         1         0         1         0         1         0         1         0         1         0         1         0         1         0         1         0         1         0         1         0         1         0         1         1         2         2         1         1         1         1         0         1         0         1         1         1         1         1         1         1         1         1         1         1         1         1         1         1         1         1         1         1         1 <td>Shooting By Period 1st FC75 7-24 23.275 2 3PT% 0.8 0.075</td> <th>1 Anthony Walker 3 Nysler Brooks 2 Isalah Wong 4 Elijah Olaniyi 5 Harlond Beverly</th> <td>Min         us.a         us.a         on certor prepro         PF         PI         PS         D         B1         as         as           512:55         5:0         0.1         8.8         1         9         1         3         1         a         1.4         1.1         0         1         3         1         A         1         2         1         1         1         1         1         1         1         1         1         1         1         1         1         1         1         1         1         1         1         1         1         1         1         1         1         1         1         1         1         1         1         1         1         1         1         1         1         1         1         1         1         1         1         1         1         1         1         1         1         1         1         1         1         1         1         1         1         1         1         1         1         1         1         1         1         1         1         1         1         1         1         1         1         1<!--</td--><td>1<sup>41</sup> FG% 11-29 37.9% 3PT% 5-13 38.5% FT% 10-10 100% 2<sup>40</sup> FG% 12-31 38.7%</td></td>	Shooting By Period 1st FC75 7-24 23.275 2 3PT% 0.8 0.075	1 Anthony Walker 3 Nysler Brooks 2 Isalah Wong 4 Elijah Olaniyi 5 Harlond Beverly	Min         us.a         us.a         on certor prepro         PF         PI         PS         D         B1         as         as           512:55         5:0         0.1         8.8         1         9         1         3         1         a         1.4         1.1         0         1         3         1         A         1         2         1         1         1         1         1         1         1         1         1         1         1         1         1         1         1         1         1         1         1         1         1         1         1         1         1         1         1         1         1         1         1         1         1         1         1         1         1         1         1         1         1         1         1         1         1         1         1         1         1         1         1         1         1         1         1         1         1         1         1         1         1         1         1         1         1         1         1         1         1         1         1         1         1         1 </td <td>1<sup>41</sup> FG% 11-29 37.9% 3PT% 5-13 38.5% FT% 10-10 100% 2<sup>40</sup> FG% 12-31 38.7%</td>	1 <sup>41</sup> FG% 11-29 37.9% 3PT% 5-13 38.5% FT% 10-10 100% 2 <sup>40</sup> FG% 12-31 38.7%
33 Matt Cross 3 Nysler Brooks 2 Isalah Wong 5 Harlond Beverly	F 222         15         02         02         2         2         12         12         0         0         11         PPS         13         11         PPS         12         11         PPS         12         11         PPS         12         11         PPS         13         11         12         11         14         PPS         13         14         12         11         14         15         17         17         17         17         17         17         17         17         17         11         15         15         15         15         15         15         15         15         14         15         13         14         12         11         11         16         16         16         17         17         16         16         16         11         11 <th13< th=""> <th13< th=""> <th13< th=""></th13<></th13<></th13<>	NO. Name         II           1         Arthony Walker         F 3t           3         Nysier Brooks         C 2t           2         Isalah Wong         G 3t           4         Eljah Otaniyi         G 3t	FG         3P         FT         Rebounds         Full         TP         AS         TO         ST         Blocks         St           519         412         1-6         3-8         3         7         10         1         6         12         2         2         1         0         1         5         1         1         0         1         5         1         1         0         1         0         1         0         1         0         1         0         1         0         1         0         1         0         1         0         1         0         1         0         1         0         1         0         1         0         1         0         1         0         1         0         1         0         1         0         1         0         1         0         1         0         1         0         1         0         1         0         1         0         1         0         1         0         1         0         1         0         1         0         1         0         1         0         1         0         1         0         1	Shooting By Pariod           1 <sup>at</sup> FOS         7-24         29.2%           2         3PT%         0.8         0.0%           5         FT%         11-20         50%           2 <sup>cd</sup> FOS         10-28         35.7%           3         3PT%         5-16         31.3%	1 Anthony Walker 3 Nysler Brooks 2 Isalah Wong 4 Elijah Olaniyi 5 Harlond Beverly 13 Earl Timberlake	Min         u.s.         u.s.         u.s.         one         nor         nor         pr         PT         PT         PT         Set         D1         Set         a.t         **           F12529         50.0         10         10         10         10         10         10         12         1         3         10         12         1         3         10         12         1         3         10         12         1         3         10         12         1         3         10         12         1         3         10         12         1         3         10         12         1         3         0         12         1         3         0         12         1         3         0         12         1         3         0         12         1         3         0         10         0         0         10         0         0         10         10         0         0         10         10         0         0         12         1         1         0         0         1         0         0         1         10         0         10         10         10         10         10	1 <sup>41</sup> FOS. 11-29 37.9% 3PT% 5-13 38.5% FT% 10-10 100% 2 <sup>nd</sup> FOS. 12-31 38.7% 3PT% 1-7 14.3% FT% 11-15 73.3% GM FOS. 23-60 38.3%
33 Matt Cross 3 Nysler Brooks 2 Isalah Wong 5 Harlond Beverly 23 Kameron McGusty	F         2728         16         02         02         2         4         2         0         2         1         2         0         0         1         1         397%         1.6         11.1%           C         3366         47         00         57         6         9         15         3         6         13         1         1         0         1         1         17%         57         7.4%           G         3362         4.13         2         2         3         1         1         2         3         1         3         2         3         1         3         3         3         3         3         3         3         3         3         3         3         3         3         3         3         3         3         3         3         3         3         3         3         3         3         3         3         3         3         3         3         3         3         3         3         3         3         3         3         3         3         3         3         3         3         3         3         3         3         3	NO. Name         N           1         Arthony Walker         F         3t           3         Nyaier Brooks         C 2x         2 lealah Wong         G 3t           4         Eljah Olaniyi         G 3t         5         Harlond Bewarty         G 3t	Im         G         392         FT         Reburneds         Fouls         Top         TS         Top         St         St <thst< th=""> <thst< th=""> <thst< th=""></thst<></thst<></thst<>	Shooting By Period           1 <sup>st</sup> FG5         7.04         20.2%           2         3PT%         0.8         0.0%           5         FT%         11-20         55%           6         3PT%         5-16         31.3%           0         FT%         5-16         31.3%           0         FT%         5-11         45.5%	Anthony Walker     Nysier Brooks     Isalah Wong     Eljah Otaniyi     Hariond Beverly     S Hariond Beverly     A Edit Timberlake     Matt Cross	Image         Image <th< td=""><td>1*1         FO%         11.20         37.9%           3PT%         5.13         38.5%           FT%         10-10         100%           2*1         FO%         12.31         38.7%           3PT%         1.7         14.3%         FT%           FT%         11-15         73.3%         GM FO%         23.60         38.3%           SPT%         6.20         30.0%         30.0%         30.5%</td></th<>	1*1         FO%         11.20         37.9%           3PT%         5.13         38.5%           FT%         10-10         100%           2*1         FO%         12.31         38.7%           3PT%         1.7         14.3%         FT%           FT%         11-15         73.3%         GM FO%         23.60         38.3%           SPT%         6.20         30.0%         30.0%         30.5%
33 Matt Cross 3 Nysier Brooks 2 Isaiah Wong 5 Harlond Beverly 23 Kameron McGusty 1 Anthony Walker	$ \begin{array}{ c c c c c c c c c c c c c c c c c c c$	NO. Name         N           1         Arthony Walker         F 32           3         Nyaier Brooks         C 24           2         Isaiah Wong         G 39           4         Eljah Olaniyi         G 39           5         Harlond Beventy         G 33           33         Matt Cross         14	Image: Trip and	Shooting By Period           1 <sup>41</sup> FOrs         7-24         22.2%           2         3PT%         0.8         0.0%           5         FT%         11-20         35%           9         POT%         5.16         31.2%           0         FT%         5.11         45.5%           0         FT%         5.17         45.5%           0         GM FOS         7.74.2         22.7%	Anthony Walker     Nysier Brooks     Isalah Wong     Elaih Otaniyi     Harlond Beverly     Sant Timberlake     33 Matt Cross     14 Rodney Miller	Mn         as.	1 <sup>41</sup> FO:s 11.20 37.95 3975 5-13 36.55 F75 10-10 1005 2 <sup>44</sup> F0:s 12.31 36.75 3975 1.7 14.35 F75 11.15 72.35 GM F0:s 22.60 36.35 3975 52.25 84.05
33 Matt Cross 3 Nysier Brooks 2 Isaiah Wong 5 Harlond Beverly 23 Kameron McGusty 1 Anthony Walker 22 Deng Gak	$ \begin{array}{ c c c c c c c c c c c c c c c c c c c$	NO. Name         N           1         Authony Walker         F 33           3         Nyisie Brooks         C 24           2         Isalah Wong         G 39           4         Eljah Olanjvi         G 39           5         Hardond Beverly         G 33           33         Matt Cross         1           12         Deng Gak         11	FT         Relevants/ participant         Full participant         Relevants/ participant         Part participant         To participant         Bit mode         Bit	Shooting By Period           1 <sup>48</sup> FOrs. 7-24         23.2%           2         397%.         0.8           5         FTS. 11-20         50%           3         397%.         0.8           9         PFS. 10-28         35.7%           0         PFS. 5-10         31.2%           0         PFS. 5-11         45.5%           1         GM FOS. 17-62         32.7%           9         PFS. 5-12         5.20.5%	1 Anthony Walker     3 Nysier Brooks     L saiah Wong     4 Elijah Claniyi     5 Harlond Beverly     13 Earl Timberlake     33 Matt Cross     14 Rodney Miller     22 Deng Gak	Max         a.a.         a.a.         a.a.         a.a.         a.a.         b.a.         b.a. <thb< td=""><td>1*1         FO%         11.20         37.9%           3PT%         5.13         38.5%           FT%         10-10         100%           2*1         FO%         12.31         38.7%           3PT%         1.7         14.3%         FT%           FT%         11-15         73.3%         GM FO%         23.60         38.3%           SPT%         6.20         30.0%         30.0%         30.5%</td></thb<>	1*1         FO%         11.20         37.9%           3PT%         5.13         38.5%           FT%         10-10         100%           2*1         FO%         12.31         38.7%           3PT%         1.7         14.3%         FT%           FT%         11-15         73.3%         GM FO%         23.60         38.3%           SPT%         6.20         30.0%         30.0%         30.5%
33 Matt Cross 3 Nysier Brooks 2 Isalah Wong 5 Harlond Beverly 23 Kameron McGusty 1 Anthory Walker 22 Deng Gak 14 Rodnay Miller	P 229         45         0.6         0.0         2         2         4         2         0         1         1         977         14         11.5           C 2344         47         0.6         15         1         1         0         0         1         1         977         14         15         1         1         0         0         1         1         1         0         0         1         1         1         0         0         1         1         1         0         0         1         1         1         0         0         1         0         0         1         1         0         0         1         0         0         0         0         0         0         0         0         0         0         0         0         0         0         0         0         0         0         0         0         0         0         0         0         0         0         0         0         0         0         0         0         0         0         0         0         0         0         0         0         0         0         0         0         0	NO. Name         N           1         Arthory Walker         F 3           3         Nyiel Brooks         C 2           2         Isaiah Wong         G 3           4         Eljah Olanyi         G 3           5         Harlond Breverly         G 3           33         Matt Cross         1           22         Deng Gak         11           15         Wite Hererton         02	Int         Disp.         Print         Relations         Print         Prin         Print         Print <t< td=""><td>Shooting By Period           1<sup>16</sup> FOS: 7.24         20.25           2         3PT%         0.8           5         FS: 11.20         555           9         96 FOS: 10.28         35.76           9         97 FS: 5-16         31.75           0         975: 5-16         31.75           0         6M FOS: 7.742         20.275           1         3975: 5-24         20.85           1         975: 5-17         15.05</td><th>1 Anthony Walker     3 Nysier Brooks     2 Isalah Wong     4 Eljah Otanhji     5 Harfond Beverly     13 Earl Timbertake     33 Matt Cross     14 Rodney Miller     22 Deng Gak     15 Wille Herenton</th><td>Math         a         math         <th< td=""><td>1<sup>41</sup> FO:s 11.20 37.95 3975 5-13 36.55 F75 10-10 1005 2<sup>44</sup> F0:s 12.31 36.75 3975 1.7 14.35 F75 11.15 72.35 GM F0:s 22.60 36.35 3975 52.25 84.05</td></th<></td></t<>	Shooting By Period           1 <sup>16</sup> FOS: 7.24         20.25           2         3PT%         0.8           5         FS: 11.20         555           9         96 FOS: 10.28         35.76           9         97 FS: 5-16         31.75           0         975: 5-16         31.75           0         6M FOS: 7.742         20.275           1         3975: 5-24         20.85           1         975: 5-17         15.05	1 Anthony Walker     3 Nysier Brooks     2 Isalah Wong     4 Eljah Otanhji     5 Harfond Beverly     13 Earl Timbertake     33 Matt Cross     14 Rodney Miller     22 Deng Gak     15 Wille Herenton	Math         a         math         math <th< td=""><td>1<sup>41</sup> FO:s 11.20 37.95 3975 5-13 36.55 F75 10-10 1005 2<sup>44</sup> F0:s 12.31 36.75 3975 1.7 14.35 F75 11.15 72.35 GM F0:s 22.60 36.35 3975 52.25 84.05</td></th<>	1 <sup>41</sup> FO:s 11.20 37.95 3975 5-13 36.55 F75 10-10 1005 2 <sup>44</sup> F0:s 12.31 36.75 3975 1.7 14.35 F75 11.15 72.35 GM F0:s 22.60 36.35 3975 52.25 84.05
33 Matt Cross 3 Nysier Brooks 2 Isaiah Wong 5 Harlond Beverly 23 Kameron McGusty 1 Anthony Walker 22 Deng Gak 14 Rodnay Millor 15 Wille Herenton	$ \begin{array}{ c c c c c c c c c c c c c c c c c c c$	NO.         Name         N           1         Arthory Walker         F 22           3         Nysie Brooks         C 22           2         Isabi Wong         C 33           4         Elpin Clanyi         C 33           5         Harto Gewahy         C 33           33         Matt Cross         1           22         Deg Galx         11           15         Wille Heineton         D0           Team         D0         Team	$ \begin{array}{ c c c c c c c c c c c c c c c c c c c$	Shooting By Period           1# FGx         7.24         22.5%           2         3PTx         0.4         0.0%           PT%         11.20         55%         32.7%           2         3PTx         5.1         31.2%           2         3PTx         5.11         45.2%           0         APTx         5.11         45.2%           0         APTx         5.11         45.2%           0         APTx         5.11         45.2%           0         APTx         5.11         85.7%           0         DFTx         5.11         85.7%           0         DFTx         5.11         85.2%           0         DFTx         5.11         85.2%           0         DFTx         5.11         85.7%           0         DFTx         5.13         15.7%           Deat Ball Resoundt, 7.0         Deat Ball Resoundt, 7.0         Deat Ball Resoundt, 7.0	Arthony Walker     Nysier Brooks     Isain Wong     Elipih Claniyi     Harlon Beverly     Earl Timbertake     Matt Cross     Matt Cross     Matt Cross     Herony Miller     Zong Gak     To Wille Herenton     Team	No.         a         a         a         a         b         b         b         b         b         b         b         b         b         b         b         b         b         b         b         b         b         b         b         b         b         b         b         b         b         b         b         b         b         b         b         b         b         b         b         b         b         b         b         b         b         b         b         b         b         b         b         b         b         b         b         b         b         b         b         b         b         b         b         b         b         b         b         b         b         b         b         b         b         b         b         b         b         b         b         b         b         b         b         b         b         b         b         b         b         b         b <thb< td=""><td>1<sup>41</sup> FO:s 11.20 37.95 3975 5-13 36.55 F75 10-10 1005 2<sup>44</sup> F0:s 12.31 36.75 3975 1.7 14.35 F75 11.15 72.35 GM F0:s 22.60 36.35 3975 52.25 84.05</td></thb<>	1 <sup>41</sup> FO:s 11.20 37.95 3975 5-13 36.55 F75 10-10 1005 2 <sup>44</sup> F0:s 12.31 36.75 3975 1.7 14.35 F75 11.15 72.35 GM F0:s 22.60 36.35 3975 52.25 84.05
33 Matt Cross     3 Nysier Brooks     2 Isalah Wong     5 Harlond Bevenly     23 Kameron McGusty     1 Anthony Walker     22 Deng Gak     14 Rodney Miller     15 Wille Herenton     Team	F 223         K 1         K 2         K 2         K 2         K 2         K 2         K 2         K 2         K 2         K 2         K 2         K 2         K 2         K 2         K 2         K 2         K 2         K 2         K 2         K 2         K 2         K 2         K 2         K 2         K 2         K 2         K 2         K 2         K 2         K 2         K 2         K 2         K 2         K 2         K 2         K 2         K 2         K 2         K 2         K 2         K 2         K 2         K 2         K 2         K 2         K 2         K 2         K 2         K 2         K 2         K 2         K 2         K 2         K 2         K 2         K 2         K 2         K 2         K 2         K 2         K 2         K 2         K 2         K 2         K 2         K 2         K 2         K 2         K 2         K 2         K 2         K 2         K 2         K 2         K 2         K 2         K 2         K 2         K 2         K 2         K 2         K 2         K 2         K 2         K 2         K 2         K 2         K 2         K 2         K 2         K 2         K 2         K 2         K 2 <thl 2<="" th=""> <thl 2<="" td="" th<=""><td>NO. Name         N           1         Arthory Walker         F 3           3         Nyiel Brooks         C 2           2         Isaiah Wong         G 3           4         Eljah Olanyi         G 3           5         Harlond Breverly         G 3           33         Matt Cross         1           22         Deng Gak         11           15         Write Hererton         02</td><td><math display="block"> \begin{array}{ c c c c c c c c c c c c c c c c c c c</math></td><td>Shooting by Period           1# PCrs.         7.34         23.2%           9PTs.         11.20         20%           9PTs.         11.20         20%           9PTs.         51.1         42.5%           9PTs.         51.1         45.5%           0         PTs.         51.1         45.5%           0         PTs.         54.2         22.7%           9         PTs.         54.3         24.7%           0         PTs.         54.3         54.7%           0         PTs.         54.3         54.7%           0         Data Ball Rebounds: 7.0         5</td><th>1 Anthony Walker     3 Nysier Brooks     2 Isalah Wong     4 Eljah Otanhji     5 Harfond Beverly     13 Earl Timbertake     33 Matt Cross     14 Rodney Miller     22 Deng Gak     15 Wille Herenton</th><td>Num         as.         as.         as.         as.         as.         as.         as.         as.         as.         bs.         bs.<td>1<sup>41</sup> FO:s 11.20 37.95 3975 5-13 36.55 F75 10-10 1005 2<sup>44</sup> F0:s 12.31 36.75 3975 1.7 14.35 F75 11.15 72.35 GM F0:s 22.60 36.35 3975 52.25 84.05</td></td></thl></thl>	NO. Name         N           1         Arthory Walker         F 3           3         Nyiel Brooks         C 2           2         Isaiah Wong         G 3           4         Eljah Olanyi         G 3           5         Harlond Breverly         G 3           33         Matt Cross         1           22         Deng Gak         11           15         Write Hererton         02	$ \begin{array}{ c c c c c c c c c c c c c c c c c c c$	Shooting by Period           1# PCrs.         7.34         23.2%           9PTs.         11.20         20%           9PTs.         11.20         20%           9PTs.         51.1         42.5%           9PTs.         51.1         45.5%           0         PTs.         51.1         45.5%           0         PTs.         54.2         22.7%           9         PTs.         54.3         24.7%           0         PTs.         54.3         54.7%           0         PTs.         54.3         54.7%           0         Data Ball Rebounds: 7.0         5	1 Anthony Walker     3 Nysier Brooks     2 Isalah Wong     4 Eljah Otanhji     5 Harfond Beverly     13 Earl Timbertake     33 Matt Cross     14 Rodney Miller     22 Deng Gak     15 Wille Herenton	Num         as.         as.         as.         as.         as.         as.         as.         as.         as.         bs.         bs. <td>1<sup>41</sup> FO:s 11.20 37.95 3975 5-13 36.55 F75 10-10 1005 2<sup>44</sup> F0:s 12.31 36.75 3975 1.7 14.35 F75 11.15 72.35 GM F0:s 22.60 36.35 3975 52.25 84.05</td>	1 <sup>41</sup> FO:s 11.20 37.95 3975 5-13 36.55 F75 10-10 1005 2 <sup>44</sup> F0:s 12.31 36.75 3975 1.7 14.35 F75 11.15 72.35 GM F0:s 22.60 36.35 3975 52.25 84.05
33 Matt Cross 3 Nysier Brooks 2 Isaah Wong 5 Harlond Beverly 28 Kameron McGuety 1 Anthony Waiter 22 Deng Gak 14 Rodney Miller 15 Wille Herenton Team Totals	$ \begin{array}{ c c c c c c c c c c c c c c c c c c c$	NO.         Name         N           1         Arthory Walker         F 22           3         Nysie Brooks         C 22           2         Isabi Wong         C 33           4         Elpin Clanyi         C 33           5         Harto Gewahy         C 33           33         Matt Cross         1           22         Deg Galx         11           15         Wille Heineton         D0           Team         D0         Team	$ \begin{array}{ c c c c c c c c c c c c c c c c c c c$	Shooting by Period           1# PCrs.         7.34         23.2%           9PTs.         11.20         20%           9PTs.         11.20         20%           9PTs.         51.1         42.5%           9PTs.         51.1         45.5%           0         PTs.         51.1         45.5%           0         PTs.         54.2         22.7%           9         PTs.         54.3         24.7%           0         PTs.         54.3         54.7%           0         PTs.         54.3         54.7%           0         Data Ball Rebounds: 7.0         5	Arthony Walker     Nysier Brooks     Isain Wong     Elipih Claniyi     Harlon Beverly     Earl Timbertake     Matt Cross     Matt Cross     Matt Cross     Herony Miller     Zong Gak     To Wille Herenton     Team	No.         a         a         a         a         b         b         b         b         b         b         b         b         b         b         b         b         b         b         b         b         b         b         b         b         b         b         b         b         b         b         b         b         b         b         b         b         b         b         b         b         b         b         b         b         b         b         b         b         b         b         b         b         b         b         b         b         b         b         b         b         b         b         b         b         b         b         b         b         b         b         b         b         b         b         b         b         b         b         b         b         b         b         b         b         b         b         b         b         b         b         b <thb< td=""><td>1<sup>41</sup> FO:s 11.20 37.95 3975 5-13 36.55 F75 10-10 1005 2<sup>44</sup> F0:s 12.31 36.75 3975 1.7 14.35 F75 11.15 72.35 GM F0:s 22.60 36.35 3975 52.25 84.05</td></thb<>	1 <sup>41</sup> FO:s 11.20 37.95 3975 5-13 36.55 F75 10-10 1005 2 <sup>44</sup> F0:s 12.31 36.75 3975 1.7 14.35 F75 11.15 72.35 GM F0:s 22.60 36.35 3975 52.25 84.05
33 Matt Cross 3 Nysier Brooks 2 Isaah Wong 5 Harlond Boverly 23 Kameron McGusty 1 Anthony Waiter 22 Deng Gak 14 Rodney Miller 15 Wille Herenton Team Teats Feis	P 229         25         0.5         0.6         0.7         2         2         1         0         0         1         1         0         0         1         2         0         0         1         1         0         0         1         1         0         0         1         1         0         0         1         1         0         0         1         1         0         0         1         1         0         0         1         1         0         0         1         1         0         0         1         1         0         0         1         1         0         0         1         1         0         0         1         1         0         0         1         1         0         0         0         0         0         0         0         0         0         0         0         0         0         0         0         0         0         0         0         0         0         0         0         0         0         0         0         0         0         0         0         0         0         0         0         0         0         0 </td <td>NO. Name         N           1         Arthory Walker         F 33           3         Nyise Brooks         C 32           2         Isalah Wong         G 33           5         Hatch Wong         G 33           5         Hatch Wong         G 33           5         Hatch Wong         G 33           3         Mat Dross         H           22         Dong Gak         H           15         Wille Herenton         D           Team         Totals         Totals</td> <td><math display="block"> \begin{array}{ c c c c c c c c c c c c c c c c c c c</math></td> <td>Shooting by Period           1# PCrs.         7.34         23.2%           9PTs.         11.20         20%           9PTs.         11.20         20%           9PTs.         51.1         42.5%           9PTs.         51.1         45.5%           0         PTs.         51.1         45.5%           0         PTs.         54.2         22.7%           9         PTs.         54.3         24.7%           0         PTs.         54.3         54.7%           0         PTs.         54.3         54.7%           0         Data Ball Rebounds: 7.0         5</td> <th>Arthony Walker     Nysier Brooks     Isain Wong     Elipih Claniyi     Harlon Beverly     Earl Timbertake     Matt Cross     Matt Cross     Matt Cross     Herony Miller     Zong Gak     To Wille Herenton     Team</th> <td>Image         as.         as.<!--</td--><td>1**         FO%         11-29         37-95           3**         5-13         36.5%           F7%         5-10-10         100%           2**         F0%         12-31         38.7%           3**         F0%         1-2         14.3%           F7%         1-15         7.33.5%         30.7%           3**         S0%         52-60         30.3%           3**         S7*         21-40         30.0%           3**         S1*5         21-25         84.0%</td></td>	NO. Name         N           1         Arthory Walker         F 33           3         Nyise Brooks         C 32           2         Isalah Wong         G 33           5         Hatch Wong         G 33           5         Hatch Wong         G 33           5         Hatch Wong         G 33           3         Mat Dross         H           22         Dong Gak         H           15         Wille Herenton         D           Team         Totals         Totals	$ \begin{array}{ c c c c c c c c c c c c c c c c c c c$	Shooting by Period           1# PCrs.         7.34         23.2%           9PTs.         11.20         20%           9PTs.         11.20         20%           9PTs.         51.1         42.5%           9PTs.         51.1         45.5%           0         PTs.         51.1         45.5%           0         PTs.         54.2         22.7%           9         PTs.         54.3         24.7%           0         PTs.         54.3         54.7%           0         PTs.         54.3         54.7%           0         Data Ball Rebounds: 7.0         5	Arthony Walker     Nysier Brooks     Isain Wong     Elipih Claniyi     Harlon Beverly     Earl Timbertake     Matt Cross     Matt Cross     Matt Cross     Herony Miller     Zong Gak     To Wille Herenton     Team	Image         as.         as. </td <td>1**         FO%         11-29         37-95           3**         5-13         36.5%           F7%         5-10-10         100%           2**         F0%         12-31         38.7%           3**         F0%         1-2         14.3%           F7%         1-15         7.33.5%         30.7%           3**         S0%         52-60         30.3%           3**         S7*         21-40         30.0%           3**         S1*5         21-25         84.0%</td>	1**         FO%         11-29         37-95           3**         5-13         36.5%           F7%         5-10-10         100%           2**         F0%         12-31         38.7%           3**         F0%         1-2         14.3%           F7%         1-15         7.33.5%         30.7%           3**         S0%         52-60         30.3%           3**         S7*         21-40         30.0%           3**         S1*5         21-25         84.0%
33 Matt Cross 3 Nysier Brooks 2 Isaah Wong 5 Harlond Boverly 23 Kameron McGusty 1 Anthony Waiter 22 Deng Gak 14 Rodney Miller 15 Wille Herenton Team Teats Feis	P 229         15         0.2         0.1         2         2         0         0         1         1         0         0         1         1         9         7         10         11         10         2         1         11         1         10         2         11         14         2         11         14         2         11         14         13         13         11         15         2         11         14         2         11         14         2         11         14         2         11         14         13         15         15         15         15         15         15         15         15         15         15         15         15         15         15         15         15         15         15         15         15         15         15         15         15         15         15         15         15         15         15         15         15         15         15         15         15         15         15         15         15         15         15         15         15         15         15         15         15         15         15         15         15 <th1< td=""><td>NO. Name         A           1         Arthory Walker         F           3         hysic Bodg         C           4         Elah Clany         C           5         Hysic Bodg         C           6         Harto Clany         C           5         Harto Clany         C           3         Mait Class         H           15         Wils Hearton         C           Toam         Totals         F</td><td>Image by a straight of the straight of</td><td>Shooting by Period           1# PCrs.         7.34         23.2%           9PTs.         11.20         20%           9PTs.         11.20         20%           9PTs.         51.1         42.5%           9PTs.         51.1         45.5%           0         PTs.         51.1         45.5%           0         PTs.         54.2         22.7%           9         PTs.         54.3         24.7%           0         PTs.         54.3         54.7%           0         PTs.         54.3         54.7%           0         Data Ball Rebounds: 7.0         5</td><th>1 Arthony Walker 3 Nysier Brooks 2 Isalah Wong 4 Eijah Olanyi 15 Harlond Boverly 13 Earl Timberlake 33 Matt Cross 14 Rodrey Miller 22 Deng Gak 15 Willis Heranton Team Team Team</th><td><math display="block"> \begin{array}{ c c c c c c c c c c c c c c c c c c c</math></td><td>141         FOrs.         11-20         37-95;           39775         5-13         36.55;           F795         10-10         1005;           2nd FOrs.         12-31         38.75;           39775         1.77         14.35;           F795         11-15         73.35;           GM FOrs.         22-60         30.35;           39775         5.21-52         30.05;</td></th1<>	NO. Name         A           1         Arthory Walker         F           3         hysic Bodg         C           4         Elah Clany         C           5         Hysic Bodg         C           6         Harto Clany         C           5         Harto Clany         C           3         Mait Class         H           15         Wils Hearton         C           Toam         Totals         F	Image by a straight of the straight of	Shooting by Period           1# PCrs.         7.34         23.2%           9PTs.         11.20         20%           9PTs.         11.20         20%           9PTs.         51.1         42.5%           9PTs.         51.1         45.5%           0         PTs.         51.1         45.5%           0         PTs.         54.2         22.7%           9         PTs.         54.3         24.7%           0         PTs.         54.3         54.7%           0         PTs.         54.3         54.7%           0         Data Ball Rebounds: 7.0         5	1 Arthony Walker 3 Nysier Brooks 2 Isalah Wong 4 Eijah Olanyi 15 Harlond Boverly 13 Earl Timberlake 33 Matt Cross 14 Rodrey Miller 22 Deng Gak 15 Willis Heranton Team Team Team	$ \begin{array}{ c c c c c c c c c c c c c c c c c c c$	141         FOrs.         11-20         37-95;           39775         5-13         36.55;           F795         10-10         1005;           2nd FOrs.         12-31         38.75;           39775         1.77         14.35;           F795         11-15         73.35;           GM FOrs.         22-60         30.35;           39775         5.21-52         30.05;
33         Matt Cross           3         Nysler Brooks           2         Issah Wong           5         Harbord Beverly           23         Kameon McGusty           1         Anthony Walker           22         Deng Galx           14         Rochery Miller           15         Wile Herenton           Totals         Biggest lead	P 272         A         C         D         D         D         D         D         D         D         D         D         D         D         D         D         D         D         D         D         D         D         D         D         D         D         D         D         D         D         D         D         D         D         D         D         D         D         D         D         D         D         D         D         D         D         D         D         D         D         D         D         D         D         D         D         D         D         D         D         D         D         D         D         D         D         D         D         D         D         D         D         D         D         D         D         D         D         D         D         D         D         D         D         D         D         D         D         D         D         D         D         D         D         D         D         D         D         D         D         D         D         D <thd< th="">         D         <thd< th=""> <thd< th=""></thd<></thd<></thd<>	NO. Name         It           1         Arthory Walker         F 21           3         Mysie Brooks         C 32           2         Isalah Wong         C 32           4         Brooks         C 32           5         Harkow Bowly         O 34           5         Harkow Bowly         O 34           1         15         Wile Hearton         G           12         Deng Galx         11         15           SWile Hearton         G         Team           Team         Teals         16 g2 <sup>42</sup> 22.46/ 21	$ \begin{array}{ c c c c c c c c c c c c c c c c c c c$	Shooting by Period           1# PCrs.         7.34         23.2%           9PTs.         11.20         20%           9PTs.         11.20         20%           9PTs.         51.1         42.5%           9PTs.         51.1         45.5%           0         PTs.         51.1         45.5%           0         PTs.         54.2         22.7%           9         PTs.         54.3         24.7%           0         PTs.         54.3         54.7%           0         PTs.         54.3         54.7%           0         Data Ball Rebounds: 7.0         5	1         Arthory Waker           3         Nysier Fronks           2         Issahl Wong           4         Eijah Olanju           5         Hartond Beverly           18         Earth Photokake           30         Matt Cross           14         Rodrey Miler           20 pong Gak         15           15         Wills Herenton           Teals         Isolate	$ \begin{array}{ c c c c c c c c c c c c c c c c c c c$	141         FOrs.         11-20         37-95;           39775         5-13         36.55;           F795         10-10         1005;           2nd FOrs.         12-31         38.75;           39775         1.77         14.35;           F795         11-15         73.35;           GM FOrs.         22-60         30.35;           39775         5.21-52         30.05;
33         Matt Cross           3         Nysler Brooks           2         Issah Wong           5         Harbord Beverly           23         Kameon McGusty           1         Anthony Walker           22         Deng Galx           14         Rochery Miller           15         Wile Herenton           Totals         Biggest lead	F 223         K 10         K 10 <thk 10<="" th=""> <thk 10<="" th="">          K</thk></thk>	NO. Name         It           1         Arthory Waker         F 3           3         Mysie Broks         C 3           4         Eljah Clavyi         C 3           5         Hatro Browyi         C 3           5         Hatro Browyi         C 3           5         Hatro Browyi         C 3           7         String Matrix Classifier         1           12         Mysic Monto         C           7         Team         Team         Teals           Totals         11/2 / 25.4/p (2)         PT         Eligeast tead	$ \begin{array}{ c c c c c c c c c c c c c c c c c c c$	Shooting by Period           1# PCrs.         7.34         23.2%           9PTs.         11.20         20%           9PTs.         11.20         20%           9PTs.         51.1         42.5%           9PTs.         51.1         45.5%           0         PTs.         51.1         45.5%           0         PTs.         54.2         22.7%           9         PTs.         54.3         24.7%           0         PTs.         54.3         54.7%           0         PTs.         54.3         54.7%           0         Data Ball Rebounds: 7.0         5	1         Arthory Waker           3         Nysier Brooks           2         Isaah Wong           4         Eijah Olanju           5         Harlond Boverly           13         Bait Theoretiske           33         Matt Cross           34         Bodyn Willer           20 Dung Gak         Totals           Totals         Head North           Bezgest lead         1 (1*1)           Best Scoring Run, n;2*1         MAI	$ \begin{array}{ c c c c c c c c c c c c c c c c c c c$	141         FOrs.         11-20         37-95;           39775         5-13         36.55;           F795         10-10         1005;           2nd FOrs.         12-31         38.75;           39775         1.77         14.35;           F795         11-15         73.35;           GM FOrs.         22-60         30.35;           39775         5.21-52         30.05;
33         Matr Cross           33         Nysik Brooks           2         Isaah Wong           2         Isaah Wong           5         Hairond Reverly           23         Kameron McGusty           14         Rodrey Miller           14         Rodrey Miller           12         Deng Gak           14         Rodrey Miller           Tobils         Tobils           Biggest lead         6 (2 <sup>rd</sup> ,           Lead Charges         Lead Charges	$ \begin{array}{ c c c c c c c c c c c c c c c c c c c$	NO. Name         k           1         Arthory Walker         3           2         Arthory Walker         3           2         basile Wong         3           4         Elajan Clanyi         0.3           5         Marcel Boeving         3           5         Dong Gal         11           15         Wile Arteryton         6           7         Texals         11           16         Wile Arteryton         6           17         Baset Societing Rule (1292 44)         2           16         01         10.272 24.012         1           Beat Societing Rule (1292 44)         2         14.072 24.012         1           Beat Societing Rule (1292 44)         2         14.072 24.012         1	$ \begin{array}{ c c c c c c c c c c c c c c c c c c c$	Shooting by Period           1# PCrs.         7.34         23.2%           9PTs.         11.20         20%           9PTs.         11.20         20%           9PTs.         51.1         42.5%           9PTs.         51.1         45.5%           0         PTs.         51.1         45.5%           0         PTs.         54.2         22.7%           9         PTs.         54.3         24.7%           0         PTs.         54.3         54.7%           0         PTs.         54.3         54.7%           0         Data Ball Rebounds: 7.0         5	1         Arthory Waker           3         Nyier Brokis           2         Isalah Wong           4         Eijah Clanyi           5         Harbord Bovenhy           5         Harbord Bovenhy           5         Harbord Bovenhy           6         Harbord Bovenhy           7         Harbord Bovenhy           8         Matrix Cross           14         Rodray Miller           2         Deng Gak           15         Willis Herenton           Totalis         Idata           Biggest lead         1 (1 <sup>4</sup> 1)           Best Scoring Run (2 <sup>4</sup> )         Lead Changes	$ \begin{array}{ c c c c c c c c c c c c c c c c c c c$	141         FOrs.         11-20         37-95;           39775         5-13         36.55;           F795         10-10         1005;           2nd FOrs.         12-31         38.75;           39775         1.77         14.35;           F795         11-15         73.35;           GM FOrs.         22-60         30.35;           39775         5.21-52         30.05;
33         Matr Cross           3         Nyske Brooks           2         Isaah Wong           2         Isaah Wong           5         Harion dherwhy           23         Kameron McGusty           1         Anthony Walker           2         Deng Gak           14         Rodney Walker           15         Willis Herrenton           Team         FORI           Belggest lead         6 (27°)           Lead Changes         Times Tied	$ \begin{array}{ c c c c c c c c c c c c c c c c c c c$	HO. Name         1           1         Nylase fitologis         2           2         tasali Wong         3           4         Elajin Clavy av         3           4         Elajin Clavy av         3           5         Math Crease         1           12         Dong Gal.         11           1         Totalis         1           Totalis         1         10           Totalis         1         12           Totalis         10         12           Totalis         11         12           Totalis         11         12           Totalis         11         12	$ \begin{array}{ c c c c c c c c c c c c c c c c c c c$	Shooting by Period           1# PCrs.         7.34         23.2%           9PTs.         11.20         20%           9PTs.         11.20         20%           9PTs.         51.1         42.5%           9PTs.         51.1         45.5%           0         PTs.         51.1         45.5%           0         PTs.         54.2         22.7%           9         PTs.         54.3         24.7%           0         PTs.         54.3         54.7%           0         PTs.         54.3         54.7%           0         Data Ball Rebounds: 7.0         5	Arthony Waker     Arthony Waker     Arthony Waker     Single Brooks     Lisah Wong     Eliph Clarkyl     Eliph Clar	$ \begin{array}{ c c c c c c c c c c c c c c c c c c c$	14         FO%         11.20         37.9%           307%         5-13         36.5%           FP%         5-10         100%           2nd FO%         12.31         38.7%           307%         1-7         14.3%           FP%         11.15         73.3%           GM FO%         22.60         38.3%           3PT%         6.20         30.0%           FP%         21.45         84.0%
33         Matr Cross           33         Nysik Brooks           2         Isaah Wong           3         Haring Mooke           3         Haring Mooke           3         Anthony Walker           22         Dang Sak           14         Rodny Miller           15         Wills Heamton           Totals         Fill           Biggest lead         6 (2 <sup>rd</sup> )           Lead Changes         Lead Changes	$ \begin{array}{ c c c c c c c c c c c c c c c c c c c$	HO. Name         1           1         Nylase fitologis         2           2         tasali Wong         3           4         Elajin Clavy av         3           4         Elajin Clavy av         3           5         Math Crease         1           12         Dong Gal.         11           1         Totalis         1           Totalis         1         10           Totalis         1         12           Totalis         10         12           Totalis         11         12           Totalis         11         12           Totalis         11         12	$ \begin{array}{ c c c c c c c c c c c c c c c c c c c$	Shooting by Period           1# PCrs.         7.34         23.2%           9PTs.         11.20         20%           9PTs.         11.20         20%           9PTs.         51.1         42.5%           9PTs.         51.1         45.5%           0         PTs.         51.1         45.5%           0         PTs.         54.2         22.7%           9         PTs.         54.3         24.7%           0         PTs.         54.3         54.7%           0         PTs.         54.3         54.7%           0         Data Ball Rebounds: 7.0         5	Arthony Waker     Arthony Waker     Arthony Waker     Single Brooks     Lisah Wong     Eliph Clarkyl     Eliph Clar	$ \begin{array}{ c c c c c c c c c c c c c c c c c c c$	1 <sup>41</sup> FO:5 11.29 37.9% 377% 5-13 38.5% FT% 10-10 100% 2 <sup>nd</sup> FO:5 12.31 38.7% 377% 17.7 14.3% FT% 11-15 73.3% GM FO:5 22-60 38.3% 377% 6-20 30.0% FT% 21-25 84.0%
33         Matt Crass           31         Nysike Brooks           2         Isaiah Wong           5         Harlond Nergy           34         Anthony Mexery           23         Anthony Walker           24         Rodrey Miller           14         Rodrey Miller           15         Wille Herenton           Team         Totals           Biggest lead         6 (27°)           Lead Changes         Times Tied	$ \begin{array}{ c c c c c c c c c c c c c c c c c c c$	HO. Name         1           1         Nylase fitologis         2           2         tasali Wong         3           4         Elajin Clavy av         3           4         Elajin Clavy av         3           5         Math Crease         1           12         Dong Gal.         11           1         Totalis         1           Totalis         1         10           Totalis         1         12           Filse Consign Fils         12         2           Totalis         1         12	$ \begin{array}{ c c c c c c c c c c c c c c c c c c c$	Shooting by Period           1# PCrs.         7.34         23.2%           9PTs.         11.20         20%           9PTs.         11.20         20%           9PTs.         51.1         42.5%           9PTs.         51.1         45.5%           0         PTs.         51.1         45.5%           0         PTs.         54.2         22.7%           9         PTs.         54.3         24.7%           0         PTs.         54.3         54.7%           0         PTs.         54.3         54.7%           0         Data Ball Rebounds: 7.0         5	Arthony Waker     Arthony Waker     Arthony Waker     Single Brooks     Lisah Wong     Eliph Clarkyl     Eliph Clar	$ \begin{array}{ c c c c c c c c c c c c c c c c c c c$	1 <sup>41</sup> FO:s 11.20 37.95 3975 5-13 36.55 F75 10-10 1005 2 <sup>44</sup> F0:s 12.31 36.75 3975 1.7 14.35 F75 11.15 72.35 GM F0:s 22.60 36.35 3975 52.25 84.05

					Mi:	ami	at Vi eel Cois -21 Mer	rgin	nia 1 1 Bac	ech	1			016	iala:	Roger	Ayı <b>ar</b> a,	Brian Do	Gam	e Duration: 2 Mendance: 2
Miami - 78	. R	cord: 4		).																
		FG	3P	FT			unds		ouls	TP	AS	то	ST	Blo		+(+				Period
NO. Name	Min	M-A	M-A	M-A		DR			FD					85	BA		135	FG%	14-27	
	F 12:18	1-3	0-1	0-0	0	0	0	2	0	2	2	3	0	0	0	12		3PT%	2.9	22.2% 75%
3 Nysier Brooks		5-5	0-0	0-0	2	-4	6	2	1	10	1	2	0	1	0	3		FT%		
	3 35:12	4-11	3-9	5-6	1	4	5	4	6	16	3	2	1	0	0	-4	2 <sup>m</sup>	FG%	16-25	55.2%
	3 34:06	48	1-4	2.2	0	3	3	1	2	11	2	1	0	0	1	-9		3PT%	5.6	83.3%
	3 30:20	6-13	2-4	0-0	1	8	9	3	0	14	6	5	2	0	1	-8				
22 Deng Gak	14:45	4-4	0-0	0-0	0	3	3	2		8	0	0	1	1	0	-5	GN	3PT%	30-56	
33 Matt Cross	25:46	6-8	4-6	0-0	0	2	2	2	1	16	1	4	2	0	0	8		ET%	8,10	80.0%
13 Earl Timberlake	25:29	0-4	0-1	1.2	0	4	- 4	3	1	1	5	2	1	0	2	-7	L			bounds: 2.0
15 Willie Herenton	01:26	0-0	0-0	0-0	0	0	0	0	0	0	0	0	0	0	0	0		Lead	Del Ni	pounds: 2,0
Team					1	1	2			0		0								
Totals		30-56	10-25	5 8-10	5	29	34	19	11	78	20	19	7	2	4	-2				
											т	echr	nical	Fou	s: N	ONE				
/irginia Tech - 80	R	cord: 8	-1 (2-0	)																
Virginia Tech - 80	R	FG	-1 (2-0 3P	FT	R	bo	unds	Fc	ouls	-		**		Blo	oks			Shoot	ing By	Period
/irginia Tech - 80 NO. Name	Min						unds TOT	Fc Pf		TP	AS	то	ST	Blo	cks BA	+/-	140	Shoot FG%	ing By 16-38	
NO. Name		FG	3P	FT						<b>TP</b> 26	AS 4	<b>TO</b>	<b>ST</b>			+/•	1st		16-38 5-16	42.1%
NO. Name 22 Keve Aluma	Min	FG M-A	3P M-A	FT M-A	OR	DR	TOT	PF	FD					85	BA		ľ	FG% 3PT% FT%	16-38 5-16 5-8	42.1% 31.3% 62.5%
NO. Name 22 Keve Auma 25 Justyn Mutts	Min 31:18	FG M-A 9-16	3P M-A 1-4	FT M-A 7-10	OR 3	DR 3	TOT 6	<b>P</b> #	FD 7	26	4	1	1	<b>BS</b> 3	ВА 0	2	ľ	FG% 3PT%	16-38 5-16	42.1% 31.3% 62.5%
NO. Name 22 Keve Auma 25 Justyn Mutts 3 Wabissa Bede	Min 5 31:18 5 34:40	FG M-A 9-16 5-11	3P M-A 1-4 3-5	FT M-A 7-10 2-5	0R 3 3	0R 3 6	тот 6 9	22	FD 7 4	26 15	4	1	1	88 3 0	ВА 0 1	2	ľ	FG% 3PT% FT% FG% 3PT%	16-38 5-16 5-8 13-24 4-7	42.1% 31.3% 62.5% 54.2% 57.1%
NO. Name 22 Keve Auma 25 Justyn Mutts 3 Wabissa Bode 4 Nahiem Alleyne	Min 5 31:18 5 34:40 3 26:11	FG M-A 9-16 5-11 1-3	3P M-A 1-4 3-5 1-2	FT M-A 7-10 2-5 1-3	0R 3 3 0	3 6 1	тот 6 9 1	2 2 3	FD 7 4 2	26 15 4	4 2 2	1 3 3	1 3 2	88 0 0	0 1 0	2 8 3	2 <sup>nc</sup>	FG% 3PT% FT% FG% 3PT% FT%	16-38 5-16 5-8 13-24 4-7 8-13	42.1% 31.3% 62.5% 54.2% 57.1% 61.5%
NO. Name 22 Keve Auma 25 Justyn Mutts 3 Wabissa Bode 4 Nahiem Alleyne	Min 5 31:18 5 34:40 3 26:11 3 24:36	FG M-A 9-16 5-11 1-3 2-7	3P M-A 1-4 3-5 1-2 1-2	FT M-A 7-10 2-5 1-3 2-2	0R 3 3 0 1	3 6 1 0	6 9 1	P# 2 2 3 1	FD 7 4 2 1	26 15 4 7	4 2 2 1	1 3 3 2	1 3 2 2	88 3 0 0 0	BA 0 1 0 0	က က က က	2 <sup>nc</sup>	FG% 3PT% FT% FG% 3PT% FT% FG%	16-38 5-16 5-8 13-24 4-7 8-13 29-62	42.1% 31.3% 62.5% 54.2% 57.1% 61.5% 46.8%
NO. Name 22 Keve Auma 25 Justyn Mutts 3 Wabissa Bede 4 Nahlem Alleyne 23 Tyrece Radford	Min 5 31:18 5 34:40 3 26:11 3 24:36 3 34:00	FG M-A 9-16 5-11 1-3 2-7 6-9	3P M-A 1-4 3-5 1-2 1-2 0-1	FT M-A 7-10 2-5 1-3 2-2 1-1	0R 3 0 1	DR 3 6 1 0 8	тот 6 9 1 1 9	2 2 3 1 2	FD 7 4 2 1 1	26 15 4 7 13	4 2 2 1	1 3 3 2 0	1 3 2 2 1	85 0 0 0 0	BA 0 1 0 0 0	2 8 7 8 7	2 <sup>nc</sup>	FG% 3PT% FT% FG% 3PT% FG% 3PT%	16-38 5-16 5-8 13-24 4-7 8-13 29-62 9-23	42.1% 31.3% 62.5% 54.2% 57.1% 61.5% 46.8% 39.1%
NO. Name 22 Keve Auma 25 Justyn Mutts 3 Wabissa Bede 4 Nahiem Aleyne 23 Tyrece Radford 35 Cordel Pemsl	Min F 31:18 F 34:40 3 26:11 3 24:36 3 34:00 08:42	FG M-A 9-16 5-11 1-3 2-7 6-9 0-0	3P M-A 1-4 3-5 1-2 1-2 0-1 0-0 1-2	FT M-A 7-10 2-5 1-3 2-2 1-1 0-0	0R 3 0 1 1 0 0 0	DR 3 6 1 0 8 1	TOT 6 9 1 1 9 1	2 2 3 1 2	FD 7 4 2 1 1 0 2	26 15 4 7 13 0	4 2 2 1 1 0	1 3 3 2 0 1	1 3 2 2 1 0 2	88 0 0 0 0 0 0 0	BA 0 1 0 0 0 0 1	2 8 3 8 7 0	2 <sup>nc</sup>	FG% 3PT% FT% FG% 3PT% FG% 3PT% FT%	16-38 5-16 5-8 13-24 4-7 8-13 29-62 9-23 13-21	42.1% 31.3% 62.5% 54.2% 57.1% 61.5% 46.8% 39.1% 61.9%
NO. Name 22 Keve Auma 25 Justyn Mutts 3 Wabissa Bede 4 Nahlem Alleyne 23 Tyrece Radford 35 Cordell Pemsl 0 Hunter Cattoor	Min F 31:18 F 34:40 26:11 3 24:36 3 4:00 08:42 17:19	FG M-A 9-16 5-11 1-3 2-7 6-9 0-0 1-4	3P M-A 1-4 3-5 1-2 1-2 0-1 0-0	FT M-A 7-10 2-5 1-3 2-2 1-1 0-0 0-0	OR 3 3 0 1 1 0	3 6 1 0 8 1 0	TOF 6 9 1 1 9 1 0	2 2 3 1 2 1 0	FD 7 4 2 1 1 0	26 15 4 7 13 0 3	4 2 1 1 0	1 3 2 0 1	1 3 2 2 1 0	85 0 0 0 0 0	BA 0 1 0 0 0 0	2 8 3 8 7 0 3	2 <sup>nc</sup>	FG% 3PT% FT% FG% 3PT% FG% 3PT% FT%	16-38 5-16 5-8 13-24 4-7 8-13 29-62 9-23 13-21	42.1% 31.3% 62.5% 54.2% 57.1% 61.5% 46.8% 39.1%
NO. Name NO. Name 25 Justyn Mutts 3 Wabiesa Bode 4 Nahiem Aleyne 35 Cordell Pemsl 0 Hurter Cattoor 15 Jalen Cone	Min 5 31:18 5 34:40 3 26:11 3 24:36 3 34:00 08:42 17:19 15:04	FG M-A 9-16 5-11 1-3 2-7 6-9 0-0 1-4 5-10	3P M-A 1-4 3-5 1-2 1-2 0-1 0-0 1-2 2-7	FT M-A 7-10 2-5 1-3 2-2 1-1 0-0 0-0 0-0	0R 3 0 1 1 0 0 0	3 6 1 0 8 1 0 0 0	TOT 6 9 1 1 9 1 0 0	2 2 3 1 2 1 0 0	FD 7 4 2 1 1 0 2 2	26 15 4 7 13 0 3 12	4 2 1 1 0 1 2	1 3 2 0 1 1 0	1 3 2 1 0 2 1	88 0 0 0 0 0 0 0 0 0	BA 0 1 0 0 0 0 1 0 1 0 0 1 0 0 1 0 0 0 0	2 8 3 8 7 0 3 8	2 <sup>nc</sup>	FG% 3PT% FT% FG% 3PT% FG% 3PT% FT%	16-38 5-16 5-8 13-24 4-7 8-13 29-62 9-23 13-21	42.1% 31.3% 62.5% 54.2% 57.1% 61.5% 46.8% 39.1% 61.9%
Kov Auma     Zo Justyn Mutis     Justyn Mutis     Wabiss Bode     V     A Nahien Aleyne     V     A Nahien Aleyne     Jordal Parnel     David N'Guessan     Jalen Cone     David N'Guessan	Min 5 31:18 5 34:40 3 26:11 3 24:36 3 34:00 08:42 17:19 15:04 02:10	FG M-A 9-16 5-11 1-3 2-7 6-9 0-0 1-4 5-10 0-0	3P M-A 1-4 3-5 1-2 1-2 0-1 0-0 1-2 2-7 0-0	FT M-A 7-10 2-5 1-3 2-2 1-1 0-0 0-0 0-0 0-0 0-0	OR 3 3 0 1 1 0 0 0 0	DR 3 6 1 0 8 1 0 0 0 0	TOF 6 9 1 1 9 1 0 0 0	2 2 3 1 2 1 0 0	FD 7 4 2 1 1 0 2 2 0	26 15 4 7 13 0 3 12 0	4 2 1 1 0 1 2 1	1 3 2 0 1 1 0 0	1 3 2 1 0 2 1 0 2 1 0	88 0 0 0 0 0 0 0 0 0	BA 0 1 0 0 0 1 0 0	283870382	2 <sup>nc</sup>	FG% 3PT% FT% FG% 3PT% FG% 3PT% FT%	16-38 5-16 5-8 13-24 4-7 8-13 29-62 9-23 13-21	42.1% 31.3% 62.5% 54.2% 57.1% 61.5% 46.8% 39.1% 61.9%
ZZ Kove Aluma     ZS Justyn Mutts     Sustyn Mutts     Sustyn Mutts     Wabssa Bode     4     Nahiem Aleyne     2     Tyroce Radford     S Gordell Pemai     0     Hurter Catoor     15     Jaek NGuessan     3     Darks Moddox     Team	Min 5 31:18 5 34:40 3 26:11 3 24:36 3 34:00 08:42 17:19 15:04 02:10	FG M-A 9-16 5-11 1-3 2-7 6-9 0-0 1-4 5-10 0-0	3P M-A 1-4 3-5 1-2 1-2 0-1 0-0 1-2 2-7 0-0 0-0 0-0	FT M-A 7-10 2-5 1-3 2-2 1-1 0-0 0-0 0-0 0-0 0-0 0-0 0-0 0-0	08 3 3 0 1 1 0 0 0 0 0 0 0 0 0	0R 3 6 1 0 8 1 0 0 0 0 0 0 0	TOT 6 9 1 1 9 1 0 0 0 0 0	P# 2 2 3 1 2 1 2 1 0 0 0 0 0	FD 7 4 2 1 1 0 2 2 0 0 0	26 15 4 7 13 0 3 12 0 0 0	4 2 1 1 0 1 2 1 0	1 3 2 0 1 1 0 0 0	1 3 2 1 0 2 1 0 2 1 0 0	88 0 0 0 0 0 0 0 0 1	BA 0 1 0 0 0 0 1 0 0 0 0 0 0	2 8 3 8 7 0 3 8 2 5	2 <sup>nc</sup>	FG% 3PT% FT% FG% 3PT% FG% 3PT% FT%	16-38 5-16 5-8 13-24 4-7 8-13 29-62 9-23 13-21	42.1% 31.3% 62.5% 54.2% 57.1% 61.5% 46.8% 39.1% 61.9%
Kov Auma     Zo Justyn Mutis     Justyn Mutis     Wabiss Bode     V     A Nahien Aleyne     V     A Nahien Aleyne     Jordal Parnel     David N'Guessan     Jalen Cone     David N'Guessan	Min 5 31:18 5 34:40 3 26:11 3 24:36 3 34:00 08:42 17:19 15:04 02:10	FG M-A 9-16 5-11 1-3 2-7 6-9 0-0 1-4 5-10 0-0 0-0 0-2	3P M-A 1-4 3-5 1-2 1-2 0-1 0-0 1-2 2-7 0-0	FT M-A 7-10 2-5 1-3 2-2 1-1 0-0 0-0 0-0 0-0 0-0	08 3 3 0 1 1 1 0 0 0 0 0 0 0 0	3 6 1 0 8 1 0 0 0 0 0 1	TOT 6 9 1 1 9 1 0 0 0 0 0	P# 2 2 3 1 2 1 2 1 0 0 0 0 0	FD 7 4 2 1 1 0 2 2 0	26 15 4 7 13 0 3 12 0 0	4 2 2 1 1 1 0 1 2 1 0 1 1 1 1 0	1 3 2 0 1 1 1 0 0 0 0 0 11	1 3 2 1 0 2 1 0 0 0 12	88 3 0 0 0 0 0 0 0 0 1 4	8A 0 1 0 0 0 0 1 0 0 0 0 0 0 0 2	2 8 7 8 7 0 3 8 2 5	2 <sup>nc</sup>	FG% 3PT% FT% FG% 3PT% FG% 3PT% FT%	16-38 5-16 5-8 13-24 4-7 8-13 29-62 9-23 13-21	42.1% 31.3% 62.5% 54.2% 57.1% 61.5% 46.8% 39.1% 61.9%
12 Kove Atuma 25 Justip Mattis 3 Wathsan Bode 4 Nahian Afayna 23 Tynece Radford 23 Tynece Radford 23 Tynece Radford 23 Tynece Radford 35 Contail Pernal 0 Hanter Catloor 15 Jaker Consen 5 David WGaessan 13 Darius Maddox Team Totals	Min F 31:18 34:40 26:11 24:36 34:00 08:42 17:19 15:04 02:10 06:00	FG M-A 9-16 5-11 1-3 2-7 6-9 0-0 1-4 5-10 0-0 0-2 29-62	3P M-A 1-4 3-5 1-2 1-2 0-1 0-0 1-2 2-7 0-0 0-0 0-0	FT M-A 7-10 2-5 1-3 2-2 1-1 0-0 0-0 0-0 0-0 0-0 0-0 0-0 0-0	08 3 3 0 1 1 0 0 0 0 0 0 0 0 0	3 6 1 0 8 1 0 0 0 0 0 1	TOT 6 9 1 1 9 1 0 0 0 0 0	P# 2 2 3 1 2 1 2 1 0 0 0 0 0	FD 7 4 2 1 1 0 2 2 0 0 0	26 15 4 7 13 0 3 12 0 0 0	4 2 2 1 1 1 0 1 2 1 0 1 1 1 1 0	1 3 2 0 1 1 0 0 0 0 0	1 3 2 1 0 2 1 0 0 0 12	88 3 0 0 0 0 0 0 0 0 1 4	8A 0 1 0 0 0 0 1 0 0 0 0 0 0 0 2	2 8 7 8 7 0 3 8 2 5	2 <sup>nc</sup>	FG% 3PT% FT% FG% 3PT% FG% 3PT% FT%	16-38 5-16 5-8 13-24 4-7 8-13 29-62 9-23 13-21	42.1% 31.3% 62.5% 54.2% 57.1% 61.5% 46.8% 39.1% 61.9%
NO. Name 22 Kee Akuna 25 Jushyi Mutis 3 Wabissa Bote 4 Nahiken Alakyne 35 Corteil Permai 0 Huter Cathoor 5 Jaken Coor 5 Jaken Coor 5 Jaken Coor 5 Jaken Coor 15 Jaken Coor 15 Jaken Coor 15 Jaken Coor 15 Jaken Coor 15 Jaken Coor 16	Min F 31:18 F 34:40 2 26:11 3 24:36 3 34:00 08:42 17:19 15:04 02:10 06:00 Hok	FG MA 9-16 5-11 1-3 2-7 6-9 0-0 1-4 5-10 0-0 0-2 29-62 29-62	3P M-A 1-4 3-5 1-2 1-2 0-1 0-0 1-2 2-7 0-0 0-0 9-23	FT M-A 7-10 2-5 1-3 2-2 1-1 0-0 0-0 0-0 0-0 0-0 0-0 0-0 0-0	0R 3 0 1 1 0 0 0 0 0 0 0 8	3 6 1 0 8 1 0 0 0 0 0 1 20	TOT 6 9 1 1 9 1 0 0 0 0 0	PF 2 2 3 1 2 2 1 0 0 0 0 11	FD 7 4 2 1 1 1 0 2 2 0 0 0	26 15 4 7 13 0 3 12 0 0 0 80	4 2 2 1 1 1 2 1 0 1 2 1 0 14	1 3 2 0 1 1 1 0 0 0 0 0 11	1 3 2 2 1 0 2 1 0 0 0 1 2 1 0 0 0	85 3 0 0 0 0 0 0 0 0 0 1 Fou	84 0 1 0 0 0 0 1 0 0 0 0 0 0 0 0 2 5: N	2 8 -3 7 0 3 8 -2 -5 2 0 NE	2 <sup>nc</sup>	FG% 3PT% FT% FG% 3PT% FG% 3PT% FT%	16-38 5-16 5-8 13-24 4-7 8-13 29-62 9-23 13-21	42.1% 31.3% 62.5% 54.2% 57.1% 61.5% 46.8% 39.1% 61.9%
No. Name           22 Kee Auma           22 Kee Auma           23 Jushyi Muttis           3 Watosa Bode           3 Watosa Bode           3 Watosa Bode           3 Watosa Bode           3 Gordal Pennai           0 Hurter Catoor           15 Jaten Cone           5 David Youssan           13 Datus Meddox           Team           Team           Biggest lead         4 (1 <sup>eff</sup> 17.52)	Min 31:18 34:40 26:11 32:4:36 34:00 07:19 15:04 02:10 06:00 Hok 17 (2 <sup>nd</sup>	FG MA 9-16 5-11 1-3 2-7 6-9 0-0 1-4 5-10 0-0 0-2 29-62 29-62 29-62 16:05)	3P M-A 1-4 3-5 1-2 1-2 0-1 0-0 1-2 2-7 0-0 0-0 9-23 9-23	FT M-A 7-10 2-5 1-3 2-2 1-1 0-0 0-0 0-0 0-0 0-0 13-21	0R 3 3 0 1 1 0 0 0 0 0 0 0 0 0 0 8	3 6 1 0 8 1 0 0 0 0 0 1 20	TOT 6 9 1 1 9 1 0 0 0 0 0 1 28	PF 2 2 3 1 2 2 3 1 2 2 1 1 0 0 0 0 1 1 1 1 1 1 1 1 1 1 1	FD 7 4 2 1 1 1 0 2 2 0 0 0	26 15 4 7 13 0 3 12 0 0 0 80	4 2 2 1 1 1 2 1 0 1 2 1 0 14	1 3 2 0 1 1 0 0 0 0 0 11 echr	1 3 2 2 1 0 2 1 0 0 0 1 2 1 0 0 0	85 0 0 0 0 0 0 0 0 1 4 Foul 1 1 1 1 1 1 1 1 1 1 1 1 1	84 0 1 0 0 0 0 0 1 0 0 0 0 0 0 0 0 0 0 0	2 8 -3 7 0 3 8 -2 -5 2 0 NE	2 <sup>nc</sup>	FG% 3PT% FT% FG% 3PT% FG% 3PT% FT%	16-38 5-16 5-8 13-24 4-7 8-13 29-62 9-23 13-21	42.1% 31.3% 62.5% 54.2% 57.1% 61.5% 46.8% 39.1% 61.9%
No. Name           22 Kee Auma           22 Kee Auma           23 Jushyi Muttis           3 Watosa Bode           3 Watosa Bode           3 Watosa Bode           3 Watosa Bode           3 Gordal Pennai           0 Hurter Catoor           15 Jaten Cone           5 David Youssan           13 Datus Meddox           Team           Team           Biggest lead         4 (1 <sup>eff</sup> 17.52)	Min F 31:18 F 34:40 2 26:11 3 24:36 3 34:00 08:42 17:19 15:04 02:10 06:00 Hok	FG MA 9-16 5-11 1-3 2-7 6-9 0-0 1-4 5-10 0-0 0-2 29-62 29-62 29-62 16:05)	3P M-A 1-4 3-5 1-2 1-2 0-1 0-0 1-2 2-7 0-0 0-0 9-23 9-23	FT M-A 7-10 2-5 1-3 2-2 1-1 0-0 0-0 0-0 0-0 0-0 0-0 13-21 13-21	0R 3 3 0 1 1 0 0 0 0 0 0 0 0 0 0 8	3 6 1 0 8 1 0 0 0 0 0 1 20	TOT 6 9 1 1 9 1 0 0 0 0 0 1 28	PF 2 2 3 1 2 1 0 0 0 0 0 111	FD 7 4 2 1 1 1 0 2 2 0 0 0 19	26 15 4 7 13 0 3 12 0 0 0 80	4 2 1 1 0 1 2 1 0 14 T	1 3 2 0 1 1 1 0 0 0 0 11 1 2 0 0 1 1 1 0 0 0 0	1 3 2 2 1 0 2 1 0 0 0 12 12 12 12 12 12 12 12 12 12 12 12 12	85 3 0 0 0 0 0 0 0 1 Fou 1 2nc	8A 0 1 0 0 0 0 0 1 0 0 0 0 0 0 0 0 0 0 0	2 8 -3 -8 7 0 3 8 -2 -5 2 0NE 2 0NE	2 <sup>nc</sup>	FG% 3PT% FT% FG% 3PT% FG% 3PT% FT%	16-38 5-16 5-8 13-24 4-7 8-13 29-62 9-23 13-21	42.1% 31.3% 62.5% 54.2% 57.1% 61.5% 46.8% 39.1% 61.9%
No. Name           22 Kee Auma           22 Kee Auma           23 Jushyi Muttis           3 Watosa Bode           3 Watosa Bode           3 Watosa Bode           3 Watosa Bode           3 Gordal Pennai           0 Hurter Catoor           15 Jaten Cone           5 David Youssan           13 Datus Meddox           Team           Team           Biggest lead         4 (1 <sup>eff</sup> 17.52)	Min 31:18 34:40 26:11 32:4:36 34:00 07:19 15:04 02:10 06:00 Hok 17 (2 <sup>nd</sup>	FG MA 9-16 5-11 1-3 2-7 6-9 0-0 1-4 5-10 0-0 0-2 29-62 29-62 29-62 16:05)	3P MA 1-4 3-5 1-2 1-2 0-1 0-0 1-2 2-7 0-0 0-0 0-0 9-23 Poin Tur Pain	FT M-A 7-10 2-5 1-3 2-2 1-1 0-0 0-0 0-0 0-0 0-0 0-0 13-21 13-21	0R 3 3 0 1 1 1 0 0 0 0 0 0 0 0 8 8	200 C	TOF 6 9 1 1 9 1 1 9 1 1 0 0 0 0 0 1 28 28 2anes 19	PF 2 2 3 1 2 1 0 0 0 0 0 11	FD 7 4 2 1 1 1 0 2 2 0 0 0 19 0 kle 10	26 15 4 7 13 0 3 12 0 0 0 80	4 2 2 1 1 1 2 1 0 1 2 1 0 14	1 3 2 0 1 1 1 0 0 0 0 11 1 2 0 0 1 1 1 0 0 0 0	1 3 2 2 1 0 2 1 0 0 2 1 0 0 1 2 1 0 0 1 2 1 0 0 1 1 2 9 1 0 0 2 1 1 0 0 2 2 1 0 0 2 1 1 0 0 2 9 1 1 0 0 0 1 1 0 0 0 1 0 1 0 0 0 0 0 0	85 0 0 0 0 0 0 0 0 1 4 Foul 1 1 1 1 1 1 1 1 1 1 1 1 1	8A 0 1 0 0 0 0 0 1 0 0 0 0 0 0 0 0 0 0 0	2 8 -3 -3 7 0 3 8 -2 -5 2 0NE	2 <sup>nc</sup>	FG% 3PT% FT% FG% 3PT% FG% 3PT% FT%	16-38 5-16 5-8 13-24 4-7 8-13 29-62 9-23 13-21	42.1% 31.3% 62.5% 54.2% 57.1% 61.5% 46.8% 39.1% 61.9%
No.         Name           22         Keyn Munta           23         Justyn Munta           33         Wabiasa Bode           44         Mahlen Matyne           23         Tysoe Radford           23         Tysoe Radford           23         Tysoe Radford           24         Tysoe Radford           25         Contell Pennal           0         Hutter Cathoor           15         Jahon Konsan           12         Danas Maddow           Tomin         Cannes           Biggeest load         { (1 <sup>10</sup> 17.22)           Best Scoring Rung (c <sup>2/4</sup> )         (1 <sup>10</sup> 17.22)	Min F 31:18 F 34:40 3 26:11 3 24:36 3 34:00 08:42 17:19 15:04 02:10 06:00 Hok 17 (2 <sup>nd</sup> 12 (1 <sup>st</sup>	FG MA 9-16 5-11 1-3 2-7 6-9 0-0 1-4 5-10 0-0 0-2 29-62 29-62 29-62 16:05)	3P MA 1-4 3-5 1-2 1-2 0-1 1-2 2-7 0-0 0-0 0-0 9-23 9-23 9-23 9-23 9-23 9-23 9-23 9-23	FT M-A 7-10 2-5 1-3 2-2 1-1 0-0 0-0 0-0 0-0 0-0 13-21 13-21	0R 3 3 0 1 1 1 0 0 0 0 0 0 0 0 0 0 0 8 8	200 C	TOT 6 9 1 1 9 1 0 0 0 0 0 0 0 1 28 28 220000 1 9 38	PF 2 2 3 1 2 1 2 1 0 0 0 0 0 111	FD 7 4 2 1 1 1 0 2 2 0 0 0 19 19 0 kle 10 32	26 15 4 7 13 0 3 12 0 0 80	4 2 1 1 0 1 2 1 0 14 T	1 3 2 0 1 1 0 0 0 0 0 1 1 1 2 0 0 1 1 1 0 0 0 0	1 3 2 2 1 0 2 1 0 0 0 12 12 12 12 12 12 12 12 12 12 12 12 12	85 3 0 0 0 0 0 0 0 1 Fou 1 2nc	8A 0 1 0 0 0 0 1 0 0 0 0 1 0 0 0 0 1 0 0 0 0 0 1 0 0 0 0 0 1 0 0 0 0 0 0 0 0 0 0 0 0 0 0 0 0 0 0 0 0	2 8 -3 -8 7 0 3 8 -2 -5 2 0NE 2 0NE	2 <sup>nc</sup>	FG% 3PT% FT% FG% 3PT% FG% 3PT% FT%	16-38 5-16 5-8 13-24 4-7 8-13 29-62 9-23 13-21	42.1% 31.3% 62.5% 54.2% 57.1% 61.5% 46.8% 39.1% 61.9%

												inal								unition: 1.1	
								Clerr 221 Wa		at Mi											
NС	244						01/0			anser, Co tis Basko		266									
															on	cials:	Jamiel	Luckie, Mike Ro	berts, Tor	y Henderso	
lem	son - 66		Re	cord: 8-1	(2-1)																1 1
				FG	3P	FT	Re	boun	ds	Fouls	TP	AS	то		Blo	cks		Shooti	ng By P	eriod	11
NO.	Name		Min	M-A	M-A	M-A	OR	DR T	от	PF FD	TP	AS	то	ST	85	DA.	+/-	1 <sup>st</sup> FO%	13-27	48.1%	
1	Jonathan Baehre		24:07	3-6	1-1	0.0	1		6	2 0	7	1	2	0	0	1	13	3PT%	6-12	50.0%	
25	Aamir Simms	F	32:59	10-14	2.2	3.4	4	3	7	3 7	25	4	2	0	4	1	-4	FT%	0-1	0%	
0	Clyde Trapp	G	35:04	2.9	1.2	0-0	0	5	5	2 3	5	5	1	0	0	0	2	2 <sup>nd</sup> FG%	13-32	40.6%	
2	Al-Amir Dawes	G	36:59	2.7	0.3	0.0	1			2 0	4	2	1	2	0	0	-2	3PT%	3.9	33.3%	
	Alex Hemenway	G	16:05	3-6	2-4	0-0	0			2 0	8	0	0	0	1	0	7	FT%	5-8	83.3%	
	Chase Hunter		13:32	1-3		0.0	0			4 1	3	1	2	0	0	0	-5	GM FG%	26-59	44.1%	
4	Nick Honor		24:44	2.7	1-5	2-3	0		0	3 2	7	5	2	4	0	0	-5	3PT%	9-21	42.9%	
	PJ Hall		11:14	3-4		0.0	0			0 0	7	0	1	0	0	0	2	FT%	5-7	71.4%	
	Olivier-Maxence	Prosper	05:16	0-3	0-1	0-0	0		0	1 0	0	0	0	0	0	1	-3	Dead	Ball Reb	ounds: 1, 0	
Tear							2		3		0		1								
Tota	als			26-59	9-21	5-7	8	20 3	28	19 13	66	18	12	6	5	3	1				
tiam	ii - 65		Re	cord: 4-								Т	schn	ical	Foul	- -	ONE	1 00.00			
				FG	3P	FT		Rebou		Foul		-	TO	-	Blo	cks	>NE +/•		ng By P		
NO.	Name	-	Min	FG M-A	3P M-A	M-A	0	R DR	тот	PF FI	D	AS	то	ST	Blo	cks DA	+/•	1 <sup>st</sup> FG%	12-26	46.2%	
NO.		F		FG	3P			R DR			0 TP	-		-	Blo	cks	П				
NO. 33 3	Name Matt Cross Nysler Brooks	F	Min 31:02 15:25	FG M-A 3-4	3P M-A 3-4	8-A 0-0 0-1	0	R DR 0 4	тот 4	PF F1	0 9 1 2	<b>AS</b> 7	то 2	ST	Blo ss	cks BA 0	+/* 2 -6	1 <sup>st</sup> FO% 3PT% FT%	12-26 4-9 6-10	46.2% 44.4% 60%	
NO. 33	Name Matt Cross		Min 31:02	FG M-A 3-4 1-3	3P M-A 3-4 0-0	M-A	0	R DR 0 4 1 5 1 4	тот 4 6	PF F1 3 0 2 1	0 9 1 2 5 13	<b>AS</b> 7	<b>TO</b>	ST 0 1	Blo ss 1 0	cks BA 0 2	+/• 2	1 <sup>st</sup> FG% 3PT%	12-26 4-9	46.2% 44.4% 60% 47.8%	
NO. 33 3 2	Name Matt Cross Nysier Brooks Isaiah Wong	G	Min 31:02 15:25 35:48	FG 8-A 3-4 1-3 3-8	3P 8-A 3-4 0-0 1-4	0-0 0-1 6-6	0	R DR 0 4 1 5 1 4 2 2	4 6 5	PF F1 3 0 2 1 1 6	0 9 1 2 5 13	AS 7 0 4	<b>TO</b> 2 0 1	ST 0 1	Blo ss 1 0 0	cks BA 0 2	+/* 2 -6 -1	1 <sup>#1</sup> FG% 3PT% FT% 2 <sup>nd</sup> FG%	12-26 4-9 6-10 11-23	46.2% 44.4% 60%	
NO. 33 3 2 4 5	Name Matt Cross Nysier Brooks Isalah Wong Elijah Olaniyi	G	Min 31:02 15:25 35:48 24:32	FG 8-A 3-4 1-3 3-8 3-7	3P M-A 3-4 0-0 1-4 0-2	M-A 0-0 0-1 6-6 4-5	0	R DR 0 4 1 5 1 4 2 2 0 3	4 6 5 4	PF F1 3 0 2 1 1 6 1 4	0 9 1 2 5 13 4 10 10	AS 7 0 4 2	2 0 1	0 1 1 0	Blo ss 1 0 0 0	cks BA 0 2	+/* 2 -6 -1 -2	1 <sup>st</sup> FG% 3PT% FT% 2 <sup>nd</sup> FG% 3PT%	12-26 4-9 6-10 11-23 3-8	46.2% 44.4% 60% 47.8% 37.5%	
NO. 33 2 4 5 13 23	Name Matt Cross Nysier Brooks Isalah Wong Eiljah Olaniyi Harlond Beverly Earl Timbertake Kameron McGust	G G	Min 31:02 15:25 35:48 24:32 25:47	FG 84-A 1-3 3-8 3-7 4-8	3P 8-A 3-4 0-0 1-4 0-2 2-3	0-0 0-1 6-6 4-5 0-1	0	R DR 0 4 1 5 1 4 2 2 0 3 8 5	4 6 5 4 3	PF F1 3 0 2 1 1 6 1 4 1 1 3 2 0 3	D 9 1 2 5 13 4 10 1 10 2 11	AS 7 0 4 2	2 0 1 3	ST 0 1 1 2	Blo ss 1 0 0 0 0	cks BA 0 2	+/* 2 -6 -1 -2 0 8	1 <sup>st</sup> FO% 3PT% FT% 2 <sup>nd</sup> FO% 3PT% FT%	12-26 4-9 6-10 11-23 3-8 6-8	48.2% 44.4% 60% 47.8% 37.5% 75%	
NO. 33 2 4 5 13 23 1	Name Matt Cross Nysier Brooks Isalah Wong Eiljah Olaniyi Harlond Beverly Earl Timberlake Kameron McGust Anthony Waker	G G	Min 31:02 15:25 35:48 24:32 25:47 26:21 27:46 08:58	FG 8-A 3-4 1-3 3-8 3-7 4-8 5-8 4-7 0-4	3P M-A 3-4 0-0 1-4 0-2 2-3 1-1 0-1 0-2	M-A 0-0 0-1 6-6 4-5 0-1 0-2 1-1 1-2	0	R DR 0 4 1 5 1 4 2 2 0 3 8 5 0 1 0 0	4 6 5 4 3 8 1 0	PF F1 3 0 2 1 1 6 1 4 1 1 3 2 0 3 2 2	D 9 1 2 5 13 4 10 1 10 2 11 8 9 2 1	AS 7 0 4 2 3 1 0 0	2 0 1 1 3 5 3 0	ST 0 1 1 0 2 1 1 1 0	Blo as 1 0 0 0 2 0 0 0	cks BA 0 2 0 1 1 1 1 0 0	+/* 2 ·6 ·1 ·2 0 0 8 ·3	1 <sup>st</sup> FG% 3PT% FT% 2 <sup>nd</sup> FG% 3PT% FT% GM FG%	12-26 4-9 6-10 11-23 3-8 6-8 23-49	48.2% 44.4% 60% 47.8% 37.5% 75% 46.9%	1
NO. 33 2 4 5 13 23 1 22	Name Matt Cross Nysier Brooks Isalah Wong Eiljah Olaniyi Harlond Beverly Earl Timberlake Kameron McGust Anthony Walker Deng Gak	G G	Min 31:02 15:25 35:48 24:32 25:47 26:21 27:46	FG M-A 3-4 1-3 3-8 3-7 4-8 5-8 4-7	3P M-A 3-4 0-0 1-4 0-2 2-3 1-1 0-1	8-A 0-0 0-1 6-6 4-5 0-1 0-2 1-1	0 0 0 0 0 0 0 0 0 0 0 0 0 0 0 0 0 0 0 0	R         DR           0         4           1         5           1         4           2         2           0         3           5         1           0         1           0         0           0         0           0         0	4 6 5 4 3 8 1 0 0	PF F1 3 0 2 1 1 6 1 4 1 1 3 2 0 3	D 9 1 2 5 13 4 10 1 10 2 11 8 9 2 1 0 0	AS 7 0 4 2 3 1 0	TO 2 0 1 1 3 5 3	ST 0 1 1 2 1 1	Blo ss 1 0 0 0 2 0	cks BA 0 2 0 1 1 1 1 0	+/* 2 -6 -1 -2 0 8	1 <sup>46</sup> F0% 3PT% FT% 2 <sup>nd</sup> F0% 3PT% FT% GM F0% 3PT% FT%	12-26 4-9 6-10 11-23 3-8 6-8 23-49 7-17 12-18	48.2% 44.4% 60% 47.8% 37.5% 75% 46.9% 41.2%	1
NO. 33 2 4 5 13 23 1 22 Tear	Name Matt Cross Nysier Brooks Isalah Wong Elijah Otaniyi Harlond Beverly Earl Timberlake Kameron McGust Anthony Waker Deng Gak m	G G	Min 31:02 15:25 35:48 24:32 25:47 26:21 27:46 08:58	FG H-A 3.4 1.3 3.8 3.7 4.8 5.8 4.7 0.4 0.0	3P M-A 3-4 0-0 1-4 0-2 2-3 1-1 0-1 0-2 0-0	M-A 0-0 0-1 6-6 4-5 0-1 0-2 1-1 1-2 0-0	0 0 1 1 0 0 0 0 0 0 0 0 0 0 0 0 0 0 0 0	R         DR           0         4           1         5           1         4           2         2           0         3           5         1           0         0           0         0           0         0           0         0           0         0	TOT 4 5 4 3 8 1 0 0 4	PF F1 3 0 2 1 1 6 1 4 1 1 3 2 0 3 2 2 0 0	D P 0 9 1 2 5 13 4 10 1 10 2 11 8 9 2 1 0 0 0	AS 7 4 2 3 1 0 0 0	TO 2 1 1 3 5 3 0 0 1	ST 0 1 1 2 1 1 0 1	Blo ss 1 0 0 0 2 0 0 0 0 0 0 0 0 0 0 0 0 0	cks BA 0 2 0 1 1 1 1 0 0 0	+/* 2 6 1 2 0 0 8 3 3	1 <sup>46</sup> F0% 3PT% FT% 2 <sup>nd</sup> F0% 3PT% FT% GM F0% 3PT% FT%	12-26 4-9 6-10 11-23 3-8 6-8 23-49 7-17 12-18	46.2% 44.4% 60% 47.8% 37.5% 46.9% 41.2% 68.7%	1
NO. 33 2 4 5 13 23 1 22 Tear	Name Matt Cross Nysier Brooks Isalah Wong Elijah Otaniyi Harlond Beverly Earl Timberlake Kameron McGust Anthony Waker Deng Gak m	G G	Min 31:02 15:25 35:48 24:32 25:47 26:21 27:46 08:58	FG 8-A 3-4 1-3 3-8 3-7 4-8 5-8 4-7 0-4	3P M-A 3-4 0-0 1-4 0-2 2-3 1-1 0-1 0-2 0-0	M-A 0-0 0-1 6-6 4-5 0-1 0-2 1-1 1-2 0-0	0 0 1 1 0 0 0 0 0 0 0 0 0 0 0 0 0 0 0 0	R         DR           0         4           1         5           1         4           2         2           0         3           5         1           0         0           0         0           0         0           0         0           0         0	4 6 5 4 3 8 1 0 0	PF F1 3 0 2 1 1 6 1 4 1 1 3 2 0 3 2 2	D P 0 9 1 2 5 13 4 10 1 10 2 11 8 9 2 1 0 0 0	AS 7 4 2 3 1 0 0 0 0 17	TO 2 0 1 1 3 5 3 0 0 1 1 16	ST 0 1 1 0 2 1 1 0 1 7	Blo ss 1 0 0 0 2 0 0 0 0 3	cks ax 0 2 0 1 1 1 0 0 0 5	+/• 2 •6 •1 •2 0 0 8 •3 •3 •3	1 <sup>46</sup> F0% 3PT% FT% 2 <sup>nd</sup> F0% 3PT% FT% GM F0% 3PT% FT%	12-26 4-9 6-10 11-23 3-8 6-8 23-49 7-17 12-18	46.2% 44.4% 60% 47.8% 37.5% 46.9% 41.2% 68.7%	
NO. 33 2 4 5 13 23 1 22 Tear	Name Matt Cross Nysier Brooks Isalah Wong Elijah Otaniyi Harlond Beverly Earl Timberlake Kameron McGust Anthony Waker Deng Gak m	G G	Min 31:02 15:25 35:48 24:32 25:47 26:21 27:46 08:58	FG H-A 3.4 1.3 3.8 3.7 4.8 5.8 4.7 0.4 0.0	3P M-A 3-4 0-0 1-4 0-2 2-3 1-1 0-1 0-2 0-0	M-A 0-0 0-1 6-6 4-5 0-1 0-2 1-1 1-2 0-0	0 0 1 1 0 0 0 0 0 0 0 0 0 0 0 0 0 0 0 0	R         DR           0         4           1         5           1         4           2         2           0         3           5         1           0         0           0         0           0         0           0         0           0         0	TOT 4 5 4 3 8 1 0 0 4	PF F1 3 0 2 1 1 6 1 4 1 1 3 2 0 3 2 2 0 0	D P 0 9 1 2 5 13 4 10 1 10 2 11 8 9 2 1 0 0 0	AS 7 4 2 3 1 0 0 0 0 17	TO 2 0 1 1 3 5 3 0 0 1 1 16	ST 0 1 1 0 2 1 1 0 1 7	Blo ss 1 0 0 0 2 0 0 0 0 0 0 0 0 0 0 0 0 0	cks ax 0 2 0 1 1 1 0 0 0 5	+/• 2 •6 •1 •2 0 0 8 •3 •3 •3	1 <sup>46</sup> F0% 3PT% FT% 2 <sup>nd</sup> F0% 3PT% FT% GM F0% 3PT% FT%	12-26 4-9 6-10 11-23 3-8 6-8 23-49 7-17 12-18	46.2% 44.4% 60% 47.8% 37.5% 46.9% 41.2% 68.7%	
NO. 33 2 4 5 13 23 1 22 Tear	Name Matt Cross Nysier Brooks Isalah Wong Elijah Otaniyi Harlond Beverly Earl Timberlake Kameron McGust Anthony Waker Deng Gak m	G G	Min 31:02 15:25 35:48 24:32 25:47 26:21 27:46 08:58	FG 8-A 3-4 1-3 3-8 3-7 4-8 5-8 4-7 0-4 0-0 23-49	3P H-A 3-4 0-0 1-4 0-2 2-3 1-1 0-2 0-0 7-17	M-A 0-0 0-1 6-6 4-5 0-1 0-2 1-1 1-2 0-0 12-1		R         DR           0         4           1         5           1         4           2         2           0         3           5         1           0         0           0         0           0         0           0         0           0         2           0         2           0         2	TOT 4 6 5 4 3 8 1 0 0 4 35 4 35	PF F1 3 0 2 1 1 6 1 4 1 1 3 2 0 3 2 2 0 0 13 1	TP           0         9           1         2           5         13           4         10           1         10           2         11           8         9           2         1           0         0           9         65	AS 7 0 4 2 3 1 0 0 0 0 17	TO 2 0 1 1 3 5 3 0 0 1 1 16	ST 0 1 1 0 2 1 1 0 1 7 (cal	Bio 0 0 0 0 0 0 0 0 0 0 0 0 0	cks nx 0 2 0 1 1 1 0 0 0 5 s:N	+/• 2 •6 •1 •2 0 0 8 •3 •3 •3	1 <sup>46</sup> F0% 3PT% FT% 2 <sup>nd</sup> F0% 3PT% FT% GM F0% 3PT% FT%	12-26 4-9 6-10 11-23 3-8 6-8 23-49 7-17 12-18	46.2% 44.4% 60% 47.8% 37.5% 46.9% 41.2% 68.7%	1
NO. 33 2 4 5 13 23 1 22 Tear Tota	Name Matt Cross Nyaire Brooks Isalah Wong Eljah Olaniyi Harlond Beverly Earl Timbetrek Kameron McGust Anthony Waker Deng Gak m als	G G ty	Min 31:02 15:25 35:48 24:32 25:47 26:21 27:46 08:58 04:21 MI	FG 8-4 1-3 3-4 1-3 3-8 3-7 4-8 5-8 4-7 0-4 0-0 23-49 A	3P M-A 3-4 0-0 1-4 0-2 2-3 1-1 0-1 0-2 0-0	MA 0-0 0-1 6-6 4-5 0-1 0-2 1-1 1-2 0-0 12-1 12-1 s fro	0 1 1 2 0 0 0 0 0 0 0 0 0 0 0 0 0 0 0 0	R DR 0 4 1 5 1 4 2 2 0 3 8 5 0 1 0 0 0 0 2 2 2 2 0 26 CL	TOT 4 6 5 4 3 8 1 0 0 4 35 M	PF F1 3 0 2 1 1 6 1 4 1 1 3 2 0 3 2 2 0 0 13 1	D P 0 9 1 2 5 13 4 10 1 10 2 11 8 9 2 1 0 0 0	AS 7 4 2 3 1 0 0 0 0 17 Te	TO 2 0 1 1 3 5 3 0 0 1 16 Peri	ST 0 1 1 0 2 1 1 0 1 1 7 ical	Blo as 1 0 0 0 0 0 0 0 0 0 0 0 0 0	cks n 0 2 0 1 1 1 0 0 0 5 s:N	+/• 2 •6 •1 •2 0 0 8 •3 •3 •3	1 <sup>46</sup> F0% 3PT% FT% 2 <sup>nd</sup> F0% 3PT% FT% GM F0% 3PT% FT%	12-26 4-9 6-10 11-23 3-8 6-8 23-49 7-17 12-18	46.2% 44.4% 60% 47.8% 37.5% 46.9% 41.2% 68.7%	
NO. 33 2 4 5 13 23 1 22 Tear Tota Bigg	Name Natt Cross Nysier Brooks Isalah Wong Ejah Otaniyi Harlond Beverly Earl Timbertake m beng Gak m jest lead 12	G G ty CLM	Min 31:02 15:25 35:48 24:32 25:47 26:21 27:46 08:58 04:21 MI	FG HA 3.4 1.3 3.8 3.7 4.8 5.8 4.7 0.4 0.0 23.49 A 18.25)	3P M-A 3-4 0-0 1-4 0-2 2-3 1-1 0-1 0-2 0-0 7-17 Point	84.4 0-0 0-1 6-6 4-5 0-1 1-2 1-1 1-2 0-0 12-1 12-1 12-1	0 1 1 2 0 0 0 0 0 0 0 0 0 0 0 0 0 0 0 0	R         DR           0         4           1         5           1         4           2         2           0         3           5         1           0         0           0         0           0         0           0         0           0         2           0         2           0         2	TOT 4 6 5 4 3 8 1 0 0 4 35 M A	PF F1 3 0 2 1 1 6 1 4 1 1 3 2 0 3 2 2 0 0 13 1 13 1	0 TP 0 9 1 2 5 13 4 10 1 10 2 11 8 9 2 1 0 0 0 9 65 Perio	AS 7 0 4 2 3 1 0 0 0 0 17 Te d by	TO 2 0 1 1 3 5 3 0 0 1 1 16 schn Peri	ST 0 1 1 0 2 1 1 1 0 1 7 (cal 0 0 5 8 nd	Blo 0 0 0 0 0 0 0 0 0 0 0 0 0	cks ax 0 2 0 1 1 1 0 0 0 5 s:N ng T	+/• 2 •6 •1 •2 0 0 8 •3 •3 •3	1 <sup>46</sup> F0% 3PT% FT% 2 <sup>nd</sup> F0% 3PT% FT% GM F0% 3PT% FT%	12-26 4-9 6-10 11-23 3-8 6-8 23-49 7-17 12-18	46.2% 44.4% 60% 47.8% 37.5% 46.9% 41.2% 68.7%	1
NO. 33 3 2 4 5 13 23 1 22 Tear Tota Bigg Best	Matt Cross Nysier Brooks Isalah Wong Elajah Otanjui Harlond Beverly Earl Timbertake Anthony Walker Deng Gak m sest lead 12	G G ty CLM (1 <sup>st</sup> 11:47)	Min 31:02 15:25 35:48 24:32 25:47 26:21 27:46 08:58 04:21 6 (2 <sup>nd</sup> ) 7(1 <sup>st</sup> 2	FG HA 3.4 1.3 3.8 3.7 4.8 5.8 4.7 0.4 0.0 23.49 A 18.25)	3P 84-A 3-4 0-0 1-4 0-2 2-3 1-1 0-2 0-0 7-17 Point Turns	M-A 0-0 0-1 6-6 4-5 0-1 0-2 1-1 1-2 0-0 12-1 12-1 12-1 5 fro	0 1 1 2 2 2 2 2 2 2 2 2 2 2 2 2 2 2 2 2	R DR 0 4 1 5 1 4 2 2 3 5 0 1 0 0 0 0 0 0 2 2 0 26 CL 24 24 24 24 24 24 24 24 24 24	TOT 4 6 5 4 3 8 1 0 0 4 35 M 1 0 0 0 4 35 35 35 35 35 35 35 35 35 35	PF FI 3 0 2 1 1 6 1 4 1 1 3 2 0 3 2 2 0 0 13 1 14 15 14 15 15 16 16 17 16 17 16 17 16 17 16 17 16 17 16 17 16 17 16 17 17 16 17 17 17 17 17 17 17 17 17 17	TP           0         9           1         2           5         13           4         10           1         10           2         11           8         9           2         1           0         0           9         65	AS 7 0 4 2 3 1 0 0 0 0 17 Te d by	TO 2 0 1 1 3 5 3 0 0 1 1 16 schn Peri	ST 0 1 1 0 2 1 1 0 1 1 7 ical	Blo as 1 0 0 0 0 0 0 0 0 0 0 0 0 0	cks ax 0 2 0 1 1 1 0 0 0 5 s:N ng T	+/• 2 •6 •1 •2 0 0 8 •3 •3 •3	1 <sup>46</sup> F0% 3PT% FT% 2 <sup>nd</sup> F0% 3PT% FT% GM F0% 3PT% FT%	12-26 4-9 6-10 11-23 3-8 6-8 23-49 7-17 12-18	46.2% 44.4% 60% 47.8% 37.5% 46.9% 41.2% 68.7%	1
NO. 33 3 2 4 5 13 23 1 22 Tear Tota Bigg Besi	Name Matt Cross Nyaire Brooks Laiah Worg Eijah Olariyi Harlord Beverly Earl Timbentake Earl Timbentake Cameron McGust Anthony Waker Deng Gak m tas scoring Run 5(	G G ty (1 <sup>st</sup> 11:47) 1 <sup>st</sup> 16:43)	Min 31:02 15:25 35:48 24:32 25:47 26:21 27:46 08:58 04:21 MIL 6 (2 <sup>rd</sup> ) 7(1 <sup>st</sup> 2	FG HA 3.4 1.3 3.8 3.7 4.8 5.8 4.7 0.4 0.0 23.49 A 18.25)	3P H-A 3-4 0-0 1-4 0-2 2-3 1-1 0-1 0-2 0-0 7-17 Point Turne Paint	M-A 0-0 0-1 6-6 4-5 0-1 0-2 1-1 1-2 0-0 12-1 1-2 1-2 0-0 0-0 12-1 1-2 1-2 1-2 1-2 1-2 1-2 1-2 1-2 1-	0 1 1 2 0 0 0 0 0 0 0 0 0 0 0 0 0 0 0 0	R DR 0 4 1 5 1 4 2 2 3 5 0 1 0 0 0 0 0 0 2 2 0 26 CL 24 24 24 24 24 24 24 24 24 24	TOT 4 6 5 4 3 8 1 0 0 4 35 M A 0 0 4 35 1 0 0 1 0 0 1 0 0 1 1 0 0 1 1 1 1 1 1 1 1 1 1 1 1 1	PF F1 3 0 2 1 1 6 1 4 1 1 3 2 0 3 2 2 0 0 13 1 14 15 16 13 1 16 13 1 16 13 1 16 13 1 16 16 16 16 17 16 16 16 16 16 16 16 16 16 16	0 TP 0 9 1 2 5 13 4 10 1 10 2 11 8 9 2 1 0 0 0 9 65 Perio	AS 7 0 4 2 3 1 0 0 0 0 17 Te d by	TO 2 0 1 3 5 3 0 0 1 16 schn Peri a 2 2	ST 0 1 1 0 2 1 1 1 0 1 7 (cal 0 0 5 8 nd	Blo 0 0 0 0 0 0 0 0 0 0 0 0 0	cks ax 0 2 0 1 1 1 0 0 0 5 s:N ng T 5	+/• 2 •6 •1 •2 0 0 8 •3 •3 •3	1 <sup>46</sup> F0% 3PT% FT% 2 <sup>nd</sup> F0% 3PT% FT% GM F0% 3PT% FT%	12-26 4-9 6-10 11-23 3-8 6-8 23-49 7-17 12-18	46.2% 44.4% 60% 47.8% 37.5% 46.9% 41.2% 68.7%	1

									arol			ne - Pi									Game D	uration: 2
м	CAA)					0			itsco C 21 Mer				ies.									
								2020-	21 6602	18 60	240X	-							Circuit.	ens, Brian		
North	h Carolina - 67		Be	cord: 7-	4 (2-2)											-						
				FG	3P	FT		bou		Fo		TP	45	то	ST		icks	+/-			ng By P	
	. Name		Min	M-A	M-A	M-A		DR		PF						8	BA		181	FG%	9-29	31.05
	Armando Bac			1-3	0.0	5-5	0	2	2	3	4	7	0	1	0	0	0	6		3PT%	5-11	45.5
			26:30	4.12	0.0	4-5	7	9	16	3	3	12	0	3	2	1	3	з		FT%	9-12	755
	Leaky Black	G		6.9	4-4	0.2	2	7	9	3	1	16	3	2	2	1	0	7	200	FG%	12-32	37.55
4	RJ Davis	G		1-5	0.2	0.0	0	0	0	2	1	2	0	3	0	0	0	-8		SPT%	4.9	44.45
	Kerwin Waltor	n G		4-8	3-7	2.2	0	1	1	2	2	13	4	3	1	1	0	з		FT%	7-10	705
	Caleb Love		28:05	1-9	1-3	0.0	0	4	4	3	2	3	4	4	1	0	1	3	GN	FG%	21-61	34.45
	Andrew Platel		20:42	3-6	1-3	0.0	1	0	1	2	0	7	1	1	1	0	1	1		3PT%	9-20	45.0
15	Garrison Broo	oks	25:39	1.7	0.0	4-6	3	4	7	4	з	6	1	2	2	3	2	-2		FT%	16-22	72.75
13	Walker Kessle	er	05:05	0-1	0.0	1.2	0	2	2	1	1	1	0	1	0	0	0	-3	-	Dead	Ball Reb	ounds: 5
14	Puff Johnson		03:46	0-1	0.1	0.0	0	1	1	0	0	0	0	0	0	0	0	0				
Tear	m						1	1	2			0		0				-				
Tota	als			21-61	9.20	16-22	14	31	45	23	17	67	13	20	9	6	7	2				
			Re	cord: 4	5 (0-4)									20 chni		Foul	ls::N		_	01		
Miam	ni - 65		1	cord: 4 FG	5 (0-4) 3P	FT	Re	bou	inds	Fo	uls	67 TP	Те		cal	Foul	ls::N				ng By P	
Miam NO.	ni - 65 . Name	,	Min	FG M-A	5 (0-4) 3P M-A	FT M-A	Re	bou	inds TOT	Fo	uls ro	тр	To	tO	cal ST	Foul Blo ps	IS: N	= AC	1st	FG%	10-28	35.7
NO.	ni - 65 . Name Matt Cross	F	Min 27:54	FG M-A 2-4	5 (0-4) 3P M-A 2-4	FT M-A 0-0	Re or	bou pR 3	inds TOT 3	Fo pr 3	uls ro 0	TP 6	Te AS 2	TO 2	cal ST 2	Foul Blo ps	icks DA 0	= NC +/+ -8	1st	FG% 3PT%	10-28	35.7
NO. 33 3	ni - 65 . Name Matt Cross Nysler Brooks	s C	Min 27:54 21:10	FG M-A 2-4 5-8	5 (0-4) 3P M-A 2-4 0-0	FT M-A 0-0 0-0	Re oR 0 2	bou DR 3 4	nds TOT 3 6	Fo pr 3 5	uls no 0 3	TP 6 10	To AS 2 0	TO 2 1	cal ST 2 2	Blo ps 1 2	is: N icks BA 0 0	-+/+ -8 -1		FG% 3PT% FT%	10-28 2-7 8-10	35.7 28.6 80
NO. 33 3 2	ni - 65 . Name Matt Cross Nysier Brooks Isaiah Wong	s C G	Min 27:54 21:10 29:38	FG M-A 2-4 5-8 3-8	5 (0-4) 3P M-A 2-4 0-0 0-1	FT M-A 0-0 0-0 2-2	Re or 0 2 1	bou DR 3 4 3	nds TOT 3 6 4	Fo pr 3 5 2	uls no 0 3 3	TP 6 10 8	Te AS 2 0 0	TO 2 1	cal ST 2 0	Foul Blo ES 1 2 0	ICKS BA 0 1	-8 -5		FG% 3PT% FT% FG%	10-28 2-7 8-10 12-35	35.7 28.6 80 34.3
NO. 33 3 2 5	ni - 65 . Name Matt Cross Nysier Brooks Isalah Wong Harlond Beve	s C G rly G	Min 27:54 21:10 29:38 34:24	FG M-A 2-4 5-8 3-8 3-14	5 (0-4) 3P M-A 2-4 0-0 0-1 0-4	FT M-A 0-0 0-0 2-2 3-5	Re 0R 0 2 1 0	2 2 2 2 2 2 2	nds 101 3 6 4 2	Fo pr 3 5 2 1	uls no 3 3 3	<b>TP</b> 6 10 8 9	Te AS 2 0 2 2	TO 2 1 3	cal ST 2 2 0 2	Blo ss 1 2 0	0 1 1	+/* -8 -1 -5 -2		FG% 3PT% FT% FG% 3PT%	10-28 2-7 8-10 12-35 1-9	35.7 28.6 80 34.3 11.1
NO. 33 3 2 5 13	ni - 65 Name Matt Cross Nysier Brooks Isaiah Wong Harlond Beve Earl Timberlai	s C G rly G	Min 27:54 21:10 29:38 34:24 36:59	cord: 4 FG M-A 2-4 5-8 3-14 3-13	5 (0-4) 3P M-A 2-4 0-0 0-1 0-4 0-3	FT M-A 0-0 2-2 3-5 6-7	Re 0R 0 2 1 0 2	2 3 4 3 2 3	nds 101 3 6 4 2 5	Fo pr 3 5 2 1 3	uls no 3 3 3 7	TP 6 10 8 9 12	Te AS 2 0 2 5	TO 2 1 3 5	cal ST 2 2 0 2 5	Blo 1 2 0 2	0 1 4	+/+ -8 -1 -5 -2 1	2**	FG% 3PT% FT% FG% 3PT% FT%	10-28 2-7 8-10 12-35 1-9 10-12	35.7 28.6 80 34.3 11.1 83.3
NO. 33 3 2 5 13 22	ni - 65 Matt Cross Nysier Brooks Isaiah Wong Harlond Beve Earl Timberlai Deng Gak	s C G rly G	Min 27:54 21:10 29:38 34:24 36:59 16:30	FG M-A 2-4 5-8 3-14 3-13 0-2	5 (0-4) 3P M-A 2-4 0-0 0-1 0-4 0-3 0-0	FT M-A 0-0 0-0 2-2 3-5 6-7 0-1	Re 0R 0 2 1 0 2 2 2	2 3 3 4 3 2 3 3 3	nds TOT 3 6 4 2 5 5	Fo pr 3 5 2 1 3 1	uls 10 3 3 3 7 1	TP 6 10 8 9 12 0	Te AS 2 0 2 5 0	TO 2 1 3 5 1	cal ST 2 2 0 2 5 1	Blo 1 2 0 2 1 2 1 2 1 2 1 2 1 2 1 2 1 2 1 2 1 2 1 2 1 2 1 2 1 2 1 2 1 2 1 2 1 2 1 2 1 2 1 2 1 2 1 2 1 2 1 2 1 2 1 2 1 2 1 2 1 2 1 2 1 2 1 2 1 2 1 2 1 2 1 2 1 2 1 2 1 2 1 2 1 2 1 2 1 2 1 2 1 2 1 2 1 2 1 2 1 2 1 2 1 2 1 2 1 2 1 2 1 2 1 2 1 2 1 2 1 2 1 2 1 2 1 2 1 2 1 2 1 2 1 2 1 2 1 2 1 2 1 2 1 2 1 2 1 2 1 2 1 2 1 2 1 2 1 2 1 2 1 2 1 2 1 2 1 2 1 2 1 2 1 2 1 2 1 2 1 2 1 2 1 2 1 2 1 2 1 2 1 2 1 2 1 2 1 2 1 2 1 2 1 2 1 2 1 2 1 2 1 2 1 2 1 2 1 2 1 2 1 2 1 2 1 2 1 2 1 2 1 2 1 2 1 2 1 2 1 2 1 2 1 2 1 2 1 2 1 2 1 2 1 2 1 2 1 2 1 2 1 2 1 2 1 2 1 2 1 2 1 2 1 2 1 2 1 2 1 2 1 2 1 2 1 2 1 2 1 2 1 2 1 2 1 2 1 2 1 2 1 2 1 2 1 2 1 2 1 2 1 2 1 2 1 2 1 2 1 2 1 2 1 2 1 2 1 2 1 2 1 2 1 1 1 2 1 2 1 2 1 2 1 2 1 2 1 2 1 2 1 2 1 2 1 2 1 2 1 2 1 2 1 2 1 2 1 2 1 2 1 2 1 2 1 2 1 2 1 2 1 2 1 2 1 2 1 2 1 2 1 1 2 1 1 1 1 1 1 1 1 1 1 1 1 1	0 1 1 0 1 1 4 0	+/* -8 -1 -5 -2 1 9	2**	FG% SPT% FT% FG% SPT% FT% FG%	10-28 2-7 8-10 12-35 1-9 10-12 22-63	35.7 28.6 34.3 11.1 83.3 34.9
NO. 33 3 2 5 13 22 4	ni - 65 Matt Cross Nysler Brooks Isalah Wong Harlond Beve Earl Timberlai Deng Gak Elijah Olaniyi	s C G rty G ke G	Min 27:54 21:10 29:38 34:24 36:59 16:30 18:59	FG MA 2-4 5-8 3-14 3-13 0-2 3-6	5 (0-4) 3P M-A 2-4 0-0 0-1 0-4 0-3 0-0 1-2	FT M-A 0-0 2-2 3-5 6-7 0-1 4-4	Re on 2 1 0 2 2 2 2	2 3 4 3 2 3 3 1	nds <u>tot</u> 3 6 4 2 5 5 3	Fo pr 3 5 2 1 3 1 1	uls 10 3 3 3 7 1 2	TP 6 10 8 9 12 0 11	Te AS 2 0 2 5 0 0	TO 2 1 3 5 1 0	Cal ST 2 2 2 0 2 5 1	Blo 1 2 0 2	0 1 1 0 0 1 0 0	+/* -8 -1 -5 -2 1 9 0	2**	FG% 3PT% FT% FG% 3PT% FG% 3PT%	10-28 2-7 8-10 12-35 1-9 10-12 22-63 3-16	35.7 28.6 80 34.3 11.1 83.3 34.9 18.8
NO. 33 3 2 5 13 22 4 1	ni - 65 Matte Cross Nysier Brooks Isalah Wong Harlond Beve Earl Timberlai Deng Gak Elijah Olaniyi Anthony Walk	s C G rty G ke G	Min 27:54 21:10 29:38 34:24 36:59 16:30	FG M-A 2-4 5-8 3-14 3-13 0-2	5 (0-4) 3P M-A 2-4 0-0 0-1 0-4 0-3 0-0	FT M-A 0-0 0-0 2-2 3-5 6-7 0-1	Re 08 0 2 1 0 2 2 2 2 0	2 3 4 3 2 3 3 1 3	nds ToT 3 6 4 2 5 5 3 3 3	Fo pr 3 5 2 1 3 1	uls 10 3 3 3 7 1	TP 6 10 8 9 12 0 11 9	Te AS 2 0 2 5 0	TO 2 1 3 5 1 0 1	cal ST 2 2 0 2 5 1	Blo 1 2 0 2 1 2 1 2 1 2 1 2 1 2 1 2 1 2 1 2 1 2 1 2 1 2 1 2 1 2 1 2 1 2 1 2 1 2 1 2 1 2 1 2 1 2 1 2 1 2 1 2 1 2 1 2 1 2 1 2 1 2 1 2 1 2 1 2 1 2 1 2 1 2 1 2 1 2 1 2 1 2 1 2 1 2 1 2 1 2 1 2 1 2 1 2 1 2 1 2 1 2 1 2 1 2 1 2 1 2 1 2 1 2 1 2 1 2 1 2 1 2 1 2 1 2 1 2 1 2 1 2 1 2 1 2 1 2 1 2 1 2 1 2 1 2 1 2 1 2 1 2 1 2 1 2 1 2 1 2 1 2 1 2 1 2 1 2 1 2 1 2 1 2 1 2 1 2 1 2 1 2 1 2 1 2 1 2 1 2 1 2 1 2 1 2 1 2 1 2 1 2 1 2 1 2 1 2 1 2 1 2 1 2 1 2 1 2 1 2 1 2 1 2 1 2 1 2 1 2 1 2 1 2 1 2 1 2 1 2 1 2 1 2 1 2 1 2 1 2 1 2 1 2 1 2 1 2 1 2 1 2 1 2 1 2 1 2 1 2 1 2 1 2 1 2 1 2 1 2 1 2 1 2 1 2 1 2 1 2 1 2 1 2 1 2 1 2 1 2 1 2 1 2 1 2 1 2 1 2 1 2 1 2 1 2 1 2 1 2 1 2 1 2 1 2 1 2 1 2 1 2 1 2 1 1 1 2 1 1 1 2 1 1 1 1 1 1 1 1 1 1 1 1 1	0 1 1 4 0	+/* -8 -1 -5 -2 1 9	2**	FG% SPT% FG% SPT% FG% SPT% FG% SPT% FT%	10-28 2-7 8-10 12-35 1-9 10-12 22-63 3-16 18-22	35.7 28.8 80 34.3 11.1 83.3 34.9 18.8 81.8
NO. 33 3 2 5 13 22 4 1 Tear	ni - 65 Matt Cross Nysier Brooks Isalah Wong Harlond Beve Earl Timberlal Deng Gak Elijah Olaniyi Anthony Walk m	s C G rty G ke G	Min 27:54 21:10 29:38 34:24 36:59 16:30 18:59	FG MA 2-4 5-8 3-14 3-13 0-2 3-6 3-8	5 (0-4) 3P M-A 2-4 0-0 0-1 0-4 0-3 0-0 1-2 0-2	FT M-A 0-0 2-2 3-5 6-7 0-1 4-4 3-3	Re 0R 0 2 1 0 2 2 2 0 3	bou pR 3 4 3 2 3 3 1 3 5	nds ToT 3 6 4 2 5 5 3 3 8	Fo pr 3 5 2 1 3 1 1 1 1	uls FD 0 3 3 3 7 1 2 4	TP 6 10 8 9 12 0 11 9 0	AS 2 0 2 5 0 0 0 0	TO 2 1 3 5 1 0 1 0	cal ST 2 2 2 0 2 5 1 1 1	Blo 1 2 0 0 2 1 0 1 1 1 2 1 1 2 1 1 2 1 1 2 1 1 2 1 1 2 1 1 2 1 1 2 1 1 1 1 1 1 1 1 1 1 1 1 1	s:N BA 0 0 1 1 4 0 0 0	+/* -8 -1 -5 -2 1 9 0 -4	2**	FG% SPT% FG% SPT% FG% SPT% FG% SPT% FT%	10-28 2-7 8-10 12-35 1-9 10-12 22-63 3-16 18-22	35.7 28.8 80 34.3 11.1 83.3 34.9 18.8 81.8
NO. 33 3 2 5 13 22 4 1	ni - 65 Matt Cross Nysier Brooks Isalah Wong Harlond Beve Earl Timberlal Deng Gak Elijah Olaniyi Anthony Walk m	s C G rty G ke G	Min 27:54 21:10 29:38 34:24 36:59 16:30 18:59	FG MA 2-4 5-8 3-14 3-13 0-2 3-6	5 (0-4) 3P M-A 2-4 0-0 0-1 0-4 0-3 0-0 1-2 0-2	FT M-A 0-0 2-2 3-5 6-7 0-1 4-4	Re 08 0 2 1 0 2 2 2 2 0	bou pR 3 4 3 2 3 3 1 3 5	nds ToT 3 6 4 2 5 5 3 3 3	Fo pr 3 5 2 1 3 1 1 1 1	uls 10 3 3 3 7 1 2	TP 6 10 8 9 12 0 11 9	Te AS 2 0 2 5 0 0 0 0 9	TO 2 1 1 3 5 1 0 1 0 1 0 14	cal ST 2 2 2 2 0 2 5 1 1 1 1	Foul Blo ps 1 2 0 0 2 1 0 1 7	s:N bks bks bks bks bks bks bks bks	+/* ***********************************	2**	FG% SPT% FG% SPT% FG% SPT% FG% SPT% FT%	10-28 2-7 8-10 12-35 1-9 10-12 22-63 3-16 18-22	35.7 28.8 80 34.3 11.1 83.3 34.9 18.8 81.8
NO. 33 3 2 5 13 22 4 1 Tear	ni - 65 Matt Cross Nysier Brooks Isalah Wong Harlond Beve Earl Timberlal Deng Gak Elijah Olaniyi Anthony Walk m	s C G rhy G ke G	Min 27:54 21:10 29:38 34:24 36:59 16:30 18:59 14:26	cord: 4 FG M-A 2-4 5-8 3-14 3-13 0-2 3-6 3-8 22-63	5 (0-4) 3P M-A 2-4 0-0 0-1 0-4 0-3 0-0 1-2 0-2	FT M-A 0-0 2-2 3-5 6-7 0-1 4-4 3-3	Re 0R 0 2 1 0 2 2 2 0 3	bou pR 3 4 3 2 3 3 1 3 5	nds ToT 3 6 4 2 5 5 3 3 8	Fo pr 3 5 2 1 3 1 1 1 1	uls FD 0 3 3 3 7 1 2 4	TP 6 10 8 9 12 0 11 9 0	Te AS 2 0 0 2 5 0 0 0 0 9	TO 2 1 3 5 1 0 1 0	cal ST 2 2 2 2 0 2 5 1 1 1 1	Foul Blo as 1 2 0 0 2 1 0 1 7	s:N bks bks bks bks bks bks bks bks	+/* ***********************************	2**	FG% SPT% FG% SPT% FG% SPT% FG% SPT% FT%	10-28 2-7 8-10 12-35 1-9 10-12 22-63 3-16 18-22	35.7 28.8 80 34.3 11.1 83.3 34.9 18.8 81.8
NO. 33 3 2 5 13 22 4 1 Tear Tota	ni - 65 Matt Cross Nysier Brook Isalah Wong Hariond Beve Earl Timberlai Deng Gak Eijah Olaniyi Anthony Walk m als	s C G rhy G ke G xer	Min 27:54 21:10 34:24 36:59 16:30 18:59 14:26 MIJ	cord: 4 FG 2-4 5-8 3-14 3-13 0-2 3-6 3-8 22-63	5 (0-4) 3P M-A 2-4 0-0 0-1 0-4 0-3 0-0 1-2 0-2 3-16	FT M-A 0-0 2-2 3-5 6-7 0-1 4-4 3-3	Re 0R 0 2 1 0 2 2 2 2 0 3 12	bou pR 3 4 3 2 3 3 1 3 5	nds TOT 3 6 4 2 5 3 3 8 39	Fo pr 3 5 2 1 3 1 1 1 1	uls FD 0 3 3 3 7 1 2 4 23	TP 6 10 8 9 12 0 11 9 0 65	Te AS 2 0 2 5 0 0 0 0 0 9 Te	TO 2 1 1 3 5 1 0 1 0 1 0 14 cchni	cal ST 2 2 2 2 2 5 1 1 1 1 1 1 4 ical	Foul Blo ps 1 2 0 0 2 1 0 1 7 Foul	s:N ocks 0 0 1 1 4 0 0 0 6 s:N	+/* ***********************************	2**	FG% SPT% FG% SPT% FG% SPT% FG% SPT% FT%	10-28 2-7 8-10 12-35 1-9 10-12 22-63 3-16 18-22	35.7 28.8 80 34.3 11.1 83.3 34.9 18.8 81.8
NO. 33 3 2 5 13 22 4 1 Tear Tota	ni - 65 Matt Cross Nysier Brooks Isalah Wong Harlond Beve Earl Timberlal Deng Gak Elijah Olaniyi Anthony Walk m	s C G rhy G ke G xer 5 (1 <sup>st</sup> 11:41)	Min 27:54 21:10 34:24 36:59 16:30 18:59 14:26 Mi/ 10 (2 <sup>nd</sup>	cord: 4 FG 3-8 3-14 3-13 0-2 3-6 3-8 22-63 22-63	5 (0-4) 3P M-A 2-4 0-0 0-1 0-4 0-3 0-0 1-2 0-2 3-16 Poin	FT M-A 0-0 2-2 3-5 6-7 0-1 4-4 3-3 18-22	Re 0R 0 2 1 0 2 2 2 2 0 3 12	2 3 4 3 2 3 3 1 3 5 27	nds TOT 3 6 4 2 5 3 3 3 8 39 IC N	Fo pr 3 5 2 1 3 1 1 1 1 1 1 7	uls FD 0 3 3 3 7 1 2 4 23	TP 6 10 8 9 12 0 11 9 0 65	Te AS 2 0 2 5 0 0 2 5 0 0 0 9 Te	TO 2 1 1 3 5 1 0 1 0 1 0 14 echni	cal ST 2 2 2 2 3 5 1 1 1 1 1 4 10 al S 0 2 5 1 1 1 1 4 0 0 2 5 5 1 1 1 1 1 1 1 1 1 1 1 1 1 1 1 1 1	Foul Blo ps 1 2 0 0 2 1 0 1 7 Foul	s:N bcks 0 0 1 1 4 0 0 0 5 :N 5 5 :N	+/* ***********************************	2**	FG% SPT% FG% SPT% FG% SPT% FG% SPT% FT%	10-28 2-7 8-10 12-35 1-9 10-12 22-63 3-16 18-22	eriod 35.7 28.6 80 34.3 11.1 83.3 34.9 18.8 81.8 0unds 2
NO. 33 2 5 13 22 4 1 Tear Tota Bigg	ni - 65 Matt Cross Nysier Brook Isalah Wong Hariond Beve Earl Timberlai Deng Gak Eijah Olaniyi Anthony Walk m als	s C G Hy G ke G er <u>UNC</u> 6 (1 <sup>st</sup> 11:41)	Min 27:54 21:10 34:24 36:59 16:30 18:59 14:26 MIJ	cord: 4 FG 3-8 3-14 3-13 0-2 3-6 3-8 22-63 22-63	5 (0-4) 3P M-A 2-4 0-0 0-1 0-4 0-3 0-0 1-2 0-2 3-16 Poin	FT M-A 0-0 2-2 3-5 6-7 0-1 4-4 3-3 18-22 ts from	Re 0R 0 2 1 0 2 2 2 2 0 3 12	bou <u>bR</u> 3 4 3 2 3 1 3 5 27	nds <u>ror</u> 3 6 4 2 5 3 3 3 3 9 <b>IC</b> N 7	Fo pr 3 5 2 1 3 1 1 1 1 1 1 1 7	uls 10 3 3 7 1 2 4 23 Pe	TP 6 10 8 9 12 0 11 9 0 65	Te AS 2 0 2 5 0 0 2 5 0 0 0 0 7 7 6 3 by	TO 2 1 1 3 5 1 0 1 0 14 cchni Perio	cal ST 2 2 2 2 5 1 1 1 1 1 1 1 1 0 cal 3 5 1 1 1 1 1 0 cal 3 5 1 1 1 1 1 1 1 1 1 1 1 1 1 1 1 1 1 1	Foul Blo ES 1 2 0 2 1 0 2 1 0 2 1 0 1 7 Foul TO	s:N cks 0 0 1 1 4 0 0 1 1 4 0 0 1 1 4 0 0 1 1 1 4 0 0 1 1 1 4 0 0 1 1 1 4 0 0 1 1 1 4 0 0 1 1 1 4 0 0 0 1 1 1 1 1 1 1 1 1 1 1 1 1	+/* ***********************************	2**	FG% SPT% FG% SPT% FG% SPT% FG% SPT% FT%	10-28 2-7 8-10 12-35 1-9 10-12 22-63 3-16 18-22	35.7 28.8 80 34.3 11.1 83.3 34.9 18.8 81.8
NO. 33 3 2 5 13 22 4 1 Tear Tota Bigg	ni - 65 Matt Cross Nysier Brooks Isalah Wong Hartond Beve Earl Timberlai Deng Gak Elijah Olaniyi Anthony Walk m als gest lead	s C G rhy G ke G xer 5 (1 <sup>st</sup> 11:41)	Min 27:54 21:10 29:38 34:24 36:59 16:30 18:59 14:26 14:26 14:26	cord: 4 FG 3-8 3-14 3-13 0-2 3-6 3-8 22-63 22-63	5 (0-4) 3P M-A 2-4 0-0 0-1 0-4 0-3 0-0 1-2 0-2 3-16 Poin Turr Pain	FT M-A 0-0 2-2 3-5 6-7 0-1 4-4 3-3 18-22 ts from	Re 0R 0 2 1 0 2 2 2 2 0 3 12	bou bR 3 4 3 2 3 3 1 3 5 27 UN 1 2	nds <u>tor</u> 3 6 4 2 5 3 3 8 39 <b>IC</b> N 7 7 4 3	Fo pr 3 5 2 1 3 1 1 1 1 1 1 1 1 7 17	uls 10 3 3 7 1 2 4 23 Pe	TP 6 10 8 9 12 0 11 9 0 65	Te AS 2 0 2 5 0 0 2 5 0 0 0 0 7 7 6 3 by	TO 2 1 1 3 5 1 0 1 0 14 cchni Perio	cal ST 2 2 2 2 3 5 1 1 1 1 1 4 10 al S 0 2 5 1 1 1 1 4 0 0 2 5 5 1 1 1 1 1 1 1 1 1 1 1 1 1 1 1 1 1	Blo ts 1 2 0 0 2 1 0 1 7 Foul cori	s:N cks 0 0 1 1 4 0 0 1 1 4 0 0 1 1 4 0 0 1 1 1 4 0 0 1 1 1 4 0 0 1 1 1 4 0 0 1 1 1 4 0 0 1 1 1 4 0 0 0 1 1 1 1 1 1 1 1 1 1 1 1 1	+/* ***********************************	2**	FG% SPT% FG% SPT% FG% SPT% FG% SPT% FT%	10-28 2-7 8-10 12-35 1-9 10-12 22-63 3-16 18-22	35.7 28.8 80 34.3 11.1 83.3 34.9 18.8 81.8
NO. 33 3 2 5 13 22 4 1 Tear Tota Bigg Best Leac	ni - 65 . Name Matt Cross Mysier Brook Isaiah Wong Hariond Beve Earl Timberial Deng Gaik Eijah Olaniyi Anthony Walk m als gest lead t Scoring Run	s C G rhy G ke G er <u>UNC</u> 6 (1 <sup>st</sup> 11:41) 8(2 <sup>rd</sup> 1:42)	Min 27:54 21:10 29:38 34:24 36:59 16:30 18:59 14:26 14:26 14:26 10 (2 <sup>nd</sup> 8)(1 <sup>st</sup> 7	cord: 4 FG 3-8 3-14 3-13 0-2 3-6 3-8 22-63 22-63	5 (0-4) 3P M-A 2-4 0-0 0-1 0-4 0-3 0-0 1-2 0-2 3-16 Point Seco	FT M-A 0-0 2-2 3-5 6-7 0-1 4-4 3-3 18-22 ts from overs t	Re 0 R 0 2 1 0 2 2 2 2 0 3 12 12 12	bou bR 3 4 3 2 3 3 1 3 5 27 UN 1 2	mds <u>TOT</u> 3 6 4 2 5 3 3 3 3 9 10 N 1 2 1 1 1 1 1 1 1 1 1 1 1 1 1	Fo pr 3 5 2 1 3 1 1 1 1 1 1 1 1 1 7 1 7 1 7 3 2 3 2	uls 10 3 3 7 1 2 4 23 Per	TP 6 10 8 9 12 0 11 9 0 65	Te AS 2 0 2 5 0 0 2 5 0 0 0 0 7 7 6 3 by	TO 2 1 1 3 5 1 0 1 0 14 Perio 2 2 2 3 2 2 3 5 1 0 1 2 1 2 1 3 5 1 0 1 2 2 1 1 3 5 1 0 1 2 1 1 3 5 1 0 1 2 1 1 3 5 1 0 1 1 2 1 1 3 5 1 1 0 1 1 1 1 1 1 1 1 1 1 1 1 1	Cal ST 2 2 2 2 5 1 1 1 1 1 1 1 1 0 cal 3 5 1 1 1 1 1 0 cal 3 5 1 1 1 1 1 1 1 1 1 1 1 1 1 1 1 1 1 1	Foul Blo ES 1 2 0 2 1 0 2 1 0 2 1 0 1 7 Foul TO	s:N ncks nA 0 0 1 1 4 0 0 0 1 1 4 0 0 0 1 1 4 0 0 0 1 1 4 0 0 0 1 1 4 0 0 1 1 7 7 7 7 7 7 7 7 7 7 7 7 7	+/* ***********************************	2**	FG% SPT% FG% SPT% FG% SPT% FG% SPT% FT%	10-28 2-7 8-10 12-35 1-9 10-12 22-63 3-16 18-22	35.7 28.8 80 34.3 11.1 83.3 34.9 18.8 81.8

-				_	_		The second	i Pas	kotho	IBo	800	10.F	nal	-	-	-	-	_		Game	100.1000
8100	ł							Miar	ni at	NC	Sta	ste								Game	Duration: 1
	t						ć	19095	1 PNC	Aren	, Ri	kigh									
8								2025	21 Ma	ris Ba	skat	sal .					-	de : D :	1 Groover, Bill C		k ken kin
uare Nam	- 64		R	cord: 5	5.644														rationer, de c	under (	
				FG	3P	FT			unds	Fo		TP	20	то	ST		icks	+(-		ing By F	
	Name		Min	M-A	M-A	M-A		DR		PF	FD		~		5	88	BA	.,.	1 <sup>st</sup> FG%	11-25	42.3%
	Matt Cross	1		3-7	3-5	0-0	0	2	2	1	0	9	0	2	1	0	0	4	3PT%	3-6	50.0%
3	Nysier Brooks	(		2-3	0-0	1-2	0	-4	- 4	2	3	5	0	0	0	1	0	7	FT%	6-8	75%
2	Isaiah Wong			8-16	1-3	7-9	0	9	9	1	8	24	2	2	3	1	0	9	2 <sup>nd</sup> FG%	11-22	50.0%
5	Harlond Bever		34:43	2.7	0-1	2-3	0	-4	- 4	2	2	6	3	2	1	2	1	5	3PT%	2-5	40.0%
13	Earl Timberlak	e (	3 26:06	46	0-0	5-6	2	2	- 4	4	5	13	1	1	1	0	1	8	FT%	9-12	75%
4	Elijah Olaniyi		23:05	3.7	1-2	0-0	2	0	2	1	1	7	0	1	0	0	1	-1	GM FG% 3PT%	22-48	45.8%
1	Anthony Walks	r	06:59	0-0	0-0	0-0	0	0	0	3	0	0	0	2	0	0	0	-3	3P1%	15-20	45.5%
22	Deng Gak		14:05	0.2	0-0	0-0	0	1	1	1	0	0	0	2	0	0	1	-4			/5.0% ounds: 2.1
Tear	1						2	2	4			0		0					Dead	Hall Hat	ounds: 2,1
Tota	ls			22-48	5-11	15-20	6	24	30	15	19	64	6	12	6	4	4	5			
							-					-	т	echr	nical	Fou	is: N	ONE			
IC St	ate - 59		R	cord: 6	5-3 (2-2	)															
				FG	3P	FT		bou		For		TP	22	то	OT	Blo		+/-		ing By F	
NO.	Name		Min	M-A	M-A	M-A	OR	DR		PF	FD		~	10	31	BS	BA	410	1st FG%	11-28	39.3%
4	Jericole Hellen	IS	F 23:47	2.6	1-3	0-0	2	3	5	5	0	5	1	1	2	1	0	8	3PT%	4-13	30.8%
	Manny Bates	1	F 24:18	3-5	0-0	3-5	5	5	10	3	6	9	0	1	0	2	1	-10	FT%	6-6	100%
3	Cam Hayes			2.6	1-3	0-0	0	2	2	1	1	5	2	2	0	0	0	-11	2nd FG%	11-31	35.5%
10	Braxton Bever	y (	3 15:18	0-5	0-1	1-2	2	0	2	1	2	1	1	2	0	0	1	0	3PT%		30.0%
24	Devon Daniels			5-13	1-6	0-1	1	2	3	3	3	11	3	4	1	0	1	-3	FT%	2-6	33.3%
2	Shakeel Moore		23:01	1-7	0-4	0-0	0	1	1	1	0	2	3	2	3	0	0	-5	GM FG% 3PT%	22-59 7.23	37.3%
5	Thomas Allen		30:44	5-9	4-5	0-0	1	4	5	3	0	14	1	1	0	0	0	4		8-12	30.4%
0	DJ Funderburk		28:20	4-7	0-0	4-4	4	4	8	2	3	12	0	0	0	1	1	-5	FT%		66.7% ounds:1.0
1	Dereon Seabri	n	06:31	0-1	0-1	0-0	0	0	0	0	0	0	0	2	0	0	0	-4	Dead	Hall Hat	ounds: 1, c
11	Jaylon Gibson		01:17	0-0	0-0	0-0	0	1	1	0	0	0	0	0	0	0	0	1			
Tear					à.		1	1	2			0		0							
Tota	ls			22-59	7-23	8-12	16	23	39	19	15	59	11	15	6	4	4	ģ			
													Т	echr	nical	Fou	ls: N	IONE			
		UM	ST		Delet	s from		l u	u la	šΤ	6	'erio									
Bigg	est lead	7 (2 <sup>nd</sup> 0:07)	8 (1 <sup>st</sup> 12	:48)	Turne			1		9	P	eno	1 1 1		nd a	TO					
0	Scoring Run	8 (2 <sup>nd</sup> 1:08)	11 (2 <sup>nd</sup> 6	:20)	Paint			2		26	┢	_		+-			÷ .				
												UM .	31		12	- 64					
	Changes		1		Seco	nd Ch	ance	1	2	21	11			1.1			·				
Lead	Changes s Tied with Lead		1 3 24:54	_		Break		1	7	21 17 28	H	ST	32		7	54	-				

			-				Ő	ficia	Basi	ketba	Bax	Scor	u - F	nal	_	_	_	-	-			HE: 730 PE
										t Bo											Game D	ration: 1:40
МC	'44						01/12/21	Sh		Conte I In Coli				HR, M	888-							
-									BO830	in Coe	ige vi	L Mar						and the last	ler Mie	Siephens, Pal	Discol K	in Kasings
liam	1.62			Re	ord: 5-	6 (1.5)																
					FG	3P	FT	Re	bou	nds	For	uls	TP		то		Bloc	cks		Shoot	ing By Pr	ariod
NO.	Name			Min	M-A	M-A	M-A	on	DR	тот	PF	FD.	TP	AS	то	ST	85	DA	+/-	1# FG%	14-24	58.3%
33	Matt Cross		F	22:05	0-4	0-4	0.0	0	0	0	0	1	0	0	2	0	0	0	-14	3PT%	1-6	16.7%
3	Nysier Brooks		C	21:26	4.7	0.0	6-6	4	3	7	1	4	14	1	2	0	0	1	-16	FT%	5-6	83.3%
2	Isaiah Wong		G	35:51	3-9	0.5	0-0	1	4	5	2	3	6	3	3	1	1	1	-25	2nd FG%	10-29	34.5%
5	Harlond Beverl	Y	G	34:34	5-8	0-1	0-0	0	5	5	1	0	10	2	0	0	0	0	-21	3PT%	1-10	10.0%
	Earl Timberlake		G	27:33	5-8	0-0	2-4	3	5	8	3		12	2	2	1	0	2	-17	FT%	7-12	58.3%
	Anthony Walke	r		20:58	2-4	0-0	2-4	0	2	2	2		6	0	1	0	1	0	-8	GM FG%	24-53	45.3%
	Elijah Olaniyi			30:10	5-11	2-4	2-4	1	5	6	1		14	0	2	2	0	3	-10	3PT%	2-16	12.5%
	Willie Herenton			07:23	0-2	0.2	0.0	0	1	1	0	0	0	0	0	0	0	0	1	FT%	12-18	66.7%
Tear								0	0	0			0		0					Dead	Ball Rebo	ounds:2,0
Tota	ls				24-53	2-16	12:18	Ó	25	34	10		3	8	12	4	2		-22			
osto	in College - 84			Re	ord: 3	9 (1-5) 3P	FT		20					Т	chn	ical	Foul		ONE	Shoot	ing By P	nind
					FG	3P	FT	R	bou	inds	Fo	uls	TP	Т		ical	Foul	cks			ing By Pr	
NO.	Name		6	Min	FG M-A	3P M-A	FT M-A	Re	bou	nds TOT	Fo	uls ro	TP	AS	TO	ical ST	Foul Blo ss	cks BA	•/*	1# FG%	15-32	46.9%
NO. 1	Name CJ Felder		F	Min 35:24	FG M-A 3-8	3P M-A 2-4	FT 8-A 2-2	Re on	bou pr 7	nds TOT 8	Fo pr 2	uls ro 2	<b>TP</b>	Ti AS 2	TO 0	ical	Blo ss 5	cks BA 0	+/+ 29			
NO. 1	Name CJ Felder Steffon Mitchel	1	F	Min 35:24 35:03	FG M-A 3-8 4-7	3P M-A	FT M-A	Re	bou	nds TOT	Fo	uls ro 2 4	TP	AS	TO	ical ST	Foul Blo ss	cks BA 0	•/*	1# FG% 3PT%	15-32 9-17	48.9% 52.9%
NO. 1 41 5	Name CJ Felder Steffon Mitchel Jay Heath		FG	Min 35:24 35:03 36:34	FG M-A 3-8	3P M-A 2-4 3-4	FT M-A 2-2 1-3	Re on 1 2 1	bou pa 7 5	nds tot 8 7	Fo pr 2 3	uls ro 2 4	TP 10 12 25	T AS	TO 1	sT 3 1 2	Blo ss 5 2	cks 8A 0 1	+/+ 29 21 19	1# FG% 3PT% FT% 2nd FG%	15-32 9-17 5-8 15-31	46.9% 52.9% 62.5% 48.4%
NO. 1 41 5 15	Name CJ Felder Steffon Mitchel		FGG	Min 35:24 35:03	FG M-A 3-8 4-7 9-19	3P M-A 2-4 3-4 5-9	FT 8-A 2-2 1-3 2-2	Re on	bou pa 7 5 6	nds TOT 8 7 7	Fo pr 2 3 2	uls ro 2 4 1 2	<b>TP</b> 10 12	T AS	TO 1 2	st 3	Blo ss 5 2 0	cks 8A 0 1	+/+ 29 21	1# FG% 3PT% FT%	15-32 9-17 5-8	46.9% 52.9% 62.5%
NO. 1 41 5 15 22	Name CJ Felder Steffon Mitchell Jay Heath DeMarr Langfo		FGG	Min 35:24 35:03 36:34 31:10	FG M-A 3-8 4-7 9-19 2-7	3P M-A 2-4 3-4 5-9 1-4	FT 8-A 2-2 1-3 2-2 1-2	Re on 1 2 1 0	2000 0R 7 5 6 3	nds tot 8 7 7 3	Fo pr 2 3 2 0	uls ro 2 4 1 2	TP 10 12 25 6	Tr AS 2 2 4 3	0 1 2 1	st 3 1 2 2	Blo ss 5 2 0 0	cks BA 0 1 0	+/+ 29 21 19 21	1# FG% 3PT% FT% 2nd FG% 3PT%	15-32 9-17 5-8 15-31 9-18	48.9% 52.9% 62.5% 48.4% 50.0%
NO. 1 41 5 15 22 33	Name CJ Felder Steffon Mitchell Jay Heath DeMarr Langfo Rich Kelly	rd	FGG	Min 35:24 35:03 36:34 31:10 37:49	FG M-A 3-8 4-7 9-19 2-7 10-16	3P M-A 2-4 3-4 5-9 1-4 7-12	FT 8-A 2-2 1-3 2-2 1-2 0-1	Re on 1 2 1 0	2000 DR 7 5 6 3 1	nds TOT 8 7 7 3 2	Fo pr 2 3 2 0 2	uls ro 2 4 1 2	TP 10 12 25 6 27	Tr AS 2 2 4 3 4	TO 0 1 2 1	st 3 1 2 0	Blo ss 5 2 0 0 0	cks BA 0 0 1 0 0	+/+ 29 21 19 21 22	1# FG% 3PT% FT% 2nd FG% 3PT% FT%	15-32 9-17 5-8 15-31 9-18 1-2	46.9% 52.9% 62.5% 48.4% 50.0% 50%
NO. 1 41 5 15 22 33 14	Name CJ Felder Steffon Mitchel Jay Heath DeMarr Langfo Rich Kelly James Kamik	rd s	FGGG	Min 35:24 35:03 36:34 31:10 37:49 07:47	FG M-A 3-8 4-7 9-19 2-7 10-16 2-4	3P M-A 2-4 3-4 5-9 1-4 7-12 0-0	FT 84A 2·2 1·3 2·2 1·2 0·1 0·0	Re on 1 2 1 0 1 2	25 6 3 1 0	nds TOT 8 7 3 2 2	Fo pr 2 3 2 0 2 4	uls ro 2 4 1 2 1 0	TP 10 12 25 6 27 4	AS 2 2 4 3 4 0	TO 0 1 2 1 1 2	st 3 1 2 0 0	Blo ss 5 2 0 0 0 0 0	cks BA 0 1 0 1 0 1	+/+ 29 21 19 21 22 -9	1# FG% 3PT% FT% 2nd FG% 3PT% FT% GM FG%	15-32 9-17 5-8 15-31 9-18 1-2 30-63	48.9% 52.9% 62.5% 48.4% 50.0% 50% 47.6%
NO. 1 41 5 15 22 33 14 32	Name CJ Felder Steffon Mitchell Jay Heath DeMarr Langfo Rich Kelly James Kamik Kamari William	rd s	FGGG	Min 35:24 35:03 36:34 31:10 37:49 07:47 13:27	FG 8-A 3-8 4-7 9-19 2-7 10-16 2-4 0-2	3P M-A 2-4 3-4 5-9 1-4 7-12 0-0 0-2	FT 8-A 2-2 1-3 2-2 1-2 0-1 0-0 0-0	Re on 1 2 1 0 1 2 3	2000 2017 5 6 3 1 0 1	nds TOT 8 7 3 2 2 4	Fo pr 2 3 2 0 2 4 2	uls ro 2 4 1 2 1 0 0	TP 10 12 25 6 27 4 0	AS 2 2 4 3 4 0 1	TO 1 2 1 1 2 1	st 3 1 2 0 0 0	Blo 85 2 0 0 0 0 0 0 0	Cks BA 0 1 0 1 0 1 0 1 0	+/+ 29 21 19 21 22 -9 3	1 <sup>st</sup> FG% 3PT% FT% 2 <sup>nd</sup> FG% 3PT% FT% GM FG% 3PT% FT%	15-32 9-17 5-8 15-31 9-18 1-2 30-63 18-35 6-10	48.9% 52.9% 62.5% 48.4% 50.0% 50% 47.6% 51.4%
NO. 1 41 5 15 22 33 14 32 23 Tear	Name CJ Felder Steflon Mitchell Jay Heath DeMarr Langfo Pich Kelly James Kamik Kamari William Justin Vander E Andrew Kenny n	rd s	FGGG	Min 35:24 35:03 36:34 31:10 37:49 07:47 13:27 01:46	FG M-A 3-8 4-7 9-19 2-7 10-16 2-4 0-2 0-0 0-0 0-0	3P M-A 2-4 3-4 5-9 1-4 7-12 0-0 0-2 0-0 0-0 0-0	FT 8-A 2-2 1-3 2-2 1-2 0-1 0-0 0-0 0-0 0-0	Re on 1 2 1 0 1 2 3 0 0 0	2000 2007 7 5 6 3 1 0 1 0 1 0 0 1	nds TOT 8 7 3 2 2 4 0	Fo pr 2 3 2 0 2 4 2 0	uls FD 2 4 1 2 1 0 0	TP 10 12 25 6 27 4 0 0	Tr AS 2 2 4 3 4 0 1 0	TO 1 2 1 2 1 0	st 3 1 2 2 0 0 0 0	Blo ss 5 2 0 0 0 0 0 0 0 0 0 0 0 0 0	cks BA 0 1 0 1 0 1 0 0 1 0 0	+/+ 29 21 19 21 22 -9 3 3	1 <sup>st</sup> FG% 3PT% FT% 2 <sup>nd</sup> FG% 3PT% FT% GM FG% 3PT% FT%	15-32 9-17 5-8 15-31 9-18 1-2 30-63 18-35 6-10	48.9% 52.9% 62.5% 48.4% 50.0% 50% 47.6% 51.4% 60.0%
NO. 1 41 5 15 22 33 14 32 23	Name CJ Felder Steflon Mitchell Jay Heath DeMarr Langfo Pich Kelly James Kamik Kamari William Justin Vander E Andrew Kenny n	rd s	FGGG	Min 35:24 35:03 36:34 31:10 37:49 07:47 13:27 01:46	FG M-A 3-8 4-7 9-19 2-7 10-16 2-4 0-2 0-0 0-0 0-0	3P M-A 2-4 3-4 5-9 1-4 7-12 0-0 0-2 0-0 0-0 0-0	FT 8-A 2-2 1-3 2-2 1-2 0-1 0-0 0-0 0-0	Re on 1 2 1 0 1 2 3 0 0 0	2000 2007 7 5 6 3 1 0 1 0 1 0 0 1	nds TOT 8 7 3 2 2 4 0	Fo pr 2 3 2 0 2 4 2 0 0 0	uls FD 2 4 1 2 1 0 0	TP 10 12 25 6 27 4 0 0 0 0	Tr AS 2 2 4 3 4 0 1 0	TO 0 1 2 1 1 2 1 0 0 0	st 3 1 2 2 0 0 0 0	Blo ss 5 2 0 0 0 0 0 0 0 0 0 0 0 0 0	cks BA 0 1 0 1 0 0 1 0 0 0 0	+/+ 29 21 19 21 22 -9 3 3	1 <sup>st</sup> FG% 3PT% FT% 2 <sup>nd</sup> FG% 3PT% FT% GM FG% 3PT% FT%	15-32 9-17 5-8 15-31 9-18 1-2 30-63 18-35 6-10	48.9% 52.9% 62.5% 48.4% 50.0% 50% 47.6% 51.4% 60.0%
NO. 1 41 5 15 22 33 14 32 23 Tear	Name CJ Felder Steflon Mitchell Jay Heath DeMarr Langfo Pich Kelly James Kamik Kamari William Justin Vander E Andrew Kenny n	rd s	FGGG	Min 35:24 35:03 36:34 31:10 37:49 07:47 13:27 01:46	FG M-A 3-8 4-7 9-19 2-7 10-16 2-4 0-2 0-0 0-0 0-0	3P M-A 2-4 3-4 5-9 1-4 7-12 0-0 0-2 0-0 0-0 0-0	FT 8-A 2-2 1-3 2-2 1-2 0-1 0-0 0-0 0-0 0-0	Re on 1 2 1 0 1 2 3 0 0 0	2000 2007 7 5 6 3 1 0 1 0 1 0 0 1	nds tot 8 7 3 2 2 4 0 0 1	Fo pr 2 3 2 0 2 4 2 0 0 0	uls rp 2 4 1 2 1 0 0 0 0	TP 10 12 25 6 27 4 0 0 0 0	AS 2 2 4 3 4 0 1 0 0	TO 1 2 1 1 2 1 0 0 0 8	ical ST 3 1 2 2 0 0 0 0 0 0 0 8	Blo 85 2 0 0 0 0 0 0 0 0 0	cks BA 0 0 1 0 0 1 0 0 0 0 2	+/* 29 21 19 21 22 ·9 3 3 1 22 22	1 <sup>st</sup> FG% 3PT% FT% 2 <sup>nd</sup> FG% 3PT% FT% GM FG% 3PT% FT%	15-32 9-17 5-8 15-31 9-18 1-2 30-63 18-35 6-10	48.9% 52.9% 62.5% 48.4% 50.0% 50% 47.6% 51.4% 60.0%
NO. 1 41 5 15 22 33 14 32 23 Tear	Name CJ Felder Steflon Mitchell Jay Heath DeMarr Langfo Pich Kelly James Kamik Kamari William Justin Vander E Andrew Kenny n	rd s 3aan	FGGG	Min 35:24 35:03 36:34 31:10 37:49 07:47 13:27 01:46 01:00	FG M-A 3-8 4-7 9-19 2-7 10-16 2-4 0-2 0-0 0-0 30-63	3P M-A 2-4 3-4 5-9 1-4 7-12 0-0 0-2 0-0 0-0 18-35	FT 8-A 2-2 1-3 2-2 1-2 0-1 0-0 0-0 0-0 0-0 5 6-10	Re on 1 2 1 0 1 2 3 0 0 0	24	nds TOT 8 7 3 2 2 4 0 0 1 34	Fo pr 2 3 2 0 2 4 2 0 0 15	uls rp 2 4 1 2 1 0 0 0 0	TP 10 12 25 6 27 4 0 0 0 0	AS 2 2 4 3 4 0 1 0 0	TO 1 2 1 1 2 1 0 0 0 8	ical ST 3 1 2 2 0 0 0 0 0 0 0 8	Blo 85 2 0 0 0 0 0 0 7	cks BA 0 0 1 0 0 1 0 0 0 0 2	+/* 29 21 19 21 22 ·9 3 3 1 22 22	1 <sup>st</sup> FG% 3PT% FT% 2 <sup>nd</sup> FG% 3PT% FT% GM FG% 3PT% FT%	15-32 9-17 5-8 15-31 9-18 1-2 30-63 18-35 6-10	48.9% 52.9% 62.5% 48.4% 50.0% 50% 47.6% 51.4% 60.0%
NO. 1 41 5 15 22 33 14 32 23 Tear Tota	Name CJ Felder Steffon Mitchell Jay Heath DeMarr Langfo Mich Kelly James Kamari Willam Justin Vander E Andrew Kenny, n Is	rd s Baan UM	FGGG	Min 35:24 35:03 36:34 31:10 37:49 07:47 13:27 01:46 01:00 BC	FG 8-A 3-8 4-7 9-19 2-7 10-16 2-4 0-2 0-0 0-0 30-63	3P M-A 2-4 3-4 5-9 1-4 7-12 0-0 0-2 0-0 0-0 18-35 Points	FT M-A 2·2 1·3 2·2 1·2 1·2 1·2 0·1 0·0 0·0 0·0 0·0 5 6-10 5 from	Re on 1 2 1 0 1 2 3 0 0 0	24	nds TOT 8 7 3 2 2 4 0 0 1 34	Fo pr 2 3 2 0 2 4 2 0 0 15 C	uls ro 2 4 1 2 1 0 0 0 0 0	TP 10 12 25 6 27 4 0 0 0 84	AS 2 2 4 3 4 0 1 0 0 16	TO 0 1 2 1 1 2 1 0 0 0 8 schn	st 3 1 2 2 0 0 0 0 0 0 0 8 8	Blo 85 2 0 0 0 0 0 0 7	cks BA 0 0 1 0 0 1 0 0 0 0 2 5::N	+/* 29 21 19 21 22 ·9 3 3 1 22 22	1 <sup>st</sup> FG% 3PT% FT% 2 <sup>nd</sup> FG% 3PT% FT% GM FG% 3PT% FT%	15-32 9-17 5-8 15-31 9-18 1-2 30-63 18-35 6-10	48.9% 52.9% 62.5% 48.4% 50.0% 50% 47.6% 51.4% 60.0%
NO. 1 41 5 15 22 33 14 32 23 Tear Tota Bigg	Name CJ Felder Steffon Mitchell Jay Heath DeMarr Langfo Mich Kelly James Kamik Kamari William Justin Vander E Andrew Kenny n Iss	rd s Baan UM 8 (1 <sup>st</sup> 17:49	F G G G	Min 35:24 35:03 36:34 31:10 37:49 07:47 13:27 01:46 01:00 BC 6 (2 <sup>rd</sup> 5	FG M-A 3-8 4-7 9-19 2-7 10-16 2-4 0-2 0-0 0-0 30-63 (37)	3P M-A 2-4 3-4 5-9 1-4 7-12 0-0 0-2 0-0 0-0 18-35 Points Turno	FT M-A 2·2 1·3 2·2 1·2 1·2 1·2 0·1 0·0 0·0 0·0 0·0 5 6-10 5 from	Re on 1 2 1 0 1 2 3 0 0 0	24 24 26 24	nds tot 8 7 3 2 2 4 0 0 1 34 1 B	Fo pr 2 3 2 0 2 4 2 0 0 15 C	uls ro 2 4 1 2 1 0 0 0 0 0	TP 10 12 25 6 27 4 0 0 0 0 84	AS 2 2 4 3 4 0 1 0 0 16	TO 0 1 2 1 1 2 1 0 0 0 8 schn	ical ST 3 1 2 2 0 0 0 0 0 0 0 0 0 0 0 0 0	Foul: 5 2 0 0 0 0 0 0 7 Foul:	cks BA 0 0 1 0 0 1 0 0 0 0 2 5::N	+/* 29 21 19 21 22 ·9 3 3 1 22 22	1 <sup>st</sup> FG% 3PT% FT% 2 <sup>nd</sup> FG% 3PT% FT% GM FG% 3PT% FT%	15-32 9-17 5-8 15-31 9-18 1-2 30-63 18-35 6-10	48.9% 52.9% 62.5% 48.4% 50.0% 50% 47.6% 51.4% 60.0%
NO. 1 41 5 15 22 33 14 32 23 Tear Tota Bigg Besl	Name CJ Felder Steffon Mitchel Jay Heath DeMarr Langfo Rich Kelly James Karnk Kamari Willam Justin Vander E Andrew Kenny n Is est lead Scoring Run	rd s Baan UM	F G G G G 9	Min 35:24 35:03 36:34 31:10 37:49 07:47 13:27 01:46 01:00 BC	FG 84A 3.8 4-7 9-19 2-7 10-16 2-4 0-2 0-0 0-0 30-63 30-63	3P M-A 2-4 3-4 5-9 1-4 7-12 0-0 0-2 0-0 0-0 18-35 Points Turno Paint	FT 8-A 2-2 1-3 2-2 1-2 0-1 0-0 0-0 0-0 0-0 0-0 0-0 0-0 0-0 0-0	Re on 1 2 1 0 1 2 3 0 0 0 10	24 24 24 24	nds TOT 8 7 3 2 2 4 0 0 1 34 B 1 2	Fo pr 2 3 2 0 2 4 2 0 0 15 C 2 2	uls ro 2 4 1 2 1 0 0 0 0 10 Per	TP 10 12 25 6 27 4 0 0 0 0 84	AS 2 2 4 3 4 0 1 0 0 16 16 16 16 15	TO 0 1 2 1 1 2 1 0 0 8 schn Perio	st 3 1 2 2 0 0 0 0 0 0 0 0 0 0 0 0 0 0 0 0 0	Foul: 5 2 0 0 0 0 0 0 7 Foul: TOT	cks BA 0 0 1 0 0 1 0 0 0 0 2 5::N	+/* 29 21 19 21 22 ·9 3 3 1 22 22	1 <sup>st</sup> FG% 3PT% FT% 2 <sup>nd</sup> FG% 3PT% FT% GM FG% 3PT% FT%	15-32 9-17 5-8 15-31 9-18 1-2 30-63 18-35 6-10	48.9% 52.9% 62.5% 48.4% 50.0% 50% 47.6% 51.4% 60.0%
NO. 1 41 5 15 22 33 14 32 23 Tear Tota Bigg Besl	Name CJ Felder Steffon Mitchel Jay Heath DeMarr Langfo Rich Kelly James Kamik Kamari Willam Justin Vander B Justin Vander B Andrew Kenny n Isseries Lead a Scoring Run Ghanges	rd s Baan UM 8 (1 <sup>st</sup> 17:49	F G G G G 9 3	Min 35:24 35:03 36:34 31:10 37:49 07:47 13:27 01:46 01:00 BC 6 (2 <sup>rd</sup> 5	FG 84 3.8 4.7 9.19 2.7 10.16 2.4 0.2 0.0 0.0 30.63 30.63	3P 8-A 2-4 3-4 5-9 1-4 7-12 0-0 0-2 0-0 0-0 0-0 18-35 Points Turnov Paint Secon	FT 8-A 2-2 1-3 2-2 1-2 0-1 0-0 0-0 0-0 0-0 0-0 0-0 0-0 0-0 0-0	Re on 1 2 1 0 1 2 3 0 0 0 10	24 24 24 24	nds tor 7 3 2 2 4 0 0 1 34 1 8 1 2 2 4 0 0 1 34	Fo pr 2 3 2 0 2 4 2 0 0 0 15	uls ro 2 4 1 2 1 0 0 0 0 0	TP 10 12 25 6 27 4 0 0 0 0 84	AS 224 340 100 16 To by F	TO 0 1 2 1 1 2 1 0 0 0 8 schn	st 3 1 2 2 0 0 0 0 0 0 0 0 0 0 0 0 0 0 0 0 0	Foul: 5 2 0 0 0 0 0 0 0 0 0 0 0 0 0	cks BA 0 0 1 0 0 1 0 0 0 0 2 5::N	+/* 29 21 19 21 22 ·9 3 3 1 22 22	1 <sup>st</sup> FG% 3PT% FT% 2 <sup>nd</sup> FG% 3PT% FT% GM FG% 3PT% FT%	15-32 9-17 5-8 15-31 9-18 1-2 30-63 18-35 6-10	48.9% 52.9% 62.5% 48.4% 50.0% 50% 47.6% 51.4% 60.0%
NO. 1 41 5 15 22 33 14 32 23 Tear Tota Bigg Best Lead	Name CJ Felder Steffon Mitchel Jay Heath DeMarr Langfo Rich Kelly James Karnk Kamari Willam Justin Vander E Andrew Kenny n Is est lead Scoring Run	rd s Baan UM 8 (1 <sup>st</sup> 17:49	F G G G G 9	Min 35:24 35:03 36:34 31:10 37:49 07:47 13:27 01:46 01:00 BC 6 (2 <sup>rd</sup> 5	FG 84 3.8 4.7 9.19 2.7 10.16 2.4 0.0 0.0 0.0 30.63	3P M-A 2-4 3-4 5-9 1-4 7-12 0-0 0-2 0-0 0-0 18-35 Points Turno Paint	FT 8-A 2-2 1-3 2-2 1-2 0-1 0-0 0-0 0-0 0-0 0-0 0-0 0-0 0-0 0-0	Re on 1 2 1 0 1 2 3 0 0 0 10	24 24 24 24	nds tor 7 3 2 2 4 0 0 1 34 1 8 1 2 2 4 0 0 1 34	Fo pr 2 3 2 0 2 4 2 0 0 2 4 2 0 0 15	uls ro 2 4 1 2 1 0 0 0 0 10 Per	TP 10 12 25 6 27 4 0 0 0 0 84	AS 2 2 4 3 4 0 1 0 0 16 16 16 16 15	TO 0 1 2 1 1 2 1 0 0 8 schn Perio	ST 3 1 2 2 0 0 0 0 0 0 0 0 0 0 0 0 0 0 0 0 0	Foul: 5 2 0 0 0 0 0 0 7 Foul: TOT	cks BA 0 0 1 0 0 1 0 0 0 0 2 5::N	+/* 29 21 19 21 22 ·9 3 3 1 22 22	1 <sup>st</sup> FG% 3PT% FT% 2 <sup>nd</sup> FG% 3PT% FT% GM FG% 3PT% FT%	15-32 9-17 5-8 15-31 9-18 1-2 30-63 18-35 6-10	48.9% 52.9% 62.5% 48.4% 50.0% 50% 47.6% 51.4% 60.0%

			_	_	-	C			ketbal				nal	_	-	-	-	_	_	_	Control 11	net alto Pio
									sville												Game Du	ration: 2:03
м	244					0			risco C 21 Mer				des .									
							-	2020-	21 Mer	n's De	skatz	al				~				a lateral	Test Test	Henderson
Louis	wille - 72		Be	cord: 9-	2 (4-1)													- 100		a, 2000 y 1	ase, rong	1101001000
				FG	3P	FT	Rel	bou	nds	For	als.	_				Blo	cks			Shooti	ng By Pe	riod
NO.	Name		Min	M-A	M-A	M-A	on	DR.	тот	Pf	10	TP	AS	то	ST	85	BA	<b>+/-</b>		FG%	10-28	35.7%
10	Samuel William	ison F	27:58	1-6	0-4	2-2	0	5	5	3	1	4	0	0	0	0	0	-11	1	3PT%	0-10	0.0%
14	Dre Davis	F	31:35	2-8	0-1	7-8	2	0	2	2	5	11	1	0	1	0	0	2		FT%	1-2	50%
24	Jae'Lyn Withers	s F	27:37	8-9	1-1	1-3	3	8	11	4	3	18	0	2	2	1	0	10	20	d FG%	17-32	53.1%
1	Carlik Jones	G	40:00	11-20	1-5	2.2	1	2	3	3	2	25	7	2	3	0	0	-6	-	3PT%	3-10	30.0%
13	David Johnson	G	34:27	2.6	1-4	0-0	0	5	5	2	1	5	3	2	1	0	0	-2		ET%	14-16	87.5%
12	JJ Traynor		07:06	1-2	0-0	0-0	0	0	0	0	0	2	0	0	0	0	0	-6	GI	M FG%	27-60	45.0%
20	Josh Nickelberr	y.	11:13	0-4	0-3	0-0	0	0	0	0	0	0	0	0	0	0	0	-12		3PT%	3-20	15.0%
11	Quinn Slazinski		18:33	2-5	0-2	3-3	1	2	3	1	1	7	0	0	0	0	1	-1		FT%	15-18	83.3%
23	Gabe Wiznitzer		01:31	0-0	0-0	0-0	0	0	0	0	0	0	0	0	0	0	0	-4	_	Dead	Ball Rebo	runds: 3.0
Tear	n						0	1	1			0		1								
Tota	lls			27-60	3-20	15-18	7	23	30	15	13	72	11	7	7	1	1	-6				
													Te	chn	ical	Foul	ls::N	ONE				
Miam	i - 78		Be	cord: 6-	6 (2-5)																	
				FG	3P	FT	Re	bou	inds	Fo	als	TP		то	ST	Blc	ocks			Shooti	ng By Pe	riod
NO.	Name		Min	M-A	M-A	M-A	oR	DR	тот	Pf	10	IP	AS	10	51	85	BA	+/-	1.8	FG%	15-34	44.1%
1	Anthony Walker	r F	18:22	1-6	0.3	0-0	0				1	2	1		0	0	1	-3		SPT%	2.10	20.0%
								0	0	2				2								
3	Nysier Brooks	C	28:36	3-6	0-0	2-4	0	6	0	2	3	8	1	2	0	0	0	-2		3PT% FT%	1-3	33.3%
3	Nysier Brooks Isaiah Wong	G	38:31	3-6 12-20	0-0					4		8 30	1		0				20			33.3% 58.0%
	Isaiah Wong Elijah Olaniyi	G	38:31 35:41	12-20 6-11	3-5 1-4	2-4 3-5 2-4	5	6	11	4	3 5 2	8 30 15	1 6 3	2	0	0 0 0	0	-2	2 <sup>n</sup>	FT%	1-3	
2	Isaiah Wong	G	38:31	12-20	3-5	2-4 3-5	5 3	6	11 7	4	3	8 30	1	2 0	0	0	0	-2 10	2 <sup>n</sup>	FT% d FG%	1-3 14-25	56.0%
2 4 5	Isaiah Wong Elijah Olaniyi	G	38:31 35:41	12-20 6-11	3-5 1-4	2-4 3-5 2-4	5 3 1	6 4 9	11 7 10	4 1 2	3 5 2	8 30 15	1 6 3	2 0 3	0 0 0	0 0 0	0	-2 10 -1	Ĩ	FT% d FG% 3PT%	1-3 14-25 6-10	56.0% 60.0%
2 4 5 33	Isaiah Wong Elijah Olaniyi Harlond Beverly	G	38:31 35:41 37:56	12-20 6-11 2-8	3-5 1-4 0-2	2-4 3-5 2-4 1-2	5 3 1 0	6 4 9 4	11 7 10 4	4 1 2 1	3 5 2 2	8 30 15 5	1 6 3 2	2 0 3 1	0 0 0 1	0 0 0 0 0	0 0 0 0	-2 10 -1 6	Ĩ	FT% d FG% 3PT% FT%	1-3 14-25 6-10 11-16	56.0% 60.0% 68.8%
2 4 5 33	Isaiah Wong Elijah Olaniyi Harlond Beverly Matt Cross Deng Gak	G	38:31 35:41 37:56 29:30	12-20 6-11 2-8 4-7	3-5 1-4 0-2 4-6	2-4 3-5 2-4 1-2 4-4	5 3 1 0 2	6 4 9 4 2	11 7 10 4 4	4 1 2 1 2	3 5 2 2 2	8 30 15 5 16	1 6 3 2 2	2 0 3 1 2	0 0 0 1 2	0 0 0 0 0	0 0 0 0 0 0	-2 10 -1 6 12	Ĩ	FT% 4 FG% 3PT% FT% 4 FG%	1-3 14-25 6-10 11-16 29-59	56.0% 60.0% 68.8% 49.2%
2 4 5 33 22	Isaiah Wong Elijah Olaniyi Harlond Beverly Matt Cross Deng Gak n	G	38:31 35:41 37:56 29:30	12-20 6-11 2-8 4-7	3-5 1-4 0-2 4-6 0-0	2-4 3-5 2-4 1-2 4-4 0-0	5 3 1 0 2 0	6 4 9 4 2	11 7 10 4 4 0	4 1 2 1 2 1	3 5 2 2 2	8 30 15 5 16 2	1 6 3 2 2	2 0 3 1 2 0	0 0 0 1 2	0 0 0 0 0	0 0 0 0 0 0	-2 10 -1 6 12	Ĩ	FT% 4 FG% 3PT% FT% 4 FG% 3PT% FT%	1-3 14-25 6-10 11-16 29-59 8-20 12-19	56.0% 60.0% 68.8% 49.2% 40.0%
2 4 5 33 22 Tear	Isaiah Wong Elijah Olaniyi Harlond Beverly Matt Cross Deng Gak n	G	38:31 35:41 37:56 29:30	12-20 6-11 2-8 4-7 1-1	3-5 1-4 0-2 4-6 0-0	2-4 3-5 2-4 1-2 4-4 0-0	5 3 1 0 2 0	6 4 9 4 2 0	11 7 10 4 4 0 2	4 1 2 1 2 1	3 5 2 2 2 0	8 30 15 5 16 2 0	1 6 3 2 2 0	2 0 3 1 2 0 2 12	0 0 1 2 0 3	0 0 0 0 1 1	0 0 0 0 0 0 0 0 0 1	-2 10 -1 6 12 8	Ĩ	FT% 4 FG% 3PT% FT% 4 FG% 3PT% FT%	1-3 14-25 6-10 11-16 29-59 8-20 12-19	56.0% 60.0% 68.8% 49.2% 40.0% 63.2%
2 4 5 33 22 Tear	Isaiah Wong Elijah Olaniyi Harlond Beverly Matt Cross Deng Gak n	G G Y G	38:31 35:41 37:56 29:30 11:24	12:20 6:11 2:8 4:7 1:1 29:59	3-5 1-4 0-2 4-6 0-0 8-20	2-4 3-5 2-4 1-2 4-4 0-0	5 3 1 0 2 0 1	6 4 9 4 2 0	11 7 10 4 4 0 2	4 1 2 1 2 1	3 5 2 2 2 0	8 30 15 5 16 2 0	1 6 3 2 2 0	2 0 3 1 2 0 2 12	0 0 1 2 0 3	0 0 0 0 1 1	0 0 0 0 0 0 0 0 0 1	-2 10 -1 6 12 8	Ĩ	FT% 4 FG% 3PT% FT% 4 FG% 3PT% FT%	1-3 14-25 6-10 11-16 29-59 8-20 12-19	56.0% 60.0% 68.8% 49.2% 40.0% 63.2%
2 4 5 33 22 Tear Tota	Isaiah Wong Elijah Olaniyi Harlond Beverly Matt Cross Deng Gak m Is	6 6 7 6 7 6	38:31 35:41 37:56 29:30 11:24 ML	12-20 6-11 2-8 4-7 1-1 29-59	3-5 1-4 0-2 4-6 0-0 8-20	2-4 3-5 2-4 1-2 4-4 0-0	5 3 1 0 2 0 1	6 4 9 4 2 0	11 7 10 4 4 0 2 38	4 1 2 1 2 1	3 5 2 2 2 0	8 30 15 5 16 2 0 78	1 6 3 2 2 0	2 0 3 1 2 0 2 12 schn	0 0 1 2 0 3	0 0 0 1 Foul	0 0 0 0 0 0	-2 10 -1 6 12 8	Ĩ	FT% 4 FG% 3PT% FT% 4 FG% 3PT% FT%	1-3 14-25 6-10 11-16 29-59 8-20 12-19	56.0% 60.0% 68.8% 49.2% 40.0% 63.2%
2 4 5 33 22 Tear Tota Bigg	Isaiah Wong Elijah Olaniyi Harlond Beverly Matt Cross Deng Gak n Is est lead 4	G G G (1 <sup>41</sup> 16:22)	38:31 35:41 37:56 29:30 11:24 ML	12-20 6-11 2-8 4-7 1-1 29-59 A 19:41)	3-5 1-4 0-2 4-6 0-0 8-20	2-4 3-5 2-4 1-2 4-4 0-0	5 3 1 0 2 0 1	6 4 9 4 2 0 1 26	11 7 10 4 0 2 38	4 1 2 1 2 1 13	3 5 2 2 2 0	8 30 15 5 16 2 0 78	1 6 3 2 2 0 15	2 0 3 1 2 0 2 12 echn	0 0 1 2 0 3	0 0 0 1 Foul	0 0 0 0 0 1 1 1 1 1 1 1 1 1 1	-2 10 -1 6 12 8	Ĩ	FT% 4 FG% 3PT% FT% 4 FG% 3PT% FT%	1-3 14-25 6-10 11-16 29-59 8-20 12-19	56.0% 60.0% 68.8% 49.2% 40.0% 63.2%
2 4 5 33 22 Tear Tota Bigg Bes	Isaiah Wong Elijah Olaniyi Hariond Beverly Matt Cross Deng Gak n ds est lead 4 t Scoring Run g	6 6 7 6 7 6	38:31 35:41 37:56 29:30 11:24 ML	12-20 6-11 2-8 4-7 1-1 29-59 A 19:41)	3-5 1-4 0-2 4-6 0-0 8-20	2-4 3-5 2-4 1-2 4-4 0-0 12-19 ts from	5 3 1 0 2 0 1	6 4 9 4 2 0 1 26	11 7 10 4 4 0 2 38 0 0 10 8 0 0 10 8 0 0 10 8 0 10 10 4 4 0 2 38	4 1 2 1 13 13	3 5 2 2 2 2 0	8 30 15 5 16 2 0 78	1 6 3 2 2 0 15 Te	2 0 3 1 2 0 2 12 schn at 2	0 0 1 2 0 3 ical	0 0 0 0 1 Foul 5 Corri	0 0 0 0 0 0 1 1 5::N	-2 10 -1 6 12 8	Ĩ	FT% 4 FG% 3PT% FT% 4 FG% 3PT% FT%	1-3 14-25 6-10 11-16 29-59 8-20 12-19	56.0% 60.0% 68.8% 49.2% 40.0% 63.2%
2 4 5 33 22 Tear Tota Bigg Besi	Isaiah Wong Elijah Olaniyi Harlond Beverly Matt Cross Deng Gak m dis sest lead 4 Scoring Run 6 i Changes	G G G (1 <sup>41</sup> 16:22)	38:31 35:41 37:56 29:30 11:24 ML 15 (2 <sup>nd</sup> 8(1 <sup>st</sup> 5	12-20 6-11 2-8 4-7 1-1 29-59 A 19:41)	3-5 1-4 0-2 4-6 0-0 8-20 8-20 Poin Turn Pain	2-4 3-5 2-4 1-2 4-4 0-0 12-19 ts from	5 3 1 0 2 0 1 12	6 4 9 4 2 0 1 26 1 1 30 1 1 30 30 30 30 30 30 30 30 30 30 30 30 30	11 7 10 4 4 0 2 38 38 00 8 6 6 5	4 1 2 1 2 1 1 3 1 3 1 3 2 9	3 5 2 2 2 2 0	8 30 15 5 16 2 0 78	1 6 3 2 2 0 15 Te	2 0 3 1 2 0 2 12 schn at 2	0 0 1 2 0 3 ical	0 0 0 1 Foul	0 0 0 0 0 0 1 1 5::N	-2 10 -1 6 12 8	Ĩ	FT% 4 FG% 3PT% FT% 4 FG% 3PT% FT%	1-3 14-25 6-10 11-16 29-59 8-20 12-19	56.0% 60.0% 68.8% 49.2% 40.0% 63.2%
2 4 5 33 22 Tear Tota Bigg Best	Isaiah Wong Elijah Olaniyi Hariond Beverly Matt Cross Deng Gak n ds est lead 4 t Scoring Run g	LOU (1 <sup>st</sup> 16:22) (1 <sup>st</sup> 16:22)	38:31 35:41 37:56 29:30 11:24 ML 15 (2 <sup>nd</sup> 8(1 <sup>st</sup> 5	12-20 6-11 2-8 4-7 1-1 29-59 A 19:41) i29)	3-5 1-4 0-2 4-6 0-0 8-20 8-20 Poin Turn Pain Seco	2-4 3-5 2-4 1-2 4-4 0-0 12-19 ts from	5 3 1 0 2 0 1 12	6 4 9 4 2 0 1 26 1 1 30 1 1 30 30 30 30 30 30 30 30 30 30 30 30 30	11 7 10 4 4 0 2 38 38 5 5 4	4 1 2 1 2 1 13 13	3 5 2 2 2 0 15	8 30 15 5 16 2 0 78	1 6 3 2 2 0 15 Te	2 0 3 1 2 0 2 12 echn Peri t 2	0 0 1 2 0 3 ical	0 0 0 0 1 Foul TC	0 0 0 0 0 0 1 1 1 5 ::N	-2 10 -1 6 12 8	Ĩ	FT% 4 FG% 3PT% FT% 4 FG% 3PT% FT%	1-3 14-25 6-10 11-16 29-59 8-20 12-19	56.0% 60.0% 68.8% 49.2% 40.0% 63.2%

## **BOX SCORES**

								d Bask					Snal -							Game In	anation: 20
								Miarr												Galle Dr	200001223
N	244						61/	19/21 0													
								20020-0	21 Me	ITS R	soxed	2.84				otti	cials:	Ted Va	ientine, Jethrey A	nderson J	eb Hartner
Man	ni - 57		Re	cord: 6	7 (2-6)																
				FG	3P	FT	Re	boun	ds	Fou		TP	AS	то	ST	Blo	cks	+/-	Shooti	ng By Pe	eriod
NO	Name		Min	M-A	M-A	M-A	OR	DR 1	гот	PF	FD		AD	10	51	85	BA	+/*	1 <sup>st</sup> FG%	9-26	34.6%
1	Anthony Walk			5.9	0-1	3-4	1	4	5	1	3	13	0	0	1	1	0	-7	3PT%	0-11	0.0%
3	Nysier Brooks	a C	26.33	3-6	0-0	0-0	5	1	6	1	0	6	0	2	0	0	2	-18	FT%	4-6	66.7%
2	Isaiah Wong	G	31:56	5-16	3-12	3-5	0	4	4	2	4	16	0	1	0	0	0	-16	2nd FG%	13-30	43.3%
4	Elijah Olaniyi	G	28.52	2.5	0.3	0-0	1		5	3	0	4	1	2	0	1	0	-25	3PT%	4-14	28.6%
5	Harlond Beve		16:46	1-5	0.2	1.2	1		3	0	1	3	3	6	2	0	2	-9	FT%	5-7	71.4%
13	Earl Timberlal	(e	22.45	2.5	0-0	0-0	0	1	1	2	1	4	1	4	2	0	1	-23	GM FG%	22-56	39.3%
23	Kameron McC	Busty	20:18	3-6	1-4	2.2	0	0	0	0	2	9	1	1	0	0	0	-19	3PT%	4-25	16.0%
22	Deng Gak		08:54	0-0	0-0	0-0	0	3	3	1	1	0	1	1	0	1	0	-6	FT%	9-13	69.2%
33	Matt Cross		18:41	0-3	0.3	0-0	0	1	1	2	0	0	2	0	1	2	0	-8	Dead	Dall Date	super 1.0
15	Willie Herento	n	02.22	1-1	0-0	0-0	0	1	1	0	0	2	0	0	0	0	0	1			
Tea	m						2	2	4		_	0		0			-	-			
Tot	als			22-56	4-25	9-13	10	23	33	12	12	57	9	17	6	5	5	-26			
					1.000							-		oobr			levih.	IONE			
e	cuse - 83			cord: 8											iii caa			One			
T				FG	3P	ET	D.	shou	nde	Ee	elu	r	T_	T_	T	PL	nks	$\mathbf{T}$	Shooti	na By Pr	eriod
	Name											TP	AS	TO	ST	00	DA	+/-			
			Min		M-A	M-A		DR .		PF	FD										
1		ier F	Min 34:12	M-A 8,10	M-A 0-1	2.2	2	6	TOT	PF					1	1	0		1 <sup>41</sup> FG%	14-28	50.0%
1	Quincy Guerr		34:12		0-1	2.2	2	6	8	0	3	18	1	0	1			17			
			34:12 27:07	8-10						0 4		18 0		0	1	1	0	17 16	3PTN PTN	5-12	41.7% 75%
1 21	Quincy Guerr Marek Doleza	ij F G	34:12 27:07 15:43	8-10 0-1	0-1	2-2	22	6 2	8 4	0	3	18	1 3	0	1	1	0	17	3PT%	5-12 3-4 18-33	41.7% 75% 54.5%
1 21 0	Quincy Guerr Marek Doleza Alan Griffin	ij F G 1111 G	34:12 27:07 15:43	8-10 0-1 2-8	0-1 0-0 1-5	2-2 0-0 0-0	2 2 0	6 2 3	8 4 3	0 4 0	3 1 1	18 0 5	1 3 0	0 0 1	1 1 1	1 1 1	0 1 1	17 16 9	3PT% FT% 2 <sup>nd</sup> FG%	5-12 3-4	41.7% 75% 54.5% 38.5%
1 21 0 11	Quincy Guerr Marek Doleza Alan Grittin Joseph Girard	ij F G 1111 G im G	34:12 27:07 15:43 38:38 34:38	8-10 0-1 2-8 8-15	0-1 0-0 1-5 5-9	2-2 0-0 0-0 2-2	2 2 0 0 0	6 2 3 2 1	8 4 3 2 1	0402	3 1 1 3 1	18 0 5 23 23	1 3 0 4 3	0 0 1 2 1	1 1 1 1 0	1 1 1 0	0 1 1 1 1	17 16 9 30 21	3PT% PT% 2 <sup>nd</sup> FG% 3PT% PT%	5-12 3-4 18-33 5-13 6-7	41.7% 75% 54.5% 38.5% 85.7%
1 21 0 11 35	Quincy Guerr Marek Doleza Alan Griffin Joseph Giraro Buddy Boehei	ij F G 1 III G in G 1s	34:12 27:07 15:43 38:38	8-10 0-1 2-8 8-15 9-16	0-1 0-0 1-5 5-9 4-8	2-2 0-0 0-0 2-2 1-1	2 2 0 0	6 2 3 2	8432	04022	3 1 1 3	18 0 5 23	1 3 0 4	0 0 1 2	1 1 1 1	1 1 1 0	0 1 1 1 0	17 16 9 30	3PT% FT% 2 <sup>nd</sup> FG% 3PT%	5-12 3-4 18-33 5-13	41.7% 75% 54.5% 38.5%
1 21 0 11 35 14 3	Quincy Guerr Marek Doleza Alan Griffin Joseph Girard Buddy Boehei Jesse Edward Kadary Richn	ij F G i III G im G ts hond	34:12 27:07 15:43 38:38 34:38 22:37 20:37	8-10 0-1 2-8 8-15 9-16 2-4	0-1 0-0 1-5 5-9 4-8 0-0 0-1	2-2 0-0 0-0 2-2 1-1 3-4	2 2 0 0 0 1	6 2 3 2 1 6	8 4 3 2 1 6 2	0402240	3 1 3 1 2 1	18 0 5 23 23 7 7	1 3 4 3 0 8	0 1 2 1 2 2	1 1 1 1 2 5	1 1 1 0 1 1	0 1 1 1 1 0 1 1 1 1 1 1 1 1 1 1 1 1 1 1	17 16 9 30 21 21 29	3PTN PTN 2nd FGN 3PTN FTN GM FGN 3PTN	5-12 3-4 18-33 5-13 6-7 32-61 10-25	41.7% 75% 54.5% 38.5% 85.7% 52.5% 40.0%
1 21 0 11 35 14	Quincy Guerr Marek Doleza Alan Griffin Joseph Giraro Buddy Boehe Jesse Edward	ij F G i III G im G ts hond	34:12 27:07 15:43 38:38 34:38 22:37	8-10 0-1 2-8 8-15 9-16 2-4 3-6	0-1 0-0 1-5 5-9 4-8 0-0	2-2 0-0 2-2 1-1 3-4 1-2	2 2 0 0 0 0 0	6 2 3 2 1 6	8 4 3 2 1 6	040224	3 1 1 3 1 2	18 0 5 23 23 7	1 3 0 4 3 0	0 1 2 1 2 2 0	1 1 1 1 2	1 1 0 0	0 1 1 1 1 1 0 1	17 16 9 30 21 21	3PTN PTN 2 <sup>nd</sup> FGN 3PTN FTN GM FGN 3PTN FTN	5-12 3-4 18-33 5-13 6-7 32-61 10-25 9-11	41.7% 75% 54.5% 38.5% 85.7% 52.5%
1 21 0 11 35 14 3 20	Quincy Guerr Marek Doleze Alan Griffin Joseph Girard Buddy Boehei Jesse Edward Kadary Richm Robert Brasw	ij F G i III G im G ts hond	34:12 27:07 15:43 38:38 34:38 22:37 20:37 01:00	8-10 0-1 2-8 8-15 9-16 2-4 3-6 0-1	0-1 0-0 1-5 5-9 4-8 0-0 0-1 0-1	2-2 0-0 2-2 1-1 3-4 1-2 0-0	2 2 0 0 0 0 1	6 2 3 2 1 6 1	8 4 3 2 1 6 2 1	04022400	3 1 1 3 1 2 1 0	18 0 5 23 23 7 7 0	1 3 4 3 0 8 0	0 1 2 1 2 2	1 1 1 0 2 5 0	1 1 0 1 1 1 0	0 1 1 1 1 0 1 1 0 1 0 1 1 0 1 1 0 0 1 1 0 0 0 0 0 0 0 0 0 0 0 0 0 0 0 0 0 0 0 0	17 16 9 30 21 21 29 3	3PTN PTN 2 <sup>nd</sup> FGN 3PTN FTN GM FGN 3PTN FTN	5-12 3-4 18-33 5-13 6-7 32-61 10-25 9-11	41.7% 75% 54.5% 38.5% 85.7% 52.5% 40.0% 81.8%
1 21 0 11 35 14 3 20 12	Quincy Guerr Marek Doleza Alan Griffin Joseph Giraro Buddy Boehe Jesse Edward Kadary Richn Robert Brasw Chaz Owens	ej F G dilli G im G ts hand ell	34:12 27:07 15:43 38:38 34:38 22:37 20:37 01:00 01:22	8-10 0-1 2-8 8-15 9-16 2-4 3-6 0-1 0-0	0-1 0-0 1-5 5-9 4-8 0-0 0-1 0-1 0-1 0-0	2-2 0-0 2-2 1-1 3-4 1-2 0-0 0-0	2 2 0 0 0 0 1 0 0	6 2 3 2 1 6 1 1 0	8 4 3 2 1 6 2 1 0	040224000	3 1 1 3 1 2 1 0 0	18 0 5 23 23 7 7 0 0	1 3 4 3 0 8 0 0	0 1 2 1 2 2 0 0	1 1 1 2 5 0	1 1 0 1 1 1 0 1	0 1 1 1 1 0 1 1 0 0 0 0	17 16 9 30 21 21 29 3 4	3PTN PTN 2 <sup>nd</sup> FGN 3PTN FTN GM FGN 3PTN FTN	5-12 3-4 18-33 5-13 6-7 32-61 10-25 9-11	41.7% 75% 54.5% 38.5% 85.7% 52.5% 40.0% 81.8%
1 21 0 11 35 14 3 20 12 13	Quincy Guerr Marek Doleza Alan Griffin Joseph Girard Buddy Boehe Jesse Edward Kadary Richn Robart Brasw Chaz Owens Chris Lavalle Shane Feldm	ij F G d III G im G ta ta ta ta an	34:12 27:07 15:43 38:38 34:38 22:37 20:37 01:00 01:22 01:22	8-10 0-1 2-8 8-15 9-16 2-4 3-6 0-1 0-0 0-0	0-1 0-0 1-5 5-9 4-8 0-0 0-1 0-1 0-1 0-0 0-0	2.2 0.0 2.2 1.1 3.4 1.2 0.0 0.0 0.0	2 2 0 0 0 0 1 0 0 0 0 0 0 0 0 0 0 0 0 0	6 2 3 2 1 6 1 1 0 0	8 4 3 2 1 6 2 1 0 0	0402240000	3 1 3 1 2 1 0 0 0	18 0 5 23 7 7 0 0	1 3 0 4 3 0 8 0 0 0	0 0 1 2 1 2 2 0 0 0	1 1 1 2 5 0 0	1 1 0 1 1 0 1 1 0 0	0 1 1 1 1 0 1 1 0 0 0 0 0	17 16 9 30 21 21 29 3 4 4	3PTN PTN 2 <sup>nd</sup> FGN 3PTN FTN GM FGN 3PTN FTN	5-12 3-4 18-33 5-13 6-7 32-61 10-25 9-11	41.7% 75% 54.5% 38.5% 85.7% 52.5% 40.0% 81.8%
1 21 0 11 35 14 3 20 12 13 25	Quincy Guerr Marek Dolezs Alan Griffin Joseph Giranz Buddy Boehei Jesse Edware Kadary Richm Robert Brasw Chris Lavalle Shane Feldm. Nick Giancola	ij F G d III G im G ta ta ta ta an	34:12 27:07 15:43 38:38 34:38 22:37 20:37 01:00 01:22 01:22 01:22	8-10 0-1 2-8 8-15 9-16 2-4 3-6 0-1 0-0 0-0 0-0 0-0	0-1 0-0 1-5 5-9 4-8 0-0 0-1 0-1 0-1 0-0 0-0 0-0	2.2 0.0 2.2 1.1 3.4 1.2 0.0 0.0 0.0 0.0	2 2 0 0 0 1 0 0 0 0 0 0 0 0 0 0 0 0 0 0	6 2 3 2 1 6 1 1 0 0	8 4 3 2 1 6 2 1 0 0 0	04022400000	3 1 1 3 1 2 1 0 0 0 0	18 0 5 23 23 7 7 0 0 0 0	1 3 0 4 3 0 8 0 0 0 0	0 0 1 2 1 2 2 0 0 0 0	1 1 1 2 5 0 0 0	1 1 1 0 1 1 0 0 0 0 0	0 1 1 1 1 0 1 1 0 0 0 0 0 0	17 16 9 30 21 21 29 3 .4 4 .4 4	3PTN PTN 2 <sup>nd</sup> FGN 3PTN FTN GM FGN 3PTN FTN	5-12 3-4 18-33 5-13 6-7 32-61 10-25 9-11	41.7% 75% 54.5% 38.5% 85.7% 52.5% 40.0% 81.8%
1 21 0 11 35 14 3 20 12 13 25 32 Tea	Quincy Guerr Marek Doleza Alan Griffin Joseph Girarc Buddy Boehe Jesse Edware Kadary Richm Robert Brasw Chaz Owens Chris Lavalle Shane Feldm Nick Giancola m	ij F G d III G im G ta ta ta ta an	34:12 27:07 15:43 38:38 34:38 22:37 20:37 01:00 01:22 01:22 01:22	8-10 0-1 2-8 8-15 9-16 2-4 3-6 0-1 0-0 0-0 0-0 0-0	0-1 0-0 1-5 5-9 4-8 0-0 0-1 0-1 0-1 0-0 0-0 0-0 0-0 0-0	2-2 0-0 2-2 1-1 3-4 1-2 0-0 0-0 0-0 0-0 0-0 0-0	2 2 0 0 0 0 1 0 0 0 0 0 0 0 0 0 0 0 0 0	6 2 3 2 1 6 1 1 0 0 1 4	8 4 3 2 1 6 2 1 0 0 1	040224000000	3 1 3 1 2 1 0 0 0 0 0 0	18 0 5 23 23 7 7 0 0 0 0 0 0 0	1 3 0 4 3 0 8 0 0 0 0 0 0	0 0 1 2 1 2 2 0 0 0 0 0 0 0	1 1 1 2 5 0 0 0	1 1 1 0 0 1 1 0 0 0 0 0 0	0 1 1 1 1 0 1 1 0 0 0 0 0 0 0 0 0 0 0 0	17 16 9 30 21 21 29 3 4 4 4 4	3PTN PTN 2 <sup>nd</sup> FGN 3PTN FTN GM FGN 3PTN FTN	5-12 3-4 18-33 5-13 6-7 32-61 10-25 9-11	41.7% 75% 54.5% 38.5% 85.7% 52.5% 40.0% 81.8%
1 21 0 11 35 14 3 20 12 13 25 32	Quincy Guerr Marek Doleza Alan Griffin Joseph Girarc Buddy Boehe Jesse Edware Kadary Richm Robert Brasw Chaz Owens Chris Lavalle Shane Feldm Nick Giancola m	ij F G d III G im G ta ta ta ta an	34:12 27:07 15:43 38:38 34:38 22:37 20:37 01:00 01:22 01:22 01:22	8-10 0-1 2-8 8-15 9-16 2-4 3-6 0-1 0-0 0-0 0-0 0-0 0-0	0-1 0-0 1-5 5-9 4-8 0-0 0-1 0-1 0-1 0-0 0-0 0-0	2-2 0-0 2-2 1-1 3-4 1-2 0-0 0-0 0-0 0-0 0-0 0-0	2 2 0 0 0 0 0 0 0 0 0 0 0 0 0 0 0 2	6 2 3 2 1 6 1 1 0 0 1	8 4 3 2 1 6 2 1 0 0 0 1 6	040224000000	3 1 1 3 1 2 1 0 0 0 0	18 0 5 23 23 7 7 0 0 0 0 0	1 3 0 4 3 0 8 0 0 0 0 0 0 19	0 0 1 2 1 2 2 0 0 0 0 0 8	1 1 1 2 5 0 0 0 0 0 1 1	1 1 1 0 0 1 1 0 0 0 0 0 0 0	0 1 1 1 1 0 1 1 0 0 0 0 0 5	17 16 9 30 21 21 29 3 4 4 4 4 26	3PTN PTN 2 <sup>nd</sup> FGN 3PTN FTN GM FGN 3PTN FTN	5-12 3-4 18-33 5-13 6-7 32-61 10-25 9-11	41.7% 75% 54.5% 38.5% 85.7% 52.5% 40.0% 81.8%
1 21 0 11 35 14 3 20 12 13 25 32 Tea	Quincy Guerr Marek Doleza Alan Griffin Joseph Girarc Buddy Boehe Jesse Edware Kadary Richm Robert Brasw Chaz Owens Chris Lavalle Shane Feldm Nick Giancola m	ij F G fill G fin G fa fa fa ell i	34:12 27:07 15:43 38:38 34:38 22:37 01:00 01:22 01:22 01:22 01:22	8-10 0-1 2-8 8-15 9-16 2-4 3-6 0-1 0-0 0-0 0-0 0-0 32-61	0-1 0-0 1-5 5-9 4-8 0-0 0-1 0-1 0-1 0-0 0-0 0-0 0-0 0-0	2-2 0-0 2-2 1-1 3-4 1-2 0-0 0-0 0-0 0-0 0-0 0-0	2 2 0 0 0 0 0 0 0 0 0 0 0 0 0 0 0 2	6 2 3 2 1 6 1 1 0 0 1 4	8 4 3 2 1 6 2 1 0 0 0 1 6	040224000000	3 1 3 1 2 1 0 0 0 0 0 0	18 0 5 23 23 7 7 0 0 0 0 0 0 0	1 3 0 4 3 0 8 0 0 0 0 0 0 19	0 0 1 2 1 2 2 0 0 0 0 0 8	1 1 1 2 5 0 0 0 0 0 1 1	1 1 1 0 0 1 1 0 0 0 0 0 0 0	0 1 1 1 1 0 1 1 0 0 0 0 0 5	17 16 9 30 21 21 29 3 4 4 4 4	3PTN PTN 2 <sup>nd</sup> FGN 3PTN FTN GM FGN 3PTN FTN	5-12 3-4 18-33 5-13 6-7 32-61 10-25 9-11	41.7% 75% 54.5% 38.5% 85.7% 52.5% 40.0% 81.8%
1 21 0 11 35 14 3 20 12 13 25 32 Tea Tota	Quincy Guarr Marek Delazz Alan Griffin Joseph Girarr Buddy Bohei Jesse Edwart Robert Brasw Chaz Owens Chris Lavalle Shane Feldm. Nick Giancola m	ij F G JIII G im G ta ta ta an L MIA	34:12 27:07 15:43 38:38 34:38 22:37 01:00 01:22 01:22 01:22 01:22 01:22	8-10 0-1 2-8 8-15 9-16 2-4 3-6 0-1 0-0 0-0 0-0 0-0 0-0 0-0 32-61	0-1 0-0 1-5 5-9 4-8 0-0 0-1 0-1 0-0 0-0 0-0 0-0 10-25 Point	2.2 0.0 0.0 2.2 1.1 3.4 1.2 0.0 0.0 0.0 0.0 0.0 0.0 0.0 0.0 0.0	2 2 0 0 0 0 1 0 0 0 0 0 0 2 7	6 2 3 2 1 6 1 1 0 0 0 1 4 27	8 4 3 2 1 6 2 1 0 0 0 1 6 34	0 4 0 2 2 4 0 0 0 0 0 0 0 0 12	3 1 3 1 2 1 0 0 0 0 0 0 12	18 0 5 23 23 7 7 0 0 0 0 0 0 83	1 3 0 4 3 0 8 0 0 0 0 0 0 0 0 0 0 19 T	0 0 1 2 1 2 2 0 0 0 0 0 8	1 1 1 1 1 2 5 0 0 0 0 0 0 0 0 0 0 0 0 0 0 0 0 0 0	1 1 1 0 0 1 1 0 0 0 0 0 0 0 5 Fou	0 1 1 1 1 0 1 1 1 0 0 0 0 0 0 0 0 0 0	17 16 9 30 21 21 29 3 4 4 4 4 26	3PTN PTN 2 <sup>nd</sup> FGN 3PTN FTN GM FGN 3PTN FTN	5-12 3-4 18-33 5-13 6-7 32-61 10-25 9-11	41.7% 75% 54.5% 38.5% 85.7% 52.5% 40.0% 81.8%
1 21 0 111 35 14 3 20 12 13 25 32 Tea Tota Big	Quincy Guarn Marek Dolezz Alan Griffin Joseph Girard Buddy Bohel Jesse Edware Kadary Richin Robert Brasw Chaz Owens Chris Lavalle Shane Feldm. Nick Giancola m als	ij F G JIII G im G ta ta eil an J MIA 9 (1 <sup>#1</sup> 13:37) 1	34:12 27:07 15:43 38:38 34:38 22:37 01:00 01:22 01:22 01:22 01:22 01:22 01:22 01:22	8-10 0-1 2-8 8-15 9-16 2-4 3-6 0-1 0-0 0-0 0-0 0-0 0-0 32-61 1.25)	0-1 0-0 1-5 5-9 4-8 0-0 0-1 0-1 0-0 0-0 0-0 0-0 10-25	2.2 0.0 0.0 2.2 1.1 3.4 1.2 0.0 0.0 0.0 0.0 0.0 0.0 0.0 0.0 0.0	2 2 0 0 0 0 1 0 0 0 0 0 0 2 7	6 2 3 2 1 6 1 1 0 0 0 1 1 4 27 <b>M</b> <i>I</i> 2 7 7 3	8 4 3 2 1 6 2 1 0 0 0 1 6 34	0 4 0 2 2 4 0 0 0 0 0 0 0 0 0 12 12	3 1 3 1 2 1 0 0 0 0 0 0 12	18 0 5 23 23 7 7 0 0 0 0 0 0 83	1 3 0 4 3 0 8 0 0 0 0 0 0 0 0 0 0 19 T	0 0 1 2 2 0 0 0 0 0 0 0 0 0 0 0 0 0 0 0	1 1 1 1 1 2 5 0 0 0 0 0 0 0 0 0 0 0 0 0 0 0 0 0 0	1 1 1 0 0 1 1 0 0 0 0 0 0 0 5 Fou	0 1 1 1 1 0 0 0 0 0 0 0 0 0 0 0 0 0 0 0	17 16 9 30 21 21 29 3 4 4 4 4 26	3PTN PTN 2 <sup>nd</sup> FGN 3PTN FTN GM FGN 3PTN FTN	5-12 3-4 18-33 5-13 6-7 32-61 10-25 9-11	41.7% 75% 54.5% 38.5% 85.7% 52.5% 40.0% 81.8%
1 21 0 11 355 14 3 20 12 13 25 32 Tea Tota Big Bes	Quincy Guerr Marek Dolezz Alan Griftn Joseph Giram Buddy Boehe Jesse Edward Robert Brasw Chas Levalle Chris Lavalle Shane Feldm Nick Giancola m als gest lead t Scoring Run	ij F G JIII G im G is an an J MIA 9 (1 <sup>st</sup> 13:37) 1	34:12 27:07 15:43 38:38 34:38 22:37 01:00 01:22 01:22 01:22 01:22 01:22	8-10 0-1 2-8 8-15 9-16 2-4 3-6 0-1 0-0 0-0 0-0 0-0 0-0 32-61 1.25)	0-1 0-0 1-5 5-9 4-8 0-0 0-1 0-1 0-0 0-0 0-0 0-0 0-0 10-25 Point Turno Paint	2-2 0-0 0-0 2-2 1-1 3-4 1-2 0-0 0-0 0-0 0-0 0-0 0-0 0-0 5 9-11 5	2 2 0 0 0 0 0 0 0 0 0 0 0 0 2 7	6 2 3 2 1 6 1 1 0 0 0 1 1 4 27 <b>M</b>	8 4 3 2 1 6 2 1 0 0 0 1 6 34	0 4 0 2 2 4 0 0 0 0 0 0 0 0 0 0 0 0 12 12 12 12 12 12 12 12 12 12 12 12 12	3 1 3 1 2 1 0 0 0 0 0 0 12	18 0 5 23 7 7 0 0 0 0 0 0 0 83	1 3 0 4 3 0 8 0 0 0 0 0 0 0 0 0 0 0 0 0 0 0 0 0	0 0 1 2 2 2 0 0 0 0 0 0 0 0 0 0 0 0 0 0	1 1 1 1 2 5 0 0 0 0 0 0 0 0 0 0 0 0 0 0 0 0 0 0	1 1 1 0 0 1 1 0 0 0 0 0 0 0 0 0 0 0 0 0	0 1 1 1 1 0 1 1 0 0 0 0 0 0 0 5 1 8 ::N	17 16 9 30 21 21 29 3 4 4 4 4 26	3PTN PTN 2 <sup>nd</sup> FGN 3PTN FTN GM FGN 3PTN FTN	5-12 3-4 18-33 5-13 6-7 32-61 10-25 9-11	41.7% 75% 54.5% 38.5% 85.7% 52.5% 40.0% 81.8%
1 21 0 11 35 14 3 20 12 13 25 32 Tea Tota Big Bes	Quincy Guerr Marek Doleze Alan Griffin Joseph Giram Buddy Boshe Jesse Edwam Robert Brasw Chais Lavalle Shane Feldmin Nick Giancols m Jasest lead I Scoring Run d Changes	iii         F           dilli         G           im         G           fili         G           in         G           an         G           7(1 <sup>st</sup> 13:37)         G           7(1 <sup>st</sup> 13:37)         1	34:12 27:07 15:43 38:38 34:38 22:37 01:00 01:22 01:22 01:22 01:22 01:22 01:22 01:22 01:22 01:22	8-10 0-1 2-8 8-15 9-16 2-4 3-6 0-1 0-0 0-0 0-0 0-0 0-0 32-61 1.25)	0-1 0-0 1-5 5-9 4-8 0-0 0-1 0-1 0-0 0-0 0-0 0-0 0-0 0-0 10-29 Point Turno Paint Secon	2.2 0.0 0.0 2.2 1.1 3.4 1.2 0.0 0.0 0.0 0.0 0.0 0.0 0.0 0.0 0.0 0	2 2 0 0 0 0 0 0 0 0 0 0 0 0 0 2 7	6 2 3 2 1 6 1 1 0 0 0 1 1 4 27 27 <b>MI</b> / 3 28 8 6	8 4 3 2 1 6 2 1 0 0 0 1 6 34	0 4 0 2 2 2 4 0 0 0 0 0 0 0 0 0 0 0 12 2 2 2 2 4 0 0 0 0 0 0 0 0 0 0 0 0 0 0	3 1 3 1 2 1 0 0 0 0 0 0 12	18 0 5 23 23 7 7 0 0 0 0 0 0 83	1 3 0 4 3 0 8 0 0 0 0 0 0 0 0 0 0 0 19 T	0 0 1 2 2 2 0 0 0 0 0 0 0 0 0 0 0 0 0 0	1 1 1 1 1 2 5 0 0 0 0 0 0 0 0 0 0 0 0 0 0 0 0 0 0	1 1 1 0 0 1 1 1 0 0 0 0 0 0 0 0 5 Fou	0 1 1 1 1 0 1 1 0 0 0 0 0 0 0 5 1 8 ::N	17 16 9 30 21 21 29 3 4 4 4 4 26	3PTN PTN 2 <sup>nd</sup> FGN 3PTN FTN GM FGN 3PTN FTN	5-12 3-4 18-33 5-13 6-7 32-61 10-25 9-11	41.7% 75% 54.5% 38.5% 85.7% 52.5% 40.0% 81.8%
1 21 0 11 35 14 3 20 12 13 25 32 7 6 8 10 10 10 10 10 10 10 10 10 10 10 10 10	Quincy Guerr Marek Dolezz Alan Griftn Joseph Giram Buddy Boehe Jesse Edward Robert Brasw Chas Levalle Chris Lavalle Shane Feldm Nick Giancola m als gest lead t Scoring Run	ij F G dill G im G is ond ell 9 (1 <sup>st</sup> 13:37) 1 7(1 <sup>st</sup> 13:37) 1	34:12 27:07 15:43 38:38 34:38 22:37 20:37 01:00 01:22 01:22 01:22 01:22 01:22 01:22 01:22 01:22 01:22	8-10 0-1 2-8 8-15 9-16 2-4 3-6 0-1 0-0 0-0 0-0 0-0 0-0 0-0 32-61 1.25) 7.24)	0-1 0-0 1-5 5-9 4-8 0-0 0-1 0-1 0-0 0-0 0-0 0-0 0-0 0-0 10-29 Point Turno Paint Secon	2.2 0.0 0.0 2.2 1.1 3.4 1.2 0.0 0.0 0.0 0.0 0.0 0.0 0.0 0.0 0.0 0	2 2 0 0 0 0 0 0 0 0 0 0 0 0 0 2 7	6 2 3 2 1 6 1 1 0 0 0 1 1 4 27 <b>M</b>	8 4 3 2 1 6 2 1 0 0 0 1 6 34	0 4 0 2 2 4 0 0 0 0 0 0 0 0 0 0 0 0 12 12 12 12 12 12 12 12 12 12 12 12 12	3 1 1 2 1 0 0 0 0 0 0 0 12	18 0 5 23 7 7 0 0 0 0 0 0 0 83	1 3 0 4 3 0 8 0 0 0 0 0 0 0 0 0 0 0 0 0 0 0 0 0	0 0 1 2 2 2 0 0 0 0 0 0 0 0 0 0 0 0 0 0	1 1 1 1 2 5 0 0 0 0 0 0 0 0 0 0 0 0 0 0 0 0 0 0	1 1 1 0 0 1 1 0 0 0 0 0 0 0 0 0 0 0 0 0	0 1 1 1 1 0 1 1 0 0 0 0 0 0 0 5 1 8 :: 1 7	17 16 9 30 21 21 29 3 4 4 4 4 26	3PTN PTN 2 <sup>nd</sup> FGN 3PTN FTN GM FGN 3PTN FTN	5-12 3-4 18-33 5-13 6-7 32-61 10-25 9-11	41.7% 75% 54.5% 38.5% 85.7% 52.5% 40.0% 81.8%

					No	tre I	Dam	e at l	Miam	i i						Game D	aration: 1:42	
NCAA									oral Ga	bles								NC44
						020-2	1 Meri	t Bask	ottal				Officiale	Jamia I	uckie. Clarence	Annahore	Pat Driecoll	
Notre Dame - 73	Be	ecord: 5-	8 (2-5)										Unit and		acte, carence	A	, ra bietos	Miami - 59
	1	FG	3P	FT	Re	bour	nds	Foul	S TP		то		Blocks		Shoot	ing By P	eriod	NO. Name
NO. Name	Min	M-A	M-A	M-A	OR	DR	TOT	PF F	TP	AS	то	ST	DS 0/	+/-	1 <sup>st</sup> FG%	11-26	42.3%	1 Antho
12 Tony Sanders Jr.	F 04:03	0-1	0.0	0-0	1	0	1	0 0	0 0	0	0	0	0 1	-3	3PT%	5-11	45.5%	3 Nysia
25 Matt Zona	F 04:03	0.3	0.0	0-0	0	2	2	0 0	0 0	0	0	0	0 0	-3	ET%	3-6	50%	2 Isaia
5 Cormac Ryan	3 22:40	1-3	1-3	2.2	0	0	0	1 2	2 5	2	0	2	0 0	-2	2 <sup>nd</sup> FG%	17-26	65.4%	5 Haric
13 Nikola Djogo	3 16:46	2.3	1.2	0-0	0	1	1	1 1	5	0	1	1	0 0	0	3PT%	5-7	71.4%	23 Kam
31 Elijah Morgan	3 04:03	0-1	0-1	0-0	0	0	0	0 0	0	0	0	0	0 0	-3	ET%	4.5	80%	22 Deng 15 Willie
3 Prentiss Hubb	35:57	7-12	5.7	0-1	1	2	3	1 5	19	9	7	1	0 1	17	GM FG%	28-52	53.8%	10 Filipp
11 Juwan Durham	25:38	6-10	0.0	46	3	2	5	2 3	16	2	0	1	1 1	8	3PT%	10-18	55.6%	Team
14 Nate Laszewski	32:40	7-10	1.2	1.2	0	10	10	0 1	16	1	2	1	1 0	21	FT%	7-11	63.6%	Totals
23 Dane Goodwin	27:33	3-4	1-1	0-0	1	5	6	2 1	7	2	1	0	0 0	12	Dead	Ball Reb	ounds: 2.0	
2 Trey Wertz	26:37	2.5	1.2	0-0	0	5	5	1 0	5	3	4	2	0 0	23				Florida Stat
Team					0	4	4		0		1							Piorida Stat
Totals		28-52	10-11	3 7-11	6	31	37	8 1	3 73	19	16	8	2 3	14				NO, Nam
				_	-				_	т	-	lical	Fouls	IONE				1 BaiQ
Miami - 59	-	ecord: 6-										iii cui		-One				31 Wya
Miami - 59		EG	3P	FT	Deb	oun	de la	ouls				_	Blocks		01	ina By P	and a d	5 Balai
NO. Name	Min	PG NA	JP-		OP 1			e re		AS	то	ST	DIOCKS	+/-	st FO%	9-30	30.0%	0 RayC
33 Matt Cross	F 27:59		0.4	0.0				0 0	0	1	0	0	0 1	-16	1** PG%	9-30	9.1%	23 M.J.1 4 Scotti
	23:57	3.5	0.0	0.0				3 0	6	0			1 0	1	3P1%	3.4	75%	4 Scott 10 Malk
	3 38:49		1.8	3.4				34	16	3	1	0	0 0	-10	and FON	15.32	46.9%	24 Sarda
	3 33:39		0.3	2.2				2 1	10	0	2	4	1 0	-20	2 PG% 397%	2.11	18.2%	34 Tano
23 Kameron McGusty	3 33:48	8-15	2.5	2.2			3		20	3	3	2	0 1	-12	SPT% ET%	2-11 5-6	18.2%	11 Natha
5 Harlond Beverly	19:00		0.1	0.0			1		0	2	2	1	0 0	-3	OM EQ%	24.62	38.7%	15 Quint
22 Deng Gak	19:33		0.0	0.0			5	1 0	6	0	1	3	1 0	-5	SPT%	3.22	13.6%	12 Justin
15 Wille Herenton	03:15	0.1	0-1	1.2				D 1	1	0	0	0	0 0	-5	ET%	8-10	80.0%	20 Travi
Team	00.15	0.1	V-1	1.6			3	0 1	0	•	0	v	0 0				ounds: 1.0	33 Will N
Totals		24-62	0.00	8-10				38	59	9	10		3 2	-14	Dead	Dail Neb	ounds: 1, 0	Totals
Totais		24-62	3/22	8-10	8 2	<i>a</i> 0 2	28 1	38	29			11						Totals
										T	echr	lical	Fouls::1	NONE				
UND	м	IA	Dala	ts fror		UN	DM											
Biggest lead 19 (2 <sup>nd</sup> 10:2	3) 6 (1 <sup>st</sup>	16:45)		overs		14			Peric				Scoring					Biggest le
Best Scoring Run 8(1#2:06)	9(2 <sup>nd</sup>	7:44)	Paint		-	28			_	_	-	2nd	TOT					Best Scor
Lead Changes							6		UND	3 3	0	43	73					Lead Char
	5			nd Ch		5												
Times Tied	5			nd Ch Break		10			_	-	-	-						Times Tier
Times Tied Time with Lead 27:43		:47		Break			1 7	r	MLA	1 2	2	37	59					Times Tie Time with Game Notes

Gales Time: 0.00 PM

ir F		cord: 6		01/25			L Tec											Attend	
	Be	cord-6									hasse							Annan	ansa. 2,0
	Re	cord: 6				2020	21 Mo	n's R	iskat	ball									
	1 100													onca	as H		yers, Tony Hend	erson, Jan	es treed
		FG	3P	FT	Re	bou	nds	Fo		TP	AS	то	ST	Blo	cks	+/-	Shooti	ng By Pe	riod
	Min	M-A	M-A	M-A	OR	DR	тот	PF	FD		AD	10	51		BA.		1 <sup>st</sup> FG%	8-25	32.01
		4-8	2.3	3-6	1	1	2	2	4	13	1	2	1	0	0	-26	3PT%	5-13	38.51
C		1-2	0-0	0-0	2	3	5	3	0	2	0	1	1	0	0	-16	FT%	2.5	401
G		6-16	3-7	6-6	0	1	1	1	4	21	3	3	3	0	1	-20	2 <sup>nd</sup> FG%	12-29	41.41
y G	27:15	2-8	0.4	1-2	0	3	3	2	2	5	0	3	1	0	1	-21	3PT%	4-10	40.01
usty G	35:42	5-11	3-6	0-0	1	3	4	0	1	13	3	4		0	1	-22	PT%	8-12	66.75
	25:04	1.2	0-0	0-0	0	3	3	1	0	2	0	0	0	2	0	-2	GM FG%	20-54	37.01
	17:03	1-6	1-3	0-3	2	1	3	0	3	3	0	0	1	0	1	-1	3PT%	9-23	39.12
09	02:17	0-1	0-0	0-0	0	0	0	0	0	0	0	0	0	0	0	-2	PTN .	10-17	58.82
					1	1	2		-	0		0			-	-	Dead	Dall Rebo	unds: 4.
		20.54	9.23	10.17	7	16		9	14	59	7	13	10	2	4	.22			
		20.34	3-4-0	10.17	1	10	20	3	14		'								
										Tec	hnica	al Fo	uls:	Tean	n 2ª	8.02			
	Re				0			10-		<u> </u>	_	_	r –	01-	-				
	Min	PG MA	30°							TP	AS	то	ST	D10	DA	+/-			48.21
										10		~				10			46.31
																			66.75
																			54.51
												2							42.91
0																			87.51
																			51.61
																			33.31
un																			78.61
																	Dead	Ball Rebo	unds: 2,
K																			
														0					
														1					
	02:17	1-2	0-0	0-0				0	0		0	1	0	0	0	2			
					0	2	2			0		0							
		32-62	6-18	11-14	15	30	45	14	9	81	11	15	5	4	2	ß			
											Te	chn	ical	Foul	s:N	ONE			
UM	FSU	J				_		_	_										
1 (1# 18:02)	4 (2 <sup>nd</sup> )	8:02)							Pe	riod					9				
			Paint	1013		16			⊢				-		-				
				d Cha	~				L	M	23	3	в	59	1				
		-							⊢	-		-	+		-				
		0							F	SU	35	-44	в	81	1				
	UM UM 1 (1 <sup>47</sup> 18.02) 2 9 (1 <sup>47</sup> 1.37) 2 0 00:24 1	Lindy C 35-42 S 50-42 N 50-52 N 50-5	Limit of the second s	Imp         Sec.el         51         84         55         84         55         84         55         84         55         84         55         84         55         84         55         85         56         56         56         56         56         56         56         56         56         56         56         56         56         56         56         56         56         56         56         56         56         56         56         56         56         56         56         56         56         56         56         56         56         56         56         56         56         56         56         56         56         56         56         56         56         56         56         56         56         56         56         56         56         56         56         56         56         56         56         56         56         56         56         56         56         56         56         56         56         56         56         56         56         56         56         56         56         56         56         56         56         56         56 <t< td=""><td>Image         Stace         <th< td=""><td><math display="block">\begin{array}{c c c c c c c c c c c c c c c c c c c </math></td><td><math display="block">\begin{array}{c c c c c c c c c c c c c c c c c c c </math></td><td><math display="block">\begin{array}{c c c c c c c c c c c c c c c c c c c </math></td><td><math display="block">\begin{array}{c c c c c c c c c c c c c c c c c c c </math></td><td><math display="block">\begin{array}{c c c c c c c c c c c c c c c c c c c </math></td><td><math display="block">\begin{array}{c c c c c c c c c c c c c c c c c c c </math></td><td><math display="block"> \begin{array}{c c c c c c c c c c c c c c c c c c c </math></td><td><math display="block">\begin{array}{c c c c c c c c c c c c c c c c c c c </math></td><td><math display="block"> \begin{array}{c c c c c c c c c c c c c c c c c c c </math></td><td><math display="block"> \begin{array}{c c c c c c c c c c c c c c c c c c c </math></td><td><math display="block"> \begin{array}{c c c c c c c c c c c c c c c c c c c </math></td><td><math display="block"> \begin{array}{c c c c c c c c c c c c c c c c c c c </math></td><td>Image of the second s</td><td><math display="block"> \begin{array}{c c c c c c c c c c c c c c c c c c c </math></td></th<></td></t<>	Image         Stace         Stace <th< td=""><td><math display="block">\begin{array}{c c c c c c c c c c c c c c c c c c c </math></td><td><math display="block">\begin{array}{c c c c c c c c c c c c c c c c c c c </math></td><td><math display="block">\begin{array}{c c c c c c c c c c c c c c c c c c c </math></td><td><math display="block">\begin{array}{c c c c c c c c c c c c c c c c c c c </math></td><td><math display="block">\begin{array}{c c c c c c c c c c c c c c c c c c c </math></td><td><math display="block">\begin{array}{c c c c c c c c c c c c c c c c c c c </math></td><td><math display="block"> \begin{array}{c c c c c c c c c c c c c c c c c c c </math></td><td><math display="block">\begin{array}{c c c c c c c c c c c c c c c c c c c </math></td><td><math display="block"> \begin{array}{c c c c c c c c c c c c c c c c c c c </math></td><td><math display="block"> \begin{array}{c c c c c c c c c c c c c c c c c c c </math></td><td><math display="block"> \begin{array}{c c c c c c c c c c c c c c c c c c c </math></td><td><math display="block"> \begin{array}{c c c c c c c c c c c c c c c c c c c </math></td><td>Image of the second s</td><td><math display="block"> \begin{array}{c c c c c c c c c c c c c c c c c c c </math></td></th<>	$\begin{array}{c c c c c c c c c c c c c c c c c c c $	$\begin{array}{c c c c c c c c c c c c c c c c c c c $	$\begin{array}{c c c c c c c c c c c c c c c c c c c $	$\begin{array}{c c c c c c c c c c c c c c c c c c c $	$\begin{array}{c c c c c c c c c c c c c c c c c c c $	$\begin{array}{c c c c c c c c c c c c c c c c c c c $	$ \begin{array}{c c c c c c c c c c c c c c c c c c c $	$\begin{array}{c c c c c c c c c c c c c c c c c c c $	$ \begin{array}{c c c c c c c c c c c c c c c c c c c $	$ \begin{array}{c c c c c c c c c c c c c c c c c c c $	$ \begin{array}{c c c c c c c c c c c c c c c c c c c $	$ \begin{array}{c c c c c c c c c c c c c c c c c c c $	Image of the second s	$ \begin{array}{c c c c c c c c c c c c c c c c c c c $

	Official Baskeball Box Score - Final Game Puration: 134		Official Basketball Box Score - Final	Game Time: 7:00 PM Game Duration: 1:55		Official Basketball Box Score - Final	Game Time: 12:00 PM Game Duration: 2:11
	Miami at Wake Forest Game Duration: 1:34 010021 LJW Collegan, White-Salen		Duke at Miami	Gane Edition: 1.55		Virginia Tech at Miami	
NCAA	2020-21 Wake Forest Men's Basketbal	NCAA	02/01/21 Wateco Center, Coral Gables 2020-21 Men's Basketball		NC44	02/05/21 Watsco Center, Coral Gables 2020-21 Meris Basketball	
	Officials: Ted Valentine, Ron Groover, Justin Porterfield			inderson, Mike Stephens, Brent Hampton			Bert Smith, Jerry Heater, Mark Schruz
Miami - 54	Record: 6-10 (2-9)	Duke - 75	Becord: 7-6 (5-4)	ederson, wike seephens, prent nampton	Virginia Tech - 80	Becord: 144 (8-3)	
1	FG 3P FT Rebounds Fouls Blocks Shooting By Period	Duke - 75			rigina recir do	EG 2P ET Rebounds Fouls Blocks	Shooting By Period
NO. Name	Min M-A M-A M-A OR DR TOT PF FD IP AS IO SI BS BA +1- 1# F0% 9-24 37.5%	NO. Name		Shooting By Period	NO, Name	Min MA MA MA OF DE TOT PT PD AS TO ST BS BA +/-	1# FG% 12-28 42.9%
1 Anthony Walker	F 30:56 5-10 1-2 1-2 2 5 7 3 2 12 1 2 1 2 0 0 3PT% 6-10 60.0%			1 <sup>st</sup> FG% 14-29 48.3%	22 Keye Aluma	F 4237 5-13 0-5 6-7 1 5 6 4 4 16 5 1 1 1 0 -3	3PT% 2-8 25.0%
22 Deng Gak	F 29:10 3-4 1-1 0-0 0 3 3 1 1 7 0 0 0 1 0 -6 FT% 0-6 0%	<ol> <li>Wendell Moore Jr.</li> </ol>	F 35:19 7-9 1-1 3-3 3 3 6 3 4 18 3 2 1 0 0 6	3PT% 1-8 12.5%	25 Justyn Mutts	F 39:57 9:14 1:2 3:5 2 7 9 1 4 22 7 3 2 0 1 5	FT% 5-6 83.3%
2 Isaiah Wong	G 37:43 5-15 4-7 0-0 0 7 7 0 0 14 1 3 2 0 0 -10 and FG* 13-27 48.1%	1 Jalen Johnson	F 25:42 6-12 0-1 1-1 2 5 7 2 1 13 2 4 1 0 3 -9	FT% 6-7 85.7%	3 Wabissa Bede	G 3650 25 14 00 0 4 4 2 0 5 5 1 1 2 0 6	and FQ% 16.28 57.1%
5 Harlond Beverly	G 34:58 2-6 0-1 0-2 0 3 3 3 5 4 9 2 2 0 1 -8 3PT% 3-6 50.0%	21 Matthew Hurt	F 38:31 7-15 1-6 6-7 0 3 3 3 3 21 0 1 0 1 0 3	2 <sup>nd</sup> FG% 15-34 44.1%	4 Nahiem Allevne	G 31:45 46 23 00 0 2 2 2 0 10 2 1 2 0 0 5	3PT% 6-11 54.5%
23 Kameron McGusty	G 36:01 7-12 3-4 0-0 0 5 5 2 2 17 2 2 2 1 0 -10 FT% 1-2 50%	2 DJ Steward	G 33:38 5-13 2-5 2-2 3 3 6 1 3 14 0 1 0 1 0 -3	3PT% 4-10 40.0%	15 Jalen Cone	G 05:03 0-2 0-1 0-0 0 1 1 0 0 0 0 0 0 0 0 1 2	SPT% 6-11 54.5% FT% 5-7 71.4%
3 Nysier Brooks	19:54 0-2 0-0 0-4 1 2 3 1 2 0 0 1 0 2 1 -18 CM F0% 22:51 43.1%	14 Jordan Goldwire	G 35:10 2-10 1-4 0-0 2 2 4 2 0 5 1 3 2 0 1 3	FT% 6-6 100%	0 Hunter Cattoor		OTFG% 2-7 28.6%
15 Willie Herenton	11:18 0-2 0-1 0-0 0 1 1 2 0 0 0 0 0 0 0 0 -8 3PT% 9-16 56.3%	3 Jeremy Roach	14:12 1-3 0-1 0-0 0 0 0 0 0 2 0 1 1 0 1 -9	GM FG% 29-63 46.0%	1 Joe Barnisile		3PT% 0.4 0.0%
Team	0 1 1 0 0 FT% 1-8 12.5%	15 Mark Williams	15:47 1-1 0-0 0-0 0 3 3 2 0 2 2 1 1 4 0 2	3PT% 5-18 27.8%	5 David N'Guessan		SP1% 0.4 0.0%
Totals	22-51 9-16 1-8 3 27 30 12 12 54 13 10 7 6 2 -12 Dead Ball Rebounds: 3.0	13 Joey Baker	01:41 0-0 0-0 0-0 0 0 0 0 0 0 0 0 0 0 0 -3	FT% 12-13 92.3%	5 David N Guessan Team		GM FG% 30-63 47.6%
	Technical Fouls: NONE	Team	2 1 3 0 0	Dead Ball Rebounds: 1.0	Totals	30-63 8-23 12-15 5 26 31 15 12 80 25 10 7 5 2 4	3PT% 8-23 34.8%
Wake Forest - 66	Record: 5-7 (2-7)	Totals	29-63 5-18 12-13 12 20 32 13 11 75 8 13 6 6 5 -2		Totais		FT% 12-15 80.0%
The Point Contract - Co	FG 3P FT Rebounds Fouls Blocks Shooting By Period	100010	Technical Fouls: NONE	- 1		Technical Fouls::NONE	Dead Ball Rebounds: 3.0
NO. Name	MID MA MA MA OR DR TOT PF FD TP AS TO ST BS BA +/* 114 FO% 11-33 33.3%			-	Miami - 76	Becord: 7-11 (3-10)	Dead bas hebounds: 3, 0
1 Isaiah Mucius	F 27:47 4 10 2 6 3 4 2 7 9 0 2 13 2 1 0 1 1 6 3PT% 9 19 47.4%	Miami - 77	Record: 7-10 (3-9)		- 10	FG 3P FT Rebounds FoulsBlocks	Shooting By Period
25 Ismael Massoud	F 12:12 0.8 0.3 0.0 1 0 1 1 0 0 0 0 1 0 2 4 FT% 34 75%		FG 3P FT Rebounds Fouls TP AS TO ST Blocks at	Shooting By Period	NO. Name	Min MA MA MA OF DE TOT PT PD AS TO ST BS BA +/-	1# FG% 11-27 40.7%
33 Ody Oguama	F 27:14 2-6 0-0 1-3 3 9 12 2 4 5 0 1 0 0 2 4 9rd F0% 12-23 52.2%	NO. Name	Min M-A M-A OR DR TOT PF FD IF AS TO ST BS BA */"	1#1 FG% 14-31 45.2%	1 Anthony Walker	F 3749 1-7 0-3 2-3 1 2 3 2 3 4 1 0 0 1 0 -3	3PT% 3-8 37.5%
4 Daivien Williamson	G 34:40 6-10 3-6 1-2 0 2 2 3 3 16 1 3 0 0 0 6 3PT% 4-10 40.0%	<ol> <li>Anthony Walker</li> </ol>	F 29:00 6-9 1-2 3-4 0 3 3 3 3 16 2 3 2 1 1 4		3 Nysier Brooks	C 39:18 3.5 0.0 4.4 3 9 12 2 2 10 1 1 0 1 0 1	FT% 3-4 75%
20 Jonah Antonio	G 11:57 0-1 0-1 0-0 0 1 1 0 0 0 0 1 1 0 0 -10 FT% 4-7 57.1%	2 Isaiah Wong	G 38:51 6-10 1-1 3-4 1 2 3 0 3 16 3 3 1 2 1 2	FT% 3-3 100%	2 Isaiah Wong	G 39:47 4.12 3-7 8-9 0 8 8 1 4 19 6 2 2 0 2 -4	and FG% 13-27 48.1%
2 Jalen Johnson	23:10 5-10 3-7 2-2 0 1 1 1 1 15 1 0 2 0 0 19 0M F0% 23-56 41.1%	4 Elijah Olaniyi	G 31:43 8-10 3-5 2-5 1 6 7 3 4 21 0 2 3 0 0 1	2nd FG% 17-28 60.7%	4 Elijah Olanivi	G 41:05 6:11 2:5 5:6 0 4 4 4 4 19 1 2 2 0 0 4	3PT% 3-11 27.3%
30 Emmanuel Okpomo	12:46 0-2 0-0 0-0 1 1 2 1 0 0 1 0 0 1 0 8 3PT% 13:29 44.8%	5 Harlond Beverly	G 23:10 4-10 0-1 0-0 0 4 4 0 0 8 2 1 2 0 0 0	3PT% 5-6 83.3%	23 Kameron McGusty	G 4126 7.15 1.4 3.4 0 4 4 1 2 18 2 3 1 0 2 6	FT% 17-18 94.4%
0 Jahcobi Neath	11:49 0-1 0-0 0-0 0 2 2 2 0 0 3 2 0 0 1 7 FT% 7-11 63.6%	23 Kameron McGusty	G 38:00 2-12 2-3 0-0 1 2 3 2 1 6 2 3 1 0 2 0	FT% 5-10 50%	22 Deng Gak		
23 Isaiah Wilkins	16:43 2-4 2-3 0-0 1 4 5 1 0 6 2 0 1 0 0 12 Dead Ball Rebounds 1.0	3 Nysier Brooks	25:44 2.4 0.1 0.0 3 1 4 2 2 4 3 1 0 2 1 5	GM FG% 31-59 52.5%	5 Harlond Beverly		3PT% 0-4 0.0%
35 Carter Whitt	21:32 4-4 3-3 0-0 0 2 2 1 2 11 1 2 1 0 0 12	22 Deng Gak	13:32 3:4 0:0 0:0 2 2 4 1 0 6 2 1 0 0 1 -2	3PT% 7-13 53.8%	Team		FT% 2.4 50%
55 Miles Lester	00:10 0-0 0-0 0-0 0-0 0-0 0-0 0-0 0-0 0-0 0	Team	3 2 5 0 0	FT% 8-13 61.5%	Totals	24-58 6-20 22-26 9 28 37 12 15 76 12 12 5 2 5 4	GM FG% 24-58 41.4%
Team	1 1 2 0 1	Totals	31-59 7-13 8-13 11 22 33 11 13 77 14 14 9 5 6 2	Dead Ball Rebounds: 2.0	Iotais		3PT% 6-20 30.0%
Totals	23-56 13-29 7-11 9 30 39 12 12 66 11 11 6 2 6 12	101010	Technical Fouls: NONE			Technical Fouls::NONE	FT% 22-26 84.6%
	Technical Fouls::NONE			-			Dead Ball Rebounds: 3.0
MIA	AMP I	DU	K MIA Points from DUK MIA Period by Period Scoring		VA	MIA	Deas Las recourse. 3, 0
Biggest lead 8 (1 <sup>st</sup> 12)	Points from MIA WFU Period by Period Scoring	Biggest lead a (2nd			Biggest lead 11 (2 <sup>rd</sup>	Points from VAT MIA Period by Period Scoring	
		Best Scoring Run 10(1st					
	00) 15(1 <sup>st</sup> 8:02) Paint 22 16 MIA 24 30 54				Best Scoring Run 9(2rd 8		
Lead Changes	second chance of a	Lead Changes	20 Second Chance 12 15		Lead Changes	8 Second Chance 6 10 VAT 31 43 6 80	
Times Tied	0 Fast Breaks 11 2 WFU 34 32 66	Times Tied	5 Fast Breaks 4 14 MIA 33 44 77		Times Tied	6 Fast Breaks 2 13 MIA 28 46 2 76	
Time with Lead 09:17	7 3021 Bench 0 32 WPO 34 32 66	Time with Lead 11:	20 23:36 Bench 4 10 MIA 33 44 77		Time with Lead 34:0	8 03:55 Bench 27 6 MIA 28 46 2 76	
L					1		

								iketba i at N				inal							Game Do	mation: 152
NCAA				02	14/21 Pi	rcel		n at the				Votre D	Jame,	N					Atte	ngance: 114
							2020	-21 MB	130	asoes	241					Offici	da: To	d Valentine, Bre	nt Hampto	n, Matt Potter
Miami - 61		Rec	ord: 7-	12 (3-1	1)															
			FG	3P	FT			inds		uls	TP	AS	то	ST	Blo		4/-		ing By P	eriod
NO. Name		Min	M-A	M-A	M-A		DR	TOT		FD					BS	BA		1 <sup>st</sup> FG%	12-37	32.4%
3 Nysier Brooks		3:54	1-2	0-0	3-6	5	5	10	2	3	5	0	0	0	2	0	-3	3PT%	3-12	25.0%
2 Isaiah Wong			6-16	3-9	2-2	0	3	3	2	1	17	1	1	1	0	2	-12	FT%	4-11	36.4%
4 Elijah Olaniyi			5-13	1-4	0-0	3	4	7	1	0	11	0	1	0	0	3	-9	2 <sup>nd</sup> FG%	10-31	32.3%
5 Harlond Beverly		9:53	1-8	0-1	0-2	0	3	3	1	1	2	3	0	2	2	1	-9	3PT%	2-10	20.0%
23 Kameron McGusty			3-14	0-5	6-9	0	5	5	0	6	12	3	0	3	0	0	-7	FT%	8-10	80%
<ol> <li>Anthony Walker</li> </ol>			6-15	1-3	1-2	4	6	10	2	1	14	0	3	0	0	1	-12	GM FG%	22-68	32.4%
22 Deng Gak	02	2:49	0-0	0-0	0-0	0	0	0	2	0	0	0	0	0	0	0	2	3PT%	5-22	22.7%
Team						3	1	4			0		0					FT%	12-21	57.1%
Totals			22-68	5-22	12-21	15	27	42	10	12	61	7	5	6	4	7	-10	Dead	Ball Reb	ounds: 5, 0
													SCI111	icai	Foul	5IV	ONE			
lotre Dame - 71		Rec	ord: 9-														_	-		
			FG	3P	FT			nds	Fo	uls	тр	45	то	sт	Blo	cks			ing By P	
NO. Name		Min	FG M-A	3P M-A	FT M-A	OR	DR	тот	PF	FD	TP	AS	то	ST	85	BA	<b>*/·</b>	1 <sup>st</sup> FG%	11-31	35.5%
NO. Name 11 Juwan Durham	F 23	Min 3:02	FG M-A 4-7	3P M-A 0-0	FT M-A 4-6	on 1	DR 5	тот	2	FD 4	12	0	1	2	85 0	BA 0	1	1 <sup>st</sup> FG% 3PT%	11-31 4-16	35.5% 25.0%
NO. Name 11 Juwan Durham 14 Nate Laszewski	F 21	Min 3:02 6:09	FG M-A 4-7 6-8	3P M-A 0-0 0-2	FT M-A 4-6 2-2	0R 1 0	DR 5 7	тот 6 7	23	FD 4 3	12 14	0	1	2	85 0 2	ва 0 0	1 7	1 <sup>st</sup> FG% 3PT% FT%	11-31 4-16 5-6	35.5% 25.0% 83.3%
NO. Name 11 Juwan Durham 14 Nate Laszewski 3 Prentiss Hubb	F 2: F 2: G 4:	Min 3:02 6:09 0:00	FG M-A 4-7 6-8 2-12	3P M-A 0-0 0-2 0-7	FT M-A 4-6 2-2 0-0	0R 1 0 1	5 7 4	тот 6 7 5	2 3 0	FD 4 3 0	12 14 4	0 1 5	1 0 4	2 0 0	85 0 2 0	8A 0 0 2	1 7 10	1 <sup>st</sup> FG% 3PT% FT% 2nd FG%	11-31 4-16 5-6 17-32	35.5% 25.0% 83.3% 53.1%
NO. Name 11 Juwan Durham 14 Nate Laszewski 3 Prentiss Hubb 5 Cormac Riyan	F 21 F 21 G 40 G 21	Min 3:02 6:09 0:00 1:34	FG M-A 4-7 6-8 2-12 1-6	3P M-A 0-0 0-2 0-7 1-6	FT M-A 4-6 2-2 0-0 0-0	0R 1 0 1 0	DR 5 7 4 2	6 7 5 2	2 3 0 2	FD 4 3 0 0	12 14 4 3	0 1 5 2	1 0 4 2	2 0 0	85 0 2 0 2	BA 0 2 0	1 7 10 5	1 <sup>41</sup> FG% 3PT% FT% 2 <sup>nd</sup> FG% 3PT%	11-31 4-16 5-6 17-32 3-13	35.5% 25.0% 83.3% 53.1% 23.1%
NO. Name 11 Juwan Durham 14 Nate Laszewski 3 Prentiss Hubb 5 Cormac Ryan 23 Dane Goodwin	F 2: F 2: G 4: G 2: G 3:	Min 3.02 6.09 0.00 1.34 8.32	FG M-A 4-7 6-8 2-12 1-6 4-13	3P M-A 0-0 0-2 0-7 1-6 3-7	FT M-A 4-6 2-2 0-0 0-0 0-0 0-0	0R 1 0 1 0 2	5 7 4 2 9	тот 6 7 5 2 11	2 3 0 2	FD 4 3 0 0 1	12 14 4 3 11	0 1 5 2 3	1 0 4 2 0	2 0 0 0	85 0 2 0 2	BA 0 2 0	1 7 10 5 13	1 <sup>41</sup> FG% 3PT% FT% 2 <sup>nd</sup> FG% 3PT% FT%	11-31 4-16 5-6 17-32 3-13 3-4	35.5% 25.0% 83.3% 53.1% 23.1% 75%
NO. Name 11 Juwan Durham 14 Nate Laszewski 3 Prentiss Hubb 5 Cormac Ryan 23 Dane Goodwin 13 Nikola Djogo	F 2: F 2: G 4: G 2: G 3: 2: 2:	Min 3:02 6:09 0:00 1:34 8:32 6:04	FG M-A 4-7 6-8 2-12 1-6 4-13 7-10	3P M-A 0-0 0-2 0-7 1-6 3-7 2-3	FT M-A 4-6 2-2 0-0 0-0 0-0 0-0 2-2	0R 1 0 1 0 2 3	5 7 4 2 9 4	тот 6 7 5 2 11 7	2 3 0 2 1	FD 4 3 0 0 1 1 1	12 14 4 3 11 18	0 1 5 2 3 3	1 0 4 2 0 1	2 0 0 0 0	85 0 2 0 2 1 2	BA 0 2 0 1	1 7 10 5 13 5	1 <sup>41</sup> FG% 3PT% FT% 2 <sup>nd</sup> FG% 3PT% FT% GM FG%	11-31 4-16 5-6 17-32 3-13 3-4 28-63	35.5% 25.0% 83.3% 53.1% 23.1% 75% 44.4%
NO. Name 11 Juwan Durham 14 Nate Laszewski 3 Prentiss Hubb 5 Cormac Ryan 23 Dane Goodwin 13 Nickla Djogo 2 Trey Wertz	F 2: F 2: G 4: G 2: G 3: 2: 2:	Min 3.02 6.09 0.00 1.34 8.32	FG M-A 4-7 6-8 2-12 1-6 4-13	3P M-A 0-0 0-2 0-7 1-6 3-7	FT M-A 4-6 2-2 0-0 0-0 0-0 0-0	0R 1 0 1 0 2 3 0	DR 5 7 4 2 9 4 4 4	тот 6 7 5 2 11 7 4	2 3 0 2	FD 4 3 0 0 1	12 14 4 3 11 18 9	0 1 5 2 3	1 0 4 2 0 1 2	2 0 0 0	85 0 2 0 2	BA 0 2 0	1 7 10 5 13	1 <sup>41</sup> FG% 3PT% FT% 2 <sup>nd</sup> FG% 3PT% FT% GM FG% 3PT%	11-31 4-16 5-6 17-32 3-13 3-4 28-63 7-29	35.5% 25.0% 83.3% 53.1% 23.1% 75% 44.4% 24.1%
NO. Name 11 Juwan Durham 14 Nate Laszewski 3 Prentiss Hubb 5 Cormac Ryan 23 Dane Godwin 13 Nikola Djogo 2 Trey Wertz Team	F 2: F 2: G 4: G 2: G 3: 2: 2:	Min 3.02 6.09 0.00 1.34 8.32 6.04 4.39	FG M-A 4-7 6-8 2-12 1-6 4-13 7-10 4-7	3P M-A 0-0 0-2 0-7 1-6 3-7 2-3 1-4	FT M-A 4-6 2-2 0-0 0-0 0-0 2-2 0-0	0R 1 0 1 0 2 3 0 3	DR 5 7 4 2 9 4 4 4 0	тот 6 7 5 2 11 7 4 3	2 3 0 2 1 3	FD 4 3 0 0 1 1 1 1	12 14 4 3 11 18 9	0 1 5 2 3 3 2	1 0 4 2 0 1 2 0	2 0 0 0 0 0	85 0 2 0 2 1 2	BA 0 2 0 1	1 7 10 5 13 5 9	1 <sup>st</sup> FG% 3PT% FT% 2 <sup>nd</sup> FG% 3PT% FT% GM FG% 3PT% FT%	11-31 4-16 5-6 17-32 3-13 3-4 28-63 7-29 8-10	35.5% 25.0% 83.3% 53.1% 23.1% 75% 44.4% 24.1% 80.0%
14 Nate Laszewski 3 Prentiss Hubb 5 Cormac Ryan 23 Dane Goodwin 13 Nikola Djogo	F 2: F 2: G 4: G 2: G 3: 2: 2:	Min 3.02 6.09 0.00 1.34 8.32 6.04 4.39	FG M-A 4-7 6-8 2-12 1-6 4-13 7-10 4-7	3P M-A 0-0 0-2 0-7 1-6 3-7 2-3	FT M-A 4-6 2-2 0-0 0-0 0-0 2-2 0-0	0R 1 0 1 0 2 3 0	DR 5 7 4 2 9 4 4 4 0	тот 6 7 5 2 11 7 4 3	2 3 0 2 1	FD 4 3 0 0 1 1 1 1	12 14 4 3 11 18 9	0 1 5 2 3 3	1 0 4 2 0 1 2	2 0 0 0 0	85 0 2 0 2 1 2	BA 0 2 0 1	1 7 10 5 13 5	1 <sup>st</sup> FG% 3PT% FT% 2 <sup>nd</sup> FG% 3PT% FT% GM FG% 3PT% FT%	11-31 4-16 5-6 17-32 3-13 3-4 28-63 7-29 8-10	35.5% 25.0% 83.3% 53.1% 23.1% 75% 44.4% 24.1%
NO. Name 11 Juwan Durham 14 Nate Laszeneski 3 Prentiss Hubb 5 Carmac Ryan 23 Dane Goodwin 13 Nicka Djogo 2 Trey Wertz Team Totals	F 2: F 2: G 4: G 2: G 3: 2: 2:	Min 3.02 6.09 0.00 1.34 8.32 6.04 4.39	FG M-A 4-7 6-8 2-12 1-6 4-13 7-10 4-7	3P M-A 0-0 0-2 0-7 1-6 3-7 2-3 1-4	FT M-A 4-6 2-2 0-0 0-0 0-0 2-2 0-0	0R 1 0 1 0 2 3 0 3	DR 5 7 4 2 9 4 4 4 0	тот 6 7 5 2 11 7 4 3	2 3 0 2 1 3	FD 4 3 0 0 1 1 1 1	12 14 4 3 11 18 9	0 1 5 2 3 3 2 16	1 0 4 2 0 1 2 0 10	2 0 0 0 0 0 0 0	85 0 2 0 2 1 2	BA 0 2 0 1 1 0	1 7 10 5 13 5 9	1 <sup>st</sup> FG% 3PT% FT% 2 <sup>nd</sup> FG% 3PT% FT% GM FG% 3PT% FT%	11-31 4-16 5-6 17-32 3-13 3-4 28-63 7-29 8-10	35.5% 25.0% 83.3% 53.1% 23.1% 75% 44.4% 24.1% 80.0%
NO. Name 11 Junvan Durham 14 Nate Laszewski 3 Preniss Hubb 5 Cormac Ryan 23 Dane Goodwin 13 Nickia Djogo 2 Trey Wetz Team Totals MIA	F 2: F 2: G 4: G 2: G 3: 2: 2:	Min 3:02 6:09 0:00 1:34 8:32 6:04 4:39 ND	FG M-A 4-7 6-8 2-12 1-6 4-13 7-10 4-7 28-63	3P M-A 0-0 0-2 0-7 1-6 3-7 2-3 1-4 7-29	FT M-A 4-6 2-2 0-0 0-0 0-0 2-2 0-0	0R 1 0 1 0 2 3 0 3	DR 5 7 4 2 9 4 4 4 0	TOT 6 7 5 2 11 7 4 3 45	P# 2 3 0 2 1 1 3 12 12	FD 4 3 0 0 1 1 1 1 1 1 1 1 1 1 1 1 1 1 1 1 1	12 14 3 11 18 9 0 71	0 1 5 2 3 3 2 16	1 0 4 2 0 1 2 0 10 cohn	2 0 0 0 0 0 0 0 2 ical	85 0 2 0 2 1 2 0 7 Foul	BA 0 2 0 1 1 0 4 8::N	1 7 10 5 13 5 9	1 <sup>st</sup> FG% 3PT% FT% 2 <sup>nd</sup> FG% 3PT% FT% GM FG% 3PT% FT%	11-31 4-16 5-6 17-32 3-13 3-4 28-63 7-29 8-10	35.5% 25.0% 83.3% 53.1% 23.1% 75% 44.4% 24.1% 80.0%
NO. Name 11 Juwan Durham 14 Nate Laszeneski 3 Prentiss Hubb 5 Carmac Ryan 23 Dane Goodwin 13 Nicka Djogo 2 Trey Wertz Team Totals	F 2: F 2: G 4: G 2: G 3: 2: 2:	Min 3:02 6:09 0:00 1:34 8:32 6:04 4:39 ND	FG M-A 4-7 6-8 2-12 1-6 4-13 7-10 4-7 28-63	3P M-A 0-0 0-2 0-7 1-6 3-7 2-3 1-4 7-29	FT M-A 4-6 2-2 0-0 0-0 2-2 0-0 8-10 8-10	0R 1 0 1 0 2 3 0 3	DR 5 7 4 2 9 4 4 4 0 35	TOT 6 7 5 2 11 7 4 3 45 45	P# 2 3 0 2 1 1 3 12 12	FD 4 3 0 0 1 1 1 1 1 1 1 1 1 1 1 1 1 1 1 1 1	12 14 3 11 18 9 0 71	0 1 5 2 3 2 3 2 16 Te	1 0 4 2 0 1 2 0 10 2 0 10	2 0 0 0 0 0 0 2 ical	85 0 2 0 2 1 2 0 7 Foul	BA 0 2 0 1 1 0 4 8::N	1 7 10 5 13 5 9	1 <sup>st</sup> FG% 3PT% FT% 2 <sup>nd</sup> FG% 3PT% FT% GM FG% 3PT% FT%	11-31 4-16 5-6 17-32 3-13 3-4 28-63 7-29 8-10	35.5% 25.0% 83.3% 53.1% 23.1% 75% 44.4% 24.1% 80.0%
NO. Name 11 Junvan Durham 14 Nate Laszewski 3 Preniss Hubb 5 Cormac Ryan 23 Dane Goodwin 13 Nickia Djogo 2 Trey Wetz Team Totals MIA	F 2: F 2: G 4: G 2: G 3: 2: 2: 2: 47) 10 (:	Min 3:02 6:09 0:00 1:34 8:32 6:04 4:39 ND	FG M-A 4-7 6-8 2-12 1-6 4-13 7-10 4-7 28-63 36)	3P M-A 0-0 0-2 0-7 1-6 3-7 2-3 1-4 7-29 7-29	FT M-A 4-6 2-2 0-0 0-0 2-2 0-0 8-10 8-10	0R 1 0 1 0 2 3 0 3	DR 5 7 4 2 9 4 4 4 0 35 MI	TOT 6 7 5 2 11 7 4 3 45 45	2 3 0 2 1 1 3 12 12	FD 4 3 0 0 1 1 1 1 1 1 1 1 1 1 1 1 1 1 1 1 1	12 14 4 3 11 18 9 0 71	0 1 5 2 3 3 2 16 16 15t	1 0 4 2 0 1 2 0 10 2 0 10 echn	2 0 0 0 0 0 0 0 0 0 0 0 0 0 0 0 0 0 0 0	85 0 2 0 2 1 2 0 7 Foul TOT	BA 0 2 0 1 1 0 4 8::N	1 7 10 5 13 5 9	1 <sup>st</sup> FG% 3PT% FT% 2 <sup>nd</sup> FG% 3PT% FT% GM FG% 3PT% FT%	11-31 4-16 5-6 17-32 3-13 3-4 28-63 7-29 8-10	35.5% 25.0% 83.3% 53.1% 23.1% 75% 44.4% 24.1% 80.0%
No. Name           11 Juaran Durham           14 Nate Lazzewski           3 Preniss Hubb           5 Cormac Ryan           33 Dane Goodwin           13 Nikola Diogo           2 Trey Wetz           Team           Totats           Biggest lead           5 (1 <sup>41</sup> 11)           Best Scoring Run b(1 <sup>41</sup> 14)	F 2: F 2: G 4: G 2: G 3: 2: 2: 2: 47) 10 (:	Min 3:02 6:09 0:00 1:34 8:32 6:04 4:39 ND	FG M-A 4-7 6-8 2-12 1-6 4-13 7-10 4-7 28-63 (36) 8)	3P M-A 0-0 0-2 0-7 1-6 3-7 2-3 1-4 7-29 Points Paint	FT M-A 4-6 2-2 0-0 0-0 2-2 0-0 8-10 8-10	08 1 0 2 3 0 3 10	DR 5 7 4 2 9 4 4 4 0 35 MII 11	TOT 6 7 5 2 11 7 4 3 45 45	2 3 0 2 1 1 3 12 0 2 1 1 3 12 0 8	FD 4 3 0 0 1 1 1 1 1 1 1 1 1 1 1 1 1 1 1 1 1	12 14 4 3 11 18 9 0 71	0 1 5 2 3 2 3 2 16 Te	1 0 4 2 0 1 2 0 10 2 0 10	2 0 0 0 0 0 0 0 0 0 0 0 0 0 0 0 0 0 0 0	85 0 2 0 2 1 2 0 7 Foul	BA 0 2 0 1 1 0 4 8::N	1 7 10 5 13 5 9	1 <sup>st</sup> FG% 3PT% FT% 2 <sup>nd</sup> FG% 3PT% FT% GM FG% 3PT% FT%	11-31 4-16 5-6 17-32 3-13 3-4 28-63 7-29 8-10	35.5% 25.0% 83.3% 53.1% 23.1% 75% 44.4% 24.1% 80.0%
NO. Name  11 Junxan Durham 14 Nate Laszewski 3 Preniss Hubb 5 Cormac Ryan 23 Dane Goodwin 13 Nickla Djogo 2 Trey Wertz Team Totals Biggest lead 5 (1 <sup>st</sup> 11);	F 2: F 2: G 4: G 2: G 3: 2: 2: 47) 10 ( 44) 7(1	Min 3:02 6:09 0:00 1:34 8:32 6:04 4:39 ND	FG 4-7 6-8 2-12 1-6 4-13 7-10 4-7 28-63 36)	3P M-A 0-0 0-2 0-7 1-6 3-7 2-3 1-4 7-29 Points Furno Paint Secon	FT M-A 4-6 2-2 0-0 0-0 2-2 0-0 8-10 8-10 s from vers	08 1 0 2 3 0 3 10	DR 5 7 4 2 9 4 4 4 0 35 MI 11 31	TOT 6 7 5 2 11 7 4 3 45 45	P# 2 3 0 2 1 1 3 12 12 0 5 8 5	FD 4 3 0 0 1 1 1 1 1 1 1 1 0 M	12 14 4 3 11 18 9 0 71	0 1 5 2 3 3 2 16 16 15t	1 0 4 2 0 1 2 0 10 2 0 10 echn	2 0 0 0 0 0 0 0 0 0 0 0 0 0 0 0 0 0 0 0	85 0 2 0 2 1 2 0 7 Foul TOT	BA 0 2 0 1 1 0 4 8::N	1 7 10 5 13 5 9	1 <sup>st</sup> FG% 3PT% FT% 2 <sup>nd</sup> FG% 3PT% FT% GM FG% 3PT% FT%	11-31 4-16 5-6 17-32 3-13 3-4 28-63 7-29 8-10	35.5% 25.0% 83.3% 53.1% 23.1% 75% 44.4% 24.1% 80.0%

Georgia Tech - 87		Record:														_		
		FG				bour		Foul		AS	то	ST		cks	+/-		ng By Pi	
NO. Name		Ain M-J	M-1			DR		PF F					85	BA		1 <sup>st</sup> FG%	19-30	63.3%
4 Jordan Usher		5:16 3-6	0.1		0	5	5		2 8	4	з	2	0	0	27	3PT%	6-12	50.0%
5 Moses Wright		7:07 7-9				9	12	2			0	1	1	0	24	FT%	4-4	100%
12 Khalid Moore		3:47 1-4				4	4	1 1		2	1	0	0	0	25	2nd FG%	17-33	51.5%
0 Michael Devoe		3:18 11-1				0	2	1 :			3	2	0	0	22	3PT%	5-14	35.7%
10 Jose Alvarado		3:01 6-8				2	2	1 1			2		0	0	25	FT%	0-0	0%
3 Bubba Parham 24 Bodney Howard		1:58 1-6				1	1	1 3		3	0	1	0	1	14	GM FG%	36-63	57.1%
															1	3PT%	11-26	42.3%
1 Kyle Sturdivant		4:30 2-5	1-3			1	1	1 1	5	2	2	0	0	0	1	FT%	4-4	100.0%
2 Saba Gigiberia															-2	Dead	Ball Rebo	unds:0,0
14 David Didenko 35 Jehloni James		3:48 0-1 3:48 0-0	0.1			1	1	0 1		0	0	0	0	0	-1			- 1
	UC:	\$:48 0-0	04	0.0	1	2	3	1 1	0	0	0	U	0	0	-1			I
Team Totals							35						·		-			- 1
			3 114	6 4-4	8	27	35	16 !	5 87	22	11	10		2	27			
														-	_			
										т	echr	lical	Fou	ls::N	ONE			
		Record:			1.0					т	echr	lical			ONE			_
Miami - 60	1.	Record:	3P	FT		abou		Fou		<u> </u>	echr TO	st	Blo	icks	ONE +/*		ng By Pr	
Miami - 60 NO. Name		Record: FG	3P M-A	FT M-A		DR	тот	PF F	D	AS	то	ST	Blo	EA BA	+/-	1 <sup>st</sup> FG%	6-21	28.6%
Miami - 60 NO. Name 1 Anthony Walker	F 27	Record: FG IIn N-J	3P M-A 2-5	FT M-A 2-2	0R	DR 0	тот	PF F	D TH	AS	то 4	ST 0	Blc BS 0	BA 0	+/*	1 <sup>st</sup> FG% 3PT%	6-21 2-8	28.6% 25.0%
Miami - 60 NO. Name 1 Anthony Walker 3 Nysier Brooks	F 27 C 35	Record: FG 110 M-A 7:33 6-1 5:00 2-8	3P M-A 2-5 0-0	FT M-A 2-2 8-10	0R	DR 0 0	тот 1 2	PF F	2 16 5 12	AS	<b>TO</b>	ST 0 1	Blc BS 0 0	BA 0 0	+/* -12 -27	1 <sup>st</sup> FG% 3PT% FT%	6-21 2-8 4-7	28.6% 25.0% 57.1%
Miami - 60 NO. Name 1 Anthony Walker 3 Nysler Brooks 2 Isalah Wong	F 27 C 35 G 17	Record: FG 110 M-A 1/33 6-1 1/33 6-1 1/33 2-7 1/33 2-7	3P M-A 2-5 0-0 0-3	FT M-A 2-2 8-10 0-0	0R 1 2 0	0 0 3	тот 1 2 3	PF F	D TH	AS	<b>TO</b> 4 0 3	0 1 0	Blc 85 0 1	0 0 0	+/+ -12 -27 -26	1 <sup>41</sup> FG% 3PT% FT% 2 <sup>nd</sup> FG%	6-21 2-8 4-7 14-30	28.6% 25.0% 57.1% 46.7%
Miami - 60 NO. Name 1 Anthony Walker 3 Nysler Brooks 2 Isalah Wong 4 Elijah Olanjyi	F 27 C 35 G 17 G 34	Record: FG Iin N-4 5:33 6-1 5:00 2-8 7:33 2-7 5:44 6-9	3P M-A 2-5 0-0 0-3 2-3	FT M-A 2-2 8-10 0-0 4-8	0R 1 2 0 2	0 0 3 5	1 2 3 7	PF F 1 1 3	D TH 2 16 5 12 1 4 5 18	AS	<b>TO</b> 4 0 3 4	ST 0 1	Blc as 0 1 1	0 0 0 0	+/+ -12 -27 -26 -21	1 <sup>#1</sup> FG% 3PT% FT% 2 <sup>nd</sup> FG% 3PT%	6-21 2-8 4-7 14-30 3-9	28.6% 25.0% 57.1% 46.7% 33.3%
Miami - 60 NO. Name 1 Arthony Walker 3 Nysier Brooks 2 Isalah Wong 4 Eljah Otaniyi 23 Kameron McGusty	F 27 C 35 G 17 G 34 G 36	Record: FG 1in 844 7:33 6-1 5:00 2-8 7:33 2-7 5:44 6-9 5:11 3-10	3P M-A 2-5 0-0 0-3 2-3 1-4	FT M-A 2-2 8-10 0-0 4-8 1-1	08 1 2 0 2 0	0 0 3 5 5	1 2 3 7 5	PF F 1 1 3 0	D TH 2 16 5 12 1 4 5 18 1 8	AS	<b>TO</b> 4 0 3 4 3	0 1 0 1	Blc as 0 1 1 0	0 0 0 0 0 0	+/+ -12 -27 -26 -21 -27	1 <sup>46</sup> FG% 3PT% FT% 2 <sup>nd</sup> FG% 3PT% FT%	6-21 2-8 4-7 14-30 3-9 11-14	28.6% 25.0% 57.1% 46.7% 33.3% 78.6%
Miami - 60 NO. Name 1 Arthony Walker 3 Nysler Brooks 2 Isalah Wong 4 Eljah Olaniyi 23 Kameron McGusty 15 Wille Herenton	F 27 C 35 G 17 G 34 G 36 19	Record: FG 11n 84-3 7:33 6-1 5:00 2-8 7:33 2-7 1:44 6-9 5:11 3-11 5:47 0-5	3P M-A 2-5 0-0 0-3 2-3 1-4 0-2	FT N-A 2-2 8-10 0-0 4-8 1-1 0-0	0R 1 2 0 2 0 1	DR 0 3 5 5 0	1 2 3 7 5 1	PF F 1 1 3 0 0	D TH D TH 2 16 3 12 1 4 5 18 1 8 1 8 1 0	AS	<b>TO</b> 4 0 3 4 3 0	0 1 0 1 1 0	Blc BS 0 1 1 0 0 0	0 0 0 0 0 0 1	+/+ -12 -27 -26 -21 -27 -10	1 <sup>st</sup> FG% 3PT% FT% 2 <sup>nd</sup> FG% 3PT% FT% GM FG%	6-21 2-8 4-7 14-30 3-9 11-14 20-51	28.6% 25.0% 57.1% 46.7% 33.3% 78.6% 39.2%
Miami - 60 NO. Name 1 Arthony Walker 3 Nysier Brooks 2 Isalah Wong 4 Eljah Olaniyi 23 Kameron McGusty 15 Wille Herenton 22 Deng Gak	F 27 C 35 G 17 G 34 G 36 19 26	Record: FG 110 N-4 5:00 2:8 5:00 2:8 5:00 2:8 5:13 2:7 5:44 6:9 5:11 3:10 5:47 0:5 5:48 1:1	3P M-A 2-5 0-0 0-3 2-3 1-4 0-2 0-0	FT M-A 2-2 8-10 0-0 4-8 1-1 0-0 0-0	0R 1 2 0 2 0 1 1	DR 0 3 5 5 5 5 5	TOT 1 2 3 7 5 1 6	PF F 1 1 3 0 0 0	D TI D TI 2 16 5 12 1 4 5 18 1 8 1 8 1 0 2 2	AS 0 4 1 1 4 0 0	<b>TO</b> 4 3 4 3 0 0	ST 0 1 1 1 1 0	Bic 0 0 1 1 0 0 0 0	0 0 0 0 0 0 1 0	+/+ -12 -27 -26 -21 -27 -10 -10	1 <sup>st</sup> FG% 3PT% FT% 2 <sup>nd</sup> FG% 3PT% FT% GM FG% 3PT%	6-21 2-8 4-7 14-30 3-9 11-14 20-51 5-17	28.6% 25.0% 57.1% 46.7% 33.3% 78.6% 39.2% 29.4%
Miami - 60 NO. Name 1 Arthony Walker 2 Isalah Weng 4 Eljah Olaniyi 23 Kameron McGusty 15 Wille Herenbn 22 Deng Gak 10 Filippo Giokytos	F 27 C 35 G 17 G 34 G 36 19 26	Record: FG 11n 84-3 7:33 6-1 5:00 2-8 7:33 2-7 1:44 6-9 5:11 3-11 5:47 0-5	3P M-A 2-5 0-0 0-3 2-3 1-4 0-2	FT N-A 2-2 8-10 0-0 4-8 1-1 0-0	0R 1 2 0 2 0 1 1 1 0	DR 0 3 5 5 0	TOT 1 2 3 7 5 1 6 0	PF F 1 1 3 0 0	D TI 2 16 3 12 4 4 5 18 1 8 1 0 2 2 0 0	AS	<b>TO</b> 4 3 4 3 0 0 0	0 1 0 1 1 0	Blc BS 0 1 1 0 0 0	0 0 0 0 0 0 1	+/+ -12 -27 -26 -21 -27 -10	1 <sup>st</sup> FG% 3PT% FT% 2 <sup>nd</sup> FG% 3PT% FT% GM FG% 3PT% FT%	6-21 2-8 4-7 14-30 3-9 11-14 20-51 5-17 15-21	28.6% 25.0% 57.1% 48.7% 33.3% 78.6% 39.2% 29.4% 71.4%
Miami - 60 NO. Name 1 Arthony Walker 3 Nysier Brooks 2 Isalah Wong 4 Eljah Olanyi 3 Kameron McGusty 15 Wille Herenton 12 Deng Gak 10 Filippos Gkogkos Team	F 27 C 35 G 17 G 34 G 36 19 26	Record: FG 110 4-4 7:33 6-1 7:33 6-1 7:33 2-7 1:34 6-9 5:13 3-11 3-11 3-11 3-11 3-11 3-11 3-11 3-	3P M-A 2-5 0-0 0-3 2-3 1-4 0-2 0-0 0-0 0-0	FT N-A 2-2 8-10 0-0 4-8 1-1 0-0 0-0 0-0	0R 1 2 0 2 0 1 1 0 0	DR 0 3 5 5 5 0 5 0 1	TOT 1 2 3 7 5 1 6 0	PF F 1 3 0 0 0 0	D TI 2 16 5 12 1 4 5 18 1 8 1 8 1 0 0 2 0 0	AS 0 4 1 1 4 0 0 0 0	TO 4 3 4 3 0 0 0 1	ST 0 1 0 1 1 0 1 0	Blc 0 0 1 1 0 0 0 0 0 0	0 0 0 0 0 0 1 0	+/* -12 -27 -26 -21 -27 -10 -10 -2	1 <sup>st</sup> FG% 3PT% FT% 2 <sup>nd</sup> FG% 3PT% FT% GM FG% 3PT% FT%	6-21 2-8 4-7 14-30 3-9 11-14 20-51 5-17 15-21	28.6% 25.0% 57.1% 46.7% 33.3% 78.6% 39.2% 29.4%
Miami - 60 NO. Name 1 Arthony Walker 2 Isalah Weng 4 Eljah Olaniyi 23 Kameron McGusty 15 Wille Herenbn 22 Deng Gak 10 Filippo Giokytos	F 27 C 35 G 17 G 34 G 36 19 26	Record: FG 110 N-4 5:00 2:8 5:00 2:8 5:00 2:8 5:13 2:7 5:44 6:9 5:11 3:10 5:47 0:5 5:48 1:1	3P M-A 2-5 0-0 0-3 2-3 1-4 0-2 0-0 0-0 0-0	FT M-A 2-2 8-10 0-0 4-8 1-1 0-0 0-0	0R 1 2 0 2 0 1 1 0 0	DR 0 3 5 5 0 5 0 1 19	TOT 1 2 3 7 5 1 6 0 1 26	PF F 1 3 0 0 0 0 0	D TI D TI 2 16 3 12 1 4 5 18 1 8 1 0 0 2 0 0 6 60	AS 0 4 1 1 4 0 0 0 0 1 10	TO 4 3 4 3 0 0 0 1 15	ST 0 1 1 1 0 1 1 0 4	Blc BS 0 1 1 0 0 0 0 2	0 0 0 0 0 1 0 0	+/- -12 -27 -26 -21 -27 -10 -10 -2 -27 -27	1 <sup>st</sup> FG% 3PT% FT% 2 <sup>nd</sup> FG% 3PT% FT% GM FG% 3PT% FT%	6-21 2-8 4-7 14-30 3-9 11-14 20-51 5-17 15-21	28.6% 25.0% 57.1% 48.7% 33.3% 78.6% 39.2% 29.4% 71.4%
Milami - 60 NO. Name 1 Arthony Walker 3 Hyper Brooks 4 Eliph Young 23 Kameron McCasty 24 Mile Hongy 25 Wile Hereenon 22 Dong Gak 10 - Filopos Gkogkos Team Totals	F 27 C 35 G 17 G 34 G 36 19 26	Record: FG 111 16-4 1:33 6-1 1:30 2-8 1:33 2-7 1:44 6-9 1:13 3-11 1:34 6-9 1:13 3-11 1:34 6-9 1:13 4-1 1:34 6-9 1:13 4-1 1:34 6-9 1:13 4-1 1:14 4-1 1	3P M-A 2-5 0-0 0-3 2-3 1-4 0-2 0-0 0-0 0-0	FT N-A 2-2 8-10 0-0 4-8 1-1 0-0 0-0 0-0	0R 1 2 0 2 0 1 1 0 0	DR 0 3 5 5 0 5 0 1 19	TOT 1 2 3 7 5 1 6 0 1 26	PF F 1 3 0 0 0 0 0	D TI D TI 2 16 3 12 1 4 5 18 1 8 1 0 0 2 0 0 6 60	AS 0 4 1 1 4 0 0 0 0	TO 4 3 4 3 0 0 0 1 15	ST 0 1 1 1 0 1 1 0 4	Blc BS 0 1 1 0 0 0 0 2	0 0 0 0 0 1 0 0	+/- -12 -27 -26 -21 -27 -10 -10 -2 -27 -27	1 <sup>st</sup> FG% 3PT% FT% 2 <sup>nd</sup> FG% 3PT% FT% GM FG% 3PT% FT%	6-21 2-8 4-7 14-30 3-9 11-14 20-51 5-17 15-21	28.6% 25.0% 57.1% 48.7% 33.3% 78.6% 39.2% 29.4% 71.4%
Milemi - 60 NO. Name 1 Arthory Walker 3 Nyrier Brooks 2 Islah Wong 4 Eijah Clarhyi 23 Kameron McGusty 25 Wile Herenon 10 Fippos Gkoglos Team Totals GAT	F 27 G 35 G 17 G 34 G 36 19 26 02	Record: FG 110 16-4 7:33 6-1 5:00 2-8 7:33 2-7 1:44 6-9 5:48 1-1 1:24 0-0 20-5 MIA	3P M-A 2-5 0-0 0-3 2-3 1-4 0-2 0-0 0-0 0-0 1 5-17	FT N-A 2-2 8-10 0-0 4-8 1-1 0-0 0-0 0-0 15-2	08 1 2 0 2 0 1 1 1 0 0 7	DR 0 3 5 5 0 5 0 1 19	ToT 1 2 3 7 5 1 6 0 1 26 Tech	PF F 1 1 3 0 0 0 0 0 0 0 0 0 0 0 0 0	2 16 5 12 1 4 5 18 1 8 1 0 2 0 0 0 6 60 Foul	AS 0 4 1 1 4 0 0 0 1 10 Cos	TO 4 3 4 3 0 0 1 15 ch 1	ST 0 1 0 1 1 0 1 0 4	Bic 0 0 1 1 0 0 0 0 0 2 9 Tes	0 0 0 0 0 0 0 0 0 0 0 0 0 0 0 0 0 0 0	+/- -12 -27 -26 -21 -27 -10 -10 -2 -27 -27	1 <sup>st</sup> FG% 3PT% FT% 2 <sup>nd</sup> FG% 3PT% FT% GM FG% 3PT% FT%	6-21 2-8 4-7 14-30 3-9 11-14 20-51 5-17 15-21	28.6% 25.0% 57.1% 48.7% 33.3% 78.6% 39.2% 29.4% 71.4%
Milami - 60 NO. Name 1 Arthony Walker 3 Hyper Brooks 4 Eliph Young 23 Kameron McCasty 24 Mile Hongy 25 Wile Hereenon 22 Dong Gak 10 - Filppos Gkogkos Team Totals	F 27 G 35 G 17 G 34 G 36 19 26 02	Record: FG 110 16-4 7:33 6-1 5:00 2-8 7:33 2-7 1:44 6-9 5:48 1-1 1:24 0-0 20-5 MIA	3P M-A 2-5 0-0 0-3 2-3 1-4 0-2 0-0 0-0 0-0 1 5-17 Polit	FT N-A 2-2 8-10 0-0 4-8 1-1 0-0 0-0 0-0	0R 1 2 0 2 0 1 1 1 0 0 1 7	DR 0 3 5 5 0 5 0 1 19	TOT 1 2 3 7 5 1 6 0 1 26 Tech	PF F 1 3 0 0 0 0 0	2 16 5 12 1 4 5 18 1 8 1 0 2 0 0 0 6 60 Foul	AS 0 4 1 1 4 0 0 0 0 1 10	TO 4 3 4 3 0 0 1 15 ch 1	ST 0 1 0 1 1 0 1 0 4	Bic 0 0 1 1 0 0 0 0 0 2 9 Tes	ecks BA 0 0 0 0 0 1 0 0 1 1 am 1 <sup>3</sup>	+/- -12 -27 -26 -21 -27 -10 -10 -2 -27 -27	1 <sup>st</sup> FG% 3PT% FT% 2 <sup>nd</sup> FG% 3PT% FT% GM FG% 3PT% FT%	6-21 2-8 4-7 14-30 3-9 11-14 20-51 5-17 15-21	28.6% 25.0% 57.1% 48.7% 33.3% 78.6% 39.2% 29.4% 71.4%

									skebs la St												Game Ta Game Da	anation: 1
AFC	744						02.2		lats co				bies									
								2025	-21 M	in's B	aske	the										
Bank	in State - RS		8.	cord: 14													Offici	als: Jer	ry Heat	er, Kipp	Cassinger,	John Hig
FIORIC	10 - 91024 80		710	EG EG	-3 (10-	-9 FT	<b>D</b> -	bou		Eor	de.		_		_	DI	ocks	-		Phont	na By P	and and
NO.	Name		Min	M-A	M-A	M-A	OR		TOT	PF		TP	AS	то	ST	85	BA	+/-		FG%	21-37	56.8
1	RaiQuan Gray	y F	26:07	6-11	0-1	0-0	4	9	13	1	1	12	6	4	0	2	0	6		SPT%	6-12	50.0
10	Malik Osborni	e F	09:18	1.2	0-1	0.0	1	3	4	0	0	2	0	0	0	0	0	3		FT%	1-2	50
31	Wyatt Wikes	F	22:26	2-6	1-5	0-0	1	1	2	2	0	5	0	1	1	1	0	5	and	FG%	16-32	50.0
0	RayQuan Eva		14:56	0.2	0.0	0.0	0	0	0	0	0	0	0	0	1	0	1	7	-	SPT%	3-13	23.1
2	Anthony Polite		23:39	4-9	2.6	2.2	0	3	3	1	1	12	0	2	0	0	0	3		FT%	4.5	82
4	Scottle Barnes	s	24:21	4-6	0-0	0-0	2	2	4	0	1	8	8	2	0	0	0	8	GM	FG%	37-69	53.0
5	Balsa Koprivio		22:40	5-10	0-0	3-4	4	4	8	3	4	13	2	1	1	2	1	18		SPT%	9-25	36.0
	Nathanael Jac		14:54	3-7	3-6	0-0	0	0	0	2	0	9	0	0	0	0	0	14		FT%	5-7	71.4
	Sardaar Calho		23:49	7-9	2.4	0-0	0	3	3	0	0	16	3	0	2	0	0	13		Dead	Dall Reb	ounds: 1
	Quincy Ballan		11:20	4-5	0-0	0-1	1	3	4	3	1	8	0	1	0	3	0	2				
	Justin Lindner		02:10	0-1	0-1	0-0	0	0	0	1	0	0	0	0	0	0	0	2				
	Travis Light		02:10	1-1	1-1	0.0	0	1	1	0	0	3	0	0	0	0	0	2				
	Will Miles		02:10	0-0	0-0	0-0	0	0	0	0	0	0	2	0	0	0	0	2				
Tear							1	2	3			0		0								
			Re	37-69			14	31	45	13	8	88	21 T	11 echr	5 ícal	8 Fou	2 Ils: N	17 ONE				
tiam	i - 71			cord: 7-	14 (3-1 3P	3) FT	R	ebo	unds	Fo	uls		т	echn	ical	Fou	ils: N	ONE			ng By Pi	
liam NO.	i - 71 Name		Min	FG M-A	14 (3-1 ЗР ы-л	3) FT M-A	R	ebo	unds TOT	Fo	FD	тр	T AS	TO	ical ST	Blo	ils: N cks BA	ONE +/+	141	FG%	10-36	27.8
iliam NO.	i - 71 Name Anthony Walk		Min 32:00	FG M-A 4-10	14 (3-1 3P M-A 2-4	3) FT M-A 2-2	R of 2	ebo a pa	unds TOT 7	FC PF	FD 1	<b>TP</b>	T AS 1	TO 0	ical ST 0	Fou Blo BS 0	ils: N cks BA 0	ONE +/+ -2	1.81	FG% 3PT%	10-36 1-9	27.8
NO.	i - 71 Name Anthony Walk Nysier Brooks	C	Min 32:00 31:33	FG M-A 4-10 1-4	14 (3-1 3P M-A 2-4 0-1	3) FT M-A 2-2 0-1	R 0F 2 3	ebor a pre 5 3	unds TOT 7 6	FC PF	FD 1	TP 12 2	T AS 1 1	TO 0 3	ST 0 1	Blc as 0	ils: N ecks eA 0 0	+/+ -2 -20	1 <sup>st</sup>	FG% 3PT% FT%	10-36 1-9 7-9	27.8 11.1 77.8
NO. 1 3 2	i - 71 Name Anthony Walk Nysier Brooks Isalah Wong	G	Min 32:00 31:33 33:26	FG M-A 4-10 1-4 9-16	14 (3-1 3P M-A 2-4 0-1 4-5	3) FT M-A 2-2 0-1 7-8	R 0F 2 3 0	ebor 2 pR 5 3 4	ands TOT 7 6 4	Fc PF 1 3 2	FD 1 4	TP 12 2	T AS 1 1	TO 0 3 1	ST 0 1 2	Blo as 0 1	ils: N ecks BA 0 0 3	+/+ -2 -20 -7	1 <sup>st</sup> 2 <sup>nd</sup>	FG% 3PT% FT% FG%	10-36 1-9 7-9 14-34	27.8 11.1 77.8 41.2
NO. 1 3 2 4	i - 71 Name Arthony Walk Nysier Brooks Isalah Wong Elijah Olaniyi	G	Min 32:00 31:33 33:26 35:50	FG M-A 4-10 1-4 9-16 5-17	14 (2-1 3P 8-A 2-4 0-1 4-5 1-8	3) FT 8-A 2-2 0-1 7-8 0-0	R 0F 2 3 0 2	2 DR	ands ToT 7 6 4 4	Fc PF 1 3 2 0	FD 1 1 4 1	TP 12 2 29 11	T AS 1 1 1	TO 0 3 1 0	0 1 2	Blc as 0 1 1	lls: N bcks BA 0 0 3 1	+/+ -2 -20 -7 -13	1 <sup>st</sup> 2 <sup>nd</sup>	FGS SPTS FTS FGS SPTS	10-36 1-9 7-9 14-34 7-14	27.8 11.1 77.8 41.2 50.0
NO. 1 3 2 4 23	i - 71 Arthony Walk Nysier Brooks Isalah Wong Elijah Olaniyi Kameron McG	a C G G Busty G	Min 32:00 31:33 33:26 35:50 35:52	FG M-A 4-10 1-4 9-16 5-17 3-12	14 (2-1) 3P 14-A 2-4 0-1 4-5 1-8 0-2	3) FT 9-4 0-1 7-8 0-0 6-6	R 0F 2 3 0 2 3	ebor 3 pR 5 3 4 2	ands ToT 7 6 4 4 4	Fc PF 1 3 2 0	FD 1 1 4 1 3	TP 12 29 11 12	T AS 1 1 1 1 4	TO 0 3 1 0 4	0 1 2 1	Fou Blo Blo Blo Blo Blo Blo Blo Blo	0 0 3 1	+/+ -2 -20 -7 -13 -14	1 <sup>61</sup> 2 <sup>nd</sup>	FGS 3PTS FTS FGS 3PTS FTS	10-38 1-9 7-9 14-34 7-14 8-10	27.8 11.1 77.8 41.2 50.0 80
NO. 1 3 2 4 23 15	i - 71 Arthony Walk Nysier Brooks Isalah Wong Elijah Olaniyi Kameron McC Wille Herento	a C G G Busty G	Min 32:00 31:33 33:26 35:50 35:52 11:24	FG M-A 4-10 1-4 9-16 5-17 3-12 2-6	14 (2-1 3P 14-A 2-4 0-1 4-5 1-8 0-2 1-3	3) FT 9-4 0-1 7-8 0-0 6-6 0-2	R 0F 2 3 0 2 3 0 2 3 0	2 DR 5 3 4 2 1	ands ToT 7 6 4 4 4 4 1	Fic PF 1 3 2 0 0 0	FD 1 1 4 1 3	TP 12 29 11 12 5	T AS 1 1 1 1 4 1	echn 0 3 1 0 4 0	0 1 2 1 1	Blc as 0 1 1 0 0	0 0 3 1 0 0	+/+ -2 -20 -7 -13 -14 -14	1 <sup>81</sup> 2 <sup>nd</sup> GM	FGS 3PTS FTS FGS 3PTS FTS FGS	10-38 1-9 7-9 14-34 7-14 8-10 24-70	27.8 11.1 77.8 41.2 50.0 80 34.3
NO. 1 3 2 4 23 15 22	i - 71 Arthony Walk Nysier Brooks Isalah Wong Eljah Olaniyi Kameron Mo Wille Herento Deng Gak	a C G G Busty G n	Min 32:00 31:33 33:26 35:50 35:52 11:24 17:45	FG M-A 4-10 1-4 9-16 5-17 3-12 2-6 0-5	14 (2-1) 3P 14-A 2-4 0-1 4-5 1-8 0-2 1-3 0-0	3) FT M-A 2-2 0-1 7-8 0-0 6-6 0-2 0-0	R 0F 2 3 0 2 3 0 3	2 DR 5 3 4 2 1 1 2	ands ToT 7 6 4 4 4 4 1 5	Fc PF 1 3 2 0 0 2	FD 1 1 4 1 3 1 2	TP 12 29 11 12 5 0	AS 1 1 1 1 4 1 0	echn 0 3 1 0 4 0 0	ST 0 1 2 1 1 1 0	Blc as 0 1 1 0 0 0 0	0 0 3 1 3 3	+/- -2 -7 -13 -14 -14 -13	1 <sup>st</sup> 2 <sup>nd</sup> GM	FGS SPTS FTS FGS SPTS FGS SPTS	10-36 1-9 7-9 14-34 7-14 8-10 24-70 8-23	27.8 11.1 77.8 41.2 50.0 80 34.3 34.3
NO. 1 3 2 4 23 15 22 10	i - 71 Name Arthony Walk Nysier Brooks Ealah Wong Elijah Olaniyi Kameron McC Wille Herentio Deng Gak Filippos Gkogi	a C G G Busty G n	Min 32:00 31:33 33:26 35:50 35:52 11:24	FG M-A 4-10 1-4 9-16 5-17 3-12 2-6	14 (2-1 3P 14-A 2-4 0-1 4-5 1-8 0-2 1-3	3) FT 9-4 0-1 7-8 0-0 6-6 0-2	R 0F 2 3 0 2 3 0 3 1	2 DR 2 DR 3 4 2 1 1 2 0	ands TOT 7 6 4 4 4 1 5 1	Fic PF 1 3 2 0 0 0	FD 1 1 4 1 3	TP 12 29 11 12 5 0	T AS 1 1 1 1 4 1	echn 0 3 1 0 4 0 0 0	0 1 2 1 1	Blc as 0 1 1 0 0	0 0 3 1 0 0	+/+ -2 -20 -7 -13 -14 -14	1 <sup>st</sup> 2 <sup>nd</sup> GM	FOS 3PTS FOS 3PTS FOS 3PTS FOS 3PTS FTS	10-38 1-9 7-9 14-34 7-14 8-10 24-70 8-23 15-19	27.8 11.1 77.8 41.2 50.0 34.3 34.8 78.9
NO. 1 3 2 4 23 15 22 10 Tear	i - 71 Name Arthony Walk Nysier Brooks Isaiah Wong Elijah Otaniyi Kameron McC Wille Herento Deng Gak Filippos Gikogi n	a C G G Busty G n	Min 32:00 31:33 33:26 35:50 35:52 11:24 17:45	FG M-A 4-10 1-4 9-16 5-17 3-12 2-6 0-5 0-0	14 (3-1 3P M-A 2-4 0-1 4-5 1-8 0-2 1-3 0-0 0-0	3) FT M-A 2-2 0-1 7-8 0-0 6-6 0-2 0-0 0-0	R 0F 2 3 0 2 3 0 3 1 3	2 DR 3 4 2 1 1 2 0	ands TOT 7 6 4 4 4 1 5 1 4	Fc pr 1 3 2 0 0 0 2 0	FD 1 1 4 1 3 1 2 0	TP 12 29 11 12 5 0 0	AS 1 1 1 1 4 1 0 0	TO 0 3 1 0 4 0 0 0 0 0	ST 0 1 2 1 1 1 0 0	Blc BS 0 1 1 0 0 0 0 0 0 0 0 0 0 0 0 0	elks: N elks a 0 0 3 1 1 0 3 0 0 0 0 0 0 0 0 0 0 0 0 0	+/- -2 -20 -7 -13 -14 -14 -13 -2	1 <sup>st</sup> 2 <sup>nd</sup> GM	FOS 3PTS FOS 3PTS FOS 3PTS FOS 3PTS FTS	10-36 1-9 7-9 14-34 7-14 8-10 24-70 8-23	27.8 11.1 77.8 41.2 50.0 80 34.3 34.8 78.9
NO. 1 3 2 4 23 15 22 10	i - 71 Name Arthony Walk Nysier Brooks Isaiah Wong Elijah Otaniyi Kameron McC Wille Herento Deng Gak Filippos Gikogi n	a C G G Busty G n	Min 32:00 31:33 33:26 35:50 35:52 11:24 17:45	FG M-A 4-10 1-4 9-16 5-17 3-12 2-6 0-5 0-0	14 (2-1) 3P 14-A 2-4 0-1 4-5 1-8 0-2 1-3 0-0	3) FT M-A 2-2 0-1 7-8 0-0 6-6 0-2 0-0 0-0	R 0F 2 3 0 2 3 0 3 1 3	2 DR 2 DR 3 4 2 1 1 2 0	ands TOT 7 6 4 4 4 1 5 1 4	Fc PF 1 3 2 0 0 2	FD 1 1 4 1 3 1 2	TP 12 29 11 12 5 0	T 1 1 1 4 1 0 0	echn 0 3 1 0 4 0 0 0 0 8	ST 0 1 2 1 1 1 0 0 0	Blc as 0 1 1 0 0 0 0 2	2000 000 000 000 000 000 000 000 000 00	+/- -2 -7 -13 -14 -14 -13 -2 -17	1 <sup>st</sup> 2 <sup>nd</sup> GM	FOS 3PTS FOS 3PTS FOS 3PTS FOS 3PTS FTS	10-38 1-9 7-9 14-34 7-14 8-10 24-70 8-23 15-19	27.8 11.1 77.8 41.2 50.0 34.3 34.8 78.9
NO. 1 3 2 4 23 15 22 10 Tear	i - 71 Name Arthony Walk Nysier Brooks Isaiah Wong Elijah Otaniyi Kameron McC Wille Herento Deng Gak Filippos Gikogi n	a C G Busty G n kos	Min 32:00 31:33 33:26 35:50 35:52 11:24 17:45 02:10	FG H-A 4-10 1-4 9-16 5-17 3-12 2-6 0-5 0-0 24-70	14 (3-1 3P M-A 2-4 0-1 4-5 1-8 0-2 1-3 0-0 0-0	3) FT M-A 2-2 0-1 7-8 0-0 6-6 0-2 0-0 0-0	R 0F 2 3 0 2 3 0 3 1 3	2 DR 3 4 2 1 1 2 0	ands TOT 7 6 4 4 4 1 5 1 4	Fc pr 1 3 2 0 0 0 2 0	FD 1 1 4 1 3 1 2 0	TP 12 29 11 12 5 0 0	T 1 1 1 4 1 0 0	echn 0 3 1 0 4 0 0 0 0 8	ST 0 1 2 1 1 1 0 0 0	Blc as 0 1 1 0 0 0 0 2	elks: N elks a 0 0 3 1 1 0 3 0 0 0 0 0 0 0 0 0 0 0 0 0	+/- -2 -7 -13 -14 -14 -13 -2 -17	1 <sup>st</sup> 2 <sup>nd</sup> GM	FOS 3PTS FOS 3PTS FOS 3PTS FOS 3PTS FTS	10-38 1-9 7-9 14-34 7-14 8-10 24-70 8-23 15-19	27.8 11.1 77.8 41.2 50.0 80 34.3 34.8 78.9
NO. 1 3 2 4 23 15 22 10 Tear Tota	i - 71 Name Arthony Walk Nysier Brooks Isaiah Wong Elijah Olaniyi Kameron Mile Herento Deng Gak Filippos Gikogi n Is	a C G Gusty G n kos FSU	Min 32:00 31:33 33:26 35:50 35:52 11:24 17:45 02:10 M	Cord: 7- FG M-A 4-10 1-4 9-16 5-17 3-12 2-6 0-5 0-0 24-70	14 (3-1) 3 P 14 (3-1) 3 P 1-3 0-0 0-0 8-23 Point	3) FT M-A 2-2 0-1 7-8 0-0 6-6 0-2 0-0 0-0 15-15 ts from	R 0F 2 3 0 2 3 0 3 1 1 3 1 1 7 7	ebor 3 08 4 2 1 1 2 0 1 7 19	ands TOT 7 6 4 4 4 4 1 5 1 4 36 SU	Fc PF 1 3 2 0 0 0 2 0 8 MIA	FD 1 1 4 1 2 0	TP 12 29 11 12 5 0 0 0 71	T 1 1 1 4 1 0 0	TO 0 3 1 0 4 0 0 0 0 8 echr	ST 0 1 2 1 1 1 0 0 0	Blc as 0 0 1 1 0 0 0 0 0 2 Fou	ls: N bcks BA 0 0 0 3 1 1 0 3 0 3 0 8 8 8	+/- -2 -7 -13 -14 -14 -13 -2 -17	1 <sup>st</sup> 2 <sup>nd</sup> GM	FOS 3PTS FOS 3PTS FOS 3PTS FOS 3PTS FTS	10-38 1-9 7-9 14-34 7-14 8-10 24-70 8-23 15-19	27.8 11.1 77.8 41.2 50.0 80 34.3 34.8 78.9
NO. 1 3 2 4 23 15 22 10 Tear Tota Bigg	i - 71 Name Arthory Walk, Nysier Brooks Eliph Olaniyi Kameron Mulie Heranto Deng Gak Filippos Gikogi n is pest lead	G G Gusty G n kos FSU 23 (2 <sup>nd</sup> 19:38)	Min 32:00 31:33 33:26 35:50 35:52 11:24 17:45 02:10 Mi 2 (1 <sup>a1</sup>	Cond: 7- FG M-A 4-10 1-4 9-16 5-17 3-12 2-6 0-5 0-0 24-70 24-70	14 (2-1) 3 P 8-A 2-4 0-1 4-5 1-8 0-2 1-3 0-0 0-0 8-23 Point Turn	3) FT M-A 2-2 0-1 7-8 0-0 6-6 0-2 0-0 0-0 15-15 ts from overs	R 0F 2 3 0 2 3 0 3 1 1 3 1 1 7 7	ebor 3 08 4 2 1 1 2 0 1 7 19	ands TOT 7 6 4 4 4 4 1 5 1 4 36 SU 9	Fic PF 1 3 2 0 0 2 0 0 2 0 0 8 8 1 1 3 1 3 1 3	FD 1 1 4 1 2 0	TP 12 29 11 12 5 0 0 0 71	T AS 1 1 1 1 1 4 1 0 0 9 T	TO 0 3 1 0 4 0 0 0 0 8 echr	ST 0 1 2 1 1 1 0 0 0	Blc as 0 0 1 1 0 0 0 0 0 2 Fou	Ids: N DCks BA 0 0 3 1 1 0 3 0 3 0 8 1 1 0 3 0 1 1 1 0 3 0 1 1 1 0 3 0 1 1 1 1 1 1 1 1 1 1 1 1 1	+/- -2 -7 -13 -14 -14 -13 -2 -17	1 <sup>st</sup> 2 <sup>nd</sup> GM	FOS 3PTS FOS 3PTS FOS 3PTS FOS 3PTS FTS	10-38 1-9 7-9 14-34 7-14 8-10 24-70 8-23 15-19	27.8 11.1 77.8 41.2 50.0 80 34.3 34.8 78.9
NO. 1 3 2 4 23 15 22 10 Tear Tota Bigg	i - 71 Name Anthony Walk Nysier Brooks Isaiah Wong Eljah Otani Kameron McC Willie Herento Deng Gak Filippos Gikogi m Is pest lead I Scoring Run	G G Gusty G n kos FSU 23 (2 <sup>nd</sup> 19:38) 10(1 <sup>st</sup> 10:32)	Min 32:00 31:33 33:26 35:50 35:52 11:24 17:45 02:10 Mit 2 (1 <sup>st</sup> ) 7(1 <sup>st</sup> )	Cond: 7- FG M-A 4-10 1-4 9-16 5-17 3-12 2-6 0-5 0-0 24-70 24-70	14 (2-1 3P 84-A 0-1 4-5 1-8 0-2 1-3 0-0 0-0 8-23 8-23 Point Turn Paint	3) FT M-A 2-2 0-1 7-8 0-0 6-6 0-2 0-0 0-0 15-19 15-19 15-19	R 0 2 3 0 2 3 0 3 1 1 3 0 17	2 08 08 08 08 08 08 08 08 08 08 08 08 08	ands TOT 7 6 4 4 4 1 5 1 4 36 SU 1 9 52	Fc pr 1 3 2 0 0 0 2 0 0 2 0 0 8 8 MIA 13 22	FD 1 1 1 1 1 2 0 13	TP 12 29 11 12 5 0 0 0 71	T AS 1 1 1 1 1 1 1 1 0 0 0 7 T d by	TO 0 3 1 0 4 0 0 0 0 8 echr Peri	ST 0 1 2 1 1 1 1 0 0 0 6 6 0 0 8 0 0 0 0 0 0 0 0 0 0 0 0	Bic as 0 0 1 1 1 0 0 0 0 0 0 0 0 0 5 0 0 0 0 0	ls::N bcks BA 0 0 3 1 1 0 3 0 1 1 0 3 0 1 1 0 3 0 1 1 1 0 3 0 1 1 1 0 3 0 0 1 1 1 0 0 0 1 1 1 0 0 0 0 1 1 0 0 0 0 0 0 0 0 0 0 0 0 0	+/- -2 -7 -13 -14 -14 -13 -2 -17	1 <sup>st</sup> 2 <sup>nd</sup> GM	FOS 3PTS FOS 3PTS FOS 3PTS FOS 3PTS FTS	10-38 1-9 7-9 14-34 7-14 8-10 24-70 8-23 15-19	27.8 11.1 77.8 41.2 50.0 34.3 34.8 78.9
NO. 1 3 2 4 23 15 22 10 Tear Tota Bigg Best Lead	i - 71 Name Arthory Walk Nysier Brooks Isaiah Wong Eijah Olany Kameron McC Wille Herento Deng Gak Filippos Gikogi n is pest lead Isooring Run 4 Changes	G G G Susty G n kos 23 (2 <sup>nd</sup> 19:38) 10(1 <sup>st</sup> 10:32)	Min 32:00 31:33 33:26 35:50 35:52 11:24 17:45 02:10 Mit 2 (1 <sup>st</sup> )	Cond: 7- FG M-A 4-10 1-4 9-16 5-17 3-12 2-6 0-5 0-0 24-70 24-70	14 (2-1) 3P 8-A 2-4 0-1 4-5 1-8 0-2 1-3 0-0 0-0 8-23 Point Turn Paint Seco	3) FT MAA 2-2 0-1 7-8 0-0 6-6 0-2 0-0 0-0 15-15 15-15 ts from overs	R oF 2 3 0 2 3 0 3 1 1 3 0 17 7 17	eboo 3 08 5 3 4 2 1 1 2 0 1 7 19	unds TOT 7 6 4 4 4 1 5 1 1 4 36 SU 9 52 14	Fc pr 1 3 2 0 0 0 2 0 2 0 8 MIA 13 22 6	FD 1 1 1 1 1 2 0 13	TP 12 29 11 12 5 0 0 0 71	T AS 1 1 1 1 1 1 1 1 0 0 0 7 T d by	TO 0 3 1 0 4 0 0 0 0 8 echr Peri	ST 0 1 2 1 1 1 1 0 0 0 6 6 1 1 1 1 0 0 0 0 0 0 0	Bic as 0 1 1 0 0 0 0 0 0 0 0 0 0 0 0 0 0 0 0	ls::N bcks BA 0 0 3 1 1 0 3 0 1 1 0 3 0 1 1 0 3 0 1 1 1 0 3 0 1 1 1 0 3 0 0 1 1 1 0 0 0 1 1 1 0 0 0 0 1 1 0 0 0 0 0 0 0 0 0 0 0 0 0	+/- -2 -7 -13 -14 -14 -13 -2 -17	1 <sup>st</sup> 2 <sup>nd</sup> GM	FOS 3PTS FOS 3PTS FOS 3PTS FOS 3PTS FTS	10-38 1-9 7-9 14-34 7-14 8-10 24-70 8-23 15-19	27.8 11.1 77.8 41.2 50.0 80 34.3 34.8 78.9
NO. 1 3 2 4 23 15 22 10 Tear Tota Bigg Best Lead Time	i - 71 Name Anthony Walk Nysier Brooks Isaiah Wong Eljah Otani Kameron McC Willie Herento Deng Gak Filippos Gikogi m Is pest lead I Scoring Run	G G Gusty G n kos FSU 23 (2 <sup>nd</sup> 19:38) 10(1 <sup>st</sup> 10:32)	Min 32:00 31:33 33:26 35:50 35:52 11:24 17:45 02:10 Mit 2 (1 <sup>st</sup> )	FG M-A 4-10 1-4 9-16 5-17 3-12 2-6 0-5 0-0 24-70 (A 18:57) 9-25)	14 (2-1) 3P 8-A 2-4 0-1 4-5 1-8 0-2 1-3 0-0 0-0 8-23 Point Turn Paint Seco	3) FT MAA 2-2 0-1 7-8 0-0 6-6 0-2 0-0 0-0 0-0 15-15 ts from overs ts from overs	R oF 2 3 0 2 3 0 3 1 1 3 0 17 7 17	ebox 3 08 5 3 4 1 2 1 1 2 0 1 7 19	ands TOT 7 6 4 4 4 1 5 1 4 36 SU 1 9 52	Fc pr 1 3 2 0 0 0 2 0 0 2 0 0 8 8 MIA 13 22	FD 1 1 4 1 3 1 2 0	TP 12 29 11 12 5 0 0 0 71	T AS 1 1 1 1 1 1 1 1 0 0 0 7 T d by	TO 0 3 1 0 4 0 0 0 0 8 echr Peri 3 9	ST 0 1 2 1 1 1 1 0 0 0 6 6 1 1 1 1 0 0 0 0 0 0 0	Bic as 0 1 1 0 0 0 0 0 0 0 0 0 0 0 0 0 0 0 0	ls:N cks ax 0 0 3 1 1 0 3 0 1 1 0 3 0 8 ls:N ing 0 7 8	+/- -2 -7 -13 -14 -14 -13 -2 -17	1 <sup>st</sup> 2 <sup>nd</sup> GM	FOS 3PTS FOS 3PTS FOS 3PTS FOS 3PTS FTS	10-38 1-9 7-9 14-34 7-14 8-10 24-70 8-23 15-19	27.8 11.1 77.8 41.2 50.0 80 34.3 34.8 78.9

		-					Offic	al Ba	sketh	ill Bo	x Scr	008 - 800	Final		-		-				10: 2100 PM
							M	iami	(FL	at	Cler	mso	n								ration: 1:42 lance: 1.876
NC	22						02.2		theph				1601							Attend	ance: 1,8/6
, and								202	5-21 M	ente E	laske	tal									
																	on	licials: I	Ion Groover, AJ	Decal, Tir	n Clougherty
Miami	(FL) - 58	_	Re	FG	15 (3-14 3P	FT	-	shou		Fo		-	_	-	_	Blo		_			
NO P			Min	FG								TP	AS	то	ST		CKS RA	4/-	shooti	ng By Pa 12,26	
		_			M-A	M-A		DR		PF						85					46.2%
	Anthony Walker	F	37:53	5-12	1.5	2.2	3	7	10	1	2	13	1	3	1		0	-6	3PT% FT%	3-9	33.3% 75%
	Nysier Brooks saiah Wong	CG	30:39	1-4	0.1	1.2	1	0	1	3	1	3	3	1	1	0	0	-6			
	salah wong Elilah Olanivi			3.8	3.6	1.1		6	9	1	2	28	1	1	1	1	2		2 <sup>nd</sup> FG%	10-24	41.7%
							3				2		7					-8	3PT%	2-6	33.3%
	Kameron McGusty	G	36:42	3-8	0-1	0.0	0	4	4	0		6		4	0	0	1	-8	FT%	6-6	100%
	Wille Herenton		07:14	0.0	0.0	0.0	0	0	0	1	0	0	0	0	0	0	0	3	GM FG%	22-50	44.0%
	Deng Gak		11:28	0.0	0.0	0.0	0	2	2	0	0	0	0	1	0	0	0	-4	3PT%	5-15	33.3%
Team							0	3	3			0		0					FT%	9-10	90.0%
Totals				22-50	5-15	9-10	7	25	32	10	13	58	12	13	3	2	4	-8	Dead	Ball Rebo	unds: 1, 0
													т	echr	nical	Fou	ls::N	IONE			
Clemac	an - 66		Be	cord: 15	5-5 (9-5)																
				EG	3P	FT	R	shou	inds	Fo	uls					Blo	nks		Shooti	na By Pi	riod
NO. N	Name		Min	M-A	M-A	M-A	OR	DR	TOT	PT	FD	TP	AS	то	ST	85	DA	+/-	1 <sup>st</sup> FG%	14-29	48.3%
5 1	Hunter Tyson	F	23:07	3.6	3.4	1.2	0	6	6	3	2	10	0	1	1	1	0	12	397%	5.10	50.0%
	Aamir Simms	E	40:00	8.12	3.4	0-0	2	4	6	3	2	19	1	4	1	2	0	8	ET%	1-2	50%
0 0	Civde Trapp	G	32:44	2.7	0.2	1-1	0	4	4	0	1	5	4	2	1	0	2	9	and EQN.	12.24	50.0%
	Nick Honor			3.7	0.3	0-0	0	1	1	0	1	6	3	0	3	0	0	9	397%	6.12	50.0%
	Nex Hemenway	G	24-02	2.5	1.2	0.0	0	2	2	3	0	5	2	1	0	0	0	-7	ET%	2-3	66.7%
	Ionathan Baehre	1	12:31	1.3	0.0	0.0	1	1	2	0	0	2	1	0	Ő	0	0	-10	GM FG%	26.53	49 1%
2 /	Al-Amir Dawes		28:24	7.9	4-4	1.2	0	3	3	1	4	19	1	0	3	1	0	8	3PT%	11.22	50.0%
15 .1	John Newman III		04-33	0-1	0.1	0.0	0	0	0	0	0	0	0	0	0	0	0	-3	ET%	3-5	60.0%
3 0	Chase Hunter		09:07	0.3	0.2	0.0	0	0	0	2	0	0	2	0	0	0	0	8	Dend		sunda: 1.0
10 0	Divier-Maxence Prosper		04-22	0.0	0-0	0-0	0	0	0	1	0	0	0	0	0	0	0	6	Dear	usi meo.	Allas. 1, 0
Team		-				10.0	0	0	0	Ľ	-	0	-	0	-	-	-				
Totals				26-53	11-22	3-5	3	21	24	13	10	66	14	8	9	4	2	8			
		-														Freed	-	IONE			
		-		_										ecim	ncai	Fou	9	ONE			
	MIA		CU		Points	from	1	M		311	D.		d here i	Deal		corir					
Bigge	st lead 7 (1 <sup>st</sup> 12:56	ð 1	3 (2 <sup>nd</sup> 9	9:17)	Turno	iers		6		15	12	erioc	1st		sd a	TOT					
Best S	Scoring Run 10(2 <sup>nd</sup> 5:16	a .	8(2 <sup>nd</sup> 1:	59)	Paint	-		2	0 :	22	F						Ч.				
Lead	Changes	4			Secon	d Ch	anci	2	8	5	N.	AIA	30	2	18	58					
Times	Tied	3			Fast B	reak	5	2	2	4	L.			1.							
Time	with Lead 07:38	Ť	29:1	7	Bench			0	) :	21	11	cu	34	3	2	66					
		_						_	_	_	_			_			_				

					_	Offic		aske@				final	_	_	_	_				ration: 1:6
								iami i											Game D.	aration: 1:0
NCAA					63	01.21		Paul Ju 0.01 M				lotesv	ile -							
											-					Micia	er lan	es Breeding, MR	a Onharta	Pat Dringe
Miami - 51		Be	cord: 7-	16 (3-1)	D															
		1	FG	3P	FT	Be	bou	nds	Fo	uis					Blo	dks		Shooti	na By Pr	rriod
NO. Name		Min	M-A	M-A	M-A	OR	DR	тот	PF	FD	TP	AS	то	ST	85	BA	+/-	1 <sup>st</sup> FG%	12-25	48.0%
1 Anthony W	alker I	36:17	3-10	0.2	2.2	1	9	10	3	2	8	1	1	2	1	0	-2	3PT%	2.7	28.6%
3 Nysier Bro	aka C	38:08	2.4	0-1	1.2	0	1	1	1	1	5	1	3	1	0	0	-8	FTS	4.4	100%
2 Isaiah Won	a 0	36:39	3-13	2.3	2.2	1	5	6	3	1	10	2	4	0	1	1	-7	2 <sup>nd</sup> FG%	8.27	29.6%
4 Elijah Olani	vi G	39:15	5.12	2.5	0-0	1	5	6	2	1	12	0	1	1	2	3	-10	SPT%	2.8	25.0%
23 Kameron M	cGusty C	37:29	6-11	0.3	2.2	0	5	5	1	3	14	1	2	1	0	0	-11	ET%	3.4	25%
15 Wille Here	nton	06:10	0-1	0-1	0-0	0	0	0	0	0	0	0	0	0	0	0	-5	GM EQ%	20.52	38.5%
22 Deng Gak		05:35	1.1	0.0	0.0	0	0	0	1	0	2	0	0	0	0	0	-12	SPT%	4.15	25.7%
10 Filippos Git	oakos	00:27	0-0	0-0	0.0	0	0	0	0	0	0	0	0	0	0	0	0	ETS	7-8	87.5%
Team						3	1	4		-	0		0					Dead	Ball Dabe	ounds: 0.0
Totals			20-52	4-15	7-8	6	26	32	11	8	51	5	11	5	4	4	-11			
											-		ech		Eou	ler hi	ONE			
Virginia - 62		P	cord: 16										•••••	ncui			ONE			
riginia - oz		1	FG	3P	FT	0		inds	Le.	alla	r –	r	r	r	Di-	inks	m		na By Pr	
NO Name		Min	PG MA	JP MA				TOT		ED	TP	AS	то	ST	0.0	DA	+/-	st FO%	14.29	48.3%
10 Sam Haus	ar I		7.13	4.9	0.0	0	6	6	1	2	18	1	0	1	2	0	5	SPT%	5.0	55.0%
30 Jay Huff			2.10	1.3	2.2	3	4	7	2	2	7	0	1	0	1	2	7	ETS	8.9	88.9%
0 Kihei Clark			1.4	0.0	0.0	0	3	3	1	2	2	5	1	1	0	2	2	and EQS	9.28	32.1%
25 Trey Murph			3.9	2.5	4.4	1	5	6	1	3	12	2	2	3	0	0	15	307%	3,13	23.1%
53 Tomas Wo			1.3	1.3	0.0	0	2	2	1	0	3	1	1	2	0	0	10	SPT% ET%	3-13	23.1%
2 Reene Ree		27:53	2.3	0.0	0.0	0	0	0	1	0	4	4	0	0	0	0	10	CM EQS	23.57	40.4%
4 Justin McK		20:35	4.8	0.1	0.1	1	5	6	0	4	8	0	1	2	0	0	9	SPT%	8.22	40.4%
13 Casey Mor		14:54	1.4	0.1	0.0	0	0	0	0	0	2	0	0	ō	1	0	ő	ETS.	8.9	35.4%
22 Francisco		07:48	1.2	0.0	2.2	1	2	3	0	1	4	0	0	0	0	0	.1			under 1.0
5 Jayden Nix		00:27	0.0	0.0	0.0	0	0	0	0	0	0	0	0	0	0	0	0	Dead	Dal Hebb	sunds: 1, c
12 Chase Col		00:27	1.1	0.0	0.0	0	0	0	1	0	2	0	0	0	0	0	0			
24 Austin Kats		00:27	0.0	0.0	0-0	0	0	0	0	0	ō	0	0	0	0	0	0			
		00:13	0.0	0.0	0.0	0	0	0	0	0	0	0	0	0	0	0	-2			
11 Malachi Po						2	0	2	-	-	0		2	-		-				
11 Malachi Po	E SUREX (B)									-	62	13	8	9	4	4	11			
Team	- MEX (6)		22.57	0.22	0.0			25												
			23-57	8-22	8-9	8	27	35	8	11	04									
Team				8-22	8-9			35	8	11		T	echr	nical	Fou	ls::N	ONE			
Team Totals	MIA	UV		8-22 Point		8	27			_							ONE			
Team	MIA	UV/	•		s fro	8	27		8 UV	A) [		od by	/ Per	iod	Scor	ing	ONE			
Team Totals	MIA 3 (1 <sup>st</sup> 12:43)		17:29	Point	s fro	8	27	MIA	UV		Peric	od by	/ Per	iod 2nd	Scor	ing )T	ONE			
Team Totals Biggest lead Best Scoring Ri	MIA 3 (1 <sup>st</sup> 12:43)	13 (2 <sup>nd</sup> 12(1 <sup>st</sup> 1	17:29	Point	s fro	8	27	4	UV. 13			od by	/ Per	iod	Scor	ing )T	ONE			
Team Totals Biggest lead	MIA 3 (1 <sup>st</sup> 12:43) in 7(2 <sup>nd</sup> 12:43)	13 (2 <sup>nd</sup> 12(1 <sup>st</sup> 1	17:29	Point Turn Paint	s fro	8 m	27	4 26	UV. 13 26		Peric	od by	/ Per	iod 2nd	Scor	ing DT 1	ONE			

		-			_	0	ficia	I Ree	kebal	Bai	Read	ne . F	inal	-	-	-	-				Concerns	AC GILD PM
									Coll												Game Du	ration: 2:00
110	'AA								rinco C													
, nuc	~~~ <u>}</u>							2020-	21 Mer	n Bi	skett	al										
																	Officia	ils: Do	ug Sh	ows, Pat Ac	tams, Just	n Porterfield
Bosto	n College - 76		Re	cord: 4-															_			
				FG	3P	FT		bou		Fo		TP	۵S	то	eT.	Blo		+/-			ng By Pu	riod
	Name		Min	M-A	M-A	M-A	oR	DR			10			10		85	BA		13	FG%	11-28	39.3%
0	Frederick Scott	F	21:15	3-11	2.5	3-4	0	8	8	3	3	11	2	1	0	1	1	0		3PT%	2-11	18.2%
33	James Karnik	C	26:47	3-6	0-0	9-9	2	3	5	3	5	15	1	1	0	0	1	-13		FT%	7-8	87.5%
4	Makai Ashton-Langford		33:09	6-10	0-2	1-1	0	4	4	2	3	13	8	2	1	0	0	-3	27	FG%	15-34	44.1%
5	Jay Heath	G	38:48	4-16	2-10	0-0	1	3	4	2	1	10	2	3	0	0	1	-4		3PT%	7-15	46.7%
15	DeMarr Langford	G	32:25	2-6	0-0	2-4	3	4	7	2	2	6	0	0	0	0	3	-1		ET%	8-10	80%
1	CJ Felder		27:18	4-7	2.4	0-0	1	2	3	5	0	10	0	2	1	6	0	-4	G	A FG%	26-62	41.9%
14	Kamari Williams		18:02	4-6	3-5	0-0	2	4	6	0	0	11	0	2	0	0	0	3		3PT%	9-26	34.6%
32	Justin Vander Baan		02:15	0.0	0-0	0-0	0	0	0	0	0	0	0	0	0	0	0	3		ET%	15-18	83.3%
30	Sam Holtze		00:01	0.0	0-0	0-0	0	0	0	0	0	0	0	0	0	0	0	-1	-	Dead	Ball Raty	under 1.0
Tear	n	_					1	0	1	-		Ô		0			-					
Tota		-		26.62	0.26	15-18	10	28	38	17	14	76	13	11	2	7	6	-4				
1010	14	-	_	20.02	0.20	13.10	10	20			17	10		chn		<i>.</i>						
Miam														ciiii	ica:	FUU	a	ONE				
Miam	1-80	_	He	FG	16 (4-1 3P	s) FT		hou		Fo		-	-	-	-		icks	1		Observe	na By Pr	1.1
	Name		Min	PG MA	32	P1		000		PO	no.	TP	AS	то	ST	BIC	BA	+/-		FO%	14-34	41.2%
	Deng Gak	F	07:50	0-1	0-1	0-0	-	4	5	0	0	0	0	1	0	0	0	0	1.	SPT%	2.11	18 2%
	Nysier Brooks		36:00	8-11	0-1	5-8	1	4	4	4	5	21	0	1	0	3	1	5		3P1%	4.5	18.2%
3	Eliah Olanivi		36:00	2-13	0-0	2-4	1	6	4	4	2	6		1	1	3	5	5		d FON	13,29	44.8%
	Willie Herenton		39:45	0.3	0.2	0.0	0	1	8	2	1	0	1	0	1	0	0	0	2			
	Kameron McGusty		13:42	9-12	4-7	5-5	0	6	6	2	1	27	5	1	2	0	0			3PT%	5-13	38.5%
												17		1				6		FT%	15-21	71.4%
1	Anthony Walker		36:10	5-12	1-3	6-7	2	5	7	2	5		4	1	2	2	1	3	GI	A FG%	27-63	42.9%
2	Isaiah Wong		27:21	3-11	2-5	1-2	0	1	1	2	1	9	5	0	1	0	0	1		3PT%	7-24	29.2%
Tear	n		27:21				5	2	7		-	0	-	0	1		0	1		FT%	19-26	73.1%
	n		27:21			1-2 19-26			1 7 39	2	1		5 15		1 6	6	7	1	L	FT%	19-26	
Tear	n		27:21				5	2	7		-	0	15			6	7			FT%	19-26	73.1%
Tear	n Is	T		27-63	7-24	19-26	5	2	7	14	-	0	15	0		6	7			FT%	19-26	73.1%
Tear	n Is BOS		MIA	27-63	7-24 oints	19-26 from	5	2 28 305	7	14	17	0 80	15 Te	0	ical	6 Foul	7  \$::N			FT%	19-26	73.1%
Tear Tota Bigg	n Is BOS jest lead 2 (2 <sup>nd</sup> 3:40	) 9	MIA (2 <sup>nd</sup> 8:	27-63 00) P	7-24	19-26 from	5	2 28 305 9	7 39 ML/ 14	14	17	0 80	15 Te	0 7 schn	ical I So	6 Foul	7  \$::N			FT%	19-26	73.1%
Tear Tota Bigg Best	n Is BOS 2 (2 <sup>nd</sup> 3:40 Scoring Run 11(2 <sup>nd</sup> 3:40	) 9	MIA	27-63 00) P	7-24 oints	19-26 from	5	2 28 9 28	7 39 ML 14 34	14	17 Peri	0 80	15 Te by Pe	0 7 schn srioc 2n	ical I So	6 Foul oring	7  \$::N			FT%	19-26	73.1%
Tear Tota Bigg Best	n Is BOS jest lead 2 (2 <sup>nd</sup> 3:40	) 9	MIA (2 <sup>nd</sup> 8:	27-63 00) P 49) P	7-24 oints urnov	19-26 from	5	2 28 305 9	7 39 ML/ 14	14	17	0 80	15 Te by Pe	0 7 schn	ical I So	6 Foul	7  \$::N			FT%	19-26	73.1%
Tear Tota Bigg Best Leac	n Is BOS 2 (2 <sup>nd</sup> 3:40 Scoring Run 11(2 <sup>nd</sup> 3:40	09	MIA (2 <sup>nd</sup> 8:	27-63 00) P 49) P S	7-24 oints urnov	19-26 from ters	5	2 28 9 28	7 39 ML 14 34	14	17 Peri	0 80 iod I	15 Te by Pe	0 7 schn srioc 2n	ical I So	6 Foul oring	7  \$::N			FT%	19-26	73.1%



#### 2020-21 Miami (FL) Men's Basketball Player Highs Analysis All games

#### Miami (FL) - Individual Game Highs

Miami (FL) - Individual Game Highs	· · · · · ·		
POINTS	30		Isaiah Wong vs Louisville (01/16/2021)
	29		Isaiah Wong vs Florida St. (02/24/2021)
	28		Isaiah Wong at Clemson (02/27/2021)
	27		Kameron McGusty vs Boston College (03/05/2021)
	25		Isaiah Wong vs Jacksonville (12/19/2020)
FIELD GOALS MADE	12		Isaiah Wong vs Louisville (01/16/2021)
	10		Isaiah Wong at Clemson (02/27/2021)
FIELD GOAL ATTEMPTS	20		Isaiah Wong vs Louisville (01/16/2021)
	19		Isaiah Wong vs FGCU (12/12/2020)
FIELD GOAL PERCENTAGE (min 5 made)	1.000	(5-5)	Nysier Brooks at Virginia Tech (12/29/2020)
	.800	(8-10)	Elijah Olaniyi vs Duke (02/01/2021)
3 PT FG MADE	4		Kameron McGusty vs Boston College (03/05/2021)
	4		Isaiah Wong vs Florida St. (02/24/2021)
	4		Isaiah Wong at Wake Forest (01/30/2021)
	4		Matt Cross vs Louisville (01/16/2021)
	4		Matt Cross at Virginia Tech (12/29/2020)
3 PT FG ATTEMPTS	12		Isaiah Wong at Syracuse (01/19/2021)
	9		Isaiah Wong at Notre Dame (02/14/2021)
	9		Isaiah Wong at Virginia Tech (12/29/2020)
3 PT FG PERCENTAGE (min 2 made)	.800	(4-5)	Isaiah Wong vs Florida St. (02/24/2021)
S F I TO FERCENTAGE (IIIII 2 IIIdde)	.750	(3-4)	Kameron McGusty at Wake Forest (01/30/2021)
	.750	(3-4)	Matt Cross vs Clemson (01/02/2021)
FREE THROWS MADE	.750	(3-4)	Nysier Brooks vs Georgia Tech (02/20/2021)
FREE THROWS MADE	8		Isaiah Wong vs Virginia Tech (02/06/2021)
	8		Anthony Walker vs Jacksonville (12/19/2020)
FREE THROW ATTEMPTS	11		Isaiah Wong vs Purdue (12/08/2020)
	10		Nysier Brooks vs Georgia Tech (02/20/2021)
	10	(0, 0)	Kameron McGusty vs Purdue (12/08/2020)
FREE THROW PERCENTAGE (min 3 made)	1.000	(8-8)	Anthony Walker vs Jacksonville (12/19/2020)
	1.000	(7-7)	Chris Lykes vs Stetson (12/04/2020)
	1.000	(6-6)	Kameron McGusty vs Florida St. (02/24/2021)
	1.000	(6-6)	Isaiah Wong at Florida St. (01/27/2021)
	1.000	(6-6)	Nysier Brooks at Boston College (01/12/2021)
	1.000	(6-6)	Isaiah Wong vs Clemson (01/02/2021)
	1.000	(5-5)	Kameron McGusty vs Boston College (03/05/2021)
	1.000 1.000	(5-5)	Isaiah Wong at Clemson (02/27/2021)
	1.000 1.000 1.000	(5-5) (4-4)	Isaiah Wong at Clemson (02/27/2021) Nysier Brooks vs Virginia Tech (02/06/2021)
	1.000 1.000 1.000 1.000	(5-5) (4-4) (4-4)	Isaiah Wong at Clemson (02/27/2021) Nysier Brooks vs Virginia Tech (02/06/2021) Matt Cross vs Louisville (01/16/2021)
	1.000 1.000 1.000 1.000 1.000	(5-5) (4-4) (4-4) (4-4)	Isaiah Wong at Clemson (02/27/2021) Nysier Brooks vs Virginia Tech (02/06/2021) Matt Cross vs Louisville (01/16/2021) Elijah Olaniyi vs North Carolina (01/05/2021)
	1.000 1.000 1.000 1.000 1.000 1.000	(5-5) (4-4) (4-4) (4-4) (4-4)	Isaiah Wong at Clemson (02/27/2021) Nysier Brooks vs Virginia Tech (02/06/2021) Matt Cross vs Louisville (01/16/2021) Elijah Olaniyi vs North Carolina (01/05/2021) Kameron McGusty vs North Florida (11/29/2020)
	1.000 1.000 1.000 1.000 1.000 1.000 1.000	(5-5) (4-4) (4-4) (4-4)	Isaiah Wong at Clemson (02/27/2021) Nysier Brooks vs Virginia Tech (02/06/2021) Matt Cross vs Louisville (01/16/2021) Elijah Olaniyi vs North Carolina (01/05/2021) Kameron McGusty vs North Florida (11/29/2020) Anthony Walker vs North Carolina (01/05/2021)
REBOUNDS	1.000 1.000 1.000 1.000 1.000 1.000 1.000 1.000	(5-5) (4-4) (4-4) (4-4) (4-4)	Isaiah Wong at Clemson (02/27/2021) Nysier Brooks vs Virginia Tech (02/06/2021) Matt Cross vs Louisville (01/16/2021) Elijah Olaniyi vs North Carolina (01/05/2021) Kameron McGusty vs North Florida (11/29/2020) Anthony Walker vs North Carolina (01/05/2021) Nysier Brooks vs FGCU (12/12/2020)
REBOUNDS	1.000 1.000 1.000 1.000 1.000 1.000 1.000 1.000	(5-5) (4-4) (4-4) (4-4) (4-4)	Isaiah Wong at Clemson (02/27/2021) Nysier Brooks vs Virginia Tech (02/06/2021) Matt Cross vs Louisville (01/16/2021) Elijah Olaniyi vs North Carolina (01/05/2021) Kameron McGusty vs North Florida (11/29/2020) Anthony Walker vs North Carolina (01/05/2021) Nysier Brooks vs FGCU (12/12/2020) Nysier Brooks vs Virginia Tech (02/06/2021)
	1.000 1.000 1.000 1.000 1.000 1.000 1.000 1.000 1.2 12 12	(5-5) (4-4) (4-4) (4-4) (4-4)	Isaiah Wong at Clemson (02/27/2021) Nysier Brooks vs Virginia Tech (02/06/2021) Matt Cross vs Louisville (01/16/2021) Elijah Olaniyi vs North Carolina (01/05/2021) Kameron McGusty vs North Florida (11/29/2020) Anthony Walker vs North Carolina (01/05/2021) Nysier Brooks vs FGCU (12/12/2020) Nysier Brooks vs Virginia Tech (02/06/2021) Isaiah Wong vs Stetson (12/04/2020)
REBOUNDS	1.000 1.000 1.000 1.000 1.000 1.000 1.000 1.000 1.2 12 12 9	(5-5) (4-4) (4-4) (4-4) (4-4)	Isaiah Wong at Clemson (02/27/2021)Nysier Brooks vs Virginia Tech (02/06/2021)Matt Cross vs Louisville (01/16/2021)Elijah Olaniyi vs North Carolina (01/05/2021)Kameron McGusty vs North Florida (11/29/2020)Anthony Walker vs North Carolina (01/05/2021)Nysier Brooks vs FGCU (12/12/2020)Nysier Brooks vs Virginia Tech (02/06/2021)Isaiah Wong vs Stetson (12/04/2020)Harlond Beverly at Wake Forest (01/30/2021)
	1.000 1.000 1.000 1.000 1.000 1.000 1.000 1.000 1.000 1.000 1.000 7 7	(5-5) (4-4) (4-4) (4-4) (4-4)	Isaiah Wong at Clemson (02/27/2021)Nysier Brooks vs Virginia Tech (02/06/2021)Matt Cross vs Louisville (01/16/2021)Elijah Olaniyi vs North Carolina (01/05/2021)Kameron McGusty vs North Florida (11/29/2020)Anthony Walker vs North Carolina (01/05/2021)Nysier Brooks vs FGCU (12/12/2020)Nysier Brooks vs Virginia Tech (02/06/2021)Isaiah Wong vs Stetson (12/04/2020)Harlond Beverly at Wake Forest (01/30/2021)Kameron McGusty at Clemson (02/27/2021)
ASSISTS	1.000 1.000 1.000 1.000 1.000 1.000 1.000 1.000 1.2 12 12 12 7 7 7	(5-5) (4-4) (4-4) (4-4) (4-4)	Isaiah Wong at Clemson (02/27/2021)Nysier Brooks vs Virginia Tech (02/06/2021)Matt Cross vs Louisville (01/16/2021)Elijah Olaniyi vs North Carolina (01/05/2021)Kameron McGusty vs North Florida (11/29/2020)Anthony Walker vs North Carolina (01/05/2021)Nysier Brooks vs FGCU (12/12/2020)Nysier Brooks vs Virginia Tech (02/06/2021)Isaiah Wong vs Stetson (12/04/2020)Harlond Beverly at Wake Forest (01/30/2021)Kameron McGusty at Clemson (02/27/2021)Matt Cross vs Clemson (01/02/2021)
	1.000 1.000 1.000 1.000 1.000 1.000 1.000 1.000 1.000 1.000 1.000 7 7	(5-5) (4-4) (4-4) (4-4) (4-4)	Isaiah Wong at Clemson (02/27/2021)Nysier Brooks vs Virginia Tech (02/06/2021)Matt Cross vs Louisville (01/16/2021)Elijah Olaniyi vs North Carolina (01/05/2021)Kameron McGusty vs North Florida (11/29/2020)Anthony Walker vs North Carolina (01/05/2021)Nysier Brooks vs FGCU (12/12/2020)Nysier Brooks vs Virginia Tech (02/06/2021)Isaiah Wong vs Stetson (12/04/2020)Harlond Beverly at Wake Forest (01/30/2021)Kameron McGusty at Clemson (02/27/2021)Matt Cross vs Clemson (01/02/2021)Earl Timberlake vs North Carolina (01/05/2021)
ASSISTS	1.000 1.000 1.000 1.000 1.000 1.000 1.000 1.000 1.2 12 12 12 7 7 7	(5-5) (4-4) (4-4) (4-4) (4-4)	Isaiah Wong at Clemson (02/27/2021)Nysier Brooks vs Virginia Tech (02/06/2021)Matt Cross vs Louisville (01/16/2021)Elijah Olaniyi vs North Carolina (01/05/2021)Kameron McGusty vs North Florida (11/29/2020)Anthony Walker vs North Carolina (01/05/2021)Nysier Brooks vs FGCU (12/12/2020)Nysier Brooks vs FGCU (12/12/2020)Isaiah Wong vs Stetson (12/04/2020)Harlond Beverly at Wake Forest (01/30/2021)Kameron McGusty at Clemson (02/27/2021)Matt Cross vs Clemson (01/02/2021)Earl Timberlake vs North Carolina (01/05/2021)Elijah Olaniyi vs Notre Dame (01/24/2021)
ASSISTS	1.000 1.000 1.000 1.000 1.000 1.000 1.000 1.000 1.000 7 7 7 7	(5-5) (4-4) (4-4) (4-4) (4-4)	Isaiah Wong at Clemson (02/27/2021)Nysier Brooks vs Virginia Tech (02/06/2021)Matt Cross vs Louisville (01/16/2021)Elijah Olaniyi vs North Carolina (01/05/2021)Kameron McGusty vs North Florida (11/29/2020)Anthony Walker vs North Carolina (01/05/2021)Nysier Brooks vs FGCU (12/12/2020)Nysier Brooks vs Virginia Tech (02/06/2021)Isaiah Wong vs Stetson (12/04/2020)Harlond Beverly at Wake Forest (01/30/2021)Kameron McGusty at Clemson (02/27/2021)Matt Cross vs Clemson (01/02/2021)Earl Timberlake vs North Carolina (01/05/2021)
ASSISTS STEALS	1.000 1.000 1.000 1.000 1.000 1.000 1.000 1.000 1.000 7 7 7 7 5 4	(5-5) (4-4) (4-4) (4-4) (4-4)	Isaiah Wong at Clemson (02/27/2021)Nysier Brooks vs Virginia Tech (02/06/2021)Matt Cross vs Louisville (01/16/2021)Elijah Olaniyi vs North Carolina (01/05/2021)Kameron McGusty vs North Florida (11/29/2020)Anthony Walker vs North Carolina (01/05/2021)Nysier Brooks vs FGCU (12/12/2020)Nysier Brooks vs FGCU (12/12/2020)Isaiah Wong vs Stetson (12/04/2020)Harlond Beverly at Wake Forest (01/30/2021)Kameron McGusty at Clemson (02/27/2021)Matt Cross vs Clemson (01/02/2021)Earl Timberlake vs North Carolina (01/05/2021)Elijah Olaniyi vs Notre Dame (01/24/2021)
ASSISTS STEALS	1.000 1.000 1.000 1.000 1.000 1.000 1.000 1.000 1.000 1.000 7 7 7 7 7 7 7 5 4 4 4	(5-5) (4-4) (4-4) (4-4) (4-4)	Isaiah Wong at Clemson (02/27/2021)Nysier Brooks vs Virginia Tech (02/06/2021)Matt Cross vs Louisville (01/16/2021)Elijah Olaniyi vs North Carolina (01/05/2021)Kameron McGusty vs North Florida (11/29/2020)Anthony Walker vs North Carolina (01/05/2021)Nysier Brooks vs FGCU (12/12/2020)Nysier Brooks vs Virginia Tech (02/06/2021)Isaiah Wong vs Stetson (12/04/2020)Harlond Beverly at Wake Forest (01/30/2021)Kameron McGusty at Clemson (02/27/2021)Matt Cross vs Clemson (01/02/2021)Earl Timberlake vs North Carolina (01/05/2021)Elijah Olaniyi vs Notre Dame (01/24/2021)Harlond Beverly vs Purdue (12/08/2020)Nysier Brooks vs Boston College (03/05/2021)
ASSISTS STEALS	1.000 1.000 1.000 1.000 1.000 1.000 1.000 1.000 1.000 1.000 7 7 7 7 5 4 4 4 4 3	(5-5) (4-4) (4-4) (4-4) (4-4)	Isaiah Wong at Clemson (02/27/2021)Nysier Brooks vs Virginia Tech (02/06/2021)Matt Cross vs Louisville (01/16/2021)Elijah Olaniyi vs North Carolina (01/05/2021)Kameron McGusty vs North Florida (11/29/2020)Anthony Walker vs North Carolina (01/05/2021)Nysier Brooks vs FGCU (12/12/2020)Nysier Brooks vs FGCU (12/12/2020)Isaiah Wong vs Stetson (12/04/2020)Harlond Beverly at Wake Forest (01/30/2021)Kameron McGusty at Clemson (02/27/2021)Matt Cross vs Clemson (01/02/2021)Earl Timberlake vs North Carolina (01/05/2021)Elijah Olaniyi vs Notre Dame (01/24/2021)Harlond Beverly vs Purdue (12/08/2020)
ASSISTS	1.000 1.000 1.000 1.000 1.000 1.000 1.000 1.000 1.000 1.000 1.000 1.000 1.000 1.000 1.000 1.000 1.000 1.000 1.000 1.000 1.000 1.000 1.000 1.000 1.000 1.000 1.000 1.000 1.000 1.000 1.000 1.000 1.000 1.000 1.000 1.000 1.000 1.000 1.000 1.000 1.000 1.000 1.000 1.000 1.000 1.000 1.000 1.000 1.000 1.000 1.000 1.000 1.000 1.000 1.000 1.000 1.000 1.000 1.000 1.000 1.000 1.000 1.000 1.000 1.000 1.000 1.000 1.000 1.000 1.000 1.000 1.000 1.000 1.000 1.000 1.000 1.000 1.000 1.000 1.000 1.000 1.000 1.000 1.000 1.000 1.000 1.000 1.000 1.000 1.000 1.000 1.000 1.000 1.000 1.000 1.000 1.000 1.000 1.000 1.000 1.000 1.000 1.000 1.000 1.000 1.000 1.000 1.000 1.000 1.000 1.000 1.000 1.000 1.000 1.000 1.000 1.000 1.000 1.000 1.000 1.000 1.000 1.000 1.000 1.000 1.000 1.000 1.000 1.000 1.000 1.000 1.000 1.000 1.000 1.000 1.000 1.000 1.000 1.000 1.000 1.000 1.000 1.000 1.000 1.000 1.000 1.000 1.000 1.000 1.000 1.000 1.000 1.000 1.000 1.000 1.000 1.000 1.000 1.000 1.000 1.000 1.0000 1.0000 1.0000 1.0000 1.0000 1.0000 1.0000 1.0000 1.00000 1.00000 1.00000000	(5-5) (4-4) (4-4) (4-4) (4-4)	Isaiah Wong at Clemson (02/27/2021)Nysier Brooks vs Virginia Tech (02/06/2021)Matt Cross vs Louisville (01/16/2021)Elijah Olaniyi vs North Carolina (01/05/2021)Kameron McGusty vs North Florida (11/29/2020)Anthony Walker vs North Carolina (01/05/2021)Nysier Brooks vs FGCU (12/12/2020)Nysier Brooks vs Virginia Tech (02/06/2021)Isaiah Wong vs Stetson (12/04/2020)Harlond Beverly at Wake Forest (01/30/2021)Kameron McGusty at Clemson (02/27/2021)Matt Cross vs Clemson (01/02/2021)Earl Timberlake vs North Carolina (01/05/2021)Elijah Olaniyi vs Notre Dame (01/24/2021)Harlond Beverly vs Purdue (12/08/2020)Nysier Brooks vs Boston College (03/05/2021)Anthony Walker vs Jacksonville (12/19/2020)



### 2020-21 Miami (FL) Men's Basketball Player Highs Analysis All games

Miami	(FL) -	Individual	Game	Highs
-------	--------	------------	------	-------

	1 :	
FOULS	5	Nysier Brooks vs North Carolina (01/05/2021)
	4	Nysier Brooks vs Boston College (03/05/2021)
	4	Elijah Olaniyi at Clemson (02/27/2021)
	4	Elijah Olaniyi vs Virginia Tech (02/06/2021)
	4	Nysier Brooks vs Louisville (01/16/2021)
	4	Earl Timberlake at NC State (01/09/2021)
	4	Isaiah Wong at Virginia Tech (12/29/2020)
	4	Elijah Olaniyi vs Jacksonville (12/19/2020)
	4	Harlond Beverly vs Jacksonville (12/19/2020)
	4	Nysier Brooks vs Pittsburgh (12/16/2020)
	4	Anthony Walker vs FGCU (12/12/2020)



#### 2020-21 Miami (FL) Men's Basketball Team Game-by-Game All games

## Page 1/1 as of Mar 06, 2021

				Total		3-Point	ers	Free thr	ows		Rebo	ounds	;							
Opponent	Date	Score		FG-FGA	РСТ	3FG-FGA	РСТ	FT-FTA	РСТ	OFF	DEF	тот	AVG	PF	Α	то	BLK	STL	PTS	AVG
North Florida	11/29/2020	77-59	W	29-59	.492	5-16	.313	14-23	.609	10	37	47	47.0	11	18	16	6	11	77	77.0
Stetson	12/04/2020	82-60	W	28-64	.438	8-23	.348	18-23	.783	13	36	49	48.0	12	18	10	3	6	82	79.5
Purdue	12/08/2020	58-54	W	20-47	.426	1-17	.059	17-29	.586	7	26	33	43.0	14	12	13	5	7	58	72.3
FGCU	12/12/2020	62-66	L	25-59	.424	3-19	.158	9-13	.692	14	29	43	43.0	15	8	15	8	7	62	69.8
Pittsburgh	12/16/2020	55-70	L	17-52	.327	5-24	.208	16-31	.516	6	23	29	40.2	14	7	13	5	6	55	66.8
Jacksonville	12/19/2020	73-64	W	23-60	.383	6-20	.300	21-25	.840	19	30	49	41.7	20	9	16	5	4	73	67.8
at Virginia Tech	12/29/2020	78-80	L	30-56	.536	10-25	.400	8-10	.800	5	29	34	40.6	19	20	19	2	7	78	69.3
Clemson	01/02/2021	65-66	L	23-49	.469	7-17	.412	12-18	.667	9	26	35	39.9	13	17	16	3	7	65	68.8
North Carolina	01/05/2021	65-67	L	22-63	.349	3-16	.188	18-22	.818	12	27	39	39.8	17	9	14	7	14	65	68.3
at NC State	01/09/2021	64-59	W	22-48	.458	5-11	.455	15-20	.750	6	24	30	38.8	15	6	12	4	6	64	67.9
at Boston College	01/12/2021	62-84	L	24-53	.453	2-16	.125	12-18	.667	9	25	34	38.4	10	8	12	2	4	62	67.4
Louisville	01/16/2021	78-72	W	29-59	.492	8-20	.400	12-19	.632	12	26	38	38.3	13	15	12	1	3	78	68.3
at Syracuse	01/19/2021	57-83	L	22-56	.393	4-25	.160	9-13	.692	10	23	33	37.9	12	9	17	5	6	57	67.4
Notre Dame	01/24/2021	59-73	L	24-62	.387	3-22	.136	8-10	.800	8	20	28	37.2	13	9	10	3	11	59	66.8
at Florida St.	01/27/2021	59-81	L	20-54	.370	9-23	.391	10-17	.588	7	16	23	36.3	9	7	13	2	10	59	66.3
at Wake Forest	01/30/2021	54-66	L	22-51	.431	9-16	.563	1-8	.125	3	27	30	35.9	12	13	10	6	7	54	65.5
Duke	02/01/2021	77-75	W	31-59	.525	7-13	.538	8-13	.615	11	22	33	35.7	11	14	14	5	9	77	66.2
Virginia Tech	02/06/2021	76-80	Lot	24-58	.414	6-20	.300	22-26	.846	9	28	37	35.8	12	12	12	2	5	76	66.7
at Notre Dame	02/14/2021	61-71	L	22-68	.324	5-22	.227	12-21	.571	15	27	42	36.1	10	7	5	4	6	61	66.4
Georgia Tech	02/20/2021	60-87	L	20-51	.392	5-17	.294	15-21	.714	7	19	26	35.6	5	10	15	2	4	60	66.1
Florida St.	02/24/2021	71-88	L	24-70	.343	8-23	.348	15-19	.789	17	19	36	35.6	8	9	8	2	6	71	66.3
at Clemson	02/27/2021	58-66	L	22-50	.440	5-15	.333	9-10	.900	7	25	32	35.5	10	12	13	2	3	58	66.0
at Virginia	03/01/2021	51-62	L	20-52	.385	4-15	.267	7-8	.875	6	26	32	35.3	11	5	11	4	5	51	65.3
Boston College	03/05/2021	80-76	W	27-63	.429	7-24	.292	19-26	.731	11	28	39	35.5	14	15	7	6	6	80	65.9
Total		1582		570-1363	.418	135-459	.294	307-443	.693	233	618	851	35.5	300	269	303	94	160	1582	65.9
Opponents		1709		642-1442	.445	219-594	.369	206-286	.720	220	624	844	35.2	369	362	291	98	171	1709	71.2

## Miami (FL) Averages

Games Played	Points/ game	FG Pct	3FG Pct	FT Pct	Rebounds/ game	Assists/ game	Turnovers/ game	Assist/Turnover ratio	Steals/ game	Blocks/ game
24	65.9	41.8	29.4	69.3	35.5	11.2	12.6	0.9	6.7	3.9



#### 2020-21 Miami (FL) Men's Basketball Team High/Low Analysis All games

Page 1/4 as of Mar 06, 2021

#### Miami (FL) - Game Highs

Boton College (03/05/2021)           78         Louisville (01/16/2021)           78         Louisville (01/16/2021)           78         at Virginia Tech (12/29/2020)           77         North Florida (11/29/2020)           78         Duke (02/01/2021)           77         North Florida (11/29/2020)           78         at Virginia Tech (12/29/2020)           79         Florida St. (02/01/2021)           70         Florida St. (02/24/2021)           71         at Notre Dame (02/14/2021)           72         S2           73         Duke (02/01/2021)           74         At Notre Dame (02/14/2021)           75         C3           76         Florida St. (01/27/2020)           77         at Virginia Tech (12/29/2020)           78         at Syracuse (01/19/2021)           79         at Virginia Tech (12/29/2020)           79         at Virginia Tech (12/29/2020)           79         at Syracuse (01/19/2021)           79         at Syracuse (01/19/2021)           79         at Virginia Tech (12/29/2020)           79         Transo (02/27/2021)           70         Florida St. (01/27/2021)           70         Purdue (12/08/2020) <th>Miami (FL) - Game Highs</th> <th></th> <th></th> <th></th>	Miami (FL) - Game Highs			
78         Louisville (01/16/2021) at Virginia Tech (12/29/2020)           77         Art Virginia Tech (12/29/2020)           77         North Florida (11/29/2020)           77         North Florida (11/29/2020)           78         at Virginia Tech (12/29/2020)           77         North Florida (11/29/2020)           78         at Virginia Tech (12/29/2020)           78         at Virginia Tech (12/29/2020)           79         Florida St. (02/24/2021)           70         Florida St. (02/24/2021)           71         At Virginia Tech (12/29/2020)           72         (31-59)           73         Duke (02/01/2021)           74         at Virginia Tech (12/29/2020)           75         (31-59)           74         at Virginia Tech (12/29/2020)           75         (31-59)           76         at Virginia Tech (12/29/2020)           77         at Virginia Tech (12/29/2020)           75         at Virginia Tech (12/29/2020)           76         at Virginia Tech (12/29/2020)           77         at Virginia Tech (12/29/2020)           78         at Virginia Tech (12/29/2020)           78         at Virginia Tech (12/29/2020)           78         at Virginia	POINTS	82		Stetson (12/04/2020)
78         at Virginia Tech (12/29/2020)           77         Duke (02/01/2021)           78         at Virginia Tech (12/29/2020)           78         Duke (02/01/2021)           30         at Virginia Tech (12/29/2020)           78         Tell Goal ATTEMPTS           70         Florida St. (02/24/2021)           78         At Notre Dame (02/14/2021)           79         Florida St. (02/24/2021)           79         At Virginia Tech (12/29/2020)           79         SPT FG MADE         536           70         SPT FG MADE         10           71         At Virginia Tech (12/29/2020)         11           71         At Virginia Tech (12/29/2020)         12/29/2020)           71         Duke (02/01/2021)         11           72         At Virginia Tech (12/29/2020)           73         At Virginia Tech (12/29/2020)           74         At Wake Forest (01/30/2021)           75         At Virginia Tech (12/29/2020)           76         At Virginia Tech (02/06/2021)           77         At Virginia Tech (02/06/2021)           77         Jacksonville (12/19/2020)           78         CF3         (7-13)           79         Purdue (12/08/2020)		80		Boston College (03/05/2021)
77         Duke (02/01/2021)           North Florida (1/29/2020)           FIELD GOALS MADE         31           31         Duke (02/01/2021)           32         at Virginia Tech (12/29/2020)           FIELD GOAL ATTEMPTS         70           68         at Nirginia Tech (12/29/2020)           536         (30-56)           536         (30-56)           537         (31-59)           Duke (02/01/2021)           38 PT FG MADE         10           39         at Virginia Tech (12/29/2020)           30         at Virginia Tech (12/29/2020)           31         Attrempts           32         at FG MADE           39         PT FG ATTEMPTS           39         PT FG PERCENTAGE           538         (7-13)           Duke (02/01/2021)           34         Virginia Tech (12/29/2020)           37         FREE THROW ATTEMPTS           31         Pittsburgh (12/16/2020)           38         PT FG PERCENTAGE           32         90           41         Pittsburgh (12/16/2020)           39         Pit G PERCENTAGE           30         Pittsburgh (12/16/2020)           FR		78		Louisville (01/16/2021)
77         North Florida (11/29/2020)           FIELD GOALS MADE         31         Duke (02/01/2021)           30         at Virginia Tech (12/29/2020)           FIELD GOAL ATTEMPTS         70         Florida St. (02/24/2021)           FIELD GOAL PERCENTAGE         536         (30-56)         at Norte Dame (02/14/2021)           FIELD GOAL PERCENTAGE         525         (31-59)         Duke (02/01/2021)           3 PT FG MADE         10         at Virginia Tech (12/29/2020)           3 PT FG ATTEMPTS         25         at Syracuse (01/19/2021)           3 PT FG ATTEMPTS         25         at Syracuse (01/19/2021)           3 PT FG PERCENTAGE         553         (9-16)         at Wake Forest (01/30/2021)           3 PT FG PERCENTAGE         553         (9-16)         at Wake Forest (01/30/2021)           3 PT FG PERCENTAGE         553         (7-13)         Duke (02/01/2021)           3 PT FG PERCENTAGE         20         Virginia Tech (12/29/2020)           578         (7-13)         Duke (02/01/2021)           580         (7-13)         Duke (02/01/2021)           581         (7-8)         Virginia Tech (12/29/2020)           581         (7-8)         Virginia (03/01/2021)           585         (7-8)		78		at Virginia Tech (12/29/2020)
FIELD GOALS MADE         31         Duke (02/01/2021) at Virginia Tech (12/29/2020)           FIELD GOAL ATTEMPTS         70         Florida St. (02/24/2021) 68         at Notre Dame (02/14/2021)           FIELD GOAL PERCENTAGE         .536         (30-56)         at Virginia Tech (12/29/2020)           FIELD GOAL PERCENTAGE         .536         (30-56)         at Virginia Tech (12/29/2020)           S PT FG MADE         10         at Virginia Tech (12/29/2020)         at Virginia Tech (12/29/2020)           3 PT FG MADE         10         at Virginia Tech (12/29/2020)         at Virginia Tech (12/29/2020)           3 PT FG MADE         25         at Syracuse (01/19/2021)         at Virginia Tech (12/29/2020)           3 PT FG ATTEMPTS         25         at Virginia Tech (12/29/2020)         at Syracuse (01/19/2021)           3 PT FG PERCENTAGE         .538         (7-13)         Duke (02/01/2021)         Duke (02/01/2021)           5 REE THROW S MADE         22         Virginia Tech (02/06/2021)         Jacksonville (12/19/2020)         FREE THROW ATTEMPTS         31         Pittsburgh (12/16/2020)           5 REE THROW PERCENTAGE         .900         (9-10)         at Clemson (02/27/2021)         1           6 REE THROW PERCENTAGE         .900         (9-10)         at Clemson (02/27/2021)         1           8 REBOUND		77		Duke (02/01/2021)
30         at Virginia Tech (12/29/2020)           FIELD GOAL ATTEMPTS         70         Florida St. (02/24/2021)           68         at Notre Dame (02/14/2021)           68         at Virginia Tech (12/29/2020)           68         at Virginia Tech (12/29/2020)           525         (31-59)         Duke (02/01/2021)           8 PT FG MADE         10         at Virginia Tech (12/29/2020)           3 B PT FG ATTEMPTS         25         at Syracuse (01/19/2021)           3 PT FG ATTEMPTS         25         at Syracuse (01/19/2021)           3 B PT FG PERCENTAGE         .563         (9-16)         at Wirginia Tech (12/29/2020)           3 B T FG PERCENTAGE         .563         (9-16)         at Wirginia Tech (02/06/2021)           3 B T FG PERCENTAGE         .563         (9-16)         at Wirginia Tech (02/06/2021)           5 FEE THROW S MADE         .23         Purdue (12/08/2020)         Purdue (12/08/2020)           FREE THROW ATTEMPTS         31         Pittsburgh (12/16/2020)         Purdue (12/08/2020)           FREE THROW PERCENTAGE         .900         (9-10)         at Clemson (02/27/2021)         At Virginia (03/01/2021)           REBOUNDS         .99         Stetson (12/04/2020)         Stetson (12/04/2020)         At Virginia (03/01/2021)		77		North Florida (11/29/2020)
FIELD GOAL ATTEMPTS         70         Florida St. (02/24/2021) at Notre Dame (02/14/2021)           FIELD GOAL PERCENTAGE         .536         (30-56) at Virginia Tech (12/29/2020)           5725         (31-59)         Duke (02/01/2021)           3 PT FG MADE         10         at Virginia Tech (12/29/2020) at Viack Forest (01/30/2021)           3 PT FG MADE         25         at Syracuse (01/19/2021)           3 PT FG ATTEMPTS         25         at Syracuse (01/19/2021)           3 PT FG ATTEMPTS         25         at Virginia Tech (12/29/2020)           3 PT FG PERCENTAGE         .553         (9-16)           .538         (7-13)         Duke (02/01/2021)           3 PT FG PERCENTAGE         .563         (9-16)           .538         (7-13)         Duke (02/01/2021)           FREE THROWS MADE         22         Virginia Tech (02/06/2021)           21         jacksonville (12/19/2020)           PIRED THROW PERCENTAGE         .900         (9-10)           .875         (7-8)         at Virginia (03/01/2021)           .875         .78         at Virginia (03/01/2021)           .875         .40         Stetson (12/04/2020)           .88         Stetson (12/04/2020)           .89         .51         .51 </th <th>FIELD GOALS MADE</th> <th>31</th> <th></th> <th>Duke (02/01/2021)</th>	FIELD GOALS MADE	31		Duke (02/01/2021)
68         at Notre Dame (02/14/2021)           TIELD GOAL PERCENTAGE         536         (30-56)         at Virginia Tech (12/29/2020)           3 PT FG MADE         10         at Virginia Tech (12/29/2020)           3 PT FG MADE         10         at Virginia Tech (12/29/2020)           3 BT FG ATTEMPTS         25         at Syracuse (01/19/2021)           3 PT FG PERCENTAGE         .563         (9-16)         at Wake Forest (01/30/2021)           3 PT FG PERCENTAGE         .563         (9-16)         at Wake Forest (01/30/2021)           3 PT FG PERCENTAGE         .563         (9-16)         at Wake Forest (01/30/2021)           3 PT FG PERCENTAGE         .563         (9-16)         at Wake Forest (01/30/2021)           3 PT FG PERCENTAGE         .563         (9-16)         at Wake Forest (01/30/2021)           5 FREE THROW SMADE         .22         Virginia Tech (02/06/2021)           5 FREE THROW ATTEMPTS         .31         Plttsburgh (12/16/2020)           5 FREE THROW PERCENTAGE         .900         (9-10)         at Clemson (02/27/2021)           6 Stetson (12/04/2020)         .875         (7-8)         at Virginia (30/10/2020)           5 Stetson (12/04/2020)         .88         North Florida (11/29/2020)           5 Stetson (12/04/2020)         .88		30		at Virginia Tech (12/29/2020)
FIELD GOAL PERCENTAGE         .536         (30-56)         at Virginia Tech (12/29/2020)           3 PT FG MADE         10         at Virginia Tech (12/29/2020)         at Wake Forest (01/30/2021)           3 PT FG MADE         9         at Virginia Tech (12/29/2020)         at Wake Forest (01/30/2021)           3 PT FG ATTEMPTS         25         at Syracuse (01/19/2021)         at Virginia Tech (12/29/2020)           3 PT FG PERCENTAGE         .563         (9-16)         at Wake Forest (01/30/2021)         Duke (02/01/2021)           3 PT FG PERCENTAGE         .563         (9-16)         at Wake Forest (01/30/2021)         Duke (02/01/2021)           FREE THROWS MADE         22         Virginia Tech (12/19/2020)         Virginia Tech (12/19/2020)           FREE THROW ATTEMPTS         31         Pittsburgh (12/16/2020)         Purdue (12/08/2020)           FREE THROW PERCENTAGE         .900         (9-10)         at Virginia (03/01/2021)           REBOUNDS         49         Jacksonville (12/19/2020)         At Virginia (03/01/2021)           REBOUNDS         49         Jacksonville (12/19/2020)         At Virginia (03/01/2021)           REBOUNDS         49         Jacksonville (12/19/2020)         Stetson (12/04/2020)           Stetson (12/04/2020)         18         North Carolina (01/05/2021)         North Florida (1	FIELD GOAL ATTEMPTS	70		Florida St. (02/24/2021)
.525         (31-59)         Duke (02/01/2021)           B PT FG MADE         10         at Virginia Tech (12/29/2020)           9         at Wake Forest (01/30/2021)           9         at Florida St. (01/27/2021)           3 PT FG ATTEMPTS         25           3 PT FG PERCENTAGE         .563           .553         (7-13)           9         buke (02/01/2021)           9         at Virginia Tech (12/29/2020)           9         at Wake Forest (01/30/2021)           9         (7-13)         Duke (02/01/2021)           9         Purdue (12/19/2020)         Purdue (12/19/2020)           9         Purdue (12/19/2020)         Purdue (12/08/2020)           9         Purdue (12/08/2020)         Purdue (12/08/2020)           9         Stetson (12/04/2020)         Purdue (12/04/2020)           10         At Virginia Tech (12/29/2020)         Purdue (12/29/2020)           11         North Forida (11/29/2020)         Purdue (12/19/2020)           12         Stetson (12/04/2020)         Purdue (12/19/2020)           13         North Florida		68		at Notre Dame (02/14/2021)
B PT FG MADE         10         at Virginia Tech (12/29/2020) at Wake Forest (01/30/2021) at Florida St. (01/27/2021)           B PT FG ATTEMPTS         25         at Syracuse (01/19/2021) at Virginia Tech (12/29/2020)           B PT FG PERCENTAGE         .563         (9-16) .538         tVirginia Tech (12/29/2020)           B PT FG PERCENTAGE         .563         (9-16) .538         tVirginia Tech (12/29/2020)           B PT FG PERCENTAGE         .563         (9-16) .538         tWake Forest (01/30/2021)           FREE THROWS MADE         22         Virginia Tech (02/06/2021) Jacksonville (12/19/2020)           FREE THROW ATTEMPTS         31         Pirtsburgh (12/16/2020)           FREE THROW PERCENTAGE         .900         (9-10) .875         at Clemson (02/27/2021)           REBOUNDS         49         Jacksonville (12/19/2020)           ASSISTS         20         at Virginia Tech (12/29/2020)           Stetson (12/04/2020)         18         Stetson (12/04/2020)           Stetson (12/04/2020)         18         Stetson (12/04/2020)           Stetson (12/04/2020)         18         North Florida (11/29/2020)           Stetson (12/04/2020)         18         Stetson (12/04/2020)           18         Stetson (12/04/2020)         18           Stetson (12/04/2020)         18         North	FIELD GOAL PERCENTAGE	.536	(30-56)	at Virginia Tech (12/29/2020)
9         at Wake Forest (01/30/2021) at Florida St. (01/27/2021)           3 PT FG ATTEMPTS         25         at Syracuse (01/19/2021)           25         at Virginia Tech (12/29/2020)         at Virginia Tech (12/29/2020)           3 PT FG PERCENTAGE         .563         (9-16)         at Wake Forest (01/30/2021)           3 PT FG PERCENTAGE         .563         (9-16)         at Wake Forest (01/30/2021)           5 ST         (7-13)         Duke (02/01/2021)           5 ST         (7-13)         Duke (02/01/2021)           5 ST         31         P Pittsburgh (12/19/2020)           5 ST         31         Pittsburgh (12/16/2020)           5 ST         31         Pittsburgh (12/16/2020)           5 ST         .900         (9-10)         at Clemson (02/27/2021)           8 ST FS         .900         .901         at Clemson (02/27/2021)           8 Stetson (12/04/2020)         .875         .40         Stetson (12/04/2020)           8 Stetson (12/04/2020)         .8         .8         Stetson (12/04/2020)           8 Stetson (12/04/2020)         .8         .8         .8           8 Stetson (12/04/2020)         .8         .8         .8           8 Stetson (12/04/2020)         .8         .8         .1/29/2020)<		.525	(31-59)	Duke (02/01/2021)
9         at Florida St. (01/27/2021)           3 PT FG ATTEMPTS         25         at Syracuse (01/19/2021)           3 PT FG PERCENTAGE         .563         (9-16)         at Wake Forest (01/30/2021)           3 PT FG PERCENTAGE         .563         (9-16)         at Wake Forest (01/30/2021)           5 FREE THROWS MADE         22         Virginia Tech (02/06/2021)           5 FREE THROW ATTEMPTS         31         Pittsburgh (12/19/2020)           5 FREE THROW PERCENTAGE         .900         (9-10)         at Clemson (02/27/2021)           6 FREE THROW PERCENTAGE         .900         (9-10)         at Virginia Tech (12/19/2020)           5 FREE THROW PERCENTAGE         .900         (9-10)         at Clemson (02/27/2021)           6 FREE THROW PERCENTAGE         .900         (9-10)         at Virginia (03/01/2021)           7 FREE THROW PERCENTAGE         .900         (9-10)         at Virginia (03/01/2021)           8 EBOUNDS         49         .5tetson (12/04/2020)	3 PT FG MADE	10		at Virginia Tech (12/29/2020)
BPT FG ATTEMPTS         25         at Syracuse (01/19/2021) at Virginia Tech (12/29/2020)           3 PT FG PERCENTAGE         .563         (9-16) .538         at Wake Forest (01/30/2021)           BREE THROWS MADE         22         Virginia Tech (02/06/2021)           BREE THROW ATTEMPTS         31         Pittsburgh (12/19/2020)           FREE THROW PERCENTAGE         .900         (9-10)         at Clemson (02/27/2021)           BREE THROW PERCENTAGE         .900         (9-10)         at Virginia (03/01/2021)           REBOUNDS         49         Jacksonville (12/19/2020)         Jacksonville (12/19/2020)           ASSISTS         20         at Virginia Tech (12/29/2020)         Jackson (12/04/2020)           ASSISTS         20         at Virginia (01/05/2021)         Jackson (11/29/2020)           STEALS         14         North Carolina (01/05/2021)         North Florida (11/29/2020)           BLOCKED SHOTS         8         FGCU (12/12/2020)         FGCU (12/12/2020)           SLOCKED SHOTS         19		9		at Wake Forest (01/30/2021)
25         at Virginia Tech (12/29/2020)           B PT FG PERCENTAGE         .563         (9-16)         at Wake Forest (01/30/2021)           .538         (7-13)         Duke (02/01/2021)           FREE THROWS MADE         22         Virginia Tech (02/06/2021)           .538         (7-13)         Duke (02/01/2021)           FREE THROW ATTEMPTS         31         Pittsburgh (12/16/2020)           FREE THROW PERCENTAGE         .900         (9-10)         at Clemson (02/27/2021)           FREE THROW PERCENTAGE         .900         (9-10)         at Clemson (02/27/2021)           FREE THROW PERCENTAGE         .900         (9-10)         at Virginia (03/01/2021)           FREE THROW PERCENTAGE         .900         (9-10)         at Virginia (03/01/2021)           REBOUNDS         49         Jacksonville (12/19/2020)           ASSISTS         20         at Virginia Tech (12/29/2020)           ASSISTS         20         at Virginia Tech (12/29/2020)           STEALS         14         North Carolina (01/05/2021)           11         Notre Dame (01/24/2021)           11         North Florida (11/29/2020)           3LOCKED SHOTS         8         FGCU (12/12/200)           7         North Carolina (01/05/2021)         7		9		at Florida St. (01/27/2021)
B PT FG PERCENTAGE         .563         (9-16)         at Wake Forest (01/30/2021)           FREE THROWS MADE         22         Virginia Tech (02/06/2021)           21         Jacksonville (12/19/2020)           FREE THROW ATTEMPTS         31         Pittsburgh (12/16/2020)           FREE THROW PERCENTAGE         .900         (9-10)         at Clemson (02/27/2021)           .875         (7-8)         at Virginia (03/01/2021)           REBOUNDS         49         Jacksonville (12/19/2020)           ASSISTS         20         at Virginia Tech (12/04/2020)           ASSISTS         20         at Virginia Tech (12/29/2020)           Stetson (12/04/2020)         18         Stetson (12/04/2020)           ASSISTS         20         at Virginia Tech (12/29/2020)           STEALS         14         North Florida (11/29/2020)           STEALS         14         North Carolina (01/05/2021)           11         Notre Dame (01/24/2021)           11         North Florida (11/29/2020)           SLOCKED SHOTS         8         FGCU (12/12/2020)           7         North Carolina (01/05/2021)         11           FURNOVERS         19         at Virginia Tech (12/29/2020)	3 PT FG ATTEMPTS	25		at Syracuse (01/19/2021)
.538         (7-13)         Duke (02/01/2021)           FREE THROWS MADE         22         Virginia Tech (02/06/2021)           21         Jacksonville (12/19/2020)           FREE THROW ATTEMPTS         31         Pittsburgh (12/16/2020)           29         Purdue (12/08/2020)           FREE THROW PERCENTAGE         .900         (9-10)           875         (7-8)         at Virginia (03/01/2021)           REBOUNDS         49         Jacksonville (12/19/2020)           ASSISTS         20         at Virginia Tech (12/29/2020)           ASSISTS         20         at Virginia Tech (12/29/2020)           STEALS         14         North Florida (11/29/2020)           STEALS         14         North Carolina (01/05/2021)           BLOCKED SHOTS         8         FGCU (12/12/2020)           RUNOVERS         19         at Virginia Tech (12/29/2020)		25		at Virginia Tech (12/29/2020)
FREE THROWS MADE         22         Virginia Tech (02/06/2021) Jacksonville (12/19/2020)           FREE THROW ATTEMPTS         31         Pittsburgh (12/16/2020)           FREE THROW PERCENTAGE         .900         (9-10)         at Clemson (02/27/2021)           REBOUNDS         49         Jacksonville (12/19/2020)           REBOUNDS         49         Jacksonville (12/19/2020)           ASSISTS         20         at Virginia Tech (12/29/2020)           STEALS         14         North Florida (11/29/2020)           STEALS         14         North Carolina (01/05/2021)           BLOCKED SHOTS         8         FGCU (12/12/2020)           STEALS         14         North Florida (11/29/2020)           TURNOVERS         19         at Virginia Tech (12/29/2020)	3 PT FG PERCENTAGE	.563	(9-16)	at Wake Forest (01/30/2021)
21         Jacksonville (12/19/2020)           FREE THROW ATTEMPTS         31         Pittsburgh (12/16/2020)           29         Purdue (12/08/2020)           FREE THROW PERCENTAGE         .900         (9-10)         at Clemson (02/27/2021)           .875         (7-8)         at Virginia (03/01/2021)           REBOUNDS         49         Jacksonville (12/19/2020)           ASSISTS         20         at Virginia Tech (12/29/2020)           ASSISTS         20         at Virginia Tech (12/29/2020)           STEALS         14         North Florida (11/29/2020)           STEALS         14         North Carolina (01/05/2021)           BLOCKED SHOTS         8         FGCU (12/12/2020)           STURNOVERS         19         at Virginia Tech (12/29/2020)		.538	(7-13)	Duke (02/01/2021)
FREE THROW ATTEMPTS         31         Pittsburgh (12/16/2020)           29         Purdue (12/08/2020)           PREE THROW PERCENTAGE         .900         (9-10)         at Clemson (02/27/2021)           .875         (7-8)         at Virginia (03/01/2021)           REBOUNDS         49         Jacksonville (12/19/2020)           ASSISTS         20         at Virginia Tech (12/29/2020)           ASSISTS         20         at Virginia Tech (12/29/2020)           Stetson (12/04/2020)         18         Stetson (12/04/2020)           STEALS         14         North Florida (11/29/2020)           STEALS         14         North Carolina (01/05/2021)           North Florida (11/29/2020)         11         North Florida (11/29/2020)           STEALS         14         North Carolina (01/05/2021)           North Florida (11/29/2020)         11         North Florida (11/29/2020)           SLOCKED SHOTS         8         FGCU (12/12/2020)           TURNOVERS         19         at Virginia Tech (12/29/2020)	FREE THROWS MADE	22		Virginia Tech (02/06/2021)
29         Purdue (12/08/2020)           FREE THROW PERCENTAGE         .900         (9-10)         at Clemson (02/27/2021)           .875         (7-8)         at Virginia (03/01/2021)           REBOUNDS         49         Jacksonville (12/19/2020)           49         Stetson (12/04/2020)           ASSISTS         20         at Virginia Tech (12/29/2020)           18         Stetson (12/04/2020)           18         Stetson (12/04/2020)           STEALS         14         North Florida (11/29/2020)           STEALS         14         North Carolina (01/05/2021)           11         Notre Dame (01/24/2021)           11         North Florida (11/29/2020)           SLOCKED SHOTS         8         FGCU (12/12/2020)           7         North Carolina (01/05/2021)           7         North Carolina (01/05/2021)           7         North Carolina (01/05/2021)		21		Jacksonville (12/19/2020)
FREE THROW PERCENTAGE         .900         (9-10)         at Clemson (02/27/2021)           .875         (7-8)         at Virginia (03/01/2021)           REBOUNDS         49         Jacksonville (12/19/2020)           ASSISTS         20         at Virginia Tech (12/29/2020)           ASSISTS         20         at Virginia Tech (12/29/2020)           Stetson (12/04/2020)         18         Stetson (12/04/2020)           STEALS         14         North Florida (11/29/2020)           STEALS         14         North Carolina (01/05/2021)           North Florida (11/29/2020)         11         North Florida (11/29/2020)           SLOCKED SHOTS         8         FGCU (12/12/2020)           TURNOVERS         19         at Virginia Tech (12/29/2020)	FREE THROW ATTEMPTS			Pittsburgh (12/16/2020)
.875         (7-8)         at Virginia (03/01/2021)           REBOUNDS         49         Jacksonville (12/19/2020)           49         5tetson (12/04/2020)           ASSISTS         20         at Virginia Tech (12/29/2020)           ASSISTS         20         at Virginia Tech (12/04/2020)           Stetson (12/04/2020)         18         Stetson (12/04/2020)           STEALS         14         North Florida (11/29/2020)           STEALS         11         Notre Dame (01/24/2021)           11         North Florida (11/29/2020)           SLOCKED SHOTS         8         FGCU (12/12/2020)           7         North Carolina (01/05/2021)           7         North Carolina (01/05/2021)           7         North Carolina (01/05/2021)           7         North Carolina (01/05/2021)           8         FGCU (12/12/2020)           7         North Carolina (01/05/2021)           8         FGCU (12/12/2020)           7         North Carolina (01/05/2021)           8         FGCU (12/12/2020)           9         at Virginia Tech (12/29/2020)		29		
REBOUNDS         49         Jacksonville (12/19/2020)           ASSISTS         20         at Virginia Tech (12/29/2020)           ASSISTS         20         at Virginia Tech (12/29/2020)           18         Stetson (12/04/2020)           18         North Florida (11/29/2020)           STEALS         14           North Carolina (01/05/2021)           11         North Florida (11/29/2020)           BLOCKED SHOTS         8           7         North Carolina (01/05/2021)           7         North Carolina (01/05/2021)           7         North Carolina (01/05/2021)           7         North Carolina (01/05/2021)           8         FGCU (12/12/2020)           7         North Carolina (01/05/2021)           7         North Carolina (01/05/2021)           7         North Carolina (01/05/2021)	FREE THROW PERCENTAGE	1	(9-10)	
49         Stetson (12/04/2020)           ASSISTS         20         at Virginia Tech (12/29/2020)           18         Stetson (12/04/2020)           18         North Florida (11/29/2020)           STEALS         14         North Carolina (01/05/2021)           11         Notre Dame (01/24/2021)           11         North Florida (11/29/2020)           BLOCKED SHOTS         8         FGCU (12/12/2020)           7         North Carolina (01/05/2021)           TURNOVERS         19         at Virginia Tech (12/29/2020)		.875	(7-8)	
ASSISTS         20         at Virginia Tech (12/29/2020)           18         Stetson (12/04/2020)         18           North Florida (11/29/2020)         18         North Florida (11/29/2020)           STEALS         14         North Carolina (01/05/2021)           11         Notre Dame (01/24/2021)           11         North Florida (11/29/2020)           BLOCKED SHOTS         8           7         North Carolina (01/05/2021)	REBOUNDS	49		Jacksonville (12/19/2020)
18         Stetson (12/04/2020)           18         North Florida (11/29/2020)           STEALS         14         North Carolina (01/05/2021)           11         Notre Dame (01/24/2021)           11         North Florida (11/29/2020)           BLOCKED SHOTS         8           7         North Carolina (01/05/2021)		49		Stetson (12/04/2020)
18         North Florida (11/29/2020)           STEALS         14         North Carolina (01/05/2021)           11         Notre Dame (01/24/2021)           11         North Florida (11/29/2020)           BLOCKED SHOTS         8         FGCU (12/12/2020)           7         North Carolina (01/05/2021)           TURNOVERS         19         at Virginia Tech (12/29/2020)	ASSISTS			at Virginia Tech (12/29/2020)
STEALS         14         North Carolina (01/05/2021)           11         Notre Dame (01/24/2021)           11         North Florida (11/29/2020)           BLOCKED SHOTS         8         FGCU (12/12/2020)           7         North Carolina (01/05/2021)           FURNOVERS         19         at Virginia Tech (12/29/2020)		1		
11         Notre Dame (01/24/2021)           North Florida (11/29/2020)         North Florida (11/29/2020)           BLOCKED SHOTS         8         FGCU (12/12/2020)           7         North Carolina (01/05/2021)           FURNOVERS         19         at Virginia Tech (12/29/2020)		18		
11         North Florida (11/29/2020)           BLOCKED SHOTS         8         FGCU (12/12/2020)           7         North Carolina (01/05/2021)           FURNOVERS         19         at Virginia Tech (12/29/2020)	STEALS	14		
BLOCKED SHOTS         8         FGCU (12/12/2020)           7         North Carolina (01/05/2021)           FURNOVERS         19         at Virginia Tech (12/29/2020)		11		Notre Dame (01/24/2021)
7         North Carolina (01/05/2021) <b>FURNOVERS</b> 19         at Virginia Tech (12/29/2020)		11		North Florida (11/29/2020)
FURNOVERS     19     at Virginia Tech (12/29/2020)	BLOCKED SHOTS	1		
17 at Syracuse (01/19/2021)	TURNOVERS	19		-
				at Syracuse (01/19/2021)
	FOULS	20		
19 at Virginia Tech (12/29/2020)		19		at Virginia Tech (12/29/2020)

### Individual Double-Doubles (as of Mar 05, 2021) All games

Harlond Beverly	11 pts, 11 reb; NORTH FLORIDA, 11/29/20
Nysier Brooks	13 pts, 15 reb; FGCU, 12/12/20
Nysier Brooks	10 pts, 12 reb; #16 VIRGINIA TECH, 02/06/21
Elijah Olaniyi	15 pts, 10 reb; #16/18 LOUISVILLE, 01/16/21
Anthony Walker	12 pts, 10 reb; PITTSBURGH, 12/16/20
Anthony Walker	18 pts, 10 reb; JACKSONVILLE, 12/19/20
Anthony Walker	14 pts, 10 reb; at Notre Dame, 02/14/21
Anthony Walker	13 pts, 10 reb; at Clemson, 02/27/21
Anthony Walker	13 pts, 10 reb; at Clemson, 02/27/21
Isaiah Wong	17 pts, 12 reb; STETSON, 12/04/20

## @CANESHOOPS GAME 25 -



### 2020-21 Miami (FL) Men's Basketball Season Schedule/Results & Leaders All games

Page 1/1 as of Mar 06, 2021

### **Game Records**

Record	Overall	Home	Away	Neutral
ALL GAMES	8-16	7-8	1-8	0-0
CONFERENCE	4-15	3-7	1-8	0-0
NON-CONFERENCE	4-1	4-1	0-0	0-0

Team Results	5					
Date	Opponent		Score	Att.	High Points	High Rebounds
11/29/2020	North Florida	W	77-59	0	(20) WONG, Isaiah	(11) BEVERLY, Harlond
12/04/2020	Stetson	W	82-60	0	(20) LYKES, Chris	(12) WONG, Isaiah
12/08/2020	Purdue	W	58-54	0	(18) MCGUSTY, Kameron	(9) BEVERLY, Harlond
12/12/2020	FGCU	L	62-66	0	(20) WONG, Isaiah	(15) BROOKS, Nysier
12/16/2020	Pittsburgh	L	55-70	0	(21) WONG, Isaiah	(10) WALKER, Anthony
12/19/2020	Jacksonville	W	73-64	0	(25) WONG, Isaiah	(10) WALKER, Anthony
12/29/2020	at Virginia Tech	L	78-80	250	(16) WONG, Isaiah	(9) BEVERLY, Harlond
					(16) CROSS, Matt	
01/02/2021	Clemson	L	65-66	0	(13) WONG, Isaiah	(8) TIMBERLAKE, Earl
01/05/2021	North Carolina	L	65-67	0	(12) TIMBERLAKE, Earl	(6) BROOKS, Nysier
01/09/2021	at NC State	W	64-59	0	(24) WONG, Isaiah	(9) WONG, Isaiah
01/12/2021	at Boston College	L	62-84	0	(14) BROOKS, Nysier	(8) TIMBERLAKE, Earl
					(14) OLANIYI, Elijah	
01/16/2021	Louisville	W	78-72	0	(30) WONG, Isaiah	(11) BROOKS, Nysier
01/19/2021	at Syracuse	L	57-83	0	(16) WONG, Isaiah	(6) BROOKS, Nysier
01/24/2021	Notre Dame	L	59-73	0	(20) MCGUSTY, Kameron	(5) GAK, Deng
						(5) OLANIYI, Elijah
01/27/2021	at Florida St.	L	59-81	2825	(21) WONG, Isaiah	(5) BROOKS, Nysier
01/30/2021	at Wake Forest	L	54-66	82	(17) MCGUSTY, Kameron	(7) WONG, Isaiah
						(7) WALKER, Anthony
02/01/2021	Duke	W	77-75	0	(21) OLANIYI, Elijah	(7) OLANIYI, Elijah
02/06/2021	Virginia Tech	Lot	76-80	0	(19) OLANIYI, Elijah	(12) BROOKS, Nysier
					(19) WONG, Isaiah	
02/14/2021	at Notre Dame	L	61-71	114	(17) WONG, Isaiah	(10) BROOKS, Nysier
						(10) WALKER, Anthony
02/20/2021	Georgia Tech	L	60-87	0	(18) OLANIYI, Elijah	(7) OLANIYI, Elijah
02/24/2021	Florida St.	L	71-88	0	(29) WONG, Isaiah	(7) WALKER, Anthony
02/27/2021	at Clemson	L	58-66	1876	(28) WONG, Isaiah	(10) WALKER, Anthony
03/01/2021	at Virginia	L	51-62	0	(14) MCGUSTY, Kameron	(10) WALKER, Anthony
03/05/2021	Boston College	W	80-76	0	(27) MCGUSTY, Kameron	(8) OLANIYI, Elijah



#### 2020-21 Miami (FL) Men's Basketball Combined Team Statistics In Conference games

Page 1/1 as of Mar 06, 2021

Game Records					Score by Periods				
Record	Overall	Home	Away	Neutral	Team	1st	2nd	ОТ	тот
ALL GAMES	4-15	3-7	1-8	0-0	Miami (FL)	543	685	2	1230
CONFERENCE	4-15	3-7	1-8	0-0				2	
NON-CONFERENCE	0-0	0-0	0-0	0-0	Opponents	665	735	6	1406

#### Team Box Score

N -	Disusa				Total	1	3-Poi	nt	F-Thr	ow		Rebo	ounds	;								
NO.	Player	GP-GS	MIN	AVG	FG-FGA	FG%	3FG-FGA	3FG%	FT-FTA	FT%	OFF	DEF	тот	AVG	PF	DQ	Α	то	BLK	STL	PTS	AVG
2	WONG, Isaiah	19-18	665:59	35.1	104-249	.418	40-105	.381	69-84	.821	11	74	85	4.5	31	0	46	33	9	20	317	16.7
23	MCGUSTY, Kameron	13-11	456:32	35.1	63-145	.434	17-49	.347	28-32	.875	5	44	49	3.8	11	0	37	33	1	18	171	13.2
4	OLANIYI, Elijah	17-14	565:26	33.3	72-170	.424	18-69	.261	33-49	.673	24	68	92	5.4	33	0	15	30	7	19	195	11.5
1	WALKER, Anthony	18-12	470:30	26.1	61-150	.407	12-47	.255	36-53	.679	21	59	80	4.4	34	0	15	30	13	11	170	9.4
13	TIMBERLAKE, Earl	6-3	165:12	27.5	19-44	.432	1-5	.200	14-21	.667	10	20	30	5.0	18	0	15	19	4	11	53	8.8
3	BROOKS, Nysier	19-17	506:54	26.7	48-92	.522	0-4	.000	31-50	.620	43	58	101	5.3	45	1	16	23	16	9	127	6.7
33	CROSS, Matt	9-5	229:51	25.5	19-46	.413	16-37	.432	6-6	1.000	3	19	22	2.4	14	0	15	14	4	9	60	6.7
5	BEVERLY, Harlond	14-12	399:17	28.5	37-113	.327	5-31	.161	10-27	.370	2	47	49	3.5	18	0	41	36	4	19	89	6.4
22	GAK, Deng	18-2	254:16	14.1	18-37	.486	1-2	.500	0-1	.000	13	36	49	2.7	19	0	3	10	9	7	37	2.1
15	HERENTON, Willie	12-1	103:45	8.6	4-27	.148	2-15	.133	1-7	.143	3	6	9	0.8	5	0	1	0	0	2	11	0.9
10	GKOGKOS, Filippos	4-0	07:18	1.8	0-1	.000	0-0	.000	0-0	.000	1	0	1	0.3	0	0	0	0	0	0	0	0.0
Tea	am										34	29	63					5				
Tot	tal	19	3825		445-1074	.414	112-364	.308	228-330	.691	170	460	630	33.2	228	1	204	233	67	125	1230	64.7
Ор	ponents	19	3825		531-1142	.465	169-440	.384	175-234	.748	177	510	687	36.2	278	2	291	221	84	136	1406	74.0

#### **Team Statistics**

	MIAMI	OPP
Scoring	1230	1406
Points per game	64.7	74.0
Scoring margin	-9.3	-
Field goals-att	445-1074	531-1142
Field goal pct	.414	.465
3 point fg-att	112-364	169-440
3-point FG pct	.308	.384
3-pt FG made per game	5.9	8.9
Free throws-att	228-330	175-234
Free throw pct	.691	.748
F-Throws made per game	12.0	9.2
Rebounds	630	687
Rebounds per game	33.2	36.2
Rebounding margin	-3.0	-
Assists	204	291
Assists per game	10.7	15.3
Turnovers	233	221
Turnovers per game	12.3	11.6
Turnover margin	-0.6	-
Assist/turnover ratio	0.9	1.3
Steals	125	136
Steals per game	6.6	7.2
Blocks	67	84
Blocks per game	3.5	4.4
Winning streak	1	-
Home win streak	1	-
Attendance	0	5147
Home games-Avg/Game	10-0	9-572
Neutral site-Avg/Game	-	0-0

#### **Team Results** Date Att. Opponent Score 12/16/2020 Pittsburgh L 55-70 0 12/29/2020 at Virginia Tech L 78-80 250 01/02/2021 Clemson 65-66 0 01/05/2021 North Carolina L 65-67 0 01/09/2021 at NC State W 64-59 0 62-84 01/12/2021 at Boston College L 0 01/16/2021 Louisville W 78-72 0 01/19/2021 at Syracuse L 57-83 0 Notre Dame 01/24/2021 L 59-73 0 01/27/2021 59-81 2825 at Florida St. L 01/30/2021 at Wake Forest L 54-66 82 77-75 02/01/2021 Duke W 0 02/06/2021 Virginia Tech Lot 76-80 0 02/14/2021 at Notre Dame 61-71 114 L 02/20/2021 Georgia Tech L 60-87 0 02/24/2021 Florida St. L 71-88 0 58-66 1876 02/27/2021 at Clemson L 03/01/2021 at Virginia L 51-62 0 Boston College 03/05/2021 W 80-76 0



### 2020-21 Miami (FL) Men's Basketball **Combined Team Statistics** All games

Page 1/1 as of Mar 06, 2021

Game Records					Score by Periods				
Record	Overall	Home	Away	Neutral	Team	1st	2nd	ОТ	тот
ALL GAMES	8-16	7-8	1-8	0-0	Miami (FL)	704	876	2	1502
CONFERENCE	4-15	3-7	1-8	0-0				2	1582
NON-CONFERENCE	4-1	4-1	0-0	0-0	Opponents	812	891	6	1709

#### Team Box Score

	Discourse				Tota	l	3-Poi	nt	F-Thre	ow		Rebo	ounds	5								
NO.	Player	GP-GS	MIN	AVG	FG-FGA	FG%	3FG-FGA	3FG%	FT-FTA	FT%	OFF	DEF	тот	AVG	PF	DQ	Α	то	BLK	STL	PTS	AVG
2	WONG, Isaiah	24-23	841:54	35.1	139-323	.430	47-132	.356	85-106	.802	22	97	119	5.0	38	0	54	41	13	27	410	17.1
00	LYKES, Chris	2-2	56:42	28.4	8-22	.364	5-11	.455	10-11	.909	0	8	8	4.0	4	0	11	3	1	4	31	15.5
23	MCGUSTY, Kameron	17-15	553:47	32.6	77-177	.435	20-59	.339	39-46	.848	7	56	63	3.7	13	0	47	41	1	21	213	12.5
4	OLANIYI, Elijah	18-15	585:31	32.5	73-174	.420	18-70	.257	35-51	.686	24	68	92	5.1	37	0	15	32	7	19	199	11.1
1	WALKER, Anthony	23-13	594:12	25.8	78-182	.429	13-57	.228	49-69	.710	23	80	103	4.5	44	0	19	39	19	14	218	9.5
13	TIMBERLAKE, Earl	7-3	190:43	27.2	22-49	.449	2-7	.286	19-27	.704	11	24	35	5.0	21	0	17	23	4	12	65	9.3
33	CROSS, Matt	14-9	369:38	26.4	35-78	.449	20-50	.400	7-8	.875	15	34	49	3.5	22	0	20	21	7	11	97	6.9
3	BROOKS, Nysier	24-22	642:46	26.8	62-123	.504	0-5	.000	39-63	.619	57	82	139	5.8	58	1	17	32	23	12	163	6.8
5	BEVERLY, Harlond	19-15	545:23	28.7	51-154	.331	7-47	.149	19-47	.404	6	80	86	4.5	32	0	62	52	6	29	128	6.7
22	GAK, Deng	22-2	305:11	13.9	21-48	.438	1-4	.250	2-4	.500	17	47	64	2.9	22	0	5	11	12	7	45	2.0
15	HERENTON, Willie	14-1	111:09	7.9	4-30	.133	2-17	.118	1-7	.143	3	6	9	0.6	5	0	2	0	0	2	11	0.8
14	MILLER, Rodney	5-0	20:45	4.2	0-2	.000	0-0	.000	2-4	.500	2	0	2	0.4	4	0	0	2	1	2	2	0.4
10	GKOGKOS, Filippos	4-0	07:18	1.8	0-1	.000	0-0	.000	0-0	.000	1	0	1	0.3	0	0	0	0	0	0	0	0.0
Теа	im										45	36	81					6				
Tot	al	24	4825		570-1363	.418	135-459	.294	307-443	.693	233	618	851	35.5	300	1	269	303	94	160	1582	65.9
Ор	ponents	24	4825		642-1442	.445	219-594	.369	206-286	.720	220	624	844	35.2	369	7	362	291	98	171	1709	71.2

**Team Results** 

#### **Team Statistics**

	MIAMI	OPP	Dat
Scoring	1582	1709	11/
Points per game	65.9	71.2	12/
Scoring margin	-5.3	-	12/
Field goals-att	570-1363	642-1442	12/
Field goal pct	.418	.445	12/
3 point fg-att	135-459	219-594	12/
3-point FG pct	.294	.369	12/
3-pt FG made per game	5.6	9.1	01/
Free throws-att	307-443	206-286	01/
Free throw pct	.693	.720	01/
F-Throws made per game	12.8	8.6	01/
Rebounds	851	844	01/
Rebounds per game	35.5	35.2	01/
Rebounding margin	+0.3	-	01/
Assists	269	362	01/
Assists per game	11.2	15.1	01/
Turnovers	303	291	02/
Turnovers per game	12.6	12.1	02/
Turnover margin	-0.5	-	02/
Assist/turnover ratio	0.9	1.2	02/
Steals	160	171	02/
Steals per game	6.7	7.1	02/
Blocks	94	98	03/
Blocks per game	3.9	4.1	03/
Winning streak	1	-	
Home win streak	1	-	
Attendance	0	5147	
Home games-Avg/Game	15-0	9-572	
Neutral site-Avg/Game	-	0-0	

Date	Opponent		Score	Att.
11/29/2020	North Florida	W	77-59	0
12/04/2020	Stetson	w	82-60	0
12/08/2020	Purdue	w	58-54	0
12/12/2020	FGCU	L	62-66	0
12/16/2020	Pittsburgh	L	55-70	0
12/19/2020	Jacksonville	w	73-64	0
12/29/2020	at Virginia Tech	L	78-80	250
01/02/2021	Clemson	L	65-66	0
01/05/2021	North Carolina	L	65-67	0
01/09/2021	at NC State	w	64-59	0
01/12/2021	at Boston College	L	62-84	0
01/16/2021	Louisville	W	78-72	0
01/19/2021	at Syracuse	L	57-83	0
01/24/2021	Notre Dame	L	59-73	0
01/27/2021	at Florida St.	L	59-81	2825
01/30/2021	at Wake Forest	L	54-66	82
02/01/2021	Duke	W	77-75	0
02/06/2021	Virginia Tech	Lot	76-80	0
02/14/2021	at Notre Dame	L	61-71	114
02/20/2021	Georgia Tech	L	60-87	0
02/24/2021	Florida St.	L	71-88	0
02/27/2021	at Clemson	L	58-66	1876
03/01/2021	at Virginia	L	51-62	0
03/05/2021	Boston College	W	80-76	0