

2021 MIAMI BASEBALL GAME NOTES

Contact: David Villavicencio • Miami Athletic Communications • 5821 San Amaro Drive • Coral Gables, FL 33146 Website: HurricaneSports.com • Facebook • Twitter • Instagram: @CanesBaseball Home to Four National Championching (1982, 1985, 1999, 2001) and 46 NCAA Dectspace Appearances

Home to Four National Championships (1982, 1985, 1999, 2001) and 46 NCAA Postseason Appearances

GAME INFORMATION

Date: Wednesday, March 31, 2021 Game Time (ET): 7 p.m. Site: Miami, Fla. | FIU Baseball Stadium (2,000)

TV: ESPN+

Student Radio: WVUM 90.5 FM | WVUM.org (all games)

Twitter Updates: @CanesBaseball / @MiamiHurricanes Live Stats: MiamiHurricanes.com Postgame Recap: MiamiHurricanes.com

Series History: Miami leads, 95-29 Coral Gables: Miami leads, 61-19 Miami: Miami leads, 28-9 Neutral Site: Miami leads, 6-1 First Meeting: March 14, 1973 - FIU won, 3-1 Last Meeting: Apr. 24, 2019 - Miami won, 18-10 Streak: Miami, two wins

#20 MIAMI

2020: Last Game:	12-4, 3-0 ACC (first place, Coastal) Mar. 28, 2021 (Charlottesville, Va.) 4-2 win, at Virginia
Head Coach:	Gino DiMare (Miami, 1992)
DI Career:	65-32 (third season)
at Miami:	65-32 (third season)
vs. FIU:	2-0

12-8, 7-7 ACC

Starter: FR RHP Jake Garland (3-1, 5.47 ERA)

FIU	9-12, 1-3 C-USA
2020: Last Game:	10-5, 0-0 C-USA Mar. 28, 2021 (Norfolk, Va.) 9-16 loss, at Old Dominon
Head Coach: DI Career: at FIU:	Mervyl Melendez (Bethune-Cookman, 1996) 636-541 (22nd season) 99-104 (fifth season)
Twitter:	@FIUBaseball

Starter: R-JR RHP Jermaine Vanheyningen (0-0, 13.50 ERA)



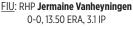



MIDWEEK STORYLINES & NEWS

- The Canes travel to **FIU** for their fourth midweek game of the 2021 season. Miami went 3-1 in midweek meetings in 2020.
- The Hurricanes are 3-0 in midweek games in 2021, beating FAU twice and winning at FGCU. Miami has five midweeks left.
- Miami RHP Jake Garland (3-1, 5.47 ERA) will make his fourth start of the season, opposing Jermaine Vanheyningen (0-0, 13.50 ERA).
- Garland is 3-0 with a 4.00 ERA over 18 innings as a starting pitcher. Opponents are batting .239 against him as a starter.
- Outfielder Christian Del Castillo leads the Canes in hitting (.333) and is second in RBI (18). The older brother of catcher, Adrian Del Castillo, Christian was named ACC Co-Player of the Week on Feb. 22 following a stellar series at then-No. 1 Florida.
- A consensus preseason All-American, Adrian Del Castillo is one of four Hurricanes that were named Preseason All-America in 2021. The catcher was joined by 1B Alex Toral, RHP/UT Ben Wanger and LHP/UT JP Gates garnering recognition.
- Miami returns eight of nine hitters who made at least 11 starts over Hurricanes' 16 games in shortened 2020 season.
- The Canes, who finished 12-4 a season ago, added the No. 1 recruiting class in the country according to Baseball America, D1 Baseball and Collegiate Baseball. Miami has 15 returners and 20 newcomers making up its 2021 Opening Day roster.
- Miami has qualified for the College World Series 25 times the second-most of any program nationwide, trailing only Texas (36). The Hurricanes' four national championships (1982, 1985, 1999, 2001) are tied for fifth-most all-time.

PROJECTED STARTERS







<u>Miami</u>: RHP **Jake Garland** 3-1, 5.47 ERA, 26.1 IP

POTENTIAL STARTING LINEUP											
Pos.	#	Player	AVG	AB	R	H	2B	3B	HR	RBI	SB-SBA
С	44	Adrian Del Castillo	.289	76	15	22	3	1	3	14	0-0
1B	30	Alex Toral	.241	58	7	14	3	0	2	12	0-0
2B	27	Anthony Vilar	.280	82	14	23	2	0	4	14	0-0
SS	46	Dominic Pitelli	.184	49	8	9	0	0	0	1	1-1
3B	35	Yohandy Morales	.282	85	16	24	4	1	5	19	0-0
LF	28	Jordan Lala	.254	71	24	18	3	0	1	7	6-8
CF	47	Christian Del Castillo	.333	75	12	25	4	1	0	18	2-3
RF	43	Gabe Rivera	.333	18	3	6	0	0	2	6	0-1
DH	16	Raymond Gil	.212	33	1	7	2	0	1	5	0-0
C/OF	36	Jared Thomas	.231	13	2	3	0	0	0	1	0-0
С	61	Carlos Perez	.182	11	1	2	0	0	0	0	0-0
INF	2	CJ Kayfus	.154	26	6	4	1	0	2	3	0-0
INF/0	F 22	Adam Frank	.154	13	0	2	0	0	0	2	0-0
OF	4	Chad Born	.071	14	0	1	0	0	0	0	0-0
OF	51	Tony Jenkins	.098	41	6	4	0	0	0	5	1-3

2021 SCHEDULE (12-8, 7-7 ACC)

EBRUAR	DAY	OPPONENT	TIME / RESULT
eb. 19	Friday	at Florida#	L, 5-7
eb. 20	Saturday	at Florida\$	W, 10-9 (13 inn.)
eb. 21	Sunday	at Florida\$	W, 8-6
EB. 26	FRIDAY	VIRGINIA TECH*	L, 3-5
EB. 27	SATURDAY	VIRGINIA TECH*	Ŵ, 3-0
EB. 28	SUNDAY	VIRGINIA TECH**	L, 6-9
IARCH (1	0-4)		
ATE	DÁY	OPPONENT	TIME / RESULT
lar. 5	Friday	at NC State*	L, 5-11
lar. 6	Saturday	at NC State*	W, 6-4.
lar. 7	Sunday	at NC State*	W, 6-4
IAR. 9	TUESĎAY	FAU	W, 11-2
IAR. 12		WAKE FOREST*	W, 10-0
IAR. 13	SATURDAY	WAKE FOREST*	W, 6-3
IAR. 14	SUNDAY	WAKE FOREST*^	canceled
Mar. 17	Wednesday	at FGCU	W, 15-2
IAR. 19	FRIDAY	FLORIDA STATE*@	L, 1-13
MAR. 20	SATURDAY	FLORIDA STATE*	L, 1-9
IAR. 20	SUNDAY	FLORIDA STATE**	L, 0-12
Mar. 23	Tuesday	at FAU	W, 14-9
lar. 25 Iar. 26	Friday	at Virginia*	W, 14-9 W, 8-6
lar. 27	Saturday	at Virginia*	L, 0-4
lar. 28		at Virginia*	W, 4-2
1AR. 31	Sunday Wednesday	at FIU	7 p.m.
			, p.m.
PRIL (0-0	,		
<u>ATE</u> PR. 2	DAY FRIDAY	OPPONENT DUKE*	TIME / RESULT 7 p.m.
PR. 3	SATURDAY	DUKE*^	7 p.m.
		DUKE*A	
PR. 4	SUNDAY	DUKE*^	1 p.m.
PR. 7	WEDNESDAY	FIU	7 P.M.
pr. 9	Friday	at Pittsburgh*	3 p.m.
pr. 10	Saturday	at Pittsburgh*	3 p.m.
.pr. 11	Sunday	at Pittsburgh*	1 p.m.
PR. 14	WEDNESDAY	FGCU	6 p.m
PR. 16	FRIDAY	CLEMSON*@	7 p.m.
PR. 17	SATURDAY	CLEMSON*A	6 p.m.
PR. 18	SUNDAY	CLEMSON*@^	12 p.m.
PR. 21	WEDNESDAY	FGCU@	6 p.m.
.pr. 23	Friday	at North Carolina*	6 p.m.
.pr. 24	Saturday	at North Carolina*	2 p.m.
.pr. 25	Sunday	at North Carolina*	<u>1</u> 2 p.m.
.pr. 30	Friday	at Boston College*	7 p.m.
IAY (0-0)	DAV		
ATE	DAY	OPPONENT	TIME / RESULT
lay 1	Saturday	at Boston College*	3 p.m.
lay 2	Sunday	at Boston College*	1 p.m.
IAY 7	FRIDAY	APPALACHIAN STATE	7 p.m.
IAY 8	SATURDAY	APPALACHIAN STATE	7 p.m.
IAY 9	SUNDAY	APPALACHIAN STATE*	1 p.m.
1AY 14	FRIDAY	GEORGIA TECH*	7 p.m.
IAY 15	SATURDAY	GEORGIA TECH**	7 p.m.
IAY 16	SUNDAY	GEORGIA TECH**	1 p.m.
IAY 18	TUESDAY	FAU	6 p.m.
1ay 20	Thursday	at Louisville*@	6 p.m.
1ay 21	Friday	at Louisville*@	6 p.m.
1ay 22	Saturday	at Louisville*@	1 p.m.
		ACC Tournament	TBA
lay 25-30	TuesSun.	ACC IOUITIAITIEITI	IDA

@ indicates game will be televised on ACC Network

indicates game will be televised on SEC Network \$ indicates game will be televised on SEC Network+

indicates game will be carried on 990 AM WMYM

All games carried on WVUM 90.5 FM

All home games carried on ACC Network Extra

UNIVERSITY INFORMATION

Location	Coral Gables, Fla.
Enrollment	17,809
Founded	1925
Nickname	Hurricanes
Colors	Orange (PMS 1665), Green (PMS 3435) and White
President	Dr. Julio Frenk
Athletics Director	Blake James
Conference	Atlantic Coast Conference
Stadium / Capacity	Alex Rodriguez Park at Mark Light Field / 3,771
Ticket Office Phone	305-284-2263

BASEBALL COACHING / SUPPORT STAFF

Head Coach	Gino DiMare
Record at Miami	65-32 (third season)
Career Overall Record	65-32 (third season)

Associate Head Coach / Pitching J.D. Arteaga (Miami, 2002) Assis. Coach / Recruiting / Catchers Norberto Lopez (Nova Southeastern, 1999) Assistant Coach / Infielders Chris Dominguez (Louisville, 2009) **Strength & Conditioning Coach** H.R. Powell (Montclair State, 2013) Brandon Platt (Franklin College, 2010) Athletic Trainer **Physical Therapist** Julian Rivera (Ithaca College '13) **Director of Baseball Operations / Camps** Robert "G.M." McDaniel (FIU, 2003)

Jonathan Anderson (Duke, '07)

PROGRAM HISTORY

Director of Player Development

First Year of Baseball	1940
All-Time Program Record	2,664-1,113-18 (.702)
College World Series Appearances / Las	st 25 / 2016
College World Series Record	48-42 (.533)
NCAA Regional Appearances/ Last	46 / 2019
NCAA Regional Record	127-46 (.734)
NCAA Super Regional Appearances / La	ist 12 / 2016
NCAA Super Regional Record	18-11 (.621)
Last Postseason Opponent	Mississippi State / 2019
	Starkville Regional Final (Starkville, Miss.)
Result	Lost, 2-5

POSTSEASON HISTORY National Championships: 4 (1982, 1985, 1999, 2001)

College World Series Appearances: 25 (1974, 1978, 1979, 1980, 1981, 1982, 1984, 1985, 1986, 1988, 1989, 1992, 1994, 1995, 1996, 1997, 1998, 1999, 2001, 2003, 2004, 2006, 2008, 2015, 2016)

Super Regional Appearances: 12 (1999, 2000, 2001, 2002, 2003, 2004, 2005, 2006, 2008, 2010, 2015, 2016)

Super Regional Titles: 8 (1999, 2001, 2003, 2004, 2006, 2008, 2015, 2016)

NCAA Regional Appearances: 46 (1971, 1973, 1974, 1975, 1976, 1977, 1978, 1979, 1980, 1981, 1982, 1983, 1984, 1985, 1986, 1987, 1988, 1989, 1990, 1991, 1992, 1993, 1994, 1995, 1996, 1997, 1998, 1999, 2000, 2001, 2002, 2003, 2004, 2005, 2006, 2007, 2008, 2009, 2010, 2011, 2012, 2013, 2014, 2015, 2016, 2019)

NCAA Regional Titles: 29 (1974, 1978, 1979, 1980, 1981, 1982, 1984, 1985, 1986, 1988, 1989, 1992, 1994, 1995, 1996, 1997, 1998, 1999, 2001, 2002, 2003, 2004, 2005, 2006, 2008, 2010, 2015, 2016)





JB35EB3LL

2021 UNIVERSITY OF MIAMI BASEBALL ROSTER

NO	NAME	POS.	B/T	HT.	WT.	YR.	CL.	HOMETOWN / PREVIOUS SCHOOL
2	CJ Kayfus	INF/OF	L/L	5-11	189	1	Fr.	Wellington, Fla. / Palm Beach Central
4	Chad Born	OF	R/R	6-1	183	1	Fr.	Placentia, Calif. / Orange Lutheran
7	Anthony Vilar	INF	L/R	5-10	186	3	So.	Miami, Fla. / Westminster Christian
9	Anthony Arguelles	RHP	R/R	5-10	189	3	So.	Miami, Fla. / Santa Fe College / Columbus
10	JP Gates	LHP/UT	L/L	6-1	224	3	So.	Brooksville, Fla. / Nature Coast
13	Mike Rosario	OF/LHP	L/L	6-0	204	3	So.	Newberry, Fla. / St. Johns River State / Buchholz
14	Carson Palmquist	LHP	L/L	6-4	190	2	Fr.	Fort Myers, Fla. / Riverdale
16	Raymond Gil	INF	R/R	6-1	225	4	Jr.	Miami, Fla. / Gulliver Prep
17	Spencer Bodanza	LHP	L/L	6-1	192	4	Jr.	Tampa, Fla. / Hillsborough CC / Alonso
18	Alex McFarlane	RHP	R/R	6-4	212	2	Fr.	St. Thomas, U.S. Virgin Islands / Habersham Central
19	Alex Munroe	LHP	L/L	5-9	188	2	Fr.	Clermont, Fla. / Ridge Community
21	Andrew Walters	RHP	R/R	6-3	211	2	Fr.	Palm Bay, Fla. / Eastern Florida State / Bayside
22	Adam Frank	INF/OF	R/B	6-0	190	4	R-So.	Saddle Brook, N.J. / Hillsborough CC / Fairleigh Dickinson / Don Bosco Prep
24	Alejandro Rosario	RHP	R/R	6-0	183	1	Fr.	Miami, Fla. / Miami Christian
27	Ben Wanger	RHP/UT	L/R	6-3	223	6	Gr.	Newton, Mass. / USC / Yale / Belmont Hill
28	Jordan Lala	OF	L/R	5-9	175	3	So.	Tampa, Fla. / Steinbrenner
30	Alex Toral	INF	L/L	6-1	235	4	Jr.	Davie, Fla. / Archbishop McCarthy
34	Luis Espinal	INF	R/R	6-1	226	1	Fr.	Miami, Fla. / Doral Academy
35	Yohandy Morales	INF	R/R	6-3	199	1	Fr.	Miami, Fla. / Braddock
36	Jared Thomas	C/OF	L/R	5-11	185	2	Fr.	Lakewood, Calif. / Orange Lutheran
37	Victor Mederos	RHP	R/R	6-3	220	1	Fr.	Miami, Fla. / Westminster Christian
39	Jacoby Long	OF	S-R	6-1	180	1	Fr.	Palm Beach Gardens, Fla. / Dwyer
40	Jamar Fairweather	RHP	R/R	6-2	223	1	Fr.	South Miami, Fla. / Westminster Christian
41	Jose Izarra	INF	R/R	6-0	174	1	Fr.	Miami, Fla. / Miami Christian
43	Gabe Rivera	OF	R/R	5-10	220	4	Jr.	Miami, Fla. / Miami Killian
44	Adrian Del Castillo	С	L/R	5-11	210	3	So.	Miami, Fla. / Gulliver Prep
45	Nicholas Regalado	RHP	R/R	6-1	215	1	Fr.	Miami Lakes, Fla. / Columbus
46	Dominic Pitelli	INF	L/R	5-10	168	1	Fr.	Miami, Fla. / Doral Academy
47	Christian Del Castillo	OF	L/R	5-9	183	5	R-Jr.	Miami, Fla. / Seton Hall / Belen Jesuit
51	Tony Jenkins	OF	R/R	5-11	179	4	Jr.	Rockledge, Fla. / Holy Trinity Episcopal
52	Jake Garland	RHP	R/R	6-5	230	2	Fr.	Jupiter, Fla. / Jupiter
53	Jordan Dubberly	RHP	R/R	6-1	188	3	R-So.	Hazlehurst, Ga. / St. Johns River State / Georgia / Jeff Davis
55	Jake Smith	RHP	R/R	6-4	190	3	So.	Chapel Hill, N.C. / State College of Florida / Chipola / Chapel Hill
61	Carlos Perez	С	R/R	6-0	209	1	Fr.	Miami, Fla. / Florida Christian
99	Daniel Federman	RHP	L/R	6-1	195	4	Jr.	Pembroke Pines, Fla. / Archbishop McCarthy

COACHING STAFF

Head Coach: 6 Gino DiMare (3rd season, 22nd season at Miami, Miami '92) Associate Head Coach / Pitching: 33 J.D. Arteaga (19th season, Miami '97) Assistant Coach / Recruiting Coordinator / Catchers / Hitters: 8 Norberto Lopez (6th season, Nova Southeastern '99) Assistant Coach / Infielders: 49 Chris Dominguez (1st season, Louisville, '09)

SUPPORT STAFF

Director of Baseball Operations: Robert "GM" McDaniel (21st season, FIU '03) Director of Player Development: Jonathan Anderson (2nd season, Duke, '07) Strength and Conditioning Coach: H.R. Powell (6th season, Montclair State '13) Athletic Trainer: Vinny Scavo (5th season, Florida State '83) Physical Therapist: Julian Rivera (4th season, Ithaca College '13) Athletics Communications: David Villavicencio (3rd season, Miami '09)

PRONUNCIATION GUIDE

PLAYERS 2 CJ Kayfus - KAY-fuss 7 Anthony Vilar - VIH-lar 9 Anthony Arguelles - Arr-GWAY-yez 17 Spencer Bodanza - Bo-DAN-za 18 Alex McFarlane - Mick-FAR-Lin 27 Ben Wanger - WANG-er 28 Jordan Lala - Lah-Lah 30 Alex Toral - Torr-AL 34 Luis Espinal - Loo-EECE es-pee-NAL

35 Yohandy Morales - Yo-AHN-dee mor-AH-less 37 Victor Mederos - meh-DEH-rose 41 Jose Izarra - ho-ZAY EE-zah-rah 44 Adrian Del Castillo - Del Cas-TEE-yoh 46 Dominic Pitelli - pih-TELL-ee 47 Christian Del Castillo - Del Cas-TEE-yoh 53 Jordan Dubberly - DUBB-err-lee 61 Carlos Perez - CAR-los PEHR-ess 99 Daniel Federman - Feh-DERR-men

COACHES

6 Gino DiMare - dih-MARR-ee 8 Norberto Lopez - Nor-BERR-to LOW-pez 33 J.D. Arteaga - are-tee-AH-guh 49 Chris Dominguez - Doh-MEEN-gezz







GINO DIMARE 6

HEAD COACH

THE HURRICANES' SKIPPER

UM Associate Head Coach 2011-2018 UM Assistant Head Coach 2008 UM Assistant Coach 1998-2007 UM Outfielder 1989-92



Gino DiMare became the ninth head baseball coach in University of Miami history, elevating to the helm of the program prior to the 2019 season.

DiMare previously served as associate head coach in charge of hitting, as well as the baseball program's recruiting coordinator. Overall, 2019 marked DiMare's 20th year as a member of the Hurricanes baseball staff. DiMare rejoined the University of Miami baseball program after three years away from the program in 2011. Prior to his exit in 2008, DiMare served as the Canes recruiting coordinator and hitting coach over his final nine seasons. He held the title of assistant head coach during the 2008 season - a year the Canes won the Atlantic Coast Conference championship before advancing to the College World Series.

Miami proved to be one of the top teams in the country during a shortened 2020 season. The Canes went 12-4 and finished the season ranked as high as No. 5 by Baseball America and in the top 15 of all six major polls. A preseason pick to win the ACC Coastal, Miami went 3-0 in conference play before the COVID-19 pandemic ended the season prematurely.

The 2020 Hurricanes featured a pair of All-Americans, as standout right-handed pitchers Brian Van Belle and Chris McMahon were both selected to Collegiate Baseball's All-America Second Team.

After the season, three Hurricanes were selected in the MLB First-Year Player Draft. Sophomore righthander Slade Cecconi was taken with the 33rd overall pick by the Arizona Diamondbacks, becoming the 29th Hurricane to be selected in the first round of an MLB Draft. McMahon, a junior right-hander, went in the second round to the Colorado Rockies and junior shortstop Freddy Zamora was taken in the second round by the Milwaukee Brewers.

With three players drafted, Miami tied with Mississippi State and Texas A&M with the most selections among the top 60 picks in the 2020 MLB Draft. Van Belle and fellow right-hander Tyler Keysor signed free agent contracts following the shortened five-round MLB Draft, joining the Red Sox and Reds organizations, respectively

Miami had an impressive first season under his tutelage, winning 41 games and returning to the NCAA postseason for the first time since 2016. The Canes earned the 46th postseason berth in program history and reached the Starkville Regional final before falling to No. 6 Mississippi State. The Hurricanes went 18-12 in ACC play in 2019, winning seven conference series and turning in their best conference record since 2016.

Four Canes were named All-ACC, as redshirt sophomore Michael Amditis, freshman Adrian Del Castillo and redshirt junior Brian Van Belle were selected to the All-ACC Second Team, while sophomore Raymond Gil was named to the All-ACC Third Team. Del Castillo was also one of 12 players picked for the 2019 ACC All-Freshman Team and earned Freshman All-America honors from Baseball America, D1 Baseball, Collegiate Baseball Newspaper and Perfect Game.


The 2019 Canes hit an ACC-best 85 home runs on the season, the most since Miami hit 106 in 2010. First baseman Alex Toral smashed a conference-leading 24 home runs on the season that ranked third in Division I and moved him into a tie with Yonder Alonso for the second-most home runs by a Hurricane in a single season.

Twelve different Hurricanes hit at least one home run in 2019, sparking an explosion of power from the Miami bats that matched the 2018 season home run total of 23 after just 15 games in 2019. The Canes' 85 homers were more than the combined team home run total of 58 from the previous two seasons (35 in 2017 and 23 in 2018).

The Hurricanes gualified for their second straight College World Series berth and 25th in program history in 2016. Under DiMare's guidance as hitting coach, five field players (Zack Collins - first round, Willie Abreu - sixth round, Brandon Lopez - 10th round, Jacob Heyward - 18th round, Johnny Ruiz - 28th round) were selected in the 2016 MLB First-Year Plaver Draft. Collins was named a first-team All-American by several publications, and became Miami's first first-round draft pick since Yasmani Grandal in 2010 when he was selected by the Chicago White Sox with the No. 10 overall pick.

In 2015, DiMare guided the Hurricanes to the No. 1 national ranking in offense. Miami scored 547 runs over the season, which ranked first nationally at an average of 8.16 runs per game. Miami's offense, which ranked No. 7 nationally in batting average (.307) and No. 2 in on-base percentage (.417), led the way to the team's 24th College World Series appearance in program history and second straight ACC Coastal Division title.

DiMare's impact on the program was felt immediately upon his return in 2012, as the first recruiting class under his watch was ranked among the top 10 by two national publications. Miami's incoming 2012 freshman class was ranked No. 10 by Baseball America, its first top-10 ranking from BA since 2006, and No. 9 by Collegiate Baseball. One of those newcomers, third baseman David Thompson, earned Freshman All-America honors from Perfect Game following the conclusion of the 2013 season.



Previously, DiMare helped recruit and coach players such as Yonder Alonso, Ryan Braun, Jon Jay, Gaby Sanchez, Danny Valencia and Jemile Weeks - all of whom have reached the big leagues in recent years. DiMare's accomplishments on the recruiting scene during his nine years in the capacity of recruiting coordinator are as impressive as the Hurricanes' annual postseason results. His 2001 class was rated among the top five nationally and his 2003 class was ranked among the top 15 nationally.

UM's 2008 recruiting class, which was targeted primarily by DiMare, was ranked second by Collegiate Baseball and fifth by Baseball America prior to the 2007 season. That includes Braun, the 2005 ACC Player of the Year and Cesar Carrillo, the ACC's Pitcher of the Year that same season. Braun and Carrillo were also Miami's two first-round draft picks in 2005. DiMare has also kept Florida's top talent home. including 2006 first-round pick Chris Perez (Holmes Beach) and second-round pick Jay (Miami).

DiMare's offensive teams also proved to be some of the best in the history of the Hurricanes program. UMiami's offense ranked among the top 10 in school history in eight of DiMare's nine seasons as the club's hitting instructor. The 2005 team hit .321, the seventh-best team batting average in school history and the 2004 squad finished the season with a .330 batting average, which ranks fourth in school history. UM's .310 average in 2006 was only bested by five teams that were not under the guidance of DiMare, dating back 62 years.

The 1999 Hurricanes posted the third-best batting average in school history with a .333 mark, while the 2000 team finished with a .323 batting average that ranks sixth all time. Miami batted .315 in 2003 and .314 in 2002 (10th). The 2008 team that advanced to the College World Series and spent much of the season atop the national collegiate baseball polls finished the year hitting at a school eighth-best .320 average, while also ranking tied for second in home runs (106), fourth in slugging percentage (.541), eighth in total bases (1,202) and RBI (517), tied for ninth in doubles (135) and 10th in hits (711).

DiMare has long been associated with the Miami baseball program. First, he was a fan as a kid growing up in South Florida. Then, DiMare was a player for the Hurricanes following a stellar career at Miami Westminster Christian. He was a standout outfielder for the Canes from 1989-92, with a career batting average of .290. He currently ranks among UM's leaders in career games played (243), career stolen bases (93) and total sacrifices (36). In 1991, DiMare led the Hurricanes with a .353 batting average.

Following his career in Coral Gables, he was signed as a free agent by the Boston Red Sox. He played the 1992-93 seasons in the Red Sox minor league system in Winter Haven and Ft. Lauderdale. Upon returning to Miami, DiMare spent the 1996 season as an assistant coach at Westminster - the 1996 High School National Champions. DiMare then returned to UM in 1997 and was a volunteer coach for three seasons, in charge of outfielders and base running.

DiMare currently resides in Miami with his wife Denise and four daughters: Nicolette, Gianna, Giselle and Gina.









MIDWEEK NEWS & NOTES

CANES CLOSE ROAD SWING AT FIU

 Miami wraps up its five-game road trip with a midweek tilt at crosstown FIU.

• The Hurricanes hold an all-time series lead of 95-28, and a 28-9 advantage in games played in Miami. The Canes have won their last two meetings against the Panthers.

 Miami enters the week fresh off a 3-1 week, beating FAU 14-9 and taking two of three at Virginia. Miami is 3-0 in midweek games.

• FIU is 9-12 on the season and is coming off a 1-4 week, dropping a midweek matchup vs. Stetson and going 1-3 at Old Dominion over the weekend.

• Miami RHP Jake Garland (3-1, 5.47 ERA) will make his fourth start of the season, opposing Jermaine Vanheyningen (0-0, 13.50 ERA).

WEEKEND REWIND: CANES TAKE SERIES AT UVA

• Heading to Charlottesville after a 14-9 win at FAU, Miami took two of three at ACC rival Virginia to improve to 7-7 in conference play.

• The Canes came back from a 2-0 deficit to take Friday's game over Virginia, 8-6. Gabe Rivera destroyed a 1-1 pitch from Nate Savino that was hit out of Disharoon Park. The homer was Rivera's second of the week and sparked a five-run rally to lead the Hurricanes to victory.

 After getting shutout on Saturday, the Canes showed resilience against one of the top pitchers in the ACC in Sunday's series finale. Miami battled back against UVA right-hander Mike Vasil to earn the series win with a 4-2 victory.

HURRICANES IN THE RANKINGS

 Miami remained ranked in five of the six major polls after going 3-1 last week, winning big at FAU and taking two of three at Virginia.

• The Canes are ranked in the top 20 of four polls, coming in at No. 18 in both the USA TODAY coaches poll and the NCBWA poll.

• Miami held its position at No. 19 in D1 Baseball's top 25 and is No. 20 in the Baseball America rankings. The Hurricanes also appear in the Perfect Game top 25 at No. 22.

 The Canes opened the season ranked No. 6 by Collegiate Baseball, No. 7 by Perfect Game, No. 10 by the National Collegiate Baseball Writers' Association, No. 11 by Baseball America, No. 15 in the USA Today Coaches Poll and No. 21 by D1 Baseball.

• Miami entered the 2021 season with multiple top-10 preseason rankings for the fourth time in the last 10 seasons: 2015 (2), 2016 (4), 2020 (6), 2021 (3).

DEL CASTILLO BROTHERS REUNITE AT THE U

 Brothers Adrian Del Castillo and Christian Del Castillo reunited at Miami, becoming teammates for the first time since little league.

• Adrian, who is the younger brother, is in his third year as a catcher at The U and enters the 2021 season as a consensus first team All-American and one of the top hitters in the country.

 Christian, who is two years older than Adrian, comes to Coral Gables after four years as an outfielder at Seton Hall, where he was named Male Breakthrough Athlete of the Year in 2019.

 The Del Castillos are the first set of brothers to be teammates at Miami since Carlos and David Gutierrez (06-08).

2021 ACC PRESEASON POLL

Atlantic Division

1. Louisville (11) - 95

2. NC State (1) - 74

3. Florida State (1) - 73

4. Clemson (1) - 48

5. Wake Forest - 45

6. Boston College - 39

7. Notre Dame - 18

Coastal Division

1. Miami (7) - 89

2. Virginia (5) - 85

3. Georgia Tech (2) - 71

4. Duke - 59 5. North Carolina - 40

6. Virginia Tech - 31

7. Pitt - 17

Overall Champion:

Louisville

ACC YEAR-BY-YEAR RECORDS

First Place, Coastal*

Third Place, Coastal

Third Place. Coastal

First Place, Coastal

First Place. Coastal

First Place, Coastal

Fifth Place, Coastal

Third Place. Coastal

Fourth Place, Coastal

Third Place, Coastal

Third Place, Coastal

First Place, Coastal

Third Place, Coastal

Fourth Place, Coastal

Third Place. ACC#

Second Place, Coastal

2020 3-0

2019 18-12

2018 16-13

2017 16-13

2016 21-7

2015 22-8

2014 24-6

2013 14-16

2012 16-14

2011 19-10

2010 20-10

2009 18-12

2008 23-5

2007 17-13

2006 17-13

2005 19-10-1

HOME RUN TRACKER (21)DATE OPP. PLAYER RUNS INNING 2/21 @Florida Gil solo T-3 2/28 Va Tech Morales 2-R R-1 3/

2/20	vu iccii	Tioraico	2 10	
3/5	@NCST	Lala	3-R	T-4
3/6	@NCST	Kayfus	solo	T-9
3/7	@NCST	Vilar	2-R	T-6
3/7	@NCST	Morales	solo	T-6
3/7	@NCST	A. Del Castillo	solo	T-6
3/7	@NCST	Morales	solo	T-7
3/9	FAU	A. Del Castillo	3-R	B-4
3/9	FAU	Kayfus	solo	B-5
3/12	Wake	Toral	2-R	B-5
3/12	Wake	Vilar	2-R	B-6
3/13	Wake	Vilar	2-R	B-6
3/13	Wake	A. Del Castillo	solo	B-6
3/17	@FGCU	Rivera	GS	T-5
3/23	@FAU	Toral	GS	T-1
3/23	@FAU	Vilar	solo	T-3
3/23	@FAU	Rivera	solo	T-3
3/26	@UVA	Rivera	solo	T-6
3/26	@UVA	Morales	solo	T-8
3/28	@UVA	Morales	solo	T-8

GAME-WINNING HIT/RBI

DATE	OPP.	PLAYER	HIT / RBI	INNING
2/20	@Florida	Gil	1B / 1 RBI	T-13
2/21	@Florida	A. Del Castillo	2B / 2 RBI	T-1
2/27	Va Tech	Morales	1B / 1 RBI	T-1
3/6	@NCST	C. Del Castillo	3U / 1 RBI	T-8
3/7	@NCST	A. Del Castillo	HR / 1 RBI	T-6
3/9	FAU	Morales	4-3 / 1 RBI	B-3
3/12	Wake	Vilar	1B / 1 RBI	B-3
3/13	Wake	A. Del Castillo	HR / 1 RBI	B-6
3/17	@FGCU	C. Cel Castillo	1B / 1 RBI	T-2
3/23	@FAU	Toral	GS / 4 RBI	T-1
3/26	@UVA	C. Del Castillo	1B / 2 RBI	T-6
3/28	@UVA	Gil	SF / 1 RBI	T-7

ACC AWARD WINNERS

DATE	PLAYER
2/22	Christian Del Castillo
3/15	Alejandro Rosario

AWARD Player of the Week Pitcher of the Week

PRESEASON ALL-AMERICANS

Adrian Del Castillo. C

Baseball America. First Team Collegiate Baseball, First Team D1 Baseball, First Team Team Perfect Game, First Team NCBWA. Second Team

Alex Toral, 1B

Baseball America. First Team Collegiate Baseball, Second Team Perfect Game. Second Team D1 Baseball. Third Team

Ben Wanger, RHP/UT

Collegiate Baseball, Second Team

JP Gates, LHP/UT Perfect Game, Third Team





no Atlantic / Coastal division split * season shortened due to COVID-19

LAST TEN MATCHUPS (FIU, 6-4)

4/24/10 Miami 18, FIU 10 (Coral Gables) 2/27/19 Miami 10, FIU 8 (Miami) 4/25/18 FIU 14, Miami 6 (Coral Gables) 3/7/18 FIU 5, Miami 3 (Miami) 4/26/17 FIU 5. Miami 4 (Coral Gables) 4/25/17 Miami 8. FIU 7 (Miami) 3/8/17 FIU 3, Miami 2 (Miami) 3/7/17 FIU 12. Miami 1 (Coral Gables) 5/29/15 Miami 6, FIU 2 (Coral Gables)+ 4/23/08 FIU 6, Miami 3 (Coral Gables)

MIDWEEK NEWS & NOTES

DEL CASTILLO BEHIND THE DISH

 Third-year catcher Adrian Del Castillo enters the 2021 season as a consensus preseason All-American, National Player of the Year candidate and is on the Buster Posey Award Watch List.

• Del Castillo led the Canes with a .358 batting average and added five extra-base hits and 15 RBI in the shortened 2020 season.

• A second team All-ACC pick as a freshman in 2019, Del Castillo led the Canes in hits (78), doubles (22) and runs batted in (72).

• Del Castillo finished 2019 batting .331 and also scored 58 runs and clubbed 12 homers, while striking out just 24 times.

 The Miami native's 72 RBI were the second-most by a UM freshman in program history, finishing just four shy of Ryan Braun's record 76, set in 2003. The 72 runs batted in were also the most by a Miami freshman since Yonder Alonso drove in 69 runs as a freshman in 2006.

 Del Castillo finished tied for 13th in the nation and second in the ACC in RBI (72) and also ranked second in the ACC in doubles (22).

• A Freshman All-American, Del Castillo earned a host of awards after his collegiate debut season, including Second Team All-ACC, ACC All-Freshman Team, ABCA All-Region and All-Starkville Regional Team honors.

WELCOME TO THE SHOW, YOYO!

• Infielder Yohandy Morales has been a key part of Miami's lineup through 20 games, leading the team in home runs (5) and RBI (19). He ranks second on the team with seven multi-hit games and has a team best 11-game on-base streak (Feb. 21 - Mar. 17)

• On March 6, Morales led off the top of the eighth with a ground-rule double to right and later evaded a tag at the plate to score the go-ahead run in Miami's 6-4 victory.

• A day later, Morales crushed a solo shot to center that tied the game at 3 as part of a five-run Miami sixth. Then Morales led off the top of the seventh with another solo bomb to center, closing out his second career three-hit game and recording his first multi-homer performance.

 Morales, who has started every game this season, hit his first career homer on Feb. 28 against Virginia Tech and went 5-for-14 (.312) with a double, a triple, an RBI and four runs scored in the season-opening series at then-consensus No. 1 Florida.

FOUR CANES NAMED PRESEASON ALL-AMERICA

 The Hurricanes had four different players selected to a Preseason All-America team in advance of the 2021 season: C Adrian Del Castillo, 1B Alex Toral, RHP/UT Ben Wanger and LHP/UT JP Gates.

• A consensus preseason All-American, Del Castillo leads all Hurricanes with five preseason All-America honors. The complete list of UM 2020 Preseason All-Americans is on page 5.

CANES PICKED TO WIN THE COASTAL

• For the second straight year, Miami was picked as the preseason favorite to win the ACC Coastal Division in a poll of the league's 14 head coaches.

 Miami, which was picked by 7 of 14 coaches as the likely division winner, is looking for its first Coastal title since 2016. The Hurricanes have won the division four times since joining the ACC in 2005. Miami won its first division crown in 2008 and won three consecutive Coastal titles from 2014-16.

2021 RETURNING TEAM LEADERS

OFFENSE

Average: A. Del Dastillo (.358) Games Played: Seven Tied (16) Games Started: Six Tied (16) At Bats: Vilar (64) Runs: A. Del Castillo/Toral (13) Hits: A. Del Castillo/Vilar (19) **Doubles**: Vilar (5) Triples: A. Del Castillo (1) Home Runs: Toral (5) Runs Batted In: Toral (16) Total Bases: Toral (32) Slugging: Toral (.593) Walks: Lala (15) **On-Base:** A. Del Castillo (.478) Steals: Lala (4)

PITCHING

ERA: Gates (0.82) Wins: McFarlane (2) Losses: McFarlane (2) **Appearances**: Gates (9) **Starts:** McFarlane (4) Complete Games: --- (0) Saves: Federman (3) Innings: McFarlane (12.0) Hits Allowed: McFarlane (13) **Runs Allowed:** McFarlane (7) Earned Runs Allowed: McFarlane (7) Walks: McFarlane (9) Strikeouts: Palmouist (15) Wild Pitches: McFarlane (2) B/AVG: Gates (.056)

THE LAST TIME A HURRICANE...

Led Off Game with HR... Back-to-Back Games with Leadoff HR... Back-to-Back HR... Back-to-Back-to-Back HR... Had Six Hits in a Game... Five Hits... Two Hits in One Inning... Hit Three HRs in a Game... Hit Two HRs in a Game... Hit Two HRs in One Inning... Hit Pinch Hit HR... Hit Walk-off HR... Hit Inside the Park HR...

Hit Grand Slam... Hit for the Cycle...

Recorded 10 RBI in One Game... Nine RBI... Eight RBI... Seven RBI... Six RBI...

Threw Complete Game Shutout... Recorded Back-to-Back CG's... Recorded CG 1-Hit S/O... Recorded a Perfect Game... Recorded a No-Hitter (non-PG)...

Struck Out 10 Batters... **Recorded Three-Pitch Inning...** Recorded Three Pickoffs in a Game...

Jordan Lala (3/27/2019 at FAU) Charlton Jimerson (6/09/2001, 6/11/2001) Y. Morales, A. Del Castillo (3/7/2021 at NCST) A. Vilar, Y. Morales, A. Del Castillo (3/7/2021 at NCST) Mark Sobolewski (3/18/2008 vs. Cornell) Raymond Gil (5/10/2019 at Wake Forest) Raymond Gil (4/19/2019 at Louisville) David Thompson (5/15/2015 vs. Georgia Tech) Adrian Del Castillo (2/15/2020 vs. Rutgers) Kevin Brown (3/16/1999 vs. Ohio State) Isaac Quiñones (5/8/2019 vs. UCF) Raymond Gil (2/16/2020 vs. USF) Paco Figueroa (5/8/2005 vs. Jacksonville) Alex Toral (3/23/2021 at FAU) Gaby Sanchez (5/2/2003 vs. Pace)

> Kevin Brown (5/27/2001 vs. Stetson) David Thompson (5/15/2015 vs. Georgia Tech) Danny Valencia (4/9/2005 vs. Virginia) Michael Burns (3/12/2017 vs. Georgia Tech) Alex Toral (3/23/2021 at FAU)

> Jeb Bargfeldt (5/17/2018 vs. Boston College) David Gil (5/12/2000, 5/27/2000) Thomas Woodrey (5/14/2015 vs. Georgia Tech) Javi Salas (3/4/2014 vs. Villanova) Alex Fernandez (3/18/1989 vs. Maine)

> > Chris McMahon (2/29/2020 vs. Towson) Chris Hernandez (6/2/2010 vs. Florida) Brian Walker (3/16/2001 vs. East Carolina)







BASEBALL AMERICA (3/29)

Arkansas

Vanderbilt

Texas Tech

Louisville*

East Carolina

Georgia Tech*

Texas

Mississippi State

Ole Miss

1)

2)

3)

4)

5)

6)

7)

8)

9)

11)

12)

13)

17)

18)

21)

MIDWEEK NEWS & NOTES

LALA IN THE LEADOFF SPOT

• Third-year outfielder Jordan Lala has been a spark at the top of Miami's order since arriving at The U in 2019.

 Lala has reached base safely in 18 of 20 games this season. In his last 10 games, Lala has a .386 OBP with 10 runs scored, 2 doubles, 2 RBI, 8 walks and two stolen bases.

• A year ago, Lala posted a .419 OBP and led UM with 15 walks and four stolen bases while ranking second with 12 runs scored.

 In 2019, Lala had a team-high 68 runs while leading the team with 61 walks, a .446 OBP and 28 stolen bases.

• Lala's 28 stolen bases in 2019 are the most by a Hurricane since Zeke DeVoss stole 32 bags in 2011.

• The Tampa, Fla. native finished the 2019 season ranked second in the ACC in SB (28), fourth in the ACC in runs (68) and tied for sixth in the NCAA in walks (61)

VILAR ON A TEAR IN THE TWO HOLE

• Third-year infielder Anthony Vilar has been one of Miami's hottest hitters over the last three weeks.

• After opening the season 1-for-16 with 1 RBI, 2 BB and 4 K, Vilar is 22-for-66 (.333 AVG) with a double, 4 HR, 13 RBI, 10 walks and 13 strikeouts.

 Vilar is fourth on the team with five multi-hit games and ranks third on the Canes with four multi-RBI performances.

 The left-handed hitter homered three times over four games from March 7 at NC State through March 13 vs. Wake Forest.

ROOKIES EARN SPOTS IN STARTING ROTATION

• True freshmen right-handers Alejandro Rosario and Victor Mederos followed veteran Daniel Federman on the mound in Miami's starting rotation and they impressed in their debuts against the then-consensus No. 1 Florida Gators.

 Rosario had some tough luck in his debut, as only two of the five runs he allowed were earned. Rosario, who flashed velocity in the upper 90s, allowed six hits and struck out four in his first outing as a Hurricane.

 Mederos showed why he is one of the top true freshmen pitchers in the country. The right-hander settled in after giving up a leadoff double to Florida's Jacob Young, striking out the side in first collegiate inning.

• The true freshman held Florida to two runs (one earned) on seven hits while striking out five Gators over 4.2 innings pitched.

Rosario was a 2019 Under Armour and Perfect Game All-

American and a member of the 2019 18U USA National Team and the 2017 15U USA National Team. He is ranked the No. 5 Freshman in ACC by D1 Baseball and the No. 60 overall prospect by Baseball America.

 Mederos was named the No. 6 Freshman in ACC by D1 Baseball and was a three-time HS All-American, earning 2019 Under Armour All-America Game MVP honors.

· Left-handed pitcher Bryan Radziewski was the last freshman to start a game on the mound during opening weekend, allowing just one run on three hits over six innings to help Miami beat Rutgers, 2-1, in 11 innings on Feb. 18, 2011.

• Rosario was named ACC Pitcher of the Week on March 15 after earning his second win on the Mark Light Field mound, allowing just one hit over seven scoreless innings while tying his career-high with seven strikeouts against Wake Forest on March 12.

- 1) Vanderbilt
- 2) 3) Arkansas
- Ole Miss
- 4) Texas Tech 5) Louisville*
- 6) Tennessee
- 7) Mississippi State
- 8) Texas
- 9) UCLA
- Georgia Tech* 10)
- Texas Christian 11)
- East Carolina 12)
- 13) Florida*
- 14) Notre Dame
- 15) South Carolina
- 16) Oklahoma State
- 17) Oregon State
- 18) Miami
- 19) Louisiana Tech
- 20) Oregon
- Arizona 21)
- 22) Florida State*
- 23) Michigan
- 24) Stanford
- 25) Louisiana State

* indicates 2021 opponent

COLLEGIATE BASEBALL (3/29)

- 1) Vanderbilt
- 2) Ole Miss
- 3) Texas Tech
- 4) Arkansas
- 5) Louisville*
- 6) Texas
- 7) Tennessee
- 8) South Carolina
- 9) UCLA
- Florida* 10)
- 11) **Oklahoma State**
- Mississippi State 12)
- Oregon State 13)
- 14) Arizona State
- 15) East Carolina
- 16) Michigan
- Notre Dame 17)
- Georgia Tech* 18)
- 19) Arizona
- 20) North Carolina*
- 21) Kentucky
- 22) Oregon
- 23) Georgia
- 24) Stanford
- Texas Christian

* indicates 2021 opponent

CANES IN THE POLLS - 3/29

- USA Today Coaches Poll: #18
- D1Baseball Top 25: #19
- Perfect Game Top 25: #22
- Collegiate Baseball Top 25: NR

10) Tennessee South Carolina Notre Dame Virginia Tech* 14) Florida* 15) UCLA 16) Arizona Pittsburgh* Florida State* 19) Oregon 20) Miami North Carolina* 22) Texas Christian 23) Louisiana Tech 24) Michigan 25) Indiana State * indicates 2021 opponent

	indicates 2021 opponent
	D1 BASEBALL (3/29)
1)	Vanderbilt
2)	Arkansas
5)	Ole Miss
4) 5)	Texas Tech Texas
	Georgia Tech*
7)	Louisville*
8)	Mississippi State
9)	Tennessee
	UCLA
)	East Carolina
1 <i>2)</i> 17)	Texas Christian Notre Dame
	South Carolina
	Florida*
16)	Oklahoma State
17)	Louisiana Tech
	Florida State*
	<i>Miami</i> Oregon
	Oregon State
	Arizona
	Virginia Tech*
24)	Pittsburgh*
25)	Michigan
	* indicates 2021 opponent



CanesBaseball

MiamiHurricanes



@CanesBaseball @GinoDiMare1

NCBWA Top 25: #18

Baseball America Top 25: #20

MIDWEEK NEWS & NOTES

PITELLI JOINS ELITE CREW AS OPENING DAY SS

• Dominic Pitelli became the fifth true freshman to earn the

opening day start at shortstop since Mlami joined the ACC in 2005. • The Miami native had a multi-hit game in his collegiate debut,

going 2-for-4 at then consensus No. 1 Florida on Feb. 19

• Pitelli had the best at-bat of his young UM career, working a two-out, bases-loaded walk in the top of the ninth to tie Saturday's game at 8. Miami went on to win the game, 10-9, in 13 innings. **MIAMI TRUE FRESHMEN OPENING DAY SS SINCE 2005**

2007 - Rvan Jackson

- 2010 Stephen Perez
- 2013 Brandon Lopez
- 2018 Freddy Zamora
- 2021 Dominic Pitelli

KAYFUS JOINS ELITE COMPANY AT THE U

• True freshman CJ Kayfus joined an elite group of Hurricanes to homer for their first collegiate hit.

• The first baseman's solo shot in the top of the ninth of Miami's 6-4 win at NC State on March 6. 2021 made him the fifth Hurricane to homer for their first hit since 2006.

MIAMI PLAYERS WHO HOMERED FOR THEIR FIRST UM HIT

Yonder Alonso, 1B - Feb. 3, 2006 vs Winthrop Zack Collins, C - Feb. 21, 2014 vs Florida Alex Toral, 1B - Feb. 17, 2018 vs Rutgers Gabe Rivera, OF - March 31, 2018 at Georgia Tech CJ Kayfus, 1B - March 6, 2021

DELLY DELIVERING AT THE PLATE

 After a stellar debut as a Miami Hurricane. Christian Del Castillo was named ACC Co-Player of the Week on Feb. 22.

- "Delly," who had a .917 OPS in the opening weekend, went 4-for 12 with a double and six RBI in his first series as a Cane.
- He was 2-for-3 with three RBI on opening night, drove in a run in Miami's improbable comeback win over the top-ranked Gators on Saturday and had two hits and two RBI in Sunday's series finale.

• Del Castillo, who is the older brother of Miami star Adrian Del Castillo, came to The U as a graduate transfer after a standout career at Seton Hall. He earned the starting position in right field and led the Hurricanes in hitting on opening weekend.

TRIO OF CAPTAINS LEADING THE WAY

 The University of Miami players and coaches combined to select C Adrian Del Castillo, RHP Daniel Federman and 1B Alex Toral as 2021 team captains.

• Del Castillo is a returning captain from the 2020 season, while Federman and Toral are both first-time captains in their career.

NEW FACES IN NEW PLACES

• Miami has 20 newcomers on the 2021 roster, with 13 freshmen, six JUCO transfers and two graduate transfers joining the 15 returning letterwinners from a year ago.

• Freshmen pitchers Alejandro Rosario and Victor Mederos and hitters Yohandy Morales and Dominic Pitelli figure to play key roles early.

 Graduate transfers Ben Wanger and Christian Del Castillo as well as JUCO transfers Adam Frank and Jake Smith are expected to contribute from the start of the season.



ACC

8-3

10-4

8-7

6-6

4-7

3-8

3-9

ACC

10-5

9-6

8-6

8-7

8-7

5-7

4-11

ACC

3-0

3-0

2-1

1-2

1-2

1-2

0 - 3

ACC

3-0

2-1

2-1

2-1

1-2

0-3

0 - 3

2	Cane
	Miam

@CanesBaseball @GinoDiMare1



Alex Toral. DH

Vanderbilt

1) 2) Arkansas

1)

2)

3)

4)

5)

6)

7)

8)

9)

10)

11)

12)

13)

14)

15)

Texas

UCI A

- 3) Ole Miss
- 4) Texas Tech
- 5) Louisville*
- 6) Indiana
- 7) Texas
- 8) Georgia Tech*
- East Carolina
- Texas Christian
- UCLA
- Mississippi State
- Michigan
- 15) Notre Dame
- South Carolina
- 18) Louisiana Tech
- 19) Arizona
- 20) Oregon
- 21) Florida State*
- 22) Miami
- 23) Indiana State
- 24) North Carolina*

12) 13) 14)

- 16)
 - 17) Florida*

 - 25) Pittsburgh*
 - * indicates 2021 opponent

9) Tennessee 10) 11)



UM NEWCOMER DEBUTS

Yohandy Morales, INF

2-for-4, 2B, two runs

2/19 at Florida, started at 3B

Christian Del Castillo. OF 2/19 at Florida, started in RF

2/19 at Florida, started at SS

2/19 at Florida, pinch ran

Alejandro Rosario, RHP

Jordan Dubberly, RHP

2.1 IP, 4 H, 3 R, 2 BB, 2 K

Anthony Arguelles, RHP 2/20 at Florida, relief pitcher

1.0 IP, 1 H, 0 R, 0 BB, 2 K

2/20 at Florida. relief pitcher/PH W, 2.0 IP, 2 H, 1 R, 1 BB, 1 K / 0-1

Ben Wanger, RHP

Jacoby Long, OF

2/20 at Florida, started at P

4 IP, 6 H, 5 R, 2 ER, 2 BB, 4 K

2/20 at Florida, relief pitcher

2-for-3, 2B, 1 run, 3 RBI

Dominic Pitelli, INF

2-for-4

CJ Kayfus, INF

One run scored

MIDWEEK NEWS & NOTES

TORAL A TERROR AT THE PLATE

 Alex Toral entered the 2021 season as one of the most feared power hitters in Division I.

• Toral was 2-for-7 with six walks and two runs scored in the season-opening series at then consensus No. 1 Florida.

 Toral brings his big bat back to the heart of Miami's lineup after leading the team with five home runs and 16 RBI in 16 games in a shortened 2020 season.

• The fourth-year junior posted a .296 batting average in 2020, while leading the team with a.593 slugging percentage and was second on the Canes with .435 on-base percentage.

 Toral flexed his muscle at the plate in 2019, hitting an ACC leading 24 home runs that ranked third in Division I and helped propel Miami to a conference-high 85 homers on the year.

• The herculean first baseman's 24 homers moved him into a tie with Yonder Alonso for the second-most home runs by a Hurricane in a single season.

• In addition to his prolific power numbers, Toral hit .293 with six doubles, 47 runs scored and 67 RBI. The Davie, Fla., native's 19 multi-RBI games led the Canes and he also posted 15 multi-hit performances in 2019.

 Toral was one of the most dangerous hitters in the ACC in 2019 finishing tied for fifth in the ACC in RBI (67) and sixth in the ACC in slugging percentage (.656)

FEDERMAN BRINGS EXPERIENCE TO STAFF

 Fourth-year right-hander Daniel Federman leads a new-look Miami starting rotation after the departure of standouts Brian Van Belle, Chris McMahon and Slade Cecconi.

• Federman posted a 2.08 ERA with 11 strikeouts and three saves over 8.2 innings as Miami's closer in shortened 2020 season.

• In 2019, Federman led all Miami pitchers with 35 appearances and tallied seven saves with a 3.51 ERA and 60 strikeouts over 48.2 innings pitched.

• As a true freshman in 2018, earned Freshman All-America honors from Collegiate Baseball after compiling a 2.25 ERA in 60.0 innings with 54 strikeouts over 23 appearances including starts.

• In his debut season, held opponents to .203 batting average and his 2.25 ERA was lowest among all pitchers on staff while his 54 strikeouts and 60.0 innings were fourth-most.

• Over four starts in 2018, went 1-2 with a 2.74 ERA and 21 strikeouts over 23 innings pitched. Allowed just one unearned run and struck our a career-high seven batters over a career-long eight innings at FGCU on 3/28/18.

PALMQUIST ON STOPPER WATCH LIST

• Left-hander Carson Palmquist is among the 45 players named to the initial Watch List for the 16th Annual National Collegiate Baseball Writers Association Stopper of the Year Award, given to the top relief pitcher in NCAA Division I Baseball.

 Palmouist got off to a strong start this season, striking out four batters while allowing just one hit over four shutout innings against then-consensus No. 1 Florida

• Former Miami closer Bryan Garcia is the only Hurricanes to win the NCBWA Stopper of the Year Award, earning the honor is 2016.

TOP ACC PROSPECTS

BASEBALL AMERICA Top 20 for 2021 #1 - Adrian Del Castillo, C

Top 10 for 2022 #4 - Victor Mederos, RHP

#8 - Alex McFarlane, RHP

Top 10 Incoming Prospects

- #3 Victor Mederos, RHP
- #4 Alejandro Rosario, RHP
- #5 Yohandy Morales, SS
- #7 Carlos Perez, C
- #9 Jake Smith, RHP

Best Tools

Best Pure Hitter Adrian Del Castillo, C

Best Strike-Zone Discipline Adrian Del Castillo, C

Best Baserunner Jordan Lala, OF

D1 BASEBALL 2021

#1 - Adrian Del Castillo, C #14 - Jake Smith, RHP

2022

- #3 Victor Mederos, RHP
- #8 Alex McFarlane, RHP
- #17 Jared Thomas, C
- #29 Carson Palmguist, LHP

Impact Freshman

- #4 Yohandy Morales, SS
- #5 Alejandro Rosario, RHP
- #6 Victor Mederos, RHP
- #19 Carlos Perez, C
- #27 Chad Born, OF

BASEBALL AMERICA TOP 150

- #2 Adrian Del Castillo, C
- #28 Alex Toral, 1B
- #95 Daniel Federman, RHP
- #107 Victor Mederos, RHP
- #108 Alejandro Rosario, RHP
- #109 Yohandy Morales, INF



CanesBaseball

MiamiHurricanes

@CanesBaseball @GinoDiMare1

one run scored Adam Frank, INF/OF 2/20 at Florida, pinch hit 0-for-1, K

2/20 at Florida, pinch ran

Victor Mederos, RHP 2/21 at Florida, started at P 4.2 IP, 7 H, 2 R, 1 ER, 1 BB, 5 K

Jake Smith, RHP 2/21 at Florida, relief pitcher 0.2 IP, 1 H, 0 R, 1 BB, 1 K

Chad Born. OF 2/27 vs. Virginia Tech. started at DH 0-for-2, HBP

Carlos Perez, C 3/5 at NCST. pinch hit 0-for-0, HBP

Jose Izarra, INF 3/9 vs. FAU, entered at 2B, Top 7 0-for-1

Nicholas Regalado, RHP 3/9 vs. FAU, relief pitcher 1.0 IP, 0 H, 0 R, 0 BB, 0 K

Luis Espinal, INF 3/12 vs. Wake Forest, pinch hit 0-for-1, K

Jamar Fairweather, RHP

1.0 IP, 1 K

3/19 vs. Florida State, relief pitcher

MIDWEEK NEWS & NOTES

TWO CANES ON GOLDEN SPIKES WATCH LIST

 Catcher Adrian Del Castillo and first baseman Alex Toral were among the 55 players named to the preseason Golden Spikes Award watch list, as announced by USA Baseball.

 Del Castillo is on the preseason Golden Spikes Award watch list for the second straight year.

 Miami is one of 11 schools with multiple student-athletes represented.

UM DUO ON BRAGAN AWARD WATCH LIST

• Adrian Del Castillo and Alex Toral were among the 48 players named to the Bobby Bragan Collegiate Slugger Award Watch List for the 2021 college baseball season.

• The Bobby Bragan Collegiate Slugger Award (BBCSA) presented by SR Bats is based on performance at the plate, academics and personal integrity. The 48 players on the watch list represent 17 conferences around the country, including all five power conferences.

 Texas Tech's Hunter Hargrove won the initial BBCSA in 2017. Dallas Baptist's Devlin Granberg took home the honor in 2018, with Texas Tech's Josh Jung winning the award in 2019.

SIX CANES NAMED TO BASEBALL AMERICA 150

• Miami had six players named to Baseball America's Top 150 College Players: #2 Adrian Del Castillo, C, #28 Alex Toral, 1B, #95 Daniel Federman, RHP, #107 Victor Mederos, RHP, #108 Alejandro Rosario. RHP and #109 Yohandy Morales. INF.

 Miami is one of six programs to have at least six players on Baseball America's Top 150 College Players:

Florida — 8 Virginia — 8 Louisville – 7 Miami — 6 UCLA - 6Vanderbilt — 6

 For the second consecutive year, the Hurricanes have six of the top 150 players in college baseball. Miami's 2020 rankings: #22 Adrian Del Castillo. C. #47 Chris McMahon. RHP. #48 Freddy Zamora, SS, #52 Alex Toral, 1B, #60 Slade Cecconi, RHP and #142 Brian Van Belle, RHP

• Baseball America's Top 150 College Players ranks the most valuable players in the country. All classes, all positions, all conferences. The list is based it on production, countless conversations with coaches around the country and Baseball America's expectations for the 2021 season. It is best to think of it as a watch list for Baseball America's Player of the Year award.

VETERAN BATS BACK AT THE U

 Miami returns eight of nine hitters who played in at least 11 of the Hurricanes' 16 games during the shortened 2020 season.

 Three of the returners have earned Preseason All-America recognition: C Adrian Del Castillo, 1B Alex Toral and LHP/UT JP Gates.

 Infielders Anthony Vilar and Raymond Gil and outfielders Jordan Lala, Tony Jenkins and Gabe Rivera round out the group of experienced returners.

MIDWEEK NEWS & NOTES

THE DESTINATION IS THE SAME: OMAHA

 Miami made its second straight trip to the College World Series in 2016, marking the program's 25th all-time trip to Omaha, Neb.

 Miami's 25 College World Series trips are the second-most of any program in the country. The Hurricanes have won 48 games in the College World Series, the fourth-most of any program; Miami's four national championships rank fifth-most.

 Since the NCAA began awarding national seeds prior to 1999. Miami has been among the top eight seven seasons: 1999 (#1), 2001 (#2), 2003 (#8), 2004 (#3), 2008 (#1), 2015 (#5) and 2016 (#3).

BASEBALL AMERICA TOP NEWCOMERS

 Baseball America ranked the top 25 new additions in college baseball for 2020-21 and three Hurricanes made the list.

• Freshmen right-handers Alejandro Rosario and Victor Mederos combined at No. 6, as the freshmen headlined Miami's top-ranked recruiting class and emerged as weekend starters to open the 2021 season.

• Third-year right-hander **Jake Smith** is ranked No. 9, as the JUCO transfer features a potent fastball and tons of potential.

DEL CASTILLO'S TOOLS AMONG BEST IN DRAFT

 Baseball America annually asks major league organizations' scouting departments to vote on preseason all-america teams and to vote on the players with the best tools in the country.

• Third-year catcher Adrian Del Castillo, who many consider one of the top prospects in the 2021 MLB Draft class, earned major praise from major league organizations in two categories:

Best Pure Hitter

1. Adrian Del Castillo, C, Miami

2. Colton Cowser. OF. Sam Houston State

3. Matt McLain, SS, UCLA

Best Catcher Arm

1. Henry Davis, C, Louisville

2. (3 tied) Adrian Del Castillo, C, Miami; Matheu Nelson, C, Florida State; Connor Pavolony, C, Tennessee

MIAMI IS #MLBU

 No school in the ACC has had more players drafted than Miami, which has seen 298 players picked into the professional ranks - including three in 2020. Since 1991, UM has produced 193 draft picks - 23 more than the next-highest ACC total (170, Clemson).

• RHP Slade Cecconi became the 29th Hurricane selected in the first round of an MLB Draft when he was picked 33rd overall by the Arizona Diamondbacks.

 RHP Chris McMahon (No. 46, Rockies) and SS Freddy Zamora (No. 53, Brewers) were both second round selections, while RHPs Brian Van Belle (Red Sox) and Tyler Keysor (Reds) signed as free agents following the shortened five-round MLB Draft,

• With three players selected, Miami tied with Mississippi State and Texas A&M for the most players drafted over the first 60 picks of the 2020 MLB Draft.

 With 15 players taken in 1996, Miami has the most players selected in a single draft by any ACC school.





2021 MIAMI HURRICANES BASEBALL

RHP

LHP

PITCHER PROFILES

9 • ANTHONY ARGUELLES

5-10 • 171 • SO • Miami, Fla. • Santa Fe College/Columbus

- Competitive RHP in Miami bullpen with JUCO starter experience
- Went 4-0 with 1.38 ERA and 54 K in 29 IP in 2020 at Sante Fe
- Finished 2019 with 5-1 record. 3.91 ERA and 78 K in 73.2 IP
- 2018 Miami-Dade Pitcher of the Year. 2017 led Dade in ERA
- First team All-Dade as RHP, third team All-Dade as QB in 2018

ARGUELLES CAREER STATISTICS

ER BB SO SV B/AVG YEAR ERA W-L APP н R IP 8 8.1 10 5.40 4-0 5 2021 5 5 6 .294 0

ARGUELLES CAREER HIGHS

Innings: 2.0, vs Florida State, 3/21/2021 Hits: 3, vs Florida State, 3/21/2021 Runs: 2, twice (last at Virginia, 3/26/2021) Earned Runs: 2, twice (last at Virginia, 3/26/2021) Strikeouts: 2, twice (last at NCST, 3/7/2021) Walks: 2, vs Florida State, 3/21/2021

ARGUELLES GAME-BY-GAME

*SOPH	OMORE (2021)	
			~~

DATE	OPPO.	W-L	GS	IP	Н	R	ER	BB	SO	SV	NP
2/20	@Florida			1.0	1	0	0	0	2		20
2/21	@Florida	W		1.0	2	2	2	1	0		30
2/28	Va Tech			0.1	1	0	0	1	1		21
3/6	@NCST	W		1.0	0	0	0	0	0		11
3/7	@NCST	W		1.1	0	0	0	1	2		21
3/13	Wake	W		1.0	1	0	0	0	1		22
3/21	FSU			2.0	3	1	1	2	0		37
3/26	@UVA			0.2	2	2	2	0	0		13

17 • SPENCER BODANZA

- 6-1 186 JR Tampa, Fla. Hillsborough CC / Alonso
- One of four left-handers in the Miami bullpen
- Had a 3.08 ERA and 27 K in 26.1 IP in 2019 at Hillsborough
- Helped Hillsborough reach state tournament for first time since '88
- Four-year varsity letterwinner at Tampa Alonso
- Career 2.51 ERA with 67 strikeouts over 47.1 IP at Alonso

BODANZA CAREER STATISTICS

YEAR	ERA	W-L	APP	IP	Н	R	ER	BB	SO	SV	B/AVG
2020	3.60	0-0	5	5.0	2	3	2	4	7	0	.133
2021	0.00	0-0	2	1.0	0	0	0	0	0	0	.000
CAREE	R 3.00	0-0	6	6.0	2	3	2	4	7	0	.111

BODANZA CAREER HIGHS

Innings: 1.1, at FAU, 3/4/2020 Hits: 2, vs. Rutgers, 2/16/2020 Runs: 2, at FAU, 3/4/2020 Earned Runs: 2, at FAU, 3/4/2020 Strikeouts: 2, twice (last at FAU, 3/4/2020) Walks: 2, at FAU, 3/4/2020

BODANZA GAME-BY-GAME

* ILINIOR (2021)

DATE OPPO. W-L	GS IP	н	R	ER	BB	SO	SV	NP
2/20 @Florida	0.2	0	0	0	0	0		6
2/21 @Florida	0.1	0	0	0	0	0		2
JUNIOR (2020)								
DATE OPPO. W-L	GS IP	Н	R	ER	BB	SO	SV	NP
2/16 Rutgers	1.0	2	1	0	0	2		15
2/19 Kent State	1.0	0	0	0	1	1		15
2/29 Towson	0.2	0	0	0	1	1		11
3/4 @FAU	1.1	0	2	2	2	2		25
3/8 Pitt	1.0	0	0	0	0	1		13

53 • JORDAN DUBBERLY

6-1 • 172 • R-SO • Hazlehurst, Ga. • St. Johns River State/Georgia/Jeff Davis

RHP

5/8 UCF

NP

41 22

17

48

52

53

- Talented right-hander who can start or pitch out of the bullpen .
- Did not play in 2020 after going 8-2 with 2.36 ERA and 60 K in 2019 •
- Redshirted in 2018 at Georgia before transferring to St. Johns . Was a two-way player at Jeff Davis and also was starting QB

DUBB	ERLY (CAREE	R STAT	ISTIC	S						
YEAR	ERA	W-L	APP	IP	н	R	ER	BB	SO	SV	B/AVG
2021	4.58	0-0	6	17.2	17	11	9	3	14	1	.254

DUBBERLY CAREER HIGHS Innings: 4.2, at Virginia, 3/28/2021 Hits: 4, at Florida, 2/2/2021 Runs: 3, twice (last vs Florida State, 3/19/2021) Earned Runs: 3, twice (last vs Florida State, 3/19/2021) Strikeouts: 4, twice (last at Virginia, 3/28/2021)

Walks: 2, at Florida, 2/2/2021

DUBBERLY GAME-BY-GAME

*REDS	HIRT SOP	номо	RE (2	2021))						
DATE	OPPO.	W-L	GS	IP	н	R	E	R	BB	SO	SV
2/20	@Florida			2.1	4	3		3	2	2	
2/28	Va Tech			1.2	2	2		2	0	1	
3/9	FAU			1.0	2	0		0	0	1	
3/19	FSU			4.0	3	3		3	1	2	
3/23	@FAU			4.0	3	1		0	0	4	1
3/28	@UVA		*	4.2	3	2		1	0	4	

40 • JAMAR FAIRWEATHER RHP

6-2 • 225 • FR • South Miami, Fla. • Westminster Christian

- Hard-throwing RHP who will compete for innings in the bullpen ٠
- Went 15-6 with a 2.76 ERA and 155 K over 131.2 IP in HS
- High school teammate of Anthony Vilar and Victor Mederos Went to same high school as Gino DiMare and J.D. Arteaga

 FAIRWEATHER CAREER STATISTICS

 YEAR
 ERA
 W-L
 APP
 IP
 H
 R
 ER
 BS
 SO
 SV
 B/AVG

 2021
 0.00
 0-0
 1
 1.0
 0
 0
 0
 1
 0
 .000

FAIRWEATHER CAREER HIGHS

Innings: 1.0. vs Florida State, 3/19/2021 Hits: 0, vs Florida State, 3/19/2021 Runs: 0. vs Florida State. 3/19/2021 Earned Runs: 0, vs Florida State, 3/19/2021 Strikeouts: 1, vs Florida State, 3/19/2021 Walks: 0. vs Florida State, 3/19/2021

FAIRWEATHER GAME-BY-GAME

FRESHMAN (2021)

DATE OPPO. W-L GS IP H R ER BB SO SV NP 0 3/19 FSU 1.0 0 0 0

10 · JP GATES LHP/UT

- 6-1 227 SO Brooksville, Fla. Nature Coast
- Late-inning power lefty in Miami's bullpen
- Two-way player with a powerful lefty bat that can play 1B & DH
- 2018 Perfect Game All-American
- Posted 1.05 ERA, nine wins, six CG, 135 K over 14 starts (80 IP)
- Threw a perfect game in HS in which all 15 outs were strikeouts

GATES CAREER PITCHING STATISTICS

YEAR	ERA	W-L	APP	IP	н	R	ER	BB	SO	SV	B/AVG
2019	5.82	1-1	20	17.0	19	13	11	18	18	0	.292
2020	0.82	1-0	9	11.0	2	1	1	1	13	0	.056
2021	81.00	0-0	2	0.1	1	4	3	3	0	0	.333

CAREER 4.76 2-1 31 28.1 22 18 15 22 31 0 .212

GATES CAREER HIGHS

Innings: 3.0, at UCF, 3/11/20 Hits: 4, vs FGCU, 4/9/19 Runs: 3, three times (last vs FGCU, 4/9/19) Earned Runs: 3, twice (last vs FGCU, 4/9/19) Strikeouts: 4. at UCF. 3/11/20 Walks: 5, at Pitt, 3/30/19

GATES GAME-BY-GAME

*CODUOMODE (2020)

2/19Kent State

SOPHOMORE	(2020	り								
DATE OPPO.	W-L	GS	IP	Н	R	ER	BB	SO	SV	NP
2/21@Florida			0.1	1	2	1	1	0		24
2/28 Va Tech			0.0	0	2	2	2	0		14
SOPHOMORE	(2020))								
DATE OPPO.	W-L	GS	IP	Н	R	ER	BB	SO	SV	NP
2/14 Rutgers			0.1	0	0	0	0	1		4

1.0 0 0

0 0 1 8

2/21 Florida			2.0	0	0	0	0	2		26	
2/22 Florida			0.2	0	0	0	0	1		8	
3/1 Towson			0.2	1	0	0	0	0		16	
3/4 @FAU			0.1	0	0	0	1	0		10	
3/6 Pitt	W		1.0	0	0	0	0	1		9	
3/7 Pitt			2.0	0	0	0	0	3		28	
3/11 @UCF			3.0	1	1	1	0	4		30	
-,											
FRESHMAN (201	9)										
DATE OPPO. V		GS	IP	н	R	ER	BB	SO	SV	NP	
2/16 Rutgers			1.0	1	0	0	0	3		18	
2/23@Florida	L		0.0	2	3	3	2	0		19	
3/1 UMBC			1.0	0	0	0	0	2		10	
3/6App State			1.0	0	0	0	0	0		15	
3/8 Ga Tech			1.0	0	0	0	2	1		24	
3/9 Ga Tech			0.2	1	0	0	1	1		18	
3/13 Jackson St			1.0	1	0	0	0	1		11	
3/15 @UNC			0.1	0	0	0	1	0		9	
3/17 @UNC			2.1	2	3	2	3	1		38	
3/22NC State			1.1	1	0	0	0	0		13	
3/27 @FAU			0.1	1	0	0	0	0		8	
3/30 @Pitt			1.0	0	1	1	5	1		41	
4/9 FGCU			0.2	4	3	3	1	1		38	
4/16 FGCU			1.0	0	0	0	0	2		12	
4/19@Louisville	W		1.0	0	0	0	0	2		15	
4/24 FIU			1.0	3	1	0	0	2		22	
4/26 VT			0.1	0	0	0	0	1		10	
4/28 VT			0.2	0	0	0	0	0		5	
5/5 Bethune			1.0	1	0	0	1	0		17	

18 • ALEX McFARLANE

6-4 • 204 • FR • St. Thomas. USVI • Habersham Central

19

RHP

- . Struck out three over two shutout innings in Miami debut (2/15)
- . Tall athlete with electric arm and a wipeout slider

0.1 2 2 2 1 0

- . Was drafted in 25th round by St. Louis Cardinals in 2019
- . Struck out 69 batters in lone season at Habersham Central
- Hit. 479 with 33 runs scored as a senior at Habersham
- Named team MVP and best hitter after senior season

MCFARLANE CAREER STATISTICS

YEAR	ERA	W-L	APP	IP	Н	R	ER	BB	SO	SV	B/AVG
2020	5.25	2-2	6	12.0	13	7	7	9	14	0	.265
2021	3.86	0-0	4	7.0	9	4	3	3	9	0	.310
CAREE	R 4.74	2-2	10	19.0	22	11	10	11	23	0	.282

McFARLANE CAREER HIGHS

Innings: 3.2. at UCF. 3/11/2020 Hits: 7, vs Florida State, 3/20/2021 Runs: 3, twice (last vs Florida State, 3/20/2021) Earned Runs: 3, twice (vs Florida State, 3/20/2021)

Strikeouts: 4, vs Florida State, 3/20/2021 Walks: 4, at UCF, 3/11/2020

MCFARLANE GAME-BY-GAME

*FRES	HMAN (2	2021)									
DATE	OPPO.	W-L	GS	IP	н	R	ER	BB	SO	SV	NP
3/5 (@NCST			1.1	0	0	0	1	2		48
3/7 (@NCST			0.1	1	1	1	1	0		9
3/12	Wake			2.0	1	0	0	0	3		29
3/20	FSU			3.1	7	3	2	1	4		59
FRESH	MAN (2	020)									
DATE	OPPO.	W-L	GS	IP	Н	R	ER	BB	SO	SV	NP
2/15 F	Rutgers			2.0	0	0	0	0	3		39
2/19Ke	nt State	W	*	2.0	1	0	0	2	3		33
2/22	Florida	L		0.1	1	3	3	2	0		16
2/26	USF		*	2.0	5	2	2	1	3		38
3/4	@FAU		*	2.0	4	2	2	0	2		35





LHP

I HP

PLAYER PROFILES

19 · ALEX MUNROE

- 5-9 187 FR Clermont, Fla. Ridge Community
- Struck out one in one shutout inning in Miami debut (2/16)
- One of four left-handers in the Miami bullpen
- Two-year varsity letterman at Ridge Community
- Helped team win district championship as a senior
- Recorded a 1.27 ERA and 108 strikeouts over 60.2 innings in '19

MUNROE CAREER STATISTICS

YEAR	ERA	W-L	APP	IP	н	R	ER	BB	SO	SV	B/AVG
2020	5.40	0-0	5	3.1	4	4	2	1	5	0	.267
2021	3.00	0-0	3	3.0	2	2	1	0	3	0	.154
CARFE	R 4 26	0-0	8	61	6	6	3	1	8	0	214

MUNROE CAREER HIGHS

Innings: 1.0, five times (last at Virginia, 3/27/2021) Hits: 2, twice (last vs Florida State, 3/19/2021) Runs: 3. at FAU. 3/4/2020 Earned Runs: 1, three times (last vs Florida State, 3/19/2021) Strikeouts: 3, vs Florida State, 3/19/2021 Walks: 1 at FAU 3/4/2020

MUNROE GAME-BY-GAME

*FRESHMAN (2021)

DATE OPPO. W	/-L	GS	IP	Н	R	ER	BB	SO	SV	NP
3/5 @NCST			1.0	0	0	0	0	0		14
3/19 FSU			1.0	2	2	1	0	3		17
3/27 @UVA			1.0	0	0	0	0	0		19
TRUE FRESHMAN	1 (202	20)								
DATE OPPO. W	/-L	GS	IP	Н	R	ER	BB	SO	SV	NP
2/16 Rutgers			1.0	1	0	0	0	1		13
2/19Kent State			1.0	0	0	0	0	2		11
2/23 Florida			0.1	0	0	0	0	1		4
2/26 USF			0.2	2	1	1	0	0		18

14 · CARSON PALMQUIST

6-4 • 170 • FR • Fort Myers, Fla. • Riverdale

- Will be key late-inning reliever after impressive 2020 season
- 2021 NCBWA Stopper of the Year Preseason Watch List
- One of four left-handers in the Miami bullpen
- Four-year varsity starter, team captain as senior
- Did not allow an earned run in junior and senior seasons
- Had 106 strikeouts as a senior at Riverdale
- Earned two varsity letters in basketball, averaging 10 ppg

PAI MOULIST CAREER STATISTICS

YEAR	ERA	W-L	APP	IP	н	R	ER	BB	SO	SV	B/AVG
2020	2.31	1-0	8	11.2	6	4	3	5	15	0	.146
2021	1.08	0-0	9	16.2	6	2	2	3	26	7	.109
CAREE	R 1.59	0-0	17	28.1	12	6	5	8	41	7	.125

PALMQUIST CAREER HIGHS

Innings: 3.0, twice (last at Florida, 2/20/2021) Hits: 3, at Virginia, 3/26/2021 Runs: 2, twice (last at Virginia, 3/26/2021) Earned Runs: 2, twice (last at Virginia, 3/26/2021) Strikeouts: 6, at Virginia, 3/26/2021 Walks: 2, at FAU, 3/4/2020

PALMQUIST GAME-BY-GAME

CanesBaseball

MiamiHurricanes

*FRESHMAN	(2021)

DATE OPPO. W-L GS IP H R ER BB SO SV NP 2/20@Florida 3.0 1 0 0 1 4 42 2/21@Florida 1.0 0 0 0 0 1 4 42 2/21@Florida 1.0 0 0 0 0 1 12 7 3/6 @NCST 2.0 0 0 0 0 3 4 22 3/7 @NCST 2.0 1 0 0 0 4 5 34 3/21 FSU 2.0 0 0 0 4 5 34 3/21 FSU 2.0 0 0 0 1 7 8 FRESHMAN (2020) DATE OPPO. W-L GS IP H R ER BB SO SV NP 2/28 Florida	TRESHINAN (
Z/21@Florida 1.0 0 0 0 0 1 12 Z/27 Wa Tech 1.0 1 0 0 0 1 2 7 3/6 @NCST 2.0 0 0 0 1 3 3 35 7 @NCST 2.0 1 0 0 0 3 4 22 3/7 @NCST 2.0 1 0 0 0 4 5 34 3/21 FSU 2.0 0 0 0 4 5 34 3/21 FSU 2.0 0 0 0 4 5 34 3/21 FSU 2.0 0 0 0 1 7 8 FRESHMAN (2020) DATE OPPO. W-L GS IP H R ER BB SO SV NP 2/28 Iorida 3.0 0 <td< th=""><th>DATE OPPO.</th><th>W-L</th><th>GS</th><th>IP</th><th>Н</th><th>R</th><th>ER</th><th>BB</th><th>SO</th><th>SV</th><th>NP</th></td<>	DATE OPPO.	W-L	GS	IP	Н	R	ER	BB	SO	SV	NP
Z/27 Va Tech 1.0 1 0 0 0 1 2 7 Z/6 @NCST 2.0 0 0 0 1 3 3 35 Z/7 @NCST 2.0 1 0 0 0 1 3 3 35 Z/7 @NCST 2.0 1 0 0 0 3 4 22 Z/1 FSU 2.0 0 0 0 0 4 27 Z/26 @UVA 2.1 3 2 2 1 6 56 Z/26 @UVA 2.1 3 2 2 1 6 56 Z/26 @UVA 1.0 0 0 1 1 37 Z/26 USF W 2.0 1 0 0 1 1 37 Z/28 Towson 0.2 1 1 0 0	2/20@Florida			3.0	1	0	0	1	4		42
3/6 @NCST 2.0 0 0 1 3 3 35 3/7 @NCST 2.0 1 0 0 0 3 4 22 3/7 @NCST 2.0 1 0 0 0 3 4 22 3/15 Wake 2.1 0 0 0 0 4 22 3/15 Wake 2.1 3 2 2 1 6 6 56 3/28 @UVA 1.0 0 0 0 1 7 8 FRESHMAN (2020) Datte OPD W-L GS IP H R ER BB SO SV NP 2/28 Towson 0.2 1 0 0 1 1 37 2/28 Towson 1.0 0 0 0 0 0 8 3/4 @FAU 1.1 0	2/21@Florida			1.0	0	0	0	0	0	1	12
j/7 @NCST 2.0 1 0 0 0 3 4 22 3/13 Wake 2.1 0 0 0 4 5 34 3/21 FSU 2.0 0 0 0 4 27 3/26 @UVA 2.1 3 2 2 1 6 6 J28 @UVA 1.0 0 0 0 1 7 8 FRESHMAN (2020) DATE OPPO. W-L GS IP H R ER BB SO SV NP 2/23 Florida 3.0 0 0 0 1 1 37 2/26 USF W 2.0 1 0 0 1 1 37 2/28 Towson 1.0 0 0 0 0 8 3/4 @FAU 11 0 2 2 3 28	2/27 Va Tech			1.0	1	0	0	0	1	2	7
3/13 Wake 2.1 0 0 0 4 5 34 3/21 FSU 2.0 0 0 0 4 5 34 3/21 FSU 2.0 0 0 0 4 27 3/26 @UVA 2.1 3 2 2 1 6 6 56 3/28 @UVA 1.0 0 0 0 0 1 7 8 DATE OPPO. W-L GS IP H R ER BB SO SV NP 2/23 Florida 3.0 0 0 1 1 37 2/26 USF W 2.0 1 0 0 1 1 37 2/28 Towson 1.0 0 0 0 1 37 2/28 Fourson 1.0 0 0 0 8 3/4 @FAU 11 0 2 2 3 28 3/6	3/6 @NCST			2.0	0	0	0	1	3	3	35
3/21 FSU 2.0 0 0 0 0 4 27 3/26 @UVA 2.1 3 2 2 1 6 6 56 3/28 @UVA 1.0 0 0 0 0 1 7 8 FRESHMAN (2020) DATE OPPO. W-L GS IP H R ER BB SO SV NP 2/23 Florida 3.0 0 0 0 1 1 37 2/26 USF W 2.0 1 0 0 1 1 37 2/28 Towson .0.2 1 1 0 0 1 1 37 3/1 Towson .10 0 0 0 0 8 3/4 @FAU 11 0 2 2 2 3 28 3/6 Pitt 0.2 0 0 0 <td>3/7 @NCST</td> <td></td> <td></td> <td>2.0</td> <td>1</td> <td>0</td> <td>0</td> <td>0</td> <td>3</td> <td>4</td> <td>22</td>	3/7 @NCST			2.0	1	0	0	0	3	4	22
3/26 @UVA 2.1 3 2 2 1 6 6 56 3/28 @UVA 1.0 0 0 0 0 0 1 7 8 FRESHMAN (2020) DATE OPPO. W-L GS IP H R ER BB SO SV NP 2/25 Florida 3.0 0 0 1 5 37 2/26 USF W 2.0 1 0 0 1 1 37 2/26 USF W 2.0 1 0 0 1 137 3/1 Towson 1.0 0 0 0 0 8 3/4 @FAU 11 0 2 2 3 28 3/6 Pitt 0.2 0 0 0 1 1 3/7 Pitt 2.0 0 0 0 1 1	3/13 Wake			2.1	0	0	0	0	4	5	34
3/28 @UVA 1.0 0 0 0 0 1 7 8 FRESHMAN (2020) DATE OPPO. W-L GS IP H R ER BB SO SV NP 2/25 Florida 3.0 0 0 0 1 5 3.7 2/26 USF W 2.0 1 0 0 1 1 3.7 2/28 Towson 1.0 0 0 0 0 1 3.7 3/1 Towson 1.0 0 0 0 0 8 3/4 @FAU 1.1 0 2 2 2 3.2 3/6 Pitt 0.2 0 0 0 1 1 3/7 Pitt 2.0 0 0 0 2 3	3/21 FSU			2.0	0	0	0	0	4		27
FRESHMAN (2020) D H R ER BB SO SV NP 2/23 Florida 3.0 0 0 0 1 5 37 2/25 Florida 3.0 0 0 0 1 5 37 2/26 USF W 2.0 1 0 0 1 1 37 2/28 Towson 0.2 1 1 0 0 1 37 3/1 Towson 1.0 0 0 0 0 8 3/4 @FAU 1.1 0 2 2 2 3 28 3/6 Pitt 0.2 0 0 0 1 1 3/7 Pitt 2.0 2 0 0 2 31	3/26 @UVA			2.1	3	2	2	1	6	6	56
DATE OPPO. W-L GS IP H R ER BB SO SV NP 2/25 Florida 3.0 0 0 0 1 5 37 2/26 USF W 2.0 1 0 0 1 1 37 2/28 Towson 0.2 1 1 0 0 0 1 13 3/1 Towson 1.0 0 0 0 0 8 3/4 @FAU 1.1 0.2 2 2 3 28 3/6 Pitt 0.2 0 0 0 1 11 3/7 Pitt 2.0 2 0 0 2 3 3	3/28 @UVA			1.0	0	0	0	0	1	7	8
Z/23 Florida 3.0 0 0 0 1 5 37 Z/26 USF W 2.0 1 0 0 1 1 37 Z/26 USF W 2.0 1 0 0 1 1 37 Z/26 Towson 0.2 1 1 0 0 1 13 3/1 Towson 1.0 0 0 0 0 8 3/4 @FAU 1.1 0 2 2 2 3 28 3/6 Pitt 0.2 0 0 0 1 11 3/7 Pitt 2.0 2 0 0 2 31											
2/26 USF W 2.0 1 0 0 1 1 37 2/28 Towson 0.2 1 1 0 0 1 13 3/1 Towson 1.0 0 0 0 0 8 3/4 @FAU 1.1 0 2 2 3 28 3/6 Pitt 2.0 0 0 0 1 11 3/7 Pitt 2.0 2 0 0 2 31	FRESHMAN (2	2020)									
J/28 Towson 0.2 1 1 0 0 1 13 3/1 Towson 1.0 0 0 0 0 8 3/4 @FAU 1.1 0 2 2 3 28 3/6 Pitt 0.2 0 0 0 1 11 3/7 Pitt 2.0 2 0 0 2 31	•		GS	IP	Н	R	ER	BB	so	sv	NP
3/1 Towson 1.0 0 0 0 0 8 3/4 @FAU 1.1 0 2 2 2 3 28 3/6 Pitt 0.2 0 0 0 1 1 3/7 Pitt 2.0 2 0 0 1 1	DATE OPPO.		GS							SV	
3/4 @FAU 1.1 0 2 2 2 3 28 3/6 Pitt 0.2 0 0 0 1 11 3/7 Pitt 2.0 2 0 0 0 1 11 3/7 Pitt 2.0 2 0 0 0 2 31 11 11 11 11 11 11 11 11 2.0 2 0 0 2 31 11 11 11 11 11 11 11 11 2.0 2 0 0 0 2 31	2/23 Florida	W-L	GS	3.0	0	0	0	1	5	SV	37
3/6 Pitt 0.2 0 0 1 11 3/7 Pitt 2.0 2 0 0 2 31	DATE OPPO. 2/23 Florida 2/26 USF	W-L	GS	3.0 2.0	0 1	0 0	0 0	1 1	5	SV	37 37
3/7 Pitt 2.0 2 0 0 0 2 31	DATE OPPO. 2/23 Florida 2/26 USF 2/28 Towson	W-L	GS	3.0 2.0 0.2	0 1 1	0 0 1	0 0 0	1 1 0	5 1 1	SV	37 37 13
	DATEOPPO.2/23Florida2/26USF2/28Towson3/1Towson	W-L	GS	3.0 2.0 0.2 1.0	0 1 1 0	0 0 1 0	0 0 0 0	1 1 0 0	5 1 1 0	SV	37 37 13 8
3/11 @UCF 1.0 2 1 1 0 2 18	DATE OPPO. 2/23 Florida 2/26 USF 2/28 Towson 3/1 Towson 3/4 @FAU	W-L	GS	3.0 2.0 0.2 1.0 1.1	0 1 1 0 0	0 0 1 0 2	0 0 0 0 2	1 1 0 0 2	5 1 1 0 3	SV	37 37 13 8 28
	DATE OPPO. 2/23 Florida 2/26 USF 2/28 Towson 3/1 Towson 3/4 @FAU 3/6 Pitt	W-L	GS	3.0 2.0 0.2 1.0 1.1 0.2	0 1 1 0 0 0	0 0 1 0 2 0	0 0 0 2 0	1 1 0 0 2 0	5 1 1 0 3 1	SV	37 37 13 8 28 11
	DATE OPPO. 2/23 Florida 2/26 USF 2/28 Towson 3/1 Towson 3/4 @FAU 3/6 Pitt 3/7 Pitt	W-L	GS	3.0 2.0 0.2 1.0 1.1 0.2 2.0	0 1 1 0 0 0 2	0 0 1 0 2 0 0	0 0 0 2 0 0	1 0 0 2 0 0	5 1 0 3 1 2	SV	37 37 13 8 28 11 31

45 • NICHOLAS REGALADO RHP

6-1 • 215 • FR • Miami Lakes, Fla. • Columbus

- 2019 Miami-Dade County Pitcher of the Year
- Four-year varsity letterman: 19-20 at Columbus, 17-18 at Msgr Pace
- Went 10-1 with 1.02 ERA and 89 K over 62 IP at Columbus
- As a junior, went 9-1, 0.60 ERA and threw two no-hitters
- Was high school teammate of Victor Mederos in 2018 at Pace

REGALADO CAREER STATISTICS

YEAR	ERA	W-L	APP	IP	н	к	EK	RR	50	28	B/AVG	
2021	0.00	0-0	2	2.2	2	0	0	1	2	0	.200	

REGALADO CAREER HIGHS

Innings: 1.2, vs Florida State, 3/19/2021 Hits: 2, vs Florida State, 3/19/2021 Runs: 0, twice (last vs Florida State, 3/19/2021) Earned Runs: 0, twice (last vs Florida State, 3/19/2021) Strikeouts: 2, vs Florida State, 3/19/2021 Walks: 1 vs Florida State 3/19/2021

REGALADO GAME-BY-GAME

FRES	FRESHMAN (2021)												
DATE	OPPO.	W-L	GS	IP	Н	R	ER	BB	SO	SV	NP		
3/9	FAU			1.0	0	0	0	0	0		10		

2 0 0 1 2 3/19 FSU 1.2 35

13 • MIKE ROSARIO OF/I HP

6-0 • 198 • SO • Newberry, Fla. • St. Johns River State/Buchholz

- Versatile two-way player that can play corner OF and pitch
- Hit .295 with seven homers, 22 RBI and seven SB in 2020 Had 4.64 ERA and 23 K over 21.1 innings in 2020
- Cousin of MLB shortstop Amed Rosario

55 • JAKE SMITH

6-4 • 177 • S0 • Chapel Hill, N.C. • State College of Fla./Chipola/Chapel Hill

- Projectable hard-throwing RHP with explosive stuff
- Went 5-1 with 1.57 ERA and 59 K over 40 IP in 2020
- Was 5-1 with 4.66 ERA, 43 K over 38.2 IP at Chipola in 2019
- Four-year letterman, two-time pitcher of the year (17-18)
- Drafted by Phillies in 21st round of 2018 MLB Draft

SMITH CAREER STATISTICS

YEAR	ERA	W-L	APP	IP	н	R	ER	BB	SO	SV	B/AVG
2021	7.00	0-0	7	9.0	10	7	7	3	12	0	.263

SMITH CAREER HIGHS

Innings: 2.2, at Virginia, 3/27/2021 Hits: 4, vs Florida State, 3/21/2021 Runs: 4, vs Florida State, 3/21/2021 Earned Runs: 4, vs Florida State, 3/21/2021 Strikeouts: 3, twice (last at Virginia, 3/27/2021) Walks: 1, three times (last at Virginia, 3/27/2021)

SMITH GAME-BY-GAME

*SOPHOMORE (2021)										
DATE OPPO.	W-L	GS	IP	Н	R	ER	BB	SO	SV	NP
2/21@Florida			0.2	1	0	0	1	1		19
2/28 Va Tech			1.0	0	0	0	0	2		16
3/6 @NCST			1.0	2	1	1	0	1		19
3/9 FAU			1.0	1	1	1	1	0		11
3/17 @FGCU			1.0	2	1	1	0	3		20
3/21 FSU			1.2	4	4	4	0	2		31
3/27 @UVA			2.2	0	0	0	1	3		57

21 • ANDREW WALTERS RHP

6-3 • 210 • FR • Palm Bay, Fla. • Eastern Florida State College/Bayside

- Hard-throwing RHP competing for innings in relief

- Father, Kyle, and mother, Angela, both played college sports

WALTERS CAREER STATISTICS

ER BB SO SV B/AVG
 YEAR
 ERA
 W-L

 2021
 0.00
 0-0
 APP IP H 3 2.2 3 **R** 0 0 2 4 0 300

WALTERS CAREER HIGHS

Innings: 1.0, twice (last at FGCU, 3/17/2021) Hits: 2, at FGCU, 3/17/2021 **Runs:** 0, twice (last at FGCU, 3/17/2021) Earned Runs: 0, twice (last at FGCU, 3/17/2021) Strikeouts: 2, vs Florida State, 3/20/2021 Walks: 2. at NCST. 3/5/2021

@CanesBaseball

@GinoDiMare1

WALTERS GAME-BY-GAME

*FRE	SHMAN (2021)									
DATE	OPPO.	W-L	GS	IP	Н	R	ER	BB	SO	SV	NP
3/5	@NCST			1.0	1	0	0	2	1		33
3/17	@FGCU			1.0	2	0	0	0	1		17
3/20	FSU			0.2	0	0	0	0	2		9

27 · BEN WANGER

6-3 • 215 • GR • Newton, Mass. • USC/Yale/Belmont Hill

RHP/UT

- Late-inning reliever who can also swing the bat from left side
- 2021 Collegiate Baseball Preseason All-America. Second Team
- 2020 Collegiate Baseball All-America, Second Team at USC Had a 0.00 ERA and recorded three saves as USC closer
- Hit .410 with five extra-base hits and eight RBI in 2020
- Named All-Ivy as 1B and pitcher in 2018 and as DH in 2017.
- Played baseball, football and basketball at Belmont Hill
- Named All-Ivy as 1B and pitcher in 2018 and as DH in 2017.
- Both parents and three siblings were Ivy league student-athletes

WANGER CAREER PITCHING STATISTICS

YEAR	ERA	W-L	APP	IP	н	R	ER	BB	SO	SV	B/AVG
2021	3.60	1-1	5	5.0	7	2	2	3	2	0	.350

WANGER CAREER HIGHS

Innings: 2.0, at Florida, 2/20/2021 Hits: 2, three times (last vs Virginia Tech, 2/28/2021) Runs: 1, twice (last vs Virginia Tech, 2/28/2021) Earned Runs: 1, twice (last vs Virginia Tech, 2/28/2021) Strikeouts: 1, twice (last vs Virginia Tech, 2/27/2021) Walks: 1, 3 times (last at NCST, 3/7/2021)

WANGER GAME-BY-GAME

*EDECUN	4 A M	(2021	•

RHP

FRESHPIAN (2021)										
DATE OPPO.	W-L	GS	IP	н	R	ER	BB	SO	SV	NP	
2/20@Florida	W		2.0	2	1	1	1	1		35	
2/21@Florida			1.0	2	0	0	0	0		9	
2/27 Va Tech			1.0	1	0	0	0	1		11	
2/28 Va Tech	L		0.1	2	1	1	1	0		17	
3/7 @NCST			0.2	0	0	0	1	0		8	

CanesBaseball

MiamiHurricanes

- - Posted a 2.00 ERA and 26 K over 18 IP in 2020
 - Had 1.57 ERA and 213 K over 125 IP in high school career
 - Nephew of 2001 FB national champion DT Matt Walters

INF

SB-A

1-1

0F

SB-A

1-3

17-28

INF/OF

SB-A

2021 MIAMI HURRICANES BASEBALL

OF

SB-A

OF

3B HR RBI

HITTER PROFILES

4 · CHAD BORN

6-1 • 180 • FR • Placentia, Calif. • Orange Lutheran

- Talented CF who was named MVP of Orange & Green WS
- Three-year varsity letterman at Orange Lutheran
- Won three straight NHSI titles and back-to-back league titles Named NHSI MVP and all-county
- High school teammate of C/OF Jared Thomas in 2019

DN CADEED STATISTICS

BURN	I LAK	EEK SIA	11211	ເວ							_
YEAR	AVG	GP-GS	AB	R	Н	2B	3B	HR	RBI	SB-A	
2021	.071	6-4	14	0	1	0	0	0	0	0-0	

BORN CAREER HIGHS

At Bats: 4, vs Virginia Tech, 2/28/2021 Hits: 1, at NCST, 3/5/2021

44 • ADRIAN DEL CASTILLO

5-11 • 211 • SO • Miami, Fla. • Gulliver Prep

- · Arguably the best hitter in Division I & in 2021 MLB draft class
- Consensus 2021 Preseason First Team All-American
- Named All-ACC Second Team and All-Freshman in 2019
- An impact middle of the order bat that can play all over the field
- 15-game hit streak to start career tied for longest since 2013
- Rated No. 31 freshman nationally by Baseball America
- Ranked No. 8 Impact Freshman in ACC by D1 Baseball
- 36th round pick of Chicago White Sox in 2018 MLB Draft
- First team All-Dade after he hit, 530 with 15 HR and 39 RBI in '18
- Hit .435 with six home runs in '17, Hit .449 with 8 HR in '16
- Younger brother of Miami outfielder Christian Del Castillo

DEL CASTILLO CAREER STATISTICS YEAR AVG GP-GS AB R H 2B 2019 331 61-61 236 58 78 22

2019	.551	01-01	230	20	/0	22	0	12	12	5-5
2020	.358	16-16	53	13	19	2	1	2	15	1-1
2021	.289	20-20	76	15	22	3	1	3	14	0-0
CARE	R .326	97-97	365	86	119	27	2	17	101	4-4

DEL CASTILLO CAREER HIGHS

At Bats: 7, at Florida, 2/20/2021
Runs: 3, vs Rutgers, 2/15/2020
Hits: 4, vs Bethune-Cookman, 5/4/2019
2B: 2, four times (last vs Southern, 6/1/2019)
3B: 1, twice (last at FGCU, 3/17/2021)
HR: 2, twice (last vs Rutgers, 2/15/2020)

RBI: 4, six times (last vs Central Michigan, 5/31/2019)

47 • CHRISTIAN DEL CASTILLO

5-9 • 177 • R-JR • Miami, Fla. • Seton Hall/Belen Jesuit

- · Could see time both in corner outfield spots
- Three-year starter in outfield at Seton Hall
- Seton Hall's Male Breakthrough Athlete of the Year in 2019
- Hit .286 with five Hr and 35 RBI in 2019, all career-highs
- Named 2016 Miami Herald Player of the Year, batted .315 in HS
- Older brother of Miami catcher Adrian Del Castillo

DEL CASTILLO MIAMI CAREER STATISTICS

/EAR	AVG	GP-GS	AB	R	н	2B	3B	HR	RBI	SB-A
2021	.333	20-20	75	12	25	4	1	0	18	2-3

DEL CASTILLO MIAMI CAREER HIGHS

At Bats: 5. twice (last at FAU, 3/23/2021) Runs: 2, twice (last at FAU, 3/23/2021) Hits: 3, twice (last at FAU, 3/23/2021) 2B: 1, four times (last at FAU, 3/23/2021) RBI: 3, three times (last at FGCU, 3/17/2021)

CanesBaseball

MiamiHurricanes

34 • LUIS ESPINAL

- 6-1 230 FR Miami, Fla. Doral Academy
- Powerful 3B with strong throwing arm
- Hit 329 with 16 2B two HR and 41 RBI in four varsity seasons
- Posted career-high .458 average as a sophomore at Coral Gables
- Named team MVP at SLAM Academy in 2017
- Two-time first-team all-district in 2019-20 at Doral Academy • High school teammate with infielder Dominic Pitelli at Doral

20

ESPINAL CAREER STATISTICS

YEAR	AVG	GP-GS	AB	R	Н	2B	3B	HR	RBI	SB-A
2021	.000	2-0	2	0	0	0	0	0	0	0-0

ESPINAL CAREER HIGHS

At Bats: 1, twice (last vs Florida State, 3/19/2021)

22 • ADAM FRANK

- 6-0 186 R-SO Saddle Brook, N.J. Hillsborough/FDU
- Versatile athlete who plays 2B, 3B and corner outfield
- Ambidextrous: plays infield righty and outfield lefty
- Named team MVP at Hillsborough in 2020, hit .347, 2 HR, 15 RBI
- 2019 All-NEC secoond team outfielder at FDU, hit .363
- Led FDU with 65 hits. 15 doubles and eight stolen bases in 2019
- Missed most of 2018 season with broken hand

FRANK MIAMI CAREER STATISTICS

YEAR	AVG	GP-GS	AB	R	Н	2B	3B	HR	RBI	SB-A
2021	.154	10-2	13	0	2	0	0	0	2	0-0

FRANK MIAMI CAREER HIGHS

At Bats: 3, vs Virginia Tech, 2/27/2021 Hits: 1, twice (last at FAU, 3/9/2021)

RBI: 2, vs Virginia Tech, 2/27/2021

10 · JP GATES

6-1 • 222 • SO • Brooksville, Fla. • Nature Coast

- Two-way player with a powerful lefty bat that can play 1B & DH
- Led team with .340 batting average over 147 ABs in 2019
- Named to Starkville All-Regional Team in 2019
- . Named No. 16 freshman nationally by Baseball America
- Ranked No. 10 Impact Freshman in ACC by D1 Baseball
- 2018 Perfect Game All-American .
- Had 22 extra-base hits, 10 2B, 10 HR and 48 RBI in high school Father, Jonathan, played baseball at Flagler College

GATES CAREER HITTING STATISTICS

YEAR	AVG	GP-GS	AB	R	н	2B	3B	HR	RBI	SB-A
2019	.340	42-38	147	21	50	9	2	4	31	0-1
2020	.184	11-11	38	4	7	0	0	1	2	0-0
2021	.000	2-0	1	0	0	0	0	0	1	0-0

CAREER .306	55-49	186	25	57	9	2	5	34	0-1

GATES CAREER HIGHS

At Bats: 5. six times (last vs Florida, 2/22/2020) Runs: 2, twice (last vs Central Michigan, 6/2/2019) Hits: 3, three times, (last vs Bethune-Cookman, 5/5/2019) 2B: 1, nine times, (last vs Duke, 5/18/2019)

HR: 1, five times (last vs Rutgers, 2/14/2020)

RBI: 4. vs Bethune-Cookman, 5/5/2019

16 • RAYMOND GIL

- 6-1 222 JR Miami, Fla. Gulliver Prep
- Big bat who was named third team All-ACC as sophomore
- 2020 Preseason All-American by Collegiate Baseball Newspaper
- Named to Starkville All-Regional Team in 2019
- Selected in 37th round of 2017 MLB Draft by Oakland
- 4-year letterwinner at Gulliver Prep; led team to 2 district titles
- Played w/Team USA 14U, 15U & 17U teams and won silver medal
- Finished high school career with .350 average, 13 HRs & 80 RBI

GIL CAREER STATISTICS

YEAR	AVG	GP-GS	AB	R	Н	2B	3B	HR	RBI	SB-A
2018	.234	46-34	128	19	30	6	1	3	19	3-4
2019	.318	58-56	214	39	68	14	0	13	44	1-1
2020	.179	16-16	56	9	10	2	0	3	11	0-1
2021	.212	16-8	33	1	7	2	0	1	5	0-0
CAREF	P 267	136-114	431	68	115	24	1	20	79	4-6

@CanesBaseball

@GinoDiMare1

GIL CAREER HIGHS

.

.

2021 .143

INF

INF/OF

LHP/UT

- At Bats: 5, 19 times (last at FAU, 3/23/2021) Runs: 3. twice (last at Wake Forest, 5/10/2019)
- Hits: 5, at Wake Forest, 5/10/2019
- 2B: 2, three times, (last at FAU, 3/23/2021) HR: 2, twice, (last at FAU, 3/27/2019)

Walks: 3, vs Virginia Tech, 4/17/2019

41 · JOSE IZARRA

IZARRA MIAMI CAREER STATISTICS

6-0

Runs: 1, twice (last at FGCU, 3/17/2021)

51 • TONY JENKINS

JENKINS CAREER STATISTICS

17-10 41

CAREER.232 114-77 289 64 67

Hits: 3, twice (last at Florida, 2/20/2021) HR: 2. at Virginia Tech. 5/12/2018 RBI: 4, twice (last vs. Kent State, 2/19/2020)

Walks: 3, three times (last at Louisville, 4/19/2019)

5-11 • 174 • FR • Wellington, Fla. • Palm Beach Central

Four-year varsity letterman: Named team MVP as sophomore

As a senior, batted .556 with four 3B, two HR and 13 RBI

Helped Palm Beach Central reach state final four in 2019

Named hitter of the year as a junior at Palm Beach Central

H 2B 3B HR RBI

1 0 2 3 0-0

CanesBaseball

MiamiHurricanes

Advanced hitter that can play 1B and the outfield

Selected as all-district first bassemann in 2018-19

JENKINS CAREER HIGHS

At Bats: 6. at Florida, 2/20/2021 Runs: 4, at Virginia Tech, 5/12/2018

2 · CJ KAYFUS

KAYFUS CAREER STATISTICS

HR: 1, twice (last vs FAU, 3/9/2021)

KAYFUS CAREER HIGHS

Runs: 2, vs FAU, 3/9/2021

Hits: 2, vs FAU, 3/9/2021

2B: 1, vs FAU, 3/9/2021

 YEAR
 AVG
 GP-GS
 AB
 R
 H

 2021
 .154
 15-7
 26
 6
 4

At Bats: 4, twice (last vs Florida State, 3/20/2021)

YEAR AVG GP-GS AB

2018 .218 35-25 101

2019 .268 47-26 97 28 26 4

2020 .300 16-16

.

INF

2021 .098

IZARRA CAREER HIGHS

Hits: 1, at FGCU, 3/17/2021 RBI: 2. at FGCU. 3/17/2021

YEAR AVG GP-GS AB R H 2B

At Bats: 2, twice (last vs Florida State, 3/21/2021)

6-0 • 165 • FR • Miami, Fla. • Miami Christian

Hit .358 with seven 2B, three 3B and five HR in four-year HS caree

Batted .355 with a 2B. two 3B and seven RBI in 2020 season

Hit .309 with five 2B, three HR and 13 RBI as a junior in 2019

5-11 • 177 • JR • Rockledge, Fla. • Holy Trinity Episcopal · Outstanding defender that can play all three OF positions

Recorded first career three-hit game vs. FAU on Feb. 20

Played in 35 games with 25 starts as freshman in 2018

Posted career-best .300 batting average in shorten 2020 seasor

Had four multi-hit games and three multi-RBI games in 2018

Stole 44 bases to break county record as a HS junior in 2016

2B 3B HR RBI

3

8 2 3 34

2 12 4-9

0 12 9-11

5 3-5

5

Full name is Matey Antonio Jenkins, Jr. but goes by 'Tony'

R н

50

19 22

11 15 1 0

6

4 0 0 0

7 2 1 0

Helped Miami Christian win back-to-back state titles in 2018-19 High school teammate of RHP Alejandro Rosario

> 3B HR RBI

0 0 2

Athletic infielder who can play 2B, SS and 3B

RBI: 5 at FALL 3/27/2019

PLAYER PROFILES

28 · JORDAN LALA

5-9 • 171 • SO • Tampa, Fla. • Steinbrenner

- Speedy outfielder that can play all three spots
- Led Canes in '19 with 68 runs, 61 walks and .446 OBP 28 SBs in '19 are most by a Cane since Zeke DeVoss (32) in 2011
- First career HR was a leadoff shot vs. App State on 3/6/19
- Played varsity baseball all four years, hitting over. 400 in final 3 ٠
- Was team captain in 2018 and team MVP in 2017 and 2018

LALA CAREER STATISTICS

YEAR	AVG	GP-GS	AB	R	н	2B	3B	HR	RBI	SB-A	
2019	.276	60-60	210	68	58	9	1	4	18	28-33	
2020	.232	16-16	56	12	13	3	0	0	6	4-7	
2021	.254	20-20	71	24	18	3	0	1	7	6-8	
CAREE	R .264	96-96	337	104	89	15	1	5	31	38-48	

LALA CAREER HIGHS

At Bats: 8, at Florida, 2/20/2021 Runs: 4, vs Bethune-Cookman, 5/5/2019 Hits: 3, twice (last vs Pitt, 3/8/2020) 2B: 2, vs Wake Forest, 3/13/2021 HR: 1, five times, (last at NCST, 3/5/2021) Walks: 4, vs. Kent State, 2/19/2020 SB: 3, twice (last at Virginia, 4/13/2019)

39 • JACOBY LONG

6-1 • 167 • FR • Palm Beach Gardens, Fla. • Dwyer

- Outstanding athlete in the outfield with great speed
- Three-year letterman at Dwyer, team captain in 2020
- 2020 Perfect Game Preseason All-American at Dwyer .
- Selected to Sun Sentinel All-Palm Beach First Team in 2019
- Named 2019 district hitter of the year after batting .474
- Selected to 2017 MLB Breakthrough Series National Team

LONG CAREER STATISTICS

YEAR	AVG	GP-GS	AB	R	Н	2B	3B	HR	RBI	SB-A
2021	.000	4-0	4	1	1	0	0	0	0	0-0

LONG CAREER HIGHS

At Bats: 2. at FGCU. 3/17/2021 Runs: 1. at Florida, 2/20/2021 Hits: 1, vs Florida State, 3/19/2021

35 • YOHANDY MORALES

- 6-3 184 FR Miami, Fla. Braddock
- Five-tool shortstop, Named #4 ACC freshman by D1 Baseball
- Named 2019 Under Armour and Perfect Game All-American
- Four-year varsity letterman, three-year captain at Braddock
- Selected to 2019 18U USA National Team
- . Hit .359 with 19 2B, three 3B, eight HR and 50 RBI in four years
- Batted .500 with two 2B, four HR and 14 RBI in shortened 2020
- Hit .321 with five extra-base hits as a junior at Braddock
- Posted a .415 avg with eight 2B and two HR as a sophomore Father, Andy, was a member of Cuban National Team and NYY org

MODAL ES CAREER STATISTICS

FIOR/	ALES 1	LAKEEK	JIAI	13110						
YEAR	AVG	GP-GS	AB	R	Н	2B	3B	HR	RBI	SB-A
2021	.282	20-20	85	16	24	4	1	5	19	0-0

MORALES CAREER HIGHS

At Bats: 7. at Florida, 2/20/2021 Runs: 2. six times (last at Virginia, 3/26/2021) Hits: 3, twice (last at NCST, 3/7/2021) 2B: 2, at FGCU, 3/17/2021 3B: 1. at Florida, 2/21/2021 HR: 2, at NCST, 3/7/2021 RBI: 3, twice (last at FGCU, 3/17/2021)

61 · CARLOS PEREZ

- 6-0 210 FR Miami, Fla. Florida Christian
- Advanced defensive catcher, strong arm, excellent receiver
- Ranked No. 19 freshman in ACC by D1 Baseball
- Named to Miami Herald All-Dade First team in 2019 Helped Florida Christian win consectuive district titles in 2018-19
- Hit .327 with 16 2B. three 3B. four HR and 50 RBI in HS

CanesBaseball

MiamiHurricanes

PERE	Z CAF	REER ST/	ATIST	CS						
YEAR	AVG	GP-GS	AB	R	Н	2B	3B	HR	RBI	SB-A
2021	.182	6-2	11	1	2	0	0	0	0	0-0

DEDET CAREED HIGHS At Bats: 4, vs FAU, 3/9/2021

0F

OF

INF

С

Runs: 1, at FGCU, 3/17/2021

Hits: 1, twice (last at FGCU, 3/17/2021)

46 • DOMINIC PITELLI

- 5-10 170 FR Miami, Fla. Doral Academy
- · Excellent defender at shortstop, also plays second base
- Four-year letterman at Doral, served as team captain in 2020
- Led Doral to four district titles, two regional titles and a state runner-up.
- Hit .290 with three 2B, a 3B, a HR and seven RBI in 2020
- Batted .296 with six 2B, a 3B and 19 runs scored as a junior
- Posted a career-best four homers and 17 RBI as a sophomore

PITELLI CAREER STATISTICS

YEAR	AVG	GP-GS	AB	R	н	2B	3B	HR	RBI	SB-A
2021	.184	18-16	49	8	9	0	0	0	1	1-1

PITELLI CAREER HIGHS At Bats: 4, three times (last vs Wake Forest, 3/12/2021) Runs: 2, at FGCU, 3/17/2021 Hits: 2, three times (last at Virginia, 3/28/2021) **RBI:** 1. at Florida. 2/20/2021 SB: 1, at NCST, 3/7/2021

43 • GABE RIVERA

5-10 • 225 • JR • Miami, Fla. • Miami Killian

- Powerful corner outfielder, one of strongest players on team
- Homered in NCAA tournament debut vs. Central Michigan
- Has 10 multi-hit games and 10 multi-RBI games in career
- Three-year varsity letterwinner that led team to state title
- Named Class 9A player of the year and hitter of the year in 2017

RIVERA CAREER STATISTICS

YEAR	AVG	GP-GS	AB	R	н	2B	3B	HR	RBI	SB-A
2018	.224	22-14	58	6	13	2	1	2	9	0-1
2019	.290	38-29	100	29	29	5	2	7	31	6-6
2020	.317	16-12	41	6	13	1	0	1	5	2-3
2021	.357	13-9	28	5	10	0	0	3	7	0-1

CARFER 286 89-64 227 46 65 8 3 13 52

RIVERA CAREER HIGHS

At Bats: 5, three times ((last vs Florida, 2/22/2020) Runs: 3, last vs Bethune-Cookman, 5/3/2019 Hits: 3, three times (last vs. Bethune, 5/6/2018) HR: 1, 13 times (last at Virginia, 3/26/2021) GS: 1, three times (last at FGCU, 3/17/2021) RBI: 4, four times (last at FGCU, 3/17/2021) Walks: 2 twice (last at Florida 2/21/2021)

13 • MIKE ROSARIO

- 6-0 198 SO Newberry, Fla. St. Johns River State/Buchholz
 - Versatile two-way player that can play corner OF and pitch
- Hit .295 with seven homers, 22 RBI and seven SB in 2020
- Had 4.64 ERA and 23 K over 21.1 innings in 2020
- Cousin of MLB shortstop Amed Rosario

36 • JARED THOMAS

- 5-11 169 FR Lakewood, Calif. Orange Lutheran
- Advanced young bat that can catch and play corner outfield Four-year varsity starter, played senior year at Orange Lutheran
- Two-time team captain and three-time first team all-league
- Helped team win league title in all four years of high school
- Led Orange Lutheran to a NHSI Championship in 2019
- Brother, Zach, played baseball at Dixie State University

THOMAS CAREER STATISTICS

YEAR	AVG	GP-GS	AB	R	Н	2B	3B	HR	RBI	SB-A
2020	.188	11-7	32	7	6	1	0	1	3	1-1
2021	.231	7-3	13	2	3	0	0	0	1	0-0
CARE	R .200	18-10	45	9	9	1	0	1	4	1-1

THOMAS CAREER HIGHS

At Bats: 5, twice (last vs Wake Forest, 3/12/2021) Runs: 3, vs Rutgers, 2/16/2020 Hits: 2. twice (last at FAU, 3/4/2020) 2B: 1, vs Kent State, 2/19/2020 HR: 1, vs USF, 2/26/2020 RBI: 2 vs Kent State 2/19/2020 Walks: 2, twice (last vs Virginia Tech, 2/28/2021)

@CanesBaseball

@GinoDiMare1

30 • ALEX TORAL

TORAL CAREER STATISTICS

GP-GS

16-16 54 13

AB R

> 58 7 14

61-61 215

CAREER.257 130-124 420 76 108 14

YEAR AVG

.296

TORAL CAREER HIGHS

RBI: 6. at FAU, 3/23/2021

At Bats: 7. vs. Maine. 3/3/2018

Runs: 4, vs Central Michigan, 6/2/2019

Hits: 4, vs Central Michigan, 6/2/2019

HR: 2, four times (last vs Pitt, 3/6/2020)

Walks: 3, three times (last at Florida, 2/19/2021)

7 • ANTHONY VILAR

VILAR CAREER STATISTICS

AB R Н 2B 3B HR RB

61-61 237

CAREER.290 97-97 383 75 111 19

At Bats: 6, five times (last at FAU, 3/23/2021)

RBI: 3, nine times (last vs. Wake Forest, 3/12/2021)

27 • BEN WANGER

WANGER MIAMI CAREER STATISTICS YEAR AVG GP-GS AB

At Bats: 1, twice (last vs Wake Forest, 3/12/2021)

2-0

WANGER MIAMI CAREER HIGHS

Runs: 1, at Florida, 2/20/2021

Walks: 1, at Florida, 2/20/2021

2021 .000

Runs: 4, twice (last at FAU, 3/27/2019)

Hits: 4, twice (last at FAU, 3/27/2019)

HR: 2, at Wake Forest, 5/11/2019

Walks: 4, at Virginia, 3/26/2021

16-16 64 12 19 5 0 2 15 3-3

20-20 82 14 23 2 0 4

VILAR CAREER HIGHS

2B: 3. vs Pitt. 3/8/2020

YEAR AVG GP-GS

2019 .291

2021 .280

2020 .297

2018 161 33-28 93 9 15

2019 293

2020

2021 .241 20-19

INF

0F

8-11

LHP/UT

C/OF

6-1 • 230 • JR • Davie, Fla. • Archbishop McCarthy

1B

SB-A

1-1

0-0

0-0

4-5

INF

SB-A

0-2

0-0

3-5

RHP/UT

SB-A

14

11 3-4

- Preseason All-American is one of top power hitters in country
- Powerful 1B led ACC and was third in D-1 with 24 HR in 2019
- His 24 HR are the second-most by a Hurricane in a season
- First Cane since Zack Collins to homer for first NCAA hit
- . Four-year varsity letterwinner at Archbishop McCarthy
- Two-time Under Armour and Perfect Game All-American pick
- #2 overall prospect among college freshmen by Perfect Game Top 200 MLB Draft-eligible prospect out of HS Honor roll student all four years of high school - business major

Н 2B 3B HR RB

16

5-10 • 180 • SO • Miami, Fla. • Westminster Christian

High baseball IQ, good approach at plate, All-ACC Academic

37th round pick of Chicago Cubs in 2018 MLB Draft Team MVP and team captain as junior and senior at WCS

Started all 16 games at SS in 2020, batting .297, five 2B, two HR

Started all 61 games, making 50 starts at 2B and 11 at SS in 2019

Hit .457 with 12 HR as a senior and .500 with 10 HR as a junior .434 with 10 home runs, 59 RBI and 21 stolen bases in 2016 Member of WCS state championship team in 2015 Father, Henry, played baseball at Miami from 1990-91

49 69 12

6-3 • 215 • GR • Newton, Mass. • USC/Yale/Belmont Hill Late-inning reliever who can also swing the bat from left side

2021 Collegiate Baseball Preseason All-America, Second Team

2020 Collegiate Baseball All-America, Second Team at USC

Named All-Ivy as 1B and pitcher in 2018 and as DH in 2017.

Named All-Ivy as 1B and pitcher in 2018 and as DH in 2017.

R H 2B

2 1 0

Both parents and three siblings were Ivy league student-athletes

0 0 0 0 0-0

CanesBaseball

MiamiHurricanes

3B HR RBI

Had a 0.00 ERA and recorded three saves as USC closer

Hit .410 with five extra-base hits and eight RBI in 2020

Played baseball, football and basketball at Belmont Hill

1 5 39

1 11 68

47 63 6 0 24 67

0 4

> 0 5 16

> 0 2 12

0 32 106

3

24	ALEJAN	DRO ROSARIO	FR	RHP N	4IA	MI, FL/	A .		6	-0,	18	0	LB				
	- m	The Rosario Profile		Rosario Career-Highs		Rosario Care	er Statis	stics									
	R	B/T: R/R		Innings: 7.0, twice (last vs Wake, 3/12	2/21)	YEAR	ERA	W-L	APP	IP	H	R	ER I	BB	SO	SV	B/AVG
The second secon		High School: Miami Christian		Hits: 8, at Virginia, 3/26/21		2021	4.15	3-1	6	30.1	30	18	14	11	23	0	.252
	Sec. D	Career Record: 3-1		Runs: 8, vs Florida State, 3/19/21													
		Career ERA: 4.15		Earned Runs: 7, vs Florida State, 3/19,	/21	CAREER	4.15	3-1	6	30.1	30	18	14	11	23	0	.252
				Strikeouts: 7, twice (last vs Wake, 3/1	12/21)												
				Walks: 2, five times (last at UVA, 3/26	5/21)												

ACC Pitcher of the Week (March 15, 2021)

High School: Named a 2019 Under Armour and Perfect Game All-American...Selected to 2019 18U USA National Team...Member of the 2019 17U National team development Program...Part of the 2017 USA Baseball 15U National Team that was named co-champions of the COPABE Pan American 'AA' Championships...Helped Miami Christian capture back-to-back state championships in 2018-19...Went 13-3 with a 1.67 ERA and 165 strikeouts over 142.2 innings in a four-year varsity career...In his junior season, had a 6-0 record with a 0.81 ERA and 42 strikeouts in 43.1 innings pitched...As a sophomore, went 3-1 with a 2.35 ERA and 68 strikeouts over 50.2 innings...Was 4-0 with a 2.10 ERA and 43 strikeouts over 40 innings pitched as a freshman in 2017.

Personal: Son of Patricia Ferrando...Has two siblings: brother, Michael Rosario, and sister, Michelle Mancebo...Has not declared a major

			<u>2021</u>	Gam	ie by	Game	2			
DATE OPPO.	W-L	GS	IP	н	R	ER	BB	S0	SV	NP
2/20@Florida		*	4.0	6	5	2	2	4		75
2/27 Va Tech	W	*	7.0	3	0	0	1	7		88
3/6 @NCST		*	5.0	5	3	3	2	5		93
3/12 Wake	W	*	7.0	1	0	0	2	7		99
3/19 FSU	L	*	1.1	7	8	7	2	0		45
3/26 @UVA	W	*	6.0	8	2	2	2	0		97

* indicates game started; others are relief appearances







37	VICTOR M	IEDEROS FR	RHP	MIA	\MI, FL/	۹.				6-	3, 2	215 I	.B.	
		The Mederos Profile	Mederos Career-Highs		<u>Mederos Ca</u>	reer Stat	<u>istics</u>							
	M	B/T: R/R	Innings: 5.2, twice (last vs Wa	ke, 3/13/21)	YEAR	ERA	W-L	APP	IP	HR	ER F	<u>3B SO</u>	SV	B/AVG
1		High School: Westminster Christian	Hits: 7, twice (last at NCST, 3/7	7/21)	2021	5.10	0-2	6	30.0	28 22	17	9 19	0	.235
9		Career Record: 0-2	Runs: 6, vs Florida State, 3/20	/21										
8 GB		Career ERA: 5.10	Earned Runs: 4, twice (last at	UVA, 3/27/2 ⁻		5.10	0-2	6	30.0	28 22	17	9 19	0	.235
			Strikeouts: 7, vs Wake, 3/13/21	I										
			Walks: 4, at Virginia, 3/27/21											
	Are V													

High School: Four-year varsity letterman at Westminster Christian (2020), Monsignor Pace (2018-19) and Coral Reef (2017)...Three-time All-American, named MVP of 2019 Under Armour All-America Game...Went 8-7 with a 3.68 ERA and 128 strikeouts over 78 career innings...Went 6-1 with a 1.93 ERA and 65 strikeouts over 36.1 innings as a sophomore...Named player of the year at Coral Reef in 2017.

Personal: Son of Victor Mederos and Odalys Martos... Has one brother, Victor... Majoring in business administration... Honor Roll student all four years of high school.

2021 Game by Game														
DATE OPPO.	W-L	GS	IP	Н	R	ER	BB	SO	SV	NP				
2/21@Florida		*	4.2	7	2	1	1	5		81				
2/28 Va Tech		*	5.2	6	4	4	0	5		81				
3/7 @NCST		*	4.2	7	3	3	1	1		54				
3/13 Wake		*	5.2	4	3	3	0	7		79				
3/20 FSU	L	*	5.0	3	6	2	3	1		88				
3/27 @UVA	L	*	4.1	1	4	4	4	0		51				

* indicates game started; others are relief appearances











99 DANIEL FEDERMAN JR RHP PEMBROKE PINES, FLA. 6-1, 185 LB.

The Federman Profile	Federman Career-Highs	<u>Federman C</u>	areer Sta	atistics									
B/T: R/R	Innings: 8.0, at FGCU, 3/28/2018	YEAR	ERA	W-L	APP	IP	Н	R	ER E	BB SO	SV	B/AVG	
High School: Archbishop McCarth	Hits: 8, vs Florida State, 3/21/2021	2018	2.25	2-4	23	60.0	45	27	15 2	22 54	0	.203	
Career Record: 6-13	Runs: 7, vs Florida State, 3/21/2021	2019	3.51	3-5	35	48.2	45	24	19 1	9 60	7	.246	
Career ERA: 3.41	Earned Runs: 5, at Wake Forest, 5/13/2019	2020	2.08	0-1	7	8.2	7	2	2	2 11	3	.226	
Career EKA. 5.41		2021	7.20	1-3	5	20.0	28	21	16	4 26	0	.318	
	Strikeouts: 7, 3 times (last vs VT, 2/26/21)	CAREER	3.41	6-13	70	137.1	125	74	52 4	17 151	10	.239	
	Walks: 3, vs Bethune-Cookman, 5/4/2019												

*The asterisk next to 2020 and 2021 season bios indicate the NCAA's decision to grant an extra year of eligibility for student-athletes in light of the COVID-19 pandemic; the student-athlete's year of eligibility did not "advance" from 2020 to 2021 due to this NCAA rulina.

*Junior (2020): Made seven appearances out of the Miami bullpen in shortened 2020 college baseball season...Went 0-1 with a 2.08 ERA and 11 strikeouts over 8.2 innings pitched...Led the Hurricanes with three saves...Recorded first save after throwing 1.1 scoreless innings vs. Rutgers (Feb. 14)...Struck out five batters in 2.2 innings vs. No. 2 Florida (Feb. 21-22)...Notched second save after recording final out in win over Towson (Feb. 28)...Had a strikeout in a scoreless inning vs. Towson (Mar. 1)...Had a season-high four strikeouts over a season-long 2.1 shutout innings in win over Pitt (Mar. 6)...Recorded third save after throwing a scoreless ninth inning at No. 12 UCF (Mar. 11).

2019 ALL-ACC ACADEMIC

Sophomore (2019): Led the Hurricanes with 35 appearances, serving as a set-up man...Went 3-5 with a 3.51 ERA and earned seven saves...Struck out 60 batters and walked just 19 over 48.2 innings pitched... Tossed a scoreless inning in win over Rutgers (Feb. 16)...Earned first save after tossing two scoreless innings in win at Florida (Feb. 22)...Struck out a pair and earned second save in win over UMBC (Mar. 2)...Picked up third save in win over Appalachian State (Mar. 6)...Earned save after scoreless inning of relief vs. Jackson State (Mar. 12)...Picked up fifth save after throwing a scoreless inning at UNC (Mar. 15)...Tossed a scoreless inning of relief in win at FAU (Mar. 27)...Struck out two over 1.2 innings pitched, earning win at Pitt (Mar. 29)...Threw two shutout innings in win at FIU (Mar. 31)...Struck out two in a scoreless inning or scoreless frame vs. FGCU (Apr. 9)...Earned sixth save after 2.2 scoreless inning at Virginia (Apr. 13)... Threw a scoreless inning in sweep-clinching win at Virginia (Apr.14)...Earned win after throwing two scoreless innings vs. Virginia Tech (Apr. 26)...Earned seventh save and struck out tho or ver season-high three shutout innings vs. Virginia Tech (Apr. 28)...Struck out the side in scoreless inning vs. Buthune-Cookman (May 3)...Blanked Bethune-Cookman for 1.2 innings vs. Uriginia scoreless inning in series-clinching win at Wake Forest (May 11)...Fanned a season-high five batters in two scoreless innings vs. Duke (May 16)...Threw 11 shutout inning in win over Duke (May 18)...Struck out two soreless innings vs. Duke (May 16)...Threw 11 shutout inning in win over Duke (May 18)...Struck out two soreless innings vs. Duke (May 16)...Threw 11 shutout inning in NCAA tournament debut vs. Central Michigan (May 3).

2018 FRESHMAN ALL-AMERICA (Collegiate Baseball Newspaper)

True Freshman (2018): Served as one of Miami's top pitchers in first season, making 23 appearances and four starts...Compiled 2.25 ERA in 60.0 innings with 54 strikeouts...Walked 22 and surrendered just 15 earned runs all year...Held opponents to .203 batting average...2.25 ERA was lowest among all pitchers on staff...54 strikeouts and 60.0 innings were fourth-most... Struck out multiple batters in 15 of 23 appearances... Opened career with three scoreless appearances spanning 5.2 innings from Feb. 16-21...Picked up first win of career in first start, tossing 5.0 innings at UCF (March 14)...Struck out five and allowed three runs vs. Knights...Allowed two earned runs in 6.0 innings with five strikeouts against FAU (March 21)...Delivered best performance of career at FGCU (March 28), throwing complete game in hard-luck 1-0 loss to Eagles... Struck out career-high seven and allowed just one unearned run in career-long 8.0 innings at FGCU...Made final start of season vs. FAU (April 4)...Tossed 2.1 scoreless innings of relief in Game 2 of doubleheader at Clemson (April 14)...Struck out three batters at Florida State (April 28)...Combined for 5.1 innings of relief in two appearances at Virginia Tech (May 11-13).

High School/Prep: Four-year varsity letterwinner at Archbishop McCarthy...Ranked No. 348 by Perfect Game in its top-400 freshman rankings...Helped lead team to three state championships and national championship in final season...Earned Co-Pitcher of the Year honors...Recognized with all-state and all-county recognition.

Personal: Parents are David and Amy...Intends to major in finance.

2021 Game by Game	2019 Game by Game	2018 Game by Game
DATE OPPO. W-L GS IP H R ER BB SO SV NP	DATE OPPO. W-L GS IP H R ER BB SO SV NP	DATE OPPO. W-L GS IP H R ER BB SO SV NP
2/19@Florida L * 4.1 7 4 4 1 7 75	2/16 Rutgers 1.0 0 0 0 0 1 8	2/16 Rutgers 2.0 0 0 0 2 2 34
2/26 Va Tech L * 6.0 6 5 5 0 7 92	2/17 Rutgers 2.0 4 3 2 1 2 34 2/22@Florida 2.0 1 0 0 1 2 1 32	2/18 Rutgers 2.2 2 0 0 0 1 48
3/5 @NCST * 3.0 4 5 3 2 4 72	2/27 @FIU 1.0 4 2 2 0 1 18	2/21 Mizzou 1.0 1 0 0 1 1 25
3/21 FSU L * 3.1 8 7 4 1 3 67 3/28 @UVA W 3.1 3 0 0 0 5 58	3/2 UMBC 1.0 1 0 0 1 2 2 15	2/23 Florida 2.0 2 2 1 1 1 40
5/20 @0VA W 5.1 5 0 0 0 5 50	3/6App State 0.1 0 0 0 0 3 3	2/28 @FAU 1.2 0 0 0 0 2 14
	3/8 Ga Tech L 2.0 1 1 0 3 30 3/10 Ga Tech 1.0 3 1 1 0 2 18	3/2 Maine 0.2 0 2 0 1 1 14
2020 Game by Game	3/12 Jackson St 1.0 0 0 0 1 4 8	3/3 Maine 2.0 2 1 1 1 2 41
	3/15 @UNC 1.0 1 0 0 0 5 7	3/7 @FIU L 2.2 1 1 1 0 2 30
DATE OPPO. W-L GS IP H R ER BB SO SV NP	3/17 @UNC 1.0 2 1 0 2 1 29 3/23NC State 0.2 0 0 0 1 5	3/10 ND (2) 2.0 2 0 0 1 3 34
2/14 Rutgers 1.1 0 0 1 0 1 15 2/21 Florida L 1.1 4 1 1 0 2 28	3/24NC State L 1.1 3 4 1 1 0 37	3/14 @UCF W * 5.0 3 3 1 2 5 76
2/21 Florida L 1.1 4 1 1 0 2 20 2/22 Florida 1.1 2 1 1 0 3 21	3/27 @FAU 1.0 0 0 0 0 1 7	3/21 FAU * 6.0 6 3 2 2 5 96
2/28 Towson 0.1 0 0 0 0 0 2 5	3/29 @Pitt W 1.2 1 0 0 0 2 17	3/28 @FGCU L * 8.0 4 1 0 0 7 93
3/1 Towson 1.0 0 0 0 0 1 11	3/29 @Pitt 2.0 3 0 1 2 44 4/6 FSU 1.0 1 0 0 2 18	4/4 FAU L * 4.0 5 4 4 2 4 68
3/6 Pitt 2.1 1 0 0 1 4 32	4/7 FSU 2.0 1 0 0 1 4 27	4/7 UNC 2.2 3 2 2 1 1 44
3/11 @UCF 1.0 0 0 0 0 1 3 17	4/9 FGCU 1.0 2 0 0 1 2 21	4/14 @Clemson (2) 2.1 2 0 0 1 2 37
* indicates game started; others are relief appearances	4/13 @UVA 2.2 1 0 0 0 2 6 33	4/18 FGCU 1.0 1 0 0 1 2 23
	4/14 @UVA 1.0 0 0 0 1 8 4/20@Louisville L 2.1 4 3 3 1 2 39	4/20 Pitt L 2.0 1 1 1 0 3 21
	4/26 VT W 2.0 0 0 0 0 2 14	4/25 FIU 1.0 0 0 0 0 2 11
	4/28 VT 3.0 1 0 0 1 4 7 46	4/28 @FSU 1.0 2 3 0 0 3 24
	5/3 Bethune 1.0 0 0 0 3 15 5/4 Bethune 1.2 1 0 0 3 2 37	5/5 Bethune 2.2 3 2 1 1 1 44
	5/4` Bethune 1.2 1 0 0 3 2 37 5/10 @Wake 0.2 2 1 1 1 17	5/6 Bethune 2.1 1 0 0 2 1 41
	5/11 @Wake 1.0 0 0 0 1 0 15	5/11@Va Tech W 2.1 1 0 0 1 0 29 5/13@Va Tech 3.0 3 2 1 2 3 52
	5/13 @Wake L 0.1 3 5 5 1 0 18	5/13@Va Tech 3.0 3 2 1 2 3 52
	5/16 Duke W 2.0 0 0 0 5 27 5/18 Duke 1.1 0 0 0 2 19	
	5/18 Duke 1.1 0 0 0 0 2 19 5/23 Virginia 1.2 0 0 0 0 2 14	* indicates game started; others are relief appearances
	5/24 UNC 2.0 0 0 0 0 2 28	
	5/31C. Michigan L 2.0 3 1 1 1 3 36	
	6/2Miss. State 0.0 2 2 2 1 0 11	
	* indicates game started; others are relief appearances	







52 JAKE	GARLAND	FR	RHP	JUP	ITER, I	ELA.					6-5	, 2	30	LB.	
ST. P.T. ORI	The Garland Profile		Garland Career-Highs		Garland Car	eer Stati	<u>stics</u>								
JA JA	B/T: R/R		Innings: 7.0, at FGCU, 3/17/2021		YEAR	ERA	W-L	APP	IP	H	RE	R BE	3 SO	SV	B/AVG
122	High School: Jupiter		Hits: 8, at FAU, 3/23/2021		2020	1.93	1-0	6	9.1	7	2	25	12	0	.212
	Career Record: 4-1		Runs: 8, at FAU, 3/23/2021		2021	5.47	3-1	6	26.1	25	19 1	65	16	0	.248
- ACAN	Career ERA: 4.54		Earned Runs: 6, at FAU, 3/23/2021					10	75 0	70		0 10		•	070
			Strikeouts: 5, vs. Virginia Tech, 2/2	6/2021	CAREER	4.54	4-1	12	35.Z	32	21 1	8 10	28	0	.239
			Walks: 2, 3 times (last at NCST, 3/5	/2021)											

*The asterisk next to 2020 and 2021 season bios indicate the NCAA's decision to grant an extra year of eligibility for student-athletes in light of the COVID-19 pandemic; the student-athlete's year of eligibility did not "advance" from 2020 to 2021 due to this NCAA ruling.

*True Freshman (2020): Made six appearances out of the Miami bullpen in shortened 2020 college baseball season...Went 1-0 with a 1.93 ERA and 12 strikeouts over 9.1 innings pitched...Tossed a scoreless inning and struck out a career-high three batters in Miami debut vs. Rutgers (Feb. 16)...Fanned two batters over two scoreless innings in win over Kent State (Feb. 19)...Struck out two batters vs. No. 2 Florida (Feb. 23)...Threw career-high 2.2. shutout innings in win over USF (Feb. 26)...Struck out two batters in scoreless inning vs. Towson (Mar. 1)..Struck out two batters over two innings at FAU (Mar. 4).

High School: Two-time FHSAA all-state selection and two-time 9A player of the year...Four-year varsity starter at Jupiter High School, where he racked up a school-record 222 career strikeouts, 1.49 ERA and a 1.13 WHIP in his career...Helped lead team to its first state championship in 2018.

Personal: Parents are Todd and Kim Garland...Has two brothers, Drew and Griffin...Intends to major in communications.

			<u>2021</u>	Gam	e by	Game	2			
DATE OPPO.	W-L	GS	IP	Н	R	ER	BB	SO	sv	NP
2/19@Florida			3.2	4	3	3	0	2		48
2/26 Va Tech			3.0	0	0	0	1	5		41
3/5 @NCST	L		1.2	5	6	5	2	1		48
3/9 FAU	W	*	6.0	3	1	1	0	3		64
3/17 @FGCU	W	*	7.0	5	1	1	1	2		78
2/23 @FAU	W	*	5.0	8	8	6	1	3		84

* indicates game started; others are relief appearances

	2020) Gan	ne by	Gam	e			
DATE OPPO. W-L	GS IP	н	R	ER	BB	SO	SV	NP
2/16 Rutgers	1.0	0	0	0	0	3		11
2/19Kent State	2.0	1	0	0	0	2		30
2/23 Florida	0.2	2	1	1	0	2		23
2/26 USF	2.2	1	0	0	2	2		42
3/1 Towson W	1.0	1	0	0	2	1		27
3/4 @FAU	2.0	2	1	1	1	2		44

* indicates game started; others are relief appearances









2021 Miami Hurricanes Baseball Overall Statistics for Miami (FL) (as of Mar 28, 2021) (All games Sorted by Batting avg)



Record: 12-8 Home: 4-5 Away: 8-3 ACC: 7-7

Player	avg	gp-gs	ab	r	h	2b :	Зb	hr	rbi	tb	slg%	bb	hp	so	gdp	ob%	sf	sh	sb-att	ро	а	е	fld%
47 C. Del Castillo	.333	20-20	75	12	25	4	1	0	18	31	.413	9	1	10	0	.412	0	1	2-3	48	1	1	.980
44 Adrian Del Castillo	.289	20-20	76	15	22	3	1	3	14	36	.474	9	4	10	1	.389	1	0	0-0	144	11	2	.987
35 Yohandy Morales	.282	20-20	85	16	24	4	1	5	19	45	.529	4	1	18	0	.315	2	0	0-0	9	30	7	.848
7 Anthony Vilar	.280	20-20	82	14	23	2	0	4	14	37	.451	12	0	17	0	.372	0	1	0-0	30	62	5	.948
28 Jordan Lala	.254	20-20	71	24	18	3	0	1	7	24	.338	17	5	22	1	.430	0	1	6-8	47	0	3	.940
30 Alex Toral	.241	20-19	58	7	14	3	0	2	12	23	.397	13	1	25	0	.384	1	0	0-0	97	13	3	.973
16 Raymond Gil	.212	16-8	33	1	7	2	0	1	5	12	.364	4	0	16	0	.289	1	0	0-0	5	6	2	.846
46 Dominic Pitelli	.184	18-16	49	8	9	0	0	0	1	9	.184	8	1	21	0	.310	0	2	1-1	19	51	5	.933
2 CJ Kayfus	.154	15-7	26	7	4	1	0	2	3	11	.423	2	0	10	1	.214	0	0	0-0	67	5	1	.986
51 Tony Jenkins	.098	17-10	41	6	4	0	0	0	5	4	.098	5	3	7	1	.240	1	0	1-3	22	0	1	.957
43 Gabe Rivera	.357	13-9	28	5	10	0	0	3	7	19	.679	2	2	10	1	.424	1	0	0-1	9	0	0	1.000
39 Jacoby Long	.250	4-0	4	1	1	0	0	0	0	1	.250	0	0	0	0	.250	0	0	0-0	0	0	0	.000
36 Jared Thomas	.231	7-3	13	2	3	0	0	0	1	3	.231	3	0	4	0	.375	0	0	0-0	4	0	0	1.000
61 Carlos Perez	.182	6-2	11	1	2	0	0	0	0	2	.182	0	2	5	0	.308	0	0	0-0	13	0	0	1.000
22 Adam Frank	.154	10-2	13	0	2	0	0	0	2	2	.154	0	0	5	2	.154	0	0	0-0	1	0	3	.250
41 Jose Izarra	.143	6-0	7	2	1	0	0	0	2	1	.143	0	0	2	1	.143	0	0	1-1	0	3	0	1.000
4 Chad Born	.071	6-4	14	0	1	0	0	0	0	1	.071	0	1	6	0	.133	0	0	0-0	6	0	0	1.000
34 Luis Espinal	.000	2-0	2	0	0	0	0	0	0	0	.000	0	0	1	0	.000	0	0	0-0	0	0	0	.000
27 Ben Wanger	.000	2-0	2	1	0	0	0	0	0	0	.000	1	1	1	0	.500	0	0	0-0	1	1	0	1.000
10 JP Gates	.000	2-0	1	0	0	0	0	0	1	0	.000	0	0	1	0	.000	1	0	0-0	0	0	0	.000
Totals	.246	20	691	122	170	22	3	21	111	261	.378	89	22	191	8	.347	8	5	11-17	543	204	35	.955
Opponents	.250	20	712	117	178	34	4	26	107	298	.419	55	16	163	11	.316	6	4	13-18	540	188	25	.967

LOB - Team (153), Opp (134). DPs turned - Team (18), Opp (15). CI - Team (1), Del Castillo 1.

(All games Sorted by Earned run avg)

Player	era	w-l	app gs	cg	sho	sv	ip	h	r	er	bb	so	2b	3b	hr l	b/avg	wp	hp	bk s	sfa s	sha
24 Alejandro Rosario	4.15	3-1	66	0	0/2	0	30.1	30	18	14	11	23	9	0	1	.252	3	0	0	0	1
37 Victor Mederos	5.10	0-2	66	0	0/0	0	30.0	28	22	17	9	19	5	1	5	.235	7	3	0	0	1
52 Jake Garland	5.47	3-1	63	0	0/0	0	26.1	25	19	16	5	16	5	2	6	.248	1	3	0	2	1
99 Daniel Federman	7.20	1-3	54	0	0/0	0	20.0	28	21	16	4	26	5	1	7	.318	2	3	0	1	0
45 Nicholas Regalado	0.00	0-0	20	0	0/0	0	2.2	2	0	0	1	2	0	0	0	.200	1	0	0	0	0
21 Andrew Walters	0.00	0-0	30	0	0/0	0	2.2	3	0	0	2	4	0	0	0	.300	2	0	0	0	0
40 Jamar Fairweather	0.00	0-0	1 0	0	0/0	0	1.0	0	0	0	0	1	0	0	0	.000	0	0	0	0	0
17 Spencer Bodanza	0.00	0-0	2 0	0	0/0	0	1.0	0	0	0	0	0	0	0	0	.000	0	0	0	0	0
14 Carson Palmquist	1.08	0-0	90	0	0/1	7	16.2	6	2	2	3	26	0	0	1	.109	0	2	0	0	0
19 Alex Munroe	3.00	0-0	3 0	0	0/0	0	3.0	2	2	1	0	3	0	0	0	.154	0	0	0	0	0
27 Ben Wanger	3.60	1-1	50	0	0/1	0	5.0	7	2	2	3	2	0	0	0	.350	1	0	0	1	0
18 Alex McFarlane	3.86	0-0	4 0	0	0/1	0	7.0	9	4	3	3	9	2	0	0	.310	1	1	0	0	1
53 Jordan Dubberly	4.58	0-0	6 1	0	0/0	1	17.2	17	11	9	3	14	5	0	2	.254	1	1	0	2	0
9 Anthony Arguelles	5.40	4-0	8 0	0	0/0	0	8.1	10	5	5	5	6	1	0	2	.294	0	2	1	0	0
55 Jake Smith	7.00	0-0	70	0	0/0	0	9.0	10	7	7	3	12	1	0	2	.263	1	0	0	0	0
10 JP Gates	81.00	0-0	2 0	0	0/0	0	0.1	1	4	3	3	0	1	0	0	.333	0	1	0	0	0
Totals	4.72	12-8	20 20	0	2/2	8	181.0	178	117	95	55	163	34	4	26	.250	20	16	1	6	4
Opponents	4.90	8-12	20 20	0	2/2	4	180.0	170	122	98	89	191	22	3	21	.246	33	22	2	8	5

PB - Team (4), Del Castillo 4, Opp (8). Pickoffs - Team (1), Garland, J. 1, Opp (2).



2021 Miami Hurricanes Baseball Conference statistics for Miami (FL) (as of Mar 28, 2021) (ACC games only Sorted by Batting avg)



Record: 7-7 Home: 3-5 Away: 4-2 ACC: 7-7

Player	avg	gp-gs	ab	r	h	2b 3	3b h	۱r	rbi	tb	slg%	bb	hp	so g	jdp	ob%	sf	sh	sb-att	ро	а	е	fld%
7 Anthony Vilar	.340	14-14	53	7	18	1	0	3	9	28	.528	9	0	9	0	.435	0	0	0-0	23	42	3	.956
47 C. Del Castillo	.300	14-14	50	6	15	1	1	0	9	18	.360	5	0	6	0	.364	0	1	1-2	30	0	1	.968
35 Yohandy Morales	.273	14-14	55	9	15	1	0	5	13	31	.564	4	1	12	0	.328	1	0	0-0	6	24	3	.909
44 Adrian Del Castillo	.245	14-14	49	7	12	1	0	2	5	19	.388	5	2	8	0	.333	1	0	0-0	111	9	2	.984
30 Alex Toral	.220	14-14	41	2	9	2	0	1	6	14	.341	6	1	17	0	.327	1	0	0-0	57	7	1	.985
28 Jordan Lala	.217	14-14	46	15	10	3	0	1	6	16	.348	11	4	15	1	.410	0	1	4-5	29	0	3	.906
46 Dominic Pitelli	.194	12-11	31	3	6	0	0	0	0	6	.194	3	0	11	0	.265	0	2	1-1	14	30	3	.936
16 Raymond Gil	.150	10-5	20	0	3	0	0	0	2	3	.150	3	0	10	0	.250	1	0	0-0	4	3	1	.875
2 CJ Kayfus	.105	10-6	19	4	2	0	0	1	1	5	.263	2	0	9	1	.190	0	0	0-0	52	4	1	.982
51 Tony Jenkins	.040	12-6	25	3	1	0	0	0	1	1	.040	2	1	5	0	.143	0	0	0-2	15	0	0	1.000
39 Jacoby Long	.500	2-0	2	0	1	0	0	0	0	1	.500	0	0	0	0	.500	0	0	0-0	0	0	0	.000
43 Gabe Rivera	.263	9-6	19	2	5	0	0	1	1	8	.421	0	1	8	1	.300	0	0	0-0	7	0	0	1.000
61 Carlos Perez	.250	4-0	4	0	1	0	0	0	0	1	.250	0	1	2	0	.400	0	0	0-0	7	0	0	1.000
36 Jared Thomas	.125	3-2	8	0	1	0	0	0	1	1	.125	2	0	4	0	.300	0	0	0-0	0	0	0	.000
22 Adam Frank	.100	7-2	10	0	1	0	0	0	2	1	.100	0	0	4	2	.100	0	0	0-0	0	0	3	.000
4 Chad Born	.071	6-4	14	0	1	0	0	0	0	1	.071	0	1	6	0	.133	0	0	0-0	6	0	0	1.000
41 Jose Izarra	.000	4-0	4	1	0	0	0	0	0	0	.000	0	0	2	0	.000	0	0	1-1	0	1	0	1.000
34 Luis Espinal	.000	2-0	2	0	0	0	0	0	0	0	.000	0	0	1	0	.000	0	0	0-0	0	0	0	.000
27 Ben Wanger	.000	1-0	1	0	0	0	0	0	0	0	.000	0	0	1	0	.000	0	0	0-0	1	1	0	1.000
Totals	.223	14	453	59	101	9	1 1	.4	56	154	.340	52	12	130	5	.317	4	4	7-11	372	135	23	.957
Opponents	.237	14	482	82	114	21	22	20	74	199	.413	41	11	118	5	.309	3	4	10-15	369	134	11	.979

LOB - Team (97), Opp (88). DPs turned - Team (10), Opp (11). CI - Team (1), Del Castillo 1.

(ACC games only Sorted by Earned run avg)

Player	era	w-I	app gs	cq	sho	sv	ip	h	r	er	bb	so	2b	3b	hr l	b/avg	wp	hp	bk s	fa s	ha
24 Alejandro Rosario	4.10	3-1	5 5	0	0/2	0	26.1	24	13	12	9	19	7	0	1	.242	3	0	0	0	1
37 Victor Mederos	5.68	0-2	55	0	0/0	0	25.1	21	20	16	8	14	4	1	5	.214	7	2	0	0	1
99 Daniel Federman	6.89	1-2	4 3	0	0/0	0	15.2	21	17	12	3	19	2	1	6	.309	2	3	0	1	0
45 Nicholas Regalado	0.00	0-0	1 0	0	0/0	0	1.2	2	0	0	1	2	0	0	0	.286	1	0	0	0	0
21 Andrew Walters	0.00	0-0	2 0	0	0/0	0	1.2	1	0	0	2	3	0	0	0	.167	2	0	0	0	0
40 Jamar Fairweather	0.00	0-0	1 0	0	0/0	0	1.0	0	0	0	0	1	0	0	0	.000	0	0	0	0	0
14 Carson Palmquist	1.42	0-0	70	0	0/1	6	12.2	5	2	2	2	22	0	0	1	.119	0	2	0	0	0
19 Alex Munroe	3.00	0-0	30	0	0/0	0	3.0	2	2	1	0	3	0	0	0	.154	0	0	0	0	0
18 Alex McFarlane	3.86	0-0	4 0	0	0/1	0	7.0	9	4	3	3	9	2	0	0	.310	1	1	0	0	1
9 Anthony Arguelles	4.26	3-0	60	0	0/0	0	6.1	7	3	3	4	4	1	0	2	.280	0	2	0	0	0
27 Ben Wanger	4.50	0-1	30	0	0/1	0	2.0	3	1	1	2	1	0	0	0	.375	1	0	0	1	0
53 Jordan Dubberly	5.23	0-0	31	0	0/0	0	10.1	8	7	6	1	7	3	0	1	.211	0	1	0	1	0
55 Jake Smith	7.11	0-0	4 0	0	0/0	0	6.1	6	5	5	1	8	0	0	2	.222	1	0	0	0	0
52 Jake Garland	9.64	0-1	2 0	0	0/0	0	4.2	5	6	5	3	6	2	0	2	.263	1	0	0	0	1
10 JP Gates	99.00	0-0	1 0	0	0/0	0	0.0	0	2	2	2	0	0	0	0		0	0	0	0	0
Totals	4.94	7-7	14 14	0	2/2	6	124.0	114	82	68	41	118	21	2	20	.237	19	11	0	3	4
Opponents	3.59	7-7	14 14	0	2/2	3	123.0	101	59	49	52	130	9	1	14	.223	23	12	1	4	4

PB - Team (4), Del Castillo 4, Opp (4). Pickoffs - Team (0), Opp (2).



2021 Miami Hurricanes Baseball Game Results for Miami (FL) (as of Mar 28, 2021) (All games)



Date	Opponent		Score	Inns	Overall	ACC	Pitcher of record	Attend	Time
Feb 19, 2021	at #1 Florida	L	5-7	9	0-1-0	0-0-0	Federman, D. (L 0-1)	1418	3:06
Feb 20, 2021	at #1 Florida	W	10-9	(13)	1-1-0	0-0-0	Wanger, B. (W 1-0)	1583	4:53
Feb 21, 2021	at #1 Florida	W	8-6	9	2-1-0	0-0-0	Arguelles, A (W 1-0)	1668	3:44
* Feb 26, 2021	VIRGINIA TECH	L	3-5	9	2-2-0	0-1-0	Federman, D. (L 0-2)	623	2:54
* Feb 27, 2021	VIRGINIA TECH	W	3-0	9	3-2-0	1-1-0	Rosario, A. (W 1-0)	652	2:28
* Feb 28, 2021	VIRGINIA TECH	L	6-9	9	3-3-0	1-2-0	Wanger, B. (L 1-1)	634	3:35
* Mar 05, 2021	at #24 NC State	L	5-11	9	3-4-0	1-3-0	Garland, J. (L 0-1)	346	3:04
* Mar 06, 2021	at #24 NC State	W	6-4	9	4-4-0	2-3-0	Arguelles, A (W 1-0)	361	3:02
* Mar 07, 2021	at #24 NC State	W	6-4	9	5-4-0	3-3-0	Arguelles, A (W 3-0)	393	2:40
Mar 09, 2021	#25 FAU	W	11-2	9	6-4-0	3-3-0	Garland, J. (W 1-1)	610	2:10
* Mar 12, 2021	WAKE FOREST	W	10-0	9	7-4-0	4-3-0	Rosario, A. (W 2-0)	651	2:43
* Mar 13, 2021	WAKE FOREST	W	6-3	9	8-4-0	5-3-0	Arguelles, A (W 4-0)	656	3:04
Mar 17, 2021	at FGCU	W	15-2	9	9-4-0	5-3-0	Garland, J. (W 2-1)	522	3:12
* Mar 19, 2021	FLORIDA STATE	L	1-13	9	9-5-0	5-4-0	Rosario, A. (L 2-1)	663	2:41
* Mar 20, 2021	FLORIDA STATE	L	1-9	9	9-6-0	5-5-0	Mederos, V. (L 0-1)	661	2:45
* Mar 21, 2021	FLORIDA STATE	L	0-12	9	9-7-0	5-6-0	Federman, D. (L 0-3)	660	2:31
Mar 23, 2021	at FAU	W	14-9	9	10-7-0	5-6-0	Garland, J. (W 3-1)	286	2:38
* Mar 26, 2021	at Virginia	W	8-6	9	11-7-0	6-6-0	Rosario, A. (W 3-1)	466	3:38
* Mar 27, 2021	at Virginia	L	0-4	9	11-8-0	6-7-0	Mederos, V. (L 0-2)	522	2:34
* Mar 28, 2021	at Virginia	W	4-2	9	12-8-0	7-7-0	Federman, D. (W 1-3)	448	3:32

() extra inning game

2021 Miami Hurricanes Baseball Team Game-by-Game for Miami (FL) (as of Mar 28, 2021) Batting (All games)

Date	Opponent	ab	r	h	rbi	2b	3b	hr	tb	bb	ibb	sb	cs	hbp	sac	sf	gdp	k	ро	а	е	lob	avg
Feb 19	at Florida	28	5	6	5	2	0	0	8	6	0	0	0	1	1	2	1	10	24	12	2	6	.214
Feb 20	at Florida	53	10	11	9	2	0	0	13	11	0	0	0	2	0	0	0	13	39	13	3	17	.210
Feb 21	at Florida	37	8	10	6	1	1	1	16	8	0	4	1	2	0	0	0	6	27	8	3	12	.229
*Feb 26	VIRGINIA TECH	29	3	6	3	0	0	0	6	4	0	1	1	1	0	1	0	11	27	8	0	5	.224
*Feb 27	VIRGINIA TECH	29	3	7	3	0	0	0	7	3	0	0	1	1	0	0	1	7	27	4	0	6	.227
*Feb 28	VIRGINIA TECH	37	6	11	6	0	0	1	14	5	1	0	1	0	1	0	1	9	27	10	2	10	.239
*Mar 05	at NC State	31	5	4	5	0	0	1	7	4	0	0	0	3	0	1	0	14	24	6	4	7	.225
*Mar 06	at NC State	35	6	9	6	3	0	1	15	1	0	0	0	2	0	0	0	8	27	12	1	5	.229
*Mar 07	at NC State	34	6	9	6	0	0	4	21	6	0	3	1	0	0	0	0	9	27	10	0	7	.233
Mar 09	FAU	31	11	10	10	2	0	2	18	4	0	0	0	2	0	1	2	6	27	16	1	3	.241
*Mar 12	WAKE FOREST	38	10	11	9	2	0	2	19	4	1	1	0	1	0	0	0	9	27	9	0	9	.246
*Mar 13	WAKE FOREST	29	6	8	5	2	1	2	18	6	0	1	0	0	0	0	0	9	27	9	1	5	.248
Mar 17	at FGCU	43	15	15	13	2	1	1	22	7	0	0	1	1	0	0	0	13	27	13	1	9	.258
*Mar 19	FLORIDA STATE	31	1	5	0	2	0	0	7	2	0	0	0	1	0	0	0	10	27	10	3	6	.252
*Mar 20	FLORIDA STATE	33	1	5	1	0	0	0	5	2	0	0	0	0	0	0	0	12	27	9	4	7	.245
*Mar 21	FLORIDA STATE	29	0	3	0	0	0	0	3	2	0	0	0	0	0	0	1	12	27	10	1	4	.238
Mar 23	at FAU	46	14	17	12	4	0	3	30	1	0	0	0	2	0	1	0	13	27	7	2	9	.248
*Mar 26	at Virginia	33	8	7	8	0	0	2	13	11	1	0	0	2	2	0	1	5	27	15	2	13	.246
*Mar 27	at Virginia	30	0	5	0	0	0	0	5	2	0	0	0	1	0	0	1	8	24	14	4	6	.242
*Mar 28	at Virginia	35	4	11	4	0	0	1	14	0	0	1	0	0	1	2	0	7	27	9	1	7	.246
Totals		691	122	170	111	22	3	21	261	89	3	11	6	22	5	8	8	191	543	204	35	153	.246



2021 Miami Hurricanes Baseball Games Summary for Miami (FL) (as of Mar 28, 2021) (All games)



Score b Miami (f Opponer	FĹ)	igs	1 20 16	2 13 14	3 6 14	4 14 17	5 19 19	6 21 16	7 9 8	8 10 9	9 8 3	EX 2 1	т	otal 122 117
	I	Non-Col Hom Awa Neu Da Nigh vs Lef	Overa nference e game y game utral sit y game t game ft starte		12 7 5- 4 8 6 6	7 1 5 3 0 4 4 5				After After	tı 7 le tı tı 8 le tı	railin tie adin railin tie	g g g g g g g g g g g g g g g g g g g	9-1 1-7 2-0 10-0 1-8 1-0 11-0 1-8 0-0
		2-Ru 5+Ru	n game n game n game a inning	es es	9- 1- 5- 4-4 1-	0 2 4				Hit 0 h 1 . 2+ h	hom	ne ru	n	2-6 4-2 6-0
	ç	coring	Shutout 0-2 run		2-: 0-:			Орр		ent 0 h 1	hom		n	5-2 4-1 3-5
			3-5 run 6-9 run 10+ run	IS IS	2-: 5- 5-	3 1				Mad	e 0 (error erro erro	s or	3-1 5-1 4-6
			3-5 run 6-9 run	IS IS	5- 3- 4- 0-	2 3				o. mad	1	erro	or	4-5 2-2 6-1
	Ор	ed in 1: p. scor Sco Opp. sco	ed in 19 ores firs	st st	6-4 3- 8-3 4-1	5 3		C	O Dut-	ut-hit hit by Hit	opp	oner oner e tie	nt	8-1 3-5 1-2
Record Runs W-L	when 0 0-2	team s 1 0-2	2 0-0	3 1-1	2 1-	↓ ∙0	5 0-2	6 3-1		7 0-0	۶ 2-		9 0-0	10+ 5-0
Record Runs W-L	0	1	ent sco 2 3-0	3	2 2-		5 0-1	6 2-(7 0-1	ع -0		9 2-2	10+ 0-3
Record Inn. W-L	when 1 5-2	leading 2 5-2	g after : 3 7-0	4 6-0		5 ·1	6 9-1	7 10-		8 11-0				
Record Inn. W-L	when 1 2-4	trailing 2 3-4	3	4		5 ·7	6 1-7	7 1-8		8 1-8				
Record Inn. W-L	when 1 5-2	tied af 2 4-2	ter: 3 3-3	4 3-3		5 0	6 2-0	7 1-(8 0-0				
Current Longest Longest	winning	g streak	<: 6											
Home at Away at Total att	tendan tendano tendano	ce: 5 ce: 80 ce: 138	810(013(1 823(2	9 dat 1 dat 0 dat	tes a tes a es av	vg = vg = /g =	64 72 69	5) 8) 1)						



2021 Miami Hurricanes Baseball Miscellaneous Stats for Miami (FL) (as of Mar 28, 2021) (All games)



Multiple Hit Games	2	3	4	5+	Total
47 C. Del Castillo	7	2	-	-	9
44 Adrian Del Castillo	6	1	-	-	7
35 Yohandy Morales	5	2	-	-	7
28 Jordan Lala	5	-	-	-	5
7 Anthony Vilar	3	2	-	-	5
43 Gabe Rivera	4	-	-	-	4
46 Dominic Pitelli	3	-	-	-	3
30 Alex Toral	1	2	-	-	3
16 Raymond Gil	2	-	-	-	2
51 Tony Jenkins	-	1	-	-	1
2 CJ Kayfus	1	-	-	-	1
TEAM	37	10	0	0	47

Multiple RBI Games	2	3	4	5+	Total
35 Yohandy Morales	4	2	-	-	6
47 C. Del Castillo	3	3	-	-	6
7 Anthony Vilar	2	2	-	-	4
44 Adrian Del Castillo	2	1	-	-	3
30 Alex Toral	2	-	-	1	3
43 Gabe Rivera	1	-	1	-	2
2 CJ Kayfus	1	-	-	-	1
41 Jose Izarra	1	-	-	-	1
28 Jordan Lala	-	1	-	-	1
22 Adam Frank	1	-	-	-	1
51 Tony Jenkins	-	1	-	-	1
TEAM	17	10	1	1	29

Hitting Streaks	Longest	Current
7 Anthony Vilar	10	2
35 Yohandy Morales	6	4
44 Adrian Del Castillo	6	-
47 C. Del Castillo	5	4
28 Jordan Lala	4	2
16 Raymond Gil	3	-
46 Dominic Pitelli	3	1
30 Alex Toral	2	1
43 Gabe Rivera	2	1
36 Jared Thomas	2	-
61 Carlos Perez	2	-
51 Tony Jenkins	1	-
2 CJ Kayfus	1	-
41 Jose Izarra	1	-
39 Jacoby Long	1	1
4 Chad Born	1	-
22 Adam Frank	1	-

Reached Base Streaks	Longest	Current
44 Adrian Del Castillo	12	-
35 Yohandy Morales	11	5
7 Anthony Vilar	10	6
28 Jordan Lala	9	4
30 Alex Toral	5	5
47 C. Del Castillo	5	4
2 CJ Kayfus	4	-
46 Dominic Pitelli	4	1
16 Raymond Gil	3	-
51 Tony Jenkins	3	-
36 Jared Thomas	3	-
61 Carlos Perez	2	-
43 Gabe Rivera	2	1
39 Jacoby Long	1	1
4 Chad Born	1	-
22 Adam Frank	1	-
27 Ben Wanger	1	-
41 Jose Izarra	1	-



2021 Miami Hurricanes Baseball Miscellaneous Stats for Miami (FL) (as of Mar 28, 2021) (All games)



Starting Lineup By Position (Team W-L record when starter)

PITCHER: 24 Alejandro Rosario 37 Victor Mederos 99 Daniel Federman 52 Jake Garland 53 Jordan Dubberly CATCHER:	6 6 4 3	(5-1) (3-3) (0-4) (3-0) (1-0)
44 Adrian Del Castillo 61 Carlos Perez FIRST BASE:	18 2	(10-8) (2-0)
30 Alex Toral 2 CJ Kayfus SECOND BASE:	13 7	(8-5) (4-3)
7 Anthony Vilar	20	(12-8)
THIRD BASÉ: 35 Yohandy Morales 16 Raymond Gil 22 Adam Frank	16 3 1	(10-6) (1-2) (1-0)
SHORTSTOP: 46 Dominic Pitelli 35 Yohandy Morales LEFT FIELD:	16 4	(10-6) (2-2)
28 Jordan Lala	20	(12-8)
CENTER FIELD: 51 Tony Jenkins 47 C. Del Castillo 4 Chad Born RIGHT FIELD:	10 8 2	(7-3) (4-4) (1-1)
47 C. Del Castillo 43 Gabe Rivera 22 Adam Frank DESIGNATED HITTER:	12 7 1	(8-4) (4-3) (0-1)
30 Alex Toral 16 Raymond Gil 36 Jared Thomas 43 Gabe Rivera 4 Chad Born 44 Adrian Del Castillo	6 5 2 2 2 2	(3-3) (3-2) (2-1) (1-1) (1-1) (2-0)

Starting Lineup By Lineup Spot (Team W-L record when starter)

LEADOFF: 28 Jordan Lala 2ND SPOT:	20	(12-8)
7 Anthony Vilar 3RD SPOT:	20	(12-8)
35 Yohandy Morales 44 Adrian Del Castillo CLEANUP:	18 2	(11-7) (1-1)
44 Adrian Del Castillo 35 Yohandy Morales 5TH SPOT:	18 2	(11-7) (1-1)
47 C. Del Castillo 30 Alex Toral 16 Raymond Gil 36 Jared Thomas 22 Adam Frank 6TH SPOT:	11 6 1 1	(7-4) (4-2) (0-1) (0-1) (1-0)
30 Alex Toral 47 C. Del Castillo 16 Raymond Gil 61 Carlos Perez 7TH SPOT:	11 5 3 1	(6-5) (4-1) (1-2) (1-0)
16 Raymond Gil 43 Gabe Rivera 47 C. Del Castillo 2 CJ Kayfus 4 Chad Born 36 Jared Thomas 22 Adam Frank 51 Tony Jenkins 8TH SPOT:	4 3 3 3 2 1 1	$\begin{array}{c} (3-1) \\ (1-2) \\ (1-2) \\ (3-0) \\ (1-2) \\ (2-0) \\ (0-1) \\ (1-0) \end{array}$
51 Tony Jenkins 2 CJ Kayfus 43 Gabe Rivera 46 Dominic Pitelli 30 Alex Toral 4 Chad Born 47 C. Del Castillo	5 4 3 2 1 1	(3-2) (1-3) (3-1) (3-0) (1-1) (1-0) (0-1)
9TH SPOT: 46 Dominic Pitelli 51 Tony Jenkins 43 Gabe Rivera 61 Carlos Perez	13 4 2 1	(7-6) (3-1) (1-1) (1-0)



2021 Miami Hurricanes Baseball Miscellaneous Stats for Miami (FL) (as of Mar 28, 2021) (All games)



STARTERS SUMMARY

		Position									Batting Order										
Player	GS	р	С	1b	2b	3b	SS	lf	cf	rf	of	dh	1st	2nd	3rd	4th	5th	6th	7th	8th	9th
28 Jordan Lala	20							20					20								
7 Anthony Vilar	20				20								.	20							
44 Adrian Del Cas	20		18									2			2	18					
35 Yohandy Moral	20					16	4						· .		18	2					
47 C. Del Castillo	20								8	12							11	5	3	1	
30 Alex Toral	19			13								6	.				6	11		2	
46 Dominic Pitelli	16						16						.							3	13
51 Tony Jenkins	10								10				.						1	5	4
43 Gabe Rivera	9									7		2							3	4	2
16 Raymond Gil	8					3						5	.				1	3	4		
2 CJ Kayfus	7			7															3	4	
24 Alejandro Rosa	6	6											.								
37 Victor Mederos	6	6																			
99 Daniel Federm	4	4											· .								
4 Chad Born	4								2			2							3	1	
36 Jared Thomas	3											3	.				1		2		
52 Jake Garland	3	3											.								
61 Carlos Perez	2		2										.					1			1
22 Adam Frank	2					1				1							1		1		
53 Jordan Dubberl	1	1											.								