



# BOSTON COLLE

2020-21 MEN'S BASKETBALL MEDIA NOT

## SCHEDULE/TV/RESULTS

Overall: 4-14 H: 3-5 A: 0-6 N: 1-3 2-10 H: 2-5 A: 0-5 ACC:

## NOVEMBER (1-2)

	2K Empire Classic		
25	vs. #3 Villanova #	ESPN	L, 67-76
26	vs. Rhode Island #	ESPN	W, 69-64
30	vs. St. John's ^	ESPNU	L, 93-97

#### DECEMBER (1-4)

	Roman Legends Class	sic	
3	vs. Florida <sup>^</sup>	ESPN	L, 70-90
	ACC/Big Ten Challeng	ie	
8	at Minnesota %	ESPNU	L, 80-85 <sup>от</sup>
12	Syracuse *	ESPNU	L, 63-101
22	Maine	ACCN	W, 78-62
30	at N.C. State *	ACCN	L, 76-79

## JANUARY (1-4)

2	Louisville *	RSN	L, 64-76
6	at #21/24 Duke *	ACCN	L, 82-83
9	#22/21 Virginia *	ACCN	L, 49-61
12	Miami *	RSN	W, 84-62
16	at Notre Dame *	ACCN	L, 70-80
20	at #20/20 Virginia Tech	* ACCN	Postponed
23	Pittsburgh *	ACCN	Postponed
26	at Clemson *	RSN	Postponed
30	at Louisville *	RSN	Postponed

## FEBRUARY (1-3)

2	#20/19 Florida State *	ACCN	Postponed
6	N.C. State *	ACCN	L, 65-81
10	Wake Forest *	ACCN	L, 65-69
13	at Syracuse *	ACCN	L, 67-75
17	at Georgia Tech *	ACCN	Postponed
23	North Carolina *	ACCN	Postponed
27	Notre Dame *	ACCN	W, 94-90

### MARCH

·	at mann	710011	o p
New	York Life ACC Tourn	ament - Greensboro, N.	C.
9	First Round	ESPN/2/U/ACCN	TBA
10	Second Round	ESPN/2/ACCN	TBA

at #11/11 Florida State \* ACCN

9	First Round	ESPN/2/U/ACCN	TBA
10	Second Round	ESPN/2/ACCN	TBA
11	Quarterfinals	ESPN/ACCN	TBA
12	Semifinals	ESPN/2/ACCN	TBA
13	Championship Game	ESPN/ACCN	TBA

All times Eastern and subject to change | Home games in bold

^ - Mohegan Sun Arena

% - ACC/Big Ten Challenge | \* - ACC Game



## GAME #18: AT MIAMI (OVERALL #19: ACC #13: AWAY #7: MARCH #2)

## FRIDAY, MARCH 5 • 6 P.M. ET

WATSCO CENTER • CORAL GABLES, FLA.

## **ACC Network**

Jay Alter (play-by-play) Malcolm Huckaby (color analyst)

## **BC Learfield IMG College Sports Network**

Josh Maurer (play-by-play) Kevin Collins (engineer) Danya Abrams (color analyst)

TALE OF THE TAPE

Overall Record

ESPN BPI/SOS

Scoring Offense

Scoring Defense

Scoring Margin

3-Point FG%

FG% Defense

3-Pt. FG% Defense

Rebounding Margin

Rebounding Off.

Rebounding Def.

Conference

Last Five

NCAA NET

KenPom

FG%

FT%

Assists

Steals

**Blocks** 

TO Margin

ВС

4-14

2-10

1-4

158

129

132/17

72.2

79.1

-6.9

.423

.337

696

.493

.348

33.2

37 2

-4.0

11.7

13 6/+0 2

7.4

3.9

WFFI 850 AM TuneIn App

UM

7-16

3-15

0-5

169

144

139/40

65.3

71.0

-5.7

418

294

.691

.446

.370

35.3

35.0

+0.3

11.0

12 9/-0 7

6.7

3.8

## **BOSTON COLLEGE VS. MIAMI - ALL-TIME SERIES**

- · Today's game marks the 53rd meeting between the two schools.
- Today's game is the second of two regular season matchups.
- The Eagles hold a 27-25 lead in the all-time series.
- In ACC regular season play, BC is 10-16 versus the Hurricanes.
- On Jan. 12. BC earned an 84-62 win at Conte Forum.
- Last season at the Watsco Center, BC lost, 85-58, on Feb. 12, 2020.
- From 1989-2004, both schools were members of the Big East.
- BC compiled a 15-6 mark versus Miami during that span.
- The Eagles are 11-14 in games played at Miami.

## **BOSTON COLLEGE IN ACC PLAY**

- Boston College is 89-178 in 15 seasons in the ACC.
- Last year, BC was 7-13 in ACC play, finishing 10th.
- It marked the most ACC wins since the 2017-18 season and was the seventh time since 2005-06 that BC had at least seven ACC wins.
- BC's best ACC mark came in its inaugural season, going 11-5 in conference play in 2005-06 en route to a third place finish.
- BC tied for third in 2006-07 (10-6) and was fourth in 2010-11 (9-7).

L, 64-93

- Jay Heath leads BC and ranks 10th in the ACC in scoring (15.4 ppg).
- In conference games only, Heath's 16.3 ppg average is ninth-best.
- Last time out, Heath poured in a career-high 28 points, making 8-of-14 3-pointers at Florida State.
- · It is the highest single-game scoring total for BC this season and his eight treys is the second-most in a game in BC history.
- Among all guards in the ACC, Heath ranks sixth in scoring and is the fourth-best scoring sophomore in the league.
- The 6-3 guard has scored in double figures in his last seven outings and in 14 of 17 games played this year.
- Over his last seven, Heath is mere percentage points below the 50%/40% mark from the floor and the perimeter, respectively.
- The D.C. native is 53-of-108 from the floor and 20-of-51 from beyond the arc since Jan. 13
- He has scored 20 or more points on five occasions this season.
- In BC's earlier win over the Hurricanes, Heath scored a career-high 25 points, connecting on five 3-pointers.
- He has posted consecutive 20-point performances at home against N.C. State and Wake Forest.
- Against Louisville, Heath registered his first career 20-point performance, finishing with 20 (5-10 FG; 4-6 3FG; 6-7 FT).
- · His 2.4 3-pointers per game average ranks sixth in the ACC, as he has made 40 trifectas in 17 games.
- According to KenPom.com, Heath's effective FG% rate (FGM + 0.5\*3PM)/FGA is 52.0%
- The Washington, D.C. native is poised to become the first Eagle to repeat as scoring leader since Jerome Robinson.

## FOR BOSTON: THE EAGLES AT A GLANCE

No.	Name	PPG	RPG	APG	Ever to Excel
0	Frederick Scott	7.4	3.4	0.4	18 pts/4 reb. off bench vs. ND; missed 13 games (knee)
1	CJ Felder	10.1	6.2	1.0	17p/14r vs. Wake; Career-high 24 pts at Duke; 60% 2FG
4	Makai Ashton-Langford	9.4	3.3	2.8	Talented, athletic playmaker; 12-of-21 from the floor last two
5	Jay Heath	15.4	2.9	1.8	Career-high 28 pts at FSU; 40 3FGM and 36% 3FG
11	Abe Atiyeh	0.0	0.0	0.0	Newcomer; walk-on guard
12	Andre Adams				Grad Transfer (S. Utah); will miss 2020-21 season (achilles)
13	Luka Kraljevic	1.0	0.3	0.3	Energetic frontcourt reserve; missed 10 games (knee)
14	Kamari Williams	1.8	8.0	0.3	Athletic wing; scored 5 points off bench vs. Notre Dame
15	DeMarr Langford Jr.	6.7	4.1	1.5	Season-high 17 points vs. Notre Dame; avg. 10.8 ppg last 6
20	Quinn Pemberton	0.0	0.0	0.0	First-year walk-on guard joined roster at mid-year
23	Andrew Kenny	1.4	1.3	0.4	6 pts/4 reb/1 asst in 18 minutes vs. N.C. State
25	Jonathan Noel	0.0	0.5	0.0	Walk-on guard in his second season with BC
30	Sam Holtze	1.3	0.0	0.3	Senior walk-on; connected on 3FG on Senior Day vs. ND
32	Justin Vander Baan	0.5	0.9	0.0	True 7-footer; athletic post; two blocked shots vs. Virginia
33	James Karnik	6.0	5.5	0.7	Season-high 20 pts vs. Syracuse; 3rd on BC in rebounding
34	Will Jackowitz	0.0	0.5	0.0	Wellesley native in fourth season as walk-on
41	Steffon Mitchell	9.1	7.3	1.5	Averaging 11.9 pts, 8.1 reb, 2.0 asst, 1.1 blk over last nine

INDIVIDUAL CAREER TOTALS						
Name	G	Pts.	Reb.	Asst.	Stl.	Blk.
Scott	101	1187	556	112	68	28
Karnik	98	840	608	56	49	54
Mitchell	108	729	879	254	159	113
Heath	48	668	154	97	54	5
Ashton-Langford	75	373	143	161	63	14
Felder	48	346	226	37	33	49
Langford	16	105	65	24	17	0
Kraljevic	78	92	93	31	12	22
Williams	38	86	32	12	8	5
Kenny	14	21	14	3	0	2
Holtze	11	8	1	1	2	0
Vander Baan	8	4	7	0	1	2
Jackowitz	10	0	3	0	1	0
Noel	5	0	1	1	0	0
Atiyeh	1	0	0	0	0	0
Pemberton	0	0	0	0	0	0
Adams	71	559	382	56	34	56

## **QUICK FACTS**

## UNIVERSITY INFORMATION

Founded	1863
i danada	.000
Enrollment	14,513
Symbol	Eagles
Colors Maroon as	nd Gold
Arena (Capacity) Silvio O. Conte Forum	(8,606)
Conference Atlantic Coast Con	ference
President Rev. William P. Lea	ıhy, S.J.
William V. Campbell Director of Athletics Patri	ck Kraft
NCAA Faculty Representative Robert	Murphy

## PROGRAM INFORMATION

First Year of Basketball	1904-05
All-Time Record	1224-1043
NCAA Tournaments	16
Last NCAA Appearance	2009 (First Round)
Last Postseason Appearance	2018 NIT (First Round)

## **TEAM INFORMATION**

2019-20 Record	13-19
ACC Record/Finish	7-13/10th
Starters Returning/Lost	3/2
Letterwinners Returning/Lost	9/7

## **COACHING STAFF**

Interim Head Coach	Scott Spinelli (Boston Univ. '89)
Assistant Coaches	Bill Wuczynski (UNLV '96)
	Chris Cheeks (VCU '89)
Dir. of Operations	Dan McDermott (Boston College '04)
Video Coordinator	Chip Cunningham (TCU '11)
Graduate Assistants	Joseph Carty (Bridgewater State '18)
	Jay Rodriguez (Boston College '20)
Athletic Trainer	Nick Gallotto (Endicott '07)
Player Personnel Spe	ecialist Briana Brown (St. John's '15)
Basketball Office Pho	one (617) 552-3006

## ATHLETIC COMMUNICATIONS

Associate Director (Primary MB	B Contact) Mike Lapre	y
Email	lapreym@bc.ed	u
Cell Phone	(401) 829-374	7
Website	bceagles.con	n
Twitter	@BCMBB, @BCEagle	s
Instagram	@BCMBB @BCAthletic	c

#### ON THIS DATE: MARCH 5

- Boston College is 6-11 and 1-2 in ACC play in games played on the March 5 calendar date.
- The Eagles lost at Miami, 74-61, on March 5, 2018.
- Several notable events in history occurred on March 5: <u>1770</u> British soldiers kill five men in a crowd on King Street including Crispus Attucks in what is known as the "Boston Massacre;" <u>1841</u> The first continuous filibuster in the U.S. Senate begins, lasting until March 11; <u>1853</u> Piano company Steinway & Sons founded in New York City; <u>1864</u> First track meet between Oxford and Cambridge; <u>1971</u> Led Zeppelin first plays "Stairway to Heaven" live.
- Notable March 5 birthdays: actress Eva Mendes, former NFL star turned actor Fred Williamson, NFL Hall of Fame wideout Michael Irvin, and model Niki Taylor.

#### STEFFON MITCHELL MAKES HISTORY

- Throughout his four seasons at Boston College, Steffon Mitchell has made his mark on the program's record book.
- He is the only player in program history to rank in the top 10 in rebounds, steals, and blocked shots in the BC record book.
- Since 1996-97, he is the only player in the ACC and one of 10 Division I players to post career totals of 879 rebounds, 159 steals, and 113 blocks.
- Notable other players on that list two National Players of the Year Draymond Green (Mich. State), David West (Xavier); two AP All-Americans Gary Clark (Cincinnati) and Ethan Happ (Wisconsin), and three conference Defensive Players of the Year Chuck Hayes (Kentucky), Marqus Blakely (Vermont), and Damian Saunders (Duquesne).
- · Mitchell currently ranks eighth all-time in BC history in total rebounds (879) and ninth all-time in rebounding average (8.1 rpg).
- He ranks seventh in Boston College history in blocked shots (113) and is 10th in steals (159).
- Poised to become the third player in Boston College history to lead the team in rebounding in each of his four seasons.
- All-Americans Craig Smith (2002-06) and Bill Curley (1990-94) were the others.
- $\bullet \quad \text{During the 2017-18 season, Mitchell became the first freshman in BC history to average better than 8.0 rebounds per game.}\\$
- He is eighth among active Division I players in career rebounds (879) and 24th in rebounding average (8.1 rpg).
- · Mitchell also ranks first in career steals (159) and fourth in career assists (254) among all active players 6-8 or taller.
- Mitchell was an All-ACC and ACC All-Defensive team selection a season ago.
- Mitchell has led BC in at least one statistical category (points, rebounds, assists, steals, blocks) in 96 of his 108 career games.

## READY FREDDIE

- Frederick Scott making his first appearance for since Nov. 30 came off the bench to score 18 points vs. Notre Dame.
- The grad transfer saw 22 minutes of action, connecting on 6-of-9 shots including 2-of-4 from the perimeter.
- · He added four rebounds, a blocked shot, and a steal in his first action since playing against St. John's in Bubbleville.
- In five games this season, Scott is averaging 7.4 points and 3.4 rebounds per outing.
- In 101 career games at Rider and BC, Scott is averaging nearly 12.0 points per game and is a career 40% 3-point shooter.

## **CJ FELDER'S PATTERNS OF IMPROVEMENT**

- · CJ Felder is one of the most improved players in the ACC, making a giant leap between his freshman and sophomore years.
- · Felder is averaging career-highs in virtually every statistical category.
- The sophomore is averaging 10.1 points, 6.2 rebounds, and 2.1 blocks per game.
- Felder ranks third in the ACC in blocks per game (2.1) and is 19th in rebounding (6.2).
- He has posted major increases in shooting percentage, both inside the arc and beyond.
- The sophomore is shooting nearly four percentage points higher from the floor while attempting better than three field goals per game.

  From bound the are Folder has made 20.2 pointers on the cases, making poorly.
- From beyond the arc, Felder has made 20 3-pointers on the season, making nearly 33% of his long-distance attempts.
- Entering the season, Felder had only five career 3-pointers and shot 16.1% from long-range last season.

		2019-20		2020-21
	PPG	5.6	+4.5	10.1
l.	RPG	2.7	+3.5	6.2
Э	BPG	0.5	+1.6	2.1
	FG%	43.3	+3.3	46.6
y	3FG%	16.1	+16.7	32.8
	FG/g	2.2	+1.4	3.6
n	3FG/g	0.2	+1.0	1.2

## SOMEWHERE IN THIS ANCIENT, MYSTIC TRINITY...THREE IS A MAGIC NUMBER

- Boston College connected on 18 3-pointers vs. Miami on Jan. 12 the second-highest single-game 3FGM total mark.
- The Eagles made nine treys in each half against the Hurricanes, connecting on 18-of-35 in the game 51.4%.
- · Rich Kelly connected on seven 3-pointers tying him for third-most in a single-game in BC history.
- · Jay Heath tied his career-best with five trifectas, while Steffon Mitchell also tied his career-high with three 3-pointers.
- Boston College has made 10 or more 3-pointers in a game on five occasions this season.
- BC leads the ACC and ranks 26th nationally in 3-pointers made per game, averaging 9.4 treys per outing.
- It would be the highest single-season 3-pointers made average in more than a decade.
- The 2010-11 squad averaged 9.0 3FG/game (306 3FG in 34 games).
- Last season, Boston College ranked 184th nationally in 3-pointers per game, making 7.2 3FG per outing.

## FELDER POSTS FIRST COLLEGIATE DOUBLE-DOUBLE

- CJ Felder posted his first double-double 17 points and 14 rebounds against Wake Forest.
- Twelve of Felder's 14 rebounds came on the defensive glass. The sophomore's previous high was 11 rebounds.
- It is one of six double-doubles in ACC play with at least 17 points and 14 boards and one of 27 by a BC player since 1996.
- Felder is believed to be the first BC player to grab at least 14 boards in his first double-double.

### ALL OF THE STATS FOR CJ FELDER

- · Against Miami, CJ Felder compiled one of the most well-rounded stat lines in an ACC game in more than two decades.
- Felder had 10 points, eight rebounds, two assists, three steals, and five blocked shots.
- Since 1996-97, only four other players have posted at least those stats in a single ACC conference game.
- The last time: Syracuse's Rakeem Christmas 15 points/12 boards/2 assists/4 steals/5 blocks vs. Virginia Tech (2/3/15).
- · Felder's five blocked shots were a new career-high and was the fourth five-block performance in an ACC game this year,
- So far in 2020-21, Felder is one of three players at the Division I level to post a similar stat line in a single game.

## IF THIS, THEN THAT...

### WITH A WIN VS. MIAMI...

- Boston College closes the regular season with a 5-14 overall record, including a 3-10 mark in ACC play.
- · BC would sweep the season series with Miami.
- The Eagles would improve to 28-25 all-time vs. Miami, including an 11-16 mark in ACC play and 12-14 at the U.
- · It would mark BC's first win in the month of March.
- Boston College would also move to 4-8 in weekday games, 3-8 in night games, and 1-6 at on the road.
- BC would earn victory #1,225 all-time through 87 seasons of basketball, dating back to 1904-05.

## WITH A LOSS VS. MIAMI...

- Boston College would close the regular season with an overall record of 4-15 and 2-11 in ACC play.
- BC and The U would split their regular season series.
- The Eagles would fall to 27-26 all-time vs. Miami, including 10-17 in ACC play.
- BC would move to 0-2 in March, 3-9 in weekday games, 2-9 in night games, and 0-7 on the road.
- Boston College would register the 1,044th loss all-time in program history, dating back to the 1904-05 season.

## **POTPOURRI**

Starting Lineup	
Felder, Ashton-Langford, Heath, Tabbs, Mitchell	1-7
Felder, Ashton-Langford, Tabbs, Langford Jr., Mitchell	1-0
Felder, Heath, Langford Jr., Kelly, Mitchell	1-2
Felder, Heath, Langford Jr., Kelly, Karnik	0-1
Felder, Heath, Williams, Kelly, Mitchell	0-3
Heath, Langford Jr., Holtze, Jackowitz, Mitchell	1-0
Scott, Ashton-Langford, Heath, Langford, Karnik	0-1
Days & Time	
Day Games (before 5 p.m.)	2-6
Night Games (after 5 p.m.)	
Weekday Games (MonFri.)	3-8
Weekend Games (SatSun.)	
Margins	
Leading at halftime	3-2
Trailing at halftime	1-11
Tied at halftime	0-1
Leading with 5:00 left in regulation	4-1
Trailing with 5:00 left in regulation	
Tied with 5:00 left in regulation	
Decided by 5 points or less	2-5
Decided by 6-10 points	
Decided by 11+ points	
Fewer than three players in double figures	
Three players in double figures	
Four players in double figures	
Five players in double figures	0-2

Record When Scoring	Record When Allowing
50-70 points1-10	* 50-70 points

* 71-80 points1-2	* 71-80 points0-4
* 81-90 points1-1	* 81-90 points0-3
* 90+ points1-1	* 90+ points1-4

## Record When BC Shoots Record When Opp. Shoots

* > 40.0%0-7	* > 40.0%0-0
40-45.9%2-3	* 40-45.9%3-6
	* 46-49.9%0-2
50% or better1-2	* 50% or better1-6
	* < FG% than BC2-11
	'

#### **BOO FROM THE WOO - LANGFORD JR. EMERGING**

- DeMarr Langford Jr. scored a season-best 17 points in the Feb. 27 win over Notre Dame.
- The freshman was 7-of-9 from the foul line, including going 4-for-4 with less than 11 seconds left to seal the victory.
- · Langford added six rebounds, two assists, and a steal against the Irish.
- Earlier this season, at home against #22/21 Virginia, Langford Jr. tallied a season-high 14 points.
- Prior to that, in his second collegiate start, he tallied 12 points, eight boards, three assists, and two steals at #21/24 Duke.
- In 16 games, Langford Jr. is averaging 6.7 points and 4.1 boards while adding 1.5 assists, and 1.2 steals per game.
- As a starter, Langford Jr. is averaging 9.3 points, 5.0 boards, 2.4 assists, and 1.4 steals in seven games.
- · Langford Jr. nicknamed Boo by his grandmother is the younger brother of starting point guard Makai Ashton-Langford.
- On Nov. 26 vs. Rhode Island, they became the first brothers who are Massachusetts natives to start the same game for BC.

#### **COBRAKAI**

- Makai Ashton-Langford posted a remarkable stat line vs.Notre Dame: 18 points, four 3FG, six assists to zero turnovers, and two steals - a stat line only seven other players have reached in 2020-21.
- The redshirt junior is averaging career-highs in scoring (9.5), rebounding (3.3), assists (2.9), and steals (1.8) this season.
- He falls three assists short of qualifying for the ACC assist/turnover leaders. His 1.80:1 mark would rank ninth-best.

## MINUTES FOR THE MARTIANS

- · Boston College's group of five walk-on players affectionately dubbed "The Martians" saw playing time vs. N.C. State.
- They are: seniors Sam Holtze & Will Jackowitz, sophomores Jon Noel & Andrew Kenny, and freshman Quinn Pemberton.
- Holtze is a native of Manhattan Beach, Calif. and has appeared in 10 career games.
- A 5-10 quard, Holtze connected on his first collegiate field goal a 3-pointer against Florida State a season ago.
- Holtze logged a 3-pointer and a steal in his first career start against Notre Dame and knocked down a jumper at FSU.
- · Jackowitz is a native of Wellesley, Mass. and has appeared in eight games.
- The 6-8, 205 lb. forward corralled his first collegiate rebound last year against Albany.
- Jackowitz has registered two rebounds and a steal in action against N.C. State and Notre Dame this season.
- Kenny a native of Seattle has seen the most action among the corps of walk-ons: 10 games, including six in ACC play.
- The 6-6 forward scored five points earlier this season against Syracuse and grabbed four boards at Wake Forest last year.
- · Kenny set new career-highs with six points (two 3FG) and four rebounds to go with an assist against N.C. State.
- · Noel hails from Everett, Mass. and has seen action in four games.
- A 6-3, 195 lb. guard also logged a rebound last season against Albany.
- · Noel dished out an assist in five minutes of action against N.C. State.
- · Pemberton joined the team at mid-year. He is a native of Lake Forest, Ill. and played high school ball at Loyola Academy.
- · He played six minutes against N.C. State and missed his lone field goal attempt.
- The name "Martians" was derived from the green jerseys the walk-ons previously wore in practice.

#### **BACKCOURT GETTING BUCKETS**

• Boston College guards are responsible for 64.0% of the overall scoring through 18 games in 2020-21.

## MITCHELL IN SELECT COMPANY NATIONALLY

- · Last season, Steffon Mitchell was one of only six players nationally to lead his respective team in blocks and steals.
- Three of those players, including Mitchell, were named to their respective conference's All-Defensive team Tyler Bey (Colorado) and K.C. Ndefo (Saint Peter's) were the others.
- · Mitchell, along with Bey, Paul Reed (DePaul), and Chris Knight (Dartmouth) each earned all-conference honors.

### KARNIK PUTTING UP NUMBERS OFF BENCH

- · In his 12 games since gaining his eligibility waiver, James Karnik has shined in a reserve role for the Eagles.
- The 6-9 forward is averaging 6.0 points and 5.5 rebounds per game. Karnik ranks third on the team on the glass.
- Karnik led BC with 20 points (8-13 FG) one off his career-high to go with eight boards vs. Syracuse.
- He has scored in double figures twice and has seven or more rebounds on six occasions.

## TAKE AND GIVE

- Makai Ashton-Langford notched a career-high four steals against Maine and leads BC with 23 total steals (1.8 spg).
- · His steal percentage (steals/defensive possessions) of 3.9% ranks 46th nationally and is fifth-best in the ACC.
- Ashton-Langford is three assists short of qualifying for the ACC assist/turnover list. His 1.80:1 mark would be ninth-best.

## MAKAI READY TO LET IT FLY

- Makai Ashton-Langford a 6-3 transfer guard from Worcester, Mass. had a big-time game in his BC debut.
- Ashton-Langford had 15 points (6-11 FG; 2-5 3FG) to go with six boards, three assists, and a steal vs. #3 Villanova.
- He has reached double-digits four times, including back-to-back games at N.C. State (11) and vs. Louisville (13).
- The consensus top 50 recruit from Brewster Academy sat out the 2019-20 season due to NCAA transfer regulations.
- Ashton-Langford appeared in 63 games for Providence from 2017-19, earning seven starts.

## MITCHELL NAMED TO 2K EMPIRE CLASSIC ALL-TOURNEY TEAM

- · After averaging nearly a double-double, Steffon Mitchell was one of named to the 2K Empire Classic All-Tourney team.
- · Mitchell averaged 9.0 points, 10.0 rebounds, 1.5 steals, and 2.0 blocks per game in a 1-1 week for Boston College.
- · He had 12 rebounds, four blocks, and two steals in the season opener against No. 3 Villanova.
- Mitchell followed that up with 15 points and eight rebounds including a pivotal three-point play with 1:46 to play.

## KARNIK RECEIVES WAIVER TO COMPETE; MAKES BC DEBUT VS. FLORIDA

- Forward James Karnik was granted immediate eligibility from the NCAA on Thursday, Dec. 3.
- · He played that night versus Florida and tallied seven points and six rebounds in his BC debut.
- Karnik transferred to BC from Lehigh, where he averaged 9.3 points and 6.5 rebounds while shooting 54.5% (317-582) from the floor in 83 games for the Mountain Hawks.

## **BC IN THE ACC STATS**

ACC	IND	IVIN	ПΛ	L

Scoring		
10.	Jay Heath	15.4 ppg
Rebounding		
10.	Steffon Mitchell	7.3 rpg
19.	CJ Felder	6.2 rpg
<u>Steals</u>		. •
15.	Steffon Mitchell	1.4 spg
<u>Blocks</u>		. •
3.	CJ Felder	35/2.1 bpg
12.	Steffon Mitchell	16/1.0 bpg
3-Point FG Made		
6.	Jay Heath	40/2.4 3FG/g
Defensive Rebou	<u>nds</u>	· ·
9.	Steffon Mitchell	84/5.3 DRpg
t14.	CJ Felder	82/4.8 DRpg
		1.0

ACC TEAM	
Scoring Offense	
8.	72.2 ppg
Scoring Defense	
15.	79.1 ppg
Scoring Margin	
15.	-6.9
Field Goal Percentage	
12.	42.3%
Field Goal Percentage Defense	
15.	49.3%
3Pt. Field Goal Percentage	
9.	33.7%
3 Pt. Field Goal Percentage Defense	0.4.00/
9.	34.8%
Free Throw Pct.	00.00/
11.	69.6%
Rebounding Offense/Defense/Margin 11/14/15	33.2/37.2/-4.0
	33.2/37.2/-4.0
Assists 12	11 7 ang
Turnover Margin	11.7 apg
7	13.6/13.8/+0.2
Blocked Shots	13.0/13.0/+0.2
8.	3.9 bpg
<u>Steals</u>	o.o opg
6	7.4 spg
Assist/Turnover Ratio	949
13.	211:244/0.86:1
Offensive Rebounds	
10.	9.2 OR/g
Defensive Rebounds	ŭ
12.	24.0 DR/g
3-Point Field Goal Made	•
1.	9.4 3FG/g
Offensive Rebounding Pct.	
12.	24.9 OR%
Defensive Rebounding Pct.	
9.	72.0 DR%

## CHANGE OF LEADERSHIP IN THE MEN'S BASKETBALL PROGRAM

- On February 15, Boston College William V. Campbell Director of Athletics Pat Kraft announced that head men's basketball coach Jim Christian was relieved of his duties effective immediately.
- Christian finished his seven-year tenure at BC with an overall record of 78-132 (.371), including an ACC mark of 26-94 (.217).
- · "I know that Jim gave everything that he had into leading our program and mentoring our student-athletes," Kraft said. "Ultimately, the program is not headed in the right direction and though I hesitate to make a mid-season coaching change in any sport, now is the right time for us to look forward. We wish Jim and his family all the best in their future endeavors and thank them for their service to Boston College." - Pat Kraft
- Scott Spinelli will serve as interim head coach for the remainder of the season.
- Christian's best season at the Heights came in 2017-18. He guided BC to a 19-win season the most victories by a BC men's basketball team since the 2010-11 season – which culminated in a return to the postseason.
- . The Eagles' 2017-18 season was highlighted by a win over top-ranked Duke, a trip to the quarterfinals of the 2018 ACC Championship, and a bid to the National Invitation Tournament.

## WYNSTON TABBS TO MISS REMAINDER OF THE SEASON

- · Wynston Tabbs will miss the remainder of the season due to a violation of the university's COVID-19 protocols.
- During the 2020-21 season, Tabbs saw action in 12 games, earning nine starts.
- He averaged 13.3 points, 2.7 rebounds, and 1.8 assists per game.

## **BOSTON COLLEGE PICKED TO FINISH 14TH**

- Boston College was picked to finish 14th on the 2020-21 ACC Preseason Order of Finish poll.
- Virginia topped the poll, followed by Duke, and Florida State. North Carolina and Louisville rounded out the top five.
- · BC will play seven of the 20 games against the top five in the ACC, including a pair of series with Florida State and Louisville.

## NEXT UP: BOSTON COLLEGE HEADS TO GREENSBORO FOR THE 2021 NEW YORK LIFE ACC TOURNAMENT

- · Boston College heads to the 2021 New York Life ACC Tournament in Greensboro, N.C.
- Game time and opponent as well as network clearance are still to be determined.
- · You can also hear the Eagles live on the Boston College Learfield IMG College Sports Network with Josh Maurer and Danya Abrams on WEEI 850 AM.

## **BOSTON COLLEGE VS. MIAMI - SERIES HISTORY**

#### **BOSTON COLLEGE VS. MIAMI - 27-25**

H: 14-10 A: 11-14 N: 2-1

ACC REGULAR SEASON: 10-16 ACC TOURNEY: 1-1

Series Record: BC leads, 27-25

Last 5 Meetings: BC has won 3 of the last 5
Last 10 Meetings: UM has won 7 of the last 10
Record with BC as home team: BC leads, 14-10
Record with BC as the road team: UM leads, 14-11
Record at neutral site: BC leads, 2-1

First Meeting: Dec. 4, 1962 - UM 72, BC 69 Last Meeting: Jan. 13, 2021 - BC 84, UM 62 Last BC Win: Jan. 13, 2021 - BC 84, UM 62 Last UM Win: Feb. 12, 2020 - UM 85, BC 58

BC's Longest Win Streak: 13 (Jan. 7, 2001-Jan. 15, 2008) UM's Longest Win Streak: 12 (Jan. 15, 2011-Jan. 25, 2017) BC's Largest Margin of victory: 22 (84-62; Jan. 13, 2021) UM's Largest Margin of victory: 27 (58-85; Feb. 12, 2020)

#### BOSTON COLLEGE VS. MIAMI - IN THE ACC

DOSTON COLLEGE V	J. IVIIAIV		IIL AUU
Jan. 21, 2006 *	65-61	W	BankUnited Center
Feb. 16, 2006 *	65-54	W	Conte Forum
Jan. 16, 2007 *	82-63	W	Conte Forum
Feb. 7, 2007 *	75-68	W	BankUnited Center
March 9, 2007 ACC	74-71	$W^{OT}$	St. Pete Times Forum
Jan. 15, 2008 *	76-66	W	Conte Forum
March 5, 2008 *	61-74	L	BankUnited Center
Jan. 10, 2009 *	71-77	L	Conte Forum
Feb. 21, 2009 *	58-69	L	<b>UM Convocation Center</b>
Dec. 6, 2009 *	61-60	W	Conte Forum
Jan. 19, 2010 *	79-75	W	<b>UM Convocation Center</b>
Jan. 15, 2011 *	71-72	L	<b>UM Convocation Center</b>
Feb. 23, 2011 *	64-73	L	Conte Forum
Jan. 29, 2012 *	54-76	L	Conte Forum
March 3, 2012 *	56-77	L	BankUnited Center
Jan. 16, 2013 *	59-60	L	Conte Forum
Feb. 5, 2013 *	50-72	L	BankUnited Center
March 15, 2013 ACC	58-69	L	Greensboro Coliseum
Feb. 22, 2014 *	42-69	L	BankUnited Center
Jan. 10, 2015 *	56-60	L	BankUnited Center
Feb. 16, 2015 *	86-89	$L^{02}$	Conte Forum
Jan. 20, 2016 *	53-67	L	Conte Forum
Jan. 25, 2017 *	77-78	L	Watsco Center
Feb. 10, 2018 *	72-70	W	Conte Forum
Feb. 24, 2018 *	78-79	L	Watsco Center
Feb. 17, 2019 *	64-57	W	Conte Forum
Feb. 12, 2020 *	58-85	L	Watsco Center
Jan. 13, 2021 *	84-62	W	Conte Forum

## **BOSTON COLLEGE VS. MIAMI - INDIVIDUAL STATS**

<u>Player</u>	G	PPG	RPG	APG
Mitchell	5	7.0	6.8	2.8
Heath	2	17.5	5.0	2.0
Felder	2	7.5	4.5	1.0
Williams	2	7.0	2.5	0.5
Kraljevic	2	0.5	0.0	0.0
Williams	1	14.0	1.0	0.0
Langford Jr.	1	6.0	3.0	3.0
Karnik	1	3.0	3.0	0.0
Kenny	1	0.0	0.0	0.0
Vander Baan	1	0.0	0.0	0.0

## THE LAST MEETING - BOSTON COLLEGE 84, MIAMI 62 January 13. 2021 - Conte Forum - Chestnut Hill. Mass.

																		_
	mi 62				Pts	FG	3FG	FT	OR	DR	TR	PF	^	то.	DIL	CHI	Min	+.
No. 02	Player WONG,	ICVIVI		G G	6	3-9	0-5	0-0	1	4	5	2	A 3	то 3	Blk 1	Stl 1	Min 35	-2
		S, NYSIE	п	С	14	3-9 4-7	0-0	6-6	4	3	7	1	1	2	0	0	21	-1
				-						_		-		_	-	-		
05		Y, HARLO		G	10	5-8	0-1	0-0	0	5	5	1	2	0	0	0	35	-2
13		LAKE, EA	ARL	G	12	5-8	0-0	2-4	3	5	8	3	2	2	0	1	27	-1
33	CROSS,			F	0	0-4	0-4	0-0	0	0	0	0	0	2	0	0	22	-1
01	WALKER	R, ANTHO	NY	F	6	2-4	0-0	2-4	0	2	2	2	0	1	1	0	21	-
04	<b>OLANIYI</b>	, ELIJAH		G	14	5-11	2-4	2-4	1	5	6	1	0	2	0	2	30	-1
15	HEREN1	ON, WIL	LIE	G	0	0-2	0-2	0-0	0	1	1	0	0	0	0	0	7	
	TEAM								0	0	0	0		0				
	TOTALS	i			62	24-53	2-16	12-18	9	25	34	10	8	12	2	4	198	
Shooti	ng By Period	,																
Perio		FG	FG%	3FG		3FG%	FT		/ /	eadball ast FG: 1			)					
1st F		14-24	58%	1-6		17%	5-6	83	% в	iggest R	un: 6-0							
2nd	Half	10-29	34%	1-10		10%	7-12	58	<del>,,,</del>	argest le			t-17:4	9				
Game 24-53 45.3%		45.3%	2-16	1	12.5%	12-18	66.7	766.7% Technical Fouls: None.										
1	FELDER,			F	10	3-8	2-4	2-2	1	7	8	2	2	0	5	3	35	2
No.	Player	lege 84		S	Pts	FG	3FG	FT	OR	DR	TR	PF	Α	то	Blk	StI	Min	+
01 05	HEATH.			G	25	3-6 9-19	5-9	2-2	1	6	7	2	4	2	0	2	37	19
າວ 15		RD, DEM	۸DD	G	6	2-7	5-9 1-4	1-2	0	3	3	0	3	1	0	2	31	2
22	KELLY. R		TINIX	G	27	10-16	7-12	0-1	1	1	2	2	4	1	0	0	38	2
41	,	L, STEFF	ON	F	12	4-7	3-4	1-3	2	5	7	3	2	1	2	1	35	2
14		S, KAMAF		F	0	0-2	0-2	0-0	3	1	4	2	1	1	0	0	13	_
23	KENNY, A			F	0	0-0	0-0	0-0	0	0	0	0	0	0	0	0	1	
32		BAAN, JU	JSTIN	Ċ	0	0-0	0-0	0-0	0	0	0	0	Ö	Ö	0	0	1	
33	KARNIK,			C	4	2-4	0-0	0-0	2	0	2	4	0	2	0	0	7	-
	TEAM								0	1	1	0		0				
	TOTALS				84	30-63	18-35	6-10	10	24	34	15	16	8	7	8	198	
Shooti Perio	ng By Period	FG	FG%	21	FG	3FG%	FT	-		eadball .			)					
1st F		15-32	47%	9-		53%	5-8	63	0/ L	ast FG:		41						
2nd		15-32	48%	9-		50%	1-2	50		liggest R argest le		26 at 2	nd-09	37				
Gan		30-63	47.6%	18-3	-	51.4%	6-10	60.0	70 7	echnical								
		00 00	41.070							_						_		
	Notes: ls: Mike Step!	nens. Pat Drie	scoll, Kipp Kis	singer	_	Score UM	1st 34	2nd 28	TOT 62		ints fro the Pai				<b>UM</b> 40		22	
			, rupp rue	go.	-	BC	44	40	84		Turns				13		12	
	ime: 07:04 PI me: 08:56 PM								04	2n	d Chan				6		5	
Game	Duration: 1:52				UM led for 2:02. BC led for 36:56. Fast Break Game was tied for 0:40. Bench					k			10 20		21			
	ence Game;																	

- Jay Heath scored a career-high 25 points and Boston College made a season-high 18 3-pointers.
- Steffon Mitchell added 12 points for Boston College; CJ Felder had 10 points, eight rebounds, three steals and blocked a career-best five shots.
- The Eagles made nine 3-pointers in the first half and finished 18 of 35 (51%). They made 12 3s in a five-point loss at Minnesota, and hit a program-record 19 from long range in last season's 84-71 loss at home against Syracuse.
- BC opened the second half on a 23-11 run, stretching their lead to 67-44 with 10 minutes remaining. Heath made consecutive 3-pointers and Demarr Langford Jr. added a 3 to cap the surge.
- · Heath made 5-of-9 from beyond the arc his third career game with at least five threes.
- The sophomore guard added seven rebounds, four assists, and two steals.
- CJ Felder also had a full stat line, tacking on 10 points, eight rebounds, two assists, three steals, and five blocked shots.
- He is the first player in six years to post such a line in an ACC game (Rakeem Christmas vs. Virginia Tech: 15 points/12 rebounds/two assists/four steals/five blocks)
- Steffon Mitchell added 12 points, tying his career-high with three 3-pointers. He added seven boards, two assists, two blocks, and a steal.
- DeMarr Langford had six points, three boards, three assists, and two steals.
- Kamari Williams saw close to 14 minutes off the bench, grabbing four rebounds including three on the offensive glass.
- For the game, BC shot 47.6% (30-63) and 51.4% (18-35) from the perimeter.
- The 18 3-pointers made vs. Miami marks the second-highest single game total in BC history and is the most 3's made in an ACC game this season.

# #O FREDERICK SCOTT GR. · F · 6-8 · 230 · MUNSTER, IND. / RIDER

# 2020 7.4 PPG | 3.4 RPG | 0.4 APG

CAREER HIGHS	CATEGORIES	2020-21 HIGHS
25 (3x) last at Manhattan (1/26/20)	Points	18 vs. Notre Dame
14 (2x) last at Manhattan (1/26/20)	Rebounds	7 at Florida State
5 (2x) last at Manhattan (1/7/18)	Assists	1 (2x) last vs. Notre Dame
2 (2x) last at Manhattan (2/5/19)	Blocks	1 vs. Rhode Island
3 (3x) last vs. Niagara	Steals	2 at Florida State
9 (2x) last vs. Vermont (11/24/19)	FGM	6 vs. Notre Dame
5 vs. Fairfield (1/5/18)	3FGM	2 vs. Notre Dame
11 vs. CS Northridge (12/23/18)	FTM:	4 vs. Notre Dame
14 at Quinnipiac (2/12/19)	FTA:	6 vs. Notre Dame
37 at Manhattan (1/26/20)	Minutes	22 vs. Notre Dame

## PRIOR TO BOSTON COLLEGE:

- · Three-time All-MAAC Third Team selection at Rider
- Was one of eight players 6-8 or taller to make at least 40 3-pointers at a 40% clip in 2019-20
- Rider was 16-4 in 2019-20 when he scored 10+ points
- Has 13 career double-doubles in points and rebounds
- Named the MAAC Sixth Man of the Year in 2017-18
- Has scored in double figures in 63 of his 96 games
- Finished his Rider career ranked 31st in all-time scoring

				Tota	al	3-Point	ers	Free th	rows		Rebo	unds	5							
Opponent	Date	GS	MIN	FG-FGA	PCT	3FG-3FGA	PCT	FT-FTA	PCT	OFF	DEF	тот	AVG	PF	Α	T/O	BLK	STL	PTS	AVG
vs Villanova	11/25/2020		15:60	3-5	.600	0-1	.000	0-1	.000	0	1	1	1.0	1	1	2	0	0	6	6.0
vs Rhode Island	11/26/2020		08:35	1-2	.500	1-1	1.000	1-2	.500	0	0	0	0.5	2	0	1	1	0	4	5.0
vs St. John's (NY)	11/30/2020		17:27	2-5	.400	1-3	.333	1-2	.500	0	5	5	2.0	2	0	2	0	1	6	5.3
Notre Dame	02/27/2021		21:38	6-9	.667	2-4	.500	4-6	.667	0	4	4	2.5	3	1	1	0	1	18	8.5
at Florida St.	03/03/2021	*	21:24	1-8	.125	1-3	.333	0-3	.000	3	4	7	3.4	3	0	4	0	2	3	7.4
Totals		1	85:04	13-29	.448	5-12	.417	6-14	.429	3	14	17	3.4	11	2	10	1	4	37	7.4

Games Played	Minutes/ game	Points/ game	FG Pct	3FG Pct	FT Pct	Rebounds/ game	Assists/ game	Turnovers/ game	Assist/Turnover ratio	Steals/ game	Blocks/ game	
5	17.0	7.4	44.8	41.7	42.9	3.4	0.4	2.0	0.2	0.8	0.2	l

				Field G	oals	3-Poi	nt	F-Thro	ws		Rebo	unds							Scor	ing
SEASON	TEAM	GP-GS	MIN/AVG	FG-FGA	FG%	3FG-FGA	3FG%	FT-FTA	FT%	OFF	DEF	TOT	AVG	PF-FO	AST	TO	BLK	STL	PTS	AVG
2015-16	DePaul	4-0	9/2.3	0-1	.000	0-0	.000	0-1	.000	0	2	2	0.5	2-0	0	1	0	0	0	0.0
2017-18	Rider	32-10	763/23.8	149-286	.521	32-84	.381	79-177	.446	66	143	209	6.5	73-0	25	57	9	19	409	12.8
2018-19	Rider	30-18	754/25.1	118-253	.466	28-75	.373	100-153	.654	44	127	171	5.7	59-0	42	49	10	24	364	12.1
2019-20	Rider	30-29	868/28.9	130-278	.468	40-100	.400	77-128	.602	44	113	157	5.2	79-3	43	61	8	21	377	12.6
2020-21	BC	3-0	42/14.0	6-12	.500	2-5	.400	2-5	.400	0	6	6	2.0	5-0	1	5	1	1	16	5.3
TOTAL F	OR BC	3-0	42/14.0	6-12	.500	2-5	.400	2-5	.400	0	6	6	2.0	5-0	1	5	1	1	16	5.3
ТОТ	AL	99-57	2437/24.6	403-830	.486	102-264	.386	258-464	.556	154	391	545	5.5	218-3	111	173	28	65	1166	11.8

# #1 CJ FELDER SO. • F • 6-7 • 230 • SUMTER, S.C. / SUMTER

# 2020 10.1 PPG | 6.2 RPG | 1.0 APG | 1.0 SPG | 2.1 BPG

9.4 PPG | 6.9 RPG | 1.1 APG LAST 3 | 10.7 PPG | 9.3 RPG | 1.3 APG LAST 5 10.8 PPG | 8.6 RPG | 1.4 APG ACC

CAREER HIGHS	CATEGORIES	2020-21 HIGHS
24 at Duke (1/6/21)	Points	24 at Duke
14 vs. Wake Forest (2/10/21)	Rebounds	14 vs. Wake Forest
3 vs. Syracuse (3/3/20)	Assists	2 (5x) last at Florida State
5 vs. Miami (1/12/21)	Blocks	5 vs. Miami
3 vs. Miami (1/12/21)	Steals	3 vs. Miami
10 at Duke (1/6/21)	FGM	10 at Duke
4 at Duke (1/6/21)	3FGM	4 at Duke
7 vs. G. Tech (1/11/20)	FTM:	5 vs. Wake Forest
8 (2x) last vs. Rhode Island (11/26/20)	FTA:	8 vs. Rhode Island
38 vs. Wake Forest (2/10/21)	Minutes	38 vs. Wake Forest

## AT BOSTON COLLEGE:

- · Earned his first collegiate start at Notre Dame
- Became the second-youngest player in close to 40 years to make his ACC debut (17 yrs/11 mth) on Nov. 6, 2019.
- On Nov. 20, 1982, UNC's Brad Daugherty made his ACC debut at 17 years and 1 month old.

	-			Tota	al	3-Point	ers	Free th	irows	ı	Rebo	ounds	;							
Opponent	Date	GS	MIN	FG-FGA	PCT	3FG-3FGA	PCT	FT-FTA	PCT	OFF	DEF	TOT	AVG	PF	Α	T/O	BLK	STL	PTS	AVG
vs Villanova	11/25/2020	*	28:03	3-4	.750	1-2	.500	0-0	.000	2	2	4	4.0	0	0	0	4	2	7	7.0
vs Rhode Island	11/26/2020	*	24:04	2-3	.667	1-2	.500	4-8	.500	1	3	4	4.0	4	0	2	0	1	9	8.0
vs St. John's (NY)	11/30/2020	*	28:37	7-9	.778	3-5	.600	1-4	.250	0	4	4	4.0	3	1	2	3	0	18	11.3
vs Florida	12/03/2020	*	23:38	3-7	.429	1-3	.333	4-6	.667	1	0	1	3.3	3	1	0	1	1	11	11.3
at Minnesota	12/08/2020	*	29:14	4-7	.571	1-4	.250	0-0	.000	2	9	11	4.8	5	2	3	1	1	9	10.8
Syracuse	12/12/2020	*	20:08	1-4	.250	0-0	.000	0-0	.000	0	1	1	4.2	3	2	4	1	1	2	9.3
Maine	12/22/2020	*	27:34	6-12	.500	1-5	.200	1-1	1.000	0	5	5	4.3	1	1	0	3	2	14	10.0
at NC State	12/30/2020	*	16:37	0-2	.000	0-1	.000	1-2	.500	0	4	4	4.3	5	0	3	0	0	1	8.9
Louisville	01/02/2021	*	28:52	0-4	.000	0-4	.000	3-4	.750	2	5	7	4.6	1	1	3	1	2	3	8.2
at Duke	01/06/2021	*	27:18	10-13	.769	4-6	.667	0-2	.000	3	1	4	4.5	4	0	2	3	0	24	9.8
Virginia	01/09/2021	*	32:43	3-7	.429	1-4	.250	2-4	.500	1	8	9	4.9	2	0	0	3	0	9	9.7
Miami (FL)	01/12/2021	*	35:24	3-8	.375	2-4	.500	2-2	1.000	1	7	8	5.2	2	2	0	5	3	10	9.8
at Notre Dame	01/16/2021	*	33:44	4-7	.571	1-4	.250	1-2	.500	1	8	9	5.5	1	2	0	3	0	10	9.8
NC State	02/06/2021	*	30:48	4-11	.364	1-7	.143	3-4	.750	3	3	6	5.5	1	1	0	3	1	12	9.9
Wake Forest	02/10/2021	*	38:01	5-11	.455	2-5	.400	5-5	1.000	2	12	14	6.1	2	1	0	2	1	17	10.4
at Syracuse	02/13/2021	*	33:49	4-14	.286	1-2	.500	0-0	.000	3	9	12	6.4	5	1	1	1	1	9	10.3
at Florida St.	03/03/2021		21:02	2-8	.250	0-3	.000	2-2	1.000	1	1	2	6.2	0	2	2	1	1	6	10.1
Totals		16	479:37	61-131	.466	20-61	.328	29-46	.630	23	82	105	6.2	42	17	22	35	17	171	10.1

	Games Played	Minutes/ game	Points/ game	FG Pct	3FG Pct	FT Pct	Rebounds/ game	Assists/ game	Turnovers/ game	Assist/Turnover ratio	Steals/ game	Blocks/ game
ĺ	17	28.2	10.1	46.6	32.8	63.0	6.2	1.0	1.3	0.8	1.0	2.1

				Field G	oals	3-Poi	nt	F-Thro	ows		Rebo	unds							Sco	ring
SEASON	TEAM	GP-GS	MIN/AVG	FG-FGA	FG%	3FG-FGA	3FG%	FT-FTA	FT%	OFF	DEF	TOT	AVG	PF-FO	AST	то	BLK	STL	PTS	AVG
2019-20	ВС	31-18	633/20.4	68-157	.433	5-31	.161	34-54	.630	37	84	121	3.9	71-2	20	39	14	16	175	5.6
2020-21	ВС	17-16	480/28.2	61-131	.466	20-61	.328	29-46	.630	23	82	105	6.2	42-3	17	22	35	17	171	10.1
TOTA	۱L	48-34	1113/23.2	129-288	.448	25-92	.272	63-100	.630	60	166	226	4.7	113-5	37	61	49	33	346	7.2

## **#4 MAKAI ASHTON-LANGFORD**

R-JR. • G • 6-3 • 185 • WORCESTER, MASS. / PROVIDENCE

PRIOR TO BOSTON COLLEGE:

• Saw action in 63 games (seven starts) at Providence · Scored in double-digits on seven occasions • Posted an assist/TO rate of 1.29:1 in his two seasons · Career-high 20 points (4-4 3FG) vs. Villanova · Consensus top 50 prep recruit out of Brewster Academy

 $\frac{2020}{2021}$  9.5 PPG | 3.3 RPG | 2.8 APG

9.9 PPG | 3.1 RPG | 2.4 APG LAST 3 13.0 PPG | 3.0 RPG | 3.7 APG LAST 5 10.6 PPG | 2.8 RPG | 2.6 APG ACC

CAREER HIGHS	CATEGORIES	2020-21 HIGHS
20 vs. Villanova (1/5/19)	Points	18 vs. Notre Dame
6 (3x) last vs. Villanova (11/25/20)	Rebounds	6 vs. Villanova
8 (2x) last at Georgetown (1/12/19)	Assists	6 (2x) last vs. Notre Dame
2 (2x) last vs. FDU (11/27/18)	Blocks	1 vs. Rhode Island
4 (2x) last vs. Maine (12/22/20)	Steals	4 vs. Maine
6 (4x) last at Florida State (3/2/31)	FGM	6 (3x) last at Florida State
4 (2x) last vs. Notre Dame (2/27/21)	3FGM	4 vs. Notre Dame
5 vs. Stony Brook (12/17/17)	FTM:	4 (4x) last at Syracuse
9 (2x) last vs. Stony Brook (12/17/17)	FTA:	7 (2x) last vs. Florida
36 (2x) last at Minnesota (12/8/20)	Minutes	36 at Minnesota

2020-21 HIGI	HS
18 vs. Notre Dan	ne
6 vs. Villano	va
6 (2x) last vs. Notre Dan	ne
1 vs. Rhode Islan	nd
4 vs. Maii	ne
6 (3x) last at Florida Sta	ite
4 vs. Notre Dan	ne
4 (4x) last at Syracu	se
7 (2x) last vs. Florid	da
36 at Minneso	ota

			Tota	al	3-Pointe	ers	Free tl	nrows	ı	Rebo	unds	5								
Opponent	Date	GS	MIN	FG-FGA	PCT	3FG-3FGA	PCT	FT-FTA	PCT	OFF	DEF	тот	AVG	PF	Α	T/O	BLK	STL	PTS	AVG
vs Villanova	11/25/2020	*	27:17	6-11	.545	2-5	.400	1-2	.500	1	5	6	6.0	3	3	1	0	1	15	15.0
vs Rhode Island	11/26/2020	*	19:48	2-5	.400	0-2	.000	0-0	.000	0	1	1	3.5	4	1	2	1	0	4	9.5
vs St. John's (NY)	11/30/2020	*	22:53	4-8	.500	1-4	.250	4-7	.571	0	2	2	3.0	5	4	0	0	1	13	10.7
vs Florida	12/03/2020	*	24:47	2-8	.250	0-3	.000	4-7	.571	2	3	5	3.5	3	2	4	0	3	8	10.0
at Minnesota	12/08/2020	*	36:05	3-11	.273	0-2	.000	0-0	.000	1	3	4	3.6	4	6	1	0	2	6	9.2
Syracuse	12/12/2020	*	25:23	1-9	.111	0-4	.000	3-4	.750	0	3	3	3.5	2	0	1	0	3	5	8.5
Maine	12/22/2020	*	22:26	4-7	.571	1-3	.333	0-1	.000	0	3	3	3.4	0	3	2	0	4	9	8.6
at NC State	12/30/2020	*	29:57	4-8	.500	0-3	.000	3-3	1.000	1	4	5	3.6	4	4	2	0	1	11	8.9
Louisville	01/02/2021	*	23:35	3-7	.429	1-4	.250	5-6	.833	0	2	2	3.4	5	1	1	0	2	12	9.2
Wake Forest	02/10/2021		27:11	1-5	.200	0-2	.000	0-2	.000	0	3	3	3.4	4	1	0	0	1	2	8.5
at Syracuse	02/13/2021		26:59	1-7	.143	1-4	.250	4-4	1.000	0	3	3	3.4	3	4	4	0	2	7	8.4
Notre Dame	02/27/2021		25:30	6-11	.545	4-6	.667	0-0	.000	0	2	2	3.3	4	6	0	0	2	16	9.0
at Florida St.	03/03/2021	*	23:48	6-10	.600	2-5	.400	0-2	.000	1	3	4	3.3	4	1	2	0	1	14	9.4
Totals		10	335:39	43-107	.402	12-47	.255	24-38	.632	6	37	43	3.3	45	36	20	1	23	122	9.4

Games Played	Minutes/ game	Points/ game	FG Pct	3FG Pct	FT Pct	Rebounds/ game	Assists/ game	Turnovers/ game	Assist/Turnover ratio	Steals/ game	Blocks/ game
13	25.8	9.4	40.2	25.5	63.2	3.3	2.8	1.5	1.8	1.8	0.1

				Field G	oals	3-Po	int	F-Thre	ows		Rebo	unds							Scor	ing
SEASON	TEAM	GP-GS	MIN/AVG	FG-FGA	FG%	3FG-FGA	3FG%	FT-FTA	FT%	OFF	DEF	TOT	AVG	PF-FO	AST	то	BLK	STL	PTS	AVG
2017-18	PROV	31-4	406/13.1	47-124	.379	3-25	.120	33-63	.524	4	48	52	1.7	44-1	52	43	5	20	130	4.2
2018-19	PROV	32-3	550/17.2	44-127	.346	16-52	.308	15-23	.652	1	47	48	1.5	58-1	73	54	8	20	119	3.7
2020-21	ВС	13-10	336/25.8	43-107	.402	12-47	.255	24-38	.632	6	37	43	3.3	45-2	36	20	1	23	122	9.4
TOTAL F	OR BC	13-10	336/25.8	43-107	.402	12-47	.255	24-38	.632	6	37	43	3.3	45-2	36	20	1	23	122	9.4
TOT	<b>AL</b>	76-17	1292/17.0	134-358	.374	31-124	.250	72-124	.581	11	132	143	1.9	147-4	161	117	14	63	371	4.9

# #5 JAY HEATH SO. • G • 6-3 • 200 • WASHINGTON, D.C. / WOODROW WILSON

AT BOSTON COLLEGE:

(Olivier Hanlan)

# 2020 15.4 PPG | 2.9 RPG | 1.8 APG

LAST 5 19.8 PPG | 1.8 RPG | 1.0 APG ACC

CAREER HIGHS	CATEGORIES	2020-21 HIGHS
28 at Florida State (3/3/21)	Points	28 at Florida State
9 vs. Duke (2/4/20)	Rebounds	7 vs. Miami
6 (2x) last at North Carolina (2/1/20)	Assists	4 (2x) last vs. Miami
1 (5x) last at Syracuse (2/13/21)	Blocks	1 (2x) last at Syracuse
3 (4x) last at Wake Forest (1/19/20)	Steals	2 (4x) last vs. Syracuse
9 (2x) last at Florida State (3/3/21)	FGM	9 (3x) last at Florida State
8 at Florida State (3/3/21)	3FGM	8 at Florida State
6 vs. Notre Dame (2/27/21)	FTM:	6 vs. Notre Dame
9 vs. Notre Dame (2/27/21)	FTA:	9 vs. Notre Dame
42 at Virginia Tech (2/8/20)	Minutes	38 (4x) last at Florida State

2020-21 HIGHS	
28 at Florida State	
7 vs. Miami	
4 (2x) last vs. Miami	
1 (2x) last at Syracuse	
2 (4x) last vs. Syracuse	
9 (3x) last at Florida State	
8 at Florida State	
Gua Notra Dama	

## Set new BC freshman record with 65 3-pointers • In 2019-20, ranked third among all ACC freshman in scoring (13.1)

• First freshman to lead BC in scoring since 2012-13

	-			Tota	al	3-Point	ers	Free th	irows	F	Rebo	und	5							
Opponent	Date	GS	MIN	FG-FGA	PCT	3FG-3FGA	PCT	FT-FTA	PCT	OFF	DEF	тот	AVG	PF	Α	T/O	BLK	STL	PTS	AVG
vs Villanova	11/25/2020	*	33:03	7-14	.500	2-8	.250	0-0	.000	1	3	4	4.0	2	2	0	1	0	16	16.0
vs St. John's (NY)	11/30/2020	*	30:27	5-12	.417	3-7	.429	0-0	.000	0	1	1	2.5	4	1	0	0	0	13	14.5
vs Florida	12/03/2020	*	34:00	1-5	.200	0-2	.000	3-4	.750	0	3	3	2.7	2	3	4	0	0	5	11.3
at Minnesota	12/08/2020	*	37:44	5-14	.357	4-10	.400	2-2	1.000	0	5	5	3.3	2	2	3	0	2	16	12.5
Syracuse	12/12/2020	*	26:25	2-12	.167	1-8	.125	0-0	.000	1	0	1	2.8	0	2	3	0	2	5	11.0
Maine	12/22/2020	*	24:00	7-15	.467	2-7	.286	0-0	.000	2	1	3	2.8	2	3	0	0	1	16	11.8
at NC State	12/30/2020	*	29:16	7-16	.438	3-6	.500	0-0	.000	0	1	1	2.6	3	0	2	0	1	17	12.6
Louisville	01/02/2021	*	31:27	5-10	.500	4-6	.667	6-7	.857	0	1	1	2.4	3	2	1	0	0	20	13.5
at Duke	01/06/2021	*	38:16	3-10	.300	0-2	.000	4-4	1.000	1	4	5	2.7	0	4	6	0	1	10	13.1
Virginia	01/09/2021	*	32:57	2-10	.200	1-3	.333	1-2	.500	2	4	6	3.0	1	3	1	0	0	6	12.4
Miami (FL)	01/12/2021	*	36:34	9-19	.474	5-9	.556	2-2	1.000	1	6	7	3.4	2	4	2	0	2	25	13.5
at Notre Dame	01/16/2021	*	30:06	6-12	.500	1-5	.200	1-1	1.000	0	4	4	3.4	2	0	3	0	1	14	13.6
NC State	02/06/2021	*	36:05	9-15	.600	2-6	.333	0-0	.000	1	1	2	3.3	1	0	3	0	0	20	14.1
Wake Forest	02/10/2021	*	35:22	8-22	.364	3-9	.333	1-1	1.000	1	4	5	3.4	2	1	2	0	2	20	14.5
at Syracuse	02/13/2021	*	34:38	6-13	.462	0-6	.000	0-0	.000	0	0	0	3.2	1	1	3	1	2	12	14.3
Notre Dame	02/27/2021	*	38:37	6-11	.545	1-2	.500	6-9	.667	0	1	1	3.1	2	2	1	0	0	19	14.6
at Florida St.	03/03/2021	*	36:44	9-16	.563	8-14	.571	2-4	.500	0	1	1	2.9	1	1	1	0	1	28	15.4
Totals		17	565:41	97-226	.429	40-110	.364	28-36	.778	10	40	50	2.9	30	31	35	2	15	262	15.4

Games Played	Minutes/ game	Points/ game	FG Pct	3FG Pct	FT Pct	Rebounds/ game	Assists/ game	Turnovers/ game	Assist/Turnover ratio	Steals/ game	Blocks/ game
17	33.3	15.4	42.9	36.4	77.8	2.9	1.8	2.1	0.9	0.9	0.1

				Field G	oals	3-Poi	nt	F-Thre	ows		Rebo	unds							Sco	ring
SEASON	TEAM	GP-GS	MIN/AVG	FG-FGA	FG%	3FG-FGA	3FG%	FT-FTA	FT%	OFF	DEF	TOT	AVG	PF-FO	AST	то	BLK	STL	PTS	AVG
2019-20	ВС	31-30	1033/33.3	149-354	.421	65-173	.376	43-78	.551	19	85	104	3.4	73-1	66	69	3	39	406	13.1
2020-21	ВС	17-17	566/33.3	97-226	.429	40-110	.364	28-36	.778	10	40	50	2.9	30-0	31	35	2	15	262	15.4
TOTA	<b>AL</b>	48-47	1598/33.3	246-580	.424	105-283	.371	71-114	.623	29	125	154	3.2	103-1	97	104	5	54	668	13.9

# **#13 LUKA KRALJEVIC**

SR. • F • 6-11 • 230 • DOMZALE, SLOVENIA / DON BOSCO PREP

# $\frac{2020}{2021}$ 1.0 PPG | 0.3 RPG | 0.3 APG

CAREER HIGHS	CATEGORIES	2020-21 HIGHS
7 (2x) last vs. Syracuse (2/28/18)	Points	3 vs. Rhode Island
5 at Syracuse (1/24/18)	Rebounds	1 vs. Rhode Island
3 vs. IUPUI (11/14/18)	Assists	1 vs. Rhode Island
2 (3x) last at Florida State (3/3/18)	Blocks	1 vs. Rhode Island
2 vs. Miami (2/10/18)	Steals	N/A
3 (2x) last vs. Notre Dame (2/26/20)	FGM	1 vs. Rhode Island
1 (5x) last vs. Rhode Island (11/26/20)	3FGM	1 vs. Rhode Island
4 vs. Syracuse (2/28/18)	FTM:	N/A
4 (2x) last vs. Syracuse (2/28/18)	FTA:	N/A
26 at Florida State (3/3/18)	Minutes	6 vs. N.C. State

## AT BOSTON COLLEGE:

• BC is 3-1 when he scores six or more points

				Tota	al	3-Point	ers	Free th	rows		Rebo	unds	;						
Opponent	Date	GS	MIN	FG-FGA	PCT	3FG-3FGA	PCT	FT-FTA	PCT	OFF	DEF	тот	AVG	PF	Α	T/O	BLK	STL	TS AV
vs Rhode Island	11/26/2020		04:39	1-2	.500	1-1	1.000	0-0	.000	0	1	1	1.0	2	1	0	1	0	3 3.
vs St. John's (NY)	11/30/2020		01:25	0-1	.000	0-1	.000	0-0	.000	0	0	0	0.5	1	0	0	0	0	0 1.
NC State	02/06/2021		06:25	0-1	.000	0-1	.000	0-0	.000	0	0	0	0.3	2	0	2	0	0	0 1.
Totals		0	12:29	1-4	.250	1-3	.333	0-0	.000	0	1	1	0.3	5	1	2	1	0	3 1.

Games Played	Minutes/ game	Points/ game	FG Pct	3FG Pct	FT Pct	Rebounds/ game	Assists/ game	Turnovers/ game	Assist/Turnover ratio	Steals/ game	Blocks/ game
3	4.2	1.0	25.0	33.3	0.0	0.3	0.3	0.7	0.5	0.0	0.3

				Field G	ioals	3-Poi	int	F-Thr	ows	I	Rebo	unds	5						Sco	ring
SEASON	TEAM	GP-GS	MIN/AVG	FG-FGA	FG%	3FG-FGA	3FG%	FT-FTA	FT%	OFF	DEF	TOT	AVG	PF-FO	AST	то	BLK	STL	PTS	AVG
2017-18	ВС	31-1	290/9.4	15-42	.357	3-13	.231	12-24	.500	11	35	46	1.5	63-1	16	24	14	7	45	1.5
2018-19	ВС	22-1	133/6.0	10-26	.385	0-2	.000	4-7	.571	12	15	27	1.2	32-1	8	14	4	4	24	1.1
2019-20	ВС	22-1	143/6.5	8-15	.533	1-2	.500	3-6	.500	5	14	19	0.9	31-2	6	18	3	1	20	0.9
2020-21	ВС	3-0	12/4.2	1-4	.250	1-3	.333	0-0	.000	0	1	1	0.3	5-0	1	2	1	0	3	1.0
TOTA	۸L	78-3	578/7.4	34-87	.391	5-20	.250	19-37	.514	28	65	93	1.2	131-4	31	58	22	12	92	1.2

# **#14 KAMARI WILLIA**

SO. • F • 6-7 • 180 • SANDY SPRING, MD. / ST. ANDREW'S EPISCOPAL

AT BOSTON COLLEGE:

2020 1.8 PPG | 0.8 RPG | 0.3 APG

2.7 PPG | 1.0 RPG | 0.4 APG LAST 3 3.7 PPG | 1.0 RPG | 0.7 APG ACC

## LAST 5 3.6 PPG | 1.0 RPG | 0.4 APG

· Appeared in 25 games, starting the final three · Keyed BC's 2nd half and OT run in a win at Virginia Tech Scored a season-best 14 points (6-10 FG) at Miami Also had 10 points of 3-of-4 shooting vs. Belmont Son of former Maryland All-American Walt Williams

CAREER HIGHS	CATEGORIES	2020-21 HIGHS
14 at Miami (2/12/20)	Points	5 (2x) vs. Notre Dame
4 vs. Miami (1/12/21)	Rebounds	4 vs. Miami
3 vs. Syracuse (3/3/20)	Assists	1 (2x) last vs. Miami
1 (4x) last vs. Notre Dame (2/26/20)	Blocks	1 vs. Rhode Island
3 vs. High Point (11/13/19)	Steals	1 (2x) last vs. Notre Dame
6 at Miami (2/12/20)	FGM	2 vs. Wake Forest
2 (5x) last vs. Notre Dame ACC (3/11/20)	3FGM	1 (5x) last at Florida State
2 (3x) last vs. Notre Dame (2/21/21)	FTM:	2 vs. Notre Dame
2 (4x) last vs. Notre Dame (2/21/21)	FTA:	2 vs. Notre Dame
28 at Florida State (3/7/20)	Minutes	25 (2x) last vs. Wake Forest

2020-21 HIGHS
5 (2x) vs. Notre Dame
4 vs. Miami
1 (2x) last vs. Miami
1 vs. Rhode Island
1 (2x) last vs. Notre Dame
2 vs. Wake Forest
1 (5x) last at Florida State
2 vs. Notre Dame
2 vs. Notre Dame
25 (2x) last vs. Wake Forest

				Tot	al	3-Point	ers	Free t	hrows		Rebo	unds	5							
Opponent	Date	GS	MIN	FG-FGA	PCT	3FG-3FGA	PCT	FT-FTA	PCT	OFF	DEF	тот	AVG	PF	Α	T/O	BLK	STL	PTS	AVG
vs Villanova	11/25/2020		05:08	0-0	.000	0-0	.000	0-0	.000	0	1	1	1.0	0	0	0	0	0	0	0.0
vs Rhode Island	11/26/2020		08:25	0-3	.000	0-3	.000	0-0	.000	1	0	1	1.0	0	0	0	1	0	0	0.0
vs Florida	12/03/2020		01:22	0-1	.000	0-1	.000	0-0	.000	0	0	0	0.7	0	0	0	0	0	0	0.0
Syracuse	12/12/2020		05:22	0-0	.000	0-0	.000	0-0	.000	0	0	0	0.5	0	0	0	0	0	0	0.0
Maine	12/22/2020		02:39	0-0	.000	0-0	.000	0-0	.000	0	0	0	0.4	0	0	1	0	0	0	0.0
Virginia	01/09/2021		08:11	1-1	1.000	1-1	1.000	0-0	.000	0	0	0	0.3	0	1	0	0	0	3	0.5
Miami (FL)	01/12/2021		13:27	0-2	.000	0-2	.000	0-0	.000	3	1	4	0.9	2	1	1	0	0	0	0.4
at Notre Dame	01/16/2021		04:16	1-2	.500	1-2	.500	0-0	.000	0	0	0	0.8	0	0	1	0	0	3	0.8
NC State	02/06/2021	*	25:02	1-5	.200	0-3	.000	0-0	.000	0	1	1	0.8	0	0	1	0	0	2	0.9
Wake Forest	02/10/2021	*	25:17	2-6	.333	1-3	.333	0-0	.000	1	0	1	0.8	0	0	0	0	1	5	1.3
at Syracuse	02/13/2021	*	12:18	1-3	.333	1-3	.333	0-0	.000	0	0	0	0.7	1	0	1	0	0	3	1.5
Notre Dame	02/27/2021		21:58	1-3	.333	1-2	.500	2-2	1.000	0	1	1	0.8	0	0	0	0	1	5	1.8
at Florida St.	03/03/2021		17:30	1-4	.250	1-3	.333	0-0	.000	0	2	2	0.8	2	2	2	0	1	3	1.8
Totals		3	150:55	8-30	.267	6-23	.261	2-2	1.000	5	6	11	0.8	5	4	7	1	3	24	1.8

Games Played	Minutes/ game	Points/ game	FG Pct	3FG Pct	FT Pct	Rebounds/ game	Assists/ game	Turnovers/ game	Assist/Turnover ratio	Steals/ game	Blocks/ game
13	11.6	1.8	26.7	26.1	100.0	0.8	0.3	0.5	0.6	0.2	0.1

				Field G	ioals	3-Poi	nt	F-Th	ows	ı	Rebo	und	5						Sco	ring
SEASON	TEAM	GP-GS	MIN/AVG	FG-FGA	FG%	3FG-FGA	3FG%	FT-FTA	FT%	OFF	DEF	тот	AVG	PF-FO	AST	то	BLK	STL	PTS	AVG
2019-20	ВС	25-3	277/11.1	23-69	.333	11-46	.239	5-7	.714	14	7	21	0.8	16-1	7	8	4	6	62	2.5
2020-21	ВС	13-3	151/11.6	8-30	.267	6-23	.261	2-2	1.000	5	6	11	0.8	5-0	4	7	1	3	24	1.8
TOTA	AL.	38-6	428/11.3	31-99	.313	17-69	.246	7-9	.778	19	13	32	0.8	21-1	11	15	5	9	86	2.3

# **#15 DEMARR LANGFORD JR.**

FR. • G • 6-5 • 195 • WORCESTER, MASS. / BREWSTER ACADEMY

2020 6.7 PPG | 4.1 RPG | 1.5 APG

ACC 7.7 PPG | 4.4 RPG | 1.8 APG LAST 3 10.0 PPG | 4.3 RPG | 1.3 APG LAST 5 8.4 PPG | 4.4 RPG | 2.0 APG

CAREER HIGHS	CATEGORIES	2020-21 HIGHS
17 vs. Notre Dame (2/21/21)	Points	17 vs. Notre Dame
8 at Duke (1/6/21)	Rebounds	8 at Duke
3 (3x) last at Notre Dame (1/16/21)	Assists	3 (3x) last at Notre Dame
N/A	Blocks	N/A
2 (5x) last at Florida State (3/3/21)	Steals	2 (5x) last at Florida State
5 (3x) last vs. Notre Dame (2/21/21)	FGM	5 (3x) last vs. Notre Dame
1 (4x) last vs. Miami (1/12/21)	3FGM	1 (4x) last vs. Miami
7 vs. Notre Dame (2/21/21)	FTM:	7 vs. Notre Dame
9 vs. Notre Dame (2/21/21)	FTA:	9 vs. Notre Dame
36 (2x) last vs. Notre Dame (2/21/21)	Minutes	36 (2x) last vs. Notre Dame

				Tot	al	3-Point	ers	Free t	nrows		Rebo	und	5							
Opponent	Date	GS	MIN	FG-FGA	PCT	3FG-3FGA	PCT	FT-FTA	PCT	OFF	DEF	тот	AVG	PF	Α	T/O	BLK	STL	PTS	AVG
vs Villanova	11/25/2020		08:43	0-0	.000	0-0	.000	0-0	.000	0	1	1	1.0	2	2	2	0	1	0	0.0
vs Rhode Island	11/26/2020	*	35:45	2-6	.333	0-0	.000	3-4	.750	1	4	5	3.0	3	2	3	0	0	7	3.5
vs St. John's (NY)	11/30/2020		18:50	1-1	1.000	0-0	.000	2-2	1.000	1	2	3	3.0	2	0	2	0	0	4	3.7
vs Florida	12/03/2020		19:35	2-4	.500	0-1	.000	2-2	1.000	0	2	2	2.8	1	2	1	0	0	6	4.3
at Minnesota	12/08/2020		15:42	1-4	.250	0-0	.000	1-1	1.000	2	2	4	3.0	1	0	1	0	0	3	4.0
Syracuse	12/12/2020		20:09	2-3	.667	0-0	.000	2-3	.667	2	2	4	3.2	1	1	1	0	1	6	4.3
Maine	12/22/2020		18:34	2-4	.500	1-3	.333	3-3	1.000	1	5	6	3.6	1	0	2	0	2	8	4.9
at NC State	12/30/2020		17:25	1-5	.200	0-1	.000	0-0	.000	2	0	2	3.4	1	1	1	0	1	2	4.5
Louisville	01/02/2021		20:40	0-4	.000	0-2	.000	1-2	.500	2	2	4	3.4	4	1	1	0	3	1	4.1
at Duke	01/06/2021	*	34:12	5-7	.714	1-1	1.000	1-2	.500	3	5	8	3.9	3	3	3	0	2	12	4.9
Virginia	01/09/2021	*	34:05	5-7	.714	1-2	.500	3-5	.600	2	2	4	3.9	0	2	2	0	1	14	5.7
Miami (FL)	01/12/2021	*	31:10	2-7	.286	1-4	.250	1-2	.500	0	3	3	3.8	0	3	1	0	2	6	5.8
at Notre Dame	01/16/2021	*	33:17	2-8	.250	0-2	.000	2-2	1.000	2	4	6	4.0	0	3	1	0	2	6	5.8
at Syracuse	02/13/2021		19:34	3-6	.500	0-0	.000	4-5	.800	1	3	4	4.0	1	0	3	0	1	10	6.1
Notre Dame	02/27/2021	*	35:35	5-12	.417	0-0	.000	9-11	.818	2	4	6	4.1	2	2	2	0	1	19	6.9
at Florida St.	03/03/2021	*	31:48	1-6	.167	0-1	.000	1-2	.500	1	2	3	4.1	0	2	6	0	2	3	6.7
Totals		7	395:05	34-84	.405	4-17	.235	35-46	.761	22	43	65	4.1	22	24	32	0	19	107	6.7

## **Player Averages**

Games Played	Minutes/ game	Points/ game	FG Pct	3FG Pct	FT Pct	Rebounds/ game	Assists/ game	Turnovers/ game	Assist/Turnover ratio	Steals/ game	Blocks/ game
16	24.7	6.7	40.5	23.5	76.1	4.1	1.5	2.0	0.8	1.2	0.0

## PRIOR TO BOSTON COLLEGE:

- · Consensus top 100 rated recruit
- Ranked 97th on ESPN 100 list (3rd in NH)
- Rivals ranked him 94th and 20th nationally at his position
- 247Sports had him 90th and 24th among all his position
- Spent his final season of prep at Brewster Academy, helping head coach Jason Smith to a 32-1 overall record
- Brewster captured the NEPSAC Class AAA and its second straight National Prep School Championship
- One of 11 players from his Brewster squad to earn a Division I scholarship
- Was nominated for the McDonalds All-American game
- Played AAU with the Mass Rivals Program along with Eagle classmate Justin Vander Baan
- Is the younger brother of BC guard Makai Ashton-Langford

				Field G	ioals	3-Poi	nt	F-Thr	ows		Rebo	unds	3						Sco	ring
SEASON	TEAM	GP-GS	MIN/AVG	FG-FGA	FG%	3FG-FGA	3FG%	FT-FTA	FT%	OFF	DEF	тот	AVG	PF-FO	AST	то	BLK	STL	PTS	AVG
2020-21	ВС	16-7	395/24.7	34-84	.405	4-17	.235	35-46	.761	22	43	65	4.1	22-0	24	32	0	19	107	6.7
TOTA	<b>AL</b>	16-7	395/24.7	34-84	.405	4-17	.235	35-46	.761	22	43	65	4.1	22-0	24	32	0	19	107	6.7

# **#23 ANDREW KENNY**

SO. • F • 6-6 • 205 • SEATTLE, WASH./CHOATE ROSEMARY HALL

# $\frac{2020}{2021}$ 1.4 PPG | 1.3 RPG | 0.4 APG

## ACC 1.6 PPG | 1.1 RPG | 0.4 APG

CAREER HIGHS	CATEGORIES	2020-21 HIGHS
6 vs. N.C. State (2/6/21)	Points	6 vs. N.C. State
4 (2x) last vs. N.C. State (2/6/21)	Rebounds	4 vs. N.C. State
1 (3x) last at Syracuse (2/13/21)	Assists	1 (3x) last at Syracuse
1 (2x) vs. Maine (12/22/20)	Blocks	1 vs. Maine
N/A	Steals	N/A
2 (2x) last vs. N.C. State (2/6/21)	FGM	2 (2x) last vs. N.C. State
2 vs. N.C. State (2/6/21)	3FGM	2 vs. N.C. State
1 at Florida State (3/7/20)	FTM:	N/A
2 at Florida State (3/7/20)	FTA:	N/A
27 at Wake Forest (1/19/20)	Minutes	18 vs. N.C. State

				Tota	al	3-Pointe	ers	Free th	rows		Rebo	und	5							
Opponent	Date	GS	MIN	FG-FGA	PCT	3FG-3FGA	PCT	FT-FTA	PCT	OFF	DEF	TOT	AVG	PF	A T	O E	BLK S	TL	PTS	AVG
Syracuse	12/12/2020		05:47	2-3	.667	1-2	.500	0-0	.000	0	1	1	1.0	0	1	1	0	0	5	5.0
Maine	12/22/2020		04:08	0-2	.000	0-1	.000	0-0	.000	0	2	2	1.5	1	0	0	1	0	0	2.5
Miami (FL)	01/12/2021		01:00	0-0	.000	0-0	.000	0-0	.000	0	0	0	1.0	0	0	0	0	0	0	1.7
NC State	02/06/2021		18:07	2-3	.667	2-3	.667	0-0	.000	0	4	4	1.8	1	1	2	0	0	6	2.8
Wake Forest	02/10/2021		05:34	0-0	.000	0-0	.000	0-0	.000	0	2	2	1.8	0	0	0	0	0	0	2.2
at Syracuse	02/13/2021		00:43	0-0	.000	0-0	.000	0-0	.000	0	0	0	1.5	0	1	0	0	0	0	1.8
Notre Dame	02/27/2021		01:55	0-0	.000	0-0	.000	0-0	.000	0	0	0	1.3	0	0	0	0	0	0	1.6
at Florida St.	03/03/2021		04:18	0-2	.000	0-2	.000	0-0	.000	0	1	1	1.3	0	0	0	0	0	0	1.4
Totals		0	41:32	4-10	.400	3-8	.375	0-0	.000	0	10	10	1.3	2	3	3	1	0	11	1.4

## **Player Averages**

,											
Games Played	Minutes/ game	Points/ game	FG Pct	3FG Pct	FT Pct	Rebounds/ game	Assists/ game	Turnovers/ game	Assist/Turnover ratio	Steals/ game	Blocks/ game
8	5.2	1.4	40.0	37.5	0.0	1.3	0.4	0.4	1.0	0.0	0.1

## AT BOSTON COLLEGE:

- · Saw action in six games in his first season
- Scored four points at Florida State (3FG, FT)
- Saw 27 minutes of action at Wake Forest
- · Finished with three points, four boards, and a block
- · Connected from 3-point land at home against Syracuse

				Field G	Goals	3-Poi	nt	F-Thr	ows	Re	bour	ds						Sco	ring
SEASON	I TEAM	GP-GS	MIN/AVG	FG-FGA	FG%	3FG-FGA	3FG%	FT-FTA	FT%	OFF DE	F TC	T AVG	PF-FO	AST	то	BLK	STL	PTS	AVG
2019-20	ВС	6-0	44/7.3	3-13	.231	3-10	.300	1-2	.500	0	4	4 0.7	4-0	0	2	1	0	10	1.7
2020-21	ВС	8-0	42/5.2	4-10	.400	3-8	.375	0-0	.000	0 1	0 1	0 1.3	2-0	3	3	1	0	11	1.4
тот	AL	14-0	86/6.1	7-23	.304	6-18	.333	1-2	.500	0 1	4 1	4 1.0	6-0	3	5	2	0	21	1.5

## **#32 JUSTIN VANDER BA**

FR. • C • 7-0 • 230 • NORTHBRIDGE, MASS. / WHITINSVILLE CHRISTIAN

0.5 PPG | 0.9 RPG | 0.0 APG

1.0 PPG | 1.5 RPG | 0.0 APG LAST 3 1.3 PPG | 1.7 RPG | 0.0 APG ACC

## LAST 5 1.0 PPG | 1.5 RPG | 0.0 APG

PRIOR TO BOSTON COLLEGE: · Consensus three-star recruit

Division 3 championship

DeMarr Langford

CAREER HIGHS	CATEGORIES	2020-21 HIGHS
4 at Florida State (3/3/21)	Points	4 at Florida State
5 at Florida State (3/3/21)	Rebounds	5 at Florida State
N/A	Assists	N/A
2 vs. Virginia (1/9/21)	Blocks	2 vs. Virginia
1 at Florida State (3/3/21)	Steals	1 at Florida State
1 at Florida State (3/3/21)	FGM	1 at Florida State
N/A	3FGM	N/A
2 at Florida State (3/3/21)	FTM:	2 at Florida State
2 at Florida State (3/3/21)	FTA:	2 at Florida State
14 at Florida State (3/3/21)	Minutes	14 at Florida State

2020-21 HIGHS
4 at Florida State
5 at Florida State
N/A
2 vs. Virginia
1 at Florida State
1 at Florida State
N/A
2 at Florida State
2 at Florida State

•	The New Eng		iting Repor	t ranked hi	m 15th
	among all recr	uits			
•	Played AAU	with Mass	Rivals alo	ngside cla	ssmate

• True seven-footer averaged 14.8 points, 12.0 rebounds, and 4.0 blocked shots per game for Whitinsville Christian · Helped lead the Crusaders to a 17-5 overall record, advancing to the quarterfinals of the Central Mass

				Total		3-Pointers		Free throws			Rebo	und	5							
Opponent	Date	GS	MIN	FG-FGA	PCT	3FG-3FGA	PCT	FT-FTA	PCT	OFF	DEF	тот	AVG	PF	Α	T/O	BLK	STLF	TS	AVG
vs Villanova	11/25/2020		00:01	0-0	.000	0-0	.000	0-0	.000	0	0	0	0.0	0	0	0	0	0	0	0.0
vs Florida	12/03/2020		01:22	0-0	.000	0-0	.000	0-0	.000	0	0	0	0.0	0	0	0	0	0	0	0.0
at Minnesota	12/08/2020		03:28	0-0	.000	0-0	.000	0-0	.000	0	0	0	0.0	0	0	0	0	0	0	0.0
Syracuse	12/12/2020		02:39	0-0	.000	0-0	.000	0-0	.000	0	1	1	0.3	1	0	0	0	0	0	0.0
Maine	12/22/2020		02:39	0-1	.000	0-1	.000	0-0	.000	1	0	1	0.4	0	0	0	0	0	0	0.0
Virginia	01/09/2021		07:11	0-1	.000	0-1	.000	0-0	.000	0	0	0	0.3	1	0	1	2	0	0	0.0
Miami (FL)	01/12/2021		01:46	0-0	.000	0-0	.000	0-0	.000	0	0	0	0.3	0	0	0	0	0	0	0.0
at Florida St.	03/03/2021		14:26	1-1	1.000	0-0	.000	2-2	1.000	2	3	5	0.9	1	0	1	0	1	4	0.5
Totals		0	33:32	1-3	.333	0-2	.000	2-2	1.000	3	4	7	0.9	3	0	2	2	1	4	0.5

	Games Played	Minutes/ game	Points/ game	FG Pct	3FG Pct	FT Pct	Rebounds/ game	Assists/ game	Turnovers/ game	Assist/Turnover ratio	Steals/ game	Blocks/ game
Г	8	4.2	0.5	33.3	0.0	100.0	0.9	0.0	0.3	0.0	0.1	0.3

	EASON TEAM GP-GS MIN/AV			Field G	oals	3-Poi	int	F-Thr	ows	Re	bounds				Scoring		
SEASON '	TEAM	GP-GS	MIN/AVG	FG-FGA	FG%	3FG-FGA	3FG%	FT-FTA	FT%	OFF D	EF TOT A	/G PF	F-FO	AST TO	BLK	STL	PTS AVG
2020-21	ВС	8-0	34/4.2	1-3	.333	0-2	.000	2-2	1.000	3	4 7 0	.9	3-0	0 2	2	1	4 0.5
TOTA	\L	8-0	34/4.2	1-3	.333	0-2	.000	2-2	1.000	3	4 7 0	9	3-0	0 2	2	1	4 0.5

## **#33 JAMES KARNIK**

SR. • F/C • 6-9 • 230 • SURREY, BRITISH COLUMBIA/LEHIGH

PRIOR TO BOSTON COLLEGE:

# 2020 6.0 PPG | 5.4 RPG | 0.7 APG

5.3 PPG | 5.0 RPG | 0.7 APG LAST 3 2.7 PPG | 5.0 RPG | 1.0 APG ACC

## LAST 5 3.8 PPG | 5.2 RPG | 0.6 APG

· Traditional transfer from Lehigh who will have one playing season remaining when eligible to play Has appeared in 83 games, earning 78 starts at Lehigh Logged 38 games with double digits in scoring • Has posted 12 career double-doubles

Connected on close to 55% of his career FG attempts

CAREER HIGHS 21 (2x) last at Bucknell (2/11/19) 13 (2x) last at St. Francis (Pa.) (12/4/19) 3 (4x) last at Colgate (3/5/20) 3 (5x) last at Loyola (Md.) (2/29/20) 3 (4x) last vs. Bucknell (2/23/20) 9 (6x) last vs. Loyola (Md.) (1/5/20)	CATEGORIES Points Rebounds Assists Blocks Steals FGM	2020-21 HIGHS 20 vs. Syracuse 9 vs. Virginia 2 (2x) last at Florida State 2 vs. Louisville 2 (2x) last at N.C. State 8 vs. Syracuse
9 (6x) last vs. Loyola (Md.) (1/5/20) 1 (4x) last vs. Virginia (1/9/21) 9 vs. Boston Univ. (3/1/18) 11 vs. Boston Univ. (3/1/18) 36 vs. Boston Univ. (2/26/20)	FGM 3FGM FTM: FTA: Minutes	8 vs. Syracuse 1 (4x) last vs. Virginia 4 vs. Syracuse 7 vs. Syracuse 31 vs. Virginia

2020-21 HIGHS
20 vs. Syracuse
9 vs. Virginia
2 (2x) last at Florida State
2 vs. Louisville
2 (2x) last at N.C. State
8 vs. Syracuse
1 (4x) last vs. Virginia
4 vs. Syracuse
7 vs. Syracuse
21 vo Virginio

				Tota	al	3-Pointe	ers	Free throws		F	Rebo	unds	5							
Opponent	Date	GS	MIN	FG-FGA	PCT	3FG-3FGA	PCT	FT-FTA	PCT	OFF	DEF	тот	AVG	PF	Α	T/O	BLK	STL	PTS	AVG
vs Florida	12/03/2020		17:55	3-6	.500	1-3	.333	0-0	.000	2	4	6	6.0	2	0	2	1	2	7	7.0
at Minnesota	12/08/2020		23:40	3-5	.600	1-2	.500	0-1	.000	2	5	7	6.5	4	1	1	1	0	7	7.0
Syracuse	12/12/2020		28:09	8-13	.615	0-0	.000	4-7	.571	7	1	8	7.0	2	0	3	0	0	20	11.3
Maine	12/22/2020		19:43	5-9	.556	0-1	.000	0-0	.000	4	3	7	7.0	1	1	1	1	1	10	11.0
at NC State	12/30/2020		23:15	2-4	.500	1-2	.500	2-2	1.000	0	1	1	5.8	3	0	1	1	2	7	10.2
Louisville	01/02/2021		15:15	0-4	.000	0-2	.000	0-0	.000	0	3	3	5.3	0	1	1	2	0	0	8.5
at Duke	01/06/2021		18:15	1-2	.500	0-0	.000	0-0	.000	2	6	8	5.7	2	2	1	1	0	2	7.6
Virginia	01/09/2021	*	31:12	2-12	.167	1-4	.250	2-3	.667	4	5	9	6.1	3	0	1	1	1	7	7.5
Miami (FL)	01/12/2021		07:47	2-4	.500	0-0	.000	0-0	.000	2	0	2	5.7	4	0	2	0	0	4	7.1
at Notre Dame	01/16/2021		06:59	1-4	.250	0-0	.000	0-0	.000	0	2	2	5.3	0	0	0	0	0	2	6.6
Notre Dame	02/27/2021		17:29	2-3	.667	0-0	.000	1-1	1.000	3	4	7	5.5	3	1	0	0	0	5	6.5
at Florida St.	03/03/2021	*	21:26	0-3	.000	0-0	.000	1-2	.500	2	4	6	5.5	1	2	1	0	0	1	6.0
Totals		2	231:05	29-69	.420	4-14	.286	10-16	.625	28	38	66	5.5	25	8	14	8	6	72	6.0

## **Player Averages**

Games Played	Minutes/ game	Points/ game	FG Pct	3FG Pct	FT Pct	Rebounds/ game	Assists/ game	Turnovers/ game	Assist/Turnover ratio	Steals/ game	Blocks/ game
12	19.3	6.0	42.0	28.6	62.5	5.5	0.7	1.2	0.6	0.5	0.7

				Field G	oals	3-Poi	int	F-Thro	ws		Rebo	unds							Sco	ring
SEASON	TEAM	GP-GS	MIN/AVG	FG-FGA	FG%	3FG-FGA	3FG%	FT-FTA	FT%	OFF	DEF	тот	AVG	PF-FO	AST	то	BLK	STL	PTS	AVG
2017-18	Lehigh	30-29	695/23.2	85-183	.464	0-0	.000	43-68	.632	71	125	196	6.5	102-5	15	42	9	14	213	7.1
2018-19	Lehigh	31-31	696/22.5	113-191	.592	0-0	.000	61-92	.663	50	138	188	6.1	94-2	12	46	16	6	287	9.3
2019-20	Lehigh	22-18	637/28.9	119-208	.572	0-9	.000	30-52	.577	57	102	159	7.2	68-5	21	45	21	22	268	12.2
2020-21	ВС	12-2	231/19.3	29-69	.420	4-14	.286	10-16	.625	28	38	66	5.5	25-0	8	14	8	6	72	6.0
TOTAL	FOR BC	12-2	231/19.3	29-69	.420	4-14	.286	10-16	.625	28	38	66	5.5	25-0	8	14	8	6	72	6.0
TO	ΓAL	95-80	2259/23.8	346-651	.531	4-23	.174	144-228	.632	206	403	609	6.4	289-12	56	147	54	48	840	8.8

## **#41 STEFFON MITCHELL**

SR. • F • 6-8 • 220 • SHAKOPEE, MINN. / SUNRISE CHRISTIAN ACADEMY

2020 9.1 PPG | 7.3 RPG | 1.5 APG | 1.4 SPG | 1.0 BPG

ACC 10.4 PPG | 7.8 RPG | 1.7 APG | 1.1 SPG | 1.0 BPG LAST 3 9.7 PPG | 7.7 RPG | 2.7 APG | 2.0 SPG | 0.3 BPG LAST 5 11.8 PPG | 8.6 RPG | 2.2 APG | 1.4 SPG | 1.0 BPG

CAREER HIGHS	CATEGORIES	2020-21 HIGHS
21 (2x) last at Virginia Tech (2/8/20)	Points	16 at Notre Dame
15 (2x) last at Virginia Tech (2/8/20)	Rebounds	13 at Notre Dame
10 vs. Syracuse (3/3/20)	Assists	4 at Syracuse
5 vs. Pittsburgh (2/12/19)	Blocks	4 (2x) last at Notre Dame
6 vs. CCSU (12/15/19)	Steals	4 vs. Florida
7 vs. S.C. State (11/12/17)	FGM	6 vs. Rhode Island
3 (3x) last vs. Miami (1/12/21)	3FGM	3 vs. Miami
10 (2x) last vs. Notre Dame ACC (3/11/20)	FTM:	4 (3x) last at Syracuse
14 vs. Providence (12/4/18)	FTA:	5 (2x) Last at Notre Dame
45 vs. Providence (12/4/18)	Minutes	39 (2x) last at Syracuse

				Total		3-Point	ers	Free throws			Reb	ound	5							
Opponent	Date	GS	MIN	FG-FGA	PCT	3FG-3FGA	PCT	FT-FTA	PCT	OFF	DEF	TOT	AVG	PF	Α	T/O	BLK	STL	PTS	AVG
vs Villanova	11/25/2020	*	35:57	0-2	.000	0-1	.000	3-4	.750	2	10	12	12.0	1	0	0	4	2	3	3.0
vs Rhode Island	11/26/2020	*	37:25	6-10	.600	2-4	.500	1-5	.200	2	6	8	10.0	1	1	0	0	1	15	9.0
vs St. John's (NY)	11/30/2020	*	30:20	2-4	.500	1-2	.500	0-1	.000	1	7	8	9.3	1	3	4	1	3	5	7.7
vs Florida	12/03/2020	*	33:26	2-5	.400	1-4	.250	3-6	.500	1	3	4	8.0	2	2	1	0	4	8	7.8
at Minnesota	12/08/2020	*	20:59	2-6	.333	0-2	.000	1-1	1.000	0	2	2	6.8	5	1	2	1	0	5	7.2
Syracuse	12/12/2020	*	20:10	0-2	.000	0-1	.000	0-0	.000	0	5	5	6.5	2	0	2	0	0	0	6.0
Maine	12/22/2020	*	25:32	2-3	.667	1-1	1.000	1-1	1.000	3	1	4	6.1	1	0	1	0	1	6	6.0
at NC State	12/30/2020	*	32:30	5-8	.625	0-3	.000	2-3	.667	7	5	12	6.9	4	3	3	0	0	12	6.8
Louisville	01/02/2021	*	33:33	3-7	.429	0-3	.000	3-5	.600	1	5	6	6.8	3	0	1	0	2	9	7.0
at Duke	01/06/2021	*	34:27	5-9	.556	0-2	.000	2-3	.667	2	3	5	6.6	1	1	3	3	1	12	7.5
Miami (FL)	01/12/2021	*	35:03	4-7	.571	3-4	.750	1-3	.333	2	5	7	6.6	3	2	1	2	1	12	7.9
at Notre Dame	01/16/2021	*	39:17	5-7	.714	2-3	.667	4-5	.800	2	11	13	7.2	1	2	1	4	0	16	8.6
NC State	02/06/2021	*	34:52	4-10	.400	2-6	.333	4-4	1.000	0	7	7	7.2	1	1	1	0	1	14	9.0
Wake Forest	02/10/2021	*	38:28	2-11	.182	1-8	.125	3-4	.750	2	3	5	7.0	2	3	0	0	2	8	8.9
at Syracuse	02/13/2021	*	39:15	3-7	.429	2-4	.500	4-4	1.000	5	5	10	7.2	4	4	1	1	2	12	9.1
Notre Dame	02/27/2021	*	33:16	4-8	.500	0-3	.000	1-3	.333	2	6	8	7.3	3	1	0	0	2	9	9.1
Totals		16	524:29	49-106	.462	15-51	.294	33-52	.635	32	84	116	7.3	35	24	21	16	22	146	9.1

### **Player Averages**

Games Played	Minutes/ game	Points/ game	FG Pct	3FG Pct	FT Pct	Rebounds/ game	Assists/ game	Turnovers/ game	Assist/Turnover ratio	Steals/ game	Blocks/ game
16	32.8	9.1	46.2	29.4	63.5	7.3	1.5	1.3	1.1	1.4	1.0

## AT BOSTON COLLEGE:

- Earned spots on the All-ACC and ACC All-Defensive Team in 2019-20
- Became the first BC player to be named to the league's All-Defensive team
- The only player nationally to average 7.8 points, 8.7 rebounds, 3.1 assists, 2.2 steals, 1.0 blocks in 2019-20
- Ranked 19th nationally in steals the tallest player (6-8) among the top 30 nationally
- Eight double-doubles including one in rebounds/assists
   in 2019-20; 14 career double-doubles
- Set new career highs in scoring (21 points at Virginia Tech), rebounding (15 boards at Virginia Tech), assists (10 vs. Syracuse), and steals (6 vs. CCSU) in 2019-20
- Became the 10th player in program history to lead BC in rebounding in each of his first three seasons

				Field G	oals	3-Poi	int	F-Thro	ws		Rebo	unds							Sco	ring
SEASON	TEAM	GP-GS	MIN/AVG	FG-FGA	FG%	3FG-FGA	3FG%	FT-FTA	FT%	OFF	DEF	TOT	AVG	PF-FO	AST	то	BLK	STL	PTS	AVG
2017-18	ВС	34-27	1128/33.2	73-175	.417	22-80	.275	49-94	.521	100	181	281	8.3	63-1	72	37	35	38	217	6.4
2018-19	ВС	27-24	784/29.0	31-73	.425	1-18	.056	61-108	.565	75	138	213	7.9	63-1	63	21	32	31	124	4.6
2019-20	ВС	31-31	1009/32.5	79-177	.446	17-57	.298	67-117	.573	97	172	269	8.7	62-0	96	50	30	68	242	7.8
2020-21	ВС	16-16	524/32.8	49-106	.462	15-51	.294	33-52	.635	32	84	116	7.3	35-1	24	21	16	22	146	9.1
ТОТ	AL	108-98	3445/31.9	232-531	.437	55-206	.267	210-371	.566	304	575	879	8.1	223-3	255	129	113	159	729	6.8

# #11 ABE ATIYEH FR. • G • 6-0 • 180 • BETHLEHEM, PA./MORAVIAN ACADEMY

				Field (	Goals	3-Pc	int	F-Thr	ows	R	lebou	ınds					Sco	ring
SEASON	TEAM	GP-GS	MIN/AVG	FG-FGA	FG%	3FG-FG	3FG%	FT-FTA	FT%	OFF I	DEF 1	OT AVG	PF-FO	AST	то в	LK S1	L PTS	AVG
2020-21	ВС	1-0	2/2.1	0-0	.000	0-0	.000	0-0	.000	0	0	0.0	0-0	0	0	0	0 0	0.0
тот	AL	1-0	2/2.1	0-0	.000	0-0	.000	0-0	.000	0	0	0.0	0-0	0	0	0	0 0	0.0

# #20 QUINN PEMBERTON FR. • G • 6-1 • 210 • LAKE FOREST, ILL./

				Field G	ioals	3-Po	int	F-Thr	ows	ı	Rebo	unds						Scoring
SEASON	TEAM	GP-GS	MIN/AVG	FG-FGA	FG%	3FG-FGA	3FG%	FT-FTA	FT%	OFF	DEF	TOT AVG	PF-FO	AST	то	BLK	STL	PTS AVG
2020-21	ВС	1-0	6/6.3	0-1	.000	0-1	.000	0-0	.000	0	0	0.0	0-0	0	0	0	0	0 0.0
ТОТ	<b>AL</b>	1-0	6/6.3	0-1	.000	0-1	.000	0-0	.000	0	0	0.0	0-0	0	0	0	0	0.0

# #25 JONATHAN NOEL SO. · G · 6-2 · 195 · EVERETT, MASS./ST. MARK'S

				Field G	ioals	3-Poi	nt	F-Thr	ows	l	Rebo	unds	5						Sco	ring
SEASON	TEAM	GP-GS	MIN/AVG	FG-FGA	FG%	3FG-FGA	3FG%	FT-FTA	FT%	OFF	DEF	TOT	AVG	PF-FO	AST	то	BLK	STL	PTS	AVG
2019-20	ВС	3-0	4/1.3	0-0	.000	0-0	.000	0-0	.000	0	1	1	0.3	0-0	0	0	0	0	0	0.0
2020-21	ВС	2-0	7/3.7	0-1	.000	0-0	.000	0-0	.000	0	0	0	0.0	2-0	1	0	0	0	0	0.0
тот	AL	5-0	11/2.3	0-1	.000	0-0	.000	0-0	.000	0	1	1	0.2	2-0	1	0	0	0	0	0.0

# #30 SAM HOLTZE SR. • G • 5-9 • 150 • SHERMAN OAKS, CALIF. / NOTRE DAME

				Field G	Goals	3-Poi	int	F-Thr	ows		Rebo	unds	5						Sco	ring
SEASON	TEAM	GP-GS	MIN/AVG	FG-FGA	FG%	3FG-FGA	3FG%	FT-FTA	FT%	OFF	DEF	тот	AVG	PF-FO	AST	то	BLK	STL	PTS	AVG
2017-18	ВС	2-0	3/1.5	0-0	.000	0-0	.000	0-0	.000	0	0	0	0.0	0-0	0	1	0	0	0	0.0
2018-19	ВС	1-0	0/0.0	0-0	.000	0-0	.000	0-0	.000	0	0	0	0.0	0-0	0	0	0	0	0	0.0
2019-20	ВС	4-0	5/1.2	1-2	.500	1-1	1.000	0-0	.000	0	1	1	0.3	0-0	0	1	0	0	3	0.8
2020-21	ВС	4-1	11/2.9	2-2	1.000	1-1	1.000	0-0	.000	0	0	0	0.0	2-0	1	1	0	2	5	1.3
TOTA	AL.	11-1	19/1.7	3-4	.750	2-2	1.000	0-0	.000	0	1	1	0.1	2-0	1	3	0	2	8	0.7

# **#34 WILL JACKOWITZ**

SR. • F • 6-8 • 200 • WELLESLEY, MASS. / WELLESLEY

				Field G	ioals	3-Poi	nt	F-Thr	ows	l	Rebo	unds	5						Sco	ring
SEASON	TEAM	GP-GS	MIN/AVG	FG-FGA	FG%	3FG-FGA	3FG%	FT-FTA	FT%	OFF	DEF	тот	AVG	PF-FO	AST	то	BLK	STL	PTS	AVG
2017-18	ВС	2-0	2/1.0	0-0	.000	0-0	.000	0-0	.000	0	0	0	0.0	0-0	0	0	0	0	0	0.0
2018-19	ВС	1-0	0/0.0	0-0	.000	0-0	.000	0-0	.000	0	0	0	0.0	0-0	0	0	0	0	0	0.0
2019-20	ВС	3-0	4/1.3	0-0	.000	0-0	.000	0-2	.000	0	1	1	0.3	0-0	0	0	0	0	0	0.0
2020-21	ВС	4-1	11/2.8	0-2	.000	0-1	.000	0-0	.000	0	2	2	0.5	1-0	0	2	0	1	0	0.0
ТОТА	٩L	10-1	17/1.7	0-2	.000	0-1	.000	0-2	.000	0	3	3	0.3	1-0	0	2	0	1	0	0.0

## 2020-21 CUMULATIVE STATISTICS

Overall: 4-14 • ACC: 2-10 • H: 3-5 • A: 0-6 • N: 1-3

Game Records				
Record	Overall	Home	Away	Neutral
ALL GAMES	4-14	3-5	0-6	1-3
CONFERENCE	2-10	2-5	0-5	0-0
NON-CONFERENCE	2-4	1-0	0-1	1-3

Score by Periods				
Team	1st	2nd	OT	тот
Boston College	599	691	10	1300
Opponents	693	716	15	1424

## **Team Box Score**

Na	Player				Tota	l	3-Poi	int	F-Thr	ow		Rebo	unds									
NO.	Pidyer	GP-GS	MIN	AVG	FG-FGA	FG%	3FG-FGA	3FG%	FT-FTA	FT%	OFF	DEF	TOT	AVG	PF	DQ	Α	то	BLK	STL	PTS	AVG
5	HEATH, Jay	17-17	565:41	33.3	97-226	.429	40-110	.364	28-36	.778	10	40	50	2.9	30	0	31	35	2	15	262	15.4
10	TABBS, Wynston	12-9	325:19	27.1	53-130	.408	27-68	.397	27-34	.794	3	29	32	2.7	30	0	21	32	1	5	160	13.3
22	KELLY, Rich	16-7	406:03	25.4	61-143	.427	32-86	.372	22-27	.815	4	23	27	1.7	34	1	38	31	1	15	176	11.0
1	FELDER, CJ	17-16	479:37	28.2	61-131	.466	20-61	.328	29-46	.630	23	82	105	6.2	42	3	17	22	35	17	171	10.1
4	ASHTON-LANGFORD, Makai	13-10	335:39	25.8	43-107	.402	12-47	.255	24-38	.632	6	37	43	3.3	45	2	36	20	1	23	122	9.4
41	MITCHELL, Steffon	16-16	524:29	32.8	49-106	.462	15-51	.294	33-52	.635	32	84	116	7.3	35	1	24	21	16	22	146	9.1
0	SCOTT, Frederick	5-1	85:04	17.0	13-29	.448	5-12	.417	6-14	.429	3	14	17	3.4	11	0	2	10	1	4	37	7.4
15	LANGFORD, DeMarr	16-7	395:05	24.7	34-84	.405	4-17	.235	35-46	.761	22	43	65	4.1	22	0	24	32	0	19	107	6.7
33	KARNIK, James	12-2	231:05	19.3	29-69	.420	4-14	.286	10-16	.625	28	38	66	5.5	25	0	8	14	8	6	72	6.0
14	WILLIAMS, Kamari	13-3	150:55	11.6	8-30	.267	6-23	.261	2-2	1.000	5	6	11	0.8	5	0	4	7	1	3	24	1.8
23	KENNY, Andrew	8-0	41:32	5.2	4-10	.400	3-8	.375	0-0	.000	0	10	10	1.3	2	0	3	3	1	0	11	1.4
30	HOLTZE, Sam	4-1	11:29	2.9	2-2	1.000	1-1	1.000	0-0	.000	0	0	0	0.0	2	0	1	1	0	2	5	1.3
13	KRALJEVIC, Luka	3-0	12:29	4.2	1-4	.250	1-3	.333	0-0	.000	0	1	1	0.3	5	0	1	2	1	0	3	1.0
32	VANDER BAAN, Justin	8-0	33:32	4.2	1-3	.333	0-2	.000	2-2	1.000	3	4	7	0.9	3	0	0	2	2	1	4	0.5
34	JACKOWITZ, Will	4-1	11:14	2.8	0-2	.000	0-1	.000	0-0	.000	0	2	2	0.5	1	0	0	2	0	1	0	0.0
25	NOEL, Jonathan	2-0	07:25	3.7	0-1	.000	0-0	.000	0-0	.000	0	0	0	0.0	2	0	1	0	0	0	0	0.0
20	PEMBERTON, Quinn	1-0	06:18	6.3	0-1	.000	0-1	.000	0-0	.000	0	0	0	0.0	0	0	0	0	0	0	0	0.0
11	ATIYEH, Abe	1-0	02:04	2.1	0-0	.000	0-0	.000	0-0	.000	0	0	0	0.0	0	0	0	0	0	0	0	0.0
Tea	m										27	19	46					10				
Tot	al	18	3625		456-1078	.423	170-505	.337	218-313	.696	166	432	598	33.2	294	7	211	244	70	133	1300	72.2
Op	ponents	18	3625		534-1084	.493	132-379	.348	224-315	.711	168	502	670	37.2	317	7	260	248	58	119	1424	79.1

## **Team Statistics**

	BC	OPI
Scoring	1300	1424
Points per game	72.2	79.1
Scoring margin	-6.9	-
Field goals-att	456-1078	534-1084
Field goal pct	.423	.493
3 point fg-att	170-505	132-379
3-point FG pct	.337	.348
3-pt FG made per game	9.4	7.3
Free throws-att	218-313	224-315
Free throw pct	.696	.711
F-Throws made per game	12.1	12.4
Rebounds	598	670
Rebounds per game	33.2	37.2
Rebounding margin	-4.0	-
Assists	211	260
Assists per game	11.7	14.4
Turnovers	244	248
Turnovers per game	13.6	13.8
Turnover margin	+0.2	-
Assist/turnover ratio	0.9	1.0
Steals	133	119
Steals per game	7.4	6.6
Blocks	70	58
Blocks per game	3.9	3.2
Winning streak	0	
Home win streak	1	-
Attendance	0	3028
Home games-Avg/Game	8-0	6-505
Neutral site-Avg/Game	-	4-0

## **Team Results**

0 0 0 0 0 0 0 0 0 0 0 0 0 0 0 0 0 0 0
0 0 0
0 0
0
0
-
0
0
0
0
0
0
0
78
0
0
0
0
2950

Game Records

Game Records				
Record	Overall	Home	Away	Neutral
ALL GAMES	2-10	2-5	0-5	0-0
CONFERENCE	2-10	2-5	0-5	0-0
NON-CONFERENCE	0-0	0-0	0-0	0-0

Score by Periods

Team	1st	2nd	ОТ	тот
Boston College	392	451	0	843
Opponents	473	477	0	950

**Team Box Score** 

N <sub>0</sub>	Diavor				Tota	al	3-Poi	nt	F-Thr	ow		Rebo	ounds	;								
NO.	Player	GP-GS	MIN	AVG	FG-FGA	FG%	3FG-FGA	3FG%	FT-FTA	FT%	OFF	DEF	TOT	AVG	PF	DQ	Α	то	BLK	STL	PTS	AVG
5	HEATH, Jay	12-12	406:27	33.9	72-166	.434	29-76	.382	23-30	.767	7	27	34	2.8	18	0	20	28	1	12	196	16.3
22	KELLY, Rich	10-7	270:33	27.1	42-100	.420	23-63	.365	10-11	.909	3	19	22	2.2	21	1	24	18	1	9	117	11.7
10	TABBS, Wynston	6-3	157:10	26.2	20-55	.364	15-35	.429	9-12	.750	1	6	7	1.2	14	0	14	15	0	2	64	10.7
0	SCOTT, Frederick	2-1	43:02	21.5	7-17	.412	3-7	.429	4-9	.444	3	8	11	5.5	6	0	1	5	0	3	21	10.5
41	MITCHELL, Steffon	10-10	340:51	34.1	35-76	.461	10-37	.270	24-34	.706	23	55	78	7.8	24	0	17	13	10	11	104	10.4
4	ASHTON-LANGFORD, Makai	7-4	182:23	26.1	22-57	.386	8-28	.286	15-21	.714	2	20	22	3.1	26	1	17	10	0	12	67	9.6
1	FELDER, CJ	11-10	318:26	28.9	36-89	.404	12-40	.300	19-27	.704	17	59	76	6.9	26	2	12	15	23	10	103	9.4
15	LANGFORD, DeMarr	10-6	277:56	27.8	26-65	.400	3-13	.231	24-34	.706	17	27	44	4.4	12	0	18	21	0	16	79	7.9
33	KARNIK, James	9-2	169:47	18.9	18-49	.367	2-8	.250	10-15	.667	20	26	46	5.1	18	0	6	10	5	3	48	5.3
14	WILLIAMS, Kamari	9-3	133:21	14.8	8-26	.308	6-19	.316	2-2	1.000	4	5	9	1.0	5	0	4	6	0	3	24	2.7
30	HOLTZE, Sam	3-1	09:25	3.1	2-2	1.000	1-1	1.000	0-0	.000	0	0	0	0.0	1	0	1	1	0	2	5	1.7
23	KENNY, Andrew	7-0	37:24	5.3	4-8	.500	3-7	.429	0-0	.000	0	8	8	1.1	1	0	3	3	0	0	11	1.6
32	VANDER BAAN, Justin	4-0	26:02	6.5	1-2	.500	0-1	.000	2-2	1.000	2	4	6	1.5	3	0	0	2	2	1	4	1.0
34	JACKOWITZ, Will	3-1	09:10	3.1	0-2	.000	0-1	.000	0-0	.000	0	2	2	0.7	1	0	0	1	0	1	0	0.0
20	PEMBERTON, Quinn	1-0	06:18	6.3	0-1	.000	0-1	.000	0-0	.000	0	0	0	0.0	0	0	0	0	0	0	0	0.0
13	KRALJEVIC, Luka	1-0	06:25	6.4	0-1	.000	0-1	.000	0-0	.000	0	0	0	0.0	2	0	0	2	0	0	0	0.0
25	NOEL, Jonathan	1-0	05:21	5.4	0-1	.000	0-0	.000	0-0	.000	0	0	0	0.0	1	0	1	0	0	0	0	0.0
Tea	m										17	13	30					6				
Tot	al	12	2400		293-717	.409	115-338	.340	142-197	.721	116	279	395	32.9	179	4	138	156	42	85	843	70.3
Op	ponents	12	2400		356-717	.497	95-258	.368	143-199	.719	115	334	449	37.4	197	3	175	157	41	85	950	79.2

**Team Statistics** 

	BC	OPF
Scoring	843	950
Points per game	70.3	79.2
Scoring margin	-8.9	-
Field goals-att	293-717	356-717
Field goal pct	.409	.497
3 point fg-att	115-338	95-258
3-point FG pct	.340	.368
3-pt FG made per game	9.6	7.9
Free throws-att	142-197	143-199
Free throw pct	.721	.719
F-Throws made per game	11.8	11.9
Rebounds	395	449
Rebounds per game	32.9	37.4
Rebounding margin	-4.5	-
Assists	138	175
Assists per game	11.5	14.6
Turnovers	156	157
Turnovers per game	13.0	13.1
Turnover margin	+0.1	
Assist/turnover ratio	0.9	1.1
Steals	85	85
Steals per game	7.1	7.1
Blocks	42	41
Blocks per game	3.5	3.4
Winning streak	0	
Home win streak	1	
Attendance	0	3028
Home games-Avg/Game	7-0	5-606
Neutral site-Avg/Game	-	0-0

**Team Results** 

Date	Opponent		Score	Att.
12/12/2020	Syracuse	L	63-101	0
12/30/2020	at NC State	L	76-79	0
01/02/2021	Louisville	L	64-76	0
01/06/2021	at Duke	L	82-83	0
01/09/2021	Virginia	L	49-61	0
01/12/2021	Miami (FL)	W	84-62	0
01/16/2021	at Notre Dame	L	70-80	78
02/06/2021	NC State	L	65-81	0
02/10/2021	Wake Forest	L	65-69	0
02/13/2021	at Syracuse	L	67-75	0
02/27/2021	Notre Dame	W	94-90	0
03/03/2021	at Florida St.	L	64-93	2950

## 2020-21 SEASON BOX SCORE - BOSTON COLLEGE

				Total		3-Point	ers	Free the	rows		Rebo	unds	1							
Opponent	Date	Score		FG-FGA	PCT	3FG-FGA	PCT	FT-FTA	PCT	OFF	DEF	TOT	AVG	PF	Α	то	BLK	STL	PTS	AVG
vs Villanova	11/25/2020	67-76	L	26-55	.473	8-26	.308	7-11	.636	7	24	31	31.0	16	10	11	9	6	67	67.0
vs Rhode Island	11/26/2020	69-64	W	21-50	.420	7-22	.318	20-34	.588	7	27	34	32.5	21	8	14	4	4	69	68.0
vs St. John's (NY)	11/30/2020	93-97	L	32-60	.533	11-28	.393	18-26	.692	7	24	31	32.0	23	13	19	4	8	93	76.3
vs Florida	12/03/2020	70-90	L	22-53	.415	8-24	.333	18-29	.621	7	23	30	31.5	17	11	17	2	10	70	74.8
at Minnesota	12/08/2020	80-85	Lot	30-71	.423	12-35	.343	8-10	.800	10	31	41	33.4	24	16	16	3	5	80	75.8
Syracuse	12/12/2020	63-101	L	23-65	.354	8-31	.258	9-14	.643	11	18	29	32.7	12	15	17	1	10	63	73.7
Maine	12/22/2020	78-62	W	32-72	.444	9-32	.281	5-6	.833	12	24	36	33.1	14	15	11	6	15	78	74.3
at NC State	12/30/2020	76-79	L	27-57	.474	10-25	.400	12-16	.750	13	20	33	33.1	24	11	17	1	5	76	74.5
Louisville	01/02/2021	64-76	L	17-51	.333	8-33	.242	22-28	.786	7	23	30	32.8	21	6	13	3	9	64	73.3
at Duke	01/06/2021	82-83	L	32-58	.552	9-16	.563	9-13	.692	12	23	35	33.0	18	15	20	7	5	82	74.2
Virginia	01/09/2021	49-61	L	17-55	.309	6-21	.286	9-15	.600	13	24	37	33.4	10	9	11	6	3	49	71.9
Miami (FL)	01/12/2021	84-62	W	30-63	.476	18-35	.514	6-10	.600	10	24	34	33.4	15	16	8	7	8	84	72.9
at Notre Dame	01/16/2021	70-80	L	26-60	.433	9-29	.310	9-12	.750	5	31	36	33.6	8	12	9	7	5	70	72.7
NC State	02/06/2021	65-81	L	23-59	.390	9-34	.265	10-11	.909	6	21	27	33.1	9	7	15	3	6	65	72.1
Wake Forest	02/10/2021	65-69	L	22-67	.328	8-33	.242	13-16	.813	7	27	34	33.2	14	10	4	2	9	65	71.7
at Syracuse	02/13/2021	67-75	L	23-63	.365	9-31	.290	12-13	.923	10	23	33	33.2	18	14	14	4	8	67	71.4
Notre Dame	02/27/2021	94-90	W	31-59	.525	9-19	.474	23-32	.719	8	23	31	33.1	17	13	5	0	8	94	72.7
at Florida St.	03/03/2021	64-93	L	22-60	.367	12-31	.387	8-17	.471	14	22	36	33.2	13	10	23	1	9	64	72.2
Total		1300		456-1078	.423	170-505	.337	218-313	.696	166	432	598	33.2	294	211	244	70	133	1300	72.2
Opponents		1424		534-1084	.493	132-379	.348	224-315	.711	168	502	670	37.2	317	260	248	58	119	1424	79.1

## **Boston College Averages**

Games Played	Points/ game	FG Pct	3FG Pct	FT Pct	Rebounds/ game	Assists/ game	Turnovers/ game	Assist/Turnover ratio	Steals/ game	Blocks/ game
18	72.2	42.3	33.7	69.6	33.2	11.7	13.6	0.9	7.4	3.9

## 2020-21 SEASON BOX SCORE - OPPONENTS

				Total		3-Point	ers	Free the	ows		Rebo	unds								
Opponent	Date	Score		FG-FGA	PCT	3FG-FGA	PCT	FT-FTA	PCT	OFF	DEF	TOT	AVG	PF	Α	то	BLK	STL	PTS	AVG
vs Villanova	11/25/2020	67-76	L	30-60	.500	8-23	.348	8-12	.667	9	25	34	34.0	17	12	8	3	3	76	76.0
vs Rhode Island	11/26/2020	69-64	W	26-57	.456	3-18	.167	9-18	.500	6	26	32	33.0	27	7	15	1	8	64	70.0
vs St. John's (NY)	11/30/2020	93-97	L	36-68	.529	5-14	.357	20-26	.769	9	28	37	34.3	25	22	15	2	7	97	79.0
vs Florida	12/03/2020	70-90	L	35-62	.565	7-17	.412	13-16	.813	7	28	35	34.5	23	13	17	6	8	90	81.8
at Minnesota	12/08/2020	80-85	Lot	28-64	.438	6-25	.240	23-33	.697	11	32	43	36.2	16	17	12	1	5	85	82.4
Syracuse	12/12/2020	63-101	L	37-63	.587	16-31	.516	11-12	.917	8	32	40	36.8	14	23	17	0	9	101	85.5
Maine	12/22/2020	78-62	W	23-56	.411	8-24	.333	8-11	.727	11	29	40	37.3	12	14	24	4	3	62	82.1
at NC State	12/30/2020	76-79	L	28-54	.519	5-22	.227	18-26	.692	10	20	30	36.4	17	16	16	1	11	79	81.8
Louisville	01/02/2021	64-76	L	26-60	.433	8-17	.471	16-19	.842	12	31	43	37.1	26	13	14	1	4	76	81.1
at Duke	01/06/2021	82-83	L	30-67	.448	8-22	.364	15-25	.600	19	17	36	37.0	17	16	13	4	14	83	81.3
Virginia	01/09/2021	49-61	L	24-53	.453	4-15	.267	9-10	.900	6	27	33	36.6	15	7	7	6	3	61	79.5
Miami (FL)	01/12/2021	84-62	W	24-53	.453	2-16	.125	12-18	.667	9	25	34	36.4	10	8	12	2	4	62	78.0
at Notre Dame	01/16/2021	70-80	L	31-65	.477	14-31	.452	4-10	.400	7	30	37	36.5	12	21	7	2	5	80	78.2
NC State	02/06/2021	65-81	L	32-62	.516	6-18	.333	11-13	.846	10	30	40	36.7	13	13	15	4	11	81	78.4
Wake Forest	02/10/2021	65-69	L	25-58	.431	7-26	.269	12-20	.600	12	40	52	37.7	17	10	13	4	3	69	77.7
at Syracuse	02/13/2021	67-75	L	26-54	.481	5-10	.500	18-23	.783	7	30	37	37.7	16	12	15	6	10	75	77.6
Notre Dame	02/27/2021	94-90	W	38-65	.585	7-23	.304	7-10	.700	7	25	32	37.4	24	17	11	3	2	90	78.3
at Florida St.	03/03/2021	64-93	L	35-63	.556	13-27	.481	10-13	.769	8	27	35	37.2	16	19	17	8	9	93	79.1
Total		1424		534-1084	.493	132-379	.348	224-315	.711	168	502	670	37.2	317	260	248	58	119	1424	79.1
Boston College		1300		456-1078	.423	170-505	.337	218-313	.696	166	432	598	33.2	294	211	244	70	133	1300	72.2

## **Opponents Averages**

Games Played	Points/ game	FG Pct	3FG Pct	FT Pct	Rebounds/ game	Assists/ game	Turnovers/ game	Assist/Turnover ratio	Steals/ game	Blocks/ game
18	79.1	49.3	34.8	71.1	37.2	14.4	13.8	1.0	6.6	3.2

## GAME #1 (0-1) #3 VILLANOVA 76, BOSTON COLLEGE 67 MOHEGAN SUN ARENA - NOV. 25, 2020 2K EMPIRE CLASSIC

·/:11	anova 7	e															~	-
VIII No.	Player	•			S Pts	FG	3FG	FT	O	R DR	TR	PF	А	то	Blk	StI	Min	+
02	GILLESF	PIE, COLL	IN	C	3 15	5-16	1-6	4-4		1 2	3	0	7	1	0	1	38	9
05	MOORE	, JUSTIN		C	3 14	5-10	2-6	2-3	(	0 0	0	4	1	1	0	0	35	- (
14	DANIELS	S, CALEB		C	3 14	5-9	2-6	2-2	(	3	3	3	1	1	0	1	36	- 6
23	SAMUEL	LS, JERMA	AINE	F	7	3-6	1-1	0-3		1 8	9	4	- 1	1	1	0	27	-3
24	ROBINS	ON-EARL	. JEREMIA	AH F	- 18	9-14	0-0	0-0	6	3 4	10	3	1	2	2	1	26	15
03	SLATER	BRANDO	ON	F	- 2	1-1	0-0	0-0	(	1	1	1	0	0	0	0	16	12
10	SWIDER	COLE		F	- 6	2-4	2-4	0-0		1 4	5	1	1	0	0	0	16	10
43	DIXON.			F	- 0	0-0	0-0	0-0	(	) 1	1	1	0	2	0	0	4	
	TFAM	21110			·		0.0	0.0			2	0	-	0		·		
	TOTALS				76	30-60	8-23	8-12	-		34	17		8	3	3	199	
Peri	ting By Period od	FG FG	FG%	3FG		3FG%	FT	FT?		eadball F								
1st	Half	12-27	44%	4-13		31%	6-8	75%		iggest Ru		9						
2nd	Half	18-33	55%	4-10		40%	2-4	509		argest lea	d: By 9	at 2nd	d-00:3	10				
Gai	me	30-60	50.0%	8-23	3	4.8%	8-12	66.7%	ί "	crimican	-ouis. iv	urie.						
	Player FELDER			F	Pts 7	FG 3-4	3FG 1-2	0-0	OR 2	DR 2	TR 4	PF 0	0 0	TO 0	Blk 4	Stl 2	Min 28	
01					7													-6
04 05	HEATH.	I-LANGFOF	RD, MAKAI	G		6-11 7-14	2-5 2-8	1-2 0-0	1	5 4	6 5	3	3	1	0	1	27 33	-3
10		WYNSTON		G		4-13	2-5	1-1	0	1	1	4	0	2	0	0	21	-
41		LL. STEFF	ON	F	3	0-2	0-1	3-4	2	9	11	1	0	0	4	2	36	-1
00		FREDERIC		F	6	3-5	0-1	0-1	0	1	1	1	1	2	0	0	16	-1
14	WILLIAM	IS, KAMAR	1	F	0	0-0	0-0	0-0	0	1	1	0	0	0	0	0	5	
15		RD, DEMA	RR	G	0	0-0	0-0	0-0	0	1	1	2	2	2	0	1	9	(
22	KELLY, F			G	9	3-6	1-4	2-3	0	0	0	3	2	3	0	0	24	
32		BAAN, JU	STIN	С	0	0-0	0-0	0-0	0	0	0	0	0	0	0	0	0	(
	TOTALS				67 2	26-55	8-26	7-11	7	24	31	16	10	11	9	6	199	
Peri	ting By Period od	FG	FG%	3FG		3FG%	FT	FT?		eadball F est FG: 2								
1st	Half	14-27	52%	2-10		20%	4-5	809	6 в	iggest Ru	n: 8-0							
2nd	Half	12-28	43%	6-16		38%	3-6	50%		argest lea echnical l			d-12:5	9				
Ga	me	26-55	47.3%	8-26	3	0.8%	7-11	63.6%	6 "	cinicari	OUIS. IN	une.						
					Sc	ore	1st	2nd	тот		nts fro				/IL	во		
					VII		34	42	76	In t	ne Pain	t			30	30		
	als: Clarence	Armstrong, Do	illile Eppley, Ill							- 0#								
Offici	als: Clarence . h		illile Eppley, Ill		BC		34	33	67		Turns	e			13	11 6	=	
Offici Smit Start End	als: Clarence	M ET A ET	пше Ерріву, ті		BC	os	34 5. BOS led	33		2nc	Chanc t Break	e				11 6 9		

- The teams were tied at 34 going into halftime before BC grabbed the momentum early in the second half.
- A 3FG from Rich Kelly capped an 8-0 run that gave BC a 49-41 lead, and a 3FG by Ashton-Langford extended that to 57-48 with 13 minutes left. Villanova responded by going on an 11-1 run.
- The Wildcats took the lead for good at 63-61 with just over six minutes left.
- · Villanova outscored Boston College 6-1 over the final three minutes to seal it.
- · BC went the final four minutes without a field goal.

## GAME #2 (1-1) BOSTON COLLEGE 69, RHODE ISLAND 64 MOHEGAN SUN ARENA - NOV. 26, 2020 2K EMPIRE CLASSIC

	ston Co	ollege 69															_	
No.	Player			S	Pts		3FG	FT	OR	DR	TR	PF	Α	то	Blk	StI	Min	
01	FELDE			F	9	2-3	1-2	4-8	1	3	4	4	0	2	0	1	24	
04		N-LANGFO			4	2-5	0-2	0-0	0	1	1	4	1	2	- 1	0	20	
10	TABBS.	WYNSTON		G	16	4-11	1-5	7-10	1	9	10	1	1	5	0	1	35	
15	LANGF	ORD, DEMA	RR	G	7	2-6	0-0	3-4	1	4	5	3	2	3	0	0	36	
41	MITCH	ELL, STEFF	ON	F	15	6-10	2-4	1-5	2	6	8	1	1	0	0	1	37	
00	SCOTT	FREDERIC	K	F	4	1-2	1-1	1-2	0	0	0	2	0	- 1	- 1	0	9	
13	KRALJI	EVIC, LUKA		F	3	1-2	1-1	0-0	0	- 1	1	2	1	0	- 1	0	5	
14	WILLIA	MS, KAMAR	1	F	0	0-3	0-3	0-0	1	0	1	0	0	0	- 1	0	8	
22	KELLY,	RICH		G	11	3-8	1-4	4-5	1	1	2	4	2	1	0	1	26	
	TEAM								0	2	2	0		0				
	TOTAL	S			69	21-50	7-22	20-34	7	27	34	21	8	14	4	4	199	_
Shor	atina Bv Peri	ind							_									
Peri	od	FG	FG%	3FG		3FG%	FT	FT%	1 1 4	adball i			,					
1st	Half	9-22	41%	4-14		29%	8-16	50%		ggest R								
2nd	l Half	12-28	43%	3-8		38%	12-18	67%		rgest le			05:1	В				
Ga	me	21-50	42.0%	7-22	3	1.8%	20-34	58.8%	Te	chnical	Fouls: I	None.						
01		LL, FATTS		G	23	9-20	2-8	3-4	0	3	3	2	3	1	0	4	37	
	RUSSE	LL, FATTS				9-20						2			0			
02		ARD, JEREI		G	10	4-9	0-4	2-2	0	5	5	4	0	3	0	2	26	
05		R, ANTWAN	1	F	4	2-5	0-0	0-0	0	6	6	2	2	1	0	0	28	
15 21		, JALEN		G	8	3-6 3-6	0-1	2-4 0-3	0	1 5	1 6	3	1	3	0	1	28	
					ю	3-0	0-0		- 1	5		1					15	
		ELL, MAKHI		_		0.4		4.0										
10	LEGGE	TT, ISHMAE	L	G	7	3-4	0-0	1-2	1	0	1		0	1	0	1		
10 12	LEGGE MARTII	TT, ISHMAE N, MALIK		Ğ	0	0-2	0-2	0-0	0	1	1	2	1	0	0	0	14	
10 12 22	MARTII MITCH	TT, ISHMAE N, MALIK ELL, MAKHE		G F	0	0-2 0-1	0-2 0-0	0-0 1-3	0	1 2	1 2	2	1	0	0	0	14 13	
10 12 22	MARTII MITCHI JOHNS	TT, ISHMAE N, MALIK		Ğ	0	0-2	0-2	0-0	0	1 2 2	1 2 3	2 5 4	1	0 2 0	0	0	14	
10 12 22	MARTII MITCH	TT, ISHMAE N, MALIK ELL, MAKHE ON, D.J.		G F	0	0-2 0-1	0-2 0-0	0-0 1-3	0	1 2	1 2	2	1	0	0	0 0	14 13	_
10 12 22 23	LEGGE MARTII MITCHI JOHNS TEAM TOTAL	TT, ISHMAE N, MALIK ELL, MAKHE ON, D.J.		G F	0 1 5	0-2 0-1 2-4	0-2 0-0 1-3	0-0 1-3 0-0	0 0 1 3	1 2 2 1	1 2 3 4	2 5 4 0	1 0 0	0 2 0 0	0 0 1	0 0	14 13 19	
10 12 22 23 Shoc	LEGGE MARTII MITCHI JOHNS TEAM TOTAL	TT, ISHMAE N, MALIK ELL, MAKHE ON, D.J.		G F	0 1 5	0-2 0-1 2-4	0-2 0-0 1-3	0-0 1-3 0-0	0 0 1 3 6	1 2 2 1 26	1 2 3 4 32	2 5 4 0 <b>27</b> ds: 7,0	1 0 0	0 2 0 0	0 0 1	0 0	14 13 19	
10 12 22 23 Shoot	LEGGE MARTII MITCHI JOHNS TEAM TOTAL	TT, ISHMAE N, MALIK ELL, MAKHE ON, D.J. S	EL.	G F F	0 1 5 <b>64</b>	0-2 0-1 2-4 26-57	0-2 0-0 1-3 3-18	0-0 1-3 0-0 9-18	0 0 1 3 6	1 2 2 1 26	1 2 3 4 32 Reboun	2 5 4 0 27 ds: 7,0	1 0 0	0 2 0 0	0 0 1	0 0	14 13 19	_
10 12 22 23 Shoo Peri 1st	LEGGE MARTII MITCHI JOHNS TEAM TOTAL	TT, ISHMAE N, MALIK ELL, MAKHE ON, D.J. S	EL FG%	G F F	0 1 5 <b>64</b> 3	0-2 0-1 2-4 26-57 3FG%	0-2 0-0 1-3 <b>3-18</b>	0-0 1-3 0-0 9-18	0 0 1 3 6	1 2 2 1 26 eadball I ist FG: 2 ggest Ri irgest le	1 2 3 4 32 Rebount and 01: un: 10-0 ad: By 6	2 5 4 0 27 ds: 7,0 13	1 0 0	0 2 0 0 15	0 0 1	0 0	14 13 19	
10 12 22 23 Shoo Peri 1st	LEGGE MARTII MITCHI JOHNS TEAM TOTAL  bling By Period Half I Half	TT, ISHMAE N, MALIK ELL, MAKHE ON, D.J. S  od FG 13-29	FG% 45%	G F F	0 1 5 <b>64</b> 3	0-2 0-1 2-4 <b>26-57</b> 3FG% 11%	0-2 0-0 1-3 3-18 FT 4-7	0-0 1-3 0-0 9-18	0 0 1 3 6	1 2 2 1 26 26 eadball i	1 2 3 4 32 Rebount and 01: un: 10-0 ad: By 6	2 5 4 0 27 ds: 7,0 13	1 0 0	0 2 0 0 15	0 0 1	0 0	14 13 19	
Shoot Peri 1st 2nd Ga	LEGGE MARTII MITCHI JOHNS TEAM TOTAL bring By Peri od Half I Half	TT, ISHMAE N, MALIK ELL, MAKHE ON, D.J.  S  od FG 13-29 13-28	FG% 45% 46%	G F F 3F 1- 2-	0 1 5 <b>64</b> 3 9 9	0-2 0-1 2-4 <b>26-57</b> 3FG% 11% 22%	0-2 0-0 1-3 <b>3-18</b> FT 4-7 5-11	0-0 1-3 0-0 9-18 FT% 45% 50.0%	0 0 1 3 6	1 2 2 1 26 eadball i sst FG: 2 ggest Ri urgest le schnical	1 2 3 4 32 Rebount and 01: un: 10-0 ad: By 6	2 5 4 0 27 27 ds: 7,0 13 3 at 2nd None.	1 0 0	0 2 0 0 15	0 0 1	0 0 0	14 13 19	
10 12 22 23 Shoot Peri 1st 2nd Gam	LEGGE MARTII MITCHI JOHNS TEAM TOTAL  coing By Period Half I Half me	TT, ISHMAE N, MALIK ELL, MAKHE ON, D.J.  S  od FG 13-29 13-28	FG% 45% 46% 45.6%	G F F 1- 2- 3-1	0 1 5 <b>64</b> 3 9 9	0-2 0-1 2-4 26-57 3FG% 11% 22% 16.7%	0-2 0-0 1-3 3-18 FT 4-7 5-11 9-18	0-0 1-3 0-0 9-18 FT% 45% 50.0%	0 0 1 3 6	1 2 2 1 1 26 eadball is st FG: 2 ggest Rurgest le schnical In 1	1 2 3 4 32 Rebound ad: By 6 Fouls: I ints from the Pair	2 5 4 0 27 27 ds: 7,0 13 3 at 2nd None.	1 0 0	0 2 0 0 15	0 0 1 1	0 0 0 8	14 13 19 199	
Shoo Peri 1st 2nd Gam Offic	LEGGE MARTII MITCHI JOHNS TEAM TOTAL Ding By Period Half I Half me se Notes: ials: Donnie	TT, ISHMAE N, MALIK ELL, MAKHE ON, D.J. S 13-29 13-28 26-57 Eppley, Todd Au	FG% 45% 46% 45.6%	G F F 1- 2- 3-1	0 1 5 64 3 9 9	0-2 0-1 2-4 26-57 3FG% 11% 22% 16.7% Score	0-2 0-0 1-3 3-18 FT 4-7 5-11 9-18	0-0 1-3 0-0 9-18 FT% 45% 45% 2nd 1	0 0 1 3 6 La	1 2 2 1 26 eadball i st FG: 2 ggest Rurgest le schnical Po	1 2 3 4 32 Rebount ad: By 6 Fouls: I fints from the Pair Turns	2 5 4 0 27 ds: 7,0 13 0 3 at 2nd None.	1 0 0	0 2 0 0 15	0 0 1 1	0 0 0 8	14 13 19 199	
Shoc Peri 1st 2nd Gam Offic Start End	LEGGE MARTII MITCHI JOHNS TEAM TOTAL  bing By Period Half I Half me  is Notes: lats: Donnie Time: 07:05 Time: 07:05	TT, ISHMAE N, MALIK ELL, MAKHE ON, D.J. S od FG 13-29 13-28 26-57 Eppley, Todd Au PM ET	FG% 45% 46% 45.6%	G F F 1- 2- 3-1	64 64 3 9 9 9	0-2 0-1 2-4 26-57 3FG% 11% 22% 16.7% Score BOS URI	0-2 0-0 1-3 3-18 FT 4-7 5-11 9-18 1st 30 31	9-18 FT% 57% 45% 50.0%	0 0 1 3 6 La De La Terre TOT 69	1 2 2 2 1 26 eadball is st FG: 2 ggest Rurgest le chnical Po	1 2 3 4 32 Rebount and 10-10 ad: By 6 Fouls: 1 ints from the Pair Turns 1 Chan	2 5 4 0 27 ds: 7,0 13 0 3 at 2nd None.	1 0 0	0 2 0 0 15	0 0 1 1 1 8 8 8 8	0 0 0 0 8	14 13 19 199	
Shoot Peri 1st 2nd Gam Offic Start End Gam	LEGGE MARTII MITCHI JOHNS TEAM TOTAL  string By Period Half Half Half Helf me  se Notes: iais: Donnie	TT, ISHMAE N, MALIK ELL, MAKHE ON, D.J. S od FG 13-29 13-28 26-57 Eppley, Todd Au PM ET	FG% 45% 46% 45.6%	G F F 1- 2- 3-1	64 64 3 99 99	0-2 0-1 2-4 26-57 3FG% 11% 22% 16.7% Score BOS URI	0-2 0-0 1-3 3-18 FT 4-7 5-11 9-18 1st 30 31	9-18 FT% 57% 45% 50.0% 2nd 1 39 33	0 0 1 3 6 La De La Terre TOT 69	1 2 2 2 1 26 eadball I ist FG: 2 1 gggest Rurgest le chrical Pio 1 Off 2 ni Fai	1 2 3 4 32 Rebount ad: By 6 Fouls: I fints from the Pair Turns	2 5 4 0 27 ds: 7,0 13 0 3 at 2nd None.	1 0 0	0 2 0 0 15	0 0 1 1	0 0 0 0 8	14 13 19 199	

- Rhode Island led 48-42 with 11:39 to play before Luka Kraljevic and Kelly made back-to-back 3FG.
- That sparked a 10-1 run that gave BC a 52-49 lead with 8:43 to go.

Florida 90

No. Player 01 MANN TRE

- In the first half, a Wynston Tabbs 3-pointer to give the Eagles their biggest lead at 29-21 with 5:18 left
- But Rhode Island scored 10 of the next 11 points to take a one-point lead into the break.
- Tabbs logged his first career double-double, with 16 points and a career-high 10 rebounds
- · DeMarr Langford earned his first collegiate start, finishing with seven points, five rebounds and two assists.

## GAME #3 (1-2) ST. JOHN'S 97, BOSTON COLLEGE 93 MOHEGAN SUN ARENA - NOV. 30, 2020 BUBBLEVILLE

St. Joh	n's (NY) 97															_	
No. Play	er ` ,		S	Pts	FG	3FG	FT	OR	DR	TR	PF	Α	то	Blk	StI	Min	+
00 ALE	XANDER, PO	SH	G	18	7-11	2-3	2-2	- 1	3	4	2	5	4	0	1	33	
01 ROE	BERTS, JOSH		F	2	1-1	0-0	0-0	0	1	1	0	1	0	0	0	4	-
04 WIL	LIAMS JR., GF	REG	G	17	5-6	0-1	7-10	2	1	3	2	6	1	1	2	35	
	ORE, ISAIH		F	7	3-5	0-0	1-2	0	6	6	5	1	0	0	0	19	-1
15 COL	E, VINCE		G	8	4-10	0-3	0-0	0	1	1	5	0	2	1	1	21	
02 CHA	AMPAGNIE, JU	ILIAN	F	29	11-20	2-5	5-5	4	6	10	2	1	3	0	1	29	
05 ADE	DAE-WUSU, D'	YLAN	G	9	2-3	1-1	4-5	0	1	1	5	6	4	0	1	21	
10 EAF	RLINGTON, MA	ARCELLUS	F	6	3-10	0-1	0-0	- 1	4	5	2	1	1	0	1	16	
11 MC	GRIFF, JOHN		G	1	0-0	0-0	1-2	0	1	1	0	0	0	0	0	3	
12 TOF	RO, ARNALDO		F	0	0-2	0-0	0-0	- 1	2	3	2	1	0	0	0	16	1
23 CAF	RAHER, DAVID	)	G	0	0-0	0-0	0-0	0	0	0	0	0	0	0	0	2	
TEA	M							0	2	2	0		0				
TOT	ALS			97	36-68	5-14	20-26	9	28	37	25	22	15	2	7	200	
Shooting By								0	adball	Zehour	wle- 5.0						
Period	FG	FG%	3FG		3FG%	FT	FT	La La	st FG: 2	nd-02:	39						
1st Half	21-37	57%	4-9		44%	6-6	1009		ggest R								
2nd Half	15-31	48%	1-5		20%	14-20	709	74	rgest le chnical			na-13	:10				
Game	36-68	52.9%	5-14	3	5.7%	20-26	76.9%	6									
	College 93	3	9	Dto	EG	3EG	FT	ΩP	np	TP	DE	Δ	TO	RIV	Sti	Min	
No. Play	er	3	s	Pts	FG	3FG	FT	OR	DR	TR	PF	А	то	Blk	Stl	Min	
No. Playe	DER, CJ		F	18	7-9	3-5	1-4	0	4	4	3	1	2	3	0	29	
No. Playe 01 FEL 04 ASH	er DER, CJ ITON-LANGFO		F I G	18 13	7-9 4-8	3-5 1-4	1-4 4-7	0	4	4	3 5	1	0	3 0	0	29 23	2
No. Plays 01 FEL 04 ASH 05 HEA	er DER, CJ ITON-LANGFO ITH, JAY	ORD, MAKA	F I G G	18 13 13	7-9 4-8 5-12	3-5 1-4 3-7	1-4 4-7 0-0	0	4 2 1	4 2 1	3 5 4	1 4 1	0 0	3 0 0	0 1 0	29 23 30	-1
No. Plays 01 FEL 04 ASH 05 HEA 10 TAB	DER, CJ ITON-LANGFO ITH, JAY BS, WYNSTO	ORD, MAKA	F I G G	18 13 13 23	7-9 4-8 5-12 8-15	3-5 1-4 3-7 1-4	1-4 4-7 0-0 6-6	0 0 0 1	4 2 1 3	4 2 1 4	3 5 4 4	1 4 1 2	0 0 4	3 0 0	0 1 0 1	29 23 30 28	-1
No. Plays 01 FEL 04 ASH 05 HEA 10 TAB 41 MIT	DER, CJ ITON-LANGFO ITH, JAY BS, WYNSTO CHELL, STEFI	ORD, MAKA N FON	F G G F	18 13 13 23 5	7-9 4-8 5-12 8-15 2-4	3-5 1-4 3-7 1-4 1-2	1-4 4-7 0-0 6-6 0-1	0 0 0 1 1	4 2 1 3 7	4 2 1 4 8	3 5 4 4	1 4 1 2 3	2 0 0 4 4	3 0 0 0	0 1 0 1 3	29 23 30 28 30	-1
No. Play 01 FEL 04 ASH 05 HEA 10 TAB 41 MIT 00 SCC	DER, CJ ITON-LANGFO TH, JAY BS, WYNSTO CHELL, STEFI DTT, FREDERI	ORD, MAKA N FON CK	G G F	18 13 13 23 5 6	7-9 4-8 5-12 8-15 2-4 2-5	3-5 1-4 3-7 1-4 1-2 1-3	1-4 4-7 0-0 6-6 0-1 1-2	0 0 0 1 1	4 2 1 3 7 5	4 2 1 4 8 5	3 5 4 4 1 2	1 4 1 2 3 0	2 0 0 4 4 2	3 0 0 0 1	0 1 0 1 3	29 23 30 28 30 17	-1
No. Plays 01 FEL 04 ASH 05 HEA 10 TAB 41 MIT 00 SCC 13 KRA	DER, CJ ITON-LANGFO ITH, JAY BS, WYNSTO CHELL, STEFI DTT, FREDERI ILJEVIC, LUKA	DRD, MAKA N FON CK	F G G F F	18 13 13 23 5 6	7-9 4-8 5-12 8-15 2-4 2-5 0-1	3-5 1-4 3-7 1-4 1-2 1-3 0-1	1-4 4-7 0-0 6-6 0-1 1-2 0-0	0 0 1 1 0	4 2 1 3 7 5	4 2 1 4 8 5	3 5 4 4 1 2	1 4 1 2 3 0	2 0 0 4 4 2 0	3 0 0 0 1 0	0 1 0 1 3 1	29 23 30 28 30 17 1	-1
No. Play 01 FEL 04 ASH 05 HEA 10 TAB 41 MIT 00 SCC 13 KRA 15 LAN	DER, CJ TON-LANGFO ATH, JAY BS, WYNSTO CHELL, STEFF DTT, FREDERI ALJEVIC, LUKA	DRD, MAKA N FON CK	F G G F F F G	18 13 13 23 5 6 0 4	7-9 4-8 5-12 8-15 2-4 2-5 0-1 1-1	3-5 1-4 3-7 1-4 1-2 1-3 0-1 0-0	1-4 4-7 0-0 6-6 0-1 1-2 0-0 2-2	0 0 0 1 1 0 0	4 2 1 3 7 5 0 2	4 2 1 4 8 5 0 3	3 5 4 4 1 2 1 2	1 4 1 2 3 0 0	2 0 0 4 4 2 0 2	3 0 0 0 1 0 0	0 1 0 1 3 1 0	29 23 30 28 30 17 1	-1
No. Plays 01 FEL 04 ASH 05 HEA 10 TAB 41 MIT 00 SCC 13 KRA 15 LAN 22 KEL	DER, CJ TON-LANGFO TH, JAY BS, WYNSTO CHELL, STEFI DIT, FREDERI LIJEVIC, LUKA IGFORD, DEM LY, RICH	DRD, MAKA N FON CK	F G G F F	18 13 13 23 5 6	7-9 4-8 5-12 8-15 2-4 2-5 0-1	3-5 1-4 3-7 1-4 1-2 1-3 0-1	1-4 4-7 0-0 6-6 0-1 1-2 0-0	0 0 0 1 1 0 0	4 2 1 3 7 5 0 2	4 2 1 4 8 5 0 3	3 5 4 4 1 2 1 2	1 4 1 2 3 0	2 0 4 4 2 0 2 5	3 0 0 0 1 0	0 1 0 1 3 1	29 23 30 28 30 17 1	-1
No. Plays 01 FEL 04 ASH 05 HEA 10 TAB 41 MIT 00 SCC 13 KRA 15 LAN 22 KEL	DER, CJ DER, CJ TON-LANGFO TH, JAY BS, WYNSTO CHELL, STEFF DIT, FREDERI ALJEVIC, LUKA IGFORD, DEM LY, RICH M	DRD, MAKA N FON CK	F G G F F F G	18 13 13 23 5 6 0 4 11	7-9 4-8 5-12 8-15 2-4 2-5 0-1 1-1 3-5	3-5 1-4 3-7 1-4 1-2 1-3 0-1 0-0 1-2	1-4 4-7 0-0 6-6 0-1 1-2 0-0 2-2 4-4	0 0 0 1 1 0 0 1 0 4	4 2 1 3 7 5 0 2 0	4 2 1 4 8 5 0 3 0 4	3 5 4 4 1 2 1 2 1 0	1 4 1 2 3 0 0 0 2	2 0 4 4 2 0 2 5	3 0 0 1 0 0 0	0 1 0 1 3 1 0 0 2	29 23 30 28 30 17 1 19 22	-1
No. Plays 01 FEL 04 ASH 05 HEA 10 TAB 41 MIT 00 SCC 13 KRA 15 LAN 22 KEL	DER, CJ TON-LANGFO TH, JAY BS, WYNSTO CHELL, STEFI DIT, FREDERI LIJEVIC, LUKA IGFORD, DEM LY, RICH	DRD, MAKA N FON CK	F G G F F F G	18 13 13 23 5 6 0 4	7-9 4-8 5-12 8-15 2-4 2-5 0-1 1-1	3-5 1-4 3-7 1-4 1-2 1-3 0-1 0-0	1-4 4-7 0-0 6-6 0-1 1-2 0-0 2-2	0 0 0 1 1 0 0	4 2 1 3 7 5 0 2	4 2 1 4 8 5 0 3	3 5 4 4 1 2 1 2	1 4 1 2 3 0 0	2 0 4 4 2 0 2 5	3 0 0 0 1 0 0	0 1 0 1 3 1 0 0 2	29 23 30 28 30 17 1	-1
No. Playing 101 FEL 104 ASH 105 HEA 110 TAB 141 MITT 100 SCC 113 KRA 115 LAN 122 KEL TEA TOT	DER, CJ DER, CJ ITON-LANGFO ITH, JAY BS, WYNSTO CHELL, STEFI DITT, FREDERI LLJEVIC, LUK/ IGFORD, DEM LY, RICH M ALS	DRD, MAKA N FON CK	F G G F F F G	18 13 13 23 5 6 0 4 11	7-9 4-8 5-12 8-15 2-4 2-5 0-1 1-1 3-5	3-5 1-4 3-7 1-4 1-2 1-3 0-1 0-0 1-2	1-4 4-7 0-0 6-6 0-1 1-2 0-0 2-2 4-4	0 0 0 1 1 0 0 1 0 4	4 2 1 3 7 5 0 2 0 0	4 2 1 4 8 5 0 3 0 4 31	3 5 4 4 1 2 1 2 1 0 <b>23</b>	1 4 1 2 3 0 0 0 2	2 0 4 4 2 0 2 5	3 0 0 1 0 0 0	0 1 0 1 3 1 0 0 2	29 23 30 28 30 17 1 19 22	-2
No. Playi 01 FEL 04 ASH 05 HEA 15 TAB 41 MIT 00 SCC 13 KRA 15 LAN 22 KEL TEA TOT	BER CJ DER, CJ STON-LANGFO STH, JAY BS, WYNSTO CHELL, STEFI STL, STEFI SLJEVIC, LUKA GFORD, DEM LLY, RICH M TALS Period	DRD, MAKA N FON CK A NARR	G G F F G G	18 13 13 23 5 6 0 4 11	7-9 4-8 5-12 8-15 2-4 2-5 0-1 1-1 3-5	3-5 1-4 3-7 1-4 1-2 1-3 0-1 0-0 1-2	1-4 4-7 0-0 6-6 0-1 1-2 0-0 2-2 4-4	0 0 0 1 1 0 0 1 0 4 7	4 2 1 3 7 5 0 2 0 0 <b>24</b>	4 2 1 4 8 5 0 3 0 4 31	3 5 4 4 1 2 1 2 1 0 23	1 4 1 2 3 0 0 0 2	2 0 4 4 2 0 2 5	3 0 0 1 0 0 0	0 1 0 1 3 1 0 0 2	29 23 30 28 30 17 1 19 22	-1
No. Plays 01 FEL 04 ASH 05 HEA 10 TAB 41 MIT 00 SCC 13 KRA 15 LAN 22 KEL TEA TOT Shooting By Period 1st Half	BE DER, CJ DER	DRD, MAKA N FON CK A NARR FG% 45%	F G G G G G G G G G G G G G G G G G G G	18 13 13 23 5 6 0 4 11	7-9 4-8 5-12 8-15 2-4 2-5 0-1 1-1 3-5 32-60 3FG% 40%	3-5 1-4 3-7 1-4 1-2 1-3 0-1 0-0 1-2 11-28	1-4 4-7 0-0 6-6 0-1 1-2 0-0 2-2 4-4 18-26	0 0 0 1 1 0 0 1 0 4 7	4 2 1 3 7 5 0 2 0 0	4 2 1 4 8 5 0 3 0 4 31 Rebound	3 5 4 4 1 2 1 2 1 0 23	1 4 1 2 3 0 0 0 2	2 0 0 4 4 2 0 2 5 0	3 0 0 1 0 0 0	0 1 0 1 3 1 0 0 2	29 23 30 28 30 17 1 19 22	-1
No. Playi 01 FEL 04 ASH 05 HEA 10 TAB 41 MIT 00 SCC 13 KRA 15 LAN 22 KEL TEA TOT Shooting By Period 1st Half 2nd Half	DER, CJ DER, CJ STON-LANGFO STH, JAY BS, WYNSTO CHELL, STEFI DTT, FREDERI LJEVIC, LUK/ IGFORD, DEM LY, RICH M ALS Period FG	DRD, MAKA N FON CK A NARR	G G F F G G	18 13 13 23 5 6 0 4 11	7-9 4-8 5-12 8-15 2-4 2-5 0-1 1-1 3-5 32-60	3-5 1-4 3-7 1-4 1-2 1-3 0-1 0-0 1-2 11-28	1-4 4-7 0-0 6-6 0-1 1-2 0-0 2-2 4-4 18-26	0 0 0 1 1 0 0 4 7 7 6 Bi 6 La	4 2 1 3 7 5 0 2 0 0 24 eadball isst FG: 1 ggest R	4 2 1 4 8 5 0 3 0 4 31 Rebound	3 5 4 4 1 2 1 2 1 0 23	1 4 1 2 3 0 0 0 2	2 0 0 4 4 2 0 2 5 0	3 0 0 1 0 0 0	0 1 0 1 3 1 0 0 2	29 23 30 28 30 17 1 19 22	-1
No. Play 101 FEL 104 ASH 105 HEA 10 TAB 110 TAB 111 MIT 100 SCC 113 KRA 115 LAN 116 LAN 117 LAN 117 LAN 118 LAN 119 LA	er DER, CJ ITON-LANGFO ITON-LANGFO ITH, JAY BS, WYNSTO: CHELL, STEFI DTT, FREDERI LIFVIC, LUK/ IGFORD, DEM LY, RICH M ALS Period FG 13-29 19-31 32-60	ORD, MAKA N FON CK A NARR FG% 45% 61%	F G G G 5-15	18 13 13 23 5 6 0 4 11	7-9 4-8 5-12 8-15 2-4 2-5 0-1 1-1 3-5 32-60 3FG% 40% 38%	3-5 1-4 3-7 1-4 1-2 1-3 0-1 0-0 1-2 11-28 FT 8-12 10-14	1-4 4-7 0-0 6-6 0-1 1-2 0-0 2-2 4-4 18-26	0 0 0 1 1 0 0 1 0 0 4 7 7 La	4 2 1 3 7 5 0 2 0 0 <b>24</b> eadball i set FG: 2 ggest R ggest R ggest le	4 2 1 4 8 5 0 3 3 0 4 31 31 SRebourn: 14-lad: By Fouls: I	3 5 4 4 1 1 2 1 1 2 1 1 0 2 3 2 3 1 1 0 at 1 1 0 1 0 at 1 1 None.	1 4 1 2 3 0 0 0 2	2 0 0 4 4 2 0 2 5 0	3 0 0 1 0 0 0	0 1 0 1 3 1 0 0 2	29 23 30 28 30 17 1 19 22	-2
No. Plays 01 FEL 01 FEL 02 FEL 03 HEE 10 TAB 41 MIT 00 SCC 13 KRA 15 LAN 22 KEL TEA TOT Shootling By Period 1st Half Game Game Notes	er DER, CJ ITON-LANGFO ITON-LANGFO ITH, JAY BS, WYNSTO: CHELL, STEFI DTT, FREDERI LIFVIC, LUK/ IGFORD, DEM LY, RICH M ALS Period FG 13-29 19-31 32-60	DRD, MAKA N FON CK A AARR FG% 45% 61% 53.3%	F G G F F G G 6-15 5-13 11-28	18 13 13 23 5 6 0 4 11	7-9 4-8 5-12 8-15 2-4 2-5 0-1 1-1 3-5 32-60 3FG% 40% 38% 39.3% Score	3-5 1-4 3-7 1-4 1-2 1-3 0-1 0-0 1-2 11-28 FT 8-12 10-14 18-26	1-4 4-7 0-0 6-6 0-1 1-2 0-0 2-2 4-4 18-26 FT' 67° 71° 69.2°	0 0 0 0 1 1 0 0 0 1 0 0 0 0 0 0 0 0 0 0	4 2 1 3 7 5 0 2 0 0 24 sadball ist FG: 1 ggest R rgest R rgest le chnical	4 2 1 4 8 5 0 3 0 4 31 Rebound	3 5 4 4 1 2 1 2 1 0 23 23 10 at 1 1 None.	1 4 1 2 3 0 0 0 2	2 0 0 4 4 2 0 2 5 0	3 0 0 0 1 0 0 0 0 0	0 1 0 1 3 1 0 0 2	29 23 30 28 30 17 1 19 22 200	-1
No.   Play    Old	BER CJ DER, CD	DRD, MAKA N FON CK A AARR FG% 45% 61% 53.3%	F G G F F G G 6-15 5-13 11-28	18 13 13 23 5 6 0 4 11	7-9 4-8 5-12 8-15 2-4 2-5 0-1 1-1 3-5  32-60  3FG% 40% 38% 39.3%	3-5 1-4 3-7 1-4 1-2 1-3 0-1 0-0 1-2 11-28 FT 8-12 10-14 18-26	1-4 4-7 0-0 6-6 0-1 1-2 0-0 2-2 4-4 18-26 FT' 67'9 719	0 0 0 1 1 0 0 1 0 0 4 7 7 La	4 2 1 3 7 5 0 2 0 0 0 24 seadball I set FG: 2 geest R Golden Chnical	4 2 1 4 8 8 5 0 3 0 4 31 31 Rebourt 14-4 add By Fouls: 14-4 fines for	3 5 4 4 1 2 1 2 1 0 23 23 10 at 1 1 None.	1 4 1 2 3 0 0 0 2	2 0 0 4 4 2 0 2 5 0	3 0 0 0 1 0 0 0 0 0 4	0 1 0 1 3 1 0 0 2 8	29 23 30 28 30 17 1 19 22 <b>200</b>	-1
No.   Play    O1   FEL   O4   ASH-  O5   HE   ASH-  O5   HE   ASH-  O5   HE   ASH-  O5   O5   C5   O5   O5   O5   O5   O5	BER, CJ.  ITON-LANGEC ITON-LANGEC ITH, JAY  BS, WYNSTO CHELL, STEFI DIJEVIC, LUX GFORD, DEM LJEVIC, LUX GFORD, DEM M ALS  Period FG. 13-29 19-31 32-60  Carstenson, Lee Cr. 6:01 PM ET	DRD, MAKA N FON CK A AARR FG% 45% 61% 53.3%	F G G F F G G 6-15 5-13 11-28	18 13 13 23 5 6 0 4 11	7-9 4-8 5-12 8-15 2-4 2-5 0-1 1-1 3-5  32-60  3FG% 40% 38% 39.3% Score SJ	3-5 1-4 3-7 1-4 1-2 1-3 0-1 0-0 1-2 11-28 FT 8-12 10-14 18-26	1-4 4-7 0-0 6-6 0-1 1-2 0-0 2-2 4-4 18-26 FT' 679.29 2nd	0 0 0 0 1 1 0 0 0 1 0 4 7 7 Est	4 2 1 3 7 5 0 0 2 2 4 sadball I st FG: 2 2 1 1 1 2 1 1 1 2 1 1 1 2 1 1 1 2 1	4 2 1 4 8 5 0 3 0 4 4 31 31 Rebours 114 By Fouls: 11 Turns 17 Chan	3 5 4 4 4 1 2 1 2 1 2 1 0 23 23 10 at 1 1.0 None.	1 4 1 2 3 0 0 0 2	2 0 0 4 4 2 0 2 5 0	3 0 0 0 0 1 1 0 0 0 0 0 4 4 SJ 522 525 8	0 1 0 1 3 1 0 0 2 8	29 23 30 28 30 17 1 19 22 200	-1
No. Plays 01 FEL 01 FEL 02 FEL 03 HEE 10 TAB 41 MIT 00 SCC 13 KRA 15 LAN 22 KEL TEA TOT Shootling By Period 1st Half Game Game Notes	BERTON LEAR CONTROLL STEP STATE OF THE STATE	DRD, MAKA N FON CK A AARR FG% 45% 61% 53.3%	F G G F F G G 6-15 5-13 11-28	18 13 13 23 5 6 0 4 11 93 su	7-9 4-8 5-12 8-15 2-4 2-5 0-1 1-1 3-5 32-60 3FG% 40% 38% 39.3% Score SJ BC	3-5 1-4 3-7 1-4 1-2 1-3 0-1 1-0-0 1-2 11-28 FT 8-12 10-14 18-26 1st 52 40  IS BC led for	1-4 4-7 0-0 6-6 0-1 1-2 0-0 2-2 4-4 18-26 FT' 67° 719 69.2° 2nd 45	0 0 0 0 1 1 0 0 0 1 0 0 4 7 7 Est	4 2 1 3 7 5 0 0 2 2 0 0 0 2 4 sadball list of fine christal list FG: 2 ggest Re christal list of fine christal	4 2 1 4 8 5 0 3 3 0 4 4 31 Rebount 11:14-4 ad: By Fouris: 14-4 fouris: 15-4 fouris:	3 5 4 4 4 1 2 1 2 1 2 1 0 23 23 10 at 1 1.0 None.	1 4 1 2 3 0 0 0 2	2 0 0 4 4 2 0 2 5 0	3 0 0 0 1 1 0 0 0 0 4	0 1 0 1 3 1 0 0 2 8	29 23 30 28 30 17 1 19 22 200	-2 -1 -2 -1

- St. John's led 92-79 with 2:39 remaining before BC started a 12-1 run, forcing five turnovers.
- The Eagles had two chances to tie the game late, down 96-93, but were unable to do so.
- BC led by 10 at 19-9 early on in the first half, but St. John's would turn it around and lead 52-40 at the break.
- CJ Felder scored a career-high 18 points, knocking down 3-of-5 from beyond the arc.
- Wynston Tabbs led BC with 23 points, logging his third career 20-point performance.
- Boston College connected on 61.3% of its shots in the second half (19-31).

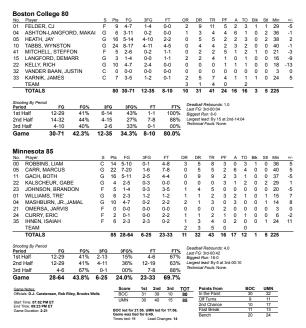
## GAME #4 (1-4) FLORIDA 90, BOSTON COLLEGE 70 MOHEGAN SUN ARENA - DEC. 3, 2020 ROMAN LEGENDS CLASSIC

S Pts FG 3FG FT OR DR TR PF A TO Blk Stl Min +/-

Official Start	ne Notes			tin	-	Score UF BC	1st 49 29	2nd 41 41	7 7	0	In 1 Off 2nd	ints from he Pair Tums Chan st Brea	nt ce			UF 50 21 9	-	3C 26 13 4	
Game	ne Notes: als: Terry Wyn	ner , Mike Kitts		tin	-	UF	49	41	9	0	In t	he Pai				50	- 7	26	
Game	ne Notes			tin	_														
	ne	22-53	41.570				4-1	0-4			-						_		
Gan		22-53												, ,	-				
			41.5%	8-24	- ;	33.3%	18-29	62.19	%		chnical TEAM							- 09:21	:
2nd	Half	12-30	40%	4-12		33%	13-19	689	%		gest le								
1st F	Half	10-23	43%	4-12		33%	5-10	50°		Big	gest R	ın: 8-0							
Perio	d	FG	FG%	3FG		3FG%	FT	FT			adball i st FG: 2			,					
Shoot	ina By Period	í								٠.			47						
	TOTALS				70	22-53	8-24	18-29		7	23	30	18	11	17	2	10	200	
	TEAM									1	3	4	- 1		1				
33	KARNIK,	JAMES		С	7	3-6	1-3	0-0		2	4	6	2	0	2	1	2	18	-1
32	VANDER	BAAN, JU	ISTIN	С	C	0-0	0-0	0-0		0	0	0	0	0	0	0	0	- 1	
22	KELLY, R	IICH		G	13	4-8	3-4	2-4		0	2	2	1	1	2	0	0	22	-
15	LANGFO	RD, DEMA	ARR	G	6	2-4	0-1	2-2		0	2	2	1	2	1	0	0	20	
14	WILLIAM	S, KAMAR	tl	F	C	0-1	0-1	0-0		0	0	0	0	0	0	0	0	- 1	
41	MITCHE	L, STEFF	ON	F	8	2-5	1-4	3-6		1	3	4	2	2	1	0	4	33	-2
10	TABBS, V	NYNSTON		G	12	5-9	2-3	0-0		0	3	3	3	0	2	0	0	22	-2
05	HEATH,			G	5	1-5	0-2	3-4		0	3	3	2	3	4	0	0	34	-1
)4	ASHTON	-LANGFO	RD, MAKA	d G	8	2-8	0-3	4-7		2	3	5	3	2	4	0	3	25	-2
01	FELDER	, CJ		F	11	3-7	1-3	4-6		1	0	- 1	3	1	0	- 1	1	24	-
Bos	ston Co	llege 70		s	Pts	FG	3FG	FT		OR	DR	TR	PF	A	то	Blk	Sti	Min	
Jai	iie	30-02	00.0%	7-17	•	1.270	13-10	01.3	/0										
Gan		35-62	56.5%	7-17	_	11.2%	13-16	81.39			chnical								
2nd		17-30	57%	1-6		17%	6-9	679			gest ic gest le			nd-07	:55				
Perio		FG 18-32	FG% 56%	3FG 6-11		3FG% 55%	7-7	100°		Las	st FG: 2	nd-01:	22						
	ing By Period									De	adball i	Reboun	ds: 0.0	)					
	TOTALS				90	35-62	7-17	13-16		7	28	35	23	13	17	6	8	200	
	TEAM				-		- 0	- 0		3	2	5	ò		1		•		•
44	LANE. N			G	2	1-1	0-0	0-0		2	0	2	1	0	0	1	0	8	-3
33	JITOBOH			c	0	0-0	0-0	0-0		0	1	1	1	0	0	0	0	1	
22		Y. TYREE		Ġ	6	2-5	0-1	2-2		ò	0	ė.	4	3	5	ò	2	20	- 1
05	PAYNE.			F	10	5-6	0-0	0-0		1	0	1	3	1	2	1	- 1	17	
04		ANTHON		F	2	1-6	0-2	0-0		0	2	2	3	0	0	0	1	13	-
02		ITSEV. SAI	MSON	F	0	0-1	0-0	0-0		0	0	0	0	0	0	0	0	3	- 2
23 00	GLOVER			G	0	0-0	0-0	0-0		0	0	0	0	0	0	0	0	32	
23	LEWIS. S		IIN	G	14	1-3 4-6	1-1	1-1 5-8		0	5	5	1	0	3	2	2	32	2
12		N, KEYON TON, COLI		F	3	1-3	0-0	1-1		1	12	2	3	1	1	2	1	27	2
11			TAE	F	24	10-13	2-7	2-2		0	12	12	2	1	4	0	1	25	2
บา 10	LOCKE.			G	12	6-9 5-12	2-2	3-3 0-0		0	3	3	1	1	0	0	0	29	10

- BC led early, 6-5, after a Tabbs layup with 16:44 left in the first half.
- Florida would score eight unanswered points, taking the lead for good 13-6 one minute later.
- The Gators would build as much as a 22-point advantage in the first half and led 49-29 at the break.
- Florida shot 56.5% (35-62) from the floor and dominated the painted area, tallying 50 of its 90 points...
- Boston College held a +13 advantage in free throws attempted on the night.
- Rich Kelly knocked down 3-of-4 from beyond the arc the 31st time in his career he made at least three 3FG.

GAME #5 (1-4) MINNESOTA 85, BOSTON COLLEGE 80  $^{\rm ot}$  WILLIAMS ARENA - DEC. 8, 2020 ACC/BIG TEN CHALLENGE



- The Eagles led 31-30 at the break and began the second half on a 19-7 run. BC led 52-37 with 14:42 to go.
- · Minnesota would respond with 16 unanswered over the next 4:24 to get back in the game.
- Minnesota led 70-68 with 1:35 to go and had a chance to seal with game with two FT with :23 to go.
- Makai Ashton-Langford hit a floater in the lane with seven seconds to go, forcing the extra period.
- In OT, BC led after a James Karnik 3-pointer, but Minnesota's presence at the foul line proved to be the difference, making 7-of-8 down the stretch.

GAME #6 (1-5; 1-0) SYRACUSE 101, BOSTON COLLEGE 63 CONTE FORUM - DEC. 12, 2020

Game	als: John Gaf	,,			_	RC.	30	33	63	Off	Turns				24	_	12	
Game		fney Pat Drise	oll, Jeff Anders	on	_	SU	48	53	101	In t	he Pair	nt			38	- 2	24	
	e Notes					Score	1st		тот		ints fro				SU		BC.	
Gar	me	23-65	35.4%	8-31		25.8%	9-14	64.3%	, /	eunlicai	rouls: r	vuile.						
	Half	11-34	32%	3-15	_	20%	8-12	67%	_ T	argest le echnical	ad: By 1	at 1s	t-18:4	9				
lst l	Half	12-31	39%	5-16	ì	31%	1-2	50%	6 B	iggest R	un: 10-0	)						
hoo	ting By Perio	d FG	FG%	3FG	,	3FG%	FT	FT9		eadball i			)					
	TOTALS				63	23-65	8-31	9-14	11	18	29	12	15	17	1	10	200	
	TEAM								1	3	4	0		0				
33	KARNIK	, JAMES		С	20	8-13	0-0	4-7	7	1	8	2	0	3	0	0	28	-
32		BAAN, JU	JSTIN	С	0	0-0	0-0	0-0	0	1	1	1	0	0	0	0	3	
23	KENNY,	ANDREW		F	5	2-3	1-2	0-0	0	1	1	0	1	1	0	0	6	
22	KELLY, F	RICH		G	9	3-10	3-10	0-0	0	1	- 1	- 1	6	1	0	1	23	
15	LANGEC	RD, DEM	ARR	G	6	2-3	0-0	2-3	2	2	4	- 1	1	- 1	0	1	20	
14		IS, KAMAF		F	0	0-0	0-0	0-0	ő	ō	ō	ō	ō	ō	ő	0	5	
11		LL. STEFF		F	0	0-2	0-1	0-0	0	5	5	2	0	2	0	0	20	
10		WYNSTON	V	G	11	4-9	3-6	0-0	ò	0	0	0	3	1	0	2	22	
15	HEATH.		IND, WARAI	G	5	2-12	1-8	0-0	1	0	1	0	2	3	0	2	26	
14			RD. MAKAI		5	1-9	0-0	3-4	0	3	3	2	1	1	0	3	25	
11	FELDER	CI		F	2	1-4	0-0	0-0	0	1	1	3	2	4	1	1	20	-
		Ilege 63		S S	Pts	FG	3FG	91.77	OR	DR	TR	PF	A	то	Blk	Stl	Min	
Gar		37-63		16-31		51.6%	11-12	91.7%		echnical	Fouls: N	lone.						
	Half	21-34	62%	8-15		53%	3-3	100%	L	argest le	ad: By 4	18 at 2	nd-02	:07				
	Half	16-29	55%	8-16		50%	8-9	899	- 4	ast FG: 2 iagest R								
Shoo	ting By Perio	d FG	FG%	3FG		3FG%	FT	FT9		eadball i			)					
	TOTALS				101	37-63	16-31	11-12	8	32	40	14	23	17	0	9	200	
	TEAM								0	2	2	0		0				
20	BRASW	ELL, ROBE	ERT	F	0	0-3	0-2	0-0	0	2	2	0	0	1	0	0	11	
14	EDWAR	DS, JESSE	Ε	С	3	1-2	0-0	1-1	0	0	0	2	0	0	0	0	4	
05	ANSELE	M, FRANK	<	С	0	0-0	0-0	0-0	1	2	3	1	0	2	0	0	9	
04	NEWTO	N, WOOD	Y	F	9	4-7	1-3	0-0	0	4	4	0	0	0	0	0	14	
03		ND. KADA	ARY	G	9	4-4	1-1	0-0	0	2	2	3	3	2	0	4	20	
)2		OHN BOL		č	0	0-1	0-0	0-0	1	ō	1	2	0	ō	0	0	3	
35		M, BUDDY		Ġ	17	7-13	3-8	0-0	0	0	0	1	2	0	0	2	25	
21		J. MAREK		F	10	2-5	0-0	6-6	2	4	6	2	7	2	0	ò	28	
11		III. JOSEF		Ğ	17	6-8	5-7	0-0	0	5	5	1	5	3	0	1	27	
		ER, QUIN	cv	F	14	5-7	0-9	4-5	2	3	5	0	2	1	0	1	30	- 3
11	GRIFFIN	LALAN		S G	Pts 22	FG 8-13	3FG 6-9	0-0	OR 2	8	10	2	A 4	6	Blk	Stl 1	Min 29	
00	Player									DR	TR	PF		TO				

- Syracuse connected on close to 59% (37-63) from the floor, making 16-of-31 3-pointers on the day.
- BC struggled from the floor, shooting 35.4% (23-65) making only eight of 31 attempts from beyond the arc.
- BC trailed by as many as 48 points in the second half.

Boston College 76

The 38-point loss was the largest margin of defeat by BC in Conte Forum history. The previous high - 37
- came on March 8, 2003 against Connecticut (91-54).

## GAME #7 (2-5) BOSTON COLLEGE 78, MAINE 62 CONTE FORUM - DEC. 22, 2020

				5	Pt	s FG	3FG	FT	OR	DR	TR	PF 1	A	TO 1	Blk	Stl	Min	+/-
No.	Player	* * * * * * * * * * * * * * * * * * *																
02		MCLEISH,	JA'SHONT				0-1	0-1	1	4	5					0	22	-16
03		N, VILGOT		F			0-1	2-2	2	2	4	1	2	3	0	0	19	-15
10	INGO, ST			F			0-1	3-4	4	2	6	2	0	3	1	1	21	6
11		LECHAUN		G			5-11	2-2	0	2	2	3	0	2	0	2	37	-10
25		UN, ADEFO		G			1-3	0-0	0	5	5	2	3	2	1	0	20	-11
01		N, MYKHAIL	.0	G			1-3	0-0	0	3	3	0	1	1	0	0	15	-3
04	TURGUT,			F			0-0	0-0	0	1	1	1	1	0	0	0	5	-3
12	RADAKO	VIC, VELJK	0	F		3-7	0-0	0-0	0	3	3	0	3	1	2	0	25	-9
14	PROCK,	MATIAS		G		0-0	0-0	0-0	0	0	0	0	0	2	0	0	3	-6
15	SCHILDR	ROTH, TAYL	OR	G	. (	0-2	0-2	0-0	0	- 1	1	0	0	1	0	0	8	-2
21	OKOH, P	RECIOUS		G	. 4	1-2	1-1	1-2	1	3	4	0	2	3	0	0	11	C
22	ILUYOM/	ADE, SOLO	MON	F		0-0	0-0	0-0	0	1	1	- 1	1	3	0	0	9	-11
35	MAIWEN	, WOL		F	. (	0-1	0-1	0-0	3	- 1	4	1	0	0	0	0	3	3
	TEAM								0	- 1	- 1	0		2				
	TOTALS				62	23-56	8-24	8-11	11	29	40	12	14	24	4	3	198	
Shoo Peri	oting By Period	f FG	FG%	3FG		3FG%	FT	FT9		adball R								
	Half	9-27	33%	5-13		38%	1-2	50%		st FG: 2r		5						
	naii Half	14-29	48%	3-11		27%	7-9	78%		gest Ru raest lea	n:6-0 of:Bu.4	91 101	.17:1	,				
_									Te.	chnical F				-				
Ga	me	23-56	41.1%	8-24	3	3.3%	8-11	72.7%	,									
		llege 78																
No.	Player	•		S F	Pts 14	FG 6-12	3FG	FT 1-1	OR 0	DR 5	TR 5	PF 1	A 1	то	Blk 3	Stl 2	Min 28	
No. 01	Player FELDER,	•	D. MAKAI							DR 5 3	TR 5 3				Blk 3 0			15
No. 01 04	FELDER, ASHTON	, CJ -LANGFOR	D, MAKAI	F G	14	6-12	1-5	1-1	0	5	5 3	1	1	0	3	2	28	15 14
No. 01 04 05	FELDER, ASHTON HEATH,	, CJ -LANGFOR JAY	D, MAKAI	F	14 9	6-12 4-7	1-5 1-3	1-1 0-1	0	5 3	5	1	1	0	3 0	4	28 22	15 14 16
No. 01 04 05 10	Player FELDER, ASHTON HEATH, TABBS, V	, CJ -LANGFOR JAY VYNSTON		F G G	14 9 16	6-12 4-7 7-15	1-5 1-3 2-7	1-1 0-1 0-0	0 0 2	5 3 1	5 3 3	0 2	3	0 2 0	3 0 0	2 4 1	28 22 24	15 14 16
No. 01 04 05 10 41	Player FELDER, ASHTON HEATH, TABBS, V MITCHEL	, CJ -LANGFOR JAY WYNSTON LL, STEFFO		F G G	14 9 16 10	6-12 4-7 7-15 4-10	1-5 1-3 2-7 2-5	1-1 0-1 0-0 0-0	0 0 2 0	5 3 1 3	5 3 3	1 0 2 2	1 3 3 1	0 2 0 2	3 0 0	2 4 1	28 22 24 21 26	15 14 16 9
No. 01 04 05 10 41	Player FELDER, ASHTON HEATH, TABBS, V MITCHEL ATIYEH,	, CJ -LANGFOR JAY WYNSTON LL, STEFFO		F G G G F	14 9 16 10 6	6-12 4-7 7-15 4-10 2-3	1-5 1-3 2-7 2-5 1-1	1-1 0-1 0-0 0-0 1-1	0 0 2 0 3	5 3 1 3	5 3 3 4	1 0 2 2	1 3 3 1 0	0 2 0 2	3 0 0 1	2 4 1 1	28 22 24 21	15 14 16 9 16
No. 01 04 05 10 41 11	Player FELDER, ASHTON HEATH, TABBS, V MITCHEL ATIYEH, WILLIAM	CJ -LANGFOR JAY WYNSTON -L, STEFFO ABE S, KAMARI	N.	FGGGFGF	14 9 16 10 6 0	6-12 4-7 7-15 4-10 2-3 0-0	1-5 1-3 2-7 2-5 1-1 0-0 0-0	1-1 0-1 0-0 0-0 1-1 0-0	0 0 2 0 3 0	5 3 1 3 1	5 3 3 4 0	1 0 2 2 1 0	1 3 3 1 0	0 2 0 2 1	3 0 0 1 0	2 4 1 1 0 0	28 22 24 21 26 2	15 14 16 9 16 -6
No. 01 04 05 10 41 11 14 15	Player FELDER, ASHTON HEATH, TABBS, V MITCHEL ATIYEH, WILLIAM LANGFO	, CJ -LANGFOR JAY WYNSTON -L, STEFFO ABE S, KAMARI RD, DEMAR	N.	FGGGFG	14 9 16 10 6 0	6-12 4-7 7-15 4-10 2-3 0-0 0-0	1-5 1-3 2-7 2-5 1-1 0-0	1-1 0-1 0-0 0-0 1-1 0-0 0-0	0 0 2 0 3 0	5 3 1 3 1 0	5 3 3 4 0	1 0 2 2 1 0 0	1 3 3 1 0 0	0 2 0 2 1 0	3 0 0 1 0 0	2 4 1 1 1 0	28 22 24 21 26 2 3	15 14 16 9 16 -6
No. 01 04 05 10 41 11 14 15 22	Player FELDER, ASHTON HEATH, TABBS, V MITCHEL ATIYEH, WILLIAM LANGFO KELLY, R	, CJ -LANGFOR JAY MYNSTON -L, STEFFO ABE S, KAMARI RD, DEMAR	N.	FGGGFGFGG	14 9 16 10 6 0 8 5	6-12 4-7 7-15 4-10 2-3 0-0 0-0 2-4 2-9	1-5 1-3 2-7 2-5 1-1 0-0 0-0 1-3 1-5	1-1 0-1 0-0 0-0 1-1 0-0 0-0 3-3 0-0	0 0 2 0 3 0 0 1	5 3 1 3 1 0 0 5	5 3 3 4 0 0 6	1 0 2 2 1 0 0 1 3	1 3 3 1 0 0 0 6	0 2 0 2 1 0 1 2	3 0 0 1 0 0 0	2 4 1 1 0 0 2 3	28 22 24 21 26 2 3 19 23	15 14 16 9 16 -6 0
No. 01 04 05 10 41 11 14 15 22 23	Player FELDER, ASHTON HEATH, TABBS, V MITCHEL ATIYEH, WILLIAM LANGFO KELLY, R KENNY, J	, CJ -LANGFOR JAY WYNSTON -L, STEFFC ABE S, KAMARI RD, DEMAR ICH ANDREW	N.	F G G G F G F G G F	14 9 16 10 6 0 8 5	6-12 4-7 7-15 4-10 2-3 0-0 0-0 2-4 2-9 0-2	1-5 1-3 2-7 2-5 1-1 0-0 0-0 1-3 1-5 0-1	1-1 0-1 0-0 0-0 1-1 0-0 0-0 3-3 0-0	0 0 2 0 3 0 0 1	5 3 1 3 1 0 0 5 1 2	5 3 3 4 0 0 6 1 2	1 0 2 2 1 0 0 1 3	1 3 3 1 0 0 0 6 0	0 2 0 2 1 0 1 2 1 0	3 0 0 1 0 0 0 0	2 4 1 1 0 0 2 3 0	28 22 24 21 26 2 3 19 23 4	15 14 16 9 16 -6 0 10 14
No. 01 04 05 10 41 11 14 15 22 23	Player FELDER, ASHTON HEATH, TABBS, V MITCHEL ATIYEH, WILLIAM LANGFO KELLY, R KENNY, J NOEL, JC	, CJ I-LANGFOR JAY WYNSTON LL, STEFFO ABE S, KAMARI RD, DEMAR IICH ANDREW DNATHAN	N.	F G G G F G F G G F G	14 9 16 10 6 0 8 5 0	6-12 4-7 7-15 4-10 2-3 0-0 0-0 2-4 2-9 0-2 0-0	1-5 1-3 2-7 2-5 1-1 0-0 0-0 1-3 1-5 0-1 0-0	1-1 0-1 0-0 0-0 1-1 0-0 0-0 3-3 0-0 0-0	0 0 2 0 3 0 0 1 0 0	5 3 1 3 1 0 0 5 1 2	5 3 3 4 0 0 6 1 2	1 0 2 2 1 0 0 1 3 1	1 3 3 1 0 0 0 6 0	0 2 0 2 1 0 1 2 1 0	3 0 0 1 0 0 0 0 0	2 4 1 1 0 0 2 3 0	28 22 24 21 26 2 3 19 23 4 2	15 14 16 9 16 -6 0 10 14 -3
No. 01 04 05 10 41 11 14 15 22 23 25 30	Player FELDER, ASHTON HEATH, TABBS, V MITCHEL ATIYEH, WILLIAM LANGFO KELLY, R KENNY, A NOEL, JG HOLTZE,	, CJ -LANGFOR JAY NYNSTON .L, STEFFO ABE S, KAMARI RD, DEMAF EICH ANDREW DNATHAN SAM	N RR	F G G G F G F G G	14 9 16 10 6 0 8 5 0 0	6-12 4-7 7-15 4-10 2-3 0-0 0-0 2-4 2-9 0-2 0-0 0-0	1-5 1-3 2-7 2-5 1-1 0-0 0-0 1-3 1-5 0-1 0-0 0-0	1-1 0-1 0-0 0-0 1-1 0-0 0-0 3-3 0-0 0-0 0-0	0 0 2 0 3 0 0 1 0 0	5 3 1 3 1 0 0 5 1 2 0	5 3 3 4 0 0 6 1 2 0	1 0 2 2 1 0 0 1 3 1 1	1 3 3 1 0 0 0 0 6 0	0 2 0 2 1 0 1 2 1 0 0	3 0 0 1 0 0 0 0 1 0	2 4 1 1 0 0 2 3 0 0	28 22 24 21 26 2 3 19 23 4 2	15 14 16 5 16 -6 (10 14 -5 -6
No. 01 04 05 10 41 11 15 22 23 25 30 32	Player FELDER, ASHTON HEATH, TABBS, V MITCHEL ATIYEH, WILLIAM LANGFO KELLY, R KENNY, A NOEL, J HOLTZE, VANDER	, CJ I-LANGFOR JAY MYNSTON LL, STEFFO ABE S, KAMARI RD, DEMAF LICH ANDREW DNATHAN , SAM BAAN, JUS	N RR	F G G G F G G F G G C	14 9 16 10 6 0 8 5 0 0	6-12 4-7 7-15 4-10 2-3 0-0 0-0 2-4 2-9 0-2 0-0 0-0 0-0	1-5 1-3 2-7 2-5 1-1 0-0 0-0 1-3 1-5 0-1 0-0 0-0	1-1 0-1 0-0 0-0 1-1 0-0 0-0 3-3 0-0 0-0 0-0 0-0	0 0 2 0 3 0 0 1 0 0 0	5 3 1 3 1 0 0 5 1 2 0	5 3 3 4 0 0 6 1 2 0	1 0 2 2 1 0 0 1 3 1 1	1 3 3 1 0 0 0 6 0 0	0 2 0 2 1 0 1 2 1 0 0 0	3 0 0 1 0 0 0 0 0 1 0	2 4 1 1 0 0 2 3 0 0 0	28 22 24 21 26 2 3 19 23 4 2 2 3	15 14 16 9 16 -6 0 10 14 -3 -6
No. 01 04 05 10 41 11 15 22 23 25 30 32 33	Player FELDER, ASHTON HEATH, TABBS, V MITCHEL ATIYEH, WILLIAM LANGFO KELLY, R KENNY, A NOEL, JG HOLTZE, VANDER KARNIK,	, CJ I-LANGFOR JAY WYNSTON .L, STEFFO ABE S, KAMARI RD, DEMAF RICH ANDREW DNATHAN .SAM BAAN, JUS JAMES	N RR	F G G G F G G F G G C C	14 9 16 10 6 0 8 5 0 0 0 10	6-12 4-7 7-15 4-10 2-3 0-0 0-0 2-4 2-9 0-2 0-0 0-0 0-0 0-0 5-9	1-5 1-3 2-7 2-5 1-1 0-0 0-0 1-3 1-5 0-1 0-0 0-0 0-0	1-1 0-1 0-0 0-0 1-1 0-0 0-0 3-3 0-0 0-0 0-0 0-0 0-0	0 0 2 0 3 0 0 1 0 0 0 1 4	5 3 1 3 1 0 0 5 1 2 0 0 3	5 3 3 4 0 0 6 1 2 0 1 7	1 0 2 2 1 0 0 1 3 1 1 1 0	1 3 3 1 0 0 0 0 6 0 0 0	0 2 0 2 1 0 1 2 1 0 0 0 0	3 0 0 1 0 0 0 0 1 0 0	2 4 1 1 1 0 0 2 3 0 0 0 0	28 22 24 21 26 2 3 19 23 4 2 2 3 20	15 14 16 9 16 -6 0 10 14 -3 -6 0 0
No. 01 04 05 10 41 11 14 15 22 23 23 23 33 33	Player FELDER, ASHTON HEATH, TABBS, V MITCHEL ATIYEH, WILLIAM LANGFO KELLY, R KENNY, A NOEL, JC HOLTZE, VANDER KARNIK, JACKOW	, CJ I-LANGFOR JAY MYNSTON LL, STEFFO ABE S, KAMARI RD, DEMAF LICH ANDREW DNATHAN , SAM BAAN, JUS	N RR	F G G G F G G F G G C	14 9 16 10 6 0 8 5 0 0	6-12 4-7 7-15 4-10 2-3 0-0 0-0 2-4 2-9 0-2 0-0 0-0 0-0	1-5 1-3 2-7 2-5 1-1 0-0 0-0 1-3 1-5 0-1 0-0 0-0	1-1 0-1 0-0 0-0 1-1 0-0 0-0 3-3 0-0 0-0 0-0 0-0	0 0 2 0 3 0 0 1 0 0 0 1 4	5 3 1 3 1 0 0 5 1 2 0 0 3 0	5 3 3 4 0 6 1 2 0 1 7	1 0 2 2 1 0 0 1 3 1 1 1 0	1 3 3 1 0 0 0 6 0 0	0 2 0 2 1 0 1 2 1 0 0 0 0 0	3 0 0 1 0 0 0 0 0 1 0	2 4 1 1 0 0 2 3 0 0 0	28 22 24 21 26 2 3 19 23 4 2 2 3	15 14 16 9 16 -6 0 10 14 -3 -6 0 0
No. 01 04 05 10 41 11 15 22 23 25 30 32 33	Player FELDER, ASHTON HEATH, TABBS, V MITCHEL ATIYEH, WILLIAM LANGFO KELLY, R KENNY, J NOEL, JG HOLTZE, VANDER KARNIK, JACKOW TEAM	, CJ I-LANGFOR JAY WYNSTON .L, STEFFO ABE S, KAMARI RD, DEMAF RICH ANDREW DNATHAN .SAM BAAN, JUS JAMES	N RR	F G G G F G G F G G C C	14 9 16 10 6 0 0 8 5 0 0 0 0 0 0	6-12 4-7 7-15 4-10 2-3 0-0 0-0 2-4 2-9 0-2 0-0 0-1 5-9 0-0	1-5 1-3 2-7 2-5 1-1 0-0 0-0 1-3 1-5 0-1 0-0 0-0 0-1 0-1 0-0	1-1 0-1 0-0 0-0 1-1 0-0 0-0 3-3 0-0 0-0 0-0 0-0 0-0	0 0 2 0 3 0 0 1 0 0 0 1 4 0	5 3 1 3 1 0 0 5 1 2 0 0 3 0 0	5 3 3 4 0 6 1 2 0 1 7 0	1 0 2 2 1 0 0 1 3 1 1 1 0 0 0	1 3 3 1 0 0 0 0 0 0 0 0 0	0 2 0 2 1 0 1 2 1 0 0 0 0 0 0	3 0 0 1 0 0 0 0 0 1 0 0 0 0 0	2 4 1 1 1 0 0 2 3 0 0 0 0 1 0	28 22 24 21 26 2 3 19 23 4 2 2 3 20 2	15 14 16 9 16 -6 0 10 14 -3 -6 0 13
No. 01 04 05 10 41 11 15 22 23 25 30 32 33	Player FELDER, ASHTON HEATH, TABBS, V MITCHEL ATIYEH, WILLIAM LANGFO KELLY, R KENNY, A NOEL, JC HOLTZE, VANDER KARNIK, JACKOW	, CJ I-LANGFOR JAY WYNSTON .L, STEFFO ABE S, KAMARI RD, DEMAF RICH ANDREW DNATHAN .SAM BAAN, JUS JAMES	N RR	F G G G F G G F G G C C	14 9 16 10 6 0 0 8 5 0 0 0 0 0 0	6-12 4-7 7-15 4-10 2-3 0-0 0-0 2-4 2-9 0-2 0-0 0-0 0-0 0-0 5-9	1-5 1-3 2-7 2-5 1-1 0-0 0-0 1-3 1-5 0-1 0-0 0-0 0-0	1-1 0-1 0-0 0-0 1-1 0-0 0-0 3-3 0-0 0-0 0-0 0-0 0-0	0 0 2 0 3 0 0 1 0 0 0 1 4	5 3 1 3 1 0 0 5 1 2 0 0 3 0	5 3 3 4 0 6 1 2 0 1 7	1 0 2 2 1 0 0 1 3 1 1 1 0	1 3 3 1 0 0 0 0 6 0 0 0	0 2 0 2 1 0 1 2 1 0 0 0 0 0	3 0 0 1 0 0 0 0 1 0 0	2 4 1 1 1 0 0 2 3 0 0 0 0 1 0	28 22 24 21 26 2 3 19 23 4 2 2 3 20	+/- 155 144 166 9 166 -66 0 100 144 -3 -66 0 0 133 -66
No. 01 04 05 10 41 11 14 15 22 23 25 30 32 33 34	Player FELDER, ASHTON HEATH, TABBS, V MITCHEL ATIYEH, WILLIAM LANGFO KELLY, KENNY, NOEL, JCHOLTZE, VANDER KARNIK, JACKOW TOTALS	CJ -LANGFOR JAY WYNSTON L, STEFFO ABE S, KAMARI RD, DEMAF IICH ANDREW DNATHAN SAM BAAN, JUS JAMES JITZ, WILL	N RR STIN	F G G G F G G C C F	14 9 16 10 6 0 0 8 5 0 0 0 0 10 0	6-12 4-7 7-15 4-10 2-3 0-0 0-0 2-4 2-9 0-2 0-0 0-0 0-1 5-9 0-0	1-5 1-3 2-7 2-5 1-1 0-0 0-0 1-3 1-5 0-1 0-0 0-0 0-1 0-1 0-0	1-1 0-1 0-0 0-0 1-1 0-0 0-0 3-3 0-0 0-0 0-0 0-0 0-0 0-0	0 0 2 0 3 0 0 0 1 0 0 0 0 1 4 0 1	5 3 1 3 1 0 0 5 1 2 0 0 0 3 0 0 2 4 add all all all all all all all all all	5 3 3 4 0 0 6 1 2 0 0 1 7 0 1 1 7	1 0 2 2 1 0 0 1 3 1 1 1 0 0 1 0 1 0 0 1	1 3 3 1 0 0 0 0 0 0 0 0 0 0 1 0	0 2 0 2 1 0 1 2 1 0 0 0 0 0 0	3 0 0 1 0 0 0 0 0 1 0 0 0 0 0	2 4 1 1 1 0 0 2 3 0 0 0 0 1 0	28 22 24 21 26 2 3 19 23 4 2 2 3 20 2	15 14 16 9 16 -6 0 10 14 -3 -6 0 0
No. 01 04 05 10 41 11 14 15 22 23 25 30 32 33 34	Player FELDRY FE	CJ -LANGFOR JAY WYNSTON LL, STEFFC ABE S, KAMARI RD, DEMAF IICH ANDREW DNATHAN SAM BAAN, JUS JAMES IITZ, WILL	RR STIN FG%	F G G G F G G C C F	14 9 16 10 6 0 0 8 5 0 0 0 10 0	6-12 4-7 7-15 4-10 2-3 0-0 0-0 2-4 2-9 0-2 0-0 0-1 5-9 0-0 32-72	1-5 1-3 2-7 2-5 1-1 0-0 0-0 1-3 1-5 0-1 0-0 0-0 0-1 0-1 0-0	1-1 0-1 0-0 0-0 1-1 0-0 0-0 3-3 0-0 0-0 0-0 0-0 0-0 0-0 0-0	0 0 2 0 3 0 0 0 1 0 0 0 0 1 4 0 0 1	5 3 1 3 1 0 0 5 1 2 0 0 0 3 0 0 2 4	5 3 3 4 0 0 6 1 2 0 0 1 7 0 1 7 0 1 1 3 6	1 0 2 2 1 0 0 1 3 1 1 1 0 0 1 0 1 0 0 1	1 3 3 1 0 0 0 0 0 0 0 0 0 0 1 0	0 2 0 2 1 0 1 2 1 0 0 0 0 0 0	3 0 0 1 0 0 0 0 0 1 0 0 0 0 0	2 4 1 1 1 0 0 2 3 0 0 0 0 1 0	28 22 24 21 26 2 3 19 23 4 2 2 3 20 2	15 14 16 9 16 -6 0 10 14 -3 -6 0 0
No. 01 04 05 10 41 11 14 15 22 23 32 33 34 Shoo	Player FELDER, ASHTON HEATH, TABBS, V MITCHEL ATIYEH, WILLIAM LANGFO KELLY, R KENNY, J NOEL, JC HOLTZE, VANDER KARNIK, JACKOW TEAM TOTALS	CJ -LANGFOR JAY WYNSTON LL, STEFFC ABE S, KAMARI RD, DEMAF ICH ANDREW DNATHAN SAM BAAN, JUS JAMES ITZ, WILL	FG% 40%	F G G F G G F G G C C F	14 9 16 10 6 0 0 0 0 0 10 0 78	6-12 4-7 7-15 4-10 2-3 0-0 0-0 0-2 2-4 2-9 0-2 0-0 0-0 0-1 5-9 0-0 32-72 3FG% 22%	1-5 1-3 2-7 2-5 1-1 0-0 0-0 1-3 1-5 0-1 0-0 0-0 0-1 0-1 0-0 9-32	1-1 0-1 0-0 0-0 1-1 0-0 0-0 0-0 0-0 0-0	0 0 2 0 3 0 0 0 1 0 0 0 0 1 4 0 0 1 1 12 La Big	5 3 1 3 1 0 0 5 1 2 0 0 0 3 0 0 2 4 adibali R ast FG: 27 gresst Ru	5 3 3 4 0 0 6 1 2 0 0 1 7 0 1 7 0 1 3 6	1 0 2 2 1 0 0 0 1 3 1 1 1 0 0 0 14 dts: 0,00 5	1 3 3 1 0 0 0 0 0 6 0 0 0 1 0	0 2 0 2 1 0 1 2 1 0 0 0 0 1 1 1 0 11	3 0 0 1 0 0 0 0 0 1 0 0 0 0 0	2 4 1 1 1 0 0 2 3 0 0 0 0 1 0	28 22 24 21 26 2 3 19 23 4 2 2 3 20 2	15 14 16 9 16 -6 0 10 14 -3 -6 0 13
No. 01 04 05 10 41 11 14 15 22 23 32 33 34 Shoc Peri	Player FELDRY FE	CJ -LANGFOR JAY WYNSTON LL, STEFFC ABE S, KAMARI RD, DEMAF IICH ANDREW DNATHAN SAM BAAN, JUS JAMES IITZ, WILL	RR STIN FG%	F G G G F G G C C F	14 9 16 10 6 0 0 8 5 0 0 0 0 78	6-12 4-7 7-15 4-10 2-3 0-0 0-0 2-4 2-9 0-2 0-0 0-1 5-9 0-0 32-72	1-5 1-3 2-7 2-5 1-1 0-0 0-0 1-3 1-5 0-1 0-0 0-0 0-1 0-1 0-0	1-1 0-1 0-0 0-0 1-1 0-0 0-0 3-3 0-0 0-0 0-0 0-0 0-0 0-0 0-0	0 0 2 0 3 0 0 0 1 0 0 0 0 1 4 0 0 1 1 12 La Big	5 3 1 3 1 0 0 5 1 2 0 0 0 3 0 0 2 4	5 3 3 3 4 0 0 6 1 2 0 0 1 7 0 1 7 0 1 1 7 0 1 1 1 1 1 1 1 1	1 0 2 2 2 1 0 0 0 1 3 3 1 1 1 0 0 1 4 ds: 0,0 5 5	1 3 3 1 0 0 0 0 0 6 0 0 0 1 0	0 2 0 2 1 0 1 2 1 0 0 0 0 1 1 1 0 11	3 0 0 1 0 0 0 0 0 1 0 0 0 0 0	2 4 1 1 1 0 0 2 3 0 0 0 0 1 0	28 22 24 21 26 2 3 19 23 4 2 2 3 20 2	15 14 16 9 16 -6 0 10 14 -3 -6 0 13
No. 01 04 05 10 41 11 14 15 22 23 25 30 32 33 34 Short Ga	Player FELDER, ASHTON HEATH, TABBS, V MITCHEL ATIYEH, WILLIAM LANGFO KELLY, R KENNY, J NOEL, J CHOLTZE, VANDER KARNIK, JACKOW TEAM TOTALS TOTALS Soling By Period od Half Half	CJ -LANGFOR JAY WYNSTON L, STEFFC ABE S, KAMARI RD, DEMAF IGH ANDREW DNATHAN SAM BAAN, JUS JAMES ITZ, WILL  FG 17-42 15-30	F6% 40% 50%	F G G F G G C C F 4-11: 5-1-	14 9 16 10 6 0 0 8 5 0 0 0 10 0 78	6-12 4-7 7-15 4-10 2-3 0-0 0-0 2-4 2-9 0-2 0-0 0-1 5-9 0-0 32-72 3FG% 22% 36%	1-5 1-3 2-7 2-5 1-1 0-0 0-0 1-3 1-5 0-1 0-0 0-1 0-1 0-0 9-32 FT 5-5 0-1 5-6	1-1 0-1 0-0 0-0 1-1 0-0 0-0 3-3 0-0 0-0 0-0 0-0 0-0 0-0 0-0	0 0 2 0 3 0 0 0 1 0 0 0 0 1 4 0 1 1 12 Dec Las	5 3 1 1 3 1 1 0 0 0 5 1 1 2 0 0 0 0 3 0 0 0 0 24 24 adball R 2 2 2 2 2 2 2 2 2 2 2 2 2 2 2 2 2 2	5 3 3 3 4 0 0 6 1 2 0 0 1 7 0 1 7 0 1 3 6 1 2 0 0 1 7 0 1 1 1 1 1 1 1 1 1 1 1 1 1 1 1	1 0 2 2 1 0 0 0 1 3 1 1 1 0 0 0 14 dise: 0,00 5 5 4 at 2: one.	1 3 3 1 0 0 0 0 0 6 0 0 0 1 0	0 2 0 2 1 0 1 2 1 0 0 0 0 1 1 1 0 11	3 0 0 1 0 0 0 0 0 0 1 0 0 0 0 1 0 0 0 0	2 4 1 1 1 0 0 2 3 0 0 0 0 1 0	28 22 24 21 26 2 3 19 23 4 2 2 2 3 20 2	15 14 16 9 16 -6 0 10 14 -3 -6 0 13
No. 01 04 05 10 41 11 14 15 22 23 25 30 32 33 34 Shoc Peri 1st 2nd	Player FELDER, ASHTON HEATH, ASHTON HEATH, TABBS, W MITCHEL ATIYEH, WILLIAM LANGFO KELLY, R KENNY, J NOEL, JG HOLTZE, VANDER, KARNIK, JACKOW TEAM TOTALS oling By Period old Half Half Helf me	CJ -LANGFOR JAY WYNSTON L, STEFFC ABE S, KAMARI RD, DEMAF IGH ANDREW DNATHAN BAAN, JUS JAMES JITZ, WILL  FG 17-42 15-30 32-72	FG% 40% 50% 44.4%	F G G F G G C C C F 4-11:5-1-9-3:	14 9 16 10 6 0 0 0 0 10 0 78	6-12 4-7 7-15 4-10 2-3 0-0 0-0 2-4 2-9 0-0 0-0 0-1 5-9 0-0 32-72 3FG% 22% 36% 28.1%	1-5 1-3 2-7 2-5 1-1 0-0 0-0 1-3 1-5 0-1 0-0 0-0 0-0 0-1 0-1 0-1 0-0 0-0 0-1 0-1	1-1 0-1 0-0 0-0 1-1 0-0 3-3 0-0 0-0 0-0 0-0 0-0 0-0 0-0 5-6 FTY 100% 83.3%	0 0 2 0 3 0 0 0 1 0 0 0 0 1 4 0 0 1 1 12 Dec Las Bigs Teles	5 3 1 1 3 1 0 0 0 5 5 1 2 0 0 0 0 3 3 0 0 0 24 satball R R (2 27 ggest Runggest least chnical F	5 3 3 3 4 0 0 6 1 1 2 0 0 1 1 7 0 1 1 7 0 1 1 3 6 1 1 1 2 1 2 1 3 6 1 1 2 1 2 1 2 1 2 1 2 1 2 1 2 1 2 1 2	1 0 2 2 1 0 0 0 1 3 1 1 0 0 0 14 ds: 0,0 5 5 4 at 2: lone.	1 3 3 1 0 0 0 0 0 0 0 0 0 0 1 0	0 2 0 2 1 0 1 2 1 0 0 0 0 1 1 1 0 11	3 0 0 1 0 0 0 0 0 1 0 0 0 1 0 0 0 0 0 0	2 4 1 1 1 0 0 0 2 3 0 0 0 1 0 1 5 1 5 1 5 1	28 22 24 21 26 2 3 19 23 4 2 2 3 20 2	15 14 16 9 16 -6 0 10 14 -3 -6 0 0
No. 01 04 05 10 11 11 11 15 22 33 33 33 34 Shoot Ga	Player FELDER, ASHTON HEATH, ASHTON HEATH, ATHEN TABBS, WILLIAM LANGFO KELLY, R KENNY, J HOLTZE, VANDER KARNIK, JACKOW TOTALS Dising By Period od TOTALS LANGER LAN	CJ -LANGFOR JAY WYNSTON L, STEFFC ABE S, KAMARI RD, DEMAF ICH ANDREW DNATHAN SAM BAAN, JUS JAMES JITZ, WILL  FG 17-42 15-30 32-72 hens, John Gaff	FG% 40% 50% 44.4%	F G G F G G C C C F 4-11:5-1-9-3:	78 3 6 0 0 0 0 0 0 78 4 2	6-12 4-7 7-15 4-10 2-3 0-0 0-0 0-2 0-2 0-0 0-1 5-9 0-0 32-72 3FG% 22% 36% 28.1% core	1-5 1-3 2-7 2-7 2-5 1-1 0-0 0-0 1-3 1-5 0-1 0-0 0-0 0-1 0-1 0-0 9-32 FT 5-5 0-1 1 5-6	1-1 0-1 0-0 0-0 1-1 0-0 0-0 0-0 0-0 0-0	0 0 0 2 0 0 3 0 0 0 1 0 0 0 0 1 1 12	5 3 3 1 3 1 0 0 0 5 1 2 0 0 0 0 24 satball R st FG: 2r christal from the first the fir	5 3 3 3 4 0 0 6 1 2 0 0 1 7 0 1 7 0 1 3 6 1 2 0 0 1 7 0 1 1 1 1 1 1 1 1 1 1 1 1 1 1 1	1 0 2 2 1 0 0 0 1 3 1 1 0 0 0 14 ds: 0,0 5 5 4 at 2: lone.	1 3 3 1 0 0 0 0 0 0 0 0 0 0 1 0	0 2 0 2 1 0 1 2 1 0 0 0 0 1 1 1 0 11	3 0 0 1 0 0 0 0 0 0 1 0 0 0 0 1 0 0 0 0	2 4 1 1 1 0 0 0 0 0 0 1 0 0 1 5	28 22 24 21 26 2 3 19 23 4 2 2 2 3 20 2	15 14 16 9 16 -6 0 10 14 -3 -6 0 0
No. 01 04 05 10 11 11 14 15 22 23 25 30 32 33 34 Shoc Peri 1st 2nd Garroffic Start	Player FELDER, ASHTON HEATH, TABBS, V MITCHEL ATIYEH, WILLIAM LANGFO KELLY, KENNY, NOEL, JC HOLTZE, VANDER KARNIK, JACKOW TOTALS  TOTALS  B Half  THE  THE  THE  THE  THE  THE  THE  TH	CJ -LANGFOR AWYNSTON L, STEFFC ABE S, KAMARI RD, DEMAF ICH ANDREW DNATHAN SAM BAAN, JUS JAMES 17-42 15-30 32-72 hens, John Gaff	FG% 40% 50% 44.4%	F G G F G G C C C F 4-11:5-1-9-3:	14 9 16 10 6 0 0 0 0 10 0 78	6-12 4-7 7-15 4-10 2-3 0-0 0-0 0-2 0-2 0-0 0-1 5-9 0-0 32-72 3FG% 22% 36% 28.1% core	1-5 1-3 2-7 2-5 1-1 0-0 0-0 1-3 1-5 0-1 0-0 0-0 0-0 0-1 0-1 0-1 0-0 0-0 0-1 0-1	1-1 0-1 0-0 0-0 1-1 0-0 3-3 0-0 0-0 0-0 0-0 0-0 0-0 0-0 5-6 FTY 100% 83.3%	0 0 2 0 3 0 0 0 1 0 0 0 0 1 4 0 0 1 1 12 Dec Las Bigs Teles	5 3 1 1 3 1 0 0 0 5 1 2 0 0 0 0 24 adball R at FG: 22 4 adball R in the following street less archimical F in the following street in the following street in the following street is a following street in the following street in the following street is a following street in the following street	5 3 3 3 4 0 0 6 1 2 0 0 1 7 7 0 1 1 7 7 0 1 1 2 3 6 1 1 2 1 2 1 2 1 2 1 2 1 2 1 2 1 2 1 2	1 0 2 2 1 0 0 1 3 1 1 1 0 0 1 4 at 2 i lone.	1 3 3 1 0 0 0 0 0 0 0 0 0 0 1 0	0 2 0 2 1 0 1 2 1 0 0 0 0 1 1 1 0 11	3 0 0 1 0 0 0 0 0 1 0 0 0 0 1 0 0 0 0 0	2 4 1 1 1 0 0 2 3 3 0 0 0 1 0 0 1 1 1 0 1	28 22 24 21 26 2 3 19 23 4 2 2 3 20 2	15 14 16 9 16 -6 0 10 14 -3 -6 0 13
No. 01 04 05 10 11 11 15 22 33 33 33 34 Shoc Peri End Garron Garron Garron Start End Garron Start End Garron Garro	Player FELDER, ASHTON HEATH, ASHTON HEATH, ATHEN TABBS, WILLIAM LANGFO KELLY, R KENNY, J HOLTZE, VANDER KARNIK, JACKOW TOTALS Dising By Period od TOTALS LANGER LAN	CJLLANGFOR JAY WYNSTON L., STEFFC ABE S, KAMARI RD, DEMAF IICH ANDREW DNATHAN SAM JAMES JAMES 17-42 15-30 32-72 bens, John Geff M ET	FG% 40% 50% 44.4%	F G G F G G C C C F 4-11:5-1-9-3:	78 3 10 6 0 0 0 0 10 0 78 8 4 2	6-12 4-7 7-15 4-10 2-3 0-0 0-0 0-2 0-2 0-0 0-1 5-9 0-0 32-72 3FG% 22% 36% 28.1% core	1-5 1-3 2-7 2-5 1-1 0-0 0-0 1-3 1-5 0-1 0-0 0-1 0-1 0-1 5-5 0-1 5-6 1st 24 43	1-1 0-1 0-0 0-0 1-1 0-0 0-0 0-0 0-0 0-0	0 0 0 2 0 0 3 0 0 0 1 0 0 0 0 1 1 12	5 3 1 3 1 0 0 0 5 1 2 0 0 0 0 24 24 24 24 25 1 2 2 2 2 2 2 2 2 2 2 2 2 2 2 2 2 2	5 3 3 3 4 0 0 6 1 1 2 0 0 1 1 7 0 0 1 1 7 0 0 1 1 7 0 0 1 1 1 2 1 2 1 2 1 2 1 2 1 2 1 3 1 3 1 3	1 0 2 2 1 0 0 0 1 3 1 1 1 0 0 0 1 4 at 2 lone.	1 3 3 1 0 0 0 0 0 0 0 0 0 0 1 0	0 2 0 2 1 0 1 2 1 0 0 0 0 1 1 1 0 11	3 0 0 1 0 0 0 0 0 1 0 0 0 0 1 0 0 0 0 0	2 4 1 1 1 0 0 0 2 3 3 0 0 0 0 1 0 0 1 1 0 1 0 1 0 1 0 1 0	28 22 24 21 26 2 3 19 23 4 2 2 3 20 2	15 14 16 9 16 -6 0 10 14 -3 -6 0 13

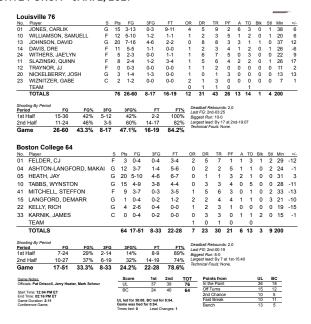
- Boston College built a commanding 43-24 lead at the break after closing on a 12-2 run.
- The Eagles' lead didn't go below 16 points in the second half.
- BC forced 24 turnovers, scoring 28 points; Makai Ashton-Langford tied his career high with four steals.
- The Eagles reached their season average in 3-pointers, making nine from beyond the arc.
- BC's 15 steals were the most in a game since logging 16 swipes against High Point on Nov. 13, 2019

## GAME #8 (2-6; 0-2 ACC) N.C. STATE 79, BOSTON COLLEGE 76 PNC ARENA - DEC. 30, 2020

No.	Player						FG	3FG	FT		OR	DR	TR	PF	A		Blk	Sti	Min	+/
01	FELDER				F		)-2	0-0	1-2		0	3	3	5	0	_	0	1	17	-3
04	ASHTO	N-LANGF	ORD, MAI	KAI	G	11 4	1-7	0-1	3-3		1	4	5	4	3	2	0	0	29	-4
05	HEATH,	JAY			G	17 7	-15	3-6	0-0		0	- 1	- 1	3	0	2	0	1	30	-11
10	TABBS,	WYNSTO	ON		G	18 5	5-9	4-6	4-6		0	1	- 1	3	2	4	0	1	34	7
41	MITCHE	LL, STER	FON		F	12 5	5-9	0-4	2-3		7	5	12	4	2	3	0	1	30	0
15	LANGEO	ORD. DE	MARR		G	2 .	1-5	0-1	0-0		2	0	2	1	1	1	0	1	18	-3
22	KELLY. F				Ğ	8 :	3-6	2-3	0-0		0	1	1	1	1	1	0	0	18	1
33	,	. JAMES			c		2-4	1-2	2-2		0	1	1	3	0		1	1	24	-5
SS	TEAM	, JAIVIES			C	′ ′	2-4	1-2	2-2		3	3	6	0	U	0	- 1	- 1	24	-4
	TOTALS	,				76 27	7 57	10-23	12-1	_	13	19	32	24	9	-	1	-	200	
	IUIALS	•				16 2	-5/	10-23	12-1	ь	13	19	32	24	9	10	1	ь	200	
	ting By Perio										Las	t FG: 2	nd-01:3	0						
Perio 1st l		FG 14-30	FG% 47%	3F		3FG 45°		2-3		r%		gest les								
	Half	13-27	48%	5-1		42		10-13		%	Tec	hnical F	ouls: N	lone.						
		27-57	47.4%	10-2		43.5		12-16												
Gar	ne	27-57	47.4%	10-2	3	43.5	/o	12-16	75.0	%										
NC	State 7	9																		
No.	Player			S	Pts			3FG	FT		R	DR	TR	PF	Α	TO	Blk	Stl	Min	+
04		IS, JERIC	OLE	F	20	5-8		1-1	9-11		0	6	6	2	1	2	0	0	35	10
05		THOMAS		G	8	3-6		2-5	0-0		2	4	6	0	3	1	0	2	32	:
10		Y, BRAXT	ON	G	0			0-4	0-0		0	1	1	5	0	1	0	0	12	9
15	BATES,			F	4			0-0	0-0		0	0	0	1	0	0	1	0	7	-6
24		S, DEVON		G	12			1-5	3-5		0	3	3	2	5	2	0	1	38	9
00		RBURK, D		F G	21		)	0-1	5-6 0-2		3	2	5	4	0	3	0	2	30	- 4
01 02		N, DERE		G	12			1-2	1-2		0	2	3	2	1	4	0	4	26	-8
02		, SHAKEE	L	G	12			0-2	0-0		2	1	3	1	3	3	0	1	10	-4
11	HAYES,	. JAYLON		F	0	0-3		0-2	0-0		0	0	0	0	0	1	0	0	10	
11	TEAM	, JAYLON		-	U	0-0		0-0	0-0		2	0	2	0	U	0	U	U	- 1	-
	TOTALS				79	28-5	4	5-20	18-26		11	20	31	17	13	17	1	10	200	
					13	20-5	•	3-20	10-20			20	31	.,	13	"	•	10	200	
Shoo Perio	ting By Perio	d FG	FG%	3FG		3FG*	,	FT		Г%		t FG: 2								
1st l		18-32	56%	2-9		229		7-9		3%		gest les hnical f								
	Half	10-22	45%	3-11		279		11-17		5%	100	ririicai r	ouis. I	eurie.						
Gar		28-54	51.9%	5-20		25.0%		18-26	69.2											
Ou.		20-04	01.070	J-20																
	Notes:		de. Roger Aver	_	_	Score		1st 35	2nd 41	7			nts fro				26		16	
	dance:	n, Janne Luci	de, Roger Ayer	13	-	BC ST		35 45	34	7			Tums	IL .			15		18	
								40	-			2nd	Chan	e e			16		12	
					B			ST led for	36:39.				t Break	(			12		7	
Start	Time: 01:00 A erence Game;																			
Start						ame was mes tied			anges: 0			Ben	CTI				17		35	

- The Eagles trailed by 10 at the break and by as many as 15 in the first half.
- BC took the lead with 5:34 to go on the first of three straight Tabbs 3FG, keying a 10-3 run.
- BC led 76-75 with under a minute to play, but N.C. State's made a jumper with 26 ticks on the clock.
- The Eagles lost the ball on its final possession, with the tie-up going to the arrow in favor of the Wolfpack.
- The Eagles committed 10 first half turnovers, translating into 14 points for the Wolfpack.

## GAME #9 (2-7; 0-3 ACC) LOUISVILLE 76, BOSTON COLLEGE 64 CONTE FORUM - JAN. 2, 2021



- The Eagles jumped out to a 10-3 lead just over three minutes into the ballgame, but went cold midway.
- A 16-2 run including 10 unanswered gave Louisville a 22-15 advantage with 7:40 left in the first half.
- BC trailed 37-24 at the break and the lead reached 17 points in the first minute of the second half.
- The Eagles got within seven on Jay Heath's 3-pointer with 9:15 to go.
- The Cardinals rebuilt a 15-lead with just under two minutes left.
- Makai Ashton-Langford scored five straight points and Heath added two in a last-gasp BC rally
- Boston College held Louisville without a field goal for close to the final three and a half minutes.

## GAME #10 (2-8; 0-4 ACC) #21/24 DUKE 83, BOSTON COLLEGE 82 CAMERON INDOOR STADIUM - JAN. 6, 2021

		Total	3-Ptr			oun								
**	Player		FG-FGA						TP		TO			Min
01	CJ Felder f	10-13	4-6	0-2	3	1	4	4	24	0	2	3	0	27
41	Steffon Mitchell f	5-9	0-2	2-3	2	3	5	1	12	1	3	3	1	35
05	Jay Heath g	3-9	0-2	4-4	1	4	5	0	10	4	7	0	1	38
15	DeMarr Langford g	5-7	1-1	1-2	3	5	8	3	12	3	3	0	2	34
22	Rich Kelly g	6-9	2-3	2-2	0	3	3	5	16	1	1	0	1	23
10	Wynston Tabbs	2-8	2-2	0-0	0	1	1	3	6	4	4	0	0	25
33	James Karnik	1-2	0-0	0-0	1	6	7	2	2	2	1	1	1	18
	Team Totals	32-57	9-16	9-13	11	23	34	18	0.7	15	21	7	-	200
		i half: 7	11 63.6	6% Gan	ne:	9-13	69	.2%						1
Du	ke 83 • 4-2,2-0 ACC	Total	3-Ptr		Ret	ooun	ds			ı				
Du	ke 83 • 4-2,2-0 ACC	Total FG-FGA	3-Ptr FG-FGA	FT-FTA	Ret	oun Def	ds Tot	PF	TP		то			Min
<b>Du</b>	ke 83 • 4-2,2-0 ACC  Player  Matthew Hurt f	Total FG-FGA 7-15	3-Ptr FG-FGA 3-6	FT-FTA 0-3	Ret Off	ooun Def	ds Tot	PF 4	17	1	2	1	0	Min 32
## 21 15	ke 83 • 4-2,2-0 ACC  Player  Matthew Hurt f Mark Williams c	Total FG-FGA 7-15 0-2	3-Ptr FG-FGA 3-6 0-0	FT-FTA 0-3 0-2	Ret Off 6 2	ooun Def 5	ds Tot 11	PF 4 1	17 0	1 0	2	1	0	Min 32 6
## 21 15	ke 83 • 4-2,2-0 ACC  Player  Matthew Hurt f Mark Williams c DJ Steward g	Total FG-FGA 7-15 0-2 5-15	3-Ptr FG-FGA 3-6 0-0 1-6	FT-FTA 0-3 0-2 3-4	Ret Off 6 2 4	Def 5 1	ds Tot 11 3	PF 4 1 2	17 0 14	1 0 2	2 0 3	1 0 2	0	Min 32 6 32
## 21 15 02	ke 83 • 4-2,2-0 ACC  Player  Matthew Hurt f Mark Williams c DJ Steward g Jeremy Roach g	Total FG-FGA 7-15 0-2 5-15 5-8	3-Ptr FG-FGA 3-6 0-0 1-6 0-1	FT-FTA 0-3 0-2 3-4 2-4	Ret Off 6 2 4	Def 5 1 4	ds Tot 11 3 8	PF 4 1 2 3	17 0 14 12	1 0 2 5	2 0 3 5	1 0 2 0	0 0 3 3	Min 32 6 32 32
## 21 15 02 03 14	ke 83 • 4-2,2-0 ACC  Player  Matthew Hurt f Mark Williams c DJ Steward g	Total FG-FGA 7-15 0-2 5-15 5-8 4-10	3-Ptr FG-FGA 3-6 0-0 1-6 0-1 1-3	FT-FTA 0-3 0-2 3-4	Ret Off 6 2 4	5 1 4 1 2	ds Tot 11 3	PF 4 1 2	17 0 14 12 12	1 0 2	2 0 3 5	1 0 2 0	0 3 3 3	Min 32 6 32 32 37
## 21 15 02 03 14	ke 83 • 4-2,2-0 ACC  Player Matthew Hurt f Mark Williams c DJ Steward g Jeremy Roach Jordan Goldwire g Wendell Moore Jr.	Total FG-FGA 7-15 0-2 5-15 5-8	3-Ptr FG-FGA 3-6 0-0 1-6 0-1	FT-FTA 0-3 0-2 3-4 2-4 3-4	Ret Off 6 2 4 1	Def 5 1 4	ds Tot 11 3 8 2	PF 4 1 2 3 3 3	17 0 14 12	1 0 2 5 6	2 0 3 5	1 0 2 0	0 0 3 3	Min 32 6 32 32
	ke 83 • 4-2,2-0 ACC  Player  Matthew Hurt f Mark Williams c DJ Steward g Jeremy Roach g Jordan Goldwire g	Total FG-FGA 7-15 0-2 5-15 5-8 4-10 8-13	3-Ptr FG-FGA 3-6 0-0 1-6 0-1 1-3 2-3	FT-FTA 0-3 0-2 3-4 2-4 3-4 7-8	Ret Off 6 2 4 1 1	5 1 4 1 2	ds Tot 11 3 8 2 3 4	PF 4 1 2 3 3 1	17 0 14 12 12 25	1 0 2 5 6	2 0 3 5 1	1 0 2 0 0	0 0 3 3 3 3	Min 32 6 32 32 37 30
## 21 15 02 03 14 00 05	ke 83 • 4-2,2-0 ACC  Player  Matthew Hurt f Mark Williams c DJ Steward g Jeremy Roach g Jordan Goldwire w Wendell Moore Jr. Jaemyn Brakefield	Total FG-FGA 7-15 0-2 5-15 5-8 4-10 8-13 0-2	3-Ptr FG-FGA 3-6 0-0 1-6 0-1 1-3 2-3 0-2	FT-FTA 0-3 0-2 3-4 2-4 3-4 7-8 0-0	Ret Off 6 2 4 1 1 1	5 1 4 1 2 3	ds Tot 11 3 8 2 3 4	PF 4 1 2 3 3 1 1 1	17 0 14 12 12 25 0	1 0 2 5 6 1	2 0 3 5 1 0 2	1 0 2 0 0 0	0 0 3 3 3 3 2	Min 32 6 32 32 37 30 18
## 21 15 02 03 14 00 05 13	ke 83 • 4-2,2-0 ACC  Player  Matthew Hurt f Mark Williams c DJ Steward g Jeremy Roach g Jordan Goldwire Wendell Moore Jr. Jaemyn Brakefiel Joey Baker Henry Coleman III  Team	Total FG-FGA 7-15 0-2 5-15 5-8 4-10 8-13 0-2 1-2 0-0	3-Ptr FG-FGA 3-6 0-0 1-6 0-1 1-3 2-3 0-2 1-1 0-0	0-3 0-2 3-4 2-4 3-4 7-8 0-0 0-0	Reb Off 6 2 4 1 1 1 0 1	5 1 4 1 2 3 1 0 0	ds Tot 11 3 8 2 3 4 1 1 1 2	PF 4 1 2 3 3 1 1 2 0	17 0 14 12 12 25 0 3 0	1 0 2 5 6 1 0 0	2 0 3 5 1 0 2 1 0	1 0 2 0 0 0 0	0 0 3 3 3 3 2 0	Min 32 6 32 37 30 18 12
## 21 15 02 03 14 00 05 13	ke 83 • 4-2,2-0 ACC  Player  Matthew Hurt  Mark Williams  D Steward  Jordan Goldwire  Wendell Moore Jr.  Jaemyn Brakefield  Joey Baker  Henry Coleman III	Total FG-FGA 7-15 0-2 5-15 5-8 4-10 8-13 0-2 1-2	3-Ptr FG-FGA 3-6 0-0 1-6 0-1 1-3 2-3 0-2 1-1	FT-FTA 0-3 0-2 3-4 2-4 3-4 7-8 0-0 0-0	Reb Off 6 2 4 1 1 1 0 1	5 1 4 1 2 3 1 0	ds Tot 11 3 8 2 3 4 1 1	PF 4 1 2 3 3 1 1 2 0	17 0 14 12 12 25 0 3 0	1 0 2 5 6 1 0 0	2 0 3 5 1 0 2	1 0 2 0 0 0 0	0 0 3 3 3 3 2 0	Min 32 6 32 32 37 30 18 12

Miami 62 No. Player

Score by periods	1st	2nd	Total		In	Off	2nd
Boston College	43	39	82	Points	Paint	T/O	Chanc
Duke	35	48	83	BC DUKE	46 28	21 25	12
Last FG - BC 2nd-00:01, DUI Largest lead - BC by 16 1st-0			nd-00:11.				- 10 tir ged - 1

- · Boston College came out of the gates hot, making seven of its first 10 attempts from the floor.
- BC would lead by as many as 16 in the first half, taking a 41-25 lead with 1:54 to play in the period.
- Duke would close the half on a 14-2 run and the Eagles held a 43-39 lead at the break.
- The two teams traded baskets to start the second half and the Eagles led 46-41 with 18:27 to go.
- Duke took its first lead of the game after a 7-0 push made it 48-46 in favor of the Blue Devils with 17:35 left.
- An overturned turnover gave Duke the ball with :46 left and connected on a jumper, making it 83-79.
- There were 10 ties and 10 lead changes in the game. Duke held a 25-13 edge in free throws attempted.

S Pts FG 3FG FT OR DR TR PF A TO BIk Stl Min +/-

## GAME #11 (2-9; 0-5 ACC) #22/21 VIRGINIA 61, BOSTON COLLEGE 49 CONTE FORUM - JAN. 9, 2021

	61																
No. Player			s	Pts	FG	3FG	FT	OR	DR	TR	PF	Α	TO	Blk	Stl	Min	+
00 CLAR	K, KIHEI		G	12	6-8	0-0	0-0	0	3	3	0	3	1	0	0	40	12
02 BEEK	MAN, REECE		G	4	0-4	0-2	4-4	0	3	3	1	3	0	0	0	37	- 1
10 HAUS	ER, SAM		F	17	7-16	2-6	1-2	2	8	10	2	1	2	0	2	35	14
25 MURF	PHY III, TREY		G	8	3-9	2-6	0-0	0	4	4	3	0	1	1	0	37	17
30 HUFF	, JAY		F	18	7-11	0-1	4-4	2	6	8	4	0	2	5	1	29	3
	DY, JUSTIN		F	2	1-5	0-0	0-0	1	3	4	2	0	0	0	0	9	-1
22 CAFF	ARO, FRANC	ISCO	С	0	0-0	0-0	0-0	0	0	0	1	0	0	0	0	3	
33 MCC0	DRKLE, CARS	SON	G	0	0-0	0-0	0-0	0	0	0	0	0	0	0	0	2	-
53 WOLE	DETENSAE, T	OMAS	G	0	0-0	0-0	0-0	0	0	0	2	0	0	0	0	6	
TEAN								1_	0	1	0		1				
TOTA	LS			61	24-53	4-15	9-10	6	27	33	15	7	7	6	3	198	
Shooting By P				_				De	adball.	Rebour	ds: 0,0						
Period 1st Half	FG 10-24	FG% 42%	3F		3FG% 38%	6-6	100		st FG: 2								
		48%	1.	_		3-4		, - Di	ggest R raest le			ort.DE	:01				
2nd Half	14-29		_	•	14%		75	70 To	chnical			10-00					
Game	24-53	45.3%	4-1	5	26.7%	9-10	90.0	%									
	FORD, DEM Y, RICH	MARR	G G	14 10	5-7 4-8	1-2 1-2	3-5 1-1	2	2 4	4 5	1	1	2 6	0	1	34 32	-2 -
10 TABB	NIK, JAMES S, WYNSTO IAMS, KAMA		C G F	7 0 3	2-12 0-9 1-1	1-4 0-4 1-1	2-3 0-0 0-0	4 1 0	5 0 0	9 1 0	3 2 0	0 2 1	1 0 0	1 0 0	0 0	31 21 8	-1
10 TABB 14 WILL	S, WYNSTO	RI	Ğ	0	0-9	0-4	0-0	1	ō	1	2	2	0	0	0	21	-1
10 TABB 14 WILL	S, WYNSTO IAMS, KAMA DER BAAN, J	RI	G F	0	0-9 1-1	0-4 1-1	0-0 0-0	1	0	1	0	2	0	0	0	21	-1
10 TABB 14 WILL 32 VANE	S, WYNSTO IAMS, KAMA DER BAAN, J M	RI	G F	0 3 0	0-9 1-1	0-4 1-1	0-0 0-0	1 0 0	0	1 0 0	0	2	0 0 1	0	0	21	-1
10 TABB 14 WILL 32 VANE TEAN TOTA	S, WYNSTO IAMS, KAMA DER BAAN, J M MLS	IRI IUSTIN	G F C	0 3 0	0-9 1-1 0-1 <b>17-55</b>	0-4 1-1 0-1 <b>6-21</b>	0-0 0-0 0-0 9-15	1 0 0 2 13	0 0 0 1	1 0 0 3 37	2 0 1 0	2 1 0	0 0 1 0	0 0 2	0	21 8 7	-1
10 TABE 14 WILL 32 VANE TEAN TOTA  Shooting By Prefied	S, WYNSTO IAMS, KAMA DER BAAN, J M ALS eriod FG	IRI IUSTIN FG%	G F C	0 3 0 <b>49</b>	0-9 1-1 0-1 <b>17-55</b> 3FG%	0-4 1-1 0-1 6-21	0-0 0-0 0-0 9-15	1 0 0 2 13	0 0 0 1 24	1 0 0 3 37 Rebound	2 0 1 0 10	2 1 0	0 0 1 0	0 0 2	0	21 8 7	-1
10 TABE 14 WILL 32 VANE TEAN TOTA Shooting By Pi Period 1st Half	S, WYNSTO IAMS, KAMA DER BAAN, J M ALS eriod FG 10-32	IRI IUSTIN FG% 31%	G F C	0 3 0 49 6	0-9 1-1 0-1 <b>17-55</b> 3FG% 31%	0-4 1-1 0-1 <b>6-21</b> FT 2-5	0-0 0-0 0-0 9-15	1 0 0 2 13	0 0 0 1 24	1 0 0 3 37 Reboun 2nd-02: un: 14-	2 0 1 0 10	2 1 0	0 0 1 0	0 0 2	0	21 8 7	-1
10 TABE 14 WILL 32 VANE TEAN TOTA Shooting By Pi Period 1st Half 2nd Half	S, WYNSTO IAMS, KAMA DER BAAN, J M ALS eriod FG 10-32 7-23	FG% 31% 30%	G F C	0 3 0 <b>49</b> 6	0-9 1-1 0-1 <b>17-55</b> 3FG% 31% 25%	0-4 1-1 0-1 <b>6-21</b> FT 2-5 7-10	0-0 0-0 0-0 9-15	1 0 0 2 13	0 0 0 1 24	1 0 0 3 37 Rebour: 2nd-02: 2nd-02: 2nd: 14- ad: By	2 0 1 0 10	2 1 0	0 0 1 0	0 0 2	0	21 8 7	-11
10 TABE 14 WILL 32 VANE TEAN TOTA Shooting By Pi Period 1st Half	S, WYNSTO IAMS, KAMA DER BAAN, J M ALS eriod FG 10-32	IRI IUSTIN FG% 31%	G F C	0 3 0 <b>49</b> 6	0-9 1-1 0-1 <b>17-55</b> 3FG% 31%	0-4 1-1 0-1 <b>6-21</b> FT 2-5	0-0 0-0 0-0 9-15	1 0 0 2 13	0 0 0 1 24 eadball ist FG: 1 ggest R	1 0 0 3 37 Rebour: 2nd-02: 2nd-02: 2nd: 14- ad: By	2 0 1 0 10	2 1 0	0 0 1 0	0 0 2	0	21 8 7	-1
10 TABE 14 WILL 32 VANE TEAN TOTA Shooting By Pi Period 1st Half 2nd Half Game Game Notes:	S, WYNSTO IAMS, KAMA DER BAAN, J M ILS eriod FG 10-32 7-23 17-55	FG% 31% 30% 30.9%	G F C	0 3 0 <b>49</b> 6	0-9 1-1 0-1 17-55 3FG% 25% 28.6% Score	0-4 1-1 0-1 6-21 FT 2-5 7-10 9-15	0-0 0-0 0-0 9-15 9-15 40 70 60.0	1 0 0 2 2 13 Do Ls 16 16 16 16 16 16 16 16 16 16 16 16 16	0 0 0 1 24 eadball set FG: ggest Ringest lechnical	1 0 0 3 37 Rebour 2nd-02: un: 14- ad: By Fouls: I	2 0 1 0 10 10 10 10 7 at 1st None.	2 1 0	0 0 1 0	0 0 2 6	0 0 0	21 8 7 <b>198</b>	-1
10 TABE 14 WILL 32 VANE TEAN TOTA Shooting By Pr Period 1st Half 2nd Half Game Game Notes: Officials: John	S, WYNSTO IAMS, KAMA DER BAAN, J M ALS eriod FG 10-32 7-23	FG% 31% 30% 30.9%	G F C	0 3 0 <b>49</b> 6	0-9 1-1 0-1 17-55 3FG% 25% 28.6% Score	0-4 1-1 0-1 6-21 FT 2-5 7-10 9-15 1st	0-0 0-0 0-0 9-15 F1 40 70 60.0	1 0 0 2 2 13 De La Pico La Pic	0 0 0 1 24 sadball : sst FG: : ggest Rirgest le chnical	1 0 0 3 37 Rebour 2nd-02: un: 14-lad: By Fouls: I ints fn	2 0 1 0 10 10 10 10 7 at 1st None.	2 1 0	0 0 1 0	0 0 2 6	0 0 0	21 8 7 <b>198</b>	-1
10 TABE 14 WILL 32 VANE TEAN TOTA Shooting By Pi Period 1st Half 2nd Half Game Game Notes: Officials: John Styons	S, WYNSTO IAMS, KAMA DER BAAN, J I LS  10-32 7-23 17-55  Gaffney, Tony Hen	FG% 31% 30% 30.9%	G F C	0 3 0 <b>49</b> 6	0-9 1-1 0-1 17-55 3FG% 25% 28.6% Score	0-4 1-1 0-1 6-21 FT 2-5 7-10 9-15	0-0 0-0 0-0 9-15 9-15 40 70 60.0	1 0 0 2 2 13 Do Ls 16 16 16 16 16 16 16 16 16 16 16 16 16	0 0 0 1 24 eadball st FG: ggest Ringest le chnical Off	1 0 0 3 37 37 Reboun: 14-lad: By Fouls: I time Pai	2 0 1 0 10 10 10 10 10 10 10 10 10 10 10	2 1 0	0 0 1 0	0 0 2 6	0 0 0	21 8 7 <b>198</b>	-1
10 TABE 14 WILL 32 VANE TEAN TOTA Shooting By Pr Period 1st Half 2nd Half Game Game Notes: Officials: John	IS, WYNSTO IAMS, KAMA IER BAAN, J  M LS  210-32  7-23  17-55  Gaffney, Tony Hen DIS PM ET	FG% 31% 30% 30.9%	G F C	0 3 0 49 6 3 8 1	0-9 1-1 0-1 17-55 3FG% 25% 28.6% Score	0-4 1-1 0-1 6-21 FT 2-5 7-10 9-15 1st 29 26	0-0 0-0 0-0 0-0 9-15 F1 40 70 60.0 2nd 32 23	1 0 0 2 2 13 De La Pico La Pic	0 0 0 1 24 eadball st FG: 1 ggest Rurgest le chnical Off 2n	1 0 0 3 37 Rebour 2nd-02: un: 14-lad: By Fouls: I ints fn	2 0 1 0 10 10 10 10 10 10 10 10 10 10 10	2 1 0	0 0 1 0	0 0 2 6	0 0 0	21 8 7 <b>198</b>	-1

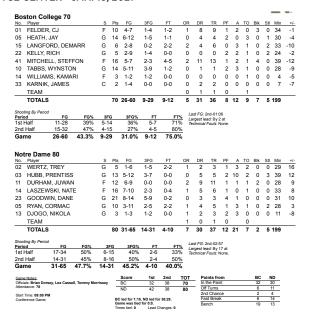
- BC stayed close in the first half by scoring 14 straight while holding Virginia without a point for 8:44.
- But the Cavaliers scored the next nine points and took a three-point lead into the half.
- After a Felder made a 3FG to open the second, UVA scored 12 of the next 14 points, pulling away for good.
- The Eagles connected on a season-low 30.9% (17-55) from the floor, including 6-of-21 from beyond the arc.
- · Virginia scored 17 points off BC's 11 turnovers.

## GAME #12 (3-9; 1-5 ACC) BOSTON COLLEGE 84, MIAMI 62 CONTE FORUM - JAN. 12, 2021

02 WONG	S, ISAIAH		G	6	3-9	0-5	0-0	- 1	4	5	2	3	3	1	1	35	-25
03 BROO	KS, NYSIE	R	С	14	4-7	0-0	6-6	4	3	7	1	1	2	0	0	21	-16
05 BEVER	RLY. HARLO	OND	G	10	5-8	0-1	0-0	0	5	5	1	2	0	0	0	35	-21
13 TIMBE	RLAKE, EA	ARI	G	12	5-8	0-0	2-4	3	5	8	3	2	2	0	1	27	-17
	S. MATT		F		0-4	0-4	0-0	0	0	0	0	0	2	0	0	22	-14
	ER, ANTHO	MIV	F	6	2-4	0-0	2-4	0	2	2	2	0	1	1	0	21	-1-
			-	-				-	_			-			-		
	YI, ELIJAH		G	14	5-11	2-4	2-4	1	5	6	1	0	2	0	2	30	-10
	NTON, WIL	LIE	G	0	0-2	0-2	0-0	0	1	1	0	0	0	0	0	7	-
TEAM								0	0	0	0		0				
TOTAL	_S			62	24-53	2-16	12-18	9	25	34	10	8	12	2	4	198	
Shooting By Per Period	iod FG	FG%	3FG		3FG%	FT	FT*		adball i			)					
1st Half	14-24	58%	1-6		17%	5-6	839	- 4	ist FG: 2 agest R		37						
2nd Half	10-29	34%	1-10		10%	7-12	589	6 Ls	rgest le	ad: By		1-17:4	9				
Game	24-53	45.3%	2-16		12.5%	12-18	66.7%	Te	chnical	Fouls:	None.						
No. Player			S	Pts 10	FG 3.8	3FG	FT 2-2	OR 1	DR 7	TR 8	PF 2	A 2	TO	Blk	Stl	Min 35	
	onege of																
01 FELDE	R, CJ		F	Pts 10	FG 3-8	3FG 2-4	FT 2-2	OR 1	DR 7	8	2	2 2	0	Blk 5	3	Min 35	
No. Player 01 FELDE 05 HEATH	R, CJ I, JAY		F G	10 25	3-8 9-19	2-4 5-9	2-2 2-2	1	7 6	8 7	2	2 4	0	5 0	3	35 37	29 19
No. Player 01 FELDE 05 HEATH 15 LANGE	R, CJ I, JAY ORD, DEMA	ARR	G G	10 25 6	3-8 9-19 2-7	2-4 5-9 1-4	2-2 2-2 1-2	1 1 0	7 6 3	8 7 3	2 2 0	4	0 2 1	5 0 0	3 2 2	35 37 31	29 19 21
No. Player 01 FELDE 05 HEATH 15 LANGF 22 KELLY,	R, CJ I, JAY ORD, DEMA		F G G	10 25 6 27	3-8 9-19 2-7 10-16	2-4 5-9 1-4 7-12	2-2 2-2 1-2 0-1	1 0 1	7 6 3 1	8 7 3 2	2 2 0 2	2 4 3 4	0 2 1 1	5 0 0	3 2 2 0	35 37 31 38	29 19 21
No. Player 01 FELDE 05 HEATH 15 LANGF 22 KELLY, 41 MITCH	R, CJ I, JAY FORD, DEM/ RICH ELL, STEFF	ON	F G G F	10 25 6 27 12	3-8 9-19 2-7 10-16 4-7	2-4 5-9 1-4 7-12 3-4	2-2 2-2 1-2 0-1 1-3	1 1 0 1 2	7 6 3 1 5	8 7 3 2 7	2 2 0 2 3	2 4 3 4 2	0 2 1 1	5 0 0 0 2	3 2 2 0 1	35 37 31 38 35	29 19 21 22 21
No. Player 01 FELDE 05 HEATH 15 LANGF 22 KELLY, 41 MITCH 14 WILLIA	R, CJ I, JAY FORD, DEMA RICH ELL, STEFF MS, KAMAF	ON	F G G F F	10 25 6 27 12 0	3-8 9-19 2-7 10-16 4-7 0-2	2-4 5-9 1-4 7-12 3-4 0-2	2-2 2-2 1-2 0-1 1-3 0-0	1 1 0 1 2 3	7 6 3 1 5	8 7 3 2 7 4	2 0 2 3 2	2 4 3 4 2	0 2 1 1 1	5 0 0 0 2	3 2 2 0 1	35 37 31 38 35 13	25 15 27 22 27
No. Player 01 FELDE 05 HEATH 15 LANGF 22 KELLY, 41 MITCH 14 WILLIA 23 KENNY	R, CJ I, JAY FORD, DEMA RICH ELL, STEFF MS, KAMAF (, ANDREW	ON RI	F G G F F F	10 25 6 27 12 0	3-8 9-19 2-7 10-16 4-7 0-2 0-0	2-4 5-9 1-4 7-12 3-4 0-2 0-0	2-2 2-2 1-2 0-1 1-3 0-0 0-0	1 0 1 2 3 0	7 6 3 1 5 1	8 7 3 2 7 4 0	2 0 2 3 2	2 4 3 4 2 1 0	0 2 1 1 1 1 0	5 0 0 0 2 0	3 2 2 0 1 0	35 37 31 38 35 13	29 19 21 22 21 3
No. Player 01 FELDE 05 HEATH 15 LANGF 22 KELLY, 41 MITCH 14 WILLIA 23 KENNY 32 VANDE	R, CJ I, JAY FORD, DEMA RICH ELL, STEFF MS, KAMAF (, ANDREW FR BAAN, JU	ON RI	FGGGFFFC	10 25 6 27 12 0 0	3-8 9-19 2-7 10-16 4-7 0-2 0-0 0-0	2-4 5-9 1-4 7-12 3-4 0-2 0-0 0-0	2-2 2-2 1-2 0-1 1-3 0-0 0-0	1 1 0 1 2 3 0	7 6 3 1 5 1 0	8 7 3 2 7 4 0	2 2 0 2 3 2 0 0	2 4 3 4 2 1 0	0 2 1 1 1 1 0 0	5 0 0 2 0 0	3 2 2 0 1 0 0	35 37 31 38 35 13 1	29 19 21 22 21 3
No. Player 01 FELDE 05 HEATH 15 LANGF 22 KELLY, 41 MITCH 14 WILLIA 23 KENNY 32 VANDE 33 KARNII	R, CJ I, JAY FORD, DEMA RICH ELL, STEFF MS, KAMAF (, ANDREW	ON RI	F G G F F F	10 25 6 27 12 0	3-8 9-19 2-7 10-16 4-7 0-2 0-0	2-4 5-9 1-4 7-12 3-4 0-2 0-0	2-2 2-2 1-2 0-1 1-3 0-0 0-0	1 1 0 1 2 3 0 0 2	7 6 3 1 5 1 0 0	8 7 3 2 7 4 0 0	2 0 2 3 2 0 0 4	2 4 3 4 2 1 0	0 2 1 1 1 1 0 0	5 0 0 0 2 0	3 2 2 0 1 0	35 37 31 38 35 13	29 19 21 22 21 3 1
No. Player 01 FELDE 05 HEATH 15 LANGF 22 KELLY, 41 MITCH 14 WILLIA 23 KENNY 32 VANDE	R, CJ I, JAY FORD, DEMA RICH ELL, STEFF MS, KAMAF (, ANDREW ER BAAN, JU K, JAMES	ON RI	FGGGFFFC	10 25 6 27 12 0 0	3-8 9-19 2-7 10-16 4-7 0-2 0-0 0-0	2-4 5-9 1-4 7-12 3-4 0-2 0-0 0-0	2-2 2-2 1-2 0-1 1-3 0-0 0-0	1 1 0 1 2 3 0	7 6 3 1 5 1 0	8 7 3 2 7 4 0	2 2 0 2 3 2 0 0	2 4 3 4 2 1 0	0 2 1 1 1 1 0 0	5 0 0 2 0 0	3 2 2 0 1 0 0 0	35 37 31 38 35 13 1	25 15 27 22 27
No. Player 01 FELDE 05 HEATH 15 LANGF 22 KELLY, 41 MITCH 14 WILLIA 23 KENNY 32 VANDE 33 KARNII TEAM TOTAL	R, CJ I, JAY FORD, DEM/ RICH ELL, STEFF MS, KAMAF (, ANDREW ER BAAN, JU K, JAMES	ON RI	FGGGFFFC	10 25 6 27 12 0 0 4	3-8 9-19 2-7 10-16 4-7 0-2 0-0 0-0 2-4	2-4 5-9 1-4 7-12 3-4 0-2 0-0 0-0	2-2 2-2 1-2 0-1 1-3 0-0 0-0 0-0	1 0 1 2 3 0 0 2 0	7 6 3 1 5 1 0 0 0 1	8 7 3 2 7 4 0 0 2 1	2 0 2 3 2 0 0 4 0	2 4 3 4 2 1 0 0	0 2 1 1 1 1 0 0 2	5 0 0 2 0 0 0	3 2 2 0 1 0 0 0	35 37 31 38 35 13 1 7	29 19 21 22 21 3
No. Player  01 FELDE  05 HEATH  15 LANGF  22 KELLY,  41 MITCH  14 WILLIA  23 KENNY  32 VANDE  33 KARNII  TEAM	R, CJ I, JAY FORD, DEM/ RICH ELL, STEFF MS, KAMAF (, ANDREW ER BAAN, JU K, JAMES	ON RI	FGGGFFCC	10 25 6 27 12 0 0 4	3-8 9-19 2-7 10-16 4-7 0-2 0-0 0-0 2-4	2-4 5-9 1-4 7-12 3-4 0-2 0-0 0-0	2-2 2-2 1-2 0-1 1-3 0-0 0-0 0-0	1 0 1 2 3 0 0 2 0	7 6 3 1 5 1 0 0 0 1 <b>24</b>	8 7 3 2 7 4 0 0 2 1 <b>34</b>	2 0 2 3 2 0 0 4 0 <b>15</b>	2 4 3 4 2 1 0 0	0 2 1 1 1 1 0 0 2	5 0 0 2 0 0 0	3 2 2 0 1 0 0 0	35 37 31 38 35 13 1 7	29 19 21 22 21 3
No.   Player	R, CJ I, JAY ORD, DEMA RICH ELL, STEFF MS, KAMAF (, ANDREW KR BAAN, JU K, JAMES	FG% 47%	FGGGFFCC	10 25 6 27 12 0 0 4 <b>84</b>	3-8 9-19 2-7 10-16 4-7 0-2 0-0 0-0 2-4 30-63	2-4 5-9 1-4 7-12 3-4 0-2 0-0 0-0 0-0	2-2 2-2 1-2 0-1 1-3 0-0 0-0 0-0 0-0	1 0 1 2 3 0 0 2 0 10	7 6 3 1 5 1 0 0 0 1	8 7 3 2 7 4 0 0 2 1 34	2 0 2 3 2 0 0 4 0 <b>15</b>	2 4 3 4 2 1 0 0	0 2 1 1 1 1 0 0 2	5 0 0 2 0 0 0	3 2 2 0 1 0 0 0	35 37 31 38 35 13 1 7	29 19 21 22 21 3
No.   Player	R, CJ I, JAY ORD, DEM RICH ELL, STEFF MS, KAMAF (, ANDREW ER BAAN, JL K, JAMES S	FG%	F G G F F C C	10 25 6 27 12 0 0 4 <b>84</b> <b>84</b>	3-8 9-19 2-7 10-16 4-7 0-2 0-0 2-4 30-63	2-4 5-9 1-4 7-12 3-4 0-2 0-0 0-0 0-0	2-2 2-2 1-2 0-1 1-3 0-0 0-0 0-0 0-0 6-10	1 1 0 1 2 3 0 0 2 0 10 10 6 Ls	7 6 3 1 5 1 0 0 0 1 24 eadball isst FG: 1 ggest Re	8 7 3 2 7 4 0 0 2 1 34 Rebour: 2nd-00: 2nd-90: 3nd: By:	2 0 2 3 2 0 0 4 0 <b>15</b>	2 4 3 4 2 1 0 0 0	0 2 1 1 1 1 0 0 2 0	5 0 0 2 0 0 0	3 2 2 0 1 0 0 0	35 37 31 38 35 13 1 7	25 15 27 22 27
No.   Player	R, CJ I, JAY ORD, DEM RICH ELL, STEFF MS, KAMAF (, ANDREW ER BAAN, JL K, JAMES S 15-32	FG% 47%	F G G F F C C	10 25 6 27 12 0 0 4 <b>84</b> <b>84</b>	3-8 9-19 2-7 10-16 4-7 0-2 0-0 0-0 2-4 30-63	2-4 5-9 1-4 7-12 3-4 0-2 0-0 0-0 0-0 18-35	2-2 2-2 1-2 0-1 1-3 0-0 0-0 0-0 0-0 0-0 0-0	1 1 0 1 2 3 0 0 2 0 10	7 6 3 1 5 1 0 0 0 1 <b>24</b> eadball ist FG: 2 ggest R	8 7 3 2 7 4 0 0 2 1 34 Rebour: 2nd-00: 2nd-90: 3nd: By:	2 0 2 3 2 0 0 4 0 <b>15</b>	2 4 3 4 2 1 0 0 0	0 2 1 1 1 1 0 0 2 0	5 0 0 2 0 0 0	3 2 2 0 1 0 0 0	35 37 31 38 35 13 1 7	25 15 27 22 27
No. Player    Player	R, CJ, JAY ORD, DEM, RICH ELL, STEFF MS, KAMAF (, ANDREW R; BAAN, JL K, JAMES  15-32 15-31 30-63	FON RI JSTIN FG% 47% 48% 47.6%	F G G F F C C	10 25 6 27 12 0 0 4 <b>84</b> <b>84</b>	3-8 9-19 2-7 10-16 4-7 0-2 0-0 0-0 2-4 30-63 3FG% 53% 50% 51.4% Score	2-4 5-9 1-4 7-12 3-4 0-2 0-0 0-0 0-0 18-35 FT 5-8 1-2 6-10	2-2 2-2 1-2 0-1 1-3 0-0 0-0 0-0 0-0 6-10 FT' 63% 50% 60.0%	1 1 0 1 2 3 0 0 2 0 10 Ls 6 6 Ls 7 7 6 TOT	7 6 3 1 5 1 0 0 0 1 24 eadball ist FG: 1 ggest R echnical	8 7 3 2 7 4 0 0 2 1 34 Rebour 2nd-00: un: 9-0 ad: By: Fouls: ints fro	2 2 2 0 2 3 2 0 0 4 0 15 15 16ds: 2,0 None.	2 4 3 4 2 1 0 0 0	0 2 1 1 1 1 0 0 2 0	5 0 0 0 2 0 0 0 0	3 2 2 0 1 0 0 0 0 8	35 37 31 38 35 13 1 7 198	25 15 27 22 27
No.   Player	R, CJ, JAY ORD, DEM, RICH ELL, STEFF MS, KAMAF (, ANDREW R; BAAN, JL K, JAMES  15-32 15-31 30-63	FON RI JSTIN FG% 47% 48% 47.6%	F G G F F C C	10 25 6 27 12 0 0 4 <b>84</b> <b>84</b>	3-8 9-19 2-7 10-16 4-7 0-2 0-0 2-4 30-63 3FG% 53% 51.4% Score	2-4 5-9 1-4 7-12 3-4 0-2 0-0 0-0 18-35 FT 5-8 1-2 6-10 1st	2-2 2-2 1-2 0-1 1-3 0-0 0-0 0-0 0-0 0-0 6-10 FT' 63% 50% 60.0%	1 1 0 1 2 3 0 0 2 2 0 10 10 E E E E E E E E E E E E E E E E	7 6 3 1 5 1 0 0 0 0 1 24 eadball i sat FG: 1 ggest R rigest le echnical	8 7 3 2 7 4 0 0 2 1 34 Rebours 90 0 2 1 34 Fouls: ints from the Pail	2 2 2 0 2 3 2 0 0 4 0 15 15 16ds: 2,0 None.	2 4 3 4 2 1 0 0 0	0 2 1 1 1 1 0 0 2 0	5 0 0 0 2 0 0 0 0 7	3 2 2 0 1 0 0 0 0 8	35 37 31 38 35 13 1 7 <b>198</b>	25 15 27 22 27
No.   Player	R, CJ, JAY ORD, DEM, RICH ELL, STEFF MS, KAMAF (, ANDREW R BAAN, JI K, JAMES  15-32 15-31 30-63  ephens, Pat Dris	FON RI JSTIN FG% 47% 48% 47.6%	F G G F F C C	10 25 6 27 12 0 0 4 <b>84</b> <b>84</b>	3-8 9-19 2-7 10-16 4-7 0-2 0-0 0-0 2-4 30-63 3FG% 53% 50% 51.4% Score	2-4 5-9 1-4 7-12 3-4 0-2 0-0 0-0 0-0 18-35 FT 5-8 1-2 6-10	2-2 2-2 1-2 0-1 1-3 0-0 0-0 0-0 0-0 6-10 FT' 63% 50% 60.0%	1 1 0 1 2 3 0 0 2 0 10 Ls 6 6 Ls 7 7 6 TOT	7 6 3 1 5 1 0 0 0 1 24 24 seadball 1 st FG: 2 ggest R rigest le chnical	8 7 3 2 7 4 0 0 2 1 1 34 Rebour 2nd-00: 2nd: 9-0 sad: By Fouls: ints fri	2 2 2 0 2 3 2 2 0 0 4 4 0 15 15 15 None.	2 4 3 4 2 1 0 0 0	0 2 1 1 1 1 0 0 2 0	5 0 0 0 2 0 0 0 0 7	3 2 2 0 1 0 0 0 0 0	35 37 31 38 35 13 1 7 <b>198</b>	25 15 27 22 27
No. Player	R, CJ, JAY ORD, DEM, RICH ELL, STEFF, MS, KAMAF (ANDREW ER BAAN, JU K, JAMES  \$ 15-32 15-31 30-63 sphens, Pat Dris PM ET	FON RI JSTIN FG% 47% 48% 47.6%	F G G F F C C	10 25 6 27 12 0 0 4 <b>84</b> <b>84</b> FG 17 18 35	3-8 9-19 2-7 10-16 4-7 0-2 0-0 0-0 2-4 30-63 3FG% 53% 51.4% Score	2-4 5-9 1-4 7-12 3-4 0-2 0-0 0-0 0-0 18-35 FT 5-8 1-2 6-10 1st 34	2-2 2-2 1-2 0-1 1-3 0-0 0-0 0-0 0-0 6-10 FT? 639 509 60.09 2nd 28	1 1 0 1 2 3 0 0 2 2 0 10 10 E E E E E E E E E E E E E E E E	7 6 3 1 1 5 1 1 0 0 0 1 1 24 eadball I 24 inchrical Project I inch	8 7 3 2 7 4 0 0 2 1 34 Rebours 90 0 2 1 34 Fouls: ints from the Pail	2 2 0 0 2 3 2 0 0 0 4 0 15 15 None.	2 4 3 4 2 1 0 0 0	0 2 1 1 1 1 0 0 2 0	5 0 0 0 2 0 0 0 0 7	3 2 2 0 1 0 0 0 0 0	35 37 31 38 35 13 1 7 <b>198</b>	29 19 21 22 21 3

- It was the first time two BC players scored at least 25 points apiece in the same game since Dec. 9, 2017
- The Eagles made nine 3-pointers in the first half and finished 18 of 35 (51%).
- BC opened the second half on a 23-11 run, stretching their lead to 67-44 with 10 minutes remaining.
- The 18 3FGM marks the second-most in BC history and is the most 3's made in an ACC game this season.
- Boston College scored a season-high 21 points in transition on the night.

GAME #13 (3-10; 1-6 ACC) NOTRE DAME 80, BOSTON COLLEGE 70 JOYCE CENTER - JAN. 16, 2021



- The Eagles started slow offensively, connecting on just 21.4% from the floor through the first 10 minutes.
- · BC trailed, 19-12, at the 10:18 mark, before making its next four shots.
- A Wynston Tabbs 3-pointer with 5:24 remaining in the opening frame made it a one-point game, at 25-24.
- But the Irish closed the half on a 15-8 push and led 42-32 at the break.
- In the second half, BC had runs of eight and 10 straight points, both times cutting the deficit to six.
- ND responded with runs of 13-2 and 12-2, each time erasing the ground BC had originally gained.
- · Steffon Mitchell posted his second double-double of the season and the 15th of his career.

## GAME #14 (3-11; 1-7 ACC) N.C. STATE 81, BOSTON COLLEGE 65 CONTE FORUM - FEB. 6, 2021

	04-4- 0																	
No.	State 8 Player	1		s	Pts	FG	3FG	FT	OR	DR	TR	PF	Α	то	Blk	Sti	Min	
0.3	HAYES.	CAM		G	7	3-7	1-3	0-0	1	4	5	1	4	2	0	2	23	
04		AS, JERICO	) F	F	11	5-9	1-2	0-0	2	1	3	2	0	2	0	1	20	
)5		THOMAS	,	G	7	3-9	0-5	1-1	0	2	2	2	4	2	2	3	26	-
10		Y. BRAXTO	NC	G	3	1-3	1-3	0-0	0	1	1	3	3	1	1	0	26	3
15	BATES.		214	F	14	5-7	0-0	4-4	1	6	ż	2	0	2	ò	2	23	3
nn		RBURK. DJ		F	14	5-8	0-0	4-4	3	4	7	0	ō	0	0	1	21	2
01		ON. DEREC		Ġ	3	1-3	0-0	1-2	1	3	4	0	0	0	0	0	18	
02		. SHAKEEL		G	19	8-12	3-4	0-0	'n	6	6	0	2	3	1	2	23	
11		I. JAYLON	-	F	2	1-2	0-0	0-0	1	1	2	1	0	1	0	0	8	_
21			E7E0	F	1	0-1	0-0	1-2	1	1	2	2	0	1	0	0	7	-1
30		NA, EBEN	EZER	F	0	0-1		0-0			0	0	0	0	0	0	4	-1
30	FARRAF	R, NICK		F	0	0-1	0-0	0-0	0	0			0		0	0	4	
	TEAM								0	_1_	1_	0		1_				
	TOTALS	5			81	32-62	6-18	11-13	10	30	40	13	13	15	4	11	200	
	ing By Perio					3FG%			D	eadball	Rebour	ds: 1,0	)					
Perio 1st F		FG 17-30	FG% 57%	3FG 3-9		33%	7-8	FT 88	- LI	st FG:								
										iggest R argest le			nd 07	24				
_	Half	15-32	47%	3-9		33%	4-5	80	70 7	argest le echnical			na-u/	:21				
Gan	ne	32-62	51.6%	6-18	3	33.3%	11-13	84.6	%									
		llege 65																
No.	Player			S	Pts	FG	3FG	FT	OR	DR	TR	PF	Α	TO	Blk	StI	Min	
No. 01	FELDER			F	12	4-11	1-7	3-4	3	3	6	1	1	0	3	1	31	-2
No. 01 05	FELDER HEATH,	JAY		F G	12 20	4-11 9-15	1-7 2-6	3-4 0-0	3 1	3 1	6	1	1	0	3 0	1	31 36	-2 -1
No. 01 05 14	FELDER HEATH, WILLIAM	JAY //S, KAMAF	RI	F G F	12 20 2	4-11 9-15 1-5	1-7 2-6 0-3	3-4 0-0 0-0	3 1 0	3 1 1	6 2 1	1 1 0	1 0 0	0 3 1	3 0 0	1 0 0	31 36 25	-2 -1 -1
No. 01 05 14 22	FELDER HEATH, WILLIAN KELLY, F	JAY MS, KAMAF RICH		F G F G	12 20 2 11	4-11 9-15 1-5 3-12	1-7 2-6 0-3 2-7	3-4 0-0 0-0 3-3	3 1 0 0	3 1 1 3	6 2 1 3	1 1 0 1	1 0 0 2	0 3 1 4	3 0 0	1 0 0 2	31 36 25 30	-2 -1 -1
No. 01 05 14 22 41	FELDER HEATH, WILLIAM KELLY, F MITCHE	JAY MS, KAMAF RICH ELL, STEFF	ON	F G F G F	12 20 2 11 14	4-11 9-15 1-5 3-12 4-10	1-7 2-6 0-3 2-7 2-6	3-4 0-0 0-0 3-3 4-4	3 1 0 0	3 1 1 3 7	6 2 1 3 7	1 1 0 1	1 0 0 2 1	0 3 1 4 1	3 0 0 0	1 0 0 2 1	31 36 25 30 35	-2 -1 -1 -2
No. 01 05 14 22 41	FELDER HEATH, WILLIAM KELLY, F MITCHE KRALJE	JAY MS, KAMAF RICH ELL, STEFF EVIC, LUKA	ON	F G F G F F	12 20 2 11 14 0	4-11 9-15 1-5 3-12 4-10 0-1	1-7 2-6 0-3 2-7 2-6 0-1	3-4 0-0 0-0 3-3 4-4 0-0	3 1 0 0 0	3 1 1 3 7 0	6 2 1 3 7 0	1 1 0 1 1 2	1 0 0 2 1	0 3 1 4 1 2	3 0 0 0 0	1 0 0 2 1 0	31 36 25 30 35 6	-2 -1 -1 -2 -1
No. 01 05 14 22 41	FELDER HEATH, WILLIAM KELLY, F MITCHE KRALJE	JAY MS, KAMAF RICH ELL, STEFF	ON	FGFGFFG	12 20 2 11 14	4-11 9-15 1-5 3-12 4-10 0-1 0-1	1-7 2-6 0-3 2-7 2-6	3-4 0-0 0-0 3-3 4-4	3 1 0 0	3 1 1 3 7	6 2 1 3 7	1 1 0 1	1 0 0 2 1	0 3 1 4 1 2 0	3 0 0 0	1 0 0 2 1	31 36 25 30 35	-2 -1 -1 -2 -1
No. 01 05 14 22 41 13 20 23	FELDER HEATH, WILLIAN KELLY, F MITCHE KRALJE PEMBER	JAY MS, KAMAF RICH ELL, STEFF EVIC, LUKA	ON	FGFGFFGF	12 20 2 11 14 0 0 6	4-11 9-15 1-5 3-12 4-10 0-1	1-7 2-6 0-3 2-7 2-6 0-1	3-4 0-0 0-0 3-3 4-4 0-0 0-0	3 1 0 0 0 0 0	3 1 1 3 7 0	6 2 1 3 7 0 0 4	1 1 0 1 1 2	1 0 0 2 1 0 0	0 3 1 4 1 2 0 2	3 0 0 0 0 0	1 0 0 2 1 0 0	31 36 25 30 35 6 6	-2 -1 -2 -1 -1
No. 01 05 14 22 41 13 20 23	FELDER HEATH, WILLIAM KELLY, F MITCHE KRALJE PEMBER KENNY,	JAY MS, KAMAF RICH ELL, STEFF EVIC, LUKA RTON, QUI	ON NN	FGFGFFG	12 20 2 11 14 0	4-11 9-15 1-5 3-12 4-10 0-1 0-1	1-7 2-6 0-3 2-7 2-6 0-1 0-1	3-4 0-0 0-0 3-3 4-4 0-0 0-0	3 1 0 0 0 0	3 1 1 3 7 0	6 2 1 3 7 0	1 1 0 1 1 2	1 0 0 2 1 0	0 3 1 4 1 2 0	3 0 0 0 0	1 0 0 2 1 0	31 36 25 30 35 6 6	-2 -1 -2 -1 -1
No. 01 05 14 22 41 13 20 23	FELDER HEATH, WILLIAM KELLY, F MITCHE KRALJE PEMBER KENNY,	JAY MS, KAMAF RICH ELL, STEFF VIC, LUKA RTON, QUI ANDREW IONATHAN	ON NN	FGFGFFGF	12 20 2 11 14 0 0 6	4-11 9-15 1-5 3-12 4-10 0-1 0-1 2-3	1-7 2-6 0-3 2-7 2-6 0-1 0-1 2-3	3-4 0-0 0-0 3-3 4-4 0-0 0-0	3 1 0 0 0 0 0	3 1 1 3 7 0 0 4	6 2 1 3 7 0 0 4	1 1 0 1 1 2 0 1	1 0 0 2 1 0 0	0 3 1 4 1 2 0 2	3 0 0 0 0 0	1 0 0 2 1 0 0	31 36 25 30 35 6 6	-2 -1 -2 -1 1
No. 01 05 14 22 41 13 20 23 25 30	FELDER HEATH, WILLIAM KELLY, F MITCHE KRALJE PEMBEF KENNY, NOEL, J HOLTZE	JAY MS, KAMAF RICH ELL, STEFF VIC, LUKA RTON, QUI ANDREW IONATHAN	ON	FGFGFFGFG	12 20 2 11 14 0 0 6	4-11 9-15 1-5 3-12 4-10 0-1 0-1 2-3 0-1	1-7 2-6 0-3 2-7 2-6 0-1 0-1 2-3 0-0	3-4 0-0 0-0 3-3 4-4 0-0 0-0 0-0	3 1 0 0 0 0 0 0	3 1 1 3 7 0 0 4	6 2 1 3 7 0 0 4 0	1 1 0 1 1 2 0 1 1	1 0 0 2 1 0 0 1	0 3 1 4 1 2 0 2	3 0 0 0 0 0 0	1 0 0 2 1 0 0 0	31 36 25 30 35 6 6 18 5	-2 -1 -2 -1 1 -1
No. 01 05 14 22 41 13 20 23 25 30	FELDER HEATH, WILLIAM KELLY, F MITCHE KRALJE PEMBEF KENNY, NOEL, J HOLTZE	JAY MS, KAMAF RICH ELL, STEFF VIC, LUKA RTON, QUI ANDREW IONATHAN E, SAM	ON	FGFGFFGFGG	12 20 2 11 14 0 6 0	4-11 9-15 1-5 3-12 4-10 0-1 0-1 2-3 0-1 0-0	1-7 2-6 0-3 2-7 2-6 0-1 0-1 2-3 0-0 0-0	3-4 0-0 0-0 3-3 4-4 0-0 0-0 0-0 0-0	3 1 0 0 0 0 0 0 0 0	3 1 1 3 7 0 0 4 0 0 1 1	6 2 1 3 7 0 0 4 0 0 1 3	1 1 0 1 1 2 0 1 1 0 1	1 0 0 2 1 0 0 1 1	0 3 1 4 1 2 0 2 0 0 0	3 0 0 0 0 0 0 0	1 0 0 2 1 0 0 0 0	31 36 25 30 35 6 6 18 5	-2 -1 -2 -1 1 -1
No. 01 05 14 22 41 13 20 23 25 30	FELDER HEATH, WILLIAM KELLY, F MITCHE KRALJE PEMBEF KENNY, NOEL, J HOLTZE JACKOV	JAY MS, KAMAF RICH ELL, STEFF EVIC, LUKA RTON, QUI ANDREW IONATHAN E, SAM MITZ, WILL	ON	FGFGFFGFGG	12 20 2 11 14 0 6 0	4-11 9-15 1-5 3-12 4-10 0-1 0-1 2-3 0-1 0-0	1-7 2-6 0-3 2-7 2-6 0-1 0-1 2-3 0-0 0-0	3-4 0-0 0-0 3-3 4-4 0-0 0-0 0-0 0-0	3 1 0 0 0 0 0 0	3 1 1 3 7 0 0 4 0 0	6 2 1 3 7 0 0 4 0 0	1 0 1 1 2 0 1 1 0	1 0 0 2 1 0 0 1 1	0 3 1 4 1 2 0 2 0 0	3 0 0 0 0 0 0	1 0 0 2 1 0 0 0 0 1 1	31 36 25 30 35 6 6 18 5	-2 -1 -2 -1 1 -1
No. 01 05 14 22 41 13 20 23 25 30 34	FELDER HEATH, WILLIAM KELLY, F MITCHE KRALJE PEMBEF KENNY, NOEL, J HOLTZE JACKOV TEAM TOTALS	JAY  JAY  JAY  JAY  JAY  JAY  JAY  JAY	ON NN	F G F G F F G G F	12 20 2 11 14 0 6 0 0	4-11 9-15 1-5 3-12 4-10 0-1 0-1 2-3 0-1 0-0 0-0	1-7 2-6 0-3 2-7 2-6 0-1 0-1 2-3 0-0 0-0 0-0	3-4 0-0 0-0 3-3 4-4 0-0 0-0 0-0 0-0 0-0 0-0	3 1 0 0 0 0 0 0 0 0 0 0 0 0 0 0	3 1 1 3 7 0 0 4 0 0 1 1 21	6 2 1 3 7 0 0 4 0 0 1 3 <b>27</b>	1 0 1 1 2 0 1 1 0 1 0 1 0 9	1 0 0 2 1 0 0 1 1 1 1 0	0 3 1 4 1 2 0 2 0 0 0	3 0 0 0 0 0 0 0	1 0 0 2 1 0 0 0 0 1 1	31 36 25 30 35 6 6 18 5 3	-2 -1 -2 -1 1 -1
No. 01 05 14 22 41 13 20 23 25 30 34	FELDER HEATH, WILLIAM KELLY, F MITCHE KRALJE PEMBEF KENNY, NOEL, J HOLTZE JACKOV TEAM TOTALS	JAY MS, KAMAF RICH ELL, STEFF ELL	ON NN FG%	F G F G G F G F G F G F G F G F G F G F	12 20 2 11 14 0 6 0 0	4-11 9-15 1-5 3-12 4-10 0-1 0-1 2-3 0-1 0-0 0-0 23-59	1-7 2-6 0-3 2-7 2-6 0-1 0-1 2-3 0-0 0-0 0-0 9-34	3-4 0-0 0-0 3-3 4-4 0-0 0-0 0-0 0-0 0-0 0-0	3 1 0 0 0 0 0 0 0 0 0 0 0 0 0	3 1 1 3 7 0 0 4 0 0 1 1 1 21	6 2 1 3 7 0 0 4 0 0 1 3 <b>27</b>	1 0 1 1 2 0 1 1 0 1 0 1 0 9	1 0 0 2 1 0 0 1 1 1 1 0	0 3 1 4 1 2 0 2 0 0 0	3 0 0 0 0 0 0 0	1 0 0 2 1 0 0 0 0 1 1	31 36 25 30 35 6 6 18 5 3	-2 -1 -2 -1 1 -1
No. 01 05 14 22 41 13 20 23 25 30 34 Shoot	FELDER HEATH, WILLIAM KELLY, F MITCHE KRALJE PEMBEF KENNY, NOEL, J HOLTZE JACKOV TEAM TOTALS	JAY MS, KAMAF RICH ELL, STEFF ELL, STEFF EVIC, LUKA RTON, QUI ANDREW ODNATHAN E, SAM WITZ, WILL  MS FG 8-28	ON NN FG% 29%	F G F G F G G F	12 20 2 11 14 0 6 0 0	4-11 9-15 1-5 3-12 4-10 0-1 0-1 2-3 0-1 0-0 0-0 23-59 3FG% 22%	1-7 2-6 0-3 2-7 2-6 0-1 0-1 2-3 0-0 0-0 0-0 9-34	3-4 0-0 0-0 3-3 4-4 0-0 0-0 0-0 0-0 0-0 10-11	3 1 0 0 0 0 0 0 0 0 0 0 0 0 0 0 0 0 0 0	3 1 1 3 7 0 0 4 0 0 1 1 21	6 2 1 3 7 0 0 4 0 0 1 3 <b>27</b> Rebour	1 1 0 1 1 2 0 1 1 0 1 0 1 0 0 1 0 0 0 0	1 0 0 2 1 0 0 1 1 1 0	0 3 1 4 1 2 0 2 0 0 0 0 2 1 5	3 0 0 0 0 0 0 0	1 0 0 2 1 0 0 0 0 1 1	31 36 25 30 35 6 6 18 5 3	-2 -1 -2 -1 1 -1
No. 01 05 14 22 41 13 20 23 25 30 34 Shoot Perio 1st H	FELDER HEATH, WILLIAM KELLY, F MITCHE KRALJE PEMBER KENNY, NOEL, J HOLTZE JACKOV TEAM TOTALS  ding By Period dialf Half	JAY MS, KAMAF RICH ELL, STEFF ELL	FG% 29% 48%	F G F G G F G F G F G F G F G F G F G F	12 20 2 11 14 0 0 6 0 0	4-11 9-15 1-5 3-12 4-10 0-1 2-3 0-1 0-0 0-0 23-59 3FG% 22% 31%	1-7 2-6 0-3 2-7 2-6 0-1 0-1 2-3 0-0 0-0 0-0 9-34	3-4 0-0 0-0 3-3 4-4 0-0 0-0 0-0 0-0 0-0 0-0	3 1 0 0 0 0 0 0 0 0 0 0 0 0 0 0 0 0 0 0	3 1 1 3 7 0 0 4 0 0 1 1 1 21	6 2 1 3 7 0 0 4 0 0 1 3 27 Rebour 9-0 ad: By	1 1 0 1 1 2 0 1 1 1 0 1 0 1 0 1 0 1 0 0 1 0 0 0 0	1 0 0 2 1 0 0 1 1 1 0	0 3 1 4 1 2 0 2 0 0 0 0 2 1 5	3 0 0 0 0 0 0 0	1 0 0 2 1 0 0 0 0 1 1	31 36 25 30 35 6 6 18 5 3	-2 -1 -2 -1 1 -1
No. 01 05 14 22 41 13 20 23 25 30 34 Shoot Perio Gan	FELDER HEATH, WILLIAN KELLY, F MITCHE KRALJE PEMBEF KENNY, NOEL, J HOLTZE JACKOV TEAM TOTALS ing By Perio	JAY MS, KAMAF RICH ELL, STEFF VIC, LUKA RTON, QUI ANDREW OONATHAN E, SAM WITZ, WILL	ON NN FG% 29%	F G F G F G G F G G F G 5-16	12 20 2 11 14 0 6 0 0 0	4-11 9-15 1-5 3-12 4-10 0-1 0-1 2-3 0-1 0-0 0-0 23-59 3FG% 22% 31% 26.5%	1-7 2-6 0-3 2-7 2-6 0-1 0-1 2-3 0-0 0-0 0-0 9-34 FT 4-5 6-6	3-4 0-0 0-0 3-3 4-4 0-0 0-0 0-0 0-0 0-0 0-0 10-11 FI 80 100 90.9	3 1 0 0 0 0 0 0 0 0 0 0 0 0 0 0 0 0 0 0	3 1 1 3 7 0 0 4 0 0 1 1 21 21 ggest Recipical	6 2 1 3 7 0 0 4 0 0 1 3 27 Rebours 9-0 ad: By Fouls:	1 1 0 1 1 1 2 0 1 1 1 0 1 1 0 0 1 1 0 0 1 0 0 0 0	1 0 0 2 1 0 0 1 1 1 0	0 3 1 4 1 2 0 2 0 0 0 0 2 1 5	3 0 0 0 0 0 0 0 0 0 0 0 0 0 0 0 0 0 0 0	1 0 0 2 1 0 0 0 0 1 1 1	31 36 25 30 35 6 6 18 5 3 4	-2 -1 -2 -1 1 -1
No. 01 05 14 22 41 13 20 23 25 30 34 Shoot Perio 1st H 2nd Game	FELDER HEATH, WILLIAN KELLY, F MITCHE KRALJE PEMBEF KENNY, NOEL, J HOLTZE JACKOV TEAM TOTALS TOTALS Half Half Helf Ne	JAY MS, KAMAF RICH LLL, STEFF VIC, LUKA RODREW HONATHAN S, SAM WITZ, WILL  8 8-28 8-28 15-31 23-59	FG% 29% 48% 39.0%	F G F G G F G G F G G F 9-34	12 20 2 11 14 0 0 6 0 0 0	4-11 9-15 1-5 3-12 4-10 0-1 0-1 2-3 0-1 0-0 0-0 23-59 3FG% 22% 31% 26.5% Score	1-7 2-6 0-3 2-7 2-6 0-1 0-1 2-3 0-0 0-0 0-0 9-34 FT 4-5 6-6 10-11	3-4 0-0 0-0 3-3 4-4 0-0 0-0 0-0 0-0 0-0 10-11 FT 80 100 90.9 <sup>4</sup>	3 1 0 0 0 0 0 0 0 0 0 0 0 0 0 0 0 0 0 0	3 1 1 3 7 0 0 4 0 0 1 1 21 21 Peadball	6 2 1 3 7 0 0 4 0 0 1 3 27 Rebours and 90 and 90 Fouls:	1 1 0 1 1 1 2 0 1 1 1 0 1 0 1 0 1 0 1 0	1 0 0 2 1 0 0 1 1 1 0	0 3 1 4 1 2 0 2 0 0 0 0 2 1 5	3 0 0 0 0 0 0 0 0 0 0 0 3	1 0 0 2 1 0 0 0 0 1 1 1	31 36 25 30 35 6 6 18 5 3 4	-2 -1 -2 -1 1 -1
No. 01 05 14 22 41 13 20 23 25 30 34 Shoot Perio 1st H 2nd Game	FELDER HEATH, WILLIAN KELLY, F MITCHE KRALJE PEMBEF KENNY, NOEL, J HOLTZE JACKOV TEAM TOTALS  TOTALS  TOTALS  In the second seco	JAY  MS, KAMAF  RICH  ELL, STEFF  VIC, LUKA  RTON, QUI  ANDREW  ONATHAN  S  S  FG  8-28  15-31  23-59  Solo, John Gaffn  Glich Gaffn  G	FG% 29% 48% 39.0%	F G F G G F G G F G G F 9-34	12 20 2 11 14 0 0 6 0 0 0	4-11 9-15 1-5 3-12 4-10 0-1 0-1 2-3 0-1 0-0 0-0 23-59 3FG% 22% 31% 26.5% Score NCS	1-7 2-6 0-3 2-7 2-6 0-1 0-1 2-3 0-0 0-0 0-0 9-34 FT 4-5 6-6 10-11	3-4 0-0 0-0 3-3 4-4 0-0 0-0 0-0 0-0 0-0 0-0 10-11 FT 80 100 90.9°	3 1 0 0 0 0 0 0 0 0 0 0 0 0 0 0 0 0 0 0	3 1 1 3 7 0 0 4 0 0 1 1 21 21 21 21 21 21 21 21 21 21 21 21	6 2 1 3 7 0 0 4 0 0 1 3 27 Rebours 9-0 ad: By Fouls:	1 1 0 1 1 1 2 0 1 1 1 0 1 0 1 0 1 0 1 0	1 0 0 2 1 0 0 1 1 1 0	0 3 1 4 1 2 0 2 0 0 0 0 2 1 5	3 0 0 0 0 0 0 0 0 0 0 0 0 0 0 0 0 0 0 0	1 0 0 2 1 0 0 0 0 1 1 1	31 36 25 30 35 6 6 18 5 3 4	-2 -1 -2 -1 1 -1
No. 01 05 14 22 41 13 20 23 25 30 34 Shoot Perio 1st H 2nd Game Officia	FELDER HEATH, WILLIAM KELLY, F MITCHE KRALJE PEMBEF KENNY, NOEL, J HOLTZE JACKOV TEAM TOTALS  via By Perio d Half Half ne Notes:	JAY MS, KAMAF RICH SLL, STEFF VIC, LUKA RTON, QUI ANDREW JONATHAN S, SAM WITZ, WILL  6 8-28 15-31 23-59	FG% 29% 48% 39.0%	F G F G G F G G F G G F 9-34	12 20 2 11 14 0 0 6 0 0 0	4-11 9-15 1-5 3-12 4-10 0-1 0-1 2-3 0-1 0-0 0-0 23-59 3FG% 22% 31% 26.5% Score	1-7 2-6 0-3 2-7 2-6 0-1 0-1 2-3 0-0 0-0 0-0 9-34 FT 4-5 6-6 10-11	3-4 0-0 0-0 3-3 4-4 0-0 0-0 0-0 0-0 0-0 10-11 FT 80 100 90.9 <sup>4</sup>	3 1 0 0 0 0 0 0 0 0 0 0 0 0 0 0 0 0 0 0	3 1 1 3 7 0 0 4 0 0 1 1 21 21 21 21 21 21 21 21 21 21 21 21	6 2 1 3 7 0 0 4 0 0 0 1 3 27 Rebours 9-0 add By Fouls:	1 1 0 1 1 2 0 1 1 0 1 0 1 0 1 0 1 0 1 0	1 0 0 2 1 0 0 1 1 1 0	0 3 1 4 1 2 0 2 0 0 0 0 2 1 5	3 0 0 0 0 0 0 0 0 0 0 0 0 0 3 3	1 0 0 2 1 0 0 0 0 1 1 1	31 36 25 30 35 6 6 18 5 3 4	-2 -1 -2 -1 1 -1
No. 01 05 14 22 41 13 20 23 25 30 34 Shoot Perio 1st H 2nd Game Game Start   End T End T End T	FELDER HEATH, WILLIAN KELLY, F MITCHE KRALJE PEMBEF KENNY, NOEL, J HOLTZE JACKOV TEAM TOTALS  TOTALS  TOTALS  In the second seco	JAY MS, KAMAF RICH ELL, STEFF VIC, LUKA RTON, QUI ANDREW ONATHAN E, SAM MITZ, WILL  6 8-28 15-31 23-59  MET MET	FG% 29% 48% 39.0%	F G F G G F G G F G G F 9-34	12 20 2 11 14 0 0 6 0 0 0 0	4-11 9-15 1-5 3-12 4-10 0-1 0-1 0-0 0-0 23-59 3FG% 22% 31% 26.5% Score NCS BC	1-7 2-6 0-3 2-7 2-6 0-1 2-3 0-0 0-0 0-0 9-34 FT 4-5 6-6 10-11 1st 44 24	3-4 0-0 0-0 3-3 4-4 0-0 0-0 0-0 0-0 0-0 0-0 0-0 10-11 80 100 90.9 <sup>4</sup> 2nd 37	3 1 0 0 0 0 0 0 0 0 0 0 0 0 0 0 0 0 0 0	3 1 1 3 7 0 0 4 0 0 1 1 1 21 21 eadball st FG::  riggest Re chnical	6 2 1 3 7 0 0 4 0 0 0 1 3 27 Rebours 9-0 ad: By Fouls: ints fin	1 1 0 1 1 2 0 1 1 1 0 0 1 1 0 0 9 9 1 0 0 1 1 0 0 1 1 0 0 0 1 1 0 0 0 0	1 0 0 2 1 0 0 1 1 1 0	0 3 1 4 1 2 0 2 0 0 0 0 2 1 5	3 0 0 0 0 0 0 0 0 0 0 0 3	1 0 0 0 2 1 0 0 0 0 1 1 1 6	31 36 25 30 35 6 6 18 5 3 4 <b>200</b>	-2 -1 -1 -2 -1 1 -1 1

- BC was coming off a three-week span between games (COVID-19) and had six scholarship players available.
- The Eagles scored the first two baskets of the game before giving up 37 of the next 40 points.
- · Boston College missed 12 straight shots over a span of more than nine minutes in the first half.
- BC connected on 39.0% from the floor (23-59), but shot 48% (15-31) in the second half.
- N.C. State's pressure played a part in forcing 15 turnovers; the Wolfpack had 23 points off turnovers.
- Boston College attempted 34 3-pointers second-most in a game this season. The Eagles made nine.

## GAME #15 (3-12; 1-8 ACC) WAKE FOREST 69, BOSTON COLLEGE 65 CONTE FORUM - FEB. 10, 2021

	Fores																	
No. Pla	yer			s	Pts	FG	3FG	FT	OR	DR	TR	PF	Α	то	Blk	Stl	Min	+/
01 MU	ICIUS,	ISAIAH		F	10	4-4	2-2	0-0	2	6	8	2	1	1	0	0	23	-1
02 JOI	HNSON	N, JALEN		G	0	0-3	0-2	0-0	0	1	1	1	1	0	0	0	8	
04 WII	LLIAMS	ON, DAI	/IEN	G	4	0-4	0-3	4-6	0	3	3	2	0	1	1	0	29	
30 OK	РОМО	, EMMAN	UEL	С	0	0-0	0-0	0-0	0	4	4	1	0	0	1	0	8	
35 WH	HTT, C	ARTER		G	6	3-3	0-0	0-0	0	5	5	0	2	3	0	0	23	-
00 NE	ATH, J	AHCOBI		G	8	4-10	0-4	0-1	1	3	4	0	1	2	0	0	20	-
	BOSE,			G	17	6-15	2-6	3-6	0	5	5	3	3	1	1	1	28	1
		, JONAH		G	9	3-5	3-5	0-0	0	2	2	1	1	0	0	1	17	
		D, ISMAE	L	F	2	1-8	0-4	0-1	2	3	5	3	1	1	0	0	19	-
	SUAMA	, ODY		F	13	4-6	0-0	5-6	3	7	10	4	0	4	1	1	25	1
TE									4	1	5	0		0		_		
10	TALS				69	25-58	7-26	12-20	12	40	52	17	10	13	4	3	200	
Shooting B	y Period	FG	FG%	3FG		3FG%	FT	FT	, D	eadball F	Reboun	ds: 2,0						
1st Half		12-30	40%	2-12		17%	4-5	809	- L	st FG: 2		2						
2nd Half	F	13-28	46%	5-14		36%	8-15	539		iggest Ru araest lei		4 at 2	nd-06	32				
Game	-	25-58	43.1%	7-26	٠,	26.9%	12-20	60.0		chnical								
Carrie		20-00	45.170	7-20	•	10.5 /6	12-20	00.0	70									
		ege 65			s	Pts FG	3FG	FT	O	R DR	TR	PF	А	то	Rik	Sti	Min	
No. Play	/er					Pts FG	3FG 2-5	FT 5-5	OI		TR 14	PF 2	A 1	то	Blk	Stl	Min 38	
No. Play	<sub>/er</sub> LDER,	CJ			F	17 5-11	2-5	5-5	2	12	14	2	1	0	2	1	38	
No. Play 01 FEI 05 HE	<sub>/er</sub> LDER, ATH, J	CJ AY	DI		F G	17 5-11 20 8-22	2-5 3-9	5-5 1-1	2	12	14 5	2	1	0	0	1	38 35	-
No. Play 01 FEI 05 HE 14 WII	ver LDER, ATH, J LLIAM	CJ AY S, KAMA	RI		F G:	17 5-11 20 8-22 5 2-6	2-5 3-9 1-3	5-5 1-1 0-0	1	12 4 0	14 5 1	2 0	1 1 0	0 2 0	2 0 0	1 2 1	38 35 25	
No. Play 01 FEI 05 HE 14 WII 22 KE	<sub>/er</sub> LDER, ATH, J LLIAM LLY, R	CJ AY S, KAMA			F G: F G	17 5-11 20 8-22 5 2-6 13 4-12	2-5 3-9 1-3 1-6	5-5 1-1 0-0 4-4	1	12 4 0 3	14 5 1 3	2 2 0 4	1 1 0 4	0 2 0 2	2 0 0	1 2 1 2	38 35 25 30	1 1 7 7
No. Play 01 FE 05 HE 14 WII 22 KE 41 MIT	ver LDER, ATH, J LLIAM: LLY, R TCHEL	CJ AY S, KAMA ICH L, STEF	FON	,	F G F G	17 5-11 20 8-22 5 2-6 13 4-12 8 2-11	2-5 3-9 1-3 1-6 1-8	5-5 1-1 0-0 4-4 3-4	1 (	2 12 4 0 0 3 2 3	14 5 1 3 5	2 0 4 2	1 1 0 4 3	0 2 0 2	2 0 0 0	1 2 1 2 2	38 35 25 30 38	1 2 2 1
No. Play 01 FEI 05 HE 14 WII 22 KE 41 MIT 04 AS	ver LDER, ATH, J LLIAM! LLY, R TCHEL HTON	CJ AY S, KAMA ICH L, STEF	FON ORD, MA	KAI	F G F G	17 5-11 20 8-22 5 2-6 13 4-12 8 2-11 2 1-5	2-5 3-9 1-3 1-6 1-8 0-2	5-5 1-1 0-0 4-4 3-4 0-2	2 1 1 0 2	2 12 4 0 0 3 2 3	14 5 1 3 5 3	2 0 4 2 4	1 0 4 3	0 2 0 2 0	2 0 0 0 0	1 2 1 2 2	38 35 25 30 38 27	
No. Play 01 FEI 05 HE 14 WII 22 KE 41 MIT 04 AS	ver LDER, ATH, J LLIAM! LLY, R TCHEL HTON	CJ AY S, KAMA ICH L, STEF	FON ORD, MA	KAI	F G F G	17 5-11 20 8-22 5 2-6 13 4-12 8 2-11	2-5 3-9 1-3 1-6 1-8	5-5 1-1 0-0 4-4 3-4	11 (0	12 4 0 3 2 3 3 2 3	14 5 1 3 5 3 2	2 0 4 2	1 1 0 4 3	0 2 0 2	2 0 0 0	1 2 1 2 2	38 35 25 30 38	1 1 2 2 1 1
No. Play 01 FEI 05 HE 14 WII 22 KEI 41 MIT 04 ASI 23 KEI TE	VET LDER, ATH, J LLIAM! LLY, R TCHEL HTON- NNY, A AM	CJ AY S, KAMA ICH L, STEF	FON ORD, MA	KAI	F G F G F	17 5-11 20 8-22 5 2-6 13 4-12 8 2-11 2 1-5 0 0-0	2-5 3-9 1-3 1-6 1-8 0-2 0-0	5-5 1-1 0-0 4-4 3-4 0-2 0-0	2 1 1 0 2 0	2 12 4 0 3 3 3 3 3 0 2 0 0	14 5 1 3 5 3 2	2 0 4 2 4 0	1 0 4 3	0 2 0 2 0 0 0	2 0 0 0 0	1 2 1 2 2 1 0	38 35 25 30 38 27 6	1 1 2 2 1 1
No. Play 01 FEI 05 HE 14 WII 22 KE 41 MIT 04 ASI 23 KE TE	PET LIDER, ATH, J LLIAMS LLY, R ICHEL HTON NNY, A	CJ AY S, KAMA ICH L, STEF	FON ORD, MA	KAI	F G F G F	17 5-11 20 8-22 5 2-6 13 4-12 8 2-11 2 1-5	2-5 3-9 1-3 1-6 1-8 0-2 0-0	5-5 1-1 0-0 4-4 3-4 0-2 0-0	2 1 1 0 2 0	2 12 4 0 3 3 3 3 3 0 2 0 0	14 5 1 3 5 3 2	2 0 4 2 4 0	1 0 4 3	0 2 0 2 0 0	2 0 0 0 0	1 2 1 2 2 1 0	38 35 25 30 38 27	***************************************
No. Play 01 FEI 05 HE 14 WII 22 KE 41 MI 04 AS 23 KE TE. TO	LDER, ATH, J LLIAMS LLY, R TCHEL HTON NNY, A AM TALS	CJ AY S, KAMA ICH L, STEF LANGFO	FON DRD, MA	KAI	F G F G F	17 5-11 20 8-22 5 2-6 13 4-12 8 2-11 2 1-5 0 0-0	2-5 3-9 1-3 1-6 1-8 0-2 0-0	5-5 1-1 0-0 4-4 3-4 0-2 0-0	2 (	2 12 4 0 0 3 2 3 0 2 0 2 1 0	14 5 1 3 5 3 2 1	2 0 4 2 4 0 0	1 0 4 3 1 0	0 2 0 2 0 0 0	2 0 0 0 0 0	1 2 1 2 2 1 0	38 35 25 30 38 27 6	1 1 2 2 1 1
No. Play 01 FEI 05 HE 14 WII 22 KE 41 MIT 04 AS 23 KE TE. TO	LDER, ATH, J LLIAMS LLY, R TCHEL HTON NNY, A AM TALS	CJ AY S, KAMA ICH L, STEFI LANGFO INDREW	FON DRD, MA	KAI 1	F G F G F	17 5-11 20 8-22 5 2-6 13 4-12 8 2-11 2 1-5 0 0-0 3FG%	2-5 3-9 1-3 1-6 1-8 0-2 0-0	5-5 1-1 0-0 4-4 3-4 0-2 0-0	2 1 1 ( 2 ( ( ( 1 1 3 1 1 1 1 1 1 1 1 1 1 1 1 1 1	2 12 4 1 0 3 3 2 3 3 3 2 2 1 0 7 27 eadball FG: 2	14 5 1 3 5 3 2 1 34 Reboum	2 0 4 2 4 0 0 <b>14</b>	1 0 4 3 1 0	0 2 0 2 0 0 0	2 0 0 0 0 0	1 2 1 2 2 1 0	38 35 25 30 38 27 6	1 1 2 2 1 1
No. Play 01 FEI 05 HE 14 WII 22 KE 41 MI 04 AS 23 KE TE. TO Shooting B Period 1st Half	LDER, ATH, J LLIAM! LLY, R TCHEL HTON NNY, A AM TALS y Period	CJ AY S, KAMA ICH L, STEFI -LANGFO NDREW	FON DRD, MA	3FG 3-15	F G F G F	17 5-11 20 8-22 5 2-6 13 4-12 8 2-11 2 1-5 0 0-0 65 22-6 3FG% 20%	2-5 3-9 1-3 1-6 1-8 0-2 0-0 7 8-33	5-5 1-1 0-0 4-4 3-4 0-2 0-0	2 1 1 ( ( ( ( ( 1 ) 3 8 8 8 8 8	2 12 4 4 0 0 3 3 2 3 0 2 1 0 0 7 27 27 eachball F 2 2 2 2 2 2 2 2 2 2 2 2 2 2 2 2 2 2	14 5 1 3 5 3 2 1 34 Reboum	2 0 4 2 4 0 0 14	1 1 0 4 3 1 0	0 2 0 2 0 0 0 0	2 0 0 0 0 0	1 2 1 2 2 1 0	38 35 25 30 38 27 6	1 1 2 2 1 1
No. Play 01 FEI 05 HE 14 WII 22 KEI 41 MIT 04 AS 23 KEI TO Shooting B Period 1st Half 2nd Half	LDER, ATH, J LLIAM! LLY, R TCHEL HTON NNY, A AM TALS y Period	CJ AY S, KAMA ICH L, STEFI -LANGFC NDREW FG 8-32 14-35	FON DRD, MA / FG% 25% 40%	3FG 3-15 5-18	F G F G F	17 5-11 20 8-22 5 2-6 13 4-12 8 2-11 2 1-5 0 0-0 65 22-6 3FG% 20% 28%	2-5 3-9 1-3 1-6 1-8 0-2 0-0 7 8-33 FT 3-5 10-11	5-5 1-1 0-0 4-4 3-4 0-2 0-0 13-16	2 1 1 1 2 2 0 1 1 1 1 1 1 1 1 1 1 1 1 1	2 12 4 1 0 3 3 2 3 3 3 2 2 1 0 7 27 eadball FG: 2	14 5 1 3 5 3 2 1 34 Reboum	2 0 4 2 4 0 0 14	1 1 0 4 3 1 0	0 2 0 2 0 0 0 0	2 0 0 0 0 0	1 2 1 2 2 1 0	38 35 25 30 38 27 6	1 1 7 7 7 1 1
No. Play 01 FEI 05 HE 14 WII 22 KE 41 MIT 04 AS 23 KE TE. TO Shooting B Period 1st Half 2nd Half	LDER, ATH, J LLIAM! LLY, R TCHEL HTON NNY, A AM TALS y Period	CJ AY S, KAMA ICH L, STEFI -LANGFO NDREW	FON DRD, MA	3FG 3-15	F G F G F	17 5-11 20 8-22 5 2-6 13 4-12 8 2-11 2 1-5 0 0-0 65 22-6 3FG% 20%	2-5 3-9 1-3 1-6 1-8 0-2 0-0 7 8-33	5-5 1-1 0-0 4-4 3-4 0-2 0-0	2 1 1 1 2 2 0 1 1 1 1 1 1 1 1 1 1 1 1 1	2 12 4 0 0 3 3 2 3 3 0 2 0 7 27 eachball F ast FG: 2 ggest Riggest Rig	14 5 1 3 5 3 2 1 34 Reboum	2 0 4 2 4 0 0 14	1 1 0 4 3 1 0	0 2 0 2 0 0 0 0	2 0 0 0 0 0	1 2 1 2 2 1 0	38 35 25 30 38 27 6	1 1 2 2 1 1
No.   Play	Jer LDER, ATH, J LLIAM: LLY, R FCHEL HTON- NNY, A AM TALS y Period	CJ AY S, KAMA ICH L, STEFI- LANGFC NDREW FG 8-32 14-35 22-67	FON DRD, MA / 25% 40% 32.8%	3FG 3-15 5-18 8-33	F G F G F	17 5-11 20 8-22 5 2-6 13 4-12 8 2-11 2 1-5 0 0-0 65 22-6 3FG% 20% 28% 24.2% Score	2-5 3-9 1-3 1-6 1-8 0-2 0-0 7 8-33 FT 3-5 10-11 13-16	5-5 1-1 0-0 4-4 3-4 0-2 0-0 13-16 FT 60° 91° 81.3°	2 1 1 1 1 1 1 1 1 1 1 1 1 1 1 1 1 1 1 1	2 12 4 1 0 0 3 3 2 3 3 0 2 1 0 0 7 27 eadball Fast FG: 2 gigest Riargest leschnical	14 5 1 3 5 1 3 3 4 3 4 3 4 3 4 5 5 6 6 6 6 6 6 6 6 6 6 6 6 6 6 6 6 6	2 2 0 4 2 4 0 0 14 14 15s: 1,0 3 3 is at 1st lone.	1 1 0 4 3 1 0	0 2 0 2 0 0 0 0 4	2 0 0 0 0 0 0 2	1 2 1 2 2 1 0	38 35 25 30 38 27 6	1 1 2 2 1 1
No. Play 01 FEI 05 HE 14 WII 22 KE 41 MIT 04 AS 23 KE TO Shooting B Period 1st Half 2nd Half Game	Jer LDER, ATH, J LLIAM: LLY, R FCHEL HTON- NNY, A AM TALS y Period	CJ AY S, KAMA ICH L, STEFI- LANGFC NDREW FG 8-32 14-35 22-67	FON DRD, MA / FG% 25% 40%	3FG 3-15 5-18 8-33	F G F G F	17 5-11 20 8-22 5 2-6 13 4-12 8 2-11 2 1-5 0 0-0 65 22-6; 3F6% 20% 28% 24.2% Score	2-5 3-9 1-3 1-6 1-8 0-2 0-0 7 8-33 FT 3-5 10-11 13-16	5-5 1-1 0-0 4-4 3-4 0-2 0-0 13-16 FT 60° 91° 81.3° 2nd	2 1 1 1 1 1 1 1 1 1 1 1 1 1 1 1 1 1 1 1	2 12 4 1 0 0 3 3 2 3 3 0 2 1 0 0 7 27 27 eadball FG: 2 gigest Riggest leichnical in the control of the control	14 5 1 3 3 5 3 2 1 1 34 Rebound nd-00:0 ad: By 3 Fouls: he rolled the Palitic International Palitic International Palitic International Palitic International Palitic International Palitic International Palitic Internation	2 2 0 4 2 4 0 0 14 14 15s: 1,0 3 3 is at 1st lone.	1 1 0 4 3 1 0	0 2 0 2 0 0 0 0 4	2 0 0 0 0 0 0 2 <b>2</b>	1 2 1 2 2 1 0	38 35 25 30 38 27 6	1 1 2 2 1 1
No.   Play	LDER, ATH, J LLIAMS LLY, R TCHEL HTON NNY, A AM TALS TALS  100000000000000000000000000000000000	CJ AY S, KAMA ICH L, STEFI -LANGF( NNDREW  FG 8-32 14-35 22-67 s, Pat Drisco	FON DRD, MA / 25% 40% 32.8%	3FG 3-15 5-18 8-33	F G F G F	17 5-11 20 8-22 5 2-6 13 4-12 8 2-11 2 1-5 0 0-0 65 22-6 3FG% 20% 28% 24.2% Score	2-5 3-9 1-3 1-6 1-8 0-2 0-0 7 8-33 FT 3-5 10-11 13-16	5-5 1-1 0-0 4-4 3-4 0-2 0-0 13-16 FT 60° 91° 81.3°	2 1 1 1 1 1 1 1 1 1 1 1 1 1 1 1 1 1 1 1	2 12 4 4 0 0 3 3 3 3 0 2 9 0 7 27 eadball FG: 2 1 2 2 1 1 1 1 1 1 1 1 1 1 1 1 1 1 1	14 5 1 3 5 1 3 3 4 3 4 3 4 3 4 5 5 6 6 6 6 6 6 6 6 6 6 6 6 6 6 6 6 6	2 2 0 4 2 4 0 0 14	1 1 0 4 3 1 0	0 2 0 2 0 0 0 0 4	2 0 0 0 0 0 0 2	1 2 1 2 2 1 0 9 9	38 35 25 30 38 27 6	1 1 2 2 1 1
No.   Play	LDER, ATH, J LLIAM; LLY, R TCHEL HTON- NNY, A AM TALS  y Period  f	CJ AY S, KAMA ICH L, STEFI -LANGF( NNDREW  FG 8-32 14-35 22-67 s, Pat Drisco	FON DRD, MA / 25% 40% 32.8%	3FG 3-15 5-18 8-33	F G F G F G F	17 5-11 20 8-22 5 2-6 13 4-12 8 2-11 2 1-5 0 0-0 65 22-6; 3F6% 20% 28% 24.2% Score	2-5 3-9 1-3 1-6 1-8 0-2 0-0 7 8-33 FT 3-5 10-11 13-16 1st 30 22	5-5 1-1 0-0 4-4 3-4 0-2 0-0 13-16 FT 60° 91° 81.3° 2nd 39	2 1 1 1 1 1 1 1 1 1 1 1 1 1 1 1 1 1 1 1	2 12 4 4 0 0 3 3 2 3 0 2 1 0 0 7 27 eadball F sat FG: 2 27 each let in the chnical in the chnica	144 5 1 3 3 5 3 2 1 1 344 34 34 34 34 34 34 34 34 34 34 34 34	2 2 0 4 2 4 0 0 14 14 15 15 10 10 10 10 10 10 10 10 10 10 10 10 10	1 1 0 4 3 1 0	0 2 0 2 0 0 0 0 4	2 0 0 0 0 0 0 2 2	1 2 1 2 2 1 0 9 9	38 35 25 30 38 27 6	1 1 2 2 1 1

- Trailing by 14 points with 10:45 remaining, BC cut the deficit to one point with less than 3:00 to play.
- BC had one possession with a chance to take the lead, and two more in a three-point game but missed seven straight shots before connecting on a 3-pointer with less than two seconds left.
- Wake Forest led 61-47 with six minutes left before BC ran off 10 straight points.
- The Eagles cut it to one, 63-62, when Heath made a 3-pointer with under three minutes to play.
- BC missed their first seven shots of the game, and their last four of the first half.
- In between, the Eagles had a cold spell where they made just one basket over a five-minute span.
- The Eagles were outrebounded 52-34, including 12-7 on the offensive glass.

## GAME #16 (3-13; 1-9 ACC) SYRACUSE 75, BOSTON COLLEGE 67 CARRIER DOME - FEB. 13, 2021

		Total	3-Ptr		Re	bour	ıds							
*#	Player	FG-FGA	FG-FGA	FT-FTA	Off	Def	Tot	PF	TP	Α	TO	Blk	Stl	Min
)1	FELDER, CJ f	4-14	1-2	0-0	3	9	12	5	9	1	2	1	1	34
14	WILLIAMS, Kamari f	1-3	1-3	0-0	0	0	0	1	3	0	1	0	0	12
11	MITCHELL, Steffon f	3-7	2-4	4-4	5	5	10	4	12	4	1	1	2	39
)5	HEATH, Jay g	6-13	0-6	0-0	0	0	0	1	12	1	3	1	2	35
22	KELLY, Rich g	5-13	4-12	0-0	0	1	1	3	14	3	1	1	0	32
)4	ASHTON-LANGFORD, M	1-7	1-4	4-4	0	3	3	3	7	4	4	0	2	27
15	LANGFORD, DeMarr	3-6	0-0	4-5	1	3	4	1	10	0	3	0	1	20
23	KENNY, Andrew	0-0	0-0	0-0	0	0	0	0	0	1	0	0	0	1
	Team				1	2	3							
	Totals	23-63	9-31	12-13	10	23	33	18	67	14	15	4	8	200
FG	i % 1st Half: 11-30 36.7% 2n	d half: 12	-33 36.4	l% Gan	ne .	23-63	3 3 6	.5%						Deadhal
			-14 28.6			9-31		.0%						ebound
FI	% 1st Half: 8-8 100.0 2n	d half: 4	-5 80.0	% Gan	ne:	12-13	92	.3%						1

			Total	3-Ptr		Reb	oun	ds .							
**	Player		FG-FGA	FG-FGA	FT-FTA	Off	Def	Tot	PF	TP	Α	TO	Blk	Stl	Min
01	Quincy Guerrier	f	3-8	0-0	6-9	1	8	9	3	12	1	2	4	3	35
21	Marek Dolezaj	f	3-7	0-0	7-8	0	4	4	4	13	3	2	0	0	37
00	Alan Griffin	g	5-10	2-4	2-2	2	6	8	4	14	2	3	2	2	31
11	Joseph Girard III	g	7-13	2-4	0-0	1	5	6	1	16	3	4	0	3	36
35	Buddy Boeheim	g	5-10	1-3	2-2	0	2	2	1	13	3	2	0	1	37
02	John Bol Ajak		0-0	0-0	0-0	0	0	0	1	0	0	1	0	0	2
03	Kadary Richmond		3-6	0-0	0-0	1	2	3	0	6	0	0	0	1	15
14	Jesse Edwards		0-0	0-0	0-0	0	0	0	0	0	0	0	0	0	1
20	Robert Braswell		0-0	0-0	1-2	0	2	2	2	1	0	3	0	0	6
	Team					2	1	3							
	Totals		26-54	5-11	18-23	7	30	37	16	75	12	17	6	10	200
FC	i % 1st Half: 17-31 54.8%	2nc	half: 9	23 39.1	% Gan	ne: 2	6-54	48	.1%						Deadbal
	% 1st Half: 5-8 62.5%			-3 0.0			5-11		.5%						ebound
F	% 1st Half: 2-4 50.0%	2nd	half: 16	-19 84.2	% Gan	ne: 1	8-23	78	.3%						3

Technical folis: Boston College-FELDER, CJ 2; HEATH, Jay. Syracuse-Alan Griffin; John Bol Ajak.
Attendance:
2020-21 Men's Basketball. Round: 0. Boston College vs Syracuse. Played at Carr

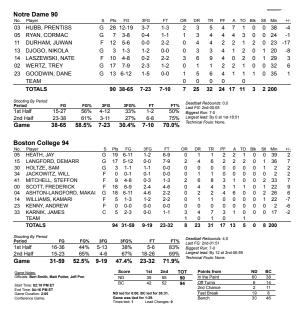
 Score by periods
 1st
 2nd
 Total

 Boston College
 35
 32
 67

 Syracuse
 41
 34
 75

- The Orange built an early double-digit lead but was never able to break away from a feisty BC squad.
- Syracuse led 25-13 before a 13-4 push by BC made it 29-26 with 7:20 to go in the first half.
- SU scored the first six points of the second half, building a 12-point lead 47-35, with 18:08 to go
- But the Eagles kept in the fight with a a 6-0 push, forcing Syracuse to call timeout in a six-point game (53-47).
- A DeMarr Langford and-one got BC within five 62-57 with 5:36 to play but the Eagles would get no closer.
- The Eagles put up 31 shots from behind the arc, making nine. Syracuse outscored BC 38-20 in the paint.
- Boston College outscored Syracuse, 12-8, in second-chance points. BC had 10 offensive rebounds.

GAME #17 (4-13; 2-9 ACC) BOSTON COLLEGE 94, NOTRE DAME 90 CONTE FORUM - FEB. 27, 2021



- BC led 74-62 with seven minutes left before the Irish scored on three layups to make it a six-point game.
- They cut it to five points with two minutes left and to four, 86-82, with 48 seconds remaining.
- BC missed three straight free throws to start the final minute but converted seven of their next eight to hold on.
- BC did not turn the ball over in the first half and did not commit its first turnover until 16:00 left in the second.
- · It was the first victory for interim head coach Scott Spinelli
- · BC got 46 of its 94 points off the bench.

## GAME #18 (4-14; 2-10 ACC) $^{*11/11}$ FLORIDA STATE 93, BOSTON COLLEGE 64 TUCKER CENTER - MARCH 3, 2021

No.		ollege 64																
	Player			S	Pts	FG	3FG	FT	OR	DR	TR	PF	Α	TO	Blk	Stl	Min	+/
00	SCOTT	, FREDERIC	K	F	3	1-8	1-3	0-3	3	4	7	3	0	4	0	2	21	-19
04	ASHTO	N-LANGFOR	RD, MAKA	I G	14	6-10	2-5	0-2	- 1	3	4	4	1	2	0	1	24	-1
05	HEATH	, JAY		G	28	9-16	8-14	2-4	0	1	1	1	1	1	0	- 1	37	-2
15	LANGF	ORD, DEMA	ARR .	G	3	1-6	0-1	1-2	- 1	2	3	0	2	6	0	2	32	-2
33	KARNII	K, JAMES		С	- 1	0-3	0-0	1-2	2	4	6	1	2	1	0	0	21	-1
01	FELDE	R, CJ		F	6	2-8	0-3	2-2	1	1	2	0	2	2	1	1	21	-1
14	WILLIA	MS. KAMAR	:I	F	3	1-4	1-3	0-0	0	2	2	2	2	2	0	- 1	18	-1
23	KENNY	ANDREW		F	0	0-2	0-2	0-0	0	1	1	0	0	0	0	0	4	-
30	HOLTZ			G	2	1-1	0-0	0-0	0	0	0	1	0	1	0	0	5	-
32		R BAAN, JU	ISTIN	č	4	1-1	0-0	2-2	2	3	5	- 1	0	1	ō	1	14	
34		WITZ, WILL		Ē	0	0-1	0-0	0-0	0	0	0	0	0	1	0	0	3	
	TEAM	,			-				4	1	5	0	-	2	-	-	-	
	TOTAL	S			64	22-60	12-31	8-17	14	22	36	13	10	23	1	9	200	
Shoo	ting By Peri	ind																
Perio		FG	FG%		FG	3FG%	FT	FT	<u>%</u> ,	ast FG: 2 argest le								
1st I	Half	12-31	39%	7-	15	47%	4-9	449		echnical								
2nd	Half	10-29	34%	5-	16	31%	4-8	509	%									
Gar	me	22-60	36.7%	12-3	31	38.7%	8-17	47.19	%									
FIO No.	rida St Plaver	ate 93		s	Pts	FG	3FG	FT	OR	DR	TR	PF	Α	то	Blk	StI	Min	
00		. RAYQUAN		G	6	2-4	0-0	2-2	1	1	2	1	2	1	2	1	16	_
12		ER. JUSTIN		Ğ	4	2-2	0-0	0-0	ò	ò	õ	ò	2	1	ō	1	5	
20		TRAVIS		G	0	0-2	0-2	0-0	0	1	1	0	0	'n	0	'n	5	
30		D. HARRISO	NI.	F	3	1-1	1-1	0-0	0	ė.	ò	1	0	0	2	0	5	
										0	0	0	n		٥		- 5	
33	MILES,	WILL		F	2	1-2	0-0	0-0	0	0	0	0	0	0	0	0	5	
33 01	MILES, GRAY,	WILL RAIQUAN		F	2 16	1-2 7-7	0-0 1-1	0-0 1-1	0	2	2	ō	2	0	0	0	19	2
33 01 02	MILES, GRAY, POLITE	WILL RAIQUAN E, ANTHONY	,	F F G	2 16 13	1-2 7-7 4-7	0-0 1-1 1-3	0-0 1-1 4-5	0	2	2	0	2	0 3 0	0	0 2 4	19 25	2
33 01 02 04	MILES, GRAY, POLITE BARNE	WILL RAIQUAN E, ANTHONY ES, SCOTTIE	′ =	F G G	2 16 13 7	1-2 7-7 4-7 3-6	0-0 1-1 1-3 1-2	0-0 1-1 4-5 0-0	0 0 0	6 2	6	0 1 3	2 7	0 3 0 5	0 0 1	0 2 4 0	19 25 21	1
33 01 02 04 05	MILES, GRAY, POLITE BARNE KOPRI	WILL RAIQUAN E, ANTHONY S, SCOTTIE VICA, BALS	′ E A	F F G C	2 16 13 7 5	1-2 7-7 4-7 3-6 2-5	0-0 1-1 1-3 1-2 0-0	0-0 1-1 4-5 0-0 1-2	0 0 0 1 2	2 6 2 4	6 3 6	0 1 3 3	2 2 7 0	0 3 0 5 3	0 0 1 1	0 2 4 0	19 25 21 23	1
33 01 02 04 05 11	MILES, GRAY, POLITE BARNE KOPRI JACK,	WILL RAIQUAN E, ANTHONY S, SCOTTIE VICA, BALS/ NATHANAEL	/ = A	FFGGCG	2 16 13 7 5 5	1-2 7-7 4-7 3-6 2-5 2-7	0-0 1-1 1-3 1-2 0-0 1-5	0-0 1-1 4-5 0-0 1-2 0-0	0 0 0 1 2	2 6 2 4 1	2 6 3 6 2	0 1 3 3	2 7 0	0 3 0 5 3 0	0 0 1 1 0	0 2 4 0 0	19 25 21 23 12	1
33 01 02 04 05 11	MILES, GRAY, POLITE BARNE KOPRI' JACK, I BALLAI	WILL RAIQUAN E, ANTHONY ES, SCOTTIE VICA, BALS NATHANAEL RD, QUINCY	/ = A	FFGGCGC	2 16 13 7 5 5	1-2 7-7 4-7 3-6 2-5 2-7 1-2	0-0 1-1 1-3 1-2 0-0 1-5 0-0	0-0 1-1 4-5 0-0 1-2 0-0 0-0	0 0 1 2 1	2 6 2 4 1	2 6 3 6 2	0 1 3 3 1	2 7 0 0	0 3 0 5 3 0	0 0 1 1 0 0	0 2 4 0 0 0	19 25 21 23 12 5	1 1
33 01 02 04 05 11 15 23	MILES, GRAY, I POLITE BARNE KOPRI JACK, I BALLAI WALKE	WILL RAIQUAN E, ANTHONY ES, SCOTTIE VICA, BALS NATHANAEL RD, QUINCY ER, M.J.	/ = A	F F G G C G C G	2 16 13 7 5 5 2 18	1-2 7-7 4-7 3-6 2-5 2-7 1-2 6-10	0-0 1-1 1-3 1-2 0-0 1-5 0-0 6-9	0-0 1-1 4-5 0-0 1-2 0-0 0-0 0-0	0 0 1 2 1 1	2 6 2 4 1 0	2 6 3 6 2 1	0 1 3 3 1 1	2 7 0 0 0 2	0 3 0 5 3 0 0	0 0 1 1 0 0 2	0 2 4 0 0 0 0	19 25 21 23 12 5 24	1 1 2
33 01 02 04 05 11 15 23 24	MILES, GRAY, I POLITE BARNE KOPRI JACK, I BALLAI WALKE CALHO	WILL RAIQUAN E, ANTHONY ES, SCOTTIE VICA, BALSA NATHANAEL RD, QUINCY ER, M.J. DUN, SARDA	/ = A	FFGGCGCGG	2 16 13 7 5 5 2 18 4	1-2 7-7 4-7 3-6 2-5 2-7 1-2 6-10 1-3	0-0 1-1 1-3 1-2 0-0 1-5 0-0 6-9 1-2	0-0 1-1 4-5 0-0 1-2 0-0 0-0 0-0 1-2	0 0 0 1 2 1 1 1	2 6 2 4 1 0 1 2	2 6 3 6 2 1 2	0 1 3 3 1 1 1	2 7 0 0 0 2	0 3 0 5 3 0 0 0	0 0 1 1 0 0 2	0 2 4 0 0 0 0 0	19 25 21 23 12 5 24 11	1 1 2
33 01 02 04 05 11 15 23 24 31	MILES, GRAY, I POLITE BARNE KOPRI <sup>1</sup> JACK, I BALLAI WALKE CALHO WILKES	WILL RAIQUAN E, ANTHONY ES, SCOTTIE VICA, BALSA NATHANAEL RD, QUINCY ER, M.J. DUN, SARDA S, WYATT	/ = A	FFGGCGCGGF	2 16 13 7 5 5 2 18 4 3	1-2 7-7 4-7 3-6 2-5 2-7 1-2 6-10 1-3 1-2	0-0 1-1 1-3 1-2 0-0 1-5 0-0 6-9 1-2 1-2	0-0 1-1 4-5 0-0 1-2 0-0 0-0 0-0 1-2 0-0	0 0 1 2 1 1 1 0	2 6 2 4 1 0 1 2 3	2 6 3 6 2 1 2 4	0 1 3 3 1 1 1 1	2 7 0 0 0 2 1	0 3 0 5 3 0 0 0 0 2	0 0 1 1 0 0 2 0	0 2 4 0 0 0 0 0	19 25 21 23 12 5 24 11 16	2 1 1 2 -1
33 01 02 04 05 11 15 23 24 31	MILES, GRAY, I POLITE BARNE KOPRI' JACK, I BALLAI WALKE CALHO WILKES NGOM,	WILL RAIQUAN E, ANTHONY ES, SCOTTIE VICA, BALSA NATHANAEL RD, QUINCY ER, M.J. DUN, SARDA	/ = A	FFGGCGCGG	2 16 13 7 5 5 2 18 4	1-2 7-7 4-7 3-6 2-5 2-7 1-2 6-10 1-3	0-0 1-1 1-3 1-2 0-0 1-5 0-0 6-9 1-2	0-0 1-1 4-5 0-0 1-2 0-0 0-0 0-0 1-2	0 0 0 1 2 1 1 1 0 1	2 6 2 4 1 0 1 2 3 2	2 6 3 6 2 1 2 4 2	0 1 3 3 1 1 1 1 1 2	2 7 0 0 0 2	0 3 0 5 3 0 0 0 0 2 2	0 0 1 1 0 0 2	0 2 4 0 0 0 0 0	19 25 21 23 12 5 24 11	2 1 1 2 -1
33 01 02 04 05 11 15 23 24 31	MILES, GRAY, I POLITE BARNE KOPRIT JACK, I BALLAI WALKE CALHO WILKES NGOM, TEAM	WILL RAIQUAN E, ANTHONY S, SCOTTIE S, SCOTTIE VICA, BALSA NATHANAEL RD, QUINCY ER, M.J. DUN, SARDA S, WYATT , TANOR	/ = A	FFGGCGCGGF	2 16 13 7 5 5 2 18 4 3 5	1-2 7-7 4-7 3-6 2-5 2-7 1-2 6-10 1-3 1-2 2-3	0-0 1-1 1-3 1-2 0-0 1-5 0-0 6-9 1-2 1-2 0-0	0-0 1-1 4-5 0-0 1-2 0-0 0-0 0-0 1-2 0-0 1-1	0 0 0 1 2 1 1 1 0 0	2 6 2 4 1 0 1 2 3 2	2 6 3 6 2 1 2 4 2 2	0 1 3 3 1 1 1 1 2 0	2 7 0 0 2 1 1	0 3 0 5 3 0 0 0 0 2 2	0 0 1 1 0 0 2 0 0	0 2 4 0 0 0 0 0 0 1	19 25 21 23 12 5 24 11 16 8	2 1 2 2 -1
33 01 02 04 05 11 15 23 24 31	MILES, GRAY, I POLITE BARNE KOPRI' JACK, I BALLAI WALKE CALHO WILKES NGOM,	WILL RAIQUAN E, ANTHONY S, SCOTTIE S, SCOTTIE VICA, BALSA NATHANAEL RD, QUINCY ER, M.J. DUN, SARDA S, WYATT , TANOR	/ = A	FFGGCGCGGF	2 16 13 7 5 5 2 18 4 3 5	1-2 7-7 4-7 3-6 2-5 2-7 1-2 6-10 1-3 1-2	0-0 1-1 1-3 1-2 0-0 1-5 0-0 6-9 1-2 1-2	0-0 1-1 4-5 0-0 1-2 0-0 0-0 0-0 1-2 0-0	0 0 0 1 2 1 1 1 0 1	2 6 2 4 1 0 1 2 3 2	2 6 3 6 2 1 2 4 2	0 1 3 3 1 1 1 1 1 2	2 7 0 0 0 2 1	0 3 0 5 3 0 0 0 0 2 2	0 0 1 1 0 0 2 0	0 2 4 0 0 0 0 0 0 1	19 25 21 23 12 5 24 11 16	2 1 1 2 -1
33 01 02 04 05 11 15 23 24 31 34	MILES, GRAY, POLITE BARNE KOPRI' JACK, I BALLAI WALKE CALHO WILKES NGOM, TEAM TOTAL	WILL RAIGUAN E, ANTHONY S, SCOTTIE VICA, BALS NATHANAEI RD, QUINCY ER, M.J. DUN, SARDA S, WYATT , TANOR  S	( E A - ( MAR	FFGGCGCGGFC	2 16 13 7 5 5 2 18 4 3 5	1-2 7-7 4-7 3-6 2-5 2-7 1-2 6-10 1-3 1-2 2-3	0-0 1-1 1-3 1-2 0-0 1-5 0-0 6-9 1-2 1-2 0-0	0-0 1-1 4-5 0-0 1-2 0-0 0-0 0-0 1-2 0-0 1-1	0 0 0 1 2 1 1 1 0 0 0 8	2 6 2 4 1 0 1 2 3 2 2 2 27	2 6 3 6 2 1 2 2 4 2 2 3 5	0 1 3 3 1 1 1 1 1 2 0	2 7 0 0 2 1 1	0 3 0 5 3 0 0 0 0 2 2	0 0 1 1 0 0 2 0 0	0 2 4 0 0 0 0 0 0 1	19 25 21 23 12 5 24 11 16 8	2 1 1 2 -1 1 1
33 01 02 04 05 11 15 23 24 31 34	MILES, GRAY, I POLITE BARNE KOPRI' JACK, I BALLAI WALKE CALHO WILKES NGOM, TEAM TOTAL	WILL RAIQUAN E, ANTHONY ES, SCOTTIE VICA, BALSI NATHANAEL RD, QUINCY ER, M.J. UIN, SARDA S, WYATT , TANOR  S	( E A A ( ) A A A A A A A A A A A A A A A A A A	F F G G C G G F C	2 16 13 7 5 5 2 18 4 3 5	1-2 7-7 4-7 3-6 2-5 2-7 1-2 6-10 1-3 1-2 2-3 35-63	0-0 1-1 1-3 1-2 0-0 1-5 0-0 6-9 1-2 1-2 0-0	0-0 1-1 4-5 0-0 1-2 0-0 0-0 0-0 1-2 0-0 1-1 10-13	0 0 0 1 2 1 1 1 0 0 0 8	2 6 2 4 1 0 1 2 3 2 2 27	2 6 3 6 2 1 2 2 4 2 2 4 2 2 35	0 1 3 3 1 1 1 1 1 2 0	2 7 0 0 2 1 1	0 3 0 5 3 0 0 0 0 2 2	0 0 1 1 0 0 2 0 0	0 2 4 0 0 0 0 0 0 1	19 25 21 23 12 5 24 11 16 8	2 1 2 2 -1
33 01 02 04 05 11 15 23 24 31 34 Shoot	MILES, GRAY, I POLITE BARNE KOPRI' JACK, I BALLAI WALKE CALHO WILKES NGOM, TEAM TOTAL	WILL RAIGUAN E, ANTHONY S, SCOTTIE VICA, BALS NATHANAEL RD, QUINCY ER, M.J. JUN, SARDA S, WYATT T, TANOR  S  iod FG  18-29	/ E A A - / / / / / / / / / / / / / / / / /	F G G C G G G F C	2 16 13 7 5 5 2 18 4 3 5	1-2 7-7 4-7 3-6 2-5 2-7 1-2 6-10 1-3 1-2 2-3 35-63 3FG% 53%	0-0 1-1 1-3 1-2 0-0 1-5 0-0 6-9 1-2 1-2 0-0 13-27	0-0 1-1 4-5 0-0 1-2 0-0 0-0 0-0 1-2 0-0 1-1 10-13	0 0 0 1 2 1 1 1 0 0 8	2 6 2 4 1 0 1 2 3 2 2 2 27	2 6 3 6 2 1 2 2 4 2 2 4 2 2 35	0 1 3 3 1 1 1 1 1 2 0	2 7 0 0 2 1 1	0 3 0 5 3 0 0 0 0 2 2	0 0 1 1 0 0 2 0 0	0 2 4 0 0 0 0 0 0 1	19 25 21 23 12 5 24 11 16 8	2 1 2 2 -1
33 01 02 04 05 11 15 23 24 31 34 Shoot 1st I	MILES, GRAY, I POLITE BARNE KOPRI' JACK, I BALLAI WALKE CALHO WILKES NGOM, TEAM TOTAL	WILL RAIGUAN E, ANTHONY S, SCOTTIE VICA, BALS NATHANAEL RD, QUINCY ER, M.J. JUN, SARDA S, WYATT TANOR   18-29 17-34	FG% 62% 50%	F G G C G G G F C	2 16 13 7 5 5 2 18 4 3 5 93	1-2 7-7 4-7 3-6 2-5 2-7 1-2 6-10 1-3 1-2 2-3 35-63 3FG% 53% 42%	0-0 1-1 1-3 1-2 0-0 1-5 0-0 6-9 1-2 1-2 0-0 13-27	0-0 1-1 4-5 0-0 1-2 0-0 0-0 1-2 0-0 1-1 10-13	0 0 0 1 1 2 1 1 1 1 0 0 0 8 8 L L L L L L L L L L L L L L L	2 6 2 4 1 0 1 2 3 2 2 27	2 6 3 6 2 1 2 2 4 2 2 4 2 2 35	0 1 3 3 1 1 1 1 1 2 0	2 7 0 0 2 1 1	0 3 0 5 3 0 0 0 0 2 2	0 0 1 1 0 0 2 0 0	0 2 4 0 0 0 0 0 0 1	19 25 21 23 12 5 24 11 16 8	2 1 2 2 -1
33 01 02 04 05 11 15 23 24 31 34 Shoot 1st I	MILES, GRAY, I POLITE BARNE KOPRI' JACK, I BALLAI WALKE CALHO WILKES NGOM, TEAM TOTAL	WILL RAIGUAN E, ANTHONY S, SCOTTIE VICA, BALS NATHANAEL RD, QUINCY ER, M.J. JUN, SARDA S, WYATT TANOR   18-29 17-34	FG% 62% 50%	F G G C G G G F C	2 16 13 7 5 5 2 18 4 3 5 93	1-2 7-7 4-7 3-6 2-5 2-7 1-2 6-10 1-3 1-2 2-3 35-63 3FG% 53%	0-0 1-1 1-3 1-2 0-0 1-5 0-0 6-9 1-2 1-2 0-0 13-27	0-0 1-1 4-5 0-0 1-2 0-0 0-0 0-0 1-2 0-0 1-1 10-13	0 0 0 1 1 2 1 1 1 1 0 0 0 8 8 L L L L L L L L L L L L L L L	2 6 2 4 1 0 1 2 3 2 2 27	2 6 3 6 2 1 2 2 4 2 2 4 2 2 35	0 1 3 3 1 1 1 1 1 2 0	2 7 0 0 2 1 1	0 3 0 5 3 0 0 0 0 2 2	0 0 1 1 0 0 2 0 0	0 2 4 0 0 0 0 0 0 1	19 25 21 23 12 5 24 11 16 8	2 1 2 2 -1
33 01 02 04 05 11 15 23 24 31 34 Shoot Peric 2nd Gar	MILES, GRAY, I POLITE BARNER KOPRI' JACK, I BALLAI WALKE CALHO WILKES NGOM, TEAM TOTAL Half Half TOTAL	WILL RAIGUAN E, ANTHONY ES, SCOTTIE VICA, BALSI NATHANAEI RD, QUINCY ER, M.J. DUN, SARDA S, WYATT TANOR  18-29 17-34 35-63	FG% 62% 50%	F F G G C C G G F C C 3F6 C 113-21	2 16 13 7 5 5 2 18 4 3 3 5 93 5 5 2 7 4 4 5 5 5 2 7 4 6 6 6 7 7 4 6 6 7 7 6 7 7 7 7 7 7 7	1-2 7-7 4-7 3-6 2-5 2-7 1-2 6-10 1-3 1-2 2-3 35-63 3FG% 53% 42% 18.1%	0-0 1-1 1-3 1-2 0-0 1-5 0-0 6-9 1-2 1-2 0-0 13-27 9-12 1-1 10-13	0-0 1-1 4-5 0-0 1-2 0-0 0-0 1-2 0-0 1-1 10-13 FT 759 2nd	0 0 0 0 1 2 1 1 1 1 0 0 0 8 8 L L L L L L L L L L L L L L L	2 6 2 4 1 0 1 2 3 2 2 2 27 asst FG: 2 argest le	2 6 3 6 2 1 1 2 2 4 4 2 2 35 third-00:00 Foults: N	0 1 3 3 1 1 1 1 1 1 2 0 16	2 7 0 0 2 1 1	0 3 0 5 3 0 0 0 0 2 2 2 0	0 0 1 1 1 0 0 2 0 0 0 0	0 2 4 0 0 0 0 0 0 1 0	19 25 21 23 12 5 24 11 16 8	2 1 1 2 -1
33 01 02 04 05 11 15 23 24 31 34 Shoot Peric 1st I 2nd Garr	MILES, GRAY, I POLITE BARNER KOPRI' JACK, I BALLAI WALKE CALHO WILKES NGOM, TEAM TOTAL fing By Pendel Half Half Half Half Half Half Half Hal	WILL RAIQUAN E, ANTHONY S, SCOTTIE VICA, BALS NATHANAEI RD, QUINCY RR, M.J. UNI, SARDA S, WYATT TANOR  \$ 18-29 17-34 35-63	FG% 62% 50%	F F G G C C G G F C C 3F6 C 113-21	2 16 13 7 5 5 2 18 4 3 5 93	1-2 7-7 4-7 3-6 2-5 2-7 1-2 6-10 1-3 1-2 2-3 35-63 3FG% 53% 42% 18.1%	0-0 1-1 1-3 1-2 0-0 1-5 0-0 6-9 1-2 1-2 0-0 13-27 9-12 1-1 10-13	0-0 1-1 4-5 0-0 1-2 0-0 0-0 1-2 0-0 1-1 10-13 FT 755 1005 76.99	0 0 0 0 1 2 1 1 1 1 0 0 0 8 8 L L L L L L L L L L L L L L L	2 6 2 4 1 0 1 2 3 2 2 2 27 asst FG: 2 argest le echnical	2 6 3 6 2 1 2 2 2 4 4 2 2 35 Send-00:0:0 8 8 9 9 9 9 9 9 9 9 9 9 9 9 9 9 9 9 9	0 1 3 3 1 1 1 1 1 1 2 0 16	2 7 0 0 2 1 1	0 3 0 5 3 0 0 0 0 2 2 2 0	0 0 1 1 1 0 0 2 0 0 0 0	0 2 4 0 0 0 0 0 0 1 0 9	19 25 21 23 12 5 24 11 16 8	2 1 1 2 -1
33 01 02 04 05 11 15 23 24 31 34 Shoot Peric 1st I 2nd Garr	MILES, GRAY, I POLITE BARNE KOPRI' JACK, I BALLAI WALKE CALHO WILKE: NGOM, TEAM TOTAL ting By Pendid Half Half Half ne Notes: als: AJ. Des dance: 2950	WILL RAIQUAN E, ANTHONY ES, SCOTTIE VICA, BALSI NATHANAEI RD, QUINCY ER, M.J. NUN, SARDA S, WYATT TANOR  B 18-29 17-34 35-63	FG% 62% 50%	F F G G C C G G F C C 3F6 C 113-21	2 16 13 7 5 5 2 18 4 3 5 93	1-2 7-7 4-7 3-6 2-5 2-7 1-2 6-10 1-3 1-2 2-3 35-63 3FG% 53% 42% 18.1%	0-0 1-1 1-3 1-2 0-0 1-5 0-0 6-9 1-2 1-2 0-0 13-27 9-12 1-1 10-13	0-0 1-1 4-5 0-0 1-2 0-0 0-0 1-2 0-0 1-1 10-13 FT 759 2nd	0 0 0 0 1 2 1 1 1 1 0 0 0 8 8 L L L L L L L L L L L L L L L	2 6 2 4 1 0 1 2 3 2 2 2 2 2 2 2 2 2 2 2 2 2 2 2 2 2	2 6 3 6 2 1 1 2 2 4 4 2 2 2 35 End-00:0 No. 10 10 10 10 10 10 10 10 10 10 10 10 10 1	0 1 3 3 1 1 1 1 1 1 1 1 2 0 16	2 7 0 0 2 1 1	0 3 0 5 3 0 0 0 0 2 2 2 0	0 0 1 1 1 0 0 2 0 0 0 0 8	0 2 4 0 0 0 0 0 0 1 0 9 9 FS 40 344	19 25 21 23 12 5 24 11 16 8	2 1 2 2 -1
33 01 02 04 05 11 15 23 24 31 34 Shoot Perict I 2nd Garm Official Atten	MILES, GRAY, I POLITE BARNER KOPRI' JACK, I BALLAI WALKE CALHO WILKES NGOM, TEAM TOTAL fing By Pendel Half Half Half Half Half Half Half Hal	WILL RAIQUAN E, ANTHONY ES, SCOTTIE SOTTIE SOTTIE RICA RICA RICA RICA RICA RICA RICA RICA	FG% 62% 50%	F F G G C C G G F C C 3F6 C 113-21	2 16 13 7 5 5 2 18 4 3 3 5 93 5 5 2 7 4 5 5 7 4 6 7 7 4 7 7 7 7 7 7 7 7 7 7 7 7 7 7	1-2 7-7 4-7 3-6 2-5 2-7 1-2 6-10 1-3 1-2 2-3 35-63 3FG% 53% 42% 18.1%	0-0 1-1 1-3 1-2 0-0 1-5 0-0 1-5 0-0 1-2 1-2 0-0 13-27  FI 9-12 1-1 10-13 1st 35 53	0-0 1-1 4-5 0-0 1-2 0-0 0-0 1-2 0-0 1-1 10-13 FT 755 1005 76.99	0 0 0 0 1 2 1 1 1 1 0 0 0 8 8 L L L L L L L L L L L L L L L	2 6 2 4 1 0 1 2 3 3 2 2 27 27 asst FG:12 argest leachnical Offi	2 6 3 6 2 1 2 2 2 4 4 2 2 35 Send-00:0:0 8 8 9 9 9 9 9 9 9 9 9 9 9 9 9 9 9 9 9	0 1 3 3 1 1 1 1 1 2 0 16 16 16 16 16 16 16 16 16 16 16 16 16	2 7 0 0 2 1 1	0 3 0 5 3 0 0 0 0 2 2 2 0	0 0 1 1 1 0 0 2 0 0 0 0	0 2 4 0 0 0 0 0 0 1 0 9	19 25 21 23 12 5 24 11 16 8	2 1 2 2 -1

- Jay Heath had a career-high 28 points and connected on eight 3FG one off the BC single-game record
- Both teams started the game strong, combining on 7-of-11 from the outside through the first 7:00+ minutes.
- The Seminoles used a 7-0 run less than nine minutes into the game to open up a double-digit lead.
- · FSU cruised to a 53-35 lead at the break and were in control the rest of the way.
- · Frederick Scott led BC with seven rebounds while James Karnik added six and Justin Vander Baan five.

## 2020-21 SEASON SUPERLATIVES

#### **BOSTON COLLEGE**

#### **Points**

- 28 Jay Heath at Florida State
- 27 Rich Kelly vs. Miami
- 25 Jay Heath vs. Miami
- 24 CJ Felder at Duke; Wynston Tabbs at Minnesota
- 23 Wynston Tabbs vs. St. John's
- 20 Jay Heath vs. Wake Forest; vs. N.C. State; vs. Louisville; James Karnik vs. Syracuse

## Rebounds

- 14 CJ Felder vs. Wake Forest
- 13 Steffon Mitchell at Notre Dame
- 12 CJ Felder at Syracuse; Steffon Mitchell at N.C. State, vs. Villanova
- 11 CJ Felder at Minnesota
- 10 Steffon Mitchell at Syracuse; Wynston Tabbs vs. Rhode Island

#### **Assists**

- 6 Makai Ashton-Langford vs. Notre Dame, at Minnesota; Rich Kelly vs. Maine, vs. Syracuse
- 4 Steffon Mitchell at Syracuse; Rich Kelly at Syracuse, vs. Wake Forest, vs. Miami; Jay Heath vs. Miami, at Duke; Wynston Tabbs at Duke; Makai Ashton-Langford vs. St. John's

#### <u>Steals</u>

4 Makai Ashton-Langford vs. Maine; Steffon Mitchell vs. Florida

#### **Blocks**

- 5 CJ Felder vs. Miami
- 4 Steffon Mitchell at Notre Dame, vs. Villanova; CJ Felder vs. Villanova
- 3 CJ Felder vs. N.C. State; at Notre Dame, vs. Virginia; at Duke, vs. Maine, vs. St. John's; Steffon Mitchell at Duke

#### **OPPONENTS**

#### Points

- 29 Julian Champagnie (St. John's)
- 28 Prentiss Hubb (Notre Dame)
- 25 Wendell Moore Jr. (Duke)
- 24 Keyontae Johnson (Florida)
- 23 Daron Russell (Rhode Island)
- 22 Alan Griffin (Syracuse); Marcus Carr (Minnesota)

#### Rebounds

- 12 Keyontae Johnson (Florida)
- 11 Juwan Durham (Notre Dame); Matthew Hurt (Duke)
- 10 Sam Hauser (Virginia); Alan Griffin (Syracuse); Julian Champagnie (St. John's); Jeremiah Robinson-Earl (Villanova)

### **Assists**

- 10 Prentiss Hubb (Notre Dame)
- 7 Scottie Barnes (Florida State); Prentiss Hubb (Notre Dame); Marek Dolezaj (Syracuse); Collin Gillespie (Villanova)
- 6 Jordan Goldwire (Duke); Carlik Jones (Louisville); Marcus Carr (Minnestoa); Tre Mann (Florida); Greg Williams Jr. (St. John's); Dylan Addae-Wusu (St. John's)
- 5 Jeremy Roach (Duke); Devon Daniels (N.C. State); Joseph Girard III (Syracuse); Posh Alexander (St. John's)

#### Steals

4 Anthony Polite (Florida State); Shakeel Moore (N.C. State); Kadary Richmond (Syracuse); Daron Russell (Rhode Island)

#### **Blocks**

- 5 Jay Huff (Virginia)
- 4 Quincy Guerrier (Syracuse)

## **BOSTON COLLEGE SUPERLATIVES - INDIVIDUAL**

Most Points, 1st Half: 14, Jay Heath vs. Miami; Rich Kelly at Duke

Most Points, 2nd Half: 17, Jay Heath at Florida State Most Points, Overtime: 5, James Karnik at Minnesota

Most Field Goals Made: 10 (13 att.) CJ Felder at Duke; (16 att.) Rich Kelly vs. Miami

Most Field Goals Attempted: 22 (8 made) Jay Heath vs. Wake Forest

Best Field Goal Percentage (min. 6 att.): 77.8% (7-9) CJ Felder vs. St. John's

Most 3FG Made: 8 (14 att.) Jay Heath at Florida State Most 3FG Attempted: 14 (8 made) Jay Heath at Florida State

Best 3FG% (min. 4 att.): 75.0% (3-4) CJ Felder vs. St. John's Most Free Throws Made: 7 (9 att.) DeMarr Langford Jr. vs. Notre Dame; (10 att.) Wynston

Tabbs vs. Rhode Island Most Free Throws Attempted: 10 (7 made) Wynston Tabbs vs. Rhode Island Best FT% (min. 6 att.): 100.0% (6-6) Wynston Tabbs vs. St. John's

Most Off. Rebounds: 7, Steffon Mitchell at N.C. State; James Karnik vs. Syracuse

Most Def. Rebounds: 12, CJ Felder vs. Wake Forest

Most Minutes Played (regulation): 39. Steffon Mitchell at Syracuse, at Notre Dame

Most Minutes Played (overtime): 40, Wynston Tabbs at Minnesota

## **BOSTON COLLEGE SUPERLATIVES - TEAM**

Most Points, Game: 94 vs. Notre Dame Most Points, First Half: 44 vs. Miami Most Points, Second Half: 53 vs. St. John's Most Points, Overtime: 10 at Minnesota

Most Field Goals Made: 32 at Duke; vs. Maine; vs. St. John's

Most Field Goals Attempted: 72 vs. Maine
Best Field Goal Percentage: 56.1% (32-57) at Duke
Best 1st Half Field Goal Percentage: 69.2% (18-26) at Duke
Best 2nd Half Field Goal Percentage: 65.2% (15-23) vs. Notre Dame
Best Overtime Field Goal Percentage: 40.0% (4-10) at Minnesota

Most 3-Point FG Made: 18 (35 att.) vs. Miami

Most 3-Point FG Attempted: 35 (18 made) vs. Miami; (12 made) at Minnesota

Best 3-Point FG%: (min. 6 att.) 56.3% (9-16) at Duke Most Free Throws Made: 23 (32 att.) vs. Notre Dame Most Free Throws Attempted: 34 (20 made) vs. Rhode Island Best Free Throw Percentage: 92.3% (12-13) at Syracuse

Most Rebounds: 41 at Minnesota

Most Offensive Rebounds: 14 at Florida State

Most Defensive Rebounds: 31 at Notre Dame; at Minnesota Most Personal Fouls: 24 at N.C. State: at Minnesota

Least Personal Fouls: 8 at Notre Dame Most Assists: 16 vs. Miami; at Minnesota

Least Assists: 6 vs. Louisville Least Turnovers: 4 vs. Wake Forest Most Turnovers: 23 at Florida State Most Blocks: 9 vs. Villanova Most Steals: 15 vs. Maine

## THE LAST TIME BOSTON COLLEGE:

THE EAST TIME BOST	ON COLLEGE.
Won in overtime	BC 77, Virginia Tech 72 - Feb. 8, 2020
Lost in overtime	Minnesota 85, BC 80 - Dec. 8, 2020
Played two overtimes	Miami 89, BC 86 - Feb. 16, 2015
Beat a No. 1 team	BC 89, #1/1 Duke 84 - Dec. 9, 2017
Beat a top 10 team	BC 89, #1/1 Duke 84 - Dec. 9, 2017
Beat a team ranked 11-20	BC 60, #18/18 Virginia 53 - Jan 7, 2020
Beat a team ranked 21-25	BC 66, #RV/24 Louisville 59 - Feb. 27, 2019
Won by 30+ points	BC 91, S.C. State 52 - Nov. 12, 2017
Won by 40+ points	BC 87, Long Island 46 - Nov. 30, 2004
Won by 50+ points	BC 132, Bentley 79 - Dec. 11, 1982
Scored 100 points	112 vs. Wake Forest - Jan. 12, 2008
Scored 95 points	95 vs. Providence - Dec. 5, 2018
Scored 90 points	94 vs. Notre Dame - Feb. 27, 2021
Scored 55+ in one half	56 (second half) vs Colgate - Nov. 22, 2017
	second half) vs. Notre Dame - Feb. 27, 2021
Scored fewer than 60 points	58 at Miami - Feb. 12, 2020
Scored fewer than 50 points	49 vs. Virginia - Jan. 9, 2021
Both teams scored 100 points	BC 107, Rhode Island 105 - Jan. 12, 1965
Allowed 100 points	101 vs. Syracuse - Dec. 12, 2020
Allowed 100 points in regulation	101 vs. Syracuse - Dec. 12, 2020
Allowed fewer than 50 points	33 vs. High Point - Nov. 13, 2019
Allowed fewer than 40 points	33 vs. High Point - Nov. 13, 2019
Shot 67% or better from the field	68.8% vs. Hartford - Jan. 31, 2007
Shot 60% or better from the field	66.1% vs. Wake Forest - Jan. 12, 2008
Shot under 35% from the field	32.8% vs. Wake Forest - Feb. 10, 2021
Shot under 30% from the field	29.1% at Richmond - Nov. 30, 2019
Shot 55% or better in both halves 55.0% (	(1st), 60.9% (2nd) vs. Harvard - Dec. 4, 2012
	st), 50.0% (2nd) vs. Belmont - Nov. 16, 2019
Allowed opponent over 50% from the field	51.6% vs. N.C. State - Feb. 6, 2021
Allowed opponent over 55% from the field	55.6% at Florida State - March 3, 2021
Allowed opponent 60% or better from the field	68.9% vs. Clemson - Feb. 22, 2020
Held opponent under 30% from the field	25.0% vs. High Point - Nov. 13, 2019
Held opponent under 35% from the field	32.7% vs. Virginia - Jan. 7, 2020
Made 45 or more field goals	45 vs. New Hampshire - Dec. 2, 1991
Made 10 or more 3-pointers	12 at Florida State - March 3, 2021
Made 15 or more 3-pointers	18 vs. Miami - Jan. 12, 2021
Made 19 or more 3-pointers	19 vs. Syracuse - March 3, 2020
Did not make a 3-pointer (19.9 feet)	vs. Shawnee State - Nov. 20, 2005
Did not make a 3-pointer (20.6 feet)	at Providence - Nov. 28, 2009
Attempted more than 50 free throws	56 vs. Hartford - Dec. 23, 1995
Attempted 50 free throws	50 at Wake Forest - Feb. 8, 2006
Made 35 or more free throws	36 vs. Providence - Dec. 5, 2018
Made 30 free throws	32 at Wake Forest - March 1, 2014
Shot 100% from the foul line (10 FTA)	100% (13-13) at Notre Dame - Feb. 6, 2018
Shot 90% from the foul line (10 FTA)	90.9% (10-11) vs. N.C. State - Feb. 6, 2021
Shot 90% from the foul line (20 FTA)	90% (27-30) vs. Towson - Nov. 22, 2016
Had 50 or more rebounds	51 vs. Maine - Nov. 10, 2017
Had 25 or fewer rebounds	25 vs. Clemson - Feb. 22, 2020
Had 20 or more assists	23 vs. Syracuse - March 3, 2020
Had 10 or more steals	10 vs. Syracuse - Dec. 12, 2020
Had 15 or more steals	15 vs. Maine - Dec. 22, 2020
Had more than 15 steals	16 vs. High Point - Nov. 13, 2019
Blocked 10 or more shots	10 vs. Maine - Dec. 13, 2015
Forced 20 or more turnovers	24 vs. Maine - Dec. 22, 2020
Forced 25 or more turnovers	29 vs. High Point - Nov. 13, 2019
Forced 30 or more turnovers	30 vs. Virginia Tech - Jan. 31, 2001
Committed fewer than five turnovers	4 vs. Wake Forest - Feb. 10, 2021
Committed five or fewer turnovers	5 vs. Notre Dame - Feb. 27, 2021
Committed 10 or fewer turnovers	9 at Notre Dame - Jan. 16, 2021
Had five players score in double figures	5 at Duke - Jan. 7, 2021
Had six or more players score in double figure Had zero players score in double figures	
	at Syracuse - Jan. 15, 2020 ts - Virginia Tech 22, BC 10 (1H) - Feb. 8, 2020
Overcame a double-digit halftime deficit to win	
Overcame a 2nd half double-digit deficit to wir	
Never trailed en route to a win	at Notre Dame - Dec. 7, 2019
Never led during a loss	at Florida State - March 7, 2020

## THE LAST TIME A BOSTON COLLEGE PLAYER:

```
Scored 49 points
                                        John Austin (49) vs. Georgetown - Feb. 21, 1964
Scored 45 or more points
                                     Jerome Robinson (46) at Notre Dame - Feb. 6, 2018
Scored 40 or more points
                                            Ky Bowman (44) vs. Hartford - Dec. 31, 2018
Scored 30 or more points
                                        Ky Bowman (37) vs. Florida State - Jan. 20, 2019
Scored 25 or more points
                                          Jay Heath (28) at Florida State - March 3, 2021
Two players had 20 points
                             Rich Kelly (27) and Jay Heath (25) vs. Miami - Jan. 21, 2021
Three players had 20 points
                                                Ky Bowman (30), Jerome Robinson (24),
                                            Jordan Chatman (22) vs. Duke - Dec. 9, 2017
One player had 30 points; another with 20
                                                 Jerome Robinson (32), Ky Bowman (22)
                                                         vs. Virginia Tech - Jan. 31, 2018
                                                Ky Bowman (30), Jerome Robinson (24),
One player had 30 points; two or more with 20
                                            Jordan Chatman (22) vs. Duke - Dec. 9, 2017
Made 20 field goals
                                            Jim Hooley (21) vs. Brandeis - Feb. 14, 1962
Made five or more 3-pointers
                                           Jay Heath (8) at Florida State - March 3, 2021
Made six or more 3-pointers
                                           Jay Heath (8) at Florida State - March 3, 2021
                                           Jay Heath (8) at Florida State - March 3, 2021
Made seven or more 3-pointers
Made eight or more 3-pointers
                                           Jay Heath (8) at Florida State - March 3, 2021
Made nine or more 3-pointers
                                      Jordan Chatman (9) at Virginia Tech - Jan. 29, 2017
Attempted 20 free throws
                                  Jared Dudley (21) vs. UW-Milwaukee - March 19, 2005
                                     Derryck Thornton (11) vs. N.C. State - Feb. 16, 2020
Made 10 or more free throws
Made 15 or more free throws
                                         Olivier Hanlan (15) vs. Maryland - Dec. 12, 2013
                                  Jared Dudley (18) vs. UW-Milwaukee - March 19, 2005
Made 18 or more free throws
Was perfect with 10+ free throws Derryck Thornton (11-11) vs. N.C. State - Feb. 16, 2020
Was perfect with 15+ free throws
                                          Troy Bell (17-17) vs. lowa State - Dec. 11, 2001
Had at least 30 rebounds
                                            Terry Driscoll (31) vs. Fordham - Feb. 8, 1969
Had at least 20 rebounds
                                       Danya Abrams (20) vs. Providence - Jan. 22, 1994
                                      Steffon Mitchell (15) at Virginia Tech - Feb. 8, 2020
Had at least 15 rebounds
Two players had 10 rebounds
                                                 CJ Felder (12) and Steffon Mitchell (10)
                                                             at Syracuse - Feb. 13, 2021
                                 Nik Popovic (10); Ky Bowman (10); Jairus Hamilton (10)
Three players had 10 rebounds
                                                             vs. Hartford - Dec. 31, 2018
Shot 100% from the field (min. 10)
                                         Corey Raji (12-for-12) vs. Maine - Dec. 23, 2008
Shot 100% from the field (min. 9)
                                      Nik Popovic (9-for-9) vs. Minnesota - Nov. 26, 2018
Had 10 or more assists
                                       Steffon Mitchell (10) vs. Syracuse - March 3, 2020
                                           Jim O'Brien (18) vs. Le Moyne - Dec. 16, 1970
Had 15 or more assists
Had five or more steals
                                          Steffon Mitchell (5) vs. Clemson - Feb. 22, 2020
                                            Steffon Mitchell (6) vs. CCSU - Dec. 15, 2019
Had six or more steals
Had seven or more steals
                                     Rakim Sanders (7) vs. North Carolina - Jan. 4, 2009
Had eight steals
                                                 Troy Bell (8) vs. Syracuse - Feb. 7, 2001
Had five or more blocks
                                                  CJ Felder (5) vs. Miami - Jan. 12, 2021
                                             Eddie Odio (6) vs. Maryland - Feb. 19, 2013
Had six or more blocks
                                                Tyrelle Blair (7) vs. Miami - Jan. 15, 2008
Had seven or more blocks
Had 10 or more blocks
                                              Tyrelle Blair (11) at Maryland - Dec. 9, 2008
                                        Sean Williams (13) vs. Duquesne - Dec. 28, 2006
Had 13 blocks
Had a double-double
                                   Steffon Mitchell (12p/10r) at Syracuse - Feb. 13, 2021
Two players had a double-double
                                              Nik Popovic (15/10r), Ky Bowman (24p/16r)
                                                          at Notre Dame - Jan. 12, 2019
Had a triple-double
```

## 2020-21 MISCELLANEOUS / CAREER STATS

Double-Digit Scoring Frederick Scott James Karnik Jay Heath Steffon Mitchell CJ Felder Makai Ashton-Langford DeMarr Langford Jr. Kamari Williams	2020-21 1 2 14 7 9 6 3	Career 64 40 39 28 14 13 3 2	Consecutive 7 2 2
20+ Point Games Frederick Scott Jay Heath James Karnik Steffon Mitchell CJ Felder Makai Ashton-Langford	2020-21  5 1  1		Career 11 5 4 2 1 1
25+ Point Games	<u>2020-21</u>		Career
Frederick Scott			3
Jay Heath	2		2
10+ Rebound Games	2020-21		Career
Steffon Mitchell	4		37
Frederick Scott			14
James Karnik			14
CJ Felder	3		3
<b>15+ Rebound Games</b>	<u>2020-21</u>		<u>Career</u>
Steffon Mitchell			2
Double-Doubles	2020-21		<u>Career</u>
Steffon Mitchell	3		16
Frederick Scott			13
James Karnik			12
CJ Felder	2		2
<b>6+ Assist Games</b> Makai Ashton-Langford Steffon Mitchell Jay Heath	<u>2020-21</u> 2 		Career 7 7 2
<b>7+ Assist Games</b> Steffon Mitchell Makai Ashton-Langford	<u>2020-21</u> 		<u>Career</u> 5 4
8+ Assist Games	<u>2020-21</u>		Career
Steffon Mitchell			2
Makai Ashton-Langford			2
9+ Assist Games Steffon Mitchell	<u>2020-21</u> 		Career
<b>10+ Assist Games</b>	<u>2020-21</u>		<u>Career</u>
Steffon Mitchell			1

5+ Steal Games	2020-21	Career
Steffon Mitchell	3	4
6+ Steal Games	2020-21	Career
Steffon Mitchell	1	1
5+ Block Games	2020-21	Career
CJ Felder	1	1
Steffon Mitchell	· 	1
		•
3+ 3-FG Games	2020-21	Career
Jay Heath	6	37
Frederick Scott		6
Steffon Mitchell	1	3
CJ Felder	2	2
Makai Ashton-Langford	1	2
•		
4+ 3-FG Games	2020-21	Career
Jay Heath	3	8
Frederick Scott		2
Makai Ashton-Langford	1	2
CJ Felder	1	1
5+ 3-FG Games	2020-21	Career
Jay Heath	2	4
Frederick Scott		1
0.0500	0000 04	0
6+ 3-FG Games	2020-21	Career
Jay Heath	I	1
7+ 3-FG Games	2020-21	Career
Jay Heath	1	1
Jay Hoath	1	1
8+ 3-FG Games	2020-21	Career
Jay Heath	1	1
5a, . 10atii	•	•

Leading Scorer Frederick Scott Jay Heath James Karnik CJ Felder Steffon Mitchell DeMarr Langford Jr. Kamari Williams Makai Ashton-Langford	2020-21  7 1 1 1  	Career 22 14 10 4 4 1 1
Leading Rebounder Steffon Mitchell James Karnik Frederick Scott CJ Felder DeMarr Langford Jr. Jay Heath Luka Kraljevic	2020-21 6 4 1 5 1	Career 59 35 30 8 1 1
Leading Assists Steffon Mitchell Makai Ashton-Langford Jay Heath Frederick Scott Luka Kraljevic DeMarr Langford James Karnik CJ Felder Kamari Williams	2020-21  6 5   3 1 1	Career 21 18 14 3 2 3 1 1 1 1
Leading Steals Steffon Mitchell Makai Ashton-Langford James Karnik Jay Heath CJ Felder DeMarr Langford Jr. Luka Kraljevic	2020-21 7 5 2 2 5 6	Career 50 10 10 8 7 6
Leading Blocks Steffon Mitchell James Karnik CJ Felder Luka Kraljevic Jay Heath Kamari Williams Andrew Kenny Makai Ashton-Langford Frederick Scott	2020-21 4 3 12  1  	<u>Career</u> 55 32 21 5 3 2 1 1

## 2020-21 BOSTON COLLEGE NUMERICAL ROSTER

No.	Name	CI.	Pos.	Ht.	Wt.	Hometown/High School/Previous School	No.	Name
0	Frederick Scott	Gr.	F	6-8	230	Munster, Ind. / Simeon / Rider	12	Andre Adams *
1	CJ Felder	So.	F	6-7	230	Sumter, S.C. / Sumter	4	Makai Ashton-Langford
4	Makai Ashton-Langford	Jr.	G	6-3	185	Worcester, Mass. / Brewster Academy / Providence	11	Abe Atiyeh
5	Jay Heath	So.	G	6-3	200	Washington, D.C. / Woodrow Wilson	1	CJ Felder
11	Abe Atiyeh	Fr.	G	6-0	180	Bethlehem, Pa. / Moravian Academy	5	Jay Heath
12	Andre Adams *	Gr.	F	6-9	230	Avondale, Ariz. / Westview / Southern Utah	30	Sam Holtze
13	Luka Kraljevic	Sr.	F	6-11	230	Domzale, Slovenia / Don Bosco Prep	34	Will Jackowitz
14	Kamari Williams	So.	F	6-7	180	Sandy Spring, Md. / St. Andrew's Episcopal	33	James Karnik
15	DeMarr Langford Jr.	Fr.	G	6-5	195	Worcester, Mass. / Brewster Academy	23	Andrew Kenny
20	Quinn Pemberton	Fr.	G	6-1	210	Lake Forest, III. / Loyola Academy	13	Luka Kraljevic
23	Andrew Kenny	So.	F	6-6	205	Seattle, Wash. / Choate Rosemary Hall	15	DeMarr Langford Jr.
25	Jonathan Noel	So.	G	6-2	195	Everett, Mass. / St. Mark's	41	Steffon Mitchell
30	Sam Holtze	Sr.	G	5-9	150	Sherman Oaks, Calif. / Notre Dame	25	Jonathan Noel
32	Justin Vander Baan	Fr.	С	7-0	230	Northbridge, Mass. / Whitinsville Christian	20	Quinn Pemberton
33	James Karnik	Sr.	F/C	6-9	230	Surrey, British Columbia / Orangeville Prep / Lehigh	0	Frederick Scott
34	Will Jackowitz	Sr.	F	6-8	200	Wellesley, Mass. / Wellesley	32	Justin Vander Baan
41	Steffon Mitchell	Sr.	F	6-8	220	Shakopee, Minn. / Sunrise Christian Academy	14	Kamari Williams

<sup>\* -</sup> will miss 2020-21 season due to injury

## THE CLEMENT AND ELIZABETH IZZI FAMILY INTERIM HEAD MEN'S BASKETBALL COACH

Scott Spinelli (Boston University '89)

## **ASSISTANT COACHES**

Bill Wuczynski (UNLV '96) Chris Cheeks (VCU '90)

## **DIRECTOR OF BASKETBALL OPERATIONS**

Dan McDermott (Boston College '04)

## VIDEO COORDINATOR

Chip Cunningham (TCU '11)

## ATHLETIC TRAINER

Nick Gallotto (Endicott '07)

## PLAYER PERSONNEL SPECIALIST

Briana Brown (St. John's '15)

## **GRADUATE MANAGERS**

Joseph Carty (Bridgewater State '18) Jay Rodriguez (Boston College '20)

**ALPHABETICAL** 

PR	ONUNCIATIO	N GUIDE /	ACADEMIC	MAJORS
No.	Name	Pronunciation	Hometown	Academic Major/School
0	Frederick Scott			M.S., Leadership & Administration / Woods College of Advanced Studies
1	CJ Felder		Sum-turr	Undeclared / Morrissey College of Arts & Sciences
4	Makai Ashton-Langford	Muh-KAI	Wister	Communications / Morrissey College of Arts & Sciences
5	Jay Heath			Undeclared / Morrissey College of Arts & Sciences
11	Abe Atiyeh	A-tie-yuh		Marketing / Carroll School of Management
12	Andre Adams			M.S., Sports Administration / Woods College of Advanced Studies
13	Luka Kraljevic	Crawl-yuh-vitch	Dums-zah-lay	General Management / Carroll School of Management
14	Kamari Williams	Come-ari		Communications / Morrissey College of Arts & Sciences
15	DeMarr Langford Jr.		Wister	Communications / Morrissey College of Arts & Sciences
20	Quinn Pemberton			Undeclared / Carroll School of Management
22	Rich Kelly			M.B.A. / Carroll School of Management
23	Andrew Kenny			Neuroscience / Morrissey College of Arts & Sciences
25	Jonathan Noel			Undeclared / Morrissey College of Arts & Sciences
30	Sam Holtze	Holtz		Economics / Morrissey College of Arts & Sciences
32	Justin Vander Baan	Vander Bon		Leadership & Management / Carroll School of Management
33	James Karnik			Marketing / Carroll School of Management
34	Will Jackowitz			Economics / Morrissey College of Arts & Sciences
41	Steffon Mitchell	Steff-ON	Shack-oh-pee	Marketing / Carroll School of Management

## POSITION/CLASS/HOME

Guards	Forwards	Freshmen	Juniors	Arizona	Maryland	Washington
Makai Ashton-Langford	Andre Adams	Abe Atiyeh	Makai Ashton-Langford	Andre Adams	Kamari Williams	Andrew Kenny
Abe Atiyeh	CJ Felder	DeMarr Langford Jr.				•
Jay Heath	Will Jackowitz	Quinn Pemberton	Seniors	California	Massachusetts	Washington, D.C.
Sam Holtze	James Karnik	Justin Vander Baan	James Karnik	Sam Holtze	Makai Ashton-Langford	Jay Heath
DeMarr Langford Jr.	Andrew Kenny		Luka Kraljevic		Will Jackowitz	•
Jonathan Noel	Luka Kraljevic	Sophomores	Will Jackowitz	Illinois	DeMarr Langford Jr.	Canada
Quinn Pemberton	Steffon Mitchell	CJ Felder	Sam Holtze	Quinn Pemberton	Jonathan Noel	James Karnik
	Frederick Scott	Andrew Kenny	Steffon Mitchell			
	Kamari Williams	Jay Heath		Indiana	Minnesota	Slovenia
		Kamari Williams	Graduate Student	Frederick Scott	Steffon Mitchell	Luka Kraljevic
	Center		Andre Adams			,
	Justin Vander Baan		Frederick Scott	Pennsylvania	South Carolina	
				Abe Atiyeh	CJ Felder	
		•				