

# 2021 MIAMI BASEBALL GAME NOTES

Contact: David Villavicencio • Miami Athletic Communications • 5821 San Amaro Drive • Coral Gables, FL 33146 Website: HurricaneSports.com • Facebook • Twitter • Instagram: @CanesBaseball Home to Four National Championships (1982, 1985, 1999, 2001) and 46 NCAA Postseason Appearances

# SERIES INFORMATION

Dates: Friday, April 9, 2021 - Sunday, April 11, 2021 Game Times (ET): 3:00 p.m. | 3:00 p.m. | 1:00 p.m. Site: Pittsburgh, Pa. | Charles L. Cost Field (900)

TV: ACC Network Extra (all games)

Student Radio: WVUM 90.5 FM | WVUM.org (all games)

Twitter Updates: @CanesBaseball / @MiamiHurricanes Live Stats: MiamiHurricanes.com Postgame Recap: MiamiHurricanes.com

Series History: Miami leads, 23-4 Coral Gables: Miami leads, 16-2 Pittsburgh: Miami leads, 7-2 First Meeting: March 25, 1969 - Miami won, 8-2 Last Meeting: March 8, 2020 - Miami won, 14-2 Streak: Miami, four wins

### **#20 MIAMI**

2020: Last Game: 12-4, 3-0 ACC (first place, Coastal) April 7, 2021 (Coral Gables, Fla.) 8-3 win, vs. FIU

17-8, 10-7 ACC

:C

 Head Coach:
 Gino DiMare (Miami, 1992)

 DI Career:
 70-32 (third season)

 at Miami:
 70-32 (third season)

 vs. Pitt:
 2-1

 Friday:
 FR RHP Alejandro Rosario (3-1, 4.15 ERA)

 Saturday:
 FR RHP Victor Mederos (1-2, 5.40 ERA)

 Sunday:
 R-SO RHP Jordan Dubberly (1-0, 3.97 ERA)

#17 PITT	14-10, 9-9 AC
2020: Last Game:	10-6, 0-3 ACC (seventh place, Coastal) Apr. 6, 2021 (Pittsburgh, Pa.) 5-1 win, vs West Virginia
Head Coach: Career: at Pitt:	Mike Bell (Florida State, 1996) 45-40 (third season) 45-40 (third season)
Twitter:	@Pitt_BASE
-	HP <b>Mitch Myers</b> (2-4, 2.56 ERA) HP <b>Matt Gilbertson</b> (3-3, 3.43 ERA)







# ACC WEEKEND STORYLINES & NEWS

- Miami travels to Coastal foe Pitt this weekend, meeting the Panthers for the first time since the last weekend of 2020.
- RHP Alejandro Rosario (3-1, 4.15 ERA) will lead the way on the mound for Miami, opposing Pitt RHP MItch Myers (2-4, 2.56 ERA).
- Rosario was named ACC Pitcher of the Week after throwing seven shutout innings in a win vs. Wake Forest on March 12.
- True freshman infielder Yohandy Morales leads the Canes in home runs (7), RBI (26) and multi-RBI performances (9).
   Outfielder Christian Del Castillo leads the Canes in hitting (340) and is second in RBI (23). The older brother of catcher
- Outfielder Christian Del Castillo leads the Canes in hitting (.340) and is second in RBI (23). The older brother of catcher,
   Adrian Del Castillo, Christian was named ACC Co-Player of the Week on Feb. 22 following a stellar series at then-No. 1 Florida.
- Adrian (Apr. 5) and Christian Del Castillo (Feb. 22) are the first brothers to win ACC Player of the Week in the same season.
- A consensus preseason All-American, Adrian Del Castillo is one of four Hurricanes that were named Preseason All-America in 2021. The catcher was joined by 1B Alex Toral, RHP/UT Ben Wanger and LHP/UT JP Gates garnering recognition.
- The Canes, who finished 12-4 a season ago, added the No. 1 recruiting class in the country according to Baseball America, D1 Baseball and Collegiate Baseball. Miami has 15 returners and 20 newcomers making up its 2021 Opening Day roster.
- Miami has qualified for the College World Series 25 times the second-most of any program nationwide, trailing only Texas (36). The Hurricanes' four national championships (1982, 1985, 1999, 2001) are tied for fifth-most all-time.

# **PROJECTED STARTERS**



Game 1: RHP **Alejandro Rosario** 3-1, 4.15 ERA, 30.1 IP



Game 2: RHP Victor Mederos 1-2, 5.40 ERA, 35.0 IP



Game 3: RHP Jordan Dubberly 1-0, 3.97 ERA, 22.2 IP

			POTEN	TIAL	STAR	TING	LINEU	JP			
Pos.	#	Player	AVG	AB	R	Н	2B	3B	HR	RBI	SB-SBA
С	44	Adrian Del Castillo	.316	95	21	30	6	1	3	22	0-0
1B	30	Alex Toral	.240	75	9	18	4	0	3	17	0-0
2B	27	Anthony Vilar	.300	100	24	30	3	0	4	17	1-1
SS	46	Dominic Pitelli	.229	70	12	16	1	0	1	4	2-3
3B	35	Yohandy Morales	.295	105	23	31	5	3	7	26	0-0
LF	28	Jordan Lala	.242	91	30	22	3	0	2	9	8-10
CF	47	Christian Del Castillo	.340	94	15	32	4	1	1	23	4-5
RF	43	Gabe Rivera	.333	39	8	13	0	0	4	8	0-1
DH	16	Raymond Gil	.244	45	2	11	2	0	1	6	0-0
C/OF	36	Jared Thomas	.214	14	3	3	0	0	0	2	0-0
С	61	Carlos Perez	.222	18	4	4	2	0	0	1	0-0
INF	2	CJ Kayfus	.167	30	8	5	2	0	2	4	0-0
INF/O	F 22	Adam Frank	.167	18	2	3	0	0	0	2	0-0
OF	4	Chad Born	.125	16	0	2	0	0	0	1	0-0
OF	51	Tony Jenkins	.111	45	6	5	0	0	0	6	1-3

# 2021 SCHEDULE (17-8, 10-7 ACC)

DATE	Y (3-3) DAY	OPPONENT	TIME / RESULT
eb. 19	Friday	at Florida#	L, 5-7
eb. 20	Saturday	at Florida\$	W, 10-9 (13 inn.)
eb. 21	Sunday	at Florida\$	W, 8-6
EB. 26	FRIDAY	VIRGINIA TECH*	L, 3-5
EB. 27	SATURDAY	<b>VIRGINIA TECH*</b>	W, 3-0
EB. 28	SUNDAY	VIRGINIA TECH*^	L, 6-9
			_,
IARCH (11 ATE	1-4) DAY	OPPONENT	TIME / RESULT
lar. 5	Friday	at NC State*	L, 5-11
lar. 6	Saturday	at NC State*	W, 6-4.
lar. 7	Sunday	at NC State*	W, 6-4
IAR. 9	TUESDAY	FAU	W, 11-2
IAR. 9		WAKE FOREST*	
			W, 10-0
IAR. 13	SATURDAY	WAKE FOREST*	W, 6-3
IAR. 14	SUNDAY	WAKE FOREST**	canceled
Nar. 17	Wednesday		W, 15-2
MAR. 19		FLORIDA STATE*@	L, 1-13
IAR. 20	SATURDAY	FLORIDA STATE*A	L, 1-9
IAR. 21	SUNDAY	FLORIDA STATE*^	L, 0-12
lar. 23	Tuesday	at FAU	W, 14-9
lar. 26	Friday	at Virginia*	W, 8-6
1ar. 27	Saturday	at Virginia*	L, 0-4
1ar. 28	Sunday	at Virginia*	W, 4-2
1AR. 31	Wednesday	at FIU	W, 21-1
PRIL (4-0	)		
DATE	DAY	OPPONENT	TIME / RESULT
PR. 2	FRIDAY	DUKE*	W, 3-1
PR. 3	SATURDAY	DUKE*^	W, 11-5
PR. 4	SUNDAY	DUKE*^	W, 7-1
PR. 7	WEDNESDAY	FIU	W, 8-3
pr. 9	Friday	at Pittsburgh*	3 p.m.
pr. 10	Saturday	at Pittsburgh*	3 p.m.
pr. 11	Sunday	at Pittsburgh*	1 p.m.
PR. 14	WEDNESDAY	FGCU	6 p.m
PR. 16	FRIDAY	CLEMSON*@	7 p.m.
PR. 17	SATURDAY	CLEMSON*^	6 p.m.
PR. 18	SUNDAY	CLEMSON*@^	12 p.m.
PR. 21	WEDNESDAY	FGCU@	6 p.m.
pr. 23	Friday	at North Carolina*	6 p.m.
pr. 23 pr. 24	Saturday	at North Carolina*	2 p.m.
Apr. 24 Apr. 25			∠ µ.m. 12 n m
pr. 25 pr. 30	Sunday Friday	at North Carolina* at Boston College*	12 p.m. 7 p.m.
ιμι. JU	inuay	at boston college	7 p.m.
IAY (0-0) ATE	DAY	OPPONENT	TIME / RESULT
lay 1	Saturday	at Boston College*	3 p.m.
lay 2	Sunday	at Boston College*	1 p.m.
IAY 2	FRIDAY	APPALACHIAN STATE	7 p.m.
IAY 8	SATURDAY	APPALACHIAN STATE	7 p.m. 7 p.m.
IAY 9	SUNDAY		1 p.m. 7 n m
IAY 14	FRIDAY	GEORGIA TECH*	7 p.m.
IAY 15	SATURDAY	GEORGIA TECH*A	7 p.m.
IAY 16	SUNDAY	GEORGIA TECH**	1 p.m.
	TUESDAY	FAU	6 p.m.
IAY 18	Thursday	at Louisville*@	6 p.m.
<b>IAY 18</b> 1ay 20		at Louisville*@	6 p.m.
<b>IAY 18</b> 1ay 20 1ay 21	Friday		0 p.m.
<b>IAY 18</b> 1ay 20	Friday Saturday	at Louisville*@	1 p.m.

@ indicates game will be televised on ACC Network

# indicates game will be televised on SEC Network

\$ indicates game will be televised on SEC Network+ indicates game will be carried on 990 AM WMYM

All games carried on WVUM 90.5 FM

All home games carried on ACC Network Extra

# UNIVERSITY INFORMATION

Location	Coral Gables, Fla.
Enrollment	17,809
Founded	1925
Nickname	Hurricanes
Colors	Orange (PMS 1665), Green (PMS 3435) and White
President	Dr. Julio Frenk
Athletics Director	Blake James
Conference	Atlantic Coast Conference
Stadium / Capacity	Alex Rodriguez Park at Mark Light Field / 3,771
Ticket Office Phone	305-284-2263

# **BASEBALL COACHING / SUPPORT STAFF**

Head Coach	Gino DiMare
Record at Miami	70-32 (third season)
Career Overall Record	70-32 (third season)

Associate Head Coach / Pitching J.D. Arteaga (Miami, 2002) Assis. Coach / Recruiting / Catchers Norberto Lopez (Nova Southeastern, 1999) Assistant Coach / Infielders Chris Dominguez (Louisville, 2009) **Strength & Conditioning Coach** H.R. Powell (Montclair State, 2013) Athletic Trainer Vinny Scavo (Florida State, 1983) **Physical Therapist** Julian Rivera (Ithaca College '13) **Director of Baseball Operations / Camps** Robert "G.M." McDaniel (FIU, 2003)

Jonathan Anderson (Duke, '07)

# **PROGRAM HISTORY**

**Director of Player Development** 

First Year of Baseball	1940
All-Time Program Record	2,669-1,113-18 (.702)
College World Series Appearances / La	st 25 / 2016
College World Series Record	48-42 (.533)
NCAA Regional Appearances/ Last	46 / 2019
NCAA Regional Record	127-46 (.734)
NCAA Super Regional Appearances / La	<b>ist</b> 12 / 2016
NCAA Super Regional Record	18-11 (.621)
Last Postseason Opponent	Mississippi State / 2019
	Starkville Regional Final (Starkville, Miss.)
Result	Lost, 2-5

**POSTSEASON HISTORY** 

National Championships: 4 (1982, 1985, 1999, 2001)

College World Series Appearances: 25 (1974, 1978, 1979, 1980, 1981, 1982, 1984, 1985, 1986, 1988, 1989, 1992, 1994, 1995, 1996, 1997, 1998, 1999, 2001, 2003, 2004, 2006, 2008, 2015, 2016)

Super Regional Appearances: 12 (1999, 2000, 2001, 2002, 2003, 2004, 2005, 2006, 2008, 2010, 2015, 2016)

Super Regional Titles: 8 (1999, 2001, 2003, 2004, 2006, 2008, 2015, 2016)

NCAA Regional Appearances: 46 (1971, 1973, 1974, 1975, 1976, 1977, 1978, 1979, 1980, 1981, 1982, 1983, 1984, 1985, 1986, 1987, 1988, 1989, 1990, 1991, 1992, 1993, 1994, 1995, 1996, 1997, 1998, 1999, 2000, 2001, 2002, 2003, 2004, 2005, 2006, 2007, 2008, 2009, 2010, 2011, 2012, 2013, 2014, 2015, 2016, 2019)

NCAA Regional Titles: 29 (1974, 1978, 1979, 1980, 1981, 1982, 1984, 1985, 1986, 1988, 1989, 1992, 1994, 1995, 1996, 1997, 1998, 1999, 2001, 2002, 2003, 2004, 2005, 2006, 2008, 2010, 2015, 2016)





# JB35EB3LL

# **2021 UNIVERSITY OF MIAMI BASEBALL ROSTER**

NO	NAME	POS.	B/T	HT.	WT.	YR.	CL.	HOMETOWN / PREVIOUS SCHOOL
2	CJ Kayfus	INF/OF	L/L	5-11	189	1	Fr.	Wellington, Fla. / Palm Beach Central
4	Chad Born	OF	R/R	6-1	183	1	Fr.	Placentia, Calif. / Orange Lutheran
7	Anthony Vilar	INF	L/R	5-10	186	3	So.	Miami, Fla. / Westminster Christian
9	Anthony Arguelles	RHP	R/R	5-10	189	3	So.	Miami, Fla. / Santa Fe College / Columbus
10	JP Gates	LHP/UT	L/L	6-1	224	3	So.	Brooksville, Fla. / Nature Coast
13	Mike Rosario	OF/LHP	L/L	6-0	204	3	So.	Newberry, Fla. / St. Johns River State / Buchholz
14	Carson Palmquist	LHP	L/L	6-4	190	2	Fr.	Fort Myers, Fla. / Riverdale
16	Raymond Gil	INF	R/R	6-1	225	4	Jr.	Miami, Fla. / Gulliver Prep
17	Spencer Bodanza	LHP	L/L	6-1	192	4	Jr.	Tampa, Fla. / Hillsborough CC / Alonso
18	Alex McFarlane	RHP	R/R	6-4	212	2	Fr.	St. Thomas, U.S. Virgin Islands / Habersham Central
19	Alex Munroe	LHP	L/L	5-9	188	2	Fr.	Clermont, Fla. / Ridge Community
21	Andrew Walters	RHP	R/R	6-3	211	2	Fr.	Palm Bay, Fla. / Eastern Florida State / Bayside
22	Adam Frank	INF/OF	R/B	6-0	190	4	R-So.	Saddle Brook, N.J. / Hillsborough CC / Fairleigh Dickinson / Don Bosco Prep
24	Alejandro Rosario	RHP	R/R	6-0	183	1	Fr.	Miami, Fla. / Miami Christian
27	Ben Wanger	RHP/UT	L/R	6-3	223	6	Gr.	Newton, Mass. / USC / Yale / Belmont Hill
28	Jordan Lala	OF	L/R	5-9	175	3	So.	Tampa, Fla. / Steinbrenner
30	Alex Toral	INF	L/L	6-1	235	4	Jr.	Davie, Fla. / Archbishop McCarthy
34	Luis Espinal	INF	R/R	6-1	226	1	Fr.	Miami, Fla. / Doral Academy
35	Yohandy Morales	INF	R/R	6-3	199	1	Fr.	Miami, Fla. / Braddock
36	Jared Thomas	C/OF	L/R	5-11	185	2	Fr.	Lakewood, Calif. / Orange Lutheran
37	Victor Mederos	RHP	R/R	6-3	220	1	Fr.	Miami, Fla. / Westminster Christian
39	Jacoby Long	OF	S-R	6-1	180	1	Fr.	Palm Beach Gardens, Fla. / Dwyer
40	Jamar Fairweather	RHP	R/R	6-2	223	1	Fr.	South Miami, Fla. / Westminster Christian
41	Jose Izarra	INF	R/R	6-0	174	1	Fr.	Miami, Fla. / Miami Christian
43	Gabe Rivera	OF	R/R	5-10	220	4	Jr.	Miami, Fla. / Miami Killian
44	Adrian Del Castillo	С	L/R	5-11	210	3	So.	Miami, Fla. / Gulliver Prep
45	Nicholas Regalado	RHP	R/R	6-1	215	1	Fr.	Miami Lakes, Fla. / Columbus
46	Dominic Pitelli	INF	L/R	5-10	168	1	Fr.	Miami, Fla. / Doral Academy
47	Christian Del Castillo	OF	L/R	5-9	183	5	R-Jr.	Miami, Fla. / Seton Hall / Belen Jesuit
51	Tony Jenkins	OF	R/R	5-11	179	4	Jr.	Rockledge, Fla. / Holy Trinity Episcopal
52	Jake Garland	RHP	R/R	6-5	230	2	Fr.	Jupiter, Fla. / Jupiter
53	Jordan Dubberly	RHP	R/R	6-1	188	3	R-So.	Hazlehurst, Ga. / St. Johns River State / Georgia / Jeff Davis
55	Jake Smith	RHP	R/R	6-4	190	3	So.	Chapel Hill, N.C. / State College of Florida / Chipola / Chapel Hill
61	Carlos Perez	С	R/R	6-0	209	1	Fr.	Miami, Fla. / Florida Christian
99	Daniel Federman	RHP	L/R	6-1	195	4	Jr.	Pembroke Pines, Fla. / Archbishop McCarthy

# **COACHING STAFF**

Head Coach: 6 Gino DiMare (3rd season, 22nd season at Miami, Miami '92) Associate Head Coach / Pitching: 33 J.D. Arteaga (19th season, Miami '97) Assistant Coach / Recruiting Coordinator / Catchers / Hitters: 8 Norberto Lopez (6th season, Nova Southeastern '99) Assistant Coach / Infielders: 49 Chris Dominguez (1st season, Louisville, '09)

### SUPPORT STAFF

Director of Baseball Operations: Robert "GM" McDaniel (21st season, FIU '03) Director of Player Development: Jonathan Anderson (2nd season, Duke, '07) Strength and Conditioning Coach: H.R. Powell (6th season, Montclair State '13) Athletic Trainer: Vinny Scavo (5th season, Florida State '83) Physical Therapist: Julian Rivera (4th season, Ithaca College '13) Athletics Communications: David Villavicencio (3rd season, Miami '09)

### **PRONUNCIATION GUIDE**

PLAYERS 2 CJ Kayfus - KAY-fuss 7 Anthony Vilar - VIH-lar 9 Anthony Arguelles - Arr-GWAY-yez 17 Spencer Bodanza - Bo-DAN-za 18 Alex McFarlane - Mick-FAR-Lin 27 Ben Wanger - WANG-er 28 Jordan Lala - Lah-Lah 30 Alex Toral - Torr-AL 34 Luis Espinal - Loo-EECE es-pee-NAL

35 Yohandy Morales - Yo-AHN-dee mor-AH-less 37 Victor Mederos - meh-DEH-rose 41 Jose Izarra - ho-ZAY EE-zah-rah 44 Adrian Del Castillo - Del Cas-TEE-yoh 46 Dominic Pitelli - pih-TELL-ee 47 Christian Del Castillo - Del Cas-TEE-yoh 53 Jordan Dubberly - DUBB-err-lee 61 Carlos Perez - CAR-los PEHR-ess 99 Daniel Federman - Feh-DERR-men

### COACHES

6 Gino DiMare - dih-MARR-ee 8 Norberto Lopez - Nor-BERR-to LOW-pez 33 J.D. Arteaga - are-tee-AH-guh 49 Chris Dominguez - Doh-MEEN-gezz







### **GINO DIMARE** 6

# HEAD COACH

### THE HURRICANES' SKIPPER

UM Associate Head Coach 2011-2018 UM Assistant Head Coach 2008 UM Assistant Coach 1998-2007 UM Outfielder 1989-92



Gino DiMare became the ninth head baseball coach in University of Miami history, elevating to the helm of the program prior to the 2019 season.

DiMare previously served as associate head coach in charge of hitting, as well as the baseball program's recruiting coordinator. Overall, 2019 marked DiMare's 20th year as a member of the Hurricanes baseball staff. DiMare rejoined the University of Miami baseball program after three years away from the program in 2011. Prior to his exit in 2008, DiMare served as the Canes recruiting coordinator and hitting coach over his final nine seasons. He held the title of assistant head coach during the 2008 season - a year the Canes won the Atlantic Coast Conference championship before advancing to the College World Series.

Miami proved to be one of the top teams in the country during a shortened 2020 season. The Canes went 12-4 and finished the season ranked as high as No. 5 by Baseball America and in the top 15 of all six major polls. A preseason pick to win the ACC Coastal, Miami went 3-0 in conference play before the COVID-19 pandemic ended the season prematurely.

The 2020 Hurricanes featured a pair of All-Americans, as standout right-handed pitchers Brian Van Belle and Chris McMahon were both selected to Collegiate Baseball's All-America Second Team.

After the season, three Hurricanes were selected in the MLB First-Year Player Draft. Sophomore righthander Slade Cecconi was taken with the 33rd overall pick by the Arizona Diamondbacks, becoming the 29th Hurricane to be selected in the first round of an MLB Draft. McMahon, a junior right-hander, went in the second round to the Colorado Rockies and junior shortstop Freddy Zamora was taken in the second round by the Milwaukee Brewers.

With three players drafted, Miami tied with Mississippi State and Texas A&M with the most selections among the top 60 picks in the 2020 MLB Draft. Van Belle and fellow right-hander Tyler Keysor signed free agent contracts following the shortened five-round MLB Draft, joining the Red Sox and Reds organizations, respectively

Miami had an impressive first season under his tutelage, winning 41 games and returning to the NCAA postseason for the first time since 2016. The Canes earned the 46th postseason berth in program history and reached the Starkville Regional final before falling to No. 6 Mississippi State. The Hurricanes went 18-12 in ACC play in 2019, winning seven conference series and turning in their best conference record since 2016.

Four Canes were named All-ACC, as redshirt sophomore Michael Amditis, freshman Adrian Del Castillo and redshirt junior Brian Van Belle were selected to the All-ACC Second Team, while sophomore Raymond Gil was named to the All-ACC Third Team. Del Castillo was also one of 12 players picked for the 2019 ACC All-Freshman Team and earned Freshman All-America honors from Baseball America, D1 Baseball, Collegiate Baseball Newspaper and Perfect Game.

The 2019 Canes hit an ACC-best 85 home runs on the season, the most since Miami hit 106 in 2010. First baseman Alex Toral smashed a conference-leading 24 home runs on the season that ranked third in Division I and moved him into a tie with Yonder Alonso for the second-most home runs by a Hurricane in a single season.

Twelve different Hurricanes hit at least one home run in 2019, sparking an explosion of power from the Miami bats that matched the 2018 season home run total of 23 after just 15 games in 2019. The Canes' 85 homers were more than the combined team home run total of 58 from the previous two seasons (35 in 2017 and 23 in 2018).

The Hurricanes gualified for their second straight College World Series berth and 25th in program history in 2016. Under DiMare's guidance as hitting coach, five field players (Zack Collins - first round, Willie Abreu - sixth round, Brandon Lopez - 10th round, Jacob Heyward - 18th round, Johnny Ruiz - 28th round) were selected in the 2016 MLB First-Year Plaver Draft. Collins was named a first-team All-American by several publications, and became Miami's first first-round draft pick since Yasmani Grandal in 2010 when he was selected by the Chicago White Sox with the No. 10 overall pick.

In 2015, DiMare guided the Hurricanes to the No. 1 national ranking in offense. Miami scored 547 runs over the season, which ranked first nationally at an average of 8.16 runs per game. Miami's offense, which ranked No. 7 nationally in batting average (.307) and No. 2 in on-base percentage (.417), led the way to the team's 24th College World Series appearance in program history and second straight ACC Coastal Division title.

DiMare's impact on the program was felt immediately upon his return in 2012, as the first recruiting class under his watch was ranked among the top 10 by two national publications. Miami's incoming 2012 freshman class was ranked No. 10 by Baseball America, its first top-10 ranking from BA since 2006, and No. 9 by Collegiate Baseball. One of those newcomers, third baseman David Thompson, earned Freshman All-America honors from Perfect Game following the conclusion of the 2013 season.



Previously, DiMare helped recruit and coach players such as Yonder Alonso, Ryan Braun, Jon Jay, Gaby Sanchez, Danny Valencia and Jemile Weeks - all of whom have reached the big leagues in recent years. DiMare's accomplishments on the recruiting scene during his nine years in the capacity of recruiting coordinator are as impressive as the Hurricanes' annual postseason results. His 2001 class was rated among the top five nationally and his 2003 class was ranked among the top 15 nationally.

UM's 2008 recruiting class, which was targeted primarily by DiMare, was ranked second by Collegiate Baseball and fifth by Baseball America prior to the 2007 season. That includes Braun, the 2005 ACC Player of the Year and Cesar Carrillo, the ACC's Pitcher of the Year that same season. Braun and Carrillo were also Miami's two first-round draft picks in 2005. DiMare has also kept Florida's top talent home. including 2006 first-round pick Chris Perez (Holmes Beach) and second-round pick Jay (Miami).

DiMare's offensive teams also proved to be some of the best in the history of the Hurricanes program. UMiami's offense ranked among the top 10 in school history in eight of DiMare's nine seasons as the club's hitting instructor. The 2005 team hit .321, the seventh-best team batting average in school history and the 2004 squad finished the season with a .330 batting average, which ranks fourth in school history. UM's .310 average in 2006 was only bested by five teams that were not under the guidance of DiMare, dating back 62 years.

The 1999 Hurricanes posted the third-best batting average in school history with a .333 mark, while the 2000 team finished with a .323 batting average that ranks sixth all time. Miami batted .315 in 2003 and .314 in 2002 (10th). The 2008 team that advanced to the College World Series and spent much of the season atop the national collegiate baseball polls finished the year hitting at a school eighth-best .320 average, while also ranking tied for second in home runs (106), fourth in slugging percentage (.541), eighth in total bases (1,202) and RBI (517), tied for ninth in doubles (135) and 10th in hits (711).

DiMare has long been associated with the Miami baseball program. First, he was a fan as a kid growing up in South Florida. Then, DiMare was a player for the Hurricanes following a stellar career at Miami Westminster Christian. He was a standout outfielder for the Canes from 1989-92, with a career batting average of .290. He currently ranks among UM's leaders in career games played (243), career stolen bases (93) and total sacrifices (36). In 1991, DiMare led the Hurricanes with a .353 batting average.

Following his career in Coral Gables, he was signed as a free agent by the Boston Red Sox. He played the 1992-93 seasons in the Red Sox minor league system in Winter Haven and Ft. Lauderdale. Upon returning to Miami, DiMare spent the 1996 season as an assistant coach at Westminster - the 1996 High School National Champions. DiMare then returned to UM in 1997 and was a volunteer coach for three seasons, in charge of outfielders and base running.

DiMare currently resides in Miami with his wife Denise and four daughters: Nicolette, Gianna, Giselle and Gina.







### 

# **NEWS & NOTES**

# **CANES BACK ON THE ROAD AT PITT**

 After a four-game homestand, Miami travels to Pitt for a threegame series against the No. 17 Panthers.

• The Hurricanes hold an all-time series lead of 23-4, and a 7-2 advantage in games played in Pittsburgh. The Canes have won their last four meetings against the Panthers, including a threegame sweep on the final weekend of the shortened 2020 season.

 Miami enters the week on a six-game winning streak dating back to a 4-2 win at Virginia on March 28.

• Pitt is 14-10 on the season and is coming off a 5-1 midweek win over West Virginia.

• RHP Alejandro Rosario (3-1, 4.15 ERA) will lead the way on the mound for Miami, opposing Pitt RHP MItch Myers (2-4, 2.56 ERA).

# WEEKEND REWIND: CANES SWEEP DUKE

 Heading to the weekend after a 21-1 win at FIU. Miami earned its second ACC sweep of the year, taking all three games vs. Duke.

• With Friday night starter **Alejandro Rosario** scratched due to an obligue strain, the Canes turned to Daniel Federman on the mound and the fourth-year pitcher turned in his best start of the season to help Miami beat Duke, 3-1, on Friday.

• Miami scored eight runs over the first two innings, while Christian Del Castillo posted a career-high four hits to help Miami beat the Blue Devils, 11-5, Saturday.

• The Hurricanes closed out their first three-game sweep of the 2021 season Sunday, as Yohandy Morales' homer and Jordan **Dubberly**'s six strong innings helped Miami win, 7-1.

# HURRICANES IN THE RANKINGS

• Miami moved up in all six polls after a 4-0 week, reaching as high as No. 15 in the USA TODAY coaches poll and NCBWA poll.

• The Hurricanes are in the top 20 in five of the six major polls, coming in at No. 18 in D1 Baseball's top 25 and No. 20 in both the Baseball America rankings and the Perfect Game top 25.

 Miami returned to the top 25 in Collegiate Baseball's rankings at No. 21.

 The Canes opened the season ranked No. 6 by Collegiate Baseball, No. 7 by Perfect Game, No. 10 by the National Collegiate Baseball Writers' Association, No. 11 by Baseball America, No. 15 in the USA Today Coaches Poll and No. 21 by D1 Baseball.

 Miami entered the 2021 season with multiple top-10 preseason rankings for the fourth time in the last 10 seasons: 2015 (2), 2016 (4), 2020 (6), 2021 (3).

# DEL CASTILLO BROTHERS REUNITE AT THE U

• Brothers Adrian Del Castillo and Christian Del Castillo reunited at Miami, becoming teammates for the first time since little league.

• Christian (Feb. 22) and Adrian (Apr. 5) are the first brothers to win ACC Player of the Week in the same season.

 Adrian, who is the younger brother, is in his third year as a catcher at The U and enters the 2021 season as a consensus first team All-American and one of the top hitters in the country.

 Christian, who is two years older than Adrian, comes to Coral Gables after four years as an outfielder at Seton Hall, where he was named Male Breakthrough Athlete of the Year in 2019.

 The Del Castillos are the first set of brothers to be teammates at Miami since Carlos and David Gutierrez (06-08).

# **2021 ACC PRESEASON POLL**

Atlantic Division

1. Louisville (11) - 95

2. NC State (1) - 74

3. Florida State (1) - 73

4. Clemson (1) - 48

5. Wake Forest - 45

6. Boston College - 39

7. Notre Dame - 18

Coastal Division

1. Miami (7) - 89

2. Virginia (5) - 85

3. Georgia Tech (2) - 71 4. Duke - 59

5. North Carolina - 40

6. Virginia Tech - 31

7. Pitt - 17

**Overall Champion:** 

Louisville

ACC YEAR-BY-YEAR RECORDS

First Place, Coastal\*

Third Place. Coastal

Third Place. Coastal

First Place, Coastal

First Place. Coastal

**First Place, Coastal** 

Fifth Place, Coastal

Third Place. Coastal

Third Place, Coastal

Third Place, Coastal

First Place, Coastal

Third Place, Coastal

Fourth Place, Coastal

Third Place. ACC#

Fourth Place, Coastal

Second Place, Coastal

2020 3-0

2019 18-12

2018 16-13

2017 16-13

2016 21-7

2015 22-8

2014 24-6

2013 14-16

2012 16-14

2011 19-10

2010 20-10

2009 18-12

2008 23-5

2007 17-13

2006 17-13

2005 19-10-1



D# 2/: 3/! 3/! 3/ 3/ 3/ 3/

4/4

4/

4/

4/5

H	ome ru	N TRAC	KER (2	8)
<b>\TE</b>	OPP.	PLAYER	RUNS I	NNING
21	@Florida	Gil	solo	T-3
28	Va Tech	Morales	2-R	B-1
5	@NCST	Lala	3-R	T-4
6	@NCST	Kayfus	solo	T-9
7	@NCST	Vilar	2-R	T-6
7	@NCST	Morales	solo	T-6
7	@NCST	A. Del Castillo	solo	T-6
7	@NCST	Morales	solo	T-7
9	FAU	A. Del Castillo	3-R	B-4
9	FAU	Kayfus	solo	B-5
12	Wake	Toral	2-R	B-5
12	Wake	Vilar	2-R	B-6
13	Wake	Vilar	2-R	B-6
13	Wake	A. Del Castillo	solo	B-6
17	@FGCU	Rivera	GS	T-5
23	@FAU	Toral	GS	T-1
23	@FAU	Vilar	solo	T-3
23	@FAU	Rivera	solo	T-3
26	@UVA	Rivera	solo	T-6
26	@UVA	Morales	solo	T-8
28	@UVA	Morales	solo	T-8
31	@FIU	Lala	solo (leadoff	
31	@FIU	Rivera	solo	T-5
2 2	Duke	C. Del Castillo		B-4
	Duke	Toral	solo	B-6
4	Duke	Morales	2-R	B-5
7	FIU	Pitelli	solo	B-7
7	FIU	Morales	2-R	B-7

# **GAME-WINNING HIT/RBI**

DATE	OPP.	PLAYER	HIT / RBI	INNING
2/20	@Florida	Gil	1B / 1 RBI	T-13
2/21	@Florida	A. Del Castillo	2B / 2 RBI	T-1
2/27	Va Tech	Morales	1B / 1 RBI	T-1
3/6	@NCST	C. Del Castillo	3U / 1 RBI	T-8
3/7	@NCST	A. Del Castillo	HR/1RBI	T-6
3/9	FAU	Morales	4-3 / 1 RBI	B-3
3/12	Wake	Vilar	1B / 1 RBI	B-3
3/13	Wake	A. Del Castillo	HR/1RBI	B-6
3/17	@FGCU	C. Cel Castillo	1B / 1 RBI	T-2
3/23	@FAU	Toral	GS/4RBI	T-1
3/26	@UVA	C. Del Castillo	1B / 2 RBI	T-6
3/28	@UVA	Gil	SF / 1 RBI	T-7
3/31	@FIU	Lala	HR / 1 RBI	T-1
4/2	Duke	Morales	SF / 1 RBI	B-1
4/3	Duke	A. Del Castillo	1B / 1 RBI	B-1
4/4	Duke	Morales	HR / 2 RBI	B-5
4/7	FIU	C. Del Castillo	SF / 1 RBI	B-4

	ACC AWA	ARD WINNERS
DATE	PLAYER	AWARD

Christian Del Castillo 2/22 3/15 Aleiandro Rosario Adrian Del Castillo

Player of the Week Pitcher of the Week Plaver of the Week

3/8/20	Miami 14, Pitt 2 (Coral Gables)
3/7/20	Miami 5, Pitt 0 (Coral Gables
3/6/20	Miami 5, Pitt 4 [11] (Coral Gables)
3/31/19	Miami 5, Pitt 3 (Pittsburgh)
3/30/19	Pitt 11, Miami 10 (Pittsburgh)
3/29/19	Miami 13, Pitt 10 (Pittsburgh)
4/21/18	Miami 3, Pitt 0 [G2] (Coral Gables)
4/21/18	Pitt 3, Miami 0 [G] (Coral Gables)
4/20/18	Pitt 2, Miami 1 (Coral Gables)
4/15/17	Miami 5, Pitt 3 (Pittsburgh)

# no Atlantic / Coastal division split

\* season shortened due to COVID-19

LAST TEN MATCHUPS (Miami, 7-3)



@CanesBaseball @GinoDiMare1



# **MIDWEEK NEWS & NOTES**

# DEL CASTILLO BEHIND THE DISH

 Third-year catcher Adrian Del Castillo enters the 2021 season as a consensus preseason All-American, National Player of the Year candidate and is on the Buster Posey Award Watch List.

• Del Castillo led the Canes with a .358 batting average and added five extra-base hits and 15 RBI in the shortened 2020 season.

• A second team All-ACC pick as a freshman in 2019, Del Castillo led the Canes in hits (78), doubles (22) and runs batted in (72).

• Del Castillo finished 2019 batting .331 and also scored 58 runs and clubbed 12 homers, while striking out just 24 times.

 The Miami native's 72 RBI were the second-most by a UM freshman in program history, finishing just four shy of Ryan Braun's record 76, set in 2003. The 72 runs batted in were also the most by a Miami freshman since Yonder Alonso drove in 69 runs as a freshman in 2006.

 Del Castillo finished tied for 13th in the nation and second in the ACC in RBI (72) and also ranked second in the ACC in doubles (22).

• A Freshman All-American, Del Castillo earned a host of awards after his collegiate debut season, including Second Team All-ACC, ACC All-Freshman Team, ABCA All-Region and All-Starkville Regional Team honors.

# WELCOME TO THE SHOW, YOYO!

• Infielder Yohandy Morales has been a key part of Miami's lineup through 25 games, leading the team in home runs (7), RBI (26) and multi-RBI games (9). He ranks second on the team with nine multi-hit games and has an 11-game on-base streak (Feb. 21 - Mar. 17).

• On March 6, Morales led off the top of the eighth with a ground-rule double to right and later evaded a tag at the plate to score the go-ahead run in Miami's 6-4 victory.

• A day later, Morales crushed a solo shot to center that tied the game at 3 as part of a five-run Miami sixth. Then Morales led off the top of the seventh with another solo bomb to center, closing out his second career three-hit game and recording his first multi-homer performance.

 Morales, who has started every game this season, hit his first career homer on Feb. 28 against Virginia Tech and went 5-for-14 (.312) with a double, a triple, an RBI and four runs scored in the season-opening series at then-consensus No. 1 Florida.

# FOUR CANES NAMED PRESEASON ALL-AMERICA

 The Hurricanes had four different players selected to a Preseason All-America team in advance of the 2021 season: C Adrian Del Castillo, 1B Alex Toral, RHP/UT Ben Wanger and LHP/UT JP Gates.

• A consensus preseason All-American, Del Castillo leads all Hurricanes with five preseason All-America honors. The complete list of UM 2021 Preseason All-Americans is on page 8.

# **CANES PICKED TO WIN THE COASTAL**

• For the second straight year, Miami was picked as the preseason favorite to win the ACC Coastal Division in a poll of the league's 14 head coaches.

 Miami, which was picked by 7 of 14 coaches as the likely division winner, is looking for its first Coastal title since 2016. The Hurricanes have won the division four times since joining the ACC in 2005. Miami won its first division crown in 2008 and won three consecutive Coastal titles from 2014-16.

# **2021 RETURNING TEAM LEADERS**

# OFFENSE

Average: A. Del Dastillo (.358) Games Played: Seven Tied (16) Games Started: Six Tied (16) At Bats: Vilar (64) Runs: A. Del Castillo/Toral (13) Hits: A. Del Castillo/Vilar (19) **Doubles**: Vilar (5) Triples: A. Del Castillo (1) Home Runs: Toral (5) Runs Batted In: Toral (16) Total Bases: Toral (32) Slugging: Toral (.593) Walks: Lala (15) **On-Base:** A. Del Castillo (.478) Steals: Lala (4)

# PITCHING

**ERA**: Gates (0.82) Wins: McFarlane (2) Losses: McFarlane (2) **Appearances**: Gates (9) **Starts:** McFarlane (4) Complete Games: --- (0) Saves: Federman (3) Innings: McFarlane (12.0) Hits Allowed: McFarlane (13) **Runs Allowed:** McFarlane (7) Earned Runs Allowed: McFarlane (7) Walks: McFarlane (9) Strikeouts: Palmouist (15) Wild Pitches: McFarlane (2) B/AVG: Gates (.056)

# THE LAST TIME A HURRICANE...

Led Off Game with HR... Back-to-Back Games with Leadoff HR... Back-to-Back HR... Back-to-Back-to-Back HR... Had Six Hits in a Game... Five Hits... Two Hits in One Inning... Hit Three HRs in a Game... Hit Two HRs in a Game... Hit Two HRs in One Inning... Hit Pinch Hit HR... Hit Walk-off HR... Hit Inside the Park HR...

Hit Grand Slam... Hit for the Cycle...

Recorded 10 RBI in One Game... Nine RBI... Eight RBI... Seven RBI... Six RBI...

Threw Complete Game Shutout... Recorded Back-to-Back CG's... Recorded CG 1-Hit S/O... Recorded a Perfect Game... Recorded a No-Hitter (non-PG)...

Struck Out 10 Batters... **Recorded Three-Pitch Inning...** Recorded Three Pickoffs in a Game...

Jordan Lala (3/31/2021 at FIU) Charlton Jimerson (6/09/2001, 6/11/2001) Y. Morales, A. Del Castillo (3/7/2021 at NCST) A. Vilar, Y. Morales, A. Del Castillo (3/7/2021 at NCST) Mark Sobolewski (3/18/2008 vs. Cornell) Raymond Gil (5/10/2019 at Wake Forest) Raymond Gil (4/19/2019 at Louisville) David Thompson (5/15/2015 vs. Georgia Tech) Adrian Del Castillo (2/15/2020 vs. Rutgers) Kevin Brown (3/16/1999 vs. Ohio State) Isaac Quiñones (5/8/2019 vs. UCF) Raymond Gil (2/16/2020 vs. USF) Paco Figueroa (5/8/2005 vs. Jacksonville) Alex Toral (3/23/2021 at FAU) Gaby Sanchez (5/2/2003 vs. Pace)

> Kevin Brown (5/27/2001 vs. Stetson) David Thompson (5/15/2015 vs. Georgia Tech) Danny Valencia (4/9/2005 vs. Virginia) Michael Burns (3/12/2017 vs. Georgia Tech) Alex Toral (3/23/2021 at FAU)

> Jeb Bargfeldt (5/17/2018 vs. Boston College) David Gil (5/12/2000, 5/27/2000) Thomas Woodrey (5/14/2015 vs. Georgia Tech) Javi Salas (3/4/2014 vs. Villanova) Alex Fernandez (3/18/1989 vs. Maine)

> > Chris McMahon (2/29/2020 vs. Towson) Chris Hernandez (6/2/2010 vs. Florida) Brian Walker (3/16/2001 vs. East Carolina)







**BASEBALL AMERICA (4/5)** 

Arkansas

Ole Miss

Louisville\*

Tennessee

Texas Tech

14) Texas Christian

Pittsburgh\*

Florida State\*

Oregon State

22) Louisiana Tech

25) Indiana State

Vanderbilt

Arkansas

Ole Miss

Tennessee

Louisville\*

Texas Tech

Florida\*

Notre Dame

14) Oklahoma State

15) Georgia Tech\*

16) Louisiana Tech

17) Florida State\*

20) Oregon State

23) Virginia Tech\*

\* indicates 2021 opponent

24) Pittsburgh\*

25) Michigan

18) Miami

19) Oregon

21) UCLA

22) Arizona

East Carolina

**Texas Christian** 

South Carolina

Mississippi State

Texas

23) Oklahoma State

\* indicates 2021 opponent

D1 BASEBALL (4/5)

Arizona

Oregon

20) Miami

24) Michigan

Notre Dame

Virginia Tech\*

Georgia Tech\*

East Carolina

South Carolina

Texas

10) Florida\*

Vanderbilt

Mississippi State

1)

2)

3)

4)

5)

6)

7)

8)

9)

11)

12)

13)

15)

16)

17)

18)

19)

21)

1)

2)

3)

4)

5)

6)

7)

8)

9)

10)

11)

12)

13)

# **NEWS & NOTES**

# LALA IN THE LEADOFF SPOT

• Third-year outfielder Jordan Lala has been a spark at the top of Miami's order since arriving at The U in 2019.

 Lala has reached base safely in 21 of 25 games this season and he leads the team in on-base % (.405), walks (19) and HBP (6).

• A year ago, Lala posted a .419 OBP and led UM with 15 walks and four stolen bases while ranking second with 12 runs scored.

• In 2019, Lala had a team-high 68 runs while leading the team with 61 walks, a .446 OBP and 28 stolen bases.

 Lala's 28 stolen bases in 2019 are the most by a Hurricane since Zeke DeVoss stole 32 bags in 2011.

• The Tampa, Fla. native finished the 2019 season ranked second in the ACC in SB (28), fourth in the ACC in runs (68) and tied for sixth in the NCAA in walks (61)

# **VILAR ON A TEAR IN THE TWO HOLE**

• Third-year infielder Anthony Vilar has been one of Miami's hottest hitters over the last three weeks.

 After opening the season 1-for-16 with 1 RBI, 2 BB and 4 K, Vilar is hitting .345 with two doubles, 4 HR, 16 RBI, 13 walks and 15 strikeouts.

 Vilar is fourth on the team with seven multi-hit games and ranks third on the Canes with five multi-RBI performances.

 The left-handed hitter homered three times over four games from March 7 at NC State through March 13 vs. Wake Forest.

# **ROOKIES EARN SPOTS IN STARTING ROTATION**

• True freshmen right-handers Alejandro Rosario and Victor Mederos followed veteran Daniel Federman on the mound in Miami's starting rotation and they impressed in their debuts against the then-consensus No. 1 Florida Gators.

· Rosario had some tough luck in his debut, as only two of the five runs he allowed were earned. Rosario, who flashed velocity in the upper 90s, allowed six hits and struck out four in his first outing as a Hurricane.

 Mederos showed why he is one of the top true freshmen pitchers in the country. The right-hander settled in after giving up a leadoff double to Florida's Jacob Young, striking out the side in first collegiate inning.

• The true freshman held Florida to two runs (one earned) on seven hits while striking out five Gators over 4.2 innings pitched.

Rosario was a 2019 Under Armour and Perfect Game All-

American and a member of the 2019 18U USA National Team and the 2017 15U USA National Team. He is ranked the No. 5 Freshman in ACC by D1 Baseball and the No. 60 overall prospect by Baseball America.

 Mederos was named the No. 6 Freshman in ACC by D1 Baseball and was a three-time HS All-American, earning 2019 Under Armour All-America Game MVP honors.

• Left-handed pitcher Bryan Radziewski was the last freshman to start a game on the mound during opening weekend, allowing just one run on three hits over six innings to help Miami beat Rutgers, 2-1, in 11 innings on Feb. 18, 2011.

 Rosario was named ACC Pitcher of the Week on March 15 after earning his second win on the Mark Light Field mound, allowing just one hit over seven scoreless innings while tying his career-high with seven strikeouts against Wake Forest on March 12.

# USA TODAY COACHES (4/5)

- 1) Vanderbilt
- Arkansas
- 2) 3) Ole Miss
- 4) Tennessee 5) Mississippi State
- 6) Texas
- 7) **Texas Christian**
- 8) Texas Tech
- 9) East Carolina
- 10) Louisville\*
- Florida\* 11)
- South Carolina 12)
- 13) **Oklahoma State**
- 14) Notre Dame
- 15) Miami
- 16) Georgia Tech\*
- 17) UCLA
- 18) **Oregon State** 19) Louisiana Tech
- 20) Oregon
- 21) Florida State\*
- 22) Arizona
- 23) Stanford
- 24) Michigan
- 25) Virginia Tech\*

# \* indicates 2021 opponent

### **COLLEGIATE BASEBALL (4/5)**

- Vanderbilt
- 2) Arkansas
- 3) Texas

1)

- 4) Tennessee
- 5) South Carolina
- 6) **Texas Christian**
- Louisville\* 7)
- 8) Ole Miss
- 9) Florida\*
- 10) Texas Tech
- 11) Oklahoma State
- Mississippi State 12)
- 13) Oregon State
- 14) UCLA
- 15) East Carolina
- 16) Arizona
- 17) Michigan
- Arizona State 18)
- 19) Notre Dame
- 20) Oregon
- 21) Miami

### **CANES IN THE POLLS - 4/5**

- USA Today Coaches Poll: #15

@CanesBaseball

@GinoDiMare1

- Baseball America Top 25: #20
- Perfect Game Top 25: #20
- Collegiate Baseball Top 25: 21
- CanesBaseball MiamiHurricanes



- 22) Georgia Tech\* 23) Georgia 24) Sacramento State 25) Stanford \* indicates 2021 opponent

  - NCBWA Top 25: #15
  - D1Baseball Top 25: #18

# **NEWS & NOTES**

# PITELLI JOINS ELITE CREW AS OPENING DAY SS

• **Dominic Pitelli** became the fifth true freshman to earn the opening day start at shortstop since Mlami joined the ACC in 2005.

• The Miami native had a multi-hit game in his collegiate debut. going 2-for-4 at then consensus No. 1 Florida on Feb. 19

• Pitelli had the best at-bat of his young UM career, working a two-out, bases-loaded walk in the top of the ninth to tie Saturday's game at 8. Miami went on to win the game, 10-9, in 13 innings.

# **MIAMI TRUE FRESHMEN OPENING DAY SS SINCE 2005**

- 2007 Rvan Jackson
- 2010 Stephen Perez
- 2013 Brandon Lopez
- 2018 Freddy Zamora
- 2021 Dominic Pitelli

# **KAYFUS JOINS ELITE COMPANY AT THE U**

• True freshman **CJ Kavfus** joined an elite group of Hurricanes to homer for their first collegiate hit.

• The first baseman's solo shot in the top of the ninth of Miami's 6-4 win at NC State on March 6, 2021 made him the fifth Hurricane to homer for their first hit since 2006.

# MIAMI PLAYERS WHO HOMERED FOR THEIR FIRST UM HIT

Yonder Alonso, 1B - Feb. 3, 2006 vs Winthrop Zack Collins, C - Feb. 21, 2014 vs Florida Alex Toral, 1B - Feb. 17, 2018 vs Rutgers Gabe Rivera, OF - March 31, 2018 at Georgia Tech CJ Kayfus, 1B - March 6, 2021

# **DELLY DELIVERING AT THE PLATE**

 After a stellar debut as a Miami Hurricane. Christian Del Castillo was named ACC Co-Player of the Week on Feb. 22.

• "Delly," who had a .917 OPS in the opening weekend, went 4-for 12 with a double and six RBI in his first series as a Cane.

• He was 2-for-3 with three RBI on opening night, drove in a run in Miami's improbable comeback win over the top-ranked Gators on Saturday and had two hits and two RBI in Sunday's series finale.

• Del Castillo, who is the older brother of Miami star Adrian Del Castillo, came to The U as a graduate transfer after a standout career at Seton Hall. He earned the starting position in right field and led the Hurricanes in hitting on opening weekend.

# TRIO OF CAPTAINS LEADING THE WAY

 The University of Miami players and coaches combined to select C Adrian Del Castillo, RHP Daniel Federman and 1B Alex Toral as 2021 team captains.

 Del Castillo is a returning captain from the 2020 season, while Federman and Toral are both first-time captains in their career.

# **NEW FACES IN NEW PLACES**

• Miami has 20 newcomers on the 2021 roster, with 13 freshmen, six JUCO transfers and two graduate transfers joining the 15 returning letterwinners from a year ago.

• Freshmen pitchers Alejandro Rosario and Victor Mederos and hitters Yohandy Morales and Dominic Pitelli figure to play key roles early.

• Graduate transfers Ben Wanger and Christian Del Castillo as well as JUCO transfers Adam Frank and Jake Smith are expected to contribute from the start of the season.

# NCBWA TOP 25 (4/5)

- Vanderbilt 1)
- 2) Arkansas
- 3) Texas
- 4) Tennessee
- 5) Ole Miss 6)
  - Mississippi State Louisville\*
- 7) 8) Fast Carolina
- 9) Texas Christian
- 10) Texas Tech
- 11) Florida\*
- 12) South Carolina
- 13) Oregon State
- 14) Oklahoma State

# 15) Miami

- 16) Notre Dame
- 17) UCLA
- 18) Georgia Tech\*
- 19) Arizona
- 20) Louisiana Tech
- 21) Oregon
- 22) Florida State\*
- 23) Michigan
- 24) Stanford
- 25) UC Santa Barbara
- \* indicates 2021 opponent

# PERFECT GAME TOP 25 (4/5)

- 1) Vanderbilt
- 2) Arkansas
- 3) Texas
- 4) Tennessee
- 5) Louisville\*
- 6) East Carolina
- 7) **Texas Christian**
- 8) Mississippi State
- 9) South Carolina
- 10) Florida\*
- 11) Ole Miss
- 12) Georgia Tech\*
- 13) Texas Tech
- 14) Michigan
- 15) Notre Dame
- 16) Louisiana Tech
- 17) Arizona
- 18) Oregon
- 19) Florida State\*

# 20) Miami

- 21) Oregon State
- 22) UCLA
- 23) Indiana State
- 24) Indiana
- 25) Stanford
  - \* indicates 2021 opponent

Atlantic Division Overall ACC 18-9 1. Louisville 10 - 413-5 2. Notre Dame 11-5 3. Florida State 15-10 10-8 4. Clemson 14-11 8-7 5. Wake Forest 10-12 5-9 6. NC State 11-11 5-10 7. Boston College 14-13 4-11 Coastal Division Overall ACC 1. Virginia Tech 16-9 11-7 2. Georgia Tech 14-10 11-7 17-8 3. MIAMI 10-7 4. Pitt 14-10 9-9 9-9 5. North Carolina 15-12 6. Virginia 14-14 6-12 7. Duke 12-13 5-10 **FINAL 2020 ACC STANDINGS\*** Atlantic Division Overall ACC 1. Notre Dame 11-2 3-0 3-0 14-3 2. Clemson 3. Louisville 13-4 2-1 14-3 1-2 4. NC State 5. Florida State 12-5 1-2 1-2 6. Wake Forest 10-8 7. Boston College 6-9 0 - 3ACC Coastal Division Overall 1. MIAMI 12-4 3-0 2. Virginia 14-4 2-1 3. Duke 12-4 2-1 4. Georgia Tech 11-5 2-1 5. Virginia Tech 11-5 1-2 6. North Carolina 12-7 0-3 7. Pitt 10-6 0-3 \* Season shortened due to COVID-19

2021 ACC STANDINGS thru 4/7

# **PRESEASON ALL-AMERICANS**

Adrian Del Castillo, C

Baseball America, First Team Collegiate Baseball, First Team D1 Baseball, First Team Team Perfect Game, First Team NCBWA, Second Team

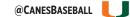
### Alex Toral. 1B

Baseball America, First Team Collegiate Baseball, Second Team Perfect Game, Second Team D1 Baseball, Third Team

Ben Wanger, RHP/UT Collegiate Baseball, Second Team

JP Gates. LHP/UT Perfect Game. Third Team





# **NEWS & NOTES**

# **TORAL A TERROR AT THE PLATE**

 Alex Toral entered the 2021 season as one of the most feared power hitters in Division I.

 Toral was 2-for-7 with six walks and two runs scored in the season-opening series at then-consensus No. 1 Florida.

• Toral brings his big bat back to the heart of Miami's lineup after leading the team with five home runs and 16 RBI in 16 games in a shortened 2020 season.

• The fourth-year junior posted a .296 batting average in 2020, while leading the team with a.593 slugging percentage and was second on the Canes with .435 on-base percentage.

 Toral flexed his muscle at the plate in 2019, hitting an ACC leading 24 home runs that ranked third in Division I and helped propel Miami to a conference-high 85 homers on the year.

• The herculean first baseman's 24 homers moved him into a tie with Yonder Alonso for the second-most home runs by a Hurricane in a single season.

• In addition to his prolific power numbers. Toral hit .293 with six doubles, 47 runs scored and 67 RBI. The Davie, Fla., native's 19 multi-RBI games led the Canes and he also posted 15 multi-hit performances in 2019.

 Toral was one of the most dangerous hitters in the ACC in 2019 finishing tied for fifth in the ACC in RBI (67) and sixth in the ACC in slugging percentage (.656)

# FEDERMAN BRINGS EXPERIENCE TO STAFF

• Fourth-year right-hander Daniel Federman leads a new-look Miami starting rotation after the departure of standouts Brian Van Belle, Chris McMahon and Slade Cecconi.

• Federman posted a 2.08 ERA with 11 strikeouts and three saves over 8.2 innings as Miami's closer in shortened 2020 season.

• In 2019, Federman led all Miami pitchers with 35 appearances and tallied seven saves with a 3.51 ERA and 60 strikeouts over 48.2 innings pitched.

• As a true freshman in 2018, earned Freshman All-America honors from Collegiate Baseball after compiling a 2.25 ERA in 60.0 innings with 54 strikeouts over 23 appearances including starts.

• In his debut season, held opponents to .203 batting average and his 2.25 ERA was lowest among all pitchers on staff while his 54 strikeouts and 60.0 innings were fourth-most.

• Over four starts in 2018, went 1-2 with a 2.74 ERA and 21 strikeouts over 23 innings pitched. Allowed just one unearned run and struck our a career-high seven batters over a career-long eight innings at FGCU on 3/28/18.

# PALMQUIST ON STOPPER WATCH LIST

• Left-hander Carson Palmquist is among the 45 players named to the initial Watch List for the 16th Annual National Collegiate Baseball Writers Association Stopper of the Year Award, given to the top relief pitcher in NCAA Division I Baseball.

• Palmquist got off to a strong start this season, striking out four batters while allowing just one hit over four shutout innings against then-consensus No. 1 Florida

• Former Miami closer Bryan Garcia is the only Hurricanes to win the NCBWA Stopper of the Year Award, earning the honor is 2016.

# **TOP ACC PROSPECTS**

**BASEBALL AMERICA** Top 20 for 2021 #1 - Adrian Del Castillo, C

Top 10 for 2022 #4 - Victor Mederos, RHP #8 - Alex McFarlane, RHP

# **Top 10 Incoming Prospects**

- #3 Victor Mederos, RHP
- #4 Alejandro Rosario, RHP
- #5 Yohandy Morales, SS
- #7 Carlos Perez, C
- #9 Jake Smith, RHP

# **Best Tools**

Best Pure Hitter Adrian Del Castillo, C

Best Strike-Zone Discipline Adrian Del Castillo, C

Best Baserunner Jordan Lala, OF

# **D1 BASEBALL** 2021

#1 - Adrian Del Castillo, C #14 - Jake Smith, RHP

# 2022

- #3 Victor Mederos, RHP
- #8 Alex McFarlane, RHP
- #17 Jared Thomas, C
- #29 Carson Palmguist, LHP

# Impact Freshman

- #4 Yohandy Morales, SS
- #5 Alejandro Rosario, RHP
- #6 Victor Mederos, RHP
- #19 Carlos Perez, C
- #27 Chad Born, OF

# **BASEBALL AMERICA TOP 150**

- #2 Adrian Del Castillo, C
- #28 Alex Toral, 1B
- #95 Daniel Federman, RHP
- #107 Victor Mederos, RHP
- #108 Alejandro Rosario, RHP
- #109 Yohandy Morales, INF



**UM NEWCOMER DEBUTS** 

Yohandy Morales, INF 2/19 at Florida, started at 3B 2-for-4, 2B, two runs

Christian Del Castillo. OF 2/19 at Florida, started in RF 2-for-3, 2B, 1 run, 3 RBI

**Dominic Pitelli, INF** 2/19 at Florida, started at SS 2-for-4

CJ Kayfus, INF 2/19 at Florida, pinch ran One run scored

Alejandro Rosario, RHP 2/20 at Florida, started at P 4 IP, 6 H, 5 R, 2 ER, 2 BB, 4 K

Jordan Dubberly, RHP 2/20 at Florida, relief pitcher 2.1 IP, 4 H, 3 R, 2 BB, 2 K

Anthony Arguelles, RHP 2/20 at Florida, relief pitcher 1.0 IP, 1 H, 0 R, 0 BB, 2 K

Ben Wanger, RHP 2/20 at Florida. relief pitcher/PH W, 2.0 IP, 2 H, 1 R, 1 BB, 1 K / 0-1

Jacoby Long, OF 2/20 at Florida, pinch ran one run scored

Adam Frank, INF/OF 2/20 at Florida, pinch hit 0-for-1, K

Victor Mederos, RHP 2/21 at Florida, started at P 4.2 IP, 7 H, 2 R, 1 ER, 1 BB, 5 K

Jake Smith, RHP 2/21 at Florida, relief pitcher 0.2 IP, 1 H, 0 R, 1 BB, 1 K

Chad Born. OF 2/27 vs. Virginia Tech. started at DH 0-for-2, HBP

Carlos Perez, C 3/5 at NCST. pinch hit 0-for-0, HBP

Jose Izarra, INF 3/9 vs. FAU, entered at 2B, Top 7 0-for-1

Nicholas Regalado, RHP 3/9 vs. FAU, relief pitcher 1.0 IP, 0 H, 0 R, 0 BB, 0 K

Luis Espinal, INF 3/12 vs. Wake Forest, pinch hit 0-for-1, K

Jamar Fairweather, RHP 3/19 vs. Florida State, relief pitcher 1.0 IP, 1 K

# **MIDWEEK NEWS & NOTES**

# **TWO CANES ON GOLDEN SPIKES WATCH LIST**

 Catcher Adrian Del Castillo and first baseman Alex Toral were among the 55 players named to the preseason Golden Spikes Award watch list, as announced by USA Baseball.

• Del Castillo is on the preseason Golden Spikes Award watch list for the second straight year.

 Miami is one of 11 schools with multiple student-athletes represented.

# UM DUO ON BRAGAN AWARD WATCH LIST

 Adrian Del Castillo and Alex Toral were among the 48 players named to the Bobby Bragan Collegiate Slugger Award Watch List for the 2021 college baseball season.

• The Bobby Bragan Collegiate Slugger Award (BBCSA) presented by SR Bats is based on performance at the plate, academics and personal integrity. The 48 players on the watch list represent 17 conferences around the country, including all five power conferences.

• Texas Tech's Hunter Hargrove won the initial BBCSA in 2017. Dallas Baptist's Devlin Granberg took home the honor in 2018. with Texas Tech's Josh Jung winning the award in 2019.

# SIX CANES NAMED TO BASEBALL AMERICA 150

• Miami had six players named to *Baseball America*'s Top 150 College Players: #2 Adrian Del Castillo, C, #28 Alex Toral, 1B, #95 Daniel Federman, RHP, #107 Victor Mederos, RHP, #108 Aleiandro Rosario, RHP and #109 Yohandy Morales, INF.

 Miami is one of six programs to have at least six players on Baseball America's Top 150 College Players:

Florida — 8 Virginia – 8 Louisville – 7 Miami — 6

UCLA - 6

Vanderbilt — 6

• For the second consecutive year, the Hurricanes have six of the top 150 players in college baseball. Miami's 2020 rankings: #22 Adrian Del Castillo, C, #47 Chris McMahon, RHP, #48 Freddy Zamora, SS, #52 Alex Toral, 1B, #60 Slade Cecconi, RHP and #142 Brian Van Belle, RHP

 Baseball America's Top 150 College Players ranks the most valuable players in the country. All classes, all positions, all conferences. The list is based it on production, countless conversations with coaches around the country and Baseball America's expectations for the 2021 season. It is best to think of it as a watch list for Baseball America's Player of the Year award.

# **VETERAN BATS BACK AT THE U**

• Miami returns eight of nine hitters who played in at least 11 of the Hurricanes' 16 games during the shortened 2020 season.

 Three of the returners have earned Preseason All-America recognition: C Adrian Del Castillo, 1B Alex Toral and LHP/UT JP Gates.

• Infielders Anthony Vilar and Raymond Gil and outfielders Jordan Lala, Tony Jenkins and Gabe Rivera round out the group of experienced returners.

# **MIDWEEK NEWS & NOTES**

# THE DESTINATION IS THE SAME: OMAHA

• Miami made its second straight trip to the College World Series in 2016, marking the program's 25th all-time trip to Omaha, Neb.

 Miami's 25 College World Series trips are the second-most of any program in the country. The Hurricanes have won 48 games in the College World Series, the **fourth-most** of any program; Miami's four national championships rank fifth-most.

 Since the NCAA began awarding national seeds prior to 1999. Miami has been among the top eight seven seasons: 1999 (#1), 2001 (#2), 2003 (#8), 2004 (#3), 2008 (#1), 2015 (#5) and 2016 (#3).

# **BASEBALL AMERICA TOP NEWCOMERS**

 Baseball America ranked the top 25 new additions in college baseball for 2020-21 and three Hurricanes made the list.

 Freshmen right-handers Alejandro Rosario and Victor Mederos combined at No. 6, as the freshmen headlined Miami's top-ranked recruiting class and emerged as weekend starters to open the 2021 season.

• Third-year right-hander **Jake Smith** is ranked No. 9, as the JUCO transfer features a potent fastball and tons of potential.

# DEL CASTILLO'S TOOLS AMONG BEST IN DRAFT

 Baseball America annually asks major league organizations' scouting departments to vote on preseason all-america teams and to vote on the players with the best tools in the country.

• Third-year catcher Adrian Del Castillo, who many consider one of the top prospects in the 2021 MLB Draft class, earned major praise from major league organizations in two categories:

Best Pure Hitter

# 1. Adrian Del Castillo, C, Miami

2. Colton Cowser. OF. Sam Houston State

3. Matt McLain, SS, UCLA

Best Catcher Arm

1. Henry Davis, C, Louisville

2. (3 tied) Adrian Del Castillo. C. Miami: Matheu Nelson. C. Florida State; Connor Pavolony, C, Tennessee

# **MIAMI IS #MLBU**

 No school in the ACC has had more players drafted than Miami, which has seen 298 players picked into the professional ranks - including three in 2020. Since 1991, UM has produced 193 draft picks - 23 more than the next-highest ACC total (170, Clemson).

 RHP Slade Cecconi became the 29th Hurricane selected in the first round of an MLB Draft when he was picked 33rd overall by the Arizona Diamondbacks.

• RHP Chris McMahon (No. 46, Rockies) and SS Freddy Zamora (No. 53, Brewers) were both second round selections, while RHPs Brian Van Belle (Red Sox) and Tyler Keysor (Reds) signed as free agents following the shortened five-round MLB Draft,

 With three players selected, Miami tied with Mississippi State and Texas A&M for the most players drafted over the first 60 picks of the 2020 MLB Draft.

• With 15 players taken in 1996, Miami has the most players selected in a single draft by any ACC school.



33

8

39

14

46

15

37

17

15

18

27

19 14

28

36

11

МП

# **2021 MIAMI HURRICANES BASEBALL**

RHP

LHP

# PITCHER PROFILES

# 9 • ANTHONY ARGUELLES

### 5-10 • 171 • SO • Miami, Fla. • Santa Fe College/Columbus

- Competitive RHP in Miami bullpen with JUCO starter experience
- Went 4-0 with 1.38 ERA and 54 K in 29 IP in 2020 at Sante Fe
- Finished 2019 with 5-1 record. 3.91 ERA and 78 K in 73.2 IP 2018 Miami-Dade Pitcher of the Year. 2017 led Dade in ERA
- . • First team All-Dade as RHP, third team All-Dade as QB in 2018

### ARGUELLES CAREER STATISTICS

ER BB SO SV B/AVG YEAR ERA W-L APP н R IP 11.1 10 3.97 4-0 10 5 2021 5 7 10 0 .233

### ARGUELLES CAREER HIGHS

Innings: 2.0, twice (last vs Duke, 4/4/2021) Hits: 3, vs Florida State, 3/21/2021 Runs: 2, twice (last at Virginia, 3/26/2021) Earned Runs: 2, twice (last at Virginia, 3/26/2021) Strikeouts: 3, vs Duke, 4/4/2021) Walks: 2, twice (lasy vs Duke, 4/4/2021))

### ARGUELLES GAME-BY-GAME

### \*SOPHOMORE (2021) DATE OPPO. W-L GS IP ER BB SO SV NP R 1.0 0 2/20 @Florida 0 0 20 2/21 @Florida W 1.0 2 2 0 30 2 1 2/28 Va Tech 0.1 0 0 21 3/6 @NCST W 1.0 0 0 0 0 0 11 3/7 @NCST w 1.1 0 0 0 21 22 2 3/13 1.0 Wake W 0 0 0 1 3/21 FSU 2.0 3 2 0 37 3/26 @ΠVΔ 0.2 2 2 2 ٥ 0 13 0 4/2 Duke 1.0 0 0 21 1 4/4 2.0 0 0 0 0 3 25 Duke

# 17 • SPENCER BODANZA

6-1 • 186 • JR • Tampa, Fla. • Hillsborough CC / Alonso

One of four left-handers in the Miami bullpen

- Had a 3.08 ERA and 27 K in 26.1 IP in 2019 at Hillsborough
- Helped Hillsborough reach state tournament for first time since '88
- . Four-year varsity letterwinner at Tampa Alonso
- Career 2.51 ERA with 67 strikeouts over 47.1 IP at Alonso

			R STAT								
YEAR	ERA	W-L	APP	IP	н	R	ER	BB	SO	SV	B/AVG
2020	3.60	0-0	5	5.0	2	3	2	4	7	0	.133
2021	0.00	0-0	3	2.0	0	0	0	1	3	0	.000
CAREE	<b>R</b> 2.57	0-0	8	7.0	2	3	2	5	10	0	.095
Inning	s: 1.1, at	FAU, 3/	<b>R HIGH</b> 4/2020 16/2020	-							

Runs: 2, at FAU, 3/4/2020 Earned Runs: 2, at FAU, 3/4/2020 Strikeouts: 3 vs FILL 4/7/2021 Walks: 2. at FAU. 3/4/2020

### BODANZA GAME-BY-GAME

*JUNIOR (2021)								
DATE OPPO. W	-L GS IP	Н	R	ER	BB	SO	SV	NF
2/20 @Florida	0.2	0	0	0	0	0		6
2/21 @Florida	0.1	0	0	0	0	0		2
4/7 FIU	1.0	0	0	0	1	3		18

JUNIOR	(2020)	

DATE	OPPO.	W-L	GS	IP	Н	R	ER	BB	SO	SV	NP
2/16	Rutgers			1.0	2	1	0	0	2		15
2/19 K	ent State			1.0	0	0	0	1	1		15
2/29	Towson			0.2	0	0	0	1	1		11
3/4	@FAU			1.1	0	2	2	2	2		25
3/8	Pitt			1.0	0	0	0	0	1		13

### 40 • JAMAR FAIRWEATHER RHP

- 6-2 225 FR South Miami, Fla. Westminster Christian
- Hard-throwing RHP who will compete for innings in the bullpen .
- Went 15-6 with a 2.76 ERA and 155 K over 131.2 IP in HS • High school teammate of Anthony Vilar and Victor Mederos
- . Went to same high school as Gino DiMare and J.D. Arteaga

### FAIRWEATHER CAREER STATISTICS

YEAR	ERA	W-L	APP	IP	н	R	ER	BB	S0	SV	B/AVG	
2021	0.00	0-0	1	1.0	0	0	0	0	1	0	.000	

### FAIRWEATHER CAREER HIGHS

Innings: 1.0, vs Florida State, 3/19/2021 Hits: 0, vs Florida State, 3/19/2021 Runs: 0, vs Florida State, 3/19/2021 Farned Runs: 0 vs Elorida State 3/19/2021 Strikeouts: 1, vs Florida State, 3/19/2021 Walks: 0, vs Florida State, 3/19/2021

### FAIRWEATHER GAME-BY-GAME

FRESHMAN (2021)

DATE	OPPO.	W-L	GS	IP	Н	R	ER	BB	SO	SV	NP
3/19	FSU			1.0	0	0	0	0	1		12

### 99 • DANIEL FEDERMAN RHP

6-1 • 185 • JR • Pembroke Pines, Fla. • Archbishop McCarthy

- Experienced pitcher moving from closer role to starting rotation
- . Two-time All-ACC Academic honoree
- Named 2018 Freshman All-American by Collegiate Baseball
- Led 2018 Canes with a 2.25 ERA in 60.0 IP with 54 strikeouts
- Four-year varsity letterwinner at Archbishop McCarthy
- Helped lead team to three state championships & national title .

### FEDERMAN CAREER STATISTICS

YEAR	ERA	W-L	APP	IP	н	R	ER	BB	SO	SV	B/AVG
2018	2.25	2-4	23	60.0	45	27	15	22	54	0	.203
2019	3.51	3-5	35	48.2	45	24	19	19	60	7	.246
2020	2.08	0-1	7	8.2	7	2	2	2	11	3	.226
2021	5.88	2-3	6	26.0	33	22	17	5	30	0	.306

CAREER 3.33 7-13 71 143.1 130 75 53 48 155 10 .239

### FEDERMAN CAREER HIGHS

Innings: 8.0, at FGCU, 3/28/2018 Hits: 6, vs. FAU, 3/21/2018 Runs: 5, at Wake Forest, 5/13/2019 Earned Runs: 5, at Wake Forest, 5/13/2019 Strikeouts: 7, at FGCU, 3/28/2018 Walks: 3, vs Bethune-Cookman. 5/4/2019

### FEDERMAN GAME-BY-GAME

### \*JUNIOR (2021)

JUN	IUR (202	1)									
DATE	OPPO.	W-L	GS	IP	н	R	ER	BB	SO	SV	NP
2/19(	@Florida	L	*	4.1	7	4	4	1	7		75
2/26	Va Tech	L	*	6.0	6	5	5	0	7		92
3/5	@NCST		*	3.0	4	5	3	2	4		72
3/21	FSU	L	*	3.1	8	7	4	1	3		67
3/28	@UVA	W		3.1	3	0	0	0	5		58
4/2	Duke	W	*	6.0	5	1	1	1	4		86
ILIMI	OR (2020	n									
10141	UR (2020	<i>''</i>									
	OR (2020	,, W-L	GS	IP	н	R	ER	BB	SO	sv	NP
DATE			GS	<b>IP</b> 1.1	<u>н</u> 0	<b>R</b> 0	<b>ER</b> 0	<b>BB</b>	<b>SO</b>	<b>SV</b>	<u>NP</u> 15
DATE	OPPO.		GS								
<b>DATE</b> 2/14	OPPO. Rutgers	W-L	GS	1.1	0			1	0		15
DATE 2/14 2/21	Rutgers Florida	W-L	GS	1.1 1.1	0 4			1 0	0 2		15 28
DATE 2/14 2/21 2/22	Rutgers Florida Florida	W-L	GS	1.1 1.1 1.1	0 4 2	0 1 1	0 1 1	1 0 0	0 2 3	1	15 28 21
DATE 2/14 2/21 2/22 2/28	Rutgers Florida Florida Towson	W-L	GS	1.1 1.1 1.1 0.1	0 4 2 0	0 1 1 0	0 1 1 0	1 0 0 0	0 2 3	1	15 28 21 5
DATE 2/14 2/21 2/22 2/28 3/1	Rutgers Florida Florida Towson Towson	W-L	GS	1.1 1.1 1.1 0.1 1.0	0 4 2 0 0	0 1 1 0 0	0 1 1 0 0	1 0 0 0 0	0 2 3 0 1	1	15 28 21 5 11

### SOPHOMORE (2019)

DATE OPPO.	W-L	GS	IP	Н	R	ER	BB	SO	sv	NP
2/16 Rutgers			1.0	0	0	0	0	1		8
2/17 Rutgers			2.0	4	3	2	1	2		34
2/22@Florida			2.0	1	0	0	1	2	1	32
2/27 @FIU			1.0	4	2	2	0	1		18
3/2 UMBC			1.0	1	0	0	1	2	2	15
3/6App State			0.1	0	0	0	0	0	3	3
3/8 Ga Tech	L		2.0	1	1	1	0	3		30
3/10 Ga Tech			1.0	3	1	1	0	2		18
3/12 Jackson St			1.0	0	0	0	0	1	4	8
3/15 @UNC			1.0	1	0	0	0	0	5	7
3/17 @UNC			1.0	2	1	0	2	1		29
3/23 NC State			0.2	0	0	0	0	1		5
3/24NC State	L		1.1	3	4	1	1	0		37
3/27 @FAU			1.0	0	0	0	0	1		7
3/29 @Pitt	W		1.2	1	0	0	0	2		17
3/29 @Pitt			2.0	3	0	0	1	2		44
4/6 FSU			1.0	1	0	0	0	2		18
4/7 FSU			2.0	1	0	0	1	4		27
4/9 FGCU			1.0	2	0	0	1	2		21

@UVA			2.2	1	0	0	0	2	6	
@UVA			1.0	0	0	0	0	1		
@Louisville	e L		2.1	4	3	3	1	2		
VT	W		2.0	0	0	0	0	2		
VT			3.0	1	0	0	1	4	7	
Bethune			1.0	0	0	0	0	3		
Bethune			1.2	1	0	0	3	2		
@Wake			0.2	2	1	1	1	1		
@Wake			1.0	0	0	0	1	0		
@Wake	L		0.1	3	5	5	1	0		
Duke	W		2.0	0	0	0	0	5		
Duke			1.1	0	0	0	0	2		
Virginia			1.2	0	0	0	0	2		
UNC			2.0	0	0	0	0	2		
C. Michigar	i L		2.0	3	1	1	1	3		
liss. State			0.0	2	2	2	1	0		
SHMAN (2	018)									
E OPPO.	W-L	GS	IP	Н	R	ER	BB	SO	SV	
Rutgers			2.0	0	0	0	2	2		

1/13

4/14

4/20

4/26

4/28

5/3

5/4

5/10

5/11 5/13

5/16

5/18

5/23

5/24

5/310

6/2M

FRES

DATE OPPO.	W-L	GS	IP	н	R	ER	BB	SO	SV	NP
2/16 Rutgers			2.0	0	0	0	2	2		34
2/18 Rutgers			2.2	2	0	0	0	1		48
2/21 MIzzou			1.0	1	0	0	1	1		25
2/23 Florida			2.0	2	2	1	1	1		40
2/28 @FAU			1.2	0	0	0	0	2		14
3/2 Maine			0.2	0	2	0	1	1		14
3/3 Maine			2.0	2	1	1	1	2		41
3/7 @FIU	L		2.2	1	1	1	0	2		30
3/10 ND (2)			2.0	2	0	0	1	3		34
3/14 @UCF	W	*	5.0	3	3	1	2	5		76
3/21 FAU		*	6.0	6	3	2	2	5		96
3/28 @FGCU	L	*	8.0	4	1	0	0	7		93
4/4 FAU	L	*	4.0	5	4	4	2	4		68
4/7 UNC			2.2	3	2	2	1	1		44
4/14 @Clemso	on (2)		2.1	2	0	0	1	2		37
4/18 FGCU			1.0	1	0	0	1	2		23
4/20 Pitt	L		2.0	1	1	1	0	3		21
4/25 FIU			1.0	0	0	0	0	2		11
4/28 @FSU			1.0	2	3	0	0	3		24
5/5 Bethune			2.2	3	2	1	1	1		44
5/6 Bethune			2.1	1	0	0	2	1		41
5/11@Va Tech	W		2.1	1	0	0	1	0		29
5/13@Va Tech			3.0	3	2	1	2	3		52







LHP/UT

# PLAYER PROFILES

# 10 · JP GATES

- 6-1 227 SO Brooksville, Fla. Nature Coast
- Late-inning power lefty in Miami's bullpen
- Two-way player with a powerful lefty bat that can play 1B & DH
- 2018 Perfect Game All-American
- Posted 1.05 ERA, nine wins, six CG, 135 K over 14 starts (80 IP)
- Threw a perfect game in HS in which all 15 outs were strikeouts

### GATES CAREER PITCHING STATISTICS

YEAR	ERA	W-L	APP	IP	н	R	ER	BB	S0	SV	B/AVG
2019	5.82	1-1	20	17.0	19	13	11	18	18	0	.292
2020	0.82	1-0	9	11.0	2	1	1	1	13	0	.056
2021	81.00	0-0	2	0.1	1	4	3	3	0	0	.333

CAREER 4.76 2-1 31 28.1 22 18 15 22 31 0 .212

### GATES CAREER HIGHS

Innings: 3.0, at UCF, 3/11/20 Hits: 4, vs FGCU, 4/9/19 Runs: 3. three times (last vs EGCU, 4/9/19) Earned Runs: 3, twice (last vs FGCU, 4/9/19) Strikeouts: 4, at UCF, 3/11/20 Walks: 5, at Pitt, 3/30/19

### GATES GAME-BY-GAME

### \*SOPHOMORE (2020) DATE OPPO. W-L GS IP н R ER BB SO SV NP 2/21@Florida 0.1 2 0 24 2/28 Va Tech 0.0 0 2 2 2 0 14 SOPHOMORE (2020) DATE OPPO. W-L GS IP ER BB SO SV NP 2/14 Rutgers 0.1 0 0 0 0 2/19Kent State 0 1.0 0 0 0 8 2.0 0.2 2/21 Florida 0 0 0 Λ 26 2 2/22 Florida 0 0 0 8 0 3/1 Towson 0.2 0 0 0 0 16 3/4 @FAU 0.1 1.0 0 0 0 0 10 1 0 W Ő 3/6 Pitt 0 0 9 1 0 0 3/7 Pitt 2.0 0 0 3 28 3/11 @UCF 30 1 1 0 4 30

### FRESHMAN (2019)

DATE OPPO. W-	L GS	IP	Н	R	ER	BB	SO	SV	NP
2/16 Rutgers		1.0	1	0	0	0	3		18
2/23@Florida	L	0.0	2	3	3	2	0		19
3/1 UMBC		1.0	0	0	0	0	2		10
3/6App State		1.0	0	0	0	0	0		15
3/8 Ga Tech		1.0	0	0	0	2	1		24
3/9 Ga Tech		0.2	1	0	0	1	1		18
3/13 Jackson St		1.0	1	0	0	0	1		11
3/15 @UNC		0.1	0	0	0	1	0		9
3/17 @UNC		2.1	2	3	2	3	1		38
3/22NC State		1.1	1	0	0	0	0		13
3/27 @FAU		0.1	1	0	0	0	0		8
3/30 @Pitt		1.0	0	1	1	5	1		41
4/9 FGCU		0.2	4	3	3	1	1		38
4/16 FGCU		1.0	0	0	0	0	2		12
4/19@Louisville V	V	1.0	0	0	0	0	2		15
4/24 FIU		1.0	3	1	0	0	2		22
4/26 VT		0.1	0	0	0	0	1		10
4/28 VT		0.2	0	0	0	0	0		5
5/5 Bethune		1.0	1	0	0	1	0		17
5/8 UCF		0.1	2	2	2	1	0		19

# 18 · ALEX McFARLANE

6-4 • 204 • FR • St. Thomas, USVI • Habersham Central

RHP

- Struck out three over two shutout innings in Miami debut (2/15)
- Tall athlete with electric arm and a wipeout slider
- Was drafted in 25th round by St. Louis Cardinals in 2019
- Struck out 69 batters in lone season at Habersham Central .
- Hit. 479 with 33 runs scored as a senior at Habersham
- Named team MVP and best hitter after senior season

### MCFARLANE CAREER STATISTICS

FICFAI											
YEAR	ERA	W-L	APP	IP	Н	R	ER	BB	S0	S٧	B/AVG
2020	5.25	2-2	6	12.0	13	7	7	9	14	0	.265
2021	5.40	1-0	6	10.0	12	7	6	4	15	0	.300
CAREE	<b>R</b> 5.32	3-2	12	22.0	25	14	13	13	29	0	.281

### **McFARLANE CAREER HIGHS**

Innings: 3.2, at UCF, 3/11/2020 Hits: 7, vs Florida State, 3/20/2021 Runs: 3, twice (last vs Florida State, 3/20/2021) Earned Runs: 3, twice (vs Florida State, 3/20/2021) Strikeouts: 4, twice (last vs FIU, 4/7/2021) Walks: 4, at UCF, 3/11/2020

### MCFARLANE GAME-BY-GAME

### \*ERESHMAN (2021)

DATE OPPO.	W-L	GS	IP	н	R	ER	BB	SO	SV	NP
3/5 @NCST			1.1	0	0	0	1	2		48
3/7 @NCST			0.1	1	1	1	1	0		9
3/12 Wake			2.0	1	0	0	0	3		29
3/20 FSU			3.1	7	3	2	1	4		59
3/31 @FIU			1.0	1	1	1	1	2		22
4/7 FIU	W		2.0	2	2	2	0	4		34
FRESHMAN (2	020)									
DATE OPPO.	W-L	GS	IP	Н	R	ER	BB	SO	SV	NP
2/15 Rutgers			2.0	0	0	0	0	3		39
2/19Kent State	W	*	2.0	1	0	0	2	3		33
2/22 Florida	L		0.1	1	3	3	2	0		16
2/26 USF		*	2.0	5	2	2	1	3		38
3/4 @FAU		*	2.0	4	2	2	0	2		35
3/11 @UCF		*	3.2	2	0	0	4	3		63

# 19 • ALEX MUNROE

- 5-9 187 FR Clermont, Fla. Ridge Community
- Struck out one in one shutout inning in Miami debut (2/16)
- One of four left-handers in the Miami bullpen
- Two-year varsity letterman at Ridge Community
- Helped team win district championship as a senior
- Recorded a 1.27 ERA and 108 strikeouts over 60.2 innings in '19

# MUNROE CAREER STATISTICS VFAR FRA W-L APP IP H R ER BB SO SV B/AVG

I LAN	LIVY		ALL.			n.	LIV	00	30		0/11
2020	5.40	0-0	5	3.1	4	4	2	1	5	0	.267
2021	2.25	0-0	4	4.0	2	2	1	0	3	0	.125

<b>CAREER</b> 3.68	0-0	9	7.1	6	6	3	1	8	0	.194

### MUNROF CAREER HIGHS

Innings: 1.0, six times (last vs FIU, 4/7/2021) Hits: 2, twice (last vs Florida State, 3/19/2021) Runs: 3, at FAU, 3/4/2020 Earned Runs: 1, three times (last vs Florida State, 3/19/2021) Strikeouts: 3, vs Florida State, 3/19/2021 Walks: 1. at FAU. 3/4/2020

### MUNROE GAME-BY-GAME

2/26 3/4 USF

@FAU

### \*ERESHMAN (2021) DATE OPPO. W-L GS IP н R ER BB SO SV NP 1.0 0 0 3/5 @NCST 0 0 3/19 FSU 1.0 2 2 1 0 3 Ó 0 3/27 @UVA 0 1.0 0 0 0 0 0 4/7 FIU 1.0 0 TRUE FRESHMAN (2020) DATE OPPO. W-L GS IP R ER BB SO SV 2/16 Rutgers 2/19Kent State 1.0 1.0 0 0 1 0 0 Ö 0 0 2 2/23 Florida 0.1 0 0 0 0

0.2 2 1 1 3

0.1

### 14 · CARSON PALMQUIST

6-4 • 170 • FR • Fort Myers, Fla. • Riverdale

Will be key late-inning reliever after impressive 2020 season

LHP

28

11 31

18

- 2021 NCBWA Stopper of the Year Preseason Watch List
- One of four left-handers in the Miami bullpen Four-year varsity starter, team captain as senior
- Did not allow an earned run in junior and senior seasons
- Had 106 strikeouts as a senior at Riverdale
- Earned two varsity letters in basketball, averaging 10 ppg

### PALMQUIST CAREER STATISTICS

YEAR	ERA	W-L	APP	IP	н	R	ER	BB	SO	SV	B/AVG
2020	2.31	1-0	8	11.2	6	4	3	5	15	0	.146
2021	0.87	0-0	11	20.2	7	2	2	3	35	9	.103
CAREE	<b>R</b> 1.39	0-0	19	32.1	13	6	5	8	50	9	.119

### PALMQUIST CAREER HIGHS

Innings: 3.0. twice (last at Florida, 2/20/2021) Hits: 3, at Virginia, 3/26/2021 Runs: 2, twice (last at Virginia, 3/26/2021) Earned Runs: 2. twice (last at Virginia, 3/26/2021) Strikeouts: 6, at Virginia, 3/26/2021 Walks: 2, at FAU, 3/4/2020

### PALMQUIST GAME-BY-GAME

LHP

14

17

19

9

NP

13

11

4

18

20

0 0

*FRESHMAN (2021)									
DATE OPPO. W-L	GS	IP	н	R	ER	BB	SO	SV	NP
2/20@Florida		3.0	1	0	0	1	4		42
2/21@Florida		1.0	0	0	0	0	0	1	12
2/27 Va Tech		1.0	1	0	0	0	1	2	7
3/6 @NCST		2.0	0	0	0	1	3	3	35
3/7 @NCST		2.0	1	0	0	0	3	4	22
3/13 Wake		2.1	0	0	0	0	4	5	34
3/21 FSU		2.0	0	0	0	0	4		27
3/26 @UVA		2.1	3	2	2	1	6	6	56
3/28 @UVA		1.0	0	0	0	0	1	7	8
4/2 Duke		2.0	0	0	0	0	4	8	27
4/4 Duke		2.0	1	0	0	0	5	9	26
FRESHMAN (2020)									
DATE OPPO. W-L	GS	IP	Н	R	ER	BB	SO	SV	NP
2/23 Florida		3.0	0	0	0	1	5		37
2/26 USF W		2.0	1	0	0	1	1		37
2/28 Towson		0.2	1	1	0	0	1		13
3/1 Towson		1.0	0	0	0	0	0		8

3/1	Towson	1.0	0	0	0	0	0	
3/4	@FAU	1.1	0	2	2	2	3	
3/6	Pitt	0.2	0	0	0	0	1	
3/7	Pitt	2.0	2	0	0	0	2	
3/11	@UCF	1.0	2	1	1	0	2	





# **PLAYER PROFILES**

# 45 • NICHOLAS REGALADO

### 6-1 • 215 • FR • Miami Lakes, Fla. • Columbus

- 2019 Miami-Dade County Pitcher of the Year
- Four-year varsity letterman: 19-20 at Columbus, 17-18 at Msgr Pace
- Went 10-1 with 1.02 ERA and 89 K over 62 IP at Columbus
  As a junior, went 9-1, 0.60 ERA and threw two no-hitters
- Was high school teammate of Victor Mederos in 2018 at Pace

### REGALADO CAREER STATISTICS

YEAR	ERA	W-L	APP	IP	н	R	ER	BB	S0	SV	B/AVG	
2021	1.93	0-0	4	4.2	3	1	1	1	4	0	.176	

### REGALADO CAREER HIGHS

Innings: 1.2, vs Florida State, 3/19/2021 Hits: 2, vs Florida State, 3/19/2021 Runs: 1, vs FlU, 4/7/2021 Earned Runs: 1, vs FlU, 4/7/2021 Strikeouts: 2, vs Florida State, 3/19/2021 Walks: 1, vs Florida State, 3/19/2021

### REGALADO GAME-BY-GAME

### FRESHMAN (2021)

DATE	OPPO.	W-L	GS	IP	Н	R	ER	BB	SO	SV	NP
3/9	FAU			1.0	0	0	0	0	0		10
3/19	FSU			1.2	2	0	0	1	2		35
3/13	@FIU			1.0	0	0	0	0	1		12
4/7	FIU			1.0	1	1	1	0	1		13
,											

### 13 • MIKE ROSARIO

6-0 • 198 • SO • Newberry, Fla. • St. Johns River State/Buchholz

- Versatile two-way player that can play corner OF and pitch
- Hit .295 with seven homers, 22 RBI and seven SB in 2020
- Had 4.64 ERA and 23 K over 21.1 innings in 2020
- Cousin of MLB shortstop Amed Rosario

### 55 • JAKE SMITH

6-4 • 177 • SO • Chapel Hill, N.C. • State College of Fla./Chipola/Chapel Hill

- Projectable hard-throwing RHP with explosive stuff
- Went 5-1 with 1.57 ERA and 59 K over 40 IP in 2020
- Was 5-1 with 4.66 ERA, 43 K over 38.2 IP at Chipola in 2019
- Four-year letterman, two-time pitcher of the year (17-18)
   Drafted by Phillips in 21st round of 2019 MLP Draft
- Drafted by Phillies in 21st round of 2018 MLB Draft

### SMITH CAREER STATISTICS

YEAR ERA W-L APP IP H R ER BB SO SV		
<b>2021</b> 4.85 0-0 9 13.0 15 8 7 3 17 0	.283	

### SMITH CAREER HIGHS

RHP

OF/I HP

Innings: 2.2, at Virginia, 3/27/2021 Hits: 4, vs Florida State, 3/21/2021 Runs: 4, vs Florida State, 3/21/2021 Earned Runs: 4, vs Florida State, 3/21/2021 Strikeouts: 3, three times (last vs FlU, 4/7/2021) Walks: 1, three times (last at Virginia, 3/27/2021)

### SMITH GAME-BY-GAME

*SOPHOMORE (2021)										
DATE OPPO. W	-L GS IP	н	R	ER	BB	SO	SV	NP		
2/21@Florida	0.2	1	0	0	1	1		19		
2/28 Va Tech	1.0	0	0	0	0	2		16		
3/6 @NCST	1.0	2	1	1	0	1		19		
3/9 FAU	1.0	1	1	1	1	0		11		
3/17 @FGCU	1.0	2	1	1	0	3		20		
3/21 FSU	1.2	4	4	4	0	2		31		
3/27 @UVA	2.2	0	0	0	1	3		57		
4/3 Duke	2.0	3	1	0	0	2		25		
4/7 FIU	2/0	2	0	0	0	3		21		

# 21 • ANDREW WALTERS RHP

- 6-3 210 FR Palm Bay, Fla. Eastern Florida State College/Bayside
- Hard-throwing RHP competing for innings in relief
- Posted a 2.00 ERA and 26 K over 18 IP in 2020
- Had 1.57 ERA and 213 K over 125 IP in high school career
- Nephew of 2001 FB national champion DT Matt Walters
- Father, Kyle, and mother, Angela, both played college sports

### WALTERS CAREER STATISTICS

YEAR	ERA	W-L	APP	IP	н	R	ER	BB	SO	SV	B/AVG	
2021	0.00	0-0	6	7.2	4	0	0	3	10	0	.154	

### WALTERS CAREER HIGHS

Innings: 2.0, twice (last vs FIU, 4/7/2021) Hits: 2, at FGCU, 3/17/2021 Runs: 0, six times (last vs FIU, 4/7/2021) Earned Runs: 0, six times (last vs FIU, 4/7/2021) Strikeouts: 3, vs Duke, 4/4/2021 Walks: 2, at NCST, 3/5/2021

### WALTERS GAME-BY-GAME

### \*FRESHMAN (2021)

DATE OPPO.	W-L	GS	IP	н	R	ER	BB	SO	SV	NP
3/5 @NCST			1.0	1	0	0	2	1		33
3/17 @FGCU			1.0	2	0	0	0	1		17
3/20 FSU			0.2	0	0	0	0	2		9
3/31 @FIU			1.0	0	0	0	0	1		11
4/3 Duke			2.0	0	0	0	1	3		33
4/7 FIU		*	2.0	1	0	0	0	2		26

## 27 • BEN WANGER

RHP

- RHP/UT
- 6-3 215 GR Newton, Mass. USC/Yale/Belmont Hill
- Late-inning reliever who can also swing the bat from left side
   2001 Calls nints. Deschall Descenary All America Constant Term
- 2021 Collegiate Baseball Preseason All-America, Second Team
   2020 Collegiate Baseball All-America, Second Team at USC
- Had a 0.00 ERA and recorded three saves as USC closer
- Hit .410 with five extra-base hits and eight RBI in 2020
- Named All-Ivy as 1B and pitcher in 2018 and as DH in 2017.
- · Played baseball, football and basketball at Belmont Hill
- Named All-Ivy as 1B and pitcher in 2018 and as DH in 2017.
- Both parents and three siblings were Ivy league student-athletes

### WANGER CAREER PITCHING STATISTICS

YEAR	ERA	W-L	APP	IP	н	R	ER	BB	SO	SV	B/AVG
2021	3.60	1-1	5	5.0	7	2	2	3	2	0	.350

### WANGER CAREER HIGHS

Innings: 2.0, at Florida, 2/20/2021 Hits: 2, three times (last vs Virginia Tech, 2/28/2021) Runs: 1, twice (last vs Virginia Tech, 2/28/2021) Earned Runs: 1, twice (last vs Virginia Tech, 2/28/2021) Strikeouts: 1, twice (last vs Virginia Tech, 2/27/2021) Walks: 1, 3 times (last at NCST, 3/7/2021)

### WANGER GAME-BY-GAME

*FRESHMAN (2	2021)									
DATE OPPO.	W-L	GS	IP	Н	R	ER	BB	SO	SV	NP
2/20@Florida	W		2.0	2	1	1	1	1		35
2/21@Florida			1.0	2	0	0	0	0		9
2/27 Va Tech			1.0	1	0	0	0	1		11
2/28 Va Tech	L		0.1	2	1	1	1	0		17
3/7 @NCST			0.2	0	0	0	1	0		8







# **PLAYER PROFILES**

# **HITTER PROFILES**

# 4 • CHAD BORN

- 6-1 180 FR Placentia, Calif. Orange Lutheran
- Talented CF who was named MVP of Orange & Green WS
- Three-year varsity letterman at Orange Lutheran
- Won three straight NHSI titles and back-to-back league titles
- Named NHSI MVP and all-county
- High school teammate of C/OF Jared Thomas in 2019

### BORN CAREER STATISTICS



### BORN CAREER HIGHS

At Bats: 4, vs Virginia Tech, 2/28/2021

Hits: 1, twice (last at FIU, 3/31/2021) RBI: 1, at FIU, 3/31/2021

# 44 • ADRIAN DEL CASTILLO

### 5-11 • 211 • SO • Miami, Fla. • Gulliver Prep

- · Arguably the best hitter in Division I & in 2021 MLB draft class
- Consensus 2021 Preseason First Team All-American
- Named All-ACC Second Team and All-Freshman in 2019
- An impact middle of the order bat that can play all over the field
- 15-game hit streak to start career tied for longest since 2013
- Rated No. 31 freshman nationally by Baseball America
- Ranked No. 8 Impact Freshman in ACC by D1 Baseball
- 36th round pick of Chicago White Sox in 2018 MLB Draft
- First team All-Dade after he hit. 530 with 15 HR and 39 RBI in '18
- Hit .435 with six home runs in '17, Hit .449 with 8 HR in '16
- Younger brother of Miami outfielder Christian Del Castillo

### DEL CASTILLO CAREER STATISTICS

YEAR	AVG	GP-GS	AB	R	н	2B	3B	HR	RBI	SB-A	
2019	.331	61-61	236	58	78	22	0	12	72	3-3	
2020	.358	16-16	53	13	19	2	1	2	15	1-1	
2021	.316	25-25	95	21	30	6	1	3	22	0-0	
CAREE	<b>R</b> .331	102-102	384	92	127	30	2	17	109	4-4	

### DEL CASTILLO CAREER HIGHS

At Bats: 7, at Florida, 2/20/2021
Runs: 3, twice (last at FIU, 3/31/2021)
Hits: 4, vs Bethune-Cookman, 5/4/2019
2B: 2, five times (last at FIU, 3/31/2021)
3B: 1, twice (last at FGCU, 3/17/2021)
HR: 2, twice (last vs Rutgers, 2/15/2020)
<b>RBI:</b> 4, seven times (last at FIU, 3/31/2021)

# 47 • CHRISTIAN DEL CASTILLO

5-9 • 177 • R-JR • Miami, Fla. • Seton Hall/Belen Jesuit

- Could see time both in corner outfield spots
- Three-year starter in outfield at Seton Hall
- Seton Hall's Male Breakthrough Athlete of the Year in 2019
- Hit .286 with five Hr and 35 RBI in 2019, all career-highs
- Named 2016 Miami Herald Plaver of the Year. batted .315 in HS
- Older brother of Miami ratcher Adrian Del Castillo

### DEL CASTILLO MIAMI CARFER STATISTICS

DELC	.ASIII	LLU MIA	MI CA	REF	K 21.	ALISI	ICS				_
YEAR	AVG	GP-GS	AB	R	н	2B	3B	HR	RBI	SB-A	
2021	.340	25-25	94	15	32	4	1	1	23	4-5	

### DEL CASTILLO MIAMI CAREER HIGHS

- At Bats: 5, three times (last at FIU, 3/31/2021) Runs: 2, twice (last at FAU, 3/23/2021)
- Hits: 4, vs Duke, 4/3/2021
- 2B: 1, four times (last at FAU, 3/23/2021)
- **3B:** 1, vs Wake Forest, 3/13/2021 **HR:** 1, vs Duke, 4/3/2021
- **RBI:** 3, three times (last at FGCU, 3/17/2021)

CanesBaseball

MiamiHurricanes

**SB:** 1, four times (last vs Duke, 4/3/2021)

# 34 • LUIS ESPINAL INF

GIL CAREER HIGHS

RBI: 5 at FALL 3/27/2019

.

.

.

2018

2019 .268 47-26 97 28 26 4

2020 .300 16-16 50 11 15 1 0

2021 .111

.

.

•

INF

SB-A

3-4

1-1

4-6

19

3

1 20 80

**2021** .125

INF/OF

LHP/UT

At Bats: 5, 20 times (last vs Duke, 4/3/2021)

**Hits:** 5, at Wake Forest, 5/10/2019 **2B:** 2, three times, (last at FAU, 3/23/2021)

HR: 2, twice, (last at FAU, 3/27/2019)

Walks: 3, vs Virginia Tech, 4/17/2019

41 · JOSE IZARRA

**IZARRA MIAMI CAREER STATISTICS** 

7-0 8 2 1 0 0 0 2

Runs: 1, twice (last at FGCU, 3/17/2021)

51 • TONY JENKINS

JENKINS CAREER STATISTICS YEAR AVG GP-GS AB R

35-25 101

21-10 45

CAREER.232 119-77 293 64 68

JENKINS CAREER HIGHS

At Bats: 6. at Florida, 2/20/2021

HR: 2, at Virginia Tech, 5/12/2018 RBI: 4, twice (last vs. Kent State, 2/19/2020) Walks: 3, three times (last at Louisville, 4/19/2019)

2 · CJ KAYFUS

KAYFUS CAREER STATISTICS

2B: 1, twice (last vs Duke, 4/4/2021)

HR: 1, twice (last vs FAU, 3/9/2021)

**KAYFUS CAREER HIGHS** 

Runs: 2, vs FAU, 3/9/2021

Hits: 2, vs FAU, 3/9/2021

 YEAR
 AVG
 GP-GS
 AB
 R
 H

 2021
 .167
 19-7
 30
 8
 5

At Bats: 4, twice (last vs Florida State, 3/20/2021)

Runs: 4, at Virginia Tech, 5/12/2018 Hits: 3, twice (last at Florida, 2/20/2021)

.218

**IZARRA CAREER HIGHS** 

Hits: 1, at FGCU, 3/17/2021

RBI: 2. at FGCU. 3/17/2021

YEAR AVG GP-GS AB R H 2B

At Bats: 2, twice (last vs Florida State, 3/21/2021)

6-0 • 165 • FR • Miami, Fla. • Miami Christian

High school teammate of RHP Alejandro Rosario

Hit .358 with seven 2B, three 3B and five HR in four-year HS caree

Batted .355 with a 2B. two 3B and seven RBI in 2020 season

Hit .309 with five 2B, three HR and 13 RBI as a junior in 2019

5-11 • 177 • JR • Rockledge, Fla. • Holy Trinity Episcopal

Posted career-best .300 batting average in shorten 2020 seasor

Had four multi-hit games and three multi-RBI games in 2018

Stole 44 bases to break county record as a HS junior in 2016

3

8 2 3 35 17-28

HR RBI

5 3-5

6

2 12 4-9

0 12 9-11

SB-A

1-3

INF/OF

SB-A

0-0

2 4

Full name is Matey Antonio Jenkins, Jr. but goes by 'Tony'

5 0 0 0

R H 2B 3B

19 22

6

5-11 • 174 • FR • Wellington, Fla. • Palm Beach Central

Advanced hitter that can play 1B and the outfield

Selected as all-district first bassemann in 2018-19

Four-year varsity letterman: Named team MVP as sophomore

H 2B 3B HR RBI

2 0

CanesBaseball

MiamiHurricanes

As a senior, batted .556 with four 3B, two HR and 13 RBI

Helped Palm Beach Central reach state final four in 2019

Named hitter of the year as a junior at Palm Beach Central

· Outstanding defender that can play all three OF positions

Recorded first career three-hit game vs. FAU on Feb. 20

Played in 35 games with 25 starts as freshman in 2018

Helped Miami Christian win back-to-back state titles in 2018-19

3B HR RBI

Athletic infielder who can play 2B, SS and 3B

INF

SB-A

1-1

0F

Runs: 3. twice (last at Wake Forest, 5/10/2019)

- 6-1 230 FR Miami, Fla. Doral Academy
- Powerful 3B with strong throwing arm
- Hit .329 with 16 2B, two HR and 41 RBI in four varsity seasons
- Posted career-high .458 average as a sophomore at Coral Gables
- Named team MVP at SLAM Academy in 2017
- · Two-time first-team all-district in 2019-20 at Doral Academy
- High school teammate with infielder Dominic Pitelli at Doral

### ESPINAL CAREER STATISTICS

 YEAR
 AVG
 GP-GS
 AB
 R
 H
 2B
 3B
 HR
 RBI
 SB-A

 2021
 .000
 2-0
 2
 0
 0
 0
 0
 0
 0
 0
 0
 0
 0
 0
 0
 0
 0
 0
 0
 0
 0
 0
 0
 0
 0
 0
 0
 0
 0
 0
 0
 0
 0
 0
 0
 0
 0
 0
 0
 0
 0
 0
 0
 0
 0
 0
 0
 0
 0
 0
 0
 0
 0
 0
 0
 0
 0
 0
 0
 0
 0
 0
 0
 0
 0
 0
 0
 0
 0
 0
 0
 0
 0
 0
 0
 0
 0
 0
 0
 0
 0
 0
 0
 0
 0
 0
 0
 0
 0
 0
 0
 0
 0<

### ESPINAL CAREER HIGHS

OF

ſ

OF

.

At Bats: 1, twice (last vs Florida State, 3/19/2021)

# 22 • ADAM FRANK

- 6-0 186 R-SO Saddle Brook, N.J. Hillsborough/FDU
- Versatile athlete who plays 2B. 3B and corner outfield
- Ambidextrous: plays infield righty and outfield lefty
- Named team MVP at Hillsborough in 2020, hit .347, 2 HR, 15 RBI
- 2019 All-NEC secoond team outfielder at FDU, hit .363
- Led FDU with 65 hits, 15 doubles and eight stolen bases in 2019
- Missed most of 2018 season with broken hand

### FRANK MIAMI CAREER STATISTICS

YEAR	AVG	GP-GS	AB	R	н	2B	3B	HR	RBI	SB-A
2021	.167	12-3	18	2	3	0	0	0	2	0-0

### FRANK MIAMI CAREER HIGHS

At Bats: 4, vs Duke, 4/3/2021

Runs: 1, twice (last vs FIU, 4/3/2021) Hits: 1, three times (last at FIU, 3/31/2021) RBI: 2, vs Virginia Tech, 2/27/2021

# 10 · JP GATES

### 6-1 • 222 • SO • Brooksville, Fla. • Nature Coast

- Two-way player with a powerful lefty bat that can play 1B & DH
- Led team with .340 batting average over 147 ABs in 2019
- Named to Starkville All-Regional Team in 2019
- Named No. 16 freshman nationally by Baseball America
- Ranked No. 10 Impact Freshman in ACC by D1 Baseball
- 2018 Perfect Game All-American
- Had 22 extra-base hits, 10 2B, 10 HR and 48 RBI in high school
- Father, Jonathan, played baseball at Flagler College

### GATES CAREER HITTING STATISTICS

YEAR	AVG	GP-GS	AB	R	н	2B	3B	HR	RBI	SB-A	
2019	.340	42-38	147	21	50	9	2	4	31	0-1	
2020	.184	11-11	38	4	7	0	0	1	2	0-0	
2021	.000	2-0	1	0	0	0	0	0	1	0-0	
CAREE	<b>R</b> .306	55-49	186	25	57	9	2	5	34	0-1	

### GATES CAREER HIGHS

GIL CAREER STATISTICS

CAREER.269 136-117 443 69 119 24

2018 .234 46-34 128 19

**2019** .318 58-56 214 39 68 14 0 13 44

2020 .179 16-16 56 9 10 2 0 3 11 0-1

2021 244 19-11 45 2 11 2 0 1 6 0-0

At Bats: 5, six times (last vs Florida, 2/22/2020)

Runs: 2, twice (last vs Central Michigan, 6/2/2019) Hits: 3, three times. (last vs Bethune-Cookman, 5/5/2019)

**2B:** 1, nine times, (last vs Duke, 5/18/2019)

- **HR:** 1, five times (last vs Rutgers, 2/14/2020)
- RBI: 4, vs Bethune-Cookman, 5/5/2019

# 16 • RAYMOND GIL

- 6-1 222 JR Miami, Fla. Gulliver Prep
- Big bat who was named third team All-ACC as sophomore
- 2020 Preseason All-American by Collegiate Baseball Newspaper
- Named to Starkville All-Regional Team in 2019

R H 2B 3B HR RBI

@CanesBaseball

@GinoDiMare1

30

6

- Selected in 37th round of 2017 MLB Draft by Oakland
  - 4-year letterwinner at Gulliver Prep; led team to 2 district titles Played w/Team USA 14U, 15U & 17U teams and won silver medal
- Finished high school career with .350 average, 13 HRs & 80 RBI

1B

SB-A

1-1

4-6

INF

11 3-4

16 0-0

# PLAYER PROFILES

# 28 · JORDAN LALA

### 5-9 • 171 • SO • Tampa, Fla. • Steinbrenner

- Speedy outfielder that can play all three spots
- Led Canes in '19 with 68 runs, 61 walks and .446 OBP 28 SBs in '19 are most by a Cane since Zeke DeVoss (32) in 2011
- First career HR was a leadoff shot vs. App State on 3/6/19
- Played varsity baseball all four years, hitting over. 400 in final 3 ٠
- Was team captain in 2018 and team MVP in 2017 and 2018

### LALA CAREER STATISTICS

YEAR	AVG	GP-GS	AB	R	н	2B	3B	HR	RBI	SB-A	
2019	.276	60-60	210	68	58	9	1	4	18	28-33	
2020	.232	16-16	56	12	13	3	0	0	6	4-7	
2021	.242	25-25	91	30	22	3	0	2	9	8-10	
CAREE	<b>R</b> .261	101-101	357	110	93	15	1	6	33	40-50	

### LALA CAREER HIGHS

At Bats: 8, at Florida, 2/20/2021 Runs: 4, vs Bethune-Cookman, 5/5/2019 Hits: 3, three times (last vs Duke, 4/3/2021) 2B: 2, vs Wake Forest, 3/13/2021 HR: 1, six times, (last at FIU, 3/31/2021) Walks: 4. vs. Kent State, 2/19/2020 **SB:** 3, twice (last at Virginia, 4/13/2019)

39 • JACOBY LONG

- 6-1 167 FR Palm Beach Gardens, Fla. Dwver
- Outstanding athlete in the outfield with great speed
- Three-year letterman at Dwyer, team captain in 2020
- 2020 Perfect Game Preseason All-American at Dwyer
- Selected to Sun Sentinel All-Palm Beach First Team in 2019
- Named 2019 district hitter of the year after batting .474
- Selected to 2017 MLB Breakthrough Series National Team

### LONG CAREER STATISTICS

YEAR	AVG	GP-GS	AB	R	н	2B	3B	HR	RBI	SB-A
2021	.333	6-0	6	2	2	0	0	0	0	0-0

### LONG CAREER HIGHS

At Bats: 2, twice (last at FIU, 3/31/2021) Runs: 1, twice (last at FIU, 3/31/2021) Hits: 1, twice (last at FIU, 3/31/2021)

# 35 • YOHANDY MORALES

- 6-3 184 FR Miami, Fla. Braddock
- Five-tool shortstop, Named #4 ACC freshman by D1 Baseball
- Named 2019 Under Armour and Perfect Game All-American
- Four-year varsity letterman, three-year captain at Braddock
- Selected to 2019 18U USA National Team
- Hit .359 with 19 2B, three 3B, eight HR and 50 RBI in four years
- Batted .500 with two 2B, four HR and 14 RBI in shortened 2020
- Hit .321 with five extra-base hits as a junior at Braddock
- Posted a .415 avg with eight 2B and two HR as a sophomore
- Father, Andy, was a member of Cuban National Team and NYY org

### MODAL ES CAREER STATISTICS

YEAR	AVG	GP-GS	AB	R	н	2B	3B	HR	RBI	SB-A
2021	295	25-25	105	23	31	5	3	7	26	0-0

### MORALES CAREER HIGHS

At Bats: 7, at Florida, 2/20/2021
Runs: 3, at FIU, 3/31/2021
Hits: 3, twice (last at NCST, 3/7/2021)
2B: 2, at FGCU, 3/17/2021
<b>3B:</b> 1, three times (last vs Duke, 4/2/2021)
HR: 2, at NCST, 3/7/2021

### RBI: 3. twice (last at FGCU, 3/17/2021)

# 61 · CARLOS PEREZ

### 6-0 • 210 • FR • Miami, Fla. • Florida Christian

- Advanced defensive catcher strong arm excellent receiver
- Ranked No. 19 freshman in ACC by D1 Baseball
- Named to Miami Herald All-Dade First team in 2019
- Helped Florida Christian win consectuive district titles in 2018-19 Hit .327 with 16 2B, three 3B, four HR and 50 RBI in HS

### PEREZ CAREER STATISTICS

CanesBaseball

MiamiHurricanes

YEAR	AVG	GP-GS	AB	R	Н	2B	3B	HR	RBI	SB-A
2021	.222	8-4	18	4	4	2	0	0	1	0-0

### DEDET CAREED HIGHS

OF

OF

INF

(

At Bats: 4. twice (last at FIU, 3/31/2021) Runs: 2, at FIU, 3/31/2021 Hits: 1, four times (last vs FIU, 4/7/2021) 2B: 1, twice (last vs FIU, 4/7/2021) RBI: 1. vs FIU, 4/7/2021

# 46 • DOMINIC PITELLI

### 5-10 • 170 • FR • Miami, Fla. • Doral Academy

- · Excellent defender at shortstop, also plays second base
- Four-year letterman at Doral, served as team captain in 2020
- Led Doral to four district titles, two regional titles and a state runner-up.
- Hit 290 with three 2B a 3B a HR and seven RBI in 2020
- Batted .296 with six 2B. a 3B and 19 runs scored as a junior
- Posted a career-best four homers and 17 RBI as a sophomore

### PITELLI CAREER STATISTICS

YEAR	AVG	GP-GS	AB	R	н	2B	3B	HR	RBI	SB-A
2021	.229	23-21	70	12	16	1	0	1	4	2-3

### PITELLI CAREER HIGHS

At Bats: 7. at FIU. 3/31/2021 Runs: 2, at FGCU, 3/17/2021 Hits: 3, vs Duke, 4/3/2021 2B: 1 at FILL 3/31/2021 HR: 1, vs FIU, 4/7/2021 RBI: 1, four times (last vs FIU, 4/7/2021) SB: 1. twice (last at Duke, 4/4/20210

# 43 • GABE RIVERA

- 5-10 225 JR Miami, Fla. Miami Killian
- Powerful corner outfielder, one of strongest players on team
- Homered in NCAA tournament debut vs. Central Michigan
- Has 10 multi-hit games and 10 multi-RBI games in career
- Three-year varsity letterwinner that led team to state title
- Named Class 9A player of the year and hitter of the year in 2017

### RIVERA CAREER STATISTICS

YEAR	AVG	GP-GS	AB	R	н	2B	3B	HR	RBI	SB-A
2018	.224	22-14	58	6	13	2	1	2	9	0-1
2019	.290	38-29	100	29	29	5	2	7	31	6-6
2020	.317	16-12	41	6	13	1	0	1	5	2-3
2021	.333	17-13	39	8	13	0	0	4	8	0-1

### **RIVERA CAREER HIGHS**

At Bats: 5, three times ((last vs Florida, 2/22/2020)

CAREER.286 93-68 238 49 68 8 3 14 53

Runs: 3, last vs Bethune-Cookman, 5/3/2019 Hits: 3 four times (last vs Duke 4/3/2021)

HR: 1, 14 times (last at FIU, 3/31/2021)

GS: 1, three times (last at FGCU, 3/17/2021) RBI: 4 four times (last at EGCU 3/17/2021)

Walks: 2, twice (last at Florida, 2/21/2021)

### 13 • MIKE ROSARIO

- 6-0 198 SO Newberry, Fla. St. Johns River State/Buchholz
- Versatile two-way player that can play corner OF and pitch
- Hit .295 with seven homers, 22 RBI and seven SB in 2020
- Had 4.64 ERA and 23 K over 21.1 innings in 2020
- Cousin of MLB shortstop Amed Rosario

# 36 • JARED THOMAS

- 5-11 169 FR Lakewood, Calif. Orange Lutheran
- Advanced young bat that can catch and play corner outfield
- Four-year varsity starter, played senior year at Orange Lutheran
- Two-time team captain and three-time first team all-league
- Helped team win league title in all four years of high school
- Led Orange Lutheran to a NHSI Championship in 2019
- Brother, Zach, played baseball at Dixie State University

### THOMAS CAREER STATISTICS

YEAR	AVG	GP-GS	AB	R	Н	2B	3B	HR	RBI	SB-A
2020	.188	11-7	32	7	6	1	0	1	3	1-1
2021	.214	8-3	14	3	3	0	0	0	2	0-0

1 0

1 5

### CAREER.196 19-10 46 10 9 THOMAS CAREER HIGHS

At Bats: 5, twice (last vs Wake Forest, 3/12/2021) Runs: 3 vs Rutgers 2/16/2020 Hits: 2, twice (last at FAU, 3/4/2020) 2B: 1, vs Kent State, 2/19/2020 HR: 1, vs USF, 2/26/2020

@CanesBaseball

@GinoDiMare1

**RBI:** 2 vs Kent State 2/19/2020 Walks: 2, twice (last vs Virginia Tech, 2/28/2021)

6-1 • 230 • JR • Davie, Fla. • Archbishop McCarthy

Preseason All-American is one of top power hitters in country

Powerful 1B led ACC and was third in D-1 with 24 HR in 2019

Two-time Under Armour and Perfect Game All-American pick

#2 overall prospect among college freshmen by Perfect Game

Honor roll student all four years of high school - business major

4

6 0 24 67

0

0 5

н 2B 3B HR RBI

15

63

16

5-10 • 180 • SO • Miami, Fla. • Westminster Christian

Started all 16 games at SS in 2020, batting .297, five 2B, two HF

Started all 61 games, making 50 starts at 2B and 11 at SS in 2019

• High baseball IQ, good approach at plate, All-ACC Academic

Team MVP and team captain as junior and senior at WCS Hit .457 with 12 HR as a senior and .500 with 10 HR as a junior

.434 with 10 home runs, 59 RBI and 21 stolen bases in 2016

3B HR RBI

1 11 71

5

39

SB-A

0-2

1-1

4-6

RHP/UT

SB-A

37th round pick of Chicago Cubs in 2018 MLB Draft

Member of WCS state championship team in 2015

R H 2B

24 30 3 0 4 17

Father, Henry, played baseball at Miami from 1990-91

His 24 HR are the second-most by a Hurricane in a season

First Cane since Zack Collins to homer for first NCAA hit

Four-year varsity letterwinner at Archbishop McCarthy

Top 200 MLB Draft-eligible prospect out of HS

**R** 9

47

78 112 15 0 33 111

93

61-61 215

30 • ALEX TORAL

TORAL CAREER STATISTICS

YEAR AVG GP-GS AB

CAREER.256 135-129 437

TORAL CAREER HIGHS

RBI: 6, at FAU, 3/23/2021

At Bats: 7, vs. Maine, 3/3/2018

Runs: 4, vs Central Michigan, 6/2/2019

HR: 2, four times (last vs Pitt, 3/6/2020)

7 • ANTHONY VILAR

VILAR CAREER STATISTICS

16-16 64 12 19 5 0 2 15 3-3

25-25 100

CAREER.294 102-102 401 85 118 20

At Bats: 6, five times (last at FAU, 3/23/2021)

RBI: 3, nine times (last vs. Wake Forest, 3/12/2021)

6-3 • 215 • GR • Newton, Mass. • USC/Yale/Belmont Hill Late-inning reliever who can also swing the bat from left side

2021 Collegiate Baseball Preseason All-America, Second Team

2020 Collegiate Baseball All-America. Second Team at USC Had a 0.00 ERA and recorded three saves as USC closer

Hit .410 with five extra-base hits and eight RBI in 2020 Named All-Ivy as 1B and pitcher in 2018 and as DH in 2017.

Played baseball, football and basketball at Belmont Hill

Named All-Ivy as 1B and pitcher in 2018 and as DH in 2017.

**R H 2B** 1 0 0

Both parents and three siblings were Ivy league student-athletes

3B HR RBI

0 0 0 0-0

CanesBaseball

MiamiHurricanes

Runs: 4, three times (last at FIU, 3/31/2021) Hits: 4, twice (last at FAU, 3/27/2019)

27 • BEN WANGER

WANGER MIAMI CAREER STATISTICS

At Bats: 1, twice (last vs Wake Forest, 3/12/2021)

WANGER MIAMI CAREER HIGHS

YEAR AVG GP-GS AB 2021 .000 2-0 2

Runs: 1. at Florida, 2/20/2021

Walks: 1. at Florida, 2/20/2021

YEAR AVG GP-GS AB

VILAR CAREER HIGHS

2B: 3, vs Pitt, 3/8/2020

HR: 2, at Wake Forest, 5/11/2019

Walks: 4. at Virginia. 3/26/2021

.297

2019 .291 61-61 237 49 69 12

2020

2021 .300

Walks: 3, three times (last at Florida. 2/19/2021)

Hits: 4, vs Central Michigan, 6/2/2019

.161 33-28

.293

.296 16-16 54 13

INF

OF

8-11

LHP/UT

C/OF

1-1

.

•

2018

2019

2020

2021 .240 25-24 75 9 18 4 0 3 17 0-0

SV B/AVG
0.252
0.252

# ACC Pitcher of the Week (March 15, 2021)

High School: Named a 2019 Under Armour and Perfect Game All-American...Selected to 2019 18U USA National Team...Member of the 2019 17U National team development Program...Part of the 2017 USA Baseball 15U National Team that was named co-champions of the COPABE Pan American 'AA' Championships...Helped Miami Christian capture back-to-back state championships in 2018-19...Went 13-3 with a 1.67 ERA and 165 strikeouts over 142.2 innings in a four-year varsity career...In his junior season, had a 6-0 record with a 0.81 ERA and 42 strikeouts in 43.1 innings pitched...As a sophomore, went 3-1 with a 2.35 ERA and 68 strikeouts over 50.2 innings...Was 4-0 with a 2.10 ERA and 43 strikeouts over 40 innings pitched as a freshman in 2017.

Personal: Son of Patricia Ferrando...Has two siblings: brother, Michael Rosario, and sister, Michelle Mancebo...Has not declared a major

			<u>2021</u>	Gam	ie by	Game	2			
DATE OPPO.	W-L	GS	IP	Н	R	ER	BB	S0	SV	NP
2/20@Florida		*	4.0	6	5	2	2	4		75
2/27 Va Tech	W	*	7.0	3	0	0	1	7		88
3/6 @NCST		*	5.0	5	3	3	2	5		93
3/12 Wake	W	*	7.0	1	0	0	2	7		99
3/19 FSU	L	*	1.1	7	8	7	2	0		45
3/26 @UVA	W	*	6.0	8	2	2	2	0		97











37	VICTOR M	EDEROS FR	RHP M	IIAMI, F	LA.				6	-3, 2	15 L	В.	
		The Mederos Profile	Mederos Career-Highs	Mederos	Career Sta	tistics							
	IA.	<b>B/T:</b> R/R	Innings: 5.2, twice (last vs Wake, 3/13,	(21) <b>YEAR</b>	ERA	W-L	APP	IP	HR	ER B	<u>B SO</u>	SV	B/AVG
1		High School: Westminster Christian	Hits: 7, twice (last at NCST, 3/7/21)	2021	5.40	1-2	7	35.0	32 26	21 1	2 27	0	.232
9		Career Record: 1-2	<b>Runs:</b> 6, vs Florida State, 3/20/21										
		Career ERA: 5.40	Earned Runs: 4, three times (last vs Duke, 4,	<sub>(3/21)</sub> CAREI	<b>R</b> 5.40	1-2	7	35.0	32 26	21 1	2 27	0	.232
			Strikeouts: 8, vs Duke, 4/3/21										
			Walks: 4, at Virginia, 3/27/21										

High School: Four-year varsity letterman at Westminster Christian (2020), Monsignor Pace (2018-19) and Coral Reef (2017)...Three-time All-American, named MVP of 2019 Under Armour All-America Game...Went 8-7 with a 3.68 ERA and 128 strikeouts over 78 career innings...Went 6-1 with a 1.93 ERA and 65 strikeouts over 36.1 innings as a sophomore...Named player of the year at Coral Reef in 2017.

Personal: Son of Victor Mederos and Odalys Martos... Has one brother, Victor... Majoring in business administration... Honor Roll student all four years of high school.

				<u>2021</u>	Gam	ne by	Game	<u>e</u>			
DATE	OPPO.	W-L	GS	IP	н	R	ER	BB	SO	SV	NP
2/21@	Florida		*	4.2	7	2	1	1	5		81
2/28	/a Tech		*	5.2	6	4	4	0	5		81
3/7 (	@NCST		*	4.2	7	3	3	1	1		54
3/13	Wake		*	5.2	4	3	3	0	7		79
3/20	FSU	L	*	5.0	3	6	2	3	1		88
3/27	@UVA	L	*	4.1	1	4	4	4	0		51
4/3	Duke	W	*	5/0	4	4	4	3	8		83









53	JORDAN	DUBBERLY R-S	SO RHP	HAZ	LEHUP	RST,	GA.				6-1	, 18	8 L	B.	
		The Dubberly Profile	Dubberly Career-Highs		Dubberly Ca	reer Sta	<u>tistics</u>								
	M	<b>B/T:</b> R/R	Innings: 5.0, vs Duke, 4/4/2021		YEAR	ERA	W-L	APP	IP	Н	RE	R BI	3 SO	SV	B/AVG
		High School: Jeff Davis	Hits: 4, twice (last vs Duke, 4/4/2	2021)	2021	3.97	1-0	7	22.2	21	12 1	0 5	21	1	.244
Q		Previous School: St. Johns River / Georgi	a <b>Runs:</b> 3, twice (last vs FSU, 3/19/2	2021)											
		Career Record: 1-0	Earned Runs: 3, twice (last vs FSU, 3	3/19/2021)	CAREER	3.97	1-0	7	22.2	21	12 1	0 5	21	1	.244
		Career ERA: 3.97	Strikeouts: 7, vs Duke, 4/4/2021												
			Walks: 2, twice (last vs Duke, 4/4	/2021)											

The asterisk next to 2020 and 2021 season bios indicate the NCAA's decision to grant an extra year of eligibility for student-athletes in light of the COVID-19 pandemic; the student-athlete's year of eligibility did not "advance" from 2020 to 2021 due to this NCAA ruling.

\*Redshirt Sophomore (2020 – St. Johns River State): Served as a student coach.

Redshirt Freshman (2019 – St. Johns River State): Made 14 appearances, including 13 starts, going 8-2 with a 2.36 ERA and 60 strikeouts over 68.2 innings pitched...Named first-team all-conference.

True Freshman (2018 - Georgia): Redshirted to preserve eligibility.

High School: Injury sidelined him for much of his senior year as Jeff Davis went 32-8 including 13-1 in the region and captured the school's firstever Class AA state title...Saw action as a hitter at the end of the 2017 season, tallying 50 at-bats and hit .300 with seven doubles, 11 RBI, 11 walks and 13 runs scored...Posted a .440 slugging percentage and a .415 on-base percentage as a senior...Named 2017 Perfect Game Honorable Mention All-American for the Southeast Region...Posted a 2-0 mark and a 1.38 ERA in 25.1 innings pitched as a junior with 32 strikeouts and 13 walks plus hit .344 with seven home runs, 32 RBI and 22 runs scored in 93 at-bats...Two-way contributor throughout prep career as a pitcher/shortstop and earned second-team All-State honors as a junior by Georgia Dugout Preview magazine...Also lettered in football as starting guarterback for the Yellow Jackets.

Personal: Son of Rusty and Lynn Dubberly...Has three siblings: brother, Ross, and sisters, Lexi and Hannah...Majoring in mathematics.

			į	2021	Gan	1e by	Game	2			
DATE	OPPO.	W-L	GS	IP	Н	R	ER	BB	SO	sv	NP
2/20	@Florida			2.1	4	3	3	2	2		41
2/28	Va Tech			1.2	2	2	2	0	1		22
3/9	FAU			1.0	2	0	0	0	1		17
3/19	FSU			4.0	3	3	3	1	2		48
3/23	@FAU			4.0	3	1	0	0	4	1	52
3/28	@UVA		*	4.2	3	2	1	0	4		53
4/4	Duke	W	•	5.0	4	1	1	2	7		77









52 J	AKE GARLAND	FR	RHP	JUPIT	FER, F	LA.					6-	5, 2	23(	0 L	B.	
	The Garland Profile		Garland Career-Highs	Ga	arland Care	er Stati	<u>stics</u>									
<b>I</b> A	<b>B/T:</b> R/R		Innings: 7.0, at FGCU, 3/17/2021	Y	EAR	ERA	W-L	APP	IP	Н	R	ER I	BB S	SO 3	SV I	B/AVG
160	High School: Jupiter		Hits: 8, at FAU, 3/23/2021	2	020	1.93	1-0	6	9.1	7	2	2	5	12	0	.212
	Career Record: 5-1		Runs: 8, at FAU, 3/23/2021	20	021	4.45	4-1	7	32.1	30	19	16	5	19	0	.248
	Career ERA: 3.89		Earned Runs: 6, at FAU, 3/23/2021								~ 1	10	10			
			Strikeouts: 5, vs. Virginia Tech, 2/26	6/2021 CA	AREER	3.89	5-1	13	41.2	37	21	18	10	31	0	.240
			Walks: 2, 3 times (last at NCST, 3/5/	/2021)												

\*The asterisk next to 2020 and 2021 season bios indicate the NCAA's decision to grant an extra year of eligibility for student-athletes in light of the COVID-19 pandemic; the student-athlete's year of eligibility did not "advance" from 2020 to 2021 due to this NCAA ruling.

\*True Freshman (2020): Made six appearances out of the Miami bullpen in shortened 2020 college baseball season...Went 1-0 with a 1.93 ERA and 12 strikeouts over 9.1 innings pitched...Tossed a scoreless inning and struck out a career-high three batters in Miami debut vs. Rutgers (Feb. 16)...Fanned two batters over two scoreless innings in win over Kent State (Feb. 19)...Struck out two batters vs. No. 2 Florida (Feb. 23)...Threw career-high 2.2. shutout innings in win over USF (Feb. 26)...Struck out two batters in scoreless inning vs. Towson (Mar. 1)...Struck out two batters over two innings at FAU (Mar. 4).

High School: Two-time FHSAA all-state selection and two-time 9A player of the year...Four-year varsity starter at Jupiter High School, where he racked up a school-record 222 career strikeouts, 1.49 ERA and a 1.13 WHIP in his career...Helped lead team to its first state championship in 2018.

Personal: Parents are Todd and Kim Garland...Has two brothers, Drew and Griffin...Intends to major in communications.

				<u>202</u> 1	Gam	ie by	Game	<u>e</u>			
DATE	OPPO.	W-L	GS	IP	н	R	ER	BB	SO	SV	NP
2/19@	Florida			3.2	4	3	3	0	2		48
2/26	Va Tech			3.0	0	0	0	1	5		41
3/5	@NCST	L		1.2	5	6	5	2	1		48
3/9	FAU	W	*	6.0	3	1	1	0	3		64
3/17	@FGCU	W	*	7.0	5	1	1	1	2		78
2/23	@FAU	W	*	5.0	8	8	6	1	3		84
3/31	@FIU	W	*	6.0	5	0	0	0	3		69

\* indicates game started; others are relief appearances

	<u>2020</u>	) Gan	ne by	Gam	e			
DATE OPPO. W-L	GS IP	н	R	ER	BB	S0	SV	NP
2/16 Rutgers	1.0	0	0	0	0	3		11
2/19Kent State	2.0	1	0	0	0	2		30
2/23 Florida	0.2	2	1	1	0	2		23
2/26 USF	2.2	1	0	0	2	2		42
3/1 Towson W	1.0	1	0	0	2	1		27
3/4 @FAU	2.0	2	1	1	1	2		44







99 DANIEL FEDERMAN	JR RHP P	EMBROKE PINES, FLA. 6-1, 185 LB.
The Federman Profile	Federman Career-Highs	Federman Career Statistics
<b>B/T:</b> R/R	Innings: 8.0, at FGCU, 3/28/2018	YEAR ERA W-L APP IP H R ER BB SO SV B/AVG
High School: Archbishop McCarthy	Hits: 8, vs Florida State, 3/21/2021	<b>2018</b> 2.25 2-4 23 60.0 45 27 15 22 54 0 .203
Career Record: 7-13	Runs: 7, vs Florida State, 3/21/2021	<b>2019</b> 3.51 3-5 35 48.2 45 24 19 19 60 7 .246
Career ERA: 3.33	Earned Runs: 5, at Wake Forest, 5/13/2019	<b>2020</b> 2.08 0-1 7 8.2 7 2 2 2 11 3 .226
		<b>2021</b> 5.88 2-3 6 26.0 33 22 17 5 30 0 .306
	Strikeouts: 7, 3 times (last vs VT, 2/26/21)	CAREER 3.33 7-13 71 143.1 130 75 53 48 155 10 .239
	Walks: 3, vs Bethune-Cookman, 5/4/2019	

\*The asterisk next to 2020 and 2021 season bios indicate the NCAA's decision to grant an extra year of eligibility for student-athletes in light of the COVID-19 pandemic; the student-athlete's year of eligibility did not "advance" from 2020 to 2021 due to this NCAA ruling.

\*Junior (2020): Made seven appearances out of the Miami bullpen in shortened 2020 college baseball season...Went 0-1 with a 2.08 ERA and 11 strikeouts over 8.2 innings pitched...Led the Hurricanes with three saves...Recorded first save after throwing 1.1 scoreless innings vs. Rutgers (Feb. 14)...Struck out five batters in 2.2 innings vs. No. 2 Florida (Feb. 21-22)...Notched second save after recording final out in win over Towson (Feb. 28)...Had a strikeout in a scoreless inning vs. Towson (Mar. 1)...Had a season-high four strikeouts over a season-long 2.1 shutout innings in win over Pitt (Mar. 6)...Recorded third save after throwing a scoreless ninth inning at No. 12 UCF (Mar. 11).

### 2019 ALL-ACC ACADEMIC

Sophomore (2019): Led the Hurricanes with 35 appearances, serving as a set-up man...Went 3-5 with a 3.51 ERA and earned seven saves...Struck out 60 batters and walked just 19 over 48.2 innings pitched... Tossed a scoreless inning in win over Rutgers (Feb. 16)...Earned first save after tossing two scoreless innings in win at Florida (Feb. 22)...Struck out a pair and earned second save in win over UMBC (Mar. 2)...Picked up third save in win over Appalachian State (Mar. 6)...Earned save after scoreless inning of relief vs. Jackson State (Mar. 12)...Picked up fifth save after throwing a scoreless ninth inning at UNC (Mar. 15)...Tossed a scoreless inning of relief in win at FAU (Mar. 27)...Struck out two over 1.2 innings pitched, earning win at Pitt (Mar. 29)...Threw two shutout innings in win at Pitt (Mar. 31)...Struck out two in a scoreless inning vs. Florida State (Apr. 6)...Fanned four in two shutout innings against Florida State (Apr. 7)...Struck out two in one scoreless frame vs. FGCU (Apr. 9)...Earned sixth save after 2.2 scoreless innings at Virginia (Apr. 13)... Threw a scoreless inning in sweep-clinching win at Virginia (Apr.14)...Earned win after throwing two scoreless innings vs. Virginia Tech (Apr.26)...Earned seventh save and struck out four over season-high three shutout innings vs. Virginia Tech (Apr. 28)...Struck out the side in scoreless inning vs. Bethune-Cookman (May 3)...Blanked Bethune-Cookman for 1.2 innings in win (May 4)...Tossed scoreless inning in series-clinching win at Wake Forest (May 11)...Fanned a season-high five batters in two scoreless innings vs. Duke (May 16)...Threw 1.1 shutout inning in win over Duke (May 18)...Struck out two over 1.2 innings vs. Virginia at the ACC tournament (May 23)...Fanned two batters in two shutout innings vs. North Carolina at the ACC tournament (May 24)...Threw two innings in NCAA tournament debut vs. Central Michigan (May 31).

### 2018 FRESHMAN ALL-AMERICA (Collegiate Baseball Newspaper)

True Freshman (2018): Served as one of Miami's top pitchers in first season, making 23 appearances and four starts...Compiled 2.25 ERA in 60.0 innings with 54 strikeouts...Walked 22 and surrendered just 15 earned runs all year...Held opponents to .203 batting average...2.25 ERA was lowest among all pitchers on staff....54 strikeouts and 60.0 innings were fourth-most... Struck out multiple batters in 15 of 23 appearances... Opened career with three scoreless appearances spanning 5.2 innings from Feb. 16-21... Picked up first win of career in first start, tossing 5.0 innings at UCF (March 14)...Struck out five and allowed three runs vs. Knights...Allowed two earned runs in 6.0 innings with five strikeouts against FAU (March 21)...Delivered best performance of career at FGCU (March 28), throwing complete game in hard-luck 1-0 loss to Eagles... Struck out career-high seven and allowed just one unearned run in career-long 8.0 innings at FGCU...Made final start of season vs. FAU (April 4)...Tossed 2.1 scoreless innings of relief in Game 2 of doubleheader at Clemson (April 14)...Struck out three batters at Florida State (April 28)...Combined for 5.1 innings of relief in two appearances at Virginia Tech (May 11-13).

High School/Prep: Four-year varsity letterwinner at Archbishop McCarthy...Ranked No. 348 by Perfect Game in its top-400 freshman rankings...Helped lead team to three state championships and national championship in final season...Earned Co-Pitcher of the Year honors...Recognized with all-state and all-county recognition.

Personal: Parents are David and Amy...Intends to major in finance.

2021 Game by Game	2019 Game by Game	2018 Game by Game
DATE OPPO. W-L GS IP H R ER BB SO SV NP	DATE OPPO. W-L GS IP H R ER BB SO SV NP	DATE OPPO. W-L GS IP H R ER BB SO SV NP
2/19@Florida L * 4.1 7 4 4 1 7 75	2/16 Rutgers 1.0 0 0 0 0 1 8	2/16 Rutgers 2.0 0 0 0 2 2 34
2/26 Va Tech L * 6.0 6 5 5 0 7 92	2/17 Rutgers         2.0         4         3         2         1         2         34           2/22@Florida         2.0         1         0         0         1         2         1         32	2/18 Rutgers 2.2 2 0 0 0 1 48
3/5 @NCST * 3.0 4 5 3 2 4 72	2/27 @FIU 1.0 4 2 2 0 1 18	2/21 MIzzou 1.0 1 0 0 1 1 25
3/21 FSU L * 3.1 8 7 4 1 3 67 3/28 @UVA W 3.1 3 0 0 0 5 58	3/2 UMBC 1.0 1 0 0 1 2 2 15	2/23 Florida 2.0 2 2 1 1 1 40
4/2 Duke W * 6.0 5 1 1 1 4 86	3/6App State 0.1 0 0 0 0 3 3	2/28 @FAU 1.2 0 0 0 0 2 14
	3/8         Ga Tech         L         2.0         1         1         0         3         30           3/10         Ga Tech         1.0         3         1         1         0         2         18	3/2 Maine 0.2 0 2 0 1 1 14
	3/12 Jackson St 1.0 0 0 0 1 4 8	3/3 Maine 2.0 2 1 1 1 2 41
2020 Game by Game	3/15 @UNC 1.0 1 0 0 0 0 5 7	3/7 @FIU L 2.2 1 1 1 0 2 30
	3/17 @UNC 1.0 2 1 0 2 1 29	3/10 ND (2) 2.0 2 0 0 1 3 34
DATE OPPO. W-L GS IP H R ER BB SO SV NP	3/23NC State         0.2         0         0         0         1         5           3/24NC State         L         1.1         3         4         1         1         0         37	3/14 @UCF W * 5.0 3 3 1 2 5 76
2/14 Rutgers 1.1 0 0 0 1 0 1 15 2/21 Florida L 1.1 4 1 1 0 2 28	3/27 @FAU 1.0 0 0 0 1 7	3/21 FAU * 6.0 6 3 2 2 5 96
2/22 Florida 1.1 2 1 1 0 3 21	3/29 @Pitt W 1.2 1 0 0 0 2 17	3/28 @FGCU L * 8.0 4 1 0 0 7 93
2/28 Towson 0.1 0 0 0 0 0 2 5	3/29 @Pitt 2.0 3 0 0 1 2 44	4/4 FAU L * 4.0 5 4 4 2 4 68
3/1 Towson 1.0 0 0 0 0 1 11	4/6         FSU         1.0         1         0         0         2         18           4/7         FSU         2.0         1         0         0         1         4         27	4/7 UNC 2.2 3 2 2 1 1 44
3/6 Pitt 2.1 1 0 0 1 4 32	4/9 FGCU 1.0 2 0 0 1 2 21	4/14 @Clemson (2) 2.1 2 0 0 1 2 37
3/11 @UCF 1.0 0 0 0 0 1 3 17	4/13 @UVA 2.2 1 0 0 0 2 6 33	4/18 FGCU 1.0 1 0 0 1 2 23
* indicates game started; others are relief appearances	4/14 @UVA 1.0 0 0 0 0 1 8	4/20 Pitt L 2.0 1 1 1 0 3 21
	4/20@Louisville L 2.1 4 3 3 1 2 39 4/26 VT W 2.0 0 0 0 0 2 14	4/25 FIU 1.0 0 0 0 2 11
	4/28 VT 3.0 1 0 0 1 4 7 46	4/28 @FSU 1.0 2 3 0 0 3 24
	5/3 Bethune 1.0 0 0 0 0 3 15	5/5 Bethune 2.2 3 2 1 1 1 44
	5/4`Bethune 1.2 1 0 0 3 2 37	5/6 Bethune 2.1 1 0 0 2 1 41
	5/10         @Wake         0.2         2         1         1         1         17           5/11         @Wake         1.0         0         0         1         0         15	5/11@Va Tech W 2.1 1 0 0 1 0 29
	5/13 @Wake L 0.1 3 5 5 1 0 18	5/13@Va Tech 3.0 3 2 1 2 3 52
	5/16 Duke W 2.0 0 0 0 0 5 27	
	5/18 Duke 1.1 0 0 0 0 2 19	* indicates game started; others are relief appearances
	5/23         Virginia         1.2         0         0         0         2         14           5/24         UNC         2.0         0         0         0         2         28	indicates game started, others are relied appealances
	5/31C. Michigan L 2.0 3 1 1 1 3 36	
	6/2Miss. State 0.0 2 2 2 1 0 11	
	* indicates game started; others are relief appearances	









### 2021 Miami Hurricanes Baseball Overall Statistics for Miami (FL) (as of Apr 07, 2021) (All games Sorted by Batting avg)



Record: 17-8 Home: 8-5 Away: 9-3 ACC: 10-7

Player	avg	gp-gs	ab	r	h	2b	Зb	hr	rbi	tb	slg%	bb	hp	so	gdp	ob%	sf	sh	sb-att	ро	а	е	fld%
47 C. Del Castillo	.340	25-25	94	15	32	4	1	1	23	41	.436	11	1	12	0	.411	1	1	4-5	53	1	1	.982
44 Adrian Del Castillo	.316	25-25	95	21	30	6	1	3	22	47	.495	12	4	12	2	.411	1	0	0-0	178	15	2	.990
7 Anthony Vilar	.300	25-25	100	24	30	3	0	4	17	45	.450	15	3	19	0	.407	0	1	1-1	35	71	5	.955
35 Yohandy Morales	.295	25-25	105	23	31	5	3	7	26	63	.600	5	2	22	1	.330	3	0	0-0	9	38	8	.855
16 Raymond Gil	.244	19-11	45	2	11	2	0	1	6	16	.356	4	0	21	0	.300	1	0	0-0	5	6	2	.846
28 Jordan Lala	.242	25-25	91	30	22	3	0	2	9	31	.341	19	6	25	1	.405	0	1	8-10	54	0	3	.947
30 Alex Toral	.240	25-24	75	9	18	4	0	3	17	31	.413	16	1	29	0	.376	1	0	0-0	133	15	3	.980
46 Dominic Pitelli	.229	23-21	70	12	16	1	0	1	4	20	.286	10	1	23	1	.333	0	2	2-3	23	67	5	.947
2 CJ Kayfus	.167	19-7	30	8	5	2	0	2	4	13	.433	2	0	12	1	.219	0	0	0-0	76	6	1	.988
51 Tony Jenkins	.111	21-10	45	6	5	0	0	0	6	5	.111	5	3	8	1	.241	1	0	1-3	26	0	1	.963
43 Gabe Rivera	.333	17-13	39	8	13	0	0	4	8	25	.641	3	5	15	1	.438	1	0	0-1	13	1	0	1.000
39 Jacoby Long	.333	6-0	6	2	2	0	0	0	0	2	.333	0	0	0	0	.333	0	0	0-0	0	0	0	.000
61 Carlos Perez	.222	8-4	18	4	4	2	0	0	1	6	.333	2	3	7	0	.391	0	0	0-0	34	2	0	1.000
36 Jared Thomas	.214	8-3	14	3	3	0	0	0	2	3	.214	4	0	4	0	.389	0	0	0-0	4	0	0	1.000
22 Adam Frank	.167	12-3	18	2	3	0	0	0	2	3	.167	0	0	6	2	.167	0	0	0-0	4	1	3	.625
4 Chad Born	.125	8-4	16	0	2	0	0	0	1	2	.125	1	1	7	0	.222	0	0	0-0	6	0	0	1.000
41 Jose Izarra	.125	7-0	8	2	1	0	0	0	2	1	.125	0	1	2	1	.222	0	0	1-1	0	4	0	1.000
34 Luis Espinal	.000	2-0	2	0	0	0	0	0	0	0	.000	0	0	1	0	.000	0	0	0-0	0	0	0	.000
27 Ben Wanger	.000	2-0	2	1	0	0	0	0	0	0	.000	1	1	1	0	.500	0	0	0-0	1	1	0	1.000
10 JP Gates	.000	2-0	1	0	0	0	0	0	1	0	.000	0	0	1	0	.000	1	0	0-0	0	0	0	.000
Totals	.261	25	874	172	228	32	5	28	151	354	.405	110	32	227	11	.361	10	5	17-24	678	254	36	.963
Opponents	.239	25	867	128	207	39	4	29	118	341	.393	66	19	220	13	.304	7	6	13-19	663	233	38	.959

LOB - Team (196), Opp (160). DPs turned - Team (22), Opp (18). CI - Team (1), Del Castillo 1.

### (All games Sorted by Earned run avg)

Player	era	w-l	app gs	cg	sho	sv	ip	h	r	er	bb	so	2b	3b	hr l	b/avg	wp	hp	bk s	sfa s	ha
24 Alejandro Rosario	4.15	3-1	66	0	0/2	0	30.1	30	18	14	11	23	9	0	1	.252	3	0	0	0	1
52 Jake Garland	4.45	4-1	74	0	0/0	0	32.1	30	19	16	5	19	5	2	6	.248	2	3	0	2	2
37 Victor Mederos	5.40	1-2	77	0	0/0	0	35.0	32	26	21	12	27	5	1	6	.232	7	3	0	0	1
99 Daniel Federman	5.88	2-3	65	0	0/0	0	26.0	33	22	17	5	30	6	1	7	.306	2	4	0	1	1
21 Andrew Walters	0.00	0-0	61	0	0/0	0	7.2	4	0	0	3	10	1	0	0	.154	3	1	0	0	0
17 Spencer Bodanza	0.00	0-0	30	0	0/0	0	2.0	0	0	0	1	3	0	0	0	.000	0	0	0	0	0
40 Jamar Fairweather	0.00	0-0	1 0	0	0/0	0	1.0	0	0	0	0	1	0	0	0	.000	0	0	0	0	0
14 Carson Palmquist	0.87	0-0	11 0	0	0/1	9	20.2	7	2	2	3	35	0	0	1	.103	0	2	0	0	0
45 Nicholas Regalado	1.93	0-0	4 0	0	0/0	0	4.2	3	1	1	1	4	0	0	1	.176	1	0	0	0	0
19 Alex Munroe	2.25	0-0	4 0	0	0/0	0	4.0	2	2	1	0	3	0	0	0	.125	0	0	0	0	0
27 Ben Wanger	3.60	1-1	50	0	0/1	0	5.0	7	2	2	3	2	0	0	0	.350	1	0	0	1	0
53 Jordan Dubberly	3.97	1-0	72	0	0/0	1	22.2	21	12	10	5	21	7	0	2	.244	1	1	0	2	0
9 Anthony Arguelles	3.97	4-0	10 0	0	0/0	0	11.1	10	5	5	7	10	1	0	2	.233	0	3	1	0	0
55 Jake Smith	4.85	0-0	90	0	0/0	0	13.0	15	8	7	3	17	2	0	2	.283	2	0	0	0	0
18 Alex McFarlane	5.40	1-0	60	0	0/1	0	10.0	12	7	6	4	15	2	0	1	.300	1	1	0	1	1
10 JP Gates	81.00	0-0	20	0	0/0	0	0.1	1	4	3	3	0	1	0	0	.333	0	1	0	0	0
Totals	4.18	17-8	25 25	0	2/2	10	226.0	207	128	105	66	220	39	4	29	.239	23	19	1	7	6
Opponents	5.54	8-17	25 25	0	2/2	4	221.0	228	172	136	110	227	32	5	28	.261	38	32	6	10	5

PB - Team (7), Del Castillo 5, Perez, C. 2, Opp (14). Pickoffs - Team (1), Garland, J. 1, Opp (2).



### 2021 Miami Hurricanes Baseball Conference statistics for Miami (FL) (as of Apr 07, 2021) (ACC games only Sorted by Batting avg)



Record: 10-7 Home: 6-5 Away: 4-2 ACC: 10-7

Player	avg	gp-gs	ab	r	h	2b 3	3b h	۱r	rbi	tb	slg%	bb	hp	so g	gdp	ob%	sf	sh	sb-att	ро	а	е	fld%
7 Anthony Vilar	.344	17-17	64	12	22	2	0	3	12	33	.516	11	1	11	0	.447	0	0	1-1	26	47	3	.961
47 C. Del Castillo	.328	17-17	61	8	20	1	1	1	12	26	.426	7	0	6	0	.397	0	1	3-4	34	0	1	.971
44 Adrian Del Castillo	.290	17-17	62	10	18	2	0	2	8	26	.419	5	2	9	1	.357	1	0	0-0	145	13	2	.988
35 Yohandy Morales	.284	17-17	67	11	19	1	1	6	16	40	.597	5	1	15	1	.333	2	0	0-0	6	27	4	.892
46 Dominic Pitelli	.244	15-14	41	5	10	0	0	0	1	10	.244	5	0	11	0	.326	0	2	2-3	16	38	3	.947
16 Raymond Gil	.219	13-8	32	1	7	0	0	0	3	7	.219	3	0	15	0	.278	1	0	0-0	4	3	1	.875
28 Jordan Lala	.217	17-17	60	17	13	3	0	1	7	19	.317	11	4	17	1	.373	0	1	6-7	36	0	3	.923
30 Alex Toral	.216	17-17	51	3	11	2	0	2	8	19	.373	8	1	19	0	.328	1	0	0-0	81	7	1	.989
2 CJ Kayfus	.150	12-6	20	5	3	1	0	1	2	7	.350	2	0	9	1	.227	0	0	0-0	52	4	1	.982
51 Tony Jenkins	.037	15-6	27	3	1	0	0	0	1	1	.037	2	1	5	0	.133	0	0	0-2	17	0	0	1.000
39 Jacoby Long	.500	3-0	2	0	1	0	0	0	0	1	.500	0	0	0	0	.500	0	0	0-0	0	0	0	.000
61 Carlos Perez	.250	4-0	4	0	1	0	0	0	0	1	.250	0	1	2	0	.400	0	0	0-0	7	0	0	1.000
43 Gabe Rivera	.217	11-8	23	3	5	0	0	1	1	8	.348	0	3	11	1	.308	0	0	0-0	9	0	0	1.000
36 Jared Thomas	.125	3-2	8	0	1	0	0	0	1	1	.125	2	0	4	0	.300	0	0	0-0	0	0	0	.000
22 Adam Frank	.071	8-3	14	1	1	0	0	0	2	1	.071	0	0	5	2	.071	0	0	0-0	3	0	3	.500
4 Chad Born	.067	7-4	15	0	1	0	0	0	0	1	.067	0	1	7	0	.125	0	0	0-0	6	0	0	1.000
41 Jose Izarra	.000	4-0	4	1	0	0	0	0	0	0	.000	0	0	2	0	.000	0	0	1-1	0	1	0	1.000
34 Luis Espinal	.000	2-0	2	0	0	0	0	0	0	0	.000	0	0	1	0	.000	0	0	0-0	0	0	0	.000
27 Ben Wanger	.000	1-0	1	0	0	0	0	0	0	0	.000	0	0	1	0	.000	0	0	0-0	1	1	0	1.000
Totals	.240	17	558	80	134	12	2 1	.7	74	201	.360	61	15	150	7	.329	5	4	13-18	453	158	24	.962
Opponents	.227	17	576	89	131	25	22	21	81	223	.387	50	14	155	7	.303	3	5	10-16	441	158	18	.971

LOB - Team (122), Opp (107). DPs turned - Team (12), Opp (13). CI - Team (1), Del Castillo 1.

# (ACC games only Sorted by Earned run avg)

Player	era	w-I	app gs	cg	sho	sv	ip	h	r	er	bb	so	2b	3b	hr l	b/avg	wp	hp	bk s	sfa s	ha
24 Alejandro Rosario	4.10	3-1	5 5	0	0/2	0	26.1	24	13	12	9	19	7	0	1	.242	3	0	0	0	1
99 Daniel Federman	5.40	2-2	54	0	0/0	0	21.2	26	18	13	4	23	3	1	6	.295	2	4	0	1	1
37 Victor Mederos	5.93	1-2	66	0	0/0	0	30.1	25	24	20	11	22	4	1	6	.214	7	2	0	0	1
21 Andrew Walters	0.00	0-0	3 0	0	0/0	0	3.2	1	0	0	3	6	0	0	0	.083	2	1	0	0	0
45 Nicholas Regalado	0.00	0-0	1 0	0	0/0	0	1.2	2	0	0	1	2	0	0	0	.286	1	0	0	0	0
40 Jamar Fairweather	0.00	0-0	1 0	0	0/0	0	1.0	0	0	0	0	1	0	0	0	.000	0	0	0	0	0
14 Carson Palmquist	1.08	0-0	90	0	0/1	8	16.2	6	2	2	2	31	0	0	1	.109	0	2	0	0	0
9 Anthony Arguelles	2.89	3-0	8 0	0	0/0	0	9.1	7	3	3	6	8	1	0	2	.206	0	3	0	0	0
19 Alex Munroe	3.00	0-0	30	0	0/0	0	3.0	2	2	1	0	3	0	0	0	.154	0	0	0	0	0
18 Alex McFarlane	3.86	0-0	4 0	0	0/1	0	7.0	9	4	3	3	9	2	0	0	.310	1	1	0	0	1
53 Jordan Dubberly	4.11	1-0	42	0	0/0	0	15.1	12	8	7	3	14	5	0	1	.211	0	1	0	1	0
27 Ben Wanger	4.50	0-1	30	0	0/1	0	2.0	3	1	1	2	1	0	0	0	.375	1	0	0	1	0
55 Jake Smith	5.40	0-0	50	0	0/0	0	8.1	9	6	5	1	10	1	0	2	.257	1	0	0	0	0
52 Jake Garland	9.64	0-1	2 0	0	0/0	0	4.2	5	6	5	3	6	2	0	2	.263	1	0	0	0	1
10 JP Gates	99.00	0-0	1 0	0	0/0	0	0.0	0	2	2	2	0	0	0	0		0	0	0	0	0
Totals	4.41	10-7	17 17	0	2/2	8	151.0	131	89	74	50	155	25	2	21	.227	19	14	0	3	5
Opponents	4.04	7-10	17 17	0	2/2	3	147.0	134	80	66	61	150	12	2	17	.240	25	15	2	5	4

PB - Team (5), Del Castillo 5, Opp (7). Pickoffs - Team (0), Opp (2).



# 2021 Miami Hurricanes Baseball Game Results for Miami (FL) (as of Apr 08, 2021) (All games)



Date	Opponent		Score	Inns	Overall	ACC	Pitcher of record	Attend	Time
Feb 19, 2021	at #1 Florida	L	5-7	9	0-1-0	0-0-0	Federman, D. (L 0-1)	1418	3:06
Feb 20, 2021	at #1 Florida	W	10-9	(13)	1-1-0	0-0-0	Wanger, B. (W 1-0)	1583	4:53
Feb 21, 2021	at #1 Florida	W	8-6	9	2-1-0	0-0-0	Arguelles, A (W 1-0)	1668	3:44
* Feb 26, 2021	VIRGINIA TECH	L	3-5	9	2-2-0	0-1-0	Federman, D. (L 0-2)	623	2:54
* Feb 27, 2021	VIRGINIA TECH	w	3-0	9	3-2-0	1-1-0	Rosario, A. (W 1-0)	652	2:28
* Feb 28, 2021	VIRGINIA TECH	L	6-9	9	3-3-0	1-2-0	Wanger, B. (L 1-1)	634	3:35
* Mar 05, 2021	at #24 NC State	L	5-11	9	3-4-0	1-3-0	Garland, J. (L 0-1)	346	3:04
* Mar 06, 2021	at #24 NC State	W	6-4	9	4-4-0	2-3-0	Arguelles, A (W 1-0)	361	3:02
* Mar 07, 2021	at #24 NC State	w	6-4	9	5-4-0	3-3-0	Arguelles, A (W 3-0)	393	2:40
Mar 09, 2021	#25 FAU	W	11-2	9	6-4-0	3-3-0	Garland, J. (W 1-1)	610	2:10
* Mar 12, 2021	WAKE FOREST	w	10-0	9	7-4-0	4-3-0	Rosario, A. (W 2-0)	651	2:43
* Mar 13, 2021	WAKE FOREST	W	6-3	9	8-4-0	5-3-0	Arguelles, A (W 4-0)	656	3:04
Mar 17, 2021	at FGCU	W	15-2	9	9-4-0	5-3-0	Garland, J. (W 2-1)	522	3:12
* Mar 19, 2021	FLORIDA STATE	L	1-13	9	9-5-0	5-4-0	Rosario, A. (L 2-1)	663	2:41
* Mar 20, 2021	FLORIDA STATE	L	1-9	9	9-6-0	5-5-0	Mederos, V. (L 0-1)	661	2:45
* Mar 21, 2021	FLORIDA STATE	L	0-12	9	9-7-0	5-6-0	Federman, D. (L 0-3)	660	2:31
Mar 23, 2021	at FAU	w	14-9	9	10-7-0	5-6-0	Garland, J. (W 3-1)	286	2:38
* Mar 26, 2021	at Virginia	W	8-6	9	11-7-0	6-6-0	Rosario, A. (W 3-1)	466	3:38
* Mar 27, 2021	at Virginia	L	0-4	9	11-8-0	6-7-0	Mederos, V. (L 0-2)	522	2:34
* Mar 28, 2021	at Virginia	W	4-2	9	12-8-0	7-7-0	Federman, D. (W 1-3)	448	3:32
Mar 31, 2021	at FIU	w	21-1	9	13-8-0	7-7-0	Garland, J. (W 4-1)	0	3:27
* Apr 02, 2021	DUKE	W	3-1	9	14-8-0	8-7-0	Federman, D. (W 2-3)	651	2:42
* Apr 03, 2021	DUKE	w	11-5	9	15-8-0	9-7-0	Mederos, V. (W 1-2)	628	3:16
* Apr 04, 2021	DUKE	W	7-1	9	16-8-0	10-7-0	Dubberly, J. (W 1-0)	613	2:33
Apr 07, 2021	FIU	W	8-3	9	17-8-0	10-7-0	McFarlane, A (W 1-0)	655	2:36

() extra inning game

### 2021 Miami Hurricanes Baseball Team Game-by-Game for Miami (FL) (as of Apr 08, 2021) Batting (All games)

Date	Opponent	ab	r	h	rbi	2b	3b	hr	tb	bb	ibb	sb	cs	hbp	sac	sf	gdp	k	ро	а	е	lob	avg
Feb 19	at Florida	28	5	6	5	2	0	0	8	6	0	0	0	1	1	2	1	10	24	12	2	6	.214
Feb 20	at Florida	53	10	11	9	2	0	0	13	11	0	0	0	2	0	0	0	13	39	13	3	17	.210
Feb 21	at Florida	37	8	10	6	1	1	1	16	8	0	4	1	2	0	0	0	6	27	8	3	12	.229
*Feb 26	VIRGINIA TECH	29	3	6	3	0	0	0	6	4	0	1	1	1	0	1	0	11	27	8	0	5	.224
*Feb 27	VIRGINIA TECH	29	3	7	3	0	0	0	7	3	0	0	1	1	0	0	1	7	27	4	0	6	.227
*Feb 28	VIRGINIA TECH	37	6	11	6	0	0	1	14	5	1	0	1	0	1	0	1	9	27	10	2	10	.239
*Mar 05	at NC State	31	5	4	5	0	0	1	7	4	0	0	0	3	0	1	0	14	24	6	4	7	.225
*Mar 06	at NC State	35	6	9	6	3	0	1	15	1	0	0	0	2	0	0	0	8	27	12	1	5	.229
*Mar 07	at NC State	34	6	9	6	0	0	4	21	6	0	3	1	0	0	0	0	9	27	10	0	7	.233
Mar 09	FAU	31	11	10	10	2	0	2	18	4	0	0	0	2	0	1	2	6	27	16	1	3	.241
*Mar 12	WAKE FOREST	38	10	11	9	2	0	2	19	4	1	1	0	1	0	0	0	9	27	9	0	9	.246
*Mar 13	WAKE FOREST	29	6	8	5	2	1	2	18	6	0	1	0	0	0	0	0	9	27	9	1	5	.248
Mar 17	at FGCU	43	15	15	13	2	1	1	22	7	0	0	1	1	0	0	0	13	27	13	1	9	.258
*Mar 19	FLORIDA STATE	31	1	5	0	2	0	0	7	2	0	0	0	1	0	0	0	10	27	10	3	6	.252
*Mar 20	FLORIDA STATE	33	1	5	1	0	0	0	5	2	0	0	0	0	0	0	0	12	27	9	4	7	.245
*Mar 21	FLORIDA STATE	29	0	3	0	0	0	0	3	2	0	0	0	0	0	0	1	12	27	10	1	4	.238
Mar 23	at FAU	46	14	17	12	4	0	3	30	1	0	0	0	2	0	1	0	13	27	7	2	9	.248
*Mar 26	at Virginia	33	8	7	8	0	0	2	13	11	1	0	0	2	2	0	1	5	27	15	2	13	.246
*Mar 27	at Virginia	30	0	5	0	0	0	0	5	2	0	0	0	1	0	0	1	8	24	14	4	6	.242
*Mar 28	at Virginia	35	4	11	4	0	0	1	14	0	0	1	0	0	1	2	0	7	27	9	1	7	.246
Mar 31	at FIU	49	21	19	16	6	1	2	33	9	0	0	0	4	0	0	0	11	27	16	0	14	.255
*Apr 02	DUKE	30	3	6	3	2	1	2	16	2	0	1	0	1	0	1	0	4	27	9	0	7	.253
*Apr 03	DUKE	43	11	19	8	0	0	0	19	4	0	3	1	1	0	0	1	10	27	6	1	13	.263
*Apr 04	DUKE	32	7	8	7	1	0	1	12	3	0	2	0	1	0	0	1	6	27	8	0	5	.263
Apr 07	FIU	29	8	6	6	1	0	2	13	3	0	0	0	3	0	1	1	5	27	11	0	4	.261
Totals		874	172	228	151	32	5	28	354	110	3	17	7	32	5	10	11	227	678	254	36	196	.261

### 2021 Miami Hurricanes Baseball Team Game-by-Game for Miami (FL) (as of Apr 08, 2021) Pitching (All games)

Date	Opponent	ір	h	r	er	bb	so	2b	3b	hr	wp	bk	hbp	dp	ibb	score	w-l	sv	era
Feb 19	at Florida	8.0	11	7	7	1	9	3	1	2	0	0	0	1	0	5-7	0-1	0	7.88
Feb 20	at Florida	13.0	14	9	6	6	13	4	0	1	0	0	0	0	0	10-9	1-1	0	5.57
Feb 21	at Florida	9.0	13	6	4	4	6	2	0	0	0	1	2	3	0	8-6	2-1	1	5.10
*Feb 26	VIRGINIA TECH	9.0	6	5	5	1	12	1	1	2	1	0	1	0	0	3-5	2-2	1	5.08
*Feb 27	VIRGINIA TECH	9.0	5	0	0	1	9	0	0	0	0	0	0	2	0	3-0	3-2	2	4.12
*Feb 28	VIRGINIA TECH	9.0	11	9	9	4	9	0	0	2	3	0	2	0	1	6-9	3-3	2	4.89
*Mar 05	at NC State	8.0	10	11	8	7	8	2	0	4	3	0	1	0	0	5-11	3-4	2	5.40
*Mar 06	at NC State	9.0	7	4	4	3	9	1	0	1	0	0	1	1	0	6-4	4-4	3	5.23
*Mar 07	at NC State	9.0	9	4	4	4	6	1	0	1	2	0	0	1	0	6-4	5-4	4	5.10
Mar 09	FAU	9.0	6	2	2	1	4	0	1	0	0	0	0	2	0	11-2	6-4	4	4.79
*Mar 12	WAKE FOREST	9.0	2	0	0	2	10	2	0	0	0	0	1	0	0	10-0	7-4	4	4.37
*Mar 13	WAKE FOREST	9.0	5	3	3	0	12	3	0	2	1	0	1	0	0	6-3	8-4	5	4.25
Mar 17	at FGCU	9.0	9	2	2	1	6	1	0	1	0	0	1	1	0	15-2	9-4	5	4.08
*Mar 19	FLORIDA STATE	9.0	14	13	11	4	8	4	0	0	3	0	0	0	0	1-13	9-5	5	4.57
*Mar 20	FLORIDA STATE	9.0	10	9	4	4	7	2	0	1	2	0	2	1	1	1-9	9-6	5	4.53
*Mar 21	FLORIDA STATE	9.0	15	12	9	3	9	1	0	4	1	0	1	1	0	0-12	9-7	5	4.81
Mar 23	at FAU	9.0	11	9	6	1	7	3	0	2	1	0	2	1	0	14-9	10-7	6	4.88
*Mar 26	at Virginia	9.0	13	6	6	3	6	2	0	3	1	0	1	3	0	8-6	11-7	7	4.94
*Mar 27	at Virginia	8.0	1	4	4	5	3	0	1	0	2	0	0	1	0	0-4	11-8	7	4.92
*Mar 28	at Virginia	9.0	6	2	1	0	10	2	0	0	0	0	0	0	0	4-2	12-8	8	4.72
Mar 31	at FIU	9.0	6	1	1	1	7	0	0	0	1	0	0	2	0	21-1	13-8	8	4.55
*Apr 02	DUKE	9.0	5	1	1	3	9	1	0	0	0	0	1	1	0	3-1	14-8	9	4.39
*Apr 03	DUKE	9.0	7	5	4	4	13	1	0	1	0	0	1	1	0	11-5	15-8	9	4.37
*Apr 04	DUKE	9.0	5	1	1	2	15	2	0	0	0	0	1	0	0	7-1	16-8	10	4.23
Apr 07	FIU	9.0	6	3	3	1	13	1	0	2	2	0	0	0	0	8-3	17-8	10	4.18
Totals		226.0	207	128	105	66	220	39	4	29	23	1	19	22	2	172-128	17-8	10	4.18

# 2021 Miami Hurricanes Baseball Games Summary for Miami (FL) (as of Apr 08, 2021) (All games)





<b>Score b</b> Miami (I Oppone	FL)	ngs	<b>1</b> 24 16	<b>2</b> 19 14	<b>3</b> 11 14	<b>4</b> 21 19	<b>5</b> 29 25	<b>6</b> 26 16	<b>7</b> 16 9	<b>8</b> 14 10	<b>9</b> 10 4	<b>EX</b> 2 1		<b>otal</b> 172 128
		Non-Co Hom Awa Ne Da Nigl vs Le	Overa	all ce ce es es te es es es er	17 10 8 9 0 10 3 14-	7 1 5 3 0 4 5				After	t - 7 le t - 8 le t	eadin railin tie eadin railin tie eadin railin tie	gd ggd gg	$14-1 \\ 1-7 \\ 2-0 \\ 15-0 \\ 1-8 \\ 1-0 \\ 16-0 \\ 1-8 \\ 0-0 \\ 0 \\ -0 \\ 0 \\ 0 \\ 0 \\ 0 \\ 0 \\ 0 $
		1-Ru 2-Ru 5+Ru Extra	in game in game in game a inning	es es es Js	1- 6- 8- 1-	0 2 4 0				. 2+	hon hom	ne ru e run	n IS	3-6 5-2 9-0
	ç	Scoring	Shutou 0-2 rui	าร	2-: 0-:	4		Ор		ent 0   1	hon		n	8-2 5-1 4-5
			3-5 rui 6-9 rui 10+ rui	าร าร	3- 7- 7-	1 0					1	error erro	or	7-1 6-1 4-6
	Ор		0-2 rui 3-5 rui 6-9 rui 10+ rui	าร าร	8- 5- 4- 0-	2 3				o. mac	1	erro	or	4-5 5-2 8-1
	Op	red in 1 op. scor Sc Opp. sc	ed in 1 ores fir	st st	9-/ 3- 11- 6-	5 3		I	0 Out-	ut-hit hit by Hi	opp	oner oner re tie	nt	12-1 3-5 2-2
<b>Record</b> Runs W-L	<b>when</b> 0 0-2	team s 1 0-2	2 0-0	3 2-1		1 -0	5 0-2	6 3-		7 1-0		3 -0	9 0-0	10+ 7-0
<b>Record</b> Runs W-L	0	<b>oppon</b> 1 3-0	2	3	2 2-	↓ ·1	5 1-1	6 2-	5 •0	7 0-1	; 0-	3 -0	9 2-2	10+ 0-3
<b>Record</b> Inn. W-L	<b>when</b> 1 8-2	leadin 2 8-2	<b>g afte</b> r 3 10-0	4 10-0		5 -1	6 14-1	-	, -0	8 16-0				
<b>Record</b> Inn. W-L	<b>when</b> 1 2-4	trailin 2 3-4	<b>g after</b> 3 2-5	<b>:</b> 4 3-5		5 •7	6 1-7	-7 1-		8 1-8				
<b>Record</b> Inn. W-L	<b>when</b> 1 7-2	<b>tied af</b> 2 6-2	<b>ter:</b> 3 5-3	4 4-3		5 -0	6 2-0	7 1-		8 0-0				
Current Longest Longest	winnin	g strea	k: 6											
Home at Away at Total at	tendan	ce: 8	013 (	12 da	tes a	vg =	66	12) 7) 4)						



# 2021 Miami Hurricanes Baseball Miscellaneous Stats for Miami (FL) (as of Apr 08, 2021) (All games)



Multiple Hit Games	2	3	4	5+	Total
47 C. Del Castillo	7	2	1	-	10
44 Adrian Del Castillo	8	2	-	-	10
35 Yohandy Morales	7	2	-	-	9
7 Anthony Vilar	5	2	-	-	7
28 Jordan Lala	5	1	-	-	6
46 Dominic Pitelli	4	1	-	-	5
43 Gabe Rivera	5	-	-	-	5
30 Alex Toral	2	2	-	-	4
16 Raymond Gil	3	-	-	-	3
2 CJ Kayfus	1	-	-	-	1
51 Tony Jenkins	-	1	-	-	1
TEAM	47	13	1	0	61

Multiple RBI Games	2	3	4	5+	Total
35 Yohandy Morales	7	2	-	-	9
47 C. Del Castillo	3	3	-	-	6
7 Anthony Vilar	3	2	-	-	5
44 Adrian Del Castillo	3	1	1	-	5
30 Alex Toral	2	1	-	1	4
43 Gabe Rivera	1	-	1	-	2
51 Tony Jenkins	-	1	-	-	1
41 Jose Izarra	1	-	-	-	1
28 Jordan Lala	-	1	-	-	1
22 Adam Frank	1	-	-	-	1
2 CJ Kayfus	1	-	-	-	1
TEAM	22	11	2	1	36

Hitting Streaks	Longest	Current
7 Anthony Vilar	10	7
35 Yohandy Morales	9	9
47 C. Del Castillo	7	1
44 Adrian Del Castillo	6	-
28 Jordan Lala	4	-
30 Alex Toral	4	-
16 Raymond Gil	3	3
46 Dominic Pitelli	3	3
36 Jared Thomas	2	-
39 Jacoby Long	2	2
43 Gabe Rivera	2	1
61 Carlos Perez	2	2
2 CJ Kayfus	1	-
51 Tony Jenkins	1	-
41 Jose Izarra	1	-
4 Chad Born	1	-
22 Adam Frank	1	-

<b>Reached Base Streaks</b>	Longest	Current
44 Adrian Del Castillo	12	5
7 Anthony Vilar	11	11
35 Yohandy Morales	11	10
47 C. Del Castillo	9	9
28 Jordan Lala	9	1
30 Alex Toral	8	-
43 Gabe Rivera	5	5
46 Dominic Pitelli	4	3
2 CJ Kayfus	4	-
16 Raymond Gil	3	3
36 Jared Thomas	3	1
51 Tony Jenkins	3	-
39 Jacoby Long	2	2
61 Carlos Perez	2	2
4 Chad Born	1	-
41 Jose Izarra	1	1
22 Adam Frank	1	-
27 Ben Wanger	1	-



# 2021 Miami Hurricanes Baseball Miscellaneous Stats for Miami (FL) (as of Apr 08, 2021) (All games)



# Starting Lineup By Position (Team W-L record when starter)

PITCHER: 37 Victor Mederos 24 Alejandro Rosario 99 Daniel Federman 52 Jake Garland 53 Jordan Dubberly 21 Andrew Walters CATCHER:	7 6 5 4 2 1	(4-3) (5-1) (1-4) (4-0) (2-0) (1-0)
44 Adrian Del Castillo 61 Carlos Perez FIRST BASE:	21 4	(13-8) (4-0)
30 Alex Toral 2 CJ Kayfus SECOND BASE:	18 7	(13-5) (4-3)
7 Anthony Vilar	25	(17-8)
THIRD BASE: 35 Yohandy Morales 16 Raymond Gil 22 Adam Frank SHORTSTOP:	21 3 1	(15-6) (1-2) (1-0)
46 Dominic Pitelli 35 Yohandy Morales LEFT FIELD:	21 4	(15-6) (2-2)
28 Jordan Lala CENTER FIELD:	25	(17-8)
47 C. Del Castillo 51 Tony Jenkins 4 Chad Born RIGHT FIELD:	13 10 2	(9-4) (7-3) (1-1)
47 C. Del Castillo 43 Gabe Rivera 22 Adam Frank DESIGNATED HITTER:	12 11 2	(8-4) (8-3) (1-1)
16 Raymond Gil 30 Alex Toral 44 Adrian Del Castillo 36 Jared Thomas 4 Chad Born 43 Gabe Rivera	8 6 4 3 2 2	(6-2) (3-3) (4-0) (2-1) (1-1) (1-1)

# Starting Lineup By Lineup Spot (Team W-L record when starter)

LEADOFF:		
28 Jordan Lala	25	(17-8)
2ND SPOT: 7 Anthony Vilar	25	(17-8)
3RD SPOT:	25	(170)
35 Yohandy Morales	23	(16-7)
44 Adrian Del Castillo CLEANUP:	2	(1-1)
44 Adrian Del Castillo	23	(16-7)
35 Yohandy Morales	23 2	(1-1)
5TH SPOT:		· · /
47 C. Del Castillo	16	(12-4)
30 Alex Toral 22 Adam Frank	6 1	(4-2) (1-0)
36 Jared Thomas	1	(0-1)
16 Raymond Gil	1	(0-1)
6TH SPÓT:	10	
30 Alex Toral 47 C. Del Castillo	16	(11-5) (4-1)
16 Raymond Gil	5 3	(1-2)
61 Carlos Perez	1	(1-0)
7TH SPOT:	_	
16 Raymond Gil 43 Gabe Rivera	7 5 3 3 2 1	(6-1) (3-2)
2 C1 Kavfus	2	(3-2) (3-0)
2 CJ Kayfus 4 Chad Born	3	(3-0) (1-2)
47 C. Del Castillo	3	(1-2)
36 Jared Thomas	2	(2-0)
22 Adam Frank 51 Tony Jenkins	1 1	(0-1) (1-0)
8TH SPOT:	Т	(1-0)
46 Dominic Pitelli	7	(7-0)
43 Gabe Rivera	7 5 4 2 1	(4-1)
51 Tony Jenkins	5	(3-2)
2 CJ Kayfus 30 Alex Toral	4	(1-3) (1-1)
47 C. Del Castillo	1	(0-1)
4 Chad Born	1	(1-0)
9TH SPOT:		(0, c)
46 Dominic Pitelli 51 Tony Jenkins	14	(8-6) (3-1)
43 Gabe Rivera	3	(2-1)
61 Carlos Perez	4 3 3 1	(3-0)
22 Adam Frank	1	(1-0)



# 2021 Miami Hurricanes Baseball Miscellaneous Stats for Miami (FL) (as of Apr 08, 2021) (All games)



### STARTERS SUMMARY

		Position									Batting Order										
Player	GS	р	С	1b	2b	3b	SS	lf	cf	rf	of	dh		2nd	3rd	4th	5th	6th	7th	8th	<u>9th</u>
28 Jordan Lala	25							25					25								
7 Anthony Vilar	25				25									25							
47 C. Del Castillo	25								13	12							16	5	3	1	
44 Adrian Del Cas	25		21									4			2	23					
35 Yohandy Moral	25					21	4								23	2					
30 Alex Toral	24			18								6					6	16		2	
46 Dominic Pitelli	21						21													7	14
43 Gabe Rivera	13									11		2							5	5	3
16 Raymond Gil	11					3						8					1	3	7		
51 Tony Jenkins	10								10										1	5	4
2 CJ Kayfus	7			7															3	4	
37 Victor Mederos	7	7																			
24 Alejandro Rosa	6	6																			
99 Daniel Federm	5	5																			
61 Carlos Perez	4		4										.					1			3
4 Chad Born	4								2			2	.						3	1	
52 Jake Garland	4	4											.								
22 Adam Frank	3					1				2			.				1		1		1
36 Jared Thomas	3											3					1		2		
53 Jordan Dubberl	2	2																			
21 Andrew Walter	1	1											.								