

2021 MIAMI BASEBALL GAME NOTES

Contact: David Villavicencio • Miami Athletic Communications • 5821 San Amaro Drive • Coral Gables, FL 33146
Website: HurricaneSports.com • Facebook • Twitter • Instagram: @CanesBaseball
Home to Four National Championships (1982, 1985, 1999, 2001) and 46 NCAA Postseason Appearances

SERIES INFORMATION

Dates: Thursday, May 20, 2021 - Saturday, May 22, 2021 **Game Times (ET):** 6:00 p.m. | 6:00 p.m. | 12:00 p.m. **Site:** Louisville, Ky. | Jim Patterson Stadium (4,000)

TV: ACC Network

Student Radio: WVUM 90.5 FM | WVUM.org (all games)

Twitter Updates: @CanesBaseball / @MiamiHurricanes

Live Stats: MiamiHurricanes.com **Postgame Recap:** MiamiHurricanes.com

Series History: Louisville, 8-5 Coral Gables: Miami leads, 3-1 Louisville: Louisville leads, 5-2 Neutral Site: Louisville leads, 2-0

First Meeting: Feb. 15, 2006 - Miami won, 13-4 Last Meeting: April 20, 2019 - Louisville won, 9-6

Streak: Louisville, one win

MIAMI 29-17, 17-15 ACC

2020: 12-4, 3-0 ACC (first place, Coastal) **Last Game:** May 8, 2021 (Coral Gables, Fla.)

3-0 loss, vs FAU

Head Coach: Gino DiMare (Miami, 1992)
DI Career: 82-41 (third season)
82-41 (third season)

vs. UL: 1-2

Thursday: FR RHP Alejandro Rosario (5-4, 6.32 ERA)
Friday: SO RHP Jake Smith (3-0, 3.44 ERA)
Saturday: FR RHP Jake Garland (5-2, 5.30 ERA)

LOUISVILLE 27-16, 16-13 ACC

2020: 13-4, 2-1 ACC (third place, Atlantic) **Last Game:** May 18, 2021 (Louisville, Ky.)

8-6 win, vs USC Upstate

Head Coach: Dan McDonnell (The Citadel, 1992)

Career: 645-262 (15th season) **at Louisville:** 645-262 (15th season)

Twitter: @LouisvilleBSB

 Thursday:
 SO LHP Luke Seed (0-1, 2.66 ERA)

 Friday:
 SO RHP Jared Poland (0-0, 2.57 ERA)

 Saturday:
 FR LHP Tate Kuehner (4-4, 3.65 ERA)



GAMES 47-49

LOUISVILLE, Va. (Jim Patterson Stadium)



MIAMI HURRICANES (29-17, 17-15 ACC)

Head Coach: Gino DiMare (Miami. 1992)

Career Division I Record: 82-41 (third season) | **Record at Miami:** 82-41 (third season)



19 **LOUISVILLE** CARDINALS (27-16, 16-13 ACC)

Head Coach: Dan McDonnell (The Citadel, 1992)


Career Division I Record: 645-262 (15th season) | Record at Louisville: 645-262 (15th season)

WEEKEND STORYLINES & NEWS

- · Miami will wrap up the 2021 regular season with a three-game series at Louisville before heading to the ACC tournament.
- The Cardinals hold an all-time series lead of 8-5. Miami is 2-5 at Louisville and went 1-2 in its last series at Louisville in 2019.
- RHP Alejandro Rosario (5-4, 6.32 ERA) will lead the way on the mound, opposing Louisville LHP Luke Seed (0-1, 2.66 ERA).
- True freshman infielder Yohandy Morales leads the Canes in home runs (9), RBI (40) and multi-RBI performances (12).
 Outfielder Christian Del Castillo leads the Canes in hitting (.374) and RBI (40). The older brother of catcher, Adrian Del
- **Castillo**, Christian was named ACC Co-Player of the Week on Feb. 22 following a stellar series at then-No. 1 Florida.

 Adrian (Apr. 5) and **Christian Del Castillo** (Feb. 22) are the first brothers to win ACC Player of the Week in the same season.
- A consensus preseason All-American, Adrian Del Castillo is one of four Hurricanes that were named Preseason All-America
 in 2021. The catcher was joined by 1B Alex Toral, RHP/UT Ben Wanger and LHP/UT JP Gates garnering recognition.
- The Canes, who finished 12-4 a season ago, added the No. 1 recruiting class in the country according to Baseball America,
 D1 Baseball and Collegiate Baseball. Miami has 15 returners and 20 newcomers making up its 2021 Opening Day roster.
- Miami has qualified for the College World Series 25 times the second-most of any program nationwide, trailing only Texas (36). The Hurricanes' four national championships (1982, 1985, 1999, 2001) are tied for fifth-most all-time.

PROJECTED STARTERS



Game 1: RHP **Alejandro Rosario** 5-4, 6.32 ERA, 52.2 IP



Game 2: RHP **Jake Smith** 3-0, 3.44 ERA, 34.0 IP



Game 3: RHP **Jake Garland** 5-2, 5.30 ERA, 56.0 IP

POTENTIAL STARTING LINEUP											
Pos.	#	Player	AVG	AB	R	Н	2B	3B	HR	RBI	SB-SBA
С	44	Adrian Del Castillo	.304	171	36	52	13	1	3	35	1-1
1B	30	Alex Toral	.264	140	18	37	6	0	6	27	0-1
2B	27	Anthony Vilar	.303	175	38	53	8	0	4	27	1-2
SS	46	Dominic Pitelli	.243	144	22	35	5	0	4	14	4-7
3B	35	Yohandy Morales	.270	185	39	50	9	3	9	40	0-0
LF	47	Christian Del Castillo	.374	171	28	64	8	1	4	40	7-9
CF	51	Tony Jenkins	.197	71	11	14	2	0	0	13	1-3
RF	43	Gabe Rivera	.250	76	13	19	1	0	5	9	0-2
DH	16	Raymond Gil	.292	113	14	33	6	0	5	25	0-0
С	61	Carlos Perez	.214	42	8	9	4	1	1	6	0-0
INF	2	CJ Kayfus	.275	40	12	11	3	0	3	6	1-1
OF	28	Jordan Lala	.234	154	40	36	3	0	4	16	12-16

2021 CCUEDIII E (20-17-17-16 ACC)



ebruar Date	DAY	OPPONENT	TIME / RESULT
eb. 19	Friday	at Florida#	L, 5-7
eb. 20	Saturday	at Florida\$	W, 10-9 (13 inn.)
eb. 21	Sunday	at Florida\$	W, 8-6
EB. 26	FRIDAY	VIRGINIA TECH*	L, 3-5
EB. 27	SATURDAY	VIRGINIA TECH*	W, 3-0
EB. 28	SUNDAY	VIRGINIA TECH*^	L, 6-9
		VINOINIA IECII	L, 0-3
MARCH (1 Date	1-4) DAY	OPPONENT	TIME / RESULT
Mar. 5	Friday	at NC State*	L, 5-11
Mar. 6	Saturday	at NC State*	W, 6-4.
Mar. 7	Sunday	at NC State*	W, 6-4
MAR. 9	TUESDAY	FAU	W, 11-2
MAR. 12	FRIDAY	WAKE FOREST*	W, 10-0
MAR. 13	SATURDAY	WAKE FOREST*	W, 6-3
MAR. 14	SUNDAY	WAKE FOREST*^	canceled
Mar. 17		at FGCU	W, 15-2
MAR. 19	FRIDAY	FLORIDA STATE*@	L, 1-13
MAR. 20	SATURDAY	FLORIDA STATE*A	L, 1-9
MAR. 21	SUNDAY	FLORIDA STATE*^	L, 0-12
Mar. 23	Tuesday	at FAU	W, 14-9
Mar. 26	Friday	at Virginia*	W, 8-6
Mar. 27	Saturday	at Virginia*	L, 0-4
Mar. 28	Sunday	at Virginia*	W. 4-2
MAR. 31	Wednesday	at FIU	W, 21-1
APRIL (10	-6)		
DATE	DAY	OPPONENT	TIME / RESULT
APR. 2	FRIDAY	DUKE*	W, 3-1
APR. 3	SATURDAY	DUKE*^	W, 11-5
APR. 4	SUNDAY	DUKE*^	W, 7-1
APR. 7	WEDNESDAY	FIU	W, 8-3
Apr. 9	Friday	at Pittsburgh*	L, 6-12
Apr. 10	Saturday	at Pittsburgh*	L, 4-6
Apr. 11	Sunday	at Pittsburgh*	L, 5-12.
APR. 14	WEDNESDAY	FGCU	W, 3-2
APR. 16	FRIDAY	CLEMSON*@	W, 12-3
APR. 17	SATURDAY	CLEMSON*A	W, 10-2
APR. 18	SUNDAY	CLEMSON*@^	W, 3-2
Apr. 23	Friday	at North Carolina*	L, 2-4
Apr. 23	Saturday	at North Carolina*	L, 5-6
Apr. 25	Sunday	at North Carolina*	W, 8-1
APR. 27	TUESDAY	FGCU	W, 6-0
Apr. 30	Friday	at Boston College*	L, 0-13
•	•	Ŭ	•
MAY (6-3) Date	DAY	OPPONENT	TIME / RESULT
May 1	Saturday	at Boston College*	W, 2-1
May 2	Sunday	at Boston College*	L, 6-11
MAY 7	FRIDAY	APPALACHIAN STATE	W, 4-2
8 YAN	SATURDAY	APPALACHIAN STATE	W, 16-1
MAY 9	SUNDAY	APPALACHIAN STATE [^]	W, 10-2
/IAY 14	FRIDAY	GEORGIA TECH*	L, 3-14
MAY 15	SATURDAY	GEORGIA TECH**	W, 10-3
MAY 16	SUNDAY	GEORGIA TECH**	W, 5-4
MAY 18	TUESDAY	FAU	L, 0-3
May 20	Thursday	at Louisville*@	6 p.m.
May 21	Friday	at Louisville*@	6 p.m.
May 22	Saturday	at Louisville*@	1 p.m.
May 25-30		ACC Tournament	TBA
		Light Field in Coral Gables, Fla.	
	tlantic Coast Conference g		
_	game will be televised on		
	ame will be televised on S		
indicates g	ame will be televised on S	SEC Network+	
	ame will be carried on 99	U AM WMYM	

UNIVERSITY INFORMATION

Location Enrollment	Coral Gables, Fla. 17,809
Founded	1925
Nickname	Hurricanes
Colors	Orange (PMS 1665), Green (PMS 3435) and White
President	Dr. Julio Frenk
Athletics Director	Blake James
Conference	Atlantic Coast Conference
Stadium / Capacity	Alex Rodriguez Park at Mark Light Field / 3,771
Ticket Office Phone	305-284-2263

BASEBALL COACHING / SUPPORT STAFF

Head Coach	Gino DiMare
Record at Miami	82-41 (third season)
Career Overall Record	82-41 (third season)

Associate Head Coach / Pitching	J.D. Arteaga (Miami, 2002)
Assis. Coach / Recruiting / Catchers	Norberto Lopez (Nova Southeastern, 1999)
Assistant Coach / Infielders	Chris Dominguez (Louisville, 2009)

Strength & Conditioning Coach	H.R. Powell (Montclair State, 2013)
Athletic Trainer	Vinny Scavo (Florida State, 1983)
Physical Therapist	Julian Rivera (Ithaca College '13)
Director of Baseball Operations / Camps	Robert "G.M." McDaniel (FIU, 2003)
Director of Player Development	Jonathan Anderson (Duke, '07)

PROGRAM HISTORY

First Year of Baseball	1940
All-Time Program Record	2,681-1,122-18 (.702)
College World Series Appearances / Las	25 / 2016
College World Series Record	48-42 (.533)
NCAA Regional Appearances/ Last	46 / 2019
NCAA Regional Record	127-46 (.734)
NCAA Super Regional Appearances / La	st 12 / 2016
NCAA Super Regional Record	18-11 (.621)
Last Postseason Opponent	Mississippi State / 2019
	Starkville Regional Final (Starkville, Miss.)
Result	Lost, 2-5

POSTSEASON HISTORY

National Championships: 4 (1982, 1985, 1999, 2001)

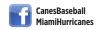
College World Series Appearances: 25 (1974, 1978, 1979, 1980, 1981, 1982, 1984, 1985, 1986, 1988, 1989, 1992, 1994, 1995, 1996, 1997, 1998, 1999, 2001, 2003, 2004, 2006, 2008, 2015, 2016)

Super Regional Appearances: 12 (1999, 2000, 2001, 2002, 2003, 2004, 2005, 2006, 2008, 2010, 2015, 2016)

Super Regional Titles: 8 (1999, 2001, 2003, 2004, 2006, 2008, 2015, 2016)

NCAA Regional Appearances: 46 (1971, 1973, 1974, 1975, 1976, 1977, 1978, 1979, 1980, 1981, 1982, 1983, 1984, 1985, 1986, 1987, 1988, 1989, 1990, 1991, 1992, 1993, 1994, 1995, 1996, 1997, 1998, 1999, 2000, 2001, 2002, 2003, 2004, 2005, 2006, 2007, 2008, 2009, 2010, 2011, 2012, 2013, 2014, 2015, 2016, 2019)

NCAA Regional Titles: 29 (1974, 1978, 1979, 1980, 1981, 1982, 1984, 1985, 1986, 1988, 1989, 1992, 1994, 1995, 1996, 1997, 1998, 1999, 2001, 2002, 2003, 2004, 2005, 2006, 2008, 2010, 2015, 2016)



All games carried on WVUM 90.5 FM

All home games carried on ACC Network Extra





3**3**56 B3

2021 UNIVERSITY OF MIAMI BASEBALL ROSTER

NΩ	. NAME	POS.	в/т	HT.	WT.	VR.	CL.	HOMETOWN / PREVIOUS SCHOOL
2	CJ Kayfus	INF/OF	L/L	5-11	189	1	Fr.	Wellington, Fla. / Palm Beach Central
4	Chad Born	OF	R/R	6-1	183	1	Fr.	Placentia, Calif. / Orange Lutheran
7	Anthony Vilar	INF	L/R	5-10	186	3	So.	Miami. Fla. / Westminster Christian
9	Anthony Arguelles	RHP	R/R	5-10	189	3	So.	Miami, Fla. / Woodmindon Offindani Miami, Fla. / Santa Fe College / Columbus
10	JP Gates	LHP/UT	L/L	6-1	224	3	So.	Brooksville, Fla. / Nature Coast
13	Mike Rosario	OF/LHP	L/L	6-0	204	3	So.	Newberry, Fla. / St. Johns River State / Buchholz
14	Carson Palmquist	LHP	L/L	6-4	190	2	Fr.	Fort Myers, Fla. / Riverdale
16	Raymond Gil	INF	R/R	6-1	225	4	Jr.	Miami, Fla. / Gulliver Prep
17	Spencer Bodanza	LHP	L/L	6-1	192	4	Jr.	Tampa, Fla. / Hillsborough CC / Alonso
18	Alex McFarlane	RHP	R/R	6-4	212	2	Fr.	St. Thomas, U.S. Virgin Islands / Habersham Central
19	Alex Munroe	LHP	L/L	5-9	188	2	Fr.	Clermont, Fla. / Ridge Community
21	Andrew Walters	RHP	R/R	6-3	211	2	Fr.	Palm Bay, Fla. / Eastern Florida State / Bayside
22	Adam Frank	INF/OF	R/B	6-0	190	4	R-So.	Saddle Brook, N.J. / Hillsborough CC / Fairleigh Dickinson / Don Bosco Prep
24	Alejandro Rosario	RHP	R/R	6-0	183	1	Fr.	Miami, Fla. / Miami Christian
27	Ben Wanger	RHP/UT	L/R	6-3	223	6	Gr.	Newton, Mass. / USC / Yale / Belmont Hill
28	Jordan Lala	OF	L/R	5-9	175	3	So.	Tampa, Fla. / Steinbrenner
30	Alex Toral	INF	L/L	6-1	235	4	Jr.	Davie, Fla. / Archbishop McCarthy
34	Luis Espinal	INF	R/R	6-1	226	1	Fr.	Miami, Fla. / Doral Academy
35	Yohandy Morales	INF	R/R	6-3	199	1	Fr.	Miami, Fla. / Braddock
36	Jared Thomas	C/OF	L/R	5-11	185	2	Fr.	Lakewood, Calif. / Orange Lutheran
37	Victor Mederos	RHP	R/R	6-3	220	1	Fr.	Miami, Fla. / Westminster Christian
39	Jacoby Long	OF	S-R	6-1	180	1	Fr.	Palm Beach Gardens, Fla. / Dwyer
40	Jamar Fairweather	RHP	R/R	6-2	223	1	Fr.	South Miami, Fla. / Westminster Christian
41	Jose Izarra	INF	R/R	6-0	174	1	Fr.	Miami, Fla. / Miami Christian
43	Gabe Rivera	OF	R/R	5-10	220	4	Jr.	Miami, Fla. / Miami Killian
44	Adrian Del Castillo	С	L/R	5-11	210	3	So.	Miami, Fla. / Gulliver Prep
45	Nicholas Regalado	RHP	R/R	6-1	215	1	Fr.	Miami Lakes, Fla. / Columbus
46	Dominic Pitelli	INF	L/R	5-10	168	1	Fr.	Miami, Fla. / Doral Academy
47	Christian Del Castillo	OF	L/R	5-9	183	5	R-Jr.	Miami, Fla. / Seton Hall / Belen Jesuit
51	Tony Jenkins	OF	R/R	5-11	179	4	Jr.	Rockledge, Fla. / Holy Trinity Episcopal
52	Jake Garland	RHP	R/R	6-5	230	2	Fr.	Jupiter, Fla. / Jupiter
53	Jordan Dubberly	RHP	R/R	6-1	188	3	R-So.	Hazlehurst, Ga. / St. Johns River State / Georgia / Jeff Davis
55	Jake Smith	RHP	R/R	6-4	190	3	So.	Chapel Hill, N.C. / State College of Florida / Chipola / Chapel Hill
61	Carlos Perez	С	R/R	6-0	209	1	Fr.	Miami, Fla. / Florida Christian
99	Daniel Federman	RHP	L/R	6-1	195	4	Jr.	Pembroke Pines, Fla. / Archbishop McCarthy

COACHING STAFF

Head Coach: 6 Gino DiMare (3rd season, 22nd season at Miami, Miami '92) Associate Head Coach / Pitching: 33 J.D. Arteaga (19th season, Miami '97)

Assistant Coach / Recruiting Coordinator / Catchers / Hitters: 8 Norberto Lopez (6th season, Nova Southeastern '99)

Assistant Coach / Infielders: 49 Chris Dominguez (1st season, Louisville, '09)

SUPPORT STAFF

Director of Baseball Operations: Robert "GM" McDaniel (21st season, FIU '03) Director of Player Development: Jonathan Anderson (2nd season, Duke, '07) Strength and Conditioning Coach: H.R. Powell (6th season, Montclair State '13)

Athletic Trainer: Vinny Scavo (5th season, Florida State '83) Physical Therapist: Julian Rivera (4th season, Ithaca College '13) Athletics Communications: David Villavicencio (3rd season, Miami '09)

PRONUNCIATION GUIDE

PLAYERS

2 CJ Kayfus - KAY-fuss 7 Anthony Vilar - VIH-lar

9 Anthony Arguelles - Arr-GWAY-yez 17 Spencer Bodanza - Bo-DAN-za

18 Alex McFarlane - Mick-FAR-Lin 27 Ben Wanger - WANG-er 28 Jordan Lala - Lah-Lah 30 Alex Toral - Torr-AL

34 Luis Espinal - Loo-EECE es-pee-NAL

35 Yohandy Morales - Yo-AHN-dee mor-AH-less

37 Victor Mederos - meh-DEH-rose 41 Jose Izarra - ho-ZAY EE-zah-rah

44 Adrian Del Castillo - Del Cas-TEE-yoh

46 Dominic Pitelli - pih-TELL-ee

47 Christian Del Castillo - Del Cas-TEE-yoh 53 Jordan Dubberly - DUBB-err-lee

61 Carlos Perez - CAR-los PEHR-ess 99 Daniel Federman - Feh-DERR-men

COACHES

6 Gino DiMare - dih-MARR-ee

8 Norberto Lopez - Nor-BERR-to LOW-pez

33 J.D. Arteaga - are-tee-AH-guh 49 Chris Dominguez - Doh-MEEN-gezz







GINO DIMARE

HEAD COACH

THE HURRICANES' SKIPPER

UM Associate Head Coach 2011-2018 UM Assistant Head Coach 2008 UM Assistant Coach 1998-2007 UM Outfielder 1989-92



Gino DiMare became the ninth head baseball coach in University of Miami history, elevating to the helm of the program prior to the 2019 season.

DiMare previously served as associate head coach in charge of hitting, as well as the baseball program's recruiting coordinator. Overall, 2019 marked DiMare's 20th year as a member of the Hurricanes baseball staff. DiMare rejoined the University of Miami baseball program after three years away from the program in 2011. Prior to his exit in 2008, DiMare served as the Canes recruiting coordinator and hitting coach over his final nine seasons. He held the title of assistant head coach during the 2008 season – a year the Canes won the Atlantic Coast Conference championship before advancing to the College World Series.

Miami proved to be one of the top teams in the country during a shortened 2020 season. The Canes went 12-4 and finished the season ranked as high as No. 5 by Baseball America and in the top 15 of all six major polls. A preseason pick to win the ACC Coastal, Miami went 3-0 in conference play before the COVID-19 pandemic ended the season prematurely.

The 2020 Hurricanes featured a pair of All-Americans, as standout right-handed pitchers Brian Van Belle and Chris McMahon were both selected to Collegiate Baseball's All-America Second Team.

After the season, three Hurricanes were selected in the MLB First-Year Player Draft. Sophomore righthander Slade Cecconi was taken with the 33rd overall pick by the Arizona Diamondbacks, becoming the 29th Hurricane to be selected in the first round of an MLB Draft, McMahon, a junior right-hander, went in the second round to the Colorado Rockies and junior shortstop Freddy Zamora was taken in the second round by the Milwaukee Brewers.

With three players drafted, Miami tied with Mississippi State and Texas A&M with the most selections among the top 60 picks in the 2020 MLB Draft. Van Belle and fellow right-hander Tyler Keysor signed free agent contracts following the shortened five-round MLB Draft, joining the Red Sox and Reds organizations,

Miami had an impressive first season under his tutelage, winning 41 games and returning to the NCAA postseason for the first time since 2016. The Canes earned the 46th postseason berth in program history and reached the Starkville Regional final before falling to No. 6 Mississippi State. The Hurricanes went 18-12 in ACC play in 2019, winning seven conference series and turning in their best conference record since 2016.

Four Canes were named All-ACC, as redshirt sophomore Michael Amditis, freshman Adrian Del Castillo and redshirt junior Brian Van Belle were selected to the All-ACC Second Team, while sophomore Raymond Gil was named to the All-ACC Third Team. Del Castillo was also one of 12 players picked for the 2019 ACC All-Freshman Team and earned Freshman All-America honors from Baseball America, D1 Baseball, Collegiate Baseball Newspaper and Perfect Game.

The 2019 Canes hit an ACC-best 85 home runs on the season, the most since Miami hit 106 in 2010. First baseman Alex Toral smashed a conference-leading 24 home runs on the season that ranked third in Division I and moved him into a tie with Yonder Alonso for the second-most home runs by a Hurricane in a single season.

Twelve different Hurricanes hit at least one home run in 2019, sparking an explosion of power from the Miami bats that matched the 2018 season home run total of 23 after just 15 games in 2019. The Canes' 85 homers were more than the combined team home run total of 58 from the previous two seasons (35 in 2017 and 23 in 2018).

The Hurricanes qualified for their second straight College World Series berth and 25th in program history in 2016. Under DiMare's guidance as hitting coach, five field players (Zack Collins - first round, Willie Abreu - sixth round, Brandon Lopez - 10th round, Jacob Heyward - 18th round, Johnny Ruiz - 28th round) were selected in the 2016 MLB First-Year Player Draft. Collins was named a first-team All-American by several publications, and became Miami's first first-round draft pick since Yasmani Grandal in 2010 when he was selected by the Chicago White Sox with the No. 10 overall pick.

In 2015, DiMare guided the Hurricanes to the No. 1 national ranking in offense. Miami scored 547 runs over the season, which ranked first nationally at an average of 8.16 runs per game. Miami's offense, which ranked No. 7 nationally in batting average (.307) and No. 2 in on-base percentage (.417), led the way to the team's 24th College World Series appearance in program history and second straight ACC Coastal Division title.

DiMare's impact on the program was felt immediately upon his return in 2012, as the first recruiting class under his watch was ranked among the top 10 by two national publications. Miami's incoming 2012 freshman class was ranked No. 10 by Baseball America, its first top-10 ranking from BA since 2006, and No. 9 by Collegiate Baseball. One of those newcomers, third baseman David Thompson, earned Freshman All-America honors from Perfect Game following the conclusion of the 2013 season.



Previously, DiMare helped recruit and coach players such as Yonder Alonso, Ryan Braun, Jon Jay, Gaby Sanchez, Danny Valencia and Jemile Weeks – all of whom have reached the big leagues in recent years. DiMare's accomplishments on the recruiting scene during his nine years in the capacity of recruiting coordinator are as impressive as the Hurricanes' annual postseason results. His 2001 class was rated among the top five nationally and his 2003 class was ranked among the top 15 nationally.

UM's 2008 recruiting class, which was targeted primarily by DiMare, was ranked second by Collegiate Baseball and fifth by Baseball America prior to the 2007 season. That includes Braun, the 2005 ACC Player of the Year and Cesar Carrillo, the ACC's Pitcher of the Year that same season. Braun and Carrillo were also Miami's two first-round draft picks in 2005. DiMare has also kept Florida's top talent home. including 2006 first-round pick Chris Perez (Holmes Beach) and second-round pick Jay (Miami).

DiMare's offensive teams also proved to be some of the best in the history of the Hurricanes program. UMiami's offense ranked among the top 10 in school history in eight of DiMare's nine seasons as the club's hitting instructor. The 2005 team hit .321, the seventh-best team batting average in school history and the 2004 squad finished the season with a .330 batting average, which ranks fourth in school history. UM's .310 average in 2006 was only bested by five teams that were not under the guidance of DiMare, dating back 62 years.

The 1999 Hurricanes posted the third-best batting average in school history with a .333 mark, while the 2000 team finished with a .323 batting average that ranks sixth all time. Miami batted .315 in 2003 and .314 in 2002 (10th). The 2008 team that advanced to the College World Series and spent much of the season atop the national collegiate baseball polls finished the year hitting at a school eighth-best .320 average, while also ranking tied for second in home runs (106), fourth in slugging percentage (.541), eighth in total bases (1,202) and RBI (517), tied for ninth in doubles (135) and 10th in hits (711).

DiMare has long been associated with the Miami baseball program. First, he was a fan as a kid growing up in South Florida. Then, DiMare was a player for the Hurricanes following a stellar career at Miami Westminster Christian. He was a standout outfielder for the Canes from 1989-92, with a career batting average of .290. He currently ranks among UM's leaders in career games played (243), career stolen bases (93) and total sacrifices (36). In 1991, DiMare led the Hurricanes with a .353 batting average.

Following his career in Coral Gables, he was signed as a free agent by the Boston Red Sox. He played the 1992-93 seasons in the Red Sox minor league system in Winter Haven and Ft. Lauderdale. Upon returning to Miami, DiMare spent the 1996 season as an assistant coach at Westminster - the 1996 High School National Champions. DiMare then returned to UM in 1997 and was a volunteer coach for three seasons, in charge of outfielders and base running.

DiMare currently resides in Miami with his wife Denise and four daughters: Nicolette, Gianna, Giselle and Gina.









CANES TO CLOSE REGULAR SEASON AT LOUISVILLE

- Miami will wrap up the 2021 regular season with a three-game series at Louisville before heading to Charlotte for the ACC tournament.
- The Cardinals hold an all-time series lead of 8-5, and a 5-2 advantage in games played in Lousiville. Miami went 1-2 in its last series at Louisville in 2019.
- The Canes enter the weeked coming off a midweek loss to FAU, 3-0. UM finished 7-1 in midweeks and won 14 of its last 16 home games.
- Louisville is 27-18 on the season and heads into the weekend coming off a midweek victory over USC Upstate.
- RHP **Alejandro Rosario** (5-4, 6.32 ERA) will lead the way on the mound, opposing Louisville LHP **Luke Seed** (0-1, 2.66 ERA).

WEEKEND REWIND: CANES TAKE SERIES FROM GT

- After sweeping App State, the Canes stayed hot and took the series from then-ACC Coastal leader Georgia Tech.
- The Canes scored first on Friday, but could not respond after an eight-run inning by the Yellow Jackets that pushed Georgia Tech past Miami, 14-3.
- On senior night, **Tony Jenkins** led Miami's offensive charge with three hits and three RBI as the Hurricanes buzzed past the Yellow Jackets. 10-3. to even the series.
- Miami battled back from a 4-0 deficit to score five runs late in the game to beat the Yellow Jackets, 5-4, in Sunday's finale.
- Facing a three-run deficit in the seventh, Miami loaded the bases on three walks by reliever Zach Maxwell. **Tony Jenkins** delivered a two-run double that brought the Canes within a run. **Adrian Del Castillo** followed with a bases-loaded two-run single that put Miami ahead for good.
- For the weekend, Jenkins went 6-for-13 (.462) with two doubles and a team-high five RBI, while his six hits were the most by any Hurricane against the Yellow Jackets.

DIMARE REACHES 75 WINS AS UM HEAD COACH

- With an 8-1 win at UNC on April 25, **Gino DiMare** became the fourth head coach in Canes baseball history with 75 wins.
- The third-year head coach became the second-fastest in UM baseball history to reach the milestone, needing just 112 games.
- Two-time national champion **Jim Morris** got his 75th victory in 93 games, while legendary head coach **Ron Fraser** ranks third in Miami history, reaching the mark after 124 games.
- **Eddie Dunn**, who led the program for nine seasons following WWII, reached 75 wins in 143 games.

DEL CASTILLO BROTHERS REUNITE AT THE U

- Brothers **Adrian Del Castillo** and **Christian Del Castillo** reunited at Miami, becoming teammates for the first time since little league.
- **Christian** (Feb. 22) and **Adrian** (Apr. 5) are the first brothers to win ACC Player of the Week in the same season.
- Adrian, who is the younger brother, is in his third year as a catcher at The U and enters the 2021 season as a consensus first team All-American and one of the top hitters in the country.
- Christian, who is two years older than Adrian, comes to Coral Gables after four years as an outfielder at Seton Hall, where he was named Male Breakthrough Athlete of the Year in 2019.
- The Del Castillos are the first set of brothers to be teammates at Miami since **Carlos** and **David Gutierrez** (06-08).

2021 ACC PRESEASON POLL

Atlantic Division

- 1. Louisville (11) 95
- 2. NC State (1) 74
- 3. Florida State (1) 73
 - 4. Clemson (1) 48
 - 5. Wake Forest 45
- 6. Boston College 39
 - 7. Notre Dame 18

Coastal Division

1. Miami (7) - 89

- 2. Virginia (5) 85
- 3. Georgia Tech (2) 71 4. Duke - 59
- 5. North Carolina 40
- 6. Virginia Tech 31

7. Pitt - 17

Overall Champion:

Louisville

ACC YEAR-BY-YEAR RECORDS

2020	3-0	First Place, Coastal*
2019	18-12	Second Place, Coastal
2018	16-13	Third Place, Coastal
2017	16-13	Third Place, Coastal
2016	21-7	First Place, Coastal
2015	22-8	First Place, Coastal
2014	24-6	First Place, Coastal
2013	14-16	Fifth Place, Coastal
2012	16-14	Third Place, Coastal
2011	19-10	Fourth Place, Coastal
2010	20-10	Third Place, Coastal
2009	18-12	Third Place, Coastal
2008	23-5	First Place, Coastal
2007	17-13	Third Place, Coastal
2006	17-13	Fourth Place, Coastal
2005	19-10-1	Third Place, ACC#

no Atlantic / Coastal division split * season shortened due to COVID-19

LAST TEN MATCHUPS (Louisville, 6-4)

4/20/19	Louisville 9, Miami 6 (Louisville)
4/19/19	Miami 16, Louisville 11 (Louisville)
4/18/19	Louisville 7, Miami 5 (Lousiville)
3/20/16	Louisville 4, Miami 3 (Coral Gables)
3/19/16	Miami 6, Louisville 3 (Coral Gables)
3/18/16	Miami 8, Louisville 4 (Coral Gables)
3/8/15	Louisville 5, Miami 4 (Louisville)
3/7/15	Miami 9, Louisville, 5 (Louisville)
3/6/15	Louisville 9, Miami 6 (Louisville)
6/1/13	Louisville 6. Miami 4 (Louisville)

HOME RUN TRACKER (49)

DATE	OPP.	PLAYER	RUNS	INNING
2/21	@Florida	Gil	solo	T-3
2/28	Va Tech	Morales	2-R	B-1
3/5	@NCST	Lala	3-R	T-4
3/6	@NCST	Kayfus	solo	T-9
3/7	@NCST	Vilar	2-R	T-6
3/7	@NCST	Morales	solo	T-6
3/7	@NCST	A. Del Castillo		T-6
3/7	@NCST	Morales	solo	T-7
3/9	FAU	A. Del Castillo		B-4
3/9	FAU	Kayfus	solo	B-5
3/12	Wake	Toral	2-R	B-5
3/12	Wake	Vilar	2-R	B-6
3/13	Wake	Vilar	2-R	B-6
3/13	Wake	A. Del Castillo		B-6
3/17	@FGCU	Rivera	GS	T-5
3/23	@FAU	Toral	GS	T-1
3/23	@FAU	Vilar	solo	T-3
3/23	@FAU @UVA	Rivera Rivera	solo solo	T-3 T-6
3/26 3/26	@UVA	Morales	solo	T-8
3/28	@UVA	Morales	solo	1-6 T-8
3/31	@FIU	Lala	solo (leadof	
3/31	@FIU	Rivera	solo	T-5
4/2	Duke	C. Del Castillo		B-4
4/2	Duke	Toral	solo	B-6
4/4	Duke	Morales	2-R	B-5
4/7	FIU	Pitelli	solo	B-7
4/7	FIU	Morales	2-R	B-7
4/9	@PItt	Gil	3-R	T-6
4/9	@Pitt	Gil	solo	T-8
4/10	@Pitt	Gil	solo	T-6
4/11	@Pitt	Pitelli	3-R	T-2
4/14	FGCU	Toral	solo	B-4
4/16	Clemson	Toral	solo	B-4
4/16	Clemson	Toral	solo	B-5
4/16	Clemson	Pitelli	solo	B-5
4/16	Clemson	Rivera	solo	B-5
4/16	Clemson	Gil	3-R	B-8
4/17	Clemson	C. Del Castillo		B-2
4/17	Clemson	Morales	2-R	B-5
4/18	Clemson	Morales	solo	B-1
4/18	Clemson	Lala	solo	B-3
4/23	@UNC-2	C. Del Castillo		T-8
4/25	@UNC	Pitelli	2-R	T-2 f) B-1
4/27 5/2	@BC	Lala Perez	solo (leadof solo	T-3
5/8	App State	C. Del Castillo		B-5
5/8	App State	Thomas	2-R 2-R	B-6
5/8	App State	Kayfus	solo	B-6
ס וכ	whh state	Nayius	3010	D-0

GAME-WINNING HIT/RBI

DATE	OPP.	PLAYER	HIT / RBI	INNING
2/20	@Florida	Gil	1B / 1 RBI	T-13
2/21	@Florida	A. Del Castillo	2B / 2 RBI	T-1
2/27	Va Tech	Morales	1B / 1 RBI	T-1
3/6	@NCST	C. Del Castillo	3U / 1 RBI	T-8
3/7	@NCST	A. Del Castillo	HR/1RBI	T-6
3/9	FAU	Morales	4-3/1RBI	B-3
3/12	Wake	Vilar	1B / 1 RBI	B-3
3/13	Wake	A. Del Castillo	HR/1RBI	B-6
3/17	@FGCU	C. Cel Castillo	1B / 1 RBI	T-2
3/23	@FAU	Toral	GS / 4 RBI	T-1
3/26	@UVA	C. Del Castillo	1B / 2 RBI	T-6
3/28	@UVA	Gil	SF/1RBI	T-7
3/31	@FIU	Lala	HR/1RBI	T-1
4/2	Duke	Morales	SF / 1 RBI	B-1
4/3	Duke	A. Del Castillo	1B / 1 RBI	B-1
4/4	Duke	Morales	HR / 2 RBI	B-5
4/7	FIU	C. Del Castillo		B-4
4/14	FGCU	Vilar	1B / 1 RBI	B-9
4/16	Clemson	Rivera scored		B-3
4/17	Clemson	A. Del Castillo		B-3
4/18	Clemson		SF/1RBI	B-9
4/25	@UNC	Toral	1B / 2 RBI	T-2
4/27	FGCU	Lala	HR/1RBI	B-1
5/1	@BC	A. Del Castillo		T-1
5/7	App State	Vilar		B-3
5/8	App State	C. Del Castillo		B-1
5/9	App State	C. Del Castillo		B-1
5/15	Ga Tech	A. Del Castillo		B-3
5/16	Ga Tech	A. Del Castillo	1B / 2 RBI	B-7

ACC AWADD WINNEDS

	ACC AWARD WINNERS							
DATE	PLAYER	AWARD						
2/22	Christian Del Castillo	Player of the Week						
3/15	Alejandro Rosario	Pitcher of the Week						
4/5	Adrian Del Castillo	Player of the Week						
4/19	Alex Toral	Player of the Week						







MIDWEEK NEWS & NOTES

DEL CASTILLO BEHIND THE DISH

- Third-year catcher **Adrian Del Castillo** enters the 2021 season as a consensus preseason All-American, National Player of the Year candidate and is on the Buster Posev Award Watch List.
- Del Castillo led the Canes with a .358 batting average and added five extra-base hits and 15 RBI in the shortened 2020 season.
- A second team All-ACC pick as a freshman in 2019, Del Castillo led the Canes in hits (78), doubles (22) and runs batted in (72).
- Del Castillo finished 2019 batting .331 and also scored 58 runs and clubbed 12 homers, while striking out just 24 times.
- The Miami native's 72 RBI were the second-most by a UM freshman in program history, finishing just four shy of Ryan Braun's record 76, set in 2003. The 72 runs batted in were also the most by a Miami freshman since Yonder Alonso drove in 69 runs as a freshman in 2006.
- Del Castillo finished tied for 13th in the nation and second in the ACC in RBI (72) and also ranked second in the ACC in doubles (22).
- A Freshman All-American, Del Castillo earned a host of awards after his collegiate debut season, including Second Team All-ACC, ACC All-Freshman Team, ABCA All-Region and All-Starkville Regional Team honors.

WELCOME TO THE SHOW, YOYO!

- Infielder **Yohandy Morales** has been a key part of Miami's lineup through 46 games, leading the team in home runs (9), RBI (40) and multi-RBI games (12). He ranks third on the team with 15 multi-hit games and had a 12-game on-base streak (Mar. 21 - Apr. 11).
- On March 6, Morales led off the top of the eighth with a ground-rule double to right and later evaded a tag at the plate to score the go-ahead run in Miami's 6-4 victory.
- A day later, Morales crushed a solo shot to center that tied the game at 3 as part of a five-run Miami sixth. Then Morales led off the top of the seventh with another solo bomb to center, closing out his second career three-hit game and recording his first multi-homer performance.
- Morales, who has started every game he has played in this season, hit his first career homer on Feb. 28 against Virginia Tech and went 5-for-14 (.312) with a double, a triple, an RBI and four runs scored in the seasonopening series at then-consensus No. 1 Florida.

FOUR CANES NAMED PRESEASON ALL-AMERICA

- The Hurricanes had four different players selected to a Preseason All-America team in advance of the 2021 season: C Adrian Del Castillo, 1B Alex Toral, RHP/UT Ben Wanger and LHP/UT JP Gates.
- A consensus preseason All-American, Del Castillo leads all Hurricanes with five preseason All-America honors. The complete list of UM 2021 Preseason All-Americans is on page 8.

CANES PICKED TO WIN THE COASTAL

- For the second straight year, Miami was picked as the preseason favorite to win the ACC Coastal Division in a poll of the league's 14 head coaches.
- Miami, which was picked by 7 of 14 coaches as the likely division winner, is looking for its first Coastal title since 2016. The Hurricanes have won the division four times since joining the ACC in 2005. Miami won its first division crown in 2008 and won three consecutive Coastal titles from 2014-16.

2021 RETURNING TEAM LEADERS

OFFENSE

Average: A. Del Dastillo (.358) Games Plaved: Seven Tied (16) Games Started: Six Tied (16) At Bats: Vilar (64) **Runs**: A. Del Castillo/Toral (13) Hits: A. Del Castillo/Vilar (19) **Doubles**: Vilar (5) Triples: A. Del Castillo (1) **Home Runs:** Toral (5) Runs Batted In: Toral (16) Total Bases: Toral (32)

On-Base: A. Del Castillo (.478) Steals: Lala (4)

Slugging: Toral (.593)

Walks: Lala (15)

PITCHING

ERA: Gates (0.82) Wins: McFarlane (2) Losses: McFarlane (2) **Appearances**: Gates (9) **Starts:** McFarlane (4) Complete Games: --- (0) Saves: Federman (3) **Innings**: McFarlane (12.0) Hits Allowed: McFarlane (13) **Runs Allowed:** McFarlane (7) Earned Runs Allowed: McFarlane (7) Walks: McFarlane (9) **Strikeouts**: Palmquist (15) Wild Pitches: McFarlane (2) **B/AVG**: Gates (.056)

THE LAST TIME A HURRICANE...

Led Off Game with HR... Back-to-Back Games with Leadoff HR... Back-to-Back Games with HR... Back-to-Back HR... Back-to-Back-to-Back HR... Had Six Hits in a Game... Five Hits... Two Hits in One Inning... Hit Three HRs in a Game... Hit Two HRs in a Game... Hit Two HRs in One Inning... Hit Pinch Hit HR... Hit Walk-off HR... Hit Inside the Park HR... Hit Grand Slam... Hit for the Cycle... Had a Walk-off Hit... Had a Walk-off RBI...

Recorded 10 RBI in One Game... Nine RBI... Eight RBI... Seven RBI... Six RBI...

Threw Complete Game Shutout... Recorded Back-to-Back CG's... Recorded CG 1-Hit S/O... Recorded a Perfect Game... Recorded a No-Hitter (non-PG)...

Struck Out 10 Batters... Recorded Three-Pitch Inning... Recorded Three Pickoffs in a Game... Immaculate Inning...

Jordan Lala (4/27/2021 vs FGCU) Charlton Jimerson (6/09/2001, 6/11/2001) Yohandy Morales (4/17/21, 4/18/21 vs Clemson) D. Pitelli, G. Rivera (4/16/2021 vs Clemson) A. Vilar, Y. Morales, A. Del Castillo (3/7/2021 at NCST) Mark Sobolewski (3/18/2008 vs. Cornell) Raymond Gil (5/10/2019 at Wake Forest) Anthony Vilar (5/8/2021 vs App State) David Thompson (5/15/2015 vs. Georgia Tech) Raymond Gil (4/9/2021 at Pittsburgh) Kevin Brown (3/16/1999 vs. Ohio State) Isaac Quiñones (5/8/2019 vs. UCF) Raymond Gil (2/16/2020 vs. USF) Paco Figueroa (5/8/2005 vs. Jacksonville) Alex Toral (3/23/2021 at FAU) Gaby Sanchez (5/2/2003 vs. Pace) Anthony Vilar, 1B. (4/14/2021 vs. FGCU) Tony Jenkins, SF8, (4/18/2021 vs. Clemson)

> Kevin Brown (5/27/2001 vs. Stetson) David Thompson (5/15/2015 vs. Georgia Tech) Danny Valencia (4/9/2005 vs. Virginia) Michael Burns (3/12/2017 vs. Georgia Tech) Alex Toral (3/23/2021 at FAU)

Jeb Bargfeldt (5/17/2018 vs. Boston College) David Gil (5/12/2000, 5/27/2000) Thomas Woodrey (5/14/2015 vs. Georgia Tech) Javi Salas (3/4/2014 vs. Villanova) Alex Fernandez (3/18/1989 vs. Maine)

Chris McMahon (2/29/2020 vs. Towson) Chris Hernandez (6/2/2010 vs. Florida) Brian Walker (3/16/2001 vs. East Carolina) Daniel Rivero (8th, 4/5/2018 vs. St. Thomas)







HOME, SWEET HOME

- The Hurricanes were tough to handle on their home field, going 18-7 in 25 games at Mark Light Field.
- Miami won five of seven home series, sweeping four weekend sets, and the Hurricanes went 4-1 in midweek games at home.
- The Hurricanes won 14 of their final 16 games at home. including 12 consecutive victories from Apr. 2 - May 9.
- Under head coach Gino DiMare, Miami is 56-19 (.747) at Mark Light Field. The Canes went 11-3 in 2020 and 27-9 in DiMare's debut season in 2019.

VILAR ON A TEAR IN THE TWO HOLE

- Third-year infielder **Anthony Vilar** has been one of Miami's hottest hitters after a tough opening weekend at Florida.
- After opening the season 1-for-16 with 1 RBI, 2 BB and 4 K, Vilar is second on the team with a .327 batting average and has seven doubles, 4 HR, 26 RBI, 32 walks and 30 strikeouts.
- Vilar is fourth on the team with 12 multi-hit games and ranks third on the Canes with seven multi-RBI performances.
- The left-handed hitter homered three times over four games from March 7 at NC State through March 13 vs. Wake Forest.
- Vilar was the hero in Miami's 3-2 victory over FGCU on April 14, delivering a walk-off RBI single to keep the Hurricanes undefeated in midweek games.

DELLY DELIVERING AT THE PLATE

- After a stellar debut as a Miami Hurricane. Christian Del Castillo was named ACC Co-Player of the Week on Feb. 22.
- "Delly," who had a .917 OPS in the opening weekend, went 4-for 12 with a double and six RBI in his first series as a Cane.
- He was 2-for-3 with three RBI on opening night, drove in a run in Miami's improbable comeback win over the top-ranked Gators on Saturday and had two hits and two RBI in Sunday's series finale.
- Del Castillo, who is the older brother of Miami star Adrian Del Castillo, came to The U as a graduate transfer after a standout career at Seton Hall. He earned the starting position in right field and led the Hurricanes in hitting on opening weekend.

PALMQUIST ON STOPPER WATCH LIST

- Left-hander Carson Palmquist is among the 45 players named to the initial Watch List for the 16th Annual National Collegiate Baseball Writers Association Stopper of the Year Award, given to the top relief pitcher in NCAA Division I Baseball.
- Palmquist got off to a strong start this season, striking out four batters while allowing just one hit over four shutout innings against then-consensus No. 1 Florida
- Former Miami closer **Bryan Garcia** is the only Hurricanes to win the NCBWA Stopper of the Year Award, earning the honor is 2016.

TRIO OF CAPTAINS LEADING THE WAY

- The University of Miami players and coaches combined to select C Adrian Del Castillo, RHP Daniel Federman and 1B Alex Toral as 2021 team captains.
- Del Castillo is a returning captain from the 2020 season, while Federman and Toral are both first-time captains in their career.

USA TODAY COACHES (5/17)

- 1) Arkansas
- 2) Vanderbilt
- 3) Texas
- 4) **Tennessee**
- 5) Texas Tech
- 6) Mississippi State
- 7) Oregon
- 8) Florida*
- 9) Notre Dame
- 10) Arizona
- East Carolina 11)
- Ole Miss 12)
- 13) **Texas Christian**
- 14) Louisiana Tech
- 15) Stanford
- 16) Florida State*
- 17) Southern Miss
- 18) South Carolina
- 19) Charlotte
- 20) Gonzaga
- 21) UCLA
- 22) UC Irvine
- 23) Louisville*
- 24) NC State*
- 25) Old Dominion

COLLEGIATE BASEBALL (5/17)

- 1) Arkansas
- 2) Vanderbilt
- 3) Mississippi State
- 4) Texas
- 5) **Texas Christian**
- 6) Tennessee
- 7) Florida*
- 8) Arizona
- 9) Oregon
- Texas Tech 10)
- East Carolina 11)
- 12) Ole Miss
- Notre Dame 13)
- 14) Stanford
- 15) South Carolina
- 16) UCLA
- 17) UC Irvine
- 18) Louisville*
- Gonzaga 19)
- 20) Louisiana Tech
- 21) Oklahoma State
- 22) Arizona State
- 23) Michigan
- 24) Charlotte
- 25) NC State*

* indicates 2021 opponent

CANES IN THE POLLS - 5/17

- NCBWA Top 25: NR
- **USA Today Coaches Poll:** NR
- **D1Baseball Top 25:** NR
- Baseball America Top 25: NR
- Perfect Game Top 25: NR
- Collegiate Baseball Top 25: NR

BASEBALL AMERICA (5/17)

- 1) Arkansas
- 2) Vanderbilt
- 3) Notre Dame
- 4) Texas
- 5) Tennessee
- 6) Mississippi State
- 7) Texas Tech
- 8) Florida*
- 9) Arizona
- 10) East Carolina
- Ole Miss 11)
- 12) Florida State*
- 13) Oregon
- 14) Texas Christian
- 15) Louisiana Tech
- 16) Charlotte
- 17) Stanford
- 18) UC Irvine
- 19) Louisville*
- 20) Old Dominion
- 21) South Carolina
- 22) Southern Miss
- 23) Michigan
- 24) NC State*
- 25) Gonzaga
 - * indicates 2021 opponent

D1 BASEBALL (5/17)

- 1) Arkansas
- 2) Texas
- 3) Vanderbilt
- 4) Tennessee
- 5) Texas Tech
- 6) Oregon
- 7) Arizona
- 8) Notre Dame 9) Florida*
- 10) Mississippi State
- 11) East Carolina
- 12) Texas Christian
- 13) Ole Miss
- 14) Louisiana Tech
- 15) Stanford
- 16) Florida State* 17) Gonzaga
- 18) UCLA 19) Southern Miss
- 20) UC Irvine
- 21) South Carolina
- 22) Charlotte
- 23) NC State*
- 24) MIchigan
- 25) Arizona State







^{*} indicates 2021 opponent

PITELLI JOINS ELITE CREW AS OPENING DAY SS

- **Dominic Pitelli** became the fifth true freshman to earn the opening day start at shortstop since Mlami joined the ACC in 2005.
- The Miami native had a multi-hit game in his collegiate debut. going 2-for-4 at then consensus No. 1 Florida on Feb. 19
- Pitelli had the best at-bat of his young UM career, working a two-out, bases-loaded walk in the top of the ninth to tie Saturday's game at 8. Miami went on to win the game, 10-9, in 13 innings.

MIAMI TRUE FRESHMEN OPENING DAY SS SINCE 2005

2007 - Rvan Jackson

2010 - Stephen Perez

2013 - Brandon Lopez

2018 - Freddy Zamora

2021 - Dominic Pitelli

KAYFUS JOINS ELITE COMPANY AT THE U

- True freshman **CJ Kayfus** joined an elite group of Hurricanes to homer for their first collegiate hit.
- The first baseman's solo shot in the top of the ninth of Miami's 6-4 win at NC State on March 6, 2021 made him the fifth Hurricane to homer for their first hit since 2006.

MIAMI PLAYERS WHO HOMERED FOR THEIR FIRST UM HIT

Yonder Alonso, 1B - Feb. 3, 2006 vs Winthrop Zack Collins, C - Feb. 21, 2014 vs Florida Alex Toral, 1B - Feb. 17, 2018 vs Rutgers Gabe Rivera, OF - March 31, 2018 at Georgia Tech CJ Kayfus, 1B - March 6, 2021

NEW FACES IN NEW PLACES

- Miami has 20 newcomers on the 2021 roster, with 13 freshmen. six JUCO transfers and two graduate transfers joining the 15 returning letterwinners from a year ago.
- Freshmen pitchers Alejandro Rosario and Victor Mederos and hitters **Yohandy Morales** and **Dominic Pitelli** figure to play key roles early.
- Graduate transfers Ben Wanger and Christian Del Castillo as well as JUCO transfers **Adam Frank** and **Jake Smith** are expected to contribute from the start of the season.

TWO CANES ON GOLDEN SPIKES WATCH LIST

- Catcher Adrian Del Castillo and first baseman Alex Toral were among the 55 players named to the preseason Golden Spikes Award watch list, as announced by USA Baseball.
- Del Castillo is on the preseason Golden Spikes Award watch list for the second straight year.
- Miami is one of 11 schools with multiple student-athletes represented.

UM DUO ON BRAGAN AWARD WATCH LIST

- Adrian Del Castillo and Alex Toral were among the 48 players named to the Bobby Bragan Collegiate Slugger Award Watch List for the 2021 college baseball season.
- The Bobby Bragan Collegiate Slugger Award (BBCSA) presented by SR Bats is based on performance at the plate, academics and personal integrity. The 48 players on the watch list represent 17 conferences around the country, including all five power conferences.

NCBWA TOP 25 (5/17)

- 1) Arkansas
- 2) Texas
- 3) Vanderbilt
- 4) Texas Tech
- 5) Tennessee
- 6) Mississippi State
- 7) Oregon
- Arizona
- 9) Notre Dame
- 10) East Carolina
- 11) Texas Christian
- 12) Florida*
- 13) Ole Miss
- 14) Stanford
- 15) Louisiana Tech
- 16) Florida State*
- 17) UCLA
- 18) South Carolina
- 19) Charlotte
- 20) Gonzaga
- 21) Southern Miss
- 22) UC Irvine
- 23) Louisville*
- 24) Old Dominion
- 25) Arizona State
 - * indicates 2021 opponent

PERFECT GAME TOP 25 (5/17)

- Arkansas 1)
- 2) Texas
- 3) Vanderbilt
- 4) Mississippi State
- 5) Notre Dame
- 6) Tennessee
- 7) Florida*
- 8) Texas Tech
- 9) Florida State*
- 10) East Carolina
- 11) Arizona
- 12) Texas Christian
- 13) Oregon
- 14) Stanford
- 15) Ole Miss
- 16) UC Irvine
- 17) Liberty
- 18) South Carolina
- 19) Gonzaga
- 20) Louisville*
- 21) Charlotte
- 22) UCLA
- 23) Old Dominion
- 24) Arizona State
- 25) Indiana
 - * indicates 2021 opponent

ZUZI ACC SIAI	ו כפווועו	Inru 5/ 18
Atlantic Division	Overall	ACC
1. Notre Dame	26-10	22-10
2. Florida State	28-19	19-14
3. NC State	26-14	17-13

2021 ACC STANDINGS

J. INC State	20-14	17-13
4. Louisville	27-18	16-13
5. Clemson	24-23	16-17
6. Boston College	20-26	9-21
7. Wake Forest	17-27	7-22

<u>Coastal Division</u>	Overall	<u>ACC</u>
1. Georgia Tech	26-20	19-14
2. Pitt	22-16	16-14
3. MIAMI	29-17	17-15
4. North Carolina	25-22	17-16
5. Virginia Tech	27-20	16-17
6. Virginia	25-21	16-17
7. Duke	25-20	13-17

FINAL 2020 ACC STANDINGS*

Atlantic Division	Overall	ACC
1. Notre Dame	11-2	3-0
2. Clemson	14-3	3-0
Louisville	13-4	2-1
4. NC State	14-3	1-2
5. Florida State	12-5	1-2
6. Wake Forest	10-8	1-2
7. Boston College	6-9	0-3

Coastal Division	Overall	ACC
1. MIAMI	12-4	3-0
2. Virginia	14-4	2-1
3. Duke	12-4	2-1
4. Georgia Tech	11-5	2-1
5. Virginia Tech	11-5	1-2
6. North Carolina	12-7	0-3
7. Pitt	10-6	0-3

^{*} Season shortened due to COVID-19

PRESEASON ALL-AMERICANS

Adrian Del Castillo, C

Baseball America, First Team Collegiate Baseball, First Team D1 Baseball, First Team Team Perfect Game, First Team NCBWA, Second Team

Alex Toral, 1B

Baseball America, First Team Collegiate Baseball, Second Team Perfect Game, Second Team D1 Baseball, Third Team

Ben Wanger, RHP/UT

Collegiate Baseball, Second Team

JP Gates, LHP/UT

Perfect Game, Third Team



TORAL A TERROR AT THE PLATE

- Alex Toral entered the 2021 season as one of the most feared power hitters in Division I.
- Toral was named ACC Player of the Week on April 19 after batting .538 with three homers and slugging 1.231 to help Miami go 4-0 on the week
- Toral brings his big bat back to the heart of Miami's lineup after leading the team with five home runs and 16 RBI in 16 games in a shortened 2020 season.
- The fourth-year junior posted a .296 batting average in 2020, while leading the team with a.593 slugging percentage and was second on the Canes with .435 on-base percentage.
- Toral flexed his muscle at the plate in 2019, hitting an ACC leading 24 home runs that ranked third in Division I and helped propel Miami to a conference-high 85 homers on the year.
- The herculean first baseman's 24 homers moved him into a tie with Yonder Alonso for the second-most home runs by a Hurricane in a single season.
- In addition to his prolific power numbers, Toral hit .293 with six doubles, 47 runs scored and 67 RBI. The Davie, Fla., native's 19 multi-RBI games led the Canes and he also posted 15 multi-hit performances in 2019.
- Toral was one of the most dangerous hitters in the ACC in 2019 finishing tied for fifth in the ACC in RBI (67) and sixth in the ACC in slugging percentage (.656)

ROOKIES EARN SPOTS IN STARTING ROTATION

- True freshmen right-handers Alejandro Rosario and Victor Mederos followed veteran Daniel Federman on the mound in Miami's starting rotation and they impressed in their debuts against the then-consensus No. 1 Florida Gators.
- Rosario had some tough luck in his debut, as only two of the five runs he allowed were earned. Rosario, who flashed velocity in the upper 90s, allowed six hits and struck out four in his first outing as a Hurricane.
- Mederos showed why he is one of the top true freshmen pitchers in the country. The right-hander settled in after giving up a leadoff double to Florida's Jacob Young, striking out the side in first collegiate inning.
- The true freshman held Florida to two runs (one earned) on seven hits while striking out five Gators over 4.2 innings pitched.
- Rosario was a 2019 Under Armour and Perfect Game All-American and a member of the 2019 18U USA National Team and the 2017 15U USA National Team. He is ranked the No. 5 Freshman in ACC by D1 Baseball and the No. 60 overall prospect by Baseball
- Mederos was named the No. 6 Freshman in ACC by D1 Baseball and was a three-time HS All-American, earning 2019 Under Armour All-America Game MVP honors.
- Left-handed pitcher Bryan Radziewski was the last freshman to start a game on the mound during opening weekend, allowing just one run on three hits over six innings to help Miami beat Rutgers, 2-1, in 11 innings on Feb. 18, 2011.
- Rosario was named ACC Pitcher of the Week on March 15 after earning his second win on the Mark Light Field mound, allowing just one hit over seven scoreless innings while tying his career-high with seven strikeouts against Wake Forest on March 12.

TOP ACC PROSPECTS

BASEBALL AMERICA Top 20 for 2021

#1 - Adrian Del Castillo, C

Top 10 for 2022

#4 - Victor Mederos, RHP #8 - Alex McFarlane, RHP

Top 10 Incoming Prospects

- #3 Victor Mederos, RHP
- #4 Alejandro Rosario, RHP
- #5 Yohandy Morales, SS
- #7 Carlos Perez, C
- #9 Jake Smith, RHP

Best Tools

Best Pure Hitter Adrian Del Castillo, C

Best Strike-Zone Discipline Adrian Del Castillo, C

Best Baserunner Jordan Lala, OF

D1 BASEBALL 2021

#1 - Adrian Del Castillo, C #14 - Jake Smith, RHP

#3 - Victor Mederos, RHP

#8 - Alex McFarlane, RHP

#17 - Jared Thomas, C

#29 - Carson Palmquist, LHP

Impact Freshman

#4 - Yohandy Morales, SS

#5 - Alejandro Rosario, RHP

#6 - Victor Mederos, RHP

#19 - Carlos Perez, C

#27 - Chad Born, OF

BASEBALL AMERICA TOP 150

#2 - Adrian Del Castillo, C

#28 - Alex Toral, 1B

#95 - Daniel Federman, RHP

#107 - Victor Mederos, RHP

#108 - Alejandro Rosario, RHP

#109 - Yohandy Morales, INF

UM NEWCOMER DEBUTS

Yohandy Morales, INF

2/19 at Florida, started at 3B 2-for-4. 2B. two runs

Christian Del Castillo, OF

2/19 at Florida, started in RF 2-for-3, 2B, 1 run, 3 RBI

Dominic Pitelli, INF

2/19 at Florida, started at SS 2-for-4

CJ Kavfus. INF

2/19 at Florida, pinch ran One run scored

Alejandro Rosario, RHP

2/20 at Florida, started at P 4 IP, 6 H, 5 R, 2 ER, 2 BB, 4 K

Jordan Dubberly, RHP

2/20 at Florida, relief pitcher 2.1 IP, 4 H, 3 R, 2 BB, 2 K

Anthony Arguelles, RHP

2/20 at Florida, relief pitcher 1.0 IP, 1 H, 0 R, 0 BB, 2 K

Ben Wanger, RHP

2/20 at Florida, relief pitcher/PH W, 2.0 IP, 2 H, 1 R, 1 BB, 1 K / 0-1

Jacoby Long, OF

2/20 at Florida, pinch ran one run scored

Adam Frank, INF/OF

2/20 at Florida, pinch hit 0-for-1. K

Victor Mederos, RHP

2/21 at Florida, started at P 4.2 IP, 7 H, 2 R, 1 ER, 1 BB, 5 K

Jake Smith, RHP

2/21 at Florida, relief pitcher 0.2 IP, 1 H, 0 R, 1 BB, 1 K

Chad Born, OF

2/27 vs. Virginia Tech, started at DH 0-for-2. HBP

Carlos Perez, C

3/5 at NCST, pinch hit 0-for-0, HBP

Jose Izarra, INF

3/9 vs. FAU, entered at 2B, Top 7 0-for-1

Nicholas Regalado, RHP

3/9 vs. FAU, relief pitcher 1.0 IP, 0 H, 0 R, 0 BB, 0 K

Luis Espinal, INF

3/12 vs. Wake Forest, pinch hit 0-for-1. K

Jamar Fairweather, RHP

3/19 vs. Florida State, relief pitcher 1.0 IP, 1 K

Mike Rosario, OF/LHP

5/9 vs. App State, pinch hit 0-for-1, K









MIDWEEK NEWS & NOTES

FEDERMAN BRINGS EXPERIENCE TO STAFF

- Fourth-year right-hander Daniel Federman has been a versatile arm in his career at The U, having success as both a starter and reliever.
- Federman posted a 2.08 ERA with 11 strikeouts and three saves over 8.2 innings as Miami's closer in shortened 2020 season.
- In 2019, Federman led all Miami pitchers with 35 appearances and tallied seven saves with a 3.51 ERA and 60 strikeouts over 48.2 innings pitched.
- As a true freshman in 2018, earned Freshman All-America honors from Collegiate Baseball after compiling a 2.25 ERA in 60.0 innings with 54 strikeouts over 23 appearances including starts.
- In his debut season, held opponents to .203 batting average and his 2.25 ERA was lowest among all pitchers on staff while his 54 strikeouts and 60.0 innings were fourth-most.
- Over four starts in 2018, went 1-2 with a 2.74 ERA and 21 strikeouts over 23 innings pitched. Allowed just one unearned run and struck our a career-high seven batters over a career-long eight innings at FGCU on 3/28/18.

SIX CANES NAMED TO BASEBALL AMERICA 150

- Miami had six players named to Baseball America's Top 150 College Players: #2 Adrian Del Castillo, C, #28 Alex Toral, 1B, #95 Daniel Federman, RHP, #107 Victor Mederos, RHP, #108 Alejandro Rosario, RHP and #109 Yohandy Morales, INF.
- Miami is one of six programs to have at least six players on Baseball America's Top 150 College Players:

Florida — 8

Virginia — 8

Louisville — 7

Miami — 6

UCLA - 6

Vanderbilt — 6

- For the second consecutive year, the Hurricanes have six of the top 150 players in college baseball. Miami's 2020 rankings: #22 Adrian Del Castillo, C, #47 Chris McMahon, RHP, #48 Freddy Zamora, SS, #52 Alex Toral, 1B, #60 Slade Cecconi, RHP and #142 Brian Van Belle, RHP
- Baseball America's Top 150 College Players ranks the most valuable players in the country. All classes, all positions, all conferences. The list is based it on production, countless conversations with coaches around the country and Baseball America's expectations for the 2021 season. It is best to think of it as a watch list for Baseball America's Player of the Year award.

VETERAN BATS BACK AT THE U

- Miami returns eight of nine hitters who played in at least 11 of the Hurricanes' 16 games during the shortened 2020 season.
- Three of the returners have earned Preseason All-America recognition: C Adrian Del Castillo, 1B Alex Toral and LHP/UT JP Gates.
- Infielders Anthony Vilar and Raymond Gil and outfielders Jordan Lala, Tony Jenkins and Gabe Rivera round out the group of experienced returners.

MIDWEEK NEWS & NOTES

THE DESTINATION IS THE SAME: OMAHA

- Miami made its second straight trip to the **College World Series** in 2016, marking the program's 25th all-time trip to Omaha, Neb.
- Miami's 25 College World Series trips are the second-most of any program in the country. The Hurricanes have won 48 games in the College World Series, the **fourth-most** of any program; Miami's four national championships rank fifth-most.
- Since the NCAA began awarding national seeds prior to 1999, Miami has been among the top eight seven seasons: 1999 (#1). **2001** (#2), **2003** (#8), **2004** (#3), **2008** (#1), **2015** (#5) and **2016** (#3).

BASEBALL AMERICA TOP NEWCOMERS

- Baseball America ranked the top 25 new additions in college baseball for 2020-21 and three Hurricanes made the list.
- Freshmen right-handers **Alejandro Rosario** and **Victor** Mederos combined at No. 6, as the freshmen headlined Miami's top-ranked recruiting class and emerged as weekend starters to open the 2021 season.
- Third-year right-hander **Jake Smith** is ranked No. 9, as the JUCO transfer features a potent fastball and tons of potential.

DEL CASTILLO'S TOOLS AMONG BEST IN DRAFT

- Baseball America annually asks major league organizations' scouting departments to vote on preseason all-america teams and to vote on the players with the best tools in the country.
- Third-year catcher **Adrian Del Castillo**, who many consider one of the top prospects in the 2021 MLB Draft class, earned major praise from major league organizations in two categories:

Best Pure Hitter

1. Adrian Del Castillo, C, Miami

2. Colton Cowser, OF, Sam Houston State

3. Matt McLain, SS, UCLA

Best Catcher Arm

1. Henry Davis, C, Louisville

2. (3 tied) Adrian Del Castillo, C, Miami; Matheu Nelson, C, Florida State; Connor Pavolony, C. Tennessee

MIAMI IS #MLBU

- No school in the ACC has had more players drafted than Miami, which has seen 298 players picked into the professional ranks - including three in 2020. Since 1991, UM has produced 193 draft picks - 23 more than the next-highest ACC total (170,
- RHP **Slade Cecconi** became the 29th Hurricane selected in the first round of an MLB Draft when he was picked 33rd overall by the Arizona Diamondbacks.
- RHP Chris McMahon (No. 46, Rockies) and SS Freddy Zamora (No. 53, Brewers) were both second round selections, while RHPs Brian Van Belle (Red Sox) and Tyler Keysor (Reds) signed as free agents following the shortened five-round MLB Draft.
- With three players selected, Miami tied with Mississippi State and Texas A&M for the most players drafted over the first 60 picks of the 2020 MLB Draft.
- With 15 players taken in 1996, Miami has the most players selected in a single draft by any ACC school.







2021 MIAMI HURRICANES BASEBALL

PITCHER PROFILES

9 • ANTHONY ARGUELLES

5-10 • 171 • SO • Miami, Fla. • Santa Fe College/Columbus

- Competitive RHP in Miami bullpen with JUCO starter experience
- Went 4-0 with 1.38 ERA and 54 K in 29 IP in 2020 at Sante Fe
- Finished 2019 with 5-1 record, 3.91 ERA and 78 K in 73.2 IP
- 2018 Miami-Dade Pitcher of the Year 2017 led Dade in FRA
- First team All-Dade as RHP, third team All-Dade as QB in 2018

ARGUELLES CAREER STATISTICS

YEAR	ERA	W-L	APP	IΡ	Н	R	ER	BB	SO.	SV	B/AVG
2021	4.08	4-1	17	17.2	17	8	8	9	16	0	.254

ARGUELLES CAREER HIGHS

Innings: 2.0, three times (last vs FAU, 5/18/2021)
Hits: 3, twice (last at Pittsburgh, 4/9/2021) Runs: 2, three times (last at Pittsburgh, 4/9/2021) **Earned Runs:** 2, three times (last at Pittsburgh, 4/9/2021) **Strikeouts:** 3, vs Duke, 4/4/2021)

Walks: 2, twice (last vs Duke, 4/4/2021)

ARGUELLES GAME-BY-GAME

*SOPHOMORF (2021)

DATE	OPPO.	W-L	GS IP	Н	R	ER	BB	SO	SV	NP
2/20	@Florida		1.0	1	0	0	0	2		20
2/21	@Florida	W	1.0	2	2	2	1	0		30
2/28	Va Tech		0.1	1	0	0	1	1		21
3/6	@NCST	W	1.0	0	0	0	0	0		11
3/7	@NCST	W	1.1	0	0	0	1	2		21
3/13	Wake	W	1.0	1	0	0	0	1		22
3/21	FSU		2.0	3	1	1	2	0		37
3/26	@UVA		0.2	2	2	2	0	0		13
4/2	Duke		1.0	0	0	0	2	1		21
4/4	Duke		2.0	0	0	0	0	3		25
4/9	@Pitt		0.2	3	2	2	0	1		22
4/11	@Pitt		0.1	1	0	0	0	1		4
4/17	Clemson		1.0	0	0	0	0	1		12
4/23	@UNC-2		0.1	0	0	0	1	0		7
4/27	FGCU		1.0	0	0	0	1	1		16
5/8	App State		1.0	1	0	0	0	1		15
5/18	FAU	L	2.0	2	1	1	0	1		23

17 • SPENCER BODANZA

6-1 • 186 • JR • Tampa, Fla. • Hillsborough CC / Alonso

- One of four left-handers in the Miami bullpen
- Had a 3.08 ERA and 27 K in 26.1 IP in 2019 at Hillsborough
- Helped Hillsborough reach state tournament for first time since '88
- Four-year varsity letterwinner at Tampa Alonso
- Career 2.51 ERA with 67 strikeouts over 47.1 IP at Alonso

BODANZA CAREER STATISTICS

YEAR	EKA	W-L	APP	IP	н	R	ĿК	BB	SO	SV	B/AVG
2020	3.60	0-0	5	5.0	2	3	2	4	7	0	.133
2021	1.50	1-0	14	12.0	4	2	2	5	15	0	.103
CAREER	2.12	1-0	19	17.0	6	5	4	9	22	0	.111

BODANZA CAREER HIGHS

Innings: 2.0. vs Georgia Tech. 5/15/2021 Hits: 2, twice (last vs App State, 5/8/2021) Runs: 2, at FAU, 3/4/2020 Earned Runs: 2, at FAU, 3/4/2020 Strikeouts: 3, vs FIU, 4/7/2021

Walks: 2, at FAU, 3/4/2020 BODANZA GAME-BY-GAME

*JUNIOR (2021)

DATE OPE	0. W-L	GS IP	Н	R	ER	BB	SO	SV	N
2/20 @Flor	ida	0.2	0	0	0	0	0		6
2/21 @Flor	ida	0.1	0	0	0	0	0		2
4/7 I	FIU	1.0	0	0	0	1	3		18
4/11 @F	Pitt	0.1	0	0	0	0	0		2
4/16 Clems	on	1.0	0	0	0	1	2		13
4/17 Clems	on	0.1	0	0	0	0	1		6
4/23 @UNG	2-2	0.1	0	0	0	0	1		5
4/27 FG	CU	1.0	0	0	0	1	1		2
5/1 @	BC	1.1	0	0	0	0	2		13
5/2 @	BC	0.2	1	1	1	1	0		14
5/8 App St	ate	1.0	2	0	0	0	1		2
5/15 Ga Te	ech	2.0	0	0	0	1	1		2
5/16 Ga Te	ech W	1.0	0	0	0	0	1		1
5/18 F	AU	1.0	1	1	1	0	2		14

JUNIOR (2020)												
DATE	OPPO.	W-L	GS	ΙP	Н	R	ER	BB	SO	SV	NP	
2/16	Rutgers			1.0	2	1	0	0	2		15	
2/19 k	Cent State			1.0	0	0	0	1	1		15	

3/4 @FAU 1.1 0 2 25 Pitt

53 • JORDAN DUBBERLY

6-1 • 172 • R-SO • Hazlehurst, Ga. • St. Johns River State/Georgia/Jeff Davis

- Talented right-hander who can start or pitch out of the bullpen
- Did not play in 2020 after going 8-2 with 2.36 ERA and 60 K in 2019
- Redshirted in 2018 at Georgia before transferring to St. Johns
- Was a two-way player at Jeff Davis and also was starting QB

DUBBERLY CAREER STATISTICS

YEAR	ERA	W-L	APP	IΡ	Н	R	ER	BB	SO.	S۷	B/AVG
2021	5.40	1-1	12	36.2	41	25	22	11	34	1	.283

DURRERLY CAREER HIGHS

Innings: 5.0, vs Duke, 4/4/2021 Hits: 7, at Pitt, 4/11/2021 Runs: 5, at UNC-2, 4/23/2021 Earned Runs: 4, twice (last at UNC-2, 4/23/2021)

Strikeouts: 7, vs Duke, 4/4/2021

Walks: 3, at UNC-2, 4/23/2021

DUBBERLY GAME-BY-GAME

*REDSHIRT SOPHOMORE (2021)

DATE OPPO.	W-L	GS IP	Н	R	ER	BB	SO	SV	NP
2/20 @Florida		2.1	4	3	3	2	2		41
2/28 Va Tech		1.2	2	2	2	0	1		22
3/9 FAU		1.0	2	0	0	0	1		17
3/19 FSU		4.0	3	3	3	1	2		48
3/23 @FAU		4.0	3	1	0	0	4	1	52
3/28 @UVA		* 4.2	3	2	1	0	4		53
4/4 Duke	W	* 5.0	4	1	1	2	7		77
4/11 @Pitt		* 3.2	7	4	4	1	4		67
4/17 Clemson		* 4.0	4	2	2	1	6		83
4/23 @UNC-2	L	* 4.1	5	5	4	3	1		71
5/8 App State		1.0	2	1	1	0	1		23
5/18 FAU		1.0	2	1	1	1	1		23

40 • JAMAR FAIRWEATHER

6-2 • 225 • FR • South Miami, Fla. • Westminster Christian

- Hard-throwing RHP who will compete for innings in the bullpen
- Went 15-6 with a 2.76 ERA and 155 K over 131.2 IP in HS
- High school teammate of Anthony Vilar and Victor Mederos
- Went to same high school as Gino DiMare and J.D. Arteaga

FAIRWEATHER CAREER STATISTICS

YEAR	ERA	W-L	APP	IΡ	Н	R	ER	BB	S0	S۷	B/AVG
2021	0.00	0-0	3	2.1	0	0	0	1	1	0	.000

FAIRWEATHER CAREER HIGHS

Innings: 1.0, twice (last vs App State, 5/8/2021) **Hits:** 0, three times (last vs Georgia Tech, 5/14/2021) **Runs:** 0, three times (last vs Georgia Tech, 5/14/2021) Earned Runs:0, three times (last vs Georgia Tech, 5/14/2021)

Strikeouts: 1, vs Florida State, 3/19/2021 **Walks**: 1, vs App State, 5/8/2021

FAIRWEATHER GAME-BY-GAME

FRESHMAN (2021)

LHP

DAIL	UPPU.	W-L	65	IP.	_н_	K	Ŀĸ	RR	30	21	<u>NP</u>
3/19	FSU			1.0	0	0	0	0	1		12
5/8	App State			1.0	0	0	0	1	0		17
5/14	Ga Tech			0.1	0	0	0	0	0		3

99 • DANIEL FEDERMAN

6-1 • 185 • JR • Pembroke Pines, Fla. • Archbishop McCarthy

- Experienced pitcher moving from closer role to starting rotation
- Two-time All-ACC Academic honoree
- Named 2018 Freshman All-American by Collegiate Baseball
- Led 2018 Canes with a 2.25 ERA in 60.0 IP with 54 strikeouts
- Four-year varsity letterwinner at Archbishop McCarthy

FEDERMAN CAREER STATISTICS

YEAR	ERA	W-L	APP	IP	Н	R	ER	ВВ	SO	SV	B/AVG
2018	2.25	2-4	23	60.0	45	27	15	22	54	0	.203
2019	3.51	3-5	35	48.2	45	24	19	19	60	7	.246
2020	2.08	0-1	7	8.2	7	2	2	2	11	3	.226
2021	4.97	4-4	15	38.0	43	26	21	8	35	0	.283
CAREE	R 3.30	9-14	80	155.1	140	79	57	51	160	10	.238

Helped lead team to three state championships & national title

FEDERMAN CAREER HIGHS

Innings: 8.0, at FGCU, 3/28/2018 Hits: 6. vs. FAU. 3/21/2018 Runs: 5, at Wake Forest, 5/13/2019 Earned Runs: 5, at Wake Forest, 5/13/2019

Strikeouts: 7 at EGCU 3/28/2018 Walks: 3, vs Bethune-Cookman, 5/4/2019

FEDERMAN GAME-BY-GAME

*JUNIOR (2021)

DATE UPPU.	W-L	63	IP.		ĸ	EK	BB	30	21	NP
2/19@Florida	L		4.1	7	4	4	1	7		75
2/26 Va Tech	L		6.0	6	5	5	0	7		92
3/5 @NCST			3.0	4	5	3	2	4		72
3/21 FSU	L		3.1	8	7	4	1	3		67
3/28 @UVA	W		3.1	3	0	0	0	5		58
4/2 Duke	W	*	6.0	5	1	1	1	4		86
4/9 @Pitt	L		0.1	2	3	3	0	0		17
4/10 @Pitt			1.0	0	0	0	0	1		12
4/14 FGCU	W		4.0	3	0	0	0	0		48
4/17 Clemson	W		1.2	1	0	0	1	1		28
4/23@UNC-2			1.0	1	0	0	0	2		15
4/25 @UNC			1.1	0	0	0	1	1		18
5/1 @BC			0.2	1	0	0	0	0		11
5/15 Ga Tech			1.0	2	1	1	1	0		21

JUNIOR (2020)

DATE OPPO.	W-L	GS	IP	Н	R	ER	BB	SO	SV	NP
2/14 Rutgers			1.1	0	0	0	1	0	1	15
2/21 Florida	L		1.1	4	1	1	0	2		28
2/22 Florida			1.1	2	1	1	0	3		21
2/28 Towson			0.1	0	0	0	0	0	2	5
3/1 Towson			1.0	0	0	0	0	1		11
3/6 Pitt			2.1	1	0	0	1	4		32
3/11 @UCF			1.0	0	0	0	0	1	3	17

1.0 0 0

0

SOPHOMORE (2019) DATE OPPO. W-L GS IP H R ER BB SO SV NP

Z/ 10 Matgcis		1.0	•	0		•			•
2/17 Rutgers		2.0	4	3	2	1	2		34
2/22@Florida		2.0	1	0	0	1	2	1	32
2/27 @FIU		1.0	4	2	2	0	1		18
3/2 UMBC		1.0	1	0	0	1	2	2	15
3/6App State		0.1	0	0	0	0	0	3	3
3/8 Ga Tech	L	2.0	1	1	1	0	3		30
3/10 Ga Tech		1.0	3	1	1	0	2		18
3/12 Jackson St		1.0	0	0	0	0	1	4	8
3/15 @UNC		1.0	1	0	0	0	0	5	7
3/17 @UNC		1.0	2	1	0	2	1		29
3/23NC State		0.2	0	0	0	0	1		5
3/24NC State	L	1.1	3	4	1	1	0		37
3/27 @FAU		1.0	0	0	0	0	1		7
3/29 @Pitt	W	1.2	1	0	0	0	2		17
3/29 @Pitt		2.0	3	0	0	1	2		44
4/6 FSU		1.0	1	0	0	0	2		18
4/7 FSU		2.0	1	0	0	1	4		27
4/9 FGCU		1.0	2	0	0	1	2		21
4/13 @UVA		2.2	1	0	0	0	2	6	33
4/14 @UVA		1.0	0	0	0	0	1		8
4/20@Louisville	L	2.1	4	3	3	1	2		39
4/26 VT	W	2.0	0	0	0	0	2		14
4/28 VT		3.0	1	0	0	1	4	7	46
5/3 Bethune		1.0	0	0	0	0	3		15
5/4` Bethune		1.2	1	0	0	3	2		37
5/10 @Wake		0.2	2	1	1	1	1		17
5/11 @Wake		1.0	0	0	0	1	0		15
5/13 @Wake	L	0.1	3	5	5	1	0		18
5/16 Duke	W	2.0	0	0	0	0	5		27
5/18 Duke		1.1	0	0	0	0	2		19
5/23 Virginia		1.2	0	0	0	0	2		14
5/24 UNC		2.0	0	0	0	0	2		28
5/31C. Michigan	L	2.0	3	1	1	1	3		36
6/2Miss. State		0.0	2	2	2	1	0		11
.,			_	_	_		-		

FRESHMAN (2018) DATE OPPO. W-L GS IP H R ER BB SO SV NP

		2.0	0	0	0	2	2	34
		2.2	2	0	0	0	1	48
		1.0	1	0	0	1	1	25
		2.0	2	2	1	1	1	40
		1.2	0	0	0	0	2	14
		0.2	0	2	0	1	1	14
		2.0	2	1	1	1	2	41
L		2.2	1	1	1	0	2	30
		2.0	2	0	0	1	3	34
W	*	5.0	3	3	1	2	5	76
	*	6.0	6	3	2	2	5	96
L	*	8.0	4	1	0	0	7	93
L	*	4.0	5	4	4	2	4	68
		2.2	3	2	2	1	1	44
n (2)		2.1	2	0	0	1	2	37
		1.0	1	0	0	1	2	23
L		2.0	1	1	1	0	3	21
		1.0	0	0	0	0	2	11
		1.0	2	3	0	0	3	24
		2.2	3	2	1	1	1	44
		2.1	1	0	0	2	1	41
W		2.1	1	0	0	1	0	29
		3.0	3	2	1	2	3	52
	W L L n(2) L	W . L . L .	2.2 1.0 2.0 1.2 0.2 2.0 L 2.2 2.0 * 6.0 L * 8.0 L * 4.0 2.2 2.1 1.0 L 2.0 1.0 1.0 1.0 1.0 2.2 W 2.1	2.2 2 1.0 1 2.0 2 1.2 0 0.2 0 2.0 2 L 2.2 1 2.0 2 W * 5.0 3 6.0 6 L * 8.0 4 L * 4.0 5 2.2 3 10(2) 21 2 1.0 1 1.0 0 1.0 2 2.2 3 2.1 1 W 2.1 1	2.2 2 0 1.0 1 0 0 0 0 0 0 0 0	2.2 2 0 0	10 10 10 10 10 10 10 10	10 1 0 0 0 1 1 1 1 1





10 · JP GATES

LHP/UT

6-1 • 227 • SO • Brooksville, Fla. • Nature Coast

- Late-inning power lefty in Miami's bullpen
- Two-way player with a powerful lefty bat that can play 1B & DH
- 2018 Perfect Game All-American
- Posted 1.05 ERA, nine wins, six CG, 135 K over 14 starts (80 IP)
- Threw a perfect game in HS in which all 15 outs were strikeouts

GATES CAREER PITCHING STATISTICS

YEAR	ERA	W-L	APP	IΡ	Н	R	ER	BB	SO	SV	B/AVG
2019	5.82	1-1	20	17.0	19	13	11	18	18	0	.292
2020	0.82	1-0	9	11.0	2	1	1	1	13	0	.056
2021	81.00	0-0	2	0.1	1	4	3	3	0	0	.333
CAREE	R 4.76	2-1	31	28.1	22	18	15	22	31	0	.212

GATES CAREER HIGHS

Innings: 3.0, at UCF, 3/11/20 Hits: 4, vs FGCU, 4/9/19

Runs: 3, three times (last vs FGCU. 4/9/19) **Earned Runs:** 3, twice (last vs FGCU, 4/9/19)

Strikeouts: 4, at UCF, 3/11/20 Walks: 5, at Pitt, 3/30/19

GATES GAME-BY-GAME

*SOPHOMORE (2020) DATE OPPO. W-L GS

2/21@Florida

2/28 Va Tech	0.0	0	2	2	2	0		14
SOPHOMORE (2020)								
DATE OPPO. W-L	GS IP	Н	R	ER	BB	SO	SV	NP
2/14 Rutgers	0.1	0	0	0	0	1		4
2/19Kent State	1.0	0	0	0	0	1		8
2/21 Florida	2.0	0	0	0	0	2		26
2/22 Florida	0.2	0	0	0	0	1		8
3/1 Towson	0.2	1	0	0	0	0		16
3/4 @FAU	0.1	0	0	0	1	0		10
3/6 Pitt W	1.0	0	0	0	0	1		9
3/7 Pitt	2.0	0	0	0	0	3		28
3/11 @UCF	3.0	1	1	1	0	4		30

IΡ

 H
 R
 ER
 BB
 SO
 SV

 1
 2
 1
 1
 0

FRESHMAN (2019)

DATE OPPO.	W-L	GS	IP	Н	R	ER	BB	SO	SV	NP
2/16 Rutgers			1.0	1	0	0	0	3		18
2/23@Florida	L		0.0	2	3	3	2	0		19
3/1 UMBC			1.0	0	0	0	0	2		10
3/6App State			1.0	0	0	0	0	0		15
3/8 Ga Tech			1.0	0	0	0	2	1		24
3/9 Ga Tech			0.2	1	0	0	1	1		18
3/13Jackson St			1.0	1	0	0	0	1		11
3/15 @UNC			0.1	0	0	0	1	0		9
3/17 @UNC			2.1	2	3	2	3	1		38
3/22NC State			1.1	1	0	0	0	0		13
3/27 @FAU			0.1	1	0	0	0	0		8
3/30 @Pitt			1.0	0	1	1	5	1		41
4/9 FGCU			0.2	4	3	3	1	1		38
4/16 FGCU			1.0	0	0	0	0	2		12
4/19@Louisville	W		1.0	0	0	0	0	2		15
4/24 FIU			1.0	3	1	0	0	2		22
4/26 VT			0.1	0	0	0	0	1		10
4/28 VT			0.2	0	0	0	0	0		5
5/5 Bethune			1.0	1	0	0	1	0		17
5/8 UCF			0.1	2	2	2	1	0		19

37 • VICTOR MEDEROS

6-3 • 215 • FR • Miami, Fla. • Westminster Christian

Four-year varsity letterman at Westminster Christian (2020), Monsignor Pace (2018-19) and Coral Reef (2017)

RHP

- Three-time All-American, named MVP of 2019 Under Armour All-America Game
- Went 8-7 with a 3.68 ERA and 128 strikeouts over 78 career innings

MEDEROS CAREER STATISTICS

YEAR	ERA	W-L	APP	ΙP	Н	R	ER	BB	SO	SV	B/AVG
2021	5.23	2-3	11	43.0	38	30	25	18	34	0	.233
CADEE	D 5 27	2-3	11	/3 N	7.0	30	25	10	7.1	٥	277

MEDEROS CAREER HIGHS

Innings: 5.2, twice (last vs Wake, 3/13/21) Hits: 7. twice (last at NCST, 3/7/21) Runs: 6, vs Florida State, 3/20/21 Earned Runs: 4, four times (last at Pitt, 4/10/21) Strikeouts: 8, vs Duke, 4/3/21

Walks: 4, at Virginia, 3/27/21 MEDEROS GAME-BY-GAME

FRESHMAN (2021)

DATE OPPO.	W-L	GS	ΙP	н	R	ER	BB	SO	SV	NP
2/21@Florida		*	4.2	7	2	1	1	5		81
2/28 Va Tech		*	5.2	6	4	4	0	5		81
3/7 @NCST		*	4.2	7	3	3	1	1		54
3/13 Wake		*	5.2	4	3	3	0	7		79
3/20 FSU	L	*	5.0	3	6	2	3	1		88
3/27 @UVA	L	*	4.1	1	4	4	4	0		51
4/3 Duke	W	*	5.0	4	4	4	3	8		83
4/10 @Pitt	L	*	2.0	2	4	4	2	2		42
4/27 FGCU			2.0	2	0	0	0	0		19
5/9App State	W		2.0	1	0	0	2	4		42
5/18 FAU			2.0	1	0	0	2	1		32

19 • ALEX MUNROE

5-9 • 187 • FR • Clermont, Fla. • Ridge Community

- Struck out one in one shutout inning in Miami debut (2/16)
- One of four left-handers in the Miami bullpen
- Two-year varsity letterman at Ridge Community Helped team win district championship as a senior
- Recorded a 1.27 ERA and 108 strikeouts over 60.2 innings in '19

MUNR	MUNROE CAREER STATISTICS												
YEAR	ERA	W-L	APP	ΙP	Н	R	ER	BB	SO	SV	B/AVG		
2020	5.40	0-0	5	3.1	4	4	2	1	5	0	.267		
2021	6.00	0-0	6	6.0	5	5	4	1	6	0	.200		
CAREE	R 5.79	0-0	11	9.1	9	9	6	2	11	0	.225		

MUNROE CAREER HIGHS

Innings: 1.1, at BC, 4/30/2021

Hits: 2, three times (last at Pittsburgh, 4/9/2021) **Runs:** 3, at FAU, 3/4/2020

Earned Runs: 1, four times (last at BC, 4/30/2021) Strikeouts: 3. vs Florida State, 3/19/2021 **Walks**: 1, twice (last at BC, 4/30/2021)

MUNROE GAME-BY-GAME

*FRESHMAN (2021)

INL	ALILIAIA (2021)									
DATE	OPPO.	W-L	GS	IP	Н	R	ER	BB	SO	SV	NP
3/5	@NCST			1.0	0	0	0	0	0		14
3/19	FSU			1.0	2	2	1	0	3		17
3/27	@UVA			1.0	0	0	0	0	0		19
4/7	FIU			1.0	0	0	0	0	0		9
4/9	@Pitt			0.2	2	2	2	0	1		18
4/30	@BC			1.1	1	1	1	1	2		23

TRUE ERESHMAN (2020)

INOL I KLJIII IAN	2020)								
DATE OPPO. W-	L GS	IP	Н	R	ER	BB	SO	SV	NP
2/16 Rutgers		1.0	1	0	0	0	1		13
2/19Kent State		1.0	0	0	0	0	2		11
2/23 Florida		0.1	0	0	0	0	1		4
2/26 USF		0.2	2	1	1	0	0		18
3/4 @FAU		0.1	1	3	1	1	1		20

14 • CARSON PALMQUIST

6-4 • 170 • FR • Fort Myers, Fla. • Riverdale

Will be key late-inning reliever after impressive 2020 season

LHP

- 2021 NCBWA Stopper of the Year Preseason Watch List
- One of four left-handers in the Miami bullpen
- Four-year varsity starter, team captain as senior
- Did not allow an earned run in junior and senior seasons
- Had 106 strikeouts as a senior at Riverdale
- Earned two varsity letters in basketball, averaging 10 ppg

PALMQUIST CAREER STATISTICS

YEA	R	ERA	W-L	APP	IP	Н	R	ER	BB	SO	SV	B/AVG
202	0	2.31	1-0	8	11.2	6	4	3	5	15	0	.146
202	1	1.53	1-0	19	35.1	16	6	6	6	62	12	.132
CAF	EER	1.72	2-0	27	47.0	22	10	9	11	777	12	.136

PALMQUIST CAREER HIGHS

Innings: 3.0, three times (last vs Clemson, 4/18/2021) Hits: 3, three times (last vs App State, 5/7/2021) Runs: 2, twice (last at Virginia, 3/26/2021) Earned Runs: 2, twice (last at Virginia, 3/26/2021) Strikeouts: 6, three times (last vs App State, 5/7/2021) Walks: 2, twice (last vs Clemson, 4/18/2021)

PALMQUIST GAME-BY-GAME

*FRESHMAN (2021)

DATE OPPO.	W-L	GS	ΙP	Н	R	ER	BB	SO	SV	NP
2/20@Florida			3.0	1	0	0	1	4		42
2/21@Florida			1.0	0	0	0	0	0	1	12
2/27 Va Tech			1.0	1	0	0	0	1	2	7
3/6 @NCST			2.0	0	0	0	1	3	3	35
3/7 @NCST			2.0	1	0	0	0	3	4	22
3/13 Wake			2.1	0	0	0	0	4	5	34
3/21 FSU			2.0	0	0	0	0	4		27
3/26 @UVA			2.1	3	2	2	1	6	6	56
3/28 @UVA			1.0	0	0	0	0	1	7	8
4/2 Duke			2.0	0	0	0	0	4	8	27
4/4 Duke			2.0	1	0	0	0	5	9	26
4/11 @Pitt			2.0	1	1	1	0	4		29
4/18 Clemson	W		3.0	3	1	1	2	6		57
4/23@UNC-2			1.0	0	0	0	0	1		14
4/25 @UNC			1.2	0	0	0	0	2		20
5/1 @BC			2.0	2	1	1	0	3	10	28
5/7App State			2.0	3	1	1	0	6	11	37
5/15 Ga Tech			1.0	0	0	0	0	2		11
5/16 Ga Tech			2.0	0	0	0	1	3	12	30

FRESHMAN (2020)

DATE	OPPO.	W-L	GS	IP	Н	R	ER	BB	SO	SV	NP
2/23	Florida			3.0	0	0	0	1	5		37
2/26	USF	W		2.0	1	0	0	1	1		37
2/28	Towson			0.2	1	1	0	0	1		13
3/1	Towson			1.0	0	0	0	0	0		8
3/4	@FAU			1.1	0	2	2	2	3		28
3/6	Pitt			0.2	0	0	0	0	1		11
3/7	Pitt			2.0	2	0	0	0	2		31
3/11	@UCF			1.0	2	1	1	0	2		18

45 • NICHOLAS REGALADO

RHP

6-1 • 215 • FR • Miami Lakes, Fla. • Columbus

- 2019 Miami-Dade County Pitcher of the Year
- Four-year varsity letterman: 19-20 at Columbus, 17-18 at Msgr Pace
- Went 10-1 with 1.02 ERA and 89 K over 62 IP at Columbus
- As a junior, went 9-1, 0.60 ERA and threw two no-hitters
- Was high school teammate of Victor Mederos in 2018 at Pace

REGALADO CAREER STATISTICS

YEAR	ERA	W-L	APP	IΡ	Н	R	ER	BB	SO.	SV	B/AVG
2021	5.40	0-0	8	11.2	13	8	7	8	12	0	.277

REGALADO CAREER HIGHS

Innings: 3.0, at Boston College, 4/30/2021 Hits: 5, at Pittsburgh, 4/9/2021 Runs: 4, at Boston College, 4/30/2021 Earned Runs: 3, at Boston College, 4/30/2021 Strikeouts: 4, at Boston College, 4/30/2021 Walks: 3, twice (last vs Georgia Tech, 5/14/2021)

REGALADO GAME-BY-GAME

FRESHMAN (2021)

DAIL	UPPU.	W-L	65	IP.	_ н	K	EK	RR	30	21	<u>NP</u>
3/9	FAU			1.0	0	0	0	0	0		10
3/19	FSU			1.2	2	0	0	1	2		35
3/13	@FIU			1.0	0	0	0	0	1		12
4/7	FIU			1.0	1	1	1	0	1		13
4/9	@Pitt			1.1	5	2	2	3	0		54
4/30	@BC			3.0	3	4	3	1	4		61
5/8Ap	p State			1.0	1	0	0	0	2		16
5/14 (Ga Tech			1.2	1	1	1	3	2		47

24 • ALEJANDRO ROSARIO

6-0 • 180 • FR • Miami, Fla. • Miami Christian

- ACC Pitcher of the Week (March 15, 2021)
- Named a 2019 Under Armour and Perfect Game All-American
- Selected to 2019 18U USA National Team
- Member of the 2019 17U National Team development program
- Helped Miami Christian capture back-to-back state championships in 2018-19
- Went 13-3 with a 1.67 ERA and 165 strikeouts over 142.2 innings in a four-year varsity career

ROSARIO CAREER STATISTICS

YEAR	ERA	W-L	APP	ΙP	Н	R	ER	BB	SO	SV	B/AVG	
2021	6.32	5-4	12	52.2	69	43	37	23	44	0	.311	

ROSARIO CAREER HIGHS

Innings: 7.0, twice (last vs Wake, 3/12/21) Hits: 12, at Boston College, 4/30/21 Runs: 8, twice (last at Boston College, 4/30/21)

Earned Runs: 7, three times (last at Boston College, 4/30/21)

Strikeouts: 9, vs Clemson, 4/16/21 Walks: 3 at UNC-1 4/23/21

ROSARIO GAME-BY-GAME

FRESHMAN (2021)

DATE OPPO.	W-L	GS	IP	Н	R	ER	BB	SO	SV	NP
2/20@Florida		*	4.0	6	5	2	2	4		75
2/27 Va Tech	W	*	7.0	3	0	0	1	7		88
3/6 @NCST		*	5.0	5	3	3	2	5		93
3/12 Wake	W	*	7.0	1	0	0	2	7		99
3/19 FSU	L	*	1.1	7	8	7	2	0		45
3/26 @UVA	W	*	6.0	8	2	2	2	0		97
4/11 @Pitt	L		1.2	6	7	7	1	1		36
4/16 Clemson	W	*	6.0	6	3	2	2	9		92
4/23 @UNC-1	L	*	5.0	9	4	4	3	2		88
4/30 @BC	L	*	3.2	12	8	7	2	5		84
5/7App State	W		2.1	1	0	0	0	3		26
5/14 Ga Tech			3.2	5	3	3	4	1		82

13 • MIKE ROSARIO

OF/LHP

6-0 • 198 • SO • Newberry, Fla. •St. Johns River State/Buchholz

- Versatile two-way player that can play corner OF and pitch
- Hit .295 with seven homers, 22 RBI and seven SB in 2020
- Had 4.64 ERA and 23 K over 21.1 innings in 2020
- Cousin of MLB shortstop Amed Rosario

21 • ANDREW WALTERS

RHP

6-3 • 210 • FR • Palm Bay, Fla. • Eastern Florida State College/Bayside

- Hard-throwing RHP competing for innings in relief
- Posted a 2.00 ERA and 26 K over 18 IP in 2020
- Had 1.57 ERA and 213 K over 125 IP in high school career
- Nephew of 2001 FB national champion DT Matt Walters
- Father, Kyle, and mother, Angela, both played college sports

WALTERS CAREER STATISTICS

YEAR	ERA	W-L	APP	ΙP	Н	R	ER	BB	SO	SV	B/AVG
2021	1.27	0-0	14	21.1	15	3	3	8	33	0	.205

WALTERS CAREER HIGHS

Innings: 3.0, at Boston College, 5/2/2021 Hits: 3, twice (last at Boston College, 5/2/2021) Runs: 1, three times (last at Boston College, 5/2/2021) Earned Runs: 1, three times (last at Boston College, 5/2/2021)

Strikeouts: 7, vs FGCU, 4/14/2021 Walks: 2, twice (last vs App State, 5/9/2021)

WALTERS GAME-BY-GAME

*FRESHMAN (2021)

DATE OPPO.	W-L	GS	IP	Н	R	ER	BB	SO	SV	NP
3/5 @NCST			1.0	1	0	0	2	1		33
3/17 @FGCU			1.0	2	0	0	0	1		17
3/20 FSU			0.2	0	0	0	0	2		9
3/31 @FIU			1.0	0	0	0	0	1		11
4/3 Duke			2.0	0	0	0	1	3		33
4/7 FIU		*	2.0	1	0	0	0	2		26
4/9 @Pitt			1.1	2	0	0	0	1		13
4/14 FGCU			2.2	1	1	1	1	7		39
4/17 Clemson			2.0	1	0	0	0	2		27
4/23 @UNC-1			1.0	3	1	1	1	1		22
4/27 FGCU			1.0	0	0	0	0	1		12
5/2 @BC			3.0	3	1	1	1	5		46
5/9App State			1.0	0	0	0	2	2		27
5/16 Ga Tech			1.2	1	0	0	0	4		26

27 • BEN WANGER

RHP/UT

6-3 • 215 • GR • Newton, Mass. • USC/Yale/Belmont Hill

- Late-inning reliever who can also swing the bat from left side
- 2021 Collegiate Baseball Preseason All-America, Second Team
- 2020 Collegiate Baseball All-America, Second Team at USC
- Had a 0.00 ERA and recorded three saves as USC closer Hit .410 with five extra-base hits and eight RBI in 2020
- Named All-Ivy as 1B and pitcher in 2018 and as DH in 2017.
- Played baseball, football and basketball at Belmont Hill
- Named All-Ivy as 1B and pitcher in 2018 and as DH in 2017.
- Both parents and three siblings were Ivy league student-athletes

WANGER CAREER PITCHING STATISTICS

YEAR	ERA	W-L	APP	IP	Н	R	ER	BB	SO	SV	B/AVG
2021	7.50	1-1	6	6.0	10	5	5	3	3	0	.385

WANGER CAREER HIGHS

Innings: 2.0, at Florida, 2/20/2021 Hits: 3, vs Georgia Tech, 5/14/2021 Runs: 3, vs Georgia Tech, 5/14/2021 Earned Runs: 3, vs Georgia Tech, 5/14/2021

Strikeouts: 1, three times (vs Georgia Tech, 5/14/2021) Walks: 1, 3 times (last at NCST, 3/7/2021)

WANGER GAME-BY-GAME

*FRESHMAN (2021)

DATE OPPO.	W-L	GS	ΙP	Н	R	ER	BB	SO	SV	NI
2/20@Florida	W		2.0	2	1	1	1	1		35
2/21@Florida			1.0	2	0	0	0	0		9
2/27 Va Tech			1.0	1	0	0	0	1		11
2/28 Va Tech	L		0.1	2	1	1	1	0		17
3/7 @NCST			0.2	0	0	0	1	0		8
5/14 Ga Tech			1.0	3	3	3	0	1		24





HITTER PROFILES

4 · CHAD BORN

OF

6-1 • 180 • FR • Placentia, Calif. • Orange Lutheran

- Talented CF who was named MVP of Orange & Green WS
- · Three-year varsity letterman at Orange Lutheran
- Won three straight NHSI titles and back-to-back league titles
- Named NHSI MVP and all-county
- High school teammate of C/OF Jared Thomas in 2019

BORN CAREER STATISTICS

YEAR	AVG	GP-GS	AB	R	Н	2B	3B	HR	RBI	SB-A
2021	.136	13-5	22	1	3	0	0	0	1	0-0

BORN CAREER HIGHS

At Bats: 4, vs Virginia Tech, 2/28/2021 Runs: 1, vs App State, 5/9/2021 Hits: 1, three times (last vs FAU, 5/18/2021) **RBI:** 1, at FIU, 3/31/2021

Walks: 1, twice (vs App State, 5/9/2021)

44 • ADRIAN DEL CASTILLO

5-11 • 211 • SO • Miami, Fla. • Gulliver Prep

- Arguably the best hitter in Division I & in 2021 MLB draft class
- Consensus 2021 Preseason First Team All-American
- Named All-ACC Second Team and All-Freshman in 2019
- An impact middle of the order bat that can play all over the field
- 15-game hit streak to start career tied for longest since 2013
- Rated No. 31 freshman nationally by Baseball America Ranked No. 8 Impact Freshman in ACC by D1 Baseball
- 36th round pick of Chicago White Sox in 2018 MLB Draft
- First team All-Dade after he hit, 530 with 15 HR and 39 RBI in '18
- Hit .435 with six home runs in '17, Hit .449 with 8 HR in '16
- Younger brother of Miami outfielder Christian Del Castillo

DEL CASTILLO CAREER STATISTICS

YEAF	≀ AVG	GP-GS	AB	R	Н	2B	3B	HR	RBI	SB-A	
2019	.331	61-61	236	58	78	22	0	12	72	3-3	
2020	.358	16-16	53	13	19	2	1	2	15	1-1	
2021	.304	46-46	171	36	52	13	1	3	35	1-1	
CARE	FR 324	123-123	460	107	149	37	2	17	122	5-5	

DEL CASTILLO CAREER HIGHS

At Bats: 7, at Florida, 2/20/2021 Runs: 3 twice (last at FILL 3/31/2021) Hits: 4. vs Bethune-Cookman, 5/4/2019 2B: 2, five times (last at FIU, 3/31/2021)

3B: 1, twice (last at FGCU, 3/17/2021) HR: 2, twice (last vs Rutgers, 2/15/2020) RBI: 4, seven times (last at FIU, 3/31/2021)

47 • CHRISTIAN DEL CASTILLO

5-9 • 177 • R-JR • Miami, Fla. • Seton Hall/Belen Jesuit

- Could see time both in corner outfield spots
- Three-year starter in outfield at Seton Hall
- Seton Hall's Male Breakthrough Athlete of the Year in 2019
- Hit .286 with five Hr and 35 RBI in 2019, all career-highs
- Named 2016 Miami Herald Player of the Year, batted .315 in HS
- Older brother of Miami catcher Adrian Del Castillo

DEL CASTILLO MIAMI CAREER STATISTICS

YEAR	AVG	GP-GS	AB	R	н	2B	3B	HR	RBI	SB-A
2021	.374	46-46	171	28	64	8	1	4	40	7-9

DEL CASTILLO MIAMI CAREER HIGHS

At Bats: 5, six times (last vs Georgia Tech. 5/15/2021) Runs: 2, four times (last at North Carolina, 4/25/2021)

Hits: 4, vs Duke, 4/3/2021

2B: 1, eight times (last vs App State, 5/9/2021)

3B: 1, vs Wake Forest, 3/13/2021 **HR:** 1, four times (last vs App State, 5/8/2021)

RBI: 3, six times (last vs App State, 5/9/2021)

SB: 1, seven times (last vs Georgia Tech, 5/16/2021)

34 • LUIS ESPINAL

6-1 • 230 • FR • Miami, Fla. • Doral Academy

- Powerful 3B with strong throwing arm
- Hit 329 with 16 2B two HR and 41 RBI in four varsity seasons
- Posted career-high .458 average as a sophomore at Coral Gables
- Named team MVP at SLAM Academy in 2017
- Two-time first-team all-district in 2019-20 at Doral Academy
- High school teammate with infielder Dominic Pitelli at Doral

FSDINAL CARFFR STATISTICS

YEAR	AVG	GP-GS	AB	R	Н	2B	3B	HR	RBI	SB-A
2021	.000	3-0	3	0	0	0	0	0	0	0-0

ESPINAL CAREER HIGHS

At Bats: 1, three times (last vs App State, 5/8/2021)

22 • ADAM FRANK

INF

6-0 • 186 • R-SO • Saddle Brook, N.J. •Hillsborough/FDU

- Versatile athlete who plays 2B, 3B and corner outfield
- Ambidextrous: plays infield righty and outfield lefty
- Named team MVP at Hillsborough in 2020, hit .347, 2 HR, 15 RBI
- 2019 All-NEC secoond team outfielder at FDU, hit .363
- Led FDU with 65 hits. 15 doubles and eight stolen bases in 2019
- Missed most of 2018 season with broken hand

FRANK MIAMI CAREER STATISTICS

YEAR	AVG	GP-GS	AB	R	Н	2B	3B	HR	RBI	SB-A	
2021	.158	13-3	19	2	3	0	0	0	2	0-0	

RBI: 2, vs Virginia Tech, 2/27/2021

FRANK MIAMI CAREER HIGHS At Bats: 4, vs Duke, 4/3/2021 **Runs:** 1, twice (last vs FIU, 4/3/2021) Hits: 1, three times (last at FIU, 3/31/2021)

10 · JP GATES

6-1 • 222 • SO • Brooksville, Fla. • Nature Coast

- Two-way player with a powerful lefty bat that can play 1B & DH
- Led team with .340 batting average over 147 ABs in 2019
- Named to Starkville All-Regional Team in 2019
- Named No. 16 freshman nationally by Baseball America
- Ranked No. 10 Impact Freshman in ACC by D1 Baseball
- 2018 Perfect Game All-American
- Had 22 extra-base hits, 10 2B, 10 HR and 48 RBI in high school
- Father, Jonathan, played baseball at Flagler College

GATES CAREER HITTING STATISTICS

YEAR	AVG	GP-GS	AB	R	н	2B	3B	HR	RBI	SB-A	
2019	.340	42-38	147	21	50	9	2	4	31	0-1	
2020	.184	11-11	38	4	7	0	0	1	2	0-0	
2021	.000	2-0	1	0	0	0	0	0	1	0-0	

CAREER.306 55-49 186 25 57 9 2 5 34

GATES CAREER HIGHS

At Bats: 5, six times (last vs Florida, 2/22/2020)

Runs: 2, twice (last vs Central Michigan, 6/2/2019)

Hits: 3. three times. (last vs Bethune-Cookman, 5/5/2019) 2B: 1, nine times, (last vs Duke, 5/18/2019)

HR: 1, five times (last vs Rutgers, 2/14/2020) RBI: 4, vs Bethune-Cookman, 5/5/2019

16 · RAYMOND GIL

INF

6-1 • 222 • JR • Miami, Fla. • Gulliver Prep

- Big bat who was named third team All-ACC as sophomore
- 2020 Preseason All-American by Collegiate Baseball Newspaper
- Named to Starkville All-Regional Team in 2019
- Selected in 37th round of 2017 MLB Draft by Oakland
- 4-year letterwinner at Gulliver Prep: led team to 2 district titles Played w/Team USA 14U, 15U & 17U teams and won silver medal
- Finished high school career with .350 average, 13 HRs & 80 RBI

GIL CAREER STATISTICS

YEAR	AVG	GP-GS	AB	R	Н	2B	3B	HR	RBI	SB-A
2018	.234	46-34	128	19	30	6	1	3	19	3-4
2019	.318	58-56	214	39	68	14	0	13	44	1-1
2020	.179	16-16	56	9	10	2	0	3	11	0-1
2021	.292	39-31	113	14	33	6	0	5	25	0-0
CAREE	R .276	159-137	511	81	141	28	1	24	99	4-6

GIL CAREER HIGHS

At Bats: 5, 20 times (last vs Duke, 4/3/2021) Runs: 3. twice (last at Wake Forest, 5/10/2019)

Hits: 5, at Wake Forest, 5/10/2019

2B: 2, four times, (last vs App State, 5/8/2021) HR: 2, three times, (last at Pittsburgh, 4/9/2021) RRI: 5 twice (last at Pittsburgh 4/9/2021)

Walks: 3, vs Virginia Tech, 4/17/2019

41 • JOSE IZARRA

INF

6-0 • 165 • FR • Miami, Fla. • Miami Christian

- Athletic infielder who can play 2B, SS and 3B
- Hit .358 with seven 2B, three 3B and five HR in four-year HS careel
- Batted .355 with a 2B, two 3B and seven RBI in 2020 season
- Hit .309 with five 2B, three HR and 13 RBI as a junior in 2019
- Helped Miami Christian win back-to-back state titles in 2018-19 High school teammate of RHP Alejandro Rosario

IZARRA MIAMI CAREER STATISTICS

YEAR AVG GP-GS AB R H 2B 3B SB-A **2021** .091 11-0 11 2 1 0 0 0 2 1-1

IZARRA CAREER HIGHS

At Bats: 2, twice (last vs Florida State, 3/21/2021)

Runs: 1, twice (last at FGCU, 3/17/2021) Hits: 1, at FGCU, 3/17/2021 RBI: 2. at FGCU. 3/17/2021

51 • TONY JENKINS

0F

5-11 • 177 • JR • Rockledge, Fla. • Holy Trinity Episcopal

- · Outstanding defender that can play all three OF positions
- Posted career-best .300 batting average in shorten 2020 seasor
- Recorded first career three-hit game vs. FAU on Feb. 20
- Played in 35 games with 25 starts as freshman in 2018
- Had four multi-hit games and three multi-RBI games in 2018 Stole 44 bases to break county record as a HS junior in 2016
- Full name is Matey Antonio Jenkins. Jr. but goes by 'Tony'

JENKINS CAREER STATISTICS

YEAR	AVG	GP-GS	AB	R	Н	2B	3B	HR	RBI	SB-A
2018	.218	35-25	101	19	22	3	1	2	12	4-9
2019	.268	47-26	97	28	26	4	1	0	12	9-11
2020	.300	16-16	50	11	15	1	0	1	5	3-5
2021	.197	31-17	71	11	14	2	0	0	13	1-3

CAREER.241 129-84 319 69 77 10 2 3 42 17-28

JENKINS CAREER HIGHS

At Bats: 6. at Florida, 2/20/2021

Runs: 4, at Virginia Tech, 5/12/2018

Walks: 3, three times (last at Louisville, 4/19/2019)

Hits: 3, three times (last vs Georgia Tech, 5/15/2021) HR: 2. at Virginia Tech. 5/12/2018 RBI: 4, twice (last vs. Kent State, 2/19/2020)

2 · CJ KAYFUS

INF/OF

- 5-11 174 FR Wellington, Fla. Palm Beach Central
- Advanced hitter that can play 1B and the outfield First Cane since Alex Toral to homer for first NCAA hit
- Four-year varsity letterman: Named team MVP as sophomore
- As a senior, batted .556 with four 3B, two HR and 13 RBI Named hitter of the year as a junior at Palm Beach Central
- Selected as all-district first bassemann in 2018-19 Helned Palm Beach Central reach state final four in 2019

KAYF	US CA	<u> reer s</u>	<u>tatis</u>	<u>tics</u>						
YEAR	AVG	GP-GS	AB	R	Н	2B	3B	HR	RBI	SB-A
2021	.275	32-7	40	12	11	3	0	3	6	1-1

KAYFUS CAREER HIGHS At Bats: 4, twice (last vs Florida State, 3/20/2021)

Runs: 2, vs FAU, 3/9/2021

Hits: 2 vs FALL 3/9/2021 2B: 1, three times (last at Pittsburgh, 4/11/2021)

HR: 1, three times (last vs App State, 5/8/2021)

SB: 1, vs Georgia Tech 5/16/21







28 · JORDAN LALA

OF

5-9 • 171 • SO • Tampa, Fla. • Steinbrenner

- Speedy outfielder that can play all three spots
- Led Canes in '19 with 68 runs, 61 walks and .446 OBP
- 28 SBs in '19 are most by a Cane since Zeke DeVoss (32) in 2011
- First career HR was a leadoff shot vs. App State on 3/6/19
- Played varsity baseball all four years, hitting over. 400 in final 3
- Was team captain in 2018 and team MVP in 2017 and 2018

LALA CAREER STATISTICS

YEAR	AVG	GP-GS	AB	R	Н	2B	3B	HR	RBI	SB-A	
2019	.276	60-60	210	68	58	9	1	4	18	28-33	
2020	.232	16-16	56	12	13	3	0	0	6	4-7	
2021	.234	45-41	154	40	36	3	0	4	16	12-16	
CAREE	R.255	121-117	420	120	107	15	1	8	40	44-56	

LALA CAREER HIGHS

At Bats: 8, at Florida, 2/20/2021 Runs: 4, vs Bethune-Cookman, 5/5/2019 Hits: 4, at North Carolina, 4/25/2021 2B: 2, vs Wake Forest, 3/13/2021 HR: 1, eight times, (last vs FGCU, 4/27/2021)

Walks: 4. vs. Kent State, 2/19/2020 **SB:** 3, twice (last at Virginia, 4/13/2019)

39 • JACOBY LONG

OF

INF

6-1 • 167 • FR • Palm Beach Gardens, Fla. • Dwyer

- Outstanding athlete in the outfield with great speed
- Three-year letterman at Dwyer, team captain in 2020
- 2020 Perfect Game Preseason All-American at Dwyer
- Selected to Sun Sentinel All-Palm Beach First Team in 2019
- Named 2019 district hitter of the year after batting .474
- Selected to 2017 MLB Breakthrough Series National Team

LONG CAREER STATISTICS

YEAR	AVG	GP-GS	AB	R	Н	2B	3B	HR	RBI	SB-A
2021	.333	8-0	6	3	2	0	0	0	0	0-0

LONG CAREER HIGHS

At Bats: 2, twice (last at FIU, 3/31/2021)

Runs: 1, three times (last vs Georgia Tech, 5/15/2021)

Hits: 1, twice (last at FIU, 3/31/2021)

35 • YOHANDY MORALES

6-3 • 184 • FR • Miami, Fla. • Braddock

- Five-tool shortstop, Named #4 ACC freshman by D1 Baseball
- Named 2019 Under Armour and Perfect Game All-American
- Four-year varsity letterman, three-year captain at Braddock
- Selected to 2019 18U USA National Team
- Hit .359 with 19 2B, three 3B, eight HR and 50 RBI in four years
- Father, Andy, was a member of Cuban National Team and NYY org

MORALES CAREER STATISTICS

YEAR	AVG	GP-GS	AB	R	Н	2B	3B	HR	RBI	SB-A
2021	.270	45-45	185	39	50	9	3	9	40	0-0

MORALES CAREER HIGHS

At Bats: 7. at Florida, 2/20/2021 Runs: 3, twice (last vs Clemson, 4/17/2021)

Hits: 3, twice (last at NCST, 3/7/2021) 2B: 2, at FGCU, 3/17/2021

3B: 1, three times (last vs Duke, 4/2/2021)

HR: 2, at NCST, 3/7/2021 RBI: 4, vs App State 5/9/2021

61 • CARLOS PEREZ

6-0 • 210 • FR • Miami, Fla. • Florida Christian

- Advanced defensive catcher, strong arm, excellent receiver
- Ranked No. 19 freshman in ACC by D1 Baseball
- Named to Miami Herald All-Dade First team in 2019
- Helped Florida Christian win consectuive district titles in 2018-19
- Hit .327 with 16 2B, three 3B, four HR and 50 RBI in HS

PEREZ CAREER STATISTICS

CanesBaseball

MiamiHurricanes

YEAR	AVG	GP-GS	AB	R	Н	2B	3B	HR	RBI	SB-A
2021	.214	17-11	42	8	9	4	1	1	6	0-0

PEREZ CAREER HIGHS

At Bats: 4, four times (last at Boston College, 5/2/2021) Runs: 2, three times (last vs App State, 5/8/2021) Hits: 2, at Boston College, 5/2/2021

3B: 1 at Boston College 5/2/2021

HR: 1, at Boston College, 5/2/2021 **RBI:** 2, at North Carolina, 4/25/2021

46 • DOMINIC PITELLI 5-10 • 170 • FR • Miami, Fla. • Doral Academy

- Excellent defender at shortstop, also plays second base
- Four-year letterman at Doral, served as team captain in 2020
- Led Doral to four district titles, two regional titles and a state runner-up.
- Hit .290 with three 2B, a 3B, a HR and seven RBI in 2020 Batted .296 with six 2B, a 3B and 19 runs scored as a junior
- Posted a career-best four homers and 17 RBI as a sophomore

DITELLI CADEED STATISTICS

		GP-GS			Н	2B	3B	HR	RBI	SB-A
2021	.242	44-32	144	22	35	5	0	4	14	4-7

PITELLI CAREER HIGHS

At Bats: 7, at FIU, 3/31/2021

Runs: 2, three tmes (last vs Georgia Tech, 5/15/2021)

Hits: 3, twice (last vs Clemson, 4/16/2021) 2B: 1, five times (last vs FGCU, 4/27/2021)

HR: 1, four times (last at North Carolina, 4/25/2021)

RBI: 4. at North Carolina, 4/25/2021

SB: 1, four times (last vs Georgia Tech, 5/15/2021)

43 • GABE RIVERA

OF

INF

5-10 • 225 • JR • Miami, Fla. • Miami Killian

- Powerful corner outfielder, one of strongest players on team
- Homered in NCAA tournament debut vs. Central Michigan
- Has 10 multi-hit games and 10 multi-RBI games in career
- Three-year varsity letterwinner that led team to state title
- Named Class 9A player of the year and hitter of the year in 2017

RIVERA CAREER STATISTICS

YEAR	AVG	GP-GS	AB	R	Н	2B	3B	HR	RBI	SB-A
2018	.224	22-14	58	6	13	2	1	2	9	0-1
2019	.290	38-29	100	29	29	5	2	7	31	6-6
2020	.317	16-12	41	6	13	1	0	1	5	2-3
2021	.250	32-26	76	13	19	1	0	5	9	0-2
		100.01	075	- 4	٠,	•	-			0.10
CAREE	:K .269	108-81	2/5	54	/4	9	- 3	15	54	8-12

RIVERA CAREER HIGHS

At Bats: 5, three times ((last vs Florida, 2/22/2020) Runs: 3, last vs Bethune-Cookman, 5/3/2019 Hits: 3, four times (last vs. Duke, 4/3/2021) HR: 1, 15 times (last vs Clemson, 4/16/2021) GS: 1. three times (last at FGCU, 3/17/2021)

RBI: 4, four times (last at FGCU, 3/17/2021) Walks: 2, twice (last at Florida, 2/21/2021)

13 • MIKE ROSARIO

6-0 • 198 • SO • Newberry, Fla. • St. Johns River State/Buchholz

- Versatile two-way player that can play corner OF and pitch Hit .295 with seven homers, 22 RBI and seven SB in 2020
- Had 4.64 ERA and 23 K over 21.1 innings in 2020
- Cousin of MLB shortstop Amed Rosario

ROSARIO CAREER STATISTICS

YEAR	AVG	GP-GS	AB	R	Н	2B	3B	HR	RBI	SB-A
2021	.000	2-0	0	0	0	0	0	0	0	0-0

ROSARIO CAREER HIGHS

At Bats: 1, twice (last vs Georgia Tech. 5/15/21)

36 • JARED THOMAS

C/OF

5-11 • 169 • FR • Lakewood, Calif. • Orange Lutheran

- Advanced young bat that can catch and play corner outfield
- Four-year varsity starter, played senior year at Orange Lutheran Two-time team captain and three-time first team all-league
- Helped team win league title in all four years of high school
- Led Orange Lutheran to a NHSI Championship in 2019 Brother, Zach, played baseball at Dixie State University

THOMAS CARFFR STATISTICS

HIOL	<u> </u>	MULLU .	<u> </u>	<u>,,,,,,,,,,,,,,,,,,,,,,,,,,,,,,,,,,,,,</u>							
YEAR	AVG	GP-GS	AB	R	Н	2B	3B	HR	RBI	SB-A	
2020	.188	11-7	32	7	6	1	0	1	3	1-1	
2021	.182	17-3	22	4	4	0	0	1	4	0-0	
CARFE	R 188	28-10	54	11	10	1	0	2	7	1-1	

THOMAS CAREER HIGHS

At Bats: 5 twice (last vs Wake Forest 3/12/2021)

Runs: 3, vs Rutgers, 2/16/2020

Hits: 2, twice (last at FAU, 3/4/2020) 2B: 1, vs Kent State, 2/19/2020

HR: 1, twice (last vs App State, 5/8/2021) RBI: 2, twice (last vs App State, 5/8/2021)

Walks: 2, twice (last vs Virginia Tech, 2/28/2021)

30 · ALEX TORAL

1B

6-1 • 230 • JR • Davie, Fla. • Archbishop McCarthy

- Preseason All-American is one of top power hitters in country
- Powerful 1B led ACC and was third in D-1 with 24 HR in 2019
- His 24 HR in '19 are the second-most by a Hurricane in a season
- First NCAA hit was a homer vs. Rutgers (Feb. 17, 2018) Four-year varsity letterwinner at Archbishop McCarthy
- Two-time Under Armour and Perfect Game All-American pick
- #2 overall prospect among college freshmen by Perfect Game
- Top 200 MLB Draft-eligible prospect out of HS

TORAL CAREER STATISTICS

YEAR	AVG	GP-GS	AB	R	Н	2B	3B	HR	RBI	SB-A
2018	.161	33-28	93	9	15	4	0	1	11	3-4
2019	.293	61-61	215	47	63	6	0	24	67	1-1
2020	.296	16-16	54	13	16	1	0	5	16	0-0
2021	.264	46-45	140	18	37	6	0	6	27	0-1

CAREER.261 156-150 502 87 131 17 0 36 121

TORAL CAREER HIGHS

At Bats: 7, vs. Maine, 3/3/2018 Runs: 4, vs Central Michigan, 6/2/2019 Hits: 4, vs Central Michigan, 6/2/2019 HR: 2, four times (last vs Pitt, 3/6/2020)

RBI: 6. at FAU. 3/23/2021 Walks: 3, three times (last at Florida, 2/19/2021)

7 • ANTHONY VILAR

5-10 • 180 • SO • Miami, Fla. • Westminster Christian

- High baseball IQ, good approach at plate, All-ACC Academic
- Started all 16 games at SS in 2020, batting .297, five 2B, two HR
- Started all 61 games, making 50 starts at 2B and 11 at SS in 2019 37th round pick of Chicago Cubs in 2018 MLB Draft
- Team MVP and team captain as junior and senior at WCS
- Hit .457 with 12 HR as a senior and .500 with 10 HR as a junior
- .434 with 10 home runs, 59 RBI and 21 stolen bases in 2016
- Member of WCS state championship team in 2015 Father, Henry, played baseball at Miami from 1990-91

VILA	l car	FFK 214	111211	LS						
YEAR	AVG	GP-GS	AB	R	Н	2B	3B	HR	RBI	SB-A
2019	.291	61-61	237	49	69	12	1	5	39	0-2
2020	.297	16-16	64	12	19	5	0	2	15	3-3
2021	.303	46-46	175	38	53	8	0	4	27	1-2

CAREER.296 123-123 476 99 141 25

VILAR CAREER HIGHS At Bats: 6, five times (last at FAU, 3/23/2021) Runs: 4 three times (last at FILL 3/31/2021)

Hits: 4. three times (last vs Clemson, 4/17/2021) 2B: 3, vs Pitt, 3/8/2020 HR: 2, at Wake Forest, 5/11/2019 **RBI**: 3, 10 times (last vs App State, 5/8/2021)

Walks: 4, at Virginia, 3/26/2021 27 • BEN WANGER

RHP/UT

6-3 • 215 • GR • Newton, Mass. • USC/Yale/Belmont Hill

- Late-inning reliever who can also swing the bat from left side
- 2021 Collegiate Baseball Preseason All-America, Second Team
- 2020 Collegiate Baseball All-America, Second Team at USC
- Had a 0.00 ERA and recorded three saves as USC closer Hit .410 with five extra-base hits and eight RBI in 2020
- Named All-Ivy as 1B and pitcher in 2018 and as DH in 2017.
- Played baseball, football and basketball at Belmont Hill Named All-Ivy as 1B and pitcher in 2018 and as DH in 2017.

WANGER MIAMI CAREER STATISTICS

YEAR AVG GP-GS AB 2021 .000 2-0 2 **R H 2B** 1 0 0 3B HR RBI SR-A 0 0 0 0-0

Both parents and three siblings were Ivy league student-athletes

WANGER MIAMI CAREER HIGHS

Walks: 1 at Florida 2/20/2021

At Bats: 1, twice (last vs Wake Forest, 3/12/2021) Runs: 1, at Florida, 2/20/2021









@CanesBaseball



ALEJANDRO ROSARIO 24 RHP MIAMI, FLA. 6-0, 180 LB. FR



The Rosario Profile B/T: R/R High School: Miami Christian Career Record: 5-4

Career ERA: 6.32

Rosario Career-Highs Innings: 7.0, twice (last vs Wake, 3/12/21) Hits: 12, at Boston College, 4/30/21 **Runs:** 8, twice (last at BC, 4/30/21)

Strikeouts: 9, vs Clemson, 4/16/21 Walks: 4, vs Georgia Tech, 5/14/21 **Rosario Career Statistics**

ERA W-L APP IP H R ER BB SO SV B/AVG YEAR 6.32 5-4 12 52.2 69 43 37 23 44 0 2021

Earned Runs: 7,3 times (last at BC, 4/30/21) CAREER 6.32 5-4 12 52.2 69 43 37 23 44 0 .311

ACC Pitcher of the Week (March 15, 2021)

High School: Named a 2019 Under Armour and Perfect Game All-American...Selected to 2019 18U USA National Team...Member of the 2019 17U National team development Program...Part of the 2017 USA Baseball 15U National Team that was named co-champions of the COPABE Pan American 'AA' Championships...Helped Miami Christian capture back-to-back state championships in 2018-19...Went 13-3 with a 1.67 ERA and 165 strikeouts over 142.2 innings in a four-year varsity career...In his junior season, had a 6-0 record with a 0.81 ERA and 42 strikeouts in 43.1 innings pitched...As a sophomore, went 3-1 with a 2.35 ERA and 68 strikeouts over 50.2 innings...Was 4-0 with a 2.10 ERA and 43 strikeouts over 40 innings pitched as a freshman in 2017.

Personal: Son of Patricia Ferrando...Has two siblings: brother, Michael Rosario, and sister, Michael Mancebo...Has not declared a major

			<u>2021</u>	Gam	e by	Game	<u> </u>			
DATE OPPO.	W-L	GS	IP	н	R	ER	ВВ	SO	SV	NP
2/20@Florida			4.0	6	5	2	2	4		75
2/27 Va Tech	W		7.0	3	0	0	1	7		88
3/6 @NCST			5.0	5	3	3	2	5		93
3/12 Wake	W		7.0	1	0	0	2	7		99
3/19 FSU	L		1.1	7	8	7	2	0		45
3/26 @UVA	W		6.0	8	2	2	2	0		97
4/11 @Pitt	L		1.2	6	7	7	1	1		36
4/16 Clemson	W		6.0	6	3	2	2	9		92
4/23 @UNC-1	L		5.0	9	4	4	3	2		88
4/30 @BC	L		3.2	12	8	7	2	5		84
5/7 App State	W		2.1	1	0	0	0	3		26
5/14 Ga Tech			3.2	5	3	3	4	1		82

* indicates game started; others are relief appearances





55 JAKE SMITH SO RHP CHAPEL HILL, N.C. 6-4, 190 LB.



The Smith Profile Smith Career-Highs Smith Career Statistics B/T: R/R Innings: 5.0, twice (last vs GT, 5/15/21) ERA W-L APP IP H R ER BB SO SV B/AVG YEAR 3-0 15 34.0 30 14 13 8 47 0 .229 2021 High School: Chapel Hill Hits: 5, vs Georgia Tech, 5/15/2021 Previous School: State College of Fla./Chipola Runs: 4, vs Florida State, 3/21/2021 Earned Runs: 4, vs Florida State, 3/21/2021 CAREER 3.44 3-0 15 34.0 30 14 13 8 47 0 .229 Career Record: 3-0 Career ERA: 3.44 Strikeouts: 9, at Pittsburgh, 4/10/2021

The asterisk next to 2020 and 2021 season bios indicate the NCAA's decision to grant an extra year of eligibility for student-athletes in light of the COVID-19 pandemic; the student-athlete's year of eligibility did not "advance" from 2020 to 2021 due to this NCAA ruling.

Walks: 2, twice (last vs App State, 5/8/2021)

*Sophomore (2020 – State College of Florida): Went 5-1 with a 1.57 ERA and 59 strikeouts over 40.0 innings pitched, throwing two complete games...In conference games, had a 0.00 ERA and a .077 batting average against, striking out 25 batters over 16 innings...Named Pitcher of the Year... Made the Dean's List.

True Freshman (2019 – Chipola): Made 20 appearances, including two starts, going 5-1 with a 4.66 ERA, 43 strikeouts and one save over 38.2 innings pitched...In conference play, went 2-0 with a 2.04 ERA and 16 strikeouts over 17.2 innings pitched...Helped Chipola reach JUCO World Series...Made the President's List.

High School: Four-year letterman at Chapel Hill...Named Pitcher of the Year in 2017 and 2018...Two-time all-conference selection in 2017-18 and selected all-metro in 2018...As a senior, had nine wins, a 1.06 ERA and 85 strikeouts over 66.1 innings pitched...Won six games and added two saves, while posting a 0.58 ERA and 59 strikeouts over 48.2 innings pitched as a junior...Threw three complete games and one shutout in 2017 season... Drafted out of high school by the Philadelphia Phillies in the 21stround of the 2018 MLB Draft.


Personal: Son of Chris and Lori Smith...Has one sister, Mackenzie...Uncle, David May, played basketball at North Carolina from 1987-89 and aunt, Lisa May, swam at Princeton...Majoring in sport administration.

						•					
							Game				
DATE		W-L	GS	IP	Н	R	ER	BB	SO	SV	NP
	Florida			0.2	1	0	0	1	1		19
2/28	Va Tech			1.0	0	0	0	0	2		16
3/6	@NCST			1.0	2	1	1	0	1		19
3/9	FAU			1.0	1	1	1	1	0		11
3/17	@FGCU			1.0	2	1	1	0	3		20
3/21	FSU			1.2	4	4	4	0	2		31
3/27	@UVA			2.2	0	0	0	1	3		57
4/3	Duke			2.0	3	1	0	0	2		25
4/7	FIU			2.0	2	0	0	0	3		21
4/10	@Pitt			3.0	3	1	1	0	9		72
4/14	FGCU		*	2.1	1	1	1	2	1		47
4/27	FGCU	W	*	3.0	1	0	0	0	1		35
5/2	@BC			2.2	3	2	2	1	7		54
	pp State	W	*	5.0	2	0	0	2	6		85
	Ga Tech	W	*	5.0	5	3	3	0	6		75





JAKE GARLAND



The Garland Profile B/T: R/R High School: Jupiter Career Record: 6-2

Career ERA: 5.30

Garland Career-Highs Innings: 7.0, at FGCU, 3/17/2021

RHP

FR

Hits: 8, twice (last at BC, 5/2/2021) Runs: 8, at FAU, 3/23/2021 Earned Runs: 7, at BC, 5/2/2021

Strikeouts: 6, vs. Clemson, 4/17/2021

Walks: 2, 4 times (last at Pitt, 4/9/2021)

Garland Career Statistics

JUPITER, FLA.

YEAR ERA W-L APP IP H R ER BB SO SV B/AVG 1-0 9.1 7 2 2 5 12 0 2020 1.93 6 .212 2021 5-2 13 56.0 62 37 33 10 32 0 .287 5.30

6-5. 230 LB.

CAREER 4.82 6-2 19 65.1 69 39 35 15 44 0 .287

*The asterisk next to 2020 and 2021 season bios indicate the NCAA's decision to grant an extra year of eligibility for student-athletes in light of the COVID-19 pandemic; the student-athlete's year of eligibility did not "advance" from 2020 to 2021 due to this NCAA ruling.

*True Freshman (2020): Made six appearances out of the Miami bullpen in shortened 2020 college baseball season...Went 1-0 with a 1.93 ERA and 12 strikeouts over 9.1 innings pitched...Tossed a scoreless inning and struck out a career-high three batters in Miami debut vs. Rutgers (Feb. 16)...Fanned two batters over two scoreless innings in win over Kent State (Feb. 19)...Struck out two batters vs. No. 2 Florida (Feb. 23)...Threw career-high 2.2. shutout innings in win over USF (Feb. 26)...Struck out two batters in scoreless inning vs. Towson (Mar. 1)...Struck out two batters over two innings at FAU (Mar. 4).

High School: Two-time FHSAA all-state selection and two-time 9A player of the year...Four-year varsity starter at Jupiter High School, where he racked up a school-record 222 career strikeouts, 1.49 ERA and a 1.13 WHIP in his career...Helped lead team to its first state championship in 2018.

Personal: Parents are Todd and Kim Garland...Has two brothers, Drew and Griffin...Intends to major in communications.

			2021	Gam	ne by	Game	<u>e</u>			
DATE OPPO.	W-L	GS	IP	Н	R	ER	BB	SO	SV	NP
2/19@Florida			3.2	4	3	3	0	2		48
2/26 Va Tech			3.0	0	0	0	- 1	5		41
3/5 @NCST	L		1.2	5	6	5	2	1		48
3/9 FAU	W	*	6.0	3	1	1	0	3		64
3/17 @FGCU	W	*	7.0	5	1	1	- 1	2		78
2/23 @FAU	W	*	5.0	8	8	6	1	3		84
3/31 @FIU	W	*	6.0	5	0	0	0	3		69
4/9 @Pitt		*	3.2	4	3	3	2	1		61
4/17 Clemson		*	6.0	3	1	1	- 1	6		77
4/25 @UNC	W	*	6.0	7	1	1	1	2		85
5/2 @BC	L	*	1.2	8	7	7	1	0		45
5/9App State		*	2.0	3	2	1	0	1		26
5/16 Ga Tech		*	4.1	7	4	4	0	3		61

^{*} indicates game started; others are relief appearances

			<u> 2020</u>	Gan	ne by	Gam	<u>e</u>			
DATE OPPO.	W-L	GS	IP	Н	R	ER	ВВ	SO	SV	NP
2/16 Rutgers			1.0	0	0	0	0	3		11
2/19Kent State			2.0	1	0	0	0	2		30
2/23 Florida			0.2	2	1	1	0	2		23
2/26 USF			2.2	1	0	0	2	2		42
3/1 Towson	W		1.0	1	0	0	2	1		27
3/4 @FAU			2.0	2	1	1	1	2		44

^{*} indicates game started; others are relief appearances





ALEX McFARLANE ST. THOMAS, USVI 18 FR RHP 6-4. 212 LB.



The McFarlane Profile

B/T: R/R

High School: Habersham Central Career Record: 4-3

Career ERA: 4.50

McFarlane Career-Highs

Innings: 5.0, at BC, 5/1/2021

Hits: 8, vs Georgia Tech, 5/14/2021 Runs: 7, vs Georgia Tech, 5/14/2021

Earned Runs: 7, vs Georgia Tech, 5/14/2021

Strikeouts: 5, 3 times (last vs App St, 5/7/2021)

Walks: 5, vs App State, 5/7/2021

McFarlane Career Statistics

ERA W-L APP IP H R ER BB SO SV B/AVG 2-2 6 12.0 13 7 7 9 14 0 .265 2020 5.25 2-1 14 32.0 28 16 15 13 35 0 2021 4.22 .237

CAREER 4.50 4-3 20 44.0 41 23 22 22 49 0 .246

The asterisk next to 2020 and 2021 season bios indicate the NCAA's decision to grant an extra year of eligibility for student-athletes in light of the COVID-19 pandemic; the student-athlete's year of eligibility did not "advance" from 2020 to 2021 due to

*True Freshman (2020): Appeared in six games, making four starts on the mound for the Hurricanes in shortened 2020 college baseball season... Went 2-2 with a 5.25 ERA...Struck out 14 batters over 12 innings pitched...Set a career-high with three strikeouts over two scoreless innings in Miami debut vs. Rutgers (Feb. 15)...Made first career start vs. Kent State (Feb. 19), striking out three over two shutout innings to earn first career win...Struck out three batters over two innings in start against USF (Feb. 26)... Earned second win after tying career-high three strikeouts over a career-high 3.2 shutout innings.

High School: Was drafted in the 25th round, 755th overall by the St. Louis Cardinals...Struck out 69 batters as a pitcher and hit .479 with 33 runs scored in lone season playing for Habersham Central High School ...Named team MVP and best hitter in senior season at Habersham Central.

Personal: Parents are Roy McFarlane and Tami Noel...Has two brothers, Griffin and Whitney...Intends to major in sport administration.

			<u>2021</u>	Gam	ie by	Game	3			
DATE OPPO.	W-L	GS	IP	Н	R	ER	BB	SO	SV	NP
3/5 @NCST			1.1	0	0	0	1	2		48
3/7 @NCST			0.1	1	1	1	1	0		9
3/12 Wake			2.0	1	0	0	0	3		29
3/20 FSU			3.1	7	3	2	1	4		59
3/31 @FIU			1.0	1	1	1	1	2		22
4/7 FIU	W		2.0	2	2	2	0	4		34
4/10 @Pitt			2.0	1	1	1	1	1		32
4/16 Clemson			2.0	1	0	0	0	1		24
4/23 @UNC-1			3.0	0	0	0	1	5		39
4/27 FGCU			1.0	0	0	0	1	1		15
5/1 @BC	W	•	5.0	3	0	0	0	5		59
5/7App State			4.2	2	1	1	5	5		87
5/14 Ga Tech			2.1	8	7	7	0	0		53
5/18 FAU			2.0	1	0	0	1	2		34
* indicates gan	ne starte	ed; ot	hers ar	e relie	ef app	earance	es			

* indicates game started; others are relief appearances

							_			
DATE OPPO.	W-L	GS	IP	Н	R	ER	BB	SO	SV	NP
2/15 Rutgers			2.0	0	0	0	0	3		39
2/19Kent State	W	*	2.0	1	0	0	2	3		33
2/22 Florida	L		0.1	1	3	3	2	0		16
2/26 USF		*	2.0	5	2	2	- 1	3		38
3/4 @FAU		*	2.0	4	2	2	0	2		35
3/11 @UCF		*	3.2	2	0	0	4	3		63
41 11 1										

2020 Game by Game

indicates game started; others are relief appearances







2021 Miami Hurricanes Baseball Overall Statistics for Miami (FL) (as of May 18, 2021) (All games Sorted by Batting avg)



Record: 29-17 Home: 18-7 Away: 11-10 ACC: 17-15

Player	avg	gp-gs	ab	r	h	2b	3b	hr	rbi	tb	slg%	bb	hp	so g	gdp	ob%	sf	sh	sb-att	ро	а	е	fld%
47 C. Del Castillo	.374	46-46	171	28	64	8	1	4	40	86	.503	17	4	22	1	.436	3	2	7-9	96	2	1	.990
44 Adrian Del Castillo	.304	46-46	171	36	52	13	1	3	35	76	.444	23	7	23	2	.406	1	0	1-1	316	26	2	.994
7 Anthony Vilar	.303	46-46	175	38	53	8	0	4	27	73	.417	34	4	34	1	.427	0	1	1-2	69	118	5	.974
16 Raymond Gil	.292	39-31	113	14	33	6	0	5	25	54	.478	13	1	36	1	.362	3	0	0-0	6	7	2	.867
35 Yohandy Morales	.270	45-45	185	39	50	9	3	9	40	92	.497	12	3	42	5	.317	5	0	0-0	23	62	11	.885
30 Alex Toral	.264	46-45	140	18	37	6	0	6	27	61	.436	29	2	45	2	.395	1	0	0-1	255	23	3	.989
46 Dominic Pitelli	.243	44-42	144	22	35	5	0	4	14	52	.361	16	1	43	2	.321	1	2	4-7	48	124	8	.956
28 Jordan Lala	.234	45-41	154	40	36	3	0	4	16	51	.331	27	8	38	3	.372	2	2	12-16	89	2	3	.968
20.1			ء ا	_	_	•	_	_	•	_	222	•	_	•	_	222	•	•				_	
39 Jacoby Long	.333	8-0	6	3	2	0	0	0	0	2	.333	0	0	0	0	.333	0	0	1-1	0	0	0	.000
2 CJ Kayfus	.275	32-7	40	12	11	3	0	3	6	23	.575	4	1	15	1	.356	0	0	1-1	91	7	1	.990
43 Gabe Rivera	.250	32-26	76	13	19	1	0	5	9	35	.461	7	8	30	1	.370	1	0	0-2	29	2	2	
61 Carlos Perez	.214		42	8	9	4	1	1	6	18	.429	4	4	16	0	.340	0	0	0-0	89	6		1.000
51 Tony Jenkins	.197	31-17	71	11	14	2	0	0	13	16	.225	9	4	14	1	.314	2	1	1-3	46	0	1	.979
36 Jared Thomas	.182	17-3	22	4	4	0	0	1	4	7	.318	5	1	9	0	.357	0	0	0-0	10	0	1	.909
22 Adam Frank	.158	13-3	19	2	3	0	0	0	2	3	.158	0	0	6	2	.158	0	0	0-0	4	1	3	.625
4 Chad Born	.136	13-5	22	1	3	0	0	0	1	3	.136	2	1	9	0	.240	0	0	0-0	9	0	1	.900
41 Jose Izarra	.091	11-0	11	2	1	0	0	0	2	1	.091	0	1	3	1	.167	0	0	1-1	2	6	0	1.000
34 Luis Espinal	.000	3-0	3	0	0	0	0	0	0	0	.000	0	0	2	0	.000	0	0	0-0	0	0	0	.000
13 Mike Rosario	.000	2-0	2	0	0	0	0	0	0	0	.000	0	0	2	0	.000	0	0	0-0	0	0	0	.000
27 Ben Wanger	.000	7-0	2	1	0	0	0	0	0	0	.000	1	1	1	0	.500	0	0	0-0	1	1		1.000
10 JP Gates	.000	4-0	1	0	0	0	0	0	1	0	.000	0	0	1	0	.000	1	0	0-0	0	0	0	.000
19 Alex Munroe	.000	6-0	0	0	0	0	0	0	0	0	.000	0	0	0	0	.000	0	0	0-0	0	0	0	.000
14 Carson Palmquist	.000	19-0	0	0	0	0	0	0	0	0	.000	0	0	0	0	.000	0	0	0-0	3	5	0	1.000
18 Alex McFarlane	.000	14-4	0	0	0	0	0	0	0	0	.000	0	0	0	0	.000	0	0	0-0	1	8		1.000
45 Nicholas Regalado	.000	8-0	0	0	0	0	0	0	0	0	.000	0	0	0	0	.000	0	0	0-0	2	0	0	1.000
52 Jake Garland	.000	13-10	0	0	0	0	0	0	0	0	.000	0	0	0	0	.000	0	0	0-0	8	8	0	1.000
24 Alejandro Rosario	.000	12-9	0	0	0	0	0	0	0	0	.000	0	0	0	0	.000	0	0	0-0	10	0		1.000
99 Daniel Federman	.000	15-5	0	0	0	0	0	0	0	0	.000	0	0	0	0	.000	0	0	0-0	0	8	0	1.000
55 Jake Smith	.000	15-4	0	0	0	0	0	0	0	0	.000	0	0	0	0	.000	0	0	0-0	0	3	1	
40 Jamar Fairweather	.000	3-0	0	0	0	0	0	0	0	0	.000	0	0	0	0	.000	0	0	0-0	0	0	0	.000
53 Jordan Dubberly	.000	12-5	0	0	0	0	0	0	0	0	.000	0	0	0	0	.000	0	0	0-0	1	3	1	.800
17 Spencer Bodanza	.000	14-0	0	0	0	0	0	0	0	0	.000	0	0	0	0	.000	0	0	0-0	0	2	0	1.000
21 Andrew Walters	.000	14-1	0	0	0	0	0	0	0	0	.000	0	0	0	0	.000	0	0	0-0	0	1	0	1.000
9 Anthony Arguelles	.000	17-0	0	0	0	0	0	0	0	0	.000	0	0	0	0	.000	0	0	0-0	1	2	0	1.000
37 Victor Mederos	.000	11-8	0	0	0	0	0	0	0	0	.000	0	0	0	0	.000	0	0	0-0	6	7	1	.929
Totals	.271	46	1570	292	426	68	6	49	268	653	.416	203	51	391	23	.369	20	8	29-44	1215	434	47	.972
Opponents	.252	46	1555	232	392	67	7	47	220	614	.395	135	31	409	25	.321	16	11	25-37	1197	408	51	.969

LOB - Team (363), Opp (302). DPs turned - Team (38), Opp (36). CI - Team (1), Del Castillo 1.

(All games Sorted by Earned run avg)

Player	era	w-l	app g	5 C	, sho	sv	ip	h	r	er	bb	so	2b	3b	hr	b/avg	wp	hp	bk s	sfa s	sha
52 Jake Garland	5.30	5-2	13 10) (0/0	0	56.0	62	37	33	10	32	10	3	8	.287	4	5	0	6	2
24 Alejandro Rosario	6.32	5-4	12 9) (0/2	0	52.2	69	43	37	23	44	16	0	5	.311	6	1	0	2	1
40 Jamar Fairweather	0.00	0-0	3 () (0/0	0	2.1	0	0	0	1	1	0	0	0	.000	0	0	0	0	0
21 Andrew Walters	1.27	0-0	14	. (0/1	. 0	21.1	15	3	3	8	33	3	1	1	.205	4	1	1	0	1
17 Spencer Bodanza	1.50	1-0	14 () (0/1	. 0	12.0	4	2	2	5	15	0	0	1	.103	1	0	0	0	0
14 Carson Palmquist	1.53	1-0	19 () (0/1	12	35.1	16	6	6	6	62	2	0	2	.132	0	3	0	0	0
55 Jake Smith	3.44	3-0	15 4	ļ (0/1	. 0	34.0	30	14	13	8	47	4	0	3	.229	6	3	1	0	0
9 Anthony Arguelles	4.08	4-1	17 () (0/1	. 0	17.2	17	8	8	9	16	2	0	3	.254	0	3	1	0	0
18 Alex McFarlane	4.22	2-1	14 4	ļ (0/2	0	32.0	28	16	15	13	35	5	0	1	.237	1	3	0	2	1
99 Daniel Federman	4.97	4-4	15 5	5 (0/0	0	38.0	43	26	21	8	35	6	1	7	.283	2	5	0	1	2
37 Victor Mederos	5.23	2-3	11 8	3 (0/1	. 0	43.0	38	30	25	18	34	6	1	6	.233	7	4	0	0	3
53 Jordan Dubberly	5.40	1-1	12 5	5 (0/0	1	36.2	41	25	22	11	34	9	1	6	.283	3	2	1	2	1
45 Nicholas Regalado	5.40	0-0	8 () (0/0	0	11.2	13	8	7	8	12	2	0	1	.277	1	0	0	2	0
19 Alex Munroe	6.00	0-0	6 () (0/0	0	6.0	5	5	4	1	6	1	0	2	.200	0	0	0	0	0
27 Ben Wanger	7.50	1-1	6 () (0/1	. 0	6.0	10	5	5	3	3	0	0	1	.385	1	0	0	1	0
10.10.001	1 ~ ~ ~	~ ~	~ /		~ ~ / ~		^ 1	-	4	~	~	ام	-	^	^	اممما	^	-	^	^	^



2021 Miami Hurricanes Baseball Conference statistics for Miami (FL) (as of May 18, 2021) (ACC games only Sorted by Batting avg)



Record: 17-15 Home: 11-6 Away: 6-9 ACC: 17-15

Player	avg	gp-gs	ab	r	h	2b	3b	hr	rbi	tb	slg%	bb	hp	so	gdp	ob%	sf	sh	sb-att	ро	а	e	fld%
47 C. Del Castillo	.364	32-32	118	18	43	4	1	3	20	58	.492	13	2	11	1	.433	1	1	6-8	62	1	1	.984
7 Anthony Vilar	.325	32-32	117	21	38	4	0	3	16	51	.436	25	2	25	1	.451	0	0	1-2	51	82	3	.978
16 Raymond Gil	.288	27-22	80	10	23	2	0	4	18	37	.463	10	1	25	1	.362	3	0	0-0	4	3	1	.875
44 Adrian Del Castillo	.277	32-32	119	20	33	7	0	2	17	46	.387	11	5	18	1	.360	1	0	0-0	254	19	2	.993
46 Dominic Pitelli	.274	30-29	95	13	26	3	0	3	10	38	.400	10	0	24	0	.340	1	2	4-7	31	83	6	.950
35 Yohandy Morales	.256	32-32	129	21	33	3	1	8	25	62	.481	10	1	30	5	.306	4	0	0-0	17	48	4	.942
30 Alex Toral	.250	32-32	100	9	25	4	0	4	17	41	.410	17	1	34	2	.361	1	0	0-0	173	13	1	.995
28 Jordan Lala	.211	32-31	114	25	24	3	0	2	13	33	.289	18	6	29	1	.343	2	1	10-13	62	2	3	.955
43 Gabe Rivera	.176	23-18	51	7	9	0	0	2	2	15	.294	4	6	23	1	.311	0	0	0-0	21	0	2	.913
39 Jacoby Long	.500	4-0	2	1	1	0	0	0	0	1	.500	0	0	0	0	.500	0	0	1-1	0	0	0	.000
2 CJ Kayfus	.240	20-6	25	7	6	2	0	1	3	11	.440	4	1	10	1	.367	0	0	1-1	64	4	1	.986
61 Carlos Perez	.222	10-4	18	2	4	1	1	1	3	10	.556	1	1	7	0	.300	0	0	0-0	38	4	0	1.000
51 Tony Jenkins	.171	21-9	41	5	7	2	0	0	7	9	.220	2	1	8	0	.222	1	1	0-2	29	0	0	1.000
36 Jared Thomas	.083	9-2	12	0	1	0	0	0	1	1	.083	3	1	7	0	.313	0	0	0-0	4	0	0	1.000
22 Adam Frank	.071	8-3	14	1	1	0	0	0	2	1	.071	0	0	5	2	.071	0	0	0-0	3	0	3	.500
4 Chad Born	.063	9-4	16	0	1	0	0	0	0	1	.063	0	1	7	0	.118	0	0	0-0	6	0	0	1.000
41 Jose Izarra	.000	7-0	6	1	0	0	0	0	0	0	.000	0	0	2	0	.000	0	0	1-1	1	2	0	1.000
34 Luis Espinal	.000	2-0	2	0	0	0	0	0	0	0	.000	0	0	1	0	.000	0	0	0-0	0	0	0	.000
27 Ben Wanger	.000	1-0	1	0	0	0	0	0	0	0	.000	0	0	1	0	.000	0	0	0-0	1	1	0	1.000
13 Mike Rosario	.000	1-0	1	0	0	0	0	0	0	0	.000	0	0	1	0	.000	0	0	0-0	0	0	0	.000
Totals	.259	32	1061	161	275	35	3	33	154	415	.391	128	29	268	16	.351	14	5	24-35	837	295	30	.974
Opponents	.260	32	1087	183	283	50	4	37	175	452	.416	97	25	292	16	.332	11	8	20-30	833	287	24	.979

LOB - Team (243), Opp (209). DPs turned - Team (23), Opp (26). CI - Team (1), Del Castillo 1.

(ACC games only Sorted by Earned run avg)

	ı						- 1						- 1				1					
Player	era	w-l	app g	s (cg	sho	sv	ip	h	r	er	bb	so	2b	3b	hr	b/avg	wp	hp	bk s	sfa s	<u>sha</u>
37 Victor Mederos	6.68	1-3	7	7	0	0/0	0	32.1	27	28	24	13	24	4	1	6	.218	7	3	0	0	2
24 Alejandro Rosario	6.80	4-4	10	8	0	0/2	0	46.1	62	38	35	21	37	14	0	5	.320	6	1	0	2	1
40 Jamar Fairweather	0.00	0-0	2	0	0	0/0	0	1.1	0	0	0	0	1	0	0	0	.000	0	0	0	0	0
17 Spencer Bodanza	1.29	1-0	8	0	0	0/0	0	7.0	1	1	1	3	8	0	0	0	.048	1	0	0	0	0
21 Andrew Walters	1.42	0-0	8	0	0	0/0	0	12.2	11	2	2	5	19	2	1	0	.250	2	1	0	0	1
14 Carson Palmquist	1.53	1-0	16	0	0	0/1	10	29.1	12	5	5	5	52	1	0	2	.121	0	3	0	0	0
9 Anthony Arguelles	3.86	3-0	12	0	0	0/0	0	11.2	11	5	5	7	11	1	0	3	.244	0	3	0	0	0
18 Alex McFarlane	4.64	1-1	9	2	0	0/1	0	21.1	22	12	11	5	21	5	0	0	.268	1	3	0	1	1
55 Jake Smith	4.74	1-0	8	1	0	0/0	0	19.0	20	11	10	2	32	3	0	3	.256	4	2	1	0	0
99 Daniel Federman	5.34	3-3	12	4	0	0/0	0	28.2	33	22	17	7	28	3	1	6	.284	2	5	0	1	1
53 Jordan Dubberly	5.60	1-1	7	5	0	0/0	0	27.1	28	19	17	8	25	7	0	5	.262	0	2	1	1	1
45 Nicholas Regalado	7.04	0-0	4	0	0	0/0	0	7.2	11	7	6	8	8	2	0	0	.344	1	0	0	2	0
52 Jake Garland	7.18	1-2	7	5	0	0/0	0	26.1	34	22	21	8	18	7	1	4	.324	3	2	0	3	1
19 Alex Munroe	7.20	0-0	5	0	0	0/0	0	5.0	5	5	4	1	6	1	0	2	.227	0	0	0	0	0
27 Ben Wanger	12.00	0-1	4	0	0	0/1	0	3.0	6	4	4	2	2	0	0	1	.429	1	0	0	1	0
10 JP Gates	99.00	0-0	1	0	0	0/0	0	0.0	0	2	2	2	0	0	0	0		0	0	0	0	0
Totals	5.29	17-15	32 3	2	0	2/2	10	279.0	283	183	164	97	292	50	4	37	.260	28	25	2	11	8
Opponents	4.64	15-17	32 3	2	0	3/3	8	277.2	275	161	143	128	268	35	3	33	.259	36	29	3	14	5

PB - Team (7), Del Castillo 7, Opp (11). Pickoffs - Team (0), Opp (4).



2021 Miami Hurricanes Baseball Game Results for Miami (FL) (as of May 19, 2021) (All games)



Date	Opponent		Score	Inns	Overall	ACC	Pitcher of record	Attend	Time
Feb 19, 2021	at #1 Florida	L	5-7	9	0-1-0	0-0-0	Federman, D. (L 0-1)	1418	3:06
Feb 20, 2021	at #1 Florida	W	10-9	(13)	1-1-0	0-0-0	Wanger, B. (W 1-0)	1583	4:53
Feb 21, 2021	at #1 Florida	W	8-6	9	2-1-0	0-0-0	Arguelles, A (W 1-0)	1668	3:44
* Feb 26, 2021	VIRGINIA TECH	L	3-5	9	2-2-0	0-1-0	Federman, D. (L 0-2)	623	2:54
* Feb 27, 2021	VIRGINIA TECH	W	3-0	9	3-2-0	1-1-0	Rosario, A. (W 1-0)	652	2:28
* Feb 28, 2021	VIRGINIA TECH	L	6-9	9	3-3-0	1-2-0	Wanger, B. (L 1-1)	634	3:35
* Mar 05, 2021	at #24 NC State	L	5-11	9	3-4-0	1-3-0	Garland, J. (L 0-1)	346	3:04
* Mar 06, 2021	at #24 NC State	W	6-4	9	4-4-0	2-3-0	Arguelles, A (W 1-0)	361	3:02
* Mar 07, 2021	at #24 NC State	W	6-4	9	5-4-0	3-3-0	Arguelles, A (W 3-0)	393	2:40
Mar 09, 2021	#25 FAU	W	11-2	9	6-4-0	3-3-0	Garland, J. (W 1-1)	610	2:10
* Mar 12, 2021	WAKE FOREST	W	10-0	9	7-4-0	4-3-0	Rosario, A. (W 2-0)	651	2:43
* Mar 13, 2021	WAKE FOREST	W	6-3	9	8-4-0	5-3-0	Arguelles, A (W 4-0)	656	3:04
Mar 17, 2021	at FGCU	W	15-2	9	9-4-0	5-3-0	Garland, J. (W 2-1)	522	3:12
* Mar 19, 2021	FLORIDA STATE	L	1-13	9	9-5-0	5-4-0	Rosario, A. (L 2-1)	663	2:41
* Mar 20, 2021	FLORIDA STATE	L	1-9	9	9-6-0	5-5-0	Mederos, V. (L 0-1)	661	2:45
* Mar 21, 2021	FLORIDA STATE	L	0-12	9	9-7-0	5-6-0	Federman, D. (L 0-3)	660	2:31
Mar 23, 2021	at FAU	W	14-9	9	10-7-0	5-6-0	Garland, J. (W 3-1)	286	2:38
* Mar 26, 2021	at Virginia	W	8-6	9	11-7-0	6-6-0	Rosario, A. (W 3-1)	466	3:38
* Mar 27, 2021	at Virginia	L	0-4	9	11-8-0	6-7-0	Mederos, V. (L 0-2)	522	2:34
* Mar 28, 2021	at Virginia	W	4-2	9	12-8-0	7-7-0	Federman, D. (W 1-3)	448	3:32
Mar 31, 2021	at FIU	W	21-1	9	13-8-0	7-7-0	Garland, J. (W 4-1)	0	3:27
* Apr 02, 2021	DUKE	W	3-1	9	14-8-0	8-7-0	Federman, D. (W 2-3)	651	2:42
* Apr 03, 2021	DUKE	W	11-5	9	15-8-0	9-7-0	Mederos, V. (W 1-2)	628	3:16
* Apr 04, 2021	DUKE	W	7-1	9	16-8-0	10-7-0	Dubberly, J. (W 1-0)	613	2:33
Apr 07, 2021	FIU	W	8-3	9	17-8-0	10-7-0	McFarlane, A (W 1-0)	655	2:36
* Apr 9, 2021	at #17 Pittsburgh	L	6-12	9	17-9-0	10-8-0	Federman, D. (L 2-4)	210	3:27
* Apr 10, 2021	at #17 Pittsburgh	L	4-6	9	17-10-0	10-9-0	Mederos, V. (L 1-3)	210	3:06
* Apr 11, 2021	at #17 Pittsburgh	L	5-12	9	17-11-0	10-10-0	Rosario, A. (L 3-2)	210	3:06
Apr 14, 2021	FGCU	W	3-2	9	18-11-0	10-10-0	Federman, D. (W 3-4)	622	2:57
* Apr 16, 2021	CLEMSON	W	12-3	9	19-11-0	11-10-0	Rosario, A. (W 4-2)	651	2:57
* Apr 17, 2021	CLEMSON	W	10-2	9	20-11-0	12-10-0	Federman, D. (W 4-4)	646	3:08
* Apr 18, 2021	CLEMSON	W	3-2	9	21-11-0	13-10-0	Palmquist, C (W 1-0)	629	2:35
* Apr 23, 2021	at North Carolina-1	L	2-4	9	21-12-0	13-11-0	Rosario, A. (L 4-3)	850	2:44
* Apr 23, 2021	at North Carolina-2	L	5-6	9	21-13-0	13-12-0	Dubberly, J. (L 1-1)	850	3:15
* Apr 25, 2021	at North Carolina	W	8-1	9	22-13-0	14-12-0	Garland, J. (W 5-1)	850	2:54
Apr 27, 2021	FGCU	W	6-0	9	23-13-0	14-12-0	Smith, Jake (W 1-0)	622	2:34
* Apr 30, 2021	at Boston College	L	0-13	9	23-14-0	14-13-0	Rosario, A. (L 4-4)	150	2:45
* May 01, 2021	at Boston College	W	2-1	9	24-14-0	15-13-0	McFarlane, A (W 2-0)	150	2:23
* May 02, 2021	at Boston College	L	6-11	9	24-15-0	15-14-0	Garland, J. (L 5-2)	150	3:03
May 07, 2021	APPALACHIAN STATE	W	4-2	9	25-15-0	15-14-0	Rosario, A. (W 5-4)	651	3:29
May 08, 2021	APPALACHIAN STATE	W	16-1	9	26-15-0	15-14-0	Smith, Jake (W 2-0)	653	3:28
May 09, 2021	APPALACHIAN STATE	W	10-2	6	27-15-0	15-14-0		612	5:05
* May 14, 2021	GEORGIA TECH	L	3-14	9	27-16-0	15-15-0	McFarlane, A (L 2-1)	627	3:19
* May 15, 2021	GEORGIA TECH	W	10-3	9	28-16-0	16-15-0		641	3:10
* May 16, 2021	GEORGIA TECH	W	5-4	9	29-16-0		Bodanza, S. (W 1-0)	604	2:38
May 18, 2021	FAU	L	0-3	9	29-17-0	17-15-0	Arguelles, A (L 4-1)	613	2:24

^{* =} Conference game

⁽⁾ extra inning game

2021 Miami Hurricanes Baseball Team Game-by-Game for Miami (FL) (as of May 19, 2021) Batting (All games)

Date	Opponent	ab	r	h	rbi	2b	3b	hr	tb	bb	ibb	sb	cs	hbp	sac	sf	gdp	k	ро	а	е	lob	avg
Feb 19	at Florida	28	5	6	5	2	0	0	8	6	0	0	0	1	1	2	1	10	24	12	2	6	.214
Feb 20	at Florida	53	10	11	9	2	0	0	13	11	0	0	0	2	0	0	0	13	39	13	3	17	.210
Feb 21	at Florida	37	8	10	6	1	1	1	16	8	0	4	1	2	0	0	0	6	27	8	3	12	.229
*Feb 26	VIRGINIA TECH	29	3	6	3	0	0	0	6	4	0	1	1	1	0	1	0	11	27	8	0	5	.224
*Feb 27	VIRGINIA TECH	29	3	7	3	0	0	0	7	3	0	0	1	1	0	0	1	7	27	4	0	6	.227
*Feb 28	VIRGINIA TECH	37	6	11	6	0	0	1	14	5	1	0	1	0	1	0	1	9	27	10	2	10	.239
*Mar 05	at NC State	31	5	4	5	0	0	1	7	4	0	0	0	3	0	1	0	14	24	6	4	7	.225
*Mar 06	at NC State	35	6	9	6	3	0	1	15	1	0	0	0	2	0	0	0	8	27	12	1	5	.229
*Mar 07	at NC State	34	6	9	6	0	0	4	21	6	0	3	1	0	0	0	0	9	27	10	0	7	.233
Mar 09	FAU	31	11	10	10	2	0	2	18	4	0	0	0	2	0	1	2	6	27	16	1	3	.241
*Mar 12	WAKE FOREST	38	10	11	9	2	0	2	19	4	1	1	0	1	0	0	0	9	27	9	0	9	.246
*Mar 13	WAKE FOREST	29	6	8	5	2	1	2	18	6	0	1	0	0	0	0	0	9	27	9	1	5	.248
Mar 17	at FGCU	43	15	15	13	2	1	1	22	7	0	0	1	1	0	0	0	13	27	13	1	9	.258
*Mar 19	FLORIDA STATE	31	1	5	0	2	0	0	7	2	0	0	0	1	0	0	0	10	27	10	3	6	.252
*Mar 20	FLORIDA STATE	33	1	5	1	0	0	0	5	2	0	0	0	0	0	0	0	12	27	9	4	7	.245
*Mar 21	FLORIDA STATE	29	0	3	0	0	0	0	3	2	0	0	0	0	0	0	1	12	27	10	1	4	.238
Mar 23	at FAU	46	14	17	12	4	0	3	30	1	0	0	0	2	0	1	0	13	27	7	2	9	.248
*Mar 26	at Virginia	33	8	7	8	0	0	2	13	11	1	0	0	2	2	0	1	5	27	15	2	13	.246
*Mar 27	at Virginia	30	0	5	0	0	0	0	5	2	0	0	0	1	0	0	1	8	24	14	4	6	.242
*Mar 28	at Virginia	35	4	11	4	0	0	1	14	0	0	1	0	0	1	2	0	7	27	9	1	7	.246
Mar 31	at FIU	49	21	19	16	6	1	2	33	9	0	0	0	4	0	0	0	11	27	16	0	14	.255
*Apr 02	DUKE	30	3	6	3	2	1	2	16	2	0	1	0	1	0	1	0	4	27	9	0	7	.253
*Apr 03	DUKE	43	11	19	8	0	0	0	19	4	0	3	1	1	0	0	1	10	27	6	1	13	.263
*Apr 04	DUKE	32	7	8	7	1	0	1	12	3	0	2	0	1	0	0	1	6	27	8	0	5	.263
Apr 07	FIU	29	8	6	6	1	0	2	13	3	0	0	0	3	0	1	1	5	27	11	0	4	.261
*Apr 9	at Pittsburgh	35	6	10	6	1	0	2	17	2	1	0	0	1	0	1	1	9	24	14	0	6	.262
*Apr 10	at Pittsburgh	32	4	8	4	1	0	1	12	3	0	0	0	4	0	0	2	3	24	8	0	8	.261
*Apr 11	at Pittsburgh	34	5	10	5	2	0	1	15	6	0	0	0	0	0	1	2	5	24	3	1	9	.263
Apr 14	FGCU	35	3	10	3	0	0	1	13	2	0	0	0	0	1	0	2	3	27	6	0	10	.263
*Apr 16	CLEMSON	32	12	11	11	3	0	5	29	10	0	1	1	1	0	1	0	8	27	12	1	8	.266
*Apr 17	CLEMSON	34	10	13	10	1	0	2	20	3	0	2	2	0	0	2	0	12	27	8	0	5	.270
*Apr 18	CLEMSON	32	3	7	3	1	0	2	14	1	0	0	0	1	1	1	0	6	27	9	0	7	.268
*Apr 23	at North Carolina	36	2	11	2	1	0	0	12	5	0	0	0	0	0	1	0	9	24	9	0	13	.269
*Apr 23	at North Carolina	32	5	6	5	3	0	1	12	4	0	1	0	0	0	1	0	14	24	5	1	5	.267
*Apr 25	at North Carolina	38	8	14	8	4	0	1	21	6	1	2	0	1	0	1	1	4	27	15	0	11	.270
Apr 27	FGCU	32	6	10	5	3	0	1	16	3	0	1	0	1	0	0	1	7	27	7	1	6	.271
*Apr 30	at Boston College	28	0	2	0	1	0	0	3	4	0	1	1	2	0	0	0	11	24	5	2	7	.267
*May 01	at Boston College	33	2	7	2	1	0	0	8	3	0	0	0	1	0	0	0	10	27	13	0	8	.265
*May 02	at Boston College	35	6	11	6	1	1	1	17	4	0	0	1	1	0	0	1	6	24	8	0	7	.267
May 07	APPALACHIAN STATE	27	4	5	4	2	0	0	7	3	0	0	1	1	1	0	0	12	27	5	1	4	.265
May 08	APPALACHIAN STATE	38	16	14	15	4	0	3	27	10	0	0	0	2	0	1	0	10	27	5	1	11	.268
May 09	APPALACHIAN STATE	30	10	12	10	4	0	0	16	5	0	0	0	0	0	0	0	7	18	6	2	7	.271
*May 14	GEORGIA TECH	33	3	7	3	0	0	0	7	5	0	0	0	1	0	0	1	7	27	11	1	9	.269
*May 15	GEORGIA TECH	40	10	17	10	2	0	0	19	4	0	2	1	1	0	0	0	7	27	9	0	11	.274
*May 16	GEORGIA TECH	29	5	7	5	1	0	0	8	7	1	2	0	0	0	0	1	7	27	8	0	7	.273
May 18	FAU	31	0	6	0	0	0	0	6	3	0	0	1	1	0	0	0	7	27	14	0	8	.271
Totals	. ,	1570	292	426	268	68	6	49	653	203	6	29	15	51	8	20	23		1215	434	47	363	.271
· otalo		1010	202	120	200	00	J		000	200	•			01	~		20	001	.2.10	10 7		300	

2021 Miami Hurricanes Baseball Team Game-by-Game for Miami (FL) (as of May 19, 2021) Pitching (All games)

Date	Opponent	ip	h	r	er	bb	so	2b	3b	hr	wp	bk	hbp	dp	ibb	score	w-l	sv	era
Feb 19	at Florida	8.0	11	7	7	1	9	3	1	2	0	0	0	1	0	5-7	0-1	0	7.88
Feb 20	at Florida	13.0	14	9	6	6	13	4	0	1	0	0	0	0	0	10-9	1-1	0	5.57
Feb 21	at Florida	9.0	13	6	4	4	6	2	0	0	0	1	2	3	0	8-6	2-1	1	5.10
*Feb 26	VIRGINIA TECH	9.0	6	5	5	1	12	1	1	2	1	0	1	0	0	3-5	2-2	1	5.08
*Feb 27	VIRGINIA TECH	9.0	5	0	0	1	9	0	0	0	0	0	0	2	0	3-0	3-2	2	4.12
*Feb 28	VIRGINIA TECH	9.0	11	9	9	4	9	0	0	2	3	0	2	0	1	6-9	3-3	2	4.89
*Mar 05	at NC State	8.0	10	11	8	7	8	2	0	4	3	0	1	0	0	5-11	3-4	2	5.40
*Mar 06	at NC State	9.0	7	4	4	3	9	1	0	1	0	0	1	1	0	6-4	4-4	3	5.23
*Mar 07	at NC State	9.0	9	4	4	4	6	1	0	1	2	0	0	1	0	6-4	5-4	4	5.10
Mar 09	FAU	9.0	6	2	2	1	4	0	1	0	0	0	0	2	0	11-2	6-4	4	4.79
*Mar 12	WAKE FOREST	9.0	2	0	0	2	10	2	0	0	0	0	1	0	0	10-0	7-4	4	4.37
*Mar 13	WAKE FOREST	9.0	5	3	3	0	12	3	0	2	1	0	1	0	0	6-3	8-4	5	4.25
Mar 17	at FGCU	9.0	9	2	2	1	6	1	0	1	0	0	1	1	0	15-2	9-4	5	4.08
*Mar 19	FLORIDA STATE	9.0	14	13	11	4	8	4	0	0	3	0	0	0	0	1-13	9-5	5	4.57
*Mar 20	FLORIDA STATE	9.0	10	9	4	4	7	2	0	1	2	0	2	1	1	1-9	9-6	5	4.53
*Mar 21	FLORIDA STATE	9.0	15	12	9	3	9	1	0	4	1	0	1	1	0	0-12	9-7	5	4.81
Mar 23	at FAU	9.0	11	9	6	1	7	3	0	2	1	0	2	1	0	14-9	10-7	6	4.88
*Mar 26	at Virginia	9.0	13	6	6	3	6	2	0	3	1	0	1	3	0	8-6	11-7	7	4.94
*Mar 27	at Virginia	8.0	1	4	4	5	3	0	1	0	2	0	0	1	0	0-4	11-8	7	4.92
*Mar 28	at Virginia	9.0	6	2	1	0	10	2	0	0	0	0	0	0	0	4-2	12-8	8	4.72
Mar 31	at FIU	9.0	6	1	1	1	7	0	0	0	1	0	0	2	0	21-1	13-8	8	4.55
*Apr 02	DUKE	9.0	5	1	1	3	9	1	0	0	0	0	1	1	0	3-1	14-8	9	4.39
*Apr 03	DUKE	9.0	7	5	4	4	13	1	0	1	0	0	1	1	0	11-5	15-8	9	4.37
*Apr 04	DUKE	9.0	5	1	1	2	15	2	0	0	0	0	1	0	0	7-1	16-8	10	4.23
Apr 07	FIU	9.0	6	3	3	1	13	1	0	2	2	0	0	0	0	8-3	17-8	10	4.18
*Apr 9	at Pittsburgh	8.0	18	12	12	5	4	4	0	2	0	0	2	1	0	6-12	17-9	10	4.50
*Apr 10	at Pittsburgh	8.0	6	6	6	3	13	2	0	0	2	1	2	0	0	4-6	17-10	10	4.57
*Apr 11	at Pittsburgh	8.0	15	12	12	2	10	1	0	3	1	0	2	0	0	5-12	17-11	10	4.86
Apr 14	FGCU	9.0	5	2	2	3	8	0	0	1	1	1	1	1	0	3-2	18-11	10	4.76
*Apr 16	CLEMSON	9.0	7	3	2	3	12	2	0	0	1	0	0	0	0	12-3	19-11	10	4.67
*Apr 17	CLEMSON	9.0	6	2	2	2	11	0	0	2	0	0	0	0	0	10-2	20-11	10	4.58
*Apr 18	CLEMSON	9.0	6	2	2	3	12	0	0	0	1	0	0	1	0	3-2	21-11	10	4.50
*Apr 23	at North Carolina	8.0	9	4	4	4	7	2	0	1	1	0	1	1	0	2-4	21-12	10	4.50
*Apr 23	at North Carolina	8.0	9	6	5	5	6	1	0	1	0	1	0	1	0	5-6	21-13	10	4.53
*Apr 25	at North Carolina	9.0	7	1	1	2	5	1	0	0	0	0	0	3	0	8-1	22-13	10	4.43
Apr 27	FGCU	9.0	3	0	0	3	5	0	0	0	0	0	0	2	0	6-0	23-13	10	4.30
*Apr 30	at Boston College	8.0	16	13	11	4	11	2	0	2	0	0	0	0	0	0-13	23-14	10	4.50
*May 01	at Boston College	9.0	6	1	1	0	10	1	0	0	0	0	0	1	0	2-1	24-14	11	4.41
*May 02	at Boston College	8.0	15	11	11	4	12	3	2	1	2	0	0	0	1	6-11	24-15	11	4.59
May 07	APPALACHIAN STATE	9.0	6	2	2	5	14	1	0	0	0	0	0	0	0	4-2	25-15	12	4.53
May 08	APPALACHIAN STATE	9.0	6	1	1	3	10	0	0	0	3	0	0	0	0	16-1	26-15	12	4.44
May 09	APPALACHIAN STATE	6.0	6	2	1	4	8	1	0	0	0	0	0	0	0	10-2	27-15	12	4.39
*May 14	GEORGIA TECH	9.0	17	14	14	7	4	4	0	2	1	0	2	2	0	3-14	27-16	12	4.62
*May 15	GEORGIA TECH	9.0	7	3	3	2	9	1	0	0	0	0	1	1	0	10-3	28-16	12	4.58
*May 16	GEORGIA TECH	9.0	8	4	4	1	11	1	0	2	0	0	1	0	0	5-4	29-16	13	4.57
May 18	FAU	9.0	7	3	3	4	7	1	1	1	0	0	0	2	0	0-3	29-17	13	4.53
Totals		405.0	392	232	204	135	409	67	7	47	36	4	31	38	3	292-232	29-17	13	4.53



2021 Miami Hurricanes Baseball Games Summary for Miami (FL) (as of May 19, 2021) (All games)



Score by Miami (Fl Opponen	L)	igs	1 38 27		3 31 29	4 30 32	5 40 36	6 39 35	7 32 23	8 26 15	9 14 7	EX 2 1	T	otal 292 232
	1	Co Non-Co Hom Awa Ne Da Nigl vs Le	when Over onferen onferen ay gam utral si ay gam ont gam off start	all ce ce es es es es er				After 	t - 7 le t - 8 le t	railin tie eadin railin tie	ig ed ig ed ig	23-1 2-16 3-0 24-0 1-17 3-0 25-0 1-17 2-0		
		1-Ru 2-Ru 5+Ru	nt start in gam in gam in gam a innin	es es es	21-9 5-1 7-4 15-9	1 4 9 0				Hit 0 l 1 2+ l	hon	ne ru	ın	8-10 8-6 13-1
	S	coring	Shutou 0-2 ru 3-5 ru	ns	3-4 1-7 7-7	7		Орј		ent 0 l 1 	hon		ın	17-3 6-5 6-9
	0	9-3 12-0	3					1	erroi erroi	or	14-6 10-4 5-7			
			0-2 ru 3-5 ru 6-9 ru 10+ ru	ns ns	17-0 8-4 4-5 0-8	4 5	Opp. made 0 errors 11-12 1 error 7-4 2+ errors 11-1							
	Ор	p. scor Sc	st inninged in 1 cores fires fires	st st	15-7 5-9 19-7 10-10	9 7	Out-hit opponent 22-3 Out-hit by opponent 5-12 Hits are tied 2-2							
Record v Runs W-L	when 1 0 0-4	t eam s 1 0-2	cores 2 1-1	3 4-2	4 2-		5 1-4	6 4-		7 1-0		3 -0	9 0-0	10+ 12-0
Record v Runs W-L	when 0 3-0	oppon 1 6-0	ent sc 2 8-0	ores: 3 4-1	4 3-		5 1-1	6 2-	2	7 0-1		3 -0	9 2-2	10+ 0-8
Record v Inn. W-L	1	l eadin 2 15-5	3	4	5 22	5 -1	6 23-1	7 24		8 25-0				
Record when trailing after: Inn. 1 2 3 4 W-L 3-8 4-9 3-12 4-12						5 15	6 2-16	7 1-1		8 1-17				
Record v Inn. W-L	1	tied af 2 10-3	3	4 4-5	5 2-		6 3-0	7 3-		8 2-0				
Current lo Longest v Longest l	winning	g strea	k: 6											

Home attendance : 15928 (25 dates avg = 637) Away attendance : 11643 (21 dates avg = 554) Total attendance: 27571 (46 dates avg = 599)



2021 Miami Hurricanes Baseball Miscellaneous Stats for Miami (FL) (as of May 19, 2021) (All games)



Multiple Hit Games	2	3	4	5+	<u>Total</u>
47 C. Del Castillo	14	5	1	-	20
44 Adrian Del Castillo	13	3	-	-	16
35 Yohandy Morales	13	2	-	-	15
7 Anthony Vilar	8	3	1	-	12
46 Dominic Pitelli	8	2	-	-	10
16 Raymond Gil	7	2	-	-	9
28 Jordan Lala	7	1	1	-	9
30 Alex Toral	7	2	-	-	9
43 Gabe Rivera	5	-	-	-	5
51 Tony Jenkins	2	2	-	-	4
2 CJ Kayfus	1	-	-	-	1
61 Carlos Perez	1	-	-	-	1
TEAM	86	22	3	0	111

Multiple RBI Games	2	3	4	5+	Total
35 Yohandy Morales	9	2	1	-	12
47 C. Del Castillo	4	6	-	-	10
44 Adrian Del Castillo	6	1	1	-	8
7 Anthony Vilar	4	3	-	-	7
30 Alex Toral	4	1	-	1	6
16 Raymond Gil	2	1	-	1	4
46 Dominic Pitelli	1	1	1	-	3
51 Tony Jenkins	1	2	-	-	3
43 Gabe Rivera	1	-	1	-	2
28 Jordan Lala	-	1	-	-	1
41 Jose Izarra	1	-	-	-	1
22 Adam Frank	1	-	-	-	1
36 Jared Thomas	1	-	-	-	1
2 CJ Kayfus	1	-	-	-	1
61 Carlos Perez	1	-	-	-	1
TEAM	37	18	4	2	61

Hitting Streaks	Longest	Current	Reached Base Streaks Longest	Current
7 Anthony Vilar	11	3	7 Anthony Vilar 21	3
35 Yohandy Morales	11	1	44 Adrian Del Castillo 18	6
30 Alex Toral	9	1	47 C. Del Castillo 15	6
28 Jordan Lala	8	-	28 Jordan Lala 12	2
47 C. Del Castillo	7	6	35 Yohandy Morales 12	1
46 Dominic Pitelli	6	-	30 Alex Toral 11	9
16 Raymond Gil	6	-	43 Gabe Rivera 10	-
44 Adrian Del Castillo	6	6	46 Dominic Pitelli 7	-
51 Tony Jenkins	3	-	51 Tony Jenkins 7	7
2 CJ Kayfus	3	-	16 Raymond Gil 6	6
43 Gabe Rivera	3	-	2 CJ Kayfus 5	-
36 Jared Thomas	2	-	61 Carlos Perez 3	-
61 Carlos Perez	2	-	36 Jared Thomas 3	-
39 Jacoby Long	2	2	39 Jacoby Long 2	2
22 Adam Frank	1	-	4 Chad Born 1	1
4 Chad Born	1	1	41 Jose Izarra 1	-
41 Jose Izarra	1	-	27 Ben Wanger 1	-
			22 Adam Frank 1	-



2021 Miami Hurricanes Baseball Miscellaneous Stats for Miami (FL) (as of May 19, 2021) (All games)



Starting Lineup By Position (Team W-L record when starter)

PITCHER: 52 Jake Garland 24 Alejandro Rosario 37 Victor Mederos 99 Daniel Federman 53 Jordan Dubberly 18 Alex McFarlane 55 Jake Smith 21 Andrew Walters CATCHER:	10 9 8 5 5 4 4	(8-2) (6-3) (4-4) (1-4) (3-2) (2-2) (4-0) (1-0)
44 Adrian Del Castillo 61 Carlos Perez FIRST BASE:	35 11	(21-14) (8-3)
30 Alex Toral 2 CJ Kayfus SECOND BASE:	39 7	(25-14) (4-3)
7 Anthony Vilar THIRD BASE:	46	(29-17)
35 Yohandy Morales 16 Raymond Gil 22 Adam Frank SHORTSTOP:	41 4 1	(26-15) (2-2) (1-0)
46 Dominic Pitelli 35 Yohandy Morales LEFT FIELD:	42 4	(27-15) (2-2)
28 Jordan Lala 47 C. Del Castillo CENTER FIELD:	41 5	(26-15) (3-2)
47 C. Del Castillo 51 Tony Jenkins 4 Chad Born RIGHT FIELD:	27 17 2	(16-11) (12-5) (1-1)
43 Gabe Rivera 47 C. Del Castillo 44 Adrian Del Castillo 22 Adam Frank 4 Chad Born DESIGNATED HITTER:	24 14 5 2 1	(14-10) (10-4) (3-2) (1-1) (1-0)
16 Raymond Gil 30 Alex Toral 44 Adrian Del Castillo 36 Jared Thomas 43 Gabe Rivera 4 Chad Born	27 6 6 3 2 2	(17-10) (3-3) (5-1) (2-1) (1-1) (1-1)

Starting Lineup By Lineup Spot (Team W-L record when starter)

LEADOFF:		
28 Jordan Lala	37	(24-13)
51 Tony Jenkins	6	(5-1)
7 Anthony Vilar	2	(5-1) (0-2)
46 Dominic Pitelli 2ND SPOT:	1	(0-1)
7 Anthony Vilar	44	(29-15)
35 Yohandy Morales	1	(0-1)
47 C. Del Castillo	1	(0-1)
3RD SPOT: 35 Yohandy Morales	20	(25 14)
44 Adrian Del Castillo	39 7	(25-14) (4-3)
CLEANUP:	,	
44 Adrian Del Castillo	39	(25-14)
47 C. Del Castillo	5 2	(3-2) (1-1)
35 Yohandy Morales 5TH SPOT:	2	(1-1)
47 C. Del Castillo	31	(21-10)
30 Alex Toral		(21-10) (4-3)
35 Yohandy Morales	7 3 3 1	(2-1)
16 Raymond Gil	3	(1-2)
22 Adam Frank 36 Jared Thomas	1	(1-0) (0-1)
6TH SPOT:	_	(0-1)
30 Alex Toral	29	(18-11)
16 Raymond Gil	11	(6-5) (4-1)
47 C. Del Castillo	5 1	(4-1)
61 Carlos Perez 7TH SPOT:	1	(1-0)
16 Raymond Gil	17	(12-5)
43 Gabe Rivera		(4-3)
30 Alex Toral	7	(5-2)
4 Chad Born	3	(1-2)
2 CJ Kayfus 47 C. Del Castillo	3	(3-0) (1-2)
36 Jared Thomas	2	(2-0)
46 Dominic Pitelli	2	(0-2)
46 Dominic Pitelli 51 Tony Jenkins	7 7 3 3 2 2 1 1	(1-0)
22 Adam Frank	1	(0-1)
8TH SPOT: 46 Dominic Pitelli	17	(12-5)
43 Gabe Rivera	10	(7-3)
51 Tony Jenkins	5	(3-2)
2 CJ Kayfus	5 4 3 2 2 2 1	(1-3)
61 Carlos Perez 28 Jordan Lala	3	(1-2) (2-0)
30 Alex Toral	2	(2-0) $(1-1)$
4 Chad Born	2	(2-0)
47 C. Del Castillo	1	(0-1)
9TH SPOT:	22	(4 = 7)
46 Dominic Pitelli 43 Gabe Rivera	22	(15-7)
61 Carlos Perez	<i>5</i>	(1 -5)
51 Tony Jenkins	5	(4-5) (6-1) (3-2)
28 Jordan Lala	22 9 7 5 2	(0-2)
77 Adam Erank	1	/1 A\



2021 Miami Hurricanes Baseball Miscellaneous Stats for Miami (FL) (as of May 19, 2021) (All games)



STARTERS SUMMARY

		Position										Batting Order									
Player	GS	р	С	1b	2b	3b	SS	lf	cf	rf	of	dh	1st	2nd	3rd	4th	5th	6th	7th	8th	9th
7 Anthony Vilar	46				46								2	44							
44 Adrian Del Cas	46		35							5		6			7	39					
47 C. Del Castillo	46							5	27	14				1		5	31	5	3	1	
35 Yohandy Moral	45					41	4							1	39	2	3				
30 Alex Toral	45			39								6					7	29	7	2	
46 Dominic Pitelli	42						42						1						2	17	22
28 Jordan Lala	41							41					37							2	2
16 Raymond Gil	31					4						27					3	11	17		
43 Gabe Rivera	26									24		2							7	10	9
51 Tony Jenkins	17								17				6						1	5	5
61 Carlos Perez	11		11															1		3	7
52 Jake Garland	10	10																			
24 Alejandro Rosa	9	9																			
37 Victor Mederos	8	8																			
2 CJ Kayfus	7			7															3	4	
53 Jordan Dubberl	5	5																			
4 Chad Born	5								2	1		2							3	2	
99 Daniel Federm	5	5																			
18 Alex McFarlane	4	4																			
55 Jake Smith	4	4																			
36 Jared Thomas	3											3					1		2		
22 Adam Frank	3					1				2							1		1		1
21 Andrew Walter	1	1											.								