

## 2021 MIAMI BASEBALL GAME NOTES

Contact: David Villavicencio • Miami Athletic Communications • 5821 San Amaro Drive • Coral Gables, FL 33146
Website: HurricaneSports.com • Facebook • Twitter • Instagram: @CanesBaseball
Home to Four National Championships (1982, 1985, 1999, 2001) and 46 NCAA Postseason Appearances

### ACC CHAMPIONSHIP INFORMATION

Dates: Tuesday, May 25, 2021 - Sunday, May 30, 2021

Game Times (ET):

Game 1 (Duke) - Thursday, May 27 - 11 a.m. ET

Game 2 (Florida State) - Friday, May 28 - 3 p.m. ET

Site: Charlotte, N.C. | Truist Field (10,200)

TV: RSN | ACC Network Extra (all pool games)

Radio: WVUM 90.5 FM | WVUM.org (all games)

Twitter Updates: @CanesBaseball / @MiamiHurricanes

Live Stats: The ACC.com

Postgame Recap: HurricaneSports.com

Miami in ACC Championship: 23-22 all-time, 1 title (2008)

#### #9 DUKE

### 28-20, 16-17 ACC

Last Game: May 22, 2011 (Clemson, S.C.)

4-2 win, at Clemson

**Starting Pitcher:** RHP Jack Carey (4-2, 4.70 ERA)

Series History: Miami leads, 41-11 Coral Gables: Miami leads, 26-8 Durham: Miami leads, 16-4 Neutral: Miami leads, 1-0

First Meeting: March 28, 1966 - Duke won, 3-1 Last Meeting: April 4, 2021 - Miami won, 7-1

Streak: Miami, four wins

### #5 FLORIDA STATE 29-21, 20-16 ACC

**Last Game:** May 22, 2021 (Raleigh, N.C.)

15-11 win, at NC State

Starting Pitcher: LHP Parker Messick (6-2, 3.30 ERA)

Series History: Florida State leads, 156-132-4

Coral Gables: Tied, 69-69-3
Tallahassee: Florida State leads, 81-58-1

Neutral Site: Florida State leads, 6-5 First Meeting: March 22, 1951 - Miami won, 11-2 Last Meeting: March 21, 2021 - Florida State won, 12-0

**Streak**: Florida State, four wins



### POOL D

### CHARLOTTE. N.C. (Truist Field)



### #4 MIAMI HURRICANES (32-17, 20-15 ACC)

Head Coach: Gino DiMare (Miami, 1992)

Career Division I Record: 85-41 (third season) | Record at Miami: 85-41 (third season)



### #9 **DUKE** BLUE DEVILS (28-20, 16-17 ACC)

**Head Coach:** Chris Pollard (Davidson, 1996)

Career Division | Record: 658-515-3 (22nd season) | Record at Duke: 273-197 (ninth season)



### #5 **FLORIDA STATE** SEMINOLES (29-21, 20-16 ACC)

**Head Coach:** Mike Martin Jr. (Florida State, 1995)

Career Division I Record: 41-26 (2nd season) | Record at FSU: 41-26 (2nd season)


### **ACC BASEBALL CHAMPIONSHIP: STORYLINES & NEWS**

- No. 4 seed Miami opens its postseason vs. Duke at the 2021 ACC Baseball Championships on May 27 at Turist Field.
- UM is joined in Pool D by No. 5 seed Florida State & No. 9 seed Duke; Miami swept Duke and went 0-3 vs. FSU in 2021.
- The Canes had five players earn All-ACC recognition: LHP Carson Palmquist (1st team, All-Freshman), C Adrian Del Castillo (2nd), OF Christian Del Castillo (2nd), 2B Anthony Vilar (2nd) and 3B Yohandy Morales (Freshman).
- Sophomore right-hander **Jake Smith** (3-0, 3.03 ERA) will start against No. 9 seed Duke on Thursday morning.
- · UM wrapped up the regular season second in the Coastal Division, finishing half a game behind division winner Georgia Tech.
- UM is 23-22 all-time in the ACC Championship and split its pool games in 2019, beating Virginia and falling to North Carolina..
- Miami has one ACC Championship (2008) all-time and has made two Championship Game appearances (2008, 2012).
- Miami has qualified for the College World Series 25 times the second-most of any program nationwide, trailing only Texas (36). The Hurricanes' four national championships (1982, 1985, 1999, 2001) are tied for fifth-most all-time.

### POTENTIAL STARTERS



RHP **Alejandro Rosario** 5-4, 5.97 ERA, 57.1 IP



RHP **Jake Smith** 3-0, 3.03 ERA, 38.2 IP



RHP **Jake Garland** 6-2, 5.02 ERA, 61.0 IP

POTENTIAL STARTING LINEUP											
Pos.	#	Player	AVG	AB	R	Н	2B	3B	HR	RBI	SB-SBA
С	44	Adrian Del Castillo	.290	183	37	53	13	1	3	36	1-1
1B	30	Alex Toral	.264	148	18	39	6	0	6	28	0-1
2B	27	Anthony Vilar	.301	186	40	56	8	0	5	27	1-2
SS	46	Dominic Pitelli	.232	155	22	36	5	0	4	14	4-7
3B	35	Yohandy Morales	.272	195	42	53	10	3	10	42	0-1
LF	28	Jordan Lala	.233	163	41	38	3	1	4	18	13-18
CF	51	Tony Jenkins	.171	82	11	14	2	0	0	13	1-3
RF	47	Christian Del Castillo	.368	182	30	67	9	1	4	40	7-10
DH	16	Raymond Gil	.303	122	16	37	6	0	7	28	0-0
С	61	Carlos Perez	.214	42	8	9	4	1	1	6	0-0
INF	2	CJ Kayfus	.286	42	12	12	3	0	3	6	1-1
OF	43	Gabe Rivera	.250	76	13	19	1	0	5	9	0-2



#### 2021 SCHEDULE (29-17, 17-15 ACC) FEBRUARY (3-3) DATE DAY OPPONENT TIME / RESULT Feb. 19 Friday at Florida# L. 5-7 Feb. 20 W, 10-9 (13 inn.) at Florida\$ Saturday Feb. 21 Sunday at Florida\$ W. 8-6 **VIRGINIA TECH\*** FEB. 26 FRIDAY L, 3-5 FEB. 27 FEB. 28 **SATURDAY VIRGINIA TECH\*** W, 3-0 SLINDAY **VIRGINIA TECH\*^** L. 6-9 MARCH (11-4) DATE DAY **OPPONENT** TIME / RESULT Mar. 5 Friday at NC State\* L, 5-11 Mar. 6 Saturday at NC State\* W, 6-4. Mar 7 at NC State\* W 6-4 Sunday TUESDAY MAR. 9 W, 11-2 FΔII MAR. 12 **FRIDAY** WAKE FOREST\* W, 10-0 MAR. 13 **SATURDAY** WAKE FOREST\* W, 6-3 MAR. 14 SUNDAY WAKE FOREST\*^ canceled Mar. 17 **MAR. 19** Wednesday at FGCU W. 15-2 FLORIDA STATE\*@ FRIDAY L, 1-13 MAR. 20 **SATURDAY** FLORIDA STATE\* L, 1-9 MAR. 21 FLORIDA STATE\*^ SUNDAY L, 0-12 Mar 23 Tuesday at FAU W 14-9 Mar. 26 at Virginia' Friday W 8-6 Mar. 27 Saturday at Virginia\* L, 0-4 W, 4-2 Mar. 28 Sunday at Virginia\* MAR 31 Wednesday at FIU W. 21-1 APRIL (10-6) DATE APR. 2 TIME / RESULT DAY **OPPONENT** FRIDAY DUKE\* W, 3-1 DUKE\*^ APR. 3 **SATURDAY** W, 11-5 APR. 4 SUNDAY DUKE\*^ W. 7-1 APR. 7 WEDNESDAY FIU W. 8-3 Apr. 9 Friday at Pittsburgh\* L, 6-12 Apr. 10 Saturday at Pittsburgh\* L, 4-6 Apr. 11 Sunday at Pittsburgh\* L, 5-12. APR. 14 WEDNESDAY FGCU W 3-2 CLEMSON\*@ CLEMSON\*^ APR. 16 FRIDAY W. 12-3 APR. 17 **SATURDAY** W, 10-2 APR. 18 **SUNDAY** CLEMSON\*@^ W, 3-2 Apr. 23 at North Carolina\* L, 2-4 Friday Apr. 23 at North Carolina\* L. 5-6 Saturday Apr. 25 Sunday at North Carolina\* W, 8-1 APR. 27 W, 6-0 TUESDAY FGCU at Boston College\* Apr. 30 Friday L, 0-13 MAY (9-3) DATE OPPONENT TIME / RESULT DAY May 1 Saturday at Boston College\* W, 2-1 Sunday at Boston College\* May 2 L, 6-11 MAY 7 FRIDAY APPALACHIAN STATE W, 4-2 MAY 8 **SATURDAY** APPALACHIAN STATE W, 16-1 MAY 9 SLINDAY APPALACHIAN STATE<sup>^</sup> W. 10-2 **GEORGIA TECH\* MAY 14** FRIDAY L, 3-14 **GEORGIA TECH\*^ MAY 15 SATURDAY** W, 10-3 **MAY 16 GEORGIA TECH\*^** SUNDAY W, 5-4 **MAY 18** TUESDAY FAU L. 0-3 May 20 at Louisville\*@ Thursday W, 6-1 at Louisville\*@ May 21 Friday W, 2-0 May 22 Saturday at Louisville\*@ W. 3-2. May 25-30 Tues.-Sun. **ACC Tournament** TRA Home games in CAPS, played at Mark Light Field in Coral Gables, Fla. indicates Atlantic Coast Conference game @ indicates game will be televised on ACC Network # indicates game will be televised on SEC Network \$ indicates game will be televised on SEC Network+

indicates game will be carried on 990 AM WMYM

All games carried on WVIJM 90 5 FM

All home games carried on ACC Network Extra

### **UNIVERSITY INFORMATION**

Location Enrollment Founded	Coral Gables, Fla. 17,809 1925
Nickname	Hurricanes
Colors	Orange (PMS 1665), Green (PMS 3435) and White
President	Dr. Julio Frenk
Athletics Director	Blake James
Conference	Atlantic Coast Conference
Stadium / Capacity	Alex Rodriguez Park at Mark Light Field / 3,771
Ticket Office Phone	305-284-2263

### **BASEBALL COACHING / SUPPORT STAFF**

Head Coach	Gino DiMare
Record at Miami	85-41 (third season)
Career Overall Record	85-41 (third season)

Associate Head Coach / Pitching J.D. Arteaga (Miami, 2002) Assis. Coach / Recruiting / Catchers Norberto Lopez (Nova Southeastern, 1999) Assistant Coach / Infielders Chris Dominguez (Louisville, 2009)

**Strength & Conditioning Coach** H.R. Powell (Montclair State, 2013) **Athletic Trainer** Vinny Scavo (Florida State, 1983) **Physical Therapist** Julian Rivera (Ithaca College '13) **Director of Baseball Operations / Camps** Robert "G.M." McDaniel (FIU, 2003) **Director of Player Development** Jonathan Anderson (Duke, '07)

### **PROGRAM HISTORY**

First Year of Baseball	1940
All-Time Program Record	2,684-1,122-18 (.702)
College World Series Appearances / Las	t 25 / 2016
College World Series Record	48-42 (.533)
NCAA Regional Appearances/ Last	46 / 2019
NCAA Regional Record	127-46 (.734)
NCAA Super Regional Appearances / La	st 12 / 2016
NCAA Super Regional Record	18-11 (.621)
Last Postseason Opponent	Mississippi State / 2019
	Starkville Regional Final (Starkville, Miss.)
Result	Lost, 2-5

### **POSTSEASON HISTORY**

**National Championships: 4** (1982, 1985, 1999, 2001)

**College World Series Appearances: 25** (1974, 1978, 1979, 1980, 1981, 1982, 1984, 1985, 1986, 1988, 1989, 1992, 1994, 1995, 1996, 1997, 1998, 1999, 2001, 2003, 2004, 2006, 2008, 2015, 2016)

Super Regional Appearances: 12 (1999, 2000, 2001, 2002, 2003, 2004, 2005, 2006, 2008, 2010, 2015, 2016)


Super Regional Titles: 8 (1999, 2001, 2003, 2004, 2006, 2008, 2015, 2016)

**NCAA Regional Appearances: 46** (1971, 1973, 1974, 1975, 1976, 1977, 1978, 1979, 1980, 1981, 1982, 1983, 1984, 1985, 1986, 1987, 1988, 1989, 1990, 1991, 1992, 1993, 1994, 1995, 1996, 1997, 1998, 1999, 2000, 2001, 2002, 2003, 2004, 2005, 2006, 2007, 2008, 2009, 2010, 2011, 2012, 2013, 2014, 2015, 2016, 2019)

NCAA Regional Titles: 29 (1974, 1978, 1979, 1980, 1981, 1982, 1984, 1985, 1986, 1988, 1989, 1992, 1994, 1995, 1996, 1997, 1998, 1999, 2001, 2002, 2003, 2004, 2005, 2006, 2008, 2010, 2015, 2016)







# 3**3**56 B3

### **2021 UNIVERSITY OF MIAMI BASEBALL ROSTER**

2	NO	. NAME	POS.	в/т	HT.	WT.	VR.	CL.	HOMETOWN / PREVIOUS SCHOOL
Chad   Dom									· · · · · · · · · · · · · · · · · · ·
7         Anthony Vilar         INF         L/R         5-10         189         3         So.         Miami, Fla. // Westminster Christian           9         Anthony Arguelles         RHP         R/R         5-10         189         3         So.         Michail, Fla. // Senton Flate         Miami, Fla. // Senton Flate         Westminster Christian           13         Mike Rosario         OF/LHP         L/L         6-0         204         3         So.         Newberry, Fla. / St. Johns River State / Buchholz           14         Carson Palmquist         LHP         L/L         6-4         190         2         Fr.         For Fort Myers, Fla. / St. Johns River State / Buchholz           16         Raymond Gil         INF         R/R         6-1         225         4         Jr.         Miami, Fla. / Westrale           17         Spencer Bodanza         LHP         L/L         6-1         192         4         Jr.         Tampa, Fla. / Hillsborough CC / Alonso           18         Alex Mannore         LHP         L/L         6-1         192         4         Jr.         Tampa, Fla. / Hillsborough CC / Alonso           19         Alex Munroe         LHP         L/L         6-3         211         2         Fr.         Clermo									
9									, 0
10   JP Gates									. ,
13 Mike Rosario									·
14   Carson Palmquist   LHP   L/L   6-4   190   2   Fr. Fort Myers, Fla. / Riverdale									
16         Raymond Gil         INF         R/R         6-1         225         4         Jr.         Miami, Fla. / Gulliver Prep           17         Spencer Bodanza         LHP         L/L         6-1         192         4         Jr.         Tampa, Fla. / Hillsborough CC / Alonso           18         Alex McFarlane         RHP         R/R         6-4         212         2         Fr.         St. Thomport         St. Virgin Islands / Habersham Central           19         Alex Munroe         LHP         L/L         5-9         188         2         Fr.         Clermont, Fla. / Ridge Community           21         Andrew Walters         RHP         R/R         6-3         211         2         Fr.         Clermont, Fla. / Ridge Community           21         Andrew Walters         RHP         R/R         6-0         190         4         R-So.         Saddle Brook, N.J. / Hillsborrough CC / Fairleigh Dickinson / Don Bosco Prep           24         Alejandro Rosario         RHP         R/R         6-0         183         1         Fr.         Malm, Fla. / Miami Christian           27         Ben Wanger         RHP/UT         L/R         6-3         223         6         Gr.         Newton, Mass. / USC / Yale / Belmont Hill									
17         Spéncer Bodanza         LHP         L/L         6-1         192         4         Jr.         Tampá, Fla. / Hillsborough CC / Alonso           18         Alex McFarlane         RHP         R/R         6-4         212         2         Fr.         St. Thomas, U.S. (Yingin Islands / Habersham Central           19         Alex Murroe         LHP         L/L         5-9         188         2         Fr.         Clermont, Fla. / Ridge Community           21         Andrew Walters         RHP         R/R         6-3         211         2         Fr.         Palm Bay, Fla. / Halbsborough CC / Fairleigh Dickinson / Don Bosco Prep           24         Alejandro Rosario         RHP         R/R         6-0         190         4         R-So.         Saddle Brook, N.J. / Hillsborough CC / Fairleigh Dickinson / Don Bosco Prep           24         Alejandro Rosario         RHP         R/R         6-0         183         1         Fr.         Miamin, Fla. / Walter         Palm Bay, Fla. / Fla. / Flasterm Florida State / Bayside           24         Alejandro Rosario         RHP         R/R         6-0         183         1         Fr.         Miamin, Fla. / Walter           24         Alex Toral         III         R         6-3         223         4									
18         Alex McFarlane         RHP         R/R         6-4         212         2         Fr.         St. Thomas, U.S. Virgin Islands / Habersham Central           19         Alex Munroe         LHP         L/L         5-9         188         2         Fr.         Clermont, Fla. / Ridge Community           21         Andrew Walters         RHP         RR         6-0         190         4         R-So.         Saddle Brook, N.J. / Hillsborough CC / Fairleigh Dickinson / Don Bosco Prep           24         Alejandro Rosario         RHP         RR         6-0         183         1         Fr.         Miami, Fla. / Miami Christian           27         Ben Wanger         RHP/UT         L/R         6-3         223         6         Gr.         Newton, Mass. / USC / Yale / Belmont Hill           28         Jordan Lala         OF         L/R         6-9         175         3         So.         Tampa, Fla. / Steinbrenner           30         Alex Toral         INF         R/R         6-1         226         1         Fr.         Miami, Fla. / Worth Medros           34         Jared Thomas         C/OF         L/R         6-3         129         1         Fr.         Miami, Fla. / Westminster Christian           39		,							
19         Alex Munroe         LHP         L/L         5-9         188         2         Fr.         Clermont, Fla. / Ridge Community           21         Andrew Walters         RHP         R/R         6-3         211         2         Fr.         Palm Bay, Fla. / Eastern Florida State / Bayside           22         Adam Frank         INF/OF         R/R         6-0         190         4         R-So.         Saddle Brook, N.J. / Hillsborrough CC / Fairleigh Dickinson / Don Bosco Prep           24         Alejandro Rosario         RHP         R/R         6-0         193         1         Fr.         Miami, Fla. / Miami Christian           27         Ben Wanger         RHP/UT         L/R         6-3         223         6         Gr.         Newton, Mass. / USC / Yale / Belmont Hill           28         Jordan Lala         OF         L/R         5-9         175         3         So.         Tampa, Fla. / Steinbrenner           30         Alex Toral         INF         R/R         6-1         226         1         Fr.         Miami, Fla. / Miami, Fla. / Miami Christian           31         Luis Espinal         INF         R/R         6-3         220         1         Fr.         Miami, Fla. / Bradock           4									1 /
21         Andrew Walters         RHP         R/R         6-3         211         2         Fr.         Palm Bay, Fla. / Eastern Florida State / Bayside           22         Adam Frank         INF/OF         R/B         6-0         190         4         R-So.         Saddle Brook, N.J. / Hillsborough CC / Fairleigh Dickinson / Don Bosco Prep           24         Alejandro Rosario         RHP         R/R         6-0         183         1         Fr.         Miami, Fla. / Miami Christian           27         Ben Wanger         RHP/UT         L/R         6-3         223         6         Gr.         Newton, Mass. / USC / Yale / Belmont Hill           28         Jordan Lala         OF         L/R         5-9         175         3         So.         Tampa, Fla. / Steinbrenner           30         Alex Toral         INF         L/L         6-1         235         4         Jr.         Davie, Fla. / Archbishop McCarthy           31         Luis Espinal         INF         R/R         6-1         225         4         Jr.         Miami, Fla. / Paraddock           36         Jared Thomas         C/OF         L/R         5-11         185         2         Fr.         Lakewood, Calif. / Orange Lutheran           37         <									
22         Adam Frank         INF/OF         R/B         6-0         190         4         R-So.         Saddle Brook, N.J. / Hillsborough CC / Fairfeigh Dickinson / Don Bosco Prep           24         Alejandro Rosario         RHP         R/R         6-0         183         1         Fr.         Miami, Fla. / Miami Christian           27         Ben Wanger         RHP/UT         L/R         6-3         223         6         Gr.         Newton, Mass. / USC / Yale / Belmont Hill           28         Jordan Lala         OF         L/R         5-9         175         3         So.         Tampa, Fla. / Steinbrenner           30         Alex Toral         INF         L/L         6-1         235         4         Jr.         Davie, Fla. / Archbishop McCarthy           34         Luis Espinal         INF         R/R         6-3         199         1         Fr.         Miami, Fla. / Doral Academy           35         Yohandy Morales         INF         R/R         6-3         199         1         Fr.         Miami, Fla. / Doral Academy           36         Jared Thomas         C/OF         L/R         6-1         185         2         Fr.         Lakewood, Calif. / Orange Lutheran           37         Victor Mederos		Andrew Walters			6-3	211			
24         Alejandro Rosario         RHP         R/R         6-0         183         1         Fr.         Miami, Fla. / Miami Christian           27         Ben Wanger         RHP/UT         L/R         6-3         223         6         Gr.         Newton, Mass. / USC / Yale / Belmont Hill           28         Jordan Lala         OF         L/R         5-9         175         3         So.         Tampa, Fla. / Steinbrenner           30         Alex Toral         INF         L/L         6-1         235         4         Jr.         Davie, Fla. / Archbishop McCarthy           34         Luis Espinal         INF         R/R         6-1         226         1         Fr.         Miami, Fla. / Doral Academy           35         Yohandy Morales         INF         R/R         6-3         199         1         Fr.         Miami, Fla. / Braddock           36         Jared Thomas         C/OF         L/R         5-11         185         2         Fr.         Lakewood, Calfr. / Orange Lutheran           37         Victor Mederos         RHP         R/R         6-3         220         1         Fr.         Miami, Fla. / Westminster Christian           39         Jacoby Long         OF         S-R									
27         Ben Wanger         RHP/UT         L/R         6-3         223         6         Gr.         Newton, Mass. / USC / Yale / Belmont Hill           28         Jordan Lala         OF         L/R         5-9         175         3         So.         Tampa, Fla. / Steinbrenner           30         Alex Toral         INF         L/L         6-1         235         4         Jr.         Davie, Fla. / Archbishop McCarthy           34         Luis Espinal         INF         R/R         6-1         226         1         Fr.         Miami, Fla. / Doral Academy           35         Yohandy Morales         INF         R/R         6-3         199         1         Fr.         Miami, Fla. / Braddock           36         Jared Thomas         C/OF         L/R         5-11         185         2         Fr.         Lakewood, Calif. / Orange Lutheran           37         Victor Mederos         RHP         R/R         6-3         220         1         Fr.         Lakewood, Calif. / Orange Lutheran           39         Jacoby Long         OF         S-R         6-1         180         1         Fr.         Lakewood, Calif. / Orange Lutheran           39         Jacoby Long         OF         S-R	24	Alejandro Rosario	RHP	R/R	6-0	183	1	Fr.	
30         Alex Toral         INF         L/L         6-1         235         4         Jr.         Davie, Fla. / Archbishop McCarthy           34         Luis Espinal         INF         R/R         6-1         226         1         Fr.         Miami, Fla. / Doral Academy           35         Yohandy Morales         INF         R/R         6-3         199         1         Fr.         Miami, Fla. / Doral Academy           36         Jared Thomas         C/OF         L/R         5-11         185         2         Fr.         Lakewood, Calif. / Orange Lutheran           37         Victor Mederos         RHP         R/R         6-3         220         1         Fr.         Miami, Fla. / Westmister Christian           39         Jacoby Long         OF         S-R         6-1         180         1         Fr.         Palm Beach Gardens, Fla. / Dwyer           40         Jamar Fairweather         RHP         R/R         6-2         223         1         Fr.         Palm Beach Gardens, Fla. / Dwyer           41         Jose Izarra         INF         R/R         6-0         174         1         Fr.         Miami, Fla. / Miami, Fla. / Miami Christian           43         Gabe Rivera         OF         <	27		RHP/UT	L/R	6-3	223	6	Gr.	Newton, Mass. / USC / Yale / Belmont Hill
34         Luis Espinal         INF         R/R         6-1         226         1         Fr.         Miami, Fla. / Doral Academy           35         Yohandy Morales         INF         R/R         6-3         199         1         Fr.         Miami, Fla. / Braddock           36         Jared Thomas         C/OF         L/R         5-11         185         2         Fr.         Lakewood, Calif. / Orange Lutheran           37         Victor Mederos         RHP         R/R         6-3         220         1         Fr.         Lakewood, Calif. / Orange Lutheran           39         Jacoby Long         OF         S-R         6-1         180         1         Fr.         Palm Beach Gardens, Fla. / Dwyer           40         Jamar Fairweather         RHP         R/R         6-2         223         1         Fr.         Palm Beach Gardens, Fla. / Dwyer           40         Jamar Fairweather         RHP         R/R         6-0         174         1         Fr.         South Miami, Fla. / Westminster Christian           41         Jose Izarra         IINF         R/R         6-0         174         1         Fr.         Miami, Fla. / Miami, Fla. / Westminster Christian           43         Gabe Rivera	28	Jordan Lala	OF	L/R	5-9	175	3	So.	Tampa, Fla. / Steinbrenner
35         Yohandy Morales         INF         R/R         6-3         199         1         Fr.         Miami, Fla. / Braddock           36         Jared Thomas         C/OF         L/R         5-11         185         2         Fr.         Lakewood, Calif. / Orange Lutheran           37         Victor Mederos         RHP         R/R         6-3         220         1         Fr.         Miami, Fla. / Westminster Christian           39         Jacoby Long         OF         S-R         6-1         180         1         Fr.         Palm Beach Gardens, Fla. / Dwyer           40         Jamar Fairweather         RHP         R/R         6-2         223         1         Fr.         South Miami, Fla. / Westminster Christian           41         Jose Izarra         INF         R/R         6-0         174         1         Fr.         South Miami, Fla. / Westminster Christian           43         Gabe Rivera         OF         R/R         6-10         220         4         Jr.         Miami, Fla. / Wiami Killian           44         Adrian Del Castillo         C         L/R         5-11         210         3         So.         Miami, Fla. / Gulliver Prep           45         Nicholas Regalado         RHP <td>30</td> <td>Alex Toral</td> <td>INF</td> <td>L/L</td> <td>6-1</td> <td>235</td> <td>4</td> <td>Jr.</td> <td>Davie, Fla. / Archbishop McCarthy</td>	30	Alex Toral	INF	L/L	6-1	235	4	Jr.	Davie, Fla. / Archbishop McCarthy
36         Jared Thomas         C/OF         L/R         5-11         185         2         Fr.         Lakewood, Calif. / Orange Lutheran           37         Victor Mederos         RHP         R/R         6-3         220         1         Fr.         Miami, Fla. / Westminster Christian           39         Jacoby Long         OF         S-R         6-1         180         1         Fr.         Palm Beach Gardens, Fla. / Dwyer           40         Jamar Fairweather         RHP         R/R         6-2         223         1         Fr.         South Miami, Fla. / Westminster Christian           41         Jose Izarra         INF         R/R         6-0         174         1         Fr.         Miami, Fla. / Westminster Christian           43         Gabe Rivera         OF         R/R         6-0         174         1         Fr.         Miami, Fla. / Miami, Fla. / Miami Killian           44         Adrian Del Castillo         C         L/R         5-11         210         3         So.         Miami, Fla. / Golliver Prep           45         Nicholas Regalado         RHP         R/R         6-1         215         1         Fr.         Miami, Fla. / Columbus           46         Dominic Pitelli	34	Luis Espinal	INF	R/R	6-1	226	1	Fr.	Miami, Fla. / Doral Academy
37         Victor Mederos         RHP         R/R         6-3         220         1         Fr.         Miami, Fla. / Westminster Christian           39         Jacoby Long         OF         S-R         6-1         180         1         Fr.         Palm Beach Gardens, Fla. / Dwyer           40         Jamar Fairweather         RHP         R/R         6-2         223         1         Fr.         South Miami, Fla. / Westminster Christian           41         Jose Izarra         INF         R/R         6-0         174         1         Fr.         Miami, Fla. / Miami Christian           43         Gabe Rivera         OF         R/R         5-10         220         4         Jr.         Miami, Fla. / Miami Killian           44         Adrian Del Castillo         C         L/R         5-11         210         3         So.         Miami, Fla. / Gulliver Prep           45         Nicholas Regalado         RHP         R/R         6-1         215         1         Fr.         Miami, Fla. / Columbus           46         Dominic Pitelli         INF         L/R         5-10         168         1         Fr.         Miami, Fla. / Seton Hall / Belen Jesuit           51         Tony Jenkins         OF	35	Yohandy Morales	INF	R/R	6-3	199	1	Fr.	Miami, Fla. / Braddock
39         Jacoby Long         OF         S-R         6-1         180         1         Fr.         Palm Beach Gardens, Fla. / Dwyer           40         Jamar Fairweather         RHP         R/R         6-2         223         1         Fr.         South Miami, Fla. / Westminster Christian           41         Jose Izarra         INF         R/R         6-0         174         1         Fr.         Miami, Fla. / Miami Christian           43         Gabe Rivera         OF         R/R         5-10         220         4         Jr.         Miami, Fla. / Miami Killian           44         Adrian Del Castillo         C         L/R         5-11         210         3         So.         Miami, Fla. / Gulliver Prep           45         Nicholas Regalado         RHP         R/R         6-1         215         1         Fr.         Miami, Fla. / Gulliver Prep           45         Nicholas Regalado         RHP         R/R         6-1         215         1         Fr.         Miami, Fla. / Columbus           46         Dominic Pitelli         INF         L/R         5-10         168         1         Fr.         Miami, Fla. / Seton Hall / Belen Jesuit           51         Tony Jenkins         OF	36	Jared Thomas	C/OF	L/R	5-11	185	2	Fr.	
40         Jamar Fairweather         RHP         R/R         6-2         223         1         Fr.         South Miami, Fla. / Westminster Christian           41         Jose Izarra         INF         R/R         6-0         174         1         Fr.         Miami, Fla. / Miami Christian           43         Gabe Rivera         OF         R/R         5-10         220         4         Jr.         Miami, Fla. / Miami Killian           44         Adrian Del Castillo         C         L/R         5-11         210         3         So.         Miami, Fla. / Gulliver Prep           45         Nicholas Regalado         RHP         R/R         6-1         215         1         Fr.         Miami, Fla. / Gulliver Prep           45         Nicholas Regalado         RHP         R/R         6-1         215         1         Fr.         Miami, Fla. / Gulliver Prep           45         Nicholas Regalado         RHP         R/R         6-1         215         1         Fr.         Miami, Fla. / Gulliver Prep           45         Nicholas Regalado         RHP         R/R         6-1         215         1         Fr.         Miami, Fla. / Doral Academy           47         Christian Del Castillo         OF	37	Victor Mederos		R/R	6-3	220	1	Fr.	Miami, Fla. / Westminster Christian
41         Jose Izarra         INF         R/R         6-0         174         1         Fr.         Miami, Fla. / Miami Christian           43         Gabe Rivera         OF         R/R         5-10         220         4         Jr.         Miami, Fla. / Miami Killian           44         Adrian Del Castillo         C         L/R         5-11         210         3         So.         Miami, Fla. / Gulliver Prep           45         Nicholas Regalado         RHP         R/R         6-1         215         1         Fr.         Miami, Fla. / Gulliver Prep           46         Dominic Pitelli         INF         L/R         5-10         168         1         Fr.         Miami, Fla. / Doral Academy           47         Christian Del Castillo         OF         L/R         5-9         183         5         R-Jr.         Miami, Fla. / Seton Hall / Belen Jesuit           51         Tony Jenkins         OF         R/R         5-11         179         4         Jr.         Rockledge, Fla. / Holy Trinity Episcopal           52         Jake Garland         RHP         R/R         6-5         230         2         Fr.         Jupiter, Fla. / Jupiter           53         Jordan Dubberly         RHP <t< td=""><td>39</td><td>Jacoby Long</td><td>OF</td><td>S-R</td><td>6-1</td><td>180</td><td>1</td><td>Fr.</td><td>Palm Beach Gardens, Fla. / Dwyer</td></t<>	39	Jacoby Long	OF	S-R	6-1	180	1	Fr.	Palm Beach Gardens, Fla. / Dwyer
43         Gabe Rivera         OF         R/R         5-10         220         4         Jr.         Miami, Fla. / Miami Killian           44         Adrian Del Castillo         C         L/R         5-11         210         3         So.         Miami, Fla. / Gulliver Prep           45         Nicholas Regalado         RHP         R/R         6-1         215         1         Fr.         Miami, Fla. / Gulliver Prep           46         Dominic Pitelli         INF         L/R         5-10         168         1         Fr.         Miami, Fla. / Doral Academy           47         Christian Del Castillo         OF         L/R         5-9         183         5         R-Jr.         Miami, Fla. / Seton Hall / Belen Jesuit           51         Tony Jenkins         OF         R/R         5-11         179         4         Jr.         Rockledge, Fla. / Holy Trinity Episcopal           52         Jake Garland         RHP         R/R         6-5         230         2         Fr.         Jupiter, Fla. / Jupiter           53         Jordan Dubberly         RHP         R/R         6-1         188         3         R-So.         Hazlehurst, Ga. / St. Johns River State / Georgia / Jeff Davis           55         Jake Smith <td>40</td> <td>Jamar Fairweather</td> <td>RHP</td> <td>R/R</td> <td>6-2</td> <td>223</td> <td>1</td> <td></td> <td>South Miami, Fla. / Westminster Christian</td>	40	Jamar Fairweather	RHP	R/R	6-2	223	1		South Miami, Fla. / Westminster Christian
44         Adrian Del Castillo         C         L/R         5-11         210         3         So.         Miami, Fla. / Gulliver Prep           45         Nicholas Regalado         RHP         R/R         6-1         215         1         Fr.         Miami, Fla. / Doral Academy           46         Dominic Pitelli         INF         L/R         5-10         168         1         Fr.         Miami, Fla. / Doral Academy           47         Christian Del Castillo         OF         L/R         5-9         183         5         R-Jr.         Miami, Fla. / Seton Hall / Belen Jesuit           51         Tony Jenkins         OF         R/R         5-11         179         4         Jr.         Rockledge, Fla. / Holy Trinity Episcopal           52         Jake Garland         RHP         R/R         6-5         230         2         Fr.         Jupiter, Fla. / Jupiter           53         Jordan Dubberly         RHP         R/R         6-1         188         3         R-So.         Hazlehurst, Ga. / St. Johns River State / Georgia / Jeff Davis           55         Jake Smith         RHP         R/R         6-4         190         3         So.         Chapel Hill, N.C. / State College of Florida / Chipola / Chapel Hill	41	Jose Izarra		R/R	6-0	174		Fr.	Miami, Fla. / Miami Christian
45 Nicholas Regalado RHP R/R 6-1 215 1 Fr. Miami Lakes, Fla. / Columbus 46 Dominic Pitelli INF L/R 5-10 168 1 Fr. Miami Lakes, Fla. / Doral Academy 47 Christian Del Castillo OF L/R 5-9 183 5 R-Jr. Miami, Fla. / Seton Hall / Belen Jesuit 51 Tony Jenkins OF R/R 5-11 179 4 Jr. Rockledge, Fla. / Holy Trinity Episcopal 52 Jake Garland RHP R/R 6-5 230 2 Fr. Jupiter, Fla. / Jupiter 53 Jordan Dubberly RHP R/R 6-1 188 3 R-So. Hazlehurst, Ga. / St. Johns River State / Georgia / Jeff Davis 55 Jake Smith RHP R/R 6-4 190 3 So. Chapel Hill, N.C. / State College of Florida / Chipola / Chapel Hill 61 Carlos Perez C R/R 6-0 209 1 Fr. Miami, Fla. / Florida Christian									
46 Dominic Pitelli INF L/R 5-10 168 1 Fr. Miami, Fla. / Doral Academy 47 Christian Del Castillo OF L/R 5-9 183 5 R-Jr. Miami, Fla. / Seton Hall / Belen Jesuit 51 Tony Jenkins OF R/R 5-11 179 4 Jr. Rockledge, Fla. / Holy Trinity Episcopal 52 Jake Garland RHP R/R 6-5 230 2 Fr. Jupiter, Fla. / Jupiter 53 Jordan Dubberly RHP R/R 6-1 188 3 R-So. Hazlehurst, Ga. / St. Johns River State / Georgia / Jeff Davis 55 Jake Smith RHP R/R 6-4 190 3 So. Chapel Hill, N.C. / State College of Florida / Chipola / Chapel Hill 61 Carlos Perez C R/R 6-0 209 1 Fr. Miami, Fla. / Florida Christian									
47 Christian Del Castillo OF L/R 5-9 183 5 R-Jr. Miami, Fla. / Seton Hall / Belen Jesuit 51 Tony Jenkins OF R/R 5-11 179 4 Jr. Rockledge, Fla. / Holy Trinity Episcopal 52 Jake Garland RHP R/R 6-5 230 2 Fr. Jupiter, Fla. / Jupiter 53 Jordan Dubberly RHP R/R 6-1 188 3 R-So. Hazlehurst, Ga. / St. Johns River State / Georgia / Jeff Davis 55 Jake Smith RHP R/R 6-4 190 3 So. Chapel Hill, N.C. / State College of Florida / Chipola / Chapel Hill 61 Carlos Perez C R/R 6-0 209 1 Fr. Miami, Fla. / Florida Christian		•							· · · · · · · · · · · · · · · · · · ·
51 Tony Jenkins OF R/R 5-11 179 4 Jr. Rockledge, Fla. / Holy Trinity Episcopal 52 Jake Garland RHP R/R 6-5 230 2 Fr. Jupiter, Fla. / Jupiter 53 Jordan Dubberly RHP R/R 6-1 188 3 R-So. Hazlehurst, Ga. / St. Johns River State / Georgia / Jeff Davis 55 Jake Smith RHP R/R 6-4 190 3 So. Chapel Hill, N.C. / State College of Florida / Chipola / Chapel Hill 61 Carlos Perez C R/R 6-0 209 1 Fr. Miami, Fla. / Florida Christian									
52 Jaké Garland RHP R/R 6-5 230 2 Fr. Jupiter, Fla. / Jupiter 53 Jordan Dubberly RHP R/R 6-1 188 3 R-So. Hazlehurst, Ga. / St. Johns River State / Georgia / Jeff Davis 55 Jake Smith RHP R/R 6-4 190 3 So. Chapel Hill, N.C. / State College of Florida / Chipola / Chapel Hill 61 Carlos Perez C R/R 6-0 209 1 Fr. Miami, Fla. / Florida Christian									. ,
53 Jordan Dubberly RHP R/R 6-1 188 3 R-So. Hazlehurst, Ga. / St. Johns River State / Georgia / Jeff Davis 55 Jake Smith RHP R/R 6-4 190 3 So. Chapel Hill, N.C. / State College of Florida / Chipola / Chapel Hill 61 Carlos Perez C R/R 6-0 209 1 Fr. Miami, Fla. / Florida Christian		,							
55 Jake Smith RHP R/R 6-4 190 3 So. Chapel Hill, N.C. / State College of Florida / Chipola / Chapel Hill 61 Carlos Perez C R/R 6-0 209 1 Fr. Miami, Fla. / Florida Christian									
61 Carlos Perez C R/R 6-0 209 1 Fr. Miami, Fla. / Florida Christian		,							
99 Daniel Edderman PHP I/P 6.1 105 / Ir Pembroka Pines Ela / Archhishon McCarthy									
33 Daniel Federman 14 in DN 0-1 193 4 31. Femologe Fines, Fia. / Archiostrop incoditity	99	Daniel Federman	RHP	L/R	6-1	195	4	Jr.	Pembroke Pines, Fla. / Archbishop McCarthy

### **COACHING STAFF**

Head Coach: 6 Gino DiMare (3rd season, 22nd season at Miami, Miami '92) Associate Head Coach / Pitching: 33 J.D. Arteaga (19th season, Miami '97)

Assistant Coach / Recruiting Coordinator / Catchers / Hitters: 8 Norberto Lopez (6th season, Nova Southeastern '99)

Assistant Coach / Infielders: 49 Chris Dominguez (1st season, Louisville, '09)

### SUPPORT STAFF

Director of Baseball Operations: Robert "GM" McDaniel (21st season, FIU '03) Director of Player Development: Jonathan Anderson (2nd season, Duke, '07) Strength and Conditioning Coach: H.R. Powell (6th season, Montclair State '13)

Athletic Trainer: Vinny Scavo (5th season, Florida State '83) Physical Therapist: Julian Rivera (4th season, Ithaca College '13) Athletics Communications: David Villavicencio (3rd season, Miami '09)

### **PRONUNCIATION GUIDE**

**PLAYERS** 

2 CJ Kayfus - KAY-fuss 7 Anthony Vilar - VIH-lar

9 Anthony Arguelles - Arr-GWAY-yez 17 Spencer Bodanza - Bo-DAN-za

18 Alex McFarlane - Mick-FAR-Lin 27 Ben Wanger - WANG-er 28 Jordan Lala - Lah-Lah 30 Alex Toral - Torr-AL

34 Luis Espinal - Loo-EECE es-pee-NAL

35 Yohandy Morales - Yo-AHN-dee mor-AH-less

37 Victor Mederos - meh-DEH-rose 41 Jose Izarra - ho-ZAY EE-zah-rah

44 Adrian Del Castillo - Del Cas-TEE-yoh

46 Dominic Pitelli - pih-TELL-ee

47 Christian Del Castillo - Del Cas-TEE-yoh 53 Jordan Dubberly - DUBB-err-lee

61 Carlos Perez - CAR-los PEHR-ess 99 Daniel Federman - Feh-DERR-men

### COACHES

6 Gino DiMare - dih-MARR-ee

8 Norberto Lopez - Nor-BERR-to LOW-pez

33 J.D. Arteaga - are-tee-AH-guh 49 Chris Dominguez - Doh-MEEN-gezz









### **GINO DIMARE**

### HEAD COACH

### THE HURRICANES' SKIPPER

UM Associate Head Coach 2011-2018 UM Assistant Head Coach 2008 UM Assistant Coach 1998-2007 UM Outfielder 1989-92



Gino DiMare became the ninth head baseball coach in University of Miami history, elevating to the helm of the program prior to the 2019 season.

DiMare previously served as associate head coach in charge of hitting, as well as the baseball program's recruiting coordinator. Overall, 2019 marked DiMare's 20th year as a member of the Hurricanes baseball staff. DiMare rejoined the University of Miami baseball program after three years away from the program in 2011. Prior to his exit in 2008, DiMare served as the Canes recruiting coordinator and hitting coach over his final nine seasons. He held the title of assistant head coach during the 2008 season – a year the Canes won the Atlantic Coast Conference championship before advancing to the College World Series.

Miami proved to be one of the top teams in the country during a shortened 2020 season. The Canes went 12-4 and finished the season ranked as high as No. 5 by Baseball America and in the top 15 of all six major polls. A preseason pick to win the ACC Coastal, Miami went 3-0 in conference play before the COVID-19 pandemic ended the season prematurely.

The 2020 Hurricanes featured a pair of All-Americans, as standout right-handed pitchers Brian Van Belle and Chris McMahon were both selected to Collegiate Baseball's All-America Second Team.

After the season, three Hurricanes were selected in the MLB First-Year Player Draft. Sophomore right-hander Slade Cecconi was taken with the 33rd overall pick by the Arizona Diamondbacks, becoming the 29th Hurricane to be selected in the first round of an MLB Draft. McMahon, a junior right-hander, went in the second round to the Colorado Rockies and junior shortstop Freddy Zamora was taken in the second round by the Milwaukee Brewers.

With three players drafted, Miami tied with Mississippi State and Texas A&M with the most selections among the top 60 picks in the 2020 MLB Draft. Van Belle and fellow right-hander Tyler Keysor signed free agent contracts following the shortened five-round MLB Draft, joining the Red Sox and Reds organizations, respectively.

Miami had an impressive first season under his tutelage, winning 41 games and returning to the NCAA postseason for the first time since 2016. The Canes earned the 46th postseason berth in program history and reached the Starkville Regional final before falling to No. 6 Mississippi State. The Hurricanes went 18-12 in ACC play in 2019, winning seven conference series and turning in their best conference record since 2016.

Four Canes were named All-ACC, as redshirt sophomore Michael Amditis, freshman Adrian Del Castillo and redshirt junior Brian Van Belle were selected to the All-ACC Second Team, while sophomore Raymond Gil was named to the All-ACC Third Team. Del Castillo was also one of 12 players picked for the 2019 ACC All-Freshman Team and earned Freshman All-America honors from Baseball America, D1 Baseball, Collegiate Baseball Newspaper and Perfect Game.

The 2019 Canes hit an ACC-best 85 home runs on the season, the most since Miami hit 106 in 2010. First baseman Alex Toral smashed a conference-leading 24 home runs on the season that ranked third in Division I and moved him into a tie with Yonder Alonso for the second-most home runs by a Hurricane in a single season.

Twelve different Hurricanes hit at least one home run in 2019, sparking an explosion of power from the Miami bats that matched the 2018 season home run total of 23 after just 15 games in 2019. The Canes' 85 homers were more than the combined team home run total of 58 from the previous two seasons (35 in 2017 and 23 in 2018).

The Hurricanes qualified for their second straight College World Series berth and 25th in program history in 2016. Under DiMare's guidance as hitting coach, five field players (Zack Collins – first round, Willie Abreu – sixth round, Brandon Lopez – 10th round, Jacob Heyward – 18th round, Johnny Ruiz – 28th round) were selected in the 2016 MLB First-Year Player Draft. Collins was named a first-team All-American by several publications, and became Miami's first first-round draft pick since Yasmani Grandal in 2010 when he was selected by the Chicago White Sox with the No. 10 overall pick.

In 2015, DiMare guided the Hurricanes to the No. 1 national ranking in offense. Miami scored 547 runs over the season, which ranked first nationally at an average of 8.16 runs per game. Miami's offense, which ranked No. 7 nationally in batting average (.307) and No. 2 in on-base percentage (.417), led the way to the team's 24th College World Series appearance in program history and second straight ACC Coastal Division title.

DiMare's impact on the program was felt immediately upon his return in 2012, as the first recruiting class under his watch was ranked among the top 10 by two national publications. Miami's incoming 2012 freshman class was ranked No. 10 by Baseball America, its first top-10 ranking from BA since 2006, and No. 9 by Collegiate Baseball. One of those newcomers, third baseman David Thompson, earned Freshman All-America honors from Perfect Game following the conclusion of the 2013 season.



Previously, DiMare helped recruit and coach players such as Yonder Alonso, Ryan Braun, Jon Jay, Gaby Sanchez, Danny Valencia and Jemile Weeks – all of whom have reached the big leagues in recent years. DiMare's accomplishments on the recruiting scene during his nine years in the capacity of recruiting coordinator are as impressive as the Hurricanes' annual postseason results. His 2001 class was rated among the top five nationally and his 2003 class was ranked among the top 15 nationally.

UM's 2008 recruiting class, which was targeted primarily by DiMare, was ranked second by Collegiate Baseball and fifth by Baseball America prior to the 2007 season. That includes Braun, the 2005 ACC Player of the Year and Cesar Carrillo, the ACC's Pitcher of the Year that same season. Braun and Carrillo were also Miami's two first-round draft picks in 2005. DiMare has also kept Florida's top talent home, including 2006 first-round pick Chris Perez (Holmes Beach) and second-round pick Jay (Miami).


DiMare's offensive teams also proved to be some of the best in the history of the Hurricanes program. UMiami's offense ranked among the top 10 in school history in eight of DiMare's nine seasons as the club's hitting instructor. The 2005 team hit .321, the seventh-best team batting average in school history and the 2004 squad finished the season with a .330 batting average, which ranks fourth in school history. UM's .310 average in 2006 was only bested by five teams that were not under the guidance of DiMare, dating back 62 years.

The 1999 Hurricanes posted the third-best batting average in school history with a .333 mark, while the 2000 team finished with a .323 batting average that ranks sixth all time. Miami batted .315 in 2003 and .314 in 2002 (10th). The 2008 team that advanced to the College World Series and spent much of the season atop the national collegiate baseball polls finished the year hitting at a school eighth-best .320 average, while also ranking tied for second in home runs (106), fourth in slugging percentage (.541), eighth in total bases (1,202) and RBI (517), tied for ninth in doubles (135) and 10th in hits (711).

DiMare has long been associated with the Miami baseball program. First, he was a fan as a kid growing up in South Florida. Then, DiMare was a player for the Hurricanes following a stellar career at Miami Westminster Christian. He was a standout outfielder for the Canes from 1989-92, with a career batting average of .290. He currently ranks among UM's leaders in career games played (243), career stolen bases (93) and total sacrifices (36). In 1991, DiMare led the Hurricanes with a .353 batting average.

Following his career in Coral Gables, he was signed as a free agent by the Boston Red Sox. He played the 1992-93 seasons in the Red Sox minor league system in Winter Haven and Ft. Lauderdale. Upon returning to Miami, DiMare spent the 1996 season as an assistant coach at Westminster – the 1996 High School National Champions. DiMare then returned to UM in 1997 and was a volunteer coach for three seasons, in charge of outfielders and base running.

DiMare currently resides in Miami with his wife Denise and four daughters: Nicolette, Gianna, Giselle and Gina.









### **CANES OPEN ACC CHAMPIONSHIP**

- After closing out the regular season with a sweep at Louisville, Miami is a top-4 seed in the 2021 ACC Baseball Championship.
- The Hurricanes are seeded fourth and headline Pool D, which also features No. 5 seed Florida State (29-21, 20-16 ACC) and No. 9 seed Duke (28-20, 16-17 ACC).
- Miami will open pool play on Thursday at 11 a.m. against Duke and closes out pool play Friday at 3 p.m. against Florida State.

### **FIVE CANES RECEIVE ALL-ACC HONORS**

- Five Miami players were among those recognized by the Atlantic Coast Conference Monday for their outstanding performances during the 2021 season.
- Freshman **Carson Palmquist** was named to the All-ACC First Team, while redshirt junior **Christian Del Castillo** and sophomores **Adrian Del Castillo** and **Anthony Vilar** earned positions on the All-ACC Second Team. Palmquist and **Yohandy Morales** were two of 12 players selected to the 2021 ACC All-Freshman Team.

### **WEEKEND REWIND: CANES SWEEP AT LOUISVILLE**

- The Canes closed out the regular season with a sweep at then-No. 19 Louisville, becoming only the second team to ever sweep the Cardinals at Jim Patterson Stadium.
- Raymond Gil led the way offensively for Miami on Thursday, as the fourth-year player hit two homers in a three-hit game to help the Canes beat the Cardinals, 6-1. **Anthony Vilar** capped a three-hit night with a two-out solo homer to right in the top of the ninth The second baseman joined Gil as Hurricanes with three hits on Thursday.
- Four Miami pitchers combined to blank the Cardinals in game two, while a big blast from **Yohandy Morales** provided the offense to help the Canes defeat Louisville, 2-0, on Friday. **Jake Smith**, **Spencer Bodanza**, **Andrew Walters** and **Carson Palmquist** combined to toss Miami's third shutout of the 2021 season.
- With a 3-2 victory over the Cardinals, the Canes became the first team to sweep Louisville at home since ECU took the first three games ever played inside the ballpark on April 15-17, 2005.

### DEL CASTILLO BROTHERS REUNITE AT THE U

- Brothers **Adrian Del Castillo** and **Christian Del Castillo** reunited at Miami, becoming teammates for the first time since little league.
- **Christian** (Feb. 22) and **Adrian** (Apr. 5) are the first brothers to win ACC Player of the Week in the same season.
- Adrian, who is the younger brother, is in his third year as a catcher at The U and enters the 2021 season as a consensus first team All-American and one of the top hitters in the country.
- Christian, who is two years older than Adrian, comes to Coral Gables after four years as an outfielder at Seton Hall, where he was named Male Breakthrough Athlete of the Year in 2019.
- The Del Castillos are the first set of brothers to be teammates at Miami since **Carlos** and **David Gutierrez** (06-08).

### TRIO OF CAPTAINS LEADING THE WAY

- The University of Miami players and coaches combined to select C **Adrian Del Castillo**, RHP **Daniel Federman** and 1B **Alex Toral** as 2021 team captains.
- Del Castillo is a returning captain from the 2020 season, while Federman and Toral are both first-time captains in their career.

### **2021 ACC PRESEASON POLL**

### Atlantic Division

1. Louisville (11) - 95 2. NC State (1) - 74

3. Florida State (1) - 73

4. Clemson (1) - 48

5. Wake Forest - 45

6. Boston College - 39

7. Notre Dame - 18

### **Coastal Division**

### 1. Miami (7) - 89

2. Virginia (5) - 85 3. Georgia Tech (2) - 71 4. Duke - 59

5. North Carolina - 40

6. Virginia Tech - 31 7. Pitt - 17

### **Overall Champion:**

Louisville

### **ACC YEAR-BY-YEAR RECORDS**

2020	3-0	First Place, Coastal*
2019	18-12	Second Place, Coastal
2018	16-13	Third Place, Coastal
2017	16-13	Third Place, Coastal
2016	21-7	First Place, Coastal
2015	22-8	First Place, Coastal
2014	24-6	First Place, Coastal
2013	14-16	Fifth Place, Coastal
2012	16-14	Third Place, Coastal
2011	19-10	Fourth Place, Coastal
2010	20-10	Third Place, Coastal
2009	18-12	Third Place, Coastal
2008	23-5	First Place, Coastal
2007	17-13	Third Place, Coastal
2006	17-13	Fourth Place, Coastal
2005	19-10-1	Third Place, ACC#

# no Atlantic / Coastal division split
\* season shortened due to COVID-19

### MIAMI IN THE ACC CHAMPIONSHIP

YEAR	RECOR	D HOST SITE
2020	No Chan	npionship - Covid-19
2019	1-1	Durham, N.C.
2018	1-1	Durham, N.C.
2017	2-1	Louisville, Ky.
2016	2-1	Durham, N.C.
2015	2-1	Durham, N.C.
2014	1-2	Greensboro, N.C.
2013	1-2	Durham, N.C.
2012	2-2	Greensboro, N.C.
2011	2-1	Durham, N.C.
2010	1-2	Greensboro, N.C.
2009	1-2	Durham, N.C.
2008	4-0*	Jacksonville, Fla.
2007	1-2	Jacksonville, Fla.
2006	1-2	Jacksonville, Fla.
2005	0-2	Jacksonville, Fla.

\* DENOTES ACC CHAMPION

### **HOME RUN TRACKER (53)**

DATE	OPP.	PLAYER	RUNS I	NNING
2/21	@Florida	Gil	solo	T-3
2/28	Va Tech	Morales	2-R	B-1
3/5	@NCST	Lala	3-R	T-4
3/6	@NCST	Kayfus	solo	T-9
3/7	@NCST	Vilar	2-R	T-6
3/7	@NCST	Morales	solo	T-6
3/7	@NCST	A. Del Castillo		T-6
3/7	@NCST	Morales	solo	T-7
3/9	FAU	A. Del Castillo		B-4
3/9	FAU	Kayfus	solo	B-5
3/12	Wake	Toral	2-R	B-5
3/12	Wake	Vilar	2-R	B-6
3/13	Wake	Vilar	2-R	B-6
3/13	Wake	A. Del Castillo	solo	B-6
3/17	@FGCU	Rivera	GS	T-5
3/23	@FAU	Toral	GS	T-1
3/23	@FAU	Vilar	solo	T-3
3/23	@FAU	Rivera	solo	T-3
3/26	@UVA	Rivera	solo	T-6
3/26	@UVA	Morales	solo	T-8
3/28	@UVA	Morales	solo	T-8
3/31	@FIU	Lala	solo (leadoff	) T-1
3/31	@FIU	Rivera	solo	T-5
4/2	Duke	C. Del Castillo		B-4
4/2	Duke	Toral	solo	B-6
4/4	Duke	Morales	2-R	B-5
4/7	FIU	Pitelli	solo	B-7
4/7	FIU	Morales	2-R	B-7
4/9	@PItt	Gil	3-R	T-6
4/9	@Pitt	Gil	solo	T-8
4/10	@Pitt	Gil	solo	T-6
4/11	@Pitt	Pitelli	3-R	T-2
4/14	FGCU	Toral	solo	B-4
4/16	Clemson	Toral	solo	B-4 B-5
4/16 4/16	Clemson Clemson	Toral Pitelli	solo solo	B-5
4/16	Clemson	Rivera	solo	B-5
4/16	Clemson	Gil	3-R	B-8
4/17	Clemson	C. Del Castillo		B-2
4/17	Clemson	Morales	2-R	B-5
4/18	Clemson	Morales	solo	B-1
4/18	Clemson	Lala	solo	B-3
4/23	@UNC-2	C. Del Castillo		T-8
4/25	@UNC	Pitelli	2-R	T-2
4/27	FGCU	Lala	solo (leadoff	
5/2	@BC	Perez	solo	T-3
5/8	App State	C. Del Castillo		B-5
5/8	App State	Thomas	2-R	B-6
5/8	App State	Kayfus	solo	B-6
5/20	@Louisville	Gil	solo	T-7
5/20	@Louisville	Gil	2-R	T-8
5/20	@Louisville	Vilar	solo	T-9
5/21	@Louisville	Morales	2-R	T-2
J/ L1	@LUUI3VIIIE	1-101 ale2	∠-R	1-2

### **GAME-WINNING HIT/RBI**

			,	
DATE	OPP.	PLAYER	HIT / RBI	
2/20	@Florida	Gil	1B / 1 RBI	T-13
2/21	@Florida	A. Del Castillo		T-1
2/27	Va Tech		1B / 1 RBI	T-1
3/6	@NCST	C. Del Castillo		T-8
3/7	@NCST	A. Del Castillo		T-6
3/9	FAU	Morales	4-3 / 1 RBI	B-3
3/12	Wake	Vilar	1B / 1 RBI	B-3
3/13	Wake	A. Del Castillo		B-6
3/17	@FGCU	C. Cel Castillo		T-2
3/23	@FAU	Toral	GS / 4 RBI	T-1
3/26	@UVA	C. Del Castillo		T-6
3/28	@UVA	Gil	SF / 1 RBI	T-7
3/31	@FIU		HR/1RBI	T-1
4/2	Duke		SF / 1 RBI	B-1
4/3	Duke	A. Del Castillo	1B / 1 RBI	B-1
4/4	Duke		HR / 2 RBI	B-5
4/7	FIU	C. Del Castillo	SF / 1 RBI	B-4
4/14	FGCU	Vilar	1B / 1 RBI	B-9
4/16	Clemson	Rivera scored	on PB	B-3
4/17	Clemson	A. Del Castillo		B-3
4/18	Clemson	Jenkins	SF/1RBI	B-9
4/25	@UNC	Toral	1B / 2 RBI	T-2
4/27	FGCU	Lala	HR/1RBI	B-1
5/1	@BC	A. Del Castillo		T-1
5/7	App State		2B / 2 RBI	B-3
5/8	App State	C. Del Castillo		B-1
5/9	App State	C. Del Castillo		B-1
5/15	Ga Tech	A. Del Castillo	2B / 2 RBI	B-3
5/16	Ga Tech	A. Del Castillo	1B / 2 RBI	B-7
5/20	@Louisville	Gil	HR/1RBI	T-7
5/21	@Louisville	Morales	HR / 2 RBI	T-2
5/22	@Louisville	Lala	1B / 2 RBI	T-4





### **MIDWEEK NEWS & NOTES**

### **DEL CASTILLO BEHIND THE DISH**

- Third-year catcher **Adrian Del Castillo** enters the 2021 season as a consensus preseason All-American, National Player of the Year candidate and is on the Buster Posey Award Watch List.
- Del Castillo led the Canes with a .358 batting average and added five extra-base hits and 15 RBI in the shortened 2020 season.
- A second team All-ACC pick as a freshman in 2019, Del Castillo led the Canes in hits (78), doubles (22) and runs batted in (72).
- Del Castillo finished 2019 batting .331 and also scored 58 runs and clubbed 12 homers, while striking out just 24 times.
- The Miami native's 72 RBI were the second-most by a UM freshman in program history, finishing just four shy of Ryan Braun's record 76, set in 2003. The 72 runs batted in were also the most by a Miami freshman since Yonder Alonso drove in 69 runs as a freshman in 2006.
- Del Castillo finished tied for 13th in the nation and second in the ACC in RBI (72) and also ranked second in the ACC in doubles (22).
- A Freshman All-American, Del Castillo earned a host of awards after his collegiate debut season, including Second Team All-ACC, ACC All-Freshman Team, ABCA All-Region and All-Starkville Regional Team honors.

### **WELCOME TO THE SHOW, YOYO!**

- Infielder **Yohandy Morales** has been a key part of Miami's lineup through 46 games, leading the team in home runs (9), RBI (40) and multi-RBI games (12). He ranks third on the team with 15 multi-hit games and had a 12-game on-base streak (Mar. 21 - Apr. 11).
- On March 6, Morales led off the top of the eighth with a ground-rule double to right and later evaded a tag at the plate to score the go-ahead run in Miami's 6-4 victory over NC State.
- A day later, Morales crushed a solo shot to center that tied the game at 3 as part of a five-run Miami sixth. Then Morales led off the top of the seventh with another solo bomb to center, closing out his second career three-hit game and recording his first multi-homer performance.
- Morales, who has started every game he has played in this season, hit his first career homer on Feb. 28 against Virginia Tech and went 5-for-14 (.312) with a double, a triple, an RBI and four runs scored in the seasonopening series at then-consensus No. 1 Florida.

### **DIMARE REACHES 75 WINS AS UM HEAD COACH**

- With an 8-1 win at UNC on April 25. Gino DiMare became the fourth head coach in Canes baseball history with 75 wins.
- The third-year head coach became the second-fastest in UM baseball history to reach the milestone, needing just 112 games.
- Two-time national champion Jim Morris got his 75th victory in 93 games, while legendary head coach Ron Fraser ranks third in Miami history, reaching the mark after 124 games.
- Eddie Dunn, who led the program for nine seasons following WWII, reached 75 wins in 143 games.

### FOUR CANES NAMED PRESEASON ALL-AMERICA

- The Hurricanes had four different players selected to a Preseason All-America team in advance of the 2021 season: C Adrian Del Castillo, 1B Alex Toral, RHP/UT Ben Wanger and LHP/UT JP Gates.
- A consensus preseason All-American, Del Castillo leads all Hurricanes with five preseason All-America honors. The complete list of UM 2021 Preseason All-Americans is on page 8.

### **2021 RETURNING TEAM LEADERS**

### **OFFENSE**

Average: A. Del Dastillo (.358) Games Plaved: Seven Tied (16) Games Started: Six Tied (16) At Bats: Vilar (64) **Runs**: A. Del Castillo/Toral (13) Hits: A. Del Castillo/Vilar (19) **Doubles**: Vilar (5) Triples: A. Del Castillo (1) **Home Runs:** Toral (5)

Runs Batted In: Toral (16) Total Bases: Toral (32) Slugging: Toral (.593) **Walks:** Lala (15)

On-Base: A. Del Castillo (.478) Steals: Lala (4)

### **PITCHING**

**ERA**: Gates (0.82) Wins: McFarlane (2) Losses: McFarlane (2) **Appearances**: Gates (9) **Starts:** McFarlane (4) Complete Games: --- (0) Saves: Federman (3) **Innings**: McFarlane (12.0) Hits Allowed: McFarlane (13) **Runs Allowed:** McFarlane (7) Earned Runs Allowed: McFarlane (7) Walks: McFarlane (9) **Strikeouts**: Palmquist (15) Wild Pitches: McFarlane (2)

**B/AVG**: Gates (.056)

### THE LAST TIME A HURRICANE...

Led Off Game with HR... Back-to-Back Games with Leadoff HR... Back-to-Back Games with HR... Back-to-Back HR... Back-to-Back-to-Back HR... Had Six Hits in a Game... Five Hits... Two Hits in One Inning... Hit Three HRs in a Game... Hit Two HRs in a Game... Hit Two HRs in One Inning... Hit Pinch Hit HR... Hit Walk-off HR... Hit Inside the Park HR... Hit Grand Slam... Hit for the Cycle... Had a Walk-off Hit... Had a Walk-off RBI...

Recorded 10 RBI in One Game... Nine RBI... Eight RBI... Seven RBI... Six RBI...

Stole Home...

Threw Complete Game Shutout... Recorded Back-to-Back CG's... Recorded CG 1-Hit S/O... Recorded a Perfect Game... Recorded a No-Hitter (non-PG)...

Struck Out 10 Batters... Recorded Three-Pitch Inning... Recorded Three Pickoffs in a Game... Immaculate Inning...

Jordan Lala (4/27/2021 vs FGCU) Charlton Jimerson (6/09/2001, 6/11/2001) Yohandy Morales (4/17/21, 4/18/21 vs Clemson) D. Pitelli, G. Rivera (4/16/2021 vs Clemson) A. Vilar, Y. Morales, A. Del Castillo (3/7/2021 at NCST) Mark Sobolewski (3/18/2008 vs. Cornell) Raymond Gil (5/10/2019 at Wake Forest) Anthony Vilar (5/8/2021 vs App State) David Thompson (5/15/2015 vs. Georgia Tech) Raymond Gil (4/9/2021 at Pittsburgh) Kevin Brown (3/16/1999 vs. Ohio State) Isaac Quiñones (5/8/2019 vs. UCF) Raymond Gil (2/16/2020 vs. USF) Paco Figueroa (5/8/2005 vs. Jacksonville) Alex Toral (3/23/2021 at FAU) Gaby Sanchez (5/2/2003 vs. Pace) Anthony Vilar, 1B (4/14/2021 vs. FGCU) Tony Jenkins, SF8 (4/18/2021 vs. Clemson) Jordan Lala (5/20/2021 at Louisiville)

> Kevin Brown (5/27/2001 vs. Stetson) David Thompson (5/15/2015 vs. Georgia Tech) Danny Valencia (4/9/2005 vs. Virginia) Michael Burns (3/12/2017 vs. Georgia Tech) Alex Toral (3/23/2021 at FAU)

Jeb Bargfeldt (5/17/2018 vs. Boston College) David Gil (5/12/2000, 5/27/2000) Thomas Woodrey (5/14/2015 vs. Georgia Tech) Javi Salas (3/4/2014 vs. Villanova) Alex Fernandez (3/18/1989 vs. Maine)

Chris McMahon (2/29/2020 vs. Towson) Chris Hernandez (6/2/2010 vs. Florida) Brian Walker (3/16/2001 vs. East Carolina) Daniel Rivero (8th, 4/5/2018 vs. St. Thomas)







### **HOME, SWEET HOME**

- The Hurricanes were tough to handle on their home field, going 18-7 in 25 games at Mark Light Field.
- Miami won five of seven home series, sweeping four weekend sets, and the Hurricanes went 4-1 in midweek games at home.
- The Hurricanes won 14 of their final 16 games at home, including 12 consecutive victories from Apr. 2 - May 9.
- Under head coach Gino DiMare, Miami is 56-19 (.747) at Mark Light Field. The Canes went 11-3 in 2020 and 27-9 in DiMare's debut season in 2019.

### VILAR ON A TEAR IN THE TWO HOLE

- Third-year infielder **Anthony Vilar** has been one of Miami's hottest hitters after a tough opening weekend at Florida.
- After opening the season 1-for-16 with 1 RBI, 2 BB and 4 K, Vilar is second on the team with a .324 batting average and has seven doubles, 5 HR, 27 RBI, 33 walks and 33 strikeouts.
- Vilar is fourth on the team with 13 multi-hit games and fourth on the Canes with seven multi-RBI performances.
- The left-handed hitter homered three times over four games from March 7 at NC State through March 13 vs. Wake Forest.
- Vilar was the hero in Miami's 3-2 victory over FGCU on April 14. delivering a walk-off RBI single to keep the Hurricanes undefeated in midweek games.

### **DELLY DELIVERING AT THE PLATE**

- After a stellar debut as a Miami Hurricane. Christian Del Castillo was named ACC Co-Player of the Week on Feb. 22.
- "Delly," who had a .917 OPS in the opening weekend, went 4-for 12 with a double and six RBI in his first series as a Cane.
- He was 2-for-3 with three RBI on opening night, drove in a run in Miami's improbable comeback win over the top-ranked Gators on Saturday and had two hits and two RBI in Sunday's series finale.
- Del Castillo, who is the older brother of Miami star Adrian Del Castillo, came to The U as a graduate transfer after a standout career at Seton Hall. He earned the starting position in right field and led the Hurricanes in hitting on opening weekend.

### PALMQUIST SHUTTING THE DOOR

- The most dominant closer in the ACC and one of the top relievers in America, left-hander **Carson Palmquist** was named the first-team relief pitcher after an incredible first full season in Coral Gables. He was named a semifinalist for the Dick Howser Trophy.
- The lefty leads the ACC and ranks second nationally with 13 saves. Palmquist finished the regular season with a 1.38 ERA allowing just six earned runs over 21 appearances. His 69 strikeouts lead all Miami pitchers and he is averaging 15.9 strikeouts per nine innings pitched with an 11.5-to-1 strikeout-to-walk ratio.
- Palmquist is among the 45 players named to the initial Watch List for the 16th Annual National Collegiate Baseball Writers Association Stopper of the Year Award, given to the top relief pitcher in NCAA Division I Baseball.
- Palmquist got off to a strong start this season, striking out four batters while allowing just one hit over four shutout innings against then-consensus No. 1 Florida
- Former Miami closer **Bryan Garcia** is the only Hurricanes to win the NCBWA Stopper of the Year Award, earning the honor is 2016.

### **USA TODAY COACHES (5/24)**

- 1) Arkansas
- 2) 3) Texas
- Vanderbilt
- 4) Tennessee
- 5) Texas Tech
- 6) Mississippi State
- 7) Arizona
- 8) Notre Dame
- 9) Oregon
- East Carolina 10)
- Ole Miss 11)
- Stanford 12)
- 13) Florida\*
- 14) Texas Christian
- 15) **UC** Irvine
- 16) Southern Miss
- 17) NC State\*
- 18) Gonzaga
- 19) Charlotte
- 20) Louisiana Tech
- 21) Old Dominion
- 22) Florida State\*
- 23) Arizona State
- 24) South Carolina
- 25) Nebraska
- \* indicates 2021 opponent

### **COLLEGIATE BASEBALL (5/24)**

- 1) Arkansas
- 2) Vanderbilt
- 3) Mississippi State
- 4) Texas
- 5) Tennessee
- 6) Arizona
- 7) Notre Dame
- 8) Texas Christian
- 9) Stanford
- 10) Oregon
- Texas Tech 11)
- Florida\* 12)
- East Carolina 13)
- 14) Ole Miss
- 15) UC Irvine
- 16) South Carolina
- 17) Georgia Tech\*
- 18) NC State\*
- 19) Arizona State
- 20) UCLA

#### 21) MIAMI

- 22) Oklahoma State
- 23) Charlotte
- 24) Nebraska
- 25) Fairfield
  - \* indicates 2021 opponent

### **CANES IN THE POLLS - 5/24**

- Collegiate Baseball Top 25: 21
- Baseball America Top 25: 24
- NCBWA Top 25: NR
- **USA Today Coaches Poll:** NR
- D1Baseball Top 25: NR
- Perfect Game Top 25: NR

### **BASEBALL AMERICA (5/24)**

- 1) Arkansas
- 2) Vanderbilt
- 3) Notre Dame
- 4) Texas
- 5) Tennessee
- 6) Mississippi State
- 7) Texas Tech
- 8) Arizona
- 9) East Carolina
- 10) Stanford
- 11) Ole Miss 12) Florida\*
- 13) Oregon
- 14) UC Irvine
- 15) NC State\*
- 16) Charlotte
- 17) Florida State\*
- 18) Old Dominion
- 19) Nebraska
- 20) Gonzaga
- 21) Texas Christian
- 22) Louisiana Tech
- 23) Southern Miss

### 24) MIAMI

- 25) South Carolina
  - \* indicates 2021 opponent

### D1 BASEBALL (5/24)

- Arkansas 1)
- 2) Texas
- 3) Vanderbilt
- 4) Tennessee
- 5) Texas Tech
- 6) Arizona
- 7) Notre Dame
- 8) Mississippi State
- 9) Stanford
- 10) Oregon
- 11) East Carolina
- 12) Ole Miss
- 13) Florida\*
- 14) Gonzaga
- 15) Texas Christian
- 16) NC State\*
- 17) UC Irvine
- 18) Louisiana Tech
- 19) Southern Miss
- 20) Nebraska 21) Arizona State
- 22) Charlotte
- 23) Florida State\*
- 24) Old Dominion 25) Maryland

\* indicates 2021 opponent









### PITELLI JOINS ELITE CREW AS OPENING DAY SS

- **Dominic Pitelli** became the fifth true freshman to earn the opening day start at shortstop since Mlami joined the ACC in 2005.
- The Miami native had a multi-hit game in his collegiate debut. going 2-for-4 at then consensus No. 1 Florida on Feb. 19
- Pitelli had the best at-bat of his young UM career, working a two-out, bases-loaded walk in the top of the ninth to tie Saturday's game at 8. Miami went on to win the game, 10-9, in 13 innings.

### **MIAMI TRUE FRESHMEN OPENING DAY SS SINCE 2005**

2007 - Rvan Jackson

2010 - Stephen Perez

2013 - Brandon Lopez

2018 - Freddy Zamora

2021 - Dominic Pitelli

### **KAYFUS JOINS ELITE COMPANY AT THE U**

- True freshman **CJ Kayfus** joined an elite group of Hurricanes to homer for their first collegiate hit.
- The first baseman's solo shot in the top of the ninth of Miami's 6-4 win at NC State on March 6, 2021 made him the fifth Hurricane to homer for their first hit since 2006.

### MIAMI PLAYERS WHO HOMERED FOR THEIR FIRST UM HIT

Yonder Alonso, 1B - Feb. 3, 2006 vs Winthrop Zack Collins, C - Feb. 21, 2014 vs Florida Alex Toral, 1B - Feb. 17, 2018 vs Rutgers Gabe Rivera, OF - March 31, 2018 at Georgia Tech CJ Kayfus, 1B - March 6, 2021

### **NEW FACES IN NEW PLACES**

- Miami has 20 newcomers on the 2021 roster, with 13 freshmen. six JUCO transfers and two graduate transfers joining the 15 returning letterwinners from a year ago.
- Freshmen pitchers Alejandro Rosario and Victor Mederos and hitters **Yohandy Morales** and **Dominic Pitelli** figure to play key roles early.
- Graduate transfers **Ben Wanger** and **Christian Del Castillo** as well as JUCO transfers **Adam Frank** and **Jake Smith** are expected to contribute from the start of the season.

### TWO CANES ON GOLDEN SPIKES WATCH LIST

- Catcher Adrian Del Castillo and first baseman Alex Toral were among the 55 players named to the preseason Golden Spikes Award watch list, as announced by USA Baseball.
- Del Castillo is on the preseason Golden Spikes Award watch list for the second straight year.
- Miami is one of 11 schools with multiple student-athletes represented.

### **UM DUO ON BRAGAN AWARD WATCH LIST**

- Adrian Del Castillo and Alex Toral were among the 48 players named to the Bobby Bragan Collegiate Slugger Award Watch List for the 2021 college baseball season.
- The Bobby Bragan Collegiate Slugger Award (BBCSA) presented by SR Bats is based on performance at the plate, academics and personal integrity. The 48 players on the watch list represent 17 conferences around the country, including all five power conferences.

### NCBWA TOP 25 (5/24)

- 1) Arkansas
- 2) Texas
- 3) Vanderbilt
- 4) Tennessee
- 5) Texas Tech
- 6) Mississippi State
- 7) Arizona
- 8) Notre Dame
- 9) Oregon
- 10) Ole Miss
- 11) East Carolina
- 12) Stanford
- Florida\* 13)
- 14) Texas Christian
- **UC** Irvine 15)
- 16) South Carolina
- 17) Charlotte
- 18) Gonzaga
- 19) UCLA
- 20) Old Dominion
- Louisiana Tech 21)
- 22) Southern Miss
- 23) Arizona State
- 24) Florida State\*
- 25) NC State\*
  - \* indicates 2021 opponent

### PERFECT GAME TOP 25 (5/24)

- 1) Arkansas
- 2) Texas
- 3) Vanderbilt
- 4) Mississippi State
- 5) Notre Dame
- 6) Tennessee
- 7) Texas Tech
- 8) Arizona
- 9) Stanford
- 10) East Carolina
- Florida\* 11)
- 12) Ole Miss
- 13) Liberty
- 14) Oregon
- 15) UC Irvine
- 16) NC State\*
- 17) Florida State\*
- 18) Gonzaga
- 19) Charlotte
- 20) Nebraska
- 21) Texas Christian
- 22) Old Dominion
- 23) Arizona State
- 24) South Carolina
- 25) VCU
  - \* indicates 2021 opponent

### **ACC AWARD WINNERS**

ATE	PLAYER	AWARD				
/22	Christian Del Castillo	Player of the W				
/15	Alejandro Rosario	Pitcher of the V				
/5	Adrian Del Castillo	Player of the W				
/19	Alex Toral	Player of the W				

2021 ACC STAN	NDINGS :	:hru 5/22
<b>Atlantic Division</b>	Overall	ACC
1. Notre Dame	29-10	25-10
2. NC State	28-15	19-14
3. Florida State	29-21	20-16
4. Louisville	27-21	16-16
5. Clemson	24-26	16-20
6. Wake Forest	20-27	10-22
7. Boston College	21-28	10-22
Coastal Division	<u>Overall</u>	<u>ACC</u>
1. Georgia Tech	28-21	21-15
2. MIAMI	32-17	20-15
3. Virginia	27-22	18-18
4. North Carolina	26-24	18-18

#### 6. Pitt 22-19 16-17 27-23 7. Virginia Tech 16-20 **FINAL 2020 ACC STANDINGS\***

28-20

5. Duke

16-17

<b>Atlantic Division</b>	Overall	ACC
1. Notre Dame	11-2	3-0
2. Clemson	14-3	3-0
<ol><li>Louisville</li></ol>	13-4	2-1
4. NC State	14-3	1-2
5. Florida State	12-5	1-2
6. Wake Forest	10-8	1-2
7. Boston College	6-9	0-3

<b>Coastal Division</b>	Overall	ACC
1. MIAMI	12-4	3-0
2. Virginia	14-4	2-1
3. Duke	12-4	2-1
4. Georgia Tech	11-5	2-1
5. Virginia Tech	11-5	1-2
6. North Carolina	12-7	0-3
7. Pitt	10-6	0-3

<sup>\*</sup> Season shortened due to COVID-19

### **PRESEASON ALL-AMERICANS**

### Adrian Del Castillo, C

Baseball America, First Team Collegiate Baseball, First Team D1 Baseball, First Team Team Perfect Game, First Team NCBWA, Second Team

#### Alex Toral, 1B

Baseball America, First Team Collegiate Baseball, Second Team Perfect Game, Second Team D1 Baseball, Third Team

### Ben Wanger, RHP/UT

Collegiate Baseball, Second Team

#### JP Gates, LHP/UT

Perfect Game, Third Team







### TORAL A TERROR AT THE PLATE

- Alex Toral entered the 2021 season as one of the most feared power hitters in Division I.
- Toral was named ACC Player of the Week on April 19 after batting .538 with three homers and slugging 1.231 to help Miami go 4-0 on the week
- Toral brings his big bat back to the heart of Miami's lineup after leading the team with five home runs and 16 RBI in 16 games in a shortened 2020 season.
- The fourth-year junior posted a .296 batting average in 2020, while leading the team with a.593 slugging percentage and was second on the Canes with .435 on-base percentage.
- Toral flexed his muscle at the plate in 2019, hitting an ACC leading 24 home runs that ranked third in Division I and helped propel Miami to a conference-high 85 homers on the year.
- The herculean first baseman's 24 homers moved him into a tie with Yonder Alonso for the second-most home runs by a Hurricane in a single season.
- In addition to his prolific power numbers, Toral hit .293 with six doubles, 47 runs scored and 67 RBI. The Davie, Fla., native's 19 multi-RBI games led the Canes and he also posted 15 multi-hit performances in 2019.
- Toral was one of the most dangerous hitters in the ACC in 2019 finishing tied for fifth in the ACC in RBI (67) and sixth in the ACC in slugging percentage (.656)

### **ROOKIES EARN SPOTS IN STARTING ROTATION**

- True freshmen right-handers Alejandro Rosario and Victor Mederos followed veteran Daniel Federman on the mound in Miami's starting rotation and they impressed in their debuts against the then-consensus No. 1 Florida Gators.
- Rosario had some tough luck in his debut, as only two of the five runs he allowed were earned. Rosario, who flashed velocity in the upper 90s, allowed six hits and struck out four in his first outing as a Hurricane.
- Mederos showed why he is one of the top true freshmen pitchers in the country. The right-hander settled in after giving up a leadoff double to Florida's Jacob Young, striking out the side in first collegiate inning.
- The true freshman held Florida to two runs (one earned) on seven hits while striking out five Gators over 4.2 innings pitched.
- Rosario was a 2019 Under Armour and Perfect Game All-American and a member of the 2019 18U USA National Team and the 2017 15U USA National Team. He is ranked the No. 5 Freshman in ACC by D1 Baseball and the No. 60 overall prospect by Baseball
- Mederos was named the No. 6 Freshman in ACC by D1 Baseball and was a three-time HS All-American, earning 2019 Under Armour All-America Game MVP honors.
- Left-handed pitcher Bryan Radziewski was the last freshman to start a game on the mound during opening weekend, allowing just one run on three hits over six innings to help Miami beat Rutgers, 2-1, in 11 innings on Feb. 18, 2011.
- Rosario was named ACC Pitcher of the Week on March 15 after earning his second win on the Mark Light Field mound, allowing just one hit over seven scoreless innings while tying his career-high with seven strikeouts against Wake Forest on March 12.

### **TOP ACC PROSPECTS**

### **BASEBALL AMERICA Top 20 for 2021**

#1 - Adrian Del Castillo, C

### **Top 10 for 2022**

#4 - Victor Mederos, RHP #8 - Alex McFarlane, RHP

### **Top 10 Incoming Prospects**

- #3 Victor Mederos, RHP
- #4 Alejandro Rosario, RHP
- #5 Yohandy Morales, SS
- #7 Carlos Perez, C

#9 - Jake Smith, RHP

### **Best Tools**

Best Pure Hitter Adrian Del Castillo, C

Best Strike-Zone Discipline Adrian Del Castillo, C

Best Baserunner Jordan Lala, OF

### D1 BASEBALL 2021

#1 - Adrian Del Castillo, C #14 - Jake Smith, RHP

#3 - Victor Mederos, RHP

#8 - Alex McFarlane, RHP

#17 - Jared Thomas, C

#29 - Carson Palmquist, LHP

### Impact Freshman

#4 - Yohandy Morales, SS

#5 - Alejandro Rosario, RHP

#6 - Victor Mederos, RHP

#19 - Carlos Perez, C

#27 - Chad Born, OF

### **BASEBALL AMERICA TOP 150**

#2 - Adrian Del Castillo, C

#28 - Alex Toral, 1B

#95 - Daniel Federman, RHP

#107 - Victor Mederos, RHP

#108 - Alejandro Rosario, RHP

#109 - Yohandy Morales, INF

### **UM NEWCOMER DEBUTS**

#### Yohandy Morales, INF

2/19 at Florida, started at 3B 2-for-4. 2B. two runs

#### Christian Del Castillo, OF

2/19 at Florida, started in RF 2-for-3, 2B, 1 run, 3 RBI

### Dominic Pitelli, INF

2/19 at Florida, started at SS 2-for-4

#### CJ Kavfus. INF

2/19 at Florida, pinch ran One run scored

#### Alejandro Rosario, RHP

2/20 at Florida, started at P 4 IP, 6 H, 5 R, 2 ER, 2 BB, 4 K

#### Jordan Dubberly, RHP

2/20 at Florida, relief pitcher 2.1 IP, 4 H, 3 R, 2 BB, 2 K

### **Anthony Arguelles, RHP**

2/20 at Florida, relief pitcher 1.0 IP, 1 H, 0 R, 0 BB, 2 K

#### Ben Wanger, RHP

2/20 at Florida, relief pitcher/PH W, 2.0 IP, 2 H, 1 R, 1 BB, 1 K / 0-1

### Jacoby Long, OF

2/20 at Florida, pinch ran one run scored

### Adam Frank, INF/OF

2/20 at Florida, pinch hit 0-for-1. K

### Victor Mederos, RHP

2/21 at Florida, started at P 4.2 IP, 7 H, 2 R, 1 ER, 1 BB, 5 K

#### Jake Smith, RHP

2/21 at Florida, relief pitcher 0.2 IP, 1 H, 0 R, 1 BB, 1 K

### Chad Born, OF

2/27 vs. Virginia Tech, started at DH 0-for-2. HBP

### Carlos Perez, C

3/5 at NCST, pinch hit 0-for-0, HBP

### Jose Izarra, INF

3/9 vs. FAU, entered at 2B, Top 7 0-for-1

### Nicholas Regalado, RHP

3/9 vs. FAU, relief pitcher 1.0 IP, 0 H, 0 R, 0 BB, 0 K

#### Luis Espinal, INF

3/12 vs. Wake Forest, pinch hit 0-for-1. K

### Jamar Fairweather, RHP

3/19 vs. Florida State, relief pitcher 1.0 IP, 1 K

### Mike Rosario, OF/LHP

5/9 vs. App State, pinch hit 0-for-1, K









### **MIDWEEK NEWS & NOTES**

### FEDERMAN BRINGS EXPERIENCE TO STAFF

- Fourth-year right-hander Daniel Federman has been a versatile arm in his career at The U, having success as both a starter and reliever.
- Federman posted a 2.08 ERA with 11 strikeouts and three saves over 8.2 innings as Miami's closer in shortened 2020 season.
- In 2019, Federman led all Miami pitchers with 35 appearances and tallied seven saves with a 3.51 ERA and 60 strikeouts over 48.2 innings pitched.
- As a true freshman in 2018, earned Freshman All-America honors from Collegiate Baseball after compiling a 2.25 ERA in 60.0 innings with 54 strikeouts over 23 appearances including starts.
- In his debut season, held opponents to .203 batting average and his 2.25 ERA was lowest among all pitchers on staff while his 54 strikeouts and 60.0 innings were fourth-most.
- Over four starts in 2018, went 1-2 with a 2.74 ERA and 21 strikeouts over 23 innings pitched. Allowed just one unearned run and struck our a career-high seven batters over a career-long eight innings at FGCU on 3/28/18.

### SIX CANES NAMED TO BASEBALL AMERICA 150

- Miami had six players named to Baseball America's Top 150 College Players: #2 Adrian Del Castillo, C, #28 Alex Toral, 1B, #95 Daniel Federman, RHP, #107 Victor Mederos, RHP, #108 Alejandro Rosario, RHP and #109 Yohandy Morales, INF.
- Miami is one of six programs to have at least six players on Baseball America's Top 150 College Players:

Florida — 8

Virginia — 8

Louisville — 7

Miami — 6

UCLA - 6

Vanderbilt — 6

- For the second consecutive year, the Hurricanes have six of the top 150 players in college baseball. Miami's 2020 rankings: #22 Adrian Del Castillo, C, #47 Chris McMahon, RHP, #48 Freddy Zamora, SS, #52 Alex Toral, 1B, #60 Slade Cecconi, RHP and #142 Brian Van Belle, RHP
- Baseball America's Top 150 College Players ranks the most valuable players in the country. All classes, all positions, all conferences. The list is based it on production, countless conversations with coaches around the country and Baseball America's expectations for the 2021 season. It is best to think of it as a watch list for Baseball America's Player of the Year award.

### **VETERAN BATS BACK AT THE U**

- Miami returns eight of nine hitters who played in at least 11 of the Hurricanes' 16 games during the shortened 2020 season.
- Three of the returners have earned Preseason All-America recognition: C Adrian Del Castillo, 1B Alex Toral and LHP/UT JP Gates.
- Infielders Anthony Vilar and Raymond Gil and outfielders Jordan Lala, Tony Jenkins and Gabe Rivera round out the group of experienced returners.

### **MIDWEEK NEWS & NOTES**

### THE DESTINATION IS THE SAME: OMAHA

- Miami made its second straight trip to the **College World Series** in 2016, marking the program's 25th all-time trip to Omaha, Neb.
- Miami's 25 College World Series trips are the second-most of any program in the country. The Hurricanes have won 48 games in the College World Series, the **fourth-most** of any program; Miami's four national championships rank fifth-most.
- Since the NCAA began awarding national seeds prior to 1999, Miami has been among the top eight seven seasons: 1999 (#1). **2001** (#2), **2003** (#8), **2004** (#3), **2008** (#1), **2015** (#5) and **2016** (#3).

### **BASEBALL AMERICA TOP NEWCOMERS**

- Baseball America ranked the top 25 new additions in college baseball for 2020-21 and three Hurricanes made the list.
- Freshmen right-handers **Alejandro Rosario** and **Victor** Mederos combined at No. 6, as the freshmen headlined Miami's top-ranked recruiting class and emerged as weekend starters to open the 2021 season.
- Third-year right-hander **Jake Smith** is ranked No. 9, as the JUCO transfer features a potent fastball and tons of potential.

### **DEL CASTILLO'S TOOLS AMONG BEST IN DRAFT**

- Baseball America annually asks major league organizations' scouting departments to vote on preseason all-america teams and to vote on the players with the best tools in the country.
- Third-year catcher **Adrian Del Castillo**, who many consider one of the top prospects in the 2021 MLB Draft class, earned major praise from major league organizations in two categories:

**Best Pure Hitter** 

#### 1. Adrian Del Castillo, C, Miami

2. Colton Cowser, OF, Sam Houston State

3. Matt McLain, SS, UCLA

Best Catcher Arm

1. Henry Davis, C, Louisville

2. (3 tied) Adrian Del Castillo, C, Miami; Matheu Nelson, C, Florida State; Connor Pavolony, C. Tennessee

### **MIAMI IS #MLBU**

- No school in the ACC has had more players drafted than Miami, which has seen 298 players picked into the professional ranks - including three in 2020. Since 1991, UM has produced 193 draft picks - 23 more than the next-highest ACC total (170,
- RHP **Slade Cecconi** became the 29th Hurricane selected in the first round of an MLB Draft when he was picked 33rd overall by the Arizona Diamondbacks.
- RHP Chris McMahon (No. 46, Rockies) and SS Freddy Zamora (No. 53, Brewers) were both second round selections, while RHPs Brian Van Belle (Red Sox) and Tyler Keysor (Reds) signed as free agents following the shortened five-round MLB Draft.
- With three players selected, Miami tied with Mississippi State and Texas A&M for the most players drafted over the first 60 picks of the 2020 MLB Draft.
- With 15 players taken in 1996, Miami has the most players selected in a single draft by any ACC school.







### **MIAMI IN THE ACC CHAMPIONSHIP**

### 2005: Jacksonville, Fla. (0-2)

Wed., May 25

#6 NC State - 2 (WP: Brackman - 4-0) #3 **Miami** - 1 (LP: Carrillo - 12-2)

Thurs., May 26

#3 **Miami** - 1 (LP: Touchet - 3-5) #2 Clemson - 9 (WP: Cribb - 7-4)

### 2006: Jacksonville, Fla. (1-2)

Wed., May 24

#5 **Miami** - 1 (LP: Maine - 10-3) #4 Georgia Tech - 2 (WP: Wood - 9-4)

Thurs., May 25

#5 **Miami** - 4 (WP: Miguelez - 7-4) #8 Wake Forest - 1 (LP: Keadle - 5-4)

Fri., May 26

#4 Georgia Tech - 7 (WP: Hvatt - 3-0) #5 Miami - 4 (LP: Albir - 0-1)

### 2007: Jacksonville, Fla. (1-2)

Wed., May 23

#5 **Miami** - 4 (LP: Housev - 0-3) #4 Clemson - 5 (WP: Farina - 5-3)

Fri.. Mav 25

#1 Florida State - 3 (LP: Strauss - 9-3) #5 **Miami** - 9 (WP: Erickson - 10-3)

Sat., May 26

#8 Wake Forest - 7 (LP: Garcia - 7-4) #5 **Miami** - 3 (WP: Hunter - 7-6)

### 2008: Jacksonville, Fla. (4-0)\*

Wed, May 21

#8 Clemson - 1 (LP: Mitchell - 6-5) #1 **Miami** - 7 (WP: Hernandez - 11-0)

Thurs.. May 22

#1 **Miami** - 15 (WP: Gutierrez - 4-2) #2 Clemson - 13 (LP: Rulon - 3-1)

Sat., May 24

#4 NC State - 2 (LP: Buchanan - 2-2) #1 Miami - 5 (WP: Garcia - 6-2)

**Sun., May 25** (Championship Game) #1 **Miami** - 8 (WP: Gutierrez - 4-0) #6 Virginia - 4 (LP: McAnanaey - 4-5)

### 2009: Durham, N.C. (1-2)

Wed., May 20

#5 **Miami** - 8 (WP: D. Gutierrez - 3-6) #4 Georgia Tech - 6 (LP: McGuire - 10-1)

Thurs., May 21

#1 Florida State - 4 (WP: Busch - 6-2) #5 **Miami** - 2 (LP: Hernandez - 7-4)

Fri.. Mav 22

#8 Boston College 10 (WP: Dean - 6-4) #5 **Miami** - 1 (LP: Nazario - 6-4)

### **MIAMI IN THE ACC CHAMPIONSHIP**

### 2010: Greensboro, N.C. (1-2)

Wed, May 26

#4 **Miami** - 9 (WP: Whaley - 6-1) #5 Florida State - 3 (LP: Gilmartin - 6-7)

Thurs., May 27

#8 Boston College - 12 (WP: Moran - 8-5) #4 **Miami** - 10 (LP: Miller - 1-1)

Sat., May 29

#4 **Miami** - 8 (LP: Encinosa - 1-1) #1 Virginia - 12 (WP: Hultzen - 9-1)

### 2011: Durham, N.C. (2-1)

Thurs., May 26

#5 Miami - 7 (WP: Salcines - 1-0) #4 North Carolina - 5 (LP: Orlan - 1-1)

Fri., May 27

#1 Virginia - 6 (WP: Thompson - 3-1) #5 Miami - 4 (LP: Miller - 2-1)

Sat.. Mav 28

#8 Wake Forest - 2 (LP: Stadler - 2-9) #5 Miami - 4 (WP: Encinosa - 5-5)

### 2012: Greenboro. N.C. (2-2)

Wed. Mav 23

#6 **Miami** - 2 (LP: Nedeljkovic - 0-2) #3 NC State - 3 (WP: Williams - 3-3)

Thurs.. Mav 24

#3 North Carolina - 3 (LP: Emanuel - 8-4) #6 **Miami** - 5 (WP: Ewing - 6-2)

Fri., May 25

#4 Wake Forest - 3 (LP: Holmes - 7-3) #6 **Miami** - 6 (WP: Whalev - 4-4)

Sun., May 27 (Championship Game) #8 Georgia Tech - 8 (WP: Didrick - 2-0) #6 Miami - 5 (LP: Salas - 6-3)

### 2013: Durham, N.C. (1-2)

Thurs., May 23

#8 **Miami** - 0 (LP: Suarez - 3-5) #1 North Carolina - 10 (WP: Emanuel - 9-3)

Fri., May 24

#4 NC State - 7 (WP: Woeck - 6-1) #8 **Miami** - 1 (LP: Diaz - 6-5)

Sat., May 25

#8 **Miami** - 7 (WP: Radziewski - 9-2) #5 Clemson - 0 (LP: Schmidt - 3-4)

### 2014: Greensboro, N.C. (1-2)

Wed., May 21

#9 Georgia Tech - 6 (WP: Heddinger - 4-4) #1 **Miami** - 3 (LP: Hammond - 5-1)

Fri.. Mav 22

#1 **Miami** - 2 (LP: Garcia - 5-4) #5 Clemson - 3 (WP: Mover - 5-1)

Sat.. Mav 25

#1 **Miami** - 6 (WP: Garcia - 6-4) #4 Duke - 5 (LP: Istler - 8-8)

### **MIAMI IN THE ACC CHAMPIONSHIP**

2015: Durham, N.C. (2-1)

Wed., May 20

#7 Virginia - 5 (LP: Bettinger 4-4) #2 **Miami** - 9 (WP: Garcia 5-2)

Fri., May 22

#2 **Miami** - 4 (LP: Mediavilla 3-2) #6 NC State - 5 (WP: DeJuneas 3-3)

Sat., May 25

#3 Notre Dame - 5 (LP: Bass 3-1) #2 **Miami** - 6 (WP: Hammond 5-1)

### 2016: Durham, N.C. (2-1)

Wed.. Mav 25

#9 Georgia Tech - 0 (LP: Lee 3-3) #1 **Miami** - 4 (WP: Lepore 9-0)

Thurs., May 26

#1 **Miami** - 8 (WP: Bartow 4-0) #5 NC State - 7 (LP: DeJuneas 2-3)

Sat.. Mav 28

#1 **Miami** - 4 (LP: Meyer 1-1) #4 Florida State - 5 (WP: Byrd 1-0)

### 2017: Louisville, Ky. (2-1)

Tues., May 23

#10 Georgia Tech - 5 (LP: Ryan 3-5) #6 **Miami** - 6 (WP: Cabezas 5-3)

Fri.. Mav 26

#6 Miami - 5 (WP: Veliz 6-4) #3 Wake Forest - 2 (LP: Roberts 1-4)

Sat., May 27

#6 **Miami** - 4 (LP: Lepore 1-6) #2 North Carolina - 12 (WP: Hutchison 7-4)

### 2018: Durham, N.C. (1-1)

Tues., May 22

#11 Notre Dame - 2 (LP: Belcik 2-3) #7 **Miami** - 6 (WP: Bartow 5-0)

Thurs.. Mav 24

#7 **Miami** - 1 (LP: Bargfeldt 4-5) #2 Clemson - 7 (WP: Miller 6-1)

### 2019: Durham. N.C. (1-1)

Thurs., May 23

#4 **Miami** - 10 (WP: Van Belle 9-2) #9 Virginia - 3 (LP: Murdock 3-6)

<u>Fri., May 24 - 11 innings</u>

#5 North Carolina - 7 (LP: Lancellotti 6-2) #4 **Miami** - 5 (LP: Kevsor 6-1)

2020: No Tournament - COVID-19







### **2021 MIAMI HURRICANES BASEBALL**

### PITCHER PROFILES

#### 9 • ANTHONY ARGUELLES RHP

5-10 • 171 • SO • Miami, Fla. • Santa Fe College/Columbus

- Competitive RHP in Miami bullpen with JUCO starter experience Went 4-0 with 1.38 ERA and 54 K in 29 IP in 2020 at Sante Fe Finished 2019 with 5-1 record, 3.91 ERA and 78 K in 73.2 IP
- 2018 Miami-Dade Pitcher of the Year, 2017 led Dade in ERA
- First team All-Dade as RHP, third team All-Dade as QB in 2018

#### ARGUELLES CAREER STATISTICS

YEAR	ERA	W-L	APP	IΡ	Н	R	ER	BB	SO	SV	B/AVG
2021	4.08	4-1	17	17.2	17	8	8	9	16	0	.254

#### **ARGUELLES CAREER HIGHS**

Innings: 2.0, three times (last vs FAU, 5/18/2021) **Hits:** 3, twice (last at Pittsburgh, 4/9/2021) **Runs:** 2, three times (last at Pittsburgh, 4/9/2021) Earned Runs: 2, three times (last at Pittsburgh, 4/9/2021)

Strikeouts: 3, vs Duke, 4/4/2021) **Walks**: 2, twice (last vs Duke, 4/4/2021)

#### ARGUELLES GAME-BY-GAME

#### \*SOPHOMORE (2021)

DATE	OPPO.	W-L	GS IP	Н	R	ER	ВВ	SO	SV	NP
2/20	@Florida		1.0	1	0	0	0	2		20
2/21	@Florida	W	1.0	2	2	2	1	0		30
2/28	Va Tech		0.1	1	0	0	1	1		21
3/6	@NCST	W	1.0	0	0	0	0	0		11
3/7	@NCST	W	1.1	0	0	0	1	2		21
3/13	Wake	W	1.0	1	0	0	0	1		22
3/21	FSU		2.0	3	1	1	2	0		37
3/26	@UVA		0.2	2	2	2	0	0		13
4/2	Duke		1.0	0	0	0	2	1		21
4/4	Duke		2.0	0	0	0	0	3		25
4/9	@Pitt		0.2	3	2	2	0	1		22
4/11	@Pitt		0.1	1	0	0	0	1		4
4/17	Clemson		1.0	0	0	0	0	1		12
4/23	@UNC-2		0.1	0	0	0	1	0		7
4/27	FGCU		1.0	0	0	0	1	1		16
5/8	App State		1.0	1	0	0	0	1		15
5/18	FAU	L	2.0	2	1	1	0	1		23

### 17 • SPENCER BODANZA

6-1 • 186 • JR • Tampa, Fla. • Hillsborough CC / Alonso

- One of four left-handers in the Miami bullpen
- Had a 3.08 ERA and 27 K in 26.1 IP in 2019 at Hillsborough
- Helped Hillsborough reach state tournament for first time since '88
- Four-year varsity letterwinner at Tampa Alonso Career 2.51 ERA with 67 strikeouts over 47.1 IP at Alonso

#### **BODANZA CAREER STATISTICS**

YEAR	ERA	W-L	APP	IP	Н	R	ER	BB	SO	SV	B/AVG
2020	3.60	0-0	5	5.0	2	3	2	4	7	0	.133
2021	1.17	3-0	16	15.1	5	2	2	5	20	0	.100
CAREE	<b>R</b> 1.77	3-0	21	20.1	7	5	4	9	27	0	.108

#### **BODANZA CAREER HIGHS**

Innings: 2.0, twice (last at Louisville, 5/20/2021) Hits: 2, twice (last vs App State, 5/8/2021) Runs: 2, at FAU, 3/4/2020

Earned Runs: 2, at FAU, 3/4/2020 Strikeouts: 4, at Louisville, 5/20/2021 Walks: 2. at FAU. 3/4/2020

#### BODANZA GAME-BY-GAME

### \*JUNIOR (2021)

DATE	OPPO.	W-L	GS IP	Н	R	ER	BB	SO	SV	NP
2/20	@Florida		0.2	0	0	0	0	0		6
2/21	@Florida		0.1	0	0	0	0	0		2
4/7	FIU		1.0	0	0	0	1	3		18
4/11	@Pitt		0.1	0	0	0	0	0		2
4/16	Clemson		1.0	0	0	0	1	2		17
4/17	Clemson		0.1	0	0	0	0	1		6
4/23	@UNC-2		0.1	0	0	0	0	1		5
4/27	FGCU		1.0	0	0	0	1	1		25
5/1	@BC		1.1	0	0	0	0	2		13
5/2	@BC		0.2	1	1	1	1	0		14
5/8	App State		1.0	2	0	0	0	1		26
5/15	Ga Tech		2.0	0	0	0	1	1		23
5/16	Ga Tech	W	1.0	0	0	0	0	1		11
5/18	FAU		1.0	1	1	1	0	2		14
5/20@	Louisville	W	2.0	1	0	0	0	4		29
5/21@	Louisville	W	1.1	0	0	0	0	1		20
JUNIO	R (2020)									

UNI	UK (ZUZU)										
DATE	OPPO.	W-L	GS	ΙP	Н	R	ER	BB	SO	SV	NP
2/16	Rutgers			1.0	2	1	0	0	2		15
2/19	Kent State			1.0	0	0	0	1	1		15

2/29	Towson	0.2	0	0	0	1	1	11
3/4	@FAU	1.1	0	2	2	2	2	25
8/8	Pitt	1.0	0	0	0	0	1	13

### 53 • JORDAN DUBBERLY

6-1 • 172 • R-SO • Hazlehurst, Ga. • St. Johns River State/Georgia/Jeff Davis

- Talented right-hander who can start or pitch out of the bullpen
- Did not play in 2020 after going 8-2 with 2.36 ERA and 60 K in 2019 Redshirted in 2018 at Georgia before transferring to St. Johns
- Was a two-way player at Jeff Davis and also was starting QB

#### DUBBERLY CAREER STATISTICS

YEAR	ERA	W-L	APP	IP	Н	R	ER	BB	SO	SV	B/AVG
2021	5.40	1-1	12	36.2	41	25	22	11	34	1	.283

#### **DUBBERLY CAREER HIGHS**

Innings: 5.0, vs Duke, 4/4/2021 Hits: 7, at Pitt, 4/11/2021 Runs: 5, at UNC-2, 4/23/2021

Earned Runs: 4, twice (last at UNC-2, 4/23/2021)

Strikeouts: 7, vs Duke, 4/4/2021 Walks: 3, at UNC-2, 4/23/2021

#### **DUBBERLY GAME-BY-GAME**

#### \*REDSHIRT SOPHOMORE (2021)

DATE OPPO.	W-L	GS IP	Н	R	ER	BB	SO	SV	NP
2/20 @Florida		2.1	4	3	3	2	2		41
2/28 Va Tech		1.2	2	2	2	0	1		22
3/9 FAU		1.0	2	0	0	0	1		17
3/19 FSU		4.0	3	3	3	1	2		48
3/23 @FAU		4.0	3	1	0	0	4	1	52
3/28 @UVA		* 4.2	3	2	1	0	4		53
4/4 Duke	W	* 5.0	4	1	1	2	7		77
4/11 @Pitt		* 3.2	7	4	4	1	4		67
4/17 Clemson		* 4.0	4	2	2	1	6		83
4/23 @UNC-2	L	* 4.1	5	5	4	3	1		71
5/8 App State		1.0	2	1	1	0	1		23
5/18 FAU		1.0	2	1	1	1	1		23

### 40 • JAMAR FAIRWEATHER

6-2 • 225 • FR • South Miami, Fla. • Westminster Christian

- Hard-throwing RHP who will compete for innings in the bullpen
- Went 15-6 with a 2.76 ERA and 155 K over 131.2 IP in HS
- High school teammate of Anthony Vilar and Victor Mederos
- Went to same high school as Gino DiMare and J.D. Arteaga

#### FAIRWEATHER CAREER STATISTICS

YEAR	ERA	W-L	APP	IΡ	Н	R	ER	BB	SO.	SV	B/AVG
2021	0.00	0-0	3	2.1	0	0	0	1	1	0	.000

### **FAIRWEATHER CAREER HIGHS**

Innings: 1.0, twice (last vs App State, 5/8/2021) Hits: 0, three times (last vs Georgia Tech, 5/14/2021)
Runs: 0, three times (last vs Georgia Tech, 5/14/2021) Earned Runs:0, three times (last vs Georgia Tech, 5/14/2021)

Strikeouts: 1. vs Florida State. 3/19/2021 Walks: 1, vs App State, 5/8/2021

#### FAIRWEATHER GAME-BY-GAME

### FRESHMAN (2021)

LHP

DATE	OPPO.	W-L	GS	IP	Н	R	ER	BB	SO	SV	NP
3/19	FSU			1.0	0	0	0	0	1		12
5/8	App State			1.0	0	0	0	1	0		17
5/14	Ga Tech			0.1	0	0	0	0	0		3

### 99 • DANIEL FEDERMAN

6-1 • 185 • JR • Pembroke Pines, Fla. • Archbishop McCarthy

- Experienced pitcher moving from closer role to starting rotation
- Two-time All-ACC Academic honoree
- Named 2018 Freshman All-American by Collegiate Baseball
- Led 2018 Canes with a 2.25 ERA in 60.0 IP with 54 strikeouts
- Four-year varsity letterwinner at Archbishop McCarthy
- Helped lead team to three state championships & national title

FEDERMAN CAREER STATISTICS														
YEAR	ERA	W-L	APP	IP	Н	R	ER	BB	SO	SV	B/AVG			
2018	2.25	2-4	23	60.0	45	27	15	22	54	0	.203			
2019	3.51	3-5	35	48.2	45	24	19	19	60	7	.246			
2020	2.08	0-1	7	8.2	7	2	2	2	11	3	.226			
2021	4.61	4-4	17	41.0	45	26	21	8	36	1	.276			

### CAREER 3.24 9-14 82 158.1 142 79 57 51 161 11 .237

#### **FEDERMAN CAREER HIGHS**

Innings: 8.0, at FGCU, 3/28/2018 Hits: 6. vs. FAU. 3/21/2018 Runs: 5, at Wake Forest, 5/13/2019

#### Walks: 3, vs Bethune-Cookman, 5/4/2019

#### FEDERMAN GAME-BY-GAME

#### \*JUNIOR (2021)

DAIE OPPO.	W-L	GS	_IP_	<u>H</u>	<u> </u>	<u>ER</u>	RR	50	SV	NP
2/19@Florida	L		4.1	7	4	4	1	7		75
2/26 Va Tech	L		6.0	6	5	5	0	7		92
3/5 @NCST			3.0	4	5	3	2	4		72
3/21 FSU	L		3.1	8	7	4	1	3		67
3/28 @UVA	W		3.1	3	0	0	0	5		58
4/2 Duke	W		6.0	5	1	1	1	4		86
4/9 @Pitt	L		0.1	2	3	3	0	0		17
4/10 @Pitt			1.0	0	0	0	0	1		12
4/14 FGCU	W		4.0	3	0	0	0	0		48
4/17 Clemson	W		1.2	1	0	0	1	1		28
4/23@UNC-2			1.0	1	0	0	0	2		15
4/25 @UNC			1.1	0	0	0	1	1		18
5/1 @BC			0.2	1	0	0	0	0		11
5/15 Ga Tech			1.0	2	1	1	1	0		21
5/20@Louisville			0.1	0	0	0	0	1		5
5/22@Louisville	9		2.2	2	0	0	0	0	1	43

### IIINIOD (2020)

JUNIOR (2020	"									
DATE OPPO.	W-L	GS	IP	Н	R	ER	BB	SO	SV	NP
2/14 Rutgers			1.1	0	0	0	1	0	1	15
2/21 Florida	L		1.1	4	1	1	0	2		28
2/22 Florida			1.1	2	1	1	0	3		21
2/28 Towson			0.1	0	0	0	0	0	2	5
3/1 Towson			1.0	0	0	0	0	1		11
3/6 Pitt			2.1	1	0	0	1	4		32
3/11 @UCF			1.0	0	0	0	0	1	3	17

### SOPHOMORE (2019)

RHP

RHP

DATE OPPO	. W-L	GS IF	Н	R	ER	BB	SO	SV	N
2/16 Rutger	S	1.0	0	0	0	0	1		8
2/17 Rutger	S	2.0	4	3	2	1	2		34
2/22@Florid	a	2.0	1	0	0	1	2	1	32
2/27 @FIL	J	1.0	4	2	2	0	1		18
3/2 UMB	0	1.0	1	0	0	1	2	2	15
3/6App State	е	0.7	0	0	0	0	0	3	3
3/8 Ga Tecl	h L	2.0		1	1	0	3		30
3/10 Ga Tecl		1.0		1	1	0	2		18
3/12Jackson	St	1.0		0	0	0	1	4	8
3/15 @UN	0	1.0		0	0	0	0	5	7
3/17 @UN		1.0		1	0	2	1		29
3/23NC State		0.2		0	0	0	1		5
3/24NC State		1.1		4	1	1	0		37
3/27 @FAI		1.0		0	0	0	1		7
3/29 @Pit		1.2		0	0	0	2		17
3/29 @Pit		2.0		0	0	1	2		44
4/6 FSI		1.0		0	0	0	2		18
4/7 FSI		2.0		0	0	1	4		27
4/9 FGCl		1.0		0	0	1	2		21
4/13 @UV/		2.2		0	0	0	2	6	33
4/14 @UV/		1.0		0	0	0	1		8
4/20@Louisv		2.		3	3	1	2		39
4/26 V		2.0		0	0	0	2		14
4/28 V		3.0		0	0	1	4	7	46
5/3 Bethun		1.0		0	0	0	3		15
5/4` Bethun		1.2		0	0	3	2		37
5/10 @Wak		0.2		1	1	1	1		17
5/11 @Wak		1.0		0	0	1	0		15
5/13 @Wak		0.		5	5	1	0		18
5/16 Duk		2.0		0	0	0	5		27
5/18 Duk		1.		0	0	0	2		19
5/23 Virgini		1.2		0	0	0	2		14
5/24 UN		2.0		0	0	0	2		28
5/31C. Michig		2.0		1	1	1	3		36
6/2Miss. Stat	e	0.0	2	2	2	1	0		11

#### FRESHMAN (2018) DATE OPPO. W-L GS IP H R ER BB SO SV

2/16 Rutgers			2.0	0	0	0	2	2	34
2/18 Rutgers			2.2	2	0	0	0	1	48
2/21 Mizzou			1.0	1	0	0	1	1	25
2/23 Florida			2.0	2	2	1	1	1	40
2/28 @FAU			1.2	0	0	0	0	2	14
3/2 Maine			0.2	0	2	0	1	1	14
3/3 Maine			2.0	2	1	1	1	2	41
3/7 @FIU	L		2.2	1	1	1	0	2	30
3/10 ND (2)			2.0	2	0	0	1	3	34
3/14 @UCF	W	*	5.0	3	3	1	2	5	76
3/21 FAU		*	6.0	6	3	2	2	5	96
3/28 @FGCU	L	*	8.0	4	1	0	0	7	93
4/4 FAU	L	*	4.0	5	4	4	2	4	68
4/7 UNC			2.2	3	2	2	1	1	44
4/14 @Clemso	n (2)		2.1	2	0	0	1	2	37
4/18 FGCU			1.0	1	0	0	1	2	23
4/20 Pitt	L		2.0	1	1	1	0	3	21
4/25 FIU			1.0	0	0	0	0	2	11
4/28 @FSU			1.0	2	3	0	0	3	24
5/5 Bethune			2.2	3	2	1	1	1	44
5/6 Bethune			2.1	1	0	0	2	1	41
5/11@Va Tech	W		2.1	1	0	0	1	0	29
5/13@Va Tech			3.0	3	2	1	2	3	52

NP



Earned Runs: 5, at Wake Forest, 5/13/2019 Strikeouts: 7, at FGCU, 3/28/2018







LHP

### **PLAYER PROFILES**

### 10 · JP GATES

### LHP/UT

6-1 • 227 • SO • Brooksville, Fla. • Nature Coast

- Late-inning power lefty in Miami's bullpen
- Two-way player with a powerful lefty bat that can play 1B & DH
- 2018 Perfect Game All-American
- Posted 1.05 FRA, nine wins, six CG, 135 K over 14 starts (80 IP)
- Threw a perfect game in HS in which all 15 outs were strikeouts

### GATES CAREER PITCHING STATISTICS

UNIL	~ CAIL			,,,,,,	1211						
YEAR	ERA	W-L	APP	IP	Н	R	ER	BB	SO	SV	B/AVG
2019	5.82	1-1	20	17.0	19	13	11	18	18	0	.292
2020	0.82	1-0	9	11.0	2	1	1	1	13	0	.056
2021	81.00	0-0	2	0.1	1	4	3	3	0	0	.333

#### CARFFR 4.76 2-1 31 281 22 18 15 22 31 0 212

#### **GATES CAREER HIGHS**

Innings: 3.0, at UCF, 3/11/20 Hits: 4, vs FGCU, 4/9/19

Runs: 3. three times (last vs FGCU, 4/9/19) Earned Runs: 3, twice (last vs FGCU, 4/9/19)

Strikeouts: 4, at UCF, 3/11/20 Walks: 5. at Pitt. 3/30/19

#### **GATES GAME-BY-GAME**

#### \*SOPHOMORE (2020)

JOF HONORE	(2020	,								
DATE OPPO.	W-L	GS	ΙP	Н	R	ER	BB	SO	SV	NP
2/21@Florida			0.1	1	2	1	1	0		24
2/28 Va Tech			0.0	0	2	2	2	0		14
SOPHOMORE	(2020)	)								
DATE OPPO.	W-L	GS	ΙP	Н	R	ER	BB	SO	SV	NP
2/14 Rutgers			0.1	0	0	0	0	1		4
2/19Kent State			1.0	0	0	0	0	1		8
2/21 Florida			2.0	0	0	0	0	2		26
2/22 Florida			0.2	0	0	0	0	1		8
3/1 Towson			0.2	1	0	0	0	0		16
3/4 @FAU			0.1	0	0	0	1	0		10
3/6 Pitt	W		1.0	0	0	0	0	1		9
3/7 Pitt			2.0	0	0	0	0	3		28
3/11 @LICE			3.0	1	1	1	Λ	Δ		30

#### FRESHMAN (2019)

	,								
DATE OPPO. W	-L GS	IP	Н	R	ER	BB	SO	SV	N
2/16 Rutgers		1.0	1	0	0	0	3		18
2/23@Florida	L	0.0	2	3	3	2	0		19
3/1 UMBC		1.0	0	0	0	0	2		10
3/6App State		1.0	0	0	0	0	0		15
3/8 Ga Tech		1.0	0	0	0	2	1		2
3/9 Ga Tech		0.2	1	0	0	1	1		18
3/13Jackson St		1.0	1	0	0	0	1		1
3/15 @UNC		0.1	0	0	0	1	0		9
3/17 @UNC		2.1	2	3	2	3	1		3
3/22NC State		1.1	1	0	0	0	0		13
3/27 @FAU		0.1	1	0	0	0	0		8
3/30 @Pitt		1.0	0	1	1	5	1		4
4/9 FGCU		0.2	4	3	3	1	1		3
4/16 FGCU		1.0	0	0	0	0	2		12
4/19@Louisville	W	1.0	0	0	0	0	2		15
4/24 FIU		1.0	3	1	0	0	2		2
4/26 VT		0.1	0	0	0	0	1		10
4/28 VT		0.2	0	0	0	0	0		5
5/5 Bethune		1.0	1	0	0	1	0		17
5/8 UCF		0.1	2	2	2	1	0		19

### **37 • VICTOR MEDEROS**

#### 6-3 • 215 • FR • Miami, Fla. • Westminster Christian

- Four-year varsity letterman at Westminster Christian (2020), Monsignor Pace (2018-19) and Coral Reef (2017)
- Three-time All-American, named MVP of 2019 Under Armour All-America
- Went 8-7 with a 3.68 ERA and 128 strikeouts over 78 career innings

#### MEDEROS CAREER STATISTICS

YEAR	ERA	W-L	APP	IP	Н	R	ER	BB	SO	SV	B/AVG
2021	5.23	2-3	11	43.0	38	30	25	18	34	0	.233
CAREE	<b>R</b> 5.23	2-3	11	43.0	38	30	25	18	34	0	.233

#### **MEDEROS CAREER HIGHS**

Innings: 5.2, twice (last vs Wake, 3/13/21) Hits: 7 twice (last at NCST 3/7/21) Runs: 6, vs Florida State, 3/20/21

Earned Runs: 4, four times (last at Pitt, 4/10/21)

Strikeouts: 8. vs Duke, 4/3/21 Walks: 4, at Virginia, 3/27/21 MEDEROS GAME-BY-GAME

#### FRESHMAN (2021)

DATE OPPO.	W-L	GS	IP	Н	R	ER	BB	SO	SV	NP
2/21@Florida		*	4.2	7	2	- 1	1	5		81
2/28 Va Tech		*	5.2	6	4	4	0	5		81
3/7 @NCST		*	4.2	7	3	3	1	1		54
3/13 Wake		*	5.2	4	3	3	0	7		79
3/20 FSU	L	*	5.0	3	6	2	3	1		88
3/27 @UVA	L	*	4.1	1	4	4	4	0		51
4/3 Duke	W	*	5.0	4	4	4	3	8		83
4/10 @Pitt	L	*	2.0	2	4	4	2	2		42
4/27 FGCU			2.0	2	0	0	0	0		19
5/9App State	W		2.0	1	0	0	2	4		42
5/18 FAU			2.0	1	0	0	2	1		32

### 19 • ALEX MUNROE

RHP

- 5-9 187 FR Clermont, Fla. Ridge Community
   Struck out one in one shutout inning in Miami debut (2/16)
   One of four left-handers in the Miami bullpen
   Two-year varsity letterman at Ridge Community
   Helped team win district championship as a senior
   Recorded a 1.27 ERA and 108 strikeouts over 60.2 innings in '19

### **MUNROE CAREER STATISTICS**

YEAR	ERA	W-L	APP	IΡ	Н	R	ER	BB	SO	S۷	B/AVG
2020	5.40	0-0	5	3.1	4	4	2	1	5	0	.267
2021	6.00	0-0	6	6.0	5	5	4	1	6	0	.200
CAREE	<b>R</b> 5.79	0-0	11	9.1	9	9	6	2	11	0	.225

### MUNROE CAREER HIGHS

Innings: 1.1, at BC, 4/30/2021

Hits: 2, three times (last at Pittsburgh, 4/9/2021) Runs: 3. at FAU. 3/4/2020

Earned Runs: 1, four times (last at BC, 4/30/2021) Strikeouts: 3, vs Florida State, 3/19/2021 Walks: 1, twice (last at BC, 4/30/2021)

#### MUNROE GAME-BY-GAME

### \*FRESHMAN (2021)

DATE OPPO.	W-L	GS	IP	Н	R	ER	BB	SO	SV	NP
3/5 @NCST			1.0	0	0	0	0	0		14
3/19 FSU			1.0	2	2	1	0	3		17
3/27 @UVA			1.0	0	0	0	0	0		19
4/7 FIU			1.0	0	0	0	0	0		9
4/9 @Pitt			0.2	2	2	2	0	1		18
4/30 @BC			1.1	1	1	1	1	2		23

#### TRUE ERESHMAN (2020)

TRUE FRESHMAN (20	120)								
DATE OPPO. W-L	GS	IP	Н	R	ER	BB	SO	SV	NP
2/16 Rutgers		1.0	1	0	0	0	1		13
2/19Kent State		1.0	0	0	0	0	2		11
2/23 Florida		0.1	0	0	0	0	1		4
2/26 USF		0.2	2	1	1	0	0		18
3/4 @FAU		0.1	1	3	1	1	1		20

### 14 • CARSON PALMQUIST

#### 6-4 • 170 • FR • Fort Myers, Fla. • Riverdale

- Will be key late-inning reliever after impressive 2020 season
- 2021 NCBWA Stopper of the Year Preseason Watch List
- One of four left-handers in the Miami bullpen
- Four-year varsity starter, team captain as senior
- Did not allow an earned run in junior and senior seasons Had 106 strikeouts as a senior at Riverdale
- Earned two varsity letters in basketball, averaging 10 ppg

### PALMQUIST CAREER STATISTICS

YEAR	ERA	W-L	APP	IP	Н	R	ER	BB	SO	SV	B/AVG
2020	2.31	1-0	8	11.2	6	4	3	5	15	0	.146
2021	1.38	1-0	21	39.0	18	6	6	6	69	13	.134
CAREE	<b>R</b> 1.60	2-0	29	50.2	24	10	9	11	84	13	.137

#### PALMQUIST CAREER HIGHS

Innings: 3.0, three times (last vs Clemson, 4/18/2021) Hits: 3, three times (last vs App State, 5/7/2021) Runs: 2, twice (last at Virginia, 3/26/2021) Earned Runs: 2, twice (last at Virginia, 3/26/2021) Strikeouts: 6, three times (last vs App State, 5/7/2021) Walks: 2, twice (last vs Clemson, 4/18/2021)

#### PALMQUIST GAME-BY-GAME

#### \*FRESHMAN (2021)

FRESHMAN (A	FRESHMAN (2021)											
DATE OPPO.	W-L	GS	ΙP	Н	R	ER	BB	SO	SV	NP		
2/20@Florida			3.0	1	0	0	1	4		42		
2/21@Florida			1.0	0	0	0	0	0	1	12		
2/27 Va Tech			1.0	1	0	0	0	1	2	7		
3/6 @NCST			2.0	0	0	0	1	3	3	35		
3/7 @NCST			2.0	1	0	0	0	3	4	22		
3/13 Wake			2.1	0	0	0	0	4	5	34		
3/21 FSU			2.0	0	0	0	0	4		27		
3/26 @UVA			2.1	3	2	2	1	6	6	56		
3/28 @UVA			1.0	0	0	0	0	1	7	8		
4/2 Duke			2.0	0	0	0	0	4	8	27		
4/4 Duke			2.0	1	0	0	0	5	9	26		
4/11 @Pitt			2.0	1	1	1	0	4		29		
4/18 Clemson	W		3.0	3	1	1	2	6		57		
4/23@UNC-2			1.0	0	0	0	0	1		14		
4/25 @UNC			1.2	0	0	0	0	2		20		
5/1 @BC			2.0	2	1	1	0	3	10	28		
5/7App State			2.0	3	1	1	0	6	11	37		
5/15 Ga Tech			1.0	0	0	0	0	2		11		
5/16 Ga Tech			2.0	0	0	0	1	3	12	30		
5/20@Louisvill			2.0	1	0	0	0	5		29		
5/21@Louisville	е		1.2	1	0	0	0	2	13	24		

### FRESHMAN (2020)

DATE OPPO.	W-L	GS I	Р Н	R	ER	BB	SO	SV	NF
2/23 Florida		3.	0 0	0	0	1	5		37
2/26 USF	W	2.	0 1	0	0	1	1		37
2/28 Towson		0.	2 1	1	0	0	1		13
3/1 Towson		1.	0 0	0	0	0	0		8
3/4 @FAU		1	.1 0	2	2	2	3		28
3/6 Pitt		0.	2 0	0	0	0	1		11
3/7 Pitt		2.	0 2	0	0	0	2		31
3/11 @UCF		1.	0 2	1	1	0	2		18





**RHP** 

RHP

### PLAYER PROFILES

### 45 • NICHOLAS REGALADO

6-1 • 215 • FR • Miami Lakes, Fla. • Columbus

- 2019 Miami-Dade County Pitcher of the Year
- Four-year varsity letterman: 19-20 at Columbus, 17-18 at Msgr Pace
- Went 10-1 with 1.02 ERA and 89 K over 62 IP at Columbus
- As a junior, went 9-1, 0.60 ERA and threw two no-hitters
- · Was high school teammate of Victor Mederos in 2018 at Pace

#### REGALADO CAREER STATISTICS

 
 YEAR
 ERA
 W-L
 APP
 IP
 H
 R
 ER
 BB
 SO
 SV
 B/AVC

 2021
 5.40
 0-0
 8
 11.2
 13
 8
 7
 8
 12
 0
 .277
 R ER BB SO SV B/AVG

#### REGALADO CAREER HIGHS

Innings: 3.0, at Boston College, 4/30/2021 Hits: 5, at Pittsburgh, 4/9/2021 Runs: 4. at Boston College, 4/30/2021 Earned Runs: 3, at Boston College, 4/30/2021 Strikeouts: 4, at Boston College, 4/30/2021 Walks: 3, twice (last vs Georgia Tech, 5/14/2021)

#### REGALADO GAME-BY-GAME

#### FRESHMAN (2021)

DATE	OPPO.	W-L	GS	ΙP	Н	R	ER	BB	SO	SV	NP
3/9	FAU			1.0	0	0	0	0	0		10
3/19	FSU			1.2	2	0	0	1	2		35
3/13	@FIU			1.0	0	0	0	0	1		12
4/7	FIU			1.0	1	1	1	0	1		13
4/9	@Pitt			1.1	5	2	2	3	0		54
4/30	@BC			3.0	3	4	3	1	4		61
5/8Ap	p State			1.0	1	0	0	0	2		16
5/14	Ga Tech			1.2	1	1	1	3	2		47

### 24 • ALEJANDRO ROSARIO

6-0 • 180 • FR • Miami Fla • Miami Christian

- ACC Pitcher of the Week (March 15, 2021)
- Named a 2019 Under Armour and Perfect Game All-American
- Selected to 2019 18U USA National Team
- Member of the 2019 17U National Team development program
- Helped Miami Christian capture back-to-back state championships in 2018-
- Went 13-3 with a 1.67 ERA and 165 strikeouts over 142.2 innings in a fouryear varsity career

### ROSARIO CAREER STATISTICS

YEAR	ERA	W-L	APP	IΡ	н	R	ER	BB	SO	SV	B/AVG
2021	5.97	5-4	13	57.1	71	44	38	25	48	0	.300

#### ROSARIO CAREER HIGHS

Innings: 7.0, twice (last vs Wake, 3/12/21) Hits: 12, at Boston College, 4/30/21 Runs: 8, twice (last at Boston College, 4/30/21)

Earned Runs: 7, three times (last at Boston College, 4/30/21)

Strikeouts: 9, vs Clemson, 4/16/21 Walks: 3, at UNC-1, 4/23/21

### ROSARIO GAME-BY-GAME

### FRESHMAN (2021)

DATE UPPO.	W-L	65	_IP	н	K	EK	RR	30	21	<u>NP</u>	
2/20@Florida		*	4.0	6	5	2	2	4		75	
2/27 Va Tech	W	*	7.0	3	0	0	1	7		88	
3/6 @NCST		*	5.0	5	3	3	2	5		93	
3/12 Wake	W	*	7.0	1	0	0	2	7		99	
3/19 FSU	L	*	1.1	7	8	7	2	0		45	
3/26 @UVA	W	*	6.0	8	2	2	2	0		97	
4/11 @Pitt	L		1.2	6	7	7	1	1		36	
4/16 Clemson	W	*	6.0	6	3	2	2	9		92	
4/23 @UNC-1	L	*	5.0	9	4	4	3	2		88	
4/30 @BC	L	*	3.2	12	8	7	2	5		84	
5/7App State	W		2.1	1	0	0	0	3		26	
5/14 Ga Tech			3.2	5	3	3	4	1		82	
5/20@Louisvill	le	*	4.2	2	1	1	2	4		76	

### 13 • MIKE ROSARIO

OF/LHP

6-0 • 198 • SO • Newberry, Fla. • St. Johns River State/Buchholz

- Versatile two-way player that can play corner OF and pitch Hit .295 with seven homers. 22 RBI and seven SB in 2020
- Had 4.64 ERA and 23 K over 21.1 innings in 2020
- Cousin of MLB shortstop Amed Rosario

### 21 • ANDREW WALTERS

RHP

6-3 • 210 • FR • Palm Bay, Fla. • Eastern Florida State College/Bayside

- Hard-throwing RHP competing for innings in relief
- Posted a 2.00 ERA and 26 K over 18 IP in 2020
- Had 1.57 ERA and 213 K over 125 IP in high school career
- Nephew of 2001 FB national champion DT Matt Walters
- Father, Kyle, and mother, Angela, both played college sports

#### WALTERS CAREER STATISTICS

YEAR	ERA	W-L	APP	IP	Н	R	ER	BB	SO	SV	B/AVG
2021	1.14	0-0	16	23.2	17	3	3	8	36	0	.210

#### **WALTERS CAREER HIGHS**

Innings: 3.0, at Boston College, 5/2/2021 **Hits:** 3, twice (last at Boston College, 5/2/2021) **Runs:** 1, three times (last at Boston College, 5/2/2021)

Earned Runs: 1, three times (last at Boston College, 5/2/2021)

Strikeouts: 7, vs FGCU, 4/14/2021 **Walks**: 2, twice (last vs App State, 5/9/2021)

#### WAITERS GAME-BY-GAME

#### \*FRESHMAN (2021)

DATE OPPO.	W-L	GS	IP	Н	R	ER	BB	SO	SV	NP
3/5 @NCST			1.0	1	0	0	2	1		33
3/17 @FGCU			1.0	2	0	0	0	1		17
3/20 FSU			0.2	0	0	0	0	2		9
3/31 @FIU			1.0	0	0	0	0	1		11
4/3 Duke			2.0	0	0	0	1	3		33
4/7 FIU		*	2.0	1	0	0	0	2		26
4/9 @Pitt			1.1	2	0	0	0	1		13
4/14 FGCU			2.2	1	1	1	1	7		39
4/17 Clemson			2.0	1	0	0	0	2		27
4/23 @UNC-1			1.0	3	1	1	1	1		22
4/27 FGCU			1.0	0	0	0	0	1		12
5/2 @BC			3.0	3	1	1	1	5		46
5/9App State			1.0	0	0	0	2	2		27
5/16 Ga Tech			1.2	1	0	0	0	4		26
5/21@Louisvill	e		1.1	1	0	0	0	2		20
5/22@Louisvil	le		1.0	1	0	0	0	1		19

### 27 • BEN WANGER

RHP/UT 6-3 • 215 • GR • Newton, Mass. • USC/Yale/Belmont Hill

- Late-inning reliever who can also swing the bat from left side
- 2021 Collegiate Baseball Preseason All-America, Second Team
- 2020 Collegiate Baseball All-America, Second Team at USC
- Had a 0.00 ERA and recorded three saves as USC closer
- Hit .410 with five extra-base hits and eight RBI in 2020 Named All-Ivy as 1B and pitcher in 2018 and as DH in 2017.
- Played baseball, football and basketball at Belmont Hill
- Named All-Ivy as 1B and pitcher in 2018 and as DH in 2017. Both parents and three siblings were Ivy league student-athletes

#### WANGER CAREER PITCHING STATISTICS

YEAR	ERA	W-L	APP	IP	Н	R	ER	BB	SO	SV	B/AVG
2021	7.50	1-1	6	6.0	10	5	5	3	3	0	.385

#### WANGER CAREER HIGHS

Innings: 2.0. at Florida, 2/20/2021 Hits: 3, vs Georgia Tech, 5/14/2021 Runs: 3, vs Georgia Tech, 5/14/2021 Earned Runs: 3, vs Georgia Tech, 5/14/2021 Strikeouts: 1, three times (vs Georgia Tech, 5/14/2021) Walks: 1, 3 times (last at NCST, 3/7/2021)

#### WANGER GAME-BY-GAME

### \*FRESHMAN (2021)

DATE OPPO.	W-L	GS	IP	Н	R	ER	BB	SO	SV	NP
2/20@Florida	W		2.0	2	1	1	1	1		35
2/21@Florida			1.0	2	0	0	0	0		9
2/27 Va Tech			1.0	1	0	0	0	1		11
2/28 Va Tech	L		0.1	2	1	1	1	0		17
3/7 @NCST			0.2	0	0	0	1	0		8
5/14 Ga Tech			1.0	3	3	3	0	1		24





### **PLAYER PROFILES**

### **HITTER PROFILES**

### 4 · CHAD BORN

OF

6-1 • 180 • FR • Placentia, Calif. • Orange Lutheran

- Talented CF who was named MVP of Orange & Green WS
- Three-year varsity letterman at Orange Lutheran
- Won three straight NHSI titles and back-to-back league titles
- Named NHSI MVP and all-county
- High school teammate of C/OF Jared Thomas in 2019

#### BORN CAREER STATISTICS

YEAR	AVG	GP-GS	AB	R	н	2B	3B	HR	RBI	SB-A	
2021	.136	14-5	22	1	3	0	0	0	1	0-0	

### **BORN CAREER HIGHS**

At Bats: 4, vs Virginia Tech, 2/28/2021 Runs: 1, vs App State, 5/9/2021 Hits: 1. three times (last vs FAU, 5/18/2021) RBI: 1, at FIU, 3/31/2021

Walks: 1, twice (vs App State, 5/9/2021)

### 44 • ADRIAN DEL CASTILLO

5-11 • 211 • SO • Miami, Fla. • Gulliver Prep

- Arguably the best hitter in Division I & in 2021 MLB draft class
- Consensus 2021 Preseason First Team All-American Named All-ACC Second Team and All-Freshman in 2019
- An impact middle of the order bat that can play all over the field
- 15-game hit streak to start career tied for longest since 2013
- Rated No. 31 freshman nationally by Baseball America Ranked No. 8 Impact Freshman in ACC by D1 Baseball
- 36th round pick of Chicago White Sox in 2018 MLB Draft
- First team All-Dade after he hit. 530 with 15 HR and 39 RBI in '18
- Hit .435 with six home runs in '17. Hit .449 with 8 HR in '16
- Younger brother of Miami outfielder Christian Del Castillo

### DEL CASTILLO CAREER STATISTICS

ICAK	AVG	UP-US	AD	ĸ	п	ZD	ЭD	пк	KDI	3D-A	
2019	.331	61-61	236	58	78	22	0	12	72	3-3	
2020	.358	16-16	53	13	19	2	1	2	15	1-1	
2021	.290	49-49	183	37	53	13	1	3	36	1-1	
CAREE	<b>R</b> .318	126-126	472	108	150	37	2	17	123	5-5	

#### **DEL CASTILLO CAREER HIGHS**

At Bats: 7, at Florida, 2/20/2021 Runs: 3, twice (last at FIU, 3/31/2021) Hits: 4, vs Bethune-Cookman, 5/4/2019 **2B:** 2, five times (last at FIU, 3/31/2021) **3B:** 1, twice (last at FGCU, 3/17/2021)

**HR:** 2, twice (last vs Rutgers, 2/15/2020) **RBI:** 4, seven times (last at FIU, 3/31/2021)

### 47 • CHRISTIAN DEL CASTILLO

5-9 • 177 • R-JR • Miami, Fla. • Seton Hall/Belen Jesuit

- Could see time both in corner outfield spots Three-year starter in outfield at Seton Hall
- Seton Hall's Male Breakthrough Athlete of the Year in 2019 Hit .286 with five Hr and 35 RBI in 2019, all career-highs
- Named 2016 Miami Herald Player of the Year, batted .315 in HS
- Older brother of Miami catcher Adrian Del Castillo

### **DEL CASTILLO MIAMI CAREER STATISTICS**

YEAR	AVG	GP-GS	AB	R	Н	2B	3B	HR	RBI	SB-A
2021	.368	49-49	182	30	67	9	1	4	40	7-10

#### **DEL CASTILLO MIAMI CAREER HIGHS**

At Bats: 5, six times (last vs Georgia Tech, 5/15/2021) Runs: 2, four times (last at North Carolina, 4/25/2021)

Hits: 4, vs Duke, 4/3/2021 **2B:** 1, eight times (last vs App State, 5/9/2021)

3B: 1, vs Wake Forest, 3/13/2021

HR: 1, four times (last vs App State, 5/8/2021)

RBI: 3, six times (last vs App State, 5/9/2021)

SB: 1, seven times (last vs Georgia Tech, 5/16/2021)

### 34 • LUIS ESPINAL

6-1 • 230 • FR • Miami, Fla. • Doral Academy

- Powerful 3B with strong throwing arm
- Hit .329 with 16 2B, two HR and 41 RBI in four varsity seasons
- Posted career-high .458 average as a sophomore at Coral Gables Named team MVP at SLAM Academy in 2017
- Two-time first-team all-district in 2019-20 at Doral Academy
- High school teammate with infielder Dominic Pitelli at Doral

#### **ESPINAL CAREER STATISTICS**

YEAR	AVG	GP-GS	AB	R	Н	2B	3B	HR	RBI	SB-A
2021	.000	3-0	3	0	0	0	0	0	0	0-0

#### **ESPINAL CAREER HIGHS**

At Bats: 1, three times (last vs App State, 5/8/2021)

### 22 • ADAM FRANK

INF

6-0 • 186 • R-SO • Saddle Brook, N.J. • Hillsborough/FDU

- Versatile athlete who plays 2B, 3B and corner outfield Ambidextrous: plays infield righty and outfield lefty
- Named team MVP at Hillsborough in 2020, hit .347, 2 HR, 15 RBI
- 2019 All-NEC secoond team outfielder at FDU, hit .363
- Led FDU with 65 hits, 15 doubles and eight stolen bases in 2019
- Missed most of 2018 season with broken hand

#### FRANK MIAMI CAREER STATISTICS

YEAR	AVG	GP-GS	AB	R	Н	2B	3B	HR	RBI	SB-A
2021	.158	13-3	19	2	3	0	0	0	2	0-0

#### FRANK MIAMI CAREER HIGHS

At Bats: 4, vs Duke, 4/3/2021 Runs: 1, twice (last vs FIU, 4/3/2021) Hits: 1. three times (last at FIU. 3/31/2021) RBI: 2. vs Virginia Tech. 2/27/2021

### 10 • **JP GATES**

LHP/UT

6-1 • 222 • SO • Brooksville, Fla. • Nature Coast

- Two-way player with a powerful lefty bat that can play 1B & DH
- Led team with .340 batting average over 147 ABs in 2019
- Named to Starkville All-Regional Team in 2019
- Named No. 16 freshman nationally by Baseball America
- Ranked No. 10 Impact Freshman in ACC by D1 Baseball
- 2018 Perfect Game All-American
- Had 22 extra-base hits, 10 2B, 10 HR and 48 RBI in high school
- Father, Jonathan, played baseball at Flagler College

### GATES CAREER HITTING STATISTICS

TEAK	AVG	GP-G2	AB	ĸ	п	ZB	ЭB	пк	KBI	SB-A	
2019	.340	42-38	147	21	50	9	2	4	31	0-1	
2020	.184	11-11	38	4	7	0	0	1	2	0-0	
2021	.000	2-0	1	0	0	0	0	0	1	0-0	
CARE	<b>ER</b> .306	55-49	186	25	57	9	2	5	34	0-1	

#### **GATES CAREER HIGHS**

At Bats: 5, six times (last vs Florida. 2/22/2020) Runs: 2, twice (last vs Central Michigan, 6/2/2019)

Hits: 3, three times, (last vs Bethune-Cookman, 5/5/2019)

2B: 1, nine times, (last vs Duke, 5/18/2019) HR: 1. five times (last vs Rutgers, 2/14/2020)

RBI: 4, vs Bethune-Cookman, 5/5/2019

### 16 • RAYMOND GIL

INF

#### 6-1 • 222 • JR • Miami, Fla. • Gulliver Prep

- Big bat who was named third team All-ACC as sophomore
- 2020 Preseason All-American by Collegiate Baseball Newspaper
- Named to Starkville All-Regional Team in 2019 Selected in 37th round of 2017 MLB Draft by Oakland
- 4-year letterwinner at Gulliver Prep; led team to 2 district titles
- Played w/Team USA 14U, 15U & 17U teams and won silver medal
- Finished high school career with .350 average, 13 HRs & 80 RBI

### **GIL CAREER STATISTICS**

YEAR	AVG	GP-GS	AB	R	Н	2B	3B	HR	RBI	SB-A
2018	.234	46-34	128	19	30	6	1	3	19	3-4
2019	.318	58-56	214	39	68	14	0	13	44	1-1
2020	.179	16-16	56	9	10	2	0	3	11	0-1
2021	.303	42-34	122	16	37	6	0	7	28	0-0
CARE	<b>R</b> .279	162-140	520	83	145	28	1	26	102	4-6

#### **GIL CAREER HIGHS**

At Bats: 5, 20 times (last vs Duke, 4/3/2021) Runs: 3, twice (last at Wake Forest, 5/10/2019) Hits: 5. at Wake Forest, 5/10/2019 2B: 2, four times, (last vs App State, 5/8/2021)

Walks: 3, twice (last at Louisville, 5/22/2021)

HR: 2. four times, (last at Louisville, 5/20/2021)

RBI: 5, twice (last at Pittsburgh, 4/9/2021)

### 41 • JOSE IZARRA

INF

6-0 • 165 • FR • Miami, Fla. • Miami Christian

- Athletic infielder who can play 2B, SS and 3B  $\,$
- Hit .358 with seven 2B, three 3B and five HR in four-year HS career
- Batted .355 with a 2B, two 3B and seven RBI in 2020 season Hit .309 with five 2B, three HR and 13 RBI as a junior in 2019
- Helped Miami Christian win back-to-back state titles in 2018-19
- High school teammate of RHP Alejandro Rosario

#### **IZARRA MIAMI CAREER STATISTICS**

YEAR	AVG	GP-GS	AB	R	Н	2B	3B	HR	RBI	SB-A
2021	.091	11-0	11	2	1	0	0	0	2	1-1

#### **IZARRA CAREER HIGHS**

At Bats: 2, twice (last vs Florida State, 3/21/2021) Runs: 1, twice (last at FGCU, 3/17/2021) Hits: 1. at FGCU. 3/17/2021

RBI: 2. at FGCU, 3/17/2021

### 51 • TONY JENKINS

OF

5-11 • 177 • JR • Rockledge, Fla. • Holy Trinity Episcopal

- Outstanding defender that can play all three OF positions
- Posted career-best .300 batting average in shorten 2020 season
- Recorded first career three-hit game vs. FAU on Feb. 20  $\,$ Played in 35 games with 25 starts as freshman in 2018
- Had four multi-hit games and three multi-RBI games in 2018
- Stole 44 bases to break county record as a HS junior in 2016 Full name is Matey Antonio Jenkins, Jr. but goes by 'Tony'

### JENKINS CAREER STATISTICS

YEAR	AVG	GP-GS	AB	R	Н	2B	3B	HR	RBI	SB-A
2018	.218	35-25	101	19	22	3	1	2	12	4-9
2019	.268	47-26	97	28	26	4	1	0	12	9-11
2020	.300	16-16	50	11	15	1	0	- 1	5	3-5
2021	.171	34-20	82	11	14	2	0	0	13	1-3

CAREER 233 132-87 330 69 77 10 2 3 42 17-28

#### JENKINS CAREER HIGHS

At Bats: 6, at Florida, 2/20/2021

Runs: 4. at Virginia Tech. 5/12/2018 Hits: 3, three times (last vs Georgia Tech, 5/15/2021)

Walks: 3, three times (last at Louisville, 4/19/2019)

HR: 2, at Virginia Tech, 5/12/2018 RBI: 4, twice (last vs. Kent State, 2/19/2020)

### 2 · CJ KAYFUS

INF/OF

- 5-11 174 FR Wellington, Fla. Palm Beach Central
- Advanced hitter that can play 1B and the outfield
- First Cane since Alex Toral to homer for first NCAA hit Four-year varsity letterman: Named team MVP as sophomore
- As a senior, batted .556 with four 3B, two HR and 13 RBI  $\,$ Named hitter of the year as a junior at Palm Beach Central
- Selected as all-district first bassemann in 2018-19 Helped Palm Beach Central reach state final four in 2019

### KAVEIIS CADEED STATISTICS

RAIF	ひろしょ	KEEK 3	IAIIS	1163						
YEAR	AVG	GP-GS	AB	R	Н	2B	3B	HR	RBI	SB-A
2021	.286	35-7	42	12	12	3	0	3	6	1-1

### **KAYFUS CAREER HIGHS**

At Bats: 4. twice (last vs Florida State, 3/20/2021)

Runs: 2. vs FAU. 3/9/2021 Hits: 2, vs FAU, 3/9/2021

2B: 1, three times (last at Pittsburgh, 4/11/2021) HR: 1, three times (last vs App State, 5/8/2021)

SB: 1, vs Georgia Tech 5/16/2021





### PLAYER PROFILES

### 28 · JORDAN LALA

5-9 • 171 • SO • Tampa, Fla. • Steinbrenner

- Speedy outfielder that can play all three spots
- Led Canes in '19 with 68 runs, 61 walks and .446 OBP
- 28 SBs in '19 are most by a Cane since Zeke DeVoss (32) in 2011 First career HR was a leadoff shot vs. App State on 3/6/19
- Played varsity baseball all four years, hitting over. 400 in final 3 Was team captain in 2018 and team MVP in 2017 and 2018

#### LALA CAREER STATISTICS

YEAR	AVG	GP-GS	AB	R	н	2B	3B	HR	RBI	SB-A
2019	.276	60-60	210	68	58	9	1	4	18	28-33
2020	.232	16-16	56	12	13	3	0	0	6	4-7
2021	.233	48-44	163	41	38	3	1	4	18	13-18
CARE	<b>R</b> .254	124-120	429	121	109	15	2	8	42	45-58

#### LALA CAREER HIGHS

At Bats: 8, at Florida, 2/20/2021 Runs: 4. vs Bethune-Cookman, 5/5/2019 Hits: 4, at North Carolina, 4/25/2021 2B: 2, vs Wake Forest, 3/13/2021

**3B:** 1, twice (last at Louisville, 5/20/2021) **HR:** 1, eight times, (last vs FGCU, 4/27/2021) Walks: 4, vs. Kent State, 2/19/2020 SB: 3, twice (last at Virginia, 4/13/2019)

### 39 • JACOBY LONG

OF

6-1 • 167 • FR • Palm Beach Gardens, Fla. • Dwyer

- Outstanding athlete in the outfield with great speed
- Three-year letterman at Dwyer, team captain in 2020
- 2020 Perfect Game Preseason All-American at Dwyer
- Selected to Sun Sentinel All-Palm Beach First Team in 2019
- Named 2019 district hitter of the year after batting .474
- Selected to 2017 MLB Breakthrough Series National Team

#### LONG CAREER STATISTICS

YEAR	AVG	GP-GS	AB	R	Н	2B	3B	HR	RBI	SB-A
2021	.333	8-0	6	3	2	0	0	0	0	0-0

### LONG CAREER HIGHS

At Bats: 2, twice (last at FIU, 3/31/2021) Runs: 1, three times (last vs Georgia Tech, 5/15/2021)

**35 • YOHANDY MORALES** 

### Hits: 1, twice (last at FIU, 3/31/2021)

INF

6-3 • 184 • FR • Miami, Fla. • Braddock

- Five-tool shortstop, Named #4 ACC freshman by D1 Baseball
- Named 2019 Under Armour and Perfect Game All-American
- Four-year varsity letterman, three-year captain at Braddock
- Selected to 2019 18U USA National Team
- Hit .359 with 19 2B, three 3B, eight HR and 50 RBI in four years
- Father, Andy, was a member of Cuban National Team and NYY org

#### MORALES CAREER STATISTICS

YEAR	AVG	GP-GS	AB	R	Н	2B	3B	HR	RBI	SB-A
2021	.272	48-48	195	42	53	10	3	10	42	0-0

#### MORALES CAREER HIGHS

At Bats: 7, at Florida, 2/20/2021 Runs: 3, twice (last vs Clemson, 4/17/2021) Hits: 3, twice (last at NCST, 3/7/2021)

2B: 2. at FGCU, 3/17/2021 3B: 1, three times (last vs Duke, 4/2/2021) HR: 2, at NCST, 3/7/2021

RBI: 4, vs App State 5/9/2021

### 61 • CARLOS PEREZ

6-0 • 210 • FR • Miami, Fla. • Florida Christian

- Advanced defensive catcher, strong arm, excellent receiver
- Ranked No. 19 freshman in ACC by D1 Baseball
- Named to Miami Herald All-Dade First team in 2019
- Helped Florida Christian win consectuive district titles in 2018-19
- Hit .327 with 16 2B, three 3B, four HR and 50 RBI in HS

### PERF7 CARFER STATISTICS

YEAR	AVG	GP-GS	AB	R	Н	2B	3B	HR	RBI	SB-A
2021	.214	17-11	42	8	9	4	1	1	6	0-0

#### PEREZ CAREER HIGHS

At Bats: 4 four times (last at Boston College, 5/2/2021) Runs: 2, three times (last vs App State, 5/8/2021) Hits: 2, at Boston College, 5/2/2021

2B: 1, four times (last va App State, 5/8/2021)

3B: 1, at Boston College, 5/2/2021 HR: 1, at Boston College, 5/2/2021 RBI: 2, at North Carolina, 4/25/202

### 46 • DOMINIC PITELLI

5-10 • 170 • FR • Miami, Fla. • Doral Academy

- Excellent defender at shortstop, also plays second base
- Four-year letterman at Doral, served as team captain in 2020
- Led Doral to four district titles, two regional titles and a state runner-up. Hit .290 with three 2B, a 3B, a HR and seven RBI in 2020
- Batted .296 with six 2B, a 3B and 19 runs scored as a junior Posted a career-best four homers and 17 RBI as a sophomore

#### PITELLI CAREER STATISTICS

YEAR	AVG	GP-GS	AB	R	Н	2B	3B	HR	RBI	SB-A
2021	.232	47-45	155	22	36	5	0	4	14	4-7

#### PITELLI CAREER HIGHS

At Bats: 7, at FIU, 3/31/2021

Runs: 2, three tmes (last vs Georgia Tech, 5/15/2021) **Hits:** 3, twice (last vs Clemson, 4/16/2021) **2B:** 1, five times (last vs FGCU, 4/27/2021) HR: 1, four times (last at North Carolina, 4/25/2021)

RBI: 4, at North Carolina, 4/25/2021 SB: 1, four times (last vs Georgia Tech, 5/15/2021)

### 43 • GABE RIVERA

5-10 • 225 • JR • Miami, Fla. • Miami Killian

- Powerful corner outfielder, one of strongest players on team
- Homered in NCAA tournament debut vs. Central Michigan
- Has 10 multi-hit games and 10 multi-RBI games in career
- Three-year varsity letterwinner that led team to state title
- Named Class 9A player of the year and hitter of the year in 2017

### RIVERA CAREER STATISTICS

YEAR	AVG	GP-GS	AB	R	Н	2B	3B	HR	RBI	SB-A
2018	.224	22-14	58	6	13	2	1	2	9	0-1
2019	.290	38-29	100	29	29	5	2	7	31	6-6
2020	.317	16-12	41	6	13	1	0	1	5	2-3
2021	.250	32-26	76	13	19	1	0	5	9	0-2
CAREE	<b>R</b> .269	108-81	275	54	74	9	3	15	54	8-12

#### RIVERA CAREER HIGHS

At Bats: 5, three times ((last vs Florida, 2/22/2020) Runs: 3, last vs Bethune-Cookman, 5/3/2019 Hits: 3, four times (last vs. Duke, 4/3/2021) HR: 1, 15 times (last vs Clemson, 4/16/2021) **GS**: 1, three times (last at FGCU, 3/17/2021) RBI: 4, four times (last at FGCU, 3/17/2021)

### Walks: 2, twice (last at Florida, 2/21/2021) 13 • MIKE ROSARIO

LHP/UT

6-0 • 198 • SO • Newberry, Fla. •St. Johns River State/Buchholz

- Versatile two-way player that can play corner OF and pitch
- Hit .295 with seven homers, 22 RBI and seven SB in 2020
- Had 4.64 ERA and 23 K over 21.1 innings in 2020
- Cousin of MLB shortstop Amed Rosario

### DOCADIO CADEED STATISTICS

ROSARIO CARLEER STATISTICS														
YEAR	AVG	GP-GS	AB	R	Н	2B	3B	HR	RBI	SB-A				
2021	.000	2-0	0	0	0	0	0	0	0	0-0				

### ROSARIO CAREER HIGHS

At Bats: 1, twice (last vs Georgia Tech, 5/15/21)

### 36 • JARED THOMAS

C/OF

5-11 • 169 • FR • Lakewood, Calif. • Orange Lutheran

- Advanced young bat that can catch and play corner outfield
- Four-year varsity starter, played senior year at Orange Lutheran
- Two-time team captain and three-time first team all-league
- Helped team win league title in all four years of high school
- Led Orange Lutheran to a NHSI Championship in 2019
- Brother, Zach, played baseball at Dixie State University

### THOMAS CAPEED STATISTICS

11101	INJ C	TIVEFIX *	<u>,,,,,,,,,,,,,,,,,,,,,,,,,,,,,,,,,,,,,</u>	<u> </u>						
YEAR	AVG	GP-GS	AB	R	Н	2B	3B	HR	RBI	SB-A
2020	.188	11-7	32	7	6	1	0	1	3	1-1
2021	.182	17-3	22	4	4	0	0	1	4	0-0
CARE	<b>R</b> .188	28-10	54	11	10	1	0	2	7	1-1

#### THOMAS CAREER HIGHS

At Bats: 5, twice (last vs Wake Forest, 3/12/2021)

Walks: 2, twice (last vs Virginia Tech, 2/28/2021)

Runs: 3, vs Rutgers, 2/16/2020 Hits: 2, twice (last at FAU, 3/4/2020) 2B: 1, vs Kent State, 2/19/2020 HR: 1, twice (last vs App State, 5/8/2021) RBI: 2. twice (last vs App State, 5/8/2021)

### **30 · ALEX TORAL**

INF

6-1 • 230 • JR • Davie, Fla. • Archbishop McCarthy

- Preseason All-American is one of top power hitters in country
- Powerful 1B led ACC and was third in D-1 with 24 HR in 2019
- His 24 HR in '19 are the second-most by a Hurricane in a season
- First NCAA hit was a homer vs. Rutgers (Feb. 17, 2018)
- Four-year varsity letterwinner at Archbishop McCarthy
- Two-time Under Armour and Perfect Game All-American pick
- #2 overall prospect among college freshmen by Perfect Game
- Top 200 MLB Draft-eligible prospect out of HS

#### TORAL CAREER STATISTICS

YEAR	AVG	GP-GS	AB	R	Н	2B	3B	HR	RBI	SB-A
2018	.161	33-28	93	9	15	4	0	1	11	3-4
2019	.293	61-61	215	47	63	6	0	24	67	1-1
2020	.296	16-16	54	13	16	1	0	5	16	0-0
2021	.264	49-48	148	18	39	6	0	6	28	0-1
CARE	<b>R</b> .261	159-153	510	87	133	17	0	36	122	4-6

#### TORAL CAREER HIGHS

At Bats: 7, vs. Maine, 3/3/2018 Runs: 4, vs Central Michigan, 6/2/2019 Hits: 4, vs Central Michigan, 6/2/2019 HR: 2, four times (last vs Pitt, 3/6/2020)

RBI: 6, at FAU, 3/23/2021 Walks: 3, three times (last at Florida, 2/19/2021)

### 7 • ANTHONY VILAR

INF

1B

5-10 • 180 • SO • Miami, Fla. • Westminster Christian

- High baseball IQ, good approach at plate, All-ACC Academic
- Started all 16 games at SS in 2020, batting .297, five 2B, two HR Started all 61 games, making 50 starts at 2B and 11 at SS in 2019
- 37th round pick of Chicago Cubs in 2018 MLB Draft Team MVP and team captain as junior and senior at WCS
- Hit .457 with 12 HR as a senior and .500 with 10 HR as a junior
- .434 with 10 home runs, 59 RBI and 21 stolen bases in 2016
- Member of WCS state championship team in 2015 Father, Henry, played baseball at Miami from 1990-91

#### VILAR CAREER STATISTICS

YEAR	AVG	GP-GS	AB	R	Н	2B	3B	HR	RBI	SB-A
2019	.291	61-61	237	49	69	12	1	5	39	0-2
2020	.297	16-16	64	12	19	5	0	2	15	3-3
2021	.301	49-49	186	40	56	8	0	5	28	1-2
CARE	ER.296	126-126	487	101	144	25	1	12	82	4-7

VILAR CAREER HIGHS At Bats: 6, five times (last at FAU, 3/23/2021) Runs: 4, three times (last at FIU, 3/31/2021) Hits: 4, three times (last vs Clemson, 4/17/2021)

2B: 3. vs Pitt. 3/8/2020 HR: 2, at Wake Forest, 5/11/2019 RBI: 3, 10 times (last vs App State, 5/8/2021)

### Walks: 4, at Virginia, 3/26/2021 27 • BEN WANGER

RHP/UT


- 6-3 215 GR Newton Mass USC/Yale/Belmont Hill
- Late-inning reliever who can also swing the bat from left side
- 2021 Collegiate Baseball Preseason All-America, Second Team 2020 Collegiate Baseball All-America, Second Team at USC
- Had a 0.00 ERA and recorded three saves as USC closer
- Hit .410 with five extra-base hits and eight RBI in 2020
- Named All-Ivy as 1B and pitcher in 2018 and as DH in 2017. Played baseball, football and basketball at Belmont Hill
- Named All-Ivy as 1B and pitcher in 2018 and as DH in 2017. Both parents and three siblings were Ivy league student-athletes

### WANGER MIAMI CAREER STATISTICS

11/11	OLIV I		****			100				
YEAR	AVG	GP-GS	AB	R	Н	2B	3B	HR	RBI	SB-A
2021	000	2-0	2	1	Λ	Ω	Ω	Ω	Ω	0-0

WANGER MIAMI CAREER HIGHS At Bats: 1, twice (last vs Wake Forest, 3/12/2021)

Runs: 1, at Florida, 2/20/2021 Walks: 1, at Florida, 2/20/2021







24 ALEJANDRO ROSARIO FR RHP MIAMI, FLA. 6-0, 180 LB.



The Rosario Profile

B/T: R/R

High School: Miami Christian

Career Record: 5-4

Career ERA: 5.97

**Strikeouts:** 9, vs Clemson, 4/16/21 **Walks**: 4, vs Georgia Tech, 5/14/21

### ACC Pitcher of the Week (March 15, 2021)

**High School:** Named a 2019 Under Armour and Perfect Game All-American...Selected to 2019 18U USA National Team...Member of the 2019 17U National team development Program...Part of the 2017 USA Baseball 15U National Team that was named co-champions of the COPABE Pan American 'AA' Championships...Helped Miami Christian capture back-to-back state championships in 2018-19...Went 13-3 with a 1.67 ERA and 165 strikeouts over 142.2 innings in a four-year varsity career...In his junior season, had a 6-0 record with a 0.81 ERA and 42 strikeouts in 43.1 innings pitched...As a sophomore, went 3-1 with a 2.35 ERA and 68 strikeouts over 50.2 innings...Was 4-0 with a 2.10 ERA and 43 strikeouts over 40 innings pitched as a freshman in 2017.

Personal: Son of Patricia Ferrando...Has two siblings: brother, Michael Rosario, and sister, Michael Mancebo...Has not declared a major

2021 Game by Game														
DATE OPPO.	W-L	GS	IP	н	R	ER	ВВ	SO	SV	NP				
2/20@Florida			4.0	6	5	2	2	4		75				
2/27 Va Tech	W		7.0	3	0	0	1	7		88				
3/6 @NCST			5.0	5	3	3	2	5		93				
3/12 Wake	W		7.0	1	0	0	2	7		99				
3/19 FSU	L		1.1	7	8	7	2	0		45				
3/26 @UVA	W		6.0	8	2	2	2	0		97				
4/11 @Pitt	L		1.2	6	7	7	1	1		36				
4/16 Clemson	W		6.0	6	3	2	2	9		92				
4/23 @UNC-1	L		5.0	9	4	4	3	2		88				
4/30 @BC	L		3.2	12	8	7	2	5		84				
5/7 App State	W		2.1	1	0	0	0	3		26				
5/14 Ga Tech			3.2	5	3	3	4	1		82				
5/20 @Louisvi	lle		4.2	2	1	1	2	4		76				

\* indicates game started; others are relief appearances







55 JAKE SMITH SO RHP CHAPEL HILL, N.C. 6-4, 190 LB.



**Smith Career-Highs Smith Career Statistics The Smith Profile B/T:** R/R Innings: 5.0, twice (last vs GT, 5/15/21) **YEAR** ERA W-L APP IP H R ER BB SO SV B/AVG 3.03 3-0 16 38.2 31 14 13 10 53 0 .212 2021 High School: Chapel Hill Hits: 5, vs Georgia Tech, 5/15/2021 Previous School: State College of Fla./Chipola Runs: 4, vs Florida State, 3/21/2021 Earned Runs: 4, vs Florida State, 3/21/2021 CAREER 3.03 3-0 16 38.2 31 14 13 10 53 0 .212 Career Record: 3-0 Career ERA: 3.03 Strikeouts: 9, at Pittsburgh, 4/10/2021 Walks: 2, 3 times (last at Louisville, 5/21/2021)

The asterisk next to 2020 and 2021 season bios indicate the NCAA's decision to grant an extra year of eligibility for student-athletes in light of the COVID-19 pandemic; the student-athlete's year of eligibility did not "advance" from 2020 to 2021 due to this NCAA ruling.

\*Sophomore (2020 – State College of Florida): Went 5-1 with a 1.57 ERA and 59 strikeouts over 40.0 innings pitched, throwing two complete games...In conference games, had a 0.00 ERA and a .077 batting average against, striking out 25 batters over 16 innings...Named Pitcher of the Year... Made the Dean's List.

**True Freshman (2019 – Chipola):** Made 20 appearances, including two starts, going 5-1 with a 4.66 ERA, 43 strikeouts and one save over 38.2 innings pitched...In conference play, went 2-0 with a 2.04 ERA and 16 strikeouts over 17.2 innings pitched...Helped Chipola reach JUCO World Series...Made the President's List.

**High School:** Four-year letterman at Chapel Hill...Named Pitcher of the Year in 2017 and 2018...Two-time all-conference selection in 2017-18 and selected all-metro in 2018...As a senior, had nine wins, a 1.06 ERA and 85 strikeouts over 66.1 innings pitched...Won six games and added two saves, while posting a 0.58 ERA and 59 strikeouts over 48.2 innings pitched as a junior...Threw three complete games and one shutout in 2017 season... Drafted out of high school by the Philadelphia Phillies in the 21stround of the 2018 MLB Draft.

**Personal:** Son of Chris and Lori Smith...Has one sister, Mackenzie...Uncle, David May, played basketball at North Carolina from 1987-89 and aunt, Lisa May, swam at Princeton...Majoring in sport administration.

2021 Game by Game  DATE OPPO. W-L GS IP H R ER BB SO SV NP														
DATE	OPPO.	W-L	GS	IP	Н	R	ER	BB	SO	SV	NP			
2/21@	Florida			0.2	1	0	0	1	1		19			
2/28	Va Tech			1.0	0	0	0	0	2		16			
3/6	@NCST			1.0	2	1	1	0	1		19			
3/9	FAU			1.0	1	1	- 1	1	0		11			
3/17	@FGCU			1.0	2	1	1	0	3		20			
3/21	FSU			1.2	4	4	4	0	2		31			
3/27	@UVA			2.2	0	0	0	1	3		57			
4/3	Duke			2.0	3	1	0	0	2		25			
4/7	FIU			2.0	2	0	0	0	3		21			
4/10	@Pitt			3.0	3	1	- 1	0	9		72			
4/14	FGCU		*	2.1	1	1	1	2	1		47			
4/27	FGCU	W	*	3.0	1	0	0	0	1		35			
5/2	@BC			2.2	3	2	2	1	7		54			
5/8A	op State	W	*	5.0	2	0	0	2	6		85			
5/15	Ga Tech	W	*	5.0	5	3	3	0	6		75			
5/21@	Louisville		*	4.2	1	0	0	2	6		65			

\* indicates game started; others are relief appearances





52 JAKE GARLAND FR RHP JUPITER, FLA. 6-5, 230 LB.



The Garland Profile
B/T: R/R
High School: Jupiter
Career Record: 7-2
Career ERA: 4.61

Garland Career-Highs
Innings: 7.0, at FGCU, 3/17/2021
Hits: 8, twice ( last at BC, 5/2/2021)
Runs: 8, at FAU, 3/23/2021
Earned Runs: 7, at BC, 5/2/2021

**Strikeouts:** 6, vs. Clemson, 4/17/2021 **Walks**: 3, at Louisville, 5/22/2021)

**Garland Career Statistics** 

YEAR	ERA	W-L	APP	IP	Н	R	ER	BB	<b>SO</b>	SV	<b>B/AVG</b>
2020	1.93	1-0	6	9.1	7	2	2	5	12	0	.212
2021	5.02	6-2	14	61.0	65	38	34	13	34	0	.281

**CAREER** 4.61 7-2 20 70.1 72 40 36 18 46 0 .273

\*The asterisk next to 2020 and 2021 season bios indicate the NCAA's decision to grant an extra year of eligibility for student-athletes in light of the COVID-19 pandemic; the student-athlete's year of eligibility did not "advance" from 2020 to 2021 due to this NCAA ruling.

\*True Freshman (2020): Made six appearances out of the Miami bullpen in shortened 2020 college baseball season...Went 1-0 with a 1.93 ERA and 12 strikeouts over 9.1 innings pitched...Tossed a scoreless inning and struck out a career-high three batters in Miami debut vs. Rutgers (Feb. 16)...Fanned two batters over two scoreless innings in win over Kent State (Feb. 19)...Struck out two batters vs. No. 2 Florida (Feb. 23)...Threw career-high 2.2. shutout innings in win over USF (Feb. 26)...Struck out two batters in scoreless inning vs. Towson (Mar. 1)..Struck out two batters over two innings at FAU (Mar. 4).

**High School:** Two-time FHSAA all-state selection and two-time 9A player of the year...Four-year varsity starter at Jupiter High School, where he racked up a school-record 222 career strikeouts, 1.49 ERA and a 1.13 WHIP in his career...Helped lead team to its first state championship in 2018.

**Personal:** Parents are Todd and Kim Garland...Has two brothers, Drew and Griffin...Intends to major in communications.

			2021	Gam	ie by	Game	2			
DATE OPPO.	W-L	GS	IP	н	R	ER	ВВ	SO	SV	NP
2/19@Florida			3.2	4	3	3	0	2		48
2/26 Va Tech			3.0	0	0	0	1	5		41
3/5 @NCST	L		1.2	5	6	5	2	1		48
3/9 FAU	W	*	6.0	3	1	1	0	3		64
3/17 @FGCU	W	*	7.0	5	1	1	1	2		78
2/23 @FAU	W	*	5.0	8	8	6	1	3		84
3/31 @FIU	W	*	6.0	5	0	0	0	3		69
4/9 @Pitt		*	3.2	4	3	3	2	1		61
4/17 Clemson		*	6.0	3	1	1	1	6		77
4/25 @UNC	W	*	6.0	7	1	1	1	2		85
5/2 @BC	L	*	1.2	8	7	7	1	0		45
5/9App State		*	2.0	3	2	1	0	1		26
5/16 Ga Tech		*	4.1	7	4	4	0	3		61
5/22@Louisville	e W	*	5.0	3	1	1	3	2		79

 $^{st}$  indicates game started; others are relief appearances

2020 Game by Game												
DATE	OPPO.	W-L	GS	IP	Н	R	ER	BB	SO	SV	NP	
2/16	Rutgers			1.0	0	0	0	0	3		11	
2/19k	Cent State			2.0	1	0	0	0	2		30	
2/23	Florida			0.2	2	1	1	0	2		23	
2/26	USF			2.2	1	0	0	2	2		42	
3/1	Towson	W		1.0	1	0	0	2	1		27	
3/4	@FAU			2.0	2	1	1	1	2		44	

\* indicates game started; others are relief appearances







#### **ALEX McFARLANE** ST. THOMAS, USVI FR RHP 6-4. 212 LB.



**The McFarlane Profile B/T:** R/R

High School: Habersham Central Career Record: 4-3

Career ERA: 4.50

McFarlane Career-Highs

Innings: 5.0, at BC, 5/1/2021 Hits: 8, vs Georgia Tech, 5/14/2021

Runs: 7, vs Georgia Tech, 5/14/2021

Earned Runs: 7, vs Georgia Tech, 5/14/2021 Strikeouts: 5, 3 times (last vs App St, 5/7/2021)

Walks: 5, vs App State, 5/7/2021

**McFarlane Career Statistics** 

ERA W-L APP IP H R ER BB SO SV B/AVG 2-2 6 12.0 13 7 7 9 14 0 .265 2020 5.25 2021 4.22 2-1 14 32.0 28 16 15 13 35 0 .237

CAREER 4.50 4-3 20 44.0 41 23 22 22 49 0 .246

The asterisk next to 2020 and 2021 season bios indicate the NCAA's decision to grant an extra year of eligibility for student-athletes in light of the COVID-19 pandemic; the student-athlete's year of eligibility did not "advance" from 2020 to 2021 due to

\*True Freshman (2020): Appeared in six games, making four starts on the mound for the Hurricanes in shortened 2020 college baseball season... Went 2-2 with a 5.25 ERA...Struck out 14 batters over 12 innings pitched...Set a career-high with three strikeouts over two scoreless innings in Miami debut vs. Rutgers (Feb. 15)...Made first career start vs. Kent State (Feb. 19), striking out three over two shutout innings to earn first career win...Struck out three batters over two innings in start against USF (Feb. 26)... Earned second win after tying career-high three strikeouts over a career-high 3.2 shutout innings.

High School: Was drafted in the 25th round, 755th overall by the St. Louis Cardinals...Struck out 69 batters as a pitcher and hit .479 with 33 runs scored in lone season playing for Habersham Central High School ...Named team MVP and best hitter in senior season at Habersham Central.

Personal: Parents are Roy McFarlane and Tami Noel...Has two brothers, Griffin and Whitney...Intends to major in sport administration.

			<u>2021</u>	Gam	ie by	Game	3			
DATE OPPO.	W-L	GS	IP	Н	R	ER	BB	SO	SV	NP
3/5 @NCST			1.1	0	0	0	1	2		48
3/7 @NCST			0.1	1	1	1	1	0		9
3/12 Wake			2.0	1	0	0	0	3		29
3/20 FSU			3.1	7	3	2	1	4		59
3/31 @FIU			1.0	1	1	1	1	2		22
4/7 FIU	W		2.0	2	2	2	0	4		34
4/10 @Pitt			2.0	1	1	1	1	1		32
4/16 Clemson			2.0	1	0	0	0	1		24
4/23 @UNC-1			3.0	0	0	0	1	5		39
4/27 FGCU			1.0	0	0	0	1	1		15
5/1 @BC	W		5.0	3	0	0	0	5		59
5/7App State			4.2	2	- 1	1	5	5		87
5/14 Ga Tech			2.1	8	7	7	0	0		53
5/18 FAU			2.0	1	0	0	1	2		34
* indicates gan	ne starte	ed; ot	hers ar	e relie	ef app	earance	es			

4 Ga Tech	2.1	8	7	7	Ω	0	53	
+ Gu iccii	۷.۱	U	,	,	U	0	33	





2020 Game by Game

0 0

0

33

38

35

20

2.0

20 5

2.0

3.2

\* indicates game started; others are relief appearances

DATE OPPO. W-L GS IP

2/15 Rutgers 2/19Kent State

3/4 @FAU

@UCF

2/26 LISE



### 2021 Miami Hurricanes Baseball Overall Statistics for Miami (FL) (as of May 22, 2021) (All games Sorted by Batting avg)



Record: 32-17 Home: 18-7 Away: 14-10 ACC: 20-15

Player	avg	gp-gs	ab	r	h	2b	3b	hr	rbi	tb	slg%	bb	hp	so	gdp	ob%	sf	sh	sb-att	ро	а	е	fld%
47 C. Del Castillo	.368	49-49	182	30	67	9	1	4	40	90	.495	18	4	25	1	.430	3	2	7-10	98	2	1	.990
16 Raymond Gil	.303	42-34	122	16	37	6	0	7	28	64	.525	16	1	39	1	.380	3	0	0-0	6	7	2	.867
7 Anthony Vilar	.301	49-49	186	40	56	8	0	5	28	79	.425	35	5	37	1	.425	0	1	1-2	74	125	5	.975
44 Adrian Del Castillo	.290	49-49	183	37	53	13	1	3	36	77	.421	24	7	25	3	.391	1	0	1-1	344	30	3	.992
2 CJ Kayfus	.286	35-7	42	12	12	3	0	3	6	24	.571	4	1	16	1	.362	0	0	1-1	93	7	1	.990
35 Yohandy Morales	.272	48-48	195	42	53	10	3	10	42	99	.508	14	3	46	5	.323	5	0	0-1	25	65	11	.891
30 Alex Toral	.264	49-48	148	18	39	6	0	6	28	63	.426	31	2	48	2	.396	1	0	0-1	272	25	3	.990
28 Jordan Lala	.233	48-44	163	41	38	3	1	4	18	55	.337	30	8	39	3	.374	2	2	13-18	97	3	3	.971
46 Dominic Pitelli	.232	47-45	155	22	36	5	0	4	14	53	.342	16	1	48	2	.306	1	2	4-7	53	133	9	.954
39 Jacoby Long	.333	8-0	6	3	2	0	0	0	0	2	.333	0	0	0	0	.333	0	0	1-1	0	0	0	.000
43 Gabe Rivera	.250	32-26	76	13	19	1	0	5	9	35	.461	7	8	30	1	.370	1	0	0-2	29	2	2	.939
61 Carlos Perez	.214	17-11	42	8	9	4	1	1	6	18	.429	4	4	16	0	.340	0	0	0-0	89	6	0	1.000
36 Jared Thomas	.182	17-3	22	4	4	0	0	1	4	7	.318	5	1	9	0	.357	0	0	0-0	10	0	1	.909
51 Tony Jenkins	.171	34-20	82	11	14	2	0	0	13	16	.195	11	4	18	1	.293	2	1	1-3	52	0	1	.981
22 Adam Frank	.158	13-3	19	2	3	0	0	0	2	3	.158	0	0	6	2	.158	0	0	0-0	4	1	3	.625
4 Chad Born	.136	14-5	22	1	3	0	0	0	1	3	.136	2	1	9	0	.240	0	0	0-1	9	0	1	.900
41 Jose Izarra	.091	11-0	11	2	1	0	0	0	2	1	.091	0	1	3	1	.167	0	0	1-1	2	6	0	1.000
34 Luis Espinal	.000	3-0	3	0	0	0	0	0	0	0	.000	0	0	2	0	.000	0	0	0-0	0	0	0	.000
27 Ben Wanger	.000	2-0	2	1	0	0	0	0	0	0	.000	1	1	1	0	.500	0	0	0-0	1	1	0	1.000
13 Mike Rosario	.000	2-0	2	0	0	0	0	0	0	0	.000	0	0	2	0	.000	0	0	0-0	0	0	0	.000
10 JP Gates	.000	2-0	1	0	0	0	0	0	1	0	.000	0	0	1	0	.000	1	0	0-0	0	0	0	.000
Totals	.268	49	1664	303	446	70	7	53	278	689	.414	218	52	420	24	.366	20	8	30-49	1296	462	49	.973
Opponents	.246	49	1645	235	405	68	7	47	222	628	.382	143	35	438	26	.317	16	11	27-40	1278	430	52	.970

LOB - Team (381), Opp (320). DPs turned - Team (39), Opp (38). CI - Team (1), Del Castillo 1.

### (All games Sorted by Earned run avg)

Player	era	w-l	app gs	cg	sho	sv	ip	h	r	er	bb	so	2b	3b	hr	b/avg	wp	hp	bk s	sfa s	sha
52 Jake Garland	5.02	6-2	14 11	0	0/0	0	61.0	65	38	34	13	34	11	3	8	.281	4	6	0	6	2
24 Alejandro Rosario	5.97	5-4	13 10	0	0/2	0	57.1	71	44	38	25	48	16	0	5	.300	7	2	0	2	1
40 Jamar Fairweather	0.00	0-0	3 0	0	0/0	0	2.1	0	0	0	1	1	0	0	0	.000	0	0	0	0	0
21 Andrew Walters	1.14	0-0	16 1	0	0/2	0	23.2	17	3	3	8	36	3	1	1	.210	4	1	1	0	1
17 Spencer Bodanza	1.17	3-0	16 0	0	0/2	0	15.1	5	2	2	5	20	0	0	1	.100	1	0	0	0	0
14 Carson Palmquist	1.38	1-0	21 0	0	0/2	13	39.0	18	6	6	6	69	2	0	2	.134	0	3	0	0	0
55 Jake Smith	3.03	3-0	16 5	0	0/2	0	38.2	31	14	13	10	53	4	0	3	.212	6	4	1	0	0
9 Anthony Arguelles	4.08	4-1	17 0	0	0/1	0	17.2	17	8	8	9	16	2	0	3	.254	0	3	1	0	0
18 Alex McFarlane	4.45	2-1	15 4	0	0/2	0	32.1	28	17	16	14	36	5	0	1	.233	2	3	0	2	1
99 Daniel Federman	4.61	4-4	17 5	0	0/0	1	41.0	45	26	21	8	36	6	1	7	.276	2	6	1	1	2
37 Victor Mederos	5.23	2-3	11 8	0	0/1	0	43.0	38	30	25	18	34	6	1	6	.233	7	4	0	0	3
53 Jordan Dubberly	5.40	1-1	12 5	0	0/0	1	36.2	41	25	22	11	34	9	1	6	.283	3	2	1	2	1
45 Nicholas Regalado	5.40	0-0	8 0	0	0/0	0	11.2	13	8	7	8	12	2	0	1	.277	1	0	0	2	0
19 Alex Munroe	6.00	0-0	6 0	0	0/0	0	6.0	5	5	4	1	6	1	0	2	.200	0	0	0	0	0
27 Ben Wanger	7.50	1-1	6 0	0	0/1	0	6.0	10	5	5	3	3	0	0	1	.385	1	0	0	1	0
10 JP Gates	81.00	0-0	2 0	0	0/0	0	0.1	1	4	3	3	0	1	0	0	.333	0	1	0	0	0
Totals	4.31	32-17	49 49	0	4/4	15	432.0	405	235	207	143	438	68	7	47	.246	38	35	5	16	11
Opponents	5.49	17-32	49 49	0	4/4	10	426.0	446	303	260	218	420	70	7	53	.268	61	52	7	20	8

PB - Team (10), Del Castillo 7, Perez, C. 3, Opp (21). Pickoffs - Team (2), Garland, J. 1, Bodanza, S. 1, Opp (6).



### 2021 Miami Hurricanes Baseball Conference statistics for Miami (FL) (as of May 22, 2021) (ACC games only Sorted by Batting avg)



Record: 20-15 Home: 11-6 Away: 9-9 ACC: 20-15

Player	avg	gp-gs	ab	r	h	2b	3b	hr	rbi	tb	slg%	bb	hp	so	gdp	ob%	sf	sh	sb-att	ро	а	e	fld%
47 C. Del Castillo	.357	35-35	129	20	46	5	1	3	20	62	.481	14	2	14	1	.425	1	1	6-9	64	1	1	.985
7 Anthony Vilar	.320	35-35	128	23	41	4	0	4	17	57	.445	26	3	28	1	.446	0	0	1-2	56	89	3	.980
16 Raymond Gil	.303	30-25	89	12	27	2	0	6	21	47	.528	13	1	28	1	.387	3	0	0-0	4	3	1	.875
44 Adrian Del Castillo	.260	35-35	131	21	34	7	0	2	18	47	.359	12	5	20	2	.342	1	0	0-0	282	23	3	.990
35 Yohandy Morales	.259	35-35	139	24	36	4	1	9	27	69	.496	12	1	34	5	.314	4	0	0-1	19	51	4	.946
46 Dominic Pitelli	.255	33-32	106	13	27	3	0	3	10	39	.368	10	0	29	0	.316	1	2	4-7	36	92	7	.948
30 Alex Toral	.250	35-35	108	9	27	4	0	4	18	43	.398	19	1	37	2	.364	1	0	0-0	190	15	1	.995
28 Jordan Lala	.211	35-34	123	26	26	3	1	2	15	37	.301	21	6	30	1	.349	2	1	11-15	70	3	3	.961
39 Jacoby Long	.500	4-0	2	1	1	0	0	0	0	1	.500	0	0	0	0	.500	0	0	1-1	0	0	0	.000
2 CJ Kayfus	.259	23-6	27	7	7	2	0	1	3	12	.444	4	1	11	1	.375	0	0	1-1	66	4	1	.986
61 Carlos Perez	.222	10-4	18	2	4	1	1	1	3	10	.556	1	1	7	0	.300	0	0	0-0	38	4	0	1.000
43 Gabe Rivera	.176	23-18	51	7	9	0	0	2	2	15	.294	4	6	23	1	.311	0	0	0-0	21	0	2	.913
51 Tony Jenkins	.135	24-12	52	5	7	2	0	0	7	9	.173	4	1	12	0	.207	1	1	0-2	35	0	0	1.000
36 Jared Thomas	.083	9-2	12	0	1	0	0	0	1	1	.083	3	1	7	0	.313	0	0	0-0	4	0	0	1.000
22 Adam Frank	.071	8-3	14	1	1	0	0	0	2	1	.071	0	0	5	2	.071	0	0	0-0	3	0	3	.500
4 Chad Born	.063	10-4	16	0	1	0	0	0	0	1	.063	0	1	7	0	.118	0	0	0-1	6	0	0	1.000
41 Jose Izarra	.000	7-0	6	1	0	0	0	0	0	0	.000	0	0	2	0	.000	0	0	1-1	1	2	0	1.000
34 Luis Espinal	.000	2-0	2	0	0	0	0	0	0	0	.000	0	0	1	0	.000	0	0	0-0	0	0	0	.000
27 Ben Wanger	.000	1-0	1	0	0	0	0	0	0	0	.000	0	0	1	0	.000	0	0	0-0	1	1	0	1.000
13 Mike Rosario	.000	1-0	1	0	0	0	0	0	0	0	.000	0	0	1	0	.000	0	0	0-0	0	0	0	.000
Totals	.255	35	1155	172	295	37	4	37	164	451	.390	143	30	297	17	.349	14	5	25-40	918	323	32	.975
Opponents	.251	35	1177	186	296	51	4	37	177	466	.396	105	29	321	17	.325	11	8	22-33	914	309	25	.980

LOB - Team (261), Opp (227). DPs turned - Team (24), Opp (28). CI - Team (1), Del Castillo 1.

### (ACC games only Sorted by Earned run avg)

Player	era	w-I	арр	gs	cg	sho	sv	ip	h	r	er	bb	so	2b	3b	hr	b/avg	wp	hp	bk s	sfa s	sha
24 Alejandro Rosario	6.35	4-4	11	9	0	0/2	0	51.0	64	39	36	23	41	14	0	5	.306	7	2	0	2	1
40 Jamar Fairweather	0.00	0-0	2	0	0	0/0	o	1.1	0	0	0	0	1	0	0	0	.000	0	0	0	0	0
17 Spencer Bodanza	0.87	3-0	10	0	0	0/1	0	10.1	2	1	1	3	13	0	0	0	.063	1	0	0	0	0
21 Andrew Walters	1.20	0-0	10	0	0	0/1	0	15.0	13	2	2	5	22	2	1	0	.250	2	1	0	0	1
14 Carson Palmquist	1.36	1-0	18	0	0	0/2	11	33.0	14	5	5	5	59	1	0	2	.125	0	3	0	0	0
55 Jake Smith	3.80	1-0	9	2	0	0/1	0	23.2	21	11	10	4	38	3	0	3	.226	4	3	1	0	0
9 Anthony Arguelles	3.86	3-0	12	0	0	0/0	0	11.2	11	5	5	7	11	1	0	3	.244	0	3	0	0	0
99 Daniel Federman	4.83	3-3	14	4	0	0/0	1	31.2	35	22	17	7	29	3	1	6	.276	2	6	1	1	1
18 Alex McFarlane	4.98	1-1	10	2	0	0/1	0	21.2	22	13	12	6	22	5	0	0	.262	2	3	0	1	1
53 Jordan Dubberly	5.60	1-1	7	5	0	0/0	0	27.1	28	19	17	8	25	7	0	5	.262	0	2	1	1	1
52 Jake Garland	6.32	2-2	8	6	0	0/0	0	31.1	37	23	22	11	20	8	1	4	.308	3	3	0	3	1
37 Victor Mederos	6.68	1-3	7	7	0	0/0	0	32.1	27	28	24	13	24	4	1	6	.218	7	3	0	0	2
45 Nicholas Regalado	7.04	0-0	4	0	0	0/0	0	7.2	11	7	6	8	8	2	0	0	.344	1	0	0	2	0
19 Alex Munroe	7.20	0-0	5	0	0	0/0	0	5.0	5	5	4	1	6	1	0	2	.227	0	0	0	0	0
27 Ben Wanger	12.00	0-1	4	0	0	0/1	0	3.0	6	4	4	2	2	0	0	1	.429	1	0	0	1	0
10 JP Gates	99.00	0-0	1	0	0	0/0	0	0.0	0	2	2	2	0	0	0	0		0	0	0	0	0
Totals	4.91	20-15	35	35	0	3/3	12	306.0	296	186	167	105	321	51	4	37	.251	30	29	3	11	8
Opponents	4.55	15-20	35	35	0	3/3	8	304.2	295	172	154	143	297	37	4	37	.255	38	30	3	14	5

PB - Team (7), Del Castillo 7, Opp (11). Pickoffs - Team (0), Opp (6).



### 2021 Miami Hurricanes Baseball Game Results for Miami (FL) (as of May 22, 2021) (All games)



Date	Opponent		Score	Inns	Overall	ACC	Pitcher of record	Attend	Time
Feb 19, 2021	at #1 Florida	L	5-7	9	0-1-0	0-0-0	Federman, D. (L 0-1)	1418	3:06
Feb 20, 2021	at #1 Florida	W	10-9	(13)	1-1-0	0-0-0	Wanger, B. (W 1-0)	1583	4:53
Feb 21, 2021	at #1 Florida	W	8-6	9	2-1-0	0-0-0	Arguelles, A (W 1-0)	1668	3:44
* Feb 26, 2021	VIRGINIA TECH	L	3-5	9	2-2-0	0-1-0	Federman, D. (L 0-2)	623	2:54
* Feb 27, 2021	VIRGINIA TECH	W	3-0	9	3-2-0	1-1-0	Rosario, A. (W 1-0)	652	2:28
* Feb 28, 2021	VIRGINIA TECH	L	6-9	9	3-3-0	1-2-0	Wanger, B. (L 1-1)	634	3:35
* Mar 05, 2021	at #24 NC State	L	5-11	9	3-4-0	1-3-0	Garland, J. (L 0-1)	346	3:04
* Mar 06, 2021	at #24 NC State	W	6-4	9	4-4-0	2-3-0	Arguelles, A (W 1-0)	361	3:02
* Mar 07, 2021	at #24 NC State	W	6-4	9	5-4-0	3-3-0	Arguelles, A (W 3-0)	393	2:40
Mar 09, 2021	#25 FAU	W	11-2	9	6-4-0	3-3-0	Garland, J. (W 1-1)	610	2:10
* Mar 12, 2021	WAKE FOREST	W	10-0	9	7-4-0	4-3-0	Rosario, A. (W 2-0)	651	2:43
* Mar 13, 2021	WAKE FOREST	W	6-3	9	8-4-0	5-3-0	Arguelles, A (W 4-0)	656	3:04
Mar 17, 2021	at FGCU	W	15-2	9	9-4-0	5-3-0	Garland, J. (W 2-1)	522	3:12
* Mar 19, 2021	FLORIDA STATE	L	1-13	9	9-5-0	5-4-0	Rosario, A. (L 2-1)	663	2:41
* Mar 20, 2021	FLORIDA STATE	L	1-9	9	9-6-0	5-5-0	Mederos, V. (L 0-1)	661	2:45
* Mar 21, 2021	FLORIDA STATE	L	0-12	9	9-7-0	5-6-0	Federman, D. (L 0-3)	660	2:31
Mar 23, 2021	at FAU	W	14-9	9	10-7-0	5-6-0	Garland, J. (W 3-1)	286	2:38
* Mar 26, 2021	at Virginia	W	8-6	9	11-7-0	6-6-0	Rosario, A. (W 3-1)	466	3:38
* Mar 27, 2021	at Virginia	L	0-4	9	11-8-0	6-7-0	Mederos, V. (L 0-2)	522	2:34
* Mar 28, 2021	at Virginia	W	4-2	9	12-8-0	7-7-0	Federman, D. (W 1-3)	448	3:32
Mar 31, 2021	at FIU	W	21-1	9	13-8-0	7-7-0	Garland, J. (W 4-1)	0	3:27
* Apr 02, 2021	DUKE	W	3-1	9	14-8-0	8-7-0	Federman, D. (W 2-3)	651	2:42
* Apr 03, 2021	DUKE	W	11-5	9	15-8-0	9-7-0	Mederos, V. (W 1-2)	628	3:16
* Apr 04, 2021	DUKE	W	7-1	9	16-8-0	10-7-0	Dubberly, J. (W 1-0)	613	2:33
Apr 07, 2021	FIU	W	8-3	9	17-8-0	10-7-0	McFarlane, A (W 1-0)	655	2:36
*Apr 9, 2021	at #17 Pittsburgh	L	6-12	9	17-9-0	10-8-0	Federman, D. (L 2-4)	210	3:27
* Apr 10, 2021	at #17 Pittsburgh	L	4-6	9	17-10-0	10-9-0	Mederos, V. (L 1-3)	210	3:06
* Apr 11, 2021	at #17 Pittsburgh	L	5-12	9	17-11-0	10-10-0	Rosario, A. (L 3-2)	210	3:06
Apr 14, 2021	FGCU	W	3-2	9	18-11-0	10-10-0	Federman, D. (W 3-4)	622	2:57
* Apr 16, 2021	CLEMSON	W	12-3	9	19-11-0	11-10-0	Rosario, A. (W 4-2)	651	2:57
* Apr 17, 2021	CLEMSON	W	10-2	9	20-11-0	12-10-0	Federman, D. (W 4-4)	646	3:08
* Apr 18, 2021	CLEMSON	W	3-2	9	21-11-0	13-10-0	Palmquist, C (W 1-0)	629	2:35
* Apr 23, 2021	at North Carolina-1	L	2-4	9	21-12-0	13-11-0	Rosario, A. (L 4-3)	850	2:44
* Apr 23, 2021	at North Carolina-2	L	5-6	9	21-13-0	13-12-0	Dubberly, J. (L 1-1)	850	3:15
* Apr 25, 2021	at North Carolina	W	8-1	9	22-13-0	14-12-0		850	2:54
Apr 27, 2021	FGCU	W	6-0	9	23-13-0	14-12-0		622	2:34
* Apr 30, 2021	at Boston College	L	0-13	9	23-14-0	14-13-0	Rosario, A. (L 4-4)	150	2:45
* May 01, 2021	at Boston College	W	2-1	9	24-14-0		McFarlane, A (W 2-0)	150	2:23
* May 02, 2021	at Boston College	L	6-11	9	24-15-0	15-14-0		150	3:03
May 07, 2021	APPALACHIAN STATE	W	4-2	9	25-15-0	15-14-0	Rosario, A. (W 5-4)	651	3:29
May 08, 2021	APPALACHIAN STATE	W	16-1	9	26-15-0	15-14-0		653	3:28
May 09, 2021	APPALACHIAN STATE	W	10-2	6	27-15-0	15-14-0	Mederos, V. (W 2-3)	612	5:05
* May 14, 2021	GEORGIA TECH	L	3-14	9	27-16-0	15-15-0		627	3:19
* May 15, 2021	GEORGIA TECH	W	10-3	9	28-16-0	16-15-0	Smith, Jake (W 3-0)	641	3:10
* May 16, 2021	GEORGIA TECH	W	5-4	9	29-16-0	17-15-0		604	2:38
May 18, 2021	FAU	L	0-3	9	29-17-0		Arguelles, A (L 4-1)	613	2:24
* May 20, 2021	at #18 Louisville	W	6-1	9	30-17-0		Bodanza, S. (W 2-0)	1197	3:01
* May 21, 2021	at #18 Louisville	W	2-0	9	31-17-0	19-15-0		1537	3:08
* May 22, 2021	at #18 Louisville	W	3-2	9	32-17-0		Garland, J. (W 6-2)	1269	3:02
,,					· ·	0			

<sup>\* =</sup> Conference game

<sup>()</sup> extra inning game

### 2021 Miami Hurricanes Baseball Team Game-by-Game for Miami (FL) (as of May 22, 2021) Batting (All games)

Date	Opponent	ab	r	h	rbi	2b	3b	hr	tb	bb	ibb	sb	cs	hbp	sac	sf	gdp	k	ро	а	е	lob	avg
Feb 19	at Florida	28	5	6	5	2	0	0	8	6	0	0	0	1	1	2	1	10	24	12	2	6	.214
Feb 20	at Florida	53	10	11	9	2	0	0	13	11	0	0	0	2	0	0	0	13	39	13	3	17	.210
Feb 21	at Florida	37	8	10	6	1	1	1	16	8	0	4	1	2	0	0	0	6	27	8	3	12	.229
*Feb 26	VIRGINIA TECH	29	3	6	3	0	0	0	6	4	0	1	1	1	0	1	0	11	27	8	0	5	.224
*Feb 27	VIRGINIA TECH	29	3	7	3	0	0	0	7	3	0	0	1	1	0	0	1	7	27	4	0	6	.227
*Feb 28	VIRGINIA TECH	37	6	11	6	0	0	1	14	5	1	0	1	0	1	0	1	9	27	10	2	10	.239
*Mar 05	at NC State	31	5	4	5	0	0	1	7	4	0	0	0	3	0	1	0	14	24	6	4	7	.225
*Mar 06	at NC State	35	6	9	6	3	0	1	15	1	0	0	0	2	0	0	0	8	27	12	1	5	.229
*Mar 07	at NC State	34	6	9	6	0	0	4	21	6	0	3	1	0	0	0	0	9	27	10	0	7	.233
Mar 09	FAU	31	11	10	10	2	0	2	18	4	0	0	0	2	0	1	2	6	27	16	1	3	.241
*Mar 12	WAKE FOREST	38	10	11	9	2	0	2	19	4	1	1	0	1	0	0	0	9	27	9	0	9	.246
*Mar 13	WAKE FOREST	29	6	8	5	2	1	2	18	6	0	1	0	0	0	0	0	9	27	9	1	5	.248
Mar 17	at FGCU	43	15	15	13	2	1	1	22	7	0	0	1	1	0	0	0	13	27	13	1	9	.258
*Mar 19	FLORIDA STATE	31	1	5	0	2	0	0	7	2	0	0	0	1	0	0	0	10	27	10	3	6	.252
*Mar 20	FLORIDA STATE	33	1	5	1	0	0	0	5	2	0	0	0	0	0	0	0	12	27	9	4	7	.245
*Mar 21	FLORIDA STATE	29	0	3	0	0	0	0	3	2	0	0	0	0	0	0	1	12	27	10	1	4	.238
Mar 23	at FAU	46	14	17	12	4	0	3	30	1	0	0	0	2	0	1	0	13	27	7	2	9	.248
*Mar 26	at Virginia	33	8	7	8	0	0	2	13	11	1	0	0	2	2	0	1	5	27	15	2	13	.246
*Mar 27	at Virginia	30	0	5	0	0	0	0	5	2	0	0	0	1	0	0	1	8	24	14	4	6	.242
*Mar 28	at Virginia	35	4	11	4	0	0	1	14	0	0	1	0	0	1	2	0	7	27	9	1	7	.246
Mar 31	at FIU	49	21	19	16	6	1	2	33	9	0	0	0	4	0	0	0	11	27	16	0	14	.255
*Apr 02	DUKE	30	3	6	3	2	1	2	16	2	0	1	0	1	0	1	0	4	27	9	0	7	.253
*Apr 03	DUKE	43	11	19	8	0	0	0	19	4	0	3	1	1	0	0	1	10	27	6	1	13	.263
*Apr 04	DUKE	32	7	8	7	1	0	1	12	3	0	2	0	1	0	0	1	6	27	8	0	5	.263
Apr 07	FIU	29	8	6	6	1	0	2	13	3	0	0	0	3	0	1	1	5	27	11	0	4	.261
*Apr 9	at Pittsburgh	35	6	10	6	1	0	2	17	2	1	0	0	1	0	1	1	9	24	14	0	6	.262
*Apr 10	at Pittsburgh	32	4	8	4	1	0	1	12	3	0	0	0	4	0	0	2	3	24	8	0	8	.261
*Apr 11	at Pittsburgh	34	5	10	5	2	0	1	15	6	0	0	0	0	0	1	2	5	24	3	1	9	.263
Apr 14	FGCU	35	3	10	3	0	0	1	13	2	0	0	0	0	1	0	2	3	27	6	0	10	.263
*Apr 16	CLEMSON	32	12	11	11	3	0	5	29	10	0	1	1	1	0	1	0	8	27	12	1	8	.266
*Apr 17	CLEMSON	34	10	13	10	1	0	2	20	3	0	2	2	0	0	2	0	12	27	8	0	5	.270
*Apr 18	CLEMSON	32	3	7	3	1	0	2	14	1	0	0	0	1	1	1	0	6	27	9	0	7	.268
*Apr 23	at North Carolina	36	2	11	2	1	0	0	12	5	0	0	0	0	0	1	0	9	24	9	0	13	.269
*Apr 23	at North Carolina	32	5	6	5	3	0	1	12	4	0	1	0	0	0	1	0	14	24	5	1	5	.267
*Apr 25	at North Carolina	38	8	14	8	4	0	1	21	6	1	2	0	1	0	1	1	4	27	15	0	11	.270
Apr 27	FGCU	32	6	10	5	3	0	1	16	3	0	1	0	1	0	0	1	7	27	7	1	6	.271
*Apr 30	at Boston College	28	0	2	0	1	0	0	3	4	0	1	1	2	0	0	0	11	24	5	2	7	.267
*May 01	at Boston College	33	2	7	2	1	0	0	8	3	0	0	0	1	0	0	0	10	27	13	0	8	.265
*May 02	at Boston College	35	6	11	6	1	1	1	17	4	0	0	1	1	0	0	1	6	24	8	0	7	.267
May 07	APPALACHIAN STATE	27	4	5	4	2	0	0	7	3	0	0	1	1	1	0	0	12	27	5	1	4	.265
May 08	APPALACHIAN STATE	38	16	14	15	4	0	3	27	10	0	0	0	2	0	1	0	10	27	5	1	11	.268
May 09	APPALACHIAN STATE	30	10	12	10	4	0	0	16	5	0	0	0	0	0	0	0	7	18	6	2	7	.271
*May 14	GEORGIA TECH	33	3	7	3	0	0	0	7	5	0	0	0	1	0	0	1	7	27	11	1	9	.269
*May 15	GEORGIA TECH	40	10	17	10	2	0	0	19	4	0	2	1	1	0	0	0	7	27	9	0	11	.274
*May 16	GEORGIA TECH	29	5	7	5	1	0	0	8	7	1	2	0	0	0	0	1	7	27	8	0	7	.273
May 18	FAU	31	0	6	0	0	0	0	6	3	0	0	1	1	0	0	0	7	27	14	0	8	.271
*May 20	at Louisville	36	6	10	5	2	1	3	23	3	0	1	0	0	0	0	0	9	27	7	0	6	.271
*May 21	at Louisville	29	2	7	2	0	0	1	10	7	0	0	3	0	0	0	1	11	27	8	0	7	.271
*May 22	at Louisville	29	3	3	3	0	0	0	3	5	0	0	1	1	0	0	0	9	27	13	2	5	.268
Totals		1664	303	446	278	70	7	53	689	218	6	30	19	52	8	20	24	420	1296	462	49	381	.268

### 2021 Miami Hurricanes Baseball Team Game-by-Game for Miami (FL) (as of May 22, 2021) Pitching (All games)

Feb 19         at Florida         8.0         11         7         7         1         9         3         1         2         0         0         0         1         0         5-7         0-1         0         7.88           Feb 20         at Florida         13.0         14         9         6         6         13         4         0         1         0         0         0         10-9         1-1         0         5.57           Feb 21         at Florida         9.0         13         6         4         4         6         2         0         0         0         1         2         3         0         8-6         2-1         1         5.10           *Feb 27         VIRGINIA TECH         9.0         5         0         0         1         0         0         3-2         2         4.12           *Feb 28         VIRGINIA TECH         9.0         11         9         9         4         9         0         0         0         2         0         3-0         3-2         2         4.12           *Mar 05         at NC State         8.0         10         11         8         7
Feb 21 at Florida 9.0 13 6 4 4 6 2 0 0 0 1 2 3 0 8-6 2-1 1 5.10  *Feb 26 VIRGINIA TECH 9.0 6 5 5 1 12 1 1 2 1 0 1 0 0 3-5 2-2 1 5.08  *Feb 27 VIRGINIA TECH 9.0 5 0 0 1 9 0 0 0 0 0 0 0 2 0 3-0 3-2 2 4.12  *Feb 28 VIRGINIA TECH 9.0 11 9 9 4 9 0 0 2 3 0 2 0 1 6-9 3-3 2 4.89  *Mar 05 at NC State 8.0 10 11 8 7 8 2 0 4 3 0 1 0 0 5-11 3-4 2 5.40  *Mar 06 at NC State 9.0 7 4 4 3 9 1 0 1 0 0 1 1 0 0 5-11 3-4 2 5.40  *Mar 07 at NC State 9.0 9 4 4 4 6 1 0 1 2 0 0 1 0 6-4 4-4 3 5.23  *Mar 09 FAU 9.0 6 2 2 1 4 0 1 0 0 0 0 0 0 0 0 0 0 0 0 0 0 0 0
*Feb 26 VIRGINIA TECH 9.0 6 5 5 1 12 1 1 2 1 0 1 0 0 3.5 2-2 1 5.08 *Feb 27 VIRGINIA TECH 9.0 5 0 0 1 9 0 0 0 0 0 0 0 2 0 3-0 3-2 2 4.12 *Feb 28 VIRGINIA TECH 9.0 11 9 9 4 9 0 0 2 3 0 2 0 1 6-9 3-3 2 4.89 *Mar 05 at NC State 8.0 10 11 8 7 8 2 0 4 3 0 1 0 0 5-11 3-4 2 5.40 *Mar 06 at NC State 9.0 7 4 4 3 9 1 0 1 0 0 1 1 0 6-4 4-4 3 5.23 *Mar 07 at NC State 9.0 9 4 4 4 6 1 0 1 2 0 0 1 0 6-4 5-4 4 5.10 Mar 09 FAU 9.0 6 2 2 1 4 0 1 0 0 0 0 0 0 0 0 0 0 0 0 0 0 0 0
*Feb 27 VIRGINIA TECH 9.0 5 0 0 1 9 0 0 0 0 0 0 0 2 0 3-0 3-2 2 4.12 *Feb 28 VIRGINIA TECH 9.0 11 9 9 4 9 0 0 2 3 0 2 0 1 6-9 3-3 2 4.89 *Mar 05 at NC State 8.0 10 11 8 7 8 2 0 4 3 0 1 0 0 5-11 3-4 2 5.40 *Mar 06 at NC State 9.0 7 4 4 3 9 1 0 1 0 0 1 1 0 6-4 4-4 3 5.23 *Mar 07 at NC State 9.0 9 4 4 4 6 1 0 1 2 0 0 1 0 6-4 5-4 4 5.10 Mar 09 FAU 9.0 6 2 2 1 4 0 1 0 0 0 0 0 0 0 0 1 1-2 6-4 4 4.79 *Mar 12 WAKE FOREST 9.0 2 0 0 2 10 2 0 0 0 0 0 1 0 0 1-2 6-4 4 4.37 *Mar 13 WAKE FOREST 9.0 5 3 3 0 12 3 0 2 1 0 1 0 0 6-3 8-4 5 4.25 Mar 17 at FGCU 9.0 9 2 2 1 6 1 0 1 0 0 1 1 0 0 6-3 8-4 5 4.25 Mar 19 FLORIDA STATE 9.0 14 13 11 4 8 4 0 0 3 0 0 0 0 1 1 0 0-12 9-7 5 4.81 Mar 20 FLORIDA STATE 9.0 15 12 9 3 9 1 0 4 1 0 1 1 0 0 1 1 0 0-12 9-7 5 4.81 Mar 23 at FAU 9.0 13 6 6 3 6 2 0 3 1 0 1 3 0 8-6 11-7 7 4.94 *Mar 27 at Virginia 8.0 1 4 4 5 3 0 1 0 0 0 0 0 0 0 0 4-2 12-8 8 4.72
*Feb 28 VIRGINIA TECH 9.0 11 9 9 4 9 0 0 2 3 0 2 0 1 6-9 3-3 2 4.89 *Mar 05 at NC State 8.0 10 11 8 7 8 2 0 4 3 0 1 0 0 5-11 3-4 2 5.40 *Mar 06 at NC State 9.0 7 4 4 3 9 1 0 1 0 0 0 1 1 0 6-4 4-4 3 5.23 *Mar 07 at NC State 9.0 9 4 4 4 6 1 0 1 2 0 0 1 0 6-4 5-4 4 5.10 Mar 09 FAU 9.0 6 2 2 1 4 0 1 0 0 0 0 0 2 0 11-2 6-4 4 4.79 *Mar 12 WAKE FOREST 9.0 2 0 0 2 10 2 0 0 0 0 0 1 0 0 1-12 6-4 4 4.37 *Mar 13 WAKE FOREST 9.0 5 3 3 0 12 3 0 2 1 0 1 0 0 6-3 8-4 5 4.25 Mar 17 at FGCU 9.0 9 2 2 1 6 1 0 1 0 0 0 1 1 0 0 6-3 8-4 5 4.25 Mar 19 FLORIDA STATE 9.0 14 13 11 4 8 4 0 0 3 0 0 0 0 1 1 0 0-12 9-7 5 4.81 Mar 23 at FAU 9.0 15 12 9 3 9 1 0 4 1 0 1 1 0 0 1 1 0 0-12 9-7 5 4.81 Mar 23 at FAU 9.0 13 6 6 3 6 2 0 3 1 0 1 3 0 8-6 11-7 7 4.94 *Mar 27 at Virginia 8.0 1 4 4 5 3 0 1 0 0 0 0 0 0 0 0 4-2 12-8 8 4.72
*Mar 05 at NC State 8.0 10 11 8 7 8 2 0 4 3 0 1 0 0 5-11 3-4 2 5.40 *Mar 06 at NC State 9.0 7 4 4 3 9 1 0 1 0 0 0 1 1 0 6-4 4-4 3 5.23 *Mar 07 at NC State 9.0 9 4 4 4 6 1 0 1 2 0 0 1 0 6-4 5-4 4 5.10 Mar 09 FAU 9.0 6 2 2 1 4 0 1 0 0 0 0 0 2 0 11-2 6-4 4 4.79 *Mar 12 WAKE FOREST 9.0 2 0 0 2 10 2 0 0 0 0 0 1 0 0 10-0 7-4 4 4.37 *Mar 13 WAKE FOREST 9.0 5 3 3 0 12 3 0 2 1 0 1 0 0 6-3 8-4 5 4.25 Mar 17 at FGCU 9.0 9 2 2 1 6 1 0 1 0 0 1 1 0 0 6-3 8-4 5 4.25 Mar 19 FLORIDA STATE 9.0 14 13 11 4 8 4 0 0 3 0 0 0 0 1 1 0 15-2 9-4 5 4.08 *Mar 20 FLORIDA STATE 9.0 10 9 4 4 7 2 0 1 2 0 2 1 1 1 1-9 9-6 5 4.53 *Mar 21 FLORIDA STATE 9.0 15 12 9 3 9 1 0 4 1 0 1 1 0 0-12 9-7 5 4.81 Mar 23 at FAU 9.0 11 9 6 1 7 3 0 2 1 0 2 1 0 14-9 10-7 6 4.88 *Mar 26 at Virginia 9.0 13 6 6 3 6 2 0 3 1 0 1 3 0 8-6 11-7 7 4.94 *Mar 27 at Virginia 8.0 1 4 4 5 3 0 1 0 2 0 0 0 0 0 0 4-2 12-8 8 4.72
*Mar 06 at NC State 9.0 7 4 4 3 9 1 0 1 0 0 1 1 0 6.4 4.4 3 5.23 *Mar 07 at NC State 9.0 9 4 4 4 6 1 0 1 2 0 0 1 0 6.4 5.4 4 5.10 Mar 09 FAU 9.0 6 2 2 1 4 0 1 0 0 0 0 0 2 0 11.2 6.4 4 4.79 *Mar 12 WAKE FOREST 9.0 2 0 0 2 10 2 0 0 0 0 1 0 0 10.0 7.4 4 4.37 *Mar 13 WAKE FOREST 9.0 5 3 3 0 12 3 0 2 1 0 1 0 0 6.3 8.4 5 4.25 Mar 17 at FGCU 9.0 9 2 2 1 6 1 0 1 0 0 0 1 1 0 0 5.3 8.4 5 4.25 Mar 19 FLORIDA STATE 9.0 14 13 11 4 8 4 0 0 3 0 0 0 0 1 1 0 0 15.2 9.4 5 4.68 *Mar 20 FLORIDA STATE 9.0 10 9 4 4 7 2 0 1 2 0 2 1 1 1 1.9 9.6 5 4.53 *Mar 21 FLORIDA STATE 9.0 15 12 9 3 9 1 0 4 1 0 1 1 0 0.12 9.7 5 4.81 Mar 23 at FAU 9.0 11 9 6 1 7 3 0 2 1 0 2 1 0 14.9 10.7 6 4.88 *Mar 26 at Virginia 9.0 13 6 6 3 6 2 0 3 1 0 1 3 0 8.6 11.7 7 4.94 *Mar 27 at Virginia 8.0 1 4 4 5 3 0 1 0 2 0 0 0 0 0 0 4.2 12.8 8 4.72
*Mar 07 at NC State 9.0 9 4 4 4 6 1 0 1 2 0 0 1 0 6-4 5-4 4 5.10 Mar 09 FAU 9.0 6 2 2 1 4 0 1 0 0 0 0 0 2 0 11-2 6-4 4 4.79 *Mar 12 WAKE FOREST 9.0 2 0 0 2 10 2 0 0 0 0 1 0 0 10-0 7-4 4 4.37 *Mar 13 WAKE FOREST 9.0 5 3 3 0 12 3 0 2 1 0 1 0 0 0 6-3 8-4 5 4.25 Mar 17 at FGCU 9.0 9 2 2 1 6 1 0 1 0 0 0 1 1 0 0 5-3 8-4 5 4.25 Mar 19 FLORIDA STATE 9.0 14 13 11 4 8 4 0 0 3 0 0 0 0 0 1 1 0 0 15-2 9-4 5 4.68 *Mar 20 FLORIDA STATE 9.0 10 9 4 4 7 2 0 1 2 0 2 1 1 1 1-9 9-6 5 4.53 *Mar 21 FLORIDA STATE 9.0 15 12 9 3 9 1 0 4 1 0 1 1 0 0-12 9-7 5 4.81 Mar 23 at FAU 9.0 11 9 6 1 7 3 0 2 1 0 2 1 0 14-9 10-7 6 4.88 *Mar 26 at Virginia 9.0 13 6 6 3 6 2 0 3 1 0 1 3 0 8-6 11-7 7 4.94 *Mar 27 at Virginia 8.0 1 4 4 5 3 0 1 0 2 0 0 0 0 0 0 4-2 12-8 8 4.72
Mar 09         FAU         9.0         6         2         2         1         4         0         1         0         0         0         2         0         11-2         6-4         4         4.79           *Mar 12         WAKE FOREST         9.0         2         0         0         2         0         0         0         0         1         0         0         10-0         7-4         4         4.37           *Mar 13         WAKE FOREST         9.0         5         3         3         0         12         3         0         2         1         0         1         0         0         6-3         8-4         5         4.25           Mar 17         at FGCU         9.0         9         2         2         1         6         1         0         1         0         0         6-3         8-4         5         4.25           *Mar 19         FLORIDA STATE         9.0         14         13         11         4         8         4         0         0         3         0         0         0         1-13         9-5         5         4.53           *Mar 21         FLORIDA STATE
*Mar 12 WAKE FOREST 9.0 2 0 0 2 10 2 0 0 0 0 1 0 0 10-0 7-4 4 4.37 *Mar 13 WAKE FOREST 9.0 5 3 3 0 12 3 0 2 1 0 1 0 0 6-3 8-4 5 4.25 Mar 17 at FGCU 9.0 9 2 2 1 6 1 0 1 0 0 1 1 0 15-2 9-4 5 4.08 *Mar 19 FLORIDA STATE 9.0 14 13 11 4 8 4 0 0 3 0 0 0 0 0 1-13 9-5 5 4.57 *Mar 20 FLORIDA STATE 9.0 10 9 4 4 7 2 0 1 2 0 2 1 1 1-9 9-6 5 4.53 *Mar 21 FLORIDA STATE 9.0 15 12 9 3 9 1 0 4 1 0 1 1 0 0-12 9-7 5 4.81 Mar 23 at FAU 9.0 11 9 6 1 7 3 0 2 1 0 2 1 0 14-9 10-7 6 4.88 *Mar 26 at Virginia 9.0 13 6 6 3 6 2 0 3 1 0 1 3 0 8-6 11-7 7 4.94 *Mar 27 at Virginia 8.0 1 4 4 5 3 0 1 0 2 0 0 1 0 0 0 0 0 4-2 12-8 8 4.72
*Mar 13 WAKE FOREST 9.0 5 3 3 0 12 3 0 2 1 0 1 0 0 6-3 8-4 5 4.25 Mar 17 at FGCU 9.0 9 2 2 1 6 1 0 1 0 0 1 1 0 15-2 9-4 5 4.08 *Mar 19 FLORIDA STATE 9.0 14 13 11 4 8 4 0 0 3 0 0 0 0 0 1-13 9-5 5 4.57 *Mar 20 FLORIDA STATE 9.0 10 9 4 4 7 2 0 1 2 0 2 1 1 1-9 9-6 5 4.53 *Mar 21 FLORIDA STATE 9.0 15 12 9 3 9 1 0 4 1 0 1 1 0 0-12 9-7 5 4.81 Mar 23 at FAU 9.0 11 9 6 1 7 3 0 2 1 0 2 1 0 14-9 10-7 6 4.88 *Mar 26 at Virginia 9.0 13 6 6 3 6 2 0 3 1 0 1 3 0 8-6 11-7 7 4.94 *Mar 27 at Virginia 8.0 1 4 4 5 3 0 1 0 2 0 0 0 0 0 0 0 4-2 12-8 8 4.72
Mar 17         at FGCU         9.0         9         2         2         1         6         1         0         1         0         0         1         1         0         15-2         9-4         5         4.08           *Mar 19         FLORIDA STATE         9.0         14         13         11         4         8         4         0         0         3         0         0         0         1-13         9-5         5         4.57           *Mar 20         FLORIDA STATE         9.0         10         9         4         4         7         2         0         1         2         0         2         1         1         1-9         9-6         5         4.53           *Mar 21         FLORIDA STATE         9.0         15         12         9         3         9         1         0         4         1         0         1         1         0         0-12         9-7         5         4.81           Mar 23         at FAU         9.0         11         9         6         1         7         3         0         2         1         0         14-9         10-7         6         4.88
*Mar 19 FLORIDA STATE 9.0 14 13 11 4 8 4 0 0 3 3 0 0 0 0 1.13 9.5 5 4.57 *Mar 20 FLORIDA STATE 9.0 10 9 4 4 7 2 0 1 2 0 2 1 1 1.9 9.6 5 4.53 *Mar 21 FLORIDA STATE 9.0 15 12 9 3 9 1 0 4 1 0 1 1 0 0.12 9.7 5 4.81 Mar 23 at FAU 9.0 11 9 6 1 7 3 0 2 1 0 2 1 0 14-9 10-7 6 4.88 *Mar 26 at Virginia 9.0 13 6 6 3 6 2 0 3 1 0 1 3 0 8-6 11-7 7 4.94 *Mar 27 at Virginia 8.0 1 4 4 5 3 0 1 0 2 0 0 1 0 0 0 0 0 4.2 12-8 8 4.72
*Mar 20 FLORIDA STATE 9.0 10 9 4 4 7 2 0 1 2 0 2 1 1 1-9 9-6 5 4.53 *Mar 21 FLORIDA STATE 9.0 15 12 9 3 9 1 0 4 1 0 1 1 0 0-12 9-7 5 4.81 Mar 23 at FAU 9.0 11 9 6 1 7 3 0 2 1 0 2 1 0 14-9 10-7 6 4.88 *Mar 26 at Virginia 9.0 13 6 6 3 6 2 0 3 1 0 1 3 0 8-6 11-7 7 4.94 *Mar 27 at Virginia 8.0 1 4 4 5 3 0 1 0 2 0 0 0 0 0 0 0 0 0 4-2 12-8 8 4.72
*Mar 21 FLORIDA STATE 9.0 15 12 9 3 9 1 0 4 1 0 1 1 0 0-12 9-7 5 4.81 Mar 23 at FAU 9.0 11 9 6 1 7 3 0 2 1 0 2 1 0 14-9 10-7 6 4.88 *Mar 26 at Virginia 9.0 13 6 6 3 6 2 0 3 1 0 1 3 0 8-6 11-7 7 4.94 *Mar 27 at Virginia 8.0 1 4 4 5 3 0 1 0 2 0 0 1 0 0 0 0 0 0 4-2 12-8 8 4.72
Mar 23     at FAU     9.0     11     9     6     1     7     3     0     2     1     0     2     1     0     14-9     10-7     6     4.88       *Mar 26     at Virginia     9.0     13     6     6     3     6     2     0     3     1     0     1     3     0     8-6     11-7     7     4.94       *Mar 27     at Virginia     8.0     1     4     4     5     3     0     1     0     2     0     0     0     0     0     0     4-2     11-8     7     4.92       *Mar 28     at Virginia     9.0     6     2     1     0     10     2     0     0     0     0     0     0     4-2     12-8     8     4.72
*Mar 26 at Virginia 9.0 13 6 6 3 6 2 0 3 1 0 1 3 0 8-6 11-7 7 4.94 *Mar 27 at Virginia 8.0 1 4 4 5 3 0 1 0 2 0 0 1 0 0-4 11-8 7 4.92 *Mar 28 at Virginia 9.0 6 2 1 0 10 2 0 0 0 0 0 0 0 4-2 12-8 8 4.72
*Mar 27 at Virginia 8.0 1 4 4 5 3 0 1 0 2 0 0 1 0 0-4 11-8 7 4.92 *Mar 28 at Virginia 9.0 6 2 1 0 10 2 0 0 0 0 0 0 4-2 12-8 8 4.72
*Mar 28 at Virginia 9.0 6 2 1 0 10 2 0 0 0 0 0 0 4-2 12-8 8 4.72
Mar 31 at FIU 9.0 6 1 1 1 7 0 0 0 1 0 0 2 0 21-1 13-8 8 4.55
*Apr 02 DUKE 9.0 5 1 1 3 9 1 0 0 0 0 1 1 0 3-1 14-8 9 4.39
*Apr 03 DUKE 9.0 7 5 4 4 13 1 0 1 0 0 1 1 0 11-5 15-8 9 4.37
*Apr 04 DUKE 9.0 5 1 1 2 15 2 0 0 0 0 1 0 0 7-1 16-8 10 4.23
Apr 07 FIU 9.0 6 3 3 1 13 1 0 2 2 0 0 0 0 8-3 17-8 10 4.18
*Apr 9 at Pittsburgh 8.0 18 12 12 5 4 4 0 2 0 0 2 1 0 6-12 17-9 10 4.50
*Apr 10 at Pittsburgh 8.0 6 6 6 3 13 2 0 0 2 1 2 0 0 4-6 17-10 10 4.57
*Apr 11 at Pittsburgh 8.0 15 12 12 2 10 1 0 3 1 0 2 0 0 5-12 17-11 10 4.86
Apr 14 FGCU 9.0 5 2 2 3 8 0 0 1 1 1 1 0 3-2 18-11 10 4.76
*Apr 16 CLEMSON 9.0 7 3 2 3 12 2 0 0 1 0 0 0 12-3 19-11 10 4.67
*Apr 17 CLEMSON 9.0 6 2 2 2 11 0 0 2 0 0 0 0 10-2 20-11 10 4.58
*Apr 18 CLEMSON 9.0 6 2 2 3 12 0 0 0 1 0 0 1 0 3-2 21-11 10 4.50
*Apr 23 at North Carolina 8.0 9 4 4 4 7 2 0 1 1 0 1 1 0 2-4 21-12 10 4.50
*Apr 23 at North Carolina 8.0 9 6 5 5 6 1 0 1 0 1 0 5-6 21-13 10 4.53
*Apr 25 at North Carolina 9.0 7 1 1 2 5 1 0 0 0 0 3 0 8-1 22-13 10 4.43
Apr 27 FGCU 9.0 3 0 0 3 5 0 0 0 0 0 0 2 0 6-0 23-13 10 4.30
*Apr 30 at Boston College 8.0 16 13 11 4 11 2 0 2 0 0 0 0 0 0-13 23-14 10 4.50
*May 01 at Boston College 9.0 6 1 1 0 10 1 0 0 0 0 1 0 2-1 24-14 11 4.41
*May 02 at Boston College 8.0 15 11 11 4 12 3 2 1 2 0 0 0 1 6-11 24-15 11 4.59
May 07 APPALACHIAN STATE 9.0 6 2 2 5 14 1 0 0 0 0 0 0 4-2 25-15 12 4.53
May 08 APPALACHIAN STATE 9.0 6 1 1 3 10 0 0 0 3 0 0 0 16-1 26-15 12 4.44
May 09 APPALACHIAN STATE 6.0 6 2 1 4 8 1 0 0 0 0 0 0 10-2 27-15 12 4.39
*May 14 GEORGIA TECH 9.0 17 14 14 7 4 4 0 2 1 0 2 2 0 3-14 27-16 12 4.62
*May 15 GEORGIA TECH 9.0 7 3 3 2 9 1 0 0 0 0 1 1 0 10-3 28-16 12 4.58
*May 16 GEORGIA TECH 9.0 8 4 4 1 11 1 0 2 0 0 1 0 0 5-4 29-16 13 4.57
May 18 FAU 9.0 7 3 3 4 7 1 1 1 0 0 0 2 0 0-3 29-17 13 4.53
*May 20 at Louisville 9.0 4 1 1 2 14 0 0 0 1 0 1 0 0 6-1 30-17 13 4.46
*May 21 at Louisville 9.0 3 0 0 2 11 0 0 0 0 1 0 0 2-0 31-17 14 4.36
*May 22 at Louisville 9.0 6 2 2 4 4 1 0 0 1 1 2 1 0 3-2 32-17 15 4.31
Totals 432.0 405 235 207 143 438 68 7 47 38 5 35 39 3 303-235 32-17 15 4.31



### 2021 Miami Hurricanes Baseball Games Summary for Miami (FL) (as of May 22, 2021) (All games)



Score I Miami ( Oppone	FL)	ngs	<b>1</b> 38 27			<b>4</b> 34 32	<b>5</b> 40 36	<b>6</b> 39 36	<b>7</b> 34 23	<b>8</b> 28 15	<b>9</b> 15 7	<b>EX</b> 2 1		otal 303 235
	ı	Non-Co Hon Awa Ne Da Nig	when Over onferen onferen ay gam eutral si ay gam ht gam eft start	all : ce : ce es es te es es	32-17 20-15 12-2 18-7 14-10 0-0 15-10 17-7 10-8					After 	ti ti ti ti ti	railin tie eadin railin tie eadin railin	ig ig ig ig	25-1 2-16 4-0 27-0 1-17 3-0 28-0 1-17 2-0
		vs Rig 1-Rı 2-Rı 5+Rı	ht start un gam un gam un gam a innin	er es es es gs	22-9 6-1 8-4 16-9 1-0			One		2+ I	home home	ne ru e rur	ns in ns	9-10 9-6 14-1
			0-2 ru 3-5 ru 6-9 ru 10+ ru	ns ns ns	2-7 8-7 10-3 12-0			Орј		Mad	home 2 de 0 1	ne ru + HR erroi	in Rs rs	20-3 6-5 6-9 16-6 10-4
	Op	ponent		ns ns ns	20-0 8-4 4-5 0-8					 o. mad	2+ de 0 1	erroi erroi erro	rs rs or	6-7 13-12 8-4 11-1
	0	red in 1 pp. sco So Opp. so	red in 1 cores fir	.st st	15-7 5-9 20-7 12-10			(		Out-hit -hit by Hi		oner	nţ	24-3 6-12 2-2
Record Runs W-L	0 0-4	<b>team</b> : 0-2	scores 2 2-1	: 3 5-2	4 2-1	-	5 1-4	6 5-		7 1-0	8 4-		9 0-0	10+ 12-0
Record Runs W-L	0	<b>oppor</b> 1 7-0	2	3	4 3-2	<u>.</u>	5 1-1	6 2-	2	7 0-1	8 0-	3 -0	9 2-2	10+ 0-8
Record Inn. W-L	1 <b>when</b> 1 14-5	<b>leadin</b> 2 16-5	3	4 23-0	5 24-	1	6 25-1	7 27		8 28-0				
Record Inn. W-L	1 3-8	<b>trailin</b> 2 5-9	3	·: 4 4-12	5 5-1	5	6 2-16	7 1-1		8 1-17				
Record Inn. W-L	1 1 15-4	tied at 2 11-3	<b>fter:</b> 3 6-4	4 5-5	5 3-1		6 4-0	7 3-		8 2-0				
Current Longest Longest	winnir	ng strea	ık: 6											

Home attendance : 15928 ( 25 dates avg = 637 ) Away attendance : 15646 ( 24 dates avg = 651 ) Total attendance: 31574 ( 49 dates avg = 644 )



### 2021 Miami Hurricanes Baseball Miscellaneous Stats for Miami (FL) (as of May 22, 2021) (All games)



Multiple Hit Games	2	3	4	5+	<u>Total</u>
47 C. Del Castillo	15	5	1	-	21
44 Adrian Del Castillo	13	3	-	-	16
35 Yohandy Morales	13	2	-	-	15
7 Anthony Vilar	8	4	1	-	13
16 Raymond Gil	7	3	-	-	10
46 Dominic Pitelli	8	2	-	-	10
28 Jordan Lala	7	1	1	-	9
30 Alex Toral	7	2	-	-	9
43 Gabe Rivera	5	-	-	-	5
51 Tony Jenkins	2	2	-	-	4
2 CJ Kayfus	1	-	-	-	1
61 Carlos Perez	1	-	-	-	1
TEAM	87	24	3	0	114

Multiple RBI Games	2	3	4	5+	<b>Total</b>
35 Yohandy Morales	10	2	1	-	13
47 C. Del Castillo	4	6	-	-	10
44 Adrian Del Castillo	6	1	1	-	8
7 Anthony Vilar	4	3	-	-	7
30 Alex Toral	4	1	-	1	6
16 Raymond Gil	2	2	-	1	5
46 Dominic Pitelli	1	1	1	-	3
51 Tony Jenkins	1	2	-	-	3
43 Gabe Rivera	1	-	1	-	2
28 Jordan Lala	1	1	-	-	2
41 Jose Izarra	1	-	-	-	1
22 Adam Frank	1	-	-	-	1
36 Jared Thomas	1	-	-	-	1
2 CJ Kayfus	1	-	-	-	1
61 Carlos Perez	1	-	-	-	1
TEAM	39	19	4	2	64

Hitting Streaks	Longest	Current	Reached Base Streaks L	.ongest	Current
7 Anthony Vilar	11	-	7 Anthony Vilar	21	1
35 Yohandy Morales	11	4	44 Adrian Del Castillo	18	2
30 Alex Toral	9	-	47 C. Del Castillo	15	9
47 C. Del Castillo	8	-	30 Alex Toral	12	12
28 Jordan Lala	8	1	28 Jordan Lala	12	5
46 Dominic Pitelli	6	-	35 Yohandy Morales	12	4
16 Raymond Gil	6	-	43 Gabe Rivera	10	-
44 Adrian Del Castillo	6	1	16 Raymond Gil	9	9
51 Tony Jenkins	3	-	51 Tony Jenkins	9	-
2 CJ Kayfus	3	1	46 Dominic Pitelli	7	-
43 Gabe Rivera	3	-	2 CJ Kayfus	5	1
36 Jared Thomas	2	-	61 Carlos Perez	3	-
61 Carlos Perez	2	-	36 Jared Thomas	3	-
39 Jacoby Long	2	2	39 Jacoby Long	2	2
22 Adam Frank	1	-	4 Chad Born	1	1
4 Chad Born	1	1	41 Jose Izarra	1	-
41 Jose Izarra	1	-	27 Ben Wanger	1	-
			22 Adam Frank	1	-



### 2021 Miami Hurricanes Baseball Miscellaneous Stats for Miami (FL) (as of May 22, 2021) (All games)

LEADOFF:



# Starting Lineup By Position (Team W-L record when starter)

PITCHER: 52 Jake Garland 24 Alejandro Rosario 37 Victor Mederos 55 Jake Smith 99 Daniel Federman 53 Jordan Dubberly 18 Alex McFarlane 21 Andrew Walters CATCHER:	11 10 8 5 5 5 4 1	(9-2) (7-3) (4-4) (5-0) (1-4) (3-2) (2-2) (1-0)
44 Adrian Del Castillo 61 Carlos Perez	38 11	(24-14) (8-3)
FIRST BASE: 30 Alex Toral 2 CJ Kayfus SECOND BASE:	42 7	(28-14) (4-3)
7 Anthony Vilar THIRD BASE:	49	(32-17)
35 Yohandy Morales 16 Raymond Gil 22 Adam Frank SHORTSTOP:	44 4 1	(29-15) (2-2) (1-0)
46 Dominic Pitelli 35 Yohandy Morales LEFT FIELD:	45 4	(30-15) (2-2)
28 Jordan Lala 47 C. Del Castillo CENTER FIELD:	44 5	(29-15) (3-2)
47 C. Del Castillo 51 Tony Jenkins 4 Chad Born RIGHT FIELD:	27 20 2	(16-11) (15-5) (1-1)
43 Gabe Rivera 47 C. Del Castillo 44 Adrian Del Castillo 22 Adam Frank 4 Chad Born DESIGNATED HITTER:	24 17 5 2 1	(14-10) (13-4) (3-2) (1-1) (1-0)
16 Raymond Gil 30 Alex Toral 44 Adrian Del Castillo 36 Jared Thomas 43 Gabe Rivera 4 Chad Born	30 6 6 3 2 2	(20-10) (3-3) (5-1) (2-1) (1-1) (1-1)

# Starting Lineup By Lineup Spot (Team W-L record when starter)

LEADOFF:	~ =	(24.42)
28 Jordan Lala	3/	(24-13)
51 Tony Jenkins	9 2	(8-1)
7 Anthony Vilar	1	(0-2) (0-1)
46 Dominic Pitelli 2ND SPOT:	1	(0-1)
7 Anthony Vilar	47	(32-15)
35 Yohandy Morales	1	
47 C. Del Castillo	1	(0-1) (0-1)
3RD SPOT:	1	(0-1)
2E Vohandy Morales	40	(26 14)
35 Yohandy Morales 44 Adrian Del Castillo		(26-14)
CLEANUP:	9	(6-3)
	40	(26 14)
44 Adrian Del Castillo	40	
47 C. Del Castillo	7	(5-2)
35 Yohandy Morales 5TH SPOT:		(1-1)
47 C Dol Castillo	วา	(22 10)
47 C. Del Castillo		(22-10)
30 Alex Toral	7 5 3 1	(4-3)
35 Yohandy Morales	5	(4-1)
16 Raymond Gil	3	(1-2)
22 Adam Frank		
36 Jared Thomas	1	(0-1)
6TH SPOT:	24	(20.44)
30 Alex Toral	31	(20-11)
16 Raymond Gil	12	(7-5) (4-1)
47 C. Del Castillo	5	(4-1)
61 Carloc Daraz		
of Carlos Perez	1	(1-0)
61 Carlos Perez 7TH SPOT:		` ,
16 Raymond Gil	19	(14-5)
16 Raymond Gil 30 Alex Toral	19	(14-5)
16 Raymond Gil 30 Alex Toral 43 Gabe Rivera	19	(14-5)
16 Raymond Gil 30 Alex Toral 43 Gabe Rivera 4 Chad Born	19	(14-5)
16 Raymond Gil 30 Alex Toral 43 Gabe Rivera 4 Chad Born 2 CJ Kayfus	19	(14-5)
16 Raymond Gil 30 Alex Toral 43 Gabe Rivera 4 Chad Born 2 CJ Kayfus	19	(14-5)
16 Raymond Gil 30 Alex Toral 43 Gabe Rivera 4 Chad Born 2 CJ Kayfus 47 C. Del Castillo 36 Jared Thomas	19	(14-5)
16 Raymond Gil 30 Alex Toral 43 Gabe Rivera 4 Chad Born 2 CJ Kayfus 47 C. Del Castillo 36 Jared Thomas 46 Dominic Pitelli	19	(14-5)
16 Raymond Gil 30 Alex Toral 43 Gabe Rivera 4 Chad Born 2 CJ Kayfus 47 C. Del Castillo 36 Jared Thomas 46 Dominic Pitelli 51 Tony Jenkins	19	(14-5)
16 Raymond Gil 30 Alex Toral 43 Gabe Rivera 4 Chad Born 2 CJ Kayfus 47 C. Del Castillo 36 Jared Thomas 46 Dominic Pitelli 51 Tony Jenkins		(14-5)
16 Raymond Gil 30 Alex Toral 43 Gabe Rivera 4 Chad Born 2 CJ Kayfus 47 C. Del Castillo 36 Jared Thomas 46 Dominic Pitelli 51 Tony Jenkins 22 Adam Frank 8TH SPOT:	19 8 7 3 3 2 2 1 1	(14-5) (6-2) (4-3) (1-2) (3-0) (1-2) (2-0) (0-2) (1-0) (0-1)
16 Raymond Gil 30 Alex Toral 43 Gabe Rivera 4 Chad Born 2 CJ Kayfus 47 C. Del Castillo 36 Jared Thomas 46 Dominic Pitelli 51 Tony Jenkins 22 Adam Frank 8TH SPOT: 46 Dominic Pitelli	19 8 7 3 3 2 2 1 1	(14-5) (6-2) (4-3) (1-2) (3-0) (1-2) (2-0) (0-2) (1-0) (0-1)
16 Raymond Gil 30 Alex Toral 43 Gabe Rivera 4 Chad Born 2 CJ Kayfus 47 C. Del Castillo 36 Jared Thomas 46 Dominic Pitelli 51 Tony Jenkins 22 Adam Frank 8TH SPOT: 46 Dominic Pitelli 43 Gabe Rivera	19 8 7 3 3 2 2 1 1	(14-5) (6-2) (4-3) (1-2) (3-0) (1-2) (2-0) (0-2) (1-0) (0-1) (12-5) (7-3)
16 Raymond Gil 30 Alex Toral 43 Gabe Rivera 4 Chad Born 2 CJ Kayfus 47 C. Del Castillo 36 Jared Thomas 46 Dominic Pitelli 51 Tony Jenkins 22 Adam Frank 8TH SPOT: 46 Dominic Pitelli 43 Gabe Rivera 51 Tony Jenkins	19 8 7 3 3 2 2 1 1	(14-5) (6-2) (4-3) (1-2) (3-0) (1-2) (2-0) (0-2) (1-0) (0-1) (12-5) (7-3)
16 Raymond Gil 30 Alex Toral 43 Gabe Rivera 4 Chad Born 2 CJ Kayfus 47 C. Del Castillo 36 Jared Thomas 46 Dominic Pitelli 51 Tony Jenkins 22 Adam Frank 8TH SPOT: 46 Dominic Pitelli 43 Gabe Rivera 51 Tony Jenkins 28 Jordan Lala	19 8 7 3 3 2 2 1 1 17 10 5	(14-5) (6-2) (4-3) (1-2) (3-0) (1-2) (2-0) (0-2) (1-0) (0-1) (12-5) (7-3) (3-2) (5-0)
16 Raymond Gil 30 Alex Toral 43 Gabe Rivera 4 Chad Born 2 CJ Kayfus 47 C. Del Castillo 36 Jared Thomas 46 Dominic Pitelli 51 Tony Jenkins 22 Adam Frank 8TH SPOT: 46 Dominic Pitelli 43 Gabe Rivera 51 Tony Jenkins 28 Jordan Lala 2 CJ Kayfus	19 8 7 3 3 2 2 1 1 17 10 5	(14-5) (6-2) (4-3) (1-2) (3-0) (1-2) (2-0) (0-2) (1-0) (0-1) (12-5) (7-3) (3-2) (5-0) (1-3)
16 Raymond Gil 30 Alex Toral 43 Gabe Rivera 4 Chad Born 2 CJ Kayfus 47 C. Del Castillo 36 Jared Thomas 46 Dominic Pitelli 51 Tony Jenkins 22 Adam Frank 8TH SPOT: 46 Dominic Pitelli 43 Gabe Rivera 51 Tony Jenkins 28 Jordan Lala 2 CJ Kayfus 61 Carlos Perez	19 8 7 3 3 2 2 1 1 17 10 5	(14-5) (6-2) (4-3) (1-2) (3-0) (1-2) (2-0) (0-2) (1-0) (0-1) (12-5) (7-3) (3-2) (5-0) (1-3) (1-2)
16 Raymond Gil 30 Alex Toral 43 Gabe Rivera 4 Chad Born 2 CJ Kayfus 47 C. Del Castillo 36 Jared Thomas 46 Dominic Pitelli 51 Tony Jenkins 22 Adam Frank 8TH SPOT: 46 Dominic Pitelli 43 Gabe Rivera 51 Tony Jenkins 28 Jordan Lala 2 CJ Kayfus 61 Carlos Perez 30 Alex Toral	19 8 7 3 3 2 2 1 1 17 10 5	(14-5) (6-2) (4-3) (1-2) (3-0) (1-2) (2-0) (0-2) (1-0) (0-1) (12-5) (7-3) (3-2) (5-0) (1-3) (1-2) (1-1)
16 Raymond Gil 30 Alex Toral 43 Gabe Rivera 4 Chad Born 2 CJ Kayfus 47 C. Del Castillo 36 Jared Thomas 46 Dominic Pitelli 51 Tony Jenkins 22 Adam Frank 8TH SPOT: 46 Dominic Pitelli 43 Gabe Rivera 51 Tony Jenkins 28 Jordan Lala 2 CJ Kayfus 61 Carlos Perez 30 Alex Toral 4 Chad Born	19 8 7 3 3 2 2 1 1 17 10 5	(14-5) (6-2) (4-3) (1-2) (3-0) (1-2) (2-0) (0-2) (1-0) (0-1) (12-5) (7-3) (3-2) (5-0) (1-3) (1-2) (1-1) (2-0)
16 Raymond Gil 30 Alex Toral 43 Gabe Rivera 4 Chad Born 2 CJ Kayfus 47 C. Del Castillo 36 Jared Thomas 46 Dominic Pitelli 51 Tony Jenkins 22 Adam Frank 8TH SPOT: 46 Dominic Pitelli 43 Gabe Rivera 51 Tony Jenkins 28 Jordan Lala 2 CJ Kayfus 61 Carlos Perez 30 Alex Toral 4 Chad Born 47 C. Del Castillo	19 8 7 3 3 2 2 1 1	(14-5) (6-2) (4-3) (1-2) (3-0) (1-2) (2-0) (0-2) (1-0) (0-1) (12-5) (7-3) (3-2) (5-0) (1-3) (1-2) (1-1)
16 Raymond Gil 30 Alex Toral 43 Gabe Rivera 4 Chad Born 2 CJ Kayfus 47 C. Del Castillo 36 Jared Thomas 46 Dominic Pitelli 51 Tony Jenkins 22 Adam Frank 8TH SPOT: 46 Dominic Pitelli 43 Gabe Rivera 51 Tony Jenkins 28 Jordan Lala 2 CJ Kayfus 61 Carlos Perez 30 Alex Toral 4 Chad Born 47 C. Del Castillo 9TH SPOT:	19 8 7 3 3 2 2 1 1 17 10 5 4 3 2 2 1	(14-5) (6-2) (4-3) (1-2) (3-0) (1-2) (2-0) (0-2) (1-0) (0-1) (12-5) (7-3) (3-2) (5-0) (1-3) (1-2) (1-1) (2-0) (0-1)
16 Raymond Gil 30 Alex Toral 43 Gabe Rivera 4 Chad Born 2 CJ Kayfus 47 C. Del Castillo 36 Jared Thomas 46 Dominic Pitelli 51 Tony Jenkins 22 Adam Frank 8TH SPOT: 46 Dominic Pitelli 43 Gabe Rivera 51 Tony Jenkins 28 Jordan Lala 2 CJ Kayfus 61 Carlos Perez 30 Alex Toral 4 Chad Born 47 C. Del Castillo 9TH SPOT: 46 Dominic Pitelli	19 8 7 3 3 2 2 1 1 17 10 5 4 3 2 2 1	(14-5) (6-2) (4-3) (1-2) (3-0) (1-2) (2-0) (0-2) (1-0) (0-1) (12-5) (7-3) (3-2) (5-0) (1-3) (1-2) (1-1) (2-0) (0-1)
16 Raymond Gil 30 Alex Toral 43 Gabe Rivera 4 Chad Born 2 CJ Kayfus 47 C. Del Castillo 36 Jared Thomas 46 Dominic Pitelli 51 Tony Jenkins 22 Adam Frank 8TH SPOT: 46 Dominic Pitelli 43 Gabe Rivera 51 Tony Jenkins 28 Jordan Lala 2 CJ Kayfus 61 Carlos Perez 30 Alex Toral 4 Chad Born 47 C. Del Castillo 9TH SPOT: 46 Dominic Pitelli 43 Gabe Rivera	19 8 7 3 3 2 2 1 1 17 10 5 4 3 2 2 1	(14-5) (6-2) (4-3) (1-2) (3-0) (1-2) (2-0) (0-2) (1-0) (0-1) (12-5) (7-3) (3-2) (5-0) (1-3) (1-2) (1-1) (2-0) (0-1) (18-7) (4-5)
16 Raymond Gil 30 Alex Toral 43 Gabe Rivera 4 Chad Born 2 CJ Kayfus 47 C. Del Castillo 36 Jared Thomas 46 Dominic Pitelli 51 Tony Jenkins 22 Adam Frank 8TH SPOT: 46 Dominic Pitelli 43 Gabe Rivera 51 Tony Jenkins 28 Jordan Lala 2 CJ Kayfus 61 Carlos Perez 30 Alex Toral 4 Chad Born 47 C. Del Castillo 9TH SPOT: 46 Dominic Pitelli 43 Gabe Rivera 61 Carlos Perez	19 8 7 3 3 2 2 1 1 17 10 5 4 3 2 2 1	(14-5) (6-2) (4-3) (1-2) (3-0) (1-2) (2-0) (0-2) (1-0) (0-1) (12-5) (7-3) (3-2) (5-0) (1-3) (1-2) (1-1) (2-0) (0-1) (18-7) (4-5)
16 Raymond Gil 30 Alex Toral 43 Gabe Rivera 4 Chad Born 2 CJ Kayfus 47 C. Del Castillo 36 Jared Thomas 46 Dominic Pitelli 51 Tony Jenkins 22 Adam Frank 8TH SPOT: 46 Dominic Pitelli 43 Gabe Rivera 51 Tony Jenkins 28 Jordan Lala 2 CJ Kayfus 61 Carlos Perez 30 Alex Toral 4 Chad Born 47 C. Del Castillo 9TH SPOT: 46 Dominic Pitelli 43 Gabe Rivera 61 Carlos Perez 51 Tony Jenkins	19 8 7 3 3 2 2 1 1 17 10 5 4 3 2 2 1	(14-5) (6-2) (4-3) (1-2) (3-0) (1-2) (2-0) (0-2) (1-0) (0-1) (12-5) (7-3) (3-2) (5-0) (1-3) (1-2) (1-1) (2-0) (0-1) (18-7) (4-5)
16 Raymond Gil 30 Alex Toral 43 Gabe Rivera 4 Chad Born 2 CJ Kayfus 47 C. Del Castillo 36 Jared Thomas 46 Dominic Pitelli 51 Tony Jenkins 22 Adam Frank 8TH SPOT: 46 Dominic Pitelli 43 Gabe Rivera 51 Tony Jenkins 28 Jordan Lala 2 CJ Kayfus 61 Carlos Perez 30 Alex Toral 4 Chad Born 47 C. Del Castillo 9TH SPOT: 46 Dominic Pitelli 43 Gabe Rivera 61 Carlos Perez	19 8 7 3 3 2 2 1 1 17 10 5	(14-5) (6-2) (4-3) (1-2) (3-0) (1-2) (2-0) (0-2) (1-0) (0-1) (12-5) (7-3) (3-2) (5-0) (1-3) (1-2) (1-1) (2-0) (0-1)



### 2021 Miami Hurricanes Baseball Miscellaneous Stats for Miami (FL) (as of May 22, 2021) (All games)



### **STARTERS SUMMARY**

		Position									Batting Order										
Player	GS	р	С	1b	2b	3b	SS	lf	cf	rf	of	dh	1st	2nd	3rd	4th	5th	6th	7th	8th	<u>9th</u>
7 Anthony Vilar	49				49								2	47							
44 Adrian Del Cas	49		38							5		6			9	40					
47 C. Del Castillo	49							5	27	17				1		7	32	5	3	1	
35 Yohandy Moral	48					44	4							1	40	2	5				
30 Alex Toral	48			42								6					7	31	8	2	
46 Dominic Pitelli	45						45						1						2	17	25
28 Jordan Lala	44							44					37							5	2
16 Raymond Gil	34					4						30					3	12	19		
43 Gabe Rivera	26									24		2							7	10	9
51 Tony Jenkins	20								20				9						1	5	5
61 Carlos Perez	11		11															1		3	7
52 Jake Garland	11	11																			
24 Alejandro Rosa	10	10																			
37 Victor Mederos	8	8																			
2 CJ Kayfus	7			7															3	4	
53 Jordan Dubberl	5	5																			
99 Daniel Federm	5	5																			
4 Chad Born	5								2	1		2							3	2	
55 Jake Smith	5	5																			
18 Alex McFarlane	4	4																			
36 Jared Thomas	3											3					1		2		
22 Adam Frank	3					1				2							1		1		1
21 Andrew Walter	1	1											.								