

FIVE NATIONAL CHAMPIONSHIPS • 66 FIRST-ROUND DRAFT PICKS • 36 CONSENSUS ALL-AMERICANS • IT'S ALL ABOUT THE U



2021 Chick-Fil-A Kickoff Saturday, Sept. 4, 2021 3:30 p.m. ET | ABC Atlanta, Ga. Mercedes-Benz Stadium (71,000)

SCHEDULES

MIAMI (0-0)

SEPTEMBER (0-0)

S 4	#1/#1 Alabama	Atlanta, Ga.	3:30 p.m.
S 11	Appalachian State	Hard Rock Stadium	7 p.m.
S 18	Michigan State	Hard Rock Stadium	12 p.m.
S 25	Central Conn. State	Hard Rock Stadium	TBA
S 30	Virginia*	Hard Rock Stadium	7·30 n m

OCTOBER (0-0)

0 16	at North Carolina*	Chapel Hill, N.C.	TBA
0 23	NC State*	Hard Rock Stadium	TBA
0 30	at Pittsburgh*	Pittsburgh, Pa.	TBA

NOVEMBER (0-0)

N 6	Georgia Tech*	Hard Rock Stadium	TBA
N 13	at Florida State*	Tallahassee, Fla.	TBA
N 20	Virginia Tech*	Hard Rock Stadium	TBA
N 27	at Duke*	Durham, N.C.	TBA

ALABAMA (0-0)

SEPTEMBER (0-0)

S 4	#14/#16 Miami	Atlanta, Ga.	3:30 p.m.
S 11	Mercer	Tuscaloosa, Ala.	4 p.m.
S 18	at Florida*	Tuscaloosa, Ala.	3:30 p.m.
S 25	Southern Miss	Tuscaloosa, Ala.	TBA

OCTOBER (0-0)

02	Ole Miss*	Tuscaloosa, Ala.	TBA
09	at Texas A&M*	College Station, Texas	TBA
0 16	at Mississippi State	Starkville, Miss.	TBA
0 23	Tennessee*	Tuscaloosa, Ala.	TBA

NOVEMBER (0-0)

TBA
TBA
TBA

airwaves



Television (ABC)

- Sean McDonough (play by play)
- . Todd Blackledge (color)
- Todd McShay (sideline)
- . Molly McGrath (sideline)

Flagship Radio (560 WQAM)

- . Joe Zagacki (play-by-play)
- Don Bailey, Jr. (color) Josh Darrow (sideline)

Spanish Radio (Unanimo Deportes)

- . Alfredo Alvarez (play-by-play)
- Jose Martinez (color)

Game one



#14/#16 MIAMI **HURRICANES** (0-0, 0-0 ACC)

HEAD COACH: Manny Diaz (Florida State, 1995) | **CAREER**: 14-10 (third season) | **AT MIAMI**: 14-10 (third)



#1/#1 ALABAMA **CRIMSON TIDE** (0-0, 0-0 SEC)

HEAD COACH: Nick Saban (Kent State, 1973) | CAREER: 261-65-1 (26th season) | AT ALABAMA: 170-23 (15th)

THE GAME

- The #14/#16 Miami Hurricanes kick off their third season under the direction of head coach Manny Diaz on Sat., Sept. 4 against defending national champion #1/#1 Alabama at Mercedes-Benz Stadium in Atlanta. Kickoff for the game, slated for national broadcast on ABC, is set for 3:30 p.m. ET.
- Miami is opening its season with a neutral site matchup for the third time in the last four years; the Hurricanes played Florida in Orlando (Camping World Stadium) to open their 2019 season and played against LSU in Arlington, Texas (AT&T Stadium) to begin their 2018 campaign. Miami kicked off its 2020 season with a home matchup against UAB. UM is 31-11 in regular season openers in the modern era of Miami Football (since 1979).
- The game will be broadcast on ABC with Sean McDonough (pxp), Todd Blackledge (color), Todd McShay (sideline) and Molly McGrath (sideline) on the call. Joe Zagacki (pxp) and Don Bailey, Jr. (color) are in the 560 WQAM radio booth for their 20th season together while Josh Darrow manages the sideline duties. Alfredo Alvarez (pxp) and Joe Martinez (color) will carry the game live on WMYM 990AM from Mercedes-Benz Stadium.

- Miami trails the all-time series against the Crimson Tide by a 14-3 margin. The two teams have not met since the 1993 Sugar Bowl in New Orleans.
- The series is tied, 1-1, in neutral site matchups, both of which occured in New Orleans: the 1990 Sugar Bowl, where Miami capped off its third national championship season with a 33-25 win, and the 1993 Sugar Bowl, where Alabama upended the Hurricanes, 34-13, for a title of its own.

THE HURRICANES

- The Miami Hurricanes return 19 of 22 starters from a 2020 team that finished 8-3 overall and 7-2 in Atlantic Coast Conference play. The Canes, who ended the year in the 2020 Cheez-It Bowl, became the third Miami team to win seven games in ACC play since joining the conference in 2004.
- The Hurricanes will feature several returners who opted for another season at The U over the NFL Draft, led by Heisman Trophy candidate D'Erig King, In his first season as starting guarterback at The U, King finished with 2,686 passing yards, 538 rushing yards and 27 total touchdowns.
- Miami was ranked #14 in the Associated Press preseason top 25 and #16 in the USA TODAY Sports AFCA Coaches Poll released in August.
- Miami was ranked #18 in the final College Football Playoff rankings of 2020; it was UM's second time being included in the final CFP rankings.
- For head coach Manny Diaz, 2021 will mark a return to his roots as the program's defensive signal caller and defensive coordinator. Diaz was hired by Mark Right in 2016 as the program's defensive coordinator, a role he served in for three seasons before being named head coach in January of 2019
- In addition to re-assuming his role as defensive coordinator, Diaz hired **Travaris Robinson** former defensive coordinator at South Carolina to coach defensive backs, added Ishmael Aristide from Texas A&M to coach strikers and promoted DeMarcus Van Dyke from recruiting operations to coach corners. Diaz also brought back defensive line coach Jess Simpson, who spent the previous two years as d-line coach of the Atlanta Falcons.
- Several Miami Hurricanes were selected as preseason candidates for major college football awards; in addition to King, who was named a candidate for nearly every offensive award, Miami had Bubba Bolden named to the Thorpe Award watch list, Will Mallory to the Mackey Award, Lou Hedley to the Ray Guy Award, Mike Harley to the Biletnikoff Award, both Zion Nelson and Jarrid Williams to the Outland Trophy watch list, and others.
- Miami has more production returning than all but three Power 5 programs in America (Arizona State, UCLA, Rutgers) at 91%; the national average of returning production from 2020 into 2021 was 76.7% across FBS. UM was the only team in the ACC to rank in the top 25 of FBS returning production.

QUICH HITS

MIAMI KICKS OFF FOOTBALL SEASON #96

- #14/#16 Miami kicks off its highly anticipated 2021 campaign with a neutral-site game against #1/#1 Alabama at Mercedes-Benz Stadium in Atlanta on Sept. 4. The game is slated for 3:30 p.m. on ABC.
- UM is opening up the season with a neutral-site game for the third time in the last four years; Miami opened 2018 with a game against LSU at AT&T Stadium in Arlington, Texas and opened 2019 vs. Florida at Camping World Stadium in Orlando.
- . The last time UM opened the season against the nation's top-ranked team. Miami blasted past No. 1 Florida State, 31-0, to kick off 1988 at the Orange Bowl.

RETURN OF THE KING IN CORAL GABLES

- After recovery from reconstructive surgery on a torn ACL and meniscus in his right knee suffered in Miami's bowl game, D'Eriq King is slated for the 12th start of his UM career against Alabama on Sept. 4.
- King is responsible for more than 10,000 yards in his collegiate career: 7,611 passing yards, 1,959 rushing yards, 520 receiving yards, 29 punt return yards and 260 kick return vards - a total of 10.379 vards.
- . King spent the first four seasons of his career at Houston; the Manvel, Texas native was selected to the watch lists for the Davey O'Brien Award, Johnny Unitas Award and Maxwell Award this preseason.

'TURNOVER CHAIN' ICONIC ACROSS CFB

- Since the unveiling of the Turnover Chain during the 2017 season, Miami has ranked among the leaders in all of Power 5 in turnovers forced over the last four seasons.
- Entering the 2021 season, the Hurricanes were tied with Iowa and Syracuse with 92 turnovers forced since the chain's inception - the third-most in Power 5, behind only Clemson (97) and Alabama (95).
- The Hurricanes' average of 1.84 turnovers forced per game since the unveiling of the chain is also the third-most among all Power 5 teams, trailing only lowa (1.96) and Syracuse (1.92). Arizona State (1.84) and Wisconsin (1.83) round out the top five.

TENTATIVE MIAMI MEDIA WEEK ONE SCHEDULE							
MONDAY	TUESDAY	WEDNESDAY	THURSDAY	FRIDAY	SATURDAY	SUNDAY	
HC Manny Diaz on Joe Rose Show (radio) - 7 a.m. HC Manny Diaz weekly press conference (Zoom) - 1 p.m. Defensive assistant weekly press conference (Zoom) 1:30 p.m. OC Rhett Lashlee weekly press conference (Zoom) - 1:45 p.m.	Gables, Fla. Media availability with student-athletes after practice (in person) - 11:30 a.m. HC Manny Diaz & student-athletes on Hurricane Hotline (radio) - 6 - 8 p.m.	Team practices in Coral Gables, Fla. Media availability with HC Manny Diaz & student- athletes after practice (Zoom) - 11:30 a.m.	Team practices in Coral Gables, Fla. No media access	Team practices in Coral Gables, Fla. Team leaves for Atlanta No media access	Miami vs. Alabama 2021 Chick-Fil-A Kickoff Game - 3:30 p.m. ET (ABC, WOAM, Unanimo Deportes)	No media access	

athletics communications

MIAMI ATHLETICS COMMUNICATIONS STAFF

Carter Toole (senior associate AD) Cell: 615-598-8540 Email: carter.toole@miami.edu Twitter: @CanesCarter

Camron Ghorbi (primary media relations contact)

786-877-7329 Cell: Email: c.ghorbi@miami.edu Twitter: @CamronGhorbi

Alex Schwartz (secondary contact / credentials)

Cell: 609-802-3674 Email: alexschwartz@miami.edu

Twitter: @AlexJSchwartz



Website: www.MiamiHurricanes.com

Twitter: @MiamiHurricanes | @CanesFootball Mailing Address: 5821 San Amaro Drive, Coral Gables, FL

Game Daymedia experience



- All media credential requests should be made through Alex Schwartz, director of communications.
- Written media attending games at Hard Rock Stadium should take the press elevator to the "2M" level.
- The University of Miami athletics communications staff reserves the right to revoke any and all media credentials.

QUICHFACTS

Location Coral Gables, Fla. **Enrollment** 17,021 **Founded** 1925 **First Year of Football** 1926 Nickname Hurricanes Colors Orange (PMS 1665), Green (PMS 3435) and White President Dr. Julio Frenk **Director of Athletics** Blake James **Faculty Athletics Representative** Dr. Marvin Dawkins Conference / Division Atlantic Coast Conference / Coastal Stadium / Capacity Hard Rock Stadium / 64,767 **Ticket Office Phone** 1-800-GO-CANES

COACHINGSTAFF

Head Coach Manny Diaz Record at Miami 14-10 (third season) **Career Record** 14-10 (third season) Offensive Coordinator / Quarterbacks Rhett Lashlee Special Teams Coordinator / Inside Linebackers Jonathan Patke Assistant Head Coach / Defensive Line Jess Simpson Assistant Coach / Strikers Ishmael Aristide Assistant Coach / Running Backs Eric Hickson Assistant Coach / Tight Ends Stephen Field Assistant Coach / Offensive Line Garin Justice Passing Game Coordinator / Wide Receivers Rob Likens Assistant Coach / Defensive Backs Travaris Robinson Assistant Coach / Cornerbacks DeMarcus Van Dyke **Graduate Assistant / Defense** Michael Forman **Graduate Assistant Offense** Steve Hashemi **Graduate Assistant / Offense** Benedick Hyppolite **Graduate Assistant / Defense** Jake Swalley Senior Quality Control Analyst / Offense Jonathan Brewer Senior Quality Control Analyst / Offense Kyle Cooper Senior Quality Control Analyst / Special Teams Danny Kalter Senior Quality Control Analyst / Defense Rick Lyster **Quality Control Analyst / Defense Bob Shoop** Quality Control Analyst / Offense Ronnie Regula

> Manny Diaz Rhett Lashlee Jonathan Patke

Jess Simpson Stephen Field Eric Hickson Garin Justice Rob Likens Travaris Robinson

DeMarcus Van Dyke

Ishmael Aristide



B4THE NUMBERS

8.6

The Hurricanes, who ranked No. 4 in FBS with an average of 8.6 tackles for loss per game last year, are the only school to rank in the top five in TFLs in FBS each of Manny Diaz's five seasons at The U (2016 - 2020).

11

QB D'Eriq King is one of just 11 quarterbacks in FBS with more than 30 career starts at QB.

15

Miami has featured at least one defensive players with at least 15 tackles for loss in each of the last three seasons.

44.96

With Lou Hedley leading the way, the Hurricanes set the FBS record for net punting (minimum 40 punts) in 2020 with an average of 44.96 yards per punt.

125

WR Michael Harley moved into eight place all time in career receptions at Miami in 2020 with 125 career catches.

159

Few offensive lines in the country can match Miami's 159 combined starts at the FBS level in fact, UM trails only Minnesota (180) in combined FBS experience on the offensive line.

10,379

QB D'Eriq King is responsible for more than 10,000 yards during his illustrious career - 7,611 passing yards, 1,959 rushing yards, 520 receiving yards, 29 punt return yards and 260 kick return yards

#14/#16 MIAMI OPENS 2021 WITH DEFENDING CHAMPION CRIMSON TIDE

- #14/#16 Miami opens its highly anticipated 2021 season with a neutral-site showdown against defending national champion #1/#1 Alabama at Mercedes-Benz Stadium in Atlanta on Sept. 4 (ABC).
- The Hurricanes are matching up with the Crimson Tide for the first time since 1993, a 34-13 Alabama win in the Sugar Bowl. UM trails the all-time series with Alabama, 14-3, but is 1-1 in neutral site games.
- Head coach Manny Diaz is entering his third season at the helm in Coral Gables; Diaz led Miami to an 8-3 record in 2020, including a 7-2 mark in Atlantic Coast Conference play. Miami won seven games in ACC play for just the second time in program history in 2020 - UM finished 7-1 in ACC play in 2017.
- Saturday's Miami season opener is slated for broadcast on 560 WQAM, WMYM 990 AM & WVUM 90.5.

THE KING IS BACK IN CORAL GABLES: D'ERIQ A HEISMAN CANDIDATE

- After a dominant first season in Coral Gables, QB D'Eriq King announced his plans to return to the Hurricanes in 2021 on Dec. 26, 2020 - just before Miami's appearance in the 2020 Cheez-It Bowl.
- King, who tore the ACL and meniscus in his right knee during that bowl game, is fully recovered from the injury and will be under center when the Hurricanes take on the Crimson Tide in their opener.
- King spent the first four seasons of his career at the University of Houston; 2021 will mark the first time since high school he has had the same coordinator in back-to-back years (**Rhett Lashlee**).
- The standout signal caller is one of just 11 quarterbacks in FBS with more than 30 career starts at QB.
- King was named a preseason watch list for several major awards, including the Johnny Unitas Golden Arm Award, the Davey O'Brien Award (top quarterback) and the Maxwell Award (player of the year).
- The Manvel, Texas native is responsible for more than 10,000 yards during his illustrious career 7,611 passing yards, 1,959 rushing yards, 520 receiving yards, 29 punt return yards and 260 kick return yards a total of 10,379 yards. He totaled 3,224 yards (2,686 passing, 538 rushing) at Miami in 2020.
- King set an FBS record with at least one rushing touchdown and one passing touchdown in 16 straight games, a streak that ended at Louisville in 2020; he bested Florida QB Tim Tebow's FBS record (15).
- King became the first Miami QB in history to rush for 100 yards in a game in a win at NC State in 2020.
- King had a prolific career with the Cougars, totaling 82 total touchdowns (50 passing, 28 rushing, three receiving, one kickoff return), 4,925 passing yards and 1,421 rushing yards in just 22 starts.
- King became the first player in Houston history to throw a touchdown, catch a touchdown and return a kickoff for a touchdown in the same game when he managed the feat for Houston at Texas State.

D'Eriq King in 2020:

Opponent	Pass Comp.	Pass Att.	Pass Yards	Pass TDs	INTs	Rush Att.	Rush Yards	Rush TDs	Total Yards
UAB	16	24	144	1	0	12	83	1	227
at Louisville	18	30	325	3	0	8	9	0	334
Florida State	29	40	267	2	0	8	65	0	332
at Clemson	12	28	121	0	2	14	84	1	205
Pittsburgh	16	31	222	4	2	11	32	0	254
Virginia	21	30	322	1	0	14	28	0	350
at NC State	31	41	430	5	0	15	105	0	535
at Va Tech	24	38	255	1	0	18	15	1	270
at Duke	16	24	248	3	0	11	46	1	294
North Carolina	18	30	239	2	1	11	53	0	292
Oklahoma State	e* 10	13	113	1	0	8	18	0	131

*left game with knee injury

RUN IT BACK: MIAMI AMONG NATION'S MOST EXPERIENCED TEAMS

- By nearly every metric, the Hurricanes enter 2021 as one of the nation's most experienced groups. QB
 D'Eriq King's December 2020 announcement regarding his plans to return for another year spurred a
 flurry of similar announcements from veterans across all three units: offense, defense & special teams.
- The Hurricanes return 19 of 22 starters on offense and defense; Miami only lost TE Brevin Jordan (Houston Texans, fifth round), DE Jaelan Phillips (Miami Dolphins, first round) and DE Quincy Roche (Pittsburgh Steelers, sixth round) to the 2021 NFL Draft, as well as K Jose Borregales on special teams.
- According to Bill Connelly of ESPN, Miami returns 91% of its production from 2020 into 2021 the highest of any program in the Atlantic Coast Conference, the fourth-most among any Power 5 program and the 13th-most in FBS. The national average for all of FBS entering 2021 was 76.7%.



"BREAK OUT THE CHAIN AGAIN!" TURNOVER CHAIN IS ICONIC IN CFB

- The next time an opposing pass lands in the hands of a Hurricanes player, or the ball hits the turf on a fumble, fans across the country will await the unveil of the newest turnover chain Turnover Chain 5.0.
- The chain has previously featured a charm in the shape of the iconic 'U' (2017), Sebastian the Ibis
 (2018), the notorious '305' Miami area code (2019) and the famous school logo inside the state of
 Florida (2020). The most recent charm weighed 300 grams while the chain was 30 inches in length.
- The chains have taken roughly three months to complete, and are designed by famed jeweler Anthony "AJ the Jeweler" Machado. He is the architecht behind all four chains and the "Touchdown Rings."
- From the start of 2017 the year of unveiling of the first turnover chain Miami is tied for third among all Power 5 programs in turnovers forced (92) and ranks No. 3 in turnovers forced per game (1.84).

Turnover Chain 4.0: Who Wore It, Where, When and Why? A Breakdown of Miami's Turnovers in 2020

Date	Player	Opponent	Turnover	Quarter (Time Left)
Dec. 5	Marcus Clarke	at Duke	interception	4th (3:32)
Dec. 5	Amari Carter	at Duke	fumble recovery	4th (10:44)
Dec. 5	Dominic Mammarelli	at Duke	fumble recovery	3rd (04:38)
Dec. 5	Corey Flagg	at Duke	fumble recovery	3rd (10:58)
Dec. 5	Quincy Roche	at Duke	fumble recovery	2nd (04:01)
Nov. 14	Te'Cory Couch	at Virginia Tech	interception	4th (5:52)
Nov. 6	DJ Ivey	at NC State	interception	4th (2:36)
Oct. 24	Quincy Roche	Virginia	fumble recovery	4th (0:00)
Oct. 17	Quincy Roche	Pittsburgh	fumble recovery	3rd (6:21)
Oct. 10	Gilbert Frierson	at Clemson	fumble recovery	3rd (12:34)
Sept. 26	Bubba Bolden	Florida State	interception	4th (14:13)
Sept. 26	Al Blades, Jr.	Florida State	interception	3rd (5:36)
Sept. 26	Jaelan Phillips	Florida State	interception	2nd (11:21)
Sept. 19	Zach McCloud	at Louisville	fumble recovery	4th (1:01)
Sept. 19	Amari Carter	at Louisville	fumble recovery	2nd (0:00)
Sept. 19	Al Blades, Jr.	at Louisville	interception	2nd (1:36)

From 2017 (the first year of the Turnover Chain) through end of 2020:

Turnovers Forced by Power 5 Teams (Overall)	Turnovers Per Game Forced by Power 5 Teams (Per Game)
1) Clemson - 97	1) Iowa - 1.96
2) Alabama - 95	2) Syracuse - 1.92
T-3) Miami - 92	3) Miami - 1.84
T-3) Iowa - 92	4) Arizona State - 1.84
T-3) Syracuse - 92	5) Wisconsin - 1.83

LASHLEE'S "POWER SPREAD" OFFENSE PAID DIVIDENDS IN YEAR ONE

- In his first year as Miami's offensive coordinator, **Rhett Lashlee**'s installation of an up-tempo "power spread" offense made a clear impact for Miami. Lashlee joined the Hurricanes in January 2020 from SMU.
- Teaming up with QB **D'Eriq King**, the Hurricanes shot up the NCAA leaderboards in nearly every category. 2021 will mark the first time since high school King will have the same coordinator two straight years.
- In Lashlee's first season as coordinator in Coral Gables, the Hurricanes jumped to No. 32 in FBS in total offense (from No. 98), No. 29 in passing offense (from No. 52), No. 26 in scoring offense (from No. 90), No. 17 in red zone offense (from No. 122) and No. 20 in first downs gained offense (from No. 84).

MIAMI SET FBS RECORD FOR NET PUNTING IN HEDLEY'S STANDOUT YEAR

- A finalist for the Ray Guy Award honoring the nation's top punter a year ago, P Lou Hedley delivered one
 of the best seasons by a punter in FBS history in 2020 his second year with the Miami Hurricanes.
- UM set the FBS record (minimum 40 punts) for net punting with an average of 44.96 yards per punt, besting the mark by San Diego State in 1996 (44.94). Hedley ranked second in FBS in punting (47.3).
- Hedley was named to the All-America Second Team by the Associated Press and the All-ACC Second Team. A former Australian Rules Football player, the 28-year-old Hedley hails from Mandurah Australia.

BROTHERLY LOVE: BORREGALES CARRIES ON GROZA WINNER'S LEGACY

- A year after his older brother Jose became the first Lou Groza Award winner in program history, Andres "Andy" Borregales enters his true freshman season at The U as Miami's starting placekicker for 2021.
- Jose was Miami's first consensus All-America since 2004 in his lone season at The U, finishing 20-for-22
 on field goal attempts and a perfect 37-for-37 on extra point attempts. He passed on #30 to his brother.
- One of the top-ranked kickers in the country, Andy was one of Miami's early enrollees in January 2021.

LIFEINTHE acc

2020 FINAL STANDINGS

Team	Conf.		Ove	erall
Notre Dame	9-0	1.000	10-2	.833
Clemson	8-1	.889	10-2	.833
Miami	7-2	.778	8-3	.727
North Carolina	7-3	.700	8-4	.666
NC State	7-3	.700	8-4	.666
Boston College	5-5	.500	6-5	.545
Pittsburgh	5-5	.500	6-5	.545
Virginia Tech	5-5	.500	5-6	.455
Virginia	4-5	.444	5-5	.500
Wake Forest	3-4	.429	4-5	.444
Georgia Tech	3-6	.333	3-7	.300
Louisville	3-7	.300	4-7	.364
Florida State	2-6	.250	3-6	.333
Duke	1-9	.100	2-9	.182
Syracuse	1-9	.100	1-10	.091

2021 PRESEASON POLL

Overall Champion

Clemson - 125 North Carolina - 16 Miami - 3

Virginia - 1 Georgia Tech - 1

NC State - 1

Atlantic Division (First-place votes in parenthesis)

Clemson – 1,028 (146) NC State - 804 (1) Boston College - 638 Florida State - 510 Wake Forest - 472 Louisville - 462

Coastal Division

Syracuse - 202

(First-place votes in parenthesis)

North Carolina - 979 (109) Miami - 881 (28) Virginia Tech - 582 (3) Pitt - 576 (1) Virginia - 540 (2) Georgia Tech - 340 (4) Duke - 218



2020 SCOLIUG DLINES

Opponent	Plays	Yards	Time	Result
UAB	4	75	1:36	TD
UAB	6	64	2:16	TD
UAB	11	66	4:45	FG
UAB	7	71	2:17	TD
UAB	7	75	2:42	TD
at Louisville	5	75	1:51	TD
at Louisville	11	86^	3:39	TD
at Louisville	6	34	0:59	FG
at Louisville	7	21	2:08	FG
at Louisville	1	75	0:13	TD
at Louisville	1	75	0:11	TD
at Louisville	8	37	2:50	FG
at Louisville	9	38	2:58	FG
at Louisville	3	45	1:44	<u>TD</u>
Florida State	13	75	5:07	TD
Florida State	15	79	4:53	TD
Florida State	3	57	0:59	TD
Florida State Florida State	3 11	52 70	1:04	TD TD
Florida State	8	70 38	4:49 0:44	FG
Florida State	o 12	30 80	5:39	TD
Florida State	9	67	4:33	TD
at Clemson	<u></u>	55	3:07	FG
at Clemson	9	71	4:18	TD
Pittsburgh	3	45	0:55	TD
Pittsburgh	11	45	3:35	TD
Pittsburgh	6	75	1:47	TD
Pittsburgh	2	38	0:41	TD
Pittsburgh	14	65	7:11 !	FG
Virginia	2	75	0:28	TD
Virginia	10	65	2:07	FG
Virginia	16 %	88	6:10	FG
Virginia	12	80	4:05	TD
at NC State	9	75	3:23	TD
at NC State	10	86	3:10	TD
at NC State	7	65	2:01	TD
at NC State	9	59	3:29	FG
at NC State	6	85	2:09	TD
at NC State	11	54	3:51	FG
at NC State	8	60	3:19	FG
at NC State	5	84	1:08	TD
at Virginia Tech	13	50	5:24	FG
at Virginia Tech	10	84 4E	3:30	TD
at Virginia Tech at Virginia Tech	11 13	45 75	3:33 4:47	FG TD
at Virginia Tech	10	82	3:39	TD
at Duke	12	88	3:39	TD
at Duke	6	80	1:47	TD
at Duke	5	56	1:34	TD
at Duke	9	62	2:43	TD
at Duke	2	91 ^	0:42	TD
at Duke	7	27	2:35	TD
at Duke	5	48	2:35	FG
at Duke	5	16	2:05	FG
North Carolina	10	50	3:14	FG
North Carolina	12	75	2:55	TD
North Carolina	2	75	0:35	TD
North Carolina	6	68	1:34	TD
Oklahoma State	5	68	1:42	TD
Oklahoma State	14	75	4:46	TD
Oklahoma State	8	41	1:35	FG
Oklahoma State	8	80	2:56	TD
Oklahoma State	7	80	2:16	TD
Oklahoma State	10	75	4:11	TD

% - Most Plays | ^ - Most Yards | ! - Most Time

DEFENSE LOOKING TO CONTINUE WREAKING HAVOC UNDER DIAZ

- Miami Football fans will enjoy a familiar sight on Saturdays this fall when Manny Diaz assumes his
 responsibilities as playcaller and defensive coordinator; Diaz was coordinator from 2016 through 2019.
- The Hurricanes defense has featured at least one player with 15 tackles for loss for three straight years; **Jaelan Phillips** (15.5) in 2020, **Gregory Rousseau** (19.5) in 2019 and **Jonathan Garvin** (18.0) in 2018.
- Including Diaz's time as head coach, Miami has had multiple defensive players record double-digit tackles for loss in four of his five seasons at The U, including Phillips (15.5) and Quincy Roche (14.5) a season ago.
- The Hurricanes are the only team since Diaz's arrival to Coral Gables in 2016 to rank among the top five in all of FBS in tackles for loss each year; Miami was No. 4 in 2020 (8.6 per game), No. 4 in 2019 (8.3), No. 1 in 2020 (10.5), No. 4 in 2017 (8.5) and No. 5 in 2016 (8.3). The Hurricanes, along with Alabama, are the only two programs to have had at least one player record eight sacks each of the last five years (2016-2020).

VETERAN OFFENSIVE LINE RANKS AMONG NATION'S MOST EXPERIENCED

- The University of Miami will enter the 2021 season with one of the nation's most experienced offensive lines in the nation. UM's 159 combined FBS OL starts are the second-most, trailing only Minnesota (180).
- The Hurricanes' offensive line features nine players who have made at least one start at the FBS level.
- Among Miami's most battle-tested veterans include Navaughn Donaldson (34 starts), DJ Scaife (31),
 Jarrid Williams (29), Corey Gaynor (25), Jakai Clark (22), Justice Oluwaseun (21) and Zion Nelson (20).

BOLDEN ENJOYED BREAKOUT 2020 SEASON, NOW A THORPE CANDIDATE

- One of Miami's top defenders last season was S **Bubba Bolden**, who started eight of 11 games and led the Hurricanes with 74 tackles at the end of the year. Bolden was named to the 2020 All-ACC Second Team.
- Last year, Bolden was announced as one of just 12 semifinalists for the Jim Thorpe Award honoring the nation's top defensive back back. Bolden was the lone Thorpe Award semifinalist from the ACC.
- Bolden, who had just 11 tackes in an injury-shortened 2019 season, was one of three representatives from Miami to attend ACC Kickoff in Charlotte, the conference's annual media day features coaches and players.
- In Miami's game at #1 Clemson a year ago, Bolden totaled 10 tackles, two blocked field goals and a forced fumble. He won his second ACC Defensive Back of the Week Award for his performance against the Tigers.
- The standout safety had another double-digit tackle game with a career-high 13 vs North Carolina in 2020.
- Bolden, who starred at national power Bishop Gorman in Las Vegas during his high school career, spent
 his freshman year of 2017 at Southern Cal before transferring to the Hurricanes prior to the 2019 season.

HURRICANES BOLSTER ROSTER VIA TRANSFER PORTAL ONCE AGAIN

 Miami added several important players via transfer portal once again this offseason, including CB Tyrique Stevenson (from Georgia), WR Charleston Rambo (from Oklahoma), DE Deandre Johnson (from Tennesee) and OL Justice Oluwaseun (from UNLV). All figure to play important roles for the Hurricanes.

MIAMI RANKS SECOND IN CONFERENCE WINS SINCE 2015 SEASON

• Since the beginning of 2015, the Hurricanes trail only Clemson's 46 wins in conference play:

ACC Wins Since Beginning of 2015 Season

1) Clemson: 46

2) Miami: 32

T-3) Virginia Tech: 29

T-3) Pitt: 29

5) North Carolina: 26

6) NC State: 25

7) Louisville: 24

8) Florida State: 23

9) Virginia: 21

T-10) Boston College: 19

T-10) Georgia Tech: 19

12) Wake Forest: 18

T-13) Syracuse: 15

T-13) Duke: 15



D'ERIQ KING A TRUE DUAL THREAT, SET MIAMI RUSHING RECORD FOR QB

- QB **D'Eriq King** set the record for single-season rushing yards by a Miami guarterback with 538 in 2020.
- King has posted three of the top five rushing games by a quarterback since Miami joined the ACC:

Most Rushing Yards By a Hurricanes QB Since Miami Joined ACC in 2004:

Yardage	Quarterback	Opponent	Date	Final Score
1) 105	D'Eriq King	at NC State	11/6/2020	Miami 44, NC State 41
2) 90	Malik Rosier	Wisconsin	12/30/2018	Wisconsin 35, Miami 3
T-3) 84	Malik Rosier	Virginia Tech	11/4/2017	Miami 28, Va Tech 10
T-3) 84	D'Eriq King	at Clemson	10/10/2020	Clemson 42, Miami 17
5) 83	D'Eriq King	UAB	9/10/2020	Miami 31, UAB 14

EVERYBODY EATS - TACKLES FOR LOSS NUMBERS RANK AMONG BEST

- Since Manny Diaz's arrival as defensive coordinator in 2016, Miami has had 24 individual performances of 3.0 tackles for loss in a game, including multiple such performances by UM's starting ends in 2020.
- UM had two defensive ends selected in the first round of the 2021 NFL Draft: **Jaelan Phillips**, selected by the Miami Dolphins, and **Gregory Rousseau**, selected by the Buffalo Bills after sitting out 2020.
- The Canes have ranked in the top five in the country in tackles for loss in all five of Diaz's years at UM.
- UM led FBS in tackles for loss in 2018, averaging 10.5 per game in Diaz's final year as coordinator.
- The Hurricanes ranked No. 4 in tackles for loss in 2017 (8.5 per game) and No. 5 in 2016 (8.3).

Performances Of At Least 3.0 TFLs Since Arrival of Manny Diaz as Defensive Coordinator (2016)

Date Dec. 5, 2020 Dec. 5, 2020 Nov. 14, 2020 Oct. 17, 2020 Oct. 10, 2020	Player Jaelan Phillips Quincy Roche Jaelan Phillips Quincy Roche Gilbert Frierson	Opponent Duke Duke Virginia Tech Pittsburgh Clemson	Location Durham, N.C. Durham, N.C. Blacksburg, Va. Miami Gardens, Fla. Clemson, S.C.	3.5 3.0 4.5 4.0 3.0
Nov. 30, 2019	Jonathan Garvin	Duke	Durham, N.C.	3.5
Nov. 9, 2019	Shaq Quarterman	Louisville	Miami Gardens, Fla.	4.0
Nov. 9, 2019	Michael Pinckney	Louisville	Miami Gardens, Fla.	3.0
Nov. 2, 2019	Gregory Rousseau	Florida State	Tallahassee, Fla.	5.0
Nov. 2, 2019	Shaq Quarterman	Florida State	Tallahassee, Fla.	3.5
Oct. 26, 2019	Gregory Rousseau	Pittsburgh	Pittsburgh, Pa.	3.0
Oct. 5, 2019	Michael Pinckney	Virginia Tech	Miami Gardens, Fla.	3.0
Sept. 27, 2018	Shaq Quarterman	North Carolina	Miami Gardens, Fla.	3.0
Sept. 22, 2018	Gerald Willis III	FIU	Miami Gardens, Fla.	3.0
Sept. 15, 2018	Gerald Willis III	Toledo	Toledo, Ohio	3.0
Sept. 8, 2018	Jonathan Garvin	Savannah State	Miami Gardens, Fla.	3.0
Sept. 2, 2018	Gerald Willis III	LSU	Arlington, Texas	4.0
Sept. 2, 2018	Jonathan Garvin	LSU	Arlington, Texas	3.0
Nov. 18, 2017	RJ McIntosh	Virginia	Miami Gardens, Fla.	3.0
Oct. 21, 2017	Michael Pinckney	Syracuse	Miami Gardens, Fla.	3.5
Oct. 1, 2016	Trent Harris	at Georgia Tech	Atlanta, Ga.	3.0
Sept. 17, 2016	Chad Thomas	at Appalachian State	Boone, N.C.	3.0
Sept. 3, 2016	Demetrius Jackson	Florida A&M	Miami Gardens, Fla.	3.0
Sept. 3, 2016	Courtel Jenkins	Florida A&M	Miami Gardens, Fla.	3.0

MALLORY NEXT UP AT TIGHT END U, CARRYING ON FAMILY LEGACY

- Following the departure of TE **Brevin Jordan**, who declared for the NFL after a standout career at UM, veteran **Will Mallory** is next in line to carry the torch for the tight end factory that is Miami Football.
- Mallory has flashed the ability to be a dominant figure during his three seasons at The U; during a three-game injury absence for Jordan last year, Mallory totaled 10 catches, 187 yards and three TDs.
- In his three seasons, Mallory has totaled 43 receptions, 659 yards and seven TDs four in 2020 alone.
- A football legacy, Mallory's grandfather Bill Mallory is the winningest coach in Indiana University history. His father, Mike, spent last season as assistant special teams coordinator of the Jacksonville Jaguars.

SECIES HISTOCU

ALABAMA LEADS, 14-3

YEAR	UM OPP	SITE	W/L	SCORE
1941	— 18	Miami	L	7-21
1947	— 6	Miami	L	6-21
1952		Miami	L	7-21
1954	16 —	Miami (HC)	W	23-7
1955		Miami	W	34-12
1962	— 3	Tuscaloosa, Ala.	L	3-36
1963	— 9	Miami (HC)	L	12-17
1968	— 16	Miami (HC)	L	6-14
1969		Tuscaloosa, Ala.	L	6-42
1970		Miami (HC)	L	8-32
1971	— 4	Tuscaloosa, Ala.	L	3-31
1973	— 2	Tuscaloosa, Ala.	L	13-43
1974	— 2	Miami	L	7-28
1977	— 2	Tuscaloosa, Ala.	L	0-36
1979	_ 1	Tuscaloosa, Ala.	L	0-30
1990	2 7	New Orleans	W	33-25
1993	1 2	New Orleans	L	13-34

Miami: Alabama leads, 7-2
Tuscaloosa: Alabama leads. 6-0

Neutral Sites: Tied, 1-1



HURRICANES SIGN RECRUITING CLASS RANKED AMONG NATION'S BEST

- The Hurricanes reeled in a top-10 recruiting class in 2021, nabbing signatures from 10 ESPN top 300 prospects and 10 players ranked in the 247Sports Composite Top 247. UM's class was rated #9 by ESPN.
- Miami signed 21 prospects during the early signing period, with 18 of them hailing from the state of Florida. 15 of those 21 players call either Miami-Dade, Broward or Palm Beach County home.
- The Hurricanes signed 10 players ranked in the Rivals' top 250 prospects for the Class of 2021.
- Four members were named to the Adidas All-American Bowl while another five players were named to the Under Armour All-America Game. Miami signed two five-star recruits for the first time since 2012.

HARLEY CLIMBING UP RECORD BROOKS, ENJOYED BREAKOUT 2020

- WR **Michael Harley** delivered the best season of his career in Miami's new up-tempo offense a year ago, hauling in a career-high and team-best 57 receptions for a team-high 799 receiving yards with seven TDs.
- A third-team All-ACC selection, Harley set career marks in every category, nearly eclipsing his first three season totals combined. In his first three years at The U, Harley had 68 catches, 816 yards and three TDs.
- Harley has 125 career receptions, which ranks as the eighth-most in the history of Miami Football. In 2020, Harley moved past Phillip Dorsett (121) and Allen Hurns (121) into eighth place in the record books.

All-time Receptions Leaders at Miami

1) Reggie Wayne (1997-2000)	173
2) Stacy Coley (2013-2016)	168
3) Lamar Thomas (1989-1992)	144
T-4) Michael Irvin (1985-1987)	143
T-4) Santana Moss (1997-2000)	143
6) Leonard Hankerson (2007-2010)	134
7) Travis Benjamin (2008-2011)	131
8) Michael Harley (2017-2020)	125
T-9) Phillip Dorsett (2011-2014)	121
T-9) Allen Hurns (2010-13)	121

VETERAN BACK HARRIS NAMED ONE OF COLLEGE FOOTBALL'S "FREAKS"

- RB **Cam'Ron Harris** cracked the annual "Freaks" list from college football writer Bruce Feldman of The Athletic, who named Harris No. 50 in his list of the top 100 freaky athletes in the sport entering 2021.
- Harris has run for 1,385 yards and 17 touchdowns in his three seasons at UM. Here's more from Feldman:

#50 Cam'Ron Harris, Miami, running back

"In three seasons Harris has run for 1,385 yards and 17 touchdowns. At 5-10, 214 pounds, he hit 23.07 MPH, which is one of the fastest speeds registered by anyone, college or pro, in game action. His 75-yard touchdown run against Louisville is a good example of that burst. His 3-cone time of 6.88 would've topped any running back at the 2020 combine. Harris also squats 525 pounds and benches 365."

Best Single-Game Rushing Outputs by Cam'Ron Harris:

Yardage (Carries)	Opponent	Date	Rushing TDs (Yards):
1) 136 (18)	Georgia Tech	10/19/2019	0
T-2) 134 (17)	UAB	9/10/2020	2 (66, 4)
T-2) 134 (9)	Louisville	9/19/2020	1 (75)
4) 96	at Duke	12/5/2020	2 (34, 1)
5) 86	at FIU	11/23/2019	1 (14)

FOUR PROCANES, TWO FIRST ROUNDERS SELECTED IN 2021 NFL DRAFT

- Four Hurricanes were selected in the 2021 NFL Draft: **Jaelan Phillips** (first round, Miami), **Gregory Rousseau** (first round, Buffalo), **Brevin Jordan** (fifth round, Houston) and **Quincy Roche** (sixth round, Pittsburgh.). For 47 consecutive years, Miami has had at least one player selected in the NFL Draft.
- With Phillips off the board at No. 18 and Rousseau at No. 30, Miami had two first-round selections for the first time since 2015. The Hurricanes had at least one defensive end drafted for the fifth straight year.
- The University of Miami leads all programs in the ACC in draft picks since 2000 (123). No program in the
 ACC had more alumni on NFL 53-man rosters than the Hurricanes did entering Week 1 of the 2020 NFL
 season, when Miami boasted 31 former players and more who were on practice squads.

miamion college gameda4

DATE	SITE (OPPONENT)	W/L	SCORE
10/10/2020	Clemson, S.C. (Clemson)	L	42-17
9/26/2020	Miami Gardens, Fla. (Florida State)	W	52-10
9/19/2020	Louisville, Ky. (Louisville)	W	47-34
8/24/2019	Orlando, Fla. (Florida)	L	20-24
12/2/2017	Charlotte, N.C. (Clemson)	L	3-38
11/11/2017	Coral Gables, Fla. (Notre Dame)	W	41-8
11/2/2013	Tallahassee, Fla. (Florida State)	L	14-41
9/6/2008	Gainesville, Fla. (Florida)	L	3-26
9/4/2006	Miami, Fla. (Florida State)	L	10-13
11/5/2005	Blacksburg, Va. (Virginia Tech)	W	27-7
10/23/2004	Raleigh, N.C. (NC State)	W	45-31
10/11/2003	Tallahassee, Fla. (Florida State)	W	22-14
1/3/2003	Tempe, Ariz. (Ohio State)	L	24-31
11/9/2002	Knoxville, Tenn. (Tennessee)	W	26-3
9/7/2002	Gainesville, Fla. (Florida)	W	41-16
1/3/2002	Pasadena, Calif. (Nebraska)	W	37-14
11/17/2001	Miami, Fla. (Syracuse)	W	59-0
10/13/2001	Tallahassee, Fla. (Florida State)	W	49-27
11/4/2000	Miami, Fla. (Virginia Tech)	W	41-21
10/7/2000	Miami, Fla. (Florida State)	W	27-24
11/13/1999	Blacksburg, Va. (Virginia Tech)	L	10-43
12/5/1998	Miami, Fla. (UCLA)	W	49-45
10/7/1995	Tallahassee, Fla. (Florida State)	L	17-41
10/8/1994	Miami, Fla. (Florida State)	W	34-20

Miami / Coral Gables: 7-1 record

Away: 7-4 record

Neutral Site: 1-3 record



ZAGACKI AND BAILEY RETURN TO THE BOOTH FOR YEAR 20 TOGETHER

• "Voice of the Hurricanes" Joe Zagacki and color commentator Don Bailey, Jr. are together for their 20th year on the radio - Miami's opener against Alabama on Sept. 4 will mark their 275th straight game.

OFFENSIVE RETURNERS - CAREER STARTS (AT LEAST FIVE STARTS AT MIAMI)

OFFENSE

Pos.	Name	2016	2017	2018	2019	2020	Career
OL	Navaughn Donaldson, Sr.	-	10	12	12	0	35
OL	DJ Scaife, Jr., Jr.	-	-	7	13	11	31
OL	Corey Gaynor, R-Jr.	-	1	0	13	11	25
OL	Jakai Clark, So.	-	-	-	12	9	21
OL	Zion Nelson, So.	-	-	-	13	7	20
WR	Mike Harley, Sr.	-	5	4	4	8	21
WR	Dee Wiggins, Jr.	-	-	3	5	10	18
TE	Will Mallory, Jr.	-	-	1	8	6	16
QB	D'Eriq King	-	-	-	-	-	11
OL	Jarrid Williams	-	-	-	-	11	11
WR	Mark Pope, Jr.	-	-	-	1	10	11

DEFENSIVE RETURNERS - CAREER STARTS (AT LEAST FIVE STARTS AT MIAMI)

DEFENSE

	1172						
Pos.	Name	2016	2017	2018	2019	2020	Career
LB	Zach McCloud, R-Sr.	11	11	9	1	8	40
DL	Jonathan Ford, Sr.	-	-	-	13	9	22
S	Amari Carter, Sr.	-	-	2	5	10	17
СВ	DJ Ivey, Jr.	-	-	-	6	11	17
S	Gurvan Hall, Jr.	-	-	-	11	4	15
СВ	Al Blades, Jr.	-	-	-	7	7	14
S	Bubba Bolden	_	_	_	1	9	10

SEVERAL HURRICANES EARN MAJOR PRESEASON RECOGNITION

• Several Hurricanes on both sides of the ball were selected as players to watch for major awrads entering 2021, including some who earned preseason All-America and all-conference recognition:

Player D'Eriq King	Award Maxwell Award Davey O'Brien Award Walter Camp POTY	honor college football's top offensive player top quarterback college football's player of the year
Bubba Bolden	Bednarik Award Thorpe Award Nagurski Trophy	top defensive player top defensive back defensive player of the year
Michael Harley Will Mallory Clay James Zion Nelson Jarrid Williams Lou Hedley Jaylan Knighton	Biletnikoff Award Mackey Award AFCA Good Works Team Outland Trophy Outland Trophy Ray Guy Award Paul Hornung Award	top pass catcher top tight end community service top interior lineman top interior lineman top punter most versatile player

activeprocanes

Baltimore Ravens:

DL Calais Campbell

Buffalo Bills:

S Jaquan Johnson OL Jon Feliciano DE Gregory Rousseau

Chicago Bears:

S Deon Bush CB Artie Burns TE Jimmy Graham P Pat O Donnell

Cleveland Browns:

DE Joe Jackson TE David Njoku S Sheldrick Redwine

Green Bay Packers:

LB Jonathan Garvin

Houston Texans:

TE Brevin Jordan

Indianapolis Colts:

DE Al-Quadin Muhammad

Jacksonville Jaguars:

OL Brandon Linder LB Shaquille Quarterma S Rayshawn Jenkins WR Phillip Dorsett

Las Vegas Raiders:

LB Denzel Perryman

Los Angeles Chargers:

K Michael Badgley OL Tyree St. Louis

Miami Dolphins:

DE Jaelan Phillips WR Allen Hurns

Minnesota VIkings:

WR K.J. Osborn

New England Patriots:

CB Michael Jackson, Sr. CB Adrian Colbert

New Orleans Saints:

DL RJ McIntosh

New York Giants:

DL Trent Harris

New York Jets:

WR Braxton Berrios TE Chris Herndon

Pittsburgh Steelers:

LB Quincy Roche

Seattle Seahawks:

RB DeeJay Dallas RB Travis Homer

Tampa Bay Buccaneers:

K Jose Borregales CB Dee Delaney

Washington Football Team:

Ereck Flowers



GAME-BY-GAME STARTERS ON OFFENSE: 2020

Opponent	LT	LG	C	RG	RT	QB	RB	WR/TE/RB	WR	WR	TE	
UAB	Campbell	Traore	Gaynor	Scaife	Williams	King	Harris	Harley	Pope	Wiggins	Jordan	
at Louisville	Campbell	Clark	Gaynor	Scaife	Williams	King	Harris	Harley	Pope	Wiggins	Jordan	
Florida State	Nelson	Clark	Gaynor	Scaife	Williams	King	Harris	Mallory	Pope	Wiggins	Jordan	
at Clemson	Campbell	Clark	Gaynor	Scaife	Williams	King	Harris	Mallory	Pope	Wiggins	Jordan	
Pittsburgh	Campbell	Clark	Gaynor	Scaife	Nelson	King	Harris	Knighton	Pope	Wiggins	Mallory	
Virginia	Nelson	Clark	Gaynor	Scaife	Williams	King	Harris	Harley	Pope	Wiggins	Mallory	
at NC State	Nelson	Clark	Gaynor	Scafe	Williams	King	Harris	Harley	Pope	Wiggins	Mallory	
at Virginia Tech	Nelson	Traore	Gaynor	Scaife	Williams	King	Harris	Harley	Pope	Wiggins	Jordan	
at Duke	Nelson	Clark	Gaynor	Scaife	Williams	King	Knighton	Mallory	Harley	Wiggins	Jordan	
at UNC	Nelson	Clark	Gaynor	Scaife	Williams	King	Harris	Mallory	Harley	Pope	Jordan	
Oklahoma State	Nelson	Clark	Gaynor	Scaife	Williams	King	Harris	Harley	Pope	Wiggins	Jordan	

GAME-BY-GAME STARTERS ON DEFENSE: 2020

Opponent	DE	DT	DT	DE	STRIKER	MLB	WLB	СВ	S	S	СВ
UAB	Phillips	Ford	Silvera	Roche	Frierson	Jennings	McCloud	lvey	Hall, Jr.	Carter	Blades, Jr.
at Louisville	Phillips	Ford	Silvera	Roche	Frierson	Jennings	McCloud	lvey	Hall, Jr.	Carter	Blades, Jr.
Florida State	Phillips	Ford	Silvera	Roche	Frierson	Jennings	McCloud	lvey	Bolden	Carter	Blades, Jr.
at Clemson	Phillips	Ford	Silvera	Roche	Frierson	Jennings	McCloud	lvey	Bolden	Carter	Blades, Jr.
Pittsburgh	Phillips	Ford	Silvera	Roche	Frierson	Jennings	McCloud	lvey	Hall, Jr.	Carter	Blades, Jr.
Virginia	Phillips	Ford	Miller	Roche	Frierson	Jennings	McCloud	lvey	Bolden	Carter	Blades, Jr.
at NC State	Phillips	Harrison-Hunte	Silvera	Roche	Frierson	Jennings	McCloud	Ivey	Bolden	Carter	Blades, Jr.
at Virginia Tech	Phillips	Ford	Silvera	Roche	Frierson	Jennings	Brooks	Ivey	Hall, Jr.	Carter	Couch
at Duke	Phillips	Miller	Silvera	Roche	Frierson	Jennings	Steed	Ivey	Bolden	Carter	Couch
at UNC	Phillips	Ford	Silvera	Roche	Frierson	Jennings	McCloud	Ivey	Bolden	Carter	Couch
Oklahoma State	Harvey	Ford	Silvera	C. Williams	Frierson	Jennings	Steed	lvey	Bolden	Balom	Couch



MANNY DIAZ

HEAD COACH | THIRD SEASON AT MIAMI (THIRD OVERALL) | 14-10 (.583)

Manny Diaz, who has deep roots in the Miami community and catapulted the Hurricane's defense to elite status during his three years as the team's defensive coordinator from 2016-2018, was announced as the 25th head coach of the University of Miami football program on Sun., Dec. 30.

"Manny is one of the nation's elite coaches and the Canes Family has already embraced him and his incredible work ethic over the past three years," said UM Director of Athletics Blake James upon his hiring. "He is absolutely the passionate and innovative leader that our program needs, and we will work together to build an incredible staff to move our program back into championship contention."

In his most recent season as head coach of the Hurricanes in 2020, Diaz led Miami to an 8-3 overall record, including a 7-2 mark in Atlantic Coast Conference play, and an appearance in the Cheez-It Bowl. Miami won seven games in ACC play for the second time with Diaz on staff (2017) and the third time overall.

During his 20-year coaching career, Diaz, the son of a former Miami mayor, also named Manny Diaz, has coached in 19 bowl games, amassing a 13-6 record in bowls, and has coached numerous all-conference and NFL players at six collegiate institutions.

Diaz, who has an impressive resume during nearly two decades as a defensive specialist coaching several collegiate programs, accepted his dream job of leading a Hurricanes team he believes is destined to return to the top echelon of collegiate football in the years to come.

Miami delivered another stellar season on defense in 2018. The Hurricanes ranked No. 4 in the nation in total defense and ranked No. 1 in several categories,

including tackles for loss, third down conversion percentage and passing yards allowed. Defensive tackle Gerald Willis earned All-American honors from several outlets while linebacker Shaq Quarterman was named to the All-ACC First Team - one of eight all-conference picks.

Continuing the impressive trends from Diaz's first year running the defense, the Hurricanes ranked among the nation's leaders in several defensive categories in 2017, including first nationally in team sacks, third nationally in tackles for loss and ninth nationally in opponent yards per play. Five Hurricanes on the defensive side of the ball earned 2017 All-ACC honors while another three picked up Honorable Mention recognition. Thanks in large part to his dominating unit, Miami also ranked No. 5 nationally in turnover margin, No. 8 nationally in fumbles recovered and No. 15 nationally in passes intercepted.

Miami's defense enjoyed vast improvements under Diaz' watch and served as one of the top units both in the ACC and nationally in his first season in 2016. At the conclusion of the 2016 season, Miami was ranked No. 20 nationally in total defense (up from No. 69 the previous season), No. 9 in yards per play (No. 86 in 2015), No. 12 in scoring defense (No. 77 in 2015), No. 5 in tackles for loss (No. 105 in 2015), No. 22 in team sacks (No. 70 in 2015) and tied for No. 8 in defensive touchdowns allowed (No. 61 in 2015).

Miami was the only team in the country to start three true freshmen linebackers, and the Hurricanes' trio of Zach McCloud, Michael Pinckney and Shaquille Quarterman helped anchor the unit. Three defensive players earned ACSMA All-ACC honors - senior defensive backs Corn Elder (second team) and Rayshawn Jenkins (honorable mention) and Quarterman at linebacker (honorable mention).

In 2015, Diaz's defensive unit helped Mississippi State to a 9-4 record and a victory over NC State in the Belk Bowl. His defensive unit held opponents to just 23.2 points per game and ranked in the nation's top 10 in red zone defense and tackles for loss.



Hometown: Miami, Fla.

College: Florida State University, 1995

Birthdate: March 13, 1974

Wife: Stephanie

Children: Colin, Gavin, Manny

COACHING CAREER

Florida State (Graduate Assistant), 1998-1999 North Carolina State (Graduate Assistant), 2000-01

North Carolina State (Linebackers), 2002-2003

North Carolina State (Safeties/Special Teams), 2004-05

Middle Tennessee State (Defensive Coordinator/Safeties), 2006-07

Middle Tennessee State (Defensive Coordinator/LBs), 2008-09

Mississippi State (Defensive Coordinator/LBs), 2010

Texas (Defensive Coordinator/LBs), 2011-13


Louisiana Tech (Defensive Coordinator / LBs) - 2014

Mississippi State (Defensive Coordinator) - 2015

Miami (Defensive Coordinator / LBs) - 2016-2018

Miami (Head Coach) - 2019 -





Diaz spent one season, 2014, at Louisiana Tech and his impact was felt in a big way. The Bulldogs led the nation in turnovers gained (42) with 16 fumble recoveries and 26 interceptions. Before his stop at Louisiana Tech, Diaz coached three seasons at Texas (2011-13). His 2011 defensive unit ranked ninth in total yards per play.

In 2010, during his first stint at Mississippi State, Diaz guided a defense that ranked No. 22 in the nation in scoring defense (19.9 ppg), No. 17 in rushing defense (214.9 ypg) and No. 17 in tackles for loss (7.0 pg). MSU also finished ranked No. 13 in red-zone defense (.730) and No. 22 in turnovers forced (28) nationally in 2010.

Before his first stop at Mississippi State, Diaz spent four seasons as defensive coordinator at Middle Tennessee State. Diaz coached linebackers for two years after mentoring the safeties during his first two years.

Diaz spent the 2000 and 2001 seasons at NCSU as a graduate assistant working primarily with the linebackers. During that time, the Wolfpack went to two bowl games and became the first ACC team to beat Florida State in Tallahassee.

Diaz began his coaching career at Florida State in 1998. In his two years as a graduate assistant, he was on the same coaching staff as former Miami head coach Mark Richt and was part of the Seminoles' national title-winning coaching staff in 1999.

Diaz and his wife Stephanie have three sons: Colin, Gavin and Manny.



THE LAST TIME...

TEAM

Score 40-50 Points: 48 at Duke, 12/5/20, UM 48-0
Score 50-60 Points: 52 vs. Florida State, 9/26/20, UM 52-10
Score 60-70 Points: 63 vs. Bethune-Cookman, 9/14/19, UM 63-0
Score 70-80 Points: 77 vs. Savannah State, 9/8/18, UM 77-0
200+ Rushing Yards: 220 at Duke, 12/5/20, UM 48-0
400+ Passing Yards: 430 at NC State, 11/6/20, UM 44-41
500+ Total Yards: 524 at Duke, 12/5/20, UM 48-0
Force Five Turnovers: at Duke, 12/5/20, UM 48-0 (5)
Force Three Lost Fumbles: vs. North Carolina, 9/27/18, UM 47-10
Force Four Lost Fumbles: at Duke, 12/5/20, UM 48-0 (5)

Hold Opponent Under 100 Yards Rushing: 22 vs. Pittsburgh, 10/17/20, UM 31-19 Hold Opponent Under 100 Yards Passing: 73 at Georgia Tech, 11/10/18, GT 27-21 Hold Opponent Under 100 Total Yards: 78 vs. Savannah State, 9/8/18, UM 77-0

Play An Overtime Game: vs. Georgia Tech, 10/19/19, GT 28-21 (1 OT) **Win On Final Play Of Game**: at Duke, 10/31/15, UM 30-27

SPECIAL TEAMS

Kickoff Return For TD By Hurricane: Corn Elder at Duke, 10/31/15, 91 yards, eight laterals, UM 30-27

By Opponent: Zonovan Knight, at NC State, 11/6/20, 100 yards, UM 44-41

Punt Return For TD By Hurricane: DeeJay Dallas, Pittsburgh, 11/24/18, 65 yards, UM 24-3

By Opponent: DJ Matthews, Florida State, 10/6/18, 74 yards, UM 28-27

Missed Extra Point By Hurricane: Bubba Baxa, vs. Virginia Tech, 10/5/19, VT 42-35

By Opponent: Greg Huegel, Clemson, 10/24/15, CU 58-0

Blocked Punt Return For TD By Hurricane: Scott Patchan vs. Savannah State, 9/8/18, UM 77-0, recovered and returned 10 yards, blocked by Nesta Jade Silvera

By Opponent: Bill Schautz, Virginia, 11/07/09, 20-yard return, blocked by Trey Womack, UM 52-17 **Blocked Field Goal By Hurricane**: Bubba Bolden (twice), at Clemson, 10/10/20, Clemson 42-17

By Opponent: D'Angelo Amos, Virginia, 10/24/20, UM 19-14

Blocked Punt By Hurricane: Nesta Jade Silvera vs. Savannah State, 9/8/18, UM 77-0

By Opponent: Charles Snowden, vs. Virginia, 11/18/17, UM 44-28

60+ Yard Punt By Hurricane: Lou Hedley vs. Pittsburgh, 10/17/20, 60 yards, UM 31-19 **By Opponent**: Pressley Harvin III vs. Georgia Tech, 10/14/17, 62 yards, UM 25-24 **70+Yard Punt By Hurricane**: Justin Vogel vs. Clemson, 10/24/15, 73 yards, CU 58-0

By Opponent: Ben Arndt, Georgia Tech, 11/19/05, 78 yards, GT 14-10

50+Yard Field Goal By Hurricane: Jose Borregales, at Duke, 12/5/20, 52 yards, UM 48-0

By Opponent: Christopher Dunn, at NC State, 11/6/20, 53 yards, UM 44-41

Four Field Goals-Game By Hurricane: Jose Borregales, at Louisville, 9/19/20, (48, 57, 22, 40), UM 47-34

By Opponent: Alex Kessman, at Pittsburgh, 10/26/19, (54, 24, 29, 29), UM 16-12

Five Field Goals-Game By Hurricane: Michael Badgley at Pittsburgh, 11/27/15, (33, 48, 23, 45, 29), UM 29-24

By Opponent: Devin Barclay, Ohio State, 9/11/10, (24, 41, 21, 24, 24), OS 36-24

DEFENSE

Interception Return For TD By Hurricane: Romeo Finley vs. North Carolina, 9/27/18, 83 yards, UM 47-10

By Opponent: Jacob Phillips, LSU, 9/2/18, 45 yards, LSU 33-17

Fumble Return For TD By Hurricane: Jon Garvin vs. North Carolina, 9/27/18, 9 yards, UM 47-10

By Opponent: Cayson Collins, North Carolina, 11/1/14, 39 yards, UM 47-20 Safety Recorded By Hurricanes: vs. North Carolina, 11/11/14, UM 47-20

By Opponent: vs. Central Michigan, 9/21/19, UM 17-12

Shutout at Home By Hurricanes: vs. Bethune-Cookman, 9/14/19, UM 63-0

By Opponent: vs. Clemson, 10/24/15, CU 58-0

Shutout On Road By Hurricanes: at Duke, 12/5/20, UM 48-0

By Opponent: at Florida State, 10/4/97, FSU 47-0

OFFENSE

100-Yard Rushing-Game By Hurricane: D'Eriq King (105 yards, 15 carries), at NC State, 11/6/20, UM 44-41

By Opponent: Michael Carter (308 yards, 24 carries), and Javonte Williams (236 yards, 23 carries), vs. UNC, 12/12/20, UNC 62-26

200-Yard Rushing-Game By Hurricane: Mark Walton (204, 11 carries), vs. Toledo, 9/23/17, UM 52-30

By Opponent: Dalvin Cook, Florida State, 10/10/15, 228 yards, 22 carries, FS 29-24

300-Yard Passing-Game By Hurricane: D'Eriq King at Louisville, 9/19/20, 325 yards, 18-of-30, UM 47-34

By Opponent: Malik Cunningham, 9/26/20, 307 yards, 26-of-36, UM 47-34

400-Yard Passing-Game By Hurricane: D'Eriq King at NC State, 11/6/20, 430 yards, 31-of-41, UM 44-41

By Opponent: Teddy Bridgewater, Louisville, 12/28/13 (Russell Athletic Bowl in Orlando, Fla.), 447 yards, 35-of-45, UL 36-9

500-Yard Passing-Game By Hurricane: Stephen Morris vs. NC State, 9/29/12, 26-of-49, UM 44-37

By Opponent: Cade McNown, UCLA, 12/5/98, 513 yards, 26-of-35, UM 49-45

100-Yard Receiving-Game By Hurricane: Brevin Jordan (12/12/20 vs. UNC), 6 catches, 140 yards, UNC 62-26

By Opponent: Dyami Brown (12/12/20 vs. UNC), 4 catches, 167 yards, UNC 62-26

200-Yard Receiving-Game By Hurricane: Phillip Dorsett vs. Arkansas State, 9/13/14, 201 yards, 4 receptions, UM 41-20

By Opponent: Jamison Crowder, Duke, 11/24/12, 203 yards, 8 receptions, UM 52-45

Three Rushing TDs - Game By Hurricane: DeeJay Dallas vs. Bethune-Cookman (1, 51, 1), 9/14/19, UM 63-0

By Opponent: Javonte Williams, North Carolina (2, 1, 1), 12/12/20, UNC 62-26

Four Rushing TDs-Game By Hurricane: Mark Walton vs Florida Atlantic, 9/10/16, (7, 3, 16, 30), UM 38-10

By Opponent: Brandon Connette, Duke, 11/16/13, (2, 3, 1, 4), DU 48-30

Four Passing TDs-Game By Hurricane: N'Kosi Perry vs. Virginia Tech, 10/5/19 (38, 6, 13, 25), VT 42-35

By Opponent: (4) Alex Hornibrook vs. Wisconsin, 12/30/18, (20, 16, 5, 6), UW 34-24

Five Passing TDs-Game By Hurricane: D'Eriq King at NC State, 11/6/20 (3, 39, 20, 17, 54), UM 44-41

By Opponent: Sam Bradford, Oklahoma, 9/8/07, (23, 24, 6, 30, 9), OU 51-13

Six Passing TDs-Game By Hurricane: Jarren Williams vs. Louisville, 11/9/19, (67, 14, 10, 17, 31, 28), UM 52-27 Three Receiving TDs-Game By Hurricane: Leonard Hankerson at Clemson, 10/2/10, (22, 65, 7), UM 30-21

By Opponent: Dalton Keene, Virginia Tech, 10/5/19, (20, 17, 5), VT 42-35

Date	Opponent		Score	Overall	Conference	Time	Attend
Sep 10, 2020	UAB	W	31-14	1-0	0-0	3:21	8153
*Sep 19, 2020	at #18 Louisville	W	47-34	2-0	1-0	3:38	12120
*Sep 26, 2020	FLORIDA ST.	W	52-10	3-0	2-0	3:36	12806
* Oct 10, 2020	at #1 Clemson	L	17-42	3-1	2-1	3:35	18885
* Oct 17, 2020	PITTSBURGH	W	31-19	4-1	3-1	3:16	9000
* Oct 24, 2020	VIRGINIA	W	19-14	5-1	4-1	3:20	9940
* Nov 06, 2020	at NC State	W	44-41	6-1	5-1	3:40	4032
* Nov 14, 2020	at Virginia Tech	W	25-24	7-1	6-1	3:25	1000
* Dec 05, 2020	at Duke	W	48-0	8-1	7-1	3:01	
* Dec 12, 2020	#17 NORTH CAROLINA	L	26-62	8-2	7-2	3:27	12092
Dec 29, 2020	vs #21 Oklahoma State	L	34-37	8-3	7-2	-	

Team Statistics	UM	ОРР
SCORING	374	297
Points Per Game	34.0	27.0
Points Off Turnovers	38	38
FIRST DOWNS	252	258
Rushing	99	103
Passing	126	124
Penalty	27	31
RUSHING YARDAGE	1788	1919
Yards gained rushing	2107	2333
Yards lost rushing	319	414
Rushing Attempts	422	422
Average Per Rush	4.2	4.5
Average Per Game	162.5	174.5
TDs Rushing	18	16
PASSING YARDAGE	3050	2573
Comp-Att-Int	239-381-6	241-381-7
Average Per Pass	8.0	6.8
Average Per Catch	12.8	10.7
Average Per Game	277.3	233.9
TDs Passing	26	20
TOTAL OFFENSE	4838	4492
Total Plays	803	803
Average Per Play	6.0	5.6
Average Per Game	439.8	408.4
KICK RETURNS: #-Yards	22-452	17-401
PUNT RETURNS: #-Yards	15-52	8-59
INT RETURNS: #-Yards	7-11	6-76
KICK RETURN AVERAGE	20.5	23.6
PUNT RETURN AVERAGE	3.5	7.4
INT RETURN AVERAGE	1.6	12.7
FUMBLES-LOST	14-6	16-9
PENALTIES-Yards	86-794	84-754
Average Per Game	72.2	68.5
PUNTS-Yards	50-2347	54-2333
Average Per Punt	46.9	43.2
Net punt average	45.0	41.1
KICKOFFS-Yards	72-4561	59-3691
Average Per Kick	63.3	62.6
Net kick average	40.1	40.5
TIME OF POSSESSION/Game	27:52	32:08
3RD-DOWN Conversions	65/160	62/162
3rd-Down Pct	41%	38%
4TH-DOWN Conversions	13/19	10/18
4th-Down Pct	68%	56%
SACKS BY-Yards	30-218	30-190
MISC YARDS	69	0
TOUCHDOWNS SCORED	45	37
FIELD GOALS-ATTEMPTS	20-22	13-20
ON-SIDE KICKS	1-2	1-2
RED-ZONE SCORES	(39-43) 91%	(38-46) 83%
RED-ZONE TOUCHDOWNS	(26-43) 60%	(26-46) 57%
PAT-ATTEMPTS	(38-38) 100%	(36-37) 97%
ATTENDANCE	51991	36037
Games/Avg Per Game	5/10398	5/7207
Neutral Site Games		1/0

Score by Quarters	1st	2nd	3rd	4th	ОТ	Total
Miami (FL)	83	98	105	88	0	374
Opponents	90	53	89	65	0	297

Date Oppone Sep 10, 2020 UAB * Sep 19, 2020 at #18 L * Sep 26, 2020 FLORIE * Oct 10, 2020 at #1 Cl	_ouisville DA ST.	Score W 31-14 W 47-34 W 52-10 L 17-42	Att. 8153 12120 12806 18885	Record: All games Conference Non-Conference	Overall 8-3 7-2 1-1	Home 4-1 3-1 1-0	Away 4-1 4-1 0-0	Neutral 0-1 0-0 0-1
* Oct 17, 2020 PITTSB * Oct 24, 2020 VIRGIN * Nov 06, 2020 at NC S * Nov 14, 2020 at Virgin * Dec 05, 2020 at Duke	BURGH IA State nia Tech RTH CAROLINA	W 31-19 W 19-14 W 44-41 W 25-24 W 48-0 L 26-62 L 34-37	9000 9940 4032 1000 0 12092	Team Statistics FIRST DOWNS Rushing Passing Penalty RUSHING YARDAG Rushing Attempts Average Per Rush		1	UM 252 99 126 27 788 422 4.2	OPP 258 103 124 31 1919 422 4.5
Róbert Bums Michael Harley 1 Mark Pope 1 Peyton Matocha N'Kosi Perry	1 130 729 191 1 68 327 5 9 52 210 1 8 16 65 2 1 2 13 0 1 1 12 0 1 2 5 0 5 12 36 32 8 2 1 0 1 1 1 0 1 422 2107 319 1	538 4.1 4 5 322 4.7 3 3 3209 4.0 1 2 63 3.9 0 1 13 6.5 0 1 12 12.0 0 1 5 2.5 0 4 0.3 0 1 1 0.5 0 1 1.0 0 788 4.2 18 7	lg avg/g 55 58.5 58.5 63.2 9.3 29.3 25.2 23.2 25.2 27.9 22.1.2 21.1 25.0 20.8 20.8 20.8 20.8 20.8 20.8 20.8 20	Average Per Game TDs Rushing PASSING YARDAGI Comp-Att-Int Average Per Catch Average Per Game TDs Passing TOTAL OFFENSE Average Per Game KICK RETURNS: #-YUNT RETURNS: #-YEUNT RETURNS: #-YFUMBLES-LOST	E Yards Yards	239-36 229-36 4 422-	8.0 12.8 77.3 26 838 6.0 39.8 452 5-52 7-11 14-6	174.5 16 2573 241-381-7 6.8 10.7 233.9 20 4492 5.6 408.4 17-401 8-59 6-76 16-9
N'Kosi Perry Tyler Van Dyke Larry Hodges Brevin Jordan	1 152.74 211-329-5 5 134.32 26-47-1 2 0.00 0-2-0 6 108.40 1-1-0 8 226.00 1-1-0 8 0.00 0-1-0 1 149.34 239-381-6	pct yds td 64.1 2686 23 55.3 348 3 0.0 0 0 100.0 1 0 100.0 15 0 0.0 0 0 62.7 3050 26 63.3 2573 20	89 244.2 10 56 69.6 10 0.0 1 0.2 115 1.9 10 0.0 10 0.0 10 0.0 10 0.0 10 0.0 10 0.0	PENALTIES-Yards PUNTS-AVG TIME OF POSSESS 3RD-DOWN Convers 4TH-DOWN Convers Interceptions Al Blades, Jr. Te'Cory Couch	sions	50 22 65/ 13 yds avg t 0 0.0	794 46.9 7:52 1160 3/19 d lg 0 0	84-754 54-43.2 32:08 62/162 10/18
Receiving g Michael Harley 1 Brevin Jordan Mark Pope 1 Dee Wiggins 1 Will Mallory 1 Cami'Ron Harris 1	8 38 576 15.2 1 33 403 12.2 1 31 358 11.5 1 22 329 15.0	td lg avg/g 7 89 72.6 7 76 72.0 2 39 36.5 3 40 32.5 4 45 29.9 1 35 11.9		Jaelan Phillips Marcus Clarke Bubba Bolden DJ Ivey Punting Lou Hedley Matias Gasc	1 1 1 1 no. yd 49 231 1 3	-3 -3.0 8 8.0 6 6.0		20 50+ blk 14 20 0 1 0 0
Donald Chaney, Jr. 1 Jaylan Knighton Jeremiah Payton Michael Redding III Keyshawn Smith Robert Burns D'Eriq King 1 Marshall Few 1	1 11 143 13.0 9 11 135 12.3 7 5 35 7.0 8 2 58 29.0 8 2 26 13.0 1 2 16 8.0	0 56 13.0 1 75 15.0 0 13 5.0 1 7 2.7 0 42 7.2 0 18 3.2 0 15 1.5 0 6 1.2 0 12 1.7		Punt Returns Mark Pope Gurvan Hall, Jr. Xavier Restrepo Michael Harley Total Opponents	no. 6 3 3 3 15 8	yds avg t 32 5.3 -4 -1.3 9 3.0 15 5.0 52 3.5		
Total 1 Opponents 1 Field Goals Jose Borregales 2	1 241 2573 10.7 fg pct. 01-19 20-2 20-22 90.9 0-0 5-5		50-99 lg blk 2-2 57 1	Kick Returns Michael Harley Jaylan Knighton Mark Pope Gurvan Hall, Jr. Total Opponents	6 5 1 22	118 19.7 111 22.2 10 10.0 452 20.5	d lg 0 38 0 27 0 31 0 10 0 38 1 100	
Michael Harley Brevin Jordan Will Mallory D'Eriq King Dee Wiggins Donald Chaney, Jr. Mark Pope	td fg kick ru 7 - 20-22 37-37 11 4 4	sh rcv pass dx	xp saf pts 97 66 42 26 24 20 18 12	All Purpose Michael Harley Cam'Ron Harris Brevin Jordan Mark Pope D'Eriq King Total Opponents	rush r 1 13 7 1 643 1 1 5 1 12 4 1 538 1 1788 30 1 1919 25	pr k 99 15 21 31 0 76 0 03 32 11 16 0 50 52 45 73 59 40	3 0 0 0 0 0 1 0 0 0 2 11 1 76	total avg/g 1040 94.5 774 70.4 577 72.1 558 50.7 554 50.4 5353 486.6 5028 457.1
	1 1 1 1 1-1 45 20-22 38-38 1		- 12 - 6 - 6 - 2 - 1 - 374 - 297	Total Offense D'Eriq King Cam'Ron Harris N'Kosi Perry Donald Chaney, Jr. Jaylan Knighton Total	11 4 11 1 5 11 9	59 538 2 26 643 59 4 68 322 52 209	0 6 348 3 0 3 0 2	tal avg/g 24 293.1 43 58.5 52 70.4 22 29.3 09 23.2 38 439.8

Rushing	gp	att	gain	loss	net	avg	td	lg	avç	/g
Cam'Ron Harris	11	126	708	65	643	5.1	10	75	58	.5
D'Eriq King	11	130	729	191	538	4.1	4	56	48	
Donald Chaney, Jr.	11	68	327	5	322	4.7	3	33	29	.3
Jaylan Knighton	9	52	210	1	209	4.0	1	25	23	.2
Robert Burns	8	16	65	2	63	3.9	0	13	7	.9
Michael Harley	11	2	13	0	13	6.5	0	12	1	.2
Mark Pope	11	1	12	0	12	12.0	0	12	1	.1
Peyton Matocha	1	2	5	0	5	2.5	0	4	5	.0
N'Kosi Perry	5	12	36	32	4	0.3	0	12	0	.8
Brevin Jordan	8	2	1	0	1	0.5	0	1	C	.1
Jose Borregales	11	1	1	0	1	1.0	0	1		.1
Tyler Van Dyke	2	1	0	7	-7	-7.0	0	0		.5
TEAM	8	9	0	16	-16	-1.8	0	0		.0
Total	11	422	2107		1788	4.2	18	75	162	
Opponents	11	422	2333		1919	4.5	16	72	174	
Орропопо	• • •	122	2000		1010	1.0	10	'-	.,,	.0
Passing	qp	off	ic com	p-att-in	nt n	ct	yds	td	Ig	avg/g
D'Eriq King	11	152.7		I-329-5			686	23	89	244.2
N'Kosi Perry	5	134.3		6-47-1	, 55		348	3	56	69.6
Tyler Van Dyke	2	0.0)-2-0		.0	0	0	0	0.0
Larry Hodges	6	108.4		1-1-0	10		1	0	1	0.0
Brevin Jordan	8	226.0		I-1-0 I-1-0	10		15	0	15	1.9
	8)-1-0)-1-0		.0 .0				
TEAM	<u> </u>	0.0					0	0 26	0	277.3
Total	11	149.3 133.6		9-381-6 1-381-7			050 573	20	89 87	233.9
Opponents	11	133.0	J 24	1-30 1-7	03	.5 2	313	20	01	200.5
Receiving	gp	no.	yds	avg	td	lg	avg	/a		
Michael Harley	11	57	799	14.0	7	89	72			
Brevin Jordan	8	38	576	15.2	7	76	72			
Mark Pope	11	33	403	12.2	2	39	36			
Dee Wiggins	11	31	358	11.5	3	40	32			
Will Mallory	11	22	329	15.0	4	45	29			
Cam'Ron Harris	11	18	131	7.3	1	35	11			
Donald Chaney, Jr.	11	11	143	13.0	Ó	56	13			
Jaylan Knighton	9	11	135	12.3	1	75	15			
	7		35	7.0	0	13		.0		
Jeremiah Payton	7	5	19	6.3	1	7		.7		
Michael Redding III		3				42				
Keyshawn Smith	8	2	58	29.0	0			.2		
Robert Burns	8	2	26	13.0	0	18		.2		
D'Eriq King	11	2	16	8.0	0	15		.5		
Marshall Few	10	2	12	6.0	0	6		.2		
Xavier Restrepo	7	1	12	12.0	0	12		.7		
Larry Hodges	6	1	-2	-2.0	0	0	-0			
Total	11	239	3050	12.8	26	89	277			
Opponents	11	241	2573	10.7	20	87	233	.9		

Punt Returns	no.	yds	avg	td	lg
Mark Pope	6	32	5.3	0	20
Michael Harley	3	15	5.0	0	17
Xavier Restrepo	3	9	3.0	0	8
Gurvan Hall, Jr.	3	-4	-1.3	0	1
Total	15	52	3.5	0	20
Opponents	8	59	7.4	0	21
Interceptions	no.	yds	avg	td	lg
Al Blades, Jr.	2	0	0.0	0	0
Jaelan Phillips	1	0	0.0	0	0
Te'Cory Couch	1	0	0.0	0	0
Bubba Bolden	1	8	8.0	0	8
DJ Ivey	1	6	6.0	0	6
Marcus Clarke	1	-3	-3.0	0	0
Total	7	11	1.6	0	8
Opponents	6	76	12.7	0	34
Kick Returns	no.	yds	avg	td	lg
Michael Harley	10	213	21.3	0	38
Jaylan Knighton	6	118	19.7	0	27
Mark Pope	5	111	22.2	0	31
Gurvan Hall, Jr.	1	10	10.0	0	10
Total	22	452	20.5	0	38
Opponents	17	401	23.6	1	100
Fumble Returns	no.	yds	avg	td	lg
Amari Carter	1	-8	-8.0	0	0
DJ Ivey	0	0	0.0	1	0
Total	1	-8	-8.0	1	
Opponents	0	0	0.0	0	0

				PAT	-			
Scoring	td	fg	kick	rush	rcv pass	dxp	saf	pts
Jose Borregales	-	20-22	37-37	-		-	-	97
Cam'Ron Harris	11	-	-	-		-	-	66
Michael Harley	7	-	-	-		-	-	42
Brevin Jordan	7	-	-	-		-	-	42
Will Mallory	4	-	-	-	1 -	-	-	26
D'Eriq King	4	-	-	0-1	- 2-4	-	-	24
Dee Wiggins	3	-	-	-	1 -	-	-	20
Donald Chaney, Jr.	3	-	-	-		-	-	18
Jaylan Knighton	2	-	-	-		-	-	12
Mark Pope	2	-	-	-		-	-	12
DJ Ivey	1	-	-	-		-	-	6
Michael Redding III	1	-	-	-		-	-	6
Marshall Few	-	-	-	1-1		-	-	2
Camden Price	-	-	1-1	-		-	-	1
N'Kosi Perry	-	-	-	-	- 0-1	-	-	0
Total	45	20-22	38-38	1-2	2 2-5	-	-	374
Opponents	37	13-20	36-37	-		-	-	297

Total Offense	g	plays	rush	pass	total	avg/g
D'Eriq King	11	459	538	2686	3224	293.1
Cam'Ron Harris	11	126	643	0	643	58.5
N'Kosi Perry	5	59	4	348	352	70.4
Donald Chaney, Jr.	11	68	322	0	322	29.3
Jaylan Knighton	9	52	209	0	209	23.2
Robert Burns	8	16	63	0	63	7.9
Brevin Jordan	8	3	1	15	16	2.0
Michael Harley	11	2	13	0	13	1.2
Mark Pope	11	1	12	0	12	1.1
Peyton Matocha	1	2	5	0	5	5.0
Jose Borregales	11	1	1	0	1	0.1
Larry Hodges	6	1	0	1	1	0.2
Tyler Van Dyke	2	3	-7	0	-7	-3.5
TEAM	8	10	-16	0	-16	-2.0
Total	11	803	1788	3050	4838	439.8
Opponents	11	803	1919	2573	4492	408.4

Field Goals	fg	pct.	01-19	20-29	30-39	40-49	50-99	lg	blk
Jose Borregales	20-22	90.9	0-0	5-5	6-6	7-9	2-2	57	1
FG Sequence	Miami (FL)			Орроі	nents			
UAB	(25)				-				
Louisville	(48),(5)	7),(22)	,(40)		(40),(2)	22)			
Florida St.	(30)				(26)				
Clemson	(42)				37,61	,33			
Pittsburgh	(37)				(33),(2)	24),(36	(30)		
Virginia	42,(32)	,(20)			36				
NC State	(36),(38	8),(22))		(42),(53)			
Virginia Tech	(42),(40	0)			54,(38	3)			
Duke	43,(52)	,(32)			-				
North Carolina	(47)				(21),(2	25),37			
Oklahoma State	(22),(40	0)			33,(26				

Punting	no.	yas	avg	Ig	ΩJ	TC	120	50+	DIK
Lou Hedley	49	2311	47.2	60	2	26	14	20	0
Matias Gasc	1	36	36.0	36	0	0	1	0	0
Total	50	2347	46.9	60	2	26	15	20	0
Opponents	54	2333	43.2	59	3	21	21	17	0
Kickoffs	no.	yds	avg	tb	ob	retn	n	et y	/dln
Jose Borregales	72	4561	63.3	51	1				
Total	72	4561	63.3	51	1	23.6	40	.1	24
Opponents	59	3691	62.6	34	1	20.5	40	.5	24

Numbers in (parentheses) indicate field goal was made.

ALLD								,
All Purpose	<u>g</u>	rush	rcv	pr	kr	ir	total	avg/g
Michael Harley	11	13	799	15	213	0	1040	94.5
Cam'Ron Harris	11	643	131	0	0	0	774	70.4
Brevin Jordan	8	1	576	0	0	0	577	72.1
Mark Pope	11	12	403	32	111	0	558	50.7
D'Eriq King	11	538	16	0	0	0	554	50.4
Donald Chaney,	11	322	143	0	0	0	465	42.3
Jaylan Knighton	9	209	135	0	118	0	462	51.3
Dee Wiggins	11	0	358	0	0	0	358	32.5
Will Mallory	11	0	329	0	0	0	329	29.9
Robert Burns	8	63	26	0	0	0	89	11.1
Keyshawn Smith	8	0	58	0	0	0	58	7.2
Jeremiah Payto	7	0	35	0	0	0	35	5.0
Xavier Restrepo	7	0	12	9	0	0	21	3.0
Michael Redding	7	0	19	0	0	0	19	2.7
Marshall Few	10	0	12	0	0	0	12	1.2
Bubba Bolden	11	0	0	0	0	8	8	0.7
DJ Ivey	11	0	0	0	0	6	6	0.5
Gurvan Hall, Jr.	11	0	0	-4	10	0	6	0.5
Peyton Matocha	1	5	0	0	0	0	5	5.0
N'Kosi Perry	5	4	0	0	0	0	4	0.8
Jose Borregales	11	1	0	0	0	0	1	0.1
Larry Hodges	6	0	-2	0	0	0	-2	-0.3
Marcus Clarke	6	0	0	0	0	-3	-3	-0.5
Tyler Van Dyke	2	-7	0	0	0	0	-7	-3.5
TEAM	8	-16	0	0	0	0	-16	-2.0
Total	11	1788	3050	52	452	11	5353	486.6
Opponents	11	1919	2573	59	401	76	5028	457.1

				Та	ckles		Sacks	Pass o	lefense		Fumbles		blkd	
#	Defensive Leaders	gp	ua	а	tot	tfl/yds	no-yds	int-yds	brup	qbh	rcv-yds	ff	kick	saf
21	Bubba Bolden	11	50	24	74	6.5-26	1.0-5	1-8	3			4	2	
3F	Gilbert Frierson	11	29	24	53	9.0-28	2.0-13		4	1	1-0			
5C	Amari Carter	10	36	17	53				1		28			
2R	Quincy Roche	10	27	18	45	14.5-56	4.5-28		1	5	3-0	2		
15	Jaelan Phillips	10	21	24	45	15.5-74	8.0-38	1-0	3	5				
26	Gurvan Hall, Jr.	11	20	23	43	1.5-3			3	1				
44	Bradley Jennings, Jr	11	21	18	39	7.5-31	3.0-24		1	1				
6B	Sam Brooks, Jr.	10	16	21	37	1.5-6	1.0-6		2					
3C	Te'Cory Couch	11	29	8	37	2.5-10	1.5-8	1-0	6	2		1		
81	DJ Ivey	11	25	11	36			1-6	4					
1S	Nesta Jade Silvera	11	15	20	35	8.0-30	1.0-14		1	5		1		
7B	Al Blades, Jr.	8	19	10	29			2-0	7					
	Zach McCloud	9	16	11	27	2.0-23	2.0-23		1		1-0	1		
	Keontra Smith	11	14	8	22	2.0-6			1	2				
	Jonathan Ford	10	9	10	19	1.5-2				1				
	Jahfari Harvey	10	12	6	18	5.0-23	1.5-13			5		1		
	Jared Harrison-Hunte	8	9	8	17	6.0-36	3.0-33			1		1	1	
	Waynmon Steed	7	4	11	15	3.5-14				1		_		
11	_ ' _, _	8	1	14	15	0.0 1.					1-0		-	
	Ryan Ragone	9	5	9	14	3.0-10	1.0-7	•	•	i		i	•	
91	_ '	11	3	8	11	1.0-8	0.5-6			2				
7L		10	6	4	10	1.0 0	0.5 0	•	•	_	•	i	•	
2	Cam Williams	10	4	5	9	1.5-3		•	•	1	•	1	•	•
	Tirek Austin-Cave	9	2	5	7	1.5 5	•		•		•	i		•
	Jason Blissett, Jr.	9	3	4	7	•	•	•	•		•	•	•	•
	Isaiah Dunson	9	5	1	6	•	•		1	1	•	-	•	•
		7	5	6	6	•	•	•	_	•	•	-	•	•
	Avery Huff	9	•	5	5	•	•		•	1	•	-	•	•
28	Marcus Clarke	6	1	4	5	0.5-0		13	•	•	•	•	•	•
22		8	2	2	4	0.5-0	•	13	•		•	-1	•	
99	Elijah Roberts	5	2	2	4	•			•		•	1	•	•
25	Keshawn Washington	4	2	1	3	•			•	•	•		•	•
23		11	2	1	3	•	•	•	•		•	•	•	•
90	Quentin Williams	4	1	2	3	0.5-1			•	•	•	-1	•	
41	·	10	1	1	2	0.5-1	•	•	•	•	•	•	•	•
	Chantz Williams	4	1	2	2	•			1	1	•	-1	•	•
8	Dee Wiggins	٠,		2	2	•			1	1	•	•	•	•
		11 11	2 2	•	2	•			•	•	•	-1	•	•
1	D'Eriq King TEAM			•		2.0-8			•	•	•	•	•	•
		8	2 1		2 1	2.0-6			•		•	-1		
24		1	1			•			•	•	•	•	•	•
2J	Patrick Joyner, Jr.	4		1	1	•			•		•	•		•
81	, ,	6	1	•	1		•		•	•		•		
	Jarrid Williams	10	1		1				•			•		
2	Donald Chaney, Jr.	11	1		1				•	1	•	•		
7	Xavier Restrepo	7	1		1						•	•		
27		10		1	1							•		
20	lalen Harrell	51	1	-	1	. I	_ [-	-	- !	-	. 1	-	-

#1 King, D	Comp	Att	Int	Pct	Yards	TD	Long	Sacked	Effic
UAB	16	24	0	66.7	144	1	25	2-14	130.82
Louisville	18	30	0	60.0	325	3	75	1-2	184.00
Florida St.	29	40	0	72.5	267	2	40	0-0	145.07
Clemson	12	28	2	42.9	121	0	42	4-27	64.87
Pittsburgh	16	31	2	51.6	222	4	45	4-19	141.45
Virginia	21	30	0	70.0	322	1	43	5-26	171.16
NC State	31	41	0	75.6	430	5	54	2-12	203.95
Virginia Tech	24	38	0	63.2	255	1	36	6-46	128.21
Duke	16	24	0	66.7	248	3	89	0-0	194.72
North Carolina	18	30	1	60.0	239	2	76	2-14	142.25
Oklahoma State	10	13	0	76.9	113	1	27	0-0	175.32
TOTALS	211	329	5	64.1	2686	23	89	26-160	152.74
#5 Perry, N	Comp	Att	Int	Pct	Yards	TD	Long	Sacked	Effic
UAB	2	3	0	66.7	14	0	8	0-0	105.87
Florida St.	4	7	0	57.1	50	1	18	0-0	164.29
Clemson	0	1	1	0.0	0	0	0	1-6	-200.00
Duke	1	2	0	50.0	56	0	56	1-10	285.20
Oklahoma State	19	34	0	55.9	228	2	44	1-7	131.62
TOTALS	26	47	1	55.3	348	3	56	3-23	134.32
#81 Hodges, L	Comp	Att	Int	Pct	Yards	TD	Long	Sacked	Effic
NC State	1	1	0	100.0	1	0	1	0-0	108.40
TOTALS	1	1	0	100.0	1	0	1	0-0	108.40
#9 Jordan, B	Comp	Att	Int	Pct	Yards		Long	Sacked	Effic
Oklahoma State	1	1	0	100.0	15	0	15	0-0	226.00
TOTALS	1	1	0	100.0	15	0	15	0-0	226.00
#TM TEAM	Comp	Att	Int	Pct	Yards	TD	Long	Sacked	Effic
Florida St.	0	1	0	0.0	0	0	0	0-0	0.00
TOTALS	0	1	0	0.0	0	0	0	0-0	0.00
#19 Van Dyke, T	Comp	Att	Int	Pct	Yards	TD	Long	Sacked	Effic
North Carolina	0	2	0	0.0	0	0	0	1-7	0.00
TOTALS	0	2	0	0.0	0	0	0	1-7	0.00

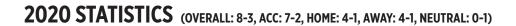
RUSHING	No-Yds/TD	UAB	LOU	FS	CU	UP	VA	ST	VT	DU	NC	OSU
Harris, C RB	126-643/10	17-134/2	9-134/1	12-43/2	8-3/0	12-24/0	8-8/0	15-62/0	14-63/1	15-96/2	10-24/1	6-52/1
King, D QB	130-538/4	12-83/1	8-9/0	8-65/0	14-84/1	11-32/0	14-28/0	15-105/0	18-15/1	11-46/1	11-53/0	8-18/0
Chaney, D RB	68-322/3	8-52/0	7-10/0	7-35/2	1-8/0	5-18/0	10-43/1	3-14/0	8-25/0	9-62/0	4-5/0	6-50/0
Knighton, J RB	52-209/1	9-59/0	4-9/1	5-28/0	1-0/0	7-25/0	12-37/0	5-13/0	7-27/0	2-11/0	DNP	DNP
Burns, R RB	16-63/0	4-12/0	1-1/0	4-28/0	-	4-15/0	3-7/0	-	DNP	DNP	DNP	-
Harley, M WR	2-13/0	-	-	-	-	-	-	-	-	-	-	2-13/0
Pope, M WR	1-12/0	-	-	-	-	-	-	-	-	-	-	1-12/0
Matocha, P QB	2-5/0	DNP	DNP	DNP	DNP	DNP	DNP	DNP	DNP	2-5/0	DNP	DNP
Perry, N QB	12-4/0	23/0	DNP	1-1/0	16/0	DNP	DNP	DNP	DNP	2-2/0	DNP	6-10/0
Jordan, B TE	2-1/0	-	-	-	-	DNP	DNP	DNP	-	-	1-0/0	1-1/0
Borregales, J K	1-1/0	-	-	-	-	-	-	-	1-1/0	-	-	-
Van Dyke, T QB	17/0	DNP	DNP	-	DNP	DNP	DNP	DNP	DNP	DNP	17/0	DNP
TEAM	916/0	-	13/0	-	DNP	35/0	11/0	35/0	-	12/0	DNP	DNP
RECEIVING	No-Yds/TD	UAB	LOU	FS	CU	UP	VA	ST	VT	DU	NC	OSU
Harley, M WR	57-799/7	3-27/0	2-30/0	7-53/0	3-17/0	2-47/1	10-170/1	8-153/2	6-51/0	2-105/1	6-77/1	8-69/1
Jordan, B TE	38-576/7	3-51/1	7-120/1	5-41/1	3-31/0	DNP	DNP	DNP	2-22/0	4-75/1	6-140/1	8-96/2
Pope, M WR	33-403/2	2-18/0	4-64/0	5-60/0	-	5-46/0	3-48/0	6-97/1	4-50/1	-	2-6/0	2-14/0
Wiggins, DWR	31-358/3	3-25/0	2-15/0	3-54/1	1-24/0	-	3-36/0	7-77/1	8-106/0	3-14/1	-	1-7/0
Mallory, W TE	22-329/4	-	1-17/1	1-10/0	1-5/0	2-51/2	2-58/0	6-78/1	2-21/0	1-10/0	2-12/0	4-67/0
Chaney, D RB	11-143/0	-	-	1-15/0	13/0	-	-	1-1/0	-	4-81/0	1-5/0	3-44/0
Knighton, J RB	11-135/1	-	1-75/1	3-35/0	11/0	5-27/0	11/0	-	-	-	DNP	DNP
Harris, C RB	18-131/1	4-10/0	1-4/0	4-20/0	1-6/0	1-35/1	-	2-12/0	-	2-7/0	11/0	2-38/0
Smith, Key WR	2-58/0	-	DNP	-	1-42/0	1-16/0	-	DNP	DNP	-	-	-
Payton, J WR	5-35/0	1-13/0	DNP	-	-	-	1-5/0	1-12/0	2-5/0	DNP	DNP	DNP
Burns, R RB	2-26/0	1-8/0	-	1-18/0	-	-	-	-	DNP	DNP	DNP	-
Redding, M WR	3-19/1	-	-	2-13/1	-	-	DNP	DNP	DNP	DNP	-	1-6/0
King, D QB	2-16/0	-	-	-	-	-	-	1-1/0	-	-	-	1-15/0
Few, M WR	2-12/0	1-6/0	_	-	-	-	1-6/0	DNP	-	_	_	-
		, .										
Restrepo, X WR	1-12/0 12/0	-	DNP DNP	- 12/0	-	-	DNP	DNP	- DNP	1-12/0 DNP	DNP	- DNP

PUNT RETURNS	No-Yds	UAB	LOU	FS	CU	UP	VA	ST	VT	DU	NC	OSU
Pope, M	6-32	3-20	1-10	2-2	-	-	-	-	-	-	-	-
Harley, M	3-15	-	-	-	-	-	-	-	-	2-13	-	1-2
Restrepo, X	3-9	-	DNP	1-8	-	1-0	DNP	DNP	1-1	-	DNP	-
Hall, G	34	-	-	-	-	-	-	24	-	1-0	-	-
KICK RETURNS	No-Yds	UAB	LOU	FS	CU	UP	VA	ST	VT	DU	NC	OSU
Harley, M	10-213	-	-	-	-	-	-	2-37	-	-	3-72	5-104
Knighton, J	6-118	-	-	-	-	-	1-16	4-87	1-15	-	DNP	DNP
Pope, M	5-111	2-41	-	2-52	1-18	-	-	-	-	-	-	-
Hall, G	1-10	-	-	-	-	-	1-10	-	-	-	-	-
INT. RETURNS	No-Yds	UAB	LOU	FS	CU	UP	VA	ST	VT	DU	NC	OSU
Blades, A	2-0	-	1-0	1-0	-	-	-	-	-	DNP	DNP	DNP
Bolden, B	1-8	-	-	1-8	-	-	-	-	-	-	-	-
Couch, T	1-0	-	-	-	-	-	-	-	1-0	-	-	-
Phillips, J	1-0	-	-	1-0	-	-	-	-	-	-	-	DNP
Clarke, M	13	DNP	-	-	DNP	-	DNP	DNP	DNP	13	-	-
Ivey, D	1-6	-	-	-	-	-	-	1-6	-	-	-	-
FUMBLE RETURNS	No-Yds	UAB	LOU	FS	CU	UP	VA	ST	VT	DU	NC	OSU
Carter, A	18	-	18	-	-	-	-	-	-	-	-	DNP

ALL-PURPOSE YARDS	Total	UAB	LOU	FS	CU	UP	VA	ST	VT	DU	NC	OSU
Harley, M	1040	27	30	53	17	47	170	190	51	118	149	188
Harris, C	774	144	138	63	9	59	8	74	63	103	23	90
Jordan, B	577	51	120	41	31	DNP	DNP	DNP	22	75	140	97
Pope, M	558	79	74	114	18	46	48	97	50	-	6	26
King, D	554	83	9	65	84	32	28	106	15	46	53	33
Chaney, D	465	52	10	50	5	18	43	15	25	143	10	94
Knighton, J	462	59	84	63	-1	52	52	100	42	11	DNP	DNP
Wiggins, D	358	25	15	54	24	-	36	77	106	14	-	7
Mallory, W	329	-	17	10	5	51	58	78	21	10	12	67
Burns, R	89	20	1	46	-	15	7	-	DNP	DNP	DNP	-
Smith, Key	58	-	DNP	-	42	16	-	DNP	DNP	-	-	-
Payton, J	35	13	DNP	-	-	-	5	12	5	DNP	DNP	DNP
Restrepo, X	21	-	DNP	8	-	-	DNP	DNP	1	12	DNP	-
Redding, M	19	-	-	13	-	-	DNP	DNP	DNP	DNP	-	6
Few, M	12	6	-	-	-	-	6	DNP	-	-	-	-
Bolden, B	8	-	-	8	-	-	-	-	-	-	-	-
Hall, G	6	-	-	-	-	-	10	-4	-	-	-	-
Ivey, D	6	-	-	-	-	-	-	6	-	-	-	-
Matocha, P	5	DNP	5	DNP	DNP							
Perry, N	4	-3	DNP	1	-6	DNP	DNP	DNP	DNP	2	DNP	10
Borregales, J	1	-	-	-	-	-	-	-	1	-	-	-
Hodges, L	-2	-	DNP	-2	-	-	-	-	DNP	DNP	DNP	DNP
Clarke, M	-3	DNP	-	-	DNP	-	DNP	DNP	DNP	-3	-	-
Van Dyke, T	-7	DNP	DNP	-	DNP	DNP	DNP	DNP	DNP	DNP	-7	DNP
TEAN	16		2			E	1	E		า		

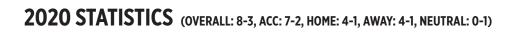
Total Tackles	UA-A	Total	UAB	LOU	FS	CU	UP	VA	ST	VT	DU	NC	OSU
Bolden, B DB	50-24	74	1-1	9-2	4-0	8-2	4-2	4-1	1-1	1-2	5-4	8-5	5-4
Carter, A DB	36-17	53	4-1	8-0	5-1	1-0	4-2	-	3-4	4-3	3-4	4-2	DNP
Frierson, G DB	29-24	53	2-1	2-2	2-3	5-1	0-2	2-4	3-3	6-2	2-2	3-2	2-2
Roche, Q DL	27-18	45	3-1	2-1	3-0	3-1	4-3	3-1	2-4	2-2	4-2	1-3	DNP
Phillips, J DL	21-24	45	0-2	2-1	2-1	1-0	1-2	3-4	3-7	4-4	3-1	2-2	DNP
Hall, G DB	20-23	43	1-2	4-0	0-2	1-1	5-3	2-0	0-2	2-5	3-1	0-3	2-4
Jennings, B LB	21-18	39	2-4	1-0	0-1	5-2	2-1	2-1	1-3	2-2	2-2	1-1	3-1
Brooks, S LB	16-21	37	0-3	4-2	0-1	1-1	2-1	0-1	1-3	3-4	DNP	4-2	1-3
Couch, T DB	29-8	37	1-0	5-1	2-0	2-0	1-0	1-1	1-0	3-2	1-0	3-3	9-1
Ivey, D DB	25-11	36	2-1	1-1	4-0	2-0	3-1	3-0	1-0	1-4	3-0	3-1	2-3
Silvera, N DL	15-20	35	1-4	2-2	2-1	3-1	0-1	0-2	2-3	1-3	2-0	1-0	1-3
Blades, A DB	19-10	29	2-1	5-1	1-0	4-0	0-1	2-3	3-2	2-2	DNP	DNP	DNP
McCloud, Z LB	16-11	27	2-0	6-3	2-3	1-0	1-1	1-0	0-2	DNP	DNP	2-1	1-1
Smith, Keo DB	14-8	22	0-1	3-0	-	2-1		1-1	1-1	1-0	4-2	1-1	1-1
Ford, J DL	9-10	19	0-2	-	0-1	0-1	0-2	2-0	2-0	3-3	DNP	2-1	-
Harvey, J DL	12-6	18	-	1-0	1-0	2-1	0-2	2-1		DNP	2-0	2-1	2-1
Harrison-Hunte DL	9-8	17	0-2	2-0	1-0	1-0	3-1	1-0	1-4	DNP	DNP	DNP	0-1
Flagg, C LB	1-14	15	-	DNP	0-1	0-1	0-2	DNP	DNP	0-1	1-4	-	0-5
Steed, W LB	4-11	15	0-1	1-0	0-1	DNP	DNP	2-1	DNP	DNP	1-4	0-1	0-3
Ragone, R LB	5-9	14	0-1	1-0	2-4	1-0	DINI	0-1	-	1-0	0-3	DNP	DNP
Miller, J DL	3-8	11	-	-	2 -4 -	1-0	1-1	0-1	-	0-1	1-0	1-2	0-2
Balom, B DB	6-4	10	-	1-0	2-1	3-2	1-1	DNP	-		-	0-1	-
Williams, C DL	4-5	9	DNP	1-0	0-2	1-0	-	- DINF	-	-	0-1	U- I -	2-2
Austin-Cave, T LB	2-5	7		DNP	0-2	-	0-1	-	-	DNP	1-2	-	1-0
Blissett, J DL	2-5 3-4	7	-	DINF	0-2	3-0	U- I	-	-	DNP	0-1	0-2	DNP
	5- 4 5-1	6	DNP	1-0	1-1		1-0	-		DNP	2-0	0-2	DINE
Dunson, I DB		0			0-2	-		- DNP	- DNP	DNP	2-0 0-1	0-3	- DNP
Holley, J DL	0-6 0-5	6	-	- 0-1	0-2	- DNP	- 0-1	DINP -			DNP		DINP
Huff, A LB		5						DNP	- DND	- DND		0-2	-
Clarke, M DB	1-4	5 4	DNP	0-1	0-1	DNP	- DND		DNP	DNP	1-2	-	1.0
Roberts, E DL	2-2		DNP	DNP	-	DNP	DNP	DNP	DNP	- DND	1-0	DND -	1-2
Burns, R	2-2	4	-	-	-	1-0	-	0-1	1-0	DNP	DNP	DNP	0-1
Harris, C	2-1	3	- DND	- DND	-	-	- DND	- DND	2-1	- DND	-	-	-
Washington, K DB	2-1	3	DNP	DNP	-	DNP	DNP	DNP	DNP	DNP	1-0	1-0	0-1
Williams, Q DL	1-2	3	DNP	DNP	0-2	DNP	DNP	DNP	DNP	-	-	1-0	DNP
Wiggins, D	2-0	2	-	-	-	1-0	-	-	-	-	- DND	1-0	-
Parrott, M	1-1	2	-	1-0	-	-	-	0-1	-	-	DNP	-	-
King, D	2-0	2	-	-	-	-	2-0	-	-	-	-	-	-
TEAM	2-0	2	2-0	-	-	-	-	-	-	-	-	-	-
Williams, Cha DL	0-2	2	-	DNP	0-1	DNP	DNP	DNP	DNP	DNP	-	0-1	DNP
Borregales, J	1-0	1			-		-	1-0				-	
Joyner, P DL	0-1	1	DNP	DNP		DNP	-	DNP	DNP	DNP	DNP		0-1
Restrepo, X	1-0	1	-	DNP	1-0		-	DNP	DNP	-	-	DNP	-
James, C	1-0	1	-		-	1-0	-	-	-				
Hodges, L	1-0	1	-	DNP	-	1-0		-	-	DNP	DNP	DNP	DNP
Williams, J	1-0	1	-	-	-	1-0	DNP	-	-	-	-	-	-
Harrell, J DB	1-0	1	DNP	DNP	1-0	DNP	DNP	-	-	-	DNP	DNP	-
Chaney, D	1-0	1	-	-	-	1-0	-	-	-	-	-	-	-

Phillips, J DL 11-9 15.5 0.5-1 1.0-2 1.0-4 1.0-3 1.0-4 - 1.5-7 4.5-24 3.5-20 1.5-9 DNP Roche, Q DL 11-7 14.5 1.0-5 2.5-7 2.0-12 - 4.0-14 - 0.5-0 1.0-2 3.0-13 0.5-3 DNP Frierson, G DB 9-0 9.0 1.0-1 - 2.0-3 3.0-9 - - 1.0-2 2.0-13 - - - Silvera, N DL 6-4 8.0 1.0-2 - 1.0-14 1.0-1 - - 1.0-5 1.0-1 1.0-1 1.0-5 Jennings, B LB 6-3 7.5 2.0-2 1.0-4 0.5-1 1.0-1 - 1.0-12 0.5-1 0.5-2 - - 1.0-8 Bolden, B DB 6-1 6.5 - 1.0-2 2.0-6 - 1.0-7 - - - - 2.5-11 Harrison-Hunte DL 5-2 6.0 <	ACKLES FOR LOSS	UA-A	Tota	I UAB	LC	DU	FS	CU	UP	VA	ST	VT	DU	NC	OSU
Frierson, G DB 9-0 9.0 1.0-1 - 2.0-3 3.0-9 - - 1.0-2 2.0-13 - - - - Silvera, N DL 6-4 8.0 1.0-2 - 1.0-14 1.0-1 - - 1.0-5 1.0-1		11-9	15.5	0.5-1	1.0)-2	1.0-4	1.0-3	1.0-4	-		4.5-24	3.5-20	1.5-9	DNP
Silvera, N DL 6-4 8.0 1.0-2 - 1.0-14 1.0-1 - - 1.0-5 1.0-1 1.0-1 1.0-1 1.0-5 Jennings, B LB 6-3 7.5 2.0-2 1.0-4 0.5-1 1.0-1 - 1.0-12 0.5-1 0.5-2 - - 1.0-8 Bolden, B DB 6-1 6.5 - 1.0-2 2.0-6 - 1.0-7 - - - - 2.5-11 Harrison-Hunte DL 5-2 6.0 - 2.0-14 1.0-10 - 2.0-11 - 0.5-0 DNP DNP DNP 0.5-1 Harvey, J DL 4-2 5.0 - - 2.0-7 0.5-6 - - DNP 1.0-1 - 1.5-9	roche, Q DL	11-7	14.5	1.0-5	5 2.5	5-7	2.0-12		4.0-14	-	0.5-0	1.0-2	3.0-13	0.5-3	DNP
Jennings, B LB 6-3 7.5 2.0-2 1.0-4 0.5-1 1.0-1 - 1.0-12 0.5-1 0.5-2 - - 1.0-8 Bolden, B DB 6-1 6.5 - 1.0-2 2.0-6 - 1.0-7 - - - - 2.5-11 Harrison-Hunte DL 5-2 6.0 - 2.0-14 1.0-10 - 2.0-11 - 0.5-0 DNP DNP DNP 0.5-1 Harvey, J DL 4-2 5.0 - - 2.0-7 0.5-6 - - DNP 1.0-1 - 1.5-9	rierson, G DB	9-0	9.0	1.0-1		-	2.0-3	3.0-9	-	-	1.0-2	2.0-13	-	-	-
Bolden, B DB 6-1 6.5 - 1.0-2 2.0-6 - 1.0-7 2.5-11 Harrison-Hunte DL 5-2 6.0 - 2.0-14 1.0-10 - 2.0-11 - 0.5-0 DNP DNP DNP DNP 0.5-1 Harvey, J DL 4-2 5.0 2.0-7 0.5-6 - DNP 1.0-1 - 1.5-9	ilvera, N DL	6-4	8.0	1.0-2	<u>)</u>	-	1.0-14	1.0-1	-		1.0-5	1.0-1	1.0-1	1.0-1	1.0-5
Harrison-Hunte DL 5-2 6.0 - 2.0-14 1.0-10 - 2.0-11 - 0.5-0 DNP DNP DNP 0.5-1 Harvey, J DL 4-2 5.0 2.0-7 0.5-6 DNP 1.0-1 - 1.5-9	ennings, B LB				2 1.0)-4	0.5-1	1.0-1		1.0-12	0.5-1	0.5-2	-	-	1.0-8
Harvey, J DL 4-2 5.0 2.0-7 0.5-6 DNP 1.0-1 - 1.5-9	olden, B DB		6.5	-	1.0)-2	2.0-6	-	1.0-7	-		-	-		2.5-11
	larrison-Hunte DL				2.0	-14	1.0-10			-	0.5-0			DNP	
Chook WLD 22 25 054 404 DND DND 400 DND DND 052 052	larvey, J DL						-						1.0-1		
	Steed, W LB	2-3	3.5		1.0		-	DNP	DNP	1.0-8	DNP	DNP	-	0.5-2	0.5-2
Ragone, R LB 2-2 3.0 1.5-7 1.0-2 0.5-1 DNP DNP	lagone, R LB	2-2				-	1.5-7	1.0-2	-	-		-	0.5-1	DNP	DNP
Couch, T DB 2-1 2.5 1.0-5 0.5-3 1.0-2	ouch, T DB					-	-	-	-	-	1.0-5	0.5-3		-	1.0-2
Smith, Keo DB 1-2 2.0 2.0-6	·					-	-	-	-	-	-	-	2.0-6	-	-
TEAM 2-0 2.0 2.0-8								-	-	-				-	-
McCloud, Z LB 2-0 2.0 - 1.0-14 1.0-9 DNP DNP	•					-14	1.0-9	-	-	-	-	DNP		-	
Williams, C DL 1-1 1.5 DNP 0.5-1 - 1.0-2						-	-	-	-	-	-			-	1.0-2
Hall, G DB 1-1 1.5 0.5-2 1.0-1				-			-	-	-	-	-			-	-
Brooks, S LB 0-3 1.5 - 0.5-0 1.0-6 DNP				-	0.5			-	-	-	-	1.0-6			-
Ford, J DL 1-1 1.5 0.5-0 DNP 1.0-2 -	,			-		-	0.5-0	-	-	-	-	-			-
Miller, J DL 0-2 1.0 0.5-6 0.5-2 -	,											-	-		-
Williams, Q DL 0-1 0.5 DNP DNP 0.5-1 DNP DNP DNP DNP						NP	0.5-1					-		-	DNP
Clarke, M DB 0-1 0.5 DNP DNP - DNP DNP DNP 0.5-0	larke, M DB	0-1	0.5	DNP		-	-	DNP	-	DNP	DNP	DNP	0.5-0	-	-
SACKS UA-A Total UAB LOU FS CU UP VA ST VT DU NC OSU	ACKS			UAB	LOU	FS					VT	DU	NC		
Phillips, J DL 6-4 8.0 1.0-3 0.5-2 - 1.0-6 2.5-15 2.5-9 0.5-3 DNP	hillips, J DL	6-4	8.0	-	-	-	1.0-3	0.5-2	-	1.0-6	2.5-15	2.5-9	0.5-3	DNP	
Roche, Q DL 3-3 4.5 1.0-5 - 1.0-7 - 0.5-3 1.5-10 0.5-3 DNP	oche, Q DL	3-3	4.5	1.0-5	-	1.0-7	-	0.5-3	-	-	-	1.5-10	0.5-3	DNP	
Harrison-Hunte DL 3-0 3.0 - 1.0-13 1.0-10 - 1.0-10 DNP DNP DNP -	arrison-Hunte DL	3-0	3.0	-	1.0-13	1.0-10) -	1.0-10	-	-	DNP	DNP	DNP	-	
Jennings, B LB 3-0 3.0 - 1.0-4 1.0-12 1.0-8				-			-			-				1.0-8	
McCloud, Z LB 2-0 2.0 - 1.0-14 1.0-9 DNP DNP	cCloud, Z LB	2-0	2.0	-	1.0-14	1.0-9	-	-	-	-	DNP	DNP	-	-	
Frierson, G DB 2-0 2.0 2.0-13	rierson, G DB	2-0	2.0	-	-	-	-	-	-	-	2.0-13	-	-	-	
Harvey, J DL 1-1 1.5 0.5-6 DNP 1.0-7		1-1	1.5	-	-	_	-	0.5-6	-	-	DNP	-	-	1.0-7	
Couch, T DB 1-1 1.5 1.0-5 0.5-3		1-1		-	-	-	-		-	1.0-5		-	-	-	
Silvera, N DL 1-0 1.0 1.0-14	ilvera, N DL	1-0	1.0	-	-	1.0-14		-	-	_	-	-	-	-	
Ragone, R LB 1-0 1.0 1.0-7 DNP DNP	•			-	-			-	-	-	-	-	DNP	DNP	
Brooks, S LB 0-2 1.0 1.0-6 DNP	_			_			_	_	_				-	-	
Bolden, B DB 1-0 1.0 1.0-5				_			_		_	_		-	_	_	
Miller, J DL 0-1 0.5 0.5-6				_				0.5-6	_		_	_	_	_	



INDIVIDUAL GAME HIGHS

Rushes	18	D'Eriq King at Virginia Tech (Nov 14, 2020)
Yards Rushing	134	Cam'Ron Harris vs UAB (Sep 10, 2020)
J	134	Cam'Ron Harris at Louisville (Sep 19, 2020)
TD Rushes	2	Cam'Ron Harris vs UAB (Sep 10, 2020)
	2	Cam'Ron Harris vs Florida St. (Sep 26, 2020)
	2	Donald Chaney, Jr. vs Florida St. (Sep 26, 2020)
	2	Cam'Ron Harris at Duke (Dec 05, 2020)
Long Rush	75	Cam'Ron Harris at Louisville (Sep 19, 2020)
Pass attempts	41	D'Eriq King at NC State (Nov 06, 2020)
Pass completions	31	D'Eriq King at NC State (Nov 06, 2020)
Yards Passing	430	D'Erig King at NC State (Nov 06, 2020)
TD Passes	5	D'Eriq King at NC State (Nov 06, 2020)
Long Pass	89	D'Eriq King at Duke (Dec 05, 2020)
Receptions	10	Michael Harley vs Virginia (Oct 24, 2020)
Yards Receiving	170	Michael Harley vs Virginia (Oct 24, 2020)
TD Receptions	2	Will Mallory vs Pittsburgh (Oct 17, 2020)
<u>.</u>	2	Michael Harley at NC State (Nov 06, 2020)
	2	Brevin Jordan vs Oklahoma State (Dec 29, 2020)
Long Reception	89	Michael Harley at Duke (Dec 05, 2020)
Field Goals	4	Jose Borregales at Louisville (Sep 19, 2020)
Long Field Goal	57	Jose Borregales at Louisville (Sep 19, 2020)
Punts	7	Lou Hedley at Clemson (Oct 10, 2020)
	7	Lou Hedley at Virginia Tech (Nov 14, 2020)
Punting Avg	52.4	Lou Hedley at Virginia Tech (Nov 14, 2020)
Long Punt	60	Lou Hedley vs Pittsburgh (Oct 17, 2020)
Punts inside 20	3	Lou Hedley at Virginia Tech (Nov 14, 2020)
Long Punt Return	20	Mark Pope vs UAB (Sep 10, 2020)
Long Kickoff Return	38	Michael Harley vs Oklahoma State (Dec 29, 2020)
Tackles	13	Bubba Bolden vs North Carolina (Dec 12, 2020)
Sacks	2.5	Jaelan Phillips at Virginia Tech (Nov 14, 2020)
	2.5	Jaelan Phillips at Duke (Dec 05, 2020)
Tackles For Loss	4.5	Jaelan Phillips at Virginia Tech (Nov 14, 2020)
Interceptions	1	Al Blades, Jr. at Louisville (Sep 19, 2020)
	1	Bubba Bolden vs Florida St. (Sep 26, 2020)
	1	Jaelan Phillips vs Florida St. (Sep 26, 2020)
	1	Al Blades, Jr. vs Florida St. (Sep 26, 2020)
	1	DJ Ivey at NC State (Nov 06, 2020)
	1	Te'Cory Couch at Virginia Tech (Nov 14, 2020)
	1	Marcus Clarke at Duke (Dec 05, 2020)

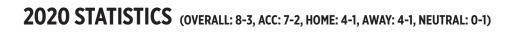


TEAM GAME HIGHS

Rushes	52	vs UAB (Sep 10, 2020)
Yards Rushing	337	vs UAB (Sep 10, 2020)
Yards Per Rush	6.5	vs UAB (Sep 10, 2020)
TD Rushes	4	vs Florida St. (Sep 26, 2020)
Pass attempts	48	vs Florida St. (Sep 26, 2020)
	48	vs Oklahoma State (Dec 29, 2020)
Pass completions	33	vs Florida St. (Sep 26, 2020)
Yards Passing	431	at NC State (Nov 06, 2020)
Yards Per Pass	11.7	at Duke (Dec 05, 2020)
TD Passes	5	at NC State (Nov 06, 2020)
Total Plays	86	at Virginia Tech (Nov 14, 2020)
Total Offense	620	at NC State (Nov 06, 2020)
Yards Per Play	8.1	at Louisville (Sep 19, 2020)
Points	52	vs Florida St. (Sep 26, 2020)
Sacks By	6	vs Florida St. (Sep 26, 2020)
	6	at Virginia Tech (Nov 14, 2020)
First Downs	33	vs Florida St. (Sep 26, 2020)
Penalties	15	at Clemson (Oct 10, 2020)
Penalty Yards	135	at Clemson (Oct 10, 2020)
Turnovers	3	at Clemson (Oct 10, 2020)
Interceptions By	3	vs Florida St. (Sep 26, 2020)
Punts	7	at Clemson (Oct 10, 2020)
	7	at Virginia Tech (Nov 14, 2020)
Punting Avg	52.4	at Virginia Tech (Nov 14, 2020)
Long Punt	60	vs Pittsburgh (Oct 17, 2020)
Punts inside 20	3	at Virginia Tech (Nov 14, 2020)
Long Punt Return	20	vs UAB (Sep 10, 2020)

OPPONENT INDIVIDUAL GAME HIGHS

Rushes	27	Hawkins, J., at Louisville (Sep 19, 2020)
Yards Rushing	308	Carter, M, vs North Carolina (Dec 12, 2020)
TD Rushes	3	Williams, J, vs North Carolina (Dec 12, 2020)
Long Rush	72	ETIENNE, at Clemson (Oct 10, 2020)
Pass attempts	46	Yellen, J, vs Pittsburgh (Oct 17, 2020)
Pass completions	29	LAWRENCE, at Clemson (Oct 10, 2020)
Yards Passing	307	Cunningham, M., at Louisville (Sep 19, 2020)
TD Passes	4	Sanders, Spencer, vs Oklahoma State (Dec 29, 2020)
Long Pass	87	Howell, S, vs North Carolina (Dec 12, 2020)
Receptions	8	MITCHELL, Myron, vs UAB (Sep 10, 2020)
	8	Atwell, T., at Louisville (Sep 19, 2020)
	8	ETIENNE, at Clemson (Oct 10, 2020)
	8	Addison, J, vs Pittsburgh (Oct 17, 2020)
Yards Receiving	167	Brown, D, vs North Carolina (Dec 12, 2020)
TD Receptions	3	Presley, B,, vs Oklahoma State (Dec 29, 2020)
Long Reception	87	Brown, D, vs North Carolina (Dec 12, 2020)
Field Goals	4	Kessman, A, vs Pittsburgh (Oct 17, 2020)
Long Field Goal	53	Dunn, C., at NC State (Nov 06, 2020)
Punts	11	GREENWELL, Kyle, vs UAB (Sep 10, 2020)
Punting Avg	52.7	SPIERS, at Clemson (Oct 10, 2020)
Long Punt	59	GREENWELL, Kyle, vs UAB (Sep 10, 2020)
Punts inside 20	6	Wilson, P., at Duke (Dec 05, 2020)
Long Punt Return	21	Blackshear, R, at Virginia Tech (Nov 14, 2020)
Long Kickoff Return	100	Knight, Z., at NC State (Nov 06, 2020)
Tackles	16	Jackson, N, vs Virginia (Oct 24, 2020)
Sacks	2.5	Hewitt, J, at Virginia Tech (Nov 14, 2020)
Tackles For Loss	3.5	Snowden, C, vs Virginia (Oct 24, 2020)
Interceptions	1	PATTERSON, at Clemson (Oct 10, 2020)
	1	KENDRICK, at Clemson (Oct 10, 2020)
	1	S. JONES, at Clemson (Oct 10, 2020)
	1	Ford, P, vs Pittsburgh (Oct 17, 2020)
	1	Williams, M, vs Pittsburgh (Oct 17, 2020)
	1	Grimes, T, vs North Carolina (Dec 12, 2020)



OPPONENT TEAM GAME HIGHS

Rushes	55	vs North Carolina (Dec 12, 2020)
Yards Rushing	554	vs North Carolina (Dec 12, 2020)
Yards Per Rush	10.1	vs North Carolina (Dec 12, 2020)
TD Rushes	6	vs North Carolina (Dec 12, 2020)
Pass attempts	47	vs Pittsburgh (Oct 17, 2020)
Pass completions	29	at Clemson (Oct 10, 2020)
Yards Passing	307	at Louisville (Sep 19, 2020)
Yards Per Pass	11.2	vs North Carolina (Dec 12, 2020)
TD Passes	4	vs Oklahoma State (Dec 29, 2020)
Total Plays	88	at Clemson (Oct 10, 2020)
Total Offense	778	vs North Carolina (Dec 12, 2020)
Yards Per Play	10.4	vs North Carolina (Dec 12, 2020)
Points	62	vs North Carolina (Dec 12, 2020)
Sacks By	6	at Virginia Tech (Nov 14, 2020)
First Downs	34	at Clemson (Oct 10, 2020)
Penalties	12	vs Florida St. (Sep 26, 2020)
Penalty Yards	113	vs Florida St. (Sep 26, 2020)
Turnovers	5	at Duke (Dec 05, 2020)
Interceptions By	3	at Clemson (Oct 10, 2020)
Punts	11	vs UAB (Sep 10, 2020)
Punting Avg	52.7	at Clemson (Oct 10, 2020)
Long Punt	59	vs UAB (Sep 10, 2020)
Punts inside 20	6	at Duke (Dec 05, 2020)
Long Punt Return	21	at Virginia Tech (Nov 14, 2020)



#1 D'ERIQ KING

Pass Completions: 31 at NC State (Nov. 6, 2020)
Pass Attempts: 41 at NC State (Nov. 6, 2020)
Passing Yards: 430 at NC State (Nov. 6, 2020)
Long Pass: 75T at Louisville (Sept. 19, 2020)
Passing TDs: 5 at NC State (Nov. 6, 2020)
Interceptions: 2 at Clemson (Oct. 10, 2020)
Carries: 18 at Virginia Tech (Nov. 14, 2020)
Rushing Yards: 105 at NC State (Nov. 6, 2020)
Long Rush: 56 at Clemson (Oct. 10, 2020)
Rushing TDs: 1 (2x), last at Clemson (Oct. 10, 2020)

#1 NESTA JADE SILVERA

Solo Tackles: 4 at Florida State (Nov. 2, 2019) Asst Tackles: 4 vs. Savannah State (Sept. 8, 2018) Total Tackles: 6 at Florida State (Nov. 2, 2019) TFL: 1 at Florida State (Nov. 2, 2019) Sacks: 1 at Florida State (Nov. 2, 2019)

#2 DONALD CHANEY, JR.

Carries: 8 vs. UAB (Sept. 10, 2020)
Rushing Yards: 62 at Duke (Dec. 5, 2020)
Long Rush: 33 vs. UAB (Sept. 10, 2020)
Rushing TDs: 2 vs. Florida St. (Sept. 26, 2020)
Receptions: 4 at Duke (Dec. 5, 2020)
Receiving Yards: 81 at Duke (Dec. 5, 2020)

#3 GILBERT FRIERSON

Solo Tackles: 6 at Virginia Tech (Nov. 14, 2020) Asst Tackles: 4 vs. Virginia (Oct. 24, 2020) Total Tackles: 8 at Virginia Tech (Nov. 14, 2020) TFL: 3.0 at Clemson (Oct. 10, 2020) Interceptions: 1 (2x), last at Clemson (Oct. 10, 2020)

#3 MICHAEL HARLEY

Receptions: 10 vs. Virginia (Oct. 24, 2020) Receiving Yards: 170 vs. Virginia (Oct. 24, 2020) Touchdowns: 2 (2x), last at NC State (Nov. 6, 2020) Long Reception: 89T at Duke (Dec. 5, 2020)

#4 JAYLAN KNIGHTON

Carries: 9 vs. UAB (Sept. 10, 2020) Rushing Yards: 59 vs. UAB (Sept. 10, 2020) Long Rush: 25 vs. UAB (Sept. 10, 2020) Touchdowns: 1 at Louisville (Sept. 19, 2020)

#5 AMARI CARTER

Solo Tackles: 5 (2x), last vs. Florida St. (Sept. 26, 2020)

Asst Tackles: 4 vs. Florida (Aug. 24, 2019) Total Tackles: 7 (3x), last at Duke (Dec. 5, 2020) Forced Fumbles: 1 vs. Bethune-Cookman (Sept. 2, 2017) Interceptions: 1 vs. Florida (Aug. 24, 2019) TFLs: 2.0 vs. Savannah State (Sept. 8, 2018) Sacks: 1.0 (2x), last vs. Savannah State (Sept. 8, 2018)

#6 MARK POPE

Receptions: 6 at NC State (Nov. 6, 2020) Receiving Yards: 97 at NC State (Nov. 6, 2020) Long Reception: 54 vs. B-Cookman (Sept. 14, 2019) Receiving Touchdowns: 1 (several), last at Virginia Tech (Nov. 6, 2020)

#6 SAM BROOKS, JR.

Solo Tackles: 6 vs. La Tech (Dec. 27, 2019) Asst. Tackles: 6 vs. La Tech (Dec. 27, 2019) Total Tackles: 12 vs. La Tech (Dec. 27, 2019) TFL: 0.5 vs. La Tech (Dec. 27, 2019)

#7 AL BLADES. JR.

Solo Tackles: 6 vs. Louisiana Tech (Dec. 27, 2019) Asst Tackles: 4 vs. Bethune-Cookman (Sept. 14, 2019) Total Tackles: 8 vs. Louisiana Tech (Dec. 27, 2019) Interceptions: 1 (4x), last vs. Florida St. (Sept. 26, 2020)

#8 DEE WIGGINS

Receptions: 8 at Virginia Tech (Nov. 14, 2020) Receiving Yards: 106 at Virginia Tech (Nov. 14, 2020) Long Reception: 67T vs. Louisville (Nov. 9, 2019) Receiving Touchdowns: 2 vs. Louisville (Nov. 9, 2019)

#21 BUBBA BOLDEN

Solo Tackles: 9 at Louisville (Sept. 19, 2020) **Total Tackles**: 13 vs. North Carolina (Dec. 12, 2020) **Interceptions**: 1 (2x), last vs. Florida St. (Sept. 26, 2020)

#23 TE'CORY COUCH

Solo Tackles: 5 at Louisville (Sept. 19, 2020) **Asst Tackles**: 2 at Virginia Tech (Nov. 14, 2020) **Total Tackles**: 6 (2x), last vs. North Carolina (Dec. 12, 2020)

PBUs: 3 vs. Pittsburgh (Oct. 17, 2020) **Interceptions**: 1 at NC State (Nov. 14, 2020)

#23 CAM'RON HARRIS

Carries: 18 vs. Georgia Tech (Oct. 19, 2019) Rushing Yards: 136 vs. Georgia Tech (Oct. 19, 2019) Long Rush: 75T at Louisville (Sept. 19, 2020) Rushing TDs: 2 (3x), last at Duke (Dec. 5, 2020) Receptions: 4 (2x), last vs. Florida St. (Sept. 26, 2020)

Receiving Yards: 31 vs. Georgia Tech (Oct. 19, 2019) Receiving TDs: 1 (2x), last vs. Georgia Tech (Oct. 19, 2019)

#26 GURVAN HALL, JR.

Solo Tackles: 5 (2x), last vs. Pittsburgh (Oct. 17, 2020) Asst. Tackles: 6 vs. Central Michigan (Sept. 21, 2019) Total Tackles: 10 vs. Central Michigan (Sept. 21, 2019) Sacks: 1 vs. Bethune-Cookman (Sept. 14, 2019)

#44 BRADLEY JENNINGS, JR.

Solo Tackles: 5 at Clemson (Oct. 10, 2020) Asst. Tackles: 4 vs. UAB (Sept. 10, 2020) Total Tackles: 7 at Clemson (Oct. 10, 2020) TFLs: 2.0 vs. UAB (Sept. 10, 2020)

#53 ZACH McCLOUD

Solo Tackles: 8 at Pitt (Nov. 24, 2017) Asst. Tackles: 5 vs. West Virginia (Dec. 28, 2016) Total Tackles: 10 at Pitt (Nov. 24, 2017)

Sacks: 1 (several), last at Louisville (Sept. 19, 2020)

TFL: 2.0 vs. FSU (Oct. 6, 2018)

#85 WILL MALLORY

Receptions: 6 at NC State (Nov. 6, 2020)
Receiving Yards: 93 vs. Duke (Nov. 30, 2019)

Long Reception: 38 vs. Central Michigan (Sept. 21, 2019) **Receiving Touchdowns**: 2 vs. Pittsburgh (Oct. 17, 2020)

#91 JORDAN MILLER

Total Tackles: 3 at North Carolina (Sept. 7, 2019) **TFLs**: 1.0 (2x), last vs. Florida State (Nov. 2, 2019)

#96 JONATHAN FORD

Total Tackles: 4 vs. Virginia (Oct. 11, 2019) **TFLs**: 1.0 (3x), last vs. Virginia (Oct. 11, 2019) **Sacks**: 1.0 vs. Virginia (Oct. 11, 2019)

GAME 1 | SEPT. 10 | MIAMI GARDENS, FLA.

UAB	14
MIAMI	31

Score by Quarters	1	2	3	4	Score
UAB (1-1)	7	0	7	0	14
Miami (1-0)	7	7	17	0	31

Scori	ng Sumn	nary	
1st	02:30	UAB	Watkins 16 pass from Johnson III (Quinn kick)
			2-17 0:44; UAB 7 - UM 0
	01:04	UM	Harris 66 run (Borregales kick)
			4-76 1:36; UAB 7 - UM 7
2nd	10:04	UM	King 12 run (Borregales kick)
			6-64 2:16; UAB 7 - UM 14
3rd	10:15	UM	Borregales 25 field goal
			11-66 4:45; UAB 7 - UM 17
	06:19	UAB	Brown 6 run (Quinn kick)
			9-75 3:56; UAB 14 - UM 17
	04:02	UM	Harris 4 run (Borregales kick)
			7-71 2:17; UAB 14 - UM 24
	00:00	UM	Jordan 4 pass from King (Borregales kick)
			7-75 2:42; UAB 14 - UM 31

	UAB	UM
FIRST DOWNS	14	25
RUSHES-YARDS (NET)	26-80	52-337
PASSING YDS (NET)	205	158
Passes Comp-Att-Int	19-35-0	18-27-0
TOTAL OFFENSE PLAYS-YARDS	61-285	79-495
Fumbles: Number-Lost	2-0	1-1
Punt Returns-Yards-TDs	0-0-0	3-20-0
Kickoff Returns-Yards-TDs	0-0-0	2-41-0
Interception Returns-Yards-TDs	0-0-0	0-0-0
Punts (Number-Avg)	11-42.0	6-47.5
Penalties-Yards	11-75	3-30
Possession Time	29:04	30:56
Third-Down Conversions	3 of 15	7 of 17
Fourth-Down Conversions	0 of 0	2 of 2
Red-Zone Scores-Chances	2-2	4-4
Sacks By: Number-Yards	2-14	1-5

RUSHING: UAB: Brown, Sp. 16-74/1; Brown, Jer. 8-13; TM 1--2; Johnston III 1--5; UM: Harris 17-134/2; King 12-83/1; Knighton 9-59; Chaney, Jr. 8-52; Burns 4-12; Perry 2--3

PASSING: UAB: Johnston III 15-23-0-150; Lucero 4-12-0-55; UM: King 16-24-0-144; Perry 2-3-0-14

RECEIVING: UAB: Mitchell 8-117; Watkins 3-32/1; Brown 2-8; Shropshire 1-4; Brown, Sp. 1-10; Pittman 1-10; Johnson 1-6; Stanley 1-4; Rudolph 1-4; UM: Harris 4-10; Jordan 3-51/1; Harley 3-27; Wiggins 3-25; Pope 2-18; Payton 1-13; Burns 1-8; Few 1-6

GAME 2 | SEPT. 19 | LOUISVILLE, KY.

#17/#18 MIAMI	47
#18/#16 LOUISVILLE	34

Score by Quarters	1	2	3	4	Score
Miami (2-0, 1-0)	14	6	17	10	47
Louisville (1-1, 0-1)	3	3	14	14	34

Scori	ng Sumn	nary	
1st	09:02	LOU	Turner 40 field goal
			9-58 3:22; UM 0 - LOU 3
	07:11	UM	Mallory 17 pass from King (Borregales kick)
			5-75 1:51; UM 7 - LOU 3
	01:41	UM	Knighton 3 run (Borregales kick)
			11-86 3:39; UM 14 - LOU 3
2nd	11:06	LOU	Turner 22 field goal
			12-71 5:35; UM 14 - LOU 6
	10:07	UM	Borregales 48 field goal
			6-34 0:59; UM 17 - LOU 6
	05:49	UM	Borregales 57 field goal
			7-21 2:08; UM 20 - LOU 6
3rd	11:28	LOU	Hawkins 19 run (Turner kick)
	44.45		7-75 3:32; UM 20 - LOU 13
	11:15	UM	Harris 75 run (Borregales kick)
	05.17	1011	1-75 0:13; UM 27 - LOU 13
	05:13	LOU	Atwell 6 pass from Cunningham (Turner kick)
	05:02	UM	11-74 6:02; UM 27 - LOU 20
	05.02	UM	Knighton 75 pass from King (Borregales kick) 1-75 0:11: UM 34 - LOU 20
	00:40	UM	Borregales 22 field goal
	00.40	UII	8-37 2:50: UM 37 - LOU 20
4th	10:58	UM	Borregales 40 field goal
701	10.50	OFF	9-38 2:58: UM 40 - LOU 20
	07:04	LOU	Ford 4 pass from Cunningham (Turner kick)
	07.04	LOO	8-75 3:54: UM 40 - LOU 27
	05:20	UM	Jordan 47 pass from King (Borregales kick)
	03.20	011	3-45 1:44; UM 47 - LOU 27
	02:06	LOU	Atwell 19 pass from Cunningham (Turner kick)
			8-87 3:14: UM 47 - LOU 34
			0 07 3.14, 011 47 200 34

	UM	LOU
FIRST DOWNS	19	29
RUSHES-YARDS (NET)	30-160	49-209
PASSING YDS (NET)	325	307
Passes Comp-Att-Int	18-30-0	26-36-1
TOTAL OFFENSE PLAYS-YARDS	60-485	85-516
Fumbles: Number-Lost	0-0	2-2
Punt Returns-Yards-TDs	1-10-0	0-0-0
Kickoff Returns-Yards-TDs	0-0-0	4-67-0
Interception Returns-Yards-TDs	1-0-0	0-0-0
Punts (Number-Avg)	3-42.3	4-36.8
Penalties-Yards	11-89	7-70
Possession Time	21:59	38:01
Third-Down Conversions	6 of 13	4 of 14
Fourth-Down Conversions	0 of 0	3 of 4
Red-Zone Scores-Chances	3-3	6-6
Sacks By: Number-Yards	3-31	1-2

RUSHING: UM: Harris 9-134/1; Chaney, Jr., 7-10; King 8-9; Knighton 4-9/1; Burns 1-1; TM 1--3; LOU: Hawkins 27-164/1; Hall 9-37; Cunningham 10-7; Robbins 2-6; Burkley 1--5

PASSING: UM: King 18-30-0-325; LOU: Cunningham: 26-36-1-307

RECEIVING: UM: Jordan 7-120/1; Pope 4-64; Harley 2-30; Wiggins 2-15; Knighton 1-75/1; Mallory 1-17/1; Harris 1-4; LOU: Atwell 8-114/2; Fitzpatrick 7-74; Ford 3-14; Marshall 2-34; Hall 2-0; Smith 1-36; Pfeifer 1-20; Hawkins 1-12; Watkins 1-3

GAME 3 | SEPT. 26 | MIAMI GARDENS, FLA.

FLORIDA STATE	10
#12/#14 MIAMI	52

Score by Quarters	1	2	3	4	Score
Florida State (0-2, 0-2)	3	0	7	0	10
Miami (3-0, 2-0)	14	24	0	14	52

Scori	na Sumn	narv	
1st	09:53	UM	Jordan 24 pass
14-68	3 4:41; FSI	J 3 - UI	M 7
	00:19	UM	Harris 3 run (Borregales kick) 15-79 4:53: FSU 3 - UM 14
2nd	12:36	UM	Harris 12 run (Borregales kick)
			3-57 0:59; FSU 3 - UM 21
	10:17	UM	Wiggins 40 pass from King (Borregales kick)
			3-52 1:04; FSU 3 - UM 28
	03:37	UM	Chaney 2 run (Borregales kick)
			11-70 4:49; FSU 3 - UM 35
	00:00	UM	Borregales 30 field goal
			8-38 0:44; FSU 3 - UM 38
3rd	10:57	FS	McDonald 12 pass from Blackman (Fitzgerald
			kick); 12-79 4:03; FSU 10 - UM 38
4th	14:57	UM	Chaney 5 run (Borregales kick)
			12-80 5:39; FSU 10 - UM 45
	06:30	UM	Redding III 7 pass from Perry (Price kick)
			9-67 4:33; FSU 10 - UM 52

	FSU	UM
FIRST DOWNS	23	33
RUSHES-YARDS (NET)	36-151	37-200
PASSING YDS (NET)	179	317
Passes Comp-Att-Int	22-37-3	33-48-0
TOTAL OFFENSE PLAYS-YARDS	73-330	85-517
Fumbles: Number-Lost	1-0	4-2
Punt Returns-Yards-TDs	0-0-0	3-10-0
Kickoff Returns-Yards-TDs	1-21-0	2-52-0
Interception Returns-Yards-TDs	0-0-0	3-8-0
Punts (Number-Avg)	4-39.8	1-36.0
Penalties-Yards	12-113	8-80
Possession Time	28:05	31:55
Third-Down Conversions	6 of 14	11 of 16
Fourth-Down Conversions	0 of 2	3 of 4
Red-Zone Scores-Chances	2-4	6-6
Sacks By: Number-Yards	0-0	6-52

RUSHING: FSU: Toafili 8-64; Travis 7-52; Corbin 6-43; Wilson 1-11; Douglas 3-5; Terry 1--4; Rodemaker 3--5; Blackman 7--15; UM: King 8-65; Harris 12-43/2; Chaney 7-35/2; Burns 4-28; Knighton 5-28; Perry 1-1

PASSING: FSU: Blackman 16-26-1-120; Rodemaker 5-9-1-47; Travis 1-2-1-12; UM: King 29-40-0-267; Perry 4-7-0-50

RECEIVING: FSU: McDonald 6-58/1; Corbin 3-15; Wilson 3-14; Toafili 2-35; Poitier 2-22; Williamson 2-15; Douglas 2-13; Travis 1-5; Helton 1-2; UM: Harley 7-53; Pope 5-60; Jordan 5-41/1; Harris 4-20; Wiggins 3-54/1; Knighton 3-35; Redding III 2-13/1; Burns 1-18; Chaney 1-15; Mallory 1-10; Hodges 1--2

GAME 4 | OCT. 10 | CLEMSON, S.C.

#7/#7 MIAMI	17
#1/#1 CLEMSON	42

Score by Quarters	1	2	3	4	Score
Miami (3-1, 2-1)	0	10	0	7	17
Clemson (4-0, 3-0)	7	14	14	7	42

Scori	ng Sumn	nary	
1st	09:50	ČU	Galloway 24 pass from Lawrence (Potter kick) 10-75 5:10; UM 0 - CU 7
2nd	14:54	CU	Etienne 2 run (Potter kick) 16-89 7:27: UM 0 - CU 14
	03:43	UM	Borregales 42 field goal 7-55 3:07: UM 3 - CU 14
	01:14	CU	Galloway 11 pass from Lawrence (Potter kick) 6-70 2:39: UM 3 - CU 21
	00:00	UM	Ivey 48 blocked feld goal return (Borregales kick): UM 10 - CU 21
3rd	07:56	CU	Etienne 72 run (Potter kick) 1-72 0:12: UM 10 - CU 28
	02:31	CU	Lawrence 3 run (Potter kick) 6-60 2:32; UM 10 - CU 35
4th	08:31	UM	King 7 run (Borregales kick) 9-71 4:18: UM 17 - CU 35
	04:32	CU	Allen 22 pass from Lawrence (Potter kick) 7-65 3:59; UM 17 - CU 42

	UM	CU
FIRST DOWNS	9	34
RUSHES-YARDS (NET)	25-89	44-258
PASSING YDS (NET)	121	292
Passes Comp-Att-Int	12-29-3	29-44-0
TOTAL OFFENSE PLAYS-YARDS	54-210	88-550
Fumbles: Number-Lost	1-0	1-1
Punt Returns-Yards-TDs	0-0-0	1-1-0
Kickoff Returns-Yards-TDs	1-18-0	0-0-0
Interception Returns-Yards-TDs	0-0-0	3-8-0
Punts (Number-Avg)	7-46.4	3-52.7
Penalties-Yards	15-135	8-85
Possession Time	21:37	38:23
Third-Down Conversions	4 of 15	8 of 17
Fourth-Down Conversions	1 of 2	1 of 1
Red-Zone Scores-Chances	1-1	3-6
Sacks By: Number-Yards	1-3	5-33

RUSHING: UM: King 14-84/1; Chaney 1-8; Harris 8-3; Knighton 1-0; Perry 1--6; CU: Etienne 17-149/2; Lawrence 8-34/1; Uiagalelei 2-17; Dukes 3-16; Mellusi 2-13; Dixon 5-12; Pace 2-9; Rencher 3-5; Phommachanh 2-3

PASSING: UM: King 12-28-2-121; Perry 0-1-1-0; CU: Lawrence 29-41-0-292; TM 0-1-0; Phommachanh 0-1-0-0; Uiagalelei 0-1-0-0

RECEIVING: UM: Jordan 3-31; Harley 3-17; Smith 1-42; Wiggins 1-24; Harris 1-6; Mallory 1-5; Knighton 1--1; Chaney 1--3; CU: Etienne 8-73; Rodgers 7-62; Galloway 4-74/2; Ladson 3-43; Spector 3-10; Powell 2-12; Allen 1-22; Williams 1--4

GAME 5 | OCT. 17 | MIAMI GARDENS, FLA.

PITTSBURGH	19
#12/#13 MIAMI	31

Score by Quarters	1	2	3	4	Score
Pittsburgh (3-3, 2-3)	0	6	13	0	19
Miami (4-1, 3-1)	7	7	14	3	31

Scori	ng Sumn	nary	
1st	05:48	ÚM	Harris 35 pass from King (Borregales kick) 3-45 0:55; UP 0 - UM 7
2nd	06:44	UM	Mallory 6 pass from King (Borregales kick) 11-45 3:35; UP 0 - UM 14
	02:43	UP	Kessman 33 field goal 9-60 4:01: UP 3 - UM 14
	80:00	UP	Kessman 24 field goal 4-6 2:02: UP 6 - UM 14
3rd	13:13	UM	Harley 38 pass from King (Borregales kick) 6-75 1:47: UP 6 - UM 21
	11:20	UP	Kessman 36 field goal 6-58 1:53: UP 9 - UM 21
	09:20	UP	Moraga 1 pass from Yellen (Kessman kick) 1-1 0:05: UP 16 - UM 21
	05:40	UM	Mallory 45 pass from King (Borregales kick) 2-38 0:41: UP 16 - UM 28
	00:31	UP	Kessman 30 field goal 10-74 5:09: UP 19 - UM 28
4th	04:13	UM	Borregales 37 field goal 14-65 7:11; UP 19 - UM 31

UP	UM
19	21
26-22	42-109
278	222
23-47-0	16-31-2
73-300	73-331
2-1	0-0
2-16-0	1-0-0
1-14-0	0-0-0
2-68-0	0-0-0
6-47.0	6-51.7
10-89	5-55
30:33	29:27
3 of 17	4 of 13
0 of 2	0 of 0
5-5	2-3
4-19	3-27
	19 26-22 278 23-47-0 73-300 2-1 2-16-0 1-14-0 2-68-0 6-47.0 10-89 30:33 3 of 17 0 of 2 5-5

RUSHING: UP: Sibley 4-23; Davis 7-21; Hill 1-3; Turner 2-3; Davis 9-0; Yellen 3--28; UM: King 11-32; Knighton 7-25; Harris 12-24; Chaney 5-18; Burns 4-15; TM 3--5

PASSING: UP: Yellen 22-46-0-277; Beville: 1-1-0-0; UM: King 16-31-2-222

RECEIVING: UP: Addison 8-147; Jacques-Louis 5-40; Moraga 2-24/1; Mack 2-17; Davis 2-9; Wayne 1-26; Davis 1-7; Sibley 1-7; Turner 1-1; UM: Pope 5-46; Knighton 5-27; Mallory 2-51/2; Harley 2-47/1; Harris 1-35/1; Smith 1-16

GAME 6 | OCT. 24 | MIAMI GARDENS, FLA.

VIRGINIA	14
#11/#11 MIAMI	19

Score by Quarters	1	2	3	4	Score
Virginia (1-4, 1-4)	7	0	0	7	14
Miami (5-1, 4-1)	7	3	3	6	19

Scori	ng Sumn	nary	
1st	14:32	ÚM	Harley 43 pass from King (Borregales kick) 2-75 0:28; VA 0 - UM 7
	10:06	VA	Poljan 2 pass from Armstrong (Delaney kick) 11-64 4:26; VA 7 - UM 7
2nd	01:02	UM	Borregales 32 field goal 10-65 2:07; VA 7 - UM 10
3rd	03:47	UM	Borregales 20 field goal 16-88 6:10; VA 7 - UM 13
4th	12:04	UM	Chaney 1 yd run (King rush failed) 12-80 4:05; VA 7 - UM 19
	05:27	VA	Henry 35 pass from Armstrong (Delaney kick) 6-94 2:10; VA 14 - UM 19

	VA	UM
FIRST DOWNS	18	23
RUSHES-YARDS (NET)	35-185	48-122
PASSING YDS (NET)	181	322
Passes Comp-Att-Int	16-32-0	21-30-0
TOTAL OFFENSE PLAYS-YARDS	67-366	78-444
Fumbles: Number-Lost	1-1	1-0
Punt Returns-Yards-TDs	1-19-0	0-0-0
Kickoff Returns-Yards-TDs	3-76-0	2-26-0
Interception Returns-Yards-TDs	0-0-0	0-0-0
Punts (Number-Avg)	5-46.2	5-43.2
Penalties-Yards	6-48	6-38
Possession Time	28:32	31:28
Third-Down Conversions	7 of 16	8 of 17
Fourth-Down Conversions	2 of 3	1 of 1
Red-Zone Scores-Chances	1-2	3-4
Sacks By: Number-Yards	5-26	1-12

RUSHING: VA: Armstrong 16-91; Taulapapa 10-56; Thompson 6-25; Armstead 4-22; Kelly 1--8; UM: Chaney 10-43/1; Knighton 12-37; King 14-28; Harris 8-8; Burns 3-7; TM 1--1

PASSING: VA: Armstrong 17-30-0-181; Thompson 0-1-0-0; UM: King 21-30-0-322

RECEIVING: VA: Kemp 5-49; Poljan 4-26/1; Jana 3-60; Thompson 2-11; Henry 1-35; Simpson 1-2; UM: Harley 10-170/1; Pope 3-48; Wiggins 3-36; Mallory 2-58; Few 1-6; Payton 1-5; Knighton 1--1

GAME 7 | NOV. 6 | RALEIGH, N.C.

#10/#11 MIAMI	44
NC STATE	41

Score by Quarters	1	2	3	4	Score
Miami (6-1, 5-1)	14	7	10	13	44
NC State (4-3, 4-3)	14	10	14	3	41

Coori	na Cumn	2281	
1st	ng Sumn 12:44	ST	Hockman 31 pass from Thomas (Dunn kick)
ısı	12.44	31	6-89 2:16: UM 0 - ST 7
	09:21	UM	Mallory 3 pass from King (Borregales kick)
			9-75 3:23; UM 7 - ST 7
	06:31	ST	Carter 11 pass from Hockman (Dunn kick)
			8-75 2:50; UM 7 - ST 14
	03:14	UM	Wiggins 39 pass from King (Borregales kick)
			10-86 3:10; UM 14 - ST 14
2nd	13:34	UM	Harley 20 pass from King (Borregales kick)
			7-65 2:01; UM 21 - ST 14
	09:35	ST	Dunn 42 field goal
	00.10		10-50 3:59; UM 21 - ST 17
	02:49	ST	Angeline 9 pass from Hockman (Dunn kick)
7 1	11.00	11114	7-80 3:44; UM 21 - ST 24
3rd	11:26	UM	Borregales 36 field goal
	07:17	ST	9-59 3:29; UM 24 - ST 24 Knight 1 run (Dunn kick)
	07.17	31	9-75 4:09; UM 24 - ST 31
	05:00	UM	Pope 17 pass from King (Borregales kick)
	03.00	Ulti	6-85 2:09: UM 31 - ST 31
	04:45	ST	Knight 100 kickoff return (Dunn kick)
	0 11 15	٠.	UM 31 - ST 38
4th	14:55	ST	Dunn 53 field goal
			8-37 2:30; UM 31 - ST 41
	11:04	UM	Borregales 38 field goal
			11-54 3:51; UM 34 - ST 41
	06:12	UM	Borregales 22 field goal
			8-60 3:19; UM 37 - ST 41
	02:43	UM	Harley 54 pass from King (Borregales kick)
			5-84 1:08; UM 44 - ST 41

	UM	ST
FIRST DOWNS	30	24
RUSHES-YARDS (NET)	41-189	34-131
PASSING YDS (NET)	431	279
Passes Comp-Att-Int	32-42-0	20-29-1
TOTAL OFFENSE: PLAYS-YARDS	83-620	63-410
Fumbles: Number-Lost	1-0	1-0
Punt Returns-Yards-TDs	24-0	0-0-0
Kickoff Returns-Yards-TDs	6-124-0	2-105-1
Interception Returns-Yards-TDs	1-6-0	0-0-0
Punts (Number-Avg)	4-43.2	3-46.7
Penalties-Yards	12-101	8-78
Possession Time	33:00	27:00
Third-Down Conversions	7 of 16	7 of 12
Fourth-Down Conversions	1 of 1	0 of 0
Red-Zone Scores-Chances	6-7	4-4
Sacks By: Number-Yards	2-11	2-12

RUSHING: UM: King 15-105; Harris 15-62; Chaeny 3-14; Knighton 5-13; TM 3--5; ST: Person 12-79; Knight 13-45/1; Hockman 7-7; Houston 2-0

PASSING: UM: King 31-41-0-430; Hodges 1-1-0-1; ST: Hockman 19-28-1-248; Thomas 1-1-0-31

RECEIVING: UM: Harley 8-153/2; Wiggins 7-77/1; Pope 6-97/1; Mallory 6-78/1; Harris 2-12; Payton 1-12; King 1-1; Chaney 1-1; ST: Emezie 4-95; Angeline 4-54/1; Rooks 3-37; Carter 3-30; Person 2-10; Hockman 1-31/1; Thomas 1-9; Riley 1-8; Knight 1-5

GAME 8 | NOV. 14 | BLACKSBURG, VA.

#9/#9 MIAMI	25
VIRGINIA TECH	24

Score by Quarters	1	2	3	4	Score
Miami (7-1, 6-1)	3	10	6	6	25
Virginia Tech (4-4, 4-3)	7	7	10	0	24

Scori	ng Sumn	nary	
1st	06:01	VT	Hooker 53 run (Johnson kick) 3-87 1:03; UM 0 - VT 7
	00:37	UM	Borregales 42 field goal 13-50 5:24: UM 3 - VT 7
2nd	08:47	VT	Holston 8 run (Johnson kick) 7-80 2:30: UM 3 - VT 14
	05:11	UM	King 10 run (Borregales kick) 10-84 3:30: UM 10 - VT 14
	00:04	UM	Borregales 40 field goal 11-45 3:33: UM 13 - VT 14
3rd	09:29	VT	Holston 1 run (Johnson kick) 11-74 3:49: UM 13 - VT 21
	06:14	VT	Johnson 38 field goal 6-28 2:13: UM 13 - VT 24
	01:27	UM	Harris 6 run (King pass failed) 13-74 4:47; UM 19 - VT 24
4th	05:59	UM	Pope 36 pass from King (King pass failed) 10-82 3:39; UM 25 - VT 24

	UM	VT
FIRST DOWNS	26	23
RUSHES-YARDS (NET)	48-131	41-160
PASSING YDS (NET)	255	202
Passes Comp-Att-Int	24-38-0	19-30-1
TOTAL OFFENSE: PLAYS-YARDS	86-386	71-362
Fumbles: Number-Lost	1-0	0-0
Punt Returns-Yards-TDs	1-1-0	2-21-0
Kickoff Returns-Yards-TDs	1-15-0	1-13-0
Interception Returns-Yards-TDs	1-0-0	0-0-0
Punts (Number-Avg)	7-52.4	6-39.0
Penalties-Yards	8-77	2-10
Possession Time	32:36	27:24
Third-Down Conversions	6 of 17	7 of 16
Fourth-Down Conversions	1 of 2	0 of 1
Red-Zone Scores-Chances	4-4	3-3
Sacks By: Number-Yards	6-37	6-46

RUSHING: UM: Harris 14-63/1; Knighton 7-27; Chaney 8-25; King 18-15/1; Borregales 1-1; VT: Hooker 21-59/1; Herbert 8-49; Holston 4-36/2; Patterson 1-9; Robinson 1-5; Blackshear 6-2

PASSING: UM: King 24-38-0-255; VT: Hooker 19-29-1-202

RECEIVING: UM: Wiggins 8-106; Harley 6-51; Pope 4-50/1; Jordan 2-22; Mallory 2-21; Payton 2-5; VT: Turner 5-86; Robinson 5-42; Blackshear 2-16; Holston 2-11; Deluiis 2-11; Smith 1-30; Herbert 1-7; Gallo 1-3

GAME 9 | DEC. 5 | DURHAM, N.C.

#8/#9 MIAMI	48
DUKE	0

Score by Quarters	1	2	3	4	Score
Miami (8-1, 7-1)	14	7	21	6	48
Duke (2-8, 1-7)	0	0	0	0	0

Scori	na Sumn	narv	
1st	06:01	ÚM	Jordan 24 pass from King (Borregales kick) 12-88 3:39; UM 7 - DU 0
	01:15	UM	Harris 34 run (Borregales kick) 6-80 1:47: UM 14 - DU 0
2nd	09:07	UM	King 11 run (Borregales kick) 5-56 1:34: UM 21 - DU 0
3rd	08:15	UM	Wiggins 2 pass from King (Borregales kick) 9-62 2:43; UM 28 - DU 0
	04:48	UM	Harley 89 pass from King (Borregales kick) 2-91 0:42; UM 28 - DU 0
	02:03	UM	Harris 1 run (Borregales kick) 7-27 2:35: UM 35 - DU 0
4th	10:50	UM	Borregales 52 field goal 5-48 2:35: UM 45 - DU 0
	08:39	UM	Borregales 32 field goal 5-16 2:05; UM 48 - DU 0

	UM	DU
FIRST DOWNS	24	14
RUSHES-YARDS (NET)	42-220	33-56
PASSING YDS (NET)	304	121
Passes Comp-Att-Int	17-26-0	25-31-1
TOTAL OFFENSE: PLAYS-YARDS	68-524	64-177
Fumbles: Number-Lost	3-1	4-4
Punt Returns-Yards-TDs	3-13-0	0-0-0
Kickoff Returns-Yards-TDs	0-0-0	3-68-0
Interception Returns-Yards-TDs	13-0	0-0-0
Punts (Number-Avg)	2-41.5	7-44.6
Penalties-Yards	3-45	6-55
Possession Time	27:38	32:22
Third-Down Conversions	4 of 10	5 of 15
Fourth-Down Conversions	1 of 1	1 of 2
Red-Zone Scores-Chances	4-5	0-0
Sacks By: Number-Yards	3-18	1-10

RUSHING: UM: Harris 15-96/2; Chaney 9-62; King 11-46; Knighton 2-11; Matocha 2-5; Pery 2-2; TM 1--2; DU: Durant 10-48; Jackson 9-14; Holmberg 2-7; Brice 9-0; Waters 2--2; Pancol 1--11

PASSING: UM: King 16-24-0-248; Perry 1-2-0-56; DU: Brice 20-25-0-94; Holmberg 5-6-1-27

RECEIVING: UM: Chaney 4-81; Jordan 4-75/1; Wiggins 3-14; Harley 2-105/1; Harris 2-7; Restrepo 1-12; Mallory 1-10; DU: Calhoun 6-21; Bobo 5-36; Pancol 5-22; Durant 3-0; Marwede 2-14; Robetson 2-8; Dalmolin 1-13; Birmingham 1-7

GAME 10 | DEC. 12 | MIAMI GARDENS, FLA.

#20/#20 UNC	62
#8/#9 MIAMI	26

Score by Quarters	1	2	3	4	Score
North Carolina (8-3, 7-3)	21	13	7	21	62
Miami (8-2, 7-2)	3	7	8	8	26

Scori	ng Sumn	nary	
1st	11:46	UM	Borregales 47 field goal
			10-50 3:14; NC 0 - UM 3
	08:53	NC	Williams 2 run (Atkins kick)
			6-75 2:53; NC 7 - UM 3
	02:33	NC	Williams 1 run (Atkins kick)
	0015	NG	11-71 4:59; NC 14 - UM 3
	00:15	NC	Carter 65 run (Atkins kick)
21	10.40	NC	1-65 0:11; NC 21 - UM 3
2nd	10:48	NC	Atkins 21 field goal
	07:09	NC	3-67 1:34; NC 24 - UM 3
	07:09	NC	Carter 25 run (Atkins kick) 3-67 1:34: NC 31 - UM 3
	03:05	NC.	Atkins 25 field goal
	05.05	INC	5-84 1:49: NC 34 - UM 3
	00:10	UM	Harley 2 pass from King (Borregales kick)
	00.10	011	12-75 2:55; NC 34 - UM 10
3rd	07:24	NC	Howell 2 run (Atkins kick)
			13-75 7:36; NC 41 - UM 10
	06:49	UM	Jordan 76 pass from King (Wiggins pass from
			King); 2-75 0:35; NC 41 - UM 18
4th	14:16	NC	Howell 1 pass from Groves (Atkins kick)
			8-76 4:20; NC 48 - UM 18
	12:42	UM	Harris 6 run (Mallory pass from King)
			6-68 1:34; NC 48 - UM 26
	11:00	NC	Morales 5 pass from Howell (Atkins kick)
	07.50		4-46 1:42; NC 55 - UM 26
	03:58	NC	Williams 1 run (Atkins kick)
			10-75 6:30; NC 62 - UM 26

	NC	UM
FIRST DOWNS	31	15
RUSHES-YARDS (NET)	55-554	27-75
PASSING YDS (NET)	224	239
Passes Comp-Att-Int	18-32-1	15-20-0
TOTAL OFFENSE: PLAYS-YARDS	75-778	59-314
Fumbles: Number-Lost	1-0	0-0
Punt Returns-Yards-TDs	2-2-0	0-0-0
Kickoff Returns-Yards-TDs	0-0-0	3-72-0
Interception Returns-Yards-TDs	1-0-0	0-0-0
Punts (Number-Avg)	0-0	6-48.5
Penalties-Yards	5-50	7-68
Possession Time	40:19	19:41
Third-Down Conversions	6 of 11	4 of 12
Fourth-Down Conversions	2 of 2	0 of 1
Red-Zone Scores-Chances	8-9	2-2
Sacks By: Number-Yards	3-21	1-6

RUSHING: UM: King 11-53; Harris 10-24; Chaney, Jr. 4-5; Jordan 1-0; Van Dyke 1--7; NC: Carter 24-308/2; Williams 23-236/3; Henderson 1-8; Howell 4-5/1; Green 1-2; Brooks 1-1; Criswell 1--6

PASSING: UM: King 18-30-1-239; Van Dyke 0-2-0-0; Howell 14-19-0-223; Groves 1-1-0-1

RECEIVING: UM: Jordan 6-140/1; Harley 6-77/1; Mallory 2-12; Pope 2-6; Chaney, Jr. 1-5; Harris 1--1; NC: Brown 4-167; Green 2-15; Newsome 2-15; Carter 2-9; Williams 2-0; Walston 1-12; Morales 1-5/1; Howell 1-1/1

2021 MIAMI HURRICANES - NUMERICAL ROSTER

NO	NAME	POS	НТ	WT	CL.	HOMETOWN (PREVIOUS SCHOOL) (HIGH SCHOOL)
0	Romello Brinson	WR		185	Fr.	Miami, Fla. (Mlami Northwestern)
0	James Williams	S	6-5	224	Fr.	Fort Lauderdale, Fla. (American Heritage - Plantation)
1	D'Eriq King	QB	5-11	195	R-Sr.	Manvel, Texas (Houston) (Manvel)
1	Nesta Jade Silvera	DL	6-2	306	Jr.	Pembroke Pines, Fla. (American Heritage- Plantation)
2	Donald Chaney, Jr.	RB	5-10	208	Fr.	Homestead, Fla. (Belen Jesuit)
2	Tyrique Stevenson	СВ	6-0	214	So.	Miami, Fla. (Georgia) (Miami Southridge)
3	Gilbert Frierson	STRK	6-1	210	R-So.	Coral Gables, Fla. (Coral Gables Senior)
3	Michael Harley, Jr.	WR	5-11	182	Sr.	Fort Lauderdale, Fla. (St. Thomas Aquinas)
4	Jaylan Knighton	RB	5-10	190	Fr.	Lauderhill, Fla. (Deerfield Beach)
4	Keontra Smith	LB	5-11	205	So.	West Park, Fla. (Chaminade-Madonna)
5	Amari Carter	STRK	6-0	202	Sr.	Palm Beach Gardens, Fla. (Palm Beach Gardens)
5	Key'Shawn Smith	WR	6-0	182	Fr.	San Diego, Calif. (Lincoln)
6	Sam Brooks, Jr.	LB	6-2	230	So.	Miami Gardens, Fla. (Miami Northwestern)
6	Mark Pope	WR	6-0	175	Jr.	Miami, Fla. (Miami Southridge)
7	Al Blades, Jr.	СВ	6-1	188	Jr.	Fort Lauderdale, Fla. (St. Thomas Aquinas)
7	Xavier Restrepo	WR	5-10	195	Fr.	Coconut Creek, Fla. (Deerfield Beach)
8	DJ Ivey, Jr.	СВ	6-1	195	Jr.	Florida City, Fla. (South Dade)
8	Dee Wiggins	WR	6-3	195	Jr.	Miami, Fla. (Miami Southridge)
9	Avery Huff	LB	6-3	205	R-Fr.	Hollywood, Fla. (St. Thomas Aquinas)
9	Tyler Van Dyke	QB	6-4	224	Fr.	Glastonbury, Conn. (Suffield Academy)
11	Corey Flagg, Jr.	LB	5-11	230	Fr.	Houston, Texas (North Shore)
11	Charleston Rambo	WR	6-1	185	R-Jr.	Cedar Hill, Texas (Oklahoma) (Cedar Hill)
12	Jahfari Harvey	DE	6-4	252	R-Fr.	Port St. Lucie, Fla. (Vero Beach)
12	Brashard Smith	WR	5-10	194	Fr.	Richmond Heights, Fla. (Miami Palmetto)
13	Jake Garcia	QB	6-3	194	Fr.	Whittier, Calif. (Grayson)
13	Deandre Johnson	DE	6-3	260	R-Sr.	Miami, Fla. (Tennessee) (Miami Southridge)
15	Jacolby George	WR	6-0	176	Fr.	Lauderhill, Fla. (Plantation)
15	Avantae Williams	S	6-0	198	Fr.	DeLand, Fla. (DeLand)
16	Malik Curtis	СВ	5-11	170	Fr.	Fort Myers, Fla. (Bishop Verot)
16	Ryan Rizk	QB	6-1	195	R-So.	Boynton Beach, Fla. (American Heritage - Delray)
17	Peyton Matocha	QB	6-4	200	R-Fr.	Houston, Texas (St. Thomas)
17	Waynmon Steed	LB		225	R-Jr.	Miami, Fla. (Miami Central)
18	Tirek Austin-Cave	LB		225	Fr.	Pennsauken, N.J. (Camden)
18	Larry Hodges	TE		220	R-Fr.	Tampa, Fla. (Jesuit)
19	Deshawn Troutman	LB		208	Fr.	Orlando, Fla. (Edgewater)
19	Dazalin Worsham	WR		175	Fr.	Birmingham, Ala. (Hewitt-Trussville)
20	Jalen Harrell	S		210	Fr.	Hollywood, Fla. (Champagnat Catholic)
21	Bubba Bolden	S		204	R-Jr.	Las Vegas, Nev. (USC) (Bishop Gorman)
22	Thaddius Franklin, Jr.	RB		240	Fr.	West Park, Fla. (Chaminade-Madonna)
23	Te'Cory Couch	СВ		170	So.	Fort Lauderdale, Fla. (Chaminade-Madonna)
23	Cam'Ron Harris	RB		210	Jr.	Opa Locka, Fla. (Miami Carol City)
24	Cody Brown	RB		215	Fr.	Lilburn, Ga. (Parkview)
24	Kamren Kinchens	S		202	Fr.	Miami, Fla. (Miami Northwestern)
25	Keshawn Washington	S		202	Fr.	Homestead, Fla. (South Dade)
26	Gurvan Hall, Jr.	S		192	Jr.	West Palm Beach, Fla. (Palm Beach Gardens)
27	Brian Balom	S		200	Fr.	Miramar, Fla. (Miramar)
28	Marcus Clarke	СВ		190	Fr.	Winter Park, Fla. (Winter Park)
29	Isaiah Dunson	CB		186	Fr.	Tucker, Ga. (Tucker)
30	Andres Borregales	PK		170	Fr.	Miami, Fla. (Champagnat Catholic)
31	Connor Byrne	WR		200	R-Jr.	Fairfield, Conn. (Rochester) (Fairfield College Prep)
32	Nelson Foley	Р		190	R-Fr.	Kaleen, Australia (UCSSC)
33	Chantz Williams	DE		255	Fr.	Jacksonville, Fla. (Oakleaf)
34 25	Ryan Ragone	LB		220	R-So.	Houston, Texas (Arkansas St.) (Pasadena Memorial)
35 38	Zac Smith	LB		243225	R-Fr. R-Fr.	Bradenton, Fla. (Braden River)
38 40	Shane Sawyer	LB CB		225 170	R-Fr. R-Fr.	Jupiter, Fla. (Jupiter Christian)
40	Luis Gutierrez, Jr. Will Huggins	CB TE		220	R-Fr. R-So.	Key Biscayne, Fla. (IMG Academy) Richland, Wash. (IMG Academy)
40	Michael Parrott	TE		235	R-Jr.	Canton, N.C. (Alabama) (Pisgah)
41	IVIICHAEI FAHOUL	1 L	2-11	233	IN-JI.	Carron, N.C. (Mabania) (Fiskan)

2021 MIAMI HURRICANES - NUMERICAL ROSTER

NO	NAME	POS	нт	WT	CL.	HOMETOWN (PREVIOUS SCHOOL) (HIGH SCHOOL)
41	Chase Smith	STRK	6-2	210	Fr.	Palm Bay, Fla. (Bayside)
43	Isaiah Cashwell	RB	5-8	215	R-So.	Mineola, N.Y. (Chaminade)
44	Bradley Jennings, Jr.	LB	6-1	230	R-Jr.	Jacksonville, Fla. (Sandalwood)
45	Bryan Levine	DL	6-3	230	R-Fr.	Los Angeles, Calif. (Brentwood School)
45	Camden Price	K	6-1	170	R-So.	Severn, Md. (Archbishop Spalding)
47	Mykel Tubbs	WR	6-3	197	R-Fr.	Atlanta, Ga. (Holy Innocents Episcopal)
48	Jake Hoffman	LB	6-1	216	R-Fr.	Hollywood, Fla. (Chaminade-Madonna)
48	Robert Prosek	TE	6-4	240	R-Fr.	Key Largo, Fla. (Coral Shores)
49	Mason Napper	LS	6-2	225	R-Fr.	Marietta, Ga. (Lassiter)
50	Laurence Seymore	OL	6-2	315	Fr.	Miami Gardens, Fla. (Miami Central)
51	DJ Scaife, Jr.	OL	6-3	314	Jr.	Miami, Fla. (Miami Southridge)
51	Tyler Johnson	LB	6-3	212	Fr.	Miami, Fla. (Miami Killian)
52	Cleveland Reed, Jr.	OL	6-3	320	R-So.	Fort Meade, Fla. (Fort Meade)
53	Jakai Clark	OL	6-3	305	So.	Loganville, Ga. (Grayson)
53	Zach McCloud	DE	6-2	254	R-Sr.	Lantana, Fla. (Santaluces)
54	Issiah Walker, Jr.	OL	6-5	280	Fr.	Miami, Fla. (Florida) (Miami Norland)
55	Navaughn Donaldson	OL	6-6	350	Sr.	Miami, Fla. (Miami Central)
56	Leonard Taylor	DL	6-3	305	Fr.	Miami, Fla. (Miami Palmetto)
57	Kai-Leon Herbert	OL	6-5	305	R-Jr.	Plantation, Fla. (American Heritage - Plantation)
58	Clay James	LS	5-11	195	R-So.	Cocoa, Fla. (Cocoa)
59	Alan Nadelsticher	LS	6-0	194	R-Fr.	Mexico City, Mexico (IMG Academy)
60	Zion Nelson	OL	6-5	316	So.	Sumter, S.C. (Sumter)
62	Jarrid Williams	OL	6-6	310	R-Sr.	Cedar Hill, Texas (Houston) (Cedar Hill)
64	Jalen Rivers	OL	6-5	325	Fr.	Jacksonville, Fla. (Oakleaf)
65	Corey Gaynor	OL	6-4	308	R-Jr.	Parkland, Fla. (Douglas)
66	Ousman Traore	OL	6-3	310	R-So.	College Park, Ga. (Hutchinson C.C.) (Hapeville Charter)
67	Gavin Adams	OL	6-2	295	Fr.	Derry, Pa. (Derry Area)
69	Sam Fishman	DL	6-3	240	Fr.	Highland Park, Ill. (Highland Park)
70	Justice Oluwaseun	OL	6-3	325	гі. R-Jr.	Richmond, Texas (UNLV) (Foster)
70	Jared "Moose" Griffith	OL	6-3	318	R-So.	Sarasota, Fla. (Riverview)
71 72	Chris Washington	OL	6-7	285	Fr.	Nashville, Tenn. (John Overton)
72 74	John Campbell, Jr.	OL	6-5	320	R-So.	Orlando, Fla. (Dr. Phillips)
74 75	Zalon'tae Hillery	OL	6-6	308	R-Jr.	Brunswick, Ga. (Glynn Academy)
75 76	Ryan Rodriguez	OL	6-2	275	Fr.	Miami, Fla. (Christopher Columbus)
76 79	Michael McLaughlin				Fr.	
	•	OL TE	6-7	300 235	Fr.	Parkland, Fla. (Stoneman Douglas) Frisco, Texas (Independence)
80	Elijah Arroyo		6-4			
81	Kahlil Brantley	TE	6-2 6-4	225	Fr.	Opa-Locka, Fla. (Miami Northwestern)
81	Jared Harrison-Hunte	DL		285	R-Fr.	Middle Village, N.Y. (Christ The King)
82	Jarius Howard	WR	5-10	172	R-Fr.	Portsmouth, Va. (Oscar Frammel Smith)
83	Michael Redding III	WR	6-2	202	Fr.	Pensacola, Fla. (IMG Academy)
84	Josh Neely	DL	6-3	260	R-Fr.	Miami, Fla. (Miami Senior)
85	Will Mallory	TE	6-5	245	Jr.	Jacksonville, Fla. (Providence School)
85	Sebastian Przytula	P/K	6-1	205	Fr.	Largo, Fla. (Clearwater Central Catholic)
86	Dominic Mammarelli	TE	6-4	248	Fr.	Naples, Fla. (Naples)
86	Fred Potter	Р	5-11	200	Fr.	London, United Kingdom (Gulliver Prep)
87	Matias Gasc	P	5-10	182	R-Sr.	Coral Springs, Fla. (Stetson) (Coral Springs Charter)
88	Dante Johnson	WR	6-2	205	R-Jr.	Covington, Ga. (Newton)
90	Quentin Williams	DL	6-3	280	Fr.	Charlotte, N.C. (Mallard Creek)
91	Jordan Miller	DL	6-4	320	R-So.	Jacksonville, Fla. (Sandalwood)
93	Jabari Ishmael	DL	6-5	245	Fr.	Miami, Fla. (Christopher Columbus)
94	Louis Hedley	P	6-4	220	R-Jr.	Mandurah, Australia (City College of San Francisco)
95	Thomas Davis	DL	6-2	220	Fr.	Valdosta, Ga. (Lowndes)
96	Jonathan Ford	DL	6-5	318	Sr.	Ft. Lauderdale, Fla. (Dillard)
97	Allan Haye, Jr.	DL	6-2	305	Fr.	North Lauderdale, Fla. (Chaminade-Madonna)
99	Elijah Roberts	DL	6-4	275	Fr.	Miami, Fla. (Christopher Columbus)

2021 DEPTH CHART - GAME 1 (ALABAMA)

OFFENSE

QUARTERBACK

1 **D'Eriq King (5-11, 195, R-Sr.)** 9 Tyler Van Dyke (6-4, 220, Fr.) -OR-13 Jake Garcia (6-3, 200, Fr.)

RUNNING BACK

23 Cam'Ron Harris (5-10, 215, Jr.) 2 Donald Chaney, Jr. (5-10, 215, Fr.) -OR-4 Jaylan Knighton (5-10, 195, Fr.)

WIDE RECEIVER

Keyshawn Smith (6-0, 188, Fr.)83 Michael Redding III (6-2, 202, Fr.)

WIDE RECEIVER

Charleston Rambo (6-1, 185, R-Jr.)8 Dee Wiggins (6-3, 195, Jr.)

WIDE RECEIVER

Mike Harley (5-11, 182, Sr.)Xavier Restrepo (5-10, 198, Fr.)

TIGHT END

Will Mallory (6-5, 250, Jr.)80 Elijah Arroyo (6-4, 252, Fr.)

LEFT TACKLE

Zion Nelson (6-5, 315, So.)42 Jarrid Williams (6-6, 312, R-Sr.)

LEFT GUARD

64 Jalen Rivers (6-5, 325, Fr.)
66 Ousman Traore (6-3, 325, R-So.) -OR52 Cleveland Reed, Jr. (6-3, 320, R-So.)

CENTER

Corey Gaynor (6-4, 305, R-Jr.)Jakai Clark (6-3, 300, So.)

RIGHT GUARD

Navaughn Donaldson (6-6, 348, Sr.)Justice Oluwaseun (6-3, 300, R-Jr.)

RIGHT TACKLE

51 **DJ Scaife, Jr. (6-3, 305, Jr.)** 57 Kai-Leon Herbert (6-5, 300, R-Jr.)

DEFENSE

DEFENSIVE END

Zach McCloud (6-2, 254, R-Sr.)Chantz Williams (6-4, 252, Fr.)

DEFENSIVE TACKLE

96 Jonathan Ford (6-5, 318, Sr.) - OR-1 Nesta Jade Silvera (6-2, 308, Jr.) 91 Jordan Miller (6-4, 305, R-So.)

DEFENSIVE TACKLE

81 Jared Harrison-Hunte (6-4, 285, R-Fr.) - OR-1 Nesta Jade Silvera (6-2, 308, Jr.) 91 Jordan Miller (6-4, 305, R-So.)

DEFENSIVE END

Jahfari Harvey (6-4, 255, R-Fr.)13 Deandre Johnson (6-3, 252, R-Sr.)

STRIKER

5 Amari Carter (6-0, 202, Sr.) 3 Gilbert Frierson (6-1, 208, R-So.)

MIDDLE LINEBACKER

11 Corey Flagg, Jr. (5-11, 234, Fr.) 44 Bradley Jennings, Jr. (6-1, 228, R-Jr.)

WEAKSIDE LINEBACKER

Keontra Smith (5-11, 212, So.)Waynmon Steed (5-11, 220, R-Jr.)

CORNERBACK

B DJ Ivey (6-1, 195, Jr.) - OR-Tyrique Stevenson (6-0, 215, So.) Al Blades, Jr. (6-1, 194, Jr.)

SAFETY

Bubba Bolden (6-3, 200, R-Jr.)O James Williams (6-5, 224, Fr.)

SAFETY

Gurvan Hall, Jr. (6-0, 194, Jr.)Kam Kinchens (5-11, 200, Fr.)

CORNERBACK

Te'Cory Couch (5-10, 170, So.) -OR Tyrique Stevenson (6-0, 215, So.)
 Al Blades, Jr. (6-1, 194, Jr.)

SPECIAL TEAMS

KICKOFFS/FIELD GOALS

Andy Borregales (5-11, 175, Fr.)45 Camden Price (6-1, 175, R-So.)

PUNTER

94 Lou Hedley (6-4, 215, R-Jr.) 87 Matias Gasc (5-10, 180, R-Sr.)

LONG SNAPPER

58 Clay James (5-11, 192, R-So.) 49 Mason Napper (6-2, 210, R-Fr.)

SHORT SNAPPER

Clay James (5-11, 192, R-So.)49 Mason Napper (6-2, 210, R-Fr.)

HOLDER

94 Lou Hedley (6-4, 220, R-Jr.) 87 Matias Gasc (5-10, 180, R-Sr.)

PUNT RETURNER

Tyrique Stevenson (6-0, 215, So.)Xavier Restrepo (5-10, 198, Fr.)

KICK RETURNER

Mike Harley (5-11, 182, Sr.)Keyshawn Smith (6-0, 188, Fr.)

Xavier Restrepo (5-10, 196, Fr.)Te'Cory Couch (5-10, 170, So.)

PRONUNCIATION GUIDE

#18 Tirek Austin-Cave tve-REEK #27 Brian Balom BAY-lum bor-reh-GAWL-es #30 **Andy Borregales** #55 Navaughn Donaldson nuh-VONN #3 Gilbert Frierson FRY-er-son muh-TEE-iss #87 Matias Gasc #26 Gurvan Hall, Jr. GUR-vin #12 Jahfari Harvey juh-FAR-eye D'Eriq King #1 dee-ERICK #17 Peyton Matocha muh-TOE-kuh #34 Ryan Ragone ruh-GO-nee #4 Keontra Smith kee-ON-tray #66 Ousman Traore 00Z-min TRAY-or #84 Dazalin Worsham duh-ZAY-linn WER-shum