

2021-22 @CANESHOOPS GAME NOTES

Miami Athletics Communications • 5821 San Amaro Drive • Coral Gables, FL 33146 • MiamiHurricanes.com Director of Communications: Alex Schwartz • Email: alexschwartz@miami.edu • Phone: 609-802-3674/305-284-3249 Twitter: @CanesHoops | Instagram: @CanesHoops | Facebook: /CanesHoops

UNCOMMONLY UNFORTUNATE

Per the Elias Sports Bureau, the 2020-21 Hurricanes were the second team in ACC history to lose three straight games by five (5) total points or fewer, joining 1989-90 Georgia Tech.

Miami had only six (6) available scholarship players in its final 6 eight games of 2020-21, posting a 3-5 record in that span.

NOT SO UNLUCKY NUMBER

Miami, which won multiple ACC Tournament games for the third time, was the first No. 13 seed to make the quarterfinals. 13

SCORING & DISHING

Charlie Moore heads into the 2021-22 campaign as one of 15 Division I players with at least 1,200 points and 425 assists.

ATOP THE LIST

Miami played an ACC-high 19 league games in 2020-21 and 19 was one of two schools, joining Virginia, to play everyone else.

POURING IN POINTS

Miami's expected starting backcourt of Kameron McGusty, Charlie Moore (DePaul transfer) and Isaiah Wong averaged a combined 44.8 points per game during the 2020-21 season.

WALKING WOUNDED

113 Due entirely to injuries, 10 Hurricanes combined to miss 113 full games and depart four others prior to halftime in 2020-21.

RARE AIR

With the final win of 2020-21, Jim Larrañaga became the 16th 200 coach (seventh active) with 200-plus wins at two D1 schools.

WINNING WAYS

Sporting a 670-464 career record, Jim Larrañaga is ninth in victories among active DI coaches and No. 36 all-time (min. 10 years at DI school). More on pages 11-12

2021-22 SCHEDULE

DATE	OPPONENT	TIME/SCORE (TV)
OCT. 20	NOVA SOUTHEASTERN (EXHIB.	
NOV. 9	CANISIUS	7:30 p.m. (ACCNX)
NOV. 13	UCF	2 p.m. (ACCNX)
Nov. 16	at Florida Atlantic	7 p.m. (TBD)
NOV. 21	FLORIDA A&M	8 p.m. (ACCN)
Nov. 25	vs. Dayton^	12 p.m. (ESPN/2)
Nov. 26	vs. Kansas/North Texas^	TBD (ESPN/2)
Nov. 28	vs. TBD [^]	TBD (ESPN/2/U)
Dec. 1	at Penn State+	9:15 p.m. (ESPNU)
DEC. 4	CLEMSON*	12 p.m. (ACCN)
DEC. 8	LIPSCOMB	7 p.m. (ACCN)
Dec. 12	vs. Fordham&	11:30 a.m. (TBD)
DEC. 20	STETSON	7 p.m. (RSN)
DEC. 29	NC STATE*	9 p.m. (ESPNU)
JAN. 1	WAKE FOREST*	6 p.m. (ESPNU)
JAN. 5	SYRACUSE*	8 p.m. (ACCN)
Jan. 8	at Duke*	8 p.m. (ACCN)
Jan. 11	at Florida State*	8 p.m. (ACCN)
JAN. 18	NORTH CAROLINA*	TBD (ESPN)
JAN. 22	FLORIDA STATE*	2 p.m. (ESPN/2)
Jan. 26	at Virginia Tech*	7 p.m. (ACCN)
Jan. 29	at Georgia Tech*	12 p.m. (RSN)
FEB. 2	NOTRE DAME*	7 p.m. (RSN)
Feb. 5	at Virginia*	5 p.m. (ACCN)
FEB. 9	GEORGIA TECH*	7 p.m. (RSN)
Feb. 12	at Wake Forest*	3 p.m. (RSN)
Feb. 16	at Louisville*	7 p.m. (RSN)
FEB. 19	VIRGINIA*	5 p.m. (ACCN)
Feb. 22	at Pittsburgh	8 p.m. (ACCN)
FEB. 26	VIRGINIA TECH*	3 p.m. (RSN)
March 2	at Boston College*	9 p.m. (ACCN)
March 5	at Syracuse*	TBD (ESPN2/U/ACCN)
March 8-12	ACC Tournament (Brooklyn, N.Y.)	TBD (TBD)
BOLD CAPS - ho	ome game, played at the Watsco Center in Cora	al Gables Fla

BOLD CAPS - home game, played at the Watsco Center in Coral Gables, Fla

ACC game
ESPN Events Invitational (Kissimmee, Fla.)

Big Ten/ACC Challenge (State College, Pa. Basketball Hall of Fame Invitational (Brooklyn, N.Y.)

All times Eastern and subject to change

EXHIB. GAME | OCT. 20, 2021 • 7 P.M. ET • CORAL GABLES, FLA.



MIAMI HURRICANES (0-0, 0-0 ACC)

Head Coach: Jim Larrañaga (Providence, 1971)

Record at UM: 200-130 (11th season), Career Record: 670-464 (38th season)



NOVA SOUTHEASTERN (0-0, 0-0 SSC)

Head Coach: Jim Crutchfield (West Virginia, 1978)

Record at NS: 69-20 (fourth season, fifth year), Career Record: 428-81 (17th season)

SERIES HISTORY (ONLY INCLUDES REGULAR SEASON MEETINGS)

All-Time: 1-0 (1-0 since rebirth) | Home: 1-0 | Away: 0-0 | Neutral: 0-0 | Coach L: 1-0 (1-0 at UM)

Streak: Won 1 | Last Meeting: 108-58 home win (Nov. 16, 2009) | First Meeting: same

BROADCAST INFORMATION

ACCNX • Play-by-Play: Kyle Sielaff • Color: Murray Jarman | https://es.pn/3AWItyi WVUM 90.5 FM • Wyatt Kopelman | Brendan Reilly | WVUM.org

NEWS & NOTES

DYNAMIC DUO

Miami, with Kameron McGusty and Charlie Moore, is one of just 17 DI teams entering 2021-22 with multiple 1,200-point scorers on its roster, alongside Arkansas, Belmont, Chattanooga, Clemson, Georgia State, Hofstra, Kansas, Louisville, Ohio State, Penn State, Richmond, SMU, Stony Brook, Texas, Texas Tech and UAB. Only nine of those teams are in a Power Five league, with three in the ACC

2021 ACC ACCOLADES

Isaiah Wong garnered Third Team All-ACC status, placed No. 12 in the balloting, to become the first Hurricane to make the cut since Davon Reed in 2016-17. He also finished as the runner-up for ACC Most Improved Player tallying 13 votes compared to the 17 for Duke's Matthew Hurt. Wong and Kameron McGusty both made the ACC All-Tournament Second Team, becoming the sixth and seventh individuals—seventh and eighth honors—to achieve that recognition, including the first since Sheldon McClellan in 2016.

RECORD-SETTING SEASON

Miami's 12.33 personal fouls per game in 2020-21 set a record low for any team since the NCAA started tracking the stat in 1992-93. It is the seventh time since then a team finished below 13 per game, with three of those marks posted in 2020-21 by ACC teams. The rest of the list is 2019-20 Notre Dame (12.41), 2012-13 Western Illinois (12.61), 2005-06 West Virginia (12.70), 2012-13 Michigan (12.72), 2020-21 Notre Dame (12.84) and 2020-21 Virginia (12.92)

In his 12 first outings of 2020-21, Anthony Walker averaged 6.7 points, 3.2 rebounds, 0.6 assists and 0.3 steals per game and shot 8.3 percent from deep. Over his final 14 appearances, Walker averaged 12.1 points (+5.4), 6.0 rebounds (+2.8), 1.4 assists (+0.8) and 1.1 steals (+0.8) per game and shot 32.5 percent (+24.2) on 3-pointers.

HURRICANE HERO

Jim Larrañaga ranks second at Miami with 200 victories and fourth with a .606 winning percentage. His six 20-win seasons at The U are the most of any coach and a third of the program's total. Coach L has also led Miami to all three of its 25-win campaigns, two of its three Sweet 16 berths and four of its 10 NCAA Tournament trips.

NOVA SOUTHEASTERN

The Sharks are coming off a 2020-21 season in which they did not compete at all due to COVID-19. The previous year, in 2019-20, they went 23-6 (15-5 SSC) and, before its cancelation, reached the DII NCAA Tournament.

PROJECTED STARTERS

ISAIAH WONG 3Yr So. | G | 6-3 | 185 Piscataway, N.J.

2020-21: 17.1 ppg, 4.8 rpg, 2.4 apg **CHARLIE MOORE**

6Yr Sr. | G | 5-11 | 180 2020-21: 14.4 ppg, 3.6 rpg, 4.2 apg

JORDAN MILLER 4Yr Jr. | G | 6-7 | 195 Middleburg, Va. 2020-21: 15.8 ppg, 6.1 rpg, 2.0 apg

SAM WAARDENBURG 6Yr RSr. | F | 6-10 | 225 Auckland, New Zealand 2019-20: 5.9 ppg, 6.0 rpg, 1.0 apg

KAMERON McGUSTY 6Yr RSr. | G | 6-5 | 190 Katy, Texas 2020-21: 13.3 ppg, 3.8 rpg, 2.8 apg



CAREER HIGHS Pts: 30 Stl: 3 Reb: 12 Blk: 2 Ast: 6

NOTES Third Team All-ACC honoree last year: ACC's second-leading Min: 42 returning scorer



CAREER HIGHS Pts: 38 Stl: 5 Reb: 8 Blk: 1 Ast: 13 Min: 46

Scored 10+ points 57x, with 20+ 2x; One of 12 D1 players with 1,200 points and 425 assists NOTES



Pts: 30 Stl: 4 Reb: 15 Blk: 2 Min: 48 Ast: 5 **CAREER HIGHS**

Pts: 15 Stl: 3

CAREER HIGHS

Scored 10+ points in 50 of 69 games at GMU; 2020-21 Third Team All-Atlantic 10

Missed 2020-21 due to

a foot injury; Team-high

five games with 10+



Blk: 3 Reb: 11 Ast: 5 Min: 41 **CAREER HIGHS** Pts: 28 Stl: 5

Blk: 2

Reb: 10

Ast: 7

boards in 2019-20 **NOTES**

Averaged 20.0ppg in final four games last year; Over 1,200 Min: 44 points as a collegian

ROSTER BREAKDOWN

UMERIGAL ROSTER

NO.	NAME	POS.	HT.	WT.	YR.	CL.	HOMETOWN / LAST SCHOOL
1	Anthony Walker	F	6-9	215	3Yr	So.	Baltimore, Md. / Brewster Academy (N.H.)
2	Isaiah Wong	G	6-3	185	3Yr	So.	Piscataway, N.J. / Monsignor Bonner (Pa.)
3	Charlie Moore	G	5-11	180	6Yr	RSr.	Chicago, III. / DePaul / Kansas / Cal / Morgan Park
4	Bensley Joseph	G	6-1	195	1Yr.	Fr.	Arlington, Mass. / Putnam Science Academy (Conn.)
5	Harlond Beverly	G	6-5	195	3Yr	So.	Detroit, Mich. / Montverde Academy (Fla.)
10	Filippos Gkogkos	G	6-3	195	3Yr	So.	Athens, Greece / International School of Bucharest (Romania)
11	Jordan Miller	G	6-7	195	4Yr	Jr.	Middleburg, Va. / George Mason / Loudoun Valley
13	Jakai Robinson	G	6-4	200	1Yr	Fr.	Ossining, N.Y. / Rock Creek Christian Academy (Md.)
14	Rodney Miller Jr.	С	7-0	235	6Yr	RSr.	Laurelton, N.Y. / Oak Hill Academy (Va.)
21	Sam Waardenburg	F	6-10	225	6Yr	RSr.	Auckland, New Zealand / Rangitoto College
22	Deng Gak	F	6-11	220	5Yr	RJr.	Sydney, Australia / Blair Academy (N.J.)
23	Kameron McGusty	G	6-5	190	6Yr	RSr.	Katy, Texas / Oklahoma / Sunrise Christian Academy (Kan.)
32	Thomas Oosterbroek	F	6-7	235	1Yr	Fr.	Amsterdam, Netherlands / Brentwood School (Calif.)
55	Wooga Poplar	G	6-5	195	1Yr	Fr.	Philadelphia, Pa. / Math, Civics and Sciences Charter School

ALPHABETICAL ROSTER

NO.	NAME	POS.	HT.	WT.	YR.	CL.	HOMETOWN / LAST SCHOOL
5	Harlond Beverly	G	6-5	195	3Yr	So.	Detroit, Mich. / Montverde Academy (Fla.)
22	Deng Gak	F	6-11	220	5Yr	RJr.	Sydney, Australia / Blair Academy (N.J.)
10	Filippos Gkogkos	G	6-3	195	3Yr	So.	Athens, Greece / International School of Bucharest (Romania)
4	Bensley Joseph	G	6-1	195	1Yr.	Fr.	Arlington, Mass. / Putnam Science Academy (Conn.)
23	Kameron McGusty	G	6-5	190	6Yr	RSr.	Katy, Texas / Oklahoma / Sunrise Christian Academy (Kan.)
11	Jordan Miller	G	6-7	195	4Yr	Jr.	Middleburg, Va. / George Mason / Loudoun Valley
14	Rodney Miller Jr.	С	7-0	235	6Yr	RSr.	Laurelton, N.Y. / Oak Hill Academy (Va.)
3	Charlie Moore	G	5-11	180	6Yr	RSr.	Chicago, III. / DePaul / Kansas / Cal / Morgan Park
32	Thomas Oosterbroek	F	6-7	235	1Yr	Fr.	Amsterdam, Netherlands / Brentwood School (Calif.)
55	Wooga Poplar	G	6-5	195	1Yr	Fr.	Philadelphia, Pa. / Math, Civics and Sciences Charter School
13	Jakai Robinson	G	6-4	200	1Yr	Fr.	Ossining, N.Y. / Rock Creek Christian Academy (Md.)
21	Sam Waardenburg	F	6-10	225	6Yr	RSr.	Auckland, New Zealand / Rangitoto College
1	Anthony Walker	F	6-9	215	3Yr	So.	Baltimore, Md. / Brewster Academy (N.H.)
2	Isaiah Wong	G	6-3	185	3Yr	So.	Piscataway, N.J. / Monsignor Bonner (Pa.)

NOTE: "YR." indicates number of years as a college student and "CL." indicates athletic class without the 2020-21 season counting towards eligibility

COACHING STAFF

Head Coach: Jim Larrañaga (Providence '71, 11th season) Associate Head Coach: Chris Caputo (Westfield State [Mass.] '02, 11th season) Assistant Coach: Bill Courtney (Bucknell '92, third season)

Assistant Coach: DJ Irving (Boston University '14, first season) Director of Basketball Operations: Jeff Dyer (Delaware '14, fifth season, first as DOBO) Associate Director of Basketball Operations: Joe Gimbel (Temple '18, first season) Athletic Trainer: Sam Johnson (Grand Valley State [Mich.] '14, first season) Strength & Conditioning Coach: Phil Baier (Springfield [Mass.] '13, third season)

FRESHMEN (4)

No. 4 Bensley Joseph (1st year) Jakai Robinson (1st year) No. 13 Thomas Oosterbroek (1st year) No 32 Wooga Poplar (1st year) No. 55

SOPHOMORES (4)

No. 1

No. 2

No. 5

No 10

Anthony Walker (3rd year)

Filippos Gkogkos (3rd year)

Isaiah Wong (3rd year) Harlond Beverly (3rd year)

Sam Waardenburg No. 22 Deng Gak

* returning starter

RETURNERS (8)

No. 1

No. 2

No. 5

No. 10

No 14

No. 21

No. 23

Anthony Walker*

Harlond Beverly

Filippos Gkogkos

Rodney Miller, Jr.

Kameron McGusty*

Isaiah Wong*

JUNIORS (2)

Jordan Miller (4th year) No. 22 Deng Gak (RJr.; 5th year)

NEWCOMERS (6)

No. 3 Charlie Moore No. 4 Bensley Joseph No. 11 Jordan Miller Jakai Robinson No. 13 No. 32 Thomas Oosterbroek No. 55 Wooga Poplar

2

SENIORS (4)

Charlie Moore (RSr.; 6th year) No. 3 No. 14 Rodney Miller Jr. (RSr.: 6th year) No. 21 Sam Waardenburg (RSr.; 6th year) Kameron McGusty (RSr.; 6th year) No. 23

PRONUNCIATION GUIDE

Jim Larrañaga: Lare-Uh-NAY-Guh

Chris Caputo: Kuh-PEW-Toe

Joe Gimbel: GIMM-Bull

Phil Baier: BUY-er

Deng Gak: GACK

Filippos Gkogkos: Fill-EEP-Ose GO-Gose Thomas Oosterbroek: OAST-Uhr-Brook Wooga Poplar: WUH-Guh Jakai Robinson: Juh-KYE Sam Waardenburg: WAR-Din-Berg

BY LOCATION

NEW YORK (2) No. 13 Jakai Robinson No. 14 Rodney Miller Jr.

ILLINOIS (1) No. 3 Charlie Moore

MARYLAND (1) No. 1 Anthony Walker

MASSACHUSETTS (1) No. 4 Bensley Joseph

MICHIGAN (1) No. 5 Harlond Beverly

NEW JERSEY (1) No. 2 Isaiah Wong

PENNSYLVANIA (1) No. 55 Wooga Poplar

TEXAS (1) No. 23 Kameron McGusty

VIRGINIA (1) No. 11 Jordan Miller

AUSTRALIA (1) No. 22 Deng Gak

GREECE (1) No. 10 Filippos Gkogkos

NETHERLANDS (1) No. 32 Thomas Oosterbroek

NEW ZEALAND (1) No. 21 Sam Waardenburg


PLAYER SPOTLIGHTS



#1 ANTHONY WALKER 3Yr So. • F • 6-9 • 215 Baltimore, Md.

	GP-GS	PPG	RPG	APG	MPG
2020-21	26-16	9.6	4.7	1.0	26.5
CAREER	51-16	6.5	3.4	0.6	19.5





#5 HARLOND BEVERLY

	3Yr So. • G • 6-5 • 195 Detroit, Mich.							
GP-GS PPG RPG APG MPG								
2020-21	19-15	6.7	4.5	3.3	28.7			
CAREER	50-20	7.0	3.1	2.7	23.2			



3Yr So. • G • 6-3 • 185 Piscataway, N.J.

	GP-GS	PPG	RPG	APG	MPG
2020-21	27-26	17.1	4.8	2.4	35.5
CAREER	58-39	12.1	3.8	1.7	27.9



#10 FILIPPOS GKOGKOS 3Yr So. • G • 6-3 • 195 Athens, Greece

	GP-GS	PPG	RPG	APG	MPG
2020-21	4-0	0.0	0.3	0.0	1.8
CAREER	11-0	0.0	0.4	0.0	1.8



#3 CHARLIE MOORE 6Yr RSr. • G • 5-11 • 180 Chicago, III.

	GP-GS	PPG	RPG	APG	MPG
2020-21	16-15	14.4	3.6	4.2	32.2
CAREER	117-82	10.6	2.3	3.6	26.4



#11 JORDAN MILLER 4Yr Jr. • G • 6-7 • 195 Middleburg, Va.

	GP-GS	PPG	RPG	APG	MPG
2020-21	20-18	15.8	6.1	2.0	33.0
CAREER	69-66	13.0	5.9	1.4	31.9



#4 BENSLEY JOSEPH

1Yr Fr. • G • 6-1 • 195

Arlington, Mass.

PPG RPG APG MPG

2020-21 CAREER

#13 JAKAI ROBINSON 1Yr Fr. • G • 6-4 • 200 Ossining, N.Y.

<u> </u>									
	GP-GS	PPG	RPG	APG	MPG				
2020-21	-	-	-	-	-				
CAREER	-	-	-	-	-				



#14 RODNEY MILLER JR. 6Yr RSr. • C • 7-0 • 235 Laurelton, N.Y.

	GP-GS	PPG	RPG	APG	MPG
2020-21	5-0	0.4	0.4	0.0	4.2
CAREER	65-28	3.8	2.8	0.2	13.2



#21 SAM WAARDENBURG 6Yr RSr. • F • 6-10 • 225 Auckland, New Zealand

	GP-GS	PPG	RPG	APG	MPG
2020-21	-	-	-	-	-
CAREER	83-35	5.0	4.3	1.0	23.6



#22 DENG GAK 5Yr RJr. • F • 6-11 • 220 Sydney, Australia

	GP-GS	PPG	RPG	APG	MPG
2020-21	25-2	2.2	3.1	0.2	13.9
CAREER	40-3	2.2	3.1	0.3	13.7



#23 KAMERON McGUSTY 6Yr RSr. • G • 6-5 • 190 Katy, Texas

	GP-GS	PPG	RPG	APG	MPG
2020-21	20-18	13.3	3.8	2.8	33.2
CAREER	111-64	10.9	2.8	1.2	25.7



#32 THOMAS OOSTERBROEK 1Yr Fr. • F • 6-7 • 235 Amsterdam, Netherlands

		- ,			
	GP-GS	PPG	RPG	APG	MPG
2020-21	-	-	-	-	-
CAREER	-	-	-	-	-



#55 WOOGA POPLAR 1Yr Fr. • G • 6-5 • 195 Philadelphia, Pa.

	GP-GS	PPG	RPG	APG	MPG
2020-21	-	-	-	-	-
CAREER	-	-	-	-	-

HE LAST TIME IT HAPPENED...

Darius Rice (43), vs. Connecticut, 1/20/03 Miami Opponent Sean Singletary (41), vs. Virginia, 3/1/08

Player Scored 35+ Points

Jack McClinton (35), vs. North Carolina, 3/15/09 Opponent Xavier Rathan-Mayes (35), vs. Florida State, 2/25/15

Player Scored 30+ Points

Miami Isaiah Wong (30), vs. Louisville, 1/16/21 Opponent Coby White (33), at North Carolina, 2/9/19

Two Players Scored 20 Points

Kameron McGusty (27), Nysier Brooks (21), vs. Boston College, 3/5/21 Opponent Buddy Boeheim (23), Joseph Girard III (23), at Syracuse, 1/19/21

Three Players Scored 20+ Points

Isaiah Wong (27), Chris Lykes (23), Kameron McGusty (21), at Virginia Tech, Miami 2/19/20

Opponent Travis Mays (40), Alvin Heggs (22), Lance Blanks (21), Texas, 2/22/89

Five (not 5+) Players Scored in Double Figures

Miami Ísaiah Wong (20), Kameron McGusty (14), Elijah Olaniyi (14), Anthony Walker (14), Nysier Brooks (12), vs. Pittsburgh in ACC Tournament, 3/9/21 Opponent Justyn Mutts (22), Keve Aluma (16), Hunter Cattoor (14), Joe Bamisile (11),

Nahiem Alleyne (10), vs. Virginia Tech, 2/6/21

Six (not 6+) Players Scored in Double Figures

Miami Chris Lykes (18), Ja'Quan Newton (15), Dewan Huell (14), Lonnie Walker IV (13), Ebuka Izundu (12), DJ Vasiljevic (10), at North Carolina, 2/27/18

James Karnik (15), Makai Ashton-Langford (13), Frederick Scott (11), Kamari Opponent Williams (11), CJ Felder (10), Jay Heath (10), vs. Boston College, 3/5/21

Seven+ Players Scored in Double Figures

Sheldon McClellan (18), Ja'Quan Newton (15), James Palmer (14), Ebuka Miami

Izundu (11) Angel Rodriguez (11), Ivan Cruz Uceda (10), Anthony Lawrence II

(10), vs. Mississippi State, 11/19/15

Player Grabbed 15+ Rebounds

Miami Nysier Brooks (15), vs. FGCU, 12/8/20 Opponent Day'Ron Sharpe (16), vs. North Carolina, 1/5/21

Player Grabbed 20+ Rebounds

Reggie Johnson (20), vs. Florida Atlantic, 3/16/11 Miami

Opponent Kelly Wise (21), vs. Memphis, 12/21/00

Two Players Grabbed 10+ Rebounds

Nysier Brooks (11) & Elijah Olaniyi (10), vs. Louisville, 1/16/21 Opponent Landers Nolley II (11) & Tyrece Radford (10), at Virginia Tech, 2/19/20

Three Players Grabbed 10+ Rebounds

Mark Richardson (11), Eric Brown (10), Joe Wylie (10) vs. FIU, 3/6/89 Opponent Matt Harpring (12), Dion Glover (10), Michael Maddox (10), Georgia Tech, 12/27/97

Bruce Brown, Jr. (10), vs. Gardner-Webb, 11/10/17 Opponent Prentiss Hubb (10), at Notre Dame, 2/23/20

Player Had 10+ Blocks

Anthony King (10), vs. Florida Atlantic, 11/29/04 Opponent Jarvis Varnado (10), Mississippi State, 12/13/07

Player Had a Double-Double

Miami Anthony Walker (13 pts, 10 reb), at Clemson, 2/27/21
Opponent Justin Champagnie (11 pts, 10 reb), vs. Pittsburgh in ACC Tournament, 3/9/21

Player Had a Triple-Double

Miami Bruce Brown, Jr. (10 pts, 11 reb, 11 ast), vs. Gardner-Webb, 11/10/17 Opponent Brendan Haywood (18 pts, 14 reb, 10 blk), North Carolina, 12/4/00

Two Players Had Double-Doubles

Keith Stone (12 pts, 18 reb) & Isaiah Wong (27 pts, 12 reb), at Virginia Tech, Miami

Opponent RaiQuan Gray (10 pts, 11 reb) & Malik Osborne (11 pts, 10 reb), at Florida

State, 1/27/21

Hit Last-Second Shot to Win

Zach Johnson, jumper with 0.4 secs remaining vs. Clemson to win, 65-64, 2/13/19

Opponent Donte Ingram, Loyola Chicago, 3-pointer with 0.3 secs remaining to win, 64-62

in NCAA Tournament, 3/15/18

Team Scored 100+ Points

102, at Virginia Tech (3OT), 2/19/20 | In regulation: 105, vs. Mississippi State,

11/19/15

Opponent 103, at Florida State (OT), 1/27/18 | In regulation: 105, at North Carolina,

1/3/07

Team Scored 90-99 Points

91, vs. Coppin State, 12/21/19 Miami Opponent 99, at Florida State, 2/8/20

Team Scored 50 Points in a Half

Miami 50, first half, at Illinois, 12/2/19 Opponent 51, second half, vs. Louisville, 1/16/21

Team Shot 50 Percent in Both Halves

Miami 560 (14-25) / .517 (15-29), vs. Clemson in ACC Tournament, 3/10/21 Opponent .568 (21-37) / .500 (16-32), vs. Florida State, 2/24/21

Team Shot 60 Percent in a Half

.607 (17-28), second half, vs. Duke, 2/1/21 **Opponent** .633 (19-30), first half, vs. Georgia Tech, 2/20/21

Team Shot 70 Percent in a Half

.720 (18-25), second half, vs. Middle Tennessee, 12/25/17

Team Shot 60 Percent in a Game

Miami .600 (30-50), vs. Middle Tennessee, 12/25/17 **Opponent** .600 (33-55), at Florida State, 1/27/18

Team Shot Under 30 Percent in a Game

.279 (17-61), at Louisville, 1/7/20 Miami **Opponent** .288 (15-52), vs. La Salle, 11/22/17

Team Won by 50+ Points

Miami 50, vs. Nova Southeastern (108-58), 11/16/09 **Opponent** 53, vs. Notre Dame (126-73), 2/22/86

Team won by 40-49 Points

Miami 49, vs. Western Carolina (92-43), 11/11/16 **Opponent** 41, at North Carolina (105-64), 1/31/07

Team Won by 30-39 Points

31, vs. Coppin State (91-60), 12/21/19 Miami

Opponent 33, vs. Duke (95-62), 1/4/20

Overtime

Miami won in overtime 69-65 (OT), vs. Syracuse, 3/7/20 Miami lost in overtime 83-79 (OT), vs. Florida State, 1/18/20

Rankings

Miami defeated a ranked opponent 78-72, vs. No. 16/18 Louisville, 1/16/21 Miami lost to a ranked opponent 62-51, at No. 21/20 Virginia, 3/1/21 Miami defeated a top-10 opponent 91-88, at No. 9 North Carolina, 2/27/18 Miami lost to a top-10 opponent 88-71, vs. No. 11/9 Florida State, 2/24/21 Miami defeated a top-five opponent 64-61, vs. No. 3 Virginia, 2/22/16 Miami lost to a top-five opponent 95-62, vs. No. 2 Duke, 1/4/20

Comebacks

Miami won when down 10+ points 58-54 (down 20), vs. Purdue, 12/8/20 Miami lost when up 10+ points 67-65 (up 10), vs. North Carolina, 1/5/21 Miami won when down 15+ points 58-54 (down 20), vs. Purdue, 12/8/20 90-73 (up 15), at Louisville, 1/6/19 58-54 (down 20), vs. Purdue, 12/8/20 Miami lost when up 15+ points Miami won when down 20+ points 67-64 (down 4), vs. Clemson in ACC Tourn., 3/10/21 Miami won when down at halftime

Miami lost when up at halftime 70-66 (up 4), vs. Georgia Tech in ACC Tourn., 3/11/21 Miami won when down 10+ at halftime 58-54 (down 18), vs. Purdue, 12/8/20

Miami lost when up 10+ at halftime 77-73 (up 10), vs. Yale at American Airlines Arena, 12/1/18

THE LAST TIME A MIAMI FRESHMAN...

Scored 30 Points: Bruce Brown Jr. (30), vs. North Carolina, 1/28/17 Scored 20+ Points: Isaiah Wong (27), at Virginia Tech, 2/19/20

Perfect from Field (5+ att): Reggie Johnson (RS), 8-of-8, vs. Wake Forest, 3/11/10 Perfect from 3-Pt (3+ att): Anthony Lawrence II, 4-of-4, vs. Notre Dame, 2/3/16

Perfect from FT Line (5+ att): Isaiah Wong, 14-of-14, at Virginia Tech, 2/19/20 10+ Rebounds: Isaiah Wong, 12, at Virginia Tech, 2/19/20 10+ Assists: Bruce Brown, Jr., 10, vs. South Carolina State, 12/6/16

5-9 Assists: Earl Timberlake, 5, vs. North Carolina, 1/5/21 5+ Steals: Earl Timberlake, 5, vs. North Carolina, 1/5/21

4+ Blocks: Raphael Akpejiori, 4, McNeese State, 11/24/10

Double-Double: Isaiah Wong (27 pts, 12 reb), at Virginia Tech, 2/19/20

Triple-Double: Bruce Brown Jr. (11 pts, 11 reb, 10 ast), vs. South Carolina State, 12/6/16

UPCOMING CAREER MILESTONES

Deng Gak is 14 points away from 100 ... Kameron McGusty is seven made field goals away from 450 and seven free-throw attempts from 250 ... Jordan Miller is three points away from 900 and three assists from 100 ... Charlie Moore is one steal away from 125, four made 3-pointers from 150 and seven points from 1,250 ... Sam Waardenburg is one steal away from 50 and four made 3-pointers from 50 ... Anthony Walker is four free-throw attempts away from 100, six minutes from 1,000 and 19 points from 350 ... Isaiah Wong is four assists away from 100 and five steals from 50.

2020-21 STARTING LINEUPS (12)

- ~ Brooks/Cross/Lykes/McGusty/Wong: 2x, 2-0 record, most recent: 12/4/20
- ~ Beverly/Brooks/Cross/McGusty/Wong: 2x, 1-1 record, most recent: 12/12/20
- ~ Beverly/Brooks/Olaniyi/Walker/Wong: 5x, 2-3 record, most recent: 1/19/21
- ~ Beverly/Brooks/Cross/Olaniyi/Wong: 1x, 0-1 record, most recent: 1/2/21
- ~ Beverly/Brooks/Cross/Timberlake/Wong: 3x, 1-2 record, most recent: 1/12/21
- ~ Brooks/Cross/McGusty/Olaniyi/Wong: 1x, 0-1 record, most recent: 1/24/21
- ~ Beverly/Brooks/McGusty/Walker/Wong: 1x, 0-1 record, most recent: 1/27/21
- ~ Beverly/Gak/McGusty/Walker/Wong: 1x, 0-1 record, most recent: 1/30/21
- ~ Beverly/McGusty/Olaniyi/Walker/Wong: 1x, 1-0 record, most recent: 2/1/21
- ~ Brooks/McGusty/Olaniyi/Walker/Wong: 8x, 2-6 record, most recent: 3/11/21
- ~ Beverly/Brooks/McGusty/Olaniyi/Wong: 1x, 0-1 record, most recent: 2/14/21
- ~ Brooks/Gak/Herenton/McGusty/Olaniyi: 1x, 1-0 record, most recent: 3/5/21

EXCEEDING EXPECTATIONS

Through Jim Larrañaga's first nine years, before an injury-riddled 2020-21, Miami finished higher in the ACC than it was picked preseason poll seven times and never more than one spot lower.

rear	Pre	Finai	wargin	rear	Pre	Finai	wargin	rear Pre	Finai Margii
11-12	5th	t-4th	+1	14-15	10th	t-6th	+4	17-18 4th	t-3rd +1
12-13	5th	1st	+4	15-16	5th	t-2nd	+3	18-19 10th	t-11th -1
13-14	12th	10th	+2	16-17	9th	t-7th	+2	19-20 9th	t-10th -1

BEATING THE BLUE BLOODS

During Jim Larrañaga's 10 seasons at Miami, the Hurricanes are 12-17 against Duke (6-7) and North Carolina (6-10), good for the third-most wins-trailing only Duke (13) and Virginia (15)-by any school against those two teams since 2011-12. Miami beat at least one of them in each of Coach L's first seven years, topping both in 2012-13 (four total wins) and 2016-17. Prior to Larrañaga's arrival, Miami was 4-31 all-time against the two. The Hurricanes are the only team with at least six victories over those schools by double digits since 2011-12 (only Duke and Virginia have even five). Miami and Duke are the lone schools with five road wins against the two teams since 2011-12. Miami is also the only team with at least four triumphs by 15-plus-just Louisville and North Carolina have even three-and joins Ohio State as the lone schools with two decisions by 20-plus. Duke's most lopsided loss of the last 10 years is to Miami (90-63 on 1/23/13) and it is the third-largest loss ever for an AP No. 1 team, while North Carolina's third-most lopsided loss of that stretch is to the Hurricanes (87-61 on 2/9/13). In 2012-13, Miami became the first team to top both schools by 20-plus since Maryland did so in 1974-75.

QUITE THE COACH

Jim Larrañaga, who passed John Wooden on the all-time wins list on 1/9/21, is one of 19 active coaches with 650 victories, including one of 11 at the DI level. He is the 64th of 68 NCAA coaches all-time to reach 650, including the 39th of 42 with DI experience and the 38th of 41 with at least 10 years at that level. Coach L is No. 16 all-time in ACC victories (regular season and ACC Tournament) with 102, including fourth among active coaches. He is also No. 17 all-time in total victories while serving as an ACC coach with 200, the fifth-most among active coaches. In addition, Larrañaga is one of 17 coaches (three active) with 100-plus wins at three DI schools and one of 16 coaches (seven active) with 200-plus wins at two DI schools.

THE U TO THE LEAGUE

Miami is one of 21 schools-Duke, Florida State, Louisville, North Carolina and Virginia are the others from the ACC-with both four-plus NBA Draft choices over the past five years and a player picked in at least three of those five drafts. In 2017, Davon Reed went No. 32 to Phoenix. In 2018-the third time Miami has had two players selected, along with 1968 and 1970-Lonnie Walker IV went No. 18 to San Antonio and Bruce Brown Jr., went No. 42 to Detroit. In 2019, Dewan Hernandez went No. 59 to Toronto, then the reigning NBA champion.

MIAMI'S RECORD WHEN...

Record All games Home Away Neutral November December January February March	2020-2 All 10-17 7-8 1-8 2-1 1-0 3-3 2-7 1-5 3-2	ACC 4-15 3-7 1-8 - 0-2 2-7 1-5 1-1	Larraña At UM 200-130 115-43 51-62 34-25 45-14 44-15 35-42 45-35 31-23	91-90 57-34 34-56 - 0-1 3-3 33-42 44-35 11-9
April	_	_	0-1	0-0
vs. Top-10 opponents vs. Top-25 (includes top-10) vs. RV opponents vs. Teams over .500 on gameday vs. Teams under .500 on gameday vs. Teams at .500 on gameday While UM in Top 10 While UM in Top 25 (includes top 10) While UM is RV (only) In Top-25 matchups In Top-10 matchups Note: above rankings records include to in either poll, with precedence given to				19-12 6-2 9-7 29-17 20-9 6-6 0-2
Leading at halftime	6-2	2-1	151-24	65-18
Trailing at halftime Tied at halftime In overtime games	4-13 0-2 0-1	2-13 0-1 0-1	39-96 10-10 11-12	22-66 4-6 8-7
Single overtime Double overtime	0-1 _	0-1 _	7-11 3-1	5-6 2-1
Triple overtime Leading w/2:00 left in regulation Trailing w/2:00 left in regulation Tied w/2:00 left in regulation	- 8-2 1-14 1-1	3-2 0-12 1-1	1-0 183-14 13-112 4-4	
UM shoots 50% or better from field	2-1	1-1	80-9	27-4
UM shoots 40-49.9% from field UM shoots under 40% from field	7-7 1-9	3-5 0-9	97-49 23-72	53-39 11-47
Opp. shoots 50% or better from field	0-5	0-5	16-47	9-31
Opp. shoots 40-49.9% from field Opp. shoots under 40% from field	6-10 4-2	3-9 0-2	85-61 99-22	44-44 37-16
UM shoots 70% or better from line	6-9 4-8	2-8	126-71 74-59	59-53
UM shoots under 70% from line UM makes more 3-point FGs	2-2	2-7 2-2	113-44	
UM makes fewer 3-point FGs 3-point FGs are even	8-15 -	2-13 -	64-66 23-20	29-48 11-7
4+ Canes in double figures	3-5	0-5	105-35	
3 Canes in double figures 2 or fewer Canes in double figures	5-9 2-3	3-7 1-3	72-50 23-45	39-31 10-32
Outrebounding opponent	7-6 3-10	3-4 1-10	128-39 64-89	53-26 34-62
Opponent outrebounds UM Tied in rebounds	0-1	0-1	8-2	4-2
UM records 10 or more steals UM records 15 or more assists	1-3 5-2	0-3 2-2	26-14 71-10	9-11 32-9
UM commits fewer than 15 turnovers	8-11	4-11	170-107	79-71
UM commits 15 or more turnovers UM commits fewer turnovers than opp.	2-6 7-7	0-4 2-7	30-23 118-54	12-19 50-37
UM commits more turnovers than opp. Tied in turnovers	3-10 -	2-8 -	67-57 15-19	32-40 9-13
Games decided by 3 points or fewer	2-3	1-3	29-24	16-16
Games decided by 4-9 points Games decided by 10-19 points	6-4 1-6	3-2 0-6	59-43 70-44	35-32 29-29
Games decided by 20-29 points	1-4	0-4	28-16	11-10
Games decided by 30-39 points Games decided by 40+ points	_	_	12-3 2-0	0-3 _
Playing in morning Playing in afternoon (12-4:59 p.m.)	- 4-7	_ 1-5	4-1 70-49	- 37-34
Playing in evening (5 p.m. or later) Note: above game times are based off	6-10	3-10	126-80	54-56
UM scores 49 points or fewer	_	_	2-8	1-6
UM scores 50-59 points	1-7	0-7	12-51	6-34
UM scores 60-69 points UM scores 70-79 points	2-7 5-3	1-5 2-3	48-38 80-27	28-21 36-24
UM scores 80-89 points	2-0	1-0	42-5	15-4
UM scores 90-99 points UM scores 100 or more points	-	-	14-1 2-0	4-1 1-0
Opponent scores 39 points or fewer Opponent scores 40-49 points	_	_	2-0 29-2	_ 14-2
Opponent scores 50-59 points	3-0	1-0	62-12	23-9
Opponent scores 60-69 points Opponent scores 70-79 points	3-6 4-4	0-5 3-3	56-36 39-44	31-22 17-27
Opponent scores 80-89 points Opponent scores 90-99 points	0-7	0-7	10-28 2-7	5-23 1-6

Opponent scores 100 or more points

0-1

HAPPY AT HOME

The Hurricanes are 115-43 (.728) at the Watsco Center in Jim Larrañaga's nine seasons at the helm, including 65-23 (.739) over their last 88 outings. As a whole, Miami is 210-87 (.707) at the Watsco Center, which opened as the BankUnited Center Jan. 4, 2003. Prior to Coach L's arrival, the Hurricanes were 95-44 (.683) there.

Miami at the Watsco Center under Jim Larrañaga

Overall	Non-Conf	ACC
14-4	8-2	6-2
14-1	6-0	8-1
8-8	5-2	3-6
12-6	7-2	5-4
15-1	6-1	9-0
14-2	7-0	7-2
11-3	5-0	6-3
11-5	6-1	5-4
9-5	4-0	5-5
7-8	4-1	3-7
115-43	58-9	57-34
	14-4 14-1 8-8 12-6 15-1 14-2 11-3 11-5 9-5 7-8	14-4 8-2 14-1 6-0 8-8 5-2 12-6 7-2 15-1 6-1 14-2 7-0 11-3 5-0 11-5 6-1 9-5 4-0 7-8 4-1

CURRENT PRO CANES (23)

NBA (2)

NameLetter YearsTeamBruce Brown Jr.*2016-18Brooklyn NetsLonnie Walker IV*2017-18San Antonio Spurs

NFL (1)

NameLetter YearsTeamJimmy Graham2005-09Chicago Bears

NBA G League (2)

Name Letter Years Team

Anthony Lawrence II* 2015-19 Fort Wayne Mad Ants Davon Reed* 2015-18 Grand Rapids Gold

International (18)

Name	Letter Years	Team	Country
Rion Brown*	2010-14	BC Enisey	Russia
Ivan Cruz Uceda*	2014-16	CB Leche Río Breogán	Spain
Guillermo Diaz	2003-06	Cariduros de Fajardo	Puerto Rico
Julian Gamble*	2008-11; 12-13	Iberostar Tenerife	Spain
Gary Hamilton	2002-06	Ryukyu Golden Kings	Japan
Dewan Hernandez*	2016-18	Hapoel Tel Aviv B.C.	Israel
Ebuka Izundu*	2015-19	KK FMP Belgrade	Serbia
Tonye Jekiri*	2012-16	BC UNICS	Russia
DeQuan Jones*	2008-12	Nishinomiya Storks	Japan
Kenny Kadji*	2011-13	BCM Gravelines-Dunkerq	ue France
Anthony King	2003-06; 07-08	Apollon Limassol B.C	Cyprus
Shane Larkin*	2011-13	Anadolu Efes S.K.	Turkey
Sheldon Mac*	2014-16	ESSM Le Portel	France
Trey McKinney Jones*	2011-13	Gunma Crane Thunders	Japan
Kamari Murphy*	2015-17	BC Kalev/Cramo	Estonia
Angel Rodriguez*	2014-16	Vaqueros de Bayamón	Puerto Rico
Keith Stone*	2019-20	Obras Basket	Argentina
DJ Vasiljevic*	2016-20	Sydney Kings	Australia

^{*} asterisk indicates the individual played for Jim Larrañaga at Miami

Four former Miami players won league titles in 2020-21, led by Shane Larkin doing so in both Turkey and the prestigous EuroLeague. Trey McKinney Jones claimed playoff MVP in his team's run to a Japanese crown, while Rion Brown (Slovenia) and Julian Gamble (Italy) also earned trophies.

PRIME PROGRAM

Through Jim Larrañaga's first 10 seasons at Miami (2011-21), the Hurricanes had the sixth-most victories (200) of any team in the ACC for that full stretch. In addition, Miami had the fourth-most road victories (52) and the fifth-most wins away from home (86) of any such program. In conference play only, the Hurricanes tallied the fifth-most victories (91) and sixth-most road triumphs (34) during that 10-year span.

SHORT BENCH

Due largely to injury issues over the past three-plus seasons, the last time Miami used double-digit scholarship players in the same game was Dec. 23, 2017, against New Mexico State in the Diamond Head Classic semifiinals in Honolulu. For the last 24 games of the 2018-19 season, as well as in several contests in both 2019-20 and 2020-21, Miami had just seven scholarship players available, even entering a game with only six on nine occasions.

INJURY ISSUES

In 2020-21, Miami's four returning senior starters totaled only 23-of a possible 108-outings in which they were available start to finish. Chris Lykes suffered a season-ending left ankle injury in game two. Kameron McGusty hurt his right hamstring early in game four and missed seven of the next eight affairs. Rodney Miller Jr., injured his left groin early in game four, missed the next outing and then suffered a season-ending right knee injury in his return. Sam Waardenburg hurt his left foot in October and did not play at all in 2020-21. In addition, Earl Timberlake (20), Harlond Beverly (eight), Elijah Olaniyi (two), Deng Gak (one) and Anthony Walker (one) combined to miss a total of 32 contests due to injuries. Miami was the only high-major (Power Five + BIG EAST) school with 100-plus missed games due to injury (113), the only one with six players missing eight-plus games (no other had even five) and the only one with four players missing 20-plus games (no other had four with even 15-plus). The lone other high-major programs to have nine players miss a game due to injury were Butler and Washington State, while only Kansas State even hit eight.

QUALITY COMPANY

Harlond Beverly was one of four high-major (Power Five + BIG EAST) players to average at least 4.5 rebounds, 3.3 assists and 1.5 steals per game in 2020-21, alongside Oklahoma State's Cade Cunningham (Big 12 POY), Kansas' Marcus Garrett (2x All-Big 12) and Alabama's Herb Jones (SEC POY). In the last 15 years, only 13 ACC players—14 occurrences—reached those figures, with Beverly one of just four freshmen or sophomores on the list, joining Florida State's Trent Forrest (2017-18), NC State's Dennis Smith Jr. (2016-17) and NC State's Lorenzo Brown (2011-12).

WELCOME BACK

Four Hurricanes honored on 2021 Senior Night–Deng Gak, Kameron McGusty, Rodney Miller Jr., and Sam Waardenburg–elected to return to Miami this season. McGusty entered his name into NBA Draft consideration and then withdrew, as did now-third-year sophomore Isaiah Wong.

BALLIN' ABROAD

Former Miami guard Shane Larkin set the EuroLeague scoring record (49) on 11/29/19 on just 19 shots in Anadolu Efes' 103-75 win over FC Bayern Munich. He also owns the EuroLeague Final Four-era title game scoring record (29), set 5/19/19 in Anadolu Efes' 91-83 loss to CSKA Moscow. In addition, he holds the EuroLeague record for most points in a Final Four (59), as he tallied 30 in a 92-73 semifinal win over Fenerbahçe Basketball two days before posting 29 in the championship, both in Spain. After a 2019-20 season in which he became the first player with two 40-point games in a campaign, Eurobasket.com tabbed Larkin as the EuroLeague MVP. The website then also listed him as the top player in the league entering 2020-21.

MIAMI'S FIVE COLLEGE GRADUATES

- ~ Deng Gak: earned a bachelor's degree from Miami in May 2021 (sociology major, sport administration minor) and is now pursuing a master's degree (liberal arts).
- ~ Kameron McGusty earned a bachelor's degree from Miami in May 2021 (sport administration major, sociology minor) and is now pursuing a second bachelor's degree (exploratory arts and sciences).
- ~ Rodney Miller Jr., earned a bachelor's degree from Miami in May 2020 (sport administration major, sociology minor) and is now pursuing a second bachelor's degree (exploratory arts and sciences).
- ~ Charlie Moore earned a bachelor's degree from DePaul in May 2021 (communications) and is now pursuing a master's degree (international administration).
- ~ Sam Waardenburg earned a bachelor's degree in May 2020 (geography major, sociology minor), added a master's degree in August 2021 (sport administration) and is now pursuing a second master's degree (liberal studies).

COACHING CONTINUITY

Miami's three assistant coaches are in their 33rd combined season working for Jim Larrañaga. Associate head coach Chris Caputo is in his 20th year (11 at Miami, nine at George Mason), Bill Courtney is in his 12th (three at Miami, eight at George Mason, one at Bowling Green) and DJ Irving is in his first. That is the second-highest total in the ACC, behind only the 38-year tally from Florida State's three assistants, four years of which came at Miami.

COACHING COORDINATORS

Jim Larrañaga's assistant coaching staff is set up in a coordinator system. Associate head coach Chris Captuo, in his 11th year with the Hurricanes, is the defensive coordinator. Bill Courtney, in his third season at Miami, is the offensive coordinator. DJ Irving, in his first year with the Hurricanes, handles the scout for every opponent.

PERFECTION

The Miami men's basketball team posted its first perfect Graduate Success Rate (GSR) in 2018 and then repeated the feat in 2019 and 2020. The Hurricanes' 100 score was at least 12 points above the national average, regardless of sport, each year. In addition, University of Miami student-athletes as a whole tallied a 91 in 2020, the eighth time in nine years and fifth in a row the Hurricanes posted a figure of 90-plus.

NEW AT THE U

Miami has five new scholarship players on its roster. Two are transfers, Jordan Miller (George Mason) and Charlie Moore (DePaul), both of whom averaged over 14 points per game last year. The others are freshmen Jakai Robinson, Bensley Joseph and Wooga Poplar, who placed No. 84, No. 103 and No. 123, respectively, in the 247Sports Composite rankings.

10 COMMITMENTS OF MIAMI BASKETBALL

Prior to each practice, 10 poster boards are placed on the baseline, each featuring one commitment of Miami basketball. The 10 are as follows:

- ~ We will set our defense every time.
- ~ We will pressure the man with the ball.
- ~ We will pack the lane to prevent penetration.
- ~ We will contest all shots, hands high. Without fouling.
- ~ We will block out, rebound and run.
- ~ We will run for layups and open threes.
- ~ We will share the ball.
- ~ We will penetrate the defense.
- ~ We will create good shots both inside and outside.
- ~ We will attack the offensive boards.

BAKER'S DOZEN

Jim Larrañaga is among the 13 active DI head coaches with coach of the year honors at three-plus schools. Of those, he is one of seven with at least five total honors. The full list, noted with total honors, is below.

- ~ Dana Altman, Oregon (7x)
- ~ Rick Barnes, Tennessee (6x)
- ~ John Calipari, Kentucky (10x)
- ~ Mick Cronin, UCLA (3x)
- ~ Kermit Davis, Ole Miss (4x)
- ~ Ed DeChellis, Navy (3x)
- ~ Cliff Ellis, Coastal Carolina (5x)
- ~ Chris Hotmann, Ohio State (3x)
- ~ Ben Howland, Mississippi State (3x)
- ~ Bob Huggins, West Virginia (5x)
- ~ Jim Larrañaga, Miami (5x)
- ~ Herb Sendek, Santa Clara (3x)
- ~ Tubby Smith, High Point (6x)

These 13 coaches, plus Kansas State's Bruce Weber and Florida's Mike White, are the only 15 active D1 head coaches with recognitions in three leagues.

FAMILIAR FACES

Associate head coach Chris Caputo is in his 20th year on Jim Larrañaga's coaching staff, dating back to 2002-03 at George Mason. Only one assistant in the ACC has worked for his current head coach longer; Florida State's Stan Jones is in his 25th year with Leonard Hamilton, four of which were at Miami (1996-2000). In addition, Caputo and Larrañaga are both New York natives and graduates of Archbishop Molloy High School, where they played for the legendary Jack Curran. Just four other DI staffs have two coaches who went to the same high school: Missouri, Rice Southern Illinois and Wake Forest.

QUITE THE CONTRAST

The Hurricanes held their opponents to just a 32.2 3-point percentage (83of-258) in its 10 wins last season, but its foes shot 41.5 percent (165-of-398) from deep in its 17 defeats. Overall, Miami's opponents shot 37.8 percent (248-of-656) from deep on the year. the highest mark it has allowed in a season since 2006-07.

Meanwhile, on the end of the court, the Hurricanes posted a 29.5 percent 3-point clip (150-of-508), their lowest tally since 1997-98.

2020-21 ACC STANDINGS

Miami finished No. 13 in the ACC last season, marking the first time in Coach L's 10-year tenure it did not place top-11.

- Virginia (13-4, .765)
- Florida State (11-4, .733) 2.
- 3. Virginia Tech (9-4, .692)
- 4. Georgia Tech (11-6, .647)
- T-5. Clemson (10-6, .625)
- T-5. North Carolina (10-6, .625)
- 7. Louisville (8-5, .615)
- 8. Syracuse (9-7, .563)
- NC State (9-8, .529) 9.
- 10. Duke (9-9, .500)
- Notre Dame (7-11, .389) 11.
- Pittsburgh (6-10, .375) 12.
- 13. Miami (4-15, .211)
- 14. Wake Forest (3-15, .167)
- 15. Boston College (2-11, .154)

VETERAN VIBES

Miami, with four sixth-year players, is the fifth-oldest DI team in the country. It was one of seven with an average age of at least 21.2 to open the season.

1.	Drake	21.85
2.	Penn State	21.61
3.	Chattanooga	21.69
4.	Cincinnati	21.56
5.	Miami	21.38
6.	Belmont	21.25
7.	Georgia Southern	21.23

EIGHTH IN AGE

Rodney Miller Jr., is the eighth-oldest Division I player in the nation, including fifth at the Power Five level. He is also one of the only 10 players who started the 2021-22 season while already 24 years old. The full list is below.

- 1. Josh Ayeni, Chattanooga, 3/30/95
- 2. Grant Weatherford, GA Southern, 8/5/96
- 3. Frederick Scott, Boston College, 10/7/96
- 4. John Fulkerson, Tennessee, 4/29/97
- 5. Tre Cobbs, GA Southern, 4/4/97
- 6. Nysier Brooks, Ole Miss, 12/5/96
- 7. Arkel Lamar, UMKC, 12/18/96
- 8. Rodney Miller Jr., Miami, 12/29/96
- 9. Jailyn Ingram, Georgia, 10/15/97
- 10. Abdul Ado, Cincinnati, 10/10/97

BIG 12 CONNECTION

In 2017-18. Kameron McGustv was a sophomore at Oklahoma and Charlie Moore was a sophmore, sitting out as a transfer, at Kansas. Their teams met twice, first with McGusty scoring five points in a 85-80 home win on 1/23/18. Later, on 2/19/18, McGusty tallied a then-career-high-tying 22 points on 9-of-15 shooting in a 104-74 road loss.

WONG'S WONDERFUL SOPHOMORE SEASON

ACC STATISTICAL RANKINGS

Isaiah Wong placed near the top of the ACC leaderboard in numerous statistical categories, including placing top-five in eight areas and first in three of them. A complete list of his positions in the ACC standings is below. **PTS:** 1st (462) **MIN:** 4th (958) **MPG:** 4th (35.5) **FG%:** 12th (43.1)

FTM: 1st (102) FGM: 4th (956) MPG: 4th (35.5) FGM: 12th (45.

FTA: 1st (127) **FT%:** 4th (80.3) **3PM:** 9th (50)

SOPHOMORE SENSATION

Isaiah Wong was just the eighth ACC underclassman (FR or SO) in the last 20 years to average at least 17.1 points, 4.7 rebounds and 2.3 assists per game. He was the fifth from that group to also average at least 1.0 steal per contest. Below is the full list of players to previously do so since 2001-02, with an asterisk indicating the individual tallied at least 1.0 spg. All but two evenutally went top-20 in the NBA Draft.

Year	(CL) Name	School	NBA Draft Slot
2019-20	(FR) Cole Anthony*	North Carolina	No. 15 in 2020
2018-19	(FR) RJ Barrett	Duke	No. 3 in 2019
2017-18	(SO) Ky Bowman*	Boston College	undrafted in 2019
2017-18	(SO) Josh Okogie*	Georgia Tech	No. 20 in 2018
2016-17	(SO) Luke Kennard	Duke	No. 12 in 2017
2009-10	(SO) Sylven Landesberg	g Virginia	undrafted in 2010
2002-03	(SO) Julius Hodge*	NC State	No. 20 in 2005

OFFENSIVE ONSLAUGHT

Isaiah Wong was just the seventh ACC player, regardless of class, in the last 20 years to average at least 17.1 points, 4.7 rebounds and 2.3 assists per game, while shooting at least 43 percent from the floor, 34 percent from deep and 80 percent at the line. Below is the full list of prior players to do so—just two are underclassmen—dating back to 2001-02.

Year	(CL) Name	School
2018-19	(R-SR) Marcquise Reed	Clemson
2016-17	(SO) Luke Kennard	Duke
2009-10	(SO) Sylven Landesberg	Virginia
2008-09	(SR) AD Vassallo	Virginia Tech
2003-04	(JR) Julius Hodge	NC State
2001-02	(SR) Darius Songaila	Wake Forest

DOUBLING DOWN

Over the last 10 seasons, Isaiah Wong is one of just 10 ACC players to log two games in the same campaign with at least 19 points, seven rebounds and six assists. Below is the full list of the prior nine to do so since 2011-12.

Year	Name	School
2019-20	Elijah Hughes (2x)	Syracuse
2019-20	Tre Jones (2x)	Duke
2018-19	RJ Barrett (5x)	Duke
2018-19	Coby White (2x)	North Carolina
2017-18	Ky Bowman (5x)	Boston College
2016-17	Dennis Smith Jr. (2x)	NC State
2016-17	Michael Young (3x)	Pittsburgh
2015-16	Anthony Barber (2x)	NC State
2013-14	Lamar Patterson (3x)	Pittsburgh

MAJOR MINUTES

Isaiah Wong became just the seventh Miami player—eighth occurrence, as Johnny Hemsley did so twice—since the 1985-86 program rebirth to average at least 35 minutes per game. Of the prior seven instances, three came under Jim Larrañaga. Wong's 35.5 average placed him in a tie with Michael Gardner (1992-93) for fifth place on the list.

ASTRONOMICAL ASCENSION

Just eight Power Five players—five were in the SEC—increased their scoring output by at least nine points per game from last season (min. 3 GP in 2019-20). Isaiah Wong, the lone ACC player on the list, finished with the highest scoring average of the group and placed seventh in scoring increase, including sixth among individuals who did not transfer in the offseason.

Rank	Name	School	Averages	Increase
1.	Johnny Juzang	UCLA (via Kentucky)	2.9 to 16.0	+13.1
2.	Allen Flanigan	Auburn	3.2 to 14.3	+11.1
3.	Iverson Molinar	Mississippi State	5.9 to 16.7	+10.8
4.	Tre Mann	Florida	5.3 to 16.0	+10.7
5.	Emanuel Miller	Texas A&M	6.4 to 16.2	+9.8
6.	EJ Liddell	Ohio State	6.7 to 16.2	+9.5
7.	Isaiah Wong	Miami	7.7 to 17.1	+9.4
8.	Colin Castleton	Florida (via Michigan)	3.1 to 12.4	+9.3

QUALITY QUINTET

On 1/16/21, Isaiah Wong totaled 30 points, seven rebounds, six assists and zero turnovers in a win over No. 16/18 Louisville. Just four players in the country this season reached even 30 points, five rebounds and five assists with no turnovers against a Division I foe. The full list is below.

School	(CL) Name	Opponent	Line
St. Mary's	(R-SR) Tommy Kuhse	Eastern Washington	34p, 7r, 6a, 0to
UAB	(JR) Tavin Lovan	Rice	32p, 11r, 5a, 0to
West Virginia	(SO) Miles McBride	Morehead State	30p, 6r, 6a, 0to
Ohio	(JR) Jason Preston	at Illinois	31p, 6r, 8a, 0to
Miami	(SO) Isaiah Wong	Louisville	30p, 7r, 6a, 0to

STUFFING THE STAT SHEET

Just four players in a high-major league (Power Five + BIG EAST) averaged at least 17.1 points, 4.7 rebounds, 2.3 assists and 1.0 steal per game this season. Only two of them were underclassmen (FR or SO).

School	(CL) Name	Averages
Utah	(JR) Timmy Allen	17.2p, 6.4r, 3.9a, 1.3s
Oklahoma State	(FR) Cade Cunningham	20.1p, 6.2r, 3.5a, 1.6s
Illinois	(JR) Ayo Dosunmu	20.1p, 6.3r, 5.3a, 1.1s
Miami	(SO) Isaiah Wong	17.1p, 4.8r, 2.4a, 1.1s

HURRICANE HISTORY

Isaiah Wong became the fourth Hurricane—sixth occurrence—since the program 1985-86 rebirth to average at least 15.0 points, 4.5 rebounds and 2.0 assists per game, including the second in the last 30 years. Below is the prior list of players to do so, with an asterisk meaning the individual also averaged 17.0 points per game and a carrot indicating he averaged 1.0 steal per outing (only Wong did both).

Season	(CL) Name	Averages
2013-14	(SR) Rion Brown [^]	15.5p, 5.8r, 2.3a
1998-99	(JR) Johnny Hemsley [^]	15.5p, 4.7r, 2.3a
1988-89	(SR) Eric Brown*	24.7p, 8.0r, 2.1a
1986-87	(SO) Eric Brown [^]	15.9p, 5.9r, 2.3a
1985-86	(FR) Eric Brown	16.4p, 7.4r, 2.2a

MADE HIS MARK

Isaiah Wong finished the 2020-21 in the top 10 of six ACC-only singleseason leaderboards in the Miami record book, including placing top five in five categories and top three in three of three.

FTM: T-2nd (69) **FTA:** 3rd (84) **PPG:** 5th (16.1) **FGM:** 3rd (104) **MPG:** T-4th (35.1) **3PM:** T-9th (40)

NOTE: Much of the data on this page is via Sports-Reference.com's Play Index.

QUICK FACTS

UNIVERSITY INFORMATION	
Location	Coral Gables, Fla.
Enrollment	19,096
Founded	1925
Nickname	Hurricanes
Colors	Orange (PMS 1665), Green (PMS 3435) and White
President	Dr. Julio Frenk
Director of Athletics	Blake James
Faculty Athletics Representative	Dr. Marvin Dawkins
Conference	Atlantic Coast Conference (joined in 2004)
Arena / Capacity	Watsco Center / 7,972
Ticket Office Phone	1-800-GO-CANES
Press Row Phone	305 - 284-2111
Website	MiamiHurricanes.com
Mailing Address	5821 San Amaro Drive, Coral Gables, FL 33146
COACHING STAFF	
Head Coach	Jim Larrañaga (Providence, 1971)
Record at Miami	200-130, 91-90 ACC (10th season)
Career Record	670-464 (37th season)
Associate Head Coach	Chris Caputo (Westfield State [Mass.] '02, 11th season)
Assistant Coach	Bill Courtney (Bucknell '92, third season)
Assistant Coach	DJ Irving (Boston University '14, first season)
Director of Basketball Operations	Jeff Dyer (Delaware '14, fifth season, first as DOBO)
Associate Director of Basketball Ope	
Athletic Trainer	Sam Johnson (Grand Valley State [Mich.] '14, second season)
Strength & Conditioning Coach	Phil Baier (Springfield [Mass.] '13, third season)

PROGRAM INFORMATION

1926-27 (no team from 1971-72 to 1984-85) All-Time Record					
2020-21 Overall Record Home / Away / Neutral ACC Record / Finish Letter Winners Returning / Lost Starters Returning / Lost Newcomers			10-		4-15 / 13th 8 / 6 3 / 2 6
RETURNING STARTERS	CL	POS	PPG	RPG	APG
Kameron McGusty Anthony Walker	6Yr RSr. 3Yr So.	G G	13.3 9.6	3.8 4.7	2.8 1.0
Isaiah Wong	3Yr So.	G	17.1	4.8	2.4
LOSSES	GP	POS	PPG	RPG	APG
Nysier Brooks (grad transfer)	27	С	7.4	5.8	8.0
Matt Cross (transfer)	14	F	6.9	3.5	1.4
Willie Herenton (graduation)	17	G	1.2	0.5	0.2
Chris Lykes (grad transfer)	2	G	15.5	4.0	5.5
Elijah Olaniyi (grad transfer)	21 7	G F	10.5 9.3	5.1 5.0	0.9 2.4
Earl Timberlake (transfer)	1	•	9.3		2.4
RETURNING NUMBERS		AVG/NUM		PCT	
Points		43.0 18.3		.647	
Rebounds (excludes team rebounds Assists)	7.9		.575 .702	
Blocks		2.1		.702	
Steals		4.2		.631	
Starts		77 of 135		.570	
NEWCOMERS	POS	HT	WT		CL
Bensley Joseph	G	6-1	195		1Yr Fr.
Jordan Miller	G	6-7	195		4Yr So.
Charlie Moore	G	5-11	180		6Yr. RSr.
Thomas Oosterbroek	F	6-7	235		1Yr Fr.
Wooga Poplar	G	6-5	195		1Yr Fr.
Jakai Robinson	G	6-4	200		1Yr Fr.

ATHLETICS COMMUNICATIONS

Director of Communications (MBB Primary)	Alex Schwartz
Phone	C: 609-802-3674 / O: 305-284-3249
Email	alexschwartz@miami.edu
Twitter	@AlexJSchwartz
Twitter	@CanesHoops @MiamiHurricanes
Instagram	@CanesHoops @Miami Hurricanes
Facebook	/CanesHoops /MiamiHurricanes
Athletics YouTube	/CanesAllAccess
Jim LarrañagaTwitter	@CanesCoachL
Blake James Twitter	@CanesAllAccess

WINNINGEST COACHES OF ALL-TIME

Minim	um 10 haad aaaa	hing accepts in Division I	
All	on on with 600± o	hing seasons in Division I areer victories are listed; Coaches in bold are still ac	tivo
		yed through the 2020-21 season	live
	Name	Schools	Wins
1.		Army West Point, Duke	1,170
2.	Jim Boeheim	Syracuse	982
3.	Jim Calhoun	Northeastern, UConn, St. Joseph (CT)	917
4.	Roy Williams	Kansas, North Carolina	903
5.	Bob Knight	Army West Point, Indiana, Texas Tech	902
6.	Bob Huggins	Walsh (OH), Akron, Cincinnati, Kansas St., West Virginia	
7.	Dean Smith	North Carolina	879
8.	Adolph Rupp	Kentucky (2x)	876
9.	Jim Phelan	Mount St. Mary's	830
10.		Stony Brook, Villanova, UNLV, Cleveland St., Keiser (FL)	
111.	Eddie Sutton	Creighton, Arkansas, Kentucky, Oklahoma St., San Francisco	
12.	Rick Byrd	Maryville (TN), Lincoln Memorial, Belmont	805
13.	Cliff Ellis	South Alabama, Clemson, Auburn, Coastal Carolina	
14.	Lefty Driesell	Davidson, Maryland, James Madison, Georgia State	
15.	Lute Olson	Long Beach State, Iowa, Arizona	781
16.	Lou Henson	Hardin-Simmons (TX), New Mexico St. (2x), Illinois	779
17.	Bo Ryan	Wisconsin-Platteville, Milwaukee, Wisconsin	762
18.	Ed Diddle	Western Kentucky	759
19.	Henry Iba	Northwest Missouri State, Colorado, Oklahoma State	755
20.	John Beilein	six schools	753
21.	Phog Allen	Baker (KS) (2x), Kansas (3x), Haskell (KS), Central Missouri	746
22.	John Calipari	UMass, Memphis, Kentucky	742
23.	John Chaney	Cheyney (PA), Temple	741
24.	Bill Self	Oral Roberts, Tulsa, Illinois, Kansas	729
	Norm Stewart	Northern Iowa, Missouri	729
	Jerry Tarkanian	Long Beach State, UNLV, Fresno State	729
27.	Rick Barnes	George Mason, Providence, Clemson, Texas, Tennessee	
28.	Ray Meyer	DePaul (PA)	724
29.	Jerry Slocum	Nyack (NY), Geneva (PA), Gannon (PA), Youngstown St.	
30.	Don Haskins	UTEP	719
31.	Larry Hunter	Wittenberg, Ohio, Western Carolina	702
32.	Dana Altman	Marshall, Kansas State, Creighton, Oregon	690
33.		Montana, Stanford, California	677
34.	Denny Crum	LUTROV Kanaga State Florida Illinoia LINIV	675
35. 36.	Lon Kruger	UTRGV, Kansas State, Florida, Illinois, UNLV	674
37.	Gary Williams	American Int'l (MA), Bowling Green, George Mason, Miami American, Boston College, Ohio State, Maryland	668
38.		Montana Tech, Washington St. Oklahoma, Indiana, Houston	
39.	John Wooden	Indiana State, UCLA	664
40.	Rick Pitino	six schools (currently at Iona)	659
41.	Ralph Miller	Wichita State, Iowa, Oregon State	657
42.	Tom Penders	seven schools	649
43.	Gene Bartow	six schools	647
44.	Tom Izzo	Michigan State	643
45.	Greg Kampe	Oakland	642
46.	Billy Tubbs	Southwestern (TX), Lamar (2x), Oklahoma, TCU	641
47.	Homer Drew	Bethel (IN), Indiana-South Bend, Valparaiso	640
48.		Pacific Lutheran (WA), Washington St., Washington	
49.	Hugh Durham	Florida State, Georgia, Jacksonville	633
50.	Tubby Smith	seven schools (currently at High Point)	631
51.	Mark Few	Gonzaga	630
52.	Norm Sloan	Presbyterian, The Citadel, Florida (2x), NC State	624
53.	Steve Alford	six schools (currently at Nevada)	622
54.	Stew Morrill	Montana, Colorado State, Utah State	620
55.	Ben Braun	Siena Heights (MI), Eastern Michigan, California, Rice	
56.	Jay Wright	Hofstra, Villanova	612
57.	Bob McKillop	Davidson	607
58.	Bruce Pearl	Southern Indiana, Milwaukee, Tennessee, Auburn	000

TERRIFIC TENURE

In his first 10 seasons, Jim Larrañaga has led Miami to 13 more wins (200) than it had in any prior 10-year stretch (187 from 1958-59 to 1967-68). The six 20-win campaigns in Coach L's tenure are over half of the program's previous total (11) and match the full prior total since the rebirth (1985-96). Miami's four NCAA Tournament trips under Coach L are two shy of its previous total, including just one short of its combined total after the rebirth. The Hurricanes' six postseason trips in their first seven campaigns under Coach L match the program record for any seven-year span.

2011-12: 20-13 (9-7 ACC; T4th); NIT Second Round 2012-13: 29-7 (15-3 ACC; 1st), NCAA Tournament Sweet 16 2013-14: 17-16 (7-11 ACC; 10th), no postseason 2014-15: 25-13 (10-8 ACC; T6th), NIT Final 2015-16: 27-8 (13-5 ACC; T2nd), NCAA Tournament Sweet 16 2016-17: 21-12 (10-8; T7th), NCAA Tournament First Round 2017-18: 22-10 (11-7; T3rd), NCAA Tournament First Round

2017-18: 22-10 (11-7; T3rd), NCAA Tournament First Round 2018-19: 14-18 (5-13 ACC; T11th), no postseason 2019-20: 15-16 (7-13 ACC; T10th), postseason play canceled due to COVID-19

2020-21: 10-17 (4-15 ACC, 13th), no postseason



HEAD COACH JIM LARRAÑAGA

11th Season At Miami | 38th Season Overall

Alma Mater: Providence, 1971 | Hometown: Bronx, N.Y.

LARRAÑAGA'S CAREER

19	71-76	Davidson Assistant Coach
19	76-77	Geronemo BC Player/Coach
19	77-79	American Int'l Head Coach
19	79-86	Virginia Assistant Coach
19	86-97	Bowling Green Head Coach
19	97-2011	George Mason Head Coach
20	11-pres.	Miami Head Coach

EDUCATION

Archbishop Molloy High School, 1967 Providence College, 1971 (B.A. Economics)

NCAA APPEARANCES

1999 - George Mason - First Round 2001 - George Mason - First Round

2006 - George Mason - Final Four 2008 - George Mason - First Round

2011 - George Mason - Second Round

2013 - Miami - Sweet 16 2016 - Miami - Sweet 16

2017 - Miami - First Round

2018 - Miami - First Round

NIT APPEARANCES

1990 - Bowling Green - First Round

1991 - Bowling Green - First Round

1997 - Bowling Green - First Round 2002 - George Mason - Opening Round

2004 - George Mason - Round of 16

2009 - George Mason - First Round 2012 - Miami - Round of 16

2015 - Miami - Final

CIT APPEARANCES

2010 - George Mason - First Round

PLAYING CAREER

Archbishop Molloy High School, 1963-67 Providence College, 1968-71 1971 NBA Draft sixth-round pick (Detroit) Geronemo BC (Belgium), 1976-77

NATIONAL COACHING HONORS

Associated Press - 2013 Naismith - 2013 Rupp - 2013 USBWA Henry Iba - 2013 Clair Bee - 2006

REGION COACHING HONORS

USBWA District IV - 2016, 2013 (2x) NABC All-District II - 2013

CONFERENCE COACHING HONORS

ACC - 2016, 2013 (2x) CAA - 2011, 1999 (2x) MAC - 1997

TEAM SUCCESS

18 postseason appearances (six at Miami) Nine NCAA Tournament beths (four at Miami) Eight NIT appearances (two at Miami) 12 20-win campaigns (six at Miami) 21 10-win conference seasons (six at Miami)

@CANESHOOPS EXHIB.

In his 10 seasons at the University of Miami, head coach Jim Larrañaga has led the Hurricanes to four NCAA Tournament appearances, including two trips to the Sweet 16, and won the 2013 ACC regular-season and tournament titles. He has been named the Associated Press, Naismith, USBWA and Henry Iba National Coach of the Year, twice was both the ACC and USBWA District Coach of the Year and was the 2013 NABC District Coach

LARRAÑAGA'S CAREER RECORDS				
School	Years	Overall	Conf.	
American International	1977-79 (2)	27-26	n/a	
Bowling Green	1986-97 (11)	170-144	101-85	
George Mason	1997-2011 (14)	273-164	165-79	
Miami	2011-pres. (10)	200-130	91-90	
Overall	37	670-464	357-254	

Larrañaga has posted three 25-win seasons at UM – the only Miami coach to do so – and five in his career. He also has recorded six 20-win campaigns at Miami and 12 in his career. In conference action, the Canes have won nine or more league games in six of 10 seasons, while prior to Larrañaga's arrival, Miami had never won more than eight ACC games in a season. Larrañaga has helped the Canes to 20 postseason victories, including four in the NCAA Tournament (three appearances), 11 in the ACC Tournament (10) and five in the NIT (two).

Miami's 52 total road wins in the past 10 seasons are fourth-most among ACC teams during Larrañaga's tenure and its 86 total victories away from home place fourth. During that same stretch, the Hurricanes are fifth in overall ACC wins (91), as well as sixth both ACC road (34) and home victories (57). In the six years prior to Larrañaga's arrival, when the ACC had only 12 teams, Miami was tied for ninth in ACC victories (36) and won just 10 total ACC road games.

Miami has seen unprecedented fan interest in the program under Larrañaga. In 2017-18, for the third straight season, Miami sold out its season-ticket allotment at the Watsco Center. The 2015-16 season marked the first time in Miami Hurricanes' history that any team sold out of season tickets.

From 2017-19, Miami was one of two ACC programs, alongside Duke, to have a player selected in each NBA Draft. Four total Hurricanes were picked in that span, including Lonnie Walker IV going No. 18 in 2018.

Miami played in its fourth NCAA Tournament in the past six years in 2017-18, claiming a No. 6 seed in the South Region. The Hurricanes tied for third in the ACC and finished the season with a 22-10 mark, including an 11-7 record in conference play. The Canes were nationally ranked for 15 weeks, reaching as high as No. 6 in the

Freshman Lonnie Walker IV was named Honorable Mention All-ACC, becoming the first freshman allconference honoree in program history. He also was named to the ACC All-Freshman Team. Miami earned road wins over then-No. 12 Minnesota and then-No. 9 North Carolina, the fourth straight year and the sixth time in Larrañaga's seven seasons that the Canes defeated two or more top-15 teams.

The 2015-16 Hurricanes played their way into the NCAA Tournament's Sweet 16 for the second time in four seasons, and just the third time in school history.

In 2012-13, Larrañaga helped Miami to a No. 2 national ranking by both the AP and USA TODAY and a No. 2 seed in the NCAA tournament. At the time, he was the 10th coach in the last 10 years to lead two top-10 programs, as Miami was No. 2 on Feb. 18, 2013, and George Mason was No. 8 in the final Top 25 poll in 2006.

Individually, Shane Larkin earned the ACC Player of the Year and Lute Olson National Player of the Year awards, as well as All-American status and finalist nods for the Bob Cousy, John Wooden and James Naismith player of the year honors before declaring early for the 2013 NBA Draft. Larkin was also the ACC Tournament MVP, on the ACC All-Defensive Team and a Defensive All-American. Durand Scott was the ACC Defensive Player of the Year.

Larrañaga came to Miami after serving as the head coach at George Mason for 14 seasons. He guided the program to five NCAA Tournament appearances (1999, 2001, 2006, 2008, 2011), including an unprecedented run to the 2006 Final Four that captured the nation's attention, as the Patriots defeated Michigan State, North Carolina,

WINNINGEST ACTIVE COACHES AT **DIVISION I SCHOOLS** (600+ VICTORIES)

Rank	Name	School	Wins
1.	Mike Krzyzewski	Duke	1,170
2.	Jim Boeheim	Syracuse	982
3.	Bob Huggins	West Virginia	900
4.	Cliff Ellis	Coastal Carolina	798
5.	John Calipari	Kentucky	742
6.	Bill Self	Kansas	729
7.	Rick Barnes	Tennessee	727
8.	Dana Altman	Oregon	690
9.	Jim Larrañaga	Miami	670
10.	Kelvin Sampson	Houston	667
11.	Rick Pitino	lona	659
12.	Tom Izzo	Michigan State	643
13.	Greg Kampe	Oakland	642
14.	Tubby Smith	High Point	631
15.	Mark Few	Gonzaga	630
16.	Steve Alford	Nevada	622
17.	Jay Wright	Villanova	612
18.	Bob McKillop	Davidson	607
19.	Brue Pearl	Auburn	600
List inclu	ides games played thr	ough the 2020-21 sea	son

Wichita State and UConn along the way. Following that run, Larrañaga was selected the 2006 Clair Bee National Coach of the Year.

Larrañaga built the George Mason program into a perennial contender in the highlyregarded Colonial Athletic Association, winning more games than any other coach in program and conference history (273) en route to three conference titles (1999, 2001, 2008).

In 2006, Larrañaga became the first coach at a mid-major school to take his team to the Final Four in 27 years and earned the CAA's first NCAA tournament at-large berth in 20 years. Along the way, he led Mason to a school record in wins, its first-ever national ranking, its first-ever appearance in the Top 10 and its first wins over Top 10 teams.

Larrañaga served as the head coach at Bowling Green for 11 seasons (1986-1997) and at Division II American International for two seasons (1977-79).

At Bowling Green, he made an immediate impact in his first season. In 1986-87, the Falcons were the nation's most improved team under a first-year head coach that took over a program with a losing record, posting a 15-14 record for an eight-game improvement over the previous season. Larrañaga went on to record a 170-144 mark in 11 years at Bowling Green, earning 1997 Mid-American Conference Coach of the Year honors after leading Bowling Green to a 22-10 record, a conference regular season co-championship and a berth in the NIT. The 22 victories were the most by a Bowling Green team in 47 years and the 13 conference wins were the second- highest total in BGSU history.

Larrañaga's 170 victories at Bowling Green ranked second all-time on the Falcons' coaching list and he was only the second coach to record consecutive postseason appearances. Larrañaga led his squad to NIT berths in 1990 (18-11) and again in 1991 (17-13), the first time the Falcons enjoyed back-to-back postseason appearances since the early '60s. Bowling Green won better than 60 percent of its games in Larrañaga's last four years, recording a 70-44 mark during that stretch. The Falcons finished fourth or better in the MAC in five of Larrañaga's 11 seasons and he is among the winningest coaches in MAC history.

Larrañaga received his first head coaching position in 1977 when he was named to the post at American International, a Division II program in Springfield, Mass. Taking over a team that had suffered through five consecutive losing seasons prior to his arrival, Larrañaga turned AIC into a winning program in his first year and compiled a 28-25 mark in two seasons.

Larrañaga's first coaching opportunity came at Davidson College from 1971-76, serving as an assistant coach to Terry Holland. Davidson captured three Southern Conference regular-season championships and an NIT berth in his five years there, and he compiled a 47-12 record doubling as the freshman team coach. In 1976, he left Davidson and spent one season as player-coach for the Geronemo Basketball Club in Belgium.

After his two-year stint at American International, Larrañaga was reunited with Holland

at the University of Virginia in April 1979. An assistant coach under Holland at UVA for seven seasons from 1979-86, he helped the Cavaliers reach the NCAA Final Four on two occasions

(1981 and 1984), finish in the top five of the AP and UPI polls and average more than 24 victories per season.

The Cavaliers were 169-62, won three regular-season Atlantic Coast Conference championships and made four NCAA Tournament appearances in that span. Virginia also made a pair of NIT appearances, winning the NIT Championship in 1980. Larrañaga was on the staff during the careers of three-time National Player of the Year Ralph Sampson and NBA first-round draft choice Olden

À 1971 graduate of Providence College with a degree in economics, Larrañaga was a four-year letterman for the Friars. As the team captain in his senior season, he led Providence to a 20-8 record and an NIT appearance. He graduated as the school's fifth all-time leading scorer with 1,258 points and was selected in the sixth round of the draft by the Detroit Pistons of the National Basketball Association. He was the team's top scorer as a sophomore and junior and was named New England's Division I Sophomore of the Year in 1969. He was inducted into the Providence College Hall of Fame in 1991.

Larrañaga and his wife, Liz, have two sons and four grandchildren. Their son, Jay, played for his father at Bowling Green, was the head coach of the NBDL's Erie Bayhawks and is now an assistant coach with the Boston Celtics. Jon was a member of his father's George Mason teams from 1999-2003, earning first team Academic All-America honors for NCAA Division I-AAA schools.

STUDENT-ATHLETE HONORS AT MIAMI

One All-American
One USBWA All-District IV selection
One Basketball Times All-District honoree
One ACC Player of the Year
One ACC Defensive Player of the Year
One ACC Skip Prosser Award winner (ACC scholar-athlete of the year)
One ACC Tournament MVP
Two ACC All-Rookie Team members
Four Preseason All-ACC honorees
Five NABC Honors Court designees
Six ACC-All-Defensive Team members
Seven ACC All-Tournament team honorees
Eight ACC Rookie of the Week selections
Eight ACC Player of the Week choices

PRIOR TO MIAMI

16 All-ACC honorees

Eight NBA players (five drafted)

Two All-Americans
Two MAC Freshman of the Year designees
Three Dean Ehlers Award winners (CAA
player who best meets criteria of academic
achievement, leadership and community service)
Four MAC All-Freshman Team selections
Eight CAA All-Rookie Team honorees
Nine CAA All-Defensive Team picks
12 All-MAC honorees
28 All-Colonial Athletic Association selections

		Overall	Conf.		Post-
Year	School	W-L	W-L	Finish	Season
1977-78	American Int'l	14-13			
1978-79	American Int'l	13-13			
1986-87	Bowling Green	15-14	10-6	3	
1987-88	Bowling Green	12-16	7-9	t-5	
1988-89	Bowling Green	13-15	6-10	t-6	
1989-90	Bowling Green	18-11	9-7	t-3	NIT 0-1
1990-91	Bowling Green	17-13	9-7	t-4	NIT 0-1
1991-92	Bowling Green	14-15	8-8	5	
1992-93	Bowling Green	11-16	8-10	t-6	
1993-94	Bowling Green	18-10	12-6	t-2	
1994-95	Bowling Green	16-11	10-8	t-5	
1995-96	Bowling Green	14-13	9-9	t-6	
1996-97	Bowling Green	22-10	13-5	t-1	NIT 0-1
1997-98	George Mason	9-18	6-10	6	
1998-99	George Mason	19-11	13-3	1	NCAA 0-1
1999-2000	George Mason	19-11	12-4	t-1	
2000-01	George Mason	18-12	11-5	3	NCAA 0-1
2001-02	George Mason	19-10	13-5	2	NIT 0-1
2002-03	George Mason	16-12	11-7	4	
2003-04	George Mason	23-10	12-6	3	NIT 2-1
2004-05	George Mason	16-13	10-8	6	
2005-06	George Mason	27-8	15-3	t-1	NCAA 4-1
2006-07	George Mason	18-15	9-9	5	
2007-08	George Mason	23-11	12-6	2	NCAA 0-1
2008-09	George Mason	22-11	13-5	2	NIT 0-1
2009-10	George Mason	17-15	12-6	4	CIT 0-1
2010-11	George Mason	27-7	16-2	1	NCAA 1-1
2011-12	Miami	20-13	9-7	t-4	NIT 1-1
2012-13	Miami	29-7	15-3	1	NCAA 2-1
2013-14	Miami	17-16	7-11	10	
2014-15	Miami	25-13	10-8	t-6	NIT 4-1
2015-16	Miami	27-8	13-5	t-2	NCAA 2-1
2016-17	Miami	21-12	10-8	t-7	NCAA 0-1
2017-18	Miami	22-10	11-7	t-3	NCAA 0-1
2018-19	Miami	14-18	5-13	t-11	
2019-20	Miami	15-16	7-13	t-10	n/a (COVID)
2020-21	Miami	10-17	4-15		()
2021-22	Miami				
	Overall	670-464	357-2	54	16-18

NBA PLAYERS/DRAFTEES COACHED

NDA PLATERO/UKAFT	EES COACHED
Name	School
Lance Blanks	Virginia
Frank Booker	Bowling Green
Bruce Brown Jr.	Miami
Rick Carlisle	Virginia
Antonio Daniels	Bowling Green
Dewan Hernandez	Miami
DeQuan Jones	Miami
Jeff Jones	Virginia
Andrew Kennedy	Virginia
Jeff Lamp	Virginia
Shane Larkin	Miami
Lewis Latimore	Virginia
Sheldon Mac	Miami
Trey McKinney Jones	Miami
Jason Miskiri	George Mason
Olden Polynice	Virginia
Lee Raker	Virginia
Davon Reed	Miami
Ralph Sampson	Virginia
Tom Sheehey	Virginia
Clinton Venable	Bowling Green
Lonnie Walker IV	Miami
Othell Wilson	Virginia



HARLOND BEVERLY

THIRD-YEAR SOPHOMORE | GUARD | 6-5 | 195

2020-21

10

Opposition North Florida

at Virginia Tech Clemson

Clemson North Carolina

at NC State
at Boston College
Louisville
at Syracuse
Notre Dame

at Florida State at Wake Forest Duke

Virginia Tech at Notre Dame Georgia Tech

Florida State

at Clemson at Virginia Boston College

vs. Pittsburgh

vs. Clemson vs. Georgia Tech

Purdue FGCU Pittsburgh

Detroit, Mich. | Montverde Academy (Fla.)

Opposition Canisius UCF

Florida A&M

vs. Dayton vs. TBD

vs. TBD

Lipscomb vs. Fordham

Stetson NC State

Wake Forest

Syracuse at Duke at Florida State

North Carolina

Florida State at Virginia Tech at Georgia Tech

Notre Dame

at Virginia Georgia Tech at Wake Forest

at Louisville

Virginia at Pittsburgh

Virginia Tech at Boston College at Syracuse

at Florida Atlantic

2021-22

PRA

- 20-Point Games: One (zero in 2020-21)
- 10-Point Games: 13 (four in 2020-21)
- Five-Assist Games: Eight (four in 2020-21)
- Double-Doubles: One (one in 2020-21)
- Size, skill and versatility give Miami the flexibility to play him at multiple positions on both offense and defense
- Brings experience and a genuine, youthful enthusiam to the team; fun for everyone to be around and play basketball with
- Has the capability to develop into an elite defender and defensive rebounder at the guard spot
- Logged 20 points on 7-of-12 shooting in 40 minutes of action against NC State (2/5/20), becoming the first Miami freshman to tally 20 points in a game since 1/27/18 when Lonnie Walker IV had 23 versus Florida State
- Became the fifth Miami true freshman-
- then-11th total showing-with a 20-point game in the program's ACC era (2004-05 to present), joining Lonnie Walker IV (three), Bruce Brown, Jr., (three), Durand Scott (three) and Dwayne Collins (one)
- Grabbed eight-plus rebounds in four of the first seven games of 2020-21, including each of the first three, after posting a high of seven in 2019-20
- Connected on multiple 3-pointers in consecutive ACC games, at No. 24/RV Virginia Tech (12/29/20) and against Clemson (1/2/21), after making one or zero in each of the first 21 league games of his career
- Totaled a career-high nine assists at Wake Forest (1/30/21), good for the top mark by a Hurricane since Chris Lykes logged the same amount on 3/8/19 at Virginia Tech
- After appearing in the first 50 games of his career, announced on 2/20/21 as out indefinitely due to a lingering back injury and then, on 2/27/21, ruled out for the remainder of the season, missing the final eight games

As a Sophomore (2020-21): Season did not count towards eligibility due to COVID-19 pandemic ... Played in 19 games, starting 15, before missing the final eight contests due to a lingering back injury ... Averaged 6.7 points, 4.5 rebounds, 3.3 assists and 1.5 steals per game ... Paced the Hurricanes in both assists and steals average, as well as ranked fifth in rebounding ... One of four Power Five players in the nation to average 4.5 rebounds, 3.3 assists and 1.5 steals per game, alongside Oklahoma State's Cade Cunningham, Alabama's Herb Jones and Kansas' Marcus Garrett ... Posted the most single-game assists (nine) by a Hurricane since

	2019-20			
<u>A</u>	Opposition	P	R	2 4 4
2	Louisville	9	1	2
6	Florida Atlantic	14	3	4
6	at UCF	15	1	4
4	Quinnipiac	10	3	3
3	vs. Missouri State	6	1	1
3	vs. Florida	2	2	1
6	vs. UConn	7	3	3
3 2 3 2 2 3	at Illinois	2	0	0
2	Alabama A&M	12	4	3
3	vs. Temple	6	0	1
2	Coppin State	3	4	6
2	at Clemson	3	3	1
3	Duke	6	1	1
2	at Louisville	2	0	0
0	Pittsburgh	6	1	5
9	at NC State	6	0	0
2	Florida State	8	3	3 2 6 2 3
1	at Duke	0	2	3
3	at North Carolina	9	3	2
-	Virginia Tech	13	4	6
-	at Pittsburgh	11	5	2
-	NC State	20	3	3
-	at Florida State	14	2	1
-	Boston College	9	7	6
-	Wake Forest	2	2	3 2 3
-	at Virginia Tech	0	1	2
-	at Notre Dame	12	6	3
	at Georgia Tech	6	1	0
	Virginia	6	2	1

BEVERLY CAREER / SEASON HIGHS Points 20, vs. NC State, 2/5/20 Season: 14, at Virginia Tech, 12/29/20 ACC: 20, vs. NC State, 2/5/20

Rebounds

Career: 11, vs. North Florida, 11/29/20 Season: 11, vs. North Florida, 11/29/20 9, at Virginia Tech, 12/29/20

Assists

Career: 9, at Wake Forest, 1/30/21 Season: 9, at Wake Forest, 1/30/21 9, at Wake Forest, 1/30/21

Steals

Career: 4, vs. Purdue, 12/8/20 Season: 4, vs. Purdue, 12/8/20 3*, vs. Virginia Tech, 1/28/20

Blocked Shots

Career: 2*, at Notre Dame, 2/14/21 Season: 2*, at Notre Dame, 2/14/21 ACC: 2*, at Notre Dame, 2/14/21

Field Goals Made

Career: 7, vs. NC State, 2/5/20 Season: 6, at Virginia Tech, 12/29/20 ACC: 7, vs. NC State, 2/5/20

Field Goal Attempts

Career: 14, vs. North Carolina, 1/5/21 Season: 14, vs. North Carolina, 1/5/21 14, vs. North Carolina, 1/5/21

3-Point Field Goals Made

Career: 2*, vs. Clemson, 1/2/21 Season: 2*, vs. Clemson, 1/2/21 ACC: 2*, vs. Clemson, 1/2/21 3-Point Field Goal Attempts

Career: 7, at Pittsburgh, 2/2/20 Season: 5*, vs. Jacksonville, 12/19/20 7, at Pittsburgh, 2/2/20

Free Throws Made

Career: 8, at Florida State, 2/8/20 Season: 5, vs. Stetson, 12/4/20 8, at Florida State, 2/8/20

Free Throw Attempts

Career: 10, at Florida State, 2/8/20 Season: 9, vs. North Florida, 11/29/20 10, at Florida State, 2/8/20

Minutes

Career: 40, vs. NC State, 2/5/20 Season: 39, vs. FGCU, 12/12/20 40, vs. NC State, 2/5/20

* Recorded more than once with most recent listed

Chris Lykes on 3/8/19 ... If eligible, would have placed sixth in the ACC in steals per game and No. 12 in assists per game ... Finished No. 15 in ACConly play with 2.93 assists per game ... Tallied double-digit points four times, five-plus rebounds on six occasions, five-plus assists in four outings and multiple steals 10 times, as well as notched one double-double ... Led Miami in assists in a team-best 10 outings, in steals on a co-team-high seven occasions and in both rebounding and blocks thrice ... Recorded Miami's top single-game assist mark (nine) ... Compiled his first double-double with an 11-point, career-high 11-rebound outing in the season opener against North Florida (11/29), adding three steals ... Grabbed eight boards versus Stetson (12/4) ... Entered the starting lineup for the win over Purdue (12/8), notching nine points, nine rebounds, six assists, four steals and two blocks ... Totaled nine points, five rebounds, four assists and two steals against FGCU (12/12) ... Finished with a season-high 14 points, nine rebounds, six assists and two steals, connecting on two 3-pointers, at No. 24/RV Virginia Tech (12/29) ... Scored 10 points and shot 2-of-3 from deep against Clemson (1/2) ... Posted nine points versus North Carolina (1/5) ... Amassed 10 points and five boards at Boston College (1/12) ... Dished out a career-best nine assists at Wake Forest (1/30) ... Scored eight points in the win over Duke (2/1).

As a Freshman (2019-20): One of three Hurricanes to play in all 31 games, earning five starts ... Averaged 7.2 points, 2.3 rebounds and 2.3 assists, second on the team, across 19.9 minutes per game ... Seventh of eight Miami freshmen (six true) with a 20-point game in the ACC era, including the first since Lonnie Walker IV on 1/27/18 ... Tied for the fifth-most minutes (40) in a contest by a Miami freshman in the ACC era ... First Miami

HARLOND BEVERLY



freshman with a five-assist game since Chris Lykes on 1/31/18 ... Amassed three of the team's six, six-assist games and tied for the second-most made free throws (eight) in a contest by a Hurricane ... Logged double-digit points nine times, five-plus rebounds in three appearances and multiple steals on five occasions, while playing 30-plus minutes in four affairs ... Led Miami with four five-assist performances and with 71 total assists ... Paced the Hurricanes twice each in scoring and rebounding ... Scored nine points against fifth-ranked Louisville (11/5) in his college debut ... Notched 14 points and four assists versus Florida Atlantic (11/8), finishing 6-of-9 from the floor and 2-of-3 beyond the arc ... Posted 15 points on 6-of-11 shooting, adding four assists, in his first road game, a win at UCF (11/12) ... Notched 10 points and went 2-of-4 from deep against Quinnipiac (11/16) ... Scored 12 points and went 6-of-8 at the line versus Alabama A&M (12/14) ... Dished out a season-best six assists versus Coppin State (12/21) ... Limited to three minutes at No. 13/11 Louisville (1/7) due to upper back spasms ... Posted five assists and a season-high two blocks against Pittsburgh (1/12) ... Scored nine points in 35 minutes in his first start, a road affair at North Carolina (1/25) ... Tallied 13 points, including six in the final 42 seconds, plus tied season highs in both assists (six) and steals (three), against Virginia Tech (1/28) in his first home start ... Logged 11 points and five boards in 35 minutes at Pittsburgh (2/2) ... Scored a season-high 20 points against NC State (2/5), finishing 7-of-12 from the floor and 5-of-6 at the line while playing all 40 minutes, also setting season bests in made field goals and minutes ... Scored 14 points at eighth-ranked Florida State (2/8), setting season highs in free throws made (eight) and attempted (10) ... Stuffed the stat sheet with nine points, a season-high seven rebounds, a season-high-tying six assists and two steals against Boston College (2/12), while maki

High School: Graduated from Montverde Academy (Fla.) ... Consensus four-star recruit ... Tabbed as the No. 42 prospect nationally by Rivals, including ninth among shooting guards ... Ranked No. 69 in the country by 247Sports and No. 55 by ESPN ... Averaged 14.0 points per game in his lone year at Montverde, aiding the team to a 22-3 record and a No. 4 spot in the USA TODAY Super 25 Expert Rankings ... Scored a teamhigh 23 points in the GEICO Nationals semifinals against national champion IMG Academy ... Led Southfield Christian (Mich.) to the Class D state championship during his junior season, tallying 23 points, seven rebounds, four assists, eight blocks and six steals in the title game ... Earned Associated Press Class D Player of the Year honors after averaging 16 points, six rebounds, six assists and three steals per game ... Helped his team to the Class D semifinals as a sophomore ... Attended University of Detroit Jesuit as a freshman and scored 51 points in a junior varsity game ... Former Montverde basketball players include Precious Achiuwa, RJ Barrett, Joel Embiid, Luc Richard Mbah a Moute, D'Angelo Russell and Ben Simmons ... Roommate of Achiuwa, now with the Toronto Raptors, during their year together at Montverde.

Personal: Full name is Harlond Terrill Beverly ... Goes by "H" ... Born May 31, 2001 ... Parents are Clayton and Rebecca Holmes ... Father works for an energy company and mother works in a senior citizen community ... Has a younger sister, Madison ... First cousin once removed is Jon Berti of the Miami Marlins ... Majoring in sport administration with a minor in sociology ... Favorite athlete is CJ McCollum ... Best sports memory is playing in the 2019 GEICO Nationals ... Committed to Miami over Georgia, Indiana, Kansas and Michigan State.

CAREER STATISTICS Total						3-Po	int		Free					Rebounds								Scoring			
Year	GP	GS	Min	Avg	FG	FGA	Pct	FG	FGA	Pct	FT	FTA	Pct	Off	Def	Tot	Avg	PF	FO	Ast	TO	Blk	Stl	Pts	Avg
2019-20	31	5	617	19.9	85	210	.405	14	64	.219	40	54	.741	11	60	71	2.3	48	0	71	69	6	21	224	7.2
2020-21	19	15	545	28.7	51	154	.331	7	47	.149	19	47	.404	6	80	86	4.5	32	0	62	52	6	29	128	6.7
2021-22																									
TOTAL	50	20	1162	23.2	136	364	.374	21	111	.189	59	101	.584	17	140	157	3.1	80	0	133	121	12	50	352	7.0



DENG GAK

FIFTH-YEAR REDSHIRT JUNIOR | FORWARD | 6-11 | 220

Sydney, Australia | Blair Academy (N.J.)

- Height and length are exaftly what the Hurricanes need to protect the rim when the defense
- Offensive game is steadily improving and has expanded his shooting range
- Played in just 15 games over his first three years at Miami after redshirting in 2017-18 and then suffering early season-ending injuries in each of the next two campaigns
- Missed the final 24 games of 2018-19 due to a left knee injury
- Missed the last 24 contests of 2019-20 due to a right knee injury sustained in practice
- Grabbed five rebounds, the second-most of his career, against Purdue (12/8/20) and earned credit from Jim Larrañaga as a key cog in Miami's rally to victory after trailing by 20 points
- At Wake Forest (1/30/21), set or tied a career high in minutes for the third straight game, notching a new top mark of 29, while also making his first collegiate 3-pointer

As a Redshirt Junior (2020-21): Season did not count towards eligibility due to COVID-19 pandemic ... Played in 25 of 27 contests, earning two starts ... Averaged 2.2 points and 3.1 rebounds per game ... Logged 14 blocked shots, third-most on the team, and 19 offensive rebounds, good for fifth-most among Hurricanes ... Grabbed five-plus rebounds eight times, including in five of the final eight games ... Paced the team in blocks five times and in steals once ... Pulled down five rebounds to help Miami rally from a 20-point deficit and beat Purdue (12/8) ... Scored a career-high eight points on 4-of-4 shooting, a career best in makes, in his first ACC road game, at No. 24/RV Virginia Tech (12/29) ... Totaled five boards versus North Carolina (1/5) ... Did not play at Boston College (1/12) because of his left knee ... Amassed six points, a co-team-high five rebounds and a career-high three steals in 20 minutes against Notre Dame (1/24) ... Blocked two shots in 25 minutes of action at No. 16 Florida State (1/27) ... Earned the start at Wake Forest (1/30) and played a career-high 29 minutes, scoring seven points on 3-of-4 shooting, including connecting on his first collegiate 3-pointer ... In the victory over Duke (2/1), tallied six points on 3-of-4 shooting, as well as a career-best two assists ... Notched six boards in 27 minutes against Georgia Tech (2/20) ... Pulled down five rebounds versus No. 11/9 Florida State (2/24) ... Started the regular season finale against Boston College (3/5) and grabbed five boards ... Compiled five rebounds in the first round of the ACC Tournament versus Pittsburgh (3/9) ... Grabbed five rebounds against Georgia Tech (3/11) in the ACC Tournament quarterfinals.

As a Redshirt Sophomore (2019-20): Played in the first seven affairs of the season before suffering a season-ending right knee injury in practice ... Averaged 1.7 points and 2.0 rebounds in 12.0 minutes per game ... Returned to action in the season opener against fifth-ranked Louisville (11/5), recording two rebounds, two blocks and two steals ... Scored four points in the victory at UCF (11/12) ... Notched four points, a season-high four rebounds and two blocks against Quinnipiac (11/16) ... Scored four points in a matchup with his brother, Gorjok, of Florida (11/22) at the Charleston Classic ... Played a careerhigh 20 minutes against UConn (11/24) at the Charleston Classic in his final outing of the

As a Redshirt Freshman (2018-19): Played in eight games, including making one start ... Suffered season-ending left knee injury on Dec. 1 against Yale ... Played at least 11 minutes off the bench in each of his eight games ... Recorded six rebounds and three blocks in 14 minutes of action in his Miami debut against Lehigh (11/9) ... Scored first college points in win over Stephen F. Austin (11/13) ... Made first college start against Yale (12/1), scored five points in season-high 19 minutes.

As a Freshman (2017-18): Redshirted and did not compete.

			_
2021-22			
<u>Opposition</u>	Р	R	_
Canisius	-	-	
UCF	-	-	
at Florida Atlantic	-	-	
Florida A&M	-	-	
vs. Dayton	-	-	
vs. TBD	-	-	
vs. TBD	-	-	
at Penn State	-	-	
Clemson	-	-	
Lipscomb	-	-	
vs. Fordham	-	-	
Stetson	-	-	
NC State	-	-	
Wake Forest	-	-	
Syracuse	-	-	
at Duke	-	-	
at Florida State	-	-	
North Carolina	-	-	
Florida State	-	-	
at Virginia Tech	-	-	
at Georgia Tech	-	-	
Notre Dame	-	-	
at Virginia	-	-	
Georgia Tech	_	-	
at Wake Forest	_	-	
at Louisville	_	-	
Virginia	_	_	
at Pittsburgh	_	_	
Virginia Tech	-	_	
at Boston College	_	_	
at Syracuse	_	_	

Pittsburgh	0	3	
Jacksonville	0	2	
at Virginia Tech	8	3	
Clemson	0	0	
North Carolina	0	5	
at NC State	0	1	
at Boston College	-	-	
Louisville	2	0	
at Syracuse	0	3	
Notre Dame	6	5	
at Florida State	2	3	
at Wake Forest	7	3	
Duke	6	4	
Virginia Tech	2	1	
at Notre Dame	0	0	
Georgia Tech	2	6	
Florida State	0	5	
at Clemson	0	2	
at Virginia	2	0	
Boston College	0	5	
vs. Pittsburgh	2	5	
vs. Clemson	4	4	
vs. Georgia Tech	3	5	
· ·			

Opposition North Florida

Purdue

FGCU

R

2019-20	Р	_			0
Opposition	0	2 2	<u>A</u>		<u>Opposition</u>
Louisville Florida Atlantic	0	0	0		Lehigh
	4				Stephen F. Au
at UCF		2			Bethune-Cool
Quinnipiac	4	4	0		vs. La Salle
vs. Missouri State	0	0	0		vs. Fresno Sta
vs. Florida	4	3	0		vs. Seton Hall
vs. UConn	0	3	1		Rutgers
at Illinois	-	-	-		vs. Yale
Alabama A&M	-	-	-		at Penn
vs. Temple	-	-	-		Houston Bapt
Coppin State	-	-	-		Florida Atlanti
at Clemson	-	-	-		Campbell
Duke	-	-	-		NC State
at Louisville	-	-	-		at Louisville
Pittsburgh	-	-	-		at Florida Stat
at NC State	-	-	-		Wake Forest
Florida State	-	-	-		North Carolina
at Duke	-	-	-		at Syracuse
at North Carolina	-	-	-		Florida State
Virginia Tech	-	-	-		Virginia Tech
at Pittsburgh	-	-	-		at Virginia
NC State	-	-	-		Notre Dame
at Florida State	-	-	-		at North Caro
Boston College	-	-	-		Clemson
Wake Forest	-	-	-		at Boston Col
at Virginia Tech	-	-	-		Georgia Tech
at Notre Dame	-	-	-		at Wake Fore
at Georgia Tech	-	-	-		at Duke
Virginia	-	-	-		Pittsburgh
Syracuse	-	-	-		at Virginia Ted
vs. Clemson	-	-	-		vs. Wake Fore
					vs. Virginia Te

GAK CAREER / SEASON HIGHS														
Points														
Career:	8, at Virginia Tech, 12/29/20													
Season:	8, at Virginia Tech, 12/29/20													

ACC: 8, at Virginia Tech, 12/29/20 Rebounds

Career: 7~, vs. La Salle, 11/25/18 Season: 6, vs. Georgia Tech, 2/20/21 6, vs. Georgia Tech, 2/20/21

Career: 2, vs. Duke, 2/1/21 Season: 2, vs. Duke, 2/1/21 ACC: 2, vs. Duke, 2/1/21

Steals

Career: 3, vs. Notre Dame, 1/24/21 Season: 3, vs. Notre Dame, 1/24/21 3, vs. Notre Dame, 1/24/21

Blocked Shots

Career: 3, vs. Lehigh, 11/9/18 Season: 2*, at Florida State, 1/27/21 ACC: 2*, at Florida State, 1/27/21

Field Goals Made

Career: 4, at Virginia Tech, 12/29/20 Season: 4, at Virginia Tech, 12/29/20 ACC: 4, at Virginia Tech, 12/29/20

Field Goal Attempts
Career: 6*, vs. Notre Dame, 1/24/21 Season: 6, vs. Notre Dame, 1/24/21 ACC: 6, vs. Notre Dame, 1/24/21 3-Point Field Goals Made

Career: 1, at Wake Forest, 1/30/21 Season: 1, at Wake Forest, 1/30/21 ACC: 1, at Wake Forest, 1/30/21
3-Point Field Goal Attempts

Career: 1*,at Wake Forest, 1/30/21 Season: 1*,at Wake Forest, 1/30/21 1, at Wake Forest, 1/30/21

Free Throws Made

Career: 3~, vs. Yale, 12/1/18 Season: 1*, vs. FGCU, 12/12/20

N/A

Free Throw Attempts Career: 4~, vs. Yale, 12/1/18 Season: 2, vs. FGCU, 12/12/20

1*, vs. North Carolina, 1/5/21 Minutes

Career: 29, at Wake Forest, 1/30/21 Season: 29, at Wake Forest, 1/30/21 29, at Wake Forest, 1/30/21

* Recorded more than once with most recent listed

High School: Member of the 2017 Jordan Brand Classic Regional Team ... Ranked No. 91 nationally by ESPN, including No. 16 among power forwards and first in New Jersey ... Joined former Miami teammate Dejan Vasiljevic on the Australian U19 team, averaging 4.0 points, 4.1 rebounds and 0.7 blocks for the Emus at the 2015 FIBA World Championship ... Played high school basketball at Australia's Centre of Excellence before attending Blair Academy in New Jersey ... Other Blair grads include NBA players Luol Deng, Charlie Villanueva and Royal Ivey ... Played on the AAU circuit for the PSA Cardinals ... Pangos All-American Camp Top 30 Cream of the Crop Game ... A long shot blocker who protects the rim with his 7-foot-5-inch wingspan ... A versatile big man who can run the floor and hit the mid-range jump shot ... Committed to Miami over Connecticut, Florida and Kansas.

Personal: Born May 12, 1998, in Cairo ... Moved to Australia at three months old ... Of Dinka descent ... Older brother, Gorjok, plays for ERA Nymburk in the Czech Republic after spending one year at California Baptist and four at Florida ... Younger brother, Akoldah, plays for the Illawarra Hawks of the NBL ... Moved to New Jersey in the fall of 2015 to begin his career at Blair Academy ... Earned a bachelor's degree from Miami in May 2021 after majoring in sociology with a minor in sport administration ... Enrolled in Miami's liberal arts graduate program.

CAREER	STAT	ISTICS Total						3-Point Free Throv					ows Rebounds								Scoring						
Year	GP	GS	Min	Avg	FG	FGA	Pct	FG	FGA	Pct	FT	FTA	Pct	Off	Def	Tot	Avg	PF	FO	Ast	TO	Blk	StI	Pts	Avg		
2017-18	DNF)																									
2018-19	8	1	117	14.6	8	24	.333	0	1	.000	4	10	.400	16	17	33	4.1	15	0	5	3	9	1	20	2.5		
2019-20	7	0	84	12.0	5	8	.625	0	0	.000	2	6	.333	4	10	14	2.0	7	0	1	2	4	4	12	1.7		
2020-21	25	2	347	13.9	25	54	.463	1	4	.250	3	7	.429	19	59	78	3.1	25	0	5	12	14	8	54	2.2		
2021-22																											
TOTAL	40	3	548	13.7	38	86	.442	1	5	.200	9	23	.391	39	86	125	3.1	47	0	11	17	27	13	86	2.2		

[~] Regular season game at neutral site





FILIPPOS GKOGKOS

THIRD-YEAR SOPHOMORE | GUARD | 6-3 | 195

Athens, Greece | International School of Bucharest (Romania)

- A brilliant student who brings an energetic personality to the team
- Solid shooter and ball-handler
- Six of the 11 minutes he played over his first two seasons as a Hurricane came against North Carolina (1/25/20) at the Dean E. Smith Center

As a Sophomore (2020-21): Season did not count towards eligibility due to

2021-22		
Opposition 2021-22	Р	R
Canisius	-	-
UCF		-
at Florida Atlantic		-
Florida A&M	-	-
vs. Dayton	-	-
vs. TBD	-	-
vs. TBD	-	-
at Penn State	-	-
Clemson	-	-
Lipscomb	-	-
vs. Fordham	-	-
Stetson	-	-
NC State	-	-
Wake Forest	-	-
Syracuse	-	-
at Duke	-	-
at Florida State	-	-
North Carolina	-	-
Florida State	-	-
at Virginia Tech	-	-
at Georgia Tech	-	-
Notre Dame	-	-
at Virginia	-	-
Georgia Tech	-	-
at Wake Forest	-	-
at Louisville	-	-
Virginia	-	-
at Pittsburgh	-	-
Virginia Tech	-	-
at Boston College	-	-
at Syracuse	-	-

2020-21			
Opposition	Р	R	Α
North Florida	-	-	-
Stetson	-	-	-
Purdue	-	-	-
FGCU	-	-	-
Pittsburgh	-	-	-
Jacksonville	-	-	-
at Virginia Tech	-	-	-
Clemson	-	-	-
North Carolina	-	-	-
at NC State	-	-	-
at Boston College	-	-	-
Louisville	-	-	-
at Syracuse	-	-	-
Notre Dame	-	-	-
at Florida State	0	0	0
at Wake Forest	-	-	-
Duke	-	-	-
Virginia Tech	-	-	-
at Notre Dame	-	-	-
Georgia Tech	0	0	0
Florida State	0	1	0
at Clemson	-	-	-
at Virginia	0	0	0
Boston College	-	-	-
vs. Pittsburgh	-	-	-
vs. Clemson	-	-	-
vs. Georgia Tech	-	-	-

Opposition 2019-20	Р	R	A
Louisville	-	-	
Florida Atlantic	-	-	-
at UCF	-	-	-
Quinnipiac	0	0	(
vs. Missouri State	-	-	-
vs. Florida	-	-	-
vs. UConn	-	-	-
at Illinois	-	-	
Alabama A&M	-	-	
vs. Temple	-	-	
Coppin State	0	2	(
at Clemson	-	-	
Duke	-	-	
at Louisville	-	-	
Pittsburgh	-	-	
at NC State	0	0	(
Florida State	-	-	
at Duke	0	0	(
at North Carolina	0	0	(
Virginia Tech	-	-	
at Pittsburgh	-	-	
NC State	-	-	
at Florida State	0	1	(
Boston College	0	0	(
Wake Forest	-	-	-
at Virginia Tech	-	-	
at Notre Dame	-	-	
at Georgia Tech	-	-	
Virginia	-	-	
Syracuse	-	-	
vs. Clemson	-	-	

GKOGKOS CAREER / SEASON HIGHS Career: N/A Season: N/A ACC: N/A Rebounds Career: 2, vs. Coppin State, 12/21/19 Season: 1, vs. Florida State, 2/24/21 1*, vs. Florida State, 2/24/21 Assists Career: N/A Season: N/A ACC: Steals Career: 1, at North Carolina, 1/25/20 Season: N/A 1, at North Carolina, 1/25/20 Blocked Shots Career: N/A Season: N/A N/A Field Goals Made Career: N/A Season: N/A ACC: N/A Field Goal Attempts Career: 2, at North Carolina, 1/25/20 Season: 1. at Florida State. 1/27/21 2, at North Carolina, 1/25/20 3-Point Field Goals Made

Career: N/A Season: N/A N/A

3-Point Field Goal Attempts Career: N/A

Season: N/A ACC: N/A Free Throws Made Career: N/A Season: N/A ACC:

Free Throw Attempts Career: N/A

Season: N/A ACC: N/A Minutes

Career: 6, at North Carolina, 1/25/20 Season: 2*, vs. Florida State, 2/24/21 6, at North Carolina, 1/25/20

* Recorded more than once with most recent listed

COVID-19 pandemic ... Played in four games, all against conference foes ... Finished the year with one rebound in seven minutes of action ... Took classes remotely from Romania during the fall and returned to Miami in January, rejoining the team in advance of its win over No. 16/18 Louisville (1/6/21) ... Made his season

(3/1).

As a Freshman (2019-20): Joined the team as a walk-on ... Appeared in seven games, including five in ACC play ... Totaled three rebounds and one steal in 14 minutes of action ... Made his Miami debut against Quinnipiac (11/16) ... Grabbed two rebounds versus Coppin State (12/21) ... Played a seasonhigh six minutes at North Carolina (1/25) and recorded his first steal ... Pulled down a rebound at eighthranked Florida State (2/8).

debut at No. 16 Florida State (1/27) ... Also earned playing time versus Georgia Tech (2/20) and No. 11/9

Florida State (2/24), as well as on the road against the reigning national champion, No. 21/20 Virginia

High School: Graduated from the International School of Bucharest in Romania ... Played for Ka Sam Basketball Club ... Aided his team to a third-place finish in the Romanian Basketball Federation tournament in 2019 ... Ranked as a top-five player in the league after averaging 23 points, 12 rebounds and four assists per game ... Helped his team finish second in 2018 after tallying 20 points, 11 boards and five assists per contest ... Finished in fourth place in Romania in 2017 and took second in 2016 ... Competed in national and international fencing tournaments, including winning the Romanian U16 title in

2017 and U17 crown in 2018, as well as the Greek U20 championship in 2018 ... High school prefect and high honors receipt for his academic success.

Personal: Full name is Filippos Gkogkos ... Name is pronounced Fill-EEP-Ose GO-Gose ... Goes by Filip ... Born June 16, 2001 ... Parents are Anargyros Gkogkos and Theano Milla ... Father is a business executive and mother owns a company ... Has an older brother, Alexandros ... Double-majoring in business analytics and finance, with a minor in political economy business ... Favorite athlete is LeBron James because of his athletic ability, accomplishments, community involvement and personality ... Best sports memory is winning the Romanian national title in 2015, the year before starting high school ... Chose Miami because of its great business school, receiving an academic scholarship and the opportunities the University provides ... Also considered attending Drexel, Hofstra, North Carolina and San Diego.

CAREER STATISTICS Total						3-Point Free Throws					Rebounds							Scoring							
Year	GP	GS	Min	Avg	FG	FGA	Pct	FG	FGA	Pct	FT	FTA	Pct	Off	Def	Tot	Avg	PF	FO	Ast	TO	Blk	StI	Pts	Avg
2019-20	7	0	14	2.0	0	3	.000	0	0	.000	0	0	.000	1	2	3	0.4	1	0	0	0	0	1	0	0.0
2020-21	4	0	6	1.5	0	1	.000	0	0	.000	0	0	.000	1	0	1	0.3	0	0	0	0	0	0	0	0.0
2021-22																									
TOTAL	11	0	20	1.8	0	4	.000	0	0	.000	0	0	.000	2	2	4	0.4	1	0	0	0	0	1	0	0.0





BENSLEY JOSEPH

#4

FIRST-YEAR FRESHMAN | GUARD | 6-1 | 195

Arlington, Mass. | Putnam Science Academy (Conn.)

- True point guard with strong knowledge of how to quarterback his team on the offensive end
- Relentless defender who is physically prepared to come in as a freshman because of his strength and athletic ability

High School: Graduated from Putnam Science Academy (Conn.) ... Consensus top-150 recruit, unanimously considered the best prospect in Connecticut ... Considered a four-star recruit by ESPN, 247Sports and the 247Sports Composite ... Ranked No. 80 overall and No. 14 among point guards by ESPN ... Placed No. 126 in the 247 rankings, including No. 19 at his position ... Tabbed as the No. 103 recruit, including No. 16 among point guards, by the 247Sports Composite ... Also finished No. 148 in the Rivals rankings, good for No. 27 at his position ... Missed his entire senior season with a left ankle injury sustained in a scrimmage ... Attended Cushing Academy (Mass.) as a junior and served as the team captain ... Averaged 15.4 points, 7.2 rebounds and 6.8 assists per game,

en route to Class AA All-NEPSAC honors ... Went to his hometown Arlington High School (Mass.) for two years ... Played on the soccer team as a sophomore ... The Detroit Pistons' Hamidou Diallo also graduated from Putnam, while the Milwaukee Bucks' Pat Connaughton also hails from Arlington, Mass.

Personal: Full name is Bensley Ralph Joseph ... Goes by Benz ... Born Feb. 18, 2002, in Miami ... Lived in Miami for the first eight months of his life, before moving to Massachusetts ... Mother is Rachel Lamonge ... Does not have any siblings ... Majoring in entrepreneurship ... Favorite athlete is Damian Lillard because he is a realist on and off the court, as well as a reliable late-game player ... Best sports memory is hitting a buzzer-beating jump-shot against Canterbury School as a junior and getting mobbed by his teammates ... Committed to Miami over Boston College, Georgetown, Marquette and Providence ... Chose Miami because he felt the staff valued his game and showed the most interest.

2021-22			
Opposition	Р	R	<u>A</u>
Canisius	-	-	-
UCF	-	-	-
at Florida Atlantic	-	-	-
Florida A&M	-	-	-
vs. Dayton	-	-	
vs. TBD	-	-	-
vs. TBD	-	-	-
at Penn State	-	-	-
Clemson	-	-	-
Lipscomb	-	-	-
vs. Fordham	-	-	-
Stetson	-	-	-
NC State	-	-	-
Wake Forest	-	-	
Syracuse	-	-	-
at Duke	-	-	-
at Florida State	-	-	-
North Carolina	-	-	-
Florida State	-	-	-
at Virginia Tech	-	-	-
at Georgia Tech	-	-	-
Notre Dame	-	-	-
at Virginia	-	-	-
Georgia Tech	-	-	-
at Wake Forest	-	-	-
at Louisville	-	-	-
Virginia	-	-	-
at Pittsburgh	-	-	-
Virginia Tech	-	-	-
at Boston College	-	-	-
at Syracuse	-	-	-

JOSEPH CAREER / SEASON HIGHS	
Points	
Career: N/A	
Season: N/A	
ACC: N/A	
Rebounds	
Career: N/A	
Season: N/A	
ACC: N/A	
Assists	
Career: N/A	
Season: N/A	
ACC: N/A	
Steals	
Career: N/A	
Season: N/A	
ACC: N/A	
Blocked Shots	
Career: N/A	
Season: N/A	
ACC: N/A	
Field Goals Made	
Career: N/A	
Season: N/A	
ACC: N/A	
Field Goal Attempts	
Career: N/A	
Season: N/A	
ACC: N/A	
3-Point Field Goals Made	
Career: N/A	
Season: N/A	
ACC: N/A	
3-Point Field Goal Attempts	
Career: N/A	
Season: N/A	
ACC: N/A	
Free Throws Made	_
Career: N/A	
Season: N/A	
ACC: N/A	
Free Throw Attempts	_
Career: N/A	
Season: N/A	
ACC: N/A	
Minutes	_
Career: N/A	
Season: N/A	
ACC: N/A	

* Recorded more than once with most recent listed

IOSEDH CADEED / SEASON HIGHS





KAMERON McGusty

23

SIXTH-YEAR REDSHIRT SENIOR | GUARD | 6-5 | 190

Katy, Texas | Oklahoma | Sunrise Christian Academy (Kan.)

PRA

- 20-Point Games: 13 (seven at Miami; three in 2020-21)
- 10-Point Games: 63 (35 at Miami; 14 in 2020-21)
- 10-Rebound Games: Two (all at Miami; zero in 2020-21)
- Five-Assist Games: Three (all at Miami; two in 2020-21)
- Double-Doubles: Two (both at Miami; zero in 2020-21)
- Experienced, multi-dimensional offensive player who will counted upon as a leader on and off the court
- After getting in the best shape of his life, as well as improving his athletic ability, 3-point range and overall game in advance of the 2020-21 season, continued to
- Wore No. 20 both years at Oklahoma

further that development heading into 2021-22

- Recorded the first double-digit rebounding output (10) and first double-double of his career in his first road game at Miami, a victory at UCF (11/12/19)
- Logged three-plus assists in six of his first nine games as a Hurricane, including hitting that figure in four straight games, after doing so twice in two seasons at Oklahoma
- Tallied five-plus rebounds in eight of his first 16 games at Miami after doing so three times in two years as a Sooner
- Earned Co-ACC Player of the Week distinction on 12/23/19 after averaging 20.0 points on 58.3 percent shooting to go along with 7.5 boards in Miami's wins over Temple (12/17/19) and Coppin State (12/23/19)
- Averaged 15.6 points in wins and 8.8 points in losses during the 2019-20 season, plus missed three additional defeats due to back spasms
- Scored 15 points of his 18 points in the second half in the win over Purdue (12/8/20) to help Miami rally back from down by 20, including giving the team the lead on a pair of free throws with 1:36 left, notching a three-point play with 42.3 ticks to go and icing the game with two more free throws with three seconds left
- After missing seven of the prior eight games due to a right hamstring injury, returned to action at Syracuse (1/19/21) and scored nine points to eclipse 1,000 total in his career, reaching quadruple digits in his 97th collegiate outing
- Of his career-high seven assists at Clemson (2/27/21), five came in the first 11 minutes alone, already good for a career best
- Logged 14 points and four assists in the ACC Tournament wins over both Pittsburgh (3/9/21) and Clemson (3/10/21), giving him six outings in a span of seven games with at least four assists after previously reaching that mark only three times as a collegian
- Tallied game highs in points (25) and rebounds (season-high-tying seven) in the ACC Tournament quarterfinals against Georgia Tech (3/11/21), finishing 10-of-16 from the floor to set a career best in makes, as well as tying for the third-most
- Earned 2021 ACC All-Tournament Second Team honors by averaging 17.7 points (No. 10 overall, third among those who played multiple games) and 36.5

minutes per game (ninth overall, fourth among those who played multiple games) and tying for the second-most made field goals in a game with 10

points and second-most made field goals by a Hurricane in ACC Tournament play

Opposition Canisius UCF at Florida Atlantic Florida A&M vs. Dayton vs. TBD vs. TBD at Penn State Lipscomb vs. Fordham Stetson NC State Wake Forest at Duke at Florida State North Carolina Florida State at Virginia Tech at Georgia Tech Notre Dame at Virginia Georgia Tech at Wake Forest

Virginia at Pittsburgh

Virginia Tech at Boston College at Syracuse

2021-22

Opposition North Florida Purdue 5 **FGCU** Pittsburgh at Virginia Tech Clemson North Carolina at NC State at Boston College Louisville at Syracuse Notre Dame 3 4 5 3 at Florida State at Wake Forest Duke Virginia Tech at Notre Dame Georgia Tech Florida State at Clemson at Virginia Boston College vs. Pittsburgh vs. Clemson vs. Georgia Tech

3 10 3 5 5 Quinnipiac vs. Missouri State vs. Florida vs. UConn at Illinois Alabama A&M 13 21 12 3 6 10 vs. Temple Coppin State at Clemson Duke 28 15 12 at Louisville 18 19 2 15 13 Pittsburgh at NC State Florida State at Duke at North Carolina Virginia Tech at Pittsburgh NC State at Florida State Boston College Wake Forest at Virginia Tech at Notre Dame at Georgia Tech Virginia Syracuse vs. Clemson 21 5 11

Opposition Louisville Florida Atlantic

at UCF

2017-18 (at Ok Opposition	lahom	a)	
	<u> P</u>		<u>A</u>
Omaha	9	3	0
Ball State	8	3	1
vs. Arkansas	7	2	1
vs. Portland	7	2	2
vs. Oregon	5	0	0
North Texas	6	2	1
UTSA	3	4	0
vs. USC	8	1	1
at Wichita State	13	1	0
Northwestern State	15	6	0
Northwestern	11	2	0
at TCU	22	2	0
Oklahoma State	15	2	1
at West Virginia	10	4	1
Texas Tech	5	4	0
TCU	3	0	0
at Kansas State	0	1	0
at Oklahoma State	5	2	0
Kansas	5	1	0
at Alabama	3	2	0
Baylor	5	2	0
at Texas	4	1	0
West Virginia	0	0	0
at Iowa State	0	0	0
at Texas Tech	13	1	0
Texas	9	0	0
at Kansas	22	3	0
Kansas State	4	2	0
at Baylor	6	4	1
Iowa State	18	2	0
vs. Oklahoma State	6	2	0
vs. Rhode Island	9	1	2

Opposition	<u> </u>	ĸ	_A	
Northwestern State	3	1	0	
vs. Tulane	4	2	2	
vs. Northern Iowa	3	1	0	
vs. Clemson	14	1	0	
Abilene Christian	6	2	3	
Northern Colorado	6	3	1	
at Wisconsin	11	1	0	
Oral Roberts	8	3	2	
Wichita State	0	0	0	
Memphis	0	0	1	
vs. Auburn	4	2	1	
Baylor	9	2	0	
at TCU	11	3	3	
at Kansas State	20	1	0	
Kansas	13	1	1	
Texas Tech	10		1	
at West Virginia	17		1	
Iowa State	19	2	0	
at Texas	21	1	1	
Florida	10	2	0	
Oklahoma State	22	4	2	
at Texas Tech	16	3	1	
West Virginia	11	3	1	
at Iowa State	13	3	0	
Texas	11	2	1	
at Oklahoma State	10	2	1	
at Baylor	13	1	2	
Kansas State	7	4	0	
at Kansas	14	2	0	
TCU	22	1	0	

2016-17 (at Oklahoma)_

McGUSTY	CAREER	/ SEASON	HIGHS
(Includes tw	o years at l	University o	f Oklahoma
Points			

Career: 28, vs. Coppin State, 12/21/19 Season: 27, vs. Boston College, 3/5/21 27, vs. Boston College, 3/5/21

Rebounds Career: 10~*, vs. Temple, 12/17/19 Season: 7^*, vs. Georgia Tech, 3/11/21 ACC: 8, at NC State, 1/15/20

Assists Career: 7, at Clemson, 2/27/21 Season: 7, at Clemson, 2/27/21 ACC: 7, at Clemson, 2/27/21

Steals Career: 5, vs. Texas, 2/14/17 Season: 3*, at Notre Dame, 2/14/21 ACC: 3*, at Notre Dame, 2/14/21

Blocked Shots

Career: 2, vs. Northern Colorado, 11/29/16 Season: 1, at Wake Forest, 1/30/21 1*, at Wake Forest, 1/30/21

Field Goals Made

Career: 10[^], vs. Georgia Tech, 3/11/21 Season: 10[^], vs. Georgia Tech, 3/11/21 9, vs. Boston College, 3/5/21

Field Goal Attempts

Career: 18, at Clemson, 12/31/19 Season: 16[^], vs. Georgia Tech, 3/11/21 18, at Clemson, 12/31/19

3-Point Field Goals Made Career: 5, vs. Coppin State, 12/21/19

Season: 4, vs. Boston College, 3/5/21 4, vs. Boston College, 3/5/21 3-Point Field Goal Attempts Career: 9[^], vs. Clemson, 3/11/20

Season: 7, vs. Boston College, 3/5/21 ACC: 7*, vs. Boston College, 3/5/21 Free Throws Made

Career: 8, at Kansas State, 1/7/17

Season: 7^{^*}, vs. Georgia Tech, 3/11/21 6*, vs. Florida State, 2/24/21

Free Throw Attempts

Career: 10, vs. Purdue, 12/8/20 Season: 10, vs. Purdue, 12/8/20 ACC: 9, at Notre Dame, 2/14/21

Minutes

Career: 44*, at Virginia Tech, 2/19/20 Season: 41, vs. Virginia Tech, 2/6/21 44, at Virginia Tech, 2/19/20

- * Recorded more than once with most recent listed
- ^ ACC Tournament
- ~ Regular season game at neutral site

- According to KenPom, committed just 1.21 fouls per 40 minutes in 2020-21, good for the 11th-fewest of any Division I player in the nation, trailing only Baylor's MaCio Teague at the Power Five level

As a Redshirt Senior (2020-21): ACC All-Tournament Second Team

Season did not count towards eligibility due to COVID-19 pandemic ... Appeared in 20 games, missing seven due to injury, and made 18 starts ... Averaged 13.3 points, 3.8 rebounds, 2.8 assists and 1.3 steals per outing ... Ranked second on the team in points, assists, steals and minutes (33.2) per game ... One of 15 ACC players with multiple 25-point performances ... Tied for the third-most points (25) and second-most made field goals (10) by a Hurricane in an ACC Tournament game ... Scored double-digit points in 14 contests, with 15-plus in six, 20-plus in three and 25-plus in two, both within the last four games ... Grabbed five-plus rebounds eight times ... Dished out four-plus assists on seven occasions, with a high of seven ... Played at least 30 minutes 16 times, with 35-plus in his final 13 outings and 39-plus twice ... Led Miami in assists nine times and scoring six times, both second-most on the team, as well as in steals six times and rebounds once ... Totaled 10 points, seven rebounds and four assists in the season opener against North Florida (11/29) ... Helped Miami overcome a 20-point deficit in the win over Purdue (12/8), notching 18 points and five boards ... Suffered a hamstring injury just 4:33 into the game against FGCU (12/12), keeping him out for the remainder of the contest and seven of the eight ensuing affairs ... Scored 20 points on 8-of-15 shooting versus Notre Dame (1/24) ... Totaled 13 points, going 3-of-6 from deep, and notching three steals at No. 16 Florida State (1/27) ... Posted 17 points, finishing 7-of-12 overall and 3-of-4 on 3-pointers, at Wake Forest (1/30), adding five rebounds ... Registered 18 points in a season-high 41 minutes against No. 16 Virginia Tech (2/6) ... Compiled 12 points, five rebounds, three assists and a season-high

KAMERON McGusty



three steals at Notre Dame (2/14) ... Distributed a career-best seven assists at Clemson (2/27) ... Scored 14 points on 6-of-11 shooting at No. 21/20 Virginia (3/1) ... Poured in 25 points—shooting 9-of-12 overall, 4-of-7 from deep and 5-of-5 at the line—in 39 minutes versus Boston College (3/5) in the final game of the regular season, adding six rebounds, five assists and two steals ... Tallied 14 points in the ACC Tournament opening round against Pittsburgh (3/9) ... Scored 14 points in the ACC Tournament second-round win over Clemson (3/10) ... Scored 25 points on 10-of-16 shooting, a career best in makes, to go along with seven rebounds in the ACC Tournament quarterfinals against Georgia Tech (3/11).

As a Redshirt Junior (2019-20): Co-ACC Player of the Week (12/23)

Played in 28 games, missing three due to injury, and earned 21 starts, including in each of the first 18 affairs before getting hurt ... Averaged 12.5 points, third on the team, 4.0 rebounds and 1.6 assists over 29.4 minutes, also third-best on the roster, per game ... Shot 43.5 percent from the floor, second among Hurricanes ... Tenth Hurricane—13th honor—to win ACC Player of the Week, including the first since Tonye Jekiri on 11/23/15 ... Tied for the most points (28) and assists (six) in a game by a Hurricane, as well as posted the second-highest minute total (44) ... Scored in double figures 21 times, with 15-plus in 10 appearances and 20-plus in four ... Grabbed five-plus rebounds 10 times, including doing so in six of the first 11 games, and notched 10 twice ... Played 30-plus minutes 15 times, 35-plus 10 times and 40-plus thrice ... Paced Miami in scoring on eight occasions and in rebounding twice ... Lone Hurricane with two double-doubles ... Scored 12 points against fifth-ranked Louisville (11/5) in his Miami debut ... Notched a double-double with 17 points and a career-high 10 boards in 35 minutes at UCF (11/12) ... Scored 22 points on 7-of-11 shooting from the floor, including 4-of-6 from deep, and a 4-of-4 mark at the line against Quinnipiac (11/16) ... Totaled 19 points and five boards versus Missouri State (11/21) in the Charleston Classic ... Posted 21 points and six rebounds against Alabama A&M, shooting 9-of-15 from the floor ... Tallied his second double-double in the win over Temple (12/17) at the Barclays Center, posting 12 points and a career-high-tying 10 rebounds ... Poured in 28 points on 9-of-11 shooting from the floor, with a 5-of-7 mark from deep and 5-of-6 tally at the line against Coppin State (12/21), setting career highs in points, made field goals and made 3-pointers, as well as a season high in steals (three) ... Notched 15 points in 41 minutes in the overtime win at Clemson (12/31) ... Compiled 18 points and seven boards at No. 13/11 Louisville (1/7) ... Scored 19 points on 8-o

As a Junior (2018-19): Transferred from the University of Oklahoma ... Sat out season in accordance with NCAA transfer rules.

As a Sophomore at Oklahoma (2017-18): Preseason All-Big 12 Team Honorable Mention

Played in 32 games, making eight starts ... Averaged 8.0 points per game in 18.5 minutes per game ... Shot 42.3 percent from field, 33.3 percent from 3-point range and 75.0 percent from free-throw line ... Averaged 8.1 points and shot 40.0 percent (20-50) from 3-point range in Big 12 play ... Had nine games of double-digit scoring, including two games with 20-plus points ... Shot 4-of-6 from the field to score nine points against Omaha (11/12) ... Sunk a pair of 3-pointers and scored eight points against USC (12/8) ... Led Oklahoma reserves with a then-season-high 13 points at Wichita State (12/16), making 3-of-6 attempts from behind the arc ... Produced a career-high-tying 22 points against TCU (12/30) ... Came off bench to shoot 3-of-3 from deep and score 13 points at Texas Tech (2/13) ... Tied his career high with 22 points at Kansas (2/19) ... Scored 18 points with 4-of-7 3-point shooting against lows State (3/2) ... Started and scored nine points in the NCAA Tournament Round of 64 against Rhode Island (3/15).

As a Freshman at Oklahoma (2016-17): All Big-12 Team Honorable Mention ... Big 12 All-Newcomer Team ... Big 12 Newcomer of the Week (3/5)

Played in all 31 games with 17 starts ... Averaged 10.9 points and 2.2 rebounds in 24.9 minutes ... Shot 43.0 percent from the field, 35.2 percent from 3-point range and 77.8 percent from the line ... During conference play, led the Sooners with 14.4 points (No. 12 in Big 12), 2.3 rebounds and 1.0 steal in 30.7 minutes per game ... Shot 30-of-79 (38.0 percent) from 3-point range in Big 12 games (No. 11 in Big 12) ... First Oklahoma freshman to earn All-Big 12 honors and All-Newcomer status since Tommy Mason-Griffin in 2009-10 ... Finished third in conference scoring among freshman ... Had a double-figure scoring streak of 15 consecutive outings (Jan. 3-Feb. 21), the longest streak by a Sooner freshman since Jeff Webster (22) in 1990-91 and longest by any Big 12 freshman on the season ... Shot 4-of-4 from the field to score 11 points in first true road game at Wisconsin (12/3) ... Logged 20 points, shooting 5-of-9 from the field and 2-of-3 from 3-point range while making 8-of-9 foul shots, against Kansas State (1/7) ... Made his starting debut versus Kansas (1/10), scoring a team-best 13 points ... Notched 17 points at seventh-ranked West Virginia (1/18) ... Tallied 21 points at Texas (1/23) ... Posted 19 points against lows State (1/21) ... Recorded a career-high 22 points against Oklahoma State (1/30) ... Scored 14 points against Kansas (2/27) ... Tied a career best with 22 points versus TCU (3/4).

High School: Graduated from Sunrise Christian Academy (Kan.) ... Consensus four-star, top-55 recruit ... Ranked as the No. 46 prospect, including the No. 10 shooting guard, by ESPN ... Tabbed as the No. 47 overall player, including seventh among shooting guards, by 247Sports, which placed him No. 41 on its composite list ... Listed as the nation's No. 51 recruit by Rivals ... Attended Seven Lakes High School (Texas) the first three years of his prep tenure ... Averaging 22 points, five rebounds and three rebounds as a junior, winning district offensive player of the year honors and helping team reach the third round of the state playoffs ... Became the first player in his district to win MVP as a sophomore after leading Seven Lakes to a perfect 14-0 mark in district play ... NBA standout Buddy Hield and former Miami basketball player Raphael Akpjeiori also attended Sunrise Christian Academy.

Personal: Full name is Kameron Alexander McGusty ... Goes by Kam ... Born Sept. 9, 1997 ... Parents are Kerol McGusty and Julie Winn ... Father played basketball at Stephen F. Austin ... Mother is a talent acquisition manager ... Has a younger half-sister, Kylie, a younger stepsister, Jayden, and a younger stepbrother, Jackson ... Graduated from Miami in May 2021 after majoring in sport administration with a minor in sociology ... Currently pursuing a second bachelor's degree as an exploratory arts and sciences major ... Favorite athlete is LeBron James because of his influence ... Chose Miami because of the opportunity to play and accomplish his goals ... Committed to Miami over Houston and Virginia Tech.

CAREER	STAT	ISTIC	cs		Total			3-Po	int		Free	Throw	s		Rebounds							Scoring			
Year	GP	GS	Min	Avg	FG	FGA	Pct	FG	FGA	Pct	FT	FTA	Pct	Off	Def	Tot	Avg	PF	F0	Ast	TO	Blk	Stl	Pts	Avg
2016-17*	31	17	771	24.9	125	291	.430	38	108	.352	49	63	.778	12	55	67	2.2	41	0	27	48	8	24	337	10.9
2017-18*	32	8	592	18.5	90	213	.423	34	102	.333	42	56	.750	12	50	62	1.9	34	0	11	26	1	11	256	8.0
2018-19	DNF)																							
2019-20	28	21	824	29.4	130	299	.435	38	116	.328	51	68	.750	13	98	111	4.0	35	0	44	64	5	19	349	12.5
2020-21	20	18	664	33.2	98	220	.445	24	75	.320	46	56	.821	10	65	75	3.8	20	0	56	49	1	25	266	13.3
2021-22																									
OKLA.	63	25	1363	21.6	215	504	.427	72	210	.343	91	119	.76	24	105	129	2.0	75	0	38	74	9	35	593	9.4
MIAMI	48	39	1488	31.0	228	519	.439	62	191	.325	97	124	.782	23	163	186	3.9	55	0	100	113	6	44	615	12.8
TOTAL	111	64	2851	25.7	443	1023	.433	134	401	.334	188	243	.774	47	268	315	2.8	130	0	138	187	15	79	1208	10.9
* - at Univ	versit <u>.</u>	y of (Oklahor	na																					





JORDAN MILLER

FOURTH-YEAR JUNIOR | GUARD | 6-7 | 195

Middleburg, Va. | George Mason | Loudoun Valley

- 20-Point Games: Six (three in 2020-21)
- 10-Point Games: 50 (17 in 2020-21) - 10-Rebound Games: Nine (two in 2020-21)
- Five-Assist Games: Two (two in 2020-21)
- Double-Doubles: Seven (two in 2020-21)
- Extremely confident player who can hit open shots and is an outstanding offensive rebounder
- Fun person to play with because of his high basketball IQ, as he makes good decisions on both ends of the court and is an ideal fit for what Miami needs

As a Junior at George Mason (2020-21): Third Team All-Atlantic 10 ... DC Paradise Jam All-Tournament Team

Played in 20 of 22 games, logging 18 starts ... Led the team in points (15.8), rebounds (6.1) and minutes (32.9) per outing, while placing third in both assists (2.0) and steals (1.0) ... Finished sixth in the A-10 in offensive rebounds per game (2.4), as well as No. 10 in scoring and No. 11 in field goal percentage (46.3) ... Scored in double figures 17 times, with 15-plus on 13 occasions and 20-plus thrice ... Grabbed five boards in 13 games, with eight-plus in seven of them, reaching double digits twice ... Played 30-plus minutes 16 times, with 35-plus in nine games and over 40 twice ... Compiled two double-doubles ... Posted 19 points, nine rebounds and a career-high-tying nine steals against Belmont (11/27), shooting 8-of-15 ... Set career highs in points (30) and made 3-pointers, while tying a career best in made field goals, against Howard (11/27), finishing 8-of-10 from deep after making his first six attempts and going 10of-15 overall, as well as logging eight rebounds ... Notched 26 points, eight rebounds and a career-best five assists in a thencareer-high 41 minutes at UMass (12/30), finishing 10-of-15 at the line to set a career high in attempts ... Scored 15 points at Dayton (1/2) ... Logged 10 points and eight boards against La Salle (1/13) ... Recorded 22 points at Rhode Island (1/16), shooting 9-of-17 overall and 4-of-8 on 3-pointers ... Tallied 17 points and six boards in a career-best 48 minutes against St.

2021-22	_	_	
Opposition	P	R	Α
Canisius	-	-	-
UCF	-	-	-
at Florida Atlantic	-	-	-
Florida A&M	-	-	-
vs. Dayton	-	-	-
vs. TBD	-	-	-
vs. TBD	-	-	-
at Penn State	-	-	-
Clemson	-	-	-
Lipscomb	-	-	-
vs. Fordham	-	-	-
Stetson	-	-	-
NC State	-	-	-
Wake Forest	-	-	-
Syracuse	-	-	-
at Duke	-	-	-
at Florida State	-	-	-
North Carolina	-	-	-
Florida State	-	-	-
at Virginia Tech	-	-	-
at Georgia Tech	-	-	-
Notre Dame	-	-	-
at Virginia	-	-	-
Georgia Tech	-	-	-
at Wake Forest	-	-	-
at Louisville	-	-	-
Virginia	-	-	-
at Pittsburgh	-	-	-
Virginia Tech	-	-	-
at Boston College	-	-	-
at Syracuse	-	-	-

2020-21 (at George	Мо	0001	
Opposition	P	R	Α
vs. Queens (NC)	11	4	1
vs. Belmont	19	9	0
vs. Howard	30	8	2
VMI	-	-	-
Towson	-	-	-
Norfolk State	6	2	4
at UMass	26	8	5
at Dayton	15	5	2
VCU	6	3	0
Richmond	8	4	3
La Salle	10	8	1
at Rhode Island	22	5	2
St. Joseph's	17	6	2
at St. Joseph's	18	5	1
at St. Bonaventure	19	5	1
at Dayton	16	3	1
Fordham	16	3	4
at VCU	15	9	2
George Washington	14	15	2
La Salle	13	5	5
vs. George Washington			2
vs. Davidson	15	4	0

ı							
	2019-20 (at George				2018-19 (at George	Mas	
	Opposition		R	<u>A</u>	Opposition	Р	R
	Navy	9	2	3	Penn	-	-
	Longwood	8	3	0	American	-	-
	LIU	25	5	0	at Georgia Southern	-	-
	James Madison	12	6	3	Southern	-	-
	Loyola (MD)	23	8	0	NC Central	-	-
	at Maryland	6	2	1	vs. Cincinnati	-	-
	vs. Old Dominion	7	9	0	vs. Baylor	-	-
ı	vs. Nebraska	20	8	1	Morgan State	-	-
	vs. New Mexico State	8	3	0	at William & Mary	-	-
	Jacksonville State	19	5	0	Vermont	-	-
	American	8	3	0	James Madison	-	-
	UMBC	17	5	0	Navy	-	-
ı	at TCU	15	3	0	at Kansas State	-	-
	VCU	11	3	3	at St. Joseph's	-	-
	St. Bonaventure	8	2	2	St. Bonaventure	-	-
	at La Salle	13	3	2	Davidson	-	-
	at George Washington		6	1	at Rhode Island	14	1
	Richmond	12	1	2	at UMass	7	3
	UMass	9	7	0	Fordham	9	3
	at Davidson	1	4	1	at Dayton	5	5
	Rhode Island	11	7	1	George Washington	4	3
	at St. Bonaventure	15	8	4	at VCU	14	13
	at UMass	12	4	2	at Richmond	14	8
	at VCU	11	4	2	La Salle	8	6
	George Washington	11	4	2	UMass	10	6
	at Richmond	11	9	2	at St. Bonaventure	10	5
	St. Joseph's	10	6	4	Duquesne	9	11
ı	Dayton	13	10	2	Richmond	13	10
	at Duquesne	19	11	1	at Saint Louis	15	9
	Saint Louis	13		1	VCU	11	10
	at Fordham	17		4	at George Washington	17	9
	vs. St. Joseph's	19	7	2	vs. George Washington	4	10
					vs. St. Bonaventure	13	8

	CAREER / SEASON HIGHS ed at George Mason University
Points	
Career:	30~, vs. Howard, 11/28/20
Season:	30~. vs. Howard, 11/28/20
100	NI/A

Rebounds Career: 15, vs. George Washington, 2/24/21 Season: 15, vs. George Washington, 2/24/21 N/A

Assists Career: 5*, vs. La Salle, 2/27/21 Season: 5*, vs. La Salle, 2/27/21

ACC: N/A Steals Career: 4~*, vs. Belmont, 11/27/20

Season: 4~. vs. Belmont, 11/27/20 ACC: N/A

Blocked Shots Career: 2*, vs. LIU, 11/13/19 Season: 1=*, vs. Davidson, 3/5/21 N/A

Field Goals Made Career: 10~*, vs. Howard, 11/28/20 Season: 10~, vs. Howard, 11/28/20

N/A Field Goal Attempts

Career: 18*, vs. St. Joseph's, 1/20/21 Season: 18*, vs. St. Joseph's, 1/20/21 N/A

3-Point Field Goals Made Career: 8~, vs. Howard, 11/28/20 Season: 8~, vs. Howard, 11/28/20 N/A

3-Point Field Goal Attempts Career: 10~, vs. Howard, 11/28/20 Season: 10~, vs. Howard, 11/28/20 N/A

Free Throws Made

Career: 11, vs. Loyola (MD), 11/19/19 Season: 10, at UMass, 12/30/20

N/A

Free Throw Attempts Career: 15, at UMass, 12/30/20 Season: 15, at UMass, 12/30/20

ACC: N/A

ACC:

Minutes Career: 48. vs. St. Joseph's. 1/20/21 Season: 48, vs. St. Joseph's, 1/20/21

* Recorded more than once with most recent listed

~ Regular season game at neutral site

= Atlantic 10 Tournament

N/A

Joseph's (1/20) ... Notched 18 points in 38 minutes at St. Joseph's (1/23) ... Scored 19 points in 13 minutes at St. Bonaventure (1/30) ... Put up 16 points at Dayton (2/5) ... Compiled 16 points on 7-of-11 shooting against Fordham (2/10) ... Registered 15 points, nine rebounds and three steals in 36 minutes during an overtime win at VCU (2/20) ... Logged a double-double with 14 points and a career-best 15 rebounds versus George Washington (2/24) ... Notched 13 points, a career-high-tying five assists and three steals against La Salle (2/27) to end the regular season ... Tallied a 19-point, 10-rebounds double-double in an A-10 Tournament first-round matchup with George Washington (3/4) ... Capped the season with a 15-point showing versus Davidson (3/5) in the A-10 Tournament quarterfinals, marking his 11th straight game with 13-plus points.

As a Sophomore at George Mason (2019-20): Cayman Islands Classic All-Tournament Team

Lone player to start all 32 games for the Patriots ... Led the team in minutes (32.4), while placing second in scoring (12.7) and third in both rebounding (5.3) and steals (1.1), as well as fourth in assists (1.4) ... Scored double-digit points in 23 games, with 15-plus in 10 and 20-plus in three ... Pulled down five-plus boards 18 times, with eight-plus in seven appearances and double figures twice ... Played at least 30 minutes

JORDAN MILLER



in 24 games, reaching 35 in 16 of them and 38 in four ... Amassed two double-doubles ... Logged a then-career-best 25 points, shooting 10-of-18 to set a career high in makes, five rebounds and two blocks against LIU (11/13) ... Recorded 23 points and eight rebounds in 35 minutes versus Loyola (MD) (11/19), shooting 11-of-13 from the stripe to set a career best in makes and then-career-best in attempts ... Scored 20 points on 7-of-11 shooting against Nebraska (11/26), adding eight boards ... Tallied 19 points on 8-of-13 shooting, including a 3-of-4 clip from deep, versus Jacksonville State (12/3) ... Put up 17 points on 7-of-11 shooting against UMBC (12/21), adding three steals in 35 minutes ... Scored 15 points at TCU (12/30) ... Posted 13 points at La Salle (1/11) ... Recorded 12 points and six boards in 36 minutes at George Washington (1/15) ... Notched 11 points and seven rebounds against Rhode Island (1/28), the first of 12 straight double-digit showings to end the year ... Registered 15 points, eight rebounds and a season-high four assists in 38 minutes at St. Bonaventure (2/1) ... Compiled 11 points and nine boards in 36 minutes at Richmond (2/18) ... Amassed 10 points, six boards and a co-season-best four assists versus St. Joseph's (2/22) ... Tallied a 13-point, 10-rebound double-double against fourth-ranked Dayton (2/25) ... Followed that with another double-double against Saint Louis (3/4) ... Scored 17 points on 6-of-10 shooting in a then-career-high-tying 39 minutes at Fordham (3/7) to cap the regular season ... Totaled 19 points and seven rebounds against St. Joseph's (3/11) in the A-10 Tournament opener, shooting 8-of-13 in 38 minutes.

As a Freshman at George Mason (2018-19): Appeared the final 17 games of the season, starting the last 16 ... Did not play in the first 16 contests due to an initial redshirt plan ... Led the team in rebounding (7.1), offensive rebounding (3.8) and field goal percentage (61.2), while placing third in scoring (10.4) ... Tallied double-digit points 10 times, with 15-plus twice ... Grabbed five-plus rebounds on 13 occasions, with eight-plus nine times and double digits five times ... Played 30-plus minutes in nine games, reaching 35 twice ... Amassed three double-doubles ... Debuted with a 14-point showing at Rhode Island (1/13), shooting 6-of-8 ... Earned his first start at UMass (1/16) and scored seven points ... Posted his first double-double with 14 points and a season-high 13 rebounds at VCU (2/2), shooting 6-of-8 ... Tallied 14 points on 7-of-8 shooting at Richmond (2/6), adding eight boards ... Recorded 10 points and six boards in a season-high 36 minutes against UMass (2/13) ... Had 10 points and five rebounds in 35 minutes at St. Bonaventure (2/17) ... Compiled nine points and 11 rebounds against Duquesne (2/23) ... Notched a 13-point, 10-rebound double-double against Richmond (2/27), shooting 6-of-9 ... Posted 15 points and 10 rebounds at Saint Louis (3/2), shooting 7-of-10 at the line to set season highs in both areas ... Registered an 11-point, 10-rebound double-double against VCU (3/5) ... Scored 17 points on 6-of-6 shooting at George Washington (3/9) in the regular season finale, adding nine boards ... Pulled down 10 rebounds in an A-10 Tournament first-round matchup with George Washington (3/14) ... Ended the year with a 13-point, eight-rebound showing against St. Bonaventure (3/15) in the A-10 Tournament quarterfinals.

High School: Graduated from Loudoun Valley High School ... Competed in the prestigious Capital Classic in 2018 ... Set his school's scoring record with over 1,700 career points ... Two-time VHSL all-state honoree ... Selected to The Washington Post First Team All-Met as a senior after helping his team to the state semifinals ... Named the VHSL 4A Player of the Year and a WaPo Second Team All-Met designee as a junior ... Led his team to a 30-1 record and the first state title in school history, notching a game-high 26 points in the championship ... Competed on the track & field team in the high jump and 200m ... Played on the AAU circuit with the D1SA Spartans.

Personal: Full name is Jordan Tyler Miller ... Born Jan. 23, 2000 in Anaheim, Calif., and moved to Virginia at age six ... Parents are Jeffery and Donna ... Has three older brothers: Jeffery Jr., Justyn and Jovon, the latter of whom played basketball at Ferrum College ... Majoring in communications studies with a minor in sport administration ... Favorite athlete is Kobe Bryant ... Best sports memory is winning a high school state title ... Chose Miami because he felt it was his best option and the staff showed him they really cared.

CAREER	STAT	ISTIC	cs		Total			3-Po	int		Free	Throws	S		Rebo	unds				Scoring					
Year	GP	GS	Min	Avg	FG	FGA	Pct	FG	FGA	Pct	FT	FTA	Pct	Off	Def	Tot	Avg	PF	FO	Ast	TO	Blk	Stl	Pts	Avg
2018-19*	17	16	502	29.5	71	116	.612	6	18	.333	29	47	.617	64	56	110	7.1	41	1	11	19	13	14	177	10.4
2019-20*	32	32	1037	32.4	145	324	.448	33	100	.330	82	117	.701	70	98	168	5.3	71	2	46	59	5	34	405	12.7
2020-21*	20	18	660	33.0	118	255	.463	24	72	.333	55	71	.775	48	73	121	6.1	32	0	40	38	7	19	315	15.8
2021-22																									
TOTAL	69	66	2199	31.9	334	695	.481	63	190	.332	166	235	.706	182	227	409	5.9	144	3	97	116	25	67	897	13.0
* - at Geo	orge N	/laso	n Unive	ersity																					





RODNEY MILLER JR.

#14

SIXTH-YEAR REDSHIRT SENIOR | CENTER | 7-0 | 235

Opposition North Florida Stetson

Purdue

Pittsburgh Jacksonville

at NC State

Louisville at Syracuse

Notre Dame

at Florida State at Wake Forest

Virginia Tech

at Notre Dame Georgia Tech

Florida State

at Virginia Boston College

vs. Pittsburgh

vs. Clemson vs. Georgia Tech

at Clemson

at Boston College

at Virginia Tech

FGCU

Opposition Louisville Florida Atlantic

at UCF Quinnipiac vs. Missouri State vs. Florida vs. UConn at Illinois Alabama A&M

vs. Temple

Coppin State at Clemson Duke

at Louisville

Pittsburgh at NC State Florida State

at Duke at North Carolina Virginia Tech at Pittsburgh

NC State

at Florida State Boston College

Wake Forest

10

7 10

at UCF

0

Laurelton, N.Y. | Oak Hill Academy (Va.)

Opposition Canisius UCF

Florida A&M

vs. Dayton vs. TBD vs. TBD at Penn State

Clemson

Lipscomb

Stetson NC State

vs. Fordham

Wake Forest

at Duke at Florida State

North Carolina

Florida State at Virginia Tech

at Georgia Tech

Notre Dame at Virginia Georgia Tech

at Wake Forest

at Louisville

Virginia at Pittsburgh

at Syracuse

Virginia Tech at Boston College

at Florida Atlantic

2021-22

R A

- 10-Point Games: 10 (zero in 2020-21)
- 10-Rebound Games: Two (zero in 2020-21)
- Double-Doubles: One (zero in 2020-21)
- When healthy, his back-to-the-basket game is extremely fundamental, while his left and right jump hooks are both very difficult to quard
- Counted upon to serve as Miami's most reliable inside offensive threat
- Worked hard to rehab his injured knee and reduced his body weight to enter 2021-22 in the best shape of his life
- Missed the final 21 contests of the 2020-21 season with a right knee injury
- Eighth-oldest DI player in the nation, including fifth at the Power Five level
- Did not start in his first three years at Miami, one of which he redshirted, before
- starting 28 times in 2019-20, beginning on opening night against fifth-ranked Louisville (11/5/19)
- Placed ninth in field goal percentage at the 2019 Charleston Classic with a 55.0 percent clip (11-of-20)
- After notching double-digit points three previous times in his career, did so five times in a six-game span from 1/15/20 to 2/2/20, including hitting that mark in four consecutive outings
- Averaged 10.7 points and a team-high 6.9 rebounds per game over a 10-outing stretch from 1/15/20 to 2/19/20, while shooting a team-best 63.2 percent (43-of-68) from the floor and 70.0 percent (21-of-30) at the line

As a Redshirt Senior (2020-21): Season did not count towards eligibility due to COVID-19 pandemic ... Appeared in five games, missing the other 22 due to injuries ... Grabbed a rebound in the season opener against North Florida (11/29) ... Posted two steals and a block in a season-high 10 minutes

versus Stetson (12/4) ... Helped Miami rally from a 20-point

at Virginia Tech at Notre Dame at Georgia Tech Virginia Syracuse vs. Clemson 2017-18 2016-17 Opposition Opposition Western Carolina at North Florida Penn vs. La Salle vs. Stanford vs. Stanford
vs. Iowa State
vs. Florida
Rutgers
vs. Wofford
South Carolina State
Florida Atlantic North Florida at Minnesota vs. Princeton Boston University at George Washington at Hawai'i vs. New Mexico State George Washington Columbia NC State vs. Middle Tennessee at Pittsburgh at Georgia Tech at Syracuse Notre Dame at Pittsburgh at Wake Forest Florida State at Clemson Duke at NC State at Duke at NC State
Louisville
at Florida State
Pittsburgh
at Virginia Tech
Wake Forest
at Boston College Boston College North Carolina Florida State 0 at NC State Virginia Tech at Louisville Georgia Tech 0 Virginia Clems at Notre Dame Boston College at Virginia Duke at Virginia Tech at North Carolina Virginia Tech vs. North Carolina vs. Loyola Chicago at Florida State vs. Syracuse vs. North Carolina vs. Michigan State

MILLER JR. CAREER / SEASON HIGHS 16*, at Pittsburgh, 2/2/20 Season: 2, vs. Stetson, 12/4/20 ACC: 16*, at Pittsburgh, 2/2/20 Rebounds

Career: 13, at Duke, 1/21/20 Season: 1*, vs. FGCU, 12/12/20 13, at Duke, 1/21/20

Career: 2*, at Georgia Tech, 2/29/20 Season: N/A

2, at Georgia Tech, 2/29/20 Steals

Career: 4, at Georgia Tech, 2/29/20 Season: 2, vs. Stetson, 12/4/20 4, at Georgia Tech, 2/29/20 Blocked Shots

Career: 2*, at Virginia Tech, 2/19/20 Season: 1, vs. Stetson, 12/4/20 ACC: 2*, at Virginia Tech, 2/19/20 Field Goals Made

Career: 6*, at Pittsburgh, 2/2/20 Season: N/A ACC: 6*, at Pittsburgh, 2/2/20

Field Goal Attempts Career: 10, Virginia Tech, 2/19/20 Season: 2, vs. FGCU, 12/12/20 10, Virginia Tech, 2/19/20

3-Point Field Goals Made Career: N/A Season: N/A N/A

3-Point Field Goal Attempts Career: 1, Virginia Tech, 2/19/20 Season: N/A

ACC: 1, Virginia Tech, 2/19/20 Free Throws Made

Career: 5, at Duke, 1/21/20 Season: 2, vs. Stetson, 12/4/20 5, at Duke, 1/21/20 Free Throw Attempts

Career: 6*, at Duke, 1/21/20 Season: 4, vs. Stetson, 12/4/20 6, at Duke, 1/21/20 Minutes

Career: 36, vs. Pittsburgh, 1/12/20 Season: 10, vs. Stetson, 12/4/20 36, vs. Pittsburgh, 1/12/20

* Recorded more than once with most recent listed

deficit to beat Purdue (12/8) in the ACC/Big Ten Challenge ... Injured his left groin early against FGCU (12/12) and missed the final 30-plus minutes, as well as the ensuing contest versus Pittsburgh (12/16) ... Returned to the court against Jacksonville (12/19), but departed after 33 seconds of action due to a season-ending right knee injury.

As a Redshirt Junior (2019-20): All-ACC Academic Team

Played in 30 of 31 games, missing one due to injury, and earned 28 starts ... Averaged 7.2 points and 5.5 rebounds, second on the team, over 24.1 minutes per game, while shooting a team-high 57.5 percent from the floor ... Tied for No. 15 in ACC-only offensive rebounding (2.0) and tied for No. 20 in ACC-only total rebounding (6.0) ... Registered the fifth-best single-season ACC-only field goal percentage (56.9) in program history ... Recorded two of the four-best single-game field goal marks (5-of-6) and tied for the second-most steals (four) in a game by a Hurricane ... Scored in double figures 10 times and grabbed seven-plus boards 11 times, including 10-plus twice with a high of 13, the second-most by a Hurricane all season ... Blocked multiple shots five times and played 30-plus minutes in eight outings ... Led Miami in scoring twice and in rebounding eight times ... Grabbed nine boards against fifth-ranked Louisville (11/5) in the season opener

RODNEY MILLER JR.

in his first collegiate start ... Totaled 12 points, his first double-digit performance, on 5-of-6 shooting in 32 minutes against Florida Atlantic (11/8) ... Notched eight points and eight boards versus Missouri State (11/21) in the Charleston Classic ... Scored 10 points against UConn (11/24), also in the Charleston Classic ... In a return to New York, posted 11 points and nine rebounds versus Temple (12/17) at the Barclays Center ... Scored a career-high 16 points at NC State (1/15), shooting 6-of-8 from the floor and 4-of-5 at the line, while adding seven boards ... Logged his first-career double-double with 13 points and a career-best 13 rebounds at eighth-ranked Duke (1/21) ... Notched 13 points on 6-of-8 shooting at North Carolina (1/25) ... Posted 11 points on 5-of-6 shooting, adding eight rebounds, against Virginia Tech (1/28) ... Recorded a fourth consecutive double-digit scoring total with a career-high-tying 16 points at Pittsburgh (2/2), finishing 6-of-9 from the floor and 4-of-4 at the stripe in 33 minutes ... Did not play at eighth-ranked Florida State (2/8) due to a left ankle injury sustained against NC State (2/5) ... Scored 11 points, made all four of his field goals and grabbed seven boards against Boston College (2/12) ... Compiled eight points and 10 rebounds against Wake Forest (2/15) ... Put up 10 points in a career-high 35 minutes in the triple-overtime win at Virginia Tech (2/19), his seventh double-digit scoring total in a 10-outing stretch during which he averaged 10.7 points per game.

As a Junior (2018-19): Redshirted and did not compete.

As a Sophomore (2017-18): Played in 15 games off bench, including seven in ACC play ... Averaged 1.1 points and 0.5 rebounds per game ... Scored four points in five minutes of action against Navy (11/12) ... Played season-high six minutes against Middle Tennessee (12/25) ... Scored two points and matched career high with three rebounds at Virginia Tech (2/3) ... Recorded three points in five minutes of action in ACC tournament against North Carolina (3/8).

As a Freshman (2016-17): Played 15 games ... Averaged 0.9 points, 0.6 rebounds, 0.1 blocks in 3.8 minutes per game ... Totaled 14 points, nine rebounds and one block in 57 minutes ... Hit 45.5 percent (5-of-11) from the field, and 44.4 percent (4-of-9) at the line ... Season highs: 5 points vs. Western Carolina (11/11); 3 rebounds at North Florida (11/16); 1 blocked shot vs. NC State (12/31); 11 minutes at North Florida (11/16) ... Played in six ACC games ... In ACC play, totaled one point in 10 minutes.

High School: Graduated from Oak Hill Academy (Va.) ... Consensus four-star recruit, ranked No. 90 overall by Scout and No. 96 by 247Sports ... As a center, tabbed No. 15 by ESPN and No. 17 by Scout ... In 2014 participated in the Nike Elite 100 ... Played AAU ball for the NY Lightning ... Played freshman season at St. Benedict's (N.J.) ... On Oak Hill's Honor Court, a leadership committee where student members are chosen by the administration for their citizenship and sound ethical and moral judgment ... Former Oak Hill standouts include Carmelo Anthony, Dwayne Bacon, Michael Beasley, Steve Blake, Quinn Cook, Kevin Durant, Stephen Jackson, Brandon Jennings, Ty Lawson, Ben McLemore, Ron Mercer, Rajon Rondo, Josh Smith, Nolan Smith, Jerry Stackhouse, Rod Strickland and many others.

Personal: Born Dec. 29, 1996 ... Parents are Rodney Sr., and Maria ... Has a sister, Sasha ... Graduated from Miami in May 2020 after majoring in sport administration with a minor in sociology ... Currently pursuing a second bachelor's degree as an exploratory arts and sciences major ... Started playing basketball at age 11 and first dunk was at age 12, in the Rucker League ... While attending Eaglebrook School (Mass.) in seventh and eighth grade, also competed in middle school baseball and water polo.

CAREER	STAT	ISTIC	cs		Total			3-Point						Rebounds							Scoring				
Year	GP	GS	Min	Avg	FG	FGA	Pct	FG	FGA	Pct	FT	FTA	Pct	Off	Def	Tot	Avg	PF	FO	Ast	TO	Blk	Stl	Pts	Avg
2016-17	15	0	57	3.8	5	11	.455	0	0	.000	4	9	.444	4	5	9	0.6	6	0	0	1	1	0	14	0.9
2017-18	15	0	52	3.5	8	14	.571	0	0	.000	2	12	.167	3	4	7	0.5	7	0	0	3	1	0	18	1.2
2018-19	DNF)																							
2019-20	30	28	723	24.1	92	160	.575	0	1	.000	32	53	.604	57	108	165	5.5	68	0	14	21	22	19	216	7.2
2020-21	5	0	23	4.6	0	2	.000	0	0	.000	2	4	.500	2	0	2	0.4	4	0	0	2	1	2	2	0.4
2021-22																									
TOTAL	65	28	855	13.2	105	187	.561	0	1	.000	40	78	.513	66	117	183	2.8	85	0	14	27	25	21	250	3.8



CHARLIE MOORE



SIXTH-YEAR REDSHIRT SENIOR | GUARD | 5-11 | 180

Chicago, III. | DePaul | Kansas | Cal | Morgan Park

- 20-Point Games: 20 (six in 2020-21)
- 10-Point Games: 57 (nine in 2020-21)
- 10-Assist Games: five (zero in 2020-21)
- Five-Assist Games: 37 (five in 2020-21)
- Double-Doubles: four (zero in 2020-21)
- True point guard and natural leader with very good offensive skills is also expected to serve as a defensive catalyst
- Oustanding passer with excellent shooting ability, possessing range well beyond the 3-point line
- Enters 2020-21 as one of 15 active Division I players with at least 1,200 points and 425 assists, including one of eight currently in a high-major league (Power Five + BIG EAST)
- Heads into his final season at No. 30 on the NCAA's active Division I assists leaderboard, including No. 12 among players currently in a high-major conference
- Two of his three transfer decisions (Cal to Kansas and DePaul to Miami) followed coaching changes
- Initially committed to DePaul when current Miami assistant coach Bill Courtney was there, but Courtney departed for Miami before Moore enrolled at DePaul

EAST ... BIG EAST Player of the Week (2/22)

As a Redshirt Senior at DePaul (2020-21): Preseason First Team All-BIG

Appeared in 16 of 19 games, earning 15 starts ... Missed three contests due

to injuries ... Paced the Blue Demons in assists (4.2), steals (1.5) and minutes

(32.3) per game, while co-leading the team in scoring (14.4) ... Finished seventh

in the BIG EAST in assists, No. 10 in scoring, No. 11 in assist-to-turnover ratio

(1.26:1), No. 12 in free-throw percentage (76.2), No. 13 in 3-pointers per game

(1.8) and No. 14 in minutes ... In league-only competition, placed fourth in

assists (4.4), ninth in free-throw percentage (80.0), No. 12 in scoring (13.8), No.

12 in assist-to-turnover ratio (1.26:1) and No. 14 in 3-pointers per game (1.6) ...

Logged the most made free throws in a game without a miss (10) by any BIG

EAST player all season ... Tied for the most made free throws (10) by a player

in any BIG EAST game ... Scored in double figures nine times, eclipsing 15

in seven outings and surpassing 20 in six of them ... Pulled down at least five

rebounds on four occasions ... Dished out five-plus assists five times, posting a

high of eight ... Played 30-plus minutes 10 times, with 35-plus in seven games and over 40 once ... Tallied 22 points on 8-of-15 shooting, including a 4-of-7 clip

from deep, in 35 minutes versus Western Illinois (12/23) to open the season ...

Recorded 19 points, five rebounds and a season-best eight assists in a career-

high 46 minutes at Providence (12/27) ... Notched 14 points and five assists

2021-22			
Opposition	Р	R	Α
Canisius	-	-	-
UCF	-	-	-
at Florida Atlantic	-	-	-
Florida A&M	-	-	-
vs. Dayton	-	-	-
vs. TBD	-	-	-
vs. TBD	-	-	-
at Penn State	-	-	-
Clemson	-	-	-
Lipscomb	-	-	-
vs. Fordham	-	-	-
Stetson	-	-	-
NC State	-	-	-
Wake Forest	-	-	-
Syracuse	-	-	-
at Duke	-	-	-
at Florida State	-	-	-
North Carolina	-	-	-
Florida State	-	-	-
at Virginia Tech	-	-	-
at Georgia Tech	-	-	-
Notre Dame	-	-	-
at Virginia	-	-	-
Georgia Tech	-	-	-
at Wake Forest	-	-	-
at Louisville	-	-	-
Virginia	-	-	-
at Pittsburgh	-	-	-
Virginia Tech	-	-	-
at Boston College	-	-	-
at Syracuse	-	-	-

2020-21 (at D Opposition	P ,	R	Α
Western Illinois	22	4	4
at Providence	19	5	8
at UConn	8	2	4
Seton Hall	7	2	5
UConn	9	4	3
Valparaiso	14	3	5
Butler	11	2	2
at Marquette	21	3	3
St. John's	21	3	4
Creighton	-	-	-
at Butler	5	3	3
Providence	-	-	-
at Seton Hall	-	-	-
at St. John's	24	6	8
at Creighton	9	3	3
Georgetown	22	2	4
Marquette	9	3	6
vs. Providence	21	7	3
vs. UConn	8	6	2

vs. Michigan State

vs. Marquette vs. Tennessee

Wofford New Mexico State

South Dakota at Arizona State

Eastern Michigan

Stanford

Villanova

Oklahoma

at Iowa State TCU

at Baylor Texas at West Virginia Iowa State

at Kentucky at Texas Texas Tech

at Kansas State

Oklahoma State

at Texas Tech

Baylor

Kansas State at Oklahoma State at Oklahoma

vs. Texas vs. West Virginia vs. Iowa State

vs. Northeastern vs. Auburn

Opposition	P	R	_/
Alcorn State	14	3	5
Chicago	17	3	6
Farleigh Dickinson	27	1	4
at lowa	8	1	3
Cornell	8	3	2
at Boston College	24	4	8
Central Michigan	18	4	13
at Minnesota	21	3	12
Texas Tech	6	5	10
Buffalo	8	1	6
UIC	26	1	5
at Cleveland State	12	3	3
Northwestern	25	3	10
Seton Hall	13	2	4
Providence	11	3	5
at St. John's	14	8	12
at Villanova	29	0	6
Butler	9	6	8
Creighton	13	3	7
St. John's	20	7	5
at Seton Hall	14	4	4
at Marquette	21	6	8
Xavier	10	5	8
at Georgetown	14	5	9
at Creighton	20	1	5
Villanova	8	4	2
Georgetown	20	3	7
at Xavier	12	3	- 1
at Butler	8	3	(
Marquette	15	3	3
at Providence	14	3	6
	18	2	(

2016-17 (at 0		_	
	P	R	_A
South Dakota State	6	3	1
UC Irvine	38	2	1
vs. San Diego State	17	1	2
Wyoming	18		6
Southeastn Louisiana			4
Lousiana Tech	19		3
Alcorn State	7	2	4
vs. Princeton	15	3	2
vs. Seton Hall	12	2	3
UC Davis	22	1	4
Cal Poly	10	2	5
Virginia	7	2	4
Arizona	12	1	4
Arizona State	9	3	6
at UCLA	13	1	2
at USC	16	1	3
Washington	8	3	1
Washington State	11	1	1
at Oregon	10	6	5
at Oregon State	15	2	4
Stanford	4	1	8
Utah	17	3	7
Colorado	17	2	8
at Arizona State	11	2	3
at Arizona	2	1	2
at Stanford	6	3	6
Oregon	8	3	4
Oregon State	11	6	5
at Utah	5	1	1
at Colorado	0	0	1
vs. Oregon State	10	0	4
vs. Utah	21	1	2
ve Oregon	15		3

MOORE CAREER / SEASON HIGHS (includes one year at Cal, one year at Kansas and two years at DePaul)

oints

Career: 38, vs. UC Irvine, 11/16/16 Season: 24, at St. John's, 2/20/21

Rebounds

Career: 8, at St. John's, 1/11/20 Season: 7=, vs. Providence, 3/10/21 ACC: N/A

Assists

Career: 13, vs. Central Michigan, 11/26/19 Season: 8*, at St. John's, 2/20/21

CC: N/A

Steals
Career: 5*, vs. Texas Tech, 12/4/19
Season: 3, at Creighton, 2/24/21

ACC: N/A
Blocked Shots

Career: 1=*, vs. Xavier, 3/11/20

Season: N/A ACC: N/A Field Goals Made

Career: 10*, vs. Villanova, 1/4/20 Season: 9, vs. Georgetown, 2/27/21

ACC: N/A
Field Goal Attempts

Career: 21*, at Minnesota, 11/29/19 Season: 20, at Providence, 12/27/20

ACC: N/A

3-Point Field Goals Made Career: 6, vs. South Dakota, 12/18/18 Season: 4*, vs. Georgetown, 2/27/21

CC: N/A

3-Point Field Goal Attempts Career: 10, vs. Northwestern, 12/21/19 Season: 9*, vs. Marquette, 3/2/21

ACC: N/A
Free Throws Made

Career: 15, vs. UC Irvine, 11/16/16 Season: 10, at Marquette, 1/23/21

ACC: N/A
Free Throw Attempts

Career: 17, vs. UC Irvine, 11/16/16 Season: 10, at Marquette, 1/23/21

ACC: N/A
Minutes

Career: 46, at Providence, 12/27/20 Season: 46, at Providence, 12/27/20

ACC: N/A

* Recorded more than once with most recent listed = BIG EAST Tournament

against Valparaiso (1/16) ... Dropped 21 points and shot 10-of-10 at the line in a win at Marquette (1/23) ... Scored 21 points in 35 minutes versus St. John's (1/27) ... Did not play against No. 17/14 Creighton (1/30) due to a right elbow injury ... Missed

the games against Providence (2/13) and at Seton Hall (2/17) because of a left knee injury ... Returned to action at St. John's (2/20) with a 24-point, six-rebound, eight-assist performance, finishing 8-of-13 from the floor ... Put up 22 points on 9-of-19 shooting, good for a season best in makes, against Georgetown (2/27) ... Logged 21 points on 8-of-13 shooting, adding a season-high seven rebounds, in a BIG EAST Tournament first-round win over Providence (3/10).

As a Redshirt Junior at DePaul (2019-20): Started all 32 games for the Blue Demons ... Led the team in points (15.5) and assists (6.1) per game, while placing second in steals (1.5) and free-throw percentage (81.1) ... Led the BIG EAST in assist average, while placing third in minutes (35.6), sixth in steals, eighth in scoring, ninth in assist-to-turnover ratio (1.75:1), No. 10 in free-throw percentage and No. 15 in 3-pointers per game (1.7) ... Lone player to place top-10 in points, assists and steals ... In conference-only action, finished second in assists (5.6), fourth in minutes (36.4), eighth in scoring (14.7), No. 12 in assist-to-turnover ratio (1.44:1), No. 13 in free-throw percentage (80.5) and tied for No. 13 in steals (1.2) ... Placed fourth on DePaul's single-season assists list (196) ... Was on pace to be the second Blue Demon, alongside Rod Strickland (1987-88), with 400 points and 200 assists in a season before the cancelation of the BIG EAST Tournament ... Scored at least eight points in all but one game, reaching double figures in 25 of them, with 15-plus 14 times, 20-plus 10 times and 25-plus four times ... Grabbed at least five rebounds in seven appearances ... Logged five-plus assists in 22 outings, with eight-plus in 11 and 10-plus in five, including three straight with double figures ... Totaled at least three steals seven times, twice notching five ... Played 30-plus minutes on 29 occasions, with 35-plus 21 times, 38-plus 14 times and 40-plus five times ... Registered four double-doubles ... Made his DePaul debut against Alcorn State (11/5), totaling 14 points and five assists

CHARLIE MOORE



while making all three of his 3-pointers ... Posted 17 points and six assists, hitting all seven free-throw attempts, versus Chicago (11/6) ... Scored 27 points on 10-of-17 overall shooting, tying a career high in makes, with a 5-of-9 clip from deep against Farleigh Dickinson (11/8) ... Tallied 24 points and eight assists, finishing 7-of-7 at the line, at Boston College (11/23) ... Played all 40 minutes and logged his first double-double with 18 points and a career-best 13 assists against Central Michigan (11/26), also logging four steals ... Recorded a second consecutive double-double with 21 points and 12 assists in 39 minutes during a win at Minnesota (11/29), adding a career-best five steals ... Recorded six points, five rebounds, 10 assists and a career-high-tying five steals in a then-career-high 43 minutes during an overtime win at reigning NCAA runner-up Texas Tech (12/4) ... Scored 26 points and went 9-of-11 at the line against UIC (12/14) ... Registered a 25-point, 10-assist double-double in 39 minutes versus Northwestern (12/21) ... Compiled his fourth double-double with 14 points and 12 assists at St. John's (1/11), also grabbing a career-high eight rebounds in nearly 40 minutes of action ... Dropped a season-high 29 points in 42 minutes at No. 14/15 Villanova (1/14), shooting 10-of-17 from the floor to tie a career high in makes and going 5-of-7 from deep, while adding six assists and three steals ... Totaled nine points, six rebounds and eight assists in a win over fifth-ranked Butler (1/18) ... Posted 13 points and seven assists, while making all seven of his free throws, versus Creighton (1/22) ... Finished with 20 points, seven rebounds and five assists, while playing all 40 minutes, against St. John's (1/25), shooting 9-of-10 at the line ... Scored 14 points in 39 minutes at No. 10 Seton Hall (1/29) ... Poured in 20 points, shooting 4-of-6 from deep, at No. 23/21 Creighton (2/15) ... Tallied 20 points and six assists at Providence (3/7) ... Amassed 18 points and nine assists versus Xavier (3/1

As a Redshirt Sophomore at Kansas (2018-19): Played in 35 of 36 games, earning one start ... Averaged 2.9 points, 1.0 rebound and 1.3 assists per contest ... Scored sevenplus points five times with a high of 18 ... Dished out at least three assists on five occasions with a high of six ... Played 20-plus minutes in six games with a high of 32 ... Debut as a Jayhawk versus No. 10 Michigan State (11/6) in the State Farm Champions Classic at Bankers Life Fieldhouse ... Logged seven points and two assists in 21 minutes against Vermont (11/12) ... Tallied nine points and two assists in a season-high 32 minutes in an overtime win against fifth-ranked Tennessee (11/23) in the NIT Season Tip-Off final at the Barclays Center ... Started and played 24 minutes against New Mexico State (12/8), recording a season-best three steals ... Posted a season-high 18 points, four assists and two steals versus South Dakota (12/18), shooting 6-of-9 from 3-point range, good for a career best in makes, in 21 minutes ... Registered a season-best six assists in a win over No. 16 Texas Tech (2/2) ... Notched eight points, three rebounds, three assists and two steals in 20 minutes at Kansas State (2/5) ... Scored nine points at No. 14 Texas Tech (2/23) ... Made his NCAA Tournament debut with 16 minutes of action in the Round of 64 win against Northeastern (3/21).

As a Sophomore at Kansas (2017-18): Transferred from the University of California, Berkeley ... Sat out season in accordance with NCAA rules ... Jayhawks finished 31-8, swept the Big 12 titles and reached the NCAA Final Four.

As a Freshman at Cal (2016-17): Pac-12 All-Freshman Honorable Mention ... Pac-12 Player of the Week (11/21)

Lone player to start all 34 games ... Led the team in assists (3.1) and steals (1.1) per game, while ranking third in scoring (12.2) and minutes (28.8) ... Set the Cal single-game freshman scoring record with 38 points, the fourth-most by a freshman in Pac-12 history ... Tied for the eighth-most points in a game by a Golden Bear, recording the top total since Jerome Randle on 1/14/10 ... Finished fifth all-time among Cal freshmen in assists (120), as well as sixth in points (414) and seventh in made free throws (99) ... Scored in double figures 22 times, with 15-plus in 13 outings and 20-plus in four ... Reached five assists in nine appearances, notching eight twice ... Played at least 30 minutes on 17 occasions, with 35-plus seven times and 40-plus thrice ... Scored six points against South Dakota State (11/11) in his collegiate debut ... Dropped 38 points, against UC Irvine (11/16), in his second-career outing, finishing 10-of-20 from the floor, 3-of-7 on 3-pointers and 15-of-17 at the stripe, while playing all 40 minutes ... Scored 17 points versus San Diego State (11/21) at the Golden 1 Center ... Totaled 18 points, six assists and three steals against Wyoming (11/25) and made all seven of his free throws ... Notched 22 points, four assists and three steals versus Southeastern Louisiana (11/27), finishing 4-of-6 on 3-pointers ... Scored 19 points and played all 40 minutes against Louisiana Tech (11/30) ... Logged 15 points on 6-of-9 shooting versus Princeton (12/6) in Honolulu ... Poured in 22 points, shooting 7-of-9 overall and 4-of-5 from deep, against UC Davis (12/10), adding four assists and a season-best four steals ... Tallied 12 points and five assists versus Cal Poly (12/17) ... Registered 12 points and four assists in 37 minutes versus No. 18 Arizona (12/30) in his Pac-12 debut ... Posted nine points and six assists against Arizona State (1/1) ... Scored 13 points at fourth-ranked UCLA (1/5) ... Recorded 16 points on 6-of-8 shooting, including a 3-of-4 clip from deep, at No. 25 USC (1/8) ... Compiled 10 points, a season-best six rebounds and five assists at No. 11 Oregon (1/19) ... Finished with 15 points, four assists and three steals at Oregon State (1/21) ... Dished out a season-high eight assists against Stanford (1/29) ... Logged 17 points, seven assists and three steals in a season-high 41 minutes versus Utah (2/2) ... Notched 17 points and a season-high-tying eight assists against Colorado (2/5), finishing 5-of-8 from 3-point range ... Amassed 11 points, a co-season-best six rebounds and five assists versus Oregon State (2/24) ... Dropped 21 points on 8-of-14 shooting in a Pac-12 Tournament quarterfinal victory over Utah (3/9) ... Scored 15 points in 35 minutes versus fifth-ranked Oregon (3/10) in the Pac-12 Tournament semifinals.

High School: Graduated from Morgan Park High School where he played for Nick Irvin, now an assistant coach at Western Illinois ... Consensus four-star, top-105 recruit ... Tabbed the top player in Illinois by all three major outlets ... Listed as the No. 55 player nationally, including No. 14 among point guards, by Rivals ... Ranked No. 62 overall, including No. 14 at his position, by ESPN ... Slotted at No. 105 nationally and No. 21 among point guards by 247Sports ... Finished No. 71 in the 247Sports Composite rankings, No. 16 at his position ... Averaged 28.0 points, 7.0 assists and 4.0 per game steals as a senior, guiding his team to a 32-4 record ... Named Illinois Mr. Basketball, Illinois Gatorade Player of the Year and Chicago Sun-Times Player of the Year ... Garnered third team all-state accolades as a junior after tallying 25.0 points per contest ... Two-time 3A state champion, as a freshman and sophomore ... Notable Morgan Park alumni include Ayo Dosunmu, recording artist Jeremih and NASA astronaut Mae Jemison, the first black woman to travel into space.

Personal: Full name is Charles Edward Moore ... Goes by Charlie and nickname is "CMo" ... Born Feb. 3, 1998 ... Parents are Curtis Moore and Tanya Casey ... Has two older brothers, Paris "Moonie" Paramore and Michael Pouncey ... Graduated from DePaul University with a degree in communications ... Enrolled in the international administration master's program at Miami ... Favorite athlete is Kevin Durant because of his combination of size, handles, shooting ability and defensive skill ... Best sports memory is winning the state title as a sophomore ... Chose Miami because of the family-like atmosphere.

CAREER	STAT	ISTIC	cs		Total		3-Point				Free	Throws	6		Rebo	ounds							Scor	ing	
Year	GP	GS	Min	Avg	FG	FGA	Pct	FG	FGA	Pct	FT	FTA	Pct	Off	Def	Tot	Avg	PF	FO	Ast	TO	Blk	Stl	Pts	Avg
2016-17*	34	34	980	28.8	135	438	.388	45	128	.352	99	131	.756	12	55	67	2.0	87	0	120	99	0	37	414	12.2
2017-18^	DNF)																							
2018-19^	35	1	457	13.1	36	126	.286	20	75	.267	10	14	.714	8	27	35	1.0	37	0	44	31	2	21	102	2.9
2019-20!	32	32	1136	35.5	164	436	.376	53	167	.317	116	143	.811	15	91	106	3.3	81	3	196	112	2	49	497	15.5
2020-21!	16	15	515	32.2	85	209	.407	28	81	.346	32	42	.762	12	46	58	3.6	37	0	67	53	0	17	230	14.4
2021-22																									
TOTAL	117	82	3088	26.4	420	1119	.375	146	451	.324	257	330	.779	47	219	266	2.3	242	3	427	295	4	124	1243	10.6
* - at Univ	- at University of California, Berkeley ^ - at University of									ansas	* - at DePaul University														





THOMAS OOSTERBROEK

#4

FIRST-YEAR FRESHMAN | FORWARD | 6-7 | 235

Amsterdam, Netherlands | Brentwood School (Calif.)

- Walk-on with size, strength and shooting ability is a great addition to the program
- Really helpful in practice and very popular amongst his teammates
- Earned four Division I scholarship offers, but elected to attend Miami and walk on to the basketball team

High School: Graduated from Brentwood School (Calif.) ... Averaged 21.0 points, 13.0 rebounds, 4.0 assists and 1.5 blocks per game as a senior ... Earned First Team All-Gold Coast League and team MVP recognition ... Led his team to the state playoffs ... Posted 9.3 points, 5.5 rebounds and 1.0 assist per game as a junior, helping his team reach the second round of the state playoffs ... Tra Holder, a former First Team All-Pac-12 guard at Arizona State, also attended Brentwood, as did Jonah Hill and Adam Levine ... Honor Roll student as both a junior and senior.

Personal: Full name is Thomas Jan Enoma William Oosterbroek ... Last name is pronounced OAST-Uhr-Brook ... Born Jan. 2, 2003, in Amsterdam and lived there until 2009 ... Lived in New York from 2009-13 and in Miami from 2013-15 before moving to Los Angeles ... Parents are April McDaniel and the late Norman Oosterbroek ... Mother is the founder of an events and corporate parties company ... Has an older brother, Brian, and a younger brother, Knox ... Intends to major within Miami's business school ... Favorite athlete is LeBron James because he is a great role model and a dominant player who makes others better ... Best sports memory is, as a senior, hitting a step-back corner 3-pointer to force overtime in an eventual win against Beverly Hills High School ... Received scholarship offers from UC Santa Barbara, Cal State Fullerton, Eastern Washington and Loyola Chicago, as well as interest from Montana State, Rutgers and Utah ... Chose to attend Miami because he previously lived in the area, he loved the campus and location and he wanted to part of a quality basketball program with excellent coaches.

2021-22 Opposition	Р	R	Α
Canisius	-	-	
UCF			
at Florida Atlantic	_	_	-
Florida A&M	_	_	-
vs. Dayton	_	-	
vs. TBD	-	-	-
vs. TBD	-	-	-
at Penn State	-	-	-
Clemson	-	-	-
Lipscomb	-	-	-
vs. Fordham	-	-	-
Stetson	-	-	-
NC State	-	-	-
Wake Forest	-	-	-
Syracuse	-	-	-
at Duke	-	-	
at Florida State	-	-	-
North Carolina	-	-	-
Florida State	-	-	-
at Virginia Tech	-	-	-
at Georgia Tech	-	-	
Notre Dame	-	-	-
at Virginia	-	-	-
Georgia Tech	-	-	-
at Wake Forest	-	-	-
at Louisville	-	-	-
Virginia	-	-	-
at Pittsburgh	-	-	-
Virginia Tech	-	-	-
at Boston College	-	-	-
at Syracuse	-	-	-

	OOSTERBROEK CAREER / SEASON HIGHS
	Points
	Career: N/A
	Season: N/A
	ACC: N/A
	Rebounds
	Career: N/A
	Season: N/A
	ACC: N/A
	Assists
	Career: N/A
	Season: N/A
	ACC: N/A
	Steals
	Career: N/A
	Season: N/A
	ACC: N/A
	Blocked Shots
	Career: N/A
	Season: N/A
	ACC: N/A
	Field Goals Made
	Career: N/A
	Season: N/A
	ACC: N/A
	Field Goal Attempts
	Career: N/A
	Season: N/A
	ACC: N/A
	3-Point Field Goals Made
	Career: N/A
	Season: N/A
	ACC: N/A
	3-Point Field Goal Attempts
	Career: N/A
	Season: N/A
	ACC: N/A
	Free Throws Made
	Career: N/A
	Season: N/A
	ACC: N/A
	Free Throw Attempts
	Career: N/A
	Season: N/A
	ACC: N/A
	Minutes
	Career: N/A
	ACC: N/A
П	

^{*} Recorded more than once with most recent listed







Wooga Poplar

55

FIRST-YEAR FRESHMAN | GUARD | 6-5 | 195

Philadelphia, Pa. | Math, Civics and Sciences Charter School

- Possesses a tremendous offensive arsenal with a variety of ways to score
- Has deep shooting range, as well as a knack for getting to the basket and finishing with acrobatic layups
- Unlimited potential as a player if his defense catches up to his offense
- Legal first name is Nisine, but wishes to be referred to by his nickname, Wooga

High School: Graduated from Math, Civics and Sciences Charter School (MCSCS) ... Labeled a four-star recruit by 247Sports and Rivals ... Considered the fifth-best recruit in Pennsylvania by Rivals and sixth-best by 247Sports ... Ranked No. 78 overall, including No. 18 among shooting guards, by Rivals ... Listed as the nation's No. 121 player by 247Sports, while finishing No. 123 the 247Sports Composite rankings ... Three-star prospect according to ESPN ... Three-time all-state pick ... Garnered 3A First Team All-State recognition and led MCSCS to the state semifinals

as a senior ... Averaged 22.0 points and 5.0 rebounds per game as a junior, nabbing PIAA 2A Player of the Year and First Team All-Philadelphia Public League accolades ... Helped his team reach the 2A state quarterfinals before the remainder of the season was canceled ... Also led MCSCS to both its first Philadelphia Public League title game appearance and championship, tallying 23 points, six rebounds, three assists and two steals in the league final to earn MVP honors ... Averaged 14.5 points per game as a sophomore, receiving 2A Second Team All-State honors ... Guided his school to the state title, its first crown in eight years ... Started playing high school basketball as a sophomore and scored over 1,000 points before the end of his junior season ... Samir Doughty, a 2020 First Team All-SEC performer at Auburn, also attended MCSCS.

Personal: Full name is Nisine Hamir Poplar, but goes by Wooga ... Nickname is pronounced WUH-Guh and legal name pronounced NIYE-Seen ... Born Jan. 5, 2003 ... Parents are Hisine Poplar and Monica Solomon ... Has a younger brother, Niare ... Majoring in exploratory arts

2021-22			
Opposition 2021-22	Р	R	Α
Canisius	-	-	_
UCF	-	-	-
at Florida Atlantic	-	-	-
Florida A&M	-	-	-
vs. Dayton	-	-	-
vs. TBD	-	-	-
vs. TBD	-	-	-
at Penn State	-	-	-
Clemson	-	-	-
Lipscomb	-	-	-
vs. Fordham	-	-	-
Stetson	-	-	-
NC State	-	-	-
Wake Forest	-	-	-
Syracuse	-	-	-
at Duke	-	-	-
at Florida State	-	-	-
North Carolina	-	-	-
Florida State	-	-	-
at Virginia Tech	-	-	-
at Georgia Tech	-	-	-
Notre Dame	-	-	-
at Virginia	-	-	-
Georgia Tech	-	-	-
at Wake Forest	-	-	-
at Louisville	-	-	-
Virginia	-	-	-
at Pittsburgh	-	-	-
Virginia Tech	-	-	-
at Boston College	-	-	-
at Syracuse	-	-	-

	R CAREER / SEASON HIGHS
Points	
Career:	N/A
Season:	N/A
ACC:	N/A
Rebound	ds
Career:	N/A
Season:	N/A
ACC:	N/A
Assists	
Career:	N/A
Season:	N/A
ACC:	N/A
Steals	
Career:	N/A
Season:	N/A
ACC:	N/A
Blocked	Shots
Career:	N/A
Season:	N/A
ACC:	N/A
Field Go	als Made
Career:	N/A
	N/A
ACC:	
Field Go	al Attempts
Career:	
Season:	N/A
ACC:	N/A
	Field Goals Made
Career:	
Season:	
ACC:	N/A
3-Point I	Field Goal Attempts
Career:	N/A
Season:	
ACC:	N/A
	rows Made
Career:	N/A
Season:	
ACC:	N/A
	row Attempts
Career:	N/A
Season:	
ACC:	N/A

Minutes Career: N/A Season: N/A

DODI AD CADEED / SEASON HIGHS

and sciences ... Enjoys riding dirt bikes ... Favorite athlete is LeBron James because he is a leader on and off the court ... Best sports memory is winning a state championship ... Committed to Miami over offers from schools such as Auburn, Georgetown, Georgia, LSU, Marquette, Maryland, Penn State, Seton Hall, VCU, Virginia Tech and Wichita State, among others.

CAREER STATISTICS				Total			3-Point			Free Throws				Rebounds						Scoring					
Year	GP	GS	Min	Avg	FG	FGA	Pct	FG	FGA	Pct	FT	FTA	Pct	Off	Def	Tot	Avg	PF	FO	Ast	TO	Blk	StI	Pts	Avg
2021-22	-																								
TOTAL	11	0	20	1.8	0	4	.000	0	0	.000	0	0	.000	2	2	4	0.4	1	0	0	0	0	1	0	0.0





JAKAI ROBINSON

#13

FIRST-YEAR FRESHMAN | GUARD | 6-4 | 200

Ossining, N.Y. | Rock Creek Christian Academy (Md.)

- Warrior on the court is a tough, hard-nosed defender
- True competitor at both ends of the court who gives extreme effort every day in practice
- Owns an oustanding midrange pull-up jump-shot and is working to expand his shooting abilities to 3-point range

High School: Graduated from Rock Creek Christian Academy (Md.) ... Consensus four-star, top-100 prospect ... Labeled the third-best recruit in Maryland by 247Sports and Rivals, as well as fourth-best by ESPN ... Ranked No. 81 nationally, including No. 15 at the small forward spot, by 247Sports ... Tabbed No. 85 overall and No. 20 at his position by ESPN ... Listed as the No. 96 recruit, including No. 19 among small forwards, by Rivals ... Finished No. 84 overall in the 247Sports Composite rankings, good for No. 16 at his position ... Averaged 19.0 points and 8.0 rebounds per game as a senior ... Attended National Christian Academy (Md.), where Kevin Durant opened his high school career, for his first three seasons ...

Capital Beltway League Player of the Year and scoring leader as both a sophomore and junior ... Named to The Washington Post Third Team All-Met as a junior after averaging 20.0 points, 7.0 rebounds and 3.0 assists per game and helping his team to a 24-7 record ... Eclipsed 1,600 career points by his junior year ... Garnered all-tournament accolades at the elite Saint James Invitational Tournament in 2020, alongside players such as Cade Cunningham, Scottie Barnes, Day'Ron Sharpe and Mark Williams ... Played for Team Takeover on the AAU circuit and helped his team reach the 2019 Nike EYBL Peach Jam U16 title game, scoring 28 points in a double-overtime loss ... Graduated as his class salutatorian with a 4.0 GPA.

Personal: Full name is Jakai Nigel Robinson ... First name is pronounced Juh-KYE ... Born April 29, 2002 ... Parents are Sheldon Sealy and Junice Robinson ... Father is originally from St. Lucia ... Has an older sister, Jasmine Mason, a younger sister, Jordyn Robinson, and a younger brother, Michael Sealy ... Majoring in community and applied psychological studies ... Favorite athlete is Kevin Durant because of his demeanor and skill set ... Best sports

R P R A C C S A R C C S A A B C C S A B C C S A B C C S A B C C S A A B C C S A A B C C S A B C

at Florida Atlanti Florida A&M vs. Dayton vs. TBD

vs. TBD

Wake Fore:

Florida State at Virginia Te

Career:	N/A
Season:	N/A
ACC:	N/A
Reboun	ds
Career:	N/A
Season:	N/A
ACC:	N/A
Assists	
Career:	N/A
Season:	N/A
ACC:	N/A
Steals	
Career:	N/A
Season:	N/A
ACC:	N/A
Blocked	
Career:	N/A
Season:	
ACC:	N/A
Field Go	oals Made
Career:	N/A
Season:	N/A
ACC:	N/A
Field Go	oal Attempts
Career:	
Season:	N/A
ACC:	N/A
	Field Goals Made
Career:	
Season:	N/A
ACC:	N/A
	Field Goal Attempts
Career:	
Season:	
ACC:	N/A
	rows Made
Career:	
Season:	
ACC:	N/A
	row Attempts
Career:	N/A
Season:	
ACC:	N/A
Minutes	
Career:	N/A
Season:	N/A
ACC:	N/A

memory is playing in the Peach Jam championship game ... Committed to Miami over Clemson, UConn, Georgetown, NC State and Seton Hall ... Chose Miami because he felt like a priority.

CAREER STATISTICS				Total			3-Point			Free Throws				Rebounds						Scoring					
Year	GP	GS	Min	Avg	FG	FGA	Pct	FG	FGA	Pct	FT	FTA	Pct	Off	Def	Tot	Avg	PF	FO	Ast	TO	Blk	StI	Pts	Avg
2021-22	-																								
TOTAL	11	0	20	1.8	0	4	.000	0	0	.000	0	0	.000	2	2	4	0.4	1	0	0	0	0	1	0	0.0





SAM WAARDENBURG

#21

Sixth-Year Redshirt Senior | Forward | 6-10 | 225

Auckland, New Zealand | Rangitoto College

- 10-Point Games: 12 (five in 2019-20; DNP in 2020-21)
- 10-Rebound Games: Five (all in 2019-20; DNP in 2020-21)
- Double-Doubles: One (in 2019-20; DNP in 2020-21)
- Miami's most experienced frontcourt player, as well as its best returning frontcourt defender and rebounder
- Quality 3-point shooter who can also drive to the rim and finish strong
- Played just three seasons in his first five years at Miami, as he redshirted in 2016-17 as a midyear enrollee and did not take the court in 2020-21 because of a preseason injury
- Started the first 23 contests of the 2019-20 campaign, then missed a game due to injury and came off the bench in all but one game the rest of the year
- One of three players New Zealand natives in a high-major league (Power Five and BIG EAST), along with Virginia's Taine Murray and TCU walk-on Harrison Young, both of whom also hail from Auckland

As a Redshirt Senior (2020-21): Season did not count towards eligibility due to COVID-19 pandemic ... Missed the entire campaign due to a left foot injury sustained in October during preseason practice.

As a Redshirt Junior (2019-20): Played in 30 of 31 games, missing one due to injury, and earned 24 starts, including in each of the first 23 contests ... Averaged 5.9 points, a teamhigh 6.0 rebounds and a team-best 1.1 blocks in 28.3 minutes per game ... Placed No. 12 in the ACC in blocked shots per game and No. 11 in league-only play, also with 1.1 per contest ... Tied for No. 10 on Miami's ACC-only single-season blocks list (20) ... Moved into the top 10 on the Hurricanes' ACC-only career blocks list (33) ... Scored in double figures five times, registered multiple blocked shots in nine appearances and played at least 30 minutes 10 times, including 40-plus thrice ... Grabbed seven-plus rebounds 11 times, including reaching double figures in five appearances to lead the team ... Paced

2021-22				2019-20						
Opposition	Р	R	<u>A</u>	Opposition P R A						
Canisius	-	-	-	Louisville 2 4 1						
UCF	-	-	-	Florida Atlantic 9 11 2						
at Florida Atlantic	-	-	-	at UCF 2 2 1						
Florida A&M	-	-	-	Quinnipiac 4 5 1						
vs. Dayton	-	-	-	vs. Missouri State 0 5 1						
vs. TBD	-	-	-	vs. Florida 5 5 1						
vs. TBD	-	-	-	vs. UConn 6 5 0						
at Penn State	-	-	-	at Illinois 12 8 1						
Clemson	-	-	-	Alabama A&M 11 9 1						
Lipscomb	-	-	-	vs. Temple 8 5 1						
vs. Fordham	-	-	-	Coppin State 15 11 1						
Stetson	-	-	-	at Clemson 7 6 2						
NC State	-	-	-	Duke 11 6 0						
Wake Forest	-	-	-	at Louisville 5 10 2						
Syracuse	-	-	-	Pittsburgh 7 10 3						
at Duke	-	-	-	at NC State 1 3 0						
at Florida State	-	-	-	Florida State 7 11 1						
North Carolina	-	-	-	at Duke 0 5 2						
Florida State	-	-	-	at North Carolina 2 2 2						
at Virginia Tech	-	-	-	Virginia Tech 9 6 0						
at Georgia Tech	-	-	-	at Pittsburgh 5 5 2						
Notre Dame	-	-	-	NC State 5 7 0						
at Virginia	-	-	-	at Florida State 15 3 1						
Georgia Tech	-	-	-	Boston College						
at Wake Forest	-	-	-	Wake Forest 9 7 0						
at Louisville	-	-	-	at Virginia Tech 3 1 0						
Virginia	-	-	-	at Notre Dame 3 4 0						
at Pittsburgh	-	-	-	at Georgia Tech 5 3 0						
Virginia Tech	-	-	-	Virginia 2 5 1						
at Boston College	-	-	-	Syracuse 6 9 3						
at Syracuse	-	-	-	vs. Clemson 0 8 0						

2018-19 Opposition P						2017-18			
	Lehigh	11	<u>R</u>	<u>A</u>		Opposition Gardner-Webb	P	R	Α
	Stephen F. Austin	2	4	5		Navy	-	-	-
	Bethune-Cookman	8	4	1		Florida A&M	-	-	-
	vs. La Salle	10	4	2		vs. La Salle	7	2	0
	vs. La Salle vs. Fresno State	6	4	0		North Florida	9	6	1
	vs. Fresho State	5	5	0		at Minnesota	0	1	0
		2	3	0		vs. Princeton	0	4	0
	Rutgers vs. Yale	0	0	0		Boston University	0	2	0
	at Penn	14	3	0			U	2	U
		6	3	1		at George Washington at Hawai'i	-	-	-
	Houston Baptist Florida Atlantic	4	2	1		vs. New Mexico State	0	0	0
		2	4	1		vs. New Mexico State vs. Middle Tennessee	U	-	U
	Campbell NC State	0	0	0			-	-	-
	at Louisville	2	8	1		at Pittsburgh	-	-	-
	at Florida State	4	0	0		at Georgia Tech Florida State	-	-	-
	Wake Forest	6	9	3		at Clemson	-	-	-
	North Carolina	5	3	3		Duke	-	-	-
		0	3	1		at NC State	0	0	0
	at Syracuse Florida State	13	2	1		Louisville	0	7	1
	Virginia Tech	9	6	3		at Florida State	5	1	0
	at Virginia	10	3	0		Pittsburgh	4	4	1
	Notre Dame	2	5	0		at Virginia Tech	3	5	0
	at North Carolina	8	3	1		Wake Forest	12	3	1
	Clemson	6	2	0		at Boston College	6	0	0
	at Boston College	10	5	2		Virginia	6	0	0
	Georgia Tech	7	2	1		Syracuse	2	4	0
	at Wake Forest	4	1	3		at Notre Dame	6	2	0
	at Wake Forest	6	3	2		Boston College	4	6	1
	Pittsburgh	0	1	2		at North Carolina	3	2	4
	at Virginia Tech	0	5	0		Virginia Tech	0	5	1
	vs. Wake Forest	6	5	1		vs. North Carolina	2	3	3
	vs. Virginia Tech	2	6	1		vs. Loyola Chicago	0	2	4
	vs. virginia tech	2	0	- 1		vs. Luyula Chicago	U	2	4
Į					J				

WAARDENBURG CAREER / SEASON HIGHS
Points
Career: 15*, at Florida State, 2/8/20
Season: N/A
ACC: 15, at Florida State, 2/8/20
Rebounds Career: 11*, vs. Florida State, 1/18/20
Season: N/A
ACC: 11, vs. Florida State, 1/18/20
Assists
Career: 5, vs. Stephen F. Austin, 11/13/18 Season: N/A
ACC: 4, at North Carolina, 2/27/18
Steals
Career: 3 ^{^*} , vs. Clemson, 3/11/20 Season: N/A
ACC: 3, at Boston College, 2/10/18
Blocked Shots
Career: 3*, vs. Syracuse, 3/7/20
Season: N/A
ACC: 3, vs. Syracuse, 3/7/20 Field Goals Made
Career: 6, vs. Coppin State, 12/21/19
Season: N/A
ACC: 4*, at Florida State, 2/8/20
Field Goal Attempts
Career: 10~, vs. La Salle, 11/22/18
Season: N/A
ACC: 9*, vs. Florida State, 1/18/20
3-Point Field Goals Made
Career: 3*, vs. Coppin State, 12/21/19
Season: N/A
ACC: 3, vs. Wake Forest, 2/7/18 3-Point Field Goal Attempts
Career: 5*, at Clemson, 12/31/19
Season: N/A
ACC: 5, at Clemson, 12/31/19
Free Throws Made
Career: 6, at Florida State, 2/8/20
Season: N/A
ACC: 6, at Florida State, 2/8/20
Free Throw Attempts
Career: 9, vs. Alabama A&M, 12/14/19
Season: N/A
ACC: 6*, at Florida State, 2/8/20
Minutes Career: 41, vs. Florida State, 1/18/20
Career. 41, vs. Flutiua State, 1/10/20

* Recorded more than once with most recent listed

^ ACC Tournament

~ Regular season game at neutral site

Season: N/A

~ Regular season game at neutral site

41, vs. Florida State, 1/18/20

Miami in rebounding in a team-best 13 outings, including doing so 10 times in the first 17 games ... Put up nine points and a career-high 11 rebounds versus Florida Atlantic (11/8) ... Notched 12 points on 4-of-7 shooting to go along with eight rebounds in 34 minutes in the win at Illinois (12/2) ... Tallied 11 points and nine boards against Alabama A&M (12/14) ... Set a career high with three blocked shots in 35 minutes in the victory over Temple (12/17) at the Barclays Center ... Registered his first double-double with a 15-point, 11-rebound performance, both career highs, against Coppin State (12/21), finishing 6-of-8 from the floor and 3-of-5 from deep to set a new top mark in made field goals and tie his best total in made 3-pointers ... Scored 11 points versus second-ranked Duke (1/4) ... Grabbed 10 boards at No. 13/11 Louisville (1/7) ... Posted 10 rebounds and three assists, playing all 40 minutes, against Pittsburgh (1/12) ... Tied his career high with 11 boards in a career-best 41 minutes against ninth-ranked Florida State (1/18) ... Tied his career high with 15 points at eighth-ranked Florida State (2/8), finishing 4-of-4 from the floor and 6-of-6 at the line ... Missed the game against Boston College (2/12) due to an injury sustained from getting elbowed in the face in practice the day prior ... Tallied nine rebounds, a season-high-tying three assists and career-high-tying three blocks in an overtime win versus Syracuse (3/7) in the regular season finale ... Grabbed eight boards and tied his career high with three steals against Clemson (3/11) in the ACC Tournament to cap the season.

SAM WAARDENBURG

As a Redshirt Sophomore (2018-19): Played in all 32 games, with 11 starts ... Scored 10 points on perfect shooting (3-3 FG, 2-2 3FG, 2-2 FT) at Boston College (2/17) ... Scored 10 points in 36 minutes at Virginia (2/2) ... Recorded nine points in 30 minutes against Virginia Tech (1/30) ... Scored 13 points on 4-for-4 shooting against Florida State (1/27) ... Grabbed career-high nine rebounds and added six points and three assists in 26 minutes against Wake Forest (1/12) ... Recorded eight rebounds at Louisville (1/6) ... Scored career-high 14 points in 37 minutes at Penn (12/4) ... Averaged 7.0 ppg and 4.3 rpg in three games at Wooden Legacy ... Made first-career start and scored 11 points with career-high five rebounds in career-high 28 minutes in season opener against Lehigh (11/9).

As a Redshirt Freshman (2017-18): Played in 21 games off bench, including each of last 15 contests ... Averaged 3.3 points and 2.8 rebounds per game ... Shot 43.8 percent (14-32) from 3-point range ... Averaged 16.7 minutes per game in conference play ... Did not play in first three games of season (back) ... Made solid Miami debut with seven points and two rebounds in 12 minutes of action vs. La Salle (11/22) ... Scored nine points and added six rebounds against North Florida (11/25) ... Saw first action in ACC play in final minute of first half at NC State (1/21) ... Played 13 minutes off bench against Louisville and recorded career-high seven rebounds (1/24) ... Hit three straight 3-pointers in second half and scored career-high 12 points in win over Wake Forest (2/7) ... Nailed pair of 3-pointers and racked up three steals at Boston College (2/10) ... Played season-high 23 minutes and pulled down six rebounds in comeback win over Boston College (2/24).

As a Freshman (2016-17): Enrolled at Miami at the semester break ... Did not compete and redshirted.

High School: Won tournament MVP honors when he helped Rangitoto College win the SAS Secondary Schools National Championship, tallying 18 points, eight rebounds and four blocks in the final game ... Internationally, represented New Zealand in the FIBA 3x3 U18 World Championship in Kazakhstan ... On the U17 team that won silver at the age-groups FIBA Oceania Championships ... Member of the U16 team that won bronze at the Australian State Championships ... Played in adidas Nations Tournament in Los Angeles, averaging 13.4 points and 6.4 rebounds in five outings, finishing 7-of-11 from long range in the event and to be named one of the top 10 players of the camp ... Participated in the NBPA Top 100 Camp in Charlottesville, Va. ... Named the most outstanding player at both the Nike All Asia Camp in Beijing and the Basketball Without Borders Camp in Australia ... Spent time with the Supercity Rangers and the Breakers Academy, which led him to a role as a development player for the SKYCITY Breakers ... Played games in the United States with Harbour Basketball.

Personal: Born Feb. 21, 1999 ... Spent three seasons (2017-20) as one of of three Hurricanes from the Australasia region of the South Pacific, alongside Dejan Vasiljevic and current teammate Deng Gak, both of Australia ... Earned a bachelor's degree from Miami in May 2020 after majoring in geography with a minor in sociology ... Added a master's degree in sport administration from Miami in August 2021 ... Now enrolled in Miami's graduate liberal studies program, pursuing a second master's degree ... Committed to Miami over offers from Virginia, SMU and Utah.

CAREER	STAT	ISTIC	s		Total			3-Po	int		Free	Throws	3		Rebo	ounds							Scor	ring	
Year	GP	GS	Min	Avg	FG	FGA	Pct	FG	FGA	Pct	FT	FTA	Pct	Off	Def	Tot	Avg	PF	FΟ	Ast	TO	Blk	StI	Pts	Avg
2016-17	DNF)																							
2017-18	21	0	310	14.8	24	58	.414	14	32	.438	7	8	.875	26	33	59	2.8	31	0	17	14	9	10	69	3.3
2018-19	32	11	798	24.9	56	134	.418	19	54	.352	39	52	.750	35	78	113	3.5	71	0	38	37	11	16	170	5.3
2019-20	30	24	848	28.3	61	148	.412	13	52	.250	41	60	.683	49	132	181	6.0	53	1	31	34	33	23	176	5.9
2020-21	DNF)																							
2021-22																									
TOTAL	83	35	1956	23.6	141	340	.415	46	138	.333	87	120	.725	110	243	353	4.3	155	1	86	85	53	49	415	5.0



ANTHONY WALKER

#1

THIRD-YEAR SOPHOMORE | FORWARD | 6-9 | 215

Baltimore, Md. | Brewster Academy (N.H.)

- 10-Point Games: 15 (14 in 2020-21)
- 10-Rebound Games: Five (all in 2020-21)
- Double-Doubles: Four (all in 2020-21)
- Shown signs of tremendous long-term potential and improved dramatically from 2019-20 to 2020-21
- Now looking to build on his 2020-21 season and has the potential to be a consistent double-double producer
- Extremely gifted athlete working to use that ability every day in practice and games
- Wore No. 11 as a freshman in 2019-20
- As a freshman, set season highs in points (14), field goals made (four) and attempted (eight), free throws made (five) and attempted (five), 3-point attempts (four) and minutes (25) at North Carolina (1/25/20) in the Dean E. Smith Center

			_
Opposition 2021-2	2 P	R	
Canisius			
UCF	-	-	
at Florida Atlantic	-	-	
Florida A&M	-	-	
vs. Dayton	-	-	
vs. TBD	-	-	
vs. TBD	-	-	
at Penn State	-	-	
Clemson	-	-	
	-	-	
Lipscomb vs. Fordham	-	-	
	-	-	
Stetson	-	-	
NC State	-	-	
Wake Forest	-	-	
Syracuse	-	-	
at Duke	-	-	
at Florida State	-	-	
North Carolina	-	-	
Florida State	-	-	
at Virginia Tech	-	-	
at Georgia Tech	-	-	
Notre Dame	-	-	
at Virginia	-	-	
Georgia Tech	-	-	
at Wake Forest	-	-	
at Louisville	-	-	
Virginia	-	-	
at Pittsburgh	-	-	
Virginia Tech	-	-	
at Boston College	-	-	
at Syracuse	-	-	

Opposition	Ρ	R	<u>A</u>	Opposition
North Florida	8	3	2	Louisville
Stetson	6	4	1	Florida Atlant
Purdue	4	2	0	at UCF
FGCU	12	4	0	Quinnipiac
Pittsburgh	12	10	0	vs. Missouri
Jacksonville	18	10	1	vs. Florida
at Virginia Tech	2	0	2	vs. UConn
Clemson	1	0	1	at Illinois
North Carolina	9	3	0	Alabama A&I
at NC State	0	0	0	vs. Temple
at Boston College	6	2	0	Coppin State
Louisville	2	0	1	at Clemson
at Syracuse	13	5	0	Duke
Notre Dame	-	-	-	at Louisville
at Florida State	13		1	Pittsburgh
at Wake Forest	12		1	at NC State
Duke	16		2	Florida State
Virginia Tech	4	3	1	at Duke
at Notre Dame	14		0	at North Card
Georgia Tech	16		0	Virginia Tech
Florida State	12		1	at Pittsburgh
at Clemson	13		1	NC State
at Virginia	8		1	at Florida Sta
Boston College	17		4	Boston Colle
vs. Pittsburgh		9		Wake Forest
vs. Clemson	15		2	at Virginia Te
vs. Georgia Tech	2	4	2	at Notre Dan
				at Georgia Te
				Virginia
				Syracuse

	2019-20			
1	Opposition	Р	R	<u>A</u> 0
2	Louisville	9	5	0
	Florida Atlantic	4	2	1
)	at UCF	6	2	1
1 0 0 0 0 0 0 0 0 0 0 0 0 0 0 0 0 0 0 0	Quinnipiac	4	3	1
)	vs. Missouri State	0	1	0
	vs. Florida	4	1	0
2	vs. UConn	2	2	0
	at Illinois	0	0	0
)))	Alabama A&M	0	0	0
)	vs. Temple	-	-	-
)	Coppin State	3	2	0
	at Clemson	-	-	-
)	Duke	0	0	0
	at Louisville	0	0	0
	Pittsburgh	-	-	-
	at NC State	-	-	-
2	Florida State	2	3	0
	at Duke	4	4	0
)	at North Carolina	14	3	0
)	Virginia Tech	7	4	0
	at Pittsburgh	0	2	0
	NC State	6	7	0
	at Florida State	0	5	2
1	Boston College	9	3	0
	Wake Forest	2	1	0
)	at Virginia Tech	0	1	0
2	at Notre Dame	4	1	0
	at Georgia Tech	-	-	-
	Virginia	-	-	-
	Syracuse	2	1	0
	1			

- Missed four weeks of 2020-21 preseason practice due to a right knee injury
- Amassed five double-doubles in 2020-21, including one in his first collegiate start and later three in a five-game span, after never eclipsing seven rebounds as a freshman and only logging 10-plus points once
- Served as the primary defender on 2020-21 First Team All-ACC honoree Justin Champagnie in Miami's first-round ACC Tournament win over Pittsburgh (3/9/21) and, while playing 39 minutes, held him to a season-low 25.0 percent mark (5-of-20) from the floor
- Scored in double digits 11 times in a 13-outing stretch from 1/19/21 to 3/10/21, the second-to-last game of 2020-21, after previously doing so on just four occasions

As a Sophomore (2020-21): Season did not count towards eligibility due to COVID-19 pandemic ... Appeared in 26 contests, missing one due to injury, and made 16 starts ... Averaged 9.6 points, 4.7 rebounds and 1.0 assist per game ... Ranked second on the team in blocked shots (22), as well as fourth in both scoring and rebounding ... Tied for ninth in the ACC in 10-rebound games (five) and double doubles (four) ... In ACC-only action, tied for sixth in the league in 10-rebound games (four) for eighth in double-doubles (three) ... Scored double-digit points 14 times, including in 12 of his final 15 appearances, with 15-plus on five occasions ... Pulled down five-plus rebounds 10 times, including in six of the last

Career: 18, vs. Jacksonville, 12/19/20 Season 18, vs. Jacksonville, 12/19/20 ACC: 17, vs. Boston College, 3/5/21 Rebounds Career: 10*, at Virginia, 3/1/21 Season: 10*, at Virginia, 3/1/21 10*, at Virginia, 3/1/21 Assists Career: 4^{^*}, vs. Pittsburgh, 3/9/21 Season: 4^{^*}, vs. Pittsburgh, 3/9/21 4, vs. Boston College, 3/5/21 Steals Career: 3[^], vs. Clemson, 3/10/21 Season: 3^A, vs. Clemson, 3/10/21 ACC: 2*, vs. Boston College, 3/5/21 Blocked Shots Career: 3*, vs. Jacksonville, 12/19/20 Season: 3*, vs. Jacksonville, 12/19/20 ACC: 2*, at Wake Forest, 1/30/21 Field Goals Made Career: 6^*, vs. Clemson, 3/10/21 Season: 6^*, vs. Clemson, 3/10/21 ACC: 6*, vs. Georgia Tech, 2/20/21 Field Goal Attempts

WALKER CAREER / SEASON HIGHS

Career: 15, at Notre Dame, 2/14/21 Season: 15, at Notre Dame, 2/14/21 ACC: 15, at Notre Dame, 2/14/21

3-Point Field Goals Made Career: 2^{A*}, vs. Clemson, 3/10/21 Season: 2^{A*}, vs. Clemson, 3/10/21 ACC: 2*, vs. Florida State, 2/24/21

3-Point Field Goal Attempts
Career: 6, vs. Pittsburgh, 12/16/20
Season: 6, vs. Pittsburgh, 12/16/20
ACC: 6, vs. Pittsburgh, 12/16/20
Free Throws Made

Career: 8, vs. Jacksonville, 12/19/20 Season: 8, vs. Jacksonville, 12/19/20 ACC: 6, vs. Boston College, 3/5/21 Free Throw Attempts

Career: 8*, vs. Jacksonville, 12/19/20 Season: 8*, vs. Jacksonville, 12/19/20 ACC: 8, vs. Pittsburgh, 12/16/20 Minutes

Career: 39[^], vs. Pittsburgh, 3/9/21 Season: 39[^], vs. Pittsburgh, 3/9/21 ACC: 38, vs. Virginia Tech, 2/6/21

* Recorded more than once with most recent listed ^ ACC Tournament

seven games ... Blocked multiple shots in five outings ... Eclipsed 30 minutes 12 times, including in six of the last seven contests, with 35-plus seven times ... Led Miami in rebounding in a team-best nine outings, as well as in blocks nine times to rank second, plus in steals five times and assists once ... Posted the most single-game made free throws without a miss (eight) by a Hurricane ... Logged 12 points and a career-best three blocks versus FGCU (12/12) ... In his first collegiate start, posted a 12-point, career-best 10-rebound double-double against Pittsburgh (12/16), adding two blocks in 35 minutes ... Scored a career-high 18 points, made a career-best eight free throws and tied career bests in rebounds (10), blocks (three) and free-throw attempts (eight) versus Jacksonville (12/19) ... Tallied 13 points and five boards at Syracuse (1/19) ... Did not play against Notre Dame (1/24) due to a right foot injury sustained in practice ... Scored 13 points and went 2-of-3 from deep in 36 minutes at No. 16 Florida State (1/27) ... Amassed 12 points, seven rebounds and two blocks at Wake Forest (1/30) ... Scored 16 points on 6-of-9 shooting in the victory over Duke, setting a career best in made field goals ... Recorded a 14-point, 10-rebound double-double at Notre Dame (2/14) ... Notched 16 points, shooting 6-of-11, against Georgia Tech (2/20) ... Totaled 12 points and seven rebounds versus No. 11/9 Florida State (2/24) ... Registered a 13-point, 10-rebound double-double in 38 minutes of action at Clemson (2/27) ... Posted eight points and 10 boards in 36 minutes at No. 21/20 Virginia (3/1) ... Stuffed the stat sheet with 17 points, seven rebounds, a career-high four assists, two steals and two blocks in 36 minutes in the regular season finale versus Boston College (3/5) ... Logged 14 points, nine rebounds and

ANTHONY WALKER



career-high-tying four assists, while limiting Justin Champagnie to 5-of-20 shooting, in a career-best 39 minutes during the ACC Tournament opening round win over Pittsburgh (3/9) ... Posted 15 points, six rebounds and a career-high three steals in the victory against Clemson (3/10) in the ACC Tournament second round.

As a Freshman (2019-20): Played in 25 contests, averaging 3.3 points and 2.1 rebounds over 12.3 minutes per game ... Scored in double figures once, grabbed five-plus boards in three appearances, blocked multiple shots on three occasions and played 20-plus minutes five times ... Twice paced Miami in rebounding ... Opened his collegiate career by notching nine points and five rebounds against fifth-ranked Louisville (11/5), finishing 3-of-6 from the floor and hitting a 3-pointer ... Registered six points, two blocks and a season-high two steals in the road win at UCF (11/12) ... Set a season best with three blocked shots in 20 minutes of action against UConn (11/24) in the Charleston Classic ... Played 24 minutes at eighth-ranked Duke (1/21), notching four points and four boards ... Set season highs in points (14), field goals made (four) and attempted (eight), free throws made (five) and attempted (five), and minutes played (25) at North Carolina (1/25) ... Posted seven points and two blocks in the win over Virginia Tech (1/28) ... Recorded six points and a season-best seven rebounds in 21 minutes versus NC State (2/5) ... Grabbed five boards and dished out a season-high two assists in 21 minutes at eighth-ranked Florida State (2/8) ... Scored nine points on 4-of-7 shooting in the victory against Boston College (2/12).

High School: Graduated from Brewster Academy (N.H.) ... Listed as a four-star prospect by ESPN, as well as a three-star recruit by 247Sports and Rivals ... Tabbed as the No. 33 power forward in the country by both 247Sports and Rivals ... McDonald's All-American Game nominee ... Helped Brewster win the National Prep Championships and a region championship, as well as reach the NEPSAC AAA title game, during his lone year with the team ... Led Perry Hall (Md.) to 4A state crowns, the first two in school history, as a junior and sophomore ... Attended Hope Academy (Ga.) as a freshman and did not play basketball ... Member of multiple high schools honor rolls ... Numerous NBA players have attended Brewster, including Will Barton, Donovan Mitchell, Thomas Robinson and TJ Warren.

Personal: Full name is Anthony Edward Walker III ... Born Feb. 9, 2001 ... Parents are Anthony Walker Jr., and Towanda Hayes ... Has a younger brother, Darius ... Majoring in criminology with a minor in sociology ... Started playing competitive basketball as a 15-year-old sophomore ... Favorite athlete is Giannis Antetokounmpo ... Best sports memory is making a game-winning shot in the state playoffs as a junior ... Chose Miami because he felt was a great fit both basketball-wise and academically ... Committed to Miami over Kansas, Maryland, Pittsburgh, Seton Hall and VCU.

CAREER	STAT	ISTIC	cs		Total			3-Po	int		Free	Throws	5		Rebo	ounds							Scor	ing	
Year	GP	GS	Min	Avg	FG	FGA	Pct	FG	FGA	Pct	FT	FTA	Pct	Off	Def	Tot	Avg	PF	FO	Ast	TO	Blk	Stl	Pts	Avg
2019-20	25	0	308	12.3	32	79	.405	3	19	.158	15	23	.652	23	30	53	2.1	31	0	5	15	17	13	82	3.3
2020-21	26	16	686	26.4	91	214	.425	15	64	.234	52	73	.712	29	93	122	4.7	52	0	27	47	22	19	249	9.6
2021-22																									
TOTAL	51	16	994	19.5	123	293	.420	18	83	.217	67	96	.698	52	123	175	3.4	83	0	32	62	39	32	331	6.5



ISAIAH WONG



THIRD-YEAR SOPHOMORE | GUARD | 6-3 | 185

Piscataway, N.J. | Monsignor Bonner (Pa.)

- 20-Point Games: 14 (11 in 2020-21, T-1st in ACC)
- 10-Point Games: 33 (23 in 2020-21)
- 10-Rebound Games: Two (one in 2020-21)
- Five-Assist Games: Three (all in 2020-21)
- Double-Doubles: Two (one in 2020-21)
- An aggressive player and high-octane scorer consistently in attack mode, he is a relentless worker and a joy to coach
- Quite capable of impacting the game at both ends of the floor and striving to become a lockdown defender and a toplevel defensive rebounder among ACC guards
- Increased size and strength through added muscle entering 2020-21 allowed him to take his game to another level
- Scored in double figures in each of his first nine starts, beginning with a 19-point performance at North Carolina (1/25/20) in place of the injured Kameron McGusty, after not tallying even nine points in any of his first 18 appearances
- Averaged 3.1 points, 1.7 rebounds and 0.6 assists in 12.9 minutes per game through his first 18 appearances, shooting 29.7 percent overall, 30.8 percent from deep and 60.9 percent at the line
- In his next 40 outings (remainder of 2019-20 and all of 2020-21), averaged 16.2 points, 4.8 rebounds and 2.1 assists in 34.6 minutes per game, shooting 44.2 percent from the floor, 35.7 percent on 3-pointers and 83.9 percent at the stripe

(2004-05) and the third of that group to do so on the road

his second attempt on 12/4/20 versus Stetson

2021-22			
<u>Opposition</u>	Р	R	
Canisius	-	-	
UCF	-	-	
at Florida Atlantic	-	-	
Florida A&M	-	-	
vs. Dayton	-	-	
vs. TBD	-	-	
vs. TBD	-	-	
at Penn State	-	-	
Clemson	-	-	
Lipscomb	-	-	
vs. Fordham	-	-	
Stetson	-	-	
NC State	-	-	
Wake Forest	-	-	
Syracuse	-	-	
at Duke	-	-	
at Florida State	-	-	
North Carolina	-	-	
Florida State	-	-	
at Virginia Tech	-	-	
at Georgia Tech	-	-	
Notre Dame	-	-	
at Virginia	-	-	
Georgia Tech	-	-	
at Wake Forest	-	-	
at Louisville	-	-	
Virginia	-	-	
at Pittsburgh	-	-	
Virginia Tech	-	-	
at Boston College	-	-	

2020-21			
Opposition	Ρ	R	<u>A</u>
North Florida	20	7	2
Stetson	17	12	
Purdue	11	3	1
FGCU	20	3	1
Pittsburgh	21	3	1
Jacksonville	25	9	1
at Virginia Tech	16	5	3
Clemson	13	5	4
North Carolina	8	4	0
at NC State	24	9	2
at Boston College	6	5	3
Louisville	30	7	6
at Syracuse	16	4	0
Notre Dame	16	4	3
at Florida State	21	1	3
at Wake Forest	14	7	1
Duke	16	3	3
Virginia Tech	19	8	6
at Notre Dame	17	3	1
Georgia Tech	4	3	1
Florida State	29	4	1
at Clemson	28	3	1
at Virginia	10	6	2
Boston College	9	1	5
vs. Pittsburgh	20	2	4
vs. Clemson	20	6	2
vs. Georgia Tech	12	2	4

	Quinnipiac	- /	- 1	
	vs. Missouri State	5	0	2
	vs. Florida	5		1
	vs. UConn	7	- 1	3
	at Illinois	2		0
	Alabama A&M	4	2	1
	vs. Temple	0		0
	Coppin State	3		2
	at Clemson	0	- 1	0
	Duke	2		0
	at Louisville	3		0
	Pittsburgh	2		0
	at NC State	2		0
	Florida State	0	0	0
	at Duke	8		0
	at North Carolina	19	2	3
	Virginia Tech	10	- 1	- 1
	at Pittsburgh	15		0
	NC State	12	7	2
	at Florida State	23	- 1	- 1
	Boston College	21	5	3
	Wake Forest	13	4	3
	at Virginia Tech	27	12	
	at Notre Dame	12	3	0
	at Georgia Tech	6	6	0
	Virginia	0	3	0
	Syracuse	18	9	
	vs. Clemson	8	6	3

Opposition

Louisville Florida Atlanti

at UCF

٨	0	NG	CAREER	/ SEASON	HIGHS

Points 30, vs. Louisville, 1/16/21 Season: 30, vs. Louisville, 1/16/21

Rebounds

ACC:

Career: 12*, vs. Stetson, 12/4/20 Season: 12, vs. Stetson, 12/4/20 12, at Virginia Tech, 2/19/20

30, vs. Louisville, 1/16/21

Career: 6*, vs. Virginia Tech, 2/6/21 Season: 6*, vs. Virginia Tech, 2/6/21 6*, vs. Virginia Tech, 2/6/21

Steals

Career: 3*, at Florida State, 1/27/21 Season: 3*, at Florida State, 1/27/21 3*, at Florida State, 1/27/21

Blocked Shots

Career: 2, vs. Duke, 2/1/21 Season: 2, vs. Duke, 2/1/21 ACC: 2, vs. Duke, 2/1/21

Field Goals Made

Career: 12, vs. Louisville, 1/16/21 Season: 12, vs. Louisville, 1/16/21 ACC: 12, vs. Louisville, 1/16/21

Field Goal Attempts
Career: 20, vs. Louisville, 1/16/21 Season: 20, vs. Louisville, 1/16/21 20, vs. Louisville, 1/16/21

3-Point Field Goals Made

Career: 4*, vs. Florida State, 2/24/21 Season: 4*, vs. Florida State, 2/24/21 ACC: 4*, vs. Florida State, 2/24/21

3-Point Field Goal Attempts Career: 12, at Syracuse, 1/19/21 Season: 12, at Syracuse, 1/19/21

12, at Syracuse, 1/19/21 Free Throws Made

Career: 14, at Virginia Tech, 2/19/20 Season: 9[^], vs. Pittsburgh, 3/9/21 14, at Virginia Tech, 2/19/20

Free Throw Attempts

Career: 14, at Virginia Tech, 2/19/20 Season: 11, vs. Purdue, 12/8/20 14, at Virginia Tech, 2/19/20

Minutes

Career: 42, at Virginia Tech, 2/19/20 Season: 40*, vs. Virginia Tech, 2/6/21 42, at Virginia Tech, 2/19/20

* Recorded more than once with most recent listed ^ ACC Tournament

- Tallied career highs in points (30), assists (six) and made field goals (12) in the win over No. 16/18 Louisville (1/16/21), while tying a career best in made 3-pointers (three), grabbing seven rebounds and committing zero turnovers in 39 minutes, becoming the first Miami player in 25 seasons to log at least 30p/5r/5a, per ESPN Stats & Info Group

- With 23 points at eighth-ranked Florida State (2/8/20), became the eighth Miami freshman (sixth true) with a 20-point performance in the ACC era

- His 27 points at Virginia Tech (2/19/20) are the 10th-most by a Miami freshman-ninth-most by a true freshman-since the program rebirth (1985-86)

without a miss were Wong (2/19/20 at Virginia Tech), Coastal Carolina's DeVante' Jones (3/7/20 at UT Arlington), South Dakota State's Mike Daum

- Claimed two straight ACC Freshman of the Week accolades-only six prior Miami players won the award even once-in 2019-20, becoming the third

Hurricane to win back-to-back weekly conference rookie accolades, joining Lonnie Walker (2017-18) and Tim James (1995-96 in the BIG EAST), as

well as just the 14th individual from any school to do so since 2010-11, with eight of the prior 13 going top-10 in the NBA Draft and all making the NBA

- Connected on 32 consecutive free throws over the course of two seasons, from his second attempt on 2/12/20 against Boston College through

and he is the ninth freshman (eighth true) since then to log a 25-point outing, including the fifth freshman (fourth true) to do so on the road - The lone five DI players from 2010-11 to 2019-20-a full decade-to post 27-plus points, 12-plus rebounds and 14-plus made free throws in a game

(1/3/18 at North Dakota State), High Point's John Brown (2/15/14 at Radford) and USC's Nikola Vucevic (12/29/10 vs. Washington)

- One of five Hurricanes to score 30-plus points in a game under Jim Larrañaga, joining Bruce Brown Jr. (30 on 1/28/17 vs. No. 9/6 North Carolina), Sheldon McClellan (31 on 11/25/14 at Charlotte), Durand Scott (32 on 3/16/13 vs. NC State in ACCT) and Kenny Kadji (30 on 1/2/12 vs. UNCG)
- Since Jim Larrañaga got to Miami in 2011, is one of 14 ACC players-19 total instances-to record 30p/5r/5a in a game, with North Carolina's Marcus Paige (1/4/16 at Florida State) the only other to do so with zero turnovers
- One of five players to record 30p/5r/5a/0t against a Division I opponent in 2020-21, alongside Jason Preston of Ohio, Tommy Kuhse of St. Mary's, Tavin Lovan of UAB and Miles McBride of West Virginia
- Fifth ACC player in a decade (2011-12 to 2020-21) to register 30p/7r/6a in a contest, joining Duke's RJ Barrett, Boston College's Ky Bowman, NC
- State's Dennis Smith and NC State's Anthony Barber, with Wong the only one to tally zero turnovers
- Among the 13 players to post 30p/7r/6a versus a Division I foe in 2020-21, including one of just three for or against a Power Five team, alongside Washington State's Noah Williams (2/18/21 vs. Cal) and Nebraska's Teddy Allen (2/23/21 vs. Penn State)
- Owns two of the three 19p/7r/6a games by a Hurricane during Jim Larrañaga's tenure-Durand Scott (24p/8r/7a) posted the other on 2/1/12 vs. Maryland-and one of 10 ACC players in that same span (since 2011-12) with multiple such games in a season, alongside Anthony Barber, RJ Barrett, Ky Bowman, Elijah Hughes, Tre Jones, Lamar Patterson, Dennis Smith Jr., Coby White and Michael Young - One of four ACC players-joining Syracuse's Buddy Boeheim (six), Georgia Tech's Jose Alvarado (four) and Georgia Tech's Moses Wright (four)-to log four 25-point showings in 2020-21 and the first of three, alongside Boeheim and Wright, to reach 28 points three times
- Placed No. 12 in the 2020-21 All-ACC balloting with 102 points to earn Third Team All-ACC status and become the first Hurricane to make an all-conference team since Davon Reed in 2016-17
- Finished as the runner-up for 2020-21 ACC Most Improved Player, logging 13 votes to the 17 earned by Duke's Matthew Hurt, becoming the second Hurricane to place second for the honor, alongside Tonye Jekiri in 2014-15
- Garnered 2021 ACC All-Tournament Second Team status after averaging 17.3 points (No. 11 overall, fourth among those who played multiple games) and 38.6 minutes per game (fourth overall, first among those who played multiple games), as well as notching the second-most made free throws (nine) and tying for the second-most attempts (10) by any player in a game
- Second-leading returning scorer in the ACC from 2020-21, behind Syracuse's Buddy Boeheim, and one of four returning all-leauge players, alongside Virginia Tech's Keve Aluma, North Carolina's Armando Bacot and Notre Dame's Prentiss Hubb

As a Sophomore (2020-21): Third Team All-ACC ... ACC All-Tournament Second Team

Season did not count towards eligibility due to COVID-19 pandemic ... One of two Hurricanes to appear in all 27 games, leading the team with 26 starts ... Averaged 17.1 points, 4.8 rebounds, 2.4 assists and 1.1 steals per game ... Paced Miami in scoring and minutes (35.5) averages, while finishing third in rebounds, assists and steals per contest ... Second Hurricane—third occurrence—since the program rebirth (1985-86) to average at least 16.0 points 4.5 rebounds and 2.0 assists per game, alongside Eric Brown (twice) ... Seventh Miami player since the rebirth to average 35-plus minutes per game, tying for fifth place at 35.5 ... Finished top-10 on Miami's single-season ACC-only leaderboards in six categories: tied for second in made free throws (69), third in made field goals (104), third

ISAIAH WONG

in free-throw attempts (84), tied for fourth in minutes per game (35.1), fifth in scoring (16.1) and tied for ninth in made 3-pointers (40) ... Tallied the most single-season 20-point games by a Hurricane in the Jim Larrañaga era and tied for the most 25-point showings ... Tied for the second-most made field goals by a Hurricane in an ACC game (12), becoming the third—fourth occurrence—to reach that number, including the first since Jack McClinton on 2/7/09 ... Fifth Hurricane to score 30 points in a game under Jim Larrañaga and first since Brown Jr., on 1/28/17 ... Just the third Hurricane with back-to-back 20-point games in the ACC Tournament, including the second, alongside Shane Larkin, to do so in the same year ... Runner-up in ACC Most Improved Player voting ... One of three ACC players with a trio of 28-point outings and one of four with at least four 25-point games ... Co-led the ACC with 11 20-point performances ... Led the ACC in total points (462; No. 47 in NCAA), made free throws (102; No. 61 in NCAA) and free throws attempted (127; No. 75 in NCAA) ... Placed fourth in the ACC in free-throw percentage (80.3), made field goals (155; No. 86 in NCAA) and total minutes (958; No. 54 in NCAA) ... Ranked fifth in the ACC in points per game (17.1) and minutes per game (35.5), plus ninth in made 3-pointers (50), No. 12 in field goal percentage (43.1) and No. 16 in total steals (30) ... In league-only action, led the ACC in free throws made (69) and attempted (84), as well as placed second in total points (317) and total minutes (666), plus tied for second in 20-point games (six) ... Also finished fourth in made field goals (104), sixth in points per game (16.7), sixth in free-throw percentage (82.1), seventh in made 3-pointers (40), eighth in minutes per game (35.1) and No. 14 in field-goal percentage (41.8) ... Tied for the fourth-most made field goals in a game by an ACC player, notching one of the only six instances of someone reaching 12-plus ... Posted a plus-9.4 scoring increase from 2019-20, the seventh-best improvement of any Power Five player—just eight reached 9.0—and tops in the ACC ... One of four Power Five players to average at least 17.1 points, 4.7 rebounds, 2.3 assists and 1.0 steal per game ... Scored double-figure points 23 times, with 15-plus 18 times, 20-plus 11 times, 25-plus four times and 30 once ... Notched five-plus rebounds 12 times, including in eight of the first 12 games, with eight-plus four times ... Dished out four assists six times, including in three of the last four outings ... Logged multiple steals nine times, including in four of the first five contests ... Tallied one double-double ... Played 30-plus minutes 24 times, 35-plus 20 times and all 40 twice ... Committed three-plus turnovers just seven times, with four only twice ... Led Miami in scoring a team-best 16 times, as well in assists nine times to rank second, plus placed first in steals six times, in blocks six times and in rebounding four times ... Logged the highest single-game totals by a Hurricane in points (30), field goals made (12) and attempted (20), 3-pointers made (four, tied) and attempted (12), free throws made (nine) and attempted (11) ... Posted 20 points, on 9-of-14 shooting, and seven boards against North Florida (11/29) in the season opener ... Recorded a double-double against Stetson (12/4) with 17 points and a career-best 12 rebounds ... Notched 20 points and three steals versus FGCU (12/12), playing all 40 minutes ... Scored 21 points and went 3-of-5 on 3-pointers against Pittsburgh (12/16) ... Poured in 25 points on 9-of-18 shooting, adding nine boards, versus Jacksonville (12/19) ... Registered 24 points, nine rebounds and three steals in the win at NC State (1/9) ... Set career highs in points (30) and assists (six), as well as field goals made (12) and attempted (20), in the victory over No. 16/18 Louisville (1/16), adding seven rebounds, committing no turnovers and shooting 3-of-5 from deep ... Put up 21 points, hitting all six of his free throws, and three steals at No. 16 Florida State (1/24) ... Finished with 19 points, eight rebounds and a career-high-tving six assists against No. 16 Virginia Tech (2/6), posting an 8-of-9 clip at the line ... Suffered a right ankle injury against Georgia Tech (2/20) that kept him out for the entire second half ... Returned against No. 11/9 Florida State (2/24) and dropped 29 points, shooting 9-of-16 overall, 4-of-5 from deep to tie a career best in made 3-pointers and 7-of-8 at the stripe ... Eclipsed 25 points for the second straight game with a 28-point showing at Clemson (2/27), finishing 10-of-18 from the floor, 3-of-6 beyond the arc and 5-of-5 at the line ... Logged 20 points and four assists in the ACC Tournament first-round win over Pittsburgh (3/9), finishing 9-of-10 on free throws ... Amassed 20 points and six boards in the victory over Clemson (3/10) in the second round of the ACC Tournament, shooting 8-of-14 overall.

As a Freshman (2019-20): Two-time ACC Freshman of the Week (2/17, 2/24) ... College Sports Madness ACC Player of the Week (2/17)

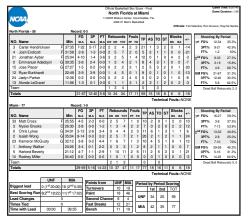
One of three Hurricanes to appear in all 31 games, earning starts in the final 13 ... Averaged 7.7 points, 3.0 rebounds and 1.0 assist in 21.2 minutes per contest ... Shot 82.9 percent from the free-throw line and 37.3 percent from 3-point range, both second-best on the team ... Fourth Hurricane to win multiple ACC Freshman of the Week honors and the second to do so back-to-back, joining Lonnie Walker IV (February 2018) ... Lone player to claim the accolade consecutively in 2019-20 and just the 14th in the nine seasons since Jim Larrañaga got to Miami ... Tied for seventh in ACC-only freethrow percentage with an 80.9 clip ... Tied for the most made free throws in a game (14) without a miss by an ACC player—the second-best mark at Miami since the program rebirth in 1985-96—and tied for the third-most made free throws ... Fourth of five DI players in the last 10 years to record a 27-point, 12-rebound game while hitting 14 free throws without a miss and the first high-major player to do so since USC junior Nikola Vucevic on 12/29/10 ... First DI freshman in the last decade to notch a 25-point, 10-rebound game while making 10 free throws without a miss and one of just three players nationally to do so in 2019-20, joining Washington State sophomore CJ Elleby and Coastal Carolina sophomore DeVante' Jones ... First Miami freshman with a double-double since Bruce Brown Jr., on 12/22/16, first to do so in league play since Dwayne Collins on 2/21/07 and first to do so on the road since Collins on 1/16/07 ... Sixth Miami freshman (fifth true) since the program rebirth to notch back-to-back 20-point games, including the second in the ACC era and fourth in league play ... Fifth Miami freshman (fourth true) since the program rebirth with multiple 20-point road games and the second to do so in conference action, joining Darius Rice (2000-01 in the BIG EAST) ... One of 13 Miami freshmen (11 true) since the program rebirth with at least three 20-point showings, including the fourth of the ACC era, alongside Lonnie Walker IV (2017-18), Bruce Brown Jr. (2016-17) and Durand Scott (2009-10) ... Ninth freshman (eighth true) since the program rebirth to tally a 25-point performance, including the fifth (fourth true) to do so on the road ... Logged the second-best single-season free-throw percentage and third-most made free throws (63) by a Miami freshman in the ACC era, as well as played the second-most minutes (42) in a game by a Miami freshman in that time ... Shot 49-of-53 (92.5 percent) from the line in the last 13 games, making his final 28 attempts ... Posted the most (14) and tied for the second-most (eight) made free throws in a game by a Hurricane, as well as tied for the best single-game field goal clip (5-of-6), tallied three of the four perfect 3-point marks on multiple attempts and tied for the third-most points (27) in an outing ... Scored 10-plus points 10 times, all in the final 13 games, notching 15-plus in six outings and 20-plus thrice ... Logged five-plus assists on seven occasions, reaching double figures once, and played 30-plus minutes eight times, all in the last 13 games ... Led the Hurricanes in scoring in seven outings and in rebounding three times ... Made his collegiate debut with 17 minutes in the season opener against fifth-ranked Louisville (11/5) ... Made his first start at North Carolina (1/25) and finished with 19 points and three assists, shooting 6-of-11 from the floor and 5-of-5 at the line in 35 minutes ... Tallied 15 points in 39 minutes at Pittsburgh (2/2), finishing 5-of-6 from the floor, including his first 2-of-2 3-point clip in a four-game span ... Compiled 12 points, seven rebounds and a season-high three steals in 39 minutes against NC State (2/5) ... Put up 23 points on 8-of-12 shooting, both marks season highs, at eighth-ranked Florida State (2/8) ... Notched 21 points on 7-of-10 shooting, adding five rebounds and three assists, versus Boston College (2/12) ... Set season highs in points (27), free throws made (14) and attempted (14), rebounds (12), and minutes played (42) in the triple-overtime win at Virginia Tech (2/19), hitting game-tying jump-shots in the final 20 seconds of the first two extra sessions ... Scored 12 points at Notre Dame (2/23) to conclude a nine-game double-digit scoring streak ... Posted 18 points, nine boards, a season-high four assists and a season-high-tying three steals in 37 minutes in the overtime triumph versus Syracuse (3/7) to cap the regular season.

High School: Graduated from Monsignor Bonner (Pa.) ... Consensus top-90, four-star recruit ... Ranked No. 78 nationally, including No. 12 among point guards, by Rivals ... Tabbed No. 83 in the country and No. 16 among shooting guards by ESPN ... Listed No. 87 overall, including No. 13 among combo guards, by 247Sports, as well as No. 79 nationally in its composite rankings ... McDonald's All-American Game nominee ... Helped Bonner go 22-6 and reach the 4A state finals his senior season, logging 29 points and eight rebounds in the title game ... Averaged 22.0 points and 7.4 rebounds per game, claiming a second straight Philadelphia Catholic League MVP distinction ... Posted 22.3 points and 6.9 boards per game as a junior, winning his first PCL MVP award ... Attended Notre Dame (N.J.) the first two years of his high school tenure ... Won the Mercer County Tournament title as a freshman ... Notable Bonner alums include former NBA general managers John Nash and Ed Stafanski, La Salle head men's basketball coach Ashley Howard, former 42-year Villanova head women's basketball coach Harry Perretta, 1973 Heisman Trophy winner John Cappelletti and 12-year NFL veteran Anthony Becht.

Personal: Full name is Isaiah Robert-Johan Wong ... Nickname is Zay ... Born Jan. 28, 2001 ... Parents are Terrence and Lachelle Wong ... Has two older brothers, Brian and Tyler, and a younger brother, Elijah ... Majoring in criminology with a minor in sociology ... Favorite athlete is Kobe Bryant ... Best sports memory is making a game-winning shot against Roman Catholic in a league game as a senior ... Chose Miami because he felt it was a great opportunity and he could have a big role ... Committed to Miami over Clemson, Connecticut, Pittsburgh and Villanova.

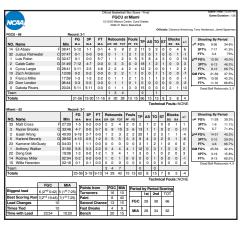
CAREER	STAT	ISTIC	cs		Total			3-Po	int		Free	Throw	s		Rebo	unds							Sco	ring	
Year	GP	GS	Min	Avg	FG	FGA	Pct	FG	FGA	Pct	FT	FTA	Pct	Off	Def	Tot	Avg	PF	FO	Ast	TO	Blk	StI	Pts	Avg
2019-20	31	13	657	21.2	79	190	.416	19	51	.373	63	76	.829	33	59	92	3.0	43	0	32	52	11	15	240	7.7
2020-21	27	26	960	35.6	155	360	.431	50	144	.347	102	127	.803	22	107	129	4.8	44	0	64	48	13	30	462	17.1
2102-22																									
TOTAL	58	39	1617	27.9	234	550	.425	69	195	.354	165	203	.813	55	166	221	3.8	87	0	96	100	24	45	702	12.1

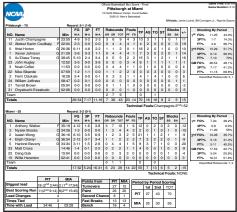
BOX SCORES



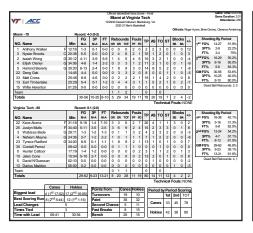
										tson													
																						Game D	
W.	CAA							12:04		asco C 21 Mer				100									
											- 400							Office	als: Tin	Cloug	phenty, Jef	fery Clark	, Nick Heat
itets	ion - 60			Rec	cord: 0-																		
			Т		FG	3P	FT		bou		Fou		ъ	48	5	ST	Blo		+		Shooti		
NO.	. Name			#in	M-A	M-A	M-A		DR		PF F	D					22	BA		188	FG%	11-29	37.9%
1	Wheza Panzo			926	0.0	0-0	Ģ	0	1	1			0	1	ω	2	0	0	2		3PT%	5-12	41.7%
				4:43	3-5	2-3	0-0	0	5				8	0	2	0	1	0	-26		FT%	0.0	0%
				4:17	6-8	0-0	2-6	1	5	6			14	0	0	1	0	0	-2	200	FG%	12-30	40.0%
0	Christiaan Jor			3:00	3-7	1-2	0-0	1	2				7	0	1	1	0	1	-13		3PT%	6-19	31.6%
2	Rob Perry			5:39	0-8	0-4	1.2	1	1				1	0	5	0	0	0	-24		FT%	3-8	37.5%
				5:05	1-4	0-1	0-0	0	3				2	8	0	0	0	0	-14	GM	IFG%	23-59	39.0%
11				524	7-13	5-10	0-0	1	2				19	4	1	1	0	1	-4		3PT%	11-31	35.5%
5	GianCarlo Val	dez		0:00	2.6	2.6	0.0	0	0	0	2		0	1	1	0	0	1	-9	L	FT%	3-8	37.5%
	Josh Smith Gabriel Wuor			5:21	0.2	0.0		0	0				6	0	1			0	-22		Dead	Sall Reb	ounds:0,0
	Keith Lamar			5:16	1.2	1.2	0-0	0	2	2			0	1	0	0	0	0	-2				
			US	5:16	1-2	1-2	0-0	1	0	1	0		0	1	0	0	0	0	-2				
4				_		_											_						
Tear					23,59	11-31	3-8	5	24	29	17 1	2 6	SO	16	14	5	1	3	.22				
Tear	als							-											_				
Tear	als						1	_						Te	chn	ical	Fou	ls::N	ONE				
Tear	als ni - 82			Res	ord: 2-									Te	ehn	ical			ONE	_			
Tota	ni - 82		1		FG	3P	FT	R	ebou		Fou		TP	_	_	_	Bk	ocks	_	F	Shooti		
Tota Tota Miam NO.	ni - 82 . Name			/lin	FG N-A	3P M-A	FT M-A	Ri	DR	тот	PF	FD	TP	AS	то	ST	Blo	ocks BA	+/-	1 st	FG%	13-30	43.3%
Total Miam NO.	ni - 82 . Name Matt Cross		26	Min 5:49	FG M-A 5-7	3P M-A 1-2	FT M-A 0-0	Ri os	2	тот	PF 1	FD 1	11	AS 0	то	ST 1	Blo as 0	DA 0	+/-	1 st	FG% 3PT%	13-30 6-16	43.3% 37.5%
Tota Tota Miam NO. 33 3	ni - 82 . Name Matt Cross Nysier Brooks		F 26	Min 5:49 3:18	FG M-A 5-7 4-7	3P M-A 1-2 0-0	FT M-A 0-0 0-0	B) 08	2 4	тот 3 8	PF 1 2	FD 1 2	11	AS	TO 2 1	ST 1	Blo as 0	DA O O	+/- 30 14	Ĺ	FG% 3PT% FT%	13-30 6-16 8-11	43.3% 37.5% 72.7%
Total Miam NO. 33 3 0	ni - 82 . Name Matt Cross Nysier Brooks Chris Lykes		26	Min 5:49 3:18 2:41	FG M-A 5-7 4-7 5-9	3P M-A 1-2 0-0 3-5	FT M-A 0-0 0-0 7-7	1 4 0	2 4 4	3 8 4	PF 1 2 2	1 2 4	11 8 20	AS 0 0 5	TO 2 1 2 2	ST 1 1 1 1	Blc as 0 1 0	0 0 0	+/- 30 14 18	Ĺ	FG% SPT% FT% FG%	13-30 6-16 8-11 15-34	43.3% 37.5% 72.7% 44.1%
Team Tota Miam NO. 33 3 0 2	ni - 82 L. Name Matt Cross Nysier Brooks Chris Lykes Isalah Wong		26 23 3 22 3 3 30	Min 5:49 3:18 2:41 0:57	FG M-A 5-7 4-7 5-9 6-15	3P M-A 1-2 0-0 3-5 2-6	FT M-A 0-0 0-0 7-7 3-4	1 4 0 4	2 4 4 8	3 8 4 12	PF 1 2 2 0	1 2 4 2	11 8 20 17	AS 0 0 5 3	TO 2 1 2 1	ST 1 1 1 0	0 1 0	0 0 0 1	+/- 30 14 18	Ĺ	FG% SPT% FT% FG% SPT%	13-30 6-16 8-11 15-34 2-7	43.3% 37.5% 72.7% 44.1% 28.6%
Team Total Miam NO. 33 3 0 2 23	Matt Cross Nysier Brooks Chris Lykes Isaiah Wong Kameron McC	i i	26 23 3 3 3 3 3 3 3 3	Min 5:49 3:18 2:41 0:57 0:34	FG M-A 5-7 4-7 5-9 6-15 5-13	3P M-A 1-2 0-0 3-5 2-6 1-4	FT MA 0-0 0-0 7-7 3-4 0-0	1 4 0 4 0	2 4 4 8 2	3 8 4 12 2	1 2 2 0	1 2 4 2	11 8 20 17	AS 0 0 5 3 3	TO 2 1 2 1 0	ST 1 1 1 0 1 1	0 1 0 1 0	0 0 1 0	+/- 30 14 18 12 27	2***	FG% SPT% FT% FG% SPT% FT%	13-30 6-16 8-11 15-34 2-7 10-12	43.3% 37.5% 72.7% 44.1% 28.6% 83.3%
Total Miam NO. 33 3 0 2 23 1	Matt Cross Nysier Brooks Chris Lykes Isaiah Wong Kameron McC Anthony Walk	i i i i i i i i i i i i i i i i i i i	F 26 23 3 22 3 30 3 30 20	Min 5:49 3:18 2:41 0:57 0:34 0:35	FG M-A 5-7 4-7 5-9 6-15 5-13 2-5	3P M-A 1-2 0-0 3-5 2-6 1-4 1-3	FT M-A 0-0 0-0 7-7 3-4 0-0 1-2	1 4 0 4 0 0	2 4 4 8 2 4	TOT 3 8 4 12 2 4	PF 1 2 2 0 1 1 1	1 2 4 2 1 1	11 8 20 17 11 6	AS 0 0 5 3 3 1	2 1 2 1 0 0	ST 1 1 1 0 1 0 1 0	886 0 1 0 1 0 0	0 0 0 1 0 0	+/- 30 14 18 12 27 7	2***	FG% SPT% FG% SPT% FT% FG%	13-30 6-16 8-11 15-34 2-7 10-12 28-64	43.3% 37.5% 72.7% 44.1% 28.6% 83.3% 43.8%
Tear Tota Miam NO. 33 3 0 2 23 1 5	Matt Cross Nysier Brooks Chris Lykes Isaiah Wong Kameron McC Anthony Walk Harlond Beve	i i i i i i i i i i i i i i i i i i i	F 26 23 3 22 3 30 3 30 20 24	Min 5:49 3:18 2:41 0:57 0:34 0:35 4:21	FG M-A 5-7 4-7 5-9 6-15 5-13 2-5 0-5	3P M-A 1-2 0-0 3-5 2-6 1-4 1-3 0-2	FT M-A 0-0 0-0 7-7 3-4 0-0 1-2 5-6	1 4 0 4 0 0 0 0 0	2 4 4 8 2 4 8	3 8 4 12 2 4 8	PF 1 2 2 0 1 1 3	1 2 4 2 1 1 3	11 8 20 17 11 6 5	AS 0 0 5 3 3 1 6	2 1 2 1 0 0 3	ST 1 1 1 0 1 0 0 0	0 1 0 1 0 0 0	0 0 0 1 0 0 0	4/- 30 14 18 12 27 7 3	2***	FO% SPT% FO% SPT% FO% SPT% SPT%	13-30 6-16 8-11 15-34 2-7 10-12 28-64 8-23	43.3% 37.5% 72.7% 44.1% 28.6% 83.3% 43.8% 34.8%
Total Total NO. 33 3 0 2 23 1 5 14	ni - 82 I. Name Matt Cross Nysier Brooks Chris Lykes Isalah Wong Kameron McC Anthony Walk Harlond Bever Rodney Miller	i i i i i i i i i i i i i i i i i i i	F 26 23 3 22 3 30 3 30 20 24	din 5:49 3:18 2:41 0:57 0:34 0:35 4:21 0:01	FG M-A 5-7 4-7 5-9 6-15 5-13 2-5 0-5 0-0	3P M-A 1-2 0-0 3-5 2-6 1-4 1-3 0-2 0-0	FT M-A 0-0 0-0 7-7 3-4 0-0 1-2 5-6 2-4	R) 08 1 4 0 4 0 0 0 0	2 4 4 8 2 4 8 0	3 8 4 12 2 4 8 0	1 2 2 0 1 1 3 1	1 2 4 2 1 1 3 2	11 8 20 17 11 6 5	AS 0 0 5 3 3 1 6 0	1 2 1 0 0 3 0	ST 1 1 1 0 1 0 0 0 2	Bio 0 1 0 1 0 0 1	0 0 0 1 0 0 0 0	+/* 30 14 18 12 27 7 3 8	2***	FON SPTN FON SPTN FTN FON SPTN FTN	13-30 6-16 8-11 15-34 2-7 10-12 28-64 8-23 18-23	43.3% 37.5% 72.7% 44.1% 28.6% 83.3% 43.8% 34.8% 78.3%
Tear Tota Miam NO. 33 3 0 2 23 1 5 14 22	ni - 82 Name Matt Cross Nysier Brooks Chris Lykes Isalah Wong Kameron McC Anthony Walk Harlond Bever Bodney Miller Dang Galk	i i i i i i i i i i i i i i i i i i i	F 26 23 3 22 3 30 3 30 20 24	Min 5:49 3:18 2:41 0:57 0:34 0:35 4:21	FG M-A 5-7 4-7 5-9 6-15 5-13 2-5 0-5	3P M-A 1-2 0-0 3-5 2-6 1-4 1-3 0-2	FT M-A 0-0 0-0 7-7 3-4 0-0 1-2 5-6	Riv 08 1 4 0 4 0 0 0 0	2 4 4 8 2 4 8 0 3	3 8 4 12 2 4 8 0 4	PF 1 2 2 0 1 1 3	1 2 4 2 1 1 3 2 1	11 8 20 17 11 6 5 2	AS 0 0 5 3 3 1 6	2 1 2 1 0 0 3 0	ST 1 1 1 0 1 0 0 0	0 1 0 1 0 0 0	0 0 0 1 0 0 0	4/- 30 14 18 12 27 7 3	2***	FON SPTN FON SPTN FTN FON SPTN FTN	13-30 6-16 8-11 15-34 2-7 10-12 28-64 8-23 18-23	43.3% 37.5% 72.7% 44.1% 28.6% 83.3% 43.8% 34.8%
Tear Tota Miam NO. 33 3 0 2 23 1 5 14 22 Tear	ni - 82 L. Name Matt Cross Nysier Brooks Chris Lykes Isalah Wong Kameron McC Anthony Walk Harlond Bever Bodney Miller Deng Gak	i i i i i i i i i i i i i i i i i i i	F 26 23 3 22 3 30 3 30 20 24	din 5:49 3:18 2:41 0:57 0:34 0:35 4:21 0:01	FG M-A 5-7 4-7 5-9 6-15 5-13 2-5 0-5 0-0 1-3	3P M-A 1-2 0-0 3-5 2-6 1-4 1-3 0-2 0-0 0-1	FT M-A 0-0 0-0 7-7 3-4 0-0 1-2 5-6 2-4 0-0	Riv 08 1 4 0 0 0 0 0 1 1 3	2 4 4 8 2 4 8 0 3	3 8 4 12 2 4 8 0 4	1 2 2 0 1 1 3 1 1	1 2 4 2 1 1 3 2 1	11 8 20 17 11 6 5 2	AS 0 0 5 3 3 1 6 0 0	TO 2 1 2 1 0 0 3 0 0 1	ST 1 1 1 0 1 0 0 2 0	Bld BS 0 1 0 1 0 0 0 1	0 0 0 1 0 0 0 0	4/4 30 14 18 12 27 7 3 8	2***	FON SPTN FON SPTN FTN FON SPTN FTN	13-30 6-16 8-11 15-34 2-7 10-12 28-64 8-23 18-23	43.3% 37.5% 72.7% 44.1% 28.6% 83.3% 43.8% 34.8% 78.3%
Tear Tota Miam NO. 33 3 0 2 23 1 5 14 22	ni - 82 L. Name Matt Cross Nysier Brooks Chris Lykes Isalah Wong Kameron McC Anthony Walk Harlond Bever Bodney Miller Deng Gak	i i i i i i i i i i i i i i i i i i i	F 26 23 3 22 3 30 3 30 20 24	din 5:49 3:18 2:41 0:57 0:34 0:35 4:21 0:01	FG M-A 5-7 4-7 5-9 6-15 5-13 2-5 0-5 0-0 1-3	3P M-A 1-2 0-0 3-5 2-6 1-4 1-3 0-2 0-0 0-1	FT M-A 0-0 0-0 7-7 3-4 0-0 1-2 5-6 2-4	Riv 08 1 4 0 4 0 0 0 0	2 4 4 8 2 4 8 0 3	3 8 4 12 2 4 8 0 4	1 2 2 0 1 1 3 1	1 2 4 2 1 1 3 2 1	11 8 20 17 11 6 5 2	AS 0 0 5 3 3 1 6 0 0	TO 2 1 2 1 0 0 3 0 0 1 1 10	ST 1 1 1 1 0 0 0 2 0 0	Blk ns 0 1 0 0 0 0 1 0 0 0 1 0 0	0 0 1 0 0 0 0 0 0	+/- 30 14 18 12 27 7 3 8 -9	2***	FON SPTN FON SPTN FTN FON SPTN FTN	13-30 6-16 8-11 15-34 2-7 10-12 28-64 8-23 18-23	43.3% 37.5% 72.7% 44.1% 28.6% 83.3% 43.8% 34.8% 78.3%
Tear Tota Miam NO. 33 3 0 2 23 1 5 14 22 Tear	ni - 82 L. Name Matt Cross Nysier Brooks Chris Lykes Isalah Wong Kameron McC Anthony Walk Harlond Bever Bodney Miller Deng Gak	i i i i i i i i i i i i i i i i i i i	F 26 2 23 3 22 3 30 3 30 20 24 10	#in 5:49 3:18 2:41 0:57 0:34 0:35 4:21 0:01 0:44	FG M-A 5-7 4-7 5-9 6-15 5-13 2-5 0-5 0-0 1-3	3P M-A 1-2 0-0 3-5 2-6 1-4 1-3 0-2 0-0 0-1	FT M-A 0-0 0-0 7-7 3-4 0-0 1-2 5-6 2-4 0-0	Riv 08 1 4 0 0 0 0 0 1 1 3	2 4 4 8 2 4 8 0 3	3 8 4 12 2 4 8 0 4	1 2 2 0 1 1 3 1 1	1 2 4 2 1 1 3 2 1	11 8 20 17 11 6 5 2	AS 0 0 5 3 3 1 6 0 0	TO 2 1 2 1 0 0 3 0 0 1 1 10	ST 1 1 1 1 0 0 0 2 0 0	Blk ns 0 1 0 0 0 0 1 0 0 0 1 0 0	0 0 0 1 0 0 0 0	+/- 30 14 18 12 27 7 3 8 -9	2***	FON SPTN FON SPTN FTN FON SPTN FTN	13-30 6-16 8-11 15-34 2-7 10-12 28-64 8-23 18-23	43.3% 37.5% 72.7% 44.1% 28.6% 83.3% 43.8% 34.8% 78.3%
Tear Tota Miam NO. 33 0 2 23 1 5 14 22 Tear Tota	ni - 82 I. Name Matt Cross Nysier Brooks Chris Lykes Isalah Wong Kameron McC Anthony Walk Harlond Bever Bodney Miller Dong Gak m	austy i	26 23 3 3 3 3 3 3 3 3 3 20 24 10	Min 8:49 3:18 2:41 0:57 0:34 0:35 4:21 0:01 0:44	FG M-A 5-7 4-7 5-9 6-15 5-13 2-5 0-5 0-0 1-3 28-64	3P M-A 1-2 0-0 3-5 2-6 1-4 1-3 0-2 0-0 0-1	FT M-A 0-0 0-0 7-7 3-4 0-0 1-2 5-6 2-4 0-0 18-23	Riv 08 1 4 0 0 0 0 0 1 3 13	2 4 4 8 2 4 8 0 3 1	TOT 3 8 4 12 2 4 8 0 4 4 4 4	PF 1 2 2 0 1 1 1 3 1 1 1 1 2	FD 1 2 4 2 1 1 3 2 1 1 17	11 8 20 17 11 6 5 2 2 0	0 0 5 3 3 1 6 0 0 0 Te	2 1 2 1 0 0 3 0 0 1 10 0 0	ST 1 1 1 0 0 0 2 0 0 6 6 6 6 6 6	Blk as 0 1 0 0 0 1 0 0 0 1 0 0 0 0 1 0 0 0 0	0 0 0 0 0 0 0 0 0 0 0 0 0 0 0 0 0 0 0	+/- 30 14 18 12 27 7 3 8 -9	2***	FON SPTN FON SPTN FTN FON SPTN FTN	13-30 6-16 8-11 15-34 2-7 10-12 28-64 8-23 18-23	43.3% 37.5% 72.7% 44.1% 28.6% 83.3% 43.8% 34.8% 78.3%
Tear Tota Miam NO. 33 0 2 23 1 5 14 22 Tear Tota	ni - 82 I. Name Matt Cross Nysier Brooks Chris Lykes Isalah Wong Kameron McC Anthony Walk Harlond Bever Bodney Miller Dong Gak m	austy i	26 23 3 3 3 3 3 3 3 3 3 20 24 10	#in 5:49 3:18 2:41 0:57 0:34 0:35 4:21 0:01 0:44	FG M-A 5-7 4-7 5-9 6-15 5-13 2-5 0-5 0-0 1-3 28-64	3P M-A 1-2 0-0 3-5 2-6 1-4 1-3 0-2 0-0 0-1	FT M-A 0-0 0-0 7-7 3-4 0-0 1-2 5-6 2-4 0-0 18-23	Riv 08 1 4 0 0 0 0 0 1 3 13	2 4 4 8 2 4 8 0 3	TOT 3 8 4 12 2 4 8 0 4 4 4 4 9	PF 1 2 2 0 1 1 3 1 1 1 12	FD 1 2 4 2 1 1 3 2 1 1 17	11 8 20 17 11 6 5 2 2 0	AS 0 0 0 5 3 3 1 6 0 0 0 18 Te	2 1 2 1 0 0 3 0 0 1 1 10	ST 1 1 1 0 0 0 2 0 6 ical	886 0 1 0 0 1 0 0 0 0 1 0 0 0 0 1 0 0 0 0 0	0 0 0 1 0 0 0 0 0 0 0 0	+/- 30 14 18 12 27 7 3 8 -9	2***	FON SPTN FON SPTN FTN FON SPTN FTN	13-30 6-16 8-11 15-34 2-7 10-12 28-64 8-23 18-23	43.3% 37.5% 72.7% 44.1% 28.6% 83.3% 43.8% 34.8% 78.3%
Tear Tota Miam NO. 33 3 0 2 23 1 5 14 22 Tear Tota	ni - 82 I. Name Matt Cross Nysier Brooks Chris Lykes Isalah Wong Kameron McC Anthony Walk Harlond Bever Bodney Miller Dong Gak m	STE	26 23 22 23 30 30 20 24 10 10	Min 8:49 3:18 2:41 0:57 0:34 0:35 4:21 0:01 0:44	FG M-A 5-7 4-7 5-9 6-15 5-13 2-5 0-5 0-0 1-3 28-64	3P M-A 1-2 0-0 3-5 2-6 1-4 1-3 0-2 0-0 0-1 8-23	FT M-A 0-0 0-0 7-7 3-4 0-0 1-2 5-6 2-4 0-0 18-23	Riv 08 1 4 0 0 0 0 0 1 3 13	2 4 4 8 2 4 8 0 3 1	3 8 4 12 2 4 8 0 4 4 4 4 9 E M	PF 1 2 2 0 1 1 1 3 1 1 1 12	1 2 4 2 1 1 3 2 1 1 7 Per	11 8 20 17 11 6 5 2 2 0 82	AS 0 0 0 5 3 3 1 6 0 0 0 18 Te	1 2 1 0 0 3 0 0 1 10 ochr	ST 1 1 1 0 0 1 0 0 0 0 0 0 0 0 0 0 0 0 0	Bic as 0 1 0 0 0 0 1 0 0 0 1 0 0 0 0 1 0	0 0 0 0 0 0 0 0 0 0 0 0 0 0 0 0 0 0 0	+/- 30 14 18 12 27 7 3 8 -9	2***	FON SPTN FON SPTN FTN FON SPTN FTN	13-30 6-16 8-11 15-34 2-7 10-12 28-64 8-23 18-23	43.3% 37.5% 72.7% 44.1% 28.6% 83.3% 43.8% 34.8% 78.3%
Tear Tota NO. 33 3 0 2 23 1 5 14 22 Tear Tota Bigg Best	ni - 82 Name Matt Cross Nysier Brooks Chris Lykes Isalah Wong Kameron McC Anthony Walk Harlond Beve- Rodney Miller Deng Gak m alls	STE 0 (1 st 20.00) 9(2 rd 224)	26 23 22 23 30 30 20 24 10 10	Min 8:49 3:18 2:41 0:57 0:34 0:35 4:21 0:44 MIA	FG M-A 5-7 4-7 5-9 6-15 5-13 2-5 0-5 0-0 1-3 28-64	3P M-A 1-2 0-0 3-5 2-6 1-4 1-3 0-2 0-0 0-1 8-23	FT M-A 0-0 0-0 0-0 0-0 1-2 5-6 2-4 0-0 18-23 from wers	Riv on 1 4 0 0 0 0 1 1 3 13	2 4 4 8 2 4 8 0 3 1 1 1 1 1	3 8 4 12 2 4 8 0 4 4 4 4 9 E M	PF 1 2 2 0 1 1 1 3 1 1 1 1 1 2 1 2 1 A 0 2	FD 1 2 4 2 1 1 3 2 1 1 17	11 8 20 17 11 6 5 2 2 0 82	AS 0 0 0 5 3 3 1 6 0 0 0 18 Te	1 2 1 0 0 3 0 0 1 10 ochr	ST 1 1 1 0 0 0 2 0 6 ical	886 0 1 0 0 1 0 0 0 0 1 0 0 0 0 1 0 0 0 0 0	0 0 0 0 0 0 0 0 0 0 0 0 0 0 0 0 0 0 0	+/- 30 14 18 12 27 7 3 8 -9	2***	FON SPTN FON SPTN FTN FON SPTN FTN	13-30 6-16 8-11 15-34 2-7 10-12 28-64 8-23 18-23	43.3% 37.5% 72.7% 44.1% 28.6% 83.3% 43.8% 34.8% 78.3%
Tear Tota Miam NO. 33 3 0 2 23 1 5 14 22 Tear Tota Bigg Best	ni - 82 L Name Matt Cross Nysier Brooks Chris Lykes Isalah Wong Kameron McC Anthony Walk Harlond Bever Rodney Miller Dang Glak m als gest lead tt Scoring Run	STE 0 (1 st 20:00) 9(2 nd 2:24)	26 23 3 3 3 3 3 3 3 20 24 10 10	Min 8:49 3:18 2:41 0:57 0:34 0:35 4:21 0:44 MIA	FG M-A 5-7 4-7 5-9 6-15 5-13 2-5 0-5 0-0 1-3 28-64	3P M-A 1-2 0-0 3-5 2-6 1-4 1-3 0-2 0-0 0-1 8-23 Point: Turno Paint	FT MA 0-0 0-0 7-7 3-4 0-0 1-2 5-6 2-4 0-0 18-23	Rivor 1 4 0 4 0 0 0 0 1 1 3 13	2 4 4 8 2 4 8 0 3 1 1 1 1 1	3 8 4 12 2 4 8 0 4 4 49 E M 4 3 3 3	PF 1 2 2 0 1 1 1 3 1 1 1 1 2 1 2 0 0	1 2 4 2 1 1 3 2 1 1 7 Per	11 8 20 17 11 6 5 2 2 0 82	AS 0 0 0 5 3 3 1 6 0 0 0 18 Te	TO 2 1 2 1 0 0 3 0 0 1 10 ochin	ST 1 1 1 0 0 1 0 0 0 0 0 0 0 0 0 0 0 0 0	Bic as 0 1 0 0 0 0 1 0 0 0 1 0 0 0 0 1 0	0 0 0 0 0 0 0 0 0 0 T T	+/- 30 14 18 12 27 7 3 8 -9	2***	FON SPTN FON SPTN FTN FON SPTN FTN	13-30 6-16 8-11 15-34 2-7 10-12 28-64 8-23 18-23	43.3% 37.5% 72.7% 44.1% 28.6% 83.3% 43.8% 34.8% 78.3%

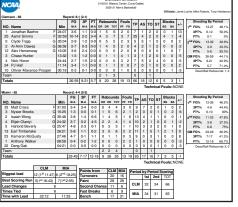
							Pun												Game Du	aration: 21
NCAA							20 Wat					bles								
							2020-2	rs são	n s De	35.600	mad				on	ficials	Roger	Avers, Bill Covi	noton Jr. N	Mke Robe
Purdue - 54		Re	cord: 3-	2																
			FG	3P	FT		boun		Fot		TP	ΔS	то	ST	Blo		+/-	Shooti	ng By Pe	eriod
NO. Name		Min	M-A	M-A	M-A	OR	DR 1	тот	PF	FD		но	10	01	BS	BA	+1**	1st FG%	15-31	48.49
 Aaron Wheel 		20:22	0-6	0.4	ô	2	2	4	0	-	0	2	-	-	2	-	4	3PT%	2-11	18.29
50 Trevion Willia	ms F	22:47	4-10	0.0	0.0	3	4	7	5	2	8	0	2	2	0	0	-8	FT%	0-0	05
5 Brandon New		24:40	3-7	1-3	0.0	1	4	5	5	0	7	2	1	2	0	1	-2	2nd FG%	6-29	20.79
11 Isaiah Thomp	son G	25:01	0-3	0-3	0.0	0		2	1	1	0	2	2	1	0	0	-11	3PT%	2-14	14.35
55 Sasha Stefan		32:08	1-5	1-4	1.2	0	5	5	3	2	4	1	1	0	0	1	3	FT%	8-10	809
2 Eric Hunter J	r.	26:50	4-10	1-5	2.2	1		2			11	0	0	1	0	1	-7	GM FG%	21-60	35.09
15 Zach Edey		14:25	5-5	0.0	5-6	0	2	2	5	6	15	1	4	1	0	0	7	3PT%	4-25	16.09
 Mason Gillis 		22:25	4-10	1-4	0.0	3		6		0	9	3	2	0	0	1	0	FT%	8-10	80.09
25 Ethan Morton	1	11:22	0-4	0.2	0.0	1		3	0	1	0	0	0	0	0	0	4	Dead	Ball Rebo	ounds: 2
Team						2	2	4			0		-							
Totals			21-60	4-25	8-10	13	27 -	40	23	13	54	11	14	8	2	5	-4			
								_		_		Te	echn	ical	Foul	le: N	ONE			
Miami - 58		Re	cord: 34	0																
			FG	3P	FT	Re	bou	nds	Fo	uls					Blo	ocks			ng By Pe	
NO. Name		Min	FG M-A	M-W	FT M-A			nds TOT		ro ro	TP	AS	то	ST	Blo	DA	+/-	1 st FG%	5-22	
NO. Name 33 Matt Cross	F	Min 30:44									TP	AS 2	TO 2	ST			+/- 12			22.79
			M-A	M-A	M-A	OR	DR	тот	pr	FD	TP			•	DS	DA		1 st FG%	5-22	22.79
33 Matt Cross	s C	30:44 30:29 34:22	M-A 3-6	M-A 0-3	M-A 1-2	on 2	3	5 3 3	3 3 2	1 3 8	7 6 11	2 0 1	2 1 2	0 1 2	0 1 1	0	12	1 st FG% 3PT%	5-22 0-10	22.79 0.09 509
33 Matt Cross 3 Nysier Brook	s C	30:44 30:29	M-A 3-6 3-6	M-A 0-3 0-1	M-A 1-2 0-0 7-11 1-3	2 1	3 2	5 3	3 3 2 2	1 3 8 2	7 6	2 0 1 6	2	0	0 1	0 0	12	1 ⁸¹ FG% 3PT% FT%	5-22 0-10 4-8	22.79 0.09 509 60.09
33 Matt Cross 3 Nysier Brook 2 Isalah Wong 5 Harlond Beve 23 Kameron Mo	s C G trly G Gusty G	30:44 30:29 34:22 34:32	M-A 3-6 3-6 2-8	M-A 0-3 0-1 0-4	M-A 1-2 0-0 7-11	2 1 0	3 2 3	5 3 3	3 3 2 2 0	1 3 8	7 6 11	2 0 1	2 1 2	0 1 2	0 1 1	0 0 0	12	1 ⁸¹ FG% 3PT% FT% 2 nd FG%	5-22 0-10 4-8 15-25	22.79 0.09 509 60.09 14.39
33 Matt Cross 3 Nysier Brook 2 Isalah Wong 5 Harlond Beve 23 Kameron Mo 14 Rodney Mille	s C G Irly G Gusty G	30:44 30:29 34:22 34:32	M-A 3-6 3-6 2-8 4-9	M-A 0-3 0-1 0-4 0-3	M-A 1-2 0-0 7-11 1-3	2 1 0 1	3 2 3 8	5 3 3 9	3 3 2 2	1 3 8 2	7 6 11 9	2 0 1 6	1 2 4	0 1 2 4	0 1 1 2	0 0 0 1	12 1 3 0	1 st FG% 3PT% FT% 2 nd FG% 3PT%	5-22 0-10 4-8 15-25 1-7	22.75 0.05 505 60.05 14.35 61.95
33 Matt Cross 3 Nysier Brook 2 Isalah Wong 5 Harlond Beve 23 Kameron Mc 14 Rodney Mille 1 Anthony Wall	s C G Irly G Gusty G	30:44 30:29 34:22 34:32 29:56	3-6 3-6 2-8 4-9 5-10	M-A 0-3 0-1 0-4 0-3 1-3	M-A 1-2 0-0 7-11 1-3 7-10	2 1 0 1	3 2 3 8 4	5 3 3 9 5 0 2	3 3 2 2 0	1 3 8 2 7	7 6 11 9 18 0 4	2 0 1 6	2 1 2 4 1	0 1 2 4 0 0	0 1 1 2 0	0 0 0 1	12 1 3 0 3 -6	1 ⁸¹ FG% 3PT% FT% 2 nd FG% 3PT% FT%	5-22 0-10 4-8 15-25 1-7 13-21	22.79 0.09 509 60.09 14.39 61.99
33 Matt Cross 3 Nysier Brook 2 Isalah Wong 5 Harlond Beve 23 Kameron Mo 14 Rodney Mille	s C G Irly G Gusty G	30:44 30:29 34:22 34:32 29:56 04:42	3-6 3-6 2-8 4-9 5-10 0-0	M-A 0-3 0-1 0-4 0-3 1-3 0-0	M-A 1-2 0-0 7-11 1-3 7-10 0-0	2 1 0 1 1	3 2 3 8 4 0	5 3 3 9 5	3 3 2 2 0 3	1 3 8 2 7	7 6 11 9 18 0	2 0 1 6 2	2 1 2 4 1	0 1 2 4 0	0 1 1 2 0	0 0 0 1 0	12 1 3 0 3 -6	1 ⁸¹ FG% 3PT% FT% 2 ⁸⁰ FG% 3PT% FT% GM FG%	5-22 0-10 4-8 15-25 1-7 13-21 20-47	22.79 0.09 509 60.09 14.39 61.99 42.69 58.69
33 Matt Cross 3 Nysier Brook 2 Isalah Wong 5 Harlond Beve 23 Kameron Mc 14 Rodney Mille 1 Anthony Wall	s C G Irly G Gusty G	30:44 30:29 34:22 34:32 29:56 04:42 17:52	3-6 3-6 2-8 4-9 5-10 0-0 2-5	M-A 0-3 0-1 0-4 0-3 1-3 0-0 0-2	N-A 1-2 0-0 7-11 1-3 7-10 0-0 0-2	2 1 0 1 1 0	3 2 3 8 4 0	5 3 3 9 5 0 2	3 3 2 2 0 3	1 3 8 2 7 0 1	7 6 11 9 18 0 4	2 0 1 6 2	2 1 2 4 1 0 3	0 1 2 4 0 0	0 1 1 2 0 0	0 0 0 1 0 0	12 1 3 0 3 -6	1 st FG% 3PT% FT% 2 nd FG% 3PT% FT% GM FG% 3PT% FT%	5-22 0-10 4-8 15-25 1-7 13-21 20-47 1-17	22.79 0.09 509 60.09 14.39 61.99 42.69 5.99 58.69
33 Matt Cross 3 Nysier Brook 2 Isalah Wong 5 Harlond Beve 23 Kameron Mo 14 Rodney Mile 1 Anthony Wall 22 Deng Gak	s C G Irly G Gusty G	30:44 30:29 34:22 34:32 29:56 04:42 17:52	3-6 3-6 2-8 4-9 5-10 0-0 2-5	M-A 0-3 0-1 0-4 0-3 1-3 0-0 0-2	M-A 1-2 0-0 7-11 1-3 7-10 0-0 0-2 1-1	0R 2 1 0 1 1 0 1 0	3 2 3 8 4 0 1	5 3 3 9 5 0 2	3 3 2 2 0 3 1	1 3 8 2 7 0 1	7 6 11 9 18 0 4 3	2 0 1 6 2	2 1 2 4 1 0 3	0 1 2 4 0 0	0 1 1 2 0 0	0 0 0 1 0 0	12 1 3 0 3 -6	1 st FG% 3PT% FT% 2 nd FG% 3PT% FT% GM FG% 3PT% FT%	5-22 0-10 4-8 15-25 1-7 13-21 20-47 1-17 17-29	22.79 0.09 509 60.09 14.39 61.99 42.69 5.99 58.69
33 Matt Cross 3 Nysier Brook 2 Isalah Wong 5 Harlond Bev 23 Kameron Mol 14 Rodney Mile 1 Anthony Wall 22 Deng Gak	s C G Irly G Gusty G	30:44 30:29 34:22 34:32 29:56 04:42 17:52	M-A 3-6 3-6 2-8 4-9 5-10 0-0 2-5 1-3	M-A 0-3 0-1 0-4 0-3 1-3 0-0 0-2 0-1	M-A 1-2 0-0 7-11 1-3 7-10 0-0 0-2 1-1	0R 2 1 0 1 1 0 1 0 1	3 2 3 8 4 0 1 5	5 3 3 9 5 0 2 5	3 3 2 2 0 3 1	1 3 8 2 7 0 1 1	7 6 11 9 18 0 4 3 0	2 0 1 6 2 0 0 1	2 1 2 4 1 0 3 0	0 1 2 4 0 0 0	0 1 1 2 0 0 0 1	0 0 0 1 0 0 1 0	12 1 3 0 3 -6 0 7	1 st FG% 3PT% FT% 2 nd FG% 3PT% FT% GM FG% 3PT% FT%	5-22 0-10 4-8 15-25 1-7 13-21 20-47 1-17 17-29	22.7° 0.0° 50° 60.0° 14.3° 61.9° 42.6° 5.9° 58.6°
33 Matt Cross 3 Nysier Brook 2 Isalah Wong 5 Harlond Bev 23 Kameron Mol 14 Rodney Mile 1 Anthony Wall 22 Deng Gak	s C G Irly G Gusty G	30:44 30:29 34:22 34:32 29:56 04:42 17:52	M-A 3-6 3-6 2-8 4-9 5-10 0-0 2-5 1-3	M-A 0-3 0-1 0-4 0-3 1-3 0-0 0-2 0-1	M-A 1-2 0-0 7-11 1-3 7-10 0-0 0-2 1-1	0R 2 1 0 1 1 0 1 0 1 7	3 2 3 8 4 0 1 5 0	5 3 3 9 5 0 2 5 1	3 3 2 2 0 3 1 0	1 3 8 2 7 0 1 1 1 23	7 6 11 9 18 0 4 3 0 58	2 0 1 6 2 0 0 1	2 1 2 4 1 0 3 0 0	0 1 2 4 0 0 0 0	0 1 1 2 0 0 0 1 1 5 Miller	0 0 0 1 0 0 1 0 2	12 1 3 0 3 -6 0 7	1 st FG% 3PT% FT% 2 nd FG% 3PT% FT% GM FG% 3PT% FT%	5-22 0-10 4-8 15-25 1-7 13-21 20-47 1-17 17-29	22.7° 0.0° 50° 60.0° 14.3° 61.9° 42.6° 5.9° 58.6°
33 Matt Cross 3 Nysier Brook 2 Isalah Wong 5 Harlond Beve 23 Kameron Mc 14 Rodney Mile 1 Anthony Wall 22 Deng Gak Team Totals	s C G Gusty G Gusty G r r eer	30:44 30:29 34:22 34:32 29:56 04:42 17:52 17:23	M-A 3-6 3-6 2-8 4-9 5-10 0-0 2-5 1-3 20-47	M-A 0-3 0-1 0-4 0-3 1-3 0-0 0-2 0-1 1-17	M-A 1·2 0·0 7·11 1·3 7·10 0·0 0·2 1·1 17·29	0R 2 1 0 1 1 0 1 0 1 7	3 2 3 8 4 0 1 5 0 26	5 3 3 9 5 0 2 5 1	3 3 2 2 0 3 1 0	1 3 8 2 7 0 1 1 1 23	7 6 11 9 18 0 4 3 0 58	2 0 1 6 2 0 1 1 12 nnice	2 1 2 4 1 0 3 0 0 13	0 1 2 4 0 0 0 0 0	0 1 1 2 0 0 0 1 1 5 Miller	0 0 0 1 0 0 1 0 0 1 0 0 1 0 0 1 0 0 1 0 0 1 0 0 1 0	12 1 3 0 3 -6 0 7	1 st FG% 3PT% FT% 2 nd FG% 3PT% FT% GM FG% 3PT% FT%	5-22 0-10 4-8 15-25 1-7 13-21 20-47 1-17 17-29	22.7° 0.0° 50° 60.0° 14.3° 61.9° 42.6° 5.9° 58.6°
33 Matt Cross 3 Nysier Brook 2 Isalah Wong 5 Harlond Beve 23 Kameron Mo 14 Rodney Mile 14 Anthony Wall 22 Deng Gak Team Totals	S C G G G G G G G G G G G G G G G G G G	30:44 30:29 34:22 34:32 29:56 04:42 17:52 17:23	M-A 3-6 3-6 2-8 4-9 5-10 0-0 2-5 1-3 20-47	M-A 0-3 0-1 0-4 0-3 1-3 0-0 0-2 0-1 1-17	M-A 1·2 0·0 7·11 1·3 7·10 0·0 0·2 1·1 17·29 ts from	0R 2 1 0 1 1 0 1 0 1 7	3 2 3 8 4 0 1 5 0	5 3 3 9 5 0 2 5 1	3 3 2 2 0 3 1 0	70 1 3 8 2 7 0 1 1 1	7 6 11 9 18 0 4 3 0 58 Tech	2 0 1 6 2 0 0 1 1 12 12 12 13 14 15 16 17 18 18 18 18 18 18 18 18 18 18 18 18 18	2 1 2 4 1 0 3 0 0 13	0 1 2 4 0 0 0 0 0	0 1 1 2 0 0 0 1 1 5 Miller	8A 0 0 0 0 1 0 0 1 0 0 1 0 0 1 0 0 1 0 0 1 0 0 1 0 0 1 0 0 1 0	12 1 3 0 3 -6 0 7	1 st FG% 3PT% FT% 2 nd FG% 3PT% FT% GM FG% 3PT% FT%	5-22 0-10 4-8 15-25 1-7 13-21 20-47 1-17 17-29	22.7° 0.0° 50° 60.0° 14.3° 61.9° 42.6° 5.9° 58.6°
33 Matt Cross 3 Nysier Brook 2 Isalah Wong 5 Harlond Beve 23 Kameron Mo 14 Rodney Mile 14 Anthony Wall 22 Deng Gak Team Totals	s C G G S Gusty G F F F F F F F F F F F F F F F F F F F	30:44 30:29 34:22 34:32 29:56 04:42 17:52 17:23	M-A 3-6 3-6 2-8 4-9 5-10 0-0 2-5 1-3 20-47	M-A 0-3 0-1 0-4 0-3 1-3 0-0 0-2 0-1 Turn Paint	M-A 1·2 0·0 7·11 1·3 7·10 0·0 0·2 1·1 17·29 ts from	0R 2 1 0 1 1 0 1 0 1 7	3 2 3 8 4 0 1 5 0 26 PU	5 3 3 9 5 0 2 5 1	3 3 2 2 0 3 1 0	70 1 3 8 2 7 0 1 1 1	7 6 11 9 18 0 4 3 0 58	2 0 1 6 2 0 0 1 1 12 12 12 13 14 15 16 17 18 18 18 18 18 18 18 18 18 18 18 18 18	2 1 2 4 1 0 3 0 0 13	0 1 2 4 0 0 0 0 0	0 1 1 2 0 0 0 1 1 5 Miller	8A 0 0 0 0 1 0 0 1 0 0 1 0 0 1 0 0 1 0 0 1 0 0 1 0 0 1 0 0 1 0	12 1 3 0 3 -6 0 7	1 st FG% 3PT% FT% 2 nd FG% 3PT% FT% GM FG% 3PT% FT%	5-22 0-10 4-8 15-25 1-7 13-21 20-47 1-17 17-29	22.7° 0.0° 50° 60.0° 14.3° 61.9° 42.6° 5.9° 58.6°
33 Matt Cross 3 Nysier Brook 2 Isaiah Wong 5 Harlond Beve 23 Kameron Mo 14 Rodney Mile 1 Anthony Wall 2 Deng Gask Team Totals Biggest lead Best Scoring Rur	S C G Serily G Gusty G F Ser PUR 20 (1 ⁸¹ 2:08) 15 (1 ⁸¹ 14:35)	30:44 30:29 34:32 29:56 04:42 17:52 17:23 ML 4 (2 nd)	M-A 3-6 3-6 2-8 4-9 5-10 0-0 2-5 1-3 20-47	M-A 0-3 0-1 0-4 0-3 1-3 0-0 0-2 0-1 Turn Paint Seco	M-A 1-2 0-0 7-11 1-3 7-10 0-0 0-2 1-1 17-29 ts from	0R 2 1 0 1 1 0 1 0 1 7	3 2 3 8 4 0 1 5 0 26 PU 14 26	5 3 3 9 5 0 2 5 1 33 R I	3 3 2 2 2 0 3 1 0	70 1 3 8 2 7 0 1 1 1	7 6 11 9 18 0 4 3 0 58 Tech	2 0 1 6 2 0 0 1 1 12 12 12 10 10 1 1 12 10 10 10 10 10 10 10 10 10 10 10 10 10	2 1 2 4 1 0 3 0 0 13 H Fo	0 1 2 4 0 0 0 0 0	0 1 1 2 0 0 0 1 1 5 Miller	0 0 0 1 0 0 1 0 0 1 0 0 1 0 0 0 0 0 0 0	12 1 3 0 3 -6 0 7	1 st FG% 3PT% FT% 2 nd FG% 3PT% FT% GM FG% 3PT% FT%	5-22 0-10 4-8 15-25 1-7 13-21 20-47 1-17 17-29	22.7° 0.0° 50° 60.0° 14.3° 61.9° 42.6° 5.9° 58.6°





																				Game Dr	
							icksc														manager to
NCAA					1		20 Wat					sies									
							2020-2	. majo	16.00								Offici	ale: All	Desai, Se	ean Hull, T	ony Chiaza
Jacksonville - 64		Re	cord: 6-	3																	
			FG	3P	FT	Re	bour	ds	For	ds	TP	AS	то	ST	Blo	cks	+/=		Shootin	ng By P	eriod
NO. Name		Min	M-A	M-A	M-A	OR	DR :	тот	PF	FD	IP	AS	10	81	ns	DA.	+/-	pat	FG%	11-30	36.7%
 Dontarius Jan 	nes E	20:46	7-10	5-8	0.0	1	1	2	5	2	19	0	2	0	1	1	-5	1	SPT%	4-13	30.8%
33 Cameron Boo	zer F	03:56	0-1	0.0	0.0	0	0	0	1	0	0	0	0	0	0	1	.4		FT%	0-3	01
2 Corey Romic	h G	06:13	0.2	0-2	0-0	0	0	0	2	1	0	1	0	1	0	0	1	_o nd	FG%	14-28	50.01
14 Mo Amold	G	35:39	4-7	0.0	0-0	1	4	5	1	2	8	5	3	1	0	0	-6	Ι.	SPT%	6-15	40.01
23 Tyreese Davi	s G	35:20	3-6	2.5	0-1	0	4	4	1	1	8	0	2	1	0	1	-7		FT%	4-7	57.19
11 Trey Sides		32:48	3-7	3-7	0-0	0	3	3	2	3	9	1	0	2	0	0	-10	CM	FO%	25.58	43.15
30 Zameron Boo	zer	09:18	1-4	0.0	0.2	2	0	2	1	1	2	0	0	1	1	0	-6		SPT%	10-28	35.7%
3 Kevion Nolan		30:38	2-15	0-5	0-1	0	4	4	3	4	4	6	3	0	0	2	-9		FT%	4-10	40.01
21 Derrick Flows	irs	06:33	0-1	0-1	0.0	0	0	0	0	0	0	1	0	0	0	0	-6	_	Dead	Dall Reb	ounds: 2.
13 Bryce Workm	ian	18:49	5-5	0.0	4-6	0	2	2	5	6	14	0	0	0	0	0	7				
Team						3	1	4	_		0		1								
Totals			25.58	10.28	4.10	7	19	26	21	20	64	14	11	В	2	5	.Q				
			25.30	10-20	4-10						MO.										
· Oillina																					
1.0000												Т	echn	ical	Foul	ls::N	ONE				
1.0000		Re	cord: 4-		-	l n					_	Te	echn	ical			ONE	_			
Miami - 73		1	FG	3P	FT		abour		Fo		TP	AS	TO	_	Blo	cks	one +/-			ng By P	
Miami - 73 NO. Name		Min	FG M-A	3P M-A	M-A	OR	DR	тот	PF	FD		AS	то	ST	Blo	cks	+/-	1 ^{nt}	FG%	11-29	37.9%
Miami - 73 NO. Name 1 Anthony Walk		Min 32:59	FG M-A 5-10	3P M-A 0-1	M-A 8-8	OR 1	9	TOT 10	pr 3	FD 6	18	AS	то	ST 1	Blo as	eks BA	+/-	1 st	FG% 3PT%	11-29 5-13	37.9%
NO. Name 1 Anthony Walk 3 Nysier Brook	s C	Min 32:59 20:35	FG M-A 5-10 0-3	3P M-A 0-1 0-0	M-A 8-8 2-4	0R	9	10 8	9F 3	FD 6 2	18	AS 1 0	TO 2 4	ST 1	Blo pg 3	BA 0 0	+/- 14 0	144	FG% 3PT% FT%	11-29 5-13 10-10	37.9% 38.5% 100%
Miami - 73 NO. Name 1 Anthony Wali 3 Nysier Brook 2 Isaiah Wong	s C	Min 32:59 20:35 35:32	FG M-A 5-10 0-3 9-18	3P M-A 0-1 0-0 3-7	M-A 8-8 2-4 4-5	0R	9 6 5	10 8 9	3 3 1	6 2 6	18 2 25	AS 1 0	TO 2 4 2	ST 1 1	Blo es 3 1	DA 0 0 0	+/- 14 0 10	1 st 2 nd	FG% 3PT% FT% FG%	11-29 5-13 10-10 12-31	37.9% 38.5% 100% 38.7%
Miami - 73 NO. Name 1 Arthony Wali 3 Nysier Brook: 2 Isalah Wong 4 Elijah Olaniyi	s C	Min 32:59 20:35 35:32 20:05	FG M-A 5-10 0-3 9-18 1-4	3P M-A 0-1 0-0 3-7 0-1	8-8 2-4 4-5 2-2	0R 1 2 4	9 6 5	10 8 9	9F 3 1	6 2 6 2	18 2 25 4	AS 1 0 1	TO 2 4 2 2	ST 1 1 0	Blc ss 3 1 0	0 0 0 0	+/- 14 0 10 2	1 st 2 nd	FG% SPT% FT% FG% SPT%	11-29 5-13 10-10 12-31 1-7	37.9% 38.5% 100% 38.7% 14.3%
Miami - 73 NO. Name 1 Anthony Wali 3 Nysier Brook 2 Isalah Wong 4 Elijah Olaniyi 5 Harlond Beve	s C G drly G	Min 32:59 20:35 35:32 20:05 27:09	FG M-A 5-10 0-3 9-18 1-4 2-7	3P M-A 0-1 0-0 3-7 0-1 1-5	8-8 2-4 4-5 2-2 0-0	0R 1 2 4 0 2	9 6 5 0 2	10 8 9 0 4	9F 3 3 1 4 4	6 2 6 2 0	18 2 25 4 5	1 0 1 0 3	TO 2 4 2 2	ST 1 1 0 0	Blc ps 3 1 0 0	0 0 0 0 0	+/- 14 0 10 2 7	get 2 nd	FG% SPT% FT% FG% SPT% FT%	11-29 5-13 10-10 12-31 1-7 11-15	37.9% 38.5% 100% 38.7% 14.3% 73.3%
NO. Name 1 Anthony Wall 3 Nysier Brook 2 Isalah Wong 4 Elijah Olaniyi 5 Harlond Beve 13 Earl Timberla	s C G drly G	Min 32:59 20:35 35:32 20:05 27:09 25:31	FG M-A 5-10 0-3 9-18 1-4 2-7 3-5	3P M-A 0-1 0-0 3-7 0-1 1-5 1-2	8-8 2-4 4-5 2-2 0-0 5-6	0R 1 2 4 0 2	9 6 5 0 2 4	10 8 9 0 4 5	9F 3 3 1 4 4 3	6 2 6 2 6 2 0 4	18 2 25 4 5	1 0 1 0 3 2	TO 2 4 2 2 1 4	ST 1 1 0 0 1 1	Blc as 3 1 0 0 0	0 0 0 0 0	+/- 14 0 10 2 7	2 nd	FG% SPT% FT% FG% SPT% FT% FG%	11-29 5-13 10-10 12-31 1-7 11-15 23-60	37.9% 38.5% 100% 38.7% 14.3% 73.3% 38.3%
NO. Name 1 Anthony Wall 3 Nysier Brook 2 Isalah Wong 4 Eljah Clanlyi 5 Harlond Beva 13 Earl Timberla 3 Matt Cross	G G rly G ke	Min 32:59 20:35 35:32 20:05 27:09 25:31 28:50	FG M-A 5-10 0-3 9-18 1-4 2-7 3-5 3-9	3P M-A 0-1 0-0 3-7 0-1 1-5 1-2 1-3	8-8 2-4 4-5 2-2 0-0 5-6 0-0	0R 1 2 4 0 2 1 5	9 6 5 0 2 4 3	10 8 9 0 4 5 8	3 3 1 4 4 3 1	6 2 6 2 6 2 0 4	18 2 25 4 5 12 7	1 0 1 0 3 2 0	TO 2 4 2 2 1 4	ST 1 1 0 0 1 1	Blc ss 3 1 0 0 0 0	0 0 0 0 0 0	+/- 14 0 10 2 7 4 5	2 nd	FG% 3PT% FT% FG% 3PT% FT% FG% 3PT%	11-29 5-13 10-10 12-31 1-7 11-15 23-60 6-20	37.9% 38.5% 100% 38.7% 14.3% 73.3% 38.3% 30.0%
NO. Name 1 Arthony Wali 3 Nysier Brook 2 Isalah Wong 4 Elijah Clanlyi 5 Harland Beve 13 Earl Timberla 33 Matt Cross 14 Rodney Miller	G G rly G ke	Min 32:59 20:35 35:32 20:05 27:09 25:31 28:50 00:33	FG MA 5-10 0-3 9-18 1-4 2-7 3-5 3-9 0-0	3P M-A 0-1 0-0 3-7 0-1 1-5 1-2 1-3 0-0	8-8 2-4 4-5 2-2 0-0 5-6 0-0 0-0	0R 1 2 4 0 2 1 5	9 6 5 0 2 4 3	10 8 9 0 4 5 8	3 3 1 4 4 3 1 0	FD 6 2 6 2 0 4 1 0	18 2 25 4 5 12 7	1 0 1 0 3 2 0 0	TO 2 4 2 2 1 4 1 0	ST 1 1 0 0 1 1 0 0	Blc ms 3 1 0 0 0 0 1	0 0 0 0 0 0 0	+/* 14 0 10 2 7 4 5	2 nd	FOX SPT'S FOX SPT'S FT'S FOX SPT'S FT'S	11-29 5-13 10-10 12-31 1-7 11-15 23-60 6-20 21-25	37.9% 38.5% 100% 38.7% 14.3% 73.3% 38.3% 38.0% 84.0%
NO. Name 1 Anthony Wall 3 Nysier Brook 2 Isalah Wong 4 Elijah Olaniyi 5 Harlond Beva 13 Earl Timberla 33 Matt Cross 14 Rodney Mille 22 Deng Gak	G G G Hy G	Min 32:59 20:35 35:32 20:05 27:09 25:31 28:50 00:33 03:40	FG M-A 5-10 0-3 9-18 1-4 2-7 3-5 3-9 0-0 0-2	3P M-A 0-1 0-0 3-7 0-1 1-5 1-2 1-3 0-0 0-0	8-8 2-4 4-5 2-2 0-0 5-6 0-0 0-0	0 A 0 2 1 5 0 2	9 6 5 0 2 4 3 0	10 8 9 0 4 5 8 0 2	3 3 1 4 4 3 1 0	6 2 6 2 0 4 1 0	18 2 25 4 5 12 7 0	1 0 1 0 3 2 0 0 1	TO 2 4 2 2 1 4 1 0 0 0	ST 1 1 0 0 1 1 0 0	Blc ss 3 1 0 0 0 0 1 1 0 0 0	0 0 0 0 0 0 0 1	+/- 14 0 10 2 7 4 5	2 nd	FOX SPT'S FOX SPT'S FT'S FOX SPT'S FT'S	11-29 5-13 10-10 12-31 1-7 11-15 23-60 6-20 21-25	37.9% 38.5% 100% 38.7% 14.3% 73.3% 38.3% 38.0% 84.0%
NO. Name 1 Arthony Wali 2 Nysier Brook 2 Isalah Wong 4 Elijah Coanlyi 5 Harlond Beve 13 Earl Timberla 33 Matt Cross 14 Rodney Miller 22 Deng Gak 15 Wille Herentc	G G G Hy G	Min 32:59 20:35 35:32 20:05 27:09 25:31 28:50 00:33	FG MA 5-10 0-3 9-18 1-4 2-7 3-5 3-9 0-0	3P M-A 0-1 0-0 3-7 0-1 1-5 1-2 1-3 0-0	8-8 2-4 4-5 2-2 0-0 5-6 0-0 0-0	0 A 0 2 1 5 0 2 0	9 6 5 0 2 4 3 0	10 8 9 0 4 5 8 0 2	3 3 1 4 4 3 1 0	FD 6 2 6 2 0 4 1 0	18 2 25 4 5 12 7 0 0	1 0 1 0 3 2 0 0	TO 2 4 2 2 1 4 1 0 0 0 0	ST 1 1 0 0 1 1 0 0	Blc ms 3 1 0 0 0 0 1	0 0 0 0 0 0 0	+/* 14 0 10 2 7 4 5	2 nd	FOX SPT'S FOX SPT'S FT'S FOX SPT'S FT'S	11-29 5-13 10-10 12-31 1-7 11-15 23-60 6-20 21-25	37.9% 38.5% 100% 38.7% 14.3% 73.3% 38.3% 38.0% 84.0%
NO. Name 1 Arthory Wal 3 Nysier Brook 2 Isalah Wong 4 Eljah Claniy) 5 Harfond Beve 13 Earl Timberla 33 Matt Cross 14 Rodney Mile 22 Deng Gak 15 Willie Herent Team	G G G Hy G	Min 32:59 20:35 35:32 20:05 27:09 25:31 28:50 00:33 03:40	FG M-A 5-10 0-3 9-18 1-4 2-7 3-5 3-9 0-0 0-2 0-2	3P M-A 0-1 0-0 3-7 0-1 1-5 1-2 1-3 0-0 0-0 0-1	M-A 8-8 2-4 4-5 2-2 0-0 5-6 0-0 0-0 0-0	0R 1 2 4 0 2 1 5 0 2 0 2	9 6 5 0 2 4 3 0 0	10 8 9 0 4 5 8 0 2 0	3 3 1 4 4 3 1 0 1 0	6 2 6 2 0 4 1 0 0	18 2 25 4 5 12 7 0 0	AS 1 0 1 0 3 2 0 0 1 1	TO 2 4 2 2 1 4 1 0 0 0 0 0 0	ST 1 1 0 0 1 1 0 0 0 0 0	Blc as 3 1 0 0 0 0 1 1 0 0 0 0 0	0 0 0 0 0 0 1 0	+/- 14 0 10 2 7 4 5 -2 4	2 nd	FOX SPT'S FOX SPT'S FT'S FOX SPT'S FT'S	11-29 5-13 10-10 12-31 1-7 11-15 23-60 6-20 21-25	37.9% 38.5% 100% 38.7% 14.3% 73.3% 38.3% 30.0% 84.0%
NO. Name 1 Arthony Wali 3 Nysier Brook 2 Isalah Wong 4 Elijah Claniyi 5 Hariond Beve 13 Earl Timberla 33 Matt Cross 14 Rodney Miler 22 Deng Gak 15 Wille Herentc	G G G Hy G	Min 32:59 20:35 35:32 20:05 27:09 25:31 28:50 00:33 03:40	FG M-A 5-10 0-3 9-18 1-4 2-7 3-5 3-9 0-0 0-2	3P M-A 0-1 0-0 3-7 0-1 1-5 1-2 1-3 0-0 0-0	8-8 2-4 4-5 2-2 0-0 5-6 0-0 0-0	0 A 0 2 1 5 0 2 0	9 6 5 0 2 4 3 0 0	10 8 9 0 4 5 8 0 2	3 3 1 4 4 3 1 0	6 2 6 2 0 4 1 0 0	18 2 25 4 5 12 7 0 0	AS 1 0 1 0 3 2 0 0 1 1 1	TO 2 4 2 2 1 4 1 0 0 0 0 16	ST 1 1 0 0 1 1 0 0 0 0 0 0 4	Blc ss 3 1 0 0 0 0 1 1 0 0 0 0 0 0 5	0 0 0 0 0 0 0 0 1 0 1	+/- 14 0 10 2 7 4 5 -2 4 1	2 nd	FOX SPT'S FOX SPT'S FT'S FOX SPT'S FT'S	11-29 5-13 10-10 12-31 1-7 11-15 23-60 6-20 21-25	37.9% 38.5% 100% 38.7% 14.3% 73.3% 38.3% 30.0% 84.0%
NO. Name 1 Arthory Wal 3 Nysier Brook 2 Isalah Wong 4 Eljah Claniy) 5 Harfond Beve 13 Earl Timberla 33 Matt Cross 14 Rodney Mile 22 Deng Gak 15 Willie Herent Team	s G G G drly G kke	Min 32:59 20:35 35:32 20:05 27:09 25:31 28:50 00:33 03:40 05:06	FG M-A 5-10 0-3 9-18 1-4 2-7 3-5 3-9 0-0 0-2 0-2 23-60	3P M-A 0-1 0-0 3-7 0-1 1-5 1-2 1-3 0-0 0-0 0-1	M-A 8-8 2-4 4-5 2-2 0-0 5-6 0-0 0-0 0-0	0R 1 2 4 0 2 1 5 0 2 0 2	9 6 5 0 2 4 3 0 0	10 8 9 0 4 5 8 0 2 0	3 3 1 4 4 3 1 0 1 0	6 2 6 2 0 4 1 0 0	18 2 25 4 5 12 7 0 0	AS 1 0 1 0 3 2 0 0 1 1 1	TO 2 4 2 2 1 4 1 0 0 0 0 0 0	ST 1 1 0 0 1 1 0 0 0 0 0 0 4	Blc ss 3 1 0 0 0 0 1 1 0 0 0 0 0 0 5	0 0 0 0 0 0 0 0 1 0 1	+/- 14 0 10 2 7 4 5 -2 4 1	2 nd	FOX SPT'S FOX SPT'S FT'S FOX SPT'S FT'S	11-29 5-13 10-10 12-31 1-7 11-15 23-60 6-20 21-25	37.9% 38.5% 100% 38.7% 14.3% 73.3% 38.3% 30.0% 84.0%
NO. Name 1 Arthory Wal- 3 Nysier Brook 2 Isalah Wong 4 Elijah Olaniyi 5 Hariond Bev 33 Aft Tosas 33 Matt Cross 34 Rodney Miles 22 Deng Gak 15 Wille Herentc Totals	G G G G G G G G G G G G G G G G G G G	Min 32:59 20:35 35:32 20:05 27:09 25:31 28:50 00:33 03:40 05:06	FG M-A 5-10 0-3 9-18 1-4 2-7 3-5 3-9 0-0 0-2 0-2 23-60	3P M-A 0-1 0-0 3-7 0-1 1-5 1-2 1-3 0-0 0-0 0-1	M-A 8-8 2-4 4-5 2-2 0-0 5-6 0-0 0-0 0-0	0R 1 2 4 0 2 1 5 0 2 0 2 19	9 6 5 0 2 4 3 0 0	10 8 9 0 4 5 8 0 2 0 3 49	3 3 1 4 4 3 1 0 1 0	FD 6 2 6 2 0 4 1 0 0 0 21	18 2 25 4 5 12 7 0 0 0 73	AS 1 0 1 0 3 2 0 0 1 1 1 9 To	TO 2 4 2 2 1 4 1 0 0 0 0 16 schn	ST 1 1 0 0 0 1 1 1 0 0 0 0 0 0 0 0 0 0 0	Bic BS 3 1 0 0 0 0 1 0 0 0 0 5 Foul	0 0 0 0 0 0 1 0 1 0	+/- 14 0 10 2 7 4 5 -2 4 1	2 nd	FOX SPT'S FOX SPT'S FT'S FOX SPT'S FT'S	11-29 5-13 10-10 12-31 1-7 11-15 23-60 6-20 21-25	37.9% 38.5% 100% 38.7% 14.3% 73.3% 38.3% 30.0% 84.0%
NO. Name 1 Arthory Wall 3 Nysier Brook 2 Isalah Wong 4 Eljah Clanji) 5 Harlond Beve 13 Earl Timberla 3 Matt Cross 14 Rodney Mile 22 Deng Gak 15 Wille Herent; Team	G G G G G G G G G G G G G G G G G G G	Min 32:59 20:35 35:32 20:05 27:09 25:31 28:50 00:33 03:40 05:06	FG M-A 5-10 0-3 9-18 1-4 2-7 3-5 3-9 0-0 0-2 0-2 23-60	3P M-A 0-1 0-0 3-7 0-1 1-5 1-2 1-3 0-0 0-1 0-1	8-8 2-4 4-5 2-2 0-0 5-6 0-0 0-0 0-0 21-25	0R 1 2 4 0 2 1 5 0 2 0 2 19	9 6 5 0 2 4 3 0 0 0	10 8 9 0 4 5 8 0 2 0 3 49	9F 3 3 1 4 4 4 3 1 0 1 0	FD 6 2 6 2 0 4 1 0 0 0 21	18 2 25 4 5 12 7 0 0 0 73	AS 1 0 1 0 3 2 0 0 1 1 1 9 To d by	2 4 2 2 1 4 1 0 0 0 0 0	ST 1 1 0 0 0 1 1 1 0 0 0 0 0 0 0 0 0 0 0	800 Bio	0 0 0 0 0 0 1 0 1 0 2 (s::N	+/- 14 0 10 2 7 4 5 -2 4 1	2 nd	FOX SPT'S FOX SPT'S FT'S FOX SPT'S FT'S	11-29 5-13 10-10 12-31 1-7 11-15 23-60 6-20 21-25	37.9% 38.5% 100% 38.7% 14.3% 73.3% 38.3% 38.0% 84.0%
Mismi - 73 NO. Name 1 Anthony Wall 3 Nysier Brook 2 Isalah Wong 4 Bijah Chanyi 5 Harlond Bart Timborla 33 Matt Cross 14 Rodney Miler Deng Gik 15 Wille Herant Totats Biggest lead	G G G G G G G G G G G G G G G G G G G	Min 32:59 20:35 35:32 20:05 27:09 25:31 28:50 00:33 03:40 05:06	FG M-A 5-10 0-3 9-18 1-4 2-7 3-5 3-9 0-0 0-2 0-2 23-60 A 13:45)	3P M-A 0-1 0-0 3-7 0-1 1-5 1-2 1-3 0-0 0-1 0-1	8-8 2-4 4-5 2-2 0-0 5-6 0-0 0-0 0-0 21-25	0R 1 2 4 0 2 1 5 0 2 0 2 19	9 6 5 0 2 4 3 0 0 0	10 8 9 0 4 5 8 0 2 0 3 49	9F 3 3 1 4 4 4 3 1 0 1 0	FD 6 2 6 2 0 4 1 0 0 0 21	18 2 25 4 5 12 7 0 0 0 73	AS 1 0 1 0 3 2 0 0 1 1 1 9 Te d by	TO 2 4 2 2 1 4 1 0 0 0 0 16 sechn	ST 1 1 0 0 0 1 1 1 0 0 0 0 0 0 0 0 0 0 0	Bic as 3 1 0 0 0 0 1 1 0 0 0 0 1 5 Foul Scori	0 0 0 0 0 0 1 0 1 0 0 1 0 0 1 1 0 0 1 1 0 0 1 1 0 1 1 0 1 1 1 0 1	+/- 14 0 10 2 7 4 5 -2 4 1	2 nd	FOX SPT'S FOX SPT'S FT'S FOX SPT'S FT'S	11-29 5-13 10-10 12-31 1-7 11-15 23-60 6-20 21-25	37.9% 38.5% 100% 38.7% 14.3% 73.3% 38.3% 38.0% 84.0%
Mismi - 73 NO. Name 1 Anthony Wall 3 Nysier Brook 2 Isalah Wong 4 Bijah Chanyi 5 Harlond Bart Timborla 33 Matt Cross 14 Rodney Miler Deng Gik 15 Wille Herant Totats Biggest lead	G G G G G G G G G G G G G G G G G G G	Min 32:59 20:35 35:32 20:05 27:09 25:31 28:50 00:33 03:40 05:06	FG M-A 5-10 0-3 9-18 1-4 2-7 3-5 3-9 0-0 0-2 0-2 23-60 A 13:45)	3P M-A 0-1 0-0 3-7 0-1 1-5 1-2 1-3 0-0 0-1 6-20 Point Turn Paint	8-8 2-4 4-5 2-2 0-0 5-6 0-0 0-0 0-0 21-25	08 1 2 4 0 2 1 5 0 2 0 2 1 9	9 6 5 5 0 2 4 4 3 0 0 0 1 1 30 JA 23 30	10 8 9 0 4 5 8 0 2 0 3 49	9F 3 3 1 4 4 4 3 1 0 1 0 1 0	FD 6 2 6 2 0 4 1 0 0 0 21	18 2 25 4 5 12 7 0 0 0 73	AS 1 0 1 0 3 2 0 0 1 1 1 9 To d by	TO 2 4 2 2 1 4 1 0 0 0 0 16 sechn	ST 1 1 0 0 0 1 1 1 0 0 0 0 0 0 0 0 0 0 0	800 Bio	0 0 0 0 0 0 1 0 1 0 0 1 0 0 1 1 0 0 1 1 0 0 1 1 0 1 1 0 1 1 1 0 1	+/- 14 0 10 2 7 4 5 -2 4 1	2 nd	FOX SPT'S FOX SPT'S FT'S FOX SPT'S FT'S	11-29 5-13 10-10 12-31 1-7 11-15 23-60 6-20 21-25	37.9% 38.5% 100% 38.7% 14.3% 73.3% 38.3% 38.0% 84.0%
Mismi - 73 NO. Name 1 Arribory Wali 3 Nysier Brook 2 Isalah Wong 4 Elijah Claniyi 5 Harkond Bave 13 Eart Timberia 22 Deng Gak 15 Willie Herenit Totals Biggest lead Best Scoring Run	G G G G G G G G G G G G G G G G G G G	Min 32:59 20:35 35:32 20:05 27:09 25:31 28:50 00:33 03:40 05:06 ML	FG M-A 5-10 0-3 9-18 1-4 2-7 3-5 3-9 0-0 0-2 0-2 23-60 A 13:45)	3P M-A 0-1 0-0 3-7 0-1 1-5 1-2 1-3 0-0 0-0 0-1 8-20 Point Turn Paint Seco	8-8 8-2-4 4-5 2-2 0-0 5-6 0-0 0-0 0-0 21-25 ind Ch Break	08 1 2 4 0 2 1 5 0 2 2 0 2 19	9 6 5 5 0 2 4 4 3 0 0 0 1 1 30 JA 23 30	10 8 9 0 4 5 8 0 2 0 3 49	9F 3 3 1 4 4 3 1 0 1 0 1 0 20	FD 6 2 6 2 0 4 1 0 0 0 0 21	18 2 25 4 5 12 7 0 0 0 73	AS 1 0 1 0 3 2 0 0 1 1 1 9 Te d by	TO 2 4 2 2 1 4 1 0 0 0 16 schn	ST 1 1 0 0 0 1 1 1 0 0 0 0 0 0 0 0 0 0 0	Bic as 3 1 0 0 0 0 1 1 0 0 0 0 1 5 Foul Scori	0 0 0 0 0 1 0 0 1 0 0 1 0 0 0 0 0 0 0 0	+/- 14 0 10 2 7 4 5 -2 4 1	2 nd	FG% SPT% FG% SPT% FG% SPT% FG% SPT% FT%	11-29 5-13 10-10 12-31 1-7 11-15 23-60 6-20 21-25	37.9% 38.5% 100% 38.7% 14.3% 73.3% 38.3% 30.0%





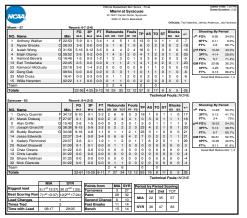
NC44					0		2000.2			Corsi		-									
											-				0	miciali	c: Mke	Stephe	ns, Drian	O'Conne	I, Pat Adar
North Carolina - 67		Re	cord: 7-														_				
			FG	3P	FT		bour		Fo		TP	ΔS	то	ST		icks	+/-			ng By P	
NO. Name		Min	M-A	M-A	M-A			тот	PF				-		25	DA			FG%	9-29	31.09
5 Armando Bac			1-3	0.0	5-5	0	2	2	3	4	7	0	1	0	0	0	6		SPT%	5-11	45.59
11 Day'Ron Sha			4-12	0.0	4-5	7		16	3	3	12	0	3	2	1	3	3		FT%	9-12	759
1 Leaky Black	G		6-9	4-4	0.2	2	7	9	3		16	3	2	2	1	0	7	2nd		12-32	37.5%
4 RJ Davis	G		1-5	0.2	0.0	0	0	0	2	1	2	0	3	0	0	0	-8		3PT%	4.9	44.41
24 Kerwin Walton	n G		4-8	3-7	2-2	0	1	1	2	2	13	4	3	1	1	0	3		FT%	7-10	709
2 Caleb Love		28:06	1-9	1-3	0.0	0	4	4	3	2	3	4	4	1	0	1	3	GM I		21-61	34.41
 Andrew Plate Garrison Brod 		20:42	3-6	1-3	0.0	1	0	7	2	0	7	1	1 2	1	0	1 2	1		3PT%	9-20	45.01
		25:39	1-7	0.0	4-6	3	4			3		1		2	3		-2	_ '	FT%	16-22	72.79
13 Walker Kessi	er	05:05	0-1	0.0	1-2	0	2	2	1	1	1	0	1	0	0	0	-3		Dead	Ball Reb	ounds: 5,
14 Puff Johnson		03:46	0-1	0-1	0.0	0	1	1	0	0	0	0	0	0	0	0	0				
Team						1	1	2			0		0		_		_				
			21-61	9-20	16-22	14	31	45	23	17	67	13	20	9	6	7	2				
Totals																					
Totals						-	-		_			Te	chni	cal	Foul	ls::N					
Totals Miami - 65		Re	cord: 4-	5 (0-4)						•		Te	chni	cal	Foul	ls::N					
		Re	cord: 4-	5 (0-4) 3P	FT		bour	ıds	Fo	als	TO	_	_	_	Foul		SNE		Shooti	ng By P	eriod
		Re			FT M-A	Re			Fo		TP	_	TO	_				101		ng By P	ariod 35.79
Miami - 65 NO. Name 33 Matt Cross	F	Min 27:54	FG	3P		Re	bour		pr 3		TP 6	_	_	ST 2	Blo	cks	SNE	1 ⁸⁸ 8		10-28 2-7	35.79 28.69
NO. Name 33 Matt Cross 3 Nysier Brook		Min 27:54	FG M-A 2-4 5-8	3P M-A	M-A	Re	bour	тот	pr 3 5	FD 0	**	AS	то	ST	Blo	cks	+/+ -8 -1	yat i	FG%	10-28	35.79 28.69
Miami - 65 NO. Name 33 Matt Cross		Min 27:54 21:10	FG M-A 2-4	3P M-A 2-4	M-A 0-0	Re on	bour on 3	3	pr 3	FD 0	6	AS 2	TO 2	ST 2	Blo es	DA 0	=/+ 8-	1st (FG% 3PT%	10-28 2-7	35.79 28.69 809
NO. Name 33 Matt Cross 3 Nysier Brook 2 Isalah Wong 5 Harlond Beve	s C G rly G	Min 27:54 21:10 29:38	FG M-A 2-4 5-8	3P M-A 2-4 0-0	M-A 0-0 0-0	Re or 0	bour pa 3 4	3 6	pr 3 5	0 3	6	AS 2 0 0 2	TO 2 1	ST 2 2	Blo es 1	DA 0	+/+ -8 -1	1 st 2 nd	FG% 3PT% FT%	10-28 2-7 8-10	35.79 28.69 809 34.39
NO. Name 33 Matt Cross 3 Nysier Brook 2 Isalah Wong 5 Harlond Beve 13 Earl Timberla	s C G rly G	Min 27:54 21:10 29:38 34:24	FG M-A 2-4 5-8 3-8	3P M-A 2-4 0-0 0-1	M-A 0-0 0-0 2-2	Re 0 2 1 0 2	5 4 3 2 3	3 6 4 2 5	pr 3 5	0 3 3	6 10 8	AS 2 0 0	TO 2 1 1 1	ST 2 2 0	Blo ss 1 2	0 0 1 1	*/* -8 -1 -5	1 ⁸¹ 2 ⁸¹	FG% 3PT% FT% FG%	10-28 2-7 8-10 12-35	35.79 28.69 809 34.39
NO. Name 33 Matt Cross 3 Nysier Brook 2 Isalah Wong 5 Harlond Beve 13 Earl Timberla 22 Deng Gak	s C G rly G	Min 27:54 21:10 29:38 34:24	FG M-A 2-4 5-8 3-8 3-14	3P M-A 2-4 0-0 0-1 0-4	M-A 0-0 0-0 2-2 3-5	0 2 1 0	bour on 3 4 3 2	3 6 4 2	pr 3 5 2	0 3 3 3	6 10 8 9	AS 2 0 0 2	TO 2 1 1 3	ST 2 2 0 2	Blo es 1 2 0	0 0 1	+/* -8 -1 -5	1 ⁸¹ 2 ⁸¹	FG% 3PT% FT% FG% 3PT% FT%	10-28 2-7 8-10 12-35 1-9	35.79 28.69 809 34.39 11.19
Miami - 65 NO. Name 33 Matt Cross 3 Nysier Brook 2 Isalah Wong 5 Harlond Bevel 13 Earl Timberl 12 Deng Gak 4 Eljah Olaniyi	s C G rly G ke G	Min 27:54 21:10 29:38 34:24 36:59	FG M-A 2-4 5-8 3-8 3-14 3-13	3P M-A 2-4 0-0 0-1 0-4 0-3	M-A 0-0 0-0 2-2 3-5 6-7	Re 0 2 1 0 2	5 4 3 2 3	3 6 4 2 5	pr 3 5 2 1 3	0 3 3 7 1	6 10 8 9	AS 2 0 0 2 5	TO 2 1 1 3 5	ST 2 2 0 2 5	Blo ts 1 2 0 0	0 0 1 1	-/- -8 -1 -5 -2 1	2 nd i	FG% 3PT% FT% FG% 3PT% FT%	10-28 2-7 8-10 12-35 1-9 10-12	35.79 28.69 809 34.39 11.19 83.39 34.99
NO. Name 33 Matt Cross 3 Nysier Brook 2 Isalah Wong 5 Harlond Beve 13 Earl Timberla 22 Deng Gak	s C G rly G ke G	Min 27:54 21:10 29:38 34:24 36:59 16:30	FG MA 2:4 5:8 3:8 3:14 3:13 0:2	3P M-A 2-4 0-0 0-1 0-4 0-3 0-0	M-A 0-0 0-0 2-2 3-5 6-7 0-1	Re 0R 0 2 1 0 2 2 2	5 4 3 2 3 3 3	3 6 4 2 5	9F 3 5 2 1 3	0 3 3 7 1	6 10 8 9 12 0	AS 2 0 0 2 5 0	TO 2 1 1 3 5 1	ST 2 2 0 2 5	Blo ns 1 2 0 0 2	0 0 1 1 4	*/* -8 -1 -5 -2 1 9	1 st 2 nd GM	FG% 3PT% FT% FG% 3PT% FT% FG%	10-28 2-7 8-10 12-35 1-9 10-12 22-63	35.79 28.69 809 34.39 11.19 83.39 34.99 18.89
Miami - 65 NO. Name 33 Matt Cross 3 Nysier Brook 2 Isalah Wong 5 Harlond Bevel 13 Earl Timberl 12 Deng Gak 4 Eljah Olaniyi	s C G rly G ke G	Min 27:54 21:10 29:38 34:24 36:59 16:30 18:59	FG M-A 2-4 5-8 3-8 3-14 3-13 0-2 3-6	3P M-A 2-4 0-0 0-1 0-4 0-3 0-0 1-2	M-A 0-0 0-0 2-2 3-5 6-7 0-1 4-4	Re 0 2 1 0 2 2 2 2	0R 3 4 3 2 3 3 1	3 6 4 2 5 5	9F 3 5 2 1 3	0 3 3 7 1 2	6 10 8 9 12 0	AS 0 0 2 5 0 0	TO 2 1 1 3 5 1 0	ST 2 2 0 2 5	Blo ns 1 2 0 0 2	0 0 1 1 4 0	*/* -8 -1 -5 -2 1 9	1 st 2 nd GM	FG% 3PT% FG% 3PT% FG% 3PT% FG% 3PT% FT%	10-28 2-7 8-10 12-35 1-9 10-12 22-63 3-16 18-22	35.79 28.69 809 34.39 11.19 83.39 34.99 18.89 81.89
No. Name 33 Matt Cross 3 Nysier Brook 2 Isalah Wong 5 Harlond Beve 13 Earl Timberla 22 Deng Gak 4 Elijah Olaniyi 1 Anthony Walk	s C G rly G ke G	Min 27:54 21:10 29:38 34:24 36:59 16:30 18:59	FG M-A 2-4 5-8 3-8 3-14 3-13 0-2 3-6 3-8	3P M-A 2-4 0-0 0-1 0-4 0-3 0-0 1-2 0-2	M-A 0-0 0-0 2-2 3-5 6-7 0-1 4-4 3-3	Re 0 2 1 0 2 2 2 0	3 4 3 2 3 3 1 3 5	3 6 4 2 5 5 3	9F 3 5 2 1 3	0 3 3 7 1 2 4	6 10 8 9 12 0 11 9	AS 0 0 2 5 0 0	TO 2 1 1 3 5 1 0 1	ST 2 2 0 2 5	Blo ns 1 2 0 0 2	0 0 1 1 4 0	*/* -8 -1 -5 -2 1 9	1 st 2 nd GM	FG% 3PT% FG% 3PT% FG% 3PT% FG% 3PT% FT%	10-28 2-7 8-10 12-35 1-9 10-12 22-63 3-16 18-22	35.7% 28.6% 80% 34.3% 11.1% 83.3%
NO. Name 33 Matt Cross 3 Nysier Brook 2 Isalah Wong 5 Harfond Beve 13 Earl Timberla 22 Deng Gak 4 Elijah Olaniyi 1 Anthony Wall Team	s C G rly G ke G	Min 27:54 21:10 29:38 34:24 36:59 16:30 18:59	FG M-A 2-4 5-8 3-8 3-14 3-13 0-2 3-6 3-8	3P M-A 2-4 0-0 0-1 0-4 0-3 0-0 1-2 0-2	M-A 0-0 0-0 2-2 3-5 6-7 0-1 4-4 3-3	Re 0 2 1 0 2 2 2 0 3	3 4 3 2 3 3 1 3 5	3 6 4 2 5 5 3 3	9F 3 5 2 1 3 1 1	0 3 3 7 1 2 4	6 10 8 9 12 0 11 9	AS 2 0 0 2 5 0 0 0 0 9	TO 2 1 1 3 5 1 0 1 0 14	ST 2 2 0 2 5 1 1 1 1	Blo us 1 2 0 0 2 1 0 1	0 0 1 1 4 0 0		1 st 2 nd GM	FG% 3PT% FG% 3PT% FG% 3PT% FG% 3PT% FT%	10-28 2-7 8-10 12-35 1-9 10-12 22-63 3-16 18-22	35.79 28.69 809 34.39 11.19 83.39 34.99 18.89 81.89
NO. Name 33 Matt Cross 3 Nysier Brook 2 Isalah Wong 5 Harfond Beve 13 Earl Timberla 22 Deng Gak 4 Elijah Olaniyi 1 Anthony Wall Team	s G G rily G ke G	Min 27:54 21:10 29:38 34:24 36:59 16:30 18:59 14:26	FG M-A 2-4 5-8 3-8 3-14 3-13 0-2 3-6 3-8 22-63	3P M-A 2-4 0-0 0-1 0-4 0-3 0-0 1-2 0-2	M-A 0-0 0-0 2-2 3-5 6-7 0-1 4-4 3-3	Re 0R 0 2 1 0 2 2 2 2 0 3	3 4 3 2 3 3 1 3 5 27	3 6 4 2 5 5 3 3 8	9F 3 5 2 1 3 1 1 1	0 3 3 7 1 2 4	6 10 8 9 12 0 11 9	AS 2 0 0 2 5 0 0 0 0 9	TO 2 1 1 3 5 1 0 1 0 14	ST 2 2 0 2 5 1 1 1 1	Blo ss 1 2 0 0 2 1 0 1 7	0 0 0 1 1 4 0 0		1 st 2 nd GM	FG% 3PT% FG% 3PT% FG% 3PT% FG% 3PT% FT%	10-28 2-7 8-10 12-35 1-9 10-12 22-63 3-16 18-22	35.79 28.69 809 34.39 11.19 83.39 34.99 18.89 81.89
Miami - 65 NO. Name 33 Matt Cross 3 Nysier Brook 2 Isalah Wong 5 Harlond Bave 13 Earl Timberla 2 Deng Galk 4 Elijah Otaniyi 1 Anthony Wali Team Totals	s C G rly G ke G	Min 27:54 21:10 29:38 34:24 36:59 16:30 18:59 14:26	FG M-A 2-4 5-8 3-8 3-14 3-13 0-2 3-6 3-8 22-63	3P M-A 2-4 0-0 0-1 0-4 0-3 0-0 1-2 0-2 3-16	M-A 0-0 0-0 2-2 3-5 6-7 0-1 4-4 3-3	Re 0R 0 2 1 0 2 2 2 2 0 3	3 4 3 2 3 3 1 3 5 27	3 6 4 2 5 5 3 3 8	9F 3 5 2 1 3 1 1 1	0 3 3 3 7 1 2 4	6 10 8 9 12 0 11 9 0 65	AS 2 0 0 2 5 0 0 0 9 Te	TO 2 1 1 3 5 1 0 1 0 14	ST 2 2 0 2 5 1 1 1 1 4 cal	Blo ts 1 2 0 0 2 1 0 1 7	0 0 1 1 4 0 0 0		1 st 2 nd GM	FG% 3PT% FG% 3PT% FG% 3PT% FG% 3PT% FT%	10-28 2-7 8-10 12-35 1-9 10-12 22-63 3-16 18-22	35.79 28.69 809 34.39 11.19 83.39 34.99 18.89 81.89
Miami - 65 NO. Name No.	s C G rly G ke G unc 6 (1 st 11:41)	Min 27:54 21:10 29:38 34:24 36:59 16:30 18:59 14:26	FG M-A 2-4 5-8 3-8 3-14 3-13 0-2 3-6 3-8 22-63	3P M-A 2-4 0-0 0-1 0-4 0-3 0-0 1-2 0-2 3-16 Poin Turn	M-A 0-0 0-0 2-2 3-5 6-7 0-1 4-4 3-3 18-22 ts from	Re 0R 0 2 1 0 2 2 2 2 0 3	3 4 3 2 3 3 1 3 5 27 UNI	3 6 4 2 5 5 3 8 39	9F 3 5 2 1 3 1 1 1 1 1 1 1 1 1 1 1 1 1 1 1 1 1	0 3 3 3 7 1 2 4	6 10 8 9 12 0 11 9 0 65	AS 2 0 0 2 5 0 0 0 9 Te	TO 2 1 1 3 5 1 0 1 1 Chni	ST 2 2 0 2 5 1 1 1 1 4 cal	Blo ts 1 2 0 0 2 1 0 1 7	0 0 1 1 4 0 0 0		1 st 2 nd GM	FG% 3PT% FG% 3PT% FG% 3PT% FG% 3PT% FT%	10-28 2-7 8-10 12-35 1-9 10-12 22-63 3-16 18-22	35.79 28.69 809 34.39 11.19 83.39 34.99 18.89 81.89
Mismi - 65 No. Name 33 Matt Cross 3 Nysier Brook 2 Isalah Wong 5 Hariond Beve 13 Earl Timberta 22 Deng Gaik 4 Eljah Olaniyi 1 Anthony Walk Team Totals Biggest lead Best Scoring Run	s C G G rly G ke G G G G G G G G G G G G G G G G G	Min 27:54 21:10 29:38 34:24 36:59 16:30 18:59 14:26 MIJ 0 (2 nd 8(1 st 7	FG M-A 2-4 5-8 3-8 3-14 3-13 0-2 3-6 3-8 22-63	3P M-A 2-4 0-0 0-1 0-4 0-3 0-0 1-2 0-2 3-16 Poin Turn Pain	M-A 0-0 0-0 2-2 3-5 6-7 0-1 4-4 3-3 18-22 ts from	Re 0 2 1 0 2 2 2 0 3 12	3 4 3 2 3 3 1 3 5 27	3 6 4 2 5 5 5 3 3 8 39	9F 3 5 2 1 3 1 1 1 1 1 1 1 1 1 1 1 1 1 1 1 1 1	70 3 3 3 7 1 2 4	6 10 8 9 12 0 11 9 0 65	2 0 0 2 5 0 0 0 0 Te	TO 2 1 1 3 5 1 0 1 1 Chni	ST 2 2 0 2 5 1 1 1 1 1 4 cal	Blo 55 1 2 0 0 2 1 0 1 7 Foul	0 0 1 1 4 0 0 0 0 6 is::No		1 st 2 nd GM	FG% 3PT% FG% 3PT% FG% 3PT% FG% 3PT% FT%	10-28 2-7 8-10 12-35 1-9 10-12 22-63 3-16 18-22	35.79 28.69 809 34.39 11.19 83.39 34.99 18.89 81.89
Miumi - 65 M. Name 33 Matt Cross 33 Nysier Brook 2 Isalah Wong 5 Hariond Beve 13 Earl Timboria 22 Deng Gal 4 Elijah Olan 11 Anthony Walt Team Totals Biggest lead Best Scoring Run Lead Changes	s C G G G G G G G G G G G G G G G G G G	Min 27:54 21:10 29:38 34:24 36:99 16:30 18:59 14:26 MIJ 0 (2 nd 8(1 nd 7	FG M-A 2-4 5-8 3-8 3-14 3-13 0-2 3-6 3-8 22-63	3P M-A 2-4 0-0 0-1 0-4 0-3 0-0 1-2 0-2 3-16 Poin Turn Pain Seco	M-A 0-0 0-0 2-2 3-5 6-7 0-1 4-4 3-3 18-22 ts from lovers	Re or 0 2 1 0 2 2 2 0 3 12	bour pa : 3 4 3 2 3 3 1 3 5 27 UNI	3 6 4 2 5 5 3 3 8 39	9F 3 5 2 1 3 1 1 1 1 1 1 1 1 1 1 1 1 1 1 1 1 1	70 3 3 3 7 1 2 4	6 10 8 9 12 0 11 9 0 65	AS 2 0 0 2 5 0 0 0 9 Te	TO 2 1 1 3 5 1 0 1 1 Chni	ST 2 2 0 2 5 1 1 1 14 cal sed S	Blo ps 1 2 0 0 2 1 0 1 7 Foul TO	0 0 1 1 4 0 0 0 0 6 is::No		1 st 2 nd GM	FG% 3PT% FG% 3PT% FG% 3PT% FG% 3PT% FT%	10-28 2-7 8-10 12-35 1-9 10-12 22-63 3-16 18-22	35.79 28.69 809 34.39 11.19 83.39 34.99 18.89 81.89
Mismi - 65 No. Name 33 Matt Cross 3 Nysier Brook 2 Isalah Wong 5 Hariond Beve 13 Earl Timberta 22 Deng Gaik 4 Eljah Olaniyi 1 Anthony Walk Team Totals Biggest lead Best Scoring Run	s C G G rly G ke G G G G G G G G G G G G G G G G G	Min 27:54 21:10 29:38 34:24 36:99 16:30 18:59 14:26 MIJ 0 (2 nd 8(1 nd 7	FG M-A 2-4 5-8 3-8 3-14 3-13 0-2 3-6 3-8 22-63 A 12:03)	3P M-A 2-4 0-0 0-1 0-4 0-3 0-0 1-2 0-2 3-16 Poin Turn Pain Seco	M-A 0-0 0-0 2-2 3-5 6-7 0-1 4-4 3-3 18-22 ts from overs t ond Chi	Re or 0 2 1 0 2 2 2 0 3 12	3 4 3 2 3 3 1 3 5 27	3 6 4 2 5 5 3 3 8 39	9F 3 5 2 1 3 1 1 1 1 1 1 1 1 1 1 1 1 1 1 1 1 1	0 3 3 3 7 1 2 4 U	6 10 8 9 12 0 11 9 0 65	AS 2 0 0 2 5 0 0 0 9 Te	TO 2 1 1 3 5 1 0 1 1 Chni Periot 1 2 2 2 2 2 2 2 2 2 2 2 2 2 2 2 2 2 2	ST 2 2 0 2 5 1 1 1 14 cal sed S	Blo ps 1 2 0 0 2 1 0 1 7 Foul TO	0 0 1 1 4 0 0 0 0 6 Is::NI		1 st 2 nd GM	FG% 3PT% FG% 3PT% FG% 3PT% FG% 3PT% FT%	10-28 2-7 8-10 12-35 1-9 10-12 22-63 3-16 18-22	35.79 28.69 809 34.39 11.19 83.39 34.99 18.89 81.89

(0)	\$,		Mian 1000	ni at ni RNC 21 Ma	NC	Sta	ite sich	nal				Micia	ás: Pon	Groover, Bill Co	Game I	Duration: 1:5
Mam	si - 64		R	cord: 5)															
NO.	. Name		Min	FG M-A	3P M-A	FT M-A			inds TOT	Fo	uls FD	ΤP	AS	то	ST	Blo BS	cks BA	+/-	Shootingst FG%	1g By Po 11-26	42.3%
33	Matt Cross	F	32:08	3-7	3-5	0-0	0	2	2	1	0	9	0	2	1	0	0	4	3PT%	3-6	50.0%
3	Nysier Brooks	C	25:38	2-3	0-0	1-2	0	4	4	2	3	5	0	0	0	1	0	7	FT%	6-8	75%
2	Isaiah Wong	G	37:16	8-16	1-3	7-9	0	9	9	1	8	24	2	2	3	1	0	9	2 nd FG%	11-22	50.0%
5	Harlond Beverly	G	34:43	2-7	0-1	2-3	0	4	4	2	2	6	3	2	1	2	1	5	3PT%	2-5	40.0%
13	Earl Timberlake	G	26:06	4-6	0-0	5-6	2	2	4	4	5	13	1	1	1	0	1	8	FT%	9-12	75%
4	Elijah Olaniyi		23:05	3-7	1-2	0-0	2	0	2	1	1	7	0	1	0	0	1	-1	GM FG% 3PT%	22-48 5-11	45.8%
1	Anthony Walker		06:59	0-0	0-0	0-0	0	0	0	3	0	0	0	2	0	0	0	-3	3P1%	15-20	75.0%
22	Deng Gak		14:05	0-2	0-0	0-0	0	1	1	1	0	0	0	2	0	0	1	-4			75.0% unds: 2.0
Tear	m						2	2	4	Г		0		0					Dead	Dali Polici	unus: 2,0
Tota	als			22-48	5-11	15-20	6	24	30	15	19	64	6	12	6	4	4	5			
NO	Name		Min	FG M.A	3P M-A	FT M-A		bou		For		TP	AS	то	ST	Bloo	ks PA	+/-	shootin	11,28	ariod 39.3%
4	Jericole Hellems	. F	23:47	2.6	1.3	0.0	2	3	5	5	0	5	1	1	2	1	0	8	3PT%	4-13	30.8%
15	Manny Bates	F	24:18	3.5	0.0	3.5	5	5	10												
										3	6	9	0	1	0	2	1	-10	FT%	6-6	100%
3	Cam Haves	G	12:28	2-6	1-3	0-0	0	2	2	1	6	9	2	2	0	0	0	-10 -11	FT% 2nd FG%	6-6 11-31	100% 35.5%
	Cam Hayes Braxton Beverly	G		2-6 0-5			0												2nd FG% 3PT%	11-31 3-10	35.5%
10					1-3	0-0		2	2	1	1	5	2	2	0	0	0	-11 0 -3	2 nd FG% 3PT% FT%	11-31 3-10 2-6	35.5% 30.0% 33.3%
10	Braxton Beverly	G	15:18	0-5	1-3	0-0	2	2	2	1	1 2	5	2	2	0	0	0	-11 0	2 nd FG% 3PT% FT% GM FG%	11-31 3-10 2-6 22-59	35.5% 30.0% 33.3% 37.3%
10 24 2 5	Braxton Beverly Devon Daniels Shakeel Moore Thomas Allen	G	15:18 34:16 23:01 30:44	0-5 5-13 1-7 5-9	1-3 0-1 1-6 0-4 4-5	0-0 1-2 0-1 0-0 0-0	1 0 1	2 0 2 1 4	2 3 1 5	1 1 3 1 3	1 2 3 0 0	5 1 11 2 14	2 1 3 3	2 4 2 1	0 0 1 3 0	0 0 0	0 1 1 0 0	-11 0 -3 -5 4	2 nd FG% 3PT% FT% GM FG% 3PT%	11-31 3-10 2-6 22-59 7-23	35.5% 30.0% 33.3% 37.3% 30.4%
10 24 2 5	Braxton Beverly Devon Daniels Shakeel Moore Thomas Allen DJ Funderburk	G	15:18 34:16 23:01 30:44 28:20	0-5 5-13 1-7 5-9 4-7	1-3 0-1 1-6 0-4 4-5 0-0	0-0 1-2 0-1 0-0 0-0 4-4	2 1 0 1 4	2 0 2 1 4 4	2 3 1 5 8	1 1 3 1 3 2	1 2 3 0 0 3	5 1 11 2 14 12	2 1 3 3 1 0	2 4 2 1 0	0 0 1 3 0 0	0 0 0 0 0	0 1 1 0 0 1	-11 0 3 5 4	2nd FG% 3PT% FT% GM FG% 3PT% FT%	11-31 3-10 2-6 22-59 7-23 8-12	35.5% 30.0% 33.3% 37.3% 30.4% 66.7%
10 24 2 5 0	Braxton Beverly Devon Daniels Shakeel Moore Thomas Allen DJ Funderburk Dereon Seabron	G	15:18 34:16 23:01 30:44 28:20 06:31	0-5 5-13 1-7 5-9 4-7 0-1	1-3 0-1 1-6 0-4 4-5 0-0 0-1	0-0 1-2 0-1 0-0 0-0 4-4 0-0	2 1 0 1 4 0	2 0 2 1 4 4 0	2 2 3 1 5 8 0	1 1 3 1 3 2 0	1 2 3 0 0 3 0	5 1 11 2 14 12 0	2 1 3 3 1 0 0	2 4 2 1 0 2	0 0 1 3 0 0	0 0 0 0 1	0 1 1 0 0 1	11 0 3 5 4 5 4	2nd FG% 3PT% FT% GM FG% 3PT% FT%	11-31 3-10 2-6 22-59 7-23 8-12	35.5% 30.0% 33.3% 37.3% 30.4%
10 24 2 5 0 1	Braxion Beverly Devon Daniels Shakeel Moore Thomas Allen DJ Funderburk Dereon Seabron Jaylon Gibson	G	15:18 34:16 23:01 30:44 28:20	0-5 5-13 1-7 5-9 4-7	1-3 0-1 1-6 0-4 4-5 0-0	0-0 1-2 0-1 0-0 0-0 4-4	2 1 0 1 4 0 0	2 0 2 1 4 4	2 2 3 1 5 8 0	1 1 3 1 3 2	1 2 3 0 0 3	5 1 11 2 14 12 0 0	2 1 3 3 1 0	2 2 4 2 1 0 2	0 0 1 3 0 0	0 0 0 0 0	0 1 1 0 0 1	-11 0 3 5 4	2nd FG% 3PT% FT% GM FG% 3PT% FT%	11-31 3-10 2-6 22-59 7-23 8-12	35.5% 30.0% 33.3% 37.3% 30.4% 66.7%
10 24 2 5 0 1 11	Braxdon Beverly Devon Daniels Shakeel Moore Thomas Allen DJ Funderburk Dereon Seabron Jaylon Gibson	G	15:18 34:16 23:01 30:44 28:20 06:31	0-5 5-13 1-7 5-9 4-7 0-1 0-0	1-3 0-1 1-6 0-4 4-5 0-0 0-1 0-0	0-0 1-2 0-1 0-0 0-0 4-4 0-0 0-0	2 1 0 1 4 0 0	2 0 2 1 4 4 0 1	2 2 3 1 5 8 0 1	1 1 3 1 3 2 0	1 2 3 0 0 3 0 0	5 1 11 2 14 12 0 0	2 1 3 3 1 0 0	2 4 2 1 0 2 0	0 0 1 3 0 0 0	0 0 0 0 1 0	0 1 1 0 0 1 0	-11 0 3 -5 4 5 4	2nd FG% 3PT% FT% GM FG% 3PT% FT%	11-31 3-10 2-6 22-59 7-23 8-12	35.5% 30.0% 33.3% 37.3% 30.4% 66.7%
10 24 2 5 0 1 11	Braxdon Beverly Devon Daniels Shakeel Moore Thomas Allen DJ Funderburk Dereon Seabron Jaylon Gibson	G	15:18 34:16 23:01 30:44 28:20 06:31	0-5 5-13 1-7 5-9 4-7 0-1	1-3 0-1 1-6 0-4 4-5 0-0 0-1	0-0 1-2 0-1 0-0 0-0 4-4 0-0 0-0	2 1 0 1 4 0 0	2 0 2 1 4 4 0 1	2 2 3 1 5 8 0	1 1 3 1 3 2 0	1 2 3 0 0 3 0 0	5 1 11 2 14 12 0 0	2 1 3 3 1 0 0	2 2 4 2 1 0 2 0	0 0 1 3 0 0 0	0 0 0 0 1 0 0	0 1 1 0 0 1 0 0	-11 0 -3 -5 4 -5 4	2nd FG% 3PT% FT% GM FG% 3PT% FT%	11-31 3-10 2-6 22-59 7-23 8-12	35.5% 30.0% 33.3% 37.3% 30.4% 66.7%
10 24 2 5 0 1 11	Braxdon Beverly Devon Daniels Shakeel Moore Thomas Allen DJ Funderburk Dereon Seabron Jaylon Gibson	G	15:18 34:16 23:01 30:44 28:20 06:31	0-5 5-13 1-7 5-9 4-7 0-1 0-0	1-3 0-1 1-6 0-4 4-5 0-0 0-1 0-0	0-0 1-2 0-1 0-0 0-0 4-4 0-0 0-0	2 1 0 1 4 0 0	2 0 2 1 4 4 0 1	2 2 3 1 5 8 0 1	1 1 3 1 3 2 0	1 2 3 0 0 3 0 0	5 1 11 2 14 12 0 0	2 1 3 3 1 0 0	2 2 4 2 1 0 2 0	0 0 1 3 0 0 0	0 0 0 0 1 0 0	0 1 1 0 0 1 0 0	-11 0 -3 -5 4 -5 4	2nd FG% 3PT% FT% GM FG% 3PT% FT%	11-31 3-10 2-6 22-59 7-23 8-12	35.5% 30.0% 33.3% 37.3% 30.4% 66.7%
10 24 2 5 0 1 11 Tear	Braxdon Beverly Devon Daniels Shakeel Moore Thomas Alen DJ Funderburk Dereon Seabron Jaylon Gibson m	G	15:18 34:16 23:01 30:44 28:20 06:31 01:17	0-5 5-13 1-7 5-9 4-7 0-1 0-0 22-59	1-3 0-1 1-6 0-4 4-5 0-0 0-1 0-0	0-0 1-2 0-1 0-0 0-0 4-4 0-0 0-0	2 1 0 1 4 0 0 1 16	2 0 2 1 4 4 0 1	2 2 3 1 5 8 0 1 2 39	1 1 3 1 3 2 0	1 2 3 0 0 3 0 0	5 1 11 2 14 12 0 0 0 59	2 1 3 3 1 0 0 0	2 2 4 2 1 0 2 0 15	0 0 1 3 0 0 0	0 0 0 0 1 0 0	0 1 1 0 0 1 0 0	-11 0 -3 -5 4 -5 4	2nd FG% 3PT% FT% GM FG% 3PT% FT%	11-31 3-10 2-6 22-59 7-23 8-12	35.5% 30.0% 33.3% 37.3% 30.4% 66.7%
10 24 2 5 0 1 11 Tear Totz	Braxdon Beverly Devon Darriels Shakeel Moore Thomas Allen DJ Funderburk Dereon Seabron Jaylon Gibson mals	UM (2 nd 0.07) 8	15:18 34:16 23:01 30:44 28:20 06:31 01:17	0-5 5-13 1-7 5-9 4-7 0-1 0-0 22-59	1-3 0-1 1-6 0-4 4-5 0-0 0-1 0-0	0-0 1-2 0-1 0-0 0-0 4-4 0-0 0-0 8-12	2 1 0 1 4 0 0 1 16	2 0 2 1 4 4 0 1 1 23	2 2 3 1 5 8 0 1 2 39	1 1 3 1 3 2 0 0	1 2 3 0 0 3 0 0	5 1 11 2 14 12 0 0 0 59	2 1 3 3 1 0 0 0	2 2 4 2 1 0 2 0 15 echi	0 0 1 3 0 0 0 0	0 0 0 0 1 0 0	0 1 1 0 0 1 0 0 4	-11 0 -3 -5 4 -5 4	2nd FG% 3PT% FT% GM FG% 3PT% FT%	11-31 3-10 2-6 22-59 7-23 8-12	35.5% 30.0% 33.3% 37.3% 30.4% 66.7%
10 24 2 5 0 1 11 Tear Totz	Braxdon Beverly Devon Daniels Shakeel Moore Thomas Alen DJ Funderburk Dereon Seabron Jaylon Gibson m	UM (2 nd 0.07) 8	15:18 34:16 23:01 30:44 28:20 06:31 01:17	0-5 5-13 1-7 5-9 4-7 0-1 0-0 22-59	1-3 0-1 1-6 0-4 4-5 0-0 0-1 0-0 7-23	0-0 1-2 0-1 0-0 0-0 4-4 0-0 0-0 8-12	2 1 0 1 4 0 0 1 16	2 0 2 1 4 4 4 0 1 1 23	2 2 3 1 5 8 0 1 2 39	1 1 3 1 3 2 0 0	1 2 3 0 0 3 0 0	5 1 11 2 14 12 0 0 0 59	2 1 3 3 1 0 0 0 0	2 2 4 2 1 0 2 0 0 15 rechir	0 0 1 3 0 0 0 0 0 0 0 0 0 0 0 0 0 0 0 0	0 0 0 0 1 0 0 0 Fou	0 1 1 0 0 1 0 0 4	-11 0 -3 -5 4 -5 4	2nd FG% 3PT% FT% GM FG% 3PT% FT%	11-31 3-10 2-6 22-59 7-23 8-12	35.5% 30.0% 33.3% 37.3% 30.4% 66.7%
10 24 2 5 0 1 11 Team Tota Bigg Bess Leam	Braxdon Beverly Devon Darriels Shakeel Moore Thomas Alten DJ Funderburk Devon Seabron Jaylon Gibson m als gest lead 7 7 t Scoring Run 8	UM (2 nd 0.07) 8 (2 nd 1.08) 1	15:18 34:16 23:01 30:44 28:20 06:31 01:17	0-5 5-13 1-7 5-9 4-7 0-1 0-0 22-59	1-3 0-1 1-6 0-4 4-5 0-0 0-1 0-0 7-23 Point Turns Paint Secon	0-0 1-2 0-1 0-0 0-0 4-4 0-0 0-0 8-12 s from	2 1 0 1 4 0 0 1 1 16	2 0 2 1 4 4 0 1 1 23	2 2 3 1 5 8 0 1 2 39 M 2 2 2 8 8 2 2	1 1 3 1 3 2 0 0	1 2 3 0 0 3 0 0	5 1 11 2 14 12 0 0 0 59	2 1 3 3 1 0 0 0	2 2 4 2 1 0 2 0 0 15 rechir	0 0 1 3 0 0 0 0	0 0 0 0 1 0 0 4 Fou	0 1 1 0 0 1 0 0 4	-11 0 -3 -5 4 -5 4	2nd FG% 3PT% FT% GM FG% 3PT% FT%	11-31 3-10 2-6 22-59 7-23 8-12	35.5% 30.0% 33.3% 37.3% 30.4% 66.7%
10 24 2 5 0 1 11 Team Tota Bigg Bess Leam	Braxdon Beverly Devon Darriels Shakeel Moore Thomas Allen DJ Funderburk Dereon Seabron Mayon Gibson m als gest lead 7 t Scoring Run 8	UM (2 rd 0:07) 8 (2 rd 1:08) 1	15:18 34:16 23:01 30:44 28:20 06:31 01:17	0-5 5-13 1-7 5-9 4-7 0-1 0-0 22-59	1-3 0-1 1-6 0-4 4-5 0-0 0-1 0-0 7-23 Point Turns Paint Secon	0-0 1-2 0-1 0-0 0-0 4-4 0-0 0-0 8-12	2 1 0 1 4 0 0 1 1 16	2 0 2 1 4 4 0 1 1 23	2 2 3 1 5 8 0 1 2 39 MM \$ 2 2 8 2 2 2 2 2 2 2 2 2 2 2 2 2 2 2 2	1 1 3 1 3 2 0 0 0	1 2 3 0 0 3 0 0	5 1 11 2 14 12 0 0 0 59	2 1 3 3 1 0 0 0 0	2 2 4 2 1 0 2 0 0 15 rech	0 0 1 3 0 0 0 0 0 0 0 0 0 0 0 0 0 0 0 0	0 0 0 0 1 0 0 0 Fou	0 1 1 0 0 0 1 0 0 0	-11 0 -3 -5 4 -5 4	2nd FG% 3PT% FT% GM FG% 3PT% FT%	11-31 3-10 2-6 22-59 7-23 8-12	35.5% 30.0% 33.3% 37.3% 30.4% 66.7%

																			Game Du	
NC	-					01/12/2					Coll									
WC.	44					wwizz			n Colle			us, relii, i	man II.							
_																Officia	de: Mix	Stephens, Pat	Driscot, K	рр Юва
Miami	- 62		Re	cord: 5	6 (1-5)															
				FG	3P	FT	Re	bou	nds.	Fou	ls TI	AS	то	ет	Blo		+/-		ng By P	
	Name		Min	M-A	M-A	M-A		DR		PF I	ρ				BS	DA		1# FG%	14-24	58.3
	Matt Cross	F		0-4	0-4	0.0	0	0	0		1 0		2	0	0	0	-14	3PT%	1-6	16.7
	Nysier Brooks			4-7	0.0	6-6	4	3	7		4 1		2	0	0	1	-16	FT%	5-6	83.3
	Isaiah Wong	G		3-9	0.5	0.0	1	4	5		3 6		3	1	1	1	-25	2nd FG%	10-29	34.5
	Harlond Bever			5-8	0-1	0-0	0	5			0 10		0	0	0	0	-21	3PT%	1-10	10.0
	Earl Timberlak			5-8	0-0	2-4	3	5	8		3 1:		2	1	0	2	-17	FT%	7-12	58.3
	Anthony Walk	er	20:58	2-4	0-0	2-4	0	2	2		2 6		1	0	1	0	-8	GM FG%	24-53	45.3
	Elijah Olaniyi		30:10	5-11	2-4	2-4	1	5	6		2 1		2	2	0	3	-10	3PT%	2-16	12.5
	Willie Herenton	n	07:23	0-2	0.2	0.0	0	1	1	0	0 0		0	0	0	0	1	FT%	12-18	66.7
Tean							0	0	0		0		0	L	_			Dead	Ball Rebo	ounds:
Total	ls			24-53	2-16	12-18	9	25	34	10 1	15 6		12	4	2	7	-22			
												- 1	echn							
																b: N	ONE			
Rosto	n College - 84		Re	cond: 3	9 (1.5)								eciii	(Cal	rou	ls::N	ONE			
Bosto	n College - 84		Re	cord: 3	9 (1-5) 3P	FT	Re	bou	nds	Fou	ıls		1	_		s::N		Shooti	na By P	eriod
	n College - 84		Min			FT M-A		bou		Fou		P AS	1	_			+/-	Shooti	ng By Pi	
NO.	Name CJ Felder	F	Min 35:24	FG M-A 3-8	3P M-A 2-4	M-A 2-2	on 1	on 7	TOT 8	pr 2	2 1	0 2	1	ST 3	Blc as	EA 0	+/• 29	1# FG% 3PT%	15-32 9-17	46.5 52.5
NO. 1 41	Name CJ Felder Steffon Mitche	F N F	Min 35:24	FG MA	3P M-A 2-4 3-4	M-A 2-2 1-3		7 5	тот 8 7	pr 2	2 1 4 1	0 2	0 1	ST 3 1	Blo BS 5	icks BA	+/-	1st FG%	15-32	46.9 52.9
NO. 1 41 5	Name CJ Felder Steffon Mitche Jay Heath	G	Min 35:24 35:03 36:34	FG M-A 3-8	3P M-A 2-4	M-A 2-2	on 1	7 5 6	TOT 8	2 3 2	2 1 4 1 1 2	0 2	0 1 2	ST 3 1 2	Blc 85 5 2 0	EA 0	+/• 29	1# FG% 3PT%	15-32 9-17	46.5 52.5 62.5
NO. 1 41 5 15	Name CJ Felder Steffon Mitche Jay Heath DeMarr Langfr	G	Min 35:24 35:03 36:34	FG M-A 3-8 4-7	3P M-A 2-4 3-4 5-9 1-4	M-A 2-2 1-3	on 1 2	7 5	8 7 7 3	2 3 2	2 1 4 1 1 2 2 6	0 2 2 5 4 5 3	0 1	ST 3 1 2 2	Blo BS 5	BA 0 0	+/- 29 21	1# FG% 3PT% FT%	15-32 9-17 5-8	46.5 52.5 62.5 48.4
NO. 1 41 5 15 22	Name CJ Felder Steffon Mitche Jay Heath DeMarr Langfi Rich Kelly	G	Min 35:24 35:03 36:34	FG 8-A 3-8 4-7 9-19 2-7 10-16	3P M-A 2-4 3-4 5-9 1-4 7-12	8-A 2-2 1-3 2-2 1-2 0-1	OR 1 2 1 0 1	7 5 6 3	8 7 7 3	2 3 2 0 2	2 1 4 1 1 2 2 6 1 2	0 2 2 5 4 5 3	0 1 2 1	3 1 2 2	Blc 85 2 0 0	0 0 1 0 0	+/- 29 21 19 21 22	1st FG% 3PT% FT% 2nd FG%	15-32 9-17 5-8 15-31	46.9 52.9 62.9 48.4 50.0
NO. 1 41 5 15 22 33	Name CJ Felder Steffon Mitche Jay Heath DeMarr Langfi Rich Kelly James Kamik	G ord G	Min 35:24 35:03 36:34 31:10	FG 8-A 3-8 4-7 9-19 2-7	3P M-A 2-4 3-4 5-9 1-4 7-12 0-0	M-A 2-2 1-3 2-2 1-2 0-1 0-0	om 1 2 1 0 1	7 5 6 3	7 7 7 3 2 2	2 3 2 0 2	2 1 4 1 1 2 6 1 2	0 2 2 2 5 4 6 3 7 4	0 1 2	3 1 2 2 0	Blc 85 5 2 0	0 0 1	+/+ 29 21 19 21 22 -9	1st FG% 3PT% FT% 2nd FG% 3PT%	9-17 5-8 15-31 9-18	46.5 52.5 62.5 48.4 50.6
NO. 1 41 5 15 22 33 14	Name CJ Felder Steffon Mitche Jay Heath DeMarr Langfe Rich Kelly James Kamik Kamari William	G ord G G	Min 35:24 35:03 36:34 31:10 37:49 07:47 13:27	FG 8-A 3-8 4-7 9-19 2-7 10-16 2-4 0-2	3P M-A 2-4 3-4 5-9 1-4 7-12 0-0 0-2	8-A 2-2 1-3 2-2 1-2 0-1 0-0 0-0	0R 1 2 1 0 1 2 3	7 5 6 3 1 0	7 7 7 3 2 2	2 3 2 0 2 4 2	2 1 4 1 1 2 6 1 2 6 0 4 0 0 0	0 2 2 2 5 4 6 3 7 4 4 0	0 1 2 1 1 2	ST 3 1 2 2 0 0	Blc 85 2 0 0 0 0	0 0 1 0 0 1 0	+/* 29 21 19 21 22 -9 3	1st FG% 3PT% FT% 2nd FG% 3PT% FT% GM FG% 3PT%	15-32 9-17 5-8 15-31 9-18 1-2 30-63 18-35	48.5 52.5 62.5 48.4 50.0 50 47.6 51.4
NO. 1 41 5 15 22 33 14 32	Name CJ Felder Steffon Mitche Jay Heath DeMarr Langfi Rich Kelly James Kamik Kamari William Justin Vander	G ord G G ns Baan	Min 35:24 35:03 36:34 31:10 37:49 07:47 13:27 01:46	FG MA 3-8 4-7 9-19 2-7 10-16 2-4 0-2 0-0	3P MA 2-4 3-4 5-9 1-4 7-12 0-0 0-2 0-0	8-A 2-2 1-3 2-2 1-2 0-1 0-0 0-0	OR 1 2 1 0 1 2 3 0	7 5 6 3 1 0 1	7 7 3 2 2 4 0	2 3 2 0 2 4 2	70 T 2 1 4 1 1 2 2 6 1 2 0 4 0 0	0 2 2 2 2 5 4 6 3 7 4 0 1	0 1 2 1 1 2 1 0	ST 3 1 2 2 0 0	Blc 85 2 0 0 0 0	0 0 1 0 0 1 0	+/- 29 21 19 21 22 -9 3	1st FG% 3PT% FT% 2nd FG% 3PT% FT% GM FG%	15-32 9-17 5-8 15-31 9-18 1-2 30-63	48.5 52.5 62.5 48.4 50.0 50 47.6 51.4
NO. 1 41 5 15 22 33 14 32 23	Name CJ Felder Steffon Mitche Jay Heath DeMarr Langfe Rich Kelly James Kamik Kamari William Justin Vander Andrew Kenny	G ord G G ns Baan	Min 35:24 35:03 36:34 31:10 37:49 07:47 13:27	FG 8-A 3-8 4-7 9-19 2-7 10-16 2-4 0-2	3P M-A 2-4 3-4 5-9 1-4 7-12 0-0 0-2	8-A 2-2 1-3 2-2 1-2 0-1 0-0 0-0	OR 1 2 1 0 1 2 3 0 0	7 5 6 3 1 0 1 0 0	7 7 3 2 2 4 0 0	2 3 2 0 2 4 2	2 1 4 1 1 2 6 1 2 0 4 0 0 0 0 0 0	0 2 2 2 5 4 6 3 77 4 4 0 0 1	0 1 2 1 1 2 1 0 0	ST 3 1 2 2 0 0	Blc 85 2 0 0 0 0	0 0 1 0 0 1 0	+/* 29 21 19 21 22 -9 3	1st FG% 3PT% FT% 2nd FG% 3PT% FT% GM FG% 3PT% FT%	15-32 9-17 5-8 15-31 9-18 1-2 30-63 18-35	46.5 52.5 62.5 48.4 50.0 50.47.6 51.4 60.0
NO. 1 41 5 15 22 33 14 32 23 Team	Name CJ Felder Steffon Mitche Steffon Mitche Jay Heath DeMarr Langfi Rich Kelly James Kamik Kamari William Justin Vander Andrew Kenny	G ord G G ns Baan	Min 35:24 35:03 36:34 31:10 37:49 07:47 13:27 01:46	FG 8-A 3-8 4-7 9-19 2-7 10-16 2-4 0-2 0-0 0-0	3P M-A 2-4 3-4 5-9 1-4 7-12 0-0 0-2 0-0	8-A 2-2 1-3 2-2 1-2 0-1 0-0 0-0 0-0	OR 1 2 1 0 1 2 3 0 0 0	7 5 6 3 1 0 1 0 1	7 7 3 2 2 4 0 0 1	2 3 2 0 2 4 2 0	2 1 4 1 1 2 6 1 2 0 4 0 0 0 0 0 0 0 0 0 0 0 0 0 0 0 0 0	0 2 2 2 2 5 4 6 3 7 4 1 0 0 1	0 1 2 1 1 2 1 0 0	ST 3 1 2 2 0 0 0 0 0 0 0	Blc 85 2 0 0 0 0 0 0 0 0 0	0 0 1 0 0 1 0 0	+/- 29 21 19 21 22 -9 3 3	1st FG% 3PT% FT% 2nd FG% 3PT% FT% GM FG% 3PT% FT%	15-32 9-17 5-8 15-31 9-18 1-2 30-63 18-35 6-10	46.5 52.5 62.5 48.4 50.0 50.47.6 51.4 60.0
NO. 1 41 5 15 22 33 14 32 23	Name CJ Felder Steffon Mitche Steffon Mitche Jay Heath DeMarr Langfi Rich Kelly James Kamik Kamari William Justin Vander Andrew Kenny	G ord G G ns Baan	Min 35:24 35:03 36:34 31:10 37:49 07:47 13:27 01:46	FG 8-A 3-8 4-7 9-19 2-7 10-16 2-4 0-2 0-0 0-0	3P MA 2-4 3-4 5-9 1-4 7-12 0-0 0-2 0-0	8-A 2-2 1-3 2-2 1-2 0-1 0-0 0-0 0-0	OR 1 2 1 0 1 2 3 0 0 0	7 5 6 3 1 0 1 0 1	7 7 3 2 2 4 0 0	2 3 2 0 2 4 2	2 1 4 1 1 2 6 1 2 0 4 0 0 0 0 0 0 0	0 2 2 2 2 5 4 6 3 7 4 1 0 0 1	0 1 2 1 1 2 1 0 0	ST 3 1 2 2 0 0	Blc 85 2 0 0 0 0	0 0 1 0 0 1 0	+/- 29 21 19 21 22 -9 3	1st FG% 3PT% FT% 2nd FG% 3PT% FT% GM FG% 3PT% FT%	15-32 9-17 5-8 15-31 9-18 1-2 30-63 18-35 6-10	46.5 52.5 62.5 48.4 50.0 50.47.6 51.4 60.0
NO. 1 41 5 15 22 33 14 32 23 Team	Name CJ Felder Steffon Mitche Steffon Mitche Jay Heath DeMarr Langfi Rich Kelly James Kamik Kamari William Justin Vander Andrew Kenny	G ord G G ns Baan	Min 35:24 35:03 36:34 31:10 37:49 07:47 13:27 01:46	FG 8-A 3-8 4-7 9-19 2-7 10-16 2-4 0-2 0-0 0-0	3P M-A 2-4 3-4 5-9 1-4 7-12 0-0 0-2 0-0	8-A 2-2 1-3 2-2 1-2 0-1 0-0 0-0 0-0	OR 1 2 1 0 1 2 3 0 0 0	7 5 6 3 1 0 1 0 1	7 7 3 2 2 4 0 0 1	2 3 2 0 2 4 2 0	2 1 4 1 1 2 6 1 2 0 4 0 0 0 0 0 0 0 0 0 0 0 0 0 0 0 0 0	0 2 2 2 2 5 4 6 3 7 4 1 0 0 1 0 0 0 0	0 1 2 1 1 2 1 0 0	ST 3 1 2 2 0 0 0 0 0 0 0 8	Bic 85 2 0 0 0 0 0 0 0 0 7	0 0 1 0 0 1 0 0 0 2	+/- 29 21 19 21 22 -9 3 3 1	1st FG% 3PT% FT% 2nd FG% 3PT% FT% GM FG% 3PT% FT%	15-32 9-17 5-8 15-31 9-18 1-2 30-63 18-35 6-10	46.5 52.5 62.5 48.4 50.0 50.47.6 51.4 60.0
NO. 1 41 5 15 22 33 14 32 23 Team	Name CJ Felder Steffon Mitche Steffon Mitche Jay Heath DeMarr Langfi Rich Kelly James Kamik Kamari William Justin Vander Andrew Kenny	G ord G G ns Baan	Min 35:24 35:03 36:34 31:10 37:49 07:47 13:27 01:46	FG MA 3-8 4-7 9-19 2-7 10-16 2-4 0-2 0-0 0-0	3P M-A 2-4 3-4 5-9 1-4 7-12 0-0 0-2 0-0 18-35	M-A 2-2 1-3 2-2 1-2 0-1 0-0 0-0 0-0 0-0	OR 1 2 1 0 1 2 3 0 0 0	7 5 6 3 1 0 1 0 0 1 24	8 7 7 3 2 2 4 0 0 1 34	2 3 2 0 2 4 2 0 0	2 1 4 1 1 2 6 1 2 6 0 0 0 0 0 0 10 8	0 2 2 2 5 4 6 3 7 4 4 0 0 1 0 0 0 0	0 1 2 1 1 2 1 0 0 0 0 i 8 8	ST 3 1 2 2 0 0 0 0 0 0 0 8 sical	Bic 85 2 0 0 0 0 0 0 0 7 Foul	0 0 1 0 0 1 0 0 0 1 0 0 2 5 8 8 8 8 8 8 8 8 8 8 8 8 8 8 8 8 8 8	+/- 29 21 19 21 22 -9 3 3 1	1st FG% 3PT% FT% 2nd FG% 3PT% FT% GM FG% 3PT% FT%	15-32 9-17 5-8 15-31 9-18 1-2 30-63 18-35 6-10	46.5 52.5 62.5 48.4 50.6 51.4 60.6
NO. 1 41 5 15 22 33 14 32 23 Team	Name CJ Felder Steffon Mitche Jay Heath DeMarr Langfi Rich Kelly James Kamik Kamari William Justin Vander Andrew Kennyn	G G G G G G G G G G G G G G G G G G G	Min 35:24 35:03 36:34 31:10 37:49 07:47 13:27 01:46 01:00	FG MA 3-8 4-7 9-19 2-7 10-16 2-4 0-2 0-0 0-0 30-63	3P M-A 2-4 3-4 5-9 1-4 7-12 0-0 0-2 0-0 18-35	M-A 2-2 1-3 2-2 1-2 0-1 0-0 0-0 0-0 0-0	OR 1 2 1 0 1 2 3 0 0 0	7 5 6 3 1 0 1 0 0 1 24	8 7 7 3 2 2 4 0 0 1 34 Bit	2 3 2 0 2 4 2 0 0	2 1 4 1 1 2 6 1 2 6 0 0 0 0 0 0 10 8	0 2 2 2 5 4 6 3 7 4 4 0 0 1 0 0 0 0	0 1 2 1 1 2 1 0 0	ST 3 1 2 2 0 0 0 0 0 0 0 8 sical	Bic 85 2 0 0 0 0 0 0 0 7 Foul	0 0 1 0 0 1 0 0 0 1 0 0 2 5 8 8 8 8 8 8 8 8 8 8 8 8 8 8 8 8 8 8	+/- 29 21 19 21 22 -9 3 3 1	1st FG% 3PT% FT% 2nd FG% 3PT% FT% GM FG% 3PT% FT%	15-32 9-17 5-8 15-31 9-18 1-2 30-63 18-35 6-10	46.5 52.5 62.5 48.4 50.6 51.4 60.6
NO. 1 41 5 15 22 33 14 32 23 Team Total	Name CJ Felder Steffon Mitche Jay Heath DeMarr Langfi Rich Kelly James Kamik Kamari William Justin Vander Andrew Kenny Is est lead	G G G G G G G G G G G G G G G G G G G	Min 35:24 35:03 36:34 31:10 37:49 07:47 13:27 01:46 01:00	FG M-A 3-8 4-7 9-19 2-7 10-16 2-4 0-2 0-0 0-0 30-63	3P MA 2-4 3-4 5-9 1-4 7-12 0-0 0-2 0-0 18-35 Points	M-A 2-2 1-3 2-2 1-2 0-1 0-0 0-0 0-0 0-0	OR 1 2 1 0 1 2 3 0 0 0	7 5 6 3 1 0 1 0 0 1 24 UM	8 7 7 3 2 2 4 0 0 0 1 34 Bi	2 3 2 0 2 4 2 0 0	2 1 4 1 1 2 6 1 2 6 0 0 0 0 0 0 10 8	0 2 2 2 5 4 6 3 7 4 4 0 0 1 0 0 0 0	0 1 2 1 1 2 1 0 0 0 0 i 8 Cechn	ST 3 1 2 2 0 0 0 0 0 0 0 8 sical	Bic 85 2 0 0 0 0 0 0 0 7 Foul	0 0 1 0 0 1 0 0 0 1 0 0 2 5 8 8 8 8 8 8 8 8 8 8 8 8 8 8 8 8 8 8	+/- 29 21 19 21 22 -9 3 3 1	1st FG% 3PT% FT% 2nd FG% 3PT% FT% GM FG% 3PT% FT%	15-32 9-17 5-8 15-31 9-18 1-2 30-63 18-35 6-10	46.5 52.5 62.5 48.4 50.6 51.4 60.6
NO. 1 41 5 15 22 33 14 32 23 Team Total	Name CJ Felder Steffon Mitche Jay Heath DeMarr Langfi Rich Kelly James Kamik Kamari William Justin Vander Andrew Kenny n Is est lead Scoring Run	G G G G G G G G G G G G G G G G G G G	Min 35:24 35:03 36:34 31:10 37:49 07:47 13:27 01:46 01:00	FG M-A 3-8 4-7 9-19 2-7 10-16 2-4 0-2 0-0 0-0 30-63	3P MA 2-4 3-4 5-9 1-4 7-12 0-0 0-2 0-0 0-0 18-35 Points Turnor Paint	M-A 2-2 1-3 2-2 1-2 0-1 0-0 0-0 0-0 0-0	0R 1 2 1 0 1 2 3 0 0 0 0 1 0	7 5 6 3 1 0 1 0 0 1 24	TOT 8 7 7 3 2 2 2 4 0 0 0 1 34 Bi	2 3 2 0 2 4 2 0 0 15	2 1 4 1 1 2 6 6 1 1 2 0 4 0 0 0 0 0 0 0 0 0 0 0 0 0 0 0 0 0	0 2 2 2 2 5 4 5 3 7 4 4 10 0 1 1 1 1 1 1 1 1 1 1 1 1 1 1 1	0 1 2 1 1 2 1 0 0 0 0 i 8 echn	ST 3 1 2 2 0 0 0 0 0 0 0 8 sical d Sical	81c 85 2 0 0 0 0 0 0 0 0 0 TOT	0 0 1 0 0 1 0 0 0 1 0 0 2 5 5 8 8 8 8 8 8 8 8 8 8 8 8 8 8 8 8 8	+/- 29 21 19 21 22 -9 3 3 1	1st FG% 3PT% FT% 2nd FG% 3PT% FT% GM FG% 3PT% FT%	15-32 9-17 5-8 15-31 9-18 1-2 30-63 18-35 6-10	46.5 52.5 62.5 48.4 50.6 51.4 60.6
NO. 1 41 5 15 22 33 14 32 23 Team Total Bigg Best Lead	Name CJ Felder Steflon Mitche Jay Heath DeMart Langli Rich Kelly James Kamik Kamar Wilsan Justin Vander Andrew Kerny Is est lead Scorring Run Changes	G G G G G G G G G G G G G G G G G G G	Min 35:24 35:03 36:34 31:10 37:49 07:47 13:27 01:46 01:00 BC 26 (2 rd 14	FG M-A 3-8 4-7 9-19 2-7 10-16 2-4 0-2 0-0 0-0 30-63	3P MA 2-4 3-4 5-9 1-4 7-12 0-0 0-2 0-0 18-35 Points	M-A 2-2 1-3 2-2 1-2 0-1 0-0 0-0 0-0 0-0	0R 1 2 1 0 1 2 3 0 0 0 0 1 0	7 5 6 3 1 0 1 0 0 1 24 UM	8 7 7 3 2 2 4 0 0 0 1 34 Bi	2 3 2 0 2 4 2 0 0 15	2 1 4 1 1 2 6 1 2 6 0 0 0 0 0 0 10 8	0 2 2 2 2 5 4 4 0 0 1 0 0 0 0 0 0 0 0 0 0 0 0 0 0 0	0 1 2 1 1 2 1 0 0 0 0 i 8 Cechn	ST 3 1 2 2 0 0 0 0 0 0 0 8 sical d Sical	8lc 85 2 0 0 0 0 0 0 0 7 Foul	0 0 1 0 0 1 0 0 0 1 0 0 2 5 5 8 8 8 8 8 8 8 8 8 8 8 8 8 8 8 8 8	+/- 29 21 19 21 22 -9 3 3 1	1st FG% 3PT% FT% 2nd FG% 3PT% FT% GM FG% 3PT% FT%	15-32 9-17 5-8 15-31 9-18 1-2 30-63 18-35 6-10	46.5 52.5 62.5 48.4 50.0 50.47.6 51.4 60.0
NO. 1 41 5 15 22 33 14 32 23 Team Total Bigg Best Lead	Name CJ Felder Steffon Mitche Jay Heath DeMarr Langfi Rich Kelly James Kamik Kamari William Justin Vander Andrew Kenny n Is est lead Scoring Run	G G G G G G G G G G G G G G G G G G G	Min 35:24 35:03 36:34 31:10 37:49 07:47 13:27 01:46 01:00 BC 26 (2 rd 14	FG MA 3-8 4-7 9-19 2-7 10-16 2-4 0-2 0-0 0-0 30-63 30-63	3P MA 2-4 3-4 5-9 1-4 7-12 0-0 0-2 0-0 0-0 18-35 Points Turnor Paint	8-A 2-2 1-3 2-2 1-2 0-1 0-0 0-0 0-0 0-0 i 6-10	0R 1 2 1 0 1 2 3 0 0 0 0 1 0	7 5 6 3 1 0 1 0 0 1 24 UM 13 40	TOT 8 7 7 3 2 2 2 4 0 0 0 1 34 Bi	2 3 2 0 2 4 2 0 0 15	2 1 4 1 1 2 6 6 1 1 2 0 4 0 0 0 0 0 0 0 0 0 0 0 0 0 0 0 0 0	0 2 2 2 2 5 4 5 3 7 4 4 10 0 1 1 1 1 1 1 1 1 1 1 1 1 1 1 1	0 1 2 1 1 2 1 0 0 0 0 i 8 echn	ST 3 1 2 2 0 0 0 0 0 0 0 0 0 0 0 0 0 0 0 0 0	81c 85 2 0 0 0 0 0 0 0 0 0 TOT	0 0 1 0 0 1 0 0 0 1 0 0 2 5 5 8 8 8 8 8 8 8 8 8 8 8 8 8 8 8 8 8	+/- 29 21 19 21 22 -9 3 3 1	1st FG% 3PT% FT% 2nd FG% 3PT% FT% GM FG% 3PT% FT%	15-32 9-17 5-8 15-31 9-18 1-2 30-63 18-35 6-10	46.5 52.5 62.5 48.4 50.0 50.47.6 51.4 60.0

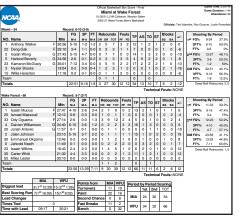
							ficia	l Basker	ball B	ax S	core - F	inal									MAC GOOD P
							L	ouisy	ille :	at M	liami									Game Do	aration: 20
M	'44					0	1/16/	21 Wates	o Cen	der, C	oral Ga	bles									
•	-							2020-21	Men's	Bask	ettell										
															01	ficials	Roge	Ayen	, Jeffery	Clark, Ton	y Henders
Louis	wille - 72		Re	cord: 9-														_			
				FG	3P	FT	Re	bound		out		AS	то	ST	Blo	cks	+/-		Shoot	ing By P	eriod
	Name		Min	M-A	M-A	M-A	OR	DR TO	T P	r n	- '-	МЭ	10	01	85	BA	*/*	1 ^{mt}	FG%	10-28	35.7%
10	Samuel William	mson F	27:58	1-6	0-4	2-2	0	5 5		3 1	4	0	0	0	0	0	-11		3PT%	0-10	0.0%
14	Dre Davis	F	31:35	2-8	0-1	7-8	2	0 :	2 2	2 5	11	1	0	1	0	0	2		FT%	1-2	50%
24	Jae'Lyn Wither	rs F	27:37	8-9	1-1	1-3	3	8 1	1 4	1 3	18	0	2	2	1	0	10	200	FG%	17-32	53.1%
1	Carlik Jones	G	40:00	11-20	1-5	2-2	1	2 3	1 3	3 2	25	7	2	3	0	0	-6		3PT%	3-10	30.0%
13	David Johnson	n G	34:27	2-6	1-4	0-0	0	5 5	: :	2 1	5	3	2	1	0	0	-2		FT%	14-16	87.5%
12	JJ Traynor		07:06	1-2	0-0	0-0	0	0 0	0) (2	0	0	0	0	0	-6	GM	FG%	27-60	45.0%
20	Josh Nickelbe	rry	11:13	0-4	0-3	0-0	0	0 0	1	0	0	0	0	0	0	0	-12	T.	3PT%	3-20	15.0%
11	Quinn Slazinsk	ki	18:33	2-5	0.2	3-3	1	2 ;	3	1	7	0	0	0	0	1	-1		FT%	15-18	83.3%
23	Gabe Wiznitze	×	01:31	0-0	0.0	0-0	0	0 (10) (0	0	0	0	0	0	-4	_	Dead	Ball Rah	ninds:3
Tear	n						0	1 '			0		1								
				27-60	2.22	15 10	7	23 3			3 72	11	7	7	1	1	-6				
Tota																					
Tota	lis			L1-00	3/20	10-10		20 0	U II	5 1	3 1/2			inel		in a					
						10.10		20 0	ון ט	5 1	3 1/2		echn	ical		ls::N					
Tota			Re	cord: 6-	6 (2-5)								echn	ical	Fou						
Miam	i - 78			cord: 6-	6 (2-5) 3P	FT	Re	boun	ls I	oul	5 TD	Te	1	_	Fou	ocks				ing By P	
Miam	i - 78 . Name		Min	FG M-A	6 (2-5) 3P M-A	FT M-A	Re	bount on T	is i	oul	s TP	AS	то	ST	Blo	ocks BA	e/e	1 st	FG%	15-34	44.1%
Miam NO.	i - 78 Name Anthony Walki		Min 18:22	FG M-A	3P M-A	FT M-A	Re on	bount on to	is i	oul	5 TP	AS 1	TO	ST	Blo es	BA	+/- -3	1 st	FG% 3PT%	15-34 2-10	44.1% 20.0%
NO.	i - 78 Name Anthony Walki Nysier Brooks	C	Min 18:22 28:36	FG M-A 1-6 3-6	3P M-A 0-3 0-0	FT M-A 0-0 2-4	Re on 0	on to	is i	Foul	5 TP	AS	TO 2 2 2	ST 0	Blo ss 0	DCKS BA 1 0	#/* -3 -2	Ĺ	FG% 3PT% FT%	15-34 2-10 1-3	44.1% 20.0% 33.3%
NO.	i - 78 Name Arthony Walki Nysier Brooks Isaiah Wong	G	Min 18:22 28:36 38:31	FG M-A 1-6 3-6 12-20	3P M-A 0-3 0-0 3-5	FT M-A 0-0 2-4 3-5	0 5 3	on to	is i	oul 2 1 4 3	5 TP 1 2 3 8 5 30	AS 1 1 6	TO 2 2 0	ST 0 0 0	Blo ess 0 0	DCKS BA 1 0 0	+/- -3 -2 10	Ĺ	FG% SPT% FT% FG%	15-34 2-10 1-3 14-25	44.1% 20.0% 33.3% 56.0%
NO.	i - 78 Name Arthony Walki Nysier Brooks Isaiah Wong Elijah Olaniyi	G G	Min 18:22 28:36 38:31 35:41	FG M-A 1-6 3-6 12-20 6-11	3P M-A 0-3 0-0 3-5 1-4	FT M-A 0-0 2-4 3-5 2-4	0 5 3	6 1 4 9 1	is i	Foul 2 1 4 3 1 5 2 2 2	5 TP 1 2 3 8 5 30 2 15	AS 1 1 6 3	2 2 0 3	ST 0 0 0 0 0	Blo ess 0 0 0	0 0 0	+/- -3 -2 10 -1	Ĺ	FG% SPT% FT% FG% SPT%	15-34 2-10 1-3 14-25 6-10	44.1% 20.0% 33.3% 56.0% 60.0%
NO. 1 3 2 4 5	i - 78 Name Anthony Walki Nysier Brooks Isaiah Wong Elijah Olaniyi Harlond Bever	G G	Min 18:22 28:36 38:31 35:41 37:56	FG MA 1-6 3-6 12-20 6-11 2-8	3P M-A 0-3 0-0 3-5 1-4 0-2	FT M-A 0-0 2-4 3-5 2-4 1-2	0 5 3 1	6 1 4 9 1 4	1 : 1 : 1 : 1 : 1 : 1 : 1 : 1 : 1 : 1 :	Foul 2 1 4 3 1 5 2 2	5 TP 1 2 3 8 5 30 2 15	AS 1 1 6 3 2	2 2 0 3	0 0 0 0	Bld ES 0 0 0 0	1 0 0 0	-4/- -3 -2 10 -1 6	2***	FG% 3PT% FT% FG% 3PT% FT%	15-34 2-10 1-3 14-25 6-10 11-16	44.1% 20.0% 33.3% 56.0% 60.0% 68.8%
NO. 1 3 2 4 5 33	i - 78 Name Arthony Walki Nysier Brooks Isaiah Wong Elijah Olaniyi Harlond Bever Matt Cross	G G	Min 18:22 28:36 38:31 35:41 37:56 29:30	FG M-A 1-6 3-6 12-20 6-11 2-8 4-7	3P M-A 0-3 0-0 3-5 1-4 0-2 4-6	FT M-A 0-0 2-4 3-5 2-4 1-2 4-4	Re on 0 5 3 1 0 2	6 1 4 9 1 4 9 1	is i	Foul 2 1 1 5 2 2 1 1 2 2 2 1	5 TP 0 2 3 8 5 30 2 15 2 5 2 16	1 1 6 3 2 2	TO 2 2 0 3 1	0 0 0 0 1 2	Blo ess 0 0 0	0 0 0 0 0	-1 6 12	2***	FG% SPT% FT% FG% SPT% FT%	15-34 2-10 1-3 14-25 6-10 11-16 29-59	44.1% 20.0% 33.3% 56.0% 60.0% 68.8% 49.2%
NO. 1 3 2 4 5 33 22	i - 78 Name Anthony Walki Nysier Brooks Isaiah Wong Elijah Olaniyi Elijah Olaniyi Matt Cross Deng Gak	G G	Min 18:22 28:36 38:31 35:41 37:56	FG MA 1-6 3-6 12-20 6-11 2-8	3P M-A 0-3 0-0 3-5 1-4 0-2	FT M-A 0-0 2-4 3-5 2-4 1-2	0 5 3 1	6 1 4 9 1 4 2 0	is ii	Foul 2 1 1 5 2 2 1 1 2 2 2 2	5 TP 1 2 3 8 5 30 2 15 2 5 2 16 2 16 2	AS 1 1 6 3 2	2 2 0 3 1 2	0 0 0 0	Bld ES 0 0 0 0	1 0 0 0	-4/- -3 -2 10 -1 6	2***	FG% SPT% FG% SPT% FT% FG% SPT%	15-34 2-10 1-3 14-25 6-10 11-16 29-59 8-20	44.1% 20.0% 33.3% 56.0% 60.0% 68.8% 49.2% 40.0%
NO. 1 3 2 4 5 33	i - 78 Name Anthony Walki Nysier Brooks Isaiah Wong Elijah Olaniyi Elijah Olaniyi Matt Cross Deng Gak	G G	Min 18:22 28:36 38:31 35:41 37:56 29:30	FG M-A 1-6 3-6 12-20 6-11 2-8 4-7	3P M-A 0-3 0-0 3-5 1-4 0-2 4-6	FT M-A 0-0 2-4 3-5 2-4 1-2 4-4	Re on 0 5 3 1 0 2	6 1 4 9 1 4 9 1	is ii	Foul 2 1 1 5 2 2 1 1 2 2 2 1	5 TP 0 2 3 8 5 30 2 15 2 5 2 16	1 1 6 3 2 2	TO 2 2 0 3 1	0 0 0 0 1 2	Bld ES 0 0 0 0	0 0 0 0 0	-1 6 12	2***	FG% SPT% FT% FG% SPT% FT%	15-34 2-10 1-3 14-25 6-10 11-16 29-59	44.1% 20.0% 33.3% 56.0% 60.0% 68.8% 49.2%
NO. 1 3 2 4 5 33 22	i - 78 Name Arthony Walk. Nysier Brooks Isaiah Wong Elijah Olaniyi Harlond Bever Matt Cross Deng Gak n	G G	Min 18:22 28:36 38:31 35:41 37:56 29:30	FG M-A 1-6 3-6 12-20 6-11 2-8 4-7	3P M-A 0-3 0-0 3-5 1-4 0-2 4-6	FT M-A 0-0 2-4 3-5 2-4 1-2 4-4 0-0	Re on 0 5 3 1 0 2	0 6 1 4 9 1 4 2 0 1 1 1 1	ds !! :: : : : : : : : : : : : : : : : :	Foul 2 1 1 5 2 2 1 1 2 2 2 1	5 TP 0 1 2 3 8 5 30 2 15 2 5 2 16 2 0	1 1 6 3 2 2	2 2 0 3 1 2	0 0 0 0 1 2	Bld ES 0 0 0 0	0 0 0 0 0	-1 6 12	2***	FG% SPT% FG% SPT% FT% FG% SPT% FT%	15-34 2-10 1-3 14-25 6-10 11-16 29-59 8-20 12-19	44.1% 20.0% 33.3% 56.0% 60.0% 68.8% 49.2% 40.0%
NO. 1 3 2 4 5 33 22 Tear	i - 78 Name Arthony Walk. Nysier Brooks Isaiah Wong Elijah Olaniyi Harlond Bever Matt Cross Deng Gak n	G G	Min 18:22 28:36 38:31 35:41 37:56 29:30	1-6 3-6 12-20 6-11 2-8 4-7 1-1	3P M-A 0-3 0-0 3-5 1-4 0-2 4-6 0-0	FT M-A 0-0 2-4 3-5 2-4 1-2 4-4 0-0	Re on 0 5 3 1 0 2 0 1	0 6 1 4 9 1 4 2 0 1 1 1 1	ds !! :: : : : : : : : : : : : : : : : :	Foul 2 1 1 2 1 1 1 2 1 1 1 1 1 1 1 1 1 1 1	5 TP 0 1 2 3 8 5 30 2 15 2 5 2 16 2 0	AS 1 1 6 3 2 2 0	2 2 0 3 1 2 0 2	ST 0 0 0 0 1 2 0	Blc es 0 0 0 0 0 0 1 1	0 0 0 0 0	+/- -3 -2 10 -1 6 12 8	2***	FG% SPT% FG% SPT% FT% FG% SPT% FT%	15-34 2-10 1-3 14-25 6-10 11-16 29-59 8-20 12-19	44.1% 20.0% 33.3% 56.0% 60.0% 68.8% 49.2% 40.0% 63.2%
NO. 1 3 2 4 5 33 22 Tear	i - 78 Name Arthony Walk. Nysier Brooks Isaiah Wong Elijah Olaniyi Harlond Bever Matt Cross Deng Gak n	G G G	Min 18:22 28:36 38:31 35:41 37:56 29:30 11:24	FG M-A 1-6 3-6 12-20 6-11 2-8 4-7 1-1	0-3 0-0 3-5 1-4 0-2 4-6 0-0 8-20	FT M-A 0-0 2-4 3-5 2-4 1-2 4-4 0-0 12-19	Re on 0 5 3 1 0 2 0 1 1 12	0 0 0 0 0 0 0 0 0 0 0 0 0 0 0 0 0 0 0	is ! : : : : : : : : : : : : : : : : : :	Foul 2 1 2 1 1 2 2 1 1 0 3 1	5 TP 0 1 2 3 8 5 30 2 15 2 5 2 16 2 0	AS 1 1 6 3 2 2 0	2 2 0 3 1 2 0 2	ST 0 0 0 0 1 2 0	Blc es 0 0 0 0 0 0 1 1	1 0 0 0 0 0 0 0 1	+/- -3 -2 10 -1 6 12 8	2***	FG% SPT% FG% SPT% FT% FG% SPT% FT%	15-34 2-10 1-3 14-25 6-10 11-16 29-59 8-20 12-19	44.1% 20.0% 33.3% 56.0% 60.0% 68.8% 49.2% 40.0% 63.2%
NO. 1 3 2 4 5 33 22 Tear	i - 78 Name Arthony Walk. Nysier Brooks Isaiah Wong Elijah Otaniyi Harlond Bever Matt Cross Deng Gak n	G G G	Min 18:22 28:36 38:31 35:41 37:56 29:30 11:24	cord: 6- FG M-A 1-6 3-6 12-20 6-11 2-8 4-7 1-1	0-3 0-0 3-5 1-4 0-2 4-6 0-0 8-20	FT M-A 0-0 2-4 3-5 2-4 1-2 4-4 0-0	Re on 0 5 3 1 0 2 0 1 1 12	0 6 1 4 9 1 4 2 0 1 1 1 1	ds !! :: : : : : : : : : : : : : : : : :	Foul 2 1 4 3 1 1 2 2 1 1 0 3 1	5 TP 0 1 2 3 8 5 30 2 15 2 5 2 16 2 0	AS 1 1 6 3 2 2 0 15 Te	TO 2 2 0 3 1 2 0 2 12 echn	ST 0 0 0 0 1 2 0 3	Blk ps 0 0 0 0 0 0 1 1 Four	0 0 0 0 0 0 1 1s::N	+/- -3 -2 10 -1 6 12 8	2***	FG% SPT% FG% SPT% FT% FG% SPT% FT%	15-34 2-10 1-3 14-25 6-10 11-16 29-59 8-20 12-19	44.1% 20.0% 33.3% 56.0% 60.0% 68.8% 49.2% 40.0% 63.2%
NO. 1 3 2 4 5 33 22 Tear	i - 78 Name Arthony Walk. Nysier Brooks Isaiah Wong Elijah Otaniyi Harlond Bever Matt Cross Deng Gak n	G G G	Min 18:22 28:36 38:31 35:41 37:56 29:30 11:24	cord: 6- FG M-A 1-6 3-6 12-20 6-11 2-8 4-7 1-1	6 (2-5) 3P M-A 0-3 0-0 3-5 1-4 0-2 4-6 0-0 8-20	FT M-A 0-0 2-4 3-5 2-4 1-2 4-4 0-0 12-19	Re on 0 5 3 1 0 2 0 1 1 12	0 0 0 0 0 0 0 0 0 0 0 0 0 0 0 0 0 0 0	is ! : : : : : : : : : : : : : : : : : :	Foul 2 1 4 3 1 1 2 2 1 1 0 3 1	TP	AS 1 1 6 3 2 2 0 15 Te	2 2 0 3 1 2 0 2 12 echn	ST 0 0 0 0 1 2 0 3	Blk ps 0 0 0 0 0 0 1 1 Four	0 0 0 0 0 1 1 ls::N	+/- -3 -2 10 -1 6 12 8	2***	FG% SPT% FG% SPT% FT% FG% SPT% FT%	15-34 2-10 1-3 14-25 6-10 11-16 29-59 8-20 12-19	44.1% 20.0% 33.3% 56.0% 60.0% 68.8% 49.2% 40.0% 63.2%
NO. 1 3 2 4 5 33 22 Tearr Tota	Name Arthory Walk. Nysier Brooks Nysier Brooks Laaiah Wong Elijah Olaniyi Harlond Book Matt Cross Deng Gak n its sest lead Scoring Run	G G G	Min 18:22 28:36 38:31 35:41 37:56 29:30 11:24	cord: 6- FG MA 1-6 3-6 12-20 6-11 2-8 4-7 1-1 29-59	8 (2-5) 3P M-A 0-3 0-0 3-5 1-4 0-2 4-6 0-0 8-20 Point	FT M-A 0-0 2-4 3-5 2-4 1-2 4-4 0-0 12-19 ts from	Re on 0 5 3 1 0 2 0 1 1 12	0 6 1 4 9 1 4 2 2 6 3 ELOU	# ML	Foul 2 1 4 3 1 1 2 2 3 1 1 (3 1 1	TP 1 2 3 8 8 5 30 30 2 15 5 5 16 0 2 0 5 78	AS 1 1 6 3 2 2 0 15 Te	TO 2 2 0 3 1 2 0 2 12 echn	ST 0 0 0 0 1 2 0	Bld Bld	0 0 0 0 0 0 1 1 Is::N	+/- -3 -2 10 -1 6 12 8	2***	FG% SPT% FG% SPT% FT% FG% SPT% FT%	15-34 2-10 1-3 14-25 6-10 11-16 29-59 8-20 12-19	44.1% 20.0% 33.3% 56.0% 60.0% 68.8% 49.2% 40.0% 63.2%
NO. 1 3 2 4 5 33 22 Tearr Tota	i - 78 Name Arthony Walk Nysier Brooks Isaiah Wong Elijah Otaniyi Harlond Bever Matt Cross Deng Gak n ils	G G G G G G G G G G G G G G G G G G G	Min 18:22 28:36 38:31 35:41 37:56 29:30 11:24 ML	cord: 6- FG MA 1-6 3-6 12-20 6-11 2-8 4-7 1-1 29-59	8 (2-5) 3P M-A 0-3 0-0 3-5 1-4 0-2 4-6 0-0 8-20 Point	FT M-A 0-0 2-4 3-5 2-4 1-2 4-4 0-0 12-19 ts from overs	Re on 0 5 3 1 0 2 0 1 1 12	0 6 1 4 9 1 4 2 2 6 3 ELOU	## MIL	Foul 2 1 4 3 1 1 2 2 3 1 1 (3 1 1	TP	AS 1 1 6 3 2 2 0 15 Te	TO 2 2 0 3 1 2 0 2 12 echn	ST 0 0 0 0 1 2 0 0 3 aical od \$	Bloom 0 0 0 0 1 1 Four	0 0 0 0 0 0 1 1 Is::N	+/- -3 -2 10 -1 6 12 8	2***	FG% SPT% FG% SPT% FT% FG% SPT% FT%	15-34 2-10 1-3 14-25 6-10 11-16 29-59 8-20 12-19	44.1% 20.0% 33.3% 56.0% 60.0% 68.8% 49.2% 40.0% 63.2%
NO. 1 3 2 4 5 33 22 Tear Tota Bigg Best Lead	Name Arthory Walk. Nysier Brooks Nysier Brooks Laaiah Wong Elijah Olaniyi Harlond Book Matt Cross Deng Gak n its sest lead Scoring Run	G G G G G G G G G G G G G G G G G G G	Min 18:22 28:36 38:31 35:41 37:56 29:30 11:24 ML	cord: 6- FG M-A 1-6 3-6 12-20 6-11 2-12 1-1 1-1 29-59	8-20 Point Turn Seco	FT M-A 0-0 2-4 3-5 2-4 1-2 4-4 0-0 12-19 ts from	Re on 0 5 3 1 0 2 0 1 1 12	0 6 1 4 9 1 4 2 2 6 3 ELOU	# ML	Foul 9 F F F F F F F F F F F F F F F F F F	TP 1 2 3 8 8 5 30 30 2 15 5 5 16 0 2 0 5 78	AS 1 1 1 6 3 2 2 0 0 15 To dd by 1 1 2	TO 2 2 0 3 1 2 0 2 12 echn st 2 1	ST 0 0 0 0 1 2 0	Bld Bld	0 0 0 0 0 0 0 0 0 0 0 0 0 0 0 0 0 0 0	+/- -3 -2 10 -1 6 12 8	2***	FG% SPT% FG% SPT% FT% FG% SPT% FT%	15-34 2-10 1-3 14-25 6-10 11-16 29-59 8-20 12-19	44.1% 20.0% 33.3% 56.0% 60.0% 68.8% 49.2% 40.0% 63.2%

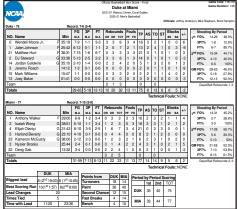
BOX SCORES



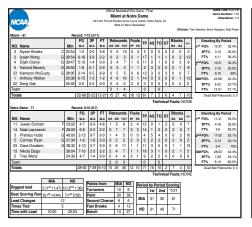
							N				t Mi	iami									Game D	
MC	70.0						21/24		ntsco C				oles									
	-							2020	21 Mer	n's Ba	sket	led								_		s. Pat Driso
intre	Dame - 73		Re	cord: 5-	8 (2.5)											Ottise	aux.	ame L	ыске,	Clarence	Anteron	, Pat Lines
				FG	3P	FT	B	ebou	inds	Fo	uls			TO		Blo	cks			Shooti	na By P	eriod
NO.	Name		Min	M-A	M-A	M-A	OR	DR	TOT	PF	FD	TP	AS	то	ST	DS.	DA	+/-	, at	FG%	11-26	42.3%
12	Tony Sanders	Jr. F	04:03	0-1	0-0	0-0	1	0	1	0	0	0	0	0	0	0	1	-3		3PT%	5-11	45.5%
25	Matt Zona	F	04:03	0.3	0.0	0-0	0	2	2	0	0	0	0	0	0	0	0	-3		FT%	3.6	50%
5	Cormac Ryan	. G	22:40	1-3	1-3	2.2	0	0	0	1	2	5	2	0	2	0	0	-2	200	FG%	17-26	65.4%
13	Nikola Djogo	G	16:46	2-3	1-2	0-0	0	1	1	1	1	5	0	1	1	0	0	0	l-	3PT%	5-7	71.4%
31	Elijah Morgan	G	04:03	0-1	0-1	0-0	0	0	0	0	0	0	0	0	0	0	0	-3		FT%	4.5	80%
3	Prentiss Hubb		35:57	7-12	5-7	0-1	1	2	3	1	5	19	9	7	1	0	1	17	GM	F0%	28.52	53.8%
11	Juwan Durhai	m	25:38	6-10	0-0	4-6	3	2	5	2	3	16	2	0	1	1	1	8	П	3PT%	10-18	55.6%
14	Nate Laszews	aki	32:40	7-10	1-2	1.2	0	10	10	0	1	16	1	2	1	1	0	21		FT%	7-11	63.6%
	Dane Goodwi	n	27:33	3-4	1-1	0-0	1	5	6	2	1	7	2	1	0	0	0	12	_	Dead	Ball Reb	ounds: 2.0
2	Trey Wertz		26:37	2-5	1-2	0.0	0	5	5	1	0	5	3	4	2	0	0	23				
Tean	m						0	4	4			0		1								
				28-52	10-18	7-11	6	31	37	8	13	73	19	16	8	2	3	14				
Tota	nis																					
Tota	als				•	_	_			_	_	_	Te		ical	Foul	e-N	ONE				
			Do.	and 6								•	Te	chn	ical	Foul	s::N	ONE				
			Re	cord: 6-	8 (2-7)	FT	Rei	hou	nds	Fou	ís		_					_	_	Shooti	na Rv P	erind
Miami	ri - 59					FT N-A		bout		Fou		TP	_		ST	Blos		anc +/+	, st	Shooti	ng By P	eriod
Miami NO.		F	Min	FG	3P					PF I			_			Blos	ks	_	1 st		ng By P 9-30	
NO.	ii - 59 Name Matt Cross		Min 27:59	FG M-A	3P M-A	M-A	oR	DR	тот	PF I	FD	0	AS 1	то	ST	Bloo	ks DA	+/-	141	FG%	9-30	30.0%
NO.	i - 59 . Name		Min 27:59	FG M-A 0-5	3P M-A 0-4	M-A 0-0	on 1	DR 3	тот 4	0 3	0		AS	TO 0	ST 0	Blos as	eks na 1	+/-	ľ	FG% 3PT%	9-30 1-11	30.0% 9.1%
NO. 33 3 2	Name Matt Cross Nysier Brooks	G G	Min 27:59 23:57 38:49	FG M-A 0-5 3-5	3P M-A 0-4 0-0	M-A 0-0 0-0	0R 1 2 1	DR 3	4 3 4	0 3 3	0 0 4	0	AS 1 0 3	TO 0 1	ST 0 1 0	Blos 0 1	eks na 1 0	+/- -16 1 -10	ľ	FG% 3PT% FT% FG%	9-30 1-11 3-4 15-32	30.0% 9.1% 75% 46.9%
NO. 33 3 2 4	Name Matt Cross Nysier Brook: Isalah Wong Elijah Olaniyi	G G	Min 27:59 23:57 38:49 33:39	FG M-A 0-5 3-5 6-17	3P M-A 0-4 0-0 1-8 0-3	0-0 0-0 3-4 2-2	on 1	3 1 3	10T 4 3	0 3 3 2	0 0 4 1	0 6 16	AS 1 0 3	TO 0 1 1 2	ST 0 1 0 4	Blos es 0 1	iks na 1 0	+/- -16 1 -10 -20	ľ	FG% 3PT% FT%	9-30 1-11 3-4	30.0% 9.1% 75% 46.9% 18.2%
NO. 33 3 2 4 23	Name Matt Cross Nysier Brooks	G G Gusty G	Min 27:59 23:57 38:49 33:39	FG M-A 0-5 3-5 6-17 4-10	3P M-A 0-4 0-0 1-8	0-0 0-0 3-4	0R 1 2 1 0	3 1 3 5	4 3 4 5	0 3 3 2 3	0 0 4 1	0 6 16	AS 1 0 3	TO 0 1	ST 0 1 0	Blos 0 1 0	eks na 1 0 0	+/- -16 1 -10	2 nd	FG% 3PT% FT% FG% 3PT%	9-30 1-11 3-4 15-32 2-11	30.0% 9.1% 75% 46.9% 18.2% 83.3%
NO. 33 3 2 4 23 5	ii - 59 Name Matt Cross Nysier Brook: Isalah Wong Eljah Olaniyi Kameron McC	G G Gusty G	Min 27:59 23:57 38:49 33:39 33:48	FG 8-A 0-5 3-5 6-17 4-10 8-15	3P M-A 0-4 0-0 1-8 0-3 2-5	0-0 0-0 3-4 2-2 2-2	0R 1 2 1 0 0	3 1 3 5 3	TOT 4 3 4 5	0 3 3 2 3	0 0 4 1	0 6 16 10 20	AS 1 0 3 0 3	TO 0 1 1 2 3	ST 0 1 0 4 2	Blos 0 1 0 1 0	0 0 0 1	+/- -16 1 -10 -20 -12	2 nd	FG% SPT% FT% FG% SPT% FT%	9-30 1-11 3-4 15-32 2-11 5-6 24-62	30.0% 9.1% 75% 46.9% 18.2% 83.3% 38.7%
NO. 33 3 2 4 23 5	i - 59 Name Matt Cross Nysier Brooks Isalah Wong Elijah Olaniyi Kameron McG Harlond Beve	G G G Gusty G	Min 27:59 23:57 38:49 33:39 33:48 19:00	FG M-A 0-5 3-5 6-17 4-10 8-15 0-3	3P M-A 0-4 0-0 1-8 0-3 2-5 0-1	0-0 0-0 3-4 2-2 2-2 0-0	1 2 1 0 0 0 0	3 1 3 5 3	TOT 4 3 4 5 3 1	0 3 3 2 3 1	0 0 4 1 2	0 6 16 10 20 0	AS 1 0 3 0 3 2	0 1 1 2 3	0 1 0 4 2	Blos 0 1 0 1 0 0	0 0 0 1 0	+/- 16 1 -10 -20 -12 -3	2 nd	FG% SPT% FG% SPT% FT% FG%	9-30 1-11 3-4 15-32 2-11 5-6	30.0% 9.1% 75% 46.9% 18.2% 83.3%
NO. 33 3 2 4 23 5 22 15	Name Matt Cross Nysier Brook: Isalah Wong Eljah Olaniyi Kameron McC Harlond Beve Deng Gak Willie Herento	G G G Gusty G	Min 27:59 23:57 38:49 33:39 33:48 19:00 19:33	FG 8-A 0-5 3-5 6-17 4-10 8-15 0-3 3-6	3P M-A 0-4 0-0 1-8 0-3 2-5 0-1 0-0	0-0 0-0 3-4 2-2 2-2 0-0 0-0	0R 1 2 1 0 0 0 3	3 1 3 5 3 1 2	TOT 4 3 4 5 3 1 5	0 3 3 2 3 1	0 0 4 1 2 0	0 6 16 10 20 0 6	AS 1 0 3 0 3 2	TO 0 1 1 2 3 2 1	ST 0 1 0 4 2 1 3	Blos 0 1 0 1 0 0	0 0 0 1 0 0 0	+/- 16 1 -10 -20 -12 -3 -5	2 nd	FO% SPT% FO% SPT% FT% FO% SPT% FT%	9-30 1-11 3-4 15-32 2-11 5-8 24-62 3-22 8-10	30.0% 9.1% 75% 48.9% 18.2% 83.3% 38.7% 13.6% 80.0%
NO. 33 3 2 4 23 5 22 15 Tean	Name Matt Cross Mysier Brooks Isalah Wong Eljah Olaniyi Kameron McC Harlond Beve Deng Gak Wille Herento	G G G Gusty G	Min 27:59 23:57 38:49 33:39 33:48 19:00 19:33	FG 8-A 0-5 3-5 6-17 4-10 8-15 0-3 3-6 0-1	3P M-A 0-4 0-0 1-8 0-3 2-5 0-1 0-0 0-1	M-A 0-0 0-0 3-4 2-2 2-2 0-0 0-0 1-2	0R 1 2 1 0 0 0 3 0	3 1 3 5 3 1 2	TOT 4 3 4 5 3 1 5 0 3	0 3 3 2 3 1 1	0 0 4 1 2 0 1	0 6 16 10 20 0 6 1	AS 1 0 3 0 3 2 0	TO 0 1 1 2 3 2 1 0	ST 0 1 0 4 2 1 3	Blos 0 1 0 1 0 0 1	0 0 0 1 0 0 0 0 0	+/- 16 1 -10 -20 -12 -3 -5 -5	2 nd	FO% SPT% FO% SPT% FT% FO% SPT% FT%	9-30 1-11 3-4 15-32 2-11 5-8 24-62 3-22 8-10	30.0% 9.1% 75% 48.9% 18.2% 83.3% 38.7% 13.6% 80.0%
NO. 33 3 2 4 23 5 22 15 Tean	Name Matt Cross Mysier Brooks Isalah Wong Eljah Olaniyi Kameron McC Harlond Beve Deng Gak Wille Herento	G G G Gusty G	Min 27:59 23:57 38:49 33:39 33:48 19:00 19:33	FG 8-A 0-5 3-5 6-17 4-10 8-15 0-3 3-6 0-1	3P M-A 0-4 0-0 1-8 0-3 2-5 0-1 0-0 0-1	0-0 0-0 3-4 2-2 2-2 0-0 0-0	0R 1 2 1 0 0 0 3 0	3 1 3 5 3 1 2 0	TOT 4 3 4 5 3 1 5 0 3	0 3 3 2 3 1 1	0 0 4 1 2 0 1	0 6 16 10 20 0 6	AS 1 0 3 0 3 2 0 0	TO 0 1 1 2 3 2 1 0 0 10	ST 0 1 0 4 2 1 3 0	Blos 0 1 0 1 0 0	0 0 0 1 0 0 0 0 0 0 0 0 0 0 0 0 0 0 0 0	+/- -16 1 -10 -20 -12 -3 -5 -5	2 nd	FO% SPT% FO% SPT% FT% FO% SPT% FT%	9-30 1-11 3-4 15-32 2-11 5-8 24-62 3-22 8-10	30.0% 9.1% 75% 48.9% 18.2% 83.3% 38.7% 13.6% 80.0%
NO. 33 3 2 4 23 5 22 15 Tean	Name Matt Cross Mysier Brooks Isalah Wong Eljah Olaniyi Kameron McC Harlond Beve Deng Gak Wille Herento	s C G G Gusty G rly	Min 27:59 23:57 38:49 33:39 33:48 19:00 19:33 03:15	FG M-A 0-5 3-5 6-17 4-10 8-15 0-3 3-6 0-1	3P M-A 0-4 0-0 1-8 0-3 2-5 0-1 0-0 0-1	M-A 0-0 0-0 3-4 2-2 2-2 0-0 0-0 1-2	0R 1 2 1 0 0 0 3 0	3 1 3 5 3 1 2 0	TOT 4 3 4 5 3 1 5 0 3	0 3 3 2 3 1 1	0 0 4 1 2 0 1	0 6 16 10 20 0 6 1	AS 1 0 3 0 3 2 0 0	TO 0 1 1 2 3 2 1 0 0 10	ST 0 1 0 4 2 1 3 0	Blos 0 1 0 1 0 0 1 0 0 3	0 0 0 1 0 0 0 0 0 0 0 0 0 0 0 0 0 0 0 0	+/- -16 1 -10 -20 -12 -3 -5 -5	2 nd	FO% SPT% FO% SPT% FT% FO% SPT% FT%	9-30 1-11 3-4 15-32 2-11 5-8 24-62 3-22 8-10	30.0% 9.1% 75% 48.9% 18.2% 83.3% 38.7% 13.6% 80.0%
NO. 33 3 2 4 23 5 22 15 Team	Name Matt Cross Nysier Brooks Isalah Wong Eljah Olaniyi Kameron Mct Harlond Beve Deng Gak Wille Herento m	G G G G G G G G G G G G G G G G G G G	Min 27:59 23:57 38:49 33:39 33:48 19:00 19:33 03:15	FG M-A 0-5 3-5 6-17 4-10 8-15 0-3 3-6 0-1 24-62	3P M-A 0-4 0-0 1-8 0-3 2-5 0-1 0-0 0-1 3-22	M-A 0-0 0-0 3-4 2-2 2-2 0-0 0-0 1-2 8-10	OR 1 2 1 0 0 0 3 0 1 8	3 1 3 5 3 1 2 0 2	TOT 4 3 4 5 3 1 5 0 3 28	0 3 3 2 3 1 1 0	0 0 4 1 2 0 0 1	0 6 16 10 20 0 6 1	AS 1 0 3 0 3 2 0 0	0 1 1 2 3 2 1 0 0 10 schm	0 1 0 4 2 1 3 0 lical	Blor 0 1 0 1 0 0 1 0 0 1 0	1 0 0 0 1 0 0 0 0 2 ss::N	+/- -16 1 -10 -20 -12 -3 -5 -5	2 nd	FO% SPT% FO% SPT% FT% FO% SPT% FT%	9-30 1-11 3-4 15-32 2-11 5-8 24-62 3-22 8-10	30.0% 9.1% 75% 48.9% 18.2% 83.3% 38.7% 13.6% 80.0%
NO. 33 3 2 4 23 5 22 15 Tean	Name Matt Cross Nysier Brooks Isalah Wong Eljah Olaniyi Kameron McHarlond Beve Deng Gak Willie Herento m als	G G G G G G G G G G G G G G G G G G G	Min 27:59 23:57 38:49 33:39 33:48 19:00 19:33 03:15	FG 8-A 0-5 3-5 6-17 4-10 8-15 0-3 3-6 0-1 24-62	3P M-A 0-4 0-0 1-8 0-3 2-5 0-1 0-0 0-1 3-22 Point	M-A 0-0 0-0 3-4 2-2 2-2 0-0 0-0 1-2 8-10	OR 1 2 1 0 0 0 3 0 1 8	3 1 3 5 3 1 2 0 2 20 UII	TOT 4 3 4 5 3 1 5 0 3 28 4D M	0 3 3 2 3 1 1 0 13	0 0 4 1 2 0 0 1	0 6 16 10 20 0 6 1	AS 1 0 3 0 3 2 0 0 0 9 To	0 1 1 2 3 2 1 0 0 10 schn	0 1 0 4 2 1 3 0 lical	Blor 0 1 0 1 0 0 1 0 0 1 0	0 0 0 1 0 0 0 0 2 s::N	+/- -16 1 -10 -20 -12 -3 -5 -5	2 nd	FO% SPT% FO% SPT% FT% FO% SPT% FT%	9-30 1-11 3-4 15-32 2-11 5-8 24-62 3-22 8-10	30.0% 9.1% 75% 48.9% 18.2% 83.3% 38.7% 13.6% 80.0%
NO. 33 3 2 4 23 5 22 15 Tean Tota	Name Matt Cross Matt Cross Nysier Brooks Isalah Wong Elijah Olaniyi Kameron McC Harlond Beve Deng Gaik Wille Herento mis sessess diss diss Scoring Run Rooring Run	GGSusty GGSUst	Min 27:59 23:57 38:49 33:39 33:48 19:00 19:33 03:15 Mil	FG 8-A 0-5 3-5 6-17 4-10 8-15 0-3 3-6 0-1 24-62	3P M-A 0-4 0-0 1-8 0-3 2-5 0-1 0-0 0-1 3-22 Point Turns	M-A 0-0 0-0 3-4 2-2 2-2 0-0 0-0 1-2 8-10	0R 1 2 1 0 0 0 3 0 1 8	3 1 3 5 3 1 2 0 2 20 UI	TOT 4 3 4 5 3 1 5 0 3 28 WD ND	0 3 3 2 3 1 1 0 13 13 13 13 14 14 15 15 15 15 15 15 15 15 15 15 15 15 15	0 0 0 4 1 2 0 0 1	0 6 16 10 20 0 6 1 0 59	AS 1 0 3 0 3 2 0 0 0 9 To	0 1 1 2 3 2 1 0 0 10 cchn	ST 0 1 0 4 2 1 3 0 11 ical od Send	Bloconi 0 1 0 0 1 0 0 1 0 0 1 1 0 0 1 1 0 0 1 1 0 0 1 1 0 1 1 0 1	0 0 0 0 0 0 0 0 0 T	+/- -16 1 -10 -20 -12 -3 -5 -5	2 nd	FO% SPT% FO% SPT% FT% FO% SPT% FT%	9-30 1-11 3-4 15-32 2-11 5-8 24-62 3-22 8-10	30.0% 9.1% 75% 48.9% 18.2% 83.3% 38.7% 13.6% 80.0%
NO. 33 3 2 4 23 5 22 15 Tean Tota Bigg Best	Name Matt Cross Nysier Brooks Isalah Wong Eljah Olaniyi Kameron McC Harlond Beve Deng Gak Willie Herento m als gest lead t Scoring Run d Changes	GGusty GG gridy n	Min 27:59 23:57 38:49 33:39 33:48 19:00 19:33 03:15 Mil	FG 8-A 0-5 3-5 6-17 4-10 8-15 0-3 3-6 0-1 24-62	3P M-A 0-4 0-0 1-8 0-3 2-5 0-1 0-0 0-1 3-22 Point Turne Paint Secon	M-A 0-0 0-0 3-4 2-2 2-2 0-0 1-2 8-10 s from	0R 1 2 1 0 0 0 0 3 0 1 8	3 1 3 5 3 1 2 0 2 20 UII	TOT 4 3 4 5 3 1 5 0 3 28 1 1 5 5 0 8 28 1 1 5 5 5 5 5 5 5 5 5 5 5 5 5 5 5 5 5	0 3 3 2 3 1 1 0 13 MIA 23 38 6	0 0 0 4 1 2 0 0 1	0 6 16 10 20 0 6 1	AS 1 0 3 0 3 2 0 0 0 To	0 1 1 2 3 2 1 0 0 10 cchn	0 1 0 4 2 1 3 0 local od S	8 0 0 1 0 0 1 0 0 1 1 0 0 1 1 0 0 1 1 0 0 1 1 0 0 1 1 0 1 1 0 1	0 0 0 0 0 0 0 0 0 T	+/- -16 1 -10 -20 -12 -3 -5 -5	2 nd	FO% SPT% FO% SPT% FT% FO% SPT% FT%	9-30 1-11 3-4 15-32 2-11 5-8 24-62 3-22 8-10	30.0% 9.1% 75% 48.9% 18.2% 83.3% 38.7% 13.6% 80.0%
33 3 2 4 23 5 22 15 Tean Tota Bigg	Name Matt Cross Matt Cross Nysier Brooks Isalah Wong Elijah Olaniyi Kameron McC Harlond Beve Deng Gaik Wille Herento mis sessess diss diss Scoring Run Rooring Run	GGSusty GGSUst	Min 27:59 23:57 38:49 33:39 33:48 19:00 19:33 03:15 Mil	FG 8-A 0-5 3-5 6-17 4-10 8-15 0-3 3-6 0-1 24-62	3P M-A 0-4 0-0 1-8 0-3 2-5 0-1 0-0 0-1 3-22 Point Turne Paint Secon	M-A 0-0 0-0 3-4 2-2 2-2 0-0 0-0 1-2 8-10	0R 1 2 1 0 0 0 0 3 0 1 8	3 1 3 5 3 1 2 0 2 20 UI	TOT 4 3 4 5 3 1 5 0 3 28 1 1 5 5 0 8 28 1 1 5 5 5 5 5 5 5 5 5 5 5 5 5 5 5 5 5	0 3 3 2 3 1 1 0 13 13 13 13 14 14 15 15 15 15 15 15 15 15 15 15 15 15 15	0 0 4 1 1 2 0 0 1 1 8	0 6 16 10 20 0 6 1 0 59	AS 1 0 3 0 3 2 0 0 0 9 To	0 1 1 2 3 2 1 0 0 10 cchn	ST 0 1 0 4 2 1 3 0 11 ical od Send	Bloconi 0 1 0 0 1 0 0 1 0 0 1 1 0 0 1 1 0 0 1 1 0 0 1 1 0 1 1 0 1	0 0 0 1 0 0 0 0 0 0 0 T 1 1 1 1	+/- -16 1 -10 -20 -12 -3 -5 -5	2 nd	FO% SPT% FO% SPT% FT% FO% SPT% FT%	9-30 1-11 3-4 15-32 2-11 5-8 24-62 3-22 8-10	30.0% 9.1% 75% 46.9% 18.2% 83.3% 38.7% 13.6%

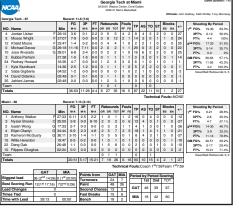
														re - F	inal								Garrie 11	
											at FI													aration: 1:6 dance: 2.65
MIC	- A.A.							01/27			L Tuo				shasse	10							Airei	ARTON: 2,0
•										2020	21 Mee	Y's Ri	asket	ball										
																		Offici	als: A	oper A	recs, T	ony Hend	erson, Jan	nes Breed
Miam	11 - 59				Re	cord: 6			_			_		_	_	_		_		_	_			
						FG	3P	FT		bou			uls	TP	AS	то	ST	Blo		+/-			ng By P	
	. Name				Min	M-A	M-A	M-A			TOT	PF		**		-		88	P.A.		161		8-25	32.01
1	Anthony V			F	36:01	4-8	2-3	3-6	1	1	2	2	4	13	1	2	1	0	0	-26		3PT%	5-13	38.51
3	Nysier Br			С	18:55	1-2	0-0	0-0	2	3	5	3	0	2	0	1	1	0	0	-16		FT%	2-5	401
2	Isaiah Wo			G	37:43	6-16	3-7	6-6	0	1	1	1	4	21	3	3	3	0	1	-20	200	FG%	12-29	41.41
5	Harlond B			G	27:15	2-8	0-4	1-2	0	3	3	2	2	5	0	3	1	0	1	-21		SPT%	4-10	40.03
23	Kameron		sty	G	35:42	5-11	3-6	0-0	1	3	4	0	1	13	3	4	3	0	1	-22		FT%	5-12	66.75
22	Deng Gal				25:04	1-2	0-0	0-0	0	3	3	1	0	2	0	0	0	2	0	-2	GM	FG%	20-54	37.05
15	Willie Hen				17:03	1-6	1-3	0-3	2	1	3	0	3	3	0	0	1	0	1	-1		SPT%	9-23	39.11
10	Filippos G	ikogko	g.		02:17	0-1	0-0	0-0	0	0	0	0	0	0	0	0	0	0	0	-2		FT%	10-17	58.83
Tear	m								1	1	2			0		0						Dead	Dall Reb	ounds: 4,
Tota	als					20-54	9-23	10-17	7	16	23	9	14	59	7	13	10	2	4	-22				
_				_			_							Tool	hnlo	al Fo	ule	Too	w 200	ie m				
																	uia.			0.04				
Florid	da State - 81				Re	cord: 10	39) FT	-	hor		-	unio.	_	_	_	_		-	_	_			
						M-A	M-A	M-A			TOT		ED	TP	AS	то	ST	Bic	RA	+/-	,41		ng By P	
	Name				Min									_			_				1,00	FG%	14-29	48.33
	RaiQuan			F	22:04	4-11	0-1	2-4	4		11		2	10	1	2	1	1	- 1	10		3PT%	3-11	27.35
31	Wyatt Wil	kes		F	19:33	2-4	2-4	0-0	0	1	1	1	0	6	1	1	1	0	0	24		FT%	4-6	66.75
5	Balsa Kop	kes vivica		F	16:47	3-6	0-0	3-3	2	2	4	1	0	9	0	1	0	0	1	3	200	FG%	18-33	54.51
5	Balsa Kop RayQuan	kes vivica Evans		G	16:47 18:23	3-6 4-4	0-0	3-3	2	2	4 2	1	2	9	0	1 2	0	0	1 0	3	200	FG% 3PT%	18-33	54.51 42.91
5 0 23	Balsa Kop RayQuan M.J. Walk	kes orivica Evans er			16:47 18:23 27:12	3-6 4-4 5-6	0-0 0-0 1-1	3-3 0-1 0-0	1 0	1 2	1 4 2 2	1 1 2	1 1	9 8 11	0 4 0	1 2 3	0 0 1	0	0 0	3 4 20		FG% SPT% FT%	18-33 3-7 7-8	54.51 42.91 87.51
5 0 23 4	Balsa Kop RayQuan M.J. Walk Scottie Ba	kes privica Evans er ernes		G	16:47 18:23 27:12 19:20	3-6 4-4 5-6 3-7	0-0 0-0 1-1 0-2	3-3 0-1 0-0 2-2	1 0 1	1 2 2	1 4 2 2 3	1 2 3	0 2 1 1 2	9 8 11 8	0 4 0 4	1 2 3 1	0 1 0	0 0 1 0	0 0 0	3 4 20 24		FG% SPT% FT% FG%	18-33 3-7 7-8 32-62	54.51 42.91 87.51 51.61
5 0 23 4 10	Balsa Kop RayQuan M.J. Walk Scottie Ba Malik Ost	kes privica Evans er ernes come		G	16:47 18:23 27:12 19:20 19:29	3-6 4-4 5-6 3-7 4-7	0-0 0-0 1-1 0-2 1-2	3-3 0-1 0-0 2-2 2-2	1 0 1 2	1 2 2 8	1 4 2 2 3 10	1 2 3 1	0 2 1 1 2	9 8 11 8 11	0 4 0 4 0	1 2 3 1 0	0 1 0 0	0 1 0 0	0 0 0	3 4 20 24 13		FG% SPT% FT% FG% SPT%	18-33 3-7 7-8 32-62 6-18	54.59 42.99 87.59 51.69 33.39
5 0 23 4 10 24	Balsa Kop RayQuan M.J. Walk Scottie Ba Malik Ost Sardaar C	kes orivica Evans er ernes orne alhour		G	16:47 18:23 27:12 19:20 19:29 24:33	3-6 4-4 5-6 3-7 4-7 4-8	0-0 0-0 1-1 0-2 1-2 1-3	3-3 0-1 0-0 2-2 2-2 2-2	1 0 1 2 1	2 2 8 0	1 4 2 2 3 10 1	1 2 3 1 1	0 2 1 1 2 1 0	9 8 11 8 11	0 4 0 4 0	1 2 3 1 0 3	0 0 1 0 0 1	0 0 1 0 0	0 0 0 0	3 4 20 24 13 4		FOS SPTS FTS FOS SPTS FTS	18-33 3-7 7-8 32-62 6-18 11-14	54.59 42.99 87.59 51.69 33.39 78.69
5 0 23 4 10 24 34	Balsa Kop RayQuan M.J. Walk Scottie Ba Malik Ost Sardaar C Tanor Ng	kes privica Evans er ernes come calhour		G	16:47 18:23 27:12 19:20 19:29 24:33 08:42	3-6 4-4 5-6 3-7 4-7 4-8 1-1	0-0 0-0 1-1 0-2 1-2 1-3 0-0	3-3 0-1 0-0 2-2 2-2 2-2 0-0	1 0 1 2 1 0	2 1 2 2 8 0	1 4 2 2 3 10 1	1 2 3 1 1 2	0 2 1 1 2 1 0 0	9 8 11 8 11 11 2	0 4 0 4 0 1	1 2 3 1 0 3 0	0 0 1 0 1 1	0 0 1 0 0 0	1 0 0 0 0 0 0 0 0	3 4 20 24 13 4 8		FOS SPTS FTS FOS SPTS FTS	18-33 3-7 7-8 32-62 6-18 11-14	54.59 42.99 87.59 51.69 33.39 78.69
5 0 23 4 10 24 34 11	Balsa Kop RayQuan M.J. Walk Scottie Ba Malik Ost Sardaar C Tanor Ng Nathanae	kes privica Evans er ernes come (alhour om		G	16:47 18:23 27:12 19:20 19:29 24:33 08:42 12:48	3-6 4-4 5-6 3-7 4-7 4-8 1-1 1-5	0-0 0-0 1-1 0-2 1-2 1-3 0-0 1-4	3-3 0-1 0-0 2-2 2-2 2-2 0-0 0-0	1 0 1 2 1 0 2	2 2 8 0 1 2	1 4 2 2 3 10 1 1 4	1 2 3 1 1 2 1	0 2 1 1 2 1 0 0	9 8 11 8 11 11 2 3	0 4 0 4 0 1	1 2 3 1 0 3 0 1	0 0 1 0 0 1 1 0	0 0 0 0 0 0	1 0 0 0 0 0 0 0 0 0	3 4 20 24 13 4 8		FOS SPTS FTS FOS SPTS FTS	18-33 3-7 7-8 32-62 6-18 11-14	54.59 42.99 87.59 51.69 33.39 78.69
5 0 23 4 10 24 34 11 15	Balsa Kop RayQuan M.J. Walk Scottle Ba Malik Ost Sardaar C Tanor Ng Nathanae Quincy Ba	kes orivica Evans er ernes come calhous om I Jack allard		G	16:47 18:23 27:12 19:20 19:29 24:33 08:42 12:48 04:18	3-6 4-4 5-6 3-7 4-7 4-8 1-1 1-5 0-0	0-0 0-0 1-1 0-2 1-2 1-3 0-0 1-4	3-3 0-1 0-0 2-2 2-2 2-2 0-0 0-0	1 0 1 2 1 0 2 0	2 1 2 8 0 1 2 0	1 4 2 2 3 10 1 1 4 0	1 2 3 1 1 2 1 0	0 2 1 1 2 1 0 0 0	9 8 11 8 11 11 2 3 0	0 4 0 4 0 1 0 0	1 2 3 1 0 3 0 1	0 0 1 0 0 1 1 0 0	0 0 0 0 0 1	1 0 0 0 0 0 0	3 4 20 24 13 4 8 2		FOS SPTS FTS FOS SPTS FTS	18-33 3-7 7-8 32-62 6-18 11-14	54.59 42.99 87.59 51.69 33.39 78.69
5 0 23 4 10 24 34 11 15 12	Balsa Kop RayQuan M.J. Walli Scottle Ba Malik Ost Sardaar C Tanor Ng Nathanae Quincy Ba Justin Lin	kes orivica Evans er ernes corne talhour om I Jack allard dner		G	16:47 18:23 27:12 19:20 19:29 24:33 08:42 12:48 04:18 02:17	3-6 4-4 5-6 3-7 4-7 4-8 1-1 1-5 0-0 0-1	0-0 0-0 1-1 0-2 1-2 1-3 0-0 1-4 0-0 0-1	3-3 0-1 0-0 2-2 2-2 2-2 0-0 0-0 0-0	1 0 1 2 1 0 2 0 2	2 2 8 0 1 2 0 1	1 4 2 2 3 10 1 1 4 0 3	1 1 2 3 1 1 2 1 0 0	0 2 1 1 2 1 0 0 0 0	9 8 11 8 11 11 2 3 0	0 4 0 1 0 0 0 0	1 2 3 1 0 3 0 1 0	0 0 1 0 0 1 1 0 0 0	0 0 0 0 0 1 0	1 0 0 0 0 0 0 0 0 0 0 0	3 4 20 24 13 4 8 2 0 2		FOS SPTS FTS FOS SPTS FTS	18-33 3-7 7-8 32-62 6-18 11-14	54.59 42.99 87.59 51.69 33.39 78.69
5 0 23 4 10 24 34 11 15 12 20	Balsa Kop RayQuan M.J. Wall Scottle Ba Malik Ost Sardaar C Tanor Ng Nathanae Quincy B Justin Lin Travis Lig	kes orivica Evans er ernes corne talhour om I Jack allard dner		G	16:47 18:23 27:12 19:20 19:29 24:33 08:42 12:48 04:18 02:17 02:17	3-6 4-4 5-6 3-7 4-7 4-8 1-1 1-5 0-0 0-1 0-0	0-0 0-0 1-1 0-2 1-2 1-3 0-0 1-4 0-0 0-1	3.3 0.1 0.0 2.2 2.2 2.2 0.0 0.0 0.0 0.0	1 0 1 2 0 2 0 2 0	2 2 8 0 1 2 0 1 1	1 4 2 2 3 10 1 1 4 0 3 1	1 1 2 3 1 1 2 1 0 0 0	0 2 1 1 2 1 0 0 0 0 0	9 8 11 8 11 11 2 3 0 0	0 4 0 1 0 0 0 0 0	1 2 3 1 0 3 0 1 0 0	0 0 1 1 0 0 0 0	0 0 1 0 0 0 1 1 0 1	1 0 0 0 0 0 0 0 0 0 0 0	3 4 20 24 13 4 8 2 0 2 2		FOS SPTS FTS FOS SPTS FTS	18-33 3-7 7-8 32-62 6-18 11-14	54.59 42.99 87.59 51.69 33.39 78.69
5 0 23 4 10 24 34 11 15 12 20 33	Balsa Kop RayQuan M.J. Wall Scottle Ba Malik Ost Sardaar C Tanor Ng Nathanae Quincy Ba Justin Lin Travis Lig Will Miles	kes orivica Evans er ernes corne talhour om I Jack allard dner		G	16:47 18:23 27:12 19:20 19:29 24:33 08:42 12:48 04:18 02:17	3-6 4-4 5-6 3-7 4-7 4-8 1-1 1-5 0-0 0-1	0-0 0-0 1-1 0-2 1-2 1-3 0-0 1-4 0-0 0-1	3-3 0-1 0-0 2-2 2-2 2-2 0-0 0-0 0-0	2 1 0 2 0 2 0 0	2 1 2 2 8 0 1 2 0 1 1 0	1 4 2 2 3 10 1 1 4 0 3 1	1 1 2 3 1 1 2 1 0 0	0 2 1 1 2 1 0 0 0 0	9 8 11 8 11 11 2 3 0 0 0 2	0 4 0 1 0 0 0 0	1 2 3 1 0 3 0 1 0 0 0 1	0 0 1 0 0 1 1 0 0 0	0 0 0 0 0 1 0	1 0 0 0 0 0 0 0 0 0 0 0	3 4 20 24 13 4 8 2 0 2		FOS SPTS FTS FOS SPTS FTS	18-33 3-7 7-8 32-62 6-18 11-14	54.5% 42.9% 87.5% 51.6% 33.3%
5 0 23 4 10 24 34 11 15 12 20	Balsa Kop RayQuan M.J. Wall Scottle Ba Malik Ost Sardaar C Tanor Ng Nathanae Quincy Ba Justin Lin Travis Lig Will Miles	kes orivica Evans er ernes corne talhour om I Jack allard dner		G	16:47 18:23 27:12 19:20 19:29 24:33 08:42 12:48 04:18 02:17 02:17	3-8 4-4 5-8 3-7 4-7 4-8 1-1 1-5 0-0 0-1 0-0 1-2	0-0 0-0 1-1 0-2 1-2 1-3 0-0 1-4 0-0 0-1 0-0	3.3 0.1 0.0 2.2 2.2 2.2 0.0 0.0 0.0 0.0 0.0	1 0 1 2 0 2 0 2 0	2 2 8 0 1 2 0 1 1 0 2	1 4 2 2 3 10 1 1 4 0 3 1 0	1 1 2 3 1 1 2 1 0 0 0	0 2 1 1 2 1 0 0 0 0 0 0	9 8 11 8 11 11 2 3 0 0 0 2	0 4 0 1 0 0 0 0 0	1 2 3 1 0 3 0 1 0 0	0 0 1 0 0 0 0 0 0	0 0 1 0 0 0 1 1 0 1	0 0 0 0 0 0 0 0 0 0	3 4 20 24 13 4 8 2 0 2 2 2		FOS SPTS FTS FOS SPTS FTS	18-33 3-7 7-8 32-62 6-18 11-14	54.5% 42.9% 87.5% 51.6% 33.3% 78.6%
5 0 23 4 10 24 34 11 15 12 20 33	Balsa Kop RayQuan M.J. Wall Scottle Bal Malik Oak Sardaar C Tanor Ng Nathanae Quincy Bu Justin Lin Travis Lig Will Miles	kes orivica Evans er ernes corne talhour om I Jack allard dner		G	16:47 18:23 27:12 19:20 19:29 24:33 08:42 12:48 04:18 02:17 02:17	3-6 4-4 5-6 3-7 4-7 4-8 1-1 1-5 0-0 0-1 0-0	0-0 0-0 1-1 0-2 1-2 1-3 0-0 1-4 0-0 0-1 0-0	3.3 0.1 0.0 2.2 2.2 2.2 0.0 0.0 0.0 0.0 0.0	2 1 0 2 0 2 0 0	2 1 2 2 8 0 1 2 0 1 1 0	1 4 2 2 3 10 1 1 4 0 3 1	1 1 2 3 1 1 2 1 0 0 0	0 2 1 1 2 1 0 0 0 0 0 0	9 8 11 8 11 11 2 3 0 0 0 2	0 4 0 1 0 0 0 0 0	1 2 3 1 0 3 0 1 0 0 0 1	0 0 1 1 0 0 0 0	0 0 1 0 0 0 1 1 0 1	1 0 0 0 0 0 0 0 0 0 0 0	3 4 20 24 13 4 8 2 0 2 2		FOS SPTS FTS FOS SPTS FTS	18-33 3-7 7-8 32-62 6-18 11-14	54.5% 42.9% 87.5% 51.6% 33.3% 78.6%
5 0 23 4 10 24 34 11 15 12 20 33 Tear	Balsa Kop RayQuan M.J. Wall Scottle Bal Malik Oak Sardaar C Tanor Ng Nathanae Quincy Bu Justin Lin Travis Lig Will Miles	kes orivica Evans er ernes corne talhour om I Jack allard dner		G	16:47 18:23 27:12 19:20 19:29 24:33 08:42 12:48 04:18 02:17 02:17	3-8 4-4 5-8 3-7 4-7 4-8 1-1 1-5 0-0 0-1 0-0 1-2	0-0 0-0 1-1 0-2 1-2 1-3 0-0 1-4 0-0 0-1 0-0	3.3 0.1 0.0 2.2 2.2 2.2 0.0 0.0 0.0 0.0 0.0	2 1 0 1 2 1 0 2 0 2 0 0	2 2 8 0 1 2 0 1 1 0 2	1 4 2 2 3 10 1 1 4 0 3 1 0	1 1 2 3 1 1 2 1 0 0 0 0 0	0 2 1 1 2 1 0 0 0 0 0 0	9 8 11 8 11 11 2 3 0 0 0 2	0 4 0 4 0 1 0 0 0 0 0	1 2 3 1 0 3 0 1 0 0 0 1	0 0 1 0 0 0 0 0 0	0 0 0 0 0 0 1 0 1 0 1 0	0 0 0 0 0 0 0 0 0 0 0 0	3 4 20 24 13 4 8 2 0 2 2 2 2 2 2 2 2 2 2 2 2 2 2 2 2 2		FOS SPTS FTS FOS SPTS FTS	18-33 3-7 7-8 32-62 6-18 11-14	54.5% 42.9% 87.5% 51.6% 33.3% 78.6%
5 0 23 4 10 24 34 11 15 12 20 33 Tear	Balsa Kop RayQuan M.J. Wall Scottle Bal Malik Oak Sardaar C Tanor Ng Nathanae Quincy Bu Justin Lin Travis Lig Will Miles	kes orivica Evans er ernes corne talhour om I Jack allard dner	1	G	16:47 18:23 27:12 19:20 19:29 24:33 08:42 12:48 04:18 02:17 02:17	3-6 4-4 5-6 3-7 4-7 4-8 1-1 1-5 0-0 0-1 0-0 1-2 32-62	0-0 0-0 1-1 0-2 1-2 1-3 0-0 1-4 0-0 0-1 0-0 0-0	3-3 0-1 0-0 2-2 2-2 2-2 0-0 0-0 0-0 0-0 0-0	2 1 0 1 2 1 0 2 0 2 0 0	2 1 2 2 8 0 1 2 0 1 1 0 2 30	1 4 2 2 3 10 1 1 4 0 3 1 0 2 45	1 1 2 3 1 1 2 1 0 0 0 0	0 2 1 1 2 1 0 0 0 0 0 0	9 8 11 8 11 11 2 3 0 0 0 2	0 4 0 4 0 1 0 0 0 0 0	1 2 3 1 0 3 0 1 0 0 0 1 0	0 0 1 0 0 0 0 0 0	0 0 0 0 0 0 1 0 1 0 1 0	0 0 0 0 0 0 0 0 0 0 0 0	3 4 20 24 13 4 8 2 0 2 2 2 2 2 2 2 2 2 2 2 2 2 2 2 2 2		FOS SPTS FTS FOS SPTS FTS	18-33 3-7 7-8 32-62 6-18 11-14	54.59 42.99 87.59 51.69 33.39 78.69
5 0 23 4 10 24 34 11 15 12 20 33 Tear	Balsa Kop RayQuan M.J. Wali Scottle Bi Malik Oat Sardaar C Tanor Ng Nathanae Quincy B Justin Lin Travis Lig Wil Miles m	kes privica Evans er ernes corne talhour om I Jack allard dner ht	UM	G	16:47 18:23 27:12 19:20 19:29 24:33 08:42 12:48 04:18 02:17 02:17	3-6 4-4 5-6 3-7 4-7 4-8 1-1 1-5 0-0 0-1 0-0 1-2	0-0 0-0 1-1 0-2 1-2 1-3 0-0 1-4 0-0 0-1 0-0	3-3 0-1 0-0 2-2 2-2 2-2 0-0 0-0 0-0 0-0 0-0	2 1 0 1 2 1 0 2 0 2 0 0	2 2 8 0 1 2 0 1 1 0 2	1 4 2 2 3 10 1 1 4 0 3 1 0 2 45	1 1 2 3 1 1 2 1 0 0 0 0	0 2 1 1 2 1 0 0 0 0 0 0	9 8 11 8 11 11 2 3 0 0 0 2 0 81	0 4 0 4 0 1 0 0 0 0 0 0	1 2 3 1 0 3 0 1 0 0 0 1 0	0 0 1 0 0 1 1 0 0 0 0 0	0 0 1 0 0 0 0 0 1 1 0 1 0 0	1 0 0 0 0 0 0 0 0 0 0 0	3 4 20 24 13 4 8 2 0 2 2 2 2 2 2 2 2 2 2 2 2 2 2 2 2 2		FOS SPTS FTS FOS SPTS FTS	18-33 3-7 7-8 32-62 6-18 11-14	54.59 42.99 87.59 51.69 33.39 78.69
5 0 23 4 10 24 34 11 15 12 20 33 Tear	Balsa Kop RayQuan M.J. Wall Scottle Bs Malk Cat Sardaar C Tanor Ng Nathanae Quincy B Justin Lin Travis Lig Will Miles m Justin Lin Will Miles	kes orivica Evans er ernes come calhour om I Jack allard diner ht	UM (1 st 18:02	G G	16:47 18:23 27:12 19:20 19:29 24:33 08:42 12:48 04:18 02:17 02:17 02:17	3-6 4-4 5-6 3-7 4-7 4-8 1-1 1-5 0-0 0-1 0-0 1-2 32-62	0-0 0-0 1-1 0-2 1-2 1-3 0-0 1-4 0-0 0-1 0-0 0-0	3-3 0-1 0-0 2-2 2-2 2-2 0-0 0-0 0-0 0-0 0-0 11-14	2 1 0 1 2 1 0 2 0 2 0 0	2 1 2 2 8 0 1 2 0 1 1 0 2 30	1 4 2 2 3 10 1 1 4 0 3 1 0 2 45	1 1 2 3 1 1 2 1 0 0 0 0	0 2 1 1 2 1 0 0 0 0 0 0	9 8 11 8 11 11 2 3 0 0 0 2 0 81	0 4 0 4 0 1 0 0 0 0 0 0	1 2 3 1 0 3 0 1 0 0 0 1 1 0 0 15 echni	0 0 1 0 0 1 1 0 0 0 0 0 0 0	0 0 1 0 0 0 0 0 1 1 0 1 0 0	1 0 0 0 0 0 0 0 0 0 0 0	3 4 20 24 13 4 8 2 0 2 2 2 2 2 2 2 2 2 2 2 2 2 2 2 2 2		FOS SPTS FTS FOS SPTS FTS	18-33 3-7 7-8 32-62 6-18 11-14	54.59 42.99 87.59 51.69 33.39 78.69
5 0 23 4 10 24 34 11 15 12 20 33 Tear	Balsa Kop RayQuan M.J. Wali Scottle Bi Malik Oat Sardaar C Tanor Ng Nathanae Quincy B Justin Lin Travis Lig Wil Miles m	kes orivica Evans er ernes come calhour om I Jack allard diner ht	UM	G G	16:47 18:23 27:12 19:20 19:29 24:33 08:42 12:48 04:18 02:17 02:17	3-6 4-4 5-6 3-7 4-7 4-8 1-1 1-5 0-0 0-1 0-0 1-2 32-62	0-0 0-0 1-1 0-2 1-2 1-3 0-0 1-4 0-0 0-1 0-0 0-0	3-3 0-1 0-0 2-2 2-2 2-2 0-0 0-0 0-0 0-0 0-0 11-14	2 1 0 1 2 1 0 2 0 2 0 0	2 1 2 2 8 0 1 2 0 1 1 0 2 30	1 4 2 2 3 10 1 1 4 0 3 1 0 2 45	1 1 2 3 1 1 2 1 0 0 0 0	0 2 1 1 2 1 0 0 0 0 0 0 0	9 8 111 8 111 112 3 0 0 0 2 0 81	0 4 0 0 1 1 0 0 0 0 0 0 0 1 1 1 Te	1 2 3 1 0 0 3 0 1 0 0 0 1 1 0 0 15 ochni	0 0 1 0 0 1 1 0 0 0 0 0 0	0 0 1 0 0 0 0 0 1 1 0 0 1 1 0 0 1 1 0 0 1 1 0 0 1 1 0 0 1 0 0 1 0 1 0 1 0 1 0 1 0 1 0 1 0 0 1 0	1 0 0 0 0 0 0 0 0 0 0 0	3 4 20 24 13 4 8 2 0 2 2 2 2 2 2 2 2 2 2 2 2 2 2 2 2 2		FOS SPTS FTS FOS SPTS FTS	18-33 3-7 7-8 32-62 6-18 11-14	54.59 42.99 87.59 51.69 33.39 78.69
5 0 23 4 10 24 31 11 15 12 20 33 Team Total	Balsa Kop RayQuan M.J. Wall Scottle Bs Malk Cat Sardaar C Tanor Ng Nathanae Quincy B Justin Lin Travis Lig Will Miles m Justin Lin Will Miles	kes privica Evans er ernes corne talhous om I Jack allard dner ht	UM (1 st 18:02	G G	16:47 18:23 27:12 19:20 19:29 24:33 08:42 12:48 04:18 02:17 02:17 02:17	3-6 4-4 5-6 3-7 4-7 4-8 1-1 1-5 0-0 0-1 0-0 1-2 32-62	0-0 0-0 1-1 0-2 1-2 1-3 0-0 1-4 0-0 0-1 0-0 0-0 8-18	3-3 0-1 0-0 2-2 2-2 2-2 0-0 0-0 0-0 0-0 0-0 11-14	2 1 0 1 2 1 0 2 0 2 0 0 1 5 1 1 5	2 1 2 2 8 0 1 2 0 1 1 1 0 2 30 1 1 1 1 1 1 1 1 1 1 1 1 1 1 1 1 1 1	1 4 2 2 3 10 1 1 4 4 0 3 1 0 2 45 I F9	1 1 2 3 1 1 2 1 0 0 0 0 0 1 1 4 EU 2 8	0 2 1 1 2 1 0 0 0 0 0 0 0	9 8 11 8 11 11 2 3 0 0 0 2 0 81	0 4 0 4 0 1 0 0 0 0 0 0	1 2 3 1 0 0 3 0 1 0 0 0 1 1 0 0 15 ochni	0 0 1 0 0 1 1 0 0 0 0 0 0	0 0 1 0 0 0 0 0 1 0 1 0 0 1 0 1 0 1 0 1	1 0 0 0 0 0 0 0 0 0 0 0	3 4 20 24 13 4 8 2 0 2 2 2 2 2 2 2 2 2 2 2 2 2 2 2 2 2		FOS SPTS FTS FOS SPTS FTS	18-33 3-7 7-8 32-62 6-18 11-14	54.59 42.99 87.59 51.69 33.39 78.69
5 0 23 4 10 24 31 11 15 12 20 33 Team Total	Balsa Kop RayQuan M.J. Wall Scottle Bs Malik Cat Sardaar C Tanor Ng Nathanae Quincy B Justin Lin Travis Lig Will Miles m als	kes privica Evans er ernes corne talhous om I Jack allard dner ht	UM (1 st 18:02	G G	16:47 18:23 27:12 19:20 19:29 24:33 08:42 12:48 04:18 02:17 02:17 02:17	3-6 4-4 5-6 3-7 4-7 4-8 1-1 1-5 0-0 0-1 0-0 1-2 32-62 3-2-62	0-0 0-0 1-1 0-2 1-2 1-3 0-0 1-4 0-0 0-1 0-0 0-0 8-18	3-3 0-1 0-0 2-2 2-2 2-2 0-0 0-0 0-0 0-0 0-0 11-14	2 1 0 1 2 1 0 2 0 2 0 0 1 5 1 1 5	2 1 2 2 8 0 1 1 2 0 1 1 0 2 30	1 4 2 2 3 10 1 1 1 4 0 3 1 1 0 2 45 1: FS	1 1 2 3 1 1 2 1 0 0 0 0 0 0 14 14 15 15 15 15 15 15 15 15 15 15 15 15 15	0 2 1 1 2 1 0 0 0 0 0 0 0	9 8 11 8 11 11 2 3 0 0 0 2 0 81	0 4 0 1 0 0 0 0 0 0 0 1 1 Te	1 2 3 1 0 3 0 1 0 0 0 1 1 0 0 15 echni	0 0 1 0 0 1 1 1 0 0 0 0 0 0 0 0 0 0 0 0	0 0 0 1 0 0 0 0 0 1 0 1 0 1 0 0 1 1 0 0 1 1 0 0 1 1 0 0 1 1 0 0 1 0	1 0 0 0 0 0 0 0 0 0 0 0	3 4 20 24 13 4 8 2 0 2 2 2 2 2 2 2 2 2 2 2 2 2 2 2 2 2		FOS SPTS FTS FOS SPTS FTS	18-33 3-7 7-8 32-62 6-18 11-14	54.59 42.99 87.59 51.69 33.39 78.69
5 0 23 4 10 24 34 11 15 12 20 33 Tear Tota Begg Bess Lear	Balsa Kop RayQuan M.J. Wall Scottle Be Malk Cat Sardar C Tanor Ng Nathanae Quincy Bi Juatin Lin Travis Lig Will Miles m ats	kes privica Evans er expenses er expenses er expenses er expenses	UM (1 st 18:02	G G	16:47 18:23 27:12 19:20 19:29 24:33 08:42 12:48 04:18 02:17 02:17 02:17	3-6 4-4 5-6 3-7 4-7 4-8 1-1 1-5 0-0 0-1 0-0 1-2 32-62 3:02)	0-0 0-0 1-1 0-2 1-2 1-3 0-0 1-4 0-0 0-1 0-0 0-0 8-18	3-3 0-1 0-0 2-2 2-2 2-2 0-0 0-0 0-0 0-0 0-0 11-14 a from wers	2 1 0 1 2 1 0 2 0 2 0 0 1 5 1 1 5	2 1 2 2 8 0 1 1 2 0 1 1 0 2 30	1 4 2 2 3 10 1 1 4 0 3 1 0 2 45 1 FS	1 1 2 3 1 1 2 1 0 0 0 0 0 1 1 4 8 8 5 1 1	0 2 1 1 2 1 0 0 0 0 0 0 0	9 8 111 8 111 112 3 0 0 0 2 0 81	0 4 0 0 1 1 0 0 0 0 0 0 0 1 1 1 Te	1 2 3 1 0 0 3 0 1 0 0 0 1 1 0 0 15 ochni	0 0 1 0 0 1 1 1 0 0 0 0 0 0 0 0 0 0 0 0	0 0 1 0 0 0 0 0 1 1 0 0 1 1 0 0 1 1 0 0 1 1 0 0 1 1 0 0 1 0 0 1 0 1 0 1 0 1 0 1 0 1 0 1 0 0 1 0	1 0 0 0 0 0 0 0 0 0 0 0	3 4 20 24 13 4 8 2 0 2 2 2 2 2 2 2 2 2 2 2 2 2 2 2 2 2		FOS SPTS FTS FOS SPTS FTS	18-33 3-7 7-8 32-62 6-18 11-14	54.5% 42.9% 87.5% 51.6% 33.3% 78.6%





								21 Mer			_					or	licials	Bert Smi	th. Jen	r Heater, I	Mark Sch
Virginia Tech - 80		Re	cord: 14	14 (8-3	0																
			FG	3P	FT	Re	bou	nds	Fo	uls	TP	AS	TO	ST	Blo	cks	+/-	8	hooti	ng By Pu	eriod
NO. Name		Min	M-A	M-A	M-A	on	DR	TOT	PF	FD	IP	Ab	10	51	DS.	DΑ	+/-	1st F	3%	12-28	42.99
22 Keve Aluma	F	42:37	5-13	0.5	6-7	1	5	6	4	4	16	5	1	1	1	0	-3	3	PT%	2-8	25.09
25 Justyn Mutts	F	39:57	9-14	1-2	3-5	2	7	9	1	4	22	7	3	2	0	1	5	F	T%	5-6	83.39
3 Wabissa Bede	G	36:50	2-5	1-4	0-0	0	4	4	2	0	5	5	1	1	2	0	6	2nd F	G%	16-28	57.19
4 Nahiem Alleyne	G	31:45	4-6	2-3	0.0	0	2	2	2	0	10	2	1	2	0	0	-5	3	PT%	6-11	54.59
15 Jalen Cone	G	05:03	0-2	0-1	0.0	0	1	1	0	0	0	0	0	0	0	1	2	F	T%	5-7	71.49
0 Hunter Cattoor		35:25	4-11	4-8	2-2	1	2	3	1	2	14	1	2	0	2	0	5	:OTF		2.7	28.69
1 Joe Bamisile		24:33	5-10	0.0	1-1	0	2	2	4	1	11	3	0	1	0	0	5		PT%	0.4	0.09
5 David N'Guessan		08:50	1-2	0.0	0-0	1	1	2	1	1	2	2	0	0	0	0	5		T%	2-2	1009
Team						0	2	2			0		2					GM F		30-63	47.65
Totals			30-63	8-23	12-15	5	26	31	15	12	80	25	10	7	5	2	4		PT%	8-23	34.89
				•	•	_			_			Te	echr	ical	Foul	s::N	ONE		T%	12-15 Pall Retv	80.09
fiami - 76		He	FG	11 (3-1 3P	O)	D,	hou	nde	Eo	uls			_	_	Blo	cke			booti	ng By Pu	helad
NO. Name		Min	M-A	M-A	M-A	OR		TOT		FD	TP	AS	TO	ST	DS.	DA	+/-	1st F		11-27	
NO. Name 1. Anthony Walker	F	Min 37:49	M-A 1-7	M-A 0-3	M-A 2-3	on 1				FD 3	TP 4	AS 1	0	ST 0			+/- -3	1st F			40.79
			1-7				DR	тот	PF					Ξ.	os	DA		1 st F	G%	11-27	40.79
1 Anthony Walker		37:49 39:18	1-7	0-3	2-3	1	DR 2	TOT 3	2	3	4	1	0	0	ns 1	0	-3	1 st F	0% PT% T%	11-27 3-8	40.79 37.59 759
Anthony Walker Nysier Brooks	C	37:49 39:18 39:47	1-7 3-5	0-3	2·3 4·4	1	DR 2 9	3 12	2 2	3	4	1	0	0	1	0 0	-3 -1	1 st F 3 F 2nd F	0% PT% T%	11-27 3-8 3-4	40.79 37.59 759 48.19
Anthony Walker Nysier Brooks Isaiah Wong	G	37:49 39:18 39:47 41:05	1-7 3-5 4-12	0-3 0-0 3-7	2·3 4·4 8·9	1 3 0	2 9 8	3 12 8	2 2	3 2 4	4 10 19	1 1 6	0 1 2	0 0 2	1 1 0	0 0 2	-3 -1 -4	1 st F 2 nd F 3	G% PT% T% G%	11-27 3-8 3-4 13-27	40.79 37.59 759 48.19 27.39
Anthony Walker Nysier Brooks Isaiah Wong Elijah Olaniyi	G	37:49 39:18 39:47 41:05	1-7 3-5 4-12 6-11	0-3 0-0 3-7 2-5	2-3 4-4 8-9 5-6	1 3 0	2 9 8 4	3 12 8 4	PF 2 2 1 4	3 2 4 4	4 10 19 19	1 1 6 1	0 1 2 2	0 0 2 2	1 1 0 0	0 0 2 0	-3 -1 -4 4	1 st F 2 nd F 3	G% PT% T% G% PT% T%	11-27 3-8 3-4 13-27 3-11	40.79 37.59 759 48.19 27.39 94.49
Anthony Walker Nysier Brooks Isaiah Wong Bljah Olaniyi Kameron McGusty	G	37:49 39:18 39:47 41:05 41:26	1-7 3-5 4-12 6-11 7-15	0-3 0-0 3-7 2-5 1-4	2:3 4:4 8:9 5:6 3:4	1 3 0 0	2 9 8 4 4	3 12 8 4 4	2 2 1 4	3 2 4 4 2	4 10 19 19	1 1 6 1 2	0 1 2 2 3	0 0 2 2 1	1 1 0 0 0	0 0 2 0 2	3 -1 -4 -4 -6	1 st F 3 F 2 nd F 3 F	G% PT% T% G% PT% T%	11-27 3-8 3-4 13-27 3-11 17-18	40.79 37.59 759 48.19 27.39 94.49 0.09
Arthony Walker Nysier Brooks Isaiah Wong Isaiah Wong Kameron McGusty Deng Gak Harlond Beverly Team	G	37:49 39:18 39:47 41:05 41:26 09:38	1-7 3-5 4-12 6-11 7-15 1-4	0-3 0-0 3-7 2-5 1-4 0-0	2·3 4·4 8·9 5·6 3·4 0·0	1 3 0 0 0	2 9 8 4 4	3 12 8 4 4	2 2 1 4 1	3 2 4 4 2 0	4 10 19 19 18 2	1 1 6 1 2 0	0 1 2 2 3 2	0 0 2 2 1 0	1 1 0 0 0	0 0 2 0 2	3 -1 -4 -4 -6 -4	1st F 3 F 2nd F 3 F :OTF 3	G% PT% T% G% PT% T% G% PT%	11-27 3-8 3-4 13-27 3-11 17-18 0-4 0-1 2-4	40.79 37.59 759 48.19 27.39 94.49 0.09 509
Anthony Walker Nysier Brooks Isalah Wong Ilijah Olany Kameron McGusty Deng Gak Harlond Beverly	G	37:49 39:18 39:47 41:05 41:26 09:38	1-7 3-5 4-12 6-11 7-15 1-4	0-3 0-0 3-7 2-5 1-4 0-0 0-1	2·3 4·4 8·9 5·6 3·4 0·0	1 3 0 0 1	9 8 4 4 0 1	3 12 8 4 4 1	2 2 1 4 1 1	3 2 4 4 2 0	4 10 19 19 18 2 4	1 1 6 1 2 0	0 1 2 2 3 2 1	0 0 2 2 1 0	1 1 0 0 0	0 0 2 0 2	3 -1 -4 -4 -6 -4	1st F 3 F 2nd F 3 F OTF 3 F	G% PT% T% G% PT% T% G% PT% T%	11-27 3-8 3-4 13-27 3-11 17-18 0-4 0-1 2-4 24-58	40.79 37.59 759 48.19 27.39 94.49 0.09 509 41.49
Arthony Walker Nysier Brooks Isaiah Wong Isaiah Wong Kameron McGusty Deng Gak Harlond Beverly Team	G	37:49 39:18 39:47 41:05 41:26 09:38	1-7 3-5 4-12 6-11 7-15 1-4 2-4	0-3 0-0 3-7 2-5 1-4 0-0 0-1	2·3 4·4 8·9 5·6 3·4 0·0 0·0	1 3 0 0 1 0	9 8 4 4 0 1	TOT 3 12 8 4 4 1 1	2 2 1 4 1 1	3 2 4 4 2 0	4 10 19 19 18 2 4	1 1 6 1 2 0 1	0 1 2 2 3 2 1 1	0 0 2 2 1 0 0	1 1 0 0 0 0	0 0 2 0 2 1 0	3 -1 -4 -6 -4 -6 -4	1st F 3 F 2nd F 3 F OTF 3 F GM F	G% PT% T% G% PT% T% G% PT% T%	11-27 3-8 3-4 13-27 3-11 17-18 0-4 0-1 2-4 24-58 6-20	40.79 37.59 759 48.19 27.39 94.49 0.09 509 41.49 30.09
Arthony Walker Nysier Brooks Isaiah Wong Eljah Olaniyi Kameron McGusty Deng Gak Harlond Beverly Team	G	37:49 39:18 39:47 41:05 41:26 09:38	1-7 3-5 4-12 6-11 7-15 1-4 2-4	0-3 0-0 3-7 2-5 1-4 0-0 0-1	2·3 4·4 8·9 5·6 3·4 0·0 0·0	1 3 0 0 1 0	9 8 4 4 0 1	TOT 3 12 8 4 4 1 1	2 2 1 4 1 1	3 2 4 4 2 0	4 10 19 19 18 2 4	1 1 6 1 2 0 1	0 1 2 2 3 2 1 1	0 0 2 2 1 0 0	1 1 0 0 0 0	0 0 2 0 2 1 0	3 -1 -4 -6 -4 -6 -4	1st F 3 F 2nd F 3 F OTF 3 F GM F	G% PT% T% G% PT% T% G% PT% T% G% PT%	11-27 3-8 3-4 13-27 3-11 17-18 0-4 0-1 2-4 24-58 6-20 22-26	40.79 37.59 759 48.19 27.39 94.49 0.09 509 41.49 30.09 84.69
Anthony Walker Nysier Brooks Isalah Wong Elijah Olaniyi Kameron McGushy Parlond Beverly Team Totalis	G G G	37:49 39:18 39:47 41:05 41:26 09:38 15:57	1-7 3-5 4-12 6-11 7-15 1-4 2-4 24-58	0-3 0-0 3-7 2-5 1-4 0-0 0-1	2·3 4·4 8·9 5·6 3·4 0·0 0·0	1 3 0 0 1 0	9 8 4 4 0 1	TOT 3 12 8 4 4 1 1	2 2 1 4 1 1	3 2 4 4 2 0	4 10 19 19 18 2 4	1 1 6 1 2 0 1	0 1 2 2 3 2 1 1	0 0 2 2 1 0 0	1 1 0 0 0 0	0 0 2 0 2 1 0	3 -1 -4 -6 -4 -6 -4	1st F 3 F 2nd F 3 F OTF 3 F GM F	G% PT% T% G% PT% T% G% PT% T% G% PT%	11-27 3-8 3-4 13-27 3-11 17-18 0-4 0-1 2-4 24-58 6-20	40.79 37.59 759 48.19 27.39 94.49 0.09 509 41.49 30.09 84.69
Arthony Walker Nysier Brooks Usaiah Wong Elsaiah Wong Elsaiah Wong Elsaiah Wong Elsaiah Wong Elsaiah Clariyi Deng Gak Harfond Beverty Team Totals VAI	G G G	37:49 39:18 39:47 41:05 41:26 09:38 15:57	1-7 3-5 4-12 6-11 7-15 1-4 2-4 24-58	0-3 0-0 3-7 2-5 1-4 0-0 0-1	2·3 4·4 8·9 5·6 3·4 0·0 0·0	1 3 0 0 1 0	9 8 4 4 0 1 0 28	3 12 8 4 4 1 1 1 37	2 2 1 4 1 1 1	3 2 4 4 2 0 0	4 10 19 19 18 2 4 0 76	1 1 6 1 2 0 1	0 1 2 2 3 2 1 1 12 echr	0 0 2 2 1 0 0	1 1 0 0 0 0 0 0 0 2 Foul	0 0 2 0 2 1 0	3 -1 -4 -6 -4 -6 -4	1st F 3 F 2nd F 3 F OTF 3 F GM F	G% PT% T% G% PT% T% G% PT% T% G% PT%	11-27 3-8 3-4 13-27 3-11 17-18 0-4 0-1 2-4 24-58 6-20 22-26	40.79 37.59 759 48.19 27.39 94.49 0.09 509 41.49 30.09 84.69
Arthony Walker Nysier Brooks Usaiah Wong Elsaiah Wong Elsaiah Wong Elsaiah Wong Elsaiah Wong Elsaiah Olanyi Deng Gak Hariond Beverty Team Totals VAI	G G G	37:49 39:18 39:47 41:05 41:26 09:38 15:57	1-7 3-5 4-12 6-11 7-15 1-4 2-4 24-58	0-3 0-0 3-7 2-5 1-4 0-0 0-1	2-3 4-4 8-9 5-6 3-4 0-0 0-0	1 3 0 0 1 0	9 8 4 4 0 1	3 12 8 4 4 1 1 1 37	2 2 1 4 1 1 1	3 2 4 4 2 0 0	4 10 19 19 18 2 4 0 76	1 1 6 1 2 0 1 1 To	0 1 2 2 3 2 1 1 12 echr	0 0 2 2 1 0 0	1 1 0 0 0 0 0 0 0 Fouth	0 0 2 0 2 1 0	3 -1 -4 -6 -4 -6 -4	1st F 3 F 2nd F 3 F OTF 3 F GM F	G% PT% T% G% PT% T% G% PT% T% G% PT%	11-27 3-8 3-4 13-27 3-11 17-18 0-4 0-1 2-4 24-58 6-20 22-26	40.79 37.59 759 48.19 27.39 94.49 0.09 509 41.49 30.09 84.69
1 Arthray Walker 3 Nysier Brooks 2 Isalah Wong 4 Elijah Olanyi 23 Kameron McGusty 22 Deng Gak 5 Harlond Beverly Team Totals VAI	G G G	37:49 39:18 39:47 41:05 41:26 09:38 15:57 MIA 3 (2 nd 1	1-7 3-5 4-12 6-11 7-15 1-4 2-4 24-58	0-3 0-0 3-7 2-5 1-4 0-0 0-1 6-20	2-3 4-4 8-9 5-6 3-4 0-0 0-0	1 3 0 0 1 0	2 9 8 4 4 0 1 0 28	3 12 8 4 4 1 1 1 4 37	2 2 1 4 1 1 1 1 1 1 1 2 1 2	3 2 4 4 2 0 0	4 10 19 19 18 2 4 0 76	1 1 6 1 2 0 1 1 To	0 1 2 2 3 2 1 1 1 12 echr	0 0 2 2 1 0 0	1 1 0 0 0 0 0 0 0 2 Foul	0 0 2 0 2 1 0	3 -1 -4 -6 -4 -6 -4	1st F 3 F 2nd F 3 F OTF 3 F GM F	G% PT% T% G% PT% T% G% PT% T% G% PT%	11-27 3-8 3-4 13-27 3-11 17-18 0-4 0-1 2-4 24-58 6-20 22-26	40.79 37.59 759 48.19 27.39 94.49 0.09 509 41.49 30.09 84.69
Arthony Waker Nysier Brooks Usain Wong Elsain Wong Elsain Clarity Elsain Clarity	G G G G	37:49 39:18 39:47 41:05 41:26 09:38 15:57	1-7 3-5 4-12 6-11 7-15 1-4 2-4 24-58	0-3 0-0 3-7 2-5 1-4 0-0 0-1 6-20 Point Turno	2-3 4-4 8-9 5-6 3-4 0-0 0-0 22-26	1 3 0 0 0 1 0 4 9	2 9 8 4 4 0 1 0 28	3 12 8 4 4 1 1 1 4 37	2 2 1 4 1 1 1 1 1 1 2 2 2	3 2 4 4 2 0 0	4 10 19 19 18 2 4 0 76	1 1 6 1 2 0 1 1 To	0 1 2 2 3 2 1 1 12 echr	0 0 2 2 1 0 0	1 1 0 0 0 0 0 0 0 Fouth	0 0 2 0 2 1 0	3 -1 -4 -6 -4 -6 -4	1st F 3 F 2nd F 3 F OTF 3 F GM F	G% PT% T% G% PT% T% G% PT% T% G% PT%	11-27 3-8 3-4 13-27 3-11 17-18 0-4 0-1 2-4 24-58 6-20 22-26	40.79 37.59 759 48.19 27.39 94.49 0.09 509 41.49 30.09 84.69
1 Arthray Walker 3 Nysier Brooks 2 Isalah Wong 4 Elijah Olanyi 23 Kameron McGusty 22 Deng Gak 5 Harlond Beverly Team Totals VAI	G G G	37:49 39:18 39:47 41:05 41:26 09:38 15:57 MIA 3 (2 nd 1	1-7 3-5 4-12 6-11 7-15 1-4 2-4 24-58	0-3 0-0 3-7 2-5 1-4 0-0 0-1 6-20 Point Turno Secon	2-3 4-4 8-9 5-6 3-4 0-0 0-0	1 3 0 0 0 1 0 4 9	2 9 8 4 4 0 1 0 28	3 12 8 4 4 1 1 1 4 37 F MI	2 2 1 4 1 1 1 1 1 1 1 2 2 2 0	3 2 4 4 2 0 0	4 10 19 19 18 2 4 0 76	1 1 6 1 2 0 1 1 To	0 1 2 2 3 2 1 1 1 12 echr	0 0 2 2 1 0 0 5 ical	0 0 0 0 0 Fouth	0 0 0 2 0 2 1 0	3 -1 -4 -6 -4 -6 -4	1st F 3 F 2nd F 3 F OTF 3 F GM F	G% PT% T% G% PT% T% G% PT% T% G% PT%	11-27 3-8 3-4 13-27 3-11 17-18 0-4 0-1 2-4 24-58 6-20 22-26	40.79 37.59 759 48.19 27.39 94.49 0.09 509 41.49 30.09 84.69





									a St												
МC	244								NISCO I				Dies.								
								2000									Offici	als: Je	ry Heater, Kip	p Kissinger.	John Higg
lorid	ia State - 83		Re	cord: 14	-3 (10-	2)															
				FG	3P	FT	Ret	oour	nda	Fou	la .	TP	AS	то	ST	Blo	cks	+/-	Shoo	ting By P	eriod
NO.	Name		Min	M-A	M-A		OR		TOT	PF I	FD		~		٠.	22	BA		1st FG%	21-37	56.81
1	RaiQuan Gray		26:07	6-11	0-1	0.0		9	13			12	9	4	0	2	0	9	3PT5	6-12	50.01
10	Malik Osborne	a F	09:18	1.2	0-1	0.0	1	3	4			2	0	0	0	0	0	3	FT%	1-2	501
31	Wyatt Wikes	F	22:26	2-6	1-5	0.0	1	1	2			5	0	1	1	1	0	5	2 nd FG%	16-32	50.0
0	RayQuan Eva		14:56	0.2	0.0	0.0		0	0			0	0	0	1	0	1	7	3PT5	3-13	23.15
	Anthony Polite		23:39	4-9	2-6	2-2		3	3			12	0	2	0	0	0	3	FT%	4-5	805
4	Scottle Barnes		24:21	4-6	0-0	0.0		2	4			8	8	2	0	0	0	8	GM FG%	37-69	53.61
5	Balsa Koprivic		22:40	5-10	0-0	3-4		4	8			13	2	1	1	2	-1	18	3PT5	9-25	36.0
	Nathanael Jac		14:54	3-7	3-6	0-0		0	0			9	0	0	0	0	0	14	FT%	5-7	71.45
24	Sardaar Calho		23:49	7-9	2-4	0-0		3	3			16	3	0	2	0	0	13	Dea	d Ball Reb	ounds: 1
	Quincy Ballard	1	11:20	4-5	0.0	0-1		3	4			8	0	1	0	3	0	2			
	Justin Lindner		02:10	0-1	0-1	0.0		0	0			0	0	0	0	0	0	2			
	Travis Light		02:10	1-1	1-1	0.0		1	1			3	0	0	0	0	0	2			
33	Wil Miles		02:10	0-0	0-0	0.0		0	0	0		0	2	0	0	0	0	2			
							1	2	3			0		0							
Tean																					
Tean				37-69	9-25	5-7	14	31	45	13	8	88	21	11	5	8	2	17			
Tean				37-69	9-25	5-7	14	31	45	13	8	88						17 ONE			
Tean	ls		Re	37-69 cord: 7-			14	31	45	13	8	88									
Tean	ls		Re						45 ands	13 For			Te	echn	ical	Fou		ONE	Shoo	ting By P	eriod
Tean Tota Miami	i - 71 Name		Min	cord: 7- FG M-A	14 (3-1 3P M-A	S) FT M-A	Re	bou	inds		uls	TP		TO		Blo as	ls: N eks	one	Shoo 1st FQ%	ting By P	
Tean Tota Mismi	i - 71 Name Anthony Walke		Min 32:00	FG M-A 4-10	3P 8-A 2-4	3) FT M-A 2-2	Re on 2	bou oa	inds TOT	Foi pr	als FD	TP	AS 1	TO 0	ST 0	Blo as 0	cks ax	+/-		10-36	27.81
Tean Tota Mismi NO.	i - 71 Name Anthony Walke Nysier Brooks	C	Min 32:00 31:33	FG M-A 4-10 1-4	14 (3-1: 3P M-A 2-4 0-1	3) FT M-A 2-2 0-1	Re or 2	on 5	nds TOT 7	For pr 1	uls FD	TP 12 2	AS	TO 0 3	ST 0 1	Blo as 0	cks na 0	+/- -2 -20	1st FG%	10-36	27.81
Tean Tota Mismi NO. 1 3 2	i - 71 Name Anthony Walke	G	Min 32:00 31:33 33:26	FG M-A 4-10 1-4 9-16	3P M-A 2-4 0-1 4-5	3) FT M-A 2-2 0-1 7-8	Re or 2	DR 5 3	rot 7 6 4	Foi pr 1 3 2	uls FD 1 1	TP 12 2 29	AS 1 1 1	TO 0 3 1	ST 0 1 2	Blo as 0 0	eks BA 0 0 3	+/- -2 -20 -7	1 ⁶¹ FG% 3PT5	10-36	27.81 11.11 77.81
Tean Tota Mismi NO. 1 3 2 4	i - 71 Name Anthony Walke Nysier Brooks Isaiah Wong Elijah Olaniyi	G G	Min 32:00 31:33 33:26 35:50	FG M-A 4-10 1-4 9-16 5-17	3P M-A 2-4 0-1 4-5 1-8	FT M-A 2-2 0-1 7-8 0-0	Re 0R 2 3 0 2	5 3 4 2	7 6 4	For pr 1 3 2 0	als FD 1 1 4	TP 12 2 29 11	AS 1 1 1 1 1 1	TO 0 3 1	ST 0 1	Blo ns 0 0 1	eks BA 0 0 3	+/- -2 -20 -7 -13	1 ⁴¹ FG% 3PT% FT%	10-36 1-9 7-9 14-34	27.8° 11.1° 77.8° 41.2°
Tean Tota Mismi NO. 1 3 2 4	i - 71 Name Anthony Walke Nysier Brooks Isaiah Wong	G G	Min 32:00 31:33 33:26	FG M-A 4-10 1-4 9-16	3P M-A 2-4 0-1 4-5	3) FT M-A 2-2 0-1 7-8	Re or 2	DR 5 3	rot 7 6 4	Foi pr 1 3 2	uls FD 1 1	TP 12 2 29	AS 1 1 1	TO 0 3 1	ST 0 1 2	Blo as 0 0	eks BA 0 0 3	+/- -2 -20 -7	1 ⁶¹ FG% 3PT% FT% 2 ⁶⁴ FG%	10-36 1-9 7-9 14-34	27.81 11.11 77.81 41.21 50.01
Team Total Mismi NO. 1 3 2 4 23 15	Name Anthony Walke Nysier Brooks Isaiah Wong Elijah Olaniyi Kameron McG Willie Herentor	G G Gusty G	Min 32:00 31:33 33:26 35:50 35:52 11:24	FG M-A 4-10 1-4 9-16 5-17 3-12 2-6	14 (3-1: 3P 8-A 2-4 0-1 4-5 1-8 0-2 1-3	3) FT M-A 2-2 0-1 7-8 0-0 6-6 0-2	Re 0R 2 3 0 2 3 0	5 3 4 2 1	7 6 4 4 4	For pr 1 3 2 0 0 0	##s FD 1 1 4 1 3	TP 12 2 29 11 12 5	AS 1 1 1 1 4 1	TO 0 3 1 0 4 0	ST 0 1 2 1 1	Blo ns 0 0 1 1 0 0	eks BA 0 0 3 1 1	-/- -2 -20 -7 -13 -14	1 st FG% 3PT% FT% 2 nd FG% 3PT% FT% GM FG%	10-36 1-9 7-9 14-34 7-14 8-10 24-70	27.81 11.15 77.81 41.25 50.01
Tean Tota Miami NO. 1 3 2 4 23 15 22	i - 71 Name Anthony Walke Nysier Brooks Isaiah Wong Elijah Olaniyi Kameron McG Willie Herenton Deng Gak	G G Gusty G	Min 32:00 31:33 33:26 35:50 35:52 11:24 17:45	FG M-A 4-10 1-4 9-16 5-17 3-12 2-6 0-5	14 (3-1: 3P H-A 2-4 0-1 4-5 1-8 0-2 1-3 0-0	7-8 0-0 6-6 0-2 0-0	Re 0R 2 3 0 2 3 0 3	5 3 4 2 1	7 6 4 4 4 1 5	For pr 1 3 2 0 0 0 2	1 1 4 1 3 1 2	TP 12 2 29 11 12 5	AS 1 1 1 1 1 4 1 0	TO 0 3 1 0 4 0 0	ST 0 1 2 1 1 1 0	Blo ns 0 0 1 1 0 0	0 0 3 1 1 0 3	-/- -2 -20 -7 -13 -14 -14	1 st FG% 3PT% FT% 2 ^{sd} FG% 3PT% FT%	10-36 1-9 7-9 14-34 7-14 8-10 24-70	27.85 11.15 77.85 41.25 50.05 805 34.35
NO. 1 3 2 4 23 15 22 10	Name Anthony Walke Nysier Brooks Isaiah Weng Elijah Olaniyi Kameron McG Willie Herenton Deng Galk Filippos Gikogk	G G Gusty G	Min 32:00 31:33 33:26 35:50 35:52 11:24	FG M-A 4-10 1-4 9-16 5-17 3-12 2-6	14 (3-1: 3P 8-A 2-4 0-1 4-5 1-8 0-2 1-3	3) FT M-A 2-2 0-1 7-8 0-0 6-6 0-2	Re or 2 3 0 2 3 1	5 3 4 2 1	7 6 4 4 4	For pr 1 3 2 0 0 0	##s FD 1 1 4 1 3	TP 12 2 29 11 12 5 0	AS 1 1 1 1 4 1	TO 0 3 1 0 4 0 0 0 0	ST 0 1 2 1 1	Blo ns 0 0 1 1 0 0	eks BA 0 0 3 1 1	-/- -2 -20 -7 -13 -14	1 st FG% 3PT% FT% 2 nd FG% 3PT% FT% GM FG%	10-36 1-9 7-9 14-34 7-14 8-10 24-70	27.81 11.11 77.81 41.21 50.01 801 34.31 34.81
Tean Tota Miami NO. 1 3 2 4 23 15 22	Name Anthony Walke Nysier Brooks Isaiah Weng Elijah Olaniyi Kameron McG Willie Herenton Deng Galk Filippos Gikogk	G G Gusty G	Min 32:00 31:33 33:26 35:50 35:52 11:24 17:45	FG M-A 4-10 1-4 9-16 5-17 3-12 2-6 0-5	14 (3-1: 3P H-A 2-4 0-1 4-5 1-8 0-2 1-3 0-0	7-8 0-0 6-6 0-2 0-0	Re 0R 2 3 0 2 3 0 3	5 3 4 2 1	7 6 4 4 4 1 5	For pr 1 3 2 0 0 0 2	1 1 4 1 3 1 2	TP 12 2 29 11 12 5	AS 1 1 1 1 1 4 1 0	TO 0 3 1 0 4 0 0	ST 0 1 2 1 1 1 0	Blo ns 0 0 1 1 0 0	0 0 3 1 1 0 3	-/- -2 -20 -7 -13 -14 -14	1 ⁶¹ FG% 3PT% FT% 2 ⁶⁴ FG% 3PT% GM FG% 3PT% FT%	10-36 1-9 7-9 14-34 7-14 8-10 24-70 8-23	27.81 11.15 77.81 41.25 50.05 805 34.31 34.81 78.95
NO. 1 3 2 4 23 15 22 10	Name Arthony Walke Arthony Walke Nysier Brooks Isalah Wong Elijah Olaniyi Kameron McG Willie Herenton Deng Gak Flippes Glooglin	G G Gusty G	Min 32:00 31:33 33:26 35:50 35:52 11:24 17:45	FG M-A 4-10 1-4 9-16 5-17 3-12 2-6 0-5	14 (3-1: 3P 8-A 2-4 0-1 4-5 1-8 0-2 1-3 0-0 0-0	7-8 0-0 6-6 0-2 0-0	Record 2 3 0 2 3 0 3 1 3	5 3 4 2 1 1 2	7 6 4 4 1 5 1	For pr 1 3 2 0 0 0 2 0	1 1 4 1 3 1 2	TP 12 2 29 11 12 5 0	AS 1 1 1 1 1 4 1 0	TO 0 3 1 0 4 0 0 0 0	ST 0 1 2 1 1 1 0	Blo ns 0 0 1 1 0 0	0 0 3 1 1 0 3	-/- -2 -20 -7 -13 -14 -14	1 ⁶¹ FG% 3PT% FT% 2 ⁶⁴ FG% 3PT% GM FG% 3PT% FT%	10-36 1-9 7-9 14-34 7-14 8-10 24-70 8-23 15-19	27.81 11.15 77.81 41.25 50.09 809 34.35 34.81 78.95
NO. 1 3 2 4 23 15 22 10 Tean	Name Arthony Walke Arthony Walke Nysier Brooks Isalah Wong Elijah Olaniyi Kameron McG Willie Herenton Deng Gak Flippes Glooglin	G G Gusty G	Min 32:00 31:33 33:26 35:50 35:52 11:24 17:45	FG M-A 4-10 1-4 9-16 5-17 3-12 2-6 0-5 0-0	14 (3-1: 3P 8-A 2-4 0-1 4-5 1-8 0-2 1-3 0-0 0-0	5) FT M-A 2-2 0-1 7-8 0-0 6-6 0-2 0-0 0-0	Record 2 3 0 2 3 0 3 1 3	5 3 4 2 1 1 2 0 1	7 6 4 4 4 1 5 1 4	For pr 1 3 2 0 0 0 2 0	als FD 1 1 4 1 3 1 2 0	TP 12 2 29 11 12 5 0 0 0	AS 1 1 1 1 1 4 1 0 0 9	TO 0 3 1 0 4 0 0 0 0 0 8	ST 0 1 2 1 1 1 0 0 0	Bio as 0 0 1 1 0 0 0 0	eks BA 0 0 3 1 1 0 3 0 0	-/- -2 -20 -7 -13 -14 -14 -13 -2	1 ⁶¹ FG% 3PT% FT% 2 ⁶⁴ FG% 3PT% GM FG% 3PT% FT%	10-36 1-9 7-9 14-34 7-14 8-10 24-70 8-23 15-19	27.81 11.15 77.81 41.25 50.09 809 34.35 34.81 78.95
NO. 1 3 2 4 23 15 22 10 Tean	Name Arthony Walke Arthony Walke Nysier Brooks Isalah Wong Elijah Olaniyi Kameron McG Willie Herenton Deng Gak Flippes Glooglin	G G Gusty G	Min 32:00 31:33 33:26 35:50 35:52 11:24 17:45	9-16 5-17 3-12 2-6 0-5 0-0	14 (3-1: 3P M-A 2-4 0-1 4-5 1-8 0-2 1-3 0-0 0-0 8-23	3) FT M-A 2-2 0-1 7-8 0-0 6-6 0-2 0-0 0-0	Record 2 3 0 2 3 0 3 1 3 1 7 7	5 3 4 2 1 1 2 0 1 19	7 6 4 4 4 1 5 1 4 36	For pr 1 3 2 0 0 0 2 0 0 8	als FD 1 1 1 4 1 3 1 2 0	TP 12 2 29 11 12 5 0 0 71	AS 1 1 1 1 1 4 1 0 0 0 Te	TO 0 3 1 0 4 0 0 0 0 8 echr	ST 0 1 2 1 1 1 0 0 0 6 ioal	Bio es 0 0 1 1 0 0 0 0 0 Four	eks BA 0 0 3 1 1 0 3 0 8 8	-14 -14 -13 -14 -13 -2	1 ⁶¹ FG% 3PT% FT% 2 ⁶⁴ FG% 3PT% GM FG% 3PT% FT%	10-36 1-9 7-9 14-34 7-14 8-10 24-70 8-23 15-19	27.81 11.15 77.81 41.25 50.05 805 34.31 34.81 78.95
Tean Total Miami NO. 1 3 2 4 23 15 22 10 Tean Total	Name Arthony Walke Arthony Walke Nysier Brooks Isalah Wong Elijah Otaniyi Kameron McG Willie Herenton Deng Gak Filippos Gikoglin	G G G G G G G G G G G G G G G G G G G	Min 32:00 31:33 33:26 35:50 35:52 11:24 17:45 02:10	FG MA 4-10 1-4 9-16 5-17 3-12 2-6 0-5 0-0 24-70	14 (3-1) 3P M-A 2-4 0-1 4-5 1-8 0-2 1-3 0-0 0-0 8-23	3) FT M-A 2-2 0-1 7-8 0-0 6-6 0-2 0-0 0-0	Record 2 3 0 2 3 0 3 1 3 1 7 7	5 3 4 2 1 1 2 0 1 1 19	nds TOT 7 6 4 4 4 1 5 1 4 36	For pr 1 3 2 0 0 0 2 0 8	als FD 1 1 1 4 1 3 1 2 0	TP 12 2 29 11 12 5 0 0 71	AS 1 1 1 1 1 4 1 0 0 0 Te	TO 0 3 1 0 4 0 0 0 0 0 8	ST 0 1 2 1 1 1 0 0 0 6 ical	Bio es 0 0 1 1 0 0 0 0 0 Four	eks BA 0 0 3 1 1 0 3 0 8 8	-14 -14 -13 -14 -13 -2	1 ⁶¹ FG% 3PT% FT% 2 ⁶⁴ FG% 3PT% GM FG% 3PT% FT%	10-36 1-9 7-9 14-34 7-14 8-10 24-70 8-23 15-19	27.81 11.15 77.81 41.25 50.05 805 34.31 34.81 78.95
Tean Total Miami NO. 1 3 2 4 23 15 22 10 Tean Total	Name Arthony Walke Arthony Walke Nysier Brooks Isalah Wong Elijah Olaniyi Kameron McG Willio Herenton Deng Galk Filippos Gikoglin Is	C G G G issty G n house FSU 23 (2nd 19:38)	Min 32:00 31:33 33:26 35:50 35:52 11:24 17:45 02:10 MI 2 (1 st)	FG MA 4-10 1-4 9-16 5-17 3-12 2-6 0-5 0-0 24-70	14 (3-1) 3 P 84-A 0-1 4-5 1-8 0-2 1-3 0-0 0-0 8-23	3) FT M-A 2-2 0-1 7-8 0-0 6-6 0-2 0-0 0-0 15-19	Record 2 3 0 2 3 0 3 1 3 1 7 7	5 3 4 2 1 1 2 0 1 1 1 1 9	7 6 4 4 1 5 1 4 36	For pr 1 3 2 0 0 0 2 0 0 8 8	als FD 1 1 1 4 1 3 1 2 0	TP 12 2 29 11 12 5 0 0 71	AS 1 1 1 1 1 4 1 0 0 0 Te	TO 0 3 1 0 4 0 0 0 0 8 echr	ST 0 1 2 1 1 1 0 0 0 6 ical	Bio es 0 0 1 1 0 0 0 0 0 Four	cks BA 0 0 0 3 1 1 0 3 0 8 8 8s:N	-14 -14 -13 -14 -13 -2	1 ⁶¹ FG% 3PT% FT% 2 ⁶⁴ FG% 3PT% GM FG% 3PT% FT%	10-36 1-9 7-9 14-34 7-14 8-10 24-70 8-23 15-19	27.81 11.15 77.81 41.25 50.05 805 34.31 34.81 78.95
Tean Tota NO. 1 3 2 4 23 15 22 10 Tean Tota Bigg Best	Is Name Arthony Wake Arthony Wake Nysier Brooks Isalah Wong Elijah Olaniyi Kameron McG Wille Herenton Deng Gak Filippos Gikoglin Is est lead Sooring Run	C G G G G G G G G G G G G G G G G G G G	Min 32:00 31:33 33:26 35:50 35:52 11:24 17:45 02:10	FG MA 4-10 1-4 9-16 5-17 3-12 2-6 0-5 0-0 24-70	14 (3-1: 3P 8-A 2-4 0-1 4-5 1-8 0-2 1-3 0-0 0-0 8-23	3) FT M-A 2-2 0-1 7-8 0-0 6-6 0-2 0-0 0-0 15-19	Re OR 2 3 0 2 3 1 3 3 1 1 7 7 mn	5 3 4 2 1 1 2 0 1 1 1 9	7 6 4 4 1 5 1 4 36 SU 1 9 52	For pre 1 3 2 0 0 0 2 0 8 8 MIA 13 22	#s FD 1 1 4 1 3 1 2 0	TP 12 2 29 11 12 5 0 0 71	AS 1 1 1 1 1 4 4 1 0 0 0 Te d by 1s	TO 0 3 1 0 4 0 0 0 0 8 echr	ST 0 1 2 1 1 0 0 0 ical	Blo 8 0 0 1 1 0 0 0 0 0 0 0 0 0 0 0 0 0 0 0	eks BA O O O O O O O O O O O O O O O O O O	-14 -14 -13 -14 -13 -2	1 ⁶¹ FG% 3PT% FT% 2 ⁶⁴ FG% 3PT% GM FG% 3PT% FT%	10-36 1-9 7-9 14-34 7-14 8-10 24-70 8-23 15-19	27.81 11.15 77.81 41.25 50.05 805 34.31 34.81 78.95
Tean Tota NO. 1 3 2 4 23 15 22 10 Tean Tota Bigg Best Lead	Is I-71 Name Arthony Walke Nysier Brooks Isalah Wong Elijah Otaniyi Kameron McG Willie Hennison Deng Galx Filippos Gkogk Is Scorring Run I Changes	C G G G G G G G G G G G G G G G G G G G	Min 32:00 31:33 33:26 35:50 35:52 11:24 17:45 02:10 MI 2 (1st - 7(1st -	FG MA 4-10 1-4 9-16 5-17 3-12 2-6 0-5 0-0 24-70	14 (3-1: 3P 86-A 2-4 0-1 4-5 1-8 0-2 1-3 0-0 0-0 8-23	33) FT MA 2-2 0-1 7-8 0-0 6-6 0-2 0-0 0-0 15-19	Re oR 2 3 0 2 3 1 1 3 1 1 1 7 mm	5 3 4 2 1 1 2 0 1 1 1 9 FF	7 6 4 4 1 5 1 4 36 BU 1 9 9 52 14	For pre 1 3 2 0 0 0 2 0 8 8 MIA 13 22 6	#s FD 1 1 4 1 3 1 2 0	TP 12 2 29 11 12 5 0 0 71	AS 1 1 1 1 1 1 4 1 0 0 0 9 To	TO 0 3 1 0 4 0 0 0 0 8 echr	ST 0 1 2 1 1 1 0 0 0 ical	Bio 8 0 0 0 1 1 0 0 0 0 0 0 Four Boor	eks BA O O O O O O O O O O O O O O O O O O	-14 -14 -13 -14 -13 -2	1 ⁶¹ FG% 3PT% FT% 2 ⁶⁴ FG% 3PT% GM FG% 3PT% FT%	10-36 1-9 7-9 14-34 7-14 8-10 24-70 8-23 15-19	27.81 11.15 77.81 41.25 50.05 805 34.31 34.81 78.95
Tean Tota NO. 1 3 2 4 23 15 22 10 Tean Tota Bigg Best Lead Time	Is Name Arthony Wake Arthony Wake Nysier Brooks Isalah Wong Elijah Olaniyi Kameron McG Wille Herenton Deng Gak Filippos Gikoglin Is est lead Sooring Run	C G G G G G G G G G G G G G G G G G G G	Min 32:00 31:33 33:26 35:50 35:52 11:24 17:45 02:10 MI 2 (1st - 7(1st -	FG M-A 4-10 1-4 9-16 5-17 3-12 2-6 0-5 0-0 24-70 [A 18:57] 9-25]	14 (3-1: 3P 86-A 2-4 0-1 4-5 1-8 0-2 1-3 0-0 0-0 8-23	33) FT M-A 2-2 0-1 7-8 0-0 6-6 0-2 0-0 0-0 15-19 15-19 Break	Re oR 2 3 0 2 3 1 1 3 1 1 1 7 mn	5 3 4 2 1 1 2 0 1 1 1 1 9 E	7 6 4 4 1 5 1 4 36 SU 1 9 52	For pre 1 3 2 0 0 0 2 0 8 8 MIA 13 22	#8s FD 1 1 1 4 1 3 1 2 0 1 13	TP 12 2 29 11 12 5 0 0 71	AS 1 1 1 1 1 4 4 1 0 0 0 Te d by 1s	TO 0 3 1 0 4 0 0 0 0 8 echr	ST 0 1 2 1 1 0 0 0 ical	Blo 8 0 0 1 1 0 0 0 0 0 0 0 0 0 0 0 0 0 0 0	eks: N cks BA 0 0 3 1 1 0 3 0 8 ls::N	-14 -14 -13 -14 -13 -2	1 ⁶¹ FG% 3PT% FT% 2 ⁶⁴ FG% 3PT% GM FG% 3PT% FT%	10-36 1-9 7-9 14-34 7-14 8-10 24-70 8-23 15-19	27.81 11.15 77.81 41.25 50.09 809 34.35 34.81 78.95

меда						M	iami 721 L	i (FL)	at	Cle	mso	n							Game D	ma: 200 P watton: 1:4 fance: 1,07
							202	0-21 M	ents E	laske	thall							Ron Groover, A.		
Wiami (FL) - 58		D.	nord: 7	-15 (3-14	•											Ott	icais:	Hon Groover, A.	Detai, 11	n Cloughers
		T	FG	3P	FT	Re	hou	ınds	Fo	uls					Blo	nks		Shooti	na By P	eriod
NO. Name		Min	M-A	M-A	M-A	OR	DR	тот		FD	TP	AS	то	ST	85	DA	+/-	1st FG%	12-26	46.2%
1 Anthony Wall-	uer .	37:53	5-12	1.5	2-2	3	7	10	1	2	13	1	3	1	1	0	-6	3PT%	3-9	33.3%
3 Nysier Brook	s (30.39	1-4	0-1	1.2	1	0	1	3	1	3	3	1	1	0	0	-6	FT%	3-4	75%
2 Isaiah Wong		38:45	10-18	3-6	5-5	0	3	3	1	5	28	1	1	0	1	2	-11	2 nd FG%	10-24	41.7%
4 Elijah Olaniyi		37:19	3-8	1.2	1-1	3	6	9	4	2	8	0	3	1	0	1	-8	3PT%	2-6	33.3%
23 Kameron McI	Gusty C	36:42	3-8	0-1	0.0	0	4	4	0	3	6	7	4	0	0	1	-8	FT%	6-6	100%
15 Willie Herento	in	07:14	0.0	0.0	0.0	0	0	0	1	0	0	0	0	0	0	0	3	GM FG%	22-50	44.0%
22 Deng Gak		11:28	0.0	0.0	0.0	0	2	2	0	0	0	0	1	0	0	0	-4	3PT%	5-15	33.3%
Team			•	•		0	3	3			0		0					FT%	9-10	90.0%
Totals			22-50	5-15	9-10	7	25	32	10	13	58	12	13	3	2	4	-8	Dead	Ball Reb	ounds: 1, 0
						_			_		_	т	echi	ical	For	le::N	ONE			
Clemson - 66		Re	cont- 1	5-5 (9-5)																
		T	FG	3P	FT	Re	hou	inds	Fo	uls	П	П	П		Blo	nks		Shooti	ng By P	eriod
NO. Name		Min	M-A	M-A	M-A	OR	DR	TOT		FD	TP	AS	то	ST		DA	+/-	1 st FG%	14-29	48.3%
5 Hunter Tyson		23:07	3-6	3-4	1-2	0	6	6	3	2	10	0	1	1	1	0	12	3PT%	5-10	50.0%
25 Aamir Simms		40:00	8-12	3-4	0-0	2	4	6	3	2	19	1	4	1	2	0	8	FT%	1-2	50%
0 Clyde Trapp		32:44	2.7	0.2	1-1	0	4	4	0	1	5	4	2	1	0	2	9	and FG%	12-24	50.0%
4 Nick Honor		21:10	3-7	0-3	0-0	0	1	1	0	1	6	3	0	3	0	0	9	3PT%	6-12	50.0%
12 Alex Hemeny	ray (24:02	2.5	1-2	0-0	0	2	2	3	0	5	2	1	0	0	0	-7	FT%	2-3	66.7%
1 Jonathan Bac		12:31	1-3	0.0	0-0	1	1	2	0	0	2	1	0	0	0	0	-10	GM FG%	26-53	49.1%
2 Al-Amir Dawe		28:24	7-9	4-4	1-2	0	3	3	1	4	19	1	0	3	1	0	8	3PT%	11-22	50.0%
15 John Newma		04:33	0-1	0-1	0-0	0	0	0	0	0	0	0	0	0	0	0	-3	FT%	3-5	60.0%
3 Chase Hunte		09:07	0.3	0-2	0-0	0	0	0	2	0	0	2	0	0	0	0	8	Dead	Ball Reb	ounds: 1, 0
10 Olivier-Maxer	nce Prosper	04:22	0.0	0-0	0-0	0	0	0	1	0	0	0	0	0	0	0	6			
Team						0	0	0			0		0							
Totals			26-53	11-22	3-5	3	21	24	13	10	66	14	8	9	4	2	8			
					•	_			_		•	Т	echi	nical	Fou	ls::N	ONE			
	MIΔ	CI																		
		13 (2 nd		Points			M		ĕ	P	erioc	i by	Peri	od S	cori	ng				
				Turno	vers		6		15	ΙС		151	21	d	TO'	Г				
Biggest lead		8(2 nd 1	:59)	Paint			2		22	П.	dΙΔ	30	2	. Т	58					
Best Scoring Run									5			30	1 4	~	30					
Best Scoring Run Lead Changes	10(E 3.10)	1		Secon																
Best Scoring Run				Fast B Rench	lreak:		2	2	4	lt.	CII	34	3	2	66	1				

								M													
NC	20.0					03/	012		Paul Ji				lottesv	illo .							
	-							202	10-21 M	fects i	Basio	rito all					MIN IN	er Jaco	es Breeding, M	ka Onhana	Part Drings
Aiami	1 - 51		Be	cord: 7-1	6 (3-1)	-											2118,18		as areeong, o	AS PLUS	, ra biso
			T	FG	3P	FT	B	sbou	nds	Fo	uis					Blo	cks		Shoot	ing By Pr	rriod
NO.	Name		Min	M-A	M-A	M-A	OR	DR	TOT	PF	FD	TP	AS	то	ST	ns.	BA	+/=	1 ⁶¹ FG%	12-25	48.0%
-1	Anthony Walk	er l	36:17	3-10	0.2	2.2	1	9	10	3	2	8	1	1	2	1	0	-2	3PT%	2-7	28.6%
3	Nysier Brooks	. (38:08	2-4	0-1	1.2	0	1	1	1	1	5	1	3	1	0	0	-8	FT%	4.4	100%
2	Isaiah Wong	C		3-13	2-3	2-2	1	5	6	3	1	10	2	4	0	1	1	-7	2 nd FG%	8-27	29.6%
4	Elijah Olaniyi			5-12	2-5	0-0	1	5	6	2	1	12	0	1	1	2	3	-10	3PT%	2-8	25.0%
23	Kameron McC			6-11	0-3	2-2	0	5	5	1	3	14	1	2	1	0	0	-11	FT%	3-4	75%
	Willie Herenton	n	06:10	0-1	0-1	0-0	0	0	0	0	0	0	0	0	0	0	0	-5	GM FG%	20-52	38.5%
22	Deng Gak		05:35	1-1	0.0	0.0	0	0	0	1	0	2	0	0	0	0	0	-12	3PT%	4-15	26.7%
	Filippos Glkogl	kos	00:27	0-0	0-0	0-0	0	0	0	0	0	0	0	0	0	0	0	0	FT%	7-8	87.5%
Tean						_	3	1	4	_		0		0		_	_		Dead	Ball Rebo	ounds: 0, 0
Tota	ls .			20-52	4-15	7-8	6	26	32	11	8	51	5	11	5	4	4	-11			
													T	echi	nical	Fou	ls::N	ONE			
Virgir	nia - 62		Re	cord: 16	6 (12-	4)															
				FG	3P	FT		ehne			uls										
																Blo	cks		Shoot	ing By Pr	
NO.	Name		Min	M-A	M-A	M-A	os		TOT		FD	TP	AS	то	ST	Blo	EA.	‡	Shoot 1st FG%	ing By Pr 14-29	48.3%
	Name Sam Hauser		31:42	7-13	M-A 4-9	0-0	0		тот	PF 1	FD 2	18	1	0	1	2 2	DA O	5	1 ⁶¹ FG% 3PT%	14-29 5-9	48.3% 55.6%
10	Sam Hauser Jay Huff		31:42 23:38		M-A 4-9 1-3	0-0 2-2	0	6 4	тот 6 7	1 2	2 2	18	1 0	0	1 0	BS	0 2	5 7	1 ⁶¹ FG% 3PT% FT%	14-29	48.3%
10 30 0	Sam Hauser Jay Huff Kihei Clark	i	31:42 23:38 28:11	7-13 2-10 1-4	M-A 4-9 1-3 0-0	0-0 2-2 0-0	0 3 0	6 4 3	6 7 3	1 2 1	2 2 2	18 7 2	1 0 5	0 1 1	1 0 1	2 1 0	0 2 2	5 7 2	1 ⁶¹ FG% 3PT% FT% 2 ⁶⁰ FG%	14-29 5-9 8-9 9-28	48.3% 55.6%
10 30 0 25	Sam Hauser Jay Huff Kihel Clark Trey Murphy I	III 0	31:42 23:38 28:11 29:05	7-13 2-10 1-4 3-9	M-A 4-9 1-3 0-0 2-5	0-0 2-2 0-0 4-4	0 3 0 1	6 4 3 5	6 7 3 6	1 2 1	2 2 2 3	18 7 2 12	1 0 5 2	0 1 1 2	1 0 1 3	2 1 0 0	0 2 2 0	5 7 2 15	1 ⁸¹ FG% 3PT% FT% 2 ⁸⁴ FG% 3PT%	14-29 5-9 8-9 9-28 3-13	48.3% 55.6% 88.9% 32.1% 23.1%
10 30 0 25 53	Sam Hauser Jay Huff Khei Clark Trey Murphy I Tomas Wolde	III C	31:42 23:38 28:11 29:05 14:40	7-13 2-10 1-4 3-9 1-3	#A 4-9 1-3 0-0 2-5 1-3	0-0 2-2 0-0 4-4 0-0	0 3 0 1	6 4 3 5	6 7 3 6 2	PF 1 2 1 1 1 1	2 2 2 3 0	18 7 2 12 3	1 0 5 2 1	0 1 1 2	1 0 1 3 2	2 1 0 0	0 2 2 0 0	5 7 2 15	1 ⁶¹ FG% 3PT% FT% 2 nd FG% 3PT% FT%	14-29 5-9 8-9 9-28 3-13 0-0	48.3% 55.6% 88.9% 32.1% 23.1% 0%
10 30 0 25 53 2	Sam Hauser Jay Huff Kihel Clark Trey Murphy I Tomas Wolde Reece Beekm	III Contensae Contensae Contensae	31:42 23:38 28:11 29:05 14:40 27:53	7-13 2-10 1-4 3-9 1-3 2-3	M-A 4-9 1-3 0-0 2-5 1-3 0-0	0-0 2-2 0-0 4-4 0-0 0-0	0 3 0 1 0	6 4 3 5 2	6 7 3 6 2	PF 1 2 1 1 1 1 1	2 2 2 3 0	18 7 2 12 3 4	1 0 5 2 1 4	0 1 1 2 1 0	1 0 1 3 2 0	2 1 0 0 0	0 2 2 0 0 0	5 7 2 15 10	1 ⁸¹ FG% 3PT% FT% 2 ⁹⁴ FG% 3PT% FT% GM FG%	14-29 5-9 8-9 9-28 3-13 0-0 23-57	48.3% 55.6% 88.9% 32.1% 23.1% 0% 40.4%
10 30 0 25 53 2 4	Sam Hauser Jay Huff Kihel Clark Trey Murphy I Tomas Wolde Reece Beekm Justin McKoy	III G itensae G	31:42 23:38 28:11 29:05 14:40 27:53 20:35	7-13 2-10 1-4 3-9 1-3 2-3 4-8	M-A 4-9 1-3 0-0 2-5 1-3 0-0 0-1	0-0 2-2 0-0 4-4 0-0 0-0 0-1	0 3 0 1 0 1	6 4 3 5 2 0 5	TOT 6 7 3 6 2 0 6	PF 1 2 1 1 1 1 1 0	2 2 2 3 0 1	18 7 2 12 3 4 8	1 0 5 2 1 4 0	0 1 1 2 1 0 1	1 0 1 3 2 0	2 1 0 0 0 0	0 2 2 0 0 0	5 7 2 15 10 10	1 ⁸¹ FG% 3PT% FT% 2 ⁹⁴ FG% 3PT% FT% GM FG% 3PT%	14-29 5-9 8-9 9-28 3-13 0-0 23-57 8-22	48.3% 55.6% 88.9% 32.1% 23.1% 6% 40.4% 36.4%
10 30 0 25 53 2 4 13	Sam Hauser Jay Huff Khel Clark Trey Murphy I Tomas Wolde Reece Beekm Justin McKoy Casey Morsel	III C Itensae C nan	31:42 23:38 28:11 29:05 14:40 27:53 20:35 14:54	7-13 2-10 1-4 3-9 1-3 2-3 4-8 1-4	M-A 4-9 1-3 0-0 2-5 1-3 0-0 0-1 0-1	0-0 2-2 0-0 4-4 0-0 0-1 0-1	0 3 0 1 0 1 0	6 4 3 5 2 0 5	TOT 6 7 3 6 2 0 6 0	PF 1 2 1 1 1 1 0 0 0	2 2 2 3 0 1 0	18 7 2 12 3 4 8	1 0 5 2 1 4 0 0	0 1 1 2 1 0 1	1 0 1 3 2 0 2	2 1 0 0 0 0 1	0 2 2 0 0 0 0	5 7 2 15 10 10 9	1 ⁶¹ FG% 3PT% FT% 2 ⁶⁴ FG% 3PT% FT% GM FG% 3PT% FT%	14-29 5-9 8-9 9-28 3-13 0-0 23-57 8-22 8-9	48.3% 55.6% 88.9% 32.1% 23.1% 0% 40.4% 36.4% 88.9%
10 30 0 25 53 2 4 13 22	Sam Hauser Jay Huff Kihel Clark Trey Murphy I Tomas Wolde Reece Beeker Justin McKoy Casey Morsel Francisco Caf	III Contensae Co	31:42 23:38 28:11 29:05 14:40 27:53 20:35 14:54 07:48	7-13 2-10 1-4 3-9 1-3 2-3 4-8 1-4 1-2	M-A 4-9 1-3 0-0 2-5 1-3 0-0 0-1 0-1 0-0	0-0 2-2 0-0 4-4 0-0 0-1 0-0 2-2	0 3 0 1 0 1 0 1	6 4 3 5 2 0 5	TOT 6 7 3 6 2 0 6 0 3	1 2 1 1 1 1 0 0 0 0	2 2 2 3 0 1 0	18 7 2 12 3 4 8 2	1 0 5 2 1 4 0 0 0	0 1 1 2 1 0 1 0	1 0 1 3 2 0 2 0 0	2 1 0 0 0 0 1	0 2 2 0 0 0 0 0	5 7 2 15 10 10 9 0	1 ⁶¹ FG% 3PT% FT% 2 ⁶⁴ FG% 3PT% FT% GM FG% 3PT% FT%	14-29 5-9 8-9 9-28 3-13 0-0 23-57 8-22 8-9	48.3% 55.6% 88.9% 32.1% 23.1% 0% 40.4% 36.4% 88.9%
10 30 0 25 53 2 4 13 22 5	Sam Hauser Jay Huff Kihel Clark Trey Murphy I Tomas Wolde Reece Beekm Justin McKoy Casey Morsel Francisco Caf Jayden Nixon	III Contensae Co	31:42 23:38 28:11 29:05 14:40 27:53 20:35 14:54 07:48	7-13 2-10 1-4 3-9 1-3 2-3 4-8 1-4 1-2 0-0	8-A 4-9 1-3 0-0 2-5 1-3 0-0 0-1 0-1 0-0 0-0	0-0 2-2 0-0 4-4 0-0 0-1 0-1 0-0 2-2 0-0	0 3 0 1 0 1 0 1 0 1 0	6 4 3 5 2 0 5 0	707 6 7 3 6 2 0 6 0 6 0 3	1 2 1 1 1 1 0 0 0 0 0 0	2 2 2 3 0 0 1 0 1	18 7 2 12 3 4 8 2 4	1 0 5 2 1 4 0 0	0 1 1 2 1 0 1 0 0 0	1 0 1 3 2 0 2 0 0 0	2 1 0 0 0 0 0 1 0	0 2 2 0 0 0 0 0 0	5 7 2 15 10 10 9 0	1 ⁶¹ FG% 3PT% FT% 2 ⁶⁴ FG% 3PT% FT% GM FG% 3PT% FT%	14-29 5-9 8-9 9-28 3-13 0-0 23-57 8-22 8-9	48.3% 55.6% 88.9% 32.1% 23.1% 0% 40.4% 36.4% 88.9%
10 30 0 25 53 2 4 13 22	Sam Hauser Jay Huff Khel Clark Trey Murphy I Tomas Wolde Recce Beekm Justin McKoy Casey Morsel Francisco Caf Jayden Nixon Chase Colem.	ill Contensae Conan nan Maro	31:42 23:38 28:11 29:05 14:40 27:53 20:35 14:54 07:48 00:27	7-13 2-10 1-4 3-9 1-3 2-3 4-8 1-4 1-2 0-0 1-1	M-A 4-9 1-3 0-0 2-5 1-3 0-0 0-1 0-1 0-0 0-0	0-0 2-2 0-0 4-4 0-0 0-1 0-0 2-2 0-0 0-0	0 0 0 1 0 0 1 0 0 0 0 0 0 0 0 0 0 0 0 0	6 4 3 5 2 0 5 0 2	TOT 6 7 3 6 2 0 6 0 3	PF 1 2 1 1 1 1 0 0 0 0 0 1	2 2 2 3 0 0 1 0 1 0	18 7 2 12 3 4 8 2	1 0 5 2 1 4 0 0 0 0 0	0 1 1 2 1 0 1 0 0 0	1 0 1 3 2 0 2 0 0 0	2 1 0 0 0 0 0 1 0 0	0 2 2 0 0 0 0 0 0 0	5 7 2 15 10 10 9 0 .1	1 ⁶¹ FG% 3PT% FT% 2 ⁶⁴ FG% 3PT% FT% GM FG% 3PT% FT%	14-29 5-9 8-9 9-28 3-13 0-0 23-57 8-22 8-9	48.3% 55.6% 88.9% 32.1% 23.1% 0% 40.4% 36.4% 88.9%
10 30 0 25 53 2 4 13 22 5 12	Sam Hauser Jay Huff Kihel Clark Trey Murphy I Tomas Wolde Reece Beekm Justin McKoy Casey Morsel Francisco Caf Jayden Nixon	III Contensae Conan	31:42 23:38 28:11 29:05 14:40 27:53 20:35 14:54 07:48	7-13 2-10 1-4 3-9 1-3 2-3 4-8 1-4 1-2 0-0	8-A 4-9 1-3 0-0 2-5 1-3 0-0 0-1 0-1 0-0 0-0	0-0 2-2 0-0 4-4 0-0 0-1 0-1 0-0 2-2 0-0	0 3 0 1 0 1 0 1 0 1 0	6 4 3 5 2 0 5 0	707 6 7 3 6 2 0 6 0 3 0 0 0	1 2 1 1 1 1 0 0 0 0 0 0	2 2 2 3 0 0 1 0 1	18 7 2 12 3 4 8 2 4 0 2	1 0 5 2 1 4 0 0	0 1 1 2 1 0 1 0 0 0	1 0 1 3 2 0 2 0 0 0	2 1 0 0 0 0 0 1 0	0 2 2 0 0 0 0 0 0	5 7 2 15 10 10 9 0	1 ⁶¹ FG% 3PT% FT% 2 ⁶⁴ FG% 3PT% FT% GM FG% 3PT% FT%	14-29 5-9 8-9 9-28 3-13 0-0 23-57 8-22 8-9	48.3% 55.6% 88.9% 32.1% 23.1% 0% 40.4% 36.4% 88.9%
10 30 0 25 53 2 4 13 22 5 12 24	Sam Hauser Jay Huft Kheli Clark Trey Murphy I Tomas Wolder Reece Beskm Justin McKoy Casey Morsel Francisco Caf Jayden Nixon Chase Colem. Austin Katstra Malachi Poind	III Contensae Conan	23:38 28:11 29:05 14:40 27:53 20:35 14:54 07:48 00:27 00:27 00:27	7-13 2-10 1-4 3-9 1-3 2-3 4-8 1-4 1-2 0-0 1-1	8-A 4-9 1-3 0-0 2-5 1-3 0-0 0-1 0-1 0-0 0-0 0-0	0-0 2-2 0-0 4-4 0-0 0-1 0-0 2-2 0-0 0-0	0 0 0 1 0 0 0 0 0 0 0 0 0 0 0 0 0 0 0 0	6 4 3 5 2 0 5 0 0 0	6 7 3 6 2 0 6 0 3 0 0 0 0	PF 1 2 1 1 1 1 0 0 0 0 0 1 0 0 0	2 2 2 3 0 0 1 0 1 0 0	18 7 2 12 3 4 8 2 4 0 2	1 0 5 2 1 4 0 0 0 0 0 0	0 1 1 2 1 0 1 0 0 0 0 0	1 0 1 3 2 0 2 0 0 0 0 0 0	0 0 0 0 0 0 0 0 0 0 0 0 0 0 0 0 0 0 0	0 2 2 0 0 0 0 0 0 0 0	5 7 2 15 10 10 9 0 -1 0	1 ⁶¹ FG% 3PT% FT% 2 ⁶⁴ FG% 3PT% FT% GM FG% 3PT% FT%	14-29 5-9 8-9 9-28 3-13 0-0 23-57 8-22 8-9	48.3% 55.6% 88.9% 32.1% 23.1% 0% 40.4% 36.4% 88.9%
10 30 0 25 53 2 4 13 22 5 12 24 11 Tean	Sam Hauser Jay Huff Khei Clark Trey Murphy I Tomas Wolde Reace Beekm Justin McKoy Casey Morsel Francisco Caf Jayden Nixon Chase Colem. Austin Katstra Malachi Poind	III Contensae Conan	23:38 28:11 29:05 14:40 27:53 20:35 14:54 07:48 00:27 00:27 00:27	7-13 2-10 1-4 3-9 1-3 2-3 4-8 1-4 1-2 0-0 1-1 0-0	M-A 4-9 1-3 0-0 2-5 1-3 0-0 0-1 0-1 0-0 0-0 0-0 0-0	0-0 2-2 0-0 4-4 0-0 0-1 0-0 2-2 0-0 0-0	08 0 3 0 1 0 0 1 0 0 1 0 0 0 0	6 4 3 5 2 0 5 0 0 0 0	TOT 6 7 3 6 2 0 6 0 3 0 0 0 0 0 0	1 2 1 1 1 1 0 0 0 0 1 1 0 0 0	2 2 2 3 0 0 1 0 1 0 0 0 0	18 7 2 12 3 4 8 2 4 0 2 0	1 0 5 2 1 4 0 0 0 0 0	0 1 1 2 1 0 0 0 0 0 0 0	1 0 1 3 2 0 0 0 0 0 0 0 0 0	0 0 0 0 0 0 0 0 0 0 0 0 0 0 0 0 0 0 0	8A 0 2 2 0 0 0 0 0 0 0 0	5 7 2 15 10 10 9 0 -1 0 0 2	1 ⁶¹ FG% 3PT% FT% 2 ⁶⁴ FG% 3PT% FT% GM FG% 3PT% FT%	14-29 5-9 8-9 9-28 3-13 0-0 23-57 8-22 8-9	48.3% 55.6% 88.9% 32.1% 23.1% 6% 40.4% 36.4%
10 30 0 25 53 2 4 13 22 5 12 24 11	Sam Hauser Jay Huff Khei Clark Trey Murphy I Tomas Wolde Reace Beekm Justin McKoy Casey Morsel Francisco Caf Jayden Nixon Chase Colem. Austin Katstra Malachi Poind	III Contensae Conan	23:38 28:11 29:05 14:40 27:53 20:35 14:54 07:48 00:27 00:27 00:27	7-13 2-10 1-4 3-9 1-3 2-3 4-8 1-4 1-2 0-0 1-1	8-A 4-9 1-3 0-0 2-5 1-3 0-0 0-1 0-1 0-0 0-0 0-0	0-0 2-2 0-0 4-4 0-0 0-0 0-1 0-0 2-2 0-0 0-0 0-0	08 0 3 0 1 0 0 1 0 0 1 0 0 0 0 0 0 0 0 0 0	0R 6 4 3 5 2 0 5 0 0 0 0 0	TOT 6 7 3 6 2 0 6 0 3 0 0 0 0 0 2	PF 1 2 1 1 1 1 0 0 0 0 0 1 0 0 0	2 2 2 3 0 0 1 0 1 0 0	18 7 2 12 3 4 8 2 4 0 2 0 0	1 0 5 2 1 4 0 0 0 0 0 0 0 0 0 0 13	0 1 1 2 1 0 1 0 0 0 0 0 0	1 0 1 3 2 0 0 0 0 0 0 0 0 0 9	0 0 0 0 0 0 0 0 0 0 0 0 0 0 0 0 0 0 0	BA 0 2 2 2 0 0 0 0 0 0 0 0 0 0 0 0 0 0 0	5 7 2 15 10 10 9 0 -1 0 0 0 -2	1 ⁶¹ FG% 3PT% FT% 2 ⁶⁴ FG% 3PT% FT% GM FG% 3PT% FT%	14-29 5-9 8-9 9-28 3-13 0-0 23-57 8-22 8-9	48.3% 55.6% 88.9% 32.1% 23.1% 0% 40.4% 36.4% 88.9%
10 30 0 25 53 2 4 13 22 5 12 24 11 Tean	Sam Hauser Jay Huff Khei Clark Trey Murphy I Tomas Wolde Reace Beekm Justin McKoy Casey Morsel Francisco Caf Jayden Nixon Chase Colem. Austin Katstra Malachi Poind	III Contensae Co	31:42 23:38 28:11 29:05 14:40 27:53 20:35 14:54 07:48 00:27 00:27 00:27 00:13	7-13 2-10 1-4 3-9 1-3 2-3 4-8 1-4 1-2 0-0 1-1 0-0 23-57	M-A 4-9 1-3 0-0 2-5 1-3 0-0 0-1 0-1 0-0 0-0 0-0 0-0	0-0 2-2 0-0 4-4 0-0 0-0 0-1 0-0 2-2 0-0 0-0 0-0	08 0 3 0 1 0 0 1 0 0 1 0 0 0 0 0 0 0 0 0 0	0R 6 4 3 5 2 0 5 0 0 0 0 0	TOT 6 7 3 6 2 0 6 0 3 0 0 0 0 0 2	1 2 1 1 1 1 0 0 0 0 1 1 0 0 0	2 2 2 3 0 0 1 0 1 0 0 0 0	18 7 2 12 3 4 8 2 4 0 2 0 0	1 0 5 2 1 4 0 0 0 0 0 0 0 0 0 0 13	0 1 1 2 1 0 1 0 0 0 0 0 0	1 0 1 3 2 0 0 0 0 0 0 0 0 0 9	0 0 0 0 0 0 0 0 0 0 0 0 0 0 0 0 0 0 0	8A 0 2 2 0 0 0 0 0 0 0 0	5 7 2 15 10 10 9 0 -1 0 0 0 -2	1 ⁶¹ FG% 3PT% FT% 2 ⁶⁴ FG% 3PT% FT% GM FG% 3PT% FT%	14-29 5-9 8-9 9-28 3-13 0-0 23-57 8-22 8-9	48.3% 55.6% 88.9% 32.1% 23.1% 0% 40.4% 36.4% 88.9%
10 30 0 25 53 2 4 13 22 5 12 24 11 Tean	Sam Hauser Jay Huff Khei Clark Trey Murphy I Tomas Wolde Resce Beskm Justin McKoy Casey Morsel Francisco Color Jayden Nixon Chase Colem Austin Katstra Malachi Poind I I Iss	III Contensae Co	31:42 23:38 28:11 29:05 14:40 27:53 20:35 14:54 07:48 00:27 00:27 00:27 00:13	7-13 2-10 1-4 3-9 1-3 2-3 4-8 1-4 1-2 0-0 1-1 0-0 23-57	M-A 4-9 1-3 0-0 2-5 1-3 0-0 0-1 0-1 0-0 0-0 0-0 0-0	0-0 2-2 0-0 4-4 0-0 0-0 0-1 0-0 0-0 0-0 0-0 0-0	08 0 3 0 1 0 0 0 1 0 0 0 0 0 0 0 0	DR 6 4 3 5 2 0 5 0 0 0 0 0 0 0 27	TOT 6 7 3 6 2 0 0 0 0 0 0 2 35	1 2 1 1 1 1 0 0 0 0 1 1 0 0 0	FD 2 2 2 3 0 0 1 1 0 0 0 0 0 11	18 7 2 12 3 4 8 2 4 0 2 0 0	1 0 5 2 1 4 0 0 0 0 0 0 0 0 0 T3	0 1 1 2 1 0 0 0 0 0 0 0 0	1 0 1 3 2 0 0 0 0 0 0 0 0 0 0 0 0 0 0 0 0 0 0	2 1 0 0 0 0 0 1 0 0 0 0 0 0 0 0 0 0 0 0	8A 0 2 2 2 0 0 0 0 0 0 0 0 0 0 4	5 7 2 15 10 10 9 0 -1 0 0 0 -2	1 ⁶¹ FG% 3PT% FT% 2 ⁶⁴ FG% 3PT% FT% GM FG% 3PT% FT%	14-29 5-9 8-9 9-28 3-13 0-0 23-57 8-22 8-9	48.3% 55.6% 88.9% 32.1% 23.1% 0% 40.4% 36.4% 88.9%
10 30 0 25 53 2 4 13 22 5 12 24 11 Tean	Sam Hauser Jay Huff Khei Clark Trey Murphy I Tomas Wolder Reace Beekm Justin McKoy Casey Morphy Casey Morph Francisco Caf Jayden Nixon Chase Colem Austin Katstra Machi Poind II Is	illi Contensae Conan Cona	31:42 23:38 28:11 29:05 14:40 27:53 20:35 14:54 07:48 00:27 00:27 00:27 00:13	7-13 2-10 1-4 3-9 1-3 2-3 4-8 1-4 1-2 0-0 1-1 0-0 23-57	M-A 4-9 1-3 0-0 2-5 1-3 0-0 0-1 0-1 0-0 0-0 0-0 0-0 0-0	0-0 2-2 0-0 4-4 0-0 0-0 0-1 0-0 2-2 0-0 0-0 0-0 0-0	08 0 3 0 1 0 0 1 0 0 0 0 0 0 0 2 8	DR 6 4 3 5 2 0 5 0 0 0 0 0 0 0 27	TOT 6 7 3 6 2 0 0 0 0 0 0 2 35	PF 1 2 1 1 1 1 1 0 0 0 0 1 0 0 8	2 2 2 2 3 0 0 1 0 1 0 0 0 1 1	18 7 2 12 3 4 8 2 4 0 2 0 0 0 0	1 0 5 2 1 4 4 0 0 0 0 0 0 0 0 T 13 T	0 1 1 2 1 0 0 0 0 0 0 0 2 8 eche	1 0 1 3 2 0 0 0 0 0 0 0 0 0 0 0 0 0 0 0 0 0 0	2 1 0 0 0 0 0 0 1 0 0 0 0 0 0 0 0 0 0 0	8A 0 2 2 2 0 0 0 0 0 0 0 0 0 0 0 0 0 0	5 7 2 15 10 10 9 0 -1 0 0 0 -2	1 ⁶¹ FG% 3PT% FT% 2 ⁶⁴ FG% 3PT% FT% GM FG% 3PT% FT%	14-29 5-9 8-9 9-28 3-13 0-0 23-57 8-22 8-9	48.3% 55.6% 88.9% 32.1% 23.1% 0% 40.4% 36.4% 88.9%
10 30 0 25 53 2 4 13 22 5 12 24 11 Tean	Sam Hauser Jay Huff Khei Clark Trey Murphy I Tomas Wolde Resce Beskm Justin McKoy Casey Morsel Francisco Color Jayden Nixon Chase Colem Austin Katstra Malachi Poind I I Iss	illi Contensae Conan Cona	31:42 23:38 28:11 29:05 14:40 27:53 20:35 14:54 07:48 00:27 00:27 00:27 00:13	7-13 2-10 1-4 3-9 1-3 2-3 4-8 1-4 1-2 0-0 1-1 0-0 23-57	8-A 4-9 1-3 0-0 2-5 1-3 0-0 0-1 0-1 0-0 0-0 0-0 0-0 0-0 0-0 0-0	0-0 2-2 0-0 4-4 0-0 0-1 0-0 0-1 0-0 0-0 0-0 0-0 8-9	08 0 3 0 1 0 0 1 0 0 0 0 0 0 0 2 8	DR 6 4 3 5 2 0 5 0 0 0 0 0 0 0 27	TOT 6 7 3 6 2 0 6 0 0 0 0 0 2 35	PF 1 2 1 1 1 1 1 0 0 0 0 1 1 0 0 0 0 8 8	FD 2 2 2 2 3 0 0 1 1 0 0 0 0 0 1 11	18 7 2 12 3 4 8 2 4 0 2 0 0 0	1 0 5 2 1 4 0 0 0 0 0 0 0 0 0 0 0 0 0 0 0 0 0 0	0 1 1 2 1 0 1 0 0 0 0 0 0 0 2 8 echr	1 0 1 3 2 0 0 0 0 0 0 0 0 0 0 0 0 0 0 0 0 0 0	2 1 0 0 0 0 0 1 0 0 0 0 0 0 0 0 0 0 0 0	8A 0 2 2 2 0 0 0 0 0 0 0 0 0 0 0 0 0 0 0 0	5 7 2 15 10 10 9 0 -1 0 0 0 -2	1 ⁶¹ FG% 3PT% FT% 2 ⁶⁴ FG% 3PT% FT% GM FG% 3PT% FT%	14-29 5-9 8-9 9-28 3-13 0-0 23-57 8-22 8-9	48.3% 55.6% 88.9% 32.1% 23.1% 0% 40.4% 36.4% 88.9%
10 30 0 25 53 2 4 13 22 5 12 24 11 Team Tota	Sam Hauser Jay Huff Khei Clark Trey Murphy I Tomas Wolder Reace Beekm Justin McKoy Casey Morphy Casey Morph Francisco Caf Jayden Nixon Chase Colem Austin Katstra Machi Poind II Is	IIII Contensae C	31:42 23:38 28:11 129:05 14:40 27:53 20:35 14:54 07:48 00:27 00:27 00:27 00:13	7-13 2-10 1-4 3-9 1-3 2-3 4-8 1-4 1-2 0-0 1-1 0-0 23-57	8-A 4-9 1-3 0-0 2-5 1-3 0-0 0-1 0-1 0-0 0-0 0-0 0-0 8-22	0-0 2-2 0-0 4-4 0-0 0-0 0-1 0-0 0-0 0-0 0-0 0-0 8-9	08 0 3 0 1 0 0 1 0 0 0 0 0 0 0 2 8	0 DR 6 4 3 5 2 0 5 0 0 0 0 0 0 27	TOT 6 7 3 6 2 0 6 0 3 0 0 0 0 2 35	PF 1 2 1 1 1 1 1 0 0 0 0 0 1 1 0 0 0 0 8 8 UV/	FD 2 2 2 2 3 0 0 1 1 0 0 0 0 0 1 11	18 7 2 12 3 4 8 2 4 0 2 0 0 0 0	1 0 5 2 1 4 0 0 0 0 0 0 0 0 0 0 0 0 0 0 0 0 0 0	0 1 1 2 1 0 0 0 0 0 0 0 2 8 eche	1 0 1 3 2 0 0 0 0 0 0 0 0 0 0 0 0 0 0 0 0 0 0	2 1 0 0 0 0 0 0 1 0 0 0 0 0 0 0 0 0 0 0	8A 0 2 2 2 0 0 0 0 0 0 0 0 0 0 0 0 0 0 0 0	5 7 2 15 10 10 9 0 -1 0 0 0 -2	1 ⁶¹ FG% 3PT% FT% 2 ⁶⁴ FG% 3PT% FT% GM FG% 3PT% FT%	14-29 5-9 8-9 9-28 3-13 0-0 23-57 8-22 8-9	48.3% 55.6% 88.9% 32.1% 23.1% 0% 40.4% 36.4% 88.9%
10 30 0 25 53 2 4 13 22 5 12 24 11 Tean Tota	Sam Hauser Jay Huff Khei Clark Trey Musphy I Tomas Wolde Resee Beekm Justin McKoy Casey Morsel Francisco Cad Jayden Nixon Chase Colem Austin Katstra Malachi Poind I I I I I I I I I I I I I I I I I I I	IIII C C contensae C c c contensae C c c c c c c c c c c c c c c c c c c	31:42 23:38 28:11 29:05 14:40 27:53 20:35 14:54 07:48 00:27 00:27 00:13	7-13 2-10 1-4 3-9 1-3 2-3 4-8 1-4 1-2 0-0 1-1 0-0 23-57	8-44 4-9 1-3 0-0 2-5 1-3 0-0 0-1 0-1 0-0 0-0 0-0 0-0 0-0	0-0 2-2 0-0 4-4 0-0 0-1 0-0 0-0 0-0 0-0 0-0 0-0 0-0 0-0	0 0 0 0 1 0 0 0 0 0 0 0 0 0 0 0 0 0 0 0	0 DR 6 4 3 5 2 0 5 0 0 0 0 0 0 27	TOT 6 7 3 6 2 0 6 0 3 0 0 0 0 2 35	1 1 1 1 0 0 0 0 0 1 1 0 0 0 0 8 8 UV/	2 2 2 3 0 0 1 0 0 0 1 0 0 0	18 7 2 12 3 4 8 2 4 0 2 0 0 0	1 0 5 2 1 4 4 0 0 0 0 0 0 0 0 0 0 0 13 T dd by	0 1 1 2 1 0 1 0 0 0 0 0 0 0 2 8 echr	1 0 1 3 2 0 0 0 0 0 0 0 0 0 0 0 0 0 0 0 0 0 0	2 1 0 0 0 0 0 1 0 0 0 0 0 0 0 0 0 0 0 0	8A 0 2 2 2 0 0 0 0 0 0 0 0 0 0 0 0 0 0 0 0	5 7 2 15 10 10 9 0 -1 0 0 0 -2	1 ⁶¹ FG% 3PT% FT% 2 ⁶⁴ FG% 3PT% FT% GM FG% 3PT% FT%	14-29 5-9 8-9 9-28 3-13 0-0 23-57 8-22 8-9	48.3% 55.6% 88.9% 32.1% 23.1% 0% 40.4% 36.4% 88.9%

Constitution Cons																						
Commonweight Comm																						
Control College of Marin College - 74																						
Section College of Maria Section College of																						
Section College - 19																						
							OR	DR		PF				10		BS	BA	*/*	12	et FG%	11-28	
												11	2	1			1		Ш			
		С	26:47	3-6		9-9		3	5										Ш	FT%	7-8	87.5
4	Makai Ashton-Langford																	-3	21	nd FG%	15-34	44.1
								3										-4	Ш	3PT%	7-15	46.7
15	DeMarr Langford	G																-1	Ш	FT%	8-10	80
1	CJ Felder		27:18	4-7	2-4	0-0	1	2	3	5	0	10	0	2	1	6	0	-4	G	M FG%	26-62	41.5
14	Kamari Williams		18:02	4-6	3-5	0-0	2	4	6	0	0	11	0	2	0	0	0	3	Ш	3PT%	9-26	34.6
				0-0				0										3	ш	FT%	15-18	83.3
30	Sam Holtze		00:01	0-0	0-0	0-0	0	0	0	0	0	0	0	0	0	0	0	-1	Т	Dead	Ball Rebo	ounds:
Tear	m						1	0	1			0		0								
													**									
			Re				10	28	38	17	14	76					-					
			Re	cord: 8	-16 (4-1	5)							Te	echn	ical	Foul	ls::N	ONE		Shooti	na By Py	eriod
Miam	ii - 80			cord: 8	16 (4-1 3P	5) FT	R	ebou	ınds	Fo	uls		Te	echn	ical	Foul	s::N	ONE	1"			
Miam NO.	ii - 80 . Name	F	Min	cord: 8 FG M-A	3P M-A	FT M-A	Ri	ebou na	inds TOT	Fo	uls ro	ΤP	AS	TO	ST 0	Blo	is::Ni icks	e/-	1"	et FG%	14-34	41.2
NO.	ii - 80 . Name Deng Gak		Min 07:50	FG M-A	3P M-A	FT M-A	Ri on	ebou on 4	nds TOT	Fo pr	uls ro	TP 0	AS 0	TO 1	ST 0	Blc ss	is::N	e/e	1"	FG% 3PT%	14-34 2-11	41.2
NO.	ni - 80 Name Deng Gak Nysier Brooks Elijah Otaniyi	G	Min 07:50 36:00	FG M-A 0-1 8-11	3P M-A 0-1 0-0 0-6	5) FT M-A 0-0 5-8	Ri on 1	ebou pr 4 3	nds TOT 5	Fo pr 0 4 2	uls ro 0 5	TP 0 21	AS 0 0 1	TO 1 1 3	ST 0 0	Blo es 0 3	ls::N lcks BA 0 1 5	+/- 0 5	ľ	9FT% FT%	14-34 2-11 4-5	41.2 18.2 80
NO. 22 3 4 15	Name Deng Gak Nysier Brooks Elijah Otaniyi Willie Herenton	G	Min 07:50 36:00 39:45	FG M-A 0-1 8-11 2-13 0-3	3P M-A 0-1 0-0 0-6 0-2	FT M-A 0-0 5-8 2-4 0-0	1 1 2 0	# 3 6	nds 101 5 4 8	0 4 2	0 5 2	TP 0 21 6	AS 0 0 1 0 1 0	TO 1 1 3 0	ST 0 0 1	Blc ss 0 3 1 0	oks BA 0 1 5	0 5 5	ľ	9FG% 3PT% FT% nd FG%	14-34 2-11 4-5 13-29	41.2 18.2 80 44.8
NO. 22 3 4 15	Name Deng Gak Nysier Brooks Elijah Otaniyi Willie Herenton	G	Min 07:50 36:00 39:45 13:42	FG M-A 0-1 8-11 2-13 0-3	3P M-A 0-1 0-0 0-6 0-2	FT M-A 0-0 5-8 2-4 0-0	1 1 2 0	# 3 6	nds 101 5 4 8	0 4 2	0 5 2	TP 0 21 6	AS 0 0 1 0 1 0	TO 1 1 3 0	ST 0 0 1 0 2	Blc ss 0 3 1 0	oks BA 0 1 5	0 5 5	ľ	3PT% FT% sd FG% 3PT%	14-34 2-11 4-5 13-29 5-13	41.2 18.2 80 44.8 38.5
NO. 22 3 4 15 23	ni - 80 Name Deng Gak Nysier Brooks Elijah Olaniyi Willie Herenton Kameron McGusty Anthony Walker	G	Min 07:50 36:00 39:45 13:42 39:12 36:10	FG M-A 0-1 8-11 2-13 0-3 9-12 5-12	0-16 (4-1 3P M-A 0-1 0-0 0-6 0-2 4-7 1-3	5) FT M-A 0-0 5-8 2-4 0-0 5-5 6-7	1 1 2 0 0	bou 6 1 6	5 4 8 1 6	Fo 0 4 2 2 2 2 2	0 5 2 1 3	TP 0 21 6 0 27 17	AS 0 0 1 0 5 4	TO 1 1 3 0 1	ST 0 0 1 0 2 2 2	Blc ss 0 3 1 0 0 2	0 1 5 0 1	0 5 5 6	2"	3PT% FT% ed FG% 3PT% FT%	14-34 2-11 4-5 13-29 5-13 15-21	41.2 18.2 80 44.8 38.5 71.4
NO. 22 3 4 15 23	ni - 80 Name Deng Gak Nysier Brooks Elijah Olaniyi Willie Herenton Kameron McGusty Anthony Walker	G	Min 07:50 36:00 39:45 13:42 39:12 36:10	FG M-A 0-1 8-11 2-13 0-3 9-12 5-12	0-16 (4-1 3P M-A 0-1 0-0 0-6 0-2 4-7 1-3	5) FT M-A 0-0 5-8 2-4 0-0 5-5 6-7	Rion 1 1 2 0 0 2	# 4 3 6 1 6 5	5 4 8 1 6 7	Fo 0 4 2 2 2 2 2	0 5 2 1 3 5	TP 0 21 6 0 27 17	AS 0 0 1 0 5 4	TO 1 1 3 0 1	ST 0 0 1 0 2 2 2	Blc ss 0 3 1 0 0 2	0 1 5 0 1	0 5 5 6	2"	3PT% FT% nd FG% 3PT% FT% M FG%	14-34 2-11 4-5 13-29 5-13 15-21 27-63	41.2 18.2 80 44.8 38.5 71.4
NO. 22 3 4 15 23 1 2	Name Deng Gak Nysier Brooks Elijah Olaniyi Willie Herenton Kameron McGusty Anthony Walker Isaiah Wong	G	Min 07:50 36:00 39:45 13:42 39:12 36:10	0-1 8-11 2-13 0-3 9-12 5-12 3-11	0-16 (4-1 3P M-A 0-1 0-0 0-6 0-2 4-7 1-3 2-5	5) FT M-A 0-0 5-8 2-4 0-0 5-5 6-7 1-2	Port 1 1 2 0 0 2 0 5	# 4 3 6 1 6 5	5 4 8 1 6 7	Fo pr 0 4 2 2 2 2 2	0 5 2 1 3 5	TP 0 21 6 0 27 17 9	AS 0 0 1 0 5 4	TO 1 1 3 0 1 1 0	ST 0 0 1 0 2 2 2	Blc ss 0 3 1 0 0 2	0 1 5 0 1	0 5 5 6	2"	9 FG% 3PT% FT% ad FG% 3PT% FT% M FG% 3PT% FT%	14-34 2-11 4-5 13-29 5-13 15-21 27-63 7-24 19-26	41.2 18.2 80 44.8 71.4 42.1 29.2 73.1
NO. 22 3 4 15 23 1 2 Tear	Name Deng Gak Nyaier Brooks Elijah Olaniyi Willie Herenton Kameron McGusty Anthony Walker Isaiah Wong	G	Min 07:50 36:00 39:45 13:42 39:12 36:10	0-1 8-11 2-13 0-3 9-12 5-12 3-11	0-16 (4-1 3P M-A 0-1 0-0 0-6 0-2 4-7 1-3 2-5	5) FT M-A 0-0 5-8 2-4 0-0 5-5 6-7 1-2	Port 1 1 2 0 0 2 0 5	sbou 1 08 1 6 1 6 5 1	5 4 8 1 6 7	Fo pr 0 4 2 2 2 2 2	0 5 2 1 3 5	TP 0 21 6 0 27 17 9	AS 0 0 1 0 5 4 5	TO 1 1 3 0 1 1 0 0	ST 0 0 1 0 2 2 1	Blc as 0 3 1 0 0 2 0	0 1 5 0 1	0 5 5 0 6 3 1	2"	9 FG% 3PT% FT% ad FG% 3PT% FT% M FG% 3PT% FT%	14-34 2-11 4-5 13-29 5-13 15-21 27-63 7-24 19-26	41.2 18.2 80 44.8 71.4 42.1 29.2 73.1
NO. 22 3 4 15 23 1 2 Tear	Name Deng Gak Nyaier Brooks Elijah Olaniyi Willie Herenton Kameron McGusty Anthony Walker Isaiah Wong	G	Min 07:50 36:00 39:45 13:42 39:12 36:10	0-1 8-11 2-13 0-3 9-12 5-12 3-11	0-16 (4-1 3P M-A 0-1 0-0 0-6 0-2 4-7 1-3 2-5	5) FT M-A 0-0 5-8 2-4 0-0 5-5 6-7 1-2	Port 1 1 2 0 0 2 0 5	sbou 1 08 1 6 1 6 5 1	5 4 8 1 6 7	Fo pr 0 4 2 2 2 2 2	0 5 2 1 3 5	TP 0 21 6 0 27 17 9	AS 0 0 1 0 5 4 5 15	TO 1 1 3 0 1 1 0 7	ST 0 0 1 0 2 2 1 1 6	Blc ss 0 3 1 0 0 2 0	0 1 5 0 0 1 0 7	+/* 0 5 6 3 1	2"	9 FG% 3PT% FT% ad FG% 3PT% FT% M FG% 3PT% FT%	14-34 2-11 4-5 13-29 5-13 15-21 27-63 7-24 19-26	41.2 18.2 80 44.8 71.4 42.1 29.2 73.1
NO. 22 3 4 15 23 1 2 Tear	Name Deng Gak Nysier Brooks Elijah Olaniyi Willie Herenton Kameron McGusty Anthony Walker tsaiah Wong m	G	Min 07:50 36:00 39:45 13:42 39:12 36:10 27:21	FG M-A 0-1 8-11 2-13 0-3 9-12 5-12 3-11	0-16 (4-1 3P M-A 0-1 0-0 0-6 0-2 4-7 1-3 2-5	5) FT M-A 0-0 5-8 2-4 0-0 5-5 6-7 1-2	Rivora 1 1 2 0 0 2 0 5 111	4 3 6 1 6 5 1 2	5 4 8 1 6 7 1 7	Fo pr 0 4 2 2 2 2 2 2	uls ro 0 5 2 1 3 5 1	TP 0 21 6 0 27 17 9 0 80	AS 0 0 1 0 5 4 5 Te	TO 1 1 3 0 1 1 0 7	ST 0 0 1 0 2 2 1 1 6 iical	Blc ts 0 3 1 0 0 0 2 0 Foul	0 1 5 0 1 0 7	+/* 0 5 6 3 1	2"	9 FG% 3PT% FT% ad FG% 3PT% FT% M FG% 3PT% FT%	14-34 2-11 4-5 13-29 5-13 15-21 27-63 7-24 19-26	41.2 18.2 80 44.8 71.4 42.1 29.2 73.1
NO. 22 3 4 15 23 1 2 Tear	il - 89 Deng Gak Nysier Brooks Elijah Olaniyi Willie Herenton Kameron McGusty Anthony Walker Isaiah Wong m als	G G	Min 07:50 36:00 39:45 13:42 39:12 36:10 27:21	eord: 8 FG M-A 0-1 8-11 2-13 0-3 9-12 5-12 3-11	0-16 (4-1 3P M-A 0-1 0-0 0-6 0-2 4-7 1-3 2-5 1 7-24	FT M-A 0-0 5-8 2-4 0-0 5-5 6-7 1-2 19-26 from	Rivora 1 1 2 0 0 2 0 5 111	4 3 6 1 6 5 1 2 28	nds 101 5 4 8 1 6 7 1 7 39	Fo pr 0 4 2 2 2 2 2 2 2	uls ro 0 5 2 1 3 5 1	TP 0 21 6 0 27 17 9 0 80	AS 0 0 1 0 5 4 5 Te	TO 1 1 3 0 1 1 0 7	ST 0 0 1 0 2 2 1 6 sical	Blc ss 0 3 1 0 0 2 0 Foul	0 1 5 0 1 0 7	+/* 0 5 6 3 1	2"	9 FG% 3PT% FT% ad FG% 3PT% FT% M FG% 3PT% FT%	14-34 2-11 4-5 13-29 5-13 15-21 27-63 7-24 19-26	41.2 18.2 80 44.8 71.4 42.1 29.2 73.1
NO. 22 3 4 15 23 1 2 Tear Tota	II - 800 Deng Gaik Nyaise Brooks Elijah Olaniyi Willio Herenton McGusty Kameron McGusty Kameron McGusty Kameron McGusty Kameron McGusty Santhony Walker Isaiah Wong BOS geat lead 2 (2 rd 3)	G G G	Min 07:50 36:00 39:45 13:42 39:12 36:10 27:21 MIA	0-1 8-11 2-13 0-3 9-12 5-12 3-11 27-63	0-16 (4-1 3P M-A 0-1 0-0 0-6 0-2 4-7 1-3 2-5 1 7-24	FT M-A 0-0 5-8 2-4 0-0 5-5 6-7 1-2 19-26 from	Rivora 1 1 2 0 0 2 0 5 111	8bou 1 08 1 6 5 1 2 28	nds TOT 5 4 8 1 6 7 1 7 39	Fo pr 0 4 2 2 2 2 2 2 2	uls ro 0 5 2 1 3 5 1	TP 0 21 6 0 27 17 9 0 80	AS 0 0 1 0 5 4 5 Te	TO 1 1 3 0 1 1 0 7	ST 0 0 1 0 2 2 1 6 iical	Blc ts 0 3 1 0 0 0 2 0 Foul	0 1 5 0 1 0 7	+/* 0 5 6 3 1	2"	9 FG% 3PT% FT% ad FG% 3PT% FT% M FG% 3PT% FT%	14-34 2-11 4-5 13-29 5-13 15-21 27-63 7-24 19-26	41.2 18.2 80 44.8 71.4 42.1 29.2 73.1
NO. 22 3 4 15 23 1 2 Tear Tota	i + 89 I + 199 I + 199 Deng Gak Nysier Brooks Eigh Olamyi Willie Heenstan Kameron McGusty Anthony Walker Isaiah Wong B BOS BOS BOS Speat lead Soring Run 11/20**3**	G G G G	Min 07:50 36:00 39:45 13:42 39:12 36:10 27:21	0-1 8-11 2-13 0-3 9-12 5-12 3-11 27-63	1-16 (4-1 3P M-A 0-1 0-0 0-6 0-2 4-7 1-3 2-5 1 7-24 Points Turnov Paint	5) FT M-A 0-0 5-8 2-4 0-0 5-5 6-7 1-2 19-26 from	Rion 1 1 2 0 0 2 0 5	28 BOS 9	nds TOT 5 4 8 1 6 7 1 7 39	Fo pr 0 4 2 2 2 2 2 2 2	uls ro 0 5 2 1 3 5 1	TP 0 21 6 0 27 17 9 0 80	AS 0 0 0 1 0 5 4 5 Te	TO 1 1 3 0 1 1 0 0 7 schn	ST 0 0 1 0 2 2 1 6 iical	Blc ss 0 3 1 0 0 2 0 Foul	0 1 5 0 1 0 7	+/* 0 5 6 3 1	2"	9 FG% 3PT% FT% ad FG% 3PT% FT% M FG% 3PT% FT%	14-34 2-11 4-5 13-29 5-13 15-21 27-63 7-24 19-26	41.2 18.2 80 44.8 71.4 42.1 29.2 73.1
NO. 22 3 4 15 23 1 2 Tear Tota Bigg	Name Deng Galk Nyaser Brooks Elgin Claniyi Willia Herenton Kameron McGusty Anthrony Walker Isaahi Wong m Bogest lead 2 (2 rd 3) 4 Changes 1 Ghanges	G G G G G G G G G G G G G G G G G G G	Min 07:50 36:00 39:45 13:42 39:12 36:10 27:21 MIA	Cord: 8 FG M-A 0-1 8-11 2-13 9-12 5-12 3-11 27-63	1-16 (4-1 3P 8-A 0-1 0-0 0-6 0-2 4-7 1-3 2-5 Turnov Paint Second	5) FT M-A 0-0 5-8 2-4 0-0 5-5 6-7 1-2 19-26 from	Rion 1 1 2 0 0 2 0 5	4 3 6 1 6 5 1 2 28 8 8 9 28	nds 101 5 4 8 1 6 7 1 7 39 MIA 14 34 8	Fo pr 0 4 2 2 2 2 2 2 2	0 5 2 1 3 5 1 17	TP 0 21 6 0 27 17 9 0 80	AS 0 0 1 0 5 4 5 5 To by Pro 1st	TO 1 1 3 0 1 1 0 0 7 rechn	ST 0 0 1 0 2 2 1 6 iical	Blooms 0 3 1 0 0 2 0 Foul	0 1 5 0 1 0 7	+/* 0 5 6 3 1	2"	9 FG% 3PT% FT% ad FG% 3PT% FT% M FG% 3PT% FT%	14-34 2-11 4-5 13-29 5-13 15-21 27-63 7-24 19-26	41.2 18.2 80 44.8 71.4 42.1 29.2 73.1
NO. 22 3 4 15 23 1 2 Tear Tota Bigg Best Leac	i + 89 I + 199 I + 199 Deng Gak Nysier Brooks Eigh Olamyi Willie Heenstan Kameron McGusty Anthony Walker Isaiah Wong B BOS BOS BOS Speat lead Soring Run 11/20**3**	G G G G	Min 07:50 36:00 39:45 13:42 39:12 36:10 27:21 MIA	Coord: 8 FG M-A 0-1 8-11 2-13 9-12 5-12 3-11 27-63	1-16 (4-1 3P M-A 0-1 0-0 0-6 0-2 4-7 1-3 2-5 1 7-24 Points Turnov Paint	5) FT M-A 0-0 5-8 2-4 0-0 5-5 6-7 1-2 19-26 from	Rion 1 1 2 0 0 2 0 5	28 BOS 9	nds TOT 5 4 8 1 6 7 1 7 39	Fo pr 0 4 2 2 2 2 2 2 2	0 5 2 1 3 5 1 17	TP 0 21 6 0 27 17 9 0 80	AS 0 0 1 0 5 4 5 5 To by Pro 1st	TO 1 1 3 0 1 1 0 0 7 rechn	ST 0 0 1 0 2 2 1 6 iical	Blooms 0 3 1 0 0 2 0 Foul	0 1 5 0 1 0 7	+/* 0 5 6 3 1	2"	9 FG% 3PT% FT% ad FG% 3PT% FT% M FG% 3PT% FT%	14-34 2-11 4-5 13-29 5-13 15-21 27-63 7-24 19-26	41.2 18.2 80 44.8 71.4 42.1 29.2 73.1



Official Basketball Box Score - Final Miami at Pittsburgh

03/09/21 Greensboro Collseum, Greensboro 2021 New York Life ACC Men's Basketball Tournament

Officials: Jamie Luckie, AJ Desai, Mark Schnur

NC44

Official Basketball Box Score - Final Miami at Clemson

03/10/21 Greensboro Coliseum, Greensboro 2021 New York Life ACC Men's Basketball Tournament

Officials: Bert Smith, Tony Henderson, Jerry Heater

mian	11 - 13		110	coru. 3-	10																	
				FG	3P	FT	Re	bou	ınds	Fo	uls	тр	AS	то	ст	Blo	cks	+/-		Shootir	ng By Pe	riod
NO	. Name		Min	M-A	M-A	M-A	OR	DR	TOT	PF	FD	IF	AS	10	31	BS	BA	+/-	1 st	FG%	15-31	48.4%
1	Anthony Walker	F	39:05	6-14	0-1	2-2	4	5	9	3	2	14	4	1	1	1	2	8		3PT%	5-13	38.5%
3	Nysier Brooks	С	32:53	4-5	0-0	4-5	3	3	6	1	4	12	2	2	3	1	0	8		FT%	5-6	83.3%
2	Isaiah Wong	G	36:48	5-13	1-4	9-10	0	2	2	2	6	20	4	1	1	0	2	3	2 nd	FG%	11-29	37.9%
4	Elijah Olaniyi	G	37:26	5-11	2-6	2-2	0	6	6	1	1	14	3	1	0	0	2	8		3PT%	0-7	0.0%
23	Kameron McGusty	G	35:02	4-12	1-7	5-7	1	3	4	2	5	14	4	1	2	0	1	13		FT%	17-22	77.3%
22	Deng Gak		08:02	1-2	0-0	0-2	2	3	5	1	1	2	0	0	0	0	1	-4	GM	FG%	26-60	43.3%
15	Willie Herenton		10:44	1-3	1-2	0-0	0	0	0	0	0	3	0	0	0	0	0	-6		3PT%	5-20	25.0%
Tea	m						1	3	4			0		0						FT%	22-28	78.6%
Tota	als			26-60	5-20	22-28	11	25	36	10	19	79	17	6	7	2	8	6		Dead I	Ball Rebo	unds: 3, 0

Technical Fouls::NONE

Pittst	urgh - 73		Re	cord: 10	1-12																
				FG	3P	FT	Re	bou	ınds	Fo	uls	ΤP	20	то	СТ	Blo	cks	+/-	Shooti	ng By Pe	riod
NO.	Name		Min	M-A	M-A	M-A	OR	DR	TOT	PF	FD	IP	AS	10	31	BS	BA	+/-	1st FG%	15-32	46.9%
11	Justin Champagnie	F	30:09	5-20	1-8	0-2	5	5	10	2	3	11	1	2	0	3	1	-11	3PT%	6-14	42.9%
12	Abdoul Karim Coulibaly	F	22:38	0-1	0-0	0-2	0	0	0	3	1	0	0	1	0	1	0	-9	FT%	0-3	0%
24	William Jeffress	F	09:17	0-0	0-0	0-0	0	0	0	2	0	0	0	0	0	0	0	-8	2 nd FG%	14-29	48.3%
2	Femi Odukale	G	37:28	11-16	2-3	4-8	1	5	6	4	4	28	3	4	1	1	0	-8	3PT%	4-10	40.0%
22	Nike Sibande	G	39:07	9-15	5-8	1-2	0	6	6	3	2	24	2	4	0	0	1	-4	FT%	5-11	45.5%
0	Ithiel Horton		31:36	4-8	2-5	0-0	1	3	4	1	0	10	3	1	1	0	0	0	GM FG%	29-61	47.5%
21	Terrell Brown		10:42	0-1	0-0	0-0	0	3	3	4	0	0	0	1	1	3	0	4	3PT%	10-24	41.7%
3	Noah Collier		16:31	0-0	0-0	0-0	1	2	3	0	0	0	0	0	0	0	0	4	FT%	5-14	35.7%
31	Onyebuchi Ezeakudo		02:32	0-0	0-0	0-0	0	0	0	0	0	0	0	1	0	0	0	2	Dead	Ball Rebo	unds: 4, 1
Tear	n					•	4	1	5			0		0							
Tota	ls			29-61	10-24	5-14	12	25	37	19	10	73	9	14	3	8	2	-6			

Technical Fouls::NONE

	MIA	PIT	L						
Biggest lead	=st . a.o.	a rest ra an	Points from	MIA	PIT	Period	by P	eriod S	Scoring
Diggest leau	/ (1 ^{sh} 4:04)	6 (1 st 13:31)	Turnovers	22	6		1st	2nd	TOT
Best Scoring Run	9(2 nd 0:55)	9(1 st 13:31)	Paint	38	28	1			
Lead Changes		13	Second Chance	11	14	MIA	40	39	79
Times Tied		7	Fast Breaks	19	4	PIT	36	37	73
Time with Lead	19:49	15:59	Bench	5	10	PII	30	3/	/3

Official Basketball Box Score - Final Miami at Georgia Tech

Miami at Georgia 1eu 1 031121 Greenboro Colseum, Greenboro 2021 New York Life ACC Men's Basketball Tournament Officials: Roger Ayers, Clarence Armstrong, Tommy Morrissey

Game Time: 2:30 PM Game Duration: 1:59 Attendance: 2,820

			FG	3P	FT	Re	bou	inds	Fo	uls	TD	40	то	ст	Blo	cks	. /		Shootin	ng By Pe	riod
NO.	Name	Min	M-A	M-A	M-A	OR	DR	TOT	PF	FD	IP	AS	10	31	BS	ВА	+/-	1 st	FG%	12-23	52.2%
1	Anthony Walker F	21:59	1-6	0-2	0-0	0	4	4	2	1	2	2	2	1	1	0	-3		3PT%	0-5	0.0%
3	Nysier Brooks C	36:24	6-11	0-0	7-10	2	4	6	0	7	19	1	1	1	2	1	-2		FT%	9-14	64.3%
2	Isaiah Wong G	40:00	3-10	1-4	5-8	0	2	2	3	4	12	4	4	1	0	1	-4	2 ^{nc}	FG%	10-24	41.7%
4	Elijah Olaniyi G	32:15	0-2	0-2	2-2	1	5	6	2	1	2	1	4	0	1	0	-2		3PT%	5-11	45.5%
23	Kameron McGusty G	36:52	10-16	3-7	2-3	1	6	7	3	3	25	1	5	2	0	1	-5		FT%	8-10	80%
15	Willie Herenton	13:07	1-1	1-1	0-0	0	0	0	1	0	3	1	1	0	0	0	-3	GN	FG%	22-47	46.8%
22	Deng Gak	19:23	1-1	0-0	1-1	0	5	5	1	2	3	0	1	0	1	0	-1	1	3PT%	5-16	31.3%
T	-					4	۸	-			^		^						ETO/	47.04	70.00/

M FG% 22-47 46.8% 3PT% 5-16 31.3% FT% 17-24 70.8% 22-47 5-16 17-24 5 26 31 12 18 66 10 18 5 5 3 4 Technical Fouls::NONE

Georgia Tech - 70 Record: 16-8

acoit	gia recii - re	110	coiu. io	-0														
			FG	3P	FT	Re	ebou	ınds	Fo	uls	ΤP	۸۵	то	ST	Blo	cks	+/-	Shootii
NO.	Name	Min	M-A	M-A	M-A	OR	DR	TOT	PF	FD	IF	AS	10	31	BS	ВА	+/-	1st FG%
4	Jordan Usher F	31:16	7-14	0-3	1-2	0	2	2	1	2	15	2	2	2	0	0	1	3PT%
5	Moses Wright F	24:56	3-9	1-1	0-0	1	5	6	5	0	7	1	3	0	0	1	-5	FT%
12	Khalid Moore F	33:42	3-5	0-1	0-0	2	3	5	3	0	6	0	0	1	3	0	-1	2 nd FG%
0	Michael Devoe G	35:45	4-8	3-4	2-4	1	2	3	2	3	13	7	4	2	0	1	7	3PT%
10	Jose Alvarado G	35:03	5-10	1-3	2-4	0	3	3	2	3	13	4	2	3	0	1	7	FT%
1	Kyle Sturdivant	07:53	2-4	1-1	0-0	0	0	0	2	2	5	0	0	0	0	0	4	GM FG%
3	Bubba Parham	13:09	3-6	1-2	2-2	0	1	1	1	2	9	1	0	0	0	1	2	3PT%
24	Rodney Howard	18:16	1-2	0-0	0-0	1	2	3	2	0	2	0	0	1	0	1	5	FT%
Tear	n					2	5	7			0		0					Dead
Tota	ls		28-58	7-15	7-12	7	23	30	18	12	70	15	11	9	3	5	4	

Shootii	ng By Pe	riod
1st FG%	11-28	39.3%
3PT%	4-9	44.4%
FT%	3-4	75%
2 nd FG%	17-30	56.7%
3PT%	3-6	50.0%
FT%	4-8	50%
GM FG%	28-58	48.3%
3PT%	7-15	46.7%
FT%	7-12	58.3%
Dead	Ball Rebo	unds: 2, 0

Technical Fouls::NONE

	MIA	GaT	Points from	MIA	GaT					
Biggest lead	7 (2 nd 19:53)	o (and 7.40)		IVIIA			Period	l by P	eriod S	Scoring
Diggest icuu	7 (2 19.53)	0 (2 7.19)	Turnovers	9	16			1st	2nd	TOT
Best Scoring Run	9(2 nd 19:53)	7(2 nd 10:44)	Paint	30	38	•				
Lead Changes	8	3	Second Chance	6	6		MIA	33	33	66
Times Tied	1	7	Fast Breaks	5	14		GaT	29	41	70
Time with Lead	14:25	21:06	Rench	6	16		Gai	23	41	70



niami	I - b/		Hed	cora: 10	-10													
				FG	3P	FT	Re	bou	nds	Fo	uls	TP	AS	Τ0	СТ	Blo	cks	. 1
NO.	Name		Min	M-A	M-A	M-A	OR	DR	TOT	PF	FD	IP	AS	10	51	BS	BA	+/-
1	Anthony Walker	F	34:13	6-12	2-4	1-2	2	4	6	3	4	15	2	5	3	1	0	2
3	Nysier Brooks	С	29:46	3-6	0-0	0-0	2	3	5	1	2	6	1	2	1	0	1	-5
2	Isaiah Wong	G	38:58	8-14	1-4	3-3	0	6	6	1	4	20	2	2	1	0	1	2
4	Elijah Olaniyi	G	28:59	2-3	1-2	0-0	1	2	3	3	1	5	0	1	0	1	0	0
23	Kameron McGusty	G	37:43	7-15	0-2	0-0	1	0	1	2	2	14	4	2	0	0	1	-3
22	Deng Gak		16:01	2-3	0-0	0-0	0	4	4	1	1	4	0	0	1	1	0	9
15	Willie Herenton		14:20	1-1	1-1	0-0	0	0	0	0	0	3	0	0	1	0	0	10
Tean	n			•			1	0	1			0		1				
Tota	ls			29-54	5-13	4-5	7	19	26	11	14	67	9	13	7	3	3	3

-/-	Ш		Shooti	ng By Pe	riod
	Ш	1 st	FG%	14-25	56.0%
2			3PT%	2-7	28.6%
-5	Ш		FT%	2-3	66.7%
2	Ш	2 nd	FG%	15-29	51.7%
0	Ш		3PT%	3-6	50.0%
-3	Ш		FT%	2-2	100%
9	Ш	GM	FG%	29-54	53.7%
10			3PT%	5-13	38.5%
			FT%	4-5	80.0%
3	ľ		Dead	Ball Rebo	ounds: 0, 0

Technical Fouls::NONE

Jem	son - 04		ne	cora: 16	-,													
	·			FG	3P	FT	Re	bou	nds	Fo	uls	TD	40	то	ст	Blo	cks	+/-
NO.	Name		Min	M-A	M-A	M-A	OR	DR	TOT	PF	FD	IF	АЗ	10	31	BS	ВА	+/-
5	Hunter Tyson	H	28:21	5-8	4-4	2-2	1	6	7	3	2	16	1	0	0	1	2	6
25	Aamir Simms	F	33:46	7-13	3-5	0-0	2	6	8	2	3	17	4	4	1	2	0	3
0	Clyde Trapp	G	30:28	4-5	2-2	0-0	0	1	1	2	1	10	3	4	0	0	0	-13
4	Nick Honor	G	23:27	2-8	1-4	0-0	0	1	1	4	0	5	2	0	2	0	1	1
12	Alex Hemenway	G	23:51	2-4	1-3	0-0	0	1	1	0	1	5	2	1	0	0	0	-6
15	John Newman III		06:23	0-0	0-0	0-0	0	0	0	1	0	0	1	1	0	0	0	8
2	Al-Amir Dawes		23:12	2-4	0-2	2-2	1	2	3	1	3	6	2	4	2	0	0	1
1	Jonathan Baehre		10:05	1-3	1-2	0-0	0	1	1	0	0	3	0	0	0	0	0	-1
24	PJ Hall		06:14	0-2	0-0	0-0	0	1	1	0	0	0	0	0	0	0	0	-6
3	Chase Hunter		12:39	0-2	0-1	2-2	0	0	0	0	1	2	0	0	0	0	0	0
10	Olivier-Maxence Prosper		01:34	0-0	0-0	0-0	0	0	0	1	0	0	0	0	0	0	0	-8
Tear	n					2	0	2			0		1					
Tota	ls			23-49	12-23	6-6	6	19	25	14	11	64	15	15	5	3	3	-3

Shooti	ng By P	eriod
1st FG%	12-23	52.2%
3PT%	8-11	72.7%
FT%	4-4	100%
2 nd FG%	11-26	42.3%
3PT%	4-12	33.3%
FT%	2-2	100%
GM FG%	23-49	46.9%
3PT%	12-23	52.2%
FT%	6-6	100.0%
Dead	Ball Reb	ounds: 1, 0

Technical Fouls::NONE

	MIA	CLE	Points from	MIA	CLE					
Biggest lead	a (2nd 7-26)	9 (1 st 12:42)			-	Period	by P	y Period Scoring		
	, ,	, ,	IUIIIOVEIS	9	10		1st	2nd	TOT	
Best Scoring Run	10(1 st 7:36)	7(2 nd 12:53)	Paint	40	18			0.5	07	
Lead Changes	1	11	Second Chance	3	5	MIA	32	35	67	
Times Tied		5	Fast Breaks	9	4	CLE	36	28	64	
Time with Lead	12:34	23:25	Bench	7	11	CLE	30	20	04	



2020-21 Miami (FL) Men's Basketball Player Highs Analysis All games

Page 1/4 as of Mar 11, 2021

Miami (FL) - Individual Game Highs

Miami (FL) - Individual Game Highs			
POINTS	30		Isaiah Wong vs Louisville (01/16/2021)
	29		Isaiah Wong vs Florida St. (02/24/2021)
	28		Isaiah Wong at Clemson (02/27/2021)
	27		Kameron McGusty vs Boston College (03/05/2021)
	25		Kameron McGusty vs Georgia Tech (N) (03/11/2021)
	25		Isaiah Wong vs Jacksonville (12/19/2020)
FIELD GOALS MADE	12		Isaiah Wong vs Louisville (01/16/2021)
	10		Kameron McGusty vs Georgia Tech (N) (03/11/2021)
	10		Isaiah Wong at Clemson (02/27/2021)
FIELD GOAL ATTEMPTS	20		Isaiah Wong vs Louisville (01/16/2021)
TILL COAL ATTERN TO	19		Isaiah Wong vs FGCU (12/12/2020)
FIELD GOAL PERCENTAGE (min 5 made)	1.000	(5-5)	Nysier Brooks at Virginia Tech (12/29/2020)
FIELD GOAL PERCENTAGE (IIIIII 5 IIIaue)	.800	(8-10)	Elijah Olaniyi vs Duke (02/01/2021)
3 PT FG MADE		(0-10)	
3 PT FG MADE	4		Kameron McGusty vs Boston College (03/05/2021)
	4		Isaiah Wong vs Florida St. (02/24/2021)
	4		Isaiah Wong at Wake Forest (01/30/2021)
	4		Matt Cross vs Louisville (01/16/2021)
	4		Matt Cross at Virginia Tech (12/29/2020)
3 PT FG ATTEMPTS	12		Isaiah Wong at Syracuse (01/19/2021)
	9		Isaiah Wong at Notre Dame (02/14/2021)
	9		Isaiah Wong at Virginia Tech (12/29/2020)
3 PT FG PERCENTAGE (min 2 made)	.800	(4-5)	Isaiah Wong vs Florida St. (02/24/2021)
	.750	(3-4)	Kameron McGusty at Wake Forest (01/30/2021)
	.750	(3-4)	Matt Cross vs Clemson (01/02/2021)
FREE THROWS MADE	9		Isaiah Wong vs Pittsburgh (N) (03/09/2021)
	8		Nysier Brooks vs Georgia Tech (02/20/2021)
	8		Isaiah Wong vs Virginia Tech (02/06/2021)
	8		Anthony Walker vs Jacksonville (12/19/2020)
FREE THROW ATTEMPTS	11		Isaiah Wong vs Purdue (12/08/2020)
	10		Nysier Brooks vs Georgia Tech (N) (03/11/2021)
	10		Isaiah Wong vs Pittsburgh (N) (03/09/2021)
	10		Nysier Brooks vs Georgia Tech (02/20/2021)
	10		Kameron McGusty vs Purdue (12/08/2020)
FREE THROW PERCENTAGE (min 3 made)	1.000	(8-8)	Anthony Walker vs Jacksonville (12/19/2020)
	1.000	(7-7)	Chris Lykes vs Stetson (12/04/2020)
	1.000	(6-6)	Kameron McGusty vs Florida St. (02/24/2021)
	1.000	(6-6)	Isaiah Wong at Florida St. (01/27/2021)
	1.000	(6-6)	Nysier Brooks at Boston College (01/12/2021)
	1.000	(6-6)	Isaiah Wong vs Clemson (01/02/2021)
	1.000	(5-5)	Kameron McGusty vs Boston College (03/05/2021)
	1.000	(5-5)	Isaiah Wong at Clemson (02/27/2021)
	1.000	(4-4)	Nysier Brooks vs Virginia Tech (02/06/2021)
	1.000	(4-4)	Matt Cross vs Louisville (01/16/2021)
	1.000	(4-4)	Elijah Olaniyi vs North Carolina (01/05/2021)
	1.000	(4-4)	Kameron McGusty vs North Florida (11/29/2020)
	1.000	(3-3)	Isaiah Wong vs Clemson (N) (03/10/2021)
	1.000	(3-3)	Anthony Walker vs North Carolina (01/05/2021)
REBOUNDS	1.000	(3-3)	<u> </u>
REDUUNDS	1 :		Nysier Brooks vs FGCU (12/12/2020)
	12		Nysier Brooks vs Virginia Tech (02/06/2021)
ACCICTO	12		Isaiah Wong vs Stetson (12/04/2020)
ASSISTS	9		Harlond Beverly at Wake Forest (01/30/2021)
	7		Kameron McGusty at Clemson (02/27/2021)
	7		Matt Cross vs Clemson (01/02/2021)



2020-21 Miami (FL) Men's Basketball Player Highs Analysis All games

Page 2/4 as of Mar 11, 2021

Miami (FL) - Individual Game Highs

Miami (FL) - individual Game Highs		
STEALS	5	Earl Timberlake vs North Carolina (01/05/2021)
	4	Elijah Olaniyi vs Notre Dame (01/24/2021)
	4	Harlond Beverly vs Purdue (12/08/2020)
BLOCKED SHOTS	3	Nysier Brooks vs Boston College (03/05/2021)
	3	Anthony Walker vs Jacksonville (12/19/2020)
	3	Anthony Walker vs FGCU (12/12/2020)
TURNOVERS	7	Harlond Beverly vs Pittsburgh (12/16/2020)
	6	Harlond Beverly at Syracuse (01/19/2021)
FOULS	5	Nysier Brooks vs North Carolina (01/05/2021)
	4	Nysier Brooks vs Boston College (03/05/2021)
	4	Elijah Olaniyi at Clemson (02/27/2021)
	4	Elijah Olaniyi vs Virginia Tech (02/06/2021)
	4	Nysier Brooks vs Louisville (01/16/2021)
	4	Earl Timberlake at NC State (01/09/2021)
	4	Isaiah Wong at Virginia Tech (12/29/2020)
	4	Elijah Olaniyi vs Jacksonville (12/19/2020)
	4	Harlond Beverly vs Jacksonville (12/19/2020)
	4	Nysier Brooks vs Pittsburgh (12/16/2020)
	4	Anthony Walker vs FGCU (12/12/2020)



2020-21 Miami (FL) Men's Basketball Team Game-by-Game All games

Page 1/1 as of Mar 11, 2021

				Total		3-Point	ers	Free the	ows		Rebo	unds	1							
Opponent	Date	Score		FG-FGA	PCT	3FG-FGA	PCT	FT-FTA	PCT	OFF	DEF	тот	AVG	PF	Α	то	BLK	STL	PTS	AVG
North Florida	11/29/2020	77-59	W	29-59	.492	5-16	.313	14-23	.609	10	37	47	47.0	11	18	16	6	11	77	77.0
Stetson	12/04/2020	82-60	W	28-64	.438	8-23	.348	18-23	.783	13	36	49	48.0	12	18	10	3	6	82	79.5
Purdue	12/08/2020	58-54	W	20-47	.426	1-17	.059	17-29	.586	7	26	33	43.0	14	12	13	5	7	58	72.3
FGCU	12/12/2020	62-66	L	25-59	.424	3-19	.158	9-13	.692	14	29	43	43.0	15	8	15	8	7	62	69.8
Pittsburgh	12/16/2020	55-70	L	17-52	.327	5-24	.208	16-31	.516	6	23	29	40.2	14	7	13	5	6	55	66.8
Jacksonville	12/19/2020	73-64	W	23-60	.383	6-20	.300	21-25	.840	19	30	49	41.7	20	9	16	5	4	73	67.8
at Virginia Tech	12/29/2020	78-80	L	30-56	.536	10-25	.400	8-10	.800	5	29	34	40.6	19	20	19	2	7	78	69.3
Clemson	01/02/2021	65-66	L	23-49	.469	7-17	.412	12-18	.667	9	26	35	39.9	13	17	16	3	7	65	68.8
North Carolina	01/05/2021	65-67	L	22-63	.349	3-16	.188	18-22	.818	12	27	39	39.8	17	9	14	7	14	65	68.3
at NC State	01/09/2021	64-59	W	22-48	.458	5-11	.455	15-20	.750	6	24	30	38.8	15	6	12	4	6	64	67.9
at Boston College	01/12/2021	62-84	L	24-53	.453	2-16	.125	12-18	.667	9	25	34	38.4	10	8	12	2	4	62	67.4
Louisville	01/16/2021	78-72	W	29-59	.492	8-20	.400	12-19	.632	12	26	38	38.3	13	15	12	1	3	78	68.3
at Syracuse	01/19/2021	57-83	L	22-56	.393	4-25	.160	9-13	.692	10	23	33	37.9	12	9	17	5	6	57	67.4
Notre Dame	01/24/2021	59-73	L	24-62	.387	3-22	.136	8-10	.800	8	20	28	37.2	13	9	10	3	11	59	66.8
at Florida St.	01/27/2021	59-81	L	20-54	.370	9-23	.391	10-17	.588	7	16	23	36.3	9	7	13	2	10	59	66.3
at Wake Forest	01/30/2021	54-66	L	22-51	.431	9-16	.563	1-8	.125	3	27	30	35.9	12	13	10	6	7	54	65.5
Duke	02/01/2021	77-75	W	31-59	.525	7-13	.538	8-13	.615	11	22	33	35.7	11	14	14	5	9	77	66.2
Virginia Tech	02/06/2021	76-80	Lot	24-58	.414	6-20	.300	22-26	.846	9	28	37	35.8	12	12	12	2	5	76	66.7
at Notre Dame	02/14/2021	61-71	L	22-68	.324	5-22	.227	12-21	.571	15	27	42	36.1	10	7	5	4	6	61	66.4
Georgia Tech	02/20/2021	60-87	L	20-51	.392	5-17	.294	15-21	.714	7	19	26	35.6	5	10	15	2	4	60	66.1
Florida St.	02/24/2021	71-88	L	24-70	.343	8-23	.348	15-19	.789	17	19	36	35.6	8	9	8	2	6	71	66.3
at Clemson	02/27/2021	58-66	L	22-50	.440	5-15	.333	9-10	.900	7	25	32	35.5	10	12	13	2	3	58	66.0
at Virginia	03/01/2021	51-62	L	20-52	.385	4-15	.267	7-8	.875	6	26	32	35.3	11	5	11	4	5	51	65.3
Boston College	03/05/2021	80-76	W	27-63	.429	7-24	.292	19-26	.731	11	28	39	35.5	14	15	7	6	6	80	65.9
vs Pittsburgh	03/09/2021	79-73	W	26-60	.433	5-20	.250	22-28	.786	11	25	36	35.5	10	17	6	2	7	79	66.4
vs Clemson	03/10/2021	67-64	W	29-54	.537	5-13	.385	4-5	.800	7	19	26	35.1	11	9	13	3	7	67	66.5
vs Georgia Tech	03/11/2021	66-70	L	22-47	.468	5-16	.313	17-24	.708	5	26	31	35.0	12	10	18	5	5	66	66.4
Total		1794		647-1524	.425	150-508	.295	350-500	.700	256	688	944	35.0	333	305	340	104	179	1794	66.4
Opponents		1916		722-1610	.448	248-656	.378	224-318	.704	245	691	936	34.7	420	401	331	112	188	1916	71.0

Miami (FL) Averages

riiaiiii (i	L/ AVCIU	gcs									
Games	FG Pc		3FG	FT Pct Rebounds/		Assists/	Turnovers/	Assist/Turnover	Steals/	Blocks/	
Played	game		Pct		game	game	game	ratio	game	game	
27	66.4	42.5	29.5	70.0	35.0	11.3	12.6	0.9	6.6	3.9	



2020-21 Miami (FL) Men's Basketball Team High/Low Analysis All games

Page 1/4 as of Mar 11, 2021

Miami (FL) - Game Highs

Miami (FL) - Game Highs			
POINTS	82		Stetson (12/04/2020)
	80		Boston College (03/05/2021)
	79		vs Pittsburgh (N) (03/09/2021)
	78		Louisville (01/16/2021)
	78		at Virginia Tech (12/29/2020)
FIELD GOALS MADE	31		Duke (02/01/2021)
	30		at Virginia Tech (12/29/2020)
FIELD GOAL ATTEMPTS	70		Florida St. (02/24/2021)
	68		at Notre Dame (02/14/2021)
FIELD GOAL PERCENTAGE	.537	(29-54)	vs Clemson (N) (03/10/2021)
	.536	(30-56)	at Virginia Tech (12/29/2020)
3 PT FG MADE	10		at Virginia Tech (12/29/2020)
	9		at Wake Forest (01/30/2021)
	9		at Florida St. (01/27/2021)
3 PT FG ATTEMPTS	25		at Syracuse (01/19/2021)
	25		at Virginia Tech (12/29/2020)
3 PT FG PERCENTAGE	.563	(9-16)	at Wake Forest (01/30/2021)
	.538	(7-13)	Duke (02/01/2021)
FREE THROWS MADE	22		vs Pittsburgh (N) (03/09/2021)
	22		Virginia Tech (02/06/2021)
FREE THROW ATTEMPTS	31		Pittsburgh (12/16/2020)
	29		Purdue (12/08/2020)
FREE THROW PERCENTAGE	.900	(9-10)	at Clemson (02/27/2021)
	.875	(7-8)	at Virginia (03/01/2021)
REBOUNDS	49		Jacksonville (12/19/2020)
	49		Stetson (12/04/2020)
ASSISTS	20		at Virginia Tech (12/29/2020)
	18		Stetson (12/04/2020)
	18		North Florida (11/29/2020)
STEALS	14		North Carolina (01/05/2021)
	11		Notre Dame (01/24/2021)
	11		North Florida (11/29/2020)
BLOCKED SHOTS	8		FGCU (12/12/2020)
	7		North Carolina (01/05/2021)
TURNOVERS	19		at Virginia Tech (12/29/2020)
	18		vs Georgia Tech (N) (03/11/2021)
FOULS	20		Jacksonville (12/19/2020)
	19		at Virginia Tech (12/29/2020)

Individual Double-Doubles (as of Mar 11, 2021) All games

Harlond Beverly	11 pts, 11 reb; NORTH FLORIDA, 11/29/20
Nysier Brooks	13 pts, 15 reb; FGCU, 12/12/20
Nysier Brooks	10 pts, 12 reb; #16 VIRGINIA TECH, 02/06/21
Elijah Olaniyi	15 pts, 10 reb; #16/18 LOUISVILLE, 01/16/21
Anthony Walker	12 pts, 10 reb; PITTSBURGH, 12/16/20
Anthony Walker	18 pts, 10 reb; JACKSONVILLE, 12/19/20
Anthony Walker	14 pts, 10 reb; at Notre Dame, 02/14/21
Anthony Walker	13 pts, 10 reb; at Clemson, 02/27/21
Isaiah Wong	17 pts, 12 reb; STETSON, 12/04/20



2020-21 Miami (FL) Men's Basketball Season Schedule/Results & Leaders All games

Page 1/2 as of Mar 11, 2021

Game Records

Record	Overall	Home	Away	Neutral
ALL GAMES	10-17	7-8	1-8	2-1
CONFERENCE	4-15	3-7	1-8	0-0
NON-CONFERENCE	6-2	4-1	0-0	2-1

Team Results

Date	Opponent		Score	Att.	High Points	High Rebounds
11/29/2020	North Florida	W	77-59	0	(20) WONG, Isaiah	(11) BEVERLY, Harlond
12/04/2020	Stetson	W	82-60	0	(20) LYKES, Chris	(12) WONG, Isaiah
12/08/2020	Purdue	W	58-54	0	(18) MCGUSTY, Kameron	(9) BEVERLY, Harlond
12/12/2020	FGCU	L	62-66	0	(20) WONG, Isaiah	(15) BROOKS, Nysier
12/16/2020	Pittsburgh	L	55-70	0	(21) WONG, Isaiah	(10) WALKER, Anthony
12/19/2020	Jacksonville	W	73-64	0	(25) WONG, Isaiah	(10) WALKER, Anthony
12/29/2020	at Virginia Tech	L	78-80	250	(16) WONG, Isaiah	(9) BEVERLY, Harlond
		•			(16) CROSS, Matt	
01/02/2021	Clemson	L	65-66	0	(13) WONG, Isaiah	(8) TIMBERLAKE, Earl
01/05/2021	North Carolina	L	65-67	0	(12) TIMBERLAKE, Earl	(6) BROOKS, Nysier
01/09/2021	at NC State	W	64-59	0	(24) WONG, Isaiah	(9) WONG, Isaiah
01/12/2021	at Boston College	L	62-84	0	(14) BROOKS, Nysier	(8) TIMBERLAKE, Earl
					(14) OLANIYI, Elijah	
01/16/2021	Louisville	W	78-72	0	(30) WONG, Isaiah	(11) BROOKS, Nysier
01/19/2021	at Syracuse	L	57-83	0	(16) WONG, Isaiah	(6) BROOKS, Nysier
01/24/2021	Notre Dame	L	59-73	0	(20) MCGUSTY, Kameron	(5) GAK, Deng
						(5) OLANIYI, Elijah
01/27/2021	at Florida St.	L	59-81	2825	(21) WONG, Isaiah	(5) BROOKS, Nysier
01/30/2021	at Wake Forest	L	54-66	82	(17) MCGUSTY, Kameron	(7) WONG, Isaiah
						(7) WALKER, Anthony
02/01/2021	Duke	W	77-75	0	(21) OLANIYI, Elijah	(7) OLANIYI, Elijah
02/06/2021	Virginia Tech	Lot	76-80	0	(19) OLANIYI, Elijah	(12) BROOKS, Nysier
					(19) WONG, Isaiah	
02/14/2021	at Notre Dame	L	61-71	114	(17) WONG, Isaiah	(10) BROOKS, Nysier
						(10) WALKER, Anthony
02/20/2021	Georgia Tech	L	60-87	0	(18) OLANIYI, Elijah	(7) OLANIYI, Elijah
02/24/2021	Florida St.	L	71-88	0	(29) WONG, Isaiah	(7) WALKER, Anthony
02/27/2021	at Clemson	L	58-66	1876	(28) WONG, Isaiah	(10) WALKER, Anthony
03/01/2021	at Virginia	L	51-62	0	(14) MCGUSTY, Kameron	(10) WALKER, Anthony
03/05/2021	Boston College	W	80-76	0	(27) MCGUSTY, Kameron	(8) OLANIYI, Elijah
03/09/2021	vs Pittsburgh	W	79-73	0	(20) WONG, Isaiah	(9) WALKER, Anthony
03/10/2021	vs Clemson	W	67-64	2820	(20) WONG, Isaiah	(6) WONG, Isaiah
						(6) WALKER, Anthony
03/11/2021	vs Georgia Tech	L	66-70	2820	(25) MCGUSTY, Kameron	(7) MCGUSTY, Kameron



2020-21 Miami (FL) Men's Basketball Combined Team Statistics In Conference games

Page 1/1 as of Mar 06, 2021

Game Records Record ALL GAMES Overall Neutral Home Away 3-7 3-7 1-8 1-8 4-15 0-0 CONFERENCE 4-15 0-0 NON-CONFERENCE 0-0 0-0 0-0 0-0

Score by Periods				
Team	1st	2nd	ОТ	тот
Miami (FL)	543	685	2	1230
Opponents	665	735	6	1406

Team	Box	Score	

NI.	Diaven				Total		3-Poi	nt	F-Thr	ow		Rebo	unds									
NO.	Player	GP-GS	MIN	AVG	FG-FGA	FG%	3FG-FGA	3FG%	FT-FTA	FT%	OFF	DEF	TOT	AVG	PF	DQ	Α	то	BLK	STL	PTS	AVG
2	WONG, Isaiah	19-18	665:59	35.1	104-249	.418	40-105	.381	69-84	.821	11	74	85	4.5	31	0	46	33	9	20	317	16.7
23	MCGUSTY, Kameron	13-11	456:32	35.1	63-145	.434	17-49	.347	28-32	.875	5	44	49	3.8	11	0	37	33	1	18	171	13.2
4	OLANIYI, Elijah	17-14	565:26	33.3	72-170	.424	18-69	.261	33-49	.673	24	68	92	5.4	33	0	15	30	7	19	195	11.5
1	WALKER, Anthony	18-12	470:30	26.1	61-150	.407	12-47	.255	36-53	.679	21	59	80	4.4	34	0	15	30	13	11	170	9.4
13	TIMBERLAKE, Earl	6-3	165:12	27.5	19-44	.432	1-5	.200	14-21	.667	10	20	30	5.0	18	0	15	19	4	11	53	8.8
3	BROOKS, Nysier	19-17	506:54	26.7	48-92	.522	0-4	.000	31-50	.620	43	58	101	5.3	45	1	16	23	16	9	127	6.7
33	CROSS, Matt	9-5	229:51	25.5	19-46	.413	16-37	.432	6-6	1.000	3	19	22	2.4	14	0	15	14	4	9	60	6.7
5	BEVERLY, Harlond	14-12	399:17	28.5	37-113	.327	5-31	.161	10-27	.370	2	47	49	3.5	18	0	41	36	4	19	89	6.4
22	GAK, Deng	18-2	254:16	14.1	18-37	.486	1-2	.500	0-1	.000	13	36	49	2.7	19	0	3	10	9	7	37	2.1
15	HERENTON, Willie	12-1	103:45	8.6	4-27	.148	2-15	.133	1-7	.143	3	6	9	0.8	5	0	1	0	0	2	11	0.9
10	GKOGKOS, Filippos	4-0	07:18	1.8	0-1	.000	0-0	.000	0-0	.000	1	0	1	0.3	0	0	0	0	0	0	0	0.0
Tea	m										34	29	63					5				
Tot	al	19	3825		445-1074	.414	112-364	.308	228-330	.691	170	460	630	33.2	228	1	204	233	67	125	1230	64.7
Op	ponents	19	3825		531-1142	.465	169-440	.384	175-234	.748	177	510	687	36.2	278	2	291	221	84	136	1406	74.0

Team Statistics

	MIAMI	OPI
Scoring	1230	1406
Points per game	64.7	74.0
Scoring margin	-9.3	-
Field goals-att	445-1074	531-1142
Field goal pct	.414	.465
3 point fg-att	112-364	169-440
3-point FG pct	.308	.384
3-pt FG made per game	5.9	8.9
Free throws-att	228-330	175-234
Free throw pct	.691	.748
F-Throws made per game	12.0	9.2
Rebounds	630	687
Rebounds per game	33.2	36.2
Rebounding margin	-3.0	
Assists	204	291
Assists per game	10.7	15.3
Turnovers	233	221
Turnovers per game	12.3	11.6
Turnover margin	-0.6	
Assist/turnover ratio	0.9	1.3
Steals	125	136
Steals per game	6.6	7.2
Blocks	67	84
Blocks per game	3.5	4.4
Winning streak	1	
Home win streak	1	
Attendance	0	5147
Home games-Avg/Game	10-0	9-572
Neutral site-Avg/Game	-	0-0

Team Results

Date	Opponent		Score	Att.
12/16/2020	Pittsburgh	L	55-70	0
12/29/2020	at Virginia Tech	L	78-80	250
01/02/2021	Clemson	L	65-66	0
01/05/2021	North Carolina	L	65-67	0
01/09/2021	at NC State	w	64-59	0
01/12/2021	at Boston College	L	62-84	0
01/16/2021	Louisville	w	78-72	0
01/19/2021	at Syracuse	L	57-83	0
01/24/2021	Notre Dame	L	59-73	0
01/27/2021	at Florida St.	L	59-81	2825
01/30/2021	at Wake Forest	L	54-66	82
02/01/2021	Duke	W	77-75	0
02/06/2021	Virginia Tech	Lot	76-80	0
02/14/2021	at Notre Dame	L	61-71	114
02/20/2021	Georgia Tech	L	60-87	0
02/24/2021	Florida St.	L	71-88	0
02/27/2021	at Clemson	L	58-66	1876
03/01/2021	at Virginia	L	51-62	0
03/05/2021	Boston College	W	80-76	0



Opponents

2020-21 Miami (FL) Men's Basketball Combined Team Statistics All games

Page 1/1 as of Mar 11, 2021

Game Records Overall Neutral Record Home Away ALL GAMES 10-17 7-8 1-8 2-1 CONFERENCE 4-15 3-7 1-8 0-0 NON-CONFERENCE 6-2 4-1 0-0 2-1

Score by Periods				
Team	1st	2nd	ОТ	тот
Miami (FL)	809	983	2	1794
Opponents	913	997	6	1916

	D I				Total		3-Poi	nt	F-Thro	w		Rebo	unds									
No.	Player	GP-GS	MIN	AVG	FG-FGA	FG%	3FG-FGA	3FG%	FT-FTA	FT%	OFF	DEF	тот	AVG	PF	DQ	Α	то	BLK	STL	PTS	AVG
2	WONG, Isaiah	27-26	957:40	35.5	155-360	.431	50-144	.347	102-127	.803	22	107	129	4.8	44	0	64	48	13	30	462	17.1
00	LYKES, Chris	2-2	56:42	28.4	8-22	.364	5-11	.455	10-11	.909	0	8	8	4.0	4	0	11	3	1	4	31	15.5
23	MCGUSTY, Kameron	20-18	663:24	33.2	98-220	.445	24-75	.320	46-56	.821	10	65	75	3.8	20	0	56	49	1	25	266	13.3
4	OLANIYI, Elijah	21-18	684:11	32.6	80-190	.421	21-80	.263	39-55	.709	26	81	107	5.1	43	0	19	38	9	19	220	10.5
1	WALKER, Anthony	26-16	689:29	26.5	91-214	.425	15-64	.234	52-73	.712	29	93	122	4.7	52	0	27	47	22	19	249	9.6
13	TIMBERLAKE, Earl	7-3	190:43	27.2	22-49	.449	2-7	.286	19-27	.704	11	24	35	5.0	21	0	17	23	4	12	65	9.3
3	BROOKS, Nysier	27-25	741:49	27.5	75-145	.517	0-5	.000	50-78	.641	64	92	156	5.8	60	1	21	37	26	17	200	7.4
33	CROSS, Matt	14-9	369:38	26.4	35-78	.449	20-50	.400	7-8	.875	15	34	49	3.5	22	0	20	21	7	11	97	6.9
5	BEVERLY, Harlond	19-15	545:23	28.7	51-154	.331	7-47	.149	19-47	.404	6	80	86	4.5	32	0	62	52	6	29	128	6.7
22	GAK, Deng	25-2	348:37	13.9	25-54	.463	1-4	.250	3-7	.429	19	59	78	3.1	25	0	5	12	14	8	54	2.2
15	HERENTON, Willie	17-1	149:20	8.8	7-35	.200	5-21	.238	1-7	.143	3	6	9	0.5	6	0	3	1	0	3	20	1.2
14	MILLER, Rodney	5-0	20:45	4.2	0-2	.000	0-0	.000	2-4	.500	2	0	2	0.4	4	0	0	2	1	2	2	0.4
10	GKOGKOS, Filippos	4-0	07:18	1.8	0-1	.000	0-0	.000	0-0	.000	1	0	1	0.3	0	0	0	0	0	0	0	0.0
Tea	am										48	39	87					7				
Tot	tal	27	5425		647-1524	.425	150-508	.295	350-500	.700	256	688	944	35.0	333	1	305	340	104	179	1794	66.4

3-1880

Team Statistics			Tea
	MIAMI	OPP	D
Scoring	1794	1916	
Points per game	66.4	71.0	1
Scoring margin	-4.5	-	1

5425

27

Points per game	66.4	71.0
Scoring margin	-4.5	-
Field goals-att	647-1524	722-1610
Field goal pct	.425	.448
3 point fg-att	150-508	248-656
3-point FG pct	.295	.378
3-pt FG made per game	5.6	9.2
Free throws-att	350-500	224-318
Free throw pct	.700	.704
F-Throws made per game	13.0	8.3
Rebounds	944	936
Rebounds per game	35.0	34.7
Rebounding margin	+0.3	-
Assists	305	401
Assists per game	11.3	14.9
Turnovers	340	331
Turnovers per game	12.6	12.3
Turnover margin	-0.3	-
Assist/turnover ratio	0.9	1.2
Steals	179	188
Steals per game	6.6	7.0
Blocks	104	112
Blocks per game	3.9	4.1
Winning streak	0	-
Home win streak	1	-
Attendance	0	5147
Home games-Avg/Game	15-0	9-572

Team Results

722-1610 .448 248-656 .378 224-318 .704 245 691 936 34.7 420 8 401 331 112 188 1916 71.0

Date	Opponent		Score	Att.
11/29/2020	North Florida	W	77-59	0
12/04/2020	Stetson	w	82-60	0
12/08/2020	Purdue	W	58-54	0
12/12/2020	FGCU	L	62-66	0
12/16/2020	Pittsburgh	L	55-70	0
12/19/2020	Jacksonville	w	73-64	0
12/29/2020	at Virginia Tech	L	78-80	250
01/02/2021	Clemson	L	65-66	0
01/05/2021	North Carolina	L	65-67	0
01/09/2021	at NC State	w	64-59	0
01/12/2021	at Boston College	L	62-84	0
01/16/2021	Louisville	w	78-72	0
01/19/2021	at Syracuse	L	57-83	0
01/24/2021	Notre Dame	L	59-73	0
01/27/2021	at Florida St.	L	59-81	2825
01/30/2021	at Wake Forest	L	54-66	82
02/01/2021	Duke	w	77-75	0
02/06/2021	Virginia Tech	Lot	76-80	0
02/14/2021	at Notre Dame	L	61-71	114
02/20/2021	Georgia Tech	L	60-87	0
02/24/2021	Florida St.	L	71-88	0
02/27/2021	at Clemson	L	58-66	1876
03/01/2021	at Virginia	L	51-62	0
03/05/2021	Boston College	W	80-76	0
03/09/2021	vs Pittsburgh	W	79-73	0
03/10/2021	vs Clemson	W	67-64	2820
03/11/2021	vs Georgia Tech	L	66-70	2820

Neutral site-Avg/Game