

FIVE NATIONAL CHAMPIONSHIPS • 66 FIRST-ROUND DRAFT PICKS • 36 CONSENSUS ALL-AMERICANS • IT'S ALL ABOUT THE U



Saturday, Oct. 16, 2021 3:30 p.m. ET | ACC Network Chapel Hill, N.C. Kenan Stadium (50,500)

SCHEDULES

MIAMI (2-3)

SEPTEMBER (2-2)

S 4	Alabama	Atlanta, Ga.	L, 33-14
S 11	Appalachian State	Hard Rock Stadium	W, 25-23
S 18	Michigan State	Hard Rock Stadium	L, 17-38
S 25	Central Conn. State	Hard Rock Stadium	W, 69-0
S 30	Virginia*	Hard Rock Stadium	L. 28-30

OCTOBER (0-0)

0 16	at North Carolina*	Chapel Hill, N.C.	3:30 p.m.
0 23	NC State*	Hard Rock Stadium	TBA
0.30	at Pittsburgh*	Pittsburgh Pa	TRA

NOVEMBER (0-0)

N 6	Georgia Tech*	Hard Rock Stadium	TBA
N 13	at Florida State*	Tallahassee, Fla.	TBA
N 20	Virginia Tech*	Hard Rock Stadium	TBA
N 27	at Duke*	Durham, N.C.	TBA

NORTH CAROLINA (3-3)

SEPTEMBER (2-2)

53	at Virginia Tech*	Blacksburg, Va.	L, 10-1/
S 11	Georgia State	Chapel Hill, N.C.	W, 59-17
S 18	Virginia*	Chapel Hill, N.C.	W, 59-39
S 25	at Georgia Tech*	Atlanta, Ga.	L, 22-45

OCTOBER (1-1)

02	Duke*	Chapel Hill, N.C.	W, 38-7
0 9	Florida State*	Chapel Hill, N.C.	L, 25-35
0 16	Miami*	Chapel Hill, N.C.	3:30 p.m.
0 30	at Notre Dame	South Bend, Ind.	7:30 p.m.

NOVEMBER (0-0)

N 6	Wake Forest	Chapel Hill, N.C.	TBA
N 11	at Pittsburgh*	Pittsburgh, Pa.	7:30 p.m.
N 20	Wofford	Chapel Hill, N.C.	TBA
N 26	at NC State*	Raleigh N.C	TRΔ

airwaues



Television (ACC Network)

- Wes Durham (play by play)
- Roddy Jones (color)
- Alex Chappel (sideline)

560 WORM

Flagship Radio (560 WQAM)

- Joe Zagacki (play-by-play)
- Don Bailey, Jr. (color)
- Josh Darrow (sideline)



Spanish Radio (Unanimo Deportes)

- Alfredo Alvarez (play-by-play)
- Jose Martinez (color)

Game SIX



MIAMI HURRICANES (2-3, 0-1 ACC)

HEAD COACH: Manny Diaz (Florida State, 1995) | **CAREER**: 16-13 (third season) | **AT MIAMI**: 16-13 (third)



NORTH CAROLINA **TAR HEELS** (3-3, 2-3 ACC)

HEAD COACH: Mack Brown (Florida State, 1974) | **CAREER:** 262-135-1 (33rd season) | **AT UNC**: 87-58-1 (13th season)

THE GAME

- The Miami Hurricanes play their first road game of the season on Oct. 16, traveling to Chapel Hill, N.C., for a clash with ACC Coastal foe North Carolina at Kenan Stadium. The Hurricanes opened the season with a neutral site game followed by four straight home games and an open date.
- The game will be broadcast on ACC Network with Wes Durham (pxp), Roddy Jones (color) and Alex Chappel (sideline) on the call. Joe Zagacki (pxp) and Don Bailey, Jr. (color) are in the 560 WQAM radio booth for their 20th season together while Josh Darrow manages the sideline duties. Alfredo Alvarez (pxp) and Joe Martinez (color) will carry the game live on WMYM 990AM from Hard Rock Stadium. WVUM 90.5 FM will also broadcast.

THE SERIES

- North Carolina leads the all-time series by a narrow 13-11 margin; the two schools have met every single year since UM joined the ACC prior to 2004.
- UM is looking to snap a slide of back-to-back losses to the Tar Heels, who won, 62-26, at Hard Rock Stadium in 2020 and 28-25 in Chapel Hill in 2019.
- The Hurricanes trail the all-time series, 6-3, in games played in Chapel Hill but lead, 8-7, all-time in games played in Miami or Miami Gardens.

THE HURRICANES

- The Miami Hurricanes return 19 of 22 starters from a 2020 team that finished 8-3 overall and 7-2 in Atlantic Coast Conference play. The Canes, who ended the year in the 2020 Cheez-It Bowl, became the third Miami team to win seven games in ACC play since joining the conference in 2004.
- On Oct. 11, head coach Manny Diaz announced starting QB D'Eriq King would miss the rest of the season due to shoulder surgery resulting from an
 injury versus Michigan State. In his first season as starting quarterback, King finished with 2,686 passing yards, 538 rushing yards and 27 total TDs.
- Last time out against Virginia (Sept. 30), Miami fell, 30-28, at Hard Rock Stadium. Making the second start of his collegiate career in place of King,
 QB Tyler Van Dyke a threw for 203 yards and one touchdown, while RB Cam'Ron Harris rushed for a season-high 111 yards and two scores.
- . Miami had an open date last weekend before its trip to North Carolina; 41 days will have elapsed between games away from home for Miami.
- In its home opener on Sept. 11, the Hurricanes won against Appalachian State. Trailing 23-22 with less than five minutes remaining, freshman K Andy Borregales kicked a 43-yard field goal his third made field goal of the game to seal the victory versus the upset-minded Mountaineers.
- For head coach Manny Diaz, 2021 marks a return to his roots as the program's defensive signal caller and defensive coordinator. Diaz was hired by Mark Richt in 2016 as the program's defensive coordinator, a role he served in for three seasons before being named head coach in January of 2019.
- In addition to re-assuming his role as defensive coordinator, Diaz hired **Travaris Robinson** former defensive coordinator at South Carolina to coach defensive backs, added **Ishmael Aristide** from Texas A&M to coach strikers and promoted **DeMarcus Van Dyke** from recruiting operations to coach corners. Diaz also brought back defensive line coach **Jess Simpson**, who spent the previous two years as d-line coach of the Atlanta Falcons.
- Several Miami Hurricanes were selected as preseason candidates for major college football awards; in addition to King, who was named a candidate
 for nearly every offensive award, Miami had Bubba Bolden named to the Thorpe Award watch list, Will Mallory to the Mackey Award, Lou Hedley to
 the Ray Guy Award, Mike Harley to the Biletnikoff Award, both Zion Nelson and Jarrid Williams to the Outland Trophy watch list, and others.
- Miami had more production returning than all but three Power 5 programs in America (Arizona State, UCLA, Rutgers) at 91%; the national average of
 returning production from 2020 into 2021 was 76.7% across FBS. UM was the only team in the ACC to rank in the top 25 of FBS returning production.

THEEE and out

UM TRAVELS TO TOBACCO ROAD FOR UNC

- The Hurricanes travel to North Carolina for their first road game of the season on Oct. 16, when they battle the host Tar Heels at 3:30 p.m. ET at Kenan Stadium.
- Miami lost last year's matchup with the Tar Heels, 62-26, at Hard Rock Stadium to close out the 2020 regular season. In its last trip to Chapel Hill in 2019, the host Heels won, 28-25. UNC leads the all-time series, 13-11
- Head coach Manny Diaz will be squaring off against his former boss at Texas, Mack Brown, who is in his third season at the helm in North Carolina after a five-year hiatus from coaching. Diaz worked at Texas from 2011-13 as defensive coordinator.

KING OUT FOR SEASON WITH INJURY

- After recovery from reconstructive surgery on a torn ACL and meniscus in his right knee suffered in Miami's 2020 bowl game, **D'Eriq King** made the 14th start of his UM career against Michigan State.
- King hurt his shoulder in Miami's game against the Spartans and missed the first two starts of his career. Head coach Manny Diaz announced on Oct. 11 that King would miss the remainder of the season due to shoulder surgery.
- King is responsible for more than 10,000 yards in his collegiate career: 8,378 passing yards, 2,055 rushing yards, 520 receiving yards, 29 punt return yards and 260 kick return yards a total of 11,242 yards.

SCHNELLENBERGER INDUCTED INTO ROH

- Miami honored the life of iconic head coach Howard Schnellenberger in their matchup with Virginia (Sept. 30) last time
- Howard's wife, Beverlee Schnellenberger, and his sons, Tim and Stuart, participated in the coin toss ceremony and the halftime ceremony, where Schnellenberger was posthumously inducted into the Miami Football Ring of Honor. He was the first coach to be inducted into the Ring of Honor at Miami
- The Hurricanes, who have worn a helmet decal honoring Coach Schnellenberger all season, wore a special jersey patch that honored the coach during that game.

TENTATIVE MIAMI MEDIA WEEK SEVEN SCHEDULE								
MONDAY	TUESDAY	WEDNESDAY	THURSDAY	FRIDAY	SATURDAY	SUNDAY		
HC Manny Diaz on Joe Rose Show (radio) - 7 a.m. HC Manny Diaz weekly press conference (Zoom) -1p.m. Defensive assistant weekly press conference (Zoom) - 1:30 p.m. OC Rhett Lashlee weekly press conference (Zoom) - 2 p.m.	Gables, Fla. Media availability with student-athletes after practice (in person) - 11:30 a.m. HC Manny Diaz & student-athletes on Hurricane Hotline (radio) - 6 - 8 p.m.	Team practices in Coral Gables, Fla. No media access	Team practices in Coral Gables, Fla. No media access	Team practices in Coral Gables, Fla. Team travels to Chapel Hill, N.C.	Miami at North Carolina 3:30 p.m. ET (ACC Net- work, WQAM, Unanimo Deportes, WVUM)	No media access		

athletics communications

MIAMI ATHLETICS COMMUNICATIONS STAFF

Carter Toole (senior associate AD)
Cell: 615-598-8540
Email: carter.toole@miami.edu
Twitter: @CanesCarter

Camron Ghorbi (primary media relations contact)

Cell: 786-877-7329

Email: c.ghorbi@miami.edu

Twitter: @CamronGhorbi

Alex Schwartz (secondary contact / credentials)

Cell: 609-802-3674

Email: alexschwartz@miami.edu

Twitter: @AlexJSchwartz

Website: www.MiamiHurricanes.com

Twitter: @MiamiHurricanes | @CanesFootball

Mailing Address: 5821 San Amaro Drive, Coral Gables, FL

33146

Game Day media experience



- All media credential requests should be made through Alex Schwartz, director of communications.
- Written media attending games at Hard Rock Stadium should take the press elevator to the "2M" level.
- The University of Miami athletics communications staff reserves the right to revoke any and all media credentials.

QUICHFACTS

Location Coral Gables, Fla. **Enrollment** 17,021 **Founded** 1925 **First Year of Football** 1926 Nickname Hurricanes Colors Orange (PMS 1665), Green (PMS 3435) and White President Dr. Julio Frenk **Director of Athletics** Blake James **Faculty Athletics Representative** Dr. Marvin Dawkins Conference / Division Atlantic Coast Conference / Coastal Stadium / Capacity Hard Rock Stadium / 64,767 **Ticket Office Phone** 1-800-GO-CANES

COACHING STAFF

Head Coach Manny Diaz Record at Miami 16-13 (third season) **Career Record** 16-13 (third season) Offensive Coordinator / Quarterbacks Rhett Lashlee Special Teams Coordinator / Inside Linebackers Jonathan Patke Assistant Head Coach / Defensive Line Jess Simpson Assistant Coach / Strikers Ishmael Aristide Assistant Coach / Running Backs Eric Hickson Assistant Coach / Tight Ends Stephen Field Assistant Coach / Offensive Line Garin Justice Passing Game Coordinator / Wide Receivers Rob Likens Assistant Coach / Defensive Backs Travaris Robinson Assistant Coach / Cornerbacks DeMarcus Van Dyke **Graduate Assistant / Defense** Michael Forman **Graduate Assistant Offense** Steve Hashemi **Graduate Assistant / Offense** Benedick Hyppolite **Graduate Assistant / Defense** Jake Swalley Senior Quality Control Analyst / Offense Jonathan Brewer Senior Quality Control Analyst / Offense Kyle Cooper Senior Quality Control Analyst / Special Teams Danny Kalter Senior Quality Control Analyst / Defense Rick Lyster **Quality Control Analyst / Defense Bob Shoop** Quality Control Analyst / Offense Ronnie Regula

FIELD Manny Diaz

Rhett Lashlee

Jonathan Patke Jess Simpson

PCESS BOH

Ishmael Aristide

Stephen Field Eric Hickson Garin Justice Rob Likens Travaris Robinson DeMarcus Van Dyke



B4THE NUMBERS

12

WR Charleston Rambo tied the Miami single-game record with 12 receptions against Michigan State on Sept. 18.

38

QB D'Eriq King set the program's single-game record for pass completions in Miami's loss to Michigan State, finishing 38-for-59. He also set the single-game pass attempts record.

64.1

QB D'Eriq King ranked No. 2 in Miami history in single-season completion percentage by completing 64.1 percent of his passes in 2020 (211-for-329).

147

WR Michael Harley ranks third all time in career receptions at Miami with 147; he had six last time out against Virginia.

184

Few offensive lines in the country can match Miami's 184 combined starts at the FBS level in fact, UM trails only Minnesota (205) in combined FBS experience on the line.

411

Miami Hurricanes' true freshmen combined for 411 yards and six touchdowns in a 69-0 win against Central Connecticut State on Sept. 25.

11,242

QB D'Eriq King is responsible for more than 11,000 yards during his illustrious career - 8,378 passing yards, 2,055 rushing yards, 520 receiving yards, 29 punt return yards and 260 kick return yards.

MIAMI MAKES FIRST ROAD TRIP OF SEASON FOR MATCHUP WITH UNC

- The Miami Hurricanes will be making their first road trip of the season when they travel to Chapel Hill, N.C., for a matchup with North Carolina at Kenan Stadium. Kickoff is set for 3:30 p.m. on ACC Network.
- After opening its season against Alabama in Atlanta, Miami ended a four-game homestand on Sept.
 30 followed by a bye week 41 days will have elapsed in between non-home games for the Canes.
- The Hurricanes are matching up with the Tar Heels for the 25th time in program history on Saturday. North Carolina leads the all-time series, 13-11, including a 6-3 lead in games played in Chapel Hill.
- Head coach Manny Diaz is currently in his third season at the helm in Coral Gables; Diaz led Miami to an 8-3 record in 2020, including a 7-2 mark in Atlantic Coast Conference play. Miami won seven games in ACC play for just the second time in program history in 2020 - UM finished 7-1 in ACC play in 2017.
- UM's game versus the Tar Heels is slated for broadcast on 560 WQAM, WMYM 990 AM & WVUM 90.5.

LAST TIME OUT: HURRICANES FALL, 30-28, TO VIRGINIA IN ACC OPENER

- The Hurricanes fell in heartbreaking fashion last time out against Virginia, dropping a 30-28 decision at Hard Rock Stadium on Sept. 30. UM missed a game-winning field goal as time expired in the loss.
- QB Tyler Van Dyke, making the second start of his Miami career in place of an injured QB D'Eriq King, finished 15-for-29 for 203 yards and one touchdown. RB Cam'Ron Harris had his second straight 100yard rushing game, finishing with 111 yards and two scores, while WR Mike Harley had six catches.
- Playing without multiple starters due to injury, UM's defense finished with eight tackles for loss and three sacks. DE **Zach McCloud** had a sack while S **Bubba Bolden** had a team-high eight tackles.
- Freshman S James Williams started for the second straight game while freshman DL Leonard Taylor
 finished with three tackles and 1.5 tackles for loss in the best outing of his young career.

2021 HURRICANES HAVE FEATURED NEW FACES, FIRST-TIME STARTERS

- In addition to several key returners, the Miami Hurricanes have seen several newcomers and first-year starters feature through the first two games of the season on offense, defense and special teams.
- Miami's offense featured three new starters through three games: WR Key'Shawn Smith, who saw limited action as a backup last year, WR Charleston Rambo, who transferred from Oklahoma and is in his first year at UM, and OL Jalen Rivers, who started at left guard but is out for the season to injury.
- In addition to those three players, OL Justice Oluwaseun a UNLV transfer has made two starts.
- On defense, LB Corey Flagg has started all five games while LB Keontra Smith started through the
 first two games before an injury versus App State. DE Zach McCloud and DE Jahfari Harvey are in
 their first full seasons as starters; both started in the 2020 Cheez-It Bowl for the first time at end.
- S James Williams made the first start of his career in a win over Central Connecticut State (Sept. 25).
- On special teams, K Andy Borregales took over for older brother Jose, who won the Lou Groza in 2021
 as the nation's top kicker. Borregales had the game-winning 43-yard field goal versus App State.

D'ERIQ KING'S SEASON OVER, TO UNDERGO SURGERY ON SHOULDER

- After a dominant first season in Coral Gables, QB **D'Eriq King** announced his plans to return to the Hurricanes in 2021 on Dec. 26, 2020 just before Miami's appearance in the 2020 Cheez-It Bowl.
- King, who tore the ACL and meniscus in his right knee during the bowl, fully recovered from the injury but a shoulder injury versus Michigan State on Sept. 18 forced him to undergo season-ending surgery.
- King, who set Miami's single-season mark for completion percentage a year ago at 64.1, broke Miami's single-game passing record for completions (38) and attempts (59) in the game versus the Spartans.
- King spent the first four seasons of his career at the University of Houston; 2021 marks the first time since high school he has had the same coordinator in back-to-back years (**Rhett Lashlee**).
- The veteran entered 2021 as one of just 11 guarterbacks in FBS with more than 30 career starts at QB.
- King was named a preseason watch list for several major awards, including the Johnny Unitas Golden Arm Award, the Davey O'Brien Award (top guarterback) and the Maxwell Award (player of the year).
- The Manvel, Texas native is responsible for more than 11,000 yards during his illustrious career 8,378 passing yards, 2,055 rushing yards, 520 receiving yards, 29 punt return yards and 260 kick return yards a total of 11,242 yards. He totaled 3,224 yards (2,686 passing, 538 rushing) at Miami in 2020.
- King set an FBS record with at least one rushing touchdown and one passing touchdown in 16 straight games, a streak that ended at Louisville in 2020; he bested Florida QB Tim Tebow's FBS record (15).
- King became the first Miami QB in history to rush for 100 yards in a game in a win at NC State in 2020.
- King had a prolific career with the Cougars, totaling 82 total touchdowns (50 passing, 28 rushing, three receiving, one kickoff return), 4,925 passing yards and 1,421 rushing yards in just 22 starts.
- King became the first player in Houston history to throw a touchdown, catch a touchdown and return a kickoff for a touchdown in the same game when he managed the feat for Houston at Texas State.



D'Eriq King in 2020 & 2021:

Opponent	Pass Comp.	Pass Att.	Pass Yards	Pass TDs	INTs	Rush Att.	Rush Yards	Rush TDs	Total Yards
UAB	16	24	144	1	0	12	83	1	227
at Louisville	18	30	325	3	0	8	9	0	334
Florida State	29	40	267	2	0	8	65	0	332
at Clemson	12	28	121	0	2	14	84	1	205
Pittsburgh	16	31	222	4	2	11	32	0	254
Virginia	21	30	322	1	0	14	28	0	350
at NC State	31	41	430	5	0	15	105	0	535
at Va Tech	24	38	255	1	0	18	15	1	270
at Duke	16	24	248	3	0	11	46	1	294
North Carolina	18	30	239	2	1	11	53	0	292
Oklahoma State	* 10	13	113	1	0	8	18	0	131
*left game with kn	ee injury								
Alabama	23	30	179	1	2	9	10	0	189
Appalachian Sta	te 20	33	200	0	0	19	79	0	279
Michigan State	38	59	388	2	2	12	7	0	395

VAN DYKE HAS IMPRESSED IN FIRST TWO STARTS OF CAREER AT MIAMI

- QB **Tyler Van Dyke** put together an impressive first start at quarterback, completing 10-of-11 passes for 270 yards and three touchdowns in Miami's 69-0 win over Central Connecticut State on Sept. 25.
- Van Dyke took over as starter after QB **D'Eriq King** suffered a season-ending injury on Sept. 18.
- Van Dyke followed up his performance with 203 passing yards on 15-for-29 passing with one
 touchdown and no interceptions in Miami's ACC opener against Virginia on Sept. 30. He has four
 touchdowns and zero interceptions and is completing 61 percent of passes (25-for-41) for 473 yards.
- Despite splitting reps for the majority of the CCSU game with fellow QB Jake Garcia, Van Dyke's 270
 passing yards were the third-most by a UM quarterback making the first start of his career since 1999.
- Van Dyke was rated a four-star prospect by ESPN and Rivals coming out of high school. He ranked No. 105 nationally in the ESPN300 and was rated as the No. 2 pro-style guarterback nationally by ESPN.
- The Glastonbury, Conn., native totaled over 4,600 yards and 39 passing touchdowns over his final two high school seasons. He was named 2019 New England Prep Player of the Year after his final season.

Most Passing Yards by a Miami Quarterback in First Career Start Since 1999

Date	Player	Opponent	Passing Yards
Nov. 6, 2010	Stephen Morris	Maryland	286
Oct. 31, 2015	Malik Rosier	at Duke	272
Sept. 25, 2021	Tyler Van Dyke	Central Conn. State	270
Aug. 27, 1999	Kenny Kelly	Ohio State	245
Sept. 5, 2005	Kyle Wright	at Florida State	232

RUN IT BACK: MIAMI AMONG NATION'S MOST EXPERIENCED 2021 TEAMS

- By nearly every metric, the Hurricanes entered 2021 as one of the nation's most experienced groups. QB
 D'Eriq King's December 2020 announcement regarding his plans to return for another year spurred a
 flurry of similar announcements from veterans across offense, defense and special teams.
- The Hurricanes returned 19 of 22 starters on offense and defense; Miami only lost TE Brevin Jordan (Houston Texans, fifth round), DE Jaelan Phillips (Miami Dolphins, first round) and DE Quincy Roche (Pittsburgh Steelers, sixth round) to the 2021 NFL Draft, as well as K Jose Borregales on special teams.
- According to Bill Connelly of ESPN, Miami returned 91% of its production from 2020 into 2021 the highest of any program in the Atlantic Coast Conference, the fourth-most among any Power 5 program and the 13th-most in FBS. The national average for all of FBS entering 2021 was 76.7%.

UM's STRENGTH OF SCHEDULE RANKED AMONG TOUGHEST IN NATION

• Through Week 6, ESPN's Football Power Index (FPI) ranked Miami's strength of schedule as the 11th-toughest in the nation and second-highest in the ACC, trailing only Clemson, who ranked fifth.

LIFEINTHEACC

2021 STANDINGS

COASTAL DIVISION

Team	C	onf.	Overall
Pittsburgh	1-0	1.000	4-1 .800
Virginia Tech	1-0	1.000	3-2 .600
Virginia	2-2	.500	4-2 .666
Georgia Tech	2-2	.500	3-3 .500
North Carolina	2-3	.400	3-3 .500
Miami	0-1	.000	2-3 .400
Duke	0-2	.000	3-3 .500

ATLANTIC DIVISION

Team	C	onf.	Overall
Wake Forest	4-0	1.000	6-0 1.000
NC State	1-0	1.000	4-1 .800
Clemson	2-1	.666	3-2 .600
Florida State	2-2	.500	2-4 .333
Louisville	1-2	.333	3-3 .500
Boston College	0-1	.000	4-1 .800
Syracuse	0-2	.000	3-3 .500

2021 PRESEASON POLL

Overall Champion

Clemson - 125 North Carolina - 16 Miami - 3 Virginia - 1 Georgia Tech - 1

Atlantic Division

NC State - 1

(First-place votes in parenthesis)

Clemson – 1,028 (146) NC State - 804 (1) Boston College - 638 Florida State - 510 Wake Forest - 472 Louisville - 462 Syracuse - 202

Coastal Division

(First-place votes in parenthesis)

North Carolina - 979 (109) Miami - 881 (28) Virginia Tech - 582 (3) Pitt - 576 (1) Virginia - 540 (2) Georgia Tech - 340 (4) Duke - 218





2021 SCOLING DLINES

Opponent	Plays	Yards	Time	Result
Alabama	10	60	1:57	FG
Alabama	7	75	1:43	TD
Alabama	8	14	2:49	FG
App State	3	6	0:49	TD
App State	12%	76	4:12	FG
App State	6	75	1:28	TD
App State	5	12	2:05	FG
App State	10	55	3:36	FG
Michigan State	10	75	3:50	TD
Michigan State	10	75	2:15	TD
Michigan State	11	38	4:59!	FG
Central Conn. St.	7	64	2:42	TD
Central Conn. St.	1	75	0:14	TD
Central Conn. St.	8	57	2:19	TD
Central Conn. St.	8	81	2:28	TD
Central Conn. St.	4	62	1:13	TD
Central Conn. St.	7	82	2:03	TD
Central Conn. St.	6	59	2:12	TD
Central Conn. St.	3	54	1:06	TD
Central Conn. St.	3	66	0:45	TD
Virginia	5	54	1:30	TD
Virginia	3	18	0:37	TD
Virginia	6	90^	1:52	TD
Virginia	9	75	3:43	TD

SECIES HISTOCY

NORTH CAROLINA LEADS, 13-11

YEAR	UM	OPP	SITE	W/L	SCORE
1946	_	_	Miami	L	0-21
1952	_	_	Miami	L	7-34
1957	_	18	Miami	L	13-20
1959	_	_	Miami	W	14-7
1960	_	_	Miami	W	29-12
1961	_	_	Miami	W	10-0
1963	_	_	Chapel Hill, N.C.	L	16-27
2004	4	_	Chapel Hill, N.C.	L	28-31
2005	6	_	Miami	W	34-16
2006	_	_	Miami	W	27-7
2007	_	_	Chapel Hill, N.C.	L	27-33
2008	_	_	Miami	L	24-28
2009	_	_	Chapel Hill, N.C.	L	24-33
2010	25	_	Miami	W	33-10
2011	_	_	Chapel Hill, N.C.	W	30-24
2012	-	-	Miami Gardens, Fla.	L	14-18
2013	10	-	Chapel Hill, N.C.	W	27-23
2014	_	_	Miami Gardens, Fla.	W	47-20
2015	_	_	Chapel Hill, N.C.	L	21-59
2016	16	_	Miami Gardens, Fla.	L	13-20
2017	8	_	Chapel Hill, N.C.	W	24-19
2018	16	_	Miami Gardens, Fla.	W	47-10
2019	_	_	Chapel Hill, N.C.	L	25-28
2020	8	20	Miami Gardens, Fla.	L	26-62

Miami: Miami leads, 8-7

Chapel Hill: North Carolina leads, 6-3

"BREAK OUT THE CHAIN AGAIN!" NEWEST CHAIN COMES OUT VS. BAMA

- When DL **Jordan Miller** recovered a fumble in the third quarter of Miami's season opener versus Alabama, fans across the country awaited the unveil of the newest turnover chain version 5.0 for 2021.
- The chain has previously featured a charm in the shape of the iconic 'U' (2017), Sebastian the Ibis (2018), the notorious '305' Miami area code (2019) and the famous school logo inside the state of Florida (2020). The newest charm, in the shape of a Miami helmet, weighs one kilogram and is encrusted with 2,754 sapphires. The fifth iteration of the chain is 34 inches long and weighs 3.5 kilograms (with no charm).
- The chain took roughly three and a half months to complete, and was designed by famed jeweler Anthony "AJ the Jeweler" Machado. He is the architecht behind all five chains and "Touchdown Rings."
- From the start of 2017 the year of unveiling of the first turnover chain through 2020, UM was tied for third among all Power 5 programs in turnovers forced (92) and ranks No. 3 in turnovers forced per game (1.84).

Turnover Chain 5.0: Who Wore It, Where, When and Why? A Breakdown of Miami's Turnovers in 2021

Date	Player	Opponent	Turnover	Quarter (Time Left)
Sept. 25	James Williams	Central Conn. State	interception	3rd (12:40)
Sept. 11	Amari Carter	App State	interception	1st (9:58)
Sept. 4	Jordan Miller	Alabama	fumble recovery	3rd (3:19)

Turnover Chain 4.0: Who Wore It, Where, When and Why? A Breakdown of Miami's Turnovers in 2020

Date	Player	Opponent	Turnover	Quarter (Time Left)
Dec. 5	Marcus Clarke	at Duke	interception	4th (3:32)
Dec. 5	Amari Carter	at Duke	fumble recovery	4th (10:44)
Dec. 5	Dominic Mammarelli	at Duke	fumble recovery	3rd (04:38)
Dec. 5	Corey Flagg	at Duke	fumble recovery	3rd (10:58)
Dec. 5	Quincy Roche	at Duke	fumble recovery	2nd (04:01)
Nov. 14	Te'Cory Couch	at Virginia Tech	interception	4th (5:52)
Nov. 6	DJ Ivey	at NC State	interception	4th (2:36)
Oct. 24	Quincy Roche	Virginia	fumble recovery	4th (0:00)
Oct. 17	Quincy Roche	Pittsburgh	fumble recovery	3rd (6:21)
Oct. 10	Gilbert Frierson	at Clemson	fumble recovery	3rd (12:34)
Sept. 26	Bubba Bolden	Florida State	interception	4th (14:13)
Sept. 26	Al Blades, Jr.	Florida State	interception	3rd (5:36)
Sept. 26	Jaelan Phillips	Florida State	interception	2nd (11:21)
Sept. 19	Zach McCloud	at Louisville	fumble recovery	4th (1:01)
Sept. 19	Amari Carter	at Louisville	fumble recovery	2nd (0:00)
Sept. 19	Al Blades, Jr.	at Louisville	interception	2nd (1:36)

From 2017 (the first year of the Turnover Chain) through end of 2020:

Turnovers Forced by Power 5 Teams (Overall)	Turnovers Per Game Forced by Power 5 Teams (Per Game)
1) Clemson - 97	1) Iowa - 1.96
2) Alabama - 95	2) Syracuse - 1.92
T-3) Miami - 92	3) Miami - 1.84
T-3) Iowa - 92	4) Arizona State - 1.84
T-3) Syracuse - 92	5) Wisconsin - 1.83

'THREE AMIGOS' SHOWING PROMISE AT WR IN FIRST SEASONS AT MIAMI

- Miami boasted three of the top-rated wide receivers in the Class of 2021: **Romello Brinson, Jacolby George** and **Brashard Smith.** All three freshmen scored TDs in Miami's win over Central Conn. State.
- The trio of wide receivers has been nicknamed the 'Three Amigos' the three are close friends and live together with QB **Jake Garcia**. The trio combined for nine catches, 160 yards and three TDs vs. CCSU.
- All three are South Florida natives: Brinson and Smith are from Miami and George is from Fort Lauderdale.
- Both Brinson and George were ESPN300 prospects, while Smith was an Under Armour All-American.
- In a win over CCSU, Brinson had a one-handed catch in the end zone that made several national highlight
 reels as one of the top plays of Week 4. Smith showed off his speed with a 75-yard touchdown, while
 George making his collegiate debut was on the receiving end of a 44-yard scoring pass from Garcia.

TRUE FRESHMEN "EAT": TOTALED 411 TOTAL YARDS, SIX TDs VS. CCSU

- Miami true freshmen showed off in a 69-0 win over Central Connecticut State on Sept. 25; the Hurricanes group of first-year players finished with 411 total yards of offense and combined for six touchdowns.
- RB Cody Brown had two touchdowns while RB Thad Franklin, WR Romello Brinson, WR Jacolby George
 and WR Brashard Smith each finished with one score. Smith led the way with 126 all-purpose yards.
- QB Jake Garcia finished 11-for-14 for 147 yards with two touchdown passes and had a 45-yard rush.



RAMBO THE LATEST GREAT ADDITION FROM TRANSFER PORTAL FOR UM

- When WR Charleston Rambo put together a dominant performance against Michigan State on Sept. 18, he managed a feat that had been done only twice in Miami history: 12 receptions in a single game.
- Rambo became the first Hurricane to haul in 12 catches since Phillip Dorsett did it versus USF in 2012, and only the third Hurricane ever. Rambo's 12 catches were the most he ever had in any college game, and his 156 receiving yards bested his previous high of 122, set in 2019 versus Texas Tech at Oklahoma.
- Rambo has started all five games at wide receiver and leads Miami with 31 catches and 387 yards.
- The Cedar Hills, Texas native is one of just six receivers in the ACC to have eclipsed 30 catches through Week 6. Rambo's average of 6.2 receptions per game ranks as the fifth-best mark in the conference.

Most Single-Game Receptions in Miami History

Date	Player	Opponent	Receptions	<u>Yards</u>
Sept. 18, 2021	Charleston Rambo	Michigan State	12	156
Nov. 17, 2012	Phillip Dorsett	USF	12	111
Nov. 10, 1984	Willie Smith	Maryland	12	128

MIAMI RANKS SECOND IN CONFERENCE WINS SINCE 2015 SEASON

• Since the beginning of 2015, the Hurricanes trail only Clemson's 48 wins in conference play:

ACC Wins Since Beginning of 2015 Season

1) Clemson: 48 2) Miami: 32 T-3) Virginia Tech: 30 T-3) Pitt: 30 5) North Carolina: 28 6) NC State: 26 T-7) Louisville: 25 T-7) Florida State: 25 9) Virginia: 23 10) Wake Forest: 22 11) Georgia Tech: 21

12) Boston College: 19 T-13) Syracuse: 15 T-13) Duke: 15

HARLEY MOVING UP RECORD BROOKS IN CAREER RECEPTIONS, NOW 3RD

- WR Michael Harley delivered the best season of his career in Miami's new up-tempo offense a year ago, hauling in a career-high, team-best 57 receptions for a team-high 799 receiving yards with seven TDs.
- A third-team All-ACC selection, Harley set career marks in every category, nearly eclipsing his first three season totals combined. In his first three years at The U, Harley had 68 catches, 816 yards and three TDs.
- Harley has 147 career receptions, which ranks as the sixth-most in the history of Miami Football. In 2020, Harley moved past Phillip Dorsett (121) and Allen Hurns (121) into eighth place in the record books.
- Harley had four receptions against Michigan State to jump Leonard Hankerson into sixth place in UM history. With six receptions last time out against Virginia, Harley moved all the way up to third place.

All-time Receptions Leaders at Miami

1) Reggie Wayne (1997-2000)	173
2) Stacy Coley (2013-2016)	168
3) Michael Harley (2017-2020)	147
4) Lamar Thomas (1989-1992)	144
T-5) Michael Irvin (1985-1987)	143
T-5) Santana Moss (1997-2000)	143

2020 SCOLIUG DLINES

Opponent	Plays	Yards	Time	Result
UAB	4	75	1:36	TD
UAB	6	64	2:16	TD
UAB	11 7	66 71	4:45 2:17	FG TD
UAB UAB	7	71 75	2:42	TD
at Louisville	5		1:51	TD
at Louisville	11	86^	3:39	TD
at Louisville	6	34	0:59	FG
at Louisville	7	21	2:08	FG
at Louisville	1	75	0:13	TD
at Louisville	1	75	0:11	TD
at Louisville	8	37	2:50	FG
at Louisville	9 3	38 45	2:58	FG
at Louisville Florida State	<u>3</u> 13	— 45 75	1:44 5:07	TD TD
Florida State	15	79	4:53	TD
Florida State	3	57	0:59	TD
Florida State	3	52	1:04	TD
Florida State	11	70	4:49	TD
Florida State	8	38	0:44	FG
Florida State	12	80	5:39	TD
Florida State	9	67	4:33	TD
at Clemson	7	55	3:07	FG
at Clemson	9	71	4:18	<u>TD</u>
Pittsburgh Pittsburgh	3 11	45 45	0:55 3:35	TD TD
Pittsburgh	6	45 75	3.35 1:47	TD
Pittsburgh	2	73 38	0:41	TD
Pittsburgh	14	65	7:11 !	FG
Virginia	2	75	0:28	TD
Virginia	10	65	2:07	FG
Virginia	16 %	88	6:10	FG
Virginia	12	80	4:05	TD
at NC State	9	75 06	3:23	TD
at NC State at NC State	10 7	86	3:10	TD
at NC State	9	65 59	2:01 3:29	TD FG
at NC State	6	85	2:09	TD
at NC State	11	54	3:51	FG
at NC State	8	60	3:19	FG
at NC State	5	84	1:08	TD
at Virginia Tech	13	50	5:24	FG
at Virginia Tech	10	84	3:30	TD
at Virginia Tech	11	45	3:33	FG
at Virginia Tech	13	75 02	4:47	TD
at Virginia Tech at Duke	10 12	82 88	3:39 3:39	TD TD
at Duke	6	80	3.39 1:47	TD
at Duke	5	56	1:34	TD
at Duke	9	62	2:43	TD
at Duke	2	91 ^	0:42	TD
at Duke	7	27	2:35	TD
at Duke	5	48	2:35	FG
at Duke	5	16	2:05	FG
North Carolina	10	50	3:14	FG
North Carolina	12	75 75	2:55	TD
North Carolina	2 6	75 60	0:35	TD
North Carolina Oklahoma State	5	68 68	1:34 1:42	TD TD
Oklahoma State	14	75	4:46	TD
Oklahoma State	8	41	1:35	FG
Oklahoma State	8	80	2:56	TD
Oklahoma State	7	80	2:16	TD
Oklahoma State	10	75	4:11	TD
% - Most Play	s ^ - Mc	st Yards	! - Mos	t Time



SMITH OFF TO FAST START IN YEAR TWO, AMONG LEADERS AT WIDEOUT

- After seeing limited action in 2020 and finishing his true freshman season with just two catches, WR Key'Shawn Smith has played a big role for the Hurricanes' offense at the midpoint of 2021.
- Smith earned a starting wide receiver spot after a strong offseason, and been up to the task with 24 catches
 totaling 166 yards through the first five games of the season. In UM's game against Michigan State, Smith
 finished with four catches totaling 50 yards. He was held catchless in Miami's win over CCSU.
- Against App State, Smith had a game-high 70 yards on four receptions including one acrobatic grab.
- Originally a Washington State signee, Smith was able to join the Hurricanes after a coaching change in Pullman. A native of San Diego, the young speedster totaled 46 catches for 808 yards as a HS senior.
- Headlined by Smith, Miami's group of four second-year freshmen wide receivers have combined for 13 catches and 186 yards in 2021; last year, the quartet totaled six catches for a combined 66 yards.

DEFENSE RANKS No. 13 IN FBS IN TFLs THROUGH FIRST SIX WEEKS OF 2021

- Miami Football fans witness a familiar sight on Saturdays this fall as Manny Diaz assumed his responsibilities
 as playcaller and defensive coordinator; Diaz was defensive coordinator at UM from 2016- 2019.
- Miami was one of just 11 teams in FBS and the only one from ACC to record 10 tackles for loss in Week 1.
- UM was tied for No. 13 in FBS tackles for loss after Week 6; Miami is averaging 7.8 tackles for loss per game.
- The Hurricanes defense has featured at least one player with 15 tackles for loss for three straight years; **Jaelan Phillips** (15.5) in 2020, **Gregory Rousseau** (19.5) in 2019 and **Jonathan Garvin** (18.0) in 2018.
- Including Diaz's time as head coach, Miami has had multiple defensive players record double-digit tackles
 for loss in four of his five seasons at The U, including Phillips (15.5) and Quincy Roche (14.5) a season ago.
- The Hurricanes are the only team since Diaz's arrival to Coral Gables in 2016 to rank among the top five in all of FBS in tackles for loss each year; Miami was No. 4 in 2020 (8.6 per game), No. 4 in 2019 (8.3), No. 1 in 2020 (10.5), No. 4 in 2017 (8.5) and No. 5 in 2016 (8.3). So far, Miami ranks No. 10 in FBS at 8.7 per game.

RESTREPO SEEING INCREASED ROLE, HAD CAREER GAME VERSUS CCSU

- Second-year WR Xavier Restrepo hauled in three passes totaling 55 yards, including the first score of his
 career on a 29-yard contested catch vs. Alabama on a connection with QB D'Eriq King in Atlanta.
- In a win over CCSU, Restrepo had a career-high four catches totaling a career-best 75 yards, including a 42-yard catch. Restrepo added an 18-yard catch vs. App State; he had just one 12-yard catch in 2020.
- Through five games this season, Restrepo has totaled 10 catches for 200 yards with one touchdown.

BROTHERLY LOVE: BORREGALES HITS LONGEST KICKER EVER BY A FROSH

- A year after his older brother Jose became the first Lou Groza Award winner in program history, Andres
 "Andy" Borregales entered his true freshman season at The U as Miami's starting placekicker for 2021.
- Earlier this year, Andy connected on a 55-yard field goal that was the longest by a freshman in UM history.
- Andy connected on his lone two field goal attempts and one extra point attempt versus Alabama in the opener; he hit from 38 yards out at the end of the first half and also converted from 27 yards in the loss.
- The freshman went 3-for-4 vs. App State, including the game-winning 43-yard field goal with 2:04 left.
- Jose was Miami's first consensus All-America since 2004 in his lone season at The U, finishing 20-for-22 on field goal attempts and a perfect 37-for-37 on extra point attempts. He passed on #30 to his brother.

MIAMI SET FBS RECORD FOR NET PUNTING, HEDLEY OFF TO GOOD START

- A finalist for the Ray Guy Award honoring the nation's top punter a year ago, P Lou Hedley delivered one of the best seasons by a punter in FBS history in 2020 - his second year with the Miami Hurricanes.
- UM set the FBS record (minimum 40 punts) for net punting with an average of 44.96 yards per punt, besting the mark by San Diego State in 1996 (44.94). Hedley ranked second in FBS in punting (47.3).
- Hedley was named to the All-America Second Team by the Associated Press and the All-ACC Second Team.
 A former Australian Rules Football player, the 28-year-old Hedley hails from Mandurah Australia.
- The veteran averaged 47.4 yards on five punts versus Alabama with a long punt of 54 yards in Atlanta.

VETERAN OFFENSIVE LINE RANKS AMONG NATION'S MOST EXPERIENCED

- The University of Miami entered the 2021 season with one of the nation's most experienced offensive lines in the nation. UM's 179 combined FBS OL starts are the second-most, trailing only Minnesota (200).
- The Hurricanes' offensive line features 10 players who have made at least one start at the FBS level.
- Among Miami's most battle-tested veterans include **Navaughn Donaldson** (37 starts), **DJ Scaife** (32), **Jarrid Williams** (30), **Corey Gaynor** (29), **Jakai Clark** (22), **Justice Oluwaseun** (23) and **Zion Nelson** (24).

miamion college

DATE	SITE (OPPONENT)	W/L	SCORE
10/10/2020	Clemson, S.C. (Clemson)	L	42-17
9/26/2020	Miami Gardens, Fla. (Florida State)	W	52-10
9/19/2020	Louisville, Ky. (Louisville)	W	47-34
8/24/2019	Orlando, Fla. (Florida)	L	20-24
12/2/2017	Charlotte, N.C. (Clemson)	L	3-38
11/11/2017	Coral Gables, Fla. (Notre Dame)	W	41-8
11/2/2013	Tallahassee, Fla. (Florida State)	L	14-41
9/6/2008	Gainesville, Fla. (Florida)	L	3-26
9/4/2006	Miami, Fla. (Florida State)	L	10-13
11/5/2005	Blacksburg, Va. (Virginia Tech)	W	27-7
10/23/2004	Raleigh, N.C. (NC State)	W	45-31
10/11/2003	Tallahassee, Fla. (Florida State)	W	22-14
1/3/2003	Tempe, Ariz. (Ohio State)	L	24-31
11/9/2002	Knoxville, Tenn. (Tennes=see)	W	26-3
9/7/2002	Gainesville, Fla. (Florida)	W	41-16
1/3/2002	Pasadena, Calif. (Nebraska)	W	37-14
11/17/2001	Miami, Fla. (Syracuse)	W	59-0
10/13/2001	Tallahassee, Fla. (Florida State)	W	49-27
11/4/2000	Miami, Fla. (Virginia Tech)	W	41-21
10/7/2000	Miami, Fla. (Florida State)	W	27-24
11/13/1999	Blacksburg, Va. (Virginia Tech)	L	10-43
12/5/1998	Miami, Fla. (UCLA)	W	49-45
10/7/1995	Tallahassee, Fla. (Florida State)	L	17-41
10/8/1994	Miami, Fla. (Florida State)	W	34-20

Miami / Coral Gables: 7-1 record

Away: 7-4 record

Neutral Site: 1-3 record



BOLDEN ENJOYED BREAKOUT 2020 SEASON, NOW A THORPE CANDIDATE

- One of Miami's top defenders last season was S **Bubba Bolden**, who started eight of 11 games and led the Hurricanes with 74 tackles at the end of the year. Bolden was named to the 2020 All-ACC Second Team.
- Through four games, Bolden ranks first in total tackles (26) and has 2.5 tackles for loss and two PBUs.
- Last year, Bolden was announced as one of just 12 semifinalists for the Jim Thorpe Award honoring the nation's top defensive back back. Bolden was the lone Thorpe Award semifinalist from the ACC.
- Bolden, who had just 11 tackes in an injury-shortened 2019 season, was one of three representatives from Miami to attend ACC Kickoff in Charlotte, the conference's annual media day features coaches and players.
- In Miami's game at #1 Clemson a year ago, Bolden totaled 10 tackles, two blocked field goals and a forced fumble. He won his second ACC Defensive Back of the Week Award for his performance against the Tigers.
- Bolden, who starred at national power Bishop Gorman in Las Vegas during his high school career, spent his freshman year of 2017 at Southern Cal before transferring to the Hurricanes prior to the 2019 season.

TRANSFER PORTAL ADDITIONS HAVE PLAYED BIG ROLES IN EARLY GOING

- Miami added several important players via transfer portal once again this offseason, including CB Tyrique
 Stevenson (from Georgia), WR Charleston Rambo (from Oklahoma), DE Deandre Johnson (from Tennesee)
 and OL Justice Oluwaseun (from UNLV). All have factored heavily into Mlami's first two games.
- Stevenson ranks third on the Hurricanes with 16 total tackles, while Rambo leads Miami with 24 catches totaling 242 yards. Oluwaseun has started two games on the offensive line for the Hurricanes.

LASHLEE'S "POWER SPREAD" OFFENSE PAID DIVIDENDS IN YEAR ONE

- In his first year as Miami's offensive coordinator, **Rhett Lashlee**'s installation of an up-tempo "power spread" offense made a clear impact for Miami. Lashlee joined the Hurricanes in January 2020 from SMU.
- Teaming up with QB D'Eriq King, the Hurricanes shot up the NCAA leaderboards in nearly every category. 2021 will mark the first time since high school King will have the same coordinator two straight years.
- In Lashlee's first season as coordinator in Coral Gables, the Hurricanes jumped to No. 32 in FBS in total offense (from No. 98), No. 29 in passing offense (from No. 52), No. 26 in scoring offense (from No. 90), No. 17 in red zone offense (from No. 122) and No. 20 in first downs gained offense (from No. 84).

MALLORY NEXT UP AT TIGHT END U, CARRYING ON FAMILY LEGACY

- Following the departure of TE **Brevin Jordan**, who declared for the NFL after a standout career at UM, veteran **Will Mallory** is next in line to carry the torch for the tight end factory that is Miami Football.
- Mallory has flashed the ability to be a dominant figure during his three seasons at The U; during a three-game injury absence for Jordan last year, Mallory totaled 10 catches, 187 yards and three TDs.
- In his three seasons entering 2021, Mallory has totaled 43 receptions, 659 yards and seven TDs four in 2020 alone. This season, Mallory has eight catches totaling 64 yards in the first three starts of 2021.
- A football legacy, Mallory's grandfather Bill Mallory is the winningest coach in Indiana University history. His father, Mike, spent last season as assistant special teams coordinator of the Jacksonville Jaguars.

HURRICANES SIGN RECRUITING CLASS RANKED AMONG NATION'S BEST

- The Hurricanes reeled in a top-10 recruiting class in 2021, nabbing signatures from 10 ESPN top 300 prospects and 10 players ranked in the 247Sports Composite Top 247. UM's class was rated #9 by ESPN.
- Miami signed 21 prospects during the early signing period, with 18 of them hailing from the state of Florida. 15 of those 21 players call either Miami-Dade, Broward or Palm Beach County home.
- The Hurricanes signed 10 players ranked in the Rivals' top 250 prospects for the Class of 2021.
- Four members were named to the Adidas All-American Bowl while another five players were named to the Under Armour All-America Game. Miami signed two five-star recruits for the first time since 2012.

activeprocanes

Baltimore Ravens:

DL Calais Campbell

Buffalo Bills:

S Jaquan Johnson OL Jon Feliciano DE Gregory Rousseau

Chicago Bears:

S Deon Bush CB Artie Burns TE Jimmy Graham P Pat O Donnell

Cleveland Browns:

DE Joe Jackson TE David Njoku

Green Bay Packers:

LB Jonathan Garvin

Houston Texans:

TE Brevin Jordan

Indianapolis Colts:

DE Al-Quadin Muhammad

Jacksonville Jaguars:

OL Brandon Linder LB Shaquille Quarterman S Rayshawn Jenkins WR Phillip Dorsett

Las Vegas Raiders:

LB Denzel Perryman

Miami Dolphins:

DE Jaelan Phillips WR Allen Hurns

Minnesota VIkings:

WR K.J. Osborn TE Chris Herndon

New York Giants:

DL Trent Harris LB Quincy Roche

New York Jets:

WR Braxton Berrios S Adrian Colbert S Sheldrick Redwine

Seattle Seahawks:

RB DeeJay Dallas RB Travis Homer

Tampa Bay Buccaneers:

CB Dee Delanev

Washington Football Team:

Ereck Flowers



VETERAN BACK HARRIS NAMED ONE OF CFB's "FREAKS", HAS BACK-TO-BACK 100-YARD GAMES

- RB **Cam'Ron Harris** cracked the annual "Freaks" list from college football writer Bruce Feldman of The Athletic, who named Harris No. 50 in his list of the top 100 freaky athletes in the sport entering 2021. Harris ran for 1,385 yards and 17 touchdowns in his first three seasons with the Hurricanes.
- Harris leads the Hurricanes with 380 rushing yards in the team's first five games, averaging 5.8 yards per carry.
- Harris has posted back-to-back 100-yard games in the last two outings, marking the second time he has posted back-to-back performances and first time since doing it last year in the first two games of the 2020 season (vs. UAB, at Louisville). He has five career 100-yard games to his name.
- Last time out against Virginia (Sept. 30), Harris posted 111 yards on 14 carries with two touchdowns. Harris now has 22 career rushing touchdowns, which ranks 10th all-time at Miami. He surpassed Clinton Portis, who was previously 10th with 21 touchdowns, with his pair against the Cavaliers.

#50 Cam'Ron Harris, Miami, running back

"In three seasons Harris has run for 1,385 yards and 17 touchdowns. At 5-10, 214 pounds, he hit 23.07 MPH, which is one of the fastest speeds registered by anyone, college or pro, in game action. His 75-yard touchdown run against Louisville is a good example of that burst. His 3-cone time of 6.88 would've topped any running back at the 2020 combine. Harris also squats 525 pounds and benches 365."

Best Single-Game Rushing Outputs by Cam'Ron Harris:

Yardage (Carries)	Opponent	Date	Rushing TDs (Yards):
1) 136 (18)	Georgia Tech	10/19/2019	0
T-2) 134 (17)	UAB	9/10/2020	2 (66, 4)
T-2) 134 (9)	Louisville	9/19/2020	1 (75)
4) 111 (14)	Virginia	9/30/2021	2 (1, 57)
5) 100 (10)	Central Conn. State	9/25/2021	2 (51, 2)

FOUR PROCANES, TWO FIRST ROUNDERS SELECTED IN 2021 NFL DRAFT

- Four Hurricanes were selected in the 2021 NFL Draft: **Jaelan Phillips** (first round, Miami), **Gregory Rousseau** (first round, Buffalo), **Brevin Jordan** (fifth round, Houston) and **Quincy Roche** (sixth round, Pittsburgh.). For 47 consecutive years, Miami has had at least one player selected in the NFL Draft. With Phillips off the board at No. 18 and Rousseau at No. 30, Miami had two first-round selections for the first time since 2015. The Hurricanes had at least one defensive end drafted for the fifth straight year.
- The University of Miami leads all programs in the ACC in draft picks since 2000 (123). No program in the ACC had more alumni on NFL 53-man rosters than the Hurricanes did entering Week 1 of the 2020 NFL season, when Miami boasted 31 former players and more who were on practice squads. Miami had 25 players on active 53-man rosters as of the roster cutting deadline entering 2021.



OFFENSIVE RETURNERS - CAREER STARTS (AT LEAST FIVE STARTS AT MIAMI)

OFFENSE

Pos.	Name	2016	2017	2018	2019	2020	2021	Career
OL	Navaughn Donaldson, Sr.	-	10	12	12	0	3	38
OL	DJ Scaife, Jr., Jr.	-	-	7	13	11	2	32
OL	Corey Gaynor, R-Jr.	-	1	0	13	11	3	28
OL	Jakai Clark, So.	-	-	-	12	9	1	22
OL	Zion Nelson, So.	-	-	-	13	7	4	24
WR	Mike Harley, Sr.	-	5	4	4	8	4	25
WR	Dee Wiggins, Jr.	-	-	3	5	10	0	18
TE	Will Mallory, Jr.	-	-	1	8	6	4	19
QB	D'Erig King	-	-	-	-	11	3	14
OL	Jarrid Williams	-	-	-	-	11	2	13
WR	Mark Pope, Jr.	-	-	-	1	10	0	11
RB	Cam'Ron Harris	-	-	-	3	10	4	17

DEFENSIVE RETURNERS - CAREER STARTS (AT LEAST FIVE STARTS AT MIAMI)

ח	F	FI	FI	N	ς	F
u		ГΙ		м	3	С

PLIL	IIJL							
Pos.	Name	2016	2017	2018	2019	2020	2021	Career
LB	Zach McCloud, R-Sr.	11	11	9	1	8	2	42
DL	Jonathan Ford, Sr.	-	-	-	13	9	3	25
S	Amari Carter, Sr.	-	-	2	5	10	3	20
CB	DJ Ivey, Jr.	-	-	-	6	11	1	18
S	Gurvan Hall, Jr.	-	-	-	11	4	3	18
CB	Al Blades, Jr.	-	-	-	7	7	0	14
S	Bubba Bolden	-	-	-	1	9	4	14

SEVERAL HURRICANES EARN MAJOR PRESEASON RECOGNITION

• Several Hurricanes on both sides of the ball were selected as players to watch for major awards entering 2021, including some who earned preseason All-America and all-conference recognition:

Player D'Eriq King	Award Maxwell Award Davey O'Brien Award Walter Camp POTY	honor college football's top offensive player top quarterback college football's player of the year
Bubba Bolden	Bednarik Award Thorpe Award Nagurski Trophy	top defensive player top defensive back defensive player of the year
Michael Harley Will Mallory Clay James Zion Nelson Jarrid Williams Lou Hedley Jaylan Knighton	Biletnikoff Award Mackey Award AFCA Good Works Team Outland Trophy Outland Trophy Ray Guy Award Paul Hornung Award	top pass catcher top tight end community service top interior lineman top interior lineman top punter most versatile player



MANNY DIAZ

HEAD COACH | THIRD SEASON AT MIAMI (THIRD OVERALL) | 16-13

Manny Diaz, who has deep roots in the Miami community and catapulted the Hurricane's defense to elite status during his three years as the team's defensive coordinator from 2016-2018, was announced as the 25th head coach of the University of Miami football program on Sun., Dec. 30.

"Manny is one of the nation's elite coaches and the Canes Family has already embraced him and his incredible work ethic over the past three years," said UM Director of Athletics Blake James upon his hiring. "He is absolutely the passionate and innovative leader that our program needs, and we will work together to build an incredible staff to move our program back into championship contention."

In his most recent season as head coach of the Hurricanes in 2020, Diaz led Miami to an 8-3 overall record, including a 7-2 mark in Atlantic Coast Conference play, and an appearance in the Cheez-It Bowl. Miami won seven games in ACC play for the second time with Diaz on staff (2017) and the third time overall.

During his 20-year coaching career, Diaz, the son of a former Miami mayor, also named Manny Diaz, has coached in 19 bowl games, amassing a 13-6 record in bowls, and has coached numerous all-conference and NFL players at six collegiate institutions.

Diaz, who has an impressive resume during nearly two decades as a defensive specialist coaching several collegiate programs, accepted his dream job of leading a Hurricanes team he believes is destined to return to the top echelon of collegiate football in the years to come.

Miami delivered another stellar season on defense in 2018. The Hurricanes ranked No. 4 in the nation in total defense and ranked No. 1 in several categories,

including tackles for loss, third down conversion percentage and passing yards allowed. Defensive tackle Gerald Willis earned All-American honors from several outlets while linebacker Shaq Quarterman was named to the All-ACC First Team - one of eight all-conference picks.

Continuing the impressive trends from Diaz's first year running the defense, the Hurricanes ranked among the nation's leaders in several defensive categories in 2017, including first nationally in team sacks, third nationally in tackles for loss and ninth nationally in opponent yards per play. Five Hurricanes on the defensive side of the ball earned 2017 All-ACC honors while another three picked up Honorable Mention recognition. Thanks in large part to his dominating unit, Miami also ranked No. 5 nationally in turnover margin, No. 8 nationally in fumbles recovered and No. 15 nationally in passes intercepted.

Miami's defense enjoyed vast improvements under Diaz' watch and served as one of the top units both in the ACC and nationally in his first season in 2016. At the conclusion of the 2016 season, Miami was ranked No. 20 nationally in total defense (up from No. 69 the previous season), No. 9 in yards per play (No. 86 in 2015), No. 12 in scoring defense (No. 77 in 2015), No. 5 in tackles for loss (No. 105 in 2015), No. 22 in team sacks (No. 70 in 2015) and tied for No. 8 in defensive touchdowns allowed (No. 61 in 2015).

Miami was the only team in the country to start three true freshmen linebackers, and the Hurricanes' trio of Zach McCloud, Michael Pinckney and Shaquille Quarterman helped anchor the unit. Three defensive players earned ACSMA All-ACC honors - senior defensive backs Corn Elder (second team) and Rayshawn Jenkins (honorable mention) and Quarterman at linebacker (honorable mention).

In 2015, Diaz's defensive unit helped Mississippi State to a 9-4 record and a victory over NC State in the Belk Bowl. His defensive unit held opponents to just 23.2 points per game and ranked in the nation's top 10 in red zone defense and tackles for loss.

THE DIAZ FILE

Hometown: Miami, Fla.

College: Florida State University, 1995

Birthdate: March 13, 1974

Wife: Stephanie

Children: Colin, Gavin, Manny

COACHING CAREER

Florida State (Graduate Assistant), 1998-1999 North Carolina State (Graduate Assistant), 2000-01

North Carolina State (Linebackers), 2002-2003

North Carolina State (Safeties/Special Teams), 2004-05

Middle Tennessee State (Defensive Coordinator/Safeties), 2006-07

Middle Tennessee State (Defensive Coordinator/LBs), 2008-09

Mississippi State (Defensive Coordinator/LBs), 2010

Texas (Defensive Coordinator/LBs), 2011-13

Louisiana Tech (Defensive Coordinator / LBs) - 2014


Mississippi State (Defensive Coordinator) - 2015

Miami (Defensive Coordinator / LBs) - 2016-2018

Miami (Head Coach) - 2019 -



GAME SIX - NORTH CAROLINA



Diaz spent one season, 2014, at Louisiana Tech and his impact was felt in a big way. The Bulldogs led the nation in turnovers gained (42) with 16 fumble recoveries and 26 interceptions. Before his stop at Louisiana Tech, Diaz coached three seasons at Texas (2011-13). His 2011 defensive unit ranked ninth in total yards per play.

In 2010, during his first stint at Mississippi State, Diaz guided a defense that ranked No. 22 in the nation in scoring defense (19.9 ppg), No. 17 in rushing defense (214.9 ypg) and No. 17 in tackles for loss (7.0 pg). MSU also finished ranked No. 13 in red-zone defense (.730) and No. 22 in turnovers forced (28) nationally in 2010.

Before his first stop at Mississippi State, Diaz spent four seasons as defensive coordinator at Middle Tennessee State. Diaz coached linebackers for two years after mentoring the safeties during his first two years.

Diaz spent the 2000 and 2001 seasons at NCSU as a graduate assistant working primarily with the linebackers. During that time, the Wolfpack went to two bowl games and became the first ACC team to beat Florida State in Tallahassee.

Diaz began his coaching career at Florida State in 1998. In his two years as a graduate assistant, he was on the same coaching staff as former Miami head coach Mark Richt and was part of the Seminoles' national title-winning coaching staff in 1999.

Diaz and his wife Stephanie have three sons: Colin, Gavin and Manny.



THE LAST TIME...

Score 40-50 Points: 48 at Duke, 12/5/20, UM 48-0 Score 50-60 Points: 52 vs. Florida State. 9/26/20. UM 52-10 Score 60-70 Points: 69 vs. Central Connecticut State, 9/25/21, UM 69-0 Score 70-80 Points: 77 vs. Savannah State, 9/8/18, UM 77-0

200+ Rushing Yards: 322 vs. Central Connecticut State, 9/25/21, UM 69-0 400+ Passing Yards: 417 vs. Central Connecticut State, 9/25/21, UM 69-0 **500+ Total Yards**: 739 vs. Central Connecticut State, 9/25/21, UM 69-0

Force Five Turnovers: at Duke, 12/5/20, UM 48-0 (5) Force Three Lost Fumbles: vs. North Carolina, 9/27/18, UM 47-10 Force Four Lost Fumbles: at Duke, 12/5/20, UM 48-0 (5)

Hold Opponent Under 100 Yards Rushing: 29 vs. Central Connecticut State, 9/25/21, UM 69-0

Hold Opponent Under 100 Yards Passing: 73 at Georgia Tech, 11/10/18, GT 27-21 Hold Opponent Under 100 Total Yards: 78 vs. Savannah State, 9/8/18, UM 77-0 **Play An Overtime Game**: vs. Georgia Tech, 10/19/19, GT 28-21 (1 OT)

Win On Final Play Of Game: at Duke, 10/31/15, UM 30-27

SPECIAL TEAMS

Kickoff Return For TD By Hurricane: Corn Elder at Duke, 10/31/15, 91 yards, eight laterals, UM 30-27

By Opponent: Jalen Virgil, App State, 9/11/21, 100 yards, UM 25-23

Punt Return For TD By Hurricane: DeeJay Dallas, Pittsburgh, 11/24/18, 65 yards, UM 24-3

By Opponent: DJ Matthews, Florida State, 10/6/18, 74 yards, UM 28-27

Missed Extra Point By Hurricane: Camden Price vs. Central Connecticut State, 9/25/21, UM 69-0

By Opponent: Greg Huegel, Clemson, 10/24/15, CU 58-0

Blocked Punt Return For TD By Hurricane: Scott Patchan vs. Savannah State, 9/8/18, UM 77-0, recovered and returned 10 yards, blocked by Nesta Jade Silvera

By Opponent: Bill Schautz, Virginia, 11/07/09, 20-yard return, blocked by Trey Womack, UM 52-17 Blocked Field Goal By Hurricane: Bubba Bolden (twice), at Clemson, 10/10/20, Clemson 42-17

By Opponent: Team, App State, 9/11/21, UM 25-23

Blocked Punt By Hurricane: Nesta Jade Silvera vs. Savannah State, 9/8/18, UM 77-0

By Opponent: Charles Snowden, vs. Virginia, 11/18/17, UM 44-28

60+ Yard Punt By Hurricane: Lou Hedley vs. Virginia, 10/30/21, 62 yards, VA 30-28 By Opponent: Pressley Harvin III vs. Georgia Tech, 10/14/17, 62 yards, UM 25-24 70+Yard Punt By Hurricane: Justin Vogel vs. Clemson, 10/24/15, 73 yards, CU 58-0

By Opponent: Ben Arndt, Georgia Tech, 11/19/05, 78 yards, GT 14-10

50+Yard Field Goal By Hurricane: Andy Borregales, Michigan State, 9/18/21, 55 yards, MSU 38-17

By Opponent: Christopher Dunn, at NC State, 11/6/20, 53 yards, UM 44-41

Four Field Goals-Game By Hurricane: Jose Borregales, at Louisville, 9/19/20, (48, 57, 22, 40), UM 47-34

By Opponent: Alex Kessman, at Pittsburgh, 10/26/19, (54, 24, 29, 29), UM 16-12

Five Field Goals-Game By Hurricane: Michael Badgley at Pittsburgh, 11/27/15, (33, 48, 23, 45, 29), UM 29-24

By Opponent: Devin Barclay, Ohio State, 9/11/10, (24, 41, 21, 24, 24), OS 36-24

Interception Return For TD By Hurricane: Romeo Finley vs. North Carolina, 9/27/18, 83 yards, UM 47-10

By Opponent: Jacob Phillips, LSU, 9/2/18, 45 yards, LSU 33-17

Fumble Return For TD By Hurricane: Jon Garvin vs. North Carolina, 9/27/18, 9 yards, UM 47-10

By Opponent: Cayson Collins, North Carolina, 11/1/14, 39 yards, UM 47-20 Safety Recorded By Hurricanes: vs. App State, 9/11/21, UM 25-23

By Opponent: vs. Virginia, 9/30/21, VA 30-28

Shutout at Home By Hurricanes: vs. Central Connecticut State. 9/25/21. UM 69-0

By Opponent: vs. Clemson, 10/24/15, CU 58-0

Shutout On Road By Hurricanes: at Duke, 12/5/20, UM 48-0

By Opponent: at Florida State, 10/4/97, FSU 47-0

100-Yard Rushing-Game By Hurricane: Cam'Ron Harris (111 yards, 14 carries) vs. Virginia, 9/30/21, VA 30-28

By Opponent: Kenneth Walker III (172 yards, 27 carries), vs. Michigan State, 9/18/21, MSU 38-17

200-Yard Rushing-Game By Hurricane: Mark Walton (204, 11 carries), vs. Toledo, 9/23/17, UM 52-30

By Opponent: Michael Carter (308 yards, 24 carries), and Javonte Williams (236 yards, 23 carries), vs. UNC, 12/12/20, UNC 62-26

300-Yard Passing-Game By Hurricane: D'Eriq King at Louisville, 9/19/20, 325 yards, 18-of-30, UM 47-34

By Opponent: Bryce Young vs. Alabama, 9/4/21, 344 yards, 27-of-38, UA 44-14

400-Yard Passing-Game By Hurricane: D'Eriq King at NC State, 11/6/20, 430 yards, 31-of-41, UM 44-41

By Opponent: Teddy Bridgewater, Louisville, 12/28/13 (Russell Athletic Bowl in Orlando, Fla.), 447 yards, 35-of-45, UL 36-9

500-Yard Passing-Game By Hurricane: Stephen Morris vs. NC State, 9/29/12, 26-of-49, UM 44-37

By Opponent: Cade McNown, UCLA, 12/5/98, 513 yards, 26-of-35, UM 49-45

100-Yard Receiving-Game By Hurricane: Charleston Rambo (9/18/21 vs. Michigan State), 12 catches, 152 yards, MSU 38-17

By Opponent: Jameson Williams (9/4/21 vs. Alabama), 4 catches, 126 yards, UA 44-13

200-Yard Receiving-Game By Hurricane: Phillip Dorsett vs. Arkansas State, 9/13/14, 201 yards, 4 receptions, UM 41-20

By Opponent: Jamison Crowder, Duke, 11/24/12, 203 yards, 8 receptions, UM 52-45

Three Rushing TDs - Game By Hurricane: DeeJay Dallas vs. Bethune-Cookman (1, 51, 1), 9/14/19, UM 63-0

By Opponent: Javonte Williams, North Carolina (2, 1, 1), 12/12/20, UNC 62-26

Four Rushing TDs-Game By Hurricane: Mark Walton vs Florida Atlantic, 9/10/16, (7, 3, 16, 30), UM 38-10

By Opponent: Brandon Connette, Duke, 11/16/13, (2, 3, 1, 4), DU 48-30

Four Passing TDs-Game By Hurricane: N'Kosi Perry vs. Virginia Tech, 10/5/19 (38, 6, 13, 25), VT 42-35

By Opponent: (4) Bryce Young vs. Alabama, 9/4/21 (37, 9, 25, 94), UA 44-13

Five Passing TDs-Game By Hurricane: D'Eriq King at NC State, 11/6/20 (3, 39, 20, 17, 54), UM 44-41

By Opponent: Sam Bradford, Oklahoma, 9/8/07, (23, 24, 6, 30, 9), OU 51-13

Six Passing TDs-Game By Hurricane: Jarren Williams vs. Louisville, 11/9/19, (67, 14, 10, 17, 31, 28), UM 52-27 Three Receiving TDs-Game By Hurricane: Leonard Hankerson at Clemson, 10/2/10, (22, 65, 7), UM 30-21

By Opponent: Dalton Keene, Virginia Tech, 10/5/19, (20, 17, 5), VT 42-35

Date	Opponent		Score	Overall	Conference	Time	Attend
Sep 04, 2021	vs #1 Alabama	L	13-44	0-1	0-0	3:34	71829
Sep 11, 2021	APPALACHIAN ST.	W	25-23	1-1	0-0	03:33	45877
Sep 18, 2021	MICHIGAN ST.	L	17-38	1-2	0-0	03:51	46427
Sep 25, 2021	CENTRAL CONN. ST.	W	69-0	2-2	0-0	04:08	44019
*Sep 30, 2021	VIRGINIA	L	28-30	2-3	0-1	03:43	37269

Team Statistics	UM	OPP
SCORING	152	135
Points Per Game	30.4	27.0
Points Off Turnovers	17	24
FIRST DOWNS	122	104
Rushing	49	43
Passing	56	54
Penalty	17	7
RUSHING YARDAGE	805	677
Yards gained rushing	955	862
Yards lost rushing	150	185
Rushing Attempts	183	179
Average Per Rush	4.4	3.8
Average Per Game	161.0	135.4
TDs Rushing	10	5
PASSING YARDAGE	1387	1253
Comp-Att-Int	117-178-4	111-185-3
Average Per Pass	7.8	6.8
Average Per Catch	11.9	11.3
Average Per Game	277.4	250.6
TDs Passing	9	10
TOTAL OFFENSE	2192	1930
Total Plays	361	364
Average Per Play	6.1	5.3
Average Per Game	438.4	386.0
KICK RETURNS: #-Yards	5-95	9-238
PUNT RETURNS: #-Yards	10-74	7-15
INT RETURNS: #-Yards	3-9	4-12
KICK RETURN AVERAGE	19.0	26.4
PUNT RETURN AVERAGE	7.4	2.1
INT RETURN AVERAGE	3.0	3.0
FUMBLES-LOST	5-3	5-1
PENALTIES-Yards	34-340	37-329
Average Per Game	68.0	65.8
PUNTS-Yards	23-1052	28-1264
Average Per Punt	45.7	45.1
Net punt average	45.1	40.4
KICKOFFS-Yards	30-1694	29-1811
Average Per Kick	56.5	62.4
Net kick average	39.4	41.1
TIME OF POSSESSION/Game	26:24	33:32
3RD-DOWN Conversions	29/71	36/82
3rd-Down Pct	41%	44%
4TH-DOWN Conversions	5/8	3/8
4th-Down Pct	62%	38%
SACKS BY-Yards	11-87	16-99
MISC YARDS	0	0
TOUCHDOWNS SCORED	19	16
FIELD GOALS-ATTEMPTS	6-9	7-9
ON-SIDE KICKS	0-0	0-0
RED-ZONE SCORES	(15-20) 75%	(13-14) 93%
RED-ZONE TOUCHDOWNS	(11-20) 55%	(8-14) 57%
PAT-ATTEMPTS	(18-19) 95%	(14-14) 100%
ATTENDANCE	· 173592	0
Games/Avg Per Game	4/43398	0/0
Neutral Site Games		1/71829

Score by Quarters	1st	2nd	3rd	4th	ОТ	Total
Miami (FL)	30	48	51	23	0	152
Opponents	26	41	35	33	0	135

Sep 04, 2021 vs # Sep 11, 2021 APF Sep 18, 2021 MIC Sep 25, 2021 CEN	PALACHIAN ST. V HIGAN ST. NTRAL CONN. ST. V	V 25-23 4 _ 17-38 4 V 69-0 4	Att. 71829 45877 46427 44019	Record: All games Conference Non-Conference	Overall 2-3 0-1 2-2	Home 2-2 0-1 2-1	0-0 0-0 0-0	Neutral 0-1 0-0 0-1
* Sep 30, 2021 VIR Rushing Cam'Ron Harris	GINIA gp att gain loss net 5 65 383 3 380	avg td lg 5.8 5 57	37269 avg/g 76.0	Team Statistics FIRST DOWNS Rushing Passing			UM 122 49 56	OPP 104 43 54
D'Eriq King Thad Franklin, Jr. Cody Brown	3 40 161 65 96 1 7 88 0 88 5 14 79 2 77	2.4 0 29 12.6 1 31 5.5 2 16	32.0 88.0 15.4	Penalty RUSHING YARDAG Rushing Attempts	E		17 805 183	7 677 179
Jaylan Knighton Jake Garcia Donald Chaney, Jr. Brashard Smith	1 15 47 0 47 1 1 45 0 45 2 11 46 2 44 4 5 16 0 16	3.1 0 10 45.0 0 45 4.0 1 20 3.2 0 4	47.0 45.0 22.0 4.0	Average Per Rush Average Per Game TDs Rushing PASSING YARDAGI			4.4 61.0 10 387	3.8 135.4 5 1253
Peyton Matocha Michael Parrott Tyler Van Dyke	1 3 24 11 13 5 1 12 0 12 3 14 48 42 6	0.4 1 24	13.0 2.4 2.0	Comp-Att-Int Average Per Pass Average Per Catch			7.8 1.9	1-185-3 6.8 11.3
Isaiah Cashwell Michael Harley Total Opponents	1 2 5 1 4 5 1 1 0 1 5 183 955 150 805 5 179 862 185 677	2.0 0 5 1.0 0 1 4.4 10 57 3.8 5 34	4.0 0.2 161.0 135.4	Average Per Game TDs Passing TOTAL OFFENSE Average Per Play			77.4 9 192 6.1	250.6 10 1930 5.3
Passing D'Eriq King Tyler Van Dyke	3 120.76 81-122-4 6	oct yds td 5.4 767 3 1.0 473 4	lg avg/g 36 255.7 83 157.7	Average Per Game KICK RETURNS: #-Y PUNT RETURNS: #-Ya INT RETURNS: #-Ya	Yards	į	88.4 5-95 9-74 3-9	386.0 9-238 7-15 4-12
Jáke Garcia TEAM Peyton Matocha	1 213.91 11-14-0 70 3 0.00 0-1-0 1 0.00 0-0-0	3.6 147 2 0.0 0 0 0.0 0 0	44 147.0 0 0.0 0 0.0	FUMBLES-LOST PENALTIES-Yards PUNTS-AVG		23-4	5-3 340 15.7	5-1 37-329 28-45.1
Total Opponents Receiving	5 131.49 111-185-3 6	5.7 1387 9 0.0 1253 10	83 277.4 94 250.6	TIME OF POSSESS 3RD-DOWN Convers 4TH-DOWN Convers	sions		6:24 0/71 5/8	33:32 36/82 3/8
Charleston Rambo Michael Harley Keyshawn Smith	5 31 387 12.5 2 5 22 193 8.8 2 5 13 166 12.8 0	42 77.4 27 38.6 36 33.2		Interceptions James Williams Amari Carter	no. 1 1 1	yds avg to 0 0.0 0.0 0 0.0 0 0.0 0 0.0 0 0.0 0 0.0 0 0.0 0 0.0 0 0.0 0 0.0 0 0.0 0.0 0.0 0 0.0 0 0.0 0 0.0 0 0.0 0 0.0 0 0.0 0 0.0 0 0.0 0 0.0 0 0.0 0.0 0 0.0 0 0.0 0 0.0 0 0.0 0 0.0 0 0.0 0 0.0 0 0.0 0 0.0 0 0.0 0.0 0 0.0 0 0.0 0 0.0 0 0.0 0 0.0 0 0.0 0 0.0 0 0.0 0 0.0 0 0.0 0.0 0 0.0 0 0.0 0 0.0 0 0.0 0 0.0 0 0.0 0 0.0 0 0.0 0 0.0 0 0.0 0.0 0 0.0 0 0.0 0 0.0 0 0.0 0 0.0 0 0.0 0 0.0 0 0.0 0 0.0 0 0.0 0.0 0 0.0 0 0.0 0 0.0 0 0.0 0 0.0 0 0.0 0 0.0 0 0.0 0 0.0 0 0.0 0.0 0 0.0 0 0.0 0 0.0 0 0.0 0 0.0 0 0.0 0 0.0 0 0.0 0 0.0 0 0.0 0.0 0 0.0 0 0.0 0 0.0 0 0.0 0 0.0 0 0.0 0 0.0 0 0.0 0 0.0 0 0.0 0.0 0 0.0 0 0.0 0 0.0 0 0.0 0 0.0 0 0.0 0 0.0 0 0.0 0 0.0 0 0.0 0.0 0 0.0 0 0.0 0 0.0 0 0.0 0 0.0 0 0.0 0 0.0 0 0.0 0 0.0 0 0.0 0.0 0 0.0 0 0.0 0 0.0 0 0.0 0 0.0 0 0.0 0 0.0 0 0.0 0 0.0 0 0.0 0.0 0 0.0 0 0.0 0 0.0 0 0.0 0 0.0 0 0.0 0 0.0 0 0.0 0 0.0 0 0.0 0.0 0 0.0 0 0.0 0 0.0 0 0.0 0 0.0 0 0.0 0 0.0 0 0.0 0 0.0 0 0.0 0.0 0 0.0 0 0.0 0 0.0 0 0.0 0 0.0 0 0.0 0 0.0 0 0.0 0 0.0 0 0.0 0.0 0 0.0 0 0.0 0 0.0 0 0.0 0 0.0 0 0.0 0 0.0 0 0.0 0 0.0 0 0.0 0.0 0 0.0 0 0.0 0 0.0 0 0.0 0 0.0 0 0.0 0 0.0 0 0.0 0 0.0 0 0.0 0) Ŏ	
Cam'Ron Harris Xavier Restrepo Will Mallory Brashard Smith	5 10 200 20.0 1 5 9 64 7.1 0 4 6 99 16.5 1	83 23.8 45 40.0 15 12.8 75 24.8		Corey Flagg, Jr. Punting Lou Hedley	no. yo		tb fc i20 50 0 9 11	0+ blk 7 0
Romello Brinson Dee Wiggins Elijah Arroyo Jacolby George	4 5 58 11.6 1 4 4 25 6.2 0 5 2 18 9.0 0 2 1 44 44.0 1	17 14.5 12 6.2 11 3.6 44 22.0		Punt Returns Tyrique Stevenson Xavier Restrepo	no. 6 2	yds avg to 59 9.8 (-2 -1.0) 2Ž	
Kahlil Brantley Donald Chaney, Jr. Michael Redding III	1 1 7 7.0 0 2 1 4 4.0 0 4 1 3 3.0 0 5 117 1387 11.9 9	7 7.0 4 2.0 3 0.8 83 277.4		Jacolby George Michael Harley Total	1 1 10 7	6 6.0 11 11.0 74 7.4 15 2.1) 11) 22	
Total Opponents Field Goals	5 111 1253 11.3 10 fg pct. 01-19 20-29	94 250.6 30-39 40-49 50	-99 lg blk	Opponents Kick Returns Keyshawn Smith	no. 1	yds avg to 22 22.0	lg) 22	
Andres Borregales Scoring	6-9 66.7 0-0 2-3 td fg kick rush	2-4 1-1 1- rcv pass dxp		Amari Carter Brashard Smith Xavier Restrepo Michael Harley	1 1 1 1	20 20.0 27 27.0 8 8.0 18 18.0) 27) 8	
Cam'Ron Harris Andres Borregales Charleston Rambo	6 - 6-9 16-16 - 2		- 36 - 34 - 12	Total Opponents	5 9	95 19.0 238 26.4) 27 I 100	
Cody Brown Michael Harley Xavier Restrepo Thad Franklin, Jr.	2		- 12 - 12 - 6 - 6	Charleston Ramb Michael Harley	5 380 5 0 5 5 1	387 0 (193 11 1	0 499 0 387 3 0 223	9 99.8 7 77.4 3 44.6
Tyler Van Dyke Jacolby George Donald Chaney, Jr. Brashard Smith	1		- 6 - 6 - 6	Keyshawn Smith Total	5 0 ° 5 805 13	200 -2 3 166 0 2 387 74 9 253 15 23	2 0 188 5 9 2370	37.6 3 474.0
Romello Brinson TEAM Camden Price	1 2-3 -		- 6 1 2 - 2	Total Offense D'Eriq King	g pl	ays rush p 162 96	ass total a	avg/g 287.7
Total Opponents Score by Quarters	19 6-9 18-19 - 16 7-9 14-14 1-2 1st 2nd 3rd 4th	- от Total	1 152 1 135	Tyler Van Dyke Cam'Ron Harris Jake Garcia Thad Franklin, Jr.	3 5 1 1	65 380 15 45 7 88	147 192 1 0 88	76.0 192.0 88.0
Miami (FL) Opponents	30 48 51 23 26 41 35 33	0 152 0 135 Tackles		Total Opponents Sacks Pass defe	5		387 2192 4 253 1930 3 blkd	
	•	IUCKICS	•	Julka Fass Utilit	1130	i dilipiez	, DINU	

Rushing	gp	att	gain		net	avg	td	Ig	avg	<u>1/g</u>
Cam'Ron Harris	5	65	383	3	380	5.8	5	57	76	6.0
D'Eriq King	3	40	161	65	96	2.4	0	29	32	2.0
Thad Franklin, Jr.	1	7	88	0	88	12.6	1	31	88	3.0
Cody Brown	5	14	79	2	77	5.5	2	16	15	5.4
Jaylan Knighton	1	15	47	0	47	3.1	0	10	47	.0
Jake Garcia	1	1	45	0	45	45.0	0	45	45	5.0
Donald Chaney, Jr.	2	11	46	2	44	4.0	1	20	22	2.0
Brashard Smith	4	5	16	0	16	3.2	0	4	4	.0
Peyton Matocha	1	3	24	11	13	4.3	0	16	13	3.0
Michael Parrott	5	1	12	0	12	12.0	0	12	2	.4
Tyler Van Dyke	3	14	48	42	6	0.4	1	24	2	2.0
Isaiah Cashwell	1	2	5	1	4	2.0	0	5	4	.0
Michael Harley	5	1	1	0	1	1.0	0	1	0	.2
Jacolby George	2	1	0	7	-7	-7.0	0	0	-3	5.5
TEAM	3	3	0	17	-17	-5.7	0	0	-5	5.7
Total	5	183	955	150	805	4.4	10	57	161	.0
Opponents	5	179	862	185	677	3.8	5	34	135	5.4
Passing	gp	effic	com	ıp-att-in	t p	ct	yds	td	lg	avg/g
D'Eriq King	3	120.76	81	-122-4	66	.4	767	3	36	255.7
Tyler Van Dyke	3	190.08	25	5-41-0	61	.0	473	4	83	157.7
Jake Garcia	1	213.91		1-14-0	78		147	2	44	147.0
TEAM	3	0.00)-1-0		.0	0	0	0	0.0
Peyton Matocha	1	0.00)-0-0		.0	0	0	0	0.0
Total	5	143.38		7-178-4	65		387	9	83	277.4
Opponents	5	131.49	111	1-185-3	60	.0 1	253	10	94	250.6
Receiving	gp	no.	yds	avg	td	lg 10	avg			
Charleston Rambo	5	31	387	12.5	2	42	77			
Michael Harley	5	22	193	8.8	2	27	38			
Keyshawn Smith	5	13	166	12.8	0	36	33			
Cam'Ron Harris	5	11	119	10.8	1	83	23			
Xavier Restrepo	5	10	200	20.0	1	45	40			
Will Mallory	5	9	64	7.1	0	15	12			
Brashard Smith	4	6	99	16.5	1	75	24			
Romello Brinson	4	5	58	11.6	1	17	14			
Dee Wiggins	4	4	25	6.2	0	12		5.2		
Elijah Arroyo	5	2	18	9.0	0	11		3.6		
Jacolby George	2	1	44	44.0	1	44	22			
Kahlil Brantley	1	1	7	7.0	0	7		'.0		
Donald Chaney, Jr.	2	1	4	4.0	0	4		2.0		
Michael Redding III	4	11	3	3.0	0	3		<u>8.0</u>		
Total	_	117	1207	110	0	02	277	, A		

5 117 1387 11.9

5 111 1253 11.3 10 94 250.6

9 83 277.4

Punt Returns	no.	yds	avg	td	lg
Tyrique Stevenson	6	59	9.8	0	22
Xavier Restrepo	2	-2	-1.0	0	0
Jacolby George	1	6	6.0	0	6
Michael Harley	1	11	11.0	0	11
Total	10	74	7.4	0	22
Opponents	7	15	2.1	0	10
Interceptions	no.	yds	avg	td	lg
Amari Carter	1	0	0.0	0	0
Corey Flagg, Jr.	1	9	9.0	0	9
James Williams	1	0	0.0	0	
Total	3	9	3.0	0	<u>0</u>
				-	
Opponents	4	12	3.0	0	13
Kick Returns	no.	yds	avg	td	lg
Michael Harley	1	18	18.0	0	18
Xavier Restrepo	1	8	8.0	0	8
Brashard Smith	1	27	27.0	0	27
Amari Carter	1	20	20.0	0	20
Keyshawn Smith	1	22	22.0	0	22
Total	5	95	19.0	0	27
Opponents	9	238	26.4	1	100
Fumble Returns	no.	yds	avg	td	la
Total	0	<u>yus</u>	0.0	0	<u>lg</u>
	1	4		-	4
Opponents	ı	4	4.0	0	4

Total

Opponents

				PAT					
Scoring	td	fg	kick	rush	rcv p	oass	dxp	saf	pts
Cam'Ron Harris	6	-	-	-	-	-	-	-	36
Andres Borregales	-	6-9	16-16	-	-	-	-	-	34
Charleston Rambo	2	-	-	-	-	-	-	-	12
Cody Brown	2	-	-	-	-	-	-	-	12
Michael Harley	2	-	-	-	-	-	-	-	12
Jacolby George	1	-	-	-	-	-	-	-	6
Thad Franklin, Jr.	1	-	-	-	-	-	-	-	6
Tyler Van Dyke	1	-	-	-	-	-	-	-	6
Romello Brinson	1	-	-	-	-	-	-	-	6
Donald Chaney, Jr.	1	-	-	-	-	-	-	-	6
Xavier Restrepo	1	-	-	-	-	-	-	-	6
Brashard Smith	1	-	-	-	-	-	-	-	6
Camden Price	-	-	2-3	-	-	-	-	-	2
TEAM	-	-	-	-	-	-	-	1	2
Total	19	6-9	18-19	-	-	-	-	1	152
Opponents	16	7-9	14-14	1-2	-	-	-	1	135

Total Offense	g	plays	rush	pass	total	avg/g
D'Eriq King	3	162	96	767	863	287.7
Tyler Van Dyke	3	55	6	473	479	159.7
Cam'Ron Harris	5	65	380	0	380	76.0
Jake Garcia	1	15	45	147	192	192.0
Thad Franklin, Jr.	1	7	88	0	88	88.0
Cody Brown	5	14	77	0	77	15.4
Jaylan Knighton	1	15	47	0	47	47.0
Donald Chaney, Jr	. 2	11	44	0	44	22.0
Brashard Smith	4	5	16	0	16	4.0
Peyton Matocha	1	3	13	0	13	13.0
Michael Parrott	5	1	12	0	12	2.4
Isaiah Cashwell	1	2	4	0	4	4.0
Michael Harley	5	1	1	0	1	0.2
Jacolby George	2	1	-7	0	-7	-3.5
TEAM	3	4	-17	0	-17	-5.7
Total	5	361	805	1387	2192	438.4
Opponents	5	364	677	1253	1930	386.0

Field Goals	fg	pct.	01-19	20-29	30-39	40-49	50-99	lg	blk
Andres Borregales	6-9	66.7	0-0	2-3	2-4	1-1	1-1	55	1
FG Sequence	Miami ((FL)			Oppor	nents			
Alabama Appalachian St. Michigan St.	(37),(2 (27),35 27,(55)	8) 5,(38),(4	43)		(38),((22) (23),3	51),(40)		
Central Conn. St. Virginia	- 33	,			30 (43),(3				

Punting	no.	yds	avg	lg	tb	fc	i20 50-	+ blk
Lou Hedley	23	1052	45.7	62	0	9	11 7	7 0
Total	23	1052	45.7	62	0	9	11 7	7 0
Opponents	28	1264	45.1	65	3	4	12 1	1 0
Kickoffs	no.	yds	avg	tb	ob	retn	net	ydln
Andres Borregales	30	1694	56.5	11	0			
Total	30	1694	56.5	11	0	26.4	39.4	25
Opponents	29	1811	62.4	21	2	19.0	41.1	23

Numbers in (parentheses) indicate field goal was made.



All Purpose	q	rush	rcv	pr	kr	ir	total	avg/g
Cam'Ron Harris	5	380	119	0	0	0	499	99.8
Charleston Ram	5	0	387	0	0	0	387	77.4
Michael Harley	5	1	193	11	18	0	223	44.6
Xavier Restrepo	5	0	200	-2	8	0	206	41.2
Keyshawn Smith	5	0	166	0	22	0	188	37.6
Brashard Smith	4	16	99	0	27	0	142	35.5
D'Eriq King	3	96	0	0	0	0	96	32.0
Thad Franklin, Jr	1	88	0	0	0	0	88	88.0
Cody Brown	5	77	0	0	0	0	77	15.4
Will Mallory	5	0	64	0	0	0	64	12.8
Tyrique Stevens	5	0	0	59	0	0	59	11.8
Romello Brinson	4	0	58	0	0	0	58	14.5
Donald Chaney,	2	44	4	0	0	0	48	24.0
Jaylan Knighton	1	47	0	0	0	0	47	47.0
Jake Garcia	1	45	0	0	0	0	45	45.0
Jacolby George	2	-7	44	6	0	0	43	21.5
Dee Wiggins	4	0	25	0	0	0	25	6.2
Amari Carter	3	0	0	0	20	0	20	6.7
Elijah Arroyo	5	0	18	0	0	0	18	3.6
Peyton Matocha	1	13	0	0	0	0	13	13.0
Michael Parrott	5	12	0	0	0	0	12	2.4
Corey Flagg, Jr.	5	0	0	0	0	9	9	1.8
Kahlil Brantley	1	0	7	0	0	0	7	7.0
Tyler Van Dyke	3	6	0	0	0	0	6	2.0
Isaiah Cashwell	1	4	0	0	0	0	4	4.0
Michael Redding	4	0	3	0	0	0	3	0.8
TEAM	3	-17	0	0	0	0	-17	-5.7
Total	5	805	1387	74	95	9	2370	474.0
Opponents	5	677	1253	15	238	12	2195	439.0

	1		Sacks	Pass d	Fumble	blkd						
# Defensive Leaders	gр	ua	a	tot	tfl/yds	no-yds	int-yds	brup qb	h rcv-yds	ff	kick	saf
21 Bubba Bolden	5	20	14	34	2.5-5			2	1 .			
26 Gurvan Hall, Jr.	4	21	7	28	1.0-1							
3C Te'Cory Couch	5	16	8	24	1.5-5			3				
7S Waynmon Steed	5	12	11	23	2.0-13	1.0-8						
1F Corey Flagg, Jr.	5	13	9	22	2.0-12	1.0-9	1-9		1 .			
2S Tyrique Stevenson	5	13	7	20	1.0-1			3				
5C Amari Carter	3	8	8	16	2.0-2		1-0		1 .			
3F Gilbert Frierson	5	9	7	16								
1S Nesta Jade Silvera	5	6	9	15	3.0-6				1 .			
8I DJ Ivey	5	7	7	14								
3M Zach McCloud	5	6	7	13	3.5-25	2.0-17						
44 Bradley Jennings, Jr	5	4	8	12					1 .			
1H Jared Harrison-Hunte	4	4	7	11	3.5-11				2 .			
4S Keontra Smith	3	3	7	10	1.5-6							
4K Kamren Kinchens	5	6	4	10	1.5 0			1		1		
33 Chantz Williams	5	3	5	8	2.5-18	2.5-18		1		1	•	·
0 James Williams	5	4	4	8	0.5-2	2.5 10	1-0	1		-	•	•
91 Jordan Miller	4	5	3	8	2.0-9	1.0-8	1 0	-	. 1-0		•	
2H Jahfari Harvey	5	3	4	7	3.0-22	2.5-20	•	•	1 .	•	•	•
3) Deandre Johnson	5	5	1	6	2.0-7	2.5 20		•	1 .		•	
56 Leonard Taylor	2	2	3	5	2.5-6	0.5-3		1		•	•	•
96 Jonathan Ford	5	2	3	5	2.5 0	0.5 5					•	•
6B Sam Brooks, Jr.	2	3	1	4	•	•	•	•	1 .	•	•	•
99 Elijah Roberts	3	1	3	4	0.5-4	0.5-4		•			•	
	4	1	2	3	0.5-4	0.5-4	•	•		•	•	•
7B Al Blades, Jr. 1C Chase Smith		1	2	3	0.5-2					•		•
	4	_			•			1		•	•	•
20 Jalen Harrell	1	2	1 1	3	•			•			•	
9T Deshawn Troutman	2				•			•		•	•	•
8A Tirek Austin-Cave	3	1	1	2	•			•			•	•
23 Cam'Ron Harris	5	2		2			•	•			•	•
6C Malik Curtis	2	1	1	2								
58 Clay James	5		1	1								
60 Zion Nelson	4	1		1								
70 Justice Oluwaseun	2	1		1				•		•		
7 Xavier Restrepo	5	1		1								
28 Marcus Clarke	5		1	1							•	
41 Michael Parrott	5	1		1								
4R Ryan Ragone	1		1	1								
8 Dee Wiggins	4		1	1								
9H Avery Huff	5		1	1				1				
тм ТЕАМ	3											1
93 Jabari Ishmael	1								1 .			
Total	5		160	350	37-157	11-87	3-9		0 1-0	2		1
Opponents	5	201	120	321	35-134	16-99	4-12	19	6 3-4	3	1	1

#1 King, D	Comp	Att	Int	Pct	Yards	TD	Long	Sacked	Effic
Alabama	23	30	2	76.7	179	1	29	4-21	124.45
Appalachian St.	20	33	0	60.6	200	0	36	2-12	111.52
Michigan St.	38	59	2	64.4	388	2	28	3-16	124.05
TOTALS	81	122	4	66.4	767	3	36	9-49	120.76
#9 Van Dyke, T	Comp	Att	Int	Pct	Yards	TD	Long	Sacked	Effic
Alabama	0	1	0	0.0	0	0	0	0-0	0.00
Central Conn. St.	10	11	0	90.9	270	3	83	2-19	387.09
Virginia	15	29	0	51.7	203	1	45	4-20	121.90
TOTALS	25	41	0	61.0	473	4	83	6-39	190.08
#13 Garcia, J	Comp	Att	Int	Pct	Yards	TD	Long	Sacked	Effic
Central Conn. St.	11	14	0	78.6	147	2	44	0-0	213.91
TOTALS	11	14	0	78.6	147	2	44	0-0	213.91
#TM TEAM	Comp	Att	Int	Pct	Yards	TD	Long	Sacked	Effic
Michigan St.	0	1	0	0.0	0	0	0	0-0	0.00
TOTALS	0	1	0	0.0	0	0	0	0-0	0.00

RUSHING	No-Yds/TD	UA	APP	MSU	CCSU	UVA
Harris, C RB	65-380/5	12-37/0	18-91/1	11-44/0	10-100/2	14-108/2
King, D QB	40-96/0	9-10/0	19-79/0	12-7/0	DNP	DNP
Franklin, T RB	7-88/1	DNP	DNP	DNP	7-88/1	DNP
Brown, C RB	14-77/2	-	-	-	14-77/2	-
Knighton J RB	15-47/0	DNP	DNP	DNP	DNP	15-47/0
Garcia, J QB	1-45/0	DNP	DNP	DNP	1-45/0	DNP
Chaney, D RB	11-44/1	7-23/0	4-21/1	DNP	DNP	DNP
Smith, B WR	5-16/0	DNP	-	-	2-8/0	3-8/0
Matocha, P QB	3-13/0	DNP	DNP	DNP	3-13/0	DNP
Parrott, M FB	1-12/0	-	-	-	1-12/0	-
Van Dyke, T QB	14-6/1	3-17/0	DNP	DNP	317/0	8-6/1
Cashwell, I RB	2-4/0	DNP	DNP	DNP	2-4/0	DNP
Harley, M WR	1-1/0	-	-	1-1/0	-	-
George, J WR	17/0	DNP	DNP	DNP	17/0	-
TEAM	317/0	DNP	216/0	-	11/0	DNP
RECEIVING	No-Yds/TD	UA	APP	MSU	CCSU	UVA
RECEIVING Rambo, C WR	No-Yds/TD 31-387/2	UA 7-34/0	APP 5-52/0	MSU 12-156/2	CCSU 2-46/0	UVA 5-99/0
Rambo, C WR	31-387/2	7-34/0	5-52/0	12-156/2	2-46/0	5-99/0
Rambo, C WR Restrepo, X WR	31-387/2 10-200/1	7-34/0 3-55/1	5-52/0 1-18/0	12-156/2 1-7/0	2-46/0 4-75/0	5-99/0 1-45/0
Rambo, C WR Restrepo, X WR Harley, M WR	31-387/2 10-200/1 22-193/2	7-34/0 3-55/1 3-23/0	5-52/0 1-18/0 5-27/0	12-156/2 1-7/0 4-51/0	2-46/0 4-75/0 4-47/1	5-99/0 1-45/0 6-45/1
Rambo, C WR Restrepo, X WR Harley, M WR Smith, Key WR	31-387/2 10-200/1 22-193/2 13-166/0	7-34/0 3-55/1 3-23/0 4-40/0	5-52/0 1-18/0 5-27/0 4-70/0	12-156/2 1-7/0 4-51/0 4-50/0	2-46/0 4-75/0 4-47/1	5-99/0 1-45/0 6-45/1 1-6/0
Rambo, C WR Restrepo, X WR Harley, M WR Smith, Key WR Harris, C RB	31-387/2 10-200/1 22-193/2 13-166/0 11-119/1	7-34/0 3-55/1 3-23/0 4-40/0 2-8/0	5-52/0 1-18/0 5-27/0 4-70/0	12-156/2 1-7/0 4-51/0 4-50/0 7-22/0	2-46/0 4-75/0 4-47/1 - 1-83/1	5-99/0 1-45/0 6-45/1 1-6/0
Rambo, C WR Restrepo, X WR Harley, M WR Smith, Key WR Harris, C RB Smith, B WR	31-387/2 10-200/1 22-193/2 13-166/0 11-119/1 6-99/1	7-34/0 3-55/1 3-23/0 4-40/0 2-8/0 DNP	5-52/0 1-18/0 5-27/0 4-70/0 1-6/0	12-156/2 1-7/0 4-51/0 4-50/0 7-22/0	2-46/0 4-75/0 4-47/1 - 1-83/1 5-91/1	5-99/0 1-45/0 6-45/1 1-6/0 - 1-8/0
Rambo, C WR Restrepo, X WR Harley, M WR Smith, Key WR Harris, C RB Smith, B WR Mallory, W TE	31-387/2 10-200/1 22-193/2 13-166/0 11-119/1 6-99/1 9-64/0	7-34/0 3-55/1 3-23/0 4-40/0 2-8/0 DNP 2-12/0	5-52/0 1-18/0 5-27/0 4-70/0 1-6/0 - 3-16/0	12-156/2 1-7/0 4-51/0 4-50/0 7-22/0 - 3-36/0	2-46/0 4-75/0 4-47/1 - 1-83/1 5-91/1	5-99/0 1-45/0 6-45/1 1-6/0 - 1-8/0 1-0/0
Rambo, C WR Restrepo, X WR Harley, M WR Smith, Key WR Harris, C RB Smith, B WR Mallory, W TE Brinson, R WR	31-387/2 10-200/1 22-193/2 13-166/0 11-119/1 6-99/1 9-64/0 5-58/1	7-34/0 3-55/1 3-23/0 4-40/0 2-8/0 DNP 2-12/0 DNP	5-52/0 1-18/0 5-27/0 4-70/0 1-6/0 - 3-16/0	12-156/2 1-7/0 4-51/0 4-50/0 7-22/0 - 3-36/0 3-33/0	2-46/0 4-75/0 4-47/1 - 1-83/1 5-91/1 - 2-25/1	5-99/0 1-45/0 6-45/1 1-6/0 - 1-8/0 1-0/0
Rambo, C WR Restrepo, X WR Harley, M WR Smith, Key WR Harris, C RB Smith, B WR Mallory, W TE Brinson, R WR George, J WR	31-387/2 10-200/1 22-193/2 13-166/0 11-119/1 6-99/1 9-64/0 5-58/1 1-44/1	7-34/0 3-55/1 3-23/0 4-40/0 2-8/0 DNP 2-12/0 DNP DNP	5-52/0 1-18/0 5-27/0 4-70/0 1-6/0 - 3-16/0	12-156/2 1-7/0 4-51/0 4-50/0 7-22/0 - 3-36/0 3-33/0 DNP	2-46/0 4-75/0 4-47/1 - 1-83/1 5-91/1 - 2-25/1 1-44/1	5-99/0 1-45/0 6-45/1 1-6/0 - 1-8/0 1-0/0
Rambo, C WR Restrepo, X WR Harley, M WR Smith, Key WR Harris, C RB Smith, B WR Mallory, W TE Brinson, R WR George, J WR Wiggins, D WR	31-387/2 10-200/1 22-193/2 13-166/0 11-119/1 6-99/1 9-64/0 5-58/1 1-44/1 4-25/0	7-34/0 3-55/1 3-23/0 4-40/0 2-8/0 DNP 2-12/0 DNP DNP	5-52/0 1-18/0 5-27/0 4-70/0 1-6/0 - 3-16/0 - DNP	12-156/2 1-7/0 4-51/0 4-50/0 7-22/0 - 3-36/0 3-33/0 DNP 3-26/0	2-46/0 4-75/0 4-47/1 - 1-83/1 5-91/1 - 2-25/1 1-44/1	5-99/0 1-45/0 6-45/1 1-6/0 - 1-8/0 1-0/0
Rambo, C WR Restrepo, X WR Harley, M WR Smith, Key WR Harris, C RB Smith, B WR Mallory, W TE Brinson, R WR George, J WR Wiggins, D WR Arroyo, E TE	31-387/2 10-200/1 22-193/2 13-166/0 11-119/1 6-99/1 9-64/0 5-58/1 1-44/1 4-25/0 2-18/0	7-34/0 3-55/1 3-23/0 4-40/0 2-8/0 DNP 2-12/0 DNP DNP -	5-52/0 1-18/0 5-27/0 4-70/0 1-6/0 - 3-16/0 - DNP - 1-11/0	12-156/2 1-7/0 4-51/0 4-50/0 7-22/0 - 3-36/0 3-33/0 DNP 3-26/0 1-7/0	2-46/0 4-75/0 4-47/1 - 1-83/1 5-91/1 - 2-25/1 1-44/1 11/0	5-99/0 1-45/0 6-45/1 1-6/0 - 1-8/0 1-0/0 - - DNP
Rambo, C WR Restrepo, X WR Harley, M WR Smith, Key WR Harris, C RB Smith, B WR Mallory, W TE Brinson, R WR George, J WR Wiggins, D WR Arroyo, E TE Brantley, K TE	31-387/2 10-200/1 22-193/2 13-166/0 11-119/1 6-99/1 9-64/0 5-58/1 1-44/1 4-25/0 2-18/0 1-7/0	7-34/0 3-55/1 3-23/0 4-40/0 2-8/0 DNP 2-12/0 DNP DNP - - -	5-52/0 1-18/0 5-27/0 4-70/0 1-6/0 - 3-16/0 - DNP - 1-11/0	12-156/2 1-7/0 4-51/0 4-50/0 7-22/0 - 3-36/0 3-33/0 DNP 3-26/0 1-7/0 DNP	2-46/0 4-75/0 4-47/1 - 1-83/1 5-91/1 - 2-25/1 1-44/1 11/0 - 1-7/0	5-99/0 1-45/0 6-45/1 1-6/0 - 1-8/0 1-0/0 - - DNP

PUNT RETURNS	No-Yds	UA	APP	MSU	CCSU	UVA
		UA				
Stevenson, T	6-59	-	2-27	1-1	1-10	2-21
Harley, M	1-11	-	-	1-11	-	-
George, J	1-6	DNP	DNP	DNP	1-6	-
Restrepo, X	22	-	11	-	11	-
KICK RETURNS	No-Yds	UA	APP	MSU	CCSU	UVA
Smith, B	1-27	DNP	-	-	1-27	-
Smith, Key	1-22	-	1-22	-	-	-
Carter, A	1-20	-	1-20	-	DNP	DNP
Harley, M	1-18	-	1-18	-	-	-
Restrepo, X	1-8	-	1-8	-	-	-
•						
INT. RETURNS	No-Yds	UA	APP	MSU	CCSU	UVA
Flagg, C	1-9	-	-	-	-	1-9
Williams, Jam	1-0	-	-	-	1-0	-
Carter, A	1-0	-	1-0	-	DNP	DNP
FUMBLE RETURNS	No-Yds	UA	APP	MSU	CCSU	UVA

ALL-PURPOSE YARDS	Total	UA	APP	MSU	CCSU	UVA
Harris, C	499	45	97	66	183	108
Rambo, C	387	34	52	156	46	99
Harley, M	223	23	45	63	47	45
Restrepo, X	206	55	25	7	74	45
Smith, Key	188	40	92	50	-	6
Smith, B	142	DNP	-	-	126	16
King, D	96	10	79	7	DNP	DNP
Franklin, T	88	DNP	DNP	DNP	88	DNP
Brown, C	77	-	-	-	77	-
Mallory, W	64	12	16	36	-	-
Stevenson, T	59	-	27	1	10	21
Brinson, R	58	DNP	-	33	25	-
Chaney, D	48	27	21	DNP	DNP	DNP
Knighton J	47	DNP	DNP	DNP	DNP	47
Garcia, J	45	DNP	DNP	DNP	45	DNP
George, J	43	DNP	DNP	DNP	43	-
Wiggins, D	25	-	-	26	-1	DNP
Carter, A	20	-	20	-	DNP	DNP
Arroyo, E	18	-	11	7	-	-
Matocha, P	13	DNP	DNP	DNP	13	DNP
Parrott, M	12	-	-	-	12	-
Flagg, C	9	-	-	-	-	9
Brantley, K	7	DNP	DNP	DNP	7	DNP
Van Dyke, T	6	17	DNP	DNP	-17	6
Cookwoll I	1	UNID	UNID	UNID	Λ	DND

Total Tackles	UA-A	Total	UA	APP	MSU	CCSU	UVA
Bolden, B DB	20-14	34	1-4	4-4	8-2	2-1	5-3
Hall, G DB	21-7	28	4-4	9-1	3-0	DNP	5-2
Couch, T DB	16-8	24	4-3	3-1	3-1	1-1	5-2
Steed, W LB	12-11	23	-	1-5	4-4	2-1	5-1
Flagg, C LB	13-9	22	2-1	3-1	4-4	1-0	3-3
Stevenson, T DB	13-7	20	5-4	3-2	1-1	-	4-0
Carter, A DB	8-8	16	0-4	4-3	4-1	DNP	DNP
Frierson, G DB	9-7	16	2-3	-	2-2	4-0	1-2
Silvera, N DL	6-9	15	1-3	3-1	1-2	0-2	1-1
Ivey, D DB	7-7	14	2-5	2-0	2-0	0-1	1-1
McCloud, Z LB	6-7	13	1-3	1-2	0-1	1-1	3-0
Jennings, B LB	4-8	12	1-5	-	1-2	0-1	2-0
Harrison-Hunte DL	4-7	11	0-4	2-0	1-3	1-0	DNP
Smith, Keo DB	3-7	10	1-4	1-3	DNP	1-0	DNP
Kinchens, K DB	6-4	10	3-4	1-0	1-0	-	1-0
Williams, Jam DB	4-4	8	0-2	-	1-0	1-2	2-0
Williams, C DL	3-5	8	1-2	0-1	1-0	-	1-2
Miller, J DL	5-3	8	2-1	0-1	1-0	2-1	DNP
Harvey, J DL	3-4	7	-	2-2	-	1-0	0-2
Johnson, De DL	5-1	6	0-1	-	1-0	2-0	2-0
Taylor, L DL	2-3	5	DNP	DNP	DNP	1-2	1-1
Ford, J DL	2-3	5	0-1	1-1	1-1	-	-
Brooks, S LB	3-1	4	DNP	DNP	DNP	3-1	-
Roberts, E DL	1-3	4	DNP	DNP	-	1-2	0-1
Smith, C LB	1-2	3	DNP	-	-	1-1	0-1
Blades, A DB	1-2	3	1-1	-	-	0-1	DNP
Harrell, J DB	2-1	3	DNP	DNP	DNP	2-1	DNP
Troutman, D LB	2-1	3	DNP	DNP	DNP	2-1	-
Austin-Cave, T LB	1-1	2	DNP	DNP	-	1-1	-
Curtis, M DB	1-1	2	DNP	DNP	DNP	1-0	0-1
Harris, C	2-0	2	2-0	-	-	-	-
Parrott, M	1-0	1	1-0	-	-	-	-
James, C	0-1	1	0-1	-	-	-	-
Ragone, R LB	0-1	1	DNP	DNP	DNP	0-1	DNP
Wiggins, D	0-1	1	-			0-1	DNP
Huff, A LB	0-1	1	-	-	-	0-1	
Nelson, Z	1-0	1	-	DNP	1-0	-	-
Restrepo, X	1-0	1	-	-	-	-	1-0
Oluwaseun, J	1-0	1	1-0	DNP	-	DNP	DNP
Clarke, M DB	0-1	1	-	-	-	-	0-1
-,							

TACKLES FOR LOSS	UA-A	Total	UA	APP	MSU	CCSU	UVA
McCloud, Z LB	3-1	3.5	1.5-8	-	-	1.0-11	1.0-6
Harrison-Hunte DL	2-3	3.5	1.5-5	1.0-1	1.0-5	-	DNP
Silvera, N DL	2-2	3.0	0.5-1	2.5-5	-	-	-
Harvey, J DL	2-2	3.0	-	1.5-4	-	1.0-14	0.5-4
Bolden, B DB	2-1	2.5	0.5-1	1.0-1	1.0-3	-	-
Taylor, L DL	2-1	2.5	DNP	DNP	DNP	1.0-2	1.5-4
Williams, C DL	2-1	2.5	1.0-7	-	1.0-9	-	0.5-2
Carter, A DB	1-2	2.0	0.5-0	1.0-1	0.5-1	DNP	DNP
Flagg, C LB	1-2	2.0	0.5-3	-	1.5-9	-	-
Miller, J DL	2-0	2.0	1.0-1	-	-	1.0-8	DNP
Steed, W LB	2-0	2.0	-	-	2.0-13	-	-
Johnson, De DL	2-0	2.0	-	-	-	1.0-2	1.0-5
Smith, Keo DB	1-1	1.5	1.5-6	-	DNP	-	DNP
Couch, T DB	1-1	1.5	0.5-2	-	-	-	1.0-3
Hall, G DB	1-0	1.0	-	-	-	DNP	1.0-1
Stevenson, T DB	1-0	1.0	-	-	-	-	1.0-1
Roberts, E DL	0-1	0.5	DNP	DNP	-	-	0.5-4
Williams, Jam DB	0-1	0.5	0.5-2	-	-	-	-
Blades, A DB	0-1	0.5	0.5-2	-	-	-	DNP

SACKS	UA-A	Total	UA	APP	MSU	CCSU	UVA
Harvey, J DL	2-1	2.5	-	1.0-2	-	1.0-14	0.5-4
Williams, C DL	2-1	2.5	1.0-7	-	1.0-9	-	0.5-2
McCloud, Z LB	2-0	2.0	-	-	-	1.0-11	1.0-6
Flagg, C LB	1-0	1.0	-	-	1.0-9	-	-
Steed, W LB	1-0	1.0	-	-	1.0-8	-	-
Miller, J DL	1-0	1.0	-	-	-	1.0-8	DNP
Taylor, L DL	0-1	0.5	DNP	DNP	DNP	-	0.5-3
Roberts, E DL	0-1	0.5	DNP	DNP	-	-	0.5-4

TEAM STATISTICS

			Rushin	g		Receivi	ng	Passing				ick Ret	urns	Pu	tot		
Date	Opponent	no.	yds	td	g no.	yds	td I	cmp-att-int	yds	td l	no.	yds	td l	no.	yds	td Ig	off
Sep 04	vs Alabama	31	87	0 1	8 23	179	1 2	23-31-2	179	1 29	9 0	0	0	0	0	0 0	266
Sep 11	APPALACHIAN ST.	43	175	2 2	9 20	200	0 3	20-33-0	200	0 36	6 4	68	0 2	2 3	26	0 14	375
Sep 18	MICHIGAN ST.	24	52	0 1	1 38	388	2 2	38-60-2	388	2 28	3 0	0	0	2	12	0 11	440
Sep 25	CENTRAL CONN. ST.	45	322	5 5	1 21	417	5 8	3 21-25-0	417	5 83	3 1	27	0 2	7 3	15	0 10	739
Sep 30	VIRGINIA	40	169	3 5	7 15	203	1 4	15-29-0	203	1 4	5 0	0	0	2	21	0 22	372
		183	805	10 5	7 117	1387	9 8	3 117-178-4	1387	9 83	3 5	95	0 2	10	74	0 22	2192
Opponent	S	179	677	5 3	4 111	1253	10 9	111-185-3	1253	10 94	1 9	238	1 10	7	15	0 10	1930

Games: 5 • Avg/rush: 4.4 • Avg/catch: 11.9 • Pass effic: 143.38 • KR avg: 19.0 • PR avg: 7.4 • All purpose avg/game: 474.0 • Total offense avg/gm: 438.4

		Ta	ckles		Sacks	Fur	nble	Pass Defense			blkd	PAT Attempts				off	
Date Opponent	ua	а	total	tfl-yds	no-yds	ff	fr-yds	int-yds	qbh	brup	kick	kick	rush	rcv	saf	t/o	pts
Sep 04 vs Alabama	35	60	95	10.0-38	1.0-7	2	1-0	0-0	0	1	0	1-1	0	0	0	3	13
Sep 11 APPALACHIAN ST.	40	28	68	7.0-12	1.0-2	0	0-0	1-0	5	4	0	2-2	0	0	1	7	25
Sep 18 MICHIGAN ST.	41	24	65	7.0-40	3.0-26	0	0-0	0-0	1	2	0	2-2	0	0	0	0	17
Sep 25 CENTRAL CONN. ST.	31	24	55	5.0-37	3.0-33	0	0-0	1-0	4	3	0	9-10	0	0	0	0	69
Sep 30 VIRGINIA	43	24	67	8.0-30	3.0-19	0	0-0	1-9	0	4	0	4-4	0	0	0	7	28
	190	160	350	37.0-157	11.0-87	2	1-0	3-9	10	14	0	18-19	0	0	1	17	152
Opponents	201	120	321	35.0-134	16.0-99	3	3-4	4-12	6	19	1	14-14	1	0	1	24	135

				Pur	nting				Field	Goals	Kickoffs					
Date Opponent	no.	yds	avg	long	blkd	tb	md-att	long blkd	no.	yds	avg	tb	ob			
Sep 04 vs Alabama	5	236	47.2	54	0	0	0	2	1	2-2	37 0	3	191	63.7	2	0
Sep 11 APPALACHIAN ST.	6	234	39.0	46	0	0	3	0	6	3-4	43 1	6	368	61.3	3	0
Sep 18 MICHIGAN ST.	3	147	49.0	55	0	0	2	1	1	1-2	55 0	4	235	58.8	2	0
Sep 25 CENTRAL CONN. ST.	1	50	50.0	50	0	0	1	1	1	0-0	0 0	11	514	46.7	0	0
Sep 30 VIRGINIA	8	385	48.1	62	0	0	3	3	2	0-1	0 0	6	386	64.3	4	0
	23	1052	45.7	62	0	0	9	7	11	6-9	55 1	30	1694	56.5	11	0
Opponents	28	1264	45.1	65	0	3	4	11	12	7-9	51 0	29	1811	62.4	21	2

OPPONENT STATISTICS

			Rushin	g		Receiving				Passing				Kick Returns			Punt Returns				tot
Date	Opponent	no.	yds	td	Ig	no.	yds	td	lg	cmp-att-int	yds	td	Ig	no.	yds	td Ig	no.	yds	td	Ig	off
Sep 04	vs Alabama	38	147	1	20	28	354	4	94	28-39-0	354	4	94	1	17	0 17	3	20	0	10	501
Sep 11	APPALACHIAN ST.	39	127	1	28	21	201	1	41	21-34-1	201	1	41	2	119	1 100	0	0	0	0	328
Sep 18	MICHIGAN ST.	41	193	1	26	18	261	4	51	18-31-0	261	4	51	1	20	0 20	0	0	0	0	454
Sep 25	CENTRAL CONN. ST.	26	29	0	9	19	169	0	27	19-37-1	169	0	27	3	51	0 26	0	0	0	0	198
Sep 30	VIRGINIA	35	181	2	34	25	268	1	39	25-44-1	268	1	39	2	31	0 20	4	-5	0	0	449
		179	677	5	34	111	1253	10	94	111-185-3	1253	10	94	9	238	1 100	7	15	0	10	1930
Miami (FL)	183	805	10	57	117	1387	9	83	117-178-4	1387	9	83	5	95	0 27	10	74	0	22	2192

Games: 5 • Avg/rush: 3.8 • Avg/catch: 11.3 • Pass effic: 131.49 • KR avg: 26.4 • PR avg: 2.1 • All purpose avg/game: 439.0 • Total offense avg/gm: 386.0

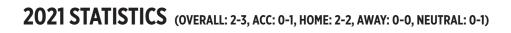
		Ta	ckles		Sacks	Fun	nble	Pass [Defens	е	blkd	PAT A	ttempt	s		off	
Date Opponent	ua	а	total	tfl-yds	no-yds	ff	fr-yds	int-yds	qbh	brup	kick	kick	rush	rcv	saf	t/o	pts
Sep 04 vs Alabama	25	48	73	7.0-25	4.0-21	1	1-0	2-12	0	4	0	5-5	0	0	0	10	44
Sep 11 APPALACHIAN ST.	46	18	64	8.0-20	2.0-12	0	0-0	0-0	3	3	1	2-2	0	0	0	0	23
Sep 18 MICHIGAN ST.	46	12	58	6.0-23	3.0-16	2	2-4	2-0	2	6	0	5-5	0	0	0	14	38
Sep 25 CENTRAL CONN. ST.	44	24	68	8.0-43	3.0-30	0	0-0	0-0	0	1	0	0-0	0	0	0	0	0
Sep 30 VIRGINIA	40	18	58	6.0-23	4.0-20	0	0-0	0-0	1	5	0	2-2	1	0	1	0	30
·	201	120	321	35.0-134	16.0-99	3	3-4	4-12	6	19	1	14-14	1	0	1	24	135
Miami (FL)	190	160	350	37.0-157	11.0-87	2	1-0	3-9	10	14	l ol	18-19	0	ol	1	17	152

		Punting							Field Goals			Kickoffs					
Date Opponent	no.	yds	avg	long	blkd	tb	fc	50+	i20	md-att	long blk	d	no.	yds	avg	tb	ob
Sep 04 vs Alabama	2	62	31.0	36	0	0	0	0	0	3-3	51	0	9	567	63.0	8	<u> </u>
Sep 11 APPALACHIAN ST.	5	202	40.4	42	0	0	0	0	2	1-1	22	0	6	343	57.2	0	1
Sep 18 MICHIGAN ST.	5	273	54.6	65	0	2	1	4	2	1-2	23	0	7	455	65.0	7	0
Sep 25 CENTRAL CONN. ST.	9	375	41.7	58	0	0	1	3	3	0-1	0	0	1	56	56.0	0	0
Sep 30 VIRGINIA	7	352	50.3	58	0	1	2	4	5	2-2	43	0	6	390	65.0	6	0
	28	1264	45.1	65	0	3	4	11	12	7-9	51	0	29	1811	62.4	21	2
Miami (FL)	23	1052	45.7	62	0	0	9	7	11	6-9	55	1	30	1694	56.5	11	0

			First I	Downs		Rushing	Passing		Total Offense	Return	Turn-
Opponent	Score	Total	Rush	Pass	Pen	Number-Yards	Comp-Att-Int	Yards	Plays-Yards	Yards	Overs
Alabama	13 - 44	18 / 28	7 / 8	8 / 18	3 / 2	31-87 / 38-147	23-31-2 / 28-39-0	179 / 354	62-266 / 77-501	0 / 49	3 / 1
APPALACHIAN ST.	25 - 23	25 / 19	13 / 11	9 / 8	3 / 0	43-175 / 39-127	20-33-0 / 21-34-1	200 / 201	76-375 / 73-328	94 / 119	0 / 1
MICHIGAN ST.	17 - 38	29 / 23	5 / 12	20 / 9	4 / 2	24-52 / 41-193	38-60-2 / 18-31-0	388 / 261	84-440 / 72-454	12 / 24	4 / 0
CENTRAL CONN. ST.	69 - 0	31 / 11	16 / 2	12 / 8	3 / 1	45-322 / 26-29	21-25-0 / 19-37-1	417 / 169	70-739 / 63-198	42 / 51	0 / 1
VIRGINIA	28 - 30	19 / 23	8 / 10	7 / 11	4 / 2	40-169 / 35-181	15-29-0 / 25-44-1	203 / 268	69-372 / 79-449	30 / 26	0 / 1
Totals	152 - 135	122 / 104	49 / 43	56 / 54	17 / 7	183-805 / 179-677	117-178-4 / 111-185-3	1387 / 1253	361-2192 / 364-1930	178 / 269	7 / 4

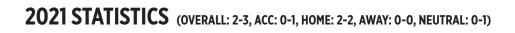
	3rd Down	4th Down	Time of	TOP	Avg	Avg	Avg	Punting	Penalties	
Opponent	Conversions	Conversions	Possession	Margin	Yds/Rush	Yds/Pass	Yds/Play	Number-Avg	Number-Yards	Sacks
Alabama	6-14 / 10-16	1-2 / 0-1	22:58 / 37:02	-14:04	2.8 / 3.9	5.8 / 9.1	4.3 / 6.5	5-47.2 / 2-31.0	7-75 / 8-81	1 / 4
APPALACHIAN ST.	5-16 / 5-15	0-0 / 1-3	27:40 / 31:58	-4:18	4.1 / 3.3	6.1 / 5.9	4.9 / 4.5	6-39.0 / 5-40.4	6-60 / 6-48	1 / 2
MICHIGAN ST.	6-17 / 7-15	3-4 / 1-1	28:45 / 31:15	-2:30	2.2 / 4.7	6.5 / 8.4	5.2 / 6.3	3-49.0 / 5-54.6	10-95 / 9-80	3 / 3
CENTRAL CONN. ST.	7-9 / 5-18	0-1 / 1-3	26:59 / 33:01	-6:02	7.2 / 1.1	16.7 / 4.6	10.6 / 3.1	1-50.0 / 9-41.7	3-40 / 7-60	3 / 3
VIRGINIA	5-15 / 9-18	1-1 / 0-0	25:36 / 34:24	-8:48	4.2 / 5.2	7.0 / 6.1	5.4 / 5.7	8-48.1 / 7-50.3	8-70 / 7-60	3 / 4
Totals	29-71 / 36-82	5-8 / 3-8	131:58 / 167:40	-35:42	4.4 / 3.8	7.8 / 6.8	6.1 / 5.3	23-45.7 / 28-45.1	34-340 / 37-329	11 / 16

Note: Game totals are displayed in the format TEAM/OPPONENT for each category



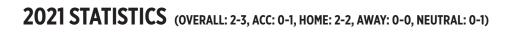
INDIVIDUAL GAME HIGHS

Yards Rushing 108 Cam'Ron Harris vs Virginia (Sep 30, 2021) TD Rushes 2 Cody Brown vs Central Conn. St. (Sep 25, 2021) 2 Cam'Ron Harris vs Verginia (Sep 30, 2021) 2 Cam'Ron Harris vs Virginia (Sep 30, 2021) Long Rush 57 Cam'Ron Harris vs Virginia (Sep 30, 2021) Pass attempts 59 D'Eriq King vs Michigan St. (Sep 18, 2021) Pass completions 38 D'Eriq King vs Michigan St. (Sep 18, 2021) Yards Passing 388 D'Eriq King vs Michigan St. (Sep 18, 2021) Long Pass 3 Tyler Van Dyke vs Central Conn. St. (Sep 25, 2021) Long Pass 83 Tyler Van Dyke vs Central Conn. St. (Sep 25, 2021) Receptions 12 Charleston Rambo vs Michigan St. (Sep 18, 2021) Yards Receiving 156 Charleston Rambo vs Michigan St. (Sep 18, 2021) Long Receptions 2 Charleston Rambo vs Michigan St. (Sep 18, 2021) Long Receptions 3 Andres Borregales vs Appalachian St. (Sep 11, 2021) Long Field Goal 3 Andres Borregales vs Michigan St. (Sep 18, 2021) Long Field Goal 5 Andres Borregales vs Michigan St. (Sep 18, 2021)<	Rushes	19	D'Eriq King vs Appalachian St. (Sep 11, 2021)
2 Cam'Ron Harris vs Central Conn. St. (Sep 25, 2021)	Yards Rushing	108	
2 Cam'Ron Harris vs Central Conn. St. (Sep 25, 2021)	_	2	- , , , , ,
Long Rush 57 Cam'Ron Harris vs Virginia (Sep 30, 2021) Pass attempts 59 D'Eriq King vs Michigan St. (Sep 18, 2021) Pass completions 38 D'Eriq King vs Michigan St. (Sep 18, 2021) Yards Passing 388 D'Eriq King vs Michigan St. (Sep 18, 2021) TD Passes 3 Tyler Van Dyke vs Central Conn. St. (Sep 25, 2021) Long Pass 83 Tyler Van Dyke vs Central Conn. St. (Sep 25, 2021) Receptions 12 Charleston Rambo vs Michigan St. (Sep 18, 2021) Yards Receiving 156 Charleston Rambo vs Michigan St. (Sep 18, 2021) TD Receptions 2 Charleston Rambo vs Michigan St. (Sep 18, 2021) Long Reception 83 Cam'Ron Harris vs Central Conn. St. (Sep 18, 2021) Long Reception 83 Andres Borregales vs Michigan St. (Sep 18, 2021) Long Field Goals 3 Andres Borregales vs Michigan St. (Sep 18, 2021) Long Field Goal 55 Andres Borregales vs Michigan St. (Sep 18, 2021) Long Field Goal 55 Andres Borregales vs Michigan St. (Sep 18, 2021) Long Punt 62 Lou Hedley vs Virginia (Sep 30, 2021) Long Punt		2	Cam'Ron Harris vs Central Conn. St. (Sep 25, 2021)
Long Rush 57 Cam'Ron Harris vs Virginia (Sep 30, 2021) Pass attempts 59 D'Eriq King vs Michigan St. (Sep 18, 2021) Pass completions 38 D'Eriq King vs Michigan St. (Sep 18, 2021) Yards Passing 388 D'Eriq King vs Michigan St. (Sep 18, 2021) TD Passes 3 Tyler Van Dyke vs Central Conn. St. (Sep 25, 2021) Long Pass 83 Tyler Van Dyke vs Central Conn. St. (Sep 25, 2021) Receptions 12 Charleston Rambo vs Michigan St. (Sep 18, 2021) Yards Receiving 156 Charleston Rambo vs Michigan St. (Sep 18, 2021) TD Receptions 2 Charleston Rambo vs Michigan St. (Sep 18, 2021) Long Reception 83 Cam'Ron Harris vs Central Conn. St. (Sep 18, 2021) Long Reception 83 Andres Borregales vs Michigan St. (Sep 18, 2021) Long Field Goals 3 Andres Borregales vs Michigan St. (Sep 18, 2021) Long Field Goal 55 Andres Borregales vs Michigan St. (Sep 18, 2021) Long Punt 62 Lou Hedley vs Virginia (Sep 30, 2021) Long Punt 62 Lou Hedley vs Virginia (Sep 30, 2021) Long Kickoff Return 27		2	Cam'Ron Harris vs Virginia (Sep 30, 2021)
Pass attempts 59 D'Eriq King vs Michigan St. (Sep 18, 2021) Pass completions 38 D'Eriq King vs Michigan St. (Sep 18, 2021) Yards Passing 388 D'Eriq King vs Michigan St. (Sep 18, 2021) TD Passes 3 Tyler Van Dyke vs Central Conn. St. (Sep 25, 2021) Long Pass 83 Tyler Van Dyke vs Central Conn. St. (Sep 25, 2021) Receptions 12 Charleston Rambo vs Michigan St. (Sep 18, 2021) Yards Receiving 156 Charleston Rambo vs Michigan St. (Sep 18, 2021) TD Receptions 2 Charleston Rambo vs Michigan St. (Sep 18, 2021) Long Reception 83 Cam'Ron Harris vs Central Conn. St. (Sep 18, 2021) Long Reception 83 Andres Borregales vs Appalachian St. (Sep 11, 2021) Long Field Goal 55 Andres Borregales vs Michigan St. (Sep 18, 2021) Punts 8 Lou Hedley vs Virginia (Sep 30, 2021) Punts inside 20 Lou Hedley vs Virginia (Sep 30, 2021) Long Punt Return 22 Tyrique Stevenson vs Virginia (Sep 30, 2021) Long Kickoff Return 27 Brashard Smith vs Central Conn. St. (Sep 25, 2021) Tackles 10	Long Rush	57	
Pass completions 38 D'Eriq King vs Michigan St. (Sep 18, 2021) Yards Passing 388 D'Eriq King vs Michigan St. (Sep 18, 2021) TD Passes 3 Tyler Van Dyke vs Central Conn. St. (Sep 25, 2021) Long Pass 83 Tyler Van Dyke vs Central Conn. St. (Sep 25, 2021) Receptions 12 Charleston Rambo vs Michigan St. (Sep 18, 2021) Yards Receiving 156 Charleston Rambo vs Michigan St. (Sep 18, 2021) TD Receptions 2 Charleston Rambo vs Michigan St. (Sep 18, 2021) Long Reception 83 Cam'Ron Harris vs Central Conn. St. (Sep 25, 2021) Field Goals 3 Andres Borregales vs Appalachian St. (Sep 11, 2021) Long Field Goal 55 Andres Borregales vs Michigan St. (Sep 18, 2021) Punts 8 Lou Hedley vs Virginia (Sep 30, 2021) Punting Avg 50.0 Lou Hedley vs Virginia (Sep 30, 2021) Long Punt 62 Lou Hedley vs Appalachian St. (Sep 11, 2021) Long Punt Return 27 Tyrique Stevenson vs Virginia (Sep 30, 2021) Long Kickoff Return 27 Brashard Smith vs Central Conn. St. (Sep 18, 2021) Tackles 10	_	59	- , , , , ,
Yards Passing 388 D'Eriq King vs Michigan St. (Sep 18, 2021) TD Passes 3 Tyler Van Dyke vs Central Conn. St. (Sep 25, 2021) Long Pass 83 Tyler Van Dyke vs Central Conn. St. (Sep 25, 2021) Receptions 12 Charleston Rambo vs Michigan St. (Sep 18, 2021) Yards Receiving 156 Charleston Rambo vs Michigan St. (Sep 18, 2021) TD Receptions 2 Charleston Rambo vs Michigan St. (Sep 18, 2021) Long Reception 83 Cam'Ron Harris vs Central Conn. St. (Sep 25, 2021) Field Goals 3 Andres Borregales vs Appalachian St. (Sep 11, 2021) Long Field Goal 55 Andres Borregales vs Michigan St. (Sep 18, 2021) Punts 8 Lou Hedley vs Virginia (Sep 30, 2021) Punting Avg 50.0 Lou Hedley vs Virginia (Sep 30, 2021) Long Punt 62 Lou Hedley vs Virginia (Sep 30, 2021) Punts inside 20 6 Lou Hedley vs Appalachian St. (Sep 11, 2021) Long Punt Return 22 Tyrique Stevenson vs Virginia (Sep 30, 2021) Long Kickoff Return 27 Brashard Smith vs Central Conn. St. (Sep 11, 2021) Bubba Bolden vs Michigan St. (Sep	Pass completions	38	
TD Passes 3 Tyler Van Dyke vs Central Conn. St. (Sep 25, 2021) Long Pass 83 Tyler Van Dyke vs Central Conn. St. (Sep 25, 2021) Receptions 12 Charleston Rambo vs Michigan St. (Sep 18, 2021) Yards Receiving 156 Charleston Rambo vs Michigan St. (Sep 18, 2021) TD Receptions 2 Charleston Rambo vs Michigan St. (Sep 18, 2021) Long Reception 83 Cam'Ron Harris vs Central Conn. St. (Sep 25, 2021) Field Goals 3 Andres Borregales vs Appalachian St. (Sep 11, 2021) Long Field Goal 55 Andres Borregales vs Michigan St. (Sep 18, 2021) Punts 8 Lou Hedley vs Virginia (Sep 30, 2021) Punting Avg 50.0 Lou Hedley vs Virginia (Sep 30, 2021) Punts 102 Lou Hedley vs Virginia (Sep 30, 2021) Punts 103 Lou Hedley vs Virginia (Sep 30, 2021) Punts 104 Lou Hedley vs Virginia (Sep 30, 2021) Punts Inside 20 6 Lou Hedley vs Virginia (Sep 30, 2021) Long Punt Return 205 Parshard Smith vs Central Conn. St. (Sep 25, 2021) Long Kickoff Return 27 Brashard Smith vs Central Conn. St. (Sep 25, 2021) Tackles 10 Gurvan Hall, Jr. vs Appalachian St. (Sep 11, 2021) Dabba Bolden vs Michigan St. (Sep 18, 2021) Dahfari Harvey vs Appalachian St. (Sep 11, 2021) Dahfari Harvey vs Appalachian St. (Sep 18, 2021) Dahfari Harvey vs Appalachian St. (Sep 18, 2021) Dordan Miller vs Central Conn. St. (Sep 25, 2021) Dardan Miller vs Central Conn. St. (Sep 25, 2021) Dardan Miller vs Central Conn. St. (Sep 25, 2021) Dardan Miller vs Central Conn. St. (Sep 25, 2021) Dardan Miller vs Central Conn. St. (Sep 25, 2021) Dardan Miller vs Central Conn. St. (Sep 25, 2021) Dardan Miller vs Central Conn. St. (Sep 25, 2021) Dardan Miller vs Central Conn. St. (Sep 25, 2021) Dardan Miller vs Central Conn. St. (Sep 25, 2021) Dardan Miller vs Central Conn. St. (Sep 25, 2021) Dardan Miller vs Central Conn. St. (Sep 25, 2021) Dardan Miller vs Central Conn. St. (Sep 25, 2021)	•	388	
Receptions Yards Receiving TD Receptions 12 Charleston Rambo vs Michigan St. (Sep 18, 2021) TD Receptions 2 Charleston Rambo vs Michigan St. (Sep 18, 2021) Long Reception 83 Cam'Ron Harris vs Central Conn. St. (Sep 25, 2021) Field Goals 3 Andres Borregales vs Appalachian St. (Sep 11, 2021) Long Field Goal 55 Andres Borregales vs Michigan St. (Sep 11, 2021) Punts 8 Lou Hedley vs Virginia (Sep 30, 2021) Punting Avg 50.0 Lou Hedley vs Central Conn. St. (Sep 25, 2021) Long Punt 62 Lou Hedley vs Virginia (Sep 30, 2021) Punts inside 20 Lou Hedley vs Appalachian St. (Sep 11, 2021) Long Punt Return 22 Tyrique Stevenson vs Virginia (Sep 30, 2021) Long Kickoff Return Tackles 10 Gurvan Hall, Jr. vs Appalachian St. (Sep 11, 2021) Sacks 1.0 Chantz Williams vs Alabama (Sep 04, 2021) 1.0 Jahfari Harvey vs Appalachian St. (Sep 18, 2021) 1.0 Corey Flagg, Jr. vs Michigan St. (Sep 18, 2021) 1.0 Waynmon Steed vs Michigan St. (Sep 18, 2021) 1.0 Jordan Miller vs Central Conn. St. (Sep 25, 2021) 1.0 Jordan Miller vs Central Conn. St. (Sep 25, 2021) 1.0 Jordan Miller vs Central Conn. St. (Sep 25, 2021) 1.0 Jahfari Harvey vs Appalachian St. (Sep 18, 2021) 1.0 Jordan Miller vs Central Conn. St. (Sep 25, 2021) 1.0 Jahfari Harvey vs Central Conn. St. (Sep 25, 2021) 1.0 Jahfari Harvey vs Central Conn. St. (Sep 25, 2021) 1.0 Jahfari Harvey vs Central Conn. St. (Sep 25, 2021) 1.0 Jahfari Harvey vs Central Conn. St. (Sep 25, 2021) 1.0 Jahfari Harvey vs Central Conn. St. (Sep 25, 2021)	TD Passes	3	
Yards Receiving TD Receptions Charleston Rambo vs Michigan St. (Sep 18, 2021) Long Reception 83 Cam'Ron Harris vs Central Conn. St. (Sep 25, 2021) Field Goals Andres Borregales vs Appalachian St. (Sep 11, 2021) Long Field Goal 55 Andres Borregales vs Michigan St. (Sep 18, 2021) Punts 8 Lou Hedley vs Virginia (Sep 30, 2021) Punting Avg Lou Hedley vs Virginia (Sep 30, 2021) Punts inside 20 Lou Hedley vs Virginia (Sep 30, 2021) Long Punt 62 Lou Hedley vs Virginia (Sep 30, 2021) Long Punt Return 22 Tyrique Stevenson vs Virginia (Sep 30, 2021) Long Kickoff Return 37 Brashard Smith vs Central Conn. St. (Sep 25, 2021) Long Kickoff Return 40 Gurvan Hall, Jr. vs Appalachian St. (Sep 11, 2021) Sacks 10 Gurvan Hall, Jr. vs Appalachian St. (Sep 11, 2021) Sacks 1.0 Chantz Williams vs Alabama (Sep 04, 2021) 1.0 Lorey Flagg, Jr. vs Michigan St. (Sep 18, 2021) 1.0 Waynmon Steed vs Michigan St. (Sep 18, 2021) 1.0 Corey Flagg, Jr. vs Michigan St. (Sep 18, 2021) 1.0 Chantz Williams vs Michigan St. (Sep 18, 2021) 1.0 Jordan Miller vs Central Conn. St. (Sep 18, 2021) 1.0 Jordan Miller vs Central Conn. St. (Sep 25, 2021) 1.0 Jordan Miller vs Central Conn. St. (Sep 25, 2021) 1.0 Jahfari Harvey vs Central Conn. St. (Sep 25, 2021) 1.0 Jahfari Harvey vs Central Conn. St. (Sep 25, 2021) 1.0 Jahfari Harvey vs Central Conn. St. (Sep 25, 2021) 1.0 Zach McCloud vs Virginia (Sep 30, 2021)	Long Pass	83	Tyler Van Dyke vs Central Conn. St. (Sep 25, 2021)
Yards Receiving TD Receptions Charleston Rambo vs Michigan St. (Sep 18, 2021) Long Reception 83 Cam'Ron Harris vs Central Conn. St. (Sep 25, 2021) Field Goals 3 Andres Borregales vs Appalachian St. (Sep 11, 2021) Long Field Goal 55 Andres Borregales vs Michigan St. (Sep 18, 2021) Punts 8 Lou Hedley vs Virginia (Sep 30, 2021) Punting Avg Lou Hedley vs Virginia (Sep 30, 2021) Punts inside 20 Lou Hedley vs Virginia (Sep 30, 2021) Punts inside 20 Lou Hedley vs Virginia (Sep 30, 2021) Long Punt Return 22 Tyrique Stevenson vs Virginia (Sep 30, 2021) Long Kickoff Return 27 Brashard Smith vs Central Conn. St. (Sep 25, 2021) Long Kickoff Return 30 Gurvan Hall, Jr. vs Appalachian St. (Sep 11, 2021) Bubba Bolden vs Michigan St. (Sep 11, 2021) Sacks 1.0 Chantz Williams vs Alabama (Sep 04, 2021) 1.0 Lorey Flagg, Jr. vs Michigan St. (Sep 18, 2021) 1.0 Corey Flagg, Jr. vs Michigan St. (Sep 18, 2021) 1.0 Chantz Williams vs Michigan St. (Sep 18, 2021) 1.0 Chantz Williams vs Michigan St. (Sep 18, 2021) 1.0 Chantz Williams vs Michigan St. (Sep 18, 2021) 1.0 Jordan Miller vs Central Conn. St. (Sep 25, 2021) 1.0 Jordan Miller vs Central Conn. St. (Sep 25, 2021) 1.0 Jahfari Harvey vs Central Conn. St. (Sep 25, 2021) 1.0 Jahfari Harvey vs Central Conn. St. (Sep 25, 2021) 1.0 Jahfari Harvey vs Central Conn. St. (Sep 25, 2021) 1.0 Jahfari Harvey vs Central Conn. St. (Sep 25, 2021)	_	12	
TD Receptions 2 Charleston Rambo vs Michigan St. (Sep 18, 2021) Long Reception 83 Cam'Ron Harris vs Central Conn. St. (Sep 25, 2021) Field Goals 3 Andres Borregales vs Appalachian St. (Sep 11, 2021) Long Field Goal 55 Andres Borregales vs Michigan St. (Sep 18, 2021) Punts 8 Lou Hedley vs Virginia (Sep 30, 2021) Punting Avg 50.0 Lou Hedley vs Central Conn. St. (Sep 25, 2021) Long Punt 62 Lou Hedley vs Virginia (Sep 30, 2021) Punts inside 20 6 Lou Hedley vs Appalachian St. (Sep 11, 2021) Long Punt Return 22 Tyrique Stevenson vs Virginia (Sep 30, 2021) Long Kickoff Return 27 Brashard Smith vs Central Conn. St. (Sep 25, 2021) Tackles 10 Gurvan Hall, Jr. vs Appalachian St. (Sep 11, 2021) Sacks 1.0 Chantz Williams vs Alabama (Sep 04, 2021) 1.0 Jahfari Harvey vs Appalachian St. (Sep 11, 2021) 1.0 Corey Flagg, Jr. vs Michigan St. (Sep 18, 2021) 1.0 Waynmon Steed vs Michigan St. (Sep 18, 2021) 1.0 Chantz Williams vs Michigan St. (Sep 18, 2021) 1.0 Jordan Miller vs Central Conn. St. (Sep 25, 2021) 1.0 Jahfari Harvey vs Central Conn. St. (Sep 25, 2021) 1.0 Jahfari Harvey vs Central Conn. St. (Sep 25, 2021) 1.0 Jahfari Harvey vs Central Conn. St. (Sep 25, 2021) 1.0 Jahfari Harvey vs Central Conn. St. (Sep 25, 2021) 1.0 Jahfari Harvey vs Central Conn. St. (Sep 25, 2021) 1.0 Zach McCloud vs Central Conn. St. (Sep 25, 2021)	•	156	
Long Reception Field Goals Andres Borregales vs Appalachian St. (Sep 11, 2021) Long Field Goal S5 Andres Borregales vs Michigan St. (Sep 18, 2021) Punts B Lou Hedley vs Virginia (Sep 30, 2021) Punting Avg S0.0 Lou Hedley vs Central Conn. St. (Sep 25, 2021) Long Punt Cong Pint Cong	TD Receptions	2	
Field Goals Long Field Goal Long Field Goal Punts Bunting Avg Lou Hedley vs Virginia (Sep 30, 2021) Funts inside 20 Lou Hedley vs Appalachian St. (Sep 11, 2021) Long Punt Return Long Kickoff Return Tackles 10 Gurvan Hall, Jr. vs Appalachian St. (Sep 11, 2021) Bubba Bolden vs Michigan St. (Sep 11, 2021) Corey Flagg, Jr. vs Michigan St. (Sep 11, 2021) Long Vaynmon Steed vs Michigan St. (Sep 11, 2021) Corey Flagg, Jr. vs Michigan St. (Sep 11, 2021) Long Vaynmon Steed vs Michigan St. (Sep 11, 2021) Corey Flagg, Jr. vs Michigan St. (Sep 11, 2021) Long Kickoff Return Zourvan Hall, Jr. vs Appalachian St. (Sep 11, 2021) Bubba Bolden vs Michigan St. (Sep 18, 2021) Coney Flagg, Jr. vs Michigan St. (Sep 18, 2021) Corey Flagg, Jr. vs Michigan St. (Sep 18, 2021) Long Kickoff Return Zourvan Hall, Jr. vs Appalachian St. (Sep 18, 2021) Long Kickoff Return Zourvan Hall, Jr. vs Appalachian St. (Sep 18, 2021) Long Kickoff Return Zourvan Hall, Jr. vs Appalachian St. (Sep 18, 2021) Long Kickoff Return Zourvan Hall, Jr. vs Appalachian St. (Sep 18, 2021) Long Kickoff Return Zourvan Hall, Jr. vs Appalachian St. (Sep 18, 2021) Long Kickoff Return Zourvan Hall, Jr. vs Appalachian St. (Sep 18, 2021) Long Kickoff Return Zourvan Hall, Jr. vs Appalachian St. (Sep 18, 2021) Long Kickoff Return Zourvan Hall, Jr. vs Appalachian St. (Sep 18, 2021) Long Kickoff Return Zourvan Hall, Jr. vs Appalachian St. (Sep 18, 2021) Long Kickoff Return Zourvan Hall, Jr. vs Appalachian St. (Sep 18, 2021) Long Kickoff Return Zourvan Hall, Jr. vs Appalachian St. (Sep 18, 2021) Long Kickoff Return Zourvan Hall, Jr. vs Appalachian St. (Sep 18, 2021) Long Kickoff Return Zourvan Hall, Jr. vs Appalachian St. (Sep 18, 2021) Lou Hedley vs Virginia (Sep 30, 2021) Zourvan Hall, Jr. vs Appalachian St. (Sep 25, 2021) Long Kickoff Return Zourvan Hall, Jr. vs Appalachian St. (Sep 18, 2021) Long Kickoff Return Zourvan Hall, Jr. vs Appalachian St. (Sep 18, 2021) Long Kickoff Return Zourvan Hall, Jr. vs Appalachian St. (S	Long Reception	83	
Punts 8 Lou Hedley vs Virginia (Sep 30, 2021) Punting Avg 50.0 Lou Hedley vs Central Conn. St. (Sep 25, 2021) Long Punt 62 Lou Hedley vs Virginia (Sep 30, 2021) Punts inside 20 6 Lou Hedley vs Appalachian St. (Sep 11, 2021) Long Punt Return 22 Tyrique Stevenson vs Virginia (Sep 30, 2021) Long Kickoff Return 27 Brashard Smith vs Central Conn. St. (Sep 25, 2021) Tackles 10 Gurvan Hall, Jr. vs Appalachian St. (Sep 11, 2021) 10 Bubba Bolden vs Michigan St. (Sep 11, 2021) Sacks 1.0 Chantz Williams vs Alabama (Sep 04, 2021) 1.0 Jahfari Harvey vs Appalachian St. (Sep 11, 2021) 1.0 Corey Flagg, Jr. vs Michigan St. (Sep 18, 2021) 1.0 Waynmon Steed vs Michigan St. (Sep 18, 2021) 1.0 Chantz Williams vs Michigan St. (Sep 18, 2021) 1.0 Jordan Miller vs Central Conn. St. (Sep 25, 2021) 1.0 Zach McCloud vs Central Conn. St. (Sep 25, 2021) 1.0 Jahfari Harvey vs Central Conn. St. (Sep 25, 2021) 1.0 Zach McCloud vs Virginia (Sep 30, 2021)		3	Andres Borregales vs Appalachian St. (Sep 11, 2021)
Punting Avg 50.0 Lou Hedley vs Central Conn. St. (Sep 25, 2021) Long Punt 62 Lou Hedley vs Virginia (Sep 30, 2021) Punts inside 20 6 Lou Hedley vs Appalachian St. (Sep 11, 2021) Long Punt Return 22 Tyrique Stevenson vs Virginia (Sep 30, 2021) Long Kickoff Return 27 Brashard Smith vs Central Conn. St. (Sep 25, 2021) Tackles 10 Gurvan Hall, Jr. vs Appalachian St. (Sep 11, 2021) 10 Bubba Bolden vs Michigan St. (Sep 18, 2021) Sacks 1.0 Chantz Williams vs Alabama (Sep 04, 2021) 1.0 Jahfari Harvey vs Appalachian St. (Sep 11, 2021) 1.0 Corey Flagg, Jr. vs Michigan St. (Sep 18, 2021) 1.0 Waynmon Steed vs Michigan St. (Sep 18, 2021) 1.0 Chantz Williams vs Michigan St. (Sep 18, 2021) 1.0 Jordan Miller vs Central Conn. St. (Sep 25, 2021) 1.0 Zach McCloud vs Central Conn. St. (Sep 25, 2021) 1.0 Jahfari Harvey vs Central Conn. St. (Sep 25, 2021) 1.0 Zach McCloud vs Virginia (Sep 30, 2021)	Long Field Goal	55	Andres Borregales vs Michigan St. (Sep 18, 2021)
Punting Avg Long Punt 62 Lou Hedley vs Central Conn. St. (Sep 25, 2021) Punts inside 20 Lou Hedley vs Appalachian St. (Sep 11, 2021) Long Punt Return 22 Tyrique Stevenson vs Virginia (Sep 30, 2021) Long Kickoff Return 27 Brashard Smith vs Central Conn. St. (Sep 25, 2021) Tackles 10 Gurvan Hall, Jr. vs Appalachian St. (Sep 11, 2021) 10 Bubba Bolden vs Michigan St. (Sep 18, 2021) Sacks 1.0 Chantz Williams vs Alabama (Sep 04, 2021) 1.0 Jahfari Harvey vs Appalachian St. (Sep 11, 2021) 1.0 Corey Flagg, Jr. vs Michigan St. (Sep 18, 2021) 1.0 Waynmon Steed vs Michigan St. (Sep 18, 2021) 1.0 Chantz Williams vs Michigan St. (Sep 18, 2021) 1.0 Chantz Williams vs Michigan St. (Sep 18, 2021) 1.0 Jordan Miller vs Central Conn. St. (Sep 25, 2021) 1.0 Zach McCloud vs Central Conn. St. (Sep 25, 2021) 1.0 Jahfari Harvey vs Central Conn. St. (Sep 25, 2021) 1.0 Zach McCloud vs Virginia (Sep 30, 2021)	Punts	8	Lou Hedley vs Virginia (Sep 30, 2021)
Punts inside 20 Lou Hedley vs Appalachian St. (Sep 11, 2021) Long Punt Return 22 Tyrique Stevenson vs Virginia (Sep 30, 2021) Long Kickoff Return 27 Brashard Smith vs Central Conn. St. (Sep 25, 2021) Tackles 10 Gurvan Hall, Jr. vs Appalachian St. (Sep 11, 2021) 10 Bubba Bolden vs Michigan St. (Sep 18, 2021) Sacks 1.0 Chantz Williams vs Alabama (Sep 04, 2021) 1.0 Jahfari Harvey vs Appalachian St. (Sep 11, 2021) 1.0 Corey Flagg, Jr. vs Michigan St. (Sep 18, 2021) 1.0 Waynmon Steed vs Michigan St. (Sep 18, 2021) 1.0 Chantz Williams vs Michigan St. (Sep 18, 2021) 1.0 Jordan Miller vs Central Conn. St. (Sep 25, 2021) 1.0 Zach McCloud vs Central Conn. St. (Sep 25, 2021) 1.0 Jahfari Harvey vs Central Conn. St. (Sep 25, 2021) 1.0 Zach McCloud vs Virginia (Sep 30, 2021)	Punting Avg	50.0	Lou Hedley vs Central Conn. St. (Sep 25, 2021)
Long Punt Return Long Kickoff Return 27 Brashard Smith vs Central Conn. St. (Sep 25, 2021) Tackles 10 Gurvan Hall, Jr. vs Appalachian St. (Sep 11, 2021) 10 Bubba Bolden vs Michigan St. (Sep 18, 2021) Sacks 1.0 Chantz Williams vs Alabama (Sep 04, 2021) 1.0 Jahfari Harvey vs Appalachian St. (Sep 11, 2021) 1.0 Corey Flagg, Jr. vs Michigan St. (Sep 18, 2021) 1.0 Waynmon Steed vs Michigan St. (Sep 18, 2021) 1.0 Chantz Williams vs Michigan St. (Sep 18, 2021) 1.0 Jordan Miller vs Central Conn. St. (Sep 25, 2021) 1.0 Zach McCloud vs Central Conn. St. (Sep 25, 2021) 1.0 Jahfari Harvey vs Central Conn. St. (Sep 25, 2021) 1.0 Zach McCloud vs Virginia (Sep 30, 2021)	Long Punt	62	Lou Hedley vs Virginia (Sep 30, 2021)
Long Kickoff Return Tackles 10 Gurvan Hall, Jr. vs Appalachian St. (Sep 11, 2021) 10 Bubba Bolden vs Michigan St. (Sep 18, 2021) Sacks 1.0 Chantz Williams vs Alabama (Sep 04, 2021) 1.0 Jahfari Harvey vs Appalachian St. (Sep 11, 2021) 1.0 Corey Flagg, Jr. vs Michigan St. (Sep 18, 2021) 1.0 Waynmon Steed vs Michigan St. (Sep 18, 2021) 1.0 Chantz Williams vs Michigan St. (Sep 18, 2021) 1.0 Jordan Miller vs Central Conn. St. (Sep 25, 2021) 1.0 Zach McCloud vs Central Conn. St. (Sep 25, 2021) 1.0 Jahfari Harvey vs Central Conn. St. (Sep 25, 2021) 1.0 Zach McCloud vs Virginia (Sep 30, 2021)	Punts inside 20	6	Lou Hedley vs Appalachian St. (Sep 11, 2021)
Tackles 10 Gurvan Hall, Jr. vs Appalachian St. (Sep 11, 2021) 10 Bubba Bolden vs Michigan St. (Sep 18, 2021) 10 Chantz Williams vs Alabama (Sep 04, 2021) 10 Jahfari Harvey vs Appalachian St. (Sep 11, 2021) 10 Corey Flagg, Jr. vs Michigan St. (Sep 18, 2021) 10 Waynmon Steed vs Michigan St. (Sep 18, 2021) 10 Chantz Williams vs Michigan St. (Sep 18, 2021) 10 Jordan Miller vs Central Conn. St. (Sep 25, 2021) 10 Zach McCloud vs Central Conn. St. (Sep 25, 2021) 10 Jahfari Harvey vs Central Conn. St. (Sep 25, 2021) 10 Zach McCloud vs Virginia (Sep 30, 2021)	Long Punt Return	22	Tyrique Stevenson vs Virginia (Sep 30, 2021)
Bubba Bolden vs Michigan St. (Sep 18, 2021) 1.0 Chantz Williams vs Alabama (Sep 04, 2021) 1.0 Jahfari Harvey vs Appalachian St. (Sep 11, 2021) 1.0 Corey Flagg, Jr. vs Michigan St. (Sep 18, 2021) 1.0 Waynmon Steed vs Michigan St. (Sep 18, 2021) 1.0 Chantz Williams vs Michigan St. (Sep 18, 2021) 1.0 Jordan Miller vs Central Conn. St. (Sep 25, 2021) 1.0 Zach McCloud vs Central Conn. St. (Sep 25, 2021) 1.0 Jahfari Harvey vs Central Conn. St. (Sep 25, 2021) 1.0 Zach McCloud vs Virginia (Sep 30, 2021)	Long Kickoff Return	27	Brashard Smith vs Central Conn. St. (Sep 25, 2021)
Sacks 1.0 Chantz Williams vs Alabama (Sep 04, 2021) 1.0 Jahfari Harvey vs Appalachian St. (Sep 11, 2021) 1.0 Corey Flagg, Jr. vs Michigan St. (Sep 18, 2021) 1.0 Waynmon Steed vs Michigan St. (Sep 18, 2021) 1.0 Chantz Williams vs Michigan St. (Sep 18, 2021) 1.0 Jordan Miller vs Central Conn. St. (Sep 25, 2021) 1.0 Zach McCloud vs Central Conn. St. (Sep 25, 2021) 1.0 Jahfari Harvey vs Central Conn. St. (Sep 25, 2021) 1.0 Zach McCloud vs Virginia (Sep 30, 2021)	Tackles	10	Gurvan Hall, Jr. vs Appalachian St. (Sep 11, 2021)
1.0 Jahfari Harvey vs Appalachian St. (Sep 11, 2021) 1.0 Corey Flagg, Jr. vs Michigan St. (Sep 18, 2021) 1.0 Waynmon Steed vs Michigan St. (Sep 18, 2021) 1.0 Chantz Williams vs Michigan St. (Sep 18, 2021) 1.0 Jordan Miller vs Central Conn. St. (Sep 25, 2021) 1.0 Zach McCloud vs Central Conn. St. (Sep 25, 2021) 1.0 Jahfari Harvey vs Central Conn. St. (Sep 25, 2021) 1.0 Zach McCloud vs Virginia (Sep 30, 2021)		10	Bubba Bolden vs Michigan St. (Sep 18, 2021)
1.0 Corey Flagg, Jr. vs Michigan St. (Sep 18, 2021) 1.0 Waynmon Steed vs Michigan St. (Sep 18, 2021) 1.0 Chantz Williams vs Michigan St. (Sep 18, 2021) 1.0 Jordan Miller vs Central Conn. St. (Sep 25, 2021) 1.0 Zach McCloud vs Central Conn. St. (Sep 25, 2021) 1.0 Jahfari Harvey vs Central Conn. St. (Sep 25, 2021) 1.0 Zach McCloud vs Virginia (Sep 30, 2021)	Sacks	1.0	Chantz Williams vs Alabama (Sep 04, 2021)
1.0 Waynmon Steed vs Michigan St. (Sep 18, 2021) 1.0 Chantz Williams vs Michigan St. (Sep 18, 2021) 1.0 Jordan Miller vs Central Conn. St. (Sep 25, 2021) 1.0 Zach McCloud vs Central Conn. St. (Sep 25, 2021) 1.0 Jahfari Harvey vs Central Conn. St. (Sep 25, 2021) 1.0 Zach McCloud vs Virginia (Sep 30, 2021)		1.0	Jahfari Harvey vs Appalachian St. (Sep 11, 2021)
1.0 Chantz Williams vs Michigan St. (Sep 18, 2021) 1.0 Jordan Miller vs Central Conn. St. (Sep 25, 2021) 1.0 Zach McCloud vs Central Conn. St. (Sep 25, 2021) 1.0 Jahfari Harvey vs Central Conn. St. (Sep 25, 2021) 1.0 Zach McCloud vs Virginia (Sep 30, 2021)		1.0	Corey Flagg, Jr. vs Michigan St. (Sep 18, 2021)
1.0 Jordan Miller vs Central Conn. St. (Sep 25, 2021) 1.0 Zach McCloud vs Central Conn. St. (Sep 25, 2021) 1.0 Jahfari Harvey vs Central Conn. St. (Sep 25, 2021) 1.0 Zach McCloud vs Virginia (Sep 30, 2021)		1.0	Waynmon Steed vs Michigan St. (Sep 18, 2021)
1.0 Zach McCloud vs Central Conn. St. (Sep 25, 2021) 1.0 Jahfari Harvey vs Central Conn. St. (Sep 25, 2021) 1.0 Zach McCloud vs Virginia (Sep 30, 2021)		1.0	Chantz Williams vs Michigan St. (Sep 18, 2021)
1.0 Jahfari Harvey vs Central Conn. St. (Sep 25, 2021) 1.0 Zach McCloud vs Virginia (Sep 30, 2021)		1.0	Jordan Miller vs Central Conn. St. (Sep 25, 2021)
1.0 Zach McCloud vs Virginia (Sep 30, 2021)		1.0	Zach McCloud vs Central Conn. St. (Sep 25, 2021)
		1.0	Jahfari Harvey vs Central Conn. St. (Sep 25, 2021)
Tackles For Loss 2.5 Nesta Jade Silvera vs Appalachian St. (Sep 11, 2021)		1.0	Zach McCloud vs Virginia (Sep 30, 2021)
	Tackles For Loss	2.5	Nesta Jade Silvera vs Appalachian St. (Sep 11, 2021)
Interceptions 1 Amari Carter vs Appalachian St. (Sep 11, 2021)	Interceptions	1	Amari Carter vs Appalachian St. (Sep 11, 2021)
1 James Williams vs Central Conn. St. (Sep 25, 2021)		1	James Williams vs Central Conn. St. (Sep 25, 2021)
1 Corey Flagg, Jr. vs Virginia (Sep 30, 2021)		1	Corey Flagg, Jr. vs Virginia (Sep 30, 2021)



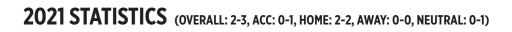
TEAM GAME HIGHS

Rushes	45	vs Central Conn. St. (Sep 25, 2021)
Yards Rushing	322	vs Central Conn. St. (Sep 25, 2021)
Yards Per Rush	7.2	vs Central Conn. St. (Sep 25, 2021)
TD Rushes	5	vs Central Conn. St. (Sep 25, 2021)
Pass attempts	60	vs Michigan St. (Sep 18, 2021)
Pass completions	38	vs Michigan St. (Sep 18, 2021)
Yards Passing	417	vs Central Conn. St. (Sep 25, 2021)
Yards Per Pass	16.7	vs Central Conn. St. (Sep 25, 2021)
TD Passes	5	vs Central Conn. St. (Sep 25, 2021)
Total Plays	84	vs Michigan St. (Sep 18, 2021)
Total Offense	739	vs Central Conn. St. (Sep 25, 2021)
Yards Per Play	10.6	vs Central Conn. St. (Sep 25, 2021)
Points	69	vs Central Conn. St. (Sep 25, 2021)
Sacks By	3	vs Michigan St. (Sep 18, 2021)
	3	vs Central Conn. St. (Sep 25, 2021)
	3	vs Virginia (Sep 30, 2021)
First Downs	31	vs Central Conn. St. (Sep 25, 2021)
Penalties	10	vs Michigan St. (Sep 18, 2021)
Penalty Yards	95	vs Michigan St. (Sep 18, 2021)
Turnovers	4	vs Michigan St. (Sep 18, 2021)
Interceptions By	1	vs Appalachian St. (Sep 11, 2021)
	1	vs Central Conn. St. (Sep 25, 2021)
	1	vs Virginia (Sep 30, 2021)
Punts	8	vs Virginia (Sep 30, 2021)
Punting Avg	50.0	vs Central Conn. St. (Sep 25, 2021)
Long Punt	62	vs Virginia (Sep 30, 2021)
Punts inside 20	6	vs Appalachian St. (Sep 11, 2021)
Long Punt Return	22	vs Virginia (Sep 30, 2021)



OPPONENT INDIVIDUAL GAME HIGHS

Rushes	27	Walker III, Kenn, vs Michigan St. (Sep 18, 2021)
Yards Rushing	172	Walker III, Kenn, vs Michigan St. (Sep 18, 2021)
TD Rushes	1	Trey Sanders, vs Alabama (Sep 04, 2021)
	1	Peoples, Camerun, vs Appalachian St. (Sep 11, 2021)
	1	Reed, Jayden, vs Michigan St. (Sep 18, 2021)
	1	Hollins, Mike, vs Virginia (Sep 30, 2021)
	1	Taulapapa, Wayne, vs Virginia (Sep 30, 2021)
Long Rush	34	Thompson, Keytao, vs Virginia (Sep 30, 2021)
Pass attempts	44	Armstrong, Brenn, vs Virginia (Sep 30, 2021)
Pass completions	27	Bryce Young, vs Alabama (Sep 04, 2021)
Yards Passing	344	Bryce Young, vs Alabama (Sep 04, 2021)
TD Passes	4	Bryce Young, vs Alabama (Sep 04, 2021)
	4	Thorne, Payton, vs Michigan St. (Sep 18, 2021)
Long Pass	94	Bryce Young, vs Alabama (Sep 04, 2021)
Receptions	9	Kemp,Billy, vs Virginia (Sep 30, 2021)
Yards Receiving	126	J. Williams, vs Alabama (Sep 04, 2021)
TD Receptions	2	Cameron Latu, vs Alabama (Sep 04, 2021)
	2	Nailor, Jalen, vs Michigan St. (Sep 18, 2021)
Long Reception	94	J. Williams, vs Alabama (Sep 04, 2021)
Field Goals	3	Will Reichard, vs Alabama (Sep 04, 2021)
Long Field Goal	51	Will Reichard, vs Alabama (Sep 04, 2021)
Punts	8	Clark, Aidan, vs Central Conn. St. (Sep 25, 2021)
Punting Avg	54.6	Baringer, Bryce, vs Michigan St. (Sep 18, 2021)
Long Punt	65	Baringer, Bryce, vs Michigan St. (Sep 18, 2021)
Punts inside 20	5	Finn, Jacob, vs Virginia (Sep 30, 2021)
Long Punt Return	10	Slade Bolden, vs Alabama (Sep 04, 2021)
Long Kickoff Return	100	Virgil, Jalen, vs Appalachian St. (Sep 11, 2021)
Tackles	10	Jackson, D'Marco, vs Appalachian St. (Sep 11, 2021)
Sacks	2.0	Roof,T.D., vs Appalachian St. (Sep 11, 2021)
	2.0	Beesley, Drew, vs Michigan St. (Sep 18, 2021)
	2.0	Alonso, Mandy, vs Virginia (Sep 30, 2021)
Tackles For Loss	3.0	Alonso, Mandy, vs Virginia (Sep 30, 2021)
Interceptions	1	Malachi Moore, vs Alabama (Sep 04, 2021)
	1	Jaylen Moody, vs Alabama (Sep 04, 2021)
	1	Williams Jr.,Ro, vs Michigan St. (Sep 18, 2021)
	1	Grose, Angelo, vs Michigan St. (Sep 18, 2021)



OPPONENT TEAM GAME HIGHS

Rushes	41	vs Michigan St. (Sep 18, 2021)
Yards Rushing	193	vs Michigan St. (Sep 18, 2021)
Yards Per Rush	5.2	vs Virginia (Sep 30, 2021)
TD Rushes	2	vs Virginia (Sep 30, 2021)
Pass attempts	44	vs Virginia (Sep 30, 2021)
Pass completions	28	vs Alabama (Sep 04, 2021)
Yards Passing	354	vs Alabama (Sep 04, 2021)
Yards Per Pass	9.1	vs Alabama (Sep 04, 2021)
TD Passes	4	vs Alabama (Sep 04, 2021)
	4	vs Michigan St. (Sep 18, 2021)
Total Plays	79	vs Virginia (Sep 30, 2021)
Total Offense	501	vs Alabama (Sep 04, 2021)
Yards Per Play	6.5	vs Alabama (Sep 04, 2021)
Points	44	vs Alabama (Sep 04, 2021)
Sacks By	4	vs Alabama (Sep 04, 2021)
	4	vs Virginia (Sep 30, 2021)
First Downs	28	vs Alabama (Sep 04, 2021)
Penalties	9	vs Michigan St. (Sep 18, 2021)
Penalty Yards	81	vs Alabama (Sep 04, 2021)
Turnovers	1	vs Alabama (Sep 04, 2021)
	1	vs Appalachian St. (Sep 11, 2021)
	1	vs Central Conn. St. (Sep 25, 2021)
	1	vs Virginia (Sep 30, 2021)
Interceptions By	2	vs Alabama (Sep 04, 2021)
	2	vs Michigan St. (Sep 18, 2021)
Punts	9	vs Central Conn. St. (Sep 25, 2021)
Punting Avg	54.6	vs Michigan St. (Sep 18, 2021)
Long Punt	65	vs Michigan St. (Sep 18, 2021)
Punts inside 20	5	vs Virginia (Sep 30, 2021)
Long Punt Return	10	vs Alabama (Sep 04, 2021)



SINGLE GAME / CAREER HIGHS (AT MIAMI)

#1 D'ERIQ KING

Pass Completions: 38 vs Michigan State (Sept. 18,

Pass Attempts: 59 vs Michigan State (Sept. 18, 2021) Passing Yards: 430 at NC State (Nov. 6, 2020) Long Pass: 75T at Louisville (Sept. 19, 2020) Passing TDs: 5 at NC State (Nov. 6, 2020) Interceptions: 2 (2x), last vs. Alabama (Sept. 4, 2021) Carries: 18 at Virginia Tech (Nov. 14, 2020) Rushing Yards: 105 at NC State (Nov. 6, 2020) **Long Rush**: 56 at Clemson (Oct. 10, 2020) **Rushing TDs**: 1 (2x), last at Clemson (Oct. 10, 2020)

#1 NESTA JADE SILVERA

Solo Tackles: 4 at Florida State (Nov. 2. 2019) Asst Tackles: 4 vs. Savannah State (Sept. 8, 2018) **Total Tackles**: 6 at Florida State (Nov. 2, 2019) TFL: 1 at Florida State (Nov. 2, 2019) Sacks: 1 at Florida State (Nov. 2, 2019)

#2 DONALD CHANEY, JR.

Carries: 8 vs. UAB (Sept. 10, 2020) Rushing Yards: 62 at Duke (Dec. 5, 2020) Long Rush: 33 vs. UAB (Sept. 10, 2020) **Rushing TDs:** 2 vs. Florida St. (Sept. 26, 2020) **Receptions**: 4 at Duke (Dec. 5, 2020) Receiving Yards: 81 at Duke (Dec. 5, 2020)

#3 GILBERT FRIERSON

Solo Tackles: 6 at Virginia Tech (Nov. 14, 2020) Asst Tackles: 4 vs. Virginia (Oct. 24, 2020) **Total Tackles**: 8 at Virginia Tech (Nov. 14, 2020) **TFL**: 3.0 at Clemson (Oct. 10. 2020) **Interceptions**: 1 (2x), last at Clemson (Oct. 10, 2020)

#3 MICHAEL HARLEY

Receptions: 10 vs. Virginia (Oct. 24, 2020) **Receiving Yards**: 170 vs. Virginia (Oct. 24, 2020) Touchdowns: 2 (2x), last at NC State (Nov. 6, 2020) Long Reception: 89T at Duke (Dec. 5, 2020)

#4 JAYLAN KNIGHTON

Carries: 9 vs. UAB (Sept. 10, 2020) **Rushing Yards**: 59 vs. UAB (Sept. 10, 2020) **Long Rush**: 25 vs. UAB (Sept. 10, 2020) Touchdowns: 1 at Louisville (Sept. 19, 2020)

#5 AMARI CARTER

Solo Tackles: 5 (2x), last vs. Florida St. (Sept. 26, 2020)

Asst Tackles: 4 vs. Florida (Aug. 24, 2019)

Total Tackles: 7 (4x), last vs. App State (Sept. 11, 2021) Forced Fumbles: 1 vs. Bethune-Cookman (Sept. 2, 2017) Interceptions: 1 (2x), last vs. App State (Sept. 11, 2021) TFLs: 2.0 vs. Savannah State (Sept. 8, 2018) Sacks: 1.0 (2x), last vs. Savannah State (Sept. 8, 2018)

#5 KEY'SHAWN SMITH

Receptions: 4 (3x), last vs. Michigan State (Sept. 18,

Receiving Yards: 70 vs. App State (Sept. 11, 2021) **Long Reception**: 70 vs. App State (Sept. 11, 2021)

#6 MARK POPE

Receptions: 6 at NC State (Nov. 6, 2020) Receiving Yards: 97 at NC State (Nov. 6, 2020) **Long Reception**: 54 vs. B-Cookman (Sept. 14, 2019) Receiving Touchdowns: 1 (several), last at Virginia Tech (Nov. 6, 2020)

#6 SAM BROOKS, JR.

Solo Tackles: 6 vs. La Tech (Dec. 27, 2019) Asst. Tackles: 6 vs. La Tech (Dec. 27, 2019) **Total Tackles**: 12 vs. La Tech (Dec. 27, 2019) TFL: 0.5 vs. La Tech (Dec. 27, 2019)

#7 AL BLADES, JR.

Solo Tackles: 6 vs. Louisiana Tech (Dec. 27, 2019) Asst Tackles: 4 vs. Bethune-Cookman (Sept. 14, 2019) Total Tackles: 8 vs. Louisiana Tech (Dec. 27, 2019) **Interceptions**: 1 (4x), last vs. Florida St. (Sept. 26, 2020)

#7 XAVIER RESTREPO

Receptions: 4 vs. CCSU (Sept. 25, 2021) Receiving Yards: 75 vs. CCSU (Sept. 25, 2021) Long Reception: 31 vs. CCSU (Sept. 25, 2021) Receiving Touchdowns: 1 vs. Alabama (Sept. 4, 2021)

#8 DEE WIGGINS

Receptions: 8 at Virginia Tech (Nov. 14, 2020) Receiving Yards: 106 at Virginia Tech (Nov. 14, 2020) **Long Reception**: 67T vs. Louisville (Nov. 9, 2019) **Receiving Touchdowns:** 2 vs. Louisville (Nov. 9, 2019)

#11 CHARLESTON RAMBO

Receptions: 12 vs Michigan State (Sept. 18, 2021) Receiving Yards: 156 vs Michigan State (Sept. 18,

Receiving Touchdowns: 2 vs Michigan State (Sept.

18, 2021)

#21 BUBBA BOLDEN

Solo Tackles: 9 at Louisville (Sept. 19, 2020) **Total Tackles**: 13 vs. North Carolina (Dec. 12, 2020) Interceptions: 1 (2x), last vs. Florida St. (Sept. 26, 2020)

#23 TE'CORY COUCH

Solo Tackles: 5 at Louisville (Sept. 19, 2020) Asst Tackles: 3 vs. Alabama (Sept. 4, 2021) Total Tackles: 7 vs. Alabama (Sept. 4, 2021) **PBUs**: 3 vs. Pittsburgh (Oct. 17, 2020) Interceptions: 1 at NC State (Nov. 14, 2020)

#23 CAM'RON HARRIS

Carries: 18 vs. Georgia Tech (Oct. 19, 2019) **Rushing Yards**: 136 vs. Georgia Tech (Oct. 19, 2019) **Long Rush**: 75T at Louisville (Sept. 19, 2020) **Rushing TDs**: 2 (3x), last at Duke (Dec. 5, 2020) **Receptions**: 7 vs. Michigan State (Sept. 18, 2021) Receiving Yards: 83 vs. CCSU (Sept. 25, 2021) **Receiving TDs**: 1 (3x), last vs. CCSU (Sept. 25, 2021) Solo Tackles: 9 vs. App State (Sept. 11, 2021) Asst. Tackles: 6 vs. Central Michigan (Sept. 21, 2019) Total Tackles: 10 (2x), last vs. App State (Sept. 11, 2021) Sacks: 1 vs. Bethune-Cookman (Sept. 14, 2019)

#44 BRADLEY JENNINGS, JR.

Solo Tackles: 5 at Clemson (Oct. 10, 2020) **Asst. Tackles:** 4 vs. UAB (Sept. 10, 2020) Total Tackles: 7 at Clemson (Oct. 10, 2020) TFLs: 2.0 vs. UAB (Sept. 10, 2020)

#53 ZACH McCLOUD

Solo Tackles: 8 at Pitt (Nov. 24, 2017) Asst. Tackles: 5 vs. West Virginia (Dec. 28, 2016) Total Tackles: 10 at Pitt (Nov. 24, 2017)

Sacks: 1 (several), last at Louisville (Sept. 19, 2020)

TFL: 2.0 vs. FSU (Oct. 6, 2018)

#85 WILL MALLORY

Receptions: 6 at NC State (Nov. 6, 2020) Receiving Yards: 93 vs. Duke (Nov. 30, 2019)

Long Reception: 38 vs. Central Michigan (Sept. 21, 2019) **Receiving Touchdowns**: 2 vs. Pittsburgh (Oct. 17, 2020)

#91 JORDAN MILLER

Total Tackles: 3 at North Carolina (Sept. 7, 2019) **TFLs**: 1.0 (2x), last vs. Florida State (Nov. 2, 2019)

#96 JONATHAN FORD

Total Tackles: 4 vs. Virginia (Oct. 11, 2019) **TFLs**: 1.0 (3x), last vs. Virginia (Oct. 11, 2019) **Sacks**: 1.0 vs. Virginia (Oct. 11, 2019)

2021 RECAPS: GAME-BY-GAME

GAME 1 | SEPT. 4 | ATLANTA, GA.

#1/#1 ALABAMA	44
#14/#16 MIAMI	13

Score by Quarters	1	2	3	4	Score
Alabama (1-0)	10	17	14	3	44
Miami (0-1)	0	3	10	0	13

Scori	ng Sumn	narv	
1st	12:07	UA	Metchie 37 pass from Young (Reichard kick)
			7-75 2:53; UA 7 - UM 0
	04:39	UA	Reichard 38 field goal
			11-55 5:05; UA 10 - UM 0
2nd	14:12	UA	Latu 9 pass from Young (Reichard kick)
			10-80 3:32; UA 17 - UM 0
	11:33	UA	Reichard 51 field goal
			4-0 2:15; UA 20 - UM 0
	05:55	UA	Latu 25 pass from Young (Reichard kick)
			7-74 2:30; UA 27 - UM 0
	00:00	UM	Borregales 37 field goal
			10-60 1:57; UA 27 - UM 3
3rd	09:29	UA	Williams 94 pass from Young (Reichard kick)
			3-99 0:50; UA 34 - UM 3
	07:01	UA	Sanders 20 run (Reichard kick)
			5-45 2:15; UA 41 - UM 3
	05:18	UM	Restrepo 29 pass from King (Borregales kick)
			7-75 1:43; UA 41 - UM 10
	00:30	UM	Borregales 28 field goal
			8-14 2:49; UA 41 - UM 13
4th	07:52	UA	Reichard 40 field goal
			13-53 7:38; UA 44 - UM 13

	UA	UM
FIRST DOWNS	28	18
RUSHES-YARDS (NET)	38-147	31-87
PASSING YDS (NET)	354	179
Passes Comp-Att-Int	28-39-0	23-31-2
TOTAL OFFENSE PLAYS-YARDS	77-501	62-266
Fumbles: Number-Lost	2-1	1-1
Punt Returns-Yards-TDs	3-20-0	0-0-0
Kickoff Returns-Yards-TDs	1-17-0	0-0-0
Interception Returns-Yards-TDs	2-12-0	0-0-0
Punts (Number-Avg)	2-31.0	5-47.2
Penalties-Yards	8-81	7-75
Possession Time	37:02	22:58
Third-Down Conversions	10 of 16	6 of 14
Fourth-Down Conversions	0 of 1	1 of 2
Red-Zone Scores-Chances	4-4	2-3
Sacks By: Number-Yards	4-21	1-7

RUSHING: UA: Robinson, Jr. 12-60; Sanders 8-41/1; McClellan 9-36; R. Williams 6-18; Young 2--1; Milroe 1--7; UM: Harris 12-37; Chaney 7-23; Van Dyke 3-17; King 9-10

PASSING: UA: Young 27-38-0-344; Tyson 1-1-0-10; UM: King 23-30-2-179; Van Dyke 0-1-0-0

RECEIVING: UA: Metchie 6-76/1; Williams 4-126/1; Latu 3-43/2; Bolden 3-26; Armour-Davis 3-21; McClellan 3-15; To'o To'o 2-25; Robinson 2-0; Holden 1-12; Hall 1-10; UM: Rambo 7-34; K. Smith 4-40; Restrepo 3-55/1; Harley 3-23; Mallory 2-12; Harris 2-8; Chaney 1-4; Redding 1-3

GAME 2 | SEPT. 11 | MIAMI GARDENS, FLA.

APPALACHIAN STATE	23
#22/#24 MIAMI	25

Score by Quarters	1	2	3	4	Score
Appalachian State (1-1)	7	7	3	6	23
Miami (1-1)	9	3	7	6	25

1st	09:09	UM	Chaney 1 run (Borregales kick) 3-6 0:49: APP 0 - UM 7
	05:20	APP	Peoples 28 run (Staton kick)
	00:53	UM	9-69 3:41; APP 7 - UM 7 TEAM safety
2nd	06:19	UM	APP 7 - UM 9 Borregales 27 field goal
	06:07	APP	12-76 4:12; APP 7 - UM 12 Virgil 100 kickoff return (Staton kick) APP 14 - IJM 12
3rd	13:32	UM	Harris 12 run (Borregales kick) 6-75 1:28: APP 14 - UM 19
	09:21	APP	
4th	09:15	UM	Borregales 38 field goal 5-12 2:05: APP 17 - UM 22
	05:48	APP	
	02:04	UM	Borregales 43 field goal 10-55 3:36: APP 23 - UM 25

	APP	UM
FIRST DOWNS	19	25
RUSHES-YARDS (NET)	39-127	43-175
PASSING YDS (NET)	201	200
Passes Comp-Att-Int	21-34-1	20-33-0
TOTAL OFFENSE PLAYS-YARDS	73-328	76-375
Fumbles: Number-Lost	1-0	0-0
Punt Returns-Yards-TDs	0-0-0	3-26-0
Kickoff Returns-Yards-TDs	2-119-1	4-68-0
Interception Returns-Yards-TDs	0-0-0	1-0-0
Punts (Number-Avg)	5-40.4	6-39.0
Penalties-Yards	6-48	6-60
Possession Time	31:58	27:40
Third-Down Conversions	5 of 15	5 of 16
Fourth-Down Conversions	1 of 3	0 of 0
Red-Zone Scores-Chances	2-2	4-5
Sacks By: Number-Yards	2-12	1-2

RUSHING: APP: Peoples 17-95/1; Noel 16-51; Brice 4-7; Virgil 1-0; TM 1--26; UM: Harris 18-91/1; King 19-79; Chaney 4-21; TM 2--16

PASSING: APP: Brice 21-34-1-201; UM: King 20-33-0-200

RECEIVING: APP: Sutton 7-60; Williams 5-57/1; Hennigan 3-28/ Noel 2-13/ Pearson 1-23/ Horn 1-9; Virgil 1-6; Evans 1-5; UM: Rambo 5-52; Harley 5-27; K. Smith 4-70; Mallory 3-16; Restrepo 1-18; Arroyo 1-11; Harris 1-6

GAME 3 | SEPT. 18 | MIAMI GARDENS, FLA.

RV/RV MICHIGAN STATE	38
#24/RV MIAMI	17

Score by Quarters	1	2	3	4	Score
Michigan State (3-0)	0	10	7	21	38
Miami (1-2)	0	7	7	3	17

Scori	na Sumn	narv	
2nd	13:58	MSU	Coghlin 23 field goal
			12-73 4:41; MSU 3 - UM 0
	10:08	UM	Rambo 3 pass from King (Borregales kick)
			10-75 3:50; MSU 3 - UM 7
	02:56	MSU	Walker 7 pass from Throne (Coghlin kick)
			9-80 3:14; MSU 10 - UM 7
3rd	06:08	MSU	
			10-85 3:49; MSU 17 - UM 7
	03:52	UM	Rambo 14 pass from King (Borregales kick)
			10-75 2:15; MSU 17 - UM 14
4th	13:10	MSU	Reed 10 pass from Thorne (Coghlin kick)
			3-17 1:27; MSU 24 - UM 14
	08:11	UM	Borregales 55 field goal
			11-38 4:59; MSU 24 - UM 17
	04:12	MSU	Nailor 39 pass from Thorne (Coghlin kick)
			8-75 3:59; MSU 31 - UM 17
	02:32	MSU	Reed 8 run (Coghlin kick)
			4-23 1:33: MSU 38 - UM 17
			· ··· · · · · · · · · · · · · · · · ·

	MSU	UM
FIRST DOWNS	23	29
RUSHES-YARDS (NET)	41-193	24-52
PASSING YDS (NET)	261	388
Passes Comp-Att-Int	18-31-0	38-60-2
TOTAL OFFENSE PLAYS-YARDS	72-454	84-440
Fumbles: Number-Lost	0-0	2-2
Punt Returns-Yards-TDs	0-0-0	2-12-0
Kickoff Returns-Yards-TDs	1-20-0	0-0-0
Interception Returns-Yards-TDs	2-0-0	0-0-0
Punts (Number-Avg)	5-54.6	3-49.0
Penalties-Yards	9-80	10-95
Possession Time	31:15	28:45
Third-Down Conversions	7 of 15	6 of 17
Fourth-Down Conversions	1 of 1	3 of 4
Red-Zone Scores-Chances	5-5	2-3
Sacks By: Number-Yards	3-16	3-26

RUSHING: MSU: Walker III 27-172; Reed 2-17/1; Thorne 8-4; Mosley 1-2; Simmons 2-1; Nailor 1--3; UM: Harris 11-44; King 12-7; Harley 1-1

PASSING: MSU: Thorne 18-31-0-261; UM: King 38-59-2-388

RECEIVING: MSU: Nailor 4-82/2; Heyward 3-49; Reed 3-32/1; Walker 3-17/1; Mosley 2-57; Hunt 2-20; Lockett 1-4; UM: Rambo 12-156/2; Harris 7-22; Harley 4-51; K. Smith 4-50; Mallory 3-36; Brinson 3-33; Wiggins 3-26; Arroyo 1-7; Restrepo 1-7

2021 RECAPS: GAME-BY-GAME

GAME 4 | SEPT. 25 | MIAMI GARDENS, FLA.

CENTRAL CONN. STATE	0
MIAMI	69

Score by Quarters	1	2	3	4	Score
CCSU (1-3)	0	0	0	0	0
Miami (2-2)	21	28	13	7	69

Scori	<u>ing Sumn</u>	nary	
1st	12:18	UM	Harley 5 pass from Van Dyke (Borregales kick) 7-64 2:42; CCSU 0 - UM 7
	10:56	UM	Smith 75 pass from Van Dyke (Borregales kick) 1-75 0:14; CCSU 0 - UM 14
	04:40	UM	Brown 16 run (Borregales kick) 8-57 2:19; CCSU 0 - UM 21
2nd	14:10	UM	Harris 51 run (Borregales kick) 8-81 2:28; CCSU 0 - UM 28
	08:01	UM	Brown 1 run (Borregales kick) 4-62 1:13; CCSU 0 - UM 35
	03:28	UM	Harris 2 run (Borregales kick) 7-82 2:03; CCSU 0 - UM 42
	01:26	UM	Harris 83 pass from Van Dyke (Borregales kick) 1-83 0:14; CCSU 0 - UM 49
3rd	05:35	UM	Brinson 17 pass from Garcia (Price kick) 6-59 2:12; CCSU 0 - UM 56
	02:01	UM	Georige 44 pass from Garcia (Price kick failed) 3-54 1:06: CCSU 0 - UM 62
4th	14:34	UM	Franklin 31 run (Price kick) 3-66 0:45; CCSU 0 - UM 69

	CCSU	UM
FIRST DOWNS	11	31
RUSHES-YARDS (NET)	26-29	45-322
PASSING YDS (NET)	169	417
Passes Comp-Att-Int	19-37-1	21-25-0
TOTAL OFFENSE PLAYS-YARDS	63-198	70-739
Fumbles: Number-Lost	1-0	0-0
Punt Returns-Yards-TDs	0-0-0	3-15-0
Kickoff Returns-Yards-TDs	3-51-0	1-27-0
Interception Returns-Yards-TDs	0-0-0	1-0-0
Punts (Number-Avg)	9-41.7	1-50.0
Penalties-Yards	7-60	3-40
Possession Time	33:01	26:59
Third-Down Conversions	5 of 18	7 of 9
Fourth-Down Conversions	1 of 3	0 of 1
Red-Zone Scores-Chances	0-1	5-6
Sacks By: Number-Yards	3-30	3-33

RUSHING: CCSU: Smith 12-22; Lucas 4-16; James 1-9; Mitchell 1-4; Dawson 2--1; Williams 6--21; UM: Harris 10-100/2; Franklin 7-88/1; Brown 14-77/2; Garcia 1-45; Matocha 3-13; Parrott 1-12; Smith 2-8; Cashwell 2-4; George 1--7; Van Dyke 3--17

PASSING: CCSU: Williams 15-28-1-132; Mitchell 4-9-0-37; UM: Garcia 11-14-0-147; Van Dyke 10-11-0-270; Matocha 0-0-0-0

RECEIVING: CCSU: James 4-49; Dawson 3-32; Surratt 2-22; Lucas 2-17; Huston 2-8; Williams 2-4; Dolegala 1-16; Marsh 1-12; Pierre 1-5; Johnson 1-4; UM: Smith 5-91/1; Restrepo 4-75; Harley 4-47/1; Rambo 2-46; Brinson 2-25/1; Harris 1-83/1; George 1-44/1; Brantley 1-7; Wiggins 1--1

2021 MIAMI HURRICANES - NUMERICAL ROSTER

NO	NAME	POS	НТ	WT	CL.	HOMETOWN (PREVIOUS SCHOOL) (HIGH SCHOOL)
0	Romello Brinson	WR		185	Fr.	Miami, Fla. (Mlami Northwestern)
0	James Williams	S	6-5	224	Fr.	Fort Lauderdale, Fla. (American Heritage - Plantation)
1	D'Eriq King	QB	5-11	195	R-Sr.	Manvel, Texas (Houston) (Manvel)
1	Nesta Jade Silvera	DL	6-2	306	Jr.	Pembroke Pines, Fla. (American Heritage- Plantation)
2	Donald Chaney, Jr.	RB	5-10	208	Fr.	Homestead, Fla. (Belen Jesuit)
2	Tyrique Stevenson	СВ	6-0	214	So.	Miami, Fla. (Georgia) (Miami Southridge)
3	Gilbert Frierson	STRK	6-1	210	R-So.	Coral Gables, Fla. (Coral Gables Senior)
3	Michael Harley, Jr.	WR	5-11	182	Sr.	Fort Lauderdale, Fla. (St. Thomas Aquinas)
4	Jaylan Knighton	RB	5-10	190	Fr.	Lauderhill, Fla. (Deerfield Beach)
4	Keontra Smith	LB	5-11	205	So.	West Park, Fla. (Chaminade-Madonna)
5	Amari Carter	STRK	6-0	202	Sr.	Palm Beach Gardens, Fla. (Palm Beach Gardens)
5	Key'Shawn Smith	WR	6-0	182	Fr.	San Diego, Calif. (Lincoln)
6	Sam Brooks, Jr.	LB	6-2	230	So.	Miami Gardens, Fla. (Miami Northwestern)
6	Mark Pope	WR	6-0	175	Jr.	Miami, Fla. (Miami Southridge)
7	Al Blades, Jr.	СВ	6-1	188	Jr.	Fort Lauderdale, Fla. (St. Thomas Aquinas)
7	Xavier Restrepo	WR	5-10	195	Fr.	Coconut Creek, Fla. (Deerfield Beach)
8	DJ Ivey, Jr.	СВ	6-1	195	Jr.	Florida City, Fla. (South Dade)
8	Dee Wiggins	WR	6-3	195	Jr.	Miami, Fla. (Miami Southridge)
9	Avery Huff	LB	6-3	205	R-Fr.	Hollywood, Fla. (St. Thomas Aquinas)
9	Tyler Van Dyke	QB	6-4	224	Fr.	Glastonbury, Conn. (Suffield Academy)
11	Corey Flagg, Jr.	LB	5-11	230	Fr.	Houston, Texas (North Shore)
11	Charleston Rambo	WR	6-1	185	R-Jr.	Cedar Hill, Texas (Oklahoma) (Cedar Hill)
12	Jahfari Harvey	DE	6-4	252	R-Fr.	Port St. Lucie, Fla. (Vero Beach)
12	Brashard Smith	WR	5-10	194	Fr.	Richmond Heights, Fla. (Miami Palmetto)
13	Jake Garcia	QB	6-3	194	Fr.	Whittier, Calif. (Grayson)
13	Deandre Johnson	DE	6-3	260	R-Sr.	Miami, Fla. (Tennessee) (Miami Southridge)
15	Jacolby George	WR	6-0	176	Fr.	Lauderhill, Fla. (Plantation)
15	Avantae Williams	S	6-0	198	Fr.	DeLand, Fla. (DeLand)
16	Malik Curtis	СВ	5-11	170	Fr.	Fort Myers, Fla. (Bishop Verot)
16	Ryan Rizk	QB	6-1	195	R-So.	Boynton Beach, Fla. (American Heritage - Delray)
17	Peyton Matocha	QB	6-4	200	R-Fr.	Houston, Texas (St. Thomas)
17	Waynmon Steed	LB		225	R-Jr.	Miami, Fla. (Miami Central)
18	Tirek Austin-Cave	LB		225	Fr.	Pennsauken, N.J. (Camden)
18	Larry Hodges	TE		220	R-Fr.	Tampa, Fla. (Jesuit)
19	Deshawn Troutman	LB		208	Fr.	Orlando, Fla. (Edgewater)
19	Dazalin Worsham	WR		175	Fr.	Birmingham, Ala. (Hewitt-Trussville)
20	Jalen Harrell	S		210	Fr.	Hollywood, Fla. (Champagnat Catholic)
21	Bubba Bolden	S		204	R-Jr.	Las Vegas, Nev. (USC) (Bishop Gorman)
22	Thaddius Franklin, Jr.	RB		240	Fr.	West Park, Fla. (Chaminade-Madonna)
23	Te'Cory Couch	СВ		170	So.	Fort Lauderdale, Fla. (Chaminade-Madonna)
23	Cam'Ron Harris	RB		210	Jr.	Opa Locka, Fla. (Miami Carol City)
24	Cody Brown	RB		215	Fr.	Lilburn, Ga. (Parkview)
24	Kamren Kinchens	S		202	Fr.	Miami, Fla. (Miami Northwestern)
25	Keshawn Washington	S		202	Fr.	Homestead, Fla. (South Dade)
26	Gurvan Hall, Jr.	S		192	Jr.	West Palm Beach, Fla. (Palm Beach Gardens)
27	Brian Balom	S		200	Fr.	Miramar, Fla. (Miramar)
28	Marcus Clarke	СВ		190	Fr.	Winter Park, Fla. (Winter Park)
29	Isaiah Dunson	CB		186	Fr.	Tucker, Ga. (Tucker)
30	Andres Borregales	PK		170	Fr.	Miami, Fla. (Champagnat Catholic)
31	Connor Byrne	WR		200	R-Jr.	Fairfield, Conn. (Rochester) (Fairfield College Prep)
32	Nelson Foley	Р		190	R-Fr.	Kaleen, Australia (UCSSC)
33	Chantz Williams	DE		255	Fr.	Jacksonville, Fla. (Oakleaf)
34 25	Ryan Ragone	LB		220	R-So.	Houston, Texas (Arkansas St.) (Pasadena Memorial)
35 38	Zac Smith	LB		243225	R-Fr. R-Fr.	Bradenton, Fla. (Braden River)
38 40	Shane Sawyer	LB CB		225 170	R-Fr. R-Fr.	Jupiter, Fla. (Jupiter Christian)
40	Luis Gutierrez, Jr. Will Huggins	CB TE		220	R-Fr. R-So.	Key Biscayne, Fla. (IMG Academy) Richland, Wash. (IMG Academy)
40	Michael Parrott	TE		235	R-Jr.	Canton, N.C. (Alabama) (Pisgah)
41	IVIICHAEI FAHOUL	1 L	2-11	233	IN-JI.	Carron, N.C. (Mabania) (Fiskan)

2021 MIAMI HURRICANES - NUMERICAL ROSTER

NO	NAME	POS	нт	WT	CL.	HOMETOWN (PREVIOUS SCHOOL) (HIGH SCHOOL)
41	Chase Smith	STRK	6-2	210	Fr.	Palm Bay, Fla. (Bayside)
43	Isaiah Cashwell	RB	5-8	215	R-So.	Mineola, N.Y. (Chaminade)
44	Bradley Jennings, Jr.	LB	6-1	230	R-Jr.	Jacksonville, Fla. (Sandalwood)
45	Bryan Levine	DL	6-3	230	R-Fr.	Los Angeles, Calif. (Brentwood School)
45	Camden Price	K	6-1	170	R-So.	Severn, Md. (Archbishop Spalding)
47	Mykel Tubbs	WR	6-3	197	R-Fr.	Atlanta, Ga. (Holy Innocents Episcopal)
48	Jake Hoffman	LB	6-1	216	R-Fr.	Hollywood, Fla. (Chaminade-Madonna)
48	Robert Prosek	TE	6-4	240	R-Fr.	Key Largo, Fla. (Coral Shores)
49	Mason Napper	LS	6-2	225	R-Fr.	Marietta, Ga. (Lassiter)
50	Laurence Seymore	OL	6-2	315	Fr.	Miami Gardens, Fla. (Miami Central)
51	DJ Scaife, Jr.	OL	6-3	314	Jr.	Miami, Fla. (Miami Southridge)
51	Tyler Johnson	LB	6-3	212	Fr.	Miami, Fla. (Miami Killian)
52	Cleveland Reed, Jr.	OL	6-3	320	R-So.	Fort Meade, Fla. (Fort Meade)
53	Jakai Clark	OL	6-3	305	So.	Loganville, Ga. (Grayson)
53	Zach McCloud	DE	6-2	254	R-Sr.	Lantana, Fla. (Santaluces)
54	Issiah Walker, Jr.	OL	6-5	280	Fr.	Miami, Fla. (Florida) (Miami Norland)
55	Navaughn Donaldson	OL	6-6	350	Sr.	Miami, Fla. (Miami Central)
56	Leonard Taylor	DL	6-3	305	Fr.	Miami, Fla. (Miami Palmetto)
58	Clay James	LS	5-11	195	R-So.	Cocoa, Fla. (Cocoa)
59	Alan Nadelsticher	LS	6-0	194	R-Fr.	Mexico City, Mexico (IMG Academy)
60	Zion Nelson	OL	6-5	316	So.	Sumter, S.C. (Sumter)
62	Jarrid Williams	OL	6-6	310	R-Sr.	Cedar Hill, Texas (Houston) (Cedar Hill)
64	Jalen Rivers	OL	6-5	325	Fr.	Jacksonville, Fla. (Oakleaf)
65	Corey Gaynor	OL	6-4	308	R-Jr.	Parkland, Fla. (Douglas)
66	Ousman Traore	OL	6-3	310	R-So.	College Park, Ga. (Hutchinson C.C.) (Hapeville Charter)
67	Gavin Adams	OL	6-2	295	Fr.	Derry, Pa. (Derry Area)
69	Sam Fishman	DL	6-3	240	Fr.	Highland Park, Ill. (Highland Park)
70	Justice Oluwaseun	OL	6-3	325	R-Jr.	Richmond, Texas (UNLV) (Foster)
71	Jared "Moose" Griffith	OL	6-3	318	R-So.	Sarasota, Fla. (Riverview)
72	Chris Washington	OL	6-7	285	Fr.	Nashville, Tenn. (John Overton)
74	John Campbell, Jr.	OL	6-5	320	R-So.	Orlando, Fla. (Dr. Phillips)
75	Zalon'tae Hillery	OL	6-6	308	R-Jr.	Brunswick, Ga. (Glynn Academy)
76	Ryan Rodriguez	OL	6-2	275	Fr.	Miami, Fla. (Christopher Columbus)
79	Michael McLaughlin	OL	6-7	300	Fr.	Parkland, Fla. (Stoneman Douglas)
80	Elijah Arroyo	TE	6-4	235	Fr.	Frisco, Texas (Independence)
81	Kahlil Brantley	TE	6-2	225	Fr.	Opa-Locka, Fla. (Miami Northwestern)
81	Jared Harrison-Hunte	DL	6-4	285	R-Fr.	Middle Village, N.Y. (Christ The King)
82	Jarius Howard	WR	5-10	172	R-Fr.	Portsmouth, Va. (Oscar Frammel Smith)
83	Michael Redding III	WR	6-2	202	Fr.	Pensacola, Fla. (IMG Academy)
84	Josh Neely	DL	6-3	260	R-Fr.	Miami, Fla. (Miami Senior)
85	Will Mallory	TE	6-5	245	Jr.	Jacksonville, Fla. (Providence School)
85	Sebastian Przytula	P/K	6-1	205	Fr.	Largo, Fla. (Clearwater Central Catholic)
86	Dominic Mammarelli	TE	6-4	248	Fr.	Naples, Fla. (Naples)
86	Fred Potter	P	5-11	200	Fr.	London, United Kingdom (Gulliver Prep)
87	Matias Gasc	P	5-10	182	R-Sr.	Coral Springs, Fla. (Stetson) (Coral Springs Charter)
88	Dante Johnson	WR	6-2	205	R-Jr.	Covington, Ga. (Newton)
90	Quentin Williams	DL	6-3	280	Fr.	Charlotte, N.C. (Mallard Creek)
91	Jordan Miller	DL	6-4	320	R-So.	Jacksonville, Fla. (Sandalwood)
93	Jabari Ishmael	DL	6-5	245	Fr.	Miami, Fla. (Christopher Columbus)
94	Louis Hedley	P	6-4	220	R-Jr.	Mandurah, Australia (City College of San Francisco)
95	Thomas Davis	DL	6-2	220	Fr.	Valdosta, Ga. (Lowndes)
96	Jonathan Ford	DL	6-5	318	Sr.	Ft. Lauderdale, Fla. (Dillard)
97	Allan Haye, Jr.	DL	6-2	305	Fr.	North Lauderdale, Fla. (Chaminade-Madonna)
99	Elijah Roberts	DL	6-4	275	Fr.	Miami, Fla. (Christopher Columbus)
55	Enjan Nobel to	<i>-</i>	5 4	2,5		a.iii, riai (aiiiiatapiici colailibaa)



OFFENSE

QUARTERBACK

9 Tyler Van Dyke (6-4, 220, Fr.) 16 Ryan Rizk (6-1, 196, R-So.) -OR-17 Peyton Matocha (6-4, 200, R-Fr.)

RUNNING BACK

23 Cam'Ron Harris (5-10, 215, Jr.) 24 Cody Brown (5-11, 212, Fr.) -OR-4 Jaylan Knighton (5-10, 190, Fr.)

WIDE RECEIVER

5 **Keyshawn Smith (6-0, 188, Fr.)** 83 Michael Redding III (6-2, 202, Fr.) - OR-0 Romello Brinson (6-2, 185, Fr.)

WIDE RECEIVER

Charleston Rambo (6-1, 185, R-Jr.)Be Wiggins (6-3, 195, Jr.) - ORJacolby George (6-0, 180, Fr.)

WIDE RECEIVER

Mike Harley (5-11, 182, Sr.)Xavier Restrepo (5-10, 198, Fr.) - ORBrashard Smith (5-10, 194, Fr.)

TIGHT END

85 Will Mallory (6-5, 250, Jr.) 80 Elijah Arroyo (6-4, 252, Fr.)

LEFT TACKLE

Zion Nelson (6-5, 315, So.)42 Jarrid Williams (6-6, 312, R-Sr.)

LEFT GUARD

Navaughn Donaldson (6-6, 348, Sr.)66 Ousman Traore (6-3, 325, R-So.)

CENTER

Jakai Clark (6-3, 300, So.)
 Navaughn Donaldson (6-6, 348, Sr.)

RIGHT GUARD

51 DJ Scaife, Jr. (6-3, 305, Jr.) 52 Cleveland Reed, Jr. (6-3, 320, R-So.)

RIGHT TACKLE

G2 Jarrid Williams (6-6, 312, R-Sr.) 70 Justice Oluwaseun (6-3, 300, R-Jr.)

DEFENSE

DEFENSIVE END

Zach McCloud (6-2, 254, R-Sr.)Chantz Williams (6-4, 252, Fr.)

DEFENSIVE TACKLE

96 Jonathan Ford (6-5, 318, Sr.) - OR-1 Nesta Jade Silvera (6-2, 308, Jr.) 91 Jordan Miller (6-4, 305, R-So.) 56 Leonard Taylor (6-5, 305, Fr.)

DEFENSIVE TACKLE

81 Jared Harrison-Hunte (6-4, 285, R-Fr.) - OR-1 Nesta Jade Silvera (6-2, 308, Jr.) 91 Jordan Miller (6-4, 305, R-So.) 56 Leonard Taylor (6-5, 305, Fr.)

DEFENSIVE END

12 Jahfari Harvey (6-4, 255, R-Fr.) 13 Deandre Johnson (6-3, 252, R-Sr.)

STRIKER

5 Amari Carter (6-0, 202, Sr.) 3 Gilbert Frierson (6-1, 208, R-So.)

MIDDLE LINEBACKER

11 Corey Flagg, Jr. (5-11, 234, Fr.) 44 Bradley Jennings, Jr. (6-1, 228, R-Jr.)

WEAKSIDE LINEBACKER

Waynmon Steed (5-11, 220, R-Jr.)9 Avery Huff (6-3, 205, R-Fr.)

CORNERBACK

DJ Ivey (6-1, 195, Jr.) - OR Tyrique Stevenson (6-0, 215, So.)
 Al Blades, Jr. (6-1, 194, Jr.)

SAFETY

21 Bubba Bolden (6-3, 200, R-Jr.) 24 Kam Kinchens (5-11, 200, Fr.)

SAFETY

James Williams (6-5, 224, Fr.) - OR Gurvan Hall, Jr. (6-0, 194, Jr.)

CORNERBACK

23 Te'Cory Couch (5-10, 170, So.) -OR-2 Tyrique Stevenson (6-0, 215, So.) 7 Al Blades, Jr. (6-1, 194, Jr.)

SPECIAL TEAMS

KICKOFFS/FIELD GOALS

Andy Borregales (5-11, 175, Fr.)45 Camden Price (6-1, 175, R-So.)

PUNTER

94 Lou Hedley (6-4, 215, R-Jr.) 87 Matias Gasc (5-10, 180, R-Sr.)

LONG SNAPPER

Clay James (5-11, 192, R-So.)49 Mason Napper (6-2, 210, R-Fr.)

SHORT SNAPPER

58 Clay James (5-11, 192, R-So.) 49 Mason Napper (6-2, 210, R-Fr.)

HOLDER

94 Lou Hedley (6-4, 220, R-Jr.) 87 Matias Gasc (5-10, 180, R-Sr.)

PUNT RETURNER

Tyrique Stevenson (6-0, 215, So.)Xavier Restrepo (5-10, 198, Fr.)

KICK RETURNER

Mike Harley (5-11, 182, Sr.)Keyshawn Smith (6-0, 188, Fr.)

Xavier Restrepo (5-10, 196, Fr.)Te'Cory Couch (5-10, 170, So.)

PRONUNCIATION GUIDE

#18 Tirek Austin-Cave tye-REEK #27 Brian Balom BAY-lum #30 **Andy Borregales** bor-reh-GAWL-es #55 Navaughn Donaldson nuh-VONN #3 Gilbert Frierson FRY-er-son muh-TEE-iss #87 Matias Gasc #26 Gurvan Hall, Jr. GUR-vin #12 Jahfari Harvey juh-FAR-eye D'Eriq King #1 dee-ERICK #17 Peyton Matocha muh-TOE-kuh #70 Justice Oluwaseun oh-luh-wuh-SHOWN #34 Ryan Ragone ruh-GO-nee #4 Keontra Smith kee-ON-tray #66 **Ousman Traore** OOZ-min TRAY-or #84 Dazalin Worsham duh-ZAY-linn WER-shum