

MIAMI HURRICANES

GAME INFO

Date: Tuesday, Nov. 9, 2021

Time: 4 p.m. EST

Location: Coral Gables, Fla. **Arena:** Watsco Center

Live Stats: miami.statbroadcast.com

Television: ACCNX Radio: WVUM 90.5 Series: 2-1, Miami at Miami: 2-1 at Jackson State: 0-0

Neutral: 0-0

DATE OPPONENT

FAU

Indiana

at Marvland

TULANE

DUKE

STETSON

November

December

q

12

14

18

25

27

2

5

6

12

19

21

January

Last Meeting: 83-68, UM (11/10/19)

JACKSON STATE

Washington State

ARK-PINE BLUFF

ROBERT MORRIS

NORTH FLORIDA

BETHUNE-COOKMAN

SCHEDULE (H: O-O, A: O-O, N: O-O)

ACCNX

ACCNX

ACCNX

FloHoops

ACCNX

ACCNX

ACCNX

ACCN

ACCNX

FloHoops 8:30 p.m.

B1G Network 8 p.m.

ACCN

4 p.m.

7 p.m.

2 p.m.

6 p.m.

4 p.m.

2 p.m.

1 p.m.

1 p.m.

12 p.m.

7 p.m.

#1

THE MATCHUP

Miami (0-0, 0-0 ACC)

Head Coach: Katie Meier (Duke '89, '90)

Record at UM: 303-198 Career Record: 379-243 Record vs. JSU: 2-0



He

Jackson State (0-0, 0-0 SWAC)

Head Coach: Tomekia Reed (GSSU '03)

Record at JSU: 56-30 Career Record: 56-30 Record vs. UM: 0-1



QUICK HITS

HOOPS SEASON IS HERE

The Canes embark on their 50th season of basketball Tuesday afternoon. Miami is 40-9 all-time in season openers and have won the last four. Under Meier, the Canes boast a 15-1 record in the first game of the season. When opening the season at home, Miami holds a 28-2 all-time mark. Miami's last loss when playing the first game of the year at home came on Jan. 3, 1976, against Marymack (MO), a 63-53 defeat.

COACH KATIE MEIER (AKA THE GOAT)

Head Coach Katie Meier has the opportunity to make history on Tuesday as she is just one win away from becoming the all-time winningest coach in Miami Basketball history (men's or women's). Meier is currently tied with legendary coach Ferne Labati, who coached the women's basketball team to 303 wins over 16 seasons. During Meier's 17-year career at Miami, she has coached the Canes to 11 postseason appearances, nine 20-win seasons and eight NCAA Tournaments.

STANDIN' IN THE HALL OF FAME

"Nothing compares to how it feels to have a player I coached inducted into the Hall of Fame." – Head Coach Katie Meier

Meier will once again get to feel this sentiment as Miami great and WNBA veteran Shenise Johnson will be inducted into the UM Sports Hall of Fame as part of the 2022 class. Johnson becomes the 10th women's basketball player to enter the Hall of Fame and second under Meier (Tamara James, Class of 2016).

BY THE NUMBERS

- The Canes have opened the season against Jackson State twice in the last three years.
- Katie Meier is one of three active ACC coaches with 300 wins at their school (Sue Semrau and Jeff Walz).
- The Canes brought in six new players four freshmen and two transfers in the offseason.
- Grad student Kelsey Marshall is nine points from moving into 23rd on Miami's all-time scoring list.
- The average age of the 2021-22
 Miami roster is 20.7. Destiny Harden
 and Mykea Gray are the oldest at 23.

HEAD-TO-HEAD

Miami	Jackson	State
66.1	Points/Game	68.7
39.7	Field-Goal %	42.6
29.5	3-Point %	36.2
66.8	Free-Throw %	67.7
36.7	Rebounds/Game	41.3
12.4	Assists/Game	12.6
1.6	Blocks/Game	4.0
7.1	Steals/Game	7.7
66.9	Scoring Defense	58.8
41.3	FG% Defense	35.1
29.4	3FG% Defense	34.3
-2.5	Rebound Margin	+9.7
0.9	AST-TO Ratio	0.7

2	at Virginia	ACCN	2 p.m.
6	WAKE FOREST	ACCNX	7 p.m.
9	LOUISVILLE	ACCN	12 p.m.
13	at Clemson	ACCNX	7 p.m.
16	GEORGIA TECH	ACCN	2 p.m.
20	at Florida State	RSN	8 p.m.
23	at Boston College	RSN	2 p.m.
27	NC STATE	ACCNX	7 p.m.
30	at Wake Forest	RSN	2 p.m.

February

3	SYRACUSE	ACCNX	7 p.m.
6	at North Carolina	ACCN	12 p.m.
10	at Notre Dame	RSN	6 p.m.
13	FLORIDA STATE	ACCN	12 p.m.
17	PITTSBURGH	ACCN	6 p.m.
20	at Georgia Tech	ACCNX	2 p.m.
24	at Virginia Tech	RSN	6 p.m.

ATHLETIC COMMUNICATIONS

WBB Contact: Megan Barnes Email: meganbarnes@miami.edu Office Phone: 305-284-6797 Cell Phone: 630-651-8801

PROBABLE STARTERS (FROM LAST GAME/SEASON)

Miami Hurricanes

midili Halliodiloo											
No.	Player	Pos.	Yr.	Ht.	Hometown	PPG	RPG	APG	FG%	3FG%	FT%
3	Destiny Harden	F	R-Sr.	6-0	Chicago, III.	10.7	5.4	1.3	.500	.311	.639
5	Mykea Gray	G	Sr.	5-4	Upper Marlboro, Md.	-	-	-	-	-	-
20	Kelsey Marshall	G	Sr.	5-9	Davie, Fla.	13.3	2.9	1.8	.356	.296	.762
25	Karla Erjavec	G	Sr.	5-10	Zagreb, Croatia	4.2	1.2	2.4	.333	.319	.750
35	Naomi Mbandu	F	Jr.	6-2	Tarbes, France	8.4	4.8	1.6	.484	.33	.813

Jackson State Tigers

No.	Player	Pos.	Yr.	Ht.	Hometown	PPG	RPG	APG	FG%	3FG%	FT%
00	Daja Woodard	F	R-Jr.	6-3	Mobile, Ala.	-	-	-	-	-	-
01	Ti'lan Boler	G	So.	5-11	Meridian, Mississippi	2.1	2.0	0.3	.286	.000	.750
04	Ameshya Williams	С	Sr.	6-4	Gulfport, Mississippi	15.7	12.0	0.61	.567	1.0	.703
10	Keshuna Luckett	G	Jr.	5-6	Jackson, Mississippi	8.7	2.0	1.96	.394	.394	.681
24	Dayzsha Rogan	G	Sr.	5-4	Ripley, Mississippi	17.6	3.7	2.48	. 426	.399	.808

QUICK FACTS

UNIVERSITY INFORMATION

Location	Coral Gables, Fla.
Enrollment	19,096
Founded	1925
Nickname	Hurricanes
Colors	Orange, Green and White
President	Dr. Julio Frenk
Director of Athletics	Blake James
Faculty Athletics Representative	Dr. Marvin Dawkins
Conference	Atlantic Coast Conference
Arena / Capacity	Watsco Center / 7,972
Ticket Office Phone	1-800-GO-CANES
Press Row Phone	305-284-2111
Website	MiamiHurricanes.com
Mailing Address 5821 San Amar	o Drive, Coral Gables, FL 33146

COACHING STAFF

Head Coach Katie Meier (Duke, '89 [B.A.], '90 [M.A.]) Record at Miami 303-198 (17th season) 379-243 (21st season) Career Record Assistant Head Coach Fitzroy Anthony (Palm Beach Atlantic '08) **Assistant Coach** Beth Dunkenberger (Randolph-Macon '88) **Assistant Coach** Shenise Johnson (Miami '12) Dir. of Ops / Coord. of Recruiting Lonnette Hall (CSU-Northridge '94) Director of Ops / Special Projects Margie Gill (Florida '03) Assistant Director of Ops Morgan Stroman (Miami '13) Director of Scouting/Analytics Logan Hogrefe (Ohio State '20) Creative Content Specialist Teren Hart (Miami '16)

PROGRAM INFORMATION

PROGRAM HISTORY

First Year of Basketball		1972-73 (50th season)
All-Time Record		809-572 (.587)
All-Time ACC Record		130-134 (.494)
NCAA Tournament App	S.	14 (last, 2019)
Last NCAAT Opponent	Arizona St., 2019	
WNIT Appearances		Six (last, 2014)
Last WNIT Opponent	Stetson, 2014	(L, 70-63, First Round)

TEAM INFORMATION

Endia Banks (grad/transfer)

Taylor Mason (graduation)

2020-21 Overall Record	11-11 (12-6 H, 2-8 A, 1-1 N)
ACC Record / Finish	8-10/ T-9th
Players Returning / Lost	8/6
Starters Returning / Lost	3/ 2
Newcomers	6

RETURNING STARTERS	POS	PPG	RPG	APG
Mykea Gray	G	12.6	2.1	2.2
Kelsey Marshall	G	13.2	2.9	1.7
Destiny Harden	F	10.7	5.4	1.3
Naomi Mbandu	F	8.4	4.8	1.6
KEY LOSSES (5.0+ PPG)	POS	PPG	RPG	APG

G

G

9.8

7.9

4.5

4.4

3.1

2.1

RETURNING NUMBERS	AVG	PCT
Points	37.8	.572
Rebounds (includes team rebounds)	16.9	.460
Assists	6.2	.500
Blocks	3.0	.788
Steals	7.9	.908
Starts	68 of 110	.618

THE MATCHUP

- For the second time in three years, the Canes will host Jackson State for the season opener on Tuesday, Nov. 9. Tipoff in Coral Gables, Fla., is set for 4 p.m. and the game will air on ACC Network Extra with Kyle Sielaff and Murray Jarman on the call. Fans can also listen to the game on WVUM 90.5.
- Miami squared off with Jackson State to start the 2019-20 season, posting an 83-68 victory over the Tigers. The Canes are 2-1 all-time against Jackson State, with the only loss coming during the 1981-82 season.
- Under Katie Meier, Miami has averaged at +21 scoring margin against Jackson State. Both wins over the Tigers have taken place at the Watsco Center (BankUnited Center in 2006).

LAST TIME OUT

- The Canes closed out the 2020-21 season with a tough loss to Virginia Tech in the ACC Tournament. Despite outscoring the Hokies 36-29 in the second half, Miami could not overcome the 15-point halftime deficit to advance in the tournament.
- Then-redshirt-junior Destiny Harden played the best game of her career against Virginia Tech, tallying 27 points on 11-of-19 shooting to go along with 11 rebounds, three assists and two steals. Then-sophomore Moulayna Johnson Sidi Baba joined Harden in double-figures with 13 points, in addition to eight rebounds of her own.

SCOUTING THE TIGERS

- Jackson State is coming off one of the best seasons in program history, having posted an 18-6 record (15-1 SWAC) en route to the SWAC Championship title. The Tigers made their fifth NCAA Tournament appearance, falling to Baylor in the first round of the 2021 NCAA Tournament.
- The Tigers return their two leading scorers in Dayzsha Rogan (17.6 ppg) and Ameshya Williams (15.7 ppg). Williams is also their leading rebounder from a season ago, averaging 12.0 boards per game as a junior.

HURRICANE LEADERS

	HOHIHOARE ELADERO						
Led Team in Points		Consecutive Games in Double	Figures				
Season	Career	Seaso	n Career				
Mykea Gray	25	Mykea Gray	9				
Kelsey Marshall	18	Kelsey Marshall	5				
Destiny Harden	7	Naomi Mbandu	4				
Naomi Mbandu	2	Destiny Harden	2				
Karla Erjavec	1						
Moulayna Johnson Sidi Baba	1	20-Point Games					
,		Seaso	n Career				
Led Team in Rebounds		Mykea Gray	14				
Season	Career	Kelsey Marshall	8				
Destiny Harden	12	Destiny Harden	3				
Naomi Mbandu	4						
Moulayna Johnson Sidi Baba	3	Double-Figure Rebounding Gar	nes				
Mykea Gray	2	Seaso	n Career				
Kelsey Marshall	1	Destiny Harden	4				
,		Naomi Mbandu	1				
Double-Figure Scoring Games							
Season	Career	Double-Doubles					
Mykea Gray	61	Seaso	n Career				
Kelsey Marshall	62	Destiny Harden	3				
Destiny Harden	12	Naomi Mbandu	1				
Naomi Mbandu	6						
Karla Erjavec	2						
Moulayna Johnson Sidi Baba	2						
,							

BACK FOR MORE

 Miami returns a lot of experience from the 2020-21 season, but arguably none more experienced than fifth-year seniors Mykea Gray and Kelsey Marshall.

Gray and Marshall decided to take advantage of the extra year granted by the NCAA due to the COVID-19 pandemic and return for a fifth season with the Canes. Combined the guards have totaled:

- > 212 games played (164 starts)
- > 2,317 points
- > 405 threes
- > Only two 1,000-point scorers on the Canes roster

50 YEARS OF MIAMI WBB

- The 2021-22 season marks the 50th season of women's basketball at the University of Miami. Some highlights from the last 49 seasons include:
 - > 809 total victories
 - > 29 All-Conference honorees
 - > 29 1,000-point scorers
 - > 22 postseason berths
 - > 17 20-win seasons
 - > 14 NCAA Tournaments
 - > 11 All-America honorees
 - > 7 WNBA players/draftees
 - > 3 Conference regular season titles
 - > 2 Conference Players of the Year



Basketball is a family affair for several Canes:

- Siblings: Kelsey Marshall's brother, Khyle, was a three-year starter at Butler and made the 2011 NCAA title game.
- Parents: Both Karla Erjavec's mother and father played professional basketball in Croatia and her dad served as an assistant coach for the Croatian national team from 2009-11.
- Cousins: Jasmyne Roberts has two cousins who played collegiate basketball Shaneese Bailey was a two-year member of the Canes from 2016-18 and Courtney Williams played four seasons at USF from 2012-16. Williams was drafted eighth overall in the 2016 WNBA Draft and has played for Connecticut, Phoenix and Atlanta.

ADDED HEIGHT

- The Miami roster added significant height in the offseason with the addition of transfers Maeva Djaldi-Tabdi and Lola Pendande, both of whom come in at 6-foot-4.
- Collectively, the Canes have seven players over 6-foot and four over 6-foot-2.

NEW FACES, SAME MIAMI

- Miami received a large influx of talent during the offseason adding four freshmen and two transfers to the 2021-22 roster.
- The addition of Maeva Djaldi-Tabdi (Syracuse) and Lola Pendande (Utah) gives the Canes' post group much-needed experience. Djaldi-Tabdi was a member of the All-ACC Freshman Team in 2018-19, while Pendande earned All-PAC 12 Freshman Team honorable mention status in 2019-20.
- Freshman Chiso Okafor brings more international experience to the Canes having competed at the 2019 FIBA U16 Women's European Championship.
- Lashae Dwyer, Jasmyne Roberts and Ja'Leah Williams are ready to make an immediate impact as freshmen. Dwyer was the No. 79 player in the 2021 class according to espnW HoopGurlz, while Roberts was named the USA Today Greater Jacksonville Female Athlete of the Year. Williams, a Broward County product, was a two-time Miami Herald First Team member.

MULTI-SPORT ATHLETES

- The Canes have several players who were multi-sport athletes prior to their time at UM and even one who was a multi-sport athlete at Miami.
- Naomi Mbandu served as a goalie on the soccer team in April of 2020, posting two saves and holding Florida to two goals. Moulayna Johnson Sidi Baba also played soccer prior to coming to Miami.
- Freshman Ja'Leah Williams was a track student-athlete in high school and finished fourth at the FHSAA Class 3A Track & Field State Championships, running the 400m in a time of 56.12.

ACC Rec. ACC Pct. Overall Rec. Overall Pct. Win Streak <u>Team</u> NC State .857 1. 12-2 20-2 order of finish Louisville 14-2 .875 23-3 .885 L1 3. Georgia Tech 12-6 .667 15-8 .652 L1 4. Virginia Tech .500 .609 8-8 14-9 L1 5. Florida State 9-7 .563 10-8 .556 L1 Notre Dame .533 L2 8-7 10-10 .500 7. North Carolina 8-9 471 13-10 11 .565 8. .000 .750 L1 Duke 0 - 13-1 Miami 8-10 .444 11-11 .500 L1 10. Clemson 294 11-13 .458 L1 5-12 11. Boston College 2-11 .154 7-12 .368 L1 12. Syracuse 9-7 .563 14-8 .636 L1 .444 12-12 L1 13. Wake Forest 8-10 .500 3-12 .200 5-14 .263 L5 14. Pittsburgh .000 0-5 15. Virginia

THE POLLS

Associated Press

	0010100111000		
<u>Rk.</u>	Team (No. 1 votes)	Rec.	Pts.
1	South Carolina (14)	0-0	705
2	Connecticut (10)	0-0	696
2 3	Stanford (5)	0-0	682
4	Maryland	0-0	632
5	NC State	0-0	589
6	Louisville	0-0	575
7	Baylor	0-0	522
8	Indiana	0-0	521
9	lowa	0-0	513
10	Oregon	0-0	479
11	Michigan	0-0	403
12	Iowa State	0-0	376
13	Kentucky	0-0	368
14	Oregon State	0-0	273
15	Tennessee	0-0	244
16	Florida State	0-0	231
17	Ohio State	0-0	197
17	Georgia Tech	0-0	197
19	West Virginia	0-0	192
20	UCLA	0-0	175
21	South Florida	0-0	146
22	Arizona	0-0	135
23	Texas A&M	0-0	123
24	Virginia Tech	0-0	98
25	Texas	0-0	79

Others receiving votes: Georgia 65, Michigan State 63, Florida Gulf Coast 43, Missouri State 18, South Dakota 13, LSU 10, Arkansas 10, Washington State 9, Oklahoma State 8, Notre Dame 8, DePaul 6, Belmont 5, Oklahoma 3, South Dakota State 1

USA Today Coaches Poll

USA	Today Coacnes F	' 011	
Rk.	Team (No. 1 votes)	Rec.	Pts.
1	South Carolina (13)	0-0	768
2	Stanford (13)	0-0	763
2	Connecticut (6)	0-0	763
2 2 4	NC State	0-0	670
5	Maryland	0-0	661
6	Louisville	0-0	642
7	Indiana	0-0	558
8	Baylor	0-0	495
9	Oregon	0-0	475
10	Michigan	0-0	470
11	lowa	0-0	440
12	Tennessee	0-0	346
13	Kentucky	0-0	322
14	UCLA	0-0	311
15	Arizona	0-0	277
16	Iowa State	0-0	258
17	Texas A&M	0-0	251
18	Oregon St.	0-0	224
19	Georgia	0-0	197
20	Georgia Tech	0-0	192
21	Texas	0-0	180
22	South Florida	0-0	169
23	West Virginia	0-0	165
24	Florida State	0-0	157
25	Ohio St.	0-0	128

Others receiving votes: Missouri State 112, Gonzaga 59, Virginia Tech 56, FGCU 54, Arkansas 53, Michigan State 28, Rutgers 17, Stephen F. Austin 16, Washington State 13, South Dakota State 13, Northwestern 13, LSU 13, North Carolina 11, Brigham Young 11, Colorado 8, UCF 8, Mississippi 5, DePaul 5, Oklahoma 4, Delaware 4, Belmont 4, South Dakota 3, Notre Dame 3, Houston 2, Virginia 1, Seton Hall 1, IUPUI 1

NCAA STATS

<u>Team</u>		
Category (Value)	.NCAA	ACC
Assist Turnover Ratio (0.91)	117	9
Assists (255)Assists Per Game (12.8)	130	9
Assists Per Game (12.8)	171	12
Blocked Shots (33) Blocked Shots Per Game (1.6)	291	13
Blocked Shots Per Game (1.6)	316	15
Fewest Fouls (313)Fewest Turnovers (279)Field-Goal Percentage (39.5)	165	8
Fewest Turnovers (279)	147	9
Field-Goal Percentage (39.5)	189	12
FG Percentage Detense (41.4)	224	12
Free Throw Attempts (332)	<u>131</u>	6
Free Throws Made (222)Free-Throw Percentage (66.9)	157	7
Free-Throw Percentage (66.9)	235	11
Personal Fouls Per Game (15.7)	82	5
Rebound Margin (-2.5)	242	14
Rebound Margin (-2.5) Rebounds (738) Rebounds Per Game (36.9)	122	9
Rebounds Per Game (36.9)	185	10
Scoring Defense (66.8)	199	9
Scoring Margin (-0.8)	1/8	11
Scoring Offense (66)	148	13
Steals (138)	<u>1/1</u>	[
Steals (138) Steals Per Game (6.9) 3-Point FG Defense (29)	227	9
3-Point FG Defense (29)	82	3
3-Point Field Goals Attempted (456)) 58	3
3-Point Field Goals Made (135)	90	6
3-Point Field Goals Per Game (6.8)	103	[
3-Point FG Percentage (29.6)	224	15
Turnover Margin (1.65)	105	3
Turnovers Forced (15.6)	181	/
Turnovers Per Game (13.9)	59	6
Won-Lost Percentage (50)	168	11

Individual (Top-75 Nationally) Category (Value)	NCAAACC
3-Point FG Attempted Kelsey Marshall (162)	2
3-Point FG Made Kelsey Marshall (48)	36 6
3-Point FG Per Game Kelsey Marshall (2.4)	10

*from 2020-21 season

THE U.N. OF HOOPS

- Miami features the most diverse roster in the ACC, representing six different countries for the 2021-22 season. Nine Hurricanes are from outside the U.S. Lashae Dwyer (Canada), Karla Erjavec (Croatia), Maeva Djaldi-Tabdi (France), Naomi Mbandu (France), Kenza Salgues (France), Chiso Okafor (Spain), Lola Pendande (Spain), Paula Fraile Ruiz (Spain) and Moulayna Johnson Sidi Baba (Sweden).
- Miami ranks second among Power 5 teams for most international student-athletes, only behind Washington State (10), and tied for fourth in Division I with South Florida and Rhode Island.

BEST STAFF AROUND

- Head coach Katie Meier added two new assistant coaches to her staff in the offseason Beth Dunkenberger and Shenise Johnson.
- Johnson, a Miami legend in her own right and WNBA veteran, was elevated to assistant coach after serving as the coordinator of player development in 2020-21. Dunkenberger brings more than 30 years of coaching to Miami, including ACC experience, having coached the Virginia Tech Hokies from 2004-11.
- Additionally, assistant coach Fitzroy Anthony was promoted to assistant head coach.

VS. 2021-22 OPPONENTS

OPPONENT	REC.	STRK	LAST MEETING
Ark-Pine Bluff	0-0		
Bethune-Cookman	9-1	W7	W, 85-39 (12/28/17)
Boston College	29-18	W1	W, 77-60 (2/18/21)
Clemson	15-8	W2	W, 68-62 (2/28/21)
Duke	4-15	L1	L, 74-55 (2/9/20)
FAU	18-0	W18	W, 73-61 (12/3/20)
Florida State	16-48	L1	L, 67-59 (2/14/21)
Georgia Tech	17-17	L2	L, 67-56 (2/16/21)
Indiana	2-2	L1	L, 58-45 (12/4/19
Jackson State	2-1	W2	W, 83-68 (11/10/19)
Jacksonville	1-1	W1	W, 65-36 (12/6/14)
Louisville	2-6	L2	L, 79-76 (1/26/21)
Maryland	5-11	L3	L, 79-71 (11/26/17)
North Carolina	12-14	W2	W, 69-59 (1/10/21)
NC State	11-12	L2	L, 50-48 (2/20/20)
North Florida	6-0	W6	W, 81-39 (11/28/20)
Notre Dame	5-21	L2	L, 71-60 (12/31/20)
Robert Morris	1-0	W1	W, 56-45 (1/3/83)
Pittsburgh	24-9	W7	W, 72-68 (1/21/21)
Stetson	19-4	L1	L, 70-63 (3/20/14)
Syracuse	21-12	L2	L, 99-64 (1/17/21)
Virginia	10-10	L1	L, 69-64 (2/13/20)
Virginia Tech	21-10	L4	L, 72-64 (3/4/21)
Wake Forest	15-10	W1	W, 69-67 (2/25/21)
Washington State	1-0	W1	W, 74-68 (12/21/19)

^{*}All information is as of the start of the 2021-22 season

GAME-BY-GAME BREAKDOWN

Date	Opponent	Site	Time	TV	Jersey	Tip-off	Attend.	Result
11/9	Jackson State	Coral Gables, Fla.	4 p.m.	ACCNX				
11/12	Bethune-Cookman	Coral Gables, Fla.	7 p.m.	ACCNX				
11/14	Stetson	Coral Gables, Fla.	2 p.m.	ACCNX				
11/18	FAU	Coral Gables, Fla.	6 p.m.	ACCN				
11/25	vs. Washington St.	Nassau, Bahamas	4 p.m.	FloHoops				
11/27	vs. Indiana	Nassau, Bahamas	8 ³⁰ p.m.	FloHoops				
12/2	at Maryland	College Park, Md.	8 p.m.	B1G Net.				
12/5	Tulane	Coral Gables, Fla.	2 p.m.	ACCNX				
12/6	Ark-Pine Bluff	Coral Gables, Fla.	1 p.m.	ACCNX				
12/11	Robert Morris	Coral Gables, Fla.	1 p.m.	ACCNX				
12/19	Duke	Coral Gables, Fla.	12 p.m.	ACCN				
12/21	North Florida	Coral Gables, Fla.	3 p.m.	ACCNX				
1/2	at Virginia	Charlottesville, Va.	2 p.m.	ACCN				
1/6	Wake Forest	Coral Gables, Fla.	7 p.m.	ACCNX				
1/9	Louisville	Coral Gables, Fla.	12 p.m.	ACCN				
1/13	at Clemson	Clemson, S.C.	7 p.m.	ACCNX				
1/16	Georgia Tech	Coral Gables, Fla.	2 p.m.	ACCN				
1/20	at Florida State	Tallahassee, Fla.	8 p.m.	RSN				
1/23	at Boston College	Chestnut Hill, Mass.	2 p.m.	RSN				
1/27	NC State	Coral Gables, Fla.	7 p.m.	ACCNX				
1/30	at Wake Forest	Winston-Sale, N.C.	2 p.m.	RSN				
2/2	Syracuse	Coral Gables, Fla.	7 p.m.	ACCNX				
2/6	at North Carolina	Chapel Hill, N.C.	12 p.m.	ACCN				
2/10	at Notre Dame	South Bend, Ind.	6 p.m.	RSN				
2/13	Florida State	Coral Gables, Fla.	12 p.m.	ACCN				
2/17	Pittsburgh	Coral Gables, Fla.	6 p.m.	ACCN				
2/20	at Georgia Tech	Atlanta, Ga.	2 p.m.	ACCNX				
2/24	at Virginia Tech	Blacksburg, VA	6 p.m.	RSN				
2/27	Clemson	Coral Gables, Fla.	4 ³⁰ p.m.	RSN				
3/2-6	ACC Tournament	Greensboro, N.C.	TBA	TBA				



- · Miami has always excelled in front of the home crowd, posting a 510-204 all-time record when playing at home. Since the inception of the program, the Canes have only finished the season with a losing home record four times.
- In the first home game of the season, Miami holds a 46-3 record. Two of the losses came in the 1970s and the other came in 1990.

SQUARING OFF WITH THE SWAC

- · Jackson State was the first ever Southwest Athletic Conference Miami played in program history as the teams faced off on Dec. 29, 1981. Jackson State came away with the 71-45 win.
- · Overall, Miami has posted 16-4 record against SWAC opponents, including 12 straight victories dating back to the 1995-96 season.

NOVEMBER NUGGETS

Opponent Jackson State

Stetson

Maryland

Tulane

UAPB

Duke

UNF

Virginia

Louisville

Clemson

Florida St.

NC State

Svracuse

UNC

FSU

Wake Forest

Notre Dame

Pittsburgh

Georgia Tech

@CANESWBB | MIAMIHURRICANES.COM

FAU

Bethune-Cook.

Washington St. Indiana

Robert Morris

Wake Forest

Georgia Tech

Boston College

Date

11/9 11/12

11/14

11/18

11/25

11/27

12/2

12/5

12/6

12/12

12/19

12/21

1/2

1/6

1/9

1/13

1/16

1/20

1/23

1/27

1/30

2/3

2/6

2/10

2/13

2/17

2/20

- Since the beginning of the 1979-80 season, Miami historically has been successful in November games. The Hurricanes boast a .717 win-percentage in November games with a 119-47 overall record.
- In Meier's 16 years with the Canes, Miami holds a 78-11 record (.876) in games in November. The Hurricanes have posted three undefeated Novembers since Meier took the

reins of the program, going 7-0 in 2009 and in 2015 and tallying a 2-0 record in 2021.

FIBA EXPERIENCE

- · With numerous international players on the roster, it comes as no surprise that eight Canes have FIBA experience with their respective national teams.
- Maeva Djaldi-Tabdi won a gold medal in 3x3 basketball with France at the 2019 NAOC World Beach Games. Paula Fraile Ruiz helped Spain to a bronze medal at the 2016 FIBA U16 Women's European Championship - Division B.
- · Likewise, Naomi Mbandu led France. To a third-place finish at the 2019 FIBA U20 Women's European Championship. In 2019, Chiso Okafor took home a bronze medal as Spain finished third at the FIBA U16 Women's European Championship.

CANES IN THE PROS

- The Canes currently have 10 alumni playing professional basketball overseas. Laura Cornelius, Serena Geldof, Emese Hof and Laura Quevedo are all playing in Spain, while Jessica Thomas and Riguna Williams are in Turkey.
- Beatrice Mompremier and Keyona Hayes play in the same league in Hungary and Adrienne Motley and Hannah Shaw play in Slovakia and England, respectively.

1	2	3	4	5

ARTING LINEUPS

NFT TRACKFR

MIAMI BY WEEK*

Date	NET
1/3	
1/10	
1/17	
1/24	
1/31	
2/7	
2/14	
2/21	
2/28	
3/7	

*note: Miami finished 2020-21 with a 74 NET ranking

OPPONENT NET RANKING

Opponent	2020-21 NET
Jackson State	120
Bethune Cookman	N/A
Stetson	265
FAU	
Washington State	37
Indiana	9
Maryland	4
Tulane	57
UAPB	327
Robert Morris	219
Duke [^]	58
North Florida	234
Virginia [^]	229
Wake Forest	53
Louisville	6
Clemson	71
Georgia Tech	31
Florida State	55
Boston College	85
NC State	11
Syracuse	44
North Carolina	38
Notre Dame	56
Pittsburgh	129
Virginia Tech	33

[^] team only played five games



THE NUMBERS GAME

SPECIALTY STATS

			UM Big	Opp Big			IIM in	Opp in		Pts Off TOs	Paint	2nd Ch	Fast Brk	Bench
Date	Opponent	W/L	Lead	Lead	Ties	Chg	Lead	Lead	Tied	UM Opp	UM Opp	UM Opp	UM Opp	UM Opp
11/9	Jackson St.	,_		2000	1100	<u> </u>			1100	от орр	от орр	ош орр	<u> </u>	ош орр
	Bethune-Cook													
11/14	Stetson													
11/18	FAU													
	Washington St.													
	Indiana													
12/2	Maryland													
12/5	Tulane													
12/6	UAPB													
	Robert Morris													
	Duke													
12/21														
1/2 1/6	Virginia													
1/9	Wake Forest Louisville													
1/13	Clemson													
1/16	Georgia Tech													
1/20	Florida St.													
1/23	Boston College													
1/27	NC State													
1/30	Wake Forest													
2/3	Syracuse													
2/6	UNC													
2/10	Notre Dame													
2/13	Florida St.													
2/17	Pittsburgh													
2/20	Georgia Tech													
2/24	Virginia Tech													
2/27	Clemson													
	-													

QUARTER-BY-QUARTER BREAKDOWN

Quarter First Second Third Fourth Overtime	Record	PPG	Opp PPG	Margin	FG%	Opp FG%	3FG%	Opp 3FG%	RPG	APG	SPG	BPG
0.0												

MONTH-BY-MONTH BREAKDOWN

Month November December	Record	PPG	Opp PPG	Margin	FG%	Opp FG%	3FG%	Opp 3FG%	RPG	APG	SPG	BPG
January												
February												
March												

MIAMI HURRICANES ROSTER

NUMERICAL

#	NAME	POS.	HT.	CL.	HOMETOWN / HS / LAST SCHOOL
0	Kenza Salgues	G	5-9	Jr.	Montpellier, France / INSEP
1	Moulayna Johnson Sidi Baba	G/F	6-1	Jr.	Stockholm, Sweden / Solna Gymnasium
3	Destiny Harden	F	6-0	R-Sr.	Chicago, III. / Morgan Park / West Virginia
4	Jasmyne Roberts	G	5-10	Fr.	Jacksonville, Fla. / Bishop Kenny
5	Mykea Gray	G	5-4	Gr.	Upper Marlboro, Md. / National Christian Academy
12	Ja'Leah Williams	G	5-9	Fr.	Pompano Beach, Fla. / Blanche Ely
13	Lashae Dwyer	G	5-8	Fr.	Toronto, Ontario, Canada / Webb School
20	Kelsey Marshall	G	5-9	Gr.	Davie, Fla. / Miami Country Day School
21	Lola Pendande	F	6-4	Jr.	Almeria, Spain / Ribet Academy / Utah
22	Chiso Okafor	F	6-1	Fr.	Mataró, Spain / IES Llavaneres
23	Paula Fraile Ruiz	F	6-4	So.	Barcelona, Spain / Insitut Joaquim Blume
25	Karla Erjavec	G	5-10	Sr.	Zagreb, Croatia / Sport Gymnasium / Wyoming
33	Maeva Djaldi-Tabdi	F	6-4	Gr.	Paris, France / Jean Moulin / Syracuse
35	Naomi Mbandu	F	6-2	Sr.	Amiens, Frances / INSEP / Gulf Coast State College

ALPHABETICAL

ALI	IIADLIIUAL				
#	NAME	POS.	HT.	CL.	HOMETOWN / HS / LAST SCHOOL
33	Maeva Djaldi-Tabdi	F	6-4	Gr.	Paris, France / Jean Moulin / Syracuse
13	Lashae Dwyer	G	5-6	Fr.	Toronto, Ontario, Canada / Webb School
25	Karla Erjavec	G	5-10	Sr.	Zagreb, Croatia / Sport Gymnasium / Wyoming
23	Paula Fraile Ruiz	F	6-4	So.	Barcelona, Spain / Insitut Joaquim Blume
5	Mykea Gray	G	5-4	Sr.	Upper Marlboro, Md. / N'tl Christian Academy
3	Destiny Harden	F	6-0	R-Sr.	Chicago, III. / Morgan Park / West Virginia
1	Moulayna Johnson Sidi Baba	G/F	6-1	Jr.	Stockholm, Sweden / Solna Gymnasium
20	Kelsey Marshall	G	5-9	Gr.	Davie, Fla. / Miami Country Day School
35	Naomi Mbandu	F	6-2	Sr.	Amiens, Frances / INSEP / Gulf Coast State College
22	Chiso Okafor	F	6-1	Fr.	Mataró, Spain / IES Llavaneres
21	Lola Pendande	F	6-4	Jr.	Almeria, Spain / Ribet Academy / Utah
4	Jasmyne Roberts	G	5-10	Fr.	Jacksonville, Fla. / Bishop Kenny
0	Kenza Salgues	G	5-9	Jr.	Montpellier, France / INSEP
12	Ja'Leah Williams	G	5-9	Fr.	Pompano Beach, Fla. / Blanche Ely

BASKETBALL STAFF

Head Coach: Katie Meier (Duke '89 [B.A] & '90 [M.A.], 17th season)

Assistant Head Coach: Fitzroy Anthony (Palm Beach Atlantic '08, seventh season)

Assistant Coach: Beth Dunkenberger (Randolph-Macon '88, first season)

Assistant Coach: Shenise Johnson (Miami '12, first season)

Director of Ops. / Recruiting: Lonnette Hall (CSU-Northridge '94, 15th season)
Director of Ops. / Special Projects: Margie Gill (Florida '03, eighth season)
Assistant Director of Ops.: Morgan Stroman (Miami '13, third season)
Director of Scouting / Analytics: Logan Hogrefe (Ohio State '20, first season)

Creative Content Specialist: Teren Hart (Miami '16, first season) Strength Coach: Brandon Kuhn (Angelo State '06, second season)

Athletic Trainer: Silver Harris (Miami '18, first season)

PRONUNCIATION GUIDE

NAME	FIRST	LAST	HOMETOWN
Lashae Dwyer	luh-SHAY	dw-EYE-ur	
Maeva Djaldi-Tabdi	my-EH-vah	zsj-ALL-dee TAHB-dee	
Karla Erjavec	CAR-lah	AIR-yeh-vets	ZAH-greb
Paula Fraile Ruiz	PAWL-uh	FRY-leh Roo-eez	
Mykea Gray	My-KEY-uh		
Naomi Mbandu	ny-OH-me	em-bahn-DOO	ah-mee-EN
Katie Meier		MY-urr	
Chiso Okafor	CHEE-so	oh-kah-FOR	mah-tah-ROH
Lola Pendande		pen-DAHN-day	
Kenza Salgues		SAHL-guh	MOHN-pill-ee-AY
Moulayna Johnson Sidi Baba	Moo-LAY-nah	See-dee Bah-bah	
Ja'Leah Williams	juh-LEE-ah		

CLASS BREAKDOWN

Freshmen	4
Lashae Dwyer	
Chiso Okafor	
Jasmyne Roberts	
Ja'Leah Williams	
Sophomores	1
Paula Fraile Ruiz	
Juniors	3
Lola Pendande	
Kenza Salgues	
Moulayna Johnson Sidi Baba	
Seniors	4
Karla Erjavec	
Mykea Gray	
Destiny Harden	
Naomi Mbandu	
Graduate	2
Maeva Djaldi-Tabdi	
Kelsey Marshall	

GEOGRAPHIC BREAKDOWN

Canada	1
Lashae Dwyer	
Croatia	_1_
Karla Erjavec	
Florida	3
Kelsey Marshall	
Jasmyne Roberts	
Ja'Leah Williams	
Ja Lean Williams	
France	3
Maeva Djaldi-Tabdi	
Naomi Mbandu	
Kenza Salgues	
·	
Maryland	1
Mykea Gray	
Illinois	1
Destiny Harden	
<u>Spain</u>	3_
Paula Fraile Ruiz	
Chiso Okafor	
Lola Pendande	
Overden	4
Sweden Sidi Baha	1_
Moulayna Johnson Sidi Baba	

U

RECORD WHEN

NEGOND WHEN
At home0-0
On the road0-0
Neutral site0-0
Scoring 90-plus points0-0
Scoring 80-plus points0-0
Scoring 70-plus points
Scoring 60-plus points0-0
Scoring under 60 points0-0 Allowing under 60 points0-0
Allowing under 50 points0-0
Allowing under 40 points0-0
Leading at halftime0-0
Trailing at halftime0-0
Tied at halftime0-0
Outrebounding opponent0-0
Outrebounded by opponent0-0
Rebounds tied0-0 Higher field goal percentage0-0
Lower field goal percentage0-0
Field goal percentage tied0-0
Fewer turnovers
More turnovers
Turnovers tied0-0
40-plus field goal percentage0-0
Under 40 field goal percentage0-0
30-plus 3-point field goal percentage0-0
Under 30 3-point field goal percentage0-0
90-plus free throw percentage0-0
80-plus free throw percentage0-0
70-plus free throw percentage0-0 Under 70 free throw percentage0-0
20-plus 3-point attempts0-0
Under 20 3-point attempts
More free throw attempts0-0
Fewer free throw attempts0-0
Free throw attempts tied0-0
More made free throws0-0
Fewer made free throws0-0
Made free throws tied0-0
40-plus free throw attempts
30-plus free throw attempts
Under 20 free throw attempts
20-plus turnovers forced0-0
15-plus turnovers forced0-0
10-plus turnovers forced0-0
Under 10 turnovers forced0-0
15-plus turnovers0-0
Under 15 turnovers0-0
20-plus assists0-0
15-plus assists
Under 15 assists
More 3-pointers made0-0 Fewer 3-pointers made0-0
3-pointers made tied
One possession games0-0
Final margin 10 or more points0-0
Final margin fewer than 10 points0-0
Final margin fewer than 5 points0-0
Overtime game0-0
With a 30-point scorer0-0
With a 20-point scorer
With a 10-plus rebounder
Versus ranked opponents0-0
Wearing white jerseys0-0 Wearing orange jerseys0-0
Wearing green jerseys0-0
Wearing black jerseys0-0
Wearing pink jerseys0-0
On Sundays0-0
On Mondays0-0
On Tuesdays0-0
On Wednesdays0-0
On Thursdays
On Fridays
On Saturdays
Day games0-0 Night games0-0
1 mg/m gairios0-0

last time it happened

last time it happened	
MIAMI INDIVIDUAL	
	Destinut landen (07) va Vincinia Tech (2/4/04)
Scored 20-29 points	
Scored 30-39 points	Beatrice Mompremier (31) at [19/20] DePaul (11/23/19)
Scored 40+ points	Renee Taylor (42) at Houston (12/19/05)
	Destiny Harden (21 vs. Clemson, 27 vs. Virginia Tech) (2/28-3/4/21)
	Destiny Harden (11) vs. Virginia Tech (3/4/21)
Made 15+ field goals	Tamara James (17) vs. Fairfield (12/28/04)
Made six 3-point field goals	Kelsey Marshall (6) at Wake Forest (2/27/20)
Made seven-plus 3-point field goals	
	Emese Hof (11) at [13/14] Syracuse (1/23/19)
Made 15+ free throws	Desma Thomas (16) vs. Georgetown (2/25/97)
Had 15-19 rebounds	Beatrice Mompremier (18) at [19/20] DePaul (11/23/19)
	Beatrice Mompremier (22) vs. [22/20] Arizona State (3/24/19)
	Laura Cornelius (10) at [13/14] Syracuse (1/23/19)
Had 5-9 steats	
	Brianna Jackson (5) at [14/14] Florida State (1/26/20)
	Endia Banks (11 pts, 10 reb) vs. Boston College (2/18/21)
20 points and 20 rebounds	Beatrice Mompremier (24 pts, 21 reb) vs. [11/11] Marquette (11/15/18)
MIAMI TEAM	
Scored 80-89 points	
	90 vs. Vanderbilt (12/20/18)
	game
	51 vs. Jacksonville (11/25/20)
Made 40+ field goals	41 vs. UL-Monroe (12/16/11)
	16 vs. Alabama (12/21/18)
Made 20-29 free throws	
Made 30 free throws	
Dished 20-25 assists	24 vs. Vanderbilt (12/20/18)
	26 vs. Alabama (12/21/18)
Poorded 20+ stools	
Four players with 10+ points Harde	en (15), Mbandu (12), Marshall (12), Banks (11) vs. Wake Forest (2/25/21)
Five players with 10+ points Harden	(20), Banks (11), Erjavec (11), Marshall (11), Mason (11) vs. Boston College (2/18/21)
	Endia Banks (23), Beatrice Mompremier (20) vs. IUPUI (11/17/19)
	unds Emese Hof (12), Beatrice Mompremier (10) vs. FGCU (3/22/19)
Two players with double-doubles	Mompremier (21 pts, 10 reb), Hof (10 pts, 12 reb) vs. FGCU (3/22/19)
Won by 30-39 points	
	42 vs. North Florida (11/28/20)
	51 at FIU (11/6/18)
	54-49 (OT) vs. Georgia Tech (1/30/20)
	72-67 (OT) vs. Florida State (3/6/14)
	79-73 at [2/2] Louisville (2/17/19)
Lost to a ranked opponent	79-75 at [1/1] Louisville (1/26/21)
Defeated a tan 6 10 appearant	FG Ed vo. [9/49] Florido Ctoto (2/2/47)
Defeated a top-5 opponent	
Lost to a top-5 opponent	79-76 at [1/1] Louisville (1/26/21)
MIAMI OPPONENT	
Scored 80-89 points	
	Paris Kea (31) vs. North Carolina (2/4/18)
	Janelle Bailey (15) at North Carolina (1/10/21)
individual nad 20+ rebounds	
	Lotta-Maj Lahtinen (10) vs. Georgia Tech (2/16/21)
	Taylor Koenen (5) at North Carolina (1/16/20)
Individual had 5+ blocks	Brianna Turner (5) vs. Notre Dame (2/7/19)

8



HEAD COACH KATIE MEIER

17th Season | Duke, 1989 (B.A.) | Duke, 1990 (M.A.)

Career Record: 379-243 | UM Record: 303-198 | ACC Record: 126-124

MEIER'S CAREER

Assistant Coach

1993-94 UNC Asheville 1994-99 Tulane

Associate Head Coach

1999-2001 Tulane

Head Coach

2001-05 Charlotte 2005-pres. Miami

EDUCATION

Wheaton Central High School, 1985 Duke University, 1989 B.A. English (Literature) Duke University, 1990 M.A. English (Teaching English)

NCAA APPEARANCES

2003 - Charlotte - First Round 2011 - Miami - Second Round 2012 - Miami - Second Round 2013 - Miami - First Round 2015 - Miami - Second Round 2016 - Miami - First Round 2017 - Miami - Second Round 2018 - Miami - First Round

WNIT APPEARANCES

2004 - Charlotte - Second Round 2005 - Charlotte - First Round 2006 - Miami - Second Round 2010 - Miami - Finals 2014 - Miami - First Round

PLAYING CAREER

Wheaton Central High School, 1981-85 Duke University, 1985-90 BBC Mini-Flat Waregem (Belgium), 1990-93

MISCELLANEOUS

ACC Rookie of the Year, 1986
GTE Academic All-American, 1988
First Team All-ACC, 1990
Kodak/WBCA District All-American, 1990
Duke Hall of Honor Inductee, 2002
ACC 50th Anniversary Team, 2002
C-USA Coach of the Year, 2003
WBCA Regional Coach of the Year, 2003
ACC Legend, 2006
Wheaton Central HS HOF Inductee, 2009
ACC Coach of the Year, 2011
WBCA Region 2 Coach of the Year, 2011
AP National Coach of the Year, 2011
USA Basketball Coach of the Year, 2013
UM Sports HOF Inductee, 2017

Katie Meier completed her 16th season at the helm of the Hurricanes' women's basketball program in 2020-21. A well-known and respected figure in women's basketball with 20 years of head coaching experience, Meier has worked tirelessly to put her mark on Miami's program and to build a winning tradition.

In her 16 seasons leading the Canes, Meier has amassed nine 20-win seasons and coached the team to 11 postseason appearances, including 10 straight from 2009-2019. Meier is one win away from becoming the all-time winningest head coach in Miami basketball history and the Canes have not finished below .500 since 2009.

Through the 2019-20 campaign, Meier boasts a career record of 368-232 and holds a 292-187 mark during her time heading up the Miami program.

Honors and Accolades

Meier has been recognized for her coaching success numerous times throughout her career. From being named a co-recipient of the 2013 USA Basketball National Coach of the Year award following a 9-0 record and gold medal at the 2013 FIBA U19 World Championship, to being inducted into the University of Miami Sports Hall of Fame in 2017, Meier's name has become synonymous with elite basketball.

One of the most prestigious honors bestowed on Meier came at the conclusion of the 2010-11 season when she was named the Associated Press National Coach of the Year - sharing the award with Connecticut's Geno Auriemma and Stanford's Tara VanDerveer. That season, Meier led the Hurricanes into the NCAA tournament for the first time since 2004 and coached the Canes to their first NCAA Tournament win since 1993.

The Canes entered the 2010-11 season with high internal expectations, but were picked eighth in the Preseason ACC Poll. Miami exceeded all outside expectations posting a perfect 20-0 record inside BankUnited Center and finished conference play with a 12-2 record, earning their first regular season conference title since joining the league in 2004. As a result, Meier was named the ACC Coach of the Year and later would be selected as the WBCA/ RUSSELL ATHLETIC Region 2 Coach of the Year, as voted on by her peers.

During the 2011-12 season, Meier coached the Canes to their highest ranking in program history at No. 5. Miami went undefeated at home for the second consecutive season, pushing the home win streak to 40 games.

Five coaches who have been assistants for Meier during her head coaching career have gone on to earn Division I head coaching positions: Lynn Bria (Stetson), Amanda Butler (Florida and Clemson), Darrick Gibbs (North Florida), Carolyn Kieger (Marquette) and Stephanie McCormick (Western Carolina).

All About the Players

Meier has developed Miami into a program committed to its players and said players have flourished over the last 15 years.

Five All-Americans have emerged under Meier's tutelage: Tamara James (2006), Shenise Johnson (2011, 2012), Riquna Williams (2011, 2012), Adrienne Motley (2016) and Beatrice Mompremier (2019, 2020).

All five of those players were drafted into the WNBA following their time at Miami, most recently being Mompremier who was selected 20th overall by the Los Angeles Sparks in the 2020 WNBA Draft. In total, Meier has coached 24 players that have gone on to play professionally, whether that is in the WNBA or overseas.

Under Meier's direction, 12 players have earned All-ACC Team postseason accolades, including Shenise Johnson who earned ACC Player of the Year (2011). Five Canes have been tabbed to the ACC All-Defensive Team, while four rookies have made an appearance on the ACC All-Freshman Team. Emese Hof (*18), earned the first ACC Most Improved Player for Miami in program history.

Meier's players have also excelled in the classroom as 12 players have earned a spot on the ACC All-Academic team, with four players earning multi-year bids. Additionally, Miami has placed someone on the ACC Honor Roll in 15 of Meier's 15 seasons.

A New Era

Hired April 19, 2005, Meier was appointed by then-Miami AD Paul Dee in front of national and local media, fans, alumni and support staff, signifying the beginning of a new era.

Following an unprecedented career as one of the greatest athletes to ever play in the Atlantic Coast Conference, Meier quickly established herself in the coaching ranks. Following an impressive four-year tenure as the head coach at Charlotte where she helped bring the 49er program into national prominence, Meier made it clear that her goal was to make Miami one of the premier women's basketball programs in the country.

Creating a Winning Program

In her first season, Meier wasted little time in making the first steps towards those goals. The Hurricanes posted an impressive overall record of 17-13 and earned a berth into the second round of the 2006 WNIT. Standout Tamara James produced one of the greatest seasons ever seen by a UM player, becoming Miami's all-time leading scorer.

James was selected with the eighth overall pick in the 2006 WNBA Draft by the Washington Mystics.

Over the next two years, the Hurricanes continued to develop under Meier's direction. Miami's Renee Taylor emerged as the ACC's leading scorer in 2006-07, while Maurita Reid finished the 2007-08 campaign with 110 steals (second in the ACC and fifth in the NCAA).

With the No. 21-ranked incoming recruiting class, Meier and the Hurricanes saw significant improvement during the 2008-09 season. The freshman class was highlighted by McDonald's All-American Shenise Johnson of Henrietta, N.Y., and Riquna Williams from nearby Pahokee, Fla. Under Meier's guidance, Johnson was named the ACC Rookie of the Week on three occasions and was named to the ACC All-Freshmen team as well as ACC Honorable Mention. The versatile guard/forward also led the U19 USA team to a gold medal finish in the 2009 World Championships in Bangkok, Thailand.

The 2009-10 season was one of the most successful in program history. Under Meier's vision, the Hurricanes advanced to the WNIT Championship game. Miami posted a 22-14 overall record - the first 20-win campaign since the 2002-03 season and just the eighth all-time in history. In her sophomore season, Johnson was named first team All-ACC, while a healthy Riquna Williams garnered second-team honors. The tandem led Miami to a 5-1 WNIT record - the deepest postseason run in team history, with both earning all-tournament honors along the way.

Following the success of the 2009-10 campaign, Meier signed a contract extension through 2015 and the Hurricanes continued their rise in the ACC. Miami earned a conference regular season title in 2010-11 and returned to the NCAA Tournament for the first time in seven seasons. Johnson was named to four different All-America squads and became the second player in program history to be named the conference player of the year (Frances Savage - BIG EAST - 1992). Williams, along with Johnson, was named First Team All-ACC and was the conference scoring leader, posting 21.7 points per game.

Miami's dominance continued into the 2011-12 season. The Canes finished second in the conference standings with a record of 14-2 and were 26-6 overall, earning a No. 3 seed in the NCAA Tournament.

Seniors Shenise Johnson and Riquna Williams continued to shine in the ACC as the duo were second and third in the league in scoring and each were again named First Team All-ACC. Johnson was also named to the All-ACC Defensive Team for the third consecutive season and earned a place on five different All-America teams, including the WBCA squad for the second straight year. Williams earned AP All-America third team recognition in her final collegiate campaign as well.

MEIER Y	MEIER YEAR-BY-YEAR													
		Overall	Conf.	Post-										
Year	School	W-L	W-L Finish	Season										
2001-02	Charlotte	16-13	7-7 t-7											
2002-03	Charlotte	21-9	12-2 1	NCAA 0-1										
2003-04	Charlotte	17-14	8-6 7	WNIT 1-1										
2004-05	Charlotte	22-9	9-5 t-5	WNIT 0-1										
2005-06	Miami	17-13	6-8 6	WNIT 1-1										
2006-07	Miami	11-19	2-12 11											
2007-08	Miami	9-21	2-12 12											
2008-09	Miami	13-17	2-12 t-10											
2009-10	Miami	22-14	4-10 t-10	WNIT 5-1										
2010-11	Miami	28-5	12-2 t-1	NCAA 1-1										
2011-12	Miami	26-6	14-2 2	NCAA 1-1										
2012-13	Miami	21-11	11-7 t-4	NCAA 0-1										
2013-14	Miami	16-15	8-8 8	WNIT 0-1										
2014-15	Miami	20-13	8-8 8	NCAA 1-1										
2015-16	Miami	24-9	10-6 t-5	NCAA 0-1										
2016-17	Miami	24-9	10-6 7	NCAA 1-1										
2017-18	Miami	21-11	10-6 t-6	NCAA 0-1										
2018-19	Miami	25-9	12-4 4	NCAA 1-1										
2019-20	Miami	15-15	7-11 t-11	-										
2020-21	Miami	11-11	8-10 -	-										
	Overall	379-243	163-143	12-14										

After reaching the WNIT in 2014, Meier guided the Hurricanes back to the NCAA Tournament in 2015 and the 11th-seeded Hurricanes defeated No. 6 seed Washington in the first round, before dropping their second round matchup against third-seeded lowa, the host school.

Earlier in the 2014-15 season, Meier also led the Hurricanes to the program's first win over a team in the top four of the AP Poll. They defeated No. 4/4 Notre Dame, 78-63, the Fighting Irish's only loss in their first two years in the ACC. Sophomore guard Adrienne Motley went on to be named a consensus First Team All-ACC pick after averaging 16.9 points on 49.2 percent shooting. Meier also earned her 250th career win during the season.

In 2015-16, Meier led Miami to a 24-9 record to tie for the fifth-most wins in a season in program history. Miami received a No. 5 seed the NCAA Tournament and made its fifth appearance in the field in the past six years. The 2015-16 campaign also saw the Hurricanes beat both Duke and North Carolina in the same year for the first time. The victory at North Carolina was good for the 200th of Meier's tenure at Miami. Adrienne Motley was also tabbed as a consensus First Team All-ACC honoree for the second straight year, in addition to garnering WBCA All-America Team Honorable Mention recognition.

In 2016-17, Meier guided the Hurricanes to a second straight 24-9 record. In the quarterfinals of the ACC Tournament, Miami again defeated a Florida State team ranked in the top 10, downing the No. 8/12 Seminoles, 56-54, to earn back-to-back semifinal appearances for the first time. The Hurricanes beat four top-25 teams, defeating three ranked teams – two of which were in the top 10 – away from home for the first time in the ACC era. Miami earned a No. 4 seed in the NCAA Tournament, hosting the first two rounds of play, and reached the second round for the fourth time in seven years.

Adrienne Motley and Jessica Thomas were both Second Team All-ACC picks in 2016-17, with Motley becoming Miami's fifth WNBA Draft pick. In addition, Motley, Thomas and Keyona Hayes formed the second Miami teammate trio to all reach 1,000 points and each signed a WNBA contract, the first time three Hurricanes in the same class did so.

Despite losing many talented players to graduation and injuries, Meier led the Hurricanes to a 21-11 finish in 2017-18 and surpassed 250 wins in her tenure with the program. Erykah Davenport, a Second Team All-ACC honoree, and Keyanna Harris became the first Miami seniors to make four straight NCAA Tournaments. Miami had two freshman all-league honorees for the first time since 1992-93 in the BIG EAST, as Mykea Gray and Kelsey Marshall both made the cut.

In 2018-19, Meier guided her team to a 10th consecutive postseason appearance, including an eighth trip to the NCAA Tournament in the last nine years and fifth straight NCAA Tournament bid. Miami also reached 20-plus wins for the ninth time in 10 years and double-digit ACC victories for the seventh time in nine years.

Establishing Her Legacy as a Player

Meier's success as a coach is a direct reflection of her playing career as a standout at Duke University. A four-year letter winner for the Blue Devils under head coach Debbie Leonard from 1986-90, Meier's name is scattered throughout the Duke record books.

She currently ranks among the school's all-time career leaders in scoring average (16.2 points per game), steals (232), free throws made (447) and free throws attempted (624). She is also listed among Duke's leaders in career points (1,761), field goals made (653), field goals attempted (1,283), assists (409) and rebounding average (6.1 rebounds per game).

Meier wasted no time making her mark at Duke, earning ACC Rookie of the Year and Basketball Yearbook Freshman All-America honors in 1986. Meier injured her knee in 1988 during her junior season and ultimately missed the entire 1988-89 campaign while recovering.

Meier returned to Duke for her senior season in 1990 without missing a beat, earning Kodak/WBCA District 2 All-America and All-ACC first team accolades while being named the Blue Devils' most valuable player.

In 2002, Meier was honored by Duke for her efforts as a player when she was named to the inaugural induction class in the Blue Devils' Hall of Honor. That same year, Meier was named to the ACC's 50th Anniversary Team. In 2006, she was once again honored by the conference when she was named an ACC Legend at the 2006 ACC Women's Basketball Tournament.

Meier's success on the court was only outdone by her accomplishments in the classroom. She was named to the Dean's List from 1986-88. In 1988 she also earned GTE Academic All-America Second Team honors.

After receiving a bachelor's degree in English with cum laude honors in 1989, Meier went on to earn a master's degree in teaching English from Duke in 1990.

Following her career at Duke, Meier moved overseas to play three seasons with BBC Mini-Flat Waregem in Belgium from 1990-93. There, she helped lead her team to three First Division regular season titles and one Belgian Cup Championship. While in Belgium, Meier also spent time teaching classes of conversational English while coaching teams of 15- to 17-year-olds.

A native of Wheaton, Ill., Meier graduated from Wheaton Central High School in 1985 and in October 2009 was inducted into her high school's athletic hall of fame.





Jr. • 5-9 • Montpellier, France

· Missed 18 games in 2020-21 due to rehab following offseason surgery

- Appeared in 25 games for the Canes in 2019-20
- Led all freshmen in 3-pointers made with 11 last season
- Ranked the No. 20 international player in the 2018 class by ProspectsNations.com
- Has represented France at multiple FIBA events, including the U18 Women's European Championship (Division A) in Udine, Italy
- Graduated from INSEP, a French training institute for the nation's elite athletes between 15-18 (alums include Tony Parker and Clint Capela)
- · Is the first Frenchwoman to player under Katie Meier



2020-21 game-by-game

				Tota	al	3-Pointe	ers	Free th	rows		Rebo	und	5							
Opponent	Date	GS	MIN	FG-FGA	PCT	3FG-3FGA	PCT	FT-FTA	PCT	OFF	DEF	тот	AVG	PF	A	T/O	BLK	STL	PTS	AVG
Boston College	02/18/2021		04:01	0-0	.000	0-0	.000	0-0	.000	0	0	0	0.0	0	0	0	0	0	0	0.0
Wake Forest	02/25/2021		01:06	0-1	.000	0-1	.000	0-0	.000	0	0	0	0.0	0	0	0	0	0	0	0.0
at Clemson	02/28/2021		04:39	0-0	.000	0-0	.000	0-0	.000	0	0	0	0.0	0	0	0	0	0	0	0.0
vs Virginia Tech	03/04/2021		02:12	0-0	.000	0-0	.000	0-0	.000	0	0	0	0.0	1	0	1	0	0	0	0.0
Totals		0	11:58	0-1	.000	0-1	.000	0-0	.000	0	0	0	0.0	1	0	1	0	0	0	0.0

Player A	lverages										
Games Played	Minutes/ game	Points/ game	FG Pct	3FG Pct	FT Pct	Rebounds/ game	Assists/ game	Turnovers/ game	game ratio		Blocks/ game
4	3.0	0.0	0.0	0.0	0.0	0.0	0.0	0.3	0.0	0.0	0.0

Minutes	
21-22	
Career	24, vs. Florida State (1/5/20)
Points	

Field Goals Made

Field Goals Attempted Career..7, 2x, last vs. Florida State (1/5/20)

3-Point Field Goals Made

2, 3x, last at Virginia (2/13/20) d Goals Attempted

Career...7, 2x, last vs. Florida State (1/5/20)

Free Throws Made

21-22 Career.......... 2, vs. Binghamton (12/17/19)

Free Throws Attempted

Career......2, 2x, last vs. UNCA (12/20/19)

Rebounds

21-22 Career..2, 3x, last vs. Florida State (1/5/20)

Career.....

Career.....

Double-Doubles

Career.....

Double-Digit Game

21-22 Career.....

				Field G	ioals	3-Point		F-Throws		Rebounds					Scoring				
SEASON	TEAM	GP-GS	MIN/AVG	_			3FG%	FT-FTA	FT%	OFF	DEF	тот	AVG	PF-FO	AST	то	BLK	STL	PTS AVG
2019-20	Miami	25-0	205/8.2	11-4NC44	BY GENTUS SI	STATS	.239	4-6	.667	1	12	13	0.5	10-0	9	18	0	0	37 1.5
2020-21	Miami	4-0	12/3.0	0-1	.000	0-1	.000	0-0	.000	0	0	0	0.0	1-0	0	1	0	0	0.0
TOTAL		29-0	217/7.5	11-50	.220	11-47	.234	4-6	.667	1	12	13	0.4	11-0	9	19	0	0	37 1.3





Jr. • 6-1 • Stockholm, Sweden

- Recorded a bucket in 11 of 19 games played in 2020-21
- Tallied her second double-digit game of the season at the ACC Tournament with 13 points against Virginia Tech (3/4)
- Led all Miami players with 17 points against North Florida (11/28), a new career-high in scoring for Johnson Sidi Baba
- Made the fourth start of her career against Jacksonville (11/25), recording career-highs in rebounds (seven) and free throws made (four)
- Four-star international prospect according to Keil Moore Basketball
- Represented Sweden in August 2018 at the FIBA U18 Women's European Championship in Udine, Italy
- \bullet The second Swedish player to sign with Miami during Katie Meier's tenure



2020-21 game-by-game

				Tot	al	3-Point	ers	Free ti	irows	F	Rebo	unds	;							
Opponent	Date	GS	MIN	FG-FGA	PCT	3FG-3FGA	PCT	FT-FTA	PCT	OFF	DEF	тот	AVG	PF	Α	T/O	BLK	STL	PTS	AVC
Jacksonville	11/25/2020	*	29:41	1-6	.167	0-1	.000	4-5	.800	1	6	7	7.0	1	0	1	1	0	6	6.0
North Florida	11/28/2020	*	24:55	6-13	.462	3-5	.600	2-2	1.000	1	3	4	5.5	0	0	0	0	0	17	11.5
Fla. Atlantic	12/03/2020	*	28:20	1-8	.125	0-4	.000	1-2	.500	3	6	9	6.7	1	0	3	0	0	3	8.7
Syracuse	12/10/2020	*	18:02	0-2	.000	0-1	.000	0-0	.000	2	4	6	6.5	1	1	2	0	0	0	6.5
North Carolina	12/14/2020	*	15:53	0-2	.000	0-2	.000	0-0	.000	1	3	4	6.0	3	2	0	0	0	0	5.2
at NC State	12/20/2020	*	14:43	0-2	.000	0-1	.000	0-0	.000	0	0	0	5.0	0	0	0	0	0	0	4.3
Notre Dame	12/31/2020		03:48	0-0	.000	0-0	.000	0-0	.000	0	0	0	4.3	0	0	0	0	0	0	3.7
Clemson	01/03/2021		14:59	0-2	.000	0-2	.000	0-0	.000	0	1	1	3.9	1	1	1	0	0	0	3.3
at Wake Forest	01/07/2021		21:58	2-5	.400	0-2	.000	4-5	.800	1	5	6	4.1	1	0	1	0	1	8	3.8
at North Carolina	01/10/2021		11:28	0-2	.000	0-2	.000	0-0	.000	0	0	0	3.7	0	1	0	0	0	0	3.4
at Syracuse	01/17/2021		22:57	2-7	.286	0-2	.000	2-2	1.000	0	1	1	3.5	1	1	0	0	1	6	3.6
at Pittsburgh	01/21/2021		23:17	2-7	.286	2-4	.500	0-0	.000	3	3	6	3.7	0	0	1	1	0	6	3.8
at Louisville	01/26/2021		27:38	1-3	.333	0-0	.000	0-0	.000	0	4	4	3.7	4	0	2	0	1	2	3.7
Georgia Tech	01/28/2021		21:42	1-3	.333	0-1	.000	0-2	.000	2	4	6	3.9	1	0	0	0	0	2	3.6
Florida St.	02/07/2021		16:29	0-3	.000	0-1	.000	0-0	.000	0	0	0	3.6	1	0	0	0	1	0	3.3
Boston College	02/18/2021		11:56	1-3	.333	1-2	.500	0-0	.000	2	3	5	3.7	1	0	1	0	0	3	3.3
Wake Forest	02/25/2021		07:25	0-1	.000	0-1	.000	0-0	.000	0	1	1	3.5	2	0	1	0	0	0	3.1
at Clemson	02/28/2021		13:42	1-1	1.000	1-1	1.000	0-0	.000	0	0	0	3.3	1	1	0	0	0	3	3.1
vs Virginia Tech	03/04/2021		29:56	4-9	.444	2-5	.400	3-4	.750	2	6	8	3.6	1	0	1	0	0	13	3.6
Totals		6	358:49	22-79	.278	9-37	.243	16-22	.727	18	50	68	3.6	20	7	14	2	4	69	3.6

Player Averages

Games Played	Minutes/ game	Points/ game	FG Pct	3FG Pct	FT Pct	Rebounds/ game	Assists/ game	Turnovers/ game	Assist/Turnover ratio	Steals/ game	Blocks/ game
19	18.9	3.6	27.8	24.3	72.7	3.6	0.4	0.7	0.5	0.2	0.1

PLAYER HIGHS

williates			
21-22			
Career	33. vs.	. DePaul	(11/23/19)

runis	
21-22	
	North Florida (11/28/20)

	0,_0,
Rebounds 21-22	

	9, vs. FAU (12/3/20)
Δeciete	

Assists		
21-22		
Career	4, vs. DePaul (11/23/19)	
	, ,	

Steals		
21-22		
Career	2, 2x, last vs. NC A&T (11/2)	2/19

Blocks		
04.00		

Career 1, 3x, last at Pittsburgh (1/21/21)
Field Goals Made

21-22		
Career6,	vs. North Florida (11/28/2	20)

Field Goals Attempted
Career13, vs. North Florida (11/28/20)

3-Point Field Goals Made
21-22
Career3, vs. North Florida (11/28/20)

3-Point Field Goals Attempted

Career..5, 2x, last vs. Virginia Tech (3/4/21)

Free Throws Made

Career... 4, 2x, last at Wake Forest (1/7/21)

Free Throws Attempted


21-22 Career... 5, 2x, last at Wake Forest (1/7/21)

Double-Doubles



			Field G	oals	3-Poi	nt	F-Thr	ows		Rebo	unds	;						Sco	ring
SEASON TEAM	GP-GS	MIN/AVG	FG-FGA	FG%	3FG-FGA	3FG%	FT-FTA	FT%	OFF	DEF	TOT	AVG	PF-FO	AST	то	BLK	STL	PTS	AVG
2019-20 Miami	25-3	396/15.8	20-т	L.ME:	STATS	.227	8-16	.500	22	36	58	2.3	19-0	20	24	1	9	58	2.3
2020-21 Miami	19-6	359/18.9		.278	9-37	.243	16-22	.727	18	50	68	3.6	20-0	7	14	2	4	69	3.6
TOTAL	44-9	755/17.2	42-156	.269	19-81	.235	24-38	.632	40	86	126	2.9	39-0	27	38	3	13	127	2.9





R-Sr. • 6-0 • Chicago, III.

- · Set new career highs in scoring (27), made field goals (11) and recorded her fourth double-double of the season against Virginia Tech at the ACC Tourney
- Named ACC Player of the Week on March 1 averaged 18.0 points, 4.5 rebounds and shot 60 percent from the field over two games
- Paced the Canes with four double-doubles in 2020-21
- Scored in double-figures in four straight games to finish the season
- Totaled a team-leading five 20-point games this season
- · Listed as a four-star recruit by ProspectsNation.com and a three-star prospect by espnW HoopGurlz
- ed Chicago Tribune Second Team All-State and USA TODAY All-USA Illinois Second Team honors

• Sat out the 2018-19 season due to NCAA transfer rules

Minutes

Points

Career......27, vs. Virginia Tech (3/4/21)

Rebounds

13, vs. Jacksonville (11/25/20)

.....4, 2x, last vs. FAU (12/3/20)

Steals

Career...... 4, 2x, last vs. Bucknell (3/15/18)

Blocks

Field Goals Made

Field Goals Attempted

Career........... 19, vs. Virginia Tech (3/4/21)

3-Point Field Goals Made

3-Point Field Goals Attempted

Free Throws Made

Career........ 5, 3x, last vs. UNC (12/14/20)

Free Throws Attempted

Career......... 9, 3x, last vs. UNC (12/14/20)

Double-Doubles

21-22 4, last vs. Virginia Tech (3/4/21)

Double-Digit Game

21-22

2020-21 game-by-game

				Tota	al	3-Point	ers	Free ti	nrows		Rebo	ounds	S							
Opponent	Date	GS	MIN	FG-FGA	PCT	3FG-3FGA	PCT	FT-FTA	PCT	OFF	DEF	TOT	AVG	PF	Α	T/O	BLK	STL	PTS	AVG
Jacksonville	11/25/2020	*	29:18	5-9	.556	2-4	.500	4-4	1.000	1	12	13	13.0	0	4	2	0	2	16	16.0
North Florida	11/28/2020	*	19:40	6-9	.667	0-1	.000	0-0	.000	0	1	1	7.0	1	0	1	0	1	12	14.0
Fla. Atlantic	12/03/2020	*	26:31	1-7	.143	0-2	.000	5-9	.556	5	2	7	7.0	4	4	3	1	3	7	11.7
Syracuse	12/10/2020	*	17:37	3-8	.375	2-2	1.000	3-6	.500	1	0	1	5.5	4	0	1	0	2	11	11.5
North Carolina	12/14/2020	*	29:09	6-12	.500	3-8	.375	5-9	.556	5	7	12	6.8	2	1	1	0	2	20	13.2
at NC State	12/20/2020	*	17:13	1-6	.167	1-3	.333	0-0	.000	1	4	5	6.5	2	0	3	0	0	3	11.5
Notre Dame	12/31/2020	*	25:33	4-11	.364	1-5	.200	0-0	.000	1	5	6	6.4	4	2	2	0	1	9	11.1
Clemson	01/03/2021	*	21:24	3-7	.429	0-3	.000	3-4	.750	0	3	3	6.0	2	3	3	1	1	9	10.9
at Wake Forest	01/07/2021	*	07:23	0-1	.000	0-0	.000	0-0	.000	0	0	0	5.3	1	0	0	0	0	0	9.7
at North Carolina	01/10/2021	*	26:25	3-5	.600	1-1	1.000	1-2	.500	1	4	5	5.3	1	2	2	0	1	8	9.5
at Syracuse	01/17/2021	*	10:06	0-1	.000	0-0	.000	2-2	1.000	0	0	0	4.8	1	1	0	0	0	2	8.8
at Pittsburgh	01/21/2021		08:26	0-1	.000	0-0	.000	2-2	1.000	0	3	3	4.7	2	0	1	0	0	2	8.3
at Louisville	01/26/2021	*	10:52	2-6	.333	1-2	.500	1-3	.333	1	0	1	4.4	1	0	1	0	0	6	8.1
Georgia Tech	01/28/2021	*	09:51	0-1	.000	0-1	.000	0-0	.000	0	1	1	4.1	1	1	2	0	0	0	7.5
Florida St.	02/07/2021	*	30:49	3-8	.375	0-3	.000	1-2	.500	2	10	12	4.7	2	1	2	3	2	7	7.5
Virginia Tech	02/11/2021	*	28:32	9-14	.643	2-4	.500	0-3	.000	4	8	12	5.1	0	1	4	1	3	20	8.3
at Florida St.	02/14/2021	*	28:42	5-9	.556	2-5	.400	0-0	.000	0	3	3	5.0	4	3	3	0	1	12	8.5
at Georgia Tech	02/16/2021	*	32:21	4-7	.571	1-3	.333	0-0	.000	1	3	4	4.9	3	1	2	1	2	9	8.5
Boston College	02/18/2021	*	30:50	8-12	.667	0-3	.000	4-5	.800	2	7	9	5.2	1	0	1	2	1	20	9.1
Wake Forest	02/25/2021	*	32:16	6-10	.600	0-2	.000	3-4	.750	1	4	5	5.2	3	2	2	0	1	15	9.4
at Clemson	02/28/2021	*	37:34	9-15	.600	1-3	.333	2-2	1.000	1	3	4	5.1	0	0	1	0	2	21	10.0
vs Virginia Tech	03/04/2021	*	38:51	11-19	.579	2-6	.333	3-4	.750	5	6	11	5.4	3	3	1	0	2	27	10.7
Totals		21	519:23	89-178	.500	19-61	.311	39-61	.639	32	86	118	5.4	42	29	38	9	27	236	10.7

Player Averages

NC44

Games Played	Minutes/ game	Points/ game	FG Pct	3FG Pct	FT Pct	Rebounds/ game	Assists/ game	Turnovers/ game	Assist/Turnover ratio	Steals/ game	Blocks/ game
22	23.6	10.7	50.0	31.1	63.9	5.4	1.3	1.7	0.8	1.2	0.4

				Field G	oals	3-Poi	nt	F-Thre	ows		Rebo	unds							Sco	ring
SEASON	TEAM	GP-GS	MIN/AVG	FG-FGA	FG%	3FG-FGA	3FG%	FT-FTA	FT%	OFF	DEF	TOT	AVG	PF-FO	AST	то	BLK	STL	PTS	AVG
2017-18	WVU	35-0	286/8.2	35-79	.443	0-0	.000	18-41	.439	25	26	51	1.5	34-1	12	23	10	19	88	2.5
2019-20	Miami	25-15	415/16.6		.362	12-41	.293	18-31	.581	35	63	98	3.9	58-1	15	39	9	22	122	4.9
2020-21	Miami	22-21	519/23.6		/ ES T		.311	39-61	.639	32	86	118	5.4	42-0	29	38	9	27	236	10.7
TOTAL FOI	R Miami	47-36	935/19.9				.304	57-92	.620	67	149	216	4.6	100-1	44	77	18	49	358	7.6
TOTA	AL	82-36	1221/14.9	170-384	.443	31-102	.304	75-133	.564	92	175	267	3.3	134-2	56	100	28	68	446	5.4





G • Jasmyne Roberts Fr. • 5-10 • Jacksonville, Fla.

- In high school, averaged 18.6 points and 8.5 rebounds, 3.0 assists and 3.3 steals per game as a senior
- Led her team to the Florida High School Athletic Association's Final Four, team was named District Champions
- Tabbed the Florida Times-Union All-First Coast Player of the Year and News4Jax Player of the Year two years in a row
- Named 2021 USA TODAY Greater Jacksonville Female Athlete of the Year


Ш

PLAYER HIGHS

21-22 Career..... **Points** 21-22 Career..... Rebounds Career..... 21-22 Career..... 21-22 Career..... **Blocks** Career..... Field Goals Made 21-22 Career..... Field Goals Attempted 21-22 Career..... 3-Point Field Goals Made 21-22 Career..... 3-Point Field Goals Attempted 21-22 Career..... Free Throws Made 21-22 Career..... Free Throws Attempted 21-22 Career..... **Double-Doubles** 21-22 Career..... **Double-Digit Game** 21-22

2020-21 game-by-game





- · Missed the 2020-21 season due to an ACL injury
- Ranked in the top 15 in the ACC in three statistical categories in 2019-20:
 - Steals 1st (2.13 spg)
 - Free Throw Percentage 7th (.806)
 - 3-Pointers Made 11th (1.83/game)
- · Has started all 96 games in her career
- Totaled 21 double-digit outings in 2019-20 with 61 in her career
- Ranks 19th in Miami program history for career scoring (1,184)
- · Leads all Canes in career 20-point games with 14
- Member of the ACC All-Defensive Team (2019-20) and the ACC All-Freshman Team (2017-18)
- The only active Cane to average double-figures every season played

2020-21 game-by-game

PLAYER HIGHS

Minutes

Career... 37, 2x, last at Florida St. (1/31/19)

Rebounds

Career......6, 4x, last vs. Clemson (3/4/20)

Field Goals Made

Field Goals Attempted

3-Point Field Goals Made

21-22 Career......6, at Virginia Tech (2/21/19)

3-Point Field Goals Attempted

Free Throws Made

Career.. 10, 2x, last vs. Boston College (1/27/19)

Free Throws Attempted

Career..11, 3x, last vs. Boston College (1/27/19)

Double-Doubles

it Game

CARFFR STATS

			Field Go	als	3-Poi	nt	F-Thro	WS		Rebo	unds							Scoi	ring
SEASON TEAM	GP-GS	MIN/AVG	FG-FGA	FG%	3FG-FGA	3FG%	FT-FTA	FT%	OFF	DEF	TOT	AVG	PF-FO	AST	то	BLK	STL	PTS	AVG
2017-18 Miami	32-32	830/25.9	121-335	.361	48-152	.316	83-111	.748	8	44	52	1.6	74-0	74	86	0	45	373	11.7
2018-19 Miami	34-34	952/28.0	135-338	.399	61-176	.347	98-126	.778	7	63	70	2.1	71-0	76	98	1	41	429	12.6
2019-20 Miami	30-30	873/29.1	120-343	.350	55-168	.327	87-108	.806	13	62	75	2.5	53-0	90	88	1	64	382	12.7
TOTAL	96-96	2655/27.7	376-1016	.370	164-496	.331	268-345	.777	28	169	197	2.1	198-0	240	272	2	150	1184	12.3





- Named the Sun Sentinel Broward County Class 7A-6A Player of the Year in 2019-20
- Earned a spot on the Miami Herald's First Team and Sun Sentinel's First Team for two years straight
- · As a senior, served as team captain and led her team to its first state championship since 1992
- As a junior, averaged 18 points, eight assists, seven rebounds and five steals per game
- Honor Roll member every year of high school



— PLAYEK HIGHS —
Minutes 21-22 Career
Points 21-22
Rebounds 21-22 Career
Assists 21-22 Career.
Steals 21-22 Career
Blocks 21-22
Field Goals Made 21-22 Career
Field Goals Attempted 21-22 Career
3-Point Field Goals Made 21-22 Career
3-Point Field Goals Attempted 21-22 Career
Free Throws Made 21-22 Career
Free Throws Attempted 21-22 Career
Double-Doubles 21-22 Career
Double-Digit Game 21-22 Career

2020-21 game-by-game





- Averaged 22.5 points per game as a senior at The Webb School
- Helped the Webb School to a 32-2 record and the Division II-Class A State Title
- A four-star prospect according to espnW HoopGurlz and ProspectsNation.com
- Ranked the No. 79 overall player in the class of 2021 by espnW HoopGurlz
- Tapped the No. 15 player at her position by espnW HoopGurlz
- Named a BioSteel All Canadian Basketball Games nominee in 2020
- Tabbed the 2020-21 Tennessee Gatorade Player of the Year
- Originally from Toronto, Canada and has three sisters and one brother

13

PLAYER HIGHS

— PLAYEK NIUNS —
Minutes 21-22 Career
Points 21-22 Career
Rebounds 21-22 Career
Assists 21-22 Career
Steals 21-22
Blocks 21-22
Field Goals Made 21-22 Career
Field Goals Attempted 21-22 Career
3-Point Field Goals Made 21-22 Career
3-Point Field Goals Attempted 21-22
Free Throws Made 21-22 Career
Free Throws Attempted 21-22
Double-Doubles 21-22 Career
Double-Digit Game 21-22 Career

2020-21 game-by-game -





Gr. • 5-9 • Davie, Fla.

• Paced Miami in scoring (13.2) during the 2020-21 season

- In the ACC last season, ranked:
 - > 8th in 3-point field goals made (2.33),
 - > 13th in 3-point field goal percentage (.295)
 - > 22nd in scoring (13.2)
- Totaled a team-best 16 double-digit outings, including three 20-point efforts
- Led the Canes in 3-pointers per game with 2.3 per contest
- Ranks second in Miami program history for career 3-pointers (241) and career 3-point field goal attempts (706)
- Eclipsed the 1,000-point mark in her career with 19 points at UNC (1/10), becoming the 29th player in Miami history to join the 1,000-point club

ime member of the ACC Honor Roll

PLAYER HIGHS — 2020-21

Minutes 21-22	
	39, at Virginia (2/13/20)
Points	

21-2225, at Virginia (2/13/20)

Rebounds

Career.. 8, 2x, last vs. Marquette (11/15/19)

Assists

Career...6, 2x, last vs. Boston College (2/18/21)

Steals

Career...... 5, vs. FAU (12/3/20)

Blocks

Field Goals Made

Career......8, 4x, last vs. Clemson (1/3/21)

Field Goals Attempted

Career.....24, at Pittsburgh (1/21/21)

3-Point Field Goals Made

3-Point Field Goals Attempted

Career......18, at Pittsburgh (1/21/21)

Free Throws Made 21-22

Career.......... 9, vs. Jacksonville (11/25/20)

Free Throws Attempted

Career......11, vs. Jacksonville (11/25/20)

Doubles Doubles

NC44 it Game

2020-21 game-by-game

				Tota	al	3-Pointe	ers	Free th	nrows	1	Rebo	und	5							
Opponent	Date	GS	MIN	FG-FGA	PCT	3FG-3FGA	PCT	FT-FTA	PCT	OFF	DEF	тот	AVG	PF	Α	T/O	BLK	STL	PTS	AVG
Jacksonville	11/25/2020	*	29:17	5-12	.417	3-10	.300	9-11	.818	0	3	3	3.0	3	4	4	0	0	22	22.0
North Florida	11/28/2020	*	27:13	5-9	.556	2-4	.500	1-2	.500	0	3	3	3.0	2	3	1	0	0	13	17.5
Fla. Atlantic	12/03/2020	*	34:23	6-15	.400	5-12	.417	4-4	1.000	2	4	6	4.0	1	1	3	0	5	21	18.7
Syracuse	12/10/2020	*	25:45	2-14	.143	2-11	.182	0-0	.000	1	2	3	3.8	3	0	1	0	2	6	15.5
North Carolina	12/14/2020	*	32:20	4-13	.308	2-8	.250	1-2	.500	0	4	4	3.8	1	1	2	0	0	11	14.6
at NC State	12/20/2020	*	25:51	6-19	.316	2-11	.182	0-1	.000	2	0	2	3.5	1	0	2	0	2	14	14.5
Notre Dame	12/31/2020	*	20:34	3-10	.300	2-7	.286	0-0	.000	1	4	5	3.7	1	0	2	0	1	8	13.6
Clemson	01/03/2021	*	30:02	8-17	.471	3-9	.333	0-1	.000	1	1	2	3.5	2	2	2	1	0	19	14.3
at Wake Forest	01/07/2021	*	31:36	6-19	.316	2-9	.222	2-2	1.000	0	3	3	3.4	1	0	0	1	1	16	14.4
at North Carolina	01/10/2021	*	30:25	5-13	.385	4-9	.444	5-7	.714	0	5	5	3.6	3	2	1	0	0	19	14.9
at Syracuse	01/17/2021	*	14:50	0-4	.000	0-3	.000	0-0	.000	0	0	0	3.3	2	0	2	0	1	0	13.5
at Pittsburgh	01/21/2021	*	34:59	8-24	.333	5-18	.278	0-0	.000	0	4	4	3.3	1	3	3	0	2	21	14.2
at Louisville	01/26/2021	*	27:10	6-13	.462	4-7	.571	3-3	1.000	0	3	3	3.3	4	1	1	0	0	19	14.5
Georgia Tech	01/28/2021	*	34:49	5-12	.417	2-7	.286	4-5	.800	0	1	1	3.1	1	2	0	0	0	16	14.6
Florida St.	02/07/2021	*	31:03	5-11	.455	0-4	.000	2-2	1.000	0	3	3	3.1	1	4	2	0	3	12	14.5
Virginia Tech	02/11/2021	*	33:04	6-16	.375	3-13	.231	0-0	.000	0	3	3	3.1	4	2	2	0	1	15	14.5
at Florida St.	02/14/2021	*	23:46	2-10	.200	0-4	.000	0-0	.000	1	0	1	3.0	1	0	2	1	0	4	13.9
at Georgia Tech	02/16/2021		22:07	3-8	.375	1-2	.500	0-0	.000	0	0	0	2.8	3	1	0	0	0	7	13.5
Boston College	02/18/2021		26:39	4-11	.364	3-5	.600	0-0	.000	2	3	5	2.9	0	6	2	0	0	11	13.4
Wake Forest	02/25/2021	*	32:49	4-11	.364	3-9	.333	1-2	.500	0	1	1	2.9	2	4	1	0	0	12	13.3
at Clemson	02/28/2021	*	30:11	5-14	.357	1-4	.250	1-4	.250	1	3	4	2.9	3	1	3	0	3	12	13.2
Totals		19	598:53	98-275	.356	49-166	.295	33-46	.717	11	50	61	2.9	40	37	36	3	21	278	13.2

Player Averages

Games Played	Minutes/ game	Points/ game	FG Pct	3FG Pct	FT Pct	Rebounds/ game	Assists/ game	Turnovers/ game	Assist/Turnover ratio	Steals/ game	Blocks/ game
21	28.5	13.2	35.6	29.5	71.7	2.9	1.8	1.7	1.0	1.0	0.1

				Field Go	als	3-Poi	nt	F-Thro	ws		Rebo	unds							Scor	ing
SEASON	TEAM	GP-GS	MIN/AVG	FG-FGA	FG%	3FG-FGA	3FG%	FT-FTA	FT%	OFF	DEF	TOT	AVG	PF-FO	AST	то	BLK	STL	PTS	AVG
2017-18	Miami	31-0	599/19.3	80-221	.362	51-155	.329	37-50	.740	11	57	68	2.2	49-0	39	49	1	25	248	8.0
2018-19	Miami	34-20	792/23.3	94-248	.379	67-179	.374	11-18	.611	7	71	78	2.3	66-0	60	50	5	26	266	7.8
2019-20	Miami	30-29	831/27.7	94-248 118-MCAA	Y GENTUS SPI	PRTS 4-206	.359	31-43	.721	6	62	68	2.3	61-2	72	59	8	27	341	11.4
2020-21	Miami	21-19	599/28.5	98-275	.356	49-166	.295	33-46	.717	11	50	61	2.9	40-0	37	36	3	21	278	13.2
TOTA	AL	116-68	2820/24.3	390-1043	.374	241-706	.341	112-157	.713	35	240	275	2.4	216-2	208	194	17	99	1133	9.8





Jr. • 6-4 • Almeria, Spain

- Transferred to Miami from Utah after her sophomore year
- Averaged 4.7 points and 4.1 rebounds as a sophomore
- Posted a basket in 17 out of 21 games played in her sophomore season
- Named the John R. Wooden Southern California High School Player of the Year in 2018
- Earned PAC-12 All-Freshman honorable mention status in 2019-20 season
- In High school, was named MaxPreps California All-State honorable mention as a senior after being MaxPreps Player of the Game 14 times at Ribet Academy.
- Played internationally for the Spain National Team; was named the Star of the Generation for the 2000s by the Spanish National Team organization.

2020-21 game-by-game

PLAYER HIGHS — 2

— PLAYEK HIGHS —
Minutes 21-22
Career33, at Oregon (1/5/20)
Points 21-22
Rebounds 21-22
Assists 21-2
Blocks 21-22
Field Goals Made 21-22
Field Goals Attempted 21-22
3-Point Field Goals Made 21-22 Career
3-Point Field Goals Attempted
21-22
Free Throws Made 21-22
Free Throws Attempted 21-22
Double-Doubles 21-22
Double-Digit Game 21-22

				Field G	oals	3-Poi	nt	F-Thre	ows		Rebo	unds							Sco	ring
SEASON	TEAM	GP-GS	MIN/AVG	FG-FGA	FG%	3FG-3FGA	3FG%	FT-FTA	FT%	OFF	DEF	TOT	AVG	PF-FO	Α	то	BLK	STL	PTS	AVG
2019-20	Utah	31-29	722/23.3	136-236	.576	0-0	.000	62-85	.729	63	119	182	5.9	108-3	38	68	34	25	334	10.8
2020-21	Utah	21-9	315/15.0	35-91	.385	0-2	.000	28-47	.596	33	54	87	4.1	56-3	9	36	12	10	98	4.7
TOTAL FOI	R Miami	0-0	0/0.0	0-0	.000	0-0	.000	0-0	.000	0	0	0	0.0	0-0	0	0	0	0	0	0.0
TOTA	\L	52-38	1037/19.9	171-327	.523	0-2	.000	90-132	.682	96	173	269	5.2	164-6	47	104	46	35	432	8.3





F • Chiso Okafor Fr. • 6-1 • Mataró, Spain

- Competed at the 2019 FIBA U16 Women's European Championship in Skopje, Macedonia; averaged 11.6 points and 7.3 rebounds over seven
- In a victory over France, tallied 23 points and 10 rebounds for second double-double of the tournament



— PLAYER HIGHS —
Minutes 21-22 Career
Points 21-22 Career
Rebounds 21-22 Career
Assists 21-22 Career
Steals 21-22 Career
Blocks 21-22 Career
Field Goals Made 21-22 Career
Field Goals Attempted 21-22 Career
3-Point Field Goals Made 21-22 Career
3-Point Field Goals Attempted 21-22 Career
Free Throws Made 21-22 Career
Free Throws Attempted 21-22
Double-Doubles 21-22 Career
Double-Digit Game

2020-21 game-by-game

				Tot	al	3-Point	ers	Free t	hrows		Rebo	unds	5							
Opponent	Date	GS	MIN	FG-FGA	PCT	3FG-3FGA	PCT	FT-FTA	PCT	OFF	DEF	тот	AVG	PF	Α	T/O	BLK S	STL	PTS	AVG
at NC State	12/20/2020		24:18	1-8	.125	1-4	.250	0-0	.000	0	0	0	0.0	0	2	1	0	1	3	3.0
Notre Dame	12/31/2020		19:21	1-5	.200	0-3	.000	0-0	.000	1	1	2	1.0	0	2	1	0	1	2	2.5
Clemson	01/03/2021		12:42	1-3	.333	1-3	.333	0-0	.000	0	1	1	1.0	2	1	0	0	1	3	2.7
at Wake Forest	01/07/2021		15:13	0-2	.000	0-0	.000	0-0	.000	0	0	0	0.8	1	1	2	0	0	0	2.0
at North Carolina	01/10/2021		18:50	2-3	.667	2-3	.667	0-0	.000	0	2	2	1.0	1	2	2	0	0	6	2.8
at Syracuse	01/17/2021		14:34	1-1	1.000	0-0	.000	0-0	.000	0	0	0	0.8	3	0	4	0	1	2	2.7
at Pittsburgh	01/21/2021		19:17	2-5	.400	1-2	.500	0-0	.000	0	1	1	0.9	0	0	0	0	1	5	3.0
at Louisville	01/26/2021		17:40	1-3	.333	1-2	.500	0-0	.000	0	1	1	0.9	1	3	0	0	0	3	3.0
Georgia Tech	01/28/2021		18:60	2-5	.400	1-4	.250	0-0	.000	0	0	0	0.8	2	0	1	0	0	5	3.2
Florida St.	02/07/2021	*	24:55	2-3	.667	0-1	.000	0-0	.000	0	0	0	0.7	2	3	1	0	1	4	3.3
Virginia Tech	02/11/2021	*	34:44	0-6	.000	0-3	.000	0-0	.000	0	3	3	0.9	2	5	1	0	0	0	3.0
at Florida St.	02/14/2021	*	22:43	0-4	.000	0-2	.000	0-0	.000	1	2	3	1.1	0	4	1	0	0	0	2.8
at Georgia Tech	02/16/2021	*	33:15	5-8	.625	3-5	.600	0-0	.000	0	2	2	1.2	2	5	0	0	0	13	3.5
Boston College	02/18/2021	*	23:18	4-9	.444	1-4	.250	2-2	1.000	0	1	1	1.1	0	2	4	0	1	11	4.1
Wake Forest	02/25/2021		15:33	1-3	.333	1-2	.500	0-0	.000	0	0	0	1.1	2	1	1	0	0	3	4.0
at Clemson	02/28/2021		21:02	3-5	.600	2-3	.667	1-2	.500	0	2	2	1.1	2	1	1	0	0	9	4.3
vs Virginia Tech	03/04/2021	*	29:02	1-8	.125	1-6	.167	0-0	.000	1	2	3	1.2	2	2	0	0	2	3	4.2
Totals		6	365:26	27-81	.333	15-47	.319	3-4	.750	3	18	21	1.2	22	34	20	0	9	72	4.2

Player Averages

Games Played	Minutes/ game	Points/ game	FG Pct	3FG Pct	FT Pct	Rebounds/ game	Assists/ game	Turnovers/ game	Assist/Turnover ratio	Steals/ game	Blocks/ game
17	21.5	4.2	33.3	31.9	75.0	1.2	2.0	1.2	1.7	0.5	0.0







So. • 6-4 • Barcelona, Span

Career.....

Career.....

Career.....

Career.....

21-22 Career

21-22 Career.....

21-22 Career.

21-22 Career

21-22 Career.....

Minutes

Points

Rebounds

Assists

Steals

Blocks

Field Goals Made

Field Goals Attempted

3-Point Field Goals Made

Free Throws Made

Double-Doubles

Double-Digit Game

Free Throws Attempted

- Spent four seasons competing for Segle XXI Barcelona in the LF2 basketball league in Spain
- Averaged 5.0 points and 5.4 rebounds in 2019-20
- Competed at the FIBA U18 Women's European Championships Division B, helping Spain to a fifth-place showing
- Took home the bronze at the 2016 FIBA U16 Women's European Championship Division B games
- Participated in the 2020 Basketball Without Borders Global Camp held in Chicago as part of NBA All-Star Weekend

23

PLAYER HIGHS — 2020-21 game-by-game





Sr. • 5-10 • Zagreb, Croatia

- Played her best game as a Cane at Georgia Tech (2/16), totaling 13 points on 5-of-8 shooting, along with two rebounds and five assists
- · Recorded nine multi-assist games last season
- · Scored in 13 of 16 games played with the Canes
- Was granted immediate eligibility on Dec. 16 by the NCAA's blanket waiver
- · Transferred to Miami in 2020 after playing two seasons at Wyoming
- Named to the Mountain West All-Freshman Team in 2018-19
- Member of the U18 and U20 National Women's Team in Croatia
- Represented Croatia at the FIBA Women's Eurobasket Qualifiers in Nov. 2020

parents, Mlhaden and Ivana, played basketball professionally and father served an assistant coach Croatian national team from 2009-11; 2013

PLAYER HIGHS

21-22						
Career	42, a	t San	Diego	State	(1/8/	20)*
Points 21-22						

Career19, vs.	South Alabama	(3/24/19)*
Rebounds		

21-22 Career		
Assists		

21-22
Steals

21-22 Career			
Blocks			

DIUCKS	
21-22	
Career1, vs. San Diego State (3/12/19)	

Field Goals Made Career..7, 2x, last at New Mexico (12/7/19)*

Field G	oals A	ttempted		
21-22		·		
Caraar	16	Can Diago	Ctata	(4/0/40)

3-Point Field Goals Made	
Career 16, vs. San Diego State	(1/9/19)*

21-22	
Career 3, 2x, last at Georgia Tech (2	2/16/21)

3-Point Field Goals Attempted
21-22
Career7, vs. South Alabama (3/24/19)*

Free Throws	Made

21-22 .			
Career.	6, \	vs. Colorad	do (11/17/19)*

Free Throws Attempted
21-22
Career7, vs. Colorado (11/17/19)*

Do' Do	oubles
?	
	1
NCAA	ait Game

	3,000	
	······································	
Career	17	

2020-21 game-by-game


				Tot	al	3-Point	ers	Free ti	nrows		Rebo	unds	5							
Opponent	Date	GS	MIN	FG-FGA	PCT	3FG-3FGA	PCT	FT-FTA	PCT	OFF	DEF	тот	AVG	PF	Α	T/O	BLK	STL	PTS	AVG
at NC State	12/20/2020		24:18	1-8	.125	1-4	.250	0-0	.000	0	0	0	0.0	0	2	1	0	1	3	3.0
Notre Dame	12/31/2020		19:21	1-5	.200	0-3	.000	0-0	.000	1	1	2	1.0	0	2	1	0	1	2	2.5
Clemson	01/03/2021		12:42	1-3	.333	1-3	.333	0-0	.000	0	1	1	1.0	2	1	0	0	1	3	2.7
at Wake Forest	01/07/2021		15:13	0-2	.000	0-0	.000	0-0	.000	0	0	0	0.8	1	1	2	0	0	0	2.0
at North Carolina	01/10/2021		18:50	2-3	.667	2-3	.667	0-0	.000	0	2	2	1.0	1	2	2	0	0	6	2.8
at Syracuse	01/17/2021		14:34	1-1	1.000	0-0	.000	0-0	.000	0	0	0	0.8	3	0	4	0	1	2	2.7
at Pittsburgh	01/21/2021		19:17	2-5	.400	1-2	.500	0-0	.000	0	1	1	0.9	0	0	0	0	1	5	3.0
at Louisville	01/26/2021		17:40	1-3	.333	1-2	.500	0-0	.000	0	1	1	0.9	1	3	0	0	0	3	3.0
Georgia Tech	01/28/2021		18:60	2-5	.400	1-4	.250	0-0	.000	0	0	0	0.8	2	0	1	0	0	5	3.2
Florida St.	02/07/2021	*	24:55	2-3	.667	0-1	.000	0-0	.000	0	0	0	0.7	2	3	1	0	1	4	3.3
Virginia Tech	02/11/2021	*	34:44	0-6	.000	0-3	.000	0-0	.000	0	3	3	0.9	2	5	1	0	0	0	3.0
at Florida St.	02/14/2021	*	22:43	0-4	.000	0-2	.000	0-0	.000	1	2	3	1.1	0	4	1	0	0	0	2.8
at Georgia Tech	02/16/2021	*	33:15	5-8	.625	3-5	.600	0-0	.000	0	2	2	1.2	2	5	0	0	0	13	3.5
Boston College	02/18/2021	*	23:18	4-9	.444	1-4	.250	2-2	1.000	0	1	1	1.1	0	2	4	0	1	11	4.1
Wake Forest	02/25/2021		15:33	1-3	.333	1-2	.500	0-0	.000	0	0	0	1.1	2	1	1	0	0	3	4.0
at Clemson	02/28/2021		21:02	3-5	.600	2-3	.667	1-2	.500	0	2	2	1.1	2	1	1	0	0	9	4.3
vs Virginia Tech	03/04/2021	*	29:02	1-8	.125	1-6	.167	0-0	.000	1	2	3	1.2	2	2	0	0	2	3	4.2
Totals		6	365:26	27-81	.333	15-47	.319	3-4	.750	3	18	21	1.2	22	34	20	0	9	72	4.2

Player Averages

Games Played	Minutes/ game	Points/ game	FG Pct	3FG Pct	FT Pct	Rebounds/ game	Assists/ game	Turnovers/ game	Assist/Turnover ratio	Steals/ game	Blocks/ game
17	21.5	4.2	33.3	31.9	75.0	1.2	2.0	1.2	1.7	0.5	0.0

				Field G	oals	3-Poi	int	F-Throws		Rebounds									Scor	ring
SEASON	TEAM	GP-GS	MIN/AVG	FG-FGA	FG%	3FG-FGA	3FG%	FT-FTA	FT%	OFF	DEF	TOT	AVG	PF-FO	AST	то	BLK	STL	PTS	AVG
2018-19	UW	34-34	1073/31.5	117-297	.394	33-99	.333	35-46	.761	7	82	89	2.6	58-0	124	90	6	28	302	8.9
2019-20	UW	22-18	592/26.9	49-148	,331	17-55 ATS -47	.309	23-28	.821	4	63	67	3.0	31-0	70	44	3	9	138	6.3
2020-21	Miami	17-6	365/21.5	NCAA) BY GEN	TUS ĐPĐRÀS	H 13-47	.319	3-4	.750	3	18	21	1.2	22-0	34	20	0	9	72	4.2
TOTAL FO	R Miami	17-6	365/21.5	27-81	.333	15-47	.319	3-4	.750	3	18	21	1.2	22-0	34	20	0	9	72	4.2
TOTA	AL.	73-58	2030/27.8	193-526	.367	65-201	.323	61-78	.782	14	163	177	2.4	111-0	228	154	9	46	512	7.0





- · Averaged 4.7 points and 2.7 rebounds as a redshirt junior at Syracuse
- Shot 76.5 percent from the free-throw line and averaged 16.5 points per game as a redshirt sophomore at Syracuse
- Earned All-ACC Freshman Team Honors in her rookie season at Syracuse
- \bullet Named the No. 27 player in her high school class and seventh-best forward by espnW HoopGurlz
- Won a gold medal in 3x3 basketball with France at the 2019 NAOC World Beach Games in Doha, Qatar
- · Sister, Mousdandy, currently plays professional basketball in France



PLAYER HIGHS

Points

Rebounds

Assists

Career....... 5, vs Boston College (2/25/21)

Steals

Career.....2,vs North Carolina (1/19/21)*

Blocks

Field Goals Made

Career......8, vs Boston College (2/10/19)*

Field Goals Attempted

Career.......13, vs Georgia Tech (1/16/20)*

3-Point Field Goals Made

21-22 Career.....3, vs Pittsburgh (1/28/21)

3-Point Field Goals Attempted

Free Throws Made

21-228, vs Louisville (2/09/20)

Free Throws Attempted

Doubles Doubles

. 2, last vs. Oregon (11/24/19)

it Game

Career......31, last vs. Louisville (3/6/21)

2020-21 game-by-game

				Field Goals		3-Point		F-Throws		Rebounds									Sco	ring
SEASON	TEAM	GP-GS	MIN/AVG	FG-FGA	FG%	3FG-3FGA	3FG%	FT-FTA	FT%	OFF	DEF	TOT	AVG	PF-FO	Α	то	BLK	STL	PTS	AVG
2018-19	Syr	34-0	574/16.9	130-240	.542	0-3	.000	41-65	.631	75	88	163	4.8	99-2	11	86	36	11	301	8.9
2019-20	Syr	31-0	512/16.5	91-178	.511	8-21	.381	59-78	.756	53	55	108	3.5	97-4	15	70	45	10	249	8.0
2020-21	Syr	24-2	388/16.2	43-106	.406	13-49	.265	14-19	.737	21	43	64	2.7	64-2	19	32	22	6	113	4.7
TOTAL FOR	R Miami	0-0	0/0.0	0-0	.000	0-0	.000	0-0	.000	0	0	0	0.0	0-0	0	0	0	0	0	0.0
TOTA	۱L	89-2	1474/16.6	264-524	.504	21-73	.288	114-162	.704	149	186	335	3.8	260-8	45	188	103	27	663	7.4





Sr. • 6-2 • Amiens, France

- Recorded double-digits in four straight games during 2020-21
- Tallied her first career double-double with 17 points and 11 rebounds at No. 1 Louisville, setting new career highs in both categories
- Recorded her first double-digit game at Miami with 16 points at Wake Forest along with three rebounds and two assists
- Earned her first career start as a Cane against Notre Dame (12/31)
- Considered the No. 2 junior college prospect by ASGR Basketball
- Spent two seasons at Gulf Coast State College, helping the Commodores to the NJCAA Division I Women's Basketball national championship title in 2019
- Represented France at the 2019 FIBA U20 Women's European Championship, helping the team to a

teammate of current Miami player, Kenza Salgues, at Le Centre Fédéral de Basketball in Paris,

____ 2020-21 game-by-game

				Tot	al	3-Point	ers	Free ti	irows		Rebo	unds								
Opponent	Date	GS	MIN	FG-FGA	PCT	3FG-3FGA	PCT	FT-FTA	PCT	OFF	DEF	тот	AVG	PF	Α	T/O	BLK :	STL	PTS	AVC
Jacksonville	11/25/2020		15:22	0-2	.000	0-2	.000	0-0	.000	1	1	2	2.0	1	1	2	0	2	0	0.0
North Florida	11/28/2020		18:23	3-8	.375	0-4	.000	0-0	.000	0	1	1	1.5	1	1	0	0	1	6	3.0
Fla. Atlantic	12/03/2020		14:38	1-1	1.000	0-0	.000	1-2	.500	1	3	4	2.3	2	0	2	0	0	3	3.0
Syracuse	12/10/2020		21:44	2-7	.286	0-0	.000	2-2	1.000	0	5	5	3.0	2	1	2	0	1	6	3.8
North Carolina	12/14/2020		23:15	1-4	.250	1-3	.333	4-4	1.000	1	2	3	3.0	0	1	1	0	2	7	4.4
at NC State	12/20/2020		26:53	1-1	1.000	1-1	1.000	1-2	.500	2	2	4	3.2	2	1	2	0	0	4	4.3
Notre Dame	12/31/2020	*	27:31	2-4	.500	0-0	.000	0-0	.000	1	2	3	3.1	2	2	2	0	2	4	4.3
Clemson	01/03/2021	*	23:42	3-8	.375	0-1	.000	1-1	1.000	1	6	7	3.6	3	4	3	0	1	7	4.6
at Wake Forest	01/07/2021	*	28:46	6-11	.545	1-2	.500	3-4	.750	2	1	3	3.6	3	2	0	0	0	16	5.9
at North Carolina	01/10/2021	*	29:26	3-5	.600	1-2	.500	0-0	.000	0	8	8	4.0	2	3	2	1	1	7	6.0
at Syracuse	01/17/2021	*	22:45	2-4	.500	0-0	.000	5-8	.625	2	2	4	4.0	3	2	1	0	1	9	6.3
at Pittsburgh	01/21/2021	*	32:38	4-12	.333	2-4	.500	5-6	.833	4	3	7	4.3	2	2	0	1	2	15	7.0
at Louisville	01/26/2021	*	29:07	6-9	.667	0-0	.000	5-5	1.000	6	5	11	4.8	4	1	5	0	2	17	7.8
Georgia Tech	01/28/2021	*	31:59	5-9	.556	1-2	.500	0-0	.000	1	3	4	4.7	4	2	3	0	2	11	8.0
Florida St.	02/07/2021	*	30:08	7-11	.636	1-2	.500	1-1	1.000	1	6	7	4.9	3	4	1	0	1	16	8.5
Virginia Tech	02/11/2021	*	28:25	2-6	.333	0-3	.000	2-2	1.000	1	2	3	4.8	2	0	1	0	1	6	8.4
at Florida St.	02/14/2021	*	26:31	2-4	.500	1-1	1.000	2-2	1.000	2	5	7	4.9	3	2	2	0	0	7	8.3
at Georgia Tech	02/16/2021	*	23:45	2-4	.500	0-1	.000	2-2	1.000	2	4	6	4.9	0	2	2	0	2	6	8.2
Boston College	02/18/2021	*	28:04	3-4	.750	1-2	.500	1-1	1.000	2	1	3	4.8	2	1	2	0	3	8	8.2
Wake Forest	02/25/2021	*	29:33	4-8	.500	0-0	.000	4-6	.667	0	4	4	4.8	1	0	0	0	1	12	8.4
at Clemson	02/28/2021	*	26:12	0-3	.000	0-0	.000	2-2	1.000	0	3	3	4.7	0	2	1	1	5	2	8.0
vs Virginia Tech	03/04/2021	*	31:26	3-8	.375	0-3	.000	2-2	1.000	0	5	5	4.7	4	2	0	1	1	8	8.0
Totals		16	570:14	62-133	.466	10-33	.303	43-52	.827	30	74	104	4.7	46	36	34	4	31	177	8.0

Player Averages

Gam Play		Minutes/ game	Points/ game	FG Pct	3FG Pct	FT Pct	Rebounds/ game	Assists/ game	Turnovers/ game	Assist/Turnover ratio	Steals/ game	Blocks/ game
	22	25.9	8.0	46.6	30.3	82.7	4.7	1.6	1.5	1.1	1.4	0.2

PLAYER HIGHS

— PLAYEK NIUNƏ —
Minutes 21-22
Points 21-22
Rebounds 21-22 Career11, at Louisville (1/26/21)
NC44 last vs. Florida State (2/7/21)
Stee 21-22
Blocks 21-22 Career1, 4x, last vs. Virginia Tech (3/4/21)
Field Goals Made

Double-Digit Game

			Field G	ield Goals		Field Goals		Field Goals		Field Goals		Field Goals		nt	F-Thr	ows		Rebo	ounds	5						Sco	ring
SEASON TEAM	GP-GS	MIN/AVG	FG-Incu	LJ K Z-L	JAU-5 GA	3FG%	FT-FTA	FT%	OFF	DEF	TOT	AVG	PF-FO	AST	то	BLK	STL	PTS	AVG								
2020-21 Miami																											
TOTAL	22-16	570/25.9	62-133	.466	10-33	.303	43-52	.827	30	74	104	4.7	46-0	36	34	4	31	177	8.0								



Game Records

Record	Overall	Home	Away	Neutral
ALL GAMES	11-11	8-4	3-6	0-1
CONFERENCE	8-10	5-4	3-6	0-0
NON-CONFERENCE	3-1	3-0	0-0	0-1

Score by Periods

Score by remous						
Team	1st	2nd	3rd	4th	ОТ	тот
Miami (FL)	313	345	415	380	0	1453
Opponents	403	332	391	345	0	1471

Team Box Score

ı ca	III BOX SCORE																					
Na	Player				Tota	l	3-Poi	nt	F-Thro	ow		Rebo	ounds	;								
NO.	Player	GP-GS	MIN	AVG	FG-FGA	FG%	3FG-FGA	3FG%	FT-FTA	FT%	OFF	DEF	TOT	AVG	PF	DQ	Α	то	BLK	STL	PTS	AVG
20	MARSHALL, Kelsey	21-19	598:53	28.5	98-275	.356	49-166	.295	33-46	.717	11	50	61	2.9	40	0	37	36	3	21	278	13.2
3	HARDEN, Destiny	22-21	519:23	23.6	89-178	.500	19-61	.311	39-61	.639	32	86	118	5.4	42	0	29	38	9	27	236	10.7
4	BANKS, Endia	22-16	663:50	30.2	87-202	.431	17-56	.304	25-42	.595	29	71	100	4.5	33	0	69	53	0	21	216	9.8
35	MBANDU, Naomi	22-16	570:14	25.9	62-133	.466	10-33	.303	43-52	.827	30	74	104	4.7	46	0	36	34	4	31	177	8.0
13	MASON, Taylor	22-19	619:47	28.2	60-174	.345	11-42	.262	42-63	.667	26	71	97	4.4	34	0	47	47	0	20	173	7.9
25	ERJAVEC, Karla	17-6	365:26	21.5	27-81	.333	15-47	.319	3-4	.750	3	18	21	1.2	22	0	34	20	0	9	72	4.2
1	SIDI BABA, Moulayna Johnson	19-6	358:49	18.9	22-79	.278	9-37	.243	16-22	.727	18	50	68	3.6	20	0	7	14	2	4	69	3.6
14	GONY, Nyayongah	22-0	225:17	10.2	26-69	.377	17-52	.327	9-12	.750	16	13	29	1.3	22	0	4	20	1	6	78	3.5
21	JACKSON, Brianna	10-4	84:04	8.4	11-24	.458	0-3	.000	13-14	.929	10	16	26	2.6	15	0	2	5	4	4	35	3.5
15	HUSTON, Jamir	17-2	198:20	11.7	24-64	.375	0-0	.000	9-21	.429	21	10	31	1.8	25	0	4	10	3	7	57	3.4
44	ROBY, Sydnee	21-1	184:00	8.8	24-55	.436	0-0	.000	14-31	.452	27	25	52	2.5	44	0	3	15	10	6	62	3.0
0	SALGUES, Kenza	4-0	11:58	3.0	0-1	.000	0-1	.000	0-0	.000	0	0	0	0.0	1	0	0	1	0	0	0	0.0
Tea	am										45	56	101					9				
To	tal	22	4400		530-1335	.397	147-498	.295	246-368	.668	268	540	808	36.7	344	0	272	302	36	156	1453	66.0
Op	ponents	22	4400		555-1344	.413	155-527	.294	206-297	.694	276	586	862	39.2	362	6	307	337	63	136	1471	66.9

Team Statistics

	IMAIM	OPF
Scoring	1453	1471
Points per game	66.0	66.9
Scoring margin	-0.8	-
Field goals-att	530-1335	555-1344
Field goal pct	.397	.413
3 point fg-att	147-498	155-527
3-point FG pct	.295	.294
3-pt FG made per game	6.7	7.0
Free throws-att	246-368	206-297
Free throw pct	.668	.694
F-Throws made per game	11.2	9.4
Rebounds	808	862
Rebounds per game	36.7	39.2
Rebounding margin	-2.5	-
Assists	272	307
Assists per game	12.4	14.0
Turnovers	302	337
Turnovers per game	13.7	15.3
Turnover margin	+1.6	-
Assist/turnover ratio	0.9	0.9
Steals	156	136
Steals per game	7.1	6.2
Blocks	36	63
Blocks per game	1.6	2.9
Winning streak	0	-
Home win streak	2	-
Attendance	0	6087
Home games-Avg/Game	12-0	9-676
Neutral site-Avg/Game	-	1-0

Team Results

Date	Opponent		Score	Att.
11/25/2020	Jacksonville	W	74-58	0
11/28/2020	North Florida	W	81-39	0
12/03/2020	Fla. Atlantic	W	73-61	0
12/10/2020	Syracuse	L	58-69	0
12/14/2020	North Carolina	W	67-63	0
12/20/2020	at NC State	L	47-78	25
12/31/2020	Notre Dame	L	60-71	0
01/03/2021	Clemson	W	80-71	0
01/07/2021	at Wake Forest	L	60-63	0
01/10/2021	at North Carolina	W	69-59	0
01/17/2021	at Syracuse	L	64-99	0
01/21/2021	at Pittsburgh	W	72-68	500
01/26/2021	at Louisville	L	76-79	2653
01/28/2021	Georgia Tech	L	56-70	0
02/07/2021	Florida St.	W	68-53	0
02/11/2021	Virginia Tech	L	55-75	0
02/14/2021	at Florida St.	L	59-67	1202
02/16/2021	at Georgia Tech	L	56-67	1200
02/18/2021	Boston College	W	77-60	0
02/25/2021	Wake Forest	W	69-67	0
02/28/2021	at Clemson	W	68-62	507
03/04/2021	vs Virginia Tech	L	64-72	0





Game Records

Record	Overall	Home	Away	Neutral
ALL GAMES	8-10	5-4	3-6	0-0
CONFERENCE	8-10	5-4	3-6	0-0
NON-CONFERENCE	0-0	0-0	0-0	0-0

Score by Periods

Team	1st	2nd	3rd	4th	ОТ	тот
Miami (FL)	244	276	327	314	0	1161
Opponents	334	283	324	300	0	1241

Team Box Score

NI.	Blasses				Total	l	3-Poi	nt	F-Thr	ow		Rebo	ounds	;								
NO.	Player	GP-GS	MIN	AVG	FG-FGA	FG%	3FG-FGA	3FG%	FT-FTA	FT%	OFF	DEF	тот	AVG	PF	DQ	Α	то	BLK	STL	PTS	AVG
20	MARSHALL, Kelsey	18-16	507:60	28.2	82-239	.343	39-140	.279	19-29	.655	9	40	49	2.7	34	0	29	28	3	16	222	12.3
4	BANKS, Endia	18-15	568:48	31.6	74-170	.435	15-46	.326	22-37	.595	23	61	84	4.7	26	0	59	43	0	21	185	10.3
3	HARDEN, Destiny	18-17	405:03	22.5	66-134	.493	15-48	.313	27-44	.614	21	65	86	4.8	34	0	18	31	8	19	174	9.7
35	MBANDU, Naomi	18-15	490:24	27.2	55-114	.482	10-24	.417	40-48	.833	28	64	92	5.1	38	0	32	30	3	27	160	8.9
13	MASON, Taylor	18-15	493:35	27.4	48-140	.343	9-33	.273	31-48	.646	22	53	75	4.2	30	0	33	39	0	16	136	7.6
25	ERJAVEC, Karla	16-5	336:24	21.0	26-73	.356	14-41	.341	3-4	.750	2	16	18	1.1	20	0	32	20	0	7	69	4.3
14	GONY, Nyayongah	18-0	192:42	10.7	24-62	.387	16-47	.340	7-10	.700	15	12	27	1.5	17	0	4	16	1	3	71	3.9
15	HUSTON, Jamir	14-2	164:45	11.8	20-54	.370	0-0	.000	9-21	.429	16	9	25	1.8	19	0	3	7	3	6	49	3.5
44	ROBY, Sydnee	18-1	159:54	8.9	24-51	.471	0-0	.000	11-23	.478	24	24	48	2.7	37	0	2	12	8	6	59	3.3
1	SIDI BABA, Moulayna Johnson	15-3	245:57	16.4	10-43	.233	4-22	.182	6-9	.667	11	29	40	2.7	17	0	7	9	1	4	30	2.0
21	JACKSON, Brianna	7-1	24:43	3.5	2-7	.286	0-1	.000	2-2	1.000	1	1	2	0.3	7	0	0	1	1	2	6	0.9
0	SALGUES, Kenza	3-0	09:46	3.3	0-1	.000	0-1	.000	0-0	.000	0	0	0	0.0	0	0	0	0	0	0	0	0.0
Tea	ım										35	47	82					8				
Tot	tal	18	3600		431-1088	.396	122-403	.303	177-275	.644	207	421	628	34.9	279	0	219	244	28	127	1161	64.5
Op	ponents	18	3600		468-1110	.422	131-425	.308	174-249	.699	240	492	732	40.7	286	4	266	274	49	111	1241	68.9

Team Statistics

	MIAMI	OPI
Scoring	1161	1241
Points per game	64.5	68.9
Scoring margin	-4.4	-
Field goals-att	431-1088	468-1110
Field goal pct	.396	.422
3 point fg-att	122-403	131-425
3-point FG pct	.303	.308
3-pt FG made per game	6.8	7.3
Free throws-att	177-275	174-249
Free throw pct	.644	.699
F-Throws made per game	9.8	9.7
Rebounds	628	732
Rebounds per game	34.9	40.7
Rebounding margin	-5.8	-
Assists	219	266
Assists per game	12.2	14.8
Turnovers	244	274
Turnovers per game	13.6	15.2
Turnover margin	+1.7	-
Assist/turnover ratio	0.9	1.0
Steals	127	111
Steals per game	7.1	6.2
Blocks	28	49
Blocks per game	1.6	2.7
Winning streak	3	
Home win streak	2	
Attendance	0	6087
Home games-Avg/Game	9-0	9-676
Neutral site-Avg/Game	-	0-0

Team Results

realli Nesults				
Date	Opponent		Score	Att.
12/10/2020	Syracuse	L	58-69	0
12/14/2020	North Carolina	W	67-63	0
12/20/2020	at NC State	L	47-78	25
12/31/2020	Notre Dame	L	60-71	0
01/03/2021	Clemson	w	80-71	0
01/07/2021	at Wake Forest	L	60-63	0
01/10/2021	at North Carolina	w	69-59	0
01/17/2021	at Syracuse	L	64-99	0
01/21/2021	at Pittsburgh	W	72-68	500
01/26/2021	at Louisville	L	76-79	2653
01/28/2021	Georgia Tech	L	56-70	0
02/07/2021	Florida St.	w	68-53	0
02/11/2021	Virginia Tech	L	55-75	0
02/14/2021	at Florida St.	L	59-67	1202
02/16/2021	at Georgia Tech	L	56-67	1200
02/18/2021	Boston College	W	77-60	0
02/25/2021	Wake Forest	W	69-67	0
02/28/2021	at Clemson	W	68-62	507



				Total		3-Point	ers	Free th	rows		Rebo	ounds	1							
Opponent	Date	Score		FG-FGA	PCT	3FG-FGA	PCT	FT-FTA	PCT	OFF	DEF	тот	AVG	PF	Α	то	BLK	STL	PTS	AVG
Jacksonville	11/25/2020	74-58	W	22-56	.393	6-23	.261	24-29	.828	14	37	51	51.0	14	16	18	2	6	74	74.0
North Florida	11/28/2020	81-39	W	33-72	.458	8-21	.381	7-12	.583	18	27	45	48.0	12	15	8	3	10	81	77.5
Fla. Atlantic	12/03/2020	73-61	W	20-56	.357	5-23	.217	28-40	.700	17	32	49	48.3	19	11	23	2	8	73	76.0
Syracuse	12/10/2020	58-69	L	19-65	.292	8-25	.320	12-17	.706	16	26	42	46.8	20	11	20	1	12	58	71.5
North Carolina	12/14/2020	67-63	W	21-66	.318	9-30	.300	16-28	.571	14	32	46	46.6	23	12	11	1	7	67	70.6
at NC State	12/20/2020	47-78	L	17-62	.274	8-31	.258	5-13	.385	11	18	29	43.7	13	8	12	1	7	47	66.7
Notre Dame	12/31/2020	60-71	L	23-67	.343	7-28	.250	7-14	.500	16	22	38	42.9	13	11	14	0	9	60	65.7
Clemson	01/03/2021	80-71	W	33-71	.465	6-24	.250	8-10	.800	16	29	45	43.1	21	16	17	3	6	80	67.5
at Wake Forest	01/07/2021	60-63	L	22-62	.355	4-18	.222	12-15	.800	11	22	33	42.0	13	10	9	1	7	60	66.7
at North Carolina	01/10/2021	69-59	W	25-55	.455	10-24	.417	9-19	.474	7	28	35	41.3	12	19	17	1	5	69	66.9
at Syracuse	01/17/2021	64-99	L	22-54	.407	3-11	.273	17-23	.739	7	15	22	39.5	17	10	12	0	8	64	66.6
at Pittsburgh	01/21/2021	72-68	W	26-75	.347	10-33	.303	10-12	.833	20	26	46	40.1	8	15	12	2	8	72	67.1
at Louisville	01/26/2021	76-79	L	28-59	.475	8-18	.444	12-18	.667	12	20	32	39.5	23	11	14	1	6	76	67.8
Georgia Tech	01/28/2021	56-70	L	21-55	.382	5-22	.227	9-16	.563	9	20	29	38.7	15	10	7	2	3	56	66.9
Florida St.	02/07/2021	68-53	W	28-56	.500	1-13	.077	11-14	.786	6	24	30	38.1	15	13	16	4	12	68	67.0
Virginia Tech	02/11/2021	55-75	L	23-60	.383	7-28	.250	2-5	.400	11	24	35	37.9	17	13	15	2	7	55	66.3
at Florida St.	02/14/2021	59-67	L	22-55	.400	7-23	.304	8-12	.667	8	22	30	37.5	18	14	14	2	3	59	65.8
at Georgia Tech	02/16/2021	56-67	L	22-58	.379	8-18	.444	4-4	1.000	8	18	26	36.8	14	12	12	1	5	56	65.3
Boston College	02/18/2021	77-60	W	29-60	.483	8-23	.348	11-13	.846	15	26	41	37.1	11	15	18	3	6	77	65.9
Wake Forest	02/25/2021	69-67	W	26-55	.473	7-20	.350	10-18	.556	11	23	34	36.9	15	13	10	1	3	69	66.1
at Clemson	02/28/2021	68-62	W	24-53	.453	6-14	.429	14-24	.583	9	26	35	36.8	11	6	14	2	13	68	66.1
vs Virginia Tech	03/04/2021	64-72	L	24-63	.381	6-28	.214	10-12	.833	12	23	35	36.7	20	11	9	1	5	64	66.0
Total		1453		530-1335	.397	147-498	.295	246-368	.668	268	540	808	36.7	344	272	302	36	156	1453	66.0
Opponents		1471		555-1344	.413	155-527	.294	206-297	.694	276	586	862	39.2	362	307	337	63	136	1471	66.9

Miami (FL) Averages

Games Played	Points/ game	FG Pct	3FG Pct	FT Pct	Rebounds/ game	Assists/ game	Turnovers/ game	Assist/Turnover ratio	Steals/ game	Blocks/ game
22	66.0	39.7	29.5	66.8	36.7	12.4	13.7	0.9	7.1	1.6



NCAA OPPÜNENT GAME-BY-GAMI

				Total		3-Point	ers	Free th	rows		Rebo	unds	3							
Opponent	Date	Score		FG-FGA	PCT	3FG-FGA	PCT	FT-FTA	PCT	OFF	DEF	TOT	AVG	PF	Α	то	BLK	STL	PTS	AVG
Jacksonville	11/25/2020	74-58	W	25-68	.368	3-24	.125	5-12	.417	12	24	36	36.0	21	6	11	4	10	58	58.0
North Florida	11/28/2020	81-39	W	16-53	.302	6-27	.222	1-1	1.000	10	21	31	33.5	13	15	24	4	2	39	48.5
Fla. Atlantic	12/03/2020	73-61	W	22-61	.361	7-26	.269	10-16	.625	9	23	32	33.0	27	9	19	4	9	61	52.7
Syracuse	12/10/2020	58-69	L	26-69	.377	8-26	.308	9-17	.529	19	31	50	37.3	14	15	21	5	9	69	56.8
North Carolina	12/14/2020	67-63	W	25-69	.362	3-19	.158	10-22	.455	18	39	57	41.2	20	11	15	5	6	63	58.0
at NC State	12/20/2020	47-78	L	30-56	.536	10-25	.400	8-9	.889	9	39	48	42.3	17	15	18	3	5	78	61.3
Notre Dame	12/31/2020	60-71	L	27-60	.450	8-17	.471	9-14	.643	13	31	44	42.6	16	11	17	3	9	71	62.7
Clemson	01/03/2021	80-71	W	26-61	.426	1-21	.048	18-27	.667	9	23	32	41.3	15	14	12	2	9	71	63.8
at Wake Forest	01/07/2021	60-63	L	24-58	.414	5-17	.294	10-11	.909	12	29	41	41.2	15	10	14	1	2	63	63.7
at North Carolina	01/10/2021	69-59	W	24-76	.316	6-34	.176	5-10	.500	25	25	50	42.1	19	15	18	4	4	59	63.2
at Syracuse	01/17/2021	64-99	L	38-59	.644	17-30	.567	6-10	.600	10	28	38	41.7	19	28	18	4	6	99	66.5
at Pittsburgh	01/21/2021	72-68	W	28-66	.424	8-22	.364	4-5	.800	11	29	40	41.6	13	20	17	8	7	68	66.6
at Louisville	01/26/2021	76-79	L	24-52	.462	10-30	.333	21-27	.778	11	23	34	41.0	22	15	13	0	4	79	67.5
Georgia Tech	01/28/2021	56-70	L	28-61	.459	7-21	.333	7-10	.700	12	29	41	41.0	17	17	8	0	3	70	67.7
Florida St.	02/07/2021	68-53	W	21-58	.362	4-20	.200	7-10	.700	13	25	38	40.8	15	8	23	1	9	53	66.7
Virginia Tech	02/11/2021	55-75	L	26-58	.448	13-32	.406	10-12	.833	8	28	36	40.5	12	16	14	3	7	75	67.3
at Florida St.	02/14/2021	59-67	L	24-54	.444	7-18	.389	12-18	.667	8	25	33	40.1	8	16	14	0	8	67	67.2
at Georgia Tech	02/16/2021	56-67	L	27-62	.435	4-20	.200	9-10	.900	15	27	42	40.2	12	17	13	5	7	67	67.2
Boston College	02/18/2021	77-60	W	26-67	.388	4-25	.160	4-5	.800	14	16	30	39.6	15	14	14	1	8	60	66.8
Wake Forest	02/25/2021	69-67	W	22-60	.367	8-26	.308	15-18	.833	15	21	36	39.5	16	12	9	2	4	67	66.9
at Clemson	02/28/2021	68-62	W	22-64	.344	8-22	.364	10-14	.714	18	24	42	39.6	21	12	16	2	4	62	66.6
vs Virginia Tech	03/04/2021	64-72	L	24-52	.462	8-25	.320	16-19	.842	5	26	31	39.2	15	11	9	2	4	72	66.9
Total		1471		555-1344	.413	155-527	.294	206-297	.694	276	586	862	39.2	362	307	337	63	136	1471	66.9
Miami (FL)		1453		530-1335	.397	147-498	.295	246-368	.668	268	540	808	36.7	344	272	302	36	156	1453	66.0

Opponents Averages

	Games Played	Points/ game	FG Pct	3FG Pct	FT Pct	Rebounds/ game	Assists/ game	Turnovers/ game	Assist/Turnover ratio	Steals/ game	Blocks/ game
ĺ	22	66.9	41.3	29.4	69.4	39.2	14.0	15.3	0.9	6.2	2.9





INDIVIDUAL GAME HIGHS



Miami (FL) - Individual Game Highs Destiny Harden vs Virginia Tech (N) (03/04/2021) 22 21 Kelsey Marshall vs Jacksonville (11/25/2020) Destiny Harden at Clemson (02/28/2021) Destiny Harden at Clemson (02/28/2021)
Kelsey Marshall vs Fla. Atlantic (12/03/2020)
Destiny Harden vs Virginia Tech (N) (03/04/2021)
Destiny Harden at Clemson (02/28/2021) 21 11 FIELD GOALS MADE Destiny Harden vs Virginia Tech (02/11/2021)
Endia Banks vs Clemson (01/03/2021)
Kelsey Marshall at Pittsburgh (01/21/2021)
Destiny Harden vs Virginia Tech (N) (03/04/2021) 24 19 19 Kelsey Marshall at Wake Forest (01/07/2021) FIELD GOAL PERCENTAGE (min 5 made) 3 PT FG MADE Kelsey Marshall vs Fla. Atlantic (12/03/2020)
Kelsey Marshall vs Fla. Atlantic (12/03/2021)
Kelsey Marshall at Pittsburgh (01/21/2021)
Kelsey Marshall vs Virginia Tech (02/11/2021)
Nyayongah Gony vs Wake Forest (02/25/2021) 3 PT FG ATTEMPTS 3 PT FG PERCENTAGE (min 2 made) Destiny Harden vs Syracuse (12/10/2020) Kelsey Marshall vs Jacksonville (11/25/2020) Endia Banks at Clemson (02/28/2021) 1.000 (2-2)FREE THROWS MADE Kelsey Marshall vs Jacksonville (11/25/2020) Endia Banks at Clemson (02/28/2021) FREE THROW ATTEMPTS 11 10 Endia Banks at Clemson (U2/28/2021)
Taylor Mason vs Fla. Atlantic (12/03/2020)
Brianna Jackson vs Fla. Atlantic (12/03/2020)
Naomi Mbandu at Louisville (01/26/2021)
Taylor Mason at Florida St. (02/14/2021)
Endia Banks vs Florida St. (02/07/2021) FREE THROW PERCENTAGE (min 3 made) 1.000 1.000 (5-5) (4-4) (4-4) 1.000 Endia Banks vs Florida St. (02/07/2021)
Naomi Mbandu vs North Carolina (12/14/2020)
Kelsey Marshall vs Fla. Atlantic (12/03/2020)
Destiny Harden vs Jacksonville (11/25/2020)
Edsey Marshall at Louisville (01/26/2021)
Destiny Harden vs Jacksonville (11/25/2021)
Destiny Harden vs Virginia Tech (02/11/2021)
Destiny Harden vs Florida St. (02/07/2021)
Destiny Harden vs North Carolina (12/14/2020) 1.000 1.000 1.000 1.000 (4-4) (4-4) (4-4) (4-4) (3-3) REBOUNDS 12 12 12 Destiny Harden vs North Carolina (12/14/2020) Endia Banks at North Carolina (01/10/2021) ASSISTS Kelsey Marshall vs Boston College (02/18/2021) Renais Hansha at Pittsburgh (01/21/2021)
Naomi Mbandu at Clemson (02/28/2021)
Kelsey Marshall vs Fla. Atlantic (12/03/2020)
Destiny Harden vs Florida St. (02/07/2021) BLOCKED SHOTS Destiny Harden vs Boston College (02/18/2021)
Sydnee Roby vs North Florida (11/28/2020)
Naomi Mbandu at Louisville (01/26/2021)
Taylor Mason at North Carolina (01/10/2021) NC44 Taylor Mason vs Syracuse (12/10/2020) Taylor Mason vs Syracuse (12/10/2020)
Nayaongah Gony vs Syracuse (12/10/2020)
Taylor Mason vs Fla. Atlantic (12/03/2020)
Sydnee Roby vs Virginia Tech (N) (03/04/2021)
Naomi Mbandu vs Virginia Tech (N) (03/04/2021)
Destiny Harden at Florida St. (02/14/2021)
Sydnee Roby vs Virginia Tech (02/14/2021)
Sydnee Roby vs Virginia Tech (02/14/2021) FOILIS Sydnee kooy vs virginia lecn (u2/11/021)
Kelsey Marshall vs Virginia Tech (02/11/021)
Naomi Mbandu vs Georgia Tech (01/28/2021)
Kelsey Marshall at Louisville (01/26/2021)
Naomi Mbandu at Louisville (01/26/2021)
Moulayna Johnson Sidi Baba at Louisville (01/26/2021) Endia Banks vs Clemson (01/03/2021) Lendia banks vs Clemson (U1/U3/2021)

Taylor Mason vs Notro Bane (12/31/2020)

Taylor Mason vs North Carolina (12/14/2020)

Sydnee Roby vs North Carolina (12/14/2020)

Sydnee Roby vs Syracuse (12/10/2020)

Destiny Harden vs Syracuse (12/10/2020)

Destiny Harden vs Fla. Atlantic (12/03/2020) Brianna Jackson vs Jacksonville (11/25/2020)

Opponent - Individual Game Highs			
POINTS	26		Priscilla Williams at Syracuse (01/17/2021)
	23		Iggy Allen vs Fla. Atlantic (12/03/2020)
	22		Ivana Raca vs Wake Forest (02/25/2021)
	22		Ivana Raca at Wake Forest (01/07/2021)
	22		Delicia Washington vs Clemson (01/03/2021)
FIELD GOALS MADE	9		Priscilla Williams at Syracuse (01/17/2021)
	9		Christina Morra at Wake Forest (01/07/2021)
	9		Iggy Allen vs Fla. Atlantic (12/03/2020)
FIELD GOAL ATTEMPTS	21		Deja Kelly vs North Carolina (12/14/2020)
	20		Janelle Bailey at North Carolina (01/10/2021)
	20		Ivana Raca at Wake Forest (01/07/2021)
FIELD GOAL PERCENTAGE (min 5 made)	1.000	(9-9)	Priscilla Williams at Syracuse (01/17/2021)
	1.000	(6-6)	Rita Igbokwe at Pittsburgh (01/21/2021)
3 PT FG MADE	6	(3)	Priscilla Williams at Syracuse (01/17/2021)
	5		Georgia Amoore vs Virginia Tech (02/11/2021)
	5		Iggy Allen vs Fla. Atlantic (12/03/2020)
3 PT FG ATTEMPTS	13		Aisha Sheppard vs Virginia Tech (02/11/2021)
	9		Cayla King vs Virginia Tech (N) (03/04/2021)
	9		Georgia Amoore vs Virginia Tech (N) (03/04/2021)
	9		Jewel Spear vs Wake Forest (02/25/2021)
	9		Makayla Dickens vs Boston College (02/18/2021)
	9		Dana Evans at Louisville (01/26/2021)
	9		Digna Strautmane at Syracuse (01/17/2021)
	9		Iggy Allen vs Fla. Atlantic (12/03/2020)
3 PT FG PERCENTAGE (min 2 made)	1.000	(6-6)	Priscilla Williams at Syracuse (01/17/2021)
,	1.000	(2-2)	Destiny Thomas at Clemson (02/28/2021)
	1.000	(2-2)	Kiara Fisher at Syracuse (01/17/2021)
FREE THROWS MADE	9	· ,	Elizabeth Dixon at Louisville (01/26/2021)
	8		Dana Evans at Louisville (01/26/2021)
	8		Delicia Washington vs Clemson (01/03/2021)
FREE THROW ATTEMPTS	12		Elizabeth Dixon at Louisville (01/26/2021)
· · · · · · · · · · · · · · · · · · ·	10		Delicia Washington vs Clemson (01/03/2021)
FREE THROW PERCENTAGE (min 3 made)	1.000	(8-8)	Dana Evans at Louisville (01/26/2021)
, ,,	1.000	(5-5)	Ivana Raca at Wake Forest (01/07/2021)
	1.000	(4-4)	Cavla King vs Virginia Tech (N) (03/04/2021)
	1.000	(4-4)	Elizabeth Kitley vs Virginia Tech (N) (03/04/2021)
	1.000	(4-4)	Gina Conti vs Wake Forest (02/25/2021)
	1.000	(4-4)	Lorela Cubaj at Georgia Tech (02/16/2021)
	1.000	(4-4)	Bianca Jackson at Florida St. (02/14/2021)
	1.000	(4-4)	Jada Boyd at NC State (12/20/2020)
	1.000	(3-3)	Aisha Sheppard vs Virginia Tech (02/11/2021)
REBOUNDS	15	()	Janelle Bailey at North Carolina (01/10/2021)
	14		Lorela Cubaj vs Georgia Tech (01/28/2021)
	14		Ivana Raca at Wake Forest (01/07/2021)
ASSISTS	10		Lotta-Maj Lahtinen at Georgia Tech (02/16/2021)
	10		Tiana Mangakahia at Syracuse (01/17/2021)
	4		Georgia Amoore vs Virginia Tech (02/11/2021)
NCAA.	4		Alyssa Ustby vs North Carolina (12/14/2020)
•	4		lada Perry vs lacksonville (11/25/2020)
BLOCKED SHOTS	6		Rita Igbokwe at Pittsburgh (01/21/2021)
	3		Elizabeth Kitley vs Virginia Tech (02/11/2021)
FOULS	5		Gabby Elliott at Clemson (02/28/2021)
FUULS	5		Amari Robinson at Clemson (02/28/2021)
	5		
	5		Deja Kelly at North Carolina (01/10/2021)
			Ivana Raca at Wake Forest (01/07/2021)
	5		Janeta Rozentale vs Fla. Atlantic (12/03/2020)
	5		Tamia Stallings vs Jacksonville (11/25/2020)







NC44

Miami (FL) - Game Highs			
POINTS	81		North Florida (11/28/2020)
	80		Clemson (01/03/2021)
	77		Boston College (02/18/2021)
	76		at Louisville (01/26/2021)
	74		Jacksonville (11/25/2020)
FIELD GOALS MADE	33		Clemson (01/03/2021)
	33		North Florida (11/28/2020)
FIELD GOAL ATTEMPTS	75		at Pittsburgh (01/21/2021)
	72		North Florida (11/28/2020)
FIELD GOAL PERCENTAGE	.500	(28-56)	Florida St. (02/07/2021)
	.483	(29-60)	Boston College (02/18/2021)
3 PT FG MADE	10		at Pittsburgh (01/21/2021)
	10		at North Carolina (01/10/2021)
3 PT FG ATTEMPTS	33		at Pittsburgh (01/21/2021)
	31		at NC State (12/20/2020)
3 PT FG PERCENTAGE	.444	(8-18)	at Georgia Tech (02/16/2021)
	.444	(8-18)	at Louisville (01/26/2021)
FREE THROWS MADE	28		Fla. Atlantic (12/03/2020)
	24		Jacksonville (11/25/2020)
FREE THROW ATTEMPTS	40		Fla. Atlantic (12/03/2020)
	29		Jacksonville (11/25/2020)
FREE THROW PERCENTAGE	1.000	(4-4)	at Georgia Tech (02/16/2021)
	.846	(11-13)	Boston College (02/18/2021)
REBOUNDS	51		Jacksonville (11/25/2020)
	49		Fla. Atlantic (12/03/2020)
ASSISTS	19		at North Carolina (01/10/2021)
	16		Clemson (01/03/2021)
	16		Jacksonville (11/25/2020)
STEALS	13		at Clemson (02/28/2021)
	12		Florida St. (02/07/2021)
	12		Syracuse (12/10/2020)
BLOCKED SHOTS	4		Florida St. (02/07/2021)
	3		Boston College (02/18/2021)
	3		Clemson (01/03/2021)
	3		North Florida (11/28/2020)
TURNOVERS	23		Fla. Atlantic (12/03/2020)
	20		Syracuse (12/10/2020)
FOULS	23		at Louisville (01/26/2021)
	23		North Carolina (12/14/2020)



Miami (FL) - Game Lows			
POINTS	47		at NC State (12/20/2020)
	55		Virginia Tech (02/11/2021)
	56		at Georgia Tech (02/16/2021)
	56		Georgia Tech (01/28/2021)
	58		Syracuse (12/10/2020)
FIELD GOALS MADE	17		at NC State (12/20/2020)
	19		Syracuse (12/10/2020)
FIELD GOAL ATTEMPTS	53		at Clemson (02/28/2021)
	54		at Syracuse (01/17/2021)
FIELD GOAL PERCENTAGE	.274	(17-62)	at NC State (12/20/2020)
	.292	(19-65)	Syracuse (12/10/2020)
3 PT FG MADE	1		Florida St. (02/07/2021)
	3		at Syracuse (01/17/2021)
3 PT FG ATTEMPTS	11		at Syracuse (01/17/2021)
	13		Florida St. (02/07/2021)
3 PT FG PERCENTAGE	.077	(1-13)	Florida St. (02/07/2021)
	.214	(6-28)	vs Virginia Tech (N) (03/04/2021)
FREE THROWS MADE	2		Virginia Tech (02/11/2021)
	4		at Georgia Tech (02/16/2021)
FREE THROW ATTEMPTS	4		at Georgia Tech (02/16/2021)
	5		Virginia Tech (02/11/2021)
FREE THROW PERCENTAGE	.385	(5-13)	at NC State (12/20/2020)
	.400	(2-5)	Virginia Tech (02/11/2021)
REBOUNDS	22		at Syracuse (01/17/2021)
	26		at Georgia Tech (02/16/2021)
ASSISTS	6		at Clemson (02/28/2021)
	8		at NC State (12/20/2020)
STEALS	3		Wake Forest (02/25/2021)
	3		at Florida St. (02/14/2021)
	3		Georgia Tech (01/28/2021)
BLOCKED SHOTS	0		at Syracuse (01/17/2021)
	0		Notre Dame (12/31/2020)
TURNOVERS	7		Georgia Tech (01/28/2021)
	8		North Florida (11/28/2020)
FOULS	8		at Pittsburgh (01/21/2021)
	11		at Clemson (02/28/2021)
	11		Boston College (02/18/2021)

Opponent - Game Highs			
POINTS	99		at Syracuse (01/17/2021)
	79		at Louisville (01/26/2021)
	78		at NC State (12/20/2020)
	75		Virginia Tech (02/11/2021)
	72		vs Virginia Tech (N) (03/04/2021)
FIELD GOALS MADE	38		at Syracuse (01/17/2021)
	30		at NC State (12/20/2020)
FIELD GOAL ATTEMPTS	76		at North Carolina (01/10/2021)
	69		North Carolina (12/14/2020)
	69		Syracuse (12/10/2020)
FIELD GOAL PERCENTAGE	.644	(38-59)	at Syracuse (01/17/2021)
	.536	(30-56)	at NC State (12/20/2020)
3 PT FG MADE	17		at Syracuse (01/17/2021)
	13		Virginia Tech (02/11/2021)
3 PT FG ATTEMPTS	34		at North Carolina (01/10/2021)
	32		Virginia Tech (02/11/2021)
3 PT FG PERCENTAGE	.567	(17-30)	at Syracuse (01/17/2021)
	.471	(8-17)	Notre Dame (12/31/2020)
FREE THROWS MADE	21		at Louisville (01/26/2021)
	18		Clemson (01/03/2021)
FREE THROW ATTEMPTS	27		at Louisville (01/26/2021)
	27		Clemson (01/03/2021)
FREE THROW PERCENTAGE	1.000	(1-1)	North Florida (11/28/2020)
	.909	(10-11)	at Wake Forest (01/07/2021)
REBOUNDS	57		North Carolina (12/14/2020)
	50		at North Carolina (01/10/2021)
	50		Syracuse (12/10/2020)
ASSISTS	28		at Syracuse (01/17/2021)
	20		at Pittsburgh (01/21/2021)
STEALS	10		Jacksonville (11/25/2020)
	9		Florida St. (02/07/2021)
	9		Clemson (01/03/2021)
	9		Notre Dame (12/31/2020)
	9		Syracuse (12/10/2020)
	9		Fla. Atlantic (12/03/2020)
BLOCKED SHOTS	8		at Pittsburgh (01/21/2021)
	5		at Georgia Tech (02/16/2021)
	5		North Carolina (12/14/2020)
	5		Syracuse (12/10/2020)
TURNOVERS	24		North Florida (11/28/2020)
	23		Florida St. (02/07/2021)
FOULS	27		Fla. Atlantic (12/03/2020)
	22		at Louisville (01/26/2021)



Opponent - Game Lows			
POINTS	39		North Florida (11/28/2020)
	53		Florida St. (02/07/2021)
	58		Jacksonville (11/25/2020)
	59		at North Carolina (01/10/2021)
	60		Boston College (02/18/2021)
FIELD GOALS MADE	16		North Florida (11/28/2020)
	21		Florida St. (02/07/2021)
FIELD GOAL ATTEMPTS	52		vs Virginia Tech (N) (03/04/2021)
	52		at Louisville (01/26/2021)
FIELD GOAL PERCENTAGE	.302	(16-53)	North Florida (11/28/2020)
	.316	(24-76)	
3 PT FG MADE	1		Clemson (01/03/2021)
	3		North Carolina (12/14/2020)
	3		lacksonville (11/25/2020)
3 PT FG ATTEMPTS	17		at Wake Forest (01/07/2021)
	17		Notre Dame (12/31/2020)
3 PT FG PERCENTAGE	.048	(1-21)	Clemson (01/03/2021)
	.125	(3-24)	Jacksonville (11/25/2020)
FREE THROWS MADE	1	(0 - 1/	North Florida (11/28/2020)
	4		Boston College (02/18/2021)
	4		at Pittsburgh (01/21/2021)
FREE THROW ATTEMPTS	1		North Florida (11/28/2020)
	5		Boston College (02/18/2021)
	5		at Pittsburgh (01/21/2021)
FREE THROW PERCENTAGE	.417	(5-12)	lacksonville (11/25/2020)
THE THIRD TENEDITING	.455	(10-22)	North Carolina (12/14/2020)
REBOUNDS	30	(/	Boston College (02/18/2021)
	31		vs Virginia Tech (N) (03/04/2021)
	31		North Florida (11/28/2020)
ASSISTS	6		Jacksonville (11/25/2020)
	8		Florida St. (02/07/2021)
STEALS	2		at Wake Forest (01/07/2021)
J. LALD	2		North Florida (11/28/2020)
BLOCKED SHOTS	0		at Florida St. (02/14/2021)
DEGUNED SHOTS	0		Georgia Tech (01/28/2021)
	0		at Louisville (01/26/2021)
TURNOVERS	8		Georgia Tech (01/28/2021)
	9		vs Virginia Tech (N) (03/04/2021)
	9		Wake Forest (02/25/2021)
FOULS	8		at Florida St. (02/14/2021)
10023	12		at Georgia Tech (02/16/2021)
	12		Virginia Tech (02/11/2021)
	12		virginia recir (ozizzizozz)



30



POINTS-REBOUNDS-ASSISTS

				0	1	3	4	13	14	15	20	21	25	35
Opponent	Date	Score		SALGUES,KE	SIDI BABA,	HARDEN, DES	BANKS,END	MASON,TAYL	GONY,NYAYO	HUSTON,JAM	MARSHALL,K	JACKSON,BR	ERJAVEC,KA	MBANDU,NAC
JVille	11/25/2020	74-58	W	DNP	6-7-0	16-13-4	10-5-3	6-4-4	0-1-0	0-0-0	22-3-4	14-9-0	DNP	0-2-1
UNF	11/28/2020	81-39	W	DNP	17-4-0	12-1-0	6-2-4	10-10-5	5-0-0	8-6-0	13-3-3	3-8-2	DNP	6-1-1
FAU	12/03/2020	73-61	W	DNP	3-9-0	7-7-4	9-5-1	14-5-3	2-1-0	0-0-1	21-6-1	12-7-0	DNP	3-4-0
Syr	12/10/2020	58-69	L	DNP	0-6-1	11-1-0	8-3-3	5-4-3	8-3-2	3-2-0	6-3-0	4-1-0	DNP	6-5-1
UNC	12/14/2020	67-63	W	DNP	0-4-2	20-12-1	4-8-4	11-4-2	6-0-0	6-3-1	11-4-1	0-0-0	DNP	7-3-1
at NCSU	12/20/2020	47-78	L	DNP	0-0-0	3-5-0	5-2-2	10-8-3	6-2-0	0-1-0	14-2-0	0-0-0	3-0-2	4-4-1
ND	12/31/2020	60-71	L	DNP	0-0-0	9-6-2	18-2-5	11-7-0	5-5-0	3-1-0	8-5-0	DNP	2-2-2	4-3-2
Clem	01/03/2021	80-71	W	DNP	0-1-1	9-3-3	20-6-3	8-8-2	2-0-0	2-5-0	19-2-2	0-0-0	3-1-1	7-7-4
at Wake	01/07/2021	60-63	L	DNP	8-6-0	0-0-0	4-6-3	6-7-4	5-2-0	5-1-0	16-3-0	DNP	0-0-1	16-3-2
at UNC	01/10/2021	69-59	W	DNP	0-0-1	8-5-2	14-1-8	6-2-0	0-0-0	7-5-1	19-5-2	0-0-0	6-2-2	7-8-3
at Syr	01/17/2021	64-99	L	DNP	6-1-1	2-0-1	12-1-4	5-5-0	13-3-1	12-2-1	0-0-0	0-1-0	2-0-0	9-4-2
at Pitt	01/21/2021	72-68	W	DNP	6-6-0	2-3-0	13-9-6	4-2-4	2-4-0	2-1-0	21-4-3	DNP	5-1-0	15-7-2
at LOU	01/26/2021	76-79	L	DNP	2-4-0	6-1-0	13-7-4	5-2-2	4-1-0	DNP	19-3-1	2-0-0	3-1-3	17-11-1
GaTech	01/28/2021	56-70	L	DNP	2-6-0	0-1-1	4-5-3	11-5-2	0-1-0	3-2-0	16-1-2	DNP	5-0-0	11-4-2
FSU	02/07/2021	68-53	W	DNP	0-0-0	7-12-1	12-0-1	15-5-0	0-0-0	2-0-0	12-3-4	DNP	4-0-3	16-7-4
Hokies	02/11/2021	55-75	L	DNP	DNP	20-12-1	11-3-3	0-0-2	3-1-0	0-1-0	15-3-2	DNP	0-3-5	6-3-0
at FSU	02/14/2021	59-67	L	DNP	DNP	12-3-3	6-5-3	13-2-2	9-2-0	2-1-0	4-1-0	DNP	0-3-4	7-7-2
at GaTech	02/16/2021	56-67	L	DNP	DNP	9-4-1	6-4-1	9-4-2	2-2-0	2-0-0	7-0-1	DNP	13-2-5	6-6-2
BC	02/18/2021	77-60	W	0-0-0	3-5-0	20-9-0	11-10-1	11-2-3	0-0-1	DNP	11-5-6	DNP	11-1-2	8-3-1
	02/25/2021	69-67	W	0-0-0	0-1-0	15-5-2	11-6-4	4-5-2	6-0-0	DNP	12-1-4	DNP	3-0-1	12-4-0
11000	02/28/2021	68-62	W	0-0-0	3-0-1	21-4-0	13-6-1	2-3-0	0-1-0	DNP	12-4-1	DNP	9-2-1	2-3-2
NC44	03/04/2021	64-72	L	0-0-0	13-8-0	27-11-3	6-4-2	7-3-2	0-0-0	DNP	DNP	DNP	3-3-2	8-5-2

				44
Opponent	Date	Score		ROBY, SYDNE
JVille	11/25/2020	74-58	W	DNP
UNF	11/28/2020	81-39	W	1-1-0
FAU	12/03/2020	73-61	W	2-2-1
Syr	12/10/2020	58-69	L	7-5-1
UNC	12/14/2020	67-63	W	2-1-0
at NCSU	12/20/2020	47-78	L	2-2-0
ND	12/31/2020	60-71	L	0-2-0
Clem	01/03/2021	80-71	W	10-5-0
at Wake	01/07/2021	60-63	L	0-2-0
at UNC	01/10/2021	69-59	W	2-4-0
at Syr	01/17/2021	64-99	L	3-3-0
at Pitt	01/21/2021	72-68	W	2-2-0
at LOU	01/26/2021	76-79	L	5-2-0
GaTech	01/28/2021	56-70	L	4-2-0
FSU	02/07/2021	68-53	W	0-0-0
Hokies	02/11/2021	55-75	L	0-0-0
at FSU	02/14/2021	59-67	L	6-2-0
at GaTech	02/16/2021	56-67	L	2-1-0
BC	02/18/2021	77-60	W	2-4-1
Wake	02/25/2021	69-67	W	6-4-0
at Clem	02/28/2021	68-62	W	6-7-0
vs Hokies	03/04/2021	64-72	L	0-1-0



TV/RADIO PHOTO ROSTER



KENZA SALGUES

Jr. | G | 5-9

MONTPELLIER, FRANCE
(INSEP)



MOULAYNA JOHNSON SIDI BABA Jr. | G/F | 6-1 STOCKHOLM, SWEDEN (Solna Gymnasium)



DESTINY HARDEN

R-Sr. | F | 6-0

CHICAGO, ILL.

(West Virginia/Morgan Park)



JASMYNE ROBERTS
Fr. | G | 5-10

JACKSONVILLE, FLA.
(Bishop Kenny)



MYKEA GRAY
Sr. | G | 5-4
UPPER MARLBORO, MD.
(National Christian Academy)



JA'LEAH WILLIAMS
Fr. | G | 5-9
POMPANO BEACH, FLA.
(Blanche Ely)



LASHAE DWYER
Fr. | G | 5-6
TORONTO, CANADA
(The Webb School)



KELSEY MARSHALL Gr. | G | 5-9 DAVIE, FLA. (Miami Country Day)



LOLA PENDANDE
Jr. | F | 6-4
ALMERIA, SPAIN
(Utah/Ribet Academy)



CHISO OKAFOR Fr. | F | 6-1 MATARÓ, SPAIN (IES Llavaneres)



PAULA FRAILE RUIZ So. | F | 6-4 BARCELONA SPAIN (Segle XXI)



KARLA ERJAVEC
Sr. | G | 5-10
ZAGREB, CROATIA
(Wyoming/Sport Gymnasium)



MAEVA DJALDI-TABDI Gr. | F | 6-4 PARIS, FRANCE (Syracuse/Jean Moulin)



NAOMI MBANDU
Sr. | F | 6-2
AMIENS, FRANCE
(Gulf Coast State/Marcelin Berthelot)



KATIE MEIER HEAD COACH 17TH SEASON



FITZROY ANTHONY
ASSISTANT HEAD COACH
SEVENTH SEASON



BETH DUNKENBERGER ASSISTANT COACH FIRST SEASON



SHENISE JOHNSON ASSISTANT COACH FIRST SEASON

ROADCAST SHEET

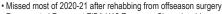




KENZA SALGUES

Jr. | G | 5-9 MONTPELLIER, FRANCE MAJOR: Sports Administration

	GP-GS	PPG	RPG	APG	MPG
2020-21	4-0	0.0	0.0	0.0	3.0
CAREER	29-0	1.3	0.4	0.3	7.5



• Represented France at FIBA U18 European Championship

Played against Moulayna Sidi Baba at the FIBA U16 European Championship

• Godfather is Chicago Sky Head Coach James Wade

• INSEP alums include Tony Parker and Clint Capela





MOULAYNA JOHNSON SIDI BABA

STOCKHOLM, SWEDEN MAJOR: Business Technology

	GP-GS	PPG	RPG	APG	MPG
2020-21	19-6	3.6	3.6	0.4	18.9
CAREER	44-9	2.9	2.9	0.9	17.2

Recorded a bucket in 11 of 19 games in 2020-21

· Hauled in a career-high nine rebounds against FAU (12/3)

· Led all Miami scorers with a career-high 17 points against North Florida

· Played against Kenza Salgues at the FIBA U16 European Championship

· Second Swedish player to sign with Coach Katie Meier





DESTINY HARDEN

R-Sr. | F | 6-0 CHICAGO, ILL. MAJOR: Criminology

	GP-GS	PPG	RPG	APG	MPG	
2020-21	22-21	10.7	5.4	1.3	23.6	
CAREER	82-36	5.4	3.3	0.7	14.9	

• Set new career highs in scoring (27) and made FG (11) against Virginia Tech (3/4)

• Named ACC Player of the Week on March 1 (18.0 points, 4.5 rebounds, 60.0 FG%)

· Led Miami in double-doubles (four) in 2020-21

Averaged 18.4 points and 6.6 rebounds in the final five games of the season

• Named a captain for the 2021-22 season





JASMYNE ROBERTS

Fr. | G | 5-10 JACKSONVILLE, FLA. MAJOR: Broadcast Journalism

	GP-GS	PPG	RPG	APG	MPG
2020-21					
CAREER					

· Averaged 18.6 points, 8.5 rebounds, and 3.3 steals per game as a senior

• Tabbed Florida Times-Union All-First Coast Player of the Year twice

Named 2021 USA TODAY Greater Jacksonville Female Athlete of the Year

Accumulated 2,224 career points and 1,005 career rebounds at Bishop Kenny

• Helped Bishop Kenny to back-to-back state runner-up finishes.



MYKEA GRAY

Sr. | G | 5-4 UPPER MARLBORO, MD. MAJOR: Criminology

	GP-GS	PPG	RPG	APG	MPG
2020-21	-		-	-	-
CAREER	96-96	12.3	2.1	2.5	27.6

· Missed the 2020-21 season due to an ACL injury

· Ranks 19th in program history in scoring (1,184)

Paced the ACC in steals in 2019-20 at 2.13 steals per game

· Has totaled 61 double-digit outings in her career

• Wants to play professional basketball after graduation

JA'LEAH WILLIAMS

Fr. I G I 5-9 POMPANO BEACH, FLA. MAJOR: Sports Administration

	GP-GS	PPG	RPG	APG	MPG
2020-21					
CAREER					

• Named Sun Sentinel Broward County Class 7A-6A Player of the Year (2019)

· Earned a spot on the Miami Herald's First Team for two years straight

As a senior captain, led her team to its first state championship since 1992

• As a junior, averaged 18 points, eight assists, seven rebounds and five steals

Honor roll member every year of high school



LASHAE DWYER

Fr. | G | 5-6 TORONTO, CANADA MAJOR: Business Marketing

	GP-GS	PPG	RPG	APG	MPG
2020-21					
CAREER					

Named the 2020-21 Tennessee Gatorade Player of the Year

· Helped The Webb School to the Division II-Class A State Championship title

• No. 79 overall player in the class of 2021 according to espnW HoopGurlz

• No. 15 player at her position according to espnW HoopGurlz

• Named a BioSteel All Canadian Basketball Games nominee in 2020.



KELSEY MARSHALL

Gr. | G | 5-9 DAVIE, FLA. MAJOR: Sports Administration

	GP-GS	PPG	RPG	APG	MPG
2020-21	21-19	13.2	2.9	1.8	28.5
CAREER	116-68	9.8	2.4	1.8	24.3

• Ranks second all-time in program history for career 3-pointers made (241)

• Posted 20-plus points in three games in 2020-21

Eclipsed the 1,000-point mark in her career at UNC (1/10)

• Tallied the 50th double-digit outing of her career against FAU (12/3)

Older brother, Khyle, played at Butler and professionally in France



LOLA PENDANDE

Jr. | F | 6-4 ALMERÍA. SPAIN MAJOR: Political Science

	GP-GS	PPG	RPG	APG	MPG
2020-21	21-9	4.7	4.1	0.4	15.0
CAREER	52-38	7.3	5.2	0.9	19.9

Averaged 4.7 points and 4.1 rebounds as a sophomore at Utah

• Earned PAC-12 All-Freshman honorable mention status

 As a sophomore, finished the season ranked seventh in the PAC-12 in total blocks

• John R. Wooden Southern California High School Player of the Year in 2018



CHISO OKAFOR

Fr. | F | 6-1 MATARÓ. SPAIN MAJOR: Business

ı		GP-GS	PPG	RPG	APG	MPG
	2020-21					
ĺ	CAREER					

• Competed at the 2019 FIBA U16 Women's European Championship in Skopje, Macedonia, helping Spain to a bronze medal

Averaged 11.6 points and 7.3 rebounds over seven games

• In a victory over France, tallied 23 points and 10 rebounds for her second double-double



PAULA FRAILE RUIZ

So. | F | 6-4 BARCELONA, SPAIN MAJOR: International Studies

ı		GP-GS	PPG	RPG	APG	MPG
	2020-21					
	CAREER					

Played four seasons with Segle XXI in Barcelona, Spain

• Competed at the FIBA U18 Women's European Championship - Division B

 Helped Spain to a third-place finish at the 2016 FIBA U16 Women's European Championship - Division B games

• Participated in the 2020 Basketball Without Borders Global Camp



KARLA ERJAVEC

Sr. | G | 5-10 **ZAGRER CROATIA** MAJOR: Exercise Physiology

	GP-GS	PPG	RPG	APG	MPG
2020-21	17-5	4.2	1.2	2.0	21.5
CAREER	73-58	7.0	2.4	3.1	27.8

Posted a	season-high	13 noints at	Georgia	Tech (2/16)	

• Spent two seasons at Wyoming, starting 51 of 53 games played

• Member of the U18 and U20 National Women's Team in Croatia

• Played with Croatia at the FIBA Women's EuroBasket Qualifiers in Nov. 2020

· Both parents played professional basketball in Croatia

MAEVA DJALDI-TABDI

Gr. I F I 6-4 PARIS, FRANCE MAJOR: Sports Administration

	GP-GS	PPG	RPG	APG	MPG	
2020-21	24-2	4.7	2.7	0.8	16.2	
CAREER	89-2	7.4	3.8	0.6	16.6	

Tallied back-to-back double-figure performances in the 2021 ACC
Tournament with Syracuse
• As a sophomore, shot 76.5% from the free-throw line on the season

• Earned All-ACC Freshman Team Honors in her rookie season. • Won a gold medal in 3x3 basketball with France at the 2019 NAOC Games

NAOMI MBANDU

Jr 1 F 1 6-2 AMIENS. FRANCE MAJOR: Sports Administration

	GP-GS	PPG	RPG	APG	MPG	
2020-21	22-16	8.0	4.7	1.6	25.9	
CAREER	22-16	8.0	4.7	1.6	25.9	

- Recorded first career double-double (17 pts, 11 reb) at Louisville in 2020-21
- No. 2 junior college prospect according to ASGR Basketball
- Helped Gulf Coast to the NJCAA Division I national championship in 2019
- Represented France at 2019 FIBA U20 Women's European Championship
- Former teammate of Kenza Salgues at Le Centre Fédéral de Basketball