

FIVE NATIONAL CHAMPIONSHIPS • 66 FIRST-ROUND DRAFT PICKS • 36 CONSENSUS ALL-AMERICANS • IT'S ALL ABOUT THE U



Saturday, Nov. 13, 2021 3:30 p.m. ET | ESPN Tallahassee, Fla. Doak Campbell Stadium (79,560)

SCHEDULES

MIAMI (5-4)

SEPTEMBER (2-3)

S 4	Alabama	Atlanta, Ga.	L, 33-14
S 11	Appalachian State	Hard Rock Stadium	W, 25-23
S 18	Michigan State	Hard Rock Stadium	L, 17-38
S 25	Central Conn. State	Hard Rock Stadium	W, 69-0
S 30	Virginia*	Hard Rock Stadium	L, 28-30

OCTOBER (2-1)

0 16	at North Carolina*	Chapel Hill, N.C.	L, 42-45
0 23	NC State*	Hard Rock Stadium	W, 31-30
0 30	at Pittsburgh*	Pittsburgh, Pa.	W. 38-34

NOVEMBER (1-0)

N 6	Georgia Tech*	Hard Rock Stadium	W, 33-30
N 13	at Florida State*	Tallahassee, Fla.	3:30 p.m.
N 20	Virginia Tech*	Hard Rock Stadium	TBA
N 27	at Duke*	Durham, N.C.	TBA

FLORIDA STATE (3-6)

SEPTEMBER (0-4) S 5 Notre Dame

S 18	Jacksonville State at Wake Forest*	Tallahassee, Fla. Winston-Salem, N.C. Tallahassee, Fla.	L, 17-20 L, 14-35 L. 23-31
S 25 Louisville*		rananassee, ria.	L, 23-31

Tallahassee, Fla.

L, 38-41

OCTOBER (3-1)

02	Syracuse*	Tallahassee, Fla.	W, 33-30
09	at North Carolina*	Chapel Hill, N.C.	W, 35-25
0 23	UMass	Tallahassee, Fla.	W, 59-3
0 30	at Clemson*	Clemson, S.C>	L, 20-30

NOVEMBER (0-1)

N 6	NC State*	Tallahassee, Fla.	L, 28-14
N 13	Miami*	Tallahassee, Fla.	3:30 p.m.
N 20	at Boston College*	Chestnut Hill, Mass.	TBA
N 27	at Florida	Gainesville, Fla.	TBA

airwaves



Television (ESPN)

- Mark Jones (play-by-play)
- Robert Griffin (color)
- Quint Kessenich (sideline)

WOALY

Flagship Radio (560 WQAM)

- Joe Zagacki (play-by-play)
- Don Bailey, Jr. (color)
- Josh Darrow (sideline)



Spanish Radio (Unanimo Deportes)

- Alfredo Alvarez (play-by-play)
- Jose Martinez (color)

Game Ten



MIAMI HURRICANES (5-4, 3-2 ACC)

HEAD COACH: Manny Diaz (Florida State, 1995) | CAREER: 19-14 (third season) | AT MIAMI: 19-14 (third)



FLORIDA STATE **SEMINOLES** (3-6, 2-4 ACC)

HEAD COACH: Mike Norvell (Central Arkansas, 2006) | CAREER: 44-27 (sixth season) | AT FLORIDA STATE: 6-12 (second)

THE GAMI

- The Hurricanes hit the road for their penultimate road game of the season and a rivalry matchup at Florida State on Nov. 13. Kickoff is set for 3:30 p.m.
- The game will be broadcast on ESPN with Mark Jones (pxp), Robert Griffin (color) and Quint Kessenich (sideline) on the call. Joe Zagacki (pxp) and Don Bailey, Jr. (color) are in the 560 WQAM radio booth for their 20th season together while Josh Darrow manages the sideline duties. Alfredo Alvarez (pxp) and Joe Martinez (color) will carry the game live on Mundial 990AM from Doak Campbell Stadium.

THE SERIES

- The Hurricanes carry a 35-30 all-time series lead against the Seminoles into Saturday, including a 16-10 lead in games played in Tallahassee.
- Miami has won four straight rivalry matchups against Florida State, including a commanding 52-10 win at home in last year's rivalry game at home.
- In the most recent matchup at Doak Campbell Stadium in 2019, the Hurricanes cruised to a 27-10 win. Miami has not lost in Tallahassee since 2015.
- . The Hurricanes have not won five straight against Florida State since a stretch of winning six straight games over their rivals from 2000-2004.

THE HURRICANES

- The Miami Hurricanes returned 19 of 22 starters from a 2020 team that finished 8-3 overall and 7-2 in Atlantic Coast Conference play. The Canes, who ended the year in the 2020 Cheez-It Bowl, became the third Miami team to win seven games in ACC play since joining the conference in 2004.
- On Oct. 11, head coach Manny Diaz announced starting QB D'Eriq King would miss the rest of the season due to shoulder surgery resulting from an
 injury versus Michigan State. In his first season as starting quarterback at UM, King had with 2,686 passing yards, 538 rushing yards and 27 total TDs.
- Last time out vs. Georgia Tech (Nov. 6), the Hurricanes pulled off a 33-30 win over the Yellow Jackets, representing Miami's third straight win in
 conference play. QB Tyler Van Dyke threw for 389 yards on 22-for-34 passing and was named ACC Rookie of the Week for the third straight week.
- Over his last three games, Van Dyke is completing 72 percent of passes and averaging 380.0 passing yards with 10 touchdowns and one interception.
- WR Charleston Rambo became just the fourth wide receiver in Miami history to record 200 receiving yards last time out against Georgia Tech. He
 finished with 210 yards on seven receptions, including a touchdown, and was named ACC Receiver of the Week for his career-best performance.
- For head coach Manny Diaz, 2021 marks a return to his roots as the program's defensive signal caller and defensive coordinator. Diaz was hired by
 Mark Richt in 2016 as the program's defensive coordinator, a role he served in for three seasons before being named head coach in January of 2019.
- In addition to re-assuming his role as defensive coordinator, Diaz hired Travaris Robinson former defensive coordinator at South Carolina to
 coach defensive backs, added Ishmael Aristide from Texas A&M to coach strikers and promoted DeMarcus Van Dyke from recruiting operations to
 coach corners. Diaz also brought back defensive line coach Jess Simpson, who spent the previous two years as d-line coach of the Atlanta Falcons.
- Several Miami Hurricanes were selected as preseason candidates for major college football awards; in addition to King, who was named a candidate
 for nearly every offensive award, Miami had Bubba Bolden named to the Thorpe Award watch list, Will Mallory to the Mackey Award, Lou Hedley to
 the Ray Guy Award, Mike Harley to the Biletnikoff Award, both Zion Nelson and Jarrid Williams to the Outland Trophy watch list, and others.
- Miami had more production returning than all but three Power 5 programs in America (Arizona State, UCLA, Rutgers) at 91%; the national average of
 returning production from 2020 into 2021 was 76.7% across FBS. UM was the only team in the ACC to rank in the top 25 of FBS returning production.

THCEE AND OUT

UM LOOKING FOR FIFTH STRAIGHT VS FSU

- Fresh off three straight wins including two over ranked opponents - the Miami Hurricanes look to continue their hot streak in their annual rivalry game against Florida State on Nov. 13. Kickoff is set for 3:30 p.m.
- Mlami is looking for its fifth straight win over the Seminoles. UM has not lost to Florida State since 2016 and is 2-0 vs. FSU under head coach Manny Diaz
- Miami carries a 35-30 all-time series lead vs. FSU and has not lost in Tallahassee since 2015.
- Diaz has now led the Hurricanes to a win over a ranked opponent on the road in two straight seasons; Miami beat #18/#16 Louisville, 47-34, last season.

VAN DYKE ON FIRE IN LAST THREE STARTS

- QB Tyler Van Dyke will be making his seventh straight start under center when the Hurricanes take on Florida State Saturday at Doak Campbell Stadium.
- Van Dyke, who has compiled a 4-2 record in his six starts this season, threw for the ninth-most yards in a single game in Miami history and the second most ever by a Hurricanes freshman when he threw for 426 yards against #17/#19 Pitt on Oct. 30.
- Van Dyke, who has totaled 1,240 yards and 10 touchdowns over his last three games, is the first Miami quarterback to throw for more than 325 yards in three straight starts since Miami legend Bernie Kosar did it in 1984

KING. HARRIS TO MISS REST OF SEASON

- After recovery from reconstructive surgery on a torn ACL and meniscus in his right knee suffered in Miami's 2020 bowl game, D'Eriq King made the 14th start of his UM career against Michigan State.
- King hurt his shoulder in Miami's game against the Spartans. Head coach Manny Diaz announced on Oct. 11 that King would miss the remainder of the season due to shoulder surgery.
- On Monday, Oct. 18, Diaz announced starting RB Cam'Ron Harris would miss the remainder of the 2021 season due to a lower extremity injured suffered vs. UNC. Miami is also missing starting OL Corey Gaynor and Jalen Rivers for the year.

TEI	TENTATIVE MIAMI MEDIA WEEK ELEVEN SCHEDULE							
MONDAY	TUESDAY	WEDNESDAY	THURSDAY	FRIDAY	SATURDAY	SUNDAY		
HC Manny Diaz on Joe Rose Show (radio) - 7 a.m. HC Manny Diaz weekly press conference (Zoom) - 1 p.m. Defensive assistant weekly press conference (Zoom) 1:30 p.m. OC Rhett Lashlee weekly press conference (Zoom) - 2 p.m.	Gables, Fla. Media availability with student-athletes after practice (in person) - 11:30 a.m. HC Manny Diaz & student-athletes on Hurricane Hotline (radio) - 6 - 8 p.m.	Team practices in Coral Gables, Fla. Media availability with student-athletes & coaches after practice (Zoom) - 11:30 a.m.	Team practices in Coral Gables, Fla. No media access	Team practices in Coral Gables, Fla. Team travels to Tallahassee, Fla.	Miami at Florida State 3:30 p.m. ET (ESPN, WQAM, Unanimo Deportes, WVUM)	No media access		

athletics communications

MIAMI ATHLETICS COMMUNICATIONS STAFF

Carter Toole (senior associate AD)

Cell: 615-598-8540

Email: carter.toole@miami.edu

Twitter: @CanesCarter

Camron Ghorbi (primary media relations contact)

Cell: 786-877-7329

Email: c.ghorbi@miami.edu

Twitter: @CamronGhorbi

Alex Schwartz (secondary contact / credentials)

Cell: 609-802-3674

Email: alexschwartz@miami.edu

Twitter: @AlexJSchwartz



Website: www.MiamiHurricanes.com

Twitter: @MiamiHurricanes | @CanesFootball

Mailing Address: 5821 San Amaro Drive, Coral Gables, FL

33146

Game Day media experience



- All media credential requests should be made through Alex Schwartz, director of communications.
- Written media attending games at Hard Rock Stadium should take the press elevator to the "2M" level.
- The University of Miami athletics communications staff reserves the right to revoke any and all media credentials.

QUICHFacts

Location Coral Gables, Fla. **Enrollment** 17,021 **Founded** 1925 **First Year of Football** 1926 Nickname Hurricanes Colors Orange (PMS 1665), Green (PMS 3435) and White President Dr. Julio Frenk **Director of Athletics** Blake James **Faculty Athletics Representative** Dr. Marvin Dawkins Conference / Division Atlantic Coast Conference / Coastal Stadium / Capacity Hard Rock Stadium / 64,767 **Ticket Office Phone** 1-800-GO-CANES

COACHING STAFF

Head Coach Manny Diaz Record at Miami 19-14 (third season) **Career Record** 19-14 (third season) Offensive Coordinator / Quarterbacks Rhett Lashlee Special Teams Coordinator / Inside Linebackers Jonathan Patke Assistant Head Coach / Defensive Line Jess Simpson Assistant Coach / Strikers Ishmael Aristide Assistant Coach / Running Backs Eric Hickson Assistant Coach / Tight Ends Stephen Field Assistant Coach / Offensive Line Garin Justice Passing Game Coordinator / Wide Receivers Rob Likens Assistant Coach / Defensive Backs Travaris Robinson Assistant Coach / Cornerbacks DeMarcus Van Dyke **Graduate Assistant / Defense** Michael Forman **Graduate Assistant Offense** Steve Hashemi **Graduate Assistant / Offense** Benedick Hyppolite **Graduate Assistant / Defense** Jake Swalley Senior Quality Control Analyst / Offense Jonathan Brewer Senior Quality Control Analyst / Offense Kyle Cooper Senior Quality Control Analyst / Special Teams Danny Kalter Senior Quality Control Analyst / Defense Rick Lyster **Quality Control Analyst / Defense Bob Shoop** Quality Control Analyst / Offense Ronnie Regula

FIELD Manny Diaz

Rhett Lashlee

Jonathan Patke

PCESS BOH

Ishmael Aristide

Jess Simpson Stephen Field Eric Hickson Garin Justice Rob Likens Travaris Robinson DeMarcus Van Dyke



B4THE NUMBERS

6

WR Charleston Rambo is one of only six receivers in the ACC to have recorded four or more 100-yard receiving games in 2021 (4).

32

Last time out, RB Jaylan Knighton had the first 100-yard rushing game of his career, rushing for 162 yards on a career-high 32 carries.

35

Since the start of the 2015 season, the Hurricanes rank second in the Atlantic Coast Conference and trail only Clemson in conference wins with 35.

160

WR Michael Harley ranks third all time in career receptions at Miami with 160; he had three last time out against Georgia Tech.

204

Few offensive lines in the country can match Miami's 204 combined starts at the FBS level in fact, UM trails only Minnesota (225) in combined FBS experience on the line.

325

QB Tyler Van Dyke became the first Miami quarterback since the legendary Bernie Kosar in 1984 to throw for 325 yards in three straight starts.

11,242

QB D'Eriq King is responsible for more than 11,000 yards during his illustrious career - 8,378 passing yards, 2,055 rushing yards, 520 receiving yards, 29 punt return yards and 260 kick return yards.

HURRICANES LOOK TO STRETCH STREAK TO FIVE OVER FLORIDA STATE

- Coming off a 33-30 win over Georgia Tech, Miami is looking to stretch its winning streak over rival Florida State to five straight games on Nov. 13. Kickoff is set for 3:30 p.m. in Tallahassee on ESPN.
- The rivalry is the longest running consecutive series for the Hurricanes, with Saturday's matchup representing 53 consecutive seasons where the programs have met at least once, dating to 1969.
- The Hurricanes have a 35-30 all-time series lead, aided by wins in the last four meetings (2017, 2018, 2019, 2020). UM has not won five straight vs. FSU since a stretch of six straight from 2000-2004.
- Head coach Manny Diaz is currently in his third season at the helm in Coral Gables; Diaz led Miami to an 8-3 record in 2020, including a 7-2 mark in Atlantic Coast Conference play. Miami won seven games in ACC play for just the second time in program history in 2020 - UM finished 7-1 in ACC play in 2017.
- Miami's game versus the the Seminoles is slated for broadcast on 560 WQAM and WMYM 990 AM.

LAST TIME OUT: MIAMI TOPS JACKETS, 33-30, FOR THIRD STRAIGHT 'W'

- Miami captured its third straight win last time out, topping Georgia Tech, 33-30, at Hard Rock Stadium on Nov. 6. The win was UM's first over the Jackets since 2017; the two teams did not meet in 2020.
- QB Tyler Van Dyke, making the sixth straight start for Miami, delivered another dominant outing in Miami's win. The first-year starter finished with 389 passing yards and three touchdowns in the victory.
- WR Charleston Rambo had a historic performance, becoming just the fourth Hurricane to ever record 200 receiving yards in a single game. Rambo had 210 yards on seven receptions with one touchdown.
- RB **Jaylan Knighton** had one of the best outings of his career, finishing with a career-high 162 yards the first 100-yard rushing game of his career on a career-high 32 carries with one touchdown.
- S Kam Kinchens had seven tackles with two PBUs while DL Leonard Taylor had 2.5 tackles for loss.

A LOOK BACK: UM DOMINATED FSU, 52-10, IN HISTORIC GAME IN 2020

- In the 2020 rivalry game, Miami continued its undefeated start to the 2020 season with a 52-10 thumping of rival Florida State - the 52 points were the most ever scored by Miami against FSU.
- Miami scored 38 points in the first half of the game the most ever by either team in one half in
 the rivalry's history. The 35-point deficit was Florida State's second biggest ever halftime deficit in
 program history, while the 50-point performance was the first by either team in the rivalry's history.
- QB **D'Eriq King** threw for 267 yards and two touchdown passes in the win, while Miami's rushing attack totaled 200 yards and four touchdowns including a pair by freshman RB **Donald Chaney, Jr.**
- Miami's defense total 13 tackles for loss and six sacks and also forced three turnovers in the win.

'ROOSTER' NOW RB1, HAD CAREER GAME LAST TIME OUT VS. GA TECH

- After RB Cam'Ron Harris suffered a season-ending leg injury in a loss to North Carolina on Oct. 16, RB
 Jaylon Knighton assumed responsibility as UM's lead back. He will make his fourth start of 2021 vs. FSU.
- Last time out against Georgia Tech (Nov. 6), Knighton finished with a career-high 162 yards on a career-high 32 carries for the first 100-yard rushing game of his career. He also scored a touchdown in the win.
- Nicknamed 'Rooster' by former Pop Warner football coach named Dave Williams for his reddish hair in a
 mohawk style as a kid, Knighton was named ACC Rookie of the Week on Mon., Oct. 18 after posting the
 best outing of his career vs. the Tar Heels. Knighton totaled 165 all-purpose yards and three touchdowns.
- Knighton upped the ante with his start against NC State on Oct. 23, finishing with 166 all-purpose yards, including 21 carries in the win. He was recognzied as the ACC Running Back of the Week on Oct. 25.
- In a win versus Pitt (Oct. 30), Knighton finished with 17 carries totaling 80 yards with two touchdowns.
- Knighton played in nine games and made two starts in his first year of college football in 2020 but was suspended for the first four games of 2021 due to a violation of team rules. He returned in Week 5.
- Knighton was a consensus four-star prospect by all major scouting services. He was listed as the No. 88 player in the ESPN300 and rated the No. 11 running back nationally and No. 15 player in Florida by ESPN.

'O' STARTING TO CLICK WITH LONG SCORING DRIVES OVER LAST FIVE

- Despite a myriad of different season-ending injuries to four opening day starters, the Hurricanes offense has begun to click over the last five games, all of which have been vs. Atlantic Coast Conference teams.
- Miami's offense had just five scoring drives of 70-plus yards over its first three games vs. Alabama, App State and Michigan State combined. It had five such drives vs. NC State (Oct. 23) and four vs. Pittsburgh (Oct. 30). Last time out vs. Georgia Tech (Nov. 6), UM had its second-longest drive of 2021 by yards (93).
- After posting five scoring drives of 70-or-more yards over its first three games, the Hurricanes have managed 16 such drives over the last five games, including two versus Virginia (Sept. 30) and three versus UNC (Oct. 16). UM had a season-long 97-yard drive against the Tar Heels on its final scoring drive.
- In its 31-30 win over NC State, Miami compiled its longest scoring drive of the season by time (5:11).



VAN DYKE SHINING, EARNS THIRD STRAIGHT ACC ROOKIE OF THE WEEK

- Ever since his insertion into the starting lineup against Central Connecticut State on Sept. 25, QB **Tyler Van Dyke** has impressed with some of the best outings by a freshman in Miami Hurricanes history.
- Over Miami's current three-game winning streak, Van Dyke is averaging 380.0 passing yards per game, completing 72% of his passes and has compiled totals of 10 touchdowns and just one interception.
- Over the last 15 seasons in the ACC, Van Dyke is one of just four quarterbacks to have ever thrown for 300-plus passing yards and had three passing TDs in three straight ACC games, joining FSU's Jameis Winston (four in 2013), UNC's Sam Howell (three in 2019) and NC State's Russell Wilson (three in 2010).
- The 6-foot-4, 224-pound signal caller became the first Hurricane since the legendary Bernie Kosar in 1984 to record three consecutive games of at least 325 yards passing last time out vs. Georgia Tech.
- Van Dyke, who took over as starter after QB D'Eriq King suffered a season-ending injury on Sept. 18, completed 10-of-11 passes for 270 yards and three touchdowns in the win vs. Central Connecticut State.
- Van Dyke has 15 touchdowns and four interceptions, completing 63.6 percent of passes for 1,879 yards.
- In a victory over NC State (Oct. 23), Van Dyke had the best game of his career by nearly every margin

 he set career marks for completions, passing yards and touchdowns in a 31-30 victory. He one-upped himself against #17/#19 Pitt (Oct. 30), throwing for career-high 426 yards on 32-for-42 passing.
- Van Dyke has won three straight ACC Rookie of the Week honors following Miami's last three wins.
- Despite splitting reps for the majority of the CCSU game with fellow QB **Jake Garcia**, Van Dyke's 270 passing yards were the third-most by a UM quarterback making the first start of his career since 1999.
- Van Dyke was rated a four-star prospect by ESPN and Rivals coming out of high school. He ranked No. 105 nationally in the ESPN300 and was rated as the No. 2 pro-style guarterback nationally by ESPN.
- The Glastonbury, Conn., native totaled over 4,600 yards and 39 passing touchdowns over his final two high school seasons. He was named 2019 New England Prep Player of the Year after his final season.

Most Passing Yards by a Miami Quarterback in First Career Start Since 1999

Date	Player	Opponent	Passing Yards
Nov. 6, 2010	Stephen Morris	Maryland	286
Oct. 31, 2015	Malik Rosier	at Duke	272
Sept. 25, 2021	Tyler Van Dyke	Central Conn. State	270
Aug. 27, 1999	Kenny Kelly	Ohio State	245
Sept. 5, 2005	Kyle Wright	at Florida State	232

MIAMI RANKS SECOND IN CONFERENCE WINS SINCE 2015 SEASON

• Since the beginning of 2015, the Hurricanes trail only Clemson's 51 wins in conference play:

ACC Wins Since Beginning of 2015 Season

1) Clemson: 51

2) Miami: 35

3) Pitt: 33

4) Virginia Tech: 31

5) North Carolina: 29

6) NC State: 29

7) Louisville: 26

8) Florida State: 25

9) Virginia: 24

10) Wake Forest: 23

11) Georgia Tech: 21

12) Boston College: 20

13) Syracuse: 17

14) Duke: 15

MALLORY MAKING IMPACT OVER THREE-GAME WINNING STREAK FOR UM

• After a slow start to the season, TE **Will Mallory** has been instrumental in three straight wins. He had a career-long 57-yard score vs. Pitt and has nine catches for 141 yards with two TDs in the last three games.

LIFEINTHEACC

2021 STANDINGS

COASTAL DIVISION

Conf.		Ove	erall
4-1	.800	7-2	.777
4-2	.666	6-3	.666
3-2	.600	5-4	.555
3-3	.500	5-4	.555
2-3	.400	4-5	.444
2-5	.400	3-6	.333
0-5	.000	3-6	.333
	4-1 4-2 3-2 3-3 2-3 2-5	4-1 .800 4-2 .666 3-2 .600 3-3 .500 2-3 .400 2-5 .400	4-1 .800 7-2 4-2 .666 6-3 3-2 .600 5-4 3-3 .500 5-4 2-3 .400 4-5 2-5 .400 3-6

ATLANTIC DIVISION

Team	Conf.		Team Co		Ov	erall
Wake Forest	5-0	1.000	8-1	.888		
NC State	4-1	.800	7-2	.777		
Clemson	5-2	.714	6-3	.666		
Syracuse	2-3	.400	5-4	.555		
Louisville	2-4	.333	4-5	.444		
Florida State	2-4	.333	3-6	.333		
Boston College	1-4	.200	5-4	.555		

2021 PRESEASON POLL

Overall Champion

Clemson - 125

North Carolina - 16

Miami - 3 Virginia - 1

Georgia Tech - 1

NC State - 1

Atlantic Division

(First-place votes in parenthesis)

Clemson - 1,028 (146)

NC State - 804 (1)

Boston College - 638

Florida State - 510

Wake Forest - 472

Louisville - 462

Syracuse - 202

Coastal Division

(First-place votes in parenthesis)

North Carolina - 979 (109)

Miami - 881 (28)

Virginia Tech - 582 (3)

Pitt - 576 (1)

Virginia - 540 (2)

Georgia Tech - 340 (4)

Duke - 218





2021 SCOLING DLINES

Opponent	Plays	Yards	Time	Result
Alabama	10	60	1:57	FG
Alabama	7	75 14	1:43	TD
Alabama	8	14	2:49	FG TD
App State	3	6	0:49	TD
App State	12%	76	4:12	FG
App State	6	75	1:28	TD
App State	5	12	2:05	FG
App State	10	55	3:36	FG
Michigan State	10	75	3:50	TD
Michigan State	10	75	2:15	TD
Michigan State	11	38	4:59	FG
Central Conn. St.	7	64	2:42	TD
Central Conn. St.	1	75	0:14	TD
Central Conn. St.	8	57	2:19	TD
Central Conn. St.	8	81	2:28	TD
Central Conn. St.	4	62	1:13	TD
Central Conn. St.	7	82	2:03	TD
Central Conn. St.	6	59	2:12	TD
Central Conn. St.	3	54	1:06	TD
Central Conn. St.	3	66	0:45	TD
Virginia	5	54	1:30	TD
Virginia	3	18	0:37	TD
Virginia	6	90	1:52	TD
Virginia	9	75	3:43	TD
North Carolina	8	48	4:03	FG
North Carolina	7	75	1:43	TD
North Carolina	11	75	1:43	TD
North Carolina	10	50	2:25	FG
North Carolina	3	65	1:17	TD
North Carolina	12%	97^	3:32	TD
NC State	8	75	2:37	TD
NC State	6	76	2:25	TD
NC State	5	75	1:36	TD
NC State	9	70	3:47	FG
NC State	11	75	5:11!	TD
Pittsburgh	5	75	1:38	TD
Pittsburgh	3	70	0:44	TD
Pittsburgh	2	60	0:34	TD
Pittsburgh	9	72	2:28	FG
Pittsburgh	4	37	1:35	TD
Pittsburgh Pittsburgh	8	85	3:28	TD
Georgia Tech	11	93	3:39	TD
Georgia Tech	4	58	0:58	TD
Georgia Tech	5	43	0:57	FG
Georgia Tech	4	43 75	1:01	TD
Georgia Tech				
	12 5	53 51	5:05	FG
Georgia Tech		51	1:50	TD

BILETNIKOFF CANDIDATE RAMBO MADE HISTORY AGAINST GEORGIA TECH

- One of Miami's top playmakers this year has been WR Charleston Rambo, who arrived after spending the
 first four seasons of his career at Oklahoma, where had had 1,180 receiving yards and 76 career catches.
- Rambo delivered a scintillating performance last time out against Georgia Tech (Nov. 6), finishing with 210 receiving yards only the fourth time a UM player has ever eclipsed 200 yards in a game in a 33-30 win.
- Rambo's 210 yards were the most by any ACC receiver in a game this season and only the 18th 200-yard game by any receiver in FBS in 2021 through Week 10. It was the 13th-best single game total so far in 2021.
- On Nov. 3, Rambo was one of six players added to the midseason watch list for the Biletnikoff Award.
- In a game against #17/#19 Pitt (Oct. 30), Rambo had seven catches totaling 101 yards in a 38-34 victory.
- When Rambo put together a dominant performance against Michigan State on Sept. 18, he managed a feat that had been done only twice in University of Miami history: 12 receptions in a single game.
- Rambo became the first Hurricane to haul in 12 catches since Phillip Dorsett did it versus USF in 2012, and
 only the third Hurricane ever. Rambo's 12 catches were the most he ever had in any college game, and his
 156 receiving yards bested his previous high of 122, set in 2019 versus Texas Tech at Oklahoma.
- Rambo has started all nine games at wide receiver and leads Miami with 58 catches and 860 yards.
- The Cedar Hills, Texas native is one of just seven receivers in the ACC to have recorded 50 catches through Week 10. Rambo's average of 6.44 receptions per game ranks as the fourth-best mark in the conference.

Most Single-Game Receptions in Miami History

Date	Player	Opponent	Receptions	Yards
Sept. 18, 2021	Charleston Rambo	Michigan State	12	156
Nov. 17, 2012	Phillip Dorsett	USF	12	111
Nov. 10, 1984	Willie Smith	Maryland	12	128

200-Yard Receiving Games in Miami History

Date	Player	Opponent	Receptions	Yards
Nov. 23, 1984	Eddie Brown	Boston College	10	220
Nov. 6, 2021	Charleston Rambo	Georgia Tech	7	210
Sept. 15, 1990	Wesley Carroll	at California	11	208
Sept. 13, 2015	Phillip Dorsett	Arkansas State	4	201

FIVE STARTERS (FOUR ON OFFENSE) OUT FOR SEASON DUE TO INJURIES

- In addition to its two most productive offensive players in QB D'Eriq King and RB Cam'Ron Harris, the
 Hurricanes are missing team captain and center Corey Gaynor and left guard Jalen Rivers for the season.
- Miami will miss S **Bubba Bolden** for the rest of the year, as announced by HC Manny Diaz on Oct. 25, due to a shoulder injury. Bolden and King were two of three players selected to represent Miami at ACC Kickoff.

VETERAN OFFENSIVE LINE RANKS AMONG NATION'S MOST EXPERIENCED

- The University of Miami entered the 2021 season with one of the nation's most experienced offensive lines in the nation. UM's 199 combined FBS OL starts are the second-most, trailing only Minnesota (215).
- The Hurricanes' offensive line features 10 players who have made at least one start at the FBS level.
- Among Miami's most battle-tested veterans include Navaughn Donaldson (41 starts), DJ Scaife (35),
 Jarrid Williams (34), Corey Gaynor (29), Jakai Clark (26), Justice Oluwaseun (24) and Zion Nelson (29).

RESTREPO SEEING INCREASED ROLE, HAD CAREER GAME VERSUS PITT

- Second-year WR Xavier Restrepo set the tone for his season with three catches totaling 55 yards, including the first score of his career on a 29-yard contested catch vs. Alabama, in Miami's opener.
- In a road win at Pittsburgh (Oct. 30), Restrepo had the best game of his career: seven catches for 89 yards, including a long reception of 22 yards. Restrepo has shared slot reps with WR Mike Harley in 2021.
- Last time out against Georgia Tech (Nov. 6), Restrepo had two receptions totaling 11 yards in the victory.
- In a win over CCSU, Restrepo had a then-career-high four catches totaling a then-career-best 75 yards before his big game against Pitt on the road. Restrepo ranks fourth on Miami in receptions with 19.
- Through nine games this season, Restrepo has totaled 21 catches for 336 yards with one touchdown.
- As a true freshman in 2020, Restrepo saw action in nine games and had just one 12-yard reception.
- A former high school teammate of RB Jaylan Knighton, Restrepo was a four-star prospect by Rivals. A
 versatile player, he scored 48 touchdowns and totaled 3,000+ receiving yards in his high school career.



- The Hurricanes enjoyed a thrilling 38-34 win over #17/#19 Pittsburgh on the road on Oct. 30, picking up their first road win over a ranked opponent since a win over #18/#16 Louisville, 47-34, in 2020.
- Miami recorded back-to-back ranked wins for the first time since 2017, when the Hurricanes topped #13/#13 Virginia Tech, 28-10, and #3/#5 Notre Dame, 41-8, in back-to-back weeks (Nov. 4, Nov. 11).
- QB Tyler Van Dyke, making the fifth straight start for Miami, delivered one of the best performances of
 his career. Van Dyke set career marks for completions and passing yards in a 32-for-42, 426-yard, threetouchdown effort. Van Dyke was named ACC Rookie of the Week for the second straight week.
- WR **Charleston Rambo** posted his third 100-yard game of the season, finishing with 101 yards on seven receptions. RB **Jaylan Knighton** had 17 carries for 80 yards with two touchdowns in the win.
- S James Williams was named ACC Defensive Back of the Week after recording a career-high nine tackles
 and an interception. In addition, CB Tyrique Stevenson had his first collegiate interception.

FRESHMEN "EAT" AT MIAMI: ARROYO, WILLIAMS LATEST TO BREAK OUT

- In a win over #17/#19 Pitt, TE **Elijah Arroyo** hauled in the first touchdown of his career and S **James Williams** was named ACC Defensive of the Week after having nine tackles and one interception.
- Miami's group of freshmen showed off their playmaking ability in its 45-42 loss to North Carolina on Oct
 .16; the Hurricanes group comprised of true freshmen like RB Cody Brown, second-year freshmen like RB
 Jaylan Knighton and third-year redshirt freshmen like DE Jahfari Harvey were responsible for every point scored vs. UNC. Knighton led Miami with three touchdowns while K Andy Borregales had two field goals.
- Second-year freshman QB Tyler Van Dyke threw for one touchdown and 264 yards in his first road start.
- Miami true freshmen dominated in a 69-0 win over Central Connecticut State on Sept. 25; the Hurricanes group of first-year players finished with 411 total yards of offense and combined for six touchdowns.
- Brown two touchdowns while RB Thad Franklin, WR Romello Brinson, WR Jacolby George and WR Brashard Smith each finished with one score. Smith led the way with 126 all-purpose yards.
- QB **Jake Garcia** finished 11-for-14 for 147 yards with two touchdown passes and had a 45-yard rush. Garcia split reps with Van Dyke, who started and finished with 270 passing yards and three touchdowns.
- DL Leonard Taylor had a career-high 2.5 tackles for loss in Miami's win over Georgia Tech on Nov. 6.

HARLEY MOVING UP RECORD BROOKS IN CAREER RECEPTIONS, NOW 3RD

- WR **Michael Harley** delivered the best season of his career in Miami's new up-tempo offense a year ago, hauling in a career-high, team-best 57 receptions for a team-high 799 receiving yards with seven TDs.
- A third-team All-ACC selection, Harley set career marks in every category, nearly eclipsing his first three season totals combined. In his first three years at The U, Harley had 68 catches, 816 yards and three TDs.
- Harley has 160 career receptions, which ranks as the third-most in the history of Miami Football. In 2020, Harley moved past Phillip Dorsett (121) and Allen Hurns (121) into eighth in the record books.

All-time Receptions Leaders at Miami

1) Reggie Wayne (1997-2000)	173
2) Stacy Coley (2013-2016)	168
3) Michael Harley (2017-2020)	160
4) Lamar Thomas (1989-1992)	144
T-5) Michael Irvin (1985-1987)	143
T-5) Santana Moss (1997-2000)	143

STEVENSON GETS FIRST PICK, UM DOUBLED PICKETT'S INT SEASON TOTAL

- CB **Tyrique Stevenson** recorded the first interception of his collegiate career in Miami's win over #17/#19 Pitt (Oct. 30). The third-year transfer cornerback in his first year at Miami returned the pick 39 yards.
- Stevenson and S James Williams both intercepted passes from Pitt QB and Heisman hopeful Kenny Pickett, who had thrown just one interception all season before the Hurricanes picked off two in the victory.

'THREE AMIGOS' SHOWING PROMISE AT WR IN FIRST SEASONS AT MIAMI

- Miami boasted three of the top-rated wide receivers in the Class of 2021: Romello Brinson, Jacolby George
 and Brashard Smith. All three freshmen scored touchdowns in Miami's win over Central Conn. State.
- The trio of wide receivers has been nicknamed the 'Three Amigos' the three are close friends and live together with QB **Jake Garcia**. The trio combined for nine catches, 160 yards and three TDs vs. CCSU.
- All three are South Florida natives: Brinson and Smith are from Miami and George is from Fort Lauderdale.
- Both Brinson and George were ESPN300 prospects, while Smith was an Under Armour All-American.

SECIES HISTOCY

МI	ΔΝ	AI I	FΔ	DS.	35-30	١
MIL.		и .	-67	DU.	JJ-JU	,

YEAR	UM	OPP	SITE	W/L	SCORE
1951	_	_	Miami	W	35-13
1953	_	_	Miami	W	27-0
1955	_	_	Miami	W	34-0
1956	9	_	Miami	W	20-7
1957	_	_	Tallahassee	W	40-13
1958	_	_	Miami	L	6-17
1959	_	_	Tallahassee	W	7-6
1960	_	_	Miami	W	25-7
1962	9	_	Miami	W	7-6
1963	_	_	Miami	L	0-24
1964	_	_	Miami	L	0-14
1966	_	_	Miami	L	20-23
1969	_	_	Miami	L	14-16
1970	_	_	Miami	L	3-27
1971	_	_	Miami	L	17-20
1972	_	20	Miami	L	14-37
1973	18	_	Tallahassee	W	14-10
1974	_	_	Miami (HC)	L	14-21
1975	_	_	Tallahassee	W	24-22
1976	_	_	Miami	W	47-0
1977	_	_	Tallahassee	W	23-17
1978	_	13	Miami	L	21-31
1979	_	14	Tallahassee	L	23-40
1980	_	9	Miami	W	10-9
1981	13	14	Tallahassee	W	27-19
1982	16	14	Miami (HC)	L	7-24
1983	6	_	Tallahassee	W	17-16
1984	4	15	Miami	L	3-38
1985	11	10	Tallahassee	W	35-27
1986	1	20	Miami	W	41-23
1987	3	4	Tallahassee	W	26-25
1988	6	1	Miami	W	31-0
1989	2	9	Tallahassee	L	10-24
1990	9	2	Miami	W	31-22
1991	2	1	Tallahassee	W	17-16
1992	2	3	Miami	W	19-16
1993	3	1	Tallahassee	L	10-28
1994	13	3	Miami	W	34-20
1995	_	1	Tallahassee	L	17-41
1996	6	3	Miami	L	16-34
1997	_	4	Tallahassee	L	0-47
1998	_	9	Miami	L	14-26
1999	19	1	Tallahassee	L	21-31
2000	7	1	Miami	W	27-24
2001	2	14	Tallahassee	W	49-27
2002	1	9	Miami	W	28-27
2003	2	5	Tallahassee	W	22-14
2003	10	9	Miami (Orange Bowl)	W	16-14
2004	5	4	Miami	W (OT)	
2005	9	14	Tallahassee	L	7-10
2006	11	11	Miami	L	10-13
2007	_	_	Tallahassee	W	37-29
2008	_	_	Miami Gardens, Fla	L	39-41
2009	_	18	Tallahassee	W	38-34
2010	13	23	Miami Gardens, Fla.	L	17-45
2011	_		Tallahassee	L	19-23
2012	_	14	Miami Gardens, Fla.	L	20-33
2013	7	3	Tallahassee	L	14-41
2014	_	2	Miami Gardens, Fla.	L	26-30
2015		12	Tallahassee	L	24-29
2016	10	21	Miami Gardens, Fla. Tallahassee	L W	19-20
2017	12 17	_	Miami Gardens, Fla.	W	24-20
2018 2019	- 17	_	Tallahassee	W	28-27 27-10
2019	12	_	Miami Gardens, Fla.	W	52-10
2020	12	_	wiaiiii Gaiuelis, Fla.	V V	JZ-1U

Miami: Florida State leads, 20-18 Tallahassee: Miami leads, 16-10 Neutral Site: Miami leads, 1-0



"BREAK OUT THE CHAIN AGAIN!" NEWEST CHAIN COMES OUT VS. BAMA

- When DL **Jordan Miller** recovered a fumble in the third quarter of Miami's season opener vs. Alabama, fans across the country awaited the unveil of the newest turnover chain version 5.0 for 2021.
- The chain has previously featured a charm in the shape of the iconic 'U' (2017), Sebastian the Ibis (2018), the notorious '305' Miami area code (2019) and the famous school logo inside the state of Florida (2020). The newest charm, in the shape of a Miami helmet, weighs one kilogram and is encrusted with 2,754 sapphires. The fifth iteration of the chain is 34 inches long and weighs 3.5 kilograms (with no charm).
- The chain took roughly three and a half months to complete, and was designed by famed jeweler Anthony "AJ the Jeweler" Machado. He is the architecht behind all five chains and "Touchdown Rings."
- S James Williams has worn the turnover chain twice this season on interceptions against Pittsburgh and Central Conn. State, while S Avantae Williams wore it for the first time out last time out vs. Georgia Tech.
- From the start of 2017 the year of unveiling of the first turnover chain through 2020, UM was tied for third among all Power 5 programs in turnovers forced (92) and ranks No. 3 in turnovers forced per game (1.84).

Turnover Chain 5.0: Who Wore It, Where, When and Why? A Breakdown of Miami's Turnovers in 2021

Date	Player	Opponent	Turnover	Quarter (Time Left)
Oct. 30	Avantae Williams	Georgia Tech	interception	1st (1:30)
Oct. 23	James Williams	at Pittsburgh	interception	4th (4:07)
Oct. 23	Tyrique Stevenson	at Pittsburgh	interception	2nd (5:37)
Oct. 16	Jahfari Harvey	at North Carolina	interception	1st (10:56)
Sept. 30	Corey Flagg, Jr.	Virginia	interception	3rd (10:25)
Sept. 25	James Williams	Central Conn. State	interception	3rd (12:40)
Sept. 11	Amari Carter	App State	interception	1st (9:58)
Sept. 4	Jordan Miller	Alabama	fumble recovery	3rd (3:19)

Turnover Chain 4.0: Who Wore It, Where, When and Why? A Breakdown of Miami's Turnovers in 2020

Date	Player	Opponent	Turnover	Quarter (Time Left)
Dec. 5	Marcus Clarke	at Duke	interception	4th (3:32)
Dec. 5	Amari Carter	at Duke	fumble recovery	4th (10:44)
Dec. 5	Dominic Mammarelli	at Duke	fumble recovery	3rd (04:38)
Dec. 5	Corey Flagg	at Duke	fumble recovery	3rd (10:58)
Dec. 5	Quincy Roche	at Duke	fumble recovery	2nd (04:01)
Nov. 14	Te'Cory Couch	at Virginia Tech	interception	4th (5:52)
Nov. 6	DJ Ivey	at NC State	interception	4th (2:36)
Oct. 24	Quincy Roche	Virginia	fumble recovery	4th (0:00)
Oct. 17	Quincy Roche	Pittsburgh	fumble recovery	3rd (6:21)
Oct. 10	Gilbert Frierson	at Clemson	fumble recovery	3rd (12:34)
Sept. 26	Bubba Bolden	Florida State	interception	4th (14:13)
Sept. 26	Al Blades, Jr.	Florida State	interception	3rd (5:36)
Sept. 26	Jaelan Phillips	Florida State	interception	2nd (11:21)
Sept. 19	Zach McCloud	at Louisville	fumble recovery	4th (1:01)
Sept. 19	Amari Carter	at Louisville	fumble recovery	2nd (0:00)
Sept. 19	Al Blades, Jr.	at Louisville	interception	2nd (1:36)

From 2017 (the first year of the Turnover Chain) through end of 2020:

lurnovers Forced by Power 5 Teams (Overall)	Turnovers Per Game Forced by Power 5 Teams (Per Game)
1) Clemson - 97	1) Iowa - 1.96
2) Alabama - 95	2) Syracuse - 1.92
T-3) Miami - 92	3) Miami - 1.84
T-3) lowa - 92	4) Arizona State - 1.84
T-3) Syracuse - 92	5) Wisconsin - 1.83

miamion college gameda4

DATE	SITE (OPPONENT)	W/L	SCORE
10/10/2020	Clemson, S.C. (Clemson)	L	42-17
9/26/2020	Miami Gardens, Fla. (Florida State)	W	52-10
9/19/2020	Louisville, Ky. (Louisville)	W	47-34
8/24/2019	Orlando, Fla. (Florida)	L	20-24
12/2/2017	Charlotte, N.C. (Clemson)	L	3-38
11/11/2017	Coral Gables, Fla. (Notre Dame)	W	41-8
11/2/2013	Tallahassee, Fla. (Florida State)	L	14-41
9/6/2008	Gainesville, Fla. (Florida)	L	3-26
9/4/2006	Miami, Fla. (Florida State)	L	10-13
11/5/2005	Blacksburg, Va. (Virginia Tech)	W	27-7
10/23/2004	Raleigh, N.C. (NC State)	W	45-31
10/11/2003	Tallahassee, Fla. (Florida State)	W	22-14
1/3/2003	Tempe, Ariz. (Ohio State)	L	24-31
11/9/2002	Knoxville, Tenn. (Tennes=see)	W	26-3
9/7/2002	Gainesville, Fla. (Florida)	W	41-16
1/3/2002	Pasadena, Calif. (Nebraska)	W	37-14
11/17/2001	Miami, Fla. (Syracuse)	W	59-0
10/13/2001	Tallahassee, Fla. (Florida State)	W	49-27
11/4/2000	Miami, Fla. (Virginia Tech)	W	41-21
10/7/2000	Miami, Fla. (Florida State)	W	27-24
11/13/1999	Blacksburg, Va. (Virginia Tech)	L	10-43
12/5/1998	Miami, Fla. (UCLA)	W	49-45
10/7/1995	Tallahassee, Fla. (Florida State)	L	17-41
10/8/1994	Miami, Fla. (Florida State)	W	34-20

Miami / Coral Gables: 7-1 record

Away: 7-4 record

Neutral Site: 1-3 record



SMITH HAS BEEN BALLING, HAULS IN TOUCHDOWNS IN BACK-TO-BACK GAMES

- After seeing limited action in 2020 and finishing his true freshman season with just two catches,
 WR Key'Shawn Smith has played a big role for the Hurricanes' offense through the first nine games of 2021.
- Smith put together the best game of his collegiate career in a road win against Pittsburgh (Oct. 30), hauling in three catches including a career-long 57-yard catch and a 13-yard touchdown, the first of his career.
- He followed that with three catches, 35 yards and another touchdown in the win vs. Georgia Tech last time out.
- Smith earned a starting wide receiver spot after a strong offseason, and been up to the task with 30 catches
 totaling 387 yards through the first nine games of the season. In UM's game against Michigan State, Smith
 finished with four catches totaling 50 yards. He had a career-best seven catches versus North Carolina.
- Originally a Washington State signee, Smith was able to join the Hurricanes after a coaching change in Pullman.
 A native of San Diego, the young speedster totaled 46 catches for 808 yards as a HS senior.

DEFENSE TIED FOR No. 12 IN FBS IN TFLs THROUGH FIRST TEN WEEKS

- Miami Football fans witness a familiar sight on Saturdays this fall as **Manny Diaz** assumed his responsibilities as playcaller and defensive coordinator; Diaz was defensive coordinator at Miami from 2016- 2019.
- Miami was one of just 11 teams in FBS and the only one from ACC to record 10 tackles for loss in Week 1.
- UM was tied for No. 12 in FBS tackles for loss after Week 10; Miami is averaging 6.9 tackles for loss per game.
- The Hurricanes defense has featured at least one player with 15 tackles for loss for three straight years; **Jaelan Phillips** (15.5) in 2020, **Gregory Rousseau** (19.5) in 2019 and **Jonathan Garvin** (18.0) in 2018.
- Including Diaz's time as head coach, Miami has had multiple defensive players record double-digit tackles for loss in four of his five seasons at The U, including Phillips (15.5) and Quincy Roche (14.5) a season ago.
- The Hurricanes are the only team since Diaz's arrival to Coral Gables in 2016 to rank among the top five in all of FBS in tackles for loss each year; Miami was No. 4 in 2020 (8.6 per game), No. 4 in 2019 (8.3), No. 1 in 2020 (10.5), No. 4 in 2017 (8.5) and No. 5 in 2016 (8.3). So far, Miami ranks No. 10 in FBS at 8.7 per game.

BROTHERLY LOVE: BORREGALES NOW 4-5 FROM 40-50 YARDS THIS SEASON

- A year after his older brother Jose became the first Lou Groza Award winner in program history, **Andres "Andy" Borregales** entered his true freshman season at The U as Miami's starting placekicker for 2021.
- Earlier this year, Andy connected on a 55-yard field goal that was the longest by a freshman in UM history.
- After missing a kick off the uprights against Virginia as time expired in the fourth quarter, he rebounded with two field goals of 40+ yards in a close loss to North Carolina, hitting from both 44 yards and 42 yards.
- Andy connected on his lone two field goal attempts and one extra point attempt versus Alabama.
- The freshman went 3-for-4 vs. App State, including the game-winning 43-yard field goal with 2:04 left.
- Jose was Miami's first consensus All-America since 2004 in his lone season at The U, finishing 20-for-22 on field goal attempts and a perfect 37-for-37 on extra point attempts. He passed on #30 to his brother.

MIAMI SET FBS RECORD FOR NET PUNTING, HEDLEY OFF TO GOOD START

- A finalist for the Ray Guy Award honoring the nation's top punter a year ago, P **Lou Hedley** delivered one of the best seasons by a punter in FBS history in 2020 his second year with the Miami Hurricanes.
- UM set the FBS record (minimum 40 punts) for net punting with an average of 44.96 yards per punt, besting the mark by San Diego State in 1996 (44.94). Hedley ranked second in FBS in punting (47.3).
- Hedley was named to the All-America Second Team by the Associated Press and the All-ACC Second Team. A
 former Australian Rules Football player, the 28-year-old Hedley hails from Mandurah Australia.
- The veteran averaged 47.4 yards on five punts versus Alabama with a long punt of 54 yards in Atlanta.

TRANSFER PORTAL ADDITIONS HAVE PLAYED BIG ROLES IN FIRST HALF

- Miami added several important players via transfer portal once again this offseason, including CB Tyrique Stevenson (from Georgia), WR Charleston Rambo (from Oklahoma), DE Deandre Johnson (from Tennesee) and OL Justice Oluwaseun (from UNLV). All have factored heavily into UM's first half of 2021.
- Stevenson has 23 tackles and three PBUs, while Rambo leads Miami with 44 catches totaling 422 yards.

LASHLEE'S "POWER SPREAD" OFFENSE PAID DIVIDENDS IN YEAR ONE

- In his first year as Miami's offensive coordinator, Rhett Lashlee's installation of an up-tempo "power spread" offense made a clear impact for Miami. Lashlee joined the Hurricanes in January 2020 from SMU.
- In Lashlee's first season as coordinator in Coral Gables, the Hurricanes jumped to No. 32 in FBS in total offense (from No. 98), No. 29 in passing offense (from No. 52), No. 26 in scoring offense (from No. 90), No. 17 in red zone offense (from No. 122) and No. 20 in first downs gained offense (from No. 84).
- Joining Lashlee on the offensive coaching staff in 2020 were OL coach Garin Justice, who had served as an
 offensive coordinator at UNLV, and WR coach Rob Likens, who was an OC during his time at Arizona State.

active procanes

Baltimore Ravens:

DL Calais Campbell

Buffalo Bills:

S Jaquan Johnson OL Jon Feliciano DE Gregory Rousseau

Chicago Bears:

S Deon Bush CB Artie Burns TE Jimmy Graham P Pat O Donnell

Cleveland Browns:

DE Joe Jackson TE David Njoku

Green Bay Packers:

LB Jonathan Garvin

Houston Texans:

TE Brevin Jordan

Indianapolis Colts:

DE Al-Quadin Muhammad

Jacksonville Jaguars:

OL Brandon Linder LB Shaquille Quarterman S Rayshawn Jenkins WR Phillip Dorsett

Las Vegas Raiders:

LB Denzel Perryman

Miami Dolphins:

DE Jaelan Phillips WR Allen Hurns

Minnesota VIkings:

WR K.J. Osborn TE Chris Herndon

New York Giants:

DL Trent Harris LB Quincy Roche

New York Jets:

WR Braxton Berrios S Adrian Colbert S Sheldrick Redwine

Seattle Seahawks:

RB DeeJay Dallas RB Travis Homer

Tampa Bay Buccaneers:

CB Dee Delanev

Washington Football Team:

Ereck Flowers



- Following the departure of TE **Brevin Jordan**, who declared for the NFL after a standout career at UM, veteran **Will Mallory** is next in line to carry the torch for the tight end factory that is Miami Football. Mallory has flashed the ability to be a dominant figure during his three seasons at The U; during a three-game injury absence for Jordan last year, Mallory totaled 10 catches, 187 yards and three touchdowns. He has started all eight games.
- In his three seasons entering 2021, Mallory has totaled 43 receptions, 659 yards and seven TDs. Over the last two games, Mallory has totaled six catches for 102 yards and has posted touchdowns in both of UM'as last two wins.
- A football legacy, Mallory's grandfather Bill Mallory is the winningest coach in Indiana University history. His father, Mike, spent last season as assistant special teams coordinator of the Jacksonville Jaguars.

HURRICANES SIGNED RECRUITING CLASS RANKED AMONG NATION'S BEST

- The Hurricanes reeled in a top-10 recruiting class in 2021, nabbing signatures from 10 ESPN top 300 prospects and 10 players ranked in the 247Sports Composite Top 247. UM's class was rated #9 by ESPN. Miami signed 21 prospects during the early signing period, with 18 of them hailing from the state of Florida. 15 of those 21 players call either Miami-Dade, Broward or Palm Beach County home otherwise known as "The State of Miami."
- The Hurricanes signed 10 players ranked in the Rivals' top 250 prospects for the Class of 2021.
- Four members were named to the Adidas All-American Bowl while another five players were named to the Under Armour All-America Game. Miami signed two five-star recruits for the first time since 2012.

VETERAN BACK HARRIS, NAMED ONE OF CFB's "FREAKS" BUT WILL MISS REST OF SEASON

- RB **Cam'Ron Harris** cracked the annual "Freaks" list from college football writer Bruce Feldman of The Athletic, who named Harris No. 50 in his list of the top 100 freaky athletes in the sport entering 2021. Harris ran for 1,385 yards and 17 touchdowns in his first three seasons with the Hurricanes.
- Harris suffered a season-ending injury in Miami's loss at North Carolina and underwent surgery.
- Harris had posted back-to-back 100-yard games in two outings prior to the injury, marking the second time he has posted back-to-back performances and first time since doing it last year in the first two games.
- In a loss against Virginia (Sept. 30), Harris posted 111 yards on 14 carries with two touchdowns. Harris now has 22 career rushing touchdowns, which ranks 10th all-time at Miami. He surpassed Clinton Portis, who was previously 10th with 21 touchdowns, with his pair against the Cavaliers.

#50 Cam'Ron Harris, Miami, running back

"In three seasons Harris has run for 1,385 yards and 17 touchdowns. At 5-10, 214 pounds, he hit 23.07 MPH, which is one of the fastest speeds registered by anyone, college or pro, in game action. His 75-yard touchdown run against Louisville is a good example of that burst. His 3-cone time of 6.88 would've topped any running back at the 2020 combine. Harris also squats 525 pounds and benches 365."

FOUR PROCANES, TWO FIRST ROUNDERS SELECTED IN 2021 NFL DRAFT

- Four Hurricanes were selected in the 2021 NFL Draft: **Jaelan Phillips** (first round, Miami), **Gregory Rousseau** (first round, Buffalo), **Brevin Jordan** (fifth round, Houston) and **Quincy Roche** (sixth round, Pittsburgh.). For 47 consecutive years, Miami has had at least one player selected in the NFL Draft. With Phillips off the board at No. 18 and Rousseau at No. 30, UM had two first-round selections for the first time since 2015. UM had at least one DE drafted for the fifth straight year.
- The University of Miami leads all programs in the ACC in draft picks since 2000 (123). No program in the ACC had more alumni on NFL 53-man rosters than the Hurricanes did entering Week 1 of the 2020 NFL season, when Miami boasted 31 former players and more who were on practice squads. Miami had 25 players on active 53-man rosters as of the roster cutting deadline entering 2021.

HURRICANES HAVE FEATURED NEW FACES, FIRST-TIME STARTERS IN 2021

- In addition to several key returners, the Miami Hurricanes have seen several newcomers and first-year starters feature through the first eight games of 2021. S **Kam Kinchens** made his first career start last time out.
- Miami's offense featured three new starters in the early going: WR **Key'Shawn Smith**, who saw limited action as a backup last year, WR **Charleston Rambo**, who transferred from Oklahoma and is in his first year at UM, and OL **Jalen Rivers**, who started at left guard but is out for the season to injury.
- In addition to those three players, OL **Justice Oluwaseun** a UNLV transfer has started, as has QB **Tyler Van Dyke**, who took over for QB **D'Eriq King** and has started the last five games under center. On defense, LB **Corey Flagg** has started all eight games while LB **Keontra Smith** started through the first two games before an injury versus App State. DE **Zach McCloud** and DE **Jahfari Harvey** are in their first full seasons as starters.
- S **James Williams** made the first start of his career in a win over Central Connecticut State (Sept. 25) and has started five straight games. CB **Tyrique Stevenson** is also in his first year with the Hurricanes in 2021.

D'ERIQ KING'S SEASON OVER DUE TO SURGERY FOR SHOULDER INJURY, WAS POISED FOR BIG SEASON

- QB **D'Eriq King** spent the first four seasons of his career at the University of Houston; 2021 marked the first time since high school he has had the same coordinator in back-to-back years (**Rhett Lashlee**). The veteran entered 2021 as one of just 11 quarterbacks in FBS with more than 30 career starts at QB.
- King was named a preseason watch list for several major awards, including the Johnny Unitas Golden Arm Award, the Davey O'Brien Award (top quarterback) and the Maxwell Award (player of the year). The Manvel, Texas native is responsible for more than 11,000 yards during his illustrious career 8,378 passing yards, 2,055 rushing yards, 520 receiving yards, 29 punt return yards and 260 kick return yards a total of 11,242. He totaled 3,224 yards (2,686 passing, 538 rushing) in 2020.
- King set an FBS record with at least one rushing touchdown and one passing touchdown in 16 straight games, a streak that ended at Louisville in 2020; he bested Florida QB Tim Tebow's FBS record (15). King became the first Miami QB in history to rush for 100 yards in a game in a win at NC State in 2020.



OFFENSE

Pos.	Name	2016	2017	2018	2019	2020	2021	Career
OL	Navaughn Donaldson, Sr.	-	10	12	12	0	7	41
OL	DJ Scaife, Jr., Jr.	-	-	7	13	11	6	37
OL	Corey Gaynor, R-Jr.	-	1	0	13	11	3	28
OL	Jakai Clark, So.	-	-	-	12	9	6	27
OL	Zion Nelson, So.	-	-	-	13	7	9	29
WR	Mike Harley, Sr.	-	5	4	4	8	9	30
TE	Will Mallory, Jr.	-	-	1	8	6	9	24
QB	D'Eriq King	-	-	-	-	11	3	14
OL	Jarrid Williams	-	-	-	-	11	7	17
RB	Cam'Ron Harris	-	-	-	3	10	6	19

DEFENSIVE RETURNERS - CAREER STARTS (AT LEAST FIVE STARTS AT MIAMI)

DEFENSE

	ITOL							
Pos.	Name	2016	2017	2018	2019	2020	2021	Career
LB	Zach McCloud, R-Sr.	11	11	9	1	8	8	46
DL	Jonathan Ford, Sr.	-	-	-	13	9	8	30
S	Amari Carter, Sr.	-	-	2	5	10	7	24
CB	DJ Ivey, Jr.	-	-	-	6	11	1	18
S	Gurvan Hall, Jr.	-	-	-	11	4	4	19
CB	Al Blades, Jr.	-	-	-	7	7	0	14
S	Bubba Bolden	-	-	-	1	9	7	17

SEVERAL HURRICANES EARN MAJOR PRESEASON RECOGNITION

• Several Hurricanes on both sides of the ball were selected as players to watch for major awards entering 2021, including some who earned preseason All-America and all-conference recognition:

Player	Award	honor
D'Eriq King	Maxwell Award	college football's top offensive player
	Davey O'Brien Award	top quarterback
	Walter Camp POTY	college football's player of the year
Bubba Bolden	Bednarik Award	top defensive player
	Thorpe Award	top defensive back
	Nagurski Trophy	defensive player of the year
Michael Harley	Biletnikoff Award	top pass catcher
Will Mallory	Mackey Award	top tight end
Clay James	AFCA Good Works Team	community service
Zion Nelson	Outland Trophy	top interior lineman
Jarrid Williams	Outland Trophy	top interior lineman
Lou Hedley	Ray Guy Award	top punter
Jaylan Knighton	Paul Hornung Award	most versatile player



MANNY DIAZ

HEAD COACH | THIRD SEASON AT MIAMI (THIRD OVERALL) | 19-14

Manny Diaz, who has deep roots in the Miami community and catapulted the Hurricane's defense to elite status during his three years as the team's defensive coordinator from 2016-2018, was announced as the 25th head coach of the University of Miami football program on Sun., Dec. 30.

"Manny is one of the nation's elite coaches and the Canes Family has already embraced him and his incredible work ethic over the past three years," said UM Director of Athletics Blake James upon his hiring. "He is absolutely the passionate and innovative leader that our program needs, and we will work together to build an incredible staff to move our program back into championship contention."

In his most recent season as head coach of the Hurricanes in 2020, Diaz led Miami to an 8-3 overall record, including a 7-2 mark in Atlantic Coast Conference play, and an appearance in the Cheez-It Bowl. Miami won seven games in ACC play for the second time with Diaz on staff (2017) and the third time overall.

During his 20-year coaching career, Diaz, the son of a former Miami mayor, also named Manny Diaz, has coached in 19 bowl games, amassing a 13-6 record in bowls, and has coached numerous all-conference and NFL players at six collegiate institutions.

Diaz, who has an impressive resume during nearly two decades as a defensive specialist coaching several collegiate programs, accepted his dream job of leading a Hurricanes team he believes is destined to return to the top echelon of collegiate football in the years to come.

Miami delivered another stellar season on defense in 2018. The Hurricanes ranked No. 4 in the nation in total defense and ranked No. 1 in several categories,

including tackles for loss, third down conversion percentage and passing yards allowed. Defensive tackle Gerald Willis earned All-American honors from several outlets while linebacker Shaq Quarterman was named to the All-ACC First Team - one of eight all-conference picks.

Continuing the impressive trends from Diaz's first year running the defense, the Hurricanes ranked among the nation's leaders in several defensive categories in 2017, including first nationally in team sacks, third nationally in tackles for loss and ninth nationally in opponent yards per play. Five Hurricanes on the defensive side of the ball earned 2017 All-ACC honors while another three picked up Honorable Mention recognition. Thanks in large part to his dominating unit, Miami also ranked No. 5 nationally in turnover margin, No. 8 nationally in fumbles recovered and No. 15 nationally in passes intercepted.

Miami's defense enjoyed vast improvements under Diaz' watch and served as one of the top units both in the ACC and nationally in his first season in 2016. At the conclusion of the 2016 season, Miami was ranked No. 20 nationally in total defense (up from No. 69 the previous season), No. 9 in yards per play (No. 86 in 2015), No. 12 in scoring defense (No. 77 in 2015), No. 5 in tackles for loss (No. 105 in 2015), No. 22 in team sacks (No. 70 in 2015) and tied for No. 8 in defensive touchdowns allowed (No. 61 in 2015).

Miami was the only team in the country to start three true freshmen linebackers, and the Hurricanes' trio of Zach McCloud, Michael Pinckney and Shaquille Quarterman helped anchor the unit. Three defensive players earned ACSMA All-ACC honors - senior defensive backs Corn Elder (second team) and Rayshawn Jenkins (honorable mention) and Quarterman at linebacker (honorable mention).

In 2015, Diaz's defensive unit helped Mississippi State to a 9-4 record and a victory over NC State in the Belk Bowl. His defensive unit held opponents to just 23.2 points per game and ranked in the nation's top 10 in red zone defense and tackles for loss.

THE DIAZ FILE

Hometown: Miami, Fla.

College: Florida State University, 1995

Birthdate: March 13, 1974

Wife: Stephanie

Children: Colin, Gavin, Manny

COACHING CAREER

Florida State (Graduate Assistant), 1998-1999

North Carolina State (Graduate Assistant), 2000-01

North Carolina State (Linebackers), 2002-2003

North Carolina State (Safeties/Special Teams), 2004-05

Middle Tennessee State (Defensive Coordinator/Safeties), 2006-07

Middle Tennessee State (Defensive Coordinator/LBs), 2008-09

Mississippi State (Defensive Coordinator/LBs), 2010

Texas (Defensive Coordinator/LBs), 2011-13

Louisiana Tech (Defensive Coordinator / LBs) - 2014

Mississippi State (Defensive Coordinator) - 2015

Miami (Defensive Coordinator / LBs) - 2016-2018

Miami (Head Coach) - 2019 -



GAME TEN - FLORIDA STATE



Diaz spent one season, 2014, at Louisiana Tech and his impact was felt in a big way. The Bulldogs led the nation in turnovers gained (42) with 16 fumble recoveries and 26 interceptions. Before his stop at Louisiana Tech, Diaz coached three seasons at Texas (2011-13). His 2011 defensive unit ranked ninth in total yards per play.

In 2010, during his first stint at Mississippi State, Diaz guided a defense that ranked No. 22 in the nation in scoring defense (19.9 ppg), No. 17 in rushing defense (214.9 ypg) and No. 17 in tackles for loss (7.0 pg). MSU also finished ranked No. 13 in red-zone defense (.730) and No. 22 in turnovers forced (28) nationally in 2010.

Before his first stop at Mississippi State, Diaz spent four seasons as defensive coordinator at Middle Tennessee State. Diaz coached linebackers for two years after mentoring the safeties during his first two years.

Diaz spent the 2000 and 2001 seasons at NCSU as a graduate assistant working primarily with the linebackers. During that time, the Wolfpack went to two bowl games and became the first ACC team to beat Florida State in Tallahassee.

Diaz began his coaching career at Florida State in 1998. In his two years as a graduate assistant, he was on the same coaching staff as former Miami head coach Mark Richt and was part of the Seminoles' national title-winning coaching staff in 1999.

Diaz and his wife Stephanie have three sons: Colin, Gavin and Manny.



THE LAST TIME...

TEAM

Score 40-50 Points: 42 at North Carolina, 10/16/21, NC 45-42 Score 50-60 Points: 52 vs. Florida State, 9/26/20, UM 52-10 Score 60-70 Points: 69 vs. Central Connecticut State, 9/25/21, UM 69-0 Score 70-80 Points: 77 vs. Savannah State, 9/8/18, UM 77-0 200+ Rushing Yards: 322 vs. Central Connecticut State, 9/25/21, UM 69-0

400+ Passing Yards: 426 at Pittsburgh, 10/30/21, UM 38-34 **500+ Total Yards**: 563 vs. Georgia Tech, 11/6/21, UM 33-30 **Force Five Turnovers**: at Duke, 12/5/20, UM 48-0 (5) **Force Three Lost Fumbles**: vs. North Carolina, 9/27/18, UM 47-10 **Force Four Lost Fumbles**: at Duke, 12/5/20, UM 48-0 (5)

Hold Opponent Under 100 Yards Rushing: 68 at Pittsburgh, 10/30/21, UM 38-34 Hold Opponent Under 100 Yards Passing: 73 at Georgia Tech, 11/10/18, GT 27-21 Hold Opponent Under 100 Total Yards: 78 vs. Savannah State, 9/8/18, UM 77-0 Play An Overtime Game: vs. Georgia Tech, 10/19/19, GT 28-21 (1 OT)

Win On Final Play Of Game: at Duke, 10/31/15, UM 30-27

SPECIAL TEAMS

Kickoff Return For TD By Hurricane: Corn Elder at Duke, 10/31/15, 91 yards, eight laterals, UM 30-27

By Opponent: Jalen Virgil, App State, 9/11/21, 100 yards, UM 25-23

Punt Return For TD By Hurricane: DeeJay Dallas, Pittsburgh, 11/24/18, 65 yards, UM 24-3

By Opponent: DJ Matthews, Florida State, 10/6/18, 74 yards, UM 28-27

Missed Extra Point By Hurricane: Camden Price vs. Central Connecticut State, 9/25/21, UM 69-0

By Opponent: Greg Huegel, Clemson, 10/24/15, CU 58-0

Blocked Punt Return For TD By Hurricane: Scott Patchan vs. Savannah State, 9/8/18, UM 77-0, recovered and returned 10 yards, blocked by Nesta Jade Silvera

By Opponent: Bill Schautz, Virginia, 11/07/09, 20-yard return, blocked by Trey Womack, UM 52-17 **Blocked Field Goal By Hurricane**: Bubba Bolden (twice), at Clemson, 10/10/20, Clemson 42-17

By Opponent: Team, App State, 9/11/21, UM 25-23

Blocked Punt By Hurricane: Nesta Jade Silvera vs. Savannah State, 9/8/18, UM 77-0

By Opponent: Charles Snowden, vs. Virginia, 11/18/17, UM 44-28

60+ Yard Punt By Hurricane: Lou Hedley vs. Virginia, 10/30/21, 62 yards, VA 30-28 **By Opponent**: Pressley Harvin III vs. Georgia Tech, 10/14/17, 62 yards, UM 25-24 **70+Yard Punt By Hurricane**: Justin Vogel vs. Clemson, 10/24/15, 73 yards, CU 58-0

By Opponent: Ben Arndt, Georgia Tech, 11/19/05, 78 yards, GT 14-10

50+Yard Field Goal By Hurricane: Andy Borregales, Michigan State, 9/18/21, 55 yards, MSU 38-17

By Opponent: Christopher Dunn, at NC State, 11/6/20, 53 yards, UM 44-41

Four Field Goals-Game By Hurricane: Jose Borregales, at Louisville, 9/19/20, (48, 57, 22, 40), UM 47-34

By Opponent: Alex Kessman, at Pittsburgh, 10/26/19, (54, 24, 29, 29), UM 16-12

Five Field Goals-Game By Hurricane: Michael Badgley at Pittsburgh, 11/27/15, (33, 48, 23, 45, 29), UM 29-24

By Opponent: Devin Barclay, Ohio State, 9/11/10, (24, 41, 21, 24, 24), OS 36-24

DEFENSE

Interception Return For TD By Hurricane: Jahfari Harvey vs. North Carolina, 10/16/21, 33 yards, UNC 45-42

By Opponent: Jacob Phillips, LSU, 9/2/18, 45 yards, LSU 33-17

 $\textbf{Fumble Return For TD By Hurricane}: Jon Garvin vs. North Carolina, 9/27/18, 9 \ yards, UM \ 47-10$

By Opponent: Jaylon King, Georgia Tech, 11/6/21, 40 yards, UM 33-30 **Safety Recorded By Hurricanes**: vs. App State, 9/11/21, UM 25-23

By Opponent: vs. Virginia, 9/30/21, VA 30-28
Shutout at Home By Hurricanes: vs. Central Connecticut State. 9/25/21, UM 69-0

By Opponent: vs. Clemson, 10/24/15, CU 58-0

Shutout On Road By Hurricanes: at Duke, 12/5/20, UM 48-0

By Opponent: at Florida State, 10/4/97, FSU 47-0

OFFENSE

100-Yard Rushing-Game By Hurricane: Jaylan Knighton (162 yards, 32 carries) vs. Georgia Tech, 11/6/21, UM 33-30

 $\textbf{By Opponent:} \ \textbf{Ty Chandler (104 yards, 18 carries), vs. North Carolina, 10/16/21, UNC 45-42$

200-Yard Rushing-Game By Hurricane: Mark Walton (204, 11 carries), vs. Toledo, 9/23/17, UM 52-30

By Opponent: Michael Carter (308 yards, 24 carries), and Javonte Williams (236 yards, 23 carries), vs. UNC, 12/12/20, UNC 62-26

300-Yard Passing-Game By Hurricane: Tyler Van Dyke vs. Georgia Tech, 11/6/21, 389 yards, 22-of-34, UM 33-30

By Opponent: Devin Leary, NC State, 10/23/21, 310 yards, 24-of-42, UM 31-30

400-Yard Passing-Game By Hurricane: Tyler Van Dyke at Pittsburgh, 10/30/21, 426 yards, 32-of-42, UM 38-34

By Opponent: Teddy Bridgewater, Louisville, 12/28/13 (Russell Athletic Bowl in Orlando, Fla.), 447 yards, 35-of-45, UL 36-9

500-Yard Passing-Game By Hurricane: Stephen Morris vs. NC State, 9/29/12, 26-of-49, UM 44-37

By Opponent: Kenny Pickett, Pittsburgh, 10/30/21, 519 yards, 39-of-55, UM 38-34

 $\textbf{100-Yard Receiving-Game By Hurricane}: Charleston\ Rambo\ (10/30/21\ at\ Pittsburgh),\ 7\ catches,\ 101\ yards,\ UM\ 38-34$

By Opponent: Jordan Addison (10/30/21 at Pittsburgh), 8 catches, 145 yards, UM 38-34

200-Yard Receiving-Game By Hurricane: Charleston Rambo (11/6/21 vs. Georgia Tech, 7 catches, 210 yards, UM 33-30

By Opponent: Jamison Crowder, Duke, 11/24/12, 203 yards, 8 receptions, UM 52-45

Three Rushing TDs - Game By Hurricane: DeeJay Dallas vs. Bethune-Cookman (1, 51, 1), 9/14/19, UM 63-0

By Opponent: Javonte Williams, North Carolina (2, 1, 1), 12/12/20, UNC 62-26

Four Rushing TDs-Game By Hurricane: Mark Walton vs Florida Atlantic, 9/10/16, (7, 3, 16, 30), UM 38-10

By Opponent: Brandon Connette, Duke, 11/16/13, (2, 3, 1, 4), DU 48-30

Four Passing TDs-Game By Hurricane: Tyler Van Dyke vs. NC State, 10/23/21 (25, 53, 5, 4), VT 42-35

By Opponent: (4) Bryce Young vs. Alabama, 9/4/21 (37, 9, 25, 94), UA 44-13

Five Passing TDs-Game By Hurricane: D'Eriq King at NC State, 11/6/20 (3, 39, 20, 17, 54), UM 44-41

By Opponent: Sam Bradford, Oklahoma, 9/8/07, (23, 24, 6, 30, 9), OU 51-13

Six Passing TDs-Game By Hurricane: Jarren Williams vs. Louisville, 11/9/19, (67, 14, 10, 17, 31, 28), UM 52-27 Three Receiving TDs-Game By Hurricane: Leonard Hankerson at Clemson, 10/2/10, (22, 65, 7), UM 30-21

By Opponent: Dalton Keene, Virginia Tech, 10/5/19, (20, 17, 5), VT 42-35

Team Statistics	UM	OPP
SCORING	296	272
Points Per Game	32.9	30.2
Points Off Turnovers	31	48
FIRST DOWNS	222	191
Rushing	79	71
Passing	108	103
Penalty	35	17
RUSHING YARDAGE	1293	1219
Yards gained rushing	1548	1552
Yards lost rushing	255	333
Rushing Attempts	326	304
Average Per Rush	4.0	4.0
Average Per Game	143.7	135.4
TDs Rushing	16	13
PASSING YARDAGE	2793	2430
Comp-Att-Int	216-332-8	212-347-7
	8.4	7.0
Average Per Pass	12.9	11.5
Average Per Catch		_
Average Per Game	310.3	270.0
TDs Passing	20	18
TOTAL OFFENSE	4086	3649
Total Plays	658	651
Average Per Play	6.2	5.6
Average Per Game	454.0	405.4
KICK RETURNS: #-Yards	10-170	21-486
PUNT RETURNS: #-Yards	15-138	10-59
INT RETURNS: #-Yards	7-113	8-35
KICK RETURN AVERAGE	17.0	23.1
PUNT RETURN AVERAGE	9.2	5.9
INT RETURN AVERAGE	16.1	5.0
FUMBLES-LOST	12-6	9-1
PENALTIES-Yards	63-594	70-661
Average Per Game	66.0	73.4
PUNTS-Yards	40-1790	50-2215
Average Per Punt	44.8	44.3
Net punt average	43.3	40.3
KICKOFFS-Yards	58-3419	55-3420
Average Per Kick	58.9	62.2
Net kick average	39.4	41.4
TIME OF POSSESSION/Game	27:27	32:30
3RD-DOWN Conversions	53/129	60/145
3rd-Down Pct	41%	41%
4TH-DOWN Conversions	7/14	6/13
4th-Down Pct	50%	46%
SACKS BY-Yards	23-176	27-147
MISC YARDS	23-170	
		0
TOUCHDOWNS SCORED	33	30
FIELD GOALS-ATTEMPTS	12-16	13-18
ON-SIDE KICKS	0-0	0-0
RED-ZONE SCORES	(32-39) 82%	(26-27) 96%
RED-ZONE TOUCHDOWNS	(22-39) 56%	(17-27) 63%
PAT-ATTEMPTS	(34-35) 97%	(31-31) 100%
ATTENDANCE	265046	97477
Games/Avg Per Game	6/44174	2/48738
Neutral Site Games		1/71829

Score by Quarters	1st	2nd	3rd	4th	ОТ	Total
Miami (FL)	82	75	92	47	0	296
Opponents	60	93	66	53	0	272

gp	att			net	avg	td	lg 10	avg	
-									
									.7
									.0
									.5
									.3
									.0
									.1
									.0
9	304	1552	333	1219	4.0	13	71	135	.4
an	offi	0 00m	n ott in	·+ n	ot	vde	+4	lα	ovala
									avg/g 268.4
									255.7
									147.0
									0.0
									0.0
									310.3
									270.0
3	100.0	0 212	- 0-11 1	01	. 1 2	-100	10	JT	210.0
ap	no.	yds	avg	td	Ig	avq	/a		
9	58	860		5	60				
9	35	341		3	27	37	.9		
9	30	387	12.9		57	43	.0		
9	21	336	16.0	1	45	37	.3		
9	19	216	11.4	2	57	24	.0		
5	13	167	12.8	2	60	33	.4		
6	11	119	10.8	1	83	19	.8		
8	9	101	11.2	1	75	12	.6		
8	6	77	12.8	1	19	9	.6		
9	5	86	17.2	1	29	9	.6		
4	4	25	6.2	0	12	6	.2		
6	2	64	32.0	1	44	10	.7		
1	1	7	7.0	0	7	7	.0		
2	1	4	4.0	0	4	2	.0		
4	1	3	3.0	0	3	0	.8		
9	216	2793	12.9	20	83				
9	212	2430	11.5	18	94	270	.0		
	5 6 9 3 2 1 2 7 8 2 9 9 7 6 6 7 9 9 9 9 9 9 9 9 9 9 9 9 9 9	5 102 6 71 9 27 3 40 2 8 1 1 2 11 7 40 8 5 2 3 9 1 1 2 9 1 7 1 6 1 7 12 9 326 9 304 9 304 9 326 9 304 9 150.7 1 213.9 7 0.0 2 0.0 9 150.7 9 133.0 9 58 9 35 9 30 9 11 8 9 35 9 11 1 21 9 133.0	5 102 482 6 71 411 9 27 106 3 40 161 2 8 91 1 1 45 2 11 46 7 40 148 8 5 16 2 3 24 9 1 12 1 2 5 9 1 1 7 1 0 6 1 0 7 12 0 9 326 1548 9 304 1552 gp effic com 7 165.81 122 3 120.76 81 1 213.91 17 7 0.00 0 2 0.00 0 9 150.79 216 9 133.00 212 gp no. yds 9 58 860 9 35 341 9 30 387 9 21 336 9 19 216 5 13 167 6 11 119 8 9 101 8 6 77 9 5 86 4 4 25 6 2 64 1 1 7 2 1 4 4 1 3 9 216 2793	5 102 482 18 6 71 411 5 9 27 106 2 3 40 161 65 2 8 91 0 1 1 45 0 2 11 46 2 7 40 148 108 8 5 16 0 2 3 24 11 9 1 12 0 1 2 5 1 9 1 1 0 7 7 1 0 0 6 1 0 7 7 12 0 36 9 326 1548 255 9 304 1552 333 gp effic comp-att-ir 7 165.81 124-195-4 3 120.76 81-122-4 1 213.91 11-14-0 7 0.00 0-10 2 0.00 0-00 9 150.79 216-332-5 9 133.00 212-347-7 gp no. yds avg 9 158 860 14.8 9 35 341 9.7 9 30 387 12.9 9 21 336 16.0 9 19 216 11.4 5 13 167 12.8 6 11 119 10.8 8 9 101 11.2 8 6 77 12.8 9 5 86 17.2 4 4 25 6.2 6 2 64 32.0 1 1 7 7.0 2 1 4 4.0 4 1 3 3.0 9 216 2793 12.9	5 102 482 18 464 6 71 411 5 406 9 27 106 2 104 3 40 161 65 96 2 8 91 0 91 1 1 45 0 45 2 11 46 2 44 7 40 148 108 40 8 5 16 0 16 2 3 24 11 13 9 1 12 0 12 1 2 5 1 4 9 1 1 0 1 7 1 0 0 0 0 6 1 0 7 -7 7 12 0 36 -36 9 326 1548 255 1293 9 304 1552 333 1219 gp effic comp-att-int p 7 165.81 124-195-4 63 3 120.76 81-122-4 66 1 213.91 11-14-0 78 7 0.00 0-1-0 0 2 0.00 0-0-0 0 9 150.79 216-332-8 65 9 133.00 212-347-7 61 gp no. yds avg td 9 58 860 14.8 5 9 35 341 9.7 3 9 30 387 12.9 2 9 21 336 16.0 1 9 19 216 11.4 2 5 13 167 12.8 2 6 11 119 10.8 1 8 9 101 11.2 1 8 6 77 12.8 1 9 5 86 17.2 1 4 4 25 6.2 0 6 2 64 32.0 1 1 1 7 7.0 0 2 1 4 4.0 0 4 1 3 3.0 0	5 102 482 18 464 4.5 6 71 411 5 406 5.7 9 27 106 2 104 3.9 3 40 161 65 96 2.4 2 8 91 0 91 11.4 1 1 45 0 45 45.0 2 11 46 2 44 4.0 7 40 148 108 40 1.0 8 5 16 0 16 3.2 2 3 24 11 13 4.3 9 1 12 0 12 12.0 1 2 5 1 4 2.0 9 1 1 0 1 1.0 7 1 0 0 0 0 0 9 3 26 1548	5 102 482 18 464 4.5 5 6 71 411 5 406 5.7 5 9 27 106 2 104 3.9 3 3 40 161 65 96 2.4 0 2 8 91 0 91 11.4 1 1 1 45 0 45 45.0 0 2 11 46 2 44 4.0 1 7 40 148 108 40 1.0 1 8 5 16 0 16 3.2 0 2 3 24 11 13 4.3 0 9 1 1 0 1 1.0 0 0 0 9 1 1 0 1 0 0 0 0 0 9 1 2<	5 102 482 18 464 4.5 5 40 6 71 411 5 406 5.7 5 57 9 27 106 2 104 3.9 3 16 3 40 161 65 96 2.4 0 29 2 8 91 0 91 11.4 1 31 1 1 45 0 45 45.0 0 45 2 11 46 2 44 4.0 1 20 7 40 148 108 40 1.0 1 24 8 5 16 0 16 3.2 0 4 2 3 24 11 13 4.3 0 16 9 1 12 0 12 12.0 0 12 1 2 5 1	5 102 482 18 464 4.5 5 40 92 6 71 411 5 406 5.7 5 57 67 9 27 106 2 104 3.9 3 16 11 3 40 161 65 96 2.4 0 29 32 2 8 91 0 91 11.4 1 31 45 1 1 45 0 45 45.0 0 45 45 2 11 46 2 44 4.0 1 20 22 7 40 148 108 40 1.0 1 24 5 8 5 16 0 16 3.2 0 4 22 2 3 24 11 13 4.3 0 16 6 9 1 1

Punt Returns	no.	yds	avg	td	lg
Tyrique Stevenson	6	59	9.8	0	22
Jacolby George	6	70	11.7	0	22
Xavier Restrepo	2	-2	-1.0	0	0
Michael Harley	1	11	11.0	0	11
Total	15	138	9.2	0	22
Opponents	10	59	5.9	0	32
Interceptions	no.	yds	avg	td	Ig
James Williams	2	0	0.0	0	0
Amari Carter	1	0	0.0	0	0
Jahfari Harvey	1	33	33.0	1	33
Avantae Williams	1	32	32.0	0	32
Corey Flagg, Jr.	1	9	9.0	0	9
Tyrique Stevenson	1	39	39.0	0	39
Total	7	113	16.1	1	39
Opponents	8	35	4.4	0	21
Kick Returns	no.	yds	avg	td	Ig
Brashard Smith	5	84	16.8	0	27
Xavier Restrepo	2	26	13.0	0	18
Michael Harley	1	18	18.0	0	18
Amari Carter	1	20	20.0	0	20
Keyshawn Smith	1	22	22.0	0	22
Total	10	170	17.0	0	27
Opponents	21	486	23.1	1	100
Fumble Returns	no.	yds	avg	td	lg
Total	0	0	0.0	0	0
Opponents	3	44	14.7	1	40

				PAT				
Scoring	td	fg	kick	rush	rcv pass	dxp	saf	pts
Andres Borregales	-	11-16	32-32	-		-	-	65
Cam'Ron Harris	6	-	-	-		-	-	36
Jaylan Knighton	6	-	-	-		-	-	36
Charleston Rambo	3	-	-	-	1 -	-	-	20
Michael Harley	3	-	-	-		-	-	18
Cody Brown	3	-	-	-		-	-	18
Keyshawn Smith	2	-	-	-		-	-	12
Donald Chaney, Jr.	1	-	-	-		-	-	6
Xavier Restrepo	1	-	-	-		-	-	6
Thad Franklin, Jr.	1	-	-	-		-	-	6
Tyler Van Dyke	1	-	-	-	- 1-2	-	-	6
Jacolby George	1	-	-	-		-	-	6
Will Mallory	1	-	-	-		-	-	6
Romello Brinson	1	-	-	-		-	-	6
Brashard Smith	1	-	-	-		-	-	6
Jahfari Harvey	1	-	-	-		-	-	6
Elijah Arroyo	1	-	-	-		-	-	6
TEAM	-	-	-	-		-	1	2
Camden Price	-	-	2-3	-		-	-	2
Total	33	11-16	34-35	-	1 1-2	-	1	296
Opponents	30	10-18	31-31	1-2		-	1	272

Total Offense	g	plays	rush	pass	total	avg/g
Tyler Van Dyke	7	235	40	1879	1919	274.1
D'Eriq King	3	162	96	767	863	287.7
Jaylan Knighton	5	102	464	0	464	92.8
Cam'Ron Harris	6	71	406	0	406	67.7
Jake Garcia	1	15	45	147	192	192.0
Cody Brown	9	27	104	0	104	11.6
Thad Franklin, Jr.	2	8	91	0	91	45.5
Donald Chaney, Jr.	2	11	44	0	44	22.0
Brashard Smith	8	5	16	0	16	2.0
Peyton Matocha	2	3	13	0	13	6.5
Michael Parrott	9	1	12	0	12	1.3
Isaiah Cashwell	1	2	4	0	4	4.0
Michael Harley	9	1	1	0	1	0.1
Jacolby George	6	1	-7	0	-7	-1.2
TEAM	7	13	-36	0	-36	-5.1
Total	9	658	1293	2793	4086	454.0
Opponents	9	651	1219	2430	3649	405.4

Field Goals	fg	pct. 01-19	20-29	30-39	40-49	50-99	lg blk
Andres Borregales	11-15	73.3 0-0	4-5	3-5	3-4	1-1	55 1
FG Sequence	Miami (I	=L)		Oppor	nents		
Alabama	(37),(28	3)		(38),(51),(40)	
Appalachian St.	(27),35	(38),(43)		(22)			
Michigan St.	27,(55)			(23),3	9		
Central Conn. St.	-			30			
Virginia	33			(43),(30)		
North Carolina	(44),(42)	2)		52,(48	3)		
NC State	-			-			
Pitt	(26)			(38),4	9,(23)		
Georgia Tech	(28),40,	(31)		50	, ,		

Punting	no.	yas	avg	ıg	U	IC	120 50	I+ DIK
Lou Hedley	40	1790	44.8	62	0	15	16 1	0 0
Total	40	1790	44.8	62	0	15	16 1	0 0
Opponents	50	2215	44.3	65	3	12	20 1	8 0
Kickoffs	no.	yds	avg	tb	ob	retn	net	ydln
Andres Borregales	58	3419	58.9	26	0			
Total	58	3419	58.9	26	0	23.1	39.4	25
Opponents	55	3420	62.2	39	2	17.0	41.4	23

Numbers in (parentheses) indicate field goal was made.



All Purpose	q	rush	rcv	pr	kr	ir	total	avg/g
Charleston Ram	9	0	860	0	0	0	860	95.6
Jaylan Knighton	5	464	167	0	0	0	631	126.2
Cam'Ron Harris	6	406	119	0	0	0	525	87.5
Keyshawn Smith	9	0	387	0	22	0	409	45.4
Michael Harley	9	1	341	11	18	0	371	41.2
Xavier Restrepo	9	0	336	-2	26	0	360	40.0
Will Mallory	9	0	216	0	0	0	216	24.0
Brashard Smith	8	16	101	0	84	0	201	25.1
Jacolby George	6	-7	64	70	0	0	127	21.2
Cody Brown	9	104	0	0	0	0	104	11.6
Tyrique Stevens	9	0	0	59	0	39	98	10.9
D'Eriq King	3	96	0	0	0	0	96	32.0
Thad Franklin, Jr	2	91	0	0	0	0	91	45.5
Elijah Arroyo	9	0	86	0	0	0	86	9.6
Romello Brinson	8	0	77	0	0	0	77	9.6
Donald Chaney,	2	44	4	0	0	0	48	24.0
Jake Garcia	1	45	0	0	0	0	45	45.0
Tyler Van Dyke	7	40	0	0	0	0	40	5.7
Jahfari Harvey	9	0	0	0	0	33	33	3.7
Avantae William	3	0	0	0	0	32	32	10.7
Dee Wiggins	4	0	25	0	0	0	25	6.2
Amari Carter	7	0	0	0	20	0	20	2.9
Peyton Matocha	2	13	0	0	0	0	13	6.5
Michael Parrott	9	12	0	0	0	0	12	1.3
Corey Flagg, Jr.	9	0	0	0	0	9	9	1.0
Kahlil Brantley	1	0	7	0	0	0	7	7.0
Isaiah Cashwell	1	4	0	0	0	0	4	4.0
Michael Redding	4	0	3	0	0	0	3	8.0
TEAM	7	-36	0	0	0	0	-36	-5.1
Total	9	1293	2793	138	170	113	4507	500.8
Opponents	9	1219	2430	59	486	35	4229	469.9

			Ta	ckles		Sacks	Pass d	efense	Fumbles	blkd	
# Defensive Leaders	gp	ua	а	tot	tfl/yds	no-yds	int-yds l	orup qbh	rcv-yds f	f kick	saf
7S Waynmon Steed	9	22	21	43	3.0-14	1.0-8				.] .	
21 Bubba Bolden	7	26	16	42	2.5-17			2 1		. .	
1F Corey Flagg, Jr.	9	25	15	40	3.0-19	2.0-13	1-9	. 3		. .	
5C Amari Carter	7	15	22	37	3.0-7	0.5-4	1-0	. 1			
2S Tyrique Stevenson	9	21	13	34	2.5-6	0.5-1	1-39	4 1			
26 Gurvan Hall, Jr.	7	23	8	31	1.0-1						
4K Kamren Kinchens	9	19	12	31	1.0-1			4 .		L .	
0 James Williams	9	19	11	30	0.5-2		2-0	2 .			
3C Te'Cory Couch	9	21	8	29	1.5-5			4 .			
3F Gilbert Frierson	9	16	12	28	1.0-5	1.0-5		. 1			
3M Zach McCloud	9	12	13	25	7.0-52	4.5-42		. 3			
4S Keontra Smith	6	9	15	24	3.5-28	2.0-20		. 2			
1S Nesta Jade Silvera	8	9	14	23	3.0-6			. 1			
8I DJ Ivey	9	11	8	19	1.0-4			1 .			
3J Deandre Johnson	9	11	6	17	5.5-34	2.5-25		. 5			
28 Marcus Clarke	9	8	6	14				1 .			·
44 Bradley Jennings, Jr	8	6	8	14				. 2			
56 Leonard Taylor	6	5	8	13	7.0-13	1.0-4		1 .	į		·
91 Jordan Miller	8	5	7	12	2.5-13	1.5-12			1-0		•
2H Jahfari Harvey	9	4	8	12	3.5-26	2.5-20	1-33	1 1	1 0		
96 Jonathan Ford	9	3	9	12	1.0-2	2.5 20	1 33		•		•
33 Chantz Williams	9	5	7	12	2.5-18	2.5-18	•	2 2	•		
1H Jared Harrison-Hunte	8	4	7	11	3.5-11	2.5-10		1 3	•	•	•
99 Elijah Roberts	7	2	5	7	0.5-4	0.5-4	•	. 1			•
1C Chase Smith	8	2	4	6	0.5-4	0.5-4		1 .	•		•
9T Deshawn Troutman	6	3	2	5	•			т.	•		•
6B Sam Brooks, Jr.	2	4	1	5	•	•	•	. 1	•		•
0 Romello Brinson	8	2	3	5	1.0-0			. 1			
29 Isaiah Dunson	7	4	3	4	1.0-0	•			•		
	3	4	•	4			1-32			1 .	
	7	2		3	•	•	1-32		•		
		2	1 1								
9H Avery Huff	8			3	0.5-2			1 .			•
7B Al Blades, Jr. 20 Jalen Harrell	4	1 2	2	3	0.5-2		•		•		
	1										•
6C Malik Curtis	5	1	2	3							
23 Cam'Ron Harris	6	3		3	•	•	•				•
4R Ryan Ragone	4		2	2							
41 Michael Parrott	9	2		2							
7 Xavier Restrepo	9	2		2							
58 Clay James	9		1	1							
70 Justice Oluwaseun	5	1		1							
30 Andres Borregales	9	1		1							
53 Jakai Clark	7	1		1							
8 Dee Wiggins	4		1	1							
60 Zion Nelson	7	1		1							
TM TEAM	7	1		1	1.0-1						1
93 Tahari Ishmael	1	-	-	-	_	_	-	. 1		. I .	-

#9 Van Dyke, T	Comp	Att	Int	Pct	Yards	TD	Long	Sacked	Effic
Alabama	0	1	0	0.0	0	0	0	0-0	0.00
Central Conn. St.	10	11	0	90.9	270	3	83	2-19	387.09
Virginia	15	29	0	51.7	203	1	45	4-20	121.90
North Carolina	20	45	3	44.4	264	1	60	3-21	87.72
NC State	25	33	0	75.8	325	4	60	4-0	198.48
Pitt	32	42	1	76.2	428	3	57	3-26	180.60
Georgia Tech	22	34	0	64.7	389	3	60	1-1	189.93
TOTALS	124	195	4	63.6	1879	15	83	17-87	165.81
#1 King, D	Comp	Att	Int	Pct	Yards	TD	Long	Sacked	Effic
Alabama	23	30	2	76.7	179	1	29	4-21	124.45
Appalachian St.	20	33	0	60.6	200	0	36	2-12	111.52
Michigan St.	38	59	2	64.4	388	2	28	3-16	124.05
TOTALS	81	122	4	66.4	767	3	36	9-49	120.76
#13 Garcia, J	Comp	Att	Int	Pct	Yards	TD	Long	Sacked	Effic
Central Conn. St.	11	14	0	78.6	147	2	44	0-0	213.91
TOTALS	11	14	0	78.6	147	2	44	0-0	213.91
#TM TEAM	Comp	Att	Int	Pct	Yards	TD	Long	Sacked	Effic
Michigan St.	0	1	0	0.0	0	0	0	0-0	0.00
TOTALS	0	1	0	0.0	0	0	0	0-0	0.00

RUSHING	No-Yds/TD	UA	APP	MSU	CCSU	UVA	NC	NCST	UP	GT
Knighton J RB	102-464/5	DNP	DNP	DNP	DNP	15-47/0	17-92/2	21-83/0	17-80/2	32-162/1
Harris, C RB	71-406/5	12-37/0	18-91/1	11-44/0	10-100/2	14-108/2	6-26/0	DNP	DNP	DNP
Brown, C RB	27-104/3	-	-	-	14-77/2	-	2-3/1	4-10/0	4-12/0	3-2/0
King, D QB	40-96/0	9-10/0	19-79/0	12-7/0	DNP	DNP	DNP	DNP	DNP	DNP
Franklin, T RB	8-91/1	DNP	DNP	DNP	7-88/1	DNP	DNP	DNP	DNP	1-3/0
Garcia, J QB	1-45/0	DNP	DNP	DNP	1-45/0	DNP	DNP	DNP	DNP	DNP
Chaney, D RB	11-44/1	7-23/0	4-21/1	DNP	DNP	DNP	DNP	DNP	DNP	DNP
Van Dyke, T QB	40-40/1	3-17/0	DNP	DNP	317/0	8-6/1	9-36/0	9-8/0	419/0	4-9/0
Smith, B WR	5-16/0	DNP	-	-	2-8/0	3-8/0	-	-	-	-
Matocha, P QB	3-13/0	DNP	DNP	DNP	3-13/0	DNP	DNP	DNP	-	DNP
Parrott, M FB	1-12/0	-	-	-	1-12/0	-	-	-	-	-
Cashwell, I RB	2-4/0	DNP	DNP	DNP	2-4/0	DNP	DNP	DNP	DNP	DNP
Harley, M WR	1-1/0	-	-	1-1/0	-	-	-	-	-	-
Clark, J OL	1-0/0	-	DNP	DNP	-	-	-	1-0/0	-	-
George, J WR	17/0	DNP	DNP	DNP	17/0	-	-	-	-	-
TEAM	1236/0	DNP	216/0	-	11/0	DNP	-	36/0	411/0	22/0
RECEIVING	No-Yds/TD	UA	APP	MSU	CCSU	UVA	NC	NCST	UP	GT
Rambo, C WR	58-860/5	7-34/0	5-52/0	12-156/2	2-46/0	5-99/0	4-35/0	9-127/2	7-101/0	7-210/1
Smith, Key WR	30-387/2	4-40/0	4-70/0	4-50/0		1-6/0	7-73/0	4-31/0	3-82/1	3-35/1
Harley, M WR	35-341/3	3-23/0	5-27/0	4-50/0	- 4-47/1	6-45/1	3-36/0	2-21/0	5-53/0	3-38/1
Restrepo, X WR	21-336/1	3-55/1	1-18/0	1-7/0	4-47/1	1-45/0	2-36/0	-	7-89/0	2-11/0
Mallory, W TE	19-216/2	2-12/0	3-16/0	3-36/0	4-75/0	1-45/0	1-11/0	3-34/1	3-68/1	3-39/0
Knighton J RB	13-167/2	DNP	DNP	DNP	DNP	-	2-73/1	6-83/1	5-11/0	J-J9/U -
Harris, C RB	11-119/1	2-8/0	1-6/0	7-22/0	1-83/1	-	2-13/1	DNP	DNP	DNP
Smith, B WR	9-101/1	DNP	-	-	5-91/1	1-8/0	1-0/0	-	1-4/0	12/0
Arroyo, E TE	5-86/1	- DINF	1-11/0	1-7/0	J-9 1/ 1 -	1-0/0	1-0/0	1-29/0	1-4/0	1-19/0
Brinson, R WR	6-77/1	DNP	-	3-33/0	2-25/1	-	-	-	-	1-19/0
George, J WR	2-64/1	DNP	DNP	DNP	1-44/1	-	-	-	-	1-19/0
Wiggins, D WR	4-25/0	DINP	DINP	3-26/0	1-44/1	DNP	DNP	DNP	DNP	DNP
Brantley, K TE	4-25/0 1-7/0	DNP	DNP	3-20/0 DNP	1-7/0	DNP	DNP	DNP	DNP	DNP
Chaney, D RB	1-7/0	1-4/0	DINE	DNP	DNP	DNP	DNP	DNP	DNP	DNP
Redding, M WR	1-4/0	1-4/0	DNP	DINE	DINP	DINE	DNP	DNP	DNP	DNP
neuding, ivi wh	1-3/0	1-3/0	DINE	-	-	-	DINE	DINE	DINE	DINE

PUNT RETURNS	No-Yds	UA	APP	MSU	CCSU	UVA	NC	NCST	UP	GT
George, J	6-70	DNP	DNP	DNP	1-6	-	3-36	-	1-0	1-16
Stevenson, T	6-59	-	2-27	1-1	1-10	2-21	-	-	-	-
Harley, M	1-11	-	-	1-11	-	-	-	-	-	-
Restrepo, X	22	-	11	-	11	-	-	-	-	-
KICK RETURNS	No-Yds	UA	APP	MSU	CCSU	UVA	NC	NCST	UP	GT
Smith, B	5-84	DNP	-	-	1-27	-	_	1-10	3-47	-
Restrepo, X	2-26	-	1-8	-	-	-	-	-	1-18	-
Smith, Key	1-22	-	1-22	-	-	-	-	-	-	-
Carter, A	1-20	-	1-20	-	DNP	DNP	-	-	-	-
Harley, M	1-18	-	1-18	-	-	-	-	-	-	-
INT. RETURNS	No-Yds	UA	APP	MSU	CCSU	UVA	NC	NCST	UP	GT
Williams, Jam	2-0	-	-	-	1-0	-	-	-	1-0	-
Stevenson, T	1-39	-	-	-	-	-	-	-	1-39	-
Harvey, J	1-33	-	-	-	-	-	1-33	-	-	-
Williams, A	1-32	DNP	DNP	DNP	DNP	DNP	DNP	-	-	1-32
Flagg, C	1-9	-	-	-	-	1-9	-	-	-	-
Carter, A	1-0	-	1-0	-	DNP	DNP	-	-	-	-
FUMBLE RETURNS	No-Yds	UA	APP	MSU	CCSU	UVA	NC	NCST	UP	GT

ALL-PURPOSE YARDS	Total	UA	APP	MSU	CCSU	UVA	NC	NCST	UP	GT
Rambo, C	860	34	52	156	46	99	35	127	101	210
Knighton J	631	DNP	DNP	DNP	DNP	47	165	166	91	162
Harris, C	525	45	97	66	183	108	26	DNP	DNP	DNP
Smith, Key	409	40	92	50	-	6	73	31	82	35
Harley, M	371	23	45	63	47	45	36	21	53	38
Restrepo, X	360	55	25	7	74	45	36	-	107	11
Mallory, W	216	12	16	36	-	-	11	34	68	39
Smith, B	201	DNP	-	-	126	16	-	10	51	-2
George, J	127	DNP	DNP	DNP	43	-	36	12	-	36
Brown, C	104	-	-	-	77	-	3	10	12	2
Stevenson, T	98	-	27	1	10	21	-	-	39	-
King, D	96	10	79	7	DNP	DNP	DNP	DNP	DNP	DNP
Franklin, T	91	DNP	DNP	DNP	88	DNP	DNP	DNP	DNP	3
Arroyo, E	86	-	11	7	-	-	-	29	20	19
Brinson, R	77	DNP	-	33	25	-	-	-	-	19
Chaney, D	48	27	21	DNP	DNP	DNP	DNP	DNP	DNP	DNP
Garcia, J	45	DNP	DNP	DNP	45	DNP	DNP	DNP	DNP	DNP
Van Dyke, T	40	17	DNP	DNP	-17	6	36	8	-19	9
Harvey, J	33	-	-	-	-	-	33	-	-	-
Williams, A	32	DNP	DNP	DNP	DNP	DNP	DNP	-	-	32
Wiggins, D	25	-	-	26	-1	DNP	DNP	DNP	DNP	DNP
Carter, A	20	-	20	-	DNP	DNP	-	-	-	-
Matocha, P	13	DNP	DNP	DNP	13	DNP	DNP	DNP	-	DNP
Parrott, M	12	-	-	-	12	-	-	-	-	-
Flagg, C	9	-	-	-	-	9	-	-	-	-
Brantley, K	7	DNP	DNP	DNP	7	DNP	DNP	DNP	DNP	DNP
Cashwell, I	4	DNP	DNP	DNP	4	DNP	DNP	DNP	DNP	DNP
Redding, M	3	3	DNP	-	-	-	DNP	DNP	DNP	DNP
TEAM	-36	-	-16	-	-1	-	-	-6	-11	-2

Total Tackles	UA-A	Total	UA	APP	MSU	CCSU	UVA	NC	NCST	UP	GT
Steed, W LB	22-21	43	-	1-5	4-4	2-1	5-1	3-1	3-3	1-3	3-3
Bolden, B DB	26-16	42	1-4	4-4	8-2	2-1	5-3	5-2	1-0	DNP	DNP
Flagg, C LB	25-15	40	2-1	3-1	4-4	1-0	3-3	5-0	2-0	3-2	2-4
Carter, A DB	15-22	37	0-4	4-3	4-1	DNP	DNP	2-6	2-3	3-2	0-3
Stevenson, T DB	21-13	34	5-4	3-2	1-1	-	4-0	2-1	1-2	1-1	4-2
Kinchens, K DB	19-12	31	3-4	1-0	1-0	-	1-0	3-3	4-0	4-0	2-5
Hall, G DB	23-8	31	4-4	9-1	3-0	DNP	5-2	1-0	-	1-1	DNP
Williams, Jam DB	19-11	30	0-2	-	1-0	1-2	2-0	5-1	3-1	6-3	1-2
Couch, T DB	21-8	29	4-3	3-1	3-1	1-1	5-2	2-0	-	3-0	-
Frierson, G DB	16-12	28	2-3	-	2-2	4-0	1-2	-	1-0	3-2	3-3
McCloud, Z LB	12-13	25	1-3	1-2	0-1	1-1	3-0	2-2	0-1	2-1	2-2
Smith, Keo DB	9-15	24	1-4	1-3	DNP	DNP	DNP	4-2	1-3	1-2	1-1
Silvera, N DL	9-14	23	1-3	3-1	1-2	0-2	1-1	0-3	2-0	DNP	1-1
Ivey, D DB	11-8	19	2-5	2-0	2-0	0-2	1-1	1-0	-	3-1	-
Johnson, De DL	11-6	17	0-1	2-0	1-0	2-0	2-0	1-0	1-0	1-1	3-0
	6-8	14	1-5	-	1-0	0-1	2-0	1-4	1-0	1-0	DNP
Jennings, B LB		14				U-1 -	2-0 0-1	1-0	1-3	5-1	1-1
Clarke, M DB	8-6		- DND	- DND	- DNP	1-2					
Taylor, L DL	5-8	13	DNP	DNP			1-1	1-3	-	-	2-2
Ford, J DL	3-9	12	0-1	1-1	1-1	-	-	0-1	0-2	1-1	0-2
Williams, C DL	5-7	12	1-2	0-1	1-0	-	1-2	2-0	-	-	0-2
Harvey, J DL	4-8	12	-	2-2		1-0	0-2	0-2	0-2	1-0	-
Miller, J DL	5-7	12	2-1	0-1	1-0	2-1	DNP	-	0-1	0-1	0-2
Harrison-Hunte DL	4-7	11	0-4	2-0	1-3	1-0	DNP	-	-	-	-
Roberts, E DL	2-5	7	DNP	DNP	-	1-2	0-1	0-1	1-0	-	0-1
Smith, C LB	2-4	6	DNP	-	-	1-1	0-1	-	0-1	-	1-1
Brinson, R	2-3	5	DNP	-	-	-	-	-	-	2-3	-
Brooks, S LB	4-1	5	DNP	DNP	DNP	4-1	-	DNP	DNP	DNP	DNP
Troutman, D LB	3-2	5	DNP	DNP	DNP	2-1	-	-	-	0-1	1-0
Dunson, I DB	4-0	4	-	DNP	-	-	-	DNP	4-0	-	-
Williams, A DB	4-0	4	DNP	DNP	DNP	DNP	DNP	DNP	-	-	4-0
Austin-Cave, T LB	2-1	3	DNP	DNP	-	1-1	-	-	-	1-0	-
Harrell, J DB	2-1	3	DNP	DNP	DNP	2-1	DNP	DNP	DNP	DNP	DNP
Harris, C	3-0	3	2-0	-	-	-	-	1-0	DNP	DNP	DNP
Curtis, M DB	1-2	3	DNP	DNP	DNP	1-0	0-1	DNP	-	-	0-1
Blades, A DB	1-2	3	1-1	-	-	0-1	DNP	DNP	DNP	DNP	DNP
Huff, A LB	2-1	3	-	-	-	0-1	-	DNP	-	1-0	1-0
Restrepo, X	2-0	2	-	-	-	-	1-0	-	1-0	-	-
Parrott, M	2-0	2	1-0	-	-	-	-	-	1-0	-	-
Ragone, R LB	0-2	2	DNP	DNP	DNP	0-1	DNP	-	DNP	-	0-1
TEAM	1-0	1	-	-	-	-	-	1-0	-	_	-
Clark, J	1-0	1	_	DNP	DNP	_	-	1-0	_	_	-
Borregales, A	1-0	1	-	-	-	-	-	1-0	_	-	-
Nelson, Z	1-0	1	-	DNP	1-0	-	-	-	DNP	-	_
James, C	0-1	1	0-1	-	-	_	_	_	-	_	_
Wiggins, D	0-1	1	-	-	_	0-1	DNP	DNP	DNP	DNP	DNP
	1-0	1	1-0	DNP	-	DNP	DNP	DINF	- DINF	- DINF	DNP
Oluwaseun, J	1-0		1-0	DINE	-	DINE	DINE	-	-	-	DINE

TEAM STATISTICS

			Rushin	g		1	Receivir	ng		Pas	ssing			Kic	k Retu	ırns		Pu	nt Reti	ırns		tot
Date	Opponent	no.	yds	td	lg	no.	yds	td	lg	cmp-att-int	yds	td	lg	no.	yds	td	lg	no.	yds	td	lg	off
Sep 04	vs Alabama	31	87	0	18	23	179	1	29	23-31-2	179	1	29	0	0	0	0	0	0	0	0	266
Sep 11	APPALACHIAN ST.	43	175	2	29	20	200	0	36	20-33-0	200	0	36	4	68	0	22	3	26	0	14	375
Sep 18	MICHIGAN ST.	24	52	0	11	38	388	2	28	38-60-2	388	2	28	0	0	0	0	2	12	0	11	440
Sep 25	CENTRAL CONN. ST.	45	322	5	51	21	417	5	83	21-25-0	417	5	83	1	27	0	27	3	15	0	10	739
Sep 30	VIRGINIA	40	169	3	57	15	203	1	45	15-29-0	203	1	45	0	0	0	0	2	21	0	22	372
Oct 16	at North Carolina	34	157	3	22	20	264	1	60	20-45-3	264	1	60	0	0	0	0	3	36	0	22	421
Oct 23	NC STATE	38	95	0	28	25	325	4	60	25-33-0	325	4	60	1	10	0	10	0	12	0	7	420
Oct 30	at Pitt	29	62	2	40	32	428	3	57	32-42-1	428	3	57	4	65	0	19	1	0	0	0	490
Nov 06	GEORGIA TECH	42	174	1	25	22	389	3	60	22-34-0	389	3	60	0	0	0	0	1	16	0	16	563
		326	1293	16	57	216	2793	20	83	216-332-8	2793	20	83	10	170	0	27	15	138	0	22	4086
Opponent	S	304	1219	13	71	212	2430	18	94	212-347-7	2430	18	94	21	486	1	100	10	59	0	32	3649

Games: 9 • Avg/rush: 4.0 • Avg/catch: 12.9 • Pass effic: 150.79 • KR avg: 17.0 • PR avg: 9.2 • All purpose avg/game: 500.8 • Total offense avg/gm: 454.0

			Ta	ckles	1	Sacks	Fun	nble	Pass [Defens	е	blkd	PAT A	Attempt	s		off	
Date	Opponent	ua	а	total	tfl-yds	no-yds	ff	fr-yds	int-yds	qbh	brup	kick	kick	rush	rcv	saf	t/o	pts
Sep 04	vs Alabama	35	60	95	10.0-38	1.0-7	2	1-0	0-0	0	1	0	1-1	0	0	0	3	13
Sep 11	APPALACHIAN ST.	40	28	68	7.0-12	1.0-2	0	0-0	1-0	5	4	0	2-2	0	0	1	7	25
Sep 18	MICHIGAN ST.	41	24	65	7.0-40	3.0-26	0	0-0	0-0	1	2	0	2-2	0	0	0	0	17
Sep 25	CENTRAL CONN. ST.	31	24	55	5.0-37	3.0-33	0	0-0	1-0	4	3	0	9-10	0	0	0	0	69
Sep 30	VIRGINIA	43	24	67	8.0-30	3.0-19	0	0-0	1-9	0	4	0	4-4	0	0	0	7	28
Oct 16	at North Carolina	44	32	76	9.0-39	4.0-31	0	0-0	1-33	3	2	0	4-4	0	1	0	7	42
Oct 23	NC STATE	30	22	52	0.0-19	1.0-0	0	0-0	0-0	7	4	0	4-4	0	0	0	0	4
Oct 30	at Pitt	44	26	70	8.0-42	4.0-35	0	0-0	2-39	7	2	0	5-5	0	0	0	7	38
Nov 06	GEORGIA TECH	32	40	72	8.0-34	3.0-23	1	0-0	1-32	2	3	0	3-3	0	0	0	0	33
		340	280	620	62.0-291	22.0-176	3	1-0	7-113	29	25	0	34-35	0	1	1	31	269
Oppone	ents	369	210	579	57.0-240	23.0-147	7	6-44	8-35	27	33	1	31-31	1	0	1	48	245

					Pun	iting					Field	Goals			Ki	ckoffs		
Date	Opponent	no.	yds	avg	long	blkd	tb	fc	50+	i20	md-att	long	blkd	no.	yds	avg	tb	ob
Sep 04	vs Alabama	5	236	47.2	54	0	0	0	2	1	2-2	37	0	3	191	63.7	2	0
Sep 11	APPALACHIAN ST.	6	234	39.0	46	0	0	3	0	6	3-4	43	1	6	368	61.3	3	0
Sep 18	MICHIGAN ST.	3	147	49.0	55	0	0	2	1	1	1-2	55	0	4	235	58.8	2	0
Sep 25	CENTRAL CONN. ST.	1	50	50.0	50	0	0	1	1	1	0-0	0	0	11	514	46.7	0	0
Sep 30	VIRGINIA	8	385	48.1	62	0	0	3	3	2	0-1	0	0	6	386	64.3	4	0
Oct 16	at North Carolina	3	113	37.7	41	0	0	0	0	1	2-2	44	0	8	464	58.0	5	0
Oct 23	NC STATE	7	337	48.1	54	0	0	4	3	1	1-1	0	0	6	387	64.5	4	0
Oct 30	at Pitt	5	194	38.8	49	0	0	2	0	2	1-1	26	0	7	449	64.1	5	0
Nov 06	GEORGIA TECH	2	94	47.0	49	0	0	0	0	1	2-3	31	0	7	425	60.7	1	0
		40	1790	44.8	62	0	0	15	10	16	12-16	55	1	58	3419	58.9	26	0
Oppone	nts	50	2215	44.3	65	0	3	12	18	20	13-18	51	0	55	3420	62.2	39	2



OPPONENT STATISTICS

			Rushin	g		1	Receivir	ng		Pas	ssing			Kic	k Reti	urns	Pu	ınt Ret	urns		tot
Date	Opponent	no.	yds	td	lg	no.	yds	td	Ig	cmp-att-int	yds	td	Ig	no.	yds	td I	no.	yds	td	lg	off
Sep 04	vs Alabama	38	147	1	20	28	354	4	94	28-39-0	354	4	94	1	17	0 1	3	20	0	10	501
Sep 11	APPALACHIAN ST.	39	127	1	28	21	201	1	41	21-34-1	201	1	41	2	119	1 100	0	0	0	0	328
Sep 18	MICHIGAN ST.	41	193	1	26	18	261	4	51	18-31-0	261	4	51	1	20	0 20	0	0	0	0	454
Sep 25	CENTRAL CONN. ST.	26	29	0	9	19	169	0	27	19-37-1	169	0	27	3	51	0 20	0	0	0	0	198
Sep 30	VIRGINIA	35	181	2	34	25	268	1	39	25-44-1	268	1	39	2	31	0 20	4	-5	0	0	449
Oct 16	at North Carolina	48	228	4	51	17	154	2	45	17-26-1	154	2	45	2	32	0 3	0	0	0	0	382
Oct 23	NC STATE	22	111	1	40	24	310	2	46	24-42-0	310	2	46	2	43	0 2	0	3	0	3	421
Oct 30	at Pitt	23	68	1	26	39	519	3	39	39-56-2	519	3	39	2	46	0 29	1	32	0	32	587
Nov 06	GEORGIA TECH	32	135	2	71	21	194	1	50	21-38-1	194	1	50	6	127	0 38	2	9	0	5	329
		304	1219	13	71	212	2430	18	94	212-347-7	2430	18	94	21	486	1 10	10	59	0	32	3649
Miami (FL)	326	1293	16	57	216	2793	20	83	216-332-8	2793	20	83	10	170	0 2	15	138	0	22	4086

Games: 9 • Avg/rush: 4.0 • Avg/catch: 11.5 • Pass effic: 133.00 • KR avg: 23.1 • PR avg: 5.9 • All purpose avg/game: 469.9 • Total offense avg/gm: 405.4

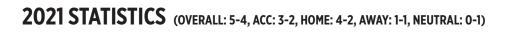
			Ta	ckles		Sacks	Fur	nble	Pass I	Defens	e	blkd	PAT A	Attempt	:S		off	
Date Opp	ponent	ua	а	total	tfl-yds	no-yds	ff	fr-yds	int-yds	qbh	brup	kick	kick	rush	rcv	saf	t/o	pts
Sep 04 vs /	Alabama	25	48	73	7.0-25	4.0-21	1	1-0	2-12	0	4	0	5-5	0	0	0	10	44
Sep 11 API	PALACHIAN ST.	46	18	64	8.0-20	2.0-12	0	0-0	0-0	3	3	1	2-2	0	0	0	0	23
Sep 18 MIC	CHIGAN ST.	46	12	58	6.0-23	3.0-16	2	2-4	2-0	2	6	0	5-5	0	0	0	14	38
Sep 25 CE	ENTRAL CONN. ST.	44	24	68	8.0-43	3.0-30	0	0-0	0-0	0	1	0	0-0	0	0	0	0	0
Sep 30 VIR	RGINIA	40	18	58	6.0-23	4.0-20	0	0-0	0-0	1	5	0	2-2	1	0	1	0	30
Oct 16 at N	North Carolina	43	14	57	8.0-31	3.0-21	0	0-0	3-23	10	9	0	6-6	0	0	0	10	45
Oct 23 NC	STATE	40	28	68	0.0-26	4.0-0	0	0-0	0-0	5	0	0	3-3	0	0	0	0	3
Oct 30 at F	Pitt	42	24	66	8.0-41	3.0-26	1	0-0	1-0	4	1	0	4-4	0	0	0	0	34
Nov 06 GE	ORGIA TECH	43	24	67	6.0-8	1.0-1	3	3-40	0-0	2	4	0	4-4	0	0	0	14	28
		369	210	579	57.0-240	23.0-147	7	6-44	8-35	27	33	1	31-31	1	0	1	48	245
Miami (FL)		340	280	620	62.0-291	22.0-176	3	1-0	7-113	29	25	0	34-35	0	1	1	31	269

					Pun	ting				1	Field	Goals			Ki	ckoffs		
Date C	Opponent	no.	yds	avg	long	blkd	tb	fc	50+	i20	md-att	long	blkd	no.	yds	avg	tb	ob
Sep 04 v	/s Alabama	2	62	31.0	36	0	0	0	0	0	3-3	51	0	9	567	63.0	8	1
Sep 11 A	APPALACHIAN ST.	5	202	40.4	42	0	0	0	0	2	1-1	22	0	6	343	57.2	0	1
Sep 18 N	MICHIGAN ST.	5	273	54.6	65	0	2	1	4	2	1-2	23	0	7	455	65.0	7	0
Sep 25 C	CENTRAL CONN. ST.	9	375	41.7	58	0	0	1	3	3	0-1	0	0	1	56	56.0	0	0
Sep 30 V	/IRGINIA	7	352	50.3	58	0	1	2	4	5	2-2	43	0	6	390	65.0	6	0
Oct 16 a	at North Carolina	5	240	48.0	56	0	0	1	2	1	1-2	48	0	7	455	65.0	7	0
Oct 23 N	NC STATE	6	295	49.2	59	0	0	2	3	3	3-3	0	0	7	454	64.9	6	0
Oct 30 a	at Pitt	3	117	39.0	50	0	0	2	1	2	2-3	38	0	7	425	60.7	2	0
Nov 06 G	GEORGIA TECH	8	299	37.4	54	0	0	3	1	2	0-1	0	0	5	275	55.0	3	0
		50	2215	44.3	65	0	3	12	18	20	13-18	51	0	55	3420	62.2	39	2
Miami (FL	.)	40	1790	44.8	62	0	0	15	10	16	12-16	55	1	58	3419	58.9	26	0

			First	Downs		Rushing	Passing		Total Offense	Return	Turn-
Opponent	Score	Total	Rush	Pass	Pen	Number-Yards	Comp-Att-Int	Yards	Plays-Yards	Yards	Overs
Alabama	13 - 44	18 / 28	7 / 8	8 / 18	3 / 2	31-87 / 38-147	23-31-2 / 28-39-0	179 / 354	62-266 / 77-501	0 / 49	3 / 1
APPALACHIAN ST.	25 - 23	25 / 19	13 / 11	9 / 8	3 / 0	43-175 / 39-127	20-33-0 / 21-34-1	200 / 201	76-375 / 73-328	94 / 119	0 / 1
MICHIGAN ST.	17 - 38	29 / 23	5 / 12	20 / 9	4 / 2	24-52 / 41-193	38-60-2 / 18-31-0	388 / 261	84-440 / 72-454	12 / 24	4 / 0
CENTRAL CONN. ST.	69 - 0	31 / 11	16 / 2	12 / 8	3 / 1	45-322 / 26-29	21-25-0 / 19-37-1	417 / 169	70-739 / 63-198	42 / 51	0 / 1
VIRGINIA	28 - 30	19 / 23	8 / 10	7 / 11	4 / 2	40-169 / 35-181	15-29-0 / 25-44-1	203 / 268	69-372 / 79-449	30 / 26	0 / 1
North Carolina	42 - 45	30 / 23	10 / 13	13 / 5	7 / 5	34-157 / 48-228	20-45-3 / 17-26-1	264 / 154	79-421 / 74-382	69 / 55	3 / 1
NC STATE	31 - 30	18 / 18	4 / 5	11 / 12	3 / 1	38-95 / 22-111	25-33-0 / 24-42-0	325 / 310	71-420 / 64-421	22 / 46	0 / 0
Pitt	38 - 34	28 / 31	6 / 6	16 / 23	6 / 2	29-62 / 23-68	32-42-1 / 39-56-2	428 / 519	71-490 / 79-587	104 / 78	1 / 2
GEORGIA TECH	33 - 28	24 / 15	10 / 4	12 / 9	2 / 2	42-174 / 32-135	22-34-0 / 21-38-1	389 / 194	76-563 / 70-329	48 / 176	3 / 1
Totals	296 - 272	222 / 191	79 / 71	108 / 103	35 / 17	326-1293 / 304-1219	216-332-8 / 212-347-7	2793 / 2430	658-4086 / 651-3649	421 / 624	14 / 8

	3rd Down	4th Down	Time of	TOP	Avg	Avg	Avg	Punting	Penalties	
Opponent	Conversions	Conversions	Possession	Margin	Yds/Rush	Yds/Pass	Yds/Play	Number-Avg	Number-Yards	Sacks
Alabama	6-14 / 10-16	1-2 / 0-1	22:58 / 37:02	-14:04	2.8 / 3.9	5.8 / 9.1	4.3 / 6.5	5-47.2 / 2-31.0	7-75 / 8-81	1 / 4
APPALACHIAN ST.	5-16 / 5-15	0-0 / 1-3	27:40 / 31:58	-4:18	4.1 / 3.3	6.1 / 5.9	4.9 / 4.5	6-39.0 / 5-40.4	6-60 / 6-48	1 / 2
MICHIGAN ST.	6-17 / 7-15	3-4 / 1-1	28:45 / 31:15	-2:30	2.2 / 4.7	6.5 / 8.4	5.2 / 6.3	3-49.0 / 5-54.6	10-95 / 9-80	3 / 3
CENTRAL CONN. ST.	7-9 / 5-18	0-1 / 1-3	26:59 / 33:01	-6:02	7.2 / 1.1	16.7 / 4.6	10.6 / 3.1	1-50.0 / 9-41.7	3-40 / 7-60	3 / 3
VIRGINIA	5-15 / 9-18	1-1 / 0-0	25:36 / 34:24	-8:48	4.2 / 5.2	7.0 / 6.1	5.4 / 5.7	8-48.1 / 7-50.3	8-70 / 7-60	3 / 4
North Carolina	8-16 / 7-15	1-2 / 0-0	26:09 / 33:51	-7:42	4.6 / 4.8	5.9 / 5.9	5.3 / 5.2	3-37.7 / 5-48.0	9-81 / 10-102	4 / 3
NC STATE	6-17 / 3-14	1-2 / 1-2	31:30 / 28:30	3:00	2.5 / 5.0	9.8 / 7.4	5.9 / 6.6	7-48.1 / 6-49.2	9-66 / 6-47	1 / 4
Pitt	4-12 / 6-14	0-0 / 1-1	31:42 / 28:18	3:24	2.1 / 3.0	10.2 / 9.3	6.9 / 7.4	5-38.8 / 3-39.0	8-72 / 9-107	4 / 3
GEORGIA TECH	6-13 / 8-20	0-2 / 1-2	25:47 / 34:13	-8:26	4.1 / 4.2	11.4 / 5.1	7.4 / 4.7	2-47.0 / 8-37.4	3-35 / 8-76	3 / 1
Totals	53-129 / 60-145	7-14 / 6-13	247:06 / 292:32	-45:26	4.0 / 4.0	8.4 / 7.0	6.2 / 5.6	40-44.8 / 50-44.3	63-594 / 70-661	23 / 27

Note: Game totals are displayed in the format TEAM/OPPONENT for each category



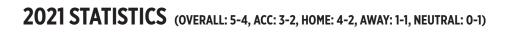
INDIVIDUAL GAME HIGHS

Rushes	32	Jaylan Knighton vs Georgia Tech (Nov 06, 2021)
Yards Rushing	162	Jaylan Knighton vs Georgia Tech (Nov 06, 2021)
TD Rushes	2	Cody Brown vs Central Conn. St. (Sep 25, 2021)
	2	Cam'Ron Harris vs Central Conn. St. (Sep 25, 2021)
	2	Cam'Ron Harris vs Virginia (Sep 30, 2021)
	2	Jaylan Knighton at North Carolina (Oct 16, 2021)
	2	Jaylan Knighton at Pitt (Oct 30, 2021)
Long Rush	57	Cam'Ron Harris vs Virginia (Sep 30, 2021)
Pass attempts	59	D'Eriq King vs Michigan St. (Sep 18, 2021)
Pass completions	38	D'Eriq King vs Michigan St. (Sep 18, 2021)
Yards Passing	428	Tyler Van Dyke at Pitt (Oct 30, 2021)
TD Passes	4	Tyler Van Dyke vs NC State (Oct 23, 2021)
Long Pass	83	Tyler Van Dyke vs Central Conn. St. (Sep 25, 2021)
Receptions	12	Charleston Rambo vs Michigan St. (Sep 18, 2021)
Yards Receiving	210	Charleston Rambo vs Georgia Tech (Nov 06, 2021)
TD Receptions	2	Charleston Rambo vs Michigan St. (Sep 18, 2021)
	2	Charleston Rambo vs NC State (Oct 23, 2021)
Long Reception	83	Cam'Ron Harris vs Central Conn. St. (Sep 25, 2021)
Field Goals	3	Andres Borregales vs Appalachian St. (Sep 11, 2021)
Long Field Goal	55	Andres Borregales vs Michigan St. (Sep 18, 2021)
Punts	8	Lou Hedley vs Virginia (Sep 30, 2021)
Punting Avg	50.0	Lou Hedley vs Central Conn. St. (Sep 25, 2021)
Long Punt	62	Lou Hedley vs Virginia (Sep 30, 2021)
Punts inside 20	6	Lou Hedley vs Appalachian St. (Sep 11, 2021)
Long Punt Return	22	Tyrique Stevenson vs Virginia (Sep 30, 2021)
J	22	Jacolby George at North Carolina (Oct 16, 2021)
Long Kickoff Return	27	Brashard Smith vs Central Conn. St. (Sep 25, 2021)
Tackles	10	Gurvan Hall, Jr. vs Appalachian St. (Sep 11, 2021)
	10	Bubba Bolden vs Michigan St. (Sep 18, 2021)
Sacks	2.0	Keontra Smith at North Carolina (Oct 16, 2021)
Tackles For Loss	2.5	Nesta Jade Silvera vs Appalachian St. (Sep 11, 2021)
	2.5	Leonard Taylor vs Georgia Tech (Nov 06, 2021)
Interceptions	1	Amari Carter vs Appalachian St. (Sep 11, 2021)
·	1	James Williams vs Central Conn. St. (Sep 25, 2021)
	1	Corey Flagg, Jr. vs Virginia (Sep 30, 2021)
	1	Jahfari Harvey at North Carolina (Oct 16, 2021)
	1	James Williams at Pitt (Oct 30, 2021)
	1	Tyrique Stevenson at Pitt (Oct 30, 2021)
	1	Avantae Williams vs Georgia Tech (Nov 06, 2021)



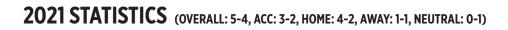
TEAM GAME HIGHS

Rushes	45	vs Central Conn. St. (Sep 25, 2021)
Yards Rushing	322	vs Central Conn. St. (Sep 25, 2021)
Yards Per Rush	7.2	vs Central Conn. St. (Sep 25, 2021)
TD Rushes	5	vs Central Conn. St. (Sep 25, 2021)
Pass attempts	60	vs Michigan St. (Sep 18, 2021)
Pass completions	38	vs Michigan St. (Sep 18, 2021)
Yards Passing	428	at Pitt (Oct 30, 2021)
Yards Per Pass	16.7	vs Central Conn. St. (Sep 25, 2021)
TD Passes	5	vs Central Conn. St. (Sep 25, 2021)
Total Plays	84	vs Michigan St. (Sep 18, 2021)
Total Offense	739	vs Central Conn. St. (Sep 25, 2021)
Yards Per Play	10.6	vs Central Conn. St. (Sep 25, 2021)
Points	69	vs Central Conn. St. (Sep 25, 2021)
Sacks By	4	at North Carolina (Oct 16, 2021)
	4	at Pitt (Oct 30, 2021)
First Downs	31	vs Central Conn. St. (Sep 25, 2021)
Penalties	10	vs Michigan St. (Sep 18, 2021)
Penalty Yards	95	vs Michigan St. (Sep 18, 2021)
Turnovers	4	vs Michigan St. (Sep 18, 2021)
Interceptions By	2	at Pitt (Oct 30, 2021)
Punts	8	vs Virginia (Sep 30, 2021)
Punting Avg	50.0	vs Central Conn. St. (Sep 25, 2021)
Long Punt	62	vs Virginia (Sep 30, 2021)
Punts inside 20	6	vs Appalachian St. (Sep 11, 2021)
Long Punt Return	22	vs Virginia (Sep 30, 2021)
	22	at North Carolina (Oct 16, 2021)



OPPONENT INDIVIDUAL GAME HIGHS

Rushes	27	Walker III, Kenn, vs Michigan St. (Sep 18, 2021)
Yards Rushing	172	Walker III, Kenn, vs Michigan St. (Sep 18, 2021)
TD Rushes	2	Chandler, Ty, at North Carolina (Oct 16, 2021)
	2	Howell, Sam, at North Carolina (Oct 16, 2021)
Long Rush	71	Mason, Jordan, vs Georgia Tech (Nov 06, 2021)
Pass attempts	55	Pickett, Kenny, at Pitt (Oct 30, 2021)
Pass completions	39	Pickett, Kenny, at Pitt (Oct 30, 2021)
Yards Passing	519	Pickett, Kenny, at Pitt (Oct 30, 2021)
TD Passes	4	Bryce Young, vs Alabama (Sep 04, 2021)
	4	Thorne, Payton, vs Michigan St. (Sep 18, 2021)
Long Pass	94	Bryce Young, vs Alabama (Sep 04, 2021)
Receptions	11	Downs, Josh, at North Carolina (Oct 16, 2021)
Yards Receiving	145	Addison, Jordan, at Pitt (Oct 30, 2021)
TD Receptions	2	Cameron Latu, vs Alabama (Sep 04, 2021)
	2	Nailor, Jalen, vs Michigan St. (Sep 18, 2021)
	2	Thomas, Thayer, vs NC State (Oct 23, 2021)
Long Reception	94	J. Williams, vs Alabama (Sep 04, 2021)
Field Goals	3	Will Reichard, vs Alabama (Sep 04, 2021)
	3	Dunn, Christophe, vs NC State (Oct 23, 2021)
Long Field Goal	51	Will Reichard, vs Alabama (Sep 04, 2021)
Punts	8	Clark, Aidan, vs Central Conn. St. (Sep 25, 2021)
	8	Shanahan, David, vs Georgia Tech (Nov 06, 2021)
Punting Avg	54.6	Baringer,Bryce, vs Michigan St. (Sep 18, 2021)
Long Punt	65	Baringer,Bryce, vs Michigan St. (Sep 18, 2021)
Punts inside 20	5	Finn,Jacob, vs Virginia (Sep 30, 2021)
Long Punt Return	32	Barden, Jaylon, at Pitt (Oct 30, 2021)
Long Kickoff Return	100	Virgil,Jalen, vs Appalachian St. (Sep 11, 2021)
Tackles	10	Jackson,D'Marco, vs Appalachian St. (Sep 11, 2021)
Sacks	2.0	Roof,T.D., vs Appalachian St. (Sep 11, 2021)
	2.0	Beesley,Drew, vs Michigan St. (Sep 18, 2021)
	2.0	Alonso,Mandy, vs Virginia (Sep 30, 2021)
Tackles For Loss	3.0	Alonso, Mandy, vs Virginia (Sep 30, 2021)
Interceptions	2	Gray, Cedric, at North Carolina (Oct 16, 2021)



OPPONENT TEAM GAME HIGHS

	48	at North Carolina (Oct 16, 2021)
Yards Rushing 2	228	at North Carolina (Oct 16, 2021)
Yards Per Rush	5.2	vs Virginia (Sep 30, 2021)
TD Rushes	4	at North Carolina (Oct 16, 2021)
Pass attempts	56	at Pitt (Oct 30, 2021)
Pass completions	39	at Pitt (Oct 30, 2021)
Yards Passing 5	19	at Pitt (Oct 30, 2021)
Yards Per Pass	9.3	at Pitt (Oct 30, 2021)
TD Passes	4	vs Alabama (Sep 04, 2021)
	4	vs Michigan St. (Sep 18, 2021)
Total Plays	79	vs Virginia (Sep 30, 2021)
	79	at Pitt (Oct 30, 2021)
Total Offense 5	87	at Pitt (Oct 30, 2021)
Yards Per Play	7.4	at Pitt (Oct 30, 2021)
Points	45	at North Carolina (Oct 16, 2021)
Sacks By	4	vs Alabama (Sep 04, 2021)
	4	vs Virginia (Sep 30, 2021)
	4	vs NC State (Oct 23, 2021)
First Downs	31	at Pitt (Oct 30, 2021)
Penalties	10	at North Carolina (Oct 16, 2021)
Penalty Yards 1	.07	at Pitt (Oct 30, 2021)
Turnovers	2	at Pitt (Oct 30, 2021)
Interceptions By	3	at North Carolina (Oct 16, 2021)
Punts	9	vs Central Conn. St. (Sep 25, 2021)
Punting Avg 54	4.6	vs Michigan St. (Sep 18, 2021)
Long Punt	65	vs Michigan St. (Sep 18, 2021)
Punts inside 20	5	vs Virginia (Sep 30, 2021)
Long Punt Return	32	at Pitt (Oct 30, 2021)



#1 D'ERIQ KING

Pass Completions: 38 vs Michigan State (Sept. 18,

Pass Attempts: 59 vs Michigan State (Sept. 18, 2021) Passing Yards: 430 at NC State (Nov. 6, 2020) Long Pass: 75T at Louisville (Sept. 19, 2020) Passing TDs: 5 at NC State (Nov. 6, 2020) Interceptions: 2 (2x), last vs. Alabama (Sept. 4, 2021) Carries: 18 at Virginia Tech (Nov. 14, 2020) Rushing Yards: 105 at NC State (Nov. 6, 2020) **Long Rush**: 56 at Clemson (Oct. 10, 2020) **Rushing TDs**: 1 (2x), last at Clemson (Oct. 10, 2020)

#1 NESTA JADE SILVERA

Solo Tackles: 4 at Florida State (Nov. 2, 2019) Asst Tackles: 4 vs. Savannah State (Sept. 8, 2018) **Total Tackles**: 6 at Florida State (Nov. 2, 2019) TFL: 1 at Florida State (Nov. 2, 2019) Sacks: 1 at Florida State (Nov. 2, 2019)

#2 DONALD CHANEY, JR.

Carries: 8 vs. UAB (Sept. 10, 2020) Rushing Yards: 62 at Duke (Dec. 5, 2020) Long Rush: 33 vs. UAB (Sept. 10, 2020) Rushing TDs: 2 vs. Florida St. (Sept. 26, 2020) **Receptions**: 4 at Duke (Dec. 5, 2020) **Receiving Yards**: 81 at Duke (Dec. 5, 2020)

#3 GILBERT FRIERSON

Solo Tackles: 6 at Virginia Tech (Nov. 14, 2020) Asst Tackles: 4 vs. Virginia (Oct. 24, 2020) **Total Tackles**: 8 at Virginia Tech (Nov. 14, 2020)

TFL: 3.0 at Clemson (Oct. 10. 2020)

Interceptions: 1 (2x), last at Clemson (Oct. 10, 2020)

#3 MICHAEL HARLEY

Receptions: 10 vs. Virginia (Oct. 24, 2020) **Receiving Yards**: 170 vs. Virginia (Oct. 24, 2020) **Touchdowns**: 2 (2x), last at NC State (Nov. 6, 2020) Long Reception: 89T at Duke (Dec. 5, 2020)

#4 JAYLAN KNIGHTON

Carries: 32 vs. Georgia Tech (Nov. 6, 2021) **Rushing Yards**: 162 vs. Georgia Tech (Nov. 6, 2021) Long Rush: 40 at Pittsburgh (Oct. 30, 2021) Touchdowns: 2 (2x), last at Pittsburgh (Oct. 30, 2021)

#5 AMARI CARTER

Solo Tackles: 5 (2x), last vs. Florida St. (Sept. 26, 2020)

Asst Tackles: 4 vs. Florida (Aug. 24, 2019)

Total Tackles: 7 (4x), last vs. App State (Sept. 11, 2021) Forced Fumbles: 1 vs. Bethune-Cookman (Sept. 2, 2017) Interceptions: 1 (2x), last vs. App State (Sept. 11, 2021) TFLs: 2.0 vs. Savannah State (Sept. 8, 2018) Sacks: 1.0 (2x), last vs. Savannah State (Sept. 8, 2018)

#5 KEY'SHAWN SMITH

Receptions: 7 at North Carolina (Oct. 16, 2021) Receiving Yards: 82 at Pittsburgh (Oct. 30, 2021) **Long Reception**: 57 at Pittsburgh (Oct. 30, 2021) **Touchdown**: 1 at Pittsburgh (Oct. 30, 2021)

#6 SAM BROOKS, JR.

Solo Tackles: 6 vs. La Tech (Dec. 27, 2019) **Asst. Tackles**: 6 vs. La Tech (Dec. 27, 2019) Total Tackles: 12 vs. La Tech (Dec. 27, 2019) **TFL**: 0.5 vs. La Tech (Dec. 27, 2019)

#7 AL BLADES, JR.

Solo Tackles: 6 vs. Louisiana Tech (Dec. 27, 2019) Asst Tackles: 4 vs. Bethune-Cookman (Sept. 14, 2019) **Total Tackles**: 8 vs. Louisiana Tech (Dec. 27, 2019) **Interceptions**: 1 (4x), last vs. Florida St. (Sept. 26, 2020)

#7 XAVIER RESTREPO

Receptions: 7 at Pittsburgh (Oct. 30, 2021) Receiving Yards: 89 at Pittsburgh (Oct. 30, 2021) Long Reception: 31 vs. CCSU (Sept. 25, 2021) **Receiving Touchdowns**: 1 vs. Alabama (Sept. 4, 2021)

#9 TYLER VAN DYKE

Pass Completions: 32 at Pittsburgh (Oct. 30, 2021) Pass Attempts: 45 vs. North Carolina (Oct, 16, 2021) Passing Yards: 426 at Pittsburgh (Oct. 30, 2021) Long Pass: 83 vs. CCSU (Sept. 25, 2021) Passing TDs: 4 vs. NC State (Oct. 23, 2021) **Interceptions:** 3 vs. North Carolina (Oct, 16, 2021) **Carries**: 9 (2x), last vs. NC State (Oct. 23, 2021) **Rushing Yards**: 36 vs. North Carolina (Oct. 16, 2021) Long Rush: 24 vs. Virginia (Sept. 30, 2021)

#11 CHARLESTON RAMBO

Receptions: 12 vs Michigan State (Sept. 18, 2021) **Receiving Yards**: 210 vs. Georgia Tech (Nov. 6, 2021) **Receiving Touchdowns:** 2 (2x), last vs. NC State (Oct.

#21 BUBBA BOLDEN

Solo Tackles: 9 at Louisville (Sept. 19, 2020) Total Tackles: 13 vs. North Carolina (Dec. 12, 2020) Interceptions: 1 (2x), last vs. Florida St. (Sept. 26. 2020)

#23 TE'CORY COUCH

Solo Tackles: 5 at Louisville (Sept. 19, 2020) Asst Tackles: 3 vs. Alabama (Sept. 4, 2021) Total Tackles: 7 vs. Alabama (Sept. 4, 2021) **PBUs**: 3 vs. Pittsburgh (Oct. 17, 2020) **Interceptions**: 1 at NC State (Nov. 14, 2020)

#23 CAM'RON HARRIS

Carries: 18 vs. Georgia Tech (Oct. 19, 2019) **Rushing Yards**: 136 vs. Georgia Tech (Oct. 19, 2019) **Long Rush**: 75T at Louisville (Sept. 19, 2020) **Rushing TDs**: 2 (3x), last at Duke (Dec. 5, 2020) Receptions: 7 vs. Michigan State (Sept. 18, 2021) Receiving Yards: 83 vs. CCSU (Sept. 25, 2021) **Receiving TDs**: 1 (3x), last vs. CCSU (Sept. 25, 2021)

#53 ZACH McCLOUD

Solo Tackles: 8 at Pitt (Nov. 24, 2017) Asst. Tackles: 5 vs. West Virginia (Dec. 28, 2016) Total Tackles: 10 at Pitt (Nov. 24, 2017) **Sacks**: 1.5 at Pittsburgh (Oct. 30, 2021) **TFL**: 2.0 vs. FSU (Oct. 6, 2018)

#85 WILL MALLORY

Receptions: 6 at NC State (Nov. 6, 2020) Receiving Yards: 93 vs. Duke (Nov. 30, 2019) **Long Reception**: 57 at Pittsburgh (Oct. 30, 2021) **Receiving Touchdowns**: 2 vs. Pittsburgh (Oct. 17, 2020)

#91 JORDAN MILLER

Total Tackles: 3 at North Carolina (Sept. 7, 2019) **TFLs**: 1.0 (2x), last vs. Florida State (Nov. 2, 2019)

#96 JONATHAN FORD

Total Tackles: 4 vs. Virginia (Oct. 11, 2019) **TFLs**: 1.0 (3x), last vs. Virginia (Oct. 11, 2019) **Sacks**: 1.0 vs. Virginia (Oct. 11, 2019)

2021 RECAPS: GAME-BY-GAME

GAME 1 | SEPT. 4 | ATLANTA, GA.

#1/#1 ALABAMA	44
#14/#16 MIAMI	13

Score by Quarters	1	2	3	4	Score
Alabama (1-0)	10	17	14	3	44
Miami (0-1)	0	3	10	0	13

Scori	ng Sumn	nary	
1st	12:07	ÚA	Metchie 37 pass from Young (Reichard kick) 7-75 2:53: UA 7 - UM 0
	04:39	UA	Reichard 38 field goal 11-55 5:05: UA 10 - UM 0
2nd	14:12	UA	Latu 9 pass from Young (Reichard kick)
	11:33	UA	10-80 3:32; UA 17 - UM 0 Reichard 51 field goal
	05:55	UA	4-0 2:15; UA 20 - UM 0 Latu 25 pass from Young (Reichard kick)
	00:00	UM	7-74 2:30; UA 27 - UM 0 Borregales 37 field goal
3rd	09:29	UA	10-60 1:57; UA 27 - UM 3 Williams 94 pass from Young (Reichard kick)
	07:01	UA	3-99 0:50; UA 34 - UM 3 Sanders 20 run (Reichard kick)
	05:18	UM	5-45 2:15; UA 41 - UM 3 Restrepo 29 pass from King (Borregales kick)
	00:30	UM	7-75 1:43; UA 41 - UM 10 Borregales 28 field goal
4th	07:52	UA	8-14 2:49; UA 41 - UM 13 Reichard 40 field goal 13-53 7:38; UA 44 - UM 13

	UA	UM
FIRST DOWNS	28	18
RUSHES-YARDS (NET)	38-147	31-87
PASSING YDS (NET)	354	179
Passes Comp-Att-Int	28-39-0	23-31-2
TOTAL OFFENSE PLAYS-YARDS	77-501	62-266
Fumbles: Number-Lost	2-1	1-1
Punt Returns-Yards-TDs	3-20-0	0-0-0
Kickoff Returns-Yards-TDs	1-17-0	0-0-0
Interception Returns-Yards-TDs	2-12-0	0-0-0
Punts (Number-Avg)	2-31.0	5-47.2
Penalties-Yards	8-81	7-75
Possession Time	37:02	22:58
Third-Down Conversions	10 of 16	6 of 14
Fourth-Down Conversions	0 of 1	1 of 2
Red-Zone Scores-Chances	4-4	2-3
Sacks By: Number-Yards	4-21	1-7

RUSHING: UA: Robinson, Jr. 12-60; Sanders 8-41/1; McClellan 9-36; R. Williams 6-18; Young 2--1; Milroe 1--7; UM: Harris 12-37; Chaney 7-23; Van Dyke 3-17; King 9-10

PASSING: UA: Young 27-38-0-344; Tyson 1-1-0-10; UM: King 23-30-2-179; Van Dyke 0-1-0-0

RECEIVING: UA: Metchie 6-76/1; Williams 4-126/1; Latu 3-43/2; Bolden 3-26; Armour-Davis 3-21; McClellan 3-15; To'o To'o 2-25; Robinson 2-0; Holden 1-12; Hall 1-10; UM: Rambo 7-34; K. Smith 4-40; Restrepo 3-55/1; Harley 3-23; Mallory 2-12; Harris 2-8; Chaney 1-4; Redding 1-3

GAME 2 | SEPT. 11 | MIAMI GARDENS, FLA.

APPALACHIAN STATE	23
#22/#24 MIAMI	25

Score by Quarters	1	2	3	4	Score
Appalachian State (1-1)	7	7	3	6	23
Miami (1-1)	9	3	7	6	25

1st	09:09	UM	Chaney 1 run (Borregales kick)
			3-6 0:49; APP 0 - UM 7
	05:20	APP	Peoples 28 run (Staton kick)
	00.53		9-69 3:41; APP 7 - UM 7
	00:53	UM	TEAM safety
			APP 7 - UM 9
2nd	06:19	UM	Borregales 27 field goal
			12-76 4:12; APP 7 - UM 12
	06:07	APP	
			APP 14 - UM 12
3rd	13:32	UM	Harris 12 run (Borregales kick)
			6-75 1:28; APP 14 - UM 19
	09:21	APP	Staton 22 field goal
			11-70 4:11; APP 17 - UM 19
4th	09:15	UM	Borregales 38 field goal
			5-12 2:05; APP 17 - UM 22
	05:48	APP	Williams 3 pass from Chase (rush failed)
			8-75 3:27; APP 23 - UM 22
	02:04	UM	Borregales 43 field goal
			10-55 3:36: APP 23 - UM 25

	APP	UM
FIRST DOWNS	19	25
RUSHES-YARDS (NET)	39-127	43-175
PASSING YDS (NET)	201	200
Passes Comp-Att-Int	21-34-1	20-33-0
TOTAL OFFENSE PLAYS-YARDS	73-328	76-375
Fumbles: Number-Lost	1-0	0-0
Punt Returns-Yards-TDs	0-0-0	3-26-0
Kickoff Returns-Yards-TDs	2-119-1	4-68-0
Interception Returns-Yards-TDs	0-0-0	1-0-0
Punts (Number-Avg)	5-40.4	6-39.0
Penalties-Yards	6-48	6-60
Possession Time	31:58	27:40
Third-Down Conversions	5 of 15	5 of 16
Fourth-Down Conversions	1 of 3	0 of 0
Red-Zone Scores-Chances	2-2	4-5
Sacks By: Number-Yards	2-12	1-2

RUSHING: APP: Peoples 17-95/1; Noel 16-51; Brice 4-7; Virgil 1-0; TM 1--26; UM: Harris 18-91/1; King 19-79; Chaney 4-21; TM 2--16

PASSING: APP: Brice 21-34-1-201; UM: King 20-33-0-200

RECEIVING: APP: Sutton 7-60; Williams 5-57/1; Hennigan 3-28/ Noel 2-13/ Pearson 1-23/ Horn 1-9; Virgil 1-6; Evans 1-5; UM: Rambo 5-52; Harley 5-27; K. Smith 4-70; Mallory 3-16; Restrepo 1-18; Arroyo 1-11; Harris 1-6

GAME 3 | SEPT. 18 | MIAMI GARDENS, FLA.

RV/RV MICHIGAN STATE	38
#24/RV MIAMI	17

Score by Quarters	1	2	3	4	Score
Michigan State (3-0)	0	10	7	21	38
Miami (1-2)	0	7	7	3	17

Scori	na Sumn	narv	
2nd	13:58	MSU	Coghlin 23 field goal
			12-73 4:41; MSU 3 - UM 0
	10:08	UM	Rambo 3 pass from King (Borregales kick)
			10-75 3:50; MSU 3 - UM 7
	02:56	MSU	Walker 7 pass from Throne (Coghlin kick)
			9-80 3:14; MSU 10 - UM 7
3rd	06:08	MSU	Nailor 11 pass from Thorne (Coghlin kick)
			10-85 3:49; MSU 17 - UM 7
	03:52	UM	Rambo 14 pass from King (Borregales kick)
			10-75 2:15; MSU 17 - UM 14
4th	13:10	MSU	Reed 10 pass from Thorne (Coghlin kick)
			3-17 1:27; MSU 24 - UM 14
	08:11	UM	Borregales 55 field goal
			11-38 4:59; MSU 24 - UM 17
	04:12	MSU	Nailor 39 pass from Thorne (Coghlin kick)
			8-75 3:59; MSU 31 - UM 17
	02:32	MSU	Reed 8 run (Coghlin kick)
			4-23 1:33: MSU 38 - UM 17
			. 20 1100, 1100 00 0.117

	MSU	UM
FIRST DOWNS	23	29
RUSHES-YARDS (NET)	41-193	24-52
PASSING YDS (NET)	261	388
Passes Comp-Att-Int	18-31-0	38-60-2
TOTAL OFFENSE PLAYS-YARDS	72-454	84-440
Fumbles: Number-Lost	0-0	2-2
Punt Returns-Yards-TDs	0-0-0	2-12-0
Kickoff Returns-Yards-TDs	1-20-0	0-0-0
Interception Returns-Yards-TDs	2-0-0	0-0-0
Punts (Number-Avg)	5-54.6	3-49.0
Penalties-Yards	9-80	10-95
Possession Time	31:15	28:45
Third-Down Conversions	7 of 15	6 of 17
Fourth-Down Conversions	1 of 1	3 of 4
Red-Zone Scores-Chances	5-5	2-3
Sacks By: Number-Yards	3-16	3-26

RUSHING: MSU: Walker III 27-172; Reed 2-17/1; Thorne 8-4; Mosley 1-2; Simmons 2-1; Nailor 1--3; UM: Harris 11-44; King 12-7; Harley 1-1

PASSING: MSU: Thorne 18-31-0-261; UM: King 38-59-2-388

RECEIVING: MSU: Nailor 4-82/2; Heyward 3-49; Reed 3-32/1; Walker 3-17/1; Mosley 2-57; Hunt 2-20; Lockett 1-4; UM: Rambo 12-156/2; Harris 7-22; Harley 4-51; K. Smith 4-50; Mallory 3-36; Brinson 3-33; Wiggins 3-26; Arroyo 1-7; Restrepo 1-7

2021 RECAPS: GAME-BY-GAME

GAME 4 | SEPT. 25 | MIAMI GARDENS, FLA.

CENTRAL CONN. STATE	0
MIAMI	69

Score by Quarters	1	2	3	4	Score
CCSU (1-3)	0	0	0	0	0
Miami (2-2)	21	28	13	7	69

Scori	ing Sumn	narv	
1st	12:18	UM	Harley 5 pass from Van Dyke (Borregales kick) 7-64 2:42: CCSU 0 - UM 7
	10:56	UM	Smith 75 pass from Van Dyke (Borregales kick) 1-75 0:14; CCSU 0 - UM 14
	04:40	UM	Brown 16 run (Borregales kick) 8-57 2:19: CCSU 0 - UM 21
2nd	14:10	UM	Harris 51 run (Borregales kick) 8-81 2:28: CCSU 0 - UM 28
	08:01	UM	Brown 1 run (Borregales kick) 4-62 1:13: CCSU 0 - UM 35
	03:28	UM	Harris 2 run (Borregales kick) 7-82 2:03: CCSU 0 - UM 42
	01:26	UM	Harris 83 pass from Van Dyke (Borregales kick) 1-83 0:14; CCSU 0 - UM 49
3rd	05:35	UM	Brinson 17 pass from Garcia (Price kick) 6-59 2:12: CCSU 0 - UM 56
	02:01	UM	Georige 44 pass from Garcia (Price kick failed) 3-54 1:06: CCSU 0 - UM 62
4th	14:34	UM	5-54 1.06, CCSU 0 - 0M 62 Franklin 31 run (Price kick) 3-66 0:45; CCSU 0 - UM 69

	CCSU	UM
FIRST DOWNS	11	31
RUSHES-YARDS (NET)	26-29	45-322
PASSING YDS (NET)	169	417
Passes Comp-Att-Int	19-37-1	21-25-0
TOTAL OFFENSE PLAYS-YARDS	63-198	70-739
Fumbles: Number-Lost	1-0	0-0
Punt Returns-Yards-TDs	0-0-0	3-15-0
Kickoff Returns-Yards-TDs	3-51-0	1-27-0
Interception Returns-Yards-TDs	0-0-0	1-0-0
Punts (Number-Avg)	9-41.7	1-50.0
Penalties-Yards	7-60	3-40
Possession Time	33:01	26:59
Third-Down Conversions	5 of 18	7 of 9
Fourth-Down Conversions	1 of 3	0 of 1
Red-Zone Scores-Chances	0-1	5-6
Sacks By: Number-Yards	3-30	3-33

RUSHING: CCSU: Smith 12-22; Lucas 4-16; James 1-9; Mitchell 1-4; Dawson 2--1; Williams 6--21; UM: Harris 10-100/2; Franklin 7-88/1; Brown 14-77/2; Garcia 1-45; Matocha 3-13; Parrott 1-12; Smith 2-8; Cashwell 2-4; George 1--7; Van Dyke 3--17

PASSING: CCSU: Williams 15-28-1-132; Mitchell 4-9-0-37; UM: Garcia 11-14-0-147; Van Dyke 10-11-0-270; Matocha 0-0-0-0

RECEIVING: CCSU: James 4-49; Dawson 3-32; Surratt 2-22; Lucas 2-17; Huston 2-8; Williams 2-4; Dolegala 1-16; Marsh 1-12; Pierre 1-5; Johnson 1-4; UM: Smith 5-91/1; Restrepo 4-75; Harley 4-47/1; Rambo 2-46; Brinson 2-25/1; Harris 1-83/1; George 1-44/1; Brantley 1-7; Wiggins 1--1

GAME 5 | SEPT. 30 | MIAMI GARDENS, FLA.

VIRGINIA	30
MIAMI	28

Score by Quarters	1	2	3	4	Score
Virginia (3-2, 1-2)	9	7	11	3	30
Miami (2-3, 0-1)	0	7	14	7	28

Scori	ng Sumn	nary	
1st	07:21	VA	Taulapapa 1 rush (Farrell kick) 11-80 03:54; VA 7 - UM 0
	01:10	VA	Alonso safety 0:04: VA 9 - UM 0
2nd	02:30	UM	Harris 1 rush (Borregales kick)
	00:50	VA	5-54 1:39; VA 9 - UM 7 Hollins 25 rush (Farrell kick)
3rd	11:54	VA	8-80 1:32; VA 16 - UM 7 Farrell 43 field goal
	09:42	UM	6-38 1:59; VA 19 - UM 7 Harley 16 pass from Van Dyke (Borregales
	05:50	VA	kick) 3-18 0:37; VA 19 - UM 14 Wicks 36 pass from Armstrong (Taulapapa
	01:04	UM	rush) 7;75 3:52; VA 27 - UM 14 Harris 57 rush (Borregales kick)
4th	12:52	VA	6-90 1:52; VA 27 - UM 21 Farrell 30 field goal
	09:09	UM	9-62 03:12; VA 30 - UM 21 Van Dyke 24 run (Borregales kick) 9-75 3:43: VA 30- 28

	VA	UM
FIRST DOWNS	23	18
RUSHES-YARDS (NET)	35-181	40-169
PASSING YDS (NET)	268	203
Passes Comp-Att-Int	25-44-1	15-29-0
TOTAL OFFENSE PLAYS-YARDS	79-449	69-372
Fumbles: Number-Lost	1-0	2-0
Punt Returns-Yards-TDs	45-0	2-21-0
Kickoff Returns-Yards-TDs	2-31-0	0-0-0
Interception Returns-Yards-TDs	0-0-0	1-9-0
Punts (Number-Avg)	7-50.3	8-48.1
Penalties-Yards	7-60	8-70
Possession Time	34:24	25:36
Third-Down Conversions	9-of-18	5-of-15
Fourth-Down Conversions	0-0	1-1
Red-Zone Scores-Chances	2-2	2-3
Sacks By: Number-Yards	4-20	3-19

RUSHING: VA: Taulapapa 11-62/1; Thompson 3-47; Hollins 10-38; ARmstrong 7-19; Kemp 1-9; Rodriguez 1-5; Darrington 1-2; TM 1--1; UM: Harris 14-111/2; Knighton 15-44; Smith 3-8; Van Dyke 8-6/1

PASSING: VA: Armstrong 25-44-1-268; UM: Van Dyke 15-29-0-203

RECEIVING: VA: Kempt 11-81; Hollins 6-18; Thompson 10-55; Wicks 6-75/1; Rodriguez 4-24; Taulapapa 2-6; Henry 4-9; UM: Harley 8-45/1; Rambo 8-99; Restrepo 2-45; Smith 1-8; Smith 1-6; Mallory 1-0

GAME 6 | OCT. 16 | CHAPEL HILL, N.C.

NORTH CAROLINA	45
MIAMI	42

Score by Quarters	1	2	3	4	Score
Miami (2-4, 0-2)	10	7	17	8	42
North Carolina (4-3, 3-3)	14	17	7	7	45

Scori	ng Sumn	nary	
1st	11:57	NC	Chandler 51 run (Atkins kick) 7-75 3:03: UM 0 - NC 7
	10:56	UM	Harvey 33 interception return (Borregales kick)
	08:03	NC	Downs 45 pass from Howell (Atkins kick) 6-75 2:53: NC 14 - UM 7
	04:00	UM	Borregales 44 field goal 8-48 4:03: NC 14 - UM 10
2nd	10:46	NC	Copenhaver 2 pass from Howell (Atkins kick) 13-81 6:04: NC 21 - UM 10
	06:16	NC	Chandler 4 run (Atkins kick) 7-21 3:40; NC 28 - UM 10
	04:33	UM	Knighton 2 run (Borregales kick)
	00:00	NC	7-75 1:43; NC 28 - UM 17 Atkins 48 field goal
3rd	10:22	UM	5-12 0:55; NC 31 - UM 17 Brown 3 run (Borregales kick) 11-75 4:38; NC 31 - UM 24
	08:21	NC	Howell 30 run (Atkins kick) 4-75 2:01; NC 38 - UM 24
	05:56	UM	Borregales 42 field goal
	02:25	UM	10-50 2:25; NC 38 - UM 27 Knighton 60 pass from Van Dyke (Borregales
4th	09:22	NC	kick) 3-65 1:17; NC 38 - UM 34 Howell 11 run (Atkins kick)
	03:08	UM	8-58 4:20; NC 45 - UM 34 Knighton 4 run (Rambo pass from Van Dyke) 12-97 3:32; NC 45 - UM 42

	UM	NC
FIRST DOWNS	30	23
RUSHES-YARDS (NET)	34-157	48-228
PASSING YDS (NET)	264	154
Passes Comp-Att-Int	20-45-3	17-26-1
TOTAL OFFENSE PLAYS-YARDS	79-421	74-382
Fumbles: Number-Lost	0-0	0-0
Punt Returns-Yards-TDs	3-36-0	0-0-0
Kickoff Returns-Yards-TDs	0-0-0	1-32-0
Interception Returns-Yards-TDs	1-33-1	3-23-0
Punts (Number-Avg)	3-37.7	5-48.0
Penalties-Yards	9-81	10-102
Possession Time	26:09	33:51
Third-Down Conversions	8-of-16	7-of-15
Fourth-Down Conversions	1-2	0-0
Red-Zone Scores-Chances	5-6	3-3
Sacks By: Number-Yards	4-31	3-21

RUSHING: UM: Knighton 17-92/2; Van Dyke 9-36; Harris 6-26; Brown 2-3/1; NC: Chandler 18-104/2; Howell 17-98/2; Jones 12-27; TM 1--1

PASSING: UM: Van Dyke 20-45-3-264; NC: Howell 17-26-1-154

RECEIVING: UM: K. Smith 7-73; Rambo 8-35; Harley 6-36; Knighton 3-73/1; Restrepo 2-36; Mallory 1-11; Smith 1-0;

2021 RECAPS: GAME-BY-GAME

GAME 7 | OCT. 23 | MIAMI GARDENS, FLA.

#18/#18 NC STATE	30
MIAMI	31

Score by Quarters	1	2	3	4	Score
NC State (5-2, 2-1)	3	14	3	10	30
Miami (3-4, 1-2)	7	7	10	7	31

Scori	ng Sumn	nary	
1st	10:50	UM	Rambo 25 pass from Van Dyke (Borregales
			kick) 8-75 2:37; ST 0 - UM 7
	04:24	ST	Dunn 33 field goal
			8-52 3:34: ST 3 - UM 7
2nd	13:41	UM	Knighton 53 pass from Van Dyke (Borregales
ZIIG	13.11	011	kick) 6-76 2:25: ST 3 - UM 14
	08:59	ST	Thomas 7 pass from Leary (Dunn kick)
	00.55	31	10-75 4:42: ST 10 - UM 14
	00:15	ST	
	00.15	31	Thomas 27 pass from Leary (Dunn kick)
7 1	17.04		3-77 0:32; ST 17 - UM 14
3rd	13:24	UM	Mallory 5 pass from Van Dyke (Borregales
			kick) 5-75 1:36; ST 17 - UM 21
	07:09	ST	Dunn 44 field goal
			8-26 3:21; ST 20 - UM 21
	03:22	UM	Borregales 22 field goal
			9-70 3:47; ST 20 - UM 24
4th	14:45	ST	Leary 17 rush (Dunn kick)
			7-79 3:31; ST 27 - UM 24
	09:34	UM	Rambo 4 pass from Van Dyke (Borregales
	00101	0	kick) 11-75 5:11: ST 27 - UM 31
	05:39	ST	Dunn 40 field goal
	05.55	51	7-52 3:49: ST 30 - UM 31
			1-32 3.43, 31 30 - 011 31

	ST	UM
FIRST DOWNS	18	18
RUSHES-YARDS (NET)	22-111	38-95
PASSING YDS (NET)	310	325
Passes Comp-Att-Int	24-42-0	25-33-0
TOTAL OFFENSE PLAYS-YARDS	64-421	71-420
Fumbles: Number-Lost	0-0	3-0
Punt Returns-Yards-TDs	1-3-0	2-12-0
Kickoff Returns-Yards-TDs	2-43-0	1-10-0
Interception Returns-Yards-TDs	0-0-0	0-0-0
Punts (Number-Avg)	6-49.2	7-48.1
Penalties-Yards	6-47	9-66
Possession Time	28:30	31:30
Third-Down Conversions	3 of 14	6 of 17
Fourth-Down Conversions	1 of 2	1 of 2
Red-Zone Scores-Chances	4-4	3-3
Sacks By: Number-Yards	4-15	1-12

RUSHING: ST: Person 9-54; Pennix 1-40; Knighton 8-16; Leary 3-1/1; Thomas 1-0: UM: Knighton 21-83; Brown 4-10; Van Dyke 9-8; TM 3--6

PASSING: ST: Leary 24-42-0-310; UM: Van Dyke 25-33-0-325

RECEIVING: ST: Thomas 7-71/2; Emezie 3-75; Rooks 3-36; Person 3-19; Knighton 3-15; Lesane 2-17; Smith 1-44; Toudle 1-20; Carter 1-13; UM: Rambo 9-127/2; Knighton 6-80/1; Smith 4-31; Mallory 3-34/1; Harley 2-21; Arroyo 1-29

GAME 8 | OCT. 30 | PITTSBURGH, PA.

MIAMI	38
#17/#19 PITT	34

Score by Quarters	1	2	3	4	Score
Miami (4-4, 2-2)	21	10	7	0	38
Pitt (6-2, 3-1)	10	7	14	3	34

	ng Sumn 12:03	UP	Abanikanda 1 wush (Ceartan kiek)
1st	12.03	UP	Abanikanda 1 rush (Scarton kick) 8-75 2:51; UM 0 - UP 7
	10:31	UM	Arroyo 20 pass from Van Dyke (Borregales kick) 5-75 1:38; UM 7 - UP 7
	08:44	UM	Mallory 57 pass from Van Dyke (Borregales kick) 3-70 0:44: UM 14 - UP 7
	06:20	UM	Knighton 40 rush (Borregales kick) 2-60 0:34: UM 21 - UP 7
	03:25	UP	Scarton 38 field goal 9-55 2:55: UM 21 - UP 10
2nd	12:50	UP	Abanikanda 20 pass from Pickett (Scarton kick) 7-84 2:17: UM 21 - UP 17
	10:16	UM	Borregales 26 field goal 9-72 2:28: UM 24 - UP 17
	04:02	UM	Knighton 1 rush (Borregales kick) 4-37 1:35: UM 31 - UP 17
3rd	11:18	UP	Wayne 12 pass from Pickett (Scarton kick) 5-27 1:35: UM 31 - UP 24
	05:50	UP	Barden 19 pass from Pickett (Scarton kick) 6-91 2:53: UM 31 - UP 31
	2:15	UM	Smith 13 pass from Van Dyke (Borregales kick) 8-85 3:28: UM 38 - UP 31
4th	13:55	UP	Scarton 23 field goal 11-50 3:12; UM 38 - UP 34

	UM	UP
FIRST DOWNS	27	30
RUSHES-YARDS (NET)	29-64	23-68
PASSING YDS (NET)	426	519
Passes Comp-Att-Int	32-42-1	39-56-2
TOTAL OFFENSE PLAYS-YARDS	71-490	79-587
Fumbles: Number-Lost	1-0	0-0
Punt Returns-Yards-TDs	1-0-0	1-32-0
Kickoff Returns-Yards-TDs	4-65-0	2-46-0
Interception Returns-Yards-TDs	2-39-0	1-0-0
Punts (Number-Avg)	5-38.8	3-39.0
Penalties-Yards	8-72	9-107
Possession Time	30:39	29:21
Third-Down Conversions	4 of 12	6 of 14
Fourth-Down Conversions	0 of 0	1 of 2
Red-Zone Scores-Chances	4-4	6-6
Sacks By: Number-Yards	4-35	3-26

RUSHING: UM: Knighton 17-80/2; Brown 4-12; TM 4--9; VAn Dyke 4--19; UP: Davis 6-45; Abanikanda 6-28/1; Hammond 1-6; Addison 1--1; Pickett 9--10

PASSING: UM: Van Dyke 32-42-1-426; UP: Pickett 39-55-2-519; Krull 0-0-1-0

RECEIVING: UM: Rambo 7-101; Restrepo 7-89; Harley 5-53; Knighton 5-11; Smith 3-82/1; Mallory 3-66/1; Arroyo 1-20/1; Smith 1-4; UP: Addison 8-145; Wayne 6-78/1; Mack 5-92; Krull 4-48; Davis 4-7; Stovall 3-32; Bartholomew 2-47; Abanikanda 2-25/1; Jacques-Louis 2-15; Hammond 2-11; Barden 1-19/1

GAME 9 | NOV. 6 | MIAMI GARDENS, FLA.

GEORGIA TECH	30
MIAMI	33

Score by Quarters	1	2	3	4	Score
Georgia Tech (3-6, 2-5)	7	14	7	2	30
Miami (5-4, 3-2)	14	3	7	9	33

9	Scori	na Sumn	narv	
1	lst	09:10	UM	Harley 8 pass from Van Dyke (Borregales kick 11-93 3:39; GT 0 - UM 7
		07:14	UM	Rambo 35 pass from Van Dyke (Borregales kick) 4-58 0:58: GT 0 - UM 14
		04:21	GT	Mason 71 rush (Cimaglia kick) 6-93 2:53: GT 7 - UM 14
2	2nd	13:22	GT	Gibbs 29 rush (Cimaglia kick) 7-86 2:57: GT 14 - UM 14
		09:48	UM	Borregales 28 field goal 5-43 0:57: GT 14 - UM 17
		07:56	GT	King 40 fumble return (Cimaglia kick) 0:11: GT 21 - UM 17
3	3rd	13:59	UM	Knighton 2 rush (Borregales kick) 4-75 1:01: GT 21 - UM 24
		10:33	GT	Gibbs 50 pass from Sims (Cimaglia kick) 7-73 3:26: GT 28 - UM 24
		13:20	UM	Borregales 31 field goal 12-53 5:05: GT 28 - UM 27
2	4th	10:27	UM	Smith 15 pass from Van Dyke (pass failed - return for score) 5-51 1:50; GT 30 - UM 33

GT	UM
15	24
32-135	42-174
194	389
21-38-1	22-34-0
70-329	76-563
4-0	3-3
2-9-0	1-16-0
6-127-0	0-0-0
0-0-0	1-32-0
8-37.4	2-47.0
8-76	3-35
34:13	25:47
8 of 20	6 of 13
1 of 2	0 of 2
0-0	5-6
1-1	3-26
	15 32-135 194 21-38-1 70-329 4-0 2-9-0 6-127-0 0-0-0 8-37.4 8-76 34:13 8 of 20 1 of 2 0-0

RUSHING: GT: Mason 8-75/1; Gibbs 9-67/1; Smith 3-7; TM 1--6; Sims 11--8; UM: Knighton 32-162/1; Van Dyke 4-9; Franklin 1-3; Brown 3-2; TM 2--2

PASSING: GT: Sims 21-38-1-194; UM: Van Dyke 22-34-0-389

RECEIVING: GT: Carter 7-50; Gibbs 4-72/1; Sanders 4-33; Mason 3-29; McGowan 3-19; UM: Rambo 7-210/1; Mallory 3-39; Harley 3-38/1; Smith 3-35/1; Restrepo 2-11; George 1-20; Brinson 1-19; Arroyo 1-19; Smith 1--2

2021 MIAMI HURRICANES - NUMERICAL ROSTER

NO	NAME	POS	НТ	WT	CL.	HOMETOWN (PREVIOUS SCHOOL) (HIGH SCHOOL)
0	Romello Brinson	WR	6-2	185	Fr.	Miami, Fla. (Mlami Northwestern)
0	James Williams	S	6-5	224	Fr.	Fort Lauderdale, Fla. (American Heritage - Plantation)
1	D'Eriq King	QB	5-11	195	R-Sr.	Manvel, Texas (Houston) (Manvel)
1	Nesta Jade Silvera	DL	6-2	306	Jr.	Pembroke Pines, Fla. (American Heritage- Plantation)
2	Donald Chaney, Jr.	RB	5-10	208	Fr.	Homestead, Fla. (Belen Jesuit)
2	Tyrique Stevenson	СВ	6-0	214	So.	Miami, Fla. (Georgia) (Miami Southridge)
3	Gilbert Frierson	STRK	6-1	210	R-So.	Coral Gables, Fla. (Coral Gables Senior)
3	Michael Harley, Jr.	WR	5-11	182	Sr.	Fort Lauderdale, Fla. (St. Thomas Aquinas)
4	Jaylan Knighton	RB	5-10	190	Fr.	Lauderhill, Fla. (Deerfield Beach)
4	Keontra Smith	LB	5-11	205	So.	West Park, Fla. (Chaminade-Madonna)
5	Amari Carter	STRK	6-0	202	Sr.	Palm Beach Gardens, Fla. (Palm Beach Gardens)
5	Key'Shawn Smith	WR	6-0	182	Fr.	San Diego, Calif. (Lincoln)
6	Sam Brooks, Jr.	LB	6-2	230	So.	Miami Gardens, Fla. (Miami Northwestern)
7	Al Blades, Jr.	СВ	6-1	188	Jr.	Fort Lauderdale, Fla. (St. Thomas Aquinas)
7	Xavier Restrepo	WR	5-10	195	Fr.	Coconut Creek, Fla. (Deerfield Beach)
8	DJ Ivey, Jr.	СВ	6-1	195	Jr.	Florida City, Fla. (South Dade)
9	Avery Huff	LB	6-3	205	R-Fr.	Hollywood, Fla. (St. Thomas Aquinas)
9	Tyler Van Dyke	QB	6-4	224	Fr.	Glastonbury, Conn. (Suffield Academy)
11	Corey Flagg, Jr.	LB	5-11	230	Fr.	Houston, Texas (North Shore)
11	Charleston Rambo	WR	6-1	185	R-Jr.	Cedar Hill, Texas (Oklahoma) (Cedar Hill)
12	Jahfari Harvey	DE	6-4	252	R-Fr.	Port St. Lucie, Fla. (Vero Beach)
12	Brashard Smith	WR	5-10	194	Fr.	Richmond Heights, Fla. (Miami Palmetto)
13	Jake Garcia	QB	6-3	194	Fr.	Whittier, Calif. (Grayson)
13	Deandre Johnson	DE	6-3	260	R-Sr.	Miami, Fla. (Tennessee) (Miami Southridge)
15	Jacolby George	WR	6-0	176	Fr.	Lauderhill, Fla. (Plantation)
15	Avantae Williams	S	6-0	198	Fr.	DeLand, Fla. (DeLand)
16	Malik Curtis	СВ	5-11	170	Fr.	Fort Myers, Fla. (Bishop Verot)
16	Ryan Rizk	QB	6-1	195	R-So.	Boynton Beach, Fla. (American Heritage - Delray)
17	Peyton Matocha	QB	6-4	200	R-Fr.	Houston, Texas (St. Thomas)
17	Waynmon Steed	LB	5-11	225	R-Jr.	Miami, Fla. (Miami Central)
18	Tirek Austin-Cave	LB	6-1	225	Fr.	Pennsauken, N.J. (Camden)
18	Larry Hodges	TE	6-2	220	R-Fr.	Tampa, Fla. (Jesuit)
19	Deshawn Troutman	LB	6-1	208	Fr.	Orlando, Fla. (Edgewater)
19	Dazalin Worsham	WR	6-1	175	Fr.	Birmingham, Ala. (Hewitt-Trussville)
20	Jalen Harrell	S	6-2	210	Fr.	Hollywood, Fla. (Champagnat Catholic)
21	Bubba Bolden	S	6-3	204	R-Jr.	Las Vegas, Nev. (USC) (Bishop Gorman)
22	Thaddius Franklin, Jr.	RB	6-0	240	Fr.	West Park, Fla. (Chaminade-Madonna)
23	Te'Cory Couch	СВ	5-10	170	So.	Fort Lauderdale, Fla. (Chaminade-Madonna)
23	Cam'Ron Harris	RB	5-10	210	Jr.	Opa Locka, Fla. (Miami Carol City)
24	Cody Brown	RB	5-11	215	Fr.	Lilburn, Ga. (Parkview)
24	Kamren Kinchens	S	5-11	202	Fr.	Miami, Fla. (Miami Northwestern)
25	Keshawn Washington	S	6-1	202	Fr.	Homestead, Fla. (South Dade)
27	Brian Balom	S	6-0	200	Fr.	Miramar, Fla. (Miramar)
28	Marcus Clarke	СВ	5-10	190	Fr.	Winter Park, Fla. (Winter Park)
29	Isaiah Dunson	СВ	6-1	186	Fr.	Tucker, Ga. (Tucker)
30	Andres Borregales	PK	5-11	170	Fr.	Miami, Fla. (Champagnat Catholic)
31	Connor Byrne	WR	6-2	200	R-Jr.	Fairfield, Conn. (Rochester) (Fairfield College Prep)
32	Nelson Foley	Р	6-0	190	R-Fr.	Kaleen, Australia (UCSSC)
33	Chantz Williams	DE	6-4	255	Fr.	Jacksonville, Fla. (Oakleaf)
34	Ryan Ragone	LB	5-11	220	R-So.	Houston, Texas (Arkansas St.) (Pasadena Memorial)
35	Zac Smith	LB	6-2	243	R-Fr.	Bradenton, Fla. (Braden River)
37	Michael Parrott	TE	5-11	235	R-Jr.	Canton, N.C. (Alabama) (Pisgah)
38	Shane Sawyer	LB	6-3	225	R-Fr.	Jupiter, Fla. (Jupiter Christian)
40	Luis Gutierrez, Jr.	СВ	5-9	170	R-Fr.	Key Biscayne, Fla. (IMG Academy)
40	Will Huggins	TE	6-2	220	R-So.	Richland, Wash. (IMG Academy)
41	Chase Smith	STRK	6-2	210	Fr.	Palm Bay, Fla. (Bayside)
43	Isaiah Cashwell	RB	5-8	215	R-So.	Mineola, N.Y. (Chaminade)

2021 MIAMI HURRICANES - NUMERICAL ROSTER

NO NAN	ME POS	нт	WT	CL.	HOMETO	OWN (PREVIOUS SCHOOL) (HIGH SCHOOL)
45	Bryan Levine	DL	6-3	230	R-Fr.	Los Angeles, Calif. (Brentwood School)
45	Camden Price	K	6-1	170	R-So.	Severn, Md. (Archbishop Spalding)
47	Mykel Tubbs	WR	6-3	197	R-Fr.	Atlanta, Ga. (Holy Innocents Episcopal)
48	Jake Hoffman	LB	6-1	216	R-Fr.	Hollywood, Fla. (Chaminade-Madonna)
48	Robert Prosek	TE	6-4	240	R-Fr.	Key Largo, Fla. (Coral Shores)
49	Mason Napper	LS	6-2	225	R-Fr.	Marietta, Ga. (Lassiter)
50	Laurence Seymore	OL	6-2	315	Fr.	Miami Gardens, Fla. (Miami Central)
51	DJ Scaife, Jr.	OL	6-3	314	Jr.	Miami, Fla. (Miami Southridge)
51	Tyler Johnson	LB	6-3	212	Fr.	Miami, Fla. (Miami Killian)
52	Cleveland Reed, Jr.	OL	6-3	320	R-So.	Fort Meade, Fla. (Fort Meade)
53	Jakai Clark	OL	6-3	305	So.	Loganville, Ga. (Grayson)
53	Zach McCloud	DE	6-2	254	R-Sr.	Lantana, Fla. (Santaluces)
54	Issiah Walker, Jr.	OL	6-5	280	Fr.	Miami, Fla. (Florida) (Miami Norland)
55	Navaughn Donaldson	OL	6-6	350	Sr.	Miami, Fla. (Miami Central)
56	Leonard Taylor	DL	6-3	305	Fr.	Miami, Fla. (Miami Palmetto)
58	Clay James	LS	5-11	195	R-So.	Cocoa, Fla. (Cocoa)
59	Alan Nadelsticher	LS	6-0	194	R-Fr.	Mexico City, Mexico (IMG Academy)
60	Zion Nelson	OL	6-5	316	So.	Sumter, S.C. (Sumter)
62	Jarrid Williams	OL	6-6	310	R-Sr.	Cedar Hill, Texas (Houston) (Cedar Hill)
64	Jalen Rivers	OL	6-5	325	Fr.	Jacksonville, Fla. (Oakleaf)
65	Corey Gaynor	OL	6-4	308	R-Jr.	Parkland, Fla. (Douglas)
66	Ousman Traore	OL	6-3	310	R-So.	College Park, Ga. (Hutchinson C.C.) (Hapeville Charter
67	Gavin Adams	OL	6-2	295	Fr.	Derry, Pa. (Derry Area)
69	Sam Fishman	DL	6-3	240	Fr.	Highland Park, Ill. (Highland Park)
70	Justice Oluwaseun	OL	6-3	325	R-Jr.	Richmond, Texas (UNLV) (Foster)
71	Jared "Moose" Griffith	OL	6-3	318	R-So.	Sarasota, Fla. (Riverview)
72	Chris Washington	OL	6-7	285	Fr.	Nashville, Tenn. (John Overton)
74	John Campbell, Jr.	OL	6-5	320	R-So.	Orlando, Fla. (Dr. Phillips)
75	Zalon'tae Hillery	OL	6-6	308	R-Jr.	Brunswick, Ga. (Glynn Academy)
76	Ryan Rodriguez	OL	6-2	275	Fr.	Miami, Fla. (Christopher Columbus)
79	Michael McLaughlin	OL	6-7	300	Fr.	Parkland, Fla. (Stoneman Douglas)
80	Elijah Arroyo	TE	6-4	235	Fr.	Frisco, Texas (Independence)
81	Kahlil Brantley	TE	6-2	225	Fr.	Opa-Locka, Fla. (Miami Northwestern)
81	Jared Harrison-Hunte	DL	6-4	285	R-Fr.	Middle Village, N.Y. (Christ The King)
82	Jarius Howard	WR	5-10		R-Fr.	Portsmouth, Va. (Oscar Frammel Smith)
83	Michael Redding III	WR	6-2	202	Fr.	Pensacola, Fla. (IMG Academy)
84			6-2 6-3	260	R-Fr.	Miami, Fla. (Miami Senior)
	Josh Neely	DL TE				,
85	Will Mallory		6-5	245	Jr.	Jacksonville, Fla. (Providence School)
85	Sebastian Przytula	P/K	6-1	205	Fr.	Largo, Fla. (Clearwater Central Catholic)
86	Dominic Mammarelli	TE	6-4	248	Fr.	Naples, Fla. (Naples)
86	Fred Potter	Р	5-11	200	Fr.	London, United Kingdom (Gulliver Prep)
87	Matias Gasc	Р	5-10	182	R-Sr.	Coral Springs, Fla. (Stetson) (Coral Springs Charter)
88	Dante Johnson	WR	6-2	205	R-Jr.	Covington, Ga. (Newton)
90	Quentin Williams	DL	6-3	280	Fr.	Charlotte, N.C. (Mallard Creek)
91	Jordan Miller	DL	6-4	320	R-So.	Jacksonville, Fla. (Sandalwood)
93	Jabari Ishmael	DL	6-5	245	Fr.	Miami, Fla. (Christopher Columbus)
94	Louis Hedley	Р	6-4	220	R-Jr.	Mandurah, Australia (City College of San Francisco)
95	Thomas Davis	DL	6-2	220	Fr.	Valdosta, Ga. (Lowndes)
96	Jonathan Ford	DL	6-5	318	Sr.	Ft. Lauderdale, Fla. (Dillard)
97	Allan Haye, Jr.	DL	6-2	305	Fr.	North Lauderdale, Fla. (Chaminade-Madonna)
99	Elijah Roberts	DL	6-4	275	Fr.	Miami, Fla. (Christopher Columbus)



2021 DEPTH CHART - GAME 10 (FLORIDA STATE)

OFFENSE

QUARTERBACK

9 Tyler Van Dyke (6-4, 220, Fr.) 16 Ryan Rizk (6-1, 196, R-So.) -OR-17 Peyton Matocha (6-4, 200, R-Fr.)

RUNNING BACK

4 Jaylan Knighton (5-10, 190, Fr.) 24 Cody Brown (5-11, 212, Fr.) -OR-22 Thad Franklin, Jr. (6-0, 240, Fr.)

WIDE RECEIVER

Keyshawn Smith (6-0, 188, Fr.)Romello Brinson (6-2, 185, Fr.)

WIDE RECEIVER

11 Charleston Rambo (6-1, 185, R-Jr.) 15 Jacolby George (6-0, 180, Fr.)

WIDE RECEIVER

Mike Harley (5-11, 182, Sr.)Xavier Restrepo (5-10, 198, Fr.) - ORBrashard Smith (5-10, 194, Fr.)

TIGHT END

85 Will Mallory (6-5, 250, Jr.) 80 Elijah Arroyo (6-4, 252, Fr.)

LEFT TACKLE

GO Solution Nelson (6-5, 315, So.)42 Jarrid Williams (6-6, 312, R-Sr.)

LEFT GUARD

Navaughn Donaldson (6-6, 348, Sr.)66 Ousman Traore (6-3, 325, R-So.)

CENTER

Jakai Clark (6-3, 300, So.)
 Navaughn Donaldson (6-6, 348, Sr.)

RIGHT GUARD

51 DJ Scaife, Jr. (6-3, 305, Jr.) 52 Cleveland Reed, Jr. (6-3, 320, R-So.)

RIGHT TACKLE

G2 Jarrid Williams (6-6, 312, R-Sr.) Justice Oluwaseun (6-3, 300, R-Jr.)

DEFENSE

DEFENSIVE END

Zach McCloud (6-2, 254, R-Sr.)Jahfari Harvey (6-4, 255, R-Fr.)
Elijah Roberts (6-4, 270, Fr.)

DEFENSIVE TACKLE

96 Jonathan Ford (6-5, 318, Sr.) -OR1 Nesta Jade Silvera (6-2, 308, Jr.)
91 Jordan Miller (6-4, 305, R-So.)
56 Leonard Taylor (6-5, 305, Fr.)

DEFENSIVE TACKLE

81 Jared Harrison-Hunte (6-4, 285, R-Fr.) - OR-1 Nesta Jade Silvera (6-2, 308, Jr.) 91 Jordan Miller (6-4, 305, R-So.) 56 Leonard Taylor (6-5, 305, Fr.)

DEFENSIVE END

13 Deandre Johnson (6-3, 252, R-Sr.) 33 Chantz Williams (6-4, 252, Fr.) 99 Elijah Roberts (6-4, 270, Fr.)

STRIKER

5 Amari Carter (6-0, 202, Sr.) 3 Gilbert Frierson (6-1, 208, R-So.)

MIDDLE LINEBACKER

11 Corey Flagg, Jr. (5-11, 234, Fr.) 34 Ryan Ragone (5-11, 220, R-So.) 51 Tyler Johnson (6-3, 212, Fr.)

WEAKSIDE LINEBACKER

4 Keontra Smith (5-11, 205, So.) -OR-17 Waynmon Steed (5-11, 220, R-Jr.)

CORNERBACK

Tyrique Stevenson (6-0, 215, So.)B DJ Ivey (6-1, 195, Jr.)

Malik Curtis (5-11, 168, Fr.)

SAFETY

24 Kam Kinchens (5-11, 200, Fr.) 15 Avantae Williams (6-0, 198, Fr.)

SAFETY

James Williams (6-5, 224, Fr.)Isaiah Dunson (6-1, 186, Fr.)

CORNERBACK

28 Marcus Clarke (5-10, 185, Fr.) 23 Te'Cory Couch (5-10, 170, So.) 16 Malik Curtis (5-11, 168, Fr.)

SPECIAL TEAMS

KICKOFFS/FIELD GOALS

Andy Borregales (5-11, 175, Fr.)45 Camden Price (6-1, 175, R-So.)

PUNTER

94 Lou Hedley (6-4, 215, R-Jr.) 87 Matias Gasc (5-10, 180, R-Sr.)

LONG SNAPPER

Clay James (5-11, 192, R-So.)49 Mason Napper (6-2, 210, R-Fr.)

SHORT SNAPPER

58 Clay James (5-11, 192, R-So.) 49 Mason Napper (6-2, 210, R-Fr.)

HOLDER

94 Lou Hedley (6-4, 220, R-Jr.) 87 Matias Gasc (5-10, 180, R-Sr.)

PUNT RETURNER

Jacolby George (6-0, 180, Fr.)Tyrique Stevenson (6-0, 215, So.)

KICK RETURNER

Brashard Smith (5-10, 194, Fr.)4 Jaylan Knighton (5-10, 190, Fr.)

Xavier Restrepo (5-10, 196, Fr.)Te'Cory Couch (5-10, 170, So.)

PRONUNCIATION GUIDE

#18 Tirek Austin-Cave tye-REEK #27 Brian Balom BAY-lum #30 **Andy Borregales** bor-reh-GAWL-es #55 Navaughn Donaldson nuh-VONN #3 Gilbert Frierson FRY-er-son #87 Matias Gasc muh-TEE-iss #26 Gurvan Hall, Jr. GUR-vin #12 Jahfari Harvey juh-FAR-eye #1 D'Erig King dee-ERICK #17 Peyton Matocha muh-TOE-kuh #70 Justice Oluwaseun oh-luh-wuh-SHOWN #34 Ryan Ragone ruh-GO-nee #4 kee-ON-tray Keontra Smith #66 **Ousman Traore** OOZ-min TRAY-or #84 Dazalin Worsham duh-ZAY-linn WER-shum