

# INDIANA HOOSIERS

### No. 4/6 Indiana (4-1) vs. Miami (FL) (4-1)

Game 6

2021 Pink Flamingo Championships

Saturday, November 27, 2021 • Baha Mar Convention Center • Nassau, Bahamas. • 8:30 p.m. ET TV: FloHoops • Radio: WHCC 105.1 FM (Austin Render) • Live Stats: HoosierStats.com

### **2021-22 SCHEDULE**

| <u>Date</u>   | Opponent         | Time/Result | TV      |
|---------------|------------------|-------------|---------|
| 11/5          | UIndy (exh.)     | W, 97-43    |         |
| 11/10         | at Butler        | W, 86-63    |         |
| 11/14         | 13/13 Kentucky   | W, 88-67    |         |
| 11/16         | Norfolk State    | W, 72-42    |         |
| 11/20         | at Quinnipiac    | W, 69-57    |         |
| Baha Mar Pink | Flamingo Classic |             |         |
| 11/25         | vs. Stanford     | L, 66-69    |         |
| 11/26         | vs. Miami (FL)   | 8:30 p.m.   | FloHoop |
| Big Ten/ACC C | Challenge        |             |         |
| 12/2          | NC State         | 7 p.m.      | ESPN2   |
|               |                  |             |         |
| 12/6          | Penn State*      | 6 p.m.      | BTN     |
| 12/9          | Fairfield        | 7 p.m.      | B1G+    |
| 12/12         | at Ohio State*   | 7 p.m.      | BTN     |
| 12/19         | Western Michigan | 1 p.m.      | B1G+    |
| 12/21         | Wright State     | 7 p.m.      | B1G+    |
| 12/23         | SIU              | 1 p.m.      | B1G+    |
| 12/30         | at Rutgers*      | 8 p.m.      | FS1     |
| 1/2           | Maryland*        | 3 p.m.      | ESPN2   |
| 1/5           | at Wisconsin*    | 7:30 p.m.   | B1G+    |
| 1/13          | Nebrkasa*        | 6 p.m.      | BTN     |
| 1/16          | at Purdue*       | 2 p.m.      | B1G+    |
| 1/19          | Michigan State*  | 7 p.m.      | B1G+    |
| 1/23          | at lowa*         | 6 p.m.      | BTN     |
| 1/27          | Illinois*        | 7 p.m.      | B1G+    |
| 1/31          | at Michigan*     | 7 p.m.      | ESPN2   |
| 2/3           | Minnesota        | 7 p.m.      | B1G+    |
| 2/6           | Purdue*          | 1 p.m.      | B1G+    |
| 2/10          | at Illinois*     | 8 p.m.      | B1G+    |
| 2/14          | at Nebraska*     | 7 p.m.      | BTN     |
| 2/17          | Northwestern*    | 6 p.m.      | BTN     |
| 2/20          | lowa*            | 5 p.m.      | BTN     |
| 2/25          | at Maryland*     | 7 or 8 p.m. | BTN     |
|               |                  |             |         |

Big Ten Tournament (Gainbridge Fieldhouse, Indianapolis)

3/2-3/6 TBD

All homes games in **BOLD CAPS**\* Big Ten Conference game
BTN - Big Ten Network televised game
BIG+ - Big Ten Network+ streamed game
All Times Eastern

### THE OPENING TIP

No. 4/6 Indiana will look to bounce back on Saturday night as it faces Miami (FL) in the finale of the Pink Flamingo Championship. Tipoff is set for 8:30 p.m. ET.

### **PROJECTED STARTERS**

### Indiana Hoosiers

Head Coach: Teri Moren

Career Record: 351-211 (19th Season) Indiana Record: 152-81 (8th Season)

### NO. PLAYER HT. POS. YR.

| 4  | Nicole Cardaño-Hillary | 5-6  | G  | Gr. |
|----|------------------------|------|----|-----|
| 10 | Aleksa Gulbe           | 6-3  | F  | Sr. |
| 14 | Ali Patberg            | 5-11 | G  | Gr. |
| 34 | Grace Berger           | 6-0  | G  | Sr. |
| 54 | Mackenzie Holmes       | 6-2  | F. | Jr. |

Miami Hurricanes

Head Coach: Katie Meier

Career Record: 307-199 (17th Season)

Miami (FL) Record: 383-244 (21st Season)

# NO. PLAYER HT. POS. YR. Mykea Gray 5-4 G Sr.

20 Kelsey Marshall 5-9 G Gr. 21 Lola Pendande 6-4 F Jr. 25 Karla Erjavec 5-10 G Sr.

6-2 F

Sr.

35 Naomi Mbandu

### **2021-22 ROSTER**

| #  | Name                   | Ht.  | Pos. | Yr.   | Hometown/High School/Previous College    |
|----|------------------------|------|------|-------|--|
| 1  | Kaitlin Peterson       | 5-9  | G    | Fr.   | Eufaula, Ala./Eufaula                    |
| 3  | Grace Waggoner         | 6-0  | G    | Jr.   | Vincennes, Ind./Vincennes Rivet          |
| 4  | Nicole Cardaño-Hillary | 5-6  | G    | Gr.   | Madrid, Spain/Vista Ridge/George Mason   |
| 5  | Caitlin Hose           | 5-10 | G    | Sr.   | Hazel Green, Ala./Hazel Green/Georgia    |
| 10 | Aleksa Gulbe           | 6-3  | F    | Sr.   | Riga, Latvia/TTT Riga                    |
| 14 | Ali Patberg            | 5-11 | G    | Sr.   | Columbus, Ind./Columbus North/Notre Dame |
| 21 | Keyarah Berry          | 5-9  | G    | Fr.   | Rockmart, Ga./Rockmart                   |
| 22 | Chloe Moore-McNeil     | 5-11 | G    | So.   | Sharon, Tenn./Greenfield                 |
| 23 | Kiandra Browne         | 6-2  | F    | So.   | Montreal, Quebec, Canada/St-Laurent      |
| 24 | Mona Zaric             | 6-2  | F    | Fr.   | Novi Sad, Serbia                         |
| 25 | Arielle Wisne          | 6-5  | С    | R-So. | Thornton, Colo./Horizon                  |
| 34 | Grace Berger           | 6-0  | G    | Sr.   | Louisville, Ky./Sacred Heart             |
| 54 | Mackenzie Holmes       | 6-3  | F    | Jr.   | Gorham, Maine/Gorham                     |

**Head Coach:** Teri Moren **Associate Head Coach:** Rhet Wierzba

Associate Head Coach: Rifet Wielzba Associate Head Coach: Glenn Box Assistant Coach: Ashley Williams

### Pronunciation Guide

Keyanna: Key-aun-ah Cardaño: Car-DAWN-yoh Aleksa Gulbe: Alexa Ghoul-bay Arielle Wisne: Air-e-l Wiss-nee Moren: MORE-in Wierzba: Weerz-buh **Director of Operations:** Liz Honegger

Director of Player Development: Briana Schomaeker

Athletic Trainer: Ben Tate

**Team and Recruitment Analyst:** McIntyre Webb **Graduate Managers:** Shayna Gore, Brittney Patrick,

Liam Shanahan

### 2021-22 RADIO/TV ROSTER

............



1 · Kaitlin Peterson Freshman



3 · Grace Waggoner Junior



4 · Nicole Cardaño-Hillary Graduate Student



5 · Caitlin Hose Senior



10 · Aleksa Gulbe Senior



14 · Ali Patberg Graduate Student



21 · Keyarah Berry Freshman



22 · Chloe Moore-McNeil 23 · Kiandra Browne Sophomore



Sophomore



24 · Mona Zaric Freshman



25 • Arielle Wisne Redshirt Sophomore



34. Grace Berger Senior



54 • Mackenzie Holmes Junior



Teri Moren Head Coach



**Rhet Wierzba** Associate Head Coach



**Glenn Box** Associate Head Coach



**Ashley Williams Assistant Coach** 

### TIME TO BOUNCE BACK

Indiana will look to bounce back on Saturday night as it fell in its Pink Flamingo Championship opener on Thursday to Stanford. The Hoosiers shot a season lows 32.4 percent from the field and 70 pecent from the line and were outrebounded by 19.

#### **BACK TO THE BAHAMAS**

For the first time since the 2009-10 season. Indiana will play in the Bahamas during Thanksgiving week in the inaugural Pink Flamingo Championship. The Hoosiers went 1-1 in the last time on the island at the Junkaroo Jam where it fell to then No. 15/18 Virginia and defeated Charlotte.

### SURVIVED A BOBCAT ATTACK

IU used a strong second half to push past Quinnipiac, 67-59, on the road Saturday. The Hoosiers trailed by as many as 13 points in the second quarter, but responded after the break as it outscored the Bobcats 40-26 behind double figure performances from four players. Senior guard Grace Berger led the way with 17 points while graduate student guard Ali Patherg chipped in 12 and junior forward Mackenzie Holmes and graduate student guard Nicole Cardaño-Hillary added 10 each.

### **HOOSIERS NO. 4 IN AP POLL**

Another program record for highest ranking in school history was set on Nov. 15 as it jumped four spots to No. 4. It bested its previous high ranking of No. 8 to start the 2021-22 season.

### STUMPED THE 'CATS

Indiana had four in double figures paced by Holmes' career-night to defeat No. 13 Kentucky, 88-67. It's the second largest win in program history over the Wildcats, just behind a 29-point victory in the first ever meeting in 1974. Joining Holmes in double figures were Berger (19 points, 9 rebounds), Patberg (16 points, 4 assists) and Cardaño-Hillary (12 points, 7 assists, 2 steals).

### IN THE RECORD BOOKS

Three Hoosiers currently have their name in the IU record book

### Grace Berger

1,068 career points (26th all-time)

### Ali Patberg

1,438 points (15th all-time) 440 assists (3rd all-time)

#### Mackenzie Holmes

114 blocks (8th all-time)

HOLMES, BERGER NAMED PRESEASON-ALL BIG TEN: HOOSIERS PICKED **SECOND** 

Senior guard Grace Berger and junior forward Mackenzie Holmes each earned a spot on the preseason All-Big Ten 10-member team while Indiana was picked to finish second overall in a vote by the league's coaches and media. The Hoosiers have been voted in the top 5 of the conference's preseason poll for the third-consecutive season.

..............

#### THREE NAMED TO WATCH LISTS

Three Hoosiers earned spots on preseason award watch lists for the upcoming 2021-22 season.

### Ali Patberg

2022 Nancy Lieberman Award (nation's top point guard)

2022 Wade Watch preseason watchlist

### Grace Berger

2022 Cheryl Miller Award preseason watch list (nation's top small forward) 2022 Wooden Award preseason Top 50 watch list

2022 Wade Watch preseason watch list

#### Mackenzie Holmes

2022 Lisa Leslie Award preseason watch list (nation's top center).

### LET'S RECAP LAST SEASON

2020-21 proved to be another historic year for the Hoosiers, who advanced to the NCAA Elite Eight and finished with 20 wins for the sixth-consecutive season. Indiana also set a new program record by going 16-2 overall in Big Ten play, finishing second overall. It's 16 league wins marked a new program high while placing four on All-Big Ten teams. Berger and Holmes pulled in a combined three All-American honors last season.

### SEVENTH-YEAR SENIOR

Graduate student Ali Patberg returns for her seventh and final season of eligibility in 2021-22 as she is believed to be the second-ever NCAA Division I women's basketball plaver to play a seventh collegiate season. After earning her sixth year waiver in July 2019, the Columbus, Ind. native is taking advantage of the extra year of eligibility granted by the NCAA as a result of the COVID-19 pandemic. Patherg joins Isis Young, who played seven collegiate seasons and graduating from Siena in 2019-20.

#### MACK ATTACK

Junior forward Mackenzie Holmes returns after a noteworthy sophomore campaign that landed her on the All-Big Ten first team and pulled in the program's first Associated Press All-American honorable mention honors. She finished the season as IU's leading scorer and rebounder with 17.8 points

### **QUICK FACTS**

| School                                     | Indiana University      |
|--|-------------------------|
| Location                                   | Bloomington, Ind.       |
| Enrollment                                 | 48,514                  |
| Founded                                    | 1820                    |
| Nickname                                   | Hoosiers                |
| Colors                                     | Cream and Crimson       |
| Conference                                 | Big Ten                 |
| Arena (Capacity) Sim<br>(17,222)           | on Skjodt Assembly Hall |
| Assembly Hall Press Row                    | 812-855-2754            |
| University President<br>Athletics Director |                         |

### COACHING STAFF

| Head Coach                     | Teri Moren            |
|--------------------------------|-----------------------|
| Alma Mater, Year               | Purdue, 1992          |
| Record at Indiana (Years)      | 152-81 (8th year)     |
| Career Record (Years)          | . 351-211 (19th year) |
| Associate Head Coaches         | Rhet Wierzba          |
|                                | Glenn Box             |
| Assistant Coach                | Ashley Williams       |
| Director of Operations         | Liz Honegger          |
| Director of Player Development | Briana Schomaeker     |
| Team & Recruitment Analyst     | McIntyre Webb         |
| Basketball Office Phone        | (812) 855-3013        |
|                                |                       |

### **TEAM INFORMATION**

| Starters Returning/Lost      | 5/0 |
|------------------------------|-----|
| Letterwinners Returning/Lost | 9/4 |

### **2020-21 IN REVIEW**

| Overall Record2                                | 21-6 |
|--|------|
| Big Ten Record (Regular Season Finish) 16-2 (2 | nd   |
| Postseason FinishNCAA Elite Ei                 | igh  |

### **TEAM HISTORY**

| First Year of Women's Basketba | all1971-72            |
|--------------------------------|-----------------------|
| Record (Years)                 | . 815-652 (50th year) |
| Big Ten Record (Years)         | . 297-367 (36th year) |
| Big Ten Regular-Season Titles. | 1 (1983)              |
| Big Ten Tournament Titles      | 1 (2002)              |
| NCAA Tournament Appearance     | es (Record)6 (6-7)    |
| Last NCAA Tournament Appea     | rance2016             |
| WNIT Championships             | 1 (2018)              |

| ATHLETICS MEDIA RELATIONS                 |
|---|
| Women's Basketball SID Megan Kramper      |
| Office Phone812-856-4053                  |
| Cell Phone618-334-5321                    |
| E-mailmkramper@indiana.edu                |
| Fax 812-855-9401                          |
| Press Row Phone812-855-2754               |
| Mailing Address Athletics Media Relations |
| Assembly Hall, 1001 East 17th St.         |
| Bloomington, IN 47408                     |
| Athletics Web SiteIUHoosiers.com Women's  |
| Basketball on Twitter@IndianaWBB          |
| Teri Moren on Twitter@TeriMoren           |
| Basketball on Facebook/IndianaWBB         |
| Basketball on Snapchat IndianaWBB         |

### **CAREER BY THE NUMBERS**

| CAREER DOUBLE-FIGURE SCORING GAMES           |
|--|
| Ali Patberg69                                |
| Grace Berger51                               |
| Mackenzie Holmes41 Aleksa Gulbe24            |
| Nicole Cardaño-Hillary*                      |
| Kiandra Browne2                              |
| CAREER 20-PLUS POINT SCORING GAMES           |
| Ali Patberg21                                |
| Mackenzie Holmes                             |
| Grace Berger                                 |
| Aleska Gulbe                                 |
| CAREER DOUBLE-DOUBLES                        |
| Mackenzie Holmes 8                           |
| Grace Berger3                                |
| Ali Patberg3                                 |
| Aleksa Gulbe                                 |
| Nicole Cardaño-Hillary*                      |
| ,  |
| CAREER TRIPLE-DOUBLES                        |
| Grace Berger3                                |
| CAREER DOUBLE-FIGURE REBOUNDING GAMES        |
| Mackenzie Holmes10                           |
| Grace Berger                                 |
| Kiandra Browne                               |
| Nicole Cardaño-Hillary*1                     |
| Ali Patberg1                                 |
| CAREER FIVE-PLUS ASSIST GAMES                |
| Ali Patherg                                  |
| Grace Berger                                 |
| ·  |
| CAREER THREE-PLUS STEALS GAMES Ali Patberg14 |
| Grace Berger                                 |
| Nicole Cardaño-Hillary 5                     |
| Aleksa Gulbe                                 |
| Mackenzie Holmes1                            |
| CAREER 3-PLUS 3-POINT FG MADE GAMES          |
| Ali Patherg14                                |
| Nicole Cardaño-Hillary*                      |
| Aleksa Gulbe                                 |
| CAREER STARTS                                |
| Ali Patberg95                                |
| Grace Berger                                 |
| Aleksa Gulbe62                               |
| Mackenzie Holmes                             |
| Tricole Gardano Finiary                      |
| *-at IU                                      |
|  |

### **VERSUS THE OPPONENT**

### **2021-22 STATS (ALL GAMES)**

.............

| MIA    | Category                    | IU    |
|--------|-----------------------------|-------|
|        | Points Per Game             |       |
| 51.4   | Points Allowed Per Game.    | 60.0  |
| +5.4   | Scoring Margin              | +15.8 |
| .331   | Field Goal Percentage       | 466   |
| .343   | Opponent FG Percentage.     | 391   |
| .254   | 3-Pt. Field Goal Percentage | 394   |
|        | Opp. 3-Pt. FG Percentage.   |       |
| .648   | Free Throw Percentage       | 833   |
| .42.2. | Rebounds Per Game           | 37.8  |
|        | Rebounding Margin           |       |
| 11.8   | Assists Per Game            | 16.8  |
| 20.0   | Turnovers Per Game          | 13.0  |
| 9.0    | Steals Per Game             | 5.6   |
| 4.4    | Blocks Per Game             | 2.8   |

### **ABOUT THE HURRICANES**

Miami opened the seaosn 4-0 before it dropped its Pink Flamingo opener to Washington State, 62-47. They are led by Kelsey Marshall who averages 11.6 points and 4.0 rebounds per game. As a team, they're averaging 58.0 points per game while shooting 33.1 percent from the floor.

### **SERIES HISTORY**

Series tied at 2-2

### LAST MEETING

12/4/19 - W, 58-45 (Coral Gables, Fla.)

and 7.6 boards per game while she also shot 60.7 percent from the floor.

#### BERGER BALL

The nation's leader in triple-doubles last season is set to return for her senior season. Berger pulled in All-Big Ten first team, WBCA and USWBA All-American honorable mention last season as she was the team's second leading scorer with 15.4 points per game. Her three triple-doubles were the program's first in school history last year as she added a solid stat line that included 6.8 rebounds, 4.6 assists and 44.1 field goal percent from the floor.

### **GULBE READY TO GO**

Senior forward Aleksa Gulbe also comes off one of her most impressive seasons at IU, posting All-Big Ten honorable mention honors a season ago. She averaged 9.0 points and 6.9 rebounds per game while shooting 44.8 percent from the floor. She started in all 27 games and was a steady presence for the Hoosiers as she also had two double-doubles. She increased her career block total to 80 after last season. which ranks 10th all-time in school history.

### **NIKKI'S A BIT PESKY**

Graduate student guard Nicole Cardaño-Hillary is back for her final season at IU after frustrating offenses for a majority of the 2020-21 slate. While she was known for her scoring at her previous stop at George Mason, she stepped up her defensive game at Indiana. She played in 24 games in her first season, recording multiple steals in nine games and averaged 1.3 steals per game.

### **VETERAN LED GROUP**

Returning all five starters from last season, the Hoosiers boast a wealth of experience

in their core group. Among its five returning starters - Ali Patberg, Mackenzie Holmes, Grace Berger, Aleksa Gulbe and Nicole Cardaño-Hillary - the group holds 261 combined career starts at Indiana, 257 career games played, 4,076 career points and 10,743 minutes played heading in to the 2021-22 season.

#### WHO'S NEW?

Four new players joined the program in the offseason. Freshmen Kaitlin Peterson (Eufaula, Ala.), Keyarah Berry (Rockmart, Ga.) and Mona Zaric (Novi Sad, Serbia) all enter their first collegiate basketball seasons. Transfer senior guard Caitlin Hose (Hazel Green, Ala.) was also added to the roster this summer, coming to the program from Georgia where she played her first three seasons.

### THE SCHEDULE

Indiana will face a grueling 2021-22 schedule with non-conference matchups set with three ranked teams (No. 13 Kentucky, No. 7 Stanford and No. 5 NC State), Big Ten play also features four other teams ranked in the Top 25. (No. 3 Maryland, No. 9 Iowa, No. 11 Michigan, No. 17 Ohio State).

### **TOP 25 POLLS**

|               | ASSOCIATED PRE     | SS WFI | FK ONF        |                            |
|---------------|--------------------|--------|---------------|----------------------------|
|               | NOVEMBER           |        |               |                            |
| Rank          |                    | ecord  | <b>Points</b> | Prev.                      |
| 1             | South Carolina(30) | 6-0    | 750           | 1                          |
| <b>2</b><br>3 | Maryland           | 6-0    | 710           | 3                          |
| 3             | UConn              | 3-1    | 696           | 2                          |
| 4             | Indiana            | 4-0    | 630           | 3<br>2<br>4<br>5<br>6<br>7 |
| 5             | NC State           | 4-1    | 623           | 5                          |
| 6             | Baylor             | 3-1    | 564           | 6                          |
| 7             | Stanford           | 3-1    | 560           |                            |
| 8             | Iowa               | 4-0    | 557           | 8                          |
| 9             | Arizona            | 4-0    | 489           | 11                         |
| 10            | Louisville         | 3-1    | 481           | 10                         |
| 11            | Tennessee          | 4-0    | 424           | 16                         |
| 12            | Michigan           | 5-0    | 396           | 11                         |
| 13            | Iowa State         | 4-0    | 392           | 14                         |
| 14            | Texas              | 3-1    | 339           | 16                         |
| 15            | Oregon             | 3-2    | 285           | 9                          |
| 16            | Oregon State       | 3-0    | 254           | 15                         |
| 17            | Florida State      | 4-0    | 234           | 17                         |
| 18            | South Florida      | 4-2    | 228           | 5                          |
| 19            | UCLA               | 3-0    | 222           | 20                         |
| 20            | Kentucky           | 3-1    | 191           | 19                         |
| 21            | Ohio State         | 3-0    | 150           | 21                         |
| 22            | West Virginia      | 3-0    | 128           | 22                         |
| 23            | Texas A&M          | 4-0    | 126           | 24                         |
| 24            | Virginia Tech      | 5-0    | 105           | 25                         |
| 25            | Florida Gulf Coast | 5-0    | 63            | 1                          |

**Others receiving votes:** Georgia 54, Georgia Tech 40, Notre Dame 14, Colorado 10, Washington State 8, DePaul 6, BYU 6, Arkansas 6, Duke 4, **Michigan State 3**, Gonzaga 1, Okla-

Dropped from rankings: Georgia Tech 18

#### **USA TODAY/WBCA COACHES WEEK 3 NOVEMBER 23, 2021**

| Rank | School R           | ecord | Points | Prev.         |
|------|--------------------|-------|--------|---------------|
| 1    | South Carolina(31) | 6-0   | 799    | 1             |
| 2    | UConn              | 3-1   | 741    | 2             |
| 3    | Maryland           | 6-0   | 730    | 2<br><b>4</b> |
| 4    | NC State           | 4-1   | 686    | 4             |
| 5    | Stanford (1)       | 3-1   | 672    | 2             |
| 6    | Indiana            | 4-0   | 653    | 2<br>7        |
| 7    | Louisville         | 3-1   | 590    | 6             |
| 8    | Baylor             | 3-1   | 526    | 8             |
| 9    | Michigan           | 5-0   | 493    | 10            |
| 10   | Tennessee          | 4-0   | 488    | 12            |
| 11   | lowa               | 4-0   | 469    | 11            |
| 12   | Arizona            | 4-0   | 450    | 15            |
| 13   | Oregon             | 3-2   | 393    | 9             |
| 14   | Iowa State         | 4-0   | 327    | 16            |
| 15   | UCLA               | 3-0   | 324    | 16            |
| 16   | Texas              | 3-1   | 290    | 21            |
| 17   | Kentucky           | 3-1   | 287    | 13            |
| 18   | Texas A&M          | 4-0   | 259    | 19            |
| 19   | Oregon State       | 3-0   | 223    | 20            |
| 20   | South Florida      | 4-2   | 193    | 22            |
| 21   | Georgia            | 4-0   | 179    | 23            |
| 22   | Florida State      | 4-0   | 116    | 24            |
| 23   | West Virginia      | 3-0   | 104    | 23            |
| 24   | Ohio State         | 3-0   | 89     | 25            |
| 25   | Georgia Tech       | 4-1   | 75     | 20            |

Others receiving votes: Virginia Tech 62, Florida Gulf Coast 42, Gonzaga 36, Notre Dame 14, North Carolina 13, Missour State 12, Colorado 11, UCF 10, Washington State 9, Michigan State 9, BYU 5, Wake Forest 5, Oklahoma 4, Tulane 3, Utah 3, Ole Miss 3, Arkansas 2, Belmont 1

2021-22 opponents in **bold** 

### **STREAKS**

| TEAM Current Streak Lost Current Home Streak Won Current Road Streak Won Current Conference Streak Won  | 7<br>9   |
|---|----------|
| INDIVIDUAL Consecutive Games With a Point 89 Berge Consecutive Games With a Rebound 64 Holme Consecutive Games With Double Digit Scorin 4 Patber Consecutive Games With an Assist 46 Berge Consecutive Games With a Steal 3 Berge Consecutive Games With a Block 21 Holme | er<br>er |
| SEASON         Wins       4, (11/10/21-11/25/21         Home Wins       2, (11/14/21-present         Road Wins       2, (11/10/21-present         Conference Wins       N/  | t)<br>nt |

### **SEASON DOUBLE-DOUBLES**

### Aleksa Gulbe

22 points, 12 rebounds vs. Norfolk State

### **SEASON TRIPLE-DOUBLES**

### THE HOOSIERS WHEN...

| Home  | 2-0 |
|---|-----|
| Away  | 2-0 |
| Neutral   | 0-1 |
| Playing in overtime   |     |
| Leading at half   |     |
| Trailing at half  |     |
| Tied at half  |     |
| IU outrebounds an opponent  | 4-0 |
| IU gets outrebounded  |     |
| Ties in reboundsIU shoots 50 percent or better                        |     |
| IU shoots less than 50 percent  |     |
| Opponent shoots 50 percent or better                                  |     |
| Opponent shoots less than 50 percent                                  |     |
| IU shoots 70 percent or better from FT line                           |     |
| IU shoots less than 70 percent from FT line                           |     |
| Opponent shoots 70 percent or better from FT line                     |     |
| Opponent shoots less than 70 percent from FT line                     |     |
| IU makes more free throws than opponent                               |     |
| IU makes less free throws than opponent                               | 1-0 |
| IU is equal in free throws as opponent                                | 0-0 |
| IU hits 5 or less 3-pointers  | 2-0 |
| IU hits 6-9 3-pointers  |     |
| IU hits 10+ 3-pointers  |     |
| IU scores 59 points or fewer  |     |
| IU scores between 60-69 points  |     |
| IU scores between 70-79 points  |     |
| IU scores between 80-89 points  |     |
| IU scores 90+ pointsHolding opponent to 59 points or fewer            |     |
| Holding opponent to 59 points of fewer                                |     |
| Opponent scores 70 or more points                                     |     |
| IU wins offensive glass   |     |
| IU loses offensive glass  |     |
| Ties offensive glass  |     |
| IU wins defensive glass   |     |
| IU loses defensive glass  |     |
| Ties defensive glass  | 1-0 |
| IU has 12 or fewer turnovers  |     |
| IU has more than 12 turnovers   |     |
| Leading with five minutes left in regulation                          |     |
| Trailing with five minutes left in regulation                         |     |
| Tied with five minutes left in regulation                             |     |
| Three IU players score in double figures                              |     |
| Four IU players score in double figures                               |     |
| Five IU players score in double figures                               |     |
| Six IU players score in double figures<br>Margin is 5 points or fewer |     |
| Margin is 6-10 points   |     |
| Margin is 11-20 points  | 0-0 |
| Margin is 21 or more points   |     |
| Playing on Monday   |     |
| Playing on Tuesday  |     |
| Playing on Wednesday  |     |
| Playing on Thursday   |     |
| Playing on Friday   | 0-0 |
| Playing on Saturday   | 1-0 |
| Playing on Sunday   |     |
| Playing in November   |     |
| Playing in December   | 0-0 |
| Playing in January  |     |
| Playing in February   |     |
| Playing in March  |     |
| Night Games   |     |
| Day Games   | 2-1 |
|   |     |

| THE LAST TIME AN | INDIANA TEAM |
|------------------|--------------|

| THE LAST TIME AN INDIANA TEAM  |  |
|--|--|
| Scored 100 Points  |  |
| Scored 90 Points   |  |
| Scored Fewer than 60 Points  |  |
| Scored Fewer than 50 Points  |  |
| Won by 100 Points  |  |
| Shot 65 pct from the floor   |  |
| Shot 60 pct from the floor   |  |
| Shot 50 pct from the floor   |  |
| Shot less than 35 pct from the floor   |  |
| Shot 50 pct from 3-point range   |  |
| Shot less than 35 pct from 3-point range                                       | e30.8 (8-26), at Butler (11/10/21)         |
| Made 10 3-point field goals  |  |
|  | le)92.3 (12-13), at Quinnipiac (11/20/21)  |
| Shot less than 50 pct from the FT line   |  |
| Had 70 or more Rebounds  |  |
| Had 60-70 Rebounds   |  |
| Had 50-60 Rebounds   | 50, at Wisconsin (2/24/21)                 |
| Had 30 Offensive Rebounds  |  |
| Had 20 Offensive Rebounds<br>Had 40 or more Assists                            | 23, VS. Nepraska (12/20/20)                |
| Had 30-40 Assists  |  |
| Had 20-39 Assists  |  |
| Had 20 Turnovers   |  |
| Had less than 10 Turnovers   |  |
| Had 5 or less Turnovers  |  |
| Had 10-20 Steals   |  |
| Had 20 or More Steals  |  |
| Had 15 Blocked Shots   |  |
| Had 10 Blocked Shots   |  |
| Had two 30-point scorers   |  |
| Had three 20-point scorers   |  |
|  | (22), Mackenzie Holmes (22) vs. Norfolk    |
| St. (11/16/21)   | Navas                                      |
| Had seven double-figure scorers<br>Had six double-figure scorers               |  |
| Had five double-figure scorersvs. No   | $\Gamma$ State (NCAA Tournament) (3/27/21) |
| Had four double-figure scorers   |  |
| Had no players score in double figures   |  |
| Had two double-figure reboundersAlel   | ksa Gulbe (10), Grace Berger (12), vs. NC  |
| State (3/27/21)  |  |
| Had three double-figure rebounders   |  |
| Had three with double-doubles  |  |
|  | be, Grace Berger vs. NC State (3/27/21)    |
| Had two with double figure assists   |  |
| Scored 70 points or more in the first half                                     |  |
| Scored 60 points or more in first half   |  |
| Scored 50 points or more in first half   |  |
| Scored 60 pts or more in second half<br>Scored 50 points or more in the second |  |
| Scored 20 points or more in the second Scored 20 points or less in first half  |  |
| Scored 20 points or less in second half  |  |
| Failed to make a 3-point field goal  |  |
| Defeated a ranked team   | vs. No. 13/13 Kentucky (11/14/21)          |
| Defeated a top 10 teamvs. No. 3/3 N  |  |
| Lost to a ranked team  | vs. No. 7/5 Stanford (11/25/21)            |
| Lost to an unranked team   |  |
| Lost to an unranked team at home   |  |
| Lost a regular season, non-conference g  |  |
| Lost a regular season, non-conference h  |  |
| Won an overtime game   |  |
| Lost an overtime game  |  |
| Won a double-overtime game<br>Lost a double-overtime game                      |  |
| Won a triple-overtime game   |  |
| Lost a triple-overtime game  |  |
| Won a quadruple-overtime game  |  |
| Lost a quadruple-overtime game   |  |
|  |  |

### THE LAST TIME AN INDIANA INDIVIDUAL

| Recorded a Triple-Double (Pts/(2/10/21) | /Reb/Ast) Grace Berger (17, 11, 10) vs. Penn St. |
|---|--|
| Recorded a Triple-Double (Pts)          | /Reb/Blk)Never                                   |
|   | s/Reb) Aleksa Gulbe (22, 12 vs. Norfolk St.)     |
|   | s/Ast)Tyra Buss (17, 10 vs. Chattanooga,         |
| 11/20/17)                               |  |
|   | b/Ast)Never                                      |
| •                                       | s/Blk)Never                                      |
| Had a 20/10 Performance (Pts            | s/Ast)Tyra Buss (28, 11 vs. Arkansas State,      |
| 11/11/17)                               |  |
| •                                       | s/Reb) Aleksa Gulbe (22, 12 vs. Norfolk St.,     |
| 11/16/21)                               |  |
| •                                       | s/Reb)Never                                      |
|   | s/Reb)Jill Chapman (35,21 vs. Ball Sate 12/4/99) |
|   | s/Reb)Never                                      |
|   | Never  |
|   | 40, Karna Abram, vs. Michigan State (1987)       |
|   | 38, Amanda Cahill, vs. Michigan State (3/1/18)   |
|   |  |
|   |  |
|   |  |
| Had 5 Steals                            |  |
|   | 5, Mackenzie Holmes vs. Arizona (3/29/21)        |
| Had IO Blocked Shots                    | 10, Quacy Barnes, vs. Youngstown State, (1997)   |
|   |  |

#### THE LAST TIME AN INDIANA OPPONENT

| THE LAST TIME AN INDIANA OPPONEN           | <u>I</u>                              |
|--|---------------------------------------|
| Scored 100 Points                          | 109, Michigan State (109, 3/1/18)     |
| Scored 90 Points                           |                                       |
| Scored Fewer than 60 Points                | Quinnipiac (59, 11/20/21)             |
| Scored Fewer than 50 Points                | Norfolk St. (42, 11/16/21)            |
| Scored Fewer than 40 Points                | Presbyterian (37, 11/11/16)           |
| Scored Fewer than 30 Points                | Taylor (24, 2/21/75)                  |
| Won by 30 Points                           |                                       |
| Shot 65 pct from the floor                 |                                       |
| Shot 60 pct from the floor                 |                                       |
| Shot 50 pct from the floor                 | NC State (50.0%, 3/27/21)             |
| Shot less than 35 pct from the floor       |                                       |
| Shot 50 pct from 3-point range             |                                       |
| Shot less than 35 pct from 3-point range   |                                       |
| Made 10 3-point field goals                | Oregon (13, 3/24/19)                  |
| Shot 75 pct from FT line (min. 5 made)     | Quinnipiac (9-10, 11/20/21)           |
| Shot less than 50 pct from the FT line     |                                       |
| Had 50 Rebounds                            |                                       |
| Had 20 Offensive Rebounds                  | South Carolina (20, 11/28/2019)       |
| Had 20 Assists                             |                                       |
| Had 20 Turnovers                           | Ohio State (20, 2/27/21)              |
| Had less than 10 Turnovers                 |                                       |
| Had 10 Steals                              | ,                                     |
| Had 10 Blocked Shots                       | · · · · · · · · · · · · · · · · · · · |
| Had two 20-point scorers                   | UCLA (25,24 12/22/19)                 |
| Had two double-figure rebounders           |                                       |
| Had no players in double figures           |                                       |
| Scored 50 points or more in first half     |                                       |
| Scored 50 points or more in the second hal |                                       |
| Scored 20 points or less in first half     |                                       |
| Scored 20 points or less in second half    |                                       |
| Failed to make a 3-point field goal        | Purdue (3/6/21)                       |
|  |                                       |

### THE LAST TIME AN OPPONENT INDIVIDUAL

| Had a 20 /10 Dawfawaaaaa /Dta / | Dala) A a wi Ma Damal al A wina na (22 11 2 /20 /21) |
|---------------------------------|--|
| Had a 30/10 Performance (Pts/)  | Reb) . Aari McDonald, Arizona (33,11 3/29/21)        |
| Had a 20/10 Performance (Pts/F  | Reb) Cameron Brink (21, 22 11/25/21)                 |
| Scored 20 Points                | Cameron Brink (21, 11/25/21)                         |
| Scored 30 Points                | Aari McDonald, Arizona (3/29/21)                     |
| Scored 40 Points                | N/A*   |
| Had 20 Rebounds                 | Cameron Brink (22, 11/25/21)                         |
| Had 15 Rebounds                 | Betnijah Laney, Rutgers (3/5/15)                     |
| Had 10 Assists                  | Kathleen Doyle, Iowa (1/12/20)                       |
| Had 5 Steals                    | Braxtin Miller, Ohio State (1/28/21)                 |
| Had 5 Blocked Shots             | Cameron Brink (11/25/21)                             |
|                                 |  |

### **2021-22 OVERALL STATISTICS**

#### **Game Records**

| came necoras   |         |      |      |         |
|----------------|---------|------|------|---------|
| Record         | Overall | Home | Away | Neutral |
| ALL GAMES      | 4-1     | 2-0  | 2-0  | 0-1     |
| CONFERENCE     | 0-0     | 0-0  | 0-0  | 0-0     |
| NON-CONFERENCE | 4-1     | 2-0  | 2-0  | 0-1     |

### Score by Periods

| Team      | 1st | 2nd | 3rd | 4th | ОТ | тот |
|-----------|-----|-----|-----|-----|----|-----|
| Indiana   | 78  | 103 | 100 | 98  | 0  | 379 |
| Opponents | 74  | 81  | 78  | 67  | 0  | 300 |

#### **Team Box Score**

| No. Player           |        |       |        |      | Total   |      | 3-Point  |      | F-Throw |       | Rebounds |     |     |      |    |    |    |    |     |     |     |      |
|----------------------|--------|-------|--------|------|---------|------|----------|------|---------|-------|----------|-----|-----|------|----|----|----|----|-----|-----|-----|------|
| No. Player           | •      | GP-GS | MIN    | AVG  | FG-FGA  | FG%  | 3FG-3FGA | 3FG% | FT-FTA  | FT%   | OFF      | DEF | TOT | AVG  | PF | DQ | Α  | то | BLK | STL | PTS | AVG  |
| 54 HOLMES, Mackenzie |        | 5-5   | 137:10 | 27.4 | 34-63   | .540 | 2-3      | .667 | 8-8     | 1.000 | 13       | 21  | 34  | 6.8  | 10 | 0  | 3  | 10 | 6   | 6   | 78  | 15.6 |
| 34 BERGER, Grace     |        | 5-5   | 174:34 | 34.9 | 28-76   | .368 | 2-5      | .400 | 14-19   | .737  | 5        | 23  | 28  | 5.6  | 14 | 0  | 28 | 13 | 0   | 7   | 72  | 14.4 |
| 4 CARDANO-HILLARY,   | Nicole | 5-5   | 171:36 | 34.3 | 24-42   | .571 | 13-21    | .619 | 9-15    | .600  | 6        | 27  | 33  | 6.6  | 9  | 0  | 20 | 10 | 0   | 6   | 70  | 14.0 |
| 14 PATBERG, Ali      |        | 5-5   | 164:41 | 32.9 | 25-50   | .500 | 6-17     | .353 | 14-15   | .933  | 1        | 14  | 15  | 3.0  | 13 | 0  | 24 | 7  | 1   | 3   | 70  | 14.0 |
| 10 GULBE, Aleksa     |        | 5-5   | 173:45 | 34.7 | 19-47   | .404 | 4-14     | .286 | 12-13   | .923  | 10       | 24  | 34  | 6.8  | 12 | 0  | 7  | 13 | 4   | 5   | 54  | 10.8 |
| 23 BROWNE, Kiandra   |        | 5-0   | 73:21  | 14.7 | 8-12    | .667 | 0-2      | .000 | 4-4     | 1.000 | 4        | 7   | 11  | 2.2  | 13 | 0  | 0  | 3  | 1   | 0   | 20  | 4.0  |
| 22 MOORE-MCNEIL, Chl | oe     | 5-0   | 58:59  | 11.8 | 4-11    | .364 | 1-6      | .167 | 2-2     | 1.000 | 1        | 11  | 12  | 2.4  | 3  | 0  | 2  | 4  | 1   | 1   | 11  | 2.2  |
| 1 PETERSON, Kaitlin  |        | 3-0   | 08:52  | 3.0  | 1-5     | .200 | 0-2      | .000 | 2-2     | 1.000 | 0        | 1   | 1   | 0.3  | 0  | 0  | 0  | 1  | 0   | 0   | 4   | 1.3  |
| 24 ZARIC, Mona       |        | 1-0   | 01:57  | 2.0  | 0-0     | .000 | 0-0      | .000 | 0-0     | .000  | 0        | 0   | 0   | 0.0  | 0  | 0  | 0  | 1  | 0   | 0   | 0   | 0.0  |
| 3 WAGGONER, Grace    |        | 5-0   | 10:35  | 2.1  | 0-0     | .000 | 0-0      | .000 | 0-0     | .000  | 0        | 4   | 4   | 0.8  | 1  | 0  | 0  | 1  | 1   | 0   | 0   | 0.0  |
| 25 WISNE, Arielle    |        | 2-0   | 03:12  | 1.6  | 0-0     | .000 | 0-0      | .000 | 0-0     | .000  | 0        | 0   | 0   | 0.0  | 0  | 0  | 0  | 1  | 0   | 0   | 0   | 0.0  |
| 21 BERRY, Keyarah    |        | 1-0   | 01:19  | 1.3  | 0-0     | .000 | 0-0      | .000 | 0-0     | .000  | 0        | 0   | 0   | 0.0  | 1  | 0  | 0  | 0  | 0   | 0   | 0   | 0.0  |
| 5 HOSE, Caitlin      |        | 4-0   | 19:59  | 5.0  | 0-1     | .000 | 0-1      | .000 | 0-0     | .000  | 0        | 0   | 0   | 0.0  | 1  | 0  | 0  | 0  | 0   | 0   | 0   | 0.0  |
| Team                 |        |       |        |      |         |      |          |      |         |       | 12       | 5   | 17  |      |    |    |    | 1  |     |     |     |      |
| Total                |        | 5     | 1000   |      | 143-307 | .466 | 28-71    | .394 | 65-78   | .833  | 52       | 137 | 189 | 37.8 | 77 | 0  | 84 | 65 | 14  | 28  | 379 | 75.8 |
| Opponents            |        | 5     | 1000   |      | 118-302 | .391 | 23-74    | .311 | 41-62   | .661  | 51       | 118 | 169 | 33.8 | 98 | 3  | 47 | 72 | 23  | 30  | 300 | 60.0 |

### Toom Statistics

|                        | IND     | OPF     |
|------------------------|---------|---------|
| Scoring                | 379     | 300     |
| Points per game        | 75.8    | 60.0    |
| Scoring margin         | +15.8   | -       |
| Field goals-att        | 143-307 | 118-302 |
| Field goal pct         | .466    | .391    |
| 3 point fg-att         | 28-71   | 23-74   |
| 3-point FG pct         | .394    | .311    |
| 3-pt FG made per game  | 5.6     | 4.6     |
| Free throws-att        | 65-78   | 41-62   |
| Free throw pct         | .833    | .661    |
| F-Throws made per game | 13.0    | 8.2     |
| Rebounds               | 189     | 169     |
| Rebounds per game      | 37.8    | 33.8    |
| Rebounding margin      | +4.0    | -       |
| Assists                | 84      | 47      |
| Assists per game       | 16.8    | 9.4     |
| Turnovers              | 65      | 72      |
| Turnovers per game     | 13.0    | 14.4    |
| Turnover margin        | +1.4    | -       |
| Assist/turnover ratio  | 1.3     | 0.7     |
| Steals                 | 28      | 30      |
| Steals per game        | 5.6     | 6.0     |
| Blocks                 | 14      | 23      |
| Blocks per game        | 2.8     | 4.6     |
| Winning streak         | 0       | -       |
| Home win streak        | 2       | -       |
| Attendance             | 8792    | 3775    |
| Home games-Avg/Game    | 2-4396  | 2-1888  |
| Neutral site-Avg/Game  | -       | 1-0     |

### **Team Results**

| realli Kesuits |               |   |       |      |
|----------------|---------------|---|-------|------|
| Date           | Opponent      |   | Score | Att. |
| 11/10/2021     | at Butler     | W | 86-63 | 2360 |
| 11/14/2021     | Kentucky      | W | 88-67 | 5394 |
| 11/16/2021     | Norfolk St.   | W | 72-42 | 3398 |
| 11/20/2021     | at Quinnipiac | W | 67-59 | 1415 |
| 11/25/2021     | vs Stanford   | L | 66-69 | 0    |

### **2020-21 BIG TEN STATISTICS**

### **Game Records**

| Record         | Overall | Home | Away | Neutral |
|----------------|---------|------|------|---------|
| ALL GAMES      | 16-2    | 8-1  | 8-1  | 0-0     |
| CONFERENCE     | 16-2    | 8-1  | 8-1  | 0-0     |
| NON-CONFERENCE | 0-0     | 0-0  | 0-0  | 0-0     |

| Score by Periods |     |     |     |     |    |      |
|------------------|-----|-----|-----|-----|----|------|
| Team             | 1st | 2nd | 3rd | 4th | ОТ | тот  |
| Indiana          | 296 | 348 | 343 | 406 | 0  | 1393 |
| Oppopents        | 271 | 278 | 290 | 279 | 0  | 1110 |

#### **Team Box Score**

| N.a | Player                  |       |        |      | Total    | l    | 3-Poi   | nt   | F-Thr   | ow    |     | Rebo | unds |      |     |    |     |     |     |     |      |      |
|-----|-------------------------|-------|--------|------|----------|------|---------|------|---------|-------|-----|------|------|------|-----|----|-----|-----|-----|-----|------|------|
| NO. | Player                  | GP-GS | MIN    | AVG  | FG-FGA   | FG%  | 3FG-FGA | 3FG% | FT-FTA  | FT%   | OFF | DEF  | TOT  | AVG  | PF  | DQ | Α   | то  | BLK | STL | PTS  | AVG  |
| 54  | HOLMES, Mackenzie       | 18-18 | 555:05 | 30.8 | 141-235  | .600 | 0-4     | .000 | 57-72   | .792  | 58  | 86   | 144  | 8.0  | 44  | 0  | 9   | 31  | 50  | 16  | 339  | 18.8 |
| 34  | BERGER, Grace           | 18-18 | 610:18 | 33.9 | 99-224   | .442 | 7-19    | .368 | 67-87   | .770  | 16  | 101  | 117  | 6.5  | 40  | 1  | 87  | 34  | 4   | 23  | 272  | 15.1 |
| 14  | PATBERG, Ali            | 18-18 | 610:53 | 33.9 | 88-212   | .415 | 22-66   | .333 | 56-73   | .767  | 13  | 71   | 84   | 4.7  | 32  | 0  | 72  | 32  | 4   | 13  | 254  | 14.1 |
| 10  | GULBE, Aleksa           | 18-18 | 559:30 | 31.1 | 59-122   | .484 | 14-37   | .378 | 41-50   | .820  | 41  | 68   | 109  | 6.1  | 45  | 2  | 23  | 22  | 11  | 20  | 173  | 9.6  |
| 13  | PENN, Jaelynn           | 7-6   | 191:03 | 27.3 | 27-70    | .386 | 8-24    | .333 | 4-5     | .800  | 4   | 23   | 27   | 3.9  | 17  | 0  | 15  | 16  | 1   | 12  | 66   | 9.4  |
| 4   | CARDANO-HILLARY, Nicole | 18-12 | 481:14 | 26.7 | 61-159   | .384 | 24-80   | .300 | 19-40   | .475  | 11  | 56   | 67   | 3.7  | 33  | 1  | 41  | 29  | 0   | 23  | 165  | 9.2  |
| 23  | BROWNE, Kiandra         | 14-0  | 135:10 | 9.7  | 12-22    | .545 | 0-1     | .000 | 12-15   | .800  | 10  | 17   | 27   | 1.9  | 31  | 1  | 3   | 10  | 1   | 2   | 36   | 2.6  |
| 2   | WARTHEN, Keyanna        | 18-0  | 138:36 | 7.7  | 16-27    | .593 | 4-6     | .667 | 5-8     | .625  | 5   | 6    | 11   | 0.6  | 9   | 0  | 8   | 7   | 1   | 6   | 41   | 2.3  |
| 22  | MOORE-MCNEIL, Chloe     | 16-0  | 105:47 | 6.6  | 6-23     | .261 | 4-17    | .235 | 5-8     | .625  | 1   | 13   | 14   | 0.9  | 11  | 0  | 10  | 5   | 0   | 3   | 21   | 1.3  |
| 51  | NOVEROSKE, Hannah       | 7-0   | 18:23  | 2.6  | 2-5      | .400 | 0-0     | .000 | 1-2     | .500  | 3   | 4    | 7    | 1.0  | 4   | 0  | 0   | 3   | 3   | 2   | 5    | 0.7  |
| 33  | PATTERSON, Danielle     | 10-0  | 57:07  | 5.7  | 3-13     | .231 | 0-2     | .000 | 1-2     | .500  | 3   | 10   | 13   | 1.3  | 5   | 0  | 2   | 4   | 0   | 0   | 7    | 0.7  |
| 3   | WAGGONER, Grace         | 18-0  | 88:09  | 4.9  | 3-7      | .429 | 0-0     | .000 | 4-6     | .667  | 4   | 12   | 16   | 0.9  | 10  | 0  | 6   | 2   | 4   | 1   | 10   | 0.6  |
| 11  | WILSON, Chanel          | 8-0   | 21:33  | 2.7  | 1-3      | .333 | 0-1     | .000 | 2-2     | 1.000 | 0   | 2    | 2    | 0.3  | 0   | 0  | 3   | 2   | 2   | 3   | 4    | 0.5  |
| 25  | WISNE, Arielle          | 9-0   | 22:50  | 2.5  | 0-1      | .000 | 0-0     | .000 | 0-0     | .000  | 0   | 5    | 5    | 0.6  | 7   | 0  | 0   | 2   | 2   | 0   | 0    | 0.0  |
| 12  | PRICE, Paige            | 4-0   | 04:22  | 1.1  | 0-1      | .000 | 0-1     | .000 | 0-0     | .000  | 0   | 1    | 1    | 0.3  | 0   | 0  | 0   | 0   | 0   | 0   | 0    | 0.0  |
| Tea | im                      |       |        |      |          |      |         |      |         |       | 25  | 29   | 54   |      |     |    |     | 7   |     |     |      |      |
| Tot | al                      | 18    | 3600   |      | 518-1124 | .461 | 83-258  | .322 | 274-370 | .741  | 194 | 504  | 698  | 38.8 | 288 | 5  | 279 | 206 | 83  | 124 | 1393 | 77.4 |
| Op  | ponents                 | 18    | 3600   |      | 419-1077 | .389 | 85-281  | .302 | 195-264 | .739  | 164 | 450  | 614  | 34.1 | 339 | 8  | 171 | 276 | 59  | 93  | 1118 | 62.1 |

### **Team Statistics**

|                        | IND      | OPI      |
|------------------------|----------|----------|
| Scoring                | 1393     | 1118     |
| Points per game        | 77.4     | 62.1     |
| Scoring margin         | +15.3    | -        |
| Field goals-att        | 518-1124 | 419-1077 |
| Field goal pct         | .461     | .389     |
| 3 point fg-att         | 83-258   | 85-281   |
| 3-point FG pct         | .322     | .302     |
| 3-pt FG made per game  | 4.6      | 4.7      |
| Free throws-att        | 274-370  | 195-264  |
| Free throw pct         | .741     | .739     |
| F-Throws made per game | 15.2     | 10.8     |
| Rebounds               | 698      | 614      |
| Rebounds per game      | 38.8     | 34.1     |
| Rebounding margin      | +4.7     | -        |
| Assists                | 279      | 171      |
| Assists per game       | 15.5     | 9.5      |
| Turnovers              | 206      | 276      |
| Turnovers per game     | 11.4     | 15.3     |
| Turnover margin        | +3.9     | -        |
| Assist/turnover ratio  | 1.4      | 0.6      |
| Steals                 | 124      | 93       |
| Steals per game        | 6.9      | 5.2      |
| Blocks                 | 83       | 59       |
| Blocks per game        | 4.6      | 3.3      |
| Winning streak         | 9        | -        |
| Home win streak        | 5        | -        |
| Attendance             | 0        | 601      |
| Home games-Avg/Game    | 9-0      | 9-67     |
| Neutral site-Avg/Game  | -        | 0-0      |

### **Team Results**

| realli Nesults |                 |   |       |      |
|----------------|-----------------|---|-------|------|
| Date           | Opponent        |   | Score | Att. |
| 12/20/2020     | Nebraska        | W | 81-45 | 0    |
| 12/23/2020     | at Minnesota    | W | 75-54 | 0    |
| 12/31/2020     | Illinois        | W | 79-56 | 0    |
| 01/04/2021     | at Maryland     | L | 80-84 | 0    |
| 01/07/2021     | at Penn St.     | W | 85-64 | 175  |
| 01/10/2021     | Wisconsin       | W | 74-49 | 0    |
| 01/14/2021     | at Purdue       | W | 66-45 | 160  |
| 01/24/2021     | at Northwestern | W | 74-61 | 1    |
| 01/28/2021     | Ohio St.        | L | 70-78 | 0    |
| 01/31/2021     | Michigan St.    | W | 79-67 | 0    |
| 02/07/2021     | at Iowa         | w | 85-72 | 265  |
| 02/10/2021     | Penn St.        | W | 90-65 | 0    |
| 02/14/2021     | at Illinois     | w | 58-50 | 0    |
| 02/18/2021     | Michigan        | W | 70-65 | 0    |
| 02/24/2021     | at Wisconsin    | w | 77-49 | 0    |
| 02/27/2021     | at Ohio St.     | W | 87-75 | 0    |
| 03/03/2021     | Iowa            | W | 89-80 | 0    |
| 03/06/2021     | Purdue          | W | 74-59 | 0    |

### **BIG TEN STANDINGS (AS OF 11-22-21)**

| TEAM         | B1G   | PCT. | OVERALL | PCT.  |
|--------------|-------|------|---------|-------|
| Indiana      | 0-0   | .000 | 4-0     | 1.000 |
| Iowa         | 0-0   | .000 | 4-0     | 1.000 |
| Maryland     | 0-0   | .000 | 6-0     | 1.000 |
| Michigan     | 0-0   | .000 | 4-0     | 1.000 |
| Nebraska     | 0-0   | .000 | 5-0     | 1.000 |
| Ohio State   | 0-0   | .000 | 3-0     | 1.000 |
| Michigan St. | 0-0   | .000 | 4-1     | .800  |
| Rutgers      | 0-0   | .000 | 4-1     | .800  |
| Illinois     | 0-0   | .000 | 3-1     | .750  |
| Northwester  | n 0-0 | .000 | 3-1     | .750  |
| Penn State   | 0-0   | .000 | 3-1     | .750  |
| Purdue       | 0-0   | .000 | 3-1     | .750  |
| Minnesota    | 0-0   | .000 | 4-2     | .667  |
| Wisconsin    | 0-0   | .000 | 1-2     | .333  |

### **BIG TEN STATS (AS OF 11-22-21)**

| TEAM                  |                  |            |
|-----------------------|------------------|------------|
| Scoring Offense       |                  | 78.3, 7th  |
| Scoring Defense       |                  | 57.8, 6th  |
| Field Goal %          |                  | .508, 2nd  |
| 3FG %                 |                  | .386, 4th  |
| Free Throw %          |                  | .879, 1st  |
| Rebounding Defense    |                  | 27.5, 1st  |
| Rebounding Margin     |                  | +10.3, 5th |
| Assist/Turnover Ratio |                  | +1.28, 5th |
| Assists               |                  | 18.50, 5th |
|                       |                  |            |
| INDIVIDUAL            |                  |            |
| Scoring               | Mackenzie Holmes | 18.0, 6th  |
| Rebounding            | Aleksa Guble     | 7.3, 10th  |
| Field Goal            | Mackenzie Holmes | 60.8, 6th  |

Ali Patberg

Ali Patberg

5.8, 4th

+4.6, 4th

Assists

TEAM

Assist/Turnover Ratio

### **NCAA STATS (AS OF 11-22-21)**

| Assist/Turnover Ratio             | 1.28, 40th |
|-----------------------------------|------------|
| Assists                           | 74, 39th   |
| Assists Per Game                  | 18.5, 35th |
| Field Goal %                      | 50.8, 8th  |
| Free Throw %                      | 87.9, 3rd  |
| 3PT FG%                           | 38.6, 44th |
|                                   |            |
| INDIVIDUAL                        |            |
| Assist/Turnover Ratio Ali Patberg | 4.6, 20th  |
| Assists Ali Patberg               | 23, 42nd   |
| Assists Per Game Ali Patberg      | 5.8, 36th  |
| Field Goal % Mackenzie Holmes     | 60.8, 41st |
| Free Throw % Aleksa Gulbe         | 1.000, 1st |
| 3PT FG % Nicole Cardaño-Hillary   | 62.5, 13th |
|                                   |            |

### 2021-22 HOME GAME STATISTICS ONLY

|     |                         |       |       |      | Tota   | al   | 3-Poi    | nt    | F-Th   | row   |     | Rebo | ound | s    |    |    |    |    |     |     |     |      |
|-----|-------------------------|-------|-------|------|--------|------|----------|-------|--------|-------|-----|------|------|------|----|----|----|----|-----|-----|-----|------|
| No. | Player                  | GP-GS | MIN   | AVG  | FG-FGA | FG%  | 3FG-3FGA | 3FG%  | FT-FTA | FT%   | OFF | DEF  | тот  | AVG  | PF | DQ | Α  | то | BLK | STL | PTS | AVG  |
| 54  | HOLMES, Mackenzie       | 2-2   | 53:54 | 26.9 | 22-30  | .733 | 1-1      | 1.000 | 6-6    | 1.000 | 3   | 7    | 10   | 5.0  | 2  | 0  | 1  | 4  | 2   | 3   | 51  | 25.5 |
| 14  | PATBERG, Ali            | 2-2   | 67:39 | 33.8 | 11-19  | .579 | 3-6      | .500  | 8-9    | .889  | 1   | 4    | 5    | 2.5  | 5  | 0  | 11 | 2  | 0   | 2   | 33  | 16.5 |
| 10  | GULBE, Aleksa           | 2-2   | 66:31 | 33.3 | 13-20  | .650 | 3-4      | .750  | 1-1    | 1.000 | 5   | 16   | 21   | 10.5 | 5  | 0  | 2  | 8  | 4   | 1   | 30  | 15.0 |
| 34  | BERGER, Grace           | 2-2   | 68:37 | 34.3 | 8-25   | .320 | 1-2      | .500  | 8-11   | .727  | 3   | 13   | 16   | 8.0  | 5  | 0  | 15 | 7  | 0   | 1   | 25  | 12.5 |
| 4   | CARDANO-HILLARY, Nicole | 2-2   | 63:53 | 31.9 | 4-11   | .364 | 3-7      | .429  | 2-4    | .500  | 3   | 8    | 11   | 5.5  | 1  | 0  | 11 | 5  | 0   | 2   | 13  | 6.5  |
| 23  | BROWNE, Kiandra         | 2-0   | 29:20 | 14.7 | 1-2    | .500 | 0-1      | .000  | 2-2    | 1.000 | 1   | 4    | 5    | 2.5  | 5  | 0  | 0  | 2  | 1   | 0   | 4   | 2.0  |
| 1   | PETERSON, Kaitlin       | 2-0   | 06:36 | 3.3  | 0-3    | .000 | 0-1      | .000  | 2-2    | 1.000 | 0   | 0    | 0    | 0.0  | 0  | 0  | 0  | 1  | 0   | 0   | 2   | 1.0  |
| 22  | MOORE-MCNEIL, Chloe     | 2-0   | 20:50 | 10.4 | 0-2    | .000 | 0-1      | .000  | 2-2    | 1.000 | 1   | 6    | 7    | 3.5  | 1  | 0  | 0  | 4  | 0   | 1   | 2   | 1.0  |
| 24  | ZARIC, Mona             | 1-0   | 01:57 | 2.0  | 0-0    | .000 | 0-0      | .000  | 0-0    | .000  | 0   | 0    | 0    | 0.0  | 0  | 0  | 0  | 1  | 0   | 0   | 0   | 0.0  |
| 3   | WAGGONER, Grace         | 2-0   | 06:21 | 3.2  | 0-0    | .000 | 0-0      | .000  | 0-0    | .000  | 0   | 3    | 3    | 1.5  | 1  | 0  | 0  | 0  | 0   | 0   | 0   | 0.0  |
| 25  | WISNE, Arielle          | 1-0   | 01:57 | 2.0  | 0-0    | .000 | 0-0      | .000  | 0-0    | .000  | 0   | 0    | 0    | 0.0  | 0  | 0  | 0  | 1  | 0   | 0   | 0   | 0.0  |
| 21  | BERRY, Keyarah          | 1-0   | 01:19 | 1.3  | 0-0    | .000 | 0-0      | .000  | 0-0    | .000  | 0   | 0    | 0    | 0.0  | 1  | 0  | 0  | 0  | 0   | 0   | 0   | 0.0  |
| 5   | HOSE, Caitlin           | 2-0   | 11:06 | 5.6  | 0-0    | .000 | 0-0      | .000  | 0-0    | .000  | 0   | 0    | 0    | 0.0  | 1  | 0  | 0  | 0  | 0   | 0   | 0   | 0.0  |
| Tea | ım                      |       |       |      |        |      |          |       |        |       | 7   | 2    | 9    |      |    |    |    | 1  |     |     |     |      |
| Tot | tal                     | 2     | 400   |      | 59-112 | .527 | 11-23    | .478  | 31-37  | .838  | 24  | 63   | 87   | 43.5 | 27 | 0  | 40 | 36 | 7   | 10  | 160 | 80.0 |
| Op  | ponents                 | 2     | 400   |      | 42-125 | .336 | 10-35    | .286  | 15-23  | .652  | 23  | 34   | 57   | 28.5 | 46 | 1  | 15 | 27 | 9   | 20  | 109 | 54.5 |

### 2021-22 AWAY GAME STATISTICS ONLY

| NI. | Diamen                  |       |       |      | Tota   | al   | 3-Poir   | nt   | F-Th   | row   |     | Rebo | und | s    |    |    |    |    |     |     |     |      |
|-----|-------------------------|-------|-------|------|--------|------|----------|------|--------|-------|-----|------|-----|------|----|----|----|----|-----|-----|-----|------|
| NO. | Player                  | GP-GS | MIN   | AVG  | FG-FGA | FG%  | 3FG-3FGA | 3FG% | FT-FTA | FT%   | OFF | DEF  | тот | AVG  | PF | DQ | Α  | то | BLK | STL | PTS | AVG  |
| 4   | CARDANO-HILLARY, Nicole | 2-2   | 70:06 | 35.1 | 15-21  | .714 | 7-9      | .778 | 2-3    | .667  | 2   | 12   | 14  | 7.0  | 5  | 0  | 8  | 3  | 0   | 1   | 39  | 19.5 |
| 34  | BERGER, Grace           | 2-2   | 68:54 | 34.5 | 16-32  | .500 | 1-2      | .500 | 2-2    | 1.000 | 1   | 5    | 6   | 3.0  | 7  | 0  | 6  | 4  | 0   | 2   | 35  | 17.5 |
| 54  | HOLMES, Mackenzie       | 2-2   | 50:41 | 25.3 | 9-21   | .429 | 1-2      | .500 | 2-2    | 1.000 | 6   | 8    | 14  | 7.0  | 4  | 0  | 1  | 5  | 2   | 2   | 21  | 10.5 |
| 14  | PATBERG, Ali            | 2-2   | 62:23 | 31.2 | 7-17   | .412 | 2-8      | .250 | 2-2    | 1.000 | 0   | 9    | 9   | 4.5  | 5  | 0  | 12 | 3  | 1   | 0   | 18  | 9.0  |
| 23  | BROWNE, Kiandra         | 2-0   | 32:00 | 16.0 | 7-8    | .875 | 0-1      | .000 | 2-2    | 1.000 | 3   | 1    | 4   | 2.0  | 4  | 0  | 0  | 1  | 0   | 0   | 16  | 8.0  |
| 10  | GULBE, Aleksa           | 2-2   | 73:04 | 36.5 | 3-14   | .214 | 0-6      | .000 | 10-10  | 1.000 | 3   | 5    | 8   | 4.0  | 3  | 0  | 5  | 5  | 0   | 1   | 16  | 8.0  |
| 22  | MOORE-MCNEIL, Chloe     | 2-0   | 31:20 | 15.7 | 3-8    | .375 | 0-4      | .000 | 0-0    | .000  | 0   | 3    | 3   | 1.5  | 2  | 0  | 2  | 0  | 1   | 0   | 6   | 3.0  |
| 1   | PETERSON, Kaitlin       | 1-0   | 02:16 | 2.3  | 1-2    | .500 | 0-1      | .000 | 0-0    | .000  | 0   | 1    | 1   | 1.0  | 0  | 0  | 0  | 0  | 0   | 0   | 2   | 2.0  |
| 5   | HOSE, Caitlin           | 1-0   | 05:01 | 5.0  | 0-1    | .000 | 0-1      | .000 | 0-0    | .000  | 0   | 0    | 0   | 0.0  | 0  | 0  | 0  | 0  | 0   | 0   | 0   | 0.0  |
| 3   | WAGGONER, Grace         | 2-0   | 03:00 | 1.5  | 0-0    | .000 | 0-0      | .000 | 0-0    | .000  | 0   | 1    | 1   | 0.5  | 0  | 0  | 0  | 1  | 1   | 0   | 0   | 0.0  |
| 25  | WISNE, Arielle          | 1-0   | 01:15 | 1.3  | 0-0    | .000 | 0-0      | .000 | 0-0    | .000  | 0   | 0    | 0   | 0.0  | 0  | 0  | 0  | 0  | 0   | 0   | 0   | 0.0  |
| Tea | im                      |       |       |      |        |      |          |      |        |       | 2   | 2    | 4   |      |    |    |    |    |     |     |     |      |
| Tot | tal                     | 2     | 400   |      | 61-124 | .492 | 11-34    | .324 | 20-21  | .952  | 17  | 47   | 64  | 32.0 | 30 | 0  | 34 | 22 | 5   | 6   | 153 | 76.5 |
| Op  | ponents                 | 2     | 400   |      | 47-107 | .439 | 10-27    | .370 | 18-21  | .857  | 9   | 44   | 53  | 26.5 | 35 | 1  | 16 | 29 | 7   | 6   | 122 | 61.0 |

### 2021-22 NEUTRAL SITE STATISTICS ONLY

| No  | Player                  |       |       |      | Tot    | al    | 3-Poi    | nt    | F-Th   | row   |     | Rebo | und | s    |    |    |    |    |     |     |     |      |
|-----|-------------------------|-------|-------|------|--------|-------|----------|-------|--------|-------|-----|------|-----|------|----|----|----|----|-----|-----|-----|------|
| NO. | Player                  | GP-GS | MIN   | AVG  | FG-FGA | FG%   | 3FG-3FGA | 3FG%  | FT-FTA | FT%   | OFF | DEF  | тот | AVG  | PF | DQ | Α  | то | BLK | STL | PTS | AVG  |
| 14  | PATBERG, Ali            | 1-1   | 34:39 | 34.7 | 7-14   | .500  | 1-3      | .333  | 4-4    | 1.000 | 0   | 1    | 1   | 1.0  | 3  | 0  | 1  | 2  | 0   | 1   | 19  | 19.0 |
| 4   | CARDANO-HILLARY, Nicole | 1-1   | 37:37 | 37.6 | 5-10   | .500  | 3-5      | .600  | 5-8    | .625  | 1   | 7    | 8   | 8.0  | 3  | 0  | 1  | 2  | 0   | 3   | 18  | 18.0 |
| 34  | BERGER, Grace           | 1-1   | 37:03 | 37.0 | 4-19   | .211  | 0-1      | .000  | 4-6    | .667  | 1   | 5    | 6   | 6.0  | 2  | 0  | 7  | 2  | 0   | 4   | 12  | 12.0 |
| 10  | GULBE, Aleksa           | 1-1   | 34:10 | 34.2 | 3-13   | .231  | 1-4      | .250  | 1-2    | .500  | 2   | 3    | 5   | 5.0  | 4  | 0  | 0  | 0  | 0   | 3   | 8   | 8.0  |
| 54  | HOLMES, Mackenzie       | 1-1   | 32:35 | 32.6 | 3-12   | .250  | 0-0      | .000  | 0-0    | .000  | 4   | 6    | 10  | 10.0 | 4  | 0  | 1  | 1  | 2   | 1   | 6   | 6.0  |
| 22  | MOORE-MCNEIL, Chloe     | 1-0   | 06:49 | 6.8  | 1-1    | 1.000 | 1-1      | 1.000 | 0-0    | .000  | 0   | 2    | 2   | 2.0  | 0  | 0  | 0  | 0  | 0   | 0   | 3   | 3.0  |
| 23  | BROWNE, Kiandra         | 1-0   | 12:01 | 12.0 | 0-2    | .000  | 0-0      | .000  | 0-0    | .000  | 0   | 2    | 2   | 2.0  | 4  | 0  | 0  | 0  | 0   | 0   | 0   | 0.0  |
| 5   | HOSE, Caitlin           | 1-0   | 03:52 | 3.9  | 0-0    | .000  | 0-0      | .000  | 0-0    | .000  | 0   | 0    | 0   | 0.0  | 0  | 0  | 0  | 0  | 0   | 0   | 0   | 0.0  |
| 3   | WAGGONER, Grace         | 1-0   | 01:14 | 1.2  | 0-0    | .000  | 0-0      | .000  | 0-0    | .000  | 0   | 0    | 0   | 0.0  | 0  | 0  | 0  | 0  | 0   | 0   | 0   | 0.0  |
| Tea | m                       |       |       |      |        |       |          |       |        |       | 3   | 1    | 4   |      |    |    |    |    |     |     |     |      |
| Tot | al                      | 1     | 200   |      | 23-71  | .324  | 6-14     | .429  | 14-20  | .700  | 11  | 27   | 38  | 38.0 | 20 | 0  | 10 | 7  | 2   | 12  | 66  | 66.0 |
| Op  | ponents                 | 1     | 200   |      | 29-70  | .414  | 3-12     | .250  | 8-18   | .444  | 19  | 40   | 59  | 59.0 | 17 | 1  | 16 | 16 | 7   | 4   | 69  | 69.0 |

### **STARTING LINEUPS**

### 11-10-21 at Butler

Cardaño-Hillary Patberg Berger Gulbe Holmes

11-14-21 vs. No. 13 Kentucky

Cardaño-Hillary Patberg Berger Gulbe Holmes

11-16-21 vs. Norfolk St.

Cardaño-Hillary Patberg Berger Gulbe Holmes

11-20-21 at Quinnipiac

Cardaño-Hillary Patberg Berger Gulbe Holmes

11-25-21 vs. No. 7/5 Stanford

Cardaño-Hillary Patberg Berger Gulbe Holmes



**PERSONAL** DATE OF BIRTH: April 14, 1969 HOMETOWN: Seymour, Ind. HIGH SCHOOL: Seymour High School COLLEGE: Purdue (1992)

COACHING EXPERIENCE BUTLER UNIVERSITY 1992-98: Assistant Coach

NORTHWESTERN UNIVERSITY 1998-00: Assistant Coach

UNIVERSITY OF INDIANAPOLIS

2000-07: Head Coach

**GEORGIA TECH** 2007-10: Associate Head Coach

INDIANA STATE UNIVERSITY

SCHOOL

Indianapolis

Indianapolis

2010-14: Head Coach

YEAR

2000-01

2001-02

INDIANA UNIVERSITY

2014-Present: Head Coach

#### 2002-03\*^ Indianapolis 29-3 18-2 NCAA Tournament • GLVC Regular Season Champions • GLVC Tournament Champions 2003-04 Indianapolis 23-9 14-6 NCAA Tournament • GLVC Tournament Runner-up 2004-05 Indianapolis 22-10 12-8 NCAA Tournament • GLVC Tournament Runner-up 2005-06 6-13 Indianapolis 11-16 2006-07 9-10 Indianapolis 16-11 2010-11 Indiana State 16-16 8-10 Indiana State 15-16 9-9 2011-12 2012-13 Indiana State 18-13 10-8 20-12 2013-14 Indiana State WNIT • MVC Regular Season Champions 2014-15 Indiana 15-16 4-14 2015-16\* Indiana 21-12 12-6 NCAA Tournament 2016-17 Indiana 23-11 10-6

YEAR-BY-YEAR HEAD COACHING RECORD

OVERALL

14-13

15-11

23-14

21-13

24-8

21-6

4-1

351-211

CONF

10-10

11-9

9-7

8-10

13-5

16-2

 $\Omega$ - $\Omega$ 

193-139

= Conference COY ^ = WBCA Regional CO

Indiana

Indiana

Indiana

Indiana

Indiana

# TERI MOREN

### **HEAD COACH**

Teri Moren enters her seventh season with Indiana Women's Basketball in the 2020-21 season.

The Indiana native has taken the program to new levels in her six seasons at the helm, coming off the program's fourth-straight 20-win season in 2019-20, when it set a new program mark for wins with a 24-8 overall record. In this historic season, IU was ranked in both national polls for much of the season including all 20 weeks of the Associated Press top 25 where it topped out at a program-record ranking of No. 12. They made history in the 2019 Paradise Jam where the Hoosiers upset then No. 5/6 South Carolina in the program's first top five non-conference victory in school history. In Big Ten play, Indiana finished fourth for the third time under Moren and went 13-5, setting a new school mark for wins in a conference season.

Moren, a Seymour, Indiana native, has coached 17 All-Big Ten honorees including 2019-20 first team honorees Ali Patberg and Grace Berger - the first time since 1986 that the program featured a pair of first team selections and just third time overall. In addition, junior guard Jaelynn Penn earned her third-straight All-Big Ten accolades on the honorable mention team and freshman forward Mackenzie Holmes was a Big Ten All-Freshman

Placing a priority on academics through her mantra "Graduate. Win. Serve" the Hoosiers have received 28 Academic All-Big Ten selections. In 2017-18, Amanda Cahill became the program's second back-to-back CoSIDA Academic All-American with a 3.92 GPA in Elementary education. In all, IU has had seven CoSIDA Academic All-District honors

It was another historic year for the Hoosiers in 2018-19, as Moren guided her team to its fourth-straight postseason appearance with an at-large bid in to the NCAA Tournament. IU won its firstround game over Texas and made its second appearance in four seasons in the Big Dance. They won 23 games, its fourth-straight 20-win season where three players earned All-Big Ten honors in Ali Patberg, Jaelynn Penn and Brenna Wise. The Hoosiers got off to a hot start, opening up the 2018-19 season 10-0 overall and had five Top 50 RPI wins and two AP Top 15 victories for the first time since 2001-02. In the classroom, seven players earned All-Big Ten honors, the most in a single season in program history while Patberg and Wise were honored as CoSIDA Academic All-District honorees.

The Hoosiers made history in 2017-18, claiming the WNIT Championship and guiding the program to a 23-14 overall record. IU won 15 of its final 17 games en route to hanging a banner inside Simon Skjodt Assembly Hall. Tyra Buss repeated for the third-straight time as a All-Big Ten First Team selection and second-straight WBCA All-American honorable mention while Amanda Cahill was a All-Big Ten Second Team honoree and CoSIDA Academic All-American for the secondconsecutive season. The program's 23 wins marked the eighth time in program history the Hoosiers have reached 20 wins or more, including in three-straight seasons for the first time ever.

A record number of fans came out in Moren's fourth year in 2017-18, with four of the top 10 attended games in school history coming during the historic WNIT run. The Hoosiers averaged over 4,000 fans per game and set a new program attendance record during the WNIT Championship game where 13,007 fans saw IU defeat Virginia Tech, 65-57.

In 2016-17, Moren guided IU to 23 wins and an appearance in the WNIT Quarterfinals. The program also featured its first All-American in 31 years, as Tyra Buss was named a WBCA All-American Honorable Mention. For the first time since 2008-09, Indiana featured three players on All-Big Ten teams highlighted by a repeat All-Big Ten First Team selection Tyra Buss. Junior forward Amanda Cahill (second team) and senior guard Alexis Gassion (honorable mention) were also honored, as Gassion was selected to the league's All-Defensive team, also the first selection since 2008-09. In addition, Cahill earned CoSIDA Academic All-American honors, the first for the program since 1989 and the fifth player ever in school history.

In her second season 2015-16, Moren was named the Big Ten Coach of the Year after leading Indiana to a 21-12 overall record and the program's to its first NCAA Tournament berth in 14 years. Moren led the Hoosiers to the most regular season wins (20) in program history while also tying for overall wins (21) in a single season. Indiana had the school's second-most Big Ten victories (12) ever on her way to being named Big Ten Coach of the Year. She became just the second IU coach to earn the award (Maryalyce Jeremiah, 1983) while leading the The Hoosiers won their first NCAA Tournament game since 1983 with a 62-58 triumph over eighth-seeded Georgia in the first round at Notre Dame as the No. 9 seed in the Lexington Region.

EIGHTH YEAR AT INDIANA • 19TH YEAR OVERALL AS COLLEGE HEAD COACH

IU's 12 Big Ten victories were the school's most since 1982-83. Moren's 2015-16 Hoosiers finished fourth in the Big Ten, the school's highest conference finish in 18 years, and earned a No. 4 seed in the Big Ten Tournament, tying for the program's highest seed ever in conference tournament play. That season, Buss was named First Team All-Big Ten, becoming the first IU player to earn first team honors since 2006. Cahill earned Second Team All-Big Ten accolades. Buss and Cahill become the first IU duo to earn all-conference recognition in the same season since 2010.

During her first year in Bloomington in 2014-15, Moren led the Hoosiers to the program's best scoring average (71.9 ppg) since 1995-96, the best team free throw percentage (74.3 percent) since 2003-04 and the most steals (284) since 2010-11. IU nailed 236 3-point field goals, the second best total in school history, and also cracked the top five in program history in free throw percentage (4th), points scored (5th, 2,229), points per game (5th) and 3-point field goal percentage (5th, 33.1 percent)

Indiana University Vice President and Director of Athletics Fred Glass announced the hiring of Seymour, Ind., native as head coach of the IU women's basketball program on August 9, 2014. Prior to Indiana, Moren won a Missouri Valley Conference championship during her four seasons with Indiana State. She led the Sycamores to two WNIT appearances and had six players named All-MVC. ISU finished with a 20-12 record in 2013-14, the program's first 20win season in eight years and just the fifth 20-win campaign in school history. With a 14-4 record in conference games, Moren's Sycamores won a share of the regular season MVC title and earned the No.1 overall seed in the MVC Tournament.

Prior to ISU, Moren was associate head coach at Georgia Tech. In each of her three years there, the Yellow Jackets made an NCAA Tournament appearance and won 22 or more games each season.

Moren began her head coaching career at the University of Indianapolis (2000-07). The 2003 WBCA Region 4 Coach of the Year in NCAA Division II, her teams went to three consecutive NCAA Division II Tournaments and earned Great Lakes Valley Conference regular season and tournament titles in 2003

Moren began her coaching career in 1992-93 at Butler (1992-1998), leading the Bulldogs to three 20-win seasons. Moren then spent two years as an assistant at Northwestern (1998-

A 1992 graduate of Purdue University, Moren earned her bachelor's degree in therapeutic recreation. She was a fouryear basketball letterwinner and two-year starter for the Boilermakers under Women's Basketball Hall of Fame Coach Lin Dunn, She was part of three NCAA Tournament teams and Purdue's first Big Ten championship.

Moren graduated from Seymour High School in 1987 and was named an Indiana All Star. She led the Owls to four sectional titles, two regional championships, a semi-state win and a 1987 state finals appearance. She was inducted into the Indiana Basketball Hall of Fame on April 26, 2014 and will be part of the inaugural class of the Seymour Athletics Hall of Fame in December 2017.

WNIT

2017-18

2018-19

2019-20

2020-21

2021-22

TOTAL S

WNIT Champions

NCAA Tournament

### **TERI MOREN ERA TEAM RECORDS**

| ALL GAMES   |   |  | BIG TEN GAMES                              |  |
|-------------|---|--|--|--|
|             | High                                    | Low  | <u>High</u>                                | Low  |
| Points      | 115, vs. Gardner-Webb, 11-15-14         | 26, vs. Samford, 12-3-20                   | 93, vs. Minnesota, 2-8-16                  | 46, vs. Michigan State, 12-28-17           |
| Points (1Q) | 37, at Wisconsin, 1-13-19               | 4, vs. Auburn, 12-3-17                     | 37, at Wisconsin, 1-13-19                  | 8, at Nebraska, 2-19-17                    |
| Points (2Q) | 28, vs. Minnesota, 2-18-16              | 5, vs. Maryland, 1-27-19                   | 28, vs. Minnesota, 2-18-16                 | 5, vs. Maryland, 1-27-19                   |
| Points (3Q) | 34, at Austin Peay, 11-28-15            | 6, 2x, last vs. Purdue (B1G Tourn), 3-3-17 | <sup>7</sup> 25, 2x, last at lowa, 2-21-16 | 6, vs. Purdue (B1G Tourn), 3-3-17          |
| Points (4Q) | 33, at Northwestern, 1-24-16            | 5, at Indiana State, 12-8-15               | 33, at Northwestern, 1-24-16               | 9, at Illinois, 12-28-19                   |
| Points (1H) | 67, vs. Gardner Webb, 11-15-14          | 17, 2x, last vs. Michigan St., 12-28-17    | 44, 3x, last vs. PSU, 2-27-16              | 17, 2x, last vs. Michigan St., 12-28-17    |
| Points (2H) | 56, at Austin Peay, 11-28-15            | 20, at Indiana State, 12-8-16              | 56, vs. Iowa, 2-4-16                       | 24, at Rutgers, 3-1-15                     |
| Margin      | +64, vs. Nicholls St, 11-10-19          | +2, 5x, last at Illinois, 12-28-18         | +28, vs. Northwestern, 2/11/17             | +2, 2x, last at Illinois (85-83), 12-28-18 |
| FG          | 46, vs. Gardner Webb, 11-15-14          | 15, vs. Rutgers, 12-28-14                  | 35, at Penn State, 12-28-16                | 15, vs. Rutgers, 12-28-14                  |
| FGA         | 88, vs. Michigan St., 3-1-18            | 41, at Butler, 12-11-19                    | 78, at Illinois, 12-28-18                  | 42, vs. Rutgers, 1-27-18                   |
| FG%         | .640 at North Texas, 12-6-16            | .281, vs. Ohio State, 1-8-15               | .617, vs. Michigan State, 12-28-19         | .281, vs. Ohio State, 1-8-15               |
| 3FG         | 16, vs. Gardner-Webb, 11-15-14          | 1, 4x, last vs. Maryland, 1-20-20          | 13, 2x, last at lowa, 2-24-18              | 1, 4x, last at Maryland, 1-20-20           |
| 3FGA        | 36, vs. Ohio State, 1-8-15              | 6, vs. Missouri St. 12-9-18                | 36, vs. Ohio State 1-8-15                  | 7, 2x, last vs. Michigan State, 12-28-19   |
| 3FG%        | .700, vs. Yale, 12-28-15                | .000 vs. Arizona, 3-29-21                  | .611, at Michigan State, 1-20-18           | .077, at Ohio State, 1-10-19               |
| FT          | 32, vs. Michigan, 1-3-16                | 0, at Minnesota, 1-18-15                   | 32, vs. Michigan, 1-3-16                   | 0, at Minnesota, 1-18-15                   |
| FTA         | 42, 2x, last vs. Minnesota, 2-18-16     | 2, at Minnesota, 1-18-15                   | 42, 2x, last vs. Minnesota, 2-18-16        | 2, at Minnesota, 1-18-15                   |
| FT%         | 1.000, 4x, last vs. Texas, 3-22-19      | .000, at Minnesota, 1-18-15                | 1.000, 2x, last at Iowa, 2-14-16           | .000, at Minnesota, 1-18-15                |
| REB         | 61, vs. Nebraska 12-20-20               | 18, 2x, last at Michigan, 1-10-18          | 61, vs. Nebraska 12-20-20                  | 18, 2x, last at Michigan, 1-10-18          |
| REB Margin  | +30, at North Texas, 12-6-16            | -23, at Michigan, 2-18-15                  | +15, at Purdue, 1-4-15                     | -23, at Michigan, 2-18-15                  |
| Assists     | 33, vs. Nicholls State, 11-10-19        | 4, 2x, last vs.Tennessee, 12-17-20         | 24, at Northwestern, 1-24-16               | 4, at Ohio State, 1-10-19                  |
| Turnovers   | 28, at North Texas, 12-6-16             | 2, at Penn State, 1-7-21                   | 23, 2x, last at Minnesota, 2-20-18         | 2, at Penn State, 1-7-21                   |
| Blocks      | 9, 2x, last vs. Purdue, 3-22-18         | 0, 10x, last at Rutgers, 2-18-19           | 9, vs. Michigan 1-3-16                     | 0, 10x, last vs. Rutgers, 2-18-19          |
| Steals      | 18, 3x, last vs. UMass Lowell, 11-23-16 | 0, vs. Baylor, 11-29-19                    | 17, vs. Milwaukee, 3-18-18                 | 1, 3x, last at Ohio State, 1-7-16          |
| Fouls       | 28, vs. Minnesota, 2-18-16              | 8, 3x, last vs. EKU, 11-25-20              | 28, vs. Minnesota, 2-18-16                 | 9, last at Wisconsin, 1-29-17              |

### **VS. DI OPPONENTS**

|                    |     |                   |      |                   |      | 144 114 : :        | 0.1   |
|--------------------|-----|-------------------|------|-------------------|------|--------------------|-------|
| Arkansas St.       | 1-0 | Jackson State     | 1-0  | Purdue            | 10-4 |                    | 0-1   |
| Auburn             | 0-2 | Kansas State      | 0-1  | Quinnipiac        | 1-0  | Wichita State      | 3-4   |
| Austin Peay        | 1-0 | Kentucky          | 1-1  | Rutgers           | 5-5  | Wisconsin          | 7-1   |
| Ball State         | 1-0 | Louisville        | 0-1  | Saint Louis       | 2-0  | Wright State       | 0-0   |
| Baylor             | 0-1 | Loyola (Chicago)  | 2-1  | Saint Mary's      | 0-1  | Yale               | 2-0   |
| Belmont            | 2-1 | Loyola Marymount  |      | Samford           | 2-0  | Youngstown St.     | 1-1   |
| Boston College     | 1-0 | LSU               | 0-1  | Southern          | 1-0  |                    |       |
| Bradley            | 7-1 | Marquette         | 0-1  | SIU Edwardsville  | 1-0  | Bold denotes 20-21 | oppo- |
| Butler             | 5-2 | Marshall          | 2-0  | Southern Illinois | 8-0  | nents              |       |
| Chattanooga        | 2-2 | Maryland          | 0-11 | South Alabama     | 1-0  |                    |       |
| Chicago State      | 2-0 | Miami (Fla.)      | 1-1  | South Carolina    | 1-0  |                    |       |
| Creighton          | 1-3 | Michigan          | 5-6  | South Daktoa      | 1-0  |                    |       |
| DePaul             | 0-1 | Michigan State    | 6-4  | Stanford          | 0-0  |                    |       |
| Detroit            | 1-0 | Milwaukee         | 3-0  | Stetson           | 0-1  |                    |       |
| Drake              | 3-3 | Minnesota         | 7-3  | Stony Brook       | 1-0  |                    |       |
| East Tenn. St      | 1-1 | Missouri          | 0-1  | TCU               | 1-0  |                    |       |
| Eastern Ky.        | 1-0 | Missouri State    | 5-3  | Tennessee         | 0-1  |                    |       |
| Eastern Illinois   | 3-1 | Morehead State    | 1-0  | Tennessee State   | 1-0  |                    |       |
| Evansville         | 5-2 | Mount St. Mary's  | 1-0  | Texas             | 1-0  |                    |       |
| Fairfield          | 0-0 | Nebraska          | 7-2  | Tulane            | 0-1  |                    |       |
| FIU                | 0-1 | Nicholls State    | 1-0  | UAB               | 1-0  |                    |       |
| Florida            | 3-0 | Norfolk State     | 1-0  | UCLA              | 1-1  |                    |       |
| Furman             | 1-0 | N. Kentucky       | 2-0  | UC Davis          | 1-0  |                    |       |
| Gardner-Webb       | 1-0 | NC State          | 1-1  | UMass Lowell      | 1-0  |                    |       |
| Georgia            | 1-0 | North Florida     | 2-0  | USC Upstate       | 1-0  |                    |       |
| Georgia Tech       | 1-0 | North Texas       | 2-0  | UT Martin         | 4-1  |                    |       |
| Grambling State    | 0-1 | Northern Illinois | 2-1  | Vanderbilt        | 1-0  |                    |       |
| Illinois           | 9-0 | Northern Iowa     | 4-5  | Valparaiso        | 2-0  |                    |       |
| Illinois (Chicago) | 2-0 | Northwestern      | 5-5  | VCU               | 1-0  |                    |       |
| Illinois State     | 4-2 | Notre Dame        | 0-2  | Villanova         | 0-1  |                    |       |
| Incarnate Word     | 1-0 | Oakland           | 3-0  | Virginia          | 0-1  |                    |       |
| Indiana            | 0-2 | Ohio              | 0-1  | Virginia Tech     | 1-0  |                    |       |
| Indiana State      | 1-1 | Ohio State        | 1-8  | Wake Forest       | 1-0  |                    |       |
| Iowa               | 5-5 | Oregon            | 0-1  | Washington State  | 0-0  |                    |       |
| IPFW               | 2-0 | Penn State        | 8-2  | W. Kentucky       | 1-0  |                    |       |
| IUPUI              | 2-2 | Presbyterian      | 1-0  | W. Michigan       | 1-0  |                    |       |
|                    |     | -                 |      |                   |      |                    |       |

### **VS. CONFERENCE OPPONENTS**

| ASUN           | 3-0   |
|----------------|-------|
| AAC            | 1-1   |
| ACC            | 5-6   |
| A10            | 3-0   |
| American East  | 2-0   |
| Big Ten        | 75-55 |
| Big 12         | 2-3   |
| Big East       | 5-5   |
| Big South      | 1-0   |
| Big West       | 1-0   |
| Conference USA | 5-2   |
| Horizon        | 12-1  |
| Ivy League     | 2-0   |
| MAAC           | 1-1   |
| MAC            | 4-2   |
| MEAC           | 1-0   |
| MVC            | 42-31 |
| NEC            | 1-0   |
| OVC            | 14-3  |
| Pac 12         | 1-2   |
| SEC            | 76    |
| SoCon          | 7-3   |
| Southland      | 2-0   |
| Summit League  | 5-2   |
| Sun Belt       | 2-0   |
| SWAC           | 2-1   |
| WAC            | 2-0   |



### 2021-22 Game Highs

| Points 2, 2x, 1a | ast vs. Norfolk St. (11/16/21) |
|------------------|--------------------------------|
| Rebounds         | N/A                            |
| Assists          | N/A                            |
| Steals           | N/A                            |
| Blocks           |                                |
| FG Made          |                                |
| 3FG Made         | N/A                            |
| FT Made          | 2, vs. Norfolk St. (11/16/21)  |
| Minutes          | 5, vs. Norfolk St. (11/16/21)  |

### **Career Highs**

| Points2, 2x, | last vs. Norfolk St. (11/16/21) |
|--------------|---------------------------------|
| Rebounds     | N/A                             |
| Assists      | N/A                             |
| Steals       | N/A                             |
| Blocks       |                                 |
| FG Made      |                                 |
| 3FG Made     | N/Á                             |
| FT Made      | 2, vs. Norfolk St. (11/16/21)   |
|              | 5, vs. Norfolk St. (11/16/21)   |

# **#1 · KAITLIN PETERSON**

Eufaula, Ala. • Eufaula

### **NOTES ON PETERSON**

- Scored 2,967 points, 591 rebounds, 588 steals and 492 assists at Eufaula High School
- Averaged 25.0 points, 5.7 steals, 4.9 assists and 3.9 rebounds per game
- 2021 Alabama All-Star
- Four-time Alabama Sports Writers Association all-state selection
- Rated No. 41 overall recruit by All Star Girls Report and No. 54 by Prospects Nation
- Major: human development family studies
- Birthday: June 12

### **2021-22 GAME-BY-GAME**

|             |            |    |       | Tota   | al   | 3-Pointers |      | Free throws |       | Rebounds |     |     |     |    |   |    |     |     |     |     |
|-------------|------------|----|-------|--------|------|------------|------|-------------|-------|----------|-----|-----|-----|----|---|----|-----|-----|-----|-----|
| Opponent    | Date       | GS | MIN   | FG-FGA | PCT  | 3FG-3FGA   | PCT  | FT-FTA      | PCT   | OFF      | DEF | тот | AVG | PF | Α | то | BLK | STL | PTS | AVG |
| at Butler   | 11/10/2021 |    | 02:16 | 1-2    | .500 | 0-1        | .000 | 0-0         | .000  | 0        | 1   | 1   | 1.0 | 0  | 0 | 0  | 0   | 0   | 2   | 2.0 |
| Kentucky    | 11/14/2021 |    | 01:02 | 0-1    | .000 | 0-0        | .000 | 0-0         | .000  | 0        | 0   | 0   | 0.5 | 0  | 0 | 0  | 0   | 0   | 0   | 1.0 |
| Norfolk St. | 11/16/2021 |    | 05:34 | 0-2    | .000 | 0-1        | .000 | 2-2         | 1.000 | 0        | 0   | 0   | 0.3 | 0  | 0 | 1  | 0   | 0   | 2   | 1.3 |
| Totals      |            | 0  | 08:52 | 1-5    | .200 | 0-2        | .000 | 2-2         | 1.000 | 0        | 1   | 1   | 0.3 | 0  | 0 | 1  | 0   | 0   | 4   | 1.3 |

### Player Averages

| Games<br>Played | Minutes/<br>game | Points/<br>game | FG Pct | 3FG<br>Pct | FT Pct | Rebounds/<br>game | Assists/<br>game | Turnovers/<br>game | Assist/Turnover ratio | Steals/<br>game | Blocks/<br>game |
|-----------------|------------------|-----------------|--------|------------|--------|-------------------|------------------|--------------------|-----------------------|-----------------|-----------------|
| 3               | 3.0              | 1.3             | 20.0   | 0.0        | 100.0  | 0.3               | 0.0              | 0.3                | 0.0                   | 0.0             | 0.0             |

|         |           |       |         | Field C | oals | 3-Poi    | nt   | F-Thi  | rows  |     | Rebo | unds | 5   |       |      |     |     | Scoring |
|---------|-----------|-------|---------|---------|------|----------|------|--------|-------|-----|------|------|-----|-------|------|-----|-----|---------|
| SEASON  | TEAM      | GP-GS | MIN/AVG | FG-FGA  | FG%  | 3FG-3FGA | 3FG% | FT-FTA | FT%   | OFF | DEF  | тот  | AVG | PF-FO | A TO | BLK | STL | PTS AVG |
| 2021-22 | IND       | 3-0   | 9/3.0   | 1-5     | .200 | 0-2      | .000 | 2-2    | 1.000 | 0   | 1    | 1    | 0.3 | 0-0   | 0 1  | . 0 | 0   | 4 1.3   |
| TOTA    | <b>AL</b> | 3-0   | 9/3.0   | 1-5     | .200 | 0-2      | .000 | 2-2    | 1.000 | 0   | 1    | 1    | 0.3 | 0-0   | 0 1  | . 0 | 0   | 4 1.3   |



### 2021-22 Game Highs

| Points   | N/A                           |
|----------|-------------------------------|
| Rebounds | 2, vs. Norfolk St. (11/16/21) |
| Assists  | N/A                           |
| Steals   | N/A                           |
| Blocks   |                               |
| FG Made  | N/Á                           |
| 3FG Made | N/A                           |
| FT Made  | N/A                           |
| Minutes  | 3, vs. Kentucky (11/14/21)    |

### **Career Highs**

| Points        | 6, vs. Illinois (12/31/20)       |
|---------------|----------------------------------|
| Rebounds      | 9, vs. Eastern Ky. (11/25/20)    |
| Assists       |                                  |
| Steals 2, 2)  | k, last vs. Nebraska (2/27/20)   |
| Blocks        | 2, at Minnesota (12/23/20)       |
| FG Made2,     | 2x, last vs. Illinois (12/31/20) |
| 3FG Made      |                                  |
| FT Made       | 2, vs. Illinois (12/31/20)       |
| Minutes.12.3: | x. last at Wisconsin (2/24/21)   |

# **#3 • GRACE WAGGONER**

Jr. • G • 6-0 Vincennes, Ind • Vincennes Rivet

### **NOTES ON WAGGONER**

- 2020-21 Academic All-Big Ten selection
- Appeared in 26 games off the bench as a sophomore and plays a key defensive role for the Hoosiers
- Scored buckets in four games and set a new career-high 6 points against Illinois
- · Awarded a basketball scholarship in Oct. 2021 also receives a Lilly Endowment Community Scholarship
- This will be her final season at IU as she graduates in May to pursue her MBA at the Kelley School of Business
- Major: Finance
- · Birthday: Sept. 2

### **2021-22 GAME-BY-GAME**

|               |            |    | Total |        | 3-Pointers |          | Free throws |        | Rebounds |     |     | 5   |     |    |   |    |     |     |     |     |
|---------------|------------|----|-------|--------|------------|----------|-------------|--------|----------|-----|-----|-----|-----|----|---|----|-----|-----|-----|-----|
| Opponent      | Date       | GS | MIN   | FG-FGA | PCT        | 3FG-3FGA | PCT         | FT-FTA | PCT      | OFF | DEF | тот | AVG | PF | Α | то | BLK | STL | PTS | AVG |
| at Butler     | 11/10/2021 |    | 02:16 | 0-0    | .000       | 0-0      | .000        | 0-0    | .000     | 0   | 0   | 0   | 0.0 | 0  | 0 | 1  | 1   | 0   | 0   | 0.0 |
| Kentucky      | 11/14/2021 |    | 03:50 | 0-0    | .000       | 0-0      | .000        | 0-0    | .000     | 0   | 1   | 1   | 0.5 | 1  | 0 | 0  | 0   | 0   | 0   | 0.0 |
| Norfolk St.   | 11/16/2021 |    | 02:31 | 0-0    | .000       | 0-0      | .000        | 0-0    | .000     | 0   | 2   | 2   | 1.0 | 0  | 0 | 0  | 0   | 0   | 0   | 0.0 |
| at Quinnipiac | 11/20/2021 |    | 00:44 | 0-0    | .000       | 0-0      | .000        | 0-0    | .000     | 0   | 1   | 1   | 1.0 | 0  | 0 | 0  | 0   | 0   | 0   | 0.0 |
| vs Stanford   | 11/25/2021 |    | 01:14 | 0-0    | .000       | 0-0      | .000        | 0-0    | .000     | 0   | 0   | 0   | 0.8 | 0  | 0 | 0  | 0   | 0   | 0   | 0.0 |
| Totals        |            | 0  | 10:35 | 0-0    | .000       | 0-0      | .000        | 0-0    | .000     | 0   | 4   | 4   | 0.8 | 1  | 0 | 1  | 1   | 0   | 0   | 0.0 |

Player Averages

| Games<br>Played | Minutes/<br>game | Points/<br>game | FG<br>Pct | 3FG<br>Pct | FT<br>Pct | Rebounds/<br>game | Assists/<br>game | Turnovers/<br>game | Assist/Turnover ratio | Steals/<br>game | Blocks/<br>game |
|-----------------|------------------|-----------------|-----------|------------|-----------|-------------------|------------------|--------------------|-----------------------|-----------------|-----------------|
|                 |                  |                 |           | _          |           |                   |                  |                    |                       |                 |                 |
| 5               | 2.1              | 0.0             | 0.0       | 0.0        | 0.0       | 0.8               | 0.0              | 0.2                | 0.0                   | 0.0             | 0.2             |

|         |      |       |         | Field G | ioals | 3-Poir   | nt   | F-Thr  | ows  | ı   | Rebo | unds | 5   |       |    |    |     |     | Sco | ring |
|---------|------|-------|---------|---------|-------|----------|------|--------|------|-----|------|------|-----|-------|----|----|-----|-----|-----|------|
| SEASON  | TEAM | GP-GS | MIN/AVG | FG-FGA  | FG%   | 3FG-3FGA | 3FG% | FT-FTA | FT%  | OFF | DEF  | тот  | AVG | PF-FO | Α  | то | BLK | STL | PTS | AVG  |
| 2019-20 | IND  | 15-0  | 82/5.5  | 3-9     | .333  | 1-5      | .200 | 2-5    | .400 | 3   | 6    | 9    | 0.6 | 11-0  | 6  | 6  | 2   | 4   | 9   | 0.6  |
| 2020-21 | IND  | 26-0  | 118/4.5 | 5-13    | .385  | 0-2      | .000 | 4-6    | .667 | 7   | 20   | 27   | 1.0 | 14-0  | 8  | 2  | 4   | 2   | 14  | 0.5  |
| 2021-22 | IND  | 5-0   | 11/2.1  | 0-0     | .000  | 0-0      | .000 | 0-0    | .000 | 0   | 4    | 4    | 0.8 | 1-0   | 0  | 1  | 1   | 0   | 0   | 0.0  |
| TOTA    | AL.  | 46-0  | 210/4.6 | 8-22    | .364  | 1-7      | .143 | 6-11   | .545 | 10  | 30   | 40   | 0.9 | 26-0  | 14 | 9  | 7   | 6   | 23  | 0.5  |



### 2021-22 Game Highs

| Points             | 29, at Butler (11/10/21)     |
|--------------------|------------------------------|
| Rebounds8, 2x,     | last vs. Stanford (11/25/21) |
| Assists            | 7, vs. Kentucky (11/14/21)   |
| Steals             | 2, vs. Kentucky (11/14/21)   |
| Blocks             | N/A                          |
| FG Made            | 11, at Butler (11/10/21)     |
| 3FG Made           | 7, at Butler (11/10/21)      |
| FT Made            | 5, vs. Stanford (11/25/21)   |
| Minutes. 37, 2x, I | last vs. Stanford (11/25/21) |
|                    |                              |

### **Career Highs**

Points ...... 41, at Penn State (11/24/19)\* Rebounds .......... 11, at Ohio State (2/27/21) Blocks . 1, 8x, last vs. Michigan St. (3/11/21) FG Made .....14, vs. George Washington (2/6/19)\*FT Made.....15, vs. Rhode Island (1/27/19)\* Minutes.. 40, 2x, last at George Washington (2/15/20)\*

\* - at George Mason

# #4 • NICOLE CARDAÑO-HILLARY

Madrid, Spain • Vista Ridge/George Mason

### **NOTES ON CARDAÑO-HILLARY**

- Over five games, averaging 14.0 ppg, 6.6 rpg. and 4.0 apg.
- Scored an IU high 29 points on 11-for-12 shooting and 7-for-8 from the 3-point line at Butler in the season opener
- Eclipsed the 2,000 point scoring mark against Butler
- Played in 24 games, making 17 starts in her first season at IU in 2020-21
- A transfer from George Mason where she was the Atlantic 10 Player of the Year (2018-19), Atlantic 10 Rookie of the Year (2017-18) and a two-time Atlantic 10 All-Conference selection
- Is Mason's all-time leading scorer with 1,766 career points
- Major: sports media
- Birthday: Feb. 27

### 2021-22 GAME-BY-GAME

|               |            |    |        | Tota   | al   | 3-Pointe | ers  | Free th | rows | F   | Rebo | unds | 5   |    |    |    |     |     |     |      |
|---------------|------------|----|--------|--------|------|----------|------|---------|------|-----|------|------|-----|----|----|----|-----|-----|-----|------|
| Opponent      | Date       | GS | MIN    | FG-FGA | PCT  | 3FG-3FGA | PCT  | FT-FTA  | PCT  | OFF | DEF  | тот  | AVG | PF | Α  | то | BLK | STL | PTS | AVG  |
| at Butler     | 11/10/2021 | *  | 32:43  | 11-12  | .917 | 7-8      | .875 | 0-0     | .000 | 1   | 5    | 6    | 6.0 | 3  | 5  | 1  | 0   | 0   | 29  | 29.0 |
| Kentucky      | 11/14/2021 | *  | 34:10  | 4-6    | .667 | 3-5      | .600 | 1-2     | .500 | 0   | 6    | 6    | 6.0 | 1  | 7  | 4  | 0   | 2   | 12  | 20.5 |
| Norfolk St.   | 11/16/2021 | *  | 29:43  | 0-5    | .000 | 0-2      | .000 | 1-2     | .500 | 3   | 2    | 5    | 5.7 | 0  | 4  | 1  | 0   | 0   | 1   | 14.0 |
| at Quinnipiac | 11/20/2021 | *  | 37:23  | 4-9    | .444 | 0-1      | .000 | 2-3     | .667 | 1   | 7    | 8    | 6.3 | 2  | 3  | 2  | 0   | 1   | 10  | 13.0 |
| vs Stanford   | 11/25/2021 | *  | 37:37  | 5-10   | .500 | 3-5      | .600 | 5-8     | .625 | 1   | 7    | 8    | 6.6 | 3  | 1  | 2  | 0   | 3   | 18  | 14.0 |
| Totals        |            | 5  | 171:36 | 24-42  | .571 | 13-21    | .619 | 9-15    | .600 | 6   | 27   | 33   | 6.6 | 9  | 20 | 10 | 0   | 6   | 70  | 14.0 |

### Player Averages

| Games  | Minutes/ | Points/ |        | 3FG  |        | Rebounds/ | Assists/ | Turnovers/ | Assist/Turnover | Steals/ | Blocks/ |
|--------|----------|---------|--------|------|--------|-----------|----------|------------|-----------------|---------|---------|
| Played | game     | game    | FG Pct | Pct  | FT Pct | game      | game     | game       | ratio           | game    | game    |
| 5      | 34.3     | 14.0    | 57.1   | 61.9 | 60.0   | 6.6       | 4.0      | 2.0        | 2.0             | 1.2     | 0.0     |

|          |        |         |           | Field Go | als  | 3-Poi    | nt   | F-Thro  | ws   |     | Rebo | unds |     |       |     |     |     |     | Scoi | ring |
|----------|--------|---------|-----------|----------|------|----------|------|---------|------|-----|------|------|-----|-------|-----|-----|-----|-----|------|------|
| SEASON   | TEAM   | GP-GS   | MIN/AVG   | FG-FGA   | FG%  | 3FG-3FGA | 3FG% | FT-FTA  | FT%  | OFF | DEF  | TOT  | AVG | PF-FO | Α   | то  | BLK | STL | PTS  | AVG  |
| 2017-18  | GMU    | 34-34   | 1111/32.7 | 200-576  | .347 | 68-223   | .305 | 137-183 | .749 | 26  | 87   | 113  | 3.3 | 93-2  | 102 | 129 | 4   | 84  | 605  | 17.8 |
| 2018-19  | GMU    | 30-30   | 1073/35.8 | 210-569  | .369 | 43-155   | .277 | 150-200 | .750 | 27  | 105  | 132  | 4.4 | 66-1  | 95  | 133 | 1   | 65  | 613  | 20.4 |
| 2019-20  | GMU    | 30-30   | 1029/34.3 | 190-534  | .356 | 48-173   | .277 | 120-155 | .774 | 39  | 115  | 154  | 5.1 | 84-1  | 95  | 117 | 2   | 67  | 548  | 18.3 |
| 2020-21  | IND    | 24-17   | 657/27.4  | 73-204   | .358 | 27-99    | .273 | 32-59   | .542 | 15  | 73   | 88   | 3.7 | 45-1  | 47  | 35  | 1   | 31  | 205  | 8.5  |
| 2021-22  | IND    | 5-5     | 172/34.3  | 24-42    | .571 | 13-21    | .619 | 9-15    | .600 | 6   | 27   | 33   | 6.6 | 9-0   | 20  | 10  | 0   | 6   | 70   | 14.0 |
| TOTAL FO | OR IND | 29-22   | 829/28.6  | 97-246   | .394 | 40-120   | .333 | 41-74   | .554 | 21  | 100  | 121  | 4.2 | 54-1  | 67  | 45  | 1   | 37  | 275  | 9.5  |
| тот      | AL     | 123-116 | 4043/32.9 | 697-1925 | .362 | 199-671  | .297 | 448-612 | .732 | 113 | 407  | 520  | 4.2 | 297-5 | 359 | 424 | 8   | 253 | 2041 | 16.6 |



### 2021-22 Game Highs

| Points                          | N/A    |
|---------------------------------|--------|
| Rebounds                        | N/A    |
| Assists                         | N/A    |
| Steals                          | N/A    |
| Blocks                          | N/A    |
| FG Made                         | N/A    |
| 3FG Made                        | N/A    |
| FT Made                         | N/A    |
| Minutes8, vs. Norfolk St. (11/1 | 16/21) |

### **Career Highs**

| Points14, vs. Gardner-Webb (12/22/19)*      |
|---|
| Rebounds 5, 4x, last vs. Gardner-Webb       |
| (12/22/19)*                                 |
| Assists4, 2x, last vs. Texas A&M (2/20/20)* |
| Steals                                      |
| Blocks 1, 3x, last vs. Georiga State        |
| (12/17/20)*                                 |
| FG Made . 5, vs. Gardner-Webb (12/22/19)*   |
| 3FG Made 3, at Auburn (2/3/19)*             |
| FT Made*                                    |
| Minutes36, at Auburn (2/3/19)*              |
|   |

<sup>\* -</sup> at Georgia

### **#5 · CAITLIN HOSE**

Hazel Green, Ala. • Hazel Green/Georgia

### **NOTES ON HOSE**

- Played in 12 games off the bench for a Georgia squad that went 21-7 and made the 2nd round of the NCAA Tournament in 2021
- Made 61 career apperances for the Bulldogs and made a combined 13 starts in three seasons
- Graduated from Georgia in May 2021 with a degree in sports management
- An All-State player at Hazel Green High School where shw as the Alabama Sports Writers Association 6A Player of the Year in 2018
- · Led Hazel Green to four state championship game apperances including a state title as a senior
- Averaged 16.7 points, 6.7 rebounds, 5.9 assists and 1.9 steals as a senior at Hazel Green
- Major: non-declared (master's degree)
- Birthday: November 15

### **2021-22 GAME-BY-GAME**

|             |            |    |       | Tota   | al   | 3-Pointe | ers  | Free th | rows | F   | lebo | unds | 5   |    |   |    |     |     |     |     |
|-------------|------------|----|-------|--------|------|----------|------|---------|------|-----|------|------|-----|----|---|----|-----|-----|-----|-----|
| Opponent    | Date       | GS | MIN   | FG-FGA | PCT  | 3FG-3FGA | PCT  | FT-FTA  | PCT  | OFF | DEF  | тот  | AVG | PF | Α | то | BLK | STL | PTS | AVG |
| at Butler   | 11/10/2021 |    | 05:01 | 0-1    | .000 | 0-1      | .000 | 0-0     | .000 | 0   | 0    | 0    | 0.0 | 0  | 0 | 0  | 0   | 0   | 0   | 0.0 |
| Kentucky    | 11/14/2021 |    | 03:09 | 0-0    | .000 | 0-0      | .000 | 0-0     | .000 | 0   | 0    | 0    | 0.0 | 0  | 0 | 0  | 0   | 0   | 0   | 0.0 |
| Norfolk St. | 11/16/2021 |    | 07:57 | 0-0    | .000 | 0-0      | .000 | 0-0     | .000 | 0   | 0    | 0    | 0.0 | 1  | 0 | 0  | 0   | 0   | 0   | 0.0 |
| vs Stanford | 11/25/2021 |    | 03:52 | 0-0    | .000 | 0-0      | .000 | 0-0     | .000 | 0   | 0    | 0    | 0.0 | 0  | 0 | 0  | 0   | 0   | 0   | 0.0 |
| Totals      |            | 0  | 19:59 | 0-1    | .000 | 0-1      | .000 | 0-0     | .000 | 0   | 0    | 0    | 0.0 | 1  | 0 | 0  | 0   | 0   | 0   | 0.0 |

### Player Averages

| Games<br>Played | Minutes/<br>game | Points/<br>game | FG<br>Pct | 3FG<br>Pct | FT<br>Pct | Rebounds/<br>game | Assists/<br>game | Turnovers/<br>game | Assist/Turnover<br>ratio | Steals/<br>game | Blocks/<br>game |
|-----------------|------------------|-----------------|-----------|------------|-----------|-------------------|------------------|--------------------|--------------------------|-----------------|-----------------|
| 4               | 5.0              | 0.0             | 0.0       | 0.0        | 0.0       | 0.0               | 0.0              | 0.0                | 0.0                      | 0.0             | 0.0             |

|          |        |       |          | Field G | oals | 3-Poi    | nt   | F-Thr  | ows  | l   | Rebo | unds | 5   |       |    |    |     |     | Sco | ring |
|----------|--------|-------|----------|---------|------|----------|------|--------|------|-----|------|------|-----|-------|----|----|-----|-----|-----|------|
| SEASON   | TEAM   | GP-GS | MIN/AVG  | FG-FGA  | FG%  | 3FG-3FGA | 3FG% | FT-FTA | FT%  | OFF | DEF  | тот  | AVG | PF-FO | Α  | то | BLK | STL | PTS | AVG  |
| 2018-19  | UGa    | 20-4  | 261/13.1 | 20-63   | .317 | 9-43     | .209 | 4-6    | .667 | 11  | 26   | 37   | 1.9 | 13-0  | 14 | 11 | 1   | 11  | 53  | 2.7  |
| 2019-20  | UGa    | 29-9  | 379/13.1 | 25-92   | .272 | 13-57    | .228 | 9-12   | .750 | 13  | 37   | 50   | 1.7 | 18-0  | 28 | 20 | 1   | 15  | 72  | 2.5  |
| 2020-21  | UGa    | 12-0  | 82/6.9   | 7-18    | .389 | 6-15     | .400 | 0-0    | .000 | 3   | 5    | 8    | 0.7 | 3-0   | 5  | 5  | 1   | 2   | 20  | 1.7  |
| 2021-22  | IND    | 4-0   | 20/5.0   | 0-1     | .000 | 0-1      | .000 | 0-0    | .000 | 0   | 0    | 0    | 0.0 | 1-0   | 0  | 0  | 0   | 0   | 0   | 0.0  |
| TOTAL FO | OR IND | 4-0   | 20/5.0   | 0-1     | .000 | 0-1      | .000 | 0-0    | .000 | 0   | 0    | 0    | 0.0 | 1-0   | 0  | 0  | 0   | 0   | 0   | 0.0  |
| TOTA     | AL.    | 65-13 | 742/11.4 | 52-174  | .299 | 28-116   | .241 | 13-18  | .722 | 27  | 68   | 95   | 1.5 | 35-0  | 47 | 36 | 3   | 28  | 145 | 2.2  |



### 2021-22 Game Highs

Points............ 22, vs. Norfolk St. (11/16/21) Rebounds ...... 12, vs. Norfolk St. (11/16/21) Assists ...... 3, at Butler (11/10/21) Steals ...... 3, vs. Stanford (11/25/21) Blocks .. 2, 2x, last vs. Norfolk St. (11/16/21) FG Made ......9, vs. Norfolk St. (11/16/21) 3FG Made .......3, vs. Norfolk St. (11/16/21) FT Made............ 6, at Quinnipiac (11/20/21) Minutes......39, at Quinnipiac (11/20/21)

### **Career Highs**

| Points 2   | 22, vs. Norfolk St. (11/16/21) |
|------------|--------------------------------|
| Rebounds   | 12, 2x, last vs. Norfolk St.   |
| (11/16/21) |                                |
|            | 3x, last at Butler (11/10/21)  |
| Steals     | 4, vs. Illinois (12/31/20)     |
|            |                                |
|            | 9, vs. Norfolk St. (11/16/21)  |
| 3FG Made   | 3, vs. Norfolk St. (11/16/21)  |
|            | ast at Minnesota (12/23/20)    |
| Minutes    | 40, at Ohio State (2/27/21)    |
|            |                                |

# #10 · ALEKSA GULBE

Riga, Latvia • TTT Riga

### **NOTES ON GULBE**

- Recorded her third career double-double against Norfolk St. (22 points, 12 rebounds)
- Is 11-for-11 at the line this season
- All-Big Ten Honorable Mention (media)
- Started all 27 games where she averaged 9.0 points and 6.9 rebounds per game
- Shot 44.8 percent from the floor and 78.8 percent at the free throw line as a junior
- Ranks 10th in school history in career blocks with 84
- Set a new program record in a NCAA Tournament game with 15 rebounds versus Belmont
- Third IU player from Latvia Kristiana Stauere (2011-12) and Linda Rubene (2011-13)
- Major: Public Financial Management
- Birthdate: February 5

### **2021-21 GAME-BY-GAME**

|               |            |    |        | Tota   | al   | 3-Point  | ers  | Free ti | nrows | 1   | Rebo | unds | 5   |    |   |    |     |     |     |      |
|---------------|------------|----|--------|--------|------|----------|------|---------|-------|-----|------|------|-----|----|---|----|-----|-----|-----|------|
| Opponent      | Date       | GS | MIN    | FG-FGA | PCT  | 3FG-3FGA | PCT  | FT-FTA  | PCT   | OFF | DEF  | тот  | AVG | PF | Α | то | BLK | STL | PTS | AVG  |
| at Butler     | 11/10/2021 | *  | 33:48  | 2-7    | .286 | 0-3      | .000 | 4-4     | 1.000 | 2   | 4    | 6    | 6.0 | 1  | 3 | 2  | 0   | 0   | 8   | 8.0  |
| Kentucky      | 11/14/2021 | *  | 36:10  | 4-7    | .571 | 0-0      | .000 | 0-0     | .000  | 2   | 7    | 9    | 7.5 | 3  | 1 | 2  | 2   | 1   | 8   | 8.0  |
| Norfolk St.   | 11/16/2021 | *  | 30:21  | 9-13   | .692 | 3-4      | .750 | 1-1     | 1.000 | 3   | 9    | 12   | 9.0 | 2  | 1 | 6  | 2   | 0   | 22  | 12.7 |
| at Quinnipiac | 11/20/2021 | *  | 39:16  | 1-7    | .143 | 0-3      | .000 | 6-6     | 1.000 | 1   | 1    | 2    | 7.3 | 2  | 2 | 3  | 0   | 1   | 8   | 11.5 |
| vs Stanford   | 11/25/2021 | *  | 34:10  | 3-13   | .231 | 1-4      | .250 | 1-2     | .500  | 2   | 3    | 5    | 6.8 | 4  | 0 | 0  | 0   | 3   | 8   | 10.8 |
| Totals        |            | 5  | 173:45 | 19-47  | .404 | 4-14     | .286 | 12-13   | .923  | 10  | 24   | 34   | 6.8 | 12 | 7 | 13 | 4   | 5   | 54  | 10.8 |

### Player Averages

| ,               |                  |                 |        |            |        |                   |                  |                    |                       |                 |                 |
|-----------------|------------------|-----------------|--------|------------|--------|-------------------|------------------|--------------------|-----------------------|-----------------|-----------------|
| Games<br>Played | Minutes/<br>game | Points/<br>game | FG Pct | 3FG<br>Pct | FT Pct | Rebounds/<br>game | Assists/<br>game | Turnovers/<br>game | Assist/Turnover ratio | Steals/<br>game | Blocks/<br>game |
| 5               | 34.7             | 10.8            | 40.4   | 28.6       | 92.3   | 6.8               | 1.4              | 2.6                | 0.5                   | 1.0             | 0.8             |

|         |      |       |           | Field G | oals | 3-Poi    | nt   | F-Thro  | ws   |     | Rebo | unds |     |       |    |     |     |     | Sco | ring |
|---------|------|-------|-----------|---------|------|----------|------|---------|------|-----|------|------|-----|-------|----|-----|-----|-----|-----|------|
| SEASON  | TEAM | GP-GS | MIN/AVG   | FG-FGA  | FG%  | 3FG-3FGA | 3FG% | FT-FTA  | FT%  | OFF | DEF  | TOT  | AVG | PF-FO | Α  | то  | BLK | STL | PTS | AVG  |
| 2018-19 | IND  | 32-0  | 545/17.0  | 55-146  | .377 | 12-33    | .364 | 41-48   | .854 | 48  | 66   | 114  | 3.6 | 90-0  | 11 | 33  | 23  | 8   | 163 | 5.1  |
| 2019-20 | IND  | 31-30 | 728/23.5  | 90-203  | .443 | 9-38     | .237 | 89-122  | .730 | 50  | 121  | 171  | 5.5 | 89-2  | 18 | 50  | 37  | 22  | 278 | 9.0  |
| 2020-21 | IND  | 27-27 | 865/32.0  | 86-192  | .448 | 18-56    | .321 | 52-66   | .788 | 65  | 122  | 187  | 6.9 | 70-3  | 29 | 37  | 20  | 31  | 242 | 9.0  |
| 2021-22 | IND  | 5-5   | 174/34.7  | 19-47   | .404 | 4-14     | .286 | 12-13   | .923 | 10  | 24   | 34   | 6.8 | 12-0  | 7  | 13  | 4   | 5   | 54  | 10.8 |
| ТОТ     | AL   | 95-62 | 2311/24.3 | 250-588 | .425 | 43-141   | .305 | 194-249 | .779 | 173 | 333  | 506  | 5.3 | 261-5 | 65 | 133 | 84  | 66  | 737 | 7.8  |



### 2021-22 Game Highs

Rebounds ....... 6, at Quinnipiac (11/20/21) Assists ......10, at Butler (11/10/21) Steals ......2, vs. Norfolk St. (11/16/21) Blocks ......1, at Butler (11/10/21) FG Made ......7, vs. Stanford (11/25/21) 3FG Made ......2, 2x, last at Quinnipiac (11/20/21)FT Made......5, vs. Norfolk St. (11/16/21)

Minutes 34, 2x, last vs. Stanford (11/25/21)

### **Career Highs**

Points......... 30, at Wake Forest (11/28/18) Rebounds ... 13, vs. North Florida (11/18/18) Assists ......13, vs. Missouri State (12/9/18) Steals ...... 5, vs. Samford (12/3/20) Blocks...2, 3x, last at Minnesota (2/22/20) FG Made .......... 12, at Minnesota (2/22/20) 3FG Made ......6, vs. lowa (2/21/19) FT Made......12, vs. Rutgers (3/6/20) Minutes...... 47, at lowa (1/12/20)

### #14 • ALI PATBERG

Columbus, Ind. . Columbus North/Notre Dame

### **NOTES ON PATBERG**

- · 2022 Nancy Lieberman Award preseason watch list
- 2022 Wade Trophy watchlist
- Entering her 7th college basketball season 2nd player in NCAA Division I WBB history to play a 7th season (Isis Young, Siena)
- Ranks 3rd in IU history with 440 career assists
- Ranks 15th in IU history 1,438 career points
- 2020-21 All-Big Ten Second Team (coaches and media) a 3x All-Big Ten honoree
- Major: Graduated in May 2020 with a bachelor's degree in finance from the Kelley School of Business; pursuing a master's degree in recreational administraton
- Birthdate: Sept. 11

### 2021-22 GAME-BY-GAME

|               |            |    |        | Tota   | al   | 3-Point  | ers   | Free tl | irows | F   | Rebo | unds | 5   |    |    |    |     |     |     |      |
|---------------|------------|----|--------|--------|------|----------|-------|---------|-------|-----|------|------|-----|----|----|----|-----|-----|-----|------|
| Opponent      | Date       | GS | MIN    | FG-FGA | PCT  | 3FG-3FGA | PCT   | FT-FTA  | PCT   | OFF | DEF  | тот  | AVG | PF | Α  | то | BLK | STL | PTS | AVG  |
| at Butler     | 11/10/2021 | *  | 30:57  | 2-10   | .200 | 0-6      | .000  | 2-2     | 1.000 | 0   | 3    | 3    | 3.0 | 1  | 10 | 1  | 1   | 0   | 6   | 6.0  |
| Kentucky      | 11/14/2021 | *  | 33:25  | 6-10   | .600 | 1-1      | 1.000 | 3-3     | 1.000 | 0   | 2    | 2    | 2.5 | 4  | 5  | 1  | 0   | 0   | 16  | 11.0 |
| Norfolk St.   | 11/16/2021 | *  | 34:14  | 5-9    | .556 | 2-5      | .400  | 5-6     | .833  | 1   | 2    | 3    | 2.7 | 1  | 6  | 1  | 0   | 2   | 17  | 13.0 |
| at Quinnipiac | 11/20/2021 | *  | 31:26  | 5-7    | .714 | 2-2      | 1.000 | 0-0     | .000  | 0   | 6    | 6    | 3.5 | 4  | 2  | 2  | 0   | 0   | 12  | 12.8 |
| vs Stanford   | 11/25/2021 | *  | 34:39  | 7-14   | .500 | 1-3      | .333  | 4-4     | 1.000 | 0   | 1    | 1    | 3.0 | 3  | 1  | 2  | 0   | 1   | 19  | 14.0 |
| Totals        |            | 5  | 164:41 | 25-50  | .500 | 6-17     | .353  | 14-15   | .933  | 1   | 14   | 15   | 3.0 | 13 | 24 | 7  | 1   | 3   | 70  | 14.0 |

| . layer r       | tre.uges         |                 |        |            |        |                   |                  |                    |                       |                 |                 |
|-----------------|------------------|-----------------|--------|------------|--------|-------------------|------------------|--------------------|-----------------------|-----------------|-----------------|
| Games<br>Played | Minutes/<br>game | Points/<br>game | FG Pct | 3FG<br>Pct | FT Pct | Rebounds/<br>game | Assists/<br>game | Turnovers/<br>game | Assist/Turnover ratio | Steals/<br>game | Blocks/<br>game |
| 5               | 32.9             | 14.0            | 50.0   | 35.3       | 93.3   | 3.0               | 4.8              | 1.4                | 3.4                   | 0.6             | 0.2             |

|          |        |        |           | Field Go | als  | 3-Poi    | nt   | F-Thro  | ws   |     | Rebo | unds |     |       |     |     |     |     | Sco  | ring |
|----------|--------|--------|-----------|----------|------|----------|------|---------|------|-----|------|------|-----|-------|-----|-----|-----|-----|------|------|
| SEASON   | TEAM   | GP-GS  | MIN/AVG   | FG-FGA   | FG%  | 3FG-3FGA | 3FG% | FT-FTA  | FT%  | OFF | DEF  | TOT  | AVG | PF-FO | Α   | то  | BLK | STL | PTS  | AVG  |
| 2016-17  | ND     | 22-0   | 169/7.7   | 6-11     | .545 | 0-1      | .000 | 6-8     | .750 | 4   | 20   | 24   | 1.1 | 17-0  | 11  | 8   | 0   | 3   | 18   | 0.8  |
| 2018-19  | IND    | 31-31  | 1102/35.5 | 169-386  | .438 | 41-104   | .394 | 111-138 | .804 | 22  | 132  | 154  | 5.0 | 72-0  | 149 | 99  | 10  | 37  | 490  | 15.8 |
| 2019-20  | IND    | 32-32  | 1143/35.7 | 179-365  | .490 | 34-88    | .386 | 107-136 | .787 | 27  | 120  | 147  | 4.6 | 59-0  | 168 | 75  | 17  | 39  | 499  | 15.6 |
| 2020-21  | IND    | 27-27  | 924/34.2  | 137-324  | .423 | 30-104   | .288 | 75-102  | .735 | 14  | 90   | 104  | 3.9 | 47-0  | 99  | 49  | 4   | 24  | 379  | 14.0 |
| 2021-22  | IND    | 5-5    | 165/32.9  | 25-50    | .500 | 6-17     | .353 | 14-15   | .933 | 1   | 14   | 15   | 3.0 | 13-0  | 24  | 7   | 1   | 3   | 70   | 14.0 |
| TOTAL FO | OR IND | 95-95  | 3333/35.1 | 510-1125 | .453 | 111-313  | .355 | 307-391 | .785 | 64  | 356  | 420  | 4.4 | 191-0 | 440 | 230 | 32  | 103 | 1438 | 15.1 |
| TOTA     | ٩L     | 117-95 | 3502/29.9 | 516-1136 | .454 | 111-314  | .354 | 313-399 | .784 | 68  | 376  | 444  | 3.8 | 208-0 | 451 | 238 | 32  | 106 | 1456 | 12.4 |



### **2021-22 Game Highs**

| Points   | N/A    |
|----------|--------|
| Rebounds | N/A    |
| Assists  | N/A    |
| Steals   | N/A    |
| Blocks   | N/A    |
| FG Made  | N/A    |
| 3FG Made | N/A    |
| FT Made  | N/A    |
| Minutes  | 16/21) |

### **Career Highs**

| Points                         |         |
|--------------------------------|---------|
| Rebounds                       | N/A     |
| Assists                        | N/A     |
| Steals                         | N/A     |
| Blocks                         | N/A     |
| FG Made                        | N/A     |
| 3FG Made                       | N/A     |
| FT Made                        | N/A     |
| Minutes1, vs. Norfolk St. (11/ | (16/21) |

### #21 • KEYARAH BERRY

Rockmart, Ga. • Rockmart

### **NOTES ON BERRY**

- Scored 3,340 points, pulled down 1,027 rebounds and 500 steals in her career at Rockmart High
- 2021 6AAA Player of the Year, 2021 GACA North Player of the Year, 2021 Northwest Tip off Club Player of the Year, 2021 Atlanta Tip off First Team and Atlanta Journal Constitution First team honoree as a senior
- Her 3,340 career points ranks second all-time in the state of Georgia
- As a senior, scored 905 total points for a 33.5 points per game average while also averaging 9.0 rebounds, 3.0 assist and 3.2 steals per game while shooting 55.5 percent from the floor and 34 percent from behind the arc
- No. 79 recruit in the country by All Star Girls Report and No. 142 by Prospects Nation.
- Major: exercise science
- Birthday: April 6

### **2021-21 GAME-BY-GAME**

|             |            |    |       | Tota   | al   | 3-Pointe | ers  | Free th | rows | Re    | ebo | unds |     |      |    |     |     |     |     |
|-------------|------------|----|-------|--------|------|----------|------|---------|------|-------|-----|------|-----|------|----|-----|-----|-----|-----|
| Opponent    | Date       | GS | MIN   | FG-FGA | PCT  | 3FG-3FGA | PCT  | FT-FTA  | PCT  | OFF D | EF  | TOT  | AVG | PF A | то | BLK | STL | PTS | AVG |
| Norfolk St. | 11/16/2021 |    | 01:19 | 0-0    | .000 | 0-0      | .000 | 0-0     | .000 | 0     | 0   | 0    | 0.0 | 1 0  | 0  | 0   | 0   | 0   | 0.0 |
| Totals      |            | 0  | 01:19 | 0-0    | .000 | 0-0      | .000 | 0-0     | .000 | 0     | 0   | 0    | 0.0 | 1 0  | 0  | 0   | 0   | 0   | 0.0 |

### Player Averages

| Games<br>Played | Minutes/<br>game | Points/<br>game | FG<br>Pct | 3FG<br>Pct | FT<br>Pct | Rebounds/<br>game | Assists/<br>game | Turnovers/<br>game | Assist/Turnover ratio | Steals/<br>game | Blocks/<br>game |
|-----------------|------------------|-----------------|-----------|------------|-----------|-------------------|------------------|--------------------|-----------------------|-----------------|-----------------|
| 1               | 1.3              | 0.0             | 0.0       | 0.0        | 0.0       | 0.0               | 0.0              | 0.0                | 0.0                   | 0.0             | 0.0             |

|         |           |       |         | Field G | ioals | 3-Poi    | nt   | F-Thr  | ows  | R     | ebo | unds |     |       |   |    |     |     | Scori | ng  |
|---------|-----------|-------|---------|---------|-------|----------|------|--------|------|-------|-----|------|-----|-------|---|----|-----|-----|-------|-----|
| SEASON  | TEAM      | GP-GS | MIN/AVG | FG-FGA  | FG%   | 3FG-3FGA | 3FG% | FT-FTA | FT%  | OFF [ | DEF | TOT  | AVG | PF-FO | Α | то | BLK | STL | PTS A | VG  |
| 2021-22 | IND       | 1-0   | 1/1.3   | 0-0     | .000  | 0-0      | .000 | 0-0    | .000 | 0     | 0   | 0    | 0.0 | 1-0   | 0 | 0  | 0   | 0   | 0 (   | 0.0 |
| TOTA    | <b>AL</b> | 1-0   | 1/1.3   | 0-0     | .000  | 0-0      | .000 | 0-0    | .000 | 0     | 0   | 0    | 0.0 | 1-0   | 0 | 0  | 0   | 0   | 0 (   | 0.0 |



### 2021-22 Game Highs

| Points   | 4, at Quinnipiac (11/20/21)    |
|----------|--------------------------------|
| Rebounds | 5, vs. Norfolk St. (11/16/21)  |
| Assists  | 2, at Butler (11/10/21)        |
| Steals   | 1, vs. Norfolk St. (11/16/21)  |
| Blocks   | 1, at Quinnipiac (11/20/21)    |
| FG Made  | 2, at Quinnipiac (11/20/21)    |
| 3FG Made | 1, vs. Stanford (11/25/21)     |
| FT Made  | 2, vs. Kentucky (11/14/21)     |
| Minutes  | . 16, at Quinnipiac (11/20/21) |
|          |                                |

### **Career Highs**

Points7, 2x, last vs. Nebraska (12/20/20) Rebounds ........... 4, vs. Samford (12/3/20) Assists ...... 3, at Kentucky (12/6/20) Steals ... 1,6x, last vs. Michigan St. (3/11/21) Blocks ......N/A FG Made3, 2x, last vs. Nebraska (12/20/20) 3FG Made ............ 2, vs. Michigan (2/18/21) FT Made......3, at Ohio State (2/27/21) Minutes...... 18, at Kentucky (12/6/20)

### #22 • CHLOE MOORE-MCNEIL

So. • G • 5-11 Sharon, Tenn. • Greenfield

### **NOTES ON MOORE-MCNEIL**

- Scored four points in the win at Quinnipiac in 16 minutes off the bench
- Played in 25 games off the bench for IU as a true freshman
- A two-time Tennessee Class A Miss Basketball out of Greenfield High School
- Helped her team to a 34-0 record as a senior and averaged 20.8 points, 5.2 rebounds and 4.0 assists per game while shooting 40 from 3-point range
- · Scored 2,598 points in her high school career and finished with more than 500 rebounds, 500 assists and 400 steals
- Major: exercise science
- Birthday: June 5


### 2021-22 GAME-BY-GAME

|               |            |    |       | Tot    | al    | 3-Point  | ers   | Free t | hrows |     | Rebo | unds | 5   |    |   |      |       |      |      |     |
|---------------|------------|----|-------|--------|-------|----------|-------|--------|-------|-----|------|------|-----|----|---|------|-------|------|------|-----|
| Opponent      | Date       | GS | MIN   | FG-FGA | PCT   | 3FG-3FGA | PCT   | FT-FTA | PCT   | OFF | DEF  | тот  | AVG | PF | Α | TO E | BLK S | TL P | TS / | AVG |
| at Butler     | 11/10/2021 |    | 15:14 | 1-5    | .200  | 0-3      | .000  | 0-0    | .000  | 0   | 0    | 0    | 0.0 | 1  | 2 | 0    | 0     | 0    | 2    | 2.0 |
| Kentucky      | 11/14/2021 |    | 11:36 | 0-2    | .000  | 0-1      | .000  | 2-2    | 1.000 | 0   | 2    | 2    | 1.0 | 1  | 0 | 1    | 0     | 0    | 2    | 2.0 |
| Norfolk St.   | 11/16/2021 |    | 09:14 | 0-0    | .000  | 0-0      | .000  | 0-0    | .000  | 1   | 4    | 5    | 2.3 | 0  | 0 | 3    | 0     | 1    | 0    | 1.3 |
| at Quinnipiac | 11/20/2021 |    | 16:06 | 2-3    | .667  | 0-1      | .000  | 0-0    | .000  | 0   | 3    | 3    | 2.5 | 1  | 0 | 0    | 1     | 0    | 4    | 2.0 |
| vs Stanford   | 11/25/2021 |    | 06:49 | 1-1    | 1.000 | 1-1      | 1.000 | 0-0    | .000  | 0   | 2    | 2    | 2.4 | 0  | 0 | 0    | 0     | 0    | 3    | 2.2 |
| Totals        |            | 0  | 58:59 | 4-11   | .364  | 1-6      | .167  | 2-2    | 1.000 | 1   | 11   | 12   | 2.4 | 3  | 2 | 4    | 1     | 1 1  | 11   | 2.2 |

Player Averages

| I | Games<br>Played |      |     | 3FG<br>Pct | FT Pct | Rebounds/<br>game | Assists/<br>game | Turnovers/<br>game | Assist/Turnover ratio | Steals/<br>game | Blocks/<br>game |     |
|---|-----------------|------|-----|------------|--------|-------------------|------------------|--------------------|-----------------------|-----------------|-----------------|-----|
| ſ | 5               | 11.8 | 2.2 | 36.4       | 16.7   | 100.0             | 2.4              | 0.4                | 0.8                   | 0.5             | 0.2             | 0.2 |

|         |      |       |         | Field G | ioals | 3-Poi    | nt   | F-Thr  | ows   |     | Rebo | und | 5   |       |    |    |     |     | Sco | ring |
|---------|------|-------|---------|---------|-------|----------|------|--------|-------|-----|------|-----|-----|-------|----|----|-----|-----|-----|------|
| SEASON  | TEAM | GP-GS | MIN/AVG | FG-FGA  | FG%   | 3FG-3FGA | 3FG% | FT-FTA | FT%   | OFF | DEF  | тот | AVG | PF-FO | Α  | то | BLK | STL | PTS | AVG  |
| 2020-21 | IND  | 25-0  | 184/7.3 | 10-38   | .263  | 4-27     | .148 | 8-17   | .471  | 1   | 23   | 24  | 1.0 | 17-0  | 17 | 8  | 0   | 7   | 32  | 1.3  |
| 2021-22 | IND  | 5-0   | 59/11.8 | 4-11    | .364  | 1-6      | .167 | 2-2    | 1.000 | 1   | 11   | 12  | 2.4 | 3-0   | 2  | 4  | 1   | 1   | 11  | 2.2  |
| тот     | AL   | 30-0  | 243/8.1 | 14-49   | .286  | 5-33     | .152 | 10-19  | .526  | 2   | 34   | 36  | 1.2 | 20-0  | 19 | 12 | 1   | 8   | 43  | 1.4  |



### 2021-22 Game Highs

| Points       | 10, at Butler (11/10/21)          |
|--------------|-----------------------------------|
| Rebounds     | 3, 2x, last vs. Norfolk St.       |
| (11/16/21)   |                                   |
| Assists      | N/A                               |
| Steals       | N/A                               |
| Blocks       | 1, vs. Norfolk St. (11/16/21)     |
| FG Made      | 4, at Butler (11/10/21)           |
| 3FG Made     | N/Å                               |
| FT Made2, 2x | , last vs. Norfolk St. (11/16/21) |
| Minutes17    | 7, 2x, vs. Norfolk St. (11/16/21) |

### **Career Highs**

| Points   | 12, vs. Nebraska (12/20/20)        |
|----------|------------------------------------|
| Rebounds | 10, vs. Nebraska (12/20/20)        |
| Assists  | 2, vs. Nebraska (12/20/20)         |
| Steals   | 1, 2x, last at Illinois (2/14/21)  |
| Blocks   | 1, 2x, vs. Norfolk St. (11/16/21)  |
| FG Made  | 4, at Butler (11/10/21)            |
| 3FG Made | N/A                                |
| FT Made  | 6, vs. Nebraska (12/20/20)         |
| Minutes  | 17, 2x, vs. Norfolk St. (11/16/21) |

# #23 · KIANDRA BROWNE

Montreal, Quebec, Canada •St-Laurent

### **NOTES ON BROWNE**

- Saw action in 21 games as a freshman in 2020-21
- Recorded her first career double-double against Nebraska with 12 points and 10 rebounds
- A member of Canada's U18 National Team where she participated in the 2018 FIBA U18 Championships in Mexico City where the team won the silver medal
- Spent the 2019-20 season at Winston-Salem Christian in Winston-Salem, North Carolina where she was a McDonalds All-American nominee and the team's leading scorer
- A member of the gold medal winning team at the 2017 Canada Summer Games where she averaged 23.0 minutes per game, 9.6 points per game and 5.2 rebounds per game
- Major: criminal justice
- · Birthday: Feb. 6

### **2021-22 GAME-BY-GAME**

|               |            |    |       | Tot    | al    | 3-Point  | ers  | Free t | hrows |     | Rebo | und | 5   |    |   |    |     |     |     |      |
|---------------|------------|----|-------|--------|-------|----------|------|--------|-------|-----|------|-----|-----|----|---|----|-----|-----|-----|------|
| Opponent      | Date       | GS | MIN   | FG-FGA | PCT   | 3FG-3FGA | PCT  | FT-FTA | PCT   | OFF | DEF  | тот | AVG | PF | Α | то | BLK | STL | PTS | AVG  |
| at Butler     | 11/10/2021 |    | 17:24 | 4-5    | .800  | 0-1      | .000 | 2-2    | 1.000 | 2   | 1    | 3   | 3.0 | 4  | 0 | 0  | 0   | 0   | 10  | 10.0 |
| Kentucky      | 11/14/2021 |    | 11:47 | 1-2    | .500  | 0-1      | .000 | 0-0    | .000  | 1   | 1    | 2   | 2.5 | 2  | 0 | 0  | 0   | 0   | 2   | 6.0  |
| Norfolk St.   | 11/16/2021 |    | 17:33 | 0-0    | .000  | 0-0      | .000 | 2-2    | 1.000 | 0   | 3    | 3   | 2.7 | 3  | 0 | 2  | 1   | 0   | 2   | 4.7  |
| at Quinnipiac | 11/20/2021 |    | 14:36 | 3-3    | 1.000 | 0-0      | .000 | 0-0    | .000  | 1   | 0    | 1   | 2.3 | 0  | 0 | 1  | 0   | 0   | 6   | 5.0  |
| vs Stanford   | 11/25/2021 |    | 12:01 | 0-2    | .000  | 0-0      | .000 | 0-0    | .000  | 0   | 2    | 2   | 2.2 | 4  | 0 | 0  | 0   | 0   | 0   | 4.0  |
| Totals        |            | 0  | 73:21 | 8-12   | .667  | 0-2      | .000 | 4-4    | 1.000 | 4   | 7    | 11  | 2.2 | 13 | 0 | 3  | 1   | 0   | 20  | 4.0  |

### Player Averages

| Games  | Games Minutes/<br>Played game |      | FG Pct | 3FG<br>Pct | FT Pct | Rebounds/ | Assists/ | Turnovers/ | Assist/Turnover ratio | Steals/ | Blocks/ |
|--------|-------------------------------|------|--------|------------|--------|-----------|----------|------------|-----------------------|---------|---------|
| Playeu | game                          | game |        | PCL        |        | game      | game     | game       | ratio                 | game    | game    |
| 5      | 14.7                          | 4.0  | 66.7   | 0.0        | 100.0  | 2.2       | 0.0      | 0.6        | 0.0                   | 0.0     | 0.2     |

|         |      |       |         | Field G | ioals | 3-Poir   | nt   | F-Thr  | ows   | l   | Rebo | unds | 5   |       |   |    |     |     | Sco | ring |
|---------|------|-------|---------|---------|-------|----------|------|--------|-------|-----|------|------|-----|-------|---|----|-----|-----|-----|------|
| SEASON  | TEAM | GP-GS | MIN/AVG | FG-FGA  | FG%   | 3FG-3FGA | 3FG% | FT-FTA | FT%   | OFF | DEF  | тот  | AVG | PF-FO | Α | то | BLK | STL | PTS | AVG  |
| 2020-21 | IND  | 21-0  | 174/8.3 | 15-26   | .577  | 0-1      | .000 | 14-20  | .700  | 14  | 19   | 33   | 1.6 | 35-1  | 4 | 12 | 1   | 2   | 44  | 2.1  |
| 2021-22 | IND  | 5-0   | 73/14.7 | 8-12    | .667  | 0-2      | .000 | 4-4    | 1.000 | 4   | 7    | 11   | 2.2 | 13-0  | 0 | 3  | 1   | 0   | 20  | 4.0  |
| TOTA    | AL   | 26-0  | 248/9.5 | 23-38   | .605  | 0-3      | .000 | 18-24  | .750  | 18  | 26   | 44   | 1.7 | 48-1  | 4 | 15 | 2   | 2   | 64  | 2.5  |



### **2021-22 Game Highs**

| Points   | N/A                           |
|----------|-------------------------------|
| Rebounds | N/A                           |
| Assists  | N/A                           |
| Steals   | N/A                           |
| Blocks   | N/A                           |
| FG Made  | N/A                           |
| 3FG Made | N/A                           |
| FT Made  | N/A                           |
| Minutes  | 2, vs. Norfolk St. (11/16/21) |

### **Career Highs**

| PointsNA                           | Α  |
|------------------------------------|----|
| ReboundsNA                         | /Α |
| AssistsNA                          | /Α |
| StealsNA                           | /Α |
| BlocksNA                           | /Α |
| FG MadeNA                          | /Α |
| 3FG MadeNA                         | Α  |
| FT MadeNA                          | Α  |
| Minutes2, vs. Norfolk St. (11/16/2 | 1) |

### #24 · MONA ZARIC

Novi Sad. Serbia

### **NOTES ON ZARIC**

- Played for Keravnos B.C. for 10 years and Sistema Rosa Pordenone for 2 years
- A two-time U16 Cypriot Championship and U18 Cypriot Championship winner
- Named to the league's senior team three times and senior super cup team three times
- Named U16 and U18 Cypriot League MVP a total of four times
- Averaged 4.4 points, 2.8 rebounds and shot 36 percent from 3-point range in the U20 Challengers in July 2021
- Major: exercise science
- Birthday: November 29

### **2021-21 GAME-BY-GAME**

|             |            |    |       | Tota   | al   | 3-Pointe | ers  | Free th | rows | Re    | boun  | ds    |      |    |     |     |         |
|-------------|------------|----|-------|--------|------|----------|------|---------|------|-------|-------|-------|------|----|-----|-----|---------|
| Opponent    | Date       | GS | MIN   | FG-FGA | PCT  | 3FG-3FGA | PCT  | FT-FTA  | PCT  | OFF D | EF TC | T AVG | PF A | то | BLK | STL | PTS AVG |
| Norfolk St. | 11/16/2021 |    | 01:57 | 0-0    | .000 | 0-0      | .000 | 0-0     | .000 | 0     | 0     | 0.0   | 0 0  | 1  | 0   | 0   | 0.0     |
| Totals      |            | 0  | 01:57 | 0-0    | .000 | 0-0      | .000 | 0-0     | .000 | 0     | 0     | 0.0   | 0 0  | 1  | 0   | 0   | 0.0     |

### **Player Averages**

| Games  | Minutes/ | Points/ | FG  | 3FG | FT  | Rebounds/ | Assists/ | Turnovers/ | Assist/Turnover ratio | Steals/ | Blocks/ |
|--------|----------|---------|-----|-----|-----|-----------|----------|------------|-----------------------|---------|---------|
| Played | game     | game    | Pct | Pct | Pct | game      | game     | game       |                       | game    | game    |
| 1      | 2.0      | 0.0     | 0.0 | 0.0 | 0.0 | 0.0       | 0.0      | 1.0        | 0.0                   | 0.0     | 0.0     |

|       |     |      |       |         | Field G | ioals | 3-Poi    | nt   | F-Thr  | ows  | R     | ebo | und | 5   |       |   |    |     |     | Scoring |
|-------|-----|------|-------|---------|---------|-------|----------|------|--------|------|-------|-----|-----|-----|-------|---|----|-----|-----|---------|
| SEAS  | ON  | TEAM | GP-GS | MIN/AVG | FG-FGA  | FG%   | 3FG-3FGA | 3FG% | FT-FTA | FT%  | OFF [ | )EF | тот | AVG | PF-FO | Α | то | BLK | STL | PTS AVG |
| 2021- | 22  | IND  | 1-0   | 2/2.0   | 0-0     | .000  | 0-0      | .000 | 0-0    | .000 | 0     | 0   | 0   | 0.0 | 0-0   | 0 | 1  | 0   | 0   | 0.0     |
| T     | OTA | \L   | 1-0   | 2/2.0   | 0-0     | .000  | 0-0      | .000 | 0-0    | .000 | 0     | 0   | 0   | 0.0 | 0-0   | 0 | 1  | 0   | 0   | 0.0     |



### 2020-21 Game Highs

| Points   | N/A                      |
|----------|--------------------------|
| Rebounds | N/A                      |
| Assists  | N/A                      |
| Steals   | N/A                      |
| Blocks   | N/A                      |
| FG Made  | N/A                      |
| 3FG Made | N/A                      |
| FT Made  | N/A                      |
| Minutes  | .1, at Butler (11/10/21) |

### **Career Highs**

| Points 4, vs. Eastern Ky. (11/25/20)  |
|---------------------------------------|
| Rebounds3, vs. Eastern Ky. (11/25/20) |
| AssistsN/A                            |
| StealsN/A                             |
| Blocks                                |
| FG Made 2, vs. Eastern Ky. (11/25/20) |
| 3FG MadeN/Á                           |
| FT MadeN/A                            |
| Minutes 8, vs. Samford (12/3/20)      |

### #25 · ARIELLE WISNE

R-So. • C • 6-5 Thornton, Colo. • Horizon

### **NOTES ON WISNE**

- Played in 13 games as a redshirt freshman
- Scored her first career baskets against Eastern Kentucky in the season opener where she scored 4 points and went 2-for-4 from the field and grabbed three rebounds
- Redshirted her true freshman season to develop her game
- Major: media
- Birthday: May 12

### **2020-21 GAME-BY-GAME**

|             |            |    |       | Tota   | al   | 3-Pointe | ers  | Free th | rows | F   | Rebo | unds | 5   |    |     |       |     |     |     |
|-------------|------------|----|-------|--------|------|----------|------|---------|------|-----|------|------|-----|----|-----|-------|-----|-----|-----|
| Opponent    | Date       | GS | MIN   | FG-FGA | PCT  | 3FG-3FGA | PCT  | FT-FTA  | PCT  | OFF | DEF  | тот  | AVG | PF | A T | ) BLK | STL | PTS | AVG |
| at Butler   | 11/10/2021 |    | 01:15 | 0-0    | .000 | 0-0      | .000 | 0-0     | .000 | 0   | 0    | 0    | 0.0 | 0  | 0 ( | 0     | 0   | 0   | 0.0 |
| Norfolk St. | 11/16/2021 |    | 01:57 | 0-0    | .000 | 0-0      | .000 | 0-0     | .000 | 0   | 0    | 0    | 0.0 | 0  | 0 : | L 0   | 0   | 0   | 0.0 |
| Totals      |            | 0  | 03:12 | 0-0    | .000 | 0-0      | .000 | 0-0     | .000 | 0   | 0    | 0    | 0.0 | 0  | 0 : | L O   | 0   | 0   | 0.0 |

Player Averages

| ,               |                  |                 |           |            |           |                   |                  |                    |                       |                 |                 |
|-----------------|------------------|-----------------|-----------|------------|-----------|-------------------|------------------|--------------------|-----------------------|-----------------|-----------------|
| Games<br>Played | Minutes/<br>game | Points/<br>game | FG<br>Pct | 3FG<br>Pct | FT<br>Pct | Rebounds/<br>game | Assists/<br>game | Turnovers/<br>game | Assist/Turnover ratio | Steals/<br>game | Blocks/<br>game |
| 2               | 1.6              | 0.0             | 0.0       | 0.0        | 0.0       | 0.0               | 0.0              | 0.5                | 0.0                   | 0.0             | 0.0             |

|         |        |       |         | Field G | ioals | 3-Poi    | nt   | F-Thr  | ows  |     | Rebo | und | 5   |       |   |    |     |     | Sco | ring |
|---------|--------|-------|---------|---------|-------|----------|------|--------|------|-----|------|-----|-----|-------|---|----|-----|-----|-----|------|
| SEASOI  | I TEAM | GP-GS | MIN/AVG | FG-FGA  | FG%   | 3FG-3FGA | 3FG% | FT-FTA | FT%  | OFF | DEF  | TOT | AVG | PF-FO | Α | то | BLK | STL | PTS | AVG  |
| 2020-21 | . IND  | 13-0  | 39/3.0  | 2-6     | .333  | 0-0      | .000 | 0-0    | .000 | 4   | 5    | 9   | 0.7 | 9-0   | 0 | 3  | 3   | 0   | 4   | 0.3  |
| 2021-22 | 2 IND  | 2-0   | 3/1.6   | 0-0     | .000  | 0-0      | .000 | 0-0    | .000 | 0   | 0    | 0   | 0.0 | 0-0   | 0 | 1  | 0   | 0   | 0   | 0.0  |
| тот     | ΓAL    | 15-0  | 42/2.8  | 2-6     | .333  | 0-0      | .000 | 0-0    | .000 | 4   | 5    | 9   | 0.6 | 9-0   | 0 | 4  | 3   | 0   | 4   | 0.3  |



### 2020-21 Game Highs

Points................ 19, vs. Kentucky (11/14/21) Steals....1, 3x, last at Quinnipiac (11/20/21) Blocks ......N/A 3FG Made1, 2x, last at Quinnipiac (11/20/21) Minutes......37, vs. Stanford (11/25/21)

### **Career Highs**

| Points        | 26, at Maryland (1/4/21)        |
|---------------|---------------------------------|
| Rebounds      | 12, vs. NC State (3/27/21)      |
| Assists       | 12, at Penn St. (1/7/21)        |
| Steals        | 5, at Florida (11/22/19)        |
| Blocks 1, 12> | k, last vs. Wisconsin (1/10/21) |
| FG Made       | 13, at Maryland (1/4/21)        |
| 3FG Made 3, v | s. Mount St. Mary's (11/7/19)   |
| FT Made       | 10, vs. Ohio St. (1/28/21)      |
| Minutes       |                                 |

### **#34 • GRACE BERGER**

Sr. • G • 6-0 Louisville, Ky. • Sacred Heart

### **NOTES ON BERGER**

- · 2022 Cheryl Miller preseason watch list
- 2022 Wooden Award Preseason Top 50
- 2022 Wade Trophy watchlist
- 2021-22 preseason All-Big Ten
- Won a gold medal with USA Basketball in June at the 2021 AmeriCup in San Juan, Puerto Rico
- Averaged 5.2 points, 3.2 rebounds and 1.8 assists to help USA go 6-0 in the event
- 2021 WBCA and USWBA All-American honorable mention
- 2020-21 All-Big Ten First Team (coaches and media)
- Led the nation in triple doubles (3) in 2020-21
- IU's second leading scorer last season averaging 15.4 points, 6.8 rebounds and 4.6 assists per game
- Graduated from IU with undergraduate degree in sports marketing and management in May 2021
- Major: recreational administration (master's degree)
- Birthdate: June 3

### **2021-22 GAME-BY-GAME**

|               |            |    |        | Tota   | ıl   | 3-Point  | ers   | Free ti | rows  | F   | Rebo | und | 5   |    |    |    |     |     |     |      |
|---------------|------------|----|--------|--------|------|----------|-------|---------|-------|-----|------|-----|-----|----|----|----|-----|-----|-----|------|
| Opponent      | Date       | GS | MIN    | FG-FGA | PCT  | 3FG-3FGA | PCT   | FT-FTA  | PCT   | OFF | DEF  | тот | AVG | PF | Α  | то | BLK | STL | PTS | AVG  |
| at Butler     | 11/10/2021 | *  | 33:49  | 9-15   | .600 | 0-1      | .000  | 0-0     | .000  | 0   | 1    | 1   | 1.0 | 3  | 3  | 2  | 0   | 1   | 18  | 18.0 |
| Kentucky      | 11/14/2021 | *  | 36:38  | 6-16   | .375 | 1-2      | .500  | 6-8     | .750  | 3   | 6    | 9   | 5.0 | 4  | 4  | 3  | 0   | 0   | 19  | 18.5 |
| Norfolk St.   | 11/16/2021 | *  | 31:59  | 2-9    | .222 | 0-0      | .000  | 2-3     | .667  | 0   | 7    | 7   | 5.7 | 1  | 11 | 4  | 0   | 1   | 6   | 14.3 |
| at Quinnipiac | 11/20/2021 | *  | 35:05  | 7-17   | .412 | 1-1      | 1.000 | 2-2     | 1.000 | 1   | 4    | 5   | 5.5 | 4  | 3  | 2  | 0   | 1   | 17  | 15.0 |
| vs Stanford   | 11/25/2021 | *  | 37:03  | 4-19   | .211 | 0-1      | .000  | 4-6     | .667  | 1   | 5    | 6   | 5.6 | 2  | 7  | 2  | 0   | 4   | 12  | 14.4 |
| Totals        |            | 5  | 174:34 | 28-76  | .368 | 2-5      | .400  | 14-19   | .737  | 5   | 23   | 28  | 5.6 | 14 | 28 | 13 | 0   | 7   | 72  | 14.4 |

Player Averages

| ,               | 711014900        |                 |        |            |        |                   |                  |                    |                       |                 |                 |
|-----------------|------------------|-----------------|--------|------------|--------|-------------------|------------------|--------------------|-----------------------|-----------------|-----------------|
| Games<br>Played | Minutes/<br>game | Points/<br>game | FG Pct | 3FG<br>Pct | FT Pct | Rebounds/<br>game | Assists/<br>game | Turnovers/<br>game | Assist/Turnover ratio | Steals/<br>game | Blocks/<br>game |
|                 | 34.9             | 14.4            | 36.8   | 40.0       | 73.7   | 5.6               | 5.6              | 2.6                | 2.2                   | 1.4             | 0.0             |

|         |      |       |           | Field G | oals | 3-Poi    | nt   | F-Thro  | ws   |     | Rebo | unds |     |       |     |     |     |     | Scor | ring |
|---------|------|-------|-----------|---------|------|----------|------|---------|------|-----|------|------|-----|-------|-----|-----|-----|-----|------|------|
| SEASON  | TEAM | GP-GS | MIN/AVG   | FG-FGA  | FG%  | 3FG-3FGA | 3FG% | FT-FTA  | FT%  | OFF | DEF  | TOT  | AVG | PF-FO | Α   | то  | BLK | STL | PTS  | AVG  |
| 2018-19 | IND  | 34-4  | 691/20.3  | 79-187  | .422 | 5-23     | .217 | 25-48   | .521 | 5   | 89   | 94   | 2.8 | 50-0  | 53  | 53  | 3   | 24  | 188  | 5.5  |
| 2019-20 | IND  | 30-30 | 1032/34.4 | 154-338 | .456 | 15-50    | .300 | 70-91   | .769 | 12  | 144  | 156  | 5.2 | 58-1  | 104 | 76  | 5   | 43  | 393  | 13.1 |
| 2020-21 | IND  | 27-27 | 922/34.1  | 154-349 | .441 | 11-34    | .324 | 96-129  | .744 | 23  | 160  | 183  | 6.8 | 61-3  | 124 | 55  | 5   | 31  | 415  | 15.4 |
| 2021-22 | IND  | 5-5   | 175/34.9  | 28-76   | .368 | 2-5      | .400 | 14-19   | .737 | 5   | 23   | 28   | 5.6 | 14-0  | 28  | 13  | 0   | 7   | 72   | 14.4 |
| TOT     | ٩L   | 96-66 | 2819/29.4 | 415-950 | .437 | 33-112   | .295 | 205-287 | .714 | 45  | 416  | 461  | 4.8 | 183-4 | 309 | 197 | 13  | 105 | 1068 | 11.1 |



### 2021-22 Game Highs

Points......29, vs. Kentucky (11/14/21) Rebounds .......10, vs. Stanford (11/25/21) Assists .... 1, 3x, last vs. Stanford (11/25/21) Steals ..... 2, 2x, last vs. Kentucky (11/14/21) Blocks ..... 1, 6x, last vs. Stanford (11/25/21) FG Made .....11, 2x, last vs. Norfolk St. (11/16/21)3FG Made 1, 2x, last vs. Kentucky (11/14/21) FT Made......6, vs. Kentucky (11/14/21) Minutes......32, vs. Stanford (11/25/21)

### **Career Highs**

| Points      | 29, vs. Kentucky (11/14/21)    |
|-------------|--------------------------------|
| Rebounds    | 13, at Iowa (2/7/21)           |
| Assists     | 2, at Minnesota (2/22/20)      |
| Steals3, 2x | x, last vs. Michigan (2/18/21) |
| Blocks      | 7, vs. Eastern Ky. (11/25/20)  |
| FG Made1    | 3, vs. Eastern Ky. (11/25/20)  |
| 3FG Made    |                                |
| FT Made     | . 11, vs. Wisconsin (1/30/20)  |
| Minutes     | 35, vs. lowa (3/3/21)          |

# **#54 • MACKENZIE HOLMES**

Gorham, Maine • Gorham

### NOTES ON HOLMES

- Big Ten Player of the Week (11/15/21)
- 2021-22 preseason All-Big Ten
- 2022 Lisa Leslie Award preseason watch list
- The Athletic Preseason All-American honorable mention
- 2021 Associated Press All-American Honorable Mention
- 2020-21 All-Big Ten First Team (coaches and media)
- 2020-21 All-Big Ten Defensive Team (media)
- · Led the Hoosiers in scoring (17.8 ppg.) and rebounding (7.6 rpg.) and shot 60.7 percent from the
- Ranks 8th all-time in school history with 112 career blocks
- · Major: human development & family studies
- · Birthday: November 1

### 2021-22 GAME-BY-GAME

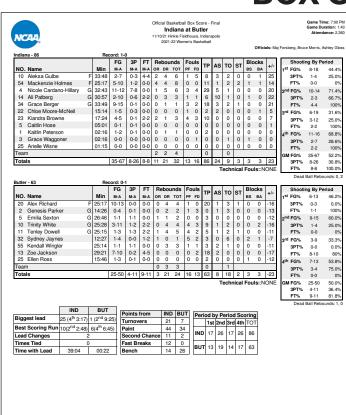
|               |            |    |        | Tota   | al   | 3-Point  | ers   | Free th | nrows | F   | Rebo | unds | 5   |    |   |    |     |     |     |      |
|---------------|------------|----|--------|--------|------|----------|-------|---------|-------|-----|------|------|-----|----|---|----|-----|-----|-----|------|
| Opponent      | Date       | GS | MIN    | FG-FGA | PCT  | 3FG-3FGA | PCT   | FT-FTA  | PCT   | OFF | DEF  | тот  | AVG | PF | Α | то | BLK | STL | PTS | AVG  |
| at Butler     | 11/10/2021 | *  | 25:17  | 5-10   | .500 | 1-2      | .500  | 0-0     | .000  | 4   | 4    | 8    | 8.0 | 0  | 1 | 2  | 1   | 2   | 11  | 11.0 |
| Kentucky      | 11/14/2021 | *  | 28:13  | 11-15  | .733 | 1-1      | 1.000 | 6-6     | 1.000 | 3   | 4    | 7    | 7.5 | 2  | 1 | 2  | 1   | 2   | 29  | 20.0 |
| Norfolk St.   | 11/16/2021 | *  | 25:41  | 11-15  | .733 | 0-0      | .000  | 0-0     | .000  | 0   | 3    | 3    | 6.0 | 0  | 0 | 2  | 1   | 1   | 22  | 20.7 |
| at Quinnipiac | 11/20/2021 | *  | 25:24  | 4-11   | .364 | 0-0      | .000  | 2-2     | 1.000 | 2   | 4    | 6    | 6.0 | 4  | 0 | 3  | 1   | 0   | 10  | 18.0 |
| vs Stanford   | 11/25/2021 | *  | 32:35  | 3-12   | .250 | 0-0      | .000  | 0-0     | .000  | 4   | 6    | 10   | 6.8 | 4  | 1 | 1  | 2   | 1   | 6   | 15.6 |
| Totals        |            | 5  | 137:10 | 34-63  | .540 | 2-3      | .667  | 8-8     | 1.000 | 13  | 21   | 34   | 6.8 | 10 | 3 | 10 | 6   | 6   | 78  | 15.6 |

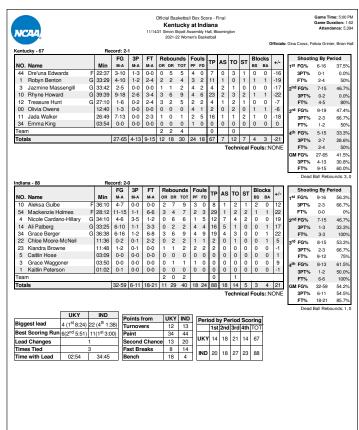
**Player Averages** 

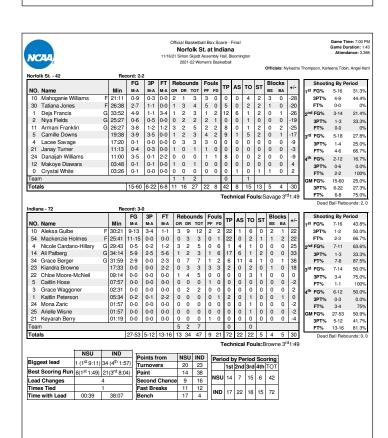
| Games<br>Played | Minutes/<br>game | Points/<br>game | FG Pct | 3FG<br>Pct | FT Pct | Rebounds/<br>game | Assists/<br>game | Turnovers/<br>game | Assist/Turnover ratio | Steals/<br>game | Blocks/<br>game |
|-----------------|------------------|-----------------|--------|------------|--------|-------------------|------------------|--------------------|-----------------------|-----------------|-----------------|
| 5               | 27.4             | 15.6            | 54.0   | 66.7       | 100.0  | 6.8               | 0.6              | 2.0                | 0.3                   | 1.2             | 1.2             |

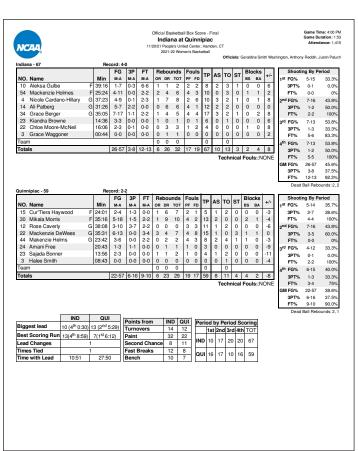
|         |      |       |           | Field Goals |      | 3-Point  |      | F-Throws |       | Rebounds |     |     |     |       |    |    |     |     | Scoring |      |
|---------|------|-------|-----------|-------------|------|----------|------|----------|-------|----------|-----|-----|-----|-------|----|----|-----|-----|---------|------|
| SEASON  | TEAM | GP-GS | MIN/AVG   | FG-FGA      | FG%  | 3FG-3FGA | 3FG% | FT-FTA   | FT%   | OFF      | DEF | TOT | AVG | PF-FO | Α  | то | BLK | STL | PTS     | AVG  |
| 2019-20 | IND  | 32-2  | 609/19.0  | 144-227     | .634 | 0-0      | .000 | 56-86    | .651  | 64       | 102 | 166 | 5.2 | 75-1  | 10 | 41 | 27  | 23  | 344     | 10.8 |
| 2020-21 | IND  | 27-27 | 821/30.4  | 202-333     | .607 | 0-6      | .000 | 76-97    | .784  | 69       | 137 | 206 | 7.6 | 65-1  | 11 | 42 | 81  | 25  | 480     | 17.8 |
| 2021-22 | IND  | 5-5   | 137/27.4  | 34-63       | .540 | 2-3      | .667 | 8-8      | 1.000 | 13       | 21  | 34  | 6.8 | 10-0  | 3  | 10 | 6   | 6   | 78      | 15.6 |
| TOTAL   |      | 64-34 | 1567/24.5 | 380-623     | .610 | 2-9      | .222 | 140-191  | .733  | 146      | 260 | 406 | 6.3 | 150-2 | 24 | 93 | 114 | 54  | 902     | 14.1 |

### **BOX SCORES**

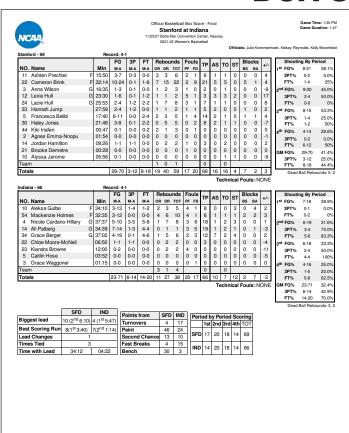









### **BOX SCORES**





26