

### 2021-22 @CANESHOOPS GAME NOTES

Miami Athletics Communications • 5821 San Amaro Drive • Coral Gables, FL 33146 • MiamiHurricanes.com Director of Communications: Alex Schwartz • Email: alexschwartz@miami.edu • Phone: 609-802-3674/305-284-3249 Twitter: @CanesHoops | Instagram: @CanesHoops | Facebook: /CanesHoops

#### **FIRST-TIME FOES**

Miami and Canisius have zero (0) prior meetings in any headto-head team sport currently sponsored by either school.

Four (4) coaches at least 150 wins at three-plus DI schools: Jim Larrañaga, John Calipari, Lefty Driesell and Cliff Ellis.

#### **UNCOMMONLY UNFORTUNATE**

Per the Elias Sports Bureau, the 2020-21 Hurricanes were the second team in ACC history to lose three straight games by five (5) total points or fewer, joining 1989-90 Georgia Tech.

#### **SCORING & DISHING**

Charlie Moore heads into the 2021-22 campaign as one of 15 returning DI players with at least 1,200 points and 425 assists.

#### **QUARTER CENTURY**

The Hurricanes' five starters against Nova Southeastern are 25 now in their combined 25th year of college basketball.

#### TALENTED TRIO

Miami's expected starting backcourt of Kameron McGusty,
Charlie Moore (DePaul transfer) and Isaiah Wong averaged
a combined 448 points not come discourse. a combined 44.8 points per game during the 2020-21 season.

#### **POURING IN POINTS**

Isaiah Wong (40), Charlie Moore (25) and Kameron McGusty (22) combined for **87** points in the exhibition victory.

#### **WALKING WOUNDED**

Due entirely to injuries, 10 Hurricanes combined to miss 113 full games and depart four others prior to halftime in 2020-21.

#### WINNING WAYS

Sporting a 670-464 career record, Jim Larrañaga is ninth in victories among active DI coaches and No. 36 all-time (min. 10 years at DI school). More on pages 11-12

#### 2021-22 SCHEDULE

ı	DATE		TIME/SCORE (TV)
ı	OCT. 20 NOV. 9	NOVA SOUTHEASTERN (EXHIB. CANISIUS	
ı	NOV. 9 NOV. 13	UCF	7:30 p.m. (ACCNX) 2 p.m. (ACCNX)
ı	Nov. 16	at Florida Atlantic	6 p.m. (CBSSN)
ı	NOV. 21	FLORIDA A&M	8 p.m. (ACCN)
ı	Nov. 25	vs. Dayton^	12 p.m. (ESPN/2)
ı	Nov. 26	vs. Kansas/North Texas^	TBD (ESPN/2)
ı	Nov. 28	vs. TBD^	TBD (ESPN/2/U)
ı	Dec. 1	at Penn State+	9:15 p.m. (ESPNU)
ı	DEC. 4	CLEMSON*	12 p.m. (ACCN)
ı	DEC. 8	LIPSCOMB	7 p.m. (ACCN)
ı	Dec. 12	vs. Fordham&	11:30 a.m. (FloSports)
ı	DEC. 20	STETSON	7 p.m. (RSN)
ı	DEC. 29	NC STATE*	9 p.m. (ESPNU)
ı	JAN. 1	WAKE FOREST*	6 p.m. (ESPNU)
ı	JAN. 5	SYRACUSE*	8 p.m. (ACCN)
ı	Jan. 8	at Duke*	8 p.m. (ACCN)
ı	Jan. 11	at Florida State*	8 p.m. (ACCN)
ı	JAN. 18	NORTH CAROLINA*	7 p.m. (ACCN)
ı	JAN. 22	FLORIDA STATE*	2 p.m. (ESPN/2)
ı	Jan. 26	at Virginia Tech*	7 p.m. (ACCN)
ı	Jan. 29	at Georgia Tech*	12 p.m. (RSN)
ı	FEB. 2	NOTRE DAME*	7 p.m. (RSN)
ı	Feb. 5	at Virginia*	5 p.m. (ACCN)
ı	FEB. 9	GEORGIA TECH*	7 p.m. (RSN)
ı	Feb. 12	at Wake Forest*	3 p.m. (RSN)
ı	Feb. 16	at Louisville*	7 p.m. (RSN)
ı	FEB. 19	VIRGINIA*	5 p.m. (ACCN)
ı	Feb. 22	at Pittsburgh	8 p.m. (ACCN)
	FEB. 26	VIRGINIA TECH*	3 p.m. (RSN)
ı	March 2	at Boston College*	9 p.m. (ACCN)
ı	March 5 March 8-12	at Syracuse* ACC Tournament (Brooklyn, N.Y.)	TBD (ESPN2/U/ACCN) TBD (TBD)
ı	1110110110112	7.00 Tournamont (Brooklyn, 14.1.)	100 (100)

#### BOLD CAPS - home game, played at the Watsco Center in Coral Gables, Fla

\* - ACC game
^ - ESPN Events Invitational (Kissimmee, Fla.)

Big Ten/ACC Challenge (State College, Pa.)
 Basketball Hall of Fame Invitational (Brooklyn, N.Y.)

All times Eastern and subject to change

#### **GAME 1** | NOV. 9, 2021 • 7:30 P.M. ET • CORAL GABLES, FLA.



### MIAMI HURRICANES (0-0, 0-0 ACC)

Head Coach: Jim Larrañaga (Providence, 1971) Record at UM: 200-130 (11th season). Career Record: 670-464 (38th season)



CANUSIUS

#### CANISIUS GOLDEN GRIFFINS (0-0, 0-0 MAAC)

Head Coach: Reggie Witherspoon (Empire State, 1995) Record at CC: 73-71 (sixth season), Career Record: 271-299 (20th season)

#### **SERIES HISTORY**

All-Time: 0-0 (0-0 since rebirth) | Home: 0-0 | Away: 0-0 | Neutral: 0-0 | Coach L: 1-1 (0-0 at UM) Streak: n/a | Last Meeting: n/a | First Meeting: n/a

#### **BROADCAST INFORMATION**

ACCNX • Play-by-Play: Kyle Sielaff • Color: Murray Jarman | https://es.pn/3w35rD2 AM 560 WQAM • Joe Zagacki | Danny Rabinowitz | audacy.com/wqam FM 90.5 WVUM • Cal Friedman | Brendan Reilly | wvum.org

#### **NEWS & NOTES**

The Hurricanes are 56-14 all-time in season openers, including 47-10 at home, 31-5 since the program rebirth (1985-86), 15-2 since joining the ACC (2004-05) and 8-2 under Jim Larrañaga. In addition, Miami owns a 58-12 all-time mark in home openers, including a 32-4 ledger since the program rebirth, a 15-2 record since joining the ACC and an 8-2 tally under Coach L.

Miami, with Kameron McGusty and Charlie Moore, is one of just 17 teams entering 2021-22 with multiple returning Division I 1,200-point scorers on its roster, alongside Arkansas, Belmont, Chattanooga, Clemson, Georgia State, Hofstra, Kansas, Louisville, Ohio State, Penn State, Richmond, SMU, Stony Brook, Texas, Texas Tech and UAB. Only nine of those teams are in a Power Five league, with three in the ACC

#### **RECORD-SETTING SEASON**

The Hurricanes' 12.33 personal fouls per game in 2020-21 set a record low for any Division I team since the NCAA started tracking the stat in 1992-93. It is the seventh time since then a team finished below 13 per game, with three of those marks posted in 2020-21 by ACC teams. The rest of the list includes 2019-20 Notre Dame (12.41), 2012-13 Western Illinois (12.61), 2005-06 West Virginia (12.70), 2012-13 Michigan (12.72), 2020-21 Notre Dame (12.84) and 2020-21 Virginia (12.92).

#### **RUNNING TO THE FINISH**

In his 12 first outings of 2020-21, Anthony Walker averaged 6.7 points, 3.2 rebounds, 0.6 assists and 0.3 steals per game and shot 8.3 percent from deep. Over his final 14 appearances, Walker averaged 12.1 points (+5.4), 6.0 rebounds (+2.8), 1.4 assists (+0.8) and 1.1 steals (+0.8) per game and shot 32.5 percent (+24.2) on 3-pointers.

Jim Larrañaga ranks second at Miami with 200 victories and fourth with a .606 winning percentage. His six 20-win seasons at The U are the most of any coach and a third of the program's total. Coach L has also led Miami to all three of its 25-win campaigns, two of its three Sweet 16 berths and four of its 10 NCAA Tournament trips.

The Golden Griffins are coming off a 2020-21 season in which they went 7-6 (7-5 MAAC) behind 13.2 points per game from now-senior forward Malek Green. Canisius took the No. 11 spot in this year's MACC preseason poll.

#### PROJECTED STARTERS

**ISAIAH WONG** 3Yr So. | G | 6-3 | 185 Piscataway, N.J. 2020-21: 17.1 ppg, 4.8 rpg, 2.4 apg

**CHARLIE MOORE** 6Yr Sr. | G | 5-11 | 180

2020-21: 14.4 ppg, 3.6 rpg, 4.2 apg

**JORDAN MILLER** 4Yr Jr. | G | 6-7 | 195 Middleburg, Va. 2020-21: 15.8 ppg, 6.1 rpg, 2.0 apg

SAM WAARDENBURG 6Yr RSr. | F | 6-10 | 225 Auckland, New Zealand 2019-20: 5.9 ppg, 6.0 rpg, 1.0 apg

**KAMERON McGUSTY** 6Yr RSr. | G | 6-5 | 190 Katy, Texas 2020-21: 13.3 ppg, 3.8 rpg, 2.8 apg



Ast: 6 **CAREER HIGHS** 

**CAREER HIGHS** NOTES Preseason First Team Pts: 30 Stl: 3 All-ACC honoree; Reb: 12 Blk: 2 ACC's second-leading Min: 42 returning scorer



Pts: 38 Stl: 5 Reb: 8 Blk: 1 Ast: 13 Min: 46

Scored 10+ points 57x, with 20+ 2x; One of 12 D1 players with 1,200 points and 425 assists



Pts: 30 Stl: 4 Reb: 15 Blk: 2 Ast: 5

**CAREER HIGHS** 

Scored 10+ points in 50 of 69 games at GMU; 2020-21 Third Min: 48 Team All-Atlantic 10 **CAREER HIGHS** 

NOTES



Pts: 15 Stl: 3 Reb: 11 Blk: 3 Ast: 5 Min: 41 **CAREER HIGHS** 

Missed 2020-21 due to a foot injury; Team-high five games with 10+ boards in 2019-20



Pts: 28 Stl: 5 Reb: 10 Blk: 2 Ast: 7 Min: 44 NOTES Averaged 20.0ppg in final four games last year; Over 1,200

points as a collegian

### OSTER BREAKDOWN

#### UMERICAL ROSTER

NO.	NAME	POS.	HT.	WT.	YR.	CL.	HOMETOWN / LAST SCHOOL
1	Anthony Walker	F	6-9	215	3Yr	So.	Baltimore, Md. / Brewster Academy (N.H.)
2	Isaiah Wong	G	6-3	185	3Yr	So.	Piscataway, N.J. / Monsignor Bonner (Pa.)
3	Charlie Moore	G	5-11	180	6Yr	RSr.	Chicago, III. / DePaul / Kansas / Cal / Morgan Park
4	Bensley Joseph	G	6-1	195	1Yr.	Fr.	Arlington, Mass. / Putnam Science Academy (Conn.)
5	Harlond Beverly	G	6-5	195	3Yr	So.	Detroit, Mich. / Montverde Academy (Fla.)
10	Filippos Gkogkos	G	6-3	195	3Yr	So.	Athens, Greece / International School of Bucharest (Romania)
11	Jordan Miller	G	6-7	195	4Yr	Jr.	Middleburg, Va. / George Mason / Loudoun Valley
13	Jakai Robinson	G	6-4	200	1Yr	Fr.	Ossining, N.Y. / Rock Creek Christian Academy (Md.)
14	Rodney Miller Jr.	С	7-0	235	6Yr	RSr.	Laurelton, N.Y. / Oak Hill Academy (Va.)
21	Sam Waardenburg	F	6-10	225	6Yr	RSr.	Auckland, New Zealand / Rangitoto College
22	Deng Gak	F	6-11	220	5Yr	RJr.	Sydney, Australia / Blair Academy (N.J.)
23	Kameron McGusty	G	6-5	190	6Yr	RSr.	Katy, Texas / Oklahoma / Sunrise Christian Academy (Kan.)
32	Thomas Oosterbroek	F	6-7	235	1Yr	Fr.	Amsterdam, Netherlands / Brentwood School (Calif.)
55	Wooga Poplar	G	6-5	195	1Yr	Fr.	Philadelphia, Pa. / Math, Civics and Sciences Charter School

#### **ALPHABETICAL ROSTER**

NO.	NAME	POS.	HT.	WT.	YR.	CL.	HOMETOWN / LAST SCHOOL
5	Harlond Beverly	G	6-5	195	3Yr	So.	Detroit, Mich. / Montverde Academy (Fla.)
22	Deng Gak	F	6-11	220	5Yr	RJr.	Sydney, Australia / Blair Academy (N.J.)
10	Filippos Gkogkos	G	6-3	195	3Yr	So.	Athens, Greece / International School of Bucharest (Romania)
4	Bensley Joseph	G	6-1	195	1Yr.	Fr.	Arlington, Mass. / Putnam Science Academy (Conn.)
23	Kameron McGusty	G	6-5	190	6Yr	RSr.	Katy, Texas / Oklahoma / Sunrise Christian Academy (Kan.)
11	Jordan Miller	G	6-7	195	4Yr	Jr.	Middleburg, Va. / George Mason / Loudoun Valley
14	Rodney Miller Jr.	С	7-0	235	6Yr	RSr.	Laurelton, N.Y. / Oak Hill Academy (Va.)
3	Charlie Moore	G	5-11	180	6Yr	RSr.	Chicago, III. / DePaul / Kansas / Cal / Morgan Park
32	Thomas Oosterbroek	F	6-7	235	1Yr	Fr.	Amsterdam, Netherlands / Brentwood School (Calif.)
55	Wooga Poplar	G	6-5	195	1Yr	Fr.	Philadelphia, Pa. / Math, Civics and Sciences Charter School
13	Jakai Robinson	G	6-4	200	1Yr	Fr.	Ossining, N.Y. / Rock Creek Christian Academy (Md.)
21	Sam Waardenburg	F	6-10	225	6Yr	RSr.	Auckland, New Zealand / Rangitoto College
1	Anthony Walker	F	6-9	215	3Yr	So.	Baltimore, Md. / Brewster Academy (N.H.)
2	Isaiah Wong	G	6-3	185	3Yr	So.	Piscataway, N.J. / Monsignor Bonner (Pa.)

NOTE: "YR." indicates number of years as a college student and "CL." indicates athletic class without the 2020-21 season counting towards eligibility

#### **COACHING STAFF**

Head Coach: Jim Larrañaga (Providence '71, 11th season) Associate Head Coach: Chris Caputo (Westfield State [Mass.] '02, 11th season) Assistant Coach: Bill Courtney (Bucknell '92, third season) Assistant Coach: DJ Irving (Boston University '14, first season)

Director of Basketball Operations: Jeff Dyer (Delaware '14, fifth season, first as DOBO) Associate Director of Basketball Operations: Joe Gimbel (Temple '18, first season) Athletic Trainer: Sam Johnson (Grand Valley State [Mich.] '14, first season) Strength & Conditioning Coach: Phil Baier (Springfield [Mass.] '13, third season)

#### PRONUNCIATION GUIDE

Jim Larrañaga: Lare-Uh-NAY-Guh Chris Caputo: Kuh-PEW-Toe Joe Gimbel: GIMM-Bull Phil Baier: BUY-er Deng Gak: GACK

Filippos Gkogkos: Fill-EEP-Ose GO-Gose Thomas Oosterbroek: OAST-Uhr-Brook Wooga Poplar: WUH-Guh Jakai Robinson: Juh-KYE Sam Waardenburg: WAR-Din-Berg

#### **RETURNERS (8)**

No. 1	Anthony Walker*
No. 2	Isaiah Wong*
No. 5	Harlond Beverly
No. 10	Filippos Gkogkos
No. 14	Rodney Miller, Jr.
No. 21	Sam Waardenburg
No. 22	Deng Gak
No. 23	Kameron McGustv*

<sup>\*</sup> returning starter

#### FRESHMEN (4)

No. 4	Bensley Joseph (1st year)
No. 13	Jakai Robinson (1st year)
No. 32	Thomas Oosterbroek (1st year)
No. 55	Wooga Poplar (1st year)

#### SOPHOMORES (4)

No. 1	Anthony Walker (3rd year)
No. 2	Isaiah Wong (3rd year)
No. 5	Harlond Beverly (3rd year)
No. 10	Filippos Gkogkos (3rd year)

#### **JUNIORS (2)**

No. 11	Jordan Miller (4th year)
No. 22	Deng Gak (RJr.; 5th year)

#### **NEWCOMERS (6)**

No. 3	Charlie Moore
No. 4	Bensley Joseph
No. 11	Jordan Miller
No. 13	Jakai Robinson
No. 32	Thomas Oosterbroek
No. 55	Wooga Poplar

NO. 3	Charlie Moore (RSr.; our year)
No. 14	Rodney Miller Jr. (RSr.; 6th year)
No. 21	Sam Waardenburg (RSr.; 6th year)
No 23	Kameron McGusty (RSr : 6th year)

#### BY LOCATION

NEW YORK (2) No. 13 Jakai Robinson No. 14 Rodney Miller Jr.

ILLINOIS (1) No. 3 Charlie Moore

MARYLAND (1) No. 1 Anthony Walker

MASSACHUSETTS (1) No. 4 Bensley Joseph

MICHIGAN (1) No. 5 Harlond Beverly

NEW JERSEY (1) No. 2 Isaiah Wong

PENNSYLVANIA (1) No. 55 Wooga Poplar

TEXAS (1) No. 23 Kameron McGusty

VIRGINIA (1) No. 11 Jordan Miller

AUSTRALIA (1) No. 22 Deng Gak

**GREECE (1)** No. 10 Filippos Gkogkos

NETHERLANDS (1) No. 32 Thomas Oosterbroek

**NEW ZEALAND (1)** No. 21 Sam Waardenburg

### **PLAYER SPOTLIGHTS**



#1 ANTHONY WALKER 3Yr So. • F • 6-9 • 215 Baltimore, Md.

	GP-GS	PPG	RPG	APG	MPG
2020-21	26-16	9.6	4.7	1.0	26.5
CAREER	51-16	6.5	3.4	0.6	19.5



#5 HARLOND BEVERLY 3Yr So. • G • 6-5 • 195 Detroit, Mich.

Detroit, Mich.							
	GP-GS	PPG	RPG	APG	MPG		
2020-21	19-15	6.7	4.5	3.3	28.7		
CARFER	50-20	7.0	3.1	27	23.2		



#2 ISAIAH WONG 3Yr So. • G • 6-3 • 185 Piscataway, N.J.

	GP-GS	PPG	RPG	APG	MPG
2020-21	27-26	17.1	4.8	2.4	35.5
CAREER	58-39	12.1	3.8	1.7	27.9



#10 FILIPPOS GKOGKOS 3Yr So. • G • 6-3 • 195 Athens, Greece

	GP-GS	PPG	RPG	APG	MPG
2020-21	4-0	0.0	0.3	0.0	1.8
CAREER	11-0	0.0	0.4	0.0	1.8



#3 CHARLIE MOORE 6Yr RSr. • G • 5-11 • 180 Chicago, III.

	GP-GS	PPG	RPG	APG	MPG
2020-21	16-15	14.4	3.6	4.2	32.2
CAREER	117-82	10.6	2.3	3.6	26.4



#11 JORDAN MILLER 4Yr Jr. • G • 6-7 • 195 Middleburg, Va.

	GP-GS	PPG	RPG	APG	MPG
2020-21	20-18	15.8	6.1	2.0	33.0
CAREER	69-66	13.0	5.9	1.4	31.9



**#4 BENSLEY JOSEPH** 

1Yr Fr. • G • 6-1 • 195

Arlington, Mass.

PPG RPG APG MPG

2020-21 CAREER

#13 JAKAI ROBINSON 1Yr Fr. • G • 6-4 • 200 Ossining, N.Y.

	•						
	GP-GS	PPG	RPG	APG	MPG		
2020-21	-	-	-	-	-		
CAREER	-	-	-	-	-		



#14 RODNEY MILLER JR. 6Yr RSr. • C • 7-0 • 235 Laurelton, N.Y.

	GP-GS	PPG	RPG	APG	MPG
2020-21	5-0	0.4	0.4	0.0	4.2
CAREER	65-28	3.8	2.8	0.2	13.2



#21 SAM WAARDENBURG 6Yr RSr. • F • 6-10 • 225 Auckland, New Zealand

	GP-GS	PPG	RPG	APG	MPG
2020-21	-	-	-	-	-
CAREER	83-35	5.0	4.3	1.0	23.6



#22 DENG GAK 5Yr RJr. • F • 6-11 • 220 Sydney, Australia

	GP-GS	PPG	RPG	APG	MPG
2020-21	25-2	2.2	3.1	0.2	13.9
CAREER	40-3	2.2	3.1	0.3	13.7



#23 KAMERON McGUSTY 6Yr RSr. • G • 6-5 • 190 Katy, Texas

	GP-GS	PPG	RPG	APG	MPG
2020-21	20-18	13.3	3.8	2.8	33.2
CAREER	111-64	10.9	2.8	1.2	25.7



#32 THOMAS OOSTERBROEK
1Yr Fr. • F • 6-7 • 235
Amsterdam, Netherlands

	GP-GS	PPG	RPG	APG	MPG
2020-21	-	-	-	-	-
CAREER	-	-	-	-	



#55 WOOGA POPLAR 1Yr Fr. • G • 6-5 • 195 Philadelphia, Pa.

	GP-GS	PPG	RPG	APG	MPG
2020-21	-	-	-	-	-
CAREER	-	-	-	-	-

### HE LAST TIME IT HAPPENED...

Darius Rice (43), vs. Connecticut, 1/20/03 Miami Opponent Sean Singletary (41), vs. Virginia, 3/1/08

Player Scored 35+ Points

Jack McClinton (35), vs. North Carolina, 3/15/09 Opponent Xavier Rathan-Mayes (35), vs. Florida State, 2/25/15

Player Scored 30+ Points

Miami Isaiah Wong (30), vs. Louisville, 1/16/21 Opponent Coby White (33), at North Carolina, 2/9/19

Two Players Scored 20 Points

Kameron McGusty (27), Nysier Brooks (21), vs. Boston College, 3/5/21 Opponent Buddy Boeheim (23), Joseph Girard III (23), at Syracuse, 1/19/21

Three Players Scored 20+ Points

Isaiah Wong (27), Chris Lykes (23), Kameron McGusty (21), at Virginia Tech, Miami 2/19/20

Opponent Travis Mays (40), Alvin Heggs (22), Lance Blanks (21), Texas, 2/22/89

Five (not 5+) Players Scored in Double Figures

Miami Ísaiah Wong (20), Kameron McGusty (14), Elijah Olaniyi (14), Anthony Walker (14), Nysier Brooks (12), vs. Pittsburgh in ACC Tournament, 3/9/21

Opponent Justyn Mutts (22), Keve Aluma (16), Hunter Cattoor (14), Joe Bamisile (11), Nahiem Alleyne (10), vs. Virginia Tech, 2/6/21

Six (not 6+) Players Scored in Double Figures

Miami Chris Lykes (18), Ja'Quan Newton (15), Dewan Huell (14), Lonnie Walker IV (13), Ebuka Izundu (12), DJ Vasiljevic (10), at North Carolina, 2/27/18

James Karnik (15), Makai Ashton-Langford (13), Frederick Scott (11), Kamari Opponent Williams (11), CJ Felder (10), Jay Heath (10), vs. Boston College, 3/5/21

Seven+ Players Scored in Double Figures

Sheldon McClellan (18), Ja'Quan Newton (15), James Palmer (14), Ebuka Miami

Izundu (11) Angel Rodriguez (11), Ivan Cruz Uceda (10), Anthony Lawrence II

(10), vs. Mississippi State, 11/19/15

Player Grabbed 15+ Rebounds

Miami Nysier Brooks (15), vs. FGCU, 12/8/20 Opponent Day'Ron Sharpe (16), vs. North Carolina, 1/5/21

Player Grabbed 20+ Rebounds

Reggie Johnson (20), vs. Florida Atlantic, 3/16/11 Miami Opponent Kelly Wise (21), vs. Memphis, 12/21/00

Two Players Grabbed 10+ Rebounds

Nysier Brooks (11) & Elijah Olaniyi (10), vs. Louisville, 1/16/21 Opponent Landers Nolley II (11) & Tyrece Radford (10), at Virginia Tech, 2/19/20

Three Players Grabbed 10+ Rebounds

Mark Richardson (11), Eric Brown (10), Joe Wylie (10) vs. FIU, 3/6/89 Opponent Matt Harpring (12), Dion Glover (10), Michael Maddox (10), Georgia Tech, 12/27/97

Bruce Brown, Jr. (10), vs. Gardner-Webb, 11/10/17 Opponent Prentiss Hubb (10), at Notre Dame, 2/23/20

Player Had 10+ Blocks

Anthony King (10), vs. Florida Atlantic, 11/29/04 Opponent Jarvis Varnado (10), Mississippi State, 12/13/07

Player Had a Double-Double

Miami Anthony Walker (13 pts, 10 reb), at Clemson, 2/27/21
Opponent Justin Champagnie (11 pts, 10 reb), vs. Pittsburgh in ACC Tournament, 3/9/21

Player Had a Triple-Double

Miami Bruce Brown, Jr. (10 pts, 11 reb, 11 ast), vs. Gardner-Webb, 11/10/17 Opponent Brendan Haywood (18 pts, 14 reb, 10 blk), North Carolina, 12/4/00

Two Players Had Double-Doubles

Keith Stone (12 pts, 18 reb) & Isaiah Wong (27 pts, 12 reb), at Virginia Tech, Miami

Opponent RaiQuan Gray (10 pts, 11 reb) & Malik Osborne (11 pts, 10 reb), at Florida

State, 1/27/21

Hit Last-Second Shot to Win

Zach Johnson, jumper with 0.4 secs remaining vs. Clemson to win, 65-64, 2/13/19

Opponent Donte Ingram, Loyola Chicago, 3-pointer with 0.3 secs remaining to win, 64-62

in NCAA Tournament, 3/15/18

Team Scored 100+ Points

102, at Virginia Tech (3OT), 2/19/20 | In regulation: 105, vs. Mississippi State,

11/19/15

Opponent 103, at Florida State (OT), 1/27/18 | In regulation: 105, at North Carolina,

1/3/07

Team Scored 90-99 Points

91, vs. Coppin State, 12/21/19 Miami Opponent 99, at Florida State, 2/8/20

Team Scored 50 Points in a Half

Miami 50, first half, at Illinois, 12/2/19 Opponent 51, second half, vs. Louisville, 1/16/21

Team Shot 50 Percent in Both Halves

Miami 560 (14-25) / .517 (15-29), vs. Clemson in ACC Tournament, 3/10/21 Opponent .568 (21-37) / .500 (16-32), vs. Florida State, 2/24/21

Team Shot 60 Percent in a Half

.607 (17-28), second half, vs. Duke, 2/1/21 **Opponent** .633 (19-30), first half, vs. Georgia Tech, 2/20/21

Team Shot 70 Percent in a Half

.720 (18-25), second half, vs. Middle Tennessee, 12/25/17

Team Shot 60 Percent in a Game

Miami .600 (30-50), vs. Middle Tennessee, 12/25/17 **Opponent** .600 (33-55), at Florida State, 1/27/18

Team Shot Under 30 Percent in a Game

.279 (17-61), at Louisville, 1/7/20 Miami **Opponent** .288 (15-52), vs. La Salle, 11/22/17

Team Won by 50+ Points

Miami 50, vs. Nova Southeastern (108-58), 11/16/09 **Opponent** 53, vs. Notre Dame (126-73), 2/22/86

Team won by 40-49 Points

Miami 49, vs. Western Carolina (92-43), 11/11/16 **Opponent** 41, at North Carolina (105-64), 1/31/07

Team Won by 30-39 Points

31, vs. Coppin State (91-60), 12/21/19 Miami

**Opponent** 33, vs. Duke (95-62), 1/4/20

Overtime

Miami won in overtime 69-65 (OT), vs. Syracuse, 3/7/20 Miami lost in overtime 83-79 (OT), vs. Florida State, 1/18/20

Miami defeated a ranked opponent 78-72, vs. No. 16/18 Louisville, 1/16/21 Miami lost to a ranked opponent 62-51, at No. 21/20 Virginia, 3/1/21 Miami defeated a top-10 opponent 91-88, at No. 9 North Carolina, 2/27/18 Miami lost to a top-10 opponent 88-71, vs. No. 11/9 Florida State, 2/24/21 Miami defeated a top-five opponent 64-61, vs. No. 3 Virginia, 2/22/16 Miami lost to a top-five opponent 95-62, vs. No. 2 Duke, 1/4/20

Comebacks

Miami won when down 10+ points 58-54 (down 20), vs. Purdue, 12/8/20 Miami lost when up 10+ points 67-65 (up 10), vs. North Carolina, 1/5/21 Miami won when down 15+ points 58-54 (down 20), vs. Purdue, 12/8/20 90-73 (up 15), at Louisville, 1/6/19 58-54 (down 20), vs. Purdue, 12/8/20 Miami lost when up 15+ points Miami won when down 20+ points 67-64 (down 4), vs. Clemson in ACC Tourn., 3/10/21 Miami won when down at halftime

Miami lost when up at halftime 70-66 (up 4), vs. Georgia Tech in ACC Tourn., 3/11/21 Miami won when down 10+ at halftime 58-54 (down 18), vs. Purdue, 12/8/20

Miami lost when up 10+ at halftime 77-73 (up 10), vs. Yale at American Airlines Arena, 12/1/18

THE LAST TIME A MIAMI FRESHMAN...

Scored 30 Points: Bruce Brown Jr. (30), vs. North Carolina, 1/28/17 Scored 20+ Points: Isaiah Wong (27), at Virginia Tech, 2/19/20

Perfect from Field (5+ att): Reggie Johnson (RS), 8-of-8, vs. Wake Forest, 3/11/10 Perfect from 3-Pt (3+ att): Anthony Lawrence II, 4-of-4, vs. Notre Dame, 2/3/16

Perfect from FT Line (5+ att): Isaiah Wong, 14-of-14, at Virginia Tech, 2/19/20 10+ Rebounds: Isaiah Wong, 12, at Virginia Tech, 2/19/20 10+ Assists: Bruce Brown, Jr., 10, vs. South Carolina State, 12/6/16

5-9 Assists: Earl Timberlake, 5, vs. North Carolina, 1/5/21 5+ Steals: Earl Timberlake, 5, vs. North Carolina, 1/5/21

4+ Blocks: Raphael Akpejiori, 4, McNeese State, 11/24/10

Double-Double: Isaiah Wong (27 pts, 12 reb), at Virginia Tech, 2/19/20

Triple-Double: Bruce Brown Jr. (11 pts, 11 reb, 10 ast), vs. South Carolina State, 12/6/16

#### **UPCOMING CAREER MILESTONES**

Kameron McGusty is seven made field goals away from 450 and seven free-throw attempts from 250 ... Jordan Miller is three points away from 900 and three assists from 100 ... Charlie Moore is one steal away from 125, four made 3-pointers from 150 and seven points from 1,250 ... Sam Waardenburg is one steal away from 50 and four made 3-pointers from 50 ... Anthony Walker is four free-throw attempts away from 100 and six minutes from 1,000 and 19 points from 350 ... Isaiah Wong is four assists away from 100 and five steals from 50.

#### **2020-21 STARTING LINEUPS (12)**

- ~ Brooks/Cross/Lykes/McGusty/Wong: 2x, 2-0 record, most recent: 12/4/20
- ~ Beverly/Brooks/Cross/McGusty/Wong: 2x, 1-1 record, most recent: 12/12/20
- ~ Beverly/Brooks/Olaniyi/Walker/Wong: 5x, 2-3 record, most recent: 1/19/21
- ~ Beverly/Brooks/Cross/Olaniyi/Wong: 1x, 0-1 record, most recent: 1/2/21
- ~ Beverly/Brooks/Cross/Timberlake/Wong: 3x, 1-2 record, most recent: 1/12/21
- ~ Brooks/Cross/McGusty/Olaniyi/Wong: 1x, 0-1 record, most recent: 1/24/21
- ~ Beverly/Brooks/McGusty/Walker/Wong: 1x, 0-1 record, most recent: 1/27/21
- ~ Beverly/Gak/McGusty/Walker/Wong: 1x, 0-1 record, most recent: 1/30/21
- ~ Beverly/McGusty/Olaniyi/Walker/Wong: 1x, 1-0 record, most recent: 2/1/21
- ~ Brooks/McGusty/Olaniyi/Walker/Wong: 8x, 2-6 record, most recent: 3/11/21
- ~ Beverly/Brooks/McGusty/Olaniyi/Wong: 1x, 0-1 record, most recent: 2/14/21
- ~ Brooks/Gak/Herenton/McGusty/Olanivi: 1x, 1-0 record, most recent: 3/5/21

#### BEATING THE BLUE BLOODS

During Jim Larrañaga's 10 seasons at Miami, the Hurricanes are 12-17 against Duke (6-7) and North Carolina (6-10), good for the third-most wins-trailing only Duke (13) and Virginia (15)-by any school against those two teams since 2011-12. Miami beat at least one of them in each of Coach L's first seven years, topping both in 2012-13 (four total wins) and 2016-17. Prior to Larrañaga's arrival, Miami was 4-31 all-time against the two. The Hurricanes are the only team with at least six victories over those schools by double digits since 2011-12 (only Duke and Virginia have even five). Miami and Duke are the lone schools with five road wins against the two teams since 2011-12. Miami is also the only team with at least four triumphs by 15-plus-just Louisville and North Carolina have even three-and joins Ohio State as the lone schools with two decisions by 20-plus. Duke's most lopsided loss of the last 10 years is to Miami (90-63 on 1/23/13) and it is the third-largest loss ever for an AP No. 1 team, while North Carolina's third-most lopsided loss of that stretch is to the Hurricanes (87-61 on 2/9/13). In 2012-13, Miami became the first team to top both schools by 20-plus since Maryland did so in 1974-75.

#### QUITE THE COACH

Jim Larrañaga, who passed John Wooden on the all-time wins list on 1/9/21, is one of 19 active coaches with 650 victories, including one of 11 at the DI level. He is the 64th of 68 NCAA coaches all-time to reach 650, including the 39th of 42 with DI experience and the 38th of 41 with at least 10 years at that level. Coach L is No. 16 all-time in ACC victories (regular season and ACC Tournament) with 102, including fourth among active coaches. He is also No. 17 all-time in total victories while serving as an ACC coach with 200, the fifth-most among active coaches. In addition, Larrañaga, John Calipari, Lefty Driesell and Cliff Ellis are the only four coaches in history with 150-plus wins at three DI schools, while just 21 coaches (six active) have logged even 100-plus victories at three DI schools. Coach L is also among the 16 coaches (seven active) with 200-plus wins at two DI institutions. Larrañaga is tied for No. 20 all-time (co-fifth active) in number of years as a DI head coach, as one of just 27 individuals to reach 38 total seasons. Lastly, his 1,134 games coached entering 2021-22 placed him No. 17 all-time (sixth active).

#### THE U TO THE LEAGUE

Miami is one of 21 schools-Duke, Florida State, Louisville, North Carolina and Virginia are the others from the ACC-with both four-plus NBA Draft choices over the past five years and a player picked in at least three of those five drafts. In 2017, Davon Reed went No. 32 to Phoenix. In 2018-the third time Miami has had two players selected, along with 1968 and 1970-Lonnie Walker IV went No. 18 to San Antonio and Bruce Brown Jr., went No. 42 to Detroit. In 2019, Dewan Hernandez went No. 59 to Toronto, then the reigning NBA champion.

#### MIAMI'S RECORD WHEN...

Record All games Home Away Neutral November December January February March April	2020-2 All 10-17 7-8 1-8 2-1 1-0 3-3 2-7 1-5 3-2 -	4-15 3-7 1-8 - 0-2 2-7 1-5 1-1	Larrañ At UM 200-130 115-42 31-62 34-25 45-14 44-15 35-42 45-35 31-23 0-1	91-90 57-34 34-56 - 0-1 3-3 33-42 44-35 11-9 0-0
vs. Top-10 opponents vs. Top-25 (includes top-10) vs. RV opponents vs. Teams over .500 on gameday vs. Teams under .500 on gameday vs. Teams at .500 on gameday While UM in Top 10 While UM is TVP 25 (includes top 10) While UM is RV (only) In Top-25 matchups In Top-10 matchups Note: above rankings records include in either poll, with precedence given to				19-12 6-2 9-7 29-17 20-9 6-6 0-2
Leading at halftime Trailing at halftime Tied at halftime In overtime games Single overtime Double overtime Triple overtime Leading w/2:00 left in regulation Trailing w/2:00 left in regulation Tied w/2:00 left in regulation	6-2 4-13 0-2 0-1 0-1 - - 8-2 1-14 1-1	2-1 2-13 0-1 0-1 0-1 - - 3-2 0-12 1-1	151-24 39-96 10-10 11-12 7-11 3-1 1-0 183-14 13-112 4-4	65-18 22-66 4-6 8-7 5-6 2-1 1-0 81-9 8-77 2-4
UM shoots 50% or better from field UM shoots 40-49.9% from field UM shoots under 40% from field Opp. shoots 50% or better from field Opp. shoots 40-49.9% from field Opp. shoots under 40% from field UM shoots 70% or better from line UM shoots under 70% from line UM makes more 3-point FGs UM makes fewer 3-point FGs 3-point FGs are even 4+ Canes in double figures 2 or fewer Canes in double figures	2-1 7-7 1-9 0-5 6-10 4-2 6-9 4-8 2-2 8-15 - 3-5 5-9 2-3	1-1 3-5 0-9 0-5 3-9 0-2 2-8 2-7 2-2 2-13 - 0-5 3-7 1-3	80-9 97-49 23-72 16-47 85-61 99-22 126-71 74-59 113-44 64-66 23-20 105-35 72-50 23-45	27-4 53-39 11-47 9-31 44-44 37-16 59-53 32-37 51-35 29-48 11-7 42-27 39-31 10-32
Outrebounding opponent Opponent outrebounds UM Tied in rebounds UM records 10 or more steals UM records 15 or more assists UM commits fewer than 15 turnovers UM commits 15 or more turnovers UM commits fewer turnovers than opp UM commits more turnovers than opp Tied in turnovers		3-4 1-10 0-1 0-3 2-2 4-11 0-4 2-7 2-8	128-39 64-89 8-2 26-14 71-10 170-107 30-23 118-54 67-57 15-19	53-26 34-62 4-2 9-11 32-9 779-71 12-19 50-37 32-40 9-13
Games decided by 3 points or fewer Games decided by 4-9 points Games decided by 10-19 points Games decided by 20-29 points Games decided by 30-39 points Games decided by 40+ points Playing in morning Playing in afternoon (12-4:59 p.m.) Playing in evening (5 p.m. or later) Note: above game times are based off	2-3 6-4 1-6 1-4 - - 4-7 6-10	1-3 3-2 0-6 0-4 - - 1-5 3-10 e at gam	29-24 59-43 70-44 28-16 12-3 2-0 4-1 70-49 126-80 te location	16-16 35-32 29-29 11-10 0-3 - - 37-34 54-56
UM scores 49 points or fewer UM scores 50-59 points UM scores 60-69 points UM scores 70-79 points UM scores 80-89 points UM scores 90-99 points UM scores 90-99 points UM scores 100 or more points Opponent scores 39 points or fewer Opponent scores 40-49 points Opponent scores 50-59 points Opponent scores 60-69 points Opponent scores 70-79 points Opponent scores 80-89 points Opponent scores 90-99 points Opponent scores 100 or more points	- 1-7 2-7 5-3 2-0 - - - 3-0 3-6 4-4 0-7		2-8 12-51 48-38 80-27 42-5 14-1 2-0 2-0 29-2 62-12 56-36 39-44 10-28 2-7 0-1	1-6 6-34 28-21 36-24 15-4 4-1 1-0 - 14-2 23-9 31-22 17-27 5-23 1-6 0-1

#### HAPPY AT HOME

The Hurricanes are 115-43 (.728) at the Watsco Center in Jim Larrañaga's nine seasons at the helm, including 65-23 (.739) over their last 88 outings. As a whole, Miami is 210-87 (.707) at the Watsco Center, which opened as the BankUnited Center Jan. 4, 2003. Prior to Coach L's arrival, the Hurricanes were 95-44 (.683) there.

#### Miami at the Watsco Center under Jim Larrañaga

Year	Overall	Non-Conf	ACC
2011-12	14-4 (.778)	8-2 (.800)	6-2 (.750)
2012-13	14-1 (.933)	6-0 (1.000)	8-1 (.889)
2013-14	8-8 (.500)	5-2 (.714)	3-6 (.333)
2014-15	12-6 (.667)	7-2 (.778)	5-4 (.556)
2015-16	15-1 (.938)	6-1 (.857)	9-0 (1.000)
2016-17	14-2 (.875)	7-0 (1.000)	7-2 (.778)
2017-18	11-3 (.786)	5-0 (1.000)	6-3 (.667)
2018-19	11-5 (.688)	6-1 (.857)	5-4 (.556)
2019-20	9-5 (.643)	4-0 (1.000)	5-5 (.500)
2020-21	7-8 (.467)	4-1 (.800)	3-7 (.300)
2021-22			
Totals	115-43 (.728)	58-9 (.866)	57-34 (.626)

#### **CURRENT PRO CANES (24)**

#### **NBA (2)**

Name	Letter Years	Team
Bruce Brown Jr.*	2016-18	Brooklyn Nets
Lonnie Walker IV*	2017-18	San Antonio Spurs

NFL (1)

Name Letter Years Team
Jimmy Graham 2005-09 Chicago Bears

NBA G League (2)

Name	Letter Years	Team
Anthony Lawrence II*	2015-19	Fort Wayne Mad Ants
Davon Reed*	2015-18	Grand Rapids Gold

#### International (19)

Name	Letter Years	Team	Country
Rion Brown*	2010-14	BC Enisey	Russia
Ivan Cruz Uceda*	2014-16	CB Leche Río Breogán	Spain
Guillermo Diaz	2003-06	Cariduros de Fajardo	Puerto Rico
Julian Gamble*	2008-11; 12-13	Iberostar Tenerife	Spain
Gary Hamilton	2002-06	Ryukyu Golden Kings	Japan
Dewan Hernandez*	2016-18	Hapoel Tel Aviv B.C.	Israel
Ebuka Izundu*	2015-19	KK FMP Belgrade	Serbia
Tonye Jekiri*	2012-16	BC UNICS	Russia
DeQuan Jones*	2008-12	Nishinomiya Storks	Japan
Kenny Kadji*	2011-13	BCM Gravelines-Dunkero	jue France
Anthony King	2003-06; 07-08	Apollon Limassol B.C	Cyprus
Shane Larkin*	2011-13	Anadolu Efes S.K.	Turkey
Sheldon Mac*	2014-16	ESSM Le Portel	France
Trey McKinney Jones*	2011-13	Gunma Crane Thunders	Japan
Kamari Murphy*	2015-17	BC Kalev/Cramo	Estonia
Angel Rodriguez*	2014-16	Vaqueros de Bayamón	Puerto Rico
Durand Scott*	2009-13	Mets de Guaynabo	Puerto Rico
Keith Stone*	2019-20	Obras Basket	Argentina
DJ Vasiljevic*	2016-20	Sydney Kings	Australia

<sup>\*</sup> asterisk indicates the individual played for Jim Larrañaga at Miami

Four former Miami players won league titles in 2020-21, led by Shane Larkin doing so in both Turkey and the prestigous EuroLeague. Trey McKinney Jones claimed playoff MVP in his team's run to a Japanese crown, while Rion Brown (Slovenia) and Julian Gamble (Italy) also earned trophies.

#### PRIME PROGRAM

Through Jim Larrañaga's first 10 seasons at Miami (2011-21), the Hurricanes had the sixth-most victories (200) of any team in the ACC for that full stretch. In addition, Miami had the fourth-most road wins (52) and the fifth-most victories away from home (86) of any such program. In conference play only, the Hurricanes tallied the fifth-most total triumphs (91) and sixth-most road wins (34) during that 10-year span.

#### SHORT BENCH

Due largely to injury issues over the past three-plus seasons, the last time Miami used double-digit scholarship players in the same game was Dec. 23, 2017, against New Mexico State in the Diamond Head Classic semifiinals in Honolulu. For the last 24 games of the 2018-19 season, as well as in several contests in both 2019-20 and 2020-21, Miami had just seven scholarship players available. The team even entered a game with only six on nine occasions.

#### **INJURY ISSUES**

In 2020-21, Miami's four returning senior starters totaled only 23–of a possible 108–outings in which they were available start to finish. In addition, five other players combined to miss a total of 32 contests due to injuries. Miami was the only high-major (Power Five + BIG EAST) school with 100-plus missed games due to injury (113), the only one with six players missing eight-plus games (no other had even five) and the only one with four players missing 20-plus games (no other had four with even 15-plus). The lone other high-major programs to have nine players miss a game due to injury were Butler and Washington State, while only Kansas State even hit eight.

#### WATCH OUT FOR WONG

Isaiah Wong earned Preseason First Team All-ACC accolades, joining Syracuse's Buddy Boeheim, Virginia Tech's Keve Aluma, Duke's Paola Banchero and North Carolina's Armando Bacot on the team. He also made the cut as one of 20 shooting guards on the Jerry West Award Watch List.

#### **QUALITY COMPANY**

Harlond Beverly was one of four high-major (Power Five + BIG EAST) players to average at least 4.5 rebounds, 3.3 assists and 1.5 steals per game in 2020-21, alongside Oklahoma State's Cade Cunningham (Big 12 POY), Kansas' Marcus Garrett (2x All-Big 12) and Alabama's Herb Jones (SEC POY). In the last 15 years, only 13 ACC players—14 occurrences—reached those figures, with Beverly one of just four freshmen or sophomores on the list, joining Florida State's Trent Forrest (2017-18), NC State's Dennis Smith Jr. (2016-17) and NC State's Lorenzo Brown (2011-12).

#### BALLIN' ABROAD

Former Miami guard Shane Larkin, the 2013 ACC Player of the Year, set the EuroLeague scoring record (49) on 11/29/19 on just 19 shots in Anadolu Efes' 103-75 win over FC Bayern Munich. He also owns the EuroLeague Final Four-era title game scoring record (29), set 5/19/19 in Anadolu Efes' 91-83 loss to CSKA Moscow. In addition, he holds the EuroLeague record for most points in a Final Four (59), as he tallied 30 in a 92-73 semifinal win over Fenerbahçe Basketball two days before posting 29 in the championship, both in Spain. After a 2019-20 season in which he became the first player with two 40-point games in a campaign, Eurobasket.com tabbed Larkin as the EuroLeague MVP. The website then also listed him as the top player in the league entering 2020-21.

#### **NOT MANY LIKE LARRAÑAGA**

Jim Larrañaga is among the 14 active Division I head coaches with coach of the year honors at three-plus schools. Of those, he is one of seven with at least five total honors. The full list, noted with total honors, is below.

~	Dana Altman	Oregon	7x total
~	Rick Barnes	Tennessee	6x total
~	John Calipari	Kentucky	10x total
~	Mick Cronin	UCLA	3x total
~	Kermit Davis	Ole Miss	4x total
~	Ed DeChellis	Navy	3x total
~	Cliff Ellis	Coastal Carolina	5x total
~	Chris Hotmann	Ohio State	3x total
~	Ben Howland	Mississippi State	3x total
~	Bob Huggins	West Virginia	5x total
~	Jim Larrañaga	Miami	5x total
~	Herb Sendek	Santa Clara	3x total
~	Tubby Smith	High Point	6x total
~	Bruce Weber	Kansas State	3x total
Th	soco 14 individuale	plus Florida's Mike White	are the only 15 activ

These 14 individuals, plus Florida's Mike White, are the only 15 active Division I head coaches with recognitions in three leagues.

### **COACHING CONTINUITY**

Miami's three assistant coaches are in their 33rd combined season working for Jim Larrañaga. Associate head coach Chris Caputo is in his 20th year (11 at Miami, nine at George Mason), Bill Courtney is in his 12th (three at Miami, eight at George Mason, one at Bowling Green) and DJ Irving is in his first. That is the second-highest total in the ACC, behind only the 38-year tally from Florida State's three assistants, four years of which came at Miami.

#### FAMILIAR FACES...

Associate head coach Chris Caputo is in his 20th year on Jim Larrañaga's coaching staff, dating back to 2002-03 at George Mason. Only one assistant in the ACC has worked for his current head coach longer; Florida State's Stan Jones is in his 25th year with Leonard Hamilton, four of which were at Miami (1996-2000).

In addition, Caputo and Larrañaga are both New York natives and graduates of Archbishop Molloy High School, where they played for the legendary Jack Curran. Just four other Divion I staffs have two coaches who attended the same high school: Missouri, Rice, Southern Illinois and Wake Forest.

#### ...AND A FRESH FACE

DJ Irving is the fifth-youngest Power Five assistant coach in the country and one of the only five who entered the season under the age of 30.

5.	DJ Irving	Miami	1/27/92
4.	Shane Southwell	Kansas State	2/12/92
3.	John Andrzejek	Washington State	11/8/92
2.	Rod Clark	Tennessee	1/6/93
1.	Brian Steele	South Carolina	11/10/93
• • • •	5 51 4115 5111j 1116 11116 5111611	, a and doddon amade and ago on a	

#### COACHING COORDINATORS

Jim Larrañaga's assistant coaching staff is set up in a coordinator system. Associate head coach Chris Captuo, in his 11th year with the Hurricanes, is the defensive coordinator. Bill Courtney, in his third season at Miami, is the offensive coordinator. DJ Irving, in his first year with the Hurricanes, handles the scout for every opponent.

#### **EXCEEDING EXPECTATIONS**

Through Jim Larrañaga's first nine years, before an injury-riddled 2020-21, Miami finished higher in the ACC than it was picked preseason poll seven times and never more than one spot lower.

Year	Pre	Final	Mar.	Year	Pre	Final	Mar.
2011-12	5th	t-4th	+1	2016-17	9th	t-7th	+2
2012-13	5th	1st	+4	2017-18	4th	t-3rd	+1
2013-14	12th	10th	+2	2018-19	10th	t-11th	-1
2014-15	10th	t-6th	+4	2019-20	9th	t-10th	-1
2015-16	5th	t-2nd	+3	2020-21	7th	13th	-6

#### **VETERAN VIBES**

Miami, with four sixth-year players, is the ninth-oldest Division I team in the nation. It was one of just 10 with an average age over 21 to open the year.

1.	Eastern Kentucky	22.02	6.	Penn State	21.61
2.	Drake	21.85	7.	Cincinnati	21.56
3.	Chattanooga	21.69	8.	Ohio State	21.54
4.	Buffalo	21.67	9.	Miami	21.38
5.	Richmond	21.63	10.	Belmont	21.25

#### TWO OF A KIND

The Hurricanes' Rodney Miller Jr., and Kameron McGusty are among the only 17 Division I players who opened 2021-22 while already at least 24 years and two months of age. Just five of the 17 are at the Power Five level.

year	years and two months of age. Just five of the 17 are at the Power Five level.					
1.	Josh Ayeni	Chattanooga	3/30/95	26yr, 7mo		
2.	Grant Weatherford	Georgia Southern	8/5/96	25yr, 3mo		
3.	Frederick Scott	Boston College	10/7/96	25yr, 1mo		
4.	Abdul Mohamed	Montana State	12/3/96	24yr, 11mo		
5.	Nysier Brooks	Ole Miss	12/5/96	24yr, 11mo		
6.	Arkel Lamar	UMKC	12/18/96	24yr, 10mo		
7.	Rodney Miller Jr.	Miami	12/29/96	24yr, 10mo		
8.	Braxton Beverly	Eastern Kentucky	2/18/97	24yr, 8mo		
9.	Tremell Murphy	Drake	4/21/97	24yr, 6mo		
10.	John Fulkerson	Tennessee	4/29/97	24yr, 6mo		
11.	Tre Cobbs	Georgia Southern	4/4/97	24yr, 4mo		
12.	Iran Bennett	Eastern Kentucky	7/8/97	24yr, 4mo		
13.	Jannson Williams	Eastern Kentucky	8/7/97	24yr, 3mo		
14.	Jamon Bivens	Buffalo	8/14/97	24yr, 2mo		
15.	Roman Penn	Drake	9/1/97	24yr, 2mo		
16.	Russhard Cruicksha	Eastern Kentucky	9/2/97	24yr, 2mo		
17.	Kameron McGusty	Miami	9/9/97	24yr, 2mo		

#### **MIAMI'S FIVE COLLEGE GRADUATES**

- ~ **Deng Gak** earned a bachelor's degree from Miami in May 2021 (sociology major, sport administration minor) and is now pursuing a master's degree (liberal arts).
- ~ **Kameron McGusty** earned a bachelor's degree from Miami in May 2021 (sport administration major, sociology minor) and is now pursuing a second bachelor's degree (exploratory arts and sciences).
- ~ **Rodney Miller Jr.**, earned a bachelor's degree from Miami in May 2020 (sport administration major, sociology minor) and is now pursuing a second bachelor's degree (exploratory arts and sciences).
- ~ **Charlie Moore** earned a bachelor's degree from DePaul in May 2021 (communications) and is now pursuing a master's degree (international administration).
- ~ Sam Waardenburg earned a bachelor's degree in May 2020 (geography major, sociology minor), added a master's degree in August 2021 (sport administration) and is now pursuing a second master's degree (liberal studies).

#### **WELCOME BACK**

Four Hurricanes honored on 2021 Senior Night–Deng Gak, Kameron McGusty, Rodney Miller Jr., and Sam Waardenburg–elected to return to Miami this season. McGusty entered his name into NBA Draft consideration and then withdrew, as did now-third-year sophomore Isaiah Wong.

#### **NEW AT THE U**

Miami has five new scholarship players on its roster. Two are transfers, Jordan Miller (George Mason) and Charlie Moore (DePaul), both of whom averaged over 14 points per game last year. The others are freshmen Jakai Robinson, Bensley Joseph and Wooga Poplar, who placed No. 84, No. 103 and No. 123, respectively, in the 247Sports Composite rankings.

#### **BIG 12 CONNECTION**

In 2017-18, Kameron McGusty was a sophomore at Oklahoma and Charlie Moore was a sophmore at Kansas. Their teams met twice, first with McGusty scoring five points in a 85-80 home win on 1/23/18. Later, on 2/19/18, McGusty tallied a then-career-high-tying 22 points on 9-of-15 shooting in a 104-74 road loss. Moore did not play in either game, as he sat out that season in accordance with NCAA transfer rules.

#### PERFECTION

The Miami men's basketball team posted its first perfect Graduate Success Rate (GSR) in 2018 and then repeated the feat in 2019 and 2020. The Hurricanes' 100 score was at least 12 points above the national average, regardless of sport, each year. In addition, University of Miami student-athletes as a whole tallied a 91 in 2020, the eighth time in nine years and fifth in a row the Hurricanes posted a figure of 90-plus.

#### **HURRICANE LEGENDS**

After his 2020 UM Sports Hall of Fame induction was delayed due to COVID-19, Johnny Hemsley, a two-time All-BIG EAST designee, will officially receive his golden jacket in the spring of 2022. Jack McClinton, a three-time All-ACC selection who twice earned first-team honors, will join Hemsley in the UMSHoF as a class of 2022 inductee, also at the same spring ceremony.

Additionally, Rick Barry earned a spot on the NBA 75th Anniversary Team. A 12-time NBA All-Star and five-time First Team All-NBA pick, Barry scored a Miami record 2,298 points in just three years. He averaged 37.4 points per game in 1964-95, the 12th-best mark in NCAA history, en route to consensus First Team All-America status.

#### 10 COMMITMENTS OF MIAMI BASKETBALL

Prior to each practice, 10 poster boards are placed on the baseline, each featuring one commitment of Miami basketball. The 10 are as follows:

- ~ We will set our defense every time.
- ~ We will pressure the man with the ball.
- ~ We will pack the lane to prevent penetration.
- ~ We will contest all shots, hands high. Without fouling.
- ~ We will block out, rebound and run.
- ~ We will run for layups and open threes.
- ~ We will share the ball.
- ~ We will penetrate the defense.
- $\sim$  We will create good shots both inside and outside.
- ~ We will attack the offensive boards.

#### **SECOND IN SCORING**

Just seven of the ACC's top 20 scorers last season are back in the league in 2021-22, with Isaiah Wong placed second among that group.

Rank	Name	School	PPG	Last Year
1.	Buddy Boeheim	Syracuse	17.8	No. 3
2.	Isaiah Wong	Miami	17.1	No. 5
3.	Keve Aluma	Virginia Tech	15.2	No. 9
4.	Michael Devoe	Georgia Tech	15.0	No. 10
5.	Prentiss Hubb	Notre Dame	14.6	No. 11
6.	Nate Laszewski	Notre Dame	13.3	No. 17
7.	Jericole Hellems	NC State	12.9	No. 20

#### **QUITE THE CONTRAST**

Miami held its opponents to just a 32.2 3-point percentage (83-of-258) in its 10 wins last season, but its foes shot 41.5 percent (165-of-398) from deep in its 17 defeats. Overall, the Hurricanes' opponents shot 37.8 percent (248-of-656) from deep on the year, the highest mark they have allowed in a season since 2006-07. Meanwhile, on the end of the court, Miami posted a 29.5 percent 3-point clip (150-of-508), its lowest ledger since 1997-98.

#### **UNEXPECTEDLY ELEVATED**

Largely due to of injuries, 50.9 percent of Miami's minutes during the 2020-21 season were played by freshmen or sophomores. Another 26.3 percent went to transfers in their first season competing for the Hurricanes. In total, 77.2 percent of Miami's minutes last season were played by individuals in their first or second year with the program.

#### **DOMINANT DOWN LOW**

Twice in 2020-21, Miami has finished a game at least +20 on the glass. The Hurricanes had a 49-29 edge (+20) against Stetson on 12/4/20 and a 49-26 advantage (+23) versus Jacksonville on 12/19/20. Over the first nine seasons of Jim Larrañaga's tenure, Miami had just two games with a margin of at least +20. The last one before 2020-21 was 12/22/15 at La Salle, when it had a 51-24 mark (+27) and the lone prior one was 2/18/15 against Virginia Tech, when it tallied a 40-19 edge (+21).

#### **TALLYING TAKEAWAYS**

The Hurricanes registered 14 steals agiainst North Carolina on 1/5/21, good for their most in over eight years, as they last reached that mark on 12/23/12 against No. 4/5 Arizona in Honolulu. In addition, it was the second-highest total Miami has ever recorded in ACC competition.

#### **DISHING OUT DIMES**

Miami registered 18 assists in each of its first two games of the 2020-21 season, victories over North Florida (11/29/20) and Stetson (12/4/20). The Hurricanes reached 18 assists in a contest just once in 2019-20, doing so on 3/7/20 in an overtime matchup with Syracuse. This was the first time in Jim Larrañaga's tenure Miami logged 18-plus assists in consecutive games and the first time the program did so since the first three games of the 2009-10 season (19 on 11/14/09 against NC Central, 26 on 11/16/09 against Nova Southeastern and 19 on 11/19/09 against Tulane).

The Hurricanes then logged 20 assists at Virginia Tech (12/29/20), their 15th time reaching that mark–sixth in ACC play–under Jim Larrañaga, including the first time since 2/23/19 versus Georgia Tech and first on the road since 1/21/18 at NC State. It marked the first time Miami lost a game under Coach L when logging at least 20 assists.

### **WONG'S WONDERFUL SOPHOMORE SEASON**

### **ACC STATISTICAL RANKINGS**

Isaiah Wong placed near the top of the ACC leaderboard in numerous statistical categories, including placing top-five in eight areas and first in three of them. A complete list of his positions in the ACC standings is below. **PTS:** 1st (462) **MIN:** 4th (958) **MPG:** 4th (35.5) **FG%:** 12th (43.1)

FTM: 1st (102) FGM: 4th (936) PPG: 5th (17.1) STL: 16th (30)

**FTA:** 1st (127) **FT%:** 4th (80.3) **3PM:** 9th (50)

#### SOPHOMORE SENSATION

Isaiah Wong was just the eighth ACC underclassman (FR or SO) in the last 20 years to average at least 17.1 points, 4.7 rebounds and 2.3 assists per game. He was the fifth from that group to also average at least 1.0 steal per contest. Below is the full list of players to previously do so since 2001-02, with an asterisk indicating the individual tallied at least 1.0 spg. All but two evenutally went top-20 in the NBA Draft.

Year	(CL) Name	School	NBA Draft Slot
2019-20	(FR) Cole Anthony*	North Carolina	No. 15 in 2020
2018-19	(FR) RJ Barrett	Duke	No. 3 in 2019
2017-18	(SO) Ky Bowman*	Boston College	undrafted in 2019
2017-18	(SO) Josh Okogie*	Georgia Tech	No. 20 in 2018
2016-17	(SO) Luke Kennard	Duke	No. 12 in 2017
2009-10	(SO) Sylven Landesberg	y Virginia	undrafted in 2010
2002-03	(SO) Julius Hodge*	NC State	No. 20 in 2005

#### OFFENSIVE ONSLAUGHT

Isaiah Wong was just the seventh ACC player, regardless of class, in the last 20 years to average at least 17.1 points, 4.7 rebounds and 2.3 assists per game, while shooting at least 43 percent from the floor, 34 percent from deep and 80 percent at the line. Below is the full list of prior players to do so—just two are underclassmen—dating back to 2001-02.

Year	(CL) Name	School
2018-19	(R-SR) Marcquise Reed	Clemson
2016-17	(SO) Luke Kennard	Duke
2009-10	(SO) Sylven Landesberg	Virginia
2008-09	(SR) AD Vassallo	Virginia Tech
2003-04	(JR) Julius Hodge	NC State
2001-02	(SR) Darius Songaila	Wake Forest

#### **DOUBLING DOWN**

Over the last 10 seasons, Isaiah Wong is one of just 10 ACC players to log two games in the same campaign with at least 19 points, seven rebounds and six assists. Below is the full list of the prior nine to do so since 2011-12.

Year	Name	School
2019-20	Elijah Hughes (2x)	Syracuse
2019-20	Tre Jones (2x)	Duke
2018-19	RJ Barrett (5x)	Duke
2018-19	Coby White (2x)	North Carolina
2017-18	Ky Bowman (5x)	Boston College
2016-17	Dennis Smith Jr. (2x)	NC State
2016-17	Michael Young (3x)	Pittsburgh
2015-16	Anthony Barber (2x)	NC State
2013-14	Lamar Patterson (3x)	Pittsburgh

#### **MAJOR MINUTES**

Isaiah Wong became just the seventh Miami player—eighth occurrence, as Johnny Hemsley did so twice—since the 1985-86 program rebirth to average at least 35 minutes per game. Of the prior seven instances, three came under Jim Larrañaga. Wong's 35.5 average placed him in a tie with Michael Gardner (1992-93) for fifth place on the list.

#### **ASTRONOMICAL ASCENSION**

Just eight Power Five players—five were in the SEC—increased their scoring output by at least nine points per game from last season (min. 3 GP in 2019-20). Isaiah Wong, the lone ACC player on the list, finished with the highest scoring average of the group and placed seventh in scoring increase, including sixth among individuals who did not transfer in the offseason.

Rank	Name	School	Averages	Increase
1.	Johnny Juzang	UCLA (via Kentucky)	2.9 to 16.0	+13.1
2.	Allen Flanigan	Auburn	3.2 to 14.3	+11.1
3.	Iverson Molinar	Mississippi State	5.9 to 16.7	+10.8
4.	Tre Mann	Florida	5.3 to 16.0	+10.7
5.	<b>Emanuel Miller</b>	Texas A&M	6.4 to 16.2	+9.8
6.	EJ Liddell	Ohio State	6.7 to 16.2	+9.5
7.	Isaiah Wong	Miami	7.7 to 17.1	+9.4
8.	Colin Castleton	Florida (via Michigan)	3.1 to 12.4	+9.3

#### **QUALITY QUINTET**

On 1/16/21, Isaiah Wong totaled 30 points, seven rebounds, six assists and zero turnovers in a win over No. 16/18 Louisville. Just four players in the country this season reached even 30 points, five rebounds and five assists with no turnovers against a Division I foe. The full list is below.

School	(CL) Name	Opponent	Line
St. Mary's	(R-SR) Tommy Kuhse	Eastern Washington	34p, 7r, 6a, 0to
UAB	(JR) Tavin Lovan	Rice	32p, 11r, 5a, 0to
West Virginia	(SO) Miles McBride	Morehead State	30p, 6r, 6a, 0to
Ohio	(JR) Jason Preston	at Illinois	31p, 6r, 8a, 0to
Miami	(SO) Isaiah Wong	Louisville	30p, 7r, 6a, 0to

#### STUFFING THE STAT SHEET

Just four players in a high-major league (Power Five + BIG EAST) averaged at least 17.1 points, 4.7 rebounds, 2.3 assists and 1.0 steal per game this season. Only two of them were underclassmen (FR or SO).

School	(CL) Name	Averages
Utah	(JR) Timmy Allen	17.2p, 6.4r, 3.9a, 1.3s
Oklahoma State	(FR) Cade Cunningham	20.1p, 6.2r, 3.5a, 1.6s
Illinois	(JR) Ayo Dosunmu	20.1p, 6.3r, 5.3a, 1.1s
Miami	(SO) Isaiah Wong	17.1p, 4.8r, 2.4a, 1.1s

#### **HURRICANE HISTORY**

Isaiah Wong became the fourth Hurricane–sixth occurrence–since the program 1985-86 rebirth to average at least 15.0 points, 4.5 rebounds and 2.0 assists per game, including the second in the last 30 years. Below is the prior list of players to do so, with an asterisk meaning the individual also averaged 17.0 points per game and a carrot indicating he averaged 1.0 steal per outing (only Wong did both).

Season	(CL) Name	Averages
2013-14	(SR) Rion Brown <sup>^</sup>	15.5p, 5.8r, 2.3a
1998-99	(JR) Johnny Hemsley^	15.5p, 4.7r, 2.3a
1988-89	(SR) Eric Brown*	24.7p, 8.0r, 2.1a
1986-87	(SO) Eric Brown^	15.9p, 5.9r, 2.3a
1985-86	(FR) Eric Brown	16.4p, 7.4r, 2.2a

#### MADE HIS MARK

Isaiah Wong finished the 2020-21 in the top 10 of six ACC-only singleseason leaderboards in the Miami record book, including placing top five in five categories and top three in three of three.

**FTM**: T-2nd (69) **FTA**: 3rd (84) **PPG**: 5th (16.1) **FGM**: 3rd (104) **MPG**: T-4th (35.1) **3PM**: T-9th (40)

NOTE: Much of the data on this page is via Sports-Reference.com's Play Index.

#### **QUICK FACTS**

UNIVERSITY INFORMATION	
Location	Coral Gables, Fla.
Enrollment	19,096
Founded	1925
Nickname	Hurricanes
Colors	Orange (PMS 1665), Green (PMS 3435) and White
President	Dr. Julio Frenk
Director of Athletics	Blake James
Faculty Athletics Representative	Dr. Marvin Dawkins
Conference	Atlantic Coast Conference (joined in 2004)
Arena / Capacity	Watsco Center / 7,972
Ticket Office Phone	1-800-GO-CANES
Press Row Phone	305 <b>-</b> 284-2111
Website	MiamiHurricanes.com
Mailing Address	5821 San Amaro Drive, Coral Gables, FL 33146
COACHING STAFF	
Head Coach	Jim Larrañaga (Providence, 1971)
Record at Miami	200-130, 91-90 ACC (10th season)
Career Record	670-464 (37th season)
Associate Head Coach	Chris Caputo (Westfield State [Mass.] '02, 11th season)
Assistant Coach	Bill Courtney (Bucknell '92, third season)
Assistant Coach	DJ Irving (Boston University '14, first season)
Director of Basketball Operations	Jeff Dyer (Delaware '14, fifth season, first as DOBO)
Associate Director of Basketball Ope	
Athletic Trainer	Sam Johnson (Grand Valley State [Mich.] '14, second season)
Strength & Conditioning Coach	Phil Baier (Springfield [Mass.] '13, third season)

#### **PROGRAM INFORMATION**

First Year of Basketball All-Time Record All-Time ACC Record NCAA Tournament Appearances Last NCAA Tournament Opponent NIT Appearances Last NIT Opponent	3, '99, 2000, '02	hicago, 2018 (I	1,072-8 134-7 17, '18 8-7 64-62, Fir 2, '15 11-7	300 (.573) 159 (.457) 10 record) st Round) 12 record)	
2020-21 Overall Record Home / Away / Neutral ACC Record / Finish Letter Winners Returning / Lost Starters Returning / Lost Newcomers				7-8 H / 1-8 4	10-17 3 A / 2-1 N -15 / 13th 8 / 6 3 / 2 6
RETURNING STARTERS	CL	POS	PPG	RPG	APG
Kameron McGusty	6Yr RSr.	G	13.3	3.8	2.8
Anthony Walker	3Yr So.	G	9.6	4.7	1.0
Isaiah Wong	3Yr So.	G	17.1	4.8	2.4
LOSSES	GP	POS	PPG	RPG	APG
Nysier Brooks (grad transfer)	27	С	7.4	5.8	0.8
Matt Cross (transfer)	14	F	6.9	3.5	1.4
Willie Herenton (graduation)	17	G	1.2	0.5	0.2
Chris Lykes (grad transfer)	2	G	15.5	4.0	5.5
Elijah Olaniyi (grad transfer)	21	G	10.5	5.1	0.9
Earl Timberlake (transfer)	7	F	9.3	5.0	2.4
RETURNING NUMBERS		AVG/NUM		PCT	
Points		43.0		.647	
Rebounds (excludes team rebounds)	)	18.3		.575	
Assists		7.9		.702	
Blocks		2.1		.548	
Steals		4.2		.631	
Starts		77 of 135		.570	
NEWCOMERS	POS	HT	WT		CL
Bensley Joseph	G	6-1	195		1Yr Fr.
Jordan Miller	G	6-7	195		4Yr So.
Charlie Moore	G	5-11	180		6Yr. RSr.
Thomas Oosterbroek	F	6-7	235		1Yr Fr.
Wooga Poplar	G	6-5	195		1Yr Fr.
Jakai Robinson	G	6-4	200		1Yr Fr.

#### ATHLETICS COMMUNICATIONS

**Director of Communications (MBB Primary)** Alex Schwartz Phone C: 609-802-3674 / O: 305-284-3249 Email alexschwartz@miami.edu Twitter @AlexJSchwartz @CanesHoops | @MiamiHurricanes Twitter @CanesHoops | @Miami Hurricanes Instagram Facebook /CanesHoops | /MiamiHurricanes Athletics YouTube /CanesAllAccess

#### WINNINGEST COACHES OF ALL-TIME

			hing seasons in Division I	
ı			areer victories are listed; Coaches in bold are still ac	tive
ı	Rank		yed through the 2020-21 season Schools	Wins
ı	1.		Army West Point, Duke	1,170
ı	2.	Jim Boeheim	Syracuse	982
ı	3.	Jim Calhoun	Northeastern, UConn, St. Joseph (CT)	917
ı	4.	Roy Williams	Kansas, North Carolina	903
ı	5.	Bob Knight	Army West Point, Indiana, Texas Tech	902
ı	6.	Bob Huggins	Walsh (OH), Akron, Cincinnati, Kansas St., West Virginia	
ı	7.	Dean Smith	North Carolina	879
ı	8. 9.	Adolph Rupp Jim Phelan	Kentucky (2x) Mount St. Mary's	876 830
ı	10.		Stony Brook, Villanova, UNLV, Cleveland St., Keiser (FL)	
ı	11.	Eddie Sutton	Creighton, Arkansas, Kentucky, Oklahoma St., San Francisco	
ı	12.	Rick Byrd	Maryville (TN), Lincoln Memorial, Belmont	805
ı	13.	Cliff Ellis	South Alabama, Clemson, Auburn, Coastal Carolina	798
ı	14.	Lefty Driesell	Davidson, Maryland, James Madison, Georgia State	786
ı	15.	Lute Olson	Long Beach State, Iowa, Arizona	781
ı	16.	Lou Henson	Hardin-Simmons (TX), New Mexico St. (2x), Illinois	
ı	17.	Bo Ryan	Wisconsin-Platteville, Milwaukee, Wisconsin	762
ı	18. 19.	Ed Diddle Henry Iba	Western Kentucky Northwest Missouri State, Colorado, Oklahoma State	759 755
ı	20.	John Beilein	six schools	753
ı	21.	Phog Allen	Baker (KS) (2x), Kansas (3x), Haskell (KS), Central Missouri	
ı	22.	John Calipari	UMass, Memphis, Kentucky	742
ı	23.	John Chaney	Cheyney (PA), Temple	741
ı	24.	Bill Self	Oral Roberts, Tulsa, Illinois, Kansas	729
ı		Norm Stewart	Northern Iowa, Missouri	729
ı	07	Jerry Tarkanian	Long Beach State, UNLV, Fresno State	729
ı	<b>27.</b> 28.	Rick Barnes	George Mason, Providence, Clemson, Texas, Tennessee DePaul	721 724
ı	20.	Ray Meyer Jerry Slocum	Nyack (NY), Geneva (PA), Gannon (PA), Youngstown St.	
ı	30.	Don Haskins	UTEP	719
ı	31.	Larry Hunter	Wittenberg, Ohio, Western Carolina	702
ı	32.	Dana Altman	Marshall, Kansas State, Creighton, Oregon	690
ı	33.	Mike Montgomery	Montana, Stanford, California	677
ı	34.	Denny Crum	Louisville	675
ı	35.	Lon Kruger	UTRGV, Kansas State, Florida, Illinois, UNLV	674
ı	<b>36</b> .		American Int'l (MA), Bowling Green, George Mason, Miami	
ı	37.	Gary Williams	American, Boston College, Ohio State, Maryland	668
	<b>38.</b> 39.	John Wooden	Montana Tech, Washington St. Oklahoma, Indiana, Houston Indiana State, UCLA	664
	40.	Rick Pitino	six schools (currently at Iona)	659
	41.	Ralph Miller	Wichita State, Iowa, Oregon State	657
	42.	Tom Penders	seven schools	649
ı	43.	Gene Bartow	six schools	647
ı	44.	Tom Izzo	Michigan State	643
ı	<b>45</b> .	Greg Kampe	Oakland	642
ı	46. 47.	Billy Tubbs Homer Drew	Southwestern (TX), Lamar (2x), Oklahoma, TCU	641 640
	47.		Bethel (IN), Indiana-South Bend, Valparaiso Pacific Lutheran (WA), Washington St., Washington	
	49.	Hugh Durham	Florida State, Georgia, Jacksonville	633
	50.	Tubby Smith	seven schools (currently at High Point)	631
	51.	Mark Few	Gonzaga	630
	52.	Norm Sloan	Presbyterian, The Citadel, Florida (2x), NC State	624
	53.	Steve Alford	six schools (currently at Nevada)	622
	54.	Stew Morrill	Montana, Colorado State, Utah State	620
	55. <b>56.</b>	Ben Braun	Siena Heights (MI), Eastern Michigan, California, Rice <b>Hofstra</b> , <b>Villanova</b>	615 <b>612</b>
	50. 57.	Jay Wright Bob McKillop	Davidson	607
ı	58.	Bruce Pearl	Southern Indiana, Milwaukee, Tennessee, Auburn	
L				3.00

#### **TERRIFIC TENURE**

In his first 10 seasons, Jim Larrañaga has led Miami to 13 more wins (200) than it had in any prior 10-year stretch (187 from 1958-59 to 1967-68). The six 20-win campaigns in Coach L's tenure are over half of the program's previous total (11) and match the full prior total since the rebirth (1985-86). Miami's four NCAA Tournament trips under Coach L are two shy of its previous total, including just one short of its combined total after the rebirth. The Hurricanes' six postseason trips in their first seven campaigns under Coach L match the program record for any seven-year span.

2011-12: 20-13 (9-7 ACC; T4th); NIT Second Round 2012-13: 29-7 (15-3 ACC; 1st), NCAA Tournament Sweet 16 2013-14: 17-16 (7-11 ACC; 10th), no postseason **2014-15:** 25-13 (10-8 ACC; T6th), NIT Final **2015-16:** 27-8 (13-5 ACC; T2nd), NCAA Tournament Sweet 16

2016-17: 21-12 (10-8; T7th), NCAA Tournament First Round 2017-18: 22-10 (11-7; T3rd), NCAA Tournament First Round 2018-19: 14-18 (5-13 ACC; T11th), no postseason 2019-20: 15-16 (7-13 ACC; T10th), postseason play canceled due to COVID-19

2020-21: 10-17 (4-15 ACC, 13th), no postseason

@CanesCoachL

@CanesAllAccess

Jim Larrañaga Twitter

Blake James Twitter



# HEAD COACH JIM LARRAÑAGA

11th Season At Miami | 38th Season Overall

#### Alma Mater: Providence, 1971 | Hometown: Bronx, N.Y.

#### LARRAÑAGA'S CAREER

1971-76	Davidson Assistant Coach
1976-77	Geronemo BC Player/Coach
1977-79	American Int'l Head Coach
1979-86	Virginia Assistant Coach
1986-97	Bowling Green Head Coach
1997-2011	George Mason Head Coach
2011-pres.	Miami Head Coach

#### **EDUCATION**

Archbishop Molloy High School, 1967 Providence College, 1971 (B.A. Economics)

#### **NCAA APPEARANCES**

1999 - George Mason - First Round 2001 - George Mason - First Round

2006 - George Mason - Final Four 2008 - George Mason - First Round

2011 - George Mason - Second Round

2013 - Miami - Sweet 16 2016 - Miami - Sweet 16

2017 - Miami - First Round

2018 - Miami - First Round

#### **NIT APPEARANCES**

1990 - Bowling Green - First Round 1991 - Bowling Green - First Round 1997 - Bowling Green - First Round 2002 - George Mason - Opening Round

2004 - George Mason - Round of 16 2009 - George Mason - First Round 2012 - Miami - Round of 16

2015 - Miami - Final

#### **CIT APPEARANCES**

2010 - George Mason - First Round

#### PLAYING CAREER

Archbishop Molloy High School, 1963-67 Providence College, 1968-71 1971 NBA Draft sixth-round pick (Detroit) Geronemo BC (Belgium), 1976-77

#### NATIONAL COACHING HONORS

Associated Press - 2013 Naismith - 2013 Rupp - 2013 USBWA Henry Iba - 2013 Clair Bee - 2006

#### **REGION COACHING HONORS**

USBWA District IV - 2016, 2013 (2x) NABC All-District II - 2013

#### CONFERENCE COACHING HONORS

ACC - 2016, 2013 (2x) CAA - 2011, 1999 (2x) MAC - 1997

#### **TEAM SUCCESS**

18 postseason appearances (six at Miami) Nine NCAA Tournament beths (four at Miami) Eight NIT appearances (two at Miami) 12 20-win campaigns (six at Miami) 21 10-win conference seasons (six at Miami)

In his 10 seasons at the University of Miami, head coach Jim Larrañaga has led the Hurricanes to four NCAA Tournament appearances, including two trips to the Sweet 16, and won the 2013 ACC regular-season and tournament titles. He has been named the Associated Press, Naismith, USBWA and Henry Iba National Coach of the Year, twice was both the ACC and USBWA District Coach of the Year and was the 2013 NABC District Coach

LARRAÑAGA'S CAREER RECORDS				
School	Years	Overall	Conf.	
American International	1977-79 (2)	27-26	n/a	
Bowling Green	1986-97 (11)	170-144	101-85	
George Mason	1997-2011 (14)	273-164	165-79	
Miami	2011-pres. (10)	200-130	91-90	
Overall	37	670-464	357-254	

Larrañaga has posted three 25-win seasons at UM – the only Miami coach to do so – and five in his career. He also has recorded six 20-win campaigns at Miami and 12 in his career. In conference action, the Canes have won nine or more league games in six of 10 seasons, while prior to Larrañaga's arrival, Miami had never won more than eight ACC games in a season. Larrañaga has helped the Canes to 20 postseason victories, including four in the NCAA Tournament (three appearances), 11 in the ACC Tournament (10) and five in the NIT (two).

Miami's 52 total road wins in the past 10 seasons are fourth-most among ACC teams during Larrañaga's tenure and its 86 total victories away from home place fourth. During that same stretch, the Hurricanes are fifth in overall ACC wins (91), as well as sixth both ACC road (34) and home victories (57). In the six years prior to Larrañaga's arrival, when the ACC had only 12 teams, Miami was tied for ninth in ACC victories (36) and won just 10 total ACC road games.

Miami has seen unprecedented fan interest in the program under Larrañaga. In 2017-18, for the third straight season, Miami sold out its season-ticket allotment at the Watsco Center. The 2015-16 season marked the first time in Miami Hurricanes' history that any team sold out of season tickets.

From 2017-19, Miami was one of two ACC programs, alongside Duke, to have a player selected in each NBA Draft. Four total Hurricanes were picked in that span, including Lonnie Walker IV going No. 18 in 2018.

Miami played in its fourth NCAA Tournament in the past six years in 2017-18, claiming a No. 6 seed in the South Region. The Hurricanes tied for third in the ACC and finished the season with a 22-10 mark, including an 11-7 record in conference play. The Canes were nationally ranked for 15 weeks, reaching as high as No. 6 in the

Freshman Lonnie Walker IV was named Honorable Mention All-ACC, becoming the first freshman allconference honoree in program history. He also was named to the ACC All-Freshman Team. Miami earned road wins over then-No. 12 Minnesota and then-No. 9 North Carolina, the fourth straight year and the sixth time in Larrañaga's seven seasons that the Canes defeated two or more top-15 teams.

The 2015-16 Hurricanes played their way into the NCAA Tournament's Sweet 16 for the second time in four seasons, and just the third time in school history.

In 2012-13, Larrañaga helped Miami to a No. 2 national ranking by both the AP and USA TODAY and a No. 2 seed in the NCAA tournament. At the time, he was the 10th coach in the last 10 years to lead two top-10 programs, as Miami was No. 2 on Feb. 18, 2013, and George Mason was No. 8 in the final Top 25 poll in 2006.

Individually, Shane Larkin earned the ACC Player of the Year and Lute Olson National Player of the Year awards, as well as All-American status and finalist nods for the Bob Cousy, John Wooden and James Naismith player of the year honors before declaring early for the 2013 NBA Draft. Larkin was also the ACC Tournament MVP, on the ACC All-Defensive Team and a Defensive All-American. Durand Scott was the ACC Defensive Player of the Year.

Larrañaga came to Miami after serving as the head coach at George Mason for 14 seasons. He guided the program to five NCAA Tournament appearances (1999, 2001, 2006, 2008, 2011), including an unprecedented run to the 2006 Final Four that captured the nation's attention, as the Patriots defeated Michigan State, North Carolina,

#### WINNINGEST ACTIVE COACHES AT **DIVISION I SCHOOLS (600+ VICTORIES)**

Rank	Name	School	Wins
1.	Mike Krzyzewski	Duke	1,170
2.	Jim Boeheim	Syracuse	982
3.	Bob Huggins	West Virginia	900
4.	Cliff Ellis	Coastal Carolina	798
5.	John Calipari	Kentucky	742
6.	Bill Self	Kansas	729
7.	Rick Barnes	Tennessee	727
8.	Dana Altman	Oregon	690
9.	Jim Larrañaga	Miami	670
10.	Kelvin Sampson	Houston	667
11.	Rick Pitino	lona	659
12.	Tom Izzo	Michigan State	643
13.	Greg Kampe	Oakland	642
14.	Tubby Smith	High Point	631
15.	Mark Few	Gonzaga	630
16.	Steve Alford	Nevada	622
17.	Jay Wright	Villanova	612
18.	Bob McKillop	Davidson	607
19.	Brue Pearl	Auburn	600
List inclu	ides games played thr	ough the 2020-21 sea	son

Wichita State and UConn along the way. Following that run, Larrañaga was selected the 2006 Clair Bee National Coach of the Year.

Larrañaga built the George Mason program into a perennial contender in the highlyregarded Colonial Athletic Association, winning more games than any other coach in program and conference history (273) en route to three conference titles (1999, 2001, 2008).

In 2006, Larrañaga became the first coach at a mid-major school to take his team to the Final Four in 27 years and earned the CAA's first NCAA tournament at-large berth in 20 years. Along the way, he led Mason to a school record in wins, its first-ever national ranking, its first-ever appearance in the Top 10 and its first wins over Top 10 teams.

Larrañaga served as the head coach at Bowling Green for 11 seasons (1986-1997) and at Division II American International for two seasons (1977-79).

At Bowling Green, he made an immediate impact in his first season. In 1986-87, the Falcons were the nation's most improved team under a first-year head coach that took over a program with a losing record, posting a 15-14 record for an eight-game improvement over the previous season. Larrañaga went on to record a 170-144 mark in 11 years at Bowling Green, earning 1997 Mid-American Conference Coach of the Year honors after leading Bowling Green to a 22-10 record, a conference regular season co-championship and a berth in the NIT. The 22 victories were the most by a Bowling Green team in 47 years and the 13 conference wins were the second- highest total in BGSU history.

Larrañaga's 170 victories at Bowling Green ranked second all-time on the Falcons' coaching list and he was only the second coach to record consecutive postseason appearances. Larrañaga led his squad to NIT berths in 1990 (18-11) and again in 1991 (17-13), the first time the Falcons enjoyed back-to-back postseason appearances since the early '60s. Bowling Green won better than 60 percent of its games in Larrañaga's last four years, recording a 70-44 mark during that stretch. The Falcons finished fourth or better in the MAC in five of Larrañaga's 11 seasons and he is among the winningest coaches in MAC history.

Larrañaga received his first head coaching position in 1977 when he was named to the post at American International, a Division II program in Springfield, Mass. Taking over a team that had suffered through five consecutive losing seasons prior to his arrival, Larrañaga turned AIC into a winning program in his first year and compiled a 28-25 mark in two seasons.

Larrañaga's first coaching opportunity came at Davidson College from 1971-76, serving as an assistant coach to Terry Holland. Davidson captured three Southern Conference regular-season championships and an NIT berth in his five years there, and he compiled a 47-12 record doubling as the freshman team coach. In 1976, he left Davidson and spent one season as player-coach for the Geronemo Basketball Club in Belgium.

After his two-year stint at American International, Larrañaga was reunited with Holland

at the University of Virginia in April 1979. An assistant coach under Holland at UVA for seven seasons from 1979-86, he helped the Cavaliers reach the NCAA Final Four on two occasions

(1981 and 1984), finish in the top five of the AP and UPI polls and average more than 24 victories per season.

The Cavaliers were 169-62, won three regular-season Atlantic Coast Conference championships and made four NCAA Tournament appearances in that span. Virginia also made a pair of NIT appearances, winning the NIT Championship in 1980. Larrañaga was on the staff during the careers of three-time National Player of the Year Ralph Sampson and NBA first-round draft choice Olden Polynice.

À 1971 graduate of Providence College with a degree in economics, Larrañaga was a four-year letterman for the Friars. As the team captain in his senior season, he led Providence to a 20-8 record and an NIT appearance. He graduated as the school's fifth all-time leading scorer with 1,258 points and was selected in the sixth round of the draft by the Detroit Pistons of the National Basketball Association. He was the team's top scorer as a sophomore and junior and was named New England's Division I Sophomore of the Year in 1969. He was inducted into the Providence College Hall of Fame in 1991.

Larrañaga and his wife, Liz, have two sons and four grandchildren. Their son, Jay, played for his father at Bowling Green, was the head coach of the NBDL's Erie Bayhawks and is now an assistant coach with the Boston Celtics. Jon was a member of his father's George Mason teams from 1999-2003, earning first team Academic All-America honors for NCAA Division I-AAA schools.

### STUDENT-ATHLETE HONORS AT MIAMI

One All-American
One USBWA All-District IV selection
One USBWA All-District IV selection
One Basketball Times All-District honoree
One ACC Player of the Year
One ACC Defensive Player of the Year
One ACC Skip Prosser Award winner (ACC scholar-athlete of the year)
One ACC Tournament MVP
Two ACC All-Rookie Team members
Four Preseason All-ACC honorees
Five NABC Honors Court designees
Six ACC-All-Defensive Team members
Seven ACC All-Tournament team honorees
Eight ACC Rookie of the Week selections
Eight ACC Player of the Week choices

#### PRIOR TO MIAMI

16 All-ACC honorees

Eight NBA players (five drafted)

Two All-Americans
Two MAC Freshman of the Year designees
Three Dean Ehlers Award winners (CAA
player who best meets criteria of academic
achievement, leadership and community service)
Four MAC All-Freshman Team selections
Eight CAA All-Rookie Team honorees
Nine CAA All-Defensive Team picks
12 All-MAC honorees
28 All-Colonial Athletic Association selections

LARRAÍ	ŇAGA YEAR	-BY-YEAR			
		Overall	Conf.		Post-
Year	School	W-L	W-L	Finish	Season
1977-78	American Int'l	14-13			
1978-79	American Int'l	13-13			
1986-87	Bowling Green	15-14	10-6	3	
1987-88	Bowling Green	12-16	7-9	t-5	
1988-89	Bowling Green	13-15	6-10	t-6	
1989-90	Bowling Green	18-11	9-7	t-3	NIT 0-1
1990-91	Bowling Green	17-13	9-7	t-4	NIT 0-1
1991-92	Bowling Green	14-15	8-8	5	
1992-93	Bowling Green	11-16	8-10	t-6	
1993-94	Bowling Green	18-10	12-6	t-2	
1994-95	Bowling Green	16-11	10-8	t-5	
1995-96	Bowling Green	14-13	9-9	t-6	
1996-97	Bowling Green	22-10	13-5	t-1	NIT 0-1
1997-98	George Mason	9-18	6-10	6	
1998-99	George Mason	19-11	13-3	1	NCAA 0-1
1999-2000	George Mason	19-11	12-4	t-1	
2000-01	George Mason	18-12	11-5	3	NCAA 0-1
2001-02	George Mason	19-10	13-5	2	NIT 0-1
2002-03	George Mason	16-12	11-7	4	
2003-04	George Mason	23-10	12-6	3	NIT 2-1
2004-05	George Mason	16-13	10-8	6	
2005-06	George Mason	27-8	15-3	t-1	NCAA 4-1
2006-07	George Mason	18-15	9-9	5	
2007-08	George Mason	23-11	12-6	2	NCAA 0-1
2008-09	George Mason	22-11	13-5	2	NIT 0-1
2009-10	George Mason	17-15	12-6	4	CIT 0-1
2010-11	George Mason	27-7	16-2	1	NCAA 1-1
2011-12	Miami	20-13	9-7	t-4	NIT 1-1
2012-13	Miami	29-7	15-3	1	NCAA 2-1
2013-14	Miami	17-16	7-11	10	
2014-15	Miami	25-13	10-8	t-6	NIT 4-1
2015-16	Miami	27-8	13-5	t-2	NCAA 2-1
2016-17	Miami	21-12	10-8	t-7	NCAA 0-1
2017-18	Miami	22-10	11-7	t-3	NCAA 0-1
2018-19	Miami	14-18	5-13	t-11	
2019-20	Miami	15-16	7-13	t-10	n/a (COVID)
2020-21	Miami	10-17	4-15	. 10	(00110)
2021-22	Miami	10 17	7 10		
	Overall	670-464	357-2	54	16-18
	Otorun	0.0 101	301 -Z	• •	13 10

#### NBA PLAYERS/DRAFTEES COACHED

NDA PLATERO/UKAFT	EES COACHED
Name	School
Lance Blanks	Virginia
Frank Booker	Bowling Green
Bruce Brown Jr.	Miami
Rick Carlisle	Virginia
Antonio Daniels	Bowling Green
Dewan Hernandez	Miami
DeQuan Jones	Miami
Jeff Jones	Virginia
Andrew Kennedy	Virginia
Jeff Lamp	Virginia
Shane Larkin	Miami
Lewis Latimore	Virginia
Sheldon Mac	Miami
Trey McKinney Jones	Miami
Jason Miskiri	George Mason
Olden Polynice	Virginia
Lee Raker	Virginia
Davon Reed	Miami
Ralph Sampson	Virginia
Tom Sheehey	Virginia
Clinton Venable	Bowling Green
Lonnie Walker IV	Miami
Othell Wilson	Virginia



### HARLOND BEVERLY



THIRD-YEAR SOPHOMORE | GUARD | 6-5 | 195

Detroit, Mich. | Montverde Academy (Fla.)

Opposition Canisius UCF

Florida A&M

vs. Dayton vs. TBD

vs. TBD

Lipscomb vs. Fordham

Stetson NC State

Wake Forest

Syracuse at Duke at Florida State

North Carolina

Florida State at Virginia Tech at Georgia Tech

Notre Dame

at Virginia Georgia Tech at Wake Forest

at Louisville

Virginia at Pittsburgh

Virginia Tech at Boston College at Syracuse

at Florida Atlantic

2021-22

- 20-Point Games: One (zero in 2020-21)

- 10-Point Games: 13 (four in 2020-21)

- Five-Assist Games: Eight (four in 2020-21)

- Double-Doubles: One (one in 2020-21)

- Size, skill and versatility give Miami the flexibility to play him at multiple positions on both offense and defense

- Brings experience and a genuine, youthful enthusiam to the team; fun for everyone to be around and play basketball with
- Has the capability to develop into an elite defender and defensive rebounder at the guard spot
- Logged 20 points on 7-of-12 shooting in 40 minutes of action against NC State (2/5/20), becoming the first Miami freshman to tally 20 points in a game since 1/27/18 when Lonnie Walker IV had 23 versus Florida State
- Became the fifth Miami true freshman-
- then-11th total showing-with a 20-point game in the program's ACC era (2004-05 to present), joining Lonnie Walker IV (three), Bruce Brown, Jr., (three), Durand Scott (three) and Dwayne Collins (one)
- Grabbed eight-plus rebounds in four of the first seven games of 2020-21, including each of the first three, after posting a high of seven in 2019-20
- Connected on multiple 3-pointers in consecutive ACC games, at No. 24/RV Virginia Tech (12/29/20) and against Clemson (1/2/21), after making one or zero in each of the first 21 league games of his career
- Totaled a career-high nine assists at Wake Forest (1/30/21), good for the top mark by a Hurricane since Chris Lykes logged the same amount on 3/8/19 at Virginia Tech
- After appearing in the first 50 games of his career, announced on 2/20/21 as out indefinitely due to a lingering back injury and then, on 2/27/21, ruled out for the remainder of the season, missing the final eight games

As a Sophomore (2020-21): Season did not count towards eligibility due to COVID-19 pandemic ... Played in 19 games, starting 15, before missing the final eight contests due to a lingering back injury ... Averaged 6.7 points, 4.5 rebounds, 3.3 assists and 1.5 steals per game ... Paced the Hurricanes in both assists and steals average, as well as ranked fifth in rebounding ... One of four Power Five players in the nation to average 4.5 rebounds, 3.3 assists and 1.5 steals per game, alongside Oklahoma State's Cade Cunningham, Alabama's Herb Jones and Kansas' Marcus Garrett ... Posted the most single-game assists (nine) by a Hurricane since

2020-21 PRA Opposition North Florida Purdue FGCU Pittsburgh at Virginia Tech North Carolina at NC State
at Boston College
Louisville
at Syracuse
Notre Dame at Florida State at Wake Forest Duke Virginia Tech at Notre Dame Georgia Tech Florida State at Clemson vs. Pittsburgh vs. Clemson vs. Georgia Tech Virginia

	2019-20			
1 3 3 3 3 3 3 3 3 3 3 3 3 3 3 3 3 3 3 3	Opposition	P	R	2 4 4
2	Louisville	9	1	2
ò	Florida Atlantic	14	3	4
ò	at UCF	15	1	4
ļ	Quinnipiac	10		3
3	vs. Missouri State	6	1	1
3	vs. Florida	2	2	1
ò	vs. UConn	7	3	3
3	at Illinois	2	0	0
2	Alabama A&M	12		3
3	vs. Temple	6	0	1
2	Coppin State	3	4	6
2	at Clemson	3	3	1
3	Duke	6	1	1
2	at Louisville	2	0	0
)	Pittsburgh	6	1	5
)	at NC State	6	0	0
2	Florida State	8	3	3 2 6
	at Duke	0	2	3
3	at North Carolina	9	3	2
	Virginia Tech	13	4	6
	at Pittsburgh	11	5	2
	NC State	20	3	3
	at Florida State	14	2	1
	Boston College	9	7	6
	Wake Forest	2	2	3
	at Virginia Tech	0	1	2
	at Notre Dame	12	6	3
	at Georgia Tech	6	1	0

**BEVERLY CAREER / SEASON HIGHS** 

**Points** 20, vs. NC State, 2/5/20 Season: 14, at Virginia Tech, 12/29/20

ACC: 20, vs. NC State, 2/5/20 Rebounds

Career: 11, vs. North Florida, 11/29/20 Season: 11, vs. North Florida, 11/29/20 9, at Virginia Tech, 12/29/20

Assists

Career: 9, at Wake Forest, 1/30/21 Season: 9, at Wake Forest, 1/30/21 9, at Wake Forest, 1/30/21

Steals

Career: 4, vs. Purdue, 12/8/20 Season: 4, vs. Purdue, 12/8/20 3\*, vs. Virginia Tech, 1/28/20

Blocked Shots

Career: 2\*, at Notre Dame, 2/14/21 Season: 2\*, at Notre Dame, 2/14/21 ACC: 2\*, at Notre Dame, 2/14/21

Field Goals Made

Career: 7, vs. NC State, 2/5/20 Season: 6, at Virginia Tech, 12/29/20 ACC: 7, vs. NC State, 2/5/20

Field Goal Attempts

Career: 14, vs. North Carolina, 1/5/21 Season: 14, vs. North Carolina, 1/5/21 14, vs. North Carolina, 1/5/21

3-Point Field Goals Made

Career: 2\*, vs. Clemson, 1/2/21 Season: 2\*, vs. Clemson, 1/2/21

ACC: 2\*, vs. Clemson, 1/2/21 3-Point Field Goal Attempts Career: 7, at Pittsburgh, 2/2/20

Season: 5\*, vs. Jacksonville, 12/19/20 7, at Pittsburgh, 2/2/20

Free Throws Made

Career: 8, at Florida State, 2/8/20 Season: 5, vs. Stetson, 12/4/20 8, at Florida State, 2/8/20

Free Throw Attempts

Career: 10, at Florida State, 2/8/20 Season: 9, vs. North Florida, 11/29/20 ACC: 10, at Florida State, 2/8/20

Minutes

Career: 40, vs. NC State, 2/5/20 Season: 39, vs. FGCU, 12/12/20 40, vs. NC State, 2/5/20

\* Recorded more than once with most recent listed

Chris Lykes on 3/8/19 ... If eligible, would have placed sixth in the ACC in steals per game and No. 12 in assists per game ... Finished No. 15 in ACConly play with 2.93 assists per game ... Tallied double-digit points four times, five-plus rebounds on six occasions, five-plus assists in four outings and multiple steals 10 times, as well as notched one double-double ... Led Miami in assists in a team-best 10 outings, in steals on a co-team-high seven occasions and in both rebounding and blocks thrice ... Recorded Miami's top single-game assist mark (nine) ... Compiled his first double-double with an 11-point, career-high 11-rebound outing in the season opener against North Florida (11/29), adding three steals ... Grabbed eight boards versus Stetson (12/4) ... Entered the starting lineup for the win over Purdue (12/8), notching nine points, nine rebounds, six assists, four steals and two blocks ... Totaled nine points, five rebounds, four assists and two steals against FGCU (12/12) ... Finished with a season-high 14 points, nine rebounds, six assists and two steals, connecting on two 3-pointers, at No. 24/RV Virginia Tech (12/29) ... Scored 10 points and shot 2-of-3 from deep against Clemson (1/2) ... Posted nine points versus North Carolina (1/5) ... Amassed 10 points and five boards at Boston College (1/12) ... Dished out a career-best nine assists at Wake Forest (1/30) ... Scored eight points in the win over Duke (2/1).

As a Freshman (2019-20): One of three Hurricanes to play in all 31 games, earning five starts ... Averaged 7.2 points, 2.3 rebounds and 2.3 assists, second on the team, across 19.9 minutes per game ... Seventh of eight Miami freshmen (six true) with a 20-point game in the ACC era, including the first since Lonnie Walker IV on 1/27/18 ... Tied for the fifth-most minutes (40) in a contest by a Miami freshman in the ACC era ... First Miami

### HARLOND BEVERLY



freshman with a five-assist game since Chris Lykes on 1/31/18 ... Amassed three of the team's six, six-assist games and tied for the second-most made free throws (eight) in a contest by a Hurricane ... Logged double-digit points nine times, five-plus rebounds in three appearances and multiple steals on five occasions, while playing 30-plus minutes in four affairs ... Led Miami with four five-assist performances and with 71 total assists ... Paced the Hurricanes twice each in scoring and rebounding ... Scored nine points against fifth-ranked Louisville (11/5) in his college debut ... Notched 14 points and four assists versus Florida Atlantic (11/8), finishing 6-of-9 from the floor and 2-of-3 beyond the arc ... Posted 15 points on 6-of-11 shooting, adding four assists, in his first road game, a win at UCF (11/12) ... Notched 10 points and went 2-of-4 from deep against Quinnipiac (11/16) ... Scored 12 points and went 6-of-8 at the line versus Alabama A&M (12/14) ... Dished out a season-best six assists versus Coppin State (12/21) ... Limited to three minutes at No. 13/11 Louisville (1/7) due to upper back spasms ... Posted five assists and a season-high two blocks against Pittsburgh (1/12) ... Scored nine points in 35 minutes in his first start, a road affair at North Carolina (1/25) ... Tallied 13 points, including six in the final 42 seconds, plus tied season highs in both assists (six) and steals (three), against Virginia Tech (1/28) in his first home start ... Logged 11 points and five boards in 35 minutes at Pittsburgh (2/2) ... Scored a season-high 20 points against NC State (2/5), finishing 7-of-12 from the floor and 5-of-6 at the line while playing all 40 minutes, also setting season bests in made field goals and minutes ... Scored 14 points at eighth-ranked Florida State (2/8), setting season highs in free throws made (eight) and attempted (10) ... Stuffed the stat sheet with nine points, a season-high seven rebounds, a season-high-tying six assists and two steals against Boston College (2/12), while maki

High School: Graduated from Montverde Academy (Fla.) ... Consensus four-star recruit ... Tabbed as the No. 42 prospect nationally by Rivals, including ninth among shooting guards ... Ranked No. 69 in the country by 247Sports and No. 55 by ESPN ... Averaged 14.0 points per game in his lone year at Montverde, aiding the team to a 22-3 record and a No. 4 spot in the USA TODAY Super 25 Expert Rankings ... Scored a teamhigh 23 points in the GEICO Nationals semifinals against national champion IMG Academy ... Led Southfield Christian (Mich.) to the Class D state championship during his junior season, tallying 23 points, seven rebounds, four assists, eight blocks and six steals in the title game ... Earned Associated Press Class D Player of the Year honors after averaging 16 points, six rebounds, six assists and three steals per game ... Helped his team to the Class D semifinals as a sophomore ... Attended University of Detroit Jesuit as a freshman and scored 51 points in a junior varsity game ... Former Montverde basketball players include Precious Achiuwa, RJ Barrett, Joel Embiid, Luc Richard Mbah a Moute, D'Angelo Russell and Ben Simmons ... Roommate of Achiuwa, now with the Toronto Raptors, during their year together at Montverde.

**Personal:** Full name is Harlond Terrill Beverly ... Goes by "H" ... Born May 31, 2001 ... Parents are Clayton and Rebecca Holmes ... Father works for an energy company and mother works in a senior citizen community ... Has a younger sister, Madison ... First cousin once removed is Jon Berti of the Miami Marlins ... Majoring in sport administration with a minor in sociology ... Favorite athlete is CJ McCollum ... Best sports memory is playing in the 2019 GEICO Nationals ... Committed to Miami over Georgia, Indiana, Kansas and Michigan State.

CAREER	STAT	ISTIC	cs	Total				3-Point Free Throws					6	Rebounds							Scoring						
Year	GP	GS	Min	Avg	FG	FGA	Pct	FG	FGA	Pct	FT	FTA	Pct	Off	Def	Tot	Avg	PF	FO	Ast	TO	Blk	StI	Pts	Avg		
2019-20	31	5	617	19.9	85	210	.405	14	64	.219	40	54	.741	11	60	71	2.3	48	0	71	69	6	21	224	7.2		
2020-21	19	15	545	28.7	51	154	.331	7	47	.149	19	47	.404	6	80	86	4.5	32	0	62	52	6	29	128	6.7		
2021-22																											
TOTAL	50	20	1162	23.2	136	364	.374	21	111	.189	59	101	.584	17	140	157	3.1	80	0	133	121	12	50	352	7.0		



### DENG GAK

### FIFTH-YEAR REDSHIRT JUNIOR | FORWARD | 6-11 | 220

#### Sydney, Australia | Blair Academy (N.J.)

- Height and length are exaftly what the Hurricanes need to protect the rim when the defense
- Offensive game is steadily improving and has expanded his shooting range
- Played in just 15 games over his first three years at Miami after redshirting in 2017-18 and then suffering early season-ending injuries in each of the next two campaigns
- Missed the final 24 games of 2018-19 due to a left knee injury
- Missed the last 24 contests of 2019-20 due to a right knee injury sustained in practice
- Grabbed five rebounds, the second-most of his career, against Purdue (12/8/20) and earned credit from Jim Larrañaga as a key cog in Miami's rally to victory after trailing by 20 points
- At Wake Forest (1/30/21), set or tied a career high in minutes for the third straight game, notching a new top mark of 29, while also making his first collegiate 3-pointer

As a Redshirt Junior (2020-21): Season did not count towards eligibility due to COVID-19 pandemic ... Played in 25 of 27 contests, earning two starts ... Averaged 2.2 points and 3.1 rebounds per game ... Logged 14 blocked shots, third-most on the team, and 19 offensive rebounds, good for fifth-most among Hurricanes ... Grabbed five-plus rebounds eight times, including in five of the final eight games ... Paced the team in blocks five times and in steals once ... Pulled down five rebounds to help Miami rally from a 20-point deficit and beat Purdue (12/8) ... Scored a career-high eight points on 4-of-4 shooting, a career best in makes, in his first ACC road game, at No. 24/RV Virginia Tech (12/29) ... Totaled five boards versus North Carolina (1/5) ... Did not play at Boston College (1/12) because of his left knee ... Amassed six points, a co-team-high five rebounds and a career-high three steals in 20 minutes against Notre Dame (1/24) ... Blocked two shots in 25 minutes of action at No. 16 Florida State (1/27) ... Earned the start at Wake Forest (1/30) and played a career-high 29 minutes, scoring seven points on 3-of-4 shooting, including connecting on his first collegiate 3-pointer ... In the victory over Duke (2/1), tallied six points on 3-of-4 shooting, as well as a career-best two assists ... Notched six boards in 27 minutes against Georgia Tech (2/20) ... Pulled down five rebounds versus No. 11/9 Florida State (2/24) ... Started the regular season finale against Boston College (3/5) and grabbed five boards ... Compiled five rebounds in the first round of the ACC Tournament versus Pittsburgh (3/9) ... Grabbed five rebounds against Georgia Tech (3/11) in the ACC Tournament quarterfinals.

As a Redshirt Sophomore (2019-20): Played in the first seven affairs of the season before suffering a season-ending right knee injury in practice ... Averaged 1.7 points and 2.0 rebounds in 12.0 minutes per game ... Returned to action in the season opener against fifth-ranked Louisville (11/5), recording two rebounds, two blocks and two steals ... Scored four points in the victory at UCF (11/12) ... Notched four points, a season-high four rebounds and two blocks against Quinnipiac (11/16) ... Scored four points in a matchup with his brother, Gorjok, of Florida (11/22) at the Charleston Classic ... Played a careerhigh 20 minutes against UConn (11/24) at the Charleston Classic in his final outing of the

As a Redshirt Freshman (2018-19): Played in eight games, including making one start ... Suffered season-ending left knee injury on Dec. 1 against Yale ... Played at least 11 minutes off the bench in each of his eight games ... Recorded six rebounds and three blocks in 14 minutes of action in his Miami debut against Lehigh (11/9) ... Scored first college points in win over Stephen F. Austin (11/13) ... Made first college start against Yale (12/1), scored five points in season-high 19 minutes.

As a Freshman (2017-18): Redshirted and did not compete.

			_
2021-22			
<u>Opposition</u>	P	R	
Canisius	-	-	
UCF	-	-	
at Florida Atlantic	-	-	
Florida A&M	-	-	
vs. Dayton	-	-	
vs. TBD	-	-	
vs. TBD	-	-	
at Penn State	-	-	
Clemson	-	-	
Lipscomb	-	-	
vs. Fordham	-	-	
Stetson	-	-	
NC State	-	-	
Wake Forest	-	-	
Syracuse	-	-	
at Duke	-	-	
at Florida State	-	-	
North Carolina	-	-	
Florida State	-	-	
at Virginia Tech	-	-	
at Georgia Tech	-	-	
Notre Dame	-	-	
at Virginia	-	-	
Georgia Tech	-	-	
at Wake Forest	-	-	
at Louisville	-	-	
Virginia	-	-	
at Pittsburgh	-	-	
Virginia Tech	-	-	
at Boston College	-	-	
at Syracuse	-	-	

Opposition	Ρ	R	Α
North Florida	-	-	-
Stetson	2	4	0
Purdue	3	5	1
FGCU	3	4	0
Pittsburgh	0	3	0
Jacksonville	0	2	1
at Virginia Tech	8	3	0
Clemson	0	0	0
North Carolina	0	5	0
at NC State	0	1	0
at Boston College	-	-	-
Louisville	2	0	0
at Syracuse	0	3	1
Notre Dame	6	5	0
at Florida State	2	3	0
at Wake Forest	7	3	0
Duke	6	4	2
Virginia Tech	2	1	0
at Notre Dame	0	0	0
Georgia Tech	2	6	0
Florida State	0	5	0
at Clemson	0	2	0
at Virginia	2	0	0
Boston College	0	5	0
vs. Pittsburgh	2	5	0
vs. Clemson	4	4	0
vs. Georgia Tech	3	5	0

2019-20				
Opposition	Р	R	<u>A</u>	<u>Op</u>
Louisville	0	2	0	Leh
Florida Atlantic	0	0	0	Ste
at UCF	4	2	0	Bet
Quinnipiac	4	4	0	VS.
vs. Missouri State	0	0	0	VS.
vs. Florida	4	3	0	VS.
vs. UConn	0	3	1	Rut
at Illinois	-	-	-	VS.
Alabama A&M	-	-	-	at F
vs. Temple	-	-	-	Ho
Coppin State	-	-	-	Flo
at Clemson	-	-	-	Cai
Duke	-	-	-	NC
at Louisville	-	-	-	at L
Pittsburgh	-	-	-	at F
at NC State	-	-	-	Wa
Florida State	-	-	-	No
at Duke	-	-	-	at S
at North Carolina	-	-	-	Flo
Virginia Tech	-	-	-	Virg
at Pittsburgh	-	-	-	at \
NC State	-	-	-	Not
at Florida State	-	-	-	at N
Boston College	-	-	-	Cle
Wake Forest	-	-	-	at E
at Virginia Tech	-	-	-	Ge
at Notre Dame	-	-	-	at \
at Georgia Tech	-	-	-	at [
Virginia	-	-	-	Pitt
Syracuse	-	-	-	at \
vs. Clemson	-	-	-	VS.
				VS.

2018-19			
Opposition	Р	R	1
Lehigh	0	6	- 1
Stephen F. Austin	2	4	
Bethune-Cookman	2	3	(
vs. La Salle	4	7	1
vs. Fresno State	2	1	
vs. Seton Hall	4	3	(
Rutgers	1	6	
vs. Yale	5	3	(
at Penn	-	-	
Houston Baptist	-	-	
Florida Atlantic	-	-	
Campbell	-	-	
NC State	-	-	
at Louisville	-	-	
at Florida State	-	-	
Wake Forest	-	-	
North Carolina	-	-	
at Syracuse	-	-	
Florida State	-	-	
Virginia Tech	-	-	
at Virginia	-	-	
Notre Dame	-	-	
at North Carolina	-	-	
Clemson	-	-	
at Boston College	-	-	
Georgia Tech	-	-	
at Wake Forest	-	-	
at Duke	-	-	
Pittsburgh	-	-	
at Virginia Tech	-	-	
vs. Wake Forest	-	-	
vs. Virginia Tech			

GAK CAREER / SEASON HIGHS	
Points	
Career: 8, at Virginia Tech, 12/29/20	0
Season: 8, at Virginia Tech, 12/29/20	0

8, at Virginia Tech, 12/29/20 Rebounds

Career: 7~, vs. La Salle, 11/25/18 Season: 6, vs. Georgia Tech, 2/20/21 6, vs. Georgia Tech, 2/20/21

Career: 2, vs. Duke, 2/1/21 Season: 2, vs. Duke, 2/1/21 ACC: 2, vs. Duke, 2/1/21

Steals

Career: 3, vs. Notre Dame, 1/24/21 Season: 3, vs. Notre Dame, 1/24/21 3, vs. Notre Dame, 1/24/21

Blocked Shots

Career: 3, vs. Lehigh, 11/9/18 Season: 2\*, at Florida State, 1/27/21 ACC: 2\*, at Florida State, 1/27/21

Field Goals Made

Career: 4, at Virginia Tech, 12/29/20 Season: 4, at Virginia Tech, 12/29/20 ACC: 4, at Virginia Tech, 12/29/20

Field Goal Attempts
Career: 6\*, vs. Notre Dame, 1/24/21 Season: 6, vs. Notre Dame, 1/24/21 ACC: 6, vs. Notre Dame, 1/24/21 3-Point Field Goals Made

Career: 1, at Wake Forest, 1/30/21 Season: 1, at Wake Forest, 1/30/21 ACC: 1, at Wake Forest, 1/30/21
3-Point Field Goal Attempts

Career: 1\*,at Wake Forest, 1/30/21 Season: 1\*,at Wake Forest, 1/30/21 1, at Wake Forest, 1/30/21

Free Throws Made

Career: 3~, vs. Yale, 12/1/18 Season: 1\*, vs. FGCU, 12/12/20

N/A Free Throw Attempts

Career: 4~, vs. Yale, 12/1/18 Season: 2, vs. FGCU, 12/12/20 1\*, vs. North Carolina, 1/5/21

Minutes

Career: 29, at Wake Forest, 1/30/21 Season: 29, at Wake Forest, 1/30/21 29, at Wake Forest, 1/30/21

\* Recorded more than once with most recent listed

High School: Member of the 2017 Jordan Brand Classic Regional Team ... Ranked No. 91 nationally by ESPN, including No. 16 among power forwards and first in New Jersey ... Joined former Miami teammate Dejan Vasiljevic on the Australian U19 team, averaging 4.0 points, 4.1 rebounds and 0.7 blocks for the Emus at the 2015 FIBA World Championship ... Played high school basketball at Australia's Centre of Excellence before attending Blair Academy in New Jersey ... Other Blair grads include NBA players Luol Deng, Charlie Villanueva and Royal Ivey ... Played on the AAU circuit for the PSA Cardinals ... Pangos All-American Camp Top 30 Cream of the Crop Game ... A long shot blocker who protects the rim with his 7-foot-5-inch wingspan ... A versatile big man who can run the floor and hit the mid-range jump shot ... Committed to Miami over Connecticut, Florida and Kansas.

Personal: Born May 12, 1998, in Cairo ... Moved to Australia at three months old ... Of Dinka descent ... Older brother, Gorjok, plays for ERA Nymburk in the Czech Republic after spending one year at California Baptist and four at Florida ... Younger brother, Akoldah, plays for the Illawarra Hawks of the NBL ... Moved to New Jersey in the fall of 2015 to begin his career at Blair Academy ... Earned a bachelor's degree from Miami in May 2021 after majoring in sociology with a minor in sport administration ... Enrolled in Miami's liberal arts graduate program.

CAREER	CAREER STATISTICS											Throws	S		Rebounds							Scoring				
Year	GP	GS	Min	Avg	FG	FGA	Pct	FG	FGA	Pct	FT	FTA	Pct	Off	Def	Tot	Avg	PF	FO	Ast	TO	Blk	Stl	Pts	Avg	
2017-18	DN	)																								
2018-19	8	1	117	14.6	8	24	.333	0	1	.000	4	10	.400	16	17	33	4.1	15	0	5	3	9	1	20	2.5	
2019-20	7	0	84	12.0	5	8	.625	0	0	.000	2	6	.333	4	10	14	2.0	7	0	1	2	4	4	12	1.7	
2020-21	25	2	347	13.9	25	54	.463	1	4	.250	3	7	.429	19	59	78	3.1	25	0	5	12	14	8	54	2.2	
2021-22																										
TOTAL	40	3	548	13.7	38	86	.442	1	5	.200	9	23	.391	39	86	125	3.1	47	0	11	17	27	13	86	2.2	

<sup>~</sup> Regular season game at neutral site





### FILIPPOS GKOGKOS

THIRD-YEAR SOPHOMORE | GUARD | 6-3 | 195

#### Athens, Greece | International School of Bucharest (Romania)

- A brilliant student who brings an energetic personality to the team
- Solid shooter and ball-handler
- Six of the 11 minutes he played over his first two seasons as a Hurricane came against North Carolina (1/25/20) at the Dean E. Smith Center

As a Sophomore (2020-21): Season did not count towards eligibility due to COVID-19 pandemic ... Played in four games, all against conference foes ... Finished the year with one rebound in seven minutes of action ... Took classes remotely from Romania during the fall and returned to Miami in January, rejoining the team in advance of its win over No. 16/18 Louisville (1/6/21) ... Made his season

2021-22 Opposition	Р	R
Canisius	<u></u>	-
UCF		
at Florida Atlantic	_	
Florida A&M	_	
vs. Davton	_	-
vs. TBD		
vs. TBD	-	-
at Penn State	-	-
Clemson	-	-
Lipscomb	-	-
vs. Fordham	-	-
Stetson	-	-
NC State	-	-
Wake Forest	-	-
Syracuse	-	-
at Duke	-	-
at Florida State	-	-
North Carolina	-	-
Florida State	-	-
at Virginia Tech	-	-
at Georgia Tech	-	-
Notre Dame	-	-
at Virginia	-	-
Georgia Tech	-	-
at Wake Forest	-	-
at Louisville	-	-
Virginia	-	-
at Pittsburgh	-	-
Virginia Tech	-	-
at Boston College	-	-
at Syracuse	-	-

2020-21			
Opposition	Р	R	Α
North Florida	-	-	-
Stetson	-	-	-
Purdue	-	-	-
FGCU	-	-	-
Pittsburgh	-	-	-
Jacksonville	-	-	-
at Virginia Tech	-	-	-
Clemson	-	-	-
North Carolina	-	-	-
at NC State	-	-	-
at Boston College	-	-	-
Louisville	-	-	-
at Syracuse	-	-	-
Notre Dame	-	-	-
at Florida State	0	0	0
at Wake Forest	-	-	-
Duke	-	-	-
Virginia Tech	-	-	-
at Notre Dame	-	-	-
Georgia Tech	0	0	0
Florida State	0	1	0
at Clemson	-	-	-
at Virginia	0	0	0
Boston College	-	-	-
vs. Pittsburgh	-	-	-
vs. Clemson	-	-	-
vs. Georgia Tech	-	-	-

2019-20	_	_	
Opposition	Р	R	/
Louisville	-	-	
Florida Atlantic	-	-	
at UCF	-	-	
Quinnipiac	0	0	-
vs. Missouri State	-	-	
vs. Florida	-	-	
vs. UConn	-	-	
at Illinois	-	-	
Alabama A&M	-	-	
vs. Temple	-	-	
Coppin State	0	2	-
at Clemson	-	-	
Duke	-	-	
at Louisville	-	-	
Pittsburgh	-	-	
at NC State	0	0	
Florida State	-	-	
at Duke	0	0	-
at North Carolina	0	0	-
Virginia Tech	-	-	
at Pittsburgh	-	-	
NC State	-	-	
at Florida State	0	1	-
Boston College	0	0	-
Wake Forest	-	-	
at Virginia Tech	-	-	
at Notre Dame	-	-	
at Georgia Tech	-	-	
Virginia	-	-	
Syracuse	-	-	
vs. Clemson	-	-	

ACC:

debut at No. 16 Florida State (1/27) ... Also earned playing time versus Georgia Tech (2/20) and No. 11/9 Florida State (2/24), as well as on the road against the reigning national champion, No. 21/20 Virginia (3/1).

As a Freshman (2019-20): Joined the team as a walk-on ... Appeared in seven games, including five in ACC play ... Totaled three rebounds and one steal in 14 minutes of action ... Made his Miami debut against Quinnipiac (11/16) ... Grabbed two rebounds versus Coppin State (12/21) ... Played a seasonhigh six minutes at North Carolina (1/25) and recorded his first steal ... Pulled down a rebound at eighthranked Florida State (2/8).

High School: Graduated from the International School of Bucharest in Romania ... Played for Ka Sam Basketball Club ... Aided his team to a third-place finish in the Romanian Basketball Federation tournament in 2019 ... Ranked as a top-five player in the league after averaging 23 points, 12 rebounds and four assists per game ... Helped his team finish second in 2018 after tallying 20 points, 11 boards and five assists per contest ... Finished in fourth place in Romania in 2017 and took second in 2016 ... Competed in national and international fencing tournaments, including winning the Romanian U16 title in

GKOGKOS CAREER / SEASON HIGHS Points Career: N/A Season: N/A ACC: N/A Rebounds Career: 2, vs. Coppin State, 12/21/19 Season: 1, vs. Florida State, 2/24/21 1\*, vs. Florida State, 2/24/21 Assists Career: N/A Season: N/A ACC: Steals Career: 1, at North Carolina, 1/25/20 Season: N/A 1, at North Carolina, 1/25/20 Blocked Shots Career: N/A Season: N/A ACC: N/A Field Goals Made Career: N/A Season: N/A N/A Field Goal Attempts Career: 2, at North Carolina, 1/25/20 Season: 1, at Florida State, 1/27/21 2, at North Carolina, 1/25/20 3-Point Field Goals Made Career: N/A Season: N/A N/A 3-Point Field Goal Attempts Career: N/A Season: N/A ACC: N/A Free Throws Made Career: N/A Season: N/A ACC: Free Throw Attempts Career: N/A Season: N/A ACC: N/A Minutes Career: 6, at North Carolina, 1/25/20 Season: 2\*, vs. Florida State, 2/24/21 6, at North Carolina, 1/25/20

\* Recorded more than once with most recent listed

2017 and U17 crown in 2018, as well as the Greek U20 championship in 2018 ... High school prefect and high honors receipt for his academic success.

Personal: Full name is Filippos Gkogkos ... Name is pronounced Fill-EEP-Ose GO-Gose ... Goes by Filip ... Born June 16, 2001 ... Parents are Anargyros Gkogkos and Theano Milla ... Father is a business executive and mother owns a company ... Has an older brother, Alexandros ... Double-majoring in business analytics and finance, with a minor in political economy business ... Favorite athlete is LeBron James because of his athletic ability, accomplishments, community involvement and personality ... Best sports memory is winning the Romanian national title in 2015, the year before starting high school ... Chose Miami because of its great business school, receiving an academic scholarship and the opportunities the University provides ... Also considered attending Drexel, Hofstra, North Carolina and San Diego.

CAREER	CAREER STATISTICS					Total					Free	Throws	5		Rebo	unds						Scoring				
Year	GP	GS	Min	Avg	FG	FGA	Pct	FG	FGA	Pct	FT	FTA	Pct	Off	Def	Tot	Avg	PF	FO	Ast	TO	Blk	StI	Pts	Avg	
2019-20	7	0	14	2.0	0	3	.000	0	0	.000	0	0	.000	1	2	3	0.4	1	0	0	0	0	1	0	0.0	
2020-21	4	0	6	1.5	0	1	.000	0	0	.000	0	0	.000	1	0	1	0.3	0	0	0	0	0	0	0	0.0	
2021-22																										
TOTAL	11	0	20	1.8	0	4	.000	0	0	.000	0	0	.000	2	2	4	0.4	1	0	0	0	0	1	0	0.0	





# BENSLEY JOSEPH

#4

FIRST-YEAR FRESHMAN | GUARD | 6-1 | 195

#### Arlington, Mass. | Putnam Science Academy (Conn.)

- True point guard with strong knowledge of how to quarterback his team on the offensive end
- Relentless defender who is physically prepared to come in as a freshman because of his strength and athletic ability

High School: Graduated from Putnam Science Academy (Conn.) ... Consensus top-150 recruit, unanimously considered the best prospect in Connecticut ... Considered a four-star recruit by ESPN, 247Sports and the 247Sports Composite ... Ranked No. 80 overall and No. 14 among point guards by ESPN ... Placed No. 126 in the 247 rankings, including No. 19 at his position ... Tabbed as the No. 103 recruit, including No. 16 among point guards, by the 247Sports Composite ... Also finished No. 148 in the Rivals rankings, good for No. 27 at his position ... Missed his entire senior season with a left ankle injury sustained in a scrimmage ... Attended Cushing Academy (Mass.) as a junior and served as the team captain ... Averaged 15.4 points, 7.2 rebounds and 6.8 assists per game,

en route to Class AA All-NEPSAC honors ... Went to his hometown Arlington High School (Mass.) for two years ... Played on the soccer team as a sophomore ... The Detroit Pistons' Hamidou Diallo also graduated from Putnam, while the Milwaukee Bucks' Pat Connaughton also hails from Arlington, Mass.

**Personal:** Full name is Bensley Ralph Joseph ... Goes by Benz ... Born Feb. 18, 2002, in Miami ... Lived in Miami for the first eight months of his life, before moving to Massachusetts ... Mother is Rachel Lamonge ... Does not have any siblings ... Majoring in entrepreneurship ... Favorite athlete is Damian Lillard because he is a realist on and off the court, as well as a reliable late-game player ... Best sports memory is hitting a buzzer-beating jump-shot against Canterbury School as a junior and getting mobbed by his teammates ... Committed to Miami over Boston College, Georgetown, Marquette and Providence ... Chose Miami because he felt the staff valued his game and showed the most interest.

2021-22		_	
Opposition	P	R	<u>A</u>
Canisius	-	-	-
UCF	-	-	-
at Florida Atlantic	-	-	-
Florida A&M	-	-	-
vs. Dayton	-	-	-
vs. TBD	-	-	-
vs. TBD	-	-	-
at Penn State	-	-	-
Clemson	-	-	-
Lipscomb	-	-	-
vs. Fordham	-	-	-
Stetson	-	-	-
NC State	-	-	-
Wake Forest	-	-	-
Syracuse	-	-	-
at Duke	-	-	-
at Florida State	-	-	-
North Carolina	-	-	-
Florida State	-	-	-
at Virginia Tech	-	-	-
at Georgia Tech	-	-	-
Notre Dame	-	-	-
at Virginia	-	-	-
Georgia Tech	-	-	-
at Wake Forest	-	-	-
at Louisville	-	-	-
Virginia	-	-	-
at Pittsburgh	-	-	-
Virginia Tech	-	-	-
at Boston College	-	-	-
at Syracuse	-	-	-

JOSEPH CAREER / SEASON HIGHS
Points
Career: N/A
Season: N/A
ACC: N/A
Rebounds
Career: N/A
Season: N/A
ACC: N/A
Assists
Career: N/A
Season: N/A
ACC: N/A
Steals
Career: N/A
Season: N/A
ACC: N/A
Blocked Shots
Career: N/A
Season: N/A
ACC: N/A
Field Goals Made
Career: N/A
Season: N/A
ACC: N/A
Field Goal Attempts
Career: N/A
Season: N/A
ACC: N/A
3-Point Field Goals Made
Career: N/A
Season: N/A
ACC: N/A
3-Point Field Goal Attempts
Career: N/A
Season: N/A
ACC: N/A
Free Throws Made
Career: N/A
Season: N/A
ACC: N/A
Free Throw Attempts
Career: N/A
Season: N/A
ACC: N/A
Minutes
Career: N/A
Season: N/A
ACC: N/A

\* Recorded more than once with most recent listed

CAREER STATISTICS TOTAL TOTAL





# KAMERON McGusty

# 23

SIXTH-YEAR REDSHIRT SENIOR | GUARD | 6-5 | 190

#### Katy, Texas | Oklahoma | Sunrise Christian Academy (Kan.)

- 20-Point Games: 13 (seven at Miami; three in 2020-21)
- 10-Point Games: 63 (35 at Miami; 14 in 2020-21)
- 10-Rebound Games: Two (all at Miami; zero in 2020-21)
- Five-Assist Games: Three (all at Miami; two in 2020-21)
- Double-Doubles: Two (both at Miami; zero in 2020-21)
- Experienced, multi-dimensional offensive player who will counted upon as a leader on and off the court
- After getting in the best shape of his life, as well as improving his athletic ability, 3-point range and overall game in advance of the 2020-21 season, continued to further that development heading into 2021-22
- Dropped body fat by eight percent (12 to four) between August 2019 and October 2021, while upping his vertical jump by seven inches
- Wore No. 20 both years at Oklahoma
- Recorded the first double-digit rebounding output (10) and first double-double of his career in his first road game at Miami, a victory at UCF (11/12/19)
- Logged three-plus assists in six of his first nine games as a Hurricane, including hitting that figure in four straight games, after doing so twice in two seasons at Oklahoma
- Tallied five-plus rebounds in eight of his first 16 games at Miami after doing so three times in two years as a Sooner
- Earned Co-ACC Player of the Week distinction on 12/23/19 after averaging 20.0 points on 58.3 percent shooting to go along with 7.5 boards in Miami's wins over Temple (12/17/19) and Coppin State (12/23/19)
- Averaged 15.6 points in wins and 8.8 points in losses during the 2019-20 season, plus missed three additional defeats due to back spasms
- Scored 15 points of his 18 points in the second half in the win over Purdue (12/8/20) to help Miami rally back from down by 20, including giving the team the lead on a pair of free throws with 1:36 left, notching a three-point play with 42.3 ticks to go and icing the game with two more free throws with three seconds left
- After missing seven of the prior eight games due to a right hamstring injury, returned to action at Syracuse (1/19/21) and scored nine points to eclipse 1,000 total in his career, reaching quadruple digits in his 97th collegiate outing
- Of his career-high seven assists at Clemson (2/27/21), five came in the first 11 minutes alone, already good for a career best
- Logged 14 points and four assists in the ACC Tournament wins over both Pittsburgh (3/9/21) and Clemson (3/10/21), giving him six outings in a span of seven games with at least four assists after previously reaching that mark only three times as a collegian
- Tallied game highs in points (25) and rebounds (season-high-tying seven) in the ACC Tournament quarterfinals against Georgia Tech (3/11/21), finishing 10-of-16 from the floor to set a career best in makes, as well as tying for the third-most points and second-most made field goals by a Hurricane in ACC Tournament play

2021-22	P	R	١.
Opposition Canisius		ĸ	-
UCF	-	-	
at Florida Atlantic	-	-	
Florida A&M	-	-	
	-	-	
vs. Dayton vs. TBD	-	-	
vs. TBD	-	-	
at Penn State	-	-	
	-	-	
Clemson	-	-	
Lipscomb	-	-	
vs. Fordham	-	-	
Stetson	-	-	
NC State	-	-	
Wake Forest	-	-	
Syracuse	-	-	
at Duke	-	-	
at Florida State	-	-	
North Carolina	-	-	
Florida State	-	-	
at Virginia Tech	-	-	
at Georgia Tech	-	-	
Notre Dame	-	-	
at Virginia	-	-	
Georgia Tech	-	-	
at Wake Forest	-	-	
at Louisville	-	-	
Virginia	-	-	
at Pittsburgh	-	-	
Virginia Tech	-	-	
at Boston College	-	-	
at Syracuse	-	-	

Opposition	Р	R	<u>A</u>
North Florida	10	7	4
Stetson	11	2	3
Purdue	18	5	2
FGCU	3	0	1
Pittsburgh	-	-	-
Jacksonville	-	-	-
at Virginia Tech	-	-	-
Clemson	9	1	0
North Carolina	-	-	-
at NC State	-	-	-
at Boston College	-	-	-
Louisville	-	-	-
at Syracuse	9	0	1
Notre Dame	20	3	3
at Florida State	13	4	3
at Wake Forest	17	5	2
Duke	6	3	2
Virginia Tech	18	4	2
at Notre Dame	12	5	3
Georgia Tech	8	5	4
Florida State	12	4	4
at Clemson	6	4	7
at Virginia	14	5	1
Boston College	27	6	5
vs. Pittsburgh	14	4	4
vs. Clemson	14	1	4
vs. Georgia Tech	25	7	1

2017-18 (at Oklahon

vs. Arkansas

vs. Portland vs. Oregon North Texas

Northwestern at TCU Oklahoma State

at West Virginia Texas Tech

at Oklahoma State

vs. USC at Wichita State Northwestern State

UTSA

TCU

Kansas

at Texas West Virginia at Iowa State

Texas at Kansas

at Texas Tech

Kansas State

vs. Rhode Island

at Baylor Iowa State 2020-21

Opposition Louisville Florida Atlantic

Quinnipiac vs. Missouri State vs. Florida

vs. UConn at Illinois Alabama A&M

vs. Temple Coppin State at Clemson Duke

at Louisville

Pittsburgh at NC State Florida State

Virginia Tech at Pittsburgh

NC State

at Duke at North Carolina

at UCF

Doston Conege	12		
Wake Forest	11	5	0
at Virginia Tech	21	4	1
at Notre Dame	5	2	1
at Georgia Tech	11	5	1
Virginia	0	2	0
Syracuse	13	4	1
vs. Clemson	12	3	1
			_
2016-17 (at Ok Opposition	lahom P	a) R	,
Northwestern State	3	1	2
vs. Tulane	4	2	2
vs. Northern Iowa	3	1	(
vs. Clemson	14	1	(
Abilene Christian	6	2	3
Northern Colorado	6	3	-1
at Wisconsin	11	1	(
Oral Roberts	8	3	2
Wichita State	0	0	(
Memphis	0	0	-1
vs. Auburn	4	2	- 1
Baylor	9	2	(
at TCU	11	3	3
at Kansas State	20	1	(
Kansas	13	1	- 1
Texas Tech	10	2	- 1
at West Virginia	17	5	1
Iowa State	19	2	0
-4 T	0.4	4	

2016-17 (at Ok Opposition	lahom P	a) R	A
Northwestern State	3	1	-
vs. Tulane	4	2	2
vs. Northern Iowa	3	1	0
vs. Clemson	14	1	0
Abilene Christian	6	2	3
Northern Colorado	6	3	1
at Wisconsin	11	1	0
Oral Roberts	8	3	2
Wichita State	0	0	0
Memphis	0	0	1
vs. Auburn	4	2	1
Baylor	9	2	0
at TCU	11	3	3
at Kansas State	20	1	0
Kansas	13	1	1
Texas Tech	10	2	1
at West Virginia	17		1
Iowa State	19		0
at Texas	21		1
Florida	10		0
Oklahoma State	22		2
at Texas Tech	16	3	1
	11		1
at Iowa State	13		0
Texas	11	2	1
at Oklahoma State	10		1
at Baylor	13		2
Kansas State	7	4	0
at Kansas	14	2	0
TCU	22	1	0

McGUST	Y CAREER	/ SEASON	HIGHS
(Includes t	wo years at	University of	f Oklahoma,
Points			

Career: 28, vs. Coppin State, 12/21/19 Season: 27, vs. Boston College, 3/5/21 27, vs. Boston College, 3/5/21

Rebounds

Career: 10~\*, vs. Temple, 12/17/19 Season: 7^\*, vs. Georgia Tech, 3/11/21 8, at NC State, 1/15/20 ACC:

Assists

28 15 12

Career: 7, at Clemson, 2/27/21 Season: 7, at Clemson, 2/27/21 7, at Clemson, 2/27/21

Steals

Career: 5, vs. Texas, 2/14/17 Season: 3\*, at Notre Dame, 2/14/21 ACC: 3\*, at Notre Dame, 2/14/21

**Blocked Shots** 

Career: 2, vs. Northern Colorado, 11/29/16 Season: 1, at Wake Forest, 1/30/21 1\*, at Wake Forest, 1/30/21

Field Goals Made

Career: 10<sup>^</sup>, vs. Georgia Tech, 3/11/21 Season: 10<sup>^</sup>, vs. Georgia Tech, 3/11/21 9, vs. Boston College, 3/5/21

Field Goal Attempts

Career: 18, at Clemson, 12/31/19 Season: 16<sup>^</sup>, vs. Georgia Tech, 3/11/21 18, at Clemson, 12/31/19

3-Point Field Goals Made

Season: 4, vs. Boston College, 3/5/21 4, vs. Boston College, 3/5/21 3-Point Field Goal Attempts Career: 9<sup>^</sup>, vs. Clemson, 3/11/20

Career: 5, vs. Coppin State, 12/21/19

Season: 7, vs. Boston College, 3/5/21 ACC: 7\*, vs. Boston College, 3/5/21

Free Throws Made

Career: 8, at Kansas State, 1/7/17 Season: 7<sup>^\*</sup>, vs. Georgia Tech, 3/11/21 6\*, vs. Florida State, 2/24/21

Free Throw Attempts

Career: 10, vs. Purdue, 12/8/20 Season: 10, vs. Purdue, 12/8/20 ACC: 9, at Notre Dame, 2/14/21

Minutes

Career: 44\*, at Virginia Tech, 2/19/20 Season: 41, vs. Virginia Tech, 2/6/21 44, at Virginia Tech, 2/19/20

- \* Recorded more than once with most recent listed
- ^ ACC Tournament
- ~ Regular season game at neutral site

- Earned 2021 ACC All-Tournament Second Team honors by averaging 17.7 points (No. 10 overall, third among those who played

multiple games) and 36.5 minutes per game (ninth overall, fourth among those who played multiple games) and tying for the second-most made field goals in a game with 10

- According to KenPom, committed just 1.21 fouls per 40 minutes in 2020-21, good for the 11th-fewest of any Division I player in the nation, trailing only Baylor's MaCio Teague at the Power Five level

#### As a Redshirt Senior (2020-21): ACC All-Tournament Second Team

Season did not count towards eligibility due to COVID-19 pandemic ... Appeared in 20 games, missing seven due to injury, and made 18 starts ... Averaged 13.3 points, 3.8 rebounds, 2.8 assists and 1.3 steals per outing ... Ranked second on the team in points, assists, steals and minutes (33.2) per game ... One of 15 ACC players with multiple 25-point performances ... Tied for the third-most points (25) and second-most made field goals (10) by a Hurricane in an ACC Tournament game ... Scored double-digit points in 14 contests, with 15-plus in six, 20-plus in three and 25-plus in two, both within the last four games ... Grabbed five-plus rebounds eight times ... Dished out four-plus assists on seven occasions, with a high of seven ... Played at least 30 minutes 16 times, with 35-plus in his final 13 outings and 39-plus twice ... Led Miami in assists nine times and scoring six times, both second-most on the team, as well as in steals six times and rebounds once ... Totaled 10 points, seven rebounds and four assists in the season opener against North Florida (11/29) ... Helped Miami overcome a 20-point deficit in the win over Purdue (12/8), notching 18 points and five boards ... Suffered a hamstring injury just 4:33 into the game against FGCU (12/12), keeping him out for the remainder of the contest and seven of the eight ensuing affairs ... Scored 20 points on 8-of-15 shooting versus Notre Dame (1/24) ... Totaled 13 points, going 3-of-6 from deep, and notching three steals at No. 16 Florida State (1/27) ... Posted 17 points, finishing 7-of-12 overall and 3-of-4 on 3-pointers, at Wake Forest (1/30), adding five rebounds ... Registered 18 points in a season-high 41 minutes against No. 16 Virginia Tech (2/6) ... Compiled 12 points, five rebounds, three assists and a season-high

### KAMERON McGusty



three steals at Notre Dame (2/14) ... Distributed a career-best seven assists at Clemson (2/27) ... Scored 14 points on 6-of-11 shooting at No. 21/20 Virginia (3/1) ... Poured in 25 points—shooting 9-of-12 overall, 4-of-7 from deep and 5-of-5 at the line—in 39 minutes versus Boston College (3/5) in the final game of the regular season, adding six rebounds, five assists and two steals ... Tallied 14 points in the ACC Tournament opening round against Pittsburgh (3/9) ... Scored 14 points in the ACC Tournament second-round win over Clemson (3/10) ... Scored 25 points on 10-of-16 shooting, a career best in makes, to go along with seven rebounds in the ACC Tournament quarterfinals against Georgia Tech (3/11).

#### As a Redshirt Junior (2019-20): Co-ACC Player of the Week (12/23)

Played in 28 games, missing three due to injury, and earned 21 starts, including in each of the first 18 affairs before getting hurt ... Averaged 12.5 points, third on the team, 4.0 rebounds and 1.6 assists over 29.4 minutes, also third-best on the roster, per game ... Shot 43.5 percent from the floor, second among Hurricanes ... Tenth Hurricane—13th honor—to win ACC Player of the Week, including the first since Tonye Jekiri on 11/23/15 ... Tied for the most points (28) and assists (six) in a game by a Hurricane, as well as posted the second-highest minute total (44) ... Scored in double figures 21 times, with 15-plus in 10 appearances and 20-plus in four ... Grabbed five-plus rebounds 10 times, including doing so in six of the first 11 games, and notched 10 twice ... Played 30-plus minutes 15 times, 35-plus 10 times and 40-plus thrice ... Paced Miami in scoring on eight occasions and in rebounding twice ... Lone Hurricane with two double-doubles ... Scored 12 points against fifth-ranked Louisville (11/5) in his Miami debut ... Notched a double-double with 17 points and a career-high 10 boards in 35 minutes at UCF (11/12) ... Scored 22 points on 7-of-11 shooting from the floor, including 4-of-6 from deep, and a 4-of-4 mark at the line against Quinnipiac (11/16) ... Totaled 19 points and five boards versus Missouri State (11/21) in the Charleston Classic ... Posted 21 points and six rebounds against Alabama A&M, shooting 9-of-15 from the floor ... Tallied his second double-double in the win over Temple (12/17) at the Barclays Center, posting 12 points and a career-high-tying 10 rebounds ... Poured in 28 points on 9-of-11 shooting from the floor, with a 5-of-7 mark from deep and 5-of-6 tally at the line against Coppin State (12/21), setting career highs in points, made field goals and made 3-pointers, as well as a season high in steals (three) ... Notched 15 points in 41 minutes in the overtime win at Clemson (12/31) ... Compiled 18 points and seven boards at No. 13/11 Louisville (1/7) ... Scored 19 points on 8-o

As a Junior (2018-19): Transferred from the University of Oklahoma ... Sat out season in accordance with NCAA transfer rules.

#### As a Sophomore at Oklahoma (2017-18): Preseason All-Big 12 Team Honorable Mention

Played in 32 games, making eight starts ... Averaged 8.0 points per game in 18.5 minutes per game ... Shot 42.3 percent from field, 33.3 percent from 3-point range and 75.0 percent from free-throw line ... Averaged 8.1 points and shot 40.0 percent (20-50) from 3-point range in Big 12 play ... Had nine games of double-digit scoring, including two games with 20-plus points ... Shot 4-of-6 from the field to score nine points against Omaha (11/12) ... Sunk a pair of 3-pointers and scored eight points against USC (12/8) ... Led Oklahoma reserves with a then-season-high 13 points at Wichita State (12/16), making 3-of-6 attempts from behind the arc ... Produced a career-high-tying 22 points against TCU (12/30) ... Came off bench to shoot 3-of-3 from deep and score 13 points at Texas Tech (2/13) ... Tied his career high with 22 points at Kansas (2/19) ... Scored 18 points with 4-of-7 3-point shooting against lows State (3/2) ... Started and scored nine points in the NCAA Tournament Round of 64 against Rhode Island (3/15).

#### As a Freshman at Oklahoma (2016-17): All Big-12 Team Honorable Mention ... Big 12 All-Newcomer Team ... Big 12 Newcomer of the Week (3/5)

Played in all 31 games with 17 starts ... Averaged 10.9 points and 2.2 rebounds in 24.9 minutes ... Shot 43.0 percent from the field, 35.2 percent from 3-point range and 77.8 percent from the line ... During conference play, led the Sooners with 14.4 points (No. 12 in Big 12), 2.3 rebounds and 1.0 steal in 30.7 minutes per game ... Shot 30-of-79 (38.0 percent) from 3-point range in Big 12 games (No. 11 in Big 12) ... First Oklahoma freshman to earn All-Big 12 honors and All-Newcomer status since Tommy Mason-Griffin in 2009-10 ... Finished third in conference scoring among freshman ... Had a double-figure scoring streak of 15 consecutive outings (Jan. 3-Feb. 21), the longest streak by a Sooner freshman since Jeff Webster (22) in 1990-91 and longest by any Big 12 freshman on the season ... Shot 4-of-4 from the field to score 11 points in first true road game at Wisconsin (12/3) ... Logged 20 points, shooting 5-of-9 from the field and 2-of-3 from 3-point range while making 8-of-9 foul shots, against Kansas State (1/7) ... Made his starting debut versus Kansas (1/10), scoring a team-best 13 points ... Notched 17 points at seventh-ranked West Virginia (1/18) ... Tallied 21 points at Texas (1/23) ... Posted 19 points against lows State (1/21) ... Recorded a career-high 22 points against Oklahoma State (1/30) ... Scored 14 points against Kansas (2/27) ... Tied a career best with 22 points versus TCU (3/4).

High School: Graduated from Sunrise Christian Academy (Kan.) ... Consensus four-star, top-55 recruit ... Ranked as the No. 46 prospect, including the No. 10 shooting guard, by ESPN ... Tabbed as the No. 47 overall player, including seventh among shooting guards, by 247Sports, which placed him No. 41 on its composite list ... Listed as the nation's No. 51 recruit by Rivals ... Attended Seven Lakes High School (Texas) the first three years of his prep tenure ... Averaging 22 points, five rebounds and three rebounds as a junior, winning district offensive player of the year honors and helping team reach the third round of the state playoffs ... Became the first player in his district to win MVP as a sophomore after leading Seven Lakes to a perfect 14-0 mark in district play ... NBA standout Buddy Hield and former Miami basketball player Raphael Akpjeiori also attended Sunrise Christian Academy.

Personal: Full name is Kameron Alexander McGusty ... Goes by Kam ... Born Sept. 9, 1997 ... Parents are Kerol McGusty and Julie Winn ... Father played basketball at Stephen F. Austin ... Mother is a talent acquisition manager ... Has a younger half-sister, Kylie, a younger stepsister, Jayden, and a younger stepbrother, Jackson ... Graduated from Miami in May 2021 after majoring in sport administration with a minor in sociology ... Currently pursuing a second bachelor's degree as an exploratory arts and sciences major ... Favorite athlete is LeBron James because of his influence ... Chose Miami because of the opportunity to play and accomplish his goals ... Committed to Miami over Houston and Virginia Tech.

CAREER	STAT	ISTIC	cs		Total			3-Po	int		Free	Throws	6		Rebo	unds							Sco	ing	
Year	GP	GS	Min	Avg	FG	FGA	Pct	FG	FGA	Pct	FT	FTA	Pct	Off	Def	Tot	Avg	PF	FO	Ast	TO	Blk	Stl	Pts	Avg
2016-17*	31	17	771	24.9	125	291	.430	38	108	.352	49	63	.778	12	55	67	2.2	41	0	27	48	8	24	337	10.9
2017-18*	32	8	592	18.5	90	213	.423	34	102	.333	42	56	.750	12	50	62	1.9	34	0	11	26	1	11	256	8.0
2018-19	DNF	)																							
2019-20	28	21	824	29.4	130	299	.435	38	116	.328	51	68	.750	13	98	111	4.0	35	0	44	64	5	19	349	12.5
2020-21	20	18	664	33.2	98	220	.445	24	75	.320	46	56	.821	10	65	75	3.8	20	0	56	49	1	25	266	13.3
2021-22																									
OKLA.	63	25	1363	21.6	215	504	.427	72	210	.343	91	119	.76	24	105	129	2.0	75	0	38	74	9	35	593	9.4
MIAMI	48	39	1488	31.0	228	519	.439	62	191	.325	97	124	.782	23	163	186	3.9	55	0	100	113	6	44	615	12.8
TOTAL	111	64	2851	25.7	443	1023	.433	134	401	.334	188	243	.774	47	268	315	2.8	130	0	138	187	15	79	1208	10.9
* - at Univ	/ersit	y of C	Oklahor	na																					





# JORDAN MILLER

#11

FOURTH-YEAR JUNIOR | GUARD | 6-7 | 195

#### Middleburg, Va. | George Mason | Loudoun Valley

- 20-Point Games: Six (three in 2020-21)
- 10-Point Games: 50 (17 in 2020-21)
- 10-Rebound Games: Nine (two in 2020-21)
- Five-Assist Games: Two (two in 2020-21)
- Double-Doubles: Seven (two in 2020-21)

- Extremely confident player who can hit open shots and is an outstanding offensive rebounder

- Fun person to play with because of his high basketball IQ, as he makes good decisions on both ends of the court and is an ideal fit for what Miami needs

#### As a Junior at George Mason (2020-21): Third Team All-Atlantic 10 ... DC Paradise Jam All-Tournament Team

Played in 20 of 22 games, logging 18 starts ... Led the team in points (15.8), rebounds (6.1) and minutes (32.9) per outing, while placing third in both assists (2.0) and steals (1.0) ... Finished sixth in the A-10 in offensive rebounds per game (2.4), as well as No. 10 in scoring and No. 11 in field goal percentage (46.3) ... Scored in double figures 17 times, with 15-plus on 13 occasions and 20-plus thrice ... Grabbed five boards in 13 games, with eight-plus in seven of them, reaching double digits twice ... Played 30-plus minutes 16 times, with 35-plus in nine games and over 40 twice ... Compiled two double-doubles ... Posted 19 points, nine rebounds and a career-high-tying nine steals against Belmont (11/27), shooting 8-of-15 ... Set career highs in points (30) and made 3-pointers, while tying a career best in made field goals, against Howard (11/27), finishing 8-of-10 from deep after making his first six attempts and going 10of-15 overall, as well as logging eight rebounds ... Notched 26 points, eight rebounds and a career-best five assists in a thencareer-high 41 minutes at UMass (12/30), finishing 10-of-15 at the line to set a career high in attempts ... Scored 15 points at Dayton (1/2) ... Logged 10 points and eight boards against La Salle (1/13) ... Recorded 22 points at Rhode Island (1/16), shooting 9-of-17 overall and 4-of-8 on 3-pointers ... Tallied 17 points and six boards in a career-best 48 minutes against St.

2021-22			
Opposition	P	R	Α
Canisius	-	-	-
UCF	-	-	-
at Florida Atlantic	-	-	-
Florida A&M	-	-	-
vs. Dayton	-	-	-
vs. TBD	-	-	-
vs. TBD	-	-	-
at Penn State	-	-	-
Clemson	-	-	-
Lipscomb	-	-	-
vs. Fordham	-	-	-
Stetson	-	-	-
NC State	-	-	-
Wake Forest	-	-	-
Syracuse	-	-	-
at Duke	-	-	-
at Florida State	-	-	-
North Carolina	-	-	-
Florida State	-	-	-
at Virginia Tech	-	-	-
at Georgia Tech	-	-	-
Notre Dame	-	-	-
at Virginia	-	-	-
Georgia Tech	-	-	-
at Wake Forest	-	-	-
at Louisville	-	-	-
Virginia	-	-	-
at Pittsburgh	-	-	-
Virginia Tech	-	-	-
at Boston College	-	-	-
at Syracuse	-	-	-

2020-21 (at George	Ma	son)	
Opposition	P	R	Α
vs. Queens (NC)	11	4	1
vs. Belmont	19	9	0
vs. Howard	30	8	2
VMI	-	-	-
Towson	-	-	-
Norfolk State	6	2	4
at UMass	26		5
at Dayton	15	5	2
VCU	6	3	0
Richmond	8	4	3
La Salle	10	8	1
at Rhode Island	22	5	2
St. Joseph's	17	6	2
at St. Joseph's	18	5	1
at St. Bonaventure	19	5	1
at Dayton	16	3	1
Fordham	16	3	4
at VCU	15	9	2
George Washington	14	15	2
La Salle	13	5	5
vs. George Washington	19	10	2
vs. Davidson	15	4	0

2019-20 (at George	Ma P	son)	A		2018-19 (at George Opposition	Mas P	
IVY	9	2	3		Penn	-	-
ngwood	8	3	0		American	-	-
J	25	5	0		at Georgia Southern	-	-
mes Madison	12	6	3		Southern	-	-
yola (MD)	23	8	0		NC Central	-	-
Maryland	6	2	1		vs. Cincinnati	-	-
Old Dominion	7	9	0		vs. Baylor	-	-
. Nebraska	20	8	1		Morgan State	-	-
New Mexico State	8	3	0		at William & Mary	-	-
cksonville State	19	5	0		Vermont	-	-
nerican	8	3	0		James Madison	-	-
ИВC	17	5	0		Navy	-	-
TCU	15	3	0		at Kansas State	-	-
U	11	3	3		at St. Joseph's	-	-
. Bonaventure	8	2	2		St. Bonaventure	-	-
La Salle	13	3	2		Davidson	-	-
George Washington	12	6	1		at Rhode Island	14	1
chmond	12	1	2		at UMass	7	3
//ass	9	7	0		Fordham	9	3
Davidson	1	4	1		at Dayton	5	5
ode Island	11	7	1		George Washington	4	3
St. Bonaventure	15	8	4		at VCU	14	13
UMass	12	4	2		at Richmond	14	8
VCU	11	4	2		La Salle	8	6
eorge Washington	11	4	2		UMass	10	6
Richmond	11	9	2		at St. Bonaventure	10	5
Joseph's	10	6	4		Duquesne	9	11
yton	13	10	2		Richmond	13	10
Duquesne	19	11	1		at Saint Louis	15	9
int Louis	13	5	1		VCU	11	10
Fordham	17	5	4		at George Washington	17	9
. St. Joseph's	19	7	2		vs. George Washington		10
				ıl	vs. St. Bonaventure	13	8

	CAREER / SEASON HIGHS ed at George Mason University)
Points	
Career:	30~, vs. Howard, 11/28/20
Season:	30~, vs. Howard, 11/28/20
ACC:	N/A

Rebounds
Career: 15, vs. George Washington, 2/24/21
Season: 15, vs. George Washington, 2/24/21
ACC: N/A

Assists Career: 5\*, vs. La Salle, 2/27/21 Season: 5\*, vs. La Salle, 2/27/21

ACC: N/A

Steals

Career: 4~\*, vs. Belmont, 11/27/20

Season: 4~, vs. Belmont, 11/27/20 ACC: N/A Blocked Shots

Career: 2\*, vs. LIU, 11/13/19 Season: 1=\*, vs. Davidson, 3/5/21 ACC: N/A

Field Goals Made Career: 10~\*, vs. Howard, 11/28/20 Season: 10~, vs. Howard, 11/28/20

ACC: N/A
Field Goal Attempts
Career: 18\* vs. St. Joseph's 1/20/2

Career: 18\*, vs. St. Joseph's, 1/20/21 Season: 18\*, vs. St. Joseph's, 1/20/21 ACC: N/A

3-Point Field Goals Made Career: 8~, vs. Howard, 11/28/20 Season: 8~, vs. Howard, 11/28/20 ACC: N/A

3-Point Field Goal Attempts
Career: 10~, vs. Howard, 11/28/20

Season: 10~, vs. Howard, 11/28/20 ACC: N/A Free Throws Made

Career: 11, vs. Loyola (MD), 11/19/19 Season: 10, at UMass, 12/30/20 ACC: N/A

Free Throw Attempts
Career: 15, at UMass, 12/30/20

Season: 15, at UMass, 12/30/20 ACC: N/A

ACC:

Minutes
Career: 48, vs. St. Joseph's, 1/20/21
Season: 48, vs. St. Joseph's, 1/20/21

\* Recorded more than once with most recent listed

~ Regular season game at neutral site

= Atlantic 10 Tournament

Joseph's (1/20) ... Notched 18 points in 38 minutes at St. Joseph's (1/23) ... Scored 19 points in 13 minutes at St. Bonaventure (1/30) ... Put up 16 points at Dayton (2/5) ... Compiled 16 points on 7-of-11 shooting against Fordham (2/10) ... Registered 15 points, nine rebounds and three steals in 36 minutes during an overtime win at VCU (2/20) ... Logged a double-double with 14 points and a career-best 15 rebounds versus George Washington (2/24) ... Notched 13 points, a career-high-tying five assists and three steals against La Salle (2/27) to end the regular season ... Tallied a 19-point, 10-rebounds double-double in an A-10 Tournament first-round matchup with George Washington (3/4) ... Capped the season with a 15-point showing versus Davidson (3/5) in the A-10 Tournament quarterfinals, marking his 11th straight game with 13-plus points.

#### As a Sophomore at George Mason (2019-20): Cayman Islands Classic All-Tournament Team

Lone player to start all 32 games for the Patriots ... Led the team in minutes (32.4), while placing second in scoring (12.7) and third in both rebounding (5.3) and steals (1.1), as well as fourth in assists (1.4) ... Scored double-digit points in 23 games, with 15-plus in 10 and 20-plus in three ... Pulled down five-plus boards 18 times, with eight-plus in seven appearances and double figures twice ... Played at least 30 minutes

### JORDAN MILLER



in 24 games, reaching 35 in 16 of them and 38 in four ... Amassed two double-doubles ... Logged a then-career-best 25 points, shooting 10-of-18 to set a career high in makes, five rebounds and two blocks against LIU (11/13) ... Recorded 23 points and eight rebounds in 35 minutes versus Loyola (MD) (11/19), shooting 11-of-13 from the stripe to set a career best in makes and then-career-best in attempts ... Scored 20 points on 7-of-11 shooting against Nebraska (11/26), adding eight boards ... Tallied 19 points on 8-of-13 shooting, including a 3-of-4 clip from deep, versus Jacksonville State (12/3) ... Put up 17 points on 7-of-11 shooting against UMBC (12/21), adding three steals in 35 minutes ... Scored 15 points at TCU (12/30) ... Posted 13 points at La Salle (1/11) ... Recorded 12 points and six boards in 36 minutes at George Washington (1/15) ... Notched 11 points and seven rebounds against Rhode Island (1/28), the first of 12 straight double-digit showings to end the year ... Registered 15 points, eight rebounds and a season-high four assists in 38 minutes at St. Bonaventure (2/1) ... Compiled 11 points and nine boards in 36 minutes at Richmond (2/18) ... Amassed 10 points, six boards and a co-season-best four assists versus St. Joseph's (2/22) ... Tallied a 13-point, 10-rebound double-double against fourth-ranked Dayton (2/25) ... Followed that with another double-double at Duquesne (2/29), totaling 19 points and a then-career-high 11 rebounds in a then-career-best 39 minutes ... Notched 13 points and five boards against Saint Louis (3/4) ... Scored 17 points on 6-of-10 shooting in a then-career-high-tying 39 minutes at Fordham (3/7) to cap the regular season ... Totaled 19 points and seven rebounds against St. Joseph's (3/11) in the A-10 Tournament opener, shooting 8-of-13 in 38 minutes.

As a Freshman at George Mason (2018-19): Appeared the final 17 games of the season, starting the last 16 ... Did not play in the first 16 contests due to an initial redshirt plan ... Led the team in rebounding (7.1), offensive rebounding (3.8) and field goal percentage (61.2), while placing third in scoring (10.4) ... Tallied double-digit points 10 times, with 15-plus twice ... Grabbed five-plus rebounds on 13 occasions, with eight-plus nine times and double digits five times ... Played 30-plus minutes in nine games, reaching 35 twice ... Amassed three double-doubles ... Debuted with a 14-point showing at Rhode Island (1/13), shooting 6-of-8 ... Earned his first start at UMass (1/16) and scored seven points ... Posted his first double-double with 14 points and a season-high 13 rebounds at VCU (2/2), shooting 6-of-8 ... Tallied 14 points on 7-of-8 shooting at Richmond (2/6), adding eight boards ... Recorded 10 points and six boards in a season-high 36 minutes against UMass (2/13) ... Had 10 points and five rebounds in 35 minutes at St. Bonaventure (2/17) ... Compiled nine points and 11 rebounds against Duquesne (2/23) ... Notched a 13-point, 10-rebound double-double against Richmond (2/27), shooting 6-of-9 ... Posted 15 points and 10 rebounds at Saint Louis (3/2), shooting 7-of-10 at the line to set season highs in both areas ... Registered an 11-point, 10-rebound double-double against VCU (3/5) ... Scored 17 points on 6-of-6 shooting at George Washington (3/9) in the regular season finale, adding nine boards ... Pulled down 10 rebounds in an A-10 Tournament first-round matchup with George Washington (3/14) ... Ended the year with a 13-point, eight-rebound showing against St. Bonaventure (3/15) in the A-10 Tournament quarterfinals.

**High School:** Graduated from Loudoun Valley High School ... Competed in the prestigious Capital Classic in 2018 ... Set his school's scoring record with over 1,700 career points ... Two-time VHSL all-state honoree ... Selected to The Washington Post First Team All-Met as a senior after helping his team to the state semifinals ... Named the VHSL 4A Player of the Year and a WaPo Second Team All-Met designee as a junior ... Led his team to a 30-1 record and the first state title in school history, notching a game-high 26 points in the championship ... Competed on the track & field team in the high jump and 200m ... Played on the AAU circuit with the D1SA Spartans.

**Personal:** Full name is Jordan Tyler Miller ... Born Jan. 23, 2000 in Anaheim, Calif., and moved to Virginia at age six ... Parents are Jeffery and Donna ... Has three older brothers: Jeffery Jr., Justyn and Jovon, the latter of whom played basketball at Ferrum College ... Majoring in communications studies with a minor in sport administration ... Favorite athlete is Kobe Bryant ... Best sports memory is winning a high school state title ... Chose Miami because he felt it was his best option and the staff showed him they really cared.

CAREER	STAT	ISTIC	cs		Total			3-Po	int		Free	Throws	5		Rebo	unds							Scor	ing	
Year	GP	GS	Min	Avg	FG	FGA	Pct	FG	FGA	Pct	FT	FTA	Pct	Off	Def	Tot	Avg	PF	FO	Ast	TO	Blk	StI	Pts	Avg
2018-19*	17	16	502	29.5	71	116	.612	6	18	.333	29	47	.617	64	56	110	7.1	41	1	11	19	13	14	177	10.4
2019-20*	32	32	1037	32.4	145	324	.448	33	100	.330	82	117	.701	70	98	168	5.3	71	2	46	59	5	34	405	12.7
2020-21*	20	18	660	33.0	118	255	.463	24	72	.333	55	71	.775	48	73	121	6.1	32	0	40	38	7	19	315	15.8
2021-22																									
TOTAL	69	66	2199	31.9	334	695	.481	63	190	.332	166	235	.706	182	227	409	5.9	144	3	97	116	25	67	897	13.0
* - at Geo	rge N	Maso	n Unive	ersity																					





# RODNEY MILLER JR.

#14

SIXTH-YEAR REDSHIRT SENIOR | CENTER | 7-0 | 235

Laurelton, N.Y. | Oak Hill Academy (Va.)

- 10-Point Games: 10 (zero in 2020-21)
- 10-Rebound Games: Two (zero in 2020-21)
- Double-Doubles: One (zero in 2020-21)
- When healthy, his back-to-the-basket game is extremely fundamental, while his left and right jump hooks are both very difficult to guard
- Counted upon to serve as Miami's most reliable inside offensive threat
- Worked hard to rehab his injured knee and reduced his body weight to enter 2021-22 in the best shape of his life
- Dropped over 40 pounds, cut body fat by 13 percent (22 to 9) and improved vertical jump by six inches between August 2019 and October 2021
- Missed the final 21 contests of the 2020-21 season with a right knee injury
- Eighth-oldest DI player in the nation, including fifth at the Power Five level
- Did not start in his first three years at Miami, one of which he redshirted, before starting 28 times in 2019-20, beginning on opening night against fifth-ranked Louisville (11/5/19)
- Placed ninth in field goal percentage at the 2019 Charleston Classic with a 55.0 percent clip (11-of-20)
- After notching double-digit points three previous times in his career, did so five times in a six-game span from 1/15/20 to 2/2/20, including hitting that mark in four consecutive outings
- Averaged 10.7 points and a team-high 6.9 rebounds per game over a 10-outing stretch from 1/15/20 to 2/19/20, while shooting a team-best 63.2 percent (43-of-68) from the floor and 70.0 percent (21-of-30) at the line

As a Redshirt Senior (2020-21): Season did not count towards eligibility due to COVID-19 pandemic ... Appeared in five games, missing the other 22 due to injuries ... Grabbed

2021-22	_			2020-21	_	_		
pposition	Р	R	<u>A</u>	Opposition North Florida	<i>P</i>	<u>R</u>	<u>A</u>	Opposition Louisville
anisius CF	-	-	-		•		0	
	-	-	-	Stetson	2	0		Florida Atlan
Florida Atlantic	-	-	-	Purdue	0	0	0	at UCF
orida A&M	-	-	-	FGCU	0	1	0	Quinnipiac
. Dayton	-	-	-	Pittsburgh	-	-	-	vs. Missouri
. TBD	-	-	-	Jacksonville	0	0	0	vs. Florida
. TBD	-	-	-	at Virginia Tech	-	-	-	vs. UConn
Penn State	-	-	-	Clemson	-	-	-	at Illinois
emson	-	-	-	North Carolina	-	-	-	Alabama A&
pscomb	-	-	-	at NC State	-	-	-	vs. Temple
. Fordham	-	-	-	at Boston College	-	-	-	Coppin State
etson	-	-	-	Louisville	-	-	-	at Clemson
C State	-	-	-	at Syracuse	-	-	-	Duke
ake Forest	-	-	-	Notre Dame	-	-	-	at Louisville
/racuse	-	-	-	at Florida State	-	-	-	Pittsburgh
Duke	-	-	-	at Wake Forest	-	-	-	at NC State
Florida State	-	-	-	Duke	-	-	-	Florida State
orth Carolina	-	-	-	Virginia Tech	-	-	-	at Duke
orida State	-	-	-	at Notre Dame	-	-	-	at North Care
Virginia Tech	-	-	-	Georgia Tech	-	-	-	Virginia Tech
Georgia Tech	-	-	-	Florida State	-	-	-	at Pittsburgh
otre Dame	-	-	-	at Clemson	-	-	-	NC State
Virginia	-	-	-	at Virginia	-	-	-	at Florida Sta
eorgia Tech	-	-	-	Boston College	-	-	-	Boston Colle
Wake Forest	-	-	-	vs. Pittsburgh	-	-	-	Wake Forest
Louisville	-	-	-	vs. Clemson	-	-	-	at Virginia Te
rginia	-	-	-	vs. Georgia Tech	-	-	-	at Notre Dan
Pittsburgh	-	-	-	-				at Georgia Te
rginia Tech	-	-	-					Virginia
Boston College	-	-	-					Syracuse
Syracuse	-	-	-					vs. Clemson

2017-18				2016-17	
Opposition	P	R	<u>A</u>	Opposition	F
Gardner-Webb	0	1	0		
lavy	4	0	0		4
Florida A&M	2	1	0		2
s. La Salle	0	0	0	vs. Stanford	
North Florida	-	-	-	vs. Iowa State	ŀ
it Minnesota	-	-	-		(
s. Princeton	2	0	0		(
Boston University	-	-	-	vs. Wofford	ŀ
t George Washington	-	-	-		(
ıt Hawai'i	-	-	-		(
s. New Mexico State	0	1	0	George Washington	
s. Middle Tennessee	2	0	0	Columbia	
it Pittsburgh	0	0	0		(
it Georgia Tech	0	0	0		(
lorida State	-	-	-	Notre Dame	
it Clemson	-	-	-		(
Duke	-	-	-		•
it NC State	-	-	-	at Duke	
ouisville.	-	-	-	Boston College	
t Florida State	-	-	-	North Carolina	
Pittsburgh	-	-	-		(
it Virginia Tech	2	3	0	at NC State	
Vake Forest	1	0	0	Virginia Tech	
it Boston College	0	0	0		(
/irginia	-	-	-	Georgia Tech	
Syracuse	-	-	-	Clemson	
it Notre Dame	0	0	0	at Virginia	
Boston College	-	-	-	Duke	
it North Carolina	-	-	-	at Virginia Tech	
/irginia Tech	2		0	at Florida State	
s. North Carolina	3	1	0	vs. Syracuse	l
s. Loyola Chicago	-	-	-	vs. North Carolina	4
				vs. Michigan State	(

MILLER JR. CAREER / SEASON HIGHS
Points
Career: 16*, at Pittsburgh, 2/2/20
Season: 2, vs. Stetson, 12/4/20
ACC: 16*, at Pittsburgh, 2/2/20
Rebounds
Career: 13, at Duke, 1/21/20
Season: 1*, vs. FGCU, 12/12/20
ACC: 13, at Duke, 1/21/20
Δeciete

Career: 2\*, at Georgia Tech, 2/29/20 Season: N/A ACC: 2, at Georgia Tech, 2/29/20

ACC: 2, at Georgia Tech, 2/29

Steals

> 7 10

Career: 4, at Georgia Tech, 2/29/20 Season: 2, vs. Stetson, 12/4/20 ACC: 4, at Georgia Tech, 2/29/20 Blocked Shots

Career: 2\*, at Virginia Tech, 2/19/20 Season: 1, vs. Stetson, 12/4/20 ACC: 2\*, at Virginia Tech, 2/19/20

Field Goals Made Career: 6\*, at Pittsburgh, 2/2/20 Season: N/A ACC: 6\*, at Pittsburgh, 2/2/20

Field Goal Attempts
Career: 10, Virginia Tech, 2/19/20
Season: 2, vs. FGCU, 12/12/20
ACC: 10, Virginia Tech, 2/19/20

3-Point Field Goals Made Career: N/A Season: N/A ACC: N/A

3-Point Field Goal Attempts
Career: 1, Virginia Tech, 2/19/20
Season: N/A

ACC: 1, Virginia Tech, 2/19/20

Free Throws Made
Career: 5, at Duke, 1/21/20
Season: 2, vs. Stetson, 12/4/20
ACC: 5, at Duke, 1/21/20
Free Throw Attempts

Career: 6\*, at Duke, 1/21/20 Season: 4, vs. Stetson, 12/4/20 ACC: 6, at Duke, 1/21/20 Minutes

Career: 36, vs. Pittsburgh, 1/12/20 Season: 10, vs. Stetson, 12/4/20 ACC: 36, vs. Pittsburgh, 1/12/20

\* Recorded more than once with most recent listed

a rebound in the season opener against North Florida (11/29) ... Posted two steals and a block in a season-high 10 minutes versus Stetson (12/4) ... Helped Miami rally from a 20-point deficit to beat Purdue (12/8) in the ACC/Big Ten Challenge ... Injured his left groin early against FGCU (12/12) and missed the final 30-plus minutes, as well as the ensuing contest versus Pittsburgh (12/16) ... Returned to the court against Jacksonville (12/19), but departed after 33 seconds of action due to a season-ending right knee injury.

#### As a Redshirt Junior (2019-20): All-ACC Academic Team

Played in 30 of 31 games, missing one due to injury, and earned 28 starts ... Averaged 7.2 points and 5.5 rebounds, second on the team, over 24.1 minutes per game, while shooting a team-high 57.5 percent from the floor ... Tied for No. 15 in ACC-only offensive rebounding (2.0) and tied for No. 20 in ACC-only total rebounding (6.0) ... Registered the fifth-best single-season ACC-only field goal percentage (56.9) in program history ... Recorded two of the four-best single-game field goal marks (5-of-6) and tied for the second-most steals (four) in a game by a Hurricane ... Scored in double figures 10 times and grabbed seven-plus boards 11 times, including 10-plus twice with a high of 13, the second-most by a Hurricane all season ... Blocked multiple shots five times and played 30-plus minutes in eight outings ... Led

### RODNEY MILLER JR.

Miami in scoring twice and in rebounding eight times ... Grabbed nine boards against fifth-ranked Louisville (11/5) in the season opener in his first collegiate start ... Totaled 12 points, his first double-digit performance, on 5-of-6 shooting in 32 minutes against Florida Atlantic (11/8) ... Notched eight points and eight boards versus Missouri State (11/21) in the Charleston Classic ... Scored 10 points against UConn (11/24), also in the Charleston Classic ... In a return to New York, posted 11 points and nine rebounds versus Temple (12/17) at the Barclays Center ... Scored a career-high 16 points at NC State (1/15), shooting 6-of-8 from the floor and 4-of-5 at the line, while adding seven boards ... Logged his first-career double-double with 13 points and a career-best 13 rebounds at eighth-ranked Duke (1/21) ... Notched 13 points on 6-of-8 shooting at North Carolina (1/25) ... Posted 11 points on 5-of-6 shooting, adding eight rebounds, against Virginia Tech (1/28) ... Recorded a fourth consecutive double-digit scoring total with a career-high-tying 16 points at Pittsburgh (2/2), finishing 6-of-9 from the floor and 4-of-4 at the stripe in 33 minutes ... Did not play at eighth-ranked Florida State (2/8) due to a left ankle injury sustained against NC State (2/5) ... Scored 11 points, made all four of his field goals and grabbed seven boards against Boston College (2/12) ... Compiled eight points and 10 rebounds against Wake Forest (2/15) ... Put up 10 points in a career-high 35 minutes in the triple-overtime win at Virginia Tech (2/19), his seventh double-digit scoring total in a 10-outing stretch during which he averaged 10.7 points per game.

As a Junior (2018-19): Redshirted and did not compete.

As a Sophomore (2017-18): Played in 15 games off bench, including seven in ACC play ... Averaged 1.1 points and 0.5 rebounds per game ... Scored four points in five minutes of action against Navy (11/12) ... Played season-high six minutes against Middle Tennessee (12/25) ... Scored two points and matched career high with three rebounds at Virginia Tech (2/3) ... Recorded three points in five minutes of action in ACC tournament against North Carolina (3/8).

As a Freshman (2016-17): Played 15 games ... Averaged 0.9 points, 0.6 rebounds, 0.1 blocks in 3.8 minutes per game ... Totaled 14 points, nine rebounds and one block in 57 minutes ... Hit 45.5 percent (5-of-11) from the field, and 44.4 percent (4-of-9) at the line ... Season highs: 5 points vs. Western Carolina (11/11); 3 rebounds at North Florida (11/16); 1 blocked shot vs. NC State (12/31); 11 minutes at North Florida (11/16) ... Played in six ACC games ... In ACC play, totaled one point in 10 minutes.

High School: Graduated from Oak Hill Academy (Va.) ... Consensus four-star recruit, ranked No. 90 overall by Scout and No. 96 by 247Sports ... As a center, tabbed No. 15 by ESPN and No. 17 by Scout ... In 2014 participated in the Nike Elite 100 ... Played AAU ball for the NY Lightning ... Played freshman season at St. Benedict's (N.J.) ... On Oak Hill's Honor Court, a leadership committee where student members are chosen by the administration for their citizenship and sound ethical and moral judgment ... Former Oak Hill standouts include Carmelo Anthony, Dwayne Bacon, Michael Beasley, Steve Blake, Quinn Cook, Kevin Durant, Stephen Jackson, Brandon Jennings, Ty Lawson, Ben McLemore, Ron Mercer, Rajon Rondo, Josh Smith, Nolan Smith, Jerry Stackhouse, Rod Strickland and many others.

**Personal:** Born Dec. 29, 1996 ... Parents are Rodney Sr., and Maria ... Has a sister, Sasha ... Graduated from Miami in May 2020 after majoring in sport administration with a minor in sociology ... Currently pursuing a second bachelor's degree as an exploratory arts and sciences major ... Started playing basketball at age 11 and first dunk was at age 12, in the Rucker League ... While attending Eaglebrook School (Mass.) in seventh and eighth grade, also competed in middle school baseball and water polo.

CAREER	STAT	ISTIC	cs		Total			3-Po	int		Free	Throws	;		Rebo	ounds							Sco	ing	
Year	GP	GS	Min	Avg	FG	FGA	Pct	FG	FGA	Pct	FT	FTA	Pct	Off	Def	Tot	Avg	PF	FO	Ast	TO	Blk	StI	Pts	Avg
2016-17	15	0	57	3.8	5	11	.455	0	0	.000	4	9	.444	4	5	9	0.6	6	0	0	1	1	0	14	0.9
2017-18	15	0	52	3.5	8	14	.571	0	0	.000	2	12	.167	3	4	7	0.5	7	0	0	3	1	0	18	1.2
2018-19	DNF	)																							
2019-20	30	28	723	24.1	92	160	.575	0	1	.000	32	53	.604	57	108	165	5.5	68	0	14	21	22	19	216	7.2
2020-21	5	0	23	4.6	0	2	.000	0	0	.000	2	4	.500	2	0	2	0.4	4	0	0	2	1	2	2	0.4
2021-22																									
TOTAL	65	28	855	13.2	105	187	.561	0	1	.000	40	78	.513	66	117	183	2.8	85	0	14	27	25	21	250	3.8



# CHARLIE MOORE



SIXTH-YEAR REDSHIRT SENIOR | GUARD | 5-11 | 180

### Chicago, III. | DePaul | Kansas | Cal | Morgan Park

- 20-Point Games: 20 (six in 2020-21) - 10-Point Games: 57 (nine in 2020-21)

- 10-Assist Games: Five (zero in 2020-21) - Five-Assist Games: 37 (five in 2020-21)

- Double-Doubles: Four (zero in 2020-21)

- True point guard and natural leader with very good offensive skills is also expected to serve as a defensive catalyst

- Oustanding passer with excellent shooting ability, possessing range well beyond the 3-point line

- Enters 2020-21 as one of 15 returning Division I players with at least 1,200 points and 425 assists, including one of eight currently in a high-major league (Power Five + BIG EAST)

- Heads into his final season at No. 30 in the NCAA among returning Division I players in total assists, including No. 12 among players currently in a highmajor conference

- Two of his three transfer decisions (Cal to Kansas and DePaul to Miami) followed coaching changes

- Initially committed to DePaul when current Miami assistant coach Bill Courtney was there, but Courtney departed for Miami before Moore enrolled at DePaul

EAST ... BIG EAST Player of the Week (2/22)

As a Redshirt Senior at DePaul (2020-21): Preseason First Team All-BIG

Appeared in 16 of 19 games, earning 15 starts ... Missed three contests due

to injuries ... Paced the Blue Demons in assists (4.2), steals (1.5) and minutes

(32.3) per game, while co-leading the team in scoring (14.4) ... Finished seventh

in the BIG EAST in assists, No. 10 in scoring, No. 11 in assist-to-turnover ratio

(1.26:1), No. 12 in free-throw percentage (76.2), No. 13 in 3-pointers per game

(1.8) and No. 14 in minutes ... In league-only competition, placed fourth in

assists (4.4), ninth in free-throw percentage (80.0), No. 12 in scoring (13.8), No.

12 in assist-to-turnover ratio (1.26:1) and No. 14 in 3-pointers per game (1.6) ...

Logged the most made free throws in a game without a miss (10) by any BIG

EAST player all season ... Tied for the most made free throws (10) by a player

in any BIG EAST game ... Scored in double figures nine times, eclipsing 15

in seven outings and surpassing 20 in six of them ... Pulled down at least five

rebounds on four occasions ... Dished out five-plus assists five times, posting a

high of eight ... Played 30-plus minutes 10 times, with 35-plus in seven games and over 40 once ... Tallied 22 points on 8-of-15 shooting, including a 4-of-7 clip

from deep, in 35 minutes versus Western Illinois (12/23) to open the season ...

Recorded 19 points, five rebounds and a season-best eight assists in a career-

high 46 minutes at Providence (12/27) ... Notched 14 points and five assists against Valparaiso (1/16) ... Dropped 21 points and shot 10-of-10 at the line in a

35 minutes versus St. John's (1/27) ... Did not play against No. 17/14 Creighton

2021-22			
Opposition	Ρ	R	Α
Canisius	-	-	-
UCF	-	-	-
at Florida Atlantic	-	-	-
Florida A&M	-	-	-
vs. Dayton	-	-	-
vs. TBD	-	-	-
vs. TBD	-	-	-
at Penn State	-	-	-
Clemson	-	-	-
Lipscomb	-	-	-
vs. Fordham	-	-	-
Stetson	-	-	-
NC State	-	-	-
Wake Forest	-	-	-
Syracuse	-	-	-
at Duke	-	-	-
at Florida State	-	-	-
North Carolina	-	-	-
Florida State	-	-	-
at Virginia Tech	-	-	-
at Georgia Tech	-	-	-
Notre Dame	-	-	-
at Virginia	-	-	-
Georgia Tech	-	-	-
at Wake Forest	-	-	-
at Louisville	-	-	-
Virginia	-	-	-
at Pittsburgh	-	-	-
Virginia Tech	-	-	-
at Boston College	-	-	-
at Syracuse	-	-	-

2020-21 (at	DePaul)		
Opposition	P'	R	A
Western Illinois	22	4	4
at Providence	19	5	8
at UConn	8	2	4
Seton Hall	7	2	5
UConn	9	4	3
Valparaiso	14	3	5
Butler	11	2	2
at Marquette	21	3	3
St. John's	21	3	4
Creighton	-	-	-
at Butler	5	3	3
Providence	-	-	-
at Seton Hall	-	-	-
at St. John's	24	6	8
at Creighton	9	3	3
Georgetown	22	2	4
Marquette	9	3	6
vs. Providence	21	7	3
vs. UConn	8	6	2

vs. Michigan State Vermont

vs. Marquette vs. Tennessee

Wofford New Mexico State

South Dakota at Arizona State

Eastern Michigan

Stanford

Villanova

Oklahoma

at Iowa State TCU

at Baylor Texas at West Virginia Iowa State

at Kentucky at Texas Texas Tech

at Kansas State

Oklahoma State

at Texas Tech

Baylor

Kansas State at Oklahoma State at Oklahoma

vs. Texas vs. West Virginia vs. Iowa State

vs. Northeastern vs. Auburn

Opposition 2019-20 (at D	Р	R	Α
Alcorn State	14	3	5
Chicago	17	3	6
Farleigh Dickinson	27	1	4
at Iowa	8	1	3
Cornell	8	3	2
at Boston College	24	4	8
Central Michigan	18	4	13
at Minnesota	21	3	12
Texas Tech	6	5	10
Buffalo	8	1	6
UIC	26	1	5
at Cleveland State	12	3	3
Northwestern	25	3	10
Seton Hall	13	2	4
Providence	11	3	5
at St. John's	14	8	12
at Villanova	29	0	6
Butler	9	6	8
Creighton	13	3	7
St. John's	20	7	5
at Seton Hall	14	4	4
at Marquette	21	6	8
Xavier	10	5	8
at Georgetown	14	5	9
at Creighton	20	1	5
Villanova	8	4	2
Georgetown	20	3	7
at Xavier	12	3	1
at Butler	8	3	0
Marquette	15	3	3
at Providence	14	3	6
vs. Xavier	18	2	9

at Providence vs. Xavier	14 18	3	6
2016-17 (at 0	Cal) P	R	A
South Dakota State	6	3	1
UC Irvine	38	2	1
vs. San Diego State	17	1	2
Wyoming	18	0	6
Southeastn Louisiana	22	2	4
Lousiana Tech	19	3	3
Alcorn State	7	2	4
vs. Princeton	15	3	2
ve Soton Hall	12	2	3

wyoning	10	U	U
Southeastn Louisiana	22	2	4
Lousiana Tech	19	3	3
Alcorn State	7	2	4
vs. Princeton	15	3	2
vs. Seton Hall	12	2	
UC Davis	22	1	4
Cal Poly	10	2	5
Virginia	7	2	4
Arizona	12	1	4
Arizona State	9	3	6
at UCLA	13	1	2
at USC	16	1	3
Washington	8	3	1
Washington State	11	1	1
at Oregon	10	6	5
at Oregon State	15		4
Stanford	4	1	8
Utah	17		7
Colorado	17		8
at Arizona State	11	2	3
at Arizona	2	1	2

at Stanford Oregon 3 6 1 0 Oregon State at Utah at Colorado 11 vs. Oregon State vs. Utah

10

vs. Oregon CSU Bakersfield

(includes one year at Cal, one year at Kansas and two years at DePaul) 38, vs. UC Irvine, 11/16/16

MOORE CAREER / SEASON HIGHS

Career: Season: 24, at St. John's, 2/20/21

Rebounds

Career: 8, at St. John's, 1/11/20 Season: 7=, vs. Providence, 3/10/21 N/A

Assists

Career: 13, vs. Central Michigan, 11/26/19 Season: 8\*, at St. John's, 2/20/21

N/A Steals

Career: 5\*, vs. Texas Tech. 12/4/19 Season: 3, at Creighton, 2/24/21

N/A **Blocked Shots** 

Career: 1=\*, vs. Xavier, 3/11/20

Season: N/A N/A

Field Goals Made Career: 10\*, vs. Villanova, 1/4/20 Season: 9, vs. Georgetown, 2/27/21

N/A

Field Goal Attempts Career: 21\*, at Minnesota, 11/29/19 Season: 20, at Providence, 12/27/20

N/A

3-Point Field Goals Made Career: 6, vs. South Dakota, 12/18/18

Season: 4\*, vs. Georgetown, 2/27/21 N/A

3-Point Field Goal Attempts Career: 10, vs. Northwestern, 12/21/19

Season: 9\*, vs. Marquette, 3/2/21 ACC: N/A

Free Throws Made

Career: 15, vs. UC Irvine, 11/16/16 Season: 10, at Marquette, 1/23/21

N/A

Free Throw Attempts Career: 17, vs. UC Irvine, 11/16/16

ACC:

Season: 10, at Marquette, 1/23/21 N/A Minutes

Career: 46, at Providence, 12/27/20 Season: 46. at Providence. 12/27/20

\* Recorded more than once with most recent listed = BIG EAST Tournament

win at Marquette (1/23) ... Scored 21 points in (1/30) due to a right elbow injury ... Missed

the games against Providence (2/13) and at Seton Hall (2/17) because of a left knee injury ... Returned to action at St. John's (2/20) with a 24-point, six-rebound, eight-assist performance, finishing 8-of-13 from the floor ... Put up 22 points on 9-of-19 shooting, good for a season best in makes, against Georgetown (2/27) ... Logged 21 points on 8-of-13 shooting, adding a season-high seven rebounds, in a BIG EAST Tournament first-round win over Providence (3/10).

As a Redshirt Junior at DePaul (2019-20): Started all 32 games for the Blue Demons ... Led the team in points (15.5) and assists (6.1) per game, while placing second in steals (1.5) and free-throw percentage (81.1) ... Led the BIG EAST in assist average, while placing third in minutes (35.6), sixth in steals, eighth in scoring, ninth in assist-to-turnover ratio (1.75:1), No. 10 in free-throw percentage and No. 15 in 3-pointers per game (1.7) ... Lone player to place top-10 in points, assists and steals ... In conference-only action, finished second in assists (5.6), fourth in minutes (36.4), eighth in scoring (14.7), No. 12 in assist-to-turnover ratio (1.44:1), No. 13 in free-throw percentage (80.5) and tied for No. 13 in steals (1.2) ... Placed fourth on DePaul's single-season assists list (196) ... Was on pace to be the second Blue Demon, alongside Rod Strickland (1987-88), with 400 points and 200 assists in a season before the cancelation of the BIG EAST Tournament ... Scored at least eight points in all but one game, reaching double figures in 25 of them, with 15-plus 14 times, 20-plus 10 times and 25-plus four times ... Grabbed at least five rebounds in seven appearances ... Logged five-plus assists in 22 outings, with eight-plus in 11 and 10-plus in five, including three straight with double figures ... Totaled at least three steals seven times, twice notching five ... Played 30-plus minutes on 29 occasions, with 35plus 21 times, 38-plus 14 times and 40-plus five times ... Registered four double-doubles ... Made his DePaul debut against Alcorn State (11/5), totaling 14 points and five assists

### CHARLIE MOORE



while making all three of his 3-pointers ... Posted 17 points and six assists, hitting all seven free-throw attempts, versus Chicago (11/6) ... Scored 27 points on 10-of-17 overall shooting, tying a career high in makes, with a 5-of-9 clip from deep against Farleigh Dickinson (11/8) ... Tallied 24 points and eight assists, finishing 7-of-7 at the line, at Boston College (11/23) ... Played all 40 minutes and logged his first double-double with 18 points and a career-best 13 assists against Central Michigan (11/26), also logging four steals ... Recorded a second consecutive double-double with 21 points and 12 assists in 39 minutes during a win at Minnesota (11/29), adding a career-best five steals ... Recorded six points, five rebounds, 10 assists and a career-high-tying five steals in a then-career-high 43 minutes during an overtime win at reigning NCAA runner-up Texas Tech (12/4) ... Scored 26 points and went 9-of-11 at the line against UIC (12/14) ... Registered a 25-point, 10-assist double-double in 39 minutes versus Northwestern (12/21) ... Compiled his fourth double-double with 14 points and 12 assists at St. John's (1/11), also grabbing a career-high eight rebounds in nearly 40 minutes of action ... Dropped a season-high 29 points in 42 minutes at No. 14/15 Villanova (1/14), shooting 10-of-17 from the floor to tie a career high in makes and going 5-of-7 from deep, while adding six assists and three steals ... Totaled nine points, six rebounds and eight assists in a win over fifth-ranked Butler (1/18) ... Posted 13 points and seven assists, while making all seven of his free throws, versus Creighton (1/22) ... Finished with 20 points, seven rebounds and five assists, while playing all 40 minutes, against St. John's (1/25), shooting 9-of-10 at the line ... Scored 14 points in 39 minutes at No. 10 Seton Hall (1/29) ... Poured in 20 points, shooting 4-of-6 from deep, at No. 23/21 Creighton (2/15) ... Tallied 20 points and six assists at Providence (3/7) ... Amassed 18 points and nine assists versus Xavier (3/1

As a Redshirt Sophomore at Kansas (2018-19): Played in 35 of 36 games, earning one start ... Averaged 2.9 points, 1.0 rebound and 1.3 assists per contest ... Scored sevenplus points five times with a high of 18 ... Dished out at least three assists on five occasions with a high of six ... Played 20-plus minutes in six games with a high of 32 ... Debut as a Jayhawk versus No. 10 Michigan State (11/6) in the State Farm Champions Classic at Bankers Life Fieldhouse ... Logged seven points and two assists in 21 minutes against Vermont (11/12) ... Tallied nine points and two assists in a season-high 32 minutes in an overtime win against fifth-ranked Tennessee (11/23) in the NIT Season Tip-Off final at the Barclays Center ... Started and played 24 minutes against New Mexico State (12/8), recording a season-best three steals ... Posted a season-high 18 points, four assists and two steals versus South Dakota (12/18), shooting 6-of-9 from 3-point range, good for a career best in makes, in 21 minutes ... Registered a season-best six assists in a win over No. 16 Texas Tech (2/2) ... Notched eight points, three rebounds, three assists and two steals in 20 minutes at Kansas State (2/5) ... Scored nine points at No. 14 Texas Tech (2/23) ... Made his NCAA Tournament debut with 16 minutes of action in the Round of 64 win against Northeastern (3/21).

As a Sophomore at Kansas (2017-18): Transferred from the University of California, Berkeley ... Sat out season in accordance with NCAA rules ... Jayhawks finished 31-8, swept the Big 12 titles and reached the NCAA Final Four.

#### As a Freshman at Cal (2016-17): Pac-12 All-Freshman Honorable Mention ... Pac-12 Player of the Week (11/21)

Lone player to start all 34 games ... Led the team in assists (3.1) and steals (1.1) per game, while ranking third in scoring (12.2) and minutes (28.8) ... Set the Cal single-game freshman scoring record with 38 points, the fourth-most by a freshman in Pac-12 history ... Tied for the eighth-most points in a game by a Golden Bear, recording the top total since Jerome Randle on 1/14/10 ... Finished fifth all-time among Cal freshmen in assists (120), as well as sixth in points (414) and seventh in made free throws (99) ... Scored in double figures 22 times, with 15-plus in 13 outings and 20-plus in four ... Reached five assists in nine appearances, notching eight twice ... Played at least 30 minutes on 17 occasions, with 35-plus seven times and 40-plus thrice ... Scored six points against South Dakota State (11/11) in his collegiate debut ... Dropped 38 points, against UC Irvine (11/16), in his second-career outing, finishing 10-of-20 from the floor, 3-of-7 on 3-pointers and 15-of-17 at the stripe, while playing all 40 minutes ... Scored 17 points versus San Diego State (11/21) at the Golden 1 Center ... Totaled 18 points, six assists and three steals against Wyoming (11/25) and made all seven of his free throws ... Notched 22 points, four assists and three steals versus Southeastern Louisiana (11/27), finishing 4-of-6 on 3-pointers ... Scored 19 points and played all 40 minutes against Louisiana Tech (11/30) ... Logged 15 points on 6-of-9 shooting versus Princeton (12/6) in Honolulu ... Poured in 22 points, shooting 7-of-9 overall and 4-of-5 from deep, against UC Davis (12/10), adding four assists and a season-best four steals ... Tallied 12 points and five assists versus Cal Poly (12/17) ... Registered 12 points and four assists in 37 minutes versus No. 18 Arizona (12/30) in his Pac-12 debut ... Posted nine points and six assists against Arizona State (1/1) ... Scored 13 points at fourth-ranked UCLA (1/5) ... Recorded 16 points on 6-of-8 shooting, including a 3-of-4 clip from deep, at No. 25 USC (1/8) ... Compiled 10 points, a season-best six rebounds and five assists at No. 11 Oregon (1/19) ... Finished with 15 points, four assists and three steals at Oregon State (1/21) ... Dished out a season-high eight assists against Stanford (1/29) ... Logged 17 points, seven assists and three steals in a season-high 41 minutes versus Utah (2/2) ... Notched 17 points and a season-high-tying eight assists against Colorado (2/5), finishing 5-of-8 from 3-point range ... Amassed 11 points, a co-season-best six rebounds and five assists versus Oregon State (2/24) ... Dropped 21 points on 8-of-14 shooting in a Pac-12 Tournament quarterfinal victory over Utah (3/9) ... Scored 15 points in 35 minutes versus fifth-ranked Oregon (3/10) in the Pac-12 Tournament semifinals.

High School: Graduated from Morgan Park High School where he played for Nick Irvin, now an assistant coach at Western Illinois ... Consensus four-star, top-105 recruit ... Tabbed the top player in Illinois by all three major outlets ... Listed as the No. 55 player nationally, including No. 14 among point guards, by Rivals ... Ranked No. 62 overall, including No. 14 at his position, by ESPN ... Slotted at No. 105 nationally and No. 21 among point guards by 247Sports ... Finished No. 71 in the 247Sports Composite rankings, No. 16 at his position ... Averaged 28.0 points, 7.0 assists and 4.0 per game steals as a senior, guiding his team to a 32-4 record ... Named Illinois Mr. Basketball, Illinois Gatorade Player of the Year and Chicago Sun-Times Player of the Year ... Garnered third team all-state accolades as a junior after tallying 25.0 points per contest ... Two-time 3A state champion, as a freshman and sophomore ... Notable Morgan Park alumni include Ayo Dosunmu, recording artist Jeremih and NASA astronaut Mae Jemison, the first black woman to travel into space.

Personal: Full name is Charles Edward Moore ... Goes by Charlie and nickname is "CMo" ... Born Feb. 3, 1998 ... Parents are Curtis Moore and Tanya Casey ... Has two older brothers, Paris "Moonie" Paramore and Michael Pouncey ... Graduated from DePaul University with a degree in communications ... Enrolled in the international administration master's program at Miami ... Favorite athlete is Kevin Durant because of his combination of size, handles, shooting ability and defensive skill ... Best sports memory is winning the state title as a sophomore ... Chose Miami because of the family-like atmosphere.

CAREER	STAT	ISTIC	cs		Total			3-Po	int		Free	Throws	\$		Rebo	unds							Scor	ing	
Year	GP	GS	Min	Avg	FG	FGA	Pct	FG	FGA	Pct	FT	FTA	Pct	Off	Def	Tot	Avg	PF	FO	Ast	TO	Blk	Stl	Pts	Avg
2016-17*	34	34	980	28.8	135	438	.388	45	128	.352	99	131	.756	12	55	67	2.0	87	0	120	99	0	37	414	12.2
2017-18^	DNF	)																							
2018-19^	35	1	457	13.1	36	126	.286	20	75	.267	10	14	.714	8	27	35	1.0	37	0	44	31	2	21	102	2.9
2019-20!	32	32	1136	35.5	164	436	.376	53	167	.317	116	143	.811	15	91	106	3.3	81	3	196	112	2	49	497	15.5
2020-21!	16	15	515	32.2	85	209	.407	28	81	.346	32	42	.762	12	46	58	3.6	37	0	67	53	0	17	230	14.4
2021-22																									
TOTAL	117	82	3088	26.4	420	1119	.375	146	451	.324	257	330	.779	47	219	266	2.3	242	3	427	295	4	124	1243	10.6
* - at Univ	ersity/	of C	Californ	ia, Berk	eley		^ - at l	Univers	sity of K	ansas		* - at	DePaul	Univer	sity										





### THOMAS OOSTERBROEK

#4

FIRST-YEAR FRESHMAN | FORWARD | 6-7 | 235

#### Amsterdam, Netherlands | Brentwood School (Calif.)

- Walk-on with size, strength and shooting ability is a great addition to the program
- Really helpful in practice and very popular amongst his teammates
- Earned four Division I scholarship offers, but elected to attend Miami and walk on to the basketball team

**High School:** Graduated from Brentwood School (Calif.) ... Averaged 21.0 points, 13.0 rebounds, 4.0 assists and 1.5 blocks per game as a senior ... Earned First Team All-Gold Coast League and team MVP recognition ... Led his team to the state playoffs ... Posted 9.3 points, 5.5 rebounds and 1.0 assist per game as a junior, helping his team reach the second round of the state playoffs ... Tra Holder, a former First Team All-Pac-12 guard at Arizona State, also attended Brentwood, as did Jonah Hill and Adam Levine ... Honor Roll student as both a junior and senior.

Personal: Full name is Thomas Jan Enoma William Oosterbroek ... Last name is pronounced OAST-Uhr-Brook ... Born Jan. 2, 2003, in Amsterdam and lived there until 2009 ... Lived in New York from 2009-13 and in Miami from 2013-15 before moving to Los Angeles ... Parents are April McDaniel and the late Norman Oosterbroek ... Mother is the founder of an events and corporate parties company ... Has an older brother, Brian, and a younger brother, Knox ... Intends to major within Miami's business school ... Favorite athlete is LeBron James because he is a great role model and a dominant player who makes others better ... Best sports memory is, as a senior, hitting a step-back corner 3-pointer to force overtime in an eventual win against Beverly Hills High School ... Received scholarship offers from UC Santa Barbara, Cal State Fullerton, Eastern Washington and Loyola Chicago, as well as interest from Montana State, Rutgers and Utah ... Chose to attend Miami because he previously lived in the area, he loved the campus and location and he wanted to part of a quality basketball program with excellent coaches.

2021-22 Opposition	2 P	R	^
Canisius			_ <u>A</u>
UCF	-	-	-
at Florida Atlantic	-	-	-
Florida A&M	-	-	-
vs. Dayton			
vs. TBD			
vs. TBD			
at Penn State			
Clemson			
Lipscomb			
vs. Fordham			
Stetson	_	_	
NC State	_	_	
Wake Forest	_	_	
Syracuse	_	_	
at Duke	_	_	_
at Florida State	_	_	_
North Carolina	_	_	_
Florida State	_	_	_
at Virginia Tech	_	_	
at Georgia Tech	_	_	_
Notre Dame	_	_	_
at Virginia	_	_	_
Georgia Tech	_	_	_
at Wake Forest	_	_	_
at Louisville	_	_	_
Virginia	_	_	_
at Pittsburgh	_		_
Virginia Tech	_		_
at Boston College	_		_
at Syracuse	_		_

OOSTERBROEK CAREER / SEASON HIGHS
Points
Career: N/A
Season: N/A
ACC: N/A
Rebounds
Career: N/A
Season: N/A
ACC: N/A
Assists
Career: N/A
Season: N/A
ACC: N/A
Steals
Career: N/A
Season: N/A
ACC: N/A
Blocked Shots
Career: N/A
Season: N/A
ACC: N/A
Field Goals Made
Career: N/A
Season: N/A
ACC: N/A
Field Goal Attempts
Career: N/A
Season: N/A
ACC: N/A
3-Point Field Goals Made
Career: N/A
Season: N/A
ACC: N/A
3-Point Field Goal Attempts
Career: N/A
Season: N/A
ACC: N/A
Free Throws Made
Career: N/A
Season: N/A
ACC: N/A
Free Throw Attempts
Career: N/A
Season: N/A
ACC: N/A
Minutes
Career: N/A
Season: N/A
ACC: N/A

\* Recorded more than once with most recent listed

CAREER STATISTICS

Total

3-Point

Free Throws

Rebounds

Rebounds

Rebounds

Scoring

Year

GP GS Min Avg FG FGA Pct FG FGA Pct FT FTA Pct Off Def Tot Avg PF FO Ast TO Blk Stl Pts Avg

2021-22

TOTAL

11 0 20 1.8 0 4 .000 0 0 .000 0 0 .000 2 2 4 0.4 1 0 0 0 0 1 0 0.00





### Wooga Poplar

# 55

FIRST-YEAR FRESHMAN | GUARD | 6-5 | 195

#### Philadelphia, Pa. | Math, Civics and Sciences Charter School

- Possesses a tremendous offensive arsenal with a variety of ways to score
- Has deep shooting range, as well as a knack for getting to the basket and finishing with acrobatic layups
- Unlimited potential as a player if his defense catches up to his offense
- Legal first name is Nisine, but wishes to be referred to by his nickname, Wooga

**High School:** Graduated from Math, Civics and Sciences Charter School (MCSCS) ... Labeled a four-star recruit by 247Sports and Rivals ... Considered the fifth-best recruit in Pennsylvania by Rivals and sixth-best by 247Sports ... Ranked No. 78 overall, including No. 18 among shooting guards, by Rivals ... Listed as the nation's No. 121 player by 247Sports, while finishing No. 123 the 247Sports Composite rankings ... Three-star prospect according to ESPN ... Three-time all-state pick ... Garnered 3A First Team All-State recognition and led MCSCS to the state semifinals

as a senior ... Averaged 22.0 points and 5.0 rebounds per game as a junior, nabbing PIAA 2A Player of the Year and First Team All-Philadelphia Public League accolades ... Helped his team reach the 2A state quarterfinals before the remainder of the season was canceled ... Also led MCSCS to both its first Philadelphia Public League title game appearance and championship, tallying 23 points, six rebounds, three assists and two steals in the league final to earn MVP honors ... Averaged 14.5 points per game as a sophomore, receiving 2A Second Team All-State honors ... Guided his school to the state title, its first crown in eight years ... Started playing high school basketball as a sophomore and scored over 1,000 points before the end of his junior season ... Samir Doughty, a 2020 First Team All-SEC performer at Auburn, also attended MCSCS.

**Personal:** Full name is Nisine Hamir Poplar, but goes by Wooga ... Nickname is pronounced WUH-Guh and legal name pronounced NIYE-Seen ... Born Jan. 5, 2003 ... Parents are Hisine Poplar and Monica Solomon ... Has a younger brother, Niare ... Majoring in exploratory arts

POPLAR CAREER / SEASON HIGHS Points Career: N/A Season: N/A ACC: Rebounds Career: N/A Season: N/A ACC: N/A Assists Career: N/A Season: N/A ACC: Steals Career: N/A Season: N/A ACC: **Blocked Shots** Career: N/A Season: N/A ACC: N/A Field Goals Made Career: N/A Season: N/A ACC: N/A **Field Goal Attempts** Career: N/A Season: N/A N/A 3-Point Field Goals Made Career: N/A Season: N/A ACC: N/A 3-Point Field Goal Attempts Career: N/A Season: N/A ACC: N/A Free Throws Made Career: N/A Season: N/A ACC: N/A Free Throw Attempts Career: N/A Season: N/A ACC: N/A Minutes Career: N/A Season: N/A \* Recorded more than once with most recent listed

and sciences ... Enjoys riding dirt bikes ... Favorite athlete is LeBron James because he is a leader on and off the court ... Best sports memory is winning a state championship ... Committed to Miami over offers from schools such as Auburn, Georgetown, Georgia, LSU, Marquette, Maryland, Penn State, Seton Hall, VCU, Virginia Tech and Wichita State, among others.

CAREER	CAREER STATISTICS				Total			3-Po	int		Free	Throws	3		Rebo	ounds							Sco	ring	
Year	GP	GS	Min	Avg	FG	FGA	Pct	FG	FGA	Pct	FT	FTA	Pct	Off	Def	Tot	Avg	PF	FO	Ast	TO	Blk	StI	Pts	Avg
2021-22	-																								
TOTAL	11	0	20	1.8	0	4	.000	0	0	.000	0	0	.000	2	2	4	0.4	1	0	0	0	0	1	0	0.0





# JAKAI ROBINSON

#13

FIRST-YEAR FRESHMAN | GUARD | 6-4 | 200

### Ossining, N.Y. | Rock Creek Christian Academy (Md.)

- Warrior on the court is a tough, hard-nosed defender
- True competitor at both ends of the court who gives extreme effort every day in practice
- Owns an oustanding midrange pull-up jump-shot and is working to expand his shooting abilities to 3-point range

**High School:** Graduated from Rock Creek Christian Academy (Md.) ... Consensus four-star, top-100 prospect ... Labeled the third-best recruit in Maryland by 247Sports and Rivals, as well as fourth-best by ESPN ... Ranked No. 81 nationally, including No. 15 at the small forward spot, by 247Sports ... Tabbed No. 85 overall and No. 20 at his position by ESPN ... Listed as the No. 96 recruit, including No. 19 among small forwards, by Rivals ... Finished No. 84 overall in the 247Sports Composite rankings, good for No. 16 at his position ... Averaged 19.0 points and 8.0 rebounds per game as a senior ... Attended National Christian Academy (Md.), where Kevin Durant opened his high school career, for his first three seasons ...

Capital Beltway League Player of the Year and scoring leader as both a sophomore and junior ... Named to The Washington Post Third Team All-Met as a junior after averaging 20.0 points, 7.0 rebounds and 3.0 assists per game and helping his team to a 24-7 record ... Eclipsed 1,600 career points by his junior year ... Garnered all-tournament accolades at the elite Saint James Invitational Tournament in 2020, alongside players such as Cade Cunningham, Scottie Barnes, Day'Ron Sharpe and Mark Williams ... Played for Team Takeover on the AAU circuit and helped his team reach the 2019 Nike EYBL Peach Jam U16 title game, scoring 28 points in a double-overtime loss ... Graduated as his class salutatorian with a 4.0 GPA.

Personal: Full name is Jakai Nigel Robinson ... First name is pronounced Juh-KYE ... Born April 29, 2002 ... Parents are Sheldon Sealy and Junice Robinson ... Father is originally from St. Lucia ... Has an older sister, Jasmine Mason, a younger sister, Jordyn Robinson, and a younger brother, Michael Sealy ... Majoring in community and applied psychological studies ... Favorite athlete is Kevin Durant because of his demeanor and skill set ... Best sports

ROBINSON CAREER / SEASON HIGHS

at Florida Atlanti Florida A&M vs. Dayton vs. TBD

vs. TBD

Wake Fore:

Florida State at Virginia Te

Points	SON CAREER / SEASON HIGHS
Career:	N/A
Season:	
ACC:	N/A
Reboun	
Career:	N/A
Season:	N/A
ACC:	N/A
Assists	
Career:	N/A
Season:	N/A
ACC:	N/A
Steals	
Career:	N/A
Season:	N/A
ACC:	N/A
Blocked	
Career:	
Season:	
ACC:	N/A
	pals Made
Career:	
Season:	
ACC:	
	pal Attempts
Career:	
Season:	
ACC:	N/A
	Field Goals Made
Career:	
Season:	N/A
ACC:	N/A
3-Point	Field Goal Attempts
Career:	N/A
Season:	N/A
ACC:	N/A
Free Th	rows Made
Career:	N/A
Season:	
ACC:	N/A
	row Attempts
Career:	N/A
Season:	
ACC:	N/A N/A
Minutes	
Career:	N/A
Season:	
ACC:	N/A

memory is playing in the Peach Jam championship game ... Committed to Miami over Clemson, UConn, Georgetown, NC State and Seton Hall ... Chose Miami because he felt like a priority.

CAREER	CAREER STATISTICS				Total				3-Point			Throw	S		Rebo	unds							Scor	ing	
Year	GP	GS	Min	Avg	FG	FGA	Pct	FG	FGA	Pct	FT	FTA	Pct	Off	Def	Tot	Avg	PF	FO	Ast	TO	Blk	StI	Pts	Avg
2021-22	-																								
TOTAL	11	0	20	1.8	0	4	.000	0	0	.000	0	0	.000	2	2	4	0.4	1	0	0	0	0	1	0	0.0





# SAM WAARDENBURG

#21

Sixth-Year Redshirt Senior | Forward | 6-10 | 225

### Auckland, New Zealand | Rangitoto College

- 10-Point Games: 12 (five in 2019-20; DNP in 2020-21)
- **10-Rebound Games:** Five (all in 2019-20; DNP in 2020-21)
- **Double-Doubles:** One (in 2019-20; DNP in 2020-21)
- Miami's most experienced frontcourt player, as well as its best returning frontcourt defender and rebounder
- Quality 3-point shooter who can also drive to the rim and finish strong
- Added 11 pounds while reducing body by eight percent (12 to four) between August 2019 and October 2021, as well as improved his max vert by four inches
- Played just three seasons in his first five years at Miami, as he redshirted in 2016-17 as a midyear enrollee and did not take the court in 2020-21 because of a preseason injury
- Started the first 23 contests of the 2019-20 campaign, then missed a game due to injury and came off the bench in all but one game the rest of the year
- One of three players New Zealand natives in a high-major league (Power Five and BIG EAST), along with Virginia's Taine Murray and TCU walk-on Harrison Young, both of whom also hail from Auckland

As a Redshirt Senior (2020-21): Season did not count towards eligibility due to COVID-19 pandemic ... Missed the entire campaign due to a left foot injury sustained in October during preseason practice.

As a Redshirt Junior (2019-20): Played in 30 of 31 games, missing one due to injury, and earned 24 starts, including in each of the first 23 contests ... Averaged 5.9 points, a team-high 6.0 rebounds and a team-best 1.1 blocks in 28.3 minutes per game ... Placed No. 12 in the ACC in blocked shots per game and No. 11 in league-only play, also with 1.1 per contest ... Tied for No. 10 on Miami's ACC-only single-season blocks list (20) ... Moved into the top 10

2021-22				2019-20			
Opposition	Ρ	R	A	Opposition	Ρ	R	1
Canisius	-	-	-	Louisville	2	4	1
UCF	-	-	-	Florida Atlantic	9	11	2
at Florida Atlantic	-	-	-	at UCF	2	2	1
Florida A&M	-	-	-	Quinnipiac	4	5	1
vs. Dayton	-	-	-	vs. Missouri State	0	5	1
vs. TBD	-	-	-	vs. Florida	5	5	1
vs. TBD	-	-	-	vs. UConn	6	5	0
at Penn State	-	-	-	at Illinois	12	8	1
Clemson	-	-	-	Alabama A&M	11	9	1
Lipscomb	-	-	-	vs. Temple	8	5	1
vs. Fordham	-	-	-	Coppin State	15	11	1
Stetson	-	-	-	at Clemson	7	6	2
NC State	-	-	-	Duke	11	6	0
Wake Forest	-	-	-	at Louisville	5	10	2
Syracuse	-	-	-	Pittsburgh	7	10	3
at Duke	-	-	-	at NC State	1	3	0
at Florida State	-	-	-	Florida State	7	11	1
North Carolina	-	-	-	at Duke	0	5	2
Florida State	-	-	-	at North Carolina	2	2	2
at Virginia Tech	-	-	-	Virginia Tech	9	6	0
at Georgia Tech	-	-	-	at Pittsburgh	5	5	2
Notre Dame	-	-	-	NC State	5	7	0
at Virginia	-	-	-	at Florida State	15	3	1
Georgia Tech	-	-	-	Boston College	-	-	-
at Wake Forest	-	-	-	Wake Forest	9	7	0
at Louisville	-	-	-	at Virginia Tech	3	1	0
Virginia	-	-	-	at Notre Dame	3	4	0
at Pittsburgh	-	-	-	at Georgia Tech	5	3	0
Virginia Tech	-	-	-	Virginia	2	5	1
at Boston College	-	-	-	Syracuse	6	9	3
at Syracuse	-	-	-	vs. Clemson	0	8	0

PRA

3 12 6

				1 1	
2018-19					2017-1
Opposition	Р	R	<u>A</u>		Opposition
Lehigh	11	5	2		Gardner-Webb
Stephen F. Austin	2	4	5		Navy
Bethune-Cookman	8		1		Florida A&M
vs. La Salle	10		2		vs. La Salle
vs. Fresno State	6	4	0		North Florida
vs. Seton Hall	5	5	0		at Minnesota
Rutgers	2	3	0		vs. Princeton
vs. Yale	0	0	0		Boston University
at Penn	14		0		at George Washingto
Houston Baptist	6	3	1		at Hawai'i
Florida Atlantic	4	2	1		vs. New Mexico State
Campbell	2	4	1		vs. Middle Tennessee
NC State	0	0	0		at Pittsburgh
at Louisville	2	8	1		at Georgia Tech
at Florida State	4	0	0		Florida State
Wake Forest	6	9	3		at Clemson
North Carolina	5	3	3		Duke
at Syracuse	0	3	1		at NC State
Florida State	13	2	1		Louisville
Virginia Tech	9	6	3		at Florida State
at Virginia	10		0		Pittsburgh
Notre Dame	2	5	0		at Virginia Tech
at North Carolina	8		1		Wake Forest
Clemson	6	2	0		at Boston College
at Boston College	10		2		Virginia
Georgia Tech	7	2	1		Syracuse
at Wake Forest	4	1	3		at Notre Dame
at Duke	6	3	2		Boston College
Pittsburgh	0	1	2		at North Carolina
at Virginia Tech	0	5	0		Virginia Tech
vs. Wake Forest	6	5	1		vs. North Carolina
vs. Virginia Tech	2	6	1		vs. Loyola Chicago
				ıl	

	ENBURG CAREER / SEASON HIGHS
Points	
Career:	15*, at Florida State, 2/8/20
Season:	
ACC:	15, at Florida State, 2/8/20
Reboun	
Career:	11*, vs. Florida State, 1/18/20
Season:	
ACC:	11, vs. Florida State, 1/18/20
Assists	
Career:	5, vs. Stephen F. Austin, 11/13/18
Season:	N/A
ACC:	4, at North Carolina, 2/27/18
Steals	
Career:	3^*, vs. Clemson, 3/11/20
Season:	
ACC:	3, at Boston College, 2/10/18
Blocked	Shots
Career:	
Season:	
ACC:	3, vs. Syracuse, 3/7/20
	pals Made
Career:	
Season:	
ACC:	4*, at Florida State, 2/8/20
	pal Attempts
	10~, vs. La Salle, 11/22/18
Season:	
ACC:	
	9*, vs. Florida State, 1/18/20
3-Point	Field Goals Made 3*, vs. Coppin State, 12/21/19
Season:	
ACC:	3, vs. Wake Forest, 2/7/18
	Field Goal Attempts
	5*, at Clemson, 12/31/19
Season:	
ACC:	5, at Clemson, 12/31/19
	rows Made
Career:	6, at Florida State, 2/8/20
Season:	
ACC:	6, at Florida State, 2/8/20
Free Th	row Attempts
Career:	9, vs. Alabama A&M, 12/14/19
Season:	N/A
ACC:	6*, at Florida State, 2/8/20

Career: 41, vs. Florida State, 1/18/20

Regular season game at neutral site

41, vs. Florida State, 1/18/20

Recorded more than once with most recent listed

Season: N/A

on the Hurricanes' ACC-only career blocks list (33) ... Scored in double figures five times, registered multiple blocked shots in nine appearances and played at least 30 minutes 10 times, including 40-plus thrice ... Grabbed seven-plus rebounds 11 times, including reaching double figures in five appearances to lead the team ... Paced Miami in rebounding in a team-best 13 outings, including doing so 10 times in the first 17 games ... Put up nine points and a career-high 11 rebounds versus Florida Atlantic (11/8) ... Notched 12 points on 4-of-7 shooting to go along with eight rebounds in 34 minutes in the win at Illinois (12/2) ... Tallied 11 points and nine boards against Alabama A&M (12/14) ... Set a career high with three blocked shots in 35 minutes in the victory over Temple (12/17) at the Barclays Center ... Registered his first double-double with a 15-point, 11-rebound performance, both career highs, against Coppin State (12/21), finishing 6-of-8 from the floor and 3-of-5 from deep to set a new top mark in made field goals and tie his best total in

made 3-pointers ... Scored 11 points versus second-ranked Duke (1/4) ... Grabbed 10 boards at No. 13/11 Louisville (1/7) ... Posted 10 rebounds and three assists, playing all 40 minutes, against Pittsburgh (1/12) ... Tied his career high with 11 boards in a career-best 41 minutes against ninth-ranked Florida State (1/18) ... Tied his career high with 15 points at eighth-ranked Florida State (2/8), finishing 4-of-4 from the floor and 6-of-6 at the line ... Missed the game against Boston College (2/12) due to an injury sustained from

# SAM WAARDENBURG

getting elbowed in the face in practice the day prior ... Tallied nine rebounds, a season-high-tying three assists and career-high-tying three blocks in an overtime win versus Syracuse (3/7) in the regular season finale ... Grabbed eight boards and tied his career high with three steals against Clemson (3/11) in the ACC Tournament to cap the season.

As a Redshirt Sophomore (2018-19): Played in all 32 games, with 11 starts ... Scored 10 points on perfect shooting (3-3 FG, 2-2 3FG, 2-2 FT) at Boston College (2/17) ... Scored 10 points in 36 minutes at Virginia (2/2) ... Recorded nine points in 30 minutes against Virginia Tech (1/30) ... Scored 13 points on 4-for-4 shooting against Florida State (1/27) ... Grabbed career-high nine rebounds and added six points and three assists in 26 minutes against Wake Forest (1/12) ... Recorded eight rebounds at Louisville (1/6) ... Scored career-high 14 points in 37 minutes at Penn (12/4) ... Averaged 7.0 ppg and 4.3 rpg in three games at Wooden Legacy ... Made first-career start and scored 11 points with career-high five rebounds in career-high 28 minutes in season opener against Lehigh (11/9).

As a Redshirt Freshman (2017-18): Played in 21 games off bench, including each of last 15 contests ... Averaged 3.3 points and 2.8 rebounds per game ... Shot 43.8 percent (14-32) from 3-point range ... Averaged 16.7 minutes per game in conference play ... Did not play in first three games of season (back) ... Made solid Miami debut with seven points and two rebounds in 12 minutes of action vs. La Salle (11/22) ... Scored nine points and added six rebounds against North Florida (11/25) ... Saw first action in ACC play in final minute of first half at NC State (1/21) ... Played 13 minutes off bench against Louisville and recorded career-high seven rebounds (1/24) ... Hit three straight 3-pointers in second half and scored career-high 12 points in win over Wake Forest (2/7) ... Nailed pair of 3-pointers and racked up three steals at Boston College (2/10) ... Played season-high 23 minutes and pulled down six rebounds in comeback win over Boston College (2/24).

As a Freshman (2016-17): Enrolled at Miami at the semester break ... Did not compete and redshirted.

High School: Won tournament MVP honors when he helped Rangitoto College win the SAS Secondary Schools National Championship, tallying 18 points, eight rebounds and four blocks in the final game ... Internationally, represented New Zealand in the FIBA 3x3 U18 World Championship in Kazakhstan ... On the U17 team that won silver at the age-groups FIBA Oceania Championships ... Member of the U16 team that won bronze at the Australian State Championships ... Played in adidas Nations Tournament in Los Angeles, averaging 13.4 points and 6.4 rebounds in five outings, finishing 7-of-11 from long range in the event and to be named one of the top 10 players of the camp ... Participated in the NBPA Top 100 Camp in Charlottesville, Va. ... Named the most outstanding player at both the Nike All Asia Camp in Beijing and the Basketball Without Borders Camp in Australia ... Spent time with the Supercity Rangers and the Breakers Academy, which led him to a role as a development player for the SKYCITY Breakers ... Played games in the United States with Harbour Basketball.

**Personal:** Born Feb. 21, 1999 ... Spent three seasons (2017-20) as one of of three Hurricanes from the Australasia region of the South Pacific, alongside Dejan Vasiljevic and current teammate Deng Gak, both of Australia ... Earned a bachelor's degree from Miami in May 2020 after majoring in geography with a minor in sociology ... Added a master's degree in sport administration from Miami in August 2021 ... Now enrolled in Miami's graduate liberal studies program, pursuing a second master's degree ... Committed to Miami over offers from Virginia, SMU and Utah.

CAREER	CAREER STATISTICS											Throws	6		Rebo	unds						Scoring			
Year	GP	GS	Min	Avg	FG	FGA	Pct	FG	FGA	Pct	FΤ	FTA	Pct	Off	Def	Tot	Avg	PF	FO	Ast	TO	Blk	StI	Pts	Avg
2016-17	DNF	,																							
2017-18	21	0	310	14.8	24	58	.414	14	32	.438	7	8	.875	26	33	59	2.8	31	0	17	14	9	10	69	3.3
2018-19	32	11	798	24.9	56	134	.418	19	54	.352	39	52	.750	35	78	113	3.5	71	0	38	37	11	16	170	5.3
2019-20	30	24	848	28.3	61	148	.412	13	52	.250	41	60	.683	49	132	181	6.0	53	1	31	34	33	23	176	5.9
2020-21	DNF	)																							
2021-22																									
TOTAL	83	35	1956	23.6	141	340	.415	46	138	.333	87	120	.725	110	243	353	4.3	155	1	86	85	53	49	415	5.0
2021-22	-		1956	23.6	141	340	.415	46	138	.333	87	120	.725	110	243	353	4.3	155	1	86	85	53	49	415	



# ANTHONY WALKER

#1

THIRD-YEAR SOPHOMORE | FORWARD | 6-9 | 215

Baltimore, Md. | Brewster Academy (N.H.)

- 10-Point Games: 15 (14 in 2020-21)
- 10-Rebound Games: Five (all in 2020-21)
- Double-Doubles: Four (all in 2020-21)
- Shown signs of tremendous long-term potential and improved dramatically from 2019-20 to 2020-21
- Now looking to build on his 2020-21 season and has the potential to be a consistent double-double producer
- Extremely gifted athlete working to use that ability every day in practice and games
- Wore No. 11 as a freshman in 2019-20
- As a freshman, set season highs in points (14), field goals made (four) and attempted (eight), free throws made (five) and attempted (five), 3-point attempts (four) and minutes (25) at North Carolina (1/25/20) in the Dean E. Smith Center

2021-22		
<u>Opposition</u>	Р	R
Canisius	-	-
UCF	-	-
at Florida Atlantic	-	-
Florida A&M	-	-
vs. Dayton	-	-
vs. TBD	-	-
vs. TBD	-	-
at Penn State	-	-
Clemson	-	-
Lipscomb	-	-
vs. Fordham	-	-
Stetson	-	-
NC State	-	-
Wake Forest	-	-
Syracuse	-	-
at Duke	-	-
at Florida State	-	-
North Carolina	-	-
Florida State	-	-
at Virginia Tech	-	-
at Georgia Tech	-	-
Notre Dame	-	-
at Virginia	-	-
Georgia Tech	-	-
at Wake Forest	-	-
at Louisville	-	-
Virginia	-	-
at Pittsburgh	-	-
Virginia Tech	-	-
at Boston College	-	-
at Suracuco		

Opposition	Ρ	R	<u>A</u>	
North Florida	8			
Stetson	6		1	
Purdue	4	2	0	
FGCU	12		0	
Pittsburgh	12	10	0	
Jacksonville	18	10		
at Virginia Tech	2	0		
Clemson	1	0	1	
North Carolina	9	3	0	
at NC State	0	0	0	
at Boston College	6	2	0	
Louisville	2	0	1	
at Syracuse	13	5	0	
Notre Dame	-	-	-	
at Florida State	13		1	
at Wake Forest	12		1	
Duke	16			
Virginia Tech	4	3	1	
at Notre Dame	14	10		
Georgia Tech	16	1	0	
Florida State	12		1	
at Clemson	13	10		
at Virginia	8	10	1	
Boston College	17	7	4	
vs. Pittsburgh	14	9	4	
vs. Clemson	15	6	2	
vs. Georgia Tech	2	4	2	

	2019-20				ı
A	Opposition	Р	R	<u>A</u>	l
2 1 0 0	Louisville	9	5	U	l
1	Florida Atlantic	4	2	1	l
0	at UCF	6	2	1	l
0	Quinnipiac	4	3	1	l
0	vs. Missouri State	0	1	0	l
1	vs. Florida	4	1	0	l
2	vs. UConn	2	2	0	l
1	at Illinois	0	0	0	l
0	Alabama A&M	0	0	0	l
0	vs. Temple	-	-	-	l
0	Coppin State	3	2	0	l
1	at Clemson	-	-	-	l
0	Duke	0	0	0	l
-	at Louisville	0	0	0	l
1 1 2	Pittsburgh	-	-	-	l
1	at NC State	-	-	-	l
2	Florida State	2	3	0	l
1	at Duke	4	4	0	l
	at North Carolina	14	3	0	l
0	Virginia Tech	7	4	0	l
1	at Pittsburgh	0	2	0	l
1	NC State	6	7	0	l
1	at Florida State	0	5	2	l
4	Boston College	9	3	0	l
4	Wake Forest	2	1	0	l
2	at Virginia Tech	0	1	0	l
2	at Notre Dame	4	1	0	l
	at Georgia Tech	-	-	-	
	Virginia	-	-	-	
	Syracuse	2	1	0	
	vs. Clemson	0	0	0	

١.		- /		_			-							
- N	liss	ed	four	we	eks	of 202	0-21	l pr	eseason	practice	due to	a right	knee	injury

- Amassed five double-doubles in 2020-21, including one in his first collegiate start and later three in a five-game span, after never eclipsing seven rebounds as a freshman and only logging 10-plus points once
- Served as the primary defender on 2020-21 First Team All-ACC honoree Justin Champagnie in Miami's first-round ACC Tournament win over Pittsburgh (3/9/21) and, while playing 39 minutes, held him to a season-low 25.0 percent mark (5-of-20) from the floor
- Scored in double digits 11 times in a 13-outing stretch from 1/19/21 to 3/10/21, the second-to-last game of 2020-21, after previously doing so on just four occasions

As a Sophomore (2020-21): Season did not count towards eligibility due to COVID-19 pandemic ... Appeared in 26 contests, missing one due to injury, and made 16 starts ... Averaged 9.6 points, 4.7 rebounds and 1.0 assist per game ... Ranked second on the team in blocked shots (22), as well as fourth in both scoring and rebounding ... Tied for ninth in the ACC in 10-rebound games (five) and double doubles (four) ... In ACC-only action, tied for sixth in the league in 10-rebound games (four) for eighth in double-doubles (three) ... Scored double-digit points 14 times, including in 12 of his final 15 appearances, with 15-plus on five occasions ... Pulled down five-plus rebounds 10 times, including in six of the last seven games ... Blocked multiple shots in five outings ... Eclipsed 30 minutes 12 times, including in six of

WALKER CAREER / SEASON HIGHS
Points
Career: 18, vs. Jacksonville, 12/19/20
Season 18, vs. Jacksonville, 12/19/20
ACC: 17, vs. Boston College, 3/5/21
Rebounds
Career: 10\*, at Virginia, 3/1/21

Career: 10\*, at Virginia, 3/1/21 Season: 10\*, at Virginia, 3/1/21 ACC: 10\*, at Virginia, 3/1/21

Assists
Career: 4<sup>\*</sup>, vs. Pittsburgh, 3/9/21
Season: 4<sup>\*</sup>, vs. Pittsburgh, 3/9/21

ACC: 4, vs. Boston College, 3/5/21 Steals Career: 3^, vs. Clemson, 3/10/21

Career: 3<sup>A</sup>, vs. Clemson, 3/10/21 Season: 3<sup>A</sup>, vs. Clemson, 3/10/21 ACC: 2\*, vs. Boston College, 3/5/21 Blocked Shots

Career: 3\*, vs. Jacksonville, 12/19/20 Season: 3\*, vs. Jacksonville, 12/19/20 ACC: 2\*, at Wake Forest, 1/30/21

Field Goals Made
Career: 6^\*, vs. Clemson, 3/10/21
Season: 6^\*, vs. Clemson, 3/10/21
ACC: 6\*, vs. Georgia Tech, 2/20/21

Field Goal Attempts
Career: 15, at Notre Dame, 2/14/21
Season: 15. at Notre Dame, 2/14/21

ACC: 15, at Notre Dame, 2/14/21 **3-Point Field Goals Made**Career: 2<sup>h\*</sup>, vs. Clemson, 3/10/21

Season: 2<sup>h\*</sup>, vs. Clemson, 3/10/21

Season: 2<sup>^\*</sup>, vs. Clemson, 3/10/21 ACC: 2<sup>\*</sup>, vs. Florida State, 2/24/21 **3-Point Field Goal Attempts** 

Career: 6, vs. Pittsburgh, 12/16/20 Season: 6, vs. Pittsburgh, 12/16/20 ACC: 6, vs. Pittsburgh, 12/16/20 Free Throws Made

Career: 8, vs. Jacksonville, 12/19/20 Season: 8, vs. Jacksonville, 12/19/20 ACC: 6, vs. Boston College, 3/5/21 Free Throw Attempts

Career: 8\*, vs. Jacksonville, 12/19/20 Season: 8\*, vs. Jacksonville, 12/19/20 ACC: 8, vs. Pittsburgh, 12/16/20 Minutes

Career: 39^, vs. Pittsburgh, 3/9/21 Season: 39^, vs. Pittsburgh, 3/9/21 ACC: 38, vs. Virginia Tech, 2/6/21

\* Recorded more than once with most recent listed ^ ACC Tournament

the last seven contests, with 35-plus seven times ... Led Miami in rebounding in a team-best nine outings, as well as in blocks nine times to rank second, plus in steals five times and assists once ... Posted the most single-game made free throws without a miss (eight) by a Hurricane ... Logged 12 points and a career-best three blocks versus FGCU (12/12) ... In his first collegiate start, posted a 12-point, career-best 10-rebound double-double against Pittsburgh (12/16), adding two blocks in 35 minutes ... Scored a career-high 18 points, made a career-best eight free throws and tied career bests in rebounds (10), blocks (three) and free-throw attempts (eight) versus Jacksonville (12/19) ... Tallied 13 points and five boards at Syracuse (1/19) ... Did not play against Notre Dame (1/24) due to a right foot injury sustained in practice ... Scored 13 points and went 2-of-3 from deep in 36 minutes at No. 16 Florida State (1/27) ... Amassed 12 points, seven rebounds and two blocks at Wake Forest (1/30) ... Scored 16 points on 6-of-9 shooting in the victory over Duke, setting a career best in made field goals ... Recorded a 14-point, 10-rebound double-double at Notre Dame (2/14) ... Notched 16 points, shooting 6-of-11, against Georgia Tech (2/20) ... Totaled 12 points and seven rebounds versus No. 11/9 Florida State (2/24) ... Registered a 13-point, 10-rebound double-double in 38 minutes of action at Clemson (2/27) ... Posted eight points and 10 boards in 36 minutes at No. 21/20 Virginia (3/1) ... Stuffed the stat sheet with 17 points, seven rebounds, a career-high four assists, two steals and two blocks in 36 minutes in the regular season finale versus Boston College (3/5) ... Logged 14 points, nine rebounds and a career-high-tying four assists, while limiting Justin Champagnie to 5-of-20 shooting, in a career-best 39 minutes during

### ANTHONY WALKER



the ACC Tournament opening round win over Pittsburgh (3/9) ... Posted 15 points, six rebounds and a career-high three steals in the victory against Clemson (3/10) in the ACC Tournament second round.

As a Freshman (2019-20): Played in 25 contests, averaging 3.3 points and 2.1 rebounds over 12.3 minutes per game ... Scored in double figures once, grabbed five-plus boards in three appearances, blocked multiple shots on three occasions and played 20-plus minutes five times ... Twice paced Miami in rebounding ... Opened his collegiate career by notching nine points and five rebounds against fifth-ranked Louisville (11/5), finishing 3-of-6 from the floor and hitting a 3-pointer ... Registered six points, two blocks and a season-high two steals in the road win at UCF (11/12) ... Set a season best with three blocked shots in 20 minutes of action against UConn (11/24) in the Charleston Classic ... Played 24 minutes at eighth-ranked Duke (1/21), notching four points and four boards ... Set season highs in points (14), field goals made (four) and attempted (eight), free throws made (five) and attempted (five), and minutes played (25) at North Carolina (1/25) ... Posted seven points and two blocks in the win over Virginia Tech (1/28) ... Recorded six points and a season-best seven rebounds in 21 minutes versus NC State (2/5) ... Grabbed five boards and dished out a season-high two assists in 21 minutes at eighth-ranked Florida State (2/8) ... Scored nine points on 4-of-7 shooting in the victory against Boston College (2/12).

High School: Graduated from Brewster Academy (N.H.) ... Listed as a four-star prospect by ESPN, as well as a three-star recruit by 247Sports and Rivals ... Tabbed as the No. 33 power forward in the country by both 247Sports and Rivals ... McDonald's All-American Game nominee ... Helped Brewster win the National Prep Championships and a region championship, as well as reach the NEPSAC AAA title game, during his lone year with the team ... Led Perry Hall (Md.) to 4A state crowns, the first two in school history, as a junior and sophomore ... Attended Hope Academy (Ga.) as a freshman and did not play basketball ... Member of multiple high schools honor rolls ... Numerous NBA players have attended Brewster, including Will Barton, Donovan Mitchell, Thomas Robinson and TJ Warren.

**Personal:** Full name is Anthony Edward Walker III ... Born Feb. 9, 2001 ... Parents are Anthony Walker Jr., and Towanda Hayes ... Has a younger brother, Darius ... Majoring in criminology with a minor in sociology ... Started playing competitive basketball as a 15-year-old sophomore ... Favorite athlete is Giannis Antetokounmpo ... Best sports memory is making a game-winning shot in the state playoffs as a junior ... Chose Miami because he felt was a great fit both basketball-wise and academically ... Committed to Miami over Kansas, Maryland, Pittsburgh, Seton Hall and VCU.

CAREER	STAT	ISTIC	cs		Total			3-Po	int		Free	Throws	5		Rebo	unds							Scor	ing	
Year	GP	GS	Min	Avg	FG	FGA	Pct	FG	FGA	Pct	FT	FTA	Pct	Off	Def	Tot	Avg	PF	FO	Ast	TO	Blk	Stl	Pts	Avg
2019-20	25	0	308	12.3	32	79	.405	3	19	.158	15	23	.652	23	30	53	2.1	31	0	5	15	17	13	82	3.3
2020-21	26	16	686	26.4	91	214	.425	15	64	.234	52	73	.712	29	93	122	4.7	52	0	27	47	22	19	249	9.6
2021-22																									
TOTAL	51	16	994	19.5	123	293	.420	18	83	.217	67	96	.698	52	123	175	3.4	83	0	32	62	39	32	331	6.5



### ISAIAH WONG



### THIRD-YEAR SOPHOMORE | GUARD | 6-3 | 185

### Piscataway, N.J. | Monsignor Bonner (Pa.)

- 20-Point Games: 14 (11 in 2020-21, T-1st in ACC)

- 10-Point Games: 33 (23 in 2020-21) - 10-Rebound Games: Two (one in 2020-21) - Five-Assist Games: Three (all in 2020-21) - Double-Doubles: Two (one in 2020-21)

- An aggressive player and high-octane scorer consistently in attack mode, he is a relentless worker and a joy to coach

- Quite capable of impacting the game at both ends of the floor and striving to become a lockdown defender and a toplevel defensive rebounder among ACC guards

- Scored in double figures in each of his first nine starts, beginning with a 19-point performance at North Carolina (1/25/20) in place of the injured Kameron McGusty, after not tallying even nine points in any of his first 18 appearances

- Averaged 3.1 points, 1.7 rebounds and 0.6 assists in 12.9 minutes per game through his first 18 outings, shooting 29.7% overall, 30.8% from deep and 60.9% at the line

- In his next 40 outings (rest of 2019-20 and all of 2020-21), averaged 16.2 points, 4.8 rebounds and 2.1 assists in 34.6 minutes per game, shooting 44.2% from the floor, 35.7% on 3-pointers and 83.9% at the stripe

- With 23 points at eighth-ranked Florida State (2/8/20), became the eighth Miami freshman (sixth true) with a 20-point performance in the ACC era (2004-05) and the third of that group to do so on the road

his second attempt on 12/4/20 versus Stetson

to log at least 30p/5r/5a, per ESPN Stats & Info Group

Tavin Lovan of UAB and Miles McBride of West Virginia

Marcus Paige (1/4/16 at Florida State) the only other to do so with zero turnovers

2021-22 Opposition Canisius UCF R at Florida Atlantic Florida A&M vs. Dayton vs. TBD vs. TBD at Penn State Clemson Lipscomb vs. Fordham Wake Forest Syracuse at Duke at Florida State North Carolina Florida State at Virginia Tech at Georgia Tech Notre Dame at Virginia Georgia Tech at Wake Forest at Louisville Virginia at Pittsburgh Virginia Tech at Boston College at Syracuse

- His 27 points at Virginia Tech (2/19/20) are the 10th-most by a Miami freshman-ninth-most by a true freshman-since the program rebirth (1985-86)

- The lone five DI players from 2010-11 to 2019-20-a full decade-to post 27-plus points, 12-plus rebounds and 14-plus made free throws in a game

without a miss were Wong (2/19/20 at Virginia Tech), Coastal Carolina's DeVante' Jones (3/7/20 at UT Arlington), South Dakota State's Mike Daum

- Claimed two straight ACC Freshman of the Week accolades-only six prior Miami players won the award even once-in 2019-20, becoming the third Hurricane to win back-to-back weekly conference rookie accolades, joining Lonnie Walker (2017-18) and Tim James (1995-96 in the BIG EAST), as

well as just the 14th individual from any school to do so since 2010-11, with eight of the prior 13 going top-10 in the NBA Draft and all making the NBA

- Connected on 32 consecutive free throws over the course of two seasons, from his second attempt on 2/12/20 against Boston College through

- Tallied career highs in points (30), assists (six) and made field goals (12) in the win over No. 16/18 Louisville (1/16/21), while tying a career best

in made 3-pointers (three), grabbing seven rebounds and committing zero turnovers in 39 minutes, becoming the first Miami player in 25 seasons

- One of five Hurricanes to score 30-plus points in a game under Jim Larrañaga, joining Bruce Brown Jr. (30 on 1/28/17 vs. No. 9/6 North Carolina),

- Since Jim Larrañaga got to Miami in 2011, is one of 14 ACC players-19 total instances-to record 30p/5r/5a in a game, with North Carolina's

- One of five players to record 30p/5r/5a/0t against a Division I opponent in 2020-21, alongside Jason Preston of Ohio, Tommy Kuhse of St. Mary's,

Sheldon McClellan (31 on 11/25/14 at Charlotte), Durand Scott (32 on 3/16/13 vs. NC State in ACCT) and Kenny Kadji (30 on 1/2/12 vs. UNCG)

and he is the ninth freshman (eighth true) since then to log a 25-point outing, including the fifth freshman (fourth true) to do so on the road

(1/3/18 at North Dakota State), High Point's John Brown (2/15/14 at Radford) and USC's Nikola Vucevic (12/29/10 vs. Washington)

Opposition North Florida 12 Purdue FGCU Pittsburgh Jacksonville at Virginia Tech 13 8 24 6 at NC State at Boston College Louisville at Syracuse Notre Dame at Florida State at Wake Forest Duke 21 14 16 19 17 4 29 28 10 Virginia Tech at Notre Dame Georgia Tech Florida State at Clemson at Virginia Boston College 20 vs. Pittsburgh vs. Clemson vs. Georgia Tech

2020-21

Quinnipiac vs. Missouri State vs. Florida vs. UConn at Illinois Alabama A&M vs. Temple Coppin State at Clemson Duke at Louisville Pittsburgh at NC State Florida State at Duke at North Carolina 2 1 2 7 1 5 4 12 3 6 3 9 6 Virginia Tech at Pittsburgh NC State at Florida State Boston College 23 21 13 Wake Forest at Virginia Tech at Notre Dame 27 12 at Georgia Tech Virginia

Opposition

ouisville Torida Atlanti

at UCF

WONG CAREER / SEASON HIGHS

30, vs. Louisville, 1/16/21 Season: 30, vs. Louisville, 1/16/21 ACC: 30, vs. Louisville, 1/16/21

Rebounds

Career: 12\*, vs. Stetson, 12/4/20 Season: 12, vs. Stetson, 12/4/20 12, at Virginia Tech, 2/19/20

Career: 6\*, vs. Virginia Tech, 2/6/21 Season: 6\*, vs. Virginia Tech, 2/6/21 6\*, vs. Virginia Tech, 2/6/21

Steals

Career: 3\*, at Florida State, 1/27/21 Season: 3\*, at Florida State, 1/27/21 3\*, at Florida State, 1/27/21

Blocked Shots

Career: 2, vs. Duke, 2/1/21 Season: 2, vs. Duke, 2/1/21 ACC: 2, vs. Duke, 2/1/21

Field Goals Made

Career: 12, vs. Louisville, 1/16/21 Season: 12, vs. Louisville, 1/16/21 ACC: 12, vs. Louisville, 1/16/21

Field Goal Attempts

Career: 20, vs. Louisville, 1/16/21 Season: 20, vs. Louisville, 1/16/21 20, vs. Louisville, 1/16/21

3-Point Field Goals Made

Career: 4\*, vs. Florida State, 2/24/21 Season: 4\*, vs. Florida State, 2/24/21 ACC: 4\*, vs. Florida State, 2/24/21

3-Point Field Goal Attempts Career: 12, at Syracuse, 1/19/21

Season: 12, at Syracuse, 1/19/21 ACC: 12, at Syracuse, 1/19/21

Free Throws Made

Career: 14, at Virginia Tech, 2/19/20 Season: 9<sup>^</sup>, vs. Pittsburgh, 3/9/21 14, at Virginia Tech, 2/19/20

Free Throw Attempts

Career: 14, at Virginia Tech, 2/19/20 Season: 11, vs. Purdue, 12/8/20 14, at Virginia Tech, 2/19/20 Minutes

Career: 42, at Virginia Tech, 2/19/20 Season: 40\*, vs. Virginia Tech, 2/6/21 42, at Virginia Tech, 2/19/20

\* Recorded more than once with most recent listed

^ ACC Tournament

- Fifth ACC player in a decade (2011-12 to 2020-21) to register 30p/7r/6a in a contest, joining Duke's RJ Barrett, Boston College's Ky Bowman, NC State's Dennis Smith and NC State's Anthony Barber, with Wong the only one to tally zero turnovers
- Among the 13 players to post 30p/7r/6a versus a Division I foe in 2020-21, including one of just three for or against a Power Five team, alongside Washington State's Noah Williams (2/18/21 vs. Cal) and Nebraska's Teddy Allen (2/23/21 vs. Penn State)
- Owns two of the three 19p/7r/6a games by a Hurricane during Jim Larrañaga's tenure-Durand Scott (24p/8r/7a) posted the other on 2/1/12 vs. Maryland-and one of 10 ACC players in that same span (since 2011-12) with multiple such games in a season, alongside Anthony Barber, RJ Barrett, Ky Bowman, Elijah Hughes, Tre Jones, Lamar Patterson, Dennis Smith Jr., Coby White and Michael Young - One of four ACC players-joining Syracuse's Buddy Boeheim (six), Georgia Tech's Jose Alvarado (four) and Georgia Tech's Moses Wright (four)-to log four 25-point showings in 2020-21 and the first of three, alongside Boeheim and Wright, to reach 28 points three times
- Placed No. 12 in the 2020-21 All-ACC balloting with 102 points to earn Third Team All-ACC status and become the first Hurricane to make an all-conference team since Davon Reed in 2016-17
- Finished as the runner-up for 2020-21 ACC Most Improved Player, logging 13 votes to the 17 earned by Duke's Matthew Hurt, becoming the second Hurricane to place second for the honor, alongside Tonye Jekiri in 2014-15
- Garnered 2021 ACC All-Tournament Second Team status after averaging 17.3 points (No. 11 overall, fourth among those who played multiple games) and 38.6 minutes per game (fourth overall, first among those who played multiple games), as well as notching the second-most made free throws (nine) and tying for the second-most attempts (10) by any player in a game
- Second-leading returning scorer in the ACC from 2020-21, behind Syracuse's Buddy Boeheim, and one of four returning all-leauge players, alongside Virginia Tech's Keve Aluma, North Carolina's Armando Bacot and Notre Dame's Prentiss Hubb
- Ranked by CBSSports.com as the No. 55 player in the nation entering the season, as well as tabbed as the hardest player in the ACC to guard by his peers an an anonymous poll conducted by The Athletic, marking the second year a in a row a Hurricane led the way in that category

As a Third-Year Sophomore (2021-22): Preseason First Team All-ACC ... Jerry West Award Watch List

#### As a Sophomore (2020-21): Third Team All-ACC ... ACC All-Tournament Second Team

Season did not count towards eligibility due to COVID-19 pandemic ... One of two Hurricanes to appear in all 27 games, leading the team with 26 starts ... Averaged 17.1 points, 4.8 rebounds, 2.4 assists and 1.1 steals per game ... Paced Miami in scoring and minutes (35.5) averages, while finishing third in rebounds, assists and steals per contest ... Second Hurricane—third occurrence—since

### ISAIAH WONG



the program rebirth (1985-86) to average at least 16.0 points 4.5 rebounds and 2.0 assists per game, alongside Eric Brown (twice) ... Seventh Miami player since the rebirth to average 35-plus minutes per game, tying for fifth place at 35.5 ... Finished top-10 on Miami's single-season ACC-only leaderboards in six categories: tied for second in made free throws (69), third in made field goals (104), third in free-throw attempts (84), tied for fourth in minutes per game (35.1), fifth in scoring (16.1) and tied for ninth in made 3-pointers (40) ... Tallied the most single-season 20-point games by a Hurricane in the Jim Larrañaga era and tied for the most 25-point showings ... Tied for the second-most made field goals by a Hurricane in an ACC game (12), becoming the third—fourth occurrence—to reach that number, including the first since Jack McClinton on 2/7/09 ... Fifth Hurricane to score 30 points in a game under Jim Larrañaga and first since Bruce Brown Jr., on 1/28/17 ... Just the third Hurricane with back-to-back 20-point games in the ACC Tournament, including the second, alongside Shane Larkin, to do so in the same year ... Runner-up in ACC Most Improved Player voting ... One of three ACC players with a trio of 28-point outings and one of four with at least four 25-point games ... Co-led the ACC with 11 20-point performances ... Led the ACC in total points (462; No. 47 in NCAA), made free throws (102; No. 61 in NCAA) and free throws attempted (127; No. 75 in NCAA) ... Placed fourth in the ACC in free-throw percentage (80.3), made field goals (155; No. 86 in NCAA) and total minutes (958; No. 54 in NCAA) ... Ranked fifth in the ACC in points per game (17.1) and minutes per game (35.5), plus ninth in made 3-pointers (50), No. 12 in field goal percentage (43.1) and No. 16 in total steals (30) ... In league-only action, led the ACC in free throws made (69) and attempted (84), as well as placed second in total points (317) and total minutes (666), plus tied for second in 20-point games (six) ... Also finished fourth in made field goals (104), sixth in points per game (16.7), sixth in free-throw percentage (82.1), seventh in made 3-pointers (40), eighth in minutes per game (35.1) and No. 14 in field-goal percentage (41.8) ... Tied for the fourth-most made field goals in a game by an ACC player, notching one of the only six instances of someone reaching 12-plus ... Posted a plus-9.4 scoring increase from 2019-20, the seventh-best improvement of any Power Five player—just eight reached 9.0—and tops in the ACC ... One of four Power Five players to average at least 17.1 points, 4.7 rebounds, 2.3 assists and 1.0 steal per game ... Scored double-figure points 23 times, with 15-plus 18 times, 20-plus 11 times, 25-plus four times and 30 once ... Notched five-plus rebounds 12 times, including in eight of the first 12 games, with eight-plus four times ... Dished out four assists six times, including in three of the last four outings ... Logged multiple steals nine times, including in four of the first five contests ... Tallied one double-double ... Played 30-plus minutes 24 times, 35-plus 20 times and all 40 twice ... Committed three-plus turnovers just seven times, with four only twice ... Led Miami in scoring a team-best 16 times, as well in assists nine times to rank second, plus placed first in steals six times, in blocks six times and in rebounding four times ... Logged the highest single-game totals by a Hurricane in points (30), field goals made (12) and attempted (20), 3-pointers made (four, tied) and attempted (12), free throws made (nine) and attempted (11) ... Posted 20 points, on 9-of-14 shooting, and seven boards against North Florida (11/29) in the season opener ... Recorded a double-double against Stetson (12/4) with 17 points and a career-best 12 rebounds ... Notched 20 points and three steals versus FGCU (12/12), playing all 40 minutes ... Scored 21 points and went 3-of-5 on 3-pointers against Pittsburgh (12/16) ... Poured in 25 points on 9-of-18 shooting, adding nine boards, versus Jacksonville (12/19) ... Registered 24 points, nine rebounds and three steals in the win at NC State (1/9) ... Set career highs in points (30) and assists (six), as well as field goals made (12) and attempted (20), in the victory over No. 16/18 Louisville (1/16), adding seven rebounds, committing no turnovers and shooting 3-of-5 from deep ... Put up 21 points, hitting all six of his free throws, and three steals at No. 16 Florida State (1/24) ... Finished with 19 points, eight rebounds and a career-high-tying six assists against No. 16 Virginia Tech (2/6), posting an 8-of-9 clip at the line ... Suffered a right ankle injury against Georgia Tech (2/20) that kept him out for the entire second half ... Returned against No. 11/9 Florida State (2/24) and dropped 29 points, shooting 9-of-16 overall, 4-of-5 from deep to tie a career best in made 3-pointers and 7-of-8 at the stripe ... Eclipsed 25 points for the second straight game with a 28-point showing at Clemson (2/27), finishing 10-of-18 from the floor, 3-of-6 beyond the arc and 5-of-5 at the line ... Logged 20 points and four assists in the ACC Tournament first-round win over Pittsburgh (3/9), finishing 9-of-10 on free throws ... Amassed 20 points and six boards in the victory over Clemson (3/10) in the second round of the ACC Tournament, shooting 8-of-14 overall.

#### As a Freshman (2019-20): Two-time ACC Freshman of the Week (2/17, 2/24) ... College Sports Madness ACC Player of the Week (2/17)

One of three Hurricanes to appear in all 31 games, earning starts in the final 13 ... Averaged 7.7 points, 3.0 rebounds and 1.0 assist in 21.2 minutes per contest ... Shot 82.9 percent from the free-throw line and 37.3 percent from 3-point range, both second-best on the team ... Fourth Hurricane to win multiple ACC Freshman of the Week honors and the second to do so back-to-back, joining Lonnie Walker IV (February 2018) ... Lone player to claim the accolade consecutively in 2019-20 and just the 14th in the nine seasons since Jim Larrañaga got to Miami ... Tied for seventh in ACC-only freethrow percentage with an 80.9 clip ... Tied for the most made free throws in a game (14) without a miss by an ACC player—the second-best mark at Miami since the program rebirth in 1985-96—and tied for the third-most made free throws ... Fourth of five DI players in the last 10 years to record a 27-point, 12-rebound game while hitting 14 free throws without a miss and the first high-major player to do so since USC junior Nikola Vucevic on 12/29/10 ... First DI freshman in the last decade to notch a 25-point, 10-rebound game while making 10 free throws without a miss and one of just three players nationally to do so in 2019-20, joining Washington State sophomore CJ Elleby and Coastal Carolina sophomore DeVante' Jones ... First Miami freshman with a double-double since Bruce Brown Jr., on 12/22/16, first to do so in league play since Dwayne Collins on 2/21/07 and first to do so on the road since Collins on 1/16/07 ... Sixth Miami freshman (fifth true) since the program rebirth to notch back-to-back 20-point games, including the second in the ACC era and fourth in league play ... Fifth Miami freshman (fourth true) since the program rebirth with multiple 20-point road games and the second to do so in conference action, joining Darius Rice (2000-01 in the BIG EAST) ... One of 13 Miami freshmen (11 true) since the program rebirth with at least three 20-point showings, including the fourth of the ACC era, alongside Lonnie Walker IV (2017-18), Bruce Brown Jr. (2016-17) and Durand Scott (2009-10) ... Ninth freshman (eighth true) since the program rebirth to tally a 25-point performance, including the fifth (fourth true) to do so on the road ... Logged the second-best single-season free-throw percentage and third-most made free throws (63) by a Miami freshman in the ACC era, as well as played the second-most minutes (42) in a game by a Miami freshman in that time ... Shot 49-of-53 (92.5 percent) from the line in the last 13 games, making his final 28 attempts ... Posted the most (14) and tied for the second-most (eight) made free throws in a game by a Hurricane, as well as tied for the best single-game field goal clip (5-of-6), tallied three of the four perfect 3-point marks on multiple attempts and tied for the third-most points (27) in an outing ... Scored 10-plus points 10 times, all in the final 13 games, notching 15-plus in six outings and 20-plus thrice ... Logged five-plus assists on seven occasions, reaching double figures once, and played 30-plus minutes eight times, all in the last 13 games ... Led the Hurricanes in scoring in seven outings and in rebounding three times ... Made his collegiate debut with 17 minutes in the season opener against fifth-ranked Louisville (11/5) ... Made his first start at North Carolina (1/25) and finished with 19 points and three assists, shooting 6-of-11 from the floor and 5-of-5 at the line in 35 minutes ... Tallied 15 points in 39 minutes at Pittsburgh (2/2), finishing 5-of-6 from the floor, including his first 2-of-2 3-point clip in a four-game span ... Compiled 12 points, seven rebounds and a season-high three steals in 39 minutes against NC State (2/5) ... Put up 23 points on 8-of-12 shooting, both marks season highs, at eighth-ranked Florida State (2/8) ... Notched 21 points on 7-of-10 shooting, adding five rebounds and three assists, versus Boston College (2/12) ... Set season highs in points (27), free throws made (14) and attempted (14), rebounds (12), and minutes played (42) in the triple-overtime win at Virginia Tech (2/19), hitting game-tying jump-shots in the final 20 seconds of the first two extra sessions ... Scored 12 points at Notre Dame (2/23) to conclude a nine-game double-digit scoring streak ... Posted 18 points, nine boards, a season-high four assists and a season-high-tying three steals in 37 minutes in the overtime triumph versus Syracuse (3/7) to cap the regular season.

High School: Graduated from Monsignor Bonner (Pa.) ... Consensus top-90, four-star recruit ... Ranked No. 78 nationally, including No. 12 among point guards, by Rivals ... Tabbed No. 83 in the country and No. 16 among shooting guards by ESPN ... Listed No. 87 overall, including No. 13 among combo guards, by 247Sports, as well as No. 79 nationally in its composite rankings ... McDonald's All-American Game nominee ... Helped Bonner go 22-6 and reach the 4A state finals his senior season, logging 29 points and eight rebounds in the title game ... Averaged 22.0 points and 7.4 rebounds per game, claiming a second straight Philadelphia Catholic League MVP distinction ... Posted 22.3 points and 6.9 boards per game as a junior, winning his first PCL MVP award ... Attended Notre Dame (N.J.) the first two years of his high school tenure ... Won the Mercer County Tournament title as a freshman ... Notable Bonner alums include former NBA general managers John Nash and Ed Stafanski, La Salle head men's basketball coach Ashley Howard, former 42-year Villanova head women's basketball coach Harry Perretta, 1973 Heisman Trophy winner John Cappelletti and 12-year NFL veteran Anthony Becht.

Personal: Full name is Isaiah Robert-Johan Wong ... Nickname is Zay ... Born Jan. 28, 2001 ... Parents are Terrence and Lachelle Wong ... Has two older brothers, Brian and Tyler, and a younger brother, Elijah ... Majoring in criminology with a minor in sociology ... Favorite athlete is Kobe Bryant ... Best sports memory is making a game-winning shot against Roman Catholic in a league game as a senior ... Chose Miami because he felt it was a great opportunity and he could have a big role ... Committed to Miami over Clemson, Connecticut, Pittsburgh and Villanova.

CAREER	STAT	ISTIC	cs		Total			3-Po	int		Free	Throw	5		Rebo	ounds							Scor	ing	
Year	GP	GS	Min	Avg	FG	FGA	Pct	FG	FGA	Pct	FT	FTA	Pct	Off	Def	Tot	Avg	PF	F0	Ast	TO	Blk	Stl	Pts	Avg
2019-20	31	13	657	21.2	79	190	.416	19	51	.373	63	76	.829	33	59	92	3.0	43	0	32	52	11	15	240	7.7
2020-21	27	26	960	35.6	155	360	.431	50	144	.347	102	127	.803	22	107	129	4.8	44	0	64	48	13	30	462	17.1
2102-22																									
TOTAL	58	39	1617	27.9	234	550	.425	69	195	.354	165	203	.813	55	166	221	3.8	87	0	96	100	24	45	702	12.1

### **EXHIBITION BOX SCORE**



Official Basketball Box Score - Final

#### Nova Southeastern at Miami (FL)

10/20/21 Watsco Center, Coral Gables, Fla. 2021-22 Men's Basketball

Game Time: 7:00 PM Game Duration: 2:11

Officials: Lee Cassell, Jeff Pon, Clare Aubry

nova	Southeastern - 95	не	cord: 0-	U													
			FG	3P	FT	Re	bou	nds	Fo	uls	ТР	۸۵	то	ст	Blo	cks	+/-
NO.	Name	Min	M-A	M-A	M-A	OR	DR	тот	PF	FD	IF	Ą	10	5	BS	ВА	+/-
33	Lukas SPEDIEL F	24:05	1-9	0-2	0-0	2	7	9	0	0	2	0	5	0	0	2	-12
2	Nick SMITH	32:11	4-14	0-2	0-2	1	3	4	5	2	8	8	0	1	0	2	4
5	Sekou SYLLA G	29:56	12-20	0-0	2-3	5	9	14	5	4	26	5	2	3	0	2	10
10	Kobe RODGERS G	23:24	3-9	1-3	0-0	1	1	2	5	0	7	2	0	1	0	2	-15
21	Eddie PUISIS G	30:48	7-18	1-8	5-6	3	4	7	2	4	20	5	3	3	1	1	3
1	Kaine MCCOLLEY	11:41	2-6	0-1	4-6	2	0	2	2	3	8	0	0	0	0	1	-9
12	Dallas GRAZIANA	14:49	3-5	3-5	2-2	0	2	2	1	1	11	2	0	0	0	0	-20
4	Tommy SALA	03:26	0-0	0-0	0-0	0	0	0	0	0	0	1	0	0	1	0	-4
11	Alex MANGOLD	04:45	0-0	0-0	0-0	0	0	0	0	0	0	0	2	0	0	0	-15
23	Shane HUNTER	03:48	0-1	0-1	0-0	0	1	1	0	0	0	0	1	0	0	0	-9
3	Mike MOORE	21:07	5-8	3-4	0-0	0	2	2	3	1	13	0	0	0	0	1	12
Tear	n					4	1	5			0		0				
Tota	ıls		37-90	8-26	13-19	18	30	48	23	15	95	23	13	8	2	11	-11

	Shooti	ng By Pe	eriod
1 <sup>st</sup>	FG%	14-45	31.1%
	<b>3PT%</b>	3-13	23.1%
	FT%	2-2	100%
2 <sup>nd</sup>	FG%	23-45	51.1%
	3PT%	5-13	38.5%
	FT%	11-17	64.7%
GM	FG%	37-90	41.1%
	<b>3PT%</b>	8-26	30.8%
	FT%	13-19	68.4%

Dead Ball Rebounds: 2, 0

Technical Fouls::NONE

Miami (FL) - 106 Record: 0-0

				FG	3P	FT	Re	bou	ınds	Fo	uls	TP	۸.	то	СТ	Blo	cks	.,
NO.	Name		Min	M-A	M-A	M-A	OR	DR	тот	PF	FD	I	AS	2	วิ	BS	ВА	+/-
21	Sam WAARDENBURG	F	27:46	1-3	0-2	2-4	0	4	4	3	5	4	5	3	1	3	0	8
2	Isaiah WONG	G	30:54	11-19	8-14	10-10	0	7	7	2	5	40	0	3	3	3	0	-2
3	Charlie MOORE	G	32:23	6-10	4-6	9-10	0	6	6	2	6	25	5	5	1	0	0	15
11	Jordan MILLER	G	19:51	0-1	0-1	0-0	0	2	2	2	0	0	1	1	1	4	0	26
23	Kameron MCGUSTY	G	37:00	7-14	2-4	6-7	1	7	8	1	7	22	8	3	2	1	0	3
1	Anthony WALKER		09:36	1-4	0-2	0-0	0	0	0	3	0	2	1	0	0	0	0	-5
5	Harlond BEVERLY		16:20	4-8	0-1	0-0	0	1	1	0	0	8	3	0	2	0	1	4
22	Deng GAK		11:47	0-0	0-0	0-0	0	3	3	1	0	0	2	1	0	0	0	5
55	Wooga POPLAR		13:56	2-5	1-3	0-0	0	6	6	1	0	5	0	1	0	0	1	3
14	Rodney MILLER		00:27	0-0	0-0	0-0	0	0	0	0	0	0	0	0	0	0	0	-2
Tear	n						1	3	4			0		1				
Tota	ls			32-64	15-33	27-31	2	39	41	15	23	106	25	18	10	11	2	11

	Shooti	ng By Pe	eriod
1 <sup>st</sup>	FG%	16-32	50.0%
	3PT%	6-17	35.3%
	FT%	7-8	87.5%
2 <sup>nd</sup>	FG%	16-32	50.0%
	3PT%	9-16	56.3%
	FT%	20-23	87%
GM	FG%	32-64	50.0%
	<b>3PT%</b>	15-33	45.5%
	FT%	27-31	87.1%

Dead Ball Rebounds: 4, 0

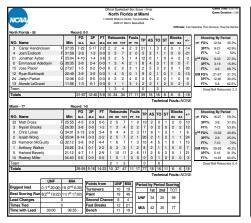
Technical Fouls::NONE

	NSU	MIA
Biggest lead	2 (1 <sup>st</sup> 19:45)	22 (1 <sup>st</sup> 7:51)
<b>Best Scoring Run</b>	9(2 <sup>nd</sup> 9:31)	13(1 <sup>st</sup> 7:51)
Lead Changes		1
Times Tied	2	2
Time with Lead	00:29	38:17

Points from	NSU	MIA
Turnovers	17	14
Paint	40	32
<b>Second Chance</b>	13	3
Fast Breaks	9	29
Bench	32	15

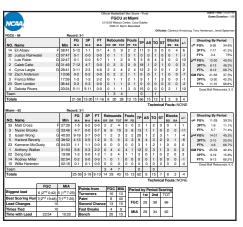
Period	by Pe	eriod S	coring
	1st	2nd	TOT
NSU	33	62	95
MIA	45	61	106

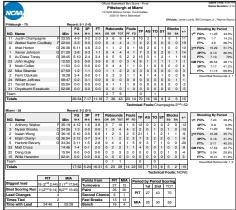
### **BOX SCORES**



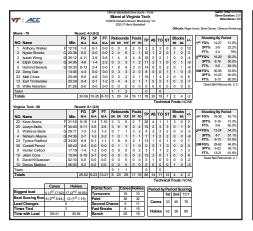
The content of the											etsor												Game Da	ration: 2:00
	NC	22							12/04						bies									
										2000	-21 100		uste						ottici	als: Tim	Clou	oberty. Jef	fery Clark	Nick Heate
Month   Mont	Stetac	on - 60			Re	cord: 0	2																	
100   100						FG	3P	FT	Re	bou	ınds	Fo	uls					Blo	dks		Т	Shooti	ng By Pr	riod
25	NO.	Name			Min	M-A	M-A	M-A	OR	DR	TOT	PF	FD	IP	AS	10	81	DS.	BA	+/*	100	FG%	11-29	37.9%
Marchandox Description   Company	1	Wheza Panzo	)	F	12:26	0.0	0.0	0-0	0	1	1	2	0	0	1	3	2	0	0	2		3PT%	5-12	41.7%
O Christian Johns   C 200   S7   12   00   12   3   0   0   7   0   1   1   0   1   1   0   1   1   0   0	35	Joel Kabimba		F	24:43	3-5	2-3	0-0	0	5	5	2	0	8	0	2	0	1	0	-26		FT%	0.0	0%
2 Rop Powy	15	Mahamadou I	Diawara	C	24:17	6-8	0-0	2-6	1	5	6	4	5		0	0		0	0	-2	27	FG%	12-30	40.0%
20   20   20   20   20   20   20   20									1													3PT%	6-19	31.6%
11 Chiese Johnston   20 20   7:19   5:00   0.0   12   3   1 0   10   1   1   10   1   1   10   1   1	2	Rob Perry		G	26:39	0-8	0-4	1-2	1	1	2	3	2	1	0	5	0	0	0	-24		FT%	3-8	37.5%
Second	30	Stephan Swer	nson		25:05	1-4	0-1	0.0	0	3	3	3	2	2	8	0	0	0	0	-14	GI	AFG%	23-59	39.0%
2 Just hollow   1 Sept																						3PT%		35.5%
2			idez													1						FT%	3-8	37.5%
A continuation	12	Josh Smith			15:21	2-6	2-6	0-0	0	3	3	0	2	6	0	1	0	0	0	-22	_	Dead	Ball Rebo	unds:0,0
Totals	32								0															
Total					05:16	1.2	1-2	0-0	0		2	0	0		1		0	0	0	-2				
March   10     March   10     March   10	Tean	n							1	0	1			0		0								
Mode	Tota	ls				23-59	11-31	3-8	5	24	29	17	12	60	16	14	5	1	3	-22				
							•								Ti	echn	ical	Foul	a-A	ONE				
	Mismi	- 82			Re	cord: 2	n																	
Mode					_			FT	IR	ehn	unds	F	nile	$\overline{}$			Т	Ric	nks			Shooti	na By D	riod
3 Mar Cross   7 Star   57   12   50   12   10   10   10   10   10   10   1	NΩ	Name			Min	10.4	M. A	MA	06	ne	TOT	oc.	ED	TP	AS	TO	ST			+/-	1.00			43.3%
O Crist System   C   2024   50   36   77   64   4   8   24   20   5   7   3   1   0   1   18	33	Matt Cross		F	26:49	5.7	1.2	0.0	1	2	3	1	- 1	11	0	2	1	0	0	30	T.	3PT%	6-16	37.5%
O Crist System   C   2024   50   36   77   64   4   8   24   20   5   7   3   1   0   1   18	3	Nysier Brooks		C	23:18	4.7	0.0	0.0	4	4	8	2	2	8	0	1	1	1	0	14		FT%	8-11	72.7%
2 issue Niverse 0 000 2 e15 2 e 5 4 5 4 6 8 12 0 2 7 7 6 1 0 1 0 1 0 1 2 7 7 8 9 3 5 6 1 5 4 6 8 12 0 1 2 7 7 8 9 5 7 8 9 5 9 5						5.9	3.5	7.7	10	4					5			0				d FO%	15.34	44 1%
20 Kameno McCaday 0 0003 6 1-10 1 4 00 0 2 2 1 1 1 11 3 0 1 0 0 0 27 75% 1922 4 1 1 1 1 1 3 1 0 1 0 0 1 2 1 1 1 1 1 1 1 1 1 1 1 1 1					30:57	6.15	2.6	3.4	4	8	12		2	17	3		0	1	0		1	20Tv	2.7	28.6%
A Arthony Washer   2005   25   13   12   0   4   4   1   6   1   0   0   0   0   7			3ustv :	G	30:34	5.13	1.4	0.0	10	2	2	1	- 1	11	3	0		0	0					83.3%
1				Ĩ	20:35	2-5	1-3	1.2		4		1	1	6	1		0	0	0		C#	A FOS	28.64	43.8%
18 Rodyny Mark   1001   00   00   24   0   0   1   2   2   0   0   2   1   0   8   0   0   1							0.2			8	8				6				0		100			34.8%
22 Deng (dax   1044   13   0x   0x   13   4   1   2   0   0   0   0   0   0   0   0	14	Rodney Miller			10:01	0.0	0.0	2.4	0	0	0	1	2	2	0	0	2	1	0	8		FT%		78.3%
Totals					10:44	1-3		0-0			4	1						0			-	Dead	Sall Dah	
STE   MAA   Please stom   STE   MIA   Periods Product FOUNE	Tean	n		_					3	- 1	4	Т		0		1				_				
STE   MAA   Please stom   STE   MIA   Periods Product FOUNE				_		28.64	8.23	18-2		36	49	12	17	82	18	10	6	3	1	22				
Signat lead   0   1   2   2   2   2   2   2   2   2   2		•		-			11		+	-		+		1		oche	dead	Foul	ber A					
Biggest lased   0   1   2   2000   31   2   2   4   503       Beat Scoring Run   0   2   2   2   2   2   2   2   2   2				_		_										-CIIII		· Jui		CHE				
Biggest lead         0 (1**2000) 31 (2***4.03)         Turnovers         11         20           Best Scoring Run         9(2***6.294)         2(2***6.1800)         Plaint         18         20         Tst         2nd         TOT           Lead Changes         0         Becond Chance         3         10         STE         27         33         60	_			+			Point:	fron	1	S	TEIN	ΠA	) le	erior	1 hv	Peri	vi S	cori	10					
Best Scoring Run   9(2 <sup>rd</sup> 2-24)   21(2 <sup>rd</sup> 18:00)   Paint   18   32     STE   27   33   60     Second Changes   0   Second Changes	Bigg	est lead					Turno	wers	_	Ť	1 :	20	۱ř											
Lead Changes 0 Second Change 3 10 STE 27 33 60	Best	Scoring Run	9(2 <sup>nd</sup> 2:24)	2	1(2 <sup>nd</sup> 1	8:00)	Paint			1	8 :	32	11			+-	-	_	-					
Times Tied 0 East Brooks 0 10	Lead	Changes					Secor	nd Ch	ano	2 :			118	STE	27	1 3	13	60						
						-							۱H		-	+	_		-					
Time with Lead 00:00 39:26 Bench 30 15 MIA 40 42 82	Time	with I ead	00:00	ŕ	39-2	6	Renel	1	_	13			11'	AIM	40	11.4	12	82						
		2680		_	30.2	-		_			- 1				_		_		_					

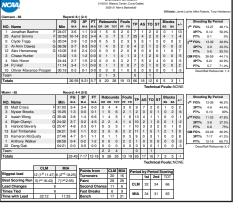
							il Basik					3181								
							Pun												uame D	uraeson: 2:0
NCAA						12/06	20 Wat					bles								
							2020-2	1 5500	n s sa	22.400	DBI				on	icials	Roger	Avers, Bill Covi	noton Jr.	Mke Rober
Purdue - 54		Re	cord: 34	2											-			. 40-1, 0311		
			FG	3P	FT	Re	boun	ds	For	ıls	TP				Blo	oks		Shooti	na By P	eriod
NO. Name		Min	M-A	M-A	M-A	OR	DR 1	от	PF	FD	ΤP	AS	то	ST	DS.	DA	+/-	1 <sup>st</sup> FG%	15-31	48.4%
1 Aaron Wheels	er F	20:22	0-6	0-4	0.0	2	2	4	0	1	0	2	1	1	2	1	-4	3PT%	2-11	18.2%
50 Trevion Willia	ms F	22:47	4-10	0.0	0.0	3	4	7	5	2	8	0	2	2	0	0	-8	FT%	0-0	0%
5 Brandon New	man G	24:40	3-7	1-3	0.0	1	4	5	5	0	7	2	1	2	0	1	-2	2nd FG%	6-29	20.7%
11 Isaiah Thomp	son G	25:01	0-3	0-3	0.0	0	2	2	1	1	0	2	2	1	0	0	-11	3PT%	2-14	14.3%
55 Sasha Stefan	ovic G	32:08	1-5	1-4	1-2	0	5	5	3	2	4	1	1	0	0	1	3	FT%	8-10	80%
2 Eric Hunter Jr	r.	26:50	4-10	1-5	2.2	1		2	1	0	11	0	0	1	0	1	-7	GM FG%	21-60	35.0%
15 Zach Edey		14:25	5-5	0.0	5-6	0		2	5	6	15	1	4	1	0	0	7	3PT%	4-25	16.0%
0 Mason Gillis		22:25	4-10	1-4	0.0	3	3	6	3	0	9	3	2	0	0	1	0	FT%	8-10	80.0%
25 Ethan Morton		11:22	0-4	0.2	0.0	1	2	3	0	1	0	0	0	0	0	0	4	Dead	Ball Reb	ounds: 2, 0
Team						2	2	4			0		1							
Totals			21-60	4-25	8-10	13	27 .	40	23	13	54	11	14	8	2	5	-4			
												Te	echn	ical	Foul	s::N	ONE			
Miami - 58		Re	cord: 34	0																
Miami - 58		Re	cord: 3-4	0 3P	FT	В	ebou	nds	Fc	uls	_				Blo	icks		Shooti	ng By P	eriod
Miami - 58 NO. Name		Re Min			FT M-A		ebou			uls ro	TP	AS	то	ST	Blo	cks	4/-	Shooti	ng By P	eriod 22.7%
	F		FG	3P							TP	AS 2	TO 2	ST 0			+/-			
NO. Name		Min	FG M-A	3P M-A	M-A	OR	DR	тот	PF	го	TP			-	DS	DA		1 <sup>st</sup> FG%	5-22	22.7%
NO. Name 33 Matt Cross 3 Nysier Brook: 2 Isaiah Wong	s C	Min 30:44 30:29 34:22	FG M-A 3-6	3P M-A 0-3	M-A 1-2	2	3 2 3	5 3	3 3 2	1 3 8	7 6 11	2 0 1	2 1 2	0 1 2	0 1 1	0	12	1 <sup>st</sup> FG% 3PT%	5-22 0-10	22.7%
NO. Name 33 Matt Cross 3 Nysier Brook 2 Isaiah Wong 5 Harlond Beve	s C G erly G	Min 30:44 30:29	FG M-A 3-6 3-6	3P M-A 0-3 0-1	M-A 1-2 0-0	2	3 2	5 3 3	3	1 3 8 2	7 6	2	2	0	0 1	0	12	1 <sup>81</sup> FG% 3PT% FT%	5-22 0-10 4-8	22.7% 0.0% 50%
NO. Name  33 Matt Cross 3 Nysier Brook 2 Isalah Wong 5 Harlond Beve 23 Kameron Mol	s C G erly G Gusty G	Min 30:44 30:29 34:22	FG M-A 3-6 3-6 2-8	3P M-A 0-3 0-1 0-4	M-A 1-2 0-0 7-11	2 1 0	3 2 3	5 3	3 3 2 2 0	1 3 8	7 6 11 9 18	2 0 1 6	2 1 2	0 1 2 4 0	0 1 1 2 0	0 0 0	12	1 <sup>81</sup> FG% 3PT% FT% 2 <sup>nd</sup> FG%	5-22 0-10 4-8 15-25	22.7% 0.0% 50% 60.0%
NO. Name 33 Matt Cross 3 Nysier Brook 2 Isalah Wong 5 Harlond Beve 23 Kameron Mol 14 Rodney Miller	s C G Irly G Gusty G	Min 30:44 30:29 34:22 34:32	FG M-A 3-6 3-6 2-8 4-9	3P M-A 0-3 0-1 0-4 0-3	M-A 1-2 0-0 7-11 1-3	0R 2 1 0	3 2 3 8	5 3 3	3 3 2 2	1 3 8 2	7 6 11 9	2 0 1 6	2 1 2 4	0 1 2 4	0 1 1 2	0 0 0 1	12 1 3 0	1 <sup>81</sup> FG% 3PT% FT% 2 <sup>nd</sup> FG% 3PT%	5-22 0-10 4-8 15-25 1-7	22.7% 0.0% 50% 60.0% 14.3%
NO. Name  33 Matt Cross 3 Nysier Brook 2 Isalah Wong 5 Harlond Beve 23 Kameron Mol 14 Rodney Miller 1 Anthony Walk	s C G Irly G Gusty G	Min 30:44 30:29 34:22 34:32 29:56	FG M-A 3-6 3-6 2-8 4-9 5-10	3P M-A 0-3 0-1 0-4 0-3 1-3	M-A 1-2 0-0 7-11 1-3 7-10	2 1 0 1	3 2 3 8 4	5 3 3 9 5 0	3 3 2 2 0 3	1 3 8 2 7	7 6 11 9 18 0 4	2 0 1 6	2 1 2 4 1	0 1 2 4 0 0	0 1 1 2 0	0 0 0 1	12 1 3 0 3	1 <sup>81</sup> FG% 3PT% FT% 2 <sup>nd</sup> FG% 3PT% FT%	5-22 0-10 4-8 15-25 1-7 13-21	22.7% 0.0% 50% 60.0% 14.3% 61.9%
NO. Name 33 Matt Cross 3 Nysier Brook 2 Isalah Wong 5 Harlond Beve 23 Kameron Mol 14 Rodney Miller	s C G Irly G Gusty G	Min 30:44 30:29 34:22 34:32 29:56 04:42	FG M-A 3-6 3-6 2-8 4-9 5-10 0-0	3P M-A 0-3 0-1 0-4 0-3 1-3 0-0	M-A 1-2 0-0 7-11 1-3 7-10 0-0	0 1 0 1 1 0	3 2 3 8 4 0	5 3 3 9 5	3 3 2 2 0 3	1 3 8 2 7	7 6 11 9 18 0	2 0 1 6 2	2 1 2 4 1	0 1 2 4 0	0 1 1 2 0 0	0 0 0 1 0	12 1 3 0 3 -6	1 <sup>81</sup> FG% 3PT% FT% 2 <sup>80</sup> FG% 3PT% FT% GM FG%	5-22 0-10 4-8 15-25 1-7 13-21 20-47	22.7% 0.0% 50% 60.0% 14.3% 61.9% 42.6%
NO. Name  33 Matt Cross 3 Nysier Brook 2 Isalah Wong 5 Harlond Beve 23 Kameron Mol 14 Rodney Miller 1 Anthony Walk	s C G Irly G Gusty G	Min 30:44 30:29 34:22 34:32 29:56 04:42 17:52	FG M-A 3-6 3-6 2-8 4-9 5-10 0-0 2-5	3P M-A 0-3 0-1 0-4 0-3 1-3 0-0 0-2	N-A 1-2 0-0 7-11 1-3 7-10 0-0 0-2	0 1 1 0 1 1 1	3 2 3 8 4 0	5 3 3 9 5 0	3 3 2 2 0 3	1 3 8 2 7 0	7 6 11 9 18 0 4	2 0 1 6 2	2 1 2 4 1 0 3	0 1 2 4 0 0	0 1 1 2 0 0	0 0 0 1 0 0	12 1 3 0 3 -6	1 <sup>st</sup> FG% 3PT% FT% 2 <sup>nd</sup> FG% 3PT% FT% GM FG% 3PT% FT%	5-22 0-10 4-8 15-25 1-7 13-21 20-47 1-17 17-29	22.7% 0.0% 50% 60.0% 14.3% 61.9% 42.6% 5.9% 58.6%
NO. Name 33 Matt Cross 3 Nysier Brook 2 Isaiah Wong 5 Harlond Beve 23 Kameron Mol 14 Rodney Millet 1 Anthony Walk 22 Deng Gak	s C G Irly G Gusty G	Min 30:44 30:29 34:22 34:32 29:56 04:42 17:52	FG M-A 3-6 3-6 2-8 4-9 5-10 0-0 2-5	3P M-A 0-3 0-1 0-4 0-3 1-3 0-0 0-2	N-A 1-2 0-0 7-11 1-3 7-10 0-0 0-2	0 1 1 0 1 0 1 1 0 1 1	3 2 3 8 4 0 1	5 3 3 9 5 0 2 5	3 3 2 2 0 3 1	1 3 8 2 7 0	7 6 11 9 18 0 4 3	2 0 1 6 2	2 1 2 4 1 0 3	0 1 2 4 0 0	0 1 1 2 0 0	0 0 0 1 0 0	12 1 3 0 3 -6	1 <sup>st</sup> FG% 3PT% FT% 2 <sup>nd</sup> FG% 3PT% FT% GM FG% 3PT% FT%	5-22 0-10 4-8 15-25 1-7 13-21 20-47 1-17 17-29	22.7% 0.0% 50% 60.0% 14.3% 61.9% 42.6% 5.9%
NO. Name  33 Matt Cross 3 Nysier Brook 2 Isalah Wong 5 Harlond Beve 23 Kameron McI 14 Rodney Millet 1 Anthony Walk 22 Deng Gak Team	s C G Irly G Gusty G	Min 30:44 30:29 34:22 34:32 29:56 04:42 17:52	FG M-A 3-6 3-6 2-8 4-9 5-10 0-0 2-5 1-3	3P M-A 0-3 0-1 0-4 0-3 1-3 0-0 0-2 0-1	M-A 1-2 0-0 7-11 1-3 7-10 0-0 0-2 1-1	0 1 1 0 1 0 1 1 0 1 1	3 2 3 8 4 0 1 5	5 3 3 9 5 0 2 5	3 3 2 2 0 3 1	1 3 8 2 7 0 1 1	7 6 11 9 18 0 4 3 0	2 0 1 6 2 0 0 1	2 1 2 4 1 0 3 0	0 1 2 4 0 0 0	0 1 1 2 0 0 0 1	0 0 0 1 0 0 1 0	12 1 3 0 3 -6 0 7	1 <sup>st</sup> FG% 3PT% FT% 2 <sup>nd</sup> FG% 3PT% FT% GM FG% 3PT% FT%	5-22 0-10 4-8 15-25 1-7 13-21 20-47 1-17 17-29	22.7% 0.0% 50% 60.0% 14.3% 61.9% 42.6% 5.9% 58.6%
NO. Name  33 Matt Cross 3 Nysier Brook 2 Isalah Wong 5 Harlond Beve 23 Kameron McI 14 Rodney Millet 1 Anthony Walk 22 Deng Gak Team	s C G Gusty G Gusty G r	Min 30:44 30:29 34:22 34:32 29:56 04:42 17:52 17:23	FG M-A 3-6 3-6 2-8 4-9 5-10 0-0 2-5 1-3	3P M-A 0-3 0-1 0-4 0-3 1-3 0-0 0-2 0-1	M-A 1-2 0-0 7-11 1-3 7-10 0-0 0-2 1-1	0 1 1 0 1 1 7	3 2 3 8 4 0 1 5 0	5 3 3 9 5 0 2 5	3 3 2 2 0 3 1 0	1 3 8 2 7 0 1 1	7 6 11 9 18 0 4 3 0	2 0 1 6 2 0 0 1	2 1 2 4 1 0 3 0	0 1 2 4 0 0 0	0 1 1 2 0 0 0 1	0 0 0 1 0 0 1 0	12 1 3 0 3 -6 0 7	1 <sup>st</sup> FG% 3PT% FT% 2 <sup>nd</sup> FG% 3PT% FT% GM FG% 3PT% FT%	5-22 0-10 4-8 15-25 1-7 13-21 20-47 1-17 17-29	22.7% 0.0% 50% 60.0% 14.3% 61.9% 42.6% 5.9% 58.6%
NO. Name 33 Matt Cross 3 Nysier Brook 2 Isalah Wong 5 Harlond Beve 23 Kameron McI 14 Rodney Mille 1 Anthony Wall 22 Deng Gak Team Totals	s C G Gusty G Gusty G r r eer	Min 30:44 30:29 34:22 34:32 29:56 04:42 17:52 17:23	FG M-A 3-6 3-6 2-8 4-9 5-10 0-0 2-5 1-3 20-47	3P M-A 0-3 0-1 0-4 0-3 1-3 0-0 0-2 0-1 1-17	M-A 1·2 0·0 7·11 1·3 7·10 0·0 0·2 1·1 17·29	0 1 1 0 1 1 7	3 2 3 8 4 0 1 5 0 26	5 3 3 9 5 0 2 5 1 33	3 3 2 2 0 3 1 0	1 3 8 2 7 0 1 1 1 23	7 6 11 9 18 0 4 3 0 58	2 0 1 6 2 0 0 1	2 1 2 4 1 0 3 0 0 13	0 1 2 4 0 0 0 0	0 1 1 2 0 0 0 1 1 5	0 0 0 1 0 0 1 0 2	12 1 3 0 3 -6 0 7	1 <sup>st</sup> FG% 3PT% FT% 2 <sup>nd</sup> FG% 3PT% FT% GM FG% 3PT% FT%	5-22 0-10 4-8 15-25 1-7 13-21 20-47 1-17 17-29	22.7% 0.0% 50% 60.0% 14.3% 61.9% 42.6% 5.9% 58.6%
NO. Name 33 Matt Cross 3 Nysier Brook 2 Issalah Wong 5 Harlond Beve 23 Kameron McI 14 Rodney Mile 1 Anthony Wall 20 Deng Gak Team Totals	s C G G S Gusty G F F F F F F F F F F F F F F F F F F F	Min 30:44 30:29 34:32 29:56 04:42 17:52 17:23	FG M-A 3-6 3-6 2-8 4-9 5-10 0-0 2-5 1-3 20-47	3P M-A 0-3 0-1 0-4 0-3 1-3 0-0 0-2 0-1 Turn	M-A 1·2 0·0 7·11 1·3 7·10 0·0 0·2 1·1 17·29 ts from	0 1 1 0 1 1 7	3 2 3 8 4 0 1 5 0 26 PU	5 3 3 9 5 0 2 5 1 33	3 3 2 2 0 3 1 0	1 3 8 2 7 0 1 1 1 23	7 6 11 9 18 0 4 3 0 58	2 0 1 6 2 0 1	2 1 2 4 1 0 3 0 0 13 Peri	0 1 2 4 0 0 0 0	0 1 1 2 0 0 0 1 1 5	0 0 0 1 0 0 1 0 2 2 nd	12 1 3 0 3 -6 0 7	1 <sup>st</sup> FG% 3PT% FT% 2 <sup>nd</sup> FG% 3PT% FT% GM FG% 3PT% FT%	5-22 0-10 4-8 15-25 1-7 13-21 20-47 1-17 17-29	22.7% 0.0% 50% 60.0% 14.3% 61.9% 42.6% 5.9% 58.6%
NO. Name  33 Matt Cross 3 Nysier Brook 2 Isalah Wong 5 Harlond Beve 23 Kameron McI 14 Rodney Milet 1 Anthony Wall 22 Deng Gak Team Totals  Biggest lead Best Scoring Run	S C G Serily G Gusty G F Ser PUR 20 (1 <sup>81</sup> 2:08) 15 (1 <sup>81</sup> 14:35)	Min 30:44 30:29 34:22 34:32 29:56 04:42 17:52 17:23	FG M-A 3-6 3-6 2-8 4-9 5-10 0-0 2-5 1-3 20-47	3P M-A 0-3 0-1 0-4 0-3 1-3 0-0 0-2 0-1 1-17 Point Turn Paint	M-A 1-2 0-0 7-11 1-3 7-10 0-0 0-2 1-1 17-29 ts from	0R 2 1 0 1 1 1 0 1 1 0 1 7	3 2 3 8 4 0 1 1 5 0 26 PU	5 3 3 9 5 0 2 5 1 33 R N	3 3 2 2 0 3 1 0 14 MIA 10 28	70 1 3 8 2 7 0 1 1 1	7 6 11 9 18 0 4 3 0 58	2 0 1 6 2 0 0 1 1 12 12 12 12 13 14 15 16 17 18 18 18 18 18 18 18 18 18 18 18 18 18	2 1 2 4 1 0 3 0 0 13 IFO	0 1 2 4 0 0 0 0 0	0 1 1 2 0 0 0 1 1 5 Willer	0 0 0 0 1 0 0 1 0 0 1 0 0 0 0 0 0 0 0 0	12 1 3 0 3 -6 0 7	1 <sup>st</sup> FG% 3PT% FT% 2 <sup>nd</sup> FG% 3PT% FT% GM FG% 3PT% FT%	5-22 0-10 4-8 15-25 1-7 13-21 20-47 1-17 17-29	22.7% 0.0% 50% 60.0% 14.3% 61.9% 42.6% 5.9% 58.6%
NO. Name 33 Matt Cross 3 Nysier Brook 2 Isalah Wong 5 Harlond Beve 23 Kameron McI 14 Rodney Mile 1 Arthony Wall 22 Deng Gak Team Totals  Biggest lead  Best Scoring Run Lead Changes	S C G G G G G G G G G G G G G G G G G G	Min 30:44 30:29 34:22 34:32 29:56 04:42 17:52 17:23 MIL 4 (2 <sup>nd</sup>	FG M-A 3-6 3-6 2-8 4-9 5-10 0-0 2-5 1-3 20-47	3P M-A 0-3 0-1 0-4 0-3 1-3 0-0 0-2 0-1 Turn Paint Seco	M-A 1-2 0-0 7-11 1-3 7-10 0-0 0-2 1-1 17-29 ts from overs	0R 2 1 0 1 1 1 0 1 1 7	3 2 3 8 4 0 1 5 0 26 PU 14 26 8	5 3 3 9 5 0 2 5 1 33	3 3 2 2 0 3 1 0 14 10 28 3	70 1 3 8 2 7 0 1 1 1	7 6 11 9 18 0 4 3 0 58 Tecl	2 0 1 6 2 0 0 1 1 12 12 12 12 13 14 15 16 17 18 18 18 18 18 18 18 18 18 18 18 18 18	2 1 2 4 1 0 3 0 0 13 IFO	0 1 2 4 0 0 0 0 0	0 1 1 2 0 0 0 1 1 5 Miller	0 0 0 0 1 0 0 1 0 0 1 0 0 0 0 0 0 0 0 0	12 1 3 0 3 -6 0 7	1 <sup>st</sup> FG% 3PT% FT% 2 <sup>nd</sup> FG% 3PT% FT% GM FG% 3PT% FT%	5-22 0-10 4-8 15-25 1-7 13-21 20-47 1-17 17-29	22.7% 0.0% 50% 60.0% 14.3% 61.9% 42.6% 5.9%
NO. Name  33 Matt Cross 3 Nysier Brook 2 Isalah Wong 5 Harlond Beve 23 Kameron McI 14 Rodney Milet 1 Anthony Wall 22 Deng Gak Team Totals  Biggest lead Best Scoring Run	S C G Serily G Gusty G F Ser PUR 20 (1 <sup>81</sup> 2:08) 15 (1 <sup>81</sup> 14:35)	Min 30:44 30:29 34:22 34:32 29:56 04:42 17:52 17:23 MIL 4 (2 <sup>nd</sup>	FG MA 3-6 3-6 2-8 4-9 5-10 0-0 2-5 1-3 20-47 A 0:42)	3P M-A 0-3 0-1 0-4 0-3 1-3 0-0 0-2 0-1 Turn Paint Seco	M-A 1-2 0-0 7-11 1-3 7-10 0-0 0-2 1-1 17-29 ts from overs	0R 2 1 0 1 1 1 0 1 1 7	3 2 3 8 4 0 1 1 5 0 26 PU	5 3 3 9 5 0 2 5 1 333	3 3 2 2 0 3 1 0 14 MIA 10 28	70 1 3 8 2 7 0 1 1 1	7 6 11 9 18 0 4 3 0 58 Tecl	2 0 1 6 2 0 0 1 1 12 12 12 13 13 13 13 13 13 13 13 13 13 13 13 13	2 1 2 4 1 0 3 0 0 13 Fo	0 1 2 4 0 0 0 0 0	0 1 1 2 0 0 0 1 1 5 Miller	0 0 0 1 0 0 1 0 0 1 0 0 1 0 0 1 0 0 1 0 0 1 0 0 1 0 0 1 0 0 1 0	12 1 3 0 3 -6 0 7	1 <sup>st</sup> FG% 3PT% FT% 2 <sup>nd</sup> FG% 3PT% FT% GM FG% 3PT% FT%	5-22 0-10 4-8 15-25 1-7 13-21 20-47 1-17 17-29	22.7% 0.0% 50% 60.0% 14.3% 61.9% 42.6% 5.9% 58.6%





																				Game Dr	
							icksc														manager 1 a
NCAA					1		20 Wat					sies									
							2020-2	. majo	16.00								Offici	ale: All	Desai, Se	ean Hull, T	ony Chiaza
Jacksonville - 64		Re	cord: 6-	3																	
			FG	3P	FT	Re	bour	ds	For	ds	TP	AS	то	ST	Blo	cks	+/=		Shootin	ng By P	eriod
NO. Name		Min	M-A	M-A	M-A	OR	DR :	тот	PF	FD	IP	AS	10	81	ns	DA.	+/-	pat	FG%	11-30	36.7%
<ol> <li>Dontarius Jan</li> </ol>	nes F	20:46	7-10	5-8	0.0	1	1	2	5	2	19	0	2	0	1	1	-5	1	SPT%	4-13	30.8%
33 Cameron Boo	zer F	03:56	0-1	0.0	0.0	0	0	0	1	0	0	0	0	0	0	1	.4		FT%	0-3	01
2 Corey Romic	h G	06:13	0.2	0-2	0.0	0	0	0	2	1	0	1	0	1	0	0	1	<sub>o</sub> nd	FG%	14-28	50.01
14 Mo Amold	G	35:39	4-7	0.0	0-0	1	4	5	1	2	8	5	3	1	0	0	-6	Ι.	SPT%	6-15	40.01
23 Tyreese Davi	s G	35:20	3-6	2.5	0-1	0	4	4	1	1	8	0	2	1	0	1	-7		FT%	4-7	57.19
11 Trey Sides		32:48	3-7	3-7	0-0	0	3	3	2	3	9	1	0	2	0	0	-10	CM	FO%	25.58	43.15
30 Zameron Boo	zer	09:18	1-4	0.0	0.2	2	0	2	1	1	2	0	0	1	1	0	-6		SPT%	10-28	35.7%
3 Kevion Nolan		30:38	2-15	0-5	0-1	0	4	4	3	4	4	6	3	0	0	2	-9		FT%	4-10	40.01
21 Derrick Flows	irs	06:33	0-1	0-1	0.0	0	0	0	0	0	0	1	0	0	0	0	-6	_	Dead	Dall Reb	ounds: 2.
13 Bryce Workm	ian	18:49	5-5	0.0	4-6	0	2	2	5	6	14	0	0	0	0	0	7				
Team						3	1	4	_		0		1								
Totals			25.58	10.28	4.10	7	19	26	21	20	64	14	11	В	2	5	.Q				
			25.50	10-20	4-10						MO.										
· Oillina																					
1.0000												Т	echn	ical	Foul	ls::N	ONE				
1.0000		Re	cord: 4-		-	l n					_	Te	echn	ical			ONE	_			
Miami - 73		1	FG	3P	FT		abour		Fo		TP	AS	TO	_	Blo	cks	one +/-			ng By P	
Miami - 73 NO. Name		Min	FG M-A	3P M-A	M-A	OR	DR	тот	PF	FD		AS	то	ST	Blo	cks	+/-	1 <sup>nt</sup>	FG%	11-29	37.9%
Miami - 73 NO. Name 1 Anthony Walk		Min 32:59	FG M-A 5-10	3P M-A 0-1	M-A 8-8	OR 1	9	TOT 10	pr 3	FD 6	18	AS	то	ST 1	Blo as	eks BA	+/-	1 <sup>st</sup>	FG% 3PT%	11-29 5-13	37.9%
NO. Name  1 Anthony Walk 3 Nysier Brook	s C	Min 32:59 20:35	FG M-A 5-10 0-3	3P M-A 0-1 0-0	M-A 8-8 2-4	0R	9	10 8	9F 3	FD 6 2	18	AS 1 0	TO 2 4	ST 1	Blo pg 3	BA 0 0	+/- 14 0	144	FG% 3PT% FT%	11-29 5-13 10-10	37.9% 38.5% 100%
Miami - 73  NO. Name  1 Anthony Wali 3 Nysier Brook 2 Isaiah Wong	s C	Min 32:59 20:35 35:32	FG M-A 5-10 0-3 9-18	3P M-A 0-1 0-0 3-7	M-A 8-8 2-4 4-5	0R	9 6 5	10 8 9	3 3 1	6 2 6	18 2 25	AS 1 0	TO 2 4 2	ST 1 1	Blo es 3 1	DA 0 0 0	+/- 14 0 10	1 <sup>st</sup> 2 <sup>nd</sup>	FG% 3PT% FT% FG%	11-29 5-13 10-10 12-31	37.9% 38.5% 100% 38.7%
Miami - 73  NO. Name  1 Arthony Wali 3 Nysier Brook: 2 Isalah Wong 4 Elijah Olaniyi	s C	Min 32:59 20:35 35:32 20:05	FG M-A 5-10 0-3 9-18 1-4	3P M-A 0-1 0-0 3-7 0-1	8-8 2-4 4-5 2-2	0R 1 2 4	9 6 5	10 8 9	9F 3 1	6 2 6 2	18 2 25 4	AS 1 0 1	TO 2 4 2 2	ST 1 1 0	Blc ss 3 1 0	0 0 0 0	+/- 14 0 10 2	1 <sup>st</sup> 2 <sup>nd</sup>	FG% SPT% FT% FG% SPT%	11-29 5-13 10-10 12-31 1-7	37.9% 38.5% 100% 38.7% 14.3%
Miami - 73  NO. Name  1 Anthony Wali 3 Nysier Brook 2 Isalah Wong 4 Elijah Olaniyi 5 Harlond Beve	s C G drly G	Min 32:59 20:35 35:32 20:05 27:09	FG M-A 5-10 0-3 9-18 1-4 2-7	3P M-A 0-1 0-0 3-7 0-1 1-5	8-8 2-4 4-5 2-2 0-0	0R 1 2 4 0 2	9 6 5 0 2	10 8 9 0 4	9F 3 3 1 4 4	6 2 6 2 0	18 2 25 4 5	1 0 1 0 3	TO 2 4 2 2	ST 1 1 0 0	Blc ps 3 1 0 0	0 0 0 0 0	+/- 14 0 10 2 7	get 2 <sup>nd</sup>	FG% SPT% FT% FG% SPT% FT%	11-29 5-13 10-10 12-31 1-7 11-15	37.9% 38.5% 100% 38.7% 14.3% 73.3%
NO. Name  1 Anthony Wall 3 Nysier Brook 2 Isalah Wong 4 Elijah Olaniyi 5 Harlond Beve 13 Earl Timberla	s C G drly G	Min 32:59 20:35 35:32 20:05 27:09 25:31	FG M-A 5-10 0-3 9-18 1-4 2-7 3-5	3P M-A 0-1 0-0 3-7 0-1 1-5 1-2	8-8 2-4 4-5 2-2 0-0 5-6	0R 1 2 4 0 2	9 6 5 0 2 4	10 8 9 0 4 5	9F 3 3 1 4 4 3	6 2 6 2 6 2 0 4	18 2 25 4 5	1 0 1 0 3 2	TO 2 4 2 2 1 4	ST 1 1 0 0 1	Blc as 3 1 0 0 0	0 0 0 0 0	+/- 14 0 10 2 7	2 <sup>nd</sup>	FG% SPT% FT% FG% SPT% FT% FG%	11-29 5-13 10-10 12-31 1-7 11-15 23-60	37.9% 38.5% 100% 38.7% 14.3% 73.3% 38.3%
NO. Name  1 Anthony Wall 3 Nysier Brook 2 Isalah Wong 4 Eljah Clanlyi 5 Harlond Beva 13 Earl Timberla 3 Matt Cross	G G rly G ke	Min 32:59 20:35 35:32 20:05 27:09 25:31 28:50	FG M-A 5-10 0-3 9-18 1-4 2-7 3-5 3-9	3P M-A 0-1 0-0 3-7 0-1 1-5 1-2 1-3	8-8 2-4 4-5 2-2 0-0 5-6 0-0	0R 1 2 4 0 2 1 5	9 6 5 0 2 4 3	10 8 9 0 4 5 8	3 3 1 4 4 3 1	6 2 6 2 6 2 0 4	18 2 25 4 5 12 7	1 0 1 0 3 2 0	TO 2 4 2 2 1 4	ST 1 1 0 0 1 1	Blc ss 3 1 0 0 0 0	0 0 0 0 0 0	+/- 14 0 10 2 7 4 5	2 <sup>nd</sup>	FG% 3PT% FT% FG% 3PT% FT% FG% 3PT%	11-29 5-13 10-10 12-31 1-7 11-15 23-60 6-20	37.9% 38.5% 100% 38.7% 14.3% 73.3% 38.3% 30.0%
NO. Name  1 Arthony Wali 3 Nysier Brook 2 Isalah Wong 4 Elijah Clanlyi 5 Harland Beve 13 Earl Timberla 33 Matt Cross 14 Rodney Miller	G G rly G ke	Min 32:59 20:35 35:32 20:05 27:09 25:31 28:50 00:33	FG MA 5-10 0-3 9-18 1-4 2-7 3-5 3-9 0-0	3P M-A 0-1 0-0 3-7 0-1 1-5 1-2 1-3 0-0	8-8 2-4 4-5 2-2 0-0 5-6 0-0 0-0	0R 1 2 4 0 2 1 5	9 6 5 0 2 4 3	10 8 9 0 4 5 8	3 3 1 4 4 3 1 0	FD 6 2 6 2 0 4 1 0	18 2 25 4 5 12 7	1 0 1 0 3 2 0 0	TO 2 4 2 2 1 4 1 0	ST 1 1 0 0 1 1 0 0	Blc ms 3 1 0 0 0 0 1	0 0 0 0 0 0 0	+/* 14 0 10 2 7 4 5	2 <sup>nd</sup>	FOX SPT'S FOX SPT'S FT'S FOX SPT'S FT'S	11-29 5-13 10-10 12-31 1-7 11-15 23-60 6-20 21-25	37.9% 38.5% 100% 38.7% 14.3% 73.3% 38.3% 38.0% 84.0%
NO. Name  1 Anthony Wall 3 Nysier Brook 2 Isalah Wong 4 Elijah Olaniyi 5 Harlond Beva 13 Earl Timberla 33 Matt Cross 14 Rodney Mille 22 Deng Gak	G G G Hy G	Min 32:59 20:35 35:32 20:05 27:09 25:31 28:50 00:33 03:40	FG M-A 5-10 0-3 9-18 1-4 2-7 3-5 3-9 0-0 0-2	3P M-A 0-1 0-0 3-7 0-1 1-5 1-2 1-3 0-0 0-0	8-8 2-4 4-5 2-2 0-0 5-6 0-0 0-0	0 P 1 2 4 0 2 1 5 0 2	9 6 5 0 2 4 3 0	10 8 9 0 4 5 8 0 2	3 3 1 4 4 3 1 0	6 2 6 2 0 4 1 0	18 2 25 4 5 12 7 0	1 0 1 0 3 2 0 0 1	TO 2 4 2 2 1 4 1 0 0 0	ST 1 1 0 0 1 1 0 0	Blc ss 3 1 0 0 0 0 1 1 0 0 0	0 0 0 0 0 0 0 1	+/- 14 0 10 2 7 4 5	2 <sup>nd</sup>	FOX SPT'S FOX SPT'S FT'S FOX SPT'S FT'S	11-29 5-13 10-10 12-31 1-7 11-15 23-60 6-20 21-25	37.9% 38.5% 100% 38.7% 14.3% 73.3% 38.3% 38.0% 84.0%
NO. Name  1 Arthony Wali 2 Nysier Brook 2 Isalah Wong 4 Elijah Clanlyi 5 Harlond Beve 13 Earl Timberla 33 Matt Cross 14 Rodney Miller 22 Deng Gak 15 Wille Herentc	G G G Hy G	Min 32:59 20:35 35:32 20:05 27:09 25:31 28:50 00:33	FG MA 5-10 0-3 9-18 1-4 2-7 3-5 3-9 0-0	3P M-A 0-1 0-0 3-7 0-1 1-5 1-2 1-3 0-0	8-8 2-4 4-5 2-2 0-0 5-6 0-0 0-0	0 A 0 2 1 5 0 2 0	9 6 5 0 2 4 3 0	10 8 9 0 4 5 8 0 2	3 3 1 4 4 3 1 0	FD 6 2 6 2 0 4 1 0	18 2 25 4 5 12 7 0 0	1 0 1 0 3 2 0 0	TO 2 4 2 2 1 4 1 0 0 0 0	ST 1 1 0 0 1 1 0 0	Blc ms 3 1 0 0 0 0 1	0 0 0 0 0 0 0	+/* 14 0 10 2 7 4 5	2 <sup>nd</sup>	FOX SPT'S FOX SPT'S FT'S FOX SPT'S FT'S	11-29 5-13 10-10 12-31 1-7 11-15 23-60 6-20 21-25	37.9% 38.5% 100% 38.7% 14.3% 73.3% 38.3% 38.0% 84.0%
NO. Name  1 Arthory Wal  3 Nysier Brook  2 Isalah Wong  4 Eljah Claniy)  5 Harfond Beve  13 Earl Timberla  33 Matt Cross  14 Rodney Mile  22 Deng Gak  15 Willie Herent;  Team	G G G Hy G	Min 32:59 20:35 35:32 20:05 27:09 25:31 28:50 00:33 03:40	FG M-A 5-10 0-3 9-18 1-4 2-7 3-5 3-9 0-0 0-2 0-2	3P M-A 0-1 0-0 3-7 0-1 1-5 1-2 1-3 0-0 0-0 0-1	M-A 8-8 2-4 4-5 2-2 0-0 5-6 0-0 0-0 0-0	0R 1 2 4 0 2 1 5 0 2 0 2	9 6 5 0 2 4 3 0 0	10 8 9 0 4 5 8 0 2 0	3 3 1 4 4 3 1 0 1 0	6 2 6 2 0 4 1 0 0	18 2 25 4 5 12 7 0 0	AS 1 0 1 0 3 2 0 0 1 1	TO 2 4 2 2 1 4 1 0 0 0 0 0 0	ST 1 1 0 0 1 1 0 0 0 0 0	Blc as 3 1 0 0 0 0 1 1 0 0 0 0 0	0 0 0 0 0 0 1 0	+/- 14 0 10 2 7 4 5 -2 4	2 <sup>nd</sup>	FOX SPT'S FOX SPT'S FT'S FOX SPT'S FT'S	11-29 5-13 10-10 12-31 1-7 11-15 23-60 6-20 21-25	37.9% 38.5% 100% 38.7% 14.3% 73.3% 38.3% 30.0% 84.0%
NO. Name  1 Arthony Wali 3 Nysier Brook 2 Isalah Wong 4 Elijah Claniyi 5 Hariond Beve 13 Earl Timberla 33 Matt Cross 14 Rodney Miler 22 Deng Gak 15 Wille Herentc	G G G Hy G	Min 32:59 20:35 35:32 20:05 27:09 25:31 28:50 00:33 03:40	FG M-A 5-10 0-3 9-18 1-4 2-7 3-5 3-9 0-0 0-2	3P M-A 0-1 0-0 3-7 0-1 1-5 1-2 1-3 0-0 0-0	8-8 2-4 4-5 2-2 0-0 5-6 0-0 0-0	0 A 0 2 1 5 0 2 0	9 6 5 0 2 4 3 0 0	10 8 9 0 4 5 8 0 2	3 3 1 4 4 3 1 0	6 2 6 2 0 4 1 0 0	18 2 25 4 5 12 7 0 0	AS 1 0 1 0 3 2 0 0 1 1 1	TO 2 4 2 2 1 4 1 0 0 0 0 16	ST 1 1 0 0 1 1 0 0 0 0 0 0 4	Blc ss 3 1 0 0 0 0 1 1 0 0 0 0 0 0 0 0 0 0 0 0	0 0 0 0 0 0 0 0 1 0 1	+/- 14 0 10 2 7 4 5 -2 4 1	2 <sup>nd</sup>	FOX SPT'S FOX SPT'S FT'S FOX SPT'S FT'S	11-29 5-13 10-10 12-31 1-7 11-15 23-60 6-20 21-25	37.9% 38.5% 100% 38.7% 14.3% 73.3% 38.3% 30.0% 84.0%
NO. Name  1 Arthory Wal  3 Nysier Brook  2 Isalah Wong  4 Eljah Claniy)  5 Harfond Beve  13 Earl Timberla  33 Matt Cross  14 Rodney Mile  22 Deng Gak  15 Willie Herent;  Team	s G G G drly G kke	Min 32:59 20:35 35:32 20:05 27:09 25:31 28:50 00:33 03:40 05:06	FG M-A 5-10 0-3 9-18 1-4 2-7 3-5 3-9 0-0 0-2 0-2 23-60	3P M-A 0-1 0-0 3-7 0-1 1-5 1-2 1-3 0-0 0-0 0-1	M-A 8-8 2-4 4-5 2-2 0-0 5-6 0-0 0-0 0-0	0R 1 2 4 0 2 1 5 0 2 0 2	9 6 5 0 2 4 3 0 0	10 8 9 0 4 5 8 0 2 0	3 3 1 4 4 3 1 0 1 0	6 2 6 2 0 4 1 0 0	18 2 25 4 5 12 7 0 0	AS 1 0 1 0 3 2 0 0 1 1 1	TO 2 4 2 2 1 4 1 0 0 0 0 0 0	ST 1 1 0 0 1 1 0 0 0 0 0 0 4	Blc ss 3 1 0 0 0 0 1 1 0 0 0 0 0 0 0 0 0 0 0 0	0 0 0 0 0 0 0 0 1 0 1	+/- 14 0 10 2 7 4 5 -2 4 1	2 <sup>nd</sup>	FOX SPT'S FOX SPT'S FT'S FOX SPT'S FT'S	11-29 5-13 10-10 12-31 1-7 11-15 23-60 6-20 21-25	37.9% 38.5% 100% 38.7% 14.3% 73.3% 38.3% 30.0% 84.0%
NO. Name  1 Arthory Wal- 3 Nysier Brook 2 Isalah Wong 4 Elijah Olaniyi 5 Hariond Beve 33 Matt Cross 33 Matt Cross 41 Rodney Milet 22 Deng Gak 15 Wille Herentic Totals	G G G G G G G G G G G G G G G G G G G	Min 32:59 20:35 35:32 20:05 27:09 25:31 28:50 00:33 03:40 05:06	FG M-A 5-10 0-3 9-18 1-4 2-7 3-5 3-9 0-0 0-2 0-2 23-60	3P M-A 0-1 0-0 3-7 0-1 1-5 1-2 1-3 0-0 0-0 0-1	M-A 8-8 2-4 4-5 2-2 0-0 5-6 0-0 0-0 0-0	0R 1 2 4 0 2 1 5 0 2 0 2 19	9 6 5 0 2 4 3 0 0	10 8 9 0 4 5 8 0 2 0 3 49	3 3 1 4 4 3 1 0 1 0	FD 6 2 6 2 0 4 1 0 0 0 21	18 2 25 4 5 12 7 0 0 0 73	AS 1 0 1 0 3 2 0 0 1 1 1 9 To	TO 2 4 2 2 1 4 1 0 0 0 0 16 schn	ST 1 1 0 0 0 1 1 1 0 0 0 0 0 0 0 0 0 0 0	Bic BS 3 1 0 0 0 0 1 0 0 0 0 5 Foul	0 0 0 0 0 0 1 0 1 0	+/- 14 0 10 2 7 4 5 -2 4 1	2 <sup>nd</sup>	FOX SPT'S FOX SPT'S FT'S FOX SPT'S FT'S	11-29 5-13 10-10 12-31 1-7 11-15 23-60 6-20 21-25	37.9% 38.5% 100% 38.7% 14.3% 73.3% 38.3% 30.0% 84.0%
NO. Name  1 Arthory Wall  3 Nysier Brook  2 Isalah Wong  4 Eljah Clanji)  5 Harlond Beve  13 Earl Timberla  3 Matt Cross  14 Rodney Mile  22 Deng Gak  15 Wille Herent  Team	G G G G G G G G G G G G G G G G G G G	Min 32:59 20:35 35:32 20:05 27:09 25:31 28:50 00:33 03:40 05:06	FG M-A 5-10 0-3 9-18 1-4 2-7 3-5 3-9 0-0 0-2 0-2 23-60	3P M-A 0-1 0-0 3-7 0-1 1-5 1-2 1-3 0-0 0-1 0-1	8-8 2-4 4-5 2-2 0-0 5-6 0-0 0-0 0-0 21-25	0R 1 2 4 0 2 1 5 0 2 0 2 19	9 6 5 0 2 4 3 0 0 0	10 8 9 0 4 5 8 0 2 0 3 49	9F 3 3 1 4 4 4 3 1 0 1 0	FD 6 2 6 2 0 4 1 0 0 0 21	18 2 25 4 5 12 7 0 0 0 73	AS 1 0 1 0 3 2 0 0 1 1 1 9 To d by	2 4 2 2 1 4 1 0 0 0 0 0	ST 1 1 0 0 0 1 1 1 0 0 0 0 0 0 0 0 0 0 0	800 Bio	0 0 0 0 0 0 1 0 1 0 2 (s::N	+/- 14 0 10 2 7 4 5 -2 4 1	2 <sup>nd</sup>	FOX SPT'S FOX SPT'S FT'S FOX SPT'S FT'S	11-29 5-13 10-10 12-31 1-7 11-15 23-60 6-20 21-25	37.9% 38.5% 100% 38.7% 14.3% 73.3% 38.3% 38.0% 84.0%
Mismi - 73  NO. Name  1 Anthony Wall 3 Nysier Brook 2 Isalah Wong 4 Bijah Chanyi 5 Harlond Bart Timborla 33 Matt Cross 14 Rodney Miler Deng Gik 15 Wille Herant Totats  Biggest lead	G G G G G G G G G G G G G G G G G G G	Min 32:59 20:35 35:32 20:05 27:09 25:31 28:50 00:33 03:40 05:06	FG M-A 5-10 0-3 9-18 1-4 2-7 3-5 3-9 0-0 0-2 0-2 23-60 A 13:45)	3P M-A 0-1 0-0 3-7 0-1 1-5 1-2 1-3 0-0 0-1 0-1	8-8 2-4 4-5 2-2 0-0 5-6 0-0 0-0 0-0 21-25	0R 1 2 4 0 2 1 5 0 2 0 2 19	9 6 5 0 2 4 3 0 0 0	10 8 9 0 4 5 8 0 2 0 3 49	9F 3 3 1 4 4 4 3 1 0 1 0	FD 6 2 6 2 0 4 1 0 0 0 21	18 2 25 4 5 12 7 0 0 0 73	AS 1 0 1 0 3 2 0 0 1 1 1 9 Te d by	TO 2 4 2 2 1 4 1 0 0 0 0 16 sechn	ST 1 1 0 0 0 1 1 1 0 0 0 0 0 0 0 0 0 0 0	Bic as 3 1 0 0 0 0 1 1 0 0 0 0 1 5 Foul Scori	0 0 0 0 0 0 1 0 1 0 0 1 0 0 1 1 0 0 1 1 0 0 1 1 0 1 1 0 1 1 1 0 1	+/- 14 0 10 2 7 4 5 -2 4 1	2 <sup>nd</sup>	FOX SPT'S FOX SPT'S FT'S FOX SPT'S FT'S	11-29 5-13 10-10 12-31 1-7 11-15 23-60 6-20 21-25	37.9% 38.5% 100% 38.7% 14.3% 73.3% 38.3% 38.0% 84.0%
Mismi - 73  NO. Name  1 Anthony Wall 3 Nysier Brook 2 Isalah Wong 4 Bijah Chanyi 5 Harlond Bart Timborla 33 Matt Cross 14 Rodney Miler Deng Gik 15 Wille Herant Totats  Biggest lead	G G G G G G G G G G G G G G G G G G G	Min 32:59 20:35 35:32 20:05 27:09 25:31 28:50 00:33 03:40 05:06 ML	FG M-A 5-10 0-3 9-18 1-4 2-7 3-5 3-9 0-0 0-2 0-2 23-60 A 13:45)	3P M-A 0-1 0-0 3-7 0-1 1-5 1-2 1-3 0-0 0-1 6-20 Point Turn Paint	8-8 2-4 4-5 2-2 0-0 5-6 0-0 0-0 0-0 21-25	08 1 2 4 0 2 1 5 0 2 0 2 1 9	9 6 5 5 0 2 4 4 3 0 0 0 1 1 30 JA 23 30	10 8 9 0 4 5 8 0 2 0 3 49	9F 3 3 1 4 4 4 3 1 0 1 0 1 0	FD 6 2 6 2 0 4 1 0 0 0 21	18 2 25 4 5 12 7 0 0 0 73	AS 1 0 1 0 3 2 0 0 1 1 1 9 To d by	TO 2 4 2 2 1 4 1 0 0 0 0 16 sechn	ST 1 1 0 0 0 1 1 1 0 0 0 0 0 0 0 0 0 0 0	800 Bio	0 0 0 0 0 0 1 0 1 0 0 1 0 0 1 1 0 0 1 1 0 0 1 1 0 1 1 0 1 1 1 0 1	+/- 14 0 10 2 7 4 5 -2 4 1	2 <sup>nd</sup>	FOX SPT'S FOX SPT'S FT'S FOX SPT'S FT'S	11-29 5-13 10-10 12-31 1-7 11-15 23-60 6-20 21-25	37.9% 38.5% 100% 38.7% 14.3% 73.3% 38.3% 38.0% 84.0%
Mismi - 73  NO. Name  1 Arribory Wali 3 Nysier Brook 2 Isalah Wong 4 Elijah Claniyi 5 Harkond Bave 13 Eart Timberia 22 Deng Gak 15 Willie Herenit Totals  Biggest lead Best Scoring Run	G G G G G G G G G G G G G G G G G G G	Min 32:59 20:35 35:32 20:05 27:09 25:31 28:50 00:33 03:40 05:06 ML	FG M-A 5-10 0-3 9-18 1-4 2-7 3-5 3-9 0-0 0-2 0-2 23-60 A 13:45)	3P M-A 0-1 0-0 3-7 0-1 1-5 1-2 1-3 0-0 0-1 0-1 8-20 Point Turn Paint Seco	8-8 8-2-4 4-5 2-2 0-0 5-6 0-0 0-0 0-0 21-25 ind Ch Break	08 1 2 4 0 2 1 5 0 2 2 0 2 19	9 6 5 5 0 2 4 4 3 0 0 0 1 1 30 JA 23 30	10 8 9 0 4 5 8 0 2 0 3 49	9F 3 3 1 4 4 3 1 0 1 0 1 0 20	FD 6 2 6 2 0 4 1 0 0 0 0 21	18 2 25 4 5 12 7 0 0 0 73	AS 1 0 1 0 3 2 0 0 1 1 1 9 Te d by	TO 2 4 2 2 1 4 1 0 0 0 16 schn	ST 1 1 0 0 0 1 1 1 0 0 0 0 0 0 0 0 0 0 0	Bic as 3 1 0 0 0 0 1 1 0 0 0 0 1 5 Foul Scori	0 0 0 0 0 1 0 0 1 0 0 1 0 0 0 0 0 0 0 0	+/- 14 0 10 2 7 4 5 -2 4 1	2 <sup>nd</sup>	FOX SPT'S FOX SPT'S FT'S FOX SPT'S FT'S	11-29 5-13 10-10 12-31 1-7 11-15 23-60 6-20 21-25	37.9% 38.5% 100% 38.7% 14.3% 73.3% 38.3% 30.0%





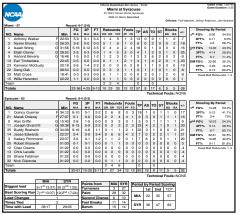
22	244					0	1,050	21 Wh	risco C	lector	Con	al Gal	ies								
•	-							2020	21 Mee	r's Do	sket	lad									
																0	mcal	s: Mke	Stephens, Briss	n O'Conne	I, Pat Ada
North	Carolina - 67		Re	cord: 7-									_		_	_		_			
				FG	3P	FT			ınds		uls	TP	AS	то	ST		icks	+/-		ng By P	
	Name		Min	M-A	M-A	M-A			TOT	PF						85	DA		1 <sup>81</sup> FG%	9-29	31.09
5	Armando Bacot	F	20:31	1-3	0.0	5-5	0	2	2	3	4	7	0	1	0	0	0	6	3PT%	5-11	45.59
11	Day'Ron Sharpe	F	26:30	4-12	0.0	4-5	7	9	16	3	3	12	0	3	2	1	3	3	FT%	9-12	759
1	Leaky Black	G	34:23	6-9	4-4	0.2	2	7	9	3	1	16	3	2	2	1	0	7	2 <sup>nd</sup> FG%	12-32	37.59
4	RJ Davis	G	14:19	1-5	0.2	0.0	0	0	0	2	1	2	0	3	0	0	0	-8	3PT%	4-9	44.45
24	Kerwin Walton	G	20:59	4-8	3-7	2-2	0	1	1	2	2	13	4	3	1	1	0	3	FT%	7-10	709
2	Caleb Love		28:06	1-9	1-3	0.0	0	4	4	3	2	3	4	4	1	0	1	3	GM FG%	21-61	34.41
3	Andrew Platek		20:42	3-6	1-3	0.0	1	0	7	2	0	7	1	1	1	0	-1	1	3PT%	9-20	45.01
	Garrison Brooks		25:39	1-7	0.0	4-6	3	4			3	ь	1	2	2	3	2	-2	FT%	16-22	72.79
	Walker Kessler		05:05	0-1	0.0	1-2	0	2	2	1		1	0	1	0	0	0	-3	Dead	Ball Reb	unds: 5,
	Puff Johnson		03:46	0-1	0-1	0.0	0	1	1	0	0	0	0	0	0	0	0	0			
Tear							1	1	2			0		0		_		_			
Tota	ıls			21-61	9-20	16-22	14	31	45	23	17	67	13	20	9	6	7	2			
													Te	echni	ical	Foul	ls::N	ONE			
Miam	i - 65		Re	cord: 4	5 (0-4)																
				FG	3P	FT	Re	bou	ınds	Fo	uls	TP	AS	TO	~=	Blo	cks	A/e	Shooti	ng By P	riod
NO.	Name		Min	M-A	M-A	M-A	OR	DR	TOT	pp	FD	IP	AS	10	51	85	DA	+/-	1 <sup>st</sup> FG%	10-28	35.79
33	Matt Cross	F	27:54	2.4	2-4	0.0	0	3	3	3	0	6	2	2	2	1	0	-8	3PT%	2-7	28.61
3	Nysier Brooks	C	21:10	5-8	0.0	0.0	2	4	6	5	3	10	0	1	2	2	0	-1	FT%	8-10	809
2	Isaiah Wong	G	29:38	3-8	0-1	2-2	1	3	4	2	3	8	0	1	0	0	1	-5	2nd FG%	12-35	34.35
5	Harlond Beverly	G	34:24	3-14	0-4	3-5	0	2	2	1	3	9	2	3	2	0	1	-2	3PT%	1-9	11.19
		G	36:59	3-13	0.3	6-7	2	3	5	3	7	12	5	5	5	2	4	1	FT%	10-12	83.31
22	Deng Gak		16:30	0.2	0.0	0-1	2	3	5	1	1	0	0	1	1	1	0	9	GM FG%	22-63	34.91
4	Elijah Olaniyi		18:59	3-6	1-2	4-4	2	1	3	1	2	11	0	0	1	0	0	0	3PT%	3-16	18.89
1	Anthony Walker		1426	3-8	0.2	3-3	0	3	3	1	4	9	0	1	1	1	0	-4	FT%	18-22	81.89
Tear	П						3	5	8			0		0					Dead	Ball Reb	unds: 2,
Tota	ıls			22-63	3-16	18-22	12	27	39	17	23	65	9	14	14	7	6	-2			
				•		•	_			_			Te	echn	ical	Foul	s::N	ONE			
		UNC	MI	^																	
Di-		UNC	ML			ts from		UN		IIA.	P	erio	d by	Peri	od S	cori	ng				
9	pest lead 6 (1	<sup>st</sup> 11:41) 1	0 (2 <sup>nd</sup>	12:03)	Turr	overs		1	7	19	P	erio	1 by		od S	TC					
Best	est lead 6 (1 t Scoring Run 8(2			12:03)	Turr	overs t		1 2	7		I		1:	at 2	nd	TC	ıΤ				
Best	pest lead 6 (1	<sup>st</sup> 11:41) 1	0 (2 <sup>nd</sup> 8(1 <sup>st</sup> 7	12:03)	Turr	overs		1 2	7 4 :	19	I	UNC		at 2			ıΤ				
Best	est lead 6 (1 t Scoring Run 8(2	<sup>at</sup> 11:41) 1 <sup>rd</sup> 1:42)	0 (2 <sup>nd</sup> 8(1 <sup>st</sup> 7	12:03)	Turr Pain Seco	overs t	ance	1 2	7 4 :	19 32		UNC	3	at 2	nd 35	6:	π 7				
Best Lead Time	gest lead 6 (1 t Scoring Run 8(2 d Changes es Tied	<sup>st</sup> 11:41) 1 <sup>rd</sup> 1:42)	0 (2 <sup>nd</sup> 8(1 <sup>st</sup> 7	12:03) ':45)	Turr Pain Seco	t ond Chi Breaks	ance	2 1	7 4 : 2 4	19 32 4			1:	at 2	nd	TC	π 7				

	Y					-			keta				nei								ma: 1200 m
<b></b>	ł								miat											Came	Duration: 15
3)	,								21 Me												
																	Officia	ls:Ro	Groover, Bill Co	ovington, J	r., Jarry Heats
liami	i - 64		R	ecord: 5																	
			Min	FG M.A	3P M-A	FT M-A			ands TOT	Fo	ruls FD	TP	AS	то	ST	Blo	cks RA	+/-	Shooti	ng By P	eriod 42 3%
	Name Matt Cross	F	32:08	3.7	3.5	0.0		2	2		0	q	0	-	_	0	0	4	3PT%	3.6	50.0%
	Matt Cross Nysier Brooks	F	32:08 25:38	2-3	0.0	1.2	0	4	4	1 2	3	5	0	0	1	0	0	7	5F1%	68	75%
						7.9			9	1	8	24	2	2		1	0		and FG%	11,22	50.0%
	Isaiah Wong Harlond Beverl	w G	37:16	8-16 2-7	0-1	2-3	0	9	9	1 2	2	6	3	2	3	2	1	9	3PT%	2.5	40.0%
	Farl Timberlak		26:06	4.6	0-1	5.6	2	2	4	4	5	13	1	1	1	0	1	8	FT%	9.12	75%
	Eliah Olanivi	B G	23:05	3.7	1-2	0.0	2	0	2	1	1	7	0	1	0	0	1	-1	GM FG%	22.48	45.8%
			06:59	0.0		0.0		0	0	3	0	0	0	2		0	0	-1	3PT%	5-11	45.5%
	Anthony Walke	er .	14:05	0.2	0-0	0-0	0	1	1	1	0	0	0	2	0	0	0		FT%	15-20	75.0%
Tean	Deng Gak		14:05	0-2	0-0	0-0	2	2	4	1	U	0	U	0	٥	U	1	-4	Dead	Ball Rabi	ounds: 2,0
										15	19		-		_		_	_			
l ota	is			22-48	5-11	15-20	6	24	30			64	6	12	6	4	4	5			
				_	_		_			10	13		٠,		isal		las N				
	m		_				_		-	100	19	-	Т	echr	nical		ls: N				
AC St	ate - 59		R	cord: 6			р.		-de					_	_	Fou		ONE	Shoot	no Du D	hoine
				FG	3P	FT		bou		For	uls	TP		_	st ST				Shooti	ng By P	eriod 39.3%
NO.	Name		Min	FG M-A	3P M-A	FT M-A	8	DR	TOT	For	uls FD	TP		то	ST	Fou Blo BS	cks BA	+/-			
NO.	Name Jericole Hellem	ns F		FG	3P	FT M-A 0-0	OR 2	DR 3		For pr	uls		AS 1	TO 1	ST 2	Blo BS	cks	+/- 8	1st FG%	11-28	39.3%
NO. 4 15	Name Jericole Hellem Manny Bates	F	Min 23:47 24:18	FG M-A 2-6 3-5	3P M-A 1-3 0-0	FT M-A 0-0 3-5	OR 2 5	DR 3 5	TOT 5 10	For	PD 0 6	TP 5 9	<b>AS</b> 1 0	TO 1	<b>ST</b> 2 0	Blo BS 1 2	cks BA 0	+/- 8 -10	1st FG% 3PT%	11-28 4-13	39.3% 30.8%
NO. 4 15 3	Name Jericole Hellem Manny Bates Cam Hayes	F	Min 23:47	FG M-A 2-6	3P M-A 1-3	FT M-A 0-0	0R 2 5 0	DR 3	TOT 5	For pr	uls FD	TP 5	AS 1	TO 1 1 2	ST 2 0 0	Blo BS	cks BA	+/- 8	1 <sup>st</sup> FG% 3PT% FT%	11-28 4-13 6-6	39.3% 30.8% 100%
NO. 4 15 3 10	Name Jericole Hellem Manny Bates	F	Min 23:47 24:18 12:28	FG M-A 2-6 3-5 2-6	3P M-A 1-3 0-0 1-3	FT M-A 0-0 3-5 0-0	OR 2 5	3 5 2	5 10 2	For pr 5 3 1 1	PD 0 6 1	TP 5 9 5	AS 1 0 2 1	TO 1 1 2 2	ST 2 0 0 0 0	Blo BS 1 2 0	cks BA 0 1	*/- 8 -10 -11 0	1st FG% 3PT% FT% 2nd FG%	11-28 4-13 6-6 11-31	39.3% 30.8% 100% 35.5%
NO. 4 15 3 10 24	Name Jericole Hellem Manny Bates Cam Hayes Braxton Beverl	F G ly G	Min 23:47 24:18 12:28 15:18	FG M-A 2-6 3-5 2-6 0-5	3P M-A 1-3 0-0 1-3 0-1	FT M-A 0-0 3-5 0-0 1-2	0R 2 5 0 2	3 5 2 0	5 10 2 2	For pr	0 6 1 2	TP 5 9 5 1 11	1 0 2 1 3	1 1 2 2	2 0 0 0	Blo BS 1 2 0 0	0 1 0 1 1	*/- 8 -10 -11 0 -3	1st FG% 3PT% FT% 2nd FG% 3PT% FT% GM FG%	11-28 4-13 6-6 11-31 3-10 2-6 22-59	39.3% 30.8% 100% 35.5% 30.0% 33.3% 37.3%
NO. 4 15 3 10 24 2	Name Jericole Hellem Manny Bates Cam Hayes Braxdon Beverl Devon Daniels Shakeel Moore	F G ly G	Min 23:47 24:18 12:28 15:18 34:16 23:01	FG M-A 2-6 3-5 2-6 0-5 5-13 1-7	3P M-A 1-3 0-0 1-3 0-1 1-6 0-4	FT M-A 0-0 3-5 0-0 1-2 0-1 0-0	0R 2 5 0 2 1	DR 3 5 2 0 2 1	5 10 2 2 3 1	For pr 5 3 1 1 3 1	0 6 1 2 3	TP 5 9 5 1 11 2	AS 1 0 2 1 3 3 3	1 1 2 2 4 2	2 0 0 0 1 3	Blo BS 1 2 0 0 0	0 1 0 1 1 0 0	*/- 8 -10 -11 0 -3 -5	1st FG% 3PT% FT% 2nd FG% 3PT% FT% GM FG% 3PT%	11-28 4-13 6-6 11-31 3-10 2-6 22-59 7-23	39.3% 30.8% 100% 35.5% 30.0% 33.3% 37.3% 30.4%
NO. 4 15 3 10 24 2 5	Name Jericole Hellem Manny Bates Cam Hayes Braxton Beverl Devon Daniels	F G dy G	Min 23:47 24:18 12:28 15:18 34:16	FG M-A 2-6 3-5 2-6 0-5 5-13	3P M-A 1-3 0-0 1-3 0-1 1-6	FT M-A 0-0 3-5 0-0 1-2 0-1	0R 2 5 0 2	3 5 2 0 2	5 10 2 2 3	For 5 3 1 1 3 1 3	0 6 1 2	TP 5 9 5 1 11	1 0 2 1 3	1 1 2 2	2 0 0 0	Blo BS 1 2 0 0	0 1 0 1 1	*/- 8 -10 -11 0 -3	1st FG% 3PT% FT% 2nd FG% 3PT% FT% GM FG% 3PT% FT%	11-28 4-13 6-6 11-31 3-10 2-6 22-59 7-23 8-12	39.3% 30.8% 100% 35.5% 30.0% 33.3% 37.3% 30.4% 66.7%
NO. 4 15 3 10 24 2 5 0	Name Jericole Heller Manny Bates Cam Hayes Braxton Beverl Devon Daniels Shakeel Moore Thomas Allen	F G y G	Min 23:47 24:18 12:28 15:18 34:16 23:01 30:44	FG M-A 2-6 3-5 2-6 0-5 5-13 1-7 5-9	3P M-A 1-3 0-0 1-3 0-1 1-6 0-4 4-5	FT M-A 0-0 3-5 0-0 1-2 0-1 0-0 0-0	0R 2 5 0 2 1 0 1 4	DR 3 5 2 0 2 1 4 4 4	TOT 5 10 2 2 3 1 5	For pr 5 3 1 1 3 1 3 2	0 6 1 2 3 0 0	TP 5 9 5 1 11 2 14	AS 1 0 2 1 3 3 1 0	1 1 2 2 4 2 1 0	2 0 0 0 1 3 0	Blo 88 1 2 0 0 0 0 0	0 1 0 1 1 0 0 0	*/- 8 -10 -11 0 -3 -5 4	1st FG% 3PT% FT% 2nd FG% 3PT% FT% GM FG% 3PT% FT%	11-28 4-13 6-6 11-31 3-10 2-6 22-59 7-23 8-12	39.3% 30.8% 100% 35.5% 30.0% 33.3% 37.3% 30.4%
NO. 4 15 3 10 24 2 5 0	Name Jericole Hellem Manny Bates Cam Hayes Braxdon Beverl Devon Daniels Shakeel Moore Thomas Allen DJ Funderburk	F G y G	Min 23:47 24:18 12:28 15:18 34:16 23:01 30:44 28:20	FG M-A 2-6 3-5 2-6 0-5 5-13 1-7 5-9 4-7	3P M-A 1-3 0-0 1-3 0-1 1-6 0-4 4-5 0-0	FT M-A 0-0 3-5 0-0 1-2 0-1 0-0 4-4	0R 2 5 0 2 1 0	DR 3 5 2 0 2 1 4	5 10 2 2 3 1 5 8	For 5 3 1 1 3 1 3	0 6 1 2 3 0 0 3	TP 5 9 5 1 11 2 14 12	AS 1 0 2 1 3 3 1	1 1 2 2 4 2	ST 2 0 0 0 1 3 0	Blo 88 1 2 0 0 0 0 1	0 1 0 1 1 0 0 1 1	*/- 8 -10 -11 0 -3 -5 4	1st FG% 3PT% FT% 2nd FG% 3PT% FT% GM FG% 3PT% FT%	11-28 4-13 6-6 11-31 3-10 2-6 22-59 7-23 8-12	39.3% 30.8% 100% 35.5% 30.0% 33.3% 37.3% 30.4% 66.7%
NO. 4 15 3 10 24 2 5 0 1	Name Jericole Hellem Manny Bates Cam Hayes Braxton Beverl Devon Daniels Shakeel Moore Thomas Allen DJ Funderburk Dereon Seabro Jaylon Gibson	F G y G	Min 23:47 24:18 12:28 15:18 34:16 23:01 30:44 28:20 06:31	FG M-A 2-6 3-5 2-6 0-5 5-13 1-7 5-9 4-7 0-1	3P M-A 1-3 0-0 1-3 0-1 1-6 0-4 4-5 0-0 0-1	FT M-A 0-0 3-5 0-0 1-2 0-1 0-0 4-4 0-0	0R 2 5 0 2 1 0 1 4	DR 3 5 2 0 2 1 4 4 0 0	5 10 2 2 3 1 5 8 0	For pr 5 3 1 1 3 1 3 2 0	0 6 1 2 3 0 0 3	TP 5 9 5 1 11 2 14 12 0	AS 1 0 2 1 3 3 1 0 0	TO 1 1 2 2 4 2 1 0 2	ST 2 0 0 0 1 3 0 0 0 0	Blo 88 1 2 0 0 0 0 0 1 0 0 0 1 0 0 0 0 0 0 0 0	0 1 0 1 0 0 1 0 0 1 0 0 1 0 0 0 1 0	*/- 8 -10 -11 0 -3 -5 4 -5 -4	1st FG% 3PT% FT% 2nd FG% 3PT% FT% GM FG% 3PT% FT%	11-28 4-13 6-6 11-31 3-10 2-6 22-59 7-23 8-12	39.3% 30.8% 100% 35.5% 30.0% 33.3% 37.3% 30.4% 66.7%
NO. 4 15 3 10 24 2 5 0 1 11	Name Jericole Hellem Manny Bates Cam Hayes Braxdon Bewerl Devon Daniels Shakeel Moore Thomas Allen DJ Funderburk Dereon Seabro Jaylon Gibson	F G y G	Min 23:47 24:18 12:28 15:18 34:16 23:01 30:44 28:20 06:31	FG M-A 2-6 3-5 2-6 0-5 5-13 1-7 5-9 4-7 0-1	3P M-A 1-3 0-0 1-3 0-1 1-6 0-4 4-5 0-0 0-1	FT M-A 0-0 3-5 0-0 1-2 0-1 0-0 4-4 0-0	0R 2 5 0 2 1 0 1 4 0 0	DR 3 5 2 0 2 1 4 4 0 1	TOT 5 10 2 2 3 1 5 8 0 1	For pr 5 3 1 1 3 1 3 2 0	0 6 1 2 3 0 0 3 0	TP 5 9 5 1 11 2 14 12 0 0	AS 1 0 2 1 3 3 1 0 0	TO 1 1 2 2 4 2 1 0 2 0	ST 2 0 0 0 1 3 0 0 0 0	Blo 88 1 2 0 0 0 0 0 1 0 0 0 1 0 0 0 0 0 0 0 0	0 1 0 1 0 0 1 0 0 1 0 0 1 0 0 0 1 0	*/- 8 -10 -11 0 -3 -5 4 -5 -4	1st FG% 3PT% FT% 2nd FG% 3PT% FT% GM FG% 3PT% FT%	11-28 4-13 6-6 11-31 3-10 2-6 22-59 7-23 8-12	39.3% 30.8% 100% 35.5% 30.0% 33.3% 37.3% 30.4% 66.7%
NO. 4 15 3 10 24 2 5 0 1 11	Name Jericole Hellem Manny Bates Cam Hayes Braxdon Bewerl Devon Daniels Shakeel Moore Thomas Allen DJ Funderburk Dereon Seabro Jaylon Gibson	F G y G	Min 23:47 24:18 12:28 15:18 34:16 23:01 30:44 28:20 06:31	FG M-A 2-6 3-5 2-6 0-5 5-13 1-7 5-9 4-7 0-1 0-0	3P M-A 1-3 0-0 1-3 0-1 1-6 0-4 4-5 0-0 0-1	FT M-A 0-0 3-5 0-0 1-2 0-1 0-0 4-4 0-0 0-0	0R 2 5 0 2 1 0 1 4 0 0	3 5 2 0 2 1 4 4 0 1	TOT 5 10 2 2 3 1 5 8 0 1 2	For pr 5 3 1 1 3 2 0 0	0 6 1 2 3 0 0 3 0	TP 5 9 5 1 11 2 14 12 0 0 0	AS 1 0 2 1 3 3 1 0 0 0 0	TO 1 1 2 2 4 2 1 0 2 0 0	ST 2 0 0 0 1 3 0 0 0 0 0 0	Blo BB 1 2 0 0 0 0 1 0 0 0 0 0 0 0 0 0 0 0 0 0	0 1 0 0 1 1 0 0 0 4	*/- 8 -10 -11 0 -3 -5 -4 1	1st FG% 3PT% FT% 2nd FG% 3PT% FT% GM FG% 3PT% FT%	11-28 4-13 6-6 11-31 3-10 2-6 22-59 7-23 8-12	39.3% 30.8% 100% 35.5% 30.0% 33.3% 37.3% 30.4% 66.7%
NO. 4 15 3 10 24 2 5 0 1 11	Name Jericole Hellem Manny Bates Cam Hayes Braxdon Bewerl Devon Daniels Shakeel Moore Thomas Allen DJ Funderburk Dereon Seabro Jaylon Gibson	F G y G	Min 23:47 24:18 12:28 15:18 34:16 23:01 30:44 28:20 06:31 01:17	FG M-A 2-6 3-5 2-6 0-5 5-13 1-7 5-9 4-7 0-1 0-0 22-59	3P M-A 1-3 0-0 1-3 0-1 1-6 0-4 4-5 0-0 0-1 0-0	FT M-A 0-0 3-5 0-0 1-2 0-1 0-0 4-4 0-0 0-0 8-12	OR 2 5 0 2 1 0 1 4 0 0 1 16	DR 3 5 2 0 2 1 4 4 4 0 1 1 23	TOT 5 10 2 2 3 1 5 8 0 1 2 2 39	For pp 5 3 1 1 3 2 0 0 0	0 6 1 2 3 0 0 3 0 0 15	TP 5 9 5 1 11 2 14 12 0 0 0 59	AS 1 0 2 1 3 3 1 0 0 0 0 T11	1 1 2 2 4 2 1 0 2 0 0 15 echr	2 0 0 0 1 3 0 0 0 0	Blo 88 1 2 0 0 0 0 0 1 1 0 0 0 4 Four	0 1 0 0 1 1 0 0 0 4 ls: N	*/- 8 -10 -11 0 -3 -5 -4 1	1st FG% 3PT% FT% 2nd FG% 3PT% FT% GM FG% 3PT% FT%	11-28 4-13 6-6 11-31 3-10 2-6 22-59 7-23 8-12	39.3% 30.8% 100% 35.5% 30.0% 33.3% 37.3% 30.4% 66.7%
NO. 4 15 3 10 24 2 5 0 1 11 Tean	Name  Jericole Hellem Manny Bates Cam Hayes Braxdon Beverl Devon Daniels Shakeel Moore Thomas Allen DJ Funderhot Dereon Seabro Jaylon Gibson Is	F G G G G G G G G G G G G G G G G G G G	Min 23:47 24:18 12:28 15:18 34:16 23:01 30:44 28:20 08:31 01:17	FG M-A 2-6 3-5 2-6 0-5 5-13 1-7 5-9 4-7 0-1 0-0	3P MA 1-3 0-0 1-3 0-1 1-6 0-4 4-5 0-0 0-1 0-0 7-23	FT M-A 0-0 3-5 0-0 1-2 0-1 0-0 0-0 4-4 0-0 0-0 8-12	OR 2 5 0 2 1 0 1 4 0 0 1 16	DR 3 5 2 0 2 1 4 4 0 1 1 23	TOT 5 10 2 2 3 1 5 8 0 1 2 39	For pp 5 3 1 1 3 2 0 0 0 19	0 6 1 2 3 0 0 3 0 0 15	TP 5 9 5 1 11 2 14 12 0 0 0 59	AS 1 0 2 1 3 3 1 0 0 0 0 T11	TO  1 1 2 2 4 2 1 0 2 0 0 15 Peri	ST 2 0 0 0 1 3 0 0 0 0 0 0 0 0 0 0 0 0 0 0 0	Blo BS 1 2 0 0 0 0 1 0 0 0 0 4 Four Score	0 1 0 1 1 0 0 1 1 0 0 0 1 1 1 0 0 0 1 1 1 0 0 0 1 1 1 0 0 0 1	*/- 8 -10 -11 0 -3 -5 -4 1	1st FG% 3PT% FT% 2nd FG% 3PT% FT% GM FG% 3PT% FT%	11-28 4-13 6-6 11-31 3-10 2-6 22-59 7-23 8-12	39.3% 30.8% 100% 35.5% 30.0% 33.3% 37.3% 30.4% 66.7%
NO. 4 15 3 10 24 2 5 0 1 11 Tean	Name Jericole Hollem Manny Bates Cam Hayes Braudon Berwerl Devon Daniels Shakeel Moore Thomas Allen DJ Funderburk Dereon Seabre Jaylon Gibson n ls	y G G S S T T T T T T T T T T T T T T T T	Min 23:47 24:18 12:28 15:18 34:16 23:01 30:44 28:20 06:31 01:17 ST	FG M-A 2-6 3-5 2-6 0-5 5-13 1-7 5-9 4-7 0-1 0-0 22-59	3P M-A 1-3 0-0 1-3 0-1 1-6 0-4 4-5 0-0 0-1 0-0 7-23	FT M-A 0-0 3-5 0-0 1-2 0-1 0-0 0-0 4-4 0-0 0-0 8-12	OR 2 5 0 2 1 0 1 4 0 0 1 16	DR 3 5 2 0 2 1 4 4 4 0 1 1 23	TOT 5 10 2 2 3 1 5 8 0 1 2 39 M \$ \$ 2	For pp 5 3 1 1 3 2 0 0 0 19 ST 9	0 6 1 2 3 0 0 3 0 0 15	TP 5 9 5 1 11 2 14 12 0 0 0 59	AS 1 0 2 1 3 3 1 0 0 0 0 T11	TO  1 1 2 2 4 2 1 0 2 0 0 15 Peri	2 0 0 0 1 3 0 0 0 0	Blo 88 1 2 0 0 0 0 0 1 1 0 0 0 4 Four	0 1 0 1 1 0 0 1 1 0 0 0 1 1 1 0 0 0 1 1 1 0 0 0 1 1 1 0 0 0 1	*/- 8 -10 -11 0 -3 -5 -4 1	1st FG% 3PT% FT% 2nd FG% 3PT% FT% GM FG% 3PT% FT%	11-28 4-13 6-6 11-31 3-10 2-6 22-59 7-23 8-12	39.3% 30.8% 100% 35.5% 30.0% 33.3% 37.3% 30.4% 66.7%
NO. 4 15 3 10 24 2 5 0 1 11 Team Tota	Name Jericole Heller Manny Bates Cam Hayes Braxdon Beverl Devon Darriels Shaked Moore Thomas Allen Det Fondsburk Jaylon Gibson Is	y G G S S T T T T T T T T T T T T T T T T	Min 23:47 24:18 12:28 15:18 34:16 23:01 30:44 28:20 08:31 01:17	FG M-A 2-6 3-5 2-6 0-5 5-13 1-7 5-9 4-7 0-1 0-0 22-59	3P M-A 1-3 0-0 1-3 0-1 1-6 0-4 4-5 0-0 0-1 0-0 7-23 Point Turns Paint	FT M-A 0-0 3-5 0-0 1-2 0-1 0-0 0-0 4-4 0-0 0-0 8-12	0R 2 5 0 2 1 0 1 4 0 0 1 16	DR 3 5 2 0 2 1 4 4 4 0 1 1 23	TOT 5 10 2 2 3 1 5 8 0 1 2 39 MM \$ 2 2 8 8 2 2	For pp 5 3 1 1 3 2 0 0 0 19	0 6 1 2 3 0 0 3 0 0 15	TP 5 9 5 1 11 2 14 12 0 0 0 59	AS 1 0 2 1 3 3 1 0 0 0 0 T11	1 1 2 2 4 2 1 0 0 0 15 echr	ST 2 0 0 0 1 3 0 0 0 0 0 0 0 0 0 0 0 0 0 0 0	Blo BS 1 2 0 0 0 0 1 0 0 0 0 4 Four Score	0 1 0 0 1 1 0 0 0 1 1 1 0 0 T 1 1 1 T 1 1 1 1	*/- 8 -10 -11 0 -3 -5 -4 1	1st FG% 3PT% FT% 2nd FG% 3PT% FT% GM FG% 3PT% FT%	11-28 4-13 6-6 11-31 3-10 2-6 22-59 7-23 8-12	39.3% 30.8% 100% 35.5% 30.0% 33.3% 37.3% 30.4% 66.7%
NO. 4 15 3 10 24 2 5 0 1 11 Tean Tota Bigg	Name Jericole Hollem Manny Bates Cam Hayes Braudon Berwerl Devon Daniels Shakeel Moore Thomas Allen DJ Funderburk Dereon Seabre Jaylon Gibson n ls	F G G G G G G G G G G G G G G G G G G G	Min 23:47 24:18 12:28 15:18 34:16 23:01 30:44 28:20 06:31 01:17 ST	FG M-A 2-6 3-5 2-6 0-5 5-13 1-7 0-1 0-0 22-59 22-59	3P M-A 1-3 0-0 1-3 0-1 1-6 0-4 4-5 0-0 0-1 0-0 7-23 Point Turns Paint Seco	FT M-A 0-0 3-5 0-0 1-2 0-1 0-0 0-0 4-4 0-0 0-0 8-12	0R 2 5 0 2 1 0 1 4 0 0 1 16	DR 3 5 2 0 2 1 4 4 4 0 1 1 23	TOT 5 10 2 2 3 1 5 8 0 1 2 2 39 MM \$ 2 2 1 2 2 2 3 1 5 6 8 2 2 2 2 2 3 1 5 6 6 7 6 7 6 7 6 7 6 7 6 7 6 7 6 7 6 7	For PF 5 3 1 1 3 2 0 0 0 19 ST 9 26	0 6 1 2 3 0 0 3 0 0 15	TP 5 9 5 1 11 2 14 12 0 0 0 59	AS 1 0 2 1 3 3 1 0 0 0 0 111 Tr	1 1 2 2 4 2 1 0 0 0 15 echr	ST 2 0 0 0 1 3 0 0 0 0 0 o o o o o o o o o o o o o o	Blo 88 1 2 0 0 0 0 0 1 1 0 0 0 4 Four TO	0 1 0 0 1 1 0 0 0 1 1 1 0 0 T 1 1 1 T 1 1 1 1	*/- 8 -10 -11 0 -3 -5 -4 1	1st FG% 3PT% FT% 2nd FG% 3PT% FT% GM FG% 3PT% FT%	11-28 4-13 6-6 11-31 3-10 2-6 22-59 7-23 8-12	39.3% 30.8% 100% 35.5% 30.0% 33.3% 37.3% 30.4% 66.7%

							0	Mos	i Bas	urbal	Bax	Sco	ne - F	inal								Came I	
										Bos												Game D	uration: 1
NC44							01/12/2							HE, M	SEE.								
									Bosto	n Colle	90 VI	s. Ma	mi.										
																		Officia	alse: Mik	e Stept	hens, Pat	Driscol, F	ipp Kissin
Miami - 62			_	He	FG	3P	FT		hou		For						Rio			_			
NO Name			м		FG MA		F1						TP	AS	то	ST	BIO	DA.	+/-		FR%	ng By P	enod 58.39
		_				M-A				TOT	Pf		_	_	-	_				186			
33 Matt Cro					0-4	0-4	0-0	0	0	0	0	1	0	0	2	0	0	0	-14		3PT% FT%	1-6	16.79
3 Nysier B		(			4-7	0.0	6-6	4	3	7	1	4	14	1	2	0	0	1	-16				83.39
2 Isaiah W					3-9	0.5	0.0	1	4	5	2	3	6	3	3	1	1	1	-25	2 <sup>nd</sup>	FG%	10-29	34.59
5 Harlond					5-8	0-1	0-0	0	5	5	1	0	10	2	0	0	0	0	-21		3PT%	1-10	10.09
13 Earl Tim					5-8	0-0	2-4	3	5	8	3	3	12	2	2	1	0	2	-17		FT%	7-12	58.39
1 Anthony			20:		2-4	0.0	2-4	0	2	2	2	2	6	0	1	0	1	0	-8	GM	FG%	24-53	45.39
4 Elijah Oli			30:		5-11	2-4	2-4	1	5	6	1	2	14	0	2	2	0	3	-10		3PT%	2-16	12.59
15 Willie He	renton		07:	23	0-2	0.2	0.0	0	1	1	0	0	0	0	0	0	0	0	1		FT%	12-18	66.79
Team								0	0	0			0		0						Dead	Ball Reb	ounds:2,
Totals					24-53	2-16	12-18	9	25	34	10	15	62	8	12	4	2	7	-22				
																	Foul		ONE				
Totals																							
														Te	echn	ical	rou	S: 3V	ONE				
	- 84		_	Res	ord: 3-		ET	D	shou	nde	En	nte				_					Chaoti	na Du D	oriod
Boston College	- 84				FG	3P	FT		bou			uls	TP		TO	_	Blo	icks	₩.			ng By P	
Boston College NO. Name			M	in	FG MA	3P M-A	M-A		DR	тот	PF	го		AS	то	ST	Blo	icks BA	+/-		FG%	15-32	46.99
NO. Name	r		35:	in 24	FG MA 3-8	3P M-A 2-4	M-A 2-2	on 1	on 7	TOT 8	pr 2	2	10	AS 2	<b>TO</b>	ST 3	Blc as	EA 0	+/* 29			15-32 9-17	46.99 52.99
NO. Name  1 CJ Felde 41 Steffon N	r Aitchell		35: 35:	in :24 :03	FG MA 3-8 4-7	3P M-A 2-4 3-4	M-A 2-2 1-3	1 2	7 5	тот 8 7	PF 2 3	70 2 4	10 12	AS 2 2	TO 0 1	ST 3	Blc as 5	BA 0 0	+/- 29 21	1**	FG% 3PT% FT%	15-32 9-17 5-8	46.99 52.99 62.59
NO. Name  1 CJ Felde 41 Steffon M 5 Jay Hea	er Mitchell	1	F 35:	in 24 :03 :34	FG MA 3-8 4-7 9-19	3P M-A 2-4 3-4 5-9	8-A 2-2 1-3 2-2	0R 1 2	7 5 6	8 7 7	2 3 2	2 4 1	10 12 25	AS 2 2 4	TO 0 1 2	ST 3 1 2	Blc 85 5 2 0	DA 0 0	+/- 29 21 19	1**	FG% 3PT% FT% FG%	15-32 9-17 5-8 15-31	46.99 52.99 62.59 48.49
NO. Name  1 CJ Felde 41 Steffon M 5 Jay Hea 15 DeMarr	er Attchell th Langfor	d G	F 35: F 35: 36: 36:	in :24 :03 :34 :10	FG MA 3-8 4-7 9-19 2-7	3P M-A 2-4 3-4 5-9 1-4	8-A 2-2 1-3 2-2 1-2	1 2	7 5 6 3	8 7 7 3	PF 2 3 2 0	70 2 4	10 12 25 6	AS 2 2 4 3	0 1 2	ST 3 1 2	Blc 85 5 2 0	0 0 1	+/- 29 21 19 21	1 <sup>st</sup> 2 <sup>nd</sup>	FG% SPT% FT% FG% SPT%	9-17 5-8 15-31 9-18	46.99 52.99 62.59 48.49 50.09
NO. Name 1 CJ Felde 41 Steffon II 5 Jay Hea 15 DeMarr 22 Rich Kel	or Mitchell th Langfor	1	F 35: F 35: G 36: G 31: G 37:	in 24 :03 :34 :10 :49	FG MA 3-8 4-7 9-19 2-7 10-16	3P M-A 2-4 3-4 5-9 1-4 7-12	8-A 2-2 1-3 2-2 1-2 0-1	0 1 0 1	7 5 6 3	8 7 7 3	2 3 2 0 2	2 4 1 2	10 12 25 6 27	2 2 4 3 4	0 1 2 1	ST 3 1 2 2 0	Blc 85 2 0 0	0 0 1 0 0	4/- 29 21 19 21 22	1 <sup>st</sup> 2 <sup>sd</sup>	FG% 3PT% FT% FG% 3PT% FT%	15-32 9-17 5-8 15-31 9-18 1-2	46.99 52.99 62.59 48.49 50.09
NO. Name  1 CJ Feldo 41 Steffon N 5 Jay Hea 15 DeMarri 22 Rich Kel 33 James H	r Attchell th Langfor by Samik	d C	F 35: F 35: 3 36: 3 31: 3 37: 07:	in 24 :03 :34 :10 :49 :47	FG 8-A 3-8 4-7 9-19 2-7 10-16 2-4	3P M-A 2-4 3-4 5-9 1-4 7-12 0-0	8-A 2-2 1-3 2-2 1-2 0-1 0-0	0 1 2 1 0 1 2	7 5 6 3 1	7 7 7 3 2 2	2 3 2 0 2 4	2 4 1 2 1 0	10 12 25 6 27 4	2 2 4 3 4 0	0 1 2 1 1 2	3 1 2 2 0	5 2 0 0 0	0 0 1 0 0	4/- 29 21 19 21 22 -9	1 <sup>st</sup> 2 <sup>nd</sup> GM	FG% FT% FG% 3PT% FT% FT%	15-32 9-17 5-8 15-31 9-18 1-2 30-63	46.99 52.99 62.59 48.49 50.09 509
NO. Name  1 CJ Felde 41 Steffon N 5 Jay Hea 15 DeMarr 122 Rich Kel 33 James K 14 Kamari V	er Mitchell th Langfor ly Sarnik Williams	rd G	F 35: F 35: 3 36: 3 37: 3 37: 13:	in 24 :03 :34 :10 :49 :47 :27	FG M-A 3-8 4-7 9-19 2-7 10-16 2-4 0-2	3P M-A 2-4 3-4 5-9 1-4 7-12 0-0 0-2	8-A 2-2 1-3 2-2 1-2 0-1 0-0 0-0	0 1 2 1 0 1 2 3	7 5 6 3 1 0	7 7 7 3 2 2	2 3 2 0 2 4 2	2 4 1 2 1 0 0	10 12 25 6 27 4 0	AS 2 2 4 3 4 0	10 1 2 1 1 2	3 1 2 0 0	Blc 85 2 0 0 0 0	0 0 1 0 0 1	4/- 29 21 19 21 22 -9 3	2 <sup>nd</sup> GM	FO% 5PT% FO% 3PT% FT% FO% 3PT%	15-32 9-17 5-8 15-31 9-18 1-2 30-63 18-35	46.99 52.99 62.59 48.49 50.09 509 47.69 51.49
Boston College  NO. Name  1 CJ Felde 41 Steffon h 5 Jay Hea 15 DeMarri 22 Rich Kel 33 James k 14 Kamari V 32 Justin V	or Mitchell th Langfor y Larnik Williams ander B	rd G	F 35: F 35: G 36: G 31: G 37: 07: 13: 01:	in 24 :03 :34 :10 :49 :47 :27 :46	FG M-A 3-8 4-7 9-19 2-7 10-16 2-4 0-2 0-0	3P M-A 2-4 3-4 5-9 1-4 7-12 0-0 0-2	8-A 2-2 1-3 2-2 1-2 0-1 0-0 0-0	0 1 2 1 2 3 0	7 5 6 3 1 0 1	7 7 3 2 2 4 0	2 3 2 0 2 4 2 0	2 4 1 2 1 0 0	10 12 25 6 27 4 0	AS 2 2 4 3 4 0 1	0 1 2 1 1 2 1 0	3 1 2 2 0 0 0	Blc 85 2 0 0 0 0	0 0 1 0 0 1 0	29 21 19 21 22 9 3	2 <sup>nd</sup> GM	FG% SPT% FG% SPT% FG% SPT% FG% SPT% FF%	15-32 9-17 5-8 15-31 9-18 1-2 30-63 18-35 6-10	46.99 52.99 62.59 48.49 50.09 509 47.69 51.49 60.09
Boston College  NO. Name  1 CJ Felde 41 Steffon h 5 Jay Hea 15 DeMarri 22 Rich Kel 33 James k 14 Kamari V 23 Justin V 23 Andrew	or Mitchell th Langfor y Larnik Williams ander B	rd G	F 35: F 35: 3 36: 3 37: 07: 13:	in 24 :03 :34 :10 :49 :47 :27 :46	FG M-A 3-8 4-7 9-19 2-7 10-16 2-4 0-2	3P M-A 2-4 3-4 5-9 1-4 7-12 0-0 0-2	8-A 2-2 1-3 2-2 1-2 0-1 0-0 0-0	1 2 1 0 1 2 3 0	7 5 6 3 1 0	7 7 7 3 2 2	2 3 2 0 2 4 2	2 4 1 2 1 0 0	10 12 25 6 27 4 0 0	AS 2 2 4 3 4 0	TO 0 1 2 1 1 2 1 0 0	3 1 2 0 0	Blc 85 2 0 0 0 0	0 0 1 0 0 1	4/- 29 21 19 21 22 -9 3	2 <sup>nd</sup> GM	FG% SPT% FG% SPT% FG% SPT% FG% SPT% FF%	15-32 9-17 5-8 15-31 9-18 1-2 30-63 18-35 6-10	46.99 52.99 62.59 48.49 50.09 509 47.69 51.49 60.09
NO. Name  1 CJ Felde 41 Steffon h 5 Jay Hea 15 DeMarri 22 Rick Kamari k 33 James h 14 Kamari k 32 Justin V 23 Andrew Team	or Mitchell th Langfor y Larnik Williams ander B	rd G	F 35: F 35: G 36: G 31: G 37: 07: 13: 01:	in 24 :03 :34 :10 :49 :47 :27 :46	FG M-A 3-8 4-7 9-19 2-7 10-16 2-4 0-2 0-0 0-0	3P M-A 2-4 3-4 5-9 1-4 7-12 0-0 0-2 0-0	M-A 2·2 1·3 2·2 1·2 0·1 0·0 0·0 0·0	1 2 1 0 1 2 3 0 0	7 5 6 3 1 0 1 0 0 1 1	7 7 3 2 2 4 0 0 1	PF 2 3 2 0 2 4 2 0 0	2 4 1 2 1 0 0 0	10 12 25 6 27 4 0 0	AS 2 2 4 3 4 0 1 0 0	TO 0 1 2 1 1 2 1 0 0 0 0	ST 3 1 2 2 0 0 0 0 0 0	Blc 85 5 2 0 0 0 0 0 0 0 0	0 0 1 0 0 1 0 0	+/- 29 21 19 21 22 -9 3 3	2 <sup>nd</sup> GM	FG% SPT% FG% SPT% FG% SPT% FG% SPT% FF%	15-32 9-17 5-8 15-31 9-18 1-2 30-63 18-35 6-10	46.9% 52.9% 62.5% 48.4% 50.0% 50% 47.6% 51.4% 60.0%
Boston College  NO. Name  1 CJ Felde 41 Steffon h 5 Jay Hea 15 DeMarri 22 Rich Kel 33 James k 14 Kamari V 23 Justin V 23 Andrew	or Mitchell th Langfor y Larnik Williams ander B	rd G	F 35: F 35: G 36: G 31: G 37: 07: 13: 01:	in 24 :03 :34 :10 :49 :47 :27 :46	FG M-A 3-8 4-7 9-19 2-7 10-16 2-4 0-2 0-0	3P M-A 2-4 3-4 5-9 1-4 7-12 0-0 0-2	M-A 2·2 1·3 2·2 1·2 0·1 0·0 0·0 0·0	1 2 1 0 1 2 3 0 0	7 5 6 3 1 0 1 0 0 1 1	7 7 3 2 2 4 0	PF 2 3 2 0 2 4 2 0 0	2 4 1 2 1 0 0 0	10 12 25 6 27 4 0 0	AS 2 2 4 3 4 0 1 0 0 0 16	TO 0 1 2 1 1 0 0 0 0 8	ST 3 1 2 2 0 0 0 0 0 0 8	Blc 85 2 0 0 0 0 0 0 0 7	0 0 1 0 0 1 0 0 0 2	4/- 29 21 19 21 22 -9 3 3	2 <sup>nd</sup> GM	FG% SPT% FG% SPT% FG% SPT% FG% SPT% FF%	15-32 9-17 5-8 15-31 9-18 1-2 30-63 18-35 6-10	46.9% 52.9% 62.5% 48.4% 50.0% 50% 47.6% 51.4% 60.0%
NO. Name  1 CJ Felde 41 Steffon h 5 Jay Hea 15 DeMarri 22 Rick Kamari k 33 James h 14 Kamari k 32 Justin V 23 Andrew Team	or Mitchell th Langfor y Larnik Williams ander B	d G	F 35: F 35: G 36: G 31: G 37: 07: 13: 01:	in 24 :03 :34 :10 :49 :47 :27 :46	FG M-A 3-8 4-7 9-19 2-7 10-16 2-4 0-2 0-0 0-0	3P M-A 2-4 3-4 5-9 1-4 7-12 0-0 0-2 0-0	M-A 2·2 1·3 2·2 1·2 0·1 0·0 0·0 0·0	1 2 1 0 1 2 3 0 0	7 5 6 3 1 0 1 0 0 1 1	7 7 3 2 2 4 0 0 1	PF 2 3 2 0 2 4 2 0 0	2 4 1 2 1 0 0 0	10 12 25 6 27 4 0 0	AS 2 2 4 3 4 0 1 0 0 0 16	TO 0 1 2 1 1 2 1 0 0 0 0	ST 3 1 2 2 0 0 0 0 0 0 8	Blc 85 2 0 0 0 0 0 0 0 7	0 0 1 0 0 1 0 0 0 2	4/- 29 21 19 21 22 -9 3 3	2 <sup>nd</sup> GM	FG% SPT% FG% SPT% FG% SPT% FG% SPT% FF%	15-32 9-17 5-8 15-31 9-18 1-2 30-63 18-35 6-10	46.99 52.99 62.59 48.49 50.09 509 47.69 51.49 60.09
NO. Name  1 CJ Felde 41 Steffon h 5 Jay Hea 15 DeMarri 22 Rick Kamari k 33 James h 14 Kamari k 32 Justin V 23 Andrew Team	or Mitchell th Langfor y Larnik Williams ander B	rd G	F 35: F 35: 3 36: 3 31: 3 37: 07: 13: 01:	in 24 :03 :34 :10 :49 :47 :27 :46	FG M-A 3-8 4-7 9-19 2-7 10-16 2-4 0-2 0-0 0-0 30-63	3P M-A 2-4 3-4 5-9 1-4 7-12 0-0 0-2 0-0 18-35	M-A 2-2 1-3 2-2 1-2 0-1 0-0 0-0 0-0 6-10	1 2 1 0 1 2 3 0 0	7 5 6 3 1 0 1 0 0 1 24	8 7 7 3 2 2 4 0 0 1 34	2 3 2 0 2 4 2 0 0	2 4 1 2 1 0 0 0	10 12 25 6 27 4 0 0 0 84	AS 2 2 4 3 4 0 1 0 0 Te	0 1 2 1 1 2 1 0 0 0 8 schn	3 1 2 2 0 0 0 0 0	Bic 85 5 2 0 0 0 0 0 0 7	0 0 1 0 0 1 0 0 0 1 0 0 2 5 8 8 8 8 8 8 8 8 8 8 8 8 8 8 8 8 8 8	4/- 29 21 19 21 22 -9 3 3	2 <sup>nd</sup> GM	FG% SPT% FG% SPT% FG% SPT% FG% SPT% FF%	15-32 9-17 5-8 15-31 9-18 1-2 30-63 18-35 6-10	46.99 52.99 62.59 48.49 50.09 509 47.69 51.49 60.09
Boston College  NO. Name  1 CJ Felde 41 Steffon h 5 Jay Hea 15 DeMarr I 22 Rich Kel 33 James k 14 Kamar I 32 Justin V 23 Andrew I Team Totals	er Mitchell th Langfor by Samik Miliams ander B Kenny	d G	F 35: F 35: G 36: G 31: G 37: 07: 13: 01:	in 24 :03 :34 :10 :49 :47 :27 :46 :00	FG MA 3-8 4-7 9-19 2-7 10-16 2-4 0-2 0-0 0-0 30-63	3P M-A 2-4 3-4 5-9 1-4 7-12 0-0 0-2 0-0 18-35	8-A 2-2 1-3 2-2 1-2 0-1 0-0 0-0 0-0 0-0	1 2 1 0 1 2 3 0 0	7 5 6 3 1 0 1 0 0 1 24 UM	8 7 7 3 2 2 4 0 0 1 34 Bit	PF 2 3 2 0 2 4 2 0 0	2 4 1 2 1 0 0 0	10 12 25 6 27 4 0 0 0 84	AS 2 2 4 3 4 0 1 0 0 Te	0 1 2 1 1 2 1 0 0 0 8 echn	ST 3 1 2 2 0 0 0 0 0 0 0 0 0 0 0 0 0 0 0 0 0	81c 85 5 2 0 0 0 0 0 0 7 Foul	0 0 1 0 0 1 0 0 0 1 0 0 2 5 8 8 8 8 8 8 8 8 8 8 8 8 8 8 8 8 8 8	4/- 29 21 19 21 22 -9 3 3	2 <sup>nd</sup> GM	FG% SPT% FG% SPT% FG% SPT% FG% SPT% FF%	15-32 9-17 5-8 15-31 9-18 1-2 30-63 18-35 6-10	46.99 52.99 62.59 48.49 50.09 509 47.69 51.49 60.09
NO. Name  1 CJ Felde 11 Steffon h 12 Steffon h 13 Steffon h 14 Steffon h 15 DeMarr   12 Rich Kel 13 James h 14 Kamari h 14 Kamari h 12 Justin V: 12 Andrew   15 Totals  Biggest lead	or Mitchell th Langfor ly Samik Williams ander B Kenny	ind () in	F 35: 35: 36: 36: 37: 07: 13: 01: 01:	in 24 :03 :34 :10 :47 :27 :46 :00 BC	FG MA 3-8 4-7 9-19 2-7 10-16 2-4 0-2 0-0 0-0 30-63	3P M-A 2-4 3-4 5-9 1-4 7-12 0-0 0-2 0-0 18-35 Points Turno	8-A 2-2 1-3 2-2 1-2 0-1 0-0 0-0 0-0 0-0	1 2 1 0 1 2 3 0 0	7 5 6 3 1 0 1 0 0 1 24 UW	8 7 7 3 2 2 4 0 0 0 1 34 Bi	2 3 2 0 2 4 2 0 0 15	2 4 1 2 1 0 0 0	10 12 25 6 27 4 0 0 0 84	AS 2 2 4 3 4 0 1 0 0 Te	0 1 2 1 1 2 1 0 0 0 8 schn	ST 3 1 2 2 0 0 0 0 0 0 0 0 0 0 0 0 0 0 0 0 0	Bic 85 5 2 0 0 0 0 0 0 7	0 0 1 0 0 1 0 0 0 1 0 0 2 5 8 8 8 8 8 8 8 8 8 8 8 8 8 8 8 8 8 8	4/- 29 21 19 21 22 -9 3 3	2 <sup>nd</sup> GM	FG% SPT% FG% SPT% FG% SPT% FG% SPT% FF%	15-32 9-17 5-8 15-31 9-18 1-2 30-63 18-35 6-10	46.99 52.99 62.59 48.49 50.09 509 47.69 51.49 60.09
Boston College NO. Name 1 CJ Feldd 1 Steffon 15 Jay Hea 15 DeMarri 15 DeMarri 14 Steffon 14 Kamari V 23 Andrew Totals  Biggest lead Best Scoring	or Mitchell th Langfor by Samik Williams ander B Kenny	UM (1 <sup>81</sup> 17:49)	F 35: F 35: 3 36: 3 37: 07: 13: 01: 01:	in 24 :03 :34 :10 :47 :27 :46 :00 BC	FG MA 3-8 4-7 9-19 2-7 10-16 2-4 0-2 0-0 0-0 30-63	3P MA 2-4 3-4 5-9 1-4 7-12 0-0 0-2 0-0 18-35 Points Turno	8-A 2-2 1-3 2-2 1-2 0-1 0-0 0-0 0-0 0-0 6-10	0m 1 2 1 0 1 2 3 0 0 0	7 5 6 3 1 0 1 0 0 1 24 UW	TOT 8 7 7 3 2 2 2 4 0 0 0 1 34 Bi	2 3 2 0 2 4 2 0 0 15	2 4 1 2 1 0 0 0	10 12 25 6 27 4 0 0 0 0 84	AS 2 2 4 3 4 0 1 0 0 Te	0 1 2 1 1 2 1 0 0 0 8 echn	ST 3 1 2 2 0 0 0 0 0 0 0 cal	81c 85 5 2 0 0 0 0 0 0 7 Foul	0 0 1 0 0 1 0 0 0 1 0 0 2 5 8 8 8 8 8 8 8 8 8 8 8 8 8 8 8 8 8 8	4/- 29 21 19 21 22 -9 3 3	2 <sup>nd</sup> GM	FG% SPT% FG% SPT% FG% SPT% FG% SPT% FF%	15-32 9-17 5-8 15-31 9-18 1-2 30-63 18-35 6-10	46.99 52.99 62.59 48.49 50.09 509 47.69 51.49 60.09
Boston College  NO. Name  1 CJ Folid  41 Steffon h  5 Jay Hea  15 DeMarr 1  16 DeMarr 1  18 James H  14 Kaman h  18 James H  14 Kaman h  15 Zu Justin W  23 Andrew h  Totalls  Biggest lead  Biggest lead  Best Scoring  Lead Change	or Mitchell th Langfor by Samik Williams ander B Kenny	UM (1 <sup>st</sup> 17:49)	F 35: F 35: 3 36: 3 37: 07: 13: 01: 01: 01:	in 24 :03 :34 :10 :47 :27 :46 :00 BC	FG MA 3-8 4-7 9-19 2-7 10-16 2-4 0-2 0-0 0-0 30-63	3P MA 2-4 3-4 5-9 1-4 7-12 0-0 0-2 0-0 0-0 Points Turno Paint Second	8-A 2-2 1-3 2-2 1-2 0-1 0-0 0-0 0-0 0-0 6 6-10 s from vers	0m 1 2 1 0 1 2 3 0 0 0	7 5 6 3 1 0 1 0 0 1 24 UM 13 40 6	8 7 7 3 2 2 4 0 0 1 34 Bit 12 2 5 5	2 3 2 0 2 4 2 0 0 15	2 4 1 2 1 0 0 0 0	10 12 25 6 27 4 0 0 0 0 84	AS 2 2 4 3 4 0 1 0 0 0 Te by F 1st	10 0 1 2 1 1 2 1 0 0 0 8 schn	ST 3 1 2 2 0 0 0 0 0 0 0 cal	81c 85 5 2 0 0 0 0 0 0 0 0 0 0 0 0 0 0 0 0 0	0 0 1 0 0 1 0 0 0 1 0 0 2 5 8 8 8 8 8 8 8 8 8 8 8 8 8 8 8 8 8 8	4/- 29 21 19 21 22 -9 3 3	2 <sup>nd</sup> GM	FG% SPT% FG% SPT% FG% SPT% FG% SPT% FF%	15-32 9-17 5-8 15-31 9-18 1-2 30-63 18-35 6-10	46.99 52.99 62.59 48.49 50.09 509 47.69 51.49 60.09
Boston College NO. Name 1 CJ Feldd 1 Steffon 15 Jay Hea 15 DeMarri 15 DeMarri 14 Steffon 14 Kamari V 23 Andrew Totals  Biggest lead Best Scoring	or Africhell the Langfordy by Samik Milliams Mil	UM (1 <sup>81</sup> 17:49)	F 35: F 35: G 36: G 31: G 37: G 37: G 13: G 12: G 12:	in 24 :03 :34 :10 :47 :27 :46 :00 BC	FG MA 3-8 4-7 9-19 2-7 10-16 2-4 0-2 0-0 0-0 30-63	3P MA 2-4 3-4 5-9 1-4 7-12 0-0 0-2 0-0 18-35 Points Turno	8-A 2-2 1-3 2-2 1-2 0-1 0-0 0-0 0-0 0-0 0-0 0-0 0-0 0-0 0-0	0m 1 2 1 0 1 2 3 0 0 0	7 5 6 3 1 0 1 0 0 1 24 UW	TOT 8 7 7 3 2 2 2 4 0 0 0 1 34 Bi	2 3 2 0 2 4 2 0 0 15	2 4 1 2 1 0 0 0 0	10 12 25 6 27 4 0 0 0 0 84	AS 2 2 4 3 4 0 1 0 0 0 Te by F 1st	10 0 1 2 1 1 2 1 0 0 0 8 schn	3 1 2 2 0 0 0 0 0 0 0 0 0 0 0 0 0 0 0 0 0	81c 85 5 2 0 0 0 0 0 0 0 0 0 0 0 0 0 0 0 0 0	0 0 1 0 0 1 0 0 0 1 0 0 2 5 8 8 8 8 8 8 8 8 8 8 8 8 8 8 8 8 8 8	4/- 29 21 19 21 22 -9 3 3	2 <sup>nd</sup> GM	FG% SPT% FG% SPT% FG% SPT% FG% SPT% FF%	15-32 9-17 5-8 15-31 9-18 1-2 30-63 18-35 6-10	46.9% 52.9% 62.5% 48.4% 50.0%

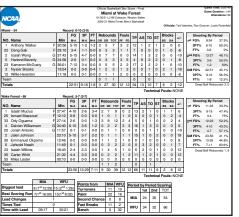
						- 0		Baskett				inal									met and P
							L	ouisvi	lle a	Mis	ami									Game D	uration: 2
NC	'ДД					0		21 Watsco				bles									
								2020-21 5	len's E	asket	ball				_		_			Clark, Ton	
	wille - 72			cord: 9-											U	nciais	ruoge	Ayen	., Jenery	Coars, 10r	y menoera
Louis	WIIIE - 72		- ne	FG.	3P	FT	D.	bound	E	uls					Blo	cke			Choos	ina By P	wind
NO	Name		Min	M-A	M-A	M-A		DO TO		FD	TP	AS	TO	ST	BS	BA.	4/-	, at	FG%	10.28	35.79
	Samuel Willia	mson F		1-6	0-4	2-2	0	5 5	3	1	4	0	0	0	0	0	-11	1	SPT%	0.10	0.09
	Dre Davis	IIISON F		2-8	0-1	7-8	2	0 2	2	5	**	1	0	1	0	0	2		FT%	1.2	509
	Jae'Lyn Withe			8-9	1-1	1-3	3	8 11	4	3	18	0	2	2	1	0	10		FG%	17.30	53 19
	Carlik Jones				1-5	2-2	1	2 3	3	2	26	7	2	3	0	0	-6	2	SPT%	3.10	30.09
	David Johnson			2-6	1-4	0-0	0	5 5	2	1	5	3	2	1	0	0	-0		3P1%	14.16	87.59
	JJ Traynor		07:06	1.2	0-0	0-0	0	0 0	0	0	2	0	0	0	0	0	-6	l	FR%	27.60	45.09
	Josh Nickelbe		11:13	0-4	0-3	0-0	0	0 0	0	0	0	0	0	0	0	0	-12	GM	SPT%	3,20	45.01
	Ouinn Slazinsi		18:33	2-5	0-3	3-3	1	2 3	1	1	7	0	0	0	0	1	-12		3P1%	15.18	83.39
	Gabe Wiznitze		01:31	0-0	0-2	0-0	0	0 0	0	0	0	0	0	0	0	0	-1	_			
		Br	01:31	0-0	0-0	0-0	0	1 1	U	U	0	U	1	٥	U	U	÷		Dead	Ball Reb	ounds: 3,
Tear									_												
												11	7	7							
			Re	27-60 cord: 6-		15-18	7	23 30	15	13	12					ls::N	-6 ONE				
liam	i - 78		Re			15-18 FT		23 30 sbound		ouls		Te	echn	ical	Fou	ls::N	ONE	_	Shoot	ing By P	eriod
liam			Min	cord: 6-	6 (2-5)		Re		s Fe		TP	Te	echn		Fou			1 st	Shoot FG%	ing By P	
liam	i - 78	er F	Min	cord: 6-	6 (2-5) 3P	FT	Re	bound	s Fe	ouls		Te	echn	ical	Fou	cks	+/- -3	1 <sup>st</sup>			44.19
NO.	i - 78 Name		Min 18:22	FG M-A	6 (2-5) 3P M-A	FT M-A	Re	bound on to	For Per	ouls ro	TP	AS	TO	st	Blo	cks BA	e/-	1 <sup>st</sup>	FG%	15-34	44.19 20.09
NO.	i - 78  Name  Arthony Walk Nysier Brooks Isaiah Wong		Min 18:22 28:36 38:31	FG M-A 1-6 3-6 12-20	6 (2-5) 3P M-A	FT M-A 0-0 2-4 3-5	Re on	0 0 6 11 4 7	Fe Pr	ro 1 3 5	TP 2 8 30	AS 1 1 6	TO 2 2 0	ST 0 0	Blo es	ncks BA 1 0	+/- -3	Ĺ	FG% 3PT%	15-34 2-10	44.19 20.09 33.39
NO.	i - 78  Name  Arthony Walk Nysier Brooks Isaiah Wong Elijah Olaniyi		Min 18:22 28:36 38:31 35:41	FG M-A 1-6 3-6 12-20 6-11	6 (2-5) 3P M-A 0-3 0-0 3-5 1-4	FT M-A 0-0 2-4 3-5 2-4	Re on 0 5 3	ebound on to 0 0	Fe Pr	1 3 5 2	TP 2 8 30 15	AS 1 1 6 3	TO 2 2	ST 0 0	Blo ss 0	EA 1 0	+/- -3 -2 10 -1	Ĺ	FG% 3PT% FT%	15-34 2-10 1-3	44.19 20.09 33.39 56.09
NO.	i - 78  Name  Arthony Walk Nysier Brooks Isaiah Wong		Min 18:22 28:36 38:31 35:41	FG M-A 1-6 3-6 12-20	6 (2-5) 3P M-A 0-3 0-0 3-5	FT M-A 0-0 2-4 3-5	Re on 0 5	0 0 6 11 4 7	Fe Pr	ro 1 3 5	TP 2 8 30	AS 1 1 6	TO 2 2 0	ST 0 0	Blo ess 0 0	ncks BA 1 0	+/- -3 -2 10	Ĺ	FG% SPT% FT% FG%	15-34 2-10 1-3 14-25	44.19 20.09 33.39 56.09 60.09
NO. 1 3 2 4 5	i - 78  Name Anthony Walk Nysier Brooks Isaiah Wong Elijah Olaniyi Harlond Bever Matt Cross		Min 18:22 28:36 38:31 35:41 37:56 29:30	FG M-A 1-6 3-6 12-20 6-11	6 (2-5) 3P M-A 0-3 0-0 3-5 1-4	FT M-A 0-0 2-4 3-5 2-4 1-2 4-4	Re on 0 5 3 1 0 2	0 0 0 6 1: 4 7 9 10 4 4 4 2 4	2 4 1 1 2	1 3 5 2 2 2 2	2 8 30 15 5	1 1 6 3 2 2	TO 2 2 0 3 1 2	ST 0 0 0 0 1 2	Blo ess 0 0 0	1 0 0 0 0 0 0 0	-1 6 12	2***	FG% SPT% FT% FG% SPT%	15-34 2-10 1-3 14-25 6-10	44.19 20.09 33.39 56.09 68.89
NO. 1 3 2 4 5 33 22	i - 78  Name Arthony Walk Nysier Brooks Isaiah Wong Elijah Olaniyi Harlond Bever Matt Cross Deng Gak		Min 18:22 28:36 38:31 35:41 37:56	FG MA 1-6 3-6 12-20 6-11 2-8	6 (2-5) 3P M-A 0-3 0-0 3-5 1-4 0-2	FT M-A 0-0 2-4 3-5 2-4 1-2	Re on 0 5 3 1	0 0 0 6 1: 4 7 9 10 4 4	2 4 1 1 2 1	1 3 5 2 2	TP 2 8 30 15 5	AS 1 1 6 3 2	TO 2 2 0 3 1	ST 0 0 0 0 1	Bld ES 0 0 0 0	1 0 0 0 0	-4/- -3 -2 10 -1 6	2***	FG% 3PT% FT% FG% 3PT% FT%	15-34 2-10 1-3 14-25 6-10 11-16	44.19 20.09 33.39 56.09 60.09 68.89 49.29
NO. 1 3 2 4 5 33 22	i - 78  Name Arthony Walk Nysier Brooks Isaiah Wong Elijah Olaniyi Harlond Bever Matt Cross Deng Gak		Min 18:22 28:36 38:31 35:41 37:56 29:30	FG M-A 1-6 3-6 12-20 6-11 2-8 4-7	6 (2-5) 3P M-A 0-3 0-0 3-5 1-4 0-2 4-6	FT M-A 0-0 2-4 3-5 2-4 1-2 4-4	Re on 0 5 3 1 0 2	0 0 0 6 1: 4 7 9 10 4 4 4 2 4	2 4 1 1 2 1	1 3 5 2 2 2 2	2 8 30 15 5	1 1 6 3 2 2	TO 2 2 0 3 1 2	ST 0 0 0 0 1 2	Bld ES 0 0 0 0	1 0 0 0 0 0 0 0	-1 6 12	2***	FG% SPT% FT% FG% SPT% FT%	15-34 2-10 1-3 14-25 6-10 11-16 29-59	44.19 20.09 33.39 56.09 60.09 68.89 49.29 40.09
NO. 1 3 2 4 5	i - 78  Name  Arthony Walk Nysier Brooks Isaiah Wong Elijah Olaniyi Harlond Bever Matt Cross Deng Gak n		Min 18:22 28:36 38:31 35:41 37:56 29:30	1-6 3-6 12-20 6-11 2-8 4-7 1-1	3P M-A 0-3 0-0 3-5 1-4 0-2 4-6 0-0	FT M-A 0-0 2-4 3-5 2-4 1-2 4-4	Re on 0 5 3 1 0 2	bound on to 0 0 6 1: 4 7 9 10 4 4 2 4 0 0 1 2	2 4 1 1 2 1 2 1	1 3 5 2 2 2 2	TP 2 8 30 15 5 16 2	1 1 6 3 2 2 0	TO 2 2 0 3 1 2 0	ST 0 0 0 0 1 2	Bld ES 0 0 0 0	1 0 0 0 0 0 0 0	-1 6 12	2***	FG% SPT% FG% SPT% FT% FG% SPT% FT%	15-34 2-10 1-3 14-25 6-10 11-16 29-59 8-20	44.19 20.09 33.39 56.09 60.09 68.89 49.29 40.09 63.29
NO. 1 3 2 4 5 33 22 Tear	i - 78  Name  Arthony Walk Nysier Brooks Isaiah Wong Elijah Olaniyi Harlond Bever Matt Cross Deng Gak n		Min 18:22 28:36 38:31 35:41 37:56 29:30	1-6 3-6 12-20 6-11 2-8 4-7 1-1	3P M-A 0-3 0-0 3-5 1-4 0-2 4-6 0-0	FT M-A 0-0 2-4 3-5 2-4 1-2 4-4 0-0	Re on 0 5 3 1 0 2 0 1	bound on to 0 0 6 1: 4 7 9 10 4 4 2 4 0 0 1 2	2 4 1 1 2 1 2 1	1 3 5 2 2 2 0	TP 2 8 30 15 5 16 2	AS 1 1 6 3 2 2 0	TO 2 2 0 3 1 2 0 2 12	ST 0 0 0 0 1 2 0 3	Blc es 0 0 0 0 0 0 1 1	1 0 0 0 0 0 0 0	+/- -3 -2 10 -1 6 12 8	2***	FG% SPT% FG% SPT% FT% FG% SPT% FT%	15-34 2-10 1-3 14-25 6-10 11-16 29-59 8-20 12-19	44.19 20.09 33.39 56.09 60.09 68.89 49.29 40.09 63.29
NO. 1 3 2 4 5 33 22 Tear	i - 78  Name  Arthony Walk Nysier Brooks Isaiah Wong Elijah Olaniyi Harlond Bever Matt Cross Deng Gak n		Min 18:22 28:36 38:31 35:41 37:56 29:30	FG M-A 1-6 3-6 12-20 6-11 2-8 4-7 1-1	6 (2-5) 3P M-A 0-3 0-0 3-5 1-4 0-2 4-6 0-0 8-20	FT M-A 0-0 2-4 3-5 2-4 1-2 4-4 0-0 12-19	Re on 0 5 3 1 0 2 0 1	bound pm to 0 0 6 1: 4 7 9 16 4 4 2 4 0 0 1 2 26 38	2 4 1 1 2 1 1 1 1 1 1 1 1 1 1 1 1 1 1 1	1 3 5 2 2 2 0	TP 2 8 30 15 5 16 2 0 78	AS 1 1 6 3 2 2 0 Te	TO 2 2 0 3 1 2 0 2 12 echn	ST 0 0 0 0 1 2 0 3 ical	Blk es 0 0 0 0 0 1 1 Four	0 0 0 0 0 0 1 1 1s::N	+/- -3 -2 10 -1 6 12 8	2***	FG% SPT% FG% SPT% FT% FG% SPT% FT%	15-34 2-10 1-3 14-25 6-10 11-16 29-59 8-20 12-19	44.19 20.09 33.39 56.09 60.09 68.89 49.29 40.09 63.29
NO. 1 3 2 4 5 33 22 Tear	i - 78  Name Arthony Walk Nysier Brooks Isaiah Wong Elijah Olaniyi Harlond Bever Matt Cross Deng Gak n	i C	Min 18:22 28:36 38:31 35:41 37:56 29:30 11:24	cord: 6- FG M-A 1-6 3-6 12-20 6-11 2-8 4-7 1-1	6 (2-5) 3P M-A 0-3 0-0 3-5 1-4 0-2 4-6 0-0 8-20	FT M-A 0-0 2-4 3-5 2-4 1-2 4-4 0-0 12-19	Re on 0 5 3 1 0 2 0 1	bound pm to 0 0 6 1: 4 7 9 10 4 4 0 0 1 2 26 38	2 1 4 1 1 1 1 1 1 1 1 1 1 1 1 1 1 1 1 1	1 3 5 2 2 2 0	TP 2 8 30 15 5 16 2 0 78	AS 1 1 6 3 2 2 0 15 Te	TO 2 2 0 3 1 2 0 2 12 echn	ST 0 0 0 0 1 2 0 3 ical	Bld BS 0 0 0 0 0 0 1 1 Four Score	0 0 0 0 0 1 1s::N	+/- -3 -2 10 -1 6 12 8	2***	FG% SPT% FG% SPT% FT% FG% SPT% FT%	15-34 2-10 1-3 14-25 6-10 11-16 29-59 8-20 12-19	44.19 20.09 33.39 56.09 60.09 68.89 49.29 40.09 63.29
NO.  1 3 2 4 5 33 22 Tear	i - 78  Name Arthony Walk Nysier Brooks Isaiah Wong Elijah Claniyi Harlond Bever Matt Cross Deng Gak n ils	tou 4 (1 <sup>st</sup> 16:22)	Min 18:22 28:36 38:31 35:41 37:56 29:30 11:24 ML	cord: 6- FG MA 1-6 3-6 12-20 6-11 2-8 4-7 1-1 29-59	6 (2-5) 3P M-A 0-3 0-0 3-5 1-4 0-2 4-6 0-0 8-20 Poin	FT M-A 0-0 2-4 3-5 2-4 1-2 4-4 0-0 12-19 ts from	Re on 0 5 3 1 0 2 0 1	bound on to 0 0 6 1: 4 7 9 10 4 4 0 0 1 2 26 3i	2 PP 2 2 1 1 2 1 1 2 1 1 1 1 1 1 1 1 1 1	1 3 5 2 2 2 0	TP 2 8 30 15 5 16 2 0 78	AS 1 1 6 3 2 2 0 Te	TO 2 2 0 3 1 2 0 2 12 echn	ST 0 0 0 0 1 2 0 3 ical	Blk es 0 0 0 0 0 1 1 Four	0 0 0 0 0 1 1s::N	+/- -3 -2 10 -1 6 12 8	2***	FG% SPT% FG% SPT% FT% FG% SPT% FT%	15-34 2-10 1-3 14-25 6-10 11-16 29-59 8-20 12-19	44.19 20.09 33.39 56.09 60.09 68.89 49.29 40.09 63.29
NO.  1 3 2 4 5 33 22 Tear Tota	Name Anthony Walk Nysier Brooks Isaiah Wong Elijah Olanyi Harlond Bever Matt Cross Deng Galk n jest lead I Scoring Run	LOU 4 (1 <sup>st</sup> 16:22) 6(1 <sup>st</sup> 16:22)	Min 18:22 28:36 38:31 37:56 29:30 11:24 MI 15 (2 <sup>nd</sup> 8(1 <sup>st</sup> 5	cord: 6- FG MA 1-6 3-6 12-20 6-11 2-8 4-7 1-1 29-59	6 (2-5) 3P M-A 0-3 0-0 3-5 1-4 0-2 4-6 0-0 8-20 Poin Turn Pain	FT M-A 0-0 2-4 3-5 2-4 1-2 4-4 0-0 12-19 ts from	Re on 0 5 3 1 0 2 0 1 12	bound on to 0 0 6 1: 4 7 9 16 4 4 2 4 0 0 1 2 26 3i LOU	2 PP 2 1 4 1 1 2 1 1 2 1 1 1 1 3 1 1 3 1 3 2 1 1 3 1 3	0 pulls 1 3 5 2 2 2 0 0	TP 2 8 30 15 5 16 2 0 78	AS 1 1 6 3 2 2 0 15 Te	TO 2 2 0 3 1 2 0 2 12 echn	ST 0 0 0 0 1 2 0 3 ical	Bld BS 0 0 0 0 0 0 1 1 Four Score	1 0 0 0 0 0 0 0 0 0 0 0 0 0 0 0 0 0 0 0	+/- -3 -2 10 -1 6 12 8	2***	FG% SPT% FG% SPT% FT% FG% SPT% FT%	15-34 2-10 1-3 14-25 6-10 11-16 29-59 8-20 12-19	44.19 20.09 33.39 56.09 60.09 68.89 49.29 40.09 63.29
NO.  1 3 2 4 5 33 22 Tear Tota Bigg	Name Arthony Walk Nysier Brooks Isalah Wong Elijah Olaniyi Harlond Bever Matt Cross Deng Galk n its sections Its Scoring Run I Changes	tou 4 (1 <sup>st</sup> 16:22)	Min 18:22 28:36 38:31 37:56 29:30 11:24 MI 15 (2 <sup>nd</sup> 8(1 <sup>st</sup> 5	cord: 6- FG MA 1-6 3-6 12-20 6-11 2-8 4-7 1-1 29-59	6 (2-5) 3P M-A 0-3 0-0 3-5 1-4 0-2 4-6 0-0 8-20 Point Turn Paint Seco	FT MA 0-0 2-4 3-5 2-4 1-2 4-4 0-0 12-19 ts from overs	Re on 0 5 3 1 0 2 0 1 1 12	8bound 0 0 0 6 1: 4 7 9 10 4 4 0 0 1 2 26 38	2 1 4 1 1 1 1 1 1 1 1 1 1 1 1 1 1 1 1 1	0 pulls 1 3 5 2 2 2 0 0	TP 2 8 30 15 5 16 2 0 78	AS 1 1 6 3 2 2 0 15 Te	TO 2 2 0 3 1 2 0 2 12 echn	ST 0 0 0 1 2 0	Bld   Bld	1 0 0 0 0 0 0 0 0 0 0 0 0 0 0 0 0 0 0 0	+/- -3 -2 10 -1 6 12 8	2***	FG% SPT% FG% SPT% FT% FG% SPT% FT%	15-34 2-10 1-3 14-25 6-10 11-16 29-59 8-20 12-19	44.19 20.09 33.39 56.09 60.09 68.89 49.29 40.09 63.29
NO.  1 3 2 4 5 33 22 Tear Tota  Bigg Best Leac	Name Anthony Walk Nysier Brooks Isaiah Wong Elijah Olanyi Harlond Bever Matt Cross Deng Galk n jest lead I Scoring Run	LOU 4 (1 <sup>st</sup> 16:22) 6(1 <sup>st</sup> 16:22)	Min 18:22 28:36 38:31 37:56 29:30 11:24 MI 15 (2 <sup>nd</sup> 8(1 <sup>st</sup> 5	cord: 6- FG M-A 1-6 3-6 12-20 6-11 2-12 1-1 1-1 29-59	6 (2-5) 3P M-A 0-3 0-0 3-5 1-4 0-2 4-6 0-0 8-20 Point Turn Paint Seco	FT MA 0-0 2-4 3-5 2-4 1-2 4-4 0-0 12-19 tts from overs	Re on 0 5 3 1 0 2 0 1 1 12	bound on to 0 0 6 1: 4 7 9 16 4 4 2 4 0 0 1 2 26 3i LOU	2 PP 2 1 4 1 1 2 1 1 2 1 1 1 1 3 1 1 3 1 3 2 1 1 3 1 3	1 3 5 2 2 2 0 I 15	TP 2 8 30 15 5 16 2 0 78	AS 1 1 1 6 3 2 2 0 0 15 Te d by 1 1 2	TO 2 2 0 3 1 2 0 2 12 echn	ST 0 0 0 1 2 0	Bld   Bld	0 0 0 0 0 0 0 0 0 0 0 0 0 0 0 0 0 0 0	+/- -3 -2 10 -1 6 12 8	2***	FG% SPT% FG% SPT% FT% FG% SPT% FT%	15-34 2-10 1-3 14-25 6-10 11-16 29-59 8-20 12-19	44.19 20.09 33.39 56.09 60.09 68.89 49.29 40.09 63.29

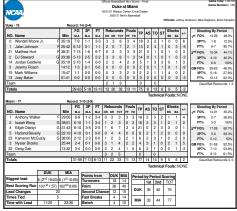
### **BOX SCORES**



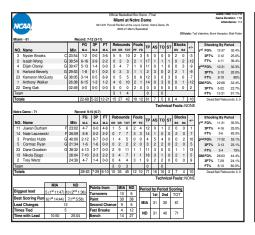
							N	otre	Dan	ne a	t M	iami									Game D	
NC	<b>''44</b>						01/24		atsco C				oles									
								2020	-21 Mei	n's m	10.40	598				on.				~		Pat Driso
fotre	Dame - 73		Re	cord: 5-	8 (2-5)											Unit			aces,	Carence	~	, ra bieb
				FG	3P	FT	Ri	ebou	ınds	Fo	uls	TP	ΔS	TO		Blo	cks			Shooti	ng By P	eriod
NO.	. Name		Min	M-A	M-A	M-A	OR	DR	TOT	PF	FD	IP	AS	10	51	DS	DA	+/-	1 <sup>st</sup>	FG%	11-26	42.3%
12	Tony Sanders	Jr. F	04:03	0-1	0-0	0-0	1	0	- 1	0	0	0	0	0	0	0	1	-3		3PT%	5-11	45.5%
25	Matt Zona	F	04:03	0.3	0-0	0-0	0	2	2	0	0	0	0	0	0	0	0	-3		FT%	3-6	50%
5	Cormac Ryar	1 G	22:40	1-3	1-3	2-2	0	0	0	1	2	5	2	0	2	0	0	-2	200	FG%	17-26	65.4%
13	Nikola Djogo	G	16:46	2-3	1-2	0-0	0	1	1	1	1	5	0	1	1	0	0	0		3PT%	5-7	71.4%
31	Elijah Morgan	G	04:03	0-1	0-1	0-0	0	0	0	0	0	0	0	0	0	0	0	-3		FT%	4-5	80%
3	Prentiss Hubi	b	35:57	7-12	5-7	0-1	1	2	3	1	5	19	9	7	1	0	1	17	GM	FG%	28-52	53.8%
11	Juwan Durha	m	25:38	6-10	0-0	4-6	3	2	5	2	3	16	2	0	1	1	1	8	П	3PT%	10-18	55.6%
14	Nate Laszew:	ski	32:40	7-10	1-2	1.2	0	10	10	0	1	16	1	2	1	1	0	21		FT%	7-11	63.6%
		in	27:33	3-4	1-1	0-0	1	5	6	2	1	7	2	1	0	0	0	12	_	Dead	Ball Reb	ounds: 2.0
2	Trey Wertz		26:37	2-5	1-2	0-0	0	5	5	1	0	5	3	4	2	0	0	23				
Tear	m						0	4	4	Г		0		1								
				28-52	10-18	7-11	6	31	37	8	13	73	19	16	8	2	3	14				
	215					•							To	chn	ical	Foul	s::N	ONE				
Tota	ni - 59		Re	cord: 6-									Te	echn	ical			ONE	_			
Tota	ni - 59			FG	3P	FT		bout		For		TP	_	TO		Blo	ks	ONE +/=			ng By P	
Tota tiam NO.	ni - 59 . Name		Min	FG M-A	3P M-A	M-A	oR	DR	тот	PF	FD	**	AS	то	ST	Bloo	ks DA	4/-	yet	FG%	9-30	30.0%
Miam NO.	ni - 59 . Name . Matt Cross	F	Min 27:59	FG M-A 0-5	3P M-A 0-4	<b>M-A</b> 0-0	on 1	DR 3	тот 4	PF 0	0	0	AS 1	TO 0	ST 0	Blo	eks na 1	+/-	yet	FG% 3PT%	9-30 1-11	30.0% 9.1%
Miam NO. 33	Name Matt Cross Nysier Brook	s C	Min 27:59 23:57	FG M-A 0-5 3-5	3P M-A 0-4 0-0	0-0 0-0	oR	DR 3	тот 4 3	PF 0 3	0	0	AS 1 0	TO 0 1	ST 0	Blos 0 1	eks na 1 0	+/- -16 1	ľ	FG% 3PT% FT%	9-30 1-11 3-4	30.0% 9.1% 75%
Miam NO. 33 3 2	Name Matt Cross Nysier Brook Isaiah Wong	s C	Min 27:59 23:57 38:49	FG M-A 0-5 3-5 6-17	3P M-A 0-4 0-0 1-8	0-0 0-0 3-4	0R 1 2	3 1 3	4 3 4	0 3 3	0 0 4	0 6 16	AS 1 0 3	TO 0 1	ST 0 1 0	Blos es 0 1	iks na 1 0	+/- -16 1 -10	ľ	FG% 3PT% FT% FG%	9-30 1-11 3-4 15-32	30.0% 9.1% 75% 46.9%
NO.	Name Matt Cross Nysier Brook Isaiah Wong Eljah Olaniyi	s C G	Min 27:59 23:57 38:49 33:39	FG M-A 0-5 3-5 6-17 4-10	3P M-A 0-4 0-0 1-8 0-3	0-0 0-0 3-4 2-2	0R 1 2 1	3 1 3 5	4 3 4 5	0 3 3 2	0 0 4 1	0 6 16	AS 1 0 3	TO 0 1 1 2	ST 0 1 0 4	Blos 0 1 0	eks na 1 0 0	+/- -16 1 -10 -20	ľ	FG% 3PT% FT% FG% 3PT%	9-30 1-11 3-4 15-32 2-11	30.0% 9.1% 75% 46.9% 18.2%
NO. 33 3 2 4 23	Name Matt Cross Nysier Brook Isalah Wong Eljah Olaniyi Kameron Mc	s C G G Gusty G	Min 27:59 23:57 38:49 33:39 33:48	FG 8-A 0-5 3-5 6-17 4-10 8-15	3P M-A 0-4 0-0 1-8 0-3 2-5	M-A 0-0 0-0 3-4 2-2 2-2	0R 1 2 1 0 0	3 1 3 5 3	TOT 4 3 4 5 3	0 3 3 2 3	0 0 4 1	0 6 16 10 20	AS 1 0 3 0 3	TO 0 1 1 2 3	ST 0 1 0 4 2	Blos 0 1 0 1 0	0 0 0 1	+/- -16 1 -10 -20 -12	2 <sup>nd</sup>	FG% SPT% FT% FG% SPT% FT%	9-30 1-11 3-4 15-32 2-11 5-6	30.0% 9.1% 75% 46.9% 18.2% 83.3%
NO. 33 3 2 4 23 5	ni - 59  Name Matt Cross Nysler Brook Isalah Wong Elijah Olaniyi Kameron Mci Harlond Beve	s C G G Gusty G	Min 27:59 23:57 38:49 33:39 33:48 19:00	FG M-A 0-5 3-5 6-17 4-10 8-15 0-3	3P M-A 0-4 0-0 1-8 0-3 2-5 0-1	0-0 0-0 3-4 2-2 2-2 0-0	0R 1 2 1 0 0	3 1 3 5 3	TOT 4 3 4 5 3 1	0 3 3 2 3 1	0 0 4 1 2	0 6 16 10 20 0	AS 1 0 3 0 3 2	0 1 1 2 3	0 1 0 4 2	Blos 0 1 0	0 0 0 1 0	+/- -16 1 -10 -20 -12 -3	2 <sup>nd</sup>	FG% SPT% FG% SPT% FT% FG%	9-30 1-11 3-4 15-32 2-11 5-6 24-62	30.0% 9.1% 75% 46.9% 18.2% 83.3% 38.7%
NO. 33 3 2 4 23 5 22	ni - 59  Name Matt Cross Nysier Brook Isalah Wong Elijah Olaniyi Kameron Mol Harlond Beve Deng Gak	s C G G Gusty G	Min 27:59 23:57 38:49 33:39 33:48 19:00 19:33	FG 8-A 0-5 3-5 6-17 4-10 8-15 0-3 3-6	3P M-A 0-4 0-0 1-8 0-3 2-5 0-1 0-0	0-0 0-0 3-4 2-2 2-2 0-0 0-0	0R 1 2 1 0 0 3	3 1 3 5 3 1 2	TOT 4 3 4 5 3 1 5	0 3 3 2 3 1	0 0 4 1 2 0	0 6 16 10 20 0 6	AS 1 0 3 0 3 2	TO 0 1 1 2 3 2 1	ST 0 1 0 4 2 1 3	Blos 0 1 0 1 0 0	0 0 0 1 0 0 0	+/- 16 1 -10 -20 -12 -3 -5	2 <sup>nd</sup>	FG% SPT% FG% SPT% FG% SPT%	9-30 1-11 3-4 15-32 2-11 5-6 24-62 3-22	30.0% 9.1% 75% 46.9% 18.2% 83.3% 38.7% 13.6%
NO. 33 3 2 4 23 5 22 15	Matte Cross Nysier Brook Isalah Wong Eljah Olaniyi Kameron Mol Harlond Beve Deng Gak Wille Herento	s C G G Gusty G	Min 27:59 23:57 38:49 33:39 33:48 19:00	FG M-A 0-5 3-5 6-17 4-10 8-15 0-3	3P M-A 0-4 0-0 1-8 0-3 2-5 0-1	0-0 0-0 3-4 2-2 2-2 0-0	0R 1 2 1 0 0	3 1 3 5 3 1 2	TOT 4 3 4 5 3 1 5 0	0 3 3 2 3 1	0 0 4 1 2	0 6 16 10 20 0 6	AS 1 0 3 0 3 2	TO 0 1 1 2 3 2 1 0	0 1 0 4 2	Blos 0 1 0 1 0	0 0 0 1 0	+/- -16 1 -10 -20 -12 -3	2 <sup>nd</sup>	FO% SPT% FO% SPT% FT% FO% SPT% FT%	9-30 1-11 3-4 15-32 2-11 5-6 24-62 3-22 8-10	30.0% 9.1% 75% 48.9% 18.2% 83.3% 38.7% 13.6% 80.0%
NO. 33 3 2 4 23 5 22 15 Tear	Name Matt Cross Nysier Brook Isalah Wong Eljah Olaniyi Kameron Mel Harlond Beve Deng Gak Willie Herente	s C G G Gusty G	Min 27:59 23:57 38:49 33:39 33:48 19:00 19:33	FG 8-A 0-5 3-5 6-17 4-10 8-15 0-3 3-6 0-1	3P M-A 0-4 0-0 1-8 0-3 2-5 0-1 0-0 0-1	M-A 0-0 0-0 3-4 2-2 2-2 0-0 0-0 1-2	0R 1 2 1 0 0 0 3	3 1 3 5 3 1 2 0	TOT 4 3 4 5 3 1 5 0 3	0 3 3 2 3 1 1	0 0 4 1 2 0 1	0 6 16 10 20 0 6 1	AS 1 0 3 0 3 2 0	TO 0 1 1 2 3 2 1 0	ST 0 1 0 4 2 1 3	Blos 0 1 0 1 0 0 1	0 0 0 1 0 0 0 0 0 0	+/- -16 1 -10 -20 -12 -3 -5 -5	2 <sup>nd</sup>	FO% SPT% FO% SPT% FT% FO% SPT% FT%	9-30 1-11 3-4 15-32 2-11 5-6 24-62 3-22 8-10	30.0% 9.1% 75% 48.9% 18.2% 83.3% 38.7% 13.6% 80.0%
NO. 33 3 2 4 23 5 22 15	Name Matt Cross Nysier Brook Isalah Wong Eljah Olaniyi Kameron Mel Harlond Beve Deng Gak Willie Herente	s C G G Gusty G	Min 27:59 23:57 38:49 33:39 33:48 19:00 19:33	FG 8-A 0-5 3-5 6-17 4-10 8-15 0-3 3-6	3P M-A 0-4 0-0 1-8 0-3 2-5 0-1 0-0 0-1	0-0 0-0 3-4 2-2 2-2 0-0 0-0	0R 1 2 1 0 0 0 3	3 1 3 5 3 1 2	TOT 4 3 4 5 3 1 5 0 3	0 3 3 2 3 1 1	0 0 4 1 2 0	0 6 16 10 20 0 6	AS 1 0 3 0 3 2 0 0	TO 0 1 1 2 3 2 1 0 0 10	ST 0 1 0 4 2 1 3 0	Blos 0 1 0 1 0 0 1 0 0 3	0 0 0 1 0 0 0 0 0 0 0 0 0 0 0 0 0 0 0 0	+/- -16 1 -10 -20 -12 -3 -5 -5	2 <sup>nd</sup>	FO% SPT% FO% SPT% FT% FO% SPT% FT%	9-30 1-11 3-4 15-32 2-11 5-6 24-62 3-22 8-10	30.0% 9.1% 75% 48.9% 18.2% 83.3% 38.7% 13.6% 80.0%
NO. 33 3 2 4 23 5 22 15 Tear	Name Matt Cross Nysier Brook Isalah Wong Eljah Olaniyi Kameron Mel Harlond Beve Deng Gak Willie Herente	s C G G Gusty G	Min 27:59 23:57 38:49 33:39 33:48 19:00 19:33 03:15	FG M-A 0-5 3-5 6-17 4-10 8-15 0-3 3-6 0-1	3P M-A 0-4 0-0 1-8 0-3 2-5 0-1 0-0 0-1	M-A 0-0 0-0 3-4 2-2 2-2 0-0 0-0 1-2	0R 1 2 1 0 0 0 3	3 1 3 5 3 1 2 0	TOT 4 3 4 5 3 1 5 0 3	0 3 3 2 3 1 1	0 0 4 1 2 0 1	0 6 16 10 20 0 6 1	AS 1 0 3 0 3 2 0 0	TO 0 1 1 2 3 2 1 0 0 10	ST 0 1 0 4 2 1 3 0	Blos 0 1 0 1 0 0 1	0 0 0 1 0 0 0 0 0 0 0 0 0 0 0 0 0 0 0 0	+/- -16 1 -10 -20 -12 -3 -5 -5	2 <sup>nd</sup>	FO% SPT% FO% SPT% FT% FO% SPT% FT%	9-30 1-11 3-4 15-32 2-11 5-6 24-62 3-22 8-10	30.0% 9.1% 75% 48.9% 18.2% 83.3% 38.7% 13.6% 80.0%
NO. 33 3 2 4 23 5 22 15 Tear Tota	Name Matt Cross Nysier Brook Isalah Wong Eljah Olanlyi Kameron Mol Harlond Beve Deng Gak Wille Herento m	s C G G Gusty G in	Min 27:59 23:57 38:49 33:39 33:48 19:00 19:33 03:15	FG M-A 0-5 3-5 6-17 4-10 8-15 0-3 3-6 0-1 24-62	3P M-A 0-4 0-0 1-8 0-3 2-5 0-1 0-0 0-1	M-A 0-0 0-0 3-4 2-2 2-2 0-0 1-2 8-10	0R 1 2 1 0 0 0 3 0	3 1 3 5 3 1 2 0 2	TOT 4 3 4 5 3 1 5 0 3 28	0 3 3 2 3 1 1	0 0 4 1 2 0 0 1	0 6 16 10 20 0 6 1	AS 1 0 3 0 3 2 0 0 0 9 To	0 1 1 2 3 2 1 0 0 10 schm	0 1 0 4 2 1 3 0 lical	Blor 0 1 0 1 0 0 1 0 0 1 0	1 0 0 0 1 0 0 0 0 2 ss::N	+/- -16 1 -10 -20 -12 -3 -5 -5	2 <sup>nd</sup>	FO% SPT% FO% SPT% FT% FO% SPT% FT%	9-30 1-11 3-4 15-32 2-11 5-6 24-62 3-22 8-10	30.0% 9.1% 75% 48.9% 18.2% 83.3% 38.7% 13.6% 80.0%
NO. 33 3 2 4 23 5 22 15 Tear Tota	Name Matt Cross Nysier Brook Isaiah Wong Elijah Olaniyi Harlond Beve Deng Gak Wille Herentom	s C G G Gusty G in UND	Min 27:59 23:57 38:49 33:39 33:48 19:00 19:33 03:15	FG 8-A 0-5 3-5 6-17 4-10 8-15 0-3 3-6 0-1 24-62	3P M-A 0-4 0-0 1-8 0-3 2-5 0-1 0-0 0-1	8-10 8-10	0R 1 2 1 0 0 0 3 0	3 1 3 5 3 1 2 0 2	TOT 4 3 4 5 3 1 5 0 3 28 ND ND ND	0 3 3 2 3 1 1 0	0 0 4 1 2 0 0 1	0 6 16 10 20 0 6 1	AS 1 0 3 0 3 2 0 0 0 To	0 1 1 2 3 2 1 0 0 10 schn	0 1 0 4 2 1 3 0 local od S	8 0 0 1 0 0 1 0 0 1 1 0 0 1 1 0 0 1 1 0 0 1 1 0 0 1 1 0 1 1 0 1	0 0 0 1 0 0 0 0 2 s::N	+/- -16 1 -10 -20 -12 -3 -5 -5	2 <sup>nd</sup>	FO% SPT% FO% SPT% FT% FO% SPT% FT%	9-30 1-11 3-4 15-32 2-11 5-6 24-62 3-22 8-10	30.0% 9.1% 75% 46.9% 18.2% 83.3% 38.7% 13.6%
NO. 33 3 2 4 23 5 22 15 Tear Tota	Name Matt Cross Nysier Brook Isalah Wong Eljah Olanlyi Kameron Mol Harlond Beve Deng Gak Wille Herento m	s C G G Gusty G in	Min 27:59 23:57 38:49 33:39 33:48 19:00 19:33 03:15	FG 8-A 0-5 3-5 6-17 4-10 8-15 0-3 3-6 0-1 24-62	3P M-A 0-4 0-0 1-8 0-3 2-5 0-1 0-0 0-1 3-22	8-10 8-10	0R 1 2 1 0 0 0 3 0	3 1 3 5 3 1 2 0 2	TOT 4 3 4 5 3 1 5 0 3 28 ND ND N	0 3 3 2 3 1 1 0	0 0 0 4 1 2 0 0 1	0 6 16 10 20 0 6 1 0 59	AS 1 0 3 0 3 2 0 0 0 9 To	0 1 1 2 3 2 1 0 0 10 cchn	ST 0 1 0 4 2 1 3 0 11 ical od Send	Blos  0  1  0  1  0  1  0  1  TO	0 0 0 0 0 0 0 0 0 T	+/- -16 1 -10 -20 -12 -3 -5 -5	2 <sup>nd</sup>	FO% SPT% FO% SPT% FT% FO% SPT% FT%	9-30 1-11 3-4 15-32 2-11 5-6 24-62 3-22 8-10	30.0% 9.1% 75% 48.9% 18.2% 83.3% 38.7% 13.6% 80.0%
NO. 33 2 4 23 5 22 15 Tear Tota	Name Matt Cross Nysier Brook Isaiah Wong Elijah Olaniyi Harlond Beve Deng Gak Wille Herentom	s C G G Gusty G in UND	Min 27:59 23:57 38:49 33:39 33:48 19:00 19:33 03:15 MI 6 (1 <sup>st</sup> )	FG 8-A 0-5 3-5 6-17 4-10 8-15 0-3 3-6 0-1 24-62	3P M-A 0-4 0-0 1-8 0-3 2-5 0-1 0-0 0-1 3-22 Point	M-A 0-0 0-0 3-4 2-2 2-2 0-0 0-0 1-2 8-10 s from	0R 1 2 1 0 0 0 3 0 1 8	3 1 3 5 3 1 2 0 2 20 UI	TOT 4 3 4 5 3 1 5 0 3 28 ND	0 3 3 2 3 1 1 0 13	0 0 0 4 1 2 0 0 1	0 6 16 10 20 0 6 1	AS 1 0 3 0 3 2 0 0 0 To	0 1 1 2 3 2 1 0 0 10 cchn	0 1 0 4 2 1 3 0 local od S	8 0 0 1 0 0 1 0 0 1 1 0 0 1 1 0 0 1 1 0 0 1 1 0 0 1 1 0 1 1 0 1	0 0 0 0 0 0 0 0 0 T	+/- -16 1 -10 -20 -12 -3 -5 -5	2 <sup>nd</sup>	FO% SPT% FO% SPT% FT% FO% SPT% FT%	9-30 1-11 3-4 15-32 2-11 5-6 24-62 3-22 8-10	30.0% 9.1% 75% 48.9% 18.2% 83.3% 38.7% 13.6% 80.0%
NO. 33 3 2 4 23 5 22 15 Tear Tota	ni - 59  Name Matt Cross Nysier Brook Isaah Wong Elijah Olaniyi Kameron McI Hariond Bove Deng Gaix Willie Herente mi als gest lead t Scoring Run	Gusty G Gusty G In	Min 27:59 23:57 38:49 33:39 33:48 19:00 19:33 03:15 MI 6 (1 <sup>st</sup> )	FG 8-A 0-5 3-5 6-17 4-10 8-15 0-3 3-6 0-1 24-62	3P M-A 0-4 0-0 1-8 0-3 2-5 0-1 0-0 0-1 3-22 Point Turne Paint Secon	M-A 0-0 0-0 3-4 2-2 2-2 0-0 0-0 1-2 8-10 s from	0R 1 2 1 0 0 0 3 0 1 8	3 1 3 5 3 1 2 0 2 20 UI	TOT 4 3 4 5 3 1 5 0 3 28 ND	0 3 3 2 3 1 1 0 13 MIA 23 38	0 0 4 1 2 0 0 1	0 6 16 10 20 0 6 1 0 59	AS 1 0 3 0 3 2 0 0 0 9 To	0 1 1 2 3 2 1 0 0 10 cchn	ST 0 1 0 4 2 1 3 0 11 ical od Send	Blos  0  1  0  1  0  1  0  1  TO	0 0 0 1 0 0 0 0 0 0 0 T 1 1 1 1	+/- -16 1 -10 -20 -12 -3 -5 -5	2 <sup>nd</sup>	FO% SPT% FO% SPT% FT% FO% SPT% FT%	9-30 1-11 3-4 15-32 2-11 5-6 24-62 3-22 8-10	30.0% 9.1% 75% 48.9% 18.2% 83.3% 38.7% 13.6% 80.0%

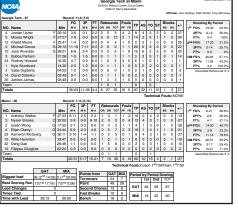
						_	eicis	Das	кефа	ΙΩο	< 5cc	ne - F	inal								WAK WITCH
									at F												aration: 1:4
NC	20.0					01/27							shasse	10						Ameri	ARTON. 2,10
	-							2020	21 Me	n's B	acket	sali							rers. Tony Hend		0
Miam			_	cord: 6-												Ullki		-	rest, roug room	erson, 200	ins meetin
MI JUTE	1 - 59		710	FG.	3P	FT	De	bou	nde	E	uls					Blo	alea		Shooti	no By P	eriod
NO	Name		Min	M-A	M-A	M-A			TOT	DE		TP	AS	TO	ST	BIC	DA.	+/-	est EGAL	0-25	32.0%
1	Anthony Walk	or F	36:01	4.8	2-3	3.6	1	1	2	2	4	13	1	2	1	0	0	-26	307%	5-13	38.5%
3	Nyaier Brooks		18:55	1-2	0-0	0.0	2	3	5	3	0	2	0	1	1	0	0	-16	ET%	2.5	40%
2	Isaiah Wong	G	37:43	6.16	3.7	6.6	0	1	1	1	4	21	3	3	3	0	1	-20	and FOS	12-29	41.4%
5	Harlond Beve	rly G	27:15	2-8	0.4	1-2	0	3	3	2	2	5	0	3	1	0	1	-21	SPT%	4-10	40.0%
23	Kameron McC	Busty G	35:42	5-11	3-6	0-0	1	3	4	0	1	13	3	4	3	0	1	-22	FT%	0-12	66.7%
22	Deng Gak		25:04	1-2	0-0	0-0	0	3	3	1	0	2	0	0	0	2	0	-2	GM FG%	20-54	37.0%
15	Willie Herento		17:03	1-6	1-3	0-3	2	1	3	0	3	3	0	0	1	0	1	-1	SPT%	9-23	39.1%
10	Filippos Gkog	kos	02:17	0-1	0-0	0-0	0	0	0	0	0	0	0	0	0	0	0	-2	FT%	10-17	58.8%
Tear							1	1	2	П		0		0					Dead	Ball Reb	ounds: 4, 0
Tota	ils			20-54	9-23	10-17	7	16	23	9	14	59	7	13	10	2	4	-22			
												Tec	hnic	al Fo	uls:	Tea	n 2º	68.02			
Florid	da State - 81		Re	cord: 10	3-2 (5-1																
				FG	3P	FT		bou	ında	Fo	uls	TP	ΔS	TO	ST	Blo	cks	+/-	Shooti	ng By P	eriod
NO.	Name		Min	M-A	M-A	M-A	OR	DR	TOT	PF	FD	110	AS	10	51	89	RA	+/-	1 <sup>61</sup> FG%	14-29	48.3%
1	RaiQuan Gra	y F		4-11	0-1	2-4	4	7	11	1	2	10	1	2	1	1	1	10	3PT%	3-11	27.3%
31	Wyatt Wikes	F	19:33	2-4	2-4	0-0	0	1	1	1	0	6	1	1	1	0	0	24	FT%	4-6	66.7%
5	Balsa Koprivio		16:47	3-6	0-0	3-3	2	2	4	1	2	9	0	1	0	0	1	3	2 <sup>nd</sup> FG%	18-33	54.5%
0	RayQuan Eva		18:23	4-4	0-0	0-1	1	1	2	1 2	1	8	4	2	0	0	0	-4	3PT%	3-7	42.9%
23	M.J. Walker Scottie Barner	G	27:12	5-6	0-2	0.0	1	2	3	3	2	11	4	3	1	0	0	20 24	FT%	7-8	87.5%
10	Malik Osborn		19:20	4.7	1.2	2.2	2	8	10	1	1	11	0	0	0	0	0	13	GM FG%	32-62 6-18	51.6%
24	Sardaar Calho		24:33	4.8	1.3	2.2	1	0	1	1	0	11	1	3	1	0	0	4	ET%	11-14	78.6%
	Tanor Noom		08:42	1.1	0.0	0.0	0	1	-	2	0	2	ė.	0	1	0	0	8			78.0 A
11	Nathanael Jac	nk	12:48	1.5	1.4	0.0	2	2	4	1	0	3	0	1	0	0	0	2	Dead	Mail Hebi	ounde: 2, c
15	Quincy Ballan		04:18	0-0	0-0	0-0	0	0	0	0	0	0	0	0	0	1	0	0			
12	Justin Lindner		02:17	0-1	0-1	0-0	2	1	3	0	0	0	0	0	0	0	0	2			
20	Travis Light		02:17	0-0	0-0	0-0	0	1	1	0	0	0	0	0	0	1	0	2			
33	Will Miles		02:17	1-2	0-0	0-0	0	0	0	0	0	2	0	1	0	0	0	2			
Tear	n						0	2	2	Г		0		0							
Tota	ils			32-62	6-18	11-14	15	30	45	14	9	81	11	15	5	4	2	ß			
													Te	chn	ical	Fou	s:N	ONE			
		UM	FSL	п.		from		ш	ILES		_						_				
Bigg	est lead	1 (1 <sup>st</sup> 18:02)	A (20d)	3:02)	Points			15	1 FS		Pe	riod	by P				g				
Rest	Scoring Run		16(1 <sup>st</sup> 3		Paint	vers		16	4		$\vdash$		1st	2n	d	TO	4				
	Changes	9(1 1:37)	rog I S			rd Chai	~	6	1		L	м	23	3	в	59	1				
	os Tierl	0		-		treaks		6	1		$\vdash$	_	-	+-	+	_	-1				
	with Lead	00:24	39:0		Bench		_	5	3		F	BU	35	44	В	81	1				
0	Notes: I M Adminis	metro Testolosi C	or Admir Com	. 7	0.00		_	_		_	_	_		•	_	_	_				
uame	NOSSECUM Adminis	stative rectrical H	SUITER EXE	a rimeou	t at K.OS.	201 *															





							Vir	ain	a Te	ch:	at N	liam	i							Game Du	rangen: 2:
NC	2020					0			atsco C				les.								
								2020	21 Mer	ris Da	saket	led									
	ia Tech - 80		_														Ot	licials:	Bert Smith, Jen	y Heater, I	Mark Schi
Virgin	ia Tech - 80		He	FG	-4 છ-ડ 3P	FT	D,	hos	inds	Eo	uds					Dia	cks		Chanti	na By Pi	wind
NO.	Name		Min	M-A	M-A	M-A			TOT		FD	TP	AS	то	ST	DS.	DA	+/-	1st FG%	12-28	42.99
22	Keye Aluma	F	42:37	5-13	0.5	6-7	1	5	6	4	4	16	5	1	1	1	0	-3	3PT%	2-8	25.09
25	Justyn Mutts	F	39:57	9-14	1-2	3-5	2	7	9	1	4	22	7	3	2	0	1	5	FT%	5-6	83.39
3	Wabissa Bede	G	36:50	2-5	1-4	0-0	0	4	4	2	0	5	5	1	1	2	0	6	2nd FG%	16-28	57.19
4	Nahiem Alleyr	ne G	31:45	4-6	2.3	0.0	0	2	2	2	0	10	2	1	2	0	0	-5	3PT%	6-11	54.59
15	Jalen Cone	G	05:03	0-2	0-1	0.0	0	1	1	0	0	0	0	0	0	0	1	2	FT%	5-7	71.49
0	Hunter Cattoo	r	35:25	4-11	4-8	2.2	1	2	3	1	2	14	1	2	0	2	0	5	:OTFG%	2-7	28.61
1	Joe Bamisile		24:33	5-10	0.0	1-1	0	2	2	4	1	11	3	0	1	0	0	5	3PT%	0.4	0.09
5	David N'Gues	san	08:50	1-2	0.0	0-0	1	1	2	1	1	2	2	0	0	0	0	5	FT%	2-2	1009
Tean	1		•			•	0	2	2			0		2					GM FG%	30-63	47.69
Total	s			30-63	8-23	12-15	5	26	31	15	12	80	25	10	7	5	2	4	3PT%	8-23	34.89
_			_	-	_	_		_	_	_	_	_	Ψ.	chn				ONIE	FT%	12-15	80.09
						0)															
				FG	3P	FT	Re	bou	ınds	Fo	uls	**		**	~~	Blo	cks		Shooti	ng By Po	riod
	Name		Min	M-A		FT M-A	Re	DR	тот	PF	FD	TP	AS	то	ST	Blo os	DA	<b>4</b> /•	Shooti 1st FG%	ng By Pu 11-27	
1	Anthony Walk		Min 37:49		3P	FT				2		TP 4	AS 1	<b>TO</b>	ST 0		0	-3	1 <sup>st</sup> FG% 3PT%	11-27 3-8	40.79
1	Anthony Walk Nysier Brooks			M-A 1-7 3-5	3P M-A	FT M-A	OR	DR	тот	PF	FD				ï	os	0		1 <sup>st</sup> FG%	11-27	40.79
3 2	Anthony Walk Nysier Brooks Isaiah Wong	G	37:49	M-A 1-7	3P M-A 0-3	FT M-A 2-3 4-4 8-9	OR 1	DR 2	TOT 3	2 2 1	3	4 10 19	1	0 1 2	0 0 2	os 1	0 0 2	-3	1 <sup>st</sup> FG% 3PT%	11-27 3-8	40.79
1 3 2 4	Anthony Walk Nysier Brooks Isaiah Wong Elijah Olaniyi	G G	37:49 39:18 39:47 41:05	M-A 1-7 3-5 4-12 6-11	3P M-A 0-3 0-0 3-7 2-5	FT M-A 2-3 4-4 8-9 5-6	OR 1 3 0 0	2 9 8 4	3 12 8 4	PF 2 2 1 4	3 2 4 4	4 10 19	1 1 6 1	0 1 2 2	0 0 2 2	1 1 0 0	0 0 2 0	·3 ·1 ·4 4	1 <sup>st</sup> FG% 3PT% FT% 2 <sup>nd</sup> FG% 3PT%	11-27 3-8 3-4 13-27 3-11	40.79 37.59 759 48.19 27.39
1 3 2 4 23	Anthony Walk Nysier Brooks Isaiah Wong Elijah Olaniyi Kameron McG	G G	37:49 39:18 39:47 41:05 41:26	M-A 1-7 3-5 4-12 6-11 7-15	3P M-A 0-3 0-0 3-7 2-5 1-4	FT M-A 2-3 4-4 8-9 5-6 3-4	OR 1 3 0 0 0	2 9 8 4 4	3 12 8 4 4	2 2 1 4	3 2 4 4 2	4 10 19 19	1 1 6 1 2	0 1 2 2 3	0 0 2 2 1	1 1 0 0	0 0 2 0 2	3 -1 -4 -4 -6	1 <sup>st</sup> FG% 3PT% FT% 2 <sup>nd</sup> FG%	11-27 3-8 3-4 13-27	40.79 37.59 759 48.19 27.39
1 3 2 4 23 22	Anthony Walk Nysier Brooks Isaiah Wong Elijah Olaniyi Kameron McG Deng Gak	G G Gusty G	37:49 39:18 39:47 41:05 41:26 09:38	M-A 1-7 3-5 4-12 6-11 7-15 1-4	3P M-A 0-3 0-0 3-7 2-5 1-4 0-0	FT M-A 2-3 4-4 8-9 5-6 3-4 0-0	0R 1 3 0 0 0	2 9 8 4 4	3 12 8 4 4 1	2 2 1 4 1	3 2 4 4 2 0	4 10 19 19 18 2	1 1 6 1	0 1 2 2 3 2	0 0 2 2 1 0	1 1 0 0 0	0 0 2 0 2 1	3 1 4 4 6 4	1st FG% 3PT% FT% 2nd FG% 3PT% FT% :OTFG%	11-27 3-8 3-4 13-27 3-11 17-18 0-4	40.79 37.59 759 48.19 27.39 94.49 0.09
1 3 2 4 23 22 5	Anthony Walk Nysier Brooks Isaiah Wong Elijah Olaniyi Kameron McG Deng Gak Harlond Bever	G G Gusty G	37:49 39:18 39:47 41:05 41:26	M-A 1-7 3-5 4-12 6-11 7-15	3P M-A 0-3 0-0 3-7 2-5 1-4	FT M-A 2-3 4-4 8-9 5-6 3-4	OR 1 3 0 0 1 0	9 8 4 4 0 1	3 12 8 4 4 1	2 2 1 4	3 2 4 4 2	4 10 19 19 18 2 4	1 1 6 1 2	0 1 2 2 3 2 1	0 0 2 2 1	1 1 0 0	0 0 2 0 2	3 -1 -4 -4 -6	1st FG% 3PT% FT% 2sd FG% 3PT% FT% :OTFG% 3PT%	11-27 3-8 3-4 13-27 3-11 17-18 0-4 0-1	40.79 37.59 759 48.19 27.39 94.49 0.09
1 3 2 4 23 22 5 Tean	Anthony Walk Nysier Brooks Isaiah Wong Elijah Olaniyi Kameron McG Deng Gak Harlond Bever	G G Gusty G	37:49 39:18 39:47 41:05 41:26 09:38	M-A 1-7 3-5 4-12 6-11 7-15 1-4 2-4	3P M-A 0-3 0-0 3-7 2-5 1-4 0-0 0-1	FT M-A 2-3 4-4 8-9 5-6 3-4 0-0 0-0	OR 1 3 0 0 1 0 4	9 8 4 4 0 1	TOT 3 12 8 4 4 1 1	2 2 1 4 1 1	3 2 4 4 2 0 0	4 10 19 19 18 2 4	1 1 6 1 2 0 1	0 1 2 2 3 2 1 1	0 0 2 2 1 0 0	1 1 0 0 0 0	0 0 2 0 2 1	3 -1 -4 -6 -4 -6	1st FG% 3PT% FT% 2nd FG% 3PT% FT% :OTFG% 3PT% FT%	11-27 3-8 3-4 13-27 3-11 17-18 0-4 0-1 2-4	40.79 37.59 759 48.19 27.39 94.49 0.09 509
1 3 2 4 23 22 5 Tean	Anthony Walk Nysier Brooks Isaiah Wong Elijah Olaniyi Kameron McG Deng Gak Harlond Bever	G G Gusty G	37:49 39:18 39:47 41:05 41:26 09:38	M-A 1-7 3-5 4-12 6-11 7-15 1-4 2-4	3P M-A 0-3 0-0 3-7 2-5 1-4 0-0 0-1	FT M-A 2-3 4-4 8-9 5-6 3-4 0-0	OR 1 3 0 0 1 0	9 8 4 4 0 1	3 12 8 4 4 1	2 2 1 4 1 1	3 2 4 4 2 0	4 10 19 19 18 2 4	1 1 6 1 2 0 1	0 1 2 2 3 2 1 1	0 0 2 2 1 0 0	1 1 0 0 0 0	0 0 2 0 2 1 0	·3 ·1 ·4 ·4 ·6 ·4 ·6	1st FG% 3PT% FT% 2nd FG% 3PT% FT% OT FG% 3PT% FT% GM FG%	11-27 3-8 3-4 13-27 3-11 17-18 0-4 0-1 2-4 24-58	40.79 37.59 759 48.19 27.39 94.49 0.09 509 41.49
1 3 2 4 23 22 5 Tean	Anthony Walk Nysier Brooks Isaiah Wong Elijah Olaniyi Kameron McG Deng Gak Harlond Bever	G G Gusty G	37:49 39:18 39:47 41:05 41:26 09:38	M-A 1-7 3-5 4-12 6-11 7-15 1-4 2-4	3P M-A 0-3 0-0 3-7 2-5 1-4 0-0 0-1	FT M-A 2-3 4-4 8-9 5-6 3-4 0-0 0-0	OR 1 3 0 0 1 0 4	9 8 4 4 0 1	TOT 3 12 8 4 4 1 1	2 2 1 4 1 1	3 2 4 4 2 0 0	4 10 19 19 18 2 4	1 1 6 1 2 0 1	0 1 2 2 3 2 1 1	0 0 2 2 1 0 0	1 1 0 0 0 0	0 0 2 0 2 1 0	·3 ·1 ·4 ·4 ·6 ·4 ·6	1st FG% 3PT% FT% 2nd FG% 3PT% FT% SOTFG% 3PT% FT% GM FG% 3PT%	11-27 3-8 3-4 13-27 3-11 17-18 0-4 0-1 2-4 24-58 6-20	40.79 37.59 759 48.19 27.39 94.49 0.09 509 41.49 30.09
1 3 2 4 23 22 5 Tean	Anthony Walk Nysier Brooks Isaiah Wong Elijah Olaniyi Kameron McG Deng Gak Harlond Bever	G G Gusty G	37:49 39:18 39:47 41:05 41:26 09:38	M-A 1-7 3-5 4-12 6-11 7-15 1-4 2-4	3P M-A 0-3 0-0 3-7 2-5 1-4 0-0 0-1	FT M-A 2-3 4-4 8-9 5-6 3-4 0-0 0-0	OR 1 3 0 0 1 0 4	9 8 4 4 0 1	TOT 3 12 8 4 4 1 1	2 2 1 4 1 1	3 2 4 4 2 0 0	4 10 19 19 18 2 4	1 1 6 1 2 0 1	0 1 2 2 3 2 1 1	0 0 2 2 1 0 0	1 1 0 0 0 0	0 0 2 0 2 1 0	·3 ·1 ·4 ·4 ·6 ·4 ·6	1st FG% 3PT% FT% 2nd FG% 3PT% FT% :OTFG% 3PT% FT% GM FG% 3PT% FT%	11-27 3-8 3-4 13-27 3-11 17-18 0-4 0-1 2-4 24-58 6-20 22-26	40.79 37.59 759 48.19 27.39 94.49 0.09 509 41.49 30.09 84.69
1 3 2 4 23 22 5 Tean	Anthony Walk Nysier Brooks Isaiah Wong Elijah Olaniyi Kameron McG Deng Gak Harlond Bever	G G G G G	37:49 39:18 39:47 41:05 41:26 09:38 15:57	M-A 1-7 3-5 4-12 6-11 7-15 1-4 2-4 24-58	3P M-A 0-3 0-0 3-7 2-5 1-4 0-0 0-1	FT M-A 2-3 4-4 8-9 5-6 3-4 0-0 0-0	OR 1 3 0 0 1 0 4	9 8 4 4 0 1	TOT 3 12 8 4 4 1 1	2 2 1 4 1 1	3 2 4 4 2 0 0	4 10 19 19 18 2 4	1 1 6 1 2 0 1	0 1 2 2 3 2 1 1	0 0 2 2 1 0 0	1 1 0 0 0 0	0 0 2 0 2 1 0	·3 ·1 ·4 ·4 ·6 ·4 ·6	1st FG% 3PT% FT% 2nd FG% 3PT% FT% :OTFG% 3PT% FT% GM FG% 3PT% FT%	11-27 3-8 3-4 13-27 3-11 17-18 0-4 0-1 2-4 24-58 6-20	40.79 37.59 759 48.19 27.39 94.49 0.09 509 41.49 30.09 84.69
1 3 2 4 23 22 5 Team	Anthony Walk Nysier Brooks Isaiah Wong Blijah Olaniyi Kameron McG Deng Gak Harlond Bever	G G G G G busty G	37:49 39:18 39:47 41:05 41:26 09:38 15:57	M-A 1-7 3-5 4-12 6-11 7-15 1-4 2-4 24-58	3P M-A 0-3 0-0 3-7 2-5 1-4 0-0 0-1	FT M-A 2-3 4-4 8-9 5-6 3-4 0-0 0-0	OR 1 3 0 0 1 0 4	2 9 8 4 4 0 1 0 28	3 12 8 4 4 1 1 4 37	2 2 1 4 1 1 1	3 2 4 4 2 0 0	4 10 19 19 18 2 4 0 76	1 1 6 1 2 0 1	0 1 2 2 3 2 1 1	0 0 2 2 1 0 0	1 1 0 0 0 0 0 0 0 2 Foul	0 0 0 2 0 2 1 0	·3 ·1 ·4 ·4 ·6 ·4 ·6	1st FG% 3PT% FT% 2nd FG% 3PT% FT% :OTFG% 3PT% FT% GM FG% 3PT% FT%	11-27 3-8 3-4 13-27 3-11 17-18 0-4 0-1 2-4 24-58 6-20 22-26	40.79 37.59 759 48.19 27.39 94.49 0.09 509 41.49 30.09 84.69
1 3 2 4 23 22 5 Team Total	Anthony Walk Nysier Brooks Isaiah Wong Elijah Olaniyi Kameron McG Deng Gak Harlond Bever Is	C G G G G G Hy G T T T T T T T T T T T T T T T T T T	37:49 39:18 39:47 41:05 41:26 09:38 15:57 MIA 3 (2 <sup>nd</sup> 1	M-A 1-7 3-5 4-12 6-11 7-15 1-4 2-4 24-58	3P M-A 0-3 0-0 3-7 2-5 1-4 0-0 0-1 6-20	FT N-A 2-3 4-4 8-9 5-6 3-4 0-0 0-0 22-26	OR 1 3 0 0 1 0 4	2 9 8 4 4 0 1 0 28	3 12 8 4 4 1 1 1 4 37 T MI	2 2 1 4 1 1 1 1 1 1 1 2 1 2	3 2 4 4 2 0 0	4 10 19 19 18 2 4 0 76	1 1 6 1 2 0 1 1 12 To	0 1 2 2 3 2 1 1 12 echn	0 0 2 2 1 0 0	1 1 0 0 0 0 0 0 0 2 Foul	0 0 0 2 0 2 1 0 5 5::N	·3 ·1 ·4 ·4 ·6 ·4 ·6	1st FG% 3PT% FT% 2nd FG% 3PT% FT% :OTFG% 3PT% FT% GM FG% 3PT% FT%	11-27 3-8 3-4 13-27 3-11 17-18 0-4 0-1 2-4 24-58 6-20 22-26	40.79 37.59 759 48.19 27.39 94.49 0.09 509 41.49 30.09 84.69
1 3 2 4 23 22 5 Team Total	Anthony Walk Nysier Brooks Isaiah Wong Elijah Olaniyi Kameron McG Deng Gak Hariond Bever Is Is Scoring Run	C G G G G iusty G VAT 11 (2 <sup>nd</sup> 8:03) 9(2 <sup>nd</sup> 8:03)	37:49 39:18 39:47 41:05 41:26 09:38 15:57	M-A 1-7 3-5 4-12 6-11 7-15 1-4 2-4 24-58 (:15) (:15)	3P M-A 0-3 0-0 3-7 2-5 1-4 0-0 0-1 6-20 Points	FT M-A 2-3 4-4 8-9 5-6 3-4 0-0 0-0 22-26 s from	OR 1 3 0 0 0 1 0 4 9	2 9 8 4 4 0 1 0 28	TOT 3 12 8 4 4 1 1 1 4 37 T MI	2 2 1 4 1 1 1 1 1 1 2 2 2	3 2 4 4 2 0 0 0 15	4 10 19 19 18 2 4 0 76	1 1 6 1 2 0 1 Te	0 1 2 2 3 2 1 1 12 schn	0 0 2 2 1 0 0 5 ical	0 0 0 0 0 Foul	0 0 0 2 0 2 1 0 5 5::Ni	·3 ·1 ·4 ·4 ·6 ·4 ·6	1st FG% 3PT% FT% 2nd FG% 3PT% FT% :OTFG% 3PT% FT% GM FG% 3PT% FT%	11-27 3-8 3-4 13-27 3-11 17-18 0-4 0-1 2-4 24-58 6-20 22-26	40.79 37.59 759 48.19 27.39 94.49 0.09 509 41.49 30.09 84.69
1 3 2 4 23 22 5 Tean Total	Anthony Walk Nysier Brooks Isaiah Wong Elijah Olaniyi Kameron McG Deng Gak Harlond Bever s s est lead Sooring Run Changes	C G G G G G G G G G G G G G G G G G G G	37:49 39:18 39:47 41:05 41:26 09:38 15:57 MIA 3 (2 <sup>nd</sup> 1	M-A 1-7 3-5 4-12 6-11 7-15 1-4 2-4 24-58 1:15) 3:12)	3P M-A 0-3 0-0 3-7 2-5 1-4 0-0 0-1 6-20 Points Turno Paint Secon	FT M-A 2-3 4-4 8-9 5-6 3-4 0-0 0-0 22-26 s from overs	OR 1 3 0 0 0 1 0 4 9	2 9 8 4 4 0 1 0 28 <b>VA</b>	3 12 8 4 4 1 1 1 4 37 T MI	2 2 1 4 1 1 1 1 1 1 1 2 2 2 0	3 2 4 4 2 0 0	4 10 19 19 18 2 4 0 76	1 1 6 1 2 0 1 Te	0 1 2 2 3 2 1 1 12 echn	0 0 2 2 1 0 0	1 1 0 0 0 0 0 0 Foul	0 0 0 2 0 2 1 0 5 5::Ni	·3 ·1 ·4 ·4 ·6 ·4 ·6	1st FG% 3PT% FT% 2nd FG% 3PT% FT% :OTFG% 3PT% FT% GM FG% 3PT% FT%	11-27 3-8 3-4 13-27 3-11 17-18 0-4 0-1 2-4 24-58 6-20 22-26	40.79 37.59 759 48.19 27.39 94.49 0.09 509 41.49 30.09 84.69
1 3 2 4 23 22 5 Tean Total Bigg Best Lead Time	Anthony Walk Nysier Brooks Isaiah Wong Elijah Olaniyi Kameron McG Deng Gak Hariond Bever Is Is Scoring Run	C G G G G iusty G VAT 11 (2 <sup>nd</sup> 8:03) 9(2 <sup>nd</sup> 8:03)	37:49 39:18 39:47 41:05 41:26 09:38 15:57 MIA 3 (2 <sup>nd</sup> 1	M-A 1-7 3-5 4-12 6-11 7-15 1-4 2-4 24-58 (:15) 3:12)	3P M-A 0-3 0-0 3-7 2-5 1-4 0-0 0-1 6-20 Points Turno Paint Secon	FT 8-A 2-3 4-4 8-9 5-6 3-4 0-0 0-0 22-26 s from overs	OR 1 3 0 0 0 1 0 4 9	2 9 8 4 4 0 1 0 28	TOT 3 12 8 4 4 1 1 1 4 37 T MI	2 2 1 4 1 1 1 1 1 1 2 2 2 0 3	3 2 4 4 2 0 0 0 15	4 10 19 19 18 2 4 0 76	1 1 6 1 2 0 1 1 Te	0 1 2 2 3 2 1 1 12 schn	0 0 2 2 1 0 0 5 ical	0 0 0 0 0 Foul	0 0 0 2 0 2 1 0 5 5::Ni	·3 ·1 ·4 ·4 ·6 ·4 ·6	1st FG% 3PT% FT% 2nd FG% 3PT% FT% :OTFG% 3PT% FT% GM FG% 3PT% FT%	11-27 3-8 3-4 13-27 3-11 17-18 0-4 0-1 2-4 24-58 6-20 22-26	40.7% 37.5% 75% 48.1% 27.3% 94.4% 0.0% 50% 41.4% 30.0% 84.6%





									ENTEGO I												
NC	дд								-21 Me				-								
								2000									Offici	als: Je	ry Heater, Kip	p Kissinger.	John Higg
lorid	in State - 88		Re	cord: 14	-3 (10-	25															
				FG	3P	FT	Ret	bou	nds	Fou	ls	TP	AS	то	ST	Blo	dks		Shoo	ting By P	eriod
NO.	Name		Min	M-A	M-A	M-A	OR	DR	TOT	PF	FD	IP	AS	10	81	BS.	BA	+/-	1 <sup>61</sup> FG%	21-37	56.81
1	RaiQuan Gray	F	26:07	6-11	0-1	0.0	4	9	13	1	1	12	6	4	0	2	0	6	3PT1	6-12	50.0
10	Malik Osborne	F	09:18	1-2	0-1	0.0	1	3	4	0	0	2	0	0	0	0	0	3	FT%	1-2	505
31	Wyatt Wikes	F	22:26	2-6	1-5	0.0	1	1	2	2	0	5	0	1	1	1	0	5	2 <sup>nd</sup> FG%	16-32	50.01
0	RayQuan Evar		14:56	0.2	0.0	0.0		0	0	0	0	0	0	0	1	0	1	7	3PT1	3-13	23.15
	Anthony Polite	G	23:39	4-9	2-6	2.2		3	3	1	1	12	0	2	0	0	0	3	FT%	4-5	805
4	Scottle Barnes		24:21	4-6	0.0	0.0	2	2	4	0	1	8	8	2	0	0	0	8	GM FG%	37-69	53.61
5	Balsa Koprivica	a	22:40	5-10	0-0	3-4	4	4	8	3	4	13	2	1	1	2	1	18	3PT1	9-25	36.0
11	Nathanael Jaci	k	14:54	3-7	3-6	0-0	0	0	0	2	0	9	0	0	0	0	0	14	FT%	5-7	71.45
24	Sardaar Calho	un	23:49	7-9	2-4	0.0	0	3	3	0	0	16	3	0	2	0	0	13	Dea	d Ball Reb	ounds: 1
15	Quincy Ballard	1	11:20	4-5	0.0	0-1	1	3	4	3	1	8	0	1	0	3	0	2			
12	Justin Lindner		02:10	0-1	0-1	0.0	0	0	0	1	0	0	0	0	0	0	0	2			
20	Travis Light		02:10	1-1	1-1	0.0	0	1	1	0	0	3	0	0	0	0	0	2			
33	Wil Miles		02:10	0-0	0-0	0.0	0	0	0	0	0	0	2	0	0	0	0	2			
			•	•	•	•	1	2	3			0		0							
Tean				37-69	9-25	5-7	14	31	45	13	8	88	21	11	5	8	2	17			
Tean				37-69	9-25	5-7	14	31		13	8	88									
Tean	ls		Be				14	31		13	8	88		11 echn							
Tean	ls		Re	37-69 cord: 7-						13 Fo		_	T	echn	ical	Fou	ls:N	ONE	Shoo	ting By P	eriod
Tean Tota tiami	ls		Re	cord: 7-	14 (3-1	3)		abor	45 unds		uls	88 TP				Fou			Shoot 151 FG%	ting By P	
Tean Total tiami	ls i - 71	ar F	Min	cord: 7-	14 (3-1 3P	3) FT	Re	abor	45 unds	Fo	uls	_	T	echn	ical	Fou	ls::N	ONE		10-36	27.8
Tean Tota tismi NO.	i - 71 Name	er F	Min	cord: 7- FG M-A	14 (3-1 3P M-A	S) FT M-A	Re	aboi	45 unds ToT	Fo	uls FD	ΤP	AS	TO	ST	Blo BS	ls: N eks	one	1 <sup>st</sup> FG%	10-36	27.81
Tean Total Itiami NO. 1	i - 71  Name Anthony Walke		Min 32:00	FG M-A 4-10	3P 8-A 2-4	FT M-A 2-2	Re on 2	ebor oa	45 unds TOT 7	Fo pr	uls FD	TP	AS 1	TO 0	ST	Blo as 0	cks ax	+/-	1 <sup>61</sup> FG% 3PT% FT%	10-36 1-9 7-9	27.8° 11.1° 77.8°
Tean Tota fliami NO. 1 3 2	i - 71  Name Anthony Walke Nysier Brooks	C	Min 32:00 31:33	FG M-A 4-10 1-4	14 (3-1: 3P M-A 2-4 0-1	FT M-A 2-2 0-1	Re or 2	boo on 5	45 ands tot 7 6	Fo pr 1	uls FD 1	TP 12 2	AS	TO 0 3	ST 0 1	Blo ns 0	cks na 0	+/- -2 -20	3PT1 FT% 2 <sup>nd</sup> FG%	10-36 1-9 7-9 14-34	27.8° 11.1° 77.8° 41.2°
Team Total NO. 1 3 2 4	i - 71 Name Anthony Walke Nysier Brooks Isalah Wong	G G	Min 32:00 31:33 33:26	FG M-A 4-10 1-4 9-16	3P M-A 2-4 0-1 4-5	FT M-A 2-2 0-1 7-8	Re or 2	boo 5 3 4	45 ands TOT 7 6 4	Fo pr 1 3 2	uls FD 1 1	TP 12 2 29	AS 1 1 1 1	TO 0 3 1	ST 0 1 2	Blo as 0 0	eks BA 0 0 3	+/- -2 -20 -7	1 <sup>61</sup> FG% 3PT% FT%	10-36 1-9 7-9 14-34	27.8° 11.1° 77.8° 41.2° 50.0°
Team Total Miami NO. 1 3 2 4 23	Name Anthony Walke Nysier Brooks Isalah Wong Elijah Olaniyi	G G iusty G	Min 32:00 31:33 33:26 35:50	FG M-A 4-10 1-4 9-16 5-17	3P M-A 2-4 0-1 4-5 1-8	FT M-A 2-2 0-1 7-8 0-0	Re 0R 2 3 0 2	5 3 4 2	45 rot 7 6 4 4	Fo pp 1 3 2 0	ro 1 1 4	TP 12 2 29 11	AS 1 1 1 1 1 1	TO 0 3 1	ST 0 1 2	Blo ns 0 0 1	eks BA 0 0 3	+/- -2 -20 -7 -13	1 <sup>61</sup> FG% 3PT <sup>1</sup> FT% 2 <sup>64</sup> FG% 3PT <sup>1</sup>	10-36 1-9 7-9 14-34 7-14	27.8° 11.1° 77.8° 41.2° 50.0°
Tean Total Mo. 1 3 2 4 23 15	Name Arthony Walke Nysier Brooks Isalah Wong Elijah Olaniyi Kameron McG	G G iusty G	Min 32:00 31:33 33:26 35:50 35:52	FG M-A 4-10 1-4 9-16 5-17 3-12	3P 8-A 2-4 0-1 4-5 1-8 0-2	FT M-A 2-2 0-1 7-8 0-0 6-6	Re 08 2 3 0 2 3	5 3 4 2	45 ands ToT 7 6 4 4 4	Fo pr 1 3 2 0 0	1 1 4 1 3	TP 12 2 29 11	AS 1 1 1 1 4	TO 0 3 1 0 4	ST 0 1 2 1	Blo as 0 0 1 1	eks BA 0 0 3 1	+/- -2 -20 -7 -13	1 <sup>61</sup> FG% 3PT1 FT% 2 <sup>64</sup> FG% 3PT1 FT%	10-36 1-9 7-9 14-34 7-14 8-10 24-70	27.8° 11.1° 77.8° 41.2° 50.0° 80°
Team Tota Miami NO. 1 3 2 4 23 15 22	Name Arthony Walke Nysier Brooks Isalah Wong Elijah Olaniyi Kameron McG Willie Herenton	G G iusty G	Min 32:00 31:33 33:26 35:50 35:52 11:24	FG M-A 4-10 1-4 9-16 5-17 3-12 2-6	14 (3-1: 3P 8-A 2-4 0-1 4-5 1-8 0-2 1-3	2-2 0-1 7-8 0-0 6-6 0-2	Re 0R 2 3 0 2 3 0	5 3 4 2 1	45 rot 7 6 4 4 4	Fo pr 1 3 2 0 0 0	uls FD 1 1 4 1 3	TP 12 2 29 11 12 5	AS 1 1 1 1 1 4 1	TO 0 3 1 0 4 0	ST 0 1 2 1 1	Blo ns 0 0 1 1 0 0	eks BA 0 0 3 1 1	-/- -2 -20 -7 -13 -14	1 <sup>st</sup> FG% 3PT's FT's 2 <sup>std</sup> FG's 3PT's FT's GM FG's	10-36 1-9 7-9 14-34 7-14 8-10 24-70	27.8° 11.1° 77.8° 41.2° 50.0° 80° 34.3° 34.8°
Team Tota Miami NO. 1 3 2 4 23 15 22	Name Anthony Walke Nysier Brooks Isaiah Wong Elijah Olaniyi Kameron McG Willie Herenton Deng Galx Filippos Gkogk	G G iusty G	Min 32:00 31:33 33:26 35:50 35:52 11:24 17:45	FG N-A 4-10 1-4 9-16 5-17 3-12 2-6 0-5	14 (3-1: 3P H-A 2-4 0-1 4-5 1-8 0-2 1-3 0-0	FT M-A 2-2 0-1 7-8 0-0 6-6 0-2 0-0	Re 0R 2 3 0 2 3 0 3	5 3 4 2 1 1	45 TOT 7 6 4 4 4 1 5	Fo pr 1 3 2 0 0 0 2	uls FD 1 1 4 1 3 1 2	TP 12 2 29 11 12 5 0	AS 1 1 1 1 4 1 0	TO 0 3 1 0 4 0 0 0	ST 0 1 2 1 1 1 0	Blo ns 0 0 1 1 0 0	0 0 3 1 1 0 3	+/2 -20 -7 -13 -14 -14	per FOS. SPT1 FT% 2nd FOS. SPT1 FT% GM FOS. SPT1 FT%	10-36 1-9 7-9 14-34 7-14 8-10 24-70 8-23 15-19	27.8° 11.1° 77.8° 41.2° 50.0° 80° 34.3° 34.8° 78.9°
NO. 1 3 2 4 23 15 22 10	Name Arthony Walke Arthony Walke Nysier Brooks Isaiah Wong Elijah Otaniyi Kameron McG Willie Herenton Deng Gak Filippos Gikogk	G G iusty G	Min 32:00 31:33 33:26 35:50 35:52 11:24 17:45	FG M-A 4-10 1-4 9-16 5-17 3-12 2-6 0-5 0-0	14 (3-1: 3P H-A 2-4 0-1 4-5 1-8 0-2 1-3 0-0	7-8 0-0 6-6 0-2 0-0 0-0	Record 2 3 0 2 3 0 3 1 3	5 3 4 2 1 1 2	45 TOT 7 6 4 4 4 1 5	Fo pr 1 3 2 0 0 0 2	uls FD 1 1 4 1 3 1 2	TP 12 2 29 11 12 5 0	AS 1 1 1 1 4 1 0	TO 0 3 1 0 4 0 0 0 0	ST 0 1 2 1 1 1 0	Blo ns 0 0 1 1 0 0	0 0 3 1 1 0 3	+/2 -20 -7 -13 -14 -14	per FOS. SPT1 FT% 2nd FOS. SPT1 FT% GM FOS. SPT1 FT%	10-36 1-9 7-9 14-34 7-14 8-10 24-70 8-23	27.81 11.15 77.81 41.25 50.05 805 34.31 34.81 78.95
NO. 1 3 2 4 23 15 22 10 Tean	Name Arthony Walke Arthony Walke Nysier Brooks Isaiah Wong Elijah Otaniyi Kameron McG Willie Herenton Deng Gak Filippos Gikogk	G G iusty G	Min 32:00 31:33 33:26 35:50 35:52 11:24 17:45	FG M-A 4-10 1-4 9-16 5-17 3-12 2-6 0-5 0-0	14 (3-1: 3P 8-A 2-4 0-1 4-5 1-8 0-2 1-3 0-0 0-0	7-8 0-0 6-6 0-2 0-0 0-0	Record 2 3 0 2 3 0 3 1 3	5 3 4 2 1 1 2 0	45 TOT 7 6 4 4 4 1 5 1	Fo pr 1 3 2 0 0 0 2 0	uls FD 1 1 4 1 3 1 2 0	TP 12 2 29 11 12 5 0 0	AS 1 1 1 1 4 1 0 0 0 9	TO 0 3 1 0 4 0 0 0 0 0 8	ST 0 1 2 1 1 1 0 0 0	Bic as 0 0 1 1 0 0 0 0 0 0	eks BA 0 0 3 1 1 0 3 0 0	-14 -14 -13 -14 -13 -2	per FOS. SPT1 FT% 2nd FOS. SPT1 FT% GM FOS. SPT1 FT%	10-36 1-9 7-9 14-34 7-14 8-10 24-70 8-23 15-19	27.81 11.15 77.81 41.25 50.05 805 34.31 34.81 78.95
NO. 1 3 2 4 23 15 22 10 Tean	Name Arthony Walke Arthony Walke Nysier Brooks Isaiah Wong Elijah Otaniyi Kameron McG Willie Herenton Deng Gak Filippos Gikogk	C G G G J Lusty G	Min 32:00 31:33 33:26 35:50 35:52 11:24 17:45 02:10	9-16 5-17 3-12 2-6 0-5 0-0	14 (3-1: 3P 8-A 2-4 0-1 4-5 1-8 0-2 1-3 0-0 0-0	7-8 0-0 6-6 0-2 0-0 0-0	Record 2 3 0 2 3 0 3 1 3	5 3 4 2 1 1 2 0	45 TOT 7 6 4 4 4 1 5 1	Fo pr 1 3 2 0 0 0 2 0	uls FD 1 1 4 1 3 1 2 0	TP 12 2 29 11 12 5 0 0	AS 1 1 1 1 4 1 0 0 0 9	TO 0 3 1 0 4 0 0 0 0 0	ST 0 1 2 1 1 1 0 0 0	Bic as 0 0 1 1 0 0 0 0 0 0	eks BA 0 0 3 1 1 0 3 0 0	-14 -14 -13 -14 -13 -2	per FOS. SPT1 FT% 2nd FOS. SPT1 FT% GM FOS. SPT1 FT%	10-36 1-9 7-9 14-34 7-14 8-10 24-70 8-23 15-19	27.81 11.15 77.81 41.25 50.05 805 34.31 34.81 78.95
Tean Total Miami NO. 1 3 2 4 23 15 22 10 Tean Total	Name Arthony Walke Arthony Walke Nysier Brooks Isaiah Wong Elijah Otaniyi Kameron McG Willie Herenton Deng Gak Filippos Gkogk	C G G G J Lusty G	Min 32:00 31:33 33:26 35:50 35:52 11:24 17:45 02:10	cord: 7- FG M-A 4-10 1-4 9-16 5-17 3-12 2-6 0-5 0-0 24-70	14 (3-1: 3P M-A 2-4 0-1 4-5 1-8 0-2 1-3 0-0 0-0 8-23	7-8 0-0 6-6 0-2 0-0 0-0	Record 2 3 0 2 3 0 3 1 3 1 7 7	5 3 4 2 1 1 2 0 1 1 1 1 1 1 1 1 1 1 1 1 1 1 1	45 TOT 7 6 4 4 1 5 1 4 36	Fo pr 1 3 2 0 0 0 2 0	1 1 4 1 3 1 2 0	TP 12 2 29 11 12 5 0 0 71	AS 1 1 1 1 1 4 1 0 0 0 T	TO 0 3 1 0 4 0 0 0 0 8 echr	ST 0 1 2 1 1 1 0 0 0 6 ical	Bio es 0 0 1 1 0 0 0 0 0 0 Four	eks BA 0 0 3 1 1 0 3 0 8 8	-14 -14 -13 -14 -13 -2	per FOS. SPT1 FT% 2nd FOS. SPT1 FT% GM FOS. SPT1 FT%	10-36 1-9 7-9 14-34 7-14 8-10 24-70 8-23 15-19	27.81 11.15 77.81 41.25 50.05 805 34.31 34.81 78.95
Tean Total Miami NO. 1 3 2 4 23 15 22 10 Tean Total	Name Arthony Walke Arthony Walke Nysier Brooks Isaiah Wong Elijah Otaniyi Kameron McG Willie Herenton Deng Gak Filippos Gkogk	C G G G J Lusty G	Min 32:00 31:33 33:26 35:50 35:52 11:24 17:45 02:10	cord: 7- FG M-A 4-10 1-4 9-16 5-17 3-12 2-6 0-5 0-0 24-70	14 (3-1: 3P M-A 2-4 0-1 4-5 1-8 0-2 1-3 0-0 0-0 8-23	FT M-A 2-2 0-1 7-8 0-0 6-6 0-2 0-0 0-0 15-19	Record 2 3 0 2 3 0 3 1 3 1 7 7	5 3 4 2 1 1 2 0 1 1 1 1 1 1 1 1 1 1 1 1 1 1 1	45 ands ToT 7 6 4 4 1 5 1 4 36 SU	Fo pr 1 3 2 0 0 0 2 0 8	1 1 4 1 3 1 2 0	TP 12 2 29 11 12 5 0 0 71	AS 1 1 1 1 1 1 4 1 1 0 0 0 T	TO 0 3 1 0 4 0 0 0 0 8 echr	ST 0 1 2 1 1 1 0 0 0 6 ical	Bio es 0 0 1 1 0 0 0 0 0 Four	cks BA 0 0 0 3 1 1 0 3 0 8 8 8s:N	-14 -14 -13 -14 -13 -2	per FOS. SPT1 FT% 2nd FOS. SPT1 FT% GM FOS. SPT1 FT%	10-36 1-9 7-9 14-34 7-14 8-10 24-70 8-23 15-19	27.81 11.15 77.81 41.25 50.05 805 34.31 34.81 78.95
Tean Total Miami NO. 1 3 2 4 23 15 22 10 Tean Total	Name Arthony Wake Arthony Wake Arthony Wake Sysier Brooks Isalah Wong Elijah Olaniyi Kameron McG Willie Herenton Deng Gak Filippos Gikogk Isalah	C G G G J Lusty G	Min 32:00 31:33 33:26 35:50 35:52 11:24 17:45 02:10	FG M-A 4-10 1-4 9-16 5-17 3-12 2-6 0-5 0-0 24-70	14 (3-1) 3P M-A 2-4 0-1 4-5 1-8 0-2 1-3 0-0 0-0 8-23	FT M-A 2-2 0-1 7-8 0-0 6-6 0-2 0-0 0-0 15-19 ts from overs	Record 2 3 0 2 3 0 3 1 3 1 7 7	5 3 4 2 1 1 2 0 1 1 1 1 9	45 ands TOT 7 6 4 4 4 1 5 1 4 36 SU 1 9	Fo pr 1 3 2 0 0 0 2 0 8	uls FD 1 1 1 4 1 3 1 2 0	TP 12 2 29 11 12 5 0 0 71	AS 1 1 1 1 1 1 1 0 0 0 T T d by	TO 0 3 1 0 4 0 0 0 0 8 echr	ST 0 1 2 1 1 0 0 0 ical	Blo 8 0 0 1 1 0 0 0 0 0 0 0 0 0 0 0 0 0 0 0	eks BA O O O O O O O O O O O O O O O O O O	-14 -14 -13 -14 -13 -2	per FOS. SPT1 FT% 2nd FOS. SPT1 FT% GM FOS. SPT1 FT%	10-36 1-9 7-9 14-34 7-14 8-10 24-70 8-23 15-19	27.81 11.15 77.81 41.25 50.05 805 34.31 34.81 78.95
Tean Tota  NO. 1 3 2 4 23 15 22 10 Tean Tota  Bigg Best	Name Arthony Wake Arthony Wake Arthony Wake Sysier Brooks Isalah Wong Elijah Olaniyi Kameron McG Willie Herenton Deng Gak Filippos Gikogk Isalah	C G G G iusty G S S S S S S S S S S S S S S S S S S	Min 32:00 31:33 33:26 35:50 35:52 11:24 17:45 02:10	FG M-A 4-10 1-4 9-16 5-17 3-12 2-6 0-5 0-0 24-70	14 (3-1: 3P 8-A 2-4 0-1 4-5 1-8 0-2 1-3 0-0 0-0 8-23	FT M-A 2-2 0-1 7-8 0-0 6-6 0-2 0-0 0-0 15-19 ts from overs	Re OR 2 3 0 2 3 1 3 3 1 1 7 7 mn	5 3 4 2 1 1 2 0 1 1 1 9	45 ands TOT 7 6 4 4 4 1 5 1 4 36 SU 1 9	Fo pr 1 3 2 0 0 0 2 0 8 8	uls FD 1 1 1 4 1 3 1 2 0	TP 12 2 29 11 12 5 0 0 71	AS 1 1 1 1 1 1 1 0 0 0 T T d by	TO 0 3 1 0 4 0 0 0 0 8 echr	ST 0 1 2 1 1 1 0 0 0 ical	Bio 8 0 0 0 1 1 0 0 0 0 0 0 0 0 0 0 0 0 0 0	eks BA O O O O O O O O O O O O O O O O O O	-14 -14 -13 -14 -13 -2	per FOS. SPT1 FT% 2nd FOS. SPT1 FT% GM FOS. SPT1 FT%	10-36 1-9 7-9 14-34 7-14 8-10 24-70 8-23 15-19	27.81 11.15 77.81 41.25 50.05 805 34.31 34.81 78.95
Tean Tota  NO. 1 3 2 4 23 15 22 10 Tean Tota  Bigg Best Lead	Is  Name Arthony Walke Arthony Walke Nysier Brooks Isalah Wong Elijah Olaniyi Kameron McG Wille Herenton Deng Gak Filippos Gkogk Is  est lead Sooring Run	C G G G iusty G S S S S S S S S S S S S S S S S S S	Min 32:00 31:33 33:26 35:50 35:52 11:24 17:45 02:10 MI 2 (1st - 7(1st -	FG M-A 4-10 1-4 9-16 5-17 3-12 2-6 0-5 0-0 24-70	14 (3-1: 3P 88-A 2-4 0-1 4-5 1-8 0-2 1-3 0-0 0-0 8-23	TFT M-A 2-2 0-1 7-8 0-0 6-6 0-2 0-0 0-0 15-19 is from overs	Re oR 2 3 0 2 3 1 1 3 1 1 1 7 mn	5 3 4 2 1 1 2 0 1 1 1 1 9	45 ands TOT 7 6 4 4 4 1 5 1 4 36 SU 1 9 9 52 14	Fo pp 1 3 2 0 0 0 2 0 8 8 MIA 13 22	uls FD 1 1 4 1 3 1 2 0 13	TP 12 2 29 11 12 5 0 0 71	AS 1 1 1 1 4 4 1 0 0 0 T T dd by	TO 0 3 1 0 4 0 0 0 0 8 echr	ST 0 1 2 1 1 0 0 0 ical	Blo 8 0 0 1 1 0 0 0 0 0 0 0 0 0 0 0 0 0 0 0	eks: N cks BA 0 0 3 1 1 0 3 0 8 ls::N	-14 -14 -13 -14 -13 -2	per FOS. SPT1 FT% 2nd FOS. SPT1 FT% GM FOS. SPT1 FT%	10-36 1-9 7-9 14-34 7-14 8-10 24-70 8-23 15-19	27.81 11.15 77.81 41.25 50.05 805 34.31 34.81 78.95

NC	AA,						M	liam 721	i (FL) Hejoh D-21 M	at	Cle	nso	n				On	icials:	Ron Groover, AJ	Game Du Attend	me: 20076 aration: 1:40 tance: 1,876 in Cloughert
liami	(FL) - 58		Rec	cord: 7-																	
NO	Name		Min	FG MA	3P	FT M-A		ne	inds	Fo	uls FD	TP	AS	то	ST	Blo	CKS	+/-	Shooti	ng By Pu	ariod 46.2%
1		F	37:53	5.12	1.5	2.2	3	7	10	1	2	13	1	3	1	1	0	-6	3PT%	3.0	33.3%
			30:39	1-4	0-1	1.2	1	0	1	3	1	3	3	1	1	0	0	-6	FT%	3.4	75%
2			38-45	10-18	3-6	5-5	0	3	3	1	5	28	1	1	0	1	2	-11	and FRM	10.24	41.7%
4		G	37:19	3-8	1.2	1-1	3	6	9	4	2	8	0	3	1	0	1	-8	3PT%	2.6	33.3%
			36:42	3-8	0-1	0.0	0	4	4	0	3	6	7	4	0	0	1	-8	FT%	6.6	100%
15	Willie Herenton	1	07:14	0.0	0.0	0.0	0	0	0	1	0	0	0	0	0	0	0	3	GM FG%	22.50	44.0%
22	Deng Gak	П	11:28	0.0	0.0	0.0	0	2	2	0	0	0	0	1	0	0	0	-4	3PT%	5-15	33.3%
Tean	1	_					0	3	3			0		0					FT%	9-10	90.0%
Total	s		$\overline{}$	22-50	5-15	9-10	7	25	32	10	13	58	12	13	3	2	4	-8	Dead	Ball Rebo	ounds: 1.0
							•						т	echr	ical	Fou	ls::N	ONE			
	on - 66			cord: 15																	
46110		_	7160			_	_			_		_	_	_				_			
		Т		FG	3P	FT			ınds		uls	TP	ΔS	то	ST	Blo		46		ng By Pe	
NO.	Name		Min	FG M-A	3P M-A	M-A	ОЯ	DR	тот	PF	FD		1			85	BA	4/-	1 <sup>st</sup> FG%	14-29	48.3%
NO.	Name Hunter Tyson		Min 23:07	FG M-A 3-6	3P M-A 3-4	M-A	0	DR 6	TOT 6	3	FD 2	10	0	1	1	1	BA O	12	1 <sup>st</sup> FG% 3PT%	14-29 5-10	48.3% 50.0%
NO. 5 25	Name Hunter Tyson Aamir Simms	F	Min 23:07 40:00	FG M-A 3-6 8-12	3P M-A 3-4 3-4	M-A 1-2 0-0	0 2	6 4	6 6	3	PD 2 2	10	0	1 4	1	1 2	0 0	12	1 <sup>st</sup> FG% 3PT% FT%	14-29 5-10 1-2	48.3% 50.0% 50%
NO. 5 25 0	Name Hunter Tyson Aamir Simms Clyde Trapp	F	Min 23:07 40:00 32:44	FG M-A 3-6 8-12 2-7	3P M-A 3-4 3-4 0-2	1-2 0-0 1-1	0 2 0	6 4 4	6 6 4	3 3 0	2 2 1	10 19 5	0 1 4	1 4 2	1 1 1	1 2 0	0 0 2	12 8 9	1 <sup>st</sup> FG% 3PT% FT% 2 <sup>nd</sup> FG%	14-29 5-10 1-2 12-24	48.3% 50.0% 50% 50.0%
NO. 5 25 0 4	Name Hunter Tyson Aamir Simms Clyde Trapp Nick Honor	F	Min 23:07 40:00 32:44 21:10	FG M-A 3-6 8-12 2-7 3-7	3P M-A 3-4 3-4 0-2 0-3	1-2 0-0 1-1 0-0	0 2 0 0	6 4 4	6 6 4 1	3 3 0 0	2 2 1	10 19 5 6	0 1 4 3	1 4 2 0	1 1 1 3	1 2 0 0	0 0 2 0	12 8 9	1 <sup>st</sup> FG% 3PT% FT% 2nd FG% 3PT%	14-29 5-10 1-2 12-24 6-12	48.3% 50.0% 50% 50.0% 50.0%
NO. 5 25 0 4	Name Hunter Tyson Aamir Simms Clyde Trapp () Nick Henor Alex Hemenway	FGGG	Min 23:07 40:00 32:44 21:10 24:02	FG M-A 3-6 8-12 2-7 3-7 2-5	3P M-A 3-4 3-4 0-2 0-3 1-2	1-2 0-0 1-1 0-0	0 2 0 0 0	6 4 4 1 2	6 6 4 1	3 3 0 0 3	2 2 1 1 0	10 19 5 6 5	0 1 4 3	1 4 2 0 1	1 1 1 3 0	1 2 0 0	0 0 0 2 0	12 8 9 9	1 <sup>81</sup> FG% 3PT% FT% 2nd FG% 3PT% FT%	14-29 5-10 1-2 12-24 6-12 2-3	48.3% 50.0% 50% 50.0% 50.0% 68.7%
NO. 5 25 0 4 12 1	Name Hunter Tyson Aamir Simms Clyde Trapp (Nick Honor (Alex Hemenway (Jonathan Baehre	FGGG	Min 23:07 40:00 32:44 21:10 24:02 12:31	FG M-A 3-6 8-12 2-7 3-7 2-5 1-3	3P M-A 3-4 3-4 0-2 0-3 1-2 0-0	M-A 1-2 0-0 1-1 0-0 0-0	0 2 0 0 0 1	6 4 4 1 2	TOT 6 6 4 1 2 2	3 3 0 0 3 0	2 2 1 1 0 0	10 19 5 6 5	0 1 4 3 2	1 4 2 0 1 0	1 1 3 0 0	1 2 0 0 0 0	0 0 2 0 0	12 8 9 9 -7	1 <sup>81</sup> FG% 3PT% FT% 2 <sup>nd</sup> FG% 3PT% FT% GM FG%	14-29 5-10 1-2 12-24 6-12 2-3 26-53	48.3% 50.0% 50% 50.0% 50.0% 66.7% 49.1%
NO. 5 25 0 4 12 1	Name Hunter Tyson Aamir Simms Clyde Trapp (in Nick Honor) Alex Hemenway Jonathan Baehre Al-Amir Dawes	F G G	Min 23:07 40:00 32:44 21:10 24:02 12:31 28:24	FG M-A 3-6 8-12 2-7 3-7 2-5 1-3 7-9	3P M-A 3-4 3-4 0-2 0-3 1-2 0-0 4-4	M-A 1-2 0-0 1-1 0-0 0-0 1-2	0 0 0 0 1 0	6 4 4 1 2 1 3	TOT 6 6 4 1 2 2 3	3 3 0 0 3 0	2 2 1 1 0 0 4	10 19 5 6 5 2	0 1 4 3 2 1	1 4 2 0 1 0 0	1 1 1 3 0 0 3	1 2 0 0 0 0	0 0 2 0 0 0	12 8 9 9 -7 -10 8	1 <sup>st</sup> FG% 3PT% FT% 2nd FG% 3PT% FT% GM FG% 3PT%	14-29 5-10 1-2 12-24 6-12 2-3 26-53 11-22	48.3% 50.0% 50% 50.0% 50.0% 66.7% 49.1% 50.0%
NO. 5 25 0 4 12 1 2 15	Name Hunter Tyson Aamir Simms Clyde Trapp (Nick Honor Alex Hemenway Jonathan Bashre Al-Amir Dawes John Newman III	FGGG	Min 23:07 40:00 32:44 21:10 24:02 12:31 28:24 04:33	FG M-A 3-6 8-12 2-7 3-7 2-5 1-3 7-9 0-1	3P M-A 3-4 3-4 0-2 0-3 1-2 0-0 4-4 0-1	M-A 1-2 0-0 1-1 0-0 0-0 1-2 0-0	0 0 0 0 1 0 0	6 4 4 1 2 1 3	TOT 6 6 4 1 2 2 3 0	3 3 0 0 3 0 1	2 2 1 1 0 0 4 0	10 19 5 6 5 2 19	0 1 4 3 2 1 1	1 4 2 0 1 0 0 0	1 1 1 3 0 0 3 0	1 2 0 0 0 0 1	0 0 2 0 0 0 0	12 8 9 9 -7 -10 8	1 <sup>st</sup> FG% 3PT% FT% 2 <sup>nd</sup> FG% 3PT% FT% GM FG% 3PT% FT%	14-29 5-10 1-2 12-24 6-12 2-3 26-53 11-22 3-5	48.3% 50.0% 50.0% 50.0% 66.7% 49.1% 50.0% 60.0%
NO. 5 25 0 4 12 1 2 15 3	Name Hunter Tyson Aamir Simms Clyde Trapp Nick Honor Alex Hemenway Jonathan Baehre Al-Amir Dawes John Newman III Chase Hunter	FGGG	Min 23:07 40:00 32:44 21:10 24:02 12:31 28:24 04:33 09:07	FG M-A 3-6 8-12 2-7 3-7 2-5 1-3 7-9 0-1 0-3	3P M-A 3-4 3-4 0-2 0-3 1-2 0-0 4-4 0-1 0-2	1-2 0-0 1-1 0-0 0-0 1-2 0-0 0-0	0 P 0 0 0 1 0 0 0	6 4 4 1 2 1 3 0	6 6 4 1 2 2 3 0	3 3 0 0 3 0 1 0 2	2 2 1 1 0 0 4 0	10 19 5 6 5 2 19 0	0 1 4 3 2 1 1 0 2	1 4 2 0 1 0 0 0	1 1 3 0 0 3 0 0	1 2 0 0 0 0 1 0	0 0 0 0 0 0 0 0 0 0	12 8 9 9 -7 -10 8 3	1 <sup>st</sup> FG% 3PT% FT% 2 <sup>nd</sup> FG% 3PT% FT% GM FG% 3PT% FT%	14-29 5-10 1-2 12-24 6-12 2-3 26-53 11-22 3-5	48.3% 50.0% 50% 50.0% 50.0% 66.7% 49.1% 50.0%
NO. 5 25 0 4 12 1 2 15 3	Name Hunter Tyson Aamir Simms Clyde Trapp (Nick Honor Alex Hemenway Jonathan Baehre Al-Amir Dawes John Newman III Chase Hunter Olivier-Maxence Prosper	FGGG	Min 23:07 40:00 32:44 21:10 24:02 12:31 28:24 04:33	FG M-A 3-6 8-12 2-7 3-7 2-5 1-3 7-9 0-1	3P M-A 3-4 3-4 0-2 0-3 1-2 0-0 4-4 0-1	M-A 1-2 0-0 1-1 0-0 0-0 1-2 0-0	0 0 0 0 0 0 0 0 0	6 4 4 1 2 1 3 0 0	6 6 4 1 2 2 3 0 0	3 3 0 0 3 0 1	2 2 1 1 0 0 4 0	10 19 5 6 5 2 19 0	0 1 4 3 2 1 1	1 4 2 0 1 0 0 0 0	1 1 1 3 0 0 3 0	1 2 0 0 0 0 1	0 0 2 0 0 0 0	12 8 9 9 -7 -10 8	1 <sup>st</sup> FG% 3PT% FT% 2 <sup>nd</sup> FG% 3PT% FT% GM FG% 3PT% FT%	14-29 5-10 1-2 12-24 6-12 2-3 26-53 11-22 3-5	48.3% 50.0% 50.0% 50.0% 66.7% 49.1% 50.0% 60.0%
NO. 5 25 0 4 12 1 2 15 3 10	Name Hunter Tyson Aam's Simms Clyde Trapp Nick Honor Alex Homerway Jonathan Bashre Al-Amir Dawes John Newman III Chase Hunter Olivier-Maxence Prosper	FGGG	Min 23:07 40:00 32:44 21:10 24:02 12:31 28:24 04:33 09:07	FG M-A 3-6 8-12 2-7 3-7 2-5 1-3 7-9 0-1 0-3 0-0	3P 8-A 3-4 0-2 0-3 1-2 0-0 4-4 0-1 0-2 0-0	M-A 1-2 0-0 1-1 0-0 0-0 1-2 0-0 0-0 0-0	0 0 0 0 0 0 0 0 0 0	6 4 4 1 2 1 3 0 0	6 6 4 1 2 2 3 0 0 0	3 3 0 0 3 0 1 0 2 1	2 2 1 1 0 0 4 0 0	10 19 5 6 5 2 19 0 0	0 1 4 3 2 1 1 0 2	1 4 2 0 1 0 0 0 0 0	1 1 1 3 0 0 3 0 0	1 2 0 0 0 0 1 0 0	0 0 0 2 0 0 0 0 0	12 8 9 -7 -10 8 -3 8 6	1 <sup>st</sup> FG% 3PT% FT% 2 <sup>nd</sup> FG% 3PT% FT% GM FG% 3PT% FT%	14-29 5-10 1-2 12-24 6-12 2-3 26-53 11-22 3-5	48.3% 50.0% 50.0% 50.0% 66.7% 49.1% 50.0% 60.0%
NO. 5 25 0 4 12 1 2 15 3	Name Hunter Tyson Aam's Simms Clyde Trapp Nick Honor Alex Homerway Jonathan Bashre Al-Amir Dawes John Newman III Chase Hunter Olivier-Maxence Prosper	FGGG	Min 23:07 40:00 32:44 21:10 24:02 12:31 28:24 04:33 09:07	FG M-A 3-6 8-12 2-7 3-7 2-5 1-3 7-9 0-1 0-3	3P M-A 3-4 3-4 0-2 0-3 1-2 0-0 4-4 0-1 0-2	M-A 1-2 0-0 1-1 0-0 0-0 1-2 0-0 0-0 0-0	0 0 0 0 0 0 0 0 0 0	6 4 4 1 2 1 3 0 0	6 6 4 1 2 2 3 0 0	3 3 0 0 3 0 1 0 2 1	2 2 1 1 0 0 4 0	10 19 5 6 5 2 19 0	0 1 4 3 2 1 1 0 2 0	1 4 2 0 1 0 0 0 0 0 0 8	1 1 1 3 0 0 0 3 0 0 0	1 2 0 0 0 0 0 1 0 0 0 0	0 0 0 0 0 0 0 0 0 0 0 0 0 0 0 0 0 0 0	12 8 9 -7 -10 8 -3 8 6	1 <sup>st</sup> FG% 3PT% FT% 2 <sup>nd</sup> FG% 3PT% FT% GM FG% 3PT% FT%	14-29 5-10 1-2 12-24 6-12 2-3 26-53 11-22 3-5	48.3% 50.0% 50.0% 50.0% 66.7% 49.1% 50.0% 60.0%
NO. 5 25 0 4 12 1 2 15 3 10	Name Hunter Tyson Aamie Simms Clyde Trapp (Cyde Trapp (Inc. Honor Alex Hemerway Jonathan Bashre Al-Amir Dawes John Newman III Chase Hunter (Inc. Hun	FGGG	Min 23:07 40:00 32:44 21:10 24:02 12:31 28:24 04:33 09:07 04:22	FG M-A 3-6 8-12 2-7 3-7 2-5 1-3 7-9 0-1 0-3 0-0	3P 8-A 3-4 0-2 0-3 1-2 0-0 4-4 0-1 0-2 0-0	M-A 1-2 0-0 1-1 0-0 0-0 1-2 0-0 0-0 0-0	0 0 0 0 0 0 0 0 0 0	6 4 4 1 2 1 3 0 0	6 6 4 1 2 2 3 0 0 0	3 3 0 0 3 0 1 0 2 1	2 2 1 1 0 0 4 0 0	10 19 5 6 5 2 19 0 0	0 1 4 3 2 1 1 0 2 0	1 4 2 0 1 0 0 0 0 0 0 8	1 1 1 3 0 0 0 3 0 0 0	1 2 0 0 0 0 0 1 0 0 0 0	0 0 0 0 0 0 0 0 0 0 0 0 0 0 0 0 0 0 0	12 8 9 -7 -10 8 -3 8 6	1 <sup>st</sup> FG% 3PT% FT% 2 <sup>nd</sup> FG% 3PT% FT% GM FG% 3PT% FT%	14-29 5-10 1-2 12-24 6-12 2-3 26-53 11-22 3-5	48.3% 50.0% 50.0% 50.0% 66.7% 49.1% 50.0% 60.0%
NO. 5 25 0 4 12 1 2 15 3 10 Feat	Name Hunter Tyson Aamie Simms Clyde Trapp Nick Honor Alex Homenway Jonathan Bachre John Neeman III Chase Hunter Olivier-Maxence Prosper Is Is	F G G	Min 23:07 40:00 32:44 21:10 24:02 12:31 28:24 04:33 09:07 04:22	FG MA 3-6 8-12 2-7 3-7 2-5 1-3 7-9 0-1 0-3 0-0 26-53	3P M-A 3-4 3-4 0-2 0-3 1-2 0-0 4-4 0-1 0-2 0-0	M-A 1-2 0-0 1-1 0-0 0-0 0-0 0-0 0-0 0-0 0-0 0-0	0 0 0 0 0 0 0 3	6 4 4 1 2 1 3 0 0 0 0	TOT 6 6 6 4 1 2 2 3 0 0 0 0 0 24	3 3 0 0 3 0 1 0 2 1	2 2 1 1 0 0 4 0 0 0	10 19 5 6 5 2 19 0 0	0 1 4 3 2 1 1 0 2 0	1 4 2 0 1 0 0 0 0 0 0 8 Period	1 1 1 3 0 0 0 3 0 0 0 0 0	0 0 0 0 1 0 0 0 0 4 Four	0 0 0 0 0 0 0 0 0 0 0 0 0 0 0 0 0 0 0	12 8 9 -7 -10 8 -3 8 6	1 <sup>st</sup> FG% 3PT% FT% 2 <sup>nd</sup> FG% 3PT% FT% GM FG% 3PT% FT%	14-29 5-10 1-2 12-24 6-12 2-3 26-53 11-22 3-5	48.3% 50.0% 50.0% 50.0% 66.7% 49.1% 50.0% 60.0%
NO. 5 25 0 4 12 1 2 15 3 10 Fean	Name Hanter Tyson Hanter Tyson Aamir Simms Clyde Trapp Nick Honor (Alex Honor Alex Handraway (John Newman III Chase Hunter Olivier-Maxence Prosper Is Is  MIA est lead 7 (1 <sup>st</sup> 12:56)	F G G	Min 23:07 40:00 32:44 21:10 24:02 12:31 28:24 04:33 09:07 04:22 CU	FG M-A 3-6 8-12 2-7 3-7 2-5 1-3 7-9 0-1 0-3 0-0 26-53	3P M-A 3-4 3-4 0-2 0-3 1-2 0-0 11-22 0-0 11-22 Turno	M-A 1-2 0-0 1-1 0-0 0-0 0-0 0-0 0-0 0-0 0-0 0-0	0 0 0 0 0 0 0 3	6 4 4 1 2 1 3 0 0 0 0 21	TOT 6 6 6 4 1 2 2 3 0 0 0 0 0 24 IA 6 5	3 3 0 0 3 0 1 0 2 1 13	2 2 1 1 0 0 4 0 0 0	10 19 5 6 5 2 19 0 0 0	0 1 4 3 2 1 1 0 2 0	1 4 2 0 1 0 0 0 0 0 0 8 echr	1 1 1 3 0 0 0 3 0 0 0 0 0	0 0 0 0 0 1 0 0 0 0 0	0 0 0 0 0 0 0 0 0 0 0 0 0 0 0 0 0 0 0	12 8 9 -7 -10 8 -3 8 6	1 <sup>st</sup> FG% 3PT% FT% 2 <sup>nd</sup> FG% 3PT% FT% GM FG% 3PT% FT%	14-29 5-10 1-2 12-24 6-12 2-3 26-53 11-22 3-5	48.3% 50.0% 50.0% 50.0% 66.7% 49.1% 50.0% 60.0%
NO. 5 25 0 4 12 1 2 15 3 10 Team Tota	Name Harter Tyson Aamir Simms Cycle Trapp (Not Honor Not Honor (Aamir Simms Cycle Trapp (Inches) (Inch	F G G G	Min 23:07 40:00 32:44 21:10 24:02 12:31 28:24 04:33 09:07 04:22	FG M-A 3-6 8-12 2-7 3-7 2-5 1-3 7-9 0-1 0-3 0-0 26-53	3P M-A 3-4 3-4 0-2 0-3 1-2 0-0 4-4 0-1 0-2 0-0 11-22 Points Turno	M-A 1-2 0-0 1-1 0-0 0-0 0-0 0-0 0-0 0-0 0-0 0-0	0 0 0 0 0 0 0 3	6 4 4 1 2 1 3 0 0 0 0 21 M	101 6 6 4 1 2 2 3 0 0 0 0 0 24	3 3 0 0 3 0 1 0 2 1 1 13 13 15 22	2 2 2 1 1 0 0 4 0 0 0	10 19 5 6 5 2 19 0 0 0	0 1 4 3 2 1 1 0 2 0	1 4 2 0 1 0 0 0 0 0 0 8 Period	1 1 1 3 0 0 0 3 0 0 0 0 0 0 0 0 0 0 0 0	0 0 0 0 1 0 0 0 0 4 Four	0 0 0 0 0 0 0 0 0 0 0 0 0 0 0 0 0 0 0	12 8 9 -7 -10 8 -3 8 6	1 <sup>st</sup> FG% 3PT% FT% 2 <sup>nd</sup> FG% 3PT% FT% GM FG% 3PT% FT%	14-29 5-10 1-2 12-24 6-12 2-3 26-53 11-22 3-5	48.3% 50.0% 50.0% 50.0% 66.7% 49.1% 50.0% 60.0%
NO. 5 25 0 4 12 1 2 15 3 10 Team Tota	Name Harter Tyson Aamir Simms Clyds Trapp Nick Honor Alex Honor Al	F G G	Min 23:07 40:00 32:44 21:10 24:02 12:31 28:24 04:33 09:07 04:22 CU	FG M-A 3-6 8-12 2-7 2-7 2-5 1-3 7-9 0-1 0-3 0-0 26-53	3P M-A 3-4 3-4 0-2 0-3 1-2 0-0 11-22 0-0 11-22 Turno	M-A 1-2 0-0 1-1 0-0 0-0 0-0 0-0 0-0 0-0 0-0 0-0	0 0 0 0 0 0 0 0 0 0 0 0 0 0 0 0 0 0 0	6 4 4 1 2 1 3 0 0 0 0 21 M	TOT 6 6 6 4 1 1 2 2 3 0 0 0 0 0 24 IA 6 5 5 0 1 3 3	3 3 0 0 3 0 1 0 2 1 13	2 2 2 1 1 0 0 4 0 0 0	10 19 5 6 5 2 19 0 0 0 0	0 1 4 3 2 1 1 0 2 0	1 4 2 0 1 0 0 0 0 0 0 8 echr	1 1 1 3 0 0 0 3 0 0 0 0 0 0 0 0 0 0 0 0	0 0 0 0 1 0 0 0 0 4 Four	0 0 0 0 0 0 0 0 0 0 0 0 0 0 0 0 0 0 0	12 8 9 -7 -10 8 -3 8 6	1 <sup>st</sup> FG% 3PT% FT% 2 <sup>nd</sup> FG% 3PT% FT% GM FG% 3PT% FT%	14-29 5-10 1-2 12-24 6-12 2-3 26-53 11-22 3-5	48.3% 50.0% 50.0% 50.0% 66.7% 49.1% 50.0% 60.0%

									iami :											Game Du	120000 1.40
NC	22					03/	01/21		Paul Ji				lottesv	illo .							
	•							202	10-21 M	ens i	anex	NO.98					Officia	lec Jos	nes Breeding, Mi	ke Roberts	Pat Drisco
Alami	- 51		Re	cord: 7-	16 (3-1)	5)															
				FG	3P	FT	Ro	sbou	nds	Fo	uls	TP	AS	TO	ST	Bio	cks	+/-	Shooti	ng By Pi	riod
NO.	Name		Min	M-A	M-A	M-A	OR	DR	TOT	PF	FD	IP	AS	10	81	BS	BA	+/-	1 <sup>61</sup> FG%	12-25	48.0%
1	Anthony Walk			3-10	0.2	2.2	1	9	10	3	2	8	1	1	2	1	0	-2	3PT%	2.7	28.6%
3	Nysier Brooks			2-4	0-1	1.2	0	1	1	1	1	5	1	3	1	0	0	-8	FT%	4-4	100%
2	Isaiah Wong			3-13	2-3	2-2	1	5	6	3	1	10	2	4	0	1	1	-7	2 <sup>nd</sup> FG%	8-27	29.6%
4	Elijah Olaniyi	0		5-12	2-5	0-0	1	5	6	2	1	12	0	1	1	2	3	-10	3PT%	2-8	25.0%
	Kameron McC			6-11	0-3	2.2	0	5	5	1	3	14	1	2	1	0	0	-11	FT%	3-4	75%
	Willie Herento	n	06:10	0-1	0-1	0-0	0	0	0	0	0	0	0	0	0	0	0	-5	GM FG%	20.52	38.5%
	Deng Gak		05:35	1-1	0-0	0.0	0	0	0	1	0	2	0	0	0	0	0	-12	3PT%	4-15	26.7%
	Filippos Gikog	kos	00:27	0-0	0-0	0.0	0	0	0	0	0	0	0	0	0	0	0	0	FT%	7-8	87.5%
Tean					_	_	3	1	4	_		0				_		_	Dead	Ball Rebo	unds: 0, 0
Tota	ls			20-52	4-15	7-8	6	26	32	11	8	51	5	11	5	4	4	-11			
													- 1	echi	nical	Fou	ils::N	ONE			
Virgir	ia - 62		Re	cord: 16																	
				FG	3P	FT		ebou	ınds	Fo	uls	TP	ΔS	то	ST	Blo	ocks	+/-		ng By Pr	riod
	Name		Min	M-A	M-A	M-A	OR		TOT	PF	FD			10	51	ns.	DA.		1st FG%	14-29	48.3%
	Sam Hauser			7-13	4-9	0-0	0	6	6	1	2	18	1	0	1	2	0	5	3PT%	5-9	55.6%
30	Jay Huff			2-10	1-3	2.2	3	4	7	2	2	7	0	1	0	1	2	7	FT%	8-9	88.9%
0	Kihei Clark			1-4	0-0	0-0	0	3	3	1	2	2	5	1	1	0	2	2	2nd FG%	9-28	32.1%
25	Trey Murphy	III G	29:05	3-9	2.5	4-4	1	5	6	1	3	12	2	2	3	0	0	15	3PT%	3-13	23.1%
25 53	Trey Murphy I Tomas Wolde	III C	29:05 14:40	3-9 1-3	2-5 1-3	4-4 0-0	1 0	5	6	1	3	12	2	1	3	0	0	15 10	SPT% FT%	3-13 0-0	23.1% 0%
25 53 2	Trey Murphy I Tomas Wolde Reece Beekm	III C Itensae C	29:05 14:40 27:53	3-9 1-3 2-3	2-5 1-3 0-0	4-4 0-0 0-0	1 0 0	5 2 0	6 2 0	1 1	3 0	12 3 4	1 4	1 0	3 2 0	0	0	15 10 10	SPT% FT% GM FG%	3-13 0-0 23-57	23.1% 0% 40.4%
25 53 2 4	Trey Murphy I Tomas Wolde Reece Beekm Justin McKoy	III C Itensae C nan	29:05 14:40 27:53 20:35	3-9 1-3 2-3 4-8	2-5 1-3 0-0 0-1	4-4 0-0 0-0 0-1	1 0 0 1	5 2 0 5	6 2 0 6	1 1 0	0 0 1	12 3 4 8	1 4 0	1 0 1	3 2 0 2	0 0	0 0 0	15 10 10 9	SPT% FT% GM FG% SPT%	3-13 0-0 23-57 8-22	23.1% 0% 40.4% 36.4%
25 53 2 4 13	Trey Murphy I Tomas Wolde Reece Beekm Justin McKoy Casey Morse	III G Itensae G nan	29:05 14:40 27:53 20:35 14:54	3-9 1-3 2-3 4-8 1-4	2-5 1-3 0-0 0-1 0-1	4-4 0-0 0-0 0-1 0-0	1 0 0 1 0	5 2 0 5	6 2 0 6	1 1 0 0	3 0 0 1 0	12 3 4 8 2	2 1 4 0	2 1 0 1 0	3 2 0 2 0	0 0 0 0 1	0 0 0	15 10 10 9 0	SPT% FT% GM FG% SPT% FT%	3-13 0-0 23-57 8-22 8-9	23.1% 0% 40.4% 36.4% 88.9%
25 53 2 4 13 22	Trey Murphy I Tomas Wolde Reece Beekm Justin McKoy Casey Morse Francisco Cal	III C Itensae C nan III	29:05 14:40 27:53 20:35 14:54 07:48	3-9 1-3 2-3 4-8 1-4 1-2	2-5 1-3 0-0 0-1 0-1 0-0	4-4 0-0 0-0 0-1 0-0 2-2	1 0 0 1 0 1	5 2 0 5 0 2	6 2 0 6 0 3	1 1 0 0 0	3 0 0 1 0 1	12 3 4 8 2 4	2 1 4 0 0	2 1 0 1 0	3 2 0 2 0 0	0 0 0 1 0	0 0 0 0	15 10 10 9 0 -1	SPT% FT% GM FG% SPT% FT%	3-13 0-0 23-57 8-22 8-9	23.1% 0% 40.4% 36.4% 88.9%
25 53 2 4 13 22 5	Trey Murphy I Tomas Wolde Reece Beekm Justin McKoy Casey Morse Francisco Cal Jayden Nixon	III G Itensae G nan III Maro	29:05 14:40 27:53 20:35 14:54 07:48 00:27	3-9 1-3 2-3 4-8 1-4 1-2 0-0	2-5 1-3 0-0 0-1 0-1 0-0 0-0	4-4 0-0 0-0 0-1 0-0 2-2 0-0	1 0 0 1 0 1 0	5 2 0 5 0 2 0	6 2 0 6 0 3	1 1 0 0 0 0 0	3 0 0 1 0 1 0	12 3 4 8 2 4 0	2 1 4 0 0 0	2 1 0 1 0 0 0 0	3 2 0 2 0 0 0	0 0 0 0 1 0 0	0 0 0 0 0 0	15 10 10 9 0 -1	SPT% FT% GM FG% SPT% FT%	3-13 0-0 23-57 8-22 8-9	23.1% 0% 40.4% 36.4% 88.9%
25 53 2 4 13 22 5	Trey Murphy I Tomas Wolde Reece Beekm Justin McKoy Casey Morsel Francisco Cal Jayden Nixon Chase Colem	III C Itensae C nan II Maro	29:05 14:40 27:53 20:35 14:54 07:48	3-9 1-3 2-3 4-8 1-4 1-2	2-5 1-3 0-0 0-1 0-1 0-0	4-4 0-0 0-0 0-1 0-0 2-2 0-0	1 0 0 1 0 0	5 0 5 0 2 0 0	6 2 0 6 0 3	1 1 0 0 0 0 1	3 0 0 1 0 1	12 3 4 8 2 4	2 1 4 0 0 0 0	2 1 0 1 0 0 0 0 0	3 2 0 2 0 0 0 0	0 0 0 0 1 0 0 0	0 0 0 0 0 0 0 0	15 10 10 9 0 -1 0	SPT% FT% GM FG% SPT% FT%	3-13 0-0 23-57 8-22 8-9	23.1% 0% 40.4% 36.4% 88.9%
25 53 2 4 13 22 5 12 24	Trey Murphy I Tomas Wolde Reece Beekm Justin McKoy Casey Morsel Francisco Cal Jayden Nixon Chase Colem Austin Katstra	III Contensae Co	29:05 14:40 27:53 20:35 14:54 07:48 00:27 00:27	3-9 1-3 2-3 4-8 1-4 1-2 0-0 1-1	2-5 1-3 0-0 0-1 0-1 0-0 0-0 0-0	4-4 0-0 0-0 0-1 0-0 2-2 0-0 0-0	1 0 0 1 0 0 0	5 0 5 0 2 0 0 0	6 2 0 6 0 3 0 0	1 1 0 0 0 0 1 0	3 0 0 1 0 1 0	12 3 4 8 2 4 0 2	2 1 4 0 0 0	2 1 0 1 0 0 0 0	3 2 0 2 0 0 0	0 0 0 0 1 0 0	0 0 0 0 0 0	15 10 10 9 0 -1 0	SPT% FT% GM FG% SPT% FT%	3-13 0-0 23-57 8-22 8-9	23.1% 0% 40.4% 36.4% 88.9%
25 53 2 4 13 22 5 12 24 11	Trey Murphy I Tomas Wolde Reece Beekm Justin McKoy Casey Morsel Francisco Cal Jayden Nixon Chase Colem Austin Katstra Malachi Poind	III Contensae Co	29:05 14:40 27:53 20:35 14:54 07:48 00:27 00:27	3-9 1-3 2-3 4-8 1-4 1-2 0-0 1-1	2-5 1-3 0-0 0-1 0-1 0-0 0-0 0-0	4-4 0-0 0-0 0-1 0-0 2-2 0-0	1 0 0 1 0 0 0 0	5 0 5 0 2 0 0	6 2 0 6 0 3 0	1 1 0 0 0 0 1	3 0 0 1 0 1 0 0 0	12 3 4 8 2 4 0 2	2 1 4 0 0 0 0 0	2 1 0 1 0 0 0 0 0 0 0	3 2 0 2 0 0 0 0 0	0 0 0 0 1 0 0 0 0	0 0 0 0 0 0 0 0 0	15 10 10 9 0 -1 0	SPT% FT% GM FG% SPT% FT%	3-13 0-0 23-57 8-22 8-9	23.1% 0% 40.4% 36.4% 88.9%
25 53 2 4 13 22 5 12 24 11 Tean	Trey Murphy I Tomas Wolde Reoce Beekm Justin McKoy Casey Morse Francisco Cal Jayden Nixon Chase Colem Austin Katstra Malachi Poind	III Contensae Co	29:05 14:40 27:53 20:35 14:54 07:48 00:27 00:27	3-9 1-3 2-3 4-8 1-4 1-2 0-0 1-1 0-0	2-5 1-3 0-0 0-1 0-1 0-0 0-0 0-0 0-0	4-4 0-0 0-0 0-1 0-0 2-2 0-0 0-0 0-0	1 0 0 1 0 0 0 0 2	5 2 0 5 0 2 0 0 0	6 2 0 6 0 3 0 0	1 1 0 0 0 0 1 0 0	3 0 1 0 1 0 0 0 0	12 3 4 8 2 4 0 2 0	2 1 4 0 0 0 0 0 0	2 1 0 1 0 0 0 0 0 0	3 2 0 2 0 0 0 0 0 0 0	0 0 0 0 1 0 0 0 0	0 0 0 0 0 0 0 0 0	15 10 10 9 0 -1 0 0 -2	SPT% FT% GM FG% SPT% FT%	3-13 0-0 23-57 8-22 8-9	23.1% 0% 40.4% 36.4% 88.9%
25 53 2 4 13 22 5 12 24 11	Trey Murphy I Tomas Wolde Reoce Beekm Justin McKoy Casey Morse Francisco Cal Jayden Nixon Chase Colem Austin Katstra Malachi Poind	III Contensae Co	29:05 14:40 27:53 20:35 14:54 07:48 00:27 00:27	3-9 1-3 2-3 4-8 1-4 1-2 0-0 1-1	2-5 1-3 0-0 0-1 0-1 0-0 0-0 0-0	4-4 0-0 0-0 0-1 0-0 2-2 0-0 0-0 0-0	1 0 0 1 0 0 0 0	5 2 0 5 0 2 0 0 0	6 2 0 6 0 3 0 0 0	1 1 0 0 0 0 1 0 0	3 0 0 1 0 1 0 0 0	12 3 4 8 2 4 0 2 0 0	2 1 4 0 0 0 0 0 0	2 1 0 1 0 0 0 0 0 0 2 8	3 2 0 2 0 0 0 0 0 0 0 9	0 0 0 0 0 0 0 0	0 0 0 0 0 0 0 0 0	15 10 10 9 0 -1 0 0 -2	SPT% FT% GM FG% SPT% FT%	3-13 0-0 23-57 8-22 8-9	23.1% 0% 40.4% 36.4% 88.9%
25 53 2 4 13 22 5 12 24 11 Tean	Trey Murphy I Tomas Wolde Reoce Beekm Justin McKoy Casey Morse Francisco Cal Jayden Nixon Chase Colem Austin Katstra Malachi Poind	III Contensae Conan III III III III III III III III III	29:05 3 14:40 27:53 20:35 14:54 07:48 00:27 00:27 00:27 00:13	3-9 1-3 2-3 4-8 1-4 1-2 0-0 1-1 0-0 23-57	2-5 1-3 0-0 0-1 0-1 0-0 0-0 0-0 0-0	4-4 0-0 0-0 0-1 0-0 2-2 0-0 0-0 0-0	1 0 0 1 0 0 0 0 2	5 2 0 5 0 2 0 0 0 0	6 2 0 6 0 3 0 0 0	1 1 0 0 0 0 1 0 0	3 0 1 0 1 0 0 0 0	12 3 4 8 2 4 0 2 0 0	2 1 4 0 0 0 0 0 0	2 1 0 1 0 0 0 0 0 0 2 8	3 2 0 2 0 0 0 0 0 0 0 9	0 0 0 0 0 0 0 0	0 0 0 0 0 0 0 0 0	15 10 10 9 0 -1 0 0 -2	SPT% FT% GM FG% SPT% FT%	3-13 0-0 23-57 8-22 8-9	23.1% 0% 40.4% 36.4% 88.9%
25 53 2 4 13 22 5 12 24 11 Tean	Trey Murphy I Tomas Wolds Reece Beekm Justin McKoy Casey Morse Francisco Cal Jayden Nixon Chase Colem Austin Katstra Malachi Poincin Is	III Contensae Co	29:05 3 14:40 27:53 20:35 14:54 07:48 00:27 00:27 00:27 00:13	3-9 1-3 2-3 4-8 1-4 1-2 0-0 1-1 0-0 23-57	2-5 1-3 0-0 0-1 0-1 0-0 0-0 0-0 0-0	4-4 0-0 0-0 0-1 0-0 2-2 0-0 0-0 0-0 8-9	1 0 0 1 0 1 0 0 0 0 2 8	5 2 0 5 0 2 0 0 0 0	6 2 0 6 0 3 0 0 0 0 0	1 1 0 0 0 0 1 0 0	3 0 0 1 0 1 0 0 0 0	12 3 4 8 2 4 0 2 0 0 0	2 1 4 0 0 0 0 0 0	2 1 0 1 0 0 0 0 0 0 2 8	3 2 0 2 0 0 0 0 0	0 0 0 0 1 0 0 0 0	0 0 0 0 0 0 0 0 0	15 10 10 9 0 -1 0 0 -2	SPT% FT% GM FG% SPT% FT%	3-13 0-0 23-57 8-22 8-9	23.1% 0% 40.4% 36.4% 88.9%
25 53 2 4 13 22 5 12 24 11 Tean	Trey Murphy I Tomas Wolde Reoce Beekm Justin McKoy Casey Morse Francisco Cal Jayden Nixon Chase Colem Austin Katstra Malachi Poind	III Contensae Co	29:05 3 14:40 27:53 20:35 14:54 07:48 00:27 00:27 00:27 00:13	3-9 1-3 2-3 4-8 1-4 1-2 0-0 1-1 0-0 23-57	2-5 1-3 0-0 0-1 0-1 0-0 0-0 0-0 0-0 0-0	4-4 0-0 0-0 0-1 0-0 2-2 0-0 0-0 0-0 0-0	1 0 0 1 0 0 0 0 0 2 8	5 2 0 5 0 2 0 0 0 0	6 2 0 6 0 3 0 0 0 0 0	1 1 1 0 0 0 0 1 0 0	3 0 0 1 0 1 0 0 0 0	12 3 4 8 2 4 0 2 0 0	2 1 4 0 0 0 0 0 0 0	2 1 0 1 0 0 0 0 0 0 2 8	3 2 0 2 0 0 0 0 0 0 0 0	0 0 0 0 0 1 0 0 0 0 0 0	0 0 0 0 0 0 0 0 0 0	15 10 10 9 0 -1 0 0 -2	SPT% FT% GM FG% SPT% FT%	3-13 0-0 23-57 8-22 8-9	23.1% 0% 40.4% 36.4% 88.9%
25 53 2 4 13 22 5 12 24 11 Tean	Trey Murphy I Tomas Wolds Resce Beskin Justin McKoy Casey Morse Francisco Cal Francisco Cal Jayden Nixon Chase Colem Austin Kalstra Malachi Poinc I I I I I I I I I I I I I I I I I I I	III Contensae Co	29:05 3 14:40 27:53 20:35 14:54 07:48 00:27 00:27 00:27 00:13	3-9 1-3 2-3 4-8 1-4 1-2 0-0 1-1 0-0 23-57	2-5 1-3 0-0 0-1 0-1 0-0 0-0 0-0 0-0 0-0 8-22	4-4 0-0 0-0 0-1 0-0 0-0 0-0 0-0 0-0 0-0	1 0 0 1 0 0 0 0 0 2 8	5 2 0 5 0 2 0 0 0 0	6 2 0 6 0 3 0 0 0 0 2 35	1 1 1 0 0 0 0 1 0 0 0	3 0 0 1 0 1 0 0 0 0	12 3 4 8 2 4 0 2 0 0 0 62	2 1 4 0 0 0 0 0 0 0 0 13	2 1 0 1 0 0 0 0 0 0 2 8 echr	3 2 0 2 0 0 0 0 0 0 0 0	0 0 0 0 1 0 0 0 0 0 0 0 0 0 0 0 0 0 0 0	0 0 0 0 0 0 0 0 0 0 0 0 0 0 0	15 10 10 9 0 -1 0 0 -2	SPT% FT% GM FG% SPT% FT%	3-13 0-0 23-57 8-22 8-9	23.1% 0% 40.4% 36.4% 88.9%
25 53 2 4 13 22 5 12 24 11 Tean Tota Bigg	Trey Murphy I Tomas Wolds Resce Beskin Justin McKoy Casey Morse Francisco Cal Francisco Cal Jayden Nixon Chase Colem Austin Kalstra Malachi Poinc I I I I I I I I I I I I I I I I I I I	ill Contensae Co	29:05 3 14:40 27:53 20:35 14:54 07:48 00:27 00:27 00:13	3-9 1-3 2-3 4-8 1-4 1-2 0-0 1-1 0-0 23-57	2-5 1-3 0-0 0-1 0-1 0-0 0-0 0-0 0-0 8-22	4-4 0-0 0-0 0-1 0-0 2-2 0-0 0-0 0-0 0-0 8-9	1 0 0 1 0 0 0 0 0 2 8 m	5 2 0 5 0 2 0 0 0 0 0 0 2 7	6 2 0 6 0 3 0 0 0 0 2 35	1 1 1 0 0 0 0 1 0 0 0 8	3 0 0 1 0 1 0 0 0 0	12 3 4 8 2 4 0 2 0 0 0	2 1 4 0 0 0 0 0 0 0 0 13	2 1 0 1 0 0 0 0 0 0 2 8	3 2 0 2 0 0 0 0 0 0 0 0	0 0 0 0 0 1 0 0 0 0 0 0	0 0 0 0 0 0 0 0 0 0 0 0 0 0 0	15 10 10 9 0 -1 0 0 -2	SPT% FT% GM FG% SPT% FT%	3-13 0-0 23-57 8-22 8-9	23.1% 0% 40.4% 36.4% 88.9%
25 53 2 4 13 22 5 12 24 11 Tean Tota Bigg	Trey Murphy I Tomas Wolds Resce Beekm Justin McKoy Casey Morse Francisco Cad Jayden Nixon Chase Colem Austin Katstra Malachi Poinc I I Sest lead Scoring Run	III Contensae Co	3 29:05 3 14:40 27:53 20:35 14:54 07:48 00:27 00:27 00:13 UV.	3-9 1-3 2-3 4-8 1-4 1-2 0-0 1-1 0-0 23-57	2-5 1-3 0-0 0-1 0-1 0-0 0-0 0-0 0-0 8-22 Point Turn Paint	4-4 0-0 0-0 0-1 0-0 2-2 0-0 0-0 0-0 0-0 8-9	1 0 0 1 0 0 0 0 0 2 8 m	5 2 0 5 0 2 0 0 0 0 0 0 2 7	6 2 0 6 0 3 0 0 0 0 2 35 MMIA 4 26	1 1 1 0 0 0 0 1 0 0 0 8	3 0 0 1 0 1 0 0 0 0	12 3 4 8 2 4 0 2 0 0 0 62	2 1 4 0 0 0 0 0 0 0 0 13	2 1 0 1 0 0 0 0 0 0 2 8 echr	3 2 0 2 0 0 0 0 0 0 0 0	0 0 0 0 1 0 0 0 0 0 0 0 0 0 0 0 0 0 0 0	0 0 0 0 0 0 0 0 0 0 0 0 0 0 0 0 0	15 10 10 9 0 -1 0 0 -2	SPT% FT% GM FG% SPT% FT%	3-13 0-0 23-57 8-22 8-9	23.1% 0% 40.4% 36.4%

												ne - F									Game II	unation: 2
									Coll												Gartie Di	
NC44	1								atsco C 21 Mer				Sies.									
	*							2000	2.1 0000								Officia	der Do	ın S	hows, Pat A	charme don	tin Porte
Boston Col	llege - 76		Re	cord: 4	-15 (2-1	1)																
				FG	3P	FT	Re	bou	nds	Fo	uls	TP	ΔS	TO		Blo	cks		П	Shooti	ing By P	eriod
NO. Nam	ne		Min	M-A	M-A	M-A	on	DR	TOT	PF	FD	ΤP	AS	то	ST	BS	BA	+/-	k	st FG%	11-28	39.3
0 Fred	derick Scott	F	21:15	3-11	2.5	3-4	0	8	8	3	3	11	2	1	0	1	1	0	Ш	3PT%	2-11	18.2
33 Jam	nes Karnik	C	26:47	3-6	0.0	9-9	2	3	5	3	5	15	1	1	0	0	1	-13	Ш	FT%	7-8	87.5
	kai Ashton-Langford	G	33:09	6-10	0-2	1-1	0	4	4	2	3	13	8	2	1	0	0	-3	2	nd FG%	15-34	44.
	Heath	G	38:48	4-16	2-10	0-0	1	3	4	2	1	10	2	3	0	0	1	-4	Ш	3PT%	7-15	46.7
	Marr Langford	G	32:25	2-6	0-0	2-4	3	4	7	2	2	6	0	0	0	0	3	-1	Ш	FT%	8-10	80
1 CJF	Felder		27:18	4-7	2.4	0-0	1	2	3	5	0	10	0	2	1	6	0	-4	G	M FG%	26-62	41.5
14 Kam	nari Williams		18:02	4-6	3-5	0-0	2	4	6	0	0	11	0	2	0	0	0	3	Ш	3PT%	9-26	34.1
32 Justi	tin Vander Baan		02:15	0.0	0.0	0-0	0	0	0	0	0	0	0	0	0	0	0	3	Ш	FT%	15-18	83.3
30 Sam	n Holtze		00:01	0-0	0-0	0-0	0	0	0	0	0	0	0	0	0	0	0	-1	1	Dead	Ball Reb	ounds:
Team							1	0	1			0		0								
													**	11								
Totals Miami - 80			Re		-16 (4-1	15-18 5)	10	28	38	17	14	76	13 Te		2 ical	7 Foul	6 ls::N	-4 ONE				
			Re					28 ebou			14 uls		Te	echn	ical	Foul		ONE	· ·	Shooti	ing By P	eriod
			Re	cord: 8	-16 (4-1	5)	R		ınds	Fc		TP		echn		Foul	ls::N			Shooti	ing By Pi	
NO. Nam	me ng Gak		Min 07:50	FG M-A	3P M-A	FT M-A	R	ebou on 4	nds TOT	Fc pr	ro 0	TP 0	AS 0	TO 1	ST 0	Blc ss	ls::N ocks na 0	+/- 0	1	** FG% 3PT%	14-34 2-11	41.3
NO. Nam 22 Den 3 Nysi	ne ng Gak nier Brooks	C	Min 07:50 36:00	FG M-A 0-1 8-11	3P M-A 0-1 0-0	5) FT M-A 0-0 5-8	Ri on 1	ebou pr 4 3	nds TOT 5	FC PF 0 4	ro 0 5	TP 0 21	AS 0 0	TO 1	ST 0 0	Blc as	ocks BA 0	+/- 0 5	ť	st FG%	14-34	41.3
NO. Nam 22 Den 3 Nysi 4 Eljat	ne ig Gak iier Brooks sh Olaniyi	C	Min 07:50 36:00 39:45	FG M-A 0-1 8-11 2-13	3P M-A 0-1 0-0 0-6	FT M-A 0-0 5-8 2-4	Ricon 1 1 2	pm 4 3 6	nds TOT 5 4 8	0 4 2	ro 0 5 2	TP 0 21 6	AS 0 0 1	TO 1 1 3	ST 0 0	Blc ss 0 3 1	ocks BA 0 1 5	+/- 0 5	ľ	** FG% 3PT%	14-34 2-11	41.: 18.: 8
NO. Nam 22 Den 3 Nysi 4 Eljal 15 Willie	me ig Gak iler Brooks th Otaniyi ie Herenton	CGG	Min 07:50 36:00 39:45 13:42	FG M-A 0-1 8-11 2-13 0-3	3P M-A 0-1 0-0 0-6 0-2	FT M-A 0-0 5-8 2-4 0-0	1 1 2 0	bou 4 3 6	nds 101 5 4 8	0 4 2 2	0 5 2	0 21 6	AS 0 0 1 0 1 0	TO 1 1 3 0	ST 0 0 1	Blo es 0 3 1	ocks BA 0 1 5	+/- 0 5 5	ľ	*1 FG% 3PT% FT%	14-34 2-11 4-5	41.3 18.3 8 44.1
NO. Nam 22 Den 3 Nysi 4 Eljal 15 Willie 23 Kam	ne ig Gak iler Brooks th Otaniyi ie Herenton neron McGusty	C	Min 07:50 36:00 39:45	FG M-A 0-1 8-11 2-13	3P M-A 0-1 0-0 0-6	5) FT M-A 0-0 5-8 2-4 0-0 5-5	1 1 2 0 0	bou 6 1 6	5 4 8 1 6	Fc pr 0 4 2 2 2	0 5 2 1	0 21 6 0 27	AS 0 0 1	TO 1 1 3	ST 0 0 1 0 2	Blc ss 0 3 1 0 0	ocks BA 0 1 5	+/- 0 5 0 6	ľ	SPT% FT% ad FG%	14-34 2-11 4-5 13-29	41.3 18.3 8 44.1 38.5
NO. Nam 22 Den 3 Nysi 4 Eljal 15 Willio 23 Kam 1 Anth	ne ng Gak sier Brooks sh Otaniyi ie Herenton neron McGusty hony Walker	CGG	Min 07:50 36:00 39:45 13:42 39:12 36:10	0-1 8-11 2-13 0-3 9-12 5-12	0-16 (4-1 3P M-A 0-1 0-0 0-6 0-2 4-7 1-3	FT M-A 0-0 5-8 2-4 0-0 5-5 6-7	1 1 2 0 0 2	2 about 4 3 6 1 6 5	5 4 8 1 6 7	Fc pr 0 4 2 2 2 2 2	0 5 2 1 3 5	TP 0 21 6 0 27	AS 0 0 1 0 5 4	TO 1 1 3 0 1	ST 0 0 1 0 2 2	Blc ss 0 3 1 0 0 2	0 1 5 0 1	+/- 0 5 5 0 6 3	2	97% 97% FT% 90% 97% 97% 97% 97%	14-34 2-11 4-5 13-29 5-13 15-21 27-63	41.2 18.2 80 44.8 38.5 71.4
NO. Nam 22 Den 3 Nysi 4 Eljal 15 Willie 23 Kam 1 Anth 2 Isaia	ne ig Gak iler Brooks th Otaniyi ie Herenton neron McGusty	CGG	Min 07:50 36:00 39:45 13:42 39:12	0-1 8-11 2-13 0-3 9-12	0-1 0-1 0-0 0-6 0-2 4-7	5) FT M-A 0-0 5-8 2-4 0-0 5-5	Rion 1 1 2 0 0 2	# 4 3 6 1 6 5	5 4 8 1 6	Fc pr 0 4 2 2 2	0 5 2 1	TP 0 21 6 0 27 17 9	AS 0 0 1 0 5	TO 1 1 3 0 1 1 0	ST 0 0 1 0 2	Blc ss 0 3 1 0 0	OCKS BA 0 1 5 0	+/- 0 5 0 6	2	# FG% 3PT% FT% and FG% 3PT% FT% IM FG% 3PT%	14-34 2-11 4-5 13-29 5-13 15-21 27-63 7-24	41.2 18.2 80 44.8 38.5 71.4 42.5 29.2
NO. Nam 22 Den 3 Nysi 4 Eljal 15 Willio 23 Kam 1 Anth	ne ng Gak sier Brooks sh Otaniyi ie Herenton neron McGusty hony Walker	CGG	Min 07:50 36:00 39:45 13:42 39:12 36:10	0-1 8-11 2-13 0-3 9-12 5-12	0-16 (4-1 3P M-A 0-1 0-0 0-6 0-2 4-7 1-3 2-5	5) FT M-A 0-0 5-8 2-4 0-0 5-5 6-7 1-2	1 1 2 0 0 2	# 3 6 1 6 5 1	5 4 8 1 6 7	Fc pr 0 4 2 2 2 2 2	0 5 2 1 3 5	TP 0 21 6 0 27	AS 0 0 1 0 5 4	TO 1 1 3 0 1	ST 0 0 1 0 2 2	Blc ss 0 3 1 0 0 2	0 1 5 0 1	+/- 0 5 5 0 6 3	2	# FG% 3PT% FT% and FG% 3PT% FT% IM FG% 3PT% FT%	14-34 2-11 4-5 13-29 5-13 15-21 27-63 7-24 19-26	41.2 18.2 80 44.8 71.4 42.5 29.2 73.1
NO. Nam 22 Den 3 Nysi 4 Eljal 15 Willie 23 Kam 1 Anth 2 Isaia	ne ng Gak sier Brooks sh Otaniyi ie Herenton neron McGusty hony Walker	CGG	Min 07:50 36:00 39:45 13:42 39:12 36:10	0-1 8-11 2-13 0-3 9-12 5-12	0-16 (4-1 3P M-A 0-1 0-0 0-6 0-2 4-7 1-3 2-5	FT M-A 0-0 5-8 2-4 0-0 5-5 6-7	Rion 1 1 2 0 0 2	sbou 1 08 1 6 1 6 5 1	5 4 8 1 6 7	Fc pr 0 4 2 2 2 2 2 2	0 5 2 1 3	TP 0 21 6 0 27 17 9	AS 0 0 1 0 5 4	TO 1 1 3 0 1 1 0	ST 0 0 1 0 2 2	Blc ss 0 3 1 0 0 2	0 1 5 0 1	+/- 0 5 5 0 6 3	2	# FG% 3PT% FT% and FG% 3PT% FT% IM FG% 3PT% FT%	14-34 2-11 4-5 13-29 5-13 15-21 27-63 7-24	41.2 18.2 80 44.8 71.4 42.5 29.2 73.1
NO. Nam 22 Den 3 Nysi 4 Eljal 15 Willie 23 Kam 1 Anth 2 Isain Team	ne ng Gak sier Brooks sh Otaniyi ie Herenton neron McGusty hony Walker	CGG	Min 07:50 36:00 39:45 13:42 39:12 36:10	0-1 8-11 2-13 0-3 9-12 5-12 3-11	0-16 (4-1 3P M-A 0-1 0-0 0-6 0-2 4-7 1-3 2-5	5) FT M-A 0-0 5-8 2-4 0-0 5-5 6-7 1-2	Riv 0 1 1 1 2 0 0 2 0 5	# 3 6 1 6 5 1	5 4 8 1 6 7	Fc pr 0 4 2 2 2 2 2 2	0 5 2 1 3 5	TP 0 21 6 0 27 17 9	AS 0 0 1 0 5 4 5 5	TO 1 1 3 0 1 1 0 7	ST 0 0 1 0 2 2 1 6	Blc ss 0 3 1 0 0 2 0	0 1 5 0 0 1 0 7	0 5 5 0 6 3	2	# FG% 3PT% FT% and FG% 3PT% FT% IM FG% 3PT% FT%	14-34 2-11 4-5 13-29 5-13 15-21 27-63 7-24 19-26	41.2 18.2 80 44.8 71.4 42.5 29.2 73.1
NO. Nam 22 Den 3 Nysi 4 Eljal 15 Willie 23 Kam 1 Anth 2 Isain Team	ne ng Gak sier Brooks sh Otaniyi ie Herenton neron McGusty hony Walker	CGG	Min 07:50 36:00 39:45 13:42 39:12 36:10	eord: 8 FG M-A 0-1 8-11 2-13 0-3 9-12 5-12 3-11	0-16 (4-1 3P M-A 0-1 0-0 0-6 0-2 4-7 1-3 2-5	5) FT M-A 0-0 5-8 2-4 0-0 5-5 6-7 1-2	Rivora 1 1 2 0 0 2 0 5 111	4 3 6 1 6 5 1 2	5 4 8 1 6 7 1 7	0 4 2 2 2 2 2 2	0 5 2 1 3 5 1	TP 0 21 6 0 27 17 9 0 80	AS 0 0 1 0 5 4 5 Te	TO 1 1 3 0 1 1 0 7	ST 0 0 1 0 2 2 1 6 ical	Blc ss 0 3 1 0 0 2 0 Foul	0 1 5 0 0 1 0 7 Is::N	+/+ 0 5 5 0 6 3 1	2	# FG% 3PT% FT% and FG% 3PT% FT% IM FG% 3PT% FT%	14-34 2-11 4-5 13-29 5-13 15-21 27-63 7-24 19-26	41.2 18.2 80 44.8 71.4 42.5 29.2 73.1
NO. Nam 22 Den 3 Nysi 4 Elial 15 Willia 1 Anth 2 Isaia Team	ing Gak sier Brooks th Otaniyi te Herenton neron McGusty thony Walker ah Wong	G G G	Min 07:50 36:00 39:45 13:42 39:12 36:10 27:21	eord: 8 FG M-A 0-1 8-11 2-13 0-3 9-12 5-12 3-11	0-16 (4-1 3P M-A 0-1 0-0 0-6 0-2 4-7 1-3 2-5	FT M-A 0-0 5-8 2-4 0-0 5-5 6-7 1-2 19-26 from	Rivora 1 1 2 0 0 2 0 5 111	4 3 6 1 6 5 1 2 28	5 4 8 1 6 7 1 7 39	Fc pr 0 4 2 2 2 2 2 2	0 5 2 1 3 5 1	TP 0 21 6 0 27 17 9 0 80	AS 0 0 0 1 0 5 4 5 Te by Pe	TO 1 1 3 0 1 1 0 0 7 schn	ST 0 0 1 0 2 2 1 6 ical	Blc es 0 3 1 0 0 2 0 Foul	0 1 5 0 0 1 0 7 Is::N	+/+ 0 5 5 0 6 3 1	2	# FG% 3PT% FT% and FG% 3PT% FT% IM FG% 3PT% FT%	14-34 2-11 4-5 13-29 5-13 15-21 27-63 7-24 19-26	41.2 18.2 80 44.8 71.4 42.5 29.2 73.1
NO. Nam 22 Den 3 Nysi 4 Elijal 123 Kam 1 Anth 2 Isain Team Totals	me ig Gak ier Brooks ih Olaniyi ie Herentan neron McGusty nony Walker ah Wong  BOS 2 (2 <sup>rd</sup> 3.4	C G G G G	Min 07:50 36:00 39:45 13:42 39:12 36:10 27:21	eord: 8 FG M-A 0-1 8-11 2-13 0-3 9-12 5-12 3-11 27-63	0-16 (4-1 3P M-A 0-1 0-0 0-6 0-2 4-7 1-3 2-5 1 7-24	FT M-A 0-0 5-8 2-4 0-0 5-5 6-7 1-2 19-26 from	Rivora 1 1 2 0 0 2 0 5 111	8bou 1 08 1 6 5 1 2 28	nds TOT 5 4 8 1 6 7 1 7 39	0 4 2 2 2 2 2 2 14	0 5 2 1 3 5 1	TP 0 21 6 0 27 17 9 0 80	AS 0 0 1 0 5 4 5 Te	TO 1 1 3 0 1 1 0 7	ST 0 0 1 0 2 2 1 6 ical	Blc ss 0 3 1 0 0 2 0 Foul	0 1 5 0 0 1 0 7 Is::N	+/+ 0 5 5 0 6 3 1	2	# FG% 3PT% FT% and FG% 3PT% FT% IM FG% 3PT% FT%	14-34 2-11 4-5 13-29 5-13 15-21 27-63 7-24 19-26	41.2 18.2 80 44.8 71.4 42.5 29.2 73.1
NO. Nam 22 Den 3 Nya 4 Elijal 15 Willie 23 Kam 1 Anth 2 Isain Team Totals	me g Gak g Gak sier Brooks h Olaniyi h Horenton he Herenton heron McGusty honony Walker ah Wong  BOS  BOS  2 (2 <sup>2/3</sup> 3.4 kring Run   11,12 <sup>2/3</sup> 3.4	C G G G G G G G G G G G G G G G G G G G	Min 07:50 36:00 39:45 13:42 39:12 36:10 27:21	cord: 8 FG M-A 0-1 8-11 2-13 0-3 9-12 5-12 3-11 27-63	1-16 (4-1 3P M-A 0-1 0-0 0-6 0-2 4-7 1-3 2-5 1 7-24 Points Turnov Paint	5) FT M-A 0-0 5-8 2-4 0-0 5-5 6-7 1-2 19-26 from	Rion 1 1 2 0 0 2 0 5	28 BOS 9	nds TOT 5 4 8 1 6 7 1 7 39	0 4 2 2 2 2 2 2 14	0 5 2 1 3 5 1	TP 0 21 6 0 27 17 9 0 80	AS 0 0 0 1 0 5 4 5 Te by Pe	TO 1 1 3 0 1 1 0 0 7 schn	ST 0 0 1 0 2 2 1 1 6 ical	Blc es 0 3 1 0 0 2 0 Foul	0 1 5 0 0 1 0 7 Is::N	+/+ 0 5 5 0 6 3 1	2	# FG% 3PT% FT% and FG% 3PT% FT% IM FG% 3PT% FT%	14-34 2-11 4-5 13-29 5-13 15-21 27-63 7-24 19-26	41.2 18.2 80 44.8 71.4 42.5 29.2 73.1
Miami - 80  NO. Nam 22 Den 23 Nysi 4 Elijal 15 Willi 2 Isain Team Totals  Biggest le Best Soot Lead Cha	me g Gak rier Brooks h Clariyi e Herenton neron McGusty honry Walker ah Wong  BOS 2 (2 <sup>rd</sup> 3-4 11(2 <sup>rd</sup> 3-4 anges	G G G G G G G	Min 07:50 36:00 39:45 13:42 39:12 36:10 27:21	PG MA 0-1 8-11 2-13 9-12 3-11 27-63	1-16 (4-1 3P M-A 0-1 0-0 0-6 0-2 4-7 1-3 2-5 1 7-24 Points Second	5) FT M-A 0-0 5-8 2-4 0-0 5-5 6-7 1-2 19-26 from	Rion 1 1 2 0 0 2 0 5	28 80S 9 28	nds 101 5 4 8 1 6 7 1 7 39 MIA 14 34 8	0 4 2 2 2 2 2 2 14	0 5 2 1 3 5 1	TP 0 21 6 0 27 17 9 0 80	AS 0 0 1 0 5 4 5 5 To by Pro 1st	TO 1 1 3 0 1 1 0 0 7 rechn	ST 0 0 1 0 2 2 1 1 6 ical	Blc ss 0 3 1 0 0 2 0 Foul Foul	0 1 5 0 0 1 0 7 Is::N	+/+ 0 5 5 0 6 3 1	2	# FG% 3PT% FT% and FG% 3PT% FT% IM FG% 3PT% FT%	14-34 2-11 4-5 13-29 5-13 15-21 27-63 7-24 19-26	41.2 18.2 80 44.8 71.4 42.5 29.2 73.1
NO. Nam 22 Den 3 Nya 4 Elijal 15 Willie 23 Kam 1 Anth 2 Isain Team Totals	me g Gak g Gak ier Brooks h Otaniyi h Herenton heron McGusty horony Walker ah Wong  BOS lead 2 (2 <sup>rd</sup> 3.4 anges anges ed	C G G G G G G G G G G G G G G G G G G G	Min 07:50 36:00 39:45 13:42 39:12 36:10 27:21	eerd: 8 FG M-A 0-1 8-11 2-13 0-3 9-12 5-12 3-11 27-63	1-16 (4-1 3P M-A 0-1 0-0 0-6 0-2 4-7 1-3 2-5 1 7-24 Points Turnov Paint	5) FT M-A 0-0 5-8 2-4 0-0 5-5 6-7 1-2 19-26 from	Rion 1 1 2 0 0 2 0 5	28 BOS 9	nds TOT 5 4 8 1 6 7 1 7 39	0 4 2 2 2 2 2 2	0 5 2 1 3 5 1	TP 0 21 6 0 27 17 9 0 80	AS 0 0 1 0 5 4 5 5 To by Pro 1st	TO 1 1 3 0 1 1 0 0 7 rechn	ST 0 0 0 1 0 2 2 1 1 6 ical	Blc ss 0 3 1 0 0 2 0 Foul Foul	0 1 5 0 0 1 0 7 Is::N	+/+ 0 5 5 0 6 3 1	2	# FG% 3PT% FT% and FG% 3PT% FT% IM FG% 3PT% FT%	14-34 2-11 4-5 13-29 5-13 15-21 27-63 7-24 19-26	41.2 18.2 80 44.8 71.4 42.5 29.2 73.1



#### Official Basketball Box Score - Final Miami at Pittsburgh

03/09/21 Greensboro Collseum, Greensboro 2021 New York Life ACC Men's Basketball Tournament



#### Official Basketball Box Score - Final Miami at Clemson

03/10/21 Greensboro Coliseum, Greensboro 2021 New York Life ACC Men's Basketball Tournament

Gaine Duration: 1.56	
	N
ie Al Desai Mark Schnur	

Miam	i - 79	Re	cord: 9-	16																	
			FG	3P	FT	Re	bou	nds	Fo	uls	Ŧ	AS	Τ0	СТ	Blo	cks	+/-		Shootin	ng By Pe	riod
NO.	Name	Min	M-A	M-A	M-A	OR	DR	TOT	PF	FD	IP	AS	10	ÐΙ	BS	ВА	+/-	1 <sup>st</sup>	FG%	15-31	48.4%
1	Anthony Walker F	39:05	6-14	0-1	2-2	4	5	9	3	2	14	4	1	1	1	2	8		3PT%	5-13	38.5%
3	Nysier Brooks C	32:53	4-5	0-0	4-5	3	3	6	1	4	12	2	2	3	1	0	8		FT%	5-6	83.3%
2	Isaiah Wong G	36:48	5-13	1-4	9-10	0	2	2	2	6	20	4	1	1	0	2	3	2 <sup>nd</sup>	FG%	11-29	37.9%
4	Elijah Olaniyi G	37:26	5-11	2-6	2-2	0	6	6	1	1	14	3	1	0	0	2	8		3PT%	0-7	0.0%
23	Kameron McGusty G	35:02	4-12	1-7	5-7	1	3	4	2	5	14	4	1	2	0	1	13		FT%	17-22	77.3%
22	Deng Gak	08:02	1-2	0-0	0-2	2	3	5	1	1	2	0	0	0	0	1	-4	GM	FG%	26-60	43.3%
15	Willie Herenton	10:44	1-3	1-2	0-0	0	0	0	0	0	3	0	0	0	0	0	-6		3PT%	5-20	25.0%
Tear	n					1	3	4			0		0						FT%	22-28	78.6%
Tota	is		26-60	5-20	22-28	11	25	36	10	19	79	17	6	7	2	8	6		Dead I	Rall Rebo	unds:3.0

#### Technical Fouls::NONE

Pittsb	urgh - 73		Re	cord: 10	1-12																
				FG	3P	FT	Re	bοι	ınds	Fo	uls	ΤP	40	то	СТ	Blo	cks	+/-	Shooti	ng By Pe	riod
NO.	Name		Min	M-A	M-A	M-A	OR	DR	TOT	PF	FD	IP	AS	10	31	BS	BA	+/-	1st FG%	15-32	46.9%
11	Justin Champagnie	F	30:09	5-20	1-8	0-2	5	5	10	2	3	11	1	2	0	3	1	-11	3PT%	6-14	42.9%
12	Abdoul Karim Coulibaly	F	22:38	0-1	0-0	0-2	0	0	0	3	1	0	0	1	0	1	0	-9	FT%	0-3	0%
24	William Jeffress	F	09:17	0-0	0-0	0-0	0	0	0	2	0	0	0	0	0	0	0	-8	2 <sup>nd</sup> FG%	14-29	48.3%
2	Femi Odukale	G	37:28	11-16	2-3	4-8	1	5	6	4	4	28	3	4	1	1	0	-8	3PT%	4-10	40.0%
22	Nike Sibande	G	39:07	9-15	5-8	1-2	0	6	6	3	2	24	2	4	0	0	1	-4	FT%	5-11	45.5%
0	Ithiel Horton		31:36	4-8	2-5	0-0	1	3	4	1	0	10	3	1	1	0	0	0	GM FG%	29-61	47.5%
21	Terrell Brown		10:42	0-1	0-0	0-0	0	3	3	4	0	0	0	1	1	3	0	4	3PT%	10-24	41.7%
3	Noah Collier		16:31	0-0	0-0	0-0	1	2	3	0	0	0	0	0	0	0	0	4	FT%	5-14	35.7%
31	Onyebuchi Ezeakudo		02:32	0-0	0-0	0-0	0	0	0	0	0	0	0	1	0	0	0	2	Dead	Ball Rebo	unds: 4, 1
Tear	n					•	4	1	5			0		0							
Tota	ls			29-61	10-24	5-14	12	25	37	19	10	73	9	14	3	8	2	-6			

#### Technical Fouls::NONE

	MIA	PIT							
			Points from	MIA	PIT	Period	l hv D	oriod (	Corina
Biggest lead	7 (1st 4:04)	6 (1 <sup>st</sup> 13:31)	Turnovers	22	6	renoc	<u> </u>		
	, ,	,	Turriovers		-		1st	2nd	TOT
Best Scoring Run	9(2 <sup>na</sup> 0:55)	9(1 <sup>st</sup> 13:31)	Paint	38	28				70
Lead Changes		13	Second Chance	11	14	MIA	40	39	79
Times Tied		7	Fast Breaks	19	4	PIT	36	37	73
Time with Lead	19:49	15:59	Bench	5	10	PII	30	3/	/3



#### Official Basketball Box Score - Final Miami at Georgia Tech

Game Time: 2:30 PM Game Duration: 1:59 Attendance: 2,820

	<b>744</b> 8		Re	cord: 10			1/21	Green	at Gensboro ACC M	Colis	eum,	Gree	nsboro	ment	Offic	ials: R	loger A	Ayers,	Clare	nce Armstr	Attend	ration: 1:59 lance: 2,820 ny Morrissey
				FG	3P	FT	Re	bou	ınds	Fo	uls	тр	AS	то	ет	Blo	cks	+/-		Shooti	ng By Pe	eriod
NO.	Name		Min	M-A	M-A	M-A	OR	DR	TOT	PF	FD	IP	AS	10	31	BS	ВА	+/-	1 <sup>s</sup>	t FG%	12-23	52.2%
1	Anthony Walker	F	21:59	1-6	0-2	0-0	0	4	4	2	1	2	2	2	1	1	0	-3		3PT%	0-5	0.0%
3	Nysier Brooks	С	36:24	6-11	0-0	7-10	2	4	6	0	7	19	1	1	1	2	1	-2		FT%	9-14	64.3%
2	Isaiah Wong	G	40:00	3-10	1-4	5-8	0	2	2	3	4	12	4	4	1	0	1	-4	2 <sup>n</sup>	d FG%	10-24	41.7%
4	Elijah Olaniyi	G	32:15	0-2	0-2	2-2	1	5	6	2	1	2	1	4	0	1	0	-2		3PT%	5-11	45.5%
23	Kameron McGusty	G	36:52	10-16	3-7	2-3	1	6	7	3	3	25	1	5	2	0	1	-5		FT%	8-10	80%
15	Willie Herenton		13:07	1-1	1-1	0-0	0	0	0	1	0	3	1	1	0	0	0	-3	GI	M FG%	22-47	46.8%
22	Deng Gak		19:23	1-1	0-0	1-1	0	5	5	1	2	3	0	1	0	1	0	-1		3PT%	5-16	31.3%
Tear	n						1	0	1			0		0						FT%	17-24	70.8%
Tota	le			22,47	5-16	17-24	5	26	31	12	18	66	10	18	5	5	3	-4		Dead	Rall Rehr	unds:4 0

																		٠ـ				
Geor	jia Tech - 70		Rec	ord: 16	-8																	
				FG	3P	FT	Re	bou	ınds	Fo	uls	TP	AS	Τ0	СТ	Blo	cks	+/-		Shooti	ng By Pe	eriod
NO.	Name		Min	M-A	M-A	M-A	OR	DR	TOT	PF	FD	IP	AS	10	31	BS	ВА	+/-	18	t FG%	11-28	39.3%
4	Jordan Usher	F	31:16	7-14	0-3	1-2	0	2	2	1	2	15	2	2	2	0	0	1		3PT%	4-9	44.4%
5	Moses Wright	F	24:56	3-9	1-1	0-0	1	5	6	5	0	7	1	3	0	0	1	-5		FT%	3-4	75%
12	Khalid Moore	F	33:42	3-5	0-1	0-0	2	3	5	3	0	6	0	0	1	3	0	-1	2 <sup>n</sup>	d FG%	17-30	56.7%
0	Michael Devoe	G	35:45	4-8	3-4	2-4	1	2	3	2	3	13	7	4	2	0	1	7		3PT%	3-6	50.0%
10	Jose Alvarado	G	35:03	5-10	1-3	2-4	0	3	3	2	3	13	4	2	3	0	1	7		FT%	4-8	50%
1	Kyle Sturdivant		07:53	2-4	1-1	0-0	0	0	0	2	2	5	0	0	0	0	0	4	GI	II FG%	28-58	48.3%
3	Bubba Parham		13:09	3-6	1-2	2-2	0	1	1	1	2	9	1	0	0	0	1	2		3PT%	7-15	46.7%
24	Rodney Howard		18:16	1-2	0-0	0-0	1	2	3	2	0	2	0	0	1	0	1	5		FT%	7-12	58.3%
Tear	n						2	5	7			0		0					_	Dead	Ball Rebo	ounds: 2, 0
Tota	ls			28-58	7-15	7-12	7	23	30	18	12	70	15	11	9	3	5	4				

#### Technical Fouls::NONE

	MIA	GaT	Points from	BALA	GaT	-				
Biggest lead	7 (2 <sup>nd</sup> 19:53)	o (and 7-10)				Pe	eriod	by P	eriod S	coring
•••	. ,	. ,	IUIIIOVEIS	9	16			1st	2nd	TOT
Best Scoring Run	9(2 <sup>nd</sup> 19:53)	7(2 <sup>nd</sup> 10:44)	Paint	30	38	T.				
Lead Changes	8	3	Second Chance	6	6	1	AIN	33	33	66
Times Tied	7		Fast Breaks	5	14	,	GaT	29	41	70
Time with Lead	14:25	21:06	Bench	6	16	1	aaı	25	41	70



Miam	i - 67	Red	cord: 10	-16																
			FG	3P	FT	Re	bou	nds	Fo	uls	ΤP	40	то	ст	Blo	cks	+/-	Shoot	ing By P	eriod
NO.	Name	Min	M-A	M-A	M-A	OR	DR	TOT	PF	FD	115	AS	10	31	BS	BA	+/-	1st FG%	14-25	56.0%
1	Anthony Walker F	34:13	6-12	2-4	1-2	2	4	6	3	4	15	2	5	3	1	0	2	3PT%	2-7	28.6%
3	Nysier Brooks C	29:46	3-6	0-0	0-0	2	3	5	1	2	6	1	2	1	0	1	-5	FT%	2-3	66.7%
2	Isaiah Wong G	38:58	8-14	1-4	3-3	0	6	6	1	4	20	2	2	1	0	1	2	2 <sup>nd</sup> FG%	15-29	51.7%
4	Elijah Olaniyi G	28:59	2-3	1-2	0-0	1	2	3	3	1	5	0	1	0	1	0	0	3PT%	3-6	50.0%
23	Kameron McGusty G	37:43	7-15	0-2	0-0	1	0	1	2	2	14	4	2	0	0	1	-3	FT%	2-2	100%
22	Deng Gak	16:01	2-3	0-0	0-0	0	4	4	1	1	4	0	0	1	1	0	9	GM FG%	29-54	53.7%
15	Willie Herenton	14:20	1-1	1-1	0-0	0	0	0	0	0	3	0	0	1	0	0	10	3PT%	5-13	38.5%
Tear	n					1	0	1			0		1					FT%	4-5	80.0%
Tota	ls		29-54	5-13	4-5	7	19	26	11	14	67	9	13	7	3	3	3	Dead	Ball Reb	ounds: 0, I

# 1st Fo% 14-25 56.0% 3PT% 2-7 28.6% FT% 2-3 66.7% 2nd Fo% 15-29 51.7% 3PT% 3-6 50.0% FT% 2-2 100% GM FG% 29-54 53.7% 3PT% 5-13 38.5% FT% 4-5 80.0%

							F 1 /6	4-0	00.076
9	13	7	3	3	3		Dead	Ball Rebo	unds: 0, 0
T	echr	nical	Fou	ls::N	ONE				
			DI.	al a			01		
	то	ет	RIO	cks	. /-		Snooti	ng By Pe	rioa
13	2	5	BS	ВА	<b>T</b> /-	1 <sup>st</sup>	FG%	12-23	52.2%
1	0	0	1	2	6		3PT%	8-11	72.7%
4	4	1	2	0	3	l	FT%	4-4	100%

2 <sup>nd</sup> FG%	11-26	42.3%
3PT%	4-12	33.3%
FT%	2-2	100%
GM FG%	23-49	46.9%
3PT%	12-23	52.2%
FT%	6-6	100.0%
Dead	Rall Roh	nunde: 1 0

lem:	son - 64		He	cord: 16	-7													
				FG	3P	FT	Re	bou	ınds	Fo	uls	TD	AS	ΤΛ.	СТ	Blo	cks	+/
NO.	Name		Min	M-A	M-A	M-A	OR	DR	TOT	PF	FD	IP	AS	10	51	BS	ВА	+/
5	Hunter Tyson	F 2	28:21	5-8	4-4	2-2	1	6	7	3	2	16	1	0	0	1	2	6
25	Aamir Simms	F 3	33:46	7-13	3-5	0-0	2	6	8	2	3	17	4	4	1	2	0	3
0	Clyde Trapp	G 3	30:28	4-5	2-2	0-0	0	1	1	2	1	10	3	4	0	0	0	-1
4	Nick Honor	G 2	23:27	2-8	1-4	0-0	0	1	1	4	0	5	2	0	2	0	1	1
12	Alex Hemenway	G 2	23:51	2-4	1-3	0-0	0	1	1	0	1	5	2	1	0	0	0	-6
15	John Newman III	(	06:23	0-0	0-0	0-0	0	0	0	1	0	0	1	1	0	0	0	8
2	Al-Amir Dawes	2	23:12	2-4	0-2	2-2	1	2	3	1	3	6	2	4	2	0	0	1
1	Jonathan Baehre	1	10:05	1-3	1-2	0-0	0	1	1	0	0	3	0	0	0	0	0	-1
24	PJ Hall	(	06:14	0-2	0-0	0-0	0	1	1	0	0	0	0	0	0	0	0	-6
3	Chase Hunter	1	12:39	0-2	0-1	2-2	0	0	0	0	1	2	0	0	0	0	0	0
10	Olivier-Maxence Prosper	(	01:34	0-0	0-0	0-0	0	0	0	1	0	0	0	0	0	0	0	-8
Tear	n				-	•	2	0	2			0		1				
Γota	ls			23-49	12-23	6-6	6	19	25	14	11	64	15	15	5	3	3	-3
Iota	IS			23-49	12-23	0-0	Ö	19	20	14	- 11	64	_	-	-	-	J Is:·N	L

Technical	Fouls::NONE

	MIA	CLE	Points from	МΙΔ	CLE				
Biggest lead	o (and z-ae)	9 (1 <sup>st</sup> 12:42)			-	Period	by P	eriod S	coring
	, ,	. ,	IUIIIOVEIS	9	10		1st	2nd	TOT
Best Scoring Run	10(1st 7:36)	7(2 <sup>nd</sup> 12:53)	Paint	40	18				
Lead Changes	1	1	Second Chance	3	5	MIA	32	35	67
Times Tied		5	Fast Breaks	9	4	01.5	36	00	64
Time with Lead	12:34	23:25	Bench	7	11	CLE	30	28	64



#### 2020-21 Miami (FL) Men's Basketball Player Highs Analysis All games

Page 1/4 as of Mar 11, 2021

Miami (FL) - Individual Game Highs

Miami (FL) - Individual Game Highs			
POINTS	30		Isaiah Wong vs Louisville (01/16/2021)
	29		Isaiah Wong vs Florida St. (02/24/2021)
	28		Isaiah Wong at Clemson (02/27/2021)
	27		Kameron McGusty vs Boston College (03/05/2021)
	25		Kameron McGusty vs Georgia Tech (N) (03/11/2021)
	25		Isaiah Wong vs Jacksonville (12/19/2020)
FIELD GOALS MADE	12		Isaiah Wong vs Louisville (01/16/2021)
	10		Kameron McGusty vs Georgia Tech (N) (03/11/2021)
	10		Isaiah Wong at Clemson (02/27/2021)
FIELD GOAL ATTEMPTS	20		Isaiah Wong vs Louisville (01/16/2021)
	19		Isaiah Wong vs FGCU (12/12/2020)
FIELD GOAL PERCENTAGE (min 5 made)	1.000	(5-5)	Nysier Brooks at Virginia Tech (12/29/2020)
The continue (mm s made)	.800	(8-10)	Elijah Olaniyi vs Duke (02/01/2021)
3 PT FG MADE	4	(0 10)	Kameron McGusty vs Boston College (03/05/2021)
STITOMADE	4		Isaiah Wong vs Florida St. (02/24/2021)
	4		Isaiah Wong at Wake Forest (01/30/2021)
	4		Matt Cross vs Louisville (01/16/2021)
	4		Matt Cross at Virginia Tech (12/29/2020)
3 PT FG ATTEMPTS	12		Isaiah Wong at Syracuse (01/19/2021)
3 FT FG ATTEMPTS	9		Isaiah Wong at Notre Dame (02/14/2021)
	9		Isaiah Wong at Virginia Tech (12/29/2020)
2 DT EC DEDCENTAGE (min 2 made)		(4 E)	
3 PT FG PERCENTAGE (min 2 made)	.800	(4-5)	Isaiah Wong vs Florida St. (02/24/2021)
	.750	(3-4)	Kameron McGusty at Wake Forest (01/30/2021)
FREE TUROWS MARE	.750	(3-4)	Matt Cross vs Clemson (01/02/2021)
FREE THROWS MADE	9		Isaiah Wong vs Pittsburgh (N) (03/09/2021)
	8		Nysier Brooks vs Georgia Tech (02/20/2021)
	8		Isaiah Wong vs Virginia Tech (02/06/2021)
EDEC TUD OW ATTEMPTS	8		Anthony Walker vs Jacksonville (12/19/2020)
FREE THROW ATTEMPTS	11		Isaiah Wong vs Purdue (12/08/2020)
	10		Nysier Brooks vs Georgia Tech (N) (03/11/2021)
	10		Isaiah Wong vs Pittsburgh (N) (03/09/2021)
	10		Nysier Brooks vs Georgia Tech (02/20/2021)
	10	(2.2)	Kameron McGusty vs Purdue (12/08/2020)
FREE THROW PERCENTAGE (min 3 made)	1.000	(8-8)	Anthony Walker vs Jacksonville (12/19/2020)
	1.000	(7-7)	Chris Lykes vs Stetson (12/04/2020)
	1.000	(6-6)	Kameron McGusty vs Florida St. (02/24/2021)
	1.000	(6-6)	Isaiah Wong at Florida St. (01/27/2021)
	1.000	(6-6)	Nysier Brooks at Boston College (01/12/2021)
	1.000	(6-6)	Isaiah Wong vs Clemson (01/02/2021)
	1.000	(5-5)	Kameron McGusty vs Boston College (03/05/2021)
	1.000	(5-5)	Isaiah Wong at Clemson (02/27/2021)
	1 000	/ / / / /	N ' D   N' ' ' T   (00/00/0001)
	1.000	(4-4)	Nysier Brooks vs Virginia Tech (02/06/2021)
	1.000	(4-4)	Matt Cross vs Louisville (01/16/2021)
	1.000 1.000	(4-4) (4-4)	Matt Cross vs Louisville (01/16/2021) Elijah Olaniyi vs North Carolina (01/05/2021)
	1.000 1.000 1.000	(4-4) (4-4) (4-4)	Matt Cross vs Louisville (01/16/2021) Elijah Olaniyi vs North Carolina (01/05/2021) Kameron McGusty vs North Florida (11/29/2020)
	1.000 1.000 1.000 1.000	(4-4) (4-4) (4-4) (3-3)	Matt Cross vs Louisville (01/16/2021) Elijah Olaniyi vs North Carolina (01/05/2021) Kameron McGusty vs North Florida (11/29/2020) Isaiah Wong vs Clemson (N) (03/10/2021)
	1.000 1.000 1.000 1.000 1.000	(4-4) (4-4) (4-4)	Matt Cross vs Louisville (01/16/2021) Elijah Olaniyi vs North Carolina (01/05/2021) Kameron McGusty vs North Florida (11/29/2020) Isaiah Wong vs Clemson (N) (03/10/2021) Anthony Walker vs North Carolina (01/05/2021)
REBOUNDS	1.000 1.000 1.000 1.000 1.000	(4-4) (4-4) (4-4) (3-3)	Matt Cross vs Louisville (01/16/2021) Elijah Olaniyi vs North Carolina (01/05/2021) Kameron McGusty vs North Florida (11/29/2020) Isaiah Wong vs Clemson (N) (03/10/2021) Anthony Walker vs North Carolina (01/05/2021) Nysier Brooks vs FGCU (12/12/2020)
REBOUNDS	1.000 1.000 1.000 1.000 1.000 15 12	(4-4) (4-4) (4-4) (3-3)	Matt Cross vs Louisville (01/16/2021) Elijah Olaniyi vs North Carolina (01/05/2021) Kameron McGusty vs North Florida (11/29/2020) Isaiah Wong vs Clemson (N) (03/10/2021) Anthony Walker vs North Carolina (01/05/2021) Nysier Brooks vs FGCU (12/12/2020) Nysier Brooks vs Virginia Tech (02/06/2021)
	1.000 1.000 1.000 1.000 1.000 15 12 12	(4-4) (4-4) (4-4) (3-3)	Matt Cross vs Louisville (01/16/2021) Elijah Olaniyi vs North Carolina (01/05/2021) Kameron McGusty vs North Florida (11/29/2020) Isaiah Wong vs Clemson (N) (03/10/2021) Anthony Walker vs North Carolina (01/05/2021) Nysier Brooks vs FGCU (12/12/2020) Nysier Brooks vs Virginia Tech (02/06/2021) Isaiah Wong vs Stetson (12/04/2020)
REBOUNDS	1.000 1.000 1.000 1.000 1.000 15 12 12 12	(4-4) (4-4) (4-4) (3-3)	Matt Cross vs Louisville (01/16/2021) Elijah Olaniyi vs North Carolina (01/05/2021) Kameron McGusty vs North Florida (11/29/2020) Isaiah Wong vs Clemson (N) (03/10/2021) Anthony Walker vs North Carolina (01/05/2021) Nysier Brooks vs FGCU (12/12/2020) Nysier Brooks vs Virginia Tech (02/06/2021) Isaiah Wong vs Stetson (12/04/2020) Harlond Beverly at Wake Forest (01/30/2021)
	1.000 1.000 1.000 1.000 1.000 15 12 12	(4-4) (4-4) (4-4) (3-3)	Matt Cross vs Louisville (01/16/2021) Elijah Olaniyi vs North Carolina (01/05/2021) Kameron McGusty vs North Florida (11/29/2020) Isaiah Wong vs Clemson (N) (03/10/2021) Anthony Walker vs North Carolina (01/05/2021) Nysier Brooks vs FGCU (12/12/2020) Nysier Brooks vs Virginia Tech (02/06/2021) Isaiah Wong vs Stetson (12/04/2020)



#### 2020-21 Miami (FL) Men's Basketball Player Highs Analysis All games

Page 2/4 as of Mar 11, 2021

Miami (FL) - Individual Game Highs

Miailii (FL) - iliuividuai Gaille nigiis		
STEALS	5	Earl Timberlake vs North Carolina (01/05/2021)
	4	Elijah Olaniyi vs Notre Dame (01/24/2021)
	4	Harlond Beverly vs Purdue (12/08/2020)
BLOCKED SHOTS	3	Nysier Brooks vs Boston College (03/05/2021)
	3	Anthony Walker vs Jacksonville (12/19/2020)
	3	Anthony Walker vs FGCU (12/12/2020)
TURNOVERS	7	Harlond Beverly vs Pittsburgh (12/16/2020)
	6	Harlond Beverly at Syracuse (01/19/2021)
FOULS	5	Nysier Brooks vs North Carolina (01/05/2021)
	4	Nysier Brooks vs Boston College (03/05/2021)
	4	Elijah Olaniyi at Clemson (02/27/2021)
	4	Elijah Olaniyi vs Virginia Tech (02/06/2021)
	4	Nysier Brooks vs Louisville (01/16/2021)
	4	Earl Timberlake at NC State (01/09/2021)
	4	Isaiah Wong at Virginia Tech (12/29/2020)
	4	Elijah Olaniyi vs Jacksonville (12/19/2020)
	4	Harlond Beverly vs Jacksonville (12/19/2020)
	4	Nysier Brooks vs Pittsburgh (12/16/2020)
	4	Anthony Walker vs FGCU (12/12/2020)



#### 2020-21 Miami (FL) Men's Basketball Team Game-by-Game All games

Page 1/1 as of Mar 11, 2021

				Total		3-Point	ers	Free the	ows		Rebo	unds	1							
Opponent	Date	Score		FG-FGA	PCT	3FG-FGA	PCT	FT-FTA	PCT	OFF	DEF	тот	AVG	PF	Α	то	BLK	STL	PTS	AVG
North Florida	11/29/2020	77-59	W	29-59	.492	5-16	.313	14-23	.609	10	37	47	47.0	11	18	16	6	11	77	77.0
Stetson	12/04/2020	82-60	W	28-64	.438	8-23	.348	18-23	.783	13	36	49	48.0	12	18	10	3	6	82	79.5
Purdue	12/08/2020	58-54	W	20-47	.426	1-17	.059	17-29	.586	7	26	33	43.0	14	12	13	5	7	58	72.3
FGCU	12/12/2020	62-66	L	25-59	.424	3-19	.158	9-13	.692	14	29	43	43.0	15	8	15	8	7	62	69.8
Pittsburgh	12/16/2020	55-70	L	17-52	.327	5-24	.208	16-31	.516	6	23	29	40.2	14	7	13	5	6	55	66.8
Jacksonville	12/19/2020	73-64	W	23-60	.383	6-20	.300	21-25	.840	19	30	49	41.7	20	9	16	5	4	73	67.8
at Virginia Tech	12/29/2020	78-80	L	30-56	.536	10-25	.400	8-10	.800	5	29	34	40.6	19	20	19	2	7	78	69.3
Clemson	01/02/2021	65-66	L	23-49	.469	7-17	.412	12-18	.667	9	26	35	39.9	13	17	16	3	7	65	68.8
North Carolina	01/05/2021	65-67	L	22-63	.349	3-16	.188	18-22	.818	12	27	39	39.8	17	9	14	7	14	65	68.3
at NC State	01/09/2021	64-59	W	22-48	.458	5-11	.455	15-20	.750	6	24	30	38.8	15	6	12	4	6	64	67.9
at Boston College	01/12/2021	62-84	L	24-53	.453	2-16	.125	12-18	.667	9	25	34	38.4	10	8	12	2	4	62	67.4
Louisville	01/16/2021	78-72	W	29-59	.492	8-20	.400	12-19	.632	12	26	38	38.3	13	15	12	1	3	78	68.3
at Syracuse	01/19/2021	57-83	L	22-56	.393	4-25	.160	9-13	.692	10	23	33	37.9	12	9	17	5	6	57	67.4
Notre Dame	01/24/2021	59-73	L	24-62	.387	3-22	.136	8-10	.800	8	20	28	37.2	13	9	10	3	11	59	66.8
at Florida St.	01/27/2021	59-81	L	20-54	.370	9-23	.391	10-17	.588	7	16	23	36.3	9	7	13	2	10	59	66.3
at Wake Forest	01/30/2021	54-66	L	22-51	.431	9-16	.563	1-8	.125	3	27	30	35.9	12	13	10	6	7	54	65.5
Duke	02/01/2021	77-75	W	31-59	.525	7-13	.538	8-13	.615	11	22	33	35.7	11	14	14	5	9	77	66.2
Virginia Tech	02/06/2021	76-80	Lot	24-58	.414	6-20	.300	22-26	.846	9	28	37	35.8	12	12	12	2	5	76	66.7
at Notre Dame	02/14/2021	61-71	L	22-68	.324	5-22	.227	12-21	.571	15	27	42	36.1	10	7	5	4	6	61	66.4
Georgia Tech	02/20/2021	60-87	L	20-51	.392	5-17	.294	15-21	.714	7	19	26	35.6	5	10	15	2	4	60	66.1
Florida St.	02/24/2021	71-88	L	24-70	.343	8-23	.348	15-19	.789	17	19	36	35.6	8	9	8	2	6	71	66.3
at Clemson	02/27/2021	58-66	L	22-50	.440	5-15	.333	9-10	.900	7	25	32	35.5	10	12	13	2	3	58	66.0
at Virginia	03/01/2021	51-62	L	20-52	.385	4-15	.267	7-8	.875	6	26	32	35.3	11	5	11	4	5	51	65.3
Boston College	03/05/2021	80-76	W	27-63	.429	7-24	.292	19-26	.731	11	28	39	35.5	14	15	7	6	6	80	65.9
vs Pittsburgh	03/09/2021	79-73	W	26-60	.433	5-20	.250	22-28	.786	11	25	36	35.5	10	17	6	2	7	79	66.4
vs Clemson	03/10/2021	67-64	W	29-54	.537	5-13	.385	4-5	.800	7	19	26	35.1	11	9	13	3	7	67	66.5
vs Georgia Tech	03/11/2021	66-70	L	22-47	.468	5-16	.313	17-24	.708	5	26	31	35.0	12	10	18	5	5	66	66.4
Total		1794		647-1524	.425	150-508	.295	350-500	.700	256	688	944	35.0	333	305	340	104	179	1794	66.4
Opponents		1916		722-1610	.448	248-656	.378	224-318	.704	245	691	936	34.7	420	401	331	112	188	1916	71.0

#### Miami (FL) Averages

Games Played	Points/ game	FG Pct	3FG Pct	FT Pct	Rebounds/ game	Assists/ game	Turnovers/ game	Assist/Turnover ratio	Steals/ game	Blocks/ game
27	66.4	42.5	29.5	70.0	35.0	11.3	12.6	0.9	6.6	3.9



#### 2020-21 Miami (FL) Men's Basketball Team High/Low Analysis All games

Page 1/4 as of Mar 11, 2021

Miami (FL) - Game Highs

Miami (FL) - Game Highs			
POINTS	82	<u> </u>	Stetson (12/04/2020)
	80		Boston College (03/05/2021)
	79		vs Pittsburgh (N) (03/09/2021)
	78		Louisville (01/16/2021)
	78		at Virginia Tech (12/29/2020)
FIELD GOALS MADE	31		Duke (02/01/2021)
	30		at Virginia Tech (12/29/2020)
FIELD GOAL ATTEMPTS	70		Florida St. (02/24/2021)
	68		at Notre Dame (02/14/2021)
FIELD GOAL PERCENTAGE	.537	(29-54)	vs Clemson (N) (03/10/2021)
	.536	(30-56)	at Virginia Tech (12/29/2020)
3 PT FG MADE	10		at Virginia Tech (12/29/2020)
	9		at Wake Forest (01/30/2021)
	9		at Florida St. (01/27/2021)
3 PT FG ATTEMPTS	25		at Syracuse (01/19/2021)
	25		at Virginia Tech (12/29/2020)
3 PT FG PERCENTAGE	.563	(9-16)	at Wake Forest (01/30/2021)
	.538	(7-13)	Duke (02/01/2021)
FREE THROWS MADE	22		vs Pittsburgh (N) (03/09/2021)
	22		Virginia Tech (02/06/2021)
FREE THROW ATTEMPTS	31		Pittsburgh (12/16/2020)
	29		Purdue (12/08/2020)
FREE THROW PERCENTAGE	.900	(9-10)	at Clemson (02/27/2021)
	.875	(7-8)	at Virginia (03/01/2021)
REBOUNDS	49		Jacksonville (12/19/2020)
	49		Stetson (12/04/2020)
ASSISTS	20		at Virginia Tech (12/29/2020)
	18		Stetson (12/04/2020)
	18		North Florida (11/29/2020)
STEALS	14		North Carolina (01/05/2021)
	11		Notre Dame (01/24/2021)
	11		North Florida (11/29/2020)
BLOCKED SHOTS	8		FGCU (12/12/2020)
	7		North Carolina (01/05/2021)
TURNOVERS	19		at Virginia Tech (12/29/2020)
	18		vs Georgia Tech (N) (03/11/2021)
FOULS	20		Jacksonville (12/19/2020)
	19		at Virginia Tech (12/29/2020)

### Individual Double-Doubles (as of Mar 11, 2021) All games

Harlond Beverly	11 pts, 11 reb; NORTH FLORIDA, 11/29/20
Nysier Brooks	13 pts, 15 reb; FGCU, 12/12/20
Nysier Brooks	10 pts, 12 reb; #16 VIRGINIA TECH, 02/06/21
Elijah Olaniyi	15 pts, 10 reb; #16/18 LOUISVILLE, 01/16/21
Anthony Walker	12 pts, 10 reb; PITTSBURGH, 12/16/20
Anthony Walker	18 pts, 10 reb; JACKSONVILLE, 12/19/20
Anthony Walker	14 pts, 10 reb; at Notre Dame, 02/14/21
Anthony Walker	13 pts, 10 reb; at Clemson, 02/27/21
Isaiah Wong	17 pts, 12 reb; STETSON, 12/04/20



#### 2020-21 Miami (FL) Men's Basketball Season Schedule/Results & Leaders All games

Page 1/2 as of Mar 11, 2021

#### **Game Records**

Record	Overall	Home	Away	Neutral
ALL GAMES	10-17	7-8	1-8	2-1
CONFERENCE	4-15	3-7	1-8	0-0
NON-CONFERENCE	6-2	4-1	0-0	2-1

#### **Team Results**

Date Opponent Score					High Points	High Rebounds
11/29/2020	North Florida	W	77-59	0	(20) WONG, Isaiah	(11) BEVERLY, Harlond
12/04/2020	Stetson	W	82-60	0	(20) LYKES, Chris	(12) WONG, Isaiah
12/08/2020	Purdue	W	58-54	0	(18) MCGUSTY, Kameron	(9) BEVERLY, Harlond
12/12/2020	FGCU	L	62-66	0	(20) WONG, Isaiah	(15) BROOKS, Nysier
12/16/2020	Pittsburgh	L	55-70	0	(21) WONG, Isaiah	(10) WALKER, Anthony
12/19/2020	Jacksonville	W	73-64	0	(25) WONG, Isaiah	(10) WALKER, Anthony
12/29/2020	at Virginia Tech	L	78-80	250	(16) WONG, Isaiah	(9) BEVERLY, Harlond
	'				(16) CROSS, Matt	
01/02/2021	Clemson	L	65-66	0	(13) WONG, Isaiah	(8) TIMBERLAKE, Earl
01/05/2021	North Carolina	L	65-67	0	(12) TIMBERLAKE, Earl	(6) BROOKS, Nysier
01/09/2021	at NC State	W	64-59	0	(24) WONG, Isaiah	(9) WONG, Isaiah
01/12/2021	at Boston College	L	62-84	0	(14) BROOKS, Nysier	(8) TIMBERLAKE, Earl
	-	•			(14) OLANIYI, Elijah	
01/16/2021	Louisville	W	78-72	0	(30) WONG, Isaiah	(11) BROOKS, Nysier
01/19/2021	at Syracuse	L	57-83	0	(16) WONG, Isaiah	(6) BROOKS, Nysier
01/24/2021	Notre Dame	L	59-73	0	(20) MCGUSTY, Kameron	(5) GAK, Deng
						(5) OLANIYI, Elijah
01/27/2021	at Florida St.	L	59-81	2825	(21) WONG, Isaiah	(5) BROOKS, Nysier
01/30/2021	at Wake Forest	L	54-66	82	(17) MCGUSTY, Kameron	(7) WONG, Isaiah
		•				(7) WALKER, Anthony
02/01/2021	Duke	W	77-75	0	(21) OLANIYI, Elijah	(7) OLANIYI, Elijah
02/06/2021	Virginia Tech	Lot	76-80	0	(19) OLANIYI, Elijah	(12) BROOKS, Nysier
					(19) WONG, Isaiah	
02/14/2021	at Notre Dame	L	61-71	114	(17) WONG, Isaiah	(10) BROOKS, Nysier
						(10) WALKER, Anthony
02/20/2021	Georgia Tech	L	60-87	0	(18) OLANIYI, Elijah	(7) OLANIYI, Elijah
02/24/2021	Florida St.	L	71-88	0	(29) WONG, Isaiah	(7) WALKER, Anthony
02/27/2021	at Clemson	L	58-66	1876	(28) WONG, Isaiah	(10) WALKER, Anthony
03/01/2021	at Virginia	L	51-62	0	(14) MCGUSTY, Kameron	(10) WALKER, Anthony
03/05/2021	Boston College	W	80-76	0	(27) MCGUSTY, Kameron	(8) OLANIYI, Elijah
03/09/2021	vs Pittsburgh	W	79-73	0	(20) WONG, Isaiah	(9) WALKER, Anthony
03/10/2021	vs Clemson	W	67-64	2820	(20) WONG, Isaiah	(6) WONG, Isaiah
						(6) WALKER, Anthony
03/11/2021	vs Georgia Tech	L	66-70	2820	(25) MCGUSTY, Kameron	(7) MCGUSTY, Kameron



#### 2020-21 Miami (FL) Men's Basketball Combined Team Statistics In Conference games

Page 1/1 as of Mar 06, 2021

**Game Records** Record ALL GAMES Overall Neutral Home Away 3-7 3-7 1-8 1-8 4-15 0-0 CONFERENCE 4-15 0-0 NON-CONFERENCE 0-0 0-0 0-0 0-0

Score by Periods				
Team	1st	2nd	ОТ	тот
Miami (FL)	543	685	2	1230
Opponents	665	735	6	1406

Tea	m Box	Score

No	Player				Total		3-Poi	nt	F-Thr	ow		Rebo	unds	i								
140.	riayei	GP-GS	MIN	AVG	FG-FGA	FG%	3FG-FGA	3FG%	FT-FTA	FT%	OFF	DEF	TOT	AVG	PF	DQ	Α	TO	BLK	STL	PTS	AVG
2	WONG, Isaiah	19-18	665:59	35.1	104-249	.418	40-105	.381	69-84	.821	11	74	85	4.5	31	0	46	33	9	20	317	16.7
23	MCGUSTY, Kameron	13-11	456:32	35.1	63-145	.434	17-49	.347	28-32	.875	5	44	49	3.8	11	0	37	33	1	18	171	13.2
4	OLANIYI, Elijah	17-14	565:26	33.3	72-170	.424	18-69	.261	33-49	.673	24	68	92	5.4	33	0	15	30	7	19	195	11.5
1	WALKER, Anthony	18-12	470:30	26.1	61-150	.407	12-47	.255	36-53	.679	21	59	80	4.4	34	0	15	30	13	11	170	9.4
13	TIMBERLAKE, Earl	6-3	165:12	27.5	19-44	.432	1-5	.200	14-21	.667	10	20	30	5.0	18	0	15	19	4	11	53	8.8
3	BROOKS, Nysier	19-17	506:54	26.7	48-92	.522	0-4	.000	31-50	.620	43	58	101	5.3	45	1	16	23	16	9	127	6.7
33	CROSS, Matt	9-5	229:51	25.5	19-46	.413	16-37	.432	6-6	1.000	3	19	22	2.4	14	0	15	14	4	9	60	6.7
5	BEVERLY, Harlond	14-12	399:17	28.5	37-113	.327	5-31	.161	10-27	.370	2	47	49	3.5	18	0	41	36	4	19	89	6.4
22	GAK, Deng	18-2	254:16	14.1	18-37	.486	1-2	.500	0-1	.000	13	36	49	2.7	19	0	3	10	9	7	37	2.1
15	HERENTON, Willie	12-1	103:45	8.6	4-27	.148	2-15	.133	1-7	.143	3	6	9	0.8	5	0	1	0	0	2	11	0.9
10	GKOGKOS, Filippos	4-0	07:18	1.8	0-1	.000	0-0	.000	0-0	.000	1	0	1	0.3	0	0	0	0	0	0	0	0.0
Tea	m										34	29	63					5				
Tot	al	19	3825		445-1074	.414	112-364	.308	228-330	.691	170	460	630	33.2	228	1	204	233	67	125	1230	64.7
Op	ponents	19	3825		531-1142	.465	169-440	.384	175-234	.748	177	510	687	36.2	278	2	291	221	84	136	1406	74.0

#### **Team Statistics**

	MIAMI	OPI
Scoring	1230	1406
Points per game	64.7	74.0
Scoring margin	-9.3	
Field goals-att	445-1074	531-1142
Field goal pct	.414	.465
3 point fg-att	112-364	169-440
3-point FG pct	.308	.384
3-pt FG made per game	5.9	8.9
Free throws-att	228-330	175-234
Free throw pct	.691	.748
F-Throws made per game	12.0	9.2
Rebounds	630	687
Rebounds per game	33.2	36.2
Rebounding margin	-3.0	
Assists	204	291
Assists per game	10.7	15.3
Turnovers	233	221
Turnovers per game	12.3	11.6
Turnover margin	-0.6	
Assist/turnover ratio	0.9	1.3
Steals	125	136
Steals per game	6.6	7.2
Blocks	67	84
Blocks per game	3.5	4.4
Winning streak	1	
Home win streak	1	
Attendance	0	5147
Home games-Avg/Game	10-0	9-572
Neutral site-Avg/Game	-	0-0

#### **Team Results**

Date	Opponent		Score	Att.
12/16/2020	Pittsburgh	L	55-70	0
12/29/2020	at Virginia Tech	L	78-80	250
01/02/2021	Clemson	L	65-66	0
01/05/2021	North Carolina	L	65-67	0
01/09/2021	at NC State	w	64-59	0
01/12/2021	at Boston College	L	62-84	0
01/16/2021	Louisville	w	78-72	0
01/19/2021	at Syracuse	L	57-83	0
01/24/2021	Notre Dame	L	59-73	0
01/27/2021	at Florida St.	L	59-81	2825
01/30/2021	at Wake Forest	L	54-66	82
02/01/2021	Duke	W	77-75	0
02/06/2021	Virginia Tech	Lot	76-80	0
02/14/2021	at Notre Dame	L	61-71	114
02/20/2021	Georgia Tech	L	60-87	0
02/24/2021	Florida St.	L	71-88	0
02/27/2021	at Clemson	L	58-66	1876
03/01/2021	at Virginia	L	51-62	0
03/05/2021	Boston College	w	80-76	0



#### 2020-21 Miami (FL) Men's Basketball **Combined Team Statistics** All games

Page 1/1 as of Mar 11, 2021

**Game Records** 

Overall	Home	Away	Neutral
10-17	7-8	1-8	2-1
4-15	3-7	1-8	0-0
6-2	4-1	0-0	2-1
	10-17 4-15	10-17 7-8 4-15 3-7	10-17 7-8 1-8 4-15 3-7 1-8

Score by Periods				
Team	1st	2nd	ОТ	тот
Miami (FL)	809	983	2	1794
Opponents	913	997	6	1916

Taam	Rav	Score

ıea	m box Score																					
N.	Dlaver				Total		3-Poi	nt	F-Thro	w		Rebo	ounds	3								
NO.	Player	GP-GS	MIN	AVG	FG-FGA	FG%	3FG-FGA	3FG%	FT-FTA	FT%	OFF	DEF	TOT	AVG	PF	DQ	Α	то	BLK	STL	PTS	AVG
2	WONG, Isaiah	27-26	957:40	35.5	155-360	.431	50-144	.347	102-127	.803	22	107	129	4.8	44	0	64	48	13	30	462	17.1
00	LYKES, Chris	2-2	56:42	28.4	8-22	.364	5-11	.455	10-11	.909	0	8	8	4.0	4	0	11	3	1	4	31	15.5
23	MCGUSTY, Kameron	20-18	663:24	33.2	98-220	.445	24-75	.320	46-56	.821	10	65	75	3.8	20	0	56	49	1	25	266	13.3
4	OLANIYI, Elijah	21-18	684:11	32.6	80-190	.421	21-80	.263	39-55	.709	26	81	107	5.1	43	0	19	38	9	19	220	10.5
1	WALKER, Anthony	26-16	689:29	26.5	91-214	.425	15-64	.234	52-73	.712	29	93	122	4.7	52	0	27	47	22	19	249	9.6
13	TIMBERLAKE, Earl	7-3	190:43	27.2	22-49	.449	2-7	.286	19-27	.704	11	24	35	5.0	21	0	17	23	4	12	65	9.3
3	BROOKS, Nysier	27-25	741:49	27.5	75-145	.517	0-5	.000	50-78	.641	64	92	156	5.8	60	1	21	37	26	17	200	7.4
33	CROSS, Matt	14-9	369:38	26.4	35-78	.449	20-50	.400	7-8	.875	15	34	49	3.5	22	0	20	21	7	11	97	6.9
5	BEVERLY, Harlond	19-15	545:23	28.7	51-154	.331	7-47	.149	19-47	.404	6	80	86	4.5	32	0	62	52	6	29	128	6.7
22	GAK, Deng	25-2	348:37	13.9	25-54	.463	1-4	.250	3-7	.429	19	59	78	3.1	25	0	5	12	14	8	54	2.2
15	HERENTON, Willie	17-1	149:20	8.8	7-35	.200	5-21	.238	1-7	.143	3	6	9	0.5	6	0	3	1	0	3	20	1.2
14	MILLER, Rodney	5-0	20:45	4.2	0-2	.000	0-0	.000	2-4	.500	2	0	2	0.4	4	0	0	2	1	2	2	0.4
10	GKOGKOS, Filippos	4-0	07:18	1.8	0-1	.000	0-0	.000	0-0	.000	1	0	1	0.3	0	0	0	0	0	0	0	0.0
Tea	m										48	39	87					7				
Tot	al	27	5425		647-1524	.425	150-508	.295	350-500	.700	256	688	944	35.0	333	1	305	340	104	179	1794	66.4
Op	ponents	27	5425		722-1610	.448	248-656	.378	224-318	.704	245	691	936	34.7	420	8	401	331	112	188	1916	71.0

#### **Team Statistics**

	MIAMI	OPP
Scoring	1794	1916
Points per game	66.4	71.0
Scoring margin	-4.5	-
Field goals-att	647-1524	722-1610
Field goal pct	.425	.448
3 point fg-att	150-508	248-656
3-point FG pct	.295	.378
3-pt FG made per game	5.6	9.2
Free throws-att	350-500	224-318
Free throw pct	.700	.704
F-Throws made per game	13.0	8.3
Rebounds	944	936
Rebounds per game	35.0	34.7
Rebounding margin	+0.3	-
Assists	305	401
Assists per game	11.3	14.9
Turnovers	340	331
Turnovers per game	12.6	12.3
Turnover margin	-0.3	-
Assist/turnover ratio	0.9	1.2
Steals	179	188
Steals per game	6.6	7.0
Blocks	104	112
Blocks per game	3.9	4.1
Winning streak	0	-
Home win streak	1	-
Attendance	0	5147
Home games-Avg/Game	15-0	9-572
Neutral site-Avg/Game	-	3-1880

#### **Team Results**

Date	Opponent		Score	Att.
11/29/2020	North Florida	W	77-59	0
12/04/2020	Stetson	W	82-60	0
12/08/2020	Purdue	W	58-54	0
12/12/2020	FGCU	L	62-66	0
12/16/2020	Pittsburgh	L	55-70	0
12/19/2020	Jacksonville	W	73-64	0
12/29/2020	at Virginia Tech	L	78-80	250
01/02/2021	Clemson	L	65-66	0
01/05/2021	North Carolina	L	65-67	0
01/09/2021	at NC State	W	64-59	0
01/12/2021	at Boston College	L	62-84	0
01/16/2021	Louisville	W	78-72	0
01/19/2021	at Syracuse	L	57-83	0
01/24/2021	Notre Dame	L	59-73	0
01/27/2021	at Florida St.	L	59-81	2825
01/30/2021	at Wake Forest	L	54-66	82
02/01/2021	Duke	w	77-75	0
02/06/2021	Virginia Tech	Lot	76-80	0
02/14/2021	at Notre Dame	L	61-71	114
02/20/2021	Georgia Tech	L	60-87	0
02/24/2021	Florida St.	L	71-88	0
02/27/2021	at Clemson	L	58-66	1876
03/01/2021	at Virginia	L	51-62	0
03/05/2021	Boston College	W	80-76	0
03/09/2021	vs Pittsburgh	W	79-73	0
03/10/2021	vs Clemson	W	67-64	2820
03/11/2021	vs Georgia Tech	L	66-70	2820