2021-22 WOMEN'S BASKETBALL

GAME INFO

Date: Sunday, Dec. 12, 2021 Time: 1 p.m. EST Location: Coral Gables, Fla. Arena: Watsco Center Live Stats: miami.statbroadcast.com Television: ACCNX Radio: WVUM 90.5 Series: 1-0 at Miami: 1-0 at RMU: N/A Neutral: N/A Last Meeting: 56-45, Miami (1/3/83)

SCHEDULE (H: 6-0, A: 0-1, N: 0-2)

	OPPONENT	TV TIM	E/RESULT
Nove 9 12 14 18 25 27	JACKSON STATE BETHUNE-COOKMAN STETSON FAU vs. Washington State\$ vs. #4/6 Indiana\$	ACCNX ACCNX ACCNX ACCN FloHoops FloHoops	W, 72-67 W, 55-43 W, 54-39 W, 56-46 L, 62-47 L, 53-51
Dece 2 5 6 12 19 21	mber at #8 Maryland [^] TULANE@ ARK-PINE BLUFF@ ROBERT MORRIS DUKE NORTH FLORIDA	BTN ACCNX ACCNX ACCNX ACCN ACCNX	L, 82-74 W, 70-63 W, 78-65 1 p.m. 12 p.m. 7 p.m.
Janua 2 6 9 13 16 20 23 23 27 30	at Virginia WAKE FOREST LOUISVILLE at Clemson GEORGIA TECH at Florida State at Boston College NC STATE at Wake Forest	ACCN ACCNX ACCN ACCNX ACCN RSN RSN ACCNX RSN	2 p.m. 7 p.m. 7 p.m. 7 p.m. 2 p.m. 8 p.m. 2 p.m. 7 p.m. 2 p.m.
* - ACC (^ - Big Te \$ - Baha	SÝRACUSE at North Carolina at Notre Dame FLORIDA STATE PITTSBURGH at Georgia Tech at Virginia Tech CLEMSON APS - home game	ACCNX ACCN RSN ACCN ACCNX RSN ACCNX	7 p.m. 12 p.m. 6 p.m. 12 p.m. 6 p.m. 2 p.m. 6 p.m. 4 ³⁰ p.m.

ATHLETIC COMMUNICATIO

WBB Contact: Megan Barnes Email: meganbarnes@miami.edu Office Phone: 305-284-6797 Cell Phone: 630-651-8801

THE MATCHUP

Record at UM: 308-201 Career Record: 384-246 Record vs. RMU: N/A

Robert Morris (3-5, 1-3 NEC)

Head Coach: Charlie Buscaglia (Manhattan '03) Record at RMU: 98-55 Career Record: 98-55 Record vs. UM: N/A

MI HURRICANES

-VS-

BY THE NUMBERS

1	Two Canes, Ja'Leah Williams (2nd) and Lashae Dwyer (7th), rank in the top 10 in the ACC in steals.
6	Miami is undefeated (6-0) at home this season, one of seven ACC teams to stay perfect at home so far.
8	The Canes are 8-0 all-time against teams from the Northeast Conference.
17	Kelsey Marshall ranks 17th in the nation in 3-point field goals per game at 3.2.
42	Miami's 42 points in the paint against Arkansas-Pine Bluff are the most by the Canes this season.

HEAD-TO-HEAD

Miami		RMU
61.9	Points/Game	54.4
37.3	Field-Goal %	37.8
27.9	3-Point %	30.0
66.7	Free-Throw %	63.2
38.2	Rebounds/Game	31.3
13.4	Assists/Game	10.9
3.4	Blocks/Game	1.0
10.1	Steals/Game	6.9
57.8	Scoring Defense	56.1
38.2	FG% Defense	38.9
26.8	3FG% Defense	28.3
+1.3	Rebound Margin	-3.6
0.8	AST-TO Ratio	0.7

PROBABLE STARTERS (FROM LAST GAME)

Miami Hurricanes

No.	Player	Pos.	Yr.	Ht.	Hometown	PPG	RPG	APG	FG%	3FG%	FT%
12	Ja'Leah Williams	G	Fr.	5-10	Pompano Beach, Fla.	6.2	3.4	1.9	.457	.083	.565
20	Kelsey Marshall	G	Sr.	5-9	Davie, Fla.	15.6	3.8	3.0	.378	.387	.789
21	Lola Pendande	F	Jr.	6-4	Almeria, Spain	7.8	5.4	0.8	.566	.000	.625
25	Karla Erjavec	G	Sr.	5-10	Zagreb, Croatia	8.0	2.8	2.3	.373	.355	.786
35	Naomi Mbandu	F	Jr.	6-2	Tarbes, France	5.4	4.4	1.6	.364	.143	.700
Ro	bert Morris Colo	<u>nials</u>									

No. Player

12

22

24

35

43

Player	Pos.	Yr.	Ht.	Hometown	PPG	RPG	APG	FG%	3FG%	FT%
Nina Augustin	G	Gr.	5-6	Helsinki, Finland	5.1	1.9	3.0	.311	.300	1.000
Esther Castedo	G	Sr.	5-7	Lugo, Spain	11.4	3.6	2.3	.446	.351	.571
Sol Castro	F	So.	6-1	Rio Colorado, Argentina	a 8.8	4.6	1.1	.415	.250	.536
Simone Morris	F	Fr.	5-10	Carson, Calif.	4.4	1.4	0.6	.310	.294	.800
Ashya Klopfenstein	С	Jr.	6-1	Howe, Ind.	6.1	5.0	0.9	.487	.000	.647



OUICK HITS

HISTORY IN HER SIGHTS

Graduate student Kelsey Marshall is just three 3-pointers away from becoming Miami's all-time leader in career 3-pointers. Cane great and current WNBA star Riguna Williams currently sits atop the Miami record book at 272 (125 games played), while Marshall is right there with her at 270 (125 games played).

CLICKING ON OFFENSE

Miami has finally found its rhythm on offense, averaging 74.0 points in the month of December, compared to 55.8 points in six November games. As a team, the Canes are shooting 45.3 percent from the field over the last three games and 74.0 percent from the charity stripe. Three Canes are scoring in double-digits in December, paced by Kelsey Marshall at 20.7 points per game.

WILLIAMS IS WORKIN'

Freshman Ja'Leah Williams has emerged as a spark for the Canes this year, leading all freshmen in scoring (6.2), rebounding (3.4) and steals (2.6). Williams has posted double-digits in back-to-back games, including a career-high 15 points against Tulane on Sunday. Since cracking the starting lineup, Williams is averaging 10.5 points per game on 54.5 percent shooting from the field.

TAKING ON TOP TEAMS

Miami doesn't shy away from tough games, facing some of the best teams in the country during the 2021-22 season. The schedule features 12 NCAA Tournament teams from a season ago. Seven of Miami's opponents were ranked in the preseason Associated Press Top 25 poll, with four appearing in the top 10.

QUICK FACTS

UNIVERSITY INFORMATION	
Location	Coral Gables, Fla.
Enrollment	19,096
Founded	1925
Nickname	Hurricanes
Colors	Orange, Green and White
President	Dr. Julio Frenk
Director of Athletics	Blake James
Faculty Athletics Representative	Dr. Marvin Dawkins
Conference	Atlantic Coast Conference
Arena / Capacity	Watsco Center / 7,972
Ticket Office Phone	1-800-GO-CANES
Press Row Phone	305-284-2111
Website	MiamiHurricanes.com
Mailing Address 5821 San Ama	ro Drive, Coral Gables, FL 33146

COACHING STAFF

Head Coach	Katie M	leier (Duke, '89 [B.A.], '90 [M.A.])
Record at Miami		309-201 (17th season)
Career Record		385-246 (21st season)
Assistant Head Coach	Fitzroy A	nthony (Palm Beach Atlantic '08)
Assistant Coach	Beth Dunk	kenberger (Randolph-Macon '88)
Assistant Coach		Shenise Johnson (Miami '12)
Dir. of Ops / Coord. of F	Recruiting	Lonnette Hall (CSU-Northridge '94)
Director of Ops / Specia	al Projects	Margie Gill (Florida '03)
Assistant Director of Op	DS	Morgan Stroman (Miami '13)
Director of Scouting/An	alytics	Logan Hogrefe (Ohio State '20)
Creative Content Speci	alist	Teren Hart (Miami '16)

PROGRAM INFORMATION

PROGRAM HISTORY

PROGRAM HISTORY				
First Year of Basketball		1972-	73 (50th	season)
All-Time Record			815-57	75 (.587)
All-Time ACC Record			130-13	34 (.494)
NCAA Tournament Apps.				st, 2019)
Last NCAAT Opponent Ari	zona St.,	2019 (L, 57	7-55, 2nc	Round)
WNIT Appearances		(·		st, 2014)
Last WNIT Opponent	Stetson.	2014 (L, 70	-63, Firs	t Round)
				,
TEAM INFORMATION				
2020-21 Overall Record		11-11 (12-6	6 H, 2-8 A	A, 1-1 N)
ACC Record / Finish			8-	10/ T-9th
Players Returning / Lost				8/6
Starters Returning / Lost				3/ 2
Newcomers				6
RETURNING STARTERS	POS	PPG	RPG	APG
Mykea Gray	G	12.6	2.1	2.2
Kelsey Marshall	G	13.2	2.9	1.7
Destiny Harden	F	10.7	5.4	1.3
Naomi Mbandu	F	8.4	4.8	1.6
KEY LOSSES (5.0+ PPG)	POS	PPG	RPG	APG
Endia Banks (grad/transfer)	G	9.8	4.5	3.1
Taylor Mason (graduation)	G	7.9	4.4	2.1
RETURNING NUMBERS		AVG	P	СТ
Points		37.8	.5	72
Rebounds (includes team rel	oounds)	16.9	.4	60
Assists		6.2	.5	00
Blocks		3.0	.7	88
Steals		7.9	.9	08
Starts		68 of 110	.6	18

THE MATCHUP

• Miami is set to face Robert Morris for just the second time in program history on Sunday when it hosts the Colonials at the Watsco Center. Tipoff is set for 1 p.m. and the game will air on ACC Network Extra with Kyle Sielaff and Canes great Tamara James on the call. Fans can also listen to the game on WVUM 90.5.

• The only meeting between the two schools came almost 40 years ago on Jan. 3, 1983. The Canes came out on top, 56-45, in the showdown. Miami is a perfect 8-0 all-time against teams from the Northeast Conference.

LAST TIME OUT

• Miami closed out the 38th annual Miami Holiday Classic with a 78-65 victory over Arkansas-Pine Bluff on Monday to go a perfect 2-0 on the weekend.

• As a team, Miami shot better than 40 percent for the third consecutive game, pouring in 32-of-66 shots (.485). The Canes played team basketball, recording 20 assists, the most by a Miami team since Dec. 20, 2018, against Vanderbilt (24).

 Freshman Ja'Leah Williams tallied 14 points, seven assists, six steals and five rebounds against the Golden Lions, while graduate student Kelsey Marshall hit 6-of-12 shots in the game, including 4-of-10 from 3-point range to lead all Miami scorers. Junior Lola Pendande joined Marshall and Williams in double-figures with 11 points on 5-of-7 shooting.

SCOUTING THE COLONIALS

• Robert Morris sits at 3-5 overall on the season and enters Sunday's game looking to snap a twogame losing streak. The Colonials are 2-2 when playing on the road and are averaging 54.4 points per game this season.

 Senior Esther Castedo leads the Colonials in scoring at 11.4 points per game, while junior Ashya Klopfenstein paces Robert Morris in rebounding, hauling in 5.0 boards per contest. A 30 percent 3-point shooting team, 35 percent of Robert Morris' points come from beyond the arc.

HURRICANE LEADERS

Led Team in Points			Lashae Dwyer
S	eason	Career	Moulayna John
Mykea Gray	1	26	Lola Pendande
Kelsey Marshall	6	21	Ja'Leah William
Destiny Harden		7	
Karla Erjavec	2	2	Consecutive G
Naomi Mbandu		2	
Maeva Djaldi-Tabdi	1	1	Mykea Gray
Moulayna Johnson Sidi Bab	а	1	Kelsey Marshal
			Naomi Mbandu
Led Team in Rebounds			Destiny Harden
•	eason	Career	
Destiny Harden		12	20-Point Game
Naomi Mbandu	2	6	
Moulayna Johnson Sidi Bab	a 1	4	Mykea Gray
Mykea Gray	1	3	Kelsey Marshal
Lola Pendande	2	2	Destiny Harden
Kelsey Marshall	1	2	
Karla Erjavec	1	1	Double-Figure
Maeva Djaldi-Tabdi	1	1	
			Destiny Harden
Double-Figure Scoring Ga	mes		Naomi Mbandu
S	eason	Career	
Kelsey Marshall	7	69	Double-Double
Mykea Gray	1	62	
Karla Erjavec	3	21	Destiny Harden
Destiny Harden		12	Naomi Mbandu
Naomi Mbandu		6	

3

Maeva Djaldi-Tabdi

	Lashae Dwyer	~	2
er	Moulayna Johnson Sidi Baba		2
26	Lola Pendande	2	2
21	Ja'Leah Williams	2	2
7			
2	Consecutive Games in Dout	ole Fi	aures
2	Sea	son	Career
1	Mykea Gray		9
1	Kelsey Marshall	4	7
•	Naomi Mbandu		4
	Destiny Harden		2
er	,		
12	20-Point Games		
6		son	Career
4	Mykea Gray		14
3	Kelsey Marshall	2	10
2	Destiny Harden		3
2	5		
1	Double-Figure Rebounding	Game	s
1		son	Career
	Destiny Harden		4
	Naomi Mbandu		1
er			
69	Double-Doubles		
62	Sea	son	Career
21	Destiny Harden		3
12	Naomi Mbandu		1
6			
3			
Ŭ			

2

STEALS, STEALS, STEALS

• Part of the Canes' defensive dominance has come from their ability to get steals. Miami is averaging 10.1 steals per game, good for third in the ACC.

• Miami is the only ACC school with two players in the top seven in the league for steals (Ja'Leah Williams - T-2nd, Lashae Dwyer – T-7th) and one of two ACC schools with a pair of players averaging two-plus steals per game. Williams ranks second in the ACC in both total steals (23) and steals per game (2.6).

• As a team, the Canes have recorded double-digit steals in four of nine games this season, including a season-high 15 against No. 4/4 Indiana.

MAKING THE EXTRA PASS

• Team basketball was the name of the game against Arkansas-Pine Bluff as the Canes totaled 20 assists, the most by a Miami team since Dec. 20, 2018, against Vanderbilt (24).

• Four different Canes tallied multiple assists in the contest paced by freshman Ja'Leah Williams who recorded a season-high seven dimes. Williams' seven assists is the most in a game by a Miami player this season.

ALL ABOUT THE NET

• The first official NET rankings were released this week with Miami coming in at 91 as of Dec. 10. All three of Miami's losses have come to top-60 NET teams, while four of the six ones are top-150 NET victories for the Canes.

• Looking ahead, 12 of Miami's 16 upcoming opponents rank in the top 100 in NET, with eight appearing in the top 50.

HOME SWEET HOME

• Miami has always excelled in front of the home crowd, posting a 515-205 all-time record when playing at home. Since the inception of the program, the Canes have only finished the season with a losing home record four times and have posted a perfect home record five times (1973-74, 1974-75, 1991-92, 2010-11 and 2011-12).

<u>CLEANING THE GLASS</u>

• After being held to under 30 rebounds in three straight games, the Canes crashed the boards in the Miami Holiday Classic, outrebounding their opponents, 82-60 over the tournament.

• Miami tallied 15 offensive rebounds in both games, converting those boards into 21 second-chance points in the tournament.

MORE ON MARSHALL

 It will quite possibly take guard Kelsey Marshall only one more game to solidify her position as the best 3-point shooter in Miami program history.

RK	NAME	GP	3FG
1	Riquna Williams (2008-12)	125	272
2	Kelsey Marshall (2017-pres.)	125	270
3	Stefanie Yderstrom (2009-13)	127	228
4	Jessica Thomas (2013-17)	130	179
5	Mykea Gray (2017-pres.)	103	171

• Marshall has shot 43.8 percent from 3-point range over the last three games and has knocked down four-plus 3-pointers in all three contests. She currently ranks second in the ACC in 3-pointers per game (3.2).

• The guard ranks in the top 15 in the ACC in seven statistical categories this season:

Category	Rank	Statistic
3FG Made	2nd	3.2
Minutes Played	4th	32.0
Scoring	6th	15.6
3FG Percentage	7th	.387
AST/TO Ratio	10th	1.5
Steals	14th	1.6
Assists	15th	3.0

DECEMBER DARLINGS

• Since the beginning of the 1979-80 season, Miami has historically been successful in December games. The Hurricanes boast a .663 win-percentage in December contests with a 201-102 overall record.

• When playing at home, the Canes are 162-60 (.727). Under Meier, Miami is 81-29 (.738) in December games.

	Team	ACC Rec.	ACC Pct.	Overall Rec.	Overall Pct.	Win Streak
	1. NC State	1-0	1.000	9-1	.900	W9
	2. Notre Dame	1-0	1.000	8-2	.800	W1
	3. Duke	0-0	.000	8-0	1.000	W8
10	4. North Carolina	0-0	.000	8-0	1.000	W8
go	Wake Forest	0-0	.000	8-1	.889	W1
standings	Louisville	0-0	.000	7-1	.875	W7
U	7. Boston College	0-0	.000	7-2	.778	W1
sta	8. Georgia Tech	0-0	.000	7-2	.778	W2
acc	Florida State	0-0	.000	6-2	.750	W2
ac	10. Virginia Tech	0-0	.000	7-3	.700	L2
	11. Miami	0-0	.000	6-3	.667	W2
	12. Clemson	0-0	.000	5-3	.625	W1
	13. Virginia	0-0	.000	3-7	.300	L1
	14. Pittsburgh	0-1	.000	8-3	.727	L1
	15. Syracuse	0-1	.000	6-4	.600	W4

THE POLLS

Associated Press										
<u>Rk.</u>	Team (No. 1 votes)	Rec.	Pts.							
1	South Carolina (30)	9-0	750							
2 3	NC State	8-1	708							
3	UConn	5-1	700							
4	Stanford	5-2	624							
5	Baylor	8-1	600							
6	Arizona	7-0	587							
7	Louisville	7-1	551							
8	Maryland	8-2	541							
9	Tennessee	8-0	529							
10	Indiana	5-2	526							
11	Texas	6-1	450							
12	Iowa	5-1	380							
13	Michigan	8-1	377							
14	Kentucky	6-1	350							
15	Iowa State	8-1	309							
	- · •	8-0	275							
17	South Florida	5-3	230							
18	Texas A&M	8-1	229							
	Duke	8-0	203							
20	Ohio State	6-1	150							
21	Georgia	7-1	112							
	Notre Dame		90							
	Oregon State	4-2	76							
24	LSU	6-1	64							
25	Colorado	8-0	52							
15 16 17 18 19 20 21 22 23 24	Iowa State BYU South Florida Texas A&M Duke Ohio State Georgia Notre Dame Oregon State LSU	8-1 8-0 5-3 8-1 8-0 6-1 7-1 7-2 4-2 6-1	309 275 230 229 203 150 112 90 76 64							

Others receiving votes: Florida Gulf Coast

51, Oregon 48, Florida State 40, North Carolina 32, Georgia Tech 29, UCLA 26, Gonzaga 15, Virginia Tech 11, Nebraska 11, West Virginia 7, Oklahoma 6, DePaul 4, Washington State 4, Missouri 3

USA Today Coaches Poll

	roday ocaomoo r	v	
<u>Rk.</u>	Team (No. 1 votes)	Rec.	Pts.
1	South Carolina (32)	9-0	800
2	Connecticut	5-1	752
3	NC State	8-1	748
4	Stanford	5-2	688
5	Louisville	7-1	669
6	Baylor	8-1	611
7	Maryland	8-2	574
8	Indiana	6-2	572
9	Tennessee	8-0	549
10	Arizona	7-0	541
11	Michigan	8-1	484
12	Texas	6-1	451
13	lowa	5-1	383
14	Kentucky	6-1	348
15	Texas A&M	8-1	329
16	Iowa State	8-1	316
17	Georgia	7-1	219
17	Brigham Young	8-0	219
19	South Florida	5-3	158
20	Oregon St.	4-2	144
21	Ohio St.	6-1	131
22	Oregon	4-3	122
23	Notre Dame	7-2	100
24	North Carolina	8-0	88
25	UCLA	5-2	66

Others receiving votes: Florida Gulf Coast 59; Gonzaga 54; Duke 50; Georgia Tech 39; Colorado 32; Central Florida 20; Florida State 18; Oklahoma 14; Virginia Tech 13; Washington St. 9; West Virginia 6; Nebraska 6; Kansas State 6; Louisiana State 5; Long Beach St. 3; Coastal Carolina 2; Princeton 1; Missouri St. 1

*updated 12/10/21

NCAA STATS

<u>Team</u>

leam		
Category (Value)		
Assist Turnover Ratio (0.76)	204	12
Assists (121)		
Assists Per Game (13.4)	162	12
Blocked Shots (31)	110	11
Blocked Shots Per Game (3.4)	136	11
Fewest Fouls (175)	320	14
Fewest Turnovers (159)	275	12
Field-Goal Percentage (37.3)	270	15
FG Percentage Defense (38.2)	141	11
Free Throw Attempts (150)		
Free Throws Made (100)	143	9
Free-Throw Percentage (66.7)	244	9
Personal Fouls Per Game (19.4)	300	15
Rebound Margin (1.3)	160	13
Rebounds (344)	100	10
Rebounds Per Game (38.22)	154	11
Scoring Defense (57.8)	83	9
Scoring Margin (4.1)	162	13
Scoring Offense (61.9)	225	13
Steals (91)	49	3
Steals Per Game (10.1)	62	3
3-Point FG Defense (26.8)	77	6
3-Point Field Goals Attempted (204)	56	3
3-Point Field Goals Made (57)		
3-Point Field Goals Per Game (6.3)	134	5
3-Point FG Percentage (27.9)	250	11
Turnover Margin (2.89)		
Turnovers Forced (20.56)	53	3
Turnovers Per Game (17.7)	244	11
Won-Lost Percentage (66.7)		

NEW SEASON, NEW TEAM

• While nine of Miami's 14 players are upperclassmen, head coach Katie Meier is working with a new squad as only four have played two full seasons for Meier.

• Graduate student Kelsey Marshall is in her fifth season with Meier, along with senior Mykea Gray, though Gray missed the entire 2020-21 season due to a preseason ACL injury.

• Redshirt senior Destiny Harden and junior Moulayna Johnson Sidi Baba both suited up for the Canes for the first time in 2019-20. The rest of the team are either freshmen, transfers or have faced an injury during their time at Miami.

50 YEARS OF MIAMI WBB

• The 2021-22 season marks the 50th season of women's basketball at the University of Miami. Some highlights from the last 49 seasons include:

- > 29 All-Conference honorees
- > 29 1,000-point scorers
- > 22 postseason berths
- > 17 20-win seasons
- > 14 NCAA Tournaments
- > 11 All-America honorees
- > 7 WNBA players/draftees
- > 3 Conference regular season titles
- > 2 Conference players of the year

VS. 2021-22 OPPONENTS

OPPONENT	REC.	STRK	LAST MEETING
Ark-Pine Bluff	0-0		
Bethune-Cookman	9-1	W7	W, 85-39 (12/28/17)
Boston College	29-18	W1	W, 77-60 (2/18/21)
Clemson	15-8	W2	W, 68-62 (2/28/21)
Duke	4-15	L1	L, 74-55 (2/9/20)
FAU	18-0	W18	W, 73-61 (12/3/20)
Florida State	16-48	L1	L, 67-59 (2/14/21)
Georgia Tech	17-17	L2	L, 67-56 (2/16/21)
Indiana	2-2	L1	L, 58-45 (12/4/19
Jackson State	2-1	W2	W, 83-68 (11/10/19)
Jacksonville	1-1	W1	W, 65-36 (12/6/14)
Louisville	2-6	L2	L, 79-76 (1/26/21)
Maryland	5-11	L3	L, 79-71 (11/26/17)
North Carolina	12-14	W2	W, 69-59 (1/10/21)
NC State	11-12	L2	L, 50-48 (2/20/20)
North Florida	6-0	W6	W, 81-39 (11/28/20)
Notre Dame	5-21	L2	L, 71-60 (12/31/20)
Robert Morris	1-0	W1	W, 56-45 (1/3/83)
Pittsburgh	24-9	W7	W, 72-68 (1/21/21)
Stetson	19-4	L1	L, 70-63 (3/20/14)
Syracuse	21-12	L2	L, 99-64 (1/17/21)
Virginia	10-10	L1	L, 69-64 (2/13/20)
Virginia Tech	21-10	L4	L, 72-64 (3/4/21)
Wake Forest	15-10	W1	W, 69-67 (2/25/21)
Washington State	1-0	W1	W, 74-68 (12/21/19)

*All information is as of the start of the 2021-22 season

GAME-BY-GAME BREAKDOWN

Date Opponent	Site	Time	TV	Jersey	Tip-off	Attend.	Result
11/9 Jackson St	tate Coral Gables, F	la. 4 p.m.	ACCNX	White	JSU	1,102	W, 72-67
11/12 Bethune-Co	ookman Coral Gables, F	la. 7 p.m.	ACCNX	White	UM	1,128	W, 55-43
11/14 Stetson	Coral Gables, F	la. 2 p.m.	ACCNX	White	UM	1,006	W, 54-39
11/18 FAU	Coral Gables, F	la. 6 p.m.	ACCN	White	UM	1,087	W, 56-46
11/25 vs. Washin	igton St. Nassau, Baham	nas 4 p.m.	FloHoops	Green	WSU	351	L, 62-47
11/27 vs. Indiana	Nassau, Baham	nas 8 ³⁰ p.m.	FloHoops	White	UM	280	L, 53-51
12/2 at Maryland	d College Park, N	1d. 8 p.m.	B1G Net.	Orange	MD	4,367	L, 82-74
12/5 Tulane	Coral Gables, F	la. 2 p.m.	ACCNX	White	TU	1,246	W, 70-63
12/6 Ark-Pine Bl	luff Coral Gables, F	la. 1 p.m.	ACCNX	White	UPAB	1,123	W, 78-65
12/11 Robert Mor	rris Coral Gables, F	la. 1 p.m.	ACCNX				
12/19 Duke	Coral Gables, F	la. 12 p.m.	ACCN				
12/21 North Florid	da Coral Gables, F	la. 3 p.m.	ACCNX				
1/2 at Virginia	Charlottesville,	Va. 2 p.m.	ACCN				
1/6 Wake Fore	est Coral Gables, F	la. 7 p.m.	ACCNX				
1/9 Louisville	Coral Gables, F	la. 12 p.m.	ACCN				
1/13 at Clemson	n Clemson, S.C.	7 p.m.	ACCNX				
1/16 Georgia Te	ch Coral Gables, F	la. 2 p.m.	ACCN				
1/20 at Florida S	State Tallahassee, Fla	a. 8 p.m.	RSN				
1/23 at Boston C	College Chestnut Hill, M	lass. 2 p.m.	RSN				
1/27 NC State	Coral Gables, F	la. 7 p.m.	ACCNX				
1/30 at Wake Fo	prest Winston-Sale, N	N.C. 2 p.m.	RSN				
2/2 Syracuse	Coral Gables, F	la. 7 p.m.	ACCNX				
2/6 at North Ca	arolina Chapel Hill, N.C	C. 12 p.m.	ACCN				
2/10 at Notre Da	ame South Bend, Inc	d. 6 p.m.	RSN				
2/13 Florida Stat	te Coral Gables, F	⁻ la. 12 p.m.	ACCN				
2/17 Pittsburgh	Coral Gables, F	la. 6 p.m.	ACCN				
2/20 at Georgia	Tech Atlanta, Ga.	2 p.m.	ACCNX				
2/24 at Virginia	Tech Blacksburg, VA	6 p.m.	RSN				
2/27 Clemson	Coral Gables, F	la. 4 ³⁰ p.m	. RSN				
3/2-6 ACC Tourn	ament Greensboro, N.	C. TBA	TBA				

THE U.N. OF HOOPS

· Miami has the most diverse roster in the ACC, representing six different countries. Nine Hurricanes are from outside the U.S. - Dwver (Canada), Erjavec (Croatia), Djaldi-Tabdi (France), Mbandu (France), Salgues (France), Okafor (Spain), Pendande (Spain), Fraile Ruiz (Spain) and Johnson Sidi Baba (Sweden).

· Miami ranks second among Power 5 women's basketball teams for most international players, only behind Washington State (10) and is tied for fourth in Division I with USF and Rhode Island. The Canes speak 12 languages - Arabic, Catalan, Creole, Croatian, English, French, German, Italian, Lingala, Mandjaco, Spanish and Swedish.

IT'S A FAMILY TRADITION

Basketball is a family affair for several Canes:

· Siblings: Kelsey Marshall's brother, Khyle, was a three-year starter at Butler and made the 2011 NCAA title game.

· Parents: Both Karla Erjavec's mother and father played professional basketball in Croatia and her dad served as an assistant coach for the Croatian national team from 2009-11.

· Cousins: Jasmyne Roberts has two cousins who played college basketball - Shaneese Bailey with the Canes from 2016-18 and Courtney Williams at USF (2012-16). Williams was drafted eighth overall in the 2016 WNBA Draft and has played for Connecticut, Phoenix and Atlanta.

#FLIGHT22

 The Miami coaching staff inked a top-15 class on National Signing Day, Miami's 2022 recruiting class ranks seventh according to JR All-Star Basketball and 12th according to ASGR Basketball.

. The class is made up of the powerhouse post duo of Kyla Oldacre (6-foot-6) and Lazaria Spearman (6-foot-4) who are ranked No. 25 and No. 30 in the class, respectively, according to espnW HoopGurlz.

LEGACY CEMENTED

· Head Coach Katie Meier solidified her name in the UM record books on Nov. 9, 2021, becoming the all-time winningest coach in Miami basketball history (men's or women's).

• During Meier's 17-year career at Miami, she has coached the Canes to 11 postseason appearances, nine 20-win seasons and eight NCAA Tournaments.

MULTI-SPORT ATHLETES

· Naomi Mbandu served as a goalie on the soccer team in April 2020, posting two saves and holding Florida to two goals.

 Freshman Ja'Leah Williams ran track in high school and finished fourth at the FHSAA Class 3A Track & Field State Championships, running the 400m in a time of 56.12.

STARTING LINFILPS

Date	Opponent	1	2	3	4	5						
11/9	Jackson State	Erjavec	Gray	Marshall	Mbandu	Pendande						
11/12	Bethune-Cook.	Erjavec	Gray	Marshall	Mbandu	Pendande						
11/14	Stetson	Erjavec	Gray	Marshall	Mbandu	Pendande						
11/18	FAU	Erjavec	Gray	Marshall	Mbandu	Pendande						
11/25	Washington St.	Erjavec	Gray	Marshall	Mbandu	Pendande						
11/27	Indiana	Erjavec	Williams	Marshall	Mbandu	Pendande						
12/2	Maryland	Erjavec	Williams	Marshall	Mbandu	Pendande						
12/5	Tulane	Erjavec	Williams	Marshall	Mbandu	Pendande						
12/6	UAPB	Erjavec	Williams	Marshall	Mbandu	Pendande						
12/12	Robert Morris											
12/19	Duke											
12/21	UNF											
1/2	Virginia											
1/6	Wake Forest											
1/9	Louisville											
1/13	Clemson											
1/16	Georgia Tech											
1/20	Florida St.											
1/23	Boston College											
1/27	NC State											
1/30 2/3	Wake Forest											
2/3 2/6	Syracuse UNC											
2/0	Notre Dame											
2/13	FSU											
2/13	Pittsburgh											
2/20	Georgia Tech											
2/24	Virginia Tech											
2/27	Clemson											

NFT TRACK

MIAMI BY WEEK*

Date	NET
12/6	91
12/13	
12/20	
12/27	
1/3	
1/10	
1/17	
1/24	
1/31	
2/7	
2/14	
2/21	
2/28	
3/7	

OPPONENT NET RANKING

Previously Played	NET then	NET now
Jackson State	-	108
Bethune Cookman	-	315
Stetson	-	144
FAU	-	174
Washington State	-	54
Indiana	-	18
Maryland	-	28
Tulane	104	107
UAPB	149	157

To Be Played	Date	NET now
Robert Morris	 Dec. 12	296
Duke	Dec. 19	20
North Florida	Dec. 21	165
Virginia	Jan. 2	221
Wake Forest	Jan. 6/30	57
Louisville	Jan. 9	6
Clemson	Jan. 13/Feb. 27	137
Georgia Tech	Jan. 16/Feb. 20	30
Florida State	Jan. 20/Feb. 13	48
Boston College	Jan. 23	58
NC State	Jan. 27	2
Syracuse	Feb. 3	73
North Carolina	Feb. 6	3
Notre Dame	Feb. 10	17
Pittsburgh	Feb. 10	76
Virginia Tech	Feb. 17 Feb. 24	23
virginia rech	red. 24	23

* updated 12/10/21



SPECIALTY STATS

			UM Big	Opp Big			UM in	Opp in			Off TOs	Pa	aint		d Ch		t Brk		nch
	Opponent	W/L	Lead	Lead	Ties		Lead	Lead	Tied		Орр	UM			Орр		Орр	UM	Орр
11/9	Jackson St.	W	17 (2nd)	2 (1st)	1	2	38:33	00:15	1:12	8	21	22	36	11	10	11	9	25	19
	Bethune-Cook	W	20 (3rd)	-	-	-	39:40	-	00:20	13	19	22	18	5	8	7	8	10	6
	Stetson	W	15 (4th)	7 (1st)	5	4	23:09	8:59	7:52	19	9	26	10	10	10	6	0	14	24
11/18		W	17 (3rd)	7 (1st)	2	2	31:59	6:46	1:55	26	12	24	18	14	6	6	4	20	8
	Washington St.	L	1 (3rd)	18 (3rd)	2	2	00:30	37:18	2:12	24	14	22	34	8	12	6	1	13	9
11/27	#4/6 Indiana	L	4 (1st)	15 (2nd)	2	5	2:41	35:14	2:05	21	4	30	32	3	4	8	4	6	2
12/2	#8 Maryland	L	5 (1st)	8 (4th)	16	11	15:38	16:04	8:18	15	13	30	38	7	26	15	12	24	13
12/5	Tulane	W	9 (4th)	7 (1st)	6	7	17:40	15:05	7:15	13	21	20	24	22	5	6	9	11	12
12/6	UAPB	W	23 (3rd)	-	-	-	39:09	-	00:51	19	18	42	28	16	2	20	25	19	22
	Robert Morris																		
	Duke																		
12/21																			
1/2	Virginia																		
1/6	Wake Forest																		
1/9	Louisville																		
1/13	Clemson																		
1/16	Georgia Tech																		
1/20	Florida St.																		
1/23	Boston College																		
1/27	NC State																		
1/30	Wake Forest																		
2/3	Syracuse																		
2/6	UNC																		
2/10	Notre Dame																		
2/13	Florida St.																		
2/17	Pittsburgh																		
2/20	Georgia Tech																		
2/24	Virginia Tech																		
2/27	Clemson																		

QUARTER-BY-QUARTER BREAKDOWN

Quarter	PTS	Opp PTS	Margin	FG%	Opp FG%	3FG%	Opp 3FG%	FT%	Opp FT%	REB	AST	то	STL	BLK
First	144	128	+16	.393	.346	.250	.308	.675	.757	86	31	44	22	9
Second	122	109	+13	.345	.423	.260	.163	.447	.552	96	31	41	28	4
Third	153	151	+2	.406	.437	.326	.310	.721	.711	69	32	38	25	11
Fourth	128	132	-4	.350	.358	.283	.333	.711	.667	92	26	36	16	7
Overtime	-	-	-	-	-	-	-	-	-	-	-	-	-	-

MONTH-BY-MONTH BREAKDOWN

Month November	Record 4-2	PPG 55.8	Opp PPG 51.7	Margin +4.2	FG% .332	Opp FG% .358	3FG% .259	Opp 3FG% .269	RPG 40.0	APG 11.8	SPG 10.0	BPG 3.8
December January	2-1	74.0	70.0	+4.0	.453	.424	.323	.265	34.7	16.7	10.3	2.7
February												
March												

MIAMI HURRICANES ROSTER

NUMERICAL

#	NAME	POS.	HT.	CL.
0	Kenza Salgues	G	5-9	Jr.
1	Moulayna Johnson Sidi Baba	G/F	6-1	Jr.
3	Destiny Harden	F	6-0	R-Sr.
4	Jasmyne Roberts	G	5-10	Fr.
5	Mykea Gray	G	5-4	Gr.
12	Ja'Leah Williams	G	5-9	Fr.
13	Lashae Dwyer	G	5-8	Fr.
20	Kelsey Marshall	G	5-9	Gr.
21	Lola Pendande	F	6-4	Jr.
22	Chiso Okafor	F	6-1	Fr.
23	Paula Fraile Ruiz	F	6-4	So.
25	Karla Erjavec	G	5-10	Sr.
33	Maeva Djaldi-Tabdi	F	6-4	Gr.
35	Naomi Mbandu	F	6-2	Sr.

HOMETOWN / HS / LAST SCHOOL Montpellier, France / INSEP Stockholm, Sweden / Solna Gymnasium Chicago, Ill. / Morgan Park / West Virginia Jacksonville, Fla. / Bishop Kenny Upper Marlboro, Md. / National Christian Academy Pompano Beach, Fla. / Blanche Ely Toronto, Ontario, Canada / Webb School Davie, Fla. / Miami Country Day School Almeria, Spain / Ribet Academy / Utah Mataró, Spain / IES Llavaneres Barcelona, Spain / Insitut Joaquim Blume Zagreb, Croatia / Sport Gymnasium / Wyoming Paris, France / Jean Moulin / Syracuse Amiens, Frances / INSEP / Gulf Coast State College

ALPHABETICAL

#	NAME	POS.	HT.	CL.	HOMETOWN / HS / LAST SCHOOL
33	Maeva Djaldi-Tabdi	F	6-4	Gr.	Paris, France / Jean Moulin / Syracuse
13	Lashae Dwyer	G	5-6	Fr.	Toronto, Ontario, Canada / Webb School
25	Karla Erjavec	G	5-10	Sr.	Zagreb, Croatia / Sport Gymnasium / Wyoming
23	Paula Fraile Ruiz	F	6-4	So.	Barcelona, Spain / Insitut Joaquim Blume
5	Mykea Gray	G	5-4	Sr.	Upper Marlboro, Md. / N'tl Christian Academy
3	Destiny Harden	F	6-0	R-Sr.	Chicago, III. / Morgan Park / West Virginia
1	Moulayna Johnson Sidi Baba	G/F	6-1	Jr.	Stockholm, Sweden / Solna Gymnasium
20	Kelsey Marshall	G	5-9	Gr.	Davie, Fla. / Miami Country Day School
35	Naomi Mbandu	F	6-2	Sr.	Amiens, Frances / INSEP / Gulf Coast State College
22	Chiso Okafor	F	6-1	Fr.	Mataró, Spain / IES Llavaneres
21	Lola Pendande	F	6-4	Jr.	Almeria, Spain / Ribet Academy / Utah
4	Jasmyne Roberts	G	5-10	Fr.	Jacksonville, Fla. / Bishop Kenny
0	Kenza Salgues	G	5-9	Jr.	Montpellier, France / INSEP
12	Ja'Leah Williams	G	5-9	Fr.	Pompano Beach, Fla, / Blanche Elv

BASKETBALL STAFF

Head Coach: Katie Meier (Duke '89 [B.A] & '90 [M.A.], 17th season) Assistant Head Coach: Fitzroy Anthony (Palm Beach Atlantic '08, seventh season) Assistant Coach: Beth Dunkenberger (Randolph-Macon '88, first season) Assistant Coach: Shenise Johnson (Miami '12, first season) Director of Ops. / Recruiting: Lonnette Hall (CSU-Northridge '94, 15th season) Director of Ops. / Special Projects: Margie Gill (Florida '03, eighth season) Assistant Director of Ops.: Morgan Stroman (Miami '13, third season) Director of Scouting / Analytics: Logan Hogrefe (Ohio State '20, first season) Creative Content Specialist: Teren Hart (Miami '16, first season) Strength Coach: Brandon Kuhn (Angelo State '06, second season) Athletic Trainer: Silver Harris (Miami '18, first season)

PRONUNCIATION GUIDE

NAME	FIRST	LAST	HOMETOWN
Lashae Dwyer	luh-SHAY	dw-EYE-ur	
Maeva Djaldi-Tabdi	my-EH-vah	zsj-ALL-dee TAHB-dee	
Karla Erjavec	CAR-lah	AIR-yeh-vets	ZAH-greb
Paula Fraile Ruiz	PAWL-uh	FRY-leh Roo-eez	
Mykea Gray	My-KEY-uh		
Naomi Mbandu	ny-OH-me	em-bahn-DOO	ah-mee-EN
Katie Meier		MY-urr	
Chiso Okafor	CHEE-so	oh-kah-FOR	mah-tah-ROH
Lola Pendande		pen-DAHN-day	
Kenza Salgues		SAHL-guh	MOHN-pill-ee-AY
Moulayna Johnson Sidi Baba	Moo-LAY-nah	See-dee Bah-bah	
Ja'Leah Williams	juh-LEE-ah		

CLASS BREAKDOWN

ULAUU DILANDUWN	
Freshmen	4
Lashae Dwyer	
Chiso Okafor	
Jasmyne Roberts	
Ja'Leah Williams	
Sanhamaras	1
Sophomores Paula Fraile Ruiz	
Juniors	3
Lola Pendande	
Kenza Salgues	
Moulayna Johnson Sidi Baba	
Seniors	4
Karla Erjavec	
Mykea Gray	
Destiny Harden	
Naomi Mbandu	
Graduate	2
Maeva Djaldi-Tabdi	
Kelsey Marshall	
GEOGRAPHIC BREAKDOWN	
Canada	1
Lashae Dwyer	
Croatia	1
Karla Erjavec	
Florida	3

Kelsey Marshall Jasmyne Roberts Ja'Leah Williams

France	3
Maeva Djaldi-Tabdi	
Naomi Mbandu	
Kenza Salgues	
Maryland	1
Mykea Gray	

1

3

7

Illinois Destiny Harden

<u>Spain</u> Paula Fraile Ruiz Chiso Okafor Lola Pendande

Sweden Moulayna Johnson Sidi Baba

RECORD WHEN

At home
On the road0-1
Neutral site0-2
Scoring 90-plus points0-0
Scoring 90-plus points0-0
Scoring 80-plus points0-0
Scoring 70-plus points
Scoring 60-plus points
Scoring under 60 points
Allowing under 60 points
Allowing under 60 points
Allowing under 50 points
Allowing under 40 points1-0
Leading at halftime5-0
Trailing at halftime1-1
Tied at halftime0-2
Outrebounding opponent6-0
Outrebounded by opponent0-3
Rebounds tied0-0
Higher field goal percentage4-0
Lewer field and percentage
Lower field goal percentage2-3
Field goal percentage tied0-0
Fewer turnovers2-3
More turnovers
Turnovers tied1-0
40-plus field goal percentage2-1
Under 40 field goal percentage4-2
30-plus 3-point field goal percentage2-1
Under 30 3-point field goal percentage4-2
90-plus free throw percentage
30-plus free throw percentage
80-plus free throw percentage1-1
70-plus free throw percentage2-1
Under 70 free throw percentage4-2
20-plus 3-point attempts6-1
Under 20 3-point attempts0-2
More free throw attempts2-1
Fewer free throw attempts4-2
Free throw attempts tied0-0
More made free throws
Fewer made free throws
Made free throws tied
40-plus free throw attempts0-0
30-plus free throw attempts0-0
20-plus free throw attempts1-0
Under 20 free throw attempts5-3
20-plus turnovers forced
15-plus turnovers forced
10-plus turnovers forced
10-plus turnovers forced
Under 10 turnovers forced0-0
15-plus turnovers6-1
15-plus turnovers6-1
15-plus turnovers
15-plus turnovers 6-1 Under 15 turnovers 0-2 20-plus assists 1-0 15-plus assists 3-1 Under 15 assists 3-2 More 3-pointers made 3-2 Fewer 3-pointers made 3-0
15-plus turnovers 6-1 Under 15 turnovers 0-2 20-plus assists 1-0 15-plus assists 3-1 Under 15 assists 3-2 More 3-pointers made 3-2 Sewer 3-pointers made 3-0 3-pointers made tied 0-1
15-plus turnovers 6-1 Under 15 turnovers 0-2 20-plus assists 1-0 15-plus assists 3-1 Under 15 assists 3-2 More 3-pointers made 3-2 Spointers made tied 0-1 One possession games 0-1
15-plus turnovers 6-1 Under 15 turnovers 0-2 20-plus assists 1-0 15-plus assists 3-1 Under 15 assists 3-2 More 3-pointers made 3-2 Fewer 3-pointers made 3-0 3-pointers made tied 0-1 One possession games 0-1 Final margin 10 or more points 4-1
15-plus turnovers 6-1 Under 15 turnovers 0-2 20-plus assists 1-0 15-plus assists 3-1 Under 15 assists 3-2 More 3-pointers made 3-2 Fewer 3-pointers made 3-0 3-pointers made tied 0-1 One possession games 0-1 Final margin 10 or more points 4-1 Final margin fewer than 10 points 2-2
15-plus turnovers 6-1 Under 15 turnovers 0-2 20-plus assists 1-0 15-plus assists 3-1 Under 15 assists 3-2 More 3-pointers made 3-2 Fewer 3-pointers made 3-0 3-pointers made tied 0-1 One possession games 0-1 Final margin 10 or more points 4-1
15-plus turnovers 6-1 Under 15 turnovers 0-2 20-plus assists 1-0 15-plus assists 3-1 Under 15 assists 3-2 More 3-pointers made 3-2 Fewer 3-pointers made 3-0 3-pointers made tied 0-1 Final margin 10 or more points 4-1 Final margin fewer than 10 points 2-2 Final margin fewer than 5 points 0-1
15-plus turnovers 6-1 Under 15 turnovers 0-2 20-plus assists 1-0 15-plus assists 3-1 Under 15 assists 3-2 More 3-pointers made 3-2 Fewer 3-pointers made 3-0 3-pointers made tied 0-1 One possession games 0-1 Final margin 10 or more points 4-1 Final margin fewer than 10 points 2-2 Final margin fewer than 5 points 0-1 Overtime game 0-0
15-plus turnovers 6-1 Under 15 turnovers 0-2 20-plus assists 1-0 15-plus assists 3-1 Under 15 assists 3-2 Wore 3-pointers made 3-2 Fewer 3-pointers made 3-0 3-pointers made tied 0-1 One possession games 0-1 Final margin 10 or more points 4-1 Final margin fewer than 10 points 2-2 Final margin fewer than 5 points 0-1 Overtime game 0-0 With a 30-point scorer 0-0
15-plus turnovers 6-1 Under 15 turnovers 0-2 20-plus assists 1-0 15-plus assists 3-1 Under 15 assists 3-2 Fewer 3-pointers made 3-2 Fewer 3-pointers made 3-0 3-pointers made tied 0-1 One possession games 0-1 Final margin 10 or more points 4-1 Final margin fewer than 10 points 2-2 Final margin fewer than 5 points 0-0 With a 30-point scorer 0-0 With a 20-point scorer 0-2
15-plus turnovers 6-1 Under 15 turnovers 0-2 20-plus assists 1-0 15-plus assists 3-1 Under 15 assists 3-2 More 3-pointers made 3-2 Spointers made. 3-0 3-pointers made tied 0-1 One possession games 0-1 Final margin 10 or more points 4-1 Final margin fewer than 10 points 2-2 Final margin fewer than 5 points 0-1 Overtime game 0-0 With a 30-point scorer 0-0 With a 10-plus rebounder 0-0
15-plus turnovers 6-1 Under 15 turnovers 0-2 20-plus assists 1-0 15-plus assists 3-1 Under 15 assists 3-2 More 3-pointers made 3-2 Spointers made 3-0 3-pointers made 0-1 One possession games 0-1 Final margin 10 or more points 4-1 Final margin fewer than 10 points 2-2 Final margin fewer than 5 points 0-1 Overtime game 0-0 With a 30-point scorer 0-2 With a 10-plus rebounder 0-0 With a 10-plus rebounder 0-0 Versus ranked opponents 0-2
15-plus turnovers 6-1 Under 15 turnovers 0-2 20-plus assists 1-0 15-plus assists 3-1 Under 15 assists 3-2 More 3-pointers made 3-2 Spointers made. 3-0 3-pointers made tied 0-1 One possession games 0-1 Final margin 10 or more points 4-1 Final margin fewer than 10 points 2-2 Final margin fewer than 5 points 0-1 Overtime game 0-0 With a 30-point scorer 0-0 With a 10-plus rebounder 0-0
15-plus turnovers 6-1 Under 15 turnovers 0-2 20-plus assists 1-0 15-plus assists 3-1 Under 15 assists 3-2 More 3-pointers made 3-2 Spointers made 3-0 3-pointers made 0-1 One possession games 0-1 Final margin 10 or more points 4-1 Final margin fewer than 10 points 2-2 Final margin fewer than 5 points 0-1 Overtime game 0-0 With a 30-point scorer 0-2 With a 10-plus rebounder 0-0 With a 10-plus rebounder 0-0 Versus ranked opponents 0-2 Wearing white jerseys 6-1
15-plus turnovers 6-1 Under 15 turnovers 0-2 20-plus assists 1-0 15-plus assists 3-1 Under 15 assists 3-2 More 3-pointers made 3-2 Fewer 3-pointers made 3-2 Fewer 3-pointers made 0-1 One possession games 0-1 Final margin 10 or more points 4-1 Final margin fewer than 10 points 2-2 Final margin fewer than 5 points 0-1 Overtime game 0-0 With a 30-point scorer 0-2 With a 10-plus rebounder 0-0 Wearing white jerseys 6-1 Wearing orange jerseys 0-1
15-plus turnovers 6-1 Under 15 turnovers 0-2 20-plus assists 1-0 15-plus assists 3-1 Under 15 assists 3-2 Wore 3-pointers made 3-2 Fewer 3-pointers made 3-2 Fewer 3-pointers made 0-1 One possession games 0-1 Pinal margin 10 or more points 4-1 Final margin fewer than 10 points 2-2 Final margin fewer than 5 points 0-1 Overtime game 0-0 With a 30-point scorer 0-2 With a 10-plus rebounder 0-0 Versus ranked opponents 0-2 Wearing write jerseys 6-1 Wearing orange jerseys 0-1 Wearing green jerseys 0-1
15-plus turnovers 6-1 Under 15 turnovers 0-2 20-plus assists 1-0 15-plus assists 3-1 Under 15 assists 3-2 Fewer 3-pointers made 3-2 Fewer 3-pointers made 3-0 3-pointers made tied 0-1 One possession games 0-1 Final margin 10 or more points 4-1 Final margin fewer than 10 points 2-2 Final margin fewer than 5 points 0-1 Overtime game 0-0 With a 30-point scorer 0-2 With a 10-plus rebounder 0-0 Versus ranked opponents 0-2 Wearing write jerseys 6-1 Wearing green jerseys 0-1 Wearing green jerseys 0-1 Wearing black jerseys 0-1
15-plus turnovers 6-1 Under 15 turnovers 0-2 20-plus assists 1-0 15-plus assists 3-1 Under 15 assists 3-2 Fewer 3-pointers made 3-2 Fewer 3-pointers made 3-0 3-pointers made tied 0-1 One possession games 0-1 Final margin 10 or more points 4-1 Final margin fewer than 10 points 2-2 Final margin fewer than 5 points 0-1 Overtime game 0-0 With a 30-point scorer 0-0 With a 10-plus rebounder 0-0 Versus ranked opponents 0-2 Wearing white jerseys 0-1 Wearing green jerseys 0-1 Wearing black jerseys 0-1 Wearing pink jerseys 0-0
15-plus turnovers 6-1 Under 15 turnovers 0-2 20-plus assists 1-0 15-plus assists 3-1 Under 15 assists 3-2 Fewer 3-pointers made 3-2 Fewer 3-pointers made 3-0 3-pointers made tied 0-1 One possession games 0-1 Final margin 10 or more points 4-1 Final margin fewer than 10 points 2-2 Final margin fewer than 5 points 0-1 Overtime game 0-0 With a 30-point scorer 0-2 With a 10-plus rebounder 0-0 Versus ranked opponents 0-2 Wearing write jerseys 6-1 Wearing green jerseys 0-1 Wearing green jerseys 0-1 Wearing black jerseys 0-1
15-plus turnovers 6-1 Under 15 turnovers 0-2 20-plus assists 1-0 15-plus assists 3-1 Under 15 assists 3-2 Fewer 3-pointers made 3-2 Fewer 3-pointers made 3-0 3-pointers made tied 0-1 One possession games 0-1 Final margin 10 or more points 4-1 Final margin fewer than 10 points 2-2 Final margin fewer than 5 points 0-1 Overtime game 0-0 With a 30-point scorer 0-0 With a 10-plus rebounder 0-0 Versus ranked opponents 0-2 Wearing orange jerseys 0-1 Wearing range jerseys 0-1 Wearing black jerseys 0-1 Wearing pink jerseys 0-0 Orandays 0-0
15-plus turnovers 6-1 Under 15 turnovers 0-2 20-plus assists 1-0 15-plus assists 3-1 Under 15 assists 3-2 More 3-pointers made 3-2 Fewer 3-pointers made 3-0 3-pointers made 0-1 One possession games 0-1 Pinal margin 10 or more points 4-1 Final margin fewer than 10 points 2-2 Final margin fewer than 5 points 0-1 Overtime game 0-0 With a 30-point scorer 0-0 With a 10-plus rebounder 0-0 Vearing orange jerseys 6-1 Wearing orange jerseys 0-1 Wearing orange jerseys 0-1 Wearing plack jerseys 0-1 Wearing plack jerseys 0-1 On Sundays 0-0 On Mondays 1-0
15-plus turnovers 6-1 Under 15 turnovers 0-2 20-plus assists 1-0 15-plus assists 3-1 Under 15 assists 3-2 More 3-pointers made 3-2 Fewer 3-pointers made 3-2 Fewer 3-pointers made 0-1 One possession games 0-1 Final margin 10 or more points 4-1 Final margin fewer than 10 points 2-2 Final margin fewer than 5 points 0-1 Overtime game 0-0 With a 30-point scorer 0-0 With a 20-point scorer 0-2 Waing white jerseys 6-1 Wearing white jerseys 0-1 Overting green jerseys 0-1 Onsundays 0-0 On Mondays 1-0
15-plus turnovers 6-1 Under 15 turnovers 0-2 20-plus assists 1-0 15-plus assists 3-1 Under 15 assists 3-2 Fewer 3-pointers made 3-2 Fewer 3-pointers made 3-2 Fewer 3-pointers made 0-1 One possession games 0-1 Pinal margin 10 or more points 4-1 Final margin fewer than 10 points 2-2 Final margin fewer than 5 points 0-1 Overtime game 0-0 With a 30-point scorer 0-2 With a 10-plus rebounder 0-0 Versus ranked opponents 0-2 Wearing orange jerseys 0-1 Wearing orange jerseys 0-1 Wearing plack jerseys 0-1 Wearing plack jerseys 0-0 On Sundays 1-0 On Mondays 1-0 On Wednesdays 1-0
15-plus turnovers 6-1 Under 15 turnovers 0-2 20-plus assists 1-0 15-plus assists 3-1 Under 15 assists 3-2 Fewer 3-pointers made 3-2 Fewer 3-pointers made 3-2 Fewer 3-pointers made 0-1 One possession games 0-1 One possession games 0-1 Final margin 10 or more points 4-1 Final margin fewer than 10 points 2-2 Final margin fewer than 5 points 0-1 Overtime game 0-0 With a 30-point scorer 0-2 With a 10-plus rebounder 0-0 Versus ranked opponents 0-2 Wearing orange jerseys 0-1 Wearing orange jerseys 0-1 Wearing green jerseys 0-1 Wearing black jerseys 0-0 On Sundays 1-0 On Tuesdays 1-0 On Tuesdays 1-0 On Thursdays 1-2
15-plus turnovers 6-1 Under 15 turnovers 0-2 20-plus assists 1-0 15-plus assists 3-1 Under 15 assists 3-2 Fewer 3-pointers made 3-2 Fewer 3-pointers made 3-2 Fewer 3-pointers made 0-1 One possession games 0-1 One possession games 0-1 Final margin 10 or more points 4-1 Final margin fewer than 10 points 2-2 Final margin fewer than 5 points 0-1 Overtime game 0-0 With a 30-point scorer 0-2 With a 10-plus rebounder 0-0 Versus ranked opponents 0-2 Wearing write jerseys 0-1 Wearing green jerseys 0-1 Wearing black jerseys 0-0 On Sundays 1-0 On Tuesdays 1-0 On Tuesdays 0-0 On Thursdays 1-2 On Fridays 1-2
15-plus turnovers 6-1 Under 15 turnovers 0-2 20-plus assists 1-0 15-plus assists 3-1 Under 15 assists 3-2 Fewer 3-pointers made 3-2 Fewer 3-pointers made 3-2 Fewer 3-pointers made 0-1 One possession games 0-1 One possession games 0-1 Final margin 10 or more points 4-1 Final margin fewer than 10 points 2-2 Final margin fewer than 5 points 0-1 Overtime game 0-0 With a 30-point scorer 0-2 With a 10-plus rebounder 0-0 Versus ranked opponents 0-2 Wearing orange jerseys 0-1 Wearing orange jerseys 0-1 Wearing green jerseys 0-1 Wearing black jerseys 0-0 On Sundays 1-0 On Tuesdays 1-0 On Tuesdays 1-0 On Thursdays 1-2
15-plus turnovers 6-1 Under 15 turnovers 0-2 20-plus assists 1-0 15-plus assists 3-1 Under 15 assists 3-2 Fewer 3-pointers made 3-2 Fewer 3-pointers made 3-0 3-pointers made tied 0-1 One possession games 0-1 Final margin 10 or more points 4-1 Final margin fewer than 10 points 2-2 Final margin fewer than 5 points 0-1 Overtime game 0-0 With a 30-point scorer 0-0 With a 10-plus rebounder 0-0 Versus ranked opponents 0-2 Wearing white jerseys 0-1 Wearing green jerseys 0-1 Wearing black jerseys 0-0 On Sundays 1-0 On Tuesdays 1-0 On Thursdays 1-2 On Thursdays 1-2
15-plus turnovers 6-1 Under 15 turnovers 0-2 20-plus assists 1-0 15-plus assists 3-1 Under 15 assists 3-2 Fewer 3-pointers made 3-2 Fewer 3-pointers made 3-0 3-pointers made tied 0-1 One possession games 0-1 In pointers made tied 0-1 One possession games 0-1 Final margin 10 or more points 4-1 Final margin fewer than 10 points 2-2 Final margin fewer than 5 points 0-1 Overtime game 0-0 With a 30-point scorer 0-0 With a 10-plus rebounder 0-0 Versus ranked opponents 0-2 Waring orange jerseys 0-1 Wearing uhite jerseys 0-1 Wearing black jerseys 0-0 On Sundays 1-0 On Twesdays 1-0 On Rudays 1-0 On Thursdays 1-0 On Saturdays 1-0 On Saturdays 1-0 On Saturdays 1-0
15-plus turnovers 6-1 Under 15 turnovers 0-2 20-plus assists 1-0 15-plus assists 3-1 Under 15 assists 3-2 Fewer 3-pointers made 3-2 Fewer 3-pointers made 3-0 3-pointers made tied 0-1 One possession games 0-1 Final margin 10 or more points 4-1 Final margin fewer than 10 points 2-2 Final margin fewer than 5 points 0-1 Overtime game 0-0 With a 30-point scorer 0-0 With a 10-plus rebounder 0-0 Versus ranked opponents 0-2 Wearing white jerseys 0-1 Wearing green jerseys 0-1 Wearing black jerseys 0-0 On Sundays 1-0 On Thursdays 1-0 On Thursdays 1-2 On Thursdays 1-2

last time it happened

MIAMI INDIVIDUAL Scored 20-29 points	
Scored 30-39 points	Beatrice Mompremier (31) at [19/20] DePaul (11/23/19)
	Renee Taylor (42) at Houston (12/19/05)
	Marshall (20 vs. [4/6] Indiana, 24 vs. [8/8] Maryland) (11/27-12/2/21)
	Destiny Harden (11) vs. Virginia Tech (3/4/21)
Made 15+ field goals	
	Kelsey Marshall (7) at Virginia (2/13/20)
	Emese Hof (11) at [13/14] Syracuse (1/23/19)
	Beatrice Mompremier (18) at [19/20] DePaul (11/23/19)
	Beatrice Mompremier (22) vs. [22/20] Arizona State (3/24/19)
	Laura Cornelius (10) at [13/14] Syracuse (1/23/19)
	Ja'Leah Williams (6) vs. Arkansas-Pine Bluff (12/6/21)
	Brianna Jackson (5) at [14/14] Florida State (1/26/20)
	Destiny Harden (27 pts, 11 reb) vs. Virginia Tech (3/4/21)
20 points and 20 rebounds B	eatrice Mompremier (24 pts, 21 reb) vs. [11/11] Marquette (11/15/18)

MIAMI TEAM

-

<u>MIAMI TEAM</u>	
Scored 80-89 points	
Scored 90-99 points	
Scored 100+ points	
Scored 100+ points in a conference game	
Had 50-59 rebounds	
Made 30-34 field goals	
Made 35-39 field goals	
Made 40+ field goals	
Made 10-14 3-point field goals	
Made 15+ 3-point field goals	
Made 20-29 free throws	
Made 30 free throws	
Dished 20-25 assists	
Dished 25-29 assists	
Dished 30+ assists	
Recorded 15-19 steals	
Recorded 20+ steals	
Posted 10+ blocks	
Four players with 10+ points Dwyer (10), Erjavec (12), M	arshall (19), Williams (15) vs. Tulane (12/5/21)
Five players with 10+ points Harden (20), Banks (11), Erjavec (11), M	Marshall (11), Mason (11) vs. Boston College (2/18/21)
Two players with 20+ points Endia Banks (23), Be	
Two players with double-figure rebounds Emese Hof (12), B	
Two players with double-doublesMompremier (21 pts, 10	
Won by 30-39 points	
Won by 40-49 points	
Won by 50+ points	
Won in overtime	
Lost in overtime	
Defeated a ranked opponent	
Lost to a ranked opponent	
Defeated a top 6-10 opponent	
Lost to a top 6-10 opponent	
Defeated a top-5 opponent	
Lost to a top-5 opponent	

MIAMI OPPONENT

<u></u>	
Scored 80-89 points	
	105 vs. [13/12] Florida State (1/11/18)
	Paris Kea (31) vs. North Carolina (2/4/18)
	Angel REese (15) at [8/8] Maryland (12/2/21)
	Crystal Langhorne (22) vs. Maryland (2/17/05)
	Arsula Clark (10) vs. Tulane (12/5/21)
	Khadijah Brown (5) vs. Arkansas-Pine Bluff (12/6/21)



HEAD COACH KATIE MEIER

17th Season | Duke, 1989 (B.A.) | Duke, 1990 (M.A.)

Career Record: 385-246 | UM Record: 309-201 | ACC Record: 126-124

MEIER'S CAREER

Assistant Coach	
1993-94	UNC Asheville
1994-99	Tulane
Associate Head Co	ach
1999-2001	Tulane
Head Coach	
2001-05	Charlotte
2005-pres.	Miami

EDUCATION

Wheaton Central High School, 1985 Duke University, 1989 B.A. English (Literature) Duke University, 1990 M.A. English (Teaching English)

NCAA APPEARANCES

2003 - Charlotte - First Round 2011 - Miami - Second Round 2012 - Miami - Second Round 2013 - Miami - First Round 2015 - Miami - Second Round 2016 - Miami - First Round 2017 - Miami - Second Round 2018 - Miami - First Round

WNIT APPEARANCES

2004 - Charlotte - Second Round 2005 - Charlotte - First Round 2006 - Miami - Second Round 2010 - Miami - Finals 2014 - Miami - First Round

PLAYING CAREER

Wheaton Central High School, 1981-85 Duke University, 1985-90 BBC Mini-Flat Waregem (Belgium), 1990-93

MISCELLANEOUS

ACC Rookie of the Year, 1986 GTE Academic All-American, 1988 First Team All-ACC, 1990 Kodak/WBCA District All-American, 1990 Duke Hall of Honor Inductee, 2002 ACC 50th Anniversary Team, 2002 C-USA Coach of the Year, 2003 WBCA Regional Coach of the Year, 2003 ACC Legend, 2006 Wheaton Central HS HOF Inductee, 2009 ACC Coach of the Year, 2011 WBCA Region 2 Coach of the Year, 2011 AP National Coach of the Year, 2011 USA Basketball Coach of the Year, 2013 UM Sports HOF Inductee, 2017 Katie Meier completed her 16th season at the helm of the Hurricanes' women's basketball program in 2020-21. A well-known and respected figure in women's basketball with 20 years of head coaching experience, Meier has worked tirelessly to put her mark on Miami's program and to build a winning tradition.

In her 16 seasons leading the Canes, Meier has amassed nine 20-win seasons and coached the team to 11 postseason appearances, including 10 straight from 2009-2019. Meier is one win away from becoming the all-time winningest head coach in Miami basketball history and the Canes have not finished below .500 since 2009.

Through the 2020-21 campaign, Meier boasts a career record of 379-243 and holds a 303-198 mark during her time heading up the Miami program.

Honors and Accolades

Meier has been recognized for her coaching success numerous times throughout her career. From being named a co-recipient of the 2013 USA Basketball National Coach of the Year award following a 9-0 record and gold medal at the 2013 FIBA U19 World Championship, to being inducted into the University of Miami Sports Hall of Fame in 2017, Meier's name has become synonymous with elite basketball.

One of the most prestigious honors bestowed on Meier came at the conclusion of the 2010-11 season when she was named the Associated Press National Coach of the Year - sharing the award with Connecticut's Geno Auriemma and Stanford's Tara VanDerveer. That season, Meier led the Hurricanes into the NCAA tournament for the first time since 2004 and coached the Canes to their first NCAA Tournament win since 1993.

The Canes entered the 2010-11 season with high internal expectations, but were picked eighth in the Preseason ACC Poll. Miami exceeded all outside expectations posting a perfect 20-0 record inside BankUnited Center and finished conference play with a 12-2 record, earning their first regular season conference title since joining the league in 2004. As a result, Meier was named the ACC Coach of the Year and later would be selected as the WBCA/ RUSSELL ATHLETIC Region 2 Coach of the Year, as voted on by her peers.

During the 2011-12 season, Meier coached the Canes to their highest ranking in program history at No. 5. Miami went undefeated at home for the second consecutive season, pushing the home win streak to 40 games.

Six coaches who have been assistants for Meier during her head coaching career have gone on to earn Division I head coaching positions: Octavia Blue (Kennesaw State), Lynn Bria (Stetson), Amanda Butler (Florida and Clemson), Darrick Gibbs (North Florida), Carolyn Kieger (Penn State) and Stephanie McCormick (Western Carolina).

All About the Players

Meier has developed Miami into a program committed to its players and said players have flourished over the last 15 years.

Five All-Americans have emerged under Meier's tutelage: Tamara James (2006), Shenise Johnson (2011, 2012), Riquna Williams (2011, 2012), Adrienne Motley (2016) and Beatrice Mompremier (2019, 2020).

All five of those players were drafted into the WNBA following their time at Miami, most recently being Mompremier who was selected 20th overall by the Los Angeles Sparks in the 2020 WNBA Draft. In total, Meier has coached 24 players that have gone on to play professionally, whether that is in the WNBA or overseas.

Under Meier's direction, 12 players have earned All-ACC Team postseason accolades, including Shenise Johnson who earned ACC Player of the Year (2011). Five Canes have been tabbed to the ACC All-Defensive Team, while four rookies have made an appearance on the ACC All-Freshman Team. Emese Hof ('18), earned the first ACC Most Improved Player for Miami in program history.

Meier's players have also excelled in the classroom as 12 players have earned a spot on the ACC All-Academic team, with four players earning multi-year bids. Additionally, Miami has placed someone on the ACC Honor Roll in 15 of Meier's 15 seasons.

A New Era

Hired April 19, 2005, Meier was appointed by then-Miami AD Paul Dee in front of national and local media, fans, alumni and support staff, signifying the beginning of a new era.

Following an unprecedented career as one of the greatest athletes to ever play in the Atlantic Coast Conference, Meier quickly established herself in the coaching ranks. Following an impressive four-year tenure as the head coach at Charlotte where she helped bring the 49er program into national prominence, Meier made it clear that her goal was to make Miami one of the premier women's basketball programs in the country.

Creating a Winning Program

In her first season, Meier wasted little time in making the first steps towards those goals. The Hurricanes posted an impressive overall record of 17-13 and earned a berth into the second round of the 2006 WNIT. Standout Tamara James produced one of the greatest seasons ever seen by a UM player, becoming Miami's all-time leading scorer.

Over the next two years, the Hurricanes continued to develop under Meier's direction. Miami's Renee Taylor emerged as the ACC's leading scorer in 2006-07, while Maurita Reid finished the 2007-08 campaign with 110 steals (second in the ACC and fifth in the NCAA).

With the No. 21-ranked incoming recruiting class, Meier and the Hurricanes saw significant improvement during the 2008-09 season. The freshman class was highlighted by McDonald's All-American Shenise Johnson of Henrietta, N.Y., and Riguna Williams from nearby Pahokee, Fla. Under Meier's guidance, Johnson was named the ACC Rookie of the Week on three occasions and was named to the ACC All-Freshmen team as well as ACC Honorable Mention. The versatile guard/forward also led the U19 USA team to a gold medal finish in the 2009 World Championships in Bangkok, Thailand.

The 2009-10 season was one of the most successful in program history. Under Meier's vision, the Hurricanes advanced to the WNIT Championship game. Miami posted a 22-14 overall record - the first 20-win campaign since the 2002-03 season and just the eighth all-time in history. In her sophomore season, Johnson was named first team All-ACC, while a healthy Riguna Williams garnered second-team honors. The tandem led Miami to a 5-1 WNIT record - the deepest postseason run in team history, with both earning all-tournament honors along the way.

Following the success of the 2009-10 campaign, Meier signed a contract extension through 2015 and the Hurricanes continued their rise in the ACC. Miami earned a conference regular season title in 2010-11 and returned to the NCAA Tournament for the first time in seven seasons. Johnson was named to four different All-America squads and became the second player in program history to be named the conference player of the year (Frances Savage - BIG EAST - 1992). Williams, along with Johnson, was named First Team All-ACC and was the conference scoring leader, posting 21.7 points per game.

Miami's dominance continued into the 2011-12 season. The Canes finished second in the conference standings with a record of 14-2 and were 26-6 overall, earning a No. 3 seed in the NCAA Tournament.

Seniors Shenise Johnson and Riguna Williams continued to shine in the ACC as the duo were second and third in the league in scoring and each were again named First Team All-ACC. Johnson was also named to the All-ACC Defensive Team for the third consecutive season and earned a place on five different All-America teams, including the WBCA squad for the second straight year. Williams earned AP All-America third team recognition in her final collegiate campaign as well.

MEIER YEAR-BY-YEAR					
		Overall	Conf.	Post-	
Year	School	W-L	W-L Finish	Season	
2001-02	Charlotte	16-13	7-7 t-7		
2002-03	Charlotte	21-9	12-2 1	NCAA 0-1	
2003-04	Charlotte	17-14	8-6 7	WNIT 1-1	
2004-05	Charlotte	22-9	9-5 t-5	WNIT 0-1	
2005-06	Miami	17-13	6-8 6	WNIT 1-1	
2006-07	Miami	11-19	2-12 11		
2007-08	Miami	9-21	2-12 12		
2008-09	Miami	13-17	2-12 t-10		
2009-10	Miami	22-14	4-10 t-10	WNIT 5-1	
2010-11	Miami	28-5	12-2 t-1	NCAA 1-1	
2011-12	Miami	26-6	14-2 2	NCAA 1-1	
2012-13	Miami	21-11	11-7 t-4	NCAA 0-1	
2013-14	Miami	16-15	8-8 8	WNIT 0-1	
2014-15	Miami	20-13	8-8 8	NCAA 1-1	
2015-16	Miami	24-9	10-6 t-5	NCAA 0-1	
2016-17	Miami	24-9	10-6 7	NCAA 1-1	
2017-18	Miami	21-11	10-6 t-6	NCAA 0-1	
2018-19	Miami	25-9	12-4 4	NCAA 1-1	
2019-20	Miami	15-15	7-11 t-11	-	
2020-21	Miami	11-11	8-10 -	-	
2021-22	Miami	6-3		-	
	Overall	385-246	163-143	12-14	

After reaching the WNIT in 2014, Meier guided the Hurricanes back to the NCAA Tournament in 2015 and the 11th-seeded Hurricanes defeated No. 6 seed Washington in the first round, before dropping their second round matchup against third-seeded lowa, the host school.

Earlier in the 2014-15 season, Meier also led the Hurricanes to the program's first win over a team in the top four of the AP Poll. They defeated No. 4/4 Notre Dame, 78-63, the Fighting Irish's only loss in their first two years in the ACC. Sophomore guard Adrienne Motley went on to be named a consensus First Team All-ACC pick after averaging 16.9 points on 49.2 percent shooting. Meier also earned her 250th career win during the season.

In 2015-16, Meier led Miami to a 24-9 record to tie for the fifth-most wins in a season in program history. Miami received a No. 5 seed the NCAA Tournament and made its fifth appearance in the field in the past six years. The 2015-16 campaign also saw the Hurricanes beat both Duke and North Carolina in the same year for the first time. The victory at North Carolina was good for the 200th of Meier's tenure at Miami. Adrienne Motley was also tabbed as a consensus First Team All-ACC honoree for the second straight year, in addition to garnering WBCA All-America Team Honorable Mention recognition.

In 2016-17, Meier guided the Hurricanes to a second straight 24-9 record. In the quarterfinals of the ACC Tournament, Miami again defeated a Florida State team ranked in the top 10, downing the No. 8/12 Seminoles, 56-54, to earn back-to-back semifinal appearances for the first time. The Hurricanes beat four top-25 teams, defeating three ranked teams - two of which were in the top 10 - away from home for the first time in the ACC era. Miami earned a No. 4 seed in the NCAA Tournament, hosting the first two rounds of play, and reached the second round for the fourth time in seven years.

Adrienne Motley and Jessica Thomas were both Second Team All-ACC picks in 2016-17, with Motley becoming Miami's fifth WNBA Draft pick. In addition, Motley, Thomas and Keyona Hayes formed the second Miami teammate trio to all reach 1,000 points and each signed a WNBA contract, the first time three Hurricanes in the same class did so.

Despite losing many talented players to graduation and injuries, Meier led the Hurricanes to a 21-11 finish in 2017-18 and surpassed 250 wins in her tenure with the program. Erykah Davenport, a Second Team All-ACC honoree, and Keyanna Harris became the first Miami seniors to make four straight NCAA Tournaments. Miami had two freshman all-league honorees for the first time since 1992-93 in the BIG EAST, as Mykea Gray and Kelsey Marshall both made the cut.

In 2018-19, Meier guided her team to a 10th consecutive postseason appearance, including an eighth trip to the NCAA Tournament in the last nine years and fifth straight NCAA Tournament bid. Miami also reached 20-plus wins for the ninth time in 10 years and double-digit ACC victories for the seventh time in nine years.

Establishing Her Legacy as a Player

Meier's success as a coach is a direct reflection of her playing career as a standout at Duke University. A four-year letter winner for the Blue Devils under head coach Debbie Leonard from 1986-90, Meier's name is scattered throughout the Duke record books.

She currently ranks among the school's all-time career leaders in scoring average (16.2 points per game), steals (232), free throws made (447) and free throws attempted (624). She is also listed among Duke's leaders in career points (1,761), field goals made (653), field goals attempted (1,283), assists (409) and rebounding average (6.1 rebounds per game).

Meier wasted no time making her mark at Duke, earning ACC Rookie of the Year and Basketball Yearbook Freshman All-America honors in 1986. Meier injured her knee in 1988 during her junior season and ultimately missed the entire 1988-89 campaign while recovering.

Meier returned to Duke for her senior season in 1990 without missing a beat, earning Kodak/WBCA District 2 All-America and All-ACC first team accolades while being named the Blue Devils' most valuable player.

In 2002, Meier was honored by Duke for her efforts as a player when she was named to the inaugural induction class in the Blue Devils' Hall of Honor. That same year, Meier was named to the ACC's 50th Anniversary Team. In 2006, she was once again honored by the conference when she was named an ACC Legend at the 2006 ACC Women's Basketball Tournament.

Meier's success on the court was only outdone by her accomplishments in the classroom. She was named to the Dean's List from 1986-88. In 1988 she also earned GTE Academic All-America Second Team honors.

After receiving a bachelor's degree in English with cum laude honors in 1989, Meier went on to earn a master's degree in teaching English from Duke in 1990.

Following her career at Duke, Meier moved overseas to play three seasons with BBC Mini-Flat Waregem in Belgium from 1990-93. There, she helped lead her team to three First Division regular season titles and one Belgian Cup Championship. While in Belgium, Meier also spent time teaching classes of conversational English while coaching teams of 15- to 17-year-olds.

A native of Wheaton, III., Meier graduated from Wheaton Central High School in 1985 and in October 2009 was inducted into her high school's athletic hall of fame.



G • Kenza Salgues Jr. • 5-9 • Montpellier, France

PLAYER HIGHS

Points 21-22

Field Goals Attempted 21-22 Career..7, 2x, last vs. Florida State (1/5/20)

3-Point Field Goals Made 21-22 Career...........2, 3x, last at Virginia (2/13/20)

3-Point Field Goals Attempted 21-22 Career..7, 2x, last vs. Florida State (1/5/20)

21-22 Career..2, 3x, last vs. Florida State (1/5/20)

Blocks

21-22 Career.....

Steals 21-22 Career

Double-Doubles

21-22 Career.....

r git Game

NCAA

CAREER STATS

				Field G	ioals	3-Poir	nt	F-Thr	ows		Rebo	unds	5						Sco	ring
SEASON	TEAM	GP-GS	MIN/AVG	FG-FGA	FG%	3FG-3FGA	3FG%	FT-FTA	FT%	OFF	DEF	тот	AVG	PF-FO	Α	то	BLK	STL	PTS	AVG
2019-20	Miami	25-0	205/8.2	11-49	.224	11-46	.239	4-6	.667	1	12	13	0.5	10-0	9	18	0	0	37	1.5
2020-21	Miami	4-0	12/3.0	0-1	.000	0-1	.000	0-0	.000	0	0	0	0.0	1-0	0	1	0	0	0	0.0
тоти	AL	29-0	217/7.5	11-50	.220	11-47	.234	4-6	.667	1	12	13	0.4	11-0	9	19	0	0	37	1.3

- · Missed 18 games in 2020-21 due to rehab following offseason surgery
- Appeared in 25 games for the Canes in 2019-20
- Led all freshmen in 3-pointers made with 11 last season
- Ranked the No. 20 international player in the 2018 class by ProspectsNations.com
- Has represented France at multiple FIBA events, including the U18 Women's European Championship (Division A) in Udine, Italy
- Graduated from INSEP, a French training institute for the nation's elite athletes between 15-18 (alums include Tony Parker and Clint Capela)
- · Is the first Frenchwoman to player under Katie Meier

2021-22 game-by-game



F • Moulayna Johnson Sidi Baba Jr. • 6-1 • Stockholm, Sweden

PLAYER HIGHS Minutes

21-22 7, vs. Washington St (11/25/21) Career...... 17, vs. North Florida (11/28/20)

> , vs. Bethune-Cook (11/12/21) last vs. Beth-Cook (11/12/21)

.... 1, 4x, last vs. Tulane (12/5/21) Career......4, vs. DePaul (11/23/19)

Points

Steals

Мала

R

Ranks third on the Canes in rebounding this season (4.0)

- · Recorded a bucket in 11 of 19 games played in 2020-21
- Tallied her second double-digit game of the season at the ACC Tournament with 13 points against Virginia Tech (3/4)
- · Led all Miami players with 17 points against North Florida (11/28), a new career-high in scoring for Johnson Sidi Baba
- Made the fourth start of her career against Jacksonville (11/25), recording career-highs in rebounds (seven) and free throws made (four)
- · Four-star international prospect according to Keil Moore Basketball
- · Represented Sweden in August 2018 at the FIBA U18 Women's European Championship in Udine, Italy

cond Swedish player to sign with Miami during Katie Meier's tenure NCAA

2021-22 game-by-game

				Tota	al	3-Pointe	ers	Free th	rows	F	Rebo	unds	5							
Opponent	Date	GS	MIN	FG-FGA	РСТ	3FG-3FGA	РСТ	FT-FTA	РСТ	OFF	DEF	тот	AVG	PF	Α	то	BLK	STL	PTS	AVG
Jackson St.	11/09/2021		20:24	1-3	.333	0-2	.000	1-2	.500	1	4	5	5.0	0	1	0	0	1	3	3.0
Bethune-Cookman	11/12/2021		20:27	1-6	.167	1-4	.250	0-0	.000	3	6	9	7.0	1	0	1	1	1	3	3.0
Stetson	11/14/2021		17:25	0-4	.000	0-2	.000	2-4	.500	3	1	4	6.0	1	0	0	0	1	2	2.7
Fla. Atlantic	11/18/2021		21:09	2-4	.500	0-2	.000	0-0	.000	2	3	5	5.8	2	0	3	1	0	4	3.0
vs Washington St.	11/25/2021		19:15	2-3	.667	1-2	.500	1-2	.500	0	2	2	5.0	0	1	1	0	0	6	3.6
vs Indiana	11/27/2021		13:04	0-1	.000	0-0	.000	0-0	.000	0	1	1	4.3	1	1	1	0	1	0	3.0
at Maryland	12/02/2021		11:57	0-1	.000	0-0	.000	0-0	.000	1	1	2	4.0	0	0	1	0	0	0	2.6
Tulane	12/05/2021		13:14	0-2	.000	0-1	.000	0-0	.000	1	6	7	4.4	0	1	1	0	0	0	2.3
ArkPine Bluff	12/06/2021		10:57	0-3	.000	0-2	.000	0-0	.000	0	1	1	4.0	1	0	1	0	0	0	2.0
Totals		0	147:52	6-27	.222	2-15	.133	4-8	.500	11	25	36	4.0	6	4	9	2	4	18	2.0

Plaver Averages

Games Played	Minutes/ game	Points/ game	FG Pct	3FG Pct	FT Pct	Rebounds/ game	Assists/ game	Turnovers/ game	Assist/Turnover ratio	Steals/ game	Blocks/ game
9	16.4	2.0	22.2	13.3	50.0	4.0	0.4	1.0	0.4	0.4	0.2

21-22 1, 4x, last vs. Indiana (11/27/21) Career 2, 2x, last vs. NC A&T (11/22/19)
Blocks

Field Goals Made 21-222, 2x, last vs. Wash. St (11/25/21) Career......6, vs. North Florida (11/28/20)

Field Goals Attempted 21-226, vs. Beth-Cook (11/12/21) Career......13, vs. North Florida (11/28/20)

3-Point Field Goals Made 21-22 1, 2x, last vs. Wash. St (11/25/21) Career......3, vs. North Florida (11/28/20)

3-Point Field Goals Attempted 21-224, vs. Beth-Cook (11/12/21) Career..5, 2x, last vs. Virginia Tech (3/4/21)

Free Throws Made 21-222, 2x, last vs. Wash. St (11/25/21) Career... 4, 2x, last at Wake Forest (1/7/21)

Free Throws Attempted 21-224, 2x, last vs. Wash. St (11/25/21) Career... 5, 2x, last at Wake Forest (1/7/21)

Double-Doubles

21-22 Career.....

Double-Digit Game 21-22

Career...... 3

CAREER STATS

				Field G	ioals	3-Poi	nt	F-Thr	ows		Rebo	ounds							Sco	ring
SEASON	TEAM	GP-GS	MIN/AVG	FG-FGA	FG%	3FG-3FGA	3FG%	FT-FTA	FT%	OFF	DEF	тот	AVG	PF-FO	Α	то	BLK	STL	PTS	AVG
2019-20	Miami	25-3	396/15.8		.260		.227	8-16	.500	22	36	58	2.3	19-0	20	24	1	9	58	2.3
2020-21	Miami	19-6	359/18.9	22-7 _{NC44}	LIVE	STATS	.243	16-22	.727	18	50	68	3.6	20-0	7	14	2	4	69	3.6
2021-22	Miami	9-0	148/16.4	6-27	.222	2-15	.133	4-8	.500	11	25	36	4.0	6-0	4	9	2	4	18	2.0
тот	AL	53-9	902/17.0	48-183	.262	21-96	.219	28-46	.609	51	111	162	3.1	45-0	31	47	5	17	145	2.7



G • Destiny Harden R-Sr. • 6-0 • Chicago, Ill.

PLAYER HIGHS

Minutes

Points 21-22

Career.....27, vs. Virginia Tech (3/4/21)

Rebounds

21-22 Career....... 13, vs. Jacksonville (11/25/20)

Steals 21-22 Career...... 4, 2x, last vs. Bucknell (3/15/18)

Blocks 21-22 Career.....3, vs. Florida State (2/7/21)

Field Goals Made 21-22 Career.....11, vs. Virginia Tech (3/4/21)

Field Goals Attempted 21-22

3-Point Field Goals Attempted

21-22 Career.....7, vs. NC State (2/20/20) Free Throws Made

Double-Doubles last vs. Virginia Tech (3/4/21) it Game

CAREER STATS

2017-18 WVU 35-0 286/8.2 35-79 .443 0-0 .000 18-41 .439 25 26 51 1.5 34-1 12 23 10 19 88 2.5 2019-20 Miami 25-15 415/16.6 46-127 .362 12-41 .293 18-31 .581 35 63 98 3.9 58-1 15 39 9 22 122 4.9 2020-21 Miami 22-21 519/23.6 89-178 .500 19-61 .311 39-61 .639 32 86 118 5.4 42-0 29 38 9 27 236 10.7						-	-		-		1	-	-								-
2017-18 WVU 35-0 286/8.2 35-79 .443 0-0 .000 18-41 .439 25 26 51 1.5 34-1 12 23 10 19 88 2.5 2019-20 Miami 25-15 415/16.6 46-127 .362 12-41 .293 18-31 .581 .581 .58 .639 .98 .98 .58 .98 .98 .98 .98 .98 .92 .22 .49 2020-21 Miami 22-21 519/23.6 89-178 .500 19-61 .311 39-61 .639 .28 .48 10.7 .38 .92 .28 .92 .23 .00 .23 .01 .9 .23 .10 .9 .24 .49 .20 .20 .21 .20 .21 .21 .21 .21 .23 .01 .23 .21 .24 .49 .24 .21 .24 .23 .21 .23 .21 .23 .21 .23 .21 .24 .49 .24 .21 .2					Field G	oals	3-Poir	nt	F-Thro	ows		Rebo	unds							Sco	ring
2019-20 Miami 25-15 415/16.6 46-127 .362 12-41 .293 18-31 .581 35 63 98 3.9 58-1 15 39 9 22 122 4.9 2020-21 Miami 22-21 519/23.6 89-178 .500 19-61 .311 39-61 .639 32 86 118 5.4 42-0 29 38 9 27 236 10.7 TOTAL FOR Miami 47-36 935/19.9 135-305 .443 31-102 .304 57-92 .620 67 149 216 4.6 100-1 44 77 18 49 358 7.6	SEASON	TEAM	GP-GS	MIN/AVG	FG-FGA	FG%	3FG-3FGA	3FG%	FT-FTA	FT%	OFF	DEF	тот	AVG	PF-FO	Α	то	BLK	STL	PTS	AVG
2020-21 Miami 22-21 519/23.6 89-178 .500 19-61 .311 39-61 .639 32 86 118 5.4 42-0 29 38 9 27 236 10.7 TOTAL FOR Mami 47.36 935/19.9 135-305 .443 31-102 .304 57-92 .620 67 149 216 4.6 100-1 44 77 18 49 35.8 7.6	2017-18	WVU	35-0	286/8.2	35-79	.443	0-0	.000	18-41	.439	25	26	51	1.5	34-1	12	23	10	19	88	2.5
TOTAL FOR Miami 47-36 935/19.9 135-305 .443 31-102 .304 57-92 .620 67 149 216 4.6 100-1 44 77 18 49 358 7.6	2019-20	Miami	25-15	415/16.6	46-127	.362	12-41	.293	18-31	.581	35	63	98	3.9	58-1	15	39	9	22	122	4.9
	2020-21	Miami	22-21	519/23.6	89-178	.500	19-61	.311	39-61	.639	32	86	118	5.4	42-0	29	38	9	27	236	10.7
TOTAL 82-36 1221/14.9 170-384 .443 31-102 .304 75-133 .564 92 175 267 3.3 134-2 56 100 28 68 446 5.4	TOTAL FO	R Miami	47-36	935/19.9	135-305	.443	31-102	.304	57-92	.620	67	149	216	4.6	100-1	44	77	18	49	358	7.6
	тоти	AL .	82-36	1221/14.9	170-384	.443	31-102	.304	75-133	.564	92	175	267	3.3	134-2	56	100	28	68	446	5.4

- Set new career highs in scoring (27), made field goals (11) and recorded her fourth double-double of the season against Virginia Tech at the ACC Tourney
- Named ACC Player of the Week on March 1 averaged 18.0 points, 4.5 rebounds and shot 60 percent from the field over two games
- Paced the Canes with four double-doubles in 2020-21
- Scored in double-figures in four straight games to finish the season
- Totaled a team-leading five 20-point games this season
- Sat out the 2018-19 season due to NCAA transfer rules
- Listed as a four-star recruit by ProspectsNation.com and a three-star prospect by espnW HoopGurlz
- Earned Chicago Tribune Second Team All-State and USA TODAY All-USA Illinois Second Team honors

2021-22 game-by-game



G • Jasmyne Roberts Fr. • 5-10 • Jacksonville, Fla.

PLAYER HIGHS -

Minutes 21-2210, vs. UAPB (12/6/21) Career10, vs. UAPB (12/6/21)	o Ja
Points 21-224, vs. UAPB (12/6/21) Career4, vs. UAPB (12/6/21)	B V V
Rebounds 21-22	T A T
Assists 21	P
2, vs. UAPB (12/6/21) Carco2, vs. UAPB (12/6/21)	
Blocks 21-22 Career	
Field Goals Made 21-222, vs. UAPB (12/6/21) Career2, vs. UAPB (12/6/21)	
Field Goals Attempted 21-225, vs. UAPB (12/6/21) Career5, vs. UAPB (12/6/21)	
3-Point Field Goals Made 21-22 Career	
3-Point Field Goals Attempted 21-22	
Free Throws Made 21-22 Career	

Free Throws Attempted 21-22 Career.....

Double-Doubles

21-22 Career.....

Double-Digit Game

- 21-22 Career.....
- CARFFR STATS

14

ROBERT MORRIS • GAME 10

			Field	Goals	3-Poi	nt	F-Thr	ows	F	Rebo	unds							Sco	ring
SEASON TEAM	GP-GS	MIN/AVG	FG-F			3FG%	FT-FTA	FT%	OFF	DEF	тот	AVG	PF-FO	A	то	BLK	STL	PTS	AVG
2021-22 Miami	7-0	41/5.9	3-8	.375		.000	0-0	.000	1	7	8	1.1	6-0	2	5	0	2	6	0.9
TOTAL	7-0	41/5.9	3-8	.375	0-2	.000	0-0	.000	1	7	8	1.1	6-0	2	5	0	2	6	0.9

- Set season highs in minutes played (10), points (four) and steals (two) against Arkansas-Pine Bluff (12/6)
- In high school, averaged 18.6 points and 8.5 rebounds, 3.0 assists and 3.3 steals per game as a senior
- Led her team to the Florida High School Athletic Association's Final Four, team was named District Champions
- Tabbed the Florida Times-Union All-First Coast Player of the Year and News4Jax Player of the Year two years in a row

2021-22 game-by-game

Named 2021 USA TODAY Greater Jacksonville Female Athlete of the Year



				Tot	al	3-Pointe	ers	Free th	rows	1	Rebo	unds	5							
Opponent	Date	GS	MIN	FG-FGA	РСТ	3FG-3FGA	РСТ	FT-FTA	РСТ	OFF	DEF	тот	AVG	PF	A	то	BLK	STL	PTS	AVG
Jackson St.	11/09/2021		02:35	0-0	.000	0-0	.000	0-0	.000	0	0	0	0.0	0	0	1	0	0	0	0.0
Bethune-Cookman	11/12/2021		09:05	0-0	.000	0-0	.000	0-0	.000	0	2	2	1.0	3	0	1	0	0	0	0.0
vs Washington St.	11/25/2021		01:37	0-1	.000	0-0	.000	0-0	.000	0	1	1	1.0	0	0	0	0	0	0	0.0
vs Indiana	11/27/2021		06:24	1-1	1.000	0-0	.000	0-0	.000	0	1	1	1.0	0	1	0	0	0	2	0.5
at Maryland	12/02/2021		06:15	0-0	.000	0-0	.000	0-0	.000	0	0	0	0.8	1	0	0	0	0	0	0.4
Tulane	12/05/2021		04:57	0-1	.000	0-1	.000	0-0	.000	0	2	2	1.0	0	0	0	0	0	0	0.3
ArkPine Bluff	12/06/2021		10:10	2-5	.400	0-1	.000	0-0	.000	1	1	2	1.1	2	1	3	0	2	4	0.9
Totals		0	41:03	3-8	.375	0-2	.000	0-0	.000	1	7	8	1.1	6	2	5	0	2	6	0.9

Player Averages

ŝ												
	Games Played	Minutes/ game	Points/ game	FG Pct	3FG Pct	FT Pct	Rebounds/ game	Assists/ game	Turnovers/ game	Assist/Turnover ratio	Steals/ game	Blocks/ game
	7	5.9	0.9	37.5	0.0	0.0	1.1	0.3	0.7	0.4	0.3	0.0



G • Mykea Gray Sr. • 5-4 • Upper Marlboro, Md.

PLAYER HIGHS

Minutes

21-22 30, vs. Stetson (11/14/21) Career... 37, 2x, last at Florida St. (1/31/19) Points

21-2212, vs. Beth-Cook (11/12/21) Career......27, 2x, last vs. Duke (2/9/20)

Rebounds

21-22 5, vs. Washington St (11/25/21) Career......7, vs. NC State (2/8/18)

Assists

21-22 6, vs. Jackson State (11/9/21) Career...6, 5x, last vs. Jackson State (11/9/21)

Steals 21-221, vs. FAU (11/18/21) Career......6, at Florida St. (1/26/20)

Blocks

21-22 Career......1, vs. Wake Forest (12/29/19)

Field Goals Made

21-22.......3, 2x, last vs. Stetson (11/14/21) Career......9, 2x, last vs. Duke (2/9/20)

Field Goals Attempted

3-Point Field Goals Made

21-22 ...2, 2x, last vs. Beth-Cook (11/12/21) Career......6, at Virginia Tech (2/21/19)

3-Point Field Goals Attempted

Free Throws Made

21-22 5, vs. Washington St (11/25/21) Career.. 10, 2x, last vs. Boston College (1/27/19)

Free Throws Attempted 21-22 6, vs. Washington St (11/25/21) Career..11, 3x, last vs. Boston College (1/27/19)

Doubles-Doubles

it Game

CARFFR STATS

- · Tallied her first double-digit outing since returning from injury with 12 points against Bethune-Cookman (11/12)
- Played her first game in 615 days against Jackson State (11/9) after missing the 2020-21 season due to an ACL injury
- Has started all 99 games in her career
- · Totaled 21 double-digit outings in 2019-20 with 62 in her career
- Ranks 18th in Miami program history for career scoring (1,211)
- · Leads all Canes in career 20-point games with 14
- Member of the ACC All-Defensive Team (2019-20) and the ACC All-Freshman Team (2017-18)
- The only active Cane to average double-figures every season played



2021-22 game-by-game

				Tota	al	3-Point	ers	Free t	irows	1	Rebo	unds	5							
Opponent	Date	GS	MIN	FG-FGA	РСТ	3FG-3FGA	РСТ	FT-FTA	РСТ	OFF	DEF	тот	AVG	PF	Α	то	BLK	STL	PTS	AVG
Jackson St.	11/09/2021	*	25:22	2-6	.333	2-5	.400	0-0	.000	1	3	4	4.0	2	6	1	0	0	6	6.0
Bethune-Cookman	11/12/2021	*	25:24	3-10	.300	2-5	.400	4-5	.800	1	1	2	3.0	2	4	3	0	0	12	9.0
Stetson	11/14/2021	*	30:39	3-9	.333	1-3	.333	2-2	1.000	0	3	3	3.0	1	2	4	0	0	9	9.0
Fla. Atlantic	11/18/2021	*	25:56	2-10	.200	1-7	.143	2-2	1.000	0	1	1	2.5	3	2	1	0	1	7	8.5
vs Washington St.	11/25/2021	*	23:59	1-8	.125	1-5	.200	5-6	.833	2	3	5	3.0	4	1	5	0	0	8	8.4
vs Indiana	11/27/2021		11:16	0-4	.000	0-2	.000	0-0	.000	0	1	1	2.7	1	1	1	0	0	0	7.0
at Maryland	12/02/2021		04:20	0-3	.000	0-0	.000	0-0	.000	1	2	3	2.7	0	0	0	0	0	0	6.0
Totals		5	146:56	11-50	.220	7-27	.259	13-15	.867	5	14	19	2.7	13	16	15	0	1	42	6.0

Player Averages

Games Played	Minutes/ game	Points/ game	FG Pct	3FG Pct	FT Pct	Rebounds/ game	Assists/ game	Turnovers/ game	Assist/Turnover ratio	Steals/ game	Blocks/ game
7	21.0	6.0	22.0	25.9	86.7	2.7	2.3	2.1	1.1	0.1	0.0

			Field Go	als	3-Poir	nt	F-Thro	ws		Rebo	unds							Scol	ring
SEASON TEAM	GP-GS	MIN/AVG	FG-FGA	FG%	3FG-3FGA	3FG%	FT-FTA	FT%	OFF	DEF	тот	AVG	PF-FO	A	то	BLK	STL	PTS	AVG
2017-18 Miami	32-32	830/25.9	121-335	.361	48-152	.316	83-111	.748	8	44	52	1.6	74-0	74	86	0	45	373	11.7
2018-19 Miami	34-34	952/28.0	135-338	.399	61-176	.347	98-126	.778	7	63	70	2.1	71-0	76	98	1	41	429	12.6
2019-20 Miami	30-30	873/29.1	120-20-20-20-20-20-20-20-20-20-20-20-20-2	GENIUS SPO	61-176 TATS 878	.327	87-108	.806	13	62	75	2.5	53-0	90	88	1	64	382	12.7
2021-22 Miami	7-5	147/21.0		.220	7-27	.259	13-15	.867	5	14	19	2.7	13-0	16	15	0	1	42	6.0
TOTAL	103-101	2802/27.2	387-1066	.363	171-523	.327	281-360	.781	33	183	216	2.1	211-0	256	287	2	151	1226	11.9



G • Ja'Leah Williams Fr. • 5-9 • Pompano Beach, Fla.

DI AVED INONO

• Leads all freshmen in minutes played (23.8), points (6.2), rebounds (3.4) and steals (2.6) · Tallied back-to-back double-digit outings in the Miami Holiday Classic,

- Ranks second in the ACC in steals (23) and steals per game (2.6)
- · Named the Sun Sentinel Broward County Class 7A-6A Player of the Year in 2019-20
- · Earned a spot on the Miami Herald's First Team and Sun Sentinel's First Team for two years straight
- As a senior, served as team captain and led her team to its first state championship since 1992
- · As a junior, averaged 18 points, eight assists, seven rebounds and five steals per game
- Roll member every year of high school NC44

2021-22 game-by-game

PLAYER HIGHS —
Minutes 21-22
Points 21-22
Rebounds 21-22
Assists 21-227, vs. UAPB (12/6/21) Career7, vs. UAPB (12/6/21)
СДД
Br. 21-22
Field Goals Made 21-22 7, vs. UAPB (12/6/21) Career 7, vs. UAPB (12/6/21)
Field Goals Attempted 21-22 11, vs. UAPB (12/6/21) Career 11, vs. UAPB (12/6/21)
3-Point Field Goals Made 21-221, vs. Tulane (12/5/21) Career1, vs. Tulane (12/5/21)
3-Point Field Goals Attempted 21-223, vs. Stetson (11/14/21) Career3, vs. Stetson (11/14/21)
Free Throws Made 21-22

Free Throws Attempted

Double-Doubles

21-22 Career.....

Double-Digit Game

Total 3-Pointers Free throws Rebounds PCT 3FG-3FGA PCT FT-FTA Opponent Date GS MIN FG-FGA PCT OFF DEF TOT AVG PF A TO BLK STL PTS AVG Jackson St. 11/09/2021 17:49 0-1 .000 0-1 .000 3-4 .750 1 2 3 3.0 2 2 4 1 3 3 3.0 Bethune-Cookman 11/12/2021 16:33 0-2 .000 0-0 .000 1-2 .500 2 2 4 3.5 3 1 2 0 1 1 2.0 11/14/2021 12:02 4 3.7 0 0 Stetson 0-5 .000 0-3 .000 2-4 .500 2 2 0 1 1 2 2.0 Fla. Atlantic 11/18/2021 12:28 1-1 1.000 0-0 .000 1-4 .250 3 0 3 3.5 2 0 1 0 0 3 2.3 vs Washington St. 11/25/2021 28:57 .000 1-2 .500 3 3.4 5 2.8 2-4 .500 0-0 2 1 1 1 1 0 3 vs Indiana 11/27/2021 * 35:09 2-8 .250 0-3 .333 1 2 3 3.3 2 1 1 0 4 5 3.2 .000 1-3 at Maryland 12/02/2021 * .000 .000 27:03 4-6 .667 0-1 0-0 0 1 1 3.0 1 3 1 0 4 8 3.9 12/05/2021 * 4 1 5 3.3 3 2 1 1 1 15 5.3 Tulane 33:27 5-8 .625 1-2 .500 4-4 1.000 Ark.-Pine Bluff 12/06/2021 * 30:54 7-11 .636 0-2 .000 0-0 .000 3 2 5 3.4 2 7 1 0 6 14 6.2 Totals 4 214:20 21-46 .457 1-12 .083 13-23 .565 18 13 31 3.4 16 17 12 3 23 56 6.2

Plaver Averages

3	· · · · · · · · · · · · · · · · · · ·											
	Games Played	Minutes/ game	Points/ game	FG Pct	3FG Pct	FT Pct	Rebounds/ game	Assists/ game	Turnovers/ game	Assist/Turnover ratio	Steals/ game	Blocks/ game
	9	23.8	6.2	45.7	8.3	56.5	3.4	1.9	1.3	1.4	2.6	0.3

CAREER STATS

	Field Goa SON TEAM GP-GS MIN/AVG FG-Frank					nt	F-Thr			Rebo									ring
SEASON TEAM	GP-GS	MIN/AVG	FG-Incar	HHE	BATS FGA	3FG%	FT-FTA	FT%	OFF	DEF	тот	AVG	PF-FO	Α	то	BLK	STL	PTS	AVG
2021-22 Miami	9-4	214/23.8	21-46	.457	1-12	.083	13-23	.565	18	13	31	3.4	16-0	17	12	3	23	56	6.2
TOTAL	9-4	214/23.8	21-46	.457	1-12	.083	13-23	.565	18	13	31	3.4	16-0	17	12	3	23	56	6.2



G • Lashae Dwyer Fr. • 5-6 • Toronto, Ontario

PLAYER HIGHS

• Ranks seventh in the ACC in steals per game (2.1)

- Averaged 22.5 points per game as a senior at The Webb School
- · Helped the Webb School to a 32-2 record and the Division II-Class A State Title
- A four-star prospect according to espnW HoopGurlz and ProspectsNation.com
- · Ranked the No. 79 overall player in the class of 2021 by espnW HoopGurlz
- · Tapped the No. 15 player at her position by espnW HoopGurlz
- Named a BioSteel All Canadian Basketball Games nominee in 2020
- Tabbed the 2020-21 Tennessee Gatorade Player of the Year





2021-22 game-by-game -

Minutes 21-2225, vs. FAU (11/18/21) Career25, vs. FAU (11/18/21)
Points 21-2211, at #8 Maryland (12/2/21) Career11, at #8 Maryland (12/2/21)
Rebounds 21-22
NC44 2, vs. Stetson (11/14/21) 2, vs. Stetson (11/14/21)
Steals 21-228, vs. FAU (11/18/21) Career8, vs. FAU (11/18/21)
Blocks 21-22 Career
Field Goals Made 21-22
Field Goals Attempted 21-22 12, vs. FAU (11/18/21) Career 12, vs. FAU (11/18/21)
3-Point Field Goals Made 21-221, vs. Jackson State (11/9/21) Career1, vs. Jackson State (11/9/21)
3-Point Field Goals Attempted 21-224, vs. FAU (11/18/21) Career4, vs. FAU (11/18/21)
Free Throws Made 21-22
Free Throws Attempted 21-22
Double-Doubles

Double-Doubles

21-22 Career..... Double-Digit Game

CAREER STATS

				Tota	al	3-Pointe	ers	Free t	nrows	1	Rebo	unds	5							
Opponent	Date	GS	MIN	FG-FGA	РСТ	3FG-3FGA	РСТ	FT-FTA	PCT	OFF	DEF	тот	AVG	PF	A	то	BLK	STL	PTS	AVG
Jackson St.	11/09/2021		07:30	1-4	.250	1-3	.333	2-3	.667	1	0	1	1.0	3	1	0	0	0	5	5.0
Bethune-Cookman	11/12/2021		12:19	0-5	.000	0-1	.000	2-6	.333	3	1	4	2.5	3	0	3	0	2	2	3.5
Stetson	11/14/2021		11:07	0-2	.000	0-1	.000	0-0	.000	1	0	1	2.0	0	2	2	0	1	0	2.3
Fla. Atlantic	11/18/2021		24:51	2-12	.167	0-4	.000	5-6	.833	1	1	2	2.0	1	0	1	0	8	9	4.0
vs Washington St.	11/25/2021		13:02	0-3	.000	0-1	.000	1-2	.500	1	1	2	2.0	2	1	2	0	4	1	3.4
vs Indiana	11/27/2021		08:01	0-2	.000	0-0	.000	0-0	.000	0	1	1	1.8	4	0	1	0	1	0	2.8
at Maryland	12/02/2021		18:60	2-4	.500	0-0	.000	7-7	1.000	3	1	4	2.1	3	1	0	0	1	11	4.0
Tulane	12/05/2021		14:55	3-5	.600	0-0	.000	4-4	1.000	0	1	1	2.0	4	0	2	0	2	10	4.8
ArkPine Bluff	12/06/2021		22:07	3-6	.500	1-3	.333	1-4	.250	2	3	5	2.3	4	2	2	0	0	8	5.1
Totals		0	132:51	11-43	.256	2-13	.154	22-32	.688	12	9	21	2.3	24	7	13	0	19	46	5.1

Player Averages

Games Played	Minutes/ game	Points/ game	FG Pct	3FG Pct	FT Pct	Rebounds/ game	Assists/ game	Turnovers/ game	Assist/Turnover ratio	Steals/ game	Blocks/ game
9	14.8	5.1	25.6	15.4	68.8	2.3	0.8	1.4	0.5	2.1	0.0

			Field G	oals	3-Poir	nt	F-Thr	ows	F	Rebou	nds						Sco	ring
SEASON TEAM	GP-GS	MIN/AVG	FG-FGA	FG%	3FG-3FGA	3FG%	FT-FTA	FT%	OFF	DEF T	OT AVG	PF-FO	A 1	го	BLK	STL	PTS	AVG
2021-22 Miami	9-0	133/14.8	11-43	.256	2-13	.154	22-32	.688	12	9	21 2.3	24-0	7	13	0	19	46	5.1
TOTAL	9-0	133/14.8	11-43	.256	2-13	.154	22-32	.688	12	9	21 2.3	24-0	7 :	13	0	19	46	5.1

ROBERT MORRIS • GAME 10



G • Kelsey Marshall Gr. • 5-9 • Davie, Fla.

PLAYER HIGHS

Minutes

21-22 35, 2x, last vs. Tulane (12/5/21)

Points

Rebounds

21-228, vs. Stetson (11/14/21) Career.....8, 3x, last vs. Stetson (11/14/21)

Assists

21-22 ... 6 2x, last at #8 Maryland (12/2/21) Career...6, 4x, last at #8 Maryland (12/2/21)

Steals 21-224, vs. Indiana (11/27/21) Career...... 5, vs. FAU (12/3/20)

Blocks

21-22.....1, vs. FAU (11/18/21) Career.....2, 3x, last vs. Pitt (3/1/20)

Field Goals Made

21-228, vs. Indiana (11/27/21) Career..... 8, 5x, last vs. Indiana (11/27/21)

Field Goals Attempted 21-22 ...19, 2x, last at #8 Maryland (12/2/21) Career.....24, at Pittsburgh (1/21/21)

3-Point Field Goals Made

21-22 ...5, 2x, last at #8 Maryland (12/2/21)

3-Point Field Goals Attempted

21-22 ..12, 2x, last at #8 Maryland (12/2/21) Career......18, at Pittsburgh (1/21/21)

Free Throws Made 21-22 5, at #8 Maryland (12/2/21)

Free Throws Attempted

Career......11, vs. Jacksonville (11/25/20)

oubles

NC	17	
D	git Game	
21-22		
Career		

CAREER STATS

			-	Field Go	bals	3-Poi	nt	F-Thro	ws		Rebo	unds	;						Sco	ring
SEASON	TEAM	GP-GS	MIN/AVG	FG-FGA	FG%	3FG-3FGA	3FG%	FT-FTA	FT%	OFF	DEF	тот	AVG	PF-FO	Α	то	BLK	STL	PTS	AVG
2017-18	Miami	31-0	599/19.3	80-221	.362	51-155	.329	37-50	.740	11	57	68	2.2	49-0	39	49	1	25	248	8.0
2018-19	Miami	34-20	792/23.3	94-248	.379	67-179	.374	11-18	.611	7	71	78	2.3	66-0	60	50	5	26	266	7.8
2019-20	Miami	30-29	831/27.7	118-200	1 MF	STATS	.359	31-43	.721	6	62	68	2.3	61-2	72	59	8	27	341	11.4
2020-21	Miami	21-19	599/28.5	98-275	ev cengugs	PORT#9-166	.295	33-46	.717	11	50	61	2.9	40-0	37	36	3	21	278	13.2
2021-22	Miami	9-9	288/32.0	48-127	.378	29-75	.387	15-19	.789	4	30	34	3.8	15-0	27	18	1	14	140	15.6
тот	AL	125-77	3108/24.9	438-1170	.374	270-781	.346	127-176	.722	39	270	309	2.5	231-2	235	212	18	113	1273	10.2

- · Three 3-pointers away from becoming Miami's all-time 3-point leader
- . The first Cane to post back-to-back 20-point games this season

• In the ACC this season, ranks:

- > 2nd in 3-point field goals made (29)
- > 6th in scoring (15.6)
- > 7th in 3-point field goal percentage (.387)
- > 10th in assist/turnover ratio (1.5)
- · Totaled a team-best 16 double-digit outings, including three 20-point efforts in 2020-21
- · Ranks second in Miami program history for career 3-pointers (261) and career 3-point field goal attempts (761)

ed the 1,000-point mark in her career with 19 points at UNC (1/10), becoming the 29th player in NC22 history to join the 1,000-point club

2021-22 game-by-game

				Tota	al	3-Point	ers	Free t	nrows	I	Rebo	unds	5							
Opponent	Date	GS	MIN	FG-FGA	РСТ	3FG-3FGA	РСТ	FT-FTA	PCT	OFF	DEF	тот	AVG	PF	Α	то	BLK	STL	PTS	AVG
Jackson St.	11/09/2021	*	29:22	6-15	.400	5-12	.417	2-2	1.000	0	6	6	6.0	4	3	0	0	1	19	19.0
Bethune-Cookman	11/12/2021	*	28:13	3-10	.300	3-7	.429	2-4	.500	0	3	3	4.5	2	3	3	0	0	11	15.0
Stetson	11/14/2021	*	33:05	2-10	.200	1-4	.250	2-2	1.000	1	7	8	5.7	0	6	4	0	1	7	12.3
Fla. Atlantic	11/18/2021	*	29:33	6-15	.400	2-6	.333	0-0	.000	0	2	2	4.8	1	2	1	1	0	14	12.8
vs Washington St.	11/25/2021	*	32:46	3-13	.231	1-5	.200	0-0	.000	1	0	1	4.0	0	3	0	0	2	7	11.6
vs Indiana	11/27/2021	*	32:39	8-19	.421	3-9	.333	1-1	1.000	1	3	4	4.0	3	1	2	0	4	20	13.0
at Maryland	12/02/2021	*	34:53	7-19	.368	5-12	.417	5-6	.833	0	1	1	3.6	3	6	3	0	2	24	14.6
Tulane	12/05/2021	*	35:00	7-14	.500	5-10	.500	0-0	.000	0	4	4	3.6	1	3	1	0	3	19	15.1
ArkPine Bluff	12/06/2021	*	32:35	6-12	.500	4-10	.400	3-4	.750	1	4	5	3.8	1	0	4	0	1	19	15.6
Totals		9	288:06	48-127	.378	29-75	.387	15-19	.789	4	30	34	3.8	15	27	18	1	14	140	15.6

Player Averages

Games Played	Minutes/ game	Points/ game	FG Pct	3FG Pct	FT Pct	Rebounds/ game	Assists/ game	Turnovers/ game	Assist/Turnover ratio	Steals/ game	Blocks/ game
9	32.0	15.6	37.8	38.7	78.9	3.8	3.0	2.0	1.5	1.6	0.1





F • Lola Pendande Jr. • 6-4 • Almeria, Spain

PLAYER HIGHS

Minutes

21-22 30, vs. Washington St (11/25/21)

Points

21-22 12, vs. Jackson State (11/9/21) Career...... 21, vs Providence (12/16/19)

Rebounds

21-22 9, vs. Tulane (12/5/21) Career....12, vs. Texas Southern (11/22/19)

Assists

21-22 2, 2x, last vs. Tulane (12/5/21)

Steals

21-22 3, vs. Washington St (11/25/21) Career.. 3, 3x, last vs. Wash. St (11/25/21)*

Blocks

Career...4, 3x, last vs. Jackson State (11/9/21)

Field Goals Made

21-22 5, 2x, last vs. UAPB (12/6/21) Career......9, vs. Colorado (12/29/19) **Field Goals Attempted**

21-22 10, vs. Jackson State (11/9/21) Career...... 15, vs. Providence (12/16/19)

3-Point Field Goals Made

21-22 Career.....

3-Point Field Goals Attempted 21-22 2, vs. Washington St (11/25/21) Career...... 2, vs. Washington St (11/25/21)

Free Throws Made 21-224, vs. Tulane (12/5/21) Career......9, vs. Oregon State (2/1/20)

Free Throws Attempted 21-226, vs. Tulane (12/6/21) Career......11, at Stanford (2/7/21)

Do Doubles

.3, last vs. Oregon (3/6/20)

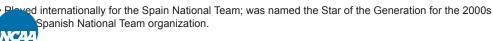
it Game

.....

CAREER STATS

				Field G	oals	3-Poi	nt	F-Thro	ws		Rebo	unds							Sco	ring
SEASON	TEAM	GP-GS	MIN/AVG	FG-FGA	FG%	3FG-3FGA	3FG%	FT-FTA	FT%	OFF	DEF	тот	AVG	PF-FO	Α	то	BLK	STL	PTS	AVG
2019-20	Utah	31-29	722/23.3	136-236	.576	0-0	.000	62-85	.729	63	119	182	5.9	108-3	38	68	34	25	334	10.8
2020-21	Utah	21-9	315/15.0		385		.000	28-47	.596	33	54	87	4.1	56-3	9	36	12	10	98	4.7
2021-22	Miami	9-9	182/20.2	NCAL BY GE	N C D . Nius Brokn	нı Ә.1	.000	10-16	.625	18	31	49	5.4	32-1	7	21	10	8	70	7.8
TOTAL FO	R Miami	9-9	182/20.2	30-53	.566	0-1	.000	10-16	.625	18	31	49	5.4	32-1	7	21	10	8	70	7.8
тот	AL	61-47	1218/20.0	201-380	.529	0-3	.000	100-148	.676	114	204	318	5.2	196-7	54	125	56	43	502	8.2

- · Leads the Canes in rebounding with 5.4 boards per game this season
- · Transferred to Miami from Utah after her sophomore year
- · Averaged 4.7 points and 4.1 rebounds as a sophomore
- · Posted a basket in 17 out of 21 games played in her sophomore season
- · Named the John R. Wooden Southern California High School Player of the Year in 2018
- Earned PAC-12 All-Freshman honorable mention status in 2019-20 season
- In High school, was named MaxPreps California All-State honorable mention as a senior after being MaxPreps Player of the Game 14 times at Ribet Academy.



2021-22 game-by-game

					Tot	al	3-Pointe	ers	Free th	nrows	F	lebo	unds	5							
C	Opponent	Date	GS	MIN	FG-FGA	PCT	3FG-3FGA	РСТ	FT-FTA	PCT	OFF	DEF	тот	AVG	PF	A	то	BLK	STL	PTS	AVG
J	lackson St.	11/09/2021	*	21:21	5-10	.500	0-0	.000	2-3	.667	4	3	7	7.0	4	2	4	4	0	12	12.0
	Bethune-Cookman	11/12/2021	*	17:53	3-7	.429	0-0	.000	0-0	.000	1	6	7	7.0	4	1	3	2	2	6	9.0
9	Stetson	11/14/2021	*	18:32	4-4	1.000	0-0	.000	0-0	.000	1	4	5	6.3	3	0	3	1	1	8	8.7
	Fla. Atlantic	11/18/2021	*	19:59	2-4	.500	0-0	.000	2-3	.667	3	3	6	6.3	3	0	1	0	0	6	8.0
Iŀ	vs Washington St.	11/25/2021	*	30:26	4-7	.571	0-1	.000	1-2	.500	2	2	4	5.8	3	0	2	0	2	9	8.2
1	vs Indiana	11/27/2021	*	18:16	4-5	.800	0-0	.000	0-0	.000	0	5	5	5.7	5	1	3	0	1	8	8.2
i	at Maryland	12/02/2021	*	19:02	2-5	.400	0-0	.000	0-1	.000	1	0	1	5.0	3	0	1	0	0	4	7.6
	Tulane	12/05/2021	*	21:35	1-4	.250	0-0	.000	4-6	.667	3	6	9	5.5	3	2	2	3	2	6	7.4
	ArkPine Bluff	12/06/2021	*	14:40	5-7	.714	0-0	.000	1-1	1.000	3	2	5	5.4	4	1	2	0	0	11	7.8
	Totals		9	181:45	30-53	.566	0-1	.000	10-16	.625	18	31	49	5.4	32	7	21	10	8	70	7.8

Player Averages

Games	Minutes/	Points/	FG Pct	3FG	FT Pct	Rebounds/	Assists/	Turnovers/	Assist/Turnover	Steals/	Blocks/
Played	game	game		Pct		game	game	game	ratio	game	game
9	20.2	7.8	56.6	0.0	62.5	5.4	0.8	2.3	0.3	0.9	1.1





F • Chiso Okafor Fr. • 6-1 • Mataró, Spain

PLAYER HIGHS

Minutes 21-22 7, 2x, last vs. Indiana (11/27/21) Career 7, 2x, last vs. Indiana (11/27/21)
Points 21-222, vs. Jackson State (11/9/21) Career2, vs. Jackson State (11/9/21)
Rebounds 21-22 2, 2x, last vs. Indiana (11/27/21) Career 2, 2x, last vs. Indiana (11/27/21)
Assists 21-221, vs. Stetson (11/14/21) C1, vs. Stetson (11/14/21)
NCAA
Blocks 21-221, vs. Beth-Cook (11/12/21) Career1, vs. Beth-Cook (11/12/21)
Field Goals Made 21-221, vs. Jackson State (11/9/21) Career1, vs. Jackson State (11/9/21)
Field Goals Attempted 21-22 2, 2x, last vs. Indiana (11/27/21) Career 2, 2x, last vs. Indiana (11/27/21)
3-Point Field Goals Made 21-22 Career
3-Point Field Goals Attempted 21-22 Career
Free Throws Made

21-221, vs. Indiana (11/27/21) Career......1, vs. Indiana (11/27/21)

Free Throws Attempted 21-224, vs. Indiana (11/27/21) Career.....4, vs. Indiana (11/27/21)

Double-Doubles 21-22

Career..... Double-Digit Game

CARFFR STATS

TOTAL

21-22

Career.....

- Recorded her first points as a Cane in the season opener against Jackson State (11/9)
- Competed at the 2019 FIBA U16 Women's European Championship in Skopje, Macedonia; averaged 11.6 points and 7.3 rebounds over seven games
- In a victory over France, tallied 23 points and 10 rebounds for second double-double of the tournament





2021-22 game-by-game

				Tota	al	3-Point	ers	Free th	rows		Rebo	und	5							
Opponent	Date	GS	MIN	FG-FGA	РСТ	3FG-3FGA	РСТ	FT-FTA	РСТ	OFF	DEF	тот	AVG	PF	A	то	BLK	STL I	РTS	AVC
Jackson St.	11/09/2021		05:12	1-2	.500	0-0	.000	0-0	.000	0	2	2	2.0	1	0	0	0	0	2	2.0
Bethune-Cookman	11/12/2021		06:46	0-0	.000	0-0	.000	0-0	.000	0	1	1	1.5	0	0	3	1	0	0	1.0
Stetson	11/14/2021		01:14	0-0	.000	0-0	.000	0-0	.000	0	0	0	1.0	0	1	0	0	0	0	0.7
Fla. Atlantic	11/18/2021		02:20	0-0	.000	0-0	.000	0-0	.000	0	1	1	1.0	0	0	0	0	1	0	0.5
vs Indiana	11/27/2021		06:32	0-2	.000	0-0	.000	1-4	.250	2	0	2	1.2	1	0	0	0	0	1	0.6
at Maryland	12/02/2021		00:18	0-0	.000	0-0	.000	0-0	.000	0	0	0	1.0	0	0	0	0	0	0	0.5
ArkPine Bluff	12/06/2021		03:34	0-0	.000	0-0	.000	0-0	.000	0	0	0	0.9	2	0	3	0	0	0	0.4
Totals		0	25:55	1-4	.250	0-0	.000	1-4	.250	2	4	6	0.9	4	1	6	1	1	3	0.4

Player Averages

Games Plaved	Minutes/ game	Points/ game	FG Pct	3FG Pct	FT Pct	Rebounds/ game	Assists/ game	Turnovers/ game	Assist/Turnover ratio	Steals/ game	Blocks/ game
7	3.7	0.4	25.0	0.0	25.0	0.9	0.1	0.9	0.2	0.1	0.1

			Field G	ioals	3-Poir	nt	F-Thr	ows	F	Rebou	unds	5					Scoring
SEASON TEAM	GP-GS	MIN/AVG	FG-F	EV GENTUŚ SP	HO-BFGA	3FG%	FT-FTA	FT%	OFF	DEF 1	гот	AVG	PF-FO	١ТО	BLK S	TL	PTS AVG
2021-22 Miami	7-0	26/3.7	1-4	.250	0-0	.000	1-4	.250	2	4	6	0.9	4-0	L 6	1	1	3 0.4

0-0

.000

1-4 .250

2 4 6 0.9

7-0 26/3.7 1-4 .250

1 1

4-0 1 6

3 0.4



F • Paula Fraile Ruiz So. • 6-4 • Barcelona, Span

PLAYER HIGHS

Minutes 21-22

Career.....

Points 21-22 Career.....

Rebounds

21-22 Career.....

Assists 21-22

Career.....

21-22 Career.....

Blocks 21-22 Career

Field Goals Made 21-22 Career.....

Field Goals Attempted 21-22 Career.....

3-Point Field Goals Made 21-22 Career.....

3-Point Field Goals Attempted 21-22 Career......

Free Throws Made 21-22 Career.....

Free Throws Attempted 21-22 Career

Double-Doubles 21-22 Career

Double-Digit Game 21-22 Career.....

CAREER STATS

- Spent four seasons competing for Segle XXI Barcelona in the LF2 basketball league in Spain
- Averaged 5.0 points and 5.4 rebounds in 2019-20
- Competed at the FIBA U18 Women's European Championships Division B, helping Spain to a fifth-place showing
- Took home the bronze at the 2016 FIBA U16 Women's European Championship Division B games
- Participated in the 2020 Basketball Without Borders Global Camp held in Chicago as part of NBA All-Star Weekend

2021-22 game-by-game





G • Karla Erjavec Sr. • 5-10 • Zagreb, Croatia

PLAYER HIGHS

Minutes

21-22 .37, vs. Tulane (12/5/21) Career..... 42, at San Diego State (1/8/20)?

Points

..... 13, at #8 Maryland (12/2/21) 21-22 Career.....19, vs. South Alabama (3/24/19)*

Rebounds

Assists

Career......10, vs. San Jose State (3/4/19)*

Steals Career...... 6, vs. Chadron State (11/8/18)*

Blocks

21-22 ...1, 2x, last at #8 Maryland (12/2/21) Career...1, 3x, last at #8 Maryland (12/2/21)*

Field Goals Made 21-225, at #8 Maryland (12/2/21) Career..7, 2x, last at New Mexico (12/7/19)*

Field Goals Attempted 21-22 ...10, 2x, last vs. Wash. St (11/25/21) Career.....16, vs. San Diego State (1/9/19)*

3-Point Field Goals Made

Career..3, 3x, last at #8 Maryland (12/2/21)

3-Point Field Goals Attempted

21-227, vs. Tulane (12/5/21) Career....... 7, 2x, last vs. Tulane (12/5/21)

Free Throws Made

Free Throws Attempted

21-22 4, 2x, last vs. Tulane (12/5/21) Career.

ubles

МСЛЛ1 🗾 igit Game Do. 21-22

CAREER STATS

				Field G	oals	3-Poir	nt	F-Thr	ows		Rebo	unds							Sco	ring
SEASON	TEAM	GP-GS	MIN/AVG	FG-FGA	FG%	3FG-3FGA	3FG%	FT-FTA	FT%	OFF	DEF	тот	AVG	PF-FO	A	то	BLK	STL	PTS	AVG
2018-19	UW	34-34	1073/31.5	117-297	.394	33-99	.333	35-46	.761	7	82	89	2.6	58-0	124	90	6	28	302	8.9
2019-20	UW	22-18	592/26.9	49-148	.331	17-55	.309	23-28	.821	4	63	67	3.0	31-0	70	44	3	9	138	6.3
2020-21	Miami	17-6	365/21.5	27-81	ı/ÈĈ1	AŤŠ ⁴⁷	.319	3-4	.750	3	18	21	1.2	22-0	34	20	0	9	72	4.2
2021-22	Miami	9-9	259/28.8	2 5 - 0 BY BE	NIUSSFORT	11-31	.355	11-14	.786	4	21	25	2.8	17-0	21	19	2	9	72	8.0
TOTAL FO	R Miami	26-15	624/24.0	52-148	.351	26-78	.333	14-18	.778	7	39	46	1.8	39-0	55	39	2	18	144	5.5
тоти	AL .	82-67	2289/27.9	218-593	.368	76-232	.328	72-92	.783	18	184	202	2.5	128-0	249	173	11	55	584	7.1

- · Has posted double-figures in three of her last five games and ranks second on the Canes in scoring this season (8.0)
- · Recorded nine multi-assist games last season
- Was granted immediate eligibility on 12/16/21 by the NCAA's blanket waiver
- · Transferred to Miami in 2020 after playing two seasons at Wyoming
- Named to the Mountain West All-Freshman Team in 2018-19
- · Member of the U18 and U20 National Women's Team in Croatia
- · Represented Croatia at the FIBA Women's Eurobasket Qualifiers in Nov. 2020
- · Both parents, Mlhaden and Ivana, played basketball professionally and father served an assistant coach for the Croatian national team from 2009-11; 2013



2021-22 game-by-game

				Tota	al	3-Pointe	ers	Free th	nrows	1	Rebo	unds	5							
Opponent	Date	GS	MIN	FG-FGA	РСТ	3FG-3FGA	РСТ	FT-FTA	PCT	OFF	DEF	тот	AVG	PF	Α	то	BLK	STL	PTS	AVG
Jackson St.	11/09/2021	*	18:31	0-3	.000	0-2	.000	3-4	.750	0	3	3	3.0	2	1	1	0	2	3	3.0
Bethune-Cookman	11/12/2021	*	26:13	3-5	.600	2-3	.667	0-0	.000	0	2	2	2.5	2	2	2	0	1	8	5.5
Stetson	11/14/2021	*	33:08	3-7	.429	2-5	.400	1-2	.500	1	2	3	2.7	3	1	1	0	0	9	6.7
Fla. Atlantic	11/18/2021	*	27:12	2-10	.200	1-3	.333	0-0	.000	2	2	4	3.0	0	1	3	1	2	5	6.3
vs Washington St.	11/25/2021	*	27:41	4-10	.400	1-3	.333	2-2	1.000	0	1	1	2.6	1	0	4	0	0	11	7.2
vs Indiana	11/27/2021	*	32:04	2-7	.286	1-2	.500	0-0	.000	0	3	3	2.7	1	3	0	0	1	5	6.8
at Maryland	12/02/2021	*	31:57	5-8	.625	3-4	.750	0-0	.000	0	5	5	3.0	4	3	2	1	1	13	7.7
Tulane	12/05/2021	*	37:12	4-10	.400	1-7	.143	3-4	.750	1	0	1	2.8	1	5	6	0	1	12	8.3
ArkPine Bluff	12/06/2021	*	24:49	2-7	.286	0-2	.000	2-2	1.000	0	3	3	2.8	3	5	0	0	1	6	8.0
Totals		9	258:47	25-67	.373	11-31	.355	11-14	.786	4	21	25	2.8	17	21	19	2	9	72	8.0

Plaver Averages

Games Played	Minutes/ game	Points/ game	FG Pct	3FG Pct	FT Pct	Rebounds/ game	Assists/ game	Turnovers/ game	Assist/Turnover ratio	Steals/ game	Blocks/ game
9	28.8	8.0	37.3	35.5	78.6	2.8	2.3	2.1	1.1	1.0	0.2





F • Maeva Dialdi-Tabdi Gr. • 6-4 • Paris, France

PLAYER HIGHS

Minutes

21-22 21, 3x, last vs. UAPB (12/6/21) Career......40, vs Louisville (3/6/21) Points

21-22 13, at #8 Maryland (12/2/21)

Rebounds

Assists

... 2, vs. Tulane (12/5/21) 21-22 Career......5, vs Boston College (2/25/21)

Steals 21-22 1, 4x, last vs. UAPB (12/6/21) Career......2,vs North Carolina (1/19/21)*

Blocks

Field Goals Made

Career......8, vs Boston College (2/10/19)*

Field Goals Attempted

21-22 10, vs. Jackson State (11/9/21) Career......13, vs Georgia Tech (1/16/20)*

3-Point Field Goals Made

3-Point Field Goals Attempted

Free Throws Made 21-222, vs. Stetson (11/14/21) Career......8, vs Louisville (2/09/20)

Free Throws Attempted

21-224, vs. UAPB (12/6/21) Career

ubles . 2, last vs. Oregon (11/24/19)

Jigit Game Do. 21-22

- · Has recorded double-digits in three of nine games this season
- · Averaged 4.7 points and 2.7 rebounds as a redshirt junior at Syracuse
- Shot 76.5 percent from the free-throw line and averaged 16.5 points per game as a redshirt sophomore at Syracuse
- · Earned All-ACC Freshman Team Honors in her rookie season at Syracuse
- · Named the No. 27 player in her high school class and seventh-best forward by espnW HoopGurlz
- Won a gold medal in 3x3 basketball with France at the 2019 NAOC World Beach Games in Doha, Qatar
- Sister, Mousdandy, currently plays professional basketball in France

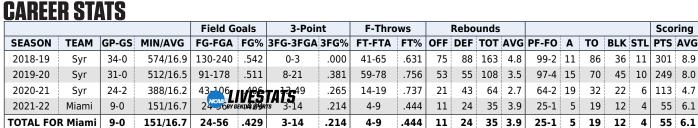


2021-22 game-by-game

				Tota	al	3-Point	ers	Free th	rows		Rebo	unds	5							
Opponent	Date	GS	MIN	FG-FGA	РСТ	3FG-3FGA	PCT	FT-FTA	РСТ	OFF	DEF	тот	AVG	PF	A	то	BLK	STL	PTS	AVG
Jackson St.	11/09/2021		21:10	5-10	.500	2-5	.400	0-0	.000	2	3	5	5.0	4	1	3	2	0	12	12.0
Bethune-Cookman	11/12/2021		19:11	2-7	.286	0-2	.000	0-0	.000	4	1	5	5.0	3	1	5	3	1	4	8.0
Stetson	11/14/2021		20:14	4-7	.571	0-2	.000	2-3	.667	0	4	4	4.7	0	0	3	2	1	10	8.7
Fla. Atlantic	11/18/2021		10:41	2-5	.400	0-1	.000	0-0	.000	0	1	1	3.8	5	0	4	0	0	4	7.5
vs Washington St.	11/25/2021		09:34	0-2	.000	0-1	.000	0-0	.000	0	0	0	3.0	0	0	0	1	0	0	6.0
vs Indiana	11/27/2021		09:10	1-4	.250	0-0	.000	1-2	.500	1	3	4	3.2	4	0	1	1	1	3	5.5
at Maryland	12/02/2021		17:23	6-8	.750	1-1	1.000	0-0	.000	1	1	2	3.0	4	0	3	0	0	13	6.6
Tulane	12/05/2021		21:30	1-7	.143	0-2	.000	0-0	.000	3	5	8	3.6	3	2	0	2	0	2	6.0
ArkPine Bluff	12/06/2021		21:46	3-6	.500	0-0	.000	1-4	.250	0	6	6	3.9	2	1	0	1	1	7	6.1
Totals		0	150:39	24-56	.429	3-14	.214	4-9	.444	11	24	35	3.9	25	5	19	12	4	55	6.1

Player Averages

Games Played	Minutes/ game	Points/ game	FG Pct	3FG Pct	FT Pct	Rebounds/ game	Assists/ game	Turnovers/ game	Assist/Turnover ratio	Steals/ game	Blocks/ game
9	16.7	6.1	42.9	21.4	44.4	3.9	0.6	2.1	0.3	0.4	1.3



24-87

98-2 1625/16.6 288-580 .497

TOTAL

.276 118-171 .690 160 210 370 3.8 285-9 50 207 115 31 718 7.3

Scoring

113 4.7

55 6.1

11 301 8.9

10 249 8.0

6

4 55 6.1





F • Naomi Mbandu Sr. • 6-2 • Amiens, France

PLAYER HIGHS

Minutes

21-22 31, vs. Jackson State (11/9/21) Career....... 32, vs. Georgia Tech (1/28/21)

Points 21-229, vs. UAPB (12/6/21) Career...... 17, at Louisville (1/26/21)

Rebounds

21-229, vs. FAU (11/18/21) Career......11, at Louisville (1/26/21)

Assists

21-22 ... Career..4, 2x, last vs. Florida State (2/7/21)

Steals

Blocks

21-22 Career..1, 4x, last vs. Virginia Tech (3/4/21)

Field Goals Made

Career......7, vs. Florida State (2/7/21)

Career......12, at Pittsburgh (1/21/21)

3-Point Field Goals Made

21-22 1, 2x, last vs. Indiana (11/27/21) Career......2, at Pittsburgh (1/21/21)

3-Point Field Goals Attempted Career..... 4, 2x, last at Pittsburgh (1/21/21)

Free Throws Made 21-22 2, 2x, last vs. Indiana (11/27/21) Career......5, 3x, last at Louisville (1/26/21)

Free Throws Attempted

24

Career

it Game

- Tallied her first career double-double with 17 points and 11 rebounds at No. 1 Louisville in 2020, setting new career highs in both categories
- · Recorded her first double-digit game at Miami with 16 points at Wake Forest along with three rebounds and two assists
- Earned her first career start as a Cane against Notre Dame (12/31/20)
- Considered the No. 2 junior college prospect by ASGR Basketball
- Spent two seasons at Gulf Coast State College, helping the Commodores to the NJCAA Division I Women's Basketball national championship title in 2019
- Represented France at the 2019 FIBA U20 Women's European Championship, helping the team to a third-place finish

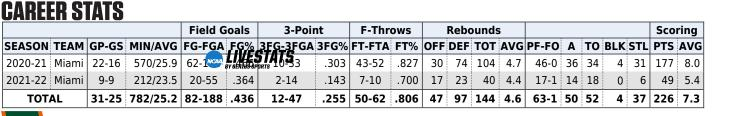
r teammate of current Miami player, Kenza Salgues, at Le Centre Fédéral de Basketball in Paris,



				Tota	al	3-Pointe	ers	Free t	hrows	1	Rebo	und	5							
Opponent	Date	GS	MIN	FG-FGA	РСТ	3FG-3FGA	РСТ	FT-FTA	PCT	OFF	DEF	тот	AVG	PF	Α	то	BLK	STL	PTS	AVG
Jackson St.	11/09/2021	*	30:44	2-9	.222	1-3	.333	2-3	.667	2	6	8	8.0	2	2	5	0	0	7	7.0
Bethune-Cookman	11/12/2021	*	17:57	4-7	.571	0-2	.000	0-0	.000	2	2	4	6.0	0	2	1	0	0	8	7.5
Stetson	11/14/2021	*	22:35	3-5	.600	0-0	.000	1-2	.500	4	2	6	6.0	1	2	2	0	1	7	7.3
Fla. Atlantic	11/18/2021	*	25:51	2-6	.333	0-2	.000	0-0	.000	5	4	9	6.8	3	1	1	0	0	4	6.5
vs Washington St.	11/25/2021	*	12:43	0-3	.000	0-1	.000	0-0	.000	2	1	3	6.0	1	0	1	0	0	0	5.2
vs Indiana	11/27/2021	*	27:25	2-6	.333	1-2	.500	2-2	1.000	0	2	2	5.3	3	2	2	0	2	7	5.5
at Maryland	12/02/2021	*	27:53	0-4	.000	0-1	.000	1-2	.500	0	2	2	4.9	5	2	0	0	1	1	4.9
Tulane	12/05/2021	*	18:09	3-6	.500	0-1	.000	0-0	.000	1	1	2	4.5	1	0	3	0	0	6	5.0
ArkPine Bluff	12/06/2021	*	28:29	4-9	.444	0-2	.000	1-1	1.000	1	3	4	4.4	1	3	3	0	2	9	5.4
Totals		9	211:46	20-55	.364	2-14	.143	7-10	.700	17	23	40	4.4	17	14	18	0	6	49	5.4

Plaver Averages

<u> </u>					· · · · ·						
Games Played	Minutes/ game	Points/ game	FG Pct	3FG Pct	FT Pct	Rebounds/ game	Assists/ game	Turnovers/ game	Assist/Turnover ratio	Steals/ game	Blocks/ game
g	23.5	5.4	36.4	14.3	70.0	4.4	1.6	2.0	0.8	0.7	0.0





	* * * * *			
	B			
		00	CTA'	ГС
_		-77	210	12

Game Records					Score by Periods						
Record	Overall	Home	Away	Neutral	Team	1st	2nd	3rd	4th	ОТ	тот
ALL GAMES	6-3	6-0	0-1	0-2	Miami (FL)	144	132	153	128	0	557
CONFERENCE	0-0	0-0	0-0	0-0					-	0	
NON-CONFERENCE	6-3	6-0	0-1	0-2	Opponents	128	109	151	132	0	520
			1								

Team Box Score

	Discor				Tota	d I	3-Poir	nt	F-Thre	w		Rebo	ounds	6								
NO.	Player	GP-GS	MIN	AVG	FG-FGA	FG%	3FG-3FGA	3FG%	FT-FTA	FT%	OFF	DEF	тот	AVG	PF	DQ	Α	то	BLK	STL	PTS	AVG
20	MARSHALL, Kelsey	9-9	288:06	32.0	48-127	.378	29-75	.387	15-19	.789	4	30	34	3.8	15	0	27	18	1	14	140	15.6
25	ERJAVEC, Karla	9-9	258:47	28.8	25-67	.373	11-31	.355	11-14	.786	4	21	25	2.8	17	0	21	19	2	9	72	8.0
21	PENDANDE, Lola	9-9	181:45	20.2	30-53	.566	0-1	.000	10-16	.625	18	31	49	5.4	32	1	7	21	10	8	70	7.8
12	WILLIAMS, Ja'Leah	9-4	214:20	23.8	21-46	.457	1-12	.083	13-23	.565	18	13	31	3.4	16	0	17	12	3	23	56	6.2
33	DJALDI-TABDI, Maeva	9-0	150:39	16.7	24-56	.429	3-14	.214	4-9	.444	11	24	35	3.9	25	1	5	19	12	4	55	6.1
5	GRAY, Mykea	7-5	146:56	21.0	11-50	.220	7-27	.259	13-15	.867	5	14	19	2.7	13	0	16	15	0	1	42	6.0
35	MBANDU, Naomi	9-9	211:46	23.5	20-55	.364	2-14	.143	7-10	.700	17	23	40	4.4	17	1	14	18	0	6	49	5.4
13	DWYER, Lashae	9-0	132:51	14.8	11-43	.256	2-13	.154	22-32	.688	12	9	21	2.3	24	0	7	13	0	19	46	5.1
1	JOHNSON SIDI BABA, Moulayna	9-0	147:52	16.4	6-27	.222	2-15	.133	4-8	.500	11	25	36	4.0	6	0	4	9	2	4	18	2.0
4	ROBERTS, Jasmyne	7-0	41:03	5.9	3-8	.375	0-2	.000	0-0	.000	1	7	8	1.1	6	0	2	5	0	2	6	0.9
22	OKAFOR, Chiso	7-0	25:55	3.7	1-4	.250	0-0	.000	1-4	.250	2	4	6	0.9	4	0	1	6	1	1	3	0.4
Tea	am										23	17	40					4				
Tot	tal	9	1800		200-536	.373	57-204	.279	100-150	.667	126	218	344	38.2	175	3	121	159	31	91	557	61.9
Op	ponents	9	1800		186-487	.382	38-142	.268	110-162	.679	107	225	332	36.9	151	1	108	185	34	64	520	57.8

	MIAMI	OPP	Date	Opponent		Score	Att
Scoring	557	520	11/09/2021	Jackson St.	W	72-67	1102
Points per game	61.9	57.8	11/12/2021	Bethune-Cookman	w	55-43	1128
Scoring margin	+4.1	-	11/14/2021	Stetson	w	54-39	1006
Field goals-att	200-536	186-487	11/18/2021	Fla. Atlantic	W	56-46	1087
Field goal pct	.373	.382	11/25/2021	vs Washington St.	L	47-62	0
3 point fg-att	57-204	38-142	11/27/2021	vs Indiana	L	51-53	0
3-point FG pct	.279	.268	12/02/2021	at Maryland	L	74-82	4367
3-pt FG made per game	6.3	4.2	12/05/2021	Tulane	w	70-63	1246
Free throws-att	100-150	110-162	12/06/2021	ArkPine Bluff	w	78-65	1123
Free throw pct	.667	.679					
F-Throws made per game	11.1	12.2					
Rebounds	344	332					
Rebounds per game	38.2	36.9					
Rebounding margin	+1.3	-					
Assists	121	108					
Assists per game	13.4	12.0					
Turnovers	159	185					
Turnovers per game	17.7	20.6					
Turnover margin	+2.9	-					
Assist/turnover ratio	0.8	0.6					
Steals	91	64					
Steals per game	10.1	7.1					
Blocks	31	34					
Blocks per game	3.4	3.8					
Winning streak	2	-					
Home win streak	6	-					
Attendance	6692	4367					
Home games-Avg/Game	6-1115	1-4367					
Neutral site-Avg/Game	-	2-0					





				Tota	I	3-Point	ers	Free th	rows		Rebo	ounds	;							
Opponent	Date	Score		FG-FGA	РСТ	3FG-3FGA	РСТ	FT-FTA	РСТ	OFF	DEF	тот	AVG	PF	Α	то	BLK	STL	PTS	AVG
Jackson St.	11/09/2021	72-67	W	23-63	.365	11-33	.333	15-21	.714	15	36	51	51.0	24	19	19	7	7	72	72.0
Bethune-Cookman	11/12/2021	55-43	W	19-59	.322	8-24	.333	9-17	.529	22	29	51	51.0	23	14	28	7	8	55	63.5
Stetson	11/14/2021	54-39	W	19-53	.358	4-20	.200	12-19	.632	15	28	43	48.3	9	14	20	4	7	54	60.3
Fla. Atlantic	11/18/2021	56-46	W	21-67	.313	4-25	.160	10-15	.667	19	20	39	46.0	20	6	17	3	12	56	59.3
vs Washington St.	11/25/2021	47-62	L	16-54	.296	4-19	.211	11-16	.688	13	15	28	42.4	12	7	16	1	11	47	56.8
vs Indiana	11/27/2021	51-53	L	20-59	.339	5-18	.278	6-12	.500	5	23	28	40.0	25	11	12	1	15	51	55.8
at Maryland	12/02/2021	74-82	L	26-58	.448	9-19	.474	13-16	.813	7	15	22	37.4	24	15	12	1	9	74	58.4
Tulane	12/05/2021	70-63	W	24-57	.421	7-24	.292	15-18	.833	15	26	41	37.9	16	15	16	6	9	70	59.9
ArkPine Bluff	12/06/2021	78-65	W	32-66	.485	5-22	.227	9-16	.563	15	26	41	38.2	22	20	19	1	13	78	61.9
Total		557		200-536	.373	57-204	.279	100-150	.667	126	218	344	38.2	175	121	159	31	91	557	61.9
Opponents		520		186-487	.382	38-142	.268	110-162	.679	107	225	332	36.9	151	108	185	34	64	520	57.8

Miami (FL) Averages

Games Played	Points/ game	FG Pct	3FG Pct	FT Pct	Rebounds/ game	Assists/ game	Turnovers/ game	Assist/Turnover ratio	Steals/ game	Blocks/ game
9	61.9	37.3	27.9	66.7	38.2	13.4	17.7	0.8	10.1	3.4





				Tota	I	3-Point	ers	Free thr	ows		Rebo	ounds	;							
Opponent	Date	Score		FG-FGA	РСТ	3FG-3FGA	РСТ	FT-FTA	РСТ	OFF	DEF	тот	AVG	PF	Α	то	BLK	STL	PTS	AVG
Jackson St.	11/09/2021	72-67	W	25-66	.379	3-13	.231	14-22	.636	12	28	40	40.0	21	15	15	4	8	67	67.0
Bethune-Cookman	11/12/2021	55-43	W	13-55	.236	4-19	.211	13-22	.591	16	18	34	37.0	16	8	19	10	9	43	55.0
Stetson	11/14/2021	54-39	W	14-53	.264	7-21	.333	4-5	.800	12	22	34	36.0	19	9	21	0	9	39	49.7
Fla. Atlantic	11/18/2021	56-46	W	15-40	.375	5-17	.294	11-18	.611	6	28	34	35.5	19	9	28	3	4	46	48.8
vs Washington St.	11/25/2021	47-62	L	24-52	.462	4-14	.286	10-13	.769	13	26	39	36.2	12	11	25	6	10	62	51.4
vs Indiana	11/27/2021	51-53	L	20-44	.455	2-9	.222	11-21	.524	7	36	43	37.3	18	10	24	1	4	53	51.7
at Maryland	12/02/2021	74-82	L	27-59	.458	3-12	.250	25-34	.735	21	27	48	38.9	14	13	16	4	4	82	56.0
Tulane	12/05/2021	70-63	W	24-63	.381	8-23	.348	7-10	.700	15	19	34	38.3	16	22	16	1	9	63	56.9
ArkPine Bluff	12/06/2021	78-65	W	24-55	.436	2-14	.143	15-17	.882	5	21	26	36.9	16	11	21	5	7	65	57.8
Total		520		186-487	.382	38-142	.268	110-162	.679	107	225	332	36.9	151	108	185	34	64	520	57.8
Miami (FL)		557		200-536	.373	57-204	.279	100-150	.667	126	218	344	38.2	175	121	159	31	91	557	61.9

Opponents Averages

Games Played	Points/ game	FG Pct	3FG Pct	FT Pct	Rebounds/ game	Assists/ game	Turnovers/ game	Assist/Turnover ratio	Steals/ game	Blocks/ game
9	57.8	38.2	26.8	67.9	36.9	12.0	20.6	0.6	7.1	3.8



Miami (FL) - Individual Game Highs

maini (FL) - muiviuuai Game Highs			
POINTS	24		Kelsey Marshall at Maryland (12/02/2021)
	20		Kelsey Marshall vs Indiana (N) (11/27/2021)
	19		Kelsey Marshall vs ArkPine Bluff (12/06/2021)
	19		Kelsey Marshall vs Tulane (12/05/2021)
	19		Kelsey Marshall vs Jackson St. (11/09/2021)
FIELD GOALS MADE	8		Kelsey Marshall vs Indiana (N) (11/27/2021)
	7		Ja'Leah Williams vs ArkPine Bluff (12/06/2021)
	7		Kelsey Marshall vs Tulane (12/05/2021)
	7		Kelsey Marshall at Maryland (12/02/2021)
FIELD GOAL ATTEMPTS	19		Kelsey Marshall at Maryland (12/02/2021)
	19		Kelsey Marshall vs Indiana (N) (11/27/2021)
FIELD GOAL PERCENTAGE (min 5 made)	.750	(6-8)	Maeva Djaldi-Tabdi at Maryland (12/02/2021)
· · · ·	.714	(5-7)	Lola Pendande vs ArkPine Bluff (12/06/2021)
3 PT FG MADE	5		Kelsey Marshall vs Tulane (12/05/2021)
	5		Kelsey Marshall at Maryland (12/02/2021)
	5		Kelsey Marshall vs Jackson St. (11/09/2021)
3 PT FG ATTEMPTS	12		Kelsey Marshall at Maryland (12/02/2021)
	12		Kelsey Marshall vs Jackson St. (11/09/2021)
3 PT FG PERCENTAGE (min 2 made)	.750	(3-4)	Karla Erjavec at Maryland (12/02/2021)
	.667	(2-3)	Karla Erjavec vs Bethune-Cookman (11/12/2021)
FREE THROWS MADE	7	(.,	Lashae Dwyer at Maryland (12/02/2021)
	5		Kelsey Marshall at Maryland (12/02/2021)
	5		Mykea Grav vs Washington St. (N) (11/25/2021)
	5		Lashae Dwyer vs Fla. Atlantic (11/18/2021)
FREE THROW ATTEMPTS	7		Lashae Dwyer at Maryland (12/02/2021)
	6		Lola Pendande vs Tulane (12/05/2021)
	6		Kelsey Marshall at Maryland (12/02/2021)
	6		Mykea Gray vs Washington St. (N) (11/25/2021)
	6		Lashae Dwyer vs Fla. Atlantic (11/18/2021)
	6		Lashae Dwyer vs Bethune-Cookman (11/12/2021)
FREE THROW PERCENTAGE (min 3 made)	1.000	(7-7)	Lashae Dwyer at Maryland (12/02/2021)
REE MINOW PERCENTAGE (min 5 made)	1.000	(4-4)	Ja'Leah Williams vs Tulane (12/05/2021)
	1.000	(4-4)	Lashae Dwyer vs Tulane (12/05/2021)
REBOUNDS	9	(,	Lola Pendande vs Tulane (12/05/2021)
25001155	9		Naomi Mbandu vs Fla. Atlantic (11/18/2021)
	-		Moulavna lohnson Sidi Baba vs Bethune-Cookman
	9		(11/12/2021)
ASSISTS	7		Ja'Leah Williams vs ArkPine Bluff (12/06/2021)
	6		Kelsey Marshall at Maryland (12/02/2021)
	6		Kelsey Marshall vs Stetson (11/14/2021)
	6		Mykea Gray vs Jackson St. (11/09/2021)
STEALS	8		Lashae Dwyer vs Fla. Atlantic (11/18/2021)
	6		Ja'Leah Williams vs ArkPine Bluff (12/06/2021)
BLOCKED SHOTS	4		Lola Pendande vs Jackson St. (11/09/2021)
	3		Lola Pendande vs Tulane (12/05/2021)
	3		Maeva Djaldi-Tabdi vs Bethune-Cookman (11/12/2021)
TURNOVERS	6		Karla Eriavec vs Tulane (12/05/2021)
	5		Mykea Gray vs Washington St. (N) (11/25/2021)
	5		Maeva Dialdi-Tabdi vs Bethune-Cookman (11/12/2021)
			Naomi Mhandu vs Jackson St. (11/09/2021)
FOULS	5		Naomi Mbandu vs Jackson St. (11/09/2021)
FOULS	5		Naomi Mbandu at Maryland (12/02/2021)
FOULS	5		

Opponent - Individual Game Highs POINTS Angel Reese at Maryland (12/02/2021) 26 Angei Reese at Maryland (12/02/2021) Ashley Owusu at Maryland (12/02/2021) Yazz Wazeerud-Din vs Stetson (11/14/2021) Ameshya Williams vs Jackson St. (11/09/2021) Krystal Freeman vs Tulane (12/05/2021) Dayssha Rogan vs Jackson St. (11/09/2021) Angel Reese at Maryland (12/02/2021) 22 18 18 17 17 FIELD GOALS MADE Ameshya Williams vs jackson St. (11/09/2021) Angle Rees et Maryland (12/02/2021) (10-14) Angle Rees et Maryland (12/02/2021) (7-11) Krystal Freeman vs Tulane (12/05/2021) (7-12) Krystal Freeman vs Tulane (12/05/2021) (7-12) Krystal Freeman vs Tulane (12/05/2021) (4-6) Yazz Wazeerud-Din vs Stetson (11/14/2021) (4-6) Yazz Wazeerud-Din vs Wastingion St. (10/07/2021) Angle Rees at Maryland (12/02/2021) (4-7) Barte Berzan at Maryland (12/02/2021) (4-8) Belle Murekatete vs Washington St. (10/11/25/2021) (4-9) Belle Murekatete vs Washington St. (10/11/25/2021) (4-10) Belle Murekatete vs Washington St. (10/11/25/2021) (4-11/16/2021) Krystal Freeman vs Tulane (12/05/2021) Krystal Freema vs Stetson (11/14/2021) Krystal Freema vs Bethune-Cookman (11/12/2021) Krystal Freema vs Bethune-Cookman (11/12/2021) Krystal Freema vs Bethune-Cookman (11/12/2021 10
 10
 Angel Reese at Maryland (12/02/2021)

 9
 Ameshya Williams vs Jackson St. (11/09/2021)

 19
 Ameshya Williams vs Jackson St. (11/09/2021)

 14
 Angel Reese at Maryland (12/02/2021)

 14
 Angel Reese at Maryland (12/02/2021)

 7.14
 (10-14)

 Angel Reese at Maryland (12/02/2021)
 FIELD GOAL ATTEMPTS FIELD GOAL PERCENTAGE (min 5 made) .636 3 PT FG MADE 4 3 PT FG ATTEMPTS 3 PT FG PERCENTAGE (min 2 made) 667 .667 FREE THROWS MADE 6 FREE THROW ATTEMPTS 14 12 FREE THROW PERCENTAGE (min 3 made) 1.000 1.000 1.000 REBOUNDS 15 14 ASSISTS 10 10 STEALS 4 4 BLOCKED SHOTS TURNOVERS FOULS

104

Miami (FL) - Game Highs

74 at Maryland (12/02/2021) 72 Jackson St. (11/09/2021) 70 Tulane (12/05/2021)	
70 Tulane (12/05/2021)	
56 Fla. Atlantic (11/18/2021)	
FIELD GOALS MADE 32 ArkPine Bluff (12/06/2021)	
26 at Maryland (12/02/2021)	
FIELD GOAL ATTEMPTS 67 Fla. Atlantic (11/18/2021)	
66 ArkPine Bluff (12/06/2021)	
FIELD GOAL PERCENTAGE .485 (32-66) ArkPine Bluff (12/06/2021)	
.448 (26-58) at Maryland (12/02/2021)	
3 PT FG MADE 11 lackson St. (11/09/2021)	
9 at Maryland (12/02/2021)	
3 PT FG ATTEMPTS 33 Jackson St. (11/09/2021)	
25 Fla. Atlantic (11/18/2021)	
3 PT FG PERCENTAGE .474 (9-19) at Maryland (12/02/2021)	
.333 (11-33) Jackson St. (11/09/2021)	
.333 (8-24) Bethune-Cookman (11/12/2021)	
FREE THROWS MADE 15 Tulane (12/05/2021)	
15 Jackson St. (11/09/2021)	
FREE THROW ATTEMPTS 21 Jackson St. (11/09/2021)	
19 Stetson (11/14/2021)	
FREE THROW PERCENTAGE .833 (15-18) Tulane (12/05/2021)	
.813 (13-16) at Maryland (12/02/2021)	
REBOUNDS 51 Bethune-Cookman (11/12/2021)	
51 Jackson St. (11/09/2021)	
ASSISTS 20 ArkPine Bluff (12/06/2021)	
19 Jackson St. (11/09/2021)	
STEALS 15 vs Indiana (N) (11/27/2021)	
13 ArkPine Bluff (12/06/2021)	
BLOCKED SHOTS 7 Bethune-Cookman (11/12/2021)	
7 Jackson St. (11/09/2021)	
7 Jackson St. (11/09/2021) TURNOVERS 28 Bethune-Cookman (11/12/2021)	
TURNOVERS 28 Bethune-Cookman (11/12/2021)	
TURNOVERS 28 Bethune-Cookman (11/12/2021) 20 Stetson (11/12/2021)	

POINTS	82		at Maryland (12/02/2021)
	67		lackson St. (11/09/2021)
	65		ArkPine Bluff (12/06/2021)
	63		Tulane (12/05/2021)
	62		vs Washington St. (N) (11/25/2021)
FIELD GOALS MADE	27		at Maryland (12/02/2021)
	25		Jackson St. (11/09/2021)
FIELD GOAL ATTEMPTS	66		lackson St. (11/09/2021)
	63		Tulane (12/05/2021)
FIELD GOAL PERCENTAGE	.462	(24-52)	vs Washington St. (N) (11/25/2021)
	.458	(27-59)	at Maryland (12/02/2021)
3 PT FG MADE	8		Tulane (12/05/2021)
	7		Stetson (11/14/2021)
3 PT FG ATTEMPTS	23		Tulane (12/05/2021)
	21		Stetson (11/14/2021)
3 PT FG PERCENTAGE	.348	(8-23)	Tulane (12/05/2021)
	.333	(7-21)	Stetson (11/14/2021)
FREE THROWS MADE	25		at Maryland (12/02/2021)
	15		ArkPine Bluff (12/06/2021)
FREE THROW ATTEMPTS	34		at Maryland (12/02/2021)
	22		Bethune-Cookman (11/12/2021)
	22		Jackson St. (11/09/2021)
FREE THROW PERCENTAGE	.882	(15-17)	ArkPine Bluff (12/06/2021)
	.800	(4-5)	Stetson (11/14/2021)
REBOUNDS	48		at Maryland (12/02/2021)
	43		vs Indiana (N) (11/27/2021)
ASSISTS	22		Tulane (12/05/2021)
	15		Jackson St. (11/09/2021)
STEALS	10		vs Washington St. (N) (11/25/2021)
	9		Tulane (12/05/2021)
	9		Stetson (11/14/2021)
	9		Bethune-Cookman (11/12/2021)
BLOCKED SHOTS	10		Bethune-Cookman (11/12/2021)
	6		vs Washington St. (N) (11/25/2021)
TURNOVERS	28		Fla. Atlantic (11/18/2021)
	25		vs Washington St. (N) (11/25/2021)
FOULS	21		Jackson St. (11/09/2021)
	19		Fla. Atlantic (11/18/2021)
	19		Stetson (11/14/2021)



POINTS	47		vs Washington St. (N) (11/25/2021)
	51		vs Indiana (N) (11/27/2021)
	54		Stetson (11/14/2021)
	55		Bethune-Cookman (11/12/2021)
	56		Fla. Atlantic (11/18/2021)
FIELD GOALS MADE	16		vs Washington St. (N) (11/25/2021)
ILLD GORLS MADE	19		Stetson (11/14/2021)
	19		Bethune-Cookman (11/12/2021)
FIELD GOAL ATTEMPTS	53		Stetson (11/14/2021)
	54		vs Washington St. (N) (11/25/2021)
FIELD GOAL PERCENTAGE	.296	(16-54)	vs Washington St. (N) (11/25/2021)
	.313	(21-67)	Fla. Atlantic (11/18/2021)
3 PT FG MADE	4		vs Washington St. (N) (11/25/2021)
	4		Fla. Atlantic (11/18/2021)
	4		Stetson (11/14/2021)
3 PT FG ATTEMPTS	18		vs Indiana (N) (11/27/2021)
	19		at Maryland (12/02/2021)
	19		vs Washington St. (N) (11/25/2021)
3 PT FG PERCENTAGE	.160	(4-25)	Fla. Atlantic (11/18/2021)
	.200	(4-20)	Stetson (11/14/2021)
FREE THROWS MADE	6		vs Indiana (N) (11/27/2021)
	9		ArkPine Bluff (12/06/2021)
	9		Bethune-Cookman (11/12/2021)
FREE THROW ATTEMPTS	12		vs Indiana (N) (11/27/2021)
	15		Fla. Atlantic (11/18/2021)
FREE THROW PERCENTAGE	.500	(6-12)	vs Indiana (N) (11/27/2021)
	.529	(9-17)	Bethune-Cookman (11/12/2021)
REBOUNDS	22		at Maryland (12/02/2021)
	28		vs Indiana (N) (11/27/2021)
	28		vs Washington St. (N) (11/25/2021)
ASSISTS	6		Fla. Atlantic (11/18/2021)
	7		vs Washington St. (N) (11/25/2021)
STEALS	7		Stetson (11/14/2021)
	7		Jackson St. (11/09/2021)
BLOCKED SHOTS	1		ArkPine Bluff (12/06/2021)
	1		at Maryland (12/02/2021)
	1		vs Indiana (N) (11/27/2021)
	1		vs Washington St. (N) (11/25/2021)
TURNOVERS	12		at Maryland (12/02/2021)
	12		vs Indiana (N) (11/27/2021)
FOULS	9		Stetson (11/14/2021)
	12		vs Washington St. (N) (11/25/2021)

POINTS	39		Stetson (11/14/2021)
	43		Bethune-Cookman (11/12/2021)
	46		Fla. Atlantic (11/18/2021)
	53		vs Indiana (N) (11/27/2021)
	62		vs Washington St. (N) (11/25/2021)
FIELD GOALS MADE	13		Bethune-Cookman (11/12/2021)
	14		Stetson (11/14/2021)
FIELD GOAL ATTEMPTS	40		Fla. Atlantic (11/18/2021)
	44		vs Indiana (N) (11/27/2021)
FIELD GOAL PERCENTAGE	.236	(13-55)	Bethune-Cookman (11/12/2021)
	.264	(14-53)	Stetson (11/14/2021)
3 PT FG MADE	2		ArkPine Bluff (12/06/2021)
	2		vs Indiana (N) (11/27/2021)
3 PT FG ATTEMPTS	9		vs Indiana (N) (11/27/2021)
	12		at Maryland (12/02/2021)
3 PT FG PERCENTAGE	.143	(2-14)	ArkPine Bluff (12/06/2021)
	.211	(4-19)	Bethune-Cookman (11/12/2021)
FREE THROWS MADE	4		Stetson (11/14/2021)
	7		Tulane (12/05/2021)
FREE THROW ATTEMPTS	5		Stetson (11/14/2021)
	10		Tulane (12/05/2021)
FREE THROW PERCENTAGE	.524	(11-21)	vs Indiana (N) (11/27/2021)
	.591	(13-22)	Bethune-Cookman (11/12/2021)
REBOUNDS	26		ArkPine Bluff (12/06/2021)
	34		Tulane (12/05/2021)
	34		Fla. Atlantic (11/18/2021)
	34		Stetson (11/14/2021)
	34		Bethune-Cookman (11/12/2021)
ASSISTS	8		Bethune-Cookman (11/12/2021)
	9		Fla. Atlantic (11/18/2021)
	9		Stetson (11/14/2021)
STEALS	4		at Maryland (12/02/2021)
	4		vs Indiana (N) (11/27/2021)
	4		Fla. Atlantic (11/18/2021)
BLOCKED SHOTS	0		Stetson (11/14/2021)
	1		Tulane (12/05/2021)
	1		vs Indiana (N) (11/27/2021)
TURNOVERS	15		Jackson St. (11/09/2021)
	16		Tulane (12/05/2021)
	16		at Maryland (12/02/2021)
FOULS	12		vs Washington St. (N) (11/25/2021)
	14		at Maryland (12/02/2021)

EVESTATS

NC44

NCAA





Onnonont	Date	Score		1	4	5	12	13	20	21	22	25	33	35
Opponent	Date	Score	-	JOHNSON SI	ROBERTS, JA	GRAY, MYKEA	WILLIAMS,J	DWYER,LASH	MARSHALL,	C PENDANDE,L	OKAFOR,CHI	ERJAVEC,KA	DJALDI-TAB	MBANDU,NAO
Jackson St.	11/09/2021	72-67	W	3-5-1	0-0-0	6-4-6	3-3-2	5-1-1	19-6-3	12-7-2	2-2-0	3-3-1	12-5-1	7-8-2
Bethune-Cookman	11/12/2021	55-43	W	3-9-0	0-2-0	12-2-4	1-4-1	2-4-0	11-3-3	6-7-1	0-1-0	8-2-2	4-5-1	8-4-2
Stetson	11/14/2021	54-39	W	2-4-0	DNP	9-3-2	2-4-0	0-1-2	7-8-6	8-5-0	0-0-1	9-3-1	10-4-0	7-6-2
Fla. Atlantic	11/18/2021	56-46	W	4-5-0	DNP	7-1-2	3-3-0	9-2-0	14-2-2	6-6-0	0-1-0	5-4-1	4-1-0	4-9-1
vs Washington St.	11/25/2021	47-62	L	6-2-1	0-1-0	8-5-1	5-3-1	1-2-1	7-1-3	9-4-0	DNP	11-1-0	0-0-0	0-3-0
vs Indiana	11/27/2021	51-53	L	0-1-1	2-1-1	0-1-1	5-3-1	0-1-0	20-4-1	8-5-1	1-2-0	5-3-3	3-4-0	7-2-2
at Maryland	12/02/2021	74-82	L	0-2-0	0-0-0	0-3-0	8-1-3	11-4-1	24-1-6	4-1-0	0-0-0	13-5-3	13-2-0	1-2-2
Tulane	12/05/2021	70-63	W	0-7-1	0-2-0	DNP	15-5-2	10-1-0	19-4-3	6-9-2	DNP	12-1-5	2-8-2	6-2-0
ArkPine Bluff	12/06/2021	78-65	W	0-1-0	4-2-1	DNP	14-5-7	8-5-2	19-5-0	11-5-1	0-0-0	6-3-5	7-6-1	9-4-3



- BOX SCORES

vc	·					J	ack 9/21	son Watso	etball St. 4 Cent Wome	at N er, C	lian oral C	ni (F Sables	L)		0	fficial	s: Tiar	a Crus	e, Meadow Ov	Game Du Attend	me: 4:00 PM aration: 2:02 fance: 1,102 vin Sparrock
ackso	on St 67	_	Re	cord: 0- FG	1 3P	FT	D -	bou		Fo						Blo	-		Chee	ing By P	a sha d
	Name		Min	M-A	M-A	M-A			TOT		FD	TΡ	AS	то	ST	BS	BA	+/-	1 st FG%	5-17	29.4%
	Daja Woodard	F		1-7	0-3	0-0	0	2	2	3	0	2	0	2	0	0	0	-3	3PT%	1-4	29.4%
	Ameshya Williams	C		9-19	0-0	0-0	2	7	9	2	5	18	0	0	3	2	2	-7	FT%	4-6	66.7%
	Ti'lan Boler	G	10:10	1-2	0-0	1-1	1	1	2	0	1	3	0	0	0	0	0	-8	2 nd FG%	7-11	63.6%
	Keshuna Luckett	G	32:47	2-6	1-2	3-6	1	4	5	2	7	8	10	4	1	0	1	0	2 ¹⁰ PG%		25.0%
	Davzsha Rogan	G		7-12	2-3	1-2	3	3	6	5	3	17	0	3	3	0	2	-2	SP1%	2-5	25.0%
	Jariyah Covington	ŭ	19:51	2-7	0-2	5-7	0	0	0	2	4	9	2	2	0	0	0	0	3rd FG%	6-21	40%
	LaMiracle Sims		22:22	1-6	0-2	0-0	3	2	5	3	0	2	2	2	0	0	2	-6	3 ¹⁰ FG% 3PT%		28.6%
	Miva Crump		28:50	2-7	0-3	4-6	0	5	5	2	3	8	1	2	1	2	0	5	SP1%	5-7	71.4%
	Ja'Leah Hickmon		01:33	0-0	0-0	0-0	0	1	1	1	0	0	0	0	0	0	0	-5	4th EG%	7-17	41.2%
	Alexis Roberts		03:07	0-0	0-0	0-0	0	0	0	1	0	0	0	0	0	0	0	1	4" FG% 3PT%		
						••	2	3	5	-	-	0	-	0	-	-			3PT% FT%	1-3 3-4	33.3% 75%
Feam																					
Team Total				25-66	3-13	14-22	12	28	40	21	23	67	15	15	8	4	7	-5			
				25-66	3-13	14-22	12	28	40	21	23	67	15	15	8	4	7	-5	GM FG%	25-66	37.9%
				25-66	3-13	14-22	12	28	40	21	23	67					7 s::N		GM FG% 3PT%	25-66 3-13	37.9% 23.1%
				25-66	3-13	14-22	12	28	40	21	23	67							GM FG% 3PT% FT%	25-66 3-13 14-22	37.9% 23.1% 63.6%
Total			Re	25-66 cord: 1-		14-22	12	28	40	21	23	67							GM FG% 3PT% FT%	25-66 3-13 14-22	37.9% 23.1%
Total	\$		Re			14-22 FT			40		23 ouls		Te	chn	ical	Foul		ONE	GM FG% 3PT% FT% Dea	25-66 3-13 14-22	37.9% 23.1% 63.6% ounds:1,0
Total: liami	\$		Re	cord: 1-	0		R		unds	Fo		67 TP	Te			Foul	s::N	-/+	GM FG% 3PT% FT% Dea	25-66 3-13 14-22 3 Ball Rebi	37.9% 23.1% 63.6% ounds:1,0
liami	s (FL) - 72	F		cord: 1- FG	0 3P	FT	R	ebou	unds	Fo	ouls		Te	chn	ical	Foul	s::N	ONE	GM FG% 3PT% FT% Dea Shoo	25-66 3-13 14-22 d Ball Rebi	37.9% 23.1% 63.6% bunds:1,0
liami NO. I	s (FL) - 72 Name	F	Min	cord: 1- FG M-A	0 3P M-A	FT M-A	R	ebou DR	Inds דסד	FC	uls FD	ТР	Te	chn	ical ST	Foul Blo BS	s::N cks BA	-/+	GM FG% 3PT% FT% Dea Shoo 1 st FG%	25-66 3-13 14-22 d Ball Rebo ting By Pe 7-13	37.9% 23.1% 63.6% bunds:1,0 eriod 53.8%
liami NO. 1 21 L 35 I	s (FL) - 72 Name Lola Pendande		Min 21:21	cord: 1- FG M-A 5-10	0 3P M-A 0-0	FT M-A 2-3	Re OR	ebou DR 3	unds TOT 7	Fc PF 4	FD 2	TP	Te AS 2	to to to	ical ST 0	Foul Blo BS 4	s::N cks BA 0	+/- 3	GM FG% 3PT% FT% Dea Shoo 1 st FG% 3PT%	25-66 3-13 14-22 3 Ball Rebo ting By Po 7-13 4-7	37.9% 23.1% 63.6% bunds:1,0 eriod 53.8% 57.1%
Miami NO. I 21 L 35 I 5 I	s (FL) - 72 Name Lola Pendande Naomi Mbandu	F	Min 21:21 30:44	FG M-A 5-10 2-9	0 3P M-A 0-0 1-3	FT M-A 2-3 2-3	Re 0R 4 2	ebou DR 3 6	Inds TOT 7 8	Fc PF 4 2	PD FD 2 5	TP 12 7	Te AS 2 2	to TO 4 5	st 0 0	Foul Blo BS 4 0	s::N cks BA 0 0	+/- 3 1	GM FG% 3PT% FT% Dea Shoo 1 st FG% 3PT% FT%	25-66 3-13 14-22 d Ball Reb d Ball Reb fing By P 7-13 4-7 9-12 6-18	37.9% 23.1% 63.6% bunds: 1, 0 eriod 53.8% 57.1% 75%
NO. I 21 L 35 I 20 H	s (FL) - 72 Name Lola Pendande Naomi Mbandu Mykea Gray	F	Min 21:21 30:44 25:22	cord: 1- FG M-A 5-10 2-9 2-6	0 3P M-A 0-0 1-3 2-5	FT M-A 2-3 2-3 0-0	R 0R 4 2	Bebou DR 3 6 3	unds TOT 7 8 4	Fc PF 4 2	FD 2 5 5	TP 12 7 6	AS 2 2 6	TO	ical ST 0 0	Blo BS 4 0	s::N cks BA 0 0 0	+/- 3 1 0	GM FG% 3PT% FT% Dea Shoo 1 st FG% 3PT% FT% 2 nd FG%	25-66 3-13 14-22 d Ball Reb d Ball Reb fing By P 7-13 4-7 9-12 6-18	37.9% 23.1% 63.6% bunds: 1, 0 eriod 53.8% 57.1% 75% 33.3%
Miami NO. I 21 L 35 I 20 H 25 H 1 I	s (FL) - 72 Name Lola Pendande Naomi Mbandu Mykea Gray Kelsey Marshall	F G G	Min 21:21 30:44 25:22 29:22	cord: 1- FG M-A 5-10 2-9 2-6 6-15	0 3P M-A 0-0 1-3 2-5 5-12	FT M-A 2-3 2-3 0-0 2-2	R 0 7 4 2 1 0	Bbou DR 3 6 3 6	Inds TOT 7 8 4 6	Fc PF 4 2 4	uls FD 2 5 5 2	TP 12 7 6 19	AS 2 2 6 3	TO	ST 0 0 1	Blo BS 4 0 0	cks BA 0 0 0 0	+/- 3 1 9	GM FG% 3PT% FT% Dea Shoo 1 st FG% 3PT% FT% 3PT% FT% 3 rd FG%	25-66 3-13 14-22 d Ball Rebu ring By P 7-13 4-7 9-12 6-18 2-9 0-0 5-15	37.9% 23.1% 63.6% bunds: 1, 0 eriod 53.8% 57.1% 75% 33.3% 22.2% 0% 33.3%
NO. 1 21 L 35 I 20 H 25 H 1 L	s (FL) - 72 Name Lola Pendande Naomi Mbandu Mykea Gray Kolsey Marshall Karla Erjavec Moulayna Johnson Sidi	F G G	Min 21:21 30:44 25:22 29:22 18:31	cord: 1- FG M-A 5-10 2-9 2-6 6-15 0-3	0 3P M-A 0-0 1-3 2-5 5-12 0-2	FT M-A 2-3 2-3 0-0 2-2 3-4	Re OFF 4 2 1 0 0	Bbou 3 6 3 6 3	Inds TOT 7 8 4 6 3	Fc PF 4 2 4 2	UIS FD 2 5 5 2 2 2	TP 12 7 6 19 3	AS 2 2 6 3 1	TO 4 5 1 0	ST 0 0 1 2	Bio BS 4 0 0 0	cks BA 0 0 0 1	+/- 3 1 0 9	GM FG% 3PT% FT% Dea Shoo 1 st FG% 3PT% FT% 3 rd FG% 3 rd FG%	25-66 3-13 14-22 d Ball Rebo 7-13 4-7 9-12 6-18 2-9 0-0 5-15 2-7	37.9% 23.1% 63.6% bunds: 1, 0 53.8% 57.1% 75% 33.3% 22.2% 0% 33.3% 28.6%
Miami NO. I 21 L 35 I 20 H 25 H 1 L 12 S	s (FL) - 72 Name Lola Pendande Naomi Mbandu Mykea Gray Kelsey Marshall Karla Erjavec Moulayna Johnson Sidi Baba Ja-Laah Williams	F G G	Min 21:21 30:44 25:22 29:22 18:31 20:24	cord: 1- FG M-A 5-10 2-9 2-6 6-15 0-3 1-3	0 3P M-A 0-0 1-3 2-5 5-12 0-2 0-2	FT M-A 2-3 2-3 0-0 2-2 3-4 1-2	R/ 0FR 4 2 1 0 0 1	ebou 3 6 3 6 3 4	TOT 7 8 4 6 3 5	Fc PF 4 2 4 2 4 2 0	PUIS FD 2 5 5 2 2 2 1	TP 12 7 6 19 3 3	AS 2 2 6 3 1 1	TO 4 5 1 0 1 0	ST 0 0 1 2 1	Bio BS 4 0 0 0 0	s::N bcks BA 0 0 0 0 1 0	+/- 3 1 0 9 1 -1	GM FG% 3PT% FT% Dea \$hoo 1st FG% 3PT% FT% 2nd FG% 3PT% FT% 3rd FG% 3PT% FT%	25-66 3-13 14-22 d Ball Rebo 7-13 4-7 9-12 6-18 2-9 0-0 5-15 2-7 3-5	37.9% 23.1% 63.6% bunds: 1, 0 eriod 53.8% 57.1% 75% 33.3% 22.2% 0% 33.3% 28.6% 60%
Miami NO. I 21 L 35 I 20 H 25 H 1 L 12 S 33 I	s (FL) - 72 Lola Pondande Lola Pondandu Mykea Gray Wykea Gray Wykea Gray Kelsey Marshall Karla Erjavec Moulayna Johnson Sidi Baba	F G G	Min 21:21 30:44 25:22 29:22 18:31 20:24 17:49	cord: 1- FG M-A 5-10 2-9 2-6 6-15 0-3 1-3 0-1	0 3P M-A 0-0 1-3 2-5 5-12 0-2 0-2 0-2 0-1	FT M-A 2-3 2-3 0-0 2-2 3-4 1-2 3-4	R4 0F 1 0 0 1 1	ebou DR 3 6 3 6 3 4 2	Inds TOT 7 8 4 6 3 5 3	Fc PF 4 2 4 2 4 2 0 2	5 5 2 1 2	TP 12 7 6 19 3 3 3	Te AS 2 2 6 3 1 1 2	TO 4 5 1 0 1 0 4	ST 0 0 1 2 1 3	Bio Bio Bio Bio 0 0 0 0 1	CKS BA 0 0 0 0 0 1 0 0 0	+/- 3 1 0 9 1 -1 6	GM FG% 3PT% FT% Dea \$hoo 1st FG% 3PT% FT% 2nd FG% 3PT% FT% 3rd FG% 3PT% FT% 4th FG%	25-66 3-13 14-22 d Ball Rebu 7-13 4-7 9-12 6-18 2-9 0-0 5-15 2-7 3-5 5-17	37.9% 23.1% 63.6% bunds: 1, 0 eriod 53.8% 57.1% 75% 33.3% 22.2% 0% 33.3% 28.6% 60% 29.4%
NO. I 21 I 35 I 20 I 25 I 1 I 12 I 133 I	s (FL) - 72 Name Lola Pendande Naomi Mbandu Mykea Gray Wokayo Marshall Karla Erjavec Moulayna Johnson Sidi Baba Maeva Djaldi-Tabdi	F G G	Min 21:21 30:44 25:22 29:22 18:31 20:24 17:49 21:10	cord: 1- FG M-A 5-10 2-9 2-6 6-15 0-3 1-3 0-1 5-10	0 3P M-A 0-0 1-3 2-5 5-12 0-2 0-2 0-2 0-1 2-5	FT M-A 2-3 2-3 0-0 2-2 3-4 1-2 3-4 0-0	Ве он 4 2 1 0 0 1 1 2	ebou 3 6 3 6 3 6 3 4 2 3	Inds TOT 7 8 4 6 3 5 3 5	Fc PF 4 2 2 4 2 0 2 4	PUIS FD 2 5 5 2 2 1 2 0	TP 12 7 6 19 3 3 3 12	AS 2 2 6 3 1 1 2 1	TO 4 5 1 0 1 0 4 3	ST 0 0 1 2 1 3 0	Bio BS 4 0 0 0 0 1 2	Cks BA 0 0 0 0 1 0 0 0 2	+/- 3 1 0 9 1 -1 6 -2	GM FG% 3PT% FT% Dea 5hoo 1st FG% 3PT% 2nd FG% 3PT% 57% 4 th FG% 3PT%	25-66 3-13 14-22 1 Ball Rebuild 19 Pr 7-13 4-7 9-12 6-18 2-9 0-0 5-15 2-7 3-5 5-17 3-10	37.9% 23.1% 63.6% bunds: 1, 0 eriod 53.8% 57.1% 75% 33.3% 22.2% 0% 33.3% 28.6% 60% 60% 29.4% 30.0%
NO. I 21 I 35 I 20 I 25 I 1 I 33 I 13 I 22 I	s (FL) - 72 Name Lola Pendande Naomi Mbandu Wykea Gray Kelsey Marshali Karla Erjavec Moulana Johnson Sidi Baba Ja'Leah Williams Maeva Djaki-Tabdi Lashac Dwyer	F G G	Min 21:21 30:44 25:22 29:22 18:31 20:24 17:49 21:10 07:30	Cord: 1- FG M-A 5-10 2-9 2-6 6-15 0-3 1-3 0-1 5-10 1-4	0 3P M-A 0-0 1-3 2-5 5-12 0-2 0-2 0-2 0-1 2-5 1-3	FT M-A 2-3 2-3 0-0 2-2 3-4 1-2 3-4 0-0 2-3	Ві оп 4 2 1 0 0 1 1 2 1	ebou 3 6 3 6 3 4 2 3 0	Inds TOT 7 8 4 6 3 5 5 3 5 1	Fc PF 4 2 4 2 4 2 0 2 4 3	PUIS FD 2 5 5 2 2 2 1 2 0 2	TP 12 7 6 19 3 3 12 5	AS 2 2 6 3 1 1 2 1 1 1	TO 4 5 1 0 1 0 4 3 0	ST 0 0 1 2 1 3 0 0	Blo BS 4 0 0 0 0 0 1 2 0	Cks BA 0 0 0 0 1 0 0 2 0	+/- 3 1 0 9 1 -1 6 -2 9	GM FG% 3PT% FT% Dea Shoo 1st FG% 3PT% FT% 2rd FG% 3PT% FT% 3rd FG% 3PT% FT%	25-66 3-13 14-22 1 Ball Rebuting By Pr 7-13 4-7 9-12 6-18 2-9 0-0 5-15 2-7 3-5 5-17 3-5 5-17 3-10 3-4	37.9% 23.1% 63.6% bunds: 1, 0 eriod 53.8% 57.1% 75% 33.3% 22.2% 0% 33.3% 28.6% 60% 29.4% 30.0% 30.0%
NO. I 21 L 35 I 20 F 25 F 1 E 33 I 13 L 22 (s (FL) - 72 Lola Pendande Lola Pendande Naomi Mbandu Mykea Gray Kelsey Marshall Karla Erjavec Moulayna Johnson Sidi Baba JaLeah Williams Maeva Djald-Tabli Lashao Dwyer Chiso Okalor Jasmyne Roberts	F G G	Min 21:21 30:44 25:22 29:22 18:31 20:24 17:49 21:10 07:30 05:12	Cord: 1- FG M-A 5-10 2-9 2-6 6-15 0-3 1-3 0-1 5-10 1-4 1-2	0 3P M-A 0-0 1-3 2-5 5-12 0-2 0-2 0-2 0-1 2-5 1-3 0-0	FT M-A 2-3 2-3 0-0 2-2 3-4 1-2 3-4 0-0 2-3 0-0	Ве он 4 2 1 0 0 0 1 1 2 1 0 0	ebou 3 6 3 6 3 4 2 3 0 2	Inds TOT 7 8 4 6 3 5 5 3 5 1 2	Fc PF 4 2 2 4 2 2 4 2 0 2 4 3 1	PUIS FD 2 5 5 2 2 2 1 2 0 2 0 2 0	TP 12 7 6 19 3 3 12 5 2	AS 2 2 6 3 1 1 2 1 1 0	TO 4 5 1 0 1 0 4 3 0 0 0	ST 0 0 1 2 1 3 0 0 0 0	Blo BS 4 0 0 0 0 1 2 0 0	CKS BA 0 0 0 0 0 1 0 0 2 0 1	+/- 3 1 0 9 1 -1 6 -2 9 3	GM FG% 3PT% FT% Dea 5hoo 1st FG% 3PT% FT% 2nd FG% 3PT% FT% 4 th FG% 3PT% FT% GM FG%	25-66 3-13 14-22 d Ball Rebuild fing By Pr 7-13 4-7 9-12 6-18 2-9 0-0 5-15 2-7 3-5 5-17 3-5 5-17 3-4 23-63	37.9% 23.1% 63.6% bunds: 1, 0 eriod 53.8% 57.1% 75% 33.3% 22.2% 0% 33.3% 28.6% 60% 29.4% 30.0% 75% 36.5%
Miami NO. I 21 L 35 I 20 H 25 H 1 E 12 3 33 I 13 L 22 (4 5	s (FL) - 72 Name Lola Pendande Naomi Mbandu Mykoa Gray Kelsoy Marshall Karla Erjavec Moulayna Johnson Sidi Baba JaL nah Williams Maeva Djaki-Tabdi Lashac Duyor Chiso Okafor Jasmyne Roberts	F G G	Min 21:21 30:44 25:22 29:22 18:31 20:24 17:49 21:10 07:30 05:12	Cord: 1- FG M-A 5-10 2-9 2-6 6-15 0-3 1-3 0-1 5-10 1-4 1-2	0 3P M-A 0-0 1-3 2-5 5-12 0-2 0-2 0-2 0-1 2-5 1-3 0-0	FT M-A 2-3 2-3 0-0 2-2 3-4 1-2 3-4 1-2 3-4 0-0 2-3 0-0 0-0	Re OFF 4 2 1 0 0 1 1 2 1 0 0 0 0 0 0 0 0 0 0 0 0 0	ebou 3 6 3 6 3 4 2 3 0 2 0 4	Inds TOT 7 8 4 6 3 5 3 5 1 2 0	Fc PF 4 2 4 2 4 2 4 2 4 3 1 0	PUIS FD 2 5 5 2 2 2 1 2 0 2 0 2 0	TP 12 7 6 19 3 3 12 5 2 0	AS 2 2 6 3 1 1 2 1 1 0	TO 4 5 1 0 1 0 4 3 0 0 1	ST 0 0 1 2 1 3 0 0 0 0	Blo BS 4 0 0 0 0 1 2 0 0	CKS BA 0 0 0 0 0 1 0 0 2 0 1	+/- 3 1 0 9 1 -1 6 -2 9 3	GM FG% 3PT% FT% Dea Shoo 1st FG% 3PT% FT% 2rd FG% 3PT% FT% 3rd FG% 3PT% FT%	25-66 3-13 14-22 d Ball Rebuild fing By Pr 7-13 4-7 9-12 6-18 2-9 0-0 5-15 2-7 3-5 5-17 3-5 5-17 3-4 23-63	37.9% 23.1% 63.6% bunds: 1, 0 eriod 53.8% 57.1% 75% 33.3% 22.2% 0% 33.3% 28.6% 60% 29.4% 30.0% 30.0%

	JSU	MIA	Ia			-					
Biggest lead			Points from	JSU	MIA	Peri	od k	y Pe	riod	Sco	oring
Biggest lead	2 (15.8:17)	17 (2 nd 8:21)	Turnovers	21	8		1st	2nd	3rd	4th	TOT
Best Scoring Run	12(4 th 2:20)	8(1st 5:43)	Paint	36	22				-		
Lead Changes		2	Second Chance	10	11	JSU	15	17	17	18	67
Times Tied		1	Fast Breaks	9	11	MIA	27	14	15	16	72
Time with Lead	00:15	38:33	Bench	19	25	MIA	21	14	15	10	12

	744 on - 39		Ber	cord: 1-1	1	11	1/14/2	1 Wat	sco Cei 22 Won	nter, C	Coral				c)fficial	ls: Ed	ward S	idlask	y, Ronald L	edington,	Alexis Per
letoc	JII - 38			FG	3P	FT	Re	bour	nds	Fou	ls					Bloc	cks			Shootin	ng By Pe	eriod
NO.	Name		Min	M-A	M-A	M-A	OR	DR			FD	TP	AS	то	ST		BA	+/-	15	FG%	4-14	28.6%
12	Ayanna Dublin	F	32:30	1-4	0-0	0-0	2	1	3	2	0	2	3	3	2	0	1	-15	ı Ľ	3PT%	2-5	40.0%
14	Mali Morgan-Elliott	F	21:17	2-10	1-3	1-2	0	6	6	4	2	6	0	0	1	0	2	-8		FT%	1-2	50%
5	Kiya Turner	G	31:07	1-8	0-1	0-0	1	2	3	1	1	2	0	3	0	0	0	-17	2 ⁿ	FG%	4-13	30.8%
23	Khamya McNeal	G	09:58	1-2	0-0	0-0	0	1	1	3	0	2	2	4	1	0	0	-2	-	3PT%	1-7	14.3%
33	Maddie Novak	G	15:49	1-5	1-3	0-0	0	1	1	1	0	3	1	0	0	0	1	-10		FT%	1-1	100%
4	Jamiya Turner		23:07	0-6	0-3	0-0	2	4	6	3	1	0	1	4	1	0	0	-8	310	FG%	3-13	23.1%
13	Yazz Wazeerud-Din		34:33	6-12	4-6	2-2	1	2	3	0	1	18	0	2	1	0	0	-7	Ē	3PT%	1-3	33.3%
2	Alyssa Hargrove		18:21	1-4	1-4	0-0	0	0	0	3	2	3	0	2	1	0	0	-5		FT%	2-2	100%
24	Tatiana Streun		13:18	1-2	0-1	1-1	1	1	2	2	2	3	2	0	2	0	0	-3	4th	FG%	3-13	23.1%
							5	4	9	-		0		3		_			17		3-6	50.0%
ean	n																			3PT%		
Fean Fota				14-53	7-21	4-5	12	22	-	19	9	39	9	21	9	0	4	-15		3PT% FT%	0-0	0%
				14-53	7-21	4-5	12	22	-	19	9	39				0 Foul	· .		GM			
				14-53	7-21	4-5	12	22	-	19	9	39				-	· .		GN	FT%	0-0	26.4%
		_		14-53	7-21	4-5	12	22	-	19	9	39				-	· .		GM	FT% I FG% 3PT% FT%	0-0 14-53 7-21 4-5	26.49 33.39 80.09
Tota			Rec	cord: 3-0)				34			39			ical	Foul	s::N		GN	FT% I FG% 3PT% FT% Dead I	0-0 14-53 7-21 4-5 Ball Rebo	,
Tota	i (FL) - 54			cord: 3-0 FG) 3P	FT	R	ebo	34 unds	Fo	ouls	39 TP			_	Foul	s::N			FT% I FG% 3PT% FT% Dead I Shootin	0-0 14-53 7-21 4-5 Ball Rebo	26.4% 33.3% 80.0% punds: 0,
liami	i (FL) - 54 Name	F	Min	FG M-A	3P M-A	FT M-A	R	ebo	34 unds ≀ тот	FC	ouls FD	ТР	Te AS	тo	ical ST	Foul Blo BS	S::N	•/-	GN 1 st	FT% IFG% 3PT% FT% Dead I Shootin FG%	0-0 14-53 7-21 4-5 Ball Rebo ng By Pe 1-13	26.4% 33.3% 80.0% bunds: 0, eriod 7.7%
liami	i (FL) - 54 Name Lola Pendande	F	Min 18:32	cord: 3-0 FG M-A 4-4	3P M-A 0-0	FT M-A 0-0	R oi	ebo R DR 4	34 unds 1 TOT 5	FC PF 3	ouls FD	TP 8	Te AS 0	TO 3	ical ST	Blo BS 1	s::No	•/- 9		FT% IFG% 3PT% FT% Dead I Shootir FG% 3PT%	0-0 14-53 7-21 4-5 Ball Rebo ng By Pe 1-13 0-5	26.49 33.39 80.09 bunds: 0, eriod 7.79 0.09
liami NO. 21 35	i (FL) - 54 Name Lola Pendande Naomi Mbandu	F	Min 18:32 22:35	FG M-A 4-4 3-5	3P M-A 0-0 0-0	FT M-A 0-0 1-2	R 01 1	ebo R DR 4	34 unds 1 TOT 5 6	FC PF 3	FD 1 3	TP 8 7	Te AS 0 2	TO 3 2	ST 1	Blo BS 1	ICKS BA 0 0	+/- 9 13	151	FT% 3PT% FT% Dead Shootir FG% 3PT% FT%	0-0 14-53 7-21 4-5 Ball Rebo 1-13 0-5 4-8	26.49 33.39 80.09 punds: 0, eriod 7.79 0.09 509
Tota liami 21 35 5	i (FL) - 54 Name Lola Pendande Naomi Mbandu Mykea Gray	F	Min 18:32 22:35 30:39	FG M-A 4-4 3-5 3-9	3P M-A 0-0 0-0 1-3	FT M-A 0-0 1-2 2-2	R 01 1 4 0	ebo a DR 4 2 3	34 unds 1 TOT 5 6 3	Fc PF 3 1	1 3 3	TP 8 7 9	Te AS 0 2 2	TO 3 2 4	ical ST 1 0	Foul Blo BS 1 0	cks BA 0 0	+/- 9 13 18	151	FT% IFG% 3PT% FT% Dead FG% 3PT% FG%	0-0 14-53 7-21 4-5 Ball Rebo 1-13 0-5 4-8 6-12	26.49 33.39 80.09 ounds: 0, eriod 7.79 0.09 509 50.09
NO. 21 35 5 20	is i (FL) - 54 Name Lola Pendande Naomi Mbandu Mykea Gray Kelsey Marshall	F G G	Min 18:32 22:35 30:39 33:05	FG M-A 4-4 3-5 3-9 2-10	3P M-A 0-0 0-0 1-3 1-4	FT M-A 0-0 1-2 2-2 2-2	8 01 1 4 0 1	ebo R DR 4 2 3 7	34 unds a tot 5 6 3 8	Fc PF 3 1 1 0	FD 1 3 2	8 7 9 7	Te AS 0 2 2 6	TO 3 2 4 4	ical ST 1 1 0 1	Blo BS 1 0 0	Cks BA 0 0 0 0	+/- 9 13 18 7	151	FT% IFG% 3PT% FT% Dead FG% 3PT% FG% 3PT%	0-0 14-53 7-21 4-5 Ball Rebo 1-13 0-5 4-8 6-12 2-5	26.49 33.39 80.09 ounds: 0, eriod 7.79 0.09 50.09 40.09
Tota liami 21 35 5 20 25	is i (FL) - 54 Name Lola Pendande Naomi Mbandu Mykea Gray Kelsey Marshall Karla Erjavec	F	Min 18:32 22:35 30:39 33:05 33:08	FG M-A 4-4 3-5 3-9 2-10 3-7	3P M-A 0-0 0-0 1-3 1-4 2-5	FT M-A 0-0 1-2 2-2 2-2 1-2	R 01 1 4 0 1	ebo a DR 4 2 3 7 2	34 unds 1 TOT 5 6 3	Fc PF 3 1 1 0 3	0001s FD 1 3 3 2 2	TP 8 7 9 7 9	Te AS 0 2 2	TO 3 2 4 4 1	ical ST 1 0	Blo BS 1 0 0 0	s::N BA 0 0 0 0 0	+/- 9 13 18 7 7	1 st 2 ⁿ	FT% I FG% 3PT% FT% Dead I Shootir FG% 3PT% FT% 4 FG% 3PT% FT%	0-0 14-53 7-21 4-5 Ball Rebo 1-13 0-5 4-8 6-12 2-5 2-2	26.49 33.39 80.09 bunds: 0, eriod 7.79 0.09 509 50.09 40.09 1009
Tota Iiami 21 35 5 20 25 33	is Name Lola Pendande Naomi Mbandu Mykea Gray Karla Erjavec Maeva Djaldi-Tabdi	F G G	Min 18:32 22:35 30:39 33:05 33:08 20:14	FG M-A 4-4 3-5 3-9 2-10 3-7 4-7	3P M-A 0-0 1-3 1-4 2-5 0-2	FT M-A 0-0 1-2 2-2 2-2 2-2 1-2 2-3	R 01 1 4 0 1 1 1 1 0	ebo 3 DR 4 2 3 7 2 4	unds tot tot unds tot tot a tot b tot a tot b tot b tot c tot tot tot tot tot tot tot tot tot to	Fc PF 3 1 1 0 3 0	5001s FD 1 3 3 2 2 4	TP 8 7 9 7 9 10	AS 0 2 6 1 0	TO 3 2 4 4 1 3	ST 1 1 0 1 0	Blo BS 1 0 0 0 2	s ::N b b b b c k b c k b c k c b c k c c c c c c c c	+/- 9 13 18 7 7 2	1 st 2 ⁿ	FT% # FG% 3PT% FT% Dead 1 Shootin FG% 3PT% FT% 4 FG% 3PT% FT% 4 FG% 3PT% FT% 4 FG% 3PT% 5 5 5 5 5 5 5 5 5 5 5 5 5	0-0 14-53 7-21 4-5 Ball Rebo 1-13 0-5 4-8 6-12 2-5 2-2 6-16	26.49 33.39 80.09 bunds: 0, eriod 7.79 0.09 509 50.09 40.09 1009 37.59
Miami 21 35 5 20 25 33	is i (FL) - 54 Name Lola Pendande Naomi Mbandu Mykea Gray Kelsey Marshall Karla Erjavec	F G G	Min 18:32 22:35 30:39 33:05 33:08	FG M-A 4-4 3-5 3-9 2-10 3-7	3P M-A 0-0 0-0 1-3 1-4 2-5	FT M-A 0-0 1-2 2-2 2-2 1-2	R 01 1 4 0 1	ebo 3 DR 4 2 3 7 2 4	34 unds 1 TOT 5 6 3 8 3 3	Fc PF 3 1 1 0 3	0001s FD 1 3 3 2 2	TP 8 7 9 7 9	Te AS 0 2 2 6 1	TO 3 2 4 4 1	ST 1 1 0 1 0	Blo BS 1 0 0 0	s::N BA 0 0 0 0 0	+/- 9 13 18 7 7	1 st 2 ⁿ	FT% FG% 3PT% FT% Dead 1 FG% 3PT% FT% FG% 3PT% FT%	0-0 14-53 7-21 4-5 Ball Rebo 1-13 0-5 4-8 6-12 2-5 2-2 6-16 1-6	26.49 33.39 80.09 ounds: 0, 7.79 0.09 509 50.09 40.09 1009 37.59 16.79
1iami 21 35 5 20 25 33 1	is i (FL) - 54 Name Lola Pendande Naomi Mbandu Mykea Gray Keisey Marshall Karla Erjavec Maeva Djaldi-Tabdi Moulayna Johnson Sidi	F G G	Min 18:32 22:35 30:39 33:05 33:08 20:14	FG M-A 4-4 3-5 3-9 2-10 3-7 4-7	3P M-A 0-0 1-3 1-4 2-5 0-2	FT M-A 0-0 1-2 2-2 2-2 2-2 1-2 2-3	R 01 1 4 0 1 1 1 1 0	ebo a DR 4 2 3 7 2 4 1	unds 107 5 6 3 8 3 4 4	Fc PF 3 1 1 0 3 0	5001s FD 1 3 3 2 2 4	TP 8 7 9 7 9 10	AS 0 2 6 1 0	TO 3 2 4 4 1 3	ST 1 1 0 1 0	Blo BS 1 0 0 0 2	s ::N b b b b c k b c k b c k c b c k c c c c c c c c	+/- 9 13 18 7 7 2	1 st 2 ^{nt} 3 ^{rc}	FT% FG% Shootir FG% SPT% FT% FG% SPT% FT% FG% SPT% FT% FT%	0-0 14-53 7-21 4-5 Ball Rebo ng By Pe 1-13 0-5 4-8 6-12 2-5 2-2 6-16 1-6 6-9	26.49 33.39 80.09 bunds: 0, 7.79 0.09 509 50.09 40.09 1009 37.59 16.79 66.79
Miami NO. 21 35 5 20 25 33 1 12	is Name Lola Pendando Naomi Mbandu Mykea Gray Karla Erjavec Maeva Djald-Taddi Moulayna Johnson Sidi Baba	F G G	Min 18:32 22:35 30:39 33:05 33:08 20:14 17:25	FG M-A 4-4 3-5 3-9 2-10 3-7 4-7 0-4	3P M-A 0-0 0-0 1-3 1-4 2-5 0-2 0-2	FT M-A 0-0 1-2 2-2 2-2 1-2 2-3 2-4	R 01 1 4 0 1 1 1 0 3	eboo a DR 4 2 3 7 2 4 1 2	unds a tot 5 6 3 3 4 4 4	Fc PF 3 1 1 0 3 0 1	Puls FD 1 3 2 2 4 2	TP 8 7 9 7 9 10 2	AS 0 2 2 6 1 0 0	TO 3 2 4 4 1 3 0	ST 1 1 0 1 0 1 1	Blo BS 1 0 0 0 2 0	bcks BA 0 0 0 0 0 0 0 0 0 0 0 0 0	+/- 9 13 18 7 7 2 2	1 st 2 ^{nt} 3 ^{rc}	FT% FG% 3PT% FT% Dead 1 Shootin FG% 3PT% FG% 3PT% FT% FG% 3PT% FT% FG% 3PT% FT% FG% 3PT% FG% 5PG% 5	0-0 14-53 7-21 4-5 Ball Rebo ng By Pe 1-13 0-5 4-8 6-12 2-5 2-2 6-16 1-6 6-9 6-12	26.49 33.39 80.09 sunds: 0, 7.79 0.09 50,09 50,09 40.09 1009 37.59 16.79 66.79 50.09
Tota NO. 21 35 5 20 25 33 1 12 13	is Name Lola Pendande Naomi Mbandu Mykea Gray Kelsey Marshall Karla Erjavec Maeva Djaldi-Tabdi Moulayna Johnson Sidi Baba Mulayna Johnson Sidi Baba	F G G	Min 18:32 22:35 30:39 33:05 33:08 20:14 17:25 12:01	FG M-A 4-4 3-5 3-9 2-10 3-7 4-7 0-4 0-5	3P M-A 0-0 0-0 1-3 1-4 2-5 0-2 0-2 0-2 0-3	FT M-A 0-0 1-2 2-2 2-2 1-2 2-3 2-4 2-4	R 01 1 4 0 1 1 1 0 3 2	ebo a DR 4 2 3 7 2 4 1 1 2 0	unds a <u>tot</u> 5 6 3 8 3 4 4 4 1	Fc PF 3 1 1 0 3 0 1 0	FD 1 3 2 2 4 2 2	TP 8 7 9 10 2 2	AS 0 2 2 6 1 0 0 0	TO 3 2 4 4 1 3 0 0	ST 1 1 0 1 0 1 1 1	Blo BS 1 0 0 2 0 1	Cks BA 0 0 0 0 0 0 0 0 0 0 0 0 0 0	+/- 9 13 18 7 7 2 2 8	1 st 2 ^{nt} 3 ^{rc}	FT% FT% Dead FT% FG% 3PT% FT% FG% 3PT% FG% 3PT% FT% FG% 3PT%	0-0 14-53 7-21 4-5 Ball Rebo bg By Pe 1-13 0-5 4-8 6-12 2-5 2-2 6-16 1-6 6-9 6-12 1-4	26.49 33.39 80.09 bunds: 0, 40.09 50,09 50,09 40.09 1009 37.59 16.79 66.79 50.09 25.09
Tota NO. 21 35 5 20 25 33 1 12 13	IS Name Lola Pendande Naomi Mbandu Mykea Gray Kelsey Marshall Karla Erjavec Maeva Djald-Tabdi Moulayna Johnson Sidi Baba Ja'Leah Williams Lashao Dwyer Chiso Okator	F G G	Min 18:32 22:35 30:39 33:05 33:08 20:14 17:25 12:01 11:07	FG M-A 4-4 3-5 3-9 2-10 3-7 4-7 0-4 0-5 0-2	3P M-A 0-0 1-3 1-4 2-5 0-2 0-2 0-2 0-3 0-1	FT M-A 0-0 1-2 2-2 2-2 1-2 2-3 2-4 2-4 0-0	R 01 1 4 0 1 1 1 1 0 3 3 2 2 1	ebo a DR 4 2 3 7 2 4 1 2 0 0	unds a <u>tot</u> 5 6 3 8 3 4 4 4 1	Fc PF 3 1 1 1 0 3 0 1 0 0	Duls FD 1 3 2 2 4 2 2 4 2 0	TP 8 7 9 10 2 2 0	AS 0 2 2 6 1 0 0 0 2	TO 3 2 4 4 1 3 0 0 2	ST 1 1 1 0 1 1 1 1 1 1	Blo Bs 1 0 0 0 2 0 1 0	bcks BA 0 0 0 0 0 0 0 0 0 0 0 0 0	+/- 9 13 18 7 7 2 8 5	1 ^{s1} 2 ⁿ¹ 3 rd 4 th	FT% FG% 3PT% FT% Dead FG% 3PT% FT% FG% 3PT% FT% FG% 3PT% FT% FG% 3PT% FT%	0-0 14-53 7-21 4-5 Ball Rebc 1-13 0-5 4-8 6-12 2-5 2-2 6-16 1-6 6-9 6-12 1-4 0-0	26.49 33.39 80.09 50.09 50.99 50.99 50.09 40.09 1009 37.59 16.79 66.79 50.09 25.09 09
Miami NO. 21 35 5 20 25 33 1 12 13 22	is i (FL) - 54 Name Lola Pendande Naomi Mbandu Mykea Gray Kelsey Marshall Karla Erjavec Maeva Djaldi-Tabdi Moulayna Johnson Sidi Jalkeah Williams Lashae Dwyer Chiso Okalor n	F G G	Min 18:32 22:35 30:39 33:05 33:08 20:14 17:25 12:01 11:07 01:14	FG M-A 4-4 3-5 3-9 2-10 3-7 4-7 0-4 0-5 0-2 0-0	3P M-A 0-0 0-0 1-3 1-4 2-5 0-2 0-2 0-2 0-2 0-2 0-2 0-2 0-2 0-2 0-2	FT M-A 0-0 1-2 2-2 2-2 1-2 2-3 2-4 2-4 0-0	R 01 1 4 0 1 1 1 1 1 0 0 3 2 2 1 1 0 0 2	ebo a DR 4 2 3 7 2 4 1 2 0 0	unds a tot 5 6 3 8 3 4 4 4 1 0 5	Fc PF 3 1 1 1 0 3 0 1 0 0	Duls FD 1 3 2 2 4 2 2 4 2 0	TP 8 7 9 7 9 7 9 10 2 2 0 0	AS 0 2 2 6 1 0 0 0 2	TO 3 2 4 4 1 3 0 0 2 0	ST 1 1 1 0 1 1 1 1 1 1	Blo Bs 1 0 0 0 2 0 1 0	bcks BA 0 0 0 0 0 0 0 0 0 0 0 0 0	+/- 9 13 18 7 7 2 8 5	1 ^{s1} 2 ⁿ¹ 3 rd 4 th	FT% FT% Dead FT% FG% 3PT% FT% FG% 3PT% FG% 3PT% FT% FG% 3PT%	0-0 14-53 7-21 4-5 Ball Rebo bg By Pe 1-13 0-5 4-8 6-12 2-5 2-2 6-16 1-6 6-9 6-12 1-4	26.49 33.39 80.09 bunds: 0, 7.79 0.09 509 50.09 40.09 1009 37.59 16.79 66.79

	SIE	INIA	Points from	STE	MIA	D					
Biggest lead		tr (the ee)				Peri	od t	ру Ре	rioc	SC	oring
biggest leau	7 (1** 1:13)	15 (4 th 0:22)	Turnovers	9	19		1st	2nd	3rd	4th	TOT
Best Scoring Run	6(3rd 5:21)	11(3rd 8:08)	Paint	10	26	-					
Lead Changes		4	Second Chance	10	10	STE	11	10	9	9	39
Times Tied		5	Fast Breaks	0	6	MIA	6	16	19	13	54
Time with Lead	08:59	23:09	Bench	24	14	WILM	0	10	19	13	34
			1 · · ·			· •	•		•	•	

NC	ад					11.			22 Won		Coral (s, Fla.			Officia	als: Ta	lisa Gre	en, Daryl I	Humph	hrey, Marl	k McCle
Bethu	ne-Cookman - 43		Re	cord: 1-	4																	
				FG	3P	FT	Re	bou	unds	Fo	uls	ΤР	AS	то	ST	Blo	cks	+/-	Sh	nootin	ng By Po	eriod
NO.	Name		Min	M-A	M-A	M-A	OR	DR	тот	PF	FD	IP	AS	10	51	BS	ва	+/-	1 st FG	3%	1-16	6.
3	Taylor Williams	F	24:34	3-7	1-1	3-4	0	0	0	4	5	10	1	2	0	2	0	-2	3P	РТ%	0-5	0.
10	Tania White	F	29:25	1-9	1-5	4-6	2	0	2	2	7	7	2	1	2	0	2	-17	FT	%	1-2	5
25	Kayla Clark	F	19:08	3-7	0-0	1-2	0	2	2	1	1	7	0	0	0	1	1	-13	2 nd FG	3%	4-12	33.
4	Morgan Beacham	G	21:50	1-5	0-0	1-4	0	1	1	1	4	3	1	3	1	3	1	-21	- 3P	РТ%	0-2	0.
12	Tatum Hayes	G	34:44	3-13	2-9	2-2	2	3	5	4	0	10	2	2	0	2	0	-7	FT	%	2-4	5
1	Camary Harris		19:36	0-1	0-1	0-0	0	2	2	2	1	0	0	4	0	0	0	-14	ard FG	3%	5-14	35.
22	Imani Reid		24:21	2-8	0-0	1-2	4	4	8	1	3	5	0	1	4	2	1	1	3P	РТ%	2-6	33.
2	Kayla White		19:16	0-5	0-3	1-2	1	3	4	1	2	1	2	3	1	0	2	8	FT	1%	5-8	62
24	Sade Harrell		07:06	0-0	0-0	0-0	0	0	0	0	0	0	0	0	1	0	0	5	₄th FG	1%	3-13	23
Team	n						7	3	10			0		3						РТ%	2-6	33.
				13-55	4-19	13-22	16	18	34	16	23	43	8	19	9	10	7	40			5-8	62
Total	s																	-12	FT			
Total	ls			10 00	4-13	10-22	10	10	34	10		Taal	nio	ol Eo				_			13-55	
Total	ls			10 00	+13	10-22	10	10	34	10		Tec	nnica	al Fo				-12 0:12	GM FG			23
	-					15-22	10	10	34	10		Tec	nnica	al Fo				_	GM FG 3P FT	3% PT% F%	13-55	23 21 59
	i (FL) - 55		Re	cord: 2-		FT	1		inds	Fo					uls:	Haye	es 3 ^r	¹ 0:12	GM FG 3P FT	3% PT% F% Dead E	13-55 4-19 13-22 Ball Rebi	23. 21. 59. ounds
liami	-		Re	cord: 2-	-0 3P	FT	Re	bou	inds	Fo	uls	Tec	AS	al Fo		Blo	es 3 ^r	_	GM FG 3P FT D	3% PT% F% Dead E	13-55 4-19 13-22	23 21 59 ounds eriod
liami NO.	i (FL) - 55	F	Min	cord: 2- FG	-0		Re	bou		Fo	uls FD	TP		то	uls: ST	Blc BS	es 3 ^r	¹ 0:12	GM FG 3P FT D Sh 1 st FG	3% PT% F% Dead E	13-55 4-19 13-22 Ball Rebi	23. 21. 59. bunds eriod 41.
Miami NO. 21	i (FL) - 55 Name Lola Pendande	F	Min 17:53	Cord: 2- FG M-A	0 3P M-A 0-0	FT M-A 0-0	Re or	bou	inds TOT	Fo PF 4	uls	TP	AS	TO 3	uls: ST 2	Blc BS 2	es 3 ^r ocks BA	¹ 0:12 +/- 8	GM FG 3P FT D Sh 1 st FG	3% PT% F% Dead E nootin 3% PT%	13-55 4-19 13-22 Ball Rebo ng By P o 5-12	23 21 59 ounds eriod 41 50
liami NO. 21 35	i (FL) - 55 Name Lola Pendande Naomi Mbandu	F	Min 17:53 17:57	Cord: 2- FG M-A 3-7 4-7	0 3P M-A 0-0 0-2	FT M-A 0-0 0-0	Re OR 1 2	bou DR 6	Inds TOT 7	Fo PF 4	uls FD 0 2	TP 6 8	AS 1 2	TO 3 1	uls: ST 2 0	Blc BS 2 0	es 3 ^r ocks BA 1	+/- 8 21	GM FG 3P FT 0 Sh 1 st FG 3P FT	3% PT% Dead E Dootin 3% PT%	13-55 4-19 13-22 Ball Rebo 13 By P 5-12 2-4	23 21 59 ounds eriod 41 50
Miami NO. 21 35 5	i (FL) - 55 Name Lola Pendande Naomi Mbandu Mykea Gray		Min 17:53 17:57 25:24	FG M-A 3-7	0 3P M-A 0-0	FT M-A 0-0	Re or	bou DR 6 2	Inds TOT 7 4	Fo PF 4	uls FD 0	TP	AS 1 2 4	TO 3	uls: ST 2	Blc BS 2	es 3 ^r ocks BA 1 1	¹ 0:12 +/- 8	GM FG 3P FT 0 Sh 1 st FG 3P FT 2 nd FG	3% PT% F% Dead E nootin 3% PT% F% 3%	13-55 4-19 13-22 Ball Rebo 5-12 2-4 3-6 4-17	23. 21. 59. bunds eriod 41. 50. 23.
NO. 21 35 5 20	i (FL) - 55 Name Lola Pendande Naomi Mbandu Mykea Gray Kelsey Marshall	F	Min 17:53 17:57 25:24	Cord: 2- FG M-A 3-7 4-7 3-10	0 3P M-A 0-0 0-2 2-5	FT M-A 0-0 0-0 4-5	Re or 1 2 1	bou DR 6 2	Inds TOT 7 4 2	Fo PF 4 0 2	uls FD 0 2 3	TP 6 8 12	AS 1 2	TO 3 1 3	uls: 2 0	Blo BS 2 0	BS 3 ^r BS 3 ^r BA 1 1 4	+/- 8 21 23	GM FG 3P FT 0 1 st FG 3P FT 2 nd FG 3P	3% PT% F% Dead E nootin 3% PT% 5% 3% PT%	13-55 4-19 13-22 Ball Rebuild 5-12 2-4 3-6 4-17 2-8	23. 21. 59. bunds eriod 41. 50. 50. 50. 23. 25.
NO. 21 35 5 20 25	i (FL) - 55 Name Lola Pendande Naomi Mbandu Mykea Gray	F G G	Min 17:53 17:57 25:24 28:13	FG M-A 3-7 4-7 3-10 3-10	0 3P M-A 0-0 0-2 2-5 3-7	FT M-A 0-0 0-0 4-5 2-4	Re 0R 1 2 1 0	bou DR 6 2 1 3	inds TOT 7 4 2 3	Fo PF 4 0 2	uls FD 0 2 3 1	TP 6 8 12 11	AS 1 2 4 3	TO 3 1 3 3	uls: 2 0 0	Blc BS 2 0 0 0	DCks BA 1 1 4 0	+/- 8 21 23 21	GM FG 3P FT C Sh 1 st FG 3P FT 2 nd FG 3P FT	3% PT% Dead E nootin 3% PT% 3% PT% F%	13-55 4-19 13-22 Ball Rebo 5-12 2-4 3-6 4-17 2-8 0-0	23. 21. 59. bunds eriod 41. 50. 523. 25.
NO. 21 35 5 20 25 12	I (FL) - 55 Name Lola Pendande Naomi Mbandu Mykea Gray Kelsey Marshall Karla Erjavec Ja*Leah Williams	F G G	Min 17:53 17:57 25:24 28:13 26:12	FG M-A 3-7 4-7 3-10 3-10 3-5	0 3P M-A 0-0 0-2 2-5 3-7 2-3	FT M-A 0-0 4-5 2-4 0-0	Re 0R 1 2 1 0 0	bou DR 6 2 1 3 2	Inds TOT 7 4 2 3 2	Fo PF 4 0 2 2 2	uls FD 0 2 3 1	TP 6 8 12 11 8	AS 1 2 4 3 2	TO 3 1 3 3 2	UIS: 2 0 0 1	Blc BS 2 0 0 0 0	00000000000000000000000000000000000000	+/- 8 21 23 21 4	GM FG 3P FT C Sh 1 st FG 3P FT 2 nd FG 3P FT 3 rd FG	3% PT% F% Dead E nootin 3% PT% 3% PT% 5% 3%	13-55 4-19 13-22 Ball Rebo 5-12 2-4 3-6 4-17 2-8 0-0 5-14	23. 21. 59. 0unds 41. 50. 5 23. 25. 35.
NO. 21 35 5 20 25 12 33	I (FL) - 55 Name Lola Pendande Naomi Mbandu Mykea Gray Kelsey Marshall Karla Erjavec	F G G	Min 17:53 17:57 25:24 28:13 26:12 16:33	FG M-A 3-7 4-7 3-10 3-10 3-5 0-2	0 3P M-A 0-0 0-2 2-5 3-7 2-3 0-0	FT M-A 0-0 4-5 2-4 0-0 1-2	Re 0R 1 2 1 0 0 2	bou DR 6 2 1 3 2 2	TOT 7 4 2 3 2 4	F0 PF 4 0 2 2 2 3	uls FD 2 3 1 1 1	TP 6 11 11 8 1	AS 1 2 4 3 2 1	TO 3 1 3 2 2 2	uls: ST 2 0 0 1 1	Bic BS 2 0 0 0 0 0 0	DCks BA 1 1 4 0 0	+/- 8 21 23 21 4 0	GM FG 3P FT C Sh 1 st FG 3P FT 2 nd FG 3P FT 3 rd FG	3% 77% 7% Dead E nootin 3% 77% 7% 3% 77% 7% 3% 77% 7% 3%	13-55 4-19 13-22 Ball Rebo 5-12 2-4 3-6 4-17 2-8 0-0	23. 21. 59. bunds eriod 41. 50. 5 23. 25. 35. 40.
NO. 21 35 5 20 25 12 33	I(FL) - 55 Name Lola Pendande Naomi Mbandu Mykea Gray Kelsey Marshall Karla Erjavec Ja'Leah Williams Maeva Djaldi-Tabdi	F G G	Min 17:53 17:57 25:24 28:13 26:12 16:33 19:11	Cord: 2- FG M-A 3-7 4-7 3-10 3-10 3-5 0-2 2-7	0 3P M-A 0-0 0-2 2-5 3-7 2-3 0-0 0-2	FT M-A 0-0 4-5 2-4 0-0 1-2 0-0	Re 0R 1 2 1 0 0 2 4	bou DR 6 2 1 3 2 2 2 1	Inds TOT 7 4 2 3 2 4 5	F0 PF 4 0 2 2 2 3 3 3	uls FD 0 2 3 1 1 1 3	TP 6 8 12 11 8 1 4	AS 1 2 4 3 2 1 1	TO 3 1 3 2 2 5	UIS: ST 2 0 0 1 1 1	Haye Blc BS 2 0 0 0 0 0 0 3	DOCKS BA 1 1 4 0 0 0 1	+/- 8 21 23 21 4 0 -4	GM FG GM FG FT C Sh 1 st FG 3P FT 2 nd FG 3P FT 3 rd FG 3P FT 4 th FG	3% PT% F% Dead E Pootin 3% PT% 5% 3% PT% F% 3% PT% F% 3% PT% F% 3%	13-55 4-19 13-22 Ball Rebo 5-12 2-4 3-6 4-17 2-8 0-0 5-14 2-5 2-4 5-16	23. 21. 59. 20unds eriod 41. 50. 52. 23. 25. 35. 40. 5. 21.
Miami 21 35 5 20 25 12 33 22	(FL) - 55 Name Lola Pendande Naomi Mbandu Mykea Gray Kelsey Marshall Karla Erjavec Ja'Leah Williams Maeva Djald'i Tabdi Chiso Okafor Moulayna Johnson Sidi	F G G	Min 17:53 17:57 25:24 28:13 26:12 16:33 19:11 06:46	FG M-A 3-7 4-7 3-10 3-10 3-5 0-2 2-7 0-0	0 3P M-A 0-0 0-2 2-5 3-7 2-3 0-0 0-2 0-0 0-2	FT M-A 0-0 0-0 4-5 2-4 0-0 1-2 0-0 0-0	Re or 1 2 1 0 2 4 0	bou DR 6 2 1 3 2 2 1 1 1	nds <u>TOT</u> 7 4 2 3 2 4 5 5 1	Fo PF 4 0 2 2 2 3 3 0	uls FD 0 2 3 1 1 1 3 0	TP 6 8 12 11 8 1 4 0	AS 1 2 4 3 2 1 1 0	TO 3 1 3 2 2 5 3	UIS: ST 2 0 0 1 1 1 0	Bic BS 2 0 0 0 0 0 0 1	BA 1 1 4 0 0 1 0 1 0	+/- 8 21 23 21 4 0 -4 2	GM FG 3P FT C Sh 1 st FG 3P FT 2 nd FG 3P FT 3 rd FG 3P FT 4 th FG 3P	3% PT% F% Dead E PT% 3% PT% 3% PT% 3% PT% 3% PT%	13-55 4-19 13-22 Ball Rebo 5-12 2-4 3-6 4-17 2-8 0-0 5-14 2-5 2-4 5-16 2-7	23. 21. 59. 000005 41. 50. 523. 25. 35. 40. 5 31. 28.
Miami 21 35 5 20 25 12 33 22 1 4	I (FL) - 55 Name Lola Pendande Naomi Mbandu Mykea Gray Kelsey Marshall Karla Erjavec Ja'Leah Williams Maeva Djaldi-Tabdi Chiso Okator Moulayna Johnson Sidi Baba	F G G	Min 17:53 17:57 25:24 28:13 26:12 16:33 19:11 06:46 20:27	FG M-A 3-7 4-7 3-10 3-10 3-5 0-2 2-7 0-0 1-6	0 3P M-A 0-0 0-2 2-5 3-7 2-3 0-0 0-2 0-0 1-4	FT M-A 0-0 0-0 4-5 2-4 0-0 1-2 0-0 0-0 0-0 0-0	Re 0R 1 2 1 0 0 2 4 0 3	bou DR 6 2 1 3 2 2 1 1 6	nds <u>TOT</u> 7 4 2 3 2 4 5 1 9	Fo PF 4 0 2 2 3 3 0 1	uls FD 0 2 3 1 1 1 1 3 0 0 0	TP 6 8 12 11 8 1 4 0 3	AS 1 2 4 3 2 1 1 0 0	TO 3 1 3 2 2 5 3 1	ST 2 0 0 1 1 1 1 1 0 1	Bic BS 2 0 0 0 0 0 3 1 1	Docks BA 1 1 4 0 0 0 1 0 2	+/- 8 21 23 21 4 0 -4 2 -7	GM FG 3P FT C Sh 1 st FG 3P FT 2 nd FG 3P FT 3 rd FG 3P FT 4 th FG 3P FT	5% 5% 7% 00ead E 7% 5% 7% 5% 7% 5% 7% 5% 7% 7% 5% 7% 7% 5%	13-55 4-19 13-22 Ball Reb 13 -22 2-4 3-6 4-17 2-8 0-0 5-14 2-5 2-4 5-16 2-7 4-7	23. 21. 59. 0unds 41. 50. 52. 23. 25. 35. 40. 57. 28. 57.
Miami 21 35 5 20 25 12 33 22 1 4	I(FL) - 55 Name Lola Pendande Naomi Mbandu Mykea Gray Kelsey Marshall Karla Erjavec Ja'Leah Williams Maeva Djaldi-Tabdi Chiso Okafor Moulayna Johnson Sidi Baba Jasmpe Roberts Lashae Dwyer	F G G	Min 17:53 17:57 25:24 28:13 26:12 16:33 19:11 06:46 20:27 09:05	FG M-A 3-7 4-7 3-10 3-10 3-10 3-5 0-2 2-7 0-0 1-6 0-0	0 3P M-A 0-0 0-2 2-5 3-7 2-3 0-0 0-2 0-0 1-4 0-0	FT M-A 0-0 0-0 4-5 2-4 0-0 1-2 0-0 1-2 0-0 0-0 0-0 0-0	Re or 1 2 1 0 2 4 0 2 4 0 3 0	bou DR 6 2 1 3 2 2 1 3 2 2 1 1 6 2	Inds TOT 7 4 2 3 2 4 5 1 9 9 2	Fo PF 4 0 2 2 3 3 0 1 3	uls FD 0 2 3 1 1 1 3 0 0 0 0	TP 6 8 12 11 8 1 4 0 3 0	AS 1 2 4 3 2 1 1 0 0 0 0	TO 3 1 3 2 2 5 3 1 1 1	UIS: ST 2 0 0 0 1 1 1 1 0 1 0	Bic Bs 2 0 0 0 0 0 0 3 1 1 1 0	00000000000000000000000000000000000000	+/- 8 21 23 21 4 0 -4 2 -7 0	GM FG GM FG 3P FT C Sh 1 st FG 3P FT 2 nd FG 3P FT 4 th FG 3P FT GM FG	3% PT% F% Dead E P000tin 3% PT% F% 3% PT% F% 3% PT% F% 3% PT% F% 3%	13-55 4-19 13-22 Ball Rebu 5-12 2-4 3-6 4-17 2-8 0-0 5-14 2-5 2-4 5-16 2-7 4-7 19-59	23. 21. 59. 59. 59. 59. 59. 59. 59. 59. 59. 59
NO. 21 35 5 20 25 12 33 22 1 4 13	I (FL) - 55 Name Lola Pendande Naomi Mbandu Mykea Gray Kelsey Marshall Karla Erjavec Jalcah Williams Maeva Djaldi-Tabdi Chiso Okafor Moulayna Johnson Sidi Baba Jasmyne Roberts Lashae Dwyer N	F G G	Min 17:53 17:57 25:24 28:13 26:12 16:33 19:11 06:46 20:27 09:05	FG M-A 3-7 4-7 3-10 3-10 3-10 3-5 0-2 2-7 0-0 1-6 0-0	0 3P M-A 0-0 0-2 2-5 3-7 2-3 0-0 0-2 0-0 1-4 0-0 0-1	FT M-A 0-0 0-0 4-5 2-4 0-0 1-2 0-0 1-2 0-0 0-0 0-0 0-0	Re 0R 1 2 1 0 2 4 0 2 4 0 3 0 3	bou DR 6 2 1 3 2 2 1 1 1 6 2 1	Inds TOT 7 4 2 3 2 4 5 1 9 9 2 4	Fo PF 4 0 2 2 3 3 0 1 3	uls FD 0 2 3 1 1 1 3 0 0 0 0	TP 6 8 12 11 8 1 4 0 3 0 2	AS 1 2 4 3 2 1 1 0 0 0 0	TO 3 1 3 2 2 5 3 1 1 3	UIS: ST 2 0 0 0 1 1 1 1 0 1 0	Bic Bs 2 0 0 0 0 0 0 3 1 1 1 0	00000000000000000000000000000000000000	+/- 8 21 23 21 4 0 -4 2 -7 0	GM FG GM FG 3P FT C Sh 1 st FG 3P FT 2 nd FG 3P FT 4 th FG 3P FT GM FG	23% 27% 7% 200ead E 200ead E 27% 7% 23% 27% 23% 27% 23% 27% 23% 27% 23% 27% 23% 27% 23% 27% 23% 27%	13-55 4-19 13-22 Ball Reb 13 -22 2-4 3-6 4-17 2-8 0-0 5-14 2-5 2-4 5-16 2-7 4-7	23. 21. 59. 0unds 41. 50. 52. 23. 25. 35. 40. 57. 28. 57.

	BCU	MIA	Points from	BCU	MIA	1		-		-	
Biggest lead	0 (481 40 00)	on (ord o 17)				Perio	od b	у Ре	riod	Sco	ring
55	- ()	20 (3 rd 8:47)	Turnovers	19	13		1st	2nd	3rd	4th	TOT
Best Scoring Run	16(3rd 3:49)	9(4 th 8:56)	Paint	18	22			4.0	17	40	
Lead Changes		0	Second Chance	8	5	BCU	3	10	17	13	43
Times Tied		0	Fast Breaks	8	7	МІА	15	10	14	16	55
Time with Lead	00:00	39:40	Bench	6	10	MIA	15	10	14	10	55

NC	ZAA					i	Fla.	Atla	antic co Cer 22 Wom	at I	Miar Coral	ni (F Gable	L)			0	fficials	- Dee I	antner, Karen I	Game Ti Game Du Attend	ance:
Fla. At	Atlantic - 46		Re	cord: 2-	1																
				FG	3P	FT			inds	Fo		ΤР	AS	то	sт		cks	+/-		ing By P	
	Name		Min	M-A	M-A	M-A				PF					-	BS	BA		1 st FG%	6-12	50.
	Janeta Rozentale	F		3-8	1-1	4-4	3	4	7	2	3	11	2	4	2	0	0	-2	3PT%	2-5	40.
	Amber Gaston	F		4-6	1-2	1-2	0	3	3	4	4	10	0	1	0	2	0	-1	FT%	2-2	10
	Rita Pleskevich	G	35:16	5-13	2-7	0-0	2	3	5	0	0	12	4	2	2	0	0	-2	2 nd FG%	1-6	16.
	Kynadi Kuykendoll	G	30:13	0-1	0-1	0-2	0	0	0	4	3	0	1	6	0	0	0	-5	3PT%	1-4	25.
	Alexa Zaph	G		1-6	0-2	3-6	0	7	7	3	3	5	1	7	0	0	1	-2	FT%	3-6	5
	Sofia Galeron		24:19	1-3	1-3	0-0	0	2	2	1	2	3	1	1	0	1	0	-5	3rd FG%	4-9	44.
	Bre Beck		08:39	0-0	0-0	1-2	0	1	1	0	2	1	0	1	0	0	0	-10	3PT%	1-4	25.
	Simona Henshaw		10:38	0-0	0-0	0-0	0	0	0	1	0	0	0	1	0	0	0	-13	FT%	3-4	7
5	Nikola Ozola		08:22	1-1	0-0	0-0	0	0	0	1	0	2	0	1	0	0	0	-6	4th FG%	4-13	30.
0			07:36	0-2	0-1	2-2	0	1	1	3	3	2	0	2	0	0	2	-4	3PT%	1-4	25.
-	Kimia Carter																				
-							1	7	8			0		2					FT%	3-6	5
33 Tearr	n			15-40	5-17	11-18	1 6	7 28	8 34	19	20	0 46	9 Te	28	4 ical	3 Fou	3 Is: :N	-10 ONE	FT% GM FG% 3PT%	15-40 5-17	37. 29.
33 Tearr	n			15-40	5-17	11-18	•	<u>.</u>		19	20			28					FT% GM FG% 3PT% FT%	15-40 5-17 11-18	37. 29. 61.
33 Team Total	n		Re	cord: 4-	0		6	28	34					28		Fou	ls::N		FT% GM FG% 3PT% FT% Dead	15-40 5-17 11-18 Ball Rebi	37. 29. 61. ounds:
33 Team Total	n I IS i (FL) - 56			cord: 4-	0 3P	FT	6 R	28 eboi	34 Jinds	Fo	uls			28		Fou	ls::N		FT% GM FG% 3PT% FT% Dead	15-40 5-17 11-18 Ball Rebi	37.9 29.4 61. ounds: eriod
33 Team Total Miami	n ils i (FL) - 56 Name		Min	cord: 4- FG M-A	0 3P M-A	FT M-A	6 R OF	28 eboi	34 Jinds TOT	FC	uls FD	46 TP	Te	28 echn	ical	Fou Blo BS	Is::No	ONE +/-	FT% GM FG% 3PT% FT% Dead Shoot 1 st FG%	15-40 5-17 11-18 Ball Reb ing By Pe 8-14	37.1 29.4 61. bunds: bunds: bunds: 57.
33 Team Total Miami NO. 21	n ils i (FL) - 56 Name Lola Pendande	F	Min 19:59	cord: 4- FG M-A 2-4	0 3P M-A 0-0	FT M-A 2-3	6 R OF 3	28 ebou DR 3	34 Jinds TOT 6	Fc PF 3	uls FD 3	46 TP 6	Te AS 0	28 echn TO 1	ical ST 0	Fou Blc BS 0	Is::No Docks BA 1	ONE +/- 1	FT% GM FG% 3PT% FT% Dead Shoot 1 st FG% 3PT%	15-40 5-17 11-18 Ball Rebo ing By Po 8-14 2-5	37. 29. 61. bunds: eriod 57. 40.
33 Team Total Wiami NO. 21 35	n IIS i (FL) - 56 Name Lola Pendande Naomi Mbandu	F	Min 19:59 25:51	Cord: 4- FG M-A 2-4 2-6	0 3P M-A 0-0 0-2	FT M-A 2-3 0-0	6 0F 3 5	28 eboi 1 DR 3 4	34 Jinds TOT 6 9	Fc PF 3 3	FD 3 3	46 TP 6 4	Te AS 0 1	28 echn 1 1	ical ST 0	Blc BS 0 0	IS::N	+/- 1 11	FT% GM FG% 3PT% FT% Dead Shoot 1 st FG% 3PT% FT%	15-40 5-17 11-18 Ball Reb ing By Pe 8-14	37. 29. 61. bunds: eriod 57. 40.
33 Team Total Miami NO. 21 35 5	n Is i (FL) - 56 Name Lola Pendande Naomi Mbandu Mykea Gray	F	Min 19:59 25:51 25:56	cord: 4- FG M-A 2-4 2-6 2-10	0 3P M-A 0-0 0-2 1-7	FT M-A 2-3 0-0 2-2	6 0F 3 5 0	28 ebou 1 DR 3 4 1	34 JINDS TOT 6 9 1	Fc PF 3 3 3	FD 3 3 4	46 TP 6 4 7	AS 0 1 2	28 echn 1 1 1	ical ST 0 1	Blc BS 0 0	DCKS BA 1 0 0	+/- 1 11 7	FT% GM FG% 3PT% FT% Dead Shoot 1 st FG% 3PT%	15-40 5-17 11-18 Ball Rebo ing By Po 8-14 2-5	37. 29. 61. bunds: eriod 57. 40.
33 Team Total Miami NO. 21 35 5 20	n Is i (FL) - 56 Name Lola Pendande Naomi Mbandu Mykea Gray Kealey Marshall	F G G	Min 19:59 25:51 25:56 29:33	cord: 4- FG M-A 2-4 2-6 2-10 6-15	0 3P M-A 0-0 0-2 1-7 2-6	FT M-A 2-3 0-0 2-2 0-0	6 6 0F 3 5 0 0	28 ebou 3 4 1 2	34 Jinds TOT 6 9 1 2	Fc PF 3 3 3 1	UIS FD 3 3 4 1	46 46 4 7 14	AS 0 1 2 2	28 echn 1 1 1 1	ical ST 0 1 0	Bio BS 0 0 0 1	Is: :No BA 1 0 2	+/- 1 11 7 5	FT% GM FG% 3PT% FT% Dead Shoot 1 st FG% 3PT% FT% 2 nd FG% 3PT%	15-40 5-17 11-18 Ball Rebu 8-14 2-5 0-0 4-22 1-8	37. 29. 61. bunds: eriod 57. 40.0 18. 12.
33 Team Total Miami NO. 21 35 5 20 25	n Is i (FL) - 56 Name Lola Pendande Naomi Mbandu Mykea Gray Kelsey Marshall Karla Erjavec	F	Min 19:59 25:51 25:56 29:33 27:12	cord: 4- FG M-A 2-4 2-6 2-10 6-15 2-10	0 3P M-A 0-0 0-2 1-7 2-6 1-3	FT M-A 2-3 0-0 2-2 0-0 0-0	6 6 0F 3 5 0 0 2	28 ebou 3 4 1 2 2	34 Jinds TOT 6 9 1 2 4	Fc PF 3 3 3 1 0	FD 3 3 4 1 0	46 46 4 7 14 5	AS 0 1 2 2 1	28 echn 1 1 1 1 3	ical ST 0 1 0 2	Bic BS 0 0 1	DCks BA 1 0 2 0	+/- 1 11 7 5 3	FT% GM FG% 3PT% FT% Dead Shoot 1 st FG% 3PT% FT% 2 nd FG%	15-40 5-17 11-18 Ball Reb Ball	37. 29. 61. bunds: eriod 57. 40.0 18. 12.
33 Team Total Miami NO. 21 35 5 20 25 13	n Is I (FL) - 56 Name Lola Pendande Naomi Mbandu Mykea Gray Karla Erjavec Lashae Dwyer	F G G	Min 19:59 25:51 25:56 29:33	cord: 4- FG M-A 2-4 2-6 2-10 6-15	0 3P M-A 0-0 0-2 1-7 2-6	FT M-A 2-3 0-0 2-2 0-0	6 6 0F 3 5 0 0	28 ebou 3 4 1 2 2	34 Jinds TOT 6 9 1 2	Fc PF 3 3 3 1	UIS FD 3 3 4 1	46 46 4 7 14	AS 0 1 2 2	28 echn 1 1 1 1	ical ST 0 1 0	Bio BS 0 0 1	Is: :No BA 1 0 2	+/- 1 11 7 5	FT% GM FG% 3PT% FT% Dead Shoot 1 st FG% 3PT% FT% 2 nd FG% 3PT%	15-40 5-17 11-18 Ball Rebu 8-14 2-5 0-0 4-22 1-8	37.9 29.4 61. bunds: eriod 57. 40.0 18.3 12.9 5
33 Team Total NO. 21 35 5 20 25 13	n is i (FL) - 56 Name Lola Pendande Naomi Mbandu Mykea Gray Kelsey Marshall Karla Erjave Lashae Dwyer Moulayna Johnson Sidi	F G G	Min 19:59 25:51 25:56 29:33 27:12	cord: 4- FG M-A 2-4 2-6 2-10 6-15 2-10	0 3P M-A 0-0 0-2 1-7 2-6 1-3	FT M-A 2-3 0-0 2-2 0-0 0-0	6 6 0F 3 5 0 0 2	28 ebou 3 4 1 2 2	34 Jinds TOT 6 9 1 2 4	Fc PF 3 3 3 1 0	FD 3 3 4 1 0	46 46 4 7 14 5	AS 0 1 2 2 1	28 echn 1 1 1 1 3	ical ST 0 1 0 2	Bic BS 0 0 1	DCks BA 1 0 2 0	+/- 1 11 7 5 3	FT% GM FG% 3PT% FT% Dead Shoot 1 st FG% 3PT% FT% 2 nd FG% 3PT% FT%	15-40 5-17 11-18 Ball Reb 8-14 2-5 0-0 4-22 1-8 3-6	37. 29. 61. bunds: 57. 40.0 18. 12.9 50 46.
33 Team Total Miami NO. 21 35 5 20 25 13 1	n Is Name Lola Pendande Naomi Mbandu Mykea Gray Kelsey Marshall Karla Erjavec Lashae Dwyer Moulayna Johnson Sidi Baba	F G G	Min 19:59 25:51 25:56 29:33 27:12 24:51 21:09	Cord: 4- FG M-A 2-4 2-6 2-10 6-15 2-10 2-12 2-4	0 3P M-A 0-0 0-2 1-7 2-6 1-3 0-4 0-2	FT M-A 2-3 0-0 2-2 0-0 0-0 5-6 0-0	6 R OF 3 5 0 2 1 2	28 ebou DR 3 4 1 2 2 1 3	34 JINds TOT 6 9 1 2 4 2 4 2 5	Fo PF 3 3 3 3 1 0 1 2	PUIS FD 3 3 4 1 0 3 1	46 TP 6 4 7 14 5 9 4	AS 0 1 2 1 0 0	28 echn 1 1 1 1 1 3 1 3	ical ST 0 0 1 0 2 8 0	Blc BS 0 0 1 1 1 0	DCKS BA 1 0 2 0 0 0	+/- 1 11 7 5 3 13 3	FT% GM FG% 3PT% FT% Dead 1 st FG% 3PT% FT% 2 nd FG%	15-40 5-17 11-18 Ball Reb 8-14 2-5 0-0 4-22 1-8 3-6 7-15	37. 29. 61. ounds: eriod 57. 40.0 18. 12. 50 46. 0.0
33 Team Total NO. 21 35 5 20 25 13 1 33	n Is Is Is Lola Pendande Naomi Mbandu Mykea Gray Kelsey Marshall Karla Erjavec Lashae Dwyer Moulayna Johnson Sidi Baba Moulayna Johnson Sidi	F G G	Min 19:59 25:51 25:56 29:33 27:12 24:51 21:09 10:41	согd: 4- FG M-A 2-4 2-6 2-10 6-15 2-10 2-12 2-4 2-5	0 3P M-A 0-0 0-2 1-7 2-6 1-3 0-4 0-2 0-2 0-1	FT M-A 2-3 0-0 2-2 0-0 0-0 5-6 0-0 0-0	6 R OF 3 5 0 2 1 2 0	28 ebou 1 DR 3 4 1 2 2 1 3 1	34 Jinds TOT 6 9 1 2 4 2 5 1	Fo PF 3 3 3 1 0 1 2 5	PUIS FD 3 3 4 1 0 3 1 1	46 TP 6 4 7 14 5 9 4 4	AS 0 1 2 2 1 0 0 0 0	28 echn 1 1 1 1 1 3 4	ical ST 0 0 1 0 2 8 0 0 0	Blc BS 0 0 1 1 1 0 1	DCks BA 1 0 2 0 0 0 0 0 0	+/- 1 11 7 5 3 13 3 3 3	FT% GM FG% 3PT% FT% Dead 1 st FG% 3PT% FT% 2 nd FG% 3 rd FG% 3PT%	15-40 5-17 11-18 Ball Rebu 8-14 2-5 0-0 4-22 1-8 3-6 7-15 0-3	37. 29. 61. bunds: eriod 57. 40. 18. 12. 51 46. 51 46. 10.
33 Team Total NO. 21 35 5 20 25 13 1 33 12	n Is I (FL) - 56 Name Lola Pendande Naomi Mbandu Mykea Gray Karla Erjavec Lashae Dwyer Moulayna Johnson Sidi Baba Maeva Djaldi-Tabdi JatLeah Williams	F G G	Min 19:59 25:51 25:56 29:33 27:12 24:51 21:09 10:41 12:28	Cord: 4- FG M-A 2-4 2-6 2-10 6-15 2-10 2-12 2-12 2-4 2-5 1-1	0 3P M-A 0-0 0-2 1-7 2-6 1-3 0-4 0-2 0-1 0-0	FT M-A 2-3 0-0 2-2 0-0 0-0 5-6 0-0 0-0 1-4	6 R 0F 3 5 0 0 2 1 2 0 3	28 ebou DR 3 4 1 2 2 1 3 1 0	34 unds tot 6 9 1 2 4 2 5 1 3	Fc PF 3 3 3 1 0 1 2 5 2	PUIS FD 3 3 4 1 0 3 4 1 0 3 1 1 3	46 TP 6 4 7 14 5 9 4 4 3	AS 0 1 2 2 1 0 0 0 0 0 0	28 echn 1 1 1 1 3 1 3 4 1	ical ST 0 0 1 0 2 8 0 0 0 0 0	Blc BS 0 0 1 1 0 1 0 1 0 0	IS::N DCks BA 1 0 0 0 0 0 0 0 0 0 0 0 0 0	+/- 1 11 7 5 3 13 3 3 3 3	FT% GM FG% 3PT% FT% Dead Shoot 1 st FG% 3PT% FT% 2 nd FG% 3PT% FT%	15-40 5-17 11-18 Ball Reb 8-14 2-5 0-0 4-22 1-8 3-6 7-15 0-3 5-5	
33 Team Total NO. 21 35 5 20 25 13 1 33 12 22	n IS Name Lola Pendande Naomi Mbandu Mykea Gray Karla Erjavec Lashae Dwyer Lashae Dwyer Moulaynyer Moulayn Johnson Sidi Baba Maeva Djaldi-Tabdi Ja'Leah Williams Chiso Okafor	F G G	Min 19:59 25:51 25:56 29:33 27:12 24:51 21:09 10:41	согd: 4- FG M-A 2-4 2-6 2-10 6-15 2-10 2-12 2-4 2-5	0 3P M-A 0-0 0-2 1-7 2-6 1-3 0-4 0-2 0-2 0-1	FT M-A 2-3 0-0 2-2 0-0 0-0 5-6 0-0 0-0	6 6 0 7 0 0 2 1 2 0 3 0 0 2 1 2 0 3 0 0 0 0 0 0 0 0 0 0 0 0 0	28 ebou DR 3 4 1 2 2 1 3 1 0 1	34 unds tot 6 9 1 2 4 2 5 1 3 1	Fo PF 3 3 3 1 0 1 2 5	PUIS FD 3 3 4 1 0 3 1 1	46 TP 6 4 7 14 5 9 4 4 3 0	AS 0 1 2 2 1 0 0 0 0	28 echn 1 1 1 1 1 3 4 1 0	ical ST 0 0 1 0 2 8 0 0 0	Blc BS 0 0 1 1 1 0 1	DCks BA 1 0 2 0 0 0 0 0 0	+/- 1 11 7 5 3 13 3 3 3	FT% GM FG% 3PT% FT% Dead Shoot 1 st FG% 3PT% FT% 2 nd FG% 3PT% FT% 3 rd FG% 3PT% FT%	15-40 5-17 11-18 Ball Rebu 8-14 2-5 0-0 4-22 1-8 3-6 7-15 0-3 5-5 2-16	37.5 29.4 61.1 bunds: eriod 57.1 40.0 (18.2 12.5 50 46.7 0.0 100 12.5
33 Team Total NO. 21 35 5 20 25 13 1 33 12 22 22 Team	n is i (FL) - 66 Name Lola Pendande Naomi Mbandu Mykea Gray Kelsey Marshall Karla Erjavec Lashae Dwyer Moulayna Johrson Sidi Maeva Djaldi-Tabdi Maeva Djaldi-Tabdi Maeva Djaldi-Tabdi Maeva Djaldi-Tabdi n	F G G	Min 19:59 25:51 25:56 29:33 27:12 24:51 21:09 10:41 12:28	Cord: 4- FG M-A 2-4 2-6 2-10 6-15 2-10 2-12 2-4 2-5 1-1 0-0	0 3P M-A 0-0 0-2 1-7 2-6 1-3 0-4 0-2 0-1 0-0 0-0 0-0 0-0	FT M-A 2-3 0-0 2-2 0-0 0-0 5-6 0-0 0-0 1-4 0-0	8 0 0 0 2 1 2 0 3 0 3 0 3	28 eboo DR 3 4 1 2 2 1 3 1 0 1 2	34 unds TOT 6 9 1 2 4 2 5 1 3 1 5	Fc PF 3 3 3 1 0 1 2 5 2 0	FD 3 3 4 1 0 3 1 1 3 0	46 TP 6 4 7 14 5 9 4 4 3 0 0	AS 0 1 2 2 1 0 0 0 0 0 0 0	28 echn 1 1 1 1 1 3 1 3 4 1 0 1	ical ST 0 0 1 0 2 8 0 0 0 1	Bid BS 0 0 0 1 1 1 0 1 0 0 0	IS::N BA 1 0 0 0 0 0 0 0 0 0 0 0 0 0	+/- 1 11 7 5 3 13 3 3 1	FT% GM FG% 3PT% FT% Dead 1 st FG% 3PT% FT% 2 nd FG% 3PT% FT% 3 rd FG% 3PT% FT%	15-40 5-17 11-18 Ball Reb 8-14 2-5 0-0 4-22 1-8 3-6 7-15 0-3 5-5 2-16 1-9 2-4	37.52 29.44 61.1 00000ds: 57.1 40.00 () 18.2 50 46.1 0.0 0.0 100 12.5 11.1 150
33 Team Total NO. 21 35 5 20 25 13 1 33 12 22	n is i (FL) - 66 Name Lola Pendande Naomi Mbandu Mykea Gray Kelsey Marshall Karla Erjavec Lashae Dwyer Moulayna Johrson Sidi Maeva Djaldi-Tabdi Maeva Djaldi-Tabdi Maeva Djaldi-Tabdi Maeva Djaldi-Tabdi n	F G G	Min 19:59 25:51 25:56 29:33 27:12 24:51 21:09 10:41 12:28	Cord: 4- FG M-A 2-4 2-6 2-10 6-15 2-10 2-12 2-12 2-4 2-5 1-1	0 3P M-A 0-0 0-2 1-7 2-6 1-3 0-4 0-2 0-1 0-0	FT M-A 2-3 0-0 2-2 0-0 0-0 5-6 0-0 0-0 1-4	8 0 0 0 2 1 2 0 3 0 3 0 3	28 ebou DR 3 4 1 2 2 1 3 1 0 1	34 unds tot 6 9 1 2 4 2 5 1 3 1	Fc PF 3 3 3 1 0 1 2 5 2 0	PUIS FD 3 3 4 1 0 3 1 1 3	46 TP 6 4 7 14 5 9 4 4 3 0	AS 0 1 2 2 1 0 0 0 0 0 0	28 echn 1 1 1 1 1 3 4 1 0	ical ST 0 0 1 0 2 8 0 0 0 0 0	Blc BS 0 0 1 1 0 1 0 1 0 0	IS::N DCks BA 1 0 0 0 0 0 0 0 0 0 0 0 0 0	+/- 1 11 7 5 3 13 3 3 3 3	FT% GM FG% 3PT% FT% Dead Shoot 1 st FG% 3PT% FT% 2 nd FG% 3PT% FT% 4 th FG% 3PT%	15-40 5-17 11-18 Ball Rebu 8-14 2-5 0-0 4-22 1-8 3-6 7-15 0-3 5-5 2-16 1-9	37.1 29 61. 61. 57. 40.1 18.3 12.1 5 46. 0.1 10. 10. 12.3 11.

	FAU	INITA	Points from	FAU	ALLA			-		-	
Biggest lead	T (AST O AS)	17 (3 rd 1:49)				Peri	od b	y Pe	riod	Sco	oring
	1 /	1	Turnovers	12	26		1st	2nd	3rd	4th	TOT
Best Scoring Run	7(1st 3:15)	15(2nd 6:36)	Paint	18	24				40	40	10
Lead Changes		2	Second Chance	6	14	FAU	16	ь	12	12	46
Times Tied		2	Fast Breaks	4	6	міа	18	12	19	7	56
Time with Lead	06:46	31:59	Bench	8	20	MIA	10	12	19	'	30
						-					

– BOX SCORES

NC44	

Washington St. - 62

NO. Name 55 Bella Murekatete 1 Tara Wallack 4 Krystal Leger-Walker 5 Charlisse Leger-Walker 21 Johanna Teder

21 Johanna Leder 14 Jessica Clarke 20 Grace Sarver 2 Michaela Jones 3 Emma Nankervis

Team

Totals

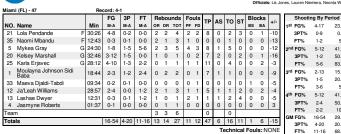
Miami (FL) at Washington St. 11/25/21 Baha Mar Convention Center, Nassau 2021-22 Women's Basketball

Official Basketball Box Score - Final

Game Time: 4:00 PM Game Duration: 2:12

23.5% 0.0% 50% 41.7% 50.0% 83.3%

15.4%



OR DR TOT PF FD

1 1 2 24-51 4-13 10-13 13 26 39 12 11

			-		-	-			3PT%	1-5	20.0%
0	0	0	0	1	0	-5					
5	1	1	2	0	2	-4			FT%	3-6	50%
1	1	2	4	0	0	-5	ł	4 th	FG%	5-12	41.7%
0	0	0	0	Ō	0	3			3PT%	2-4	50.0%
0	-	0	~	-	-	-			FT%	2-2	100%
47	6	16	11	1	6	-15	ŀ		FG%	16-54	29.6%
47									3PT%	4-20	20.0%
	Т	chn	ical	Foul	s::N	ONE			FT%	11-16	68.8%
									Dead	Ball Rebo	unds: 4, 0
				Blo	cks		IF		Shooti	ng By Pe	riod
TP	AS	то	ST	BS	BA	+/-		1 st	FG%	8-12	66.7%
12	0	2	1	4	0	17			3PT%	1-2	50.0%
5	0	1	0	1	0	13			FT%	1-2	50%
8	4	5	1	0	0	19		2nd	FG%	3-15	20.0%
13	5	6	3	0	0	15			3PT%	1-7	14.3%
15	2	6	4	0	0	26			FT%	0-0	0%
5	0	1	1	1	1	0		3rd	FG%	10-14	71.4%
1	0	2	0	0	0	-5			3PT%	2-3	66.7%
3	0	0	0	0	0	-8			FT%	3-4	75%
0	0	0	0	0	0	-2		4th	FG%	3-10	30.0%
0		2							3PT%	0-1	0.0%
62	11	25	10	6	1	15			FT%	6-7	85.7%
	Te	chn	ical	Foul	s::N	ONE		GM	FG%	24-51	47.1%
									3PT%	4-13	30.8%
									FT%	10-13	76.9%
									Dead	Ball Rebo	unds: 3, 0

	MIA	WST	Points from	MIA	WST	-				_	
Biggest lead	1 (3 rd 9:39)	18 (3 rd 0:22)	Turnovers	24	14	Perio					
Best Scoring Run	1	/	Turnovers			_	1st	2nd	3rd	4th	TOT
-	9(2*** 1:23)	8(3** 7:26)	Paint	22	34	MIA	۵	16	8	14	47
Lead Changes		2	Second Chance	8	12		5	10	0		
Times Tied		2	Fast Breaks	6	1	wst	10	7	25	10	62
Time with Lead	00:30	37:18	Bench	13	9	W51	10		20	12	62

: 4-0

 4-8
 0-3

 5-12
 0-1

 6-10
 2-6

 2-4
 0-0

 0-0
 0-0

 1-3
 1-2

 0-1
 0-0

0-0 1-1 0-3

FT

 M-A

 4-4

 0-0

 3-4

 1-1

 1-2

 0-0

 0-0

FG M-A 4-8 2-5 4-8

Min

C 27:00 G 28:25 G 37:45

G 37:45 G 40:00 G 33:21 11:21 15:39 04:50 01:39

												re - F								Game T	
							Ir	ndia	na ai	t Mi	ami	(FL))							Game D	uration
MC	22					11/2			Mar Co				Nassa	вu							
							-	2021-	22 Wor	nen's	Baske	etball									
			-												Offic	cials:	Julie K	romme	nhoek, Natasha	Camy, Ne	ionta W
ndiar	na - 53		Ree	FG			-			-				_	-			-	01		
	Name		Min	FG M-A	3P M-A	FT M-A			INds TOT		uls FD	ΤР	AS	то	ST	BIG	RA	+/-	1 st FG%	ing By P	
10		F	36:18	M-A 5-8	1-3	0-0	1	7	8				~	4	2			-2		5-15	33.
	Aleksa Gulbe			5-8 4-8		6-11	· ·			4	0	11	0	4		0	0		3PT%	1-5	20
54	Mackenzie Holmes	F	30:20	4-8	0-0	0-2	4	7	11	2	7	14 2	0	1	0	1		7	FT%	6-8	7
4	Nicole Cardano-Hillary	G	33:57		0-2							13	2			0	0	-7	2 nd FG%	6-11	54
14	Ali Patberg	G	36:58	4-9 5-11	1-3	4-6	1	3	4	2	5 4	13	2	3	1	0	0		3PT%	0-1	0.
	Grace Berger	G	36:04		· · ·	1-1			4				3		· ·	· ·	-	2	FT%	3-4	7
23	Kiandra Browne		10:03	0-0	0-0		0	4		3	0	0	1	2	0	0	0		3rd FG%	4-6	66.
22	Chloe Moore-McNeil Kaitlin Peterson		11:59 00:39	1-2	0-0	0-1	0	1	1	2	2	2	2	0	0	0	0	5	3PT%	0-1	0.
				0-0	0-0	0-0	0		1	0	0		0		0	0	0	4	FT%	1-6	16
3	Grace Waggoner		03:42	0-0	0-0	0-0	-	1		0	0	0	0	0	0	0	0	4	4th FG%	5-12	41.
							1	1	2			0		0				_	3PT%	1-2	50.
Tean								36	43		25	53	10	24	4	1	1	2		1-3	33.
Tean Tota				20-44	2-9	11-21	7	30	40	18	20		Т	echr	nical	Fou	ls::N		FT% GM FG% 3PT% FT%	20-44 2-9 11-21	22 52
Tota			Rec	20-44		11-21	/	30	40	18	23		Т	echr	nical	Fou	ls::N		GM FG% 3PT% FT%	20-44 2-9	22. 52.
Tota	ls		Rec			11-21 FT			nds	Fo		тр					ls::N	ONE	GM FG% 3PT% FT% Dead	20-44 2-9 11-21	22 52 ounds
Tota	ls		Ree	cord: 4-	2		Re	ebou			uls	ТР		echr	ST		-		GM FG% 3PT% FT% Dead	20-44 2-9 11-21 Ball Reb	22 52 ounds eriod
Tota	ls i (FL) - 51	F		cord: 4- FG	2 3P	FT	Re	ebou	nds	Fo	uls	TP 8				Blo	cks	ONE	GM FG% 3PT% FT% Dead	20-44 2-9 11-21 Ball Reb	22. 52. ounds eriod 35.
NO. 21	ls i (FL) - 51 Name	F	Min	cord: 4- FG M-A	2 3P M-A	FT M-A	Re	bou	Inds TOT	Fo	uls FD		AS	то	ST	Blo BS	CKS BA	•/-	GM FG% 3PT% FT% Dead Shoot 1 st FG%	20-44 2-9 11-21 Ball Reb ing By P 5-14	22. 52. ounds eriod 35. 0.
NO. 21	ls i (FL) - 51 Name Lola Pendande	F	Min 18:16 27:25 35:09	FG M-A 4-5	2 3P M-A 0-0	FT M-A 0-0	Re or	bou DR 5	inds TOT 5	Fo PF 5 3 2	uls FD 1 3	8	AS	TO 3	ST	Blo BS 0	BA 0	+/- 6	GM FG% 3PT% FT% Dead Shoot 1 st FG% 3PT%	20-44 2-9 11-21 Ball Reb ing By P 5-14 0-4	22. 52. ounds eriod 35. 0. 5
NO. 21 35 12	ls i (FL) - 51 Name Lola Pendande Naomi Mbandu	F	Min 18:16 27:25	cord: 4- FG M-A 4-5 2-6	2 3P M-A 0-0 1-2	FT M-A 0-0 2-2	Re OR 0	bou DR 5 2	Inds TOT 5 2	Fo PF 5 3	uls FD 1 3	8 7	AS 1 2	TO 3 2	ST	Blo BS 0	cks BA 0	+/- 6 -4	GM FG% 3PT% FT% Dead Shoot 1 st FG% 3PT% FT%	20-44 2-9 11-21 Ball Reb ing By P 5-14 0-4 1-2	22. 52. ounds eriod 35. 0. 5 33.
NO. 21 35 12 20 25	ls i (FL) - 51 Name Lola Pendande Naomi Mbandu Ja'Leah Williams Kelsey Marshall Krafa Erjavec	F	Min 18:16 27:25 35:09 32:39 32:04	FG M-A 4-5 2-6 2-8 8-19 2-7	2 3P M-A 0-0 1-2 0-3 3-9 1-2	FT M-A 0-0 2-2 1-3 1-1 0-0	Re or 0 1 1 0	2 2 3 3	nds <u>TOT</u> 5 2 3	Fo PF 5 3 2 3 1	uls FD 1 3 3 3 1	8 7 5 20 5	AS 1 2 1 1 3	TO 3 2 1 2 0	ST 1 2 4 4 1	Blo BS 0 0 0 0 0	Cks BA 0 0 0 0 0	+/- 6 -4 4 0 -4	GM FG% 3PT% FT% Dead Shoot 1 st FG% 3PT% FT% 2 nd FG%	20-44 2-9 11-21 Ball Reb ing By P 5-14 0-4 1-2 6-18	22. 52. ounds eriod 35. 0. 5 33. 33.
Miami NO. 21 35 12 20 25 33	is Name Lola Pendande Naomi Mbandu Ja'Leah Williams Karla Erjavec Maeva Djaldi-Tabdi	F G G	Min 18:16 27:25 35:09 32:39	Cord: 4- FG M-A 4-5 2-6 2-8 8-19	2 3P M-A 0-0 1-2 0-3 3-9	FT M-A 0-0 2-2 1-3 1-1	Re OR 0 1	DR 5 2 3	inds TOT 5 2 3 4	Fo PF 5 3 2 3	uls FD 1 3 3 3	8 7 5 20	AS 1 2 1 1	TO 3 2 1 2	ST 1 2 4 4	Blo BS 0 0 0 0	0 0 0 0 0	+/- 6 -4 4 0	GM FG% 3PT% FT% Dead Shoot 1 st FG% 3PT% FT% 2 nd FG% 3PT%	20-44 2-9 11-21 Ball Reb 5-14 0-4 1-2 6-18 2-6	22. 52. ounds eriod 35. 0. 5 33. 33. 2
Miami NO. 21 35 12 20 25 33	Is Name Lola Pendande Naomi Mbandu Ja'Leah Williams Kelsey Marshall Karla Erjave Maeva Djaldi-Tabdi Moulayna Johnson Sidi	F G G	Min 18:16 27:25 35:09 32:39 32:04	FG M-A 4-5 2-6 2-8 8-19 2-7	2 3P M-A 0-0 1-2 0-3 3-9 1-2	FT M-A 0-0 2-2 1-3 1-1 0-0	Re or 0 1 1 0	2 2 3 3	nds ToT 5 2 3 4 3	Fo PF 5 3 2 3 1	uls FD 1 3 3 3 1	8 7 5 20 5	AS 1 2 1 1 3	TO 3 2 1 2 0	ST 1 2 4 4 1	Blo BS 0 0 0 0 0	Cks BA 0 0 0 0 0	+/- 6 -4 4 0 -4	GM FG% 3PT% FT% Dead Shoot 1 st FG% 3PT% FT% 2 nd FG% 3PT% FT%	20-44 2-9 11-21 Ball Reb 5-14 0-4 1-2 6-18 2-6 1-5	22. 52. ounds 35. 0. 5 33. 33. 2 30.
Miami 21 35 12 20 25 33 1	is Name Lola Pendande Naomi Mbandu Ja'Leah Williams Karla Erjavec Maeva Djaldi-Tabdi Moulayna Johnson Sidi Baba	F G G	Min 18:16 27:25 35:09 32:39 32:04 09:10 13:04	Cord: 4- FG M-A 4-5 2-6 2-8 8-19 2-7 1-4 0-1	2 3P M-A 0-0 1-2 0-3 3-9 1-2 0-0 0-0	FT M-A 0-0 2-2 1-3 1-1 0-0 1-2 0-0	Re OR 0 1 1 0 1 0	bou DR 5 2 3 3 3 3 1	Inds TOT 5 2 3 4 3 4 3 4	Fo PF 5 3 2 3 1 4 1	uls FD 1 3 3 3 1 3 1 3 1	8 7 5 20 5 3 0	AS 1 1 1 1 3 0 1	TO 3 2 1 2 0 1 1	ST 1 2 4 4 1 1 1	Blo BS 0 0 0 0 0 0 1	Cks BA 0 0 0 0 0 0 1 0	+/- 6 -4 4 0 -4 -8 -10	GM FG% 3PT% FT% Dead Shoot 1 st FG% 3PT% 5T% 3PT% FT% 3PT% 5T% 3rd FG%	20-44 2-9 11-21 Ball Reb ing By P 5-14 0-4 1-2 6-18 2-6 1-5 4-13	22. 52. ounds 35. 0. 53. 33. 33. 2 30. 50.
Miami NO. 21 35 12 20 25 33 1 5	is Name Lola Pendande Naomi Mbandu Ja'Leah Williams Karla Erjavec Maeva Djaldi-Tabdi Moulayna Johnson Sidi Baba Mykea Gray	F G G	Min 18:16 27:25 35:09 32:39 32:04 09:10 13:04 11:16	согd: 4- FG M-A 4-5 2-6 2-8 8-19 2-7 1-4 0-1 0-4	2 3P M-A 0-0 1-2 0-3 3-9 1-2 0-0 0-0 0-0 0-2	FT M-A 0-0 2-2 1-3 1-1 0-0 1-2 0-0 0-0	Re OR 0 1 1 0 1 0 0 0 0	bou DR 5 2 3 3 3 3 1	nds <u>TOT</u> 5 2 3 4 3 4 1 1	Fo PF 5 3 2 3 1 4 1 1	uls FD 1 3 3 1 3 1 0	8 7 5 20 5 3 0 0	AS 1 2 1 1 3 0 1 1	TO 3 2 1 2 0 1 1 1 1	ST 1 2 4 4 1 1 1 1 0	Blo BS 0 0 0 0 0 0 1 0 0	Cks BA 0 0 0 0 0 0 1 0 0	+/- 6 -4 4 0 -4 -8 -10 -6	GM FG% 3PT% FT% Dead Shoot 1 st FG% 3PT% FT% 3 rd FG% 3 rd FG% 3PT%	20-44 2-9 11-21 Ball Reb 5-14 0-4 1-2 6-18 2-6 1-5 4-13 1-2	22. 52. ounds 35. 0. 53. 33. 2 30. 50. 7
Miami NO. 21 35 12 20 25 33 1 5 13	is Name Lola Pendande Naomi Mbandu Ja'Leah Williams Karla Erjavec Maeva Djaldi-Tabdi Moulayna Johnson Sidi Baba Mykea Gray Lashae Dwyer	F G G	Min 18:16 27:25 35:09 32:39 32:04 09:10 13:04 11:16 08:01	FG M-A 4-5 2-6 2-8 8-19 2-7 1-4 0-1 0-4 0-2	2 3P M-A 0-0 1-2 0-3 3-9 1-2 0-0 0-0 0-0 0-2 0-0	FT M-A 0-0 2-2 1-3 1-1 0-0 1-2 0-0 0-0 0-0 0-0	Re OR 0 1 1 0 1 0 0 0 0 0 0	bou DR 5 2 3 3 3 1 1 1	Inds TOT 5 2 3 4 3 4 3 4 1 1 1	Fo PF 5 3 2 3 1 4 1 4 1 4	uls FD 1 3 3 3 1 3 1 0 0	8 7 5 20 5 3 0 0 0	AS 1 2 1 1 3 0 1 1 1 0	TO 3 2 1 2 0 1 1 1 1 1	ST 1 2 4 4 1 1 1 1 0 1	Blo BS 0 0 0 0 0 0 1 0 0 0 0 0	BA 0 0 0 0 0 0 0 0 0 0 0 0 0 0 0 0 0 0 0	+/- 6 -4 4 0 -4 -8 -10 -6 -3	GM FG% 3PT% FT% Dead Shoot 1st FG% 3PT% FT% 2nd FG% 3rd FG% 3rd FG% 3pT% FT%	20-44 2-9 11-21 Ball Reb 5-14 0-4 1-2 6-18 2-6 1-5 4-13 1-2 3-4	22. 52. ounds: 35. 0. 53. 33. 2 30. 50. 7 35.
Miami NO. 21 35 12 25 33 12 25 33 1 5 13 4	is Name Lola Pendande Naomi Mbandu Ja'Leah Williams Karla Erjavec Maeva Djaldi-Tabdi Moulayna Johnson Sidi Baba Mykea Gray Lashae Dwyer Jasmyne Roberts	F G G	Min 18:16 27:25 35:09 32:39 32:04 09:10 13:04 11:16 08:01 06:24	FG M-A 4-5 2-6 2-8 8-19 2-7 1-4 0-1 0-1 0-4 0-2 1-1	2 3P M-A 0-0 1-2 0-3 3-9 1-2 0-0 0-0 0-0 0-2 0-0 0-0 0-0	FT M-A 0-0 2-2 1-3 1-1 0-0 1-2 0-0 0-0 0-0 0-0 0-0	Re OR 0 1 1 0 1 0 0 0 0 0 0	bol DR 5 2 3 3 3 1 1 1 1	Inds TOT 5 2 3 4 3 4 3 4 1 1 1 1 1	Fo PF 5 3 2 3 1 4 1 4 1 4 0	uls FD 1 3 3 3 1 3 1 3 1 0 0 1	8 7 5 20 5 3 0 0 0 2	AS 1 2 1 1 3 0 1 1 1 0 1	TO 3 2 1 2 0 1 1 1 1 1 0	ST 1 2 4 4 1 1 1 1 0 1 0	Blo BS 0 0 0 0 0 1 0 0 0 0 0 0 0 0	bcks BA 0 0 0 0 0 0 0 0 0 0 0 0 0	+/- 6 -4 4 0 -4 -8 -10 -6 -3 11	GM FG% 3PT% FT% Dead 1st FG% 3PT% FT% 2nd FG% 3PT% FT% 3rd FG% 3PT% FT% 4 th FG%	20-44 2-9 11-21 Ball Reb 5-14 0-4 1-2 6-18 2-6 1-5 4-13 1-2 3-4 5-14	22. 52. ounds: 35. 0. 5 33. 33. 2 30. 50. 7 35. 33.
No. 21 35 12 20 25 33 1 5 13 4 22	Is Name Lola Pendande Naomi Mbandu Ja/Leah Williams Kelsey Marshall Karta Erjavec Marva Djalidi-Tabdi Moulayna Johnson Sidi Bykea Gray Lashao Dwyer Jasmyne Roberts Chiso Okafor	F G G	Min 18:16 27:25 35:09 32:39 32:04 09:10 13:04 11:16 08:01	FG M-A 4-5 2-6 2-8 8-19 2-7 1-4 0-1 0-4 0-2	2 3P M-A 0-0 1-2 0-3 3-9 1-2 0-0 0-0 0-0 0-2 0-0	FT M-A 0-0 2-2 1-3 1-1 0-0 1-2 0-0 0-0 0-0 0-0	Re OR 0 1 1 0 1 0 0 0 0 2	2 2 3 3 3 1 1 1 1 0	Inds TOT 5 2 3 4 3 4 3 4 1 1 1	Fo PF 5 3 2 3 1 4 1 4 1 4	uls FD 1 3 3 3 1 3 1 0 0	8 7 5 20 5 3 0 0 0 2 1	AS 1 2 1 1 3 0 1 1 1 0	TO 3 2 1 2 0 1 1 1 1 1 0 0 0	ST 1 2 4 4 1 1 1 1 0 1	Blo BS 0 0 0 0 0 0 1 0 0 0 0 0	BA 0 0 0 0 0 0 0 0 0 0 0 0 0 0 0 0 0 0 0	+/- 6 -4 4 0 -4 -8 -10 -6 -3	GM FG% 3PT% FT% Dead 1st FG% 3PT% FT% 2nd FG% 3PT% FT% 4 th FG% 3PT%	20-44 2-9 11-21 Ball Reb 5-14 0-4 1-2 6-18 2-6 1-5 4-13 1-2 3-4 5-14 2-6	22. 52. ounds a5. 0. 5 33. 33. 2 30. 50. 7 35. 33. 10
Miami NO. 21 35 12 25 33 12 25 33 1 5 13 4	is Name Lola Pendande Naomi Mbandu Ja'Leah Williams Karla Erjavec Maeva Djaldi-Tabdi Moulayna Johnson Sidi Baba Mykea Gray Lashao Dwyer Jasmyne Roberts Chiso Okafor n	F G G	Min 18:16 27:25 35:09 32:39 32:04 09:10 13:04 11:16 08:01 06:24	FG M-A 4-5 2-6 2-8 8-19 2-7 1-4 0-1 0-1 0-4 0-2 1-1	2 3P M-A 0-0 1-2 0-3 3-9 1-2 0-0 0-0 0-0 0-0 0-0 0-0 0-0 0	FT M-A 0-0 2-2 1-3 1-1 0-0 1-2 0-0 0-0 0-0 0-0 0-0	Re OR 0 1 1 0 1 0 0 0 0 0 0	bol DR 5 2 3 3 3 1 1 1 1	Inds TOT 5 2 3 4 3 4 1 1 1 1 1 2	Fo PF 5 3 2 3 1 4 1 4 1 4 0	uls FD 1 3 3 1 3 1 0 0 1 2	8 7 5 20 5 3 0 0 0 2	AS 1 2 1 1 3 0 1 1 1 0 1	TO 3 2 1 2 0 1 1 1 1 1 0	ST 1 2 4 4 1 1 1 1 0 1 0	Blo BS 0 0 0 0 0 1 0 0 0 0 0 0 0 0	bcks BA 0 0 0 0 0 0 0 0 0 0 0 0 0	+/- 6 -4 4 0 -4 -8 -10 -6 -3 11	GM FG% 3PT% FT% Dead \$Noot 1st FG% 3PT% FT% 3rT% 3pT% FT% 4 th FG% 3PT% FT%	20-44 2-9 11-21 Ball Reb 5-14 0-4 1-2 6-18 2-6 1-5 4-13 1-2 3-4 5-14 2-6 1-1	

Official Basketball Box Score - Final

Game Time: 8:30 PM Game Duration: 1:49

Game Time: 2:00 PM Game Duration: 1:58

	IND	MIA	Points from	IND	MIA	Peri	od b	ov Pe	riod	I Sci	orina
Biggest lead	15 (2 nd 5:33)		Turnovers	4	21						TOT
Best Scoring Run	9(1 st 0:19)	11(4 th 0:43)	Paint	32	30						
Lead Changes	5		Second Chance	4	3	IND	17	15	9	12	53
Times Tied	2		Fast Breaks	4	8	міа		45	12	10	F 4
Time with Lead	35:14	02:41	Bench	2	6	MIA		15	12	13	51

v	TAA,						Mia 2/02/2	IMI 1 XF	ketbal (FL) ; INITY (2 Wom	at N Cente	fary	land lege P	ł				fficial	e- Bru	-a Mor	rie Annia	Game Du	ne: 8:00 F ration: 2:1 ance: 4,3
Aiam	ni (FL) - 74		Re	cord: 4-3	3											Ŭ	menu	J. D. U		na, ringia	chiene, re	noonu roc
				FG	3P	FT	Re	bou	nds	Fo	uls	ΤР	AS	то	ST	Blo	cks			Shooti	ng By Pe	riod
NO	Name		Min	M-A	M-A	M-A	OR	DR	тот	PF	FD	IP	AS	10	51	BS	BA	+/-	1 st	FG%	7-15	46.7%
21	Lola Pendande	F	19:02	2-5	0-0	0-1	1	0	1	3	1	4	0	1	0	0	0	-2		3PT%	1-2	50.0%
35	Naomi Mbandu	F	27:53	0-4	0-1	1-2	0	2	2	5	3	1	2	0	1	0	1	-1		FT%	3-3	100%
12	Ja'Leah Williams	G	27:03	4-6	0-1	0-0	0	1	1	1	0	8	з	1	4	0	1	-8	2 nd	FG%	7-17	41.2%
20	Kelsey Marshall	G	34:53	7-19	5-12	5-6	0	1	1	3	3	24	6	3	2	0	1	-5	_	ЗРТ%	3-6	50.0%
25	Karla Erjavec	G	31:57	5-8	3-4	0-0	0	5	5	4	1	13	з	2	1	1	0	-1		FT%	1-3	33.3%
33	Maeva Djaldi-Tabdi		17:22	6-8	1-1	0-0	1	1	2	4	0	13	0	3	0	0	0	-9	ard	FG%	9-15	60.0%
1	Moulayna Johnson Sidi Baba		11:57	0-1	0-0	0-0	1	1	2	0	2	0	0	1	0	0	0	-2	Ŭ	3PT% FT%	4-7 2-2	57.1%
5	Mykea Gray		04:20	0-3	0-0	0-0	1	2	3	0	0	0	0	0	0	0	1	-6				
13	Lashae Dwyer		19:00	2-4	0-0	7-7	3	1	4	3	4	11	1	0	1	0	0	-9	4 th	FG%	3-11	27.3%
4	Jasmyne Roberts		06:15	0-0	0-0	0-0	0	0	0	1	0	0	0	0	0	0	0	5		3PT%	1-4	25.0%
				0.0	0.0	0.0	~			0	0	0	0	0	0	0	0	-2		FT%	7-8	87.5%
22	Chiso Okafor		00:18	0-0	0-0	0-0	0	0	0	0	0											
22 Tea			00:18	0-0	0-0	0-0	0	1	1	0	0	0	0	1	0	U	0	*2	GN	FG%	26-58	
Tea	m		00:18	26-58	9-19	0-0			-	24			15	1	9	1	4	-8	GN	3PT%	9-19	47.4%
	m		00:18				0	1	1	÷		0	15	1 12	9	1	4	-8	GN	3PT% FT%	9-19 13-16	47.4% 81.3%
Tea Tota	m als			26-58	9-19		0	1	1	÷		0	15	1 12	9	1 Foul	4	-8	GN	3PT% FT%	9-19	44.8% 47.4% 81.3% ounds: 1, 1
Tea Fota	m				9-19		0	1	1	÷	14	0	15 Te	1 12 chn	9 ical	1	4 s::N	-8 DNE	GN	3PT% FT% Dead	9-19 13-16	47.4% 81.3% ounds: 1, 1
Fea Fota lary	m als			26-58	9-19	13-16	0 7 Re	1 15	1 22	24 Fo	14	0	15	1 12 chn	9	1 Foul	4 s::N	-8		3PT% FT% Dead Shooti	9-19 13-16 Ball Rebo	47.4% 81.3% unds: 1,
Fea Fota lary	m als land - 82 . Name	F	Re	26-58 cord: 7-2 FG	9-19 2 3P	13-16 FT	0 7 Re OR	1 15 bou	1 22 Inds TOT	24 Fo	14 uls FD	0 74 TP	15 Te	1 12 chni	9 ical ST	1 Foul Blo	4 s::N	-8 ONE +/+		3PT% FT% Dead Shooti FG%	9-19 13-16 Ball Rebo	47.4% 81.3% unds: 1, eriod 43.8%
Tea Tota lary NO 2	m als land - 82 . Name Mimi Collins		Re Min 30:27	26-58 cord: 7-2 FG M-A 2-8	9-19 2 3P M-A 0-0	13-16 FT м-а 0-0	0 7 Re 0R 2	1 15 bou DR 5	1 22 Inds TOT 7	24 F0 PF	14 uls FD	0 74 TP 4	15 Te AS 3	1 12 chn TO 3	9 ical ST	1 Foul BIO BS	4 s::N cks BA	-8 ONE +/+ 8		3PT% FT% Dead Shooti	9-19 13-16 Ball Rebo ng By Pe 7-16	47.4% 81.3% ounds: 1,
Tea Tota lary NO 2 10	m als land - 82 Name Mimi Collins Angel Reese	F	Re Min 30:27 32:28	26-58 cord: 7-2 FG M-A 2-8 10-14	9-19 2 3P M-A 0-0 0-0	13-16 FT M-A	0 7 Re OR	1 15 bou	1 22 Inds TOT	24 PF 1 3	14 IIS FD 1 9	0 74 TP 4 26	15 Te	1 12 chni	9 ical ST	1 Foul Blo BS	4 s::N cks BA 0	-8 ONE +/+ 8 6	1st	3PT% FT% Dead Shooti FG% 3PT% FT%	9-19 13-16 Ball Rebo ng By Pe 7-16 1-4 2-2	47.4% 81.3% unds: 1, eriod 43.8% 25.0% 100%
rea rota lary 2 10 55	m als land - 82 Name Mimi Collins Angel Reese Chice Bibby	F	Re Min 30:27 32:28 22:25	26-58 FG M-A 2-8 10-14 3-7	9-19 2 3P M-A 0-0	13-16 FT м-а 0-0 6-12	0 7 8 0 8	1 15 bou DR 5 7	1 22 nds TOT 7 15	24 PF 1 3 2	14 FD 1 9 2	0 74 TP 4 26 8	15 Te AS 3 0 1	1 12 chn 3 5 1	9 ical ST 1 0 0	1 Foul BS 1 0 0	4 s::No cks BA 0 1 0	-8 DNE +/- 8 6 -5	1st	3PT% FT% Dead Shooti FG% 3PT% FT%	9-19 13-16 Ball Rebo ng By Pe 7-16 1-4 2-2 8-13	47.4% 81.3% unds: 1, 43.8% 25.0% 100% 61.5%
rea rota lary 2 10 55 11	n Iand - 82 Name Mimi Collins Angel Reese Chice Bibby Katie Benzan	F	Re Min 30:27 32:28 22:25 29:17	26-58 cord: 7-2 FG M-A 2-8 10-14	9-19 2 3P M-A 0-0 0-0 1-4	13-16 FT M-A 0-0 6-12 1-2 4-4	0 7 8 0 8 1	1 15 bou DR 5 7 2	1 22 nds TOT 7 15 3	24 F0 PF 1 3 2 4	14 I I I I I I I I I I I I I	0 74 74 26 8 9	15 Te AS 3 0 1 2	1 12 chn TO 3 5	9 ical ST 1 0	1 Foul Blo BS 1 0	4 s::N cks BA 0 1	-8 ONE +/+ 8 6	1st	3PT% FT% Dead Shooti FG% 3PT% FT% FG% 3PT%	9-19 13-16 Ball Rebo ng By Pe 7-16 1-4 2-2	47.4% 81.3% munds: 1, 43.8% 25.0% 100% 61.5% 25.0%
Tea Tota Iary NO 2 10 55	m Iand - 82 Name Mimi Collins Angel Reese Chice Bibby Katie Benzan Ashley Owusu	F	Re Min 30:27 32:28 22:25 29:17 38:20	26-58 FG M-A 2-8 10-14 3-7 2-7 5-14	9-19 2 3P M-A 0-0 0-0 1-4 1-4	13-16 FT M-A 0-0 6-12 1-2 4-4 12-14	0 7 8 0 8 1 1 2	1 15 bou DR 5 7 2 2	1 22 nds TOT 7 15 3 3 2	24 PF 1 3 2	14 FD 1 9 2 3 9	0 74 74 4 26 8 9 22	15 Te AS 3 0 1 2 3	1 12 chn 3 5 1 3 0	9 ical 5T 1 0 0 0	1 Foul BIO BS 1 0 0 1	4 s::No BA 0 1 0 0 0 0	-8 ONE +/- 8 6 -5 5 10	1 st 2 ^{nc}	3PT% FT% Dead Shooti FG% 3PT% FT% FG% 3PT% FT%	9-19 13-16 Ball Rebo 7-16 1-4 2-2 8-13 1-4 2-5	47.4% 81.3% nunds: 1, 43.8% 25.0% 61.5% 25.0% 40%
Tea Tota Iary 2 10 55 11 15	m Iand - 82 Name Mirni Collins Angel Reese Chloe Bibby Katie Benzan Ashley Owusu Faith Masonius	F	Re Min 30:27 32:28 22:25 29:17	26-58 FG M-A 2-8 10-14 3-7 2-7	9-19 2 3P M-A 0-0 0-0 1-4 1-4 0-1	13-16 FT M-A 0-0 6-12 1-2 4-4	0 7 8 0 8 1	1 15 bou DR 5 7 2 2 0	1 22 mds TOT 7 15 3 3	24 PF 1 3 2 4 3	14 I I I I I I I I I I I I I	0 74 74 26 8 9	15 Te AS 3 0 1 2	1 12 chni 3 5 1 3	9 ical 5T 1 0 0	1 Foul BS 1 0 0 1 0	4 s::No BA 0 1 0 0	-8 DNE +/- 8 6 -5 5	1 st 2 ^{nc}	3PT% FT% Dead Shooti FG% 3PT% FT% FG% FT% FG%	9-19 13-16 Ball Rebo 7-16 1-4 2-2 8-13 1-4 2-5 5-16	47.4% 81.3% unds: 1, 43.8% 25.0% 100% 61.5% 25.0% 40% 31.3%
Tea Tota Iary NO 2 10 55 11 15 13 0	m Is land - 82 Name Mimi Collins Angel Reese Chloe Bibby Katib Benzan Ashley Owusu Faith Masonius Shyanne Sellers	F	Re 30:27 32:28 22:25 29:17 38:20 30:41	26-58 cord: 7-5 FG M-A 2-8 10-14 3-7 2-7 5-14 3-5	9-19 2 3P M-A 0-0 0-0 1-4 1-4 0-1 0-0	FT M-A 0-0 6-12 1-2 4-4 12-14 2-2	0 7 8 0 8 1 1 2 2	1 15 bou DR 5 7 2 2 0 4	1 22 nds TOT 7 15 3 3 2 6	24 PF 1 3 2 4 3 1	14 uls FD 1 9 2 3 9 0	0 74 TP 4 26 8 9 22 8	15 Te AS 3 0 1 2 3 2	1 12 chn 3 5 1 3 0 2	9 ical ST 1 0 0 0 3	1 Foul BS 1 0 1 0 1	4 s::N BA 0 1 0 0 0 0 0	-8 ONE +/- 8 6 -5 5 10 10	1 st 2 ^{nc}	3PT% FT% Dead Shooti FG% 3PT% FT% FG% 3PT%	9-19 13-16 Ball Rebo 7-16 1-4 2-2 8-13 1-4 2-5 5-16 0-2	47.4% 81.3% vunds: 1, 43.8% 25.0% 100% 61.5% 25.0% 40% 31.3% 0.0%
NO 2 10 55 11 15 13 0 Fea	m land - 62 Name Mimi Collins Angel Reese Chioe Bibby Katie Benzan Ashley Owusu Faith Masonius Shyanne Sellers m	F	Re 30:27 32:28 22:25 29:17 38:20 30:41	26-58 FG M-A 2-8 10-14 3-7 2-7 5-14 3-5 2-4	9-19 3P M-A 0-0 0-0 1-4 1-4 0-1 0-0 1-3	13-16 FT M-A 0-0 6-12 1-2 4-4 12-14 2-2 0-0	0 7 0R 2 8 1 1 2 2 3 2	1 15 bou DR 5 7 2 2 0 4 5 2 2	1 22 nds ToT 7 15 3 2 6 8 4	24 Fo PF 1 3 2 4 3 1 0	14 FD 1 9 2 3 9 0 0	0 74 74 26 8 9 22 8 5 0	15 Te AS 3 0 1 2 3 2 2 2	1 12 cchn 3 5 1 3 0 2 2 2 0	9 ical ST 1 0 0 0 0 3 0	1 Foul BIO BS 1 0 0 1 0 1 1	4 s::N BA 0 1 0 0 0 0 0	-8 DNE +/- 8 6 -5 5 10 10 6	1 st 2 ^{nc} 3 rd	3PT% FT% Dead Shooti FG% 3PT% FT% FG% 3PT% FG% 3PT% FT%	9-19 13-16 Ball Rebo 7-16 1-4 2-2 8-13 1-4 2-5 5-16 0-2 13-14	47.4% 81.3% winds:1, 43.8% 25.0% 100% 61.5% 25.0% 40% 31.3% 0.0% 92.9%
ea ota ary 10 55 11 15 13 0 ea	m land - 62 Name Mimi Collins Angel Reese Chioe Bibby Katie Benzan Ashley Owusu Faith Masonius Shyanne Sellers m	F	Re 30:27 32:28 22:25 29:17 38:20 30:41	26-58 cord: 7-5 FG M-A 2-8 10-14 3-7 2-7 5-14 3-5	9-19 2 3P M-A 0-0 0-0 1-4 1-4 0-1 0-0	FT M-A 0-0 6-12 1-2 4-4 12-14 2-2	0 7 0R 2 8 1 1 2 2 3	1 15 bou DR 5 7 2 2 0 4 5	1 22 nds ToT 7 15 3 2 6 8	24 PF 1 3 2 4 3 1	14 uls FD 1 9 2 3 9 0	0 74 4 26 8 9 22 8 5	15 Te AS 3 0 1 2 2 2 2 13	1 12 cchn 3 5 1 3 0 2 2 2 0 16	9 ical ST 1 0 0 0 0 3 0 4	1 Foul BIO BS 1 0 0 1 1 0 1 1 4	4 s::N BA 0 1 0 0 0 0 0 0	-8 DNE +/- 8 6 -5 5 10 10 6 8	1 st 2 ^{nc} 3 rd	3PT% FT% Dead Shooti FG% 3PT% FT% FG% 3PT% FG% 3PT% FG% FG%	9-19 13-16 Ball Rebo 7-16 1-4 2-2 8-13 1-4 2-5 5-16 0-2 13-14 7-14	47.4% 81.3% winds:1, 43.8% 25.0% 100% 61.5% 25.0% 40% 31.3% 0.0% 92.9% 50.0%
ea ota ary 10 55 11 15 13 0 ea	m land - 62 Name Mimi Collins Angel Reese Chioe Bibby Katie Benzan Ashley Owusu Faith Masonius Shyanne Sellers m	F	Re 30:27 32:28 22:25 29:17 38:20 30:41	26-58 FG M-A 2-8 10-14 3-7 2-7 5-14 3-5 2-4	9-19 3P M-A 0-0 0-0 1-4 1-4 0-1 0-0 1-3	13-16 FT M-A 0-0 6-12 1-2 4-4 12-14 2-2 0-0	0 7 0R 2 8 1 1 2 2 3 2	1 15 bou DR 5 7 2 2 0 4 5 2 2	1 22 nds ToT 7 15 3 2 6 8 4	24 Fo PF 1 3 2 4 3 1 0	14 FD 1 9 2 3 9 0 0	0 74 74 26 8 9 22 8 5 0	15 Te AS 3 0 1 2 2 2 2 13	1 12 cchn 3 5 1 3 0 2 2 2 0 16	9 ical ST 1 0 0 0 0 3 0 4	1 Foul BIO BS 1 0 0 1 0 1 1	4 s::N BA 0 1 0 0 0 0 0 0	-8 DNE +/- 8 6 -5 5 10 10 6 8	1 st 2 ^{nc} 3 rd	3PT% FT% Dead Shooti FG% 3PT% FT% FG% 3PT% FG% 3PT% FG% 3PT%	9-19 13-16 Ball Rebo 7-16 1-4 2-2 8-13 1-4 2-5 5-16 0-2 13-14 7-14 1-2	47.4% 81.3% unds: 1, 43.8% 25.0% 100% 61.5% 25.0% 31.3% 0.0% 92.9% 50.0%
ea ota ary 10 55 11 15 13 0 ea	m land - 62 Name Mimi Collins Angel Reese Chioe Bibby Katie Benzan Ashley Owusu Faith Masonius Shyanne Sellers m	F	Re 30:27 32:28 22:25 29:17 38:20 30:41	26-58 FG M-A 2-8 10-14 3-7 2-7 5-14 3-5 2-4	9-19 3P M-A 0-0 0-0 1-4 1-4 0-1 0-0 1-3	13-16 FT M-A 0-0 6-12 1-2 4-4 12-14 2-2 0-0	0 7 0R 2 8 1 1 2 2 3 2	1 15 bou DR 5 7 2 2 0 4 5 2 2	1 22 nds ToT 7 15 3 2 6 8 4	24 Fo PF 1 3 2 4 3 1 0	14 FD 1 9 2 3 9 0 0	0 74 74 26 8 9 22 8 5 0	15 Te AS 3 0 1 2 2 2 2 13	1 12 cchn 3 5 1 3 0 2 2 2 0 16	9 ical ST 1 0 0 0 0 3 0 4	1 Foul BIO BS 1 0 0 1 1 0 1 1 4	4 s::N BA 0 1 0 0 0 0 0 0	-8 DNE +/- 8 6 -5 5 10 10 6 8	1 st 2 ^{nc} 3 rd 4 th	3PT% FT% Dead Shooti FG% 3PT% FT% FG% 3PT% FT% FG% 3PT% FT% FT%	9-19 13-16 Ball Rebo 7-16 1-4 2-2 8-13 1-4 2-5 5-16 0-2 13-14 7-14 1-2 8-13	47.4% 81.3% unds: 1, 43.8% 25.0% 100% 61.5% 25.0% 31.3% 0.0% 92.9% 50.0% 61.5%
NO 2 10 55 11 15 13 0 Fea	m land - 62 Name Mimi Collins Angel Reese Chioe Bibby Katie Benzan Ashley Owusu Faith Masonius Shyanne Sellers m	F	Re 30:27 32:28 22:25 29:17 38:20 30:41	26-58 FG M-A 2-8 10-14 3-7 2-7 5-14 3-5 2-4	9-19 3P M-A 0-0 0-0 1-4 1-4 0-1 0-0 1-3	13-16 FT M-A 0-0 6-12 1-2 4-4 12-14 2-2 0-0	0 7 0R 2 8 1 1 2 2 3 2	1 15 bou DR 5 7 2 2 0 4 5 2 2	1 22 nds ToT 7 15 3 2 6 8 4	24 Fo PF 1 3 2 4 3 1 0	14 FD 1 9 2 3 9 0 0	0 74 74 26 8 9 22 8 5 0	15 Te AS 3 0 1 2 2 2 2 13	1 12 cchn 3 5 1 3 0 2 2 2 0 16	9 ical ST 1 0 0 0 0 3 0 4	1 Foul BIO BS 1 0 0 1 1 0 1 1 4	4 s::N BA 0 1 0 0 0 0 0 0	-8 DNE +/- 8 6 -5 5 10 10 6 8	1 st 2 ^{nc} 3 rd 4 th	3PT% FT% Dead Shooti FG% 3PT% FT% FG% 3PT% FT% FG% 3PT% FT% FG%	9-19 13-16 Ball Rebo 7-16 1-4 2-2 8-13 1-4 2-5 5-16 0-2 13-14 7-14 1-2 8-13 27-59	47.4% 81.3% unds: 1, 43.8% 25.0% 100% 61.5% 25.0% 40% 31.3% 0.0% 92.9% 50.0% 50.0% 61.5%
NO 2 10 55 11 15 13 0	m land - 62 Name Mimi Collins Angel Reese Chioe Bibby Katie Benzan Ashley Owusu Faith Masonius Shyanne Sellers m	F	Re 30:27 32:28 22:25 29:17 38:20 30:41	26-58 FG M-A 2-8 10-14 3-7 2-7 5-14 3-5 2-4	9-19 3P M-A 0-0 0-0 1-4 1-4 0-1 0-0 1-3	13-16 FT M-A 0-0 6-12 1-2 4-4 12-14 2-2 0-0	0 7 0R 2 8 1 1 2 2 3 2	1 15 bou DR 5 7 2 2 0 4 5 2 2	1 22 nds ToT 7 15 3 2 6 8 4	24 Fo PF 1 3 2 4 3 1 0	14 FD 1 9 2 3 9 0 0	0 74 74 26 8 9 22 8 5 0	15 Te AS 3 0 1 2 2 2 2 13	1 12 cchn 3 5 1 3 0 2 2 2 0 16	9 ical ST 1 0 0 0 0 3 0 4	1 Foul BIO BS 1 0 0 1 1 0 1 1 4	4 s::N BA 0 1 0 0 0 0 0 0	-8 DNE +/- 8 6 -5 5 10 10 6 8	1 st 2 ^{nc} 3 rd 4 th	3PT% FT% Dead Shooti FG% 3PT% FT% FG% 3PT% FT% FG% 3PT% FT% FT%	9-19 13-16 Ball Rebo 7-16 1-4 2-2 8-13 1-4 2-5 5-16 0-2 13-14 7-14 1-2 8-13	47.4% 81.3% unds: 1, 43.8% 25.0% 100% 61.5% 25.0% 31.3% 0.0% 92.9% 50.0% 61.5%

	MIA	UMD									
			Points from	MIA	UMD	Perio	d b	v Pe	riod	Sco	rina
Biggest lead	5 (1 st 6:36)	8 (4 th 0:20)	Turnovers	15	13						TOT
Best Scoring Run	5(1st 6:36)	7(2 nd 6:25)	Paint	30	38						
Lead Changes	1	1	Second Chance	7	26	MIA	18	18	24	14	74
Times Tied	1	6	Fast Breaks	15	12	UMD	47	10	23	00	82
Time with Lead	15:38	16:04	Bench	24	13	OMD	17	19	23	23	02

22 Krystal Freeman F F 2937 F 11 3.5 0.0 1 9 10 1 17 10 2 2 4 1 <td< th=""><th>ular</th><th>ne - 63</th><th></th><th>Re</th><th>cord: 6-</th><th>3</th><th></th><th></th><th></th><th></th><th></th><th></th><th></th><th></th><th></th><th></th><th></th><th></th><th></th><th>_</th><th></th><th></th><th></th></td<>	ular	ne - 63		Re	cord: 6-	3														_			
UO. Name Min MA					FG	3P	FT	Rel	bour	nds	Fou	ls	тр		то	ст	Blo	cks			Shooti	ng By Pe	eriod
Mail Holds F Size	NO.	. Name			M-A	M-A	M-A	OR		тот	PF	FD	117	АЗ	-	31	BS	BA	+/*	1 st	FG%	5-15	33.3%
0 Arsula Clark G 3119 212 111 46 32 5 2 4 9 0 01 1 0 0 4 6 3 11 Moon Ursin G 3119 212 112 02 00 3 2 5 1 2 8 3 8 3 0 0 1 4 4 Dynah Jones G 2420 26 14 22 1 2 3 2 3 2 3 7 1 2 8 3 3 0 0 0 0 0 0 0 0 0 0 0 0 0 0 0 0 0	23											1			2	4			-12		3PT%	3-5	60.0%
11 Mon Ursin G 38:12 1:12 0.2 0.0 3 2 5 3 2 3 3 0 1 4 Mon Ursin G 38:12 1:12 0.2 0.0 3 2 5 1 2 1 0 </td <td>42</td> <td></td> <td></td> <td>32:02</td> <td></td> <td>0-0</td> <td></td> <td></td> <td></td> <td></td> <td></td> <td>4</td> <td></td> <td></td> <td>1</td> <td>0</td> <td>0</td> <td>0</td> <td></td> <td></td> <td>FT%</td> <td>3-4</td> <td>75%</td>	42			32:02		0-0						4			1	0	0	0			FT%	3-4	75%
14 Dynah Jones G 2420 26 1 4 2 3 7 5 2 1 0 0 5 1 0 0 0 1 1 0 0 1 1 0 0 1 1 0 0 1 0	0	Arsula Clark		31:19	2-12	1-1	4-6	3	2			4	9	10	1	0	0	4	-6	2 nd	FG%	5-15	33.39
12 Sirra Cheatham 0941 0.2 0.2 0.0 0 </td <td>11</td> <td>Moon Ursin</td> <td>G</td> <td>38:12</td> <td>4-12</td> <td>0-2</td> <td>0-0</td> <td>3</td> <td>2</td> <td>5</td> <td>1</td> <td>2</td> <td>8</td> <td>3</td> <td>8</td> <td>3</td> <td>0</td> <td>1</td> <td>-4</td> <td></td> <td>3PT%</td> <td>2-10</td> <td>20.09</td>	11	Moon Ursin	G	38:12	4-12	0-2	0-0	3	2	5	1	2	8	3	8	3	0	1	-4		3PT%	2-10	20.09
15 Anjah Grant 04.32 0.0 0.0 0 0 1 0	14	Dynah Jones	G	24:20	2-6	1-4	2-2	1	2	3	2	3	7	5	2	1	0	0	5		FT%	2-3	66.79
1 Kala Anderson 2323 2.8 2.8 0.0 0 0 1 2 6 1 2 1 0 0 0 0 1 1 0 <td>12</td> <td>Sierra Cheatham</td> <td></td> <td>09:41</td> <td>0-2</td> <td>0-2</td> <td>0-0</td> <td>0</td> <td>-12</td> <td>3rd</td> <td>FG%</td> <td>8-16</td> <td>50.0%</td>	12	Sierra Cheatham		09:41	0-2	0-2	0-0	0	0	0	0	0	0	0	0	0	0	0	-12	3rd	FG%	8-16	50.0%
Provise Provise <t< td=""><td>15</td><td>Anijah Grant</td><td></td><td>04:32</td><td>0-0</td><td>0-0</td><td>0-0</td><td>0</td><td>0</td><td>0</td><td>1</td><td>0</td><td>0</td><td>0</td><td>0</td><td>0</td><td>0</td><td>0</td><td>-9</td><td></td><td>3PT%</td><td>2-5</td><td>40.09</td></t<>	15	Anijah Grant		04:32	0-0	0-0	0-0	0	0	0	1	0	0	0	0	0	0	0	-9		3PT%	2-5	40.09
earm Control A 4 4 8 0 0 1 1 1 3 6 7 7 1 3 3 3 6 7 7 1 3 3 3 6 7 7 1 7 0 7 0 7 0 7 0 7 0 7 0 7 0 7 0 7 0 0 0 1 <th1< td=""><td>1</td><td></td><td></td><td></td><td></td><td>2-8</td><td>0-0</td><td>0</td><td></td><td>0</td><td></td><td></td><td></td><td>1</td><td></td><td></td><td></td><td></td><td></td><td></td><td>FT%</td><td>0-0</td><td>09</td></th1<>	1					2-8	0-0	0		0				1							FT%	0-0	09
Cotals 24-63 8-23 7-10 15 19 34 16 16 63 22 18 9 1 6 7-7 Totals 24-63 8-23 7-10 15 19 34 16 16 63 22 18 9 1 6 7-7 Technical Fouls::NONE and (FL) - 70 Record: 5-3 Totals FO TP AS To 57 Blocks #FW To 70 Declass multicate for the fourtee for	21	Irina Parau		06:54	2-3	1-1	0-0	1	0	1	1	0		1	0	0	0	0	6	4 th	FG%	6-17	35.39
Technical Fouls::NONE Contention of the fourth of	Tea	m						4	4	8			0		0					~	3PT%	1-3	33.39
iami (FL)-70 Record: 5-3 Strong isolar Strong isol	Tota	als			24-63	8-23	7-10	15	19	34	16	16	63	22	16	9	1	6	-7				66.7%
iami (FL)-70 Record: 5-3 Strong isolar Strong isol														Te	chr	nical	Fou	s::N	ONF	GN	FG%	24-63	38.19
Image Record: 5-3 Prive A Record: 5-3 Prive N No No <t< td=""><td></td><td></td><td></td><td></td><td></td><td></td><td></td><td></td><td></td><td></td><td></td><td></td><td></td><td></td><td></td><td></td><td></td><td></td><td></td><td></td><td>201%</td><td>8-23</td><td>34.8%</td></t<>																					201%	8-23	34.8%
Image: Second																							
21 Lola Pendande F 2136 4 0.0 4.6 3 6 9 5 6 2 2 2 3 0 0 0 397% 1.6 20 2 1 1 6 3 6 9 3 5 6 2 2 2 3 0 0 0 77% 1.1 0.0 1 1 2 1	liam	ni (FL) - 70		Re			FT	Re	ebou	inds	Fo	uls				0.7	Blo	cks			FT% Dead	7-10 Ball Rebo	ounds: 1
35 Naomi Mbandu F 16:09 3-6 0.1 0.0 1 1 2 1 1 6 0 1 1 1 1 0 0 0 0 0 1 1 1 1 1 0 0 0 1 1 1 1 1 0 0 0 0 0 1 1 0 0 1 1 0 0 1 1 0 0 0 1 1 1 1 1 1 1 0 0 0 1 1 1 1 1 0 <th></th> <th></th> <th></th> <th></th> <th>FG</th> <th>3P</th> <th></th> <th></th> <th></th> <th></th> <th></th> <th></th> <th>ТР</th> <th>AS</th> <th>то</th> <th>ST</th> <th></th> <th></th> <th>+/-</th> <th>1.51</th> <th>FT% Dead Shootin</th> <th>7-10 Ball Rebo</th> <th>ounds: 1</th>					FG	3P							ТР	AS	то	ST			+/-	1.51	FT% Dead Shootin	7-10 Ball Rebo	ounds: 1
12. Jarkash Williams G 3327 58 1.2 1.4 4 1 5 3 3 1.5 2 1 1 1 0 6 3 3 1.5 2 1 1 1 0 1 0 1 0 0 0 0 4 4 1	NO.	. Name	6	Min	FG M-A	3P M-A	M-A	OR	DR	тот	PF	FD				-	BS	BA		1 st	FT% Dead Shootin FG%	7-10 Ball Rebo ng By Pe 7-18	ounds: 1, eriod 38.9%
20 Kelsey Marshall G 3500 7.14 5.10 0.0 0 4 1 1 1 1 3 1 3 0 0 1 1 1 1 3 1 3 0 0 1 1 1 1 1 3 1 3 0 0 1 1 1 1 1 1 1 3 1 1 0 0 1 <th1< <="" td=""><td>NO 21</td><td>. Name Lola Pendande</td><td></td><td>Min 21:36</td><td>FG M-A 1-4</td><td>3P M-A 0-0</td><td>M-A 4-6</td><td>OR 3</td><td>DR 6</td><td>тот 9</td><td>PF 3</td><td>FD 5</td><td>6</td><td>2</td><td>2</td><td>2</td><td>BS 3</td><td>ва 0</td><td>0</td><td>1st</td><td>FT% Dead Shootin FG% 3PT%</td><td>7-10 Ball Rebo ng By Pe 7-18 1-5</td><td>eriod 38.99 20.09</td></th1<>	NO 21	. Name Lola Pendande		Min 21:36	FG M-A 1-4	3P M-A 0-0	M-A 4-6	OR 3	DR 6	тот 9	PF 3	FD 5	6	2	2	2	BS 3	ва 0	0	1 st	FT% Dead Shootin FG% 3PT%	7-10 Ball Rebo ng By Pe 7-18 1-5	eriod 38.99 20.09
Z5 Karla Érjavec G 37:12 4:10 1:7 3:4 1 0 1 1 2 12 5 6 1 0 0 12 12 5 6 1 0 0 12 12 5 6 1 0 0 12 12 5 6 1 0 0 12 12 5 6 1 0 0 12 12 12 5 6 1 0 0 12 12 12 13 14 0 0 1 1 0 0 0 12 13 13 14 15 14 14 12 10 0 0 12 13 12 13 13 14 14 14 10 0 0 11 12 12 20 0 0 12 13 14 14 14 16 10 10 10	NO. 21 35	. Name Lola Pendande Naomi Mbandu	F	Min 21:36 18:09	FG M-A 1-4 3-6	3P M-A 0-0 0-1	M-A 4-6 0-0	0R 3 1	DR 6 1	тот 9 2	PF 3	FD 5	6 6	2 0	2	2 0	вs 3 0	ва 0 0	0	Ĺ	FT% Dead Shootin FG% 3PT% FT%	7-10 Ball Rebo ng By Pe 7-18 1-5 2-2	eriod 38.99 20.09 1009
1 Modayna Johnson Sidi 13:14 0-2 0-1 0-0 1 6 7 0 0 1 1 0 0 0 6 7 0 0 1 1 0 0 0 6 1 1 0 0 0 1 1 0 0 0 6 6 33 75 0.0 1 1 1 4 2 10 0 2 2 0 0 1 1 4 2 10 0 2 2 0 0 0 0 6 33 33 33 33 33 33 34 33 3 2 2 0 </td <td>NO 21 35 12</td> <td>. Name Lola Pendande Naomi Mbandu Ja'Leah Williams</td> <td>F</td> <td>Min 21:36 18:09 33:27</td> <td>FG M-A 1-4 3-6 5-8</td> <td>3P M-A 0-0 0-1 1-2</td> <td>M-A 4-6 0-0 4-4</td> <td>OR 3 1 4</td> <td>DR 6 1</td> <td>тот 9 2 5</td> <td>PF 3 1 3</td> <td>FD 5 1 3</td> <td>6 6 15</td> <td>2 0 2</td> <td>2 3 1</td> <td>2 0 1</td> <td>BS 3 0 1</td> <td>ва 0 0</td> <td>0 0 6</td> <td>Ĺ</td> <td>FT% Dead Shootin FG% 3PT% FT% FG%</td> <td>7-10 Ball Rebo ng By Pe 7-18 1-5 2-2 4-12</td> <td>eriod 38.99 20.09 1009 33.39</td>	NO 21 35 12	. Name Lola Pendande Naomi Mbandu Ja'Leah Williams	F	Min 21:36 18:09 33:27	FG M-A 1-4 3-6 5-8	3P M-A 0-0 0-1 1-2	M-A 4-6 0-0 4-4	OR 3 1 4	DR 6 1	тот 9 2 5	PF 3 1 3	FD 5 1 3	6 6 15	2 0 2	2 3 1	2 0 1	BS 3 0 1	ва 0 0	0 0 6	Ĺ	FT% Dead Shootin FG% 3PT% FT% FG%	7-10 Ball Rebo ng By Pe 7-18 1-5 2-2 4-12	eriod 38.99 20.09 1009 33.39
Baba TUL MIA Points from TUL MIA Points from TUL MIA Period by Period Scoring 14 2 10 10 2 2 0 0 0 0 0 0 0 0 0 0 0 0 0 0	NO 21 35 12 20	. Name Lola Pendande Naomi Mbandu Ja'Leah Williams Kelsey Marshall	F G G	Min 21:36 18:09 33:27 35:00	FG M-A 1-4 3-6 5-8 7-14	3P M-A 0-0 0-1 1-2 5-10	M-A 4-6 0-0 4-4 0-0	OR 3 1 4 0	DR 6 1 1 4	тот 9 2 5 4	PF 3 1 3 1	FD 5 1 3 1	6 6 15 19	2 0 2 3	2 3 1 1	2 0 1 3	BS 3 0 1 0	BA 0 0 0	0 0 6 10	Ĺ	FT% Dead Shootin FG% 3PT% FG% 3PT%	7-10 Ball Rebo 7-18 1-5 2-2 4-12 2-7	eriod 38.99 20.09 1009 33.39 28.69
13 Lashaa Dwyor 14:55 3:5 0:0 1:4 0 1 1 2 10 0 2 0 0 1 1 4 2 10 0 2 2 0 0 1 1 7 1	NO 21 35 12 20 25	. Name Lola Pendande Naomi Mbandu Ja'Leah Williams Kelsey Marshall Karla Erjavec	F G G G	Min 21:36 18:09 33:27 35:00 37:12	FG M-A 1-4 3-6 5-8 7-14 4-10	3P M-A 0-0 0-1 1-2 5-10 1-7	M-A 4-6 0-0 4-4 0-0 3-4	OR 3 1 4 0 1	DR 6 1 1 4 0	тот 9 2 5 4 1	PF 3 1 3 1	FD 5 1 3 1 2	6 6 15 19 12	2 0 2 3 5	2 3 1 1 6	2 0 1 3 1	BS 3 0 1 0 0	BA 0 0 0 0 0	0 0 6 10 12	2 nd	FT% Dead Shootin FG% 3PT% FG% 3PT% FG% FT%	7-10 Ball Rebo 7-18 1-5 2-2 4-12 2-7 1-2	eriod 38.99 20.09 1009 33.39 28.69 509
33 Maeva Djaldi-Taboli [21:30] 1/-7 0-2 0.0 3 5 8 3 2 2 2 0 0 2 1 7 1/-2 58.3' aam 04:57 0-1 0-1 0 0 2 0 0 0 0 6 sam 2 0 2 0 0 0 0 0 6 soft 2 0 2 0 0 0 0 0 6 soft 2 0 0 0 0 0 0 0 0 soft 2 0 2 0 0 0 0 0 0 0 soft 2 0 0 0 0 0 0 0 0 soft 24-57 7-24 15-18 15 26 41 16 16 70 15 16 1 7 soft 7 7-24 15-18 15 26 41 16 16 70 15 16 soft 7 15-18 8.37 7-24 15-18 8.37 16 16 <t< td=""><td>NO 21 35 12 20 25</td><td>Name Lola Pendande Naomi Mbandu Ja'Leah Williams Kelsey Marshall Karla Erjavec Moulayna Johnson Sidi</td><td>F G G G</td><td>Min 21:36 18:09 33:27 35:00 37:12</td><td>FG M-A 1-4 3-6 5-8 7-14 4-10</td><td>3P M-A 0-0 0-1 1-2 5-10 1-7</td><td>M-A 4-6 0-0 4-4 0-0 3-4</td><td>OR 3 1 4 0 1</td><td>DR 6 1 1 4 0</td><td>тот 9 2 5 4 1</td><td>PF 3 1 3 1</td><td>FD 5 1 3 1 2</td><td>6 6 15 19 12</td><td>2 0 2 3 5</td><td>2 3 1 1 6</td><td>2 0 1 3 1</td><td>BS 3 0 1 0 0</td><td>BA 0 0 0 0 0</td><td>0 0 6 10 12</td><td>2nd</td><td>FT% Dead Shootin FG% 3PT% FG% 3PT% FT% FT% FG%</td><td>7-10 Ball Rebo 7-18 1-5 2-2 4-12 2-7 1-2 6-15</td><td>eriod 38.99 20.09 1009 33.39 28.69 509 40.09</td></t<>	NO 21 35 12 20 25	Name Lola Pendande Naomi Mbandu Ja'Leah Williams Kelsey Marshall Karla Erjavec Moulayna Johnson Sidi	F G G G	Min 21:36 18:09 33:27 35:00 37:12	FG M-A 1-4 3-6 5-8 7-14 4-10	3P M-A 0-0 0-1 1-2 5-10 1-7	M-A 4-6 0-0 4-4 0-0 3-4	OR 3 1 4 0 1	DR 6 1 1 4 0	тот 9 2 5 4 1	PF 3 1 3 1	FD 5 1 3 1 2	6 6 15 19 12	2 0 2 3 5	2 3 1 1 6	2 0 1 3 1	BS 3 0 1 0 0	BA 0 0 0 0 0	0 0 6 10 12	2 nd	FT% Dead Shootin FG% 3PT% FG% 3PT% FT% FT% FG%	7-10 Ball Rebo 7-18 1-5 2-2 4-12 2-7 1-2 6-15	eriod 38.99 20.09 1009 33.39 28.69 509 40.09
Tul MIA Points from TUL MIA 1ggest lead 7 (1 st 2:11) 9 (4 th 1:38) Points from TUL MIA Period by Period Scoring Tetal 2nd 3rd [dth]TOT Tetal 2nd 3rd [dth]TOT	NO 21 35 12 20 25	Name Lola Pendande Naomi Mbandu Ja'Leah Williams Kelsey Marshall Karla Erjavec Moulayna Johnson Sidi Baba	F G G G	Min 21:36 18:09 33:27 35:00 37:12 13:14	FG M-A 1-4 3-6 5-8 7-14 4-10 0-2	3P M-A 0-0 0-1 1-2 5-10 1-7 0-1	M-A 4-6 0-0 4-4 0-0 3-4 0-0	OR 3 1 4 0 1 1	DR 6 1 1 4 0 6	тот 9 2 5 4 1 7	PF 3 1 3 1 1 0	FD 5 1 3 1 2 0	6 6 15 19 12 0	2 0 2 3 5 1	2 3 1 1 6 1	2 0 1 3 1 0	BS 3 0 1 0 0 0	BA 0 0 0 0 0 0	0 0 10 12 -6	2 nd	FT% Dead Shootin FG% 3PT% FG% 3PT% FG% 3PT%	7-10 Ball Rebo 7-18 1-5 2-2 4-12 2-7 1-2 6-15 2-6	eriod 38.99 20.09 1009 33.39 28.69 509 40.09 33.39
team 2 2 0 0 0 7 77 8 87.5 otals 24-57 7.24 15-18 15 26 41 16 16 70 15 16 9 6 1 7 Trechnical Fouls::NONE TUL MIA Tul. MIA Period by Period Scoring Tailond and and ath Toot	NO 21 35 12 20 25 1	Name Lola Pendande Naomi Mbandu Ja'Leah Williams Kelsey Marshall Karla Erjavec Moulayna Johnson Sidi Baba Lashae Dwyer	F G G G	Min 21:36 18:09 33:27 35:00 37:12 13:14 14:55	FG M-A 1-4 3-6 5-8 7-14 4-10 0-2 3-5	3P M-A 0-0 0-1 1-2 5-10 1-7 0-1 0-0	M-A 4-6 0-0 4-4 0-0 3-4 0-0 4-4	OR 3 1 4 0 1 1 1 0	DR 6 1 4 0 6	тот 9 2 5 4 1 7 1	PF 3 1 3 1 1 1 0 4	FD 5 1 3 1 2 0 2	6 6 15 19 12 0 10	2 0 2 3 5 1 0	2 3 1 1 6 1 2	2 0 1 3 1 0 2	BS 3 0 1 0 0 0 0 0	BA 0 0 0 0 0 0 0	0 6 10 12 -6 12	2 nd	FT% Dead Shootin FG% 3PT% FG% 3PT% FG% 3PT% FG% 3PT% FT%	7-10 Ball Rebo 7-18 1-5 2-2 4-12 2-7 1-2 6-15 2-6 5-6	eriod 38.99 20.09 1009 33.39 28.69 509 40.09 33.39 83.39
Tul MIA Points from TUL MIA Period by Period Scoring Dead Ball Rebounds: 2 Tul MIA Turnovers 13 21 Tetaland International Foundation Dead Ball Rebounds: 2	NO 21 35 12 20 25 1 13 33	Name Lola Pendande Naomi Mbandu Ja'Leah Williams Keisey Marshall Karla Erjavec Moulayna Johnson Sidi Baba Lashae Dwyer Maeva Djaldi-Tabdi	F G G G	Min 21:36 18:09 33:27 35:00 37:12 13:14 14:55 21:30	FG M-A 1-4 3-6 5-8 7-14 4-10 0-2 3-5 1-7	3P M-A 0.0 0.1 1.2 5-10 1.7 0.1 0.0 0.2	M-A 4-6 0-0 4-4 0-0 3-4 0-0 4-4 0-0	OR 3 1 4 0 1 1 1 0 3	DR 6 1 4 0 6 1 5	TOT 9 2 5 4 1 7 1 8	PF 3 1 3 1 1 1 0 4 3	FD 5 1 3 1 2 0 2 2	6 6 15 19 12 0 10 2	2 0 2 3 5 1 0 2	2 3 1 1 6 1 2 0	2 0 1 3 1 0 2 0	BS 3 0 1 0 0 0 0 0 2	BA 0 0 0 0 0 0 0 0 0 1	0 0 10 12 -6 12 7	2 nd	FT% Dead Shootin FG% 3PT% FG% 3PT% FG% 3PT% FG% FG% FG%	7-10 Ball Rebo 7-18 1-5 2-2 4-12 2-7 1-2 6-15 2-6 5-6 7-12	eriod 38.99 20.09 1009 33.39 28.69 509 40.09 33.39 83.39 83.39
Technical Fouls::NONE 3PT% 7.24 23.2 TUL MIA Points from TUL MIA Period by Period Scoring Dead Ball Rebounds: 2 iggest lead 7 (1 st 2.11) 9 (4 th 1.38) Turnovers 13 21 Istal/and/artil/toT	NO. 21 35 12 20 25 1 13 33 4	. Name Lola Pendande Naomi Mbandu Ja'Leah Williams Karla Erjavec Moulayna Johnson Sidi Baba Lashae Dwyer Maeva Djaldi-Tabdi Jasmyne Roberts	F G G G	Min 21:36 18:09 33:27 35:00 37:12 13:14 14:55 21:30	FG M-A 1-4 3-6 5-8 7-14 4-10 0-2 3-5 1-7	3P M-A 0.0 0.1 1.2 5-10 1.7 0.1 0.0 0.2	M-A 4-6 0-0 4-4 0-0 3-4 0-0 4-4 0-0	OR 3 1 4 0 1 1 1 0 3 0 0	DR 6 1 4 0 6 1 5 2	TOT 9 2 5 4 1 7 1 8 2	PF 3 1 3 1 1 1 0 4 3	FD 5 1 3 1 2 0 2 2	6 6 15 19 12 0 10 2 0	2 0 2 3 5 1 0 2	2 3 1 1 6 1 2 0 0	2 0 1 3 1 0 2 0	BS 3 0 1 0 0 0 0 0 2	BA 0 0 0 0 0 0 0 0 0 1	0 0 10 12 -6 12 7	2 nd	FT% Dead Shootin FG% 3PT% FT% FG% 3PT% FG% 3PT% FG% 3PT%	7-10 Ball Rebo 7-18 1-5 2-2 4-12 2-7 1-2 6-15 2-6 5-6 7-12 2-6	eriod 38.99 20.09 1009 33.39 28.69 509 40.09 33.39 83.39 58.39 33.39
TUL MIA Iggest lead 7 (1 st 2:11) 9 (4 th 1:38) Turnovers 13 21	NO. 21 35 12 20 25 1 13 33 4 Tea	Name Lola Pendande Naomi Mbandu Ja'teah Williams Kelsey Marshall Karla Erjavec Moulayna Johnson Sidi Baba Jushae Dwyer Maeva Djaldi-Tabdi Jasmyne Roberts m	F G G G	Min 21:36 18:09 33:27 35:00 37:12 13:14 14:55 21:30	FG M-A 1-4 3-6 5-8 7-14 4-10 0-2 3-5 1-7 0-1	3P M-A 0-0 0-1 1-2 5-10 1-7 0-1 0-1 0-0 0-2 0-1	M-A 4-6 0-0 4-4 0-0 3-4 0-0 4-4 0-0 4-4 0-0 0-0	OR 3 1 4 0 1 1 1 0 3 0 2	DR 6 1 4 0 6 1 5 2 0	TOT 9 2 5 4 1 7 1 8 2 2	PF 3 1 3 1 1 1 0 4 3 0	FD 5 1 3 1 2 0 2 2 0	6 6 15 19 12 0 10 2 0 0	2 0 2 3 5 1 0 2 0	2 3 1 1 6 1 2 0 0 0	2 0 1 3 1 0 2 0 0 0	BS 3 0 1 0 0 0 0 2 0	BA 0 0 0 0 0 0 0 0 0 1	0 6 10 12 -6 12 7 -6	2 nd 3 rd 4 th	FT% Dead Shootin FG% 3PT% FG% 3PT% FG% 3PT% FG% 3PT% FG% 3PT% FT%	7-10 Ball Rebo 7-18 1-5 2-2 4-12 2-7 1-2 6-15 2-6 5-6 7-12 2-6 7-8	eriod 38.99 20.09 1009 33.39 28.69 509 40.09 33.39 83.39 58.39 33.39 87.59
TUL MIA Points from TUL MIA Period by Period Scoring iggest lead 7 (1 st 2:11) 9 (4 th 1:36) Turnovers 13 21 11st/2nd/3rt/dth/TOT	NO. 21 35 12 20 25 1 13 33 4 Tea	Name Lola Pendande Naomi Mbandu Ja'teah Williams Kelsey Marshall Karla Erjavec Moulayna Johnson Sidi Baba Jushae Dwyer Maeva Djaldi-Tabdi Jasmyne Roberts m	F G G G	Min 21:36 18:09 33:27 35:00 37:12 13:14 14:55 21:30	FG M-A 1-4 3-6 5-8 7-14 4-10 0-2 3-5 1-7 0-1	3P M-A 0-0 0-1 1-2 5-10 1-7 0-1 0-1 0-0 0-2 0-1	M-A 4-6 0-0 4-4 0-0 3-4 0-0 4-4 0-0 4-4 0-0 0-0	OR 3 1 4 0 1 1 1 0 3 0 2	DR 6 1 4 0 6 1 5 2 0	TOT 9 2 5 4 1 7 1 8 2 2	PF 3 1 3 1 1 1 0 4 3 0	FD 5 1 3 1 2 0 2 2 0	6 6 15 19 12 0 10 2 0 0	2 0 2 3 5 1 0 2 0 15	2 3 1 1 6 1 2 0 0 0 0 1 6	2 0 1 3 1 0 2 0 0 0 0 9	BS 3 0 1 0 0 0 2 0 6	BA 0 0 0 0 0 0 0 0 1 0 1 0	0 6 10 12 -6 12 7 -6 7	2 nd 3 rd 4 th	FT% Dead FG% 3PT% FT% FG% 3PT% FG% 3PT% FG% 3PT% FG% FF% FG%	7-10 Ball Rebo 7-18 1-5 2-2 4-12 2-7 1-2 6-15 2-6 5-6 7-12 2-6 7-8 24-57	eriod 38.99 20.09 1009 33.39 28.69 509 40.09 33.39 83.39 83.39 58.39 33.39 87.59 42.19
TUL MIA jggest lead 7 (1st 2:11) 9 (4th 1:38) Turnovers 13 21 IstalzadiardiathTOT	NO. 21 35 12 20 25 1 13 33 4 Tea	Name Lola Pendande Naomi Mbandu Ja'teah Williams Kelsey Marshall Karla Erjavec Moulayna Johnson Sidi Baba Jushae Dwyer Maeva Djaldi-Tabdi Jasmyne Roberts m	F G G G	Min 21:36 18:09 33:27 35:00 37:12 13:14 14:55 21:30	FG M-A 1-4 3-6 5-8 7-14 4-10 0-2 3-5 1-7 0-1	3P M-A 0-0 0-1 1-2 5-10 1-7 0-1 0-1 0-0 0-2 0-1	M-A 4-6 0-0 4-4 0-0 3-4 0-0 4-4 0-0 4-4 0-0 0-0	OR 3 1 4 0 1 1 1 0 3 0 2	DR 6 1 4 0 6 1 5 2 0	TOT 9 2 5 4 1 7 1 8 2 2	PF 3 1 3 1 1 1 0 4 3 0	FD 5 1 3 1 2 0 2 2 0	6 6 15 19 12 0 10 2 0 0	2 0 2 3 5 1 0 2 0 15	2 3 1 1 6 1 2 0 0 0 0 1 6	2 0 1 3 1 0 2 0 0 0 0 9	BS 3 0 1 0 0 0 2 0 6	BA 0 0 0 0 0 0 0 0 1 0 1 0	0 6 10 12 -6 12 7 -6 7	2 nd 3 rd 4 th	FT% Dead FG% 3PT% FG% 3PT% FG% 3PT% FG% 3PT% FG% 3PT%	7-10 Ball Rebo 7-18 1-5 2-2 4-12 2-7 1-2 6-15 2-6 5-6 7-12 2-6 7-8 24-57 7-24	eriod 38.99 20.09 1009 33.39 28.69 509 40.09 33.39 83.39 58.39 33.39 87.59 42.19 29.29
iggest lead 7 (1 st 2:11) 9 (4 th 1:38) Points from TUL MIA Period by Period Scoring Turnovers 13 21 1st 2nd 3rd 4th TOT	NO. 21 35 12 20 25 1 13 33 4 Tea	Name Lola Pendande Naomi Mbandu Ja'teah Williams Kelsey Marshall Karla Erjavec Moulayna Johnson Sidi Baba Jushae Dwyer Maeva Djaldi-Tabdi Jasmyne Roberts m	F G G G	Min 21:36 18:09 33:27 35:00 37:12 13:14 14:55 21:30	FG M-A 1-4 3-6 5-8 7-14 4-10 0-2 3-5 1-7 0-1	3P M-A 0-0 0-1 1-2 5-10 1-7 0-1 0-1 0-0 0-2 0-1	M-A 4-6 0-0 4-4 0-0 3-4 0-0 4-4 0-0 4-4 0-0 0-0	OR 3 1 4 0 1 1 1 0 3 0 2	DR 6 1 4 0 6 1 5 2 0	TOT 9 2 5 4 1 7 1 8 2 2	PF 3 1 3 1 1 1 0 4 3 0	FD 5 1 3 1 2 0 2 2 0	6 6 15 19 12 0 10 2 0 0	2 0 2 3 5 1 0 2 0 15	2 3 1 1 6 1 2 0 0 0 0 1 6	2 0 1 3 1 0 2 0 0 0 0 9	BS 3 0 1 0 0 0 2 0 6	BA 0 0 0 0 0 0 0 0 1 0 1 0	0 6 10 12 -6 12 7 -6 7	2 nd 3 rd 4 th	FT% Dead FG% 3PT% FG% 3PT% FG% 3PT% FG% 3PT% FG% 3PT% FG% 3PT% FG% 3PT% FT%	7-10 Ball Rebo 7-18 1-5 2-2 4-12 2-7 1-2 6-15 2-6 5-6 7-12 2-6 5-6 7-12 2-6 5-6 7-12 2-6 5-7 8 24-57 7-24 15-18	eriod 38.99 20.09 1009 33.39 28.69 509 40.09 33.39 83.39 58.39 33.39 87.59 42.19 29.29 83.39
iggest lead 7 (1 st 2:11) 9 (4 th 1:38) Turnovers 13 21 1st[2nd]3rd 4th TOT	NO. 21 35 12 20 25 1 13 33 4 Tea	Name Lola Pendande Naomi Mbandu Ja'Leah Williams Kelsey Marshall Karla Erjavec Moulayna Johnson Sidi Baba Lashae Dwyer Maeva Djaldi-Tabdi Jasmyne Roberts m	F G G G	Min 21:36 18:09 33:27 35:00 37:12 13:14 14:55 21:30 04:57	FG M-A 1-4 3-6 5-8 7-14 4-10 0-2 3-5 1-7 0-1	3P M-A 0-0 0-1 1-2 5-10 1-7 0-1 0-1 0-0 0-2 0-1	M-A 4-6 0-0 4-4 0-0 3-4 0-0 4-4 0-0 4-4 0-0 0-0	OR 3 1 4 0 1 1 1 0 3 0 2	DR 6 1 4 0 6 1 5 2 0	TOT 9 2 5 4 1 7 1 8 2 2	PF 3 1 3 1 1 1 0 4 3 0	FD 5 1 3 1 2 0 2 2 0	6 6 15 19 12 0 10 2 0 0	2 0 2 3 5 1 0 2 0 15	2 3 1 1 6 1 2 0 0 0 0 1 6	2 0 1 3 1 0 2 0 0 0 0 9	BS 3 0 1 0 0 0 2 0 6	BA 0 0 0 0 0 0 0 0 1 0 1 0	0 6 10 12 -6 12 7 -6 7	2 nd 3 rd 4 th	FT% Dead FG% 3PT% FG% 3PT% FG% 3PT% FG% 3PT% FG% 3PT% FG% 3PT% FG% 3PT% FT%	7-10 Ball Rebo 7-18 1-5 2-2 4-12 2-7 1-2 6-15 2-6 5-6 7-12 2-6 5-6 7-12 2-6 5-6 7-12 2-6 5-7 8 24-57 7-24 15-18	eriod 38.99 20.09 1009 33.39 28.69 509 40.09 33.39 83.39 58.39 33.39 87.59 42.19 29.29 83.39
	NO 21 35 12 20 25 1 33 4 Tear Tota	Name Lola Pendande Naomi Mbandu Ja'Leah Williams Kelesy Marshal Karla Erjavo Moulayna Johnson Sidi Baba Lashae Dwyer Maeva Djaidi -Tabdi Jasmyno Roberts m TUL	FGGG	Min 21:36 18:09 33:27 35:00 37:12 13:14 14:55 21:30 04:57 MIA	FG M-A 1-4 3-6 5-8 7-14 4-10 0-2 3-5 1-7 0-1 24-57	3P M-A 0-0 0-1 1-2 5-10 1-7 0-1 0-0 0-2 0-1 7-24	M-A 4-6 0-0 4-4 0-0 3-4 0-0 4-4 0-0 4-4 0-0 0-0	OR 3 1 4 0 1 1 1 0 3 0 2 15	DR 6 1 1 4 0 6 1 5 2 0 26	TOT 9 2 5 4 1 7 1 8 2 2 41	PF 3 1 3 1 1 1 0 4 3 0 1 16	FD 5 1 3 1 2 0 2 2 0 16	6 6 15 19 12 0 10 2 0 70	2 0 2 3 5 1 0 2 0 1 5 1 0 2 0 1 5 Te	2 3 1 1 6 1 2 0 0 0 0 16	2 0 1 3 1 0 2 0 0 0 9 9	BS 3 0 1 0 0 0 2 0 Fou	BA 0 0 0 0 0 0 0 0 1 0 1 0	0 6 10 12 -6 12 7 -6 7	2 nd 3 rd 4 th	FT% Dead FG% 3PT% FG% 3PT% FG% 3PT% FG% 3PT% FG% 3PT% FG% 3PT% FG% 3PT% FT%	7-10 Ball Rebo 7-18 1-5 2-2 4-12 2-7 1-2 6-15 2-6 5-6 7-12 2-6 5-6 7-12 2-6 5-6 7-12 2-6 5-7 8 24-57 7-24 15-18	eriod 38.99 20.09 1009 33.39 28.69 509 40.09 33.39 83.39 58.39 33.39 87.59 42.19 29.29 83.39
	NO. 21 35 12 20 25 1 33 4 Teal Tota	Name Lola Pendande Naomi Mbandu Ja'Leah Williams Kelesy Marshal Karla Erjavo Moulayna Johnson Sidi Baba Lashae Dwyer Maeva Djaidi -Tabdi Jasmyno Roberts m TUL	FGGG	Min 21:36 18:09 33:27 35:00 37:12 13:14 14:55 21:30 04:57 MIA	FG M-A 1-4 3-6 5-8 7-14 4-10 0-2 3-5 1-7 0-1 24-57	3P M-A 0-0 0-1 1-2 5-10 1-7 0-1 0-2 0-1 7-24	M-A 4-6 0-0 4-4 0-0 3-4 0-0 4-4 0-0 4-4 0-0 0-0 15-18	OR 3 1 4 0 1 1 1 0 3 0 2 15	DR 6 1 4 0 6 1 5 2 0 26	TOT 9 2 5 4 1 7 1 8 2 2 41 MIA	PF 3 1 3 1 1 1 0 4 3 0 1 16	FD 5 1 3 1 2 0 2 2 0 16	6 6 15 19 12 0 10 2 0 70 70	2 0 2 3 5 1 0 2 0 1 5 1 0 2 0 1 5 Te	2 3 1 1 6 1 2 0 0 0 0 16 echr	2 0 1 3 1 0 2 0 0 0 0 9 9 nical	BS 3 0 1 0 0 0 2 0 Four oring	BA 0 0 0 0 0 0 0 0 1 0 1 0	0 6 10 12 -6 12 7 -6 7	2 nd 3 rd 4 th	FT% Dead FG% 3PT% FG% 3PT% FG% 3PT% FG% 3PT% FG% 3PT% FG% 3PT% FG% 3PT% FT%	7-10 Ball Rebo 7-18 1-5 2-2 4-12 2-7 1-2 6-15 2-6 5-6 7-12 2-6 5-6 7-12 2-6 5-6 7-12 2-6 5-7 8 24-57 7-24 15-18	eriod 38.99 20.09 1009 33.39 28.69 509 40.09 33.39 83.39 58.39 33.39 87.59 42.19 29.29 83.39

ol Roc all Box Sc Tulane at Miami (FL)

	IUL	MIA	D	T 1.11		-					
Biggest lead	7 (1 st 2:11)	e (thit ee)	Points from	TUL	MIA	Perio	od k	y Pe	riod	Sco	oring
55	(/	. (,	Turnovers	13	21	1	1st	2nd	3rd	4th	TOT
Best Scoring Run	10(2 nd 1:15)	9(3 rd 6:35)	Paint	20	24		10		40		
Lead Changes	7	,	Second Chance	22	5	TUL	16	14	18	15	63
Times Tied	6	i	Fast Breaks	6	9	MIA	47		10	23	70
Time with Lead	15:05	17:40	Bench	11	12	MIA	17		19	23	70

- BOX SCORES

NCAA	

23 Knaljah Bown F F115 3.5 0.0 0.0 1 4 5 4 2 6 1 1 1 5 0 0.0 0 1 1 1 1 5 0 1 0<		ал				_	Α	rkl	Pine Wats	e Blu co Cer 2 Worr	ff at	Mia	ami Gable	(FL)			Offic	ials: I	Katie Lu	kanich, Talisa G	Game Du Attend	me: 1:00 PM iration: 2:03 fance: 1,123 k McClenne
NO. Name Min Max Ma	ArkP	Ine Blutt - 65		Hee			FT	Br	bou	inds	Fo	uls	_				Blo	cks		Shooti	na By Pe	eriod
23 Knaljah Brown F 2115 35 0.0 0.0 1 4 5 4 2 6 1 1 5 0 0.0 0 1 4 5 4 2 6 1 1 1 5 0 0.0 0	NO.	Name		Min	M-A	M-A					-		TP	AS	то	ST			+/-			30.0%
00 Zavg Green G 2224 4.11 0.2 2.2 0 5 5 1 2 10 4 4 1 0 0 0 10 0 77 3 Sade Hudson G 28.50 4.8 0.1 56 0.2 2 2 2 0 1 7 1 0 0 4 4 0 0 0 0 77 3 Joyce Kennerson G 30.21 3.8 0.1 56 0.2 2 1 2 0 1 0 0 4 4 0 0 0 0 0 14 1 Tydeha Juhan 22.12 4.4 2.5 0 0 0 0 0 2 2 1 1 1 10 0 1 1 0 0 0 14 0 0 0 4 0 0 0 4 6 0 0 4 76 76 78 13 27 Bynan Langford 1558 3.5 0.1 1.1 0 2 2 0 0 1 0 7 1 1 0 0 1 1 0 0 0 4 0 0 0 6 6 25 Kala Water 21.2 2.4 0 0 0 0 0 0 0 0 0 0 0 0 1 0 1 0 0 0 0	23	NO. Name Min M-A M-A M-A OF DI PF DI BS BA 23 Khadijah Brown F 21:15 3-5 0-0 0-0 1 4 5 4 2 6 1 1 1 5 0															-1	3PT%	1-4	25.0%		
00 Zagy Green G G 3224 4.11 0.2 2.2 0 5 5 1 2 10 4 4 1 0 0 0 10 0 77 3 Joyce Kennerson G 3021 4.8 0.3 6.7 1 2 2 2 0 1 2 1 2 2 0 0 0 0 77 3 Joyce Kennerson G 3021 4.8 0.3 6.7 1 2 2 3 3 6 12 1 5 2 0 0 0 .44 9 F% 0.4 11 0 0 0 1 1 0 0 0 1 4 0 0 0 0 0 0 0 0	54 Maya Peat C 12:42 1-3 0-0 0-0 2 1 3 4 0 2 0 2 0 0 1															-12	FT%	8-9	88.9%			
2 Sade Hudson G G 0 <td< td=""><td></td><td></td><td>G</td><td>32:24</td><td>4-11</td><td>0-2</td><td>2-2</td><td>0</td><td>5</td><td>5</td><td>1</td><td>2</td><td>10</td><td>4</td><td>4</td><td>1</td><td>0</td><td>0</td><td>-10</td><td>and FG%</td><td>5-14</td><td>35.7%</td></td<>			G	32:24	4-11	0-2	2-2	0	5	5	1	2	10	4	4	1	0	0	-10	and FG%	5-14	35.7%
1 1 1 1 1 0 0 1 1 0 0 1 1 0 0 1 1 0 0 1 1 0 0 1 1 0 0 1 1 0 0 1 1 0 0 1 1 0 0 1 1 0 0 1 1 0 0 1 1 0 0 1 1 0 0 0 1 0 0 0 1 0	2	Sade Hudson	G	28:50	4-8	0-1	5-6	0	2	2	2	9	13	2	2	0	0	0	-7	3PT%	0-4	0.0%
5 Sinkinan Rachel 09:17 0.1 0.0 0 <td>3</td> <td>Jovce Kennerson</td> <td>G</td> <td>30:21</td> <td>3-8</td> <td>0-3</td> <td>6-7</td> <td>1</td> <td>2</td> <td>3</td> <td>3</td> <td>6</td> <td>12</td> <td>1</td> <td>5</td> <td>2</td> <td>0</td> <td>0</td> <td>-14</td> <td>FT%</td> <td>1-1</td> <td>100%</td>	3	Jovce Kennerson	G	30:21	3-8	0-3	6-7	1	2	3	3	6	12	1	5	2	0	0	-14	FT%	1-1	100%
5 Shekman Rachel 09:17 0-1 0-0 0-0 0 </td <td>1</td> <td>Tveisha Juhan</td> <td></td> <td>22:12</td> <td>4-9</td> <td>2-5</td> <td>0-0</td> <td>0</td> <td>2</td> <td>2</td> <td>1</td> <td>1</td> <td>10</td> <td>0</td> <td>1</td> <td>1</td> <td>0</td> <td>0</td> <td>-12</td> <td>ard EG%</td> <td>10-17</td> <td>58.8%</td>	1	Tveisha Juhan		22:12	4-9	2-5	0-0	0	2	2	1	1	10	0	1	1	0	0	-12	ard EG%	10-17	58.8%
24 Bryan Largford 1558 35 0.1 1.1 0 2 2 0 1 1 0 <td>5</td> <td></td> <td></td> <td>09:17</td> <td>0-1</td> <td>0-0</td> <td>0-0</td> <td>0</td> <td>0</td> <td>0</td> <td>0</td> <td>0</td> <td>0</td> <td>0</td> <td>4</td> <td>0</td> <td>0</td> <td>0</td> <td>-6</td> <td>0</td> <td></td> <td>33.3%</td>	5			09:17	0-1	0-0	0-0	0	0	0	0	0	0	0	4	0	0	0	-6	0		33.3%
25 Kala Walker 2102 24 0.1 1 0 3 3 0 1 5 2 1 1 0 0 6 6 4 9 9 1 0 3 3 0 1 5 2 1 1 0 0 6 6 6 4 6 0	24	Bryana Lanoford		15:58	3-5	0-1	1-1	0	2	2	0	1	7	1	0	1	0	0	2			0%
32 Stephanie Okowi 02.38 0.0 0.0 0<	25	Kaila Walker		21:02	2-4	0-1	1-1	0	3	3	0	1	5	2	1	1	0	0	-6			42.9%
20 Tiniya Guevara 01.11 0-1 0-1 0-0 0<	32	Stephanie Okowi		02:38	0-0	0-0	0-0	0	0	0	1	0	0	0	0	0	0	0	0			0.0%
4 Kourthey Rittenberry 00.07 0-0 0-0 0-0 0	20	Timiya Guevara		01:11	0-1	0-1	0-0	0	0	0	0	0	0	0	0	0	0	0	2			85.7%
40 Morgan Christian 02:03 0	4	Kourtney Rittenberry		00:07	0-0	0-0	0-0	0	0	0	0	0	0	0	0	0	0	0	-1			43.6%
Team I 0 1 0 1 1 0 1 1 Totals I 1	40	Morgan Christian		02:03	0-0	0-0	0-0	0	0	0	0	0	0	0	0	0	0	0	0			14.3%
Totals 24-55 2-14 15-17 5 2 26 16 22 65 11 21 7 5 1 -13 Dead Ball Rebour Miami (FL)-78 Record: 6-3 FT Rebourds Routing Product FU AS TO ST Blocks +1 -13 -13 -14	Tean	n						1	0	1			0		1							88.2%
Technical Fouls: XONE Miami (FL)-78 Record: 6-3 Total FC Rebord: 5 State State<	Tota	ls	_		24-55	2-14	15-17	5	21	26	16	22	65	11	21	7	5	1	-13		Roll Robe	
No. Name Min FG 3P FT Rebounds Fouls TP AS To ST Blocks Shoting By Period 21 Lola Pendande F 14:40 5-7 0-0 1-1 3 2 5 4 1 11 1 2 0 0 2 5 35 Naomi Mbandu F 28:29 4-9 0:2 1-1 1 4 9 3 2 0 1 17 7 16 0 1 17 2 5 2 1 1 1 1 1 1 7 1 6 1 1 7 1 6 1 1 7 1 6 1 1 7 1 6 1 1 7 1 6 1 1 7 1 0 1 1 3 3 1 6 0 1 1 1	61 anns	(51) 70		Dec										Т	echn	ical	Fou	s::N	ONE			
NO. Name Min is.a	mann	I (FL) - 70		nec			ET	Po	hou	ndo	Ea	ulo					Pla	oko		Shooti		ariad
35 Naomi Mbandu F 28:29 49 0.2 1.1 1 3 4 1 4 9 3 3 2 0 1 16 PT% 4.5 12 Jatuah Williams G 30.54 7.11 0.2 1.0 1 3 4 1 4 9 3 3 2 0 1 16 0 1 17 4.6 0.1 1 1.6 0 1 16 0 1 16 0 1 16 0 1 10 0 0 1 10 1 1 0 1 1 0 0 1 1 0 0 1	NO.	Name		Min									тр	AS	то	ST			+/-			47.4%
12 Jalzah Wiliams G 30.54 7.11 0.2 0.0 3 2 5 2 1.4 7 1 6 0 1 0 9876% 9.7 20 Kalsey Marshall G 2324 6.12 4.10 3 2 5 2 2 1.4 7 1 0 0 9 977% 2.9 25 Kalsey Marshall G 2247 4.0 3 3 3 3 1 6 5 0 1 0 0 97% 2.9 25 Kalsey Marshall Obrson Sidi 1057 0.2 0.2 0 1 1 0 0 1 1 4 1 1 1 0 0 0 1 3 97% 1.2 97% 2.2 3 3 1 1 1 0 0 1 1 0 0 1 1 0 0 0 0 0 0 0 0 0 0 0 0	21	Lola Pendande	F	14:40	5-7	0-0	1-1	3	2	5	4	1	11	1	2	0	0	2	5	3PT%	1-8	12.5%
20 Kelsey Marshall G 32:34 6-12 4-10 3-4 1 4 5 1 2 19 0 4 1 0 0 9 gr756 2.9 25 Kafla Erjavac G 24:49 2-7 0.2 2.2 0 3 3 1 6 5 0 1 0 0 9 FT% 2.9 25 Kafla Erjavac G 24:49 2.7 0.2 2.2 0 3 3 1 6 5 0 1 0 0 0 1 FT% 2.2 15 Cashae Mover 22:07 3.6 1.3 1.4 2 3 5 4 8 1 0 0 0 1 1 0 0 0 1 1 0 0 0 1 1 0 0 0 2 2 4 1 1 1 0 0 2 4 1 3 2 0 0 0 <	35	Naomi Mbandu	F	28:29	4-9	0-2	1-1	1	3	4	1	4	9	3	3	2	0	1	18	FT%	4-5	80%
20 Keys Marshall G 32:34 6-12 4-10 3:4 1 4 5 1 2 19 0 4 1 0 0 9 97% 2.2 25 Karla Erjavec G 24:49 2.7 0.2 2.2 2.0 3 3 1 6 5 0 1 0 0 9 PT% 2.2 13 Lashabe Dwyer G 2.449 2.7 0.2 2.2 2.0 3 5 4 2 8 2 2 0 0 1 1 0 0 0 1 1 9 76% 10.17 1 Multitym Johnson Sidi 10:57 0.3 0.2 0 0 1 1 0 0 0 2 9 1 1 1 0 0 0 2 9 0 0 1 1 0 0 2 1 1 1 1 1 0 3 9 0 0 5 3 <td>12</td> <td>Ja'Leah Williams</td> <td>G</td> <td>30:54</td> <td>7-11</td> <td>0-2</td> <td>0-0</td> <td>3</td> <td>2</td> <td>5</td> <td>2</td> <td>2</td> <td>14</td> <td>7</td> <td>1</td> <td>6</td> <td>0</td> <td>1</td> <td>17</td> <td>2nd FG%</td> <td>8-17</td> <td>47.1%</td>	12	Ja'Leah Williams	G	30:54	7-11	0-2	0-0	3	2	5	2	2	14	7	1	6	0	1	17	2nd FG%	8-17	47.1%
25 Karla Erjavac G 24:49 27 0.2 2.2 0 3 3 1 6 5 0 1 0 1 4 17 1.4 2.8 3 3 1 6 5 0 1 0 1 1 10.7 1.4 2.8 2 2 0 0 1 1 10.7 1.4 2.8 2 2 0 0 1 1 10.7 1.4 2.8 2 2 0 0 1 1 1.0 1 1 1.0 1 1 0 0 0 0 2.2 2.0 0 1 1 1.0 0 0 0 2.2 1.0 1 1 0 1 1 1.0 1 1 1.0 1 1 0 1 1 1.0 1 1 0 1.0 1.1 1.0 1.1 1.0 1.1 1.0 1.1 1.0 1.1 1.0 1.1 1.0 1.1 1.0 1.1	20	Kelsev Marshall	G	32:34	6-12	4-10	3-4	1	4	5	1	2	19	0	4	1	0	0	9	3PT%	2-9	22.2%
13 Lashap Dwyer 22:07 3-6 1.3 1.4 2 3 5 4 2 8 2 2 0 0 0 1 1 1 1 1 0 0 0 1 1 1 1 0 0 0 1 1 1 0 0 0 1 1 0 0 0 1 2 3 5 4 2 8 2 2 0 0 0 1 1 0 0 0 1 1 0 0 0 1 1 0 0 0 1 1 0 1 1 0 1 1 0 1 0 1 1 0 1 1 0 1 1 0 1 1 0 1 1 0 1 1 0 1 1 0 1 1 0 1 1 0 1 1 0 1 1 0 1 1 1 1 <td>25</td> <td>Karla Eriavec</td> <td>G</td> <td>24:49</td> <td>2-7</td> <td>0-2</td> <td>2-2</td> <td>0</td> <td>3</td> <td>3</td> <td>3</td> <td>1</td> <td>6</td> <td>5</td> <td>0</td> <td>1</td> <td>0</td> <td>1</td> <td>4</td> <td></td> <td>2-5</td> <td>40%</td>	25	Karla Eriavec	G	24:49	2-7	0-2	2-2	0	3	3	3	1	6	5	0	1	0	1	4		2-5	40%
1 Multipura Johnson Sidi 10:57 0:3 0.2 0.0 1 1 0 0 1 0 0 1 0 0 0 2 3PT% 2 33 Maava Djadi-Tabdi 21:46 36 0:0 1:4 0 6 6 2 4 7 1 0 1 0 6 5:3 42 Jasmyro Roberts 10:10 2.5 0 1 1 2 2 4 7 1 0 0 0 5 3PT% 1:2 2 4 1 1 1 0 13 0 0 5 3PT% 1:4 1	13			22:07	3-6	1-3	1-4	2	3	5	4	2	8	2	2	0	0	0	11	ard EG%	10-17	58.8%
33 Mayava Djaki ⁻¹ rabok 214/6 3/6 0/0 1/4 0 6 6 2 4 7 1 0 1 1 0 1 0 1 0 1 0 1 0 1 0 1 0 1 0 1 0 1 0 1 0 1 0 1 0 1 0 1 0 1 0 1 0 1 0 1 1 0 1 1 0 1 0 1 1 0 1 0 1 0 1 0 1 0 1 0 1 0 1 1 0 1 0 1 0 1 0 1 1 0 1 0 1 0 1 0 1 1 0 1 1 0 1 0 1 0 1 1 0 1 1 1 1 1 1 1 1 1 1 1 1	1	Moulayna Johnson Sidi		10:57	0-3	0-2	0-0	0	1	1	1	0	0	0	1	0	0	0	-2	3PT%	1-2	50.0%
4 Jasmyne Roberts 10:10 2.5 0.1 0.0 1 1 2 0 4 1 3 2 0 0 5 22 Chiso Okafor 03:34 0.0 0.0 <	33	Maeva Dialdi-Tabdi		21:46	3-6	0-0	1-4	0	6	6	2	4	7	1	0	1	1	0	13			100%
22 Chiso Okator 03:34 0-0 0-0 0 0 0 2 0 0 3 0 0 -5 Team 4 1 5 0 0 0 13 15 13 Totals 32-66 5-22 9-16 15 26 41 12 16 78 20 13 1 5 13 Okator 32-66 5-22 9-16 15 26 41 22 16 78 20 13 1 5 13 Charles 32-66 5-22 9-16 15 26 41 22 16 78 20 13 1 5 13 Charles Charles Charles Other Scattering PT% 91% Charles Charles PT% Scattering														1			0			4 th FG%	5-13	38.5%
Totals 32-66 5-22 9-16 15 26 41 22 16 78 201 19 13 1 5 13 Totals 32-66 5-22 9-16 15 26 41 22 16 78 201 19 13 1 5 13 397% 5-22 Technical Fouls::NONE	22				0-0	0-0	0-0	0	0	0		0	0	0			0	Ő		3PT%	1-3	33.3%
Totals 32:66 5:22 9:16 15 26 41 22:16 78 20 19 13 1 5 13 3PT% 5:22 Technical Fouls::NONE FT% 9:16	Tean	n	-					4	1	5			0		0			-				25%
3P1% 5-22 Technical Fouls::NONE FT% 9-16	Tota	s			32-66	5-22	9-16	15	26	41	22	16	78	20	19	13	1	5	13			48.5%
		-		_			. 10										Eoul	-				22.7%
Dead Ball Rebour																	FOU	13.IN	UNE.	ET%	9-16	56.3%
APB MIA Points from APB MIA Device by Bering Service																						

	APB	MIA	Points from	ADR	MIA	D .		-		•	
Biggest lead	o (451 4 0 0 0)	23 (3 rd 1:28)				Peri	oa p	ру Ре	rioa	SCO	oring
Biggest leau	0 (1** 10:00)	23 (3** 1:28)	Turnovers	18	19		1st	2nd	3rd	4th	TOT
Best Scoring Run	11(4 th 8:31)	10(2 nd 1:26)	Paint	28	42	APB					
Lead Changes		0	Second Chance	2	16	APB	15	11	21	18	65
Times Tied		0	Fast Breaks	25	20	міа	00	20	00	10	70
Time with Lead	00:00	39:09	Bench	22	19	MIA	23	20	23	12	/0





KENZA SALGUES Jr. | G | 5-9 MONTPELLIER, FRANCE (INSEP)



MOULAYNA JOHNSON SIDI BABA Jr. | G/F | 6-1 STOCKHOLM, SWEDEN (Solna Gymnasium)



DESTINY HARDEN R-Sr. | F | 6-0 CHICAGO, ILL. (West Virginia/Morgan Park)



JASMYNE ROBERTS Fr. | G | 5-10 JACKSONVILLE, FLA. (Bishop Kenny)



MYKEA GRAY Sr. | G | 5-4 UPPER MARLBORO, MD. (National Christian Academy)



JA'LEAH WILLIAMS Fr. | G | 5-9 POMPANO BEACH, FLA. (Blanche Ely)



LASHAE DWYER Fr. | G | 5-6 TORONTO, CANADA (The Webb School)



KELSEY MARSHALL Gr. | G | 5-9 DAVIE, FLA. (Miami Country Day)



LOLA PENDANDE Jr. | F | 6-4 ALMERIA, SPAIN (Utah/Ribet Academy)



CHISO OKAFOR Fr. | F | 6-1 MATARÓ, SPAIN (IES Llavaneres)



PAULA FRAILE RUIZ So. | F | 6-4 BARCELONA SPAIN (Segle XXI)



KARLA ERJAVEC Sr. | G | 5-10 ZAGREB, CROATIA (Wyoming/Sport Gymnasium)



MAEVA DJALDI-TABDI Gr. | F | 6-4 PARIS, FRANCE (Syracuse/Jean Moulin)



NAOMI MBANDU Sr. | F | 6-2 AMIENS, FRANCE (Gulf Coast State/Marcelin Berthelot)



KATIE MEIER HEAD COACH 17TH SEASON



FITZROY ANTHONY ASSISTANT HEAD COACH SEVENTH SEASON



BETH DUNKENBERGER ASSISTANT COACH FIRST SEASON



SHENISE JOHNSON ASSISTANT COACH FIRST SEASON

— BROADCAST SHEET –

— BRUADÇASI	SHEET		
0	KENZA SALGUES Jr. G 5-9 MONTPELLIER, FRANCE MAJOR: Sports Administration	CP-CS PPG RPG APG MPG 2021-22 - - - - - - - - - Represented France at FIBA U18 European Champions • Nissed most of 2020-21 after rehabbing from offseason • Represented France at FIBA U18 European Champions • Played against Moulayna Sidi Baba at the FIBA U16 European Champions CAREER 29-0 1.3 0.4 0.3 7.5 • Oddfather is Chicago Sky Head Coach James Wade	hip
1	Jr. F 6-1 STOCKHOLM, SWEDEN MAJOR: Business Technology	GP.cs PPG APG MPG 2021-22 9-0 2.0 4.0 0.4 16.4 CAREER 53-9 2.8 3.0 0.6 17.2	3/21) st North Florida
3	DESTINY HARDEN R-Sr. F 6-0 CHICAGO, ILL. MAJOR: Criminology	CAREER 82.36 5.4 3.3 0.7 14.9	s, 4.5 rebounds, 60.0 FG
4	JASMYNE ROBERTS Fr. G 5-10 JACKSONVILLE, FLA. MAJOR: Broadcast Journalism	CAREER 7-0 0.9 1.1 0.3 5.9	e Year twice Athlete of the Year unds at Bishop Kenny
5	MYKEA GRAY Sr. G 5-4 UPPER MARLBORO, MD. MAJOR: Criminology	GP-OS PPG RPG APG MPG 2021-22 7-5 6.0 2.7 2.3 21.0 CAREER 103-101 11.9 2.1 2.5 27.2 Value 4.5 27.2 2.5 27.2	injury vs. BC (11/12) elined her in 2020-21
12	JA'LEAH WILLIAMS Fr. G 5-9 POMPANO BEACH, FLA. MAJOR: Sports Administration	GP-GS PPG RPG MPG 2021-22 9-4 6.2 3.4 1.9 23.8 CAREER 9-4 6.2 3.4 1.9 23.8 CAREER 9-4 6.2 3.4 1.9 23.8	ame (2.6) er of the Year (2019) years straight
13 🧝	LASHAE DWYER Fr. G 5-6 TORONTO, CANADA MAJOR: Business Marketing	GP-GS PPG RPG APG MPG 2021-22 9-0 5.1 2.3 0.8 14.8 CAREER 9-0 5.1 2.3 0.8 14.8 Named the 2020-21 Tennessee Gatorade Player of the V-Helped The Webb School to the Division II-Class A State No. 79 overall player in the class of 2021 according to ex- Named a BioSteel All Canadian Basketball Games nominication	Year Championship title spnW HoopGurlz
20 🔊	KELSEY MARSHALL Gr. G 5-9 DAVIE, FLA. MAJOR: Sports Administration	CAREER 125-77 10.0 2.4 1.9 24.7	per game areer points teams
21	LOLA PENDANDE Jr. F 6-4 ALMERÍA, SPAIN MAJOR: Polítical Science	GP-GS PPG RPG MPG 2021-22 9-9 7.8 5.4 0.8 202 CAREER 61-47 8.2 5.2 0.8 20.0	AC-12 in total blocks r of the Year in 2018
22	CHISO OKAFOR Fr. F 6-1 MATARÓ, SPAIN MAJOR: Communication	GP-OS PPG RPG APG MPG 2021-22 7-0 0.4 0.9 0.1 3.7 CAREER 7-0 0.4 0.9 0.1 3.7	es
23 🔊	PAULA FRAILE RUIZ So. F 6-4 BARCELONA, SPAIN MAJOR: International Studies	GP-OS PPC RPG APG MPC 2021-22 -	onship - Division B 6 Women's Europe-
25 🔊	KARLA ERJAVEC Sr. G 5-10 ZAGREB, CROATIA MAJOR: Exercise Physiology	GP-GS PPC RPG APG MPC 2021-22 9-9 8.0 2.8 2.3 28.8 CAREER 82-67 7.1 2.5 3.0 27.8	s played Croatia
33 👰	MAEVA DJALDI-TABDI Gr. F 6-4 <i>PARIS, FRANCE</i> MAJOR: Liberal Arts	CP-CS PPC RPG MPC 2021-22 9-0 6.1 3.9 0.6 16.7 CAREER 98-2 7.4 3.7 0.5 16.5	Tournament the season eason
35	NAOMI MBANDU Sr. F 6-2 AMIENS, FRANCE MAJOR: Sports Administration	CP-CS PPC RPG MPC 2021-22 9-9 5.4 4.4 1.6 23.5 CAREER 31-25 7.3 4.8 1.6 25.4	ouisville in 2020-21 npionship in 2019 ean Championship

ROBERT MORRIS • GAME 10 35