ZOZI-ZZ SCHEDULE

Record: 6-2 AP: 8/COACHES: 8

Tues, Nov. 9	LONGWOOD	B1G+	W, 97-67
Fri, Nov. 12	VILLANOVA	B1G+	W, 88-67
Sun, Nov. 14	at James Madison	FloSports	W, 81-45
Tues, Nov. 16	MOUNT ST. MARY'S	B1G+	W, 98-57
Thurs, Nov. 19	UNC WILMINGTON	B1G+	W, 108-66
Sun, Nov. 21	#6 BAYLOR	Big Ten Network	W, 79-76

Baha Mar Hoops Pink Flamingo Championship - Nassau, BahamasThurs, Nov. 25vs. #5 NC StateFloHoopsL, 78-60Sat, Nov. 27vs. #7 StanfordFloHoopsL, 86-68

Big Ten/ACC Challenge - College Park, Md.

	g .c.,,	oonege . ann, mar	
Thurs, Dec. 2	MIAMI	Big Ten Network	8:00
Sun, Dec. 5	at Rutgers*	Big Ten Network	2:00
Wed, Dec. 8	PURDUE*	B1G+	7:00
Sun, Dec. 12	at #1 South Carolina	ESPN	3:00
Tues, Dec. 21	at Coppin State	CSUlive.com	11:00
Thurs, Dec. 30	at Illinois*	B1G+	8:00
Sun, Jan. 2	at #6 Indiana*	ESPN2	3:00
Thurs, Jan. 6	PENN STATE*	Big Ten Network	6:00
Sun, Jan. 9	at Minnesota*	B1G+	3:00
Sun, Jan. 16	#12 MICHIGAN*	ESPN2	5:00
Thurs, Jan. 20	at #18 Ohio State*	Big Ten Network	6:00
Sun, Jan. 23	NORTHWESTERN*	B1G+	1:00
Thurs, Jan. 27	RUTGERS*	B1G+	7:00
Sun, Jan. 30	at Penn State*	B1G+	2:00
Thurs, Feb. 3	at Michigan State*	Big Ten Network	6:00
Sun, Feb. 6	NEBRASKA*	B1G+	1:00
Wed, Feb. 9	WISCONSIN*	B1G+	6:00
Mon, Feb. 14	at #9 lowa*	ESPN2	9:00
Thurs, Feb. 17	#18 OHIO STATE*	Big Ten Network	8:00
Sun, Feb. 20	at #12 Michigan*	Big Ten Network	3:00
Fri, Feb. 25	#6 INDIANA*	Big Ten Network	TBA

Big Ten Tournament (Indianapolis, Ind.)			
NCAA First and Second Rounds (TBA)			
NCAA Regionals (TBA)			
NCAA Final Four (Minneapolis, Minn.)			
*-B1G game • All times eastern			

MEDIA RELATIONS

Associate Director:	Rose DiPaula (Maryland '09)
Office	301-314-7063
Cell	443-417-5266
Email	rdipaula@umd.edu
Secondary Contact:	Josh Schmidt (Maryland '18)
Cell	301-467-9446
Email	jschmid6@umd.edu
Website	www.umterps.com
Facebook	facebook.com/MarylandWBB
Twitter	@TerpsWBB
Instagram	@TerpsWBB



#8/8 MARYLAND VS.



Thursday, December 2, 2021 • 8:00 p.m. ET Game #9 • Home Game #6 XFINITY Center • College Park, MD Big Ten Network

STORYLINES

- No. 8/8 Maryland (6-2) will host Miami (4-2) Thursday at 8 p.m. in the Big Ten/ACC Challenge. The Terrapins are 11-2 all-time in the Challenge, winning four of their last five matchups in the event.
- The Terrapins fell to No. 7 Stanford, 86-68, Saturday in the Baha Mar Hoops Pink Flamingo Championship in the Bahamas. Ashley Owusu scored 30 points, 22 in the second half, and went 11-11 from the foul line to lead the Terps. Maryland won the second half, 44-40 but fell short after missing five players.
- Maryland is 11-5 all-time vs. Miami and 3-2 vs. the Hurricanes at the XFINITY Center. Most recently, the Terps won 79-71 in Coral Gables on Nov. 26, 2017. Maryland has won three straight in the series, dating back to Jan. 10, 2013.
- · Maryland is ranked No. 8 in the AP Top 25 released Nov. 29.
- The Terps were picked to win the Big Ten by the league's head coaches and media panel. Ashley Owusu and Diamond Miller were both named to the 10-player Preseason All-Big Ten Team.
- The 2021-22 Terrapins return all five starters from last year's Big Ten championship squad. The Terps also return 10 of 11 letterwinners and 93 percent of their scoring from last year's team that led the nation in scoring (90.8)
- Four Terps were named to watch lists for national player of the year for their respective positions. Owusu was named to the Nancy Lieberman Award Watch List (point guard), Miller and Katie Benzan were named to the Ann Meyers Drysdale Award Watch List (shooting guard) and Chloe Bibby was named to the Cheryl Miller Award Watch List (small forward).
- Maryland led the nation in scoring with 90.8 points per game and in assist/turnover ratio (1.69). The Terrapins were No. 2 in the NCAA in three-point percentage (40.0%0) and were third in the country in field goal percentage (49.5%). In 2020-21, the Terrapins set program records in free throw percentage (79.0%) and in assists (20.0).
- Head coach Brenda Frese was named National Coach of the Year by the AP, The Athletic and ESPN at the end of the 2020-21 season. Ashley Owusu won the 2021 Ann Meyers Drysdale Award. Owusu and Katie Benzan earned AP All-America honors.

	ZOZI-ZZ TERRAPINS							
No.	Player	Pos	Ht	Yr	Hometown	PPG	RPG	Other
0	Shyanne Sellers	G	6-2	Fr.	Aurora, Ohio	11.0	4.1	Big Ten Freshman of the Week (11/22)
_ 1	Diamond Miller	G	6-3	Jr.	Somerset, N.J.	2.5	2.5	Named to All-Big Ten First Team
2	Mimi Collins	F	6-3	R-Jr.	Slidell, La.	12.8	7.4	Earned All-Big Ten Honorable Mention
3	Channise Lewis	G	5-8	R-Sr	Miami, Fla.	-	-	Named to Lieberman Award Watch List in 2019
10	Angel Reese	F/G	6-3	So.	Baltimore, Md.	18.0	10.4	Named to All-Big Ten Freshman Team
11	Katie Benzan	G	5-6	Gr.	Wellesley, Mass.	13.4	4.8*	Led the country with 3FG% (50.0%)
13	Faith Masonius	G/F	6-1	Jr.	Spring Lake, N.J.	5.7	7.7	Averaged 20.4 pts, 11.5 rebs, 4.0 asts as a senior
14	Taisiya Kozlova	G	6-1	So.	Moscow, Russia	1.1	1.4	13 points, 2 rebs, 2.3 steals in first year in US
15	Ashley Owusu	G	6-0	Jr.	Woodbridge, Va.	17.9	4.3*	2021 Ann Meyers Drysdale Award winner
21	Emma Chardon	F	6-2	Fr.	Geneva. Switzerlan	d 1.6	0.7	Made Swiss National Team at age 15
55	Chloe Bibby	F/G	6-1	Gr.	Warracknabeal, Au	s. 11.6	6.3	Reached 1,000 career points on 11/12
						*;	assists į	per game



► 2021-22SEASON OUTLOOK

COLLEGE PARK, Md. - Returning 10 of 11 letterwinners and all five starters from a team that led the nation in scoring, expectations and excitement are high in College Park for the 2021-22 Terrapins. The Terps are ranked No. 4 in the Associated Press preseason poll and No. 5 in the USA Today Coaches Poll. They were picked to win the Big Ten by both the league's head coaches and media panel.

The Terrapins return 93 percent of their scoring from last year's team that led the country and set a program record with 90.8 points per game. They return players that averaged 84 of the 91 points per game. The Terps also led the nation in assist/turnover ratio (1.69).

"Obviously, there is a lot to look forward to this upcoming season," head coach Brenda Frese said at the team's media day. "You start with the polls of preseason, being the 4th-ranked team in the country. And you know I think it's extremely special when you talk about it starting with all three of our seniors choosing to come back and take that additional year with us.

"We return Katie Benzan, the No. 1 3-point shooter in the country last year at 50 percent. You talk about Chloe Bibby and her experience throughout the NCAA Tournament and post season, as well as her leadership. To me, that's something that has really stood out here in our first couple of weeks of practice. And lastly, the return of Channise Lewis through all the injuries and knee injuries that she has had to

be able to finally have her return to the court is something that we're really really looking forward to."

Last year's NCAA Tournament appearance was the first NCAA Tournament experience for all but just two of the 12 players on the roster. The experience, though disappointing with an early exit, is extremely valuable.

"I think for us being able to have the experience of our underclassmen, now having an NCAA Tournament under their belts, going through a season like no other last year, bodes well for this team in the upcoming year," Frese said. "When you talk about returning 93 percent of your scoring at 91 points per game, first in assist turnover ratio last season and returning all five of your starters, six who average in double figures. Our job as a coaching staff is you know to be able to put this team and these players in great positions to be successful."

Complete The MI22ION

Every off-season, the Terrapin coaching staff meets to discuss the upcoming season. One topic on the agenda is a team theme for each year's group. This year's theme is, "Complete the MI22ION."

"We wanted to set out big picture goal early," Frese said. "We truly believe this group has a chance to do some really special things, especially in the postseason, which will be in 2022, which is where the

	2021-22 I	MARYLAN	ND W	OME	N'S BASKETBALL ROSTER		
No.	Player	Pos.	CI.	Ht.	Hometown/High School		
0	Shyanne Sellers	G	Fr.	6-2	Aurora, Ohio/Aurora		
1	Diamond Miller	G	Jr.	6-3	Somerset, N.J./Franklin		
2	Mimi Collins	F	R-Jr.	6-3	Slidell, La./Paul VI (Tennessee)		
3	Channise Lewis	G	R-Sr.	5-8	Miami, Fla./Miami Country Day		
10	Angel Reese	F/G	So.	6-3	Baltimore, Md./St. Frances Academy		
11	Katie Benzan	G	Gr.	5-6	Wellesley, Mass./Noble and Greenough School		
					(Harvard)		
13	Faith Masonius	G/F	Jr.	6-1	Belmar, N.J./Manasquan		
14	Taisiya Kozlova	G	So.	6-1	Moscow, Russia/Elevation Prep Academy		
15	Ashley Owusu	G	Jr.	6-0	Woodbridge, Va./Paul VI		
21	Emma Chardon	F	Fr.	6-2	Geneva, Switzerland/ CEC André Chavanne		
55	Chloe Bibby	F/G	Gr.	6-1	Warracknabeal, Australia/Rowville Secondary		
					(Mississippi State)		
	Zoe Young Stude	ent Assistant	R-So.	5-10	Des Moines, Iowa/West Des Moines Valley		
	Brenda Frese Karen Blair Kaitlynn Fratz Lindsey Spann	Associate Ho Assistant Co	ead Coad ach - 4t	ch - 4th Y h Year (Ca	ona '93)575-163 in 23 seasons overall fear (SMU '99) al U '15) fenn State '17)		
	Ryland Adkins Jessica Imhof	Director of B	asketba couting	ll Operati and Play	ons - 1st Year (Maryland '16) er Development - 2nd Year (TCNJ '12)		
	Joe Glowacki Sarah Myers		Director of Video- 6th Year (Maryland '16) Director of Recruiting Operations - 1st Year (Maryland '19)				
	Megan Rogers		Assistant A.D Sports Medicine -10th Year (SUNY Cortland '03)				
	Keith Pough				all Performance - 4th Year (Howard '13)		
	Rose DiPaula	Associate Di	rector o	f Media R	telations - 12th Year (Maryland '09)		
	Miranda Matias	Academic Co	ounselor	- 1st Ye	ar		
	Jen Elkonoh		Coordinator - 18th Year (York College)				
	Jim Knight	Equipment N	/lanager				

QUICK FACTS
Location: College Park, Md.
Conference: Big Ten
Enrollment: 40,521
Founded: 1856
Colors: Red, White, Black, Gold
Nickname: Terrapins, Terps
Arena (Capacity): XFINITY Center (17,950)
President: Dr. Darryll Pines
Athletics Director: Damon Evans (Georgia '92)
2020-21 Overall Record: 26-3
2020-21 Conference Record: 17-1 (1st)

BASKETBALL HISTORY

First Year of Basketball: 1971-72 (51st season)

Overall Record: 1,061-435 (.709)

Big Ten Record: 109-13 (.893)

NCAA Tournament Appearances/Last: 28/2021

National Championships: 1 (2006)

Final Fours: 5 NCAA - 1982, 1989, 2006, 2014, 2015; 1 AIAW - 1978

Elite Eights: 10 NCAA - 1982, 1988, 1989, 1992, 2006, 2008, 2009, 2012, 2014, 2015; 4 AIAW - 1978, 1979, 1980, 1981

Sweet Sixteens: 14 NCAA - 1982, 1983, 1988, 1989, 1992, 2006, 2008, 2009, 2012, 2013, 2014, 2015, 2017, 2021; 4 AIAW - 1978, 1979, 1980, 1981

Conference Tourney Championships: 14 (1978, 1979, 1981, 1982, 1983, 1986, 1988, 1989, 2009, 2012, 2015, 2016, 2017, 2020, 2021)

Conference Reg. Season Championships: 9 (1979, 1989, 2009, 2015, 2016, 2017, 2019, 2020, 2021)

Played in the ACC from 1978-2014; Big Ten from 2015-pres.

PRONUNCIATION GUIDE

0	SHYANNE Sellers	SHY-anne
3	CHANNISE Lewis	sha-NEESE
11	Katie BENZAN	BEN-zin
12	ZOE YOUNG	ZOH-ee
13	Faith MASONIUS	ma-SOWN-us
14	TAISIYA KOZLOVA	ty-EE-see-yah koz-LOW-vah
15	Ashley OWUSU	oh-W00-soo
21	Emma CHARDON	shar-DOHN
	Brenda FRESE	FREEZE
	Kaitlynn FRATZ	FRAHT-zz
	Keith POUGH	PEW



2s come in. I think talking about our goals only helps prepare us for the road ahead. This is also about keeping our eyes on that mission. There are tons of steps along the way to a big goal like we have, but how do they help us get to that destination? That's what we are focused on."

Toughest Schedule in the Country

The Terrapins will play one of the toughest schedules in the country, playing six of the other nine teams in the AP Preseason top 10, including No. 1 South Carolina, No. 3 Stanford, No. 5 NC State, No 7 Baylor, No. 8 Indiana, No. 9 Iowa, as well as No. 11 Michigan and No. 17 Ohio State in league play. The tough schedule was no accident - the scheduling was intentional to see where the Terps are throughout the season.

"One thing about this team that I can say separates a lot of teams is just their competitiveness," Frese said. "If you do take an early loss, just having that perspective, but as the ultimate competitors that they are, you know they're going to want to fix it. I think that's where we're at as a staff is we don't want to be surprised in March. We want to know in November, December and then as we're going to conference play to find all the strengths we have and then be able to to make sure we fix the weaknesses to prepare us for postseason."

Back to a Sense of Normalcy

The experience of playing during a pandemic was quite an extraordinary one. The Terrapins were Covid-tested nearly every day from November thru March. They ate many meals alone in hotel rooms. They wore masks on the bench and played without friends, family and fans in the stands.

Because of the Covid restrictions, the Terrapins did not work out or have any team practices in the summer of 2020 as they normally would have. With four new key pieces, they had a lot to learn when they were finally able to come together in-person in October.

"We've had a lot more practices to build upon," Frese said. "Last year, it felt like we had a couple weeks in and then we were playing games. This year, they had all summer to to be here with our strength and conditioning coach as well as our coaches for their player development. We have really been able to add a lot and have gotten a lot further in practice than we've ever been with that experience. I think in the last year, you saw the offensive side that we were very talented. We didn't get to spend as much time defensively, just not having the amount of days as we would in a normal year. I think that's the exciting part right now is that we've been able to put the defense in and implement it like you normally would, which is quite different from a year ago. Being able to put both sides together will be key."

Newcomers

The Terps welcome two freshmen in Shyanne Sellers and Emma Chardon. Sellers came to College Park in June and spent the summer working out and getting accustomed to life in College Park. Chardon played with the Swiss National Team in Euro qualifiers. She came to College Park in August.

"We're really excited about the future of our freshmen, Shyanne and Emma," Frese said. "Shyanne is extremely confident and is really getting comfortable within our system. She is tough and will make the efforts plays. Since Emma came later, she's still acclimating, but her ceiling is so high."

Staff

The Terrapins will see some staff consistency and welcome two familiar faces to the sidelines in 2021-22. Associate head coach Karen Blair enters her fourth season at Maryland. She was named the WBCA's Assistant Coach of the Year in 2020.

Kaitlynn Fratz enters her fourth season as an assistant and works a lot with the Terrapins' defense. Lindsey Spann was promoted to assistant coach last summer after serving as the Director of Recruiting Operations for a season.

Joe Glowacki is in his sixth year on staff and third as the Terrapins' Director of Video. Frese hired Jessica Imhof to work as the program's Director of Scouting and Player Development last season.

Frese hired back former manager and Terrapin alum Ryland Adkins as the Director of Operations this past summer. Adkins was a manager and operations intern under former Director of Operations Libby Ellis. Adkins graduated from Maryland in 2016, then went on to be the Director of Basketball Operations at Furman, Bucknell and Richmond over the past five seasons.

"We are thrilled to welcome Ryland back home," Frese said. "As a Terp alum and manager for us, Ryland was always someone we could count on. She has gained invaluable experience in her time away and I know she will be outstanding for us with the passion she has for Maryland and our program. Our student-athletes will be well-served by her. She will be a tremendous addition to our team and family."

Frese also welcomes former Terp Sarah Myers to the staff as the Director of Recruiting Operations. Myers helped the Terps to two Big Ten regular season titles, a Big Ten Tournament title and the 2017 Sweet Sixteen. Myers saw action in 82 games for Maryland. She earned Academic All-Big Ten honors, was named a Big Ten Distinguished Scholar and earned both the Big Ten Sportsmanship and Outstanding Sportsmanship Awards. Myers won the 2019 James F. Kehoe Award for outstanding sportsmanship among Maryland female student-athletes.

"We are thrilled to bring Sarah back home," Frese said. "As a former alum of our program Sarah has always had dreams of coaching that she shared with me as a student-athlete. It's awesome to turn that dream into a reality. She will be a tremendous addition to our players and staff. She will be very hands-on in her new role as the Director of Recruiting Operations. Sarah is someone who has always bled Maryland and I am so happy we have been able to bring her back to be a part of our program. It's a great day to be a Terp!"





The Series

- Maryland is 11-5 all-time vs. Miami and 3-2 vs. the Hurricanes at the XFINITY Center.
- Most recently, the Terps won 79-71 in Coral Gables on Nov. 26, 2017.
- Maryland has won three straight in the series, dating back to Jan. 10, 2013.
- · Brenda Frese is 9-5 vs. the Hurricanes.

Last 5 vs. Miami

Mary	vland	leads,	1	1-5
IVI al	/Iaiiu	icaus,		1-5

11/26/17	Α	W	79-71	
2/13/14	Α	W	67-52	
1/10/13	Н	W	84-62	
2/12/12	Н	L	74-76	
1/12/12	Α	L	63-75	

Series Quick Facts...

Overall:	11-5
Frese vs. UM:	9-5
First Meeting:	MD 84, UM 64 (1/4/87)
Last Meeting: N	MD 79, UM 71 (11/26/17)
Series Record in College Pa	ark: 4-2
XFINITY Center:	3-2
Series Record at UM:	5-3
Series Record at Neutral S	ites: 2-0
Current Series Streak:	Maryland 3-0
Longest Maryland wins str	eak: 6
Longest UM win streak:	4
Most Maryland points:	111 (1/10/07)
Most UM points:	97 (12/29/02)
Fewest Maryland points:	63 (1/12/12)
Fewest UM points:	50 (1/31/08)
In overtime:	

Stats Comparison

•	Miami
Scoring Offense	55.8
Scoring Defense	51.7
Scoring Margin	+4.2
Field Goal %	.332
FG% Defense	.358
3-point FG%	.259
3-point FG% Defense	.269
Free Throw %	.630
Rebound Avg.	40.0
Rebounds Against Avg.	37.3
Rebound Margin	+2.7
Assists/Game	11.8
Turnovers/Game	18.7
Turnovers Forced/Game	22.0
Turnover Margin	+3.3
Blocked Shots/Game	3.8
Steals/Game	10.0
	Scoring Defense Scoring Margin Field Goal % FG% Defense 3-point FG% 3-point FG% Defense Free Throw % Rebound Avg. Rebounds Against Avg. Rebound Margin Assists/Game Turnovers/Game Turnovers Forced/Game Turnover Margin Blocked Shots/Game

Storylines

- Head coach Brenda Frese was named National Coach of the Year by the AP, The Athletic and ESPN at the end of the 2020-21 season. Ashley Owusu won the 2021 Ann Meyers Drysdale Award. Owusu and Benzan earned AP All-America honors.
- Last year, the Terps won 15 straight games from Jan. 28 through the NCAA Tournament Second Round. They earned a record of 26-3 and went 17-1 in conference play.
- Maryland led the nation in scoring with 90.8 points per game and in assist/turnover ratio (1.69). The Terrapins were No. 2 in the NCAA in three-point percentage (40.0%0) and were third in the country in field goal percentage (49.5%).
- The Terrapins set program records in free throw percentage (79.0%) and in assists (20.0).
- The Terps won the Big Ten regular season title and won their fifth Big Ten championship in seven years last year. Owusu and Miller were Big Ten Tournament Co-MOPs.
- Ashley Owusu and Diamond Miller earned All-Big Ten First Team honors and Katie Benzan was named to the Second Team. Chloe Bibby and Mimi Collins earned Honorable Mention honors, Angel Reese was named to the All-Freshman Team and Channise Lewis earned a Sportsmanship Award.
- The Terps have earned a record of 128-15 (.895) in Big Ten play, including their 19-2 record in the Big Ten Tournament. They are 139-19 (.880) against Big Ten opponents in the 19 years under Brenda Frese. Since joining the league in 2014, Maryland is 56-4 (.933) against Big Ten teams in XFINITY Center.
- Brenda Frese signed a multi-year extension in June 2021 which will keep her at Maryland through at least 2027. She's brought the program its first national championship, three Final Fours, six Elite Eights and 18 NCAA Tournament bids in her 20 postseasons. Frese has also brought in 15 top 15 recruiting classes and brought home 14 conference titles.

Milestones, Streaks, Etc.

- Over the last four seasons, the Terps are 58-2 when they score 80 points or more, including 19 straight matchups.
- The Terrapins hit a Big Ten-record 21 threepointers on Dec. 3, 2020 vs. Towson. The previous record was 19, set by Iowa in 2015 and Minnesota in 2016.
- The Terrapins' 115 points vs. No. 14 Arkansas on Nov. 29, 2020 are the most-ever for a Big Ten team over a ranked opponent.
- The Terps' and Arkansas' combined 211 points in the Nov. 29 matchup set a program record.
- Maryland tied the Big Ten record and set a program record for points in a quarter twice last year with 41 (vs. Arkansas, 3Q and vs. lowa,1Q).
- The Terps have won 28 straight home games since Nov. 17, 2019 when they beat Delaware, 99-55.
 The Terrapins are tied with Stephen F. Austin for the longest active streak in the country.
- Frese earned her 500th career win with an 81-63 victory at Nebraska on Jan. 8, 2019. She owns a record of 575-163 (.779) over her 23-year coaching career.
- Frese became the winningest coach in Maryland basketball history with a 95-73 win at Nebraska on Feb. 14, 2021. With the win, she picked up win No. 500 at Maryland, which put her ahead of former head coach Chris Weller on the all-time wins list.
- Maryland's 68 points in the first half vs. Iowa (2/23/21) were the most-ever by a Big Ten team in

conference play.

- Benzan hit went 9-10 from outside the arc vs. lowa (2/23/21), which set a program record for threes made in a game and for 3-point FG% in a game.
- With 11 points on Nov. 12 vs. Villanova, Chloe Bibby reached the 1,000-career points mark. She scored 609 career points in three seasons at Mississippi State. She's scored 475 points in her time at Maryland.
- Katie Benzan made 93 three-pointers last year. The program record for threes made in a season is 95 made by Taylor Mikesell in 2018-19.
- Ashley Owusu scored 24 points vs. No. 6 Baylor on Nov. 21 to reach the 1,000 career points mark. She is the 35th Terrapin to reach the mark.
- As a program, Maryland has earned a record of 1,061-435 (.709) and is the 12th NCAA Division I team to reach 1,000 wins.

All Gas, No Brakes!

- The Terrapins averaged 90.8 points per game last year, which led the country and set a program record. Maryland's team scoring record was 89.6 points per game by the 1977-78 team. No other team in program history averaged over 90 points per game.
- Maryland was the only school in the country with six players averaging in double figures.
- Ashley Owusu was the Terrapins' leading scorer with 17.9 points per game, which also set a program record for a sophomore.
- Owusu was also second in the Big Ten in assists (171), sixth in scoring (17.9), seventh in field goal percentage, (.493) and 11th in free throw percentage (.762).
- Katie Benzan led the country in three-point percentage (.500) and was fourth in threes made (93).

Terps in the Polls

Maryland is one of the most consistent winning programs in the country. The Terrapins have been ranked in 215 straight Associated Press polls, dating back to the preseason poll of the 2010-11 season. That mark is behind just Baylor (340 weeks) and Connecticut (530 weeks).

- Overall, the Terps have been ranked in 531 AP polls.
- Maryland has been ranked for 266 weeks in the last 18 seasons, with 207 of those weeks in the AP top 10 and 92 in the AP top 5.
- Brenda Frese has had a team ranked in 317 weeks in her career.
- Maryland has started the season ranked in the last 12 seasons straight and 17 of head coach Brenda Frese's 20 seasons in College Park. The Terps have been in the AP Preseason Top 10 11 times under Frese and in the top five six times.

Terps vs. Ranked Teams Under Frese

Since Brenda Frese took over in 2002-03, Maryland has 81 wins over Associated Press top 25 teams, including 11 in the 2014-15 season, which set a new school record.

- Most recently, No. 3 Maryland beat No. 8 Baylor, 79-76, in College Park on Nov. 21.
- Maryland had seven wins over ranked teams in 2019-20.
- In 2014-15, the Terps won at No. 12 Nebraska, 75-47, on Jan. 3, at No. 23 Minnesota, 77-73, on Jan. 11, at No. 22 Rutgers, 71-59, on Jan. 15, vs. No. 20 Iowa, 93-88, on Feb. 1, vs. No. 19 Nebraska, 59-47, on Feb. 8, at No. 25 Northwestern, 69-48, on March 1, over Northwestern again, 74-63, on March 7, against No.



- 13 Princeton in the NCAA Second Round and over No. 16 Duke, 65-55, in the NCAA Sweet Sixteen. Most recently, Maryland beat No. 6 Tennessee, 58-48, in the Elite Eight on March 30.
- The Terps won 10 games over ranked teams in the 2005-06 season, including six over top 10 opponents and four over top five teams.
- The Terrapins are 81-64 against ranked teams over the last 18 years, all under Frese. Twenty-three of those wins were on the road and 21 were at neutral sites
- Under Frese, Maryland has 24 wins over AP top 10 teams, most recently a 79-76 win over No. 6 Baylor on Nov. 21.
- Maryland has five wins over No. 1 teams in its history, including two in Frese's time. The Terrapins beat No. 1 North Carolina twice in the 2005-06 season.

Maryland in the B1G

- The Terps are 170-45 (.791) all-time against their Big Ten opponents.
- Since joining the Big Ten in 2014-15, the Terrapins are 128-15 (.895) vs. their conference opponents, including their 19-2 record in the Big Ten Tournament.
- In the 19 years under Frese, the Terps are 139-19 (.880) against their Big Ten opponents.
- Frese is 152-24 (.864) all-time vs. Big Ten opponents, which includes her time at Minnesota and at Ball State.
- Since joining the league in 2014, Maryland is 56-4 (.933) against Big Ten teams at home.
- With their 70-57 win at Ohio State's Value City Arena on Jan. 24, 2019, the Terrapins have won in every Big Ten arena since joining the league in the 2014-15 season.
- Since their first year in the Big Ten, the Terps are 101-0 when holding their league opponents to 70 points or less. The Terrapins are also 113-7 when they score 70 points or more.
- In her one season at Minnesota, Frese led the Gophers to a record of 22-8 overall, 11-5 in Big Ten play and an NCAA Tournament berth. She was named AP National Coach of the Year in April 2002.

Home Sweet Home

Maryland has been a dominant home team, especially over the last decade.

- The Terps are 571-136 (.808) all time in College Park, dating back to the inaugural 1971-72 season.
- Maryland is 277-41 (.871) at home under Brenda Frese, whose first season in College Park was the inaugural season of XFINITY Center. That is among the top 10 toughest places to play in the country.
- The Terrapins are 157-11 (.934) all-time in nonconference games in XFINITY Center.
- Prior to Jan. 2, 2016, Maryland had won 28 straight home games since a 94-46 win over Pittsburgh on Feb. 6, 2014.
- The Terps won 48 straight home games starting Nov. 9, 2007 with a 76-52 season-opening win over Princeton. The streak ended on Jan. 21, 2010 with an 80-77 loss to Miami.

Overtime is Our Time

The phrase, "Overtime is our time!" became one of the catch phrases from the Terps' 2006 NCAA title run. That 2005-06 team went 6-0 in overtime games and won the national title in extra time vs. Duke.

- The Terrapins currently have the longest active streak in the country without an overtime game at 282 straight games. Their last overtime game was a 92-81 win over Wake Forest in the ACC Tournament Ouarterfinals on March 8, 2013.
- Maryland is 15-2 (.882) in overtime games in head coach Brenda Frese's 20 years.
- In the 2007-08 season, Frese was not on the sidelines for two of the Terps' overtime games. She missed a 97-86 double overtime loss at North Carolina on Jan. 26, 2008 and a 74-71 win at Virginia Tech on Feb. 4, 2008, due to her pregnancy with her sons.
- The Terps' only overtime loss with Frese on the sidelines was a 95-91 loss at Florida State on Jan. 16, 2005.

Terps In the Pros

- Eighteen Terrapins have been drafted since the start of the WNBA in 1997, including 14 under Brenda Frese.
- Eight of Frese's players have been drafted in the top 10, including: Crystal Langhorne (2008, 6th overall), Laura Harper (2008, 10th overall), Marissa Coleman (2009, 2nd overall), Kristi Toliver (2009, 3rd overall), Tianna Hawkins (2013, 6th overall), Alyssa Thomas

Rk	Team	Rec	Pts
1.	South Carolina (30)	7-0	750
2.	NC State	6-1	704
	UConn	3-1	704
4.	Stanford	5-2	607
5.	Baylor	6-1	593
6.	Indiana*	5-1	577
7.	Arizona	7-0	540
8.	MARYLAND*	6-2	526
9.	lowa*	4-0	517
10.	Louisville	5-1	483
11.	Tennessee	6-0	461
12.	Michigan*	7-0	430
13.	South Florida	5-2	417
14.	Iowa State	7-0	394
15.	Texas	4-1	342
16.	Kentucky	4-1	234
17.	Texas A&M	7-0	221
18.	Oregon	3-2	204
	Ohio State*	5-0	204
20.	Georgia	6-0	167
21.	BYU	7-0	148
22.	Florida Gulf Coast	7-0	141
23.	Oregon State	3-2	78
24.	Notre Dame	6-1	52

25. Florida State 4-2 51
Others receiving votes: West Virginia 46, Virginia Tech 37, Colorado
30, UCLA 29, Georgia Tech 21, Duke 15, Arkansas 11, Gonzaga 7,
DePaul 2, Washington State 2, North Carolina 2, Missouri State 1,
Purdue* 1, Oklahoma 1
Teams i

italics are 2020-21 Maryland opponents

USA Today Coaches Poll (Nov. 30)

Rk	Team	Rec	Pts	
1.	South Carolina (32)	8-0	800	
2.	UConn	3-1	749	
3.	NC State	6-1	746	
4.	Stanford	5-2	661	
5.	Louisville	5-1	616	
6.	Indiana*	5-1	615	
7.	Baylor	6-1	584	
8.	MARYLAND*	6-2	561	
9.	Michigan*	7-0	541	
10.	Tennessee	6-0	523	
11.	Arizona	7-0	507	
12.	lowa*	4-0	455	
13.	Iowa State	7-0	393	
14.	Texas	4-1	342	
15.	Texas A&M	7-0	309	
16.	Oregon	3-2	308	
17.	South Florida	5-2	300	
18.	Kentucky	4-1	258	
19.	Georgia	6-0	244	
20.	Ohio State*	5-0	179	
21.	Oregon State	3-2	97	
22.	Florida Gulf Coast	7-0	94	
23.	BYU	7-0	89	
24.	UCLA	4-2	80	
25.	Notre Dame	6-1	59	
Othe	rs receiving votes: Georgia	Tech 52. Gonz	aga 51. West Virgin	ia

Others receiving votes: Georgia Tech 52, Gonzaga 51, West Virginia 42, North Carolina 33, Florida State 23, Virginia Tech 20, Arkansas 16, Colorado 15, UCF 9, Missouri State 6, Oklahoma 6, Wake Forest 6, Washinoton State 5. Ole Miss 4. Tulane 1. Coastal Carolina 1

Teams in italics are 2020-21 Maryland opponents

BIG TEN STANDINGS (Nov. 30)

	Team	Conference	Overall	Streak
1.	lowa		4-0 (1.000)	W4
	Michigan		7-0 (1.000)	W7
	Nebraska		7-0 (1.000)	W7
	Ohio State		5-0 (1.000)	W5
5.	Indiana		5-1 (.833)	W1
6.	MARYLAND		6-2 (.750)	L2
	Michigan State		6-2 (.750)	W2
8.	Purdue		5-2 (.714)	W1
9.	Minnesota		6-3 (.667)	W2
10.	Northwestern		4-3 (.571)	L2
	Penn State		4-3 (.571)	L2
12.	Illinois		3-3 (.500)	L2
	Rutgers		4-4 (.500)	L3
14.	Wisconsin		2-5 (.286)	L1

Maryland -			h/Lo	w: 2/8	Maryland – USA Today Coaches High/Low: 3/8
Associated			Noo	Noo	
SCHOOL			N23	N29 5	
Baylor Indiana	7 8	6	6 4	5 6	
	-	4 8	8	-	
lowa Maryi and	9 4	3	8 2	9	
		•	_	8	
Michigan	11	13	12	12	
Michigan State	RV	RV	RV		
NC State	5	5	5	2	
Ohio State	17	21	21	18	
South Carolina Stanford	1	1 7	1 7	1 4	
	_	•	'	4	
USA Today			NOO		
SCHOOL			N30		
Baylor	8	8	7		
Indiana	7	6	6		
lowa	11	11	12		
MARYLAND	5	3	8		
Michigan	10	9	9		
Michigan State	RV	RV			
NC State	4	4	3		
Northwestern	RV				
Ohio State	25	24			
Rutgers	RV				
South Carolina Stanford	1	1	1		
	2	5	4		





Overall	6-2
In B1G Games	
vs. Ranked Opponents	
At Home	5-0
Away	
Neutral Sites	
Leading at the Half	
Trailing at the Half	
Tied at the Half	
In Overtime	
Games decided by 10 or more points	
Games decided by 6-10 points	
Games decided by 5 points or less	1-0
Score 80 or more points	5-0
Score 70-79 points	1.0
Score 60-69 points	
Score 50-59 points	
Less than 50 points	
Allow more than 80 points	0.2
Allow 70-79 points	I-0
Allow 60-69 points	3-0
Allow 50-59 points	
Allow less than 50 points	
Posting Higher FG%	
Opp. Posts Higher FG%	1-2
Shoot 50% or above from the field	3-0
Shoot 46-49% from the field	
Shoot 41-45% from the field	
Shoot 36-40% from the field	
Shoot 31-35% from the field	1-1
Shoot 30% or lower	
Allow 50% shooting or above	
Allow 50% Shooting of above	1-0
Allow 46-49% shooting from the field	1-1
Allow 41-45% shooting from the field	2-0
Allow 36-40% shooting from the field	1-0
Allow 31-35% shooting from the field	
Allow 30% shooting or lower	
FT% better than opponent	4-1
FT% lower than opponent	2-1
FT% equal to opponent	
FT% better than 90%	
FT% 81-90%	
FT% 71-80%	2-1
FT% 61-70%	
FT% 60% or lower	
	10
Opponent FT% above 90%	
Opponent FT% above 90% Opponent FT% 81-90%	
Opponent FT% 81-90%	
Opponent FT% 81-90%	3-2
Opponent FT% 81-90%	3-2 2-0
Opponent FT% 81-90% Opponent FT% 71-80% Opponent FT% 61-70% Opponent FT% 60% or lower	3-2 2-0
Opponent FT% 81-90%	3-2 2-0 2-0
Opponent FT% 81-90%	3-2 2-0 2-0
Opponent FT% 81-90%	3-2 2-0 2-0 2-0
Opponent FT% 81-90% Opponent FT% 71-80% Opponent FT% 61-70% Opponent FT% 60% or lower Make 8 or more three pointers Between 4-7 three pointers Less than 4 three pointers	3-2 2-0 2-0
Opponent FT% 81-90% Opponent FT% 71-80% Opponent FT% 61-70% Opponent FT% 60% or lower Make 8 or more three pointers Between 4-7 three pointers Less than 4 three pointers Opponent makes 8 or more three pointers	3-2 2-0 2-0 4-2
Opponent FT% 81-90%	3-2 2-0 2-0 4-2 3-1 2-1
Opponent FT% 81-90%	3-2 2-0 2-0 4-2 3-1 2-1
Opponent FT% 81-90% Opponent FT% 71-80% Opponent FT% 61-70% Opponent FT% 60% or lower Make 8 or more three pointers Between 4-7 three pointers Less than 4 three pointers Opponent makes 8 or more three pointers Between 4-7 three pointers Less than 4 three pointers	3-2 2-0 2-0 4-2 3-1 2-1
Opponent FT% 81-90% Opponent FT% 71-80% Opponent FT% 61-70% Opponent FT% 60-70% Office of the pointers Between 4-7 three pointers Less than 4 three pointers Opponent makes 8 or more three pointers Between 4-7 three pointers Upponent makes 8 or more three pointers Less than 4 three pointers Less than 4 three pointers Less than 4 three pointers	3-2 2-0 2-0 4-2 3-1 2-1 1-0 5-0
Opponent FT% 81-90% Opponent FT% 71-80% Opponent FT% 61-70% Opponent FT% 60% or lower Make 8 or more three pointers Between 4-7 three pointers Less than 4 three pointers Between 4-7 three pointers Less than 4 three pointers Upponent makes 8 or more three pointers Less than 4 three pointers Less than 4 three pointers Less than 4 three pointers Utrebounded by Opponent	3-2 2-0 2-0 4-2 3-1 1-0 5-0
Opponent FT% 81-90% Opponent FT% 71-80% Opponent FT% 61-70% Opponent FT% 60% or lower Make 8 or more three pointers Between 4-7 three pointers Less than 4 three pointers Between 4-7 three pointers Less than 4 three pointers Upponent makes 8 or more three pointers Between 4-7 three pointers Less than 4 three pointers Outrebounding Opponent Outrebounded by Opponent Rebounds are Equal	3-2 2-0 2-0 4-2 3-1 1-0 5-0 1-2
Opponent FT% 81-90% Opponent FT% 71-80% Opponent FT% 61-70% Opponent FT% 60% or lower Make 8 or more three pointers Between 4-7 three pointers Less than 4 three pointers Opponent makes 8 or more three pointers Between 4-7 three pointers Outpoundend three pointers Outrebounding Opponent Outrebounded by Opponent Rebounds are Equal Less turnovers than Opponent.	3-2 2-0 2-0 4-2 3-1 1-0 5-0 1-2 1-2 6-2
Opponent FT% 81-90% Opponent FT% 71-80% Opponent FT% 61-70% Opponent FT% 60% or lower Make 8 or more three pointers Between 4-7 three pointers Less than 4 three pointers Opponent makes 8 or more three pointers Between 4-7 three pointers Outpoundend three pointers Outrebounding Opponent Outrebounded by Opponent Rebounds are Equal Less turnovers than Opponent.	3-2 2-0 2-0 4-2 3-1 1-0 5-0 1-2 1-2 6-2
Opponent FT% 81-90% Opponent FT% 71-80% Opponent FT% 61-70% Opponent FT% 60-70% Opponent FT% 60-70% Make 8 or more three pointers Between 4-7 three pointers Less than 4 three pointers Opponent makes 8 or more three pointers Between 4-7 three pointers Cupponent makes 8 or more three pointers Between 4-7 three pointers Less than 4 three pointers Less than 4 three pointers Cutrebounding Opponent. Outrebounded by Opponent Rebounds are Equal Less turnovers than Opponent. More turnovers than Opponent.	3-2 2-0 2-0 2-0 4-2 3-1 1-0 5-0 1-2
Opponent FT% 81-90% Opponent FT% 71-80% Opponent FT% 61-70% Opponent FT% 60% or lower Make 8 or more three pointers Between 4-7 three pointers Less than 4 three pointers Between 4-7 three pointers Less than 4 three pointers Outrebounding Opponent Outrebounding Opponent Rebounds are Equal Less turnovers than Opponent More turnovers than Opponent Turnovers are Equal	3-2 2-0 2-0 2-0 4-2 3-1 1-0 5-0 1-2
Opponent FT% 81-90% Opponent FT% 71-80% Opponent FT% 61-70% Opponent FT% 60% or lower Make 8 or more three pointers Between 4-7 three pointers Less than 4 three pointers Opponent makes 8 or more three pointers Between 4-7 three pointers Outrebounding Opponent Outrebounded by Opponent Rebounds are Equal Less turnovers than Opponent More turnovers than Opponent Turnovers are Equal One player in double figures	3-2 2-0 2-0 4-2 3-1 2-1 5-0 5-0 1-2
Opponent FT% 81-90% Opponent FT% 71-80% Opponent FT% 61-70% Opponent FT% 60% or lower Make 8 or more three pointers Between 4-7 three pointers Less than 4 three pointers Opponent makes 8 or more three pointers Between 4-7 three pointers Outpoundend by Opponent Outrebounding Opponent. Outrebounded by Opponent Rebounds are Equal Less turnovers than Opponent. More turnovers than Opponent. One player in double figures Two players in double figures	3-2 2-0 2-0 4-2 3-1 2-1 5-0 5-0 1-2
Opponent FT% 81-90% Opponent FT% 71-80% Opponent FT% 61-70% Opponent FT% 60% or lower Make 8 or more three pointers Between 4-7 three pointers Less than 4 three pointers Opponent makes 8 or more three pointers Between 4-7 three pointers Outrebounding Opponent Outrebounded by Opponent Rebounds are Equal Less turnovers than Opponent More turnovers than Opponent Turnovers are Equal One player in double figures	3-2 2-0 2-0 4-2 3-1 2-1 5-0 5-0 1-2
Opponent FT% 81-90% Opponent FT% 71-80% Opponent FT% 61-70% Opponent FT% 60% or lower Make 8 or more three pointers Between 4-7 three pointers Less than 4 three pointers Opponent makes 8 or more three pointers Between 4-7 three pointers Outrebounding Opponent Outrebounded by Opponent Rebounds are Equal Less turnovers than Opponent Turnovers are Equal One player in double figures Two players in double figures Four players in double figures	3-2 2-0 2-0 4-2 3-1 1-0 1-2 1-2 1-2 1-2 1-2 1-2 1-2 1-2 1-2 1-2
Opponent FT% 81-90% Opponent FT% 71-80% Opponent FT% 61-70% Opponent FT% 60% or lower Make 8 or more three pointers Between 4-7 three pointers Less than 4 three pointers Opponent makes 8 or more three pointers Between 4-7 three pointers Outrebounding Opponent Outrebounded by Opponent Rebounds are Equal Less turnovers than Opponent Turnovers are Equal One player in double figures Two players in double figures Four players in double figures	3-2 2-0 2-0 4-2 3-1 1-0 1-2 1-2 1-2 1-2 1-2 1-2 1-2 1-2 1-2 1-2
Opponent FT% 81-90% Opponent FT% 71-80% Opponent FT% 61-70% Opponent FT% 60% or lower Make 8 or more three pointers Between 4-7 three pointers Less than 4 three pointers Opponent makes 8 or more three pointers Between 4-7 three pointers Outrebounding Opponent Outrebounded by Opponent Rebounds are Equal Less turnovers than Opponent Turnovers are Equal One player in double figures Two players in double figures Four players in double figures Four players in double figures Five or more players in double figures Five or more players in double figures	3-2 2-0 2-0 4-2 3-1 1-0 1-2 1-2 1-2 1-2 1-2 1-2 1-2 1-2 1-2 1-2
Opponent FT% 81-90% Opponent FT% 71-80% Opponent FT% 61-70% Opponent FT% 60-70% Opponent FT% 60-70% Opponent FT% 60-70% Make 8 or more three pointers Between 4-7 three pointers Less than 4 three pointers Opponent makes 8 or more three pointers Between 4-7 three pointers Less than 4 three pointers Outrebounding Opponent. Outrebounded by Opponent Rebounds are Equal Less turnovers than Opponent. More turnovers than Opponent. Turnovers are Equal One player in double figures Three players in double figures Three players in double figures Four players in double figures Four players in double figures Five or more players in double figures Leading with 10:00 minutes left	3-2 2-0 2-0 4-2 3-1 2-1 5-0 1-2 6-2 0-1 2-0 4-0 6-0
Opponent FT% 81-90% Opponent FT% 71-80% Opponent FT% 61-70% Opponent FT% 60% or lower Make 8 or more three pointers Between 4-7 three pointers Less than 4 three pointers Opponent makes 8 or more three pointers Between 4-7 three pointers Outrebounding Opponent Outrebounded by Opponent Rebounds are Equal Less turnovers than Opponent Turnovers are Equal One player in double figures Two players in double figures Four players in double figures Four players in double figures Five or more players in double figures Five or more players in double figures	3-2 2-0 2-0 4-2 3-1 2-1 5-0 1-2 6-2 0-1 2-0 4-0 6-0
Opponent FT% 81-90% Opponent FT% 71-80% Opponent FT% 61-70% Opponent FT% 60% or lower Make 8 or more three pointers Between 4-7 three pointers Less than 4 three pointers Less than 4 three pointers Opponent makes 8 or more three pointers Between 4-7 three pointers Custrebounding Opponent Outrebounding Opponent Outrebounds are Equal Less turnovers than Opponent More turnovers than Opponent Turnovers are Equal One player in double figures Two players in double figures Four players in double figures Leading with 10:00 minutes left	3-2 2-0 2-0 4-2 3-1 1-0 5-0 1-2 1-2 1-2 1-0 1-0 1-0 1-0 1-0 1-0 1-0 1-0 1-0 1-0
Opponent FT% 81-90% Opponent FT% 71-80% Opponent FT% 61-70% Opponent FT% 60% or lower Make 8 or more three pointers Between 4-7 three pointers Less than 4 three pointers Less than 4 three pointers Opponent makes 8 or more three pointers Between 4-7 three pointers Outrebounding Opponent Outrebounded by Opponent Rebounds are Equal Less turnovers than Opponent Turnovers are Equal One player in double figures Two players in double figures Four players in double figures Five or more players in double figures	3-2 2-0 2-0 4-2 3-1 1-0 5-0 1-2 6-2 0-1 2-0 4-0 6-0 0-2
Opponent FT% 81-90% Opponent FT% 71-80% Opponent FT% 61-70% Opponent FT% 60% or lower Make 8 or more three pointers Between 4-7 three pointers Less than 4 three pointers Opponent makes 8 or more three pointers Between 4-7 three pointers Outrebounding Opponent Outrebounding Opponent Rebounds are Equal Less turnovers than Opponent More turnovers than Opponent Turnovers are Equal One player in double figures Two players in double figures Four players in double figures Four players in double figures Four players in double figures Leading with 10:00 minutes left Trailing with 10:00 minutes left Leading with 5:00 minutes left	3-2 2-0 2-0 4-2 3-1 2-1 1-0 1-0 1-2 6-2 3-1 2-1 1-2 6-2 3-1 3-1 3-1 3-1 3-1 3-1 3-1 3-1 3-1 3-1
Opponent FT% 81-90% Opponent FT% 71-80% Opponent FT% 61-70% Opponent FT% 66-70% Opponent FT% 66-70% Opponent FT% 60-70% Make 8 or more three pointers Between 4-7 three pointers Less than 4 three pointers Opponent makes 8 or more three pointers Less than 4 popponent Outrebounding Opponent Rebounds are Equal Less turnovers than Opponent Turnovers are Equal One player in double figures Three players in double figures Three players in double figures Four players in double figures Four players in double figures Four players in double figures Leading with 10:00 minutes left Trailing with 10:00 minutes left Trailing with 5:00 minutes left Trailing with 5:00 minutes left	3-2 2-0 2-0 4-2 3-1 2-1 5-0 1-2 6-2 0-1 2-0 4-0 6-0 0-2
Opponent FT% 81-90% Opponent FT% 71-80% Opponent FT% 61-70% Opponent FT% 60% or lower Make 8 or more three pointers Between 4-7 three pointers Less than 4 three pointers Less than 4 three pointers Opponent makes 8 or more three pointers Between 4-7 three pointers Outrebounding Opponent Outrebounded by Opponent Rebounds are Equal Less turnovers than Opponent Turnovers are Fqual One player in double figures Two players in double figures Three players in double figures Four players in double figures Five or more players in	3-2 2-0 2-0 4-2 3-1 1-0 5-0 1-2 6-2 0-1 2-0 4-0 6-0 0-2
Opponent FT% 81-90% Opponent FT% 71-80% Opponent FT% 61-70% Opponent FT% 60% or lower Make 8 or more three pointers Between 4-7 three pointers Less than 4 three pointers Less than 4 three pointers Opponent makes 8 or more three pointers Between 4-7 three pointers Outrebounding Opponent Outrebounded by Opponent Rebounds are Equal Less turnovers than Opponent Turnovers are Fqual One player in double figures Two players in double figures Three players in double figures Four players in double figures Five or more players in	3-2 2-0 2-0 4-2 3-1 1-0 5-0 1-2 6-2 0-1 2-0 4-0 6-0 0-2
Opponent FT% 81-90% Opponent FT% 71-80% Opponent FT% 61-70% Opponent FT% 60% or lower Make 8 or more three pointers Between 4-7 three pointers Less than 4 three pointers Opponent makes 8 or more three pointers Less than 4 three pointers Uses than 4 three pointers Uses than 4 three pointers Less than 4 three pointers Less than 4 three pointers Untrebounding Opponent Outrebounded by Opponent Rebounds are Equal Less turnovers than Opponent Turnovers are Equal One player in double figures Two players in double figures Three players in double figures Four players in double figures Four players in double figures Five or more players in double figures Leading with 10:00 minutes left Trailing with 5:00 minutes left Trailing with 5:00 minutes left Trailing with 5:00 minutes left Leading with 1:00 minutes left Leading with 1:00 minutes left Leading with 5:00 minutes left	3-2 2-0 2-0 4-2 3-1 1-0 5-0 1-2 6-2 0-1 2-0 6-0 0-2 6-0 0-2
Opponent FT% 81-90% Opponent FT% 71-80% Opponent FT% 61-70% Opponent FT% 61-70% Opponent FT% 60-70% Opponent FT% 60-70% Make 8 or more three pointers Between 4-7 three pointers Less than 4 three pointers Opponent makes 8 or more three pointers Between 4-7 three pointers Less than 4 three pointers Outrebounding Opponent Rebounds are Equal Less turnovers than Opponent Turnovers are Equal One player in double figures Two players in double figures Three players in double figures Five or more players in double figures Five or more players in double figures Leading with 10:00 minutes left Trailing with 5:00 minutes left Trailing with 1:00 minute left Trailing with 1:00 minute left Trailing with 1:00 minute left	3-2 2-0 2-0 4-2 3-1 2-1 1-0 5-0 1-2 6-2 0-1 2-0 4-0 0-2 6-0 0-2
Opponent FT% 81-90% Opponent FT% 71-80% Opponent FT% 61-70% Opponent FT% 60% or lower Make 8 or more three pointers Between 4-7 three pointers Less than 4 three pointers Less than 4 three pointers Opponent makes 8 or more three pointers Between 4-7 three pointers Outrebounding Opponent Outrebounded by Opponent Rebounds are Equal Less turnovers than Opponent More turnovers than Opponent Turnovers are Equal One player in double figures Three players in double figures Five or more players in double figures Leading with 1:0:00 minutes left Trailing with 5:00 minutes left Treid with 1:00 minutes left Trailing with 1:00 minutes left	3-2 2-0 2-0 4-2 3-1 1-0 5-0 1-2 6-2 0-1 2-0 4-0 6-0 0-2 6-0 0-2
Opponent FT% 81-90% Opponent FT% 71-80% Opponent FT% 61-70% Opponent FT% 60% or lower Make 8 or more three pointers Between 4-7 three pointers Less than 4 three pointers Opponent makes 8 or more three pointers Between 4-7 three pointers Outrebounding Opponent Outrebounded by Opponent Rebounds are Equal Less turnovers than Opponent Turnovers are Equal One player in double figures Two players in double figures Three players in double figures Four players in double figures Five or more players in double figures Five or more players in double figures Five or more players in double figures Leading with 10:00 minutes left Trailing with 5:00 minutes left Trailing with 5:00 minutes left Trailing with 5:00 minutes left Trailing with 1:00 minute left Trailing with 1:00 minute left	3-2 2-0 2-0 4-2 3-1 1-0 5-0 1-2 6-2
Opponent FT% 81-90% Opponent FT% 71-80% Opponent FT% 61-70% Opponent FT% 60% or lower Make 8 or more three pointers Between 4-7 three pointers Less than 4 three pointers Less than 4 three pointers Opponent makes 8 or more three pointers Between 4-7 three pointers Outrebounding Opponent Outrebounded by Opponent Rebounds are Equal Less turnovers than Opponent More turnovers than Opponent Turnovers are Equal One player in double figures Three players in double figures Five or more players in double figures Leading with 1:0:00 minutes left Trailing with 5:00 minutes left Treid with 1:00 minutes left Trailing with 1:00 minutes left	3-2 2-0 2-0 4-2 3-1 1-0 5-0 1-2 6-2
Opponent FT% 81-90% Opponent FT% 71-80% Opponent FT% 61-70% Opponent FT% 60% or lower Make 8 or more three pointers Between 4-7 three pointers Less than 4 three pointers Opponent makes 8 or more three pointers Between 4-7 three pointers Uses than 4 three pointers Untrebounded by Opponent Rebounds are Equal Uses turnovers than Opponent Umrovers are Equal One player in double figures Two players in double figures Three players in double figures Four players in double figures Four players in double figures Four players in double figures Leading with 10:00 minutes left Trailing with 5:00 minutes left Trailing with 5:00 minutes left Trailing with 1:00 minute left	3-2 2-0 2-0 4-2 3-1 1-0 5-0 1-2 6-2 0-1 2-0 6-0 0-2 0-2 0-2
Opponent FT% 81-90% Opponent FT% 71-80% Opponent FT% 61-70% Opponent FT% 60% or lower Make 8 or more three pointers Between 4-7 three pointers Less than 4 three pointers Less than 4 three pointers Uses than 4 three pointers Less than 4 three pointers Uses turnovers than Opponent Userbounds are Equal Uses turnovers than Opponent Urunovers are Equal Une player in double figures Two players in double figures Two players in double figures Four players in double figures Four players in double figures Four players in double figures Leading with 10:00 minutes left Trailing with 10:00 minutes left Tied with 5:00 minutes left Tied with 5:00 minutes left Trailing with 1:00 minute left	3-2 2-0 2-0 4-2 3-1 1-0 1-0 1-0 1-0 1-0 1-0 1-0 1-0 1-0 1
Opponent FT% 81-90% Opponent FT% 71-80% Opponent FT% 61-70% Opponent FT% 60% or lower Make 8 or more three pointers Between 4-7 three pointers Less than 4 three pointers Less than 4 three pointers Opponent makes 8 or more three pointers Between 4-7 three pointers Outrebounding Opponent Outrebounded by Opponent Rebounds are Equal Less turnovers than Opponent Turnovers are Fqual One player in double figures Two players in double figures Three players in double figures Four players in double figures Five or more players in double figures Five or more players in double figures Five or more players in double figures Leading with 10:00 minutes left Trailing with 10:00 minutes left Trailing with 5:00 minutes left Trailing with 5:00 minutes left Trailing with 1:00 minute left On Monday On Thursday.	3-2 2-0 2-0 4-2 3-1 1-0 5-0 1-2 6-2
Opponent FT% 81-90% Opponent FT% 71-80% Opponent FT% 61-70% Opponent FT% 60% or lower Make 8 or more three pointers Between 4-7 three pointers Less than 4 three pointers Less than 4 three pointers Opponent makes 8 or more three pointers Between 4-7 three pointers Less than 4 three pointers Outrebounding Opponent Outrebounded by Opponent Rebounds are Equal Less turnovers than Opponent More turnovers than Opponent Turnovers are Equal One players in double figures Two players in double figures Four players in double figures Four players in double figures Five or more players in double figures Leading with 10:00 minutes left Trailing with 10:00 minutes left Trailing with 5:00 minutes left Trailing with 5:00 minutes left Trailing with 1:00 minutes left Trailing with 1:00 minute left	3-2 2-0 2-0 4-2 3-1 1-1 1-0 1-0 1-1 1-0 1-1 1-0 1-1 1-0 1-1 1-0 1-1 1-1
Opponent FT% 81-90% Opponent FT% 71-80% Opponent FT% 61-70% Opponent FT% 60% or lower Make 8 or more three pointers Between 4-7 three pointers Less than 4 three pointers Less than 4 three pointers Less than 4 three pointers Opponent makes 8 or more three pointers Between 4-7 three pointers Less than 4 three pointers Outrebounding Opponent Outrebounded by Opponent Rebounds are Equal Less turnovers than Opponent More turnovers than Opponent Turnovers are Equal One player in double figures Two players in double figures Four players in double figures Four players in double figures Five or more players in double figures Leading with 10:00 minutes left Trailing with 10:00 minutes left Tried with 5:00 minutes left Tried with 1:00 minute left	3-2 2-0 2-0 4-2 3-1 1-0 1-0 1-0 1-1 1-0 1-0 1-0 1-0 1-0 1
Opponent FT% 81-90% Opponent FT% 71-80% Opponent FT% 61-70% Opponent FT% 60% or lower Make 8 or more three pointers Between 4-7 three pointers Less than 4 three pointers Less than 4 three pointers Less than 4 three pointers Opponent makes 8 or more three pointers Between 4-7 three pointers Less than 4 three pointers Outrebounding Opponent Outrebounded by Opponent Rebounds are Equal Less turnovers than Opponent More turnovers than Opponent Turnovers are Equal One player in double figures Two players in double figures Four players in double figures Four players in double figures Five or more players in double figures Leading with 10:00 minutes left Trailing with 10:00 minutes left Tried with 5:00 minutes left Tried with 1:00 minute left	3-2 2-0 2-0 4-2 3-1 1-0 1-0 1-0 1-1 1-0 1-0 1-0 1-0 1-0 1
Opponent FT% 81-90% Opponent FT% 71-80% Opponent FT% 61-70% Opponent FT% 60% or lower Make 8 or more three pointers Between 4-7 three pointers Less than 4 three pointers Less than 4 three pointers Opponent makes 8 or more three pointers Between 4-7 three pointers Outrebounding Opponent Outrebounded by Opponent Rebounds are Equal Less turnovers than Opponent More turnovers than Opponent Turnovers are Equal One player in double figures Two players in double figures Five or more players in double figures Five or more players in double figures Five or more players in double figures Leading with 10:00 minutes left Trailing with 5:00 minutes left Trailing with 5:00 minutes left Trailing with 5:00 minutes left Trailing with 1:00 minute left On Monday On Thursday On Thursday On Faturday On Saturday	3-2 2-0 2-0 4-2 3-1 1-0 5-0 1-2 6-2 6-2 6-0 0-2 6-0 0-2 1-1 1-10 0-1 0-1 0-2 0-2
Opponent FT% 81-90% Opponent FT% 71-80% Opponent FT% 61-70% Opponent FT% 60% or lower Make 8 or more three pointers Between 4-7 three pointers Less than 4 three pointers Opponent makes 8 or more three pointers Between 4-7 three pointers Outrebounding Opponent Outrebounded by Opponent Rebounds are Equal Less turnovers than Opponent Turnovers are Equal One player in double figures Two players in double figures Four players in double figures Five or more players in double figures Five or more players in double figures Leading with 10:00 minutes left Trailing with 5:00 minutes left Trailing with 5:00 minutes left Tried with 5:00 minutes left Tried with 5:00 minutes left Tried with 1:00 minute left	3-2 2-0 2-0 4-2 3-1 1-0 1-0 2-0 2-0 3-2 3-2 3-1 1-1 2-0 3-2 3-1 3-1 3-1 3-1 3-1 3-1 3-1 3-1 3-1 3-1
Opponent FT% 81-90% Opponent FT% 71-80% Opponent FT% 61-70% Opponent FT% 60% or lower Make 8 or more three pointers Between 4-7 three pointers Less than 4 three pointers Opponent makes 8 or more three pointers Between 4-7 three pointers Uses than 4 three pointers Outrebounded by Opponent Rebounds are Equal Uses turnovers than Opponent User turnovers than Opponent User turnovers than Opponent User turnovers in double figures Two players in double figures Three players in double figures Four players in double figures Five or more players in double figures Leading with 10:00 minutes left Trailing with 5:00 minutes left Trailing with 5:00 minutes left Trailing with 1:00 minute left	3-2 2-0 2-0 4-2 3-1 1-1 1-0 1-0 1-0 1-0 1-0 1-0 1-0 1-0 1
Opponent FT% 81-90% Opponent FT% 71-80% Opponent FT% 61-70% Opponent FT% 60% or lower Make 8 or more three pointers Between 4-7 three pointers Less than 4 three pointers Opponent makes 8 or more three pointers Between 4-7 three pointers Outrebounding Opponent Outrebounded by Opponent Rebounds are Equal Less turnovers than Opponent Turnovers are Equal One player in double figures Two players in double figures Four players in double figures Five or more players in double figures Five or more players in double figures Leading with 10:00 minutes left Trailing with 5:00 minutes left Trailing with 5:00 minutes left Tried with 5:00 minutes left Tried with 5:00 minutes left Tried with 1:00 minute left	3-2 2-0 2-0 4-2 3-1 1-1 1-0 1-0 1-0 1-0 1-0 1-0 1-0 1-0 1
Opponent FT% 81-90% Opponent FT% 71-80% Opponent FT% 61-70% Opponent FT% 60% or lower Make 8 or more three pointers Between 4-7 three pointers Less than 4 three pointers Opponent makes 8 or more three pointers Between 4-7 three pointers Uses than 4 three pointers Outrebounded by Opponent Rebounds are Equal Uses turnovers than Opponent User turnovers than Opponent User turnovers than Opponent User turnovers in double figures Two players in double figures Three players in double figures Four players in double figures Five or more players in double figures Leading with 10:00 minutes left Trailing with 5:00 minutes left Trailing with 5:00 minutes left Trailing with 1:00 minute left	3-2 2-0 2-0 4-2 3-1 1-1 1-0 1-1 1-0 1-1 1-1 1-0 1-1 1-0 1-1 1-0 1-1 1-0 1-1 1-0 1-1 1-0 1-1 1-0 1-1 1-0 1-1 1-0 1-1 1-0 1-1 1-0 1-1 1-0 1-1 1-0 1-1 1-0 1-1 1-0 1-0
Opponent FT% 81-90% Opponent FT% 71-80% Opponent FT% 61-70% Opponent FT% 60% or lower Make 8 or more three pointers Between 4-7 three pointers Less than 4 three pointers Copponent makes 8 or more three pointers Between 4-7 three pointers Custebounding Opponent Outrebounded by Opponent Rebounds are Equal Less turnovers than Opponent Turnovers than Opponent Turnovers than Opponent Turnovers in double figures Two players in double figures Four players in double figures Four players in double figures Five or more players in double figures Five or more players in double figures Leading with 10:00 minutes left Trailing with 10:00 minutes left Trailing with 5:00 minutes left Trailing with 5:00 minutes left Trailing with 1:00 minutes left	3-2 2-0 2-0 4-2 3-1 1-0 0-1 2-0 0-1 2-0 0-2 3-0 0-2 3-0 0-2 3-0 0-1 1-0 0-1 2-0 0-1 3-
Opponent FT% 81-90% Opponent FT% 71-80% Opponent FT% 61-70% Opponent FT% 60% or lower Make 8 or more three pointers Between 4-7 three pointers Less than 4 three pointers Less than 4 three pointers Opponent makes 8 or more three pointers Between 4-7 three pointers Less than 4 three pointers Outrebounding Opponent Outrebounded by Opponent Rebounds are Equal Less turnovers than Opponent More turnovers than Opponent Turnovers are Equal One player in double figures Two players in double figures Four players in double figures Four players in double figures Five or more players in double figures Leading with 10:00 minutes left Trailing with 10:00 minutes left Trailing with 5:00 minutes left Trailing with 5:00 minutes left Tried with 5:00 minutes left Tried with 1:00 minute left Trailing with 1:00 minute left On Monday On Tuesday On Wednesday On Wednesday On Friday On Saturday On Sunday In December In December In January In March.	3-2 2-0 2-0 4-2 3-1 1-1 1-0 1-0 1-0 1-0 1-0 1-0 1-0 1-0 1
Opponent FT% 81-90% Opponent FT% 71-80% Opponent FT% 61-70% Opponent FT% 60% or lower Make 8 or more three pointers Between 4-7 three pointers Less than 4 three pointers Copponent makes 8 or more three pointers Between 4-7 three pointers Custebounding Opponent Outrebounded by Opponent Rebounds are Equal Less turnovers than Opponent Turnovers than Opponent Turnovers than Opponent Turnovers in double figures Two players in double figures Four players in double figures Four players in double figures Five or more players in double figures Five or more players in double figures Leading with 10:00 minutes left Trailing with 10:00 minutes left Trailing with 5:00 minutes left Trailing with 5:00 minutes left Trailing with 1:00 minutes left	3-2 2-0 2-0 4-2 3-1 1-1 1-0 1-0 1-0 1-0 1-0 1-0 1-0 1-0 1

(2014, 4th overall), Shatori Walker-Kimbrough (2017, 6th overall) and Brionna Jones (2017, 8th overall).

- Four former Terrapins have won WNBA Championships - Crystal Langhorne (Storm, 2018), Kristi Toliver (Sparks, 2016; Mystics, 2019), Shatori Walker-Kimbrough (Mystics, 2019) and Tianna Hawkins (Mystics, 2019).
- Maryland had five alums in the 2019 Finals as the Connecticut Sun played the Washington Mystics.
 Alyssa Thomas, Brionna Jones and the Sun took on Toliver, Walker-Kimbrough and Hawkins on the Mystics. Five alums was more than any other school.
- Four Terps played in the 2018 WNBA Finals Walker-Kimbrough, Toliver, Hawkins and Langhorne. Four alums in the Finals was more than any other school.
- Five former Terps have been named WNBA All-Stars Vicky Bullett (1999), Crystal Langhorne (2011, 2013), Kristi Toliver (2013), Marissa Coleman (2015) and Alyssa Thomas (2017, 2019), Brionna Jones (2021).
- Walker-Kimbrough made the WNBA All-Rookie Team in 2017. Thomas made the squad in 2014.
- Brionna Jones was named the WNBA's Most Improved Player in 2021.

Frese Welcomes Top Ten Class

Frese and her staff signed two top recruits that make up the No. 10 class in the country, as ranked by All Star Girls Report. Ava Sciolla (Fairless Hills, Pa.) and Mila Reynolds (South Bend, Ind.) are both rising talents. Reynolds, a 6-3 forward, is ranked No. 37 overall by ASGR and Sciolla, a 6-0 guard, is ranked No. 77.

- Reynolds averaged 19 points and nine rebounds a game as a junior in the 2020-21 season. She was named NIC (Northern Indiana Conference) MVP as a junior and to the First Team in all three seasons. She was named to the Jersey Mike's Naismith High School Underclassmen Girls Watch List in November.
- Sciolla averaged 17.0 points per game as a junior last season. She is the fastest female in Pennsbury history to reach the 1,000 career points mark. She helped her Pennsbury team win two Suburban One League (SOL) titles in 2020 and 2021. Her team also finished as runner-up in the district in 2020. Sciolla was named to the All-State 6A First Team in 2021.

USA Terps!

- Diamond Miller and Ashley Owusu competed in the AmeriCup in Puerto Rico this summer. They helped the US win gold with a 74-59 win over Puerto Rico in the final.
- Owusu averaged 5.8 points, 3.2 rebound and 3.0 assists in the six games. She scored eight points with three assists and three boards in the gold medal game.
- This marked Miller's third gold medal with USA Basketball, after she helped the USA to the 2019 FIBA U19 World Cup and the 2017 FIBA U16 World Cup titles. This is Owusu's first gold medal with the USA.
- Katie Benzan, Mimi Collins, Faith Masonius and Angel Reese competed in the USA Basketbal 3X Nationals in June in Springfield, Mass.
- •They lost three heartbreakers in the preliminary rounds, then battled to beat a team called Legacy in the quarterfinals, 10-9, then beat Oregon, 19-14 in the semifinals. The Terps fell to a team called Force 10 in the finals, 16-10.
- The Terrapins finished second in the final standings
 higher than any of the other college teams from Oregon, Louisviille, NC State or Kansas State.

Next Level

Over the last few years, seven members of Frese's

- team have made the jump to become head coaches or work in the NBA.
- Kristi Toliver was hired as an assistant coach for the Dallas Mavericks in 2021. She served on the Wizards' staff as an asst coach/player development staff member in 2019.
- Former practice player and intern Ryan Richman was hired as the Wizards' assistant coach in 2018.
- Former practice player and intern Winston Gandy spent three seasons as the Coordinator of Player Development for the Wizards before taking an assistant coaching job with the WBB program at Rice. He is now an assistant coach at Duke.
- In April 2015, associate head coach Tina Langley accepted the head coaching position at Rice. She is now the head coach at Washington.

Terps in the Classroom

The Terrapins have a 100 percent graduation rate in the 20 years under Brenda Frese.

- Former Terp Kristen Confroy graduated with her degree in Physiology and Neurobiology major in May. She enrolled in Wake Forest's medical school last fall.
- Former Terp Malina Howard is in her second year in medical school at the University of Maryland in Baltimore.

Frese For the Win

Head coach Brenda Frese's current career winning percentage is .779, which is the highest career percentage of all Big Ten head men's and women's basketball head coaches in their Division I careers.

• At the start of the 2020-21 season, here are some notable coaches' career records

BRENDA FRESE - 575-163 (.779) Mike Krzyzewski - 1,157-350 (.768) Tom Izzo (Mich. State)- 606-232 (.723) Phil Jackson (1,640-1,155) - (.704) Bill Belichick (Patriots) - 304-137 (.689)

Terps 1,000!

With their 73-72 win over Michigan on March 9, 2019, Maryland became the 12th Division I program to reach 1,000 wins.

• The Terps currently own a program record of 1,061-435 (.709). Their winning percentage is No. 11 in NCAA history.

Fear the Turtle!

- Maryland's bid to the 2021 NCAA Tournament marked its 17th straight postseason berth. Sixteen of those 17 were NCAA Tournament bids.
- The Terps have averaged 28.7 wins per season the last 15 years, and have 17 consecutive 20-win seasons from 2004-2021.
- Frese has led the Terps to seven 30-win seasons. 2005-06 marked the first 30-win season for the program, as the Terrapins went 34-4 and won the 2006 NCAA title. The Terps won 30 games in 2007-08 when they went 33-4 and in 2008-09 when they went 31-5. In 2012-13, the Terps notched the program's fourth 30-win season with their record of 31-5. Maryland posted three straight 30-win seasons in 2014-15, 2015-16 and 2016-17.
- Maryland earned a No. 1 seed in the NCAA Tournament in 2008, 2009 and 2015 and a No. 2 seed in 2006, 2007, 2012, 2021.



BrendaFRESE

575-163 (23rd year)/518-133 (20th year at Maryland)

Few coaches across any sport can claim the level of consistency and standard of excellence as Brenda Frese can in her 20 years at Maryland. Two-time National Coach of the Year, Frese's high work rate and positive attitude has resulted in 16 top-15 recruiting classes, three Final Fours, 14 conference titles and a National Championship in 2006. Frese has balanced that strong work ethic with a fun and family-friendly environment, also becoming a wife and a mother of twin boys, giving birth to them in the midst of one of the most successful seasons in the program's history. With the birth of her twins in February of 2008, she becomes one of only six coaches to win a national championship and be a parent.

Since her first season at the helm when the team won just 10 games, Frese has guided Maryland to a National Championship in 2006, 18 winning seasons, 17-straight 20win seasons, seven 30-win campaigns and 17 bids to the NCAA Tournament. In 2021, she signed an extension through at least the 2026-27 season. With rollover years, she can be on the Maryland sidelines through 2028.

Former Athletics Director Deborah A Yow courted the 2002 AP National Coach of the Year because of Frese's reputation for making amazing turnarounds and her relentless work ethic in recruiting. Described as dynamic, overachieving, determined and enthusiastic, the 51-year old coach is one of college basketball's stars. Standing atop the podium in Boston in 2006, Frese became the fifth-youngest coach (age 35) in NCAA history to win a national title and only the ninth to win in her first trip to the Final Four.

Despite claiming eight ACC Tournament titles prior to her arrival, Maryland advanced to new heights when Frese stepped on the scene. In her second season, she led the Terrapins to a tie for third place in the ACC standings - its highest finish since 1996-97. She's led Maryland to 16 topfour league finishes in her 19 years, including the last 11 straight. Her Maryland squads have posted a 512-130 (.798) mark in 19 years, advancing to at least the second round of the tournament in 16 of the last 18 years, including nine Sweet Sixteens, six Elite Eights and three Final Fours.

On Feb. 14, 2021, Frese won her 500th game at Maryland, making her the winningest coach in Maryland basketball history. She surpassed former women's basketball head coach and Hall of Famer Chris Weller, who retired with 499 wins for the Terrapins.

After joining the Big Ten in 2014, Frese's Terrapins have had historical success in the league. Her Terrapins teams have earned a record of 128-15 (.895) in conference play, including their 19-2 record in the Big Ten Tournament. Frese and the Terps have won six of seven Big Ten Championships, five Big Ten Tournament titles and a record seven straight appearances in the Big Ten Championship game.

Frese and her staff led the Terrapins to an unprecedented level of success in their first year in the Big Ten in 2015. After losing five seniors, including three starters and a three-time All-American, Maryland led the league in scoring with 80.2 points per game, en route to a perfect 18-0 conference record in a new league and a 24-game win streak over three months. The Terrapins were the first team to go undefeated in conference play since Purdue went 16-0 in 1998-99 and Ohio State went 18-0 in 1984-85. The Terps were the first Maryland team, men's or women's, to stay perfect in conference play. Frese was named Big Ten Coach of the Year for the second time in her career.

After losing five starters from the 2019-20 Big Ten Championship squad, Frese and her staff reloaded with five newcomers and the return of five sophomores. Frese's Terrapins did not miss a beat in 2020-21, earning a record of 26-3 overall, 17-1 in league play and winning the program's sixth Big Ten title in seven years. The Terrapins advanced to their ninth Sweet Sixteen under Frese. She was named Big Ten Coach of the Year and National Coach of the Year by the AP. The Athletic and ESPN.

Frese has built the team's success around recruiting, hard work and a positive atmosphere. The instant she arrived on campus, she determinedly worked the recruiting trails in an effort to reclaim the elite status Maryland once had in the 1980s. Success came quickly and early. Before she even coached a game in the newly-constructed XFINITY Center, she received commitments from a pair of high school All-

Americans. including Shav Doron, who went on to become a threetime All-ACC pick and Women's National Basketball Association (WNBA) Draft selection. In all 23 McDonald's All-Americans have donned Maryland uniform under Frese's reign.

Sixteen of Frese's

recruiting classes have been ranked in the top-15, including 13 rated in the top-10 and eight in the top five. In 2016, she and her staff signed the program's first-ever No. 1 recruiting class for the 2016-17 season. The landmark signings of Crystal Langhorne, Laura Harper, Jade Perry and Ashleigh Newman were rated No. 2 in the country, while the class of Marissa Coleman and Kristi Toliver was ranked No. 4 - the core of the Terps' national championship team. Her 2010 batch of Terranins included four high school All-Americans and a No. 2 national ranking. Frese and her staff's 2019 class was ranked No. 1 on signing day.

Frese's recruiting classes have lived up to their billing and her pupils have earned numerous accolades. The first Terp in 17 years to garner All-American nods in 2006. Langhorne was a three-time AP and United States Basketball Writers Association (USBWA) All-American, the program's first multiple All-American. She was selected a Women's Basketball Coaches Association (WBCA) All-American in 2007, the first in school history since 1989, and then again received the accolade in 2008. Most recently, Alyssa Thomas earned All-American nods from the WBCA, USBWA and First Team honors from the AP in 2012. Thomas was the first sophomore in school history to be named a WBCA All-American and First Team AP All-American and the first to be a three-time All-American.

Frese's players have also received numerous conference honors. Alvssa Thomas became just the second underclassman ever to be named ACC Player of the Year in March 2012. She is the first underclassman in league history to be named Player of the Year and Tournament MVP in the same season. Thomas was just the second player in league history to be named ACC Player of the Year in three straight years (2012, 2013, 2014). In her final season, Langhorne was selected the ACC's Player of the Year, the first Terp to win the award in nearly 20 years. Toliver followed suit at the end of her senior year, winning the ACC's top-player honor in 2009. In 2005, Langhorne became the program's first ACC Rookie of the Year since 1991. Coleman followed in her footsteps by nabbing the honor during the Terps' championship campaign in 2006. Center Lynetta Kizer and Thomas made it four Terps in six years to be named the league's top freshman when they won in 2009 and 2011

In all, Terps have received 60 All-Conference citations in Frese's 19 years, including a school-record six in 2020 when Kaila Charles, Taylor Mikesell, Blair Watson, Stephanie Jones, Ashley Owusu and Shakira Austin were honored. Twelve Terps have been First Team conference selections 20 times in Frese's tenure.

Numerous Terps have also garnered national recognition under Frese. Most recently, Ashley Owusu won the Ann Meyers Drysdale Award for the nation's top shooting guard in 2021, while also earning All-America honors from the AP and the USBWA.

Maryland has rewritten several records over the last 18 seasons. In 2014-15, the Terrapins went 18-0 in conference play in their first season in the Big Ten. They were just the third team in history to go undefeated in Big Ten play. They won 28-straight games from Dec. 3, 2014 through March 30 2015 to set a new school record. In 2007-08, the Terns became the first team in NCAA history to have four active players with at least 1,000 points on the same roster. That year, school records were broken for most home wins (21), which is also believed to be an NCAA record. The team opened the 2006-07 campaign winning 18-straight games, setting the program record for best start to a season. Maryland ended the 2008-09 campaign having won a schoolrecord 36-straight home games, thanks to undefeated home



YOUNGEST COACHES TO WIN NCAA	TITLE
Marianne Stanley, Old Dominion - 31 years	1985
Linda Sharp, Southern California - 32 years	1983
Carolyn Peck, Purdue - 33 years	1999
Pat Summit, Tennessee - 34 years	1987
BRENDA FRESE, Maryland - 35 years	2006

WINDLINGFOT BIVIOLON LOO AGUEO

	INNINGEST DIVISION I (.L-TIME (THRU 2019-20	
1	*Geno Auriemma (UConn 86-pres)	
<u>2. </u>	Leon Barmore (Louisiana Tech 83-02	
2. 3. 4.	*Kim Mulkey (Baylor 01-pres)	604-101 (.857)
	Pat Summit (Tennessee 1975-12)	
5.	*Karl Smesko (Walsh 1998, Fort Way	yne
	2000-01, FGCU 2003-pres.)	554-122 (.820)
6.	*Tara Vanderveer (Idaho 79-80, Ohio)
	State 81-85, Stanford 86-95, 97-pr)	1,094-253 (.812)
7.	Bill Sheahan (Mt. St. Mary's 82-98)	372-104 (.782)
	*Jeff Walz (Louisville 2008-pres.)	359-104 (.775)
8. 9.	*BRENDA FRESE (Ball St. 00-01,	-
	Minnesota 02, Maryland 03-pres)	543-158 (.775)
10.	*Mike McLaughlin (Holy Family 1990)	6-
	09, Penn 10-pres.)	606-184 (.767)
11.	Muffet McGraw (Lehigh 83-87, Notre	
	Dame 88-20)	936-293 (.762)
12.	*Wes Moore (Maryville 88-93, Franci	is
	Marion 96-98, Chattanooga 99-14,	
	NC State 2014-pres)	726-231 (.759)
13.	Gail Goestenkors (Duke 93-07, Texas	S
	08-12)	498-163 (.753)
14.	Robin Selvig (Montana 79-16)	865-286 (.752)
	Marsha Sharp (Texas Tech 83-06)	571-189 (.751)
	*Aaron Johnston (South Dakota St	
	2000-pres.)	492-166 (.748)
17.	*Joe Foley (Arkansas Tech 1988-03,	
	UALR 2004-pres.)	801-274 (.745)
18	Jody Conradt (Sam Houston St. 70-	
	Texas-Arlington 74-76. Texas 77-07)	

<u>Texas-Arlington 74-76, Texas 77-07) 900-309 (.744)</u>

19. Andy Landers (Georgia 80-15) 862-299 (.742) 20. Joe Ciampi (Army 78-79, Auburn

607-213 (.740)

FRESE COACHING TREE

THE OF COMMITTEE	
Tina Langley (HC at Rice)	Asst at MD
Jeff Walz (HC at Louisvlle)	Asst at MINN, MD
Joanna Bernabei-McNamee (HC at BC)	Asst at MINN,MD
Laura Harper (HC at Coppin State)	Player at MD
Stephanie Stevens (HC at Gallaudet)	Staff at MD
Rhet Wierzba (AC at Indiana)	DOBO at MD
Billy Fennelly (AC at Iowa State)	Staff at MD
Anjalé Barrett (AC at MU)	Player at MD
David Adkins (Player Develop. at Wizards)	Asst at MD
Winston Gandy (AC at Duke)	Staff at MD
Ryan Richman (AC for Wizards)	Intern at MD
Kristi Toliver (AC at Mavericks)	Player at MD
Kyle Tarp (MD MBB Performance)	Staff at MD
Sean Ehlbeck (AC at UTA)	Staff at MD
Ryland Adkins (DOBO at MD)	Staff at MD
Joe Glowacki (Video at MD)	Staff at MD
Tori Jankoska (AC at Missouri State)	Staff at MD
Sydney Durrah (Video at GT)	Intern at MD
Scott Ziplow (Video at Rice)	Intern at MD
Christian Blanks (AC at Northern Colo.)	Intern at MD
· ·	· · · · · · · · · · · · · · · · · · ·



marks in two successive seasons, and 40-consecutive nonconference games at the XFINITY Center. In the 2009-10 season the Terrapins extended that streak to 48, a Maryland basketball record for either program.

In 2005-06, the team's 34 wins set a school record, shattering the previous mark of 29. The championship squad also set new standards for highest road winning percentage (.900), points (3,166), field goal attempts (2,363), 3-point field goals (216), 3-point attempts (540), free throws (690), free throw attempts (924), team free throw percentage (.747), rebounds (1,720) and blocked shots (195)

Numerous individual records have also fallen since her recruits began donning a Terrapin uniform. Among the most notable are the career scoring and rebounding records, which Thomas shattered in her four year career. She is the all-time leading scorer (2,356) and rebounder (1,235). She also broke the school record in double-doubles (66) set by Langhorne, who also previously held the scoring and rebounding records. Frese recruits own five of the top-six career scoring marks in Maryland history, including Nos. 1-3 in Langhorne, Coleman and Toliver - the only three players in Terp annals with 2,000plus points apiece.

Under Frese, Maryland has been crowned an NCAA statistical champion 13 times. Most recently, Maryland led the nation in scoring (90.8 ppg) and assist/turnover ratio (1.69) and Katie Benzan led the country in three-point percentage (50.0). The Terrapins posted the nation's best rebounding margin in 2006 (+11.9), 2007 (+14.3) and 2016 (+15.1) and second-best in 2012 (+12.9) and 2013 (+13.7). In 2016, Jones led the country with her field goal percentage of 66.5 percent and Walker-Kimbrough led the NCAA, and set a Big Ten record, with her three-point field goal percentage of 54.5 percent. In 2017, Jones once again led the country with her field goal percentage of 69.0%. Also in 2006, the Terps shot 40.0 percent from 3-point range, tops in the country, while winning the most games of any team that year (34). In 2007, the team's 18.3 assists-per-game average was the best in the country, it owned the best shooting accuracy at 49.5 percent in 2008 and, in 2009, it once again claimed the top 3-point shooting mark in the nation (40.1 percent).

Maryland has been one of the most prolific scoring teams in the NCAA over the last decade, ranking No. 2 in scoring average in 2006, 2007 and 2008 and No. 3 in 2009. The Terrapins were third in the country in field goal percentage (.471) in 2013. In 2016, the Terrapins were No. 2 in the country in field goal percentage (49.6%) and No. 5 $\,$ in scoring (83.2). In 2017, the Terrapins were No. 2 in the nation in rebounding margin (+13.9), scoring (89.3) and field goal percentage (51.0%), third in scoring margin (+24.9) and fourth in assists (19.8).

Maryland's rise into the upper-echelon of the country, has bolstered the excitement surrounding the team. Over the last 15 years, the program has ranked in the top-25 in the nation in attendance. In 2007, Maryland recorded the nation's largest one-season improvement in home attendance, averaging 9,533 fans in 16 games, almost double the average from the previous season (4,183) - with more than 150,000 people making their way through the Comcast Center turnstiles, a school-record. By the end of the '07 campaign, the Terps were sixth in the nation in average attendance and fourth in overall attendance, as 241,280 spectators filled the stands at home and on the road to watch the Terps play in 34 games. In 2008, Maryland hosted over 160,000 fans in 21 games and was ranked eighth in the nation in average attendance that year, followed by a No. 6 ranking in 2009 (133,336 in 15 games).

During Frese's tenure, the Terps have sold out the 17.950-seat XFINITY Center three times - Jan. 28, 2007 vs. North Carolina, Feb. 18, 2007 vs. Duke and Dec. 29, 2016 vs. Connecticut.

In the classroom, the Terps have also been all-star students. Thirty-one of Frese's Terps have been named to the Conference All-Academic Teams, while four, Kristen Confroy, Lori Bjork, Doron and Langhorne have received Academic All-American nods by ESPN The Magazine/CoSIDA. In 2015, Malina Howard earned the Elite 89 Award, which is presented to the student-athlete with the highest cumulative gradepoint average participating at the finals site for each of the NCAA's championships.

The Frese File

	Ov	erall	Co	nferenc	ce	
Year Position, School	W	L	Pct.	W	L Pct.	Postseason
93-94 Assistant Coach, Kent State	20	8	.714	12	6 .667	
94-95 Assistant Coach, Kent State	17	10	.630	12	5 .706	
95-96 Assistant Coach, Iowa State	17	10	.630	5	9 .357	
96-97 Assistant Coach, Iowa State	17	12	.586	9	7 .563	NCAA First Round (0-1)
97-98 Assistant Coach, Iowa State	25	8	.758	12	4 .750	NCAA Second Round (1-1)
98-99 Assistant Coach, Iowa State	25	8	.758	12	4 .750	NCAA Elite Eight (3-1)
99-00 Head Coach, Ball State	16	13	.552	8	8 .500	
00-01 Head Coach, Ball State	19	9	.679	11	5 .688	
01-02 Head Coach, Minnesota	22	8	.733	11	5 .688	NCAA Second Round (1-1)
02-03 Head Coach, Maryland	10	18	.357	4	12.250	
03-04 Head Coach, Maryland	18	13	.581	8	8 .500	NCAA Second Round (1-1)
04-05 Head Coach, Maryland	22	10	.688	7	7 .500	NCAA Second Round (1-1)
05-06 Head Coach, Maryland	34	4	.895	12	2 .857	NCAA CHAMPIONS (6-0)
06-07 Head Coach, Maryland	28	6	.824	10	4 .714	NCAA Second Round (1-1)
07-08 Head Coach, Maryland	33	4	.892	13	1 .929	NCAA Elite Eight (3-1)
08-09 Head Coach, Maryland	31	5	.861	12	2 .857	NCAA Elite Eight (3-1)
09-10 Head Coach, Maryland	21	13	.618	5	9 .357	WNIT Third Round
10-11 Head Coach, Maryland	24	8	.750	9	5 .643	NCAA Second Round (1-1)
11-12 Head Coach, Maryland	31	5	.861	12	4 .750	NCAA Elite Eight (3-1)
12-13 Head Coach, Maryland	26	8	.765	14	4 .778	NCAA Sweet Sixteen (2-1)
13-14 Head Coach, Maryland	28	7	.800	12	4 .750	NCAA Final Four (4-1)
14-15 Head Coach, Maryland	34	3	.919	18	0 1.000	NCAA Final Four (4-1)
15-16 Head Coach, Maryland	31	4	.886	16	2 .889	NCAA Second Round (1-1)
16-17 Head Coach, Maryland	32	3	.914	15	1 .938	NCAA Sweet Sixteen (2-1)
17-18 Head Coach, Maryland	26	8	.765	12	4 .750	NCAA Second Round (1-1)
18-19 Head Coach, Maryland	29	5	.853	15	3 .833	NCAA Second Round (1-1)
19-20, Head Coach, Maryland	28	4	.875	16	2 .889	(No NCAA Tournament)
20-21, Head Coach, Maryland	26	3	.897	17	1 .944	NCAA Sweet Sixteen (2-1)
21-22, Head Coach, Maryland	6	2	.750			
2 Years Ball State	35	22	.614	19	13 .594	
1 Year Minnesota	22	8	.722	11	5 .688	1 NCAA - 1-1 (.500)
20 Years Maryland	518	133	.796	228	75 .752	16 NCAA - 36-14 (.720)
23 Years Overall	575	163	.779	258	93 .735	17 NCAA - 37-15 (.706)

COACHING HONORS

- ESPN National Coach of the Year (2021)
- · Associated Press National Coach of the Year (2002, 2021)
- · Nell and John Wooden Excellence in Coaching Award (2021)
- · WBCA Regional Coach of the Year (2012, 2013, 2015, 2016, 2017, 2018, 2021)
- Big Ten Coach of the Year (2002, 2015, 2019, 2021)
- · ACC Coach of the Year (Coaches, 2013)
- Mid-American Conference Coach of the Year (2000)
- NCAA Champions (2006)
- Conference Regular Season Titles (2009, 2015, 2016, 2017, 2019, 2020, 2021)
- Conference Tournament Titles (2009, 2012, 2015, 2016, 2017, 2020, 2021)
- Three Final Fours (2006, 2014, 2015)
- Six NCAA Elite Eights (2006, 2008, 2009, 2012, 2014, 2015)
- · Nine Sweet Sixteens (2006, 2008, 2009, 2012, 2013, 2014, 2015, 2017, 2021)
- 17 NCAA Tournament Appearances ('02, '04, '05, '06, '07, '08, '09, '11, '12, '13, '14, '15, '16, '17, '18, '19, '21)
- 11 WBCA All-American Selections
- 15 WNBA Draft Picks
- Seven Conference Player of the Year honors: ACC (2008, 09, 12, 13, 14); Big Ten (2002); MAC (2000)
- Nine Conference Rookies of the Year: ACC (2005, 06, 09, 11); Big Ten (2002, 17, 19, 20); MAC (2000)
- 64 All-Conference honors: First team (25); Second team (20); Third team (4); Honorable Mention (15)
- · 3 Conference Sixth Players of the Year
- · 22 Conference All-Freshman Team honorees
- · Five CoSIDA Academic All-Americans
- Nine CoSIDA Academic All-District 2 Selections
- 40 Academic All-Conference Honors
- 24 McDonald's All-Americans
- · No. 10 2002-03 Recruiting Class No. 2 2003-04 Recruiting Class
- · No. 4 2004-05 Recruiting Class
- No. 7 2005-06 Recruiting Class . No. 2 2006-07 Recruiting Class
- · No. 10 2007-08 Recruiting Class
- . No. 15 2008-09 Recruiting Class
- No. 2 2009-10 Recruiting Class
- · No. 9 2011-12 Recruiting Class
- No. 4 2012-13 Recruiting Class
- · No. 11 2013-14 Recruiting Class
- · No. 10 2014-15 Recruiting Class
- No. 1 2015-16 Recruiting Class
- · No. 4 2017-18 Recruiting Class
- · No. 3 2018-19 Recruiting Class
- · No. 9 2020-21 Recruiting Class

PERSONAL

Education: Bachelor's in Communications (Arizona '93), Master's in Athletic Administration (Kent State '95) Family: Husband: Mark Thomas, Sons: Tyler Thomas and Markus Thomas (born February 17, 2008), Parents: Bill and Donna Frese, Siblings: Deb, Cindy, Marsha, Stacy, Jeff

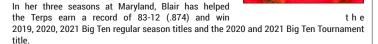


KarenBLAIR

Associate Head Coach • 4th year • SMU '99

Maryland head women's basketball coach Brenda Frese announced the hiring of assistant coach and recruiting coordinator Karen Blair in May 2018. She brings over 20 years of coaching and recruiting experience to College Park. Blair was named the 2020 Division I Assistant Coach of the Year by the WBCA. In September of 2020, Frese promoted Blair to associate head coach.

Blair helped the Terrapins put the finishing touches on the No. 3 recruiting class of 2019, which included Mc-Donald's All Americans Ashley Owusu and Diamond Miller. In 2019, she helped the Terps sign Angel Reese, the No. 2 overall recruit in the class of 2020 and the highestranked recruit in program history.



In Blair's first year in College Park, the Terrapins went 29-5, winning 12 games to start the year, including a dominant 85-61 win at No. 10 South Carolina in November. The Terps won 11 of 12 games to end the regular season and win their fourth Big Ten regular season title in five years. They earned a No. 3 seed in the NCAA Tournament.

In 2019-20, the Terrapins earned a record of 28-4, winning 17 straight games to end the regular season and the Big Ten Tournament title. They clinched a share of their fifth Big Ten championship in six years with a record of 16-2 in conference play. Six Terrapins earned All-Big Ten honors - a program record. The Terps finished the season ranked No. 4 in the Associated Press and RPI rankings and were projected to be a No. 1 seed in the NCAA Tournament.

In 2020-21, after losing all five starters, Blair helped lead the Terrapins to an amazing season in which they went 26-3 overall, 17-1 in Big Ten play and advanced to the Sweet Sixteen. The Terrapins led the nation in scoring with 90.8 points per game.

"From the moment she has stepped foot on our campus, Karen has made an impact on our program," Frese said. "She is someone who is always here for everyone and is selfless in her pursuit to help others achieve success. Karen's wealth of experience allows her to know exactly what needs to be done when needed and in the best interest of our program. Karen is someone I lean on and trust and I am grateful for what she means to our team and University."

"I love what I do, and working with Coach Frese and the Maryland family has been a blessing," Blair said. "The people around me, from the student-athletes to my colleagues and the best fans in the country, are what make coaching so special, and I am grateful to be surrounded by the best of the best at Maryland. It has been a privilege being a part of winning championships these past two seasons and look forward to many more to come."

Blair coached at Virginia Commonwealth for three seasons before coming to College Park. Prior to her time in Richmond, Blair served as an assistant and interim head coach at UT Arlington, and an assistant at Colgate, North Texas, and her alma mater, Southern Methodist.

Blair helped the Rams sign a top 30 recruiting class and the top class in the Atlantic 10. Over her time in Richmond, the Rams made a WNIT appearance and recorded the second-most wins in school history with 23.

Blair spent two seasons at North Texas, where she led the development of the Mean Green's guards and assisted with game strategy, scouting and served as the team's defensive coordinator.

A Michigan native, Blair spent two seasons as the top assistant and eventually, interim head coach, at UT Arlington from 2011-2013. Blair coordinated the Mavericks' national recruiting efforts and headed the signing of an ESPN Hoopgurlz.com recruit and a National Junior College Athletic Association All-American. She coached UT Arlington in its final eight games of the 2013 season and led the team to a win over eventual WAC Champion Idaho.

From 2009-2011, Blair served as assistant coach and recruiting coordinator at Colgate.

After graduation, Blair spent 10 years coaching at her alma mater, SMU. She helped lead the Mustangs to a pair of Conference USA regular season titles, two NCAA Tournament appearances and two WNIT bids. SMU reached the second round of the NCAA Tournament in 2000.

Blair was a three-year starting point guard for the Mustangs from 1995-1999 and led SMU to NCAA Tournament berths in 1996, 1998 and 1999. A two-year team captain, Blair was named Second Team All-WAC in 1998. She racked up academic accolades and graduated cum laude with a degree in business administration from SMU in 1999.



Head coach Brenda Frese of the Maryland women's basketball team promoted Maryland native Kaitlynn Fratz to assistant coach in the spring of 2019, after serving as an interim assistant for the 2018-19 season.

In her three seasons at Maryland, Fratz has helped the Terps earn a record of 83-12 (.874) and win the 2019, 2020, 2021 Big Ten regular season titles and the 2020 and 2021 Big Ten Tournament titles.

In the spring of 2020, Fratz was named one of the WBCA's Thirty under 30 honorees as an up-and-coming women's basketball coach.



In 2018-19, she helped the Terrapins earn a record of 29-5, winning 12 games to start the year, including a dominant 85-61 win at No. 10 South Carolina in November. The Terps won 11 of 12 games to end the regular season and win their fourth Big Ten regular season title in five years. They earned a No. 3 seed in the NCAA Tournament.

In 2019-20, the Terrapins earned a record of 28-4, winning 17 straight games to end the regular season and the Big Ten Tournament title. They clinched a share of their fifth Big Ten championship in six years with a record of 16-2 in conference play. Six Terrapins earned All-Big Ten honors - a program record. The Terps finished the season ranked No. 4 in the Associated Press and RPI rankings and were projected to be a No. 1 seed in the NCAA Tournament.

In 2020-21, after losing all five starters, Fratz helped lead the Terrapins to an amazing season in which they went 26-3 overall, 17-1 in Big Ten play and advanced to the Sweet Sixteen. The Terrapins led the nation in scoring with 90.8 points per game.

Fratz helped the Terrapins put the finishing touches on the No. 3 recruiting class of 2019. She also helped the Terps sign Angel Reese, the No. 2 overall recruit in the class of 2020 and the highest-ranked recruit in program history.

Fratz, a native of Accident, Md., first joined the Maryland staff in the summer of 2017 and served as the Director of Recruiting Operations for the 2017-18 season. She helped the Terrapins to a record of 26-8, 12-4 in Big Ten play and their fourth straight Big Ten championship game. They advanced to the NCAA Second Round.

"We are thrilled to add Kaitlynn into her new role," Frese said. "She is more than prepared for this next opportunity. She has a tremendous knowledge of the game and a wealth of experience for what our program needs. In addition, she has a terrific rapport with our players and staff. I know she will continue to make a mark on our team and program."

"It's hard to put into words how thankful, humbled, and excited I am for this opportunity," Fratz said. "There are few programs in the country that have the adoration and following like we are fortunate to have here. Thanks to that passion, it is impossible not to carry an immense about of pride while wearing the M on your chest. I have to thank Coach Frese and all involved in the hiring process for allowing me to take the next step in my career, and I look forward to another year as part of the Terp family."

Prior to her time in College Park, Fratz spent two years as a graduate assistant at Valdosta State. In her second season, she helped the Lady Blazers to a record of 22-10 and the 2017 Gulf South Conference title. They earned a bid to the NCAA South Region Tournament.

Fratz played her junior and senior seasons at California University of Pennsylvania, where she led the Vulcans to the 2015 Division II NCAA championship. Fratz was named the Most Outstanding Player of the NCAA Tournament. She averaged 14.4 points, 2.9 rebounds, 2.6 assists and 2.0 steals in 34.2 minutes per game in her senior season.

Fratz played her high school career at Northern Garrett High School, where she was a four-year letter winner. She earned four straight First Team All-Conference honors, was named Conference Player of the Year twice. She was also twice named Cumberland Times-News All-Area Player of the Year and the Cumberland Times-News Athlete of the Year. Fratz holds career school records for points, assists and steals. She broke the Garrett County record for points (2,103) and helped lead North Garrett to a state title.



LindseySPANN Assistant Coach • 3rd year • Penn State '17

Head coach Brenda Frese welcomed Maryland native Lindsey Spann to the Maryland women's basketball staff in the summer of 2019. After a season as the Director of Recruiting Operations, Frese tabbed Spann as assistant coach in the spring of 2020.

"Lindsey is an up and coming star in our profession," Frese said. "She immediately had an impact on our team and program from the moment she started. Her communication, organizational skills and relationships with others elevate her. I love the fact that Lindsey grew up attending our camps and grew up just down the road. She is Maryland through and through and extremely loyal to our program. I am so excited to keep her in our Maryland family."



In her first season on staff at Maryland, Spann helped the Terrapins to a record of 28-4 and a 17-game win streak to end the season. Maryland won its fifth Big Ten championship and its fourth Big Ten Tournament title since joining the league six years ago.

In 2020-21, after losing all five starters, Spann helped lead the Terrapins to an amazing season in which they went 26-3 overall, 17-1 in Big Ten play and advanced to the Sweet Sixteen. The Terrapins led the nation in scoring with 90.8 points per game en route to winning the 2021 Big Ten regular season and tournament titles.

Spann was named one of the Women's Basketball Coaches Association's Thirty Under 30 honorees in 2021, an honor recognizing up and coming stars in the coaching world.

"I'm extremely humbled by this opportunity to start my coaching career at such a great university," Spann said. "I was fortunate to grow up watching Coach Frese establish such a high standard of excellence at the University of Maryland for her players and staff, on and off the court. I am very blessed to be a part of the Terp family and I'm appreciative of the opportunities Coach Frese has given me thus far. I cannot wait to get started."

Spann spent the 2018-19 season as a graduate assistant at South Carolina, where she finished her master's degree in sport and entertainment management. She played her senior season with the Gamecocks, where she averaged 10.3 points and shot over 45 percent from the field.

A graduate of Good Counsel, Spann played her first three seasons at Penn State where she earned Honorable Mention All-Big Ten honors in 2016. She scored 1,000 points in her time at Penn State. She earned Academic All-Big Ten honors three times and earned her bachelor's degree in public relations in 2017.

RylandADKINS

Director of Operations • 1st year • Maryland '16

Head coach Brenda Frese of the Maryland women's basketball team welcomed Maryland alumna and former manager Ryland Adkins to her staff as Director of Basketball Operations in June of 2021.

Adkins spent the 2019-20 and 2020-21 seasons as the Director of Basketball Operations at Richmond. She handled all travel, equipment, scheduling, and helped with the Spiders' improvement in 2019-20 and saw the Spiders earn a postseason win in the Atlantic 10 Championship first round.

"We are thrilled to welcome Ryland back home," Frese said. "As a former alum and manager for us, Ryland was always someone we could count on. She has




gained invaluable experience in her time away and I know she will be outstanding for us with the passion she has for Maryland and our program. Our student-athletes will be well-served by her. She will be a tremendous addition to our team and family."

"The University of Maryland is my home and I am thrilled to be coming to the place I love so much," Adkins said. "This women's basketball program is where I got my start in this field and the program provided me a strong foundation in athletics. Coach Frese is an exceptional leader who provides a positive and supportive culture that promotes success for her entire athletic family. I am excited to work with this amazing staff. It's a great day to be a Terp!"

Adkins also worked as the Director of Basketball Operations at Bucknell and Furman after her five seasons working for the Terrapins' program. While at Maryland, Adkins worked as a student manager and then as an intern for former Director of Operations Libby Ellis following her graduation. During that time, the Terrapins won an ACC title, a Big Ten regular season title, a Big Ten Tournament title, and appeared in the NCAA Final Four twice. Adkins earned a bachelor's degree in family science from Maryland in 2016.





#0 Shyanne SELLERS Guard • 6-2 • Freshman • Aurora, OH (Aurora High School)

• Big Ten Freshman of the Week (11/22/21)

➤ 2021-22 SEASON

Started off college career with 17 points on 7-12 shooting including 3-5 from beyond the arc against Longwood (11/9)...Stepped up as the main ball-handler against James Madison with 11 points, an assist, and no turnovers in 30 minutes (11/14)...Started first career game and recorded 7 points with three assists in victory over #6 Baylor (11/21)...named Big Ten Freshman of the Week (11/22)...Scored 12 points in second career start against #5 NC State...

▶ Before MARYLAND

Ranked the No. 22 recruit in the class of 2021, according to ESPN... averaged 21.9 points, 10.6 rebounds and 4.6 assists in 2020 while leading her Aurora High School team to the Division I district semifinals... team also won its second straight Suburban League American Division championship... is all-time leading scorer at Aurora High School and reached 1,000 career points in just the second game of her junior season... named Suburban League American Conference Player of the Year for three straight years, Division I Northeast Inland District Player of the Year and a finalist for Miss Ohio Basketball as a junior... helped her Aurora squad to four league championships, a District Championship, earned four League MVP honors, four Team MVP honors and earned All-State honors every year... named team captain twice... notched career-highs of 40 points, 23 rebounds with 10 assists

▶ Personal

Parents are Brad and Kymberly Sellers... Father played basketball at Wisconsin and Ohio State, then played in the NBA... he is the mayor of Aurora... has three sisters, Sydney, Syarra and Shayla... Syarra played basketball at Thomas Moore University in Kentucky and Shayla plays at Purdue Fort Wayne in Indiana.

▶SELLERS21-22 Game-By-Game

OPPONENT	MIN	FG-A	3FG-A	FT-A	O-D-R	PF	Α	TO	S	BLK	TP
LONGWOOD	29	7-12	3-5	0-0	1-2-3	2	2	1	3	0	17
VILLANOVA	24	5-8	2-3	0-0	1-0-1	1	0	1	1	0	12
at James Madison	30	3-7	3-7	2-2	0-1-1	2	1	0	0	0	11
MOUNT ST. MARY'S	33	5-11	1-3	1-1	3-8-11	2	2	0	1	0	12
UNCW	31	5-8	1-4	2-4	1-3-4	1	9	0	3	0	13
#6 BAYLOR	40*	2-7	1-4	2-3	1-4-5	0	3	1	2	0	7
vs #5 NC State	36*	5-15	2-8	0-2	1-3-4	3	3	1	1	0	12
vs #7 Stanford	40*	1-10	0-3	2-2	3-1-4	4	5	3	2	0	4
MIAMI											
at Rutgers*											
PURDUE*											
at #1 South Carolina											
at Coppin State											
at Illinois*											
at #6 Indiana*											
PENN STATE*											
at Minnesota*											
#12 MICHIGAN*											
at #18 Ohio State*											
NORTHWESTERN*											
RUTGERS*											
at Penn State*											
at Michigan State*											
NEBRASKA*											
WISCONSIN*											
at #9 lowa*											
#18 OHIO STATE*											
#12 MICHIGAN*											
#6 INDIANA*											
·											_

► SELLERS Season/Career Highs

	SEASON HIGHS	CAREER HIGHS
POINTS	17 vs Longwood (11/9/21)	17 vs Longwood (11/9/21)
REBOUNDS	11 vs Mount St. Mary's (11/16/21)	11 vs Mount St. Mary's (11/16/21)
FG MADE	7 vs Longwood (11/9/21)	7 vs Longwood (11/9/21)
FG ATT.	15 vs #5 NC State (11/25/21)	15 vs #5 NC State (11/25/21)
3 FG MADE	3 (2x), last at JMU (11/14/21)	3 (2x), last t JMU (11/14/21)
3 FG ATT.	8 vs #5 NC State (11/25/21)	8 vs #5 NC State (11/25/21)
FT MADE	2 (2x), last vs #6 Baylor (11/21/21)	2 (2x), last vs #6 Baylor (11/21/21)
FT ATT.	3 vs #6 Baylor (11/21/21)	3 vs #6 Baylor (11/21/21)
ASSISTS	9 vs UNCW (11/18/21)	9 vs UNCW (11/18/21)
BLOCKS		
STEALS	3 vs Longwood (11/9/21)	3 vs Longwood (11/9/21)
MINUTES	40 (2x), last vs #7 Stanford (11/28/21)	40 (2x), last vs #7 Stanford

▶ SELLERS Miscellaneous Stats

CATEGORY	SEASON C	CAREER	LAST TIME
Double-Doubles	1	1	12 points, 11 rebounds vs Mount St. Mary's (11/16/21)
Double-Figure Scoring	6	6	12 vs #5 NC State (11/25/21)

► SEL	LERS	Career S	Statistic	CS															
Season	G-GS	MP-MPG	FG-FGA	PCT.	3FG-FGA	PCT.	FT-FTA	PCT.	OFF	DEF	REB	AVG	PF-F0	AST	TO	BLK	STL	PTS	AVG
2021-22	8-3	262/32.8	33-78	.423	13-37	.351	9-14	.643	11	22	33	4.1	15-0	25	7	0	13	88	11
CAREER	8-3	262/32.8	33-78	.423	13-37	.351	9-14	.643	11	22	33	4.1	15-0	25	7	0	13	88	11



#1 Diamond MILLER

Guard • 6-3 • Junior • Somerset, N.J. (Franklin High School)

- Big Ten Weekly Honor Roll (12/7/20)
- Big Ten Player of the Week Honor Roll (3/1/21)
- All-Big Ten First Team 2021
- Co-Big Ten Tournament MVP (2021)
- · Big Ten Tournament Team
- · Wooden Award Top 50 (2021)
- Naismith Watch List (2021)
- Wade Watch List (2021)
- All-Big Ten Preseason Team (2021)
- Ann Meyers Drysdale Watch List (2021)

▶ 2021-22 Season

Made first appearance of the season against UNCW (11/18)...Scored first points of her season in victory over #6 Baylor (11/21)...

➤ 2020-21 Season

Named to All-Big Ten First Team and earned WBCA All-Region Honors...Scored in double figures in 28 of 29 games, averaging 17.3 per game...Contributed 13 points, 5 rebounds, 3 assists, 2 steals, and a block against Alabama to advance to the Sweet 16 in 2021 NCAA Tournament

▶ 2019-20 Season

Got her first career start as a Terp and scored 7 points, dished out 5 assists, and grabbed 4 boards against Wagner (11/5)...Scored a team-high 15 points, 8 in the fourth quarter, with 2 boards, a block, a steal, and an assist in the Big Ten Semifinals (3/7)

▶ BeforeMARYLAND

Ranked the No. 14 overall player by Blue Star and No. 18 overall player and No. 6 guard by ESPN... named a McDonald's All-American and the Gatorade Player of the Year for the state of New Jersey ... competed with the USA Under-19 Team and won gold in the FIBA World Championships in summer 2019...named to Naismith High School Girls Award watch list... 21.8 points, 8.8 rebounds and nearly four assists, four steals and four blocked shots per game... the leading scorer in Franklin High School's history finished career with 2,460 career points and nearly 900 rebounds...led high school team to Group 4 title in 2017, 2018 and 2019 and team won the 2018 and 2019 titles in the Tournament of Champions...named to the USA Under-16 team and helped team to gold...twice named the High School Fall League MVP...named the MVP of the Rose Classic...AAU team won Boo Williams tournament title...once made ESPN's top 10 plays.

▶ Personal

Parents are Dreana and Lance Miller...has three siblings – Landen, Laniya and Adreana...father played basketball at Villanova and professionally overseas, sister Adreana played at Ohio State in 2018-19 and at La Salle and sister Laniya plays at Wagner...always listens to music before games...wants to play professionally or coach...letters & sciences major.

►MILLER 21-22 Game-By-Game

OPPONENT	MIN	FG-A	3FG-A	FT-A	0-D-R	PF	Α	TO	S	BLK TP
LONGWOOD				DNP						
VILLANOVA				DNP						
at James Madison				DNP						
MOUNT ST. MARY'S				DNP						
UNCW	4	0-1	0-0	0-0	0-1-1	0	1	0	0	0 0
#6 BAYLOR	11	1-6	0-2	3-3	2-2-4	1	2	0	1	1 5
vs #5 NC State				DNP						
vs #7 Stanford				DNP						
MIAMI										
at Rutgers*										
PURDUE*										
at #1 South Carolina										
at Coppin State										
at Illinois*										
at #6 Indiana*										
PENN STATE*										
at Minnesota*										
#12 MICHIGAN*										
at #18 Ohio State*										
NORTHWESTERN*										
RUTGERS*										
at Penn State*										
at Michigan State*										
NEBRASKA*										
WISCONSIN*										
at #9 lowa*										
#18 OHIO STATE*										
#12 MICHIGAN*										
#6 INDIANA*										

► MILLER Season/Career Highs


	SEASON HIGHS	CAREER HIGHS
POINTS	5 vs #6 Baylor (11/21/21)	28 vs. Towson (12/3/20)
REBOUNDS	4 vs #6 Baylor (11/21/21)	10 (3X) last at Northwestern (2/28/21)
FG MADE	1 vs #6 Baylor (11/21/21)	10 (2X) last vs. lowa (2/23/21)
FG ATT.	6 vs #6 Baylor (11/21/21)	17 (2X) last at Northwestern (2/28/21)
3 FG MADE		5 vs. Towson (12/3/20)
3 FG ATT.	2 vs #6 Baylor (11/21/21)	7 vs. Towson (12/3/20)
FT MADE	3 vs #6 Baylor (11/21/21)	8 (2X) last at Michigan State (1/7/21)
FT ATT.	3 vs #6 Baylor (11/21/21)	10 (2X) last at Michigan (3/4/21)
ASSISTS	2 vs #6 Baylor (11/21/21)	7 (2x) last vs. lowa (3/13/21)
BLOCKS	1 vs #6 Baylor (11/21/21)	3 vs Clemson (11/29/19)
STEALS	1 vs #6 Baylor (11/21/21)	3 (3X) last at Northwestern (2/28/21)
MINUTES	11 vs #6 Baylor (11/21/21)	36 vs. Nebraska (3/11/21)

► MILLER Miscellaneous Stats

CATEGORY	SEASON CA	AREER	LAST TIME
Double-Doubles	-	3	17 points, 10 rebounds at Northwestern (2/28/21)
Double-Figure Scoring	-	40	21 vs. Texas^^ (3/28/21)

► MIL	LER C	areer St	tatistics	;															
Season	G-GS	MP-MPG	FG-FGA	PCT.	3FG-FGA	PCT.	FT-FTA	PCT.	OFF	DEF	REB	AVG	PF-F0	AST	TO	BLK	STL	PTS	AVG
2019-20	32-3	611-19.1	88-215	.409	23-73	.315	47-64	.734	39	63	102	3.2	64-2	57	52	19	29	246	7.7
2020-21	29-29	798-27.5	178-352	.506	38-107	.355	107-135	.793	46	123	169	5.8	70-0	83	76	28	40	501	17.3
2021-22	2-0	15/7.3	1-7	.143	0-2	.000	3-3	1.000	2	3	5	2.5	1-0	3	0	1	1	5	2.5
CAREER	63-32	1424/22.6	267-574	.465	61-182	.335	157-202	.777	87	189	276	4.4	135-2	143	128	48	70	752	11.9





#2 Mimi COLLINS

Forward • 6-3 • Redshirt Junior • Waldorf, Md. (Paul VI/Tennessee)

- SEC Freshman of the Week (3/4/19)
- All Academic Big Ten (2020)
- Big Ten Weekly Honor Roll (12/21/20)
- All-Big Ten Honorable Mention 2021

Sat out 2019-20 season due to NCAA transfer rules.

► 2021-22 Season

Recorded 16 points, six rebounds, two steals, and a block in season opener against Longwood (11/9)... Went 6-11 from the field and 5-7 from the line for 17 points with 8 boards vs. Villanova (11/12)...Led

Terps with 18 points, plus nine boards, in victory over Mount St. Mary's (11/16)...Energzied squad with 10 points, including two three-pointers, to go alongside eight rebounds (11/21)...

▶ 2020-21 Season

Earned All-Big Ten Honorable Mentions...Scored in double figures in 15 of 29 games and grabbed three double-doubles on the year...Got firs tpoints as a Terp in win over Davidson (11/27) scoring 7 points, grabbing 7 boards, and 2 steals...Added 13 points, six boards, and one steal to takedown Alabama and advance to Sweet 16 (3/24/21)

▶ BeforeMARYLAND

Ranked No. 9 overall and the No. 3 forward in the 2018 Prospectsnation.com Elite 150... Ranked No. 49 overall and No. 8 post in the 2018 HoopGurlz espnW Top 100... McDonald's All-American (2018)... Played in Jordan Brand Classic (2018)... Naismith Player of the Year Top-Five Finalist (2018)... Naismith All-America First Team (2018)... Naismith All-America Honorable Mention (2017)... VISAA Division I Player of the Year (2018)... VISAA Division I All-State First Team (2017, 2018)... VISAA Division I All-State Second Team (2016)... Washington Post All-Met First Team (2018)... Washington Post All-Met Honorable Mention (2017)... American Family Insurance ALL-USA Virginia Girls Basketball Team (2018)... Averaged 17.6 ppg., 10 rebounds and four blocks per game as a senior... Helped her squad to a 30-4 record, a VISAA state title and a top-five ranking in the USA TODAY high school poll.

▶ Personal:

Amira Janaye Collins...parents are Derwin "Tank" and Bonita Collins...father played basketball at the University of New Orleans...has two older brothers, Milan and Devin..sciences major.

► COLLINS 21-22 Game-By-Game

OPPONENT	MIN	FG-A	3FG-A	FT-A	O-D-R	PF	Α	TO	S	BLK	TP
LONGWOOD	27*	5-9	2-4	4-5	4-2-6	1	1	0	2	1	16
VILLANOVA	28*	6-11	0-1	5-7	1-7-8	1	4	0	0	0	17
at James Madison	31*	3-12	1-1	2-2	1-6-7	4	1	1	1	0	9
MOUNT ST. MARY'S	28*	8-14	1-3	1-1	1-8-9	1	1	1	2	0	18
UNCW	28*	9-17	1-2	2-3	4-5-9	4	0	0	1	0	21
#6 BAYLOR	40*	4-11	2-5	0-0	0-8-8	1	0	1	1	0	10
vs #5 NC State	37*	1-7	0-5	0-0	0-4-4	3	1	3	0	0	2
vs #7 Stanford	35*	3-8	1-2	2-2	1-7-8	2	0	0	2	0	9
MIAMI											
at Rutgers*											
PURDUE*											
at #1 South Carolina											
at Coppin State											
at Illinois*											
at #6 Indiana*											
PENN STATE*											
at Minnesota*											
#12 MICHIGAN*											
at #18 Ohio State*											
NORTHWESTERN*											
RUTGERS*											
at Penn State*											
at Michigan State*											
NEBRASKA*											
WISCONSIN*											
at #9 lowa*											
#18 OHIO STATE*											
#12 MICHIGAN*											
#6 INDIANA*											

▶ COLLINS Season/Career Highs

	SEASON HIGHS	CAREER HIGHS
POINTS	21 vs UNCW (11/18/21)	22 at Rutgers (12/14/20)
REBOUNDS	9 (2x), last vs UNCW (11/18/21)	17 at Wisconsin (1/17/21)
FG MADE	9 vs UNCW (11/18/21)	9 at Nebraska (2/14/21)
FG ATT.	17 vs UNCW (11/18/21)	15 at Nebraska (2/14/21)
3 FG MADE	2 (2x), last vs #6 Baylor (11/21/21)	3 vs. lowa (3/13/21)
3 FG ATT.	5 (2x), last vs #5 NC State (11/25/21)	6 vs. lowa (3/13/21)
FT MADE	5 vs. Villanova (11/12/21)	6 vs. Mount St. Mary's^^ (3/22/21)
FT ATT.	7 vs. Villanova (11/12/21)	6 (4X) last vs. Mount St. Mary's ^^ (3/22/21)
ASSISTS	4 vs. Villanova (11/12/21)	4 (2X) last vs. Villanova (11/12/21)
BLOCKS	1 vs Longwood (11/9/21)	2 (2X) last vs. Illinois (2/17/21)
STEALS	2 (3x), last vs #7 Stanford (11/27/21)	4 vs. Illinois (2/17/21)
MINUTES	40 vs #6 Baylor (11/21/21)	40 vs #6 Baylor (11/21/21)

▶ COLLINS Miscellaneous Stats

CATEGORY	SEASON CA	AREER	LAST TIME
Double-Doubles	-	3	18 points, 10 rebounds at Northwestern (2/28/21)
Double-Figure Scoring	5	27	10 vs #6 Baylor (11/21/21)

► COL	LINS	Career S	tatistic	S															
Season	G-GS	MP-MPG	FG-FGA	PCT.	3FG-FGA	PCT.	FT-FTA	PCT.	OFF	DEF	REB	AVG	PF-F0	AST	TO	BLK	STL	PTS	AVG
2018-19	32-4	464-14.5	64-126	.508	8-15	.533	39-57	.684	50	60	110	3.4	71-0	8	31	6	8	175	5.5
2019-20							R	EDSHIRT	SEASON	1									
2020-21	29-24	719-24.8	122-234	.521	14-36	.389	48-59	.814	58	121	179	6.2	61-0	39	42	10	27	306	10.6
2021-22	8-8	254/31.8	39-89	.438	8-23	.348	16-20	.800	12	47	59	7.4	17-0	8	6	1	9	102	12.8
CAREER	69-36	1438/20.8	225-449	.501	30-74	.405	103-136	.757	120	228	348	5	149-0	55	79	17	44	583	8.4



#3 Channise LEWIS

Guard • 5-8 • Graduate • Miami, Fla. (Miami Country Day)

- No. 2 Freshman in the country in APG (2018)
- Lieberman Award Watch List (2018)
- Big Ten Sportsmanship Award 2021

Sat out 2019-20 season after suffering a knee injury in October 2019.

▶ 2021-22 Season

▶ 2020-21 Season

Picked up 11 points including a perfect 3-3 fom the

three-point line against No.24 Missouri State (11/28)...Scored three points and two assists in a win at No.23 Michigan State before suffering a season-ending knee injury.

▶ 2019-20 Season

Sat out season after suffering a knee injury in October 2019.

▶ 2018-19 Season

iNotched five or more assissts in 19 games, including all five postseason games...Added 10 points with 12 assists and 3 boards in win at No.10 South Carolina (11/18)...Added 8 points with 6 boards, 5 assists, and 3 steals in NCAA Second Round vs No.20 UCLA (3/25)...

▶ 2017-18 Season

Scored 10 points off 2 threes with four assists and two steals in first career game vs Albany (11/10)...Made first career start vs No.4 South Carolina, added 7 points with two assists...Hit two fourth quarter threes for 8 points, six assists, and two steals in NCAA First Round vs Princeton (3/16)...

Before MARYLAND

Led her Miami Country Day team to two Dicks' National Championship titles in her sophomore and senior years... earned Most Outstanding Player honors in the tournament run her senior year... averaged 13.9 points, 7.2 assists, 4.5 rebounds and 3.3 steals per game this year as she led the Lady Spartans to their fourth straight state title...named the Most Valuable Player of the state championship twice...rated the No. 55 overall recruit by ES-PN's HoopGurlz... earned FABC All-State honorsin three years, All-USA Florida Girls Team honors, All-Dade County First Team honors every season and was named All-Dade County Player of the Year twice...named Miami Country Day's Player of the Year in 2016, Florida Dairy Farmers Player of the Year in 2017 and was a runner-up for Miss Basketball...earned Naples Holiday Shootout All-Tournament honors twice and was named the MVP in 2016... named to the Nike Tournament of Champions All-Tournament Team in 2016.

▶ Personal

Channise Aryan Lewis...parents are Ivy and Carlisle Lewis...has three brothers - Carlyle, Channing and Carlylian - and one sister - Carlyne...Carlylian played college football for two years...wants to play overseas, then open a business, preferably a restaurant...sociology maior.

▶LEWIS 21-22 Game-By-Game

OPPONENT	MIN	FG-A	3FG-A	FT-A	0-D-R	PF	Α	TO	s	BLK TP
LONGWOOD				DNP						
VILLANOVA				DNP						
at James Madison				DNP						
MOUNT ST. MARY'S				DNP						
UNCW				DNP						
#6 BAYLOR				DNP						
vs #5 NC State				DNP						
vs #7 Stanford				DNP						
MIAMI										
at Rutgers*										
PURDUE*										
at #1 South Carolina										
at Coppin State										
at Illinois*										
at #6 Indiana*										
PENN STATE*										
at Minnesota*										
#12 MICHIGAN*										
at #18 Ohio State*										
NORTHWESTERN*										
RUTGERS*										
at Penn State*										
at Michigan State*										
NEBRASKA*										
WISCONSIN*										
at #9 lowa*										
#18 OHIO STATE*										
#12 MICHIGAN*										
#6 INDIANA*										

► LEWIS Season/Career Highs

	SEASON HIGHS	CAREER HIGHS
POINTS		12 (2X) last vs. Indiana (1/16/18)
REBOUNDS		9 vs. Georgia Tech (11/29/18)
FG MADE		5 (2X) last vs. Michigan (3/9/19)
FG ATT.		11 at Miami (11/26/17)
3 FG MADE		3 (4X) last vs. Missouri St. (11/28/20)
3 FG ATT.		7 at #1 UConn (11/19/17)
FT MADE		5 (2X) last vs. Ohio State (1/5/19)
FT ATT.		6 (3X) last at Rutgers (12/14/20)
ASSISTS		12 at #10 South Carolina (11/18/18)
BLOCKS		2 (4X) last vs. #13 Ohio State (3/4/18)
STEALS		5 vs. #18 Iowa (1/4/18)
MINUTES		40 (2X) last vs. #24 Georgia (11/24/18)

▶ LEWIS Miscellaneous Stats

CATEGORY	SEASON	CAREER	LAST TIME
5+ Assists	-	41	5 vs. Indiana (1/4/21)
Double-Figure Scoring	-	11	11 vs. Missouri St. (11/28/20)

► LEV	LLWISCAIEE Statistics																		
Season	G-GS	MP-MPG	FG-FGA	PCT.	3FG-FGA	PCT.	FT-FTA	PCT.	OFF	DEF	REB	AVG	PF-F0	AST	TO	BLK	STL	PTS	AVG
2017-18	34-32	904-26.6	63-168	.375	32-81	.395	24-44	.545	8	57	65	1.9	64-1	160	64	9	40	182	5.4
2018-19	34-13	894-26.3	53-138	.384	14-53	.264	23-34	.676	8	73	81	2.4	44-0	182	65	5	28	143	4.2
2019-20							R	EDSHIRT	SEASON	1									
2020-21	9-0	161-17.9	17-32	.531	7-13	.538	5-8	.625	1	5	6	0.7	15-0	31	11	0	1	46	5.1
2021-22																			
CAREER	77-45	1958-25.4	133-338	.393	53-147	.361	52-86	.605	17	135	152	2.0	123-1	373	140	14	69	371	4.8





#10 Angel REESE Forward/Guard • 6-3 • Sophomore • Baltimore, Md. (St. Frances Academy)

- Cheryl Miller Award Watch List (2020)
- Big Ten Co-Freshman of the Week (11/30/20)
- Big Ten Weekly Honor Roll (11/15/21)
- All-Big Ten Freshman Team 2021
- The Sun's 25 Women to Watch (2021)

▶ 2021-22 Season

Burst into the season with a career-defining performance of 21 points and 14 rebounds against Longood (11/9)... career-high 23 points off 10-15 shooting from the field with 5 boards (11/12)...Brought down a career-high 15 rebounds, including seven

offensive, as she finished with a third double-double of the early season (11/16/21)...Put up third straight double-double (23 points, 12 rebounds) to become first Terp to do so since Brionna Jones in March 2017... Scored key and-one in final moments to secure win over #6 Baylor as she posted 17 points and nine rebounds (11/21)....Set new career-high with 24 points against #5 NC State to go alongside nine boards (11/25)...

▶ 2020-21 Season

Saw action in 15 games, missing 14 games due to foot injury...Scored in double figures in 8 of 15 games...In her Maryland debut, scored 20 points shooting 70% from the field, grabbed 9 boards and 2 blocks in win over Davidson (11/27)...

Before Maryland

No. 2 overall player in the class of 2020 and the No. 1 wing as ranked by ESPN... highest-ranked incoming Terp in program history... McDonald's All-American... led Saint Frances to three straight IAAM championships and two conference titles... averaged 18 points, 20 rebounds and five assists per game for her career... named Player of the Year by The Baltimore Sun after her junior and senior seasons and was also named to the USA Today First Team.... earned All-Metro First Team honors by The Baltimore Sun after her sophomore, junior and senior seasons... pulled down 24 rebounds in the GEICO Nationals in her junior year... named to the Jersey Mike's Naismith High School Trophy Girls Watch List...played for Team Takeover which won EYBL National Championship.

Personal

Mom is Angel, who played at UMBC... has one brother, Julian...wears No. 10 because her mom wore it and her brother wears it too... communication major.

► REESE 21-22 Game-By-Game

OPPONENT	MIN	FG-A	3FG-A	FT-A	O-D-R	PF	Α	TO	S	BLK	TP
LONGWOOD	31*	8-18	0-0	5-7	8-6-14	3	-	2	1	1	21
VILLANOVA	23*	10-15	0-0	3-3	3-2-5	3	0	3	1	0	23
at James Madison	24*	3-10	0-0	6-8	8-6-14	3	1	3	4	0	12
MOUNT ST. MARY'S	24*	8-12	0-0	2-4	7-8-15	2	3	1	4	1	18
UNCW	24*	9-13	0-0	5-7	9-3-12	3	3	1	5	2	23
#6 BAYLOR	19*	7-11	0-1	3-3	5-4-9	4	0	2	2	0	17
vs #5 NC State	27*	9-14	1-2	5-7	3-6-9	3	0	4	2	0	24
vs #7 Stanford	15*	1-13	0-1	2-6	3-2-5	5	2	0	2	0	6
MIAMI											
at Rutgers*											
PURDUE*											
at #1 South Carolina											
at Coppin State											
at Illinois*											
at #6 Indiana*											
PENN STATE*											
at Minnesota*											
#12 MICHIGAN*											
at #18 Ohio State*											
NORTHWESTERN*											
RUTGERS*											
at Penn State*											
at Michigan State*											
NEBRASKA*											
WISCONSIN*											
at #9 lowa*											
#18 OHIO STATE*											
#12 MICHIGAN*											
#6 INDIANA*											

▶ REESE Season/Career Highs

	SEASON HIGHS	CAREER HIGHS
POINTS	24 vs #5 NC State (11/25/21)	24 vs #5 NC State (11/25/21)
REBOUNDS	15 vs Mount St. Mary's (11/16/21)	15 vs Mount St. Mary's (11/16/21)
FG MADE	10 vs. Villanova (11/12/21)	10 vs. Villanova (11/12/21)
FG ATT.	18 vs Longwood (11/9/21)	18 vs Longwood (11/9/21)
3 FG MADE	1 vs #5 NC State (11/25/21)	1 (2x), last vs #5 NC State (11/25/21)
3 FG ATT.	2 vs #5 NC State (11/25/21)	2 (2x), last vs #5 NC State (11/25/21)
FT MADE	6 at James Madison (11/14/21)	7 vs. Mount St. Mary's^^ (3/22/21)
FT ATT.	8 at James Madison (11/14/21)	9 (2x) last vs. Mount St. Mary's^^ (3/22/21)
ASSISTS	3 (2x), last vs UNCW (11/18/21)	3 (2x), last vs UNCW
BLOCKS	2 vs UNCW (11/18/21)	3 (2X) last at Purdue (2/25/21)
STEALS	5 vs UNCW (11/18/21)	5 vs UNCW (11/18/21)
MINUTES	31 vs Longwood (11/9/21)	31 vs Longwood (11/9/21)

▶ REESE Miscellaneous Stats

CATEGORY	SEASON	CAREER	LAST TIME
Double-Figure Scoring	7	15	24 vs #5 NC State (11/25/21)
Double-Doubles	4	5	23 points, 12 rebounds vs UNCW (11/18/21)

▶ REE	SE Car	reer Sta	tistics																
Season	G-GS	MP-MPG	FG-FGA	PCT.	3FG-FGA	PCT.	FT-FTA	PCT.	0FF	DEF	REB	AVG	PF-F0	AST	TO	BLK	STL	PTS	AVG
2020-21	15-4	229-15.3	50-107	.467	1-6	.167	49-73	.671	40	50	90	6.0	30-1	17	22	19	9	150	10.0
2021-22	8-8	191/23.8	56-106	.528	1-4	.250	31-45	.689	46	37	83	10.4	27-1	9	16	4	21	144	18
CAREER	23-12	419/18.2	106-213	.498	2-10	.200	80-118	.678	86	87	173	7.5	57-2	26	38	23	30	294	12.8



#11 Katie BENZAN

Guard • 5-6 • Graduate • Wellesley, Mass. (Noble and Greenough School/Harvard)

- All-Ivy League First Team (2017, 2018, 2019) • ESPNW National Player of the Week
- Big Ten Honor Roll Week of (11/30)
- All-Big Ten Second Team (2021)
- All-American Honorable Mention (2021)
- Ann Meyers Drysdale Watch List (2021)

▶ 2021-22 Season

Scored the first bucket of the season for the Terps on her way to 11 points, four assists, and three

rebounds against Longwood (11/9)... added 12 points with 3 boards in win vs. Villanova (11/12)...Hit her 100th three-pointer as a Terp on her way to 14 points and eight assists against Mount St. Mary's (11/16)...Dropped in six three-pointers on her way to 22 points in win over UNCW (11/18)...

▶ 2020-21 Season

Named to All-Big Ten Second Team and earned AP Honorable Mention All-America honors...Led country with 50% three-point FG%...Averaged 12.7 points...Scored in double figures in 17 of 29 games...

▶ Before MARYLAND

Played three years at Harvard, where she was a three-time All-Ivy League First Team honoree.. averaged 13.7 points with 3.3 rebounds, 4.1 assists and played over 34 minutes per game for the Crimson... averaged .395 (287-726) from outside the arc over three years, which is No. 10 on Harvard's all-time list... notched career highs of 27 points at Quinnipiac and 10 assists at No. 14 California... earned ESPNW National Player of the Week honors on Dec. 31, 2018 after a double-double of 19 points and 10 rebounds in a win at No. 14 California... became the 20th player in Harvard history to reach 1,000 career points... finished career at Harvard at No. 20 on the Crimson's all-time scoring list with $1,\!223\,career\,points...\,owns\,school\,record\,of\,287\,three-pointers\,made\,in\,three\,years...owns\,top\,three$ single season threes records in Harvard history (103 - 2018-19, 99 - 2017-18, 85 - 2016-17)... made seven three-pointers in a game four times, most recently 2/2/19... Five-year starter and two-year captain at Noble and Greenough School ... Massachusetts Gatorade Player of the Year ... McDonald's All-American nominee ... 2,000 point scorer ... Two-time Boston Globe All-Scholastic ... Four-time All-New England ... Boston Herald All Scholastic ... Sporting News Girls Basketball All-American ... Three-time NEPSAC and two-time ISL MVP ... Led Noble and Greenough to a 125-8 record over five years, including 14 straight ISL championships and five straight New England championships ... Also lettered three years in volleyball and served as a senior captain.

Personal

Has one brother, Pat, who played at Holy Cross... currently working on her master's in journalism.

▶ BENZAN 21-22 Game-By-Game

					-						
OPPONENT	MIN	FG-A	3FG-A	FT-A	O-D-R	PF	Α	TO	S	BLK	TP
LONGWOOD	28*	4-9	3-5	0-0	0-3-3	0	4	1	4	0	11
VILLANOVA	29*	4-7	2-4	2-2	0-3-3	1	3	0	0	0	12
at James Madison	29*	3-10	1-7	1-2	1-1-2	2	5	1	2	0	8
MOUNT ST. MARY'S	31*	4-9	4-7	2-2	0-2-2	1	8	2	4	0	14
UNCW	28*	8-15	6-11	0-0	0-1-1	3	4	2	0	0	22
#6 BAYLOR				DNP							
vs #5 NC State				DNP							
vs #7 Stanford				DNP							
MIAMI											
at Rutgers*											
PURDUE*											
at #1 South Carolina											
at Coppin State											
at Illinois*											
at #6 Indiana*											
PENN STATE*											
at Minnesota*											
#12 MICHIGAN*											
at #18 Ohio State*											
NORTHWESTERN*											
RUTGERS*											
at Penn State*											
at Michigan State*											
NEBRASKA*											
WISCONSIN*											
at #9 lowa*											
#18 OHIO STATE*											
#12 MICHIGAN*											
#6 INDIANA*											

▶ BENZAN Season/Career Highs

	SEASON HIGHS	CAREER HIGHS
POINTS	22 vs UNCW (11/18/21)	29 vs. lowa (2/23/21)
REBOUNDS	3 (2X) last vs. Villanova (11/12/21)	7 (9X) last at Ohio State (1/25/21)
FG MADE	8 vs UNCW (11/18/21)	10 (3X) last vs. lowa (2/23/21)
FG ATT.	15 vs UNCW (11/18/21)	21 at Brown (2/25/17)
3 FG MADE	6 vs UNCW (11/18/21)	9 vs. lowa (2/23/21)
3 FG ATT.	11 vs UNCW (11/18/21)	19 at Penn (3/10/18)
FT MADE	2 (2x), last vs Mount St. Mary's (11/16/21)	6 (4X) last at Michigan State (1/7/21)
FT ATT.	2 (3x), last vs Mount St. Mary's (11/16/21)	8 vs. Siena (11/15/17)
ASSISTS	8 vs. Mount St. Mary's (11/16/21)	10 (2X) last at California (12/30/18)
BLOCKS		2 (2X) last at Brown (2/2/19)
STEALS	4 (2x), last vs Mount St. Mary's (11/16/21)	5 vs. Penn State (3/6/21)
MINUTES	31 vs. Mount St. Mary's (11/16/21)	47 vs. Quinnipiac (11/30/18)

▶ BENZAN Miscellaneous Stats

CATEGORY	SEASON	CAREER	LAST TIME
Games with 2+ Threes	3	94	4 vs. Mount St. Mary's (11/16/21)
Double-Figure Scoring	3	85	14 vs. Mount St. Mary's (11/16/21)

▶ BEI	NZANC	areer S	tatistics	;															
Season	G-GS	MP-MPG	FG-FGA	PCT.	3FG-FGA	PCT.	FT-FTA	PCT.	OFF	DEF	REB	AVG	PF-F0	AST	TO	BLK	STL	PTS	AVG
2016-17	30-29	1037-34.6	127-319	.398	85-217	.392	64-68	.941	14	85	99	3.3	58-1	127	68	5	33	403	13.4
2017-18	29-29	972-33.5	124-288	.431	99-220	.450	44-53	.830	13	81	94	3.2	55-0	109	55	3	44	391	13.5
2018-19	30-29	1041-34.7	145-375	.387	103-289	.356	36-42	.857	21	76	97	3.2	57-1	127	56	5	48	429	14.3
2019-20																			
2020-21	29-29	894-30.8	122-248	.492	93-186	.500	30-32	.938	13	63	76	2.6	56-0	96	26	3	45	367	12.7
2021-22	5-5	145/29	23-50	.460	16-34	.471	5-6	.833	1	10	11	2.2	7-0	24	6	0	10	67	13.4
CAREER	123-121	4089/33.2	541-1280	.423	396-946	.419	179-201	.891	62	315	377	3.1	233-2	483	211	16	180	1657	13.5



#13 Faith MASONIUS

Guard/Forward • 6-1 • Junior • Belmar, N.J. (Manasquan High School)

▶ 2021-22 Season

Efficient in the season-opener with nine points on 4-6 shooting and seven rebounds against Longwood (11/9)...grabbed 7 boards with 2 assists vs. Villanova (11/12)...

▶ 2020-21 Season

Scored in double figures in 10 games with 2 double-doubles...Shot 54.7% from the floor and 84.8% from the free throw line...Started the season scoring 10 points, 2 steals and grabbing 7 boards ina win

over Davidson (11/27)

▶ 2019-20 Season

Scored 12 points, grabbed 6 boards, along with 4 assists and 3 steals in her debut against Wagner (11/5)...Grabbed four boards with an assist and a free throw in Big Ten Quarterfinal win over Purdue (3/6)...

▶ Before MARYLAND

Ranked the No. 25 overall player by Blue Star and No. 49 overall player and No. 10 overall wing by ESPN... averaged 20.4 points, 11.5 rebounds and four assists as a senior and also tallied 20 double-doubles in 29 games... hit 2,000 career points as a senior... named NJ.com First Team All-State, USA Second Team All-New Jersey and First Team All-Group 2 in 2019...earned NJ.com Third Team All-State honors as a sophomore in 2017... 2018 NJ Tournament of Champions Champion and runner-up in 2016 and 2017...NJSIAA Group 2 Champions in 2016, 2017, 2018.

Personal

Parents are Ellen and TJ...one of 10 kids...siblings are Iggy, Grace, Ellie, Joe, Addie, Mike, Christian, Hope and Ambrose...mom played basketball at Saint Joseph's and dad played rugby and lacrosse at Mount St. Mary's...wants to be a college coach one day...letters & sciences major.

►MASONIUS 21-22 Game-By-Game

OPPONENT	MIN	FG-A	3FG-A	FT-A	O-D-R	PF	Α	TO	S	BLK	ΤP
LONGWOOD	17	4-6	0-0	1-1	3-4-7	1	3	2	1	1	9
VILLANOVA	26	0-3	0-1	0-0	1-6-7	3	2	4	1	0	0
at James Madison	29	4-6	0-0	0-0	2-7-9	4	2	1	0	0	8
MOUNT ST. MARY'S				DNP							
UNCW				DNP							
#6 BAYLOR				DNP							
vs #5 NC State				DNP							
vs #7 Stanford				DNP							
MIAMI											
at Rutgers*											
PURDUE*											
at #1 South Carolina											
at Coppin State											
at Illinois*											
at #6 Indiana*											
PENN STATE*											
at Minnesota*											
#12 MICHIGAN*											
at #18 Ohio State*											
NORTHWESTERN*											
RUTGERS*											
at Penn State*											
at Michigan State*											
NEBRASKA*											
WISCONSIN*											
at #9 lowa*											
#18 OHIO STATE*											
#12 MICHIGAN*											
#6 INDIANA*											

► MASONIUS Season/Career Highs

	SEASON HIGHS	CAREER HIGHS
POINTS	9 vs Longwood (11/9/21)	16 vs. Alabama^^ (3/24/21)
REBOUNDS	9 vs James Madison (11/14/21)	12 vs. JMU (12/19/20)
FG MADE	4 (2x), last vs JMU (11/14/21)	7 vs. Alabama^^ (3/24/21)
FG ATT.	6 (2x), last vs JMU (11/14/21)	11 vs. JMU (12/19/20)
3 FG MADE		1 (7X) last vs. Northwestern (3/12/21)
3 FG ATT.		3 vs. Michigan State (1/28/21)
FT MADE	1 vs Longwood (11/9/21)	4 (6X) last at Michigan (3/4/21)
FT ATT.	1 vs Longwood (11/9/21)	6 (2X) last vs #22 Northwestern (1/26/20)
ASSISTS	3 vs Longwood (11/9/21)	8 vs. Minnesota (2/20/21)
BLOCKS	1 vs Longwood (11/9/21)	2 vs Delaware (11/17/19))
STEALS	1 (2X) last vs. Villanova (11/12/21)	5 (2X) last at Purdue (2/25/21)
MINUTES	26 vs. Villanova (11/12/21)	31 vs. Wagner (11/5/19)

► MASONIUS Miscellaneous Stats

CATEGORY	SEASON (CAREER	LAST TIME
Double-Doubles	-	2	10 points, 11 rebounds vs. Wisconsin (2/4/21)
Double-Figure Scoring	-	11	16 vs. Alabama^^ (3/24/21)

► MASONIUS Career Statistics MP-MPG FG-FGA G-GS PCT. 3FG-FGA Season PCT. FT-FTA PCT. OFF DEF REB AVG PF-F0 AST TO BLK STL PTS AVG 2019-20 32-0 422-13.2 45-107 421 3-13 .231 27-36 750 42 50 92 29 54-0 42 30 26 120 3.8 2020-21 29-1 661-21.1 82-150 .547 4-15 .267 28-33 .848 68 76 144 5.0 56-0 64 34 3 35 196 6.8 2021-22 3-0 71/23.8 8-15 0-1 .000 1-1 1.000 23 8-0 5.7 7.7 CAREER 1104/17.3 135-272 7-29 56-70 116 143 118-0 333 5.2



#14 Taisiya KOZLOVA Guard • 6-1 • Sophomore • Moscow, Russia (Elevation Prep Academy)

▶ 2021-22 Season

Recorded first points of the season with a three-pointer against Longwood (11/9)... grabbed a rebound in win over Villanova (11/12)...Brought down a rebound and earned a block against Mount St. Mary's (11/16)...Saw career-high 25 minutes against #5 NC State (11/25)...Hit a three-pointer and grabbed two rebounds against #7 Stanford (11/27)...

2020-21 Season

Saw time in 20 games and shot 45% from outside the arc and 43.2% from the floor... Added 3 points and 3 boards to a second-round win over Alabama (3/24/21) to advance to

▶ Before MARYLAND

Played one season at Elevation Prep Academy in Sarasota, Fla., where she averaged 13.0 points, 2.0 rebounds and 2.3 steals per game in her first season in the U.S... led the team in minutes played and points per game, starting every game... against Lehigh High School, went a perfect 8-for-8 from outside the arc to finish with 27 points, two rebounds and three steals... put up 16 points, five rebounds, four assists and two steals against the College of Central Florida and 13 points, two rebounds, four steals and a block against Daytona State College... held the team's highest GPA with a 4.0.

Personal

Parents are Dmitriy and Ekaterina Kozlova... has one sister, Elizaveta... enjoys drawing... letters and sciences major.

► KOZLOVA 21-22 Game-By-Game

OPPONENT	MIN	FG-A	3FG-A	FT-A	0-D-R	PF	Α	TO	S	BLK	TP
LONGWOOD	6	1-3	1-3	0-0	0-1-1	1	0	0	0	0	3
VILLANOVA	13	0-0	0-0	0-0	0-1-1	4	0	2	0	0	0
at James Madison	7	0-1	0-1	0-2	0-1-1	1	0	1	0	0	0
MOUNT ST. MARY'S	18	1-3	1-2	0-0	1-0-1	3	0	0	0	1	3
UNCW	20	0-5	0-4	0-0	1-2-3	0	1	0	0	0	0
#6 BAYLOR	11	0-0	0-0	0-0	0-1-1	3	0	0	0	0	0
vs #5 NC State	25	0-2	0-1	0-0	0-1-1	1	0	0	1	0	0
vs #7 Stanford	24	1-4	1-2	0-0	0-2-2	1	0	0	2	0	3
MIAMI											
at Rutgers*											
PURDUE*											
at #1 South Carolina											
at Coppin State											
at Illinois*											
at #6 Indiana*											
PENN STATE*											
at Minnesota*											
#12 MICHIGAN*											
at #18 Ohio State*											
NORTHWESTERN*											
RUTGERS*											
at Penn State*											
at Michigan State*											
NEBRASKA*											
WISCONSIN*											
at #9 lowa*											
#18 OHIO STATE*											
#12 MICHIGAN*											
#6 INDIANA*											

► KOZLOVASeason/Career Highs

SEASON HIGHS	CAREER HIGHS
3 (3x), last vs #7 Stanford (11/27/21)	8 vs. Minnesota (2/20/21)
3 vs UNCW (11/18/21)	3 (4X) last vs UNCW (11/18/21)
1 (3x), last vs #7 Stanford (11/27/21)	3 vs. Minnesota (2/20/21)
5 vs UNCW (11/18/21)	5 vs UNCW (11/18/21)
1 (3x), last vs #7 Stanford (11/27/21)	2 (3X) last vs. Minnesota (2/20/21)
4 vs UNCW (11/18/21)	4 vs UNCW (11/18/21)
	2 (2X) last vs. Purdue (1/10/21)
2 at James Madison (11/14/21)	2 (3X) last at James Madison (11/14/21)
	4 vs. Mount St. Mary's^^ (3/22/21)
1 vs. Mount St. Mary's (11/16/21)	1 (2x), last vs. Mount St. Mary's (11/16/21)
2 vs #7 Stanford (11/27/21)	2 (2x), last vs #7 Stanford (11/27/21)
25 vs #5 NC State (11/25/21)	25 vs #5 NC State (11/25/21)
	3 (3x), last vs #7 Stanford (11/27/21) 3 vs UNCW (11/18/21) 1 (3x), last vs #7 Stanford (11/27/21) 5 vs UNCW (11/18/21) 1 (3x), last vs #7 Stanford (11/27/21) 4 vs UNCW (11/18/21) 2 at James Madison (11/14/21) 1 vs. Mount St. Mary's (11/16/21) 2 vs #7 Stanford (11/27/21)

► KOZ	ZLOVA	Career	Statisti	CS															
Season	G-GS	MP-MPG	FG-FGA	PCT.	3FG-FGA	PCT.	FT-FTA	PCT.	OFF	DEF	REB	AVG	PF-F0	AST	TO	BLK	STL	PTS	AVG
2020-21	20-0	193-9.7	16-37	.432	9-20	.450	4-4	1.000	3	15	18	0.9	21-0	4	8	1	4	45	2.3
2021-22	8-0	122/15.2	3-18	.167	3-13	.231	0-2	.000	2	9	11	1.4	14-0	1	3	2	2	9	1.1
CAREER	28-0	315/11.3	19-55	.345	12-33	.364	4-6	.667	5	24	29	1	35-0	5	11	3	6	54	1.9





#15 Ashley OWUSU

Guard • 6-0 • Junior • Woodbridge, Va. (Paul VI)

- Big Ten Freshman of the Year (2020)
- All-Big Ten Second Team (2020 Média) · All-Big Ten Honorable Mention (2020 -
- Coaches) All-Big Ten Freshman Team (2020)
- Big Ten Tournament MVP (2020)
- All Big Ten Preseason Team (2020, 2021)
 Ann Meyers Drysdale Watch List (2020)
- Wade Watch List (2020, 2021)
- Naismith Watch List (2020, 2021)
- Wooden Award Top 50 (2021)
- · Lieberman Award Watch List (2021)
- Big Ten Freshman of the Week (11/18/19;

11/25/19; 2/10/20)

- Big Ten Player of the Week (11/22/21)
 Big Ten POTW Honor Roll (1/4/21; 1/11/21; 2/1/21; 2/15/21; 3/7/21)
 Naismith Trophy Player of the Week (1/11/21)
- All-Big Ten First Team 2021
- Co-Big Ten Tournament MVP (2021)
- Big Ten Tournament Team (2021)
- Third Team All-American (2021)

▶ 2021-22 Season

Started season with 16 points, six rebounds, and four assists against Longwood (11/9)... added 13 points with 5-6 shooting from the field with 2 boards and 4 assists vs. Villanova (11/12)...Dropped 16 points in back-to-back games against Mount St. Mary's (11/14) and UNCW (11/16)...Orchestrated Terps offense to perfection with 24 points, six assists, and four rebounds to lead squad to victory over #6 Baylor (11/21) ... became 35th Terrapin to reach 1,000 career points with key fourth quarter bucket in win over #6 Baylor... reached the mark in her 67th career game...named Big Ten Player of the Week (11/22)...Led Terps with 30 points, 22 in the second half effort, and went 11-11 at the line against #7 Stanford

▶ 2020-21 Season

Won Ann Meyers Drysdale Award for Nation's top shooting guard...Earned ALI-Big Ten First Team honors, as well as All-America honors from the AP, USBWA, and All-Region honors from the WBCA...Scored double figures in all 29 game...Finished second in the Big Ten in assists (5.9) and seventh in scoring (17.9)

▶ 2019-20 Season

Got first career start as a Terp and scored 7 points, dished out 5 assists, and grabbed four boards against Wagner (11/5)...Scored a team-high 15 points, 8 in the fourth quarter, with two boards, a block, a steal, and an assist in the Big Ten Semifinals (3/7)

▶ Before MARYLAND

Ranked the No.5 overall player by Blue Star and ESPN and No. 1 point guard by ESPN... named a McDonald's All-American and to Jordan Brand Classic...also named Gatorade Player of the Year for the state of Virginia...averaged 22.0 points, 9.2 rebounds and 4.0 assists and 2 steals per game...also on the ESPN Player of the Year Watch List... named to Naismith High School Girls Award watch list...missed games senior season due to injury.won a WCAC championship her freshman year and won states in her freshmen, sophomore, junior seasons...twice named to WCAC All-First Team and earned First Team All-Met by the Washington Post in her junior year.

Personal

Parents are Betty McCurdy and Emmanuel Owusu...has a brother, Ethan...wants to be an engineer and play in the WNBA...always listens to music before games....letters & sciences major.

▶OWUSU 21-22 Game-By-Game

OPPONENT	MIN	FG-A	3FG-A	FT-A	0-D-R	PF	Α	TO	S	BLK	TP
LONGWOOD	29*	7-16	0-0	2-2	2-4-6	2	4	3	2	0	16
VILLANOVA	23*	4-9	0-0	5-6	0-2-2	1	4	2	1	0	13
at James Madison	20*	5-9	0-0	4-4	0-2-2	1	3	1	3	0	14
MOUNT ST. MARY'S	24*	6-12	0-0	4-6	0-2-2	2	5	1	2	0	16
UNCW	25*	6-9	1-2	3-6	1-1-2	1	3	0	0	0	16
#6 BAYLOR	40*	9-23	0-1	6-6	1-3-4	2	6	2	1	0	24
vs #5 NC State	33*	5-17	0-0	4-4	2-1-3	3	5	4	1	0	14
vs #7 Stanford	37*	9-18	1-2	11-11	2-3-5	4	4	4	0	0	30
MIAMI											
at Rutgers*											
PURDUE*											
at #1 South Carolina											
at Coppin State											
at Illinois*											
at #6 Indiana*											
PENN STATE*											
at Minnesota*											
#12 MICHIGAN*											
at #18 Ohio State*											
NORTHWESTERN*											
RUTGERS*											
at Penn State*											
at Michigan State*											
NEBRASKA*											
WISCONSIN*											
at #9 lowa*											
#18 OHIO STATE*											
#12 MICHIGAN*											
#6 INDIANA*											

► OWUSU Season/Career Highs

	SEASON HIGHS	CAREER HIGHS
POINTS	30 vs #7 Stanford (11/27/21)	34 at Penn State (12/31/20)
REBOUNDS	6 vs Longwood (11/9/21)	10 (2X) last at Michigan State (1/7/21)
FG MADE	9 (2x), last vs #7 Stanford (11/27/21)	15 at Penn State (12/31/20)
FG ATT.	23 vs #6 Baylor (11/21/21)	23 vs #6 Baylor (11/21/21)
3 FG MADE	1 (2x), last vs #7 Stanford (11/27/21)	3 vs. Towson (12/3/20)
3 FG ATT.	2 (2x), last vs #7 Stanford (11/27/21)	6 vs Wagner (11/5/19)
FT MADE	11 vs #7 Stanford (11/27/21)	12 vs. #7 Stanford (11/27/21)
FT ATT.	11 vs #7 Stanford (11/27/21)	12 (2X) last at Ohio State (1/25/21)
ASSISTS	6 vs #6 Baylor (11/21/21)	12 vs. lowa (2/23/21)
BLOCKS		2 at Minnesota (1/14/21)
STEALS	2 (2x), last vs Mount St. Mary's (11/16/21)	4 (4X) last at Minnesota (3/1/20)
MINUTES	40 vs #6 Baylor (11/21/21)	40 (2x), last vs #6 Baylor (11/21/21)

▶ OWUSU Miscellaneous Stats

CATEGORY	SEASON	CAREER	LAST TIME
Games with 5+ Assists	3	45	5 vs #5 NC State (11/25/21)
Double-Figure Scoring	8	56	30 vs #7 Stanford (11/27/21)
Double-Doubles	-	6	24 points, 12 assists vs. lowa (2/23/21)

► OW	USU C	Career S	tatistics	3															
Season	G-GS	MP-MPG	FG-FGA	PCT.	3FG-FGA	PCT.	FT-FTA	PCT.	OFF	DEF	REB	AVG	PF-F0	AST	TO	BLK	STL	PTS	AVG
2019-20	32-16	860-26.9	144-323	.446	13-42	.310	82-112	.732	32	91	123	3.8	70-0	174	78	5	47	383	12.0
2020-21	29-29	902-31.1	199-404	.493	11-38	.289	109-143	.762	42	121	163	5.6	57-0	171	76	6	37	518	17.9
2021-22	8-8	229/28.7	51-113	.451	2-5	.400	39-45	.867	8	18	26	3.3	16-0	34	17	0	10	143	17.9
CAREER	69-53	1992/28.9	394-840	.469	26-85	.306	230-300	.767	82	230	312	4.5	143-0	379	171	11	94	1044	15.1



#21 Emma CHARDON

Forward • 6-2 • Freshman • Geneva, Switzerland (Cec Andre Chavanne)

▶ 2021-22 Season

Scored first collegiate points with a layup against Longwood (11/9)...Scored four points, including two free throws, in victory over Mount St. Mary's (11/16)...Put Terps over 100 points with a post move on her way to four points in victory over UNCW (11/18)...

▶ Before MARYLAND

On Swiss National Team since she was 15... played

with the Swiss National Team in FIBA Euro Challengers in the summer of 2021... averaged 18.4 points, 11.3 rebounds and shot 53.7 percent from the floor in the FIBA U-16 championships in 2016... in 2019, she ranked she put up 15.8 points, 11.8 rebounds and shot 51.8 percent in the FIBA U-18 Championships... played for Geneve Basket... as the team's starting small forward in 2019-20, averaged 11.8 points and 7.9 rebounds while leading the team in field goal percentage at 65.5 percent... participated in the NBA Academy Women's Program, an elite basketball development initiative that provides top high schoolage prospects from outside the U.S. with a holistic approach to player development... in April 2019, joined participants from Africa, Australia, China, India, and Mexico, in addition to select players from Canada and Europe, for a three-day minicamp at the 2019 NCAA Women's Final Four.

▶ Personal

Emma Awa Chardon... parents are Christophe and Dieynaba Chardon... has one sibling, Yoan.

► CHARDON 21-22 Game-By-Game

OPPONENT	MIN	FG-A	3FG-A	FT-A	0-D-R	PF	Α	TO	S	BLK	TP
LONGWOOD	4	1-1	0-0	0-0	0-1-1	1	0	0	0	0	2
VILLANOVA	7	0-1	0-0	0-0	0-0-0	0	0	0	0	0	0
at James Madison	4	0-0	0-0	0-0	0-1-1	1	0	0	1	0	0
MOUNT ST. MARY'S	14	1-4	0-0	2-3	0-0-0	3	0	1	0	0	4
UNCW	14	2-2	0-0	0-0	0-2-2	1	1	0	0	0	4
#6 BAYLOR				DNP							
vs #5 NC State	2	0-0	0-0	0-0	0-0-0	0	0	0	0	0	0
vs #7 Stanford	9	0-1	0-0	1-2	0-1-1	1	0	1	0	0	1
MIAMI											
at Rutgers*											
PURDUE*											
at #1 South Carolina											
at Coppin State											
at Illinois*											
at #6 Indiana*											
PENN STATE*											
at Minnesota*											
#12 MICHIGAN*											
at #18 Ohio State*											
NORTHWESTERN*											
RUTGERS*											
at Penn State*											
at Michigan State*											
NEBRASKA*											
WISCONSIN*											
at #9 lowa*											
#18 OHIO STATE*											
#12 MICHIGAN*											
#6 INDIANA*											


► CHARDON Season/Career Highs

	SEASON HIGHS	CAREER HIGHS
POINTS	4 (2x), last vs UNCW (11/18/21)	4 (2x), last vs UNCW (11/18/21)
REBOUNDS	2 vs UNCW (11/18/21)	2 vs UNCW (11/18/21)
FG MADE	2 vs UNCW (11/18/21)	2 vs UNCW (11/18/21)
FG ATT.	4 vs Mount St. Mary's (11/16/21)	4 vs Mount St. Mary's (11/16/21)
3 FG MADE		
3 FG ATT.		
FT MADE	2 vs Mount St. Mary's (11/16/21)	2 vs Mount St. Mary's (11/16/21)
FT ATT.	3 vs Mount St. Mary's (11/16/21)	3 vs Mount St. Mary's (11/16/21)
ASSISTS	1 vs UNCW (11/18/21)	1 vs UNCW (11/18/21)
BLOCKS		
STEALS		
MINUTES	14 (2x), last vs UNCW (11/18/21)	14 (2x), last vs UNCW (11/18/21)

▶ Chardon Career Statistics

Season	G-GS	MP-MPG	FG-FGA	PCT.	3FG-FGA	PCT.	FT-FTA	PCT.	OFF	DEF	REB	AVG	PF-F0	AST	TO	BLK	STL	PTS	AVG
2021-22	7-0	54/7.7	4-9	.444			3-5	.600	0	5	5	0.7	7-0	1	2	1	0	11	1.6
CAREER	7-0	54/7.7	4-9	.444			3-5	.600	0	5	5	0.7	7-0	1	2	1	0	11	1.6





#55 Chloe BIBBY

Forward/Guard • 6-1 • Graduate • Warracknabeal, Australia (Rowville Secondary/Mississippi State)

- Preseason All-SEC Team (2019)
- Big Ten Weekly Honor Roll (1/17/21)
- · All-Big Ten Honorable Mention (2021)
- Cheryl Miller Award Watch List (2021)

▶ 2021-22 Season

Started season with six rebounds, two points, and two assists against Longwood (11/9)... reached 1,000 career points with a third quarter three pointer and 11 points in win vs. Villanova (11/12)... Led Terps with 19 points, five rebounds, and two

assists in road victory over James Madison (11/14)...Brought down nine rebounds to go alongside 13 points against Mount St. Mary's (11/16)...Played all 40 minutes and scored 16 points with five rebounds to defeat #6 Baylor (11/21)...Once again played all 40 minutes against #5 NC State (11/25)...Played 40 minutes for third consecutive game against #7 Stanford (11/27)...

▶ 2020-21 Season

Earned All-Big Ten Honorable Mention honors...Scored in double figures in 21 of 29 games and grabbed 10 or more rebounds in 4 games giving her four double-doubles on the year...

▶ Before MARYLAND

Played in 88 career games over three years at Mississippi State... averaged 9.1 points and 4.8 boards per game over the last two seasons...earned preseason All-SEC honors prior to the 2019-20 season... started in all 18 games of the 2018-19 season, before suffering an ACL tear... prior to that, she scored in double figures in 14 games, and averaged 11.9 points. 4.1 boards and shot 45 percent from outside the arc (36-of-80)...in 2018-19, led the team in threes made with 38; had multiple threes in game nine times... was second on the team in rebounding with 5.2 boards per game; Grabbed eight or more rebounds in eight contests... finished with 11 double-digit scoring efforts this season... scored the 500th point for her career en route to also posting her first career double-double with 13 points and 10 rebounds against Florida (1/2)... matched a career high in 3-pointers with five against USF (12/19); finished with a season-high 21 points, nine rebounds and two steals... grabbed a career-high 15 boards at Jackson State (11/21)... selected to Australia's U19 National Team that advanced to the quarterfinals of the FIBA World Cup in Italy... averaged 11.0 ppg and 7.4 rpg in the World Cup, shooting 34.1% from the field, 38.5% from 3-point range and 88.9% from the free-throw line ... Joined the Bendigo Braves of the South East Australian Basketball League (SEABL) in 2017... Played for the Australia Gems at the FIBAU18 Oceania Championship in the summer of 2016, averaging a team third-best 14.2 ppg to help her squad to a 5-0 record and the gold medal ... Played for Australia at the FIBAU17 Championship in the Czech Republic, averaging 7.1 points and 4.6 rebounds as the Sapphires finished fifth.

▶ Personal:

Parents are Leigh-anne and Adrian Bibby... has two siblings: Josh and Ella... economics major.

▶ BIBBY21-22 Game-By-Game

OPPONENT	MIN	FG-A	3FG-A	FT-A	O-D-R	PF	Α	TO	S	BLK	ΤP
LONGWOOD	29*	0-7	0-2	2-2	2-4-6	2	2	2	0	1	2
VILLANOVA	28*	5-6	1-1	0-0	5-2-7	1	4	2	0	0	11
at James Madison	26*	6-11	2-6	5-5	4-1-5	1	2	3	0	0	19
MOUNT ST. MARY'S	28*	5-11	0-3	3-4	7-2-9	0	1	2	3	1	13
UNCW	26*	3-10	1-3	2-2	4-2-6	1	1	0	1	0	9
#6 BAYLOR	40*	5-12	3-7	3-3	2-3-5	2	0	3	2	2	16
vs #5 NC State	40*	3-12	2-8	0-0	3-5-8	2	4	2	4	1	8
vs #7 Stanford	40*	5-14	2-6	3-4	2-2-4	1	0	1	1	0	15
MIAMI											
at Rutgers*											
PURDUE*											
at #1 South Carolina											
at Coppin State											
at Illinois*											
at #6 Indiana*											
PENN STATE*											
at Minnesota*											
#12 MICHIGAN*											
at #18 Ohio State*											
NORTHWESTERN*											
RUTGERS*											
at Penn State*											
at Michigan State*											
NEBRASKA*											
WISCONSIN*											
at #9 lowa*											
#18 OHIO STATE*											
#12 MICHIGAN*											
#6 INDIANA*											

▶ BIBBY Season/Career Highs

	SEASON HIGHS	CAREER HIGHS
POINTS	19 at James Madison (11/14/21)	24 vs. Georgia (1/10/19)
REBOUNDS	9 vs Mount St. Mary's (11/16/21)	15 at Jackson State (11/21/19)
FG MADE	6 at James Madison (11/14/21)	9 vs. lowa (3/13/21)
FG ATT.	14 vs #7 Stanford (11/27/21)	16 at Wisconsin (1/17/21)
3 FG MADE	3 vs #6 Baylor (11/21/21)	5 (3X) last vs. Arkansas (11/29/20)
3 FG ATT.	7 vs #6 Baylor (11/21/21)	9 (2X) last at Wisconsin (1/17/21)
FT MADE	5 at James Madison (11/14/21)	9 at Michigan State (1/7/21)
FT ATT.	5 at James Madison (11/14/21)	9 at Michigan State (1/7/21)
ASSISTS	4 (2x), last vs #5 NC State (11/25/21)	5 (2X) last vs. Penn State (3/6/21)
BLOCKS	2 vs #6 Baylor (11/21/21)	3 (2X) last at Michigan State (1/7/21)
STEALS	4 vs #5 NC State (11/25/21)	4 (2x), last vs #5 NC State (11/25/21)
MINUTES	40 (3x), last vs #7 Stanford (11/27/21)	40 (3x), last vs #7 Stanford (11/27/21)

▶ BIBBY Miscellaneous Stats

CATEGORY	SEASON	CAREER	LAST TIME
Double-Figure Scoring	5	56	15 vs #7 Stanford (11/27/21)
Double-Doubles	-	5	11 points, 11 rebounds vs. Mount St. Mary's^^ (3/22/21)fko

▶ BIBI	BY Car	eer Sta	tistics																
Season	G-GS	MP-MPG	FG-FGA	PCT.	3FG-FGA	PCT.	FT-FTA	PCT.	OFF	DEF	REB	AVG	PF-F0	AST	TO	BLK	STL	PTS	AVG
2017-18	37-0	505-13.6	52-138	.377	15-47	.319	27-33	.818	25	54	79	2.1	33-1	14	33	4	13	146	3.9
2018-19	18-18	497-27.6	78-162	.481	36-80	.450	23-27	.852	26	48	74	4.1	19-0	28	29	9	15	215	11.9
2019-20	33-31	758-23.0	95-235	.404	38-120	.317	20-26	.769	47	126	173	5.2	39-0	29	23	5	21	248	7.5
2020-21	29-29	868-29.9	133-299	.445	57-158	.361	59-68	.868	73	101	174	6.0	47-0	60	26	15	35	382	13.2
2021-22	8-8	256/32.1	32-83	.386	11-36	.306	18-20	.900	29	21	50	6.3	10-0	14	15	5	11	93	11.6
CAREER	125-86	2885/23.1	390-917	.425	157-441	.356	147-174	.845	200	350	550	4.4	148-1	145	126	38	95	1084	8.7





Zoe YOUNG

Guard • 5-10 • Redshirt-Sophomore • Des Moines, Iowa (West Des Moines Valley High School)

Sat out 2019-20 season with an ACL tear.

▶ 2020-21 Season

In her debut as a Terp scored 2 points against JMU (12/19)...went 2-for-2 from the free-throw line and finished with 2 points and 1 rebound in a win over Purdue (1/10)...scored her first career-three-pointer, had 5 points total. added a rebound in a win over Nebraska (2/14/21)...scored 3 points, dished out a career-best 2 assists and 1 steal in a win over Illinois (2/17/21)...tallied 1 assist in a win over Minnesota

(2/20/21)... added 2 assists and a rebound in win at Purdue (2/25/21)...added 2 points to help clinch a share of the Big Ten title at #12 Michigan (3/4/21)...added 2 assists in a win over Penn State (3/6/21) to help the Terps win the Big Ten regular season title...dished out 3 assists in a win over Northwestern (3/12/21) in the Big Ten Tournament semi-final...knocked down 5 points including one three-pointer and 1 board in a win over lowa (3/13/21) to win the Big Ten Tournament Final...tallied a career high 4 assists in her first appearance in the NCAA tournament in a win over Mt. St. Mary's (3/22/21).

▶ Before MARYLAND

Ranked the No. 22 overall player by Blue Star and the No. 30 overall player and No. 9 guard by ESPN... averaged 24.3 points per game as a senior USA Today lowa Player of the Year...named to Naismith High School Girls Award watch list...team won 2017 and 2019 state titles and has been a two-year varsity captain... earned First Team All-State honors in 2016-17 and named First Real Elite All-State in 2017-18 and 2018-19...named an alternate for the USA Under-17 National Team... named Academic All-Conference three times, earned three academic letters and three time Des Moines Register Elite 8 preseason honoree...also an AP scholar.

▶ Personal

Parents are Helena and Edward Young...has four siblings, Cheryl, Alexis, Edward and Heath...mom ran track at lowa State...wants to be a lawyer...intends to be a criminal justice major.

►YOUNG 20-21 Game-By-Game

OPPONENT	MIN	FG-A	3FG-A	FT-A	O-D-R	PF	Α	TO	S	BLK	TP
vs. Davidson				DNP							
vs. #24 Missori State				DNP							
vs. #14 Arkansas				DNP							
TOWSON				DNP							
COPPIN STATE			(Canceled							
MOUNT ST. MARY'S			(Canceled							
at Rutgers*				DNP							
JMU	9:43	1-3	0-1	0-0	0-0-0	0	0	1	0	0	2
#16 OHIO STATE*			P	ostpone	d						
at Penn State*				DNP							
#19 INDIANA*				DNP							
at # 23 Michigan State*				DNP							
PURDUE*	7:45	0-2	0-2	2-2	1-0-1	0	0	0	0	0	2
at Minnesota*	6:39	0-0	0-0	0-0	0-0-0	0	0	0	0	0	0
at Wisconsin*				DNP							
IOWA*			P	ostpone	d						
at #14 Ohio State*				DNP							
RUTGERS*			P	ostpone	d						
MICHIGAN STATE*	8:27	0-2	0-1	0-0	0-0-0	0	0	2	0	0	0
WISCONSIN*				DNP							
at #12 Michigan*			P	ostpone	d						
at Nebraska*	8:34	2-2	1-1	0-0	1-0-1	1_	0	0	0	0	5
ILLINOIS*	8:09	1-3	1-2	0-0	0-0-0	1	2	0	1	0	3
MINNESOTA*	6:04	0-0	0-0	0-0	0-0-0	0	1	0	0	0	0
IOWA*	00:53	0-0	0-0	0-0	0-0-0	0	0	0	0	0	0
at Purdue*	6:31	0-1	0-0	0-0	0-1-1	0	2	0	0	0	0
at Northwestern*				DNP							
at #12 Michigan	4:40	1-1	0-0	0-0	0-0-0	0	0	0	0	0	2
PENN STATE*	5:07	0-0	0-0	0-0	0-0-0	0	2	0	1	0	0
Nebraska^				DNP							
Northwestern^	6:51	0-2	0-2	0-0	0-0-0	1	3	2	0	0	0
lowa^	2:39	2-3	1-2	0-0	1-0-1	0	0	0	0	0	5
Mount St. Mary's^^	11:22	0-2	0-2	0-0	0-0-0	0	4	0	1	0	0
Alabama^^	4:57	0-1	0-1	0-0	0-0-0	0	0	3	0	0	0
Texas^^				DNP							

► YOUNG Season/Career Highs

	SEASON HIGHS	CAREER HIGHS
POINTS	5 (2x) last vs. lowa (3/13/21)	5 (2x) last vs. lowa (3/13/21)
REBOUNDS	1 (4X) last vs. lowa (3/13/21)	1 (4X) last vs. lowa (3/13/21)
FG MADE	2 (2x) last vs. lowa (3/13/21)	2 (2x) last vs. lowa (3/13/21)
FG ATT.	3 (3X) last vs. lowa (3/13/21)	3 (3X) last vs. Iowa (3/13/21)
3 FG MADE	1 (3x) last vs. lowa (3/13/21)	1 (3X) last vs. lowa (3/13/21)
3 FG ATT.	2 (5X) last vs. Mount St. Mary's ^^ (3/2)	2/21)2 (5X) last vs. Mount St. Mary's^^ (3/22/21)
FT MADE	2 vs. Purdue (1/10/21)	2 vs. Purdue (1/10/21)
FT ATT.	2 vs. Purdue (1/10/21)	2 vs. Purdue (1/10/21)
ASSISTS	4 vs. Mount St. Mary's^^ (3/22/21)	4 vs. Mount St. Mary's^^ (3/22/21)
BLOCKS		
STEALS	1 (2x) last vs. Mount St. Mary's^^ (3/22	2/21) 1 (2x) last vs. Mount St. Mary's^^ (3/22/21)
MINUTES	11 vs. Mount St. Mary's^^ (3/22/21)	11 vs. Mount St. Mary's^^ (3/22/21)

YOUNG Career Statistics MP-MPG FT-FTA REB AVG Season G-GS PCT. PF-F0 2019-20 REDSHIRT SEASON 15-0 .318 98-6.6 7-22 3-14 .214 3-0 1.3 2020-21 2-2 1.000 14 19 CAREER 15-0 98-6.6 7-22 .318 3-14 .214 2-2 1.000 3-0 14 0 19 1.3



Career Record Book UPDATE

Points (Points (1,000 or more)				
Rk. PTS	Player (Years)				
1. 2,356	Alyssa Thomas (2011-14)				
2. 2,247	Crystal Langhorne (2005-08)				
3. 2,205	Marissa Coleman (2006-09)				
4. 2,156	Shatori Walker-Kimbrough (2014-17)				
5. 2,078	Kristi Toliver (2006-09)				
6. 1,984	Kaila Charles (2017-20)				
7 1028	Brionna Jones (2014-17)				

0.	2,010	Tallott Tollver (2000 03)
6.	1,984	Kaila Charles (2017-20)
7.	1,928	Brionna Jones (2014-17)
	1,928	Vicky Bullett (1986-89)
_	1.070	Ob D (0004 07)

9. 1,878 Shay Doron (2004-07) 10.1,679 Christy Winters (1987-90)

11.1,630 Marcia Richardson (1979-84) 12.1,621 Lynetta Kizer (2008-12) 13.1,601 Jessie Hicks (1990-93)

14.1,595 Tianna Hawkins (2010-13) 15.1,541 Deanna Tate (1986-89) 16.1,512 Deedee Warley (1999-02)

17.1,450 Marche Strickland (1999-02) 18.1,425 Kris Kirchner (1978-80) 19.1,423 Myra Waters (1979-82)

20.1,407 Laura Harper (2005-08) 21.1.396 Jasmina Perazic (1980-83)

22.1,379 Laurin Mincy (2011-15) 23.1,372 Chequita Wood (1983-86) 24.1,350 Tara Heiss (1975-78)

25.1,349 Stephanie Cross (1995-98) 26.1,302 Stephanie Jones (2017-20) 27.1,291 Lisa Brown (1985-88)

28.1,284 Belinda Pearman (1981-84) 29.1.218 Bonnie Rimkus (1991-94)

30.1,189 Debbie Lytle (1980-83) 31.1,163 Renneika Razor (2000-03)

32.1,113 Jane Zivalich (1976-79) 33.1,052 Carla Holmes (1988-91)

34.1,048 Brene Moseley (2012, 14-16) 35.1,044 ASHLEY OWUSU (2020-pres.)

Rebounds

Rk. RBS Player (Years)

1. 1,235 Alyssa Thomas (2011-14) 2. 1,229 Crystal Langhorne (2005-08) 3. 1,209 Brionna Jones (2014-17) 4. 1.139 Marissa Coleman (2006-09) 5. 1,086 Tianna Hawkins (2010-13) 968 Vicky Bullett (1986-89) 958 Lynetta Kizer (2009-12) 936 Kris Kirchner (1978-80) 930 Kaila Charles (2017-20) 873 Laura Harper (2005-08) 11. 816 Alicia DeVaughn (2011-14) 12. 782 Myra Waters (1979-82) 723 Christy Winters (1987-90) 14. 716 Stephanie Cross (1995-98) 703 Jessie Hicks (1990-93) 703 Chequita Wood (1983-86) 693 Stephanie Jones (2017-20) 18. 690 Deedee Warley (1999-02) 681 Subrena Rivers (1986-90)

672 Bonnie Rimkus (1991-94)

634 Shatori Walker-Kimbrough (2014-17)

668 Debbie Lytle (1980-83)

Assists (300 or more)

23. 609 Jade Perry (2005-08)

ASS	sists	(300 or more)
Rk.	ATS	Player (Years)
1.	751	Kristi Toliver (2006-09)
2.	583	Debbie Lytle (1980-83)
3.	504	Tara Heiss (1975-78)
4.	500	Deanna Tate (1986-89)
5.	488	Alyssa Thomas (2010-14)
6.	486	Anjale Barrett (2008-12)
7.	453	Marissa Coleman (2006-09)
8.	443	Brene Moseley (2012, 14-16)
9.	439	Carla Holmes (1988-91)
10.	416	Anesia Smith (2002-05)
11.	411	Shay Doron (2004-07)
12.	406	Subrena Rivers (1986-90)
13.	402	Marcia Richardson (1982-84)
14.	383	Lisa Brown (1985-88)

15.	381	Tiffany Brown (1997-00)
16.	379	ASHLEY OWUSU (2020-pres.)
17.	374	Shatori Walker-Kimbrough (2014-17)
18.	373	CHANNISE LEWIS (2017-pres.)
19.	371	Sonia Chase (1995-98)
20.	364	Vicki Brick (2000, 02-04)
21.	354	Terri Daniels (2000-03)

Ste	als	
Rk.	ST	Player (Years)
1.	315	Debbie Lytle (1980-83)
2.	309	Sonia Chase (1995-98)
3.	293	Deanna Tate (1986-89)
4.	266	Renneika Razor (2000-03)
5.	241	Myra Waters (1979-82)
6.	238	Alyssa Thomas (2010-14)
7.	236	Chequita Wood (1983-86)
8.	232	Shatori Walker-Kimbrough (2014-17)
9.	225	Vicki Brick (2000, 02-04)
10.	223	Shay Doron (2004-07)
11.	220	Vicky Bullett (1986-89)
12.	212	Lisa Brown (1985-88)
13.	209	Blair Watson (2017-20)
14.	205	Marissa Coleman (2006-09)
15.	191	Kaila Charles (2017-20)

Blocked Shots

Rk.	В	Player (Years)
1.	198	Laura Harper (2005-08)
2.	186	Player (Years) Laura Harper (2005-08) Kris Kirchner (1978-80)

16. 190 Tiffany Brown (1997-00)

19. 172 Anesia Smith (2002-05)

17. 188 Stephanie Cross (1995-98)

18. 182 Marcia Richardson (1981-84)

170 Vicky Bullett (1986-89) 4. 164 Brionna Jones (2014-17) 141 Marissa Coleman (2006-09) 137 Jessie Hicks (1990-93) 130 Shakira Austin (2019-20) 129 Alicia DeVaughn (2010-14) 8. 9. 117 Tianna Hawkins (2009-13) 97 Kaila Charles (2017-20) 97 Krystal Kimrey (1977-80)

95 Brianna Fraser (2016-19) 91 Shatori Walker-Kimbrough (2014-17) 13. 91 Christy Winters (1987-90) 86 Chequita Wood (1983-86)

79 Diandra Tchatchouang (2009-11) 16. 78 Stephanie Jones (2016-20) 78 Malina Howard (2013-16) 75 Lynetta Kizer (2008-12)

74 Debbie Lytle (1980-83) 71 Crystal Washington (2001-04) 71 Rosita Melbourne (1999-02)

66 Myra Waters (1979-82) 65 Carolin Dehn-Duhr (1985-87) 24. 62 Bonnie Rimkus (1991-94)

59 Blair Watson (2017-20) 26. 27. 55 Deedee Warley (1999-02)

Field Goals Made

Rk. FGM Player (Years)

1.	890	Alyssa Thomas (2011-14)
2.	889	Crystal Langhorne (2005-08)
3.	816	Vicky Bullett (1986-89)
4.	803	Brionna Jones (2014-17)

802 Shatori Walker-Kimbrough (2014-17) 796 Kaila Charles (2017-20)

776 Marissa Coleman (2006-09) 708 Kristi Toliver (2006-09) 703 Christy Winters (1987-90) 10. 693 Marcia Richardson (1981-84)

11. 670 Tianna Hawkins (2009-13)

Field Goal Percentage min. 500 attempts/ 2 years

Rk. FG% Player (Years) .662 Crystal Langhorne (2005-08) 2. .650* Brionna Jones (2014-17)

.594 Stephanie Jones (2016-20) .588 Jessie Hicks (1990-93) .574 Tianna Hawkins (2009-13) .571 Kalisa Davis (1995-98) 6. .568 Dafne Lee (1989-92) .565 Laura Harper (2005-08) .563 Vicky Bullett (1986-89) 10. .556 Alicia DeVaughn (2010-14)

11. .543 Jasmina Perazic (1980-83) 12. 540 Myra Waters (1979-82) 13. .539 Branka Bogunovic (1997-00)

14. .537 Christy Winters (1987-90) 15. .536 Deanna Tate (1986-89) .529 Chequita Wood (1983-86) 17. .526 Marcia Richardson (1981-84)

18. .520 Shatori Walker-Kimbrough (2014-17) 19. .515 Jane Zivalich (1976-79)

20. .509 Betsy Bailey (1978-79) *-Big Ten record

3-Point Field Goals Made

Rk. FGM Player (Years) 300 Kristi Toliver (2006-09) 217 Kristen Confroy (2015-18)

194 Blair Watson (2017-20) 186 Shatori Walker-Kimbrough (2014-17) 185 Taylor Mikesell (2019-20) 172 Marissa Coleman (2006-09)

172 Tiffany Brown (1997-00) 167 Marche Strickland (1999-02) 150 Shay Doron (2004-07) 10. 143 Laurin Mincy (2011-15)

127 Katie Rutan (2013-14) 12. 124 Ashleigh Newman (2005-08) 13. 121 Kim Rodgers (2008-12)

14. 120 Lexie Brown (2014-15) 111 Marah Strickland (2008-09) 16. 109 KATIE BENZAN (2021-pres.)

17. 101 Terri Daniels (2000-03) 91 Brene Moseley (2012, 14-16) 85 Lori Bjork (2010)

80 Chrissy Fisher (2003-04) 76 Aniale Barrett (2008-12) 75 Carla Holmes (1989-91) 71 Destiny Slocum (2017)

68 CHLOE BIBBY (2021-pres.) 24 67 Kelley Gibson (1995-99) 61 DIAMOND MILLER (2019-pres.) 61 Chloe Pavlech (2013-16)

53 CHANNISE LEWIS (2018-pres.) 46 Diandra Tchatchouang (2009-10) 39 Lillian Purvis (1995-97)

38 Sara Vujacic (2019-20) 33 Tierney Pfirman (2013-16)

33 Alli Spence (2004) 32 Eleanna Christinaki (2018) 32 Limor Mizrachi (1992)

3-Point Field Goal Percentage min. 50 attempts/ 2 years

Rk. FG% Player (Years)

.495 KATIE BENZAN (2021-pres.) 2. .459* Shatori Walker-Kimbrough (2014-17) .418 Taylor Mikesell (2019-20) .408 Kristi Toliver (2006-09)

.405 Kristen Confroy (2015-18) .401 Katie Rutan (2013-14) .394 Kim Bretz (1996-97)

.391 Marah Strickland (2008-09) .388 Marissa Coleman (2006-09) 10. .378 Anjale Barrett (2008-12)

.377 Carla Holmes (1989-91) .376 Sara Vujacic (2019-20) 13. .361 CHANNISE LEWIS (2017-pres.)

14. .360 Chrissy Fisher (2003-04) .358 Brene Moseley (2012, 14-16) 16. .357 Blair Watson (2017-20)

17. .356 Laurin Mincy (2011-15) 18. .354 Lexie Brown (2014-15)

19. .353 Lisa Brown (1985-89) 20. .352 Terri Daniels (2000-03) 21. .351 CHLOE BIBBY (2021-pres.) 22. .347 Marche Strickland (1999-02) *-Big Ten record

Free Throws Made

Rk. FTM Player (Years) 557 Alyssa Thomas (2010-14) 492 Shay Doron (2004-07) 481 Marissa Coleman (2006-09) 469 Crystal Langhorne (2005-08) 411 Lynetta Kizer (2008-12) 386 Laura Harper (2005-08) 386 Deedee Warley (1999-02) 382 Kaila Charles (2017-20) 366 Shatori Walker-Kimbrough (2014-17)

10. 362 Kristi Toliver (2006-09) 322 Brionna Jones (2014-17) 322 Laurin Mincy (2011-15) 13. 303 Jessie Hicks (1990-93) 14. 296 Vicky Bullett (1986-89) 287 Kris Kirchner (1978-80) 287 Deanna Tate (1986-89)

Free Throws Attempted

Rk. FTA Player (Years) 747 Crystal Langhorne (2005-08) 720 Alyssa Thomas (2010-14) 613 Shay Doron (2004-07) 594 Marissa Coleman (2006-09) 587 Lynetta Kizer (2008-12) 566 Laura Harper (2005-08) 543 Deedee Warley (1999-02) 516 Kaila Charles (2017-20) 500 Renneika Razor (2000-03) 500 Jessie Hicks (1990-93) 479 Brionna Jones (2014-17)

Free Throw Percentage

min. 200 attempts

Rk. FT% Player (Years) .866 Kristi Toliver (2006-09) .817 Laurin Mincy (2011-15) .810 Marissa Coleman (2006-09) .804 Marche Strickland (1999-02) .803 Shatori Walker-Kimbrough (2014-17) .803 Shay Doron (2004-07) .789 Brene Moseley (2012, 14-16) .777 DIAMOND MILLER (2020-pres.) .774 Alvssa Thomas (2010-14) 10. .767 ASHLEY OWUSU (2020-pres.) 11. .721 Lisa Brown (1985-88) 12. .770 Marcia Richardson (1981-84) 13. .757 Deanna Tate (1986-89) .752 Jasmina Perazic (1980-83)

15. .749 Michele Andrew (1992-94) 16. .740 Kaila Charles (2017-20) 17. .736 Malissa Boles (1992-93) 18 .735 Myra Waters (1979-82) 19. .728 Jade Perry (2005-08) 20. .726 Jane Zivalich (1976-79) 21. .725 Vicky Bullett (1986-89) 22. .720 Tianna Hawkins (2009-13) 23. .711 Deedee Warley (1999-02)

Games Played

Rk. GP Player (Years) 144 Marissa Coleman (2006-09) 143 Laurin Mincy (2011-15) 142 Brionna Jones (2014-17) 142 Shatori Walker-Kimbrough (2014-17) 142 Brene Moseley (2012, 14-16) 141 Ashleigh Newman (2005-08)

140 Kristen Confrov (2015-18) 140 Malina Howard (2013-16) 139 Jade Perry (2005-08)

139 Kristi Toliver (2006-09)



Season Record Book UPDATE

0		asuli nec						
Poi	ints							
Rk.	PTS	Player (Year)						
1.	697	Brionna Jones (2016-17)						
2.	686	Vicky Bullett (1988-89)						
3.	681	Shatori Walker-Kimbrough (2015-16)						
4.	665	Alyssa Thomas (2013-14)						
5.	657	Shatori Walker-Kimbrough (2016-17)						
6.	654	Crystal Langhorne (2005-06)						
7.	653	Marissa Coleman (2008-09)						
8.	645	Kristi Toliver (2008-09)						
9.	640	Alyssa Thomas (2012-13)						
10.	633	Deanna Tate (1988-89)						
11.	631	Kristi Toliver (2007-08)						
12.	627	Kris Kirchner (1979-80)						
13.	613	Tianna Hawkins (2012-13)						
14.	610	Kaila Charles (2017-18)						
15.	601	Alyssa Thomas (2011-12)						
16.	594	Marissa Coleman (2007-08)						
17.	581	Vicky Bullett (1987-88)						
18.	579	Kaila Charles (2018-19)						
19.	562	Shay Doron (2004-05)						
20.	549	Crystal Langhorne (2004-05)						
21.	536	Crystal Langhorne (2007-08)						
22.	533	Brionna Jones (2015-16)						
Rel	Rebounds							
Rk.	RBS	Player (Year)						
1.	381	Alyssa Thomas (2013-14)						
2.	380	Brionna Jones (2016-17)						

Re	boun	ds
-		

ricboundo		
Rk.	RBS	Player (Year)
1.	381	Alyssa Thomas (2013-14)
2.	380	Brionna Jones (2016-17)
3.	362	Kris Kirchner (1979-80)
4.	349	Alyssa Thomas (2012-13)
5.	342	Brionna Jones (2015-16)
6.	340	Crystal Langhorne (2004-05)
7.	331	Tianna Hawkins (2012-13)
9.	326	Tianna Hawkins (2011-12)
10.	325	Demauria Liles (2008-09)
	325	Crystal Langhorne (2005-06)
12.	324	Shakira Austin (2018-19)
13.	316	Kris Kirchner (1977-78)
14.	313	Laura Harper (2007-08)
15.	309	Marissa Coleman (2005-06)
16.	303	Vicky Bullett (1987-88)
17.	299	Marissa Coleman (2005-06)
18.	290	Crystal Langhorne (2007-08)
19.	287	Vicky Bullett (1988-89)
20.	282	Bonnie Rimkus (1993-94)
21.	279	Alyssa Thomas (2011-12)
22.	275	Kaila Charles (2017-18)
	275	Marissa Coleman (2007-08)
24.	274	Crystal Langhorne (2006-07)
25.	266	Lynetta Kizer (2009-10)
26.	258	Laura Harper (2005-06)
	258	Kris Kirchner (1978-79)

Acciete

ASS	ASSISTS		
Rk.	ATS	Player (Year)	
1.	275	Kristi Toliver (2007-08)	
2.	249	Tara Heiss (1977-78)	
3.	217	Deanna Tate (1988-89)	
4.	214	Anesia Smith (2004-05)	
5.	207	Brene Moseley (2015-16)	
6.	204	Destiny Slocum (2016-17)	
7.	183	Debbie Lytle (1981-82)	
8.	182	CHANNISE LEWIS (2018-19)	
9.	181	Alyssa Thomas (2012-13)	
10.	177	Anjale Barrett (2011-12)	
	177	Deanna Tate (1987-88)	
12.	174	ASHLEY OWUSU (2019-20)	
13.	171	ASHLEY OWUSU (2020-21)	
	171	Dara Taylor (2009-10)	
15.	170	Kristi Toliver (2008-09)	
16.	163	Lexie Brown (2014-15)	
17.	161	Kristi Toliver (2006-07)	
18.	160	CHANNISE LEWIS (2017-18)	

19. 158 Carla Holmes (1988-89)

20. 157 Debbie Lytle (1979-80)

28. 256 Tianna Hawkins (2009-10) 256 Marissa Coleman (2006-07)

<u>21.</u>	150	Debbie Lytle (1982-83)		
22.	149	Shay Doron (2005-06)		
23.	148	Lisa Brown (1987-88)		
	148	Karon Ferguson (1993-94)		
25.	147	Lexie Brown (2013-14)		
26.	145	Kristi Toliver (2005-06)		
27.	144	Alyssa Thomas (2013-14)		
28.	142	Subrena Rivers (1989-90)		
Steals				
Rk.	ST	Player (Year)		
1.	126	Deanna Tate (1988-89)		
2	0.5	Viola Priola (1000 00)		

Otcuis		
Rk.	ST	Player (Year)
1.	126	Deanna Tate (1988-89)
2.	95	Vicki Brick (1999-00)
3.	91	Blair Watson (2019-20)
4.	90	Sonia Chase (1994-05)
5.	89	Debbie Lytle (1981-82)
	89	Deanna Tate (1987-88)
	89	Sonia Chase (1997-98)
8.	87	Renneika Razor (2002-03)
9.	86	Debbie Lytle (1979-80)
10.	80	Lexie Brown (2014-15)
	80	Chequita Wood (1983-84)
12.	78	Deanna Tate (1986-86)
13.	77	Myra Waters (1979-80)
14.	73	Myra Waters (1980-81)
	73	Debbie Lytle (1980-81)
16.	72	Vicky Bullett (1988-89)
17	71	Vicky Bullett (1987-88)

Blocked Shots

Blocked Shots			
Rk.	В	Player (Year)	
1.	89	Shakira Austin (2018-19)	
2.	80	Kris Kirchner (1978-79)	
3.	70	Laura Harper (2005-06)	
4.	65	Laura Harper (2006-07)	
5.	59	Kris Kirchner (1979-80)	
6.	57	Brionna Jones (2016-17)	
7.	54	Vicky Bullett (1986-87)	
8.	52	Marissa Coleman (2005-06)	
9.	49	Brionna Jones(2014-15)	
10.	48	Laura Harper (2007-08)	
11.	47	Kris Kirchner (1977-78)	
	47	Jessie Hicks (1992-93)	
	47	Jessie Hicks (1991-92)	
14.	46	Demauria Liles (2998-09)	
	46	Vicky Bullett (1988-89)	
16.	45	Alicia DeVaughn (2011-12)	
17.	44	Diandra Tchatchouang (2009-10)	
18.	41	Shakira Austin (2019-20)	
	41	Vicky Bullett (1987-88)	
20.	40	Brionna Jones (2015-16)	
	40	Crystal Washington (2003-04)	
22.	39	Tianna Hawkins (2011-12)	
23.	37	Shatori Walker-Kimbrough (2015-16)	
24.	36	Kaila Charles (2017-18)	
	36	Alicia DeVaughn (2010-11)	
26.	35	Brianna Fraser (2017-18)	
	35	Diandra Tchatchouang (2010-11)	
28.	34	Caroline Dehn-Duhr (1984-85)	
29.	33	Tianna Hawkins (2009-10)	

33 Christy Winters (1986-87)

Field Goal Percentage			
		attempts	
RK.	FG%	Player (Year)	
1.	.707	Crystal Langhorne (2006-07)	
2	690*	Brionna Jones (2016-17)	
3.	.670	Crystal Langhorne (2005-06)	
4.	.665	Brionna Jones (2015-16)	
5.	.647	Crystal Langhorne (2007-08)	
6.	.633	Jessie Hicks (1992-93)	
7.	.623	Tianna Hawkins (2011-12)	
8.	.603	Laura Harper (2007-08)	
	.603	Kalisa Davis (1997-98)	
10.	.602	Vicky Bullett (1987-88)	

.601 Stephanie Jones (2019-20)

.601 Brionna Jones (2014-15)

.598 Jessie Hicks (1990-91)

14596	Branka Bogunovic (1998-99)	
15592	Crystal Langhorne (2004-05)	
16591	Jessie Hicks (1991-92)	
17590	Stephanie Jones (2018-19)	
18588	Christy Winters (1987-88)	
19587	Kalisa Davis (1996-97)	
20578	Dafne Lee (1990-91)	
21577	Lea Hakala (1982-83)	
.577	Chequita Wood (1983-84)	
23576	Stephanie Jones (2017-18)	
*-Big Ten record		

•					
	Field Goals Made				
	Rk.	FGM	Player (Year)		
	1.	289	Vicky Bullett (1988-89)		
	2.	281	Brionna Jones (2016-17)		
	3.	268	Deanna Tate (1988-89)		
	4.	257	Alyssa Thomas (2013-14)		
		257	Tianna Hawkins (2012-13)		
	6.	248	Crystal Langhorne (2005-06)		
	7.	247	Shatori Walker-Kimbrough (2015-16)		
	8.	246	Kaila Charles (2017-18)		
1		246	Kris Kirchner (1979-80)		
1	10.	243	Vicky Bullett (1987-88)		
1	11.	237	Shatori Walker-Kimbrough (2016-17)		
1	12.	236	Brionna Jones (2015-16)		

10.	243	Vicky Dullett (1301-00)
11.	237	Shatori Walker-Kimbrough (2016-17)
12.	236	Brionna Jones (2015-16)
13.	233	Alyssa Thomas (2011-12)
14.	232	Marissa Coleman (2008-09)
	000	AL TI (0010.10)

15. 229 Alyssa Thomas (2012-13) 16. 226 Jasmina Perazic (1982-83) 17. 224 Marcia Richardson (1983-84) 18. 221 Kaila Charles (2018-19)

19. 220 Kristi Toliver (2008-09) 20. 218 Lisa Brown (1987-88)

_		
3-Point Field Goal Percentage		
min. 50 a	ttempts	
Rk. FG%	Player (Year)	
1545*	Shatori Walker-Kimbrough (2015-16)	
2500	KATIE BENZAN (2020-21)	
.500	Alli Spence (2003-04)	
4481	Terri Daniels (2000-01)	
5470	Marissa Coleman (2005-06)	
6450	Kristen Confroy (2017-18)	
.450	Shatori Walker-Kimbrough (2016-17)	
8447	Kristi Toliver (2006-07)	
9441	Blair Watson (2017-18)	
10431	Katie Rutan (2013-14)	
11425	Taylor Mikesell (2019-20)	
12424	Carla Holmes (1988-89)	
13416	Kristi Toliver (2008-09)	
.416	Limor Mizrachi (1991-92)	
15411	Taylor Mikesell (2018-19)	
16409	Lori Bjork (2009-10)	
17408	Kristen Confroy (2015-16)	
18407	Marah Strickland (2007-08)	
19405	Brene Moseley (2011-12)	
20 404	Kristi Toliver (2005-06)	

20. .404 Kristi Toliver (2005-06) .404 Marche Strickland (1999-00) 22. .400 Laurin Mincy (2011-12) 23. .396 Terri Bradley (1989-90) 24. .385 Laurin Mincy (2014-15) 25. .384 Shay Doron (2005-06)

26 .383 Kristen Confroy (2016-17) 27. .382 Chrissy Fisher (2002-03) 28. .378 Katie Rutan (2012-13)

.378 Marissa Coleman (2008-09)

*-Big Ten record

3-Point Field Goals Made Rk FGM Player (Year)

nn.	I GIVI	riayei (ieai)
1.	95	Taylor Mikesell (2018-19)
2.	93	KATIE BENZAN (2020-21)
3.	91	Kristi Toliver (2008-09)
4.	90	Taylor Mikesell (2019-20)
5.	85	Lori Bjork (2009-10)
6.	78	Kristi Toliver (2007-08)
7.	76	Kristen Confroy (2017-18)

73 Kristen Confroy (2015-16)

	73	Shatori Walker-Kimbrough (2015-16)
10.	72	Shatori Walker-Kimbrough (2016-17)
	72	Kristi Toliver (2006-07)
12.	71	Destiny Slocum (2016-17)
13.	69	Lexie Brown (2014-15)
	69	Tiffany Brown (1999-00)
15.	68	Katie Rutan (2012-13)
16.	63	Blair Watson (2017-18)
17.	60	Blair Watson (2018-19)
18.	59	Katie Rutan (2013-14)
	59	Kristi Toliver (2005-06)
	59	Marche Strickland (1999-00)
21.	57	CHLOE BIBBY (2020-21)
	57	Marah Strickland (2007-08)
23.	56	Shay Doron (2005-06)
24.	55	Blair Watson (2019-20)
25.	54	Laurin Mincy (2011-12)
	54	Marah Strickland (2008-09)
	54	Marissa Coleman (2005-06)
28.	52	Marche Strickland (2001-02)
29.	51	Lexie Brown (2013-14)
30.	48	Tiffany Brown (1996-97)
31.	47	Laurin Mincy (2014-15)
	47	Ashleigh Newman (2005-06)
	47	Marche Strickland (2000-01)
34.	46	Kim Rodgers (2009-10)
	46	Marissa Coleman (2007-08)
	44	Kristen Confroy (2016-17)
37.	42	Terri Daniels (2002-03)
	42	Chrissy Fisher (2002-03)

Free Throw Percentage

min	. 50 at	tempts
Rk.	FT%	Player (Year)
1.	.891	Kristi Toliver (2005-06)
2.	.877	Kristi Toliver (2006-07)
3.	.868	CHLOE BIBBY (2020-21)
4.	.865	Lori Bjork (2009-10)
5.	.861	Laurin Mincy (2014-15)
6.	.860	Taylor Mikesell (2018-19)
	.860	Kristi Toliver (2007-08)
	.860	Jasmina Perazic (1981-82)
9.	.857	Kristi Toliver (2008-09)
	.857	Marche Strickland (2000-01)
<u>11.</u>	.839	Marche Strickland (1998-99)
12.	.833	Marissa Coleman (2005-06)
13.	.830	Lexie Brown (2014-15)
14.	.828	Shay Doron (2005-06)
15.	.826	Shay Doron (2006-07)
16.	.824	Limor Mizrachi (1991-92)
<u>17.</u>	.817	Jade Perry (2006-07)
18.	.816	Shatori Walker-Kimbrough (2016-17)
	.816	Marcia Richardson (1981-82)
20.	.814	MIMI COLLINS (2020-21)
21.	.810	Marissa Coleman (2007-08)
22.	.809	Kaila Charles (2018-19)
23.	.809	Shatori Walker-Kimbrough (2015-16)
	.809	Laurin Mincy (2011-12)
25.	.802	Marissa Coleman (2006-07)
26.	.800	Alyssa Thomas (2011-12)

Free Throws Made

Rk.	FTM	Player (Year)
1.	176	Alyssa Thomas (2012-13)
2.	166	Marissa Coleman (2007-08)
3.	158	Crystal Langhorne (2005-06)
4.	157	Laura Harper (2007-08)
5.	152	Marissa Coleman (2008-09)
6.	145	Alyssa Thomas (2013-14)
	145	Shay Doron (2004-05)
8.	141	Kristi Toliver (2007-08)
9.	136	Kaila Charles (2018-19)
	136	Laurin Mincy (2014-15)

.800 Jane Zivalich (1977-78)

136 Shay Doron (2003-04) 135 Brionna Jones (2016-17) 135 Shay Doron (2005-06) 135 Kris Kirchner (1979-80) 128 Alyssa Thomas (2011-12) 16. 125 Laura Harper (2005-06) 17. 119 Crystal Langhorne (2004-05) 119 Jessie Hicks (1992-93)



2021-22 SeasonRESULTS

RECORD:	OVERALL	HOME	AWAY	NEUTRAL
ALL GAMES	6-2	5-0	1-0	0-2
B1G GAMES				
NON-CONFERENCE	6-2	5-0	1-0	0-2

		MD		OPP				
DATE	TIME	RANK	OPPONENT	RANK	RESULT	HIGH POINTS	HIGH REBS	HIGH ASTS
11/9/21	11:00	4/5	LONGWOOD		W, 97-67	Reese (21)	Reese (14)	Benzan, Owusu (4)
11/12/21	7:00	4/5	VILLANOVA		W, 88-67	Reese.(23)	Collins (8)	Bibby, Collins Owusu (4)
11/14/21	2:00	4/5	at James Madison		W, 81-45	Bibby (19)	Reese (14)	Benzan (5)
11/16/21	7:00	3/5	MOUNT ST. MARY'S		W, 98-57	Collins, Reese (18)	Reese (15)	Benzan (8)
11/18/21	6:00	3/5	UNC WILMINGTON		W, 108-66	Reese (23)	Reese (12)	Sellers (9)
11/21/21	1:00	3/5	BAYLOR	6/8	W, 79-76	Owusu (24)	Reese (9)	Owusu (6)
11/25/21	11:00	2/3	vs. NC State ^{\$}	5/4	L, 78-60	Reese (24)	Reese (9)	Owusu (5)
11/27/21	3:00	2/3	vs. Stanford ^{\$}	7/5	L, 86-68	Owusu (30)	Collins (8)	Sellers (4)

All Times Eastern

Rankings listed as AP/Coaches

\$-Baha Mar Hoops Pink Flamingo Championship

*-B1G game

^{^-}B1G Tournament

^{^^-}NCAA Tournament





2021-22 Maryland Women's Basketball Combined Team Statistics All games

Page 1/1 as of Nov 28, 2021

Game Records

Record	Overall	Home	Away	Neutral
ALL GAMES	6-2	5-0	1-0	0-2
CONFERENCE	0-0	0-0	0-0	0-0
NON-CONFERENCE	6-2	5-0	1-0	0-2

Score by Perioas						
Team	1st	2nd	3rd	4th	ОТ	тот
Maryland	159	177	193	150	0	679
Opponents	133	134	147	128	0	542

Team Box Score

NI.	Diaman				Tota	ı	3-Poi	nt	F-Thr	ow		Rebo	unds	i								
NO.	Player	GP-GS	MIN	AVG	FG-FGA	FG%	3FG-3FGA	3FG%	FT-FTA	FT%	OFF	DEF	TOT	AVG	PF	DQ	Α	то	BLK	STL	PTS	AVG
10	REESE, Angel	8-8	190:43	23.8	56-106	.528	1-4	.250	31-45	.689	46	37	83	10.4	27	1	9	16	4	21	144	18.0
15	OWUSU, Ashley	8-8	229:27	28.7	51-113	.451	2-5	.400	39-45	.867	8	18	26	3.3	16	0	34	17	0	10	143	17.9
11	BENZAN, Katie	5-5	145:05	29.0	23-50	.460	16-34	.471	5-6	.833	1	10	11	2.2	7	0	24	6	0	10	67	13.4
2	COLLINS, Mimi	8-8	254:04	31.8	39-89	.438	8-23	.348	16-20	.800	12	47	59	7.4	17	0	8	6	1	9	102	12.8
55	BIBBY, Chloe	8-8	256:27	32.1	32-83	.386	11-36	.306	18-20	.900	29	21	50	6.3	10	0	14	15	5	11	93	11.6
0	SELLERS, Shyanne	8-3	262:25	32.8	33-78	.423	13-37	.351	9-14	.643	11	22	33	4.1	15	0	25	7	0	13	88	11.0
13	MASONIUS, Faith	3-0	71:23	23.8	8-15	.533	0-1	.000	1-1	1.000	6	17	23	7.7	8	0	7	7	1	2	17	5.7
1	MILLER, Diamond	2-0	14:37	7.3	1-7	.143	0-2	.000	3-3	1.000	2	3	5	2.5	1	0	3	0	1	1	5	2.5
21	CHARDON, Emma	7-0	53:54	7.7	4-9	.444	0-0	.000	3-5	.600	0	5	5	0.7	7	0	1	2	1	0	11	1.6
14	KOZLOVA, Taisiya	8-0	121:55	15.2	3-18	.167	3-13	.231	0-2	.000	2	9	11	1.4	14	0	1	3	2	2	9	1.1
Tea	am										12	18	30					1				
Tot	tal	8	1600		250-568	.440	54-155	.348	125-161	.776	129	207	336	42.0	122	1	126	80	15	79	679	84.9
Op	ponents	8	1600		206-479	.430	61-182	.335	69-92	.750	75	204	279	34.9	138	0	106	145	27	28	542	67.8

Team Statistics

	MD	OPP
Scoring	679	542
Points per game	84.9	67.8
Scoring margin	+17.1	-
Field goals-att	250-568	206-479
Field goal pct	.440	.430
3 point fg-att	54-155	61-182
3-point FG pct	.348	.335
3-pt FG made per game	6.8	7.6
Free throws-att	125-161	69-92
Free throw pct	.776	.750
F-Throws made per game	15.6	8.6
Rebounds	336	279
Rebounds per game	42.0	34.9
Rebounding margin	+7.1	-
Assists	126	106
Assists per game	15.8	13.3
Turnovers	80	145
Turnovers per game	10.0	18.1
Turnover margin	+8.1	-
Assist/turnover ratio	1.6	0.7
Steals	79	28
Steals per game	9.9	3.5
Blocks	15	27
Blocks per game	1.9	3.4
Winning streak	0	
Home win streak	5	-
Attendance	28465	2887
Home games-Avg/Game	5-5693	1-2887
Neutral site-Avg/Game	-	2-0

Team Results

realli Nesults				
Date	Opponent		Score	Att.
11/09/2021	Longwood	W	97-67	7542
11/12/2021	Villanova	W	88-67	5150
11/14/2021	at James Madison	W	81-45	2887
11/16/2021	Mount St. Mary's	W	98-57	3683
11/18/2021	UNCW	W	108-66	3695
11/21/2021	Baylor	W	79-76	8395
11/25/2021	vs NC State	L	60-78	0
11/27/2021	vs Stanford	L	68-86	0







2021-22 Maryland Women's Basketball Team Game-by-Game All games

Page 1/1 as of Nov 28, 2021

		Total		3-Point	3-Pointers		rows		Rebo	unds	;									
Opponent	Date	Score		FG-FGA	PCT	3FG-3FGA	PCT	FT-FTA	PCT	OFF	DEF	TOT	AVG	PF	Α	то	BLK	STL	PTS	AVG
Longwood	11/09/2021	97-67	W	37-81	.457	9-19	.474	14-17	.824	21	28	49	49.0	13	16	11	4	13	97	97.0
Villanova	11/12/2021	88-67	W	34-60	.567	5-10	.500	15-18	.833	12	26	38	43.5	16	17	14	0	4	88	92.5
at James Madison	11/14/2021	81-45	W	27-66	.409	7-22	.318	20-25	.800	17	30	47	44.7	19	15	11	1	10	81	88.7
Mount St. Mary's	11/16/2021	98-57	W	38-76	.500	7-18	.389	15-21	.714	20	31	51	46.3	14	20	9	3	16	98	91.0
UNCW	11/18/2021	108-66	W	42-80	.525	10-26	.385	14-22	.636	20	23	43	45.6	14	23	3	2	10	108	94.4
Baylor	11/21/2021	79-76	W	28-70	.400	6-20	.300	17-18	.944	14	25	39	44.5	13	11	9	3	9	79	91.8
vs NC State	11/25/2021	60-78	L	23-67	.343	5-24	.208	9-13	.692	11	23	34	43.0	15	13	14	2	8	60	87.3
vs Stanford	11/27/2021	68-86	L	21-68	.309	5-16	.313	21-27	.778	14	21	35	42.0	18	11	9	0	9	68	84.9
Total		679		250-568	.440	54-155	.348	125-161	.776	129	207	336	42.0	122	126	80	15	79	679	84.9
Opponents		542		206-479	.430	61-182	.335	69-92	.750	75	204	279	34.9	138	106	145	27	28	542	67.8

Maryland Averages

 ames ayed	Points/ game	FG Pct	3FG Pct	FT Pct	Rebounds/ game	Assists/ game	Turnovers/ game	Assist/Turnover ratio	Steals/ game	Blocks/ game
8	84.9	44.0	34.8	77.6	42.0	15.8	10.0	1.6	9.9	1.9







2021-22 Maryland Women's Basketball Opponents Game-by-Game All games

Page 1/1 as of Nov 28, 2021

				Tota	I	3-Pointe	ers	Free th	rows		Rebo	ounds	;							
Opponent	Date	Score		FG-FGA	PCT	3FG-3FGA	PCT	FT-FTA	PCT	OFF	DEF	TOT	AVG	PF	Α	TO	BLK	STL	PTS	AVG
Longwood	11/09/2021	97-67	W	23-59	.390	7-22	.318	14-18	.778	9	24	33	33.0	15	13	19	7	4	67	67.0
Villanova	11/12/2021	88-67	W	24-55	.436	13-27	.481	6-6	1.000	5	16	21	27.0	18	15	16	2	2	67	67.0
at James Madison	11/14/2021	81-45	W	18-55	.327	1-18	.056	8-12	.667	10	22	32	28.7	19	8	22	5	3	45	59.7
Mount St. Mary's	11/16/2021	98-57	W	19-56	.339	10-27	.370	9-12	.750	8	23	31	29.3	16	13	19	4	2	57	59.0
UNCW	11/18/2021	108-66	W	25-54	.463	8-17	.471	8-12	.667	6	21	27	28.8	19	14	21	1	3	66	60.4
Baylor	11/21/2021	79-76	W	33-72	.458	6-25	.240	4-5	.800	15	28	43	31.2	15	16	15	2	3	76	63.0
vs NC State	11/25/2021	60-78	L	33-68	.485	6-21	.286	6-8	.750	13	34	47	33.4	16	15	17	2	7	78	65.1
vs Stanford	11/27/2021	68-86	L	31-60	.517	10-25	.400	14-19	.737	9	36	45	34.9	20	12	16	4	4	86	67.8
Total		542		206-479	.430	61-182	.335	69-92	.750	75	204	279	34.9	138	106	145	27	28	542	67.8
Maryland		679		250-568	.440	54-155	.348	125-161	.776	129	207	336	42.0	122	126	80	15	79	679	84.9

Opponents Averages

Games Played	Points/ game	FG Pct	3FG Pct	FT Pct	Rebounds/ game	Assists/ game	Turnovers/ game	Assist/Turnover ratio	Steals/ game	Blocks/ game
8	67.8	43.0	33.5	75.0	34.9	13.3	18.1	0.7	3.5	3.4





NCAA Statistics

Maryland - 2021-22 Women's Basketball Ranking Summary thru games 11/30/2021

	National (Conference		Value Londerence	
Statistic	Rank	Rank	Value National Leader	Value Leader	Value
Assist Turnover Ratio (348 ranked)	3	1	1.57 Kentucky	1.67 Maryland	1.57
Assists (348 ranked)	16	3	126 Michigan St.	163 Michigan St.	163
Assists Per Game (348 ranked)	68	7	15.8 Oklahoma	21.4 Michigan St.	20.4
Blocked Shots (348 ranked)	232	12	15 South Carolina	61 Northwestern	46
Blocked Shots Per Game (348 ranked)	298	14	1.9 Georgia	8.5 Northwestern	6.6
Defensive Rebounds per Game (30 ranked)			Nebraska	36.3 Nebraska	36.3
Fewest Fouls (344 ranked)	273	9	122 IUPUI	35 lowa	61
Fewest Turnovers (348 ranked)	52	3	80 Southern III.	26 lowa	66
Field-Goal Percentage (348 ranked)	67	7	44.0 UConn	53.0 Ohio St.	52.2
Field-Goal Percentage Defense (348 ranked)	281	13	43.0 Coastal Carolina	28.2 Nebraska	29.5
Free Throw Attempts (348 ranked)	11	2	161 Arkansas St.	193 Nebraska	174
Free Throws Made (348 ranked)	4	1	125 Arkansas St.	137 Maryland	125
Free-Throw Percentage (348 ranked)	32	3	77.6 Southern III.	90.0 lowa	86.2
Offensive Rebounds per Game (30 ranked)	23	1	16.1 Texas	18.6 Maryland	16.1
Personal Fouls Per Game (348 ranked)	85	4	15.2 Wyoming	10.0 Michigan	14.3
Rebound Margin (348 ranked)	67	5	7.1 Coastal Carolina	18.3 Nebraska	15.7
Rebounds (348 ranked)	13	3	336 Ga. Southern	383 Minnesota	358
Rebounds Per Game (348 ranked)	59	4	42.00 Troy	50.00 Nebraska	49.71
Scoring Defense (348 ranked)	256	13	67.8 Coastal Carolina	41.7 Nebraska	51.3
Scoring Margin (348 ranked)	42	6	17.1 Ohio St.	36.0 Ohio St.	36.0
Scoring Offense (348 ranked)	9	4	84.9 Ohio St.	89.4 Ohio St.	89.4
Steals (348 ranked)	25	3	79 SFA	113 Rutgers	88
Steals Per Game (348 ranked)	81	4	9.9 Grand Canyon	17.8 Northwestern	11.7
Three Pt FG Defense (348 ranked)	265	12	33.5 IUPUI	14.9 Purdue	24.1
Three-Point Field Goals Attempted (146 ranked)	56	5	155 FGCU	241 Minnesota	210
Three-Point Field Goals Made (348 ranked)	36	6	54 Iowa St.	87 Minnesota	76
Three-Point Field Goals Per Game (348 ranked)	112	8	6.8 Iowa St.	12.4 Nebraska	9.3
Three-Point Field-Goal Percentage (348 ranked)	75	8	34.8 Texas A&M	44.7 Nebraska	43.6
Turnover Margin (348 ranked)	14	1	8.12 Texas	13.80 Maryland	8.12
Turnovers Forced (348 ranked)	137	8	18.12 Grand Canyon	29.40 Ohio St.	22.00
Turnovers Per Game (348 ranked)	2	1	10.0 Colorado St.	9.7 Maryland	10.0
Won-Lost Percentage (327 ranked)	72	6	75.0 23 teams tied	100.0 4 teams tied	100.0



Statistic	Player	National Rank	Conference Rank	Value	National Leader	Value	Conference Leader	Value
Assist Turnover Ratio (250 ranked)	Shyanne Sellers Ashley Owusu	16 112	2 11		Jazmine Massengill, Kentucky Allison Weidner, Nebraska	5.75 5.75	Allison Weidner, Nebraska	5.75
Assists (133 ranked)	Ashley Owusu Shyanne Sellers	34 133	5 15	34 25	LaTora Duff, New Mexico	53	Jasmine Powell, Minnesota	52
Assists Per Game (249 ranked)	Ashley Owusu	120	11	4.2	Tra'dayja Smith, Longwood	7.2	Caitlin Clark, Iowa	6.8
Blocked Shots (133 ranked)					Ayoka Lee, Kansas St.	33	Caileigh Walsh, Northwestern	16
Blocked Shots Per Game (215 ranked)					Nancy Mulkey, Washington	4.80	Caileigh Walsh, Northwestern	2.29
Defensive Rebounds per Game (29 ranked)					Jasmine Franklin, Missouri St.	9.8	Caitlin Clark, Iowa	8.2
Double Doubles (23 ranked)	Angel Reese	11	1	4	NaLyssa Smith, Baylor Camilla Emsbo, Yale		Angel Reese, Maryland Courtney Shaw, Northwestern Naz Hillmon, Michigan	4 4 4
Field Goal Attempts (148 ranked)	Ashley Owusu Angel Reese Mimi Collins Chloe Bibby	14 27 80 128	3 4 8 14	113 106 89 83		174	Makenna Marisa, Penn St.	124
Field Goals Made (143 ranked)	Angel Reese Ashley Owusu Mimi Collins	12 18 95	2 4 9	56 51 39	Ayoka Lee, Kansas St.	82	Makenna Marisa, Penn St.	58
Field-Goal Percentage (250 ranked)	Angel Reese Ashley Owusu	82 185	11 14	52.8 45.1	Katelyn Young, Murray St.	74.0	Monika Czinano, Iowa	65.9
Final Points (198 ranked)	Angel Reese Ashley Owusu Mimi Collins Chloe Bibby	12 14 116 190	3 4 11 16	144 143 102 93		200	Makenna Marisa, Penn St.	157
Free Throw Attempts (140 ranked)	Ashley Owusu Angel Reese	9	1	45 45	Jennifer Coleman, Navy	55	4 players tied	45
Free Throws Made (148 ranked)	Ashley Owusu Angel Reese	5 25	2 5	39 31	Jennifer Coleman, Navy	42	Nia Clouden, Michigan St.	40
Free-Throw Percentage (250 ranked)	Ashley Owusu	69	6	86.7	4 players tied	100.0	Jacy Sheldon, Ohio St.	93.1
Minutes Played (150 ranked)	Shyanne Sellers Chloe Bibby Mimi Collins Ashley Owusu	22 26 30 95	3 4 5 12	262:25 256:27 254:04 229:27	Jordyn Cambridge, Vanderbilt	292:05	Sara Scalia, Minnesota	283:44
Minutes Played Per Game (150 ranked)					Lauren Park-Lane, Seton Hall	39.69	Katie Nelson, Wisconsin	37.89
Offensive Rebounds per Game (24 ranked)	Angel Reese	3	1	5.8	Josie Williams, Utah Valley	6.3	Angel Reese, Maryland	5.8
Points Per Game (246 ranked)	Angel Reese Ashley Owusu	61 66	6 7	18.0 17.9	Jasmine Dickey, Delaware	28.6	Makenna Marisa, Penn St.	22.4
Rebounds (142 ranked)	Angel Reese Mimi Collins Chloe Bibby	7 64 142	2 7 11	83 59 50	NaLyssa Smith, Baylor	105	Osh Brown, Rutgers	84
Rebounds Per Game (249 ranked)	Angel Reese Mimi Collins	27 206	2 11	10.4 7.4	Josie Williams, Utah Valley	14.0	Osh Brown, Rutgers	10.5
Steals (115 ranked)	Angel Reese	16	2	21	Jordyn Cambridge, Vanderbilt	29	Veronica Burton, Northwestern	28
Steals Per Game (182 ranked)	Angel Reese	70	2	2.62	Claudia Soriano, Northeastern	4.67	Veronica Burton, Northwestern	4.00
Three-Point Field Goals Attempted (136 ranked)	Shyanne Sellers Chloe Bibby	113 136	9 11	37 36	Abbey Hsu, Columbia	78	Sara Scalia, Minnesota	57
Three-Point Field Goals Made (146 ranked)	Katie Benzan Shyanne Sellers	61 146	8 14	16 13	Taylor Robertson, Oklahoma	36	Jaz Shelley, Nebraska	23
Three-Point Field Goals Per Game (245 ranked)					Taylor Robertson, Oklahoma	5.14	Taylor Mikesell, Ohio St.	3.80
Three-Point Field-Goal Percentage (204 ranked)					Naomie Alnatas, Kansas City	68.2	Jaz Shelley, Nebraska	62.2
Triple Doubles (1 ranked)					10 players tied	1	Makenna Marisa, Penn St. Jaz Shelley, Nebraska Caitlin Clark, Iowa	1 1 1



2021-22 Maryland Women's Basketball Player Highs Analysis All games

Page 1/3 as of Nov 28, 2021

Maryland - Individual Game Highs

Ashley Owusu vs Stanford (N) (11/27/2021) 24
24
23
23
Tield Goals Made
9
9
9
9
9 Angel Reese vs UNCW (11/18/2021) 9 Mimi Collins vs UNCW (11/18/2021) 7 FIELD GOAL ATTEMPTS 23 Ashley Owusu vs Baylor (11/21/2021) 18 Ashley Owusu vs Stanford (N) (11/27/2021) 18 Angel Reese vs Longwood (11/09/2021) 7 FIELD GOAL PERCENTAGE (min 5 made) .833 (5-6) Chloe Bibby vs Villanova (11/12/2021) 8 Angel Reese vs UNCW (11/18/2021) 8 Angel Reese vs UNCW (11/18/2021) 8 Angel Reese vs UNCW (11/18/2021) 9 Angel Reese vs UNCW (11/18/2021) 8 Angel Reese vs UNCW (11/18/2021) 9 Angel Reese vs UNCW (11/18/2021) 18 Ashley Owusu vs Baylor (11/2021) 19 Angel Reese vs Longwood (11/09/2021) 18 Ashley Owusu vs Baylor (11/2021) 18 Ashley Owusu vs Baylor (11/2021) 18 Ashley Owusu vs Baylor (11/2021) 19 Ashley Owusu vs Baylor (11/2021) 19 Ashley Owusu vs Baylor (11/2021) 19 Ashley Owusu vs Baylor (11/2021) 10 Ashley Owusu vs Baylor (
9 Mimi Collins vs UNCW (11/18/2021) FIELD GOAL ATTEMPTS 23 Ashley Owusu vs Baylor (11/21/2021) 18
Ashley Owusu vs Baylor (11/21/2021) Ashley Owusu vs Stanford (N) (11/27/2021) Ashley Owusu vs Stanford (N) (11/27/2021) Angel Reese vs Longwood (11/09/2021) Angel Reese vs Longwood (11/09/2021) Angel Reese vs Villanova (11/12/2021) Angel Reese vs UNCW (11/18/2021)
18
18
Sample S
.692 (9-13) Angel Reese vs UNCW (11/18/2021) 3 PT FG MADE 6 Katie Benzan vs UNCW (11/18/2021) 4 Katie Benzan vs Mount St. Mary's (11/16/2021)
3 PT FG MADE 6 Katie Benzan vs UNCW (11/18/2021) 4 Katie Benzan vs Mount St. Mary's (11/16/2021)
4 Katie Benzan vs Mount St. Mary's (11/16/2021)
8 Shyanne Sellers vs NC State (N) (11/25/2021)
8 Chloe Bibby vs NC State (N) (11/25/2021)
3 PT FG PERCENTAGE (min 2 made) .667 (2-3) Shyanne Sellers vs Villanova (11/12/2021) .600 (3-5) Katie Benzan vs Longwood (11/09/2021)
6 Ashley Owusu vs Baylor (11/21/2021)
6 Angel Reese at James Madison (11/14/2021)
FREE THROW ATTEMPTS 11 Ashley Owusu vs Stanford (N) (11/27/2021)
8 Angel Reese at James Madison (11/14/2021) FREE THROW PERCENTAGE (min 3 made) 1.000 (11-11) Ashley Owusu vs Stanford (N) (11/27/2021)
1.000 (6-6) Ashley Owusu vs Baylor (11/21/2021)
1.000 (5-5) Chloe Bibby at James Madison (11/14/2021)
1.000 (4-4) Ashley Owusu vs NC State (N) (11/25/2021)
1.000 (4-4) Ashley Owusu at James Madison (11/14/2021)
1.000 (3-3) Angel Reese vs Baylor (11/21/2021)
1.000 (3-3) Chloe Bibby vs Baylor (11/21/2021)
1.000 (3-3) Diamond Miller vs Baylor (11/21/2021)
1.000 (3-3) Angel Reese vs Villanova (11/12/2021)
REBOUNDS 15 Angel Reese vs Mount St. Mary's (11/16/2021)
14 Angel Reese at James Madison (11/14/2021)
14 Angel Reese vs Longwood (11/09/2021) Shape Sellers us LINCW (11/19/2021)
ASSISTS 9 Shyanne Sellers vs UNCW (11/18/2021)
8 Katie Benzan vs Mount St. Mary's (11/16/2021)
STEALS 5 Angel Reese vs UNCW (11/18/2021) 6 Angel Reese vs UNCW (11/18/2021)
4 Chloe Bibby vs NC State (N) (11/25/2021)
4 Angel Reese vs Mount St. Mary's (11/16/2021)
4 Katie Benzan vs Mount St. Mary's (11/16/2021)
4 Angel Reese at James Madison (11/14/2021)
4 Katie Benzan vs Longwood (11/09/2021)
BLOCKED SHOTS 2 Chloe Bibby vs Baylor (11/21/2021)
2 Angel Reese vs UNCW (11/18/2021)
TURNOVERS 4 Ashley Owusu vs Stanford (N) (11/27/2021)
4 Ashley Owusu vs NC State (N) (11/25/2021)
4 Angel Reese vs NC State (N) (11/25/2021)
4 Faith Masonius vs Villanova (11/12/2021)







2021-22 Maryland Women's Basketball Player Highs Analysis All games

Page 3/3 as of Nov 28, 2021

Opponent - Individual Game Highs

Opponent - Individual Game Highs			
POINTS	30		NaLyssa Smith vs Baylor (11/21/2021)
	29		Jordan Lewis vs Baylor (11/21/2021)
	22		Kyla McMakin vs Longwood (11/09/2021)
	21		Hannah Jump vs Stanford (N) (11/27/2021)
	21		Aryna Taylor vs Mount St. Mary's (11/16/2021)
FIELD GOALS MADE	14		NaLyssa Smith vs Baylor (11/21/2021)
	12		Jordan Lewis vs Baylor (11/21/2021)
FIELD GOAL ATTEMPTS	25		NaLyssa Smith vs Baylor (11/21/2021)
	22		Kyla McMakin vs Longwood (11/09/2021)
FIELD GOAL PERCENTAGE (min 5 made)	.889	(8-9)	Elissa Cunane vs NC State (N) (11/25/2021)
	.778	(7-9)	Carrie Gross vs UNCW (11/18/2021)
3 PT FG MADE	7		Hannah Jump vs Stanford (N) (11/27/2021)
	5		Aryna Taylor vs Mount St. Mary's (11/16/2021)
	5		Lior Garzon vs Villanova (11/12/2021)
3 PT FG ATTEMPTS	14		Hannah Jump vs Stanford (N) (11/27/2021)
	10		Aryna Taylor vs Mount St. Mary's (11/16/2021)
3 PT FG PERCENTAGE (min 2 made)	1.000	(2-2)	Jasmine Lindsay-Huskey vs Mount St. Mary's (11/16/2021)
•	1.000	(2-2)	Kennedy Calhoun vs Longwood (11/09/2021)
FREE THROWS MADE	7	. ,	Anne-Hamilton Leroy vs Longwood (11/09/2021)
	5		Haley Jones vs Stanford (N) (11/27/2021)
	5		Francesca Belibi vs Stanford (N) (11/27/2021)
	5		Kendall Bresee vs Mount St. Mary's (11/16/2021)
FREE THROW ATTEMPTS	9		Anne-Hamilton Leroy vs Longwood (11/09/2021)
	7		Haley Jones vs Stanford (N) (11/27/2021)
	7		Kendall Bresee vs Mount St. Mary's (11/16/2021)
FREE THROW PERCENTAGE (min 3 made)	1.000	(4-4)	Elissa Cunane vs NC State (N) (11/25/2021)
`	1.000	(4-4)	Kaitlyn Orihel vs Villanova (11/12/2021)
	1.000	(3-3)	Bailey Williams at James Madison (11/14/2021)
REBOUNDS	15		NaLyssa Smith vs Baylor (11/21/2021)
	13		Haley Jones vs Stanford (N) (11/27/2021)
ASSISTS	8		Sarah Andrews vs Baylor (11/21/2021)
	7		Tra'dayja Smith vs Longwood (11/09/2021)
STEALS	4		Diamond Johnson vs NC State (N) (11/25/2021)
	2		Hannah Jump vs Stanford (N) (11/27/2021)
	2		Ja'Mee Asberry vs Baylor (11/21/2021)
	2		Claire Neff at James Madison (11/14/2021)
BLOCKED SHOTS	5		Akila Smith vs Longwood (11/09/2021)
	2		Michaela Harrison vs Mount St. Mary's (11/16/2021)
TURNOVERS	2		Claire Neff at James Madison (11/14/2021)
	7		Claire Neff at James Madison (11/14/2021) Tra'dayja Smith vs Longwood (11/09/2021)
FOULS	7		Tra'dayja Smith vs Longwood (11/09/2021)
FOULS	7 6		Tra'dayja Smith vs Longwood (11/09/2021) Kiki Jefferson at James Madison (11/14/2021)
FOULS	7 6 4		Tra'dayja Smith vs Longwood (11/09/2021) Kiki Jefferson at James Madison (11/14/2021) Camille Hobby vs NC State (N) (11/25/2021)
FOULS	7 6 4 4		Tra'dayja Smith vs Longwood (11/09/2021) Kiki Jefferson at James Madison (11/14/2021) Camille Hobby vs NC State (N) (11/25/2021) Caitlin Bickle vs Baylor (11/21/2021)
FOULS	7 6 4 4 4		Tra'dayja Smith vs Longwood (11/09/2021) Kiki Jefferson at James Madison (11/14/2021) Camille Hobby vs NC State (N) (11/25/2021) Caitlin Bickle vs Baylor (11/21/2021) Carrie Gross vs UNCW (11/18/2021)
FOULS	7 6 4 4 4 4		Tra'dayja Smith vs Longwood (11/09/2021) Kiki Jefferson at James Madison (11/14/2021) Camille Hobby vs NC State (N) (11/25/2021) Caitlin Bickle vs Baylor (11/21/2021) Carrie Gross vs UNCW (11/18/2021) Sierra DaCosta vs UNCW (11/18/2021)







2021-22 Maryland Women's Basketball Team High/Low Analysis All games

Page 1/4

Maryland - Game Highs	108		UNCW (11/18/2021)
	98		Mount St. Mary's (11/16/2021)
	97		Longwood (11/09/2021)
	88		Villanova (11/12/2021)
	81		at James Madison (11/14/2021)
FIELD GOALS MADE	42		UNCW (11/18/2021)
	38		Mount St. Mary's (11/16/2021)
FIELD GOAL ATTEMPTS	81		Longwood (11/09/2021)
	80		UNCW (11/18/2021)
IELD GOAL PERCENTAGE	.567	(34-60)	Villanova (11/12/2021)
	.525	(42-80)	UNCW (11/18/2021)
PT FG MADE	10		UNCW (11/18/2021)
	9		Longwood (11/09/2021)
PT FG ATTEMPTS	26		UNCW (11/18/2021)
	24		vs NC State (N) (11/25/2021)
PT FG PERCENTAGE	.500	(5-10)	Villanova (11/12/2021)
	.474	(9-19)	Longwood (11/09/2021)
FREE THROWS MADE	21		vs Stanford (N) (11/27/2021)
	20		at James Madison (11/14/2021)
REE THROW ATTEMPTS	27		vs Stanford (N) (11/27/2021)
	25		at James Madison (11/14/2021)
REE THROW PERCENTAGE	.944	(17-18)	Baylor (11/21/2021)
	.833	(15-18)	Villanova (11/12/2021)
REBOUNDS	51		Mount St. Mary's (11/16/2021)
	49		Longwood (11/09/2021)
ASSISTS	23		UNCW (11/18/2021)
	20		Mount St. Mary's (11/16/2021)
STEALS	16		Mount St. Mary's (11/16/2021)
	13		Longwood (11/09/2021)
BLOCKED SHOTS	4		Longwood (11/09/2021)
	3		Baylor (11/21/2021)
	3		Mount St. Mary's (11/16/2021)
TURNOVERS	14		vs NC State (N) (11/25/2021)
	14		Villanova (11/12/2021)
FOULS	19		at James Madison (11/14/2021)
	18		vs Stanford (N) (11/27/2021)



2021-22 Maryland Women's Basketball Team High/Low Analysis All games

Page 2/

POINTS	86		vs Stanford (N) (11/27/2021)	
	78		vs NC State (N) (11/25/2021)	
	76		Baylor (11/21/2021)	
	67		Villanova (11/12/2021)	
	67		Longwood (11/09/2021)	
FIELD GOALS MADE	33		vs NC State (N) (11/25/2021)	
	33		Baylor (11/21/2021)	
FIELD GOAL ATTEMPTS	72		Baylor (11/21/2021)	
	68		vs NC State (N) (11/25/2021)	
FIELD GOAL PERCENTAGE	.517	(31-60)	vs Stanford (N) (11/27/2021)	
	.485	(33-68)	vs NC State (N) (11/25/2021)	
3 PT FG MADE	13		Villanova (11/12/2021)	
	10		vs Stanford (N) (11/27/2021)	
	10		Mount St. Mary's (11/16/2021)	
3 PT FG ATTEMPTS	27		Mount St. Mary's (11/16/2021)	
	27		Villanova (11/12/2021)	
3 PT FG PERCENTAGE	.481	(13-27)	Villanova (11/12/2021)	
	.471	(8-17)	UNCW (11/18/2021)	
FREE THROWS MADE	14		vs Stanford (N) (11/27/2021)	
	14		Longwood (11/09/2021)	
FREE THROW ATTEMPTS	19		vs Stanford (N) (11/27/2021)	
	18		Longwood (11/09/2021)	
FREE THROW PERCENTAGE	1.000	(6-6)	Villanova (11/12/2021)	
	.800	(4-5)	Baylor (11/21/2021)	
REBOUNDS	47		vs NC State (N) (11/25/2021)	
	45		vs Stanford (N) (11/27/2021)	
ASSISTS	16		Baylor (11/21/2021)	
	15		vs NC State (N) (11/25/2021)	
	15		Villanova (11/12/2021)	
STEALS	7		vs NC State (N) (11/25/2021)	
	4		vs Stanford (N) (11/27/2021)	
	4		Longwood (11/09/2021)	
BLOCKED SHOTS	7		Longwood (11/09/2021)	
	5		at James Madison (11/14/2021)	
TURNOVERS	22		at James Madison (11/14/2021)	
	21		UNCW (11/18/2021)	
FOULS	20		vs Stanford (N) (11/27/2021)	
	19		UNCW (11/18/2021)	
	19		at James Madison (11/14/2021)	





2021-22 Maryland Women's Basketball Team High/Low Analysis All games

Page 3/4 as of Nov 28, 2021

Maryland - Game Lows			
POINTS	60		vs NC State (N) (11/25/2021)
	68		vs Stanford (N) (11/27/2021)
	79		Baylor (11/21/2021)
	81		at James Madison (11/14/2021)
	88		Villanova (11/12/2021)
FIELD GOALS MADE	21		vs Stanford (N) (11/27/2021)
	23		vs NC State (N) (11/25/2021)
FIELD GOAL ATTEMPTS	60		Villanova (11/12/2021)
	66		at James Madison (11/14/2021)
FIELD GOAL PERCENTAGE	.309	(21-68)	vs Stanford (N) (11/27/2021)
	.343	(23-67)	vs NC State (N) (11/25/2021)
3 PT FG MADE	5		vs Stanford (N) (11/27/2021)
	5		vs NC State (N) (11/25/2021)
	5		Villanova (11/12/2021)
3 PT FG ATTEMPTS	10		Villanova (11/12/2021)
	16		vs Stanford (N) (11/27/2021)
3 PT FG PERCENTAGE	.208	(5-24)	vs NC State (N) (11/25/2021)
	.300	(6-20)	Baylor (11/21/2021)
FREE THROWS MADE	9		vs NC State (N) (11/25/2021)
	14		UNCW (11/18/2021)
	14		Longwood (11/09/2021)
FREE THROW ATTEMPTS	13		vs NC State (N) (11/25/2021)
	17		Longwood (11/09/2021)
FREE THROW PERCENTAGE	.636	(14-22)	UNCW (11/18/2021)
	.692	(9-13)	vs NC State (N) (11/25/2021)
REBOUNDS	34		vs NC State (N) (11/25/2021)
	35		vs Stanford (N) (11/27/2021)
ASSISTS	11		vs Stanford (N) (11/27/2021)
	11		Baylor (11/21/2021)
STEALS	4		Villanova (11/12/2021)
	8		vs NC State (N) (11/25/2021)
BLOCKED SHOTS	0		vs Stanford (N) (11/27/2021)
	0		Villanova (11/12/2021)
TURNOVERS	3		UNCW (11/18/2021)
	9		vs Stanford (N) (11/27/2021)
	9		Baylor (11/21/2021)
	9		Mount St. Mary's (11/16/2021)
FOULS	13		Baylor (11/21/2021)
	13		Longwood (11/09/2021)





2021-22 Maryland Women's Basketball Team High/Low Analysis All games

Page 4/4 as of Nov 28, 2021

POINTS	45		at James Madison (11/14/2021)	
	57		Mount St. Mary's (11/16/2021)	
	66		UNCW (11/18/2021)	
	67		Villanova (11/12/2021)	
	67		Longwood (11/09/2021)	
FIELD GOALS MADE	18		at James Madison (11/14/2021)	
	19		Mount St. Mary's (11/16/2021)	
FIELD GOAL ATTEMPTS	54		UNCW (11/18/2021)	
	55		at James Madison (11/14/2021)	
	55		Villanova (11/12/2021)	
FIELD GOAL PERCENTAGE	.327			
	.339	(19-56)	Mount St. Mary's (11/16/2021)	
3 PT FG MADE	1		at James Madison (11/14/2021)	
	6		vs NC State (N) (11/25/2021)	
	6		Baylor (11/21/2021)	
3 PT FG ATTEMPTS	17		UNCW (11/18/2021)	
	18		at James Madison (11/14/2021)	
3 PT FG PERCENTAGE	.056		at James Madison (11/14/2021)	
	.240	(6-25)	Baylor (11/21/2021)	
FREE THROWS MADE	4		Baylor (11/21/2021)	
	6		vs NC State (N) (11/25/2021)	
	6		Villanova (11/12/2021)	
FREE THROW ATTEMPTS	5		Baylor (11/21/2021)	
	6		Villanova (11/12/2021)	
FREE THROW PERCENTAGE	.667	(8-12)		
	.667	(8-12)		
REBOUNDS	21		Villanova (11/12/2021)	
	27		UNCW (11/18/2021)	
ASSISTS	8		at James Madison (11/14/2021)	
	12		vs Stanford (N) (11/27/2021)	
STEALS	2		Mount St. Mary's (11/16/2021)	
	2		Villanova (11/12/2021)	
BLOCKED SHOTS	1		UNCW (11/18/2021)	
	2		vs NC State (N) (11/25/2021)	
	2		Baylor (11/21/2021)	
	2		Villanova (11/12/2021)	
TURNOVERS	15		Baylor (11/21/2021)	
	16		vs Stanford (N) (11/27/2021)	
	16		Villanova (11/12/2021)	
FOULS	15		Baylor (11/21/2021)	
	15		Longwood (11/09/2021)	







MediaSERVICES

Contacts and Interviews

Contact Rose DiPaula, assistant media relations director, for weekly interviews or information regarding Maryland basketball.

Practices are open to the media. Contact the Maryland media relations office for weekly schedules or other media needs. No interviews shall be granted on game days, until a postgame press conference.

Media Relations Office – (301) 314-7064 DiPaula's Office line – (301) 314-7063 DiPaula's cell - (443) 417-5266 DiPaula's email – rdipaula@umd.edu

GAMEDAY

Gameday Media Parking

Parking around the Xfinity Center is free in Lots 4b, 9b, 11b and the Terrapin Trail Garage after 4 p.m. Monday thru Friday and free all day Saturday and Sunday. *There will be specific instructions on umterps.com and distributed by the media relations staff for the Nov. 9 game vs. Longwood.* Media members and fans must adhere to posted parking signage for those lots and all other lots on game days and practice days.

Credentials

Media members wishing to obtain credentials for Maryland women's basketball regular season home games can apply online at ter.ps/ WBBCreds, no later than 24 hours to game time. Once approved, credentials will be available at the media will call window, which is on the outside of the XFINITY Center next to Gate C. Media will call opens 90 minutes prior to tip-off. Credentials not picked up 10 minutes after tip-off will be available at the XFINITY Center box office.

Media Seating and Media Work Room

The courtside media area and work room both are at the northeast corner of the arena. Both are available for working media only. Seats in both are open.

Located on the court level of XFINITY Center, the work room is directly across from the men's basketball locker room and directly behind the courtside area. They are connected by the tunnel area adjacent to the loading dock and service entrance on the arena's northeast corner.

The work room opens well before game time and media representatives are welcome upon arrival at the arena.

POSTGAME

Postgame News Conference

Head coach Brenda Frese and select players will be available for interviews in a press conference in the media work room. The

Maryland locker room is closed.

The visiting team's locker room access policy is determined by officials of that school. Upon request, visiting players and coaches can come to the media work room as well.

Maryland News & Notes by E-Mail

Basketball news and releases from the Maryland athletic media relations office may be obtained instantly via email by contacting ROSE DIPAULA at rdipaula@umd.edu.

Maryland on the Internet

All the latest Maryland women's basketball news is available 24 hours a day, seven days a week by accessing umterps.com. Player/coach biographies, schedules, scores and recaps, season statistics and game notes are all available.

MediaRelations



Rose DiPaula Asociate Director of Media Relations Women's Basketball Contact Office: 301-314-7063 Cell: 443-417-5266 rdipaula@umd.edu



Josh Schmidt
Media Relations Assistant
Women's Basketball Secondary Contact
Cell: 301-467-9446
jschmid6t@umd.edu

Other Info Athletics Media Relations 2727 XFINITY Center University of Maryland College Park, MD 20742 www.umterps.com



SHYANNE SELLERS G · 6-2 · Fr. Aurora, Ohio Aurora HS



DIAMOND MILLER G • 6-3 • Jr. Somerset, N.J. Franklin HS



2 MIMI COLLINS F • 6-3 • R-Jr. Slidell, La. Paul VI (Tennessee)



CHANNISE

LEWIS

G • 5-8 • R-Sr.

Miami, Fla.

Miami Country Day



ANGEL
REESE
F/G · 6-3 · So.
Baltimore, Md.
St. Frances Academy



KATIE
BENZAN
G·5-6·Gr.
Wellesley, Mass.
Noble and Greenough
School (Harvard)



12 XOE YOUNG G • 5-10 • R-So. Des Moines, lowa West Des Moines Valley HS



FAITH MASONIUS
F · 6-1 · Jr.
Belmar, N.J.
Manasquan HS




TAISIYA
KOZLOVA
G · 6-1 · So.
Moscow, Russia
Elevation Prep Academy



ASHLEY OWUSU G·6-0·Jr. Woodbridge, Va. Paul VI



EMMA
CHARDON
F • 6-2 • Fr.
Geneva, Switzerland
CEC André Chavanne



CHLOE BIBBY F/G • 6-1 • Gr. Warracknabeal, Australlia Rowville Secondary (Mississippi State)



BRENDA FRESE
Head Coach
Arizona '93
20th year at Maryland
23rd year overall



KAREN BLAIR Associate Head Coach SMU '99 Fourth year at Maryland 23rd year overall



KAITLYNN FRATZ
Assistant Coach
Cal U of Pennsylania '15
Fourth year at Maryland
Seventh year overall



LINDSEY SPANN
Assistant Coach
Penn State '17
Third year at Maryland
Fourth year overall



RYLAND ADKINS
Director of Operations
Maryland '16
First year at Maryland
Fifth year overall