

LIPSCOMB



Men's Basketball

Contact: Kirk Downs | kcdowns@lipscomb.edu | 662-322-3275 (C) | Twitter: @LipscombMBB

2021-22 Lipscomb Schedule

OVERALL: 5-4 | H: 2-1 | A: 1-3 | N: 2-0

November

9	vs Birmingham Southern	W 105-98
12	at College of Charleston	L 86-77
13	vs SC State	W 93-81
14	vs Loyola (MD)	W 70-65
17	vs Dayton	W 78-59
23	@ Tennessee Tech	L 88-77
28	vs Kentucky Christian	W 86-67

December

2	at Belmont	L 94-65
5	vs Chattanooga	L 85-64
8	at Miami	6:00 pm
12	vs Tennessee State	4:00 pm
15	at Florida State	8:00 pm
19	vs Tennessee Wesleyan	4:00 pm
22	at LSU	7:00 pm
30	vs Alabama A&M	7:00 pm

January

4	vs North Alabama *	7:00 pm
8	at Central Arkansas *	3:15 pm
11	at Jacksonville State *	6:00 pm
15	vs Bellarmine *	4:00 pm
18	at Eastern Kentucky *	4:00 pm
22	vs Kennesaw State *	4:00 pm
27	at Jacksonville *	6:00 pm
29	at North Florida *	4:00 pm

February

	Diddij	
3	vs Stetson *	7:15 pm
5	vs FGCU *	4:00 pm
8	at Liberty *	6:00 pm
12	vs Eastern Kentucky *	4:00 pm
16	vs Jacksonville State *	7:00 pm
19	at North Alabama *	3:30 pm
23	at Bellarmine *	6:00 pm
26	vs Central Arkansas *	1:00 pm

Game 10 - December 8 | Coral Gables, Florida | Watsco Center

Lipscomb vs. Miami



Broadcast Information Stream: ACCN Live Stats: Stat Broadcast PxP: Mike Couzens Color: Dan Bonner



6-3 // 1-0 ACC

LIPSCOMB

Head Coach: Lennie Acuff Lipscomb Record: 36-32 // 3rd Year Overall Record: 591-357 // 32nd Year

_____ Miami

Head Coach: Jim Larrañaga Miami Record: 200-130 // 9th Year Overall Record: 670-464 // 36th Year

SEASON NOTES

- Lipscomb is in its 91st season of basketball and 18th as a full ASUN member.
- After reaching the ASUN Finals three straight seasons from 2017-20, the Bisons fell in the first round of the conference tournament last season to FGCU (72-60).
- Coach Acuff's offense has been humming early on as the Bisons' 49.3 FG% ranks 26th in the country.
- The Bisons are 12th in the nation in 3-pt shooting at 40.8%. having connected on 75-of-184 attempts.
- The Bisons are coming off their two worst losses of the season, both against top-15 mid-major programs. They lost by 29 at Belmont on Thursday and by 21 to Chattanoga on Sunday. Combined the two opponents knocked down 29 triples (44.0%).
- Ahsan Asadullah is only the 3rd player in ASUN Conference history to record 1300 career points, 760 career rebounds and 260 career assists.
- Jacob Ognacevic has been on a tear, registering his 4th straight 20-point game on Sunday against the Mocs. He leads the team at 18.6 ppg.

THE MATCHUP

• This is the first meeting ever between the two programs.

Projected Starting Five












					F	G	3F	PT	F	Г		Rebo	unds	5		Ball C	ontro	I	Sco	oring
Player	GP	GS	MIN	AVG	FG-FGA	FG%	3FG-FGA	3FG%	FT-FTA	FT%	OFF	DEF	TOT	AVG	AST	TO	BLK	STL	PTS	AVG
Will Pruitt	9	9	244	27.1	18-49	36.7	8-23	34.8	13-22	59.1	4	37	41	4.6	31	17	2	4	57	6.3
K Johnson	9	9	229	25.4	24-52	46.2	5-12	41.7	20-28	71.4	1	12	13	1.4	38	21	0	2	73	8.1
Greg Jones	9	9	253	28.1	28-63	44.4	19-49	38.8	20-22	90.9	3	26	29	3.2	5	3	0	4	95	10.6
Jacob Ognacevic	9	3	236	26.2	53-87	60.9	14-22	63.6	47-52	90.4	17	30	47	5.2	9	5	7	3	167	18.6
Parker Hazen	9	9	235	26.1	25-42	59.5	1-6	16.7	24-34	70.6	6	43	49	5.4	7	26	5	6	75	8.3





News & Notes

BYE-SONS

We are the "BYE-SONS" at Lipscomb. Don't confuse us with North Dakota State whey they are pronounced the "BYE-ZIN". Act like you are from the south.

The most commonly accepted plural of "bison" is bison, but at Lipscomb we are the BISONS with an S. The unabridged Oxford English dictionary includes Bisons as a proper usage.

ASUN CONFERENCE

When referring to our conference, please use "ASUN Conference" or "ASUN".

Refrain from using "Atlantic Sun Conference". The league underwent a rebranding in April of 2016 which dropped the usage of "Atlantic Sun."

RETURNING BISONS

Lipscomb returns more than 63% of its scoring and 68% of its rebounding from last season. They return 4 of the top 5 scorers and 3 of the top 5 rebounders.

The leading returner is Ahsan Asadullah, who averaged 14.1 ppg, 8.0 rpg and 3.4 apg.

The top loss was guard Romeao Ferguson, who averaged 13.3 ppg, 5.3 rpg, 1.9 apg and 1.5 spg.

KING ASADULLAH

Ahsan Asadullah is where it all begins for the Bisons. At the time of his injury, the big man ranked among the top leaders in the country in defensive rebounds per game (9.17 - 2nd), double-doubles (4 - 6th), and RPG (9.8 - 23rd).

He is coming off back-to-back unanimous ASUN First Team selections where he averaged 18.6 ppg, 10.1 rpg and 3.9 apg in 2019-20, and 14.1 ppg, 8.0 rpg and 3.4 apg last season.

His line in 2019-20 made him only the 2nd player in Division I since 1992-93 to average that much. Ben Simmons of LSU was the only other.

PRESEASON ACCOLADES

Asadullah has earned plenty of praise in the preseason after earning nods to the Lou Henson National Player of the Year and the Kareem Abdul-Jabbar Center of the Year Watch Lists.

He has already brought home 2 ASUN Player of the Week awards the first two weeks of the season, giving him 6 for his career.

TRANSFER ADDITION

The Bisons picked up transfer Jacob Ognacevic from Valpo in the offseason. He adds length, athletiscm and shooting after spending one season in college.

He averaged 6.3 ppg, 2.0 rpg last season while shooting 54.5% from the floor and 51.7% from three-point range in 28 games as a true freshman.

His 23 triples last season would have ranked 4th on the Bisons despite a limited role at Valpo.

SUPER MURR-IO

After a legendary high school career at Lindsey Lane Christian School in Athens, Alabama, Murr joined the Bisons last season and played in just 11 games while he adjusted to the college game. He showed flashes, but averaged just 3.5 ppg and made 4-of-19 from deep (21.1).

This season he has taken a huge leap with three games in double-digits, including a 22-point effort on the road at College of Charleston and a 19-point outing in the road win at Dayton.

He is averaging 8.6 ppg in 19.0 minutes and is shooting 46.8% from the floor, but is locked in from long distance, where he is a 50.0% clip on 14-of-28 shooting, despite being 1 for his last 7. He would rank 15th in the nation in 3pt FG%.

PRESEASON PREDICTIONS

Lipscomb was picked to finish fifth in the Preseason ASUN Coaches Poll and was tied for 3rd in the media poll.





News & Notes

J.O.

J.O. has been a dominant force on offense for the purple and gold this season. He leads the team in scoring at 18.6 ppg and is shooting 60.9% (38th nationally)from the floor and 63.6% from beyond the arc in just 26.2 minutes per game. He would lead the nation in 3pt% if he qualified for attempts (min. 2.5 made per game)

He's also been near automatic at the free throw line, knocking down 47-of-52 trips for a 90.4% clip. His 47 makes are 7th most in Division I.

Riding 4-straight games of 20+ points, he has eclipsed the 20-point mark five times this season, including 30 in his Bison debut, and has hit 12 of his last 16 three-point attempts. He has hit 5+ FG in 7-of-9games, while the other two outings he scored just 2 and 4 points.

ASADULLAH IN THE ASUN

The ASUN's active career scoring leader ranks 74th in the league's record books with 1,334 points. That puts him as the 9th leading scorer among Lipscomb's NCAA era players. He needs just 115 points to jump into the top-50 of the ASUN.

His 760 career rebounds places him 25th in ASUN history and is 3rd in the school's NCAA era.

SLOPPY HANDLES

In Lipscomb's loss at Tennessee Tech before Thanksgiving, anyone might look at the box score and wonder if the score was a misprint.

When you shoot 64.4%, hit 10 threes and dish 22 assists, on most nights, that's a recipe for victory. It was the highest FG% for the Bisons in a game since Dec. 9, 2018 vs. Navy and their 66.7% mark from long distance was the highest since Jan. 25, 2020 vs. North Florida.

However, 22 turnovers leading to 24 points for Tech and allowing the Golden Eagles to score on 15 of their last 17 possessions was too much to overcome. Tech outscored the Bisons 52-36 in the second half.

Lipscomb has had 18+ turnovers in four games and 14+ in six. Their 15.1 turnovers per game ranks 282nd in DI.

DOWN GOES DAYTON

Lipscomb went on the road to Dayton in front of nearly 14,000 fans and destroyed the Flyers 78-59 on Nov. 17, leading wire-to-wire inside UD Arena. It was the Bisons 5th game in 10 days to begin the season and their third victory on the road.

Asadullah scored a game-high 21 points with 8 rebounds, 3 assists and 3 blocks, while Tommy Murr hit 5-of-5 triples for 19 points. Greg Jones added 15 with three 3's.

The team shot 59% overall and buried 10-of-18 from deep.

GARY THE GOAT

Lipscomb great Garrison "The Goat" Mathews has suddenly shocked life into the Rockets after signing a twoway deal with Houston.

A team that started the season 1-16, including a 15-game losing streak, has now won 6 consecutive games...5 of which Mathews started. He scored 25 points combined in his first four games, but since being given the green light to launch it, the professional shooter has 23 triples in the last six games and is averaging 15.6 ppg over that stretch.

The Rockets offensive rating per 100 possessions has jumped from 98.7 to 116.2 and their effective FG% spikes to 57.4 percent - a full percent above the Golden State Warriors league-leading 56.3 percent mark.

Mathews has gone from averaging 8.9 threes per 100 possessions to 12.8, leading the Rockets to believe the early returns should give him more run.

He is currently averaging 11.9 ppg and is shooting 48.8% from the floor and 42.0% from deep.

HOW THEY MATCHUP

Series History

几

This is the first meeting between the two teams.





LIPSCOMB





79.4	Points Per Game	72.9
-0.9	Scoring Margin	0.1
234-475	FG Made-Attempted	228-501
49.3	FG %	45.5
40.8	ЗРТ %	30.7
8.3	3PT Per Game	6.1
75.1	FT %	76.3
19.1	FT Per Game	16.1
35.0	Rebounds Per Game	29.9
-1.6	Rebounding Margin	-5.4
15.8	Assists Per Game	11. <i>7</i>
15.1	Turnovers Per Game	10.2
-4.5	Turnover Margin	+3.8
1.0	Assist:TO Ratio	1.1
4.0	Steals Per Game	7.2
2.9	Blocks Per Game	3.2



2020-21 Lipscomb Men's Basketball Roster

NO.	NAME	POS	YR	HT	WT	HOMETOWN (PREVIOUS SCHOOL)
0	KJ Johnson	G	So	6-3	165	Lewisburg, Tenn. (Marshall Co. HS)
1	Greg Jones	G	Jr	6-3	200	Frisco, Texas (Wakeland HS)
2	Will Pruitt	G	Fr	6-3	195	Mount Juliet, Tenn. (Mt. Juliet HS)
3	Trae Benham	G	Fr	6-3	205	Concord, N.C. (Concord Academy)
4	Tanner Shulman	G	Fr	6-4	200	Chattanooga, Tenn. (McCallie School)
5	Kaleb Coleman	F	So	6-7	215	Orlando, Fla. (Oak Ridge HS)
10	Gray Weaver	G	Fr	6-3	180	Owensboro, Ky. (Owensboro Catholic HS)
11	Quincy Clark	G	Fr	6-2	180	Westerville, Ohio (Westerville Central HS)
13	Parker Hazen	F	Gr	6-8	210	Columbia City, Ind. (Iowa Western CC)
14	Tommy Murr	G	Fr	6-1	165	Athens, Ala. (Lindsey Lane Christian School)
23	Ahsan Asadullah	С	Jr	6-9	275	Atlanta, Ga. (North Clayton HS)
24	Jason Montgomery	G	So	6-5	200	St. Louis, Mo. (Drury University)
35	Grant Asman	С	Fr	6-10	210	Kimberly, Wis. (Kimberly HS)
41	Jacob Ognacevic	F	Fr	6-7	220	Sheboygan, Wis. (Valparaiso)

Coaching Staff

Head Coach: Lennie Acuff (3rd Season, Shorter '88)

Assistant Coaches: Kevin Carroll (Berry College '00), Roger Idstrom (Mars Hill '89),

Tyler Murray (Hampden-Sydney '08)

Director of Ops Jason Laatsch (West Florida '16)
Graduate Assistant Will Acuff (Alabama-Huntsville '21)

Pronunciation Guide

3	Trey BEN-UM	35	Grant AZ-MAN
13	Parker HAY-7IN	4 1	Jacob AHG-NAH

13 Parker HAY-ZIN 41 Jacob AHG-NAH-SUH-VICH

14 Tommy MUR AC Roger EED-STRUM 23 UH-SAHN UH-SOD-JUH-LAH DO Jason LATCH



LENNIE ACUFF

Lennie Acuff was named the 19th head men's basketball coach at Lipscomb University on April 23, 2019.

With a 30-year storied coaching career, Acuff has established himself a proven winner and one of the best teachers in the game.

In his second season at the helm of the Bisons, Acuff and co. were tabbed preseason favorites by the league's head coaches with the likes of Ahsan Asadullah returning. In a year where nothing was normal, the purple and gold had their up and down moments. After winning the season opener against Lamar, the Bisons dropped five of their next six games. They then reeled off four straight dubs and got back above .500 with a 77-70 victory over reigning ASUN champion Liberty on New Year's Day. They then won three straight against Bellarmine and North Florida and guided their way to a 3rd-place finish in the league standings with a 9-6 record. After making the conference championship game the previous three years, Lipscomb's season was over in the first round of the tournament with a 72-60 loss to FGCU in Jacksonville.

In Acuff's first season in Nashville, his first coaching job at the Division I level, the Bisons had seven players, more than 7,700 career points and 3,000 career rebounds walk out the door prior to his arrival in 2019-20. Not only did he have to work eight first-year players into the roster, but there were only two guys on the team who had ever started a game.

But for a coach with more than 550 wins over his career, Acuff was ready for the challenge. He continued to tell anyone who would listen that 2019-20 would be a "jumping on point" for the program. Glancing back on his first D-I campaign, it sure looks like he was right. He pushed his team to its fullest potential and put the Bisons back in the ASUN Conference championship game for a third straight season.

He guided Lipscomb to a 16-16 overall record and coached a team picked fifth in the preseason to a third-place finish in the league (9-7) after winning eight of the final 10 games. The 16 wins were the most by a first-year head coach in Lipscomb's Division I era.

Acuff's creative game planning and offensive sets brought forth a different style of play Lipscomb fans had come accustomed to over the last few seasons. It enabled sophomore big man Ahsan Asadullah to post a season line that had only been accomplished once in Division I since 1992-93, averaging 18.6 ppg, 10.1 rpg and 3.9 apg. Former LSU star and current Philadelphia 76er point guard Ben Simmons was the only other player to achieve those numbers in 2015-16.

For his efforts, Asadullah was named First Team All-ASUN and First Team All-District by the National Association of Basketball Coaches (NABC).

The Bisons opened the Acuff era in convincing fashion with a 104-55 victory over Rhodes College inside Allen Arena on Nov. 5, 2019. It was the most points by a Lipscomb team since 2008

Growing pains set in after that game, and the Bisons lost their next four games – three of which were two-possession contests. Back-to-back road wins at Navy (65-61) and Tennessee Tech (78-65) put the team back on track heading into Thanksgiving break. Road games at #23 Xavier, Belmont, Vermont and #8 Auburn helped prepare the Bisons for the conference season, where they went on the road and held off a pesky new-look Stetson squad 66-63 to give Acuff his first ASUN victory on January 2.

At the midway point of ASUN play, after an 85-73 win over then co-leader North Florida, the Bisons were 8-13 and sat in eighth place in the league standings. They then opened the month of February with a disappointing loss to Stetson and dropped to 3-6 in conference games. That game would end up being a turning point for the team.

Behind Asadullah, the Bisons reeled off six straight wins and finished the second half of league play 7-1, including a 77-71 win over regular season champion Liberty in the home finale, to enter postseason play as hot as any team in the ASUN.

The day he was snubbed for conference Player of the Year, Asadullah carried Lipscomb to a 68-63 victory over FGCU in the first round of the ASUN tournament after scoring a career-high 40 points and grabbing 14 rebounds. It was the most points ever scored by a Bison inside Allen Arena.

Playing in the program's sixth-straight conference semifinal, the Bisons went on the road and came away with a 73-71 upset win over No. 2 North Florida as senior Andrew Fleming sunk the game-winning floater with 3.1 seconds on the clock to send Lipscomb to the championship game. Asadullah scored 27 points and pulled down a career-high 19 rebounds in the win.

Three days later, in a game no one expected Lipscomb to be in, the Bisons battled top-seeded Liberty on national television and in front of a record-breaking crowd for the ASUN crown. A 19-point first-half deficit ended up being too much to overcome for Lipscomb and when the final horn sounded, it was the Flames who had taken a 73-57 victory.

Many might have worried where the program would go after a two-year run that saw 52 wins, its first NCAA Tournament appearance and a cinderlla run to the NIT championship game. But if 2019-20 is a glimpse of where Acuff has this program headed, you better jump on and buckle up.

Prior to arriving in Nashville, Acuff spent the previous 22 seasons at the helm of the University of Alabama in Huntsville, where he built the Chargers program into a national power with a 437-214 overall record.

Under Acuff, UAH won eight regular season and three Gulf South Conference tournament championships and earned 11 trips to the NCAA-DII tournament, including two trips to the Elite Eight after winning the NCAA-DII South Regional in 2011 and 2012.

During that time UAH was ranked in the national polls for 44 consecutive weeks including a No. 2 ranking to end the 2011-12 season. The team's achievements were also recognized on a national level as Acuff's team was the first Division II program invited to play in the NIT Season Tip-Off in 2012, and the Chargers defeated North Texas in the opening round of the prestigious event.

Acuff has been named the NABC District Coach of the Year four times (2000, 2011, 2012, and 2013) and has been honored as the GSC Coach of the Year a conference-record eight times (1999, 2003, 2005, 2010, 2011, 2012, 2015, and 2016). Highly respected by his peers in the collegiate coaching ranks, Acuff is one of just two NCAA-DII coaches to serve on the National Association of Basketball Coaches Board of Directors. And among all of the accolades and achievements, perhaps most impressively, Acuff has done that by recruiting student athletes to an academic institution with high expectations of all its students and an average incoming freshman ACT of 28.

Prior to his tenure at UAH, Acuff was head coach at Berry College in Rome, Georgia for four seasons, where he established it as one of the premier NAIA programs. At the age of 25, Acuff began his coaching career at Belhaven College in Jackson, Mississippi, and was the youngest head coach at a four-year college in the United States at the

A graduate of Shorter College in 1988, Acuff had an outstanding basketball playing career, setting a number of school records, and is a member of the Shorter Athletic Hall of Fame (2011).



He was a member of an Athletes in Action college all-star team which toured Asia and he represented the United States in the Pre-Olympic Tournament in Seoul, South Korea. Following his playing career, Acuff earned his master's degree from the University of North Alabama. Acuff and his wife, Kelly, have two children, Will and Molly.

Get To Know The Bisons

2020-21 REWIND

2020-21 Record	15-12
2020-21 ASUN Record	9-6
2020-21 Home/Away/Neutral 10-4 /	4-6 /1-2
2020-21 ASUN Finish	3rd
2020-21 Letterwinners Returing/Lost	8/8
2019-20 Starters Returning/Lost	3/2

Basketball Staff

Head CoachLennie Acuff (Shorter '88)
Lipscomb Record 36-32 (3rd Season)
Overall Record 591-357 (32nd Season)
ASUN Record18-13
Program NCAA Appearances1
Program NIT Appearances1
Total Program Postseason Berths17
Assistant Coach Kevin Carroll (Berry College '00)
Assistant Coach Roger Idstrom (Mars Hill '89)
Assistant Coach Tyler Murray (Hampden-Sydney '08)
Director of Ops Jason Laatsch (West Florida '16)
Graduate Assistant Will Acuff (Alabama-Huntsville '21)
Athletic Trainer Will Ness
Sports InformationKirk Downs
ManagersJace Cunningham, Jack Ingold, Corbin
King, Peyton Mattingly, Noah Walker

School Information

Nickname	Bisons
Location	Nashville, Tenn.
Enrollment	4,500
Founded	1891
Colors	
President	Dr. Candice McQueen
Director of Athletics	Philip Hutcheson
Conference	ASUN
Home Court	Allen Arena
Capacity	5,028
Website	LipscombSports.com
Twitter	@LipscombBisons
Instagram	@LipscombBisons
Official Hashtag	#HornsUp
WBB Twitter	@LipscombMBB
WBB Instagram	@LipscombMBB

ATHLETICS COMMUNICATIONS

Men's Basketball Conta	ctKirk Downs
Cell Phone	662.322.3275
Email	. kcdowns@lipscomb.edu
Fax	615.966.5457
Address	1 University Park Drive,
	Nashville, TN 37204

ROSTER INFORMATION (2020-21 STATS)

STA	RTERS RETURNING (3)]				
#	Player	HT	CL.	POS	PPG	RPG
0	KJ Johnson	6-3	So.	G	13.5	3.2
1	Greg Jones	6-3	Jr.	G	7.8	1.8
23	Ahsan Asadullah	6-9	Jr.	С	14.1	8.0
STA	RTERS LOST (2)					
#	Player	HT	CL.	POS	PPG	RPG
3	Romeao Fergusor	16-5	Gr.	G	13.3	5.3
10	Jake Wolfe	6-5	So.	G	6.7	2.9
OTH	IER LETTERWINNERS	RETU	RNIN	G (5)		
#	Player	HT	CL.	POS	PPG	RPG
2	Will Pruitt	6-3	Fr.	G	3.8	2.2
4	Tanner Shulman	6-4	Fr.	G	2.5	0.9
5	Kaleb Coleman	6-7	So.	F	3.0	1.5
13	Parker Hazen	6-8	Gr.	F	7.0	5.2
14	Tommy Murr	6-1	Fr.	G	3.5	8.0
NEV	V FACES (6)					
#	Player	HT	CL.	POS	PPG	RPG
3	Trae Benham	6-3	Fr.	G		
10	Gray Weaver	6-3	Fr.	G		
11	Quincy Clark	6-2	Fr.	G		
24	Jason Montgomery		So.	G	16.3	3.7
35	Grant Asman	6-10	Fr.	F		
41	Jacob Ognacevic	6-7	Fr.	F	6.3	2.0
OTH	IER LETTERWINNERS	LOST	(6)			
#	Player	HT	CL.	POS	PPG	RPG
11	Alex Jones	5-9	So.	G	1.3	1.2
12	Carson Cary	6-2	So.	G	4.2	0.6
15	Ed Eubanks	6-4	So.	F	0.7	0.0
22	Jacob Hobbs	6-7	So.	F	1.7	1.3
25	Miles Miller	6-2	So.	G	2.6	1.3
35	Luke Howard	6-8	Fr.	F	1.7	2.7

Inside the Numbers: 2021-22

Lipscomb's record w	<u>/hen:</u>	
Leading at the half:	4-1	0-0
Trailing at the half:	0-3	0-0
Tied at the half:	1-0	0-0
In November:	5-2	0-0
In December:	0-2	0-0
In January:	0-0	0-0
In February:	0-0	0-0
When scoring 90+ When scoring 80-89 When scoring 70-79 When scoring 60-69 When scoring 50-59	2-0 1-0 2-2 0-2 0-0	0-0 0-0 0-0 0-0
When allowing 90+ When allowing 80-89 When allowing 70-79 When allowing 60-69 When allowing 50-59	1-1 1-3 0-0 2-0 1-0	0-0 0-0 0-0 0-0
Outrebounded opponent:	4-0	0-0
Outrebounded by opponent	1-4	0-0
Same number of rebounds	0-0	0-0
Shoot higher % than opp.	4-2	0-0
Shoot lower % than opp.	1-2	0-0
Shoot 50% or higher	2-1	0-0
Opp. shoot higher than 50%	0-0	0-0
Hit more FT than opponent:	5-2	0-0
Hit less FT than opponent:	0-2	0-0
Hit the same number	0-0	0-0
When hitting 7 or more 3pt	5-2	0-0
When hitting 6 or less 3pt	0-2	0-0
Games decided by 5 or fewer In Overtime	1-0 0-0	0-0 0-0
On ESPN+	3-3	0-0
On FloHoops	0-1	0-0
Games following a loss:	2-1	0-0
Games following a win:	2-3	0-0
On Monday On Tuesday On Wednesday On Thursday On Friday On Saturday On Sunday	0-0 1-1 1-0 0-1 0-1 1-0 2-1	0-0 0-0 0-0 0-0 0-0 0-0

When committing...

Fewer turnovers than opponents	2-0
More turnovers than opponents	3-3
Same number of turnovers	0-0

With

witn	
No players in double-figures	0-0
One players in double-figures	0-0
Two players in double-figures	0-2
Three players in double-figures	1-1
Four players in double-figures	4-1
Five players in double-figures	0-0





Updated: 12/6/21 STATISTIC RANKINGS

	STAT	NCAA	ASUI
Scoring	79.4	61	2
Scoring Defense	80.3	330	9
Scoring Margin	-0.9	249	7
Rebounding	35.00	222	6
Rebounding Margin	-1.6	258	6
Defensive RPG	29.00	36	1
Total Rebounds	315	122	4
Assists	15.8	55	2
Assist-TO-Ratio	1.04	155	4
Turnovers Forced	10.56	331	10
Steals	4.0	343	10
Total Steals	36	329	10
Total Blocks	26	181	5
FG%	49.3	26	1
FG% Defense	42.6	188	4
3FG Made Per Game	8.3	112	6
Total 3FG Made	75	72	4
3FG Attempts	184	165	6
3FG%	40.8	13	2
3FG% Defense	35.1	267	9
FT Made	172	4	1
FT Attempts	229	4	1
FT%	75.1	63	1
Fewest Fouls Per Game	14.4	52	4
Won-Lost %	55.6	176	4

INDIVIDUAL (ALL GAMES)

AHSAN ASADULLAH (at time of injury)

	STAT	NCAA	ASUN
Total Assists	23	23	12
Assists Per Game	3.8	181	7
Total Field Goals Made	43	274	7
Field Goal %	54.4	90	2
Rebounds Per Game	9.8	22	1
Defensive Rebounds	9.17	3	1
Total Rebounds	59	159	2
Total Blocks	8	233	5
Points Per Game	17.0	109	4
Double-Doubles	4	4	1

JACOB OGNACEVIC	STAT	NCAA	ASUN
Free Throws Made	47	7	1
Free Throws Attempted	52	32	<u>1</u>
Free Throw %	90.4	33	1
Total Points	167	34	1
Points Per Game	18.6	59	2
Field Goal %	60.9	39	1
Total FG Made	53	90	1
Total Blocks	7	303	8

STAT	NCAA	ASUN
31	180	8
3.4	252	7
1.82	176	4
	31 3.4	31 180 3.4 252

KJ JOHNSON	STAT	NCAA	ASUN
Total Assists	38	59	1
Assists Per Game	4.2	111	3
Assist-Turnover Ratio	1.81	180	5

GREG JONES	STAT	NCAA	ASUN
Total 3-PT FG Made	19	157	8
3-PT FG Per Game	2.11	242	10
3-PT FG Attempts	49	193	7

PARKER HAZEN	STAT	NCAA	ASUN
Free Throws Made	24	260	6
Free Throw Attempts	34	213	5
Defensive Rebounds	4.78	242	5



Standings	Overall	ASUN
FGCU	7-3	0-0
Jacksonville	4-2	0-0
Liberty	5-3	0-0
Kennesaw State	3-6	0-0
Stetson	2-5	0-0
North Florida	2-8	0-0
North Alabama	5-3	0-0
Lipscomb	5-4	0-0
Eastern Kentucky	5-4	0-0
Jacksonville State	3-4	0-0
Bellarmine	3-6	0-0
Central Arkansas	1-8	0-0

	Coaches			Media	
1.	Liberty (9)	141	1.	Liberty (30)	376
2.	Eastern Kentucky (1)	126	2.	Eastern Kentucky (2)	288
3.	Jacksonville State	103	T3.	Lipscomb	284
4.	Bellarmine (1)	97	T3.	Bellarmine	284
5.	Lipscomb	89	5.	Jacksonville State	240
6.	FGCU	88	6.	North Florida	230
7.	North Florida (1)	82	7.	FGCU	200
8.	Stetson	67	8.	Stetson	176
9.	North Alabama	49	9.	North Alabama	174
10.	Jacksonville	40	10.	Jacksonville	94
11.	Kennesaw State	37	11.	Central Arkansas	80
12.	Central Arkansas	17	12.	Kennesaw State	70
	Lipso	omb	in th	e ASUN	
	Goal Percentage				
	Throws Made				
	Throws Attempted				
	Throw Percentage				

Three-Point Field Goal Percentage2nd - 40.8 Scoring Offense......2nd - 79.4 Three-Point Field Goals Made......4th - 75 Field-Goal Percentage Defense......4th - 42.6 Three-Point Field Goals Per Game6th - 8.3 Rebounds Per Game......6th - 35.00 Turnovers Per Game6th - 15.1 Scoring Margin......7th - -0.9

ASUN Preseason Coaches / Media Poll

40+ Points	2021-22	Career
Ahsan Asadullah	0	1
30+ Points	2021-22	Career
Ahsan Asadullah	0	1
Jacob Ognacevic	1	1
20+ Points	2021-22	Career
Ahsan Asadullah	2	23
KJ Johnson	0	7
Jacob Ognacevic	6	7
Greg Jones	0	2
Tommy Murr	1	1
Parker Hazen	0	1
10+ Points	2021-22	Career
Ahsan Asadullah	6	61
KJ Johnson	3	36
Greg Jones	6	27
Jacob Ognacevic	7	16
Parker Hazen	3	11
Tommy Murr	3	5
Kaleb Coleman	1	2
Will Pruitt	1	2
10+ Rebounds	2021-22	Career
Ahsan Asadullah	4	26
Parker Hazen	0	3
Jacob Ognacevic	1	1
Will Pruitt	1	1
5+ Assists	2021-22	Career
Ahsan Asadullah	2	18
KJ Johnson	3	7
Will Pruitt	3	3
Greg Jones	0	1
4+ 3-Pointers	2021-22	Career
Greg Jones	2	9
Tommy Murr	2	2
KJ Johnson	0	1
Will Pruitt	0	1
Jacob Ognacevic	1	1
Tanner Shulman	1	1
3+ Steals	2021-22	Career
Ahsan Asadullah	1	8
Parker Hazen	0	3
KJ Johnson	0	2
Tommy Murr	0	1
3+ Blocks	2021-22	Career
Ahsan Asadullah	2	9
Parker Hazen	1	2
Jacob Ognacevic	1	1
Double-Doubles	2021-22	Career
Ahsan Asadullah	4	24

Tracking the Bisons

#0 - KJ JOHNSON

SO Guard | 6-3 | 165 | Sport Management Lewisburg, Tenn. | Marshall County High School



- Leads the ASUN Conference and ranks 62nd in the country with 38 assists this season. His 4.2 assists per game ranks 3rd in ASUN and has a 1.81 assist-turnover ratio.
- After having 20 assists to 4 turnovers through the first three games of the season, he has recorded 18 helpers and 17
 miscues since.
- Finished 2nd on the team last season with 28 three-pointers (38.9%).

JOHNSON NOTES

- His 71 made free throws last season were the 3rd most in the ASUN Conference.
- Recorded 16 double-digit scoring performances last year with three 20+ showings.
- His 11.2 ppg in 2019-20 made him the 2nd highest-scoring freshman in the D1 era.
- Earned ASUN All-Freshman honors in 19-20, becoming the 12th Bison to do so.

SEASON/CAREER HIGHS

POINTS

Season: 15 vs. Birmingham-Southern (11/9/21) Career: 25 (2x), last vs. Freed-Hardeman (12/29/20)

REBOUNDS

Season: 4 at Belmont (12/2/21)

Career: 7 (2x), last vs. North Florida (1/15/21)

ASSISTS

Season: 9 vs. South Carolina State (11/13/21)

Career: Same

BLOCKS

Season: n/a

Career: 2 vs. FGCU (1/22/21)

STEALS

Season: 1 (2x), last at Dayton (11/17/21) Career: 3 (2x), last vs. Belmont (12/12/20)

MINUTE

Season: 30 vs. Chattanooga (12/5/21) Career: 38 vs. FGCU (2/15/20)

FIELD GOALS MADE

Season: 6 vs. Birmingham-Southern (11/9/21) Career: 10 vs. Freed-Hardeman (12/29/20)

FIELD GOALS ATTEMPTED

Season: 11 vs. Birmingham-Southern (11/09/21)

Career: 18 vs. FGCU (3/4/21)

3-PT FIELD GOALS MADE

Season: 2 (2x), last vs. Birmingham-Southern (11/09/21) Career: 4 at Bellarmine (1/8/21)

3-PT FIELD GOALS ATTEMPTED

Season: 4 vs. Birmingham-Southern (11/09/21)

Career: 6 (6x)

FREE THROWS MADE

Season: 4(2x), last vs. Chattanooga (12/5/21)

Career: 8 vs. FGCU (1/23/21)

FREE THROWS ATTEMPTED

Season: 5 (2x), last vs. Chattanooga (12/5/21) Career: 9 (2x), last at Stetson (1/2/20)

2021-22 GAME-BY-GAME STATS

OPPONENT	DATE	GS				3FG-FGA				OFF	DEF	тот	PF	Α	то	BLK	STL	PTS
Birmingham-Southern	11/09/21	Υ	28	6-11	.545	2-4	.500	1-3	.333	0	1	1	1	4	1	0	1	15
at College of Charleston	11/12/21	Υ	22	3-7	.429	0-1	.000	4-5	.800	0	0	0	1	7	0	0	0	10
vs. SC State	11/13/21	Υ	28	3-5	.600	0-0	.000	3-3	1.000	0	0	0	1	9	3	0	0	9
vs. Loyola (MD)	11/14/21	Υ	28	4-6	.667	2-3	.667	0-0	.000	0	2	2	2	2	6	0	0	10
at Dayton	11/17/21	Υ	24	3-4	.750	0-0	.000	2-2	1.000	0	1	1	1	5	4	0	1	8
at Tennessee Tech	11/23/21	Υ	26	2-4	.500	0-0	.000	2-2	1.000	0	2	2	0	4	3	0	0	6
Ky. Christian	11/28/21	Υ	22	1-4	.250	1-2	.500	1-2	.500	1	1	2	2	2	2	0	0	4
at Belmont	12/02/21	Υ	19	0-1	.000	0-0	.000	3-6	.500	0	4	4	0	2	1	0	0	3
Chattanooga	12/05/21	Υ	30	2-10	.200	0-2	.000	4-5	.800	0	1	1	1	3	1	0	0	8
at Miami	12/08/21																	
Tennessee State	12/12/21																	
at Florida State	12/15/21																	
Tennessee Wesleyan	12/19/21																	
at LSU	12/22/21																	
Alabama A&M	12/30/21																	
North Alabama *	01/04/22																	
at Central Arkansas *	01/08/22																	
at Jacksonville State *	01/11/22																	
Bellarmine *	01/15/22																	
at Eastern Kentucky *	01/18/22																	
Kennesaw State *	01/22/22																	
at Jacksonville *	01/27/22																	
at North Florida *	01/29/22																	
Stetson *	02/03/22																	
FGCU *	02/05/22																	
at Liberty *	02/08/22																	
Eastern Kentucky *	02/12/22																	
Jacksonville State *	02/16/22																	
at North Alabama *	02/19/22																	
at Bellarmine *	02/23/22																	
Central Arkansas *	02/26/22																	
ASUN First Round	03/01/22																	
ASUN Quarterfinals	03/03/22																	
ASUN Semifinal	03/05/22																	
ASUN Final	03/08/22																	

PRODUCTION TRACKER

	Last Season	This Season	Caree
Double-Doubles	-	-	
Scored 10+ points	16	3	36
Scored 15+ points	9	1	21
Scored 20+ points	3	-	7
Double-Digit Rebounds	-	-	-
Led LIP in Scoring	4	-	12
Led LIP in Rebounding	1	-	2



,																				
				Field G	oals	3-Poir	nt	F-Thro	ws		Rebo	unds							Sco	ring
SEASON	TEAM	GP-GS	MIN/AVG	FG-FGA	FG%	3FG-3FGA	3FG%	FT-FTA	FT%	OFF	DEF	TOT	AVG	PF-FO	Α	то	BLK	STL	PTS	AVG
2019-20	Lips	32-16	800/25.0	116-260	.446	30-86	.349	96-123	.780	15	59	74	2.3	34-0	58	50	0	19	358	11.2
2020-21	Lips	21-20	633/30.1	92-192	.479	28-72	.389	71-89	.798	12	56	68	3.2	30-0	52	37	4	18	283	13.5
2021-22	Lips	9-9	226/25.2	24-52	.462	5-12	.417	20-28	.714	1	12	13	1.4	9-0	38	21	0	2	73	8.1
TOT	AL	62-45	1659/26.8	232-504	.460	63-170	.371	187-240	.779	28	127	155	2.5	73-0	148	108	4	39	714	11.5



POINTS

Season: 17 vs. Kentucky Christian (11/28/21)

Career: 24 vs. FGCU (2/15/20)

REBOUNDS

Season: 5 vs. Kentucky Christian (11/28/21) Career: 7 (2x), last at North Alabama (2/6/20)

ASSISTS

Season: 1 (5x), last vs. Chattanooga (12/5/21)

Career: 5 vs. Lamar (11/28/20)

BLOCKS

Season: n/a

Career: 2 vs. Emory (11/10/17)

STEALS

Season: 2 at Dayton (11/17/21) Career: 2 (4x), last at Dayton (11/17/21)

MINUTE

Season: 36 vs. Chattanooga (12/5/21) Career: 39 vs. SEMO (12/9/20)

FIELD GOALS MADE

Season: 6 vs. South Carolina State (11/13/21) Career: 7 (3x), last at SEMO (12/7/20)

FIELD GOALS ATTEMPTED

Season: 11 vs. Kentucky Christian (11/28/21) Career: 15 vs. North Florida (1/15/21)

3-PT FIELD GOALS MADE

Season: 4(2x), last vs. Kentucky Christian (11/28/21) Career: 5(2x), last vs. North Alabama (1/11/20)

3-PT FIELD GOALS ATTEMPTED

Season: 10 vs. Kentucky Christian (11/28/21) Career: 11 vs. North Florida (1/15/21)

FREE THROWS MADE

Season: 7 vs. Chattanooga (12/5/21) Career: 7 (2x), last vs. Chattanooga (12/5/21)

FREE THROWS ATTEMPTED

Season: 7 vs. Chattanooga (12/5/21) Career: 9 at Bellarmine (1/8/21)

JONES NOTES

PRONOUNCED: UH-SAHN / UH-SOD-JEW-LAH

- Leads the team with 18 made three-pointers (19-49).
- After hitting just 2-of-9 from long distance in the first two games, Jones made 16 triples over the next five games and has since gone 1-7 in the last two losses.
- · Failed to score for the first time this season at Belmont. Season lows in minutes, points, rebounds and threes.
- Started 20-of-23 games last season and was the team's biggest 3-point threat with 43 made treys.
- Scored 10+ points in 10 games last season, including a high of 19 points on the road at Bellarmine.
- His father (Greg Sr.) played basketball collegiately at Taylor University/.
- Scored 1,225 career points at Wakeland High School and averaged 17.5 ppg as a senior.

2021-22 GAME-BY-GAME STATS

OPPONENT	DATE	GS	MIN	FG-FGA	PCT	3FG-FGA	PCT	FT-FTA	PCT	OFF	DEF	TOT	PF	Α	TO	BLK	STL	PTS
Birmingham-Southern	11/09/21	Υ	25	3-8	.375	1-6	.167	0-0	.000	1	3	4	2	0	0	0	1	7
at College of Charleston	11/12/21	Υ	25	1-3	.333	1-3	.333	3-3	1.000	0	4	4	5	0	0	0	0	6
vs. SC State	11/13/21	Υ	30	6-10	.600	4-6	.667	0-0	.000	0	4	4	2	1	0	0	0	16
vs. Loyola (MD)	11/14/21	Υ	32	4-10	.400	3-7	.429	1-3	.333	0	2	2	2	0	0	0	1	12
at Dayton	11/17/21	Υ	35	4-7	.571	3-6	.500	4-4	1.000	0	3	3	2	1	2	0	2	15
at Tennessee Tech	11/23/21	Υ	27	3-5	.600	2-4	.500	2-2	1.000	1	2	3	2	1_	0	0	0	10
Ky. Christian	11/28/21	Υ	22	5-11	.455	4-10	.400	3-3	1.000	0	5	5	1_	1_	1	0	0	17
at Belmont	12/02/21	Υ	20	0-4	.000	0-3	.000	0-0	.000	0	1	1	0	0	0	0	0	0
Chattanooga	12/05/21	Υ	36	2-5	.400	1-4	.250	7-7	1.000	1	2	3	1	1	0	0	0	12
at Miami	12/08/21																	
Tennessee State	12/12/21																	
at Florida State	12/15/21																	
Tennessee Wesleyan	12/19/21																	
at LSU	12/22/21																	
Alabama A&M	12/30/21																	
North Alabama *	01/04/22																	
at Central Arkansas *	01/08/22																	
at Jacksonville State *	01/11/22																	
Bellarmine *	01/15/22																	
at Eastern Kentucky *	01/18/22																	
Kennesaw State *	01/22/22																	
at Jacksonville *	01/27/22																	
at North Florida *	01/29/22																	
Stetson *	02/03/22																	
FGCU *	02/05/22																	
at Liberty *	02/08/22																	
Eastern Kentucky *	02/12/22																	
Jacksonville State *	02/16/22																	
at North Alabama *	02/19/22																	
at Bellarmine *	02/23/22																	
Central Arkansas *	02/26/22																	
ASUN First Round	03/01/22																	
ASUN Quarterfinals	03/03/22																	
ASUN Semifinal	03/05/22																	
ASUN Final	03/08/22																	

PRODUCTION TRACKER

	Last Season	This Season	Caree
Double-Doubles	-	-	
Scored 10+ points	10	6	27
Scored 15+ points	5	3	12
Scored 20+ points	-	-	2
Double-Digit Rebounds	6	4	26
Led LIP in Scoring	2	-	4
Led LIP in Rebounding	-	-	-



				Field G	oals	3-Poir	nt	F-Thro	ows		Rebo	unds	i						Sco	ring
SEASON	TEAM	GP-GS	MIN/AVG	FG-FGA	FG%	3FG-3FGA	3FG%	FT-FTA	FT%	OFF	DEF	TOT	AVG	PF-FO	Α	то	BLK	STL	PTS	AVG
2017-18	Lips	33-0	346/10.5	27-91	.297	13-54	.241	8-10	.800	6	21	27	0.8	31-0	20	23	4	11	75	2.3
2018-19	Lips	9-0	100/11.1	6-22	.273	1-11	.091	7-7	1.000	5	11	16	1.8	7-0	4	4	1	3	20	2.2
2019-20	Lips	29-25	769/26.5	81-186	.435	41-118	.347	44-55	.800	19	61	80	2.8	43-0	19	22	3	13	247	8.5
2020-21	Lips	23-20	632/27.5	55-162	.340	43-131	.328	27-36	.750	5	37	42	1.8	36-0	25	14	1	10	180	7.8
2021-22	Lips	9-9	252/28.0	28-63	.444	19-49	.388	20-22	.909	3	26	29	3.2	17-1	5	3	0	4	95	10.6
TOTA	AL	103-54	2099/20.4	197-524	.376	117-363	.322	106-130	.815	38	156	194	1.9	134-1	73	66	9	41	617	6.0



SEASON/CAREER HIGHS

POINTS

Season: 14 at College of Charleston (11/12/21) Career: 18 vs. Kennesaw State (2/20/21)

REBOUNDS

Season: 10 vs. Loyola (MD) (11/14/21)

Career: Same

ASSISTS

Season: 8 at Dayton (11/17/21)

Career: Same

BLOCKS

Season: 2 at College of Charleston (11/12/21)

Career: Same

STEALS

Season: 2 vs. Birmingham-Southern (11/9/21) Career: 2 (3x), last vs. Birmingham-Southern (11/9/21)

MINUTES

Season: 32 vs. Chattanooga (12/5/21)

Career: Same

FIELD GOALS MADE

Season: 5 at College of Charleston (11/9/21) Career: 6 vs. Kennesaw State (2/20/21)

FIELD GOALS ATTEMPTED

Season: 8 at College of Charleston (11/9/21)

Career: Same

3-PT FIELD GOALS MADE

Season: 3 at College of Charleston (11/9/21) Career: 5 vs. Kennesaw State (2/20/21)

3-PT FIELD GOALS ATTEMPTED

Season: 6 at College of Charleston (11/9/21)

Career: Same

FREE THROWS MADE

Season: 5 vs. Birmingham-Southern (11/9/21)

Career: Same

FREE THROWS ATTEMPTED

Season: 8 vs. Loyola (MD) (11/14/21)

Career: Same

PRUITT NOTES

- Ranks 2nd on the team with 31 assists after recording 5+ helpers in three games.
- His 1.82 assist-turnover ratio leads the Bisons and ranks 4th in the ASUN.
- His 3.4 assists per game is 2nd on the team and 7th in the conference, giving the Bisons three players in the top-8 of the ASUN in assists per game.
- As the point guard, has reeled in 5+ rebounds in four games this season, including a career high 10 vs. Loyola (MD).
- Was quarantined 5 times last season causing him to only see the floor in 17 games with 3 starts.
- Shot 47.9% from the floor as a true freshman (23-48) and 45.8% from deep (11-24).
- Finalist for AAA Mr. Basketball as a senior at Mt. Juliet HS after averaging 21.3 ppg, 6.7 rpg and 5.2 apg. Was named Region MVP in 2020 and led the Bears to 3-straight District 9-AAA Championships.

2021-22 GAME-BY-GAME STATS

OPPONENT	DATE	GS	MIN	FG-FGA	PCT	3FG-FGA	PCT	FT-FTA	PCT	OFF	DEF	TOT	PF	Α	TO	BLK	STL	PTS
Birmingham-Southern	11/09/21	Υ	24	2-7	.286	0-3	.000	5-6	.833	0	3	3	2	5	1	0	2	9
at College of Charleston	11/12/21	Υ	31	5-8	.625	3-6	.500	1-2	.500	0	5	5	3	3	3	2	1	14
vs. SC State	11/13/21	Υ	27	3-6	.500	1-2	.500	0-0	.000	1	5	6	2	3	0	0	1	7
vs. Loyola (MD)	11/14/21	Υ	29	0-3	.000	0-1	.000	4-8	.500	0	10	10	3	5	3	0	0	4
at Dayton	11/17/21	Υ	30	1-3	.333	1-1	1.000	0-0	.000	1	2	3	3	8	0	0	0	3
at Tennessee Tech	11/23/21	Υ	25	2-6	.333	0-1	.000	0-2	.000	1	1	2	1	3	4	0	0	4
Ky. Christian	11/28/21	Υ	23	0-3	.000	0-2	.000	0-0	.000	0	8	8	1_	3	2	0	0	0
at Belmont	12/02/21	Υ	23	2-7	.286	1-4	.250	2-2	1.000	0	2	2	0	0	2	0	0	
Chattanooga	12/05/21	Υ	32	3-6	.500	2-3	.667	1-2	.500	1	1	2	2	1	2	0	0	9
at Miami	12/08/21																	
Tennessee State	12/12/21																	
at Florida State	12/15/21																	
Tennessee Wesleyan	12/19/21																	
at LSU	12/22/21																	
Alabama A&M	12/30/21																	
North Alabama *	01/04/22																	
at Central Arkansas *	01/08/22																	
at Jacksonville State *	01/11/22																	
Bellarmine *	01/15/22																	
at Eastern Kentucky *	01/18/22																	
Kennesaw State *	01/22/22																	
at Jacksonville *	01/27/22																	
at North Florida *	01/29/22																	
Stetson *	02/03/22																	
FGCU *	02/05/22																	
at Liberty *	02/08/22																	
Eastern Kentucky *	02/12/22																	
Jacksonville State *	02/16/22																	
at North Alabama *	02/19/22																	
at Bellarmine *	02/23/22																	
Central Arkansas *	02/26/22																	
ASUN First Round	03/01/22																	
ASUN Quarterfinals	03/03/22																	
ASUN Semifinal	03/05/22																	
ASUN Final	03/08/22																	

PRODUCTION TRACKER

	Last Season	This Season	Caree
Double-Doubles	-	-	-
Scored 10+ points	1	1	2
Scored 15+ points	1	-	1
Scored 20+ points	-	-	-
Double-Digit Rebounds	-	1	1
Led LIP in Scoring	-	-	-
Lad LID in Pobounding	1	2	



				Field G	oals	3-Poir	nt	F-Thr	ows	ı	Rebo	unds	5						Sco	ring
SEASON	TEAM	GP-GS	MIN/AVG	FG-FGA	FG%	3FG-3FGA	3FG%	FT-FTA	FT%	OFF	DEF	тот	AVG	PF-FO	Α	то	BLK	STL	PTS	AVG
2020-21	Lips	17-3	227/13.3	23-48	.479	11-24	.458	7-15	.467	6	32	38	2.2	18-0	20	13	0	7	64	3.8
2021-22	Lips	9-9	245/27.2	18-49	.367	8-23	.348	13-22	.591	4	37	41	4.6	17-0	31	17	2	4	57	6.3
TOTA	AL	26-12	472/18.2	41-97	.423	19-47	.404	20-37	.541	10	69	79	3.0	35-0	51	30	2	11	121	4.7



SEASON/CAREER HIGHS

POINTS

Season: 4 vs. South Carolina State (11/13/21) Career: Same

DEDGUND

Season: 3 vs. South Carolina State (11/13/21)

Career: Same

ASSISTS

Season: Career:

BLOCKS

Season: Career:

STEALS

Season: 1 vs. South Carolina State (11/13/21)

Career: Same

MINUTES

Season: 7 vs. South Carolina State (11/13/21)

Career: Same

FIELD GOALS MADE

Season: Career:

FIELD GOALS ATTEMPTED

Season: Career:

3-PT FIELD GOALS MADE

Season: Career:

3-PT FIELD GOALS ATTEMPTED

Season: Career:

FREE THROWS MADE

Season: 4 vs. South Carolina State (11/13/21)

Career: Same

FREE THROWS ATTEMPTED

Season: 5 vs. South Carolina State (11/13/21)

Career: Same

BENHAM NOTES

- Made collegiate debut with two minutes against Birmingham-Southern in the season opener.
- As a senior at Concord Academy, he poured in 19.7 points, 6.0 rebounds, 2.7 assists and 1.5 steals per game and powered
 the program to a No. 20 ranking in the state.
- Over four years, he helped guide the Eagles to a 105-27 overall mark and a 34-4 ledger in league play.
- Behind 19.2 ppg, 4.7 rpg, 2.0 apg and 1.7 spg, he led CA to a 35-3 overall record and the 3A State Championship in his junior campaign. The Eagles earned the No. 2 team ranking in North Carolina and No. 45 in the nation by MaxPreps.
- He is a 2-time All-State and All-Region selection, was named Team MVP and Athlete of the Year for his junior campaign.
- In 99 career games for CA, he averaged 15.1 points, 3.5 rebounds, 1.9 assists and 1.6 steals per game.
- Drained 308 career triples, 118 career free throws and scored a total of 1,495 career points.

2021-22 GAME-BY-GAME STATS

OPPONENT	DATE	GS				3FG-FGA				OFF	DEF		PF	Α	то	BLK	STL	PTS
Birmingham-Southern	11/09/21	-	2	0-0	.000	0-0	.000	0-0	.000	1	1	2	0	0	0	0	0	0
at College of Charleston	11/12/21	-	-	-	-	-	-	-	-	-	-	-	-	-	-	-	-	
vs. SC State	11/13/21	-	7	0-0	.000	0-0	.000	4-5	.800	1	2	3	0	0	0	0	1_	4
vs. Loyola (MD)	11/14/21	-	4	0-0	.000	0-0	.000	0-1	.000	0	1	1	0	0	1	0	0	0
at Dayton	11/17/21	-	1	0-0	.000	0-0	.000	0-0	.000	0	0	0	0	0	0	0	0	0
at Tennessee Tech	11/23/21	-	-	-	-	-	-	-	-	-	-	-	-	-	-	-	-	
Ky. Christian	11/28/21	-	-	-	-	-	-	-	-	-	-	-	-	-	-	-	-	-
at Belmont	12/02/21	-	-	-	-	-	-	-	-	-	-	-	-	-	-	-	-	-
Chattanooga	12/05/21	-	-	-	-	-	-	-	-	-	-	-	-	-	-	-	-	_
at Miami	12/08/21																	
Tennessee State	12/12/21																	
at Florida State	12/15/21																	
Tennessee Wesleyan	12/19/21																	
at LSU	12/22/21																	
Alabama A&M	12/30/21																	
North Alabama *	01/04/22																	
at Central Arkansas *	01/08/22																	
at Jacksonville State *	01/11/22																	
Bellarmine *	01/15/22																	
at Eastern Kentucky *	01/18/22																	
Kennesaw State *	01/22/22																	
at Jacksonville *	01/27/22																	
at North Florida *	01/29/22																	
Stetson *	02/03/22																	
FGCU *	02/05/22																	
at Liberty *	02/08/22																	
Eastern Kentucky *	02/12/22																	
Jacksonville State *	02/16/22																	
at North Alabama *	02/19/22																	
at Bellarmine *	02/23/22																	
Central Arkansas *	02/26/22																	
ASUN First Round	03/01/22																	
ASUN Quarterfinals	03/03/22																	
ASUN Semifinal	03/05/22																	
ASUN Final	03/08/22																	
	11, 30, EE																	

PRODUCTION TRACKER

Last Season	This Season	Care
-	-	
-	-	
-	-	
-	-	
-	-	
-	-	
-	-	
	- - - -	



				Field G	ioals	3-Poi	nt	F-Thr	ows	F	Rebo	unds					Scoring
SEASON	TEAM	GP-GS	MIN/AVG	FG-FGA	FG%	3FG-3FGA	3FG%	FT-FTA	FT%	OFF	DEF	TOT AV	PF-FO A	TO	BLK	STL	PTS AVG
2021-22	Lips	4-0	14/3.5	0-0	.000	0-0	.000	4-6	.667	2	4	6 1.5	0-0 0	1	0	1	4 1.0
TOT	OTAL 4-0 14/		14/3.5	0-0	.000	0-0	.000	4-6	.667	2	4	6 1.5	0-0 0	1	0	1	4 1.0

#4 - TANNER SHULMAN

FR Guard | 6-4 | 195 | Sport Management Chattanooga, Tenn. | McCallie School



SHULMAN NOTES

- Recorded a career-best 3-for-3 night from long distance on the road at Tennessee Tech, all three shots coming in succession for the Bisons in the first half.
- Played in 14 games last season, averaging 8.1 minutes and 2.5 points per game.
- His third season in Nashville, but is still considered a Freshman after redshirting in 2019-20 and earning a Covid year last season
- Prepped at McCallie School in Chattanooga under his father John, who would end up replacing Lennie Acuff at Alabama-Huntsville prior to the 2019-20 season.
- Graduated Cum Laude and was voted Team Captain as a senior.

SEASON/CAREER HIGHS

POINTS

Season: 9 at Tennessee Tech (11/23/21) Career: Same

PEROLINDS

Season: 3 vs. Kentucky Christian (11/28/21)

Career: 4 vs. FGCU (3/4/21)

ASSISTS

Season: 3 vs. Kentucky Christian (11/28/21)

Career: Same

BLOCKS

Season: 1 vs. SC State (11/13/21)

Career: Same

STEALSSeason:

Career: 1 (4x)

MINUTES

Season: 20 vs. Kentucky Christian (11/28/21)

Career: Same

FIELD GOALS MADE

Season: 3 at Tennessee Tech (11/23/21) Career: 3 (2x), last at Tennessee Tech (11/23/21)

FIELD GOALS ATTEMPTED

Season: 3 at Tennessee Tech (11/23/21) Career: 6 vs. Bluefield State (1/30/21)

3-PT FIELD GOALS MADE

Season: 3 at Tennessee Tech (11/23/21)

Career: Same

3-PT FIELD GOALS ATTEMPTED

Season: 3 at Tennessee Tech (11/23/21) Career: 5 (2x), last vs. FGCU (3/4/21

FREE THROWS MADE

Season: Career:

FREE THROWS ATTEMPTED

Season: Career:

2021-22	GAME-BY	-GAME STATS
---------	----------------	-------------

OPPONENT	DATE	GS				3FG-FGA				OFF				Α	TO	BLK	STL	PTS
Birmingham-Southern		-	10	1-3	.333	0-2	.000	0-0	.000	0	0	0	0	1	0	0	0	2
at College of Charleston	11/12/21	-	-	-	-	-	-	-	-	-	-	-	-	-	-	-	-	
vs. SC State	11/13/21	-	7	0-1	.000	0-1	.000	0-0	.000	0	0	0	1	0	1	1	0	0
vs. Loyola (MD)	11/14/21	-	6	0-2	.000	0-1	.000	0-0	.000	1	0	1	0	0	1	0	0	0
at Dayton	11/17/21	-	1	0-0	.000	0-0	.000	0-0	.000	0	0	0	0	0	0	0	0	0
at Tennessee Tech	11/23/21	-	14	3-3	1.000	3-3	1.000	0-0	.000	0	0	0	0	0	0	0	0	9
Ky. Christian	11/28/21	-	20	1-5	.200	1-4	.250	0-0	.000	1	2	3	1	3	1	0	0	3
at Belmont	12/02/21	-	12	1-2	.500	1-2	.500	0-0	.000	0	0	0	0	1	1	0	0	3
Chattanooga	12/05/21	-	4	0-0	.000	0-0	.000	0-0	.000	0	0	0	0	0	0	0	0	0
at Miami	12/08/21																	
Tennessee State	12/12/21																	
at Florida State	12/15/21																	
Tennessee Wesleyan	12/19/21																	
at LSU	12/22/21																	
Alabama A&M	12/30/21																	
North Alabama *	01/04/22																	
at Central Arkansas *	01/08/22																	
at Jacksonville State *	01/11/22																	
Bellarmine *	01/15/22																	
at Eastern Kentucky *	01/18/22																	
Kennesaw State *	01/22/22																	
at Jacksonville *	01/27/22																	
at North Florida *	01/29/22																	
Stetson *	02/03/22																	
FGCU *	02/05/22																	
at Liberty *	02/08/22																	
Eastern Kentucky *	02/12/22																	
Jacksonville State *	02/16/22																	
at North Alabama *	02/19/22																	
at Bellarmine *	02/23/22																	
Central Arkansas *	02/26/22																	
ASUN First Round	03/01/22																	
ASUN Quarterfinals	03/03/22																	
ASUN Semifinal	03/05/22																	
ASUN Final	03/08/22																	

PRODUCTION TRACKER

on Career
<u>-</u>
<u> </u>
<u>-</u>



				Field G	ioals	3-Poi	nt	F-Thr	ows	F	Rebo	und	5					Sco	ring
SEASON	TEAM	GP-GS	MIN/AVG	FG-FGA	FG%	3FG-3FGA	3FG%	FT-FTA	FT%	OFF	DEF	TOT	AVG	PF-FO	A TO	BLK	STL	PTS	AVG
2020-21	Lips	14-0	114/8.2	12-31	.387	11-29	.379	0-0	.000	2	10	12	0.9	2-0	3 2	0	4	35	2.5
2021-22	Lips	8-0	74/9.3	6-16	.375	5-13	.385	0-0	.000	2	2	4	0.5	2-0	5 4	1	0	17	2.1
TOT	ΔL	22-0	188/8.6	18-47	.383	16-42	.381	0-0	.000	4	12	16	0.7	4-0	8 6	1	4	52	2.4

#5 - KALEB COLEMAN

SO Forward | 6-7 | 215 | Sport Management Orlando, Fla. | Oak Ridge HS



SEASON/CAREER HIGHS

POINTS

Season: 13 vs. Kentucky Christian (11/28/21) Career: Same

REBOUNDS

Season: 7 vs. Kentucky Christian (11/28/21)

Career: Same

ASSISTS

Career: 1 (5x), last vs. Liberty (1/2/21)

BLOCKS

Season: 2 (2x), last vs. Kentucky Christian (11/28/21)

Career: Same

STEALSSeason:

Career: 1 (6x), last at Stetson (2/6/21)

MINUTES

Season: 24 vs. Kentucky Christian (11/28/21)

Career: Same

FIELD GOALS MADE

Season: 4(3x), last vs. Kentucky Christian (11/28/21)

Career: Same

FIELD GOALS ATTEMPTED

Season: 7 (2x), last vs. Kentucky Christian (11/28/21)

Career: Same

3-PT FIELD GOALS MADE

Season: 3 vs. Kentucky Christian (11/28/21)

Career: Same

3-PT FIELD GOALS ATTEMPTED

Season: 6 vs. Kentucky Christian (11/28/21)

Career: Same

FREE THROWS MADE

Season: 2 (2x), last vs. Chattanooga (12/5/21)

Career: 3 at Arkansas (12/5/20)

FREE THROWS ATTEMPTED

Season: 2 (2x), last vs. Chattanooga (12/5/21)

Career: 3 at Arkansas (12/5/20)

COLEMAN NOTES

- Had the best game of his career against Kentucky Christian where he set career highs in points (13), rebounds (7), blocks
 (2), FG made (4), FG attempted (7), 3-pt FG made (3) and 3-pt FG attempted (6).
- Saw action in 16 games last season, averaging 7.9 minutes each time out. Averaged 3.0 ppg and 1.5 rpg while shooting 40.9% from the floor (18-44).
- Prepped at perennial power Oak Ridge High School under head coach Steven Reece where he was rated a 3-star recruit by ESPN and the 50th-best power forward in the country. He averaged 12.8 points and 7.0 rebounds as a junior at Oak Ridge.
- Led the Pioneers (31-4) to their first 9A State Championship in March with a 71-60 victory over previously-unbeaten Wellington in 2018 and was voted All-District twice (2017, 2018).
- He is just as talented off the court as well as he can play the guitar, violin, saxophone, piano and clarinet.

2021-22 GAME-BY-GAME STATS

OPPONENT	DATE	GS	MIN	FG-FGA	PCT	3FG-FGA	PCT	FT-FTA	PCT	OFF	DEF	TOT	PF	Α	то	BLK	STL	PTS
Birmingham-Southern	11/09/21	-	-	-	-	-	-	-	-	-	-	-	-	-	-	-	-	
at College of Charleston	11/12/21	-	-	-	-	-	-	-	-	-	-	-	-	-	-	-	-	
vs. SC State	11/13/21	-	-	-	-	-	-	-	-	-	-	-	-	-	-	-	-	
vs. Loyola (MD)	11/14/21	-	-	-	-	-	-	-	-	-	-	-	-	-	-	-	-	
at Dayton	11/17/21	-	-	-	-	-	-	-	-	-	-	-	-	-	-	-	-	
at Tennessee Tech	11/23/21	-	1	0-1	.000	0-1	.000	0-0	.000	0	0	0	0	0	0	0	0	0
Ky. Christian	11/28/21	-	24	4-7	.571	3-6	.000	2-2	1.000	1	6	7	2	0	3	2	0	13
at Belmont	12/02/21	-	12	0-1	.000	0-1	.000	0-0	.000	0	2	2	0	0	0	0	0	0
Chattanooga	12/05/21	-	6	0-0	.000	0-0	.000	2-2	1.000	1	0	1	1	0	0	0	0	2
at Miami	12/08/21																	
Tennessee State	12/12/21																	
at Florida State	12/15/21																	
Tennessee Wesleyan	12/19/21																	
at LSU	12/22/21																	
Alabama A&M	12/30/21																	
North Alabama *	01/04/22																	
at Central Arkansas *	01/08/22																	
at Jacksonville State *	01/11/22																	
Bellarmine *	01/15/22																	
at Eastern Kentucky *	01/18/22																	
Kennesaw State *	01/22/22																	
at Jacksonville *	01/27/22																	
at North Florida *	01/29/22																	
Stetson *	02/03/22																	
FGCU *	02/05/22																	
at Liberty *	02/08/22																	
Eastern Kentucky *	02/12/22																	
Jacksonville State *	02/16/22																	
at North Alabama *	02/19/22																	
at Bellarmine *	02/23/22																	
Central Arkansas *	02/26/22																	
ASUN First Round	03/01/22																	
ASUN Quarterfinals	03/03/22																	
ASUN Semifinal	03/05/22																	
ASUN Final	03/08/22																	

PRODUCTION TRACKER

	Last Season	This Season	Caree
Double-Doubles	-	-	-
Scored 10+ points	1	1	2
Scored 15+ points	-	-	-
Scored 20+ points	-	-	-
Double-Digit Rebounds	-	-	-
Led LIP in Scoring	-	-	-
Led LIP in Pebounding			



				Field G	ioals	3-Poi	nt	F-Thi	ows	ı	Rebo	unds	5						Sco	ring
SEASON	TEAM	GP-GS	MIN/AVG	FG-FGA	FG%	3FG-3FGA	3FG%	FT-FTA	FT%	OFF	DEF	тот	AVG	PF-FO	Α	то	BLK	STL	PTS	AVG
2019-20	Lips	19-0	154/8.1	15-40	.375	6-29	.207	8-11	.727	8	17	25	1.3	15-0	2	15	0	3	44	2.3
2020-21	Lips	16-0	126/7.8	18-44	.409	7-26	.269	5-6	.833	6	18	24	1.5	12-0	3	4	3	3	48	3.0
2021-22	Lips	4-0	43/10.7	4-9	.444	3-8	.375	4-4	1.000	2	8	10	2.5	3-0	0	3	2	0	15	3.8
TOTA	AL	39-0	323/8.3	37-93	.398	16-63	.254	17-21	.810	16	43	59	1.5	30-0	5	22	5	6	107	2.7

#11 - QUINCY CLARK

FR Guard | 6-2 | 180 | Undecided Westerville, Ohio | Westerville Central HS



SEASON/CAREER HIGHS

POINTS

Season: 8 vs. Birmingham-Southern (11/09/21) Career: Same

DEDOUNDS

Season: 5 at Belmont (12/2/21)

Career: Same

ASSISTS

Season: 4 vs. Kentucky Christian (11/28/21)

Career: Same

BLOCKS

Season:

STEALS

Season: 1 (2x), last vs. Kentucky Christian (11/28/21)

Career: Same

MINUTES

Season: 21 vs. Kentucky Christian (11/28/21)

Career: Same

FIELD GOALS MADE

Season: 2 (2x), last vs. Kentucky Christian (11/28/21)

Career: Same

FIELD GOALS ATTEMPTED

Season: 4 (2x), last vs. Kentucky Christian (11/28/21)

Career: Same

3-PT FIELD GOALS MADE

Season: 1 (2x), last vs. Kentucky Christian (11/28/21)

Career: Same

3-PT FIELD GOALS ATTEMPTED

Season: 2 vs. Kentucky Christian (11/28/21)

Career: Same

FREE THROWS MADE

Season: 3 vs. Birmingham-Southern (11/9/21)

Career: Same

FREE THROWS ATTEMPTED

Season: 4 vs. Birmingham-Southern (11/9/21)

Career: Same

CLARK NOTES

- Prepped under head coach Kevin Martin at Westerville Central High School in Ohio.
- Voted Central District I All-District and All-Metro as a senior after averaging 14.0 points, 5.0 rebounds, 5.0 assists and 2.5 steals per game.
- Led WCHS to a 23-3 overall record and the school's first-ever Region title and appearance in the Ohio state championship
 game, while also helping the Warhawks to back-to-back district championships.
- One of the top 10 seniors who were invited as an OCC All-Star at the 270 Hoops Battle for the City.
- Also invited to the 270 Hoops 2021 Challenge and the Ohio Challenge.
- Widely regarded as the top defending guard in central Ohio
- Earned three varsity letters

2021-22 GAME-BY-GAME STATS

OPPONENT	DATE	GS	MIN	FG-FGA	PCT	3FG-FGA	PCT	FT-FTA	PCT	OFF	DEF	TOT	PF	Α	то	BLK	STL	PTS
Birmingham-Southern	11/09/21	-	16	2-4	.500	1-1	1.000	3-4	.750	0	1	1	4	1	1	0	0	8
at College of Charleston	11/12/21	-	12	0-1	.000	0-0	.000	0-0	.000	0	0	0	2	0	1	0	0	0
vs. SC State	11/13/21	-	11	1-2	.500	0-0	.000	1-2	.500	1	0	1	0	2	0	0	0	3
vs. Loyola (MD)	11/14/21	-	7	0-2	.000	0-0	.000	1-2	.500	0	1	1	1	1	0	0	0	_1
at Dayton	11/17/21	-	5	0-0	.000	0-0	.000	0-0	.000	0	0	0	0	0	0	0	0	0
at Tennessee Tech	11/23/21	-	18	1-2	.500	0-1	.000	0-0	.000	0	1	1	2	2	1	0	1	2
Ky. Christian	11/28/21	-	21	2-4	.500	1-2	.500	0-2	.000	0	3	3	1_	4	1	0	1	5
at Belmont	12/02/21	-	16	0-2	.000	0-0	.000	0-0	.000	2	3	5	1_	1	4	0	1	0
Chattanooga	12/05/21	-	7	0-0	.000	0-0	.000	0-0	.000	0	0	0	0	0	0	0	0	0
at Miami	12/08/21																	
Tennessee State	12/12/21																	
at Florida State	12/15/21																	
Tennessee Wesleyan	12/19/21																	
at LSU	12/22/21																	
Alabama A&M	12/30/21																	
North Alabama *	01/04/22																	
at Central Arkansas *	01/08/22																	
at Jacksonville State *	01/11/22																	
Bellarmine *	01/15/22																	
at Eastern Kentucky *	01/18/22																	
Kennesaw State *	01/22/22																	
at Jacksonville *	01/27/22																	
at North Florida *	01/29/22																	
Stetson *	02/03/22																	
FGCU *	02/05/22																	
at Liberty *	02/08/22																	
Eastern Kentucky *	02/12/22																	
Jacksonville State *	02/16/22																	
at North Alabama *	02/19/22																	
at Bellarmine *	02/23/22																	
Central Arkansas *	02/26/22																	
ASUN First Round	03/01/22																	
ASUN Quarterfinals	03/03/22																	
ASUN Semifinal	03/05/22																	_
ASUN Final	03/08/22																	

PRODUCTION TRACKER

	Last Season	This Season	Caree
Double-Doubles	-	-	-
Scored 10+ points	-	-	_
Scored 15+ points	-	-	-
Scored 20+ points	-	-	-
Double-Digit Rebounds	-	-	-
Led LIP in Scoring	-	-	-
Lad LID in Pobounding			



				Field G	ioals	3-Poi	nt	F-Thr	ows	F	Rebo	unds	5						Sco	ring
SEASO	N TEAM	GP-GS	MIN/AVG	FG-FGA	FG%	3FG-3FGA	3FG%	FT-FTA	FT%	OFF	DEF	тот	AVG	PF-FO	Α	то	BLK	STL	PTS	AVG
2021-22	2 Lips	9-0	114/12.6	6-17	.353	2-4	.500	5-10	.500	3	9	12	1.3	11-0	11	8	0	3	19	2.1
TO1	ΓAL	9-0	114/12.6	6-17	.353	2-4	.500	5-10	.500	3	9	12	1.3	11-0	11	8	0	3	19	2.1

#13 - PARKER HAZEN

SR Forward | 6-8 | 210 | Fitness & Sports Studies Columbia City, Ind. | Iowa Western CC



HAZEN NOTES

PRONOUNCED: HAY-ZEN

- Has connected on 21 of his last 35 field goal attempts and ranks 2nd on the team with a 59.5% clip from the floor this season.
- Had season highs in points (15), rebounds (6), assists (2), blocks (1) and FG made (6) at Belmont on Thursday.
- Played in 27 games last season, starting 8, where he shot 46.3% overall (56-121) and 75.9% from the stripe (66-87).
- Was the team's 2nd-leading rebounder with 140 boards and 108 on the defensive end.
- Logged five double-digit scoring performances, including a season-high 20 vs. FGCU on Jan. 23, 2021.
- Averaged 4.4 points and 4.8 rebounds in 2019-20, shooting 42.2% from the floor (49-116).
- Started his career at Valpo in 2017-18 where he started 11 games.
- Then transferred to lowa Western in 2018-19 where he started 30 games and averaged 8.5 points and 6.7 boards.

SEASON/CAREER HIGHS

POINTS

Season: 15 at Belmont (12/2/21) Career: 20 vs. FGCU (1/23/21)

REBOUNDS

Season: 8 vs. Chattanooga (12/5/21) Career: 11 vs. North Alabama (1/11/20)

ASSISTS

Season: 2 (3x), last at Belmont (12/2/21) Career: 4 vs. Freed-Hardeman (12/29/20)

BLOCKS

Season: 4 vs. Chattanooga (12/5/21)

Career: Same

STEALS

Season: 2 vs. Loyola MD (11/14/21) Career: 4 vs. Crowley's Ridge (12/21/20)

MINUTE

Season: 30 (2x), last vs. Chattanooga (12/5/21) Career: 30 (3x), last vs. Chattanooga (12/5/21)

FIELD GOALS MADE

Season: 6 at Belmont (12/2/21) Career: 6 (2x), last at Belmont (12/2/21)

FIELD GOALS ATTEMPTED

Season: 9 at Belmont (12/2/21) Career: 10 vs. FGCU (1/22/21)

3-PT FIELD GOALS MADE

Season: 1 vs. Kentucky Christian (11/9/21) Career: 2 (4x), last at Stetson (2/6/21)

3-PT FIELD GOALS ATTEMPTED

Season: 2 vs. Chattanooga (12/5/21) Career: 3 (5x), last at Stetson (2/6/21)

FREE THROWS MADE

Season: 6 vs. Kentucky Christian (11/28/21)

Career: 11 vs. FGCU (1/23/21)

FREE THROWS ATTEMPTED

Season: 9 vs. Kentucky Christian (11/28/21)

Career: 14 vs. FGCU (1/23/21)

2021-22 GAME-BY-GAME STATS

OPPONENT	DATE	GS	MIN	FG-FGA	PCT	3FG-FGA	PCT	FT-FTA	PCT	OFF	DEF	TOT	PF	Α	то	BLK	STL	PTS
Birmingham-Southern		Υ	18	2-2	1.000	1-1	1.000		.500	2	3	5	4	0	1	0	1	6
at College of Charleston	11/12/21	Υ	27	2-5	.400	0-1	.000	4-6	.667	1	4	5	4	0	3	0	0	8
vs. SC State	11/13/21	Υ	29	3-3	1.000	0-0	.000	2-2	1.000	0	6	6	2	0	2	0	1	8
vs. Loyola (MD)	11/14/21	Υ	28	1-1	1.000	0-0	.000	4-4	1.000	0	5	5	3	0	5	0	2	6
at Dayton	11/17/21	Υ	30	3-7	.429	0-1	.000	2-4	.500	0	5	5	2	0	2	0	1	8
at Tennessee Tech	11/23/21	Y	25	4-7	.571	0-0	.000	2-3	.667	0	4	4	2	2	3	0	1_	10
Ky. Christian	11/28/21	Υ	23	3-3	1.000	0-0	.000	6-9	.667	3	2	5	2	2	2	0	0	12
at Belmont	12/02/21	Υ	25	6-9	.667	0-1	.000	3-4	.750	0	6	6	3	2	2	1	0	15
Chattanooga	12/05/21	Υ	30	1-5	.200	0-2	.000	0-0	.000	0	8	8	3	1	6	4	0	2
at Miami	12/08/21																	
Tennessee State	12/12/21																	
at Florida State	12/15/21																	
Tennessee Wesleyan	12/19/21																	
at LSU	12/22/21																	
Alabama A&M	12/30/21																	
North Alabama *	01/04/22																	
at Central Arkansas *	01/08/22																	
at Jacksonville State *	01/11/22																	
Bellarmine *	01/15/22																	
at Eastern Kentucky *	01/18/22																	
Kennesaw State *	01/22/22																	
at Jacksonville *	01/27/22																	
at North Florida *	01/29/22																	
Stetson *	02/03/22																	
FGCU *	02/05/22																	
at Liberty *	02/08/22																	
Eastern Kentucky *	02/12/22																	
Jacksonville State *	02/16/22																	
at North Alabama *	02/19/22																	
at Bellarmine *	02/23/22																	
Central Arkansas *	02/26/22																	
ASUN First Round	03/01/22																	
ASUN Quarterfinals	03/03/22																	
ASUN Semifinal	03/05/22																	
ASUN Final	03/08/22																	

PRODUCTION TRACKER

	Last Season	This Season	Career
Double-Doubles	-	-	
Scored 10+ points	6	3	11
Scored 15+ points	3	1	4
Scored 20+ points	1	-	1
Double-Digit Rebounds	2	-	4
Led LIP in Scoring	1	-	1
Led LIP in Rebounding	3	1	7



				Field G	oals	3-Poir	nt	F-Thro	ws		Rebo	unds							Sco	ring
SEASON	TEAM	GP-GS	MIN/AVG	FG-FGA	FG%	3FG-3FGA	3FG%	FT-FTA	FT%	OFF	DEF	TOT	AVG	PF-FO	Α	то	BLK	STL	PTS	AVG
2019-20	Lips	31-7	598/19.3	49-116	.422	6-20	.300	32-51	.627	43	107	150	4.8	69-2	26	43	5	8	136	4.4
2020-21	Lips	27-8	584/21.6	56-121	.463	10-29	.345	66-87	.759	32	108	140	5.2	63-2	28	28	10	22	188	7.0
2021-22	Lips	9-9	235/26.2	25-42	.595	1-6	.167	24-34	.706	6	43	49	5.4	25-0	7	26	5	6	75	8.3
TOT	AL	67-24	1417/21.2	130-279	.466	17-55	.309	122-172	.709	81	258	339	5.1	157-4	61	97	20	36	399	6.0

#14 - TOMMY MURR

FR Guard | 6-1 | 165 | Undecided Athens, Ala. | Lindsey Lane Christian School



SEASON/CAREER HIGHS

POINTS

Season: 22 at College of Charleston (11/12/21) Career: Same

DEPOLINDS

Season: 4 vs. Kentucky Christian (11/28/21)

Career: Same

ASSISTS

Season: 3 at Tennessee Tech (11/23/21) Career: 3 (2x), last at Tennessee Tech (11/23/21)

BLOCKS Season:

Career: STEALS

Season: 2 (3x), last vs. Kentucky Christian (11/28/21)

Career: 3 vs. Bluefield State (1/30/21)

MINUTES

Season: 30 at College of Charleston (11/12/21)

Career: Same

FIELD GOALS MADE

Season: 7 at Dayton (11/17/21)

Career: Same

FIELD GOALS ATTEMPTED

Season: 11 at College of Charleston (11/12/21) Career: 11 (2x), last at College of Charleston (11/12/21)

3-PT FIELD GOALS MADE

Season: 6 at College of Charleston (11/12/21)

Career: Same

3-PT FIELD GOALS ATTEMPTED

Season: 9 at College of Charleston (11/12/21)

Career: Same

FREE THROWS MADE

Season: 4(3x), last at Belmont (12/2/21)

Career: Same

FREE THROWS ATTEMPTED

Season: 6 (2x), last vs. Chattanooga (12/5/21)

Career: Same

MURR NOTES

- Broke out with a career-high 22 points on the road at College of Charleston where he drained 6-of-9 from 3-point range.
- Again had a hot night in a road win at Dayton where he torched the nets for a perfect 5-for-5 night from long distance to record 19 points, the 2nd highest toal of his career.
- Entered the year having scored only 5 points againt D-I teams in seven games last season. Has poured in 61 in seven
 outings this season.
- Averaged 3.5 ppg on 40.6% shooting as a true freshman in 8.4 minutes per game.
- A true legend in the state of Alabama at Lindsay Lane Christian Academy where his 5,716 career points rank 2nd most alltime in the NATION according to the NFHS online record book.
- Led the nation in scoring in back-to-back seasons, producing 44.3 ppg as a senior and 45.1 ppg as a junior. Averaged 31.6
 ppg for his career in 181 AHSAA games. His 1,226 career free throws are also a national record.

2021-22 GAME-BY-GAME STATS

OPPONENT	DATE	GS	MIN	FG-FGA	PCT	3FG-FGA	PCT	FT-FTA	PCT	OFF	DEF	TOT	PF	Α	то	BLK	STL	PTS
Birmingham-Southern	11/09/21	-	19	3-6	.500	1-2	.500	4-4	1.000	1	1	2	1	0	3	0	2	11
at College of Charleston	11/12/21	-	30	6-11	.545	6-9	.667	4-6	.667	0	1	1	4	1	2	0	0	22
vs. SC State	11/13/21	-	16	1-4	.250	1-4	.250	2-2	1.000	0	1	1	2	1	1	0	0	5
vs. Loyola (MD)	11/14/21	-	19	1-2	.500	0-1	.000	2-2	1.000	0	2	2	2	1	1	0	0	4
at Dayton	11/17/21	-	24	7-9	.778	5-5	1.000	0-0	.000	0	2	2	4	2	0	0	2	19
at Tennessee Tech	11/23/21	-	10	0-1	.000	0-0	.000	0-0	.000	0	2	2	4	3	4	0	0	0
Ky. Christian	11/28/21	-	18	2-7	.286	1-5	.200	0-0	.000	0	4	4	1_	2	0	0	2	_5_
at Belmont	12/02/21	-	21	2-4	.500	0-0	.000	4-4	1.000	0	1	1	1	1	0	0	1	8
Chattanooga	12/05/21	-	12	0-3	.000	0-2	.000	3-6	.500	0	2	2	0	1	0	0	1	3
at Miami	12/08/21																	
Tennessee State	12/12/21																	
at Florida State	12/15/21																	
Tennessee Wesleyan	12/19/21																	
at LSU	12/22/21																	
Alabama A&M	12/30/21																	
North Alabama *	01/04/22																	
at Central Arkansas *	01/08/22																	
at Jacksonville State *	01/11/22																	
Bellarmine *	01/15/22																	
at Eastern Kentucky *	01/18/22																	
Kennesaw State *	01/22/22																	
at Jacksonville *	01/27/22																	
at North Florida *	01/29/22																	
Stetson *	02/03/22																	
FGCU *	02/05/22																	
at Liberty *	02/08/22																	
Eastern Kentucky *	02/12/22																	
Jacksonville State *	02/16/22																	
at North Alabama *	02/19/22																	
at Bellarmine *	02/23/22																	
Central Arkansas *	02/26/22																	
ASUN First Round	03/01/22																	
ASUN Quarterfinals	03/03/22																	
ASUN Semifinal	03/05/22																	
ASUN Final	03/08/22																	

PRODUCTION TRACKER

	Last Season	This Season	Caree
Double-Doubles	-	-	
Scored 10+ points	2	3	5
Scored 15+ points	-	2	2
Scored 20+ points	-	1	1
Double-Digit Rebounds	-	-	-
Led LIP in Scoring	-	1	1
Led LIP in Rebounding	-	-	



				Field G	ioals	3-Poir	nt	F-Thr	ows	ı	Rebo	unds	5						Sco	ring
SEASON	TEAM	GP-GS	MIN/AVG	FG-FGA	FG%	3FG-3FGA	3FG%	FT-FTA	FT%	OFF	DEF	тот	AVG	PF-FO	Α	то	BLK	STL	PTS	AVG
2020-21	Lips	11-0	92/8.4	13-32	.406	4-19	.211	8-10	.800	1	8	9	0.8	6-0	7	9	0	3	38	3.5
2021-22	Lips	9-0	170/18.8	22-47	.468	14-28	.500	19-24	.792	1	16	17	1.9	19-0	12	11	0	8	77	8.6
TOT	AL	20-0	262/13.1	35-79	.443	18-47	.383	27-34	.794	2	24	26	1.3	25-0	19	20	0	11	115	5.8

#23 - AHSAN ASADULLAH

JR Center | 6-9 | 275 | Finance Atlanta, Ga. | North Clayton High School



ASADULLAH NOTES

PRONOUNCED: UH-SAHN / UH-SOD-JEW-LAH

- One of only 3 players in ASUN history to have career totals of 1,300 points, 760 rebounds, 260 assists. (Jonathan Rodriguez: Campbell [07-10] & Chris Davenport: North Florida [14-17])
- Averaged 14.1 ppg, 8.0 rpg and 3.4 apg in 2020-21 while leading the ASUN in field goals (165) and defensive boards (157). His 57.9 FG% finished 17th in the country.
- Dished 94 assists last season, which were the most of any center in Division I.
- Scored 10+ points 18 times, pulled down 10+ rebounds in six and led the ASUN with five double-doubles last season.
- As a sophomore he averaged 18.6 ppg, 10.1 rpg and 3.9 apg, making him only the 2nd player in DI since 1992-93 to average that line (Ben Simmons LSU 2015-16).
- Two-time unanimous All-ASUN First Team selection. Preseason All-ASUN in 2021-22.

SEASON/CAREER HIGHS

POINTS

Season: 24 vs. SC State (11/13/21) Career: 40 vs. FGCU (3/03/20)

REBOUNDS

Season: 12 vs. Birmingham-Southern (11/09/21) Career: 19 vs. at North Florida (3/05/20)

ASSISTS

Season: 7 (2x), last at Tennessee Tech (11/23/21)

Career: 10 at SEMO (12/07/20)

BLOCKS

Season: 3 (2x), last at Dayton (11/17/21) Career: 4 at NC State (3/27/19)

STEALS

Season: 3 vs. Birmingham-Southern (11/09/21)

Career: 4 vs. NJIT (3/07/19)

MINUTES

Season: 31 at College of Charleston (11/12/21)

Career: 38 vs. FGCU (2/15/20)

FIELD GOALS MADE

Season: 9 (2x), last at Dayton (11/17/21) Career: 18 vs. FGCU (3/03/20)

FIELD GOALS ATTEMPTED

Season: 20 vs. Birmingham-Southern (11/09/21)

Career: 29 vs. FGCU (3/03/20)

3-PT FIELD GOALS MADE

Season: 1 (2x), last at Dayton (11/17/21) Career: 1 (5x), last at Dayton (11/17/21)

3-PT FIELD GOALS ATTEMPTED

Season: $3 \, \text{vs.}$ Birmingham-Southern (11/09/21)

Career: Same

FREE THROWS MADE

Season: 6 vs. SC State (11/13/21)

Career: Same

FREE THROWS ATTEMPTED


Season: 6 (2x), last vs. Loyola MD (11/14/21) Career: 12 vs. Belmont (11/20/19)

2021-22 GAME-BY-GAME STATS

OPPONENT	DATE	GS				3FG-FGA				OFF		TOT	PF	Α	TO	BLK		PTS
Birmingham-Southern		Υ	27	8-20	.400	1-3	.333	0-0	.000	1	-11	12	4	1	0	3	3	17
at College of Charleston	11/12/21	Υ	31	7-14	.500	0-2	.000	1-3	.333	0	10	10	1	3	6	1	0	15
vs. SC State	11/13/21	Υ	26	9-16	.563	0-1	.000	6-6	1.000	2	8	10	2	7	3	1	0	24
vs. Loyola (MD)	11/14/21	Υ	20	5-8	.625	0-0	.000	3-6	.500	1	8	9	3	2	2	0	0	13
at Dayton	11/17/21	Υ	29	9-13	.692	1-2	.500	2-3	.667	0	8	8	2	3	2	3	1	21
at Tennessee Tech	11/23/21	Υ	27	5-8	.625	0-1	.000	2-5	.400	0	10	10	3	7	7	0	0	12
Ky. Christian	11/28/21	-	-	-	-	-	-	-	-	-	-	-	-	-	-	-	-	-
at Belmont	12/02/21	-	-	-	-	-	-	-	-	-	-	-	-	-	-	-	-	
Chattanooga	12/05/21	-	-	-	-	-	-	-	-	-	-	-	-	-	-	-	-	-
at Miami	12/08/21																	
Tennessee State	12/12/21																	
at Florida State	12/15/21																	
Tennessee Wesleyan	12/19/21																	
at LSU	12/22/21																	
Alabama A&M	12/30/21																	
North Alabama *	01/04/22																	
at Central Arkansas *	01/08/22																	
at Jacksonville State *	01/11/22																	
Bellarmine *	01/15/22																	
at Eastern Kentucky *	01/18/22																	
Kennesaw State *	01/22/22																	
at Jacksonville *	01/27/22																	
at North Florida *	01/29/22																	
Stetson *	02/03/22																	
FGCU *	02/05/22																	
at Liberty *	02/08/22																	
Eastern Kentucky *	02/12/22																	
Jacksonville State *	02/16/22																	
at North Alabama *	02/19/22																	
at Bellarmine *	02/23/22																	
Central Arkansas *	02/26/22																	
ASUN First Round	03/01/22																	
ASUN Quarterfinals	03/03/22																	
ASUN Semifinal	03/05/22																	
ASUN Final	03/08/22																	

PRODUCTION TRACKER

Last Season	This Season	Career
5	4	24
18	6	61
12	4	41
6	2	23
6	4	26
11	2	32
20	4	57
	5 18 12 6 6 11	5 4 18 6 12 4 6 2 6 4 11 2



				Field Go	als	3-Poii	nt	F-Thro	ws		Rebo	unds							Sco	ring
SEASON	TEAM	GP-GS	MIN/AVG	FG-FGA	FG%	3FG-3FGA	3FG%	FT-FTA	FT%	OFF	DEF	TOT	AVG	PF-FO	Α	то	BLK	STL	PTS	AVG
2018-19	Lips	37-2	525/14.2	113-200	.565	0-0	.000	48-71	.676	69	103	172	4.6	66-0	29	47	24	23	274	7.4
2019-20	Lips	31-30	924/29.8	252-485	.520	3-15	.200	69-133	.519	83	229	312	10.1	95-4	122	97	36	36	576	18.6
2020-21	Lips	27-27	765/28.3	165-285	.579	0-1	.000	52-103	.505	60	157	217	8.0	63-1	93	95	16	25	382	14.1
2021-22	Lips	6-6	160/26.6	43-79	.544	2-9	.222	14-23	.609	4	55	59	9.8	15-0	23	20	8	4	102	17.0
ТОТ	AL	101-65	2374/23.5	573-1049	.546	5-25	.200	183-330	.555	216	544	760	7.5	239-5	267	259	84	88	1334	13.2

#35 - GRANT ASMAN

FR Center | 6-10 | 210 | Undecided Kimberly, Wisconsin | Kimberly HS



ASMAN NOTES

PRONOUNCED: AZ-MAN

- Asman comes to Nashville after prepping at Kimberly High School where he earned three varsity letters under head coach Lockwood Wurtz and was rated the 17th best player in the Class of 2021 by WisSports.net.
- Led KHS to a 25-3 overall record, a No. 1 ranking in the state of Wisconsin and a state championship runner-up finish as a senior. They also dominated their conference by finishing 17-1.
- As a team captain, he helped KHS to back-to-back-to-back Fox Valley Association Conference titles and was named to the
 Fox Valley First Team All-Conference.
- In his final season, Asman averaged 15.1 points, 6.5 rebounds and 2.7 assists per game while also dropping in 35.8% from deep.
- Drained 48 percent of his shots from deep (39-of-80) while helping KHS to a 22-3 record as a junior.

SEASON/CAREER HIGHS

POINTS

Season: 9 at Belmont (12/2/21) Career: Same

Season: 4 at Belmont (12/2/21)

Career: Same

ASSISTS

Season: 3 at Belmont (12/2/21)

Career: Same

BLOCKS

Season: 1 at Belmont (12/2/21)

Career: Same

STEALS

Season: 1 at Belmont (12/2/21)

Career: Same

MINUTES

Season: 20 at Belmont (12/2/21)

Career: Same

FIELD GOALS MADE

Season: 3 at Belmont (12/2/21)

Career: Same

FIELD GOALS ATTEMPTED

Season: 8 at Belmont (12/2/21)

Career: Same

3-PT FIELD GOALS MADE

Season: 1 at Belmont (12/2/21)

Career: Same

3-PT FIELD GOALS ATTEMPTED

Season: 6 at Belmont (12/2/21)

Career: Same

FREE THROWS MADE

Season: 2 at Belmont (12/2/21)

Career: Same

FREE THROWS ATTEMPTED

Season: 6 at Belmont (12/2/21)

Career: Same

2021-22 GAME-BY-GAME STATS

OPPONENT	DATE	GS	MIN	FG-FGA	PCT	3FG-FGA	PCT	FT-FTA	PCT	OFF	DEF	TOT	PF	Α	то	BLK	STL	PTS
Birmingham-Southern		-	-	-	-	-	-	-	-	-	-	-	-	-	-	-		
at College of Charleston	11/12/21	-	-	-	-	-	-	-	-	-	-	-	-	-	-	-	-	
vs. SC State	11/13/21	-	-	-	-	-	-	-	-	-	-	-	-	-	-	-	-	
vs. Loyola (MD)	11/14/21	-	-	-	-	-	-	-	-	-	-	-	-	-	-	-	-	
at Dayton	11/17/21	-	-	-	-	-	-	-	-	-	-	-	-	-	-	-	-	
at Tennessee Tech	11/23/21	-	-	-	-	-	-	-	-	-	-	-	-	-	-	-	-	
Ky. Christian	11/28/21	-	-	-	-	-	-	-	-	-	-	-	-	-	-	-	-	
at Belmont	12/02/21	-	20	3-8	.375	1-6	.167	2-2	1.000	0	4	4	1_	3	4	1	1	9
Chattanooga	12/05/21	-	10	2-6	.333	1-4	.250	0-2	.000	0	1	1	2	2	1	0	0	5
at Miami	12/08/21																	
Tennessee State	12/12/21																	
at Florida State	12/15/21																	
Tennessee Wesleyan	12/19/21																	
at LSU	12/22/21																	
Alabama A&M	12/30/21																	
North Alabama *	01/04/22																	
at Central Arkansas *	01/08/22																	
at Jacksonville State *	01/11/22																	
Bellarmine *	01/15/22																	
at Eastern Kentucky *	01/18/22																	
Kennesaw State *	01/22/22																	
at Jacksonville *	01/27/22																	
at North Florida *	01/29/22																	
Stetson *	02/03/22																	
FGCU *	02/05/22																	
at Liberty *	02/08/22																	
Eastern Kentucky *	02/12/22																	
Jacksonville State *	02/16/22																	
at North Alabama *	02/19/22																	
at Bellarmine *	02/23/22																	
Central Arkansas *	02/26/22																	
ASUN First Round	03/01/22																	_
ASUN Quarterfinals	03/03/22																	_
ASUN Semifinal	03/05/22																	_
ASUN Final	03/08/22																	
	-,,																	

PRODUCTION TRACKER

	Last Season	This Season	Caree
Double-Doubles	-	-	
Scored 10+ points	-	-	
Scored 15+ points	-	-	
Scored 20+ points	-	-	
Double-Digit Rebounds	-	-	
Led LIP in Scoring	-	-	
Led LIP in Rebounding	-	-	



				Field G	ioals	3-Poi	nt	F-Thr	ows	R	ebo	unds					Scoring
SEASON	TEAM	GP-GS	MIN/AVG	FG-FGA	FG%	3FG-3FGA	3FG%	FT-FTA	FT%	OFF [DEF	TOT AVG	PF-FO A	то	BLK	STL	PTS AVG
2021-22	Lips	2-0	30/15.2	5-14	.357	2-10	.200	2-4	.500	0	5	5 2.5	3-0 5	5	1	1	14 7.0
TOTA	٩L	2-0	30/15.2	5-14	.357	2-10	.200	2-4	.500	0	5	5 2.5	3-0 5	5	1	1	14 7.0

#41 - JACOB OGNACEVIC

FR Forward | 6-7 | 220 | Undecided Sheboygan, Wisconsin | Valparaiso



OGNACEVIC NOTES

PRONOUNCED: AHG-NAH-SUH-VICH

- Set the program's Division I mark with 30 points in his Lipscomb debut behind a 17-18 night at the free throw line.
- Voted ASUN Newcomer of the Week after averaging 17.3 ppg, 5.8 rgp and shooting 54.5% over his first week as a Bison.
- Would lead in the nation in 3-point% with a 63.6 clip on 14-of-22 shooting. Leads the ASUN in 3FG%, FT made and PPG.
 He ranks in FG made and 4th in FG%.
- Has scored 20+ in six games this season, including 4 straight entering Wednesday.
- Is lights out at the charity stripe (47-52), where he ranks 7th in Division I in FT made and 32nd in FT%.
- His 60.9% clip from the field ranks 38th nationally.
- Transferred from Valpo where he was 1-of-4 Crusaiders to play in all 28 games last season, averaging 6.3 ppg and 2.0 rpg.
- The sharpshooter connected on 54.5% from the field (61-112) and 51.7% from deep (30-58) as a true freshman.
- Led the state of Wisconsin in scoring as a senior (39.4) and finished his prep career with 2,501 points 6th most in the state's history

SEASON/CAREER HIGHS

POINTS

Season: 30 vs. Kentucky Christian (11/28/21) Career: Same

REBOUNDS

Season: 10 at College of Charleston (11/12/21)

Career: Same

ASSISTS

Season: 2 vs. Kentucky Christian (11/28/21)

Career: Same

BLOCKS

Season: 3 vs. Kentucky Christian (11/28/21)

Career: Same

STEALS

Season: 1 (3x), last at Belmont (12/2/21) Career: 2 vs Judson [IL] (12/6/20)

MINUTES

Season: 33 vs. Chattanooga (12/5/21)

Career: Same

FIELD GOALS MADE

Season: 9 (3x), last vs. Chattanooga (12/5/21)

Career: Same

FIELD GOALS ATTEMPTED

Season: 15 vs. Kentucky Christian (11/28/21)

Career: Same

3-PT FIELD GOALS MADE

Season: 5 at Tennessee Tech (11/23/21) Career: 5 (2x), last at Tennessee Tech (11/23/21)

3-PT FIELD GOALS ATTEMPTED

Season: 5 at Tennessee Tech (11/23/21) Career: 6 vs. Indiana State (2/27/21)

FREE THROWS MADE

Season: 17 vs. Birmingtham-Southern (11/9/21)

Career: Same

FREE THROWS ATTEMPTED

Season: 18 vs. Birmingham-Southern (11/9/21)

Career: Same

2021-22 GAME-BY-GAME STATS

OPPONENT	DATE	GS	MIN	FG-FGA	PCT	3FG-FGA	PCT	FT-FTA	PCT	OFF	DEF	тот	PF	Α	то	BLK	STL	PTS
Birmingham-Southern	11/09/21	-	30	6-12	.500	1-2	.500	17-18	.944	6	1	7	1	1	1	0	0	30
at College of Charleston	11/12/21	-	22	1-7	.143	0-2	.000	0-0	.000	2	8	10	0	1	3	0	0	2
vs. SC State	11/13/21	-	19	6-7	.857	1-2	.500	4-4	1.000	1	2	3	0	0	4	0	0	17
vs. Loyola (MD)	11/14/21	-	26	5-7	.714	3-3	1.000	7-7	1.000	0	3	3	1_	0	0	1	1	20
at Dayton	11/17/21	-	20	2-5	.400	0-2	.000	0-0	.000	0	3	3	2	0	1	1	0	4
at Tennessee Tech	11/23/21	-	27	9-9	1.000	5-5	1.000	1-2	.500	0	1	1	3	0	0	0	0	24
Ky. Christian	11/28/21	Υ	27	9-15	.600	2-4	.500	7-8	.875	1	7	8	0	2	2	3	1	27
at Belmont	12/02/21	Υ	32	6-11	.545	2-2	1.000	6-8	.750	5	3	8	1_	0	4	1	1	20
Chattanooga	12/05/21	Υ	33	9-14	.643	0-0	.000	5-5	1.000	2	2	4	1_	1	0	1	0	23
at Miami	12/08/21																	
Tennessee State	12/12/21																	
at Florida State	12/15/21																	
Tennessee Wesleyan	12/19/21																	
at LSU	12/22/21																	
Alabama A&M	12/30/21																	
North Alabama *	01/04/22																	
at Central Arkansas *	01/08/22																	
at Jacksonville State *	01/11/22																	
Bellarmine *	01/15/22																	
at Eastern Kentucky *	01/18/22																	
Kennesaw State *	01/22/22																	
at Jacksonville *	01/27/22																	
at North Florida *	01/29/22																	
Stetson *	02/03/22																	
FGCU *	02/05/22																	
at Liberty *	02/08/22																	
Eastern Kentucky *	02/12/22																	
Jacksonville State *	02/16/22																	
at North Alabama *	02/19/22																	
at Bellarmine *	02/23/22																	
Central Arkansas *	02/26/22																	
ASUN First Round	03/01/22																	
ASUN Quarterfinals	03/03/22																	
ASUN Semifinal	03/05/22																	
ASUN Final	03/08/22																	

PRODUCTION TRACKER

	Last Season	This Season	Career
Double-Doubles	-	-	
Scored 10+ points	9	7	16
Scored 15+ points	3	7	10
Scored 20+ points	1	6	7
Double-Digit Rebounds	-	1	1
Led LIP in Scoring	-	6	6
Led LIP in Rebounding	-	3	3



<u> </u>																				
				Field G	oals	3-Poi	nt	F-Thr	ows		Rebo	unds	5						Sco	ring
SEASON	TEAM	GP-GS	MIN/AVG	FG-FGA	FG%	3FG-3FGA	3FG%	FT-FTA	FT%	OFF	DEF	TOT	AVG	PF-FO	Α	то	BLK	STL	PTS	AVG
2020-21	VALPO	28-0	365/13.0	61-112	.545	30-58	.517	23-34	.676	18	37	55	2.0	25-0	5	14	4	4	175	6.3
2021-22	Lips	9-3	236/26.3	53-87	.609	14-22	.636	47-52	.904	17	30	47	5.2	9-0	5	15	7	3	167	18.6
TOTAL F	OR Lips	9-3	236/26.3	53-87	.609	14-22	.636	47-52	.904	17	30	47	5.2	9-0	5	15	7	3	167	18.6
ТОТ	AL	37-3	601/16.2	114-199	.573	44-80	.550	70-86	.814	35	67	102	2.8	34-0	10	29	11	7	342	9.2

TEAM COMBINED STATS



2021-22 Lipscomb Men's Basketball Combined Team Statistics All games

Page 1/1 as of Dec 06, 2021

Game Records

Record	Overall	Home	Away	Neutral
ALL GAMES	5-4	2-1	1-3	2-0
CONFERENCE	0-0	0-0	0-0	0-0
NON-CONFERENCE	5-4	2-1	1-3	2-0

Score by Periods

Team	1st	2nd	ОТ	тот
Lipscomb	346	369	0	715
Opponents	347	376	0	723

Team Box Score

···	III BOX SCOLE																					
NI.	Diaman				Tota	ıl	3-Poi	nt	F-Thr	ow		Rebo	unds	5								
NO.	Player	GP-GS	MIN	AVG	FG-FGA	FG%	3FG-3FGA	3FG%	FT-FTA	FT%	OFF	DEF	TOT	AVG	PF	DQ	Α	то	BLK	STL	PTS	AVG
41	OGNACEVIC, Jacob	9-3	236:20	26.3	53-87	.609	14-22	.636	47-52	.904	17	30	47	5.2	9	0	5	15	7	3	167	18.6
23	ASADULLAH, Ahsan	6-6	159:36	26.6	43-79	.544	2-9	.222	14-23	.609	4	55	59	9.8	15	0	23	20	8	4	102	17.0
1	JONES, Greg	9-9	252:17	28.0	28-63	.444	19-49	.388	20-22	.909	3	26	29	3.2	17	1	5	3	0	4	95	10.6
14	MURR, Tommy	9-0	169:31	18.8	22-47	.468	14-28	.500	19-24	.792	1	16	17	1.9	19	0	12	11	0	8	77	8.6
13	HAZEN, Parker	9-9	235:23	26.2	25-42	.595	1-6	.167	24-34	.706	6	43	49	5.4	25	0	7	26	5	6	75	8.3
00	JOHNSON, KJ	9-9	226:27	25.2	24-52	.462	5-12	.417	20-28	.714	1	12	13	1.4	9	0	38	21	0	2	73	8.1
35	ASMAN, Grant	2-0	30:29	15.2	5-14	.357	2-10	.200	2-4	.500	0	5	5	2.5	3	0	5	5	1	1	14	7.0
2	PRUITT, Will	9-9	245:12	27.2	18-49	.367	8-23	.348	13-22	.591	4	37	41	4.6	17	0	31	17	2	4	57	6.3
5	COLEMAN, Kaleb	4-0	42:50	10.7	4-9	.444	3-8	.375	4-4	1.000	2	8	10	2.5	3	0	0	3	2	0	15	3.8
4	SHULMAN, Tanner	8-0	74:08	9.3	6-16	.375	5-13	.385	0-0	.000	2	2	4	0.5	2	0	5	4	1	0	17	2.1
11	CLARK, Quincy	9-0	113:36	12.6	6-17	.353	2-4	.500	5-10	.500	3	9	12	1.3	11	0	11	8	0	3	19	2.1
3	BENHAM, Trae	4-0	14:12	3.5	0-0	.000	0-0	.000	4-6	.667	2	4	6	1.5	0	0	0	1	0	1	4	1.0
Tea	am										9	14	23					2				
To	tal	9	1800		234-475	.493	75-184	.408	172-229	.751	54	261	315	35.0	130	1	142	136	26	36	715	79.4
Op	ponents	9	1800		261-612	.426	87-248	.351	114-160	.713	116	213	329	36.6	176	2	147	95	32	71	723	80.3

Team Statistics

	LIPS	OPF
Scoring	715	723
Points per game	79.4	80.3
Scoring margin	-0.9	-
Field goals-att	234-475	261-612
Field goal pct	.493	.426
3 point fg-att	75-184	87-248
3-point FG pct	.408	.351
3-pt FG made per game	8.3	9.7
Free throws-att	172-229	114-160
Free throw pct	.751	.713
F-Throws made per game	19.1	12.7
Rebounds	315	329
Rebounds per game	35.0	36.6
Rebounding margin	-1.6	-
Assists	142	147
Assists per game	15.8	16.3
Turnovers	136	95
Turnovers per game	15.1	10.6
Turnover margin	-4.6	-
Assist/turnover ratio	1.0	1.5
Steals	36	71
Steals per game	4.0	7.9
Blocks	26	32
Blocks per game	2.9	3.6
Winning streak	0	
Home win streak	0	-
Attendance	5770	22106
Home games-Avg/Game	3-1923	4-5527
Neutral site-Avg/Game	-	2-188

Team Results

realli Nesults				
Date	Opponent		Score	Att.
11/09/2021	Birmingham-So.	W	105-98	2161
11/12/2021	at Col. of Charleston	L	77-86	4151
11/13/2021	vs South Carolina St.	W	93-81	232
11/14/2021	vs Loyola Maryland	W	70-65	144
11/17/2021	at Dayton	w	78-59	13407
11/23/2021	at Tennessee Tech	L	77-88	692
11/28/2021	Ky. Christian	W	86-67	1528
12/02/2021	at Belmont	L	65-94	3856
12/05/2021	Chattanooga	L	64-85	2081

TEAM GAME-BY-GAME



2021-22 Lipscomb Men's Basketball Team Game-by-Game All games

Page 1/1 as of Dec 06, 2021

				Tota	I	3-Pointe	ers	Free thr	ows		Rebo	unds	,							
Opponent	Date	Score		FG-FGA	PCT	3FG-3FGA	PCT	FT-FTA	PCT	OFF	DEF	TOT	AVG	PF	Α	то	BLK	STL	PTS	AVG
Birmingham-So.	11/09/2021	105-98	W	33-73	.452	8-24	.333	31-37	.838	14	26	40	40.0	19	13	8	3	10	105	105.0
at Col. of Charleston	11/12/2021	77-86	L	25-56	.446	10-24	.417	17-25	.680	4	35	39	39.5	20	15	19	3	1	77	91.0
vs South Carolina St.	11/13/2021	93-81	W	32-54	.593	7-16	.438	22-24	.917	7	30	37	38.7	12	23	14	2	3	93	91.7
vs Loyola Maryland	11/14/2021	70-65	W	20-41	.488	8-16	.500	22-33	.667	2	36	38	38.5	17	11	19	1	4	70	86.3
at Dayton	11/17/2021	78-59	W	29-49	.592	10-18	.556	10-13	.769	2	26	28	36.4	16	19	12	4	7	78	84.6
at Tennessee Tech	11/23/2021	77-88	L	29-45	.644	10-15	.667	9-16	.563	4	24	28	35.0	17	22	22	0	2	77	83.3
Ky. Christian	11/28/2021	86-67	W	27-59	.458	13-35	.371	19-26	.731	8	38	46	36.6	11	19	14	5	4	86	83.7
at Belmont	12/02/2021	65-94	L	20-49	.408	5-19	.263	20-26	.769	7	26	33	36.1	7	10	18	3	4	65	81.4
Chattanooga	12/05/2021	64-85	L	19-49	.388	4-17	.235	22-29	.759	6	20	26	35.0	11	10	10	5	1	64	79.4
Total		715		234-475	.493	75-184	.408	172-229	.751	54	261	315	35.0	130	142	136	26	36	715	79.4
Opponents		723		261-612	.426	87-248	.351	114-160	.713	116	213	329	36.6	176	147	95	32	71	723	80.3

Lipscomb Averages

Games Played	Points/ game	FG Pct	3FG Pct	FT Pct	Rebounds/ game	Assists/ game	Turnovers/ game	Assist/Turnover ratio	Steals/ game	Blocks/ game
9	79.4	49.3	40.8	75.1	35.0	15.8	15.1	1.0	4.0	2.9

POINTS-REBOUNDS-ASSISTS



2021-22 Lipscomb Men's Basketball Points-rebounds-assists All games

Page 1/1 as of Dec 06, 2021

O	Date	Score		00	1	2	3	4	5	11	13	14	23	35
Opponent	Date	Score		JOHNSON,KJ	JONES,GREG	PRUITT,WIL	BENHAM,TRA	SHULMAN, TA	COLEMAN,KA	CLARK,QUIN	HAZEN, PARK	MURR, TOMMY	ASADULLAH,	ASMAN,GRAN
Birmingham-So.	11/09/2021	105-98	W	15-1-4	7-4-0	9-3-5	0-2-0	2-0-1	DNP	8-1-1	6-5-0	11-2-0	17-12-1	DNP
at Col. of Charleston	11/12/2021	77-86	L	10-0-7	6-4-0	14-5-3	DNP	DNP	DNP	0-0-0	8-5-0	22-1-1	15-10-3	DNP
vs South Carolina St.	11/13/2021	93-81	W	9-0-9	16-4-1	7-6-3	4-3-0	0-0-0	DNP	3-1-2	8-6-0	5-1-1	24-10-7	DNP
vs Loyola Maryland	11/14/2021	70-65	W	10-2-2	12-2-0	4-10-5	0-1-0	0-1-0	DNP	1-1-1	6-5-0	4-2-1	13-9-2	DNP
at Dayton	11/17/2021	78-59	W	8-1-5	15-3-1	3-3-8	0-0-0	0-0-0	0-0-0	0-0-0	8-5-0	19-2-2	21-8-3	DNP
at Tennessee Tech	11/23/2021	77-88	L	6-2-4	10-3-1	4-2-3	DNP	9-0-0	DNP	2-1-2	10-4-2	0-2-3	12-10-7	DNP
Ky. Christian	11/28/2021	86-67	W	4-2-2	17-5-1	0-8-3	DNP	3-3-3	13-7-0	5-3-4	12-5-2	5-4-2	DNP	DNP
at Belmont	12/02/2021	65-94	L	3-4-2	0-1-0	7-2-0	DNP	3-0-1	0-2-0	0-5-1	15-6-2	8-1-1	DNP	9-4-3
Chattanooga	12/05/2021	64-85	L	8-1-3	12-3-1	9-2-1	DNP	0-0-0	2-1-0	0-0-0	2-8-1	3-2-1	DNP	5-1-2

Opponent	Date	Score		41
Орроненс	Date	Score		OGNACEVIC,
Birmingham-So.	11/09/2021	105-98	W	30-7-1
at Col. of Charleston	11/12/2021	77-86	L	2-10-1
vs South Carolina St.	11/13/2021	93-81	W	17-3-0
vs Loyola Maryland	11/14/2021	70-65	W	20-3-0
at Dayton	11/17/2021	78-59	W	4-3-0
at Tennessee Tech	11/23/2021	77-88	L	24-1-0
Ky. Christian	11/28/2021	86-67	W	27-8-2
at Belmont	12/02/2021	65-94	L	20-8-0
Chattanooga	12/05/2021	64-85	L	23-4-1

OPPONENTS GAME-BY-GAME

				Tota	I	3-Point	ers	Free thi	ows		Rebo	unds	}							
Opponent	Date	Score		FG-FGA	PCT	3FG-3FGA	PCT	FT-FTA	PCT	OFF	DEF	TOT	AVG	PF	Α	то	BLK	STL	PTS	AVG
Birmingham-So.	11/09/2021	105-98	W	36-73	.493	7-27	.259	19-28	.679	16	28	44	44.0	27	9	16	2	2	98	98.0
at Col. of Charleston	11/12/2021	77-86	L	29-79	.367	10-32	.313	18-24	.750	18	31	49	46.5	21	18	10	5	9	86	92.0
vs South Carolina St.	11/13/2021	93-81	W	29-69	.420	9-24	.375	14-18	.778	13	17	30	41.0	19	15	10	3	7	81	88.3
vs Loyola Maryland	11/14/2021	70-65	W	21-63	.333	9-29	.310	14-23	.609	10	26	36	39.8	23	16	9	2	10	65	82.5
at Dayton	11/17/2021	78-59	W	20-52	.385	6-21	.286	13-17	.765	8	19	27	37.2	11	9	13	5	5	59	77.8
at Tennessee Tech	11/23/2021	77-88	L	31-64	.484	10-21	.476	16-24	.667	15	14	29	35.8	16	25	10	3	10	88	79.5
Ky. Christian	11/28/2021	86-67	W	27-68	.397	7-28	.250	6-8	.750	5	27	32	35.3	21	16	11	2	9	67	77.7
at Belmont	12/02/2021	65-94	L	36-74	.486	17-41	.415	5-6	.833	12	24	36	35.4	19	25	7	5	10	94	79.8
Chattanooga	12/05/2021	64-85	L	32-70	.457	12-25	.480	9-12	.750	19	27	46	36.6	19	14	9	5	9	85	80.3
Total		723		261-612	.426	87-248	.351	114-160	.713	116	213	329	36.6	176	147	95	32	71	723	80.3
Lipscomb		715		234-475	.493	75-184	.408	172-229	.751	54	261	315	35.0	130	142	136	26	36	715	79.4

Opponents Averages

Games Played	Points/ game	FG Pct	3FG Pct	FT Pct	Rebounds/ game	Assists/ game	Turnovers/ game	Assist/Turnover ratio	Steals/ game	Blocks/ game
9	80.3	42.6	35.1	71.3	36.6	16.3	10.6	1.5	7.9	3.6

BOX SCORES



Official Basketball Box Score - Final Birmingham-So. at Lipscomb 11/09/21 / Alen Arena, Nashvile 2021-22 Men's Basketball



Official Basketball Box Score - Final Lipscomb at Col. of Charleston 11/12/21 TD Arena, Charleston, S.C. Lipscomb at Col. of Charleston

Officials: Jeremy Mosier, Keith Fogleman, William Humes

		FG	3P	FT	Re	bou	nds тот	Fo	uls	TO	40	Τ0	7	Blo	cks	Г
	Min	M-A	M-A	M-A	OR	DR	TOT	PF	FD	IP	AS	10	31	BS	ВА	l
F	19:54	4-7	0-1	2-3	2	4	6	4	3	10	0	1	0	0	0	Г
F	25:45	10-15	0-0	8-11	6	8	14	2	6	28	1	3	0	2	2	l
G	16:45	1-3	0-1	0-0	1	3	4	2	0	2	0	1	0	0	0	
G	26:19	6-12	2-5	2-4	1	0	1	1	1	16	2	2	0	0	0	ı
_	00.07	0.7	4 5	0.0	4	0	9	4		-	4	0	2	0	0	П

NO.	Name	Min	M-A	M-A	M-A	OR	DR	тот	PF	FD		_	-		BS	BA		ŀ
13	Jay Gillispie F	19:54	4-7	0-1	2-3	2	4	6	4	3	10	0	1	0	0	0	7	
15	Christian Stewart F	25:45	10-15	0-0	8-11	6	8	14	2	6	28	1	3	0	2	2	16	
1	Paul Fitzgerald G	16:45	1-3	0-1	0-0	1	3	4	2	0	2	0	1	0	0	0	-2	
5	Cameron Glover G	26:19	6-12	2-5	2-4	1	0	1	1	1	16	2	2	0	0	0	12	ı
24	Evan Sigler G	22:27	2-7	1-5	0-0	1	2	3	1	0	5	1	0	2	0	0	4	ı
4	Denman Kane	07:59	0-1	0-1	0-0	0	0	0	1	0	0	0	0	0	0	0	-10	
10	Brandan Garrido	09:45	0-2	0-0	1-2	1	1	2	2	1	1	1	5	0	0	1	-13	
14	Troy Stephens	07:09	0-3	0-2	0-0	0	2	2	1	0	0	0	0	0	0	0	-11	
23	Luke Touliatos	16:10	4-10	2-6	0-0	1	2	3	2	0	10	1	1	0	0	0	-8	
32	Josh Childers	09:05	2-2	0-0	2-2	0	1	1	5	1	6	1	0	0	0	0	-9	
11	Martise Jackson	16:06	2-3	1-2	2-2	1	1	2	3	1	7	1	2	0	0	0	6	
3	Ju'Quan Williams	09:34	3-5	1-3	2-3	1	0	1	1	1	9	1	1	0	0	0	-1	
12	Colin Glover	03:56	1-2	0-1	0-0	0	0	0	1	1	2	0	0	0	0	0	-6	
40	Sam Spence	03:56	0-0	0-0	0-0	0	2	2	1	2	0	0	0	0	0	0	-6	
50	Brody Davis	05:10	1-1	0-0	0-1	0	0	0	0	1	2	0	0	0	0	0	-14	
Tear	n					1	2	3			0		0					
Tota	ls		36-73	7-27	19-28	16	28	44	27	18	98	9	16	2	2	3	-7	
_						_			_		_	_						

7	Shootii	ng By Pe	riod
1	1st FG%	19-37	51.4%
1	3PT%	4-14	28.6%
6	FT%	8-10	80%
1	2 nd FG%	17-36	47.2%
	3PT%	3-13	23.1%
	FT%	11-18	61.1%
)	GM FG%	36-73	49.3%
3	3PT%	7-27	25.9%
1	FT%	19-28	67.9%
	Dead	Ball Rebo	unds: 4, 1

Lipso	omb - 77	R	ecord: 1	-1													
			FG	3P	FT	Re	bοι	ınds	Fo	uls	ΤP	40	то	СТ	Blo	cks	+/-
NO.	Name	Min	M-A	M-A	M-A	OR	DR	TOT	PF	FD	IP	AS	10	31	BS	BA	+/-
13	Parker Hazen	F 26:44	2-5	0-1	4-6	1	4	5	4	4	8	0	3	0	0	0	-9
23	Ahsan Asadullah	C 31:01	7-14	0-2	1-3	0	10	10	1	4	15	3	6	0	1	2	-5
00	KJ Johnson	G 21:47	3-7	0-1	4-5	0	0	0	1	3	10	7	0	0	0	1	-6
1	Greg Jones	G 25:07	1-3	1-3	3-3	0	4	4	5	4	6	0	0	0	0	0	-1
2	Will Pruitt	G 30:43	5-8	3-6	1-2	0	5	5	3	2	14	3	3	1	2	0	-2
41	Jacob Ognacevic	22:18	1-7	0-2	0-0	2	8	10	0	1	2	1	3	0	0	2	-2
14	Tommy Murr	30:04	6-11	6-9	4-6	0	1	1	4	3	22	1	2	0	0	0	-7
11	Quincy Clark	12:16	0-1	0-0	0-0	0	0	0	2	0	0	0	1	0	0	0	-13
Tear	n					1	3	4			0		1				
Tota	ils		25-56	10-24	17-25	4	35	39	20	21	77	15	19	1	3	5	-9
												Te	chn	ical	Fou	ls::N	ONE

1st FG%		
	13-28	46.4%
3PT%	5-12	41.7%
FT%	10-13	76.9%
2 nd FG%	12-28	42.9%
3PT%	5-12	41.7%
FT%	7-12	58.3%
GM FG%	25-56	44.6%
3PT%	10-24	41.7%
FT%	17-25	68.0%
Dead	Ball Rebo	unds: 4,

	Te	echn	ical	Fouls::N	ONE

omb - 105		Re	cord: 1-	0													
			FG	3P	FT	Re	bου	ınds	Fo	uls	TD	40	τ0	СТ	Blo	cks	
Name		Min	M-A	M-A	M-A	OR	DR	TOT	PF	FD	IP	AS	10	31	BS	BA	+/-
Parker Hazen	F	17:59	2-2	1-1	1-2	2	3	5	4	1	6	0	1	1	0	0	5
Ahsan Asadullah	C	27:25	8-20	1-3	0-0	1	11	12	4	0	17	1	0	3	3	0	7
KJ Johnson	G	28:01	6-11	2-4	1-3	0	1	1	1	3	15	4	1	1	0	0	-2
Greg Jones	G	25:15	3-8	1-6	0-0	1	3	4	2	0	7	0	0	1	0	0	4
Will Pruitt	G	24:18	2-7	0-3	5-6	0	3	3	2	3	9	5	1	2	0	1	-8
Jacob Ognacevic		29:49	6-12	1-2	17-18	6	1	7	1	14	30	1	1	0	0	0	6
Tommy Murr		18:58	3-6	1-2	4-4	1	1	2	1	3	11	0	3	2	0	1	3
Quincy Clark		15:50	2-4	1-1	3-4	0	1	1	4	3	8	1	1	0	0	0	10
Tanner Shulman		10:27	1-3	0-2	0-0	0	0	0	0	0	2	1	0	0	0	0	6
Trae Benham		01:58	0-0	0-0	0-0	1	1	2	0	0	0	0	0	0	0	0	4
m						2	1	3			0		0				
ıls			33-73	8-24	31-37	14	26	40	19	27	105	13	8	10	3	2	7
	Name Parker Hazen Ahsan Asadullah KJ Johnson Greg Jones Will Pruitt Jacob Ognacevic Tommy Murr Quincy Clark Tanner Shulman Trae Benham	Name Parker Hazen F Ahsan Asadullah C KJ Johnson G Greg Jones G Will Pruitt G Jacob Ognacevic Tommy Murr Quincy Clark Tanner Shulman Trae Benham	Name Min Parker Hazen F 17:59 Ahsan Asadullah C 27:25 KJ Johnson G 28:01 Greg Jones G 25:15 Will Pruit G 24:18 Jacob Ognacevic 29:49 Tommy Murr 18:58 Quincy Clark 15:59 Tarner Shulman 10:27 Trae Benham 01:58	Name	Name	Mane Min M- M- M- M- M- M- M- M-	Name Min Min Max Max </td <td> Mane</td> <td> Name</td> <td>Name MIII FG 3P FT Rebounds FI US FI AS TO ST Blass Parker Hazen F 17:59 2-2 1-1 1-2 2 a 3-1 1-1 2 a 2 b 4 m 1 6 0 1 1 0 1 1 0 17 1 0 3 3 3 0 1 1 0 17 1 0 3 3 3 0 1 1 0 1 1 0 1 1 0 1 1 0 1 1 0 1 1 0 3 3 2 0 7 0 0 1 1 0 0 1 1 0 0 1 1 0 0 1 1 0 0 1 1 0 0 0 0 0 0 0 0 0 0</td> <td> Name</td>	Mane	Name	Name MIII FG 3P FT Rebounds FI US FI AS TO ST Blass Parker Hazen F 17:59 2-2 1-1 1-2 2 a 3-1 1-1 2 a 2 b 4 m 1 6 0 1 1 0 1 1 0 17 1 0 3 3 3 0 1 1 0 17 1 0 3 3 3 0 1 1 0 1 1 0 1 1 0 1 1 0 1 1 0 1 1 0 3 3 2 0 7 0 0 1 1 0 0 1 1 0 0 1 1 0 0 1 1 0 0 1 1 0 0 0 0 0 0 0 0 0 0	Name						

Shootii	ng By Pe	riod
1st FG%	16-34	47.1%
3PT%	3-11	27.3%
FT%	15-18	83.3%
2 nd FG%	17-39	43.6%
3PT%	5-13	38.5%
FT%	16-19	84.2%
GM FG%	33-73	45.2%
3PT%	8-24	33.3%
FT%	31-37	83.8%

			FG	3P	FT	Re	bou	ınds	Fo	uls	тр	AS	то	ст	Blo	cks	+/-
NO.	Name	Min	M-A	M-A	M-A	OR	DR	тот	PF	FD	,P	MO	.0	31	BS	ВА	+/-
12	John Meeks I	29:59	6-19	2-7	2-4	0	3	3	2	4	16	4	3	3	0	0	-5
34	Charles Lampten I	19:34	1-1	0-0	2-4	2	4	6	4	3	4	1	0	1	2	0	-4
35	Babacar Faye I	17:12	2-3	0-0	2-2	1	2	3	3	4	6	0	0	1	0	0	-6
2	Reyne Smith C	18:39	1-5	1-5	3-4	2	2	4	1	2	6	1	1	0	0	0	14
11	Dimitrius Underwood C	23:47	4-10	0-0	5-6	4	2	6	1	3	13	5	3	1	0	1	3
0	Fah'Mir Ali	16:13	2-10	0-3	0-0	2	2	4	1	0	4	6	0	1	0	1	6
3	Dalton Bolon	25:42	5-12	3-9	2-2	1	3	4	1	2	15	0	0	1	0	0	23
25	Ben Burnham	10:19	2-4	1-2	0-0	0	1	1	1	1	5	0	0	0	1	0	6
33	Osinachi Smart	15:39	2-3	0-0	0-0	1	10	11	5	0	4	0	1	0	2	0	18
4	Raekwon Horton	04:15	0-2	0-2	0-0	0	2	2	0	0	0	1	1	0	0	0	-7
5	Brenden Tucker	18:41	4-10	3-4	2-2	1	0	1	2	1	13	0	1	1	0	1	-3
Tea	m					4	0	4			0		0				
Tota	nis		29-79	10-32	18-24	18	31	49	21	20	86	18	10	9	5	3	9
												Te	chni	cal I	Foul	s::N	ONE
	LID		_														

Shooti	ng By Pe	eriod									
1st FG%	17-39	43.6%									
3PT%	7-17	41.2%									
FT%	5-5	100%									
2 nd FG%	12-40	30.0%									
3PT%	3-15	20.0%									
FT%	13-19	68.4%									
GM FG%	29-79	36.7%									
3PT%	10-32	31.3%									
FT%	18-24	75.0%									
Dead Ball Rebounds: 2, 0											

	BSC	LIP
Biggest lead	9 (2 nd 13:33)	12 (2 nd 3:45)
Best Scoring Run	13(2 nd 14:08)	16(2 nd 10:19)
Lead Changes	2	2
Times Tied		5
Time with Lead	04:23	32:05

Points from	BSC	LIP	Perio
Turnovers	10	27	
Paint	50	48	BSC
Second Chance	22	20	BSC
Fast Breaks	14	36	LIP
Bench	37	51	LIP

Technical Fours:Clark 2.11											
Perio	Period by Period Scoring										
	1st	2nd	TOT								
BSC	50	48	98								
LIP	50	55	105								

	LIP	COC	Points from	LIP	COC	Per
Biggest lead	7 (1 st 4:16)	19 (2 nd 10:29)	Turnovers	6	22	Per
Best Scoring Run	10(2 nd 4:42)	11(2 nd 10:29)	Paint	26	32	H.,
Lead Changes		5	Second Chance	0	11	LI
Times Tied		10	Fast Breaks	11	20	CC
Time with Lead	08:34	25:07	Bench	24	41	-

Period	Period by Period Scoring										
	1st	2nd	TOT								
LIP	41	36	77								
coc	46	40	86								

LIVESTATS



Official Basketball Box Score - Final **South Carolina St. at Lipscomb** 11/13/21 TD Arena, Charleston, S.C. SC State vs. Lipscomb



<u>a Livestats</u>

Official Basketball Box Score - Final **Loyola (Md.) at Lipscomb** 11/14/21 TD Arena, Charleston, SC Loyola (Md.) vs. Lipscomb

									Offi	cials: B	en Stirt, I	Kurt Tackett, Jason (
th Carolina St 81	Re	cord: 0-	4									
		FG	3P	FT	Rebounds	Fouls TE	AS TO	ST	Blocks	±/-	S	Shooting By Peri

South	n Carolina St 81		Re	cord: 0-	4														
				FG	3P	FT	Re	bοι	ınds	Fo	uls	TP	۸.	то	ст	Blo	cks	+/-	łſ
NO.	Name		Min	M-A	M-A	M-A	OR	DR	TOT	PF	FD	115	AS	10	31	BS	BA	+/-	H
2	Jemal Davis	F	22:39	3-8	1-2	2-2	1	1	2	4	2	9	1	3	2	3	1	-11	Н
5	Deaquan Williams	F	26:13	2-3	0-0	2-3	4	2	6	2	3	6	1	2	0	0	0	-20	Н
1	Cameron Jones	G	32:31	8-18	1-3	6-9	0	1	1	0	4	23	3	2	2	0	0	-15	Н
12	Omar Croskey	G	25:07	3-8	1-5	0-0	0	3	3	2	0	7	3	2	0	0	0	-10	Н
20	Antonio "TJ" Madlock	G	33:15	1-6	0-2	2-2	1	5	6	2	2	4	6	1	1	0	0	3	Н
4	Latavian Lawrence		07:23	3-5	0-2	2-2	0	1	1	4	1	8	0	0	0	0	0	5	П
14	Edward Oliver-Hampton		23:07	5-8	2-2	0-0	5	2	7	4	0	12	0	0	1	0	0	-2	Н
11	Rakeim Gary		29:45	4-13	4-8	0-0	0	1	1	1	0	12	1	0	1	0	1	-10	Н
Tear	n		•	•			2	1	3			0		0					ľ
Tota	ls			29-69	9-24	14-18	13	17	30	19	12	81	15	10	7	3	2	-12	
													Te	echn	ical	Fou	ls::N	ONE	

Shooti	ng By Pe	riod
1st FG%	19-35	54.3%
3PT%	5-12	41.7%
FT%	5-7	71.4%
2 nd FG%	10-34	29.4%
3PT%	4-12	33.3%
FT%	9-11	81.8%
GM FG%	29-69	42.0%
3PT%	9-24	37.5%
FT%	14-18	77.8%

VC2/2				
oyola (Md.) - 65	Re	cord: 1-	3	
		FG	3P	F

Loyol	a (Md.) - 65	Re	cord: 1-	3																	
			FG	3P	FT	Re	Rebounds F		Fo	ouls		TP AS	то.	СТ	Blocks		+/-	Shooting By Period			
NO.	Name	Min	M-A	M-A	M-A	OR	DR	тот	PF	FD	IP	AS	10	31	BS	BA	+/-	1 st	FG%	7-26	26.9%
10	Golden Dike F	13:49	0-0	0-0	0-4	2	2	4	1	2	0	2	1	0	0	0	-8		3PT%	3-11	27.3%
11	Milos Ilic F	14:12	2-7	1-5	0-0	0	2	2	3	0	5	1	1	0	0	0	-13		FT%	4-10	40%
2	Jaylin Andrews G	35:27	3-17	0-5	3-6	2	5	7	4	3	9	2	0	4	0	0	-6	2 ^{ne}	FG%	14-37	37.8%
12	Cam Spencer G	35:30	7-16	4-8	5-6	1	3	4	2	3	23	4	1	3	0	0	-1		3PT%	6-18	33.3%
25	Kenneth Jones G	32:48	3-8	2-4	0-0	0	1	1	3	1	8	4	2	1	1	0	0		FT%	10-13	76.9%
1	Veljko Ilic	16:50	0-2	0-0	2-2	1	6	7	4	1	2	0	2	1	0	1	5	GN	IFG%	21-63	33.3%
3	Wade Jackson	24:12	3-6	2-5	0-0	1	1	2	2	3	8	3	0	0	0	0	-1		3PT%	9-29	31.0%
4	Alonso Faure	14:07	2-5	0-1	2-2	2	2	4	2	2	6	0	1	1	1	0	-1		FT%	14-23	60.9%
23	Dave Brown	13:05	1-2	0-1	2-3	0	2	2	2	2	4	0	1	0	0	0	0		Dead I	Ball Rebo	unds: 4, 0
Tear	n					1	2	3			0		0								
Tota	ls		21-63	9-29	14-23	10	26	36	23	17	65	16	9	10	2	1	-5				
	Technical Fouls::NONE																				

Lipsc	omb - 93
NO.	Name
13	Parker Haze
23	Ahsan Asad
00	KJ Johnson
1	Grea Jones

Lipsc	omb - 93		Re	cord: 2-	1													
				FG	3P	FT	Re	bοι	nds	Fo	uls	TP	۸c	то	ет	Blo	cks	+/-
NO.	Name		Min	M-A	M-A	M-A	OR	DR	TOT	PF	FD	11	AS	10	31	BS	BA	+/-
13	Parker Hazen	F	29:02	3-3	0-0	2-2	0	6	6	2	3	8	0	2	1	0	0	9
23	Ahsan Asadullah	C	25:52	9-16	0-1	6-6	2	8	10	2	4	24	7	3	0	1	1	20
00	KJ Johnson	G	28:28	3-5	0-0	3-3	0	0	0	1	2	9	9	3	0	0	0	9
1	Greg Jones	G	29:41	6-10	4-6	0-0	0	4	4	2	1	16	1	0	0	0	2	14
2	Will Pruitt	G	27:19	3-6	1-2	0-0	1	5	6	2	0	7	3	0	1	0	0	23
41	Jacob Ognacevic		19:05	6-7	1-2	4-4	1	2	3	0	3	17	0	4	0	0	0	-4
14	Tommy Murr		16:02	1-4	1-4	2-2	0	1	1	2	2	5	1	1	0	0	0	-7
11	Quincy Clark		10:30	1-2	0-0	1-2	1	0	1	0	1	3	2	0	0	0	0	-4
4	Tanner Shulman		07:04	0-1	0-1	0-0	0	0	0	1	0	0	0	1	0	1	0	-2
3	Trae Benham		06:57	0-0	0-0	4-5	1	2	3	0	3	4	0	0	1	0	0	2
Tear	n						1	2	3			0		0				
Tota	ls			32-54	7-16	22-24	7	30	37	12	19	93	23	14	3	2	3	12
										_			-					- NIF

Shooti	ng By Pe	riod
1 st FG%	17-28	60.7%
3PT%	4-9	44.4%
FT%	11-13	84.6%
2 nd FG%	15-26	57.7%
3PT%	3-7	42.9%
FT%	11-11	100%
GM FG%	32-54	59.3%
3PT%	7-16	43.8%
FT%	22-24	91.7%
Dead	Ball Rebo	unds: 0, 0

,	ollib - 70	. 110	coru. 3														
			FG	3P	FT	Re	bou	nds	Fo	uls	TD	۸S	то	ςт	Blo	cks	+/-
).	Name	Min	M-A	M-A	M-A	OR	DR	TOT	PF	FD		70		٥.	BS	BA	T/-
3	Parker Hazen F	28:06	1-1	0-0	4-4	0	5	5	3	3	6	0	5	2	0	0	5
3	Ahsan Asadullah (19:33	5-8	0-0	3-6	1	8	9	3	3	13	2	2	0	0	1	-14
)	KJ Johnson C	28:15	4-6	2-3	0-0	0	2	2	2	1	10	2	6	0	0	0	-5
	Grea Jones C	31:46	4-10	3-7	1-3	0	2	2	2	3	12	0	0	1	0	0	13

																+/-
Name	Min	M-A	M-A	M-A	OR	DR	TOT	PF	FD	IP	AS	10	31	BS	BA	+/-
Parker Hazen F	28:06	1-1	0-0	4-4	0	5	5	3	3	6	0	5	2	0	0	5
Ahsan Asadullah C	19:33	5-8	0-0	3-6	1	8	9	3	3	13	2	2	0	0	1	-14
KJ Johnson G	28:15	4-6	2-3	0-0	0	2	2	2	1	10	2	6	0	0	0	-5
Greg Jones G	31:46	4-10	3-7	1-3	0	2	2	2	3	12	0	0	1	0	0	13
Will Pruitt G	29:18	0-3	0-1	4-8	0	10	10	3	4	4	5	3	0	0	0	9
Jacob Ognacevic	25:58	5-7	3-3	7-7	0	3	3	1	5	20	0	0	1	1	0	16
Tommy Murr	19:09	1-2	0-1	2-2	0	2	2	2	2	4	1	1	0	0	0	8
Tanner Shulman	06:23	0-2	0-1	0-0	1	0	1	0	0	0	0	1	0	0	0	3
Quincy Clark	07:16	0-2	0-0	1-2	0	1	1	1	1	1	1	0	0	0	1	-3
Trae Benham	04:16	0-0	0-0	0-1	0	1	1	0	1	0	0	1	0	0	0	-7
n					0	2	2			0		0				
ils		20-41	8-16	22-33	2	36	38	17	23	70	11	19	4	1	2	5
	Ahsan Asadullah KJ Johnson G Greg Jones G Will Pruitt G Jacob Ognacevic Tommy Murr Tanner Shulman Quincy Clark	Parker Hazen F 28:06 Ahsan Asadullah C 19:33 KJ Johnson G 28:15 Greg Jones G 31:46 Will Pruit G 29:18 Jacob Ognacevic 25:58 70mm Mur Tanner Shulman 06:23 06:23 Quincy Clark 07:16 77:16 Trae Benham 04:16 04:16	Name Min Max Parker Hazen F 28:06 1.1 Arlsan Asadullah C 19:33 5-8 KJ Johnson G 28:15 4-6 Greg Jones G 31:46 4-10 Will Pruit G 29:18 0-3 Jacob Ognaeevic 25:56 5-7 Tommy Murr 19:09 12-2 Tanner Shulman 06:23 0-2 Quincy Clark 07:16 0-2 Trae Benham 04:10 0-0	Name Min MsA MeA Parker Hazen F 2806 1-1 0-0 Ahsan Asadullah C 1933 5-8 0-0 KJ Johnson G 2815 4-6 2-3 Greg Jones G 318 4-10 3-7 Will Pruit G 2918 5-7 3-3 Tommy Murr 1909 1-2 0-1 Tanner Shulman 0623 0-2 0-1 Quincy Clark 0716 0-2 0-0 Trae Benham 0416 0-0 0-0	Name Min text Ms. Ms. Parker Hazen F 28.06 1.1 0.0 4.4 Alrsan Asadullah C 19.33 5.8 0.0 3.6 KJ Johnson G 28.15 4.10 2.7 1.3 KIJ Johnson G 311.46 4.10 3.7 1.3 Will Pruit G 29.18 0.3 0.1 4.8 Jacob Ognacevic 25.58 5.7 3.8 4.7 Tommy Murr 19.09 1.2 0.1 2.2 Tanner Shulman 06.23 0.2 0.1 2.2 Quincy Clark 07.16 0.2 0.0 1.2 Trae Benham 04.16 0.0 0.0 1.0	Name Min MsA Lea Lea Parker Hazen F 28:08 1-1 0.0 4-4 10 Al'ssan Asadullah C 19:33 5-8 0.0 3-6 1 KJ Johnson G 28:15 4-6 2-3 0.0 1 3-3 1 1-3 10 1-3 10 1-8 1-8 1-8 1-8 1-7 10 10 1-8 1-7 10 1 1-8 1-7 10 1-7 10 1 1-8 1-7 10 1-7 10 1-8 1-8 1-8 1-7 10 1 2 1-7 10 1 2 1 2 1 2 1 2 1 2 1 2 1 2 1 2 1 2 1 2 1 2 1 2 1 2 1 2 1 2 1 2 1 2	Name Min Ms Us Ms 0 R DR OR DR Parker Hazen F 2806 1-1 0-0 4-4 0 5 Arisan Asadullah C 1933 5-8 0-0 36 1 0 2 KJ Johnson G 2815 4-6 2-3 0-0 0 2 2 Greg Jones G 316 4-10 3-7 1-3 0 0 2 Will Pruit G 2918 0-3 0-1 4-8 0 10 Jacob Ognaevic 558 5-7 3-7 0 2 2 7 0 2 2 0 2 0 0 2 0 0 2 0 0 2 0 0 2 0 0 0 0 0 0 0 0 0 0 0 0 0 0 0 0 0 0 0	Name Min Ms Va Ms 0 R or ToT Parker Hazen F 28.06 1.1 0.0 4.4 0 5 5 Arksan Asadullah C 19.33 5.8 0.0 36 1 8 9 KJ Johnson G 28.15 4-6 2.3 0.0 0 2 2 Greg Jones G 31.66 4-10 3 1.3 0 0 2 2 Will Pruit G 29.18 0.3 0.1 4.48 0 10 10 10 Tommy Murr 19.09 1.2 0.1 2.2 2 2 2 Tanner Shulman 06.23 0.2 0.1 0.2 0 1 1 1 Quincy Clark 07.16 0.2 0.0 1.2 0 1 1 1 Trane Shulman 04.10 0.0 0.0 1.0 1 1 1	Name Min Ms. Ms. Ms. 0 R 107 PF Per Parker Hazen F 28.06 1.1 0.0 4.4 0 8 0 R 107 PF Per Parker Hazen F 28.06 1.0 0.0 4.6 0 8 5 5 5 8 9 3 8 9 3 3 6 9 0 0 0 6 1 8 8 9 3 3 8 9 3 3 6 0 0 0 0 1 2 2 2 2 2 2 2 2 2 1 0 0 0 0 0	Name	Name	Name	Name	Name	Name	Parker Hazen F 28:06 1.1 0.0 4.4 0 5 5 3 3 6 0 5 2 0 0 Ahsan Asadullah C 19:33 5-8 0-0 3-6 1 8 9 3 13 12 2 0 0 0 2 2 2 1 1 0 0 0 2 2 2 1 1 0 0 0 2 2 2 1 1 0 0 0 2 2 2 1 1 0 0 0 0 2 2 2 1 1 0

1	eriod	ng By	hooti	
3.2%	46.	12-2	G%	st
3.3%	58.	7-12	PT%	
7.5%	87.	7-8	T%	
3.3%	53.	8-1	G%	nd
5.0%	25.0	1-4	РТ%	
60%	6	15-2	T%	
3.8%	48.	20-4	G%	M
0.0%	50.	8-16	PT%	
3.7%	66.	22-3	T%	
			T% Dead	

93	23	14	3	2	3	1
	т.			FI	N 14	\sim

	SCS	LIP
Biggest lead	6 (1 st 17:52)	17 (2 nd 2:01)
Best Scoring Run	9(1 st 0:50)	10(2 nd 4:23)
Lead Changes		5
Times Tied		6
Time with Lead	09:15	27:38

oints from	SCS	LIP	Period	by Pe	eriod S	coring
urnovers	13	8		1st	2nd	TOT
aint	32	44	scs	48	33	81
econd Chance	20	12	SUS	48	33	81
ast Breaks	13	3	LIP	49	44	93
ench	32	29	LIP	49	44	93

	LOY	LIP							
Disease land			Points from	LOY	LIP	Period	by Pe	eriod S	coring
Biggest lead	4 (1* 17:27)	22 (2 nd 12:09)	Turnovers	25	6		1st	2nd	TOT
Best Scoring Run	11(2 nd 2:40)	11(1 st 12:10)	Paint	20	24	104			05
Lead Changes		2	Second Chance	8	2	LOY	21	44	65
Times Tied		2	Fast Breaks	21	7	LIP	38	32	70
Time with Lead	01:36	37:11	Bench	20	25	LIP	30	32	70

BOX SCORES



Totals

29-49 10-18 10-13 2 26 28 16 11 78 19 12 7 4 5 19



NO. Name
12 Amadou Sylla
14 Mamoudou Diarra
1 Diante Wood
3 Keishawn Davidson
4 Jr. Clay
2 Daniel Ramsey
13 Kenny White Jr.
50 John Pettway
33 Shandon Goldman
11 Dane Quest
Team
Totals

Officials: Kevin Mathis, Rusty Phillips, Bret Smith

Lipso	omb - 78		Re	cord: 4-	1													
				FG	3P	FT	Re	bοι	ınds	Fo	uls	TP	AS	τ0	СТ	Blo	cks	+/-
NO.	Name		Min	M-A	M-A	M-A	OR	DR	TOT	PF	FD	IP	AS	10	31	BS	BA	+/-
13	Parker Hazen	F	30:01	3-7	0-1	2-4	0	5	5	2	2	8	0	2	1	0	2	25
23	Ahsan Asadullah	C	28:44	9-13	1-2	2-3	0	8	8	2	2	21	3	2	1	3	1	15
0	KJ Johnson	G	23:58	3-4	0-0	2-2	0	1	1	1	2	8	5	4	1	0	1	14
1	Greg Jones	G	35:26	4-7	3-6	4-4	0	3	3	2	3	15	1	2	2	0	0	28
2	Will Pruitt	G	30:09	1-3	1-1	0-0	1	2	3	3	0	3	8	0	0	0	0	18
41	Jacob Ognacevic		20:14	2-5	0-2	0-0	0	3	3	2	1	4	0	1	0	1	0	2
14	Tommy Murr		23:51	7-9	5-5	0-0	0	2	2	4	1	19	2	0	2	0	1	14
11	Quincy Clark		04:34	0-0	0-0	0-0	0	0	0	0	0	0	0	0	0	0	0	-9
3	Trae Benham		01:01	0-0	0-0	0-0	0	0	0	0	0	0	0	0	0	0	0	-4
4	Tanner Shulman		01:01	0-0	0-0	0-0	0	0	0	0	0	0	0	0	0	0	0	-4
5	Kaleb Coleman		01:01	0-1	0-1	0-0	0	0	0	0	0	0	0	0	0	0	0	-4
Tear	n						1	2	3			0		1				

3PT% 3-4 75.09 FT% 5-8 62.59 2nd FG% 14-26 53.89 3PT% 7-14 50.09 FT% 5-5 1009 GM FG% 29-49 59.29 3PT% 10-18 55.69	Shooti	ng By Pe	riod
FT% 5-8 62.59 2nd FG% 14-26 53.89 3PT% 7-14 50.09 FT% 5-5 1009 GM FG% 29-49 59.29 3PT% 10-18 55.69	1 st FG%	15-23	65.2%
2nd FG% 14-26 53.89 3PT% 7-14 50.09 FT% 5-5 1009 GM FG% 29-49 59.29 3PT% 10-18 55.69	3PT%	3-4	75.0%
3PT% 7-14 50.09 FT% 5-5 1009 GM FG% 29-49 59.29 3PT% 10-18 55.69	FT%	5-8	62.5%
FT% 5-5 1009 GM FG% 29-49 59.29 3PT% 10-18 55.69	2 nd FG%	14-26	53.8%
GM FG% 29-49 59.29 3PT% 10-18 55.69	3PT%	7-14	50.0%
3PT% 10-18 55.69	FT%	5-5	100%
	GM FG%	29-49	59.2%
	3PT%	10-18	55.6%
FT% 10-13 76.99	FT%	10-13	76.9%

Lipso	omb - 77		Re	cord: 4-	2													
				FG	3P	FT	Re	bou	nds	For	uls	TP	AS	то	ST	Blo	cks	+/-
NO.	Name		Min	M-A	M-A	M-A	OR	DR	тот	PF	FD	IP	AS	10	31	BS	ВА	+/-
13	Parker Hazen	F	25:12	4-7	0-0	2-3	0	4	4	2	2	10	2	3	1	0	1	-3
23	Ahsan Asadullah	С	27:00	5-8	0-1	2-5	0	10	10	3	5	12	7	7	0	0	0	-6
00	KJ Johnson	G	25:54	2-4	0-0	2-2	0	2	2	0	2	6	4	3	0	0	1	0
1	Greg Jones	G	27:13	3-5	2-4	2-2	1	2	3	2	1	10	1	0	0	0	0	-11
2	Will Pruitt	G	25:24	2-6	0-1	0-2	1	1	2	1	1	4	3	4	0	0	1	-15
14	Tommy Murr		10:27	0-1	0-0	0-0	0	2	2	4	1	0	3	4	0	0	0	-4
41	Jacob Ognacevic		27:02	9-9	5-5	1-2	0	1	1	3	3	24	0	0	0	0	0	-13
4	Tanner Shulman		13:33	3-3	3-3	0-0	0	0	0	0	0	9	0	0	0	0	0	0
11	Quincy Clark		18:15	1-2	0-1	0-0	0	1	1	2	1	2	2	1	1	0	0	-3
	n						2	1	3			0		0				
Tear																		
Tear Tota				29-45	10-15	9-16	4	24	28	17	16	77	22 T e	22 echn	2 ical	0 Fou l	3 ls::N	-11 ONE
Tota			Re	29-45 cord: 2-		9-16 FT			28 unds		16 ouls		Te	echn	ical	Foul		ONE
Tota	ıls		Re Min	cord: 2-	3		R	eboi		Fo		77 TP	Te	echn		Foul	ls::N	
Tota	essee Tech - 88 Name Amadou Sylla	F		cord: 2-	3 3P	FT	R	eboi	unds тот	Fo	ouls		Te	echn	ical	Foul	ls::N	+/- -6
Tota	essee Tech - 88	F	Min	cord: 2-	3 3P M-A	FT M-A	R	eboi	unds тот	FC	ouls	TP	AS	TO	ical ST	Blo	ls::No	+/-
Tota Fenn NO.	essee Tech - 88 Name Amadou Sylla		Min 12:07	FG M-A	3 3P M-A	FT M-A 0-3	R or	eboi 2 3	unds тот	FC PF	ouls FD	TP	AS 0	TO 1	ST 0	Blo BS 0	ocks BA	+/- -6
NO.	essee Tech - 88 Name Amadou Sylla Mamoudou Diarra	F	Min 12:07 32:39 25:29	FG M-A 3-3 8-13	3P M-A 0-0 3-6	FT M-A 0-3 2-2	R or 1	ebor 2 3 0	unds TOT 3 7	FC PF 4	ouls FD 3	TP 6 21	AS 0 1	TO 1	ST 0 1	Bic BS 0	ocks BA 0	+/- -6 23
NO. 12 14 1	Name Amadou Sylla Mamoudou Diarra Diante Wood	F G	Min 12:07 32:39 25:29	FG M-A 3-3 8-13 4-9	3P M-A 0-0 3-6 0-0	FT M-A 0-3 2-2 1-2	1 4 2	ebor 2 3 0	unds тот 3 7 2	FC PF 4 1	ouls FD 3 1	TP 6 21 9	0 1 2	TO 1 1	ST 0 1	Blo BS 0 1	DCKS BA 0 0 0	+/- -6 23 15
NO. 12 14 1 3	Name Amadou Sylla Mamoudou Diarra Diante Wood Keishawn Davidson	F G G	Min 12:07 32:39 25:29 35:08	Gord: 2-3 FG M-A 3-3 8-13 4-9 3-11	3P M-A 0-0 3-6 0-0 1-4	FT M-A 0-3 2-2 1-2 8-8	1 4 2 0	eboi 2 3 0	3 7 2	FC PF 4 1 1	3 1 1 5	TP 6 21 9	0 1 2	TO 1 1 1 0	ST 0 1 1	Blo BS 0 1 0	DCKS BA 0 0 0	+/- -6 23 15
NO. 12 14 1 3 4	Name Amadou Sylla Mamoudou Diarra Diante Wood Keishawn Davidson Jr. Clay	F G G	Min 12:07 32:39 25:29 35:08 34:37	3-3 8-13 4-9 3-10	3P M-A 0-0 3-6 0-0 1-4 1-5	FT M-A 0-3 2-2 1-2 8-8 5-8	1 4 2 0	2 3 0 0	3 7 2 0	FC PF 4 1 1 1	3 1 1 5 4	TP 6 21 9 15	0 1 2 10 9	TO 1 1 1 0 0	ST 0 1 1 1 5	BIG BS 0 1 0 1 0	DCKS BA 0 0 0 0	+/- -6 23 15 10
NO. 12 14 1 3 4 2	Is Name Amadou Sylla Mamoudou Diarra Diante Wood Keishawn Davidson Jr. Clay Daniel Ramsey	F G G	Min 12:07 32:39 25:29 35:08 34:37 17:21	FG M-A 3-3 8-13 4-9 3-11 3-10 3-4	3P M-A 0-0 3-6 0-0 1-4 1-5 0-0	FT M-A 0-3 2-2 1-2 8-8 5-8 0-0	R or 1 4 2 0 1 1 1	ebor 2 3 0 0 0	3 7 2 0 1	Fc PF 4 1 1 1 1 4	3 1 1 5 4	6 21 9 15 12 6	0 1 2 10 9	TO 1 1 1 0 0 2	ST 0 1 1 5 0	BIC BS 0 1 0 1 0	0 0 0 0 0	+/- -6 23 15 10 10
NO. 12 14 1 3 4 2 13	Is Name Amadou Sylla Mamoudou Diarra Diante Wood Keishawn Davidson Jr. Clay Daniel Ramsey Kenny White Jr.	F G G	Min 12:07 32:39 25:29 35:08 34:37 17:21 04:11	FG M-A 3-3 8-13 4-9 3-11 3-10 3-4 0-2	3P M-A 0-0 3-6 0-0 1-4 1-5 0-0 0-0	FT M-A 0-3 2-2 1-2 8-8 5-8 0-0 0-0	R 0F 1 4 2 0 1 1 1	2 3 0 0 0 1 0 2	3 7 2 0 1 2	Fc PF 4 1 1 1 1 1 4 0	3 1 1 5 4 1 0	6 21 9 15 12 6	0 1 2 10 9 0	TO 1 1 1 0 0 2 1	ST 0 1 1 5 0 1	Blc BS 0 1 0 0 0 0 0	0 0 0 0 0 0	+/6 23 15 10 10 10 -2
NO. 12 14 1 3 4 2 13 50	Is Ressee Tech - 88 Name Amadou Sylla Mamoudou Diarra Diante Wood Keishawn Davidson Jr. Clay Daniel Ramsey Kenny White Jr. John Pettway	F G G	Min 12:07 32:39 25:29 35:08 34:37 17:21 04:11 15:07	GOTG: 2-3 FG M-A 3-3 8-13 4-9 3-11 3-10 3-4 0-2 2-6	3 3P M-A 0-0 3-6 0-0 1-4 1-5 0-0 0-0 0-0	FT M-A 0-3 2-2 1-2 8-8 5-8 0-0 0-0 0-0	R 0F 1 4 2 0 1 1 1 1 1 1	2 3 0 0 0 1 0 2	3 7 2 0 1 2 1 3	Fc PF 4 1 1 1 1 4 0 1	3 1 1 5 4 1 0	TP 6 21 9 15 12 6 0 4	AS 0 1 2 10 9 0 0	TO 1 1 1 0 0 2 1 1	ST 0 1 1 5 0 1 1 1	Bic BS 0 1 0 0 0 0 0 0	0 0 0 0 0 0 0	+/6 23 15 10 10 -2 -3
NO. 12 14 1 3 4 2 13 50 33	sessee Tech - 88 Name Amadou Sylla Mamoudou Diarra Diante Wood Keishawn Davidson Jr. Clay Daniel Ramsey Kenry White Jr. John Pettway Shandon Goldman Dane Quest	F G G	Min 12:07 32:39 25:29 35:08 34:37 17:21 04:11 15:07 19:41	3-3 8-13 4-9 3-11 3-10 3-4 0-2 2-6 5-6	3 3P M-A 0-0 3-6 0-0 1-4 1-5 0-0 0-0 0-0 5-6	FT M-A 0-3 2-2 1-2 8-8 5-8 0-0 0-0 0-0 0-1	R 0F 1 4 2 0 1 1 1 1 1 2	eboor 2 3 0 0 0 0 1 0 2 6	3 7 2 0 1 2 1 3 8	FC PF 4 1 1 1 1 4 0 1 3	3 1 1 5 4 1 0 1	TP 6 21 9 15 12 6 0 4 15	0 1 2 10 9 0 0 1 2	TO 1 1 1 0 0 2 1 1 1 1 1	ST 0 1 1 5 0 1 1 0	Blc 88 0 1 0 0 0 0 0 1	0 0 0 0 0 0 0 0	+/6 23 15 10 10 -2 -3 6

-/-	Shooti	ng By Pe	riod
-/-	1 st FG%	17-23	73.9%
3	3PT%	7-11	63.6%
6	FT%	0-1	0%
0	2 nd FG%	12-22	54.5%
11	3PT%	3-4	75.0%
15	FT%	9-15	60%
4	GM FG%	29-45	64.4%
13	3PT%	10-15	66.7%
0	FT%	9-16	56.3%
3	Dead	Ball Rebo	unds: 4, 0
11			

Dayto	n - 59	Re	cord: 1-	2													
			FG	3P	FT	Re	bou	nds	Fo	uls	TD	AS	Τ0	СТ	Blo	cks	+/-
NO.	Name	Min	M-A	M-A	M-A	OR	DR	TOT	PF	FD	IP	AS	10	31	BS	BA	+/-
2	Toumani Camara F	31:02	5-12	1-6	0-0	2	4	6	3	1	11	1	3	1	1	0	-14
15	DaRon Holmes II F	17:27	1-6	0-0	0-0	0	1	1	0	0	2	0	0	0	2	3	-13
23	R.J. Blakney F	12:05	0-0	0-0	1-2	1	0	1	3	1	1	0	2	0	1	0	-5
0	Elijah Weaver G	31:25	3-7	1-3	4-4	0	3	3	1	4	11	3	1	0	0	0	-19
24	Kobe Elvis G	21:13	3-6	0-1	3-3	0	1	1	0	3	9	0	3	2	0	0	-11
4	Koby Brea	13:00	1-4	1-2	0-0	0	1	1	1	0	3	0	0	0	0	0	-9
22	Mustapha Amzil	23:51	3-10	2-7	0-0	0	1	1	1	0	8	1	0	0	0	0	-11
11	Malachi Smith	30:33	3-6	1-2	4-5	0	4	4	1	4	11	4	3	2	1	1	-9
14	Moulaye Sissoko	19:24	1-1	0-0	1-3	4	4	8	1	3	3	0	0	0	0	0	-4
Tear	n		•	•	•	1	0	1			0		1				
Tota	ls		20-52	6-21	13-17	8	19	27	11	16	59	9	13	5	5	4	-19
												Te	echn	ical	Foul	s::N	ONE

		ng By Pe	
1 st	FG%	10-26	38.5%
	3PT%	3-11	27.3%
	FT%	5-5	100%
2 nd	FG%	10-26	38.5%
	3PT%	3-10	30.0%
	FT%	8-12	66.7%
GM	FG%	20-52	38.5%
	3PT%	6-21	28.6%
	FT%	13-17	76.5%
	Dead	Ball Rebo	unds:1 (

										ıe	cnni	cai	roui	S::IV	JNE			
Re	cord: 2	-3																
	FG	3P	FT	Re	bou	nds	Fo	uls	TP	40	то	CT	Blo	cks			Shootir	ng By F
in	M-A	M-A	M-A	OR	DR	TOT	PF	FD	IP	AS	10	31	BS	BA	+/-	1 st	FG%	14-32
:07	3-3	0-0	0-3	1	2	3	4	3	6	0	1	0	0	0	-6		BPT%	3-9
:39	8-13	3-6	2-2	4	3	7	1	1	21	1	1	1	1	0	23	1	FT%	5-7
29	4-9	0-0	1-2	2	0	2	1	1	9	2	1	1	0	0	15	2 nd	FG%	17-32
:08	3-11	1-4	8-8	0	0	0	1	5	15	10	0	1	1	0	10		BPT%	7-12
:37	3-10	1-5	5-8	1	0	1	1	4	12	9	0	5	0	0	10	1	FT%	11-17
21	3-4	0-0	0-0	1	1	2	4	1	6	0	2	0	0	0	10	GM	FG%	31-64
11	0-2	0-0	0-0	1	0	1	0	0	0	0	1	1	0	0	-2		3PT%	10-21
:07	2-6	0-0	0-0	1	2	3	1	1	4	1	1	1	0	0	-3	1	-T%	16-24
:41	5-6	5-6	0-1	2	6	8	3	1	15	2	1	0	1	0	6		Dead I	Ball Reb
:40	0-0	0-0	0-0	1	0	1	0	0	0	0	0	0	0	0	-8			
				1	0	1			0		2							
	31-64	10-21	16-24	15	14	29	16	17	88	25	10	10	3	0	11			
										Te	chni	cal I	Foul	s::N	ONE			
ect	1	Dainte	·	-1.	2:	T		1 —						_				

							16	CIIIIICa	rouis.
	LIP	DAY	Points from	LIP	DAY	Period	hy D	oriod C	coring
Biggest lead	23 (2 nd 1:19)	0 (1st 20:00)	Turnovers	21	16	reriod	1st	2nd	TOT
Best Scoring Run	11(2 nd 7:16)	7(1 st 3:07)	Paint	34	24				
Lead Changes	()	Second Chance	3	9	LIP	38	40	78
Times Tied	1		Fast Breaks	5	9	DAY	28	31	59
Time with Lead	39:03	00:00	Bench	23	25	DAY	28	31	59

	Bisons	Tech
Biggest lead	14 (1st 7:26)	11 (2 nd 0:37)
Best Scoring Run	13(1 st 9:22)	8(2 nd 8:08)
Lead Changes		1
Times Tied		4
Time with Lead	28:57	07:02

oints from	Bisons	Tech	Period by	/ Per	iod S	coring
urnovers	10	24		1st	2nd	TOT
Paint	36	38		41		77
Second Chance	1	13	Bisons	41	36	//
ast Breaks	0	7	T	36		88
ench 35 25	Tech	36	52	88		

LIVESTATS
BY GENTING SEPARTS



Official Basketball Box Score - Final Ky. Christian at Lipscomb 11/28/21 Allen Arena, Nashville 2021-22 Men's Basketball



<u>a Livestats</u>

Official Basketball Box Score - Final **Lipscomb at Belmont**

ку. С	hristian - 67	Re	ord: 3-6	;														
	M		FG	3P	FT			nds		uls	TP	AS	то	ST		cks	+/-	H
NO.	Name	Min	M-A	M-A	_	OH	DR	TOT	PF	FD					BS	BA		Ш
00	Kourtney Ware	39:16	4-20	4-13	2-2	1	0	1	4	4	14	3	3	2	1	1	-19	Н
3	Aaron Music	30:18	2-5	1-1	0-0	2	4	6	3	0	5	1	1	1	0	1	-19	Н
11	Jordan Buchanan	16:59	1-2	0-0	0-0	0	7	7	4	0	2	3	2	0	0	0	-13	Ш
23	David Woodard	39:16	10-19	1-8	1-2	0	6	6	3	4	22	4	1	1	0	1	-19	Н
35	Quinton Harris	20:08	1-3	0-1	0-0	0	3	3	2	0	2	0	1	2	1	0	-26	Н
1	Kerby Dumay	23:24	1-2	0-1	0-0	0	1	1	0	1	2	4	1	0	0	0	-3	Ш
15	Jashaun Hawkins	19:52	7-12	0-1	3-4	2	3	5	4	2	17	0	1	3	0	2	7	Н
4	Deondre Ross	09:19	1-5	1-3	0-0	0	2	2	0	0	3	1	1	0	0	0	-3	Н
13	Sam Limehouse	00:44	0-0	0-0	0-0	0	0	0	0	0	0	0	0	0	0	0	0	ľ
25	Miles Shipp	00:44	0-0	0-0	0-0	0	0	0	1	0	0	0	0	0	0	0	0	
Tear	n					0	1	1			0		0					
Tota	ls		27-68	7-28	6-8	5	27	32	21	11	67	16	11	9	2	5	-19	

	Onoon		
1 st	FG%	12-36	33.3%
	3PT%	4-15	26.7%
	FT%	5-6	83.3%
2 nd	FG%	15-32	46.9%
	3PT%	3-13	23.1%
	FT%	1-2	50%
GM	FG%	27-68	39.7%
	3PT%	7-28	25.0%
	FT%	6-8	75.0%
_			unds: 0. 0

																Oil	liciais
Lipso	omb - 65	R	cord: 5	-3													
			FG	3P	FT	Re	bou	ınds	Fo	uls	ΤP	۸.	то	ст	Blo	cks	+/-
NO.	Name	Min	M-A	M-A	M-A	OR	DR	TOT	PF	FD	11	AS	10	31	BS	BA	+/-
13	Parker Hazen	F 25:17	6-9	0-1	3-4	0	6	6	3	3	15	2	2	0	1	1	-23
41	Jacob Ognacevic	32:15	6-11	2-2	6-8	5	3	8	1	7	20	0	4	1	1	0	-22
0	KJ Johnson (18:39	0-1	0-0	3-6	0	4	4	0	3	3	2	1	0	0	0	-15
1	Greg Jones	20:12	0-4	0-3	0-0	0	1	1	0	0	0	0	0	0	0	1	-19
2	Will Pruitt	23:12	2-7	1-4	2-2	0	2	2	0	2	7	0	2	0	0	1	-21
14	Tommy Murr	20:45	2-4	0-0	4-4	0	1	1	1	2	8	1	0	1	0	1	-19
35	Grant Asman	20:15	3-8	1-6	2-2	0	4	4	1	1	9	3	4	1	1	0	-19
5	Kaleb Coleman	11:36	0-1	0-1	0-0	0	2	2	0	0	0	0	0	0	0	0	-2
11	Quincy Clark	16:17	0-2	0-0	0-0	2	3	5	1	1	0	1	4	1	0	1	-2
4	Tanner Shulman	11:32	1-2	1-2	0-0	0	0	0	0	0	3	1	1	0	0	0	-3
Tear	n				•	0	0	0			0		0				
Tota	ls		20-49	5-19	20-26	7	26	33	7	19	65	10	18	4	3	5	-20

	Shooti	ng By Pe	eriod
1st	FG%	7-22	31.8%
	зрт%	1-10	10.0%
	FT%	11-14	78.6%
2 nd	FG%	13-27	48.1%
	зрт%	4-9	44.4%
	FT%	9-12	75%
GM	FG%	20-49	40.8%
	3PT%	5-19	26.3%
	FT%	20-26	76.9%
	Dead	Ball Rebo	unds: 4, 0

Lipso	omb - 86		He	cord: 5-	2													
				FG	3P	FT	Re	bou	ınds	Fo	uls	TP	AS	Τ0	СТ	Blo	cks	+/-
NO.	Name		Min	M-A	M-A	M-A	OR	DR	TOT	PF	FD	IP	AS	10	31	BS	BA	+/-
13	Parker Hazen	F	22:31	3-3	0-0	6-9	3	2	5	2	7	12	2	2	0	0	0	19
41	Jacob Ognacevic	F	26:55	9-15	2-4	7-8	1	7	8	0	5	27	2	2	1	3	1	9
00	KJ Johnson	G	21:58	1-4	1-2	1-2	1	1	2	2	1	4	2	2	0	0	0	7
1	Greg Jones	G	21:50	5-11	4-10	3-3	0	5	5	1	2	17	1	1	0	0	0	8
2	Will Pruitt	G	23:18	0-3	0-2	0-0	0	8	8	1	1	0	3	2	0	0	0	8
4	Tanner Shulman		20:13	1-5	1-4	0-0	1	2	3	1	0	3	3	1	0	0	0	13
5	Kaleb Coleman		23:49	4-7	3-6	2-2	1	6	7	2	2	13	0	3	0	2	0	9
11	Quincy Clark		21:24	2-4	1-2	0-2	0	3	3	1	2	5	4	1	1	0	0	10
14	Tommy Murr		18:02	2-7	1-5	0-0	0	4	4	1	1	5	2	0	2	0	1	12
Tear	n		•		•		1	0	1			0		0				•
Tota	als			27-59	13-35	19-26	8	38	46	11	21	86	19	14	4	5	2	19

,	lΓ		Shooti	ng By Pe	eriod	
+/-	Н	st	FG%	14-32	43.8%	N
19	Ш		3PT%	9-23	39.1%	**
9	Ш		FT%	8-10	80%	
	2	nd	FG%	13-27	48.1%	
8	Ш		зрт%	4-12	33.3%	
8	Ш		FT%	11-16	68.8%	2
13	1	GM	FG%	27-59	45.8%	2
9	Ш		3PT%	13-35	37.1%	2
10	Ш		FT%	19-26	73.1%	2
12	_		Dead	Ball Rebo	unds: 4, 0	

				FG	3P	FT	Re	bou	nds	Fo	uls		••		~=	Blo	cks	Ι,
NO.	Name		Min	M-A	M-A	M-A	OR	DR	TOT	PF	FD	TP	AS	то	SI	BS	ВА	+/
33	Nick Muszynski	С	20:43	6-12	0-0	3-4	4	4	8	1	2	15	2	1	0	3	3	3
2	Grayson Murphy	G	24:38	3-6	1-3	0-0	0	5	5	1	0	7	7	0	5	0	0	2
3	Luke Smith	G	21:42	4-6	3-5	0-0	0	1	1	2	0	11	5	1	1	0	0	1
4	Will Richard	G	20:00	3-9	2-5	0-0	1	2	3	2	0	8	1	1	0	2	0	1:
22	Ben Sheppard	G	21:25	6-10	4-8	0-0	1	3	4	2	1	16	3	0	0	0	0	2
25	Frank Jakubicek		09:14	2-2	0-0	0-0	0	1	1	1	0	4	0	0	0	0	0	1
20	Tate Pierson		07:30	0-1	0-1	0-0	0	0	0	0	0	0	0	0	0	0	0	
24	JaCobi Wood		27:20	5-13	5-12	2-2	0	3	3	3	2	17	1	1	0	0	0	1
11	Michael Shanks		09:12	1-3	0-2	0-0	0	0	0	2	1	2	2	1	1	0	0	2
0	Even Brauns		07:33	1-2	0-0	0-0	2	1	3	0	0	2	0	1	1	0	0	
10	Caleb Hollander		13:06	2-4	1-2	0-0	1	2	3	4	1	5	2	0	1	0	0	1
21	Derek Sabin		07:32	2-3	0-1	0-0	0	0	0	1	0	4	0	0	1	0	0	-
5	EJ Bellinger		10:05	1-3	1-2	0-0	2	1	3	0	0	3	2	1	0	0	0	1
Tean	n						1	1	2			0		0				
Γota	ls			36-74	17-41	5-6	12	24	36	19	7	94	25	7	10	5	3	2

	Shooti	ng By Pe	riod					
1 st	FG%	17-35	48.6%					
	3PT%	10-21	47.6%					
	FT%	3-4	75%					
2 nd	FG%	19-39	48.7%					
	3PT%	7-20	35.0%					
	FT%	2-2	100%					
GM	FG%	36-74	48.6%					
	3PT%	17-41	41.5%					
	FT%	5-6	83.3%					
Dead Ball Rebounds: 1, 0								

	KCU	LIP
Biggest lead	0 (1st 20:00)	21 (2 nd 9:39)
Best Scoring Run	7(2 nd 15:58)	14(1 st 11:40)
Lead Changes		0
Times Tied		0
Time with Lead	00:00	39:39

Points from	KCU	LIP	Period	coring		
Turnovers	24	15		1st	2nd	TOT
Paint	38	28				
Second Chance	6	14	KCU	33	34	67
Fast Breaks	15	12	LIP	45		86
Bench	22	26	LIP	45	41	86

36-74 17-41 5-6 12 24 36 19 7 94 25 7 10 5 3 29

Technical Fouls::NONE

	LIP	BEL							
			Points from	LIP	BEL	Period	Scorina		
	,	36 (2 nd 4:54)	Turnovers	6	21		1st	2nd	TOT
Best Scoring Run	5(1st 8:28)	11(1 st 12:57)	Paint	30	36			-00	05
Lead Changes		0	Second Chance	4	10	LIP	26	39	65
Times Tied		2	Fast Breaks	4	5	BEL	47	47	94
Time with Lead	00:00	37:58	Bench	20	37	DEL	4/	4/	94

BOX SCORES



Official Basketball Box Score - Final Chattanooga at Lipscomb 12/05/21 Allen Arena, Nashville 2021-22 Men's Basketball

Game Time: 4:00 PM Game Duration: 1:50 Attendance: 2.081

Officials: Arthur Vaulk, Sidney Cohen, Kyle Bottoms

anooga - 85		Re	cord: 7-	1													
			FG	3P	FT	Re	bου	ınds	Fo	uls	TD	۸c	то	ст	Blo	cks	+/-
Name		Min	M-A	M-A	M-A	OR	DR	TOT	PF	FD	11-	AS	10	31	BS	BA	+/-
Darius Banks	H	32:52	1-7	0-1	0-0	5	7	12	4	1	2	3	0	2	0	1	22
Silvio DeSousa	F	19:25	4-10	0-1	3-4	3	4	7	2	2	11	1	0	1	3	2	8
A.J. Caldwell	G	16:58	1-2	1-2	0-0	0	2	2	2	0	3	1	2	0	1	0	4
David Jean-Baptiste	G	35:07	8-12	7-10	1-1	0	4	4	2	1	24	2	3	5	0	0	20
Malachi Smith	G	38:29	12-20	3-6	0-1	3	4	7	2	2	27	7	2	0	1	0	21
KC Hankton		09:15	1-4	1-3	0-0	1	3	4	2	0	3	0	0	0	0	0	4
Josh Ayeni		05:02	0-2	0-0	2-2	0	0	0	1	1	2	0	0	0	0	0	-4
Jamaal Walker		22:49	1-6	0-1	3-4	2	1	3	2	2	5	0	0	1	0	2	17
Grant Ledford		03:43	0-1	0-1	0-0	0	0	0	0	1	0	0	0	0	0	0	-2
Avery Diggs		16:20	4-6	0-0	0-0	3	2	5	2	1	8	0	0	0	0	0	15
n						2	0	2			0		2				
ls			32-70	12-25	9-12	19	27	46	19	11	85	14	9	9	5	5	21
												Te	chn	ical	Foul	s::N	INC
	Silvio DeSousa A.J. Caldwell David Jean-Baptiste Malachi Smith KC Hankton Josh Ayeni Jamaail Walker Grant Ledford	Name Darius Banks F Silvio DeSousa F A_J Caldwell G David Jean-Baptiste G Matachi Smith G KC Hankton Josh Ayeni Jamaal Walker Grant Ledford Avery Diggs	Name	Name	Mane Min M-	Mame Min M-	Name	Name Min FG Haw Haw	Name Min FG FG FG FG FG FG FG FG	Mane Min M- M- M- M- M- M- M- M-	Mame	Name Min Hash BAB FA Rebumts Fouls Puls Puls <t< td=""><td>Name Min Ms <th< td=""><td> Name</td><td> Name</td><td> Mane</td><td> Mame</td></th<></td></t<>	Name Min Ms Ms <th< td=""><td> Name</td><td> Name</td><td> Mane</td><td> Mame</td></th<>	Name	Name	Mane	Mame

Shooti	ng By Pe	riod
1 st FG%	14-29	48.3%
3PT%	5-12	41.7%
FT%	5-6	83.3%
2 nd FG%	18-41	43.9%
3PT%	7-13	53.8%
FT%	4-6	66.7%
GM FG%	32-70	45.7%
3PT%	12-25	48.0%
FT%	9-12	75.0%
Dead	Ball Rebo	unds: 2, 1

Lipsc	omb - 64	Re	cord: 5-	4													
			FG	3P	FT	Re	bou	nds	Fo	uls	TP	40	то	СТ	Blo	cks	+/-
NO.	Name	Min	M-A	M-A	M-A	OR	DR	TOT	PF	FD	IP	AS	10	31	BS	ВА	+/-
13	Parker Hazen F	30:30	1-5	0-2	0-0	0	8	8	3	1	2	1	6	0	4	0	-11
41	Jacob Ognacevic F	32:44	9-14	0-0	5-5	2	2	4	1	3	23	1	0	0	1	3	-19
00	KJ Johnson G	29:27	2-10	0-2	4-5	0	1	1	1	4	8	3	1	0	0	1	-11
1	Greg Jones G	35:46	2-5	1-4	7-7	1	2	3	1	4	12	1	0	0	0	0	-14
2	Will Pruitt G	31:31	3-6	2-3	1-2	1	1	2	2	1	9	1	2	0	0	0	-18
5	Kaleb Coleman	06:24	0-0	0-0	2-2	1	0	1	1	1	2	0	0	0	0	0	-4
14	Tommy Murr	12:13	0-3	0-2	3-6	0	2	2	0	4	3	1	0	1	0	1	-9
35	Grant Asman	10:14	2-6	1-4	0-2	0	1	1	2	1	5	2	1	0	0	0	-7
4	Tanner Shulman	03:56	0-0	0-0	0-0	0	0	0	0	0	0	0	0	0	0	0	-3
11	Quincy Clark	07:15	0-0	0-0	0-0	0	0	0	0	0	0	0	0	0	0	0	-9
Tear	n					1	3	4			0		0				
Tota	ls		19-49	4-17	22-29	6	20	26	11	19	64	10	10	1	5	5	-21

Shooti	ng By Pe	riod
1 st FG%	7-25	28.0%
3PT%	0-8	0.0%
FT%	4-7	57.1%
2 nd FG%	12-24	50.0%
3PT%	4-9	44.4%
FT%	18-22	81.8%
GM FG%	19-49	38.8%
3PT%	4-17	23.5%
FT%	22-29	75.9%
Dead	Rall Rehr	unde: 3 f

UTC	LIP	Points from

	UTC LIP				
Biggest lead	21 (2 nd 0:39)	0 (1st 20:00)			
Best Scoring Run	13(1 st 5:52)	13(2 nd 14:12)			
Lead Changes	0				
Times Tied	1				
Time with Lead	38:20	00:00			

oints from	UTC	LIP	Period by Period Scoring				
urnovers	14	2		1st	2nd	TOT	
aint	36	28	UTC	38		0.5	
econd Chance	27	10	UIC	38	47	85	
ast Breaks	9	7	LIP	18	46	64	
ench	18	10	LIP				



Broadcast Roster



HEAD COACH LENNIE ACUFF



ASSISTANT COACH ROGER IDSTROM




ASSISTANT COACH KEVIN CARROLL



ASSISTANT COACH
TYLER MURRAY



DIR. BASKETBALL OPS
JASON LAATSCH

































SCAN TO VIEW FULL ONLINE ROSTER