2021-22 WOMEN'S BASKETBALL

MI HURRICANES

-VS-

GAME INFO

Date: Sunday, Dec. 5, 2021 Time: 2 p.m. EST Location: Coral Gables, Fla. Arena: Watsco Center Live Stats: miami.statbroadcast.com Television: ACCNX Radio: WVUM 90.5 Series: 3-1, Tulane at Miami: 1-1 at Tulane: 0-2 Neutral: N/A Last Meeting: 70-65, Tulane (12/19/14)

SCHEDULE (H: 4-0, A: 0-1, N: 0-2)

	OPPONENT	TV TIM	E/RESULT
Nove 9 12 14 18 25 27	mber JACKSON STATE BETHUNE-COOKMAN STETSON FAU vs. Washington State\$ vs. #4/6 Indiana\$	ACCNX ACCNX ACCNX ACCN FloHoops FloHoops	W, 72-67 W, 55-43 W, 54-39 W, 56-46 L, 62-47 L, 53-51
Dece 2 5 6 12 19 21	mber at #8 Maryland ^A TULANE@ ARK-PINE BLUFF@ ROBERT MORRIS DUKE NORTH FLORIDA	BTN ACCNX ACCNX ACCNX ACCN ACCNX	L, 82-74 2 p.m. 1 p.m. 1 p.m. 12 p.m. 7 p.m.
Janua 2 6 9 13 16 20 23 23 27 30	at Virginia WAKE FOREST LOUISVILLE at Clemson GEORGIA TECH at Florida State at Boston College NC STATE at Wake Forest	ACCN ACCNX ACCN ACCNX ACCNX RSN RSN ACCNX RSN	2 p.m. 7 p.m. 12 p.m. 7 p.m. 2 p.m. 8 p.m. 2 p.m. 7 p.m. 2 p.m.
Febru 3 6 10 13 17 20 24 24 27	ary SYRACUSE at North Carolina at Notre Dame FLORIDA STATE PITTSBURGH at Georgia Tech at Virginia Tech CLEMSON	ACCN ACCN RSN ACCN ACCN ACCNX RSN ACCNX	7 p.m. 12 p.m. 6 p.m. 12 p.m. 6 p.m. 2 p.m. 6 p.m. 4³⁰ p.m.
* - ACC (^ - Big Te \$ - Baha	APS - home game game an/ACC Challenge Mar Hoops ni Holiday Classic		

ATHLETIC COMMUNICATIO

WBB Contact: Megan Barnes Email: meganbarnes@miami.edu Office Phone: 305-284-6797 Cell Phone: 630-651-8801

THE MATCHUP

Miami (4-3, 0-0 ACC)

Head Coach: Katie Meier (Duke '89, '90) Record at UM: 307-201 Career Record: 383-246 Record vs. TU: 0-1

Tulane (6-2, 0-0 American)

Head Coach: Lisa Stockton (Arizona '93) Record at TU: 546-302 Career Record: 609-329 Record vs. UM: 3-0

1



OUICK HITS

HANGIN' TOUGH

The Canes have battled two top-10 teams down to the wire over the last two games, falling to No. 4/6 Indiana, 53-51, and No. 8/8 Maryland, 82-74. Miami's game at Indiana came down to the last shot, while the game at Maryland was an all-out fight until the final minute of the game.

TEAMWORK ALL DAY

Four Canes scored in double-figures for the first time this season at No. 8/8 Maryland - Marshall (24), Erjavec (13), Djaldi-Tabdi (13) and Dwyer (11). Six Miami players knocked down multiple baskets in the game, while three tallied two or more assists. Five different Canes tallied a steal to put pressure on the Maryland offense.

CLICKING ON OFFENSE

Miami finally found its groove on offense at No. 8 Maryland, scoring a season-high 74 points with four Canes posting double-figure games. The Canes shot a seasonbest 44.3 percent from the field and knocked down 9-of-19 shots from beyond the arc (.474). Miami also hit 13of-16 free throw attempts for a season-high clip of .813.

RAINING THREES

Miami was extremely efficient from 3-point range against the Terrapins, knocking down 47.4 percent of its shots from beyond the arc. The .474 clip marks the highest 3-point field goal percentage by a Miami team since Feb. 16, 2020 (.481, at Clemson). The last time the Canes shot better than 40 percent from the field and 3-point range, and better than 80 percent from the free-throw line was at No. 13/14 Syracuse on Jan. 23, 2019 (.490 FG, .600 3FG, 862 FT).

PROBABLE STARTERS (FROM LAST GAME)

G

G

F

F

R-Sr. 5-6

R-Jr. 5-9

R-Sr 6-0

R-Jr. 6-3

Miami Hurricanes

Moon Ursin

Dynah Jones

Mia Meide

Krystal Freeman

11

14

23

42

No.	Player	Pos.	Yr.	Ht.	Hometown	PPG	RPG	APG	FG%	3FG%	FT%
12	Ja'Leah Williams	G	Fr.	5-10	Pompano Beach, Fla.	3.9	3.0	1.1	.333	.000	.474
20	Kelsey Marshall	G	Sr.	5-9	Davie, Fla.	14.6	3.6	3.4	.347	.364	.800
21	Lola Pendande	F	Jr.	6-4	Almeria, Spain	7.6	5.0	0.6	.571	.000	.556
25	Karla Erjavec	G	Sr.	5-10	Zagreb, Croatia	7.7	3.0	1.6	.380	.455	.750
35	Naomi Mbandu	F	Jr.	6-2	Tarbes, France	4.9	4.9	1.6	.325	.182	.667
т	Tulane Green Wave										
		_									
No.	Player	Pos.	Yr.	Ht.	Hometown	PPG	RPG	APG	FG%	3FG%	FT%
0	Arsula Clark	G	R-Sr	5-9	Miami Fla	10 7	55	32	407	000	645

Destrehan, La.

Pineville. La.

Austin, Texas

New Orleans, La.

16.3

13.8

11.3

9.0

9.4

3.3

7.1

6.5

3.1

2.1

08

1.5

.489

.481

.384

.551

.472

.480

286

.000

1.000

.649

824

.783



Miami ranks first in the ACC (37th

in the nation) in turnovers forced at

37 the nation (second in the ACC) in 3-pointers per game (2.7).

HEAD-TO-HEAD

Miami		Tulane
58.4	Points/Game	74.4
34.9	Field-Goal %	41.1
28.5	3-Point %	32.3
65.5	Free-Throw %	75.3
37.4	Rebounds/Game	46.5
12.3	Assists/Game	14.6
3.4	Blocks/Game	4.4
9.9	Steals/Game	5.8
56.0	Scoring Defense	68.4
37.4	FG% Defense	37.4
26.7	3FG% Defense	31.2
-1.4	Rebound Margin	+8.5
0.7	AST-TO Ratio	0.9

QUICK FACTS

UNIVERSITY INFORMATION	
Location	Coral Gables, Fla.
Enrollment	19,096
Founded	1925
Nickname	Hurricanes
Colors	Orange, Green and White
President	Dr. Julio Frenk
Director of Athletics	Blake James
Faculty Athletics Representative	Dr. Marvin Dawkins
Conference	Atlantic Coast Conference
Arena / Capacity	Watsco Center / 7,972
Ticket Office Phone	1-800-GO-CANES
Press Row Phone	305-284-2111
Website	MiamiHurricanes.com
Mailing Address 5821 San Ama	ro Drive, Coral Gables, FL 33146

COACHING STAFF

Head Coach	Katie M	leier (Duke, '89 [B.A.], '90 [M.A.])
Record at Miami		307-201 (17th season)
Career Record		383-246 (21st season)
Assistant Head Coach	Fitzroy A	nthony (Palm Beach Atlantic '08)
Assistant Coach	Beth Dunl	kenberger (Randolph-Macon '88)
Assistant Coach		Shenise Johnson (Miami '12)
Dir. of Ops / Coord. of I	Recruiting	Lonnette Hall (CSU-Northridge '94)
Director of Ops / Specia	al Projects	Margie Gill (Florida '03)
Assistant Director of Op	ps	Morgan Stroman (Miami '13)
Director of Scouting/An	alytics	Logan Hogrefe (Ohio State '20)
Creative Content Speci	ialist	Teren Hart (Miami '16)

PROGRAM INFORMATION

PROGRAM HISTORY

PROGRAM HISTORY						
First Year of Basketball		1972-	73 (50th	season)		
All-Time Record			813-57	5 (.587)		
All-Time ACC Record			130-13	4 (.494)		
NCAA Tournament Apps.			14 (las	st, 2019)		
Last NCAAT Opponent Arizona St., 2019 (L, 57-55, 2nd Round)						
WNIT Appearances			Six (las	st, 2014)		
Last WNIT Opponent	Stetson,	2014 (L, 70	-63, First	Round)		
TEAM INFORMATION						
2020-21 Overall Record		11-11 (12-)	6 H, 2-8 A	λ, 1-1 N)		
ACC Record / Finish			8-1	0/ T-9th		
Players Returning / Lost				8/6		
Starters Returning / Lost				3/ 2		
Newcomers				6		
RETURNING STARTERS	POS	PPG	RPG	APG		
Mykea Gray	G	12.6	2.1	2.2		
Kelsey Marshall	G	13.2	2.9	1.7		
Destiny Harden	F	10.7	5.4	1.3		
Naomi Mbandu	F	8.4	4.8	1.6		
KEY LOSSES (5.0+ PPG)	POS	PPG	RPG	APG		
Endia Banks (grad/transfer)	G	9.8	4.5	3.1		
Taylor Mason (graduation)	G	7.9	4.4	2.1		
RETURNING NUMBERS		AVG	PC	т		
Points		37.8	.5	72		
Rebounds (includes team reb	ounds)	16.9	.46	60		
Assists		6.2	.50	00		
Blocks		3.0	.78	38		
Steals		7.9	.90	08		
Starts		68 of 110	.6	18		

THE MATCHUP

· Miami returns home to host the 38th annual Miami Holiday Classic over the weekend, hosting the Tulane Green Wave on Sunday and the Arkansas-Pine Bluff Golden Lions on Monday. Tipoff on Sunday is set for 2 p.m. and the game will air on ACC Network Extra. Fans can also listen to the game on WVUM 90.5.

 Miami is 1-3 all-time against Tulane, with a majority of the meetings occurring before 2000. The last time the Canes and the Green Waves played, Tulane came out on top, 70-65, on Dec. 19, 2014. When playing at home, Miami is 1-1 against the Green Wave.

LAST TIME OUT

• The Canes took another top-10 down to the final minutes, dropping an 82-74 decision to No. 8/8 Maryland Thursday night at the Xfinity Center.

• For the second straight game, graduate student Kelsey Marshall put up a 20-spot, pouring in 24 points to lead all Canes. Three other Canes scored in double-figures - graduate student Maeva Djaldi-Tabdi (13), senior Karla Erjavec (13) and freshman Lashae Dwyer (11).

• Miami shot a season-best 44.8 percent from the field and hit 9-of-19 shots (.474) from 3-point range to reach a season-high 74 points. Dwyer was a perfect 7-for-7 from the charity stripe, contributing to Miami's .813 mark at the line.

SCOUTING THE GREEN WAVE

• The Green Wave enters Sunday's game coming off a 79-74 loss to Arkansas-Pine Bluff in the opening game of the Miami Holiday Classic. Tulane currently sits at 6-2 on the season and is 3-2 in the last five games.

· Four Tulane players are averaging double-digits this season paced by redshirt senior Moon Ursin at 16.3 points per game. Ursin also leads the Green Wave in rebounding, hauling in 9.4 boards per contest. As a team, Tulane is shooting 41.1 percent from the field and averaging 74.4 points per game this season.

HURRICANE LEADERS

Led Team in Points		Lashae Dwyer	1	1
Season	Career	Lola Pendande	1	1
Mykea Gray 1	26			
Kelsey Marshall 4	19	Consecutive Games in	Double Fig	
Destiny Harden	7		Season	Career
Karla Erjavec 2	2	Mykea Gray		9
Naomi Mbandu	2	Kelsey Marshall	2	6
Maeva Djaldi-Tabdi 1	1	Naomi Mbandu		4
Moulayna Johnson Sidi Baba	1	Destiny Harden		2
Led Team in Rebounds		20-Point Games		
Season	Career		Season	Career
Destiny Harden	12	Mykea Gray		14
Naomi Mbandu 2	6	Kelsey Marshall	2	10
Moulayna Johnson Sidi Baba 1	4	Destiny Harden		3
Mykea Gray 1	3			
Kelsey Marshall 1	2	Double-Figure Rebound	ling Game	S
Karla Erjavec 1	1		Season	Career
Lola Pendande 1	1	Destiny Harden		4
		Naomi Mbandu		1
Double-Figure Scoring Games				
Season	Career	Double-Doubles		
Kelsey Marshall 5	67		Season	Career
Mykea Gray 1	•=	Destiny Harden		3
Karla Erjavec 2	20	Naomi Mbandu		1
Destiny Harden	12			
Naomi Mbandu	6			
Maeva Djaldi-Tabdi 3	3			
Moulayna Johnson Sidi Baba	2			

<u>MIAMI HOLIDAY CLASSIC</u>

• An annual event in Coral Gables, Fla., the Canes will host the 38th Miami Holiday Classic this weekend. Since 1980, a variation of the Miami Holiday Classic has taken place every year except four (1998-99, 2015-16, 2017-18, 2020-21).

• Miami is 59-27 overall in Miami Holiday Classic games and 21-5 under head coach Katie Meier. Last time the Canes hosted the Classic, Miami posted a pair of wins over UNC Asheville and Washington State in December 2019.

SCHEDULING TOUGH

• Miami faces some of the best in the country during the 2021-22 season. The schedule features 12 NCAA Tournament teams from a season ago, including three conference winners in Maryland (Big 10), NC State (ACC) and Jackson State (SWAC).

• Seven of Miami's opponents were ranked in the preseason Associated Press Top 25 poll, with four appearing in the top 10.

MARSHALL MAGIC

• Graduate student Kelsey Marshall has dominated the court the last two games, recording back-to-back 20-point outings, including a season-high 24 points at No. 8/8 Maryland.

• Marshall currently ranks in the top 10 in the ACC in five statistical categories:

Category	Rank	Statistic
3FG Made	2nd	20
Minutes Played	6th	31.5
AST/TO Ratio	9th	1.9
3FG Percentage	9th	.364
Scoring	10th	14.6

HOME SWEET HOME

• Miami has always excelled in front of the home crowd, posting a 513-205 all-time record when playing at home. Since the inception of the program, the Canes have only finished the season with a losing home record four times and have posted a perfect home record five times (1973-74, 1974-75, 1991-92, 2010-11 and 2011-12).

STEALS FOR DAYS

• Part of the Canes' defensive dominance has come from their ability to get steals. Miami is averaging 9.9 steals per game, good for third in the ACC.

• The Canes are the only ACC schools with two players in the top five in the league for steals (Lashae Dwyer – T-2nd, Ja'Leah Williams – T-4th). Dwyer ranks second in the ACC in both total steals (17) and steals per game (2.4).

<u>CLOSING IN FAST</u>

• Graduate student Kelsey Marshall continues to close the gap on becoming the all-time leader in career 3-pointers made at Miami. Marshall currently sits in second at 261, just 11 threes behind Cane great and WNBA veteran Riquna Williams (272).

RK	NAME	GP	3FG
1	Riquna Williams (2008-12)	125	272
2	Kelsey Marshall (2017-pres.)	123	261
3	Stefanie Yderstrom (2009-13)	127	228
4	Jessica Thomas (2013-17)	130	179
5	Mykea Gray (2017-pres.)	103	171

• Marshall, a 34.3 percent career 3-point shooter, has ranked in the top 10 in the ACC in 3-pointers per game each of the last two years. She currently ranks seventh in the ACC in 3-pointers per game (2.4).

DECEMBER DARLINGS

• Since the beginning of the 1979-80 season, Miami has historically been successful in December games. The Hurricanes boast a .663 win-percentage in December contests with a 199-102 overall record.

• When playing at home, the Canes are 160-60 (.727). Under Meier, Miami is 79-29 (.738) in December games.

GREEN WAVE CONNECTIONS

• Tulane is a familiar team for the Miami coaches as both head coach Katie Meier and assistant coach Beth Dunkenberger served as assistant coaches at Tulane.

• Meier was there from 1994-2001 as an assistant coach (1994-99) and associate head coach (1999-01), while Dunkenberger worked at Tulane from 2011-20.

	Team		ACC Rec.	ACC Pct.	Overall Rec.	Overall Pct.	Win Streak
	1. Notre	Dame	1-0	1.000	7-1	.875	W2
	2. Duke		0-0	.000	7-0	1.000	W7
	3. North	Carolina	0-0	.000	7-0	1.000	W7
	4. Wake	Forest	0-0	.000	8-1	.889	W1
go	5. NC St	ate	0-0	.000	7-1	.875	W7
standings	6. Virgini	a Tech	0-0	.000	7-1	.875	W2
J L	7. Bostor	n College	0-0	.000	6-1	.857	W4
sta	8. Louisv	/ille	0-0	.000	6-1	.857	W6
acc	9. Pittsbu		0-0	.000	7-2	.778	W2
ac		a State	0-0	.000	5-2	.714	W1
	11. Georg	ia Tech	0-0	.000	5-2	.714	L1
	12. Clems	son	0-0	.000	4-3	.571	L1
	13. Miami	i	0-0	.000	4-3	.571	L3
	14. Virgini		0-0	.000	2-6	.250	W1
	15. Syraci	use	0-1	.000	4-4	.500	W2

THE POLLS

Asso	ociated Press		
<u>Rk.</u>	Team (No. 1 votes)	Rec.	Pts.
1	South Carolina (30)	7-0	750
T-2	NC State	6-1	704
T-2	UConn	3-1	704
4	Stanford	5-2	607
5	Baylor	6-1	593
6	Indiana	5-1	577
7	Arizona	7-0	540
8	Maryland	6-2	526
9	lowa	4-0	517
10	Louisville	5-1	483
11	Tennessee	6-0	461
12	Michigan	7-0	430
13	South Florida	5-2	417
14	Iowa State	7-0	394
15	Texas	4-1	342
16	Kentucky	4-1	234
17	Texas A&M	7-0	221
T-18	Ohio State	5-0	204
T-18	Oregon	3-2	204
20	Georgia	6-0	167
21	BYU	7-0	148
22	Florida Gulf Coast	7-0	141
23	Oregon State	3-2	78
24	Notre Dame	6-1	52
25	Florida State	4-2	51

Others receiving votes: West Virginia 46, Virginia Tech 37, Colorado 30, UCLA 29, Georgia Tech 21, Duke 15, Arkansas 11, Gonzaga 7, North Carolina 2, DePaul 2, Washington State 2, Missouri State 1, Purdue 1, Oklahoma 1

USA Today Coaches Poll

	10449 004011001	V 11	
Rk.	Team (No. 1 votes)	Rec.	Pts.
1	South Carolina (32)	8-0	800
2 3	Connecticut	3-1	749
	NC State	6-1	746
4	Stanford	5-2	661
5	Louisville	5-1	616
6	Indiana	5-1	615
7	Baylor	6-1	584
8	Maryland	6-2	561
9	Michigan	7-0	541
10	Tennessee	6-0	523
11	Arizona	7-0	507
12	lowa	4-0	455
13	Iowa State	7-0	393
14	Texas	4-1	342
15	Texas A&M	7-0	309
16	Oregon	3-2	308
17	South Florida	5-2	300
18	Kentucky	4-1	258
19	Georgia	6-0	244
20	Ohio St.	5-0	179
21	Oregon St.	3-2	97
22	Florida Gulf Coast	7-0	94
23	Brigham Young	7-0	89
24	UCLA	4-2	80
25	Notre Dame	6-1	59

Others receiving votes: Georgia Tech 52; Gonzaga 51; West Virginia 42; North Carolina 33; Florida State 23; Virginia Tech 20; Arkansas 16; Colorado 15; Central Florida 9; Wake Forest 6; Oklahoma 6; Missouri St. 6; Washington St. 5; Mississippi 4; Tulane 1; Coastal Carolina

*updated 11/30/21

NCAA STATS

<u>Team</u>

leam		
Category (Value)		
Assist Turnover Ratio (0.69)	236	12
Assists (86)	195	13
Assists Per Game (12.3)		
Blocked Shots (24)	121	11
Blocked Shots Per Game (3.4)	134	11
Fewest Fouls (137)	279	14
Fewest Turnovers (124)	232	8
Field-Goal Percentage (34.9)	312	15
FG Percentage Defense (37.4)	114	11
Free Throw Attempts (116)	144	10
Free Throws Made (76)		
Free-Throw Percentage (65.5)	263	12
Personal Fouls Per Game (19.6)	299	15
Rebound Margin (-1.4)		
Rebounds (262)		
Rebounds Per Game (37.43)	180	13
Scoring Defense (56)		
Scoring Margin (2.4)	181	13
Scoring Offense (58.4)	274	14
Steals (69)	80	4
Steals Per Game (9.9)		
3-Point FG Defense (26.7)		
3-Point Field Goals Attempted (158)	72	4
3-Point Field Goals Made (45)	109	5
3-Point Field Goals Per Game (6.4)	125	5
3-Point FG Percentage (28.5)	222	10
Turnover Margin (3.43)		
Turnovers Forced (21.14)	37	1
Turnovers Per Game (17.7)	235	11
Won-Lost Percentage (57.1)		

Individual (Top-75 Nationally) Category (Value)	NCAAACC
Field Goal Attempts Kelsey Marshall (101)	
Steals Lashae Dwyer (17)	
3-Point FG Attempted Kelsey Marshall (55)	
3-Point FG Made Kelsey Marshall (20)	
3-Point FG Per Game Kelsey Marshall (2.9)	
*updated 12/4/21	

NEW SEASON, NEW TEAM

• While nine of Miami's 14 players are upperclassmen, head coach Katie Meier is working with a new squad as only four have played two full seasons for Meier.

• Graduate student Kelsey Marshall is in her fifth season with Meier, along with senior Mykea Gray, though Gray missed the entire 2020-21 season due to a preseason ACL injury.

• Redshirt senior Destiny Harden and junior Moulayna Johnson Sidi Baba both suited up for the Canes for the first time in 2019-20. The rest of the team are either freshmen, transfers or have faced an injury during their time at Miami.

50 YEARS OF MIAMI WBB

• The 2021-22 season marks the 50th season of women's basketball at the University of Miami. Some highlights from the last 49 seasons include:

- > 29 All-Conference honorees
- > 29 1,000-point scorers
- > 22 postseason berths
- > 17 20-win seasons
- > 14 NCAA Tournaments> 11 All-America honorees
- > TI All-America nonorees
- > 7 WNBA players/draftees
- > 3 Conference regular season titles
- > 2 Conference players of the year

VS. 2021-22 OPPONENTS

OPPONENT	REC.	STRK	LAST MEETING
Ark-Pine Bluff	0-0		
Bethune-Cookman	9-1	W7	W, 85-39 (12/28/17)
Boston College	29-18	W1	W, 77-60 (2/18/21)
Clemson	15-8	W2	W, 68-62 (2/28/21)
Duke	4-15	L1	L, 74-55 (2/9/20)
FAU	18-0	W18	W, 73-61 (12/3/20)
Florida State	16-48	L1	L, 67-59 (2/14/21)
Georgia Tech	17-17	L2	L, 67-56 (2/16/21)
Indiana	2-2	L1	L, 58-45 (12/4/19
Jackson State	2-1	W2	W, 83-68 (11/10/19)
Jacksonville	1-1	W1	W, 65-36 (12/6/14)
Louisville	2-6	L2	L, 79-76 (1/26/21)
Maryland	5-11	L3	L, 79-71 (11/26/17)
North Carolina	12-14	W2	W, 69-59 (1/10/21)
NC State	11-12	L2	L, 50-48 (2/20/20)
North Florida	6-0	W6	W, 81-39 (11/28/20)
Notre Dame	5-21	L2	L, 71-60 (12/31/20)
Robert Morris	1-0	W1	W, 56-45 (1/3/83)
Pittsburgh	24-9	W7	W, 72-68 (1/21/21)
Stetson	19-4	L1	L, 70-63 (3/20/14)
Syracuse	21-12	L2	L, 99-64 (1/17/21)
Virginia	10-10	L1	L, 69-64 (2/13/20)
Virginia Tech	21-10	L4	L, 72-64 (3/4/21)
Wake Forest	15-10	W1	W, 69-67 (2/25/21)
Washington State	1-0	W1	W, 74-68 (12/21/19)

*All information is as of the start of the 2021-22 season

GAME-BY-GAME BREAKDOWN

Date Opponent	Site	Time	τν	Jersey	Tip-off	Attend.	Result
11/9 Jackson State	Coral Gables, Fla.	4 p.m.	ACCNX	White	JSU	1,102	W, 72-67
11/12 Bethune-Cookman	Coral Gables, Fla.	7 p.m.	ACCNX	White	UM	1,128	W, 55-43
11/14 Stetson	Coral Gables, Fla.	2 p.m.	ACCNX	White	UM	1,006	W, 54-39
11/18 FAU	Coral Gables, Fla.	6 p.m.	ACCN	White	UM	1,087	W, 56-46
11/25 vs. Washington St.	Nassau, Bahamas	4 p.m.	FloHoops	Green	WSU	351	L, 62-47
11/27 vs. Indiana	Nassau, Bahamas	8 ³⁰ p.m.	FloHoops	White	UM	280	L, 53-51
12/2 at Maryland	College Park, Md.	8 p.m.	B1G Net.	Orange	MD	4,367	L, 82-74
12/5 Tulane	Coral Gables, Fla.	2 p.m.	ACCNX				
12/6 Ark-Pine Bluff	Coral Gables, Fla.	1 p.m.	ACCNX				
12/11 Robert Morris	Coral Gables, Fla.	1 p.m.	ACCNX				
12/19 Duke	Coral Gables, Fla.	12 p.m.	ACCN				
12/21 North Florida	Coral Gables, Fla.	3 p.m.	ACCNX				
1/2 at Virginia	Charlottesville, Va.	2 p.m.	ACCN				
1/6 Wake Forest	Coral Gables, Fla.	7 p.m.	ACCNX				
1/9 Louisville	Coral Gables, Fla.	12 p.m.	ACCN				
1/13 at Clemson	Clemson, S.C.	7 p.m.	ACCNX				
1/16 Georgia Tech	Coral Gables, Fla.	2 p.m.	ACCN				
1/20 at Florida State	Tallahassee, Fla.	8 p.m.	RSN				
1/23 at Boston College	Chestnut Hill, Mass.	2 p.m.	RSN				
1/27 NC State	Coral Gables, Fla.	7 p.m.	ACCNX				
1/30 at Wake Forest	Winston-Sale, N.C.	2 p.m.	RSN				
2/2 Syracuse	Coral Gables, Fla.	7 p.m.	ACCNX				
2/6 at North Carolina	Chapel Hill, N.C.	12 p.m.	ACCN				
2/10 at Notre Dame	South Bend, Ind.	6 p.m.	RSN				
2/13 Florida State	Coral Gables, Fla.	12 p.m.	ACCN				
2/17 Pittsburgh	Coral Gables, Fla.	6 p.m.	ACCN				
2/20 at Georgia Tech	Atlanta, Ga.	2 p.m.	ACCNX				
2/24 at Virginia Tech	Blacksburg, VA	6 p.m.	RSN				
2/27 Clemson	Coral Gables, Fla.	4 ³⁰ p.m.	RSN				
3/2-6 ACC Tournament	Greensboro, N.C.	TBA	TBA				

THE U.N. OF HOOPS

· Miami has the most diverse roster in the ACC, representing six different countries. Nine Hurricanes are from outside the U.S. - Dwver (Canada), Erjavec (Croatia), Djaldi-Tabdi (France), Mbandu (France), Salgues (France), Okafor (Spain), Pendande (Spain), Fraile Ruiz (Spain) and Johnson Sidi Baba (Sweden).

· Miami ranks second among Power 5 women's basketball teams for most international players, only behind Washington State (10) and is tied for fourth in Division I with USF and Rhode Island. The Canes speak 12 languages - Arabic, Catalan, Creole, Croatian, English, French, German, Italian, Lingala, Mandjaco, Spanish and Swedish.

IT'S A FAMILY TRADITION

Basketball is a family affair for several Canes:

· Siblings: Kelsey Marshall's brother, Khyle, was a three-year starter at Butler and made the 2011 NCAA title game.

· Parents: Both Karla Erjavec's mother and father played professional basketball in Croatia and her dad served as an assistant coach for the Croatian national team from 2009-11.

· Cousins: Jasmyne Roberts has two cousins who played college basketball - Shaneese Bailey with the Canes from 2016-18 and Courtney Williams at USF (2012-16). Williams was drafted eighth overall in the 2016 WNBA Draft and has played for Connecticut, Phoenix and Atlanta.

#FLIGHT22

 The Miami coaching staff inked a top-15 class on National Signing Day. Miami's 2022 recruiting class ranks seventh according to JR All-Star Basketball and 12th according to ASGR Basketball.

. The class is made up of the powerhouse post duo of Kyla Oldacre (6-foot-6) and Lazaria Spearman (6-foot-4) who are ranked No. 25 and No. 30 in the class, respectively, according to espnW HoopGurlz.

LEGACY CEMENTED

· Head Coach Katie Meier solidified her name in the UM record books on Nov. 9, 2021, becoming the all-time winningest coach in Miami basketball history (men's or women's).

• During Meier's 17-year career at Miami, she has coached the Canes to 11 postseason appearances, nine 20-win seasons and eight NCAA Tournaments.

MULTI-SPORT ATHLETES

· Naomi Mbandu served as a goalie on the soccer team in April 2020, posting two saves and holding Florida to two goals.

 Freshman Ja'Leah Williams ran track in high school and finished fourth at the FHSAA Class 3A Track & Field State Championships, running the 400m in a time of 56.12.

STARTING LINEUPS

Date 11/9 11/12 11/14 11/18 11/25 11/27 12/2 12/5 12/6 12/12 12/19 12/21 1/2 1/6 1/9 1/13 1/16 1/20 1/23 1/27 1/30 2/3 2/6 2/10 2/13 2/17 2/20	Opponent Jackson State Bethune-Cook. Stetson FAU Washington St. Indiana Maryland Tulane UAPB Robert Morris Duke UNF Virginia Wake Forest Louisville Clemson Georgia Tech Florida St. Boston College NC State Wake Forest Syracuse UNC Notre Dame FSU Pittsburgh Georgia Tech	1 Erjavec Erjavec Erjavec Erjavec Erjavec Erjavec	2 Gray Gray Gray Williams Williams	3 Marshali Marshali Marshali Marshali Marshali	4 Mbandu Mbandu Mbandu Mbandu Mbandu	5 Pendande Pendande Pendande Pendande Pendande
2/17	Pittsburgh					
2/24 2/27	Virginia Tech Clemson					

NFT TRACKFR

NET

MIAMI BY WEEK*

Date 12/6 12/13 12/20 12/27 1/3 1/10 1/17 1/24 1/31 2/7 2/14 2/21 2/28 3/7

*note: Miami finished 2020-21 with a 74 NET ranking

OPPONENT NET RANKING

Opponent	2020-21 NET
Jackson State	120
Bethune Cookman	N/A
Stetson	265
FAU	
Washington State	37
Indiana	9
Maryland	4
Tulane	57
UAPB	327
Robert Morris	219
Duke^	58
North Florida	234
Virginia [^]	229
Wake Forest	53
Louisville	6
Clemson	71
Georgia Tech	31
Florida State	55
Boston College	85
NC State	11
Syracuse	44
North Carolina	38
Notre Dame	56
Pittsburgh	129
Virginia Tech	33
	00

^ team only played five games



SPECIALTY STATS

			UM Big	Opp Big				Opp in			off TOs		int		d Ch		Brk		nch
	Opponent	W/L	Lead	Lead	Ties	Chg	Lead	Lead	Tied	UM	Орр	UM			Орр		Орр		Орр
11/9	Jackson St.	W	17 (2nd)	2 (1st)	1	2	38:33	00:15	1:12	8	21	22	36	11	10	11	9	25	19
	Bethune-Cook	W	20 (3rd)	-	-	-	39:40	-	00:20	13	19	22	18	5	8	7	8	10	6
	Stetson	W	15 (4th)	7 (1st)	5	4	23:09	8:59	7:52	19	9	26	10	10	10	6	0	14	24
11/18	FAU	W	17 (3rd)	7 (1st)	2	2	31:59	6:46	1:55	26	12	24	18	14	6	6	4	20	8
11/25	Washington St.	L	1 (3rd)	18 (3rd)	2	2	00:30	37:18	2:12	24	14	22	34	8	12	6	1	13	9
11/27	#4/6 Indiana	L	4 (1st)	15 (2nd)	2	5	2:41	35:14	2:05	21	4	30	32	3	4	8	4	6	2
12/2	#8 Maryland	L	5 (1st)	8 (4th)	16	11	15:38	16:04	8:18	15	13	30	38	7	26	15	12	24	13
12/5	Tulane																		
12/6	UAPB																		
	Robert Morris																		
12/19	Duke																		
12/21	UNF																		
1/2	Virginia																		
1/6	Wake Forest																		
1/9	Louisville																		
1/13	Clemson																		
1/16	Georgia Tech																		
1/20	Florida St.																		
1/23	Boston College																		
1/27	NC State																		
1/30	Wake Forest																		
2/3	Syracuse																		
2/6	UNC																		
2/10	Notre Dame																		
2/13	Florida St.																		
2/17	Pittsburgh																		
2/20	Georgia Tech																		
2/24	Virginia Tech																		
2/27	Clemson																		

QUARTER-BY-QUARTER BREAKDOWN

Quarter	PTS	Opp PTS	Margin	FG%	Opp FG%	3FG%	Opp 3FG%	FT%	Opp FT%	REB	AST	то	STL	BLK
First	104	97	+7	.378	.353	.250	.267	.636	.708	65	20	36	12	6
Second	91	84	+7	.328	.456	.263	.172	.450	.520	73	23	30	23	3
Third	111	112	-1	.376	.398	.314	.286	.686	.711	52	22	33	23	9
Fourth	93	99	-6	.316	.348	.273	.375	.731	.634	71	20	25	11	6
Overtime	-	-	-	-	-	-	-	-	-	-	-	-	-	-

MONTH-BY-MONTH BREAKDOWN

Month November December January February	Record 4-2 0-1	PPG 55.8 74.0	Opp PPG 51.7 82.0	Margin +4.2 -8.0	FG% .332 .448	Opp FG% .358 .458	3FG% .259 .474	Opp 3FG% .269 .250	RPG 40.0 22.0	APG 11.8 15.0	SPG 10.0 9.0	BPG 3.8 1.0
March												

MIAMI HURRICANES ROSTER

NUMERICAL

#	NAME	POS.	HT.	CL.
0	Kenza Salgues	G	5-9	Jr.
1	Moulayna Johnson Sidi Baba	G/F	6-1	Jr.
3	Destiny Harden	F	6-0	R-Sr.
4	Jasmyne Roberts	G	5-10	Fr.
5	Mykea Gray	G	5-4	Gr.
12	Ja'Leah Williams	G	5-9	Fr.
13	Lashae Dwyer	G	5-8	Fr.
20	Kelsey Marshall	G	5-9	Gr.
21	Lola Pendande	F	6-4	Jr.
22	Chiso Okafor	F	6-1	Fr.
23	Paula Fraile Ruiz	F	6-4	So.
25	Karla Erjavec	G	5-10	Sr.
33	Maeva Djaldi-Tabdi	F	6-4	Gr.
35	Naomi Mbandu	F	6-2	Sr.

HOMETOWN / HS / LAST SCHOOL Montpellier, France / INSEP Stockholm, Sweden / Solna Gymnasium Chicago, III. / Morgan Park / West Virginia Jacksonville, Fla. / Bishop Kenny Upper Marlboro, Md. / National Christian Academy Pompano Beach, Fla. / Blanche Ely Toronto, Ontario, Canada / Webb School Davie, Fla. / Miami Country Day School Almeria, Spain / Ribet Academy / Utah Mataró, Spain / IES Llavaneres Barcelona, Spain / Insitut Joaquim Blume Zagreb, Croatia / Sport Gymnasium / Wyoming Paris, France / Jean Moulin / Syracuse Amiens, Frances / INSEP / Gulf Coast State College

ALPHABETICAL

#	NAME	POS.	HT.	CL.	HOMETOWN / HS / LAST SCHOOL
33	Maeva Djaldi-Tabdi	F	6-4	Gr.	Paris, France / Jean Moulin / Syracuse
13	Lashae Dwyer	G	5-6	Fr.	Toronto, Ontario, Canada / Webb School
25	Karla Erjavec	G	5-10	Sr.	Zagreb, Croatia / Sport Gymnasium / Wyoming
23	Paula Fraile Ruiz	F	6-4	So.	Barcelona, Spain / Insitut Joaquim Blume
5	Mykea Gray	G	5-4	Sr.	Upper Marlboro, Md. / N'tl Christian Academy
3	Destiny Harden	F	6-0	R-Sr.	Chicago, III. / Morgan Park / West Virginia
1	Moulayna Johnson Sidi Baba	G/F	6-1	Jr.	Stockholm, Sweden / Solna Gymnasium
20	Kelsey Marshall	G	5-9	Gr.	Davie, Fla. / Miami Country Day School
35	Naomi Mbandu	F	6-2	Sr.	Amiens, Frances / INSEP / Gulf Coast State College
22	Chiso Okafor	F	6-1	Fr.	Mataró, Spain / IES Llavaneres
21	Lola Pendande	F	6-4	Jr.	Almeria, Spain / Ribet Academy / Utah
4	Jasmyne Roberts	G	5-10	Fr.	Jacksonville, Fla. / Bishop Kenny
0	Kenza Salgues	G	5-9	Jr.	Montpellier, France / INSEP
12	Ja'Leah Williams	G	5-9	Fr.	Pompano Beach, Fla, / Blanche Elv

BASKETBALL STAFF

Head Coach: Katie Meier (Duke '89 [B.A] & '90 [M.A.], 17th season) Assistant Head Coach: Fitzroy Anthony (Palm Beach Atlantic '08, seventh season) Assistant Coach: Beth Dunkenberger (Randolph-Macon '88, first season) Assistant Coach: Shenise Johnson (Miami '12, first season) Director of Ops. / Recruiting: Lonnette Hall (CSU-Northridge '94, 15th season) Director of Ops. / Special Projects: Margie Gill (Florida '03, eighth season) Assistant Director of Ops.: Morgan Stroman (Miami '13, third season) Director of Scouting / Analytics: Logan Hogrefe (Ohio State '20, first season) Creative Content Specialist: Teren Hart (Miami '16, first season) Strength Coach: Brandon Kuhn (Angelo State '06, second season) Athletic Trainer: Silver Harris (Miami '18, first season)

PRONUNCIATION GUIDE

NAME	FIRST	LAST	HOMETOWN
Lashae Dwyer	luh-SHAY	dw-EYE-ur	
Maeva Djaldi-Tabdi	my-EH-vah	zsj-ALL-dee TAHB-dee	
Karla Erjavec	CAR-lah	AIR-yeh-vets	ZAH-greb
Paula Fraile Ruiz	PAWL-uh	FRY-leh Roo-eez	
Mykea Gray	My-KEY-uh		
Naomi Mbandu	ny-OH-me	em-bahn-DOO	ah-mee-EN
Katie Meier		MY-urr	
Chiso Okafor	CHEE-so	oh-kah-FOR	mah-tah-ROH
Lola Pendande		pen-DAHN-day	
Kenza Salgues		SAHL-guh	MOHN-pill-ee-AY
Moulayna Johnson Sidi Baba Ja'Leah Williams	Moo-LAY-nah juh-LEE-ah	See-dee Bah-bah	

CLASS BREAKDOWN

OLAGO DILLANDONIN	
Freshmen	4
Lashae Dwyer	
Chiso Okafor	
Jasmyne Roberts	
Ja'Leah Williams	
Sophomores	1
Paula Fraile Ruiz	
Juniors	3
Lola Pendande	
Kenza Salgues	
Moulayna Johnson Sidi Baba	
Seniors	4
Karla Erjavec	
Mykea Gray	
Destiny Harden	
Naomi Mbandu	
Graduate	2
Maeva Djaldi-Tabdi	
Kelsey Marshall	
GEOGRAPHIC BREAKDOWN	
UEUUNAPINU DHEAKUUWN	
Canada	1
Lashae Dwyer	
Croatia	1
Karla Erjavec	
Florida	3

Kelsey Marshall Jasmyne Roberts Ja'Leah Williams

France	3
Maeva Djaldi-Tabdi	
Naomi Mbandu	
Kenza Salgues	
Maryland	1
Mykea Gray	
Illinois	1_
Destiny Harden	

Spain Paula Fraile Ruiz Chiso Okafor Lola Pendande

Sweden Moulayna Johnson Sidi Baba

RECORD WHEN

At h = + + + + + + + + + + + + + + + + + +
At home
Neutral site0-2
Scoring 90-plus points0-0
Scoring 80-plus points0-0
Scoring 70-plus points1-0
Scoring 60-plus points1-0
Scoring under 60 points
Allowing under 60 points
Allowing under 50 points
Allowing under 40 points1-0
Leading at halftime
Trailing at halftime0-1
Tied at halftime0-1 Outrebounding opponent4-0
Outrebounded by opponent0-2
Rebounds tied0-0
Higher field goal percentage2-0
Lower field goal percentage2-2
Field goal percentage tied0-0
Fewer turnovers1-2
More turnovers3-0
Turnovers tied0-0
40-plus field goal percentage0-0
Under 40 field goal percentage4-2
30-plus 3-point field goal percentage2-0 Under 30 3-point field goal percentage2-2
90-plus free throw percentage0-0
80-plus free throw percentage0-0
70-plus free throw percentage
Under 70 free throw percentage
20-plus 3-point attempts4-1
Under 20 3-point attempts0-1
More free throw attempts1-1
Fewer free throw attempts3-1
Free throw attempts tied0-0
More made free throws2-1
Fewer made free throws2-1
Made free throws tied0-0 40-plus free throw attempts0-0
30-plus free throw attempts0-0
20-plus free throw attempts
Under 20 free throw attempts
20-plus turnovers forced
15-plus turnovers forced4-2
10-plus turnovers forced4-2
Under 10 turnovers forced0-0
15-plus turnovers4-1
Under 15 turnovers0-1
20-plus assists
15-plus assists1-0 Under 15 assists3-2
More 3-pointers made
Fewer 3-pointers made
3-pointers made tied0-1 One possession games0-1
3-pointers made tied0-1 One possession games0-1
3-pointers made tied0-1 One possession games0-1 Final margin 10 or more points3-1 Final margin fewer than 10 points1-1
3-pointers made tied0-1 One possession games0-1 Final margin 10 or more points3-1 Final margin fewer than 10 points1-1 Final margin fewer than 5 points0-1
3-pointers made tied0-1 One possession games0-1 Final margin 10 or more points3-1 Final margin fewer than 10 points1-1 Final margin fewer than 5 points0-1 Overtime game0-0
3-pointers made tied 0-1 One possession games 0-1 Final margin 10 or more points 3-1 Final margin fewer than 10 points 1-1 Final margin fewer than 5 points 0-1 Overtime game 0-0 With a 30-point scorer 0-0
3-pointers made tied 0-1 One possession games 0-1 Final margin 10 or more points 3-1 Final margin fewer than 10 points 1-1 Final margin fewer than 5 points 0-1 Vertime game 0-0 With a 30-point scorer 0-0 With a 20-point scorer 0-1
3-pointers made tied 0-1 One possession games 0-1 Final margin 10 or more points 3-1 Final margin fewer than 10 points 1-1 Final margin fewer than 5 points 0-1 Overtime game 0-0 With a 30-point scorer 0-0 With a 20-point scorer 0-1 With a 10-plus rebounder 0-0
3-pointers made tied 0-1 One possession games 0-1 Final margin 10 or more points 3-1 Final margin fewer than 10 points 1-1 Final margin fewer than 5 points 0-1 Overtime game 0-0 With a 30-point scorer 0-0 With a 20-point scorer 0-1 With a 10-plus rebounder 0-0 Versus ranked opponents 0-1
3-pointers made tied 0-1 One possession games 0-1 Final margin 10 or more points 3-1 Final margin fewer than 10 points 1-1 Final margin fewer than 5 points 0-1 Overtime game 0-0 With a 30-point scorer 0-0 With a 20-point scorer 0-1 With a 10-plus rebounder 0-0 Versus ranked opponents 0-1 Wearing white jerseys 4-1
3-pointers made tied 0-1 One possession games 0-1 Final margin 10 or more points 3-1 Final margin fewer than 10 points 1-1 Final margin fewer than 5 points 0-1 Overtime game 0-0 With a 30-point scorer 0-0 With a 20-point scorer 0-1 With a 10-plus rebounder 0-0 Versus ranked opponents 0-1 Wearing white jerseys 4-1 Wearing orange jerseys 0-0
3-pointers made tied 0-1 One possession games 0-1 Final margin 10 or more points 3-1 Final margin fewer than 10 points 1-1 Final margin fewer than 5 points 0-1 Overtime game 0-0 With a 30-point scorer 0-0 With a 10-plus rebounder 0-0 Versus ranked opponents 0-1 Wearing white jerseys 4-1 Wearing green jerseys 0-0
3-pointers made tied 0-1 One possession games 0-1 Final margin 10 or more points 3-1 Final margin fewer than 10 points 1-1 Final margin fewer than 5 points 0-1 Overtime game 0-0 With a 30-point scorer 0-0 With a 10-plus rebounder 0-0 Versus ranked opponents 0-1 Wearing orange jerseys 4-1 Wearing green jerseys 0-0 Wearing black jerseys 0-0
3-pointers made tied 0-1 One possession games 0-1 Final margin 10 or more points 3-1 Final margin fewer than 10 points 1-1 Final margin fewer than 5 points 0-1 Overtime game 0-0 With a 30-point scorer 0-0 With a 10-plus rebounder 0-0 Versus ranked opponents 0-1 Wearing white jerseys 4-1 Wearing green jerseys 0-0
3-pointers made tied 0-1 One possession games 0-1 Final margin 10 or more points 3-1 Final margin fewer than 10 points 1-1 Final margin fewer than 5 points 0-0 With a 30-point scorer 0-0 With a 20-point scorer 0-1 With a 10-plus rebounder 0-1 Wearing white jerseys 4-1 Wearing orange jerseys 0-0 Wearing green jerseys 0-0 Wearing pink jerseys 0-0 On Sundays 0-0 On Mondays 0-0
3-pointers made tied 0-1 One possession games 0-1 Final margin 10 or more points 3-1 Final margin fewer than 10 points 1-1 Final margin fewer than 5 points 0-0 With a 30-point scorer 0-0 With a 10-plus rebounder 0-0 With a 10-plus rebounder 0-1 Wearing white jerseys 4-1 Wearing orange jerseys 0-0 Wearing green jerseys 0-0 On Sundays 0-0 On Mondays 0-0 On Tuesdays 1-0
3-pointers made tied 0-1 One possession games 0-1 Final margin 10 or more points 3-1 Final margin fewer than 10 points 1-1 Final margin fewer than 5 points 0-1 Overtime game 0-0 With a 30-point scorer 0-0 With a 10-plus rebounder 0-0 Versus ranked opponents 0-1 Wearing white jerseys 4-1 Wearing green jerseys 0-0 Wearing pink jerseys 0-0 On Sundays 0-0 On Tuesdays 1-0 On Wednesdays 0-0
3-pointers made tied 0-1 One possession games 0-1 Final margin 10 or more points 3-1 Final margin fewer than 10 points 1-1 Final margin fewer than 5 points 0-1 Overtime game 0-0 With a 30-point scorer 0-0 With a 10-plus rebounder 0-0 Versus ranked opponents 0-1 Wearing orange jerseys 0-1 Wearing green jerseys 0-1 Wearing pink jerseys 0-1 On Mondays 0-0 On Hondays 0-0 On Hednesdays 0-0
3-pointers made tied 0-1 One possession games 0-1 Final margin 10 or more points 3-1 Final margin fewer than 10 points 1-1 Final margin fewer than 5 points 0-1 Vertime game 0-0 With a 30-point scorer 0-0 With a 10-plus rebounder 0-0 Versus ranked opponents 0-1 Wearing white jerseys 4-1 Wearing prange jerseys 0-1 Wearing black jerseys 0-0 On Sundays 0-0 On Mondays 0-0 On Hursdays 0-0 On Thursdays 1-1 On Fridays 1-1
3-pointers made tied 0-1 One possession games 0-1 Final margin 10 or more points 3-1 Final margin fewer than 10 points 1-1 Final margin fewer than 5 points 0-0 With a 30-point scorer 0-0 With a 20-point scorer 0-1 With a 10-plus rebounder 0-0 Versus ranked opponents 0-1 Wearing white jerseys 4-1 Wearing black jerseys 0-1 Wearing black jerseys 0-0 On Sundays 0-0 On Hursdays 0-0 On Thursdays 1-10 On Fridays 1-10 On Saturdays 1-10 On Staturdays 0-10
3-pointers made tied 0-1 One possession games 0-1 Final margin 10 or more points 3-1 Final margin fewer than 10 points 1-1 Final margin fewer than 5 points 0-1 Vertime game 0-0 With a 30-point scorer 0-0 With a 10-plus rebounder 0-0 Versus ranked opponents 0-1 Wearing white jerseys 4-1 Wearing prange jerseys 0-1 Wearing black jerseys 0-0 On Sundays 0-0 On Mondays 0-0 On Hursdays 0-0 On Thursdays 1-1 On Fridays 1-1

last time it happened

MIAMI INDIVIDUAL

Scored 20-29 points	
	Beatrice Mompremier (31) at [19/20] DePaul (11/23/19)
	Destiny Harden (21 vs. Clemson, 27 vs. Virginia Tech) (2/28-3/4/21)
	Kelsey Marshall (6) at Wake Forest (2/27/20)
	Emese Hof (11) at [13/14] Syracuse (1/23/19)
	Desma Thomas (16) vs. Georgetown (2/25/97)
Had 15-19 rebounds	Beatrice Mompremier (18) at [19/20] DePaul (11/23/19)
	Beatrice Mompremier (22) vs. [22/20] Arizona State (3/24/19)
	Laura Cornelius (10) at [13/14] Syracuse (1/23/19)
Had 5-9 steals	Lashaé Dwyer (8) vs. FAU (11/18/21)
Had 5+ blocks	Brianna Jackson (5) at [14/14] Florida State (1/26/20)
	Destiny Harden (27 pts, 11 reb) vs. Virginia Tech (3/4/21)
20 points and 20 rebounds	. Beatrice Mompremier (24 pts, 21 reb) vs. [11/11] Marquette (11/15/18)

MIAMI TEAM

MIAMIIEAM	
Scored 80-89 points	
Scored 90-99 points	
Scored 100+ points	
Scored 100+ points in a conference game	100 vs. North Carolina (1/26/17)
Had 50-59 rebounds	
Made 30-34 field goals	
Made 35-39 field goals	
Made 40+ field goals	
Made 10-14 3-point field goals	
Made 15+ 3-point field goals	
Made 20-29 free throws	
Made 30 free throws	
Dished 20-25 assists	
Dished 25-29 assists	
Dished 30+ assists	
Recorded 15-19 steals	
Recorded 20+ steals	
Posted 10+ blocks	
Four players with 10+ points Harden (15), Mbandu (12), Marshall	I (12), Banks (11) vs. Wake Forest (2/25/21)
Five players with 10+ points Harden (20), Banks (11), Erjavec (11), Mars	shall (11), Mason (11) vs. Boston College (2/18/21)
Two players with 20+ points Endia Banks (23), Beat	rice Mompremier (20) vs. IUPUI (11/17/19)
Two players with double-figure rebounds Emese Hof (12), Bea	
Two players with double-doubles Mompremier (21 pts, 10 rel	b), Hof (10 pts, 12 reb) vs. FGCU (3/22/19)
Won by 30-39 points	
Won by 40-49 points	
Won by 50+ points	51 at FIU (11/6/18)
Won in overtime	54-49 (OT) vs. Georgia Tech (1/30/20)
Lost in overtime	
Defeated a ranked opponent	
Lost to a ranked opponent	
Defeated a top 6-10 opponent	
Lost to a top 6-10 opponent	
Defeated a top-5 opponent	
Lost to a top-5 opponent	

MIAMI OPPONENT

Scored 80-89 points	
Won by 40-49 points	
Won by 50+ points	
Individual scored 30-39 points	Paris Kea (31) vs. North Carolina (2/4/18)
Individual scored 40+ points	
Individual had 15-19 rebounds	Charlisse Leger-Walker (15) vs. Washington State (11/25/21)
	Crystal Langhorne (22) vs. Maryland (2/17/05)
Individual had 10+ assists	Keshuna Luckett (10) vs. Jackson State (11/9/21)
Individual had 5+ steals	Taylor Koenen (5) at North Carolina (1/16/20)
Individual had 5+ blocks	Brianna Turner (5) vs. Notre Dame (2/7/19)



HEAD COACH KATIE MEIER

17TH SEASON | DUKE, 1989 (B.A.) | DUKE, 1990 (M.A.)

Career Record: 383-246 | UM Record: 307-201 | ACC Record: 126-124

MEIER'S CAREER

Assistant Coach	
1993-94	UNC Asheville
1994-99	Tulane
Associate Head Co	ach
1999-2001	Tulane
Head Coach	
2001-05	Charlotte
2005-pres.	Miami
•	

EDUCATION

Wheaton Central High School, 1985 Duke University, 1989 B.A. English (Literature) Duke University, 1990 M.A. English (Teaching English)

NCAA APPEARANCES

2003 - Charlotte - First Round 2011 - Miami - Second Round 2012 - Miami - Second Round 2013 - Miami - First Round 2015 - Miami - Second Round 2016 - Miami - First Round 2017 - Miami - Second Round 2018 - Miami - First Round

WNIT APPEARANCES

2004 - Charlotte - Second Round 2005 - Charlotte - First Round 2006 - Miami - Second Round 2010 - Miami - Finals 2014 - Miami - First Round

PLAYING CAREER

Wheaton Central High School, 1981-85 Duke University, 1985-90 BBC Mini-Flat Waregem (Belgium), 1990-93

MISCELLANEOUS

ACC Rookie of the Year, 1986 GTE Academic All-American, 1988 First Team All-ACC, 1990 Kodak/WBCA District All-American, 1990 Duke Hall of Honor Inductee, 2002 ACC 50th Anniversary Team, 2002 C-USA Coach of the Year, 2003 WBCA Regional Coach of the Year, 2003 ACC Legend, 2006 Wheaton Central HS HOF Inductee, 2009 ACC Coach of the Year, 2011 WBCA Region 2 Coach of the Year, 2011 AP National Coach of the Year, 2011 USA Basketball Coach of the Year, 2013 UM Sports HOF Inductee, 2017 Katie Meier completed her 16th season at the helm of the Hurricanes' women's basketball program in 2020-21. A well-known and respected figure in women's basketball with 20 years of head coaching experience, Meier has worked tirelessly to put her mark on Miami's program and to build a winning tradition.

In her 16 seasons leading the Canes, Meier has amassed nine 20-win seasons and coached the team to 11 postseason appearances, including 10 straight from 2009-2019. Meier is one win away from becoming the all-time winningest head coach in Miami basketball history and the Canes have not finished below .500 since 2009.

Through the 2020-21 campaign, Meier boasts a career record of 379-243 and holds a 303-198 mark during her time heading up the Miami program.

Honors and Accolades

Meier has been recognized for her coaching success numerous times throughout her career. From being named a co-recipient of the 2013 USA Basketball National Coach of the Year award following a 9-0 record and gold medal at the 2013 FIBA U19 World Championship, to being inducted into the University of Miami Sports Hall of Fame in 2017, Meier's name has become synonymous with elite basketball.

One of the most prestigious honors bestowed on Meier came at the conclusion of the 2010-11 season when she was named the Associated Press National Coach of the Year - sharing the award with Connecticut's Geno Auriemma and Stanford's Tara VanDerveer. That season, Meier led the Hurricanes into the NCAA tournament for the first time since 2004 and coached the Canes to their first NCAA Tournament win since 1993.

The Canes entered the 2010-11 season with high internal expectations, but were picked eighth in the Preseason ACC Poll. Miami exceeded all outside expectations posting a perfect 20-0 record inside BankUnited Center and finished conference play with a 12-2 record, earning their first regular season conference title since joining the league in 2004. As a result, Meier was named the ACC Coach of the Year and later would be selected as the WBCA/ RUSSELL ATHLETIC Region 2 Coach of the Year, as voted on by her peers.

During the 2011-12 season, Meier coached the Canes to their highest ranking in program history at No. 5. Miami went undefeated at home for the second consecutive season, pushing the home win streak to 40 games.

Six coaches who have been assistants for Meier during her head coaching career have gone on to earn Division I head coaching positions: Octavia Blue (Kennesaw State), Lynn Bria (Stetson), Amanda Butler (Florida and Clemson), Darrick Gibbs (North Florida), Carolyn Kieger (Penn State) and Stephanie McCormick (Western Carolina).

All About the Players

Meier has developed Miami into a program committed to its players and said players have flourished over the last 15 years.

Five All-Americans have emerged under Meier's tutelage: Tamara James (2006), Shenise Johnson (2011, 2012), Riquna Williams (2011, 2012), Adrienne Motley (2016) and Beatrice Mompremier (2019, 2020).

All five of those players were drafted into the WNBA following their time at Miami, most recently being Mompremier who was selected 20th overall by the Los Angeles Sparks in the 2020 WNBA Draft. In total, Meier has coached 24 players that have gone on to play professionally, whether that is in the WNBA or overseas.

Under Meier's direction, 12 players have earned All-ACC Team postseason accolades, including Shenise Johnson who earned ACC Player of the Year (2011). Five Canes have been tabbed to the ACC All-Defensive Team, while four rookies have made an appearance on the ACC All-Freshman Team. Emese Hof ('18), earned the first ACC Most Improved Player for Miami in program history.

Meier's players have also excelled in the classroom as 12 players have earned a spot on the ACC All-Academic team, with four players earning multi-year bids. Additionally, Miami has placed someone on the ACC Honor Roll in 15 of Meier's 15 seasons.

A New Era

Hired April 19, 2005, Meier was appointed by then-Miami AD Paul Dee in front of national and local media, fans, alumni and support staff, signifying the beginning of a new era.

Following an unprecedented career as one of the greatest athletes to ever play in the Atlantic Coast Conference, Meier quickly established herself in the coaching ranks. Following an impressive four-year tenure as the head coach at Charlotte where she helped bring the 49er program into national prominence, Meier made it clear that her goal was to make Miami one of the premier women's basketball programs in the country.

Creating a Winning Program

In her first season, Meier wasted little time in making the first steps towards those goals. The Hurricanes posted an impressive overall record of 17-13 and earned a berth into the second round of the 2006 WNIT. Standout Tamara James produced one of the greatest seasons ever seen by a UM player, becoming Miami's all-time leading scorer.

Over the next two years, the Hurricanes continued to develop under Meier's direction. Miami's Renee Taylor emerged as the ACC's leading scorer in 2006-07, while Maurita Reid finished the 2007-08 campaign with 110 steals (second in the ACC and fifth in the NCAA).

With the No. 21-ranked incoming recruiting class, Meier and the Hurricanes saw significant improvement during the 2008-09 season. The freshman class was highlighted by McDonald's All-American Shenise Johnson of Henrietta, N.Y., and Riguna Williams from nearby Pahokee, Fla. Under Meier's guidance, Johnson was named the ACC Rookie of the Week on three occasions and was named to the ACC All-Freshmen team as well as ACC Honorable Mention. The versatile guard/forward also led the U19 USA team to a gold medal finish in the 2009 World Championships in Bangkok, Thailand.

The 2009-10 season was one of the most successful in program history. Under Meier's vision, the Hurricanes advanced to the WNIT Championship game. Miami posted a 22-14 overall record - the first 20-win campaign since the 2002-03 season and just the eighth all-time in history. In her sophomore season, Johnson was named first team All-ACC, while a healthy Riguna Williams garnered second-team honors. The tandem led Miami to a 5-1 WNIT record - the deepest postseason run in team history, with both earning all-tournament honors along the way.

Following the success of the 2009-10 campaign, Meier signed a contract extension through 2015 and the Hurricanes continued their rise in the ACC. Miami earned a conference regular season title in 2010-11 and returned to the NCAA Tournament for the first time in seven seasons. Johnson was named to four different All-America squads and became the second player in program history to be named the conference player of the year (Frances Savage - BIG EAST - 1992). Williams, along with Johnson, was named First Team All-ACC and was the conference scoring leader, posting 21.7 points per game.

Miami's dominance continued into the 2011-12 season. The Canes finished second in the conference standings with a record of 14-2 and were 26-6 overall, earning a No. 3 seed in the NCAA Tournament.

Seniors Shenise Johnson and Riguna Williams continued to shine in the ACC as the duo were second and third in the league in scoring and each were again named First Team All-ACC. Johnson was also named to the All-ACC Defensive Team for the third consecutive season and earned a place on five different All-America teams, including the WBCA squad for the second straight year. Williams earned AP All-America third team recognition in her final collegiate campaign as well.

MEIER	YEAR-BY-Y	EAR		
		Overall	Conf.	Post-
Year	School	W-L	W-L Finish	Season
2001-02	Charlotte	16-13	7-7 t-7	
2002-03	Charlotte	21-9	12-2 1	NCAA 0-1
2003-04	Charlotte	17-14	8-6 7	WNIT 1-1
2004-05	Charlotte	22-9	9-5 t-5	WNIT 0-1
2005-06	Miami	17-13	6-8 6	WNIT 1-1
2006-07	Miami	11-19	2-12 11	
2007-08	Miami	9-21	2-12 12	
2008-09	Miami	13-17	2-12 t-10	
2009-10	Miami	22-14	4-10 t-10	WNIT 5-1
2010-11	Miami	28-5	12-2 t-1	NCAA 1-1
2011-12	Miami	26-6	14-2 2	NCAA 1-1
2012-13	Miami	21-11	11-7 t-4	NCAA 0-1
2013-14	Miami	16-15	8-8 8	WNIT 0-1
2014-15	Miami	20-13	8-8 8	NCAA 1-1
2015-16	Miami	24-9	10-6 t-5	NCAA 0-1
2016-17	Miami	24-9	10-6 7	NCAA 1-1
2017-18	Miami	21-11	10-6 t-6	NCAA 0-1
2018-19	Miami	25-9	12-4 4	NCAA 1-1
2019-20	Miami	15-15	7-11 t-11	-
2020-21	Miami	11-11	8-10 -	-
2021-22	Miami	4-3		-
	Overall	383-246	163-143	12-14

After reaching the WNIT in 2014, Meier guided the Hurricanes back to the NCAA Tournament in 2015 and the 11th-seeded Hurricanes defeated No. 6 seed Washington in the first round, before dropping their second round matchup against third-seeded lowa, the host school.

Earlier in the 2014-15 season, Meier also led the Hurricanes to the program's first win over a team in the top four of the AP Poll. They defeated No. 4/4 Notre Dame, 78-63, the Fighting Irish's only loss in their first two years in the ACC. Sophomore guard Adrienne Motley went on to be named a consensus First Team All-ACC pick after averaging 16.9 points on 49.2 percent shooting. Meier also earned her 250th career win during the season.

In 2015-16, Meier led Miami to a 24-9 record to tie for the fifth-most wins in a season in program history. Miami received a No. 5 seed the NCAA Tournament and made its fifth appearance in the field in the past six years. The 2015-16 campaign also saw the Hurricanes beat both Duke and North Carolina in the same year for the first time. The victory at North Carolina was good for the 200th of Meier's tenure at Miami. Adrienne Motley was also tabbed as a consensus First Team All-ACC honoree for the second straight year, in addition to garnering WBCA All-America Team Honorable Mention recognition.

In 2016-17, Meier guided the Hurricanes to a second straight 24-9 record. In the quarterfinals of the ACC Tournament, Miami again defeated a Florida State team ranked in the top 10, downing the No. 8/12 Seminoles, 56-54, to earn back-to-back semifinal appearances for the first time. The Hurricanes beat four top-25 teams, defeating three ranked teams - two of which were in the top 10 - away from home for the first time in the ACC era. Miami earned a No. 4 seed in the NCAA Tournament, hosting the first two rounds of play, and reached the second round for the fourth time in seven years.

Adrienne Motley and Jessica Thomas were both Second Team All-ACC picks in 2016-17, with Motley becoming Miami's fifth WNBA Draft pick. In addition, Motley, Thomas and Keyona Hayes formed the second Miami teammate trio to all reach 1,000 points and each signed a WNBA contract, the first time three Hurricanes in the same class did so.

Despite losing many talented players to graduation and injuries, Meier led the Hurricanes to a 21-11 finish in 2017-18 and surpassed 250 wins in her tenure with the program. Erykah Davenport, a Second Team All-ACC honoree, and Keyanna Harris became the first Miami seniors to make four straight NCAA Tournaments. Miami had two freshman all-league honorees for the first time since 1992-93 in the BIG EAST, as Mykea Gray and Kelsey Marshall both made the cut.

In 2018-19, Meier guided her team to a 10th consecutive postseason appearance, including an eighth trip to the NCAA Tournament in the last nine years and fifth straight NCAA Tournament bid. Miami also reached 20-plus wins for the ninth time in 10 years and double-digit ACC victories for the seventh time in nine years.

Establishing Her Legacy as a Player

Meier's success as a coach is a direct reflection of her playing career as a standout at Duke University. A four-year letter winner for the Blue Devils under head coach Debbie Leonard from 1986-90, Meier's name is scattered throughout the Duke record books.

She currently ranks among the school's all-time career leaders in scoring average (16.2 points per game), steals (232), free throws made (447) and free throws attempted (624). She is also listed among Duke's leaders in career points (1,761), field goals made (653), field goals attempted (1,283), assists (409) and rebounding average (6.1 rebounds per game).

Meier wasted no time making her mark at Duke, earning ACC Rookie of the Year and Basketball Yearbook Freshman All-America honors in 1986. Meier injured her knee in 1988 during her junior season and ultimately missed the entire 1988-89 campaign while recovering.

Meier returned to Duke for her senior season in 1990 without missing a beat, earning Kodak/WBCA District 2 All-America and All-ACC first team accolades while being named the Blue Devils' most valuable player.

In 2002, Meier was honored by Duke for her efforts as a player when she was named to the inaugural induction class in the Blue Devils' Hall of Honor. That same year, Meier was named to the ACC's 50th Anniversary Team. In 2006, she was once again honored by the conference when she was named an ACC Legend at the 2006 ACC Women's Basketball Tournament.

Meier's success on the court was only outdone by her accomplishments in the classroom. She was named to the Dean's List from 1986-88. In 1988 she also earned GTE Academic All-America Second Team honors.

After receiving a bachelor's degree in English with cum laude honors in 1989, Meier went on to earn a master's degree in teaching English from Duke in 1990.

Following her career at Duke, Meier moved overseas to play three seasons with BBC Mini-Flat Waregem in Belgium from 1990-93. There, she helped lead her team to three First Division regular season titles and one Belgian Cup Championship. While in Belgium, Meier also spent time teaching classes of conversational English while coaching teams of 15- to 17-year-olds.

A native of Wheaton, III., Meier graduated from Wheaton Central High School in 1985 and in October 2009 was inducted into her high school's athletic hall of fame.



G • Kenza Salgues Jr. • 5-9 • Montpellier, France

PLAYER HIGHS

Points

Field Goals Made 21-22 Career......2, 3x, last at Virginia (2/13/20)

Field Goals Attempted 21-22 Career..7, 2x, last vs. Florida State (1/5/20)

3-Point Field Goals Made 21-22 Career......2, 3x, last at Virginia (2/13/20)

3-Point Field Goals Attempted 21-22 Career..7, 2x, last vs. Florida State (1/5/20)

21-22 Career..2, 3x, last vs. Florida State (1/5/20)

Blocks

21-22 Career

Steals 21-22 Career

Double-Doubles

21-22 Career.....

git Game

NCAA

CAREER STATS

			Field G	ioals	3-Point		F-Throws		Rebounds										Scoring		
SEASON	TEAM	GP-GS	MIN/AVG	FG-FGA	FG%	3FG-3FGA	3FG%	FT-FTA	FT%	OFF	DEF	тот	AVG	PF-FO	A	то	BLK	STL	PTS	AVG	
2019-20	Miami	25-0	205/8.2	11-49	.224	11-46	.239	4-6	.667	1	12	13	0.5	10-0	9	18	0	0	37	1.5	
2020-21	Miami	4-0	12/3.0	0-1	.000	0-1	.000	0-0	.000	0	0	0	0.0	1-0	0	1	0	0	0	0.0	
тот	AL	29-0	217/7.5	11-50	.220	11-47	.234	4-6	.667	1	12	13	0.4	11-0	9	19	0	0	37	1.3	

- · Missed 18 games in 2020-21 due to rehab following offseason surgery
- Appeared in 25 games for the Canes in 2019-20
- Led all freshmen in 3-pointers made with 11 last season
- Ranked the No. 20 international player in the 2018 class by ProspectsNations.com
- Has represented France at multiple FIBA events, including the U18 Women's European Championship (Division A) in Udine, Italy
- Graduated from INSEP, a French training institute for the nation's elite athletes between 15-18 (alums include Tony Parker and Clint Capela)
- · Is the first Frenchwoman to player under Katie Meier

2021-22 game-by-game



F • Moulayna Johnson Sidi Baba Jr. • 6-1 • Stockholm, Sweden

PLAYER HIGHS Minutes

21-22 7, vs. Washington St (11/25/21) Career...... 17, vs. North Florida (11/28/20)

> , vs. Bethune-Cook (11/12/21) last vs. Beth-Cook (11/12/21)

1, 3x, last vs. Indiana (11/27/21)

Points

ds

Мала

R

Ranks third on the Canes in rebounding this season (4.0)

- · Recorded a bucket in 11 of 19 games played in 2020-21
- Tallied her second double-digit game of the season at the ACC Tournament with 13 points against Virginia Tech (3/4)
- · Led all Miami players with 17 points against North Florida (11/28), a new career-high in scoring for Johnson Sidi Baba
- Made the fourth start of her career against Jacksonville (11/25), recording career-highs in rebounds (seven) and free throws made (four)
- · Four-star international prospect according to Keil Moore Basketball
- · Represented Sweden in August 2018 at the FIBA U18 Women's European Championship in Udine, Italy

cond Swedish player to sign with Miami during Katie Meier's tenure NCAA

2021-22 game-by-game

				Tota	al	3-Pointe	3-Pointers		Free throws		Rebounds									
Opponent	Date	GS	MIN	FG-FGA	РСТ	3FG-3FGA	PCT	FT-FTA	РСТ	OFF	DEF	тот	AVG	PF	Α '	то і	BLK	STL	PTS	AVG
Jackson St.	11/09/2021		20:24	1-3	.333	0-2	.000	1-2	.500	1	4	5	5.0	0	1	0	0	1	3	3.0
Bethune-Cookman	11/12/2021		20:27	1-6	.167	1-4	.250	0-0	.000	3	6	9	7.0	1	0	1	1	1	3	3.0
Stetson	11/14/2021		17:25	0-4	.000	0-2	.000	2-4	.500	3	1	4	6.0	1	0	0	0	1	2	2.7
Fla. Atlantic	11/18/2021		21:09	2-4	.500	0-2	.000	0-0	.000	2	3	5	5.8	2	0	3	1	0	4	3.0
vs Washington St.	11/25/2021		19:15	2-3	.667	1-2	.500	1-2	.500	0	2	2	5.0	0	1	1	0	0	6	3.6
vs Indiana	11/27/2021		13:04	0-1	.000	0-0	.000	0-0	.000	0	1	1	4.3	1	1	1	0	1	0	3.0
at Maryland	12/02/2021		11:57	0-1	.000	0-0	.000	0-0	.000	1	1	2	4.0	0	0	1	0	0	0	2.6
Totals		0	123:41	6-22	.273	2-12	.167	4-8	.500	10	18	28	4.0	5	3	7	2	4	18	2.6

Player Averages

Games Played	Minutes/ game	Points/ game	FG Pct	3FG Pct	FT Pct	Rebounds/ game	Assists/ game	Turnovers/ game	Assist/Turnover ratio	Steals/ game	Blocks/ game
7	17.7	2.6	27.3	16.7	50.0	4.0	0.4	1.0	0.4	0.6	0.3

Steals 21-22 1, 4x, last vs. Indiana (11/27/21) Career 2, 2x, last vs. NC A&T (11/22/19)

Career......4, vs. DePaul (11/23/19)

Blocks

Field Goals Made

21-222, 2x, last vs. Wash. St (11/25/21) Career......6, vs. North Florida (11/28/20)

Field Goals Attempted 21-226, vs. Beth-Cook (11/12/21) Career......13, vs. North Florida (11/28/20)

3-Point Field Goals Made 21-22 1, 2x, last vs. Wash. St (11/25/21) Career......3, vs. North Florida (11/28/20)

3-Point Field Goals Attempted 21-224, vs. Beth-Cook (11/12/21) Career..5, 2x, last vs. Virginia Tech (3/4/21)

Free Throws Made 21-222, 2x, last vs. Wash. St (11/25/21) Career... 4, 2x, last at Wake Forest (1/7/21)

Free Throws Attempted 21-224, 2x, last vs. Wash. St (11/25/21) Career... 5, 2x, last at Wake Forest (1/7/21)

Double-Doubles

21-22 Career.....

Double-Digit Game 21-22

Career...... 3

12

CARFFR STATS

	Field				ioals	3-Poii	3-Point		F-Throws		Rebounds									
SEASON	TEAM	GP-GS	MIN/AVG	FG-FGA	FG%	3FG-3FGA	3FG%	FT-FTA	FT%	OFF	DEF	тот	AVG	PF-FO	Α	то	BLK	STL	PTS	AVG
2019-20	Miami	25-3	396/15.8	20-77	.260	10-44	.227	8-16	.500	22	36	58	2.3	19-0	20	24	1	9	58	2.3
2020-21	Miami	19-6	359/18.9	22-7, NC44	LIVE	STATS	.243	16-22	.727	18	50	68	3.6	20-0	7	14	2	4	69	3.6
2021-22	Miami	7-0	124/17.7		.273	2-12	.167	4-8	.500	10	18	28	4.0	5-0	3	7	2	4	18	2.6
тот	AL	51-9	878/17.2	48-178	.270	21-93	.226	28-46	.609	50	104	154	3.0	44-0	30	45	5	17	145	2.8



G • Destiny Harden R-Sr. • 6-0 • Chicago, Ill.

PLAYER HIGHS

Minutes

Points 21-22

Career......27, vs. Virginia Tech (3/4/21)

Rebounds

21-22 Career...... 13, vs. Jacksonville (11/25/20)

Assists 21-22 Career......4, 2x, last vs. FAU (12/3/20)

Steals 21-22 Career...... 4, 2x, last vs. Bucknell (3/15/18)

Blocks 21-22 Career.....3, vs. Florida State (2/7/21)

Field Goals Made 21-22 Career.....11, vs. Virginia Tech (3/4/21)

Field Goals Attempted 21-22

21-22 Career......7, vs. NC State (2/20/20)

Double-Doubles last vs. Virginia Tech (3/4/21) it Game

CAREER STATS

				Field G	oals	3-Poir	nt	F-Thre	ows		Rebo	unds							Sco	ring
SEASON	TEAM	GP-GS	MIN/AVG	FG-FGA	FG%	3FG-3FGA	3FG%	FT-FTA	FT%	OFF	DEF	тот	AVG	PF-FO	Α	то	BLK	STL	PTS	AVG
2017-18	WVU	35-0	286/8.2	35-79	.443	0-0	.000	18-41	.439	25	26	51	1.5	34-1	12	23	10	19	88	2.5
2019-20	Miami	25-15	415/16.6	46-127	.362	12-41	.293	18-31	.581	35	63	98	3.9	58-1	15	39	9	22	122	4.9
2020-21	Miami	22-21	519/23.6	89-178	.500	19-61	.311	39-61	.639	32	86	118	5.4	42-0	29	38	9	27	236	10.7
TOTAL FO	R Miami	47-36	935/19.9	135-305	.443	31-102	.304	57-92	.620	67	149	216	4.6	100-1	44	77	18	49	358	7.6
тот	AL	82-36	1221/14.9	170-384	.443	31-102	.304	75-133	.564	92	175	267	3.3	134-2	56	100	28	68	446	5.4

- fourth double-double of the season against Virginia Tech at the ACC Tourney
 Named ACC Player of the Week on March 1 averaged 18.0 points, 4.5 rebounds and shot 60 percent from the field over two games
- · Paced the Canes with four double-doubles in 2020-21
- Scored in double-figures in four straight games to finish the season
- Totaled a team-leading five 20-point games this season
- Sat out the 2018-19 season due to NCAA transfer rules
- Listed as a four-star recruit by ProspectsNation.com and a three-star prospect by espnW HoopGurlz

• Set new career highs in scoring (27), made field goals (11) and recorded her

Earned Chicago Tribune Second Team All-State and USA TODAY All-USA Illinois Second Team honors

2021-22 game-by-game



G • Jasmyne Roberts Fr. • 5-10 • Jacksonville, Fla.

PLAYER HIGHS

Minutes	
Minutes 21-229, vs. Beth-Cook (11/12/21) Career9, vs. Beth-Cook (11/12/21)	Oppone Jackson
Points 21-222, vs. Indiana (11/27/21) Career2, vs. Indiana (11/27/21)	Bethune vs Wash vs India at Mary
Rebounds 21-222, vs. Beth-Cook (11/12/21) Career2, vs. Beth-Cook (11/12/21)	Totals
Assists 27 	Games Played
Blocks 21-22 Career	
Field Goals Made 21-221, vs Indiana (11/27/21) Career1, vs Indiana (11/27/21)	
Field Goals Attempted 21-22 1,2x, last vs. Indiana (11/27/21) Career 1,2x, last vs. Indiana (11/27/21)	
3-Point Field Goals Made 21-22 Career	
3-Point Field Goals Attempted 21-22 Career	
Free Throws Made 21-22 Career	
Free Throws Attempted 21-22 Career	
Double-Doubles 21-22 Career	
Double-Digit Game 21-22 Career	

- Tallied her first points as a Cane against Indiana (11/27)
- In high school, averaged 18.6 points and 8.5 rebounds, 3.0 assists and 3.3 steals per game as a senior
- Led her team to the Florida High School Athletic Association's Final Four, team was named District Champions
- Tabbed the Florida Times-Union All-First Coast Player of the Year and News4Jax Player of the Year two years in a row
- Named 2021 USA TODAY Greater Jacksonville Female Athlete of the Year



2021-22 game-by-game

				Tot	al	3-Pointe	ers	Free th	rows	1	Rebo	unds								
Opponent	Date	GS	MIN	FG-FGA	РСТ	3FG-3FGA	РСТ	FT-FTA	РСТ	OFF	DEF	тот	AVG	PF	A	то	BLK	STL	PTS	AVC
Jackson St.	11/09/2021		02:35	0-0	.000	0-0	.000	0-0	.000	0	0	0	0.0	0	0	1	0	0	0	0.0
Bethune-Cookman	11/12/2021		09:05	0-0	.000	0-0	.000	0-0	.000	0	2	2	1.0	3	0	1	0	0	0	0.0
vs Washington St.	11/25/2021		01:37	0-1	.000	0-0	.000	0-0	.000	0	1	1	1.0	0	0	0	0	0	0	0.0
vs Indiana	11/27/2021		06:24	1-1	1.000	0-0	.000	0-0	.000	0	1	1	1.0	0	1	0	0	0	2	0.5
at Maryland	12/02/2021		06:15	0-0	.000	0-0	.000	0-0	.000	0	0	0	0.8	1	0	0	0	0	0	0.4
Totals		0	25:56	1-2	.500	0-0	.000	0-0	.000	0	4	4	0.8	4	1	2	0	0	2	0.4

r Averages

Games Played	Minutes/ game	Points/ game	FG Pct	3FG Pct	FT Pct	Rebounds/ game	Assists/ game	Turnovers/ game	Assist/Turnover ratio	Steals/ game	Blocks/ game
5	5.2	0.4	50.0	0.0	0.0	0.8	0.2	0.4	0.5	0.0	0.0

CAREER STATS Field Goals 3-Point **F-Throws** Rebounds Scoring SEASON TEAM GP-GS MIN/AVG FG- 🔝 🕼 🕼 FATS FGA 3FG% FT-FTA FT% OFF DEF TOT AVG PF-FO A TO BLK STL PTS AVG 2021-22 Miami 5-0 26/5.2 1-2 0-0 .000 0-0 .000 4 4 0.8 4-0 1 2 2 0.4 .500 0 0 0 TOTAL 5-0 26/5.2 1-2 .500 0-0 .000 0-0 .000 0 4 4 0.8 4-0 1 2 0 0 2 0.4



G • Mykea Gray Sr. • 5-4 • Upper Marlboro, Md.

PI AYER HIGHS

Minutes

21-22 30, vs. Stetson (11/14/21) Career... 37, 2x, last at Florida St. (1/31/19) Points

21-2212, vs. Beth-Cook (11/12/21) Career......27, 2x, last vs. Duke (2/9/20)

Rebounds

21-22 5, vs. Washington St (11/25/21) Career......7, vs. NC State (2/8/18)

Assists

Career...6, 5x, last vs. Jackson State (11/9/21)

Steals 21-221, vs. FAU (11/18/21) Career......6, at Florida St. (1/26/20)

Blocks

21-22 Career......1, vs. Wake Forest (12/29/19)

Field Goals Made

21-22.......3, 2x, last vs. Stetson (11/14/21) Career......9, 2x, last vs. Duke (2/9/20)

Field Goals Attempted

3-Point Field Goals Made

21-22 ...2, 2x, last vs. Beth-Cook (11/12/21) Career......6, at Virginia Tech (2/21/19)

3-Point Field Goals Attempted

Free Throws Made

21-22 5, vs. Washington St (11/25/21) Career.. 10, 2x, last vs. Boston College (1/27/19)

Free Throws Attempted 21-22 6, vs. Washington St (11/25/21) Career..11, 3x, last vs. Boston College (1/27/19)

Doubles-Doubles

it Game

ОЛПЕЕВ ОТАТО

UAKEEK a	DIALD																		
			Field Go	als	3-Poir	nt	F-Thro	ws		Rebo	ounds							Sco	ring
SEASON TEAM	GP-GS	MIN/AVG	FG-FGA	FG%	3FG-3FGA	3FG%	FT-FTA	FT%	OFF	DEF	тот	AVG	PF-FO	Α	то	BLK	STL	PTS	AVG
2017-18 Miami	32-32	830/25.9	121-335	.361	48-152	.316	83-111	.748	8	44	52	1.6	74-0	74	86	0	45	373	11.7
2018-19 Miami	34-34	952/28.0	135-338 120-wc44	.399	61-176	.347	98-126	.778	7	63	70	2.1	71-0	76	98	1	41	429	12.6
2019-20 Miami	30-30	873/29.1	120-20-20-20-20-20-20-20-20-20-20-20-20-2	GENTUS SP		.327	87-108	.806	13	62	75	2.5	53-0	90	88	1	64	382	12.7
2021-22 Miami	7-5	147/21.0	11-50	.220	7-27	.259	13-15	.867	5	14	19	2.7	13-0	16	15	0	1	42	6.0
TOTAL	103-101	2802/27.2	387-1066	.363	171-523	.327	281-360	.781	33	183	216	2.1	211-0	256	287	2	151	1226	11.9

 Tallied her first double-digit outing since returning from injury with 12 points against Bethune-Cookman (11/12)

- Played her first game in 615 days against Jackson State (11/9) after missing the 2020-21 season due to an ACL injury
- Has started all 99 games in her career
- · Totaled 21 double-digit outings in 2019-20 with 62 in her career
- Ranks 18th in Miami program history for career scoring (1,211)
- · Leads all Canes in career 20-point games with 14
- Member of the ACC All-Defensive Team (2019-20) and the ACC All-Freshman Team (2017-18)
- The only active Cane to average double-figures every season played
- NCAA

2021-22 game-by-game

				Tota	al	3-Pointe	ers	Free th	nrows	- 1	Rebo	unds	5							
Opponent	Date	GS	MIN	FG-FGA	РСТ	3FG-3FGA	РСТ	FT-FTA	РСТ	OFF	DEF	тот	AVG	PF	Α	то	BLK	STL	PTS	AV
Jackson St.	11/09/2021	*	25:22	2-6	.333	2-5	.400	0-0	.000	1	3	4	4.0	2	6	1	0	0	6	6.0
Bethune-Cookman	11/12/2021	*	25:24	3-10	.300	2-5	.400	4-5	.800	1	1	2	3.0	2	4	3	0	0	12	9.0
Stetson	11/14/2021	*	30:39	3-9	.333	1-3	.333	2-2	1.000	0	3	3	3.0	1	2	4	0	0	9	9.0
Fla. Atlantic	11/18/2021	*	25:56	2-10	.200	1-7	.143	2-2	1.000	0	1	1	2.5	3	2	1	0	1	7	8.5
vs Washington St.	11/25/2021	*	23:59	1-8	.125	1-5	.200	5-6	.833	2	3	5	3.0	4	1	5	0	0	8	8.4
vs Indiana	11/27/2021		11:16	0-4	.000	0-2	.000	0-0	.000	0	1	1	2.7	1	1	1	0	0	0	7.0
at Maryland	12/02/2021		04:20	0-3	.000	0-0	.000	0-0	.000	1	2	3	2.7	0	0	0	0	0	0	6.0
Totals		5	146:56	11-50	.220	7-27	.259	13-15	.867	5	14	19	2.7	13	16	15	0	1	42	6.

Player Averages

Games Played	Minutes/ game	Points/ game	FG Pct	3FG Pct	FT Pct	Rebounds/ game	Assists/ game	Turnovers/ game	Assist/Turnover ratio	Steals/ game	Blocks/ game
7	21.0	6.0	22.0	25.9	86.7	2.7	2.3	2.1	1.1	0.1	0.0



G • Ja'Leah Williams Fr. • 5-9 • Pompano Beach, Fla

PLAYER H H:K Minutes

21-22 ...3, 2x, last at #8 Maryland (12/2/21) Career...3, 2x, last at #8 Maryland (12/2/21)

2021-22 game-by-game

Minutes					Tot	al	3-Point	ers	Free th	rows	R	ebou	unds							
21-22	Opponent	Date	GS	MIN	FG-FGA	PCT	3FG-3FGA	PCT	FT-FTA	РСТ	OFF C	DEF 1	TOT A	/G	PF A	то і	BLK	STL	PTS /	٩VG
Career	Jackson St.	11/09/2021		17:49	0-1	.000	0-1	.000	3-4	.750	1	2	33	.0	22	4	1	3	3	3.0
B 1 (Bethune-Cookman	11/12/2021		16:33	0-2	.000	0-0	.000	1-2	.500	2	2	4 3	.5	3 1	2	0	1	1	2.0
Points	Stetson	11/14/2021		12:02	0-5	.000	0-3	.000	2-4	.500	2	2	43	.7	0 0	0	1	1	2	2.0
21-228, at #8 Maryland (12/2/21) Career8, at #8 Maryland (12/2/21)	Fla. Atlantic	11/18/2021		12:28	1-1	1.000	0-0	.000	1-4	.250	3	0	33	.5	2 0	1	0	0	3	2.3
Career	vs Washington St.	11/25/2021		28:57	2-4	.500	0-0	.000	1-2	.500	2	1	33	.4	1 1	1	0	3	5	2.8
Rebounds	vs Indiana	11/27/2021	*	35:09	2-8	.250	0-3	.000	1-3	.333	1	2	33	.3	2 1	1	0	4	5	3.2
21-22 4, 2x, last vs. Stetson (11/14/21)	at Maryland	12/02/2021	*	27:03	4-6	.667	0-1	.000	0-0	.000	0	1	1 3	.0	1 3	1	0	4	8	3.9
Career 4,2x, last vs. Stetson (11/14/21)	Totals		2	149:60	9-27	.333	0-8	.000	9-19	.474	11	10	21 3	.0	11 8	10	2	16	27	3.9

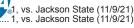
Player Averages

NCAA

Games Played	Minutes/ game	Points/ game	FG Pct	3FG Pct	FT Pct	Rebounds/ game	Assists/ game	Turnovers/ game	Assist/Turnover ratio	Steals/ game	Blocks/ game
7	21.4	3.9	33.3	0.0	47.4	3.0	1.1	1.4	0.8	2.3	0.3



Assists



Field Goals Made

21-22 4,	at #	≠8 Maryla	and (12/2/21)	١
Career4,	at #	#8 Maryla	and (12/2/21))

Field Goals Attempted

21-228, vs. Indiana (11/27/21) Career......8, vs. Indiana (11/27/21)

3-Point Field Goals Made 21-22

- Career..... **3-Point Field Goals Attempted**
- Career......3, vs. Stetson (11/14/21)
- Free Throws Made 21-22 3, 2x, last vs. Indiana (11/27/21) Career...... 3, 2x, last vs. Indiana (11/27/21)

Free Throws Attempted 21-22 4, 2x, last vs. Stetson (11/14/21) Career...... 4, 2x, last vs. Stetson (11/14/21)

Double-Doubles

21-22 Career.....

Double-Digit Game

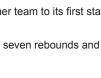
СИДЕЕД СТАТС

21-22 Career.....

UANLLI	IJIAI																			
				Field G		3-Poi		F-Thr			Rebo								Scor	
SEASON T	EAM GP-	GS	MIN/AVG	FG-	442	JAGS FGA	3FG%	FT-FTA	FT%	OFF	DEF	тот	AVG	PF-FO	A	то	BLK	STL	PTS /	AVG
2021-22 M	1iami 7-	2	150/21.4	9-27	.333	0-8	.000	9-19	.474	11	10	21	3.0	11-0	8	10	2	16	27	3.9
TOTAL	- 7-	·2	150/21.4	9-27	.333	0-8	.000	9-19	.474	11	10	21	3.0	11-0	8	10	2	16	27	3.9

@CANESWBB | MIAMIHURRICANES.COM

- Leads all freshmen in minutes played (21.4) and rebounds per game (3.3)
- Named the Sun Sentinel Broward County Class 7A-6A Player of the Year in 2019-20
- · Earned a spot on the Miami Herald's First Team and Sun Sentinel's First Team for two years straight
- As a senior, served as team captain and led her team to its first state championship since 1992
- · As a junior, averaged 18 points, eight assists, seven rebounds and five steals per game
- Honor Roll member every year of high school







G • Lashae Dwyer Fr. • 5-6 • Toronto, Ontario

PLAYER HIGHS

State Title

· Paces the Canes in steals at 17 through seven games

- ${\boldsymbol{\cdot}}$ A four-star prospect according to espnW HoopGurlz and ProspectsNation.com
- · Ranked the No. 79 overall player in the class of 2021 by espnW HoopGurlz
- Tapped the No. 15 player at her position by espnW HoopGurlz

Averaged 22.5 points per game as a senior at The Webb School

· Helped the Webb School to a 32-2 record and the Division II-Class A

- Named a BioSteel All Canadian Basketball Games nominee in 2020
- Tabbed the 2020-21 Tennessee Gatorade Player of the Year

ally from Toronto, Canada and has three sisters and one brother



- 2021-22 game-by-game

FLATER MUNJ
Minutes 21-2225, vs. FAU (11/18/21) Career25, vs. FAU (11/18/21)
Points 21-22
Rebounds 21-22 4. 2x, last at #8 Maryland (12/2/21) C 8x, last at #8 Maryland (12/2/21)
Steals 21-228, vs. FAU (11/18/21) Career8, vs. FAU (11/18/21)
Blocks 21-22 Career
Field Goals Made 21-222, 2x, last at #8 Maryland (12/2/21) Career2, 2x, last at #8 Maryland (12/2/21)
Field Goals Attempted 21-22
3-Point Field Goals Made 21-22
3-Point Field Goals Attempted 21-224, vs. FAU (11/18/21) Career4, vs. FAU (11/18/21)
Free Throws Made 21-227, at #8 Maryland (12/2/21) Career7, at #8 Maryland (12/2/21)
Free Throws Attempted 21-227, at #8 Maryland (12/2/21)

Double-Doubles

21-22 Career.... Double-Digit Game

				Tot	al	3-Pointe	ers	Free t	hrows		Rebo	und	5							
Opponent	Date	GS	MIN	FG-FGA	РСТ	3FG-3FGA	РСТ	FT-FTA	PCT	OFF	DEF	тот	AVG	PF	A	то	BLK	STL	PTS	AVO
Jackson St.	11/09/2021		07:30	1-4	.250	1-3	.333	2-3	.667	1	0	1	1.0	3	1	0	0	0	5	5.0
Bethune-Cookman	11/12/2021		12:19	0-5	.000	0-1	.000	2-6	.333	3	1	4	2.5	3	0	3	0	2	2	3.5
Stetson	11/14/2021		11:07	0-2	.000	0-1	.000	0-0	.000	1	0	1	2.0	0	2	2	0	1	0	2.3
Fla. Atlantic	11/18/2021		24:51	2-12	.167	0-4	.000	5-6	.833	1	1	2	2.0	1	0	1	0	8	9	4.0
vs Washington St.	11/25/2021		13:02	0-3	.000	0-1	.000	1-2	.500	1	1	2	2.0	2	1	2	0	4	1	3.4
vs Indiana	11/27/2021		08:01	0-2	.000	0-0	.000	0-0	.000	0	1	1	1.8	4	0	1	0	1	0	2.8
at Maryland	12/02/2021		18:60	2-4	.500	0-0	.000	7-7	1.000	3	1	4	2.1	3	1	0	0	1	11	4.(
Totals		0	95:49	5-32	.156	1-10	.100	17-24	.708	10	5	15	2.1	16	5	9	0	17	28	4.0

Player Averages

Games Played	Minutes/ game	Points/ game	FG Pct	3FG Pct	FT Pct	Rebounds/ game	Assists/ game	Turnovers/ game	Assist/Turnover ratio	Steals/ game	Blocks/ game
7	13.7	4.0	15.6	10.0	70.8	2.1	0.7	1.3	0.6	2.4	0.0

CAREE	R S1	ATS																		
				Field G	ioals	3-Poir	nt	F-Thr	ows		Rebo	und	5						Sco	ring
SEASON	TEAM	GP-GS	MIN/AVG	FG-FGA	FG%	3FG-3FGA	3FG%	FT-FTA	FT%	OFF	DEF	тот	AVG	PF-FO	AT	0	BLK	STL	PTS	AVG
2021-22	Miami	7-0	96/13.7	5-32	.156	1-10	.100	17-24	.708	10	5	15	2.1	16-0	5	9	0	17	28	4.0
тот	AL	7-0	96/13.7	5-32	.156	1-10	.100	17-24	.708	10	5	15	2.1	16-0	5	9	0	17	28	4.0

TULANE • GAME 8



G • Kelsey Marshall Gr. • 5-9 • Davie, Fla.

PI AYFR HIGHS Minutes

21-228, vs. Stetson (11/14/21) Career.....8, 3x, last vs. Stetson (11/14/21)

. The first Cane to post back-to-back 20-point games this season

- In the ACC this season, ranks:
 - > 2nd in 3-point field goals made (20)
 - > 9th in assist/turnover ratio (1.9)
 - > 10th in scoring (14.6)
- · Totaled a team-best 16 double-digit outings, including three 20-point efforts in 2020-21
- · Ranks second in Miami program history for career 3-pointers (261) and career 3-point field goal attempts (761)
- Eclipsed the 1,000-point mark in her career with 19 points at UNC (1/10), becoming the 29th player in Miami history to join the 1,000-point club

ime member of the ACC Honor Roll



2021-22 game-by-game

				Tota	al	3-Pointe	ers	Free th	nrows	I	Rebo	unds	;							
Opponent	Date	GS	MIN	FG-FGA	PCT	3FG-3FGA	РСТ	FT-FTA	PCT	OFF	DEF	тот	AVG	PF	A	то	BLK	STL	PTS	AVG
Jackson St.	11/09/2021	*	29:22	6-15	.400	5-12	.417	2-2	1.000	0	6	6	6.0	4	3	0	0	1	19	19.0
Bethune-Cookman	11/12/2021	*	28:13	3-10	.300	3-7	.429	2-4	.500	0	3	3	4.5	2	3	3	0	0	11	15.0
Stetson	11/14/2021	*	33:05	2-10	.200	1-4	.250	2-2	1.000	1	7	8	5.7	0	6	4	0	1	7	12.3
Fla. Atlantic	11/18/2021	*	29:33	6-15	.400	2-6	.333	0-0	.000	0	2	2	4.8	1	2	1	1	0	14	12.8
vs Washington St.	11/25/2021	*	32:46	3-13	.231	1-5	.200	0-0	.000	1	0	1	4.0	0	3	0	0	2	7	11.6
vs Indiana	11/27/2021	*	32:39	8-19	.421	3-9	.333	1-1	1.000	1	3	4	4.0	3	1	2	0	4	20	13.0
at Maryland	12/02/2021	*	34:53	7-19	.368	5-12	.417	5-6	.833	0	1	1	3.6	3	6	3	0	2	24	14.6
Totals		7	220:31	35-101	.347	20-55	.364	12-15	.800	3	22	25	3.6	13	24	13	1	10	102	14.6

Player Averages

Games Played	Minutes/ game	Points/ game	FG Pct	3FG Pct	FT Pct	Rebounds/ game	Assists/ game	Turnovers/ game	Assist/Turnover ratio	Steals/ game	Blocks/ game
7	31.5	14.6	34.7	36.4	80.0	3.6	3.4	1.9	1.8	1.4	0.1

Steals 21-224, vs. Indiana (11/27/21) Career...... 5, vs. FAU (12/3/20)

21-22 ... 6 2x, last at #8 Maryland (12/2/21) Career...6, 4x, last at #8 Maryland (12/2/21)

Blocks

Points

Rebounds

Assists

21-22.....1, vs. FAU (11/18/21) Career.....2, 3x, last vs. Pitt (3/1/20)

Field Goals Made

21-228, vs. Indiana (11/27/21) Career..... 8, 5x, last vs. Indiana (11/27/21)

Field Goals Attempted 21-22 ...19, 2x, last at #8 Maryland (12/2/21) Career.....24, at Pittsburgh (1/21/21)

3-Point Field Goals Made

21-22 ...5, 2x, last at #8 Maryland (12/2/21)

3-Point Field Goals Attempted

21-22 ..12, 2x, last at #8 Maryland (12/2/21) Career......18, at Pittsburgh (1/21/21)

Free Throws Made 21-22 5, at #8 Maryland (12/2/21)

Free Throws Attempted

Career......11, vs. Jacksonville (11/25/20)

publes

	git Game
	Jit Game
21-22	
Career	

CAREER STATS

				Field Go	bals	3-Poi	nt	F-Thro	ws		Rebo	unds	5						Scor	ring
SEASON	TEAM	GP-GS	MIN/AVG	FG-FGA	FG%	3FG-3FGA	3FG%	FT-FTA	FT%	OFF	DEF	тот	AVG	PF-FO	Α	то	BLK	STL	PTS	AVG
2017-18	Miami	31-0	599/19.3	80-221	.362	51-155	.329	37-50	.740	11	57	68	2.2	49-0	39	49	1	25	248	8.0
2018-19	Miami	34-20	792/23.3	94-248	.379	67-179	.374	11-18	.611	7	71	78	2.3	66-0	60	50	5	26	266	7.8
2019-20	Miami	30-29	831/27.7	118-200	1 MF	STATS	.359	31-43	.721	6	62	68	2.3	61-2	72	59	8	27	341	11.4
2020-21	Miami	21-19	599/28.5			PORT#9-166	.295	33-46	.717	11	50	61	2.9	40-0	37	36	3	21	278	13.2
2021-22	Miami	7-7	221/31.5	35-101	.347	20-55	.364	12-15	.800	3	22	25	3.6	13-0	24	13	1	10	102	14.6
тот	AL	123-75	3041/24.7	425-1144	.372	261-761	.343	124-172	.721	38	262	300	2.4	229-2	232	207	18	109	1235	10.0





F • Lola Pendande Jr. • 6-4 • Almeria, Spain

PLAYER HIGHS

Minutes

21-22 30, vs. Washington St (11/25/21)

Points 21-22 12, vs. Jackson State (11/9/21) Career...... 21, vs Providence (12/16/19)

Rebounds

21-22 ...7, 2x, last vs. Beth-Cook (11/12/21) Career....12, vs. Texas Southern (11/22/19)

Assists

Career...... 3*, vs. Stanford (2/14/20)

Steals 21-22 3, vs. Washington St (11/25/21) Career.. 3, 3x, last vs. Wash. St (11/25/21)*

Blocks Career...4, 3x, last vs. Jackson State (11/9/21)

Field Goals Made

Career......9, vs. Colorado (12/29/19) **Field Goals Attempted**

21-22 10, vs. Jackson State (11/9/21) Career...... 15, vs. Providence (12/16/19)

3-Point Field Goals Made

21-22 Career.....

3-Point Field Goals Attempted 21-22 2, vs. Washington St (11/25/21) Career...... 2, vs. Washington St (11/25/21)

Free Throws Made Career......9, vs. Oregon State (2/1/20)

Free Throws Attempted Career......11, at Stanford (2/7/21)

Do Doubles

.3, last vs. Oregon (3/6/20)

.....

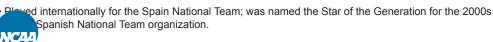
it Game

CARFFR STATS

				Field G	oals	3-Poi	nt	F-Thre	ows		Rebo	unds							Sco	ring
SEASON	TEAM	GP-GS	MIN/AVG	FG-FGA	FG%	3FG-3FGA	3FG%	FT-FTA	FT%	OFF	DEF	тот	AVG	PF-FO	Α	то	BLK	STL	PTS	AVG
2019-20	Utah	31-29	722/23.3	136-236	.576	0-0	.000	62-85	.729	63	119	182	5.9	108-3	38	68	34	25	334	10.8
2020-21	Utah	21-9	315/15.0		385	nTC ⁻²	.000	28-47	.596	33	54	87	4.1	56-3	9	36	12	10	98	4.7
2021-22	Miami	7-7	145/20.8	ABY GEN	TUS SPORTS	H/3 ₀₋₁	.000	5-9	.556	12	23	35	5.0	25-1	4	17	7	6	53	7.6
TOTAL FO	R Miami	7-7	145/20.8	24-42	.571	0-1	.000	5-9	.556	12	23	35	5.0	25-1	4	17	7	6	53	7.6
тот	AL	59-45	1182/20.0	195-369	.528	0-3	.000	95-141	.674	108	196	304	5.2	189-7	51	121	53	41	485	8.2

· Leads the Canes in rebounding with 5.0 boards per game this season

- · Transferred to Miami from Utah after her sophomore year
- · Averaged 4.7 points and 4.1 rebounds as a sophomore
- · Posted a basket in 17 out of 21 games played in her sophomore season
- · Named the John R. Wooden Southern California High School Player of the Year in 2018
- Earned PAC-12 All-Freshman honorable mention status in 2019-20 season
- In High school, was named MaxPreps California All-State honorable mention as a senior after being MaxPreps Player of the Game 14 times at Ribet Academy.



2021-22 game-by-game

					Tot	al	3-Point	ers	Free th	rows	1	Rebo	unds	5							
I	Opponent	Date	GS	MIN	FG-FGA	PCT	3FG-3FGA	PCT	FT-FTA	РСТ	OFF	DEF	тот	AVG	PF	A	то	BLK	STL	PTS	AVG
T	Jackson St.	11/09/2021	*	21:21	5-10	.500	0-0	.000	2-3	.667	4	3	7	7.0	4	2	4	4	0	12	12.0
	Bethune-Cookman	11/12/2021	*	17:53	3-7	.429	0-0	.000	0-0	.000	1	6	7	7.0	4	1	3	2	2	6	9.0
	Stetson	11/14/2021	*	18:32	4-4	1.000	0-0	.000	0-0	.000	1	4	5	6.3	3	0	3	1	1	8	8.7
	Fla. Atlantic	11/18/2021	*	19:59	2-4	.500	0-0	.000	2-3	.667	3	3	6	6.3	3	0	1	0	0	6	8.0
	vs Washington St.	11/25/2021	*	30:26	4-7	.571	0-1	.000	1-2	.500	2	2	4	5.8	3	0	2	0	2	9	8.2
	vs Indiana	11/27/2021	*	18:16	4-5	.800	0-0	.000	0-0	.000	0	5	5	5.7	5	1	3	0	1	8	8.2
	at Maryland	12/02/2021	*	19:02	2-5	.400	0-0	.000	0-1	.000	1	0	1	5.0	3	0	1	0	0	4	7.6
	Totals		7	145:29	24-42	.571	0-1	.000	5-9	.556	12	23	35	5.0	25	4	17	7	6	53	7.6

Player Averages

Games	Minutes/	Points/	FG Pct	3FG	FT Pct	Rebounds/	Assists/	Turnovers/	Assist/Turnover	Steals/	Blocks/
Played	game	game		Pct		game	game	game	ratio	game	game
7	20.8	7.6	57.1	0.0	55.6	5.0	0.6	2.4	0.2	0.9	1.0





F • Chiso Okafor Fr. • 6-1 • Mataró, Spain

PLAYER HIGHS

Minutes

21-22 7, 2x, last vs. Indiana (11/27/21) Career 7, 2x, last vs. Indiana (11/27/21)	0 Ja
Points 21-222, vs. Jackson State (11/9/21) Career2, vs. Jackson State (11/9/21)	E S F
Rebounds 21-22 2, 2x, last vs. Indiana (11/27/21) Career 2, 2x, last vs. Indiana (11/27/21)	a T
Assists 21-221, vs. Stetson (11/14/21) C1, vs. Stetson (11/14/21)	P
NC222	
Blocks 21-221, vs. Beth-Cook (11/12/21) Career1, vs. Beth-Cook (11/12/21)	
Field Goals Made 21-221, vs. Jackson State (11/9/21) Career1, vs. Jackson State (11/9/21)	
Field Goals Attempted 21-22 2, 2x, last vs. Indiana (11/27/21) Career 2, 2x, last vs. Indiana (11/27/21)	
3-Point Field Goals Made 21-22 Career	
3-Point Field Goals Attempted 21-22 Career	
Free Throws Made 21-22	

Career......1, vs. Indiana (11/27/21)

Free Throws Attempted 21-224, vs. Indiana (11/27/21) Career.....4, vs. Indiana (11/27/21)

Double-Doubles

21-22 Career..... Double-Digit Game 21-22

Career.....

20

- Recorded her first points as a Cane in the season opener against Jackson State (11/9)
- Competed at the 2019 FIBA U16 Women's European Championship in Skopje, Macedonia; averaged 11.6 points and 7.3 rebounds over seven games
- In a victory over France, tallied 23 points and 10 rebounds for second double-double of the tournament





2021-22 game-by-game

				Tota	al	3-Point	ers	Free th	rows		Rebo	unds	5							
Opponent	Date	GS	MIN	FG-FGA	РСТ	3FG-3FGA	РСТ	FT-FTA	РСТ	OFF	DEF	тот	AVG	PF	A	то	BLK	STL	PTS	AVG
Jackson St.	11/09/2021		05:12	1-2	.500	0-0	.000	0-0	.000	0	2	2	2.0	1	0	0	0	0	2	2.0
Bethune-Cookman	11/12/2021		06:46	0-0	.000	0-0	.000	0-0	.000	0	1	1	1.5	0	0	3	1	0	0	1.0
Stetson	11/14/2021		01:14	0-0	.000	0-0	.000	0-0	.000	0	0	0	1.0	0	1	0	0	0	0	0.7
Fla. Atlantic	11/18/2021		02:20	0-0	.000	0-0	.000	0-0	.000	0	1	1	1.0	0	0	0	0	1	0	0.5
vs Indiana	11/27/2021		06:32	0-2	.000	0-0	.000	1-4	.250	2	0	2	1.2	1	0	0	0	0	1	0.6
at Maryland	12/02/2021		00:18	0-0	.000	0-0	.000	0-0	.000	0	0	0	1.0	0	0	0	0	0	0	0.5
Totals		0	22:21	1-4	.250	0-0	.000	1-4	.250	2	4	6	1.0	2	1	3	1	1	3	0.5

Player Averages

Games Played	Minutes/ game	Points/ game	FG Pct	3FG Pct	FT Pct	Rebounds/ game	Assists/ game	Turnovers/ game	Assist/Turnover ratio	Steals/ game	Blocks/ game
6	3.7	0.5	25.0	0.0	25.0	1.0	0.2	0.5	0.3	0.2	0.2

CAREE	R S1	ATS																		
				Field C		3-Poir		F-Thr			Rebo									ring
SEASON	TEAM	GP-GS	MIN/AVG	FG-F	BY GENTUŚ SP	HOS FGA	3FG%	FT-FTA	FT%	OFF	DEF	тот	AVG	PF-FO	ΑT	0	BLK	STL	PTS	AVG
2021-22		6-0	22/3.7	1-4	.250		.000	1-4	.250	2			1.0		1	3	1	1		0.5
тот	AL	6-0	22/3.7	1-4	.250	0-0	.000	1-4	.250	2	4	6	1.0	2-0	1	3	1	1	3	0.5



F • Paula Fraile Ruiz So. • 6-4 • Barcelona, Span

PLAYER HIGHS

Minutes 21-22

Career.....

Points 21-22 Career.....

Rebounds

21-22 Career.....

Assists 21-22

Career.....

21-22 Career.....

Blocks 21-22 Career

Field Goals Made 21-22 Career.....

Field Goals Attempted 21-22 Career.....

3-Point Field Goals Made 21-22 Career.....

3-Point Field Goals Attempted 21-22 Career......

Free Throws Made 21-22 Career.....

Free Throws Attempted 21-22 Career

Double-Doubles 21-22 Career

Double-Digit Game 21-22 Career.....

CAREER STATS

- Spent four seasons competing for Segle XXI Barcelona in the LF2 basketball league in Spain
- Averaged 5.0 points and 5.4 rebounds in 2019-20
- Competed at the FIBA U18 Women's European Championships Division B, helping Spain to a fifth-place showing
- Took home the bronze at the 2016 FIBA U16 Women's European Championship Division B games
- Participated in the 2020 Basketball Without Borders Global Camp held in Chicago as part of NBA All-Star Weekend

2021-22 game-by-game



G • Karla Erjavec Sr. • 5-10 • Zagreb, Croatia

PLAYER HIGHS

Minutes

21-22 .33, vs. Stetson (11/14/21) Career..... 42, at San Diego State (1/8/20)?

Points

..... 13, at #8 Maryland (12/2/21) 21-22 Career.....19, vs. South Alabama (3/24/19)*

Rebounds

Assists

21-22 ... 3, 2x, last at #8 Maryland (12/2/21) Career......10, vs. San Jose State (3/4/19)*

Steals Career...... 6, vs. Chadron State (11/8/18)*

Blocks

21-22 ...1, 2x, last at #8 Maryland (12/2/21) Career...1, 3x, last at #8 Maryland (12/2/21)*

Field Goals Made 21-225, at #8 Maryland (12/2/21) Career..7, 2x, last at New Mexico (12/7/19)*

Field Goals Attempted 21-22 ...10, 2x, last vs. Wash. St (11/25/21) Career.....16, vs. San Diego State (1/9/19)*

3-Point Field Goals Made

Career..3, 3x, last at #8 Maryland (12/2/21)

3-Point Field Goals Attempted 21-225, vs. Stetson (11/14/21) Career.....7, vs. South Alabama (3/24/19)*

Free Throws Made

Free Throws Attempted

Career.

ubles

МСЛЛ1 🗾 igit Game Do. 21-22

TULANE • GAME 8

CAREER STATS

22

				Field G	oals	3-Poi	nt	F-Thr	ows		Rebo	unds	;						Sco	ring
SEASON	TEAM	GP-GS	MIN/AVG	FG-FGA	FG%	3FG-3FGA	3FG%	FT-FTA	FT%	OFF	DEF	тот	AVG	PF-FO	Α	то	BLK	STL	PTS	AVG
2018-19	UW	34-34	1073/31.5	117-297	.394	33-99	.333	35-46	.761	7	82	89	2.6	58-0	124	90	6	28	302	8.9
2019-20	UW	22-18	592/26.9	49-148	.331	17-55	.309	23-28	.821	4	63	67	3.0	31-0	70	44	3	9	138	6.3
2020-21	Miami	17-6	365/21.5	27-81	₩ ₽ ₽	AŤŠ ⁴⁷	.319	3-4	.750	3	18	21	1.2	22-0	34	20	0	9	72	4.2
2021-22	Miami	7-7	197/28.1	15-5 @V GE	NIUS BIAT	10-22	.455	6-8	.750	3	18	21	3.0	13-0	11	13	2	7	54	7.7
TOTAL FOR	R Miami	24-13	562/23.4	46-131	.351	25-69	.362	9-12	.750	6	36	42	1.8	35-0	45	33	2	16	126	5.3
ΤΟΤΑ	AL	80-65	2227/27.8	212-576	.368	75-223	.336	67-86	.779	17	181	198	2.5	124-0	239	167	11	53	566	7.1

- Leads all Canes (min. 15 attempts) in 3-point field-goal percentage at a .455 clip
- · Recorded nine multi-assist games last season
- · Scored in 13 of 16 games played with the Canes in 2020-21
- · Was granted immediate eligibility on 12/16/21 by the NCAA's blanket waiver
- Transferred to Miami in 2020 after playing two seasons at Wyoming
- Named to the Mountain West All-Freshman Team in 2018-19
- Member of the U18 and U20 National Women's Team in Croatia
- Represented Croatia at the FIBA Women's Eurobasket Qualifiers in Nov. 2020

parents, Mlhaden and Ivana, played basketball professionally and father served an assistant coach Croatian national team from 2009-11; 2013 NCAA

2021-22 game-by-game

				Tota	al	3-Pointe	ers	Free th	irows	F	Rebo	unds	5							
Opponent	Date	GS	MIN	FG-FGA	РСТ	3FG-3FGA	РСТ	FT-FTA	РСТ	OFF	DEF	тот	AVG	PF	Α	то	BLK	STL	PTS	AVC
Jackson St.	11/09/2021	*	18:31	0-3	.000	0-2	.000	3-4	.750	0	3	3	3.0	2	1	1	0	2	3	3.0
Bethune-Cookman	11/12/2021	*	26:13	3-5	.600	2-3	.667	0-0	.000	0	2	2	2.5	2	2	2	0	1	8	5.5
Stetson	11/14/2021	*	33:08	3-7	.429	2-5	.400	1-2	.500	1	2	3	2.7	3	1	1	0	0	9	6.7
Fla. Atlantic	11/18/2021	*	27:12	2-10	.200	1-3	.333	0-0	.000	2	2	4	3.0	0	1	3	1	2	5	6.3
vs Washington St.	11/25/2021	*	27:41	4-10	.400	1-3	.333	2-2	1.000	0	1	1	2.6	1	0	4	0	0	11	7.2
vs Indiana	11/27/2021	*	32:04	2-7	.286	1-2	.500	0-0	.000	0	3	3	2.7	1	3	0	0	1	5	6.8
at Maryland	12/02/2021	*	31:57	5-8	.625	3-4	.750	0-0	.000	0	5	5	3.0	4	3	2	1	1	13	7.7
Totals		7	196:46	19-50	.380	10-22	.455	6-8	.750	3	18	21	3.0	13	11	13	2	7	54	7.7

Player Averages

Games Played	Minutes/ game	Points/ game	FG Pct	3FG Pct	FT Pct	Rebounds/ game	Assists/ game	Turnovers/ game	Assist/Turnover ratio	Steals/ game	Blocks/ game
7	28.1	7.7	38.0	45.5	75.0	3.0	1.6	1.9	0.8	1.0	0.3





F • Maeva Djaldi-Tabdi Gr. • 6-4 • Paris, France

PLAYER HIGHS

Career.....40, vs Louisville (3/6/21)

21-22 13, at #8 Maryland (12/2/21)

21-22 ...1, 2x, last vs. Beth-Cook (11/12/21) Career......5, vs Boston College (2/25/21)

21-22 1, 3x, last vs. Indiana (11/27/21) Career......2,vs North Carolina (1/19/21)*

Minutes

Points

Rebounds

Assists

Steals

Blocks 21-

2021-22 game-by-game

				Tota	al	3-Point	ers	Free th	rows	1	Rebo	unds	5							
Opponent	Date	GS	MIN	FG-FGA	РСТ	3FG-3FGA	PCT	FT-FTA	РСТ	OFF	DEF	тот	AVG	PF	Α	то	BLK	STL	PTS	AVG
Jackson St.	11/09/2021		21:10	5-10	.500	2-5	.400	0-0	.000	2	3	5	5.0	4	1	3	2	0	12	12.0
Bethune-Cookman	11/12/2021		19:11	2-7	.286	0-2	.000	0-0	.000	4	1	5	5.0	3	1	5	3	1	4	8.0
Stetson	11/14/2021		20:14	4-7	.571	0-2	.000	2-3	.667	0	4	4	4.7	0	0	3	2	1	10	8.7
Fla. Atlantic	11/18/2021		10:41	2-5	.400	0-1	.000	0-0	.000	0	1	1	3.8	5	0	4	0	0	4	7.5
vs Washington St.	11/25/2021		09:34	0-2	.000	0-1	.000	0-0	.000	0	0	0	3.0	0	0	0	1	0	0	6.0
vs Indiana	11/27/2021		09:10	1-4	.250	0-0	.000	1-2	.500	1	3	4	3.2	4	0	1	1	1	3	5.5
at Maryland	12/02/2021		17:23	6-8	.750	1-1	1.000	0-0	.000	1	1	2	3.0	4	0	3	0	0	13	6.6
Totals		0	107:23	20-43	.465	3-12	.250	3-5	.600	8	13	21	3.0	20	2	19	9	3	46	6.6

Plaver Averages

Games Played	Minutes/ game	Points/ game	FG Pct	3FG Pct	FT Pct	Rebounds/ game	Assists/ game	Turnovers/ game	Assist/Turnover ratio	Steals/ game	Blocks/ game
7	15.3	6.6	46.5	25.0	60.0	3.0	0.3	2.7	0.1	0.4	1.3

@CANESWBB | MIAMIHURRICANES.COM

- · Has recorded double-digits in three of seven games this season
- · Averaged 4.7 points and 2.7 rebounds as a redshirt junior at Syracuse
- Shot 76.5 percent from the free-throw line and averaged 16.5 points per game as a redshirt sophomore at Syracuse
- · Earned All-ACC Freshman Team Honors in her rookie season at Syracuse
- Named the No. 27 player in her high school class and seventh-best forward by espnW HoopGurlz
- · Won a gold medal in 3x3 basketball with France at the 2019 NAOC World Beach Games in Doha, Qatar
- Sister, Mousdandy, currently plays professional basketball in France



Field Goals Attempted
Field Goals Made 21-226, at #8 Maryland (12/2/21) Career8, vs Boston College (2/10/19)*
21-223, vs. Beth-Cook (11/12/21) Career5, vs Niagara (12/17/18)*

Field Goals Attempted 21-22 10, vs. Jackson State (11/9/21) Career......13, vs Georgia Tech (1/16/20)*

3-Point Field Goals Made

3-Point Field Goals Attempted

Free Throws Made

21-222, vs. Stetson (11/14/21) Career......8, vs Louisville (2/09/20)

Free Throws Attempted Career......8, vs Louisville (2/09/20)

it Game

Do Doubles

C-11

. 2, last vs. Oregon (11/24/19)

CAREER STATS

				Field G	oals	3-Poiı	nt	F-Thro	ws		Rebo	unds							Sco	ring
SEASON	TEAM	GP-GS	MIN/AVG	FG-FGA	FG%	3FG-3FGA	3FG%	FT-FTA	FT%	OFF	DEF	тот	AVG	PF-FO	Α	то	BLK	STL	PTS	AVG
2018-19	Syr	34-0	574/16.9	130-240	.542	0-3	.000	41-65	.631	75	88	163	4.8	99-2	11	86	36	11	301	8.9
2019-20	Syr	31-0	512/16.5	91-178 43 ^{NC44} Gy 6	51	- ⁸⁻²¹	.381	59-78	.756	53	55	108	3.5	97-4	15	70	45	10	249	8.0
2020-21	Syr	24-2	388/16.2	43.00 Gy G	ENIOS SPOR	A 1 <u>3</u> 49	.265	14-19	.737	21	43	64	2.7	64-2	19	32	22	6	113	4.7
2021-22	Miami	7-0	107/15.3	20-43	.465	3-12	.250	3-5	.600	8	13	21	3.0	20-1	2	19	9	3	46	6.6
TOTAL FOR	R Miami	7-0	107/15.3	20-43	.465	3-12	.250	3-5	.600	8	13	21	3.0	20-1	2	19	9	3	46	6.6





F • Naomi Mbandu Sr. • 6-2 • Amiens, France

PLAYER HIGHS

Minutes

21-22 31, vs. Jackson State (11/9/21) Career....... 32, vs. Georgia Tech (1/28/21)

Points

Rebounds

21-229, vs. FAU (11/18/21) Career......11, at Louisville (1/26/21)

Assists

21-22 .. 2, 5x, last at #8 Maryland (12/2/21) Career..4, 2x, last vs. Florida State (2/7/21)

Steals 21-222, vs. Indiana (11/27/21)

Blocks

21-22 Career..1, 4x, last vs. Virginia Tech (3/4/21)

Field Goals Made

Field Goals Attempted 21-229, vs. Jackson State (11/9/21)

Career......12, at Pittsburgh (1/21/21) 3-Point Field Goals Made

21-22 1, 2x, last vs. Indiana (11/27/21) Career......2, at Pittsburgh (1/21/21)

3-Point Field Goals Attempted Career..... 4, 2x, last at Pittsburgh (1/21/21)

Free Throws Made 21-22 2, 2x, last vs. Indiana (11/27/21) Career......5, 3x, last at Louisville (1/26/21)

Free Throws Attempted

24

Career

TULANE • GAME 8

it Game

- Tallied her first career double-double with 17 points and 11 rebounds at No. 1 Louisville, setting new career highs in both categories
- · Recorded her first double-digit game at Miami with 16 points at Wake Forest along with three rebounds and two assists
- Earned her first career start as a Cane against Notre Dame (12/31)
- Considered the No. 2 junior college prospect by ASGR Basketball
- Spent two seasons at Gulf Coast State College, helping the Commodores to the NJCAA Division I Women's Basketball national championship title in 2019
- Represented France at the 2019 FIBA U20 Women's European Championship, helping the team to a third-place finish

er teammate of current Miami player, Kenza Salgues, at Le Centre Fédéral de Basketball in Paris,

NCAA	

				Tota	al	3-Pointe	ers	Free t	hrows	1	Rebo	unds	5							
Opponent	Date	GS	MIN	FG-FGA	РСТ	3FG-3FGA	РСТ	FT-FTA	PCT	OFF	DEF	тот	AVG	PF	Α	то	BLK	STL	PTS	AVG
Jackson St.	11/09/2021	*	30:44	2-9	.222	1-3	.333	2-3	.667	2	6	8	8.0	2	2	5	0	0	7	7.0
Bethune-Cookman	11/12/2021	*	17:57	4-7	.571	0-2	.000	0-0	.000	2	2	4	6.0	0	2	1	0	0	8	7.5
Stetson	11/14/2021	*	22:35	3-5	.600	0-0	.000	1-2	.500	4	2	6	6.0	1	2	2	0	1	7	7.3
Fla. Atlantic	11/18/2021	*	25:51	2-6	.333	0-2	.000	0-0	.000	5	4	9	6.8	3	1	1	0	0	4	6.5
vs Washington St.	11/25/2021	*	12:43	0-3	.000	0-1	.000	0-0	.000	2	1	3	6.0	1	0	1	0	0	0	5.2
vs Indiana	11/27/2021	*	27:25	2-6	.333	1-2	.500	2-2	1.000	0	2	2	5.3	3	2	2	0	2	7	5.5
at Maryland	12/02/2021	*	27:53	0-4	.000	0-1	.000	1-2	.500	0	2	2	4.9	5	2	0	0	1	1	4.9
Totals		7	165:08	13-40	.325	2-11	.182	6-9	.667	15	19	34	4.9	15	11	12	0	4	34	4.9

Plaver Averages

Games Played	Minutes/ game	Points/ game	FG Pct	3FG Pct	FT Pct	Rebounds/ game	Assists/ game	Turnovers/ game	Assist/Turnover ratio	Steals/ game	Blocks/ game
7	23.6	4.9	32.5	18.2	66.7	4.9	1.6	1.7	0.9	0.6	0.0





7

Game Records					Score by Periods						
Record	Overall	Home	Away	Neutral	Team	1st	2nd	3rd	4th	ОТ	тот
ALL GAMES	4-3	4-0	0-1	0-2		-		111	02	0	-
CONFERENCE	0-0	0-0	0-0	0-0	Miami (FL)	104	101	111	95	-	409
NON-CONFERENCE	4-3	4-0	0-1	0-2	Opponents	97	84	112	99	0	392

Team Box Score

	Player				Tota	I	3-Poi	nt	F-Thr	ow		Reb	ound	5								
NO.	Player	GP-GS	MIN	AVG	FG-FGA	FG%	3FG-3FGA	3FG%	FT-FTA	FT%	OFF	DEF	тот	AVG	PF	DQ	Α	то	BLK	STL	PTS	AVG
20	MARSHALL, Kelsey	7-7	220:31	31.5	35-101	.347	20-55	.364	12-15	.800	3	22	25	3.6	13	0	24	13	1	10	102	14.6
25	ERJAVEC, Karla	7-7	196:46	28.1	19-50	.380	10-22	.455	6-8	.750	3	18	21	3.0	13	0	11	13	2	7	54	7.7
21	PENDANDE, Lola	7-7	145:29	20.8	24-42	.571	0-1	.000	5-9	.556	12	23	35	5.0	25	1	4	17	7	6	53	7.6
33	DJALDI-TABDI, Maeva	7-0	107:23	15.3	20-43	.465	3-12	.250	3-5	.600	8	13	21	3.0	20	1	2	19	9	3	46	6.6
5	GRAY, Mykea	7-5	146:56	21.0	11-50	.220	7-27	.259	13-15	.867	5	14	19	2.7	13	0	16	15	0	1	42	6.0
35	MBANDU, Naomi	7-7	165:08	23.6	13-40	.325	2-11	.182	6-9	.667	15	19	34	4.9	15	1	11	12	0	4	34	4.9
13	DWYER, Lashae	7-0	95:49	13.7	5-32	.156	1-10	.100	17-24	.708	10	5	15	2.1	16	0	5	9	0	17	28	4.0
12	WILLIAMS, Ja'Leah	7-2	149:60	21.4	9-27	.333	0-8	.000	9-19	.474	11	10	21	3.0	11	0	8	10	2	16	27	3.9
1	JOHNSON SIDI BABA, Moulayna	7-0	123:41	17.7	6-22	.273	2-12	.167	4-8	.500	10	18	28	4.0	5	0	3	7	2	4	18	2.6
22	OKAFOR, Chiso	6-0	22:21	3.7	1-4	.250	0-0	.000	1-4	.250	2	4	6	1.0	2	0	1	3	1	1	3	0.5
4	ROBERTS, Jasmyne	5-0	25:56	5.2	1-2	.500	0-0	.000	0-0	.000	0	4	4	0.8	4	0	1	2	0	0	2	0.4
Теа	im										17	16	33					4				
Tot	al	7	1400		144-413	.349	45-158	.285	76-116	.655	96	166	262	37.4	137	3	86	124	24	69	409	58.4
Ор	ponents	7	1400		138-369	.374	28-105	.267	88-135	.652	87	185	272	38.9	119	1	75	148	28	48	392	56.0

	MIAMI	OPP	Date	Opponent
Scoring	409	392	11/09/2021	Jackson St.
Points per game	58.4	56.0	11/12/2021	Bethune-Cookmar
Scoring margin	+2.4	-	11/14/2021	Stetson
Field goals-att	144-413	138-369	11/18/2021	Fla. Atlantic
Field goal pct	.349	.374	11/25/2021	vs Washington St.
3 point fg-att	45-158	28-105	11/27/2021	vs Indiana
3-point FG pct	.285	.267	12/02/2021	at Maryland
3-pt FG made per game	6.4	4.0		
Free throws-att	76-116	88-135		
Free throw pct	.655	.652		
F-Throws made per game	10.9	12.6		
Rebounds	262	272		
Rebounds per game	37.4	38.9		
Rebounding margin	-1.4	-		
Assists	86	75		
Assists per game	12.3	10.7		
Turnovers	124	148		
Turnovers per game	17.7	21.1		
Turnover margin	+3.4	-		
Assist/turnover ratio	0.7	0.5		
Steals	69	48		
Steals per game	9.9	6.9		
Blocks	24	28		
Blocks per game	3.4	4.0		
Winning streak	0	-		
Home win streak	4	-		
Attendance	4323	4367		
Home games-Avg/Game	4-1081	1-4367		
Neutral site-Avg/Game		2-0		

EIVESTATS

Score

72-67

55-43

54-39

56-46

47-62

51-53

74-82

W

W

W

W

L

L

L

Att.

1102

1128

1006 1087

0

0



				Tota	I	3-Point	ers	Free th	rows		Reb	ounds	5							
Opponent	Date	Score		FG-FGA	РСТ	3FG-3FGA	РСТ	FT-FTA	РСТ	OFF	DEF	тот	AVG	PF	Α	то	BLK	STL	PTS	AVG
Jackson St.	11/09/2021	72-67	W	23-63	.365	11-33	.333	15-21	.714	15	36	51	51.0	24	19	19	7	7	72	72.0
Bethune-Cookman	11/12/2021	55-43	W	19-59	.322	8-24	.333	9-17	.529	22	29	51	51.0	23	14	28	7	8	55	63.5
Stetson	11/14/2021	54-39	W	19-53	.358	4-20	.200	12-19	.632	15	28	43	48.3	9	14	20	4	7	54	60.3
Fla. Atlantic	11/18/2021	56-46	W	21-67	.313	4-25	.160	10-15	.667	19	20	39	46.0	20	6	17	3	12	56	59.3
vs Washington St.	11/25/2021	47-62	L	16-54	.296	4-19	.211	11-16	.688	13	15	28	42.4	12	7	16	1	11	47	56.8
vs Indiana	11/27/2021	51-53	L	20-59	.339	5-18	.278	6-12	.500	5	23	28	40.0	25	11	12	1	15	51	55.8
at Maryland	12/02/2021	74-82	L	26-58	.448	9-19	.474	13-16	.813	7	15	22	37.4	24	15	12	1	9	74	58.4
Total		409		144-413	.349	45-158	.285	76-116	.655	96	166	262	37.4	137	86	124	24	69	409	58.4
Opponents		392		138-369	.374	28-105	.267	88-135	.652	87	185	272	38.9	119	75	148	28	48	392	56.0

Miami (FL) Averages

Games Played	Points/ game	FG Pct	3FG Pct	FT Pct	Rebounds/ game	Assists/ game	Turnovers/ game	Assist/Turnover ratio	Steals/ game	Blocks/ game
7	58.4	34.9	28.5	65.5	37.4	12.3	17.7	0.7	9.9	3.4





				Tota	I	3-Point	ers	Free th	rows		Rebo	ounds	5							
Opponent	Date	Score		FG-FGA	РСТ	3FG-3FGA	РСТ	FT-FTA	РСТ	OFF	DEF	тот	AVG	PF	Α	то	BLK	STL	PTS	AVG
Jackson St.	11/09/2021	72-67	W	25-66	.379	3-13	.231	14-22	.636	12	28	40	40.0	21	15	15	4	8	67	67.0
Bethune-Cookman	11/12/2021	55-43	W	13-55	.236	4-19	.211	13-22	.591	16	18	34	37.0	16	8	19	10	9	43	55.0
Stetson	11/14/2021	54-39	W	14-53	.264	7-21	.333	4-5	.800	12	22	34	36.0	19	9	21	0	9	39	49.7
Fla. Atlantic	11/18/2021	56-46	W	15-40	.375	5-17	.294	11-18	.611	6	28	34	35.5	19	9	28	3	4	46	48.8
vs Washington St.	11/25/2021	47-62	L	24-52	.462	4-14	.286	10-13	.769	13	26	39	36.2	12	11	25	6	10	62	51.4
vs Indiana	11/27/2021	51-53	L	20-44	.455	2-9	.222	11-21	.524	7	36	43	37.3	18	10	24	1	4	53	51.7
at Maryland	12/02/2021	74-82	L	27-59	.458	3-12	.250	25-34	.735	21	27	48	38.9	14	13	16	4	4	82	56.0
Total		392		138-369	.374	28-105	.267	88-135	.652	87	185	272	38.9	119	75	148	28	48	392	56.0
Miami (FL)		409		144-413	.349	45-158	.285	76-116	.655	96	166	262	37.4	137	86	124	24	69	409	58.4

Opponents Averages

Games Played	Points/ game	FG Pct	3FG Pct	FT Pct	Rebounds/ game	Assists/ game	Turnovers/ game	Assist/Turnover ratio	Steals/ game	Blocks/ game
7	56.0	37.4	26.7	65.2	38.9	10.7	21.1	0.5	6.9	4.0





Miami (FL) - Individual Game Highs

Finann (TE) - marriadan Game ringno	- <u> </u>		
POINTS	24		Kelsey Marshall at Maryland (12/02/2021)
	20		Kelsey Marshall vs Indiana (N) (11/27/2021)
	19		Kelsey Marshall vs Jackson St. (11/09/2021)
	14		Kelsey Marshall vs Fla. Atlantic (11/18/2021)
	13		Maeva Djaldi-Tabdi at Maryland (12/02/2021)
	13		Karla Erjavec at Maryland (12/02/2021)
FIELD GOALS MADE	8		Kelsey Marshall vs Indiana (N) (11/27/2021)
	7		Kelsey Marshall at Maryland (12/02/2021)
FIELD GOAL ATTEMPTS	19		Kelsey Marshall at Maryland (12/02/2021)
	19		Kelsey Marshall vs Indiana (N) (11/27/2021)
FIELD GOAL PERCENTAGE (min 5 made)	.750	(6-8)	Maeva Djaldi-Tabdi at Maryland (12/02/2021)
	.625	(5-8)	Karla Erjavec at Maryland (12/02/2021)
3 PT FG MADE	5		Kelsey Marshall at Maryland (12/02/2021)
	5		Kelsey Marshall vs Jackson St. (11/09/2021)
3 PT FG ATTEMPTS	12		Kelsey Marshall at Maryland (12/02/2021)
	12		Kelsey Marshall vs Jackson St. (11/09/2021)
3 PT FG PERCENTAGE (min 2 made)	.750	(3-4)	Karla Erjavec at Maryland (12/02/2021)
	.667	(2-3)	Karla Erjavec vs Bethune-Cookman (11/12/2021)
FREE THROWS MADE	7		Lashae Dwyer at Maryland (12/02/2021)
	5		Kelsey Marshall at Maryland (12/02/2021)
	5		Mykea Gray vs Washington St. (N) (11/25/2021)
	5		Lashae Dwyer vs Fla. Atlantic (11/18/2021)
FREE THROW ATTEMPTS	7		Lashae Dwyer at Maryland (12/02/2021)
	6		Kelsey Marshall at Maryland (12/02/2021)
	6		Mykea Gray vs Washington St. (N) (11/25/2021)
	6		Lashae Dwyer vs Fla. Atlantic (11/18/2021)
	6		Lashae Dwyer vs Bethune-Cookman (11/12/2021)
FREE THROW PERCENTAGE (min 3 made)	1.000	(7-7)	Lashae Dwyer at Maryland (12/02/2021)
	.833	(5-6)	Kelsey Marshall at Maryland (12/02/2021)
	.833	(5-6)	Mykea Gray vs Washington St. (N) (11/25/2021)
	.833	(5-6)	Lashae Dwyer vs Fla. Atlantic (11/18/2021)
REBOUNDS	9		Naomi Mbandu vs Fla. Atlantic (11/18/2021)
	9		Moulayna Johnson Sidi Baba vs Bethune-Cookman
			(11/12/2021)
ASSISTS	6		Kelsey Marshall at Maryland (12/02/2021)
	6		Kelsey Marshall vs Stetson (11/14/2021)
	6		Mykea Gray vs Jackson St. (11/09/2021)
STEALS	8		Lashae Dwyer vs Fla. Atlantic (11/18/2021)
	4		Ja'Leah Williams at Maryland (12/02/2021)
	4		Kelsey Marshall vs Indiana (N) (11/27/2021)
	4		Ja'Leah Williams vs Indiana (N) (11/27/2021)
	4		Lashae Dwyer vs Washington St. (N) (11/25/2021)
BLOCKED SHOTS	4		Lola Pendande vs Jackson St. (11/09/2021)
	3		Maeva Djaldi-Tabdi vs Bethune-Cookman (11/12/2021)
TURNOVERS	5		Mykea Gray vs Washington St. (N) (11/25/2021)
	5		Maeva Djaldi-Tabdi vs Bethune-Cookman (11/12/2021)
	5		Naomi Mbandu vs Jackson St. (11/09/2021)
FOULS	5		Naomi Mbandu at Maryland (12/02/2021)
	5		Lola Pendande vs Indiana (N) (11/27/2021)
	5		Maeva Djaldi-Tabdi vs Fla. Atlantic (11/18/2021)

POINTS	26		Angel Reese at Maryland (12/02/2021)
	22		Ashley Owusu at Maryland (12/02/2021)
	18		Yazz Wazeerud-Din vs Stetson (11/14/2021)
	18		Ameshya Williams vs Jackson St. (11/09/2021)
	17		Dayzsha Rogan vs Jackson St. (11/09/2021)
FIELD GOALS MADE	10		Angel Reese at Maryland (12/02/2021)
	9		Ameshya Williams vs Jackson St. (11/09/2021)
FIELD GOAL ATTEMPTS	19		Ameshya Williams vs Jackson St. (11/09/2021)
	14		Angel Reese at Maryland (12/02/2021)
	14		Ashley Owusu at Maryland (12/02/2021)
FIELD GOAL PERCENTAGE (min 5 made)	.714	(10-14)	Angel Reese at Maryland (12/02/2021)
	.625	(5-8)	Aleksa Gulbe vs Indiana (N) (11/27/2021)
3 PT FG MADE	4	(0.0)	Yazz Wazeerud-Din vs Stetson (11/14/2021)
	2		Johanna Teder vs Washington St. (N) (11/25/2021)
	2		Rita Pleskevich vs Fla. Atlantic (11/18/2021)
	2		Tatum Hayes vs Bethune-Cookman (11/12/2021)
	2		Dayzsha Rogan vs Jackson St. (11/09/2021)
3 PT FG ATTEMPTS	9		Tatum Hayes vs Bethune-Cookman (11/12/2021)
	7		Johanna Teder vs Washington St. (N) (11/25/2021)
	7		Rita Pleskevich vs Fla. Atlantic (11/18/2021)
3 PT FG PERCENTAGE (min 2 made)	.667	(4-6)	Yazz Wazeerud-Din vs Stetson (11/14/2021)
	.667	(2-3)	Dayzsha Rogan vs Jackson St. (11/09/2021)
FREE THROWS MADE	12	(2.5)	Ashley Owusu at Maryland (12/02/2021)
	6		Angel Reese at Maryland (12/02/2021)
	6		Mackenzie Holmes vs Indiana (N) (11/27/2021)
FREE THROW ATTEMPTS	14		Ashley Owusu at Maryland (12/02/2021)
	12		Angel Reese at Maryland (12/02/2021)
FREE THROW PERCENTAGE (min 3 made)	1.000	(4-4)	Katie Benzan at Maryland (12/02/2021)
	1.000	(4-4)	Bella Murekatete vs Washington St. (N) (11/25/2021)
	1.000	(4-4)	Janeta Rozentale vs Fla. Atlantic (11/18/2021)
REBOUNDS	15		Angel Reese at Maryland (12/02/2021)
	14		Charlisse Leger-Walker vs Washington St. (N) (11/25/2021)
ASSISTS	10		Keshuna Luckett vs Jackson St. (11/09/2021)
	5		Charlisse Leger-Walker vs Washington St. (N) (11/25/2021)
STEALS	4		Johanna Teder vs Washington St. (N) (11/25/2021)
	4		Imani Reid vs Bethune-Cookman (11/12/2021)
BLOCKED SHOTS	4		Bella Murekatete vs Washington St. (N) (11/25/2021)
	3		Morgan Beacham vs Bethune-Cookman (11/12/2021)
TURNOVERS	8		Grace Berger vs Indiana (N) (11/27/2021)
	7		Alexa Zaph vs Fla. Atlantic (11/18/2021)
FOULS	5		Dayzsha Rogan vs Jackson St. (11/09/2021)
	4		Katie Benzan at Maryland (12/02/2021)
	4		Aleksa Gulbe vs Indiana (N) (11/27/2021)
	4		Bella Murekatete vs Washington St. (N) (11/25/2021)
	4		Kynadi Kuykendoll vs Fla. Atlantic (11/18/2021)
	4		Amber Gaston vs Fla. Atlantic (11/18/2021)
	4		Mali Morgan-Elliott vs Stetson (11/14/2021)
	4		Tatum Hayes vs Bethune-Cookman (11/12/2021)
	4		Taylor Williams vs Bethune-Cookman (11/12/2021)

BY GENTUS SPORTS

NC44

BY GENILUS SPORTS

Miami (FL) - Game Highs POINTS

Miami (FL) - Game Fighs			
POINTS	74		at Maryland (12/02/2021)
	72		Jackson St. (11/09/2021)
	56		Fla. Atlantic (11/18/2021)
	55		Bethune-Cookman (11/12/2021)
	54		Stetson (11/14/2021)
FIELD GOALS MADE	26		at Maryland (12/02/2021)
	23		Jackson St. (11/09/2021)
FIELD GOAL ATTEMPTS	67		Fla. Atlantic (11/18/2021)
	63		Jackson St. (11/09/2021)
FIELD GOAL PERCENTAGE	.448	(26-58)	at Maryland (12/02/2021)
	.365	(23-63)	Jackson St. (11/09/2021)
3 PT FG MADE	11		Jackson St. (11/09/2021)
	9		at Maryland (12/02/2021)
3 PT FG ATTEMPTS	33		Jackson St. (11/09/2021)
	25		Fla. Atlantic (11/18/2021)
3 PT FG PERCENTAGE	.474	(9-19)	at Maryland (12/02/2021)
	.333	(11-33)	Jackson St. (11/09/2021)
	.333	(8-24)	Bethune-Cookman (11/12/2021)
FREE THROWS MADE	15		Jackson St. (11/09/2021)
	13		at Maryland (12/02/2021)
FREE THROW ATTEMPTS	21		Jackson St. (11/09/2021)
	19		Stetson (11/14/2021)
FREE THROW PERCENTAGE	.813	(13-16)	at Maryland (12/02/2021)
	.714	(15-21)	Jackson St. (11/09/2021)
REBOUNDS	51		Bethune-Cookman (11/12/2021)
	51		Jackson St. (11/09/2021)
ASSISTS	19		Jackson St. (11/09/2021)
	15		at Maryland (12/02/2021)
STEALS	15		vs Indiana (N) (11/27/2021)
	12		Fla. Atlantic (11/18/2021)
BLOCKED SHOTS	7		Bethune-Cookman (11/12/2021)
	7		Jackson St. (11/09/2021)
TURNOVERS	28		Bethune-Cookman (11/12/2021)
	20		Stetson (11/14/2021)
FOULS	25		vs Indiana (N) (11/27/2021)
	24		at Maryland (12/02/2021)
	24		lackson St. (11/09/2021)

POINTS	82		at Maryland (12/02/2021)
	67		lackson St. (11/09/2021)
	62		vs Washington St. (N) (11/25/2021)
	53		vs Indiana (N) (11/27/2021)
	46		Fla. Atlantic (11/18/2021)
FIELD GOALS MADE	27		at Maryland (12/02/2021)
	25		Jackson St. (11/09/2021)
FIELD GOAL ATTEMPTS	66		Jackson St. (11/09/2021)
	59		at Maryland (12/02/2021)
FIELD GOAL PERCENTAGE	.462	(24-52)	vs Washington St. (N) (11/25/2021)
	.458	(27-59)	at Maryland (12/02/2021)
3 PT FG MADE	7		Stetson (11/14/2021)
	5		Fla. Atlantic (11/18/2021)
3 PT FG ATTEMPTS	21		Stetson (11/14/2021)
	19		Bethune-Cookman (11/12/2021)
3 PT FG PERCENTAGE	.333	(7-21)	Stetson (11/14/2021)
	.294	(5-17)	Fla. Atlantic (11/18/2021)
FREE THROWS MADE	25		at Maryland (12/02/2021)
	14		Jackson St. (11/09/2021)
FREE THROW ATTEMPTS	34		at Maryland (12/02/2021)
	22		Bethune-Cookman (11/12/2021)
	22		Jackson St. (11/09/2021)
FREE THROW PERCENTAGE	.800	(4-5)	Stetson (11/14/2021)
	.769	(10-13)	vs Washington St. (N) (11/25/2021)
REBOUNDS	48		at Maryland (12/02/2021)
	43		vs Indiana (N) (11/27/2021)
ASSISTS	15		Jackson St. (11/09/2021)
	13		at Maryland (12/02/2021)
STEALS	10		vs Washington St. (N) (11/25/2021)
	9		Stetson (11/14/2021)
	9		Bethune-Cookman (11/12/2021)
BLOCKED SHOTS	10		Bethune-Cookman (11/12/2021)
	6		vs Washington St. (N) (11/25/2021)
TURNOVERS	28		Fla. Atlantic (11/18/2021)
	25		vs Washington St. (N) (11/25/2021)
FOULS	21		Jackson St. (11/09/2021)
	19		Fla. Atlantic (11/18/2021)
	19		Stetson (11/14/2021)

NCAA

Miami (FL) - Game Lows			
POINTS	47		vs Washington St. (N) (11/25/2021)
	51		vs Indiana (N) (11/27/2021)
	54		Stetson (11/14/2021)
	55		Bethune-Cookman (11/12/2021)
	56		Fla. Atlantic (11/18/2021)
FIELD GOALS MADE	16		vs Washington St. (N) (11/25/2021)
	19		Stetson (11/14/2021)
	19		Bethune-Cookman (11/12/2021)
FIELD GOAL ATTEMPTS	53		Stetson (11/14/2021)
	54		vs Washington St. (N) (11/25/2021)
FIELD GOAL PERCENTAGE	.296	(16-54)	vs Washington St. (N) (11/25/2021)
	.313	(21-67)	Fla. Atlantic (11/18/2021)
3 PT FG MADE	4		vs Washington St. (N) (11/25/2021)
	4		Fla. Atlantic (11/18/2021)
	4		Stetson (11/14/2021)
3 PT FG ATTEMPTS	18		vs Indiana (N) (11/27/2021)
	19		at Maryland (12/02/2021)
	19		vs Washington St. (N) (11/25/2021)
3 PT FG PERCENTAGE	.160		Fla. Atlantic (11/18/2021)
	.200	(4-20)	Stetson (11/14/2021)
FREE THROWS MADE	6		vs Indiana (N) (11/27/2021)
	9		Bethune-Cookman (11/12/2021)
FREE THROW ATTEMPTS	12		vs Indiana (N) (11/27/2021)
	15		Fla. Atlantic (11/18/2021)
FREE THROW PERCENTAGE	.500	(6-12)	vs Indiana (N) (11/27/2021)
	.529	(9-17)	Bethune-Cookman (11/12/2021)
REBOUNDS	22		at Maryland (12/02/2021)
	28		vs Indiana (N) (11/27/2021)
	28		vs Washington St. (N) (11/25/2021)
ASSISTS	6		Fla. Atlantic (11/18/2021)
	7		vs Washington St. (N) (11/25/2021)
STEALS	7		Stetson (11/14/2021)
	7		Jackson St. (11/09/2021)
BLOCKED SHOTS	1		at Maryland (12/02/2021)
	1		vs Indiana (N) (11/27/2021)
	1		vs Washington St. (N) (11/25/2021)
TURNOVERS	12		at Maryland (12/02/2021)
	12		vs Indiana (N) (11/27/2021)
FOULS	9		Stetson (11/14/2021)
	12		vs Washington St. (N) (11/25/2021)

Opponent - Game Lows POINTS	39		Stetson (11/14/2021)
POINTS	39		Stetson (11/14/2021) Bethune-Cookman (11/12/2021)
			Ela. Atlantic (11/18/2021)
	46		
	53		vs Indiana (N) (11/27/2021)
			vs Washington St. (N) (11/25/2021)
FIELD GOALS MADE	13		Bethune-Cookman (11/12/2021)
	14		Stetson (11/14/2021)
FIELD GOAL ATTEMPTS	40		Fla. Atlantic (11/18/2021)
	44		vs Indiana (N) (11/27/2021)
FIELD GOAL PERCENTAGE	.236	(13-55)	
	.264	(14-53)	
3 PT FG MADE	2		vs Indiana (N) (11/27/2021)
	3		at Maryland (12/02/2021)
	3		Jackson St. (11/09/2021)
3 PT FG ATTEMPTS	9		vs Indiana (N) (11/27/2021)
	12		at Maryland (12/02/2021)
3 PT FG PERCENTAGE	.211	(4-19)	Bethune-Cookman (11/12/2021)
	.222	(2-9)	vs Indiana (N) (11/27/2021)
FREE THROWS MADE	4		Stetson (11/14/2021)
	10		vs Washington St. (N) (11/25/2021)
FREE THROW ATTEMPTS	5		Stetson (11/14/2021)
	13		vs Washington St. (N) (11/25/2021)
FREE THROW PERCENTAGE	.524	(11-21)	vs Indiana (N) (11/27/2021)
	.591	(13-22)	Bethune-Cookman (11/12/2021)
REBOUNDS	34		Fla. Atlantic (11/18/2021)
	34		Stetson (11/14/2021)
	34		Bethune-Cookman (11/12/2021)
ASSISTS	8		Bethune-Cookman (11/12/2021)
	9		Fla. Atlantic (11/18/2021)
	9		Stetson (11/14/2021)
STEALS	4		at Maryland (12/02/2021)
	4		vs Indiana (N) (11/27/2021)
	4		Fla. Atlantic (11/18/2021)
BLOCKED SHOTS	0		Stetson (11/14/2021)
	1		vs Indiana (N) (11/27/2021)
TURNOVERS	15		Jackson St. (11/09/2021)
I ONNOVENS	15		at Maryland (12/02/2021)
FOULS	10		vs Washington St. (N) (11/25/2021)
FOULS	12		
	14		at Maryland (12/02/2021)

NC44

NCAA







Onnonont	Date	Score		1	4	5	12	13	20	21	22	25	33	35
Opponent	Date	score		JOHNSON SI	ROBERTS,JA	GRAY, MYKEA	WILLIAMS,J	DWYER,LASH	MARSHALL,	PENDANDE,L	OKAFOR,CHI	ERJAVEC,KA	DJALDI-TAB	MBANDU,NAO
Jackson St.	11/09/2021	72-67	W	3-5-1	0-0-0	6-4-6	3-3-2	5-1-1	19-6-3	12-7-2	2-2-0	3-3-1	12-5-1	7-8-2
Bethune-Cookman	11/12/2021	55-43	W	3-9-0	0-2-0	12-2-4	1-4-1	2-4-0	11-3-3	6-7-1	0-1-0	8-2-2	4-5-1	8-4-2
Stetson	11/14/2021	54-39	W	2-4-0	DNP	9-3-2	2-4-0	0-1-2	7-8-6	8-5-0	0-0-1	9-3-1	10-4-0	7-6-2
Fla. Atlantic	11/18/2021	56-46	W	4-5-0	DNP	7-1-2	3-3-0	9-2-0	14-2-2	6-6-0	0-1-0	5-4-1	4-1-0	4-9-1
vs Washington St.	11/25/2021	47-62	L	6-2-1	0-1-0	8-5-1	5-3-1	1-2-1	7-1-3	9-4-0	DNP	11-1-0	0-0-0	0-3-0
vs Indiana	11/27/2021	51-53	L	0-1-1	2-1-1	0-1-1	5-3-1	0-1-0	20-4-1	8-5-1	1-2-0	5-3-3	3-4-0	7-2-2
at Maryland	12/02/2021	74-82	L	0-2-0	0-0-0	0-3-0	8-1-3	11-4-1	24-1-6	4-1-0	0-0-0	13-5-3	13-2-0	1-2-2



- BOX SCORES

vc						J	ack 9/21	sor Watsa	ketball 1 St. 4 co Cent 2 Wome	at M er, C	lian oral C	ni (F Sables	L)		Ō	ficial	s: Tiar	a Crus	se, Me		Attend	me: 4:00 PM aration: 2:02 dance: 1,102 vin Sparrock
acks	ion St 67		Re	cord: 0-	<u>.</u>	-	-			_									-			
				FG	3P	FT			nds	Fou PF		ΤР	AS	то	ST	Blo		+/-			ng By Pe	
0	Name Daia Woodard	F	Min 24:40	M-A 1-7	M-A 0-3	M-A 0-0	0	DR 2	тот 2	3	FD 0	2	0	2	0	BS 0	BA	-3	151	t FG% 3PT%	5-17 1-4	29.4% 25.0%
-		С	24:40	9-19		0-0	2	2	-						~		2	-7				
4	Ameshya Williams				0-0		_		9	2	5	18	0	0	3	2	2			FT%	4-6	66.7%
1	Ti'lan Boler	G	10:10	1-2	0-0	1-1	1	1	2	0	1	~	0	0	0	0		-8	2 ⁿ	d FG%	7-11	63.6%
10	Keshuna Luckett	G	32:47	2-6	1-2	3-6	1	4	5	2	7	8	10	4	1	0	1	0		3PT%	1-4	25.0%
24	Dayzsha Rogan	G	32:39	7-12	2-3	1-2	3	3	6	5	3	17	0	3	3	0	2	-2		FT%	2-5	40%
12	Jariyah Covington		19:51	2-7	0-2	5-7	0	0	0	2	4	9	2	2	0	0	0	0	3rd	fG%	6-21	28.6%
21	LaMiracle Sims		22:22	1-6	0-0	0-0	3	2	5	3	0	2	2	2	0	0	2	-6		3PT%	0-2	0.0%
2	Miya Crump		28:50	2-7	0-3	4-6	0	5	5	2	3	8	1	2	1	2	0	5		FT%	5-7	71.4%
23	Ja'Leah Hickmon		01:33	0-0	0-0	0-0	0	1	1	1	0	0	0	0	0	0	0	-5	4 th	FG%	7-17	41.2%
			03:07	0-0	0-0	0-0	0	0	0	1	0	0	0	0	0	0	0	1		3PT%	1-3	33.3%
	Alexis Roberts											0		0								
							2	3	5			-								FT%	3-4	75%
ear	n			25-66	3-13	14-22		3 28	5 40	21	23	67	15	15	8	4	7	-5	GN	FT% II FG%	3-4 25-66	/5% 37.9%
ear	n			25-66	3-13	14-22			-	21	23	-					7 s::N(GN			
25 ear ota	n		Re	25-66 cord: 1-		14-22			-	21	23	-							GM	M FG% 3PT% FT%	25-66 3-13 14-22	37.9% 23.1%
ota	n IIS		Re			14-22 FT	12	28	-		23 ouls	67	Te	chni	cal	Foul		ONE	GN	M FG% 3PT% FT% Dead	25-66 3-13 14-22	37.9% 23.1% 63.6% punds: 1, 0
ota	n IIS		Re	cord: 1-	0		12 Re	28	40	Fo		-				Foul	s::N			M FG% 3PT% FT% Dead	25-66 3-13 14-22 Ball Rebo	37.9% 23.1% 63.6% punds: 1, 0
ear ota am	n Ils i (FL) - 72	F		cord: 1- FG	0 3P	FT	12 Re	28	40 unds	Fo	ouls	67	Te	chni	cal	Foul	s::N	ONE		M FG% 3PT% FT% Dead	25-66 3-13 14-22 Ball Rebo	37.9% 23.1% 63.6% punds: 1, 0
am	n ils i (FL) - 72 Name	FF	Min	cord: 1- FG M-A	0 3P M-A	FT M-A	12 Re	28 ebou	40 unds TOT	Fo	ouls FD	67 TP	Te	chni	cal I	Foul Blo BS	s::No	+/-		M FG% 3PT% FT% Dead Shootin t FG%	25-66 3-13 14-22 Ball Rebo ng By Pe 7-13	37.9% 23.1% 63.6% bunds:1,0 eriod 53.8%
am 0.21	n il s i (FL) - 72 Name Lola Pendande		Min 21:21	cord: 1- FG M-A 5-10	0 3P M-A 0-0	FT M-A 2-3	12 Re OR 4	28 ebou 3	40 unds TOT 7	Fo PF 4	uls FD 2	67 TP 12	Te AS 2	to TO	st 0	Foul Blo BS 4	s::No	+/- 3	15	M FG% 3PT% FT% Dead Shootin t FG% 3PT%	25-66 3-13 14-22 Ball Rebo ng By Pe 7-13 4-7	37.9% 23.1% 63.6% bunds: 1, 0 eriod 53.8% 57.1%
am 0.21 35 5	n IIS II (FL) - 72 Name Lola Pendande Naomi Mbandu Mykea Gray	F	Min 21:21 30:44	cord: 1- FG M-A 5-10 2-9	0 3P M-A 0-0 1-3	FT M-A 2-3 2-3	12 Re OR 4 2	28 DR 3 6	40 unds ToT 7 8	Fo PF 4 2	Puls FD 2 5	67 TP 12 7	Te AS 2 2	TO 4 5	st 0	Blo BS 4	s::No	+/- 3 1	15	M FG% 3PT% FT% Dead Shootin t FG% 3PT% FT%	25-66 3-13 14-22 Ball Rebo 7-13 4-7 9-12 6-18	37.9% 23.1% 63.6% ounds: 1, 0 eriod 53.8% 57.1% 75% 33.3%
am 0. 21 35 5 20	n lis i (FL) - 72 Name Lola Pendande Naomi Mbandu	F	Min 21:21 30:44 25:22	cord: 1- FG M-A 5-10 2-9 2-6	0 3P M-A 0-0 1-3 2-5	FT M-A 2-3 2-3 0-0	12 0R 4 2 1	28 boo 3 6 3	40 unds TOT 7 8 4	F0 PF 4 2 2	FD 2 5 5	67 12 7 6	Te AS 2 2 6	TO	ST 0 0	Blo BS 4 0	s::N0 cks BA 0 0 0	+/- 3 1 0	15	M FG% 3PT% FT% Dead Shootin t FG% 3PT% FT% d FG%	25-66 3-13 14-22 Ball Rebo 7-13 4-7 9-12	37.9% 23.1% 63.6% bunds: 1, 0 eriod 53.8% 57.1% 75%
am 10. 21 35 5 20	n Is i (FL) - 72 Name Lola Pendande Naomi Mbandu Mykea Gray Kesley Marshall	F G G	Min 21:21 30:44 25:22 29:22	cord: 1- FG M-A 5-10 2-9 2-6 6-15	0 3P M-A 0-0 1-3 2-5 5-12	FT M-A 2-3 2-3 0-0 2-2	12 Re OR 4 2 1 0	28 bo 3 6 3 6 3 6	40 unds TOT 7 8 4 6	Fo PF 4 2 4	uls FD 2 5 5 2	67 12 7 6 19	Te AS 2 2 6 3	TO 4 5 1 0	ST 0 0 1	Blo BS 4 0 0 0	s::N0 cks BA 0 0 0 0 0	+/- 3 1 0 9	1 st 2 ^{nt}	M FG% 3PT% FT% Dead Shootin t FG% 3PT% FT% d FG% 3PT% FT% d FG%	25-66 3-13 14-22 Ball Rebo 7-13 4-7 9-12 6-18 2-9 0-0 5-15	37.9% 23.1% 63.6% bunds:1,0 eriod 53.8% 57.1% 75% 33.3% 22.2% 0% 33.3%
am 10. 21 35 5 20	n is i (FL) - 72 Name Lola Pendande Naomi Mbandu Mykea Gray Kelsey Marshall Karla Erjavec Moulayna Johnson Sidi	F G G	Min 21:21 30:44 25:22 29:22 18:31	cord: 1- FG M-A 5-10 2-9 2-6 6-15 0-3	0 3P M-A 0-0 1-3 2-5 5-12 0-2	FT M-A 2-3 2-3 0-0 2-2 3-4	12 Re OR 4 2 1 0 0	28 ebou 3 6 3 6 3 6 3	40 unds TOT 7 8 4 6 3	Fo PF 4 2 4 2 4 2	Uls FD 2 5 5 2 2	67 12 7 6 19 3	Te AS 2 2 6 3 1	TO 4 5 1 0 1	ST 0 0 1	Blo BS 4 0 0 0 0	cks BA 0 0 0 1	+/- 3 1 9 1	1 st 2 ^{nt}	M FG% 3PT% FT% Dead Shootin t FG% 3PT% FT% d FG% 3PT% FT% d FG% 3PT%	25-66 3-13 14-22 Ball Rebo ng By Pe 7-13 4-7 9-12 6-18 2-9 0-0 5-15 2-7	37.9% 23.1% 63.6% bunds:1,0 eriod 53.8% 57.1% 75% 33.3% 22.2% 0% 33.3% 28.6%
ear ota am 21 35 5 20 25 1 12	n is i (FL) - 72 Name Loia Pendande Naomi Mbandu Mykea Gray Kelsey Marshall Karla Erjave Moulayna Johnson Sidi Baba	F G G	Min 21:21 30:44 25:22 29:22 18:31 20:24	cord: 1- FG M-A 5-10 2-9 2-6 6-15 0-3 1-3	0 3P M-A 0-0 1-3 2-5 5-12 0-2 0-2	FT M-A 2-3 2-3 0-0 2-2 3-4 1-2	12 Re OR 4 2 1 0 0 1	28 ebou 3 6 3 6 3 4	40 unds TOT 7 8 4 6 3 5	Fo PF 4 2 4 2 0	FD 2 5 5 2 2 1	67 TP 12 7 6 19 3 3	Te AS 2 2 6 3 1 1	TO 4 5 1 0 1	ST 0 0 1 2 1	Blo BS 4 0 0 0 0 0	s::No bcks BA 0 0 0 1 0	+/- 3 1 0 9 1 -1	1 ^{s1} 2 ⁿ	M FG% 3PT% FT% Dead Shootin t FG% 3PT% FT% d FG% 3PT% FT% d FG% 3PT% FT%	25-66 3-13 14-22 Ball Rebo ng By Pe 7-13 4-7 9-12 6-18 2-9 0-0 5-15 2-7 3-5	37.9% 23.1% 63.6% bunds: 1, 0 eriod 53.8% 57.1% 75% 33.3% 22.2% 0% 33.3% 28.6% 60%
am 10. 21 35 5 20 25 1 12 33	n Is Is Name Lola Pendande Naomi Mbandu Mykea Gray Kelsey Marshall Karla Erjavec Moulayna Johnson Sidi Baba Moulayna Johnson Sidi	F G G	Min 21:21 30:44 25:22 29:22 18:31 20:24 17:49	cord: 1- FG M-A 5-10 2-9 2-6 6-15 0-3 1-3 0-1	0 3P M-A 0-0 1-3 2-5 5-12 0-2 0-2 0-2 0-1	FT M-A 2-3 2-3 0-0 2-2 3-4 1-2 3-4	12 Re OR 4 2 1 0 0 1 1	28 ebou DR 3 6 3 6 3 4 2	40 unds TOT 7 8 4 6 3 5 3	Fo PF 4 2 4 2 4 2 0 2	001s FD 2 5 5 2 2 1 2	67 12 7 6 19 3 3 3	Te AS 2 2 6 3 1 1 2	TO 4 5 1 0 1 0 4	ST 0 0 1 2 1 3	Blo BS 4 0 0 0 0 0 1	Cks BA 0 0 0 0 1 0 0 0	+/- 3 1 0 9 1 -1 6	1 ^{s1} 2 ⁿ	M FG% 3PT% FT% Dead Shootiu t FG% 3PT% FT% d FG% 3PT% FT% FT% h FG%	25-66 3-13 14-22 Ball Rebo 7-13 4-7 9-12 6-18 2-9 0-0 5-15 2-7 3-5 5-17	37.9% 23.1% 63.6% bunds: 1, 0 eriod 53.8% 57.1% 75% 33.3% 22.2% 0% 33.3% 28.6% 60% 29.4%
ear ota am 21 35 5 20 25 1 12	n Is Is Is Name Lola Pendande Naomi Mbandu Mykea Gray Kolesy Marshall Karla Erjavec Moulayna Johnson Sidi Baba Ja'Leah Williams Ja'Leah Williams	F G G	Min 21:21 30:44 25:22 29:22 18:31 20:24 17:49 21:10	cord: 1- FG M-A 5-10 2-9 2-6 6-15 0-3 1-3 0-1 5-10	0 3P M-A 0-0 1-3 2-5 5-12 0-2 0-2 0-2 0-1 2-5	FT M-A 2-3 2-3 0-0 2-2 3-4 1-2 3-4 0-0	12 Re OR 4 2 1 0 0 1 1 2	28 boo DR 3 6 3 6 3 4 2 3	40 TOT 7 8 4 6 3 5 3 5 5	Fo PF 4 2 4 2 4 2 0 2 4	PUIS FD 2 5 5 2 2 1 2 0	67 12 7 6 19 3 3 3 12	AS 2 2 6 3 1 1 2 1	TO 4 5 1 0 1 0 4 3	ST 0 0 1 2 1 3 0	Blo BS 4 0 0 0 0 1 2	cks BA 0 0 0 0 1 0 0 1 0 2	+/- 3 1 0 9 1 -1 6 -2	1 ^{s1} 2 ⁿ	M FG% 3PT% FT% Dead Shootii t FG% 3PT% t FG% 3PT% fT% fG% 3PT% FT%	25-66 3-13 14-22 Ball Rebo 7-13 4-7 9-12 6-18 2-9 0-0 5-15 2-7 3-5 5-17 3-10	37.9% 23.1% 63.6% bounds: 1, 0 eriod 53.8% 57.1% 75% 33.3% 22.2% 0% 33.3% 28.6% 60% 60% 29.4% 30.0%
am 21 35 5 20 25 1 12 33 13	n Is Name Lola Pendande Naomi Mbandu Mykea Gray Karla Erjavec Moulayna Johnson Sidi Baba Moulayna Johnson Sidi Baba Jat'ueah Williams Maeva Djaldi-Tabdi Lashao Duyer	F G G	Min 21:21 30:44 25:22 29:22 18:31 20:24 17:49 21:10 07:30	Cord: 1- FG M-A 5-10 2-9 2-6 6-15 0-3 1-3 0-1 5-10 1-4	0 3P M-A 0-0 1-3 2-5 5-12 0-2 0-2 0-2 0-2 0-1 2-5 1-3	FT M-A 2-3 2-3 0-0 2-2 3-4 1-2 3-4 0-0 2-3	12 Re OR 4 2 1 0 0 1 1 2 1	28 DR 3 6 3 6 3 6 3 4 2 3 0	40 unds tot 7 8 4 6 3 5 5 3 5 1	Fo PF 4 2 4 2 4 2 0 2 4 3	PDUIS FD 2 5 5 2 2 2 1 2 0 2	67 12 7 6 19 3 3 12 5	AS 2 2 6 3 1 1 2 1 1 1	TO 4 5 1 0 1 0 4 3 0	ST 0 0 1 2 1 3 0 0	Blo BS 4 0 0 0 0 0 1 2 0	Cks BA 0 0 0 0 1 0 0 1 0 0 2 0	+/- 3 1 0 9 1 -1 6 -2 9	1 st 2 ^{nr} 3 ^{rc} 4 th	M FG% 3PT% FT% Dead Shootin t FG% 3PT% FT% d FG% 3PT% FT% d FG% 3PT% FT% h FG% 3PT% FT%	25-66 3-13 14-22 Ball Rebo 7-13 4-7 9-12 6-18 2-9 0-0 5-15 2-7 3-5 5-17 3-10 3-4	37.9% 23.1% 63.6% 50unds: 1, 0 eriod 53.8% 57.1% 75% 33.3% 22.2% 0% 33.3% 28.6% 60% 29.4% 30.0% 75%
am 0. 21 35 5 20 25 1 12 33 13 22 4	n is i (FL) - 72 Name Lola Pendande Naomi Mbandu Mykea Gray Kelsey Marshall Karla Erjavec Moulayna Johnson Sidi BalLeah Williams Maeva Djaldi-Tabdi Lashae Dwyer Chiso Okafor Jasmyne Roberts	F G G	Min 21:21 30:44 25:22 29:22 18:31 20:24 17:49 21:10 07:30 05:12	Cord: 1- FG M-A 5-10 2-9 2-6 6-15 0-3 1-3 0-1 5-10 1-4 1-2	0 3P M-A 0-0 1-3 2-5 5-12 0-2 0-2 0-2 0-1 2-5 1-3 0-0	FT M-A 2-3 2-3 0-0 2-2 3-4 1-2 3-4 0-0 2-3 0-0	12 Re OR 4 2 1 0 0 1 1 2 1 0 0	28 28 200 200 200 200 200 200 20	40 unds TOT 7 8 4 6 3 5 3 5 1 2	Fo PF 4 2 2 4 2 4 2 0 2 4 3 1	PUIS FD 2 5 5 2 2 1 2 0 2 0 2 0	67 12 7 6 19 3 3 12 5 2	AS 2 2 6 3 1 1 2 1 1 2 1 1 0	TO 4 5 1 0 1 0 4 3 0 0 0	ST 0 0 1 2 1 3 0 0 0 0	Blo BS 4 0 0 0 0 0 1 2 0 0 0	Cks BA 0 0 0 0 0 1 0 0 2 0 1	+/- 3 1 0 9 1 -1 6 -2 9 3	1 st 2 ^{nr} 3 ^{rc} 4 th	M FG% 3PT% FT% Dead Shootin t FG% FT% d FG% 3PT% FT% d FG% 3PT% FT% h FG% 3PT% FT% M FG%	25-66 3-13 14-22 Ball Rebo ng By Pe 7-13 4-7 9-12 6-18 2-9 0-0 5-15 2-7 3-5 5-17 3-10 3-4 23-63	37.9% 23.1% 63.6% 53.8% 57.1% 75% 33.3% 22.2% 0% 33.3% 28.6% 60% 29.4% 30.0% 75% 36.5%
am 10. 21 35 5 20 12 13 13 22 13 13 22	n is is i (FL) - 72 Name Lola Pendande Naomi Mbandu Mykea Gray Kelsey Marshall Karla Erjavec Moulayna Johnson Sidi Baba Maeva Djaldi-Tabdi Lashap Dwyer Chiso Okafor Jasmyne Roberts n	F G G	Min 21:21 30:44 25:22 29:22 18:31 20:24 17:49 21:10 07:30 05:12	Cord: 1- FG M-A 5-10 2-9 2-6 6-15 0-3 1-3 0-1 5-10 1-4 1-2	0 3P M-A 0-0 1-3 2-5 5-12 0-2 0-2 0-2 0-1 2-5 1-3 0-0	FT M-A 2-3 2-3 0-0 2-2 3-4 1-2 3-4 0-0 2-3 0-0	12 Re OR 4 2 1 0 0 1 1 2 1 0 0 3	28 28 28 28 20 3 6 3 6 3 6 3 6 3 6 3 4 2 3 0 2 0 2 0	40 unds tot 7 8 4 6 3 5 3 5 1 2 0 7	Fo PF 4 2 4 2 4 2 4 2 4 3 1 0	PUIS FD 2 5 5 2 2 1 2 0 2 0 2 0	67 12 7 6 19 3 3 12 5 2 0	AS 2 2 6 3 1 1 2 1 1 2 1 1 0	TO 4 5 1 0 1 0 4 3 0 0 1	ST 0 0 1 2 1 3 0 0 0 0	Blo BS 4 0 0 0 0 0 1 2 0 0 0	Cks BA 0 0 0 0 0 1 0 0 2 0 1	+/- 3 1 0 9 1 -1 6 -2 9 3	1 st 2 ^{nr} 3 ^{rc} 4 th	M FG% 3PT% FT% Dead Shootin t FG% 3PT% FT% d FG% 3PT% FT% d FG% 3PT% FT% h FG% 3PT% FT%	25-66 3-13 14-22 Ball Rebo 7-13 4-7 9-12 6-18 2-9 0-0 5-15 2-7 3-5 5-17 3-10 3-4	37.9% 23.1% 63.6% 50unds: 1, 0 eriod 53.8% 57.1% 75% 33.3% 22.2% 0% 33.3% 28.6% 60% 29.4% 30.0% 75%

	JSU	MIA	Points from	1011	MIA	-		-		_	
Biggest lead	2 (1 st 8·17)	17 (2 nd 8:21)				Peri					
		· · · · · · · · · · · · · · · · · · ·	Turnovera	21	8		1st	2nd	3rd	4th	TOT
Best Scoring Run	12(4 ^{tri} 2:20)	8(1 st 5:43)	Paint	36	22	JSU	4.5	47	47	10	67
Lead Changes		2	Second Chance	10	11	JSU	15	17	17	18	67
Times Tied		1	Fast Breaks	9	11	MIA	27	14	15	16	72
Time with Lead	00:15	38:33	Bench	19	25	MIA	21	14	15	10	12

VC	aa)						S	tets 1 Wat	ion al isco Cer 22 Worr	t Mia	ami Coral (Gable)		c	Officia	ls: Ed	ward S	idlasky	, Ronald I		aration: 2: dance: 1,0
terso	on - 39		Hec	FG	3P	FT	Pol	bour	ada	Fou	lo l	-		-	_	Bloc	aka	_		Shooti	ng By Pe	ariad
NO	Name		Min	M-A	M-A	M-A		DR		PF I		TP	AS	то	ST		BA	+/-	1 51	FG%	4-14	28.6%
12	Avanna Dublin	F	32:30	1-4	0-0	0-0	2	1	3		_	2	3	3	2	0	1	-15	1	3PT%	2-5	40.0%
14	Mali Morgan-Elliott	F	21:17	2-10	1-3	1-2	0	6	6	-		6		0	1	0	2	-8		5P1%	1-2	40.0%
5	Kiya Turner	G	31:07	1-8	0-1	0-0	1	2	3		2	2	0	3	0	0	0	-17	one	FG%	4-13	30.8%
23	Khamya McNeal	G	09:58	1-2	0-0	0-0	0	1	1		· .	2		4	1	0	0	-2	2	3PT%	4-13	14.3%
33	Maddie Novak	G	15:49	1-5	1-3	0-0	0	1	1		0	3		0	0	0	1	-10		5P1%	1-7	14.3%
4	Jamiya Turner	ŭ	23:07	0-6	0-3	0-0	2	4	6			0		4	1	0	0	-8	ard	FG%	3-13	23.1%
13	Yazz Wazeerud-Din		34:33	6-12	4-6	2-2	1	2				18		2	1	0	0	-7	3.0	SPT%	3-13	23.1%
2	Alyssa Hargrove		18:21	1-4	1-4	0-0	0	0	0	-	2	3	0	2	1	0	0	-5		SP1%	2-2	33.3%
24	Tatiana Streun		13:18	1-2	0-1	1-1	1	1	2		2	3	2	0	2	õ	0	-3	ath	FG%	3-13	23.1%
Tean	n				<u> </u>	Ľ (5	4	9	-	_	0	-+	3	<u> </u>	<u> </u>	<u> </u>	-	4	3PT%	3-13	23.1%
		_		14-53	7-21	4-5	-	22	-	19	_	39	9	21	9	0	4	45		3P170		50.0%
																				TT0/.		
lota					1 - 21				0.1				То	-basi	in al		· .	-15 ONE		FT%	0-0	
Tota					1.21				01				Te	chni	ical	Foul	· .		GN	FG%	14-53	26.4%
Tota					7.21		_		0.1				Те	chn	ical	Foul	· .		GN			26.4% 33.3%
	i (FL) - 54		Rec	cord: 3-0)					Eo			-				s::N		GN	IFG% 3PT% FT% Dead	14-53 7-21 4-5 Ball Rebo	26.4% 33.3% 80.0% punds: 0,
Aiam	i (FL) - 54			cord: 3-0 FG	3P	FT	R	ebo	unds		uls	ТР	Te		ical ST	Blo	s::N			FG% 3PT% FT% Dead	14-53 7-21 4-5 Ball Rebo	26.4% 33.3% 80.0% bunds: 0,
liam NO.	i (FL) - 54 Name	F	Min	cord: 3-0	3P M-A	FT M-A	R	ebo	unds TOT	PF	FD		AS	то	ST	Blo BS	S::N	•/-	GN 1 st	FG% 3PT% FT% Dead Shootin FG%	14-53 7-21 4-5 Ball Rebo ng By Pe 1-13	26.4% 33.3% 80.0% bunds: 0, eriod 7.7%
liam NO. 21	i (FL) - 54 Name Lola Pendande	F	Min 18:32	cord: 3-0 FG M-A 4-4	3P M-A 0-0	FT M-A 0-0	R OF	ebo R DR 4	unds TOT 5	PF 3	FD 1	8	AS 0	то 3	ST	Blo BS 1	s::No	•/- 9		FG% 3PT% FT% Dead	14-53 7-21 4-5 Ball Rebo	26.4% 33.3% 80.0% punds: 0, eriod 7.7% 0.0%
NO. 21 35	i (FL) - 54 Name Lola Pendande Naomi Mbandu	F	Min 18:32 22:35	FG M-A 4-4 3-5	3P M-A 0-0 0-0	FT M-A 0-0 1-2	R 0F 1 4	ebo R DR 4	unds a tot 5 6	PF 3	FD 1 3	8 7	AS 0 2	TO 3 2	ST	Blo BS 1 0	ICKS BA 0 0	+/- 9 13	1 st	FG% 3PT% FT% Dead Shootin FG% 3PT% FT%	14-53 7-21 4-5 Ball Rebo ng By Pe 1-13 0-5 4-8	26.4% 33.3% 80.0% bunds: 0, eriod 7.7% 0.0% 50%
NO. 21 35 5	i (FL) - 54 Name Lola Pendande Naomi Mbandu Mykea Gray	F	Min 18:32 22:35 30:39	FG M-A 4-4 3-5 3-9	3P M-A 0-0 0-0 1-3	FT M-A 0-0 1-2 2-2	R 0F 1 4 0	ebo a DR 4 2 3	unds a tot 5 6 3	PF 3 1	FD 1 3 3	8 7 9	AS 0 2 2	TO 3 2 4	ST 1 1	Blo BS 1 0	cks BA 0 0	+/- 9 13 18	1 st	FG% 3PT% FT% Dead Shootin FG% 3PT% FT%	14-53 7-21 4-5 Ball Rebo 1-13 0-5 4-8 6-12	26.4% 33.3% 80.0% punds: 0, eriod 7.7% 0.0% 50% 50.0%
NO. 21 35 5 20	i (FL) - 54 Name Lola Pendande Naomi Mbandu Mykea Gray Kelsey Marshall	F G G	Min 18:32 22:35 30:39 33:05	FG M-A 4-4 3-5 3-9 2-10	3P M-A 0-0 0-0 1-3 1-4	FT M-A 0-0 1-2 2-2 2-2	R 0F 1 4 0 1	ebo R DR 4 2 3 7	unds 1 тот 5 6 3 8	PF 3 1 1 0	FD 1 3 3 2	8 7 9 7	AS 0 2 2 6	TO 3 2 4 4	ST 1 1 0	Blo BS 1 0 0 0	Cks BA 0 0 0 0	+/- 9 13 18 7	1 st	FG% 3PT% FT% Dead Shootin FG% 3PT% FT% FG% 3PT%	14-53 7-21 4-5 Ball Rebo 1-13 0-5 4-8 6-12 2-5	26.4% 33.3% 80.0% punds: 0, eriod 7.7% 0.0% 50% 50.0% 40.0%
NO. 21 35 5 20 25	i (FL) - 54 Name Lola Pendande Naomi Mbandu Mykea Gray Kelsey Marshali Karla Erjavec	F	Min 18:32 22:35 30:39 33:05 33:08	FG M-A 4-4 3-5 3-9 2-10 3-7	3P M-A 0-0 0-0 1-3 1-4 2-5	FT M-A 0-0 1-2 2-2 2-2 1-2	R 0F 1 4 0 1	ebo a DR 4 2 3 7 2	unds 3 тот 5 6 3 8 3	PF 3 1 1 0 3	FD 1 3 3 2 2	8 7 9 7 9	AS 0 2 2 6 1	TO 3 2 4 4 1	ST 1 1 0 1 0	Blo BS 1 0 0 0 0	s::N BA 0 0 0 0	+/- 9 13 18 7 7	1 st 2 nd	FG% 3PT% FT% Dead Shootin FG% 3PT% FT% 3PT% FT%	14-53 7-21 4-5 Ball Rebo 1-13 0-5 4-8 6-12 2-5 2-2	26.4% 33.3% 80.0% bunds: 0, eriod 7.7% 0.0% 50% 50.0% 40.0% 100%
Miam 21 35 5 20 25 33	I (FL) - 54 Name Lola Pendande Naomi Mbandu Mykea Gray Kelsey Marshall Karla Erjavec Maeva Djaldi-Tabdi	F G G	Min 18:32 22:35 30:39 33:05 33:08 20:14	FG M-A 4-4 3-5 3-9 2-10 3-7 4-7	3P M-A 0-0 1-3 1-4 2-5 0-2	FT M-A 0-0 1-2 2-2 2-2 1-2 2-3	R 0P 1 4 0 1 1 1 0	ebo a DR 4 2 3 7 2 4	unds 3 ToT 5 6 3 8 3 4	PF 3 1 1 0 3 0	FD 1 3 2 2 4	8 7 9 7 9 10	AS 0 2 2 6 1 0	TO 3 2 4 4 1 3	ST 1 1 0 1 0 1	Blo BS 1 0 0 0 2	Cks BA 0 0 0 0 0 0 0	+/- 9 13 18 7 7 2	1 st 2 nd	FG% 3PT% FT% Dead Shootin FG% 3PT% FT% FG% FT% FG%	14-53 7-21 4-5 Ball Rebo 1-13 0-5 4-8 6-12 2-5 2-2 6-16	26.4% 33.3% aunds: 0, eriod 7.7% 0.0% 50.% 40.0% 100% 37.5%
NO. 21 35 5 20 25	i (FL) - 54 Name Lola Pendande Naomi Mbandu Mykea Gray Kelsey Marshali Karla Erjavec	F G G	Min 18:32 22:35 30:39 33:05 33:08	FG M-A 4-4 3-5 3-9 2-10 3-7	3P M-A 0-0 0-0 1-3 1-4 2-5	FT M-A 0-0 1-2 2-2 2-2 1-2	R 0F 1 4 0 1	ebo a DR 4 2 3 7 2 4	unds 3 тот 5 6 3 8 3	PF 3 1 1 0 3	FD 1 3 3 2 2	8 7 9 7 9	AS 0 2 2 6 1	TO 3 2 4 4 1	ST 1 1 0 1 0	Blo BS 1 0 0 0 0	s::N BA 0 0 0 0 0	+/- 9 13 18 7 7	1 st 2 nd	FG% 3PT% FT% Dead FG% 3PT% FG% 3PT% FG% 3PT% FG% 3PT%	14-53 7-21 4-5 Ball Rebo 1-13 0-5 4-8 6-12 2-5 2-2 6-16 1-6	26.4% 33.3% aunds: 0, eriod 7.7% 0.0% 50.% 40.0% 100% 37.5% 16.7%
NO. 21 35 5 20 25 33 1	I (FL) - 54 Name Lola Pendande Naomi Mbandu Mykea Gray Kelsey Marshall Karla Erjave Maeva Djaldi-Tabdi Moulayna Johnson Sidi	F G G	Min 18:32 22:35 30:39 33:05 33:08 20:14	FG M-A 4-4 3-5 3-9 2-10 3-7 4-7	3P M-A 0-0 1-3 1-4 2-5 0-2	FT M-A 0-0 1-2 2-2 2-2 1-2 2-3	R 0P 1 4 0 1 1 1 0	ebo a DR 4 2 3 7 2 4 1	unds 3 тот 5 6 3 8 3 4 4	PF 3 1 1 0 3 0	FD 1 3 2 2 4	8 7 9 7 9 10	AS 0 2 2 6 1 0	TO 3 2 4 4 1 3	ST 1 1 0 1 0 1	Blo BS 1 0 0 0 2	Cks BA 0 0 0 0 0 0 0	+/- 9 13 18 7 7 2	1 st 2 ^{nc} 3 rd	FG% 3PT% FT% Dead FG% 3PT% FG% 3PT% FT% FG% 3PT% FG% 3PT% FT%	14-53 7-21 4-5 Ball Rebo 1-13 0-5 4-8 6-12 2-5 2-2 6-16 1-6 6-9	26.4% 33.3% 80.0% ounds: 0, 7.7% 0.0% 50.0% 40.0% 100% 37.5% 16.7% 66.7%
NO. 21 35 5 20 25 33 1	I (FL) - 54 Name Lola Pendande Naomi Mbandu Mykea Gray Kelsey Marshall Karla Erjavec Maeva Djaldi-Tabdi Moulayna Johnson Sidi Baba	F G G	Min 18:32 22:35 30:39 33:05 33:08 20:14 17:25	FG M-A 4-4 3-5 3-9 2-10 3-7 4-7 0-4	3P M-A 0-0 0-0 1-3 1-4 2-5 0-2 0-2	FT M-A 0-0 1-2 2-2 2-2 2-2 1-2 2-3 2-4	R 0F 1 4 0 1 1 1 0 3	eboo a DR 4 2 3 7 2 4 1 1	unds 8 тот 5 6 3 8 3 4 4 4 4	PF 3 1 1 0 3 0 1	FD 1 3 2 2 4 2	8 7 9 7 9 10 2	AS 0 2 2 6 1 0 0	TO 3 2 4 4 1 3 0	ST 1 1 0 1 0 1 1	Blo BS 1 0 0 0 0 2 0	Cks BA 0 0 0 0 0 0 0 0 0 0	+/- 9 13 18 7 7 2 2	1 st 2 ^{nc} 3 rd	FG% 3PT% FT% Dead Shootin FG% 3PT% FG% 3PT% FG% 3PT% FG% FG%	14-53 7-21 4-5 Ball Rebo 1-13 0-5 4-8 6-12 2-5 2-2 6-16 1-6 6-9 6-12	26.49 33.39 80.09 bunds: 0, eriod 7.79 0.09 50.09 40.09 1009 37.59 16.79 66.79 50.09
Miam 21 35 5 20 25 33 1 12	I (FL) - 54 Name Lola Pendande Naomi Mbandu Mykea Gray Kelsey Marshall Karla Erjave Maeva Djaldi-Tabdi Moulayna Johnson Sidi Baba Mulayna Johnson Sidi Baba	F G G	Min 18:32 22:35 30:39 33:05 33:08 20:14 17:25 12:01	FG M-A 4-4 3-5 3-9 2-10 3-7 4-7 0-4 0-5	3P M-A 0-0 0-0 1-3 1-4 2-5 0-2 0-2 0-2 0-3	FT M-A 0-0 1-2 2-2 2-2 1-2 2-3 2-4 2-4	R or 1 4 0 1 1 1 0 3 2	ebo a DR 4 2 3 7 2 4 1 1 2 0	unds 8 тот 5 6 3 8 3 4 4 4 4	PF 3 1 1 3 0 3 0 1 1 0	FD 1 3 2 2 4 2 4 2 2 2 2 2 2 2 2 2 2 2 2 2 2	8 7 9 7 9 10 2 2	AS 0 2 2 6 1 0 0	TO 3 2 4 4 1 3 0 0	ST 1 1 0 1 1 1 1 1	Blo BS 1 0 0 0 0 2 0 1	Cks BA 0 0 0 0 0 0 0 0 0 0 0 0 0 0	+/- 9 13 18 7 7 2 2 8	1 st 2 ^{nc} 3 rd	FG% 3PT% FT% Dead Shootin FG% 3PT% FG% 3PT% FG% 3PT% FG% 3PT%	14-53 7-21 4-5 Ball Rebo 1-13 0-5 4-8 6-12 2-5 2-2 6-16 1-6 6-9 6-12 1-4	26.49 33.39 80.09 bunds: 0, eriod 7.79 0.09 50,09 40.09 1009 37.59 16.79 66.79 50.09 25.09
NO. 21 35 5 20 25 33 1 12 13	I (FL) - 54 Name Lola Pendande Naomi Mbandu Mykea Gray Kelsey Marshall Karla Erjavec Maeva Djaldi-Tabdi Moulayna Johnson Sidi Baba Jat'Leah Williams Lashae Dwyer Chiso Okafor	F G G	Min 18:32 22:35 30:39 33:05 33:08 20:14 17:25 12:01 11:07	FG M-A 4-4 3-5 3-9 2-10 3-7 4-7 0-4 0-5 0-2	3P M-A 0-0 0-0 1-3 1-4 2-5 0-2 0-2 0-2 0-3 0-1	FT M-A 0-0 1-2 2-2 2-2 2-2 1-2 2-3 2-4 2-4 0-0	R 0PP 1 4 4 0 1 1 1 0 3 3 2 1	ebo a DR 4 2 3 7 2 4 1 2 0 0	unds 8 тот 5 6 3 8 3 4 4 4 4 1	PF 3 1 0 3 0 1 1 0 0 0 0	FD 1 3 2 2 4 2 4 2 2 0	8 7 9 7 9 10 2 2 0	AS 0 2 2 6 1 0 0 2	TO 3 2 4 4 1 3 0 0 2	ST 1 1 1 0 1 0 1 1 1 1 1	Blo BS 1 0 0 0 0 2 0 1 0	bcks BA 0 0 0 0 0 0 0 0 0 0 0 0 0	+/- 9 13 18 7 7 2 8 5	1 st 2 ^{nc} 3 rd 4 th	FG% 3PT% FT% Dead Shootii FG% 3PT% FT% FG% 3PT% FT% FG% 3PT% FT% FT%	14-53 7-21 4-5 Ball Rebo 1-13 0-5 4-8 6-12 2-5 2-2 6-16 1-6 6-9 6-12 1-4 0-0	26.49 33.39 80.09 bunds: 0, 7.79 0.09 50.09 50.09 40.09 37.59 16.79 66.79 50.09 25.09 09
NO. 21 35 5 20 25 33 1 12 13 22	i (FL) - 54 Name Lola Pendande Naomi Mbandu Mykea Gray Kelsey Marshall Karla Erjavec Maeva Djaldi-Tabdi Baba Moulayna Johnson Sidi Baba Jat'Leah Williams Lashao Dwyer Chiso Okafor n	F G G	Min 18:32 22:35 30:39 33:05 33:08 20:14 17:25 12:01 11:07	FG M-A 4-4 3-5 3-9 2-10 3-7 4-7 0-4 0-5 0-2 0-0	3P M-A 0-0 0-0 1-3 1-4 2-5 0-2 0-2 0-2 0-3 0-1	FT M-A 0-0 1-2 2-2 2-2 2-2 1-2 2-3 2-4 2-4 0-0	R 000 1 1 4 0 1 1 1 0 3 2 1 0 0 2	ebo a DR 4 2 3 7 2 4 1 2 0 0	unds 1 Tot 5 6 3 8 3 4 4 4 1 0 5	PF 3 1 0 3 0 1 1 0 0 0 0	FD 1 3 2 2 4 2 4 2 2 0	8 7 9 7 9 10 2 2 0 0	AS 0 2 2 6 1 0 0 2	TO 3 2 4 4 1 3 0 0 2 0	ST 1 1 1 0 1 0 1 1 1 1 1	Blo BS 1 0 0 0 0 2 0 1 0	bcks BA 0 0 0 0 0 0 0 0 0 0 0 0 0	+/- 9 13 18 7 7 2 8 5	1 st 2 ^{nc} 3 rd 4 th	FG% 3PT% FT% Dead FG% 3PT% FG% 3PT% FG% 3PT% FG% 3PT% FG% 3PT% FG%	14-53 7-21 4-5 Ball Rebo ng By Pe 1-13 0-5 4-8 6-12 2-5 2-2 6-16 1-6 6-9 6-12 1-4 0-0 19-53	26.49 33.39 80.09 bunds: 0, 7.79 0.09 50.09 40.09 1009 37.59 16.79 66.79 50.09 25.09 09 35.89
Miam 21 35 5 20 25 33 1 12 13 22 Tean	i (FL) - 54 Name Lola Pendande Naomi Mbandu Mykea Gray Kelsey Marshall Karla Erjavec Maeva Djaldi-Tabdi Baba Moulayna Johnson Sidi Baba Jat'Leah Williams Lashao Dwyer Chiso Okafor n	F G G	Min 18:32 22:35 30:39 33:05 33:08 20:14 17:25 12:01 11:07	FG M-A 4-4 3-5 3-9 2-10 3-7 4-7 0-4 0-5 0-2 0-0	3P M-A 0-0 0-0 1-3 1-4 2-5 0-2 0-2 0-2 0-2 0-2 0-3 0-1 0-0	FT M-A 0-0 1-2 2-2 2-2 1-2 2-3 2-4 0-0 0-0	R 000 1 1 4 0 1 1 1 0 3 2 1 0 0 2	ebo 3 DR 4 2 3 7 2 4 1 1 2 0 0 0 3	unds 1 Tot 5 6 3 8 3 4 4 4 1 0 5	PF 3 1 0 3 0 1 1 0 0 0 0 0	FD 1 3 2 2 4 2 4 2 2 0 0 0	8 7 9 7 9 10 2 2 0 0 0	AS 0 2 2 6 1 0 0 0 2 1 1 14	TO 3 2 4 4 1 3 0 0 2 0 1 20	ST 1 1 0 1 1 1 1 1 1 0 7	Blo BS 1 0 0 0 2 0 1 0 0	Cks BA 0 0 0 0 0 0 0 0 0 0 0 0 0 0 0 0 0 0	+/- 9 13 18 7 2 2 8 5 4 15	1 st 2 ^{nc} 3 rd 4 th	FG% 3PT% FT% Dead Shootii FG% 3PT% FT% FG% 3PT% FT% FG% 3PT% FT% FT%	14-53 7-21 4-5 Ball Rebo 1-13 0-5 4-8 6-12 2-5 2-2 6-16 1-6 6-9 6-12 1-4 0-0	26.49 33.39 80.09 bunds: 0 eriod 7.79 0.09 50.09 40.09 1009 37.59 16.79 66.79 50.09 25.09 09

Site MilA Points from STE MIA Period by Period Scoring Biggest lead 7 (1 st 1.13) 15 (4 th 0.22) Turnovers 9 19 1st 2nd 3rd 4th TO Best Scoring Run 6(3 rd 5.21) 11(3 rd 0.08) Penint 10 26 Lead Changes 4 Second Chance 10 10 STE 11 10 9 9 39 Times tild 5 23.09 Bench 24 14 MIA 6 16 19 13 54												
Biggest lead 7 (1 ³ 1:3) 15 (4 ⁴⁷ 0:22) Turnovers 9 19 Best Scoring Run 6(3 ⁴⁵ 5:21) 11(3 ⁴³ 8:08) Paint 10 26 Lead Changes 4 Second Chance 10 10 10 Times Tied 5 Fast Breaks 0 6 16 19 13 54		-		Points from	STE	MIA	Peri	nd h	v Pe	riod	Sco	orino
Best Scoring Run 6(3'd 5.21) 11(3'd 8.08) Paint 10 26 Lead Changes 4 Second Chance 10 10 5 Fast Breaks 0 6 MMA 6 10	Biggest lead	7 (1 st 1:13)	15 (4 th 0:22)	Turnovers	9	19						
Lead Changes 4 Second Change 10 10 Times Tied 5 Fast Breaks 0 6 MIA 6 16 19 13 54	Best Scoring Run	6(3rd 5:21)	11(3 rd 8:08)	Paint	10	26						
MIA 6 16 19 13 54	Lead Changes		4	Second Chance	10	10	STE	11	10	9	9	39
Time with Lead 08:59 23:09 Bench 24 14	Times Tied		5	Fast Breaks	0	6		c	10	10	10	F 4
	Time with Lead	08:59	23:09	Bench	24	14	MIA	0	10	19	13	54

NC	9															JIIICIa	15. 16	iou ci	ben, Da	aryrnunip	hrey, Mari	McCle
Bethu	ne-Cookman - 43		Ree	FG	-1 3P	FT	Po	bou	ndo	Fou	ulo I					Blo	oko			Shooti	ng By Pe	riod
NO.	Name		Min	MA	M-A	M-A		DR			FD	TP	AS	то	ST	BS	BA	+/-	1st	FG%	1-16	6.3
3	Taylor Williams	F	24:34	3-7	1-1	3-4	0	0	0	4	5	10	1	2	0	2	0	-2	ıĽ.	3PT%	0-5	0.
10	Tania White	F	29:25	1-9	1-5	4-6	2	0	2	2	7	7	2	1	2	0	2	-17		FT%	1-2	5
25	Kayla Clark	E	19:08	3-7	0-0	1-2	0	2	2	1	1	7	0	0	0	1	1	-13	2nd	FG%	4-12	33.
4	Morgan Beacham	G	21:50	1-5	0-0	1-4	0	1	1	1	4	3	1	3	1	3	1	-21	ī Ē	3PT%	0-2	0.
12	Tatum Hayes	G	34:44	3-13	2-9	2-2	2	3	5	4	0	10	2	2	0	2	0	-7		FT%	2-4	5
1	Camary Harris		19:36	0-1	0-1	0-0	0	2	2	2	1	0	0	4	0	0	0	-14	3rd	FG%	5-14	35
22	Imani Reid		24:21	2-8	0-0	1-2	4	4	8	1	3	5	0	1	4	2	1	1	ľ	3PT%	2-6	33.
2	Kayla White		19:16	0-5	0-3	1-2	1	3	4	1	2	1	2	3	1	0	2	8		FT%	5-8	62
24	Sade Harrell		07:06	0-0	0-0	0-0	0	0	0	0	0	0	0	0	1	0	0	5	4th	FG%	3-13	23
Tean	n						7	3	10			0		3					i T	3PT%	2-6	33.
Tota	ls			13-55	4-19	13-22	16	18	34	16	23	43	8	19	9	10	7	-12		FT%	5-8	62
											1	Fact	nice	el Eo	ule.	Have	ac ar	10.12	GM	FG%	13-55	23
											٦	[ech	nnica	al Fo	uls:	Haye	es 3 ^r	¹ 0:12	GM	FG% 3PT%	13-55 4-19	
											I	lect	nnica	al Fo	uls:	Haye	es 3 ^r	¹ 0:12	GМ	3PT% FT%	4-19 13-22	21 59
	i (FL) - 55		Ree	cord: 2-								[ect	nnica	al Fo	uls:			¹ 0:12	GM	3PT% FT% Dead	4-19 13-22 Ball Rebo	21. 59. ounds
liam				FG	3P	FT		bour		Fou	ils .	TP	AS	al Fo	uls: ST	Blo	cks	¹ 0:12		3PT% FT% Dead Shootin	4-19 13-22 Ball Rebo	21 59 ounds
liam NO.	Name	E	Min	FG M-A	3P M-A	M-A	OR	DR	тот	PF	IIS . FD	TP	AS	то	ST	BIC	ICKS BA	+/-		3PT% FT% Dead Shootin FG%	4-19 13-22 Ball Rebo ng By Pe 5-12	21 59 bunds eriod 41
Miam NO. 21	Name Lola Pendande	F	Min 17:53	FG M-A 3-7	3P M-A 0-0	м-а 0-0	OR 1	DR 6	тот 7	PF 4	IIS FD 0	TP	AS	TO 3	ST 2	Blc BS 2	BA 1	+/-	1 st	3PT% FT% Dead Shootin FG% 3PT%	4-19 13-22 Ball Rebo ng By Pe 5-12 2-4	21 59 ounds eriod 41 50
NO. 21 35	Name Lola Pendande Naomi Mbandu	F	Min 17:53 17:57	FG M-A 3-7 4-7	3P M-A 0-0 0-2	M-A 0-0 0-0	0R 1 2	DR 6 2	тот 7 4	Р F 4 0	IIS FD 0 2	TP 6 8	AS 1 2	TO 3 1	ST	Blc BS 2 0	BA 1	+/- 8 21	1 st	3PT% FT% Dead Shootin FG% 3PT% FT%	4-19 13-22 Ball Rebo ng By Pe 5-12 2-4 3-6	21 59 bunds eriod 41 50
NO. 21 35 5	Name Lola Pendande Naomi Mbandu Mykea Gray	F	Min 17:53 17:57 25:24	FG M-A 3-7 4-7 3-10	3P M-A 0-0 0-2 2-5	M-A 0-0 0-0 4-5	OR 1 2 1	DR 6 2 1	тот 7 4 2	PF 4 0 2	IIS FD 0 2 3	TP 6 8 12	AS 1 2 4	TO 3 1 3	ST 2 0	Blc BS 2 0	BA 1 1 4	+/- 8 21 23	1 st	3PT% FT% Dead Shootii FG% 3PT% FT% FT%	4-19 13-22 Ball Rebo 5-12 2-4 3-6 4-17	21. 59. ariod 41. 50. 523.
NO. 21 35 5 20	Name Lola Pendande Naomi Mbandu Mykea Gray Kelsey Marshall	F G G	Min 17:53 17:57 25:24 28:13	FG M-A 3-7 4-7 3-10 3-10	3P M-A 0-0 0-2 2-5 3-7	M-A 0-0 0-0 4-5 2-4	0R 1 2 1 0	DR 6 2 1 3	тот 7 4 2 3	PF 4 0 2 2	IIS FD 2 3 1	6 8 12 11	AS 1 2 4 3	TO 3 1 3 3	ST 2 0 0 0	Blc BS 2 0 0 0	BA 1 1 4 0	+/- 8 21 23 21	1 st	3PT% FT% Dead Shootin FG% 3PT% FT% FG% 3PT%	4-19 13-22 Ball Rebo 5-12 2-4 3-6 4-17 2-8	21. 59. ariod 41. 50. 523.
NO. 21 35 5 20 25	Name Lola Pendande Naomi Mbandu Mykea Gray Kelsey Marshall Karla Erjavec	F	Min 17:53 17:57 25:24 28:13 26:12	FG M-A 3-7 4-7 3-10 3-10 3-5	3P M-A 0-0 0-2 2-5 3-7 2-3	M-A 0-0 4-5 2-4 0-0	0R 1 2 1 0 0	DR 6 2 1 3 2	TOT 7 4 2 3 2	PF 4 0 2 2 2	IIS FD 0 2 3 1 1	6 8 12 11 8	AS 1 2 4 3 2	TO 3 1 3 2	ST 2 0 0 1	Blc BS 2 0 0 0 0	0Cks BA 1 1 4 0 0	+/- 8 21 23 21 4	1 st 2 nd	3PT% FT% Dead Shootin FG% 3PT% FT% 3PT% FT%	4-19 13-22 Ball Rebo 5-12 2-4 3-6 4-17 2-8 0-0	21. 59. eriod 41. 50. 523. 25.
NO. 21 35 5 20 25 12	Name Lola Pendande Naomi Mbandu Mykea Gray Kelsey Marshall Karla Erjavec Ja'Leah Williams	F G G	Min 17:53 17:57 25:24 28:13	FG M-A 3-7 4-7 3-10 3-10	3P M-A 0-0 0-2 2-5 3-7	M-A 0-0 0-0 4-5 2-4	0R 1 2 1 0	DR 6 2 1 3	тот 7 4 2 3	PF 4 0 2 2 2 3	IIS FD 2 3 1	6 8 12 11	AS 1 2 4 3	TO 3 1 3 3	ST 2 0 0 0	Blc BS 2 0 0 0 0 0	BA 1 1 4 0	+/- 8 21 23 21	1 st 2 nd	3PT% FT% Dead Shootin FG% 3PT% FT% FG% FG%	4-19 13-22 Ball Rebo 5-12 2-4 3-6 4-17 2-8 0-0 5-14	21. 59. ounds 41. 50. 23. 25. 35.
NO. 21 35 5 20 25	Name Lola Pendande Naomi Mbandu Mykea Gray Kelsey Marshall Karla Erjavec Ja"Leah Williams Maeva Djaldi-Tabdi	F G G	Min 17:53 17:57 25:24 28:13 26:12 16:33 19:11	FG M-A 3-7 4-7 3-10 3-10 3-5 0-2	3P M-A 0-0 0-2 2-5 3-7 2-3 0-0 0-2	M-A 0-0 4-5 2-4 0-0 1-2 0-0	OR 1 2 1 0 0 2 4	DR 6 2 1 3 2 2	TOT 7 4 2 3 2 4	PF 4 0 2 2 2 3 3 3	IIS . FD 0 2 3 1 1 1 3	TP 6 8 12 11 8 1 4	AS 1 2 4 3 2 1 1	TO 3 1 3 2 2 5	ST 2 0 0 1 1 1	Blc BS 2 0 0 0 0	1 1 4 0 0 0 1	+/- 8 21 23 21 4 0 -4	1 st 2 nd	3PT% FT% Dead Shootin FG% 3PT% FT% FG% 3PT%	4-19 13-22 Ball Rebo 5-12 2-4 3-6 4-17 2-8 0-0 5-14 2-5	21 59 ounds 41 50 23 25 35 40
NO. 21 35 5 20 25 12 33	Name Lola Pendande Naomi Mbandu Mykea Gray Kelsey Marshall Karla Erjavec Ja'Leah Williams Maeva Djaldi-Tabdi Chiso Okafor Moulayna Johnson Sidi	F G G	Min 17:53 17:57 25:24 28:13 26:12 16:33	FG M-A 3-7 4-7 3-10 3-10 3-5 0-2 2-7	3P M-A 0-0 2-5 3-7 2-3 0-0	M-A 0-0 4-5 2-4 0-0 1-2	OR 1 2 1 0 0 2	DR 6 2 1 3 2 2 2 1	TOT 7 4 2 3 2 4 5	PF 4 0 2 2 2 3	IIS FD 2 3 1 1	TP 6 8 12 11 8 1	AS 1 2 4 3 2 1	TO 3 1 3 2 2	ST 2 0 0 1 1	Blo BS 2 0 0 0 0 0 3	BA 1 1 4 0 0 0	+/- 8 21 23 21 4 0	1 st 2 nd 3 rd	3PT% FT% Dead Shootin FG% 3PT% FT% FG% FG%	4-19 13-22 Ball Rebo 5-12 2-4 3-6 4-17 2-8 0-0 5-14	21 59 aunds 41 50 53 25 35 40 5 5 40
NO. 21 35 5 20 25 12 33 22 1	Name Lola Pendande Naomi Mbandu Mykea Gray Kelsey Marshall Karla Erjavec Ja'Leah Williams Maeva Djaldi-Tabdi Chiso Okafor Moulayna Johnson Sidi Baba	F G G	Min 17:53 17:57 25:24 28:13 26:12 16:33 19:11 06:46 20:27	FG M-A 3-7 4-7 3-10 3-10 3-5 0-2 2-7 0-0 1-6	3P M-A 0-0 0-2 2-5 3-7 2-3 0-0 0-2 0-0 1-4	M-A 0-0 4-5 2-4 0-0 1-2 0-0 0-0 0-0 0-0	OR 1 2 1 0 2 4 0 3	DR 6 2 1 3 2 2 1 1 6	TOT 7 4 2 3 2 4 5 1 9	PF 4 0 2 2 2 3 3 0 1	IIS FD 0 2 3 1 1 1 3 0 0 0	TP 6 8 12 11 8 1 4 0 3	AS 1 2 4 3 2 1 1 0 0	TO 3 1 3 2 2 5 3 1	ST 2 0 0 1 1 1 1 1 1 1 1 1	BIC BS 2 0 0 0 0 0 0 3 1 1	BA 1 1 4 0 0 1 0 1 0 2	+/- 8 21 23 21 4 0 -4 2 -7	1 st 2 nd 3 rd	3PT% FT% Dead FG% 3PT% FT% FG% 3PT% FG% 3PT% FG% 3PT% FT%	4-19 13-22 Ball Rebo 5-12 2-4 3-6 4-17 2-8 0-0 5-14 2-5 2-4	21. 59 ariod 41. 50. 52 23. 25. 35. 40. 5 31.
Miam NO. 21 35 5 20 25 12 33 22 1 4	Name Lola Pendande Naomi Mbandu Mykea Gray Kelsey Marshall Karla Erjavec JatLeah Wiliams Maeva Djaldi-Tabdi Chiso Okafor Moulayna Johnson Sidi Baba Jasmyne Roberts	F G G	Min 17:53 17:57 25:24 28:13 26:12 16:33 19:11 06:46 20:27 09:05	FG M-A 3-7 4-7 3-10 3-10 3-5 0-2 2-7 0-0 1-6 0-0	3P M-A 0-0 2-5 3-7 2-3 0-0 0-2 0-0 1-4 0-0	M-A 0-0 4-5 2-4 0-0 1-2 0-0 0-0 0-0 0-0 0-0	OR 1 2 1 0 2 4 0 3 0	DR 6 2 1 3 2 2 1 1 6 2	TOT 7 4 2 3 2 4 5 1 9 2	PF 4 0 2 2 3 3 0 1 3	IIS . FD 0 2 3 1 1 1 3 0 0 0 0	TP 6 8 12 11 8 1 4 0 3 0	AS 1 2 4 3 2 1 1 0 0 0 0	TO 3 1 3 2 2 5 3 1 1	ST 2 0 0 1 1 1 1 0 1 0	BIC BS 2 0 0 0 0 0 0 3 1 1 1	BA 1 1 4 0 0 0 1 0 2 0	+/- 8 21 23 21 4 0 -4 2 -7 0	1 st 2 nd 3 rd	3PT% FT% Dead FG% 3PT% FT% FG% 3PT% FG% FT% FG%	4-19 13-22 Ball Rebo 5-12 2-4 3-6 4-17 2-8 0-0 5-14 2-5 2-4 5-16	21. 59. eriod 41. 50. 52. 23. 25. 35. 40. 5. 31. 28.
Miam NO. 21 35 5 20 25 12 33 22 1 4 13	Name Lola Pendande Naomi Mbandu Mykea Gray Kelsey Marshall Karla Erjavec Ja'Leah Williams Maeva Djaldi-Tabdi Chiso Okafor Moulayna Johnson Sidi Baba Jasmyne Roberts Lashae Dwyer	F G G	Min 17:53 17:57 25:24 28:13 26:12 16:33 19:11 06:46 20:27	FG M-A 3-7 4-7 3-10 3-10 3-5 0-2 2-7 0-0 1-6	3P M-A 0-0 0-2 2-5 3-7 2-3 0-0 0-2 0-0 1-4	M-A 0-0 4-5 2-4 0-0 1-2 0-0 0-0 0-0 0-0	0R 1 2 1 0 0 2 4 0 3 0 3 3	DR 6 2 1 3 2 2 1 1 6 2 1	TOT 7 4 2 3 2 4 5 1 9 2 4 9 2 4	PF 4 0 2 2 2 3 3 0 1	IIS FD 0 2 3 1 1 1 3 0 0 0	TP 6 8 12 11 8 1 4 0 3 0 2	AS 1 2 4 3 2 1 1 0 0	TO 3 1 3 2 2 5 3 1 1 3	ST 2 0 0 1 1 1 1 1 1 1 1 1	BIC BS 2 0 0 0 0 0 0 3 1 1	BA 1 1 4 0 0 1 0 1 0 2	+/- 8 21 23 21 4 0 -4 2 -7	1 st 2 nd 3 rd 4 th	3PT% FT% Dead FG% 3PT% FG% 3PT% FG% 3PT% FG% 3PT% FG% 3PT%	4-19 13-22 Ball Rebo 5-12 2-4 3-6 4-17 2-8 0-0 5-14 2-5 2-4 5-16 2-7	
NO. 21 35 5 20 25 12 33 22 1 4	Name Lola Pendande Naomi Mbandu Mykea Gray Kelsey Marshall Karla Erjavec Jal'Leah Williams Maeva Djaldi-Tabdi Chiso Okafor Moulayna Johnson Sidi Baba Jasmyne Roberts Lashae Dwyer n	F G G	Min 17:53 17:57 25:24 28:13 26:12 16:33 19:11 06:46 20:27 09:05	FG M-A 3-7 4-7 3-10 3-10 3-5 0-2 2-7 0-0 1-6 0-0	3P M-A 0-0 0-2 2-5 3-7 2-3 0-0 0-2 0-0 1-4 0-0 0-1	M-A 0-0 4-5 2-4 0-0 1-2 0-0 0-0 0-0 0-0 0-0	0R 1 2 1 0 0 2 4 0 2 4 0 3 0 3 6	DR 6 2 1 3 2 2 1 1 6 2	TOT 7 4 2 3 2 4 5 1 9 2	PF 4 0 2 2 3 3 0 1 3 3 3	IIS FD 0 2 3 1 1 1 3 0 0 0 4	TP 6 8 12 11 8 1 4 0 3 0	AS 1 2 4 3 2 1 1 0 0 0 0	TO 3 1 3 2 2 5 3 1 1	ST 2 0 0 1 1 1 1 0 1 0	BIC BS 2 0 0 0 0 0 0 3 1 1 1	BA 1 1 4 0 0 0 1 0 2 0	+/- 8 21 23 21 4 0 -4 2 -7 0	1 st 2 nd 3 rd 4 th	3PT% FT% Dead FG% 3PT% FG% 3PT% FG% 3PT% FG% 3PT% FG% 3PT% FG% 3PT% FT%	4-19 13-22 Ball Rebo 5-12 2-4 3-6 4-17 2-8 0-0 5-14 2-5 2-4 5-16 2-7 4-7	21. 59. ounds 41. 50. 52. 23. 25. 35. 40. 57. 31. 28. 57.

	BCO	MIA	Points from	BCU	MIA	Perio	h h	v Pe	riod	Sco	nina
Biggest lead	0 (1 st 10:00)	20 (3 rd 8:47)	Turnovers	19	13						TOT
Best Scoring Run	16(3rd 3:49)	9(4 th 8:56)	Paint	18	22						
Lead Changes		0	Second Chance	8	5	BCU	3	10	17	13	43
Times Tied		0	Fast Breaks	8	7	міа	15	10	14	10	55
Time with Lead	00:00	39:40	Bench	6	10	MIA	15	10	14	10	55

NC	ZAA						Fla.	Atla	antic co Cer 2 Worr	at I	Miar Coral	ni (F Gable	E)			0	fficials	: Dee l	antner Kare	Game Ti Game Di Atteni n Preato, Kry	uration: dance: 1
Fla. A	Atlantic - 46		Re	cord: 2												-					
				FG	3P	FT			inds		uls	ΤР	AS	то	ST		cks	+/-		oting By P	
	Name	F	Min	M-A	M-A	M-A		DR		PF	FD					BS	BA		1 st FG%		50.0
	Janeta Rozentale Amber Gaston	F	25:37	3-8 4-6	1-1	4-4	3	4	7	2	3	11	2	4	2	0	0	-2 -1	3PT9 FT%		40.0
	Amber Gaston Bita Pleskevich	G	21:10	4-6		0-0	0	3	3	4	4	10 12	0	1	0	2	0	-1 -2			
		-	35:16				1 -		-	0			· ·			-			2 nd FG%		16.7
	Kynadi Kuykendoll	G	30:13	0-1	0-1	0-2	0	0	0	4	3	0	1	6	0	0	0	-5	3PT ^o		25.0
	Alexa Zaph	G	28:10	1-6	0-2	3-6	0	7	7	3	3	5	1	7	0	0	1	-2	FT%		50
	Sofia Galeron		24:19	1-3	1-3	0-0	0	2	2	1	2	3	1	1	0	1	0	-5	3rd FG%		44.4
	Bre Beck		08:39	0-0	0-0	1-2	0	1	1	0	-	1	0	1	0	0	0	-10	3PT ^o		25.0
	Simona Henshaw		10:38	0-0	0-0	0-0	0	0	0	1	0	0	0	1	0	0	0	-13	FT%	3-4	75
-	Nikola Ozola		08:22	1-1	0-0	0-0	0	0	0	1	0	2	0	1	0	0	0	-6	4th FG%	4-13	30.8
			07:36	0-2	0-1	2-2	0	1	1	3	3	2	0	2	0	0	2	-4	3PT ^o	% 1-4	25.0
	Kimia Carter											0		2							
33 Tean							1	7	8			U		-					FT%	3-6	50
	n			15-40	0 5-1	7 11-18		28	8 34	19	20	46	9	28	4	3	3	-10	FT% GM FG%		
Tean Tota	n Is					7 11-18				19	20	÷		28				-10 ONE	GM FG% 3PT FT%	5 15-40 5-17	37.5 29.4 61.1
Tean Tota	n		Re	15-40 cord: 4		7 11-18	6	28			20 ouls	46	Т	28 echn	ical	Fou		ONE	GM FG% 3PT FT% De	5-40 5-17 11-18	37.5 29.4 61.1 ounds:6
Tean Tota Miami	n Is		Re	cord: 4	4-0	FT	6 R	28	34 Jnds	Fo	ouls	÷		28		Fou	ls::N		GM FG% 3PT FT% De	 15-40 5-17 11-18 ad Ball Reb bting By P 	37.5 29.4 61.1 ounds: 6 eriod
Tean Tota Miami	n Ils i (FL) - 56	F		cord: 4	4-0 3P	FT M-A	6 R	28 ebo	34 Jnds	Fo	ouls	46	Т	28 echn	ical	Fou	ls::N	ONE	GM FG% 3PT FT% De Sho	15-40 5-17 11-18 ad Ball Reb oting By P 8-14	37.5 29.4 61.1 ounds: 6 eriod 57.1
Tean Tota Miami NO. 21	n ils i (FL) - 56 Name	F	Min	cord: 4 FG M-A	4-0 3P M-4	FT M-A 2-3	6 R OF	28 eboi	34 Inds TOT	Fc	ouls FD	46 TP	T	28 echn	ical	Fou Blo BS	IS::N DCKS BA	ONE	GM FG% 3PT* FT% De: Shor 1 st FG%	5-17 5-17 11-18 ad Ball Reb 5-17 11-18 ad Ball Reb 5-14 5-14 5-25	37.5 29.4 61.1 ounds: 6 eriod 57.1 40.0
Miami NO. 21 35	n ils i (FL) - 56 Name Lola Pendande		Min 19:59	FG M-A 2-4	4-0 3P M-4 0-0	FT M-A 2-3	R OF 3	28 ebou 1 DR 3	34 JINDS TOT 6	Fc PF 3	FD 3	46 TP 6	To AS 0	28 echn TO 1	ical ST	Fou Blo BS 0	Is::N DCks BA 1	ONE +/- 1	GM FG% 3PT FT% De 5ho 1 st FG% 3PT	 15-40 5-17 11-18 ad Ball Reb oting By P 8-14 2-5 0-0 	37.5 29.4 61.1 ounds: 6 eriod 57.1 40.0 0
Miami NO. 21 35 5	n lis i (FL) - 56 Name Lola Pendande Naomi Mbandu	F	Min 19:59 25:51	Cord: 4 FG M-A 2-4 2-6	4-0 3P M-A 0-(0-2) 1-7	FT M-A 2-3 0-0 2-2	6 0F 3 5	28 ebou 1 DR 3 4	34 Inds TOT 6 9	Fc PF 3 3	FD 3 3	46 TP 6 4	T(AS 0 1	28 echn 1 1	ical ST 0	Fou Blo BS 0 0	IS::N	+/- 1 11	GM FG% 3PT FT% Des 5hor 1 st FG% 3PT FT%	 15-40 5-17 11-18 ad Ball Reb oting By P 8-14 2-5 0-0 4-22 	37.5 29.4 61.1 ounds: 6 eriod 57.1 40.0 0 18.2
Miami NO. 21 35 5 20	n IIS II (FL) - 56 Name Lola Pendande Naomi Mbandu Mykea Gray	F	Min 19:59 25:51 25:56	FG M-A 2-4 2-6 2-10	4-0 3P M-A 0-(0-2 0) 1-7 5 2-6	FT M-A 2-3 0-0 2-2	6 0F 3 5 0	28 ebou 1 DR 3 4 1	34 Inds TOT 6 9 1	Fc PF 3 3 3	FD 3 3 4	46 TP 6 4 7	To AS 0 1 2	28 echn 1 1 1	ical ST 0 1	Fou Blo BS 0 0 0	DCks BA 1 0 0	+/- 1 11 7	GM FG% 3PT FT% Des 5hor 1 st FG% 3PT FT% 2 nd FG%	 15-40 5-17 11-18 ad Ball Reb oting By P 8-14 2-5 0-0 4-22 1-8 	37.5 29.4 61.1 ounds: 6 eriod 57.1 40.0 0 18.2 12.5
Miami NO. 21 35 5 20 25	n Is Is I (FL) - 56 Name Lola Pendande Naomi Mbandu Mykea Gray Kealey Marshall	F G G	Min 19:59 25:51 25:56 29:33	Cord: 4 FG M-A 2-4 2-6 2-10 6-15	4-0 3P M-4 0-0 0-2 0 1-7 5 2-6 0 1-3	FT M-A 2-3 0-0 2-2 0-0 0-0	6 6 0F 3 5 0 0	28 eboo 1 DR 3 4 1 2	34 Inds TOT 6 9 1 2	Fc PF 3 3 3 1	0uls FD 3 3 4 1	46 46 6 4 7 14	To AS 0 1 2 2	28 echn 1 1 1 1	ical ST 0 1 0	Fou Blo BS 0 0 1	DCks BA 1 0 2	+/- 1 11 7 5	GM FG% 3PT* FT% De: 5ho 1 st FG% 3PT* FT% 2 nd FG% 3PT*	 15-40 5-17 11-18 ad Ball Reb bting By P 8-14 2-5 0-0 4-22 1-8 3-6 	37.5 29.4 61.1 ounds: 6 eriod 57.1 40.0 0 18.2 12.5 50
Tean Tota NO. 21 35 5 20 25 13	n lis i (FL) - 56 Name Lola Pendande Naomi Mbandu Mykea Gray Kelsey Marshall Karla Erjave Lashae Dwyer Moulayna Johnson Sidi	F G G	Min 19:59 25:51 25:56 29:33 27:12	FG M-A 2-4 2-6 2-10 6-15 2-10	4-0 3P M-4 0-0 0-2 0 1-7 5 2-6 0 1-3	FT M-A 2-3 0-0 2-2 0-0 0-0 5-6	6 R 0F 3 5 0 0 2	28 ebou 1 DR 3 4 1 2 2	34 Inds TOT 6 9 1 2 4	Fc PF 3 3 3 1 0	5001s FD 3 4 1 0	46 46 6 4 7 14 5	To AS 0 1 2 2 1	28 echn 1 1 1 1 3	ical 0 1 2	Fou Blc BS 0 0 0 1	DCks BA 1 0 2 0	+/- 1 11 7 5 3	GM FG% 3PT FT% Der Shou 1 st FG% 3PT FT% 2 nd FG% 3PT 3 rd FG% 3PT	 15-40 5-17 11-18 ad Ball Reb 8-14 2-5 0-0 4-22 1-8 3-6 7-15 0-3 	37.5 29.4 61.1 ounds: 6 eriod 57.1 40.0 0 18.2 12.5 50 46.7 0.0
Tean Tota Miami 21 35 5 20 25 13 1	n is i (FL) - 56 Name Lola Pendande Naomi Mbandu Mykea Gray Karla Erjavec Lashae Dwyer Moulayna Johnson Sidi Baba	F G G	Min 19:59 25:51 25:56 29:33 27:12 24:51 21:09	Cord: 4 FG 2-4 2-6 2-10 6-15 2-10 2-12 2-4	4-0 3P M-4 0-(0-2) 1-7 5 2-6) 1-3 2 0-4 0-2	FT M-A 2-3 0-0 2-2 0-0 0-0 5-6 0-0	6 R 0F 3 5 0 2 1 2	28 28 200 3 4 1 2 2 1 3	34 Inds ToT 6 9 1 2 4 2 5	Fo PF 3 3 3 3 1 0 1 2	5001s FD 3 3 4 1 0 3 1	46 TP 6 4 7 14 5 9 4	AS 0 1 2 2 1 0 0	28 echn 1 1 1 1 3 1 3	ical ST 0 1 0 2 8 0	Bid Bid Bid Bid Bid Bid Bid Bid Bid Bid Bid Bid Bid Bid Bid Bid Bid Bid Bid Bid Bid Bid Bid Bid Bid Bid Bid Bid Bid Bid Bid Bid Bid Bid Bid Bid Bid Bid Bid Bid Bid Bid Bid Bid Bid Bid Bid Bid Bid Bid Bid Bid Bid Bid Bid Bid Bid Bid Bid Bid Bid Bid Bid Bid Bid Bid Bid Bid Bid Bid Bid Bid Bid Bid Bid Bid Bid Bid Bid Bid Bid Bid Bid Bid Bid Bid Bid Bid Bid Bid Bid Bid Bid Bid Bid Bid Bid Bid Bid Bid Bid Bid Bid Bid Bid Bid Bid Bid Bid Bid Bid Bid Bid Bid Bid Bid Bid Bid Bid Bid Bid Bid Bid Bid Bid Bid Bid Bid Bid Bid Bid Bid Bid Bid Bid Bid Bid Bid Bid Bid Bid Bid Bid Bid Bid Bid Bid Bid Bid Bid Bid Bid Bid Bid Bid Bid Bid Bid Bid Bid Bid Bid Bid Bid Bid Bid Bid Bid Bid Bid Bid Bid Bid Bid Bid Bid Bid Bid Bid Bid Bid Bid Bid Bid Bid Bid Bid Bid Bid Bid Bid Bid Bid Bid Bid Bid Bid Bid Bid Bid Bid Bid Bid Bid Bid Bid Bid Bid Bid Bid Bid Bid Bid Bid Bid Bid Bid Bid Bid Bid Bid Bid Bid Bid Bid Bid Bid Bid Bid Bid Bid Bid Bid Bid Bid Bid Bid Bid Bid Bid Bid Bid Bid Bid Bid Bid Bid Bid Bid Bid Bid Bid Bid Bid Bid Bid Bid Bid Bid Bid Bid Bid Bid Bid Bid Bid Bid Bid Bid Bid Bid Bid Bid Bid Bid Bid Bid Bid Bid Bid Bid Bid Bid Bid Bid Bid Bid Bid Bid Bid Bid Bid B	Is::N DCks BA 1 0 2 0 0 0 0 0 0	+/- 1 11 7 5 3 13 3	GM FG% 3PT FT% Der 5hou 1 st FG% 3PT FT% 2 nd FG% 3PT 57% 3 rd FG%	 15-40 5-17 11-18 ad Ball Reb 8-14 2-5 0-0 4-22 1-8 3-6 7-15 0-3 	37.5 29.4 61.1 ounds: 6 eriod 57.1 40.0 0 18.2 12.5 50 46.7 0.0
Tean Tota NO. 21 35 5 20 25 13 1 33	n is i (FL) - 56 Name Lola Pendande Naomi Mandu Mykea Gray Kelsey Marshall Karla Erjavec Lashae Dwyer Moulayna Johnson Sidi Baba Moulayna Johnson Sidi	F G G	Min 19:59 25:51 25:56 29:33 27:12 24:51 21:09 10:41	Cord: 4 FG 2-4 2-6 2-10 6-15 2-10 2-12 2-4 2-5	4-0 3P M-4 0-2 0-2 0-2 0-2 0-4 0-2 0-4 0-2 0-4 0-2 0-4	FT M-A 2-3 0-0 2-2 0-0 0-0 5-6 0-0 0-0 0-0	8 0F 0 0 2 1 2 0	28 28 28 20 20 3 4 1 2 2 1 3 3 1	34 Inds TOT 6 9 1 2 4 2 5 1	Fo PF 3 3 3 1 0 1 2 5	PUIS FD 3 3 4 1 0 3 1 1	46 TP 6 4 7 14 5 9 4 4	AS 0 1 2 2 1 0 0 0	28 echn 1 1 1 1 1 3 4	ical ST 0 1 0 2 8 0 0	Fou Bla BS 0 0 0 1 1 0 1 0	Is::N DCks BA 1 0 0 2 0 0 0 0 0 0 0	+/- 1 11 7 5 3 13 3 3 3	GM FG% 3PT FT% Der Shou 1 st FG% 3PT FT% 2 nd FG% 3PT 3 rd FG% 3PT	 15-40 5-17 11-18 ad Ball Reb 8-14 8-2-5 0-0 4-22 1-8 3-6 7-15 0-3 5-5 	37.5 29.4 61.1 ounds: 6 eriod 57.1 40.0 0 18.2 12.5 50 46.7 0.0 100
Tean Tota Miami NO. 21 35 5 20 25 13 1 33 12	n Is Name Lola Pendande Naomi Mbandu Mykea Gray Karla Erjavec Lashae Dwyer Moulayna Johnson Sidi Baba Maeva Djaldi-Tabdi JatLeah Williams	F G G	Min 19:59 25:51 25:56 29:33 27:12 24:51 21:09 10:41 12:28	FG M-A 2-4 2-6 2-10 6-15 2-10 2-12 2-4 2-4 2-5 1-1	4-0 3P M-4 0-2 0-1 0-2 0-2 0-2 0-1 0-2 0-1 0-0	FT M-A 2-3 0-0 2-2 0-0 5-6 0-0 0-0 5-6 0-0 0-0 1-4	R 0F 3 5 0 2 1 2 0 3	28 ebou DR 3 4 1 2 2 1 3 1 0	34 Inds TOT 6 9 1 2 4 2 5 1 3	Fc PF 3 3 3 1 0 1 2 5 2	FD 3 3 4 1 0 3 1 1 3	46 46 4 7 14 5 9 4 4 3	AS 0 1 2 2 1 0 0 0 0 0	28 echn 1 1 1 1 3 1 3 4 1	ical ST 0 0 1 0 2 8 0 0 0 0	Bld B 0 0 1 1 0 1 0 0	Is::N DCks BA 1 0 0 2 0 0 0 0 0 0 0 0 0 0 0	+/- 1 11 7 5 3 13 3 3 3 3 3	GM FG% 3PT' FT% Dei Shoo 1 st FG% 3PT' FT% 3rd FG% 3rd FG% 3PT' FT%	 15-40 5-17 11-18 ad Ball Reb bting By P 8-14 2-5 0-0 4-22 1-8 3-6 7-15 0-3 5-5 2-16 	37.5 29.4 61.1 ounds: 6 eriod 57.1 40.0 0 18.2 12.5 50 46.7 0.0 100 12.5
Miami NO. 21 35 5 20 25 13 1 33 12 22	n Is Is Is Loia Pendande Naomi Mbandu Mykea Gray Karla Erjavec Lashae Dwyer Moulayna Johnson Sidi Baba Maeva Djaldi-Tabdi Ja'Leah Williams Chiso Okafor	F G G	Min 19:59 25:51 25:56 29:33 27:12 24:51 21:09 10:41	Cord: 4 FG 2-4 2-6 2-10 6-15 2-10 2-12 2-4 2-5	4-0 3P M-4 0-2 0-2 0-2 0-2 0-4 0-2 0-4 0-2 0-4 0-2 0-4	FT M-A 2-3 0-0 2-2 0-0 5-6 0-0 0-0 5-6 0-0 0-0 1-4	R 0F 3 5 0 2 1 2 0 3 0 2 0 3	28 28 28 28 28 28 28 20 3 4 1 2 2 1 3 1 0 1	34 Inds ToT 6 9 1 2 4 2 5 1 3 1	Fo PF 3 3 3 1 0 1 2 5	PUIS FD 3 3 4 1 0 3 1 1	46 TP 6 4 7 14 5 9 4 4 3 0	AS 0 1 2 2 1 0 0 0	28 echn 1 1 1 1 3 1 3 4 1 0	ical ST 0 1 0 2 8 0 0	Fou Bla BS 0 0 0 1 1 0 1 0	Is::N DCks BA 1 0 0 2 0 0 0 0 0 0 0	+/- 1 11 7 5 3 13 3 3 3	GM FG% 3PT FT% Der Shoo 1 st FG% 3PT FT% 2 nd FG% 3PT FT% 3 rd FG% 3PT FT% 4 th FG%	 15-40 5-17 11-18 ad Ball Reb bting By P 8-14 2-5 0-0 4-22 1-8 3-6 7-15 5-5 2-16 1-9 	37.5 29.4 61.1 ounds: 6 eriod 57.1 40.0 0 18.2 12.5 50 46.7 0.0 100 12.5 11.1
NO. 21 35 5 20 25 13 12 22 Tean	n is i (FL) - 56 Name Lola Pendande Naomi Mbandu Mykea Gray Kelsey Marshall Karla Erjavec Lashae Dwyer Moulayna Johrson Sidi Marva Djaldi-Tabdi Jat-Leh Williams Chiso Okafor n	F G G	Min 19:59 25:51 25:56 29:33 27:12 24:51 21:09 10:41 12:28	cord: 4 FG 2-4 2-6 2-10 6-15 2-10 2-12 2-4 2-5 1-1 0-0	4-0 3P M-A 0-C 0-2 0-2 0-2 0-2 0-2 0-4 0-2 0-4 0-2 0-4 0-2 0-4 0-2 0-4 0-2 0-4 0-2 0-4 0-2 0-2 0-2 0-2 0-2 0-2 0-2 0-2	FT M-A 2-3 0-0 2-2 0-0 0-0 5-6 0-0 0-0 1-4 0-0	R 0F 3 5 0 2 1 2 0 3 0 3 0 3 0 3 0 3 0 3	28 28 20 20 20 20 20 20 20 20 20 20	34 Inds TOT 6 9 1 2 4 2 5 1 3 1 5	Fo PF 3 3 3 1 0 1 2 5 2 0	FD 3 3 4 1 0 3 1 1 3 0	46 7 14 5 9 4 4 3 0 0	AS 0 1 2 2 1 0 0 0 0 0 0	28 echn 1 1 1 1 3 4 1 0 1	ical ST 0 1 0 2 8 0 0 0 1 1 1	Fou Bld BS 0 0 0 1 1 1 0 1 0 0 0 0	Is::N BA 1 0 2 0 0 0 0 0 0 0 0 0 0 0	+/- 1 1 1 1 7 5 3 13 3 3 1 1	GM FG% 3PT FT% Der 5hou 1 st FG% 3PT FT% 2 nd FG% 3 rd FG% 3 rd FG% 3 rd FG% 3PT 4 th FG%	 15-40 5-17 11-18 ad Ball Reb bting By P 8-14 2-5 0-0 4-22 1-8 3-6 7-15 0-3 5-5 2-16 1-9 2-4 	37.5 29.4 61.1 ounds: 6 eriod 57.1 40.0 0 18.2 12.5 50 46.7 0.0 100 12.5 11.1 50
Miami NO. 21 35 5 20 25 13 1 33 12 22	n is i (FL) - 56 Name Lola Pendande Naomi Mbandu Mykea Gray Kelsey Marshall Karla Erjavec Lashae Dwyer Moulayna Johrson Sidi Marva Djaldi-Tabdi Jat-Leh Williams Chiso Okafor n	F G G	Min 19:59 25:51 25:56 29:33 27:12 24:51 21:09 10:41 12:28	FG M-A 2-4 2-6 2-10 6-15 2-10 2-12 2-4 2-4 2-5 1-1	4-0 3P M-A 0-C 0-2 0-2 0-2 0-2 0-2 0-4 0-2 0-4 0-2 0-4 0-2 0-4 0-2 0-4 0-2 0-4 0-2 0-4 0-2 0-2 0-2 0-2 0-2 0-2 0-2 0-2	FT M-A 2-3 0-0 2-2 0-0 0-0 5-6 0-0 0-0 1-4 0-0	R 0F 3 5 0 2 1 2 0 3 0 3 0 3 0 3 0 3 0 3	28 28 28 28 28 28 28 20 3 4 1 2 2 1 3 1 0 1	34 Inds ToT 6 9 1 2 4 2 5 1 3 1	Fo PF 3 3 3 1 0 1 2 5 2 0	FD 3 3 4 1 0 3 1 1 3	46 TP 6 4 7 14 5 9 4 4 3 0	AS 0 1 2 2 1 0 0 0 0 0 0 0 0 0	28 echn 1 1 1 1 1 3 1 3 4 1 0 1 1 17	ical ST 0 0 1 0 2 8 0 0 1 12	Fou Blc BS 0 0 0 1 1 1 0 1 0 0 0 0 3	Is::N DCks BA 1 0 0 0 0 0 0 0 0 0 0 0 0 0	+/- 1 1 1 1 3 3 3 1 1 10	GM FG% 3PT FT% Der Shou 1 st FG% 3PT FT% 2 nd FG% 3PT FT% 4 th FG% 3PT FT%	15-40 5-17 11-18 ad Ball Reb oting By P 8-14 2-5 0-0 4-22 3-4 3-6 7-15 5-5 2-16 1-9 21-67	37.5 29.4 61.1 ounds: 6 57.1 40.0 0 18.2 12.5 50 46.7 0 0 100 12.5 11.1 50 31.3
NO. 21 35 5 20 25 13 12 22 Tean	n is i (FL) - 56 Name Lola Pendande Naomi Mbandu Mykea Gray Kelsey Marshall Karla Erjavec Lashae Dwyer Moulayna Johrson Sidi Marva Djaldi-Tabdi Jat-Leh Williams Chiso Okafor n	F G G	Min 19:59 25:51 25:56 29:33 27:12 24:51 21:09 10:41 12:28	cord: 4 FG 2-4 2-6 2-10 6-15 2-10 2-12 2-4 2-5 1-1 0-0	4-0 3P M-A 0-C 0-2 0-2 0-2 0-2 0-2 0-4 0-2 0-4 0-2 0-4 0-2 0-4 0-2 0-4 0-2 0-4 0-2 0-4 0-2 0-2 0-2 0-2 0-2 0-2 0-2 0-2	FT M-A 2-3 0-0 2-2 0-0 0-0 5-6 0-0 0-0 1-4 0-0	R 0F 3 5 0 2 1 2 0 3 0 3 0 3 0 3 0 3 0 3	28 28 20 20 20 20 20 20 20 20 20 20	34 Inds TOT 6 9 1 2 4 2 5 1 3 1 5	Fo PF 3 3 3 1 0 1 2 5 2 0	FD 3 3 4 1 0 3 1 1 3 0	46 7 14 5 9 4 4 3 0 0	AS 0 1 2 2 1 0 0 0 0 0 0 0 0 0	28 echn 1 1 1 1 1 3 1 3 4 1 0 1 1 17	ical ST 0 0 1 0 2 8 0 0 1 12	Fou Blc BS 0 0 0 1 1 1 0 1 0 0 0 0 3	Is::N DCks BA 1 0 0 0 0 0 0 0 0 0 0 0 0 0	+/- 1 1 1 1 7 5 3 13 3 3 1 1	GM FG% 3PT FT% Des 5hou 1 st FG% 3PT FT% 2 nd FG% 3 rd FG% 3 rd FG% 3 rd FG% 3 rd FG% 3 rd FG% 3 rd FG%	15-40 5-17 11-18 ad Ball Reb otimg By P 8-14 2-5 0-0 4-22 6 7-15 5-5 2-16 1-9 2-46 2-167 2-167 2-167	

	140	NUA.	Points from	EATI	MIA	-		-		-	
Discussion land	et et e	in and it is a				Per	od b	oy Pe	riod	Sco	oring
Biggest lead	7 (1513:15)	17 (3 rd 1:49)	Turnovers	12	26		1st	2nd	3rd	4th	TOT
Best Scoring Run	7(1st 3:15)	15(2nd 6:36)	Paint	18	24						
Lead Changes		2	Second Chance	6	14	FAL	16	6	12	12	46
Times Tied		2	Fast Breaks	4	6	MIA	10	12	19	7	56
Time with Lead	06:46	31:59	Bench	8	20	WIT/-	10	12	19	'	30
						-					

BOX SCORES



Official Basketball Box Score - Final Miami (FL) at Washington St. 11/25/21 Baha Mar Convention Center, Nassau 2021-22 Women's Basketball

Game Time: 4:00 PM Game Duration: 2:12

Dead Ball Rebo



Official Basketball Box Score - Final Indiana at Miami (FL) 11/27/21 Baha Mar Convention Center, Nassau 2021-22 Women's Basketball

Game Time: 8:30 PM Game Duration: 1:49

				FG	3P	FT	Re	ebou	inds	Fou	ıls					Blo	cks		Shooti	ng By Pe	eriod
ΝΟ	. Name		Min	M-A	M-A	M-A	OR	DR	тот	PF	FD	TP	AS	то	ST	BS	BA	+/-	1 st FG%	4-17	23.5
21	Lola Pendande	F	30:26	4-8	0-2	0-0	2	2	4	2	2	8	0	2	3	0	1	-10	3PT%	0-9	0.0
35	Naomi Mbandu	F	12:43	0-3	0-1	0-0	2	1	3	1	0	0	0	1	0	0	0	-13	FT%	1-2	5
5	Mykea Gray	G	24:30	1-8	1-5	5-6	2	3	5	4	3	8	1	5	0	0	0	-12	2nd FG%	5-12	41.
20	Kelsey Marshall	G	32:46	3-12	1-5	0-0	1	0	1	0	2	7	2	0	2	0	1	-16	3PT%	1-2	50.
25	Karla Erjavec	G	28:12	4-10	1-3	2-2	0	1	1	1	1	11	0	4	0	0	2	-3	FT%	5-6	83.
1	Moulayna Johnson Sidi Baba		18:44	2-3	1-2	2-4	0	2	2	0	1	7	1	1	0	0	0	-9	3 rd FG%	2-13	15.
33	Maeva Djaldi-Tabdi		09:34	0-2	0-1	0-0	0	0	0	0	1	0	0	0	0	1	0	-5	3PT%	1-5	20.
12	Ja'Leah Williams		28:57	2-4	0-0	1-2	2	1	3	1	1	5	1	1	2	0	2	-4	FT%	3-6	Ę
13	Lashae Dwyer		12:31	0-3	0-1	1-2	1	0	1	2	1	1	1	2	4	0	0	-5	4 th FG%	5-12	41.
4	Jasmyne Roberts		01:37	0-1	0-0	0-0	0	1	1	0	0	0	0	0	0	0	0	3	3PT%	2-4	50.
Теа	m						3	3	6			0		0					FT%	2-2	10
Tota	als			16-54	4-20	11-16	13	14	27	11	12	47	6	16	11	1	6	-15	GM FG%	16-54	29.
												_	-			<u> </u>		ONE	3PT% FT%	4-20 11-16	20. 68.

				FG	3P	FT	Re	bou	nds	Fo	uls	ł	AS	-		Blo	cks		Shooti	ng By Pe	eriod
NO.	Name		Min	M-A	M-A	M-A	OR	DR	тот	PF	FD	IP	AS	10	SI	BS	ва	+/-	1 st FG%	8-12	66.7%
55	Bella Murekatete	С	27:00	4-8	0-0	4-4	3	3	6	4	3	12	0	2	1	4	0	17	3PT%	1-2	50.0%
1	Tara Wallack	G	28:25	2-5	1-1	0-0	1	2	3	0	0	5	0	1	0	1	0	13	FT%	1-2	50%
4	Krystal Leger-Walker	G	37:45	4-8	0-3	0-0	2	3	5	1	0	8	4	5	1	0	0	19	2nd FG%	3-15	20.0%
5	Charlisse Leger-Walker	G	40:00	5-12	0-1	3-4	5	10	15	3	6	13	5	6	3	0	0	15	3PT%	1-7	14.3%
21	Johanna Teder	G	33:21	6-10	2-6	1-1	0	6	6	2	1	15	2	6	4	0	0	26	FT%	0-0	0%
14	Jessica Clarke		11:21	2-4	0-0	1-2	0	0	0	1	0	5	0	1	1	1	1	0	3rd FG%	10-14	71.4%
20	Grace Sarver		15:39	0-0	0-0	1-2	0	1	1	1	1	1	0	2	0	0	0	-5	3PT%	2-3	66.7%
2	Michaela Jones		04:50	1-3	1-2	0-0	0	0	0	0	0	3	0	0	0	0	0	-8	FT%	3-4	75%
3	Emma Nankervis		01:39	0-1	0-0	0-0	1	0	1	0	0	0	0	0	0	0	0	-2	4th FG%	3-10	30.0%
Tear	n						1	1	2			0		2					3PT%	0-1	0.0%
Tota	ls			24-51	4-13	10-13	13	26	39	12	11	62	11	25	10	6	1	15	FT%	6-7	85.7%
													Τe	chn	ical	Foul	s::N	ONE	GM FG%	24-51	47.1%
																			3PT%	4-13	30.8%
																			FT%	10-13	76.9%

	MIA	WST									
Disperators	. units a series	-	Points from	MIA	WST	Perio	od b	y Pe	riod	Sco	ring
Biggest lead		18 (3 rd 0:22)	Turnovers	24	14		1st	2nd	3rd	4th	TOT
Best Scoring Run	9(2nd 1:23)	8(3rd 7:26)	Paint	22	34						
Lead Changes		2	Second Chance	8	12	MIA	9	16	8	14	47
Times Tied		2	Fast Breaks	6	1		40	-	05	40	~~
Time with Lead	00:30	37:18	Bench	13	9	WST	18		25	12	62

				FG	3P	FT	Re	ebou	inds	Fo	uls					Blo	cks		Shooti	ng By P	eriod
NO.	Name		Min	M-A	M-A	M-A	OR	DR	тот	PF	FD	TP	AS	то	ST	BS	BA	+/-	1 st FG%	5-15	33
10	Aleksa Gulbe	F	36:18	5-8	1-3	0-0	1	7	8	4	0	11	0	4	2	0	0	-2	3PT%	1-5	20
54	Mackenzie Holmes	F	30:20	4-8	0-0	6-11	4	7	11	2	7	14	0	1	0	1	1	7	FT%	6-8	
4	Nicole Cardano-Hillary	G	33:57	1-6	0-2	0-2	0	5	5	3	7	2	2	6	0	0	0	2	2nd FG%	6-11	54
14	Ali Patberg	G	36:58	4-9	1-3	4-6	1	3	4	2	5	13	2	3	1	0	0	-7	3PT%	0-1	c
34	Grace Berger	G	36:04	5-11	0-1	1-1	0	7	7	2	4	11	3	8	1	0	0	2	FT%	3-4	
23	Kiandra Browne		10:03	0-0	0-0	0-0	0	4	4	3	0	0	1	2	0	0	0	-5	3rd FG%	4-6	66
22	Chloe Moore-McNeil		11:59	1-2	0-0	0-1	0	1	1	2	2	2	2	0	0	0	0	5	3PT%	0-1	c
1	Kaitlin Peterson		00:39	0-0	0-0	0-0	0	0	0	0	0	0	0	0	0	0	0	4	FT%	1-6	16
3	Grace Waggoner		03:42	0-0	0-0	0-0	0	1	1	0	0	0	0	0	0	0	0	4	4th FG%	5-12	41
Tean	n						1	1	2			0		0					3PT%	1-2	50
Tota	ls			20-44	2-9	11-21	7	36	43	18	25	53	10	24	4	1	1	2	FT%	1-3	33
													T	echr	ical	Foul	s::N	ONE	GM FG%	20-44	45
																			3PT%	2-9	22
liam	i (FL) - 51		Rei	cord: 4-2															FT% Dead	11-21 Ball Rebi	52 ound
liam	i (FL) - 51		Rec	FG	2 3P	FT	Re	bou	inds	Fo	uls	то	46	то	ет	Blo	cks	./	FT% Dead	11-21	52 ounds
	i (FL) - 51 Name		Ree	FG M-A		FT M-A			nds TOT	Foi		ТР	AS	то	ST	Blo	cks BA	+/-	FT% Dead	11-21 Ball Rebi	52 ound: erioc
		F	Min 18:16	FG M-A 4-5	3P M-A 0-0	M-A 0-0						TP 8	AS	3	1			+/-	FT% Dead Shooti	11-21 Ball Rebi	52 ounds eriod 35
NO.	Name Lola Pendande Naomi Mbandu	F	Min 18:16 27:25	FG M-A 4-5 2-6	3P M-A 0-0 1-2	M-A 0-0 2-2	OR	DR	тот 5 2	PF	FD 1 3	8			1 2	BS	BA		FT% Dead Shooti 1 st FG%	11-21 Ball Rebo ng By Po 5-14	52 ounds eriod 35 (
NO. 21	Name Lola Pendande Naomi Mbandu Ja'Leah Williams	F	Min 18:16 27:25 35:09	FG M-A 4-5 2-6 2-8	3P M-A 0-0 1-2 0-3	M-A 0-0 2-2 1-3	0R 0 1	DR 5 2 2	тот 5 2 3	PF 5 3 2	FD 1 3 3	8 7 5	1	3 2 1	1 2 4	BS 0 0	BA 0 0	6	FT% Dead Shooti 1 st FG% 3PT%	11-21 Ball Reb ng By P 5-14 0-4	52 ounds eriod 35 (
NO. 21 35 12 20	Name Lola Pendande Naomi Mbandu Ja'Leah Williams Kelsey Marshall	F G G	Min 18:16 27:25 35:09 32:39	FG M-A 4-5 2-6 2-8 8-19	3P M-A 0-0 1-2 0-3 3-9	M-A 0-0 2-2 1-3 1-1	0R 0 1	DR 5 2 2 3	тот 5 2 3 4	PF 5 3	FD 1 3 3 3	8 7 5 20	1 2 1 1	3 2 1 2	1 2 4 4	BS 0 0 0	BA 0 0 0	6 -4 4 0	FT% Dead Shooti 1 st FG% 3PT% FT%	11-21 Ball Rebi ng By Pi 5-14 0-4 1-2	52 ounds eriod 35 (33
NO. 21 35 12	Name Lola Pendande Naomi Mbandu Ja'Leah Williams Kelsey Marshall Karla Erjavec	F	Min 18:16 27:25 35:09 32:39 32:04	FG M-A 4-5 2-6 2-8	3P M-A 0-0 1-2 0-3 3-9 1-2	M-A 0-0 2-2 1-3 1-1 0-0	0R 0 1	DR 5 2 2 3 3	тот 5 2 3 4 3	PF 5 3 2 3 1	FD 1 3 3 3 1	8 7 5 20 5	1 2 1 1 3	3 2 1	1 2 4 4 1	BS 0 0 0 0 0	BA 0 0	6 -4 4 0 -4	FT% Dead Shooti 1 st FG% 3PT% FT% 2 nd FG%	11-21 Ball Rebo 5-14 0-4 1-2 6-18	52 ounds as (33 33 33
NO. 21 35 12 20	Name Lola Pendande Naomi Mbandu Ja'Leah Williams Kelsey Marshall Karla Erjavec Maeva Djaldi-Tabdi	F G G	Min 18:16 27:25 35:09 32:39	FG M-A 4-5 2-6 2-8 8-19	3P M-A 0-0 1-2 0-3 3-9	M-A 0-0 2-2 1-3 1-1	0R 0 1	DR 5 2 2 3	тот 5 2 3 4	PF 5 3 2 3	FD 1 3 3 3	8 7 5 20	1 2 1 1	3 2 1 2	1 2 4 4	BS 0 0 0	BA 0 0 0	6 -4 4 0	FT% Dead Shooti 1 st FG% 3PT% FT% 2 nd FG% 3PT%	11-21 Ball Rebo 5-14 0-4 1-2 6-18 2-6	52 ounds 35 0 33 33
NO. 21 35 12 20 25	Name Lola Pandande Naomi Mbandu Ja'Leah Williams Kelsey Marshall Karla Erjavec Maeva Djaldi-Tabdi Moulayna Johnson Sidi	F G G	Min 18:16 27:25 35:09 32:39 32:04	FG M-A 4-5 2-6 2-8 8-19 2-7	3P M-A 0-0 1-2 0-3 3-9 1-2	M-A 0-0 2-2 1-3 1-1 0-0	0 0 1 1 0	DR 5 2 2 3 3	тот 5 2 3 4 3	PF 5 3 2 3 1	FD 1 3 3 3 1	8 7 5 20 5	1 2 1 1 3	3 2 1 2 0	1 2 4 4 1	BS 0 0 0 0 0	BA 0 0 0 0 0	6 -4 4 0 -4	FT% Dead Shooti 1 st FG% 3PT% FT% 2 nd FG% 3PT% FT%	11-21 Ball Reb 5-14 0-4 1-2 6-18 2-6 1-5	52 ounds 35 0 33 33 33 33
NO. 21 35 12 20 25 33 1	Name Lola Pendande Naomi Mbandu Ja'Leah Williams Kelsey Marshall Karla Erjavec Maeva Djaldi-Tabdi Moulayna Johnson Sidi Baba	F G G	Min 18:16 27:25 35:09 32:39 32:04 09:10 13:04	FG M-A 4-5 2-6 2-8 8-19 2-7 1-4 0-1	3P M-A 0-0 1-2 0-3 3-9 1-2 0-0 0-0	M-A 0-0 2-2 1-3 1-1 0-0 1-2 0-0	0R 0 1 1 0 1 0	DR 5 2 3 3 3	TOT 5 2 3 4 3 4 3 4 1	PF 5 3 2 3 1 4 1	FD 1 3 3 1 3 1 3 1	8 7 5 20 5 3 0	1 2 1 3 0	3 2 1 2 0 1	1 2 4 4 1 1	BS 0 0 0 0 0 1 0	BA 0 0 0 0 0 1 0	6 -4 4 0 -4 -8 -10	FT% Dead Shooti 1 st FG% 3PT% FT% 2 nd FG% 3PT% FT% 3 rd FG%	11-21 Ball Reb 5-14 0-4 1-2 6-18 2-6 1-5 4-13	52 ounds 35 0 33 33 33 33 33 33 33 33
NO. 21 35 12 20 25 33 1 5	Name Lola Pendande Naomi Mbandu Ja'Leah Williams Karla Erjavec Maeva Djaldi-Tabdi Moulayna Johnson Sidi Baba Mykea Gray	F G G	Min 18:16 27:25 35:09 32:39 32:04 09:10 13:04 11:16	FG M-A 4-5 2-6 2-8 8-19 2-7 1-4 0-1 0-4	3P M-A 0-0 1-2 0-3 3-9 1-2 0-0 0-0 0-0 0-2	M-A 0-0 2-2 1-3 1-1 0-0 1-2 0-0 0-0	0 0 1 1 0 1 0 0 0	DR 5 2 3 3 3 1 1	TOT 5 2 3 4 3 4 3 4 1 1	PF 5 3 2 3 1 4 1 1	FD 1 3 3 1 3 1 3 1 0	8 7 5 20 5 3 0 0	1 2 1 3 0 1 1	3 2 1 2 0 1 1 1	1 2 4 1 1 1 1 0	BS 0 0 0 0 0 1 0 0 0	BA 0 0 0 0 1 0 0	6 -4 4 0 -4 -8 -10 -6	FT% Dead Shooti 1 st FG% 3PT% 2 nd FG% 3PT% 3 rd FG% 3PT%	11-21 Ball Rebuild 5-14 0-4 1-2 6-18 2-6 1-5 4-13 1-2	52 ounds 35 0 33 33 33 33 33 33 33 33 33 33 33 33 3
NO. 21 35 12 20 25 33 1 5 13	Name Lola Pendande Naomi Mbandu Ja'Leah Williams Kelsey Marshall Karla Erjavec Maeva Djaldi-Tabdi Moulayna Johnson Sidi Baba Mykea Gray Lashae Dwyer	F G G	Min 18:16 27:25 35:09 32:39 32:04 09:10 13:04 11:16 08:01	FG M-A 4-5 2-6 2-8 8-19 2-7 1-4 0-1 0-1 0-4 0-2	3P M-A 0-0 1-2 0-3 3-9 1-2 0-0 0-0 0-0 0-2 0-2	M-A 0-0 2-2 1-3 1-1 0-0 1-2 0-0 0-0 0-0 0-0	0 0 1 1 0 1 0 0 0 0 0	DR 5 2 3 3 3 1 1 1	TOT 5 2 3 4 3 4 3 4 1 1 1	PF 5 3 2 3 1 4 1 4 1 4	FD 1 3 3 1 3 1 3 1 3 1 0 0	8 7 5 20 5 3 0 0 0	1 2 1 3 0 1 1 0	3 2 1 2 0 1 1 1 1	1 2 4 1 1 1 0 1	BS 0 0 0 0 0 1 0 0 0 0	BA 0 0 0 0 0 1 0 0 0 0	6 -4 4 0 -4 -8 -10 -6 -3	ET% Dead Shooti 1 st FG% 3PT% FT% 2 nd FG% 3PT% 5T% 3 rd FG% 3PT% FT%	11-21 Ball Reb 5-14 0-4 1-2 6-18 2-6 1-5 4-13 1-2 3-4	52 ounds 35 0 33 33 30 50 50 50 50 50 50 50 50 50 50 50 50 50
NO. 21 35 12 20 25 33 1 5 13 4	Name Lola Pendande Naomi Mbandu Ja'Leah Williams Karla Erjavec Maeva Djaldi-Taddi Moulayna Johnson Sidi Baba Mykea Gray Lashae Dwyer Jasmyne Roberts	F G G	Min 18:16 27:25 35:09 32:39 32:04 09:10 13:04 11:16 08:01 06:24	FG M-A 4-5 2-6 2-8 8-19 2-7 1-4 0-1 0-1 0-4 0-2 1-1	3P M-A 0-0 1-2 0-3 3-9 1-2 0-0 0-0 0-0 0-0 0-0 0-0 0-0	M-A 0-0 2-2 1-3 1-1 0-0 1-2 0-0 0-0 0-0 0-0 0-0	0R 0 1 1 0 1 0 0 0 0 0 0	DR 5 2 3 3 3 1 1 1 1 1	TOT 5 2 3 4 3 4 1 1 1 1 1	PF 5 3 2 3 1 4 1 4 1 4 0	FD 1 3 3 1 3 1 3 1 0 0 1	8 7 5 20 5 3 0 0 2	1 2 1 1 3 0 1 1 0 1	3 2 1 2 0 1 1 1 1 1 0	1 2 4 1 1 1 1 0 1 0	BS 0 0 0 0 0 1 0 0 0 0 0 0 0	BA 0 0 0 0 0 1 0 0 0 0 0 0	6 -4 4 -4 -4 -8 -10 -6 -3 11	FT% Dead Shooti 1st FG% 3PT% FT% 2nd FG% 3PT% FT% 3rd FG% 3PT% FT% 4th FG%	11-21 Ball Reb 5-14 0-4 1-2 6-18 2-6 1-5 4-13 1-2 3-4 5-14	52 ounds 35 0 33 33 30 50 50 50 35 33
NO. 21 35 12 20 25 33 1 5 13 4 22	Lola Pendande Lola Pendande Naomi Mbandu JatLeah Williams Kelsey Marshali Karla Erjavec Maeva Djaldi-Tabdi Baba Moulayna Johnson Sidi Baba Mykea Gray Lashae Dwyer Jasmyne Roberts Chiso Okafor	F G G	Min 18:16 27:25 35:09 32:39 32:04 09:10 13:04 11:16 08:01	FG M-A 4-5 2-6 2-8 8-19 2-7 1-4 0-1 0-1 0-4 0-2	3P M-A 0-0 1-2 0-3 3-9 1-2 0-0 0-0 0-0 0-2 0-2	M-A 0-0 2-2 1-3 1-1 0-0 1-2 0-0 0-0 0-0 0-0	OR 0 1 1 0 1 0 0 0 0 0 0 2	DR 5 2 3 3 3 1 1 1	TOT 5 2 3 4 3 4 1 1 1 1 2	PF 5 3 2 3 1 4 1 4 1 4	FD 1 3 3 1 3 1 3 1 3 1 0 0	8 7 5 20 5 3 0 0 0 2 1	1 2 1 3 0 1 1 0	3 2 1 2 0 1 1 1 1 0 0	1 2 4 1 1 1 0 1	BS 0 0 0 0 0 1 0 0 0 0	BA 0 0 0 0 0 1 0 0 0 0	6 -4 4 0 -4 -8 -10 -6 -3	ET% Dead Shooti 1st FG% 3PT% FT% 2nd FG% 3PT% FT% 3rd FG% 3PT% 4 th FG% 3PT%	11-21 Ball Rebo 5-14 0-4 1-2 6-18 2-6 1-5 4-13 1-2 3-4 5-14 2-6	
NO. 21 35 12 20 25 33 1 5 13 4	Name Lola Pendande Naomi Mbandu Jat'Leah Williams Kelsey Marshall Karla Erjavec Maeva Djaldi-Tabdi Moulayna Johnson Sidi Baba Mykea Gray Lashae Dwyer Jasmyne Roberts Chiso Okafor n	F G G	Min 18:16 27:25 35:09 32:39 32:04 09:10 13:04 11:16 08:01 06:24	FG M-A 4-5 2-6 2-8 8-19 2-7 1-4 0-1 0-1 0-4 0-2 1-1	3P M-A 0-0 1-2 0-3 3-9 1-2 0-0 0-0 0-0 0-0 0-0 0-0 0-0 0-0	M-A 0-0 2-2 1-3 1-1 0-0 1-2 0-0 0-0 0-0 0-0 0-0 1-4	0R 0 1 1 0 1 1 0 0 0 0 0 2 0	DR 5 2 3 3 3 1 1 1 1 1	TOT 5 2 3 4 3 4 1 1 1 1 1	PF 5 3 2 3 1 4 1 4 1 4 0	FD 1 3 3 1 3 1 3 1 0 0 1 2	8 7 5 20 5 3 0 0 2	1 2 1 1 3 0 1 1 0 1	3 2 1 2 0 1 1 1 1 1 0	1 2 4 1 1 1 1 0 1 0	BS 0 0 0 0 0 1 0 0 0 0 0 0 0	BA 0 0 0 0 0 1 0 0 0 0 0 0	6 -4 4 -4 -8 -10 -6 -3 11	ET% Dead Shooti 1st FG% 3PT% FT% 2nd FG% 3PT% FT% 3rd FG% 3PT% FT%	11-21 Ball Reb 5-14 0-4 1-2 6-18 2-6 1-5 4-13 1-2 3-4 5-14 2-6 1-1	52 ounds 35 0 33 33 30 50 50 50 31 31

	IND										
	IND	MIA	Points from	IND	MIA	Davi	1			0-	orina
Biggest lead	15 (2 nd 5:33)	4 (1 st 8·42)	Turnovers	4	21	Peri					
	- ()	1 . /	Turnovers	4	21		1st	2nd	3rd	4th	TOT
Best Scoring Run	9(1 st 0:19)	11(4 th 0:43)	Paint	32	30				-		
Lead Changes	5		Second Chance	4	3	IND	17	15	9	12	53
Times Tied	2		Fast Breaks	4	8	міа	11	15	12	12	61
Time with Lead	35:14	02:41	Bench	2	6	WITA		15	12	13	51
						-					

21 Lola Pendande F 1902 2.5 0.0 0.1 1 0 1 0 0 0 0 1 1 1 0 0 0 0 1 1 1 1 0 0 0 1 1 1 1 0 0 0 1 1 1 0 0 0 1 1 1 0 0 0 1 1 1 0 0 0 1 1 1 1 1 1 1 1 1 1 1 0 0 1 1 1 1 0 0 0 1 1 1 1 1 0 0 1 <th>NC</th> <th>таа</th> <th></th> <th></th> <th></th> <th></th> <th>1</th> <th></th> <th></th> <th>INITY C 2 Wom</th> <th></th> <th></th> <th></th> <th>Park</th> <th></th> <th></th> <th></th> <th>field</th> <th>a Dou</th> <th></th> <th></th> <th>Enhand Ve</th> <th>ula ana T</th>	NC	таа					1			INITY C 2 Wom				Park				field	a Dou			Enhand Ve	ula ana T
NO. Name Min is.a	Niam	i (FL) - 74		Re	cord: 4-	3												metal	5. DIU	.e w	urns, Angle	Eniona, Na	sieena i
NO. Name Min Mix Mi					FG	3P	FT	Re	bou	nds	Fo	uls	то		то	ст	Blo	cks			Shooti	ng By P	eriod
38. Nacomi Mbandu F 2733 4 0.1 10 0 2 2 5 3 1 2 0 1 0 1 1 0 1 1 1 0 1 1 1 0 1 1 1 0 1 1 1 1 0 1 1 1 1 0 1	NO.	Name		Min	M-A	M-A	M-A	OR	DR	тот	PF	FD	IP	AS	10	51	BS	BA	+/-	1	st FG%	7-15	46.7
12 Jatach Williams G 27.03 4.6 0.1 0.0 1 1 1 0 8 3 1 4 0 1 8 3 1 4 0 1 8 3 1 4 0 1 8 3 1 1 1 1 3 3 1 4 0 1 8 3 2 1 1 0 1 8 3 2 1 1 0 1 8 3 2 1 1 0 1 8 3 2 1 1 0 1 0	21	Lola Pendande	F	19:02	2-5	0-0	0-1	1	0	1		1	4	0	1	0	0	0	-2		3PT%	1-2	50.0
20 Kessy Marshall G 34:53 7:10 512 25 Karla Erjavec G 31:57 58 34 0 0 0 5 5 4 1 13 3 2 0 1 6 5 5 4 1 13 3 2 0 1 6 5 5 4 1 13 3 2 1 1 0 1 77% 36 50 3 0 0 0 1 1 0 1 1 1 1 1 0 1 1 0	35	Naomi Mbandu	F		0-4	0-1	1-2	0	2	2	5	3	1	2	0	1	0	1	-1		FT%	3-3	100
25 Karla Érjavec G 3157 58 3.4 0.0 0 5 5 4 1 1 3 3 3 3 1 1 0 1 1 3 3 3 3 3 3 1 1 0 1 <td>12</td> <td>Ja'Leah Williams</td> <td>G</td> <td>27:03</td> <td>4-6</td> <td>0-1</td> <td>0-0</td> <td>0</td> <td>1</td> <td>1</td> <td>1</td> <td>0</td> <td>8</td> <td>3</td> <td>1</td> <td>4</td> <td>0</td> <td>1</td> <td>-8</td> <td>2</td> <td>nd FG%</td> <td>7-17</td> <td>41.2</td>	12	Ja'Leah Williams	G	27:03	4-6	0-1	0-0	0	1	1	1	0	8	3	1	4	0	1	-8	2	nd FG%	7-17	41.2
33 Maxava Djaki-Taboli 17.22 6.8 1.1 0.0 1 1 2 4 0 13 0	20	Kelsey Marshall	G	34:53	7-19	5-12	5-6	0	1	1	3	3	24	6	3	2	0	1	-5		3PT%	3-6	50.0
1 Modayna Johnson Sidi 11.57 0.1 0.0 0.0 1 2 0.2 0.1 0.0 0.0 1 0.0 0.0 1 0.0 0.0 1 0.0 0.0 1 0.0 0.0 1 0.0 0.0 1 0.0 <td< td=""><td>25</td><td>Karla Erjavec</td><td>G</td><td>31:57</td><td>5-8</td><td>3-4</td><td>0-0</td><td>0</td><td>5</td><td>5</td><td>4</td><td>1</td><td>13</td><td>3</td><td>2</td><td>1</td><td>1</td><td>0</td><td>-1</td><td></td><td>FT%</td><td>1-3</td><td>33.3</td></td<>	25	Karla Erjavec	G	31:57	5-8	3-4	0-0	0	5	5	4	1	13	3	2	1	1	0	-1		FT%	1-3	33.3
1 1 1.1.3 0 0 0 0 1 1 2 0 <td>33</td> <td>Maeva Djaldi-Tabdi</td> <td></td> <td>17:22</td> <td>6-8</td> <td>1-1</td> <td>0-0</td> <td>1</td> <td>1</td> <td>2</td> <td>4</td> <td>0</td> <td>13</td> <td>0</td> <td>3</td> <td>0</td> <td>0</td> <td>0</td> <td>-9</td> <td>3</td> <td>rd FG%</td> <td>9-15</td> <td>60.0</td>	33	Maeva Djaldi-Tabdi		17:22	6-8	1-1	0-0	1	1	2	4	0	13	0	3	0	0	0	-9	3	rd FG%	9-15	60.0
5 Mykea Gray 04:20 0.3 0.0 7.7 3 1 2 3 0.0 0 0 0 0 0 0 0 0 0 0 0 4 6 6 4 3 4 11 27 3 1 23 1 23 1 24 13 4 11 0 1 0 1 0 0 0 0 0 1 6 6 4 3 11 27 3 2 14 3 4 4 11 0 1 0 1 0 0 0 0 0 0 0 0 0 0 0 0	1	Moulayna Johnson Sidi Baba		11:57	0-1	0-0	0-0	1	1	2	0	2	0	0	1	0	0	0	-2	Ē			57.1
13 Lasmyne Roberts 19:00 24 0-0 7/2 3 1 3 1 1 1 0	5	Mykea Gray		04:20	0-3	0-0	0-0	1	2	3	0	0	0	0	0	0	0	1	-6				
4 Jasmyne Roberts 06:15 0-0 0-0 0 </td <td>13</td> <td>Lashae Dwyer</td> <td></td> <td>19:00</td> <td>2-4</td> <td>0-0</td> <td>7-7</td> <td>3</td> <td>1</td> <td>4</td> <td>3</td> <td>4</td> <td>11</td> <td>1</td> <td>0</td> <td>1</td> <td>0</td> <td>0</td> <td>-9</td> <td>4</td> <td></td> <td></td> <td></td>	13	Lashae Dwyer		19:00	2-4	0-0	7-7	3	1	4	3	4	11	1	0	1	0	0	-9	4			
22 Chead Colore (0) 0 <	4	Jasmyne Roberts		06:15	0-0	0-0	0-0	0	0	0	1	0	0	0	0	0	0	0	5				
Team 0 1 0 1 0 1 0 1 0 1 0 1 0 1 0 1 0 1 0 1 0 1 0 1 0 1 0 1 0 1 1 0 1 1 0 1 1 0 1 1 0 1 1 0 1	22	Chiso Okafor		00:18	0-0	0-0	0-0	0	0	0	0	0	0	0	0	0	0	0	-2				
Totals 26 58 9 19 13 · 16 7 15 22 24 14 74 15 12 9 1 4 -8 taryland - 62 Record: 72 Technical Foulls: NOR NO. Name Min Fig SP and Min SP and Min Fig SP and Min Fig Fig SP and Min Fig																							

	MIA	UMD									
Discontinued	et	a with a saw	Points from	MIA	UMD	Perio	od b	y Pe	riod	Sco	ring
		8 (4 th 0:20)	Turnovera	15	13		1st	2nd	3rd	4th	TOT
Best Scoring Run	5(1st 6:36)	7(2 nd 6:25)	Paint	30	38						
Lead Changes	1	1	Second Chance	7	26	MIA	18	18	24	14	74
Times Tied	1	6	Fast Breaks	15	12	UMD	47	19	23	00	82
Time with Lead	15:38	16:04	Bench	24	13	OWD	17	19	23	23	62





KENZA SALGUES Jr. | G | 5-9 MONTPELLIER, FRANCE (INSEP)



MOULAYNA JOHNSON SIDI BABA Jr. | G/F | 6-1 STOCKHOLM, SWEDEN (Solna Gymnasium)



DESTINY HARDEN R-Sr. | F | 6-0 CHICAGO, ILL. (West Virginia/Morgan Park)



JASMYNE ROBERTS Fr. | G | 5-10 JACKSONVILLE, FLA. (Bishop Kenny)



MYKEA GRAY Sr. | G | 5-4 UPPER MARLBORO, MD. (National Christian Academy)



JA'LEAH WILLIAMS Fr. | G | 5-9 POMPANO BEACH, FLA. (Blanche Ely)



LASHAE DWYER Fr. | G | 5-6 TORONTO, CANADA (The Webb School)



KELSEY MARSHALL Gr. | G | 5-9 DAVIE, FLA. (Miami Country Day)



LOLA PENDANDE Jr. | F | 6-4 ALMERIA, SPAIN (Utah/Ribet Academy)



CHISO OKAFOR Fr. | F | 6-1 MATARÓ, SPAIN (IES Llavaneres)



PAULA FRAILE RUIZ So. | F | 6-4 BARCELONA SPAIN (Segle XXI)



KARLA ERJAVEC Sr. | G | 5-10 ZAGREB, CROATIA (Wyoming/Sport Gymnasium)



MAEVA DJALDI-TABDI Gr. | F | 6-4 PARIS, FRANCE (Syracuse/Jean Moulin)



NAOMI MBANDU Sr. | F | 6-2 AMIENS, FRANCE (Gulf Coast State/Marcelin Berthelot)



KATIE MEIER HEAD COACH 17TH SEASON



FITZROY ANTHONY ASSISTANT HEAD COACH SEVENTH SEASON



BETH DUNKENBERGER ASSISTANT COACH FIRST SEASON



SHENISE JOHNSON ASSISTANT COACH FIRST SEASON

- RROADCAST SHFFT -

0	KENZA SALGUES Jr. G 5-9							
	MONTPELLIER, FRANCE MAJOR: Sports Administration	2021-22 CAREER	- 29-0	- 1.3	- 0.4	- 0.3	- 7.5	 Represented France at FIBA U18 European Championship Played against Moulayna Sidi Baba at the FIBA U16 European Championship Godfather is Chicago Sky Head Coach James Wade INSEP alums include Tony Parker and Clint Capela
1	MOULAYNA JOHNSON SIDI BABA Jr. F 6-1 STOCKHOLM, SWEDEN MAJOR: Business Technology	2021-22 CAREER	GP-GS 7-0 51-9	PPG 2.6 2.8	RPG 4.0 3.0	APG 0.4 0.6	MPG 17.7 17.2	 Ranks third on the Canes in rebounding this season at 4.0 boards/game Hauled in a career-high nine rebounds against FAU (12/3/21) Led all Miami scorers with a career-high 17 points against North Florida Played against Kenza Salgues at the FIBA U16 European Championship Second Swedish player to sign with Coach Katie Meier
3	DESTINY HARDEN R-Sr. F 6-0 CHICAGO, ILL. MAJOR: Criminology	2021-22 CAREER	GP-GS - 82-36	- 5.4	RPG - 3.3	APG - 0.7	MPG - 14.9	 Named a captain for the 2021-22 season Set new career highs in scoring (27) and made FG (11) against Virginia Tech Named ACC Player of the Week on March 1 (18.0 points, 4.5 rebounds, 60.0 Led Miami in double-doubles (four) in 2020-21 Averaged 18.4 points and 6.6 rebounds in the final five games of last season
4	JASMYNE ROBERTS Fr. G 5-10 JACKSONVILLE, FLA. MAJOR: Broadcast Journalism	2021-22 CAREER	GP-GS 5-0 5-0	PPG 0.4 0.4	RPG 0.8 0.8	APG 0.2 0.2	MPG 5.2 5.2	Averaged 18.6 points, 8.5 rebounds, and 3.3 steals per game as a senior Tabbed Florida Times-Union All-First Coast Player of the Year twice Named 2021 USA TODAY Greater Jacksonville Female Athlete of the Year Accumulated 2,224 career points and 1,005 career rebounds at Bishop Kenny Helped Bishop Kenny to back-to-back state runner-up finishes.
5	MYKEA GRAY Sr. G 5-4 UPPER MARLBORO, MD. MAJOR: Criminology	2021-22 CAREER	GP-GS 7-5 103-101	PPG 6.0 11.9	RPG 2.7 2.1	APG 2.3 2.5	MPG 21.0 27.2	Tallied her first double-digit game after coming back from injury vs. BC (11/12) Played her first game in 615 days after an ACL injury sidelined her in 2020-21 Ranks 19th in program history in scoring (1,226) Has totaled 62 double-digit outings in her career Wants to play professional basketball after graduation
2	JA'LEAH WILLIAMS Fr. G 5-9 POMPANO BEACH, FLA. MAJOR: Sports Administration	2021-22 CAREER	GP-GS 7-2 7-2	PPG 3.9 3.9	RPG 3.0 3.0	APG 1.1 1.1	MPG 21.4 21.4	The only Canes freshman to start a game this season Named Sun Sentinel Broward County Class 7A-6A Player of the Year (2019) Earned a spot on the Miami Herald's First Team for two years straight As a senior captain, led her team to its first state championship since 1992 Honor roll member every year of high school
3	LASHAE DWYER Fr. G 5-6 TORONTO, CANADA MAJOR: Business Marketing	2021-22 CAREER	GP-GS 7-0 7-0	PPG 4.0 4.0	RPG 2.1 2.1	APG 0.7 0.7	MPG 13.7 13.7	Ranks second in the ACC in steals (17) and steals per game (2.4) Named the 2020-21 Tennessee Gatorade Player of the Year Helped The Webb School to the Division II-Class A State Championship title No. 79 overall player in the class of 2021 according to espnW HoopGurlz Named a BioSteel All Canadian Basketball Games nominee in 2020.
20	KELSEY MARSHALL Gr. G 5-9 DAVIE, FLA. MAJOR: Sports Administration	2021-22 CAREER	GP-GS 7-7 123-75	PPG 14.6 10.0	RPG 3.6 2.4	APG 3.4 1.9	MPG 31.5 24.7	Recorded the 11th 20-point game of her career at #8 Maryland (12/2) Ranks second all-time in program history for career 3-pointers made (261) Moved into 17th all-time in scoring at Miami with 1,235 career points Has posted back-to-back 20 point games Older brother, Khyle, played at Butler and professionally in France
1	LOLA PENDANDE Jr. F 6-4 Almeria, Spain Major: Political Science	2021-22 CAREER	GP-GS 7-7 59-45	PPG 7.6 8.2	RPG 5.0 5.2	APG 0.6 0.8	MPG 20.8 20.0	 Recorded her first double-digit outing (12) as a Cane against Jackson State Earned PAC-12 All-Freshman honorable mention status In 2020-21, finished the season ranked seventh in the PAC-12 in total blocks John R. Wooden Southern California High School Player of the Year in 2018 Named the Star of the Generation for the 2000s by the Spanish National Team
2	CHISO OKAFOR Fr. F 6-1 MATARÓ, SPAIN MAJOR: Communication	2021-22 CAREER	GP-GS 6-0 6-0	PPG 0.5 0.5	RPG 1.0 1.0	APG 0.2 0.2	MPG 3.7 3.7	Competed at the 2019 FIBA U16 Women's European Championship in Skopje, Macedonia, helping Spain to a bronze medal Averaged 11.6 points and 7.3 rebounds over seven games In a victory over France, tallied 23 points and 10 rebounds for her second double-double
3	PAULA FRAILE RUIZ So. F 6-4 BARCELONA, SPAIN MAJOR: International Studies	2021-22 CAREER	GP-GS -	PPG -	RPG -	APG - -	MPG - -	 Played four seasons with Segle XXI in Barcelona, Spain Competed at the FIBA U18 Women's European Championship - Division B Helped Spain to a third-place finish at the 2016 FIBA U16 Women's European Championship - Division B games Participated in the 2020 Basketball Without Borders Global Camp
5	KARLA ERJAVEC Sr. G 5-10 ZAGREB, CROATIA MAJOR: Exercise Physiology	2021-22 CAREER	GP-GS 7-7 80-65	PPG 7.7 7.1	RPG 3.0 2.5	APG 1.6 3.0	MPG 28.1 27.8	 Has posted a pair of double-digit outings this season Spent two seasons at Wyoming, starting 51 of 53 games played Member of the U18 and U20 National Women's Team in Croatia Played with Croatia at the FIBA Women's EuroBasket Qualifiers in Nov. 2020 Both parents played professional basketball in Croatia
3	MAEVA DJALDI-TABDI Gr. F 6-4 PARIS, FRANCE MAJOR: Liberal Arts	2021-22 CAREER	GP-GS 7-0 96-2	PPG 6.6 7.4	RPG 3.0 3.7	APG 0.3 0.5	MPG 15.3 16.5	 Has posted three double-figure games in her first seven games as a Cane Tallied two double-figure performances in the 2021 ACC Tournament As a sophomore, shot 76.5% from the free-throw line on the season Earned All-ACC Freshman Team Honors in her rookie season Won a gold medal in 3x3 basketball with France at the 2019 NAOC Games
5	NAOMI MBANDU Sr. F 6-2 AMIENS, FRANCE MAJOR: Sports Administration	2021-22 CAREER	GP-GS 7-7 29-23	PPG 4.9 7.3	RPG 4.9 4.8	APG 1.6 1.6	MPG 23.6 25.4	Ranks second on the Canes in rebounding with 4.9 rebounds per game Recorded first career double-double (17 pts, 11 reb) at Louisville in 2020-21 Helped Gulf Coast to the NJCAA Division I national championship in 2019 Represented France at 2019 FIBA U20 Women's European Championship Former teammate of Kenza Salgues at Le Centre Fédéral de Basketball

_____ **[**